# << 2022-23 GAMEGOCK BASKETBALL >>

## 2022-23 SCHEDULE

OVERALL: 8-15 | SEC: 1-9

HOME: 6-6 | AWAY: 2-5 | NEUTRAL: 0-4 | NET: 276

#### **NOVEMBER**

2	-/-	Mars Hill (exhibition)	W, 80-41
7	-/-	SC State	W, 80-77
11	-/-	Clemson	W, 60-58
17	-/-	vs. Colorado State ^	L, 53-80
18	-/-	vs. Davidson ^	L, 60-69
20	-/-	vs. Furman ^	L, 60-79
25	-/-	USC Upstate	W, 68-53
30	-/-	at George Washington	L, 55-79
I			

at Georgetown

at Florida\*

at Georgia\*

at Missouri\*

at Ole Miss\*

Final Four /

vs. Mississippi State\*

W, 74-71 (OT)

L, 60-81

L. 51-66

L, 63-65

9 p.m. • SECN

1 p.m. • SECN

L, 78-81 (OT)

#### **DECEMBER**

11	-/-	Presbyterian	W, 68-57
14	-/-	at UAB	L, 70-84
17	-/-	vs. East Carolina %	L, 56-64
22	-/-	Western Kentucky	W, 65-58
30	-/-	Eastern Michigan	W, 64-54
JAN	UARY	•	
3	-/-	at Vanderbilt*	L, 79-84 (OT)
7	-/-	#8/9 Tennessee*	L, 42-85
10	-/-	at Kentucky	W, 71-68
14	-/-	Texas A&M*	L, 53-94
17	-/-	Ole Miss*	L, 58-70
21	-/-	#16/17 Auburn*	L, 66-81

### -/-**FEBRUARY** -/--/-

**APRIL** 

1-3 -/-

25 -/-

28 -/-

31

	,	ut 010 111100	r pinni ozor i
14	-/-	Vanderbilt*	6:30 p.m. • SECN
18	-/-	at LSU*	1 p.m. • SECN
22	-/-	#3/3 Alabama*	9 p.m. • ESPN/2/U
25	-/-	at #6/5 Tennessee*	6 p.m. • SECN
28	-/-	at Mississippi State*	9 p.m. • SECN
MAR	CH		
4	-/-	Georgia*	1 p.m. • SECN
8-12	-/-	vs. SEC Tournament &	TBA
16-17	7 -/-	NCAA Tournament First	Round = TBA
18-19	) -/-	NCAA Tournament Secon	nd Round = TBA
23-24	≨ -/-	Sweet 16 #	TBA
25-26	ó -/-	Elite 8 #	TBA

All home games in **bold** | All times listed Eastern | SECN+ - SEC Network + | SECN - SEC Network | CBSSN - CBS Sports Network \* indicates SEC contest | ^ - Charleston Classic (Charleston, S.C.) | % - Greenville Winter Inv. (Greenville, S.C.) | & - SEC Tournament (Nashville, Tenn.) | = - NCAA Tournament First and Second Rounds (various sites) | # - NCAA Regionals (various sites) | / - Final Four (Houston, Texas) | \*\* rankings listed are at time of game

# GAMECOCK

#### ASSOCIATE DIRECTOR

#### **COMMUNICATIONS & PUBLIC RELATIONS:**

MICHAEL DeBATES // MDEBATES@MAILBOX.SC.EDU

CELL: 712-348-5863 // TWITTER: @MDEBATES

CAROLINA MEN'S BASKETBALL ON SOCIAL MEDIA:

#GAMECOCKS // #FOREVERTOTHEE

TWITTER AND INSTAGRAM: @GAMECOCKMBB

FACEBOOK: /GAMECOCKMBB

ON THE WEB: GAMECOCKSONLINE.COM



8-15. 1-9 SEC SOUTH CAROLINA

at

HEAD COACH: Lamont Paris (Wooster, '96;

Indiana State, '00) AT CAROLINA: 8-15 (1st season)

CAREER: 95-87 (6th season)

**VS. MIZZOU:** 0-0

TOP SCORER: Jackson II (15.8 ppg) **TOP REBOUNDER:** Jackson II (6.7 rpg)

TOP ASSIST MAKER: Johnson (3.3 apg) TOP SHOT BLOCKER: Gray (0.9 bpg) TOP STEALS LEADER: Brown (1.1 spg)

COMMUNICATIONS/PR: Michael DeBates TWITTER UPDATES: @GamecockMBB

HEAD COACH: Dennis Gates (Cal, '02; Florida



**AT MIZZOU:** 17-6 (1st season) CAREER: 67-46 (4th season) VS. CAROLINA: 0-1 TOP SCORER: Brown (16.2 ppg) **TOP REBOUNDER:** Brown (6.0 rpg)

**TOP SHOT BLOCKER:** Hodge (0.6 bpg) TOP STEALS LEADER: Hodge (2.3 spg) COMMUNICATIONS/PR: Jason Veniskey TWITTER UPDATES: @MizzouHoops

TOP ASSIST MAKER: East II, Honor (3.0 apg)



17-6, 5-5 SEC MISSOURI

## TIPOFF NOTABLES

- > A New Chapter of Gamecock Men's Basketball is underway with first-year head coach Lamont Paris this season.
- > Paris, who has been a part of nine NCAA Division I Tournaments and 17 twenty-win seasons as a college head and assistant coach, was named the University of South Carolina's 33rd head coach by Director of Athletics Ray Tanner on Thursday, March 24, 2022.
- > This new-look Gamecock squad features eight new players (four transfers and four freshman) headlined by standout freshman forward Gregory "GG" Jackson II, the highest rated recruit in program history (recruit rankings started in early 2000s). He joined former Carolina standout PJ Dozier (2015-17) as the only five-star signees in program history.

# GAME 24

VENUE: Mizzou Arena (15.061) BROADCAST: SEC Network (on-site) PLAY-BY-PLAY: Richard Cross ANALYST: Jon Sundvold RADIO: Gamecock Radio Network IN COLUMBIA: 107.5 The Game PLAY-BY-PLAY: Derek Scott **ANALYST:** Casey Manning

**SIRIUSXM:** 388 | **SXM APP:** 978 **WATCH:** ESPN.com/watch

**LIVE STATS:** GamecocksOnline.com

**SERIES:** Missouri leads, 8-7 IN COLUMBIA, MO.: Mizzou leads, 5-1

**NEUTRAL:** Carolina leads, 1-0

**SERIES TREND:** Carolina has won just once all-time in CoMo, 63-53 on Jan. 28, 2017 **LAST MEETING:** 73-69, Carolina win on March 1, 2022 on Senior Day at CLA

#### NUMBERS OF NOTE

- .691 New head coach Lamont Paris spent the past five seasons as head coach at Chattanooga. He led the team to a 65-29 record the last three seasons and a berth in the 2022 NCAA Tournament after winning the SoCon Tournament Championship.
- 12 Paris was an assistant for 17 seasons prior to becoming a head coach in 2017-18. He was a part of 12 NCAA Tournament appearances (Division I and II) as an assistant, including a pair of Final Fours at Wisconsin in 2014 and 2015.
- 17 In 22 seasons as a head or assistant coach in college, Paris has been a part of 17 teams that have won 20-or-more games in a season.
- 8 Carolina's roster features eight new players, including four transfers: Benjamin Bosmans-Verdonk (Illinois), Hayden Brown (The Citadel), Ebrima Dibba (Coastal Carolina) and Meechie Johnson (Ohio State).

#### COMING UP NEXT

> The Gamecocks remain on the road, heading to Oxford, Miss. to face Ole Miss (9-14, 1-9 SEC) on Saturday at 1 p.m. (ET) on SEC Network. Dave Neal (pxp) and Joe Kleine (analyst) will be on the call for the broadcast.

### PROBABLE GAMECOCK STARTERS (BASED ON TREND FROM PAST SEVERAL GAMES)

#	Name	Ht.	Wt.	Cl.	Hometown	PPG	RPG	Misc.
5	Meechie Johnson	6-2	180	So.	Cleveland, Ohio	12.3	4.0	Career-high 26 pts at UK (Jan. 10) ; made 6 3s in game
2	Chico Carter Jr.	6-3	192	Sr.	Columbia, S.C.	10.0	1.8	43-of-89 from 3 (48.3 %); hit game-winner vs. Clemson
10	Hayden Brown	6-5	234	Gr.	Greer, S.C.	10.5	4.9	Part of 1,400 point-700 rebound club at The Citadel
23	Gregory "GG" Jackson I	I 6-9	215	Fr.	Columbia, S.C.	15.8*	6.7*	Career-high 30 pts vs. Auburn, 10+ pts in 20 of 22 games
33	Josh Gray	7-0	255	Jr.	Brooklyn, N.Y.	4.1	5.3	20 points, 14 rebounds (both career highs) vs. Arkansas (Feb. 4)
* inc	dicates team leader							

#### 2022-23 SOUTH CAROLINA BASKETBALL BROADCAST SPOT CHART

#### Ebrima Dibba Ee-BRIME-uh DEEB-ah CAROLINA MIN **PTS REB** AST FG% 3FG% FT%

Career Highs: 19 points, 10 rebounds, 12 assists, 6 steals

• Suffered season-ending Achilles injury in summer workouts; had successful surgey and will miss the entire 2022-23 season

• Played in 90 career games at Coastal Carolina (2018-22)

Averaged 8.2 points, 5.2 assists and 4.8 rebounds per game over his four seasons as a Chant

• Standout student and was named to President's List (4.0 GPA) while at Coastal in 2021

Jacobi Wright T MILL MIN REB **AST** FG% <u>3FG%</u> FT% 22-23 27.4 5.6 1.6 34.3 30.8 74.1

20.6 4.4 1.8 33.2 28.4 72.7 Career Highs: 14 points\*, 6 rebounds\*, 6 assists, 2 steals\*, 1 block\*

• Has started six games this season; had 13 points and made four 3s (career high) at Georgia (Jan. 28) Came off the bench vs. Clemson (Nov. 11) and had 10 points, knocking down pair of 3s Started in the opener vs. SC State (Nov. 8) and scored a career-high 14 points, going 4-for-7

from the floor and 3-for-5 behind the arc; also had five rebounds and four assists

• Appeared in 31 games making nine starts in first season on campus in 2021-22

• Logged four games in SEC play with four assists in 2021-22; team was 4-0 in those games

• Shooting 48.3 percent (43-of-89) from behind the arc, the best mark in the SEC

Chico Carter Jr. FG% FT% **AST** 22-23 56.5 78.7 10.0 1.8 48.2 48.3 47.5 Career 20.5 8.4 1.4 1.6 44.1

(both career highs) and went 9-for-14 from the field in the game • 16 points in 60-58 win vs. Clemson (Nov. 11); was 4-of-6 from 3 & hit game-winner with 0.9 seconds left

10 double-figure outings; 2 20-point games; has seven games this season with 3 or more made 3s
Had 24 points in SEC opener at Vandy (Jan. 3); went 4-of-6 from 3, had 6 rebounds & 4 assists
Was 1-point shy of tying career-high with 26 points vs. Davidson (Nov. 18); was 6-of-8 from 3

Tre-Vaughn Minott MY-not ACADEMY I ATIN AMERICA **PTS** REB **BLK** FG% 3FG% FT% 0.2 0.0 33.3 2.8 0.4 0.2 0.0 7.1 1.8 1.8 0.4 67.6 0.0 Career 23.1

Career Highs: 27 points, 6 rebounds\*, 9 assists, 3 steals

Career Highs: 8 points, 6 rebounds, 3 blocks, 2 steals

• Played in 14 games in 2021-22 with a pair of starts, averaging 2.0 points and 1.9 rebounds per game • Shot 81.3 percent from the floor (13-of-16) last season

Made six appearances in SEC play scoring four points at Miss. State (Feb. 1, 2022) and four points vs. No. 22/20 Tennessee (Feb. 5, 2022)
Had a career-high eight points in blowout win vs. Army (Dec. 22, 2021); Had six rebounds (tied

career high) and three blocks (career high) at Clemson (Dec. 18, 2021)

Meechie Johnson FG% 32.5 33.2 22-23 328 12.3 4.0 3.3 348 75 O 6.2 2.0 19.5 1.6 33.8 69.9 Career Career Highs: 26 points\*, 8 assists\*, 7 rebounds\*, 4 steals

Has scored in double figures 14 of last 16 games; leads team in assists at 3.3 per game (9th in SEC)
 A perfect 25-for-26 (96.2 percent) at the line in SEC play; his 50 3s made are 6th in SEC; team 3-0 when he scores 20+
 Scored career-high 26 points (6 3s) with 6 rebounds and 6 assists at UK (Jan. 10) to lead team to first win
 at Rupp Arena since 2009; first Gamecock since Sindarius Thornwell (2017) with 25, 5 & 5
 Hit 6 3s and had 25 points in 65-58 win over WKU (Dec. 22)
 Scored 17 points with 8 assists and 7 rebounds (both career highs) in OT win at Georgetown (Dec. 3)
 Played in 43 games in two seasons at Ohio State (2020-22) making five starts

Hayden Brown // THE CITADEL **PTS REB** AST FG% 3FG% FT% 22-23 Career 248 12.3 64 16 488 28.0 666 Career Highs: 37 points, 21 rebounds, 7 assists, 4 steals, 3 blocks\* Had 17 points and 10 rebounds at Georgia (Jan. 28) for first double-double in Garnet & Black
 In 111 career games at The Citadel (2017-2022), averaged 12.6 points, 6.7 rebounds and 1.7 assists while shooting 50.1 percent (516-of-1030) from the floor
 Scored 1,402 career points for The Citadel over five seasons, which is the seventh-most in program history
 Became the second player in The Citadel's program history to score 1,400 points and collect 700 rebounds
 Two-time First Team All-Southern Conference selection (2021, 2022)
 Nearly averaged a double-double during the 2021-22 season, averaging 18.8 points and 9.5 rebounds

Zachary Davis // DENMARK-OLAR REB **AST** FG% **3FG%** 22-23 13.1 2.3 2.2 0.6 40.8 13.0

Season Highs: 13 points\*, 6 rebounds\*, 2 assists\*, 2 blocks\*, 2 steals\*

• Led team with career-high 13 points vs. Texas A&M (Jan. 14); first career game in double figures • Pulled down career-high six rebounds and had his first career block vs. EMU (Dec. 30)

• Made first career start vs. Upstate (Nov. 25); had seven points and four rebounds in 25 minutes

• As a senior in HS, led Denmark-Olar to an 18-7 record after averaging 24.2 points, 9.3 rebounds, 8.2 assists, 3.1 steals and 2.6 blocks per game ; dad, Hercules, was high school coach ; two-time all-state pick

Named 2022 1A Boys South Carolina Basketball Coaches Association Player of the Year

Ja'Von Benson JUH-Von 22-23 3.2 6.9 0.6 8.0 0.2 12.5 32.4 0.0 25.0 18.2 21 2.5 30.0 Career Career Highs: 8 points, 8 rebounds, 2 blocks, 1 steal

• Played in six games, averaging 3.3 points and 4.2 rebounds per contest in 2021-22 • Had six points and five rebounds in season-high 17 minutes at Clemson (Dec. 18, 2021) • Scored career-high eight points vs. Allen (Dec. 14, 2021); went 3-for-6 from the floor

• Pulled down a career-high eight rebounds in season-opening win vs. USC Upstate (Nov. 9, 2021)

• Led Ridge View to back-to-back state titles his junior and senior year of high school

Has scored in double-figures in 20 of 23 games as Gamecock; team's leading scorer/rebounder; 7 20-point games
Had career-high 30 points vs. No. 16/17 Auburn (Jan. 21); missed first eight shots and finished game 10-06-13 (76.9%)
First 30-point game by a freshman in program history since Bruce Ellington (31) on Dec. 22, 2010 at Furman
Pulled down career-high 16 rebounds vs. WKU (Dec. 22); most rebounds in game since Chris Silva (17 - 3/5/19 at A&M)
Had 22 points (all in second half) in comeback road win at Georgetown (Dec. 3)
Scored 18 points and pulled down 10 rebounds for double-double in his collegiate debut against SC State (Nov. 8)
Highest ranked incoming freshman in program history and joined former standour PJ Dozier as the only five-star signees
Was named MVP of the 2022 National Basketball Players Association (NBPA) Top 100 Camp in early July
Avg. 22.1 points, 10.9 rebounds & 2.3 blocks per game in helping lead Ridge View to second-straight 5A title FR. - F - 6-9 - 215 - COLUMBIA, S.C. // RIDGE VIEW PTS REB BLK FG% 3FG%

Season Highs: 30 points\*, 16 rebounds\*, 4 steals\*, 3 blocks\*, 3 assists\*

FT%

59.3

50.0

100

0.0

0.0

Daniel Hankins-Sanford // JULIUS L. CHAMBERS FR. - F - 6-8 - 233 - CHARLOTTE, N.C. REB FG% 3FG% FT% BLK 8.6 2.5 2.4 0.1 33.3 28.6 Season Highs: 8 points\*, 8 rebounds\*, 3 assists\*, 1 block\*, 1 steal\*

Gregory "GG" Jackson II

Came off the bench and scored a career-high eight points in 74-64 win over EMU (Dec. 30) Had career-high eight rebounds (three offensive) in just 12 minutes of action vs. WKU (Dec. 22)

• Three-star prospect, rated in the top-200 nationally and fifth in the state of the North Carolina via 247Sports • Played varsity all four years at Julius L. Chambers High School (2018-22)

• As a senior, led the Cougars to a 22-7 overall record after averaging 16.5 points, 7.9 rebounds, 1.9 steals and 1.8 assists per game; averaged 21.4 points, 9.9 rebounds, 2.4 assists and 2.0 blocks as a junior

Benjamin Bosmans-Verdonk BOSE-mans-ver-DONK 6-9 - 250 - LOMMEL, BELGIUM // ILLINOIS BLK FG% 3FG% 31 22-23 2.5 1.7 40.4 3.4 0.2 2.2 Career 9.8 0.1 42.3 Career Highs: 8 points\*, 10 rebounds, 6 assists, 2 steals\*, 2 blocks

JOSH GRAY JR. - F - 7-0 - 255 - BROOKLYN, N.Y. // LSU MIN **REB BLK** PTS FG% 3FG% FT% 0.0 0.9 53.3

• Matched career-high with eight points vs. Upstate (Nov. 25); added seven rebounds, eight assists, pair of steals and a block; team was +22 in his 30 minutes on the floor
• Graduated in three years from Illinois and is currently enrolled in South Carolina School of Law
• Saw limited action in 41 games with two starts in three seasons at Illinois (2019-22)
• Played in a career-high 24 games for the Illini in 2021-22, averaging 1.6 points and 2.1 rebounds in 7.8 minutes per contest • Shot 47.2 percent (17-for-36) from the floor in redshirt sophomore season at Illinois • Was on pair of NCAA Tournament teams (2021, 2022) Big Ten Champion squads (2021, 2022)

3.0 3.8 0.7 52.5 0.0 42.3 Career Highs: 20 points\*, 14 rebounds\*, 3 blocks\*, 2 steals\*, 2 assists\*

• Pulled down career-high 14 rebounds vs. Miss. State (Jan. 31); eight of them were offensive boards • Notched first career double-double with 11 points and 13 rebounds at Florida (Jan. 25) • Had game-high 10 rebounds in just 19 minutes vs. Clemson (Nov. 11) ; second career double-figure rebounding game; also tied career-high with three blocks; did it three times during the 2021-22 season • Saw action in 25 games (three starts) during first season in Garnet and Black in 2021-22; 2.9 ppg & 3.5 rpg

• Had 20 points, 14 rebounds (both career highs) vs. Arkansas (Feb. 4); went 9-of-14 (64.2%) with 5 dunks

FORD COOPER JR. N.C. // MISSOURI STATE **REB** FG% 3FG% FT% 22-23 8.0 1.0 0.8 0.2 21.7 21.1 Career 10.2 1.5 0.9 0.8 27.8 Career Highs: 7 points, 7 rebounds, 5 assists, 3 steals, 1 block

• Has played in a career high 16 games so far this season for the Gamecocks

• Scored six points (most as Gamecock) and hit two 3s vs. Texas A&M (Jan. 14) • Played 16 minutes off the bench in 74-71 overtime road win at Georgetown (Dec. 3)

• Had four points and a pair of rebounds vs. USC Upstate (Nov. 25) in 28 minutes

• Played one season at Missouri State (2019-20) and saw action in 27 games, making five starts



ELI SPARKMAN FR. - G - 6-0 - 153 CLEVELAND, TENN. Joined team as walkon prior to academic year

- projected starters shaded in gray

- projected starters based on previous game

- \* career high reached this season

#### STAT COMPARISON NCAA CAROLINA MIZZOU Rank Record 8-15 17-6 287/42 Conference Record Current Streak Scoring Avg. 63.7 81.9 333/14 Opponent Scoring Avg. 72.7 74.8 261/308 Scoring Margin +7.1 338/88 39.4 Field Goal % 47.9 344/30 Opponent Field Goal % 47.3 44.1 338/224 3-Point Field Goal % 32.3 35.4 269/119 Opponent 3-Point Field Goal % 34.6 35.0 242/260 3-Point Field Goals Made PG 7.7 9.3 144/24 3-Point Field Goal Attempts PG 26.2 87/25 Free Throw % 63.7 75.5 336/34 Opponent Free Throw % 66.5 73.7 Rebounding Avg. 34.9 31.4 Opponent Rebounding Avg. 35.1 37.9 Rebounding Margin -0.3 -6.4 223/349 Turnovers Avg. 13.3 11.7 234/80 Opponent Turnover Avg. 10.8 17.9 322/9 10.6 17.1 Assists Avg. 333/12 Blocks Avg. 3.0 239/201

NCAA stats games through Sunday, Feb. 5

#### INTERVIEW POLICIES

Steals Avg.

All interview requests must be made in advance to Associate Director. Michael DeBates in the South Carolina Athletics Communications and Public Relations Office.

5.1

10.7

313/2

Post-Game Interview Policy: After each home game, the South Carolina student-athletes will address the media first, then head coach Lamont Paris. Visiting team press conferences may be conducted via Zoom. Each team will provide a link to its own press conference. There may be exceptions in which the visiting head coach will come to the media room for an in-person press conference. (Depending on deadline, this may be altered on a game-by-game basis).

Road Interview Policy: Interviews with coach Paris and Gamecock student-athletes while on the road will be scheduled according to the home/event post-game media procedure (non-conference play).

All interviews are to be coordinated through the Communications and Public Relations Office. This allows the staff to arrange the interview when it best suits the student-athlete's and the reporter's schedules. Please contact the Communications and Public Relations Office in advance to make your interview requests. Media are not permitted to contact student-athletes on their own at any time.

All interviews will take place at the designated media interview site for that day as listed in the weekly availability schedule.

Dormitory, apartment and cell phone numbers for student-athletes will not be provided to the media. Should you need to conduct a telephone interview with a student-athlete, a call will be placed to you from the student-athlete at a mutually agreeable time.

#### SOUTH CAROLINA MEDIA RELATIONS

Michael DeBates, primary contact Associate Director

cell: 712-348-5863

e-mail: mdebates@mailbox.sc.edu Twitter: @mdebates

#### SOUTH CAROLINA MEN'S BASKETBALL ONLINE

Website: www.GamecocksOnline.com/sports/mens-basketball Facebook: www.Facebook.com/GamecockMBB Twitter: @GamecockMBB

Instagram: @GamecockMBB

#### **NOTABLE NUMBERS**

vs. Arkansas).

> The Gamecocks have shot below 40.0 percent in six of the team's first ten SEC games. Carolina is 1-3 in the three games it shot above 40.0 percent (at Vanderbilt, at Final Four (2014) and Kentucky, at Georgia, four Sweet 16s (2011-12,

> Paris was a part of the Wisconsin coaching staff that made seven straight appearances in the NCAA Tournament. Included in that stretch was a National Championship Game appearance (2015),

> South Carolina returns just 14.9 percent of its scoring from the 2021-22 season (327 of 2,200 total points).

> The Gamecocks bring back just 18.4 percent of the team's minutes from the 2021-22 season (1,447 of

6,225 total minutes

played).

*14.9% 18.4%* 

## A SOUTH CAROLINA WIN WOULD ...

2016-17).

- Snap a seven-game losing streak in SEC play and be the team's first win since 71-68 victory at Kentucky back on Jan. 10
- Be just the second win all-time at Mizzou Arena in program history
- Be Lamont Paris' first career win against Missouri

#### **BIG MOVES FOR BIG JOSH**

> Josh Gray has recently put the best stretch of his career together over the past five games dating back to No. 16/17 Auburn (Jan. 21). Over the stretch he's averaging 9.4 points, 11.0 rebounds and 1.0 blocks per game. Gray has 27 offensive rebounds (5.4 per game) and 28 defensive rebounds (5.6 per game) in the stretch. He's 20-of-37 from the field, good for 54.1 percent. Gray has done all this while averaging 22.6 minutes per game for an extremely high rate of efficiency. He had his first career double-double at Florida (Jan. 25) with 11 points and 13 rebounds. He pulled down a career-high 14 rebounds (eight offensive) vs. Miss. State (Jan. 31). He followed that performance up with 14 more rebounds and a career-high 20 points for his second double-double in the last five four games. Against the Razorbacks, Gray was 9-for-14 (64.3 percent) with five dunks.

#### **TOUGH ONE IN OT IN ATHENS**

> South Carolina's 12-game win streak against Georgia (dated back to Jan. 4, 2017) was recently snapped at Stegeman Coliseum on Jan. 28. The Gamecocks fell in OT, 81-78, in a game they led for 33 minutes and led by double digits with 6:31 to go in regulation. The Bulldgos took advantage of a favorable whistle late, going 19-for-25 (76.0 percent) at the line in the second half and OT period. Fouls were in Georgia's favor 17-8 the final 35 minutes of the game. Six of the Bulldogs eight points in OT came at the free throw line. The Gamecocks fell to 0-2 in OT games in league play with the loss. Five players scored in double figures for Carolina and the team knocked down a season-high 13 3s. Chico Carter Jr. (4-for-5) and Jacobi Wright (4-for-5) were a combined 8-for-10 from behind the arc.

### TWO DOUBLE-DOUBLES PLEASE

> GG Jackson (20 points, 10 rebounds) and Josh Gray (11 points, 13 rebounds) each posted double-doubles in Carolina's recent trip to

Gainesville to face Florida (Jan. 25). Gray's 11 points were the first time he's scored in double figures and his 13 boards were a career-high. It marked his first double-double in college. Jackson's double-double was his team-leading third of the season and first in SEC action. The last time two players had double-doubles for Carolina was Maik Kotsar and Keyshawn Bryant on Feb. 26, 2020 in a 94-90 win over Georgia at CLA.

#### **3EECHIE JOHNSON EN FUEGO**

> Transfer point guard Meechie Johnson went on a tear after a breakout game in a road win at Georgetown back on Dec. 3. He scored in double-figures in 10-straight games (best mark of his career and was snapped vs. Ole Miss on Jan. 17) and averaged 16.8 points, 4.7 rebounds and 3.9 assists per game in the stretch. He went 58-of-137 (42.3%) from the field, 30-of-83 (36.1%) from 3 and 22-of-29 (75.9%) at the free throw line (has made 18-straight FTs to start league play which leads the SEC). The Cleveland, Ohio, native scored a career-high 26 points on Jan. 10 in helping lead the Gamecocks to their first win at Rupp Arena over Kentucky since 2009. He also led the team with six rebounds and six assists. Johnson became the first South Carolina player with 25 points, five rebounds and five assists in a game since Gamecock great Sindarius Thornwell (25 points, eight rebounds and six assists) on March 4, 2017 at Ole Miss. He had two games in the 10-game scoring stretch where he made six 3s: vs. Western Kentucky (Dec. 22) and at Kentucky (Jan. 10).

#### SHOWING UP AT RUPP

> The Gamecocks shocked Big Blue Nation with a 71-68, wire-to-wire victory on Jan. 10 thanks to a career-high 26 points from Meechie Johnson (6-of-10 from 3). It was Carolina's first win at Rupp Arena since 2009 and just its third all-time since joining the SEC in 1992. Lamont Paris joined Eddie Fogler (1997) and Darrin Horn (2009) as the only Gamecock head

#### CAROLINA BENCH PRODUCTION

			SC HIGH
GAME	SC-OPP	DIFF.	BENCH SCORER
SC State	13-40	-27	Hankins-Sanford, 5
Clemson	18-17	+1	Wright, 10
vs. Colorado State	15-27	-12	Wright, 8
vs. Davidson	4-15	-9 G1	ay, Hankins-Sanford, 2
vs. Furman	12-31	-19	Wright, 7
USC Upstate	6-18	-12	Cooper Jr., 4
at George Washingt	on 20-9	+11	Johnson, 6
at Georgetown	8-6	+2	Wright, 6
Presbyterian	10-21	-11	Wright, 6
at UAB	6-11	-5	Wright, 6
vs. East Carolina	4-8	-4	Gray, Wright, 2
Western Kentuck	y 5-8	-3	Wright, 3
Eastern Michigan	17-7	+10	Hankins-Sanford, 8
at Vanderbilt	10-64	-54	Gray, 5
Tennessee	12-35	-23	Wright, 7
at Kentucky	11-31	-20	Hankins-Sanford, 5
Texas A&M	14-31	-17	Cooper Jr., 6
Ole Miss	13-10	+3	Davis, 6
Auburn	10-14	-4	Gray, 6
at Florida	21-20	+1	Gray, 11
at Georiga	16-27	-11	Wright, 13
Miss. State	9-12	-3	Wright, 7
Arkansas	4-20	-16	Wright, 4
at Missouri			
at Ole Miss			
Vanderbilt			
at LSU			
Alabama			
at Tennessee			
at Miss. State			
Georgia			

#### **CAROLINA SPECIALTY STATS**

(PP) points in paint; (OT) points off turnovers; (2nd) second chance points; (FB) fast break points

(South Carolina-Opponent)

GAME	PP	OT	2ND	FB
SC State	34-22	16-15	24-6	17-18
Clemson	20-30	16-25	8-6	4-12
vs. Colorado State	14-54	11-19	11-5	0-7
vs. Davidson	30-28	14-14	10-8	11-2
vs. Furman	32-24	4-23	10-10	3-18
USC Upstate	40-36	13-4	10-12	5-2
at George Washington	22-34	10-11	6-23	11-16
at Georgetown	34-36	4-23	21-11	4-10
Presbyterian	36-36	14-10	12-3	8-4
at UAB	26-40	19-14	12-19	10-6
vs. East Carolina	26-22	6-16	16-4	0-10
Western Kentucky	20-26	7-10	11-7	7-11
Eastern Michigan	34-10	14-7	12-4	12-6
at Vanderbilt	32-36	14-11	8-6	4-20
Tennessee	16-36	4-20	2-20	6-8
at Kentucky	26-32	9-20	21-12	6-12
Texas A&M	16-38	21-18	7-27	7-10
Ole Miss	30-20	9-10	6-8	13-15
Auburn	20-46	5-22	7-12	9-27
at Florida	26-40	4-16	21-7	3-21
at Georgia	28-40	10-17	20-8	2-10
Miss. State	16-42	11-21	19-12	2-19
Arkansas	34-38	14-8	12-10	8-8
at Missouri				
at Ole Miss				
Vanderbilt				
at LSU				
Alabama				
at Tennessee				
at Miss. State				
Georgia				
SC Total	612	256	297	150
SC Average	26.6	11.1	12.9	6.5
	726	354	232	262
Opp Total	/20	3)4	232	202



## SOUTHEASTERN **CONFERENCE STANDINGS**

As of Monday, Feb. 6, 2023

Team	Conference	Overall
Alabama	9-0	19-3
Auburn	7-2	17-5
Tennessee	7-2	18-4
Texas A&M	7-2	15-7
Florida	6-3	13-9
Kentucky	6-3	15-7
Missouri	5-4	17-5
Arkansas	4-5	15-7
Georgia	4-5	14-8
Vanderbilt	3-6	10-12
Mississippi State	2-7	14-8
LSU	1-8	12-10
Ole Miss	1-8	9-13
South Carolina	1-8	8-14

#### SCORES AND SCHEDULE IN THE SEC

#### Saturday, February 4

- \*at Vanderbilt 74, Ole Miss 71
- \*at #2 Tennessee 46, #25 Auburn 43
- \*Arkansas 65, at South Carolina 63
- \*#4 Alabama 79, at LSU 69
- \*at Mississippi State 63, Missouri 52
- \*at Kentucky 72, Florida 67
- \*at Texas A&M 82, Georgia 57

#### Tuesday, February 7

- \*Auburn at Texas A&M ESPN/2 7:00 pm
- \*Ole Miss at Georgia SECN 7:00 pm
- \*Arkansas at Kentucky ESPN/2 9:00 pm
- \*South Carolina at Missouri SECN 9:00 pm

## Wednesday, February 8

- \*Tennessee at Vanderbilt SECN 7:00 pm
- \*Florida at Alabama ESPN2 9:00 pm
- \*LSU at Mississippi State SECN 9:00 pm

#### Saturday, February 11

- \*Kentucky at Georgia ESPN 12:00 pm
- \*South Carolina at Ole Miss SECN 1:00 pm
- \*Alabama at Auburn ESPN 2:00 pm
- \*Vanderbilt at Florida SECN 3:30 pm
- \*Mississippi State at Arkansas ESPÑ2/U 6:00 pm
- \*Missouri at Tennessee SECN 6:00 pm
- \*Texas A&M at LSU SECN 8:30 pm

Tuesday, February 14
\*Vanderbilt at South Carolina SECN 6:30 pm

- \*Missouri at Auburn ESPN/2/U 7:00 pm
- \*LSU at Georgia SECN 8:30 pm

#### Wednesday, February 15

- \*Ole Miss at Florida SECN 6:30 pm
- \*Alabama at Tennessee ESPN2/U 7:00 pm
- \*Kentucky at Mississippi State SECN 8:30 pm \*Arkansas at Texas A&M ESPN2/U 9:00 pm

#### **ASSOCIATED PRESS TOP 25**

Week 14 (Feb. 6, 2023)

RK	TEA	M	REC	PTS	TREND
1	P	Purdue (38)	22-2	1508	1.7
2	ų.	Houston (22)	22-2	1483	11
3	A	Alabama (1)	20-3	1436	Φ1
4	A	Arizona (1)	21-3	1375	11
5	$\forall$	Texas	19-4	1267	<b>↑</b> 5
6	T	Tennessee	19-4	1254	<b>↓</b> 4
7	Mela	UCLA	19-4	1159	↑2
8	Y.	Virginia	17-4	1034	<b>√</b> 2
9	\$	Kansas	18-5	1013	<b>¥1</b>
10	16	Marquette	19-5	909	↑4
11	4	Iowa State	16-6	869	<b>1</b> 2
12	7	Kansas State	18-5	855	45
13	X	Xavier	19-5	843	13
14	Ð	Baylor	17-6	832	43
15	sign.	Saint Mary's	21-4	742	13
16	(%)	Gonzaga	19-5	602	↓4
17	TOU	TCU	17-6	517	<b>4</b> 2
18	Ψ	Indiana	16-7	431	13
19	U	Miami	18-5	425	↑4
20	4	Providence	17-6	369	43
21	8	UConn	18-6	275	13
22	1	NC State	19-5	156	↑4
23	8	Creighton	15-8	154	13
24	R	Rutgers	16-7	125	12
25	-	San Diego State	18-5	96	<b>√3</b>

Others receiving votes: Florida Atlantic 93, Duke 87, Auburn 65, Clemson 31, Pittsburgh 26, Illinois 25, Nevada 16, New Mexico 16, Maryland 12, Arkansas 11, Iowa 8, Missouri 6, West Virginia 5, Oral Roberts 5, USC 4, Charleston 3, Northwestern 3, VCU 2, Utah State 2, Kentucky 1

Dropped from rankings: Florida Atlantic 19, Clemson 20, Auburn 25

#### **COACHES POLL TOP 25**

Week 14 (Feb. 6, 2023)

RK	TEA	М	REC	PTS	TREND
1	P	Purdue (15)	22-2	780	-
2	W	Houston (13)	22-2	765	↑1
3	A	Alabama (1)	20-3	728	12
4	A	Arizona	21-3	670	1 ↑3
5	T	Tennessee (2)	19-4	647	<b>↓3</b>
6	$\forall$	Texas (1)	19-4	645	13
7	Media	UCLA	19-4	594	^2
8	8	Kansas	18-5	518	-
9	¥	Virginia	17-4	505	<b>√</b> 5
10	T	Marquette	19-5	477	^2
11	7	Kansas State	18-5	459	<b>√</b> 5
12	围	Baylor	17-6	453	<b>₩1</b>
13	4	Iowa State	16-6	451	1-1
14	oğ:	Saint Mary's	21-4	419	↑4
15	X	Xavier	19-5	396	-
16	(%)	Gonzaga	19-5	286	<b>↓</b> 2
17	4	Providence	17-6	248	
18	Ψ	Indiana	16-7	207	14
19	TCU	TCU	17-6	206	<b>↓</b> 3
20	u	Miami	18-5	192	11
21		UConn	18-6	125	^2
22	8	NC State	19-5	83	14
23	4	San Diego State	18-5	68	13
24	\$	Clemson	18-6	67	<b>↓</b> 5
	I	Duke	17-6	67	1 1 2

Others receiving votes: Creighton 66, Florida Atlantic 61, Rutgers 56, Auburn 43, Illinois 21, USC 19, Pittsburgh 16, Maryland 16, Texas A&M 11, Kentucky 11, Iowa 10, Missouri 4, Nevada 3, Charleston 2, Northwestern 2, Utah State 1, Oklahoma State 1, New Mexico 1

Dropped from rankings: Florida Atlantic 20, Auburn 23, Illinois 25

#### SERIES BREAKDOWN

- > South Carolina has won just once in seven trips to Mizzou Arena.
- > The No. 23/24 Gamecocks won 63-53 in CoMo on Jan. 28, 2017 to improve to 7-1 in SEC play.
- > Sindarius Thornwell had a double-double with 16 points and 11 rebounds.
- > The winner in the last seven matchups has scored 70 or more points.

#### ALL-TIME RECORD VS. MISSOURI (7-8)

#### H: 5-2 ; A: 1-6 ; N: 1-0

last 10 matchups								
J. 16, 2016	Н	81-72	W					
F. 16, 2016	Α	67-72		L				
J. 28, 2017	Α	63-53	W					
J. 3, 2018	Н	68-79		L				
J. 13, 2019	Н	85-75	W					
M. 2, 2019	Α	63-78		L				
F. 1, 2020	Н	76-54	W					
J. 19, 2021	Α	70-81		L				
F. 20, 2021	Н	78-93		L				
M. 1, 2022	Н	73-69	W					

#### TRACKING GG

> Highly touted freshman Gregory "GG" Jackson II is currently one of three freshmen in the country averaging at least 15.0 points and 6.5 rebounds per game. Alabama's Brandon Miller (18.8 points, 8.2 rebounds) and Duke's Kyle Filipowski (15.7 points, 9.3 rebounds) are also on the list. Jackon's 15.8 points per game average is fifth nationally amongst freshmen. Jackson has had a team-high, seven 20-point games this season. His seven 20-point games are the most by a Gamecock freshman since Sindarius Thornwell (7 20-point games in 2013-14; Bruce Ellington also had 7 in 2010-11).

#### NATIONAL FRESHMEN SCORING LEADERS

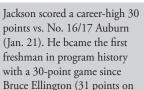
1. Brandon Miller (Alabama) - 19.2 ppg 2. Brice Sensabaugh (Ohio State) - 17.3 ppg 3. Keyonte George (Baylor) - 17.2 ppg 4. Nate Calmese (Lamar) - 16.6 ppg **5. Gregory "GG" Jackson II (South Carolina) - 15.8 ppg** 6. Kyle Filipowski (Duke) - 15.7 ppg 7. Judah Mintz (Syracuse) - 15.4 ppg 8. Aidan Mahaney (St. Mary's) - 15.0 ppg 9. Jett Howard (Michigan) - 14.6 ppg 10. Jackson Paveletzke (Wofford) - 14.5 ppg

Through games played Sunday, Feb. 5\*



#### **NOTABLE NUMBERS**

Meechie Johnson has made 50 3s so far this season through 23 games played (2.1 per game), which is the sixth-most in the SEC. He's made four or more 3s four times and the team is 4-0 in those games.



Bruce Ellington (31 points on 12/22/10 at Furman).

Josh Gray pulled down a career-high 14 rebounds in back-to-back games vs. Miss. State (Jan. 31) and Arkansas (Feb. 4). 15 of those 28 boards were on the offensive end. He leads the team in SEC action, averaging 6.9 rebounds per game. Gray has had four 10+ rebound games this season.

coaches all-time to win in the historic building. The 20 made field goals, both season lows for oppo-Gamecocks out-rebounded the Wildcats 32-28 and nents. WKU came into the game fourth in the held a 21-12 advantage in second chance points. nation in 3-point shooting at 42.1 percent. The Carolina made a season-high 11 3s and shot 55.0 Gamecocks limited the Hilltoppers to just 13.6 percent (11-of-20) from behind the arc. percent (3-of-22) from distance.

#### FREE THROWS FREE THROWS FREE THROWS FREE THROWS

> Vanderbilt took a hard-fought game over the Gamecocks on SEC opening night (Jan. 3), 84-79 in overtime at Memorial Gym. Hayden Brown forced OT with a made alley-op with .03 seconds remaining. In OT, the Commodores went 13-of-14 at the free throw line, nearly shooting as many free throws as Carolina did the entire game (15). Chico Carter Jr. led the Gamecocks with 24 points, six rebounds and four assists. It was Carter's first career 20-point game in SEC play.

#### REAL RECOGNIZE REAL

> GG Jackson was named the CBS Sports/USB-WA Freshman of the Week for the second time this season on Tuesday, Jan. 3, fresh off a game in which he scored a career-high 24 points in the non-conference finale vs. Eastern Michigan (Dec. 30), squaring off against the Eagles' Emoni Bates. Jackson had a game-high nine rebounds and also made a career-best four 3s in the contest.

#### **GG WAS HITTIN' FROM THREE**

> GG Jackson scored 24 points in the team's 74-64 win over Emoni Bates and Eastern Michigan in the non-conference finale. He made a career-high four 3s and also pulled down a game-high nine rebounds. Carolina had its best first half of the season, scoring 40 points while shooting 54.8 percent (17-of-31) in building a double-digit advantage over the Eagles. The Gamecocks were dominate on the glass again with a 46-30 advantage. Chico Carter Jr. has 15 points and was an efficient 6-of-7 from the floor. Meechie Johnson had 10 to extend his double-figure scoring streak to six games. Carloina finished the non-conference slate a perfect 6-0 at CLA.

#### **MEECHIE ON THE NICE LIST**

> Meechie Johnson scored a career-high 25 points, going 6-of-11 from downtown, in a 65-58 victory over Western Kentucky (Dec. 22) right before Christmas. He had 15 points in the first half after going 5-of-8 from behind the arc. GG Jackson pulled down a career-high 16 rebounds (most by a Gamecock since Chris Silva had 17 at A&M on 3/5/19) and added 12 points for his second double-double of the season. The Gamecocks pulled down a season-high 51 rebounds and also limited the Hilltoppers to just 36.4 percent shooting and

#### ROAD DAWGS

> Carolina bounced back from a tough road loss to start its two-game D.C. road swing with a 74-71 overtime victory at Georgetown (Dec. 3). Meechie Johnson made the go-ahead, 3-point basket with 25 seconds to go. He had a career day with 17 points, eight assists and seven rebounds - all career highs. GG Jackson scored a team-high 22 points (9-for-19 FGs), all coming in the second half after going 0-for-5 the first 20 minutes. The Gamecocks trailed by 11 at the half. In the second half and overtime, South Carolina combined to shoot 20of-37 (54.1 percent) from the field. The Gamecocks were 15-for-21 (71.4 percent) on 2-point shots in the second half and overtime combined. It was the team's first true road win and first win away from Colonial Life Arena this season.

#### **HOME SWEET HOME**

> The Gamecocks snapped a three-game skid with a big comeback victory at home, 68-53, over USC Upstate on Black Friday (Nov. 25). Trailing by three at halftime, Carolina dominated the final 20 minutes, outscoring the Spartans 40-22 in the second half. The Gamecocks shot 58.1 percent (18for-31) in half two. Freshman sensation Gregory "GG" Jackson II scored a career-high 22 points with an efficient 8-for-14 shooting day, including 3-of-6 shooting from behind the arc. Carolina was shorthanded, missing two starters in Chico Carter Jr. and Meechie Johnson. Sophomore Jacobi Wright and freshman Zachary Davis started in their place. Wright had 10 points and Davis had seven points and four rebounds. Davis and Jackson in the starting five marked the first time since Nov. 30, 2018 two freshmen cracked the starting lineup (Keyshawn Bryant and AJ Lawson) for Car-

#### EXTRA! EXTRA! READ ALL ABOUT HIM -JACKSON II EARNS SEC FRESHMAN OF THE WEEK

> Forward Gregory "GG" Jackson II was named SEC Freshman of the Week on Monday, Nov. 14, after leading the Gamecocks to a pair of wins the first week of the season. He averaged 15.0 points and 9.0 rebounds.

#### CASH MONEY CARTER CLOSES OUT TI-GERS IN RIVALRY MATCHUP AT CLA

> Chico Carter Jr. went the length of the floor and made a contested jumper with 0.9 seconds left to lead South Carolina to victory over in-state rival Clemson, 60-58. The Columbia, S.C., native scored a game-high 16 points and went 4-of-6 from deep. Gregory "GG" Jackson II had 12 points and eight rebounds. Jacobi Wright added 10 points off the bench and Josh Gray contributed with a game-high 10 rebounds and three blocks. It marked the team's first win at home vs. the Tigers since a 68-45 victory on Dec. 19, 2014. New head coach Lamont Paris became the first Gamecock coach since Dave Odom (won 81-59 on 12/8/01 at Clemson) to defeat Clemson in his first season.

#### **NEWCOMERS SHINE NIGHT ONE**

> The team opened the season with an 80-77 victory over SC State on Tuesday night led by the oldest player on the team, graduate transfer Hayden Brown, and the youngest player on the team, freshman Gregory "GG" Jackson II; Brown had 21 to lead all scorers and Jackson had 18 points and a game-high 10 rebounds for his first career double-double; sophomore Jacobi Wright had a career-high 14 points after going 3-for-5 behind the arc in the first victory of the Lamont Paris era.

# PARIS WELCOMES TWO PALMETTO PRODUCTS ON SIGNING DAY

> Arden Conyers and Collin Murray-Boyles, both Palmetto State products, each signed National Letters of Intent to continue their athletic careers as Gamecocks in the fall of 2023 on Nov. 9 as a part of the early signing period. They're the first high school signees in Garnet & Black under Paris' watch at Carolina. Convers, a 6-6, 180-pound guard from Blythewood, S.C., is the third ranked player in the state per 247Sports and No. 4 by On3. com. He ranks just outside the top-200 nationally. An all-region pick last season at Westwood High School, he averaged 18.5 points, 5.8 rebounds and 1.5 assists per game for the Redhawks. He will hit the 1,000-career point mark in his senior season. He was recently named one of five to the South Carolina Basketball Coaches Association (SCBA) Elite Boys Preseason Team. Murray-Boyles, a 6-7, 200-pound forward from Columbia, S.C. is the third-ranked player in the state and No. 117 in his class via On3.com. He is set to finish his high school career this winter at Wasatch Academy in Mount Pleasant, Utah after prepping at AC Flora the past three seasons. He helped lead the Falcons to a 24-7 record as a junior and appearance in the state title game. Murray-Boyles averaged 18.3 points, 11.4 rebounds, 5.3 blocks and 2.5 assists per game last season at Flora. His older brother played collegiately at UNC Pembroke.

#### ORDER ON THE COURT

> The Honorable L. Casey Manning enters his 30th season as an analyst for men's basketball games on the Gamecock Radio Network. He joined the broadcast team for the 1993-94 season and worked alongside legendary South Carolina play-by-play man Bob Fulton. Manning has worked alongside current play-by-play man Derek Scott since 2016-17. The Gamecocks advanced to the school's first ever Final Four their first year working together. Manning, a Dillon,

S.C. native, played for the Gamecocks from 1970-73 and made history as the first African-American scholarship player in program history. He graduated from the South Carolina School of Law in 1977 and has served as Circuit Court Judge for the Fifth Judicial Court since 1994. Manning retired on Dec. 31, 2022.

> On Dec. 8, 2022, at a retirement function at the USC Alumni Center, Manning received the Order of the Plametto from Gov. Henry McMaster, the highest civilian honor granted in the state of South Carolina.

> Two streets were also named after him, one in downtwon Columbia near the courthouse he worked in and the other in his hometown of Dillon, S.C.

> On May 7, 2022, Manning received an honorary doctor of laws degree from the Board of Trustees at commencement. It is the highest degree you can receive from the university.

> He joins Dave Kellum (33rd season as Ole Miss pxp) as the only members of the 30-year club on radio broadcast in the SEC.

#### **WATCH LIST SZN**

> GG Jackson was one of 20 players in the country to be named to the Karl Malone Power Forward of the Year Award Watch List on Oct. 27, 2022. He joined former Gamecock Chris Silva (2015-19) as the only Carolina players on the watch list in the nine-year history of the award.

#### BY THE NUMBERS

**3-0** - Carolina is 3-0 in games where Meechie Johnson scores 20 or more points this season. **20 & 14** - It was another career day for Josh Gray with 20 points and 14 rebounds (both career highs) vs. Arkansas (Feb. 4) for his second double-double of the season (and his career).

**11 & 13 -** Gray had his first double-double in college with then career-highs in points (11) and rebounds (13) at Florida (Jan. 25).

**30** - GG Jackson posted his first career 30-burger with a career-high 30 points vs. No. 16/17 Auburn (Jan. 21). After missing his first eight shots, he finished the game 10-of-13 (76.9 percent). It was the first 30-point game by a Gamecock freshman since Bruce Ellington (31 points on 12/22/10 at Furman).

**28** - South Carolina snapped Kentucky's 28-game home win streak (second longest in nation) with a 71-68 win at Rupp Arena on Jan. 10.

**6-0** - Carolina finished the non-conference slate a perfect 6-0 at CLA.

**48.3%** - Chico Carter Jr. is 43-of-90 from behind the arc, good for an SEC-leading 48.3 percent field goal percentage from distance **51** - The Gamecocks had a season-high 51 rebounds vs. WKU (Dec. 22). It's the second time the team has had 50-plus rebounds this

16 - GG Jackson pulled down a career-high 16 rebounds in a win over WKU (Dec. 22). It was the most rebounds in a game by a Gamecock since Chris Silva had 17 boards on March 5, 2019 in a victory at Texas A&M. Jackson added 12 points in the game for his team leading second double-double.

**4-1** - South Carolina is 4-1 this season in games with single digit turnovers.

**20** - Gregory "GG" Jackson II has seven 20-point performances on his resume so far this season. He's scored in double-figures in 20 of 23 games this season and has led the team in scoring 12 times. His seven 20-point games are the most by a Gamecock freshman since Sindarius Thornwell (seven in 2013-14 season) and Bruce Ellington (seven in 2010-11).

**3.3** - Meechie Johnson is currently averaging 3.3 assists per game (10th in the SEC). The last Gamecock to average 4.0 or more assists per game was Devan Downey (4.5) during the 2008-09 season.

**50** - South Carolina had 50 rebounds vs. Clemson (Nov. 11), the first 50+ rebound game for the Gamecocks vs. a Power Five opponent since pulling down 52 vs. Alabama (Feb. 7, 2017), a game that went four overtime periods.

**18 & 10** - Jackson got his career going in emphatic fashion with 18 points and 10 rebounds in his debut as a Gamecock, an 80-77 win over SC State (Nov. 8) in the opener at CLA.

**1,402** - Graduate transfer Hayden Brown scored 1,402 career points for The Citadel over five seasons, which is the seventh-most in program history.

**2** - Brown is one of two players in The Citadel's history to score 1,400 points and collect 700 rebounds in his career. A 6-5, 234-pound forward, he averaged 18.8 points and 9.5 rebounds per game in 2021-22.

**.691** - New head coach Lamont Paris spent the past five seasons as head coach at Chattanooga. He led the team to a 65-29 record the last three seasons and a berth in the 2022 NCAA Tournament after winning the SoCon Tournament Championship.

12 - Paris was an assistant for 17 seasons prior to becoming a head coach in 2017-18. He was a part of 12 NCAA Tournament appearances as an assistant (NCAA Division I and II), including a pair of Final Fours at Wisconsin in 2014 and 2015.

17 - In 22 seasons as a head or assistant coach in college, Paris has been a part of 17 teams that have won 20-or-more games in a season.

#### KEY STAT

South Carolina is 0-7 this season when scoring 59 points or less. The team is also 2-13 when trailing at the half as opposed to 6-2 when leading at the break.

# ROSTER BREAKDOWN

## **Returning Letterwinners (6)**

Ja'Von Benson

Chico Carter Jr.

Ford Cooper Jr.

Josh Gray

Tre-Vaughn Minott

Jacobi Wright

#### Guards (7)

Chico Carter Jr.

Ford Cooper Jr.

Zachary Davis

Ebrima Dibba

Meechie Johnson

Eli Sparkman

Jacobi Wright

#### Forwards (7)

Ja'Von Benson

Benjamin Bosmans-Verdonk

Hayden Brown

Josh Gray

Daniel Hankins-Sanford

Gregory "GG" Jackson

Tre-Vaughn Minott

#### By Height

Eli Sparkman (6-0)

Chico Carter Jr. (6-2)

Meechie Johnson (6-2)

Jacobi Wright (6-2)

Ford Cooper Jr. (6-3)

Ebrima Dibba (6-5)

Hayden Brown (6-5)

Ja'Von Benson (6-7)

Zachary Davis (6-7)

Daniel Hankins-Sanford (6-7)

Tre-Vaughn Minott (6-8)

Benjamin Bosmans-Verdonk (6-9)

Gregory "GG" Jackson (6-9)

Josh Gray (7-0)

## 2022-23 SOUTH CAROLINA MEN'S BASKETBALL ROSTER

#### Alphabetical Roster

No.	Name	Pos.	Ht.	Wt.	Cl.	Exp.	Hometown // Last School
21	Ja'Von Benson	F	6-7	253	JR	2L	Columbia, S.C. // Ridge View
31	Benjamin Bosmans-Verdonl	κF	6-9	250	RJR	3L	Lommel, Belgium // Illinois
10	Hayden Brown	F	6-5	234	GR	4L	Greer, S.C. // The Citadel
2	Chico Carter Jr.	G	6-2	192	SR	3L	Columbia, S.C. // Murray State
44	Ford Cooper Jr.	G	6-3	193	SR	1L	Charlotte, N.C. // Missouri State
12	Zachary Davis	G	6-8	192	FR	HS	Denmark, S.C. // Denmark-Olar
0	Ebrima Dibba	G	6-5	214	RSR	4L	Bredäng, Sweden // Coastal Carolina
33	Josh Gray	F	7-0	255	JR	2L	Brooklyn, N.Y. // LSU
30	Daniel-Hankins Sanford	F	6-7	233	FR	HS	Charlotte, N.C. // Julius L. Chambers (Charlotte, N.C.)
23	Gregory "GG" Jackson II	F	6-9	215	FR	HS	Columbia, S.C. // Ridge View
5	Meechie Johnson	G	6-2	180	SO	2L	Cleveland, Ohio // Ohio State
4	Tre-Vaughn Minott	F	6-8	258	JR	2L	Montreal, Quebec // NBA Academy Latin America (Mexico City)
14	Eli Sparkman	G	6-0	153	FR	HS	Cleveland, Tenn. // Baylor School (Chattanooga, Tenn.)
1	Jacobi Wright	G	6-2	188	SO	1L	Fort Mill, S.C. // Legacy Early Colleg

#### Numerical Roster

11411	iciicai icostci						
No.	Name	Pos.	Ht.	Wt.	Cl.	Exp.	Hometown // Last School
0	Ebrima Dibba	G	6-5	214	RSR	4L	Bredäng, Sweden // Coastal Carolina
1	Jacobi Wright	G	6-2	188	SO	1L	Fort Mill, S.C. // Legacy Early College
2	Chico Carter Jr.	G	6-2	192	SR	3L	Columbia, S.C. // Murray State
4	Tre-Vaughn Minott	F	6-8	258	JR	2L	Montreal, Quebec // NBA Academy Latin America (Mexico City)
5	Meechie Johnson	G	6-2	180	SO	2L	Cleveland, Ohio // Ohio State
10	Hayden Brown	F	6-5	234	GR	4L	Greer, S.C. // The Citadel
12	Zachary Davis	G	6-8	192	FR	HS	Denmark, S.C. // Denmark-Olar
14	Eli Sparkman	G	6-0	153	FR	HS	Cleveland, Tenn. // Baylor School (Chattanooga, Tenn.)
21	Ja'Von Benson	F	6-7	253	JR	2L	Columbia, S.C. // Ridge View
23	Gregory "GG" Jackson II	F	6-9	215	FR	HS	Columbia, S.C. // Ridge View
30	Daniel-Hankins Sanford	F	6-7	233	FR	HS	Charlotte, N.C. // Julius L. Chambers (Charlotte, N.C.)
31	Benjamin Bosmans-Verdonk	κF	6-9	250	RJR	3L	Lommel, Belgium // Illinois
33	Josh Gray	F	7-0	255	JR	2L	Brooklyn, N.Y. // LSU
44	Ford Cooper Jr.	G	6-3	193	SR	1L	Charlotte, N.C. // Missouri State

Head Coach: Lamont Paris (Wooster, '96; Indiana State '00)

Assistant Coach: Tim Buckley (Bemidji State, '88)

Assistant Coach: Tanner Bronson (Wisconsin, '08)

Assistant Coach: Eddie Shannon (Florida, '99)

Strength & Conditioning Coach: Scott Greenawalt (Muskingum College, '98)

Director of Basketball Operations: Colby Arendale (Chattanooga, '18)

**Director of Player Development:** David McKinley (Ohio, '13)

Director of Video Services: Roman DiPasquale (Wisconsin, '11)

Athletic Trainer: Mark Rodger (Buffalo, '01)

**Special Assistant to the Head Coach:** Carey Rich (South Carolina, '95)

Associate Director of Athletics Communications and Public Relations: Michael DeBates (Iowa State, '14)

## TOP RETURNING ...

Scorer	
Rebounder	Benson, 4.2 rpg
Assist Maker	Wright, 1.8 apg
FG Shooter *	Carter Jr., 40.7%
3-Point FG Shooter \$	Carter Jr, 37.9%
FT Shooter \$	Carter Jr., 82.6%
Shot Blocker	Gray, 0.7 bpg
Steal Maker	Wright, 0.5 spg

<sup>\*</sup> at least 75 attempts \$ at least 20 attempts

#### **PRONUNCIATION GUIDE**

- JUH-Von Benson
- Ee-BRIME-uh DEEB-ah
- Tre-Vaughn MY-not
- Benjamin BOSE-mans-ver-DONK



# **HEAD COACH LAMONT PARIS**

HEAD COACH | SIXTH SEASON OVERALL | 95-87 (.522) | FIRST SEASON AT SOUTH CAROLINA | 8-15 (.348)

## THE PARIS FILE

#### **COACHING**

Experience 26th year

<u>College Head Coach Experience</u> 6th season

Hire Date At Carolina
Thursday, March 24, 2022

#### PERSONAL

<u>Hometown</u>

Findlay, Ohio

Alma Mater

Wooster, 1996 (Bachelors - Economics) Indiana State, 2000 (Masters - Rec. & Sport Mgmt.)

#### **COACHING RESUME**

College Assistant Coach Wooster, 1997-98 DePauw, 1998-99 IUP, 2000-04 Akron, 2004-10 Wisconsin, 2010-17

<u>College Head Coach</u> Chattanooga, 2017-22 South Carolina, 2022-present Lamont Paris, who has been a part of nine NCAA Division I Tournaments and 17 twenty-win seasons as a college head and assistant coach, was named the University of South Carolina's 33rd head coach by Director of Athletics Ray Tanner on Thursday, March 24, 2022.

Paris, 47, is the first African-American head coach in the history of the Gamecock men's basketball program.

Paris comes to Carolina after five seasons as the head coach at University of Tennessee at Chattanooga, coaching the Mocs to an 87-72 overall record (.547), including a 65-29 mark the last three seasons.

This past season, he led the Mocs to their first Southern Conference title and NCAA berth since 2016. Chattanooga finished the season with a 27-8 mark. He was one of 20 finalists for the Hugh Durham Award, given by CollegeInsider.com to the top Division I mid-major coach in college basketball. The Mocs' NCAA NET ranking improved in each of his seasons at Chattanooga, finishing with a 63 ranking this season.

In his 17 seasons as a collegiate assistant coach prior to becomming head coach at Chattanooga, teams associated with Paris were 497-217 (.696) with five conference titles and 12 NCAA Tournament appearances (Division I and II), reaching two Final Fours.

Paris spent seven seasons as an assistant at Wisconsin from 2010-17 working for Bo Ryan and Greg Gard. The Badgers went to the NCAA Tournament every year with four Sweet 16 appearances and back-to-back trips to the Final Four in 2014 and 2015. Wisconsin played for the National Championship in 2015 after going 36-4 and winning both the Big Ten regular season and tournament titles. The Badgers took down No. 1 overall seed Kentucky in the National Semifinal, ending the Wildcats' previously undefeated season.

Prior to joining the Wisconsin staff, he was an assistant coach at Akron for five seasons (2005-10) under head coach Keith Drambrot (coached LeBron James at St. Vincent-St. Mary High School for two seasons).

Paris was on the Zips staff in 2005-06 season when the squad achieved its first 20-win season since 1974-75, going 23-10. Akron won 20-or-more games in each of Paris' years on the staff. The Zips were 2009 Mid-American Conference Champions and earned NIT bids in 2006 and 2008 and went to the CBI in 2010.



PARIS' CAR	EER RECOR	D, YEAR-BY-YEAR		
SEASON	RECORD	<b>CONFERENCE (FINISH)</b>	POSTSEASON	
<b>2017-18</b> (CHATT)	10-23	3-15 (10th)	-	
<b>2018-19</b> (CHATT)	12-20	7-11 (5th)	-	
<b>2019-20</b> (CHATT)	20-13	10-8 (T-5th)	-	
<b>2020-21</b> (CHATT)	18-7	9-7 (4th)	-	
<b>2021-22</b> (CHATT)	27-8	14-4 (1st)	0-1; NCAA First Round	
<b>2022-23</b> (SC)	8-15	1-9	-	
Totals	95-87 (.522)	44-54 (.449)	0-1 (.000) • 1 NCAA	

#### GAMECOCK SUPERLATIVES UNDER PARIS

#### Most Field Goals Made

1. 30, at Vanderbilt, Jan. 5, 2023 T2. 28, at Georgia, Jan. 28, 2023

12. 28, at Georgia, jan. 20, 2023 T2. 28, vs. Eastern Michigan, Dec. 30, 2022 T2. 28, at Georgetown, Dec. 3, 2022 T2. 28, vs. USC Upstate, Nov. 25, 2022

#### Most Field Goals Attempted

1. 72, at Vanderbilt, Jan. 5, 2023 2. 68, at Georgia, Jan. 28, 2023

3. 65, at George Washington, Nov. 30, 2022 T4. 64, vs. WKU, Dec. 22, 2022 T4. 64, vs. Clemson, Nov. 11, 2022

#### **Highest Field Goal Percent**

1. 49.1 percent (27-55), vs. Presbyterian, Dec. 11, 2022 2. 48.2 percent (27-56), at Kentucky, Jan. 10, 2023 3. 47.5 percent (28-59), vs. USC Upstate, Nov. 25, 2022 4. 45.2 percent (28-62), at Georgetown, Dec. 3, 2022

5. 44.9 percent (22-49), vs. Furman, Nov. 20, 2022

#### **Lowest Field Goal Percent**

1. 25.0 percent (12-48), vs. #8/9 Tennessee, Jan. 7, 2023 2. 31.1 perecent (19-61), vs. Colorado State, Nov. 17, 2022 3. 32.3 percent (21-65), at George Washington, Nov. 30, 2022 4. 34.0 percent (18-53), vs. Miss. State, Jan. 31, 2023 T5. 34.4 percent (22-64), vs. WKU, Dec. 22, 2022 T5. 34.4 percent (22-64) vs. Clemson, Nov. 11, 2022

#### Most 3-Point Field Goals Made

1. 13, at Georgia, Jan. 28, 2023 2. 11, at Kentucky, Jan. 10, 2023 T3. 10, at UAB, Dec. 14, 2022 T3. 10, at Georgetown, Dec. 3, 2022 T3. 10, vs. Clemson, Nov. 11, 2022

#### Most 3-Point Field Goals Attempted

T1. 31, at Georgia, Jan. 28, 2023 T1. 31, at Georgetown, Dec. 3, 2022 3. 29, at Vanderbilt, Jan. 5, 2023 T4. 28, vs. #16/17 Auburn, Jan. 21, 2023 T4. 28, vs. WKU, Dec. 22, 2022

#### Highest 3-Point Field Goal Percentage (min. 10 attempts)

1. 55.0 (11-20), at Kentucky, Jan. 10, 2023 2. 41.9 (13-31), at Georgia, Jan. 28, 2023 3. 40.0 (10-25), at UAB, Dec. 14, 2022 4. 38.5 (10-26), vs. Clemson, Nov. 11, 2022 5. 36.8 (7-19), vs. Arkansas, Feb. 4, 2023

#### Most Free Throws Made

1. 21, vs. SC State, Nov. 8, 2022 2. 19, vs. #16/17 Auburn, Jan. 21, 2023 3. 14, vs. #8/9 Tennessee, Jan. 7, 2023 4. 12, vs. WKU, Dec. 22, 2022 5. 11, at Florida, Jan. 25, 2023

#### Most Free Throws Attempted

1. 30, vs. SC State, Nov. 8, 2022 2. 25, vs. WKU, Dec. 22, 2022 3. 24, vs. #16/17 Auburn, Jan. 21, 2023 4. 19, at Florida, Jan. 25, 2023 5. 17, vs. Eastern Michigan, Dec. 30, 2022

**Highest Free Throw Percentage (min. 10 attempts)** 1. 93.3 percent (14-15), vs. #8/9 Tennessee, Jan. 7, 2023 2. 79.2 percent (19-24), vs. #16/17 Auburn, Jan. 21, 2023 2. 79.2 percent (19-24), vs. 4 1507 / Aubulin, Jan. 21, 20. 3. 72.7 percent (8-11), vs. USC Upstate, Nov. 25, 2022 4. 69.2 percent (9-13), vs. Texas A&M, Jan. 14, 2023 T5. 66.7 percent (10-15), at Vanderbilt, Jan. 5, 2023 T5. 66.7 percent (10-15), vs. Davidson, Nov. 18, 2022

#### Most Offensive Rebounds

1. 19, vs. Clemson, Nov. 11, 2022 2. 18, vs. Eastern Michigan, Dec. 30, 2022 T3. 17, at Georgia, Jan. 28, 2023 T3. 17, vs. WKU, Dec. 22, 2022 T5. 15, at Kentucky, Jan. 10, 2023 T5. 15, vs. ECU, Dec. 17, 2022 T5. 15, at Georgetown, Dec. 3, 2022 T5. 15, at George Washington, Nov. 30, 2022

#### Most Defensive Rebounds

1. 38, at Vanderbilt, Jan. 5, 2023 2. 34, vs. WKU, Dec. 22, 2022 3. 33, at Florida, Jan. 25, 2023 4. 31, vs. Clemson, Nov. 11, 2022 5. 28, vs. Eastern Michigan, Dec. 30, 2022

#### Most Total Rebounds

1. 51, vs. WKU, Dec. 22, 2022 2. 50, vs. Clemson, Nov. 11, 2022 3. 46, vs. Eastern Michigan, Dec. 30, 2022 4. 45, at Florida, Jan. 25, 2023 5. 42, at Georgia, Jan. 28, 2023

#### Most Personal Fouls

1. 25, at Vanderbilt, Jan. 5, 2023 2. 23, vs. #16/17 Auburn, Jan. 21, 2023 3. 22, vs. WKU, Dec. 22, 2022 4. 21, at Georgia, Jan. 28, 2023 5. 20, vs. Ole Miss, Jan. 17, 2023

#### Most Points

1. 80, vs. SC State, Nov. 8, 2022 2. 79, at Vanderbilt, Jan. 5, 2023 3. 78, at Georgia, Jan. 28, 2023 T4. 74, vs. Eastern Michigan, Dec. 30, 2022 T4. 74, at Georgetown, Dec. 3, 2022

#### Fewest Points

1. 42, vs. #8/9 Tennessee, Jan. 7, 2023 2. 51, vs. Miss. State, Jan. 31, 2023 T3. 53, vs. Texas A&M, Jan. 14, 2023 T3. 53, vs. Colorado State, Nov. 17, 2022 5. 55, at George Washington, Nov. 30, 2022

#### Most Assists

1. 18, at Georgetown, Dec. 3, 2022 2. 15, at UAB, Dec. 14, 2022 T3. 13, at Georgia, Jan. 28, 2023 T3. 13, at George Washington, Nov. 30, 2022 T3. 13, vs. Clemson, Nov. 11, 2022 T3. 13, vs. Furman, Nov. 20, 2022

#### Fewest Turnovers

1. 6, vs. Presbyterian, Dec. 11, 2022 2. 8, vs. USC Upstate, Nov. 25, 2022 T3. 9, vs. Ole Miss, Jan. 17, 2023 T3. 9, vs. Eastern Michigan, Dec. 30, 2022 T5. 10, vs. Arkansas, Feb. 4, 2023 T5. 10, vs. WKU, Dec. 22, 2022

#### Most Turnovers

1. 19, vs. Clemson, Nov. 11, 2022 T2. 18, vs. Miss. State, Jan. 31, 2023 T2. 18, at Georgia, Jan. 28, 2023 T2. 18, vs. #8/9 Tennessee, Jan. 7, 2023 5. 17, vs. Furman, Nov. 20, 2022

#### Most Blocks

1. 7, vs. Davidson, Nov. 18, 2022 2. 5, vs. #8/9 Tennessee, Jan. 7, 2023 2. 5, vs. SC State, Nov. 8, 2022 T3. 4, at UAB, Dec. 14, 2022 T3. 4, at George Washington, Nov. 30, 2022 T3. 4, vs. USC Upstate, Nov. 25, 2022 T3. 4, vs. Clemson, Nov. 11, 2022

#### Most Steals

1. 10, vs. #8/9 Tennessee, Jan. 7, 2023 2. 9, vs. ECU, Dec. 17, 2022 T3. 8, vs. Miss. State, Jan. 31, 2023 T3. 8, vs. Davidson, Nov. 18, 2022 T5. 7, at Georgia, Jan. 28, 2023 T5. 7, vs. Texas A&M, Jan. 14, 2023

#### **Most Points By Opponent**

1. 94, Texas A&M, Jan. 14, 2023 T2. 85, #8/9 Tennessee, Jan. 7, 2023 T2. 85, Colorado State, Nov. 17, 2022 T4. 84, at Vanderbilt, Jan. 5, 2023 T4. 84, at UAB, Dec. 14, 2022

Fewest Points By Opponent 1. 53, USC Upstate, Nov. 25, 2022 2. 57, Presbyterian, Dec. 11, 2022 3. 58, WKU, Dec. 22, 2022 4. 60, Clemson, Nov. 11, 2022 T5. 64, Eastern Michigan, Dec. 30, 2022 T5. 64, ECU, Dec. 17, 2022

Most Field Goals Made By Opponent T1. 35, #8/9 Tennessee, Jan. 7, 2023 T1. 35, Colorado State, Nov. 17, 2022 3. 34, Texas A&M, Jan. 14, 2023 4. 31, at Florida, Jan. 25, 2023 T5. 30, #16/17 Auburn, Jan. 21, 2023 T5. 30, at UAB, Dec. 14, 2022 T5. 30, at George Washington, Nov. 30, 2022 T5. 30, Furman, Nov. 20, 2022

#### Fewest Field Goals Made By Opponent

1. 20, WKU, Dec. 22, 2022 2. 22, ECU, Dec. 17, 2022 T3. 23, Ole Miss, Jan. 17, 2023 T3. 23, Clemson, Nov. 11, 2022 T5. 24, Presbyterian, Dec. 11, 2022 T5. 24, USC Upstate, Nov. 25, 2022

#### Highest Opponent Field Goal Percent

1. 58.3 (35-60), Colorado State, Nov. 17, 2022 2. 54.8 (34-62), Texas A&M, Jan. 14, 2023 3. 52.9 (27-51), Miss. State, Jan. 31, 2023 4. 52.2 (24-46), Presbyterian, Dec. 11, 2022 5. 51.5 (35-68), #8/9 Tennessee, Jan. 7, 2023

#### Lowest Opponent Field Goal Percent

1. 36.4 percent (20-55), WKU, Dec. 22, 2022 2. 37.3 percent (23-61), Clemson, Nov. 11, 2022 3. 39.7 percent (25-63), Eastern Michigan, Dec. 30, 2022 4. 43.1 percent (28-65), at Georgetown, Dec. 3, 2022 5. 43.8 percent (28-64), SC State, Nov. 8, 2022

#### Most Rebounds By Opponent

T1. 48, Texas A&M, Jan. 14, 2023 T1. 48, #8/9 Tennessee, Jan. 7, 2023 3. 44, at Vanderbilt, Jan. 5, 2023 4. 43, Ole Miss, Jan. 17, 2023 5. 41, at UAB, Dec. 14, 2022

#### Fewest Rebounds By Opponent

1. 25, Presbyterian, Dec. 11, 2022 T2. 28, at Kentucky, Jan. 10, 2023 T2. 28, ECU, Dec. 17, 2022 T2. 28, USC Upstate, Nov. 25, 2022 5. 30, Eastern Michigan, Dec. 30, 2022

Most Turnovers By Opponent 1. 16, vs. Miss. State, Jan. 31, 2023 T2. 14, #8/9 Tennessee, Jan. 7, 2023 T2. 14, at Vanderbilt, Jan. 5, 2023 T4. 13, USC Upstate, Nov. 25, 2022 T4. 13, Davidson, Nov. 18, 2022 T4. 13, Clemson, Nov. 11, 2022

#### GAMECOCK BASKETBALL ASSISTANT COACHES & SUPPORT STAFF



#### > Tanner Bronson, Assistant Coach (Wisconsin, '08)

- Served in same capacity at Chattanooga the past five seasons (2017-22) under Paris
- Was assistant at St. Louis (2012-16) prior to joining the Mocs; team won 103 games in his five seasons there and made three NCAA appearances, winning a game each time
- Went from manager, to walk-on to scholarship player at Wisconsin under Bo Ryan ; was on four NCAA teams (Elite Eight in 05' and Sweet Sixteen in 08')



## > Tim Buckley, Assistant Coach (Bemidji State, '88)

- Most recently was at UNLV (2019-22); was a scout for two seasons with the Minnesota Timberwolves (2017-19)
- Was on staff for the entire Tom Crean tenure at Indiana where he was a part of two Big Ten titles (2013, 2016), four NCAA Appearances, including three trips to the Sweet Sixteen; the Hooisers went 138-69 (.667) the last six seasons he was there
- Has had two stints as a head coach at Ball State (2000-06) and Rockford (1989-93)



#### > Eddie Shannon, Assistant Coach (Florida, '99)

- Served in same capacity at Chattanooga the past three seasons (2019-22) under Paris; also was assistant at Canisius (2017-19)
- Played professionally overseas for 10 seasons with stops in Italy, France, Russia, Sweden, Croatia, Latvia, Greece, Australia, and Cyprus
- Four-year starter at Florida (1995-99), helping usher in the Billy Donovan era in Gainesville; scored 1,168 career points and left as the career leader in steals (204); only player in school history with 200+ steals and he was also second in assists (493)



#### > Colby Arendale, Director of Operations (Chattanooga, '18)

- Served in the same capacity at Chattanooga under Paris for the past three seasons (2019-22)
- Was a student manager in 2017-18 and then a graduate manager for the Mocs from 2018-19
- Recently completed his MBA



## > David McKinley, Director of Player Development (Ohio, '13)

- Was on Paris' staff at Chattanooga for five seasons (2017-22) in variety of roles
  Served as an assistant coach for the Mocs the last three seasons (2019-22)
- Played collegiately at Ohio University where he was a four-year letterwinner from 2010-13; team captain his last two years and member of Bobcat team that won school record 29 games and advanced to the Sweet Sixteen



## > Carey Rich, Special Assistant to the Head Coach (South Carolina, '95)

- First official hire of the Paris era at South Carolina
- Served the past seven years as rec superintendent with the City of Columbia's Parks and Recreation Department;
- Played one season at Western Carolina before returning home to finish his career with the Gamecocks (1993-95); scored 784 career points in Garnet & Black and dished out 340 assists in 79 games; his 4.30 assists per game average is sixth all-time at Carolina



## > Roman DiPasquale, Director of Video Services (Wisconsin, '11)

- Was on the Chattanooga staff the last five seasons (2017-22) in a variety of roles
- Worked as the video coordinator at Stanford (2014-16)
- Also has stints in the NBA with Portland (2013-14) and Philadelphia (2011-12); was a student manager at Wiscon-



## > Scott Greenawalt, Strength & Conditioning Coach (Muskingum College, '98)

- Enters his 11th season with men's basketball program in 2022-23; worked with men's and women's basketball at Kansas State from 2006-12 before coming to South Carolina with head coach Frank Martin
- Was a part of the staff for the best season in school history which culminated with a trip to the 2017 Final Four



Rodger Athletic Trainer



Jack Samonsky Graduate Assistant



Michael DeBates Associate Director Communications & Public Relations



Joe O'Clair Assistant AD Marketing & Fan Experience



Daniel Carter Creative Media Producer



Jeremy Ford Sports Dietician



Charles Waddell Special Assistant to the AD // Sport Admin



# COLONIAL LIFE ARENA (CELEBRATING 20 YEARS THIS SEASON)

HOME OF GAMECOCK BASKETBALL [COLONIAL LIFE ARENA RECORD: 229-112 (.672)]

#### FUN FACTS ABOUT COLONIAL LIFE ARENA

- > 16,880 cubic yards of earth moved, which is enough to fill 222 swimming pools
- > 3,848 tons of steel, which would weigh equal to 96,200 quarters, which would equal \$24,050
- > 125 miles of cable, which would stretch between Columbia and Folly Beach
- > **1,872** tons of cooling, which would cool an average of 12 grocery stores
- > 205,384 bricks and 60,137 concrete blocks, which would stretch the entire length of Lake Murray (41 miles)
- > 8,750 gallons of paint, which would paint approximately 115 average Columbia 2-story houses
- > 4,781 square yards of carpet, which would carpet approximately the field at Williams-Brice Stadium
- > 443 people working on building the arena at a given time, which would staff 44 fast food restaurants
- > 1,158,000 man-hours to complete Colonial Life Arena, which would equal two working hours from each person living in the Columbia Metro area



CHRIS SILVA THROWS IN A SILVA SLAM FOR TWO OF HIS 27 POINTS THAT LED THE GAMECOCKS TO VICTORY VS. NO. 18 KENTUCKY, 76-68, ON JAN. 16, 2018. CAROLINA TRAILED BY AS MANY AS 14 POINTS IN THE SECOND HALF.

#### KEY ARENA DATES/ MEMORABLE MOMENTS

- > April 2001 Construction begins
- > **Nov. 24, 2002 -** Carolina defeates ETSU, 71-66, in its first contest in the building
- > Jan. 8, 2003 The Gamecocks post a 55-49 win in the first SEC contest at the building over Ole Miss.
- > March 15, 2006 Carolina defeats Western Kentucky, 74-55, in the first round of the Postseason NIT. The Gamecocks would go on to win their second straight NIT Championship later that month.
- > **Jan. 21, 2009** Zam Fredrick scores on a last second lay-in to propel the Gamecocks past Florida, 70-69, at the buzzer. Carolina would go on to capture the 2009 SEC Eastern Division Co-Championship.
- > **Jan. 26, 2010** Led by heralded senior Devan Downey, Carolina posted its first win over a No. 1 ranked opponent (AP poll) in school history when it defeated top-ranked Kentucky, 68-62.
- > **Feb. 7, 2017** The Gamecocks would battle Alabama into a four-overtime contest, with the Crimson Tide eventually closing the 90-86 win. Senior guard Sindarius Thornwell scored 44 points and pulled down 21 rebounds in the game. Carolina would go on to its first Final Four in program history later that season.
- > **Nov. 15, 2019** Carolina captures its 200th victory at Colonial Life Arena with a 90-63 win over Cleveland State.





DEVAN DOWNEY VS. KENTUCKY, JAN. 26, 2010 - HE SCORED 30 POINTS AS CAROLINA BEAT THE TOP-RANKED WILDCATS, 68-62.



SINDARIUS THORNWELL HIGH FIVES FANS AFTER SOUTH CAROLINA'S 61-46 WIN VS. NO. 25/24 MICHIGAN ON NOV. 23, 2016

## 2022-23 GAMECOCK SUPERLATIVES

At home	6-6
On the road	2-5
At neutral sites In overtime	0-4
vs. Top 25 team	0-0
vs. Top 10 team	0-1
vs. Top 3 team	0-0
Leading at half	6-2
Trailing at half	2-13
Tied at half Shooting 50% or better	0-0
Shooting between 39-49.9%	6-6
Shooting less than 39%	2-9
Opp. shooting 50% or better	2-8
Opp. shooting between 39-49.9%	4-7
Opp. shooting less than 39%	2-0
Shooting better than opp. Shooting worse then/equal to opp.	4-0 4-15
Starters out-score opp. starter	7-4
Opp. starters score/equal more	1-11
Bench out-scores opp. bench	3-3
Opp. bench scores/equals more	5-12
Having more FTs than opp.	5-4
Having equal/less FTs than opp.  Have more TOs than opp.	3-11 6-12
Having equal/less TOs than opp.	2-3
Having more rebounds than opp.	7-5
Having equal/less rebounds than opp.	1-10
Making 6 or more 3FGs	7-13
Having 15 or more assists	1-1
Score more points in paint than opp. Scoring equal/less points in paint than opp.	3-3 5-12
Scoring more points off TOs than opp.	3-12 4-4
Scoring equal/less points off TOs than opp.	4-11
Scoring more 2nd-chance points than opp.	6-8
Scoring equal/less 2nd-chance points than opp.	2-7
Scoring more fast break points than opp.	3-2
Scoring equal/less fast break points than opp. Wearing White uniforms	5-13 6-9
Wearing Garnet uniforms	2-3
Wearing Black uniforms	0-3
Wearing Throwback White uniforms	1-4
Wearing Throwback Garnet uniforms	0-1
Playing on live TV/live broadcast Playing in November	8-15
Playing in December	4-2
Playing in January	1-8
Playing in February	0-1
Playing in March	0-0
Playing a day-game	2-5
Playing a night-game Playing on Sunday	5-10 1-0
Playing on a Monday	0-0
Playing on a Tuesday	1-3
Playing on a Wednesday	0-3
Playing on a Thursday	1-1
Playing on a Friday	3-1
Playing on a Saturday Playing on a Sunday	1-6 0-1
Scoring margin is 5 points or less	4-3
Margin is between 6-10	2-2
Margin is between 11-20	2-5
Margin is more than 20	0-5
Scoring 59 points or less	0-7
Scoring 60-69 points Scoring 70-79 points	4-5 3-2
Scoring 80-89 points	1-0
Scoring 90-99 points	0-0
Scoring 100+ points	0-0
MISCELLANEOUS	
Current streak	L7
Home court streak	L5
Away streak	L2
	L4

UZZ-Z3 GAMEGUCK	JUFERI	LAIIVES
Scoring Leaders	'22-23	Career
Chico Carter	4	16
Gregory "GG" Jackson II	12	12
Meechie Johnson	4	4* 2*
Hayden Brown Josh Gray	2 1	1*
Zachary Davis	1	1
,		
Rebounding Leaders	<b>'22-23</b>	Career 12
Gregory "GG" Jackson II Josh Gray	8	11*
Hayden Brown	3	3*
Meechie Johnson	1	1*
Benjamin Bosmans-Verdonk	1	1*
Daniel Hankins-Sanford	1	1
Ja'Von Benson		1
Assists Leaders	'22-23	Career
Jacobi Wright	7	15
Meechie Johnson	12	12*
Chico Carter	5 3	7* 3*
Benjamin Bosmans-Verdonk Gregory "GG" Jackson II	2	2
Zachary Davis	2	2
Ja'Von Benson	_	1
Josh Gray	1	1*
Diagles I and an	222.22	C
Blocks Leaders Josh Gray	<b>'22-23</b>	Career 17*
Gregory "GG" Jackson II	9	9
Tre-Vaughn Minott		4
Hayden Brown	4	4*
Benjamin Bosmans-Verdonk	4 2	4*
Zachary Davis Ja'Von Benson	1	2 2
Jacobi Wright	•	1
-		
Steals Leaders Chico Carter	<u>'22-23</u> 6	Career 11*
Hayden Brown	10	10*
Gregory "GG" Jackson II	9	9
Meechie Johnson	7	7*
Jacobi Wright	4	5
Zachary Davis	4	4
Josh Gray Benjamin Bosmans-Verdonk	2 3	4* 3*
Ford Cooper Jr.	1	1
Daniel Hankins-Sanford	1	1
Tre-Vaughn Minott		1
Ja'Von Benson		1
Double-Figure Scoring	'22-23	Career
Hayden Brown	12	77
Chico Carter	10	38
Gregory "GG" Jackson II	20	20
Meechie Johnson	14 4	16 6
Jacobi Wright Josh Gray	2	2
Zachary Davis	1	1
	200.00	6
20+ points Hayden Brown	<b>'22-23</b>	Career 24
Hayden Brown Chico Carter	2	10
Gregory "GG" Jackson II	7	7
Meechie Johnson	3	3
Josh Gray	1	1
30+ points	'22-23	Career
Hayden Brown		4
Gregory "GG" Jackson II	1	1
Double-Figure Rebounding	'22-23	Career
Hayden Brown	1	30
Josh Gray	4	5
Gregory "GG" Jackson II	3	3
5+ assists	'22-23	Career
Hayden Brown		8
Meechie Johnson	6	6
Chico Carter Jr.		4 1
Jacobi Wright		1

Miscellaneo	ous
Largest Hali	ftime Lead
SČ	10 - vs. Eastern Michigan, Dec. 30, 2022
	at Kentucky, Jan. 10, 2023
Орр	32 - vs. Texas A&M, Jan. 14, 2023
Smallest Ha	lftime Lead
SC	2 - vs. WKU (12/22) & at UGA (1/28)
Орр	2 - at Vanderbilt, Jan. 3, 2023
	ts In First Half
SC	18 - vs. Texas A&M, Jan. 14, 2023
	vs. ECU, Dec. 17, 2022
Орр	25 - vs. Davidson, Nov. 18, 2022
Most Points	In First Half
SC	42 - at Kentucky, Jan. 10, 2023
Орр	50 - vs. Texas A&M, Jan. 14, 2023
Fewest Poin	ts In Second Half
SC	21 - vs. No. 8/9 Tennessee, Jan. 7, 2023
Орр	22 - vs. USC Upstate, Nov. 25, 2022
	In Second Half
SC	44 - vs. No. 16/17 Auburn, Jan. 21, 2023
	vs. SC State, Nov. 8, 2022
Орр	47 - at Florida, Jan. 25, 2023
	in Overtime
SC	12 - at Vanderbilt, Jan. 3, 2023
Орр	17 - at Vanderbilt, Jan. 3, 2023
	gin of Victory
SC	15 - vs. USC Upstate, Nov. 25, 2022
Орр	43 - vs. No. 8/9 Tennessee, Jan. 7, 2023
	rgin of Victory
_	2 - vs. Clemson, Nov. 11, 2022
Орр	2 - vs. Arkansas, Feb. 4, 2023

3+ steals	'22-23	Career
Hayden Brown	2	11
Chico Carer		4
Meechie Johnson	1	2
Gregory "GG" Jackson II	2	2
2. Ы	222.22	Caman

2+ blocks	'22-23	Career
Josh Gray	4	7
Hayden Brown	1	5
Gregory "GG" Jackson II	6	6
Zachary Davis	1	1
Tre-Vaughn Minott		1
Ja'Von Benson		1

Double-Doubles '	22-23	Career
Hayden Brown	1	29
Gregory "GG" Jackson II	3	3
Josh Gray	2	2

Dunks	'22-23	Career
Josh Gray	16	20*
Gregory "GG" Jackson II	13	13
Tre-Vaughn Minott		11
Hayden Brown	9	9*
Zachary Davis	3	3
Daniel Hankins-Sanford	3	3
JaVon Benson		2
Benjamin-Bosmans Verdonk	1	1*

tied for team lead also included \* indicates at Carolina

					20	2 <b>2-2</b> 3	GAME	-BY-	GAME								
	Date	Result	FG-A	Pct	3FG-A	Pct	FT-A	Pct	O-D-Total	PF	Pts	A	то	Blk	Stl	Min	Hal
C State	2410	1100411	28-64	.438	11-26	.423	10-16	.625	10-23-33	24	77	17	10	6	5	200	33
	Nov. 8, 2022	W, 80-77	26-59	.441	7-20	.350	21-32	.656	14-26-40	17	80	12	11	5	3	200	3
lemson	,	,	23-61	.377	7-18	.389	5-9	.556	9-23-32	17	58	13	13	4	9	200	2
outh Carolina	Nov. 11, 2022	W, 60-58	22-64	.344	10-26	.385	6-13	.462	19-31-50	15	60	12	19	4	6	200	3
Colorado State e		,	35-60	.583	6-20	.300	9-15	.600	5-35-40	16	85	18	8	2	7	200	4
	Nov. 17, 2022	L, 53-85	19-61	.311	8-26	.308	7-9	.778	9-25-34	19	53	11	16	2	3	200	1
avidson &			26-58	.448	9-25	.360	8-9	.889	8-24-32	14	69	17	13	1	7	200	2
	Nov. 18, 2022	L, 60-69	22-56	.393	6-18	.333	10-15	.667	12-24-36	18	60	7	16	7	8	200	2
urman &	, , , , , , , , , , , , , , , , , , , ,	.,	30-59	.508	12-27	.444	7-9	.778	10-24-34	15	79	22	12	3	9	200	3
outh Carolina	Nov. 20, 2022	L, 60-79	22-49	.449	7-22	.318	9-16	.563	5-19-24	10	60	13	17	3	3	200	3
SC Upstate		_,,	24-52	.462	2-12	.167	3-9	.333	10-18-28	13	53	8	13	2	3	200	3
	Nov. 25, 2022	W. 68-53	28-59	.475	4-18	.222	8-11	.727	13-21-34	15	68	10	8	4	5	200	2
George Washi		, ,	30-59	.508	12-27	.444	7-10	.700	11-29-40	11	79	21	12	3	6	200	-
outh Carolina	Nov. 30, 2022	L. 55-79	21-65	.323	8-25	.320	5-9	.556	15-20-35	11	55	13	11	4	5	200	1
Georgetown		_,,,,,,	28-65	.431	3-18	.167	12-19	.632	15-21-36	14	71	10	9	2	13	205	3
outh Carolina	Dec. 3, 2022 V	V. 74-71 (OT)	28-62	.452	10-31	.323	8-13	.615	15-24-39	19	74	18	16	0	3	205	
resbyterian	200. 3, 2022	.,,,1,1(01)	24-46	.522	5-13	.385	4-7	.571	5-20-25	13	57	11	11	2	3	200	
•	Dec. 11, 2022	W. 68-57	27-55	.491	8-22	.364	6-10	.600	9-16-25	9	68	10	6	2	5	200	
: UAB	200, 11, 2022	11, 00 37	30-67	.448	8-20	.400	16-17	.941	17-24-41	13	84	16	12	4	6	200	4
	Dec. 14, 2022	I 70-84	26-61	.426	10-25	.400	8-13	.615	12-20-32	17	70	15	14	4	4	200	
ast Carolina ^	Dec. 14, 2022	L, / 0-04	22-44	.500	9-22	.409	11-20	.550	5-23-28	16	64	14	11	1	9	200	3
	Dec. 17, 2022	L, 56-64	21-55	.382	6-24	.250	8-13	.615	15-20-35	15	56	6	12	1	5	200	
Vestern Kentuc		L, 70-04	20-55	.364	3-22	.136	15-25	.600	5-26-31	18	58	4	8	6	5	200	3
	Dec. 22, 2022	W/ 65-58	22-64	.344	9-28	.321	12-25	.480	17-34-51	22	65	10	10	2	2	200	
Eastern Michiga		w, 05-56	25-63	.397	10-28	.357	4-9	.444	10-20-30	15	64	9	8	3	6	200	3
	Dec. 30, 2022	W/ 7/4 6/4	28-63	.444	8-26	.308	10-17	.588	18-28-46	10	74	12	9	3	5	200	4
at Vanderbilt	Dec. 30, 2022	w, / 1-01	27-60	.450	7-19	.368	23-35	.657	14-30-44	15	84	13	13	7	3	200	
outh Carolina	Jan. 3, 2023 L	70.8/(OT)	30-72	.417	9-29	.310	10-15	.667	14-24-38	25	79	11	11	1	4	200	
No. 8/9 Tennes	,	, / /-04 (01)	35-68	.515	10-22	.455	5-7	.714	18-30-48	18	85	19	14	3	13	200	-
		L, 42-85	12-48	.250	4-26	.154	3-/ 14-15	.933	7-14-21	11	42	5	18	5	10	200	2
outh Carolina	Jan. /, 2023	L, 42-0)									68	9	6	6	6		
at Kentucky	Inn. 10, 2022	W/ 71 60	29-57 27-56	.509 .482	3-10 11-20	.300	7-14 6-7	.500	14-14-28	11 15	71	11	15	1	2	200 200	
outh Carolina Texas A&M	Jan. 10, 2023	W, 71-68				.550		.857	15-17-32			16		4	4	200	
	I 1/ 2022	T 52.04	34-62	.548	9-20	.450	17-21	.810	20-28-48	16	94		11		7		-
Ole Miss	Jan. 14, 2023	L, 53-94	19-50	.380	6-22	.273	9-13 14-26	.692	5-11-16	17	53	9	12 12	2	3	200 200	1
	I. 17 2022	I 50 70	23-50 22-60	.460 .367	10-24 6-24	.417	8-13	.538	7-36-43	16 20	70 58	18 9	9	3 1	6	200	
No. 16/17 Aub	Jan. 17, 2023	L, 30-/U				.250		.615	5-26-31			20	9	4	8	200	
		I 66 01	30-60	.500	3-17	.176	18-25	.720	10-25-35	16	81			2			3
at Florida	Jan. 21, 2023	1, 00-81	20-56	.357	7-28	.250	19-24	.792	12-23-35	23	66	<b>8</b> 21	14 5	9	<b>6</b>	200	
	1 25 2022	T (0.01	31-66	.470	7-27	.259	12-17	.706	6-30-36	16	81			-		200	
	Jan. 25, 2023	L, 60-81	22-60	.367	5-14	.357	11-19	.579	12-33-45	16	60	8	15	4	5	200	
at Georgia	1 20 2022 1	70.01 (OT)	28-56	.464	6-15	.400	23-29	.793	6-25-31	12	81	14	11	3	15	205	3
	Jan. 28, 2023 L	, /8-81 (O1)	28-68	.412	13-31	.419	9-14	.643	17-25-42	21	78	13	18	2	/	205	3
Mississippi Sta		I 51 ((	27-51	.529	3-12	.250	9-12	.750	11-22-33	14	66	18	16	4	11	200	3
	Jan. 31, 2023	L, 51-66	18-53	.340	8-24	.333	7-14	.500	13-14-27	15	51	8	18	1	8	200	1
Arkansas	E1 / 2225	T (2.55	26-55	.473	4-15	.267	9-13	.692	10-22-32	14	65	11	11	5	3	200	3
outh Carolina	Feb. 4, 2023	L, 63-65	24-58	.414	7-19	.358	8-14	.571	13-21-34	13	63	12	10	3	6	200	- 1
at Missouri	W1 =																
outh Carolina	Feb. 7, 2023																
t Ole Miss																	
uth Carolina	Feb. 11, 2023																



# 2022-23 SOUTH CAROLINA BASKETBALL

OVERALL: 8-15 // SEC: 1-9 // HOME: 6-6 // AWAY: 2-5 // NEUTRAL: 0-4

DATE	OPP.	W/L	SCORE	RECORD (SEC)	POINTS	REBOUNDS	ASSISTS	BLOCKS	STEALS	ATTENDANCE
11/8/22	SC State	W	80-77	1-0	Brown (21)	Jackson II (10)	Wright (4)	Gray (2)	Three tied (1)	12,012
11/11/22	Clemson	$\mathbf{w}$	60-58	2-0	Carter Jr. (16)	Gray (10)	Carter Jr. (3)	Gray (3)	Carter Jr. // Jackson II (2)	13,380
11/17/22	&Colorado State	L	53-85	2-1	Jackson II (20)	Jackson II (7)	Johnson (4)	Brown // Gray (2)	Johnson (2)	5,017
11/18/22	&Davidson	L	60-69	2-2	Carter Jr. (26)	Jackson II (9)	Three tied (2)	Brown (3)	Jackson II (3)	3,459
11/20/22	&Furman	L	60-79	2-3	Jackson II (19)	Jackson II (6)	Johnson (5)	Three tied (1)	Three tied (1)	1,621
11/25/22	USC Upstate	W	68-53	3-3	Jackson II (22)	Brown (9)	BBV (4)	Jackson II (2)	BBV // Brown (2)	9,347
11/30/22 a	t George Washington	L	55-79	3-4	Carter Jr. (13)	Jackson II // BBV (6)	Wright (4)	Jackson II (3)	Five tied (1)	2,216
12/3/22 a	t Georgetown	W	74-71 (OT)	4-4	Jackson II (22)	Brown Jackson II (8)	Johnson (8)	_	Three tied (1)	5,391
12/11/22	vs. Presbyterian	W	68-57	5-4	Jackson II (18)	Gray (7)	Johnson (4)	Gray // BBV(1)	Carter Jr. (2)	9,276
12/14/22	at UAB	L	70-84	5-5	Jackson II (20)	Gray (7)	Johnson (7)	Gray // Jackson II (2)	Johnson (3)	5,126
12/17/22	^ECU	L	56-64	5-6	Brown (15)	Gray (7)	Johnson (3)	Gray (1)	Jackson II (2)	4,117
12/22/22	vs. Western Kentucky	$\mathbf{w}$	65-58	6-6	Johnson (25)	Jackson II (16)	Wright // Carter (3)	Jackson II (2)	Brown // Davis (1)	9,163
12/30/22	vs. Eastern Michigan	$\mathbf{w}$	74-64	7-6	Jackson II (24)	Jackson II (9)	Johnson // Wright (3)	Three tied (1)	Carter Jr. (2)	9,023
1/3/23 at	Vanderbilt	L	79-84 (OT)	7-7 (0-1)	Carter Jr. (24)	Jackson II (7)	Carter Jr. (4)	Brown (1)	Jackson II (2)	6,344
1/7/23 vs	No. 8/9 Tennessee	L	42-85	7-8 (0-2)	Johnson (19)	Gray (5)	Davis (2)	Davis (2)	Four tied (2)	10,704
1/10/23 a	t Kentucky	W	71-68	8-8 (1-2)	Johnson (26)	Johnson (6)	Johnson (6)	Gray (1)	Brown // Wright (1)	19,393
1/14/23	vs. Texas A&M	L	53-94	8-9 (1-3)	Davis (13)	Jackson II // DHS (3)	Johnson (3)	Jackson II // Gray (1)	Davis // Wright (2)	10,883
1/17/23	vs. Ole Miss	L	58-70	8-10 (1-4)	Jackson II (15)	Jackson II (7)	Jackson II (3)	Gray (1)	Six tied (1)	9,171
1/21/23 v	s. No. 16/17 Auburn	L	66-81	8-11 (1-5)	Jackson II (30)	Jackson II (8)	Johnson (5)	Jackson II (2)	Brown (3)	13,048
1/25/23 a	t Florida	L	60-81	8-12 (1-6)	Jackson II (20)	Gray (13)	Three tied (2)	Four tied (1)	Wright (2)	7,831
1/28/23 a	t Georgia	L	78-81 (OT)	8-13 (1-7)	Jackson II (18)	Brown (10)	Johnson (5)	Gray (2)	Jackson II (4)	10,523
1/31/23	vs. Miss. State	L	51-66	8-14 (1-8)	Jackson II (15)	Gray (14)	Three tied (2)	Gray (1)	Gray // Johnson (2)	9,129
2/4/23 vs	. Arkansas	L	63-65	8-15 (1-9)	Gray // Johnson (20)	Gray (14)	Johnson // Wright (4)	Three tied (1)	Brown (4)	11,558
2/7/23 at	Missouri									
2/11/23 a	t Ole Miss									

 $<sup>\</sup>dot{\mathscr{C}} \text{-} \textit{Charleston Classic (Charleston, S.C.)} \mid \land \text{-} \textit{Greenville Winter Inv. (Greenville, S.C.)} \mid \ \ast \text{-} \textit{indicates SEC conteset} \quad \mid \ \textit{home games in bold}$ 



80



#### GAME 1

Columbia, S.C. Colonial Life Arena Nov. 8, 2022 Brown, Jackson II Power Gamecocks to First Win of Paris Era

COLUMBIA, S.C. (AP) — Hayden Brown scored 21 points, freshman Gregory Jackson II had 18 points and 10 rebounds in his debut and South Carolina beat South Carolina State 80-77 on Tuesday night for the first victory for coach Lamont Paris.

S.C. State's Davion Everett tipped in a miss with 4.5 seconds left to pull within 79-77, and the Bulldogs fouled Jacobi Wright, who made 1 of 2 free throws. South Carolina elected to foul Rakeim Gary in the backcourt and it paid off as he missed the first free throw and the second was waived off after a lane violation.

Wright added 14 points and Meechie Johnson, a transfer from Ohio State, scored nine points for South Carolina. Jackson, who was rated the country's sixth-best college prospect by ESPN.com, was 7 of 15 from the field.

Lesown Hallums led South Carolina State with 20 points. Rahsaan Edwards added 13 points, Gary had 12 and Everett scored 11.

Paris, who spent the past five seasons coaching Chattanooga, leads a relatively new roster as eight players, including all five starters, departed.

South Carolina faces state rival Clemson on Nov. 11, then plays in the Charleston Classic, an in-state, eightteam tournament that also features ACC Tournament champion Virginia Tech and Penn State of the Big Ten.







#### **GAME 2**

Columbia, S.C.
Colonial Life Arena
Nov. 11, 2022
Carter Jr.'s Late Bucket Lifts South
Carolina over Clemson

**COLUMBIA, S.C.** (**AP**) — Chico Carter Jr. had 16 points, including a turn-around basket with 0.9 seconds left to lift South Carolina to a 60-58 win over rival Clemson on Friday night.

The Tigers (1-1) were down nine points at the half and trailed 58-51 with less than three minutes to play. But they tied the game on Brevin Galloway's two foul shots with 7.8 to play. That's when Carter dribbled the ball down the left side into a defender, then turned to loft a soft shot that sent the crowd into hysterics.

Clemson didn't get off a final shot in time.

Carter, among the few holdovers from last year's team for new coach Lamont Paris, had four of the Gamecocks (2-0) 10 3-pointers. Carter's last one followed a three from Hayden Brown to put South Carolina ahead 55-49 with 5:04 remaining.

The Tigers fell to the Gamecocks for the first time in three meetings — and on Paris' 48th birthday.

Paris became South Carolina's first first-year head coach to win the rivalry game since Dave Odom did it in 2001.

Freshman Gregory "GG" Jackson II had 12 points and eight rebounds while Josh Gray led the team with 10 rebounds and three of its four blocks.

Clemson, picked 11th in the Atlantic Coast Conference this season, was down 35-26 at the half and trailed throughout the second half. The Tigers got within two points twice, the last at 58-56 on PJ Hall's basket with 1:19 to play.





# 25

Charleston S

Charleston, S.C.
TD Arena
Nov. 17, 2022
Rams shot nearly 60 percent against
the Gamecocks at TD Arena

CHARLESTON, S.C. (AP) — James Moors scored a career-high 24 points and grabbed nine rebounds, and Colorado State beat South Carolina 85-53 on Thursday in the Charleston Classic.

Colorado State (4-0) scored 54 points in the paint — one more than South Carolina's point total. The Gamecocks turned it over 16 times and made 19 field goals.

Colorado State made nine straight shots in the first half and led 40-19 at halftime as South Carolina went the final five minutes, 20 seconds without scoring. The Gamecocks had seven field goals and 10 turnovers in the half.

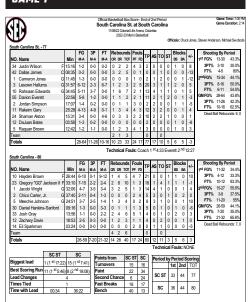
Meechie Johnson made South Carolina's fourth 3-pointer in the opening four minutes of the second half to cap a 9-0 run to get within 48-34. But the Rams stayed hot, making 11 of their first 18 field goals to build a 66-38 lead.

John Tonje added 14 points and Isaiah Rivera and Chico Carter Jr. each scored 12 for Colorado State. The Rams led by as many as 34 points.

G.G. Jackson II, a highly regarded freshman forward from Columbia, had 20 points and seven rebounds for South Carolina (2-1). He was the only player for the Gamecocks in double figures.

## GAME 1

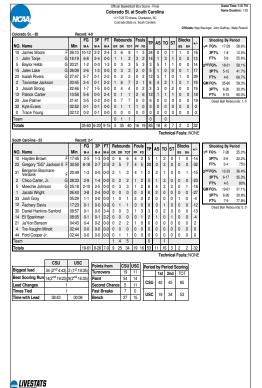
GAMECOCK





<u> </u>								skeb						_							Time: 7:00 F Duration: 20
111								onial Li												Atten	dance: 13,38
リリン							202	2-23 N	len's	Bask	lede										
		_												Offi	idals:	Terry	Ogles	by, Vi	dimir Vo	yard-Tad	al, Jerry Heat
lemson - 58		ME	cord: 1	-1 3P	FT	D.	bou	nda.	For	ola.	_		_	_	Blo	alea.		_	Shooti	on Du I	Porlad
NO. Name		Min	M-A	M-A	M-A		DOUI			FD.	TP	AS	то	ST		BA	+/-		FG%	10-28	35.7%
5 Hunter Tyson	F		4-11	2-5	0-1	0	4	4	4	3	10	2	3	1	0	1	10	Ш	3PT%	4-9	44,4%
10 Ben Middlebro			1-3	0-0	0-2	1	1	2	0	1	2	0	0	2	1	1	-9		FT%	2-3	66.7%
Chase Hunter			5-12	0-0	3-4	1	4	5	1	5	13	5	1	1	0	1	4	200	FG%	13-33	39.4%
11 Brevin Gallow			4-9	3-6	2-2	1	2	3	4		13	2	2	2	1	0	6	Г	3PT%	3-9	33.3%
12 Alex Hemenw			1-2	1-1	0-0	0	3	3	2	2	3	2	2	0	1	0	6		FT%	3-6	50%
22 RJ Godfrev	-, -	08:24	0-2	0-1	0-0	0	1	1	1	0	0	0	0	0	0	0	-7	GN	IFG%	23-61	37.7%
24 P.I Hall		22-12	7-12	1-4	0-0	1	4	5	3	2	15	0	2	1	1	0	8	Ш	3PT%	7-18	38.9%
2 Dillon Hunter		07:26	0-1	0-0	0-0	0	0	0	1	0	0	1	0	0	0	0	-11	L	FT%	5-9	55.6%
Josh Readle		14:29	0-4	0-0	0-0	1	1	2	0	1	0	0	1	2	0	0	-5		Dead B	lall Reb	ounds: 2, 2
4 Ian Schieffelin		11:31	0-4	0-0	0-0	1	1	2	0	0	0	1	1	0	0	1	-9				
21 Chauncey Wi		02:37	1-1	0-0	0-0	0	0	0	1	0	2	0	1	0	0	0	-3				
eam	00	1				3	2	5	÷	Ť	0	-	0	_	÷	_	-				
otals			23-61	7-18	5-9	_	23	-	17	16	-	13	13	9	4	4	-2				
Outio			2001	, 10	00	Ü	LU	UL.		10	ω,		chn								
outh Carolina - 60			cond: 2										-Calli	ICai	· oui	0. IV	UIVE				
outh Carolina - 60		PE	FG.	3P	FT	Тр	aba	unds	le.	ouls					Dic	cks			Shooti	nn Ry I	Period
IO Namo		Min	M.A	MA	M.						TP	AS	TO	ST			+/-	451	FQ%		
		Min 27:22	M-A	M-A	M-J	\ a	R DR	TOT	PF	FD.					BS	BA	+/-	151	FG%	12-32	37.5%
10 Hayden Brow		27:22	3-12	2-6	1-2	3	R DR	6	PF 4	3 3	9	1	3	1	<b>BS</b>	BA 1	5	151	FG% 3PT% FT%		
10 Hayden Brown 23 Gregory "GG"	Jackson II F	27:22 33:55	3-12 4-13	2-6 1-3	1-2 3-4	2 3	R DR	6 8	PF 4 1	3 4	9	1	3	1 2	0 0	1 1	-1	ľ	3PT%	12-32 6-14	37.5% 42.9%
10 Hayden Brown 23 Gregory "GG" 31 Benjamin Bos Verdonk	Jackson II F mans-	27:22 33:55 15:28	3-12 4-13 1-1	2-6 1-3 0-0	1-2 3-4 0-0	A 01 2 3 3 3 1 1	R DR	6 8 4	4 1 4	3 4 1	9 12 2	1 0 2	3 1 7	1 2 0	0 0 0	1 1 0	-1 -5	ľ	3PT% FT% FG% 3PT%	12-32 6-14 5-11 10-32 4-12	37.5% 42.9% 45.5% 31.3% 33.3%
10 Hayden Brown 23 Gregory "GG" 31 Benjamin Bos Verdonk 2 Chico Carter,	Jackson II F mans- Jr. G	27:22 33:55 15:28 30:57	3-12 4-13 1-1 6-9	2-6 1-3 0-0 4-6	1-2 3-4 0-0	A 00 2 3 3 3 0 1	R DR	6 8 4	4 1 4	3 4 1	9 12 2 16	1 0 2	3 1 7 3	1 2 0 2	0 0 0 0	1 1 0	-1 -5 2	200	3PT% FT% FG% 3PT% FT%	12-32 6-14 5-11 10-32 4-12 1-2	37.5% 42.9% 45.5% 31.3% 33.3% 50%
10 Hayden Brown 23 Gregory "GG" 31 Benjamin Bos Verdonk 2 Chico Carter, 5 Meechie John	Jackson II F mans- F Jr. G son G	27:22 33:55 15:28 30:57 31:15	3-12 4-13 1-1 6-9 1-8	2-6 1-3 0-0 4-6 1-6	1-2 3-4 0-0 0-1	A 01 2 3 3 3 0 1 0 0	R DR 3 3 5 3 1 3 1 4	6 8 4 1 5	4 1 4 0 3	3 4 1 1 3	9 12 2 16 3	1 0 2 3 2	3 1 7 3 4	1 2 0 2	0 0 0 0	1 1 0 1 0	-1 -5 2	200	3PT% FT% FG% 3PT% FT%	12-32 6-14 5-11 10-32 4-12 1-2 22-64	37.5% 42.9% 45.5% 31.3% 33.3% 50% 34.4%
10 Hayden Brow 23 Gregory "GG" 31 Benjamin Bos Verdonk 2 Chico Carter, 5 Meechie John 1 Jacobi Wright	Jackson II F mans- F Jr. G son G	27:22 33:55 15:28 30:57 31:15 22:32	3-12 4-13 1-1 6-9 1-8 4-8	2-6 1-3 0-0 4-6 1-6 2-2	1-2 3-4 0-0 0-1 0-0	A 01 2 3 3 3 0 1 0 0 1 1	R DR 3 3 3 5 1 3 1 4 1 4	6 8 4 1 5	4 1 4 0 3	3 4 1 1 3 0	9 12 2 16 3	1 0 2 3 2 2	3 1 7 3 4 1	1 2 0 2 0	0 0 0 0 1	1 1 0 1 0	-1 -5 2 0 8	200	3PT% FT% 3PT% FT% 1FG% 3PT%	12-32 6-14 5-11 10-32 4-12 1-2 22-64 10-26	37.5% 42.9% 45.5% 31.3% 33.3% 50% 34.4% 38.5%
10 Hayden Brow 23 Gregory "GG" 31 Benjamin Bos Verdonk 2 Chico Carter, 5 Maechie John 1 Jacobi Wright 12 Zachary Davis	Jackson II F mans- F Jr. G son G	27:22 33:55 15:28 30:57 31:15 22:32 12:28	3-12 4-13 1-1 6-9 1-8 4-8 0-2	2-6 1-3 0-0 4-6 1-6 2-2 0-2	1-2 3-4 0-0 0-1 0-0 0-1	A 01 2 3 3 3 0 1 0 0 1 1 1 1	R DR 3 3 5 3 1 3 1 4 1 3 1 2	6 8 4 1 5 4 3	PF 4 1 4 0 3 1 1 0	3 4 1 1 3 0	9 12 2 16 3 10 0	1 0 2 3 2 2	3 1 7 3 4 1 0	1 2 0 2 0 0	0 0 0 0 1 0	1 1 0 1 0 0 0 0 0	-1 -5 2 0 8 -3	200	3PT% FT% FG% 3PT% FT% 1FG% 3PT% FT%	12-32 6-14 5-11 10-32 4-12 1-2 22-64 10-26 6-13	37.5% 42.9% 45.5% 31.3% 33.3% 50% 34.4% 38.5% 46.2%
10 Hayden Brow 23 Gregory "GG" 31 Benjamin Bos Verdonk 2 Chico Carter, 5 Meechie John 1 Jacobi Wright 12 Zachary Davis 33 Josh Gray	Jackson II F mans- F Jr. G son G	27:22 33:55 15:28 30:57 31:15 22:32 12:28 19:03	3-12 4-13 1-1 6-9 1-8 4-8 0-2 2-6	2-6 1-3 0-0 4-6 1-6 2-2 0-2	1-2 3-4 0-0 0-1 0-1 2-5	2 3 3 3 3 3 1 1 1 1 1 1 1 1 1 1 1 1 1 1 1	R DR 3	6 8 4 1 5 4 3 10	4 1 4 0 3 1 0 1	3 4 1 1 3 0 1 4	9 12 2 16 3 10 0 6	1 0 2 3 2 2 1 1	3 1 7 3 4 1 0	1 2 0 2 0 1 0	0 0 0 0 1 0 0 3	BA 1 1 0 0 0 0 0 0	-1 -5 2 0 8 -3 7	200	3PT% FT% FG% 3PT% FT% 1FG% 3PT% FT%	12-32 6-14 5-11 10-32 4-12 1-2 22-64 10-26 6-13	37.5% 42.9% 45.5% 31.3% 33.3% 50% 34.4% 38.5%
10 Hayden Brow 23 Gregory "GG" 31 Benjamin Bos Verdonk 2 Chico Carler, 5 Meechie John 1 Jacobi Wright 12 Zachary Davis 33 Josh Gray 30 Daniel Hankin	Jackson II F mans- F Jr. G son G	27:22 33:55 15:28 30:57 31:15 22:32 12:28	3-12 4-13 1-1 6-9 1-8 4-8 0-2	2-6 1-3 0-0 4-6 1-6 2-2 0-2	1-2 3-4 0-0 0-1 0-0 0-1	3	R DR 3 3 5 3 1 4 4 1 3 5 5 4	6 8 4 1 5 4 3 10	PF 4 1 4 0 3 1 1 0	3 4 1 1 3 0 1 4	9 12 2 16 3 10 0 6 2	1 0 2 3 2 2	3 1 7 3 4 1 0 0	1 2 0 2 0 0	0 0 0 0 1 0	1 1 0 1 0 0 0 0 0	-1 -5 2 0 8 -3	200	3PT% FT% FG% 3PT% FT% 1FG% 3PT% FT%	12-32 6-14 5-11 10-32 4-12 1-2 22-64 10-26 6-13	37.5% 42.9% 45.5% 31.3% 33.3% 50% 34.4% 38.5% 46.2%
10 Hayden Brow 23 Gregory "GG" 31 Benjamin Bos Verdonk 2 Chico Carter, 5 Meechie John 1 Jacobi Wright 12 Zachary Davis 33 Josh Gray 30 Daniel Hankin Feem	Jackson II F mans- F Jr. G son G	27:22 33:55 15:28 30:57 31:15 22:32 12:28 19:03	3-12 4-13 1-1 6-9 1-8 4-8 0-2 2-6 1-5	2-6 1-3 0-0 4-6 1-6 2-2 0-2 0-0 0-1	1-2 3-4 0-0 0-1 0-0 0-1 2-5 0-0	A 01 22 3 3 3 3 3 1 1 1 1 1 1 1 1 1 1 3 3	R DR 3 3 3 5 5 1 3 1 3 1 1 2 1 2 1 4 1 3 1 1 3 1 1 3 1 1 3 1 1 1 3 1 1 3 1 1 3 1 1 3 1	6 8 4 1 5 4 3 10 5 4	PF 4 1 4 0 3 3 1 1 0 1 1 1	3 4 1 1 3 0 1 4 0	9 12 2 16 3 10 0 6 2	1 0 2 3 2 2 1 1	3 1 7 3 4 1 0 0 0	1 2 0 2 0 1 0 0	0 0 0 0 1 0 0 3 0	BA 1 1 0 0 0 0 0 1 1	-1 -5 2 0 8 -3 7 -3	200	3PT% FT% FG% 3PT% FT% 1FG% 3PT% FT%	12-32 6-14 5-11 10-32 4-12 1-2 22-64 10-26 6-13	37.5% 42.9% 45.5% 31.3% 33.3% 50% 34.4% 38.5% 46.2%
10 Hayden Brow 23 Gregory "GG" 31 Benjamin Bos Verdonk 2 Chico Carter, 5 Meechie John 1 Jacobi Wright 12 Zachary Davis 33 Josh Gray 30 Daniel Hankin Feem	Jackson II F mans- F Jr. G son G	27:22 33:55 15:28 30:57 31:15 22:32 12:28 19:03	3-12 4-13 1-1 6-9 1-8 4-8 0-2 2-6	2-6 1-3 0-0 4-6 1-6 2-2 0-2	1-2 3-4 0-0 0-1 0-0 0-1 2-5 0-0	A 01 22 3 3 3 3 3 1 1 1 1 1 1 1 1 1 1 3 3	R DR 3 3 5 3 1 4 4 1 3 5 5 4	6 8 4 1 5 4 3 10 5 4	PF 4 1 4 0 3 3 1 1 0 1 1 1	3 4 1 1 3 0 1 4	9 12 2 16 3 10 0 6 2	1 0 2 3 2 2 1 1 0	3 1 7 3 4 1 0 0 0 0	1 2 0 2 0 0 1 0 0	0 0 0 0 1 0 0 3 0	BA 1 1 0 0 0 0 0 1 1 4	-1 -5 2 0 8 -3 7 -3	200	3PT% FT% FG% 3PT% FT% 1FG% 3PT% FT%	12-32 6-14 5-11 10-32 4-12 1-2 22-64 10-26 6-13	37.5% 42.9% 45.5% 31.3% 33.3% 50% 34.4% 38.5% 46.2%
10 Hayden Brow 23 Gregory "GG" 31 Benjamin Bos Verdonk 2 Chico Carter, 5 Meechie John 1 Jacobi Wright 12 Zachary Davis 33 Josh Gray 30 Daniel Hankin Feem	Jackson II F mans- F Jr. G son G s s-Sanford	27:22 33:55 15:28 30:57 31:15 22:32 12:28 19:03 07:00	3-12 4-13 1-1 6-9 1-8 4-8 0-2 2-6 1-5	2-6 1-3 0-0 4-6 1-6 2-2 0-2 0-0 0-1	1-2 3-4 0-0 0-1 0-0 0-1 2-5 0-0	A 01 22 3 3 3 3 3 1 1 1 1 1 1 1 1 1 1 3 3	R DR 3 3 3 5 5 1 3 1 3 1 1 2 1 2 1 4 1 3 1 1 3 1 1 3 1 1 3 1 1 1 3 1 1 3 1 1 3 1 1 3 1	6 8 4 1 5 4 3 10 5 4	PF 4 1 4 0 3 3 1 1 0 1 1 1	3 4 1 1 3 0 1 4 0	9 12 2 16 3 10 0 6 2	1 0 2 3 2 2 1 1 0	3 1 7 3 4 1 0 0 0	1 2 0 2 0 0 1 0 0	0 0 0 0 1 0 0 3 0	BA 1 1 0 0 0 0 0 1 1 4	-1 -5 2 0 8 -3 7 -3	200	3PT% FT% FG% 3PT% FT% 1FG% 3PT% FT%	12-32 6-14 5-11 10-32 4-12 1-2 22-64 10-26 6-13	37.5% 42.9% 45.5% 31.3% 33.3% 50% 34.4% 38.5% 46.2%
10 Hayden Brow 23 Gregory "GG" 31 Benjamin Bos Verdonk 2 Chico Carter, 5 Meschie John 1 Jacobi Wright 12 Zachary Davis 33 Josh Gray 30 Daniel Hankin Feam	Jackson II F mans- F Jr. G son G s s-Sanford	27:22 33:55 15:28 30:57 31:15 22:32 12:28 19:03 07:00	3-12 4-13 1-1 6-9 1-8 4-8 0-2 2-6 1-5	2-6 1-3 0-0 4-6 1-6 2-2 0-2 0-0 0-1	1-2 3-4 0-0 0-1 0-0 0-1 2-5 0-0	2 3 3 3 1 3 0 1 1 1 1 1 1 1 3 3 3 19	R DR DR 3 3 3 5 5 1 3 1 4 1 4 1 2 1 2 1 2 1 4 1 4 1 4 1 4 1 4	6 8 4 1 5 4 3 10 5 4	PF 4 1 4 0 3 1 1 0 1 1 1 1 5	3 4 1 1 3 0 1 4 0	9 12 2 16 3 10 0 6 2 0	1 0 2 3 2 2 1 1 0	3 1 7 3 4 1 0 0 0	1 2 0 2 0 1 1 0 0 6 ical	0 0 0 1 0 0 3 0	BA 1 1 0 0 0 0 0 1 1 4 s: N	-1 -5 2 0 8 -3 7 -3	2 <sup>n</sup>	3PT% FT% FG% 3PT% FT% 1FG% 3PT% FT%	12-32 6-14 5-11 10-32 4-12 1-2 22-64 10-26 6-13	37.5% 42.9% 45.5% 31.3% 33.3% 50% 34.4% 38.5% 46.2%
10 Hayden Brow 23 Gregory "GG" 31 Benjamin Bos Verdonk 2 Chico Carter, 5 Meschie John 1 Jacobi Wright 12 Zachary Davis 33 Josh Gray 30 Daniel Hankin Feam	Jackson II F mans- F Jr. G son G s s-Sanford	27:22 33:55 15:28 30:57 31:15 22:32 12:28 19:03 07:00	3-12 4-13 1-1 6-9 1-8 4-8 0-2 2-6 1-5	2-6 1-3 0-0 4-6 1-6 2-2 0-2 0-0 0-1	1-2 3-4 0-0 0-1 0-1 0-1 2-5 0-0	2 3 3 2 3 3 1 1 1 1 1 1 1 1 1 1 1 1 1 1	R DR DR 3 3 3 5 5 1 3 1 4 1 4 1 2 1 2 1 2 1 4 1 4 1 4 1 4 1 4	6 8 4 1 5 4 3 10 5 4 4 1 50	9F 4 1 4 0 3 1 0 1 1 1	3 4 1 1 3 0 1 1 4 0	9 12 2 16 3 10 0 6 2 0	1 0 2 3 2 2 1 1 0	3 1 7 3 4 1 0 0 0 0	1 2 0 2 0 0 1 0 0 6 ical	0 0 0 1 0 0 3 0 0 Foul	BA 1 1 0 1 0 0 0 0 1 1 4 SS: N	-1 -5 2 0 8 -3 7 -3	2 <sup>n</sup>	3PT% FT% 3PT% FT% 1FG% 3PT% FT%	12-32 6-14 5-11 10-32 4-12 1-2 22-64 10-26 6-13	37.5% 42.9% 45.5% 31.3% 33.3% 50% 34.4% 38.5% 46.2%
10 Hayden Brow 23 Gregory "GG" 31 Benjamin Bos Verdonk 2 Chico Carter 5 Meechie John 1 Jacobi Wright 12 Zachary Davis 33 Josh Gray 30 Daniel Hankin Totals	Jackson II F mans- F Jr. G sson G s- s-Sanford  CLEM 6 (1 st 14:18	27:22 33:55 15:28 30:57 31:15 22:32 12:28 19:03 07:00	3-12 4-13 1-1 6-9 1-8 4-8 0-2 2-6 1-5 22-64	2-6 1-3 0-0 4-6 1-6 2-2 0-2 0-0 0-1	1-2 3-4 0-0 0-1 0-1 0-1 2-5 0-0	2 3 3 2 3 3 1 1 1 1 1 1 1 1 1 1 1 1 1 1	R DR DR 3 3 3 5 5 1 3 1 4 1 4 1 2 1 2 1 2 1 4 1 4 1 4 1 4 1 4	6 8 4 1 5 4 3 10 5 4 1 50	9F 4 1 4 0 3 1 1 0 1 1 1 1 5	3 4 1 1 1 3 0 0 1 1 4 0 0 SC	9 12 2 16 3 10 0 6 2 0	1 0 2 3 2 2 1 1 0 Te	3 1 7 3 4 1 0 0 0 0 19	1 2 0 2 0 0 1 0 0 0 6 ical	0 0 0 1 0 0 3 0	BA 1 1 0 0 0 0 0 1 1 Scc N	-1 -5 2 0 8 -3 7 -3	2 <sup>n</sup>	3PT% FT% 3PT% FT% 1FG% 3PT% FT%	12-32 6-14 5-11 10-32 4-12 1-2 22-64 10-26 6-13	37.5% 42.9% 45.5% 31.3% 33.3% 50% 34.4% 38.5% 46.2%
10 Hayden Brow 23 Gregory "GG" 31 Benjamin Bos Verdonk 2 Chico Carter 5 Meechie John 1 Jacobi Wright 12 Zachary Davis 33 Josh Gray 30 Daniel Hankin Feam Totals  Biggest lead  Best Scoring Rur	Jackson II F mans- F Jr. G sson G s s-Sanford  CLEM 6 (1 st 14:18 7 (2 nd 0:07	27:22 33:55 15:28 30:57 31:15 22:32 12:28 19:03 07:00 S	3-12 4-13 1-1 6-9 1-8 4-8 0-2 2-6 1-5 22-64	2-6 1-3 0-0 4-6 1-6 2-2 0-2 0-0 0-1 10-26	1-2 3-4 0-0 0-1 0-1 0-1 2-5 0-0	2 3 1 3 2 3 1 1 1 1 1 1 1 1 1 1 1 1 1 1	R DR 3 3 3 5 1 3 1 3 1 4 1 2 1 2 1 2 1 2 1 4 3 1 1 4 1 3 1 1 9 31	6 8 4 1 5 4 3 10 5 4 1 50 CLE	9F 4 1 4 0 3 1 1 0 1 1 1 1 5	3 4 1 1 1 3 0 0 1 1 4 0 0 SC 16	9 12 2 16 3 10 0 6 2 0	1 0 2 3 2 2 1 1 0 Te	3 1 7 3 4 1 0 0 0	1 2 0 2 0 0 1 0 0 6 ical	0 0 0 1 0 0 3 0 0 Foul	BA 1 1 0 0 0 0 0 1 1 Scc N	-1 -5 2 0 8 -3 7 -3	2 <sup>n</sup>	3PT% FT% 3PT% FT% 1FG% 3PT% FT%	12-32 6-14 5-11 10-32 4-12 1-2 22-64 10-26 6-13	37.5% 42.9% 45.5% 31.3% 33.3% 50% 34.4% 38.5% 46.2%
Verdonk Chico Carter, Meechie John Jacobi Wright	Jackson II F mans- Jr. G son G s- s-Sanford  CLEM 6 (1 st 14:18 7 (2 nd 0:07	27:22 33:55 15:28 30:57 31:15 22:32 12:28 19:03 07:00 8) 9 (1 street) 8 (1 street) 9 (1 street) 3 (1 street)	3-12 4-13 1-1 6-9 1-8 4-8 0-2 2-6 1-5 22-64	2-6 1-3 0-0 4-6 1-6 2-2 0-2 0-0 0-1 10-26 Poir Tur Pair Sec	1-2 3-4 0-0 0-1 0-0 0-1 2-8 0-0 1 6-1	2 3 3 3 3 1 1 1 1 1 1 1 1 1 1 1 1 1 1 1	R DR 3 3 3 5 5 1 3 1 3 1 1 4 1 3 1 1 2 1 2 1 2 1 2 1 2 1 1 2 1 1 2 1 1 2 1 1 2 1 1 2 1	6 8 4 1 5 4 3 10 5 4 1 50 CLE 25 30 6	PF 4 1 4 0 3 1 1 0 1 1 1 1 5 1 5 1 5 1 5 1 1 5 1 5 1	3 4 1 1 1 3 0 0 1 1 4 0 SC 16 20 8	9 12 2 16 3 10 0 6 2 0	1 0 2 3 2 2 1 1 1 0 Te	3 1 7 3 4 1 0 0 0 0 19 echn	1 2 0 2 0 0 1 0 0 0 6 ical vy Pe	88 0 0 0 0 1 0 0 3 0 4 Foul	1 1 0 0 0 0 0 1 1 SEN I SCO	-1 -5 2 0 8 -3 7 -3 2 ONE	2 <sup>n</sup>	3PT% FT% 3PT% FT% 1FG% 3PT% FT%	12-32 6-14 5-11 10-32 4-12 1-2 22-64 10-26 6-13	37.5% 42.9% 45.5% 31.3% 33.3% 50% 34.4% 38.5% 46.2%
10 Hayden Brow 23 Gregory (GG* 31 Verdonk 2 Chico Carter, 5 Meechie John 1 Jacobi Wright 1 Jacobi Wright 1 Jacobi Wright 2 Zachary Davit 33 Josh Gray 30 Daniel Hankin Team Totals  Biggest lead  Best Scoring Rur Lead Changes	Jackson II F mans- Jr. G son G s- s-Sanford  CLEM 6 (1 st 14:18 7 (2 nd 0:07	27:22 33:55 15:28 30:57 31:15 22:32 12:28 19:03 07:00 S	3-12 4-13 1-1 6-9 1-8 4-8 0-2 2-6 1-5 22-64 (-0:01) 3:59)	2-6 1-3 0-0 4-6 1-6 2-2 0-2 0-0 0-1 10-26 Poir Tur Pair Sec	1-2 3-4 0-0 0-1 0-1 0-0 0-1 2-5 0-0 nts ff	2 3 3 3 3 1 1 1 1 1 1 1 1 1 1 1 1 1 1 1	R DR 3 3 3 5 5 1 3 1 3 1 1 4 1 3 1 1 2 1 2 1 2 1 2 1 2 1 1 2 1 1 2 1 1 2 1 1 2 1 1 2 1	6 8 4 1 5 4 3 10 5 4 50 CLE	PF 4 1 4 0 3 3 1 1 0 1 1 1 1 5 5 5 5 5 5 5 5 5 5 5 5 5	3 4 1 1 1 3 0 0 1 1 4 0 0 5 17 SCC 16 20	9 12 2 16 3 10 0 6 2 0	1 0 2 3 2 2 1 1 0 Te	3 1 7 3 4 1 0 0 0 0 19 echn	1 2 0 2 0 0 1 0 0 0 6 ical	88 0 0 0 0 1 0 0 3 0 4 Foul	1 1 0 0 0 0 0 1 1 SEN I SCO	-1 -5 2 0 8 -3 7 -3	2 <sup>n</sup>	3PT% FT% 3PT% FT% 1FG% 3PT% FT%	12-32 6-14 5-11 10-32 4-12 1-2 22-64 10-26 6-13	37.5% 42.9% 45.5% 31.3% 33.3% 50% 34.4% 38.5% 46.2%

### GAME 3



GAMECOCK







#### **GAME 4** Charleston, S.C.

TD Arena Nov. 18, 2022 Wildcats outscored Gamecocks 44-31 in final 20 minutes of the game

CHARLESTON, S.C. (AP) — Foster Loyer scored 18 points and Sam Mennenga scored 15 and Davidson used a 10-2 run in the second half to beat South Carolina 69-60 on Friday night.

The Gamecocks led 29-25 halftime, but after the break Connor Kochera made a layup and followed with a 3-pointer to give Davidson (4-1) a 42-38 lead and the Wildcats stayed ahead the rest of the game.

Kochera scored 12 points on 4-for-8 shooting.

Davidson sank mid-range baskets and 3s against the Gamecocks' zone defense and continued their strong shooting when South Carolina (2-2) went to man-to-man. The Wildcats moved the ball effectively distributing 17 assists on 26-made baskets.

The Wildcats held off South Carolina's Chico Carter Jr. who missed tying his career high with 26 points on 9-for-14 shooting including 6 of 8 from 3-point range.

Gregory "GG" Jackson II scored 12 points and Hayden Brown 10 for South Carolina.







#### **GAME 5**

Charleston, S.C. TD Arena Nov. 20, 2022

Rams shot nearly 60 percent against the Gamecocks at TD Arena

CHARLESTON, S.C. (AP) – Garrett Hien came off the bench and scored 13 of his career-high 20 points in the second half and Furman pulled away from South Carolina in the seventh-place game of the Charleston

Hien made 8-of-12 shots, including 3-of-4 3-pointers and had five rebounds and three assists.

Both teams entered the Charleston Classic with 2-0 records. The Gamecocks lost to Colorado State 85-53 and Davidson 69-60. The Paladins fell to Penn State 73-68 and Old Dominion 82-77.

Jalen Slawson had 14 points, seven rebounds, five assists and two blocks for the Paladins. Tyrese Hughey added 12 points and Mike Bothwell had 11 points, five rebounds, eight assists and two steals.

GG Jackson II scored 19 points and grabbed six rebounds for the Gamecocks and Chico Carter Jr., added 17 points.

Hughey hit a 3-pointer with 12 1/2 minutes to play to put Furman ahead 56-45 and the Paladins were up by double figures the rest of the way.

Marcus Foster scored all eight of his points and three players had seven as the Paladins took a 38-31 halftime lead. Carter and Jackson both had 12 points for the Gamecocks on 5-of-7 shooting but their teammates were a combined 2 of 11.

Furman took the lead when Foster's 3-pointer started a 15-0 run for a 30-18 lead. Six different players scored in that five-minute stretch that saw South Carolina miss three shots of commit three turnovers.

South Carolina shot 42% in the second half while Furman shot 58%, going 7-of-13 from 3-point range. The Paladins finished at 51%, including 12-of-27 behind





**GAME 6** Columbia, S.C. Colonial Life Arena

Nov. 25, 2022 Jackson scores career-high 22 points and was an efficient 8-of-14 from the floor

COLUMBIA, S.C. (AP) - Freshman Gregory "GG" Jackson II scored 22 points, Hayden Brown added 15 points, and South Carolina snapped a three-game losing streak with a 68-53 victory over USC Upstate on Friday.

Jackson, averaging 16.5 ppg coming in, bettered his previous high of 20 set in a 32-point loss to Colorado State last week.

Jacobi Wright scored 10 points for South Carolina (3-3) and Brown had a team-high nine rebounds.

There were 11 lead changes in the first half and Upstate led 31-28 at the break. The Gamecocks took the lead for good with a 10-2 run to open the second half. The Spartans were unable to string together consecutive baskets at any point in the second half while the Gamecocks gradually increased their lead. The largest margin was 17 points with about 1 1/2 minutes to go.

Ahmir Langlais had 14 points and seven rebounds off the bench for the Spartans (2-4) and Jordan Gainey added 13 points.

South Carolina committed only eight turnovers.

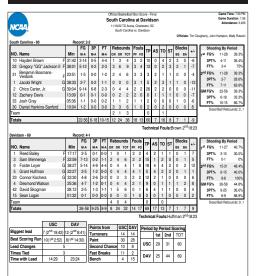
South Carolina was coming off consecutive losses to Colorado State, Davidson and Furman at the Charleston Classic.

South Carolina will play out of state for the first time this season when the Gamecocks travel to Washington, D.C., to play George Washington on Wednesday.

Official Reckethall Roy Sover - Final

#### **GAME 4**

<u>a Livestats</u>



#### GAME 5

<u> LIVESTATS</u>

						ial Ba man				ore - F									Game Du	ration: 1:4
TOTAL B						2022														
VC44							an vs.													
															Offici	als: An	tino P	rty, Brook	s Wells, Jo	hn Hampto
urman - 79	Re	cord: 3-	2 3P	FT	В	ebou	ınds	Fc	uls	_				Blo	ocks	١.	Г	Shooti	na By Pi	riod
NO. Name	Min	M-A	M-A	M-A	OF	DR	TOT	PF	FD	TP	AS	то	ST	BS	BA	+/-	15	FG%	15-33	45.5%
4 Ben VanderWal	F 07:21	0-2	0-1	2-2	1	0	1	0	1	2	1	0	1	0	1	-5	Ш	3PT%	5-14	35.7%
15 Tyrese Hughey	F 18:24	5-8	2-4	0-0	1	1	2	3	0	12	0	0	1	0	0	8	Ш	FT%	3-4	75%
20 Jalen Slawson	F 32:50	6-11	1-4	1-2	2	5	7	3	3	14	5	4	1	2	0	18	2 <sup>n</sup>	FG%	15-26	57.7%
1 JP Pegues	G 28:56	3-7	1-3	2-2	0	5	5	2	2	9	1	1	1	1	0	9	Ш	3PT%	7-13	53.8%
3 Mike Bothwell	G 35:50	4-10	2-5	1-1	2	3	5	1	2	11	8	3	2	0	0	11		FT%	4-5	80%
5 Marcus Foster	28:51	3-6	2-4	0-0	0	3	3	1	0	8	0	0	1	0	1	23	GI	IFG%	30-59	50.8%
13 Garrett Hien	26:07	8-12	3-4	1-2	3	2	5	3	1	20	3	4	1	0	1	13	1	3PT%		44.4%
11 Carter Whitt	09:44	0-2	0-1	0-0	0	1	1	0	0	0	2	0	0	0	0	9	Ш	FT%	7-9	77.8%
22 Joe Anderson	11:57	1-1	1-1	0-0	0	1	1	2	0	3	2	0	1	0	0	9	-	Dead	Ball Rebo	unds: 2.
Team					1	3	4			0		0		_						
Totals		30-59	12-27	7-9	10	24	34	15	9	79	22	12	9	3	3	19				
Totals		00 00	12.21	, ,	10	-	-	10			al F									
South Carolina - 60		cord: 2-							Ter	chnii	cal Fo	ouls	Slav	wsor	12"	13:29				
South Carolina - 60	190	FG	3P	FT	D.	ebou	ndo	En	uls					Blo	oko			Shooti	ng By Pi	ried
NO. Name	Min	M-A	M.A	M.A			TOT		FD	TP	AS	TO	ST	RS.		4/-				48.0%
	E 24-04	2.5	1.4	0.2	4	-	-	2	2	2	4		4	ì	BA		15	FG%	12-25	20 EW
10 Hayden Brown	F 34:04	2-5	1-4	0-2	1	4	5	3	3	5	1	4	1	1	0	-17	15	3PT%	5-13	38.5%
10 Hayden Brown 23 Gregory "GG" Jackson II	F 34:36	8-15	2-5	1-2	1	5	6	0	2	19	1	5	1	1	0	-17 -13	ľ	3PT% FT%	5-13 2-5	40%
10 Hayden Brown					٠.		-						-	1	0	-17	ľ	3PT% FT% FG%	5-13 2-5 10-24	40%
10 Hayden Brown 23 Gregory "GG" Jackson III 31 Benjamin Bosmans- Verdonk	F 34:36 F 19:24	8-15	2-5	1-2	1	5	6	0	2	19	1	5	1	1	0	-17 -13	ľ	3PT% FT% FG% 3PT%	5-13 2-5 10-24 2-9	40% 41.7% 22.2%
10 Hayden Brown 23 Gregory "GG" Jackson II 24 Beniamin Bosmans-	F 34:36 F 19:24	8-15 0-0	2-5 0-0	1-2 4-5	1 2	5	6	0	2	19	1	5	1	1 1 0	0	-17 -13 -8	2 <sup>m</sup>	3PT% FT% FG% 3PT% FT%	5-13 2-5 10-24 2-9 7-11	40% 41.7% 22.2% 63.6%
10 Hayden Brown 23 Gregory "GG" Jackson III 31 Benjamin Bosmans- Verdonk 2 Chico Carter, Jr. 5 Meechie Johnson	F 34:36 F 19:24 G 32:28 G 25:36	8-15 0-0 7-11 1-7	2-5 0-0 3-4	1-2 4-5 0-0 0-0	1 2 0	2 2 1	6 4 2	0 0 1 2	2 3 1 1	19 4 17 3	1 1 2 5	5 1 2 2	1 0 0	1 0 0 0	0 0 0 2	-17 -13 -8 -9 -20	2 <sup>m</sup>	3PT% FT% FG% 3PT% FT%	5-13 2-5 10-24 2-9 7-11 22-49	40% 41.7% 22.2% 63.6% 44.9%
10 Hayden Brown 23 Gregory 'GG" Jackson III 31 Benjamin Bosmans- Verdonk 2 Chico Carter, Jr. 5 Meechie Johnson 1 Jacobi Wright	F 34:36 F 19:24 G 32:28 G 25:36 24:44	8-15 0-0 7-11 1-7 2-4	2-5 0-0 3-4 1-6	1-2 4-5 0-0 0-0 3-4	1 2 0 0	5 2 2	6 4 2 1	0	3	19 4 17 3 7	1 1 2	5 1 2 2 1	1 0	1 0 0	0 0 0 2 0	-17 -13 -8 -9 -20 -12	2 <sup>m</sup>	3PT% FT% FG% 3PT% FT% I FG% 3PT%	5-13 2-5 10-24 2-9 7-11 22-49 7-22	40% 41.7% 22.2% 63.6% 44.9% 31.8%
10 Hayden Brown 23 Gregory "GG" Jackson III 31 Benjamin Bosmans- Verdonk 2 Chico Carter, Jr. 5 Meechie Johnson 1 Jacobi Wright 30 Daniel Hankins-Sanford	F 34:36 F 19:24 G 32:28 G 25:36 24:44 14:20	8-15 0-0 7-11 1-7 2-4 1-5	2-5 0-0 3-4 1-6 0-1 0-2	1-2 4-5 0-0 0-0 3-4 0-1	1 2 0 0 1	5 2 2 1 2	6 4 2 1 2 2	0 1 2 2 0	2 3 1 1 2 1	19 4 17 3 7	1 1 2 5 0 3	5 1 2 2 1 0	1 0 0 0 0	1 0 0 0 0 0 0	0 0 0 2 0 0 0	-17 -13 -8 -9 -20 -12 -9	2 <sup>m</sup>	3PT% FT% FG% 3PT% FT% IFG% 3PT% FT%	5-13 2-5 10-24 2-9 7-11 22-49 7-22 9-16	40% 41.7% 22.2% 63.6% 44.9% 31.8% 56.3%
10 Hayden Brown 23 Gregory "GG" Jackson II 31 Benjamin Bosmans- Verdonk 2 Chico Carter, Jr. 5 Meechie Johnson 1 Jacobi Wright 30 Daniel Hankins-Sanford 33 Josh Gray	F 34:36 F 19:24 G 32:28 G 25:36 24:44 14:20 09:11	8-15 0-0 7-11 1-7 2-4 1-5 1-1	2-5 0-0 3-4 1-6 0-1 0-2 0-0	1-2 4-5 0-0 0-0 3-4 0-1 1-2	1 2 0 0 1 0	5 2 2 1 2 1	6 4 2 1 2 2 1	0 1 2 2 0	2 3 1 1 2 1 1	19 4 17 3 7 2 3	1 1 2 5 0 3	5 1 2 2 1 0 2	1 0 0 0 0 0 0	1 0 0 0 0 0 1	0 0 0 2 0 0 0	-17 -13 -8 -9 -20 -12 -9 -9	2 <sup>m</sup>	3PT% FT% FG% 3PT% FT% IFG% 3PT% FT%	5-13 2-5 10-24 2-9 7-11 22-49 7-22 9-16	40% 41.7% 22.2% 63.6% 44.9% 31.8% 56.3%
10 Hayden Brown 23 Gregory "GG" Jackson II 31 Beniamin Bosmans- Verdonit 2 Chico Carter, Jr. 5 Meechie Johnson 1 Jacobi Wright 30 Daniel Hankins-Sanford 33 Josh Gray 12 Zachary Davis	F 34:36 F 19:24 G 32:28 G 25:36 24:44 14:20 09:11 04:13	8-15 0-0 7-11 1-7 2-4 1-5 1-1 0-1	2-5 0-0 3-4 1-6 0-1 0-2 0-0 0-0	1-2 4-5 0-0 0-0 3-4 0-1 1-2 0-0	1 2 0 0 1 0 0	5 2 2 1 2 1 1 1	6 4 2 1 2 2 1 1	0 1 2 2 0 1	2 3 1 1 2 1 1 0	19 4 17 3 7 2 3	1 1 2 5 0 3 0 0	5 1 2 2 1 0 2	1 0 0 0 0 0 0 1	1 0 0 0 0 0 1 0	0 0 0 2 0 0 0 0	-17 -13 -8 -9 -20 -12 -9 -9	2 <sup>m</sup>	3PT% FT% FG% 3PT% FT% IFG% 3PT% FT%	5-13 2-5 10-24 2-9 7-11 22-49 7-22 9-16	40% 41.7% 22.2% 63.6% 44.9% 31.8% 56.3%
10 Hayden Brown 23 Gregory "GG" Jackson II 31 Benjamin Bosmans- verdorik 2 Chico Carter, Jr. 5 Meechie Johnson 1 Jacobi Wright 30 Daniel Harkins-Sanford 33 Josh Gray 12 Zachary Davis 44 Ford Cooper Jr.	F 34:36 F 19:24 G 32:28 G 25:36 24:44 14:20 09:11	8-15 0-0 7-11 1-7 2-4 1-5 1-1	2-5 0-0 3-4 1-6 0-1 0-2 0-0	1-2 4-5 0-0 0-0 3-4 0-1 1-2	1 2 0 0 0 1 0 0 0	5 2 2 1 2 1 1 1 0	6 4 2 1 2 2 1 1 0	0 1 2 2 0	2 3 1 1 2 1 1	19 4 17 3 7 2 3 0	1 1 2 5 0 3	5 1 2 2 1 0 2 0	1 0 0 0 0 0 0	1 0 0 0 0 0 1	0 0 0 2 0 0 0	-17 -13 -8 -9 -20 -12 -9 -9	2 <sup>m</sup>	3PT% FT% FG% 3PT% FT% IFG% 3PT% FT%	5-13 2-5 10-24 2-9 7-11 22-49 7-22 9-16	40% 41.7% 22.2% 63.6% 44.9% 31.8% 56.3%
10 Hayden Brown 23 Gregory 'GG' Jackson III 28 Gregory 'GG' Jackson III 39 Benjamin Bosmans- Verdork 2 Chico Carter, Jr. 5 Meechie Johrson 1 Jacobi Wright 30 Daniel Hankins-Sanford 33 Josh Gray 12 Zachary Davis 44 Ford Cooper Jr.	F 34:36 F 19:24 G 32:28 G 25:36 24:44 14:20 09:11 04:13	8-15 0-0 7-11 1-7 2-4 1-5 1-1 0-1 0-0	2-5 0-0 3-4 1-6 0-1 0-2 0-0 0-0	1-2 4-5 0-0 3-4 0-1 1-2 0-0 0-0	1 2 0 0 0 1 0 0 0	5 2 2 1 2 1 1 1 0	6 4 2 1 2 2 1 1 0	0 0 1 2 2 0 1 1 0	2 3 1 1 2 1 1 0 0	19 4 17 3 7 2 3 0 0	1 1 2 5 0 3 0 0	5 1 2 2 1 0 2 0 0	1 0 0 0 0 0 0 1 0	1 1 0 0 0 0 0 1 0 0 0	0 0 0 2 0 0 0 0	-17 -13 -8 -9 -20 -12 -9 -9 1	2 <sup>m</sup>	3PT% FT% FG% 3PT% FT% IFG% 3PT% FT%	5-13 2-5 10-24 2-9 7-11 22-49 7-22 9-16	40% 41.7% 22.2% 63.6% 44.9% 31.8% 56.3%
10 Hayden Brown 23 Gregory "GG" Jackson II 31 Beniamin Bosmans- Verdonit 2 Chico Carter, Jr. 5 Meechie Johnson 1 Jacobi Wright 30 Daniel Hankins-Sanford 33 Josh Gray 12 Zachary Davis	F 34:36 F 19:24 G 32:28 G 25:36 24:44 14:20 09:11 04:13	8-15 0-0 7-11 1-7 2-4 1-5 1-1 0-1	2-5 0-0 3-4 1-6 0-1 0-2 0-0 0-0	1-2 4-5 0-0 0-0 3-4 0-1 1-2 0-0	1 2 0 0 0 1 0 0 0	5 2 2 1 2 1 1 1 0	6 4 2 1 2 2 1 1 0	0 1 2 2 0 1	2 3 1 1 2 1 1 0 0	19 4 17 3 7 2 3 0 0	1 1 2 5 0 3 0 0 0	5 1 2 2 1 0 2 0 0	1 0 0 0 0 0 1 0	1 1 0 0 0 0 0 1 0 0 0 0 3	0 0 0 2 0 0 0 0 1	-17 -13 -8 -9 -20 -12 -9 -9 1 1	2 <sup>m</sup>	3PT% FT% FG% 3PT% FT% IFG% 3PT% FT%	5-13 2-5 10-24 2-9 7-11 22-49 7-22 9-16	40% 41.7% 22.2% 63.6% 44.9% 31.8% 56.3%
10 Hayden Brown 23 Gregory 'GG' Jackson III 31 Bengamid Boomars 2 Chico Carter, Jr. 5 Meschie Johnson 1 Jacobi Wright 30 Daniel Harkins-Sanford 33 Josh Gray 12 Zachary Davis 14 Ford Cooper Jr. Team	F 34:36 F 19:24 G 32:28 G 25:36 24:44 14:20 09:11 04:13 01:24	8-15 0-0 7-11 1-7 2-4 1-5 1-1 0-1 0-0	2-5 0-0 3-4 1-6 0-1 0-2 0-0 0-0	1-2 4-5 0-0 3-4 0-1 1-2 0-0 0-0	1 2 0 0 0 1 0 0 0	5 2 2 1 2 1 1 1 0	6 4 2 1 2 2 1 1 0	0 0 1 2 2 0 1 1 0	2 3 1 1 2 1 1 0 0	19 4 17 3 7 2 3 0 0	1 1 2 5 0 3 0 0 0	5 1 2 2 1 0 2 0 0	1 0 0 0 0 0 1 0	1 1 0 0 0 0 0 1 0 0 0 0 3	0 0 0 2 0 0 0 0 1	-17 -13 -8 -9 -20 -12 -9 -9 1	2 <sup>m</sup>	3PT% FT% FG% 3PT% FT% IFG% 3PT% FT%	5-13 2-5 10-24 2-9 7-11 22-49 7-22 9-16	40% 41.7% 22.2% 63.6% 44.9% 31.8% 56.3%
10 Haydes Brown 23 Gregory 'GG' Jackson III 31 Benjamin Bosmans- Verbork 2 Chico Carter, Jr. 5 Meschle Johrson 1 Jacobi Wigid 30 Daniel Harkins-Sanford 33 Josh Gray 12 Zachary Davis 44 Ford Cooper Jr. Telam Totals	F 34:36 F 19:24 G 32:28 G 25:36 24:44 14:20 09:11 04:13 01:24	8-15 0-0 7-11 1-7 2-4 1-5 1-1 0-1 0-0	2-5 0-0 3-4 1-6 0-1 0-2 0-0 0-0	1-2 4-5 0-0 0-0 3-4 0-1 1-2 0-0 0-0	1 2 0 0 0 1 0 0 0 5	5 2 2 1 2 1 1 1 0	6 4 2 1 2 2 1 1 0 0 24	0 0 1 2 2 0 1 1 0	2 3 1 1 2 1 0 0	19 4 17 3 7 2 3 0 0 0 0	1 1 2 5 0 3 0 0 0	5 1 2 2 1 0 2 0 0 0 17	1 0 0 0 0 0 0 1 0	1 1 0 0 0 0 0 1 0 0 0 3 Gray	0 0 0 2 0 0 0 0 1 0	-17 -13 -8 -9 -20 -12 -9 -9 1 1	2 <sup>m</sup>	3PT% FT% FG% 3PT% FT% IFG% 3PT% FT%	5-13 2-5 10-24 2-9 7-11 22-49 7-22 9-16	40% 41.7% 22.2% 63.6% 44.9% 31.8%
10 Hayden Brown 23 Gregory 'GG' Jackson III 31 Berjamin Bosmane- Verdörk 2 Chico Carter, Jr. 5 Meachie Johnson 1 Jacobi Wight 3 Jonale Harkins 3 Josh Gray 12 Zachary Davis 44 Ford Cooper Jr. Feath Totals  FUR Biggest lead 21 (275 G3 21 (275 G3)	F 34:36 F 19:24 G 32:28 G 25:36 24:44 14:20 09:11 04:13 01:24 USG	8-15 0-0 7-11 1-7 2-4 1-5 1-1 0-1 0-0 22-49	2-5 0-0 3-4 1-6 0-1 0-2 0-0 0-0 0-0 7-22	1-2 4-5 0-0 0-0 3-4 0-1 1-2 0-0 0-0 9-16	1 2 0 0 0 1 0 0 0 5	5 2 2 1 2 1 1 1 0 0	6 4 2 1 2 2 1 1 0 0	0 0 1 2 2 0 1 1 0	2 3 1 1 2 1 0 0	19 4 17 3 7 2 3 0 0 0 0	1 1 2 5 0 3 0 0 0	5 1 2 2 1 0 2 0 0 0	1 0 0 0 0 0 0 1 0 3 ulls:	1 1 0 0 0 0 0 1 0 0 0 3 Gray	0 0 0 2 0 0 0 0 1 0	-17 -13 -8 -9 -20 -12 -9 -9 1 1	2 <sup>m</sup>	3PT% FT% FG% 3PT% FT% IFG% 3PT% FT%	5-13 2-5 10-24 2-9 7-11 22-49 7-22 9-16	40% 41.7% 22.2% 63.6% 44.9% 31.8% 56.3%
10 Hayden Brown   23 Grappry YGG* Jackson II   31 Benjamin Bosmann-Verdook   2 Chico Carter, Jr.   2 Chico Carter, Jr.   3 Doniel Harkts - 3 Doniel Harkts	F 34:36 F 19:24 G 32:28 G 25:36 24:44 14:20 09:11 04:13 01:24	8-15 0-0 7-11 1-7 2-4 1-5 1-1 0-0 22-49	2-5 0-0 3-4 1-6 0-1 0-2 0-0 0-0 0-0 7-22 Points Furnor	1-2 4-5 0-0 0-0 3-4 0-1 1-2 0-0 0-0 9-16	1 2 0 0 0 1 0 0 0 5	5 2 2 1 2 1 1 1 0 0 19	6 4 2 1 2 2 1 1 0 0 24	0 0 1 2 2 0 1 1 1 0	2 3 1 1 2 1 1 0 0	19 4 17 3 7 2 3 0 0 0 Teci	1 1 2 5 0 3 0 0 0 0 13 bby F 1st	5 1 2 2 1 0 2 0 0 0 17	1 0 0 0 0 0 0 0 1 0 0 3 ulls:	1 1 0 0 0 0 0 0 1 0 0 0 Gray	0 0 0 2 0 0 0 0 1 0	-17 -13 -8 -9 -20 -12 -9 -9 1 1	2 <sup>m</sup>	3PT% FT% FG% 3PT% FT% IFG% 3PT% FT%	5-13 2-5 10-24 2-9 7-11 22-49 7-22 9-16	40% 41.7% 22.2% 63.6% 44.9% 31.8% 56.3%
10 Hayden Brown 23 Gregory 'GG' Jackson III 31 Berjamin Bosmane- Verdörk 2 Chico Carter, Jr. 5 Meachie Johnson 1 Jacobi Wight 3 Jonale Harkins 3 Josh Gray 12 Zachary Davis 44 Ford Cooper Jr. Feath Totals  FUR Biggest lead 21 (275 G3 21 (275 G3)	F 34:36 F 19:24 G 32:28 G 25:36 24:44 14:20 09:11 04:13 01:24 USG	8-15 0-0 7-11 1-7 2-4 1-5 1-1 0-0 22-49	2-5 0-0 3-4 1-6 0-1 0-2 0-0 0-0 0-0 7-22	1-2 4-5 0-0 0-0 3-4 0-1 1-2 0-0 0-0 9-16	1 2 0 0 0 1 0 0 0 5	5 2 2 1 2 1 1 1 0 0 19	6 4 2 1 2 2 1 1 0 0 24	0 0 1 2 2 0 1 1 0 10	2 3 1 1 2 1 1 0 0	19 4 17 3 7 2 3 0 0 0 0	1 1 2 5 0 3 0 0 0 0 13 by F	5 1 2 2 1 0 0 0 0 17	1 0 0 0 0 0 0 0 1 0 0 3 ulls:	1 1 0 0 0 0 0 0 1 0 0 0 Gray	0 0 0 2 0 0 0 0 1 0	-17 -13 -8 -9 -20 -12 -9 -9 1 1	2 <sup>m</sup>	3PT% FT% FG% 3PT% FT% IFG% 3PT% FT%	5-13 2-5 10-24 2-9 7-11 22-49 7-22 9-16	40% 41.7% 22.2% 63.6% 44.9% 31.8% 56.3%
10 Hayden Brown   23 Grappry YGG* Jackson II   31 Benjamin Bosmann-Verdook   2 Chico Carter, Jr.   2 Chico Carter, Jr.   3 Doniel Harkts - 3 Doniel Harkts	F 34:36 F 19:24 G 32:28 G 25:36 24:44 14:20 09:11 04:13 01:24 USG 7 (1st 15) 7 (1st 15)	8-15 0-0 7-11 1-7 2-4 1-5 1-1 0-1 0-0 22-49	2-5 0-0 3-4 1-6 0-1 0-2 0-0 0-0 0-0 7-22 Points Furnor	1-2 4-5 0-0 0-0 3-4 0-1 1-2 0-0 0-0 9-16 from vers	1 2 0 0 0 1 0 0 0 5	5 2 2 1 2 1 1 1 0 0 19	6 4 2 1 2 2 1 1 0 0 24 R U	0 0 1 2 2 0 1 1 1 0	2 3 1 1 2 1 1 0 0	19 4 17 3 7 2 3 0 0 0 Teci	1 1 2 5 0 3 0 0 0 0 13 bby F 1st	5 1 2 2 1 0 2 0 0 0 17	1 0 0 0 0 0 0 1 0 3 uls:	1 1 0 0 0 0 0 0 1 0 0 0 Gray	0 0 0 2 0 0 0 0 1 0	-17 -13 -8 -9 -20 -12 -9 -9 1 1	2 <sup>m</sup>	3PT% FT% FG% 3PT% FT% IFG% 3PT% FT%	5-13 2-5 10-24 2-9 7-11 22-49 7-22 9-16	40% 41.7% 22.2% 63.6% 44.9% 31.8% 56.3%

#### GAME 6

J	<b>1</b> 2												aro									
١	17						11/2			Menis			LITTER	1								
ISC	Upstate - 53		p.	ecord: 2	L.A												Offic	ials: 1	ony Greene,	With	ward,	Riber
	opauli - oo			FG	3P	FT	Re	bour	nds	For	ıls					Blo	ocks		Shoo	oting	By Pe	rioc
NO.	. Name		Min	M-A	M-A	M-A	OR	DR	TOT	PF	FD	TP	AS	TO	ST	BS	BA	+/-	1st FG9	6 13	3-25	52
0	Khydarius Sm	ith F	15:30	2-3	0-0	0-0	1	1	2	0	2	4	0	1	0	2	1	-10	3PT		2-6	33
1	Nick Alves	G	28:42	3-7	1-3	0-1	0	2	2	3	1	7	0	2	0	0	1	-11	FT%		3-9	33
11	Jordan Gainey	r G	24:08	6-12	1-2	0-0	0	0	0	3	0	13	1	2	1	0	0	-13	2nd FG5		1-27	40
12	Trae Broadna	K G	32:07	3-10	0-3	1-4	4	5	9	2	3	7	3	6	0	0	0	-19	3PT		0-6	0
	Floyd Rideau	Jr. G	36:34	2-7	0-2	0-0	2	1	3	1	2	4	3	1	2	0	2	-11	FT%		0-0	
2	Justin Bailey		25:00	1-3	0-1	2-3	0	1	1	1	1	4	0	0	0	0	0	-8	GMFG9		4-52	46
	Jordyn Surratt		07:33	0-0	0-0	0-0	1	0	1	2	2	0	0	1	0	0	0	2	3PT FT%		3-12 3-9	16
35	Ahmir Langlais	s	24:30	7-9	0-0	0-1	2	5	7	1	4	14	0	0	0	0	0	-5			3-9 Rehni	
22	Thomas Sheid	da	05:56	0-1	0-1	0-0	0	1	1	0	0	0	1	0	0	0	0	0	Dea	d Ball	Rebot	unas
Tear	m						0	2	2			0		0								
Tota	als			24-52	2-12	3-9	10	18	28	13	15	53	8	13	3	2	4	-15				
													T	nchn		F						
														cum	ıcaı	FOL	ils: N	ONE				
Sout	th Carolina - 68		R	cord: 3								_	_	eu III	icai			ONE				
				FG	3P	FT		bou			uls	ТР	AS	то		В	ocks	e).			Ву Ре	
NO.	. Name		Min	FG M-A	3P M-A	M-A	OR	DR	TOT	PF	FD			то	ST	BI	ocks BA	+/-	1st FG9	6 10	0-28	35
<b>NO</b> .	. Name Hayden Brown		Min 30:20	FG M-A 6-9	3P M-A 0-1	M-A 3-3	OR 3	DR 6	TOT 9	PF 5	FD 2	15	2	TO 1	ST 2	BI BS	ocks BA	+/-	1 <sup>st</sup> FG <sup>5</sup> 3PT	6 10 96 2	0-28 3-10	35 20
<b>NO</b> .	Name Hayden Brown Gregory "GG"	Jackson II F	Min 30:20	FG M-A	3P M-A	M-A	OR	DR	TOT	PF	FD		2	то	ST	BI	ocks BA	+/-	1st FG5 3PT FT5	6 10 96 2	0-28 9-10 6-7	35 20 85
<b>NO</b> .	Hayden Brown Gregory "GG" Beniamin Bos	Jackson II F	Min 30:20	FG M-A 6-9	3P M-A 0-1	M-A 3-3	OR 3	DR 6	TOT 9	PF 5	FD 2	15	2	TO 1	ST 2	BI BS	ocks BA	+/-	1 <sup>st</sup> FG <sup>5</sup> 3PT FT <sup>5</sup> 2 <sup>nd</sup> FG <sup>5</sup>	6 10 % 2 6 18	0-28 3-10 6-7 8-31	35 20 85 58
NO. 10 23 31	Hayden Brown Gregory "GG" Benjamin Bos Verdonk	Jackson II F mans- F	Min 30:20 33:04 29:52	FG M-A 6-9 8-14 4-7	3P M-A 0-1 3-6 0-0	M-A 3-3 3-4 0-0	0R 3 1	6 5 4	9 6 7	5 2 2	2 3 2	15 22 8	1 4	1 3 2	<b>ST</b> 2 0 2	BI BS 0 2	O O	+/- 12 18 22	1 <sup>st</sup> FG <sup>5</sup> 3PT FT <sup>5</sup> 2 <sup>nd</sup> FG <sup>5</sup> 3PT	6 10 96 2 6 18 96 2	0-28 2-10 6-7 8-31 2-8	35 20 85 58 25
NO. 10 23 31	Hayden Brown Gregory "GG" Benjamin Bos Verdonk Jacobi Wright	Jackson II F mans- F G	Min 30:20 33:04 29:52 37:47	FG M-A 6-9 8-14 4-7 5-12	3P M-A 0-1 3-6 0-0 0-3	M-A 3-3 3-4 0-0 0-1	0R 3 1 3 0	DR 6 5 4 2	9 6 7 2	5 2 2	2 3 2 2	15 22 8 10	2 1 4 2	1 3 2 0	ST 2 0 2	BI BS 0 2 1 0	0 0 1 1	+/- 12 18 22 17	1 <sup>st</sup> FG <sup>5</sup> 3PT FT <sup>5</sup> 2 <sup>nd</sup> FG <sup>5</sup> 3PT FT <sup>5</sup>	5 10 % 2 5 6 18 % 2	0-28 0-10 6-7 8-31 2-8 2-4	35 20 85 58 25
NO. 10 23 31 1	Hayden Brown Gregory "GG" Benjamin Bos Verdonk Jacobi Wright Zachary Davis	Jackson II F mans- F G	Min 30:20 33:04 29:52 37:47 24:32	FG M-A 6-9 8-14 4-7 5-12 3-8	3P M-A 0-1 3-6 0-0 0-3 1-5	M-A 3-3 3-4 0-0 0-1 0-0	3 1 3 0 2	DR 6 5 4 2 2	9 6 7 2 4	5 2 2 2	2 3 2 2 1	15 22 8 10 7	2 1 4 2	1 3 2 0	2 0 2 1	BI BS 0 2 1 0 0	0 0 1 1 0	+/- 12 18 22 17 7	1 <sup>st</sup> FG <sup>5</sup> 3PT FT <sup>5</sup> 2 <sup>nd</sup> FG <sup>5</sup> 3PT	6 10 % 2 6 18 6 18	0-28 2-10 6-7 8-31 2-8	35 20 85 58 25 25
NO. 10 23 31 1 12 33	Hayden Brown Gregory "GG" Benjamin Bos Verdonk Jacobi Wright Zachary Davis Josh Gray	Jackson II F mans- F G G	Min 30:20 33:04 29:52 37:47 24:32 08:36	FG M-A 6-9 8-14 4-7 5-12 3-8 1-2	3P M-A 0-1 3-6 0-0 0-3 1-5 0-0	M-A 3-3 3-4 0-0 0-1 0-0 0-1	3 1 3 0 2	6 5 4 2 2	9 6 7 2 4 2	5 2 2 2 1	2 3 2 2 1	15 22 8 10 7 2	2 1 4 2 1 0	1 3 2 0 0	ST 2 0 2 1 0 0	BI BS 0 2 1 0 0 1	0 0 1 1	+/- 12 18 22 17 7 -6	1st FG5 3PT FT5 2nd FG5 3PT FT5 GM FG5	6 10 % 2 6 18 % 2 6 2 6 4	0-28 2-10 6-7 8-31 2-8 2-4 8-59	35 20 85 58 25 47 22
NO. 10 23 31 1 12 33 44	Hayden Brown Gregory "GG" Benjamin Bos Verdonk Jacobi Wright Zachary Davis Josh Gray Ford Cooper	Jackson II F mans- F G G	Min 30:20 33:04 29:52 37:47 24:32 08:36 28:20	FG M-A 6-9 8-14 4-7 5-12 3-8 1-2 1-5	3P M-A 0-1 3-6 0-0 0-3 1-5 0-0 0-3	M-A 3-3 3-4 0-0 0-1 0-0 0-1 2-2	0R 3 1 3 0 2 1 1	DR 6 5 4 2 2 1 1	9 6 7 2 4 2	5 2 2 2 1 1	2 3 2 2 1 1	15 22 8 10 7 2 4	2 1 4 2 1 0	1 3 2 0 0 0 0 0	ST 2 0 2 1 0 0 0 0	BI BS 0 2 1 0 0 1 0	0 0 1 1 0 0 0 0	+/- 12 18 22 17 7 -6 4	1st FG5 3PT FT5 2nd FG5 3PT FT5 GM FG5 3PT FT5	6 10 % 2 6 18 % 2 6 28 % 4 8 8	0-28 9-10 6-7 8-31 2-8 2-4 8-59 I-18	35 20 85 58 25 25 27 27 27
NO. 10 23 31 1 12 33 44 30	Hayden Brown Gregory "GG" Benjamin Bos Verdonk Jacobi Wright Zachary Davis Josh Gray Ford Cooper Daniel Hankin	Jackson II F mans- F G G Ir. s-Sanford	Min 30:20 33:04 29:52 37:47 24:32 08:36 28:20 05:00	FG M-A 6-9 8-14 4-7 5-12 3-8 1-2 1-5 0-2	3P M-A 0-1 3-6 0-0 0-3 1-5 0-0 0-3 0-0	M-A 3-3 3-4 0-0 0-1 0-0 0-1 2-2 0-0	0R 3 1 3 0 2 1 1 2	DR 6 5 4 2 2 1 1 0	9 6 7 2 4 2 2 2	5 2 2 1 1 1 0	2 3 2 2 1 1 1	15 22 8 10 7 2 4 0	2 1 4 2 1 0 0	1 3 2 0 0 0 0	ST 2 0 2 1 0 0 0 0 0	BI BS 0 2 1 0 0 1 0 0 0	0 0 1 1 0 0 0	+/- 12 18 22 17 7 -6 4 0	1st FG5 3PT FT5 2nd FG5 3PT FT5 GM FG5 3PT FT5	6 10 % 2 6 18 % 2 6 28 % 4 8 8	0-28 3-10 6-7 8-31 2-8 2-4 8-59 1-18	35 20 85 58 25 25 27 27 27
NO. 10 23 31 1 12 33 44 30 4	Hayden Brown Gregory "GG" Benjamin Bos Verdonk Jacobi Wright Zachary Davis Josh Gray Ford Cooper Daniel Hankin Tre-Vaughn M	Jackson II F mans- F G G Ir. s-Sanford	Min 30:20 33:04 29:52 37:47 24:32 08:36 28:20	FG M-A 6-9 8-14 4-7 5-12 3-8 1-2 1-5	3P M-A 0-1 3-6 0-0 0-3 1-5 0-0 0-3	M-A 3-3 3-4 0-0 0-1 0-0 0-1 2-2 0-0 0-0	0R 3 1 3 0 2 1 1	DR 6 5 4 2 2 1 1	9 6 7 2 4 2	5 2 2 2 1 1	2 3 2 2 1 1	15 22 8 10 7 2 4 0 0	2 1 4 2 1 0	1 3 2 0 0 0 0 0	ST 2 0 2 1 0 0 0 0	BI BS 0 2 1 0 0 1 0	0 0 1 1 0 0 0 0	+/- 12 18 22 17 7 -6 4 0 -1	1st FG5 3PT FT5 2nd FG5 3PT FT5 GM FG5 3PT FT5	6 10 % 2 6 18 % 2 6 28 % 4 8 8	0-28 3-10 6-7 8-31 2-8 2-4 8-59 1-18	35 20 85 58 25 5 47 22 72
NO. 10 23 31 1 12 33 44 30 4	Hayden Brown Gregory "GG" Benjamin Bos Verdonk Jacobi Wright Zachary Davis Josh Gray Ford Cooper - Daniel Hankin Tre-Vaughn M Eli Sparkman	Jackson II F mans- F G G Ir. s-Sanford	Min 30:20 33:04 29:52 37:47 24:32 08:36 28:20 05:00 00:41	FG M-A 6-9 8-14 4-7 5-12 3-8 1-2 1-5 0-2 0-0	3P M-A 0-1 3-6 0-0 0-3 1-5 0-0 0-3 0-0 0-0	M-A 3-3 3-4 0-0 0-1 0-0 0-1 2-2 0-0	0R 3 1 3 0 2 1 1 1 2 0	DR 6 5 4 2 2 1 1 0 0 0	9 6 7 2 4 2 2 2 0	5 2 2 2 1 1 1 0	2 3 2 2 1 1 1 0	15 22 8 10 7 2 4 0	2 1 4 2 1 0 0 0	1 3 2 0 0 0 0 1 0	ST 2 0 2 1 0 0 0 0 0 0	Bi BS 0 2 1 0 0 1 0 0 0	0 0 1 1 0 0 0	+/- 12 18 22 17 7 -6 4 0	1st FG5 3PT FT5 2nd FG5 3PT FT5 GM FG5 3PT FT5	6 10 % 2 6 18 % 2 6 28 % 4 8 8	0-28 3-10 6-7 8-31 2-8 2-4 8-59 1-18	35 20 85 58 25 25 27 27 27
NO. 10 23 31 1 12 33 44 30 4 14	Hayden Brown Gregory "GG" Benjamin Bos Verdonk Jacobi Wright Jacobi Wright Josh Gray Ford Cooper , Daniel Hankin Eli Sparkman	Jackson II F mans- F G G Ir. s-Sanford	Min 30:20 33:04 29:52 37:47 24:32 08:36 28:20 05:00 00:41	FG M-A 6-9 8-14 4-7 5-12 3-8 1-2 1-5 0-2 0-0	3P M-A 0-1 3-6 0-0 0-3 1-5 0-0 0-3 0-0 0-0	M-A 3-3 3-4 0-0 0-1 0-0 0-1 2-2 0-0 0-0 0-0	0R 3 1 3 0 2 1 1 1 2 0 0	0R 6 5 4 2 2 1 1 0 0 0	9 6 7 2 4 2 2 2 0 0	2 2 2 1 1 1 0 1	2 3 2 2 1 1 1 0	15 22 8 10 7 2 4 0 0 0	2 1 4 2 1 0 0 0 0	1 3 2 0 0 0 0 1 0 0 0 1 1	ST 2 0 2 1 0 0 0 0 0 0	Bi BS 0 2 1 0 0 1 0 0 0	0 0 1 1 0 0 0	+/- 12 18 22 17 7 -6 4 0 -1	1st FG9 3PT FT9 2nd FG9 3PT FT9 GM FG9 3PT FT9	6 10 % 2 6 18 % 2 6 28 % 4 8 8	0-28 3-10 6-7 8-31 2-8 2-4 8-59 1-18	35 20 85 58 25 5 47 22 72
NO. 10 23 31 1 12 33 44 30 4 14 Tear	Hayden Brown Gregory "GG" Benjamin Bos Verdonk Jacobi Wright Jacobi Wright Josh Gray Ford Cooper , Daniel Hankin Eli Sparkman	Jackson II F mans- F G G Ir. s-Sanford	Min 30:20 33:04 29:52 37:47 24:32 08:36 28:20 05:00 00:41	FG M-A 6-9 8-14 4-7 5-12 3-8 1-2 1-5 0-2 0-0	3P M-A 0-1 3-6 0-0 0-3 1-5 0-0 0-3 0-0 0-0	M-A 3-3 3-4 0-0 0-1 0-0 0-1 2-2 0-0 0-0 0-0	0R 3 1 3 0 2 1 1 1 2 0 0	0R 6 5 4 2 2 1 1 0 0 0	9 6 7 2 4 2 2 2 0 0	2 2 2 1 1 1 0 1	2 3 2 2 1 1 1 0 0	15 22 8 10 7 2 4 0 0 0	2 1 4 2 1 0 0 0 0	1 3 2 0 0 0 0 1 0 0 1 8	ST 2 0 2 1 0 0 0 0 0 0 0 5	Bis 0 2 1 0 0 0 0 0 0 0	0 0 1 1 0 0 0 0 0 0 0 0 0	+/- 12 18 22 17 7 -6 4 0 -1 2	1st FG9 3PT FT9 2nd FG9 3PT FT9 GM FG9 3PT FT9	6 10 % 2 6 18 % 2 6 28 % 4 8 8	0-28 3-10 6-7 8-31 2-8 2-4 8-59 1-18	35 20 85 58 25 25 27 27 27
NO. 10 23 31 1 12 33 44 30 4 14 Tear	Hayden Brown Gregory "GG" Benjamin Bos Verdonk Jacobi Wright Jacobi Wright Josh Gray Ford Cooper , Daniel Hankin Eli Sparkman	Jackson II F mans- F G G Ir. s-Sanford	Min 30:20 33:04 29:52 37:47 24:32 08:36 28:20 05:00 00:41 01:48	FG M-A 6-9 8-14 4-7 5-12 3-8 1-2 1-5 0-2 0-0	3P M-A 0-1 3-6 0-0 0-3 1-5 0-0 0-3 0-0 0-0	M-A 3-3 3-4 0-0 0-1 0-0 0-1 2-2 0-0 0-0 0-0 0-0	OR 3 1 3 0 2 1 1 2 0 0 0 0 1 13	DR 6 5 4 2 2 1 1 0 0 0 0 21	9 6 7 2 4 2 2 2 0 0	PF 5 2 2 2 1 1 1 0 1 0 1 5 1 5	2 3 2 2 1 1 1 0 0	15 22 8 10 7 2 4 0 0 0 0 68	2 1 4 2 1 0 0 0 0 0	1 3 2 0 0 0 0 1 0 0 1 8 echn	ST 2 0 2 1 0 0 0 0 0 0 0 5 ical	Bi BS 0 2 1 0 0 0 0 0 0 Follows	0 0 0 0 0 0 0 0 0 0 0 0 0 0 0 0 0 0 0	+/- 12 18 22 17 7 -6 4 0 -1 2	1st FG9 3PT FT9 2nd FG9 3PT FT9 GMFG9 3PT FT9 Dee	6 10 % 2 6 18 % 2 6 28 % 4 8 8	0-28 3-10 6-7 8-31 2-8 2-4 8-59 1-18	35 20 85 58 25 25 27 27 27
NO. 10 23 31 1 12 33 44 30 4 14 Tear	Hayden Brown Gregory "GG" Benjamin Bos Verdonk Jacobi Wright Jacobi Wright Josh Gray Ford Cooper , Daniel Hankin Eli Sparkman	Jackson II F mans- F G G I Ir. s-Sanford inott	Min 30:20 33:04 29:52 37:47 24:32 08:36 28:20 05:00 00:41 01:48	FG MA 6-9 8-14 4-7 5-12 3-8 1-2 1-5 0-2 0-0 0-0 28-59	3P M-A 0-1 3-6 0-0 0-3 1-5 0-0 0-3 0-0 0-0 0-0 0-0 0-0	M-A 3-3 3-4 0-0 0-1 0-0 0-1 2-2 0-0 0-0 0-0 0-0	OR 3 1 3 0 2 1 1 1 2 0 0 0 0 1 13	0R 6 5 4 2 2 1 1 0 0 0 0 21	9 6 7 2 4 2 2 2 0 0	2 2 2 1 1 1 0 1 0	2 3 2 2 1 1 1 0 0	15 22 8 10 7 2 4 0 0 0 0 68	2 1 4 2 1 0 0 0 0 0	1 3 2 0 0 0 0 1 0 0 1 8 echn	ST 2 0 2 1 0 0 0 0 0 0 5 ical	Bil	0 0 0 0 0 0 0 0 0 0 0 0 0 0 0 0 0 0 0	+/- 12 18 22 17 7 -6 4 0 -1 2 15 ONE	1st FG9 3PT FT9 2nd FG9 3PT FT9 GMFG9 3PT FT9 Dea	6 10 % 2 6 18 % 2 6 28 % 4 8 8	0-28 3-10 6-7 8-31 2-8 2-4 8-59 1-18	35 20 85 58 25 25 27 27 27
NO. 10 23 31 1 12 33 44 30 4 14 Tear	. Name Hayden Brown Gregory 'GG' Benjamin Bos Verdonk Jacobi Wright Zachary Davis Josh Gray Ford Cooper. Daniel Hankin Tre-Vaughn M Eli Sparkman m	Jackson II F mans- F G G ir. s-Sanford inott  UPS 5 (2 <sup>nd</sup> 19:4)	Min 30:20 33:04 29:52 37:47 24:32 08:36 28:20 05:00 00:41 01:48	FG M-A 6-9 8-14 4-7 5-12 3-8 1-2 1-5 0-2 0-0 0-0 USC 2 nd 1:2 nd 1:2	3P M-A 0-1 3-6 0-0 0-3 1-5 0-0 0-3 0-0 0-0 0-0 0-0 0-0	M-A 3-3 3-4 0-0 0-1 0-0 0-1 2-2 0-0 0-0 0-0 0-0	0R 3 1 3 0 2 1 1 1 2 0 0 0 0 0 1 1 3	0R 6 5 4 2 2 1 1 0 0 0 0 21	9 6 7 2 4 2 2 2 0 0	9F 5 2 2 2 2 1 1 1 1 0 1 0	2 3 2 2 1 1 1 0 0	15 22 8 10 7 2 4 0 0 0 0 68	2 1 4 2 1 0 0 0 0 0 0	1 3 2 0 0 0 0 1 0 0 0 1 8 echn	ST 2 0 2 1 0 0 0 0 0 0 5 ical	Bil	0 0 0 0 0 0 0 0 0 0 0 0 0 0 0 0 0 0 0	+/- 12 18 22 17 7 -6 4 0 -1 2	1st FG9 3PT FT9 2nd FG9 3PT FT9 GMFG9 3PT FT9 Dea	6 10 % 2 6 18 % 2 6 28 % 4 8 8	0-28 3-10 6-7 8-31 2-8 2-4 8-59 1-18	35 20 85 58 25 25 27 27 27
NO. 10 23 31 1 12 33 44 30 4 14 Tear Tota	. Name Hayden Brown Gregory "GG" Benjamin Bos Verdonk Jacobi Wright Zachary Davis Josh Gray Ford Cooper Daniel Hankin Tire-Vaughn M Eli Sparkman m gest lead	Jackson II F mans- F G G ir. s-Sanford inott  UPS 5 (2 <sup>nd</sup> 19:4)	Min 30:20 33:04 29:52 37:47 24:32 08:36 28:20 05:00 00:41 01:48	FG M-A 6-9 8-14 4-7 5-12 3-8 1-2 1-5 0-2 0-0 0-0 USC 2 nd 1:2 nd 1:2	3P M-A 0-1 3-6 0-0 0-3 1-5 0-0 0-3 0-0 0-0 0-0 0-0 0-0	M-A 3-3 3-4 0-0 0-1 0-1 2-2 0-0 0-0 0-0 0-0 Turn	0R 3 1 3 0 2 1 1 1 2 0 0 0 0 0 1 1 1 3	0 0 0 0 21 om	9 6 7 2 4 2 2 2 0 0 0 34	2 2 2 1 1 1 0 1 0	2 3 2 2 1 1 1 0 0	15 22 8 10 7 2 4 0 0 0 0 68	2 1 4 2 1 0 0 0 0 0 0	1 3 2 0 0 0 0 1 0 0 1 8 echn	ST 2 0 2 1 0 0 0 0 0 0 5 ical	Bil BS 0 2 1 0 0 0 0 0 0 0 Per st	0 0 0 0 0 0 0 0 0 0 0 0 0 0 0 0 0 0 0	+/- 12 18 22 17 7 -6 4 0 -1 2 15 ONE	1st FG) 3PT FT) 2nd FG) 3PT FT) GMFG) 3PT FT) Dee	6 10 % 2 6 18 % 2 6 28 % 4 8 8	0-28 3-10 6-7 8-31 2-8 2-4 8-59 1-18	35 20 85 58 25 5 47 22 72
NO. 10 23 31 1 12 33 44 30 4 14 Tear Tota	. Name Hayden Brown Gregory "GG" Benjamin Bos Verdonk Jacobi Wright Zachary Davis Josh Gray Ford Cooper Daniel Hankin Tel-Vaughn M Eli Sparkman m gest lead	Jackson II F mans- F G G ir. s-Sanford inott  UPS 5 (2 <sup>nd</sup> 19:4)	Min 30:20 33:04 29:52 37:47 24:32 08:36 28:20 05:00 00:41 01:48	FG M-A 6-9 8-14 4-7 5-12 3-8 1-2 1-5 0-2 0-0 0-0 USC 2 nd 1:2 nd 1:2	3P M-A 0-1 3-6 0-0 0-3 1-5 0-0 0-3 0-0 0-0 0-0 0-0 0-0	M-A 3-3 3-4 0-0 0-1 0-0 0-1 2-2 0-0 0-0 0-0 0-0 0-0 0-0 0-0 0-1	0R 3 1 3 0 2 1 1 1 2 0 0 0 0 1 1 3 1 3 1 1 1 1 1 1 1 1 1 1 1	0R 6 5 4 2 2 1 1 0 0 0 0 21 0 m rs	9 6 7 2 4 2 2 2 0 0 0 34	5 2 2 2 1 1 1 0 1 0 1 15 UP:	2 3 2 2 1 1 1 0 0	15 22 8 10 7 2 4 0 0 0 0 68	2 1 4 2 1 0 0 0 0 0 0	1 3 2 0 0 0 0 1 0 0 0 1 8 echn	ST 2 0 2 1 0 0 0 0 0 0 1 1 by 1 1 1 1	Bi BS 0 2 1 0 0 1 0 0 0 0 Per st 1 1	0 0 0 1 1 0 0 0 0 0 0 0 0 0 0 0 0 0 0 0	+/- 12 18 22 17 7 -6 4 0 -1 2 15 ONE	1st FG9 3PT FT9 2nd FG9 3PT FT9 GMFG9 3PT FT9 Dea	6 10 % 2 6 18 % 2 6 28 % 4 8 8	0-28 3-10 6-7 8-31 2-8 2-4 8-59 1-18	35 20 85 58 25 5 47 22 72

GAMECOCK



55



#### **GAME 7**

Washington, D.C. Charles E. Smith Center Nov. 30, 2022 ecocks shot just 32.3 percent co

Gamecocks shot just 32.3 percent compared to 50.8 percent for the Colonials

**WASHINGTON (AP)** — James Bishop IV scored 15 of his 24 points in the first half when George Washington took a 20-point lead and didn't look back, beating South Carolina 79-55 on Wednesday night.

Bishop was 8-of-19 shooting, made 5 of 8 3-point attempts, and had eight assists for the Colonials (5-2), who shot 51%. Brendan Adams added four more 3-pointers and finished with 18 points while Ricky Lindo Jr. had 15.

Chico Carter Jr., who missed the Gamecocks' previous game, scored 13 points with three 3-pointers. Freshman Gregory "GG" Jackson II, who came in averaging over 17 points per game, finished with 11 on 4-of-17 shooting and had just two points in the first half when South Carolina (3-4) fell behind 40-20. The Gamecocks shot just 32%.

George Washington never trailed in the game and led by as many 35 in the second half.

The Colonials took their first win over a Power 5 team since beating Florida in the 2016 NIT quarterfinals.







#### **GAME 8**

Washington, D.C. Capital One Arena Dec. 3, 2022

Gamecocks trailed by 11 at halftime and shot over 70 percent from 2-point range the final 25 minutes

**WASHINGTON (AP)** — Meechie Johnson hit a long 3-pointer with 25.9 seconds to go and Georgetown missed two 3s in the closing seconds and South Carolina rallied to defeat the Hoyas 74-71 in overtime on Saturday.

After Jay Heath made two free throws for Georgetown to tie the game at 71 with 52.7 seconds left, South Carolina put up a 3 from the left corner but Benjamin Bosmans-Verdonk snagged the rebound and found Johnson on the right wing.

South Carolina (4-4) rallied from an 11-point second-half deficit behind Gregory "GG" Jackson II, who scored all 22 of his points after halftime. Johnson had 17 points, eight assists and seven rebounds. Hayden Brown added 16 points and matched Jackson's eight rebounds.

Heath had 23 points to lead the Hoyas (4-5), who have been outscored by 67 points in the second half of their five losses. Primo Spears added 18 points and Brandon Murray 13.

It was a wild finish at regulation. After South Carolina missed the front end of a one-and-one with 24 seconds left, Spears had a mean cross-over outside the left elbow that led to a pull-up jumper at the foul line to give Georgetown a 65-64 lead at 5.6 seconds

South Carolina threw the ball away on a long pass. However, after lengthy review, it was determined that Heath pulled Brown's jersey, keeping him from reaching the throw. A flagrant-two foul call led to free throws for Brown at 3.8 seconds and he made 1 of 2 to tie it.

On the ensuing possession, Jackson missed a 10-foot turn-around jumper as time expired.

South Carolina shot 32% and had 10 turnovers to trail 37-26 at the half. Jackson came to life with two quick buckets and at one point scored 11-straight before Johnson hit a 3-pointer to make it a one-point game with 5:25 to play.

After a Georgetown turnover, Jackson fed Brown for a layup to put the Gamecocks up 62-61, their first lead since 10-7. Another turnover led to a Jacobi Wright basket for a 64-61 lead. But Murray scored with 1:02 to play and the then Spears gave the Hovas the lead.

Georgetown is home against Siena on Wednesday, South Carolina has a week off before hosting Presbyterian on Dec. 11.





#### GAME 9

Columbia, S.C. Colonial Life Arena Dec. 11, 2022

Trio of Jackson (18), Johnson (16) and Brown (14) combine for 48 of the team's 68 points

COLUMBIA, S.C. (AP) — Freshman Gregory "GG" Jackson II scored 18 points, Meechie Johnson added 16 and South Carolina used a 14-0 run midway through the second half to pull away for a 68-57 win over Presbyterian on Sunday night.

Jackson has scored in double figures in each game as a member of the Gamecocks and went into the game leading the team in scoring (17.0 per game) and rebounding (7.5).

Jackson threw down a dunk with about 12 minutes remaining to spark the big run — including seven points by Hayden Brown — over the next 6 minutes that gave South Carolina a 55-44 lead. Marquis Barnett hit a 3-pointer that trimmed Presbyterian's deficit to 63-55 with 2:41 left, but the Blue Hose got no closer.

Brown, a graduate transfer who scored 1,402 career points for The Citadel over five seasons, finished with 14 points — 11 in the second half — for South Carolina (5-4).

Winston Hill made 8 of 10 from the field and led Presbyterian (2-9) with 18 points and five assists. Terrell Ard Jr. added 13 points on 6-of-13 shooting.

South Carolina committed a season-low six turnovers.

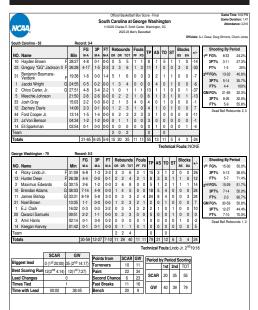
Benjamin Bosmans-Verdonk made back-to-back baskets before he blocked a shot by Ard that led to a fast-break dunk by Jackson to give South Carolina a 6-0 lead less than 90 seconds into the game.

Jackson and Johnson scored five points apiece — and each hit a 3-pointer — in a 10-3 spurt that made it 16-5 with 14 minutes left in the first half. Jackson made another 3 to give the Gamecocks a 13-point lead with 5 minutes before halftime but Presbyterian scored 11 straight points before a Jackson layup made it 37-33 at the break.

Owen McCormack hit a 3 and Trevon Reddish-Rhone followed with four consecutive points to open the second half — while South Carolina missed its first six shots — to give the Blue Hose their first lead of the game at 40-37 with 17 minutes to play.

#### GAME 7

<u> LIVESTATS</u>



#### **GAME 8**

							l Bask												Game Tin	
							Caro												Game Di	uration: 2 tancer 5
VCAA					12		2 Capit					gton							~	auree. J
							2022-2	3 Mer	's Ba	skets	all							Roberts, John G		_
outh Carolina - 74		De.	ord: 4-												OII	RC14KK	SERVE P	obers, John G	samey, La	ner on p
Oddi Odiolilla - 14		110	FG	3P	FT	Ro	hour	ndo	Fo	ule					Rio	cks		Shooti	na By P	eriod
NO. Name		Min	M-A	M-A	M-A			TOT	PF		TP	AS	то	ST	BS	BA	+/-	1 <sup>st</sup> FG%	8-25	32.0
10 Hayden Brown	F	36:23	6-10	3-5	1-2	2	6	8	5	3	16	1	1	0	0	1	18	3PT%	5-15	33.3
23 Gregory "GG" Jackson	n II E	38:36	9-19	2-5	2-3	3	5	8	2	3	22	2	3	1	0	0	4	FT%	5-6	83.3
31 Benjamin Bosmans- Verdonk	F	19:20	2-4	0-0	0-1	5	1	6	4	1	4	2	2	0	0	0	-4	2 <sup>nd</sup> FG%	16-31	51.6
2 Chico Carter, Jr.	G	32:36	3-10	1-8	0-0	1	2	3	1	2	7	3	3	0	0	0	0	3PT%	4-13	30.8
5 Meechie Johnson		40:36	5-13	4-10	3-5	2	5	7	1	4	17	8	3	1	0	1	7	FT%	3-7	42.9
33 Josh Grav	-	06:14	1-1	0-0	0-0	1	0	1	1	0	2	1	1	0	0	0	-8	:OTFG%	4-6	66.7
1 Jacobi Wright		31:25	2-3	0-1	2-2	0	3	3	4	1	6	1	1	0	0	0	1	3PT% FT%	1-3	33.3
12 Zachary Davis		03:45	0-1	0-1	0-0	0	0	0	0	0	0	0	0	0	0	0	-6			01
44 Ford Cooper Jr.		16:05	0-1	0-1	0-0	0	1	1	1	0	0	0	0	1	0	0	3	GM FG% 3PT%	28-62	45.25 32.35
Team			-		1	1	1	2	Ė	-	0	Ť	2	÷	_	_	-	3P1%	8-13	81 FI
Totals			28-62	10-31	8-13	15	24	39	19	14	74	18	16	3	0	2	3		0.0	
			20-02				24	35			7.4					-	J	Dead	Ball Reb	ounds: 3
Iolais																				
												Te	chni	cal	Foul	s::N	ONE			
		Re	ord: 4-									Te	chni	cal			ONE			
ieorgetown - 71			FG	3P	FT		bour			uls	TP		_	cal	Blo	cks	+/-		ng By P	
ieorgetown - 71	-	Min	FG M-A	3P M-A	M-A	OR	DR	тот	PF	FD		AS	то	ST	Blo	cks BA	+/-	1 <sup>st</sup> FG%	14-31	45.2
NO. Name		Min 40:40	FG M-A 3-5	3P M-A 0-1	M-A 0-1	OR 3	DR 4	тот 7	PF 2	FD 2	6	AS 2	TO 3	ST 2	Blo BS	cks BA	+/-	1 <sup>st</sup> FG% 3PT%	14-31 1-8	45.25 12.55
NO. Name  11 Akok Akok 34 Qudus Wahab	C	Min 40:40 24:37	FG M-A 3-5 2-6	3P M-A 0-1 0-0	M-A 0-1 1-3	OR 3	DR 4	7 9	PF 2 2	FD 2 3	6	<b>AS</b> 2 0	<b>TO</b> 3 1	ST 2 2	Blo BS 1	cks BA 0	+/- -9 3	1 <sup>st</sup> FG% 3PT% FT%	14-31 1-8 8-12	45.21 12.51 66.71
NO. Name  11 Akok Akok 34 Qudus Wahab 0 Brandon Murray	G	Min 40:40 24:37 41:48	FG M-A 3-5 2-6 5-14	3P M-A 0-1 0-0 0-5	M-A 0-1 1-3 3-5	OR 3 3	0R 4 6 0	7 9 1	PF 2 2 1	FD 2 3 6	6 5 13	<b>AS</b> 2 0 5	TO 3 1 3	ST 2 2 3	Blo BS 1 0	cks BA 0 0	+/- 9 3 -7	1 <sup>st</sup> FG% 3PT% FT% 2 <sup>nd</sup> FG%	14-31 1-8 8-12 12-26	45.2° 12.5° 66.7° 46.2°
NO. Name  11 Akok Akok  34 Qudus Wahab  0 Brandon Murray  1 Primo Spears	G	Min 40:40 24:37 41:48 41:07	FG M-A 3-5 2-6 5-14 8-18	3P M-A 0-1 0-0 0-5 0-2	M-A 0-1 1-3 3-5 2-2	OR 3 1 2	DR 4 6 0 2	7 9 1 4	PF 2 2 1 3	FD 2 3 6 2	6 5 13	2 0 5 3	3 1 3 0	ST 2 2 3 3 3	Blo BS 1 0 1 0	0 0 0 0	+/- -9 3 -7 -3	1 <sup>st</sup> FG% 3PT% FT% 2 <sup>nd</sup> FG% 3PT%	14-31 1-8 8-12 12-26 2-7	45.2° 12.5° 66.7° 46.2° 28.6°
NO. Name  11 Akok Akok 34 Qudus Wahab 0 Brandon Murray 1 Primo Spears 5 Jay Heath	G	Min 40:40 24:37 41:48 41:07 42:30	FG M-A 3-5 2-6 5-14 8-18 7-14	3P M-A 0-1 0-0 0-5 0-2 3-9	M-A 0-1 1-3 3-5 2-2 6-6	OR 3 3 1 2	0 0 2 6	7 9 1 4	PF 2 2 1 3 4	2 3 6 2 3	6 5 13 18 23	AS 2 0 5 3 0	3 1 3 0	ST 2 2 3 3 1	Blo BS 1 0 1 0 0	0 0 0 0 0 0	+/- 9 3 -7 -3	1 <sup>st</sup> FG% 3PT% FT% 2 <sup>nd</sup> FG% 3PT% FT%	14-31 1-8 8-12 12-26 2-7 2-4	45.2° 12.5° 66.7° 46.2° 28.6° 50°
NO. Name  11 Akok Akok 34 Qudus Wahab 0 Brandon Murray 1 Primo Spears 5 Jay Heath 15 Bryson Mozone	G G	Min 40:40 24:37 41:48 41:07 42:30 08:27	FG M-A 3-5 2-6 5-14 8-18 7-14 0-1	3P M-A 0-1 0-0 0-5 0-2 3-9 0-1	M-A 0-1 1-3 3-5 2-2 6-6 0-0	OR 3 3 1 2 0	DR 4 6 0 2 6 1	7 9 1 4 6	PF 2 2 1 3 4 0	2 3 6 2 3	6 5 13 18 23 0	2 0 5 3 0	TO 3 1 3 0 1 0	ST 2 2 3 3 1 0	Blo BS 1 0 1 0 0 0	0 0 0 0 0 0 0 0 0 0 0 0 0 0 0 0 0 0 0	+/- 9 3 -7 -3 6	1st FG% 3PT% FT% 2nd FG% 3PT% FT% :OT FG%	14-31 1-8 8-12 12-26 2-7 2-4 2-8	45.2° 12.5° 66.7° 46.2° 28.6° 50° 25.0°
NO. Name  11 Akok Akok 34 Gudus Wahab 0 Brandon Murray 1 Primo Spears 5 Jay Heath 15 Bryson Mozone 22 Bradley Ezewiro	G G	Min 40:40 24:37 41:48 41:07 42:30 08:27 09:55	FG M-A 3-5 2-6 5-14 8-18 7-14 0-1 3-5	3P M-A 0-1 0-0 0-5 0-2 3-9 0-1 0-0	M-A 0-1 1-3 3-5 2-2 6-6 0-0 0-2	OR 3 1 2 0 0 2	DR 4 6 0 2 6 1 1	7 9 1 4 6 1 3	2 2 1 3 4 0	FD 2 3 6 2 3 1 1	6 5 13 18 23 0 6	2 0 5 3 0 0	3 1 3 0 1 0	ST 2 2 3 3 1 0 1	Blo BS 1 0 1 0 0 0	0 0 0 0 0 0 0 0 0 0 0 0 0 0 0 0 0 0 0	+/- 9 3 7 3 6 3	1st FG% 3PT% FT% 2nd FG% 3PT% FT% :OT FG% 3PT%	14-31 1-8 8-12 12-26 2-7 2-4 2-8 0-3	45.2° 12.5° 66.7° 46.2° 28.6° 50° 25.0°
NO. Name  11 Akok Akok 34 Cudus Wahab 0 Brandon Murray 1 Primo Spears 5 Jay Heath 15 Bryson Mozone 22 Bradley Ezewiro 31 Wayne Bristol, Jr.	G G G	Min 40:40 24:37 41:48 41:07 42:30 08:27 09:55 15:30	FG M-A 3-5 2-6 5-14 8-18 7-14 0-1 3-5 0-2	3P M-A 0-1 0-0 0-5 0-2 3-9 0-1 0-0 0-0	M-A 0-1 1-3 3-5 2-2 6-6 0-0 0-2 0-0	OR 3 3 1 2 0 0 2 3	DR 4 6 0 2 6 1 1 1	7 9 1 4 6 1 3 4	2 2 1 3 4 0 0 2	FD 2 3 6 2 3 1 1 1	6 5 13 18 23 0 6	AS 2 0 5 3 0 0 0 0	TO 3 1 3 0 1 0 0 0	2 2 3 3 1 0 1	Blo BS 1 0 1 0 0 0 0 0	0 0 0 0 0 0 0 0 0 0 0 0 0 0 0 0 0 0 0	+/- 9 3 7 3 6 3 2	1st FG% 3PT% FT% 2nd FG% 3PT% FT% :OT FG% 3PT% FT%	14-31 1-8 8-12 12-26 2-7 2-4 2-8 0-3 2-3	45.21 12.51 66.71 46.21 28.61 501 0.01 66.71
NO. Name  11 Akok Akok 11 Akok Akok 12 Brandon Murray 1 Primo Spears 5 Jay Heath 15 Bryson Mozone 22 Bradley Exewiro 31 Wayne Bristol, Jr. 4 Denver Anglin	G G G	Min 40:40 24:37 41:48 41:07 42:30 08:27 09:55	FG M-A 3-5 2-6 5-14 8-18 7-14 0-1 3-5	3P M-A 0-1 0-0 0-5 0-2 3-9 0-1 0-0	M-A 0-1 1-3 3-5 2-2 6-6 0-0 0-2	OR 3 3 1 2 0 0 2 3 0	0 2 6 1 1 1 0	7 9 1 4 6 1 3 4 0	2 2 1 3 4 0	FD 2 3 6 2 3 1 1	6 5 13 18 23 0 6 0	2 0 5 3 0 0	TO 3 1 3 0 1 0 0 0 0	ST 2 2 3 3 1 0 1	Blo BS 1 0 1 0 0 0	0 0 0 0 0 0 0 0 0 0 0 0 0 0 0 0 0 0 0	+/- 9 3 7 3 6 3	1st FG% 3PT% FT% 2nd FG% 3PT% FT% :OT FG% 3PT% FT% GM FG%	14-31 1-8 8-12 12-26 2-7 2-4 2-8 0-3 2-3 28-65	45.25 12.55 66.75 46.25 28.65 505 25.05 0.05 66.75 43.15
NO. Name  11 Akok Akok 34 Oudus Wahab 0 Brandon Murray 1 Primo Spears 5 Jay Heath 15 Bryson Mozone 22 Bradley Ezewiro 31 Wayne Bristol, Jr. 4 Denver Anglin Feam	G G G	Min 40:40 24:37 41:48 41:07 42:30 08:27 09:55 15:30	FG M-A 3-5 2-6 5-14 8-18 7-14 0-1 3-5 0-2 0-0	3P M-A 0-1 0-0 0-5 0-2 3-9 0-1 0-0 0-0 0-0	M-A 0-1 1-3 3-5 2-2 6-6 0-0 0-2 0-0 0-0	OR 3 3 1 2 0 0 2 3 0 1	0R 4 6 0 2 6 1 1 1 0 0 0	7 9 1 4 6 1 3 4 0 1	PF 2 2 1 3 4 0 0 2 0	2 3 6 2 3 1 1 1	6 5 13 18 23 0 6 0 0	2 0 5 3 0 0 0 0 0 0	TO 3 1 3 0 1 0 0 0 0 0 1	ST 2 2 3 3 1 0 1 1 0	Blo BS 1 0 1 0 0 0 0 0	Cks BA 0 0 0 0 0 0 0 0 0 0	+/- -9 3 -7 -3 -3 -6 -3 2 -1	1st FG% 3PT% FT% 2nd FG% 3PT% FT% :OT FG% 3PT% FT% GM FG% 3PT%	14-31 1-8 8-12 12-26 2-7 2-4 2-8 0-3 2-3 28-65 3-18	45.25 12.55 66.75 46.25 28.65 505 25.05 0.05 66.75 43.15 16.75
NO. Name  11 Akok Akok 34 Oudus Wahab 0 Brandon Murray 1 Primo Spears 5 Jay Heath 15 Bryson Mozone 22 Bradley Ezewiro 31 Wayne Bristol, Jr. 4 Denver Anglin Feam	G G G	Min 40:40 24:37 41:48 41:07 42:30 08:27 09:55 15:30	FG M-A 3-5 2-6 5-14 8-18 7-14 0-1 3-5 0-2 0-0	3P M-A 0-1 0-0 0-5 0-2 3-9 0-1 0-0 0-0 0-0	M-A 0-1 1-3 3-5 2-2 6-6 0-0 0-2 0-0	OR 3 3 1 2 0 0 2 3 0	0R 4 6 0 2 6 1 1 1 0 0 0	7 9 1 4 6 1 3 4 0	PF 2 2 1 3 4 0 0 2 0	2 3 6 2 3 1 1 1	6 5 13 18 23 0 6 0	2 0 5 3 0 0 0 0	TO 3 1 3 0 1 0 0 0 0 0	ST 2 2 3 3 1 0 1 1 0 1 1 3	Blo BS 1 0 1 0 0 0 0 0 0	0 0 0 0 0 0 0 0 0 0 0 0 0 0 0 0 0 0 0	+/- -9 3 .7 .3 .6 .3 2 .1	1st FG% 3PT% FT% 2nd FG% 3PT% FT% :OT FG% 3PT% FT% GM FG% 3PT% FT%	14-31 1-8 8-12 12-26 2-7 2-4 2-8 0-3 2-3 28-65 3-18 12-19	45.21 12.51 66.71 46.21 28.61 501 25.01 0.01 66.71 43.11 16.71 63.21
NO. Name  11 Akok Akok 34 Oudus Wahab 0 Brandon Murray 1 Primo Spears 5 Jay Heath 15 Bryson Mozone 22 Bradley Ezewiro 31 Wayne Bristol, Jr. 4 Denver Anglin Feam	G G G	Min 40:40 24:37 41:48 41:07 42:30 08:27 09:55 15:30	FG M-A 3-5 2-6 5-14 8-18 7-14 0-1 3-5 0-2 0-0	3P M-A 0-1 0-0 0-5 0-2 3-9 0-1 0-0 0-0 0-0	M-A 0-1 1-3 3-5 2-2 6-6 0-0 0-2 0-0 0-0	OR 3 3 1 2 0 0 2 3 0 1	0R 4 6 0 2 6 1 1 1 0 0	7 9 1 4 6 1 3 4 0 1	PF 2 2 1 3 4 0 0 2 0	2 3 6 2 3 1 1 1	6 5 13 18 23 0 6 0 0	2 0 5 3 0 0 0 0	TO 3 1 3 0 1 0 0 0 0 0	ST 2 2 3 3 1 0 1 1 0 1 1 3	Blo BS 1 0 1 0 0 0 0 0 0	Cks BA 0 0 0 0 0 0 0 0 0 0	+/- -9 3 .7 .3 .6 .3 2 .1	1st FG% 3PT% FT% 2nd FG% 3PT% FT% :OT FG% 3PT% FT% GM FG% 3PT% FT%	14-31 1-8 8-12 12-26 2-7 2-4 2-8 0-3 2-3 28-65 3-18	45.2° 12.5° 66.7° 46.2° 28.6° 50° 25.0° 0.0° 66.7° 43.1° 16.7° 63.2°
NO. Name  11 Akok Akok 34 Oudus Wahab 0 Brandon Murray 1 Primo Spears 5 Jay Heath 15 Bryson Mozone 22 Bradley Ezewiro 31 Wayne Bristol, Jr. 4 Denver Anglin Feam	G G G	Min 40:40 24:37 41:48 41:07 42:30 08:27 09:55 15:30	FG M-A 3-5 2-6 5-14 8-18 7-14 0-1 3-5 0-2 0-0	3P M-A 0-1 0-0 0-5 0-2 3-9 0-1 0-0 0-0 0-0 3-18	M-A 0-1 1-3 3-5 2-2 6-6 0-0 0-2 0-0 0-0	OR 3 3 1 2 0 0 2 3 0 1	0R 4 6 0 2 6 1 1 1 0 0 21	7 9 1 4 6 1 3 4 0 1 36	PF 2 2 1 3 4 0 0 2 0 14	FD 2 3 6 2 3 1 1 1 0	6 5 13 18 23 0 6 0 0 71	2 0 5 3 0 0 0 0 0 Te	TO 3 1 3 0 1 0 0 0 0 1 9 chni	ST 2 2 3 3 1 0 1 1 0 0 13 cal	Blo BS 1 0 1 0 0 0 0 0 0	0 0 0 0 0 0 0 0 0 0 0 0 0 0 0 0 0 0 0	+/- -9 3 .7 .3 .6 .3 2 .1	1st FG% 3PT% FT% 2nd FG% 3PT% FT% :OT FG% 3PT% FT% GM FG% 3PT% FT%	14-31 1-8 8-12 12-26 2-7 2-4 2-8 0-3 2-3 28-65 3-18 12-19	45.21 12.51 66.71 46.21 28.61 501 25.01 0.01 66.71 43.11 16.71 63.21
icorgetown - 71  NO. Name  11 Akok Akok 34 Cukdas Wahab 05 Bandon Murray 1. Primo Spears 5 Jay Heath 15 Bryson Mozone 22 Bradey Ezewiro 37 Wayne Brisky J., 4 Denver Anglin Team Totals	G G G	Min 40:40 24:37 41:48 41:07 42:30 08:27 09:55 15:30 00:26	FG M-A 3-5 2-6 5-14 8-18 7-14 0-1 3-5 0-2 0-0	3P M-A 0-1 0-0 0-5 0-2 3-9 0-1 0-0 0-0 0-0	M-A 0-1 1-3 3-5 2-2 6-6 0-0 0-2 0-0 12-19	OR 3 3 1 2 0 0 2 3 0 1	0R 4 6 0 2 6 1 1 1 0 0	7 9 1 4 6 1 3 4 0 1 36	PF 2 2 1 3 4 0 0 2 0 14	FD 2 3 6 2 3 1 1 1 0	6 5 13 18 23 0 6 0 0 71	2 0 5 3 0 0 0 0 0 Te	TO 3 1 3 0 1 0 0 0 0 1 9 chni	ST 2 2 3 3 1 0 1 1 0 13 cal	Blo BS 1 0 1 0 0 0 0 0 0 0 0 0 0 0 0 0 0 0 0	0 0 0 0 0 0 0 0 0 0 0 0 0 0 0 0 0 0 0	+/- -9 3 .7 .3 .6 .3 2 .1	1st FG% 3PT% FT% 2nd FG% 3PT% FT% :OT FG% 3PT% FT% GM FG% 3PT% FT%	14-31 1-8 8-12 12-26 2-7 2-4 2-8 0-3 2-3 28-65 3-18 12-19	45.2° 12.5° 66.7° 46.2° 28.6° 50° 25.0° 0.0° 66.7° 43.1° 16.7° 63.2°
No. Name	G G G	Min 40:40 24:37 41:48 41:07 42:30 08:27 09:55 15:30 00:26	FG M-A 3-5 2-6 5-14 8-18 7-14 0-1 3-5 0-2 0-0 28-65	3P M-A 0-1 0-0 0-5 0-2 3-9 0-1 0-0 0-0 0-0 0-0	M-A 0-1 1-3 3-5 2-2 6-6 0-0 0-2 0-0 12-19	OR 3 3 1 2 0 0 2 3 0 1	08 4 6 0 2 6 1 1 1 0 0 2 21	7 9 1 4 6 1 3 4 0 1 36	2 2 1 3 4 0 0 2 0	FD 2 3 6 2 3 1 1 1 0 Per	6 5 13 18 23 0 6 0 0 71	2 0 5 3 0 0 0 0 0 Te	TO 3 1 3 0 1 0 0 0 0 1 9 chnii	ST 2 2 3 3 1 0 1 1 1 0 0 13 cal	Blo BS 1 0 1 0 0 0 0 0 0 0 0 0 TO	0 0 0 0 0 0 0 0 0 0 0 0 0 0 0 0 0 0 0	+/- -9 3 .7 .3 .6 .3 2 .1	1st FG% 3PT% FT% 2nd FG% 3PT% FT% :OT FG% 3PT% FT% GM FG% 3PT% FT%	14-31 1-8 8-12 12-26 2-7 2-4 2-8 0-3 2-3 28-65 3-18 12-19	45.2° 12.5° 66.7° 46.2° 28.6° 50° 25.0° 0.0° 66.7° 43.1° 16.7° 63.2°
No. Name   No. Name	G G G G G	Min 40:40 24:37 41:48 41:07 42:30 08:27 09:55 15:30 00:26	FG M-A 3-5 2-6 5-14 8-18 7-14 0-1 3-5 0-2 0-0 28-65	3P MA 0-1 0-0 0-5 0-2 3-9 0-1 0-0 0-0 0-0 0-0	M-A 0-1 1-3 3-5 2-2 6-6 0-0 0-2 0-0 0-0 12-19	OR 3 3 1 2 0 0 2 3 0 1 15	08 4 6 0 2 6 1 1 1 0 0 21	7 9 1 4 6 1 3 4 0 1 36 GE	2 2 1 3 4 0 0 2 0 14	FD 2 3 6 2 3 1 1 1 0	6 5 13 18 23 0 6 0 0 71	2 0 5 3 0 0 0 0 0 Te	TO 3 1 3 0 1 0 0 0 0 1 9 chni	ST 2 2 3 3 1 0 1 1 0 13 cal	Blo BS 1 0 1 0 0 0 0 0 0 0 0 0 0 0 0 0 0 0 0	0 0 0 0 0 0 0 0 0 0 0 0 0 0 0 0 0 0 0	+/- -9 3 .7 .3 .6 .3 2 .1	1st FG% 3PT% FT% 2nd FG% 3PT% FT% :OT FG% 3PT% FT% GM FG% 3PT% FT%	14-31 1-8 8-12 12-26 2-7 2-4 2-8 0-3 2-3 28-65 3-18 12-19	45.2° 12.5° 66.7° 46.2° 28.6° 50° 25.0° 0.0° 66.7° 43.1° 16.7° 63.2°
No. Name	G G G	Min 40:40 24:37 41:48 41:07 42:30 08:27 09:55 15:30 00:26	FG M-A 3-5 2-6 5-14 8-18 7-14 0-1 3-5 0-2 0-0 28-65	3P M-A 0-1 0-0 0-5 0-2 3-9 0-1 0-0 0-0 0-0 0-0 0-0 0-0	M-A 0-1 1-3 3-5 2-2 6-6 0-0 0-2 0-0 0-0 12-19 from vers	OR 3 3 1 2 0 0 2 3 0 1 15	DR 4 6 0 2 6 1 1 1 0 0 21 USC 4 34	7 9 1 4 6 1 3 4 0 1 36 GE	2 2 1 3 4 0 0 2 0 14	Per US	6 5 13 18 23 0 6 0 0 71	2 0 5 3 0 0 0 0 Te	TO 3 1 3 0 1 0 0 0 0 1 9 chni erior	ST 2 2 3 3 1 0 1 1 0 Cal Scal Scal 9	Blo BS 1 0 1 0 0 0 0 0 0 0 0 0 0 74	0 0 0 0 0 0 0 0 0 0 0 0 0 0 0 0 0 0 0	+/- -9 3 .7 .3 .6 .3 2 .1	1st FG% 3PT% FT% 2nd FG% 3PT% FT% :OT FG% 3PT% FT% GM FG% 3PT% FT%	14-31 1-8 8-12 12-26 2-7 2-4 2-8 0-3 2-3 28-65 3-18 12-19	45.2° 12.5° 66.7° 46.2° 28.6° 50° 25.0° 0.0° 66.7° 43.1° 16.7° 63.2°
Description - 71	G G G G G G G G G G G G G G G G G G G	Min 40:40 24:37 41:48 41:07 42:30 08:27 09:55 15:30 00:26	FG M-A 3-5 2-6 5-14 8-18 7-14 0-1 3-5 0-2 0-0 28-65	3P M-A 0-1 0-0 0-5 0-2 3-9 0-1 0-0 0-0 0-0 0-0 0-0 0-0 0-0 0-0	M-A 0-1 1-3 3-5 2-2 6-6 0-0 0-2 0-0 0-0 12-19 from vers	OR 3 3 1 2 0 0 2 3 0 1 15	DR 4 6 0 2 6 1 1 1 0 0 21  USC 4 34 21	7 9 1 4 6 1 3 4 0 1 36 GE	2 2 1 3 4 0 0 2 0 14 14 10 10 11 11 11 11 11 11 11 11 11 11 11	FD 2 3 6 2 3 1 1 1 0 Per	6 5 13 18 23 0 6 0 0 71	2 0 5 3 0 0 0 0 Te	TO 3 1 3 0 1 0 0 0 0 1 9 chnii	ST 2 2 3 3 1 0 1 1 1 0 0 13 cal	Blo BS 1 0 1 0 0 0 0 0 0 0 0 0 TO	0 0 0 0 0 0 0 0 0 0 0 0 0 0 0 0 0 0 0	+/- -9 3 .7 .3 .6 .3 2 .1	1st FG% 3PT% FT% 2nd FG% 3PT% FT% :OT FG% 3PT% FT% GM FG% 3PT% FT%	14-31 1-8 8-12 12-26 2-7 2-4 2-8 0-3 2-3 28-65 3-18 12-19	45.2° 12.5° 66.7° 46.2° 28.6° 50° 25.0° 0.0° 66.7° 43.1° 16.7° 63.2°

### GAME 9

n McCormack I by James (	Min F 31:25 F 12:33 G 34:32 G 32:18	3-9 2-7 2-4 8-10	3P M-A 1-2		OR 2 0	boun DR 1	nds ror	Fou PF	ils FD	TP		то	ST	Blo		s: Jaso +/-	Shootin	ng By Pe	
a II Ard, Jr. II and Cormack II by James (in Barnett (in Reddish-Rhone (in Hill	Min F 31:25 F 12:33 G 34:32 G 32:18 G 38:57 27:02	FG M-A 6-13 1-1 3-9 2-7 2-4 8-10	3P M-A 1-2 1-1 1-4 1-4	M-A 0-0 0-0 1-2	OR 2 0	DR 1	<b>FOT</b>	PF	FD	•		то	ST			+/-			
III Ard, Jr. In McCormack I by James (in Barnett (in Reddish-Rhone (in Hill)	F 31:25 F 12:33 G 34:32 G 32:18 G 38:57 27:02	M-A 6-13 1-1 3-9 2-7 2-4 8-10	M-A 1-2 1-1 1-4 1-4	M-A 0-0 0-0 1-2	OR 2 0	DR 1	<b>FOT</b>	PF	FD	•		то	ST			+/-			
n McCormack I by James ( uis Barnett ( on Reddish-Rhone ( ton Hill	F 12:33 3 34:32 3 32:18 3 38:57 27:02	1-1 3-9 2-7 2-4 8-10	1-1 1-4 1-4	0-0 1-2	0			1	Λ										51.3
by James ( uis Barnett ( on Reddish-Rhone ( ton Hill	3 34:32 3 32:18 3 38:57 27:02	3-9 2-7 2-4 8-10	1-4 1-4	1-2		0				13	0	3	1	0	1	-12	3PT%	3-7	42.9
uis Barnett ( on Reddish-Rhone ( ton Hill	3 32:18 3 38:57 27:02	2-7 2-4 8-10	1-4		۸		0	3	0	3	0	0	1	0	0	-11	FT%	2-4	5
n Reddish-Rhone ( ton Hill	38:57 27:02	2-4 8-10		0.0		1	1	1	1	8	1	1	1	0	1	-17	2 <sup>nd</sup> FG%	10-19	52
ton Hill	27:02	8-10	0.0	0-0	0	6	6	3	1	5	0	1	0	1	0	5	3PT%	2-6	33.
				3-5	1	3	4	3	4	7	3	3	0	0	0	-9	FT%	2-3	66.
Stewart	23:13		0-1	0-0	1	3	4	0	3	16	5	2	0	0	0	2	GMFG%	24-46	52.2
		2-2	1-1	0-0	0	2	2	2	0	5	2	1	0	1	0	-13	3PT% FT%	5-13 4-7	38. 57.
					1	1	2		Т	0		0						a-r all Rehni	
		24-46	5-13	4-7	5	20	25	13	9	57	11	11	3	2	2	-11	Dead B	all Rebou	inds:
						_					Te	chn	ical	Foul	s: N	ONE			
lina - 68	R	ecord: 5	5-4																
		FG	3P	FT	Re	bou	nds	Fo	uls					Blo	cks		Shootin	ng By Pe	riod
•	Min	M-A	M-A	M-A	OR	DR	TOT	PF	FD	IΡ	AS	10	SI	BS	BA	+/-	1st FG%	15-27	55.
en Brown I	F 35:18	6-11	2-4	0-0	0	3	3	1	4	14	3	1	0	0	0	13	3PT%	5-10	50.
ory "GG" Jackson II I	F 33:55	6-12	2-6	4-6	1	4	5	0	4	18	0	0	0	0	0	-3	FT%	2-6	33.
min Bosmans- onk I	F 08:52	2-4	0-0	0-0	2	0	2	3	1	4	0	3	1	1	0	-6	2 <sup>nd</sup> FG% 3PT%	12-28 3-12	42. 25.
Carter, Jr. (	36:28	2-4	2-4	0-0	2	2	4	1	1	6	0	1	2	0	1	9	FT%	4-4	10
hie Johnson (	37:56	7-17	2-8	0-1	1	2	3	0	1	16	4	1	1	0	1	11	GMFG%	27-55	49.
Gray	20:56	1-2	0-0	2-2	3	4	7	3	1	4	0	0	1	1	0	16			36.
oi Wright	23:56	3-5	0-0	0-1	0	0	0	0	1	6	3	0	0	0	0	15			60.0
Cooper Jr.	02:39	0-0	0-0	0-0	0	0	0	1	0	0	0	0	0	0	0	0	Dead B	all Rebou	ınds:
					0	1	1			0		0							
		27-55	8-22	6-10	9	16	25	9	13	68	10	6	5	2	2	11			
											Te	chn	ical	Foul	s:N	ONE			
PRE	$\neg \neg$	USC	٦.		_		_			_							_		
ad 3 (2 <sup>nd</sup> 17:1	0) 45 (	48100	I 🗜				- '		-	_	Pe	riod	by P	'erio	d Si	corin	g		
		1 **8:05		Turno	wer	5		10	14	4			1st	2r	d	TOT			
ing Run 11 (1 <sup>st</sup> 0:4		2 <sup>nd</sup> 6:2		Paint				36	36		ь	90	22	1 2		67			
ing Run <sub>11 (1</sub> st <sub>0:4</sub> nges	6) 14 (2 4	2 <sup>nd</sup> 6:2	1 8	Secor				3	12	2	P	RE	33	2	\$	57			
ing Run 11 (1 <sup>st</sup> 0:4	6) 14 (2 4 0	2 <sup>nd</sup> 6:2	F		Brea		ре			2	Ë	RE SC	33	2	-	57 68			
	en Brown  any "GG" Jackson III if min Bosmans- nik in Carter, Jr. ( his Johnson ( Gray) it Wright Cooper Jr.	in Brown F 35:18 xry "GG" Jackson II F 33:6 min Bosmans- nk F 08:52 nk F 08:52 carter, Jr. G 36:28 his Johnson G 37:56 Gray 20:56 it Winght 23:56 Cooper Jr. 02:38	m Brown F 33:18 6-11 m Brown F 33:18 6-11 m Brown F 33:56 6-12 m Brown F 33:56 6-12 m Brown F 33:56 7-17 Gray 20:56 12-56 35 Cooper Jr. 22:56 3-5 Cooper Jr. 27:55	Min Ma	Min   Max   Max	m Brown F 5516 6-11 2-4 A, 0 on 9 m Brown F 5516 6-11 2-4 A, 0 on 9 m Brown F 5516 6-11 2-4 A, 0 on 9 m Brown F 5 m Brown F 1 3355 6-12 2-8 4-6 1 m Brown F 1 0 5 m Brown F 1	Me   Me   Me   Me   Me   Me   Me   Me	m Brown F 5516 5-11 24 00 0 3 3 3 7 97 902 Jackson F 5 10 5-11 24 00 0 0 0 3 3 3 7 97 902 Jackson F 5 10 5-11 24 00 0 0 0 2 0 0 3 3 3 3 5 6 1 1 24 0 0 0 0 0 0 0 0 0 0 0 0 0 0 0 0 0 0	Min   Max   Max	ne Brown	Me   Mark   Ma	ne Bloom   Min   Man   M	Min   Max   Max	Min	Me   Ma   Ma   Ma   Ma   Ma   Ma   Ma	Me	Mg   Ma   Ma   Ma   Ma   Ma   Ma   Ma	Media   Max   Ma	Medical   Medi

GAMECOCK.





#### **GAME 10**

Birmingham, Ala. Bartow Arena Dec. 14, 2022

Gregory "GG" Jackson II led South Carolina with 20 points, 15 coming in the second half

BIRMINGHAM, Ala. - UAB's sixth ranked scoring offense (87.9 ppg) held suit as the Blazers (8-2) defeated South Carolina (5-5), 84-70, Wednesday night at Bartow Arena.

The Blazers led 24-20 at the 8:21 mark in the opening half and closed the half on an 18-8 run to take a 14-point lead at the break, 42-28. The Gamecocks would pull within 11 early in the half but could not get over the hump and get it to single digits.

UAB out-rebounded Carolina 22-11 in the second half and held a 19-12 advantage in second chance points and 40-26 edge in points in the paint for the game.

The Gamecocks shot it well in the second half at 51.6 percent (16-for-31), but couldn't get the stops the team needed on the defensive end of the floor.

Carolina's game in Birmingham tonight was the team's first since Feb. 8, 1986.







#### **GAME 11**

Greenville, S.C. Bon Secours Wellness Arena Dec. 17, 2022

Hayden Brown led South Carolina with 15 points in tough shooting day for the team

GREENVILLE, S.C. - South Carolina (5-6) fell 64-56 to East Carolina (8-4) on Saturday in the inaugural Greenville Winter Invitational. The Pirates started the game on a 12-0 run and led by 19 at the half.

The Gamecocks battled back in the second half however, going on a 15-2 run to pull within seven, 44-37, at the 11:07 mark. Carolina would cut it to seven again, 53-46, with 4:01 to go but could not get the deficit trimmed beyond that as ECU had a quick 5-0 spurt thanks to RJ Felton that pushed its lead to 12 with 1:50 on the clock.

Carolina shot 48.3 percent (14-for-29) in the second half but was plagued by a poor shooting performance in half one (26.9 percent, 7-for-26). The Gamecocks were just 6-for-24 (25.0 percent) from behind the arc.

Graduate transfer Hayden Brown (15), sophomore Meechie Johnson (13) and freshman Gregory "GG" Jackson II (13) scored in double figures for the Gamecocks. The rest of the team scored just four points and went 6-for-19 (31.6 percent) from the field.

Felton scored a game-high 21 points on 8-of-13 shooting. Javon Small was the only other player in double figures for the Pirates with 12 points.





#### **GAME 12**

Columbia, S.C. Colonial Life Arena Dec. 22, 2022

Sophomore guard had 15 points in the first half, going 6-of-11 from downtown

COLUMBIA, S.C. (AP) — Meechie Johnson hit six 3-pointers and finished with 25 points - both career bests - and freshman Gregory Jackson II added 12 points and a season-high 16 rebounds to help South Carolina beat Western Kentucky 65-58 Thursday night.

Hayden Brown scored 11 points but shot just 3 of 11 from the field and 0 for 6 from 3-point range for South Carolina (6-6). The Gamecocks shot 34% (22 of 64) from the field and made just 12 of 25 (48%) from the free-throw line but hit nine 3-pointers and outrebounded Western Kentucky 51-31.

Emmanuel Akot hit a 3-pointer that capped an 9-0 run and gave Western Kentucky a 49-44 lead midway through the second half but the Hilltoppers went without a made field goal for the next 7-plus minutes. Jacobi Wright answered with a 3 and Johnson hit another in a 15-2 spurt that culminated when Johnson converted a traditional three-point play that gave South Carolina a 10-point lead with 2:15 remaining.

Dayvion McKnight scored 28 points with eight rebounds and three steals for Western Kentucky (8-3). The 6-foot-1 junior was 10-of-16 shooting — 0 for 5 from 3-point range — and is averaging 28.3 points on 61.8% shooting over the last three games.

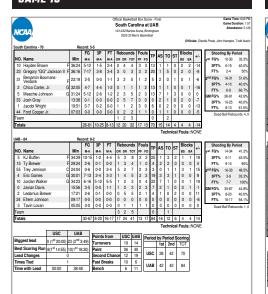
The Hilltoppers shot 36% (20 of 55), made just 3 of 22 (14%) behind the arc and hit 15 of 25 from the foul line.

Jamarion Sharp scored six points before Luke Frampton hit a 3-pointer to cap Western Kentucky's 11-2 opening run as the Gamecocks made just one of their first 10 field-goal attempts. Johnson hit two 3-pointers and Chico Carter Jr. added another 3 as South Carolina responded with a 12-2 spurt to take a 14-13 lead with 12 minutes left in the first half.

The Hilltoppers, who had their five-game win streak snapped with a 93-84 loss at Louisville on Dec. 14, have lost back-toback games for the first time this season

### **GAME 10**

<u>a Livestats</u>



#### GAME 11

No. Name	## According - 16   Part   Par					_			al Basketb arolina					ıa				_			me: 2:00 PW tration: 1:55
Control   Cont	Section   Sect	MCAA																			
No. Name	No. Name	WC AIA						202	2 Greenvil	le Wi	nter Inv	tation	al			on	icials:	Jerem	y Mosier, James	Barker, D	avis Marwel
MO. Name	NO. Name	East Carolina - 64		Re																	
2 Earn Assar	2 Ex Mariar   F   222   33   00   24   1   3   4   3   3   0   1   4   1   0   11   0   11   0   13   1   2   2   2   3   3   3   3   4   1   2   1   2   3   2   3   3   3   4   1   0   1   1   0   1   1   0   1   1	NO Name		Min								ΤP	AS	то	ST			+/-			
28 Broden Johnson F   5817   24   586   0   1   4   5   3   2   6   1   2   0   0   0   1   0   0   0   0   7   5 Berjam Bayela C   1803   24   14   45   0   0   0   0   0   2   9   0   0   0   0   0   0   7   5 Berjam Bayela C   1803   24   14   45   0   0   0   0   0   0   0   0   0	28 Bradon Johnson F   5817   24   58   50   1   4   5   3   2   6   1   2   0   0   0   1   0   0   0   0   7   5 Bergiam Buyela C   1803   25   14   45   0   0   0   0   0   0   2   0   0   7   5 Bergiam Buyela C   1803   25   14   45   0   0   0   0   0   0   0   0   0		F									8	n	1	4			11			
3 R.J. Febro	3 R. Fefton							1						2		0					
5 Beginn Bayeka C   1802   24   14   45   0   0   0   2   9   0   0   2   0   0   7   21 Jadon Shard   0,955   5-11   5-2   5-7   2   5-7   2   5-7   2   5-7   3   5-7   5-7   21 Jadon Shard   0,955   5-11   5-2   2   5-7   2   2   6-7   3   0   0   0   1   0   0   7   21 Jadon Shard   0,955   5-11   5-2   2   5-7   2   2   6-7   3   0   0   0   0   0   0   0   0   0	Septembly-Name   C  1800  25   1-4  45   0 0 0   0 2 9   0 0 0 0 0 0 0 0 0 0 0 0 0 0 0 0 0 0																				44.4%
21 Jadon Waker	21 Jashon Waker	5 Benjamin Bayela	G	18:03	2-5	1-4	4-5	0	0 0	1	0 2	9	0	0	2	0	0		3PT%	2-9	
24 Lodgy Obesta	24   10   10   10   10   10   10   10   1		G																FT%	9-16	56.3%
TV Allestro-Proced   17	11   March Director   12   12   13   14   15   15   15   15   15   15   15																				
1	1. Asia Discourt																				
Totals	Totals																				
Totale	Totals			04:07	0-0	0-0	0-0				0 0		0		0	0	0	0	Dead	Ball Rebo	ounds: 6, 0
Technical Fourishment   Tech	South Custilina - 16									_		•		-			_				
No. Name	Second	Totals			22-44	9-22	11-20	5	23 28	1	-	-		_							
NO. Name	No. Name	0									Te	chni	ical F	ouls	:Joh	nso	n 1 <sup>st</sup>	10:39			
MO. Name	Mo. Name	South Carolina - 56		нь	FG							TO	40	TO	CT				Shooti	ng By P	eriod
23 Giegory GG* Jackson II F 31 42 5-14 26 1 54 1 4 5 1 5 1 5 1 2 5 0 0 1 2 2 0 0 0 4 5 5 2 0 5 0 0 0 0 5 5 0 0 0 0 0 0 0 0 0	22 Geogry QG*Laleson IF 31 x8 5 x8 4 5 x8 13 0 2 2 0 0 0 4 5 3 1 Veolobo F 1 x 1 x 1 x 1 x 1 x 1 x 1 x 1 x 1 x 1				M-A	M-A	M-A			PF		IP	AS	10	31			+/-	1st FG%	7-26	26.9%
3. Beginn Bommar   15.51   22   04   05   21   0   1   1   0   0   5   6   7   1   2   6   1   1   1   0   0   5   7   1   2   6   1   1   1   0   0   5   7   1   2   1   1   2   1   1   2   1   1	3. Beginn Bornarie   15.51   22   04   05   05   1   1   0   0   5   1   1   0   0   5   1   1   0   0   5   1   1   0   0   5   1   1   0   0   5   1   1   0   0   5   1   1   0   0   5   1   1   0   0   5   1   1   0   0   5   1   1   0   0   5   1   1   0   0   5   1   1   0   0   1   1   1   0   0   1   1							2													
Second Section   Section	Second Second Reg.   C   Second Second Reg.   Second Reg		on II F	31:42	5-14	2-6	1-3	1	4 5	4	- 5	13	0	2	2	0	0	-4			
2 Chico Charte, Lr.	2 Chico Charte Jr. C 2151 27 144 0 1 0 1 1 1 2 2 5 1 1 1 1 0 1 1 4 5 6 10 0 0 0 0 0 0 0 0 0 0 0 0 0 0 0 0 0	31 Benjamin Bosmans-		15:53	2-3	0-0	2-3	2	1 3	1	2	6	0	1	1	0	0	-5			
5 Mesche Johnson C   5816   4-11   3-9   2-0   0   5   5   2   11   3   2   0   0   0   7   3   3   2   0   0   0   7   3   3   3   3   3   0   0   0   7   3   3   3   3   3   3   0   0   0   7   3   3   3   3   3   3   3   3   3	5 Macchi-Johnson C   5816   4-11   3-9   2-0   0   5   5   2   11   3   2   0   0   0   7			21:51	2.7	1-4	0-1	٥	1 1	2	2	5	1	1	1	0	1	-14			
1. Jacob Wingt	1   1   2   1   1   0   0   2   1   1   0   0   0   0   0   0   0   0																				
33 Josh Clory	33 Josh Ology																				
12 Zachary Davies	12. Zachary Davies	33 Josh Gray		17:21	1-3	0-0	0-1	4	3 7				0	1	0	1	0	2			
30 Dariel Harkino Sartod   0.44   0.1   0.0   0.0   1   2   0   0   0   0   0   0   0   0   0	30 Dariel Havino Sartod   344   0-1 00   0-1 1 2 0 0 0 1 0 1 0 0 0 0 0 0			02:47	0-0	0-0	0-0	0	1 1	0	0		0	1	0	0	0	-1			
September	Second		ord					1											Design	Digit Friedo	,,,,,,
Totals	Totals			01:09	0-0	0-0	0-0			0	0		0		0	0	0	-5			
ECU   SC     Points from   ECU   SC     Points from   ECU   SC     Points from   ECU   SC     Points from   ECU   SC   Points from   ECU   Points from   ECU   ECU   Points from   ECU								•		L		•	Ш	•							
ECU   SC   Points from   ECU   SC	ECU   SC   Points from   ECU   SC   Reject lead   21 (2 <sup>rd</sup> 17.36) (1) (rd 2000)   Turnovers   15   6   End Scoring Run   (21 <sup>rd</sup> 4.45) (8) (2 <sup>rd</sup> 16.05)   Revent   20   Second Chance   4   15   ECU   37   27   64   End Change   Control Run   21   Revent   21   Reve	Totals			21-55	6-24	8-13	15	20 35	15	5 16	56									
Biggest lead   21   27th 736   01   17th 2001   Periods from   ECU   SC   Periods   Scoring	Biggest lead   21 (27t 1736)   01 (17t 200)   Periodis from   ECU   SC   Periodic by Periodic Scoring	-	NII.		•								14	cnn	icai	rou	is:.rv	ONE			
Best Scoring Run   12 1 <sup>st</sup> 14:59   10 2 <sup>st</sup> 15:00   Paint   22   25   Ead Changes   10   0   Second Chance   4   16   ECU   3   27   64   Times Tied   0   Fast Breask   10   0   CP   15   29   66	Best Scoring Run   12 1 <sup>st</sup> 14:59   0 2 <sup>st</sup> 15:00   Paint   22   25   ECU   7   64					Poin	ts fron	1	ECU	SC	P	'erio	d by	Peri	od S	Scor	ing				
Lead Changes         0         Second Chance         4         16         ECU         37         27         64           Times Tied         0         Fast Breaks         10         0         CC         19         29         56	Lead Changes         0         Second Chance         4         16         ECU         37         27         64           Times Tied         0         Fast Breaks         10         0         CC         19         29         56												15	st 2	nd	TC	T				
Lead Changes   0   Second Chance   4   16	Lead Changes   0   Second Change   4   16				15:00)									, .	07						
												EUU	, ,	′ .	21	٥	4				
Time with Lead   38:39   00:00   Bench   8   4     **   **   **   **   **								s				sc	1:	R :	38	5	6				
		Time with Lead 38:	:38	00:	00	Beno	:h		8	4	JL.	00	. "	Ŭ .	00	Ŭ	~				
		Best Scoring Run 12(1st Lead Changes Times Tied	14:56) 0	8(2 <sup>nd</sup> 1	15:00)	Turn Pain Seco Fast	overs t and Ch Break	anc	16 22 e 4 10	6 26 16	3	ECU	15	st 2	27	6	OT 4				
		<u> LIVESTATS</u>																			
O LINCETATE	• INCCURSE	UIVEDIAI J																			

#### **GAME 12**

NCAA)					We	ste	m K	ketsal y. at	So	uth	Car	olin	а							Game To Game Do Attend	
								nial Life th Card													
Western Ky 58		Re	cord: 8-	3											0	fficia	ls: Pat	Adan	ns, James B	reeding, D	oug Sirm
, , , , , , , , , , , , , , , , , , , ,			FG	3P	FT		bou		Fo		TP	AS	то	ST	Blo		46	۱ſ		ng By Pı	
NO. Name		Min	M-A	M-A	M-A		DR			FD					BS	BA	Ψ)-	1	st FG%	11-26	42.31
<ol> <li>Jairus Hamilti</li> </ol>			2-6	0-2	0-2	0	4	4	5	2	4	1	1	0	0	1	-1	ш	3PT%	2-10	20.0
33 Jamarion Sha			3-4	0-0	4-9	2	3	5	3	9	10	0	1	0	3	0	-4	ш	FT%	8-14	57.1
13 Emmanuel Ak			2-11	1-5	0-0	2	1	3	2	1	5	1	1	0	1	1	-10	2	nd FG%	9-29	31.0
14 Luke Frampto			1-5	1-2	0-0	0	4	4	2	2	3	0	0	0	1	0	-2	Ш	3PT%	1-12	8.3
20 Dayvion McK			10-16	0-5	8-10	1	7	8	3	6	28	1	3	3	0	0	-5	ш	FT%	7-11	63.6
4 Khristian Land		18:40	1-8	1-6	0-0	0	2	2	1	0	3	0	0	1	0	0	-7	G	M FG%	20-55	36.4
24 Tyrone Marsh		07:26	0-0	0-0	0-0	0	2	2	0	0	0	0	0	1	1	0	-1	ш	3PT%	3-22	13.6
<ol> <li>Jordan Rawls</li> <li>Dontaie Allen</li> </ol>		09:55	1-3	0-0	3-4	0	1	1	0	2	5	1	2	0	0	0	-5 -1	ļL	FT%	15-25	60.0
					0-0	0	0	0	1										Dead	Ball Rebo	unds: 4
1 Fallou Diagne Team		02:10	0-0	0-0	0-0	0	2	0	1	0	0 0	0	0	0	0	0	1	ı			
Totals			20-55	3-22	15-25	5	26	31	18	22	υ 58	4	8	5	6	2	-7	ł			
101013		_	20 00	ULL	10 20	J	LU	0.	10		8					_	ONE				
South Carolina - 65		Re	cord: 6-	6																	
			FG	3P	FT		bou			uls	TP	AS	то	ST	Blo		+/-	ìГ		ng By Pı	
NO. Name		Min	M-A	M-A	M-A			TOT	•••	FD					BS	BA	-	1	st FG%	12-36	33.3
10 Hayden Brow			3-14	0-6	5-9	4	1	5	4	7	11	1	3	1	0	3	11	ш	3PT%	7-20	35.0
23 Gregory "GG"	'Jackson II F	32:13	4-14	1-3	3-5	2	14	16	2	3	12	1	2	0	2	2	4	ш	FT%	3-5	601
31 Benjamin Bos Verdonk	mans-	12:13	2-3	0-0	0-0	4	1	5	4	0	4	0	1	0	0	1	0	2	nd FG%	10-28	35.7
2 Chico Carter.			3-5	1-2	1-2	0	1	1	4	1	8	3	0	0	0	0	6	н	3PT%	2-8	25.0
5 Meechie John			8-16	6-11	3-5	1	5	6	4	4	25	1	0	0	0	0	8	ш	FT%	9-20	45
Jacobi Wright		31:38	1-6	1-5	0-0	0	5	5	0	0	3	3	1	0	0	0	9	G	M FG%	22-64	34.4
33 Josh Grav		06:22	0-0	0-0	0-0	1	1	2	1	0	0	1	0	0	0	0	4	ш	3PT%	9-28	32.1
30 Daniel Hankin	ns-Sanford	12:27	1-4	0-0	0-4	3	5	8	1	3	2	0	1	0	0	0	-10	ᄔ	FT%		48.0
44 Ford Cooper	Jr.	04:58	0-1	0-1	0-0	0	0	0	1	0	0	0	0	0	0	0	3	1	Dead	Ball Rebo	unds: 8
12 Zachary Davi		06:46	0-1	0-0	0-0	1	1	2	1	0	0	0	1	1	0	0	0				
Team		1				1	0	1	Ė	_	0	Ť	1	Ė	_	_	-	1			
Totals			22-64	9-28	12-25	17	34	51	22	18	65	10	10	2	2	6	7	1			
			•		•							Te	echn	ical	Fou	ls::N	ONE				
	WKU	USC		Delet	s from		wĸ	uluz	SC.	_					_	_					
	9 (1 <sup>st</sup> 16:26)	10 (2 <sup>nd</sup> 2	2:15)	Turno			10			Pe	riod	by F			TO						
Biggest lead		10/2 <sup>nd</sup> 7	2:00)	Paint	,,,,,	_	26		90	H		1s	1 2	nd	10	4					
55						noo	7		1	W	ΙKU	32	2	16	58						
Biggest lead Best Scoring Run Lead Changes				Seco																	
Best Scoring Run	9(2 <sup>nd</sup> 9:43)				na Cha Breaks	lice	11		7	Ε.	ISC	34	Т.	11	65	7					

LIVESTATS



#### GAME 13

Columbia, S.C. Colonial Life Arena Dec. 30, 2022

Freshman sensation scored a career-high 24 points, his fifth 20-point game of the season

COLUMBIA, S.C. (AP) — Gregory Jackson II threw down three dunks in the first half and knocked down four 3-pointers in the second to score a career-high 24 points and help South Carolina power its way past Eastern Michigan, 74-64 on Friday night.

The game featured a pair of highly rated recruits. Jackson, originally the top-rated recruit in the Class of 2023 before reclassifying himself and committing to South Carolina for the 2022-23 season, finished with a career-high 24 points. Sophomore Emoni Bates, the No. 3 recruit from the Class of 2021 who played at Memphis as a freshman, hit 8 of 15 from 3-point range and posted a career-high 36 points to lead Eastern Michigan.

Jackson, who turned 18 years old December 17 and is the highest-rated recruit in program history, was 9 of 19 from the field and hit 4 of 9 from beyond the arc while pulling down nine rebounds.

South Carolina built a 10-point lead in the first half and held a 40-30 advantage at intermission.

Chico Carter Jr. had 15 points for the Gamecocks (7-6). Meechie Johnson added 10 points, six rebounds and three assists.

Eastern Michigan had trouble finding offense outside of Bates, who shot 13 of 25 from the field, including 8 of 15 from distance, and was the only player to reach double-figure scoring. As a team the Eagles were 25 of 63 from the field (39.7%).





# **79**

84

Nashville, Tenn. Memorial Gym Jan. 3, 2023 Chico Carter Jr. led South Carolina with 24 points

GAME 14

NASHVILLE, Tenn. (AP) — Reserve Ezra Manjon scored 24 points and fellow backup Liam Robbins scored 22 points and Vanderbilt used overtime to create safe space for an 84-79 win over South Carolina on Tuesday night.

In an SEC opener for both teams, Vanderbilt (8-6, 1-0) built its largest lead of the game at 82-75 with 21 seconds left in the extra session.

Despite their 22-for-35 effort from the free-throw line, the Commodores went 12 for 15 from the line in over-time to seal it with Manjon and Robbins the only Vandy players going to the line.

Reserve Jordan Wright scored 13 points for Vanderbilt, which saw its bench account for 64 points. Tyrin Lawrence was the only starter to score in double figures with 10 points.

South Carolina tied it at the end of regulation on its frantic final possession when Meechie Johnson found a wide-open Hayden Brown who laid it in underneath the basket without landing on the ground upon the receiving the pass with .3 seconds left.

Johnson recovered the loose ball after Robbins blocked Chico Carter Jr.'s 3-point attempts with a second left. Carter recovered the long rebound after Johnson missed a deep 3 with four seconds left.

Robbins' put-back basket following Manjon's miss on a reverse-layup attempt put Vanderbilt ahead 63-61 with 3:20 left, its first lead in more than 13 minutes.

Carter scored 24 points, Johnson 18, Gregory Jackson II 13 and Brown 12 for the Gamecocks (7-7, 0-1).

South Carolina coach Lamont Paris was seeking to become the first coach in program history to win his first SEC road opener. The Gamecocks joined the league in 1991-92.

South Carolina host No. 8 Tennessee on Saturday.





#### **GAME 15** Columbia, S.C.

Colonial Life Arena Jan. 7, 2023 Meechie Johnson scored 19 points to lead the Gamecocks

COLUMBIA, S.C. (AP) - Olivier Nkamhoua scored a season-high 21 points on 10-of-10 shooting and No. 8 Tennessee dominated from the start for an 85-42 victory over South Carolina on Saturday.

The Vols (13-2) started 3-0 in the Southeastern Conference for the first time in four seasons and showed the depth and talent to think that streak in the rugged league could continue.

Nkamhoua, a 6-foot-9 senior forward, led Tennessee with 10 rebounds for his second double-double this season.

Nkamhoua, who went 5 for 5 for 10 points in an 83-57 win over Mississippi State on Tuesday, continued his run of perfection against the Gamecocks

He was a major part in the Vols' quick start, scoring seven points the first 10 minutes as Tennessee built a 24-7 lead on the way to its ninth victory in the past 10 games with South Carolina (7-8, 0-2).

The Vols broke out to a 15-3 lead and never looked back.

South Carolina missed 10 of 11 shots during one stretch and settled for outside shots, which the Gamecocks struggled to connect on as they were 1 of 13 on 3s the first 20 minutes.

Tennessee took advantage of South Carolina's defensive lapses to build a 43-21 lead at the break.

Nkamhoua hit all five of his shots and the Vols shot 60.7% (17 of 28) in the opening half.

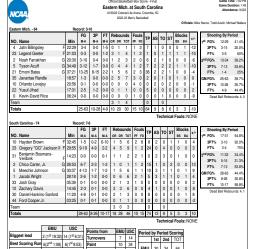
Tennessee was in such command that coach Rick Barnes called a timeout — the Vols led 40-21 — with 15.5 seconds before halftime to practice a late-game situation. It worked perfectly as the Vols worked the ball around to Santiago Vescovi, who drained an uncontested 3-pointer as the clock ran out.

Jonas Aidoo had 15 points, while Vescovi and Josiah-Jordan James added 12 apiece for the Vols, who shot better than 50% for the third time in the past four games.

Official Basketball Box Score - Final Tennessee at South Carolina

Meechie Johnson had 19 points for South Carolina.

GAME 13



#### GAME 14

								Basket													ration: 2: onner 63
W	200					01	03/23	Memori	il Gym	nasiun	n, Nasi	hvile								Attend	ance: 6,3
	-						- 2	2022-23	Aeri's B	lasket	ball										
															Offic	ials: (	huck.	Jones, Ster	en An	derson, E	ddie Shar
out	h Carolina - 79		Re	ord: 7-		_	-	_	-			_		_			_	_			
				FG	3P	FT	Rel	bound		euls	ΤP	AS	то	ST	Bloo	CKS RA	+/-			g By Pe	
	. Name		Min	M-A	M-A		•						,					1 <sup>st</sup> FG		13-36	36.19
10	Hayden Brown	F	32:36	5-14	2-6	0-0	0	4 4	5	0	12	1	1	1	1	0	6	3P		6-14	42.91
23	Gregory "GG" Ja		40:26	6-16	0-7	1-3	2	5 7	3	6	13	1	2	2	0	0	-4	FT	-	0-0	01
31	Benjamin Bosma Verdonk	ans- F	20:33	0-2	0-0	2-2	4	0 4	5	2	2	1	2	0	0	1	-4	2 <sup>nd</sup> FG 3P		3-14	45.29
2	Chico Carter, Jr.	G	36:13	9-14	4-6	2-4	3	3 6	2	2	24	4	0	0	0	3	4	FT		4-7	57.19
5	Meechie Johnson	n G	40:55	7-15	2-6	2-2	1	4 5	3	3	18	3	4	0	0	1	4	OTEG	-	3-5	60.01
1	Jacobi Wright		30:21	0-5	0-3	2-2	0	3 3	3	1	2	1	0	1	0	1	-12	301 FG		0-1	0.03
33	Josh Gray		06:10	2-2	0-0	1-2	1	2 3	3	1	5	0	1	0	0	0	-5	FT		6-8	759
12	Zachary Davis		09:34	1-1	1-1	0-0	0	1 1	0	0	3	0	0	0	0	0	-7	GM FG	-	30-72	41.79
21	Ja'Von Benson		00:17	0-0	0-0	0-0	0	0 0	0	0	0	0	0	0	0	0	-3	SM PG		9.29	31.09
30	Daniel Hankins-S	Sanford	07:55	0-3	0-0	0-0	1	0 1	1	0	0	0	0	0	0	1	-4	FT		10-15	66.79
Tear	n						2	2 4	т		0		1							all Rebo	
				_	_	_	_	_	_		-	11	11		1	_	-		690 F	all Hebo	unas: 3,
Tota				30-72	9-29	10-15	14	24 3	3 25	15	79			4 ical	Foul	7 s::N	-5 ONE				
Tota	erbilt - 84		Re	30-72 ord: 8-		10-15		24 3		15 ouls		Te	chn	ical	_		ONE	Sh	ootin	g By Pe	riod
Tota /and			Re	ord: 8-	6 (1-0)		Re		s F		79 TP				Foul			Sh 1 <sup>st</sup> FG		g By Pe	
Tota /and	erbilt - 84	F		ord: 8-	6 (1-0) 3P	FT	Re	bound	s F	ouls	TP 3	Te	chn	ical	Foul	cks	+/- -5		%		48.19
/and NO.	erbilt - 84 . Name	F	Min	FG M-A	6 (1-0) 3P M-A	FT M-A	Re	bound on to	s F	ouls FD	ΤP	AS	TO	ST	Foul: Blo BS	cks BA	one +/-	1 <sup>st</sup> FG	% T%	13-27	48.19
/and NO.	erbilt - 84  Name Colin Smith	F	Min 15:56	FG M-A	6 (1-0) 3P M-A 1-5	FT M-A 0-0	Re or	DR TO	s F	ouls FD	TP 3	AS 2	TO 0 1 3	ST 2	Blo BS	cks BA	+/- -5 3 -5	1 <sup>st</sup> FG 3P	% T% %	13-27 5-10	
/and NO. 1 10 42 0	erbilt - 84  Name Colin Smith Myles Stute Quentin Millora-B Tyrin Lawrence	F Brown F G	Min 15:56 30:18 16:16 33:04	FG M-A 1-6 2-7 1-1 3-11	3P M-A 1-5 1-5 0-0 1-3	FT M-A 0-0 0-0 0-0 3-7	Re or 3	08 TO 1 4 7 8 3 3	S F	Duls FD 1 0 2 4	TP 3 5 2 10	AS 2 1 0 0	TO 0 1 3 0	ST 2 0 0	Blo BS 0 0 0	0 0 0 1	+/- -5 3 -5	1 <sup>st</sup> FG 3P FT	% T% %	13-27 5-10 3-8	48.19 50.09 37.59 40.09
/and NO. 1 10 42 0	Name Colin Smith Myles Stute Quentin Millora-B	F Brown F	Min 15:56 30:18 16:16	FG M-A 1-6 2-7 1-1 3-11 0-2	3P M-A 1-5 1-5 0-0 1-3 0-1	FT M-A 0-0 0-0 0-0 3-7 0-0	Re or 3 1 4 0	DR TO 1 4 7 8 3 1 3 3 1 2	S F	1 0 2 4 0	TP 3 5 2 10	AS 2 1 0 0 0 0	TO 0 1 3 0 0	ST 2 0 0 0 0 0	Blo BS 0 0 0 0	0 0 0 1 0 0	+/- -5 -3 -5 -5	1 <sup>st</sup> FG 3P FT 2 <sup>nd</sup> FG	% 1% % %	13-27 5-10 3-8 12-30	48.19 50.09 37.59 40.09
NO. 1 10 42 0 12	erbilt - 84  Name Colin Smith Myles Stute Quentin Millora-B Tyrin Lawrence	F Brown F G	Min 15:56 30:18 16:16 33:04 18:54 29:45	FG M-A 1-6 2-7 1-1 3-11 0-2 4-9	3P M-A 1-5 1-5 0-0 1-3 0-1 3-4	FT M-A 0-0 0-0 0-0 3-7 0-0 2-4	Re OR 3 1 4 0 1	bound  DR TO  1 4  7 8  3 3  3 3  1 2  3 3	S F	1 0 2 4 0 2	TP 3 5 2 10 0 13	AS 2 1 0 0 0 3	TO 0 1 3 0 0 3	ST 2 0 0 0 0 0 0	Blo BS 0 0 0 0	0 0 0 1 0 0 0 0	+/- -5 -3 -5 -5 -6	1 <sup>st</sup> FG 3P FT 2 <sup>nd</sup> FG 3P	% 1% % % 1%	13-27 5-10 3-8 12-30 2-9	48.19 50.09 37.59 40.09 22.29 53.89
NO. 1 10 42 0 12 4 5	Name Colin Smith Myles Stude Quentin Milora-B Tyrin Lawrence Trey Thomas Jordan Wright Ezra Manjon	F Brown F G	Min 15:56 30:18 16:16 33:04 18:54 29:45 32:21	FG M-A 1-6 2-7 1-1 3-11 0-2 4-9 8-13	3P M-A 1-5 1-5 0-0 1-3 0-1 3-4 0-0	FT M-A 0-0 0-0 0-0 3-7 0-0 2-4 8-9	Re or 3 1 4 0 1 0 0 0	DR TO 1 4 7 8 3 1 3 3 1 4 3 3 4 4	S F 1 1 3 3 1 1 1 1 1 1 1 1 1 1 1 1 1 1 1	0 2 4 0 2 6	3 5 2 10 0 13 24	AS 2 1 0 0 0 3 3 3	TO 0 1 3 0 0 3 3	ST 2 0 0 0 0 0 0 0	Blo BS 0 0 0 0 0 0 0 0 0 0	0 0 0 1 0 0 0 0 0 0 0 0 0 0 0 0 0 0 0 0	+/- -5 -3 -5 -5 6 11	1 <sup>st</sup> FG 3P FT 2 <sup>nd</sup> FG 3P FT :OT FG	% 1% % % 1% %	13-27 5-10 3-8 12-30 2-9 7-13 2-3 0-0	48.19 50.09 37.59 40.09 22.29 53.89 66.79 0.09
NO. 1 10 42 0 12 4 5 21	Name Colin Smith Myles Stute Quentin Milora-B Tyrin Lawrence Trey Thomas Jordan Wright Ezra Marijon Liam Robbins	F Brown F G	Min 15:56 30:18 16:16 33:04 18:54 29:45 32:21 28:44	FG M-A 1-6 2-7 1-1 3-11 0-2 4-9 8-13 6-8	8 (1-0) 3P M-A 1-5 1-5 0-0 1-3 0-1 3-4 0-0 0-0	FT M-A 0-0 0-0 0-0 3-7 0-0 2-4 8-9 10-15	Re OR 3 1 4 0 1 0 0 3	5 bound on To 1 4 7 8 3 3 3 3 3 3 4 4 4 4 4 1 3	S F F F F F F F F F F F F F F F F F F F	0 2 4 0 2 6 10	TP 3 5 2 10 0 13 24 22	AS 2 1 0 0 0 3 3 3 4	TO 0 1 3 0 0 3 3 0 0	ST 2 0 0 0 0 0 1	Blo BS 0 0 0 0 0 0 0 0 0 0 6	0 0 0 1 0 0 0 0 0 0 0 0 0 0 0 0 0 0 0 0	+/- -5 -3 -5 -6 11 10	1 <sup>st</sup> FG 3P FT 2 <sup>nd</sup> FG 3P FT :OT FG	% 1% % % 1% %	13-27 5-10 3-8 12-30 2-9 7-13 2-3	48.19 50.09 37.59 40.09 22.29 53.89 66.79
NO. 1 10 42 0 12 4 5 21 2	erbilt - 84  Name Colin Smith Myles Stute Quentin Millora-B Tyrin Lawrence Trey Thomas Jordan Wright Ezra Marijon Liam Robbins Noah Sheby	F Brown F G G	Min 15:56 30:18 16:16 33:04 18:54 29:45 32:21 28:44 08:12	FG M-A 1-6 2-7 1-1 3-11 0-2 4-9 8-13 6-8 1-1	8 (1-0) 3P M-A 1-5 1-5 0-0 1-3 0-1 3-4 0-0 1-1	FT M-A 0-0 0-0 0-0 3-7 0-0 2-4 8-9 10-15 0-0	Re OR 3 1 4 0 1 0 0 3 0	500 md 1 4 7 8 3 3 3 3 3 3 4 4 4 4 5 0 0 0	S F P P P P P P P P P P P P P P P P P P	0 2 4 0 2 6 10 0	TP 3 5 2 10 0 13 24 22 3	AS 2 1 0 0 0 3 3 4 0	TO 0 1 3 0 0 0 3 3 0 0 0	ST 2 0 0 0 0 0 1 0	Blo BS 0 0 0 0 0 0 0 0 0 0 0 0 0 0 0 0 0 0	0 0 0 1 0 0 0 0 0 0 0 0 0 0 0 0 0 0 0 0	+/5 -3 -5 -6 11 10	1 <sup>st</sup> FG 3P FT 2 <sup>nd</sup> FG 3P FT :OT FG	% 1% % 1% % 1% %	13-27 5-10 3-8 12-30 2-9 7-13 2-3 0-0	48.19 50.09 37.59 40.09 22.29 53.89 66.79 0.09 92.99
NO. 1 10 42 0 12 4 5 21 2	erbilt - 84  Name Colin Smith Myles Stute Quentin Milora-B Tyrin Lawrence Trey Thomas Jordan Wright Ezra Marijon Liam Robbins Noah Sheby Emmanuel Ansor	F Brown F G G	Min 15:56 30:18 16:16 33:04 18:54 29:45 32:21 28:44	FG M-A 1-6 2-7 1-1 3-11 0-2 4-9 8-13 6-8	8 (1-0) 3P M-A 1-5 1-5 0-0 1-3 0-1 3-4 0-0 0-0	FT M-A 0-0 0-0 0-0 3-7 0-0 2-4 8-9 10-15	Re or 3 1 4 0 1 0 0 3 0 1	bound  DR TO  1 4  7 8  3 1  3 3  4 4  4 1  0 0  2 3	S F P P P P P P P P P P P P P P P P P P	0 2 4 0 2 6 10	TP 3 5 2 10 0 13 24 22 3 2	AS 2 1 0 0 0 3 3 3 4	TO 0 1 3 0 0 3 3 0 0 1 1	ST 2 0 0 0 0 0 1	Blo BS 0 0 0 0 0 0 0 0 0 0 6	0 0 0 1 0 0 0 0 0 0 0 0 0 0 0 0 0 0 0 0	+/- -5 -3 -5 -6 11 10	1st FG 3P FT 2nd FG 3P FT :OTFG 3P FT GM FG 3P	% T% % % T% % % T% % T% %	13-27 5-10 3-8 12-30 2-9 7-13 2-3 0-0 13-14 27-60 7-19	48.19 50.09 37.59 40.09 22.29 53.89 66.79 0.09 92.99 45.09 36.89
NO. 1 10 42 0 12 4 5 21 2	erbilt - 84  Name Colin Smith Myles Stute Quentin Milora-B Tyrin Lawrence Trey Thomas Jordan Wright Ezra Marijon Liam Robbins Noah Sheby Emmanuel Ansor	F Brown F G G	Min 15:56 30:18 16:16 33:04 18:54 29:45 32:21 28:44 08:12	FG M-A 1-6 2-7 1-1 3-11 0-2 4-9 8-13 6-8 1-1	8 (1-0) 3P M-A 1-5 1-5 0-0 1-3 0-1 3-4 0-0 1-1	FT M-A 0-0 0-0 0-0 3-7 0-0 2-4 8-9 10-15 0-0	Re OR 3 1 4 0 1 0 0 3 0	500 md 1 4 7 8 3 3 3 3 3 3 4 4 4 4 5 0 0 0	S F P P P P P P P P P P P P P P P P P P	0 2 4 0 2 6 10 0	TP 3 5 2 10 0 13 24 22 3	AS 2 1 0 0 0 3 3 4 0	TO 0 1 3 0 0 0 3 3 0 0 0	ST 2 0 0 0 0 0 1 0	Blo BS 0 0 0 0 0 0 0 0 0 0 0 0 0 0 0 0 0 0	0 0 0 1 0 0 0 0 0 0 0 0 0 0 0 0 0 0 0 0	+/5 -3 -5 -6 11 10	1st FG 3P FT 2nd FG 3P FT :OT FG 3P FT GM FG 3P	% T% % T% % T% % T% % % T% T	13-27 5-10 3-8 12-30 2-9 7-13 2-3 0-0 13-14 27-60 7-19 23-35	48.19 50.09 37.59 40.09 22.29 53.89 66.79 0.09 92.99 45.09 36.89 65.79
NO. 1 10 42 0 12 4 5 21 2 20 Tear	Name Colin Smith Myles Stude Quentin Millora-B Tyrin Lawrence Trey Thomas Jordan Wright Ezra Marijon Liam Robbins Noah Sheby Emmanuel Ansor	F Brown F G G	Min 15:56 30:18 16:16 33:04 18:54 29:45 32:21 28:44 08:12	FG M-A 1-6 2-7 1-1 3-11 0-2 4-9 8-13 6-8 1-1 1-2	8 (1-0) 3P M-A 1-5 1-5 0-0 1-3 0-1 3-4 0-0 0-0 1-1 0-0	FT M-A 0-0 0-0 0-0 3-7 0-0 2-4 8-9 10-15 0-0	Re or 3 1 4 0 1 0 0 3 0 1	bound  DR TO  1 4  7 8  3 1  3 3  4 4  4 1  0 0  2 3	S F PF P	0 2 4 0 2 6 10 0 0	TP 3 5 2 10 0 13 24 22 3 2	AS 2 1 0 0 0 3 3 4 0	TO 0 1 3 0 0 3 3 0 0 1 1	ST 2 0 0 0 0 0 1 0	Blo BS 0 0 0 0 0 0 0 0 0 0 0 0 0 0 0 0 0 0	0 0 0 1 0 0 0 0 0 0 0 0 0 0 0 0 0 0 0 0	+/5 -3 -5 -6 11 10	1st FG 3P FT 2nd FG 3P FT :OT FG 3P FT GM FG 3P	% T% % T% % T% % T% % % T% T	13-27 5-10 3-8 12-30 2-9 7-13 2-3 0-0 13-14 27-60 7-19	48.19 50.09 37.59 40.09 22.29 53.89 66.79 0.09 92.99 45.09 36.89 65.79
NO. 1 10 42 0 12 4 5 21 2 20 Tear	Name Colin Smith Myles Stude Quentin Millora-B Tyrin Lawrence Trey Thomas Jordan Wright Ezra Marijon Liam Robbins Noah Sheby Emmanuel Ansor	F Brown F G G	Min 15:56 30:18 16:16 33:04 18:54 29:45 32:21 28:44 08:12	FG M-A 1-6 2-7 1-1 3-11 0-2 4-9 8-13 6-8 1-1 1-2	8 (1-0) 3P M-A 1-5 1-5 0-0 1-3 0-1 3-4 0-0 0-0 1-1 0-0	FT M-A 0-0 0-0 0-0 3-7 0-0 2-4 8-9 10-15 0-0	Re or 3 1 4 0 1 0 0 3 0 1 1 1	bound  DR TO  1 4  7 8  3 1  3 3  4 4  4 1  0 0  2 3	S F PF P	0 2 4 0 2 6 10 0 0	TP 3 5 2 10 0 13 24 22 3 2 0	AS 2 1 0 0 0 3 3 4 0 0 0 113	TO 0 1 3 0 0 0 1 2 13	ST 2 0 0 0 0 0 1 0 0 0 0 0 0 0 0 0 0 0 0 0	Blo BS 0 0 0 0 0 0 0 0 0 0 0 0 0 0 0 0 0 0	0 0 0 0 0 0 0 0 0 1 1	+/5 -3 -5 -3 -11 10 10 3	1st FG 3P FT 2nd FG 3P FT :OT FG 3P FT GM FG 3P	% T% % T% % T% % T% % % T% T	13-27 5-10 3-8 12-30 2-9 7-13 2-3 0-0 13-14 27-60 7-19 23-35	48.19 50.09 37.59 40.09 22.29 53.89 66.79 0.09 92.99 45.09 36.89 65.79
NO. 1 10 42 0 12 4 5 21 2 20 Tear	Name Colin Smith Myles Stude Quentin Millora-B Tyrin Lawrence Trey Thomas Jordan Wright Ezra Marijon Liam Robbins Noah Sheby Emmanuel Ansor	Frown F G G G	Min 15:56 30:18 16:16 33:04 18:54 29:45 32:21 28:44 08:12 11:30	FG M-A 1-6 2-7 1-1 3-11 0-2 4-9 8-13 6-8 1-1 1-2	8 (1-0) 3P M-A 1-5 1-5 0-0 1-3 0-1 3-4 0-0 0-0 1-1 0-0	FT M-A 0-0 0-0 0-0 3-7 0-0 2-4 8-9 10-15 0-0	Re or 3 1 4 0 1 0 0 3 0 1 1 1 14	bound  DR TO  1 4  7 8  3 1  3 3  4 4  4 1  0 0  2 3	S F PF P	0 2 4 0 2 6 10 0 0	TP 3 5 2 10 0 13 24 22 3 2 0 84	AS 2 1 0 0 0 3 3 3 4 0 0 0	TO 0 1 3 0 0 0 1 2 13 sechn	ST 2 0 0 0 0 0 1 0 0 0 0 0 0 0 0 0 0 0 0 0	Foul:  Blo BS  0  0  0  0  1  7  Foul:	0 0 0 0 0 0 0 0 0 0 0 0 0 0 0 0 0 0 0	+/5 -3 -5 -3 -11 10 10 3	1st FG 3P FT 2nd FG 3P FT :OT FG 3P FT GM FG 3P	% T% % T% % T% % T% % % T% T	13-27 5-10 3-8 12-30 2-9 7-13 2-3 0-0 13-14 27-60 7-19 23-35	48.19 50.09 37.59 40.09 22.29 53.89 66.79 0.09 92.99 45.09 96.89 65.79
NO. 1 10 42 0 12 4 5 21 2 20 Tear	erbilt - 84  Name Colin Smith Myles Stute Quentin Milora-B Tyrin Lawrence Trey Thomas Jordan Wright Ezra Marijon Liam Robbins Noah Sheby Emmanuel Ansor	Frown F G G G	Min 15:56 30:18 16:16 33:04 18:54 29:45 32:21 28:44 08:12 11:30	FG M-A 1-6 2-7 1-1 3-11 0-2 4-9 8-13 6-8 1-1 1-2	6 (1-0) 3P M-A 1-5 1-5 0-0 1-3 0-1 3-4 0-0 0-0 1-1 0-0 7-19	FT M-A 0-0 0-0 0-0 3-7 0-0 2-4 8-9 10-15 0-0 0-0	Re or 3 1 4 0 1 0 0 3 0 1 1 1 14	bound  DR TO  1 4 7 8 3 1 3 3 1 2 3 3 4 4 4 1 0 0 2 3 2 3 3 3 4 4	S F P P P P P P P P P P P P P P P P P P	0 2 4 0 2 6 10 0 0	TP 3 5 2 10 0 13 24 22 3 2 0 84	AS 2 1 0 0 0 3 3 4 0 0 0 13 Te	TO 0 1 3 0 0 0 1 2 13 echn	ST 2 0 0 0 0 0 0 1 0 0 0 0 0 0 0 0 0 0 0 0	Foul:  Blo BS 0 0 0 0 0 0 0 0 0 0 1 1 7 Foul:	0 0 0 0 0 0 0 0 0 0 0 0 0 0 0 0 0 0 0	+/5 -3 -5 -3 -11 10 10 3	1st FG 3P FT 2nd FG 3P FT :OT FG 3P FT GM FG 3P	% T% % T% % T% % T% % % T% T	13-27 5-10 3-8 12-30 2-9 7-13 2-3 0-0 13-14 27-60 7-19 23-35	48.19 50.09 37.59 40.09 22.29 53.89 66.79 0.09 92.99 45.09 96.89 65.79
NO. 1 10 42 0 12 4 5 21 2 20 Tear Total	erbilt - 84  Name Coin Smith Myles Stute Quentin Milora-B Tyrin Lawrence Trey Thomas Jordan Wright Ezra Marjon Liam Robbins Noah Sheby Emmanuel Ansor m is sest lead 8 (8)	Form F G G G	Min 15:56 30:18 16:16 33:04 18:54 29:45 32:21 28:44 08:12 11:30	FG M-A 1-6 2-7 1-1 3-11 0-2 4-9 8-13 6-8 1-1 1-2 27-60	6 (1-0) 3P M-A 1-5 1-5 0-0 1-3 0-1 3-4 0-0 0-0 1-1 0-0 7-19	FT M-A 0-0 0-0 0-0 3-7 0-0 2-4 8-9 10-15 0-0 0-0 23-35	Re or 3 1 4 0 1 0 0 3 0 1 1 1 14	DR TO 1 4 7 8 3 1 3 3 3 1 4 4 4 1 0 0 0 2 3 3 3 0 4	S F: PE : 1 1 3 3 3 3 3 3 1 1 1 0 0 0 1 1 0 0 1 1 0 0 1 1 0 0 1 1 0 0 1 1 0 0 1 1 0 0 1 1 0 0 1 1 0 0 1 1 0 0 1 1 0 0 1 1 0 0 0 1 1 0 0 0 1 1 0 0 0 1 1 0 0 0 1 1 0 0 0 1 1 0 0 0 1 1 0 0 0 1 1 0 0 0 0 1 1 0 0 0 0 1 1 0	0 2 4 0 2 6 10 0 0 0 5 25	TP 3 5 2 10 0 13 24 22 3 2 0 84	AS 2 1 0 0 0 3 3 4 0 0 0 13 Te	TO 0 1 3 0 0 0 1 2 13 echn	ST 2 0 0 0 0 0 0 0 0 0 0 0 0 0 0 0 0 0 0	Blo   Blo	0 0 0 0 0 0 0 0 0 0 0 0 0 0 0 0 0 0 0	+/5 -3 -5 -3 -11 10 10 3	1st FG 3P FT 2nd FG 3P FT :OT FG 3P FT GM FG 3P	% T% % T% % T% % T% % % T% T	13-27 5-10 3-8 12-30 2-9 7-13 2-3 0-0 13-14 27-60 7-19 23-35	48.19 50.09 37.59 40.09 22.29 53.89 66.79 0.09 92.99 45.09 96.89 65.79
NO. 1 10 42 0 12 4 5 21 2 20 Tear Tota	erbilt - 84  Name Coin Smith Myles Stute Quentin Milora-B Tyrin Lawrence Trey Thomas Jordan Wright Ezra Marjon Liam Robbins Noah Sheby Emmanuel Ansor m is sest lead 8 (8)	Frown F G G G G G G G G G G G G G G G G G G	Min 15:56 30:18 16:16 33:04 18:54 29:45 32:21 28:44 08:12 11:30 VA 7 (1 <sup>st O</sup> 8(1 <sup>st</sup> )	FG M-A 1-6 2-7 1-1 3-11 0-2 4-9 8-13 6-8 1-1 1-2 27-60	8 (1-0) 3P M-A 1-5 1-5 0-0 1-3 0-1 3-4 0-0 0-0 1-1 0-0 7-19	FT M-A 0-0 0-0 0-0 3-7 0-0 2-4 8-9 10-15 0-0 0-0 23-35	Re or 3 1 4 0 1 0 0 3 0 1 1 1 1 1 1 1 1 1 1 1 1 1 1	DR TO  1 4 7 8 3 3 3 3 4 4 4 5 0 0 0 2 3 2 3 3 0 4 4 4 5 2 3 2 8 8 8 8 8 8 8 8 8 8 8 8 8 8 8 8 8	S F P P P P P P P P P P P P P P P P P P	0 2 4 0 2 6 10 0 0 0 5 25	TP 3 5 2 10 0 13 24 22 3 2 0 84	AS 2 1 0 0 0 3 3 4 0 0 0 13 Te	TO 0 1 3 0 0 0 1 2 13 echn	ST 2 0 0 0 0 0 0 1 0 0 0 0 0 0 0 0 0 0 0 0	Blo   Blo	0 0 0 0 0 0 0 0 0 0 0 0 0 0 0 0 0 0 0	+/5 -3 -5 -3 -11 10 10 3	1st FG 3P FT 2nd FG 3P FT :OT FG 3P FT GM FG 3P	% T% % T% % T% % T% % % T% T	13-27 5-10 3-8 12-30 2-9 7-13 2-3 0-0 13-14 27-60 7-19 23-35	48.19 50.09 37.59 40.09 22.29 53.89 66.79 0.09 92.99 45.09 96.89 65.79
Tota  NO.  1 10 42 0 12 4 5 21 2 20 Tear  Tota	erbilt - 84  Name  Colin Smith Myles Studer - 8-  Querin Millor - 8-  Trey Thomas  Jordan Wright  Lara Marjon  Liam Robbins  Neah Sheby  Emmanuel Ansor  is  Scoring Run (n)  S Scoring Run (n)	Frown F G G G G G USC (1st 15:10) (2nd 14:53)	Min 15:56 30:18 16:16 33:04 18:54 29:45 32:21 28:44 08:12 11:30 VA 7 (1 <sup>st O</sup> 8(1 <sup>st</sup> )	Toda 8-1 1-6 2-7 1-1 0-2 4-9 8-13 6-8 1-1 1-2 27-60 NN 1-2 17-60 18-17 1	8 (1-0) 3P M-A 1-5 1-5 0-0 1-3 0-1 3-4 0-0 0-0 1-1 0-0 7-19 Polir Turn Pair Sec	FT M-A 0-0 0-0 0-0 3-7 0-0 2-4 8-9 10-15 0-0 0-0 23-35 att from	Re oR 3 1 4 0 1 0 0 3 0 1 1 1 14 nn	DR TO 1 4 7 8 3 3 3 3 4 4 4 5 0 0 0 2 3 3 3 0 4 4 4 5 3 2 3 3 3 4 4 4 5 3 2 5 3 5 6 6 6 6 6 6 6 6 6 6 6 6 6 6 6 6 6	s Fit PF Fit 1 1 1 3 3 3 3 3 3 3 3 3 3 3 3 3 3 3 3	0 2 4 0 2 6 10 0 0 0 0 1 1 1 1 1 1 1 1 1 1 1 1 1	TP 3 5 2 10 0 13 24 22 3 2 0 84	AS 2 1 0 0 0 3 3 4 0 0 0 113 Te od by 1st 32	TO 0 1 3 0 0 0 1 2 13 echn	ST 2 0 0 0 0 0 0 0 0 0 0 0 0 0 0 0 0 0 0	Blo   Blo	0 0 0 0 0 0 0 0 0 0 0 0 0 0 0 0 0 0 0	+/5 -3 -5 -3 -11 10 10 3	1st FG 3P FT 2nd FG 3P FT :OT FG 3P FT GM FG 3P	% T% % T% % T% % T% % % T% T	13-27 5-10 3-8 12-30 2-9 7-13 2-3 0-0 13-14 27-60 7-19 23-35	48.19 50.09 37.59 40.09 22.29 53.89 66.79 0.09 92.99 45.09 36.89 65.79

#### **GAME 15**

<u>LIVESTATS</u>

_							01/07	123 C	olonial 23 Me	Life A	rena,	Colur	rbia									
												-				Officia	als: Ba	rt Leno	x, 0	landis Poole,	Vladinir V	loyard-T
Tennes	ssee - 85		B	cord: 1			_			_		_	_	_	_			_	_			
NO.	Name		Min	FG M-A	3P M-A	FT		bou	nds TOT		uls FD	TP	AS	то	ST	Blo	ocks BA	+/-	Ш.	Shootii	17-28	eriod 60.7
	Julian Phillips				1-1	1-2	U	1	1	2	1	8	1	0	1	U.	n n	27	1	3PT%	5-8	62.5
	Olivier Nkamh		F 22:35			0-0	4	6	10	0	0	21	0	2	1	0	0	29		FT%	4-5	8
	Ums Playsic	1000			0-0		4	4	8	2	2	6	0	1	0	0	1	4		nd FG%	18-40	45
4	Tyreke Key		25:21	1-7	1-4	0-0	1	3	4	3	2	3	2	2	0	0	0	23	-	3PT%	5-14	35
	Santiago Veso				2-4		0	4	4	3	2	12	4	0	2	0	1	26		FT%	1.0	5
0 .	Jonas Aidoo		19:41	6-9	2-3	1-2	1	2	3	1	1	15	1	2	1	2	0	23	G	M FG%	35-68	51.
5	Zakai Zeigler		19:10		1-2	0-0	0	3	3	3	1	3	8	2	4	0	1	24	П	3PT%	10-22	45.
	Jahmai Mashi		16:17		0-2		1	2	3	2	0	0	0	2	4	1	2	12		FT%	5-7	71.
	Josiah-Jordan	James	17:31		2-5		1	2	3	0	1	12	2	1	0	0	0	27	-	Dead	Ball Rebo	ounds
	Tobe Awaka		10:55		0-0		4	2	6	2	1	5	1	1	0	0	0	20				
	B.J. Edwards		03:34		0-0		0	1	1	0	0	0	0	0	0	0	0	3				
	Isaiah Sulack		01:11		0-0		1	0	1	0	0	0	0	1	0	0	0	-2				
	Colin Coyne		01:11	0-0	0-0	0-0	0	0	0	0	0	0	0	0	0	0	0	-1				
Team							1	0	1			0		0								
Total	S			35-68	10-2	2 5-7	18	30	48	18	11	8	19	14	13	3	5	43				
													T	echr	ical	Fou	ls::N	ONE				
South	Carolina - 42		R	cord: 7	-8 (0-2)																	
				FG	3P	FT	R	ebou	ınds	Fo	uls	ΤP	AS	то	ст	Blo	icks	4/-	Г	Shootin	ng By Po	eriod
NO. I	Name		Min	M-A	M-A	M-A	OR	DR	TOT	PF	FD	IP	AS	10	31	BS	ВА	+/-	1	st FG%	7-27	25.
	Hayden Brown			2-3	0-1	2-2	0	2	2	4	3	6	1	1	2	1	0	-22		3PT%	1-13	7.
	Gregory "GG"		21:40	0-8	0-4	0-0	0	1	1	1	1	0	0	4	0	0	0	-33	Ш	FT%	6-6	10
31	Benjamin Bosi Verdonk	mans-	14:37	0-1	0-0	0-0	1	1	2	3	0	0	0	0	0	0	0	-18	2	nd FG%	5-21	23.
	Chico Carter.			1-5	1-5	2-2	0	3	3	1	3	5	1	4	2	1	0	-29		3PT%	3-13	23.
	Meechie John				1-9	6-6	0	2	2	0	5	19	1	5	2	0	0	-37		FT%	8-9	88.
	Josh Grav	oui c	16:07	1-3	0-0	0-0	5	0	5	1	1	2	0	1	2	0	0	-23	G	M FG%	12-48	25.
																				3PT%		
						0.0			2					n	1	2	1	-12	ш		4-26	
12	Zachary Davis		13:25	0-2	0-1	0-0	0	2	2	0	0	0	2	0	1	2	1	-12	L	FT%	14-15	93.
12 2	Zachary Davis Jacobi Wright		13:25 25:51		0-1 1-3	0-0 4-4 0-1	0		0	0				1	0 0	0	0	-12 -28	L	FT%		93.
12 3	Zachary Davis	inott	13:25	0-2 1-4 0-0	0-1	4-4	0	0	0	0	0	0 7	2		0	0	0	-28	L	FT%	14-15	93.
12 1 1 4 30 I	Zachary Davis Jacobi Wright Tre-Vaughn M Daniel Hankin	inott s-Sanford	13:25 25:51 05:00	0-2 1-4 0-0	0-1 1-3 0-0	4-4 0-1	0	0	0	0 0	0 3 1	0 7 0	0 0	1	0	0	0	-28 2		FT%	14-15	93.0
12 1 4 30 1 44 1	Zachary Davis Jacobi Wright Tre-Vaughn M	inott s-Sanford r.	13:25 25:51 05:00 08:50	0-2 1-4 0-0 1-3 0-3	0-1 1-3 0-0 1-1	4-4 0-1 0-0	0 0	0 1	0 1	0 0 0 1	0 3 1	0 7 0 3	0 0	1 0 0	0 0 1	0 1 0	0 0 2	-28 2 -3 -12		FT%	14-15	93.0
12 1 4 30 1 44 1	Zachary Davis Jacobi Wright Tre-Vaughn M Daniel Hankin Ford Cooper J Ja'Von Bensoi	inott s-Sanford r.	13:25 25:51 05:00 08:50 09:29	0-2 1-4 0-0 1-3 0-3	0-1 1-3 0-0 1-1 0-2	4-4 0-1 0-0 0-0	0 0 0	2 0 1 1 0	0 1 1 0	0 0 0 1	0 3 1 1 0	0 7 0 3 0	2 0 0 0	1 0 0 1	0 0 1 0	0 1 0 0	0 0 2 0	-28 2 -3	L	FT%	14-15	93.0
12 1 4 30 1 44 1 21 4	Zachary Davis Jacobi Wright Tre-Vaughn M Daniel Hankin Ford Cooper J Ja'Von Benson	inott s-Sanford r.	13:25 25:51 05:00 08:50 09:29	0-2 1-4 0-0 1-3 0-3	0-1 1-3 0-0 1-1 0-2 0-0	4-4 0-1 0-0 0-0 0-0	0 0 0 0 0 1	2 0 1 1 0 0	0 1 1 0 0 0	0 0 1 0	0 3 1 1 0	0 7 0 3 0	2 0 0 0	1 0 0 1 0	0 0 1 0	0 1 0 0	0 0 2 0	-28 2 -3 -12		FT%	14-15	93.0
12 1 4 30 1 44 1 21 3	Zachary Davis Jacobi Wright Tre-Vaughn M Daniel Hankin Ford Cooper J Ja'Von Benson	inott s-Sanford r.	13:25 25:51 05:00 08:50 09:29	0-2 1-4 0-0 1-3 0-3 0-0	0-1 1-3 0-0 1-1 0-2 0-0	4-4 0-1 0-0 0-0 0-0	0 0 0 0 0 1	2 0 1 1 0 0	0 1 1 0 0	0 0 1 0	0 3 1 1 0 0	0 7 0 3 0 0	2 0 0 0 0 0	1 0 0 1 0 1	0 0 1 0 0	0 1 0 0	0 0 2 0 0	-28 2 -3 -12 0	L	FT%	14-15	15.4 93.3 punds: I
12 1 4 30 1 44 1 21 .	Zachary Davis Jacobi Wright Tre-Vaughn M Daniel Hankin Ford Cooper J Ja'Von Benson	inott s-Sanford r.	13:25 25:51 05:00 08:50 09:29 02:06	0-2 1-4 0-0 1-3 0-3 0-0	0-1 1-3 0-0 1-1 0-2 0-0	4-4 0-1 0-0 0-0 0-0	0 0 0 0 0 1	2 0 1 1 0 0	0 1 1 0 0	0 0 1 0	0 3 1 1 0 0	0 7 0 3 0 0	2 0 0 0 0 0	1 0 0 1 0 1	0 0 1 0 0	0 1 0 0	0 0 2 0 0	-28 2 -3 -12 0	L	FT%	14-15	93.0
12 3 4 30 I 44 I 21 , Team	Zachary Davis Jacobi Wright Tre-Vaughn M Daniel Hankin Ford Cooper J Ja'Von Bensoi	inott s-Sanford r. n	13:25 25:51 05:00 08:50 09:29 02:06	0-2 1-4 0-0 1-3 0-3 0-0	0-1 1-3 0-0 1-1 0-2 0-0 4-26	4-4 0-1 0-0 0-0 0-0 14-15	0 0 0 0 0 1	2 0 1 1 0 0 1 14	0 1 1 0 0 2 21	0 0 1 0	0 3 1 1 0 0	0 7 0 3 0 0 0	2 0 0 0 0 0	1 0 0 1 0 1 18 echr	0 0 1 0 0	0 1 0 0 0	0 0 2 0 0 3	-28 2 -3 -12 0	L	FT%	14-15	93.0
12 3 1 4 30 1 44 1 21 Team Total:	Zachary Davis Jacobi Wright Tre-Vaughn M Daniel Hankin Ford Cooper J Ja'Von Bensor s est lead	inott s-Sanford r. n	13:25 25:51 05:00 08:50 09:29 02:06	0-2 1-4 0-0 1-3 0-3 0-0 12-48	0-1 1-3 0-0 1-1 0-2 0-0	4-4 0-1 0-0 0-0 0-0 14-15	0 0 0 0 0 1	2 0 1 1 0 0 1	0 1 1 0 0 2 21	0 0 1 0 0	0 3 1 1 0 0	0 7 0 3 0 0 0	2 0 0 0 0	1 0 0 1 0 1 1 18 echr	0 0 1 0 0	0 1 0 0 0	0 0 2 0 0 3	-28 2 -3 -12 0	L	FT%	14-15	93.0
12 3 1 4 30 1 44 1 21 Team Total:	Zachary Davis Jacobi Wright Tre-Vaughn M Daniel Hankin Ford Cooper J Ja'Von Bensoi	inott s-Sanford r. n	13:25 25:51 05:00 08:50 09:29 02:06	0-2 1-4 0-0 1-3 0-3 0-0 12-48	0-1 1-3 0-0 1-1 0-2 0-0 4-26	4-4 0-1 0-0 0-0 0-0 14-15	0 0 0 0 0 1	2 0 1 1 0 0 1 14	0 1 1 0 0 2 21	0 0 0 1 0 0	0 3 1 1 0 0	0 7 0 3 0 0 0 42	2 0 0 0 0 0 5 T	1 0 0 1 1 18 echr	0 0 1 0 0 0 10 ical	0 1 0 0 0 0 5 Fou	0 0 2 0 0 3	-28 2 -3 -12 0	L	FT%	14-15	93.0
12 3 1 4 30 I 44 I 21 Team Total:	Zachary Davis Jacobi Wright Tre-Vaughn M Daniel Hankin Ford Cooper J Ja'Von Bensor s est lead	inott s-Sanford r. n	13:25 25:51 05:00 08:50 09:29 02:06	0-2 1-4 0-0 1-3 0-3 0-0 12-48	0-1 1-3 0-0 1-1 0-2 0-0 4-26 Points Turno	4-4 0-1 0-0 0-0 0-0 14-15	0 0 0 0 0 1 7	2 0 1 1 0 0 1 14 TEI 20	0 1 1 0 0 2 21	0 0 0 1 0 0	0 3 1 1 0 0	0 7 0 3 0 0 0	2 0 0 0 0 0	1 0 0 1 1 18 echr	0 0 1 0 0 10 ical	0 1 0 0 0 5 Fou	0 0 2 0 0 3	-28 2 -3 -12 0		FT%	14-15	93.0
12 i 4 30 i 44 i 21 . Team Totals	Zachary Davis Jacobi Wright Tre-Vaughn M Daviel Hankin Sest lead Scoring Run Changes	inott s-Sanford r. n TEN 45 (2 <sup>nd</sup> 1:24) 15(2 <sup>nd</sup> 9:33)	13:25 25:51 05:00 08:50 09:29 02:06	0-2 1-4 0-0 1-3 0-3 0-0 12-48 C 0:00)	0-1 1-3 0-0 1-1 0-2 0-0 4-26 Points Turno Paint Secon	4-4 0-1 0-0 0-0 0-0 14-15	0 0 0 0 0 1 7	2 0 1 1 0 0 1 14 TEI 20	0 1 1 0 0 2 21	0 0 0 1 0 0 1 11	0 3 1 1 0 0	0 7 0 3 0 0 0 42	2 0 0 0 0 0 5 T	1 0 0 1 1 18 echr	0 0 1 0 0 10 iical	0 1 0 0 0 0 5 Fou	0 0 2 0 0 0 sis::N	-28 2 -3 -12 0		FT%	14-15	93.0

<u>a Livestats</u>







#### **GAME 16** Columbia, S.C.

Colonial Life Arena Jan. 14, 2023 Gamecocks win at Rupp for first time

since 2009 ; Johnson scores career-high 26

**LEXINGTON, Ky.** – Meechie Johnson hit six 3-pointers and scored a career-high 26 points to lead South Carolina over Kentucky 71-68, winning at Rupp Arena for the first time in 14 years and giving coach Lamont Paris his first SEC victory.

The win was just the third for the Gamecocks (8-8, 1-2) in 31 games at Kentucky (10-6, 1-3) and the first at Rupp Arena since January 2009.

Kentucky had its SEC-leading 28-game home win streak snapped in what has been a decidedly disappointing start to the season with its worst start in SEC play since 1986-87.

Gregory "GG" Jackson II added 16 points for the Gamecocks, who shot 48%, making 11 of 20 3-point attempts, outscoring the Wildcats 21-12 on second-chance points and surviving 15 turnovers.

Oscar Tshiebwe scored 19 points and grabbed 12 rebounds, his ninth double this season for Kentucky, CJ Fredrick added 14 points and Antonio Reeves 13, both off the bench. The Wildcats shot 51% but made just 3 of 10 from the arc and 7 of 14 from the line.

Kentucky was missing forward Jacob Toppin with a right shoulder injury and guard Cason Wallace left midway through the first half with a lower back issue. Both are double-figure scorers. Toppins status is day-to-day to-day.

South Carolina led throughout and was up by 12 with 13 minutes remaining. Kentucky made a couple of runs at the Gamecocks and got within a point with 51 seconds to go after a 10-0 surge with Reeves and Fredrick hitting 3-pointers. Johnson then lost an inbounds pass out of bounds with 20.2 left, the fourth turnover during the Wildcats' run. But Kentucky missed a pair of 3-point attempts to end the game.

Both teams were coming off lopsided losses to top-10 teams, Kentucky falling to Alabama 78-52 and South Carolina losing to Tennessee 85-42. But only the Gamecocks responded at the start, taking a 21-6 lead in the first seven minutes and a 42-32 halftime edge after shooting 57% with Johnson scoring 16 points.





94

#### **GAME 17**

Columbia, S.C. Colonial Life Arena Jan. 14, 2023 Aggies dominated on the glass, key to their victory Saturday at CLA

COLUMBIA, S.C. - Wade Taylor IV knocked down 8 of his 10 shots from the field, with his only misses coming from behind the 3-point arc where he was 4 of 6, and Texas A&M led wire-to-wire in a 94-53 rout of South Carolina on Saturday.

The Aggies exploded out of the gate, racing to a 32-9 lead with 7:30 left in the first half before the Gamecocks could reach double digits and led, 50-18 by intermission. Texas A&M shot 34 of 62 from the field (54.8%) including 9 of 20 from distance and converted 17 of 21 from the line en route to its sixth straight win.

Taylor finished with 20 points to lead Texas A&M. Julius Marble and Dexter Dennis added 14 and 13 points, respectively. Henry Coleman III posted a double-double with 12 points and 11 rebounds and Khalen Robinson chipped in 12 points off the bench. In all, a dozen players figured in the scoring for the Aggies.

Zachary Davis had 13 points to lead South Carolina (8-9, 1-3 Southeastern Conference), which shot 19 of 50 from the field (38%), including 6 of 22 from long range. Meechie Johnson had 11 points and three assists.

Texas A&M snapped a six-game losing streak to South Carolina. The last five losses to the Gamecocks have been by double-digits.

Texas A&M knocked off Florida 66-63 on the road on Jan. 4 for the program's first-ever win at Gainesville and plays host for the rematch Wednesday in College Station. South Carolina plays host to Ole Miss Tuesday.





#### **GAME 18**

Columbia, S.C. Colonial Life Arena Jan. 17, 2023 Ole Miss out-rebounded South Carolina 43-31 and made 10 3s

COLUMBIA, S.C. (AP) - Matthew Murrell made five 3-pointers and scored 23 points, Jayveous McKinnis had 14 points and 10 rebounds and Mississippi beat South Carolina 70-58 on Tuesday night for the Rebels' first SEC victory this season.

It was the first SEC win for Ole Miss (9-9, 1-5) since beating Georgia on Feb. 19 before losing its final four conference games last season.

Murrell scored 16 of his points in the second half, including 3-pointers on back-to-back possessions to extend the Ole Miss lead to 55-42 with 4:16 left. He finished two points shy of his season high.

Freshman Amaree Abram added eight points and James White, making his second career start, had seven points for Ole Miss, which plays No. 25 Arkansas on Saturday.

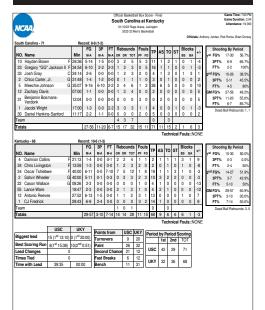
Ole Miss led 30-20 at the break after holding South Carolina to 30% shooting. The Gamecocks went seven-plus minutes without making a field goal and closed the half making just two of their final 14 shots.

Ole Miss went on a 10-0 run in the second half, with five straight points from TJ Caldwell, to take a 45-31 lead with 11 minutes left.

Star freshman Gregory Jackson II scored 15 points on 5-of-20 shooting and Chico Carter Jr. added 12 points for South Carolina (8-10, 1-4). The Gamecocks shot 37% from the field and were out-rebounded 43-31.

#### **GAME 16**

<u>LIVESTATS</u>



#### **GAME 17**

F 2 F 1 G 2 G 2	Min 4:33	ord: 12			01/14					ne - Fi								Game Dr	
F 2 F 1 G 2 G 2	Min 4:33										olina	1							nce: 10,88
F 2 F 1 G 2 G 2	Min 4:33					23 Coi 2022:					bia								
F 2 F 1 G 2 G 2	Min 4:33					E-URE-			BAWA.						om	cials:	Tony Greene, C	wen Short	Wi Howar
F 2 F 1 G 2 G 2	Min 4:33			,															
F 2 F 1 G 2 G 2	4:33		3P	FT	R	ebou	nds	For	ıls	**			ST	Blo	cks		Shoot	ing By P	riod
G 2		M-A	M-A	M-A	OF	DR	тот	PF	FD	TP	AS	то	51	BS	BA	+/-	1st FG%	18-35	51.4%
G 2		6-9	0-0	0-0	5	6	11	1	0	12	3	1	2	0	1	38	3PT%	6-13	46.2%
G 2	7:10	4-8	0-1	6-7	0	0	0	3	5	14	0	1	1	2	0	20	FT%	8-8	100%
	4:47	5-7	2-4	1-1	3	5	8	0	1	13	0	1	1	0	0	34	2 <sup>nd</sup> FG%	16-27	59.3%
		8-10	4-6	0-0	2		5	1	1	20	3	2	0	0	0	41	3PT%	3-7	42.9%
	3:45	2-9	0-1	0-0	3	3	6	2	2	4	3	1	1	0	0	31	FT%	9-13	69.2%
	6:50	0-0	0-0	2-2	2		3	2	1	2	2	0	0	0	0	23	GM FG%		54.8%
	7:48	2-4	1-1	0-0	0	1	1	2	0	5	1	0	1	0	1	13	3PT%		45.0%
	4:28	2-4	2-4	0-0	0		1	1	0	6	3	1	1	0	0	10	FT%	17-21	81.0%
																	Dead	Ball Rebo	unds: 1, 0
U	1:5/	0-0	0-0	1-2				U	1		٥		1	U	U	U			
	_							_	_		_		_						
		34-62	9-20	17-21	20	28	48	16	17	94		••		•					
											Te	chn	ical I	Foul	s::N	ONE			
	Reo																		
										TP	ΔS	TΩ	ST			46			
					•						-	-	-						29.2%
					1						1	1	1	1	1			2-11	18.2%
																			50%
																			46.2%
																			36.4%
																			77.8%
		1-4	0-1	2-4	0	1	1	1	2	4	1	0	2	0	0	-8			38.0%
1	3:44	0-1	0-0	0-0	0	1	1	2	2	0	1	2	0	0	1	-17			27.3% 69.2%
15	5:54	2-4	0-1	0-0	2	1	3	1	1	4	0	1	0	0	0	-20			
0	9:52	2-3	2-3	0-0	1	0	1	2	0	6	0	1	0	0	0	9	Dead	Ball Rebo	unds: 2, 0
C	2:00	0-0	0-0	0-0	0	0	0	0	0	0	0	0	0	0	0	6			
0	3:57	0-0	0-0	0-0	1	1	2		0	0	0	0	1	0	0	4			
0	1:57	0-0	0-0	0-0	0	0	0	0	0		0	0	0	0	0	-2			
					0	0	0		Т	0		0							
		19-50	6-22	9-13	5	11	16	17 1	16	53	9	12	7	2	4	-41			
											Te	chn	ical I	Foul	s::N	ONE			
	1100	_																	
									Per	riod	by F	erio	d Sc	orin	q				
- 4	_			vers			2	1			1st	2r	nd	TOT	7				
18) 7(	2 <sup>nd</sup> 2:	33)	Paint			38		6				١.			1				
				d Cha	nce	27			A	&M	50	4	4	94					
0				reaks		10		7	=	sc	18	3		53	1				
0		יוו	Fast E			31	1												
	I I I F 3 G 3 G G 3 G G 2 2 1 1 1 0 0 0 0 0 0 0 0 0 0 0 0 0 0 0	17:31 10:24 03:57 03:56 01:57 Min II F 32:19 C 10:55 G 30:49 G 32:13 24:38 13:44 I 15:54 0 9:52 02:00 03:57 01:57	17:31   1-2     17:31   1-2     10:34   3-7   0-2     34:62     Manual   18     Found   18	173   12   00	173   12   00   12   12   12   13   14   15   15   15   15   15   15   15	1731   12   00   12   17   17   17   17   17   17   17	173   12   00   12   2   4   17   12   10   17   12   10   17   12   10   17   12   10   17   12   10   17   12   10   17   12   10   17   12   10   10   10   10   10   10   10	1731   12   00   12   2   4   6     1024   34   0   17   1   2   3     1024   34   0   16   7   1   2     23   0257   02   02   00   0   0     0366   13   00   00   2   0     0367   03   00   12   0   0     3462   901   1721   20   28     8462   901   1721   20   28     8462   901   1721   20   28     8462   901   1721   20   28     8462   901   1721   20   28     8462   901   1721   20   28     8462   901   1721   20   28     8462   901   1721   20   28     8462   901   1721   20   28     9462   901   1721   20   28     9462   901   1721   20   28     9462   901   1721   20   20     9462   901   901   901   901   901     9462   901   901   901   901   901     9462   901   901   901   901   901     9462   901   901   901   901   901     9462   901   901   901   901   901   901     9462   901   901   901   901   901   901   901   901     9462   9462   9462   901	173   12	1731   12   00   12   2   4   6   2   1     1731   12   00   12   16   7   1   2   3   2     1024   34   0   16   7   1   2   3   2     1024   34   0   0   0   2   0   0   0   0     1054   34   0   0   0   2   0   0     1056   13   0   0   0   2   0   0   0     1057   00   00   12   0   0   0   0     1058   13   00   10   12   0   0     1058   13   0   10   10     1058   13   10   10   10     1058   13   10   10   10     1058   13   10   10   10     1058   13   10   10   10     1058   13   10   10     1058   13   10   10     1058   13   10   10     1058   13   10   10   10     1058   13   10   10     1058   13   10   10     1058   13   10   10     1058   10   10   10     1058   10   10   10     1058   10   10   10     1058   10   10     1058   10   10     1058   10   10   10     1058   10   10     1058   10   10     1058   10   10     1058   10   10   10     1058   10   10     1058   10   10     1058   10   10     1058   10   10     1058   10   10     1058   10   10     1058   10   10     1058   10   10     1058   10   10     1058   10   10     1058   10   10     1058   10   10     1058   10   10     1058   10   10     1058   10   10     1058   10   10     1058   10   10     1058   10   10     1058   10   10     1058   10     1058   10   10     1058   10   10     1058   10   10     1058   10   10     1058   10   10     1058   10   10     1058   10     1058   10   10     1058   10   10     1058   10   10     1058   10   10     1058   10   10     1058   10   10     1058   10     1058   10   10     1058   10     1058   10     1058   10     1	173   12   00   12   2 4 6   2 1 3   1   1   1   1   1   2   0   1   2   2 4 6   2 1 3   3   1   1   1   1   1   2   2   1   3   1   1   1   2   3   1   3   1   1   1   2   3   1   3   1   3   1   3   1   3   1   3   3	1731   12   00   12   2   4   6   2   1   3   1     1024   34   07   7   1   2   5   5   12   1     1025   34   02   02   00   0   0   0   0   0   0	173   12	173   12   0-0   12   2   4   6   2   1   3   0   1   0     1024   3-4   7-7   1   2   3   5   12   1   2     1025   3-4   0-7   1   2   3   5   12   1   2     1025   3-4   0-1   0-1   0-1   0-1     1036   1-3   0-1   0-1   0-1   0-1     1037   0-1   0-1   0-1   0-1   0-1   0-1     1036   1-3   0-1   0-1   0-1   0-1   0-1     1037   0-1   0-1   0-1   0-1   0-1   0-1     1037   0-1   0-1   0-1   0-1   0-1     1038   1-3   0-1   0-1   0-1   0-1     1038   1-3   0-1   0-1   0-1   0-1     1038   1-3   0-1   0-1   0-1     1039   1-3   0-1   0-1   0-1     1039   1-3   0-1   0-1   0-1     1039   1-3   0-1   0-1   0-1     1039   1-3   0-1   0-1   0-1     1039   1-3   0-1   0-1   0-1     1039   1-3   0-1   0-1   0-1     1039   1-3   0-1   0-1   0-1     1039   1-3   0-1   0-1   0-1     1039   1-3   0-1   0-1   0-1     1039   1-3   0-1   0-1     1039   1-3   0-1   0-1     1039   1-3   0-1   0-1     1039   1-3   0-1   0-1     1039   1-3   0-1   0-1     1039   1-3   0-1   0-1     1039   1-3   0-1   0-1     1039   1-3   0-1   0-1     1039   1-3   0-1   0-1     1039   1-3   0-1   0-1     1039   1-3   0-1   0-1     1039   1-3   0-1     103	173   12	173   12   00   02   2   4   6   2   1   3   0   1   0   2   0   0   02   0   0   0   0	173   12	1731   12   0.0   1.2   2.4   6   2.1   3   0.1   0   2.0   5   0.0   1.0	1731   12   0.0   1.2   2.4   6   2.1   3   0.1   0   2.0   5   0.0   2.0

#### **GAME 18**

$\overline{\mathbb{D}}$					Ċ	)le l	Miss 7/23 C	at S Idenial 2-23 M	Sou Life /	h C	Calu	lina							Atte	Duration: ndance:
Die Miss - 70			ecord: 1	00/16	n										Offi	cials:	Terry (	Oglesby, Ola	dis Phole,	KB. Burd
Ne miss - 10		- 1	FG	3P	FT	R	ebo	unds	Fo	uls					Bk	cks		Shoo	ting By F	Period
NO. Name		Min	M-A	M-A	M-A	OF	R DR	TOT	PF	FD	TP	AS	TO	SI	BS	BA	+/-	1st FG%	11-26	42.3
00 Jayveous McK	innis F	25:03	5-7	0-0	4-4	3	7	10	1	4	14	0	0	0	1	0	11	3PT		38.5
4 Jaemyn Brake	field F	32:22	2-6	0-2	4-6	2	4	6	4	3	8	4	1	0	0	0	13	FT%	3-4	75
1 Amaree Abran		27:46	2-5	2-3	2-4	0	5	5	4	4	8	3	3	0	0	0	3	2nd FG%		50.0
5 James White	G	27:37	3-6	1-2	0-2	0	4	4	2	1	7	3	1	1	1	0	6	3PT		45.5
11 Matthew Murre	il G	35:52	8-15	5-11	2-6	1		9	0	5	23	3	3	0	0	0	8	FT%		50
3 Myles Burns		14:55	0-2	0-2	0-2	1		5	0	1	0	1	0	2	0	0	6	GMFG%	23-50	46.0
21 Robert Allen		12:39	0-1	0-0	2-2	0		3	3	2	2	2	1	0	1	1	-1	FT%		53.8
14 Tye Fagan		01:23	0-0	0-0	0-0	0		0	0	0	0	1	0	0	0	0	-3		Ball Reb	
33 Josh Mballa		02:47	0-0	0-0	0-0	0		0	1	0	0	0	0	0	0	0	2	2000		
2 TJ Caldwell		14:31	3-7	2-4	0-0	0		1	1	0	8	1	3	0	0	0	12			
10 Theo Akwuba		05:05	0-1	0-0	0-0	0	_	0	0	0	0	0	0	0	0	0	3			
Team						0		0	_		0		0							
Totals			23-50	10-24	14-26	3 7	36	43	16	20	70	18	12	3	3	1	12			
South Carolina - 58		R	ecord: 8			_	_		_			le	chni				ONE	-		
		R Min	FG M-A	8-10 (1 3P M-A	FT		bou DR		Fou		TP.				Blo BS		one +/-	Shoo 1st FG%	ting By F 8-27	
	ı F		FG	3P	FT				PF	FD	TP .				Blo	cks		1 <sup>st</sup> FG% 3PT	8-27 6 2-11	29.6 18.2
NO. Name		Min	FG M-A 4-7	3P M-A	FT M-A	OR 0	DR	TOT	PF 5	<b>FD</b>		AS	го	ST	Blo	cks BA	+/-	1 <sup>st</sup> FG% 3PT% FT%	8-27 6 2-11 2-4	29.6 18.2 50
NO. Name 10 Hayden Brown		Min 20:50 35:56	FG M-A 4-7	3P M-A 0-2	FT M-A 1-2	OR 0	DR 2 7 2	<b>TOT</b>	9F 5 0 2	3 4 0	9 15 4	1 3 1	1 1 0	ST 1	Blo BS	cks BA	+/- -10 -7 0	1 <sup>st</sup> FG% 3PT% FT% 2 <sup>nd</sup> FG%	8-27 6 2-11 2-4 14-33	29.6 18.2 50 42.4
NO. Name  10 Hayden Brown 23 Gregory "GG" 33 Josh Gray 2 Chico Carter,	Jackson II F C Jr. G	Min 20:50 35:56 12:49 37:06	FG M-A 4-7 5-20 2-3 5-10	3P M-A 0-2 2-8 0-0 2-4	FT M-A 1-2 3-5 0-0 0-0	0 0 0 0	DR 2 7 2 3	7 2 7 2 4	5 0 2 5	3 4 0 2	9 15 4 12	AS 1 3 1 2	1 1 0 2	ST 1 1 0	Blo BS 0 0 1	0 1 0 1	+/- -10 -7 0 -9	1 <sup>st</sup> FG% 3PT% FT% 2 <sup>nd</sup> FG% 3PT%	8-27 6 2-11 2-4 14-33 6 4-13	29.6 18.2 50 42.4 30.8
NO. Name  10 Hayden Brown 23 Gregory "GG" 33 Josh Gray 2 Chico Carter, 5 Meechie John	Jackson II F C Jr. G	Min 20:50 35:56 12:49	FG M-A 4-7 5-20 2-3	3P M-A 0-2 2-8 0-0	FT M-A 1-2 3-5 0-0	0 0 0	DR 2 7 2	7 2 2	5 0 2 5	3 4 0 2	9 15 4	1 3 1	1 1 0	ST 1 1 0	Blo BS 0 0	0 1 0	+/- -10 -7 0	1 <sup>st</sup> FG% 3PT% FT% 2 <sup>nd</sup> FG% 3PT%	8-27 6 2-11 2-4 14-33 6 4-13 6-9	29.6 18.2 50 42.4 30.8 66.7
NO. Name  10 Hayden Brown 23 Gregory "GG" 33 Josh Gray 2 Chico Carter, 5 Meechie John Benjamin Bos Verdonk	Jackson II F C Jr. G	Min 20:50 35:56 12:49 37:06 34:15 13:06	FG M-A 4-7 5-20 2-3 5-10 2-10 0-0	3P M-A 0-2 2-8 0-0 2-4 1-7 0-0	FT M-A 1-2 3-5 0-0 0-0 0-0 4-6	0 0 0 1 1	2 7 2 3 3	7 2 7 2 4 4	5 0 2 5 2	3 4 0 2 2 3	9 15 4 12 5	1 3 1 2 1 1 1	1 1 0 2 2 3	1 1 0 1 1	Blo BS 0 0 1 0 0	0 1 0 1 0 0	+/- -10 -7 0 -9 -19	1st FG% 3PT% FT% 2nd FG% 3PT% FT% GM FG% 3PT%	8-27 6 2-11 2-4 14-33 6 4-13 6-9 22-60 6 6-24	29.6 18.2 50 42.4 30.8 66.7 36.7 25.0
NO. Name  10 Hayden Brown 23 Gregory "GG" 33 Josh Gray 2 Chico Carter, 5 Meechier John 31 Bernin Bos Verdonk 1 Jacobi Wright	Jackson II F C Jr. G son G mans-	Min 20:50 35:56 12:49 37:06 34:15 13:06 24:31	FG M-A 4-7 5-20 2-3 5-10 2-10 0-0 1-4	3P M-A 0-2 2-8 0-0 2-4 1-7 0-0 1-3	FT M-A 1-2 3-5 0-0 0-0 0-0 4-6 0-0	0 0 0 1 1 0	DR 2 7 2 3 3 1 1	7 2 4 4 1 1 1	5 0 2 5 2 1	3 4 0 2 2 3	9 15 4 12 5 4	AS 1 3 1 2 1 1 0	1 1 0 2 2 3	ST 1 1 0 1 1 1 0 0	Blo BS 0 0 1 0 0 0	0 1 0 1 0 1 1	+/- -10 -7 0 -9 -19 -6 -16	1st FG% 3PT% FT% 2nd FG% 3PT% FT% GM FG% 3PT%	8-27 6 2-11 2-4 14-33 6 4-13 6-9 22-60 6 6-24 8-13	29.6 18.2 50 42.4 30.8 66.7 25.0 61.5
NO. Name  10 Hayden Brown 23 Gregory "GG" 33 Josh Gray 2 Chico Carter, 5 Meechie John Benjamin Bos Verdonk 1 Jacobi Wright 12 Zachary Davis	Jackson II F C Jr. G son G mans-	Min 20:50 35:56 12:49 37:06 34:15 13:06 24:31 17:09	FG M-A 4-7 5-20 2-3 5-10 2-10 0-0 1-4 3-4	3P M-A 0-2 2-8 0-0 2-4 1-7 0-0 1-3 0-0	FT M-A 1-2 3-5 0-0 0-0 4-6 0-0 0-0	0 0 0 0 1 1 0 0	2 7 2 3 3 1 1 3	TOT 2 7 2 4 4 1 1 1 4	5 0 2 5 2 1 2 3	3 4 0 2 2 3 2 0	9 15 4 12 5 4 3 6	AS 1 3 1 2 1 1 0 0	1 1 0 2 2 3 0	ST 1 1 0 1 1 1 0 0 0	Blo BS 0 0 1 0 0 0 0	0 1 0 0 1 0 0 1 0 0 1 0 0 0 1 0 0 0 0 0	+/10 -7 0 -9 -19 -6 -16 5	1st FG% 3PT% FT% 2nd FG% 3PT% FT% GM FG% 3PT%	8-27 6 2-11 2-4 14-33 6 4-13 6-9 22-60 6 6-24	29.6° 18.2° 50° 42.4° 30.8° 96.7° 25.0° 61.5°
NO. Name  10 Hayden Brown 23 Gregony "GG" 33 Josh Gray 2 Chico Carter, 5 Meechie John 31 Benjamin Bos Verdonik 11 Jacobi Wright 12 Zachary Davis 30 Daniel Hankin	Jackson II F C Jr. G son G mans-	Min 20:50 35:56 12:49 37:06 34:15 13:06 24:31 17:09 04:05	FG M-A 4-7 5-20 2-3 5-10 2-10 0-0 1-4 3-4 0-2	3P M-A 0-2 2-8 0-0 2-4 1-7 0-0 1-3 0-0 0-0	FT M-A 1-2 3-5 0-0 0-0 0-0 4-6 0-0 0-0 0-0	0 0 0 1 1 0 0 1 0	DR 2 7 2 3 3 1 1 1 3 1	TOT 2 7 2 4 4 1 1 4 1	5 0 2 5 2 1 2 3 0	3 3 4 0 2 2 2 3 2 0 0 0	9 15 4 12 5 4 3 6 0	AS 1 3 1 2 1 1 0 0 0 0	1 1 0 2 2 3 0 0	ST 1 1 0 1 1 1 0 0 1 1	Blo BS 0 0 1 0 0 0 0 0 0 0 0	0 1 0 0 1 0 0 0 0 0 0 0 0 0 0 0 0 0 0 0	+/10 -7 0 -9 -19 -6 -16 5	1st FG% 3PT% FT% 2nd FG% 3PT% FT% GM FG% 3PT%	8-27 6 2-11 2-4 14-33 6 4-13 6-9 22-60 6 6-24 8-13	29.6° 18.2° 50° 42.4° 30.8° 96.7° 25.0° 61.5°
NO. Name  10 Hayden Brown 23 Gregory "GG" 33 Josh Gray 2 Chico Carter, 5 Meechie John 31 Benjamin Bro 31 Sarobi Wright 1 Jacobi Wright 1 Zachary Davis 30 Daniel Hankin 44 Ford Cooper J	Jackson II F C Jr. G son G mans-	Min 20:50 35:56 12:49 37:06 34:15 13:06 24:31 17:09	FG M-A 4-7 5-20 2-3 5-10 2-10 0-0 1-4 3-4	3P M-A 0-2 2-8 0-0 2-4 1-7 0-0 1-3 0-0	FT M-A 1-2 3-5 0-0 0-0 4-6 0-0 0-0	0R 0 0 0 1 1 0 0 1 0	DR 2 7 2 3 3 1 1 3 1 0	TOT 2 7 2 4 4 1 1 4 1 0	5 0 2 5 2 1 2 3 0	3 4 0 2 2 3 2 0 0 0 0	9 15 4 12 5 4 3 6 0	AS 1 3 1 2 1 1 0 0	1 1 0 2 2 3 0 0 0	ST 1 1 0 1 1 1 0 0 0	Blo BS 0 0 1 0 0 0 0	0 1 0 0 1 0 0 1 0 0 1 0 0 0 1 0 0 0 0 0	+/10 -7 0 -9 -19 -6 -16 5	1st FG% 3PT% FT% 2nd FG% 3PT% FT% GM FG% 3PT%	8-27 6 2-11 2-4 14-33 6 4-13 6-9 22-60 6 6-24 8-13	29.6° 18.2° 50° 42.4° 30.8° 96.7° 25.0° 61.5°
NO. Name  10 Hayden Brown 23 Gregory 'GG'' 33 Josh Gray 2 Chico Carter, 5 Meechie John 31 Benjamin Bos Verdonik 1 Jacobi Wright 12 Zachary Davis 30 Daniel Hankin 44 Ford Cooper J	Jackson II F C Jr. G son G mans-	Min 20:50 35:56 12:49 37:06 34:15 13:06 24:31 17:09 04:05	FG M-A 4-7 5-20 2-3 5-10 2-10 0-0 1-4 3-4 0-2 0-0	3P M-A 0-2 2-8 0-0 2-4 1-7 0-0 1-3 0-0 0-0 0-0	FT M-A 1-2 3-5 0-0 0-0 4-6 0-0 0-0 0-0 0-0	OR 0 0 0 1 1 0 0 0 2	DR 2 7 2 3 3 1 1 1 3 1 0 3	TOT 2 7 2 4 4 1 1 1 4 1 0 5	5 0 2 5 2 1 2 3 0 0	7D 3 4 4 0 2 2 2 3 3 2 0 0 0 0 0	9 15 4 12 5 4 3 6 0 0	AS 1 3 1 2 1 1 0 0 0 0 0	1 1 0 2 2 3 0 0 0 0	ST 1 1 0 1 1 1 0 0 1 1 0 0 1 0	Blo 88 0 0 1 0 0 0 0 0 0	0 1 0 1 0 1 0 0 0 0	+/10 -7 0 -9 -19 -6 -16 5 3 -1	1st FG% 3PT% FT% 2nd FG% 3PT% FT% GM FG% 3PT%	8-27 6 2-11 2-4 14-33 6 4-13 6-9 22-60 6 6-24 8-13	29.6° 18.2° 50° 42.4° 30.8° 96.7° 25.0° 61.5°
NO. Name  10 Hayden Brown 23 Gregory 'GG'' 33 Josh Gray 2 Chico Carter, 5 Meechie John 31 Benjamin Bos Verdonik 1 Jacobi Wright 12 Zachary Davis 30 Daniel Hankin 44 Ford Cooper J	Jackson II F C Jr. G son G mans-	Min 20:50 35:56 12:49 37:06 34:15 13:06 24:31 17:09 04:05	FG M-A 4-7 5-20 2-3 5-10 2-10 0-0 1-4 3-4 0-2	3P M-A 0-2 2-8 0-0 2-4 1-7 0-0 1-3 0-0 0-0 0-0	FT M-A 1-2 3-5 0-0 0-0 4-6 0-0 0-0 0-0 0-0	OR 0 0 0 1 1 0 0 0 2	DR 2 7 2 3 3 1 1 1 3 1 0 3	TOT 2 7 2 4 4 1 1 4 1 0	5 0 2 5 2 1 2 3 0	7D 3 4 4 0 2 2 2 3 3 2 0 0 0 0 0	9 15 4 12 5 4 3 6 0 0	1 3 1 2 1 1 0 0 0 0 9	1 1 0 2 2 3 0 0 0 0 0	ST 1 1 0 1 1 1 0 0 1 1 0 0 6	Blo BS 0 0 1 0 0 0 0 0 0 0 0 1	0 1 0 0 0 0 0 3	+/10 -7 0 -9 -19 -6 -16 5 3 -1	1st FG% 3PT% FT% 2nd FG% 3PT% FT% GM FG% 3PT%	8-27 6 2-11 2-4 14-33 6 4-13 6-9 22-60 6 6-24 8-13	29.6 18.2 50 42.4 30.8 66.7 25.0 61.5
NO. Name  10 Hayden Brown 23 Gregory "GG" 33 Josh Gray 2 Chico Carter, 5 Meechie John 31 Benjamin Bos Verdonik 1 Jacobi Wright 12 Zachary Davis 30 Daniel Hankin	Jackson II F C Ur. G son G mans- s-Sanford ir.	Min 20:50 35:56 12:49 37:06 34:15 13:06 24:31 17:09 04:05	FG M-A 4-7 5-20 2-3 5-10 2-10 0-0 1-4 3-4 0-2 0-0	3P M-A 0-2 2-8 0-0 2-4 1-7 0-0 1-3 0-0 0-0 0-0	FT M-A 1-2 3-5 0-0 0-0 4-6 0-0 0-0 0-0 0-0	OR 0 0 0 1 1 0 0 0 2	DR 2 7 2 3 3 1 1 1 3 1 0 3	TOT 2 7 2 4 4 1 1 1 4 1 0 5	5 0 2 5 2 1 2 3 0 0	7D 3 4 4 0 2 2 2 3 3 2 0 0 0 0 0	9 15 4 12 5 4 3 6 0 0	1 3 1 2 1 1 0 0 0 0 9	1 1 0 2 2 3 0 0 0 0 0	ST 1 1 0 1 1 1 0 0 1 1 0 0 6	Blo BS 0 0 1 0 0 0 0 0 0 0 0 1	0 1 0 0 0 0 0 3	+/10 -7 0 -9 -19 -6 -16 5 3 -1	1st FG% 3PT% FT% 2nd FG% 3PT% FT% GM FG% 3PT%	8-27 6 2-11 2-4 14-33 6 4-13 6-9 22-60 6 6-24 8-13	29.6° 18.2° 50° 42.4° 30.8° 96.7° 25.0° 61.5°
NO. Name  10 Hayden Brown 23 Gregory "GG" 33 Josh Gray 2 Chico Carter, 5 Meechie John 31 Benjamin Bos Verdonk 1 Jacobi Wright 12 Zachary Davis 30 Daniel Hankin 44 Ford Cooper J Team	Jackson II F C Jr. G son G mans- s-Sanford ir.	Min 20:50 35:56 12:49 37:06 34:15 13:06 24:31 17:09 04:05 00:13	FG MA 4-7 5-20 2-3 5-10 2-10 0-0 1-4 0-2 0-0 22-60 USC	3P M-A 0-2 2-8 0-0 2-4 1-7 0-0 0-0 0-0 0-0	FT M-A 1-2 3-5 0-0 0-0 4-6 0-0 0-0 0-0 0-0	OR 0 0 0 1 1 0 0 1 0 2 5	DR 2 7 2 3 3 1 1 3 1 0 3 26	TOT 2 7 2 4 4 1 1 1 4 1 0 5 31	5 0 2 5 2 1 2 3 0 0	7D 3 4 4 0 2 2 2 3 3 2 0 0 0 0 0	9 15 4 12 5 4 3 6 0 0	AS 1 3 1 2 1 1 0 0 0 0 0 Te	1 1 0 2 2 3 0 0 0 0 0 9 9	ST 1 1 0 1 1 1 0 0 1 1 0 1 0 6 ical	Blo BS 0 0 1 0 0 0 0 0 0 0 1 1 Foul	0 1 0 0 0 0 0 ss: N	+/10 -7 0 -9 -19 -6 -16 5 3 -1	1st FG% 3PT; FT% 2nd FG% 3PT; FT% GM FG% 3PT; FT% Dead	8-27 6 2-11 2-4 14-33 6 4-13 6-9 22-60 6 6-24 8-13	29.6° 18.2° 50° 42.4° 30.8° 96.7° 25.0° 61.5°
NO. Name  10 Hayden Brown 23 Gregory "GG" 33 Josh Gray 33 Josh Gray 5 Meechie John 31 Benjamin Saoobi Wirdonk 1 Jacobi Wirght 1 Jacobi Wirght 2 Zachary Davis 30 Daniel Hankin 44 Ford Cooper J Team Totals  Biggest lead	Jackson II F C C Jr. G son G mans- s-Sanford r 16 (2 nd 2:3	Min 20:50 35:56 12:49 37:06 34:15 13:06 24:31 17:09 04:05 00:13	FG MA 4-7 5-20 2-3 5-10 2-10 0-0 1-4 0-2 0-0 USC USC	3P M-A 0-2 2-8 0-0 2-4 1-7 0-0 1-3 0-0 0-0 0-0 0-0	FT M-A 1-2 3-5 0-0 0-0 0-0 0-0 0-0 0-0 0-0 0-0 8-13	0R 0 0 0 1 1 1 0 0 1 0 0 2	DR 2 7 2 3 3 1 1 3 1 0 3 26 om	TOT 2 7 2 4 4 1 1 1 4 1 0 5 31	5 0 2 5 2 1 2 3 0 0 0 SIP 10	7D 3 4 9 9 9 9 9 9 9 9 9 9 9 9 9 9 9 9 9 9	9 15 4 12 5 4 3 6 0 0 0 58	AS 1 3 1 2 1 1 0 0 0 0 0 Te	1 1 0 2 2 3 0 0 0 0 0 9 9	ST 1 1 0 1 1 1 0 0 1 1 0 1 0 6 ical	8 0 0 0 1 0 0 0 0 0 0 0 1 Foul	0 1 0 0 0 0 0 ss: N	+/10 -7 0 -9 -19 -6 -16 5 3 -1 -12 ONE	1st FG% 3PT; FT% 2nd FG% 3PT; FT% GM FG% 3PT; FT% Desc	8-27 6 2-11 2-4 14-33 6 4-13 6-9 22-60 6 6-24 8-13	29.6° 18.2° 50° 42.4° 30.8° 96.7° 25.0° 61.5°
NO. Name  10 Hayden Brown 23 Gregory 'GG' 25 Chico Carter, 5 Mechte John 27 Lyerdonk 1 Jacobi Wright 12 Zachary Davis 30 Daniel Hand 44 Ford Cooper J Team Totals  Biggest lead Best Scoring Run	Jackson II F C C Jr. G son G mans- s-Sanford r. SIP 16 (2 nd 2:3	Min 20:50 35:56 12:49 37:06 34:15 13:06 24:31 17:09 04:05 00:13	FG MA 4-7 5-20 2-3 5-10 2-10 0-0 1-4 0-2 0-0 USC USC	3P M-A 0-2 2-8 0-0 2-4 1-7 0-0 1-3 0-0 0-0 0-0 0-0	FT M-A 1-2 3-5 0-0 0-0 0-0 0-0 0-0 0-0 0-0 0-0 8-13  Point Turno Paint	0 0 0 1 1 0 0 1 0 0 2 5 5 5 5 5 5 5 5 5 5 5 5 5 5 5 5 5	DR 2 7 2 3 3 1 1 3 1 0 3 26 orm	7 2 4 4 1 1 4 1 0 5 31	5 0 2 5 2 1 2 3 0 0 0 20 SIP 10 20	3 4 0 0 2 2 2 3 2 2 0 0 0 0 0 0 0 0 0 0 0 0	9 15 4 12 5 4 3 6 0 0 0 0 558	1 3 1 2 1 1 0 0 0 0 Pe	1 1 0 2 2 3 0 0 0 0 0 9 9	ST 1 1 0 1 1 1 0 0 1 0 1 0 1 0 1 1 0 1 1 0 1 1 0 1 1 0 1 1 0 1 1 0 1	0 0 0 0 0 0 0 Peri	0 1 0 0 1 0 0 0 0 0 0 0 0 0 0 0 0 0 0 0	+/10 -7 0 -9 -19 -6 -16 5 3 -1 -12 ONE	1st FG% 3PT% FT% 2nd FG% 3PT% FT% GM FG% 3PT% Deac	8-27 6 2-11 2-4 14-33 6 4-13 6-9 22-60 6 6-24 8-13	29.6 18.2 50 42.4 30.8 66.7 25.0 61.5
NO. Name  10 Hayden Brown  23 Gregory 10g*  23 Gregory 10g*  24 Chico Carter,  5 Meechie John  31 Benjamin Bos  31 Verdonk  1 Jacob Winght  1 Jacob Winght  27 Zachary Davis  30 Daniel Harbin  Totals  Biggest lead  Best Scoring Run  Lead Changes	Jackson II F C C Jr. G son G mans- s-Sanford r 16 (2 nd 2:3	Min 20:50 35:56 12:49 37:06 34:15 13:06 24:31 17:09 04:05 00:13	FG MA 4-7 5-20 2-3 5-10 2-10 0-0 1-4 0-2 0-0 USC USC	3P M-A 0-2 2-8 0-0 2-4 1-7 0-0 1-3 0-0 0-0 0-0 0-0	FT M-A 1-2 3-5 0-0 0-0 0-0 0-0 0-0 0-0 0-0 0-0 8-13  Point Turno Paint Secon	0 0 0 0 1 1 0 0 1 0 0 2 5 md (	DR 2 7 2 3 3 1 1 3 1 0 3 26 Char	7 2 4 4 1 1 4 1 0 5 31	5 0 2 5 2 1 2 3 0 0 0 20 SIP 10 20 8	3 4 0 0 2 2 2 3 2 0 0 0 0 0 0 0 0 0 0 0 0 0	9 15 4 12 5 4 3 6 0 0 0 0 58	1 3 1 2 1 1 0 0 0 0 Pe	1 1 1 0 2 2 3 0 0 0 0 0 9	ST 1 1 0 1 1 1 0 0 1 1 0 0 1 1 0 0 1	0 0 0 0 0 0 0 Peri	0 1 0 0 1 0 0 0 0 1 1 0 0 0 1 1 0 0 0 1 1 0 0 0 1 1 0 0 0 1 1 0 0 0 1 1 0 0 0 1 1 0 0 0 1 1 0 0 0 1 1 0 0 1	+/10 -7 0 -9 -19 -6 -16 5 3 -1 ONE	1st FG% 3PT% FT% 2nd FG% 3PT% FT% GM FG% 3PT% Deac	8-27 6 2-11 2-4 14-33 6 4-13 6-9 22-60 6 6-24 8-13	29.6° 18.2° 50° 42.4° 30.8° 96.7° 25.0° 61.5°
10 Hayden Brown 23 Gregory 19G <sup>2</sup> 2 Chico Carter, 5 Meechie John 31 Verdonk 1 Jacobi Wright 12 Zachary Davis 30 Daniel Hankin 44 Ford Cooper J Team Totals  Biggest lead  Best Scoring Run	Jackson II F C C Jr. G son G mans- s-Sanford r 16 (2 nd 2:3	Min 20:50 35:56 12:49 37:06 34:15 13:06 24:31 17:09 04:05 00:13	FG MA 4-7 5-20 2-3 5-10 2-10 0-0 1-4 0-2 0-0 USC USC	3P M-A 0-2 2-8 0-0 2-4 1-7 0-0 1-3 0-0 0-0 0-0 0-0	FT M-A 1-2 3-5 0-0 0-0 0-0 0-0 0-0 0-0 0-0 0-0 8-13  Point Turno Paint	0 0 0 1 1 0 0 1 0 0 2 5 5 6 6 6 6 6 6 6 6 6 6 6 6 6 6 6 6 6	DR 2 7 2 3 3 1 1 3 1 0 3 26 Char	7 2 4 4 1 1 4 1 0 5 31	5 0 2 5 2 1 2 3 0 0 0 20 SIP 10 20	3 4 0 0 2 2 2 3 2 2 0 0 0 0 0 0 0 0 0 0 0 0	9 115 4 112 5 4 3 6 0 0 0 0 0 558	AS 1 3 1 2 1 1 0 0 0 0 Pe	1 1 1 0 2 2 3 0 0 0 0 0 9	ST 1 1 0 1 1 1 0 0 1 1 0 0 1 1 0 0 1	Blo BS 0 0 1 0 0 0 0 0 0 0 0 0 0 0 0 0 0 0 0	0 1 0 0 1 0 0 0 0 1 1 0 0 0 1 1 0 0 0 1 1 0 0 0 1 1 0 0 0 1 1 0 0 0 1 1 0 0 0 1 1 0 0 0 1 1 0 0 0 1 1 0 0 1	+/10 -7 0 -9 -19 -6 -16 5 3 -1 ONE	1st FG% 3PT% FT% 2nd FG% 3PT% FT% GM FG% 3PT% Description	8-27 6 2-11 2-4 14-33 6 4-13 6-9 22-60 6 6-24 8-13	29.6° 18.2° 50° 42.4° 30.8° 96.7° 25.0° 61.5°

GAMECOCK





#### GAME 19 Columbia, S.C. Colonial Life Arena Jan. 21, 2023 Jackson scores career-high 30 ; first 30-point game for a Gamecock freshman since 2010

COLUMBIA, S.C. (AP) — Johni Broome had a season-high 27 points and 11 rebounds as No. 16 Auburn took control late in the opening half to run past struggling South Carolina 81-66 on Saturday.

Broome's performance helped the Tigers to their fifth straight win and offset a career-best 30 points from Gamecocks' freshman Gregory "GG" Jackson II.

The 6-foot-10 Broome took full advantage of South Carolina's undersized interior for the Tigers (16-3, 6-1 Southeastern Conference).

He hit 12 of his 17 shots in 30 minutes for his sixth double-double this season and fifth against an SEC opponent.

Auburn got out in front early, but the Gamecocks (8-11, 1-5) were still in the game despite shooting less than 20% from the floor and not hitting a field goal for more than five minutes in the first half. That's when the Tigers closed the half with a 12-3 run and eventually led by as many as 26 points in the final 20 minutes.

The Gamecocks finished a three-game homestand with three double-digit losses, all after a stunning win over Kentucky at Rupp Arena on Jan. 10. South Carolina has not led any SEC home game at any point this season.

Wendell Green Jr. had 16 points and Jaylin Williams had 12 for Auburn.

Meechie Johnson was South Carolina's only other player in double figures with 11 points.

# 60



81

#### **GAME 20**

Gainesville, Fla. Exactech Arena Jan. 25, 2023 Gray, Jackson II both have double-doubles to lead Carolina

GAINESVILLE, Fla. - Florida won for the fifth time in its last six SEC games Wednesday night, defeating South Carolina, 81-60. The Gators star big man, Colin Castleton, led the team with 18 points thanks to an efficient 7-of-10 shooting night on the team's home floor. Florida shot 47.0 percent (31-for-66) for the game.

The Gamecocks shot just 36.7 percent (22-of-60). It marked the team's fifth time shooting below 40 percent in seven conference games played this season.

Carolina trailed by just eight at the break, 34-26, as the team's exchanged buckets on both ends of the floor for portions of the opening 20 minutes. Junior forward Josh Gray was effective for the Gamecocks with seven points and five rebounds in the first half.

Florida used a 12-2 run to open up the second half that pushed its lead to 16, 46-30, with 16:30 to go. Carolina would cut it to 11 but 2 minutes later but the Gators used another big run to extend the lead to 25, 62-37, with just over 10 minutes to go.

Florida turned 15 Gamecock turnovers into 16 points and also scored 21 fastbreak points to Carolina's three.

Four of the Gators' starters scored in double figures alongside Castleton. They also got 15 points off the bench from Kowacie Reeves, who knocked down a trio

Gray (11 points and 13 rebounds) and freshman forward Gregory "GG" Jackson II (20 points and 10 rebounds) each finished with a double-double for South Carolina. It marks the first time two Gamecocks had a double-double in the same game since Maik Kotsar and Keyshawn Bryant on Feb. 26, 2020 vs. Georgia in Columbia.





ing streak to the Gamecocks.

#### Athens, Ga. Stegeman Coliseum Jan. 28, 2023 Bulldogs snapped a 12-game losing streak to

GAME 21

the Gamecocks that dated back to Jan. 4, 2017 **ATHENS, Ga.** — Kario Oquendo scored all eight of Georgia's overtime points and the Bulldogs beat South Carolina 81-78 on Saturday, snapping a 12-game los-

Jacobi Wright hit a 3-pointer to give the Gamecocks (8-13, 1-7 SEC) a two-point lead in overtime before Oquendo answered with a transition layup and four free throws for a four-point lead, Georgia's largest, with 2:25 remaining.

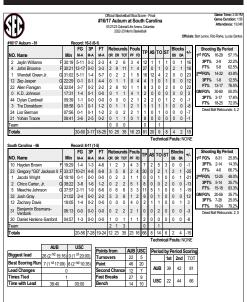
Trailing by two, South Carolina's Gregory "GG" Jackson missed the second of two free throws, Oquendo was fouled grabbing the rebound and he made 1 of 2 at the line. Jackson then missed a desperation turnaround 3-pointer that bounced off the back of the rim.

Oquendo made 10 of 15 from the line and finished with 16 points. Mardrez McBride made five 3-pointers and scored 17 points to lead Georgia (14-7, 4-4). Frank Anselem had 12 points and Terry Roberts 10.

Jackson scored 18 points with nine rebounds for the Gamecocks and Hayden Brown had 17 points and 10 rebounds before fouling out late in regulation. Wright made four 3-pointers and scored 13 points, Chico Carter Jr. hit four 3-pointers for his 12 points and Meechie Johnson added 11.

Georgia had not beaten South Carolina since March 11, 2016 in the SEC tournament and it didn't look like they would Saturday after trailing by 10 with 6 1/2 minutes left in regulation. But the Bulldogs tied it with a 10-0 run and a game with 13 lead changes and 10 ties remained tight.

#### GAME 19





<u>a Livestats</u>

								I Basi	aroli													uration: 21
NC	744				01/250	23 Exacte	ch A	ena at		en C.	00	nnel		, Gair	esvil	0					Attens	dance: 7,8
Court	h Carolina - 60		De	cord: 8	19 /1.6	a											Offi	sials: 1	Tany G	reene, Ow	en Shortt,	Keith Kimi
				FG	3P	FT	Re	bou	nds	For	uls	<b>~</b> 0		**		Blo	cks			Shootii	ng By P	eriod
NO.	Name		Min	M-A	M-A	M-A	OR	DR	TOT	PF	FD	IP	AS	то	ST	BS	ВА	+/-	1 <sup>st</sup>	FG%	10-29	34.5%
10	Hayden Brown	n F	08:59	1-3	0-1	0-0	0	1	1	5	0	2	0	3	1	0	1	-12	Ш	3PT%	3-10	30.0%
23	Gregory "GG"	Jackson II F	31:42	7-18	1-3	5-8	2	8	10	1	7	20	2	2	1	1	1	-21	Ш	FT%	3-3	100%
1	Jacobi Wright	G	25:31	1-7	0-1	0-0	0	1	1	0	0	2	2	0	2	0	1	-10	2 <sup>nd</sup>	FG%	12-31	38.79
2	Chico Carter, .	Jr. G	31:08	5-8	2-3	0-0	0	2	2	0	0	12	0	1	0	0	1	-19		3PT%	2-4	50.0%
	Meechie John	son G	29:56	1-7	1-4	0-0	0	1	1	2	0	3	0	3	1	0	3	-25		FT%	8-16	50%
	Josh Gray		20:39	4-8	0-0	3-7	5	8	13	3	6	11	0	0	0	1	0	-12	GM	IFG%	22-60	36.79
12	Zachary Davis		15:50	0-2	0-1	2-2	2	1	3	2	1	2	2	0	0	0	1	-8	Ш	3PT%	5-14	35.79
31	Benjamin Bosi Verdonk		09:38	0-1	0-0	0-0	0	1	1	1	0	0	0	3	0	1	1	-9	L	FT% Dead	11-19 Rall Reb	57.9% nunds:4
	Daniel Hankins		09:14	2-3	0-0	0-0	1	1	2	1	0	4	1	1	0	0	0	-5				
	Ford Cooper J		08:11	1-1	1-1	0-0	0	2	2	1	0	3	1	1	0	0	0	9				
	Tre-Vaughn M	inott	03:38	0-0	0-0	1-2	0	1	1	0	1	1	0	0	0	0	0	5				
	Eli Sparkman		02:47	0-0	0-0	0-0	0	2	2	0	0	0	0	0	0	0	0	1				
21	Ja'Von Bensor	n	02:47	0-2	0-0	0-0	0	1	1	0	0	0	0	1	0	1	0	1				
Tear	n						2	3	5			0		0								
Tota	ıls			22-60	5-14	11-19	12	33	45	16	15	60	8	15	5	4	9	-21				
												-						10:14				
loric	da - 81		Re	cord: 1								_	_	_	_				_			
				FG	3P	FT		ebou			uls	TP	AS	то	ST		icks	+/-			ng By P	
NO.	. Name		Min	FG M-A	3P M-A	FT M-A	OR	DR	TOT	PF	FD	Ϊ.				BS	ВА	+/-		FG%	14-31	45.29
NO.	Name Colin Castleto		Min 21:55	FG M-A 7-10	3P M-A 0-1	FT M-A 4-5	OR 1	DR 2	тот	PF 3	FD 4	18	3	2	0	88	BA 0	+/- 27		FG% 3PT%	14-31 3-13	45.29 23.19
NO. 12 0	Name Colin Castletor Myreon Jones	G	Min 21:55 33:10	FG M-A 7-10 3-10	3P M-A 0-1 0-3	FT M-A 4-5 3-3	OR 1 3	DR 2 7	TOT 3 10	9F 3 1	FD 4 2	18	3	2	0	8S 4 0	BA 0 1	13	1 <sup>st</sup>	FG% 3PT% FT%	14-31 3-13 3-5	45.29 23.19 609
NO. 12 0 5	Name Colin Castletor Myreon Jones Will Richard	G G	Min 21:55 33:10 27:08	FG M-A 7-10 3-10 2-9	3P M-A 0-1 0-3 2-7	FT M-A 4-5 3-3 4-4	OR 1 3	2 7 6	3 10 7	3 1 0	4 2 5	18 9 10	3 8 2	0	0 1	4 0 1	0 1	13 29	1 <sup>st</sup>	FG% 3PT% FT% FG%	14-31 3-13 3-5 17-35	45.29 23.19 609 48.69
NO. 12 0 5	Name Colin Castletor Myreon Jones Will Richard Kyle Lofton	G G	Min 21:55 33:10 27:08 30:13	FG M-A 7-10 3-10 2-9 5-7	3P M-A 0-1 0-3 2-7 0-2	FT M-A 4-5 3-3 4-4 0-0	0R 1 3 1	2 7 6 3	3 10 7 3	3 1 0 1	4 2 5 0	18 9 10	3 8 2 3	2 0 1 0	0 1 1 3	8S 4 0 1	0 1 1 0	13 29 30	1 <sup>st</sup>	FG% 3PT% FT% FG% 3PT%	14-31 3-13 3-5 17-35 4-14	45.2% 23.1% 60% 48.6% 28.6%
NO. 12 0 5 11 24	Name Colin Castletor Myreon Jones Will Richard Kyle Lofton Riley Kugel	G G G	Min 21:55 33:10 27:08 30:13 26:32	FG M-A 7-10 3-10 2-9 5-7 6-9	3P M-A 0-1 0-3 2-7 0-2 2-4	FT M-A 4-5 3-3 4-4 0-0 0-2	1 3 1 0	2 7 6 3	3 10 7 3 1	9F 3 1 0 1 1	4 2 5 0 2	18 9 10 10	3 8 2 3 0	2 0 1 0 0	0 1 1 3 3	4 0 1 0 0	0 1 1 0 0	13 29 30 3	1 <sup>st</sup> 2 <sup>nd</sup>	FG% 3PT% FT% FG% 3PT% FT%	14-31 3-13 3-5 17-35 4-14 9-12	45.2% 23.1% 60% 48.6% 28.6% 75%
NO. 12 0 5 11 24 14	Name Colin Castletor Myreon Jones Will Richard Kyle Lofton Riley Kugel Kowacie Reev	G G G	Min 21:55 33:10 27:08 30:13 26:32 21:19	FG M-A 7-10 3-10 2-9 5-7 6-9 6-12	3P M-A 0-1 0-3 2-7 0-2 2-4 3-7	FT MA 4-5 3-3 4-4 0-0 0-2 0-1	1 3 1 0 0	2 7 6 3 1 4	TOT 3 10 7 3 1 4	3 1 0 1 1 0	4 2 5 0 2	18 9 10 10 14 15	3 8 2 3 0	2 0 1 0 0	0 1 1 3 3	8S 4 0 1 0 0 2	0 1 1 0 0 1	13 29 30 3 7	1 <sup>st</sup> 2 <sup>nd</sup>	FG% 3PT% FT% FG% 3PT% FT%	14-31 3-13 3-5 17-35 4-14 9-12 31-66	45.2% 23.1% 60% 48.6% 28.6% 75% 47.0%
NO. 12 0 5 11 24 14 33	Name Colin Castletor Myreon Jones Will Richard Kyle Lofton Riley Kugel Kowacie Reev Jason Jitoboh	G G G	Min 21:55 33:10 27:08 30:13 26:32 21:19 14:48	FG M-A 7-10 3-10 2-9 5-7 6-9 6-12 2-4	3P M-A 0-1 0-3 2-7 0-2 2-4 3-7 0-0	FT M-A 4-5 3-3 4-4 0-0 0-2 0-1 1-2	0R 1 3 1 0 0 0	2 7 6 3 1 4 2	TOT 3 10 7 3 1 4 2	3 1 0 1 1 5	4 2 5 0 2 1	18 9 10 10 14 15 5	3 8 2 3 0 0	2 0 1 0 0 0 1	0 1 1 3 3 1	8S 4 0 1 0 0 2 2 2	BA 0 1 1 0 0 1 1 0	13 29 30 3 7	1 <sup>st</sup> 2 <sup>nd</sup>	FG% 3PT% FT% FG% 3PT% FT% 1FG% 3PT%	14-31 3-13 3-5 17-35 4-14 9-12 31-66 7-27	45.2% 23.1% 60% 48.6% 28.6% 75% 47.0% 25.9%
NO. 12 0 5 11 24 14 33 2	Name Colin Castletor Myreon Jones Will Richard Kyle Lofton Riley Kugel Kowacie Reev Jason Jitoboh Trey Bonham	G G G	Min 21:55 33:10 27:08 30:13 26:32 21:19 14:48 12:31	FG M-A 7-10 3-10 2-9 5-7 6-9 6-12 2-4 0-3	3P M-A 0-1 0-3 2-7 0-2 2-4 3-7 0-0 0-2	FT M-A 4-5 3-3 4-4 0-0 0-2 0-1 1-2 0-0	0R 1 3 1 0 0 0 0	DR 2 7 6 3 1 4 2 3	TOT 3 10 7 3 1 4 2 3	9F 3 1 0 1 1 0 5 0	4 2 5 0 2 1 1	18 9 10 10 14 15 5 0	3 8 2 3 0 0 0 4	2 0 1 0 0 0 1	0 1 1 3 3 1 0	8S 4 0 1 0 0 2 2	BA 0 1 1 0 0 1 1 0 1	13 29 30 3 7 -3 3	1 <sup>st</sup> 2 <sup>nd</sup>	FG% 3PT% FT% FG% 3PT% FT% 1FG% 3PT% FT%	14-31 3-13 3-5 17-35 4-14 9-12 31-66 7-27 12-17	45.2% 23.1% 60% 48.6% 75% 47.0% 25.9% 70.6%
NO. 12 0 5 11 24 14 33 2 4	Name  Colin Castletor Myreon Jones Will Richard Kyle Lofton Riley Kugel Kowacie Reev Jason Jiroboh Trey Bonham Niels Lane	G G G	Min 21:55 33:10 27:08 30:13 26:32 21:19 14:48 12:31 05:30	FG M-A 7-10 3-10 2-9 5-7 6-9 6-12 2-4 0-3 0-0	3P M-A 0-1 0-3 2-7 0-2 2-4 3-7 0-0 0-2 0-0	FT M-A 4-5 3-3 4-4 0-0 0-2 0-1 1-2 0-0 0-0	0R 1 3 1 0 0 0 0 0	2 7 6 3 1 4 2 3	TOT 3 10 7 3 1 4 2 3 0	9F 3 1 0 1 1 0 5 0 5	FD 4 2 5 0 2 1 1 0 0	18 9 10 10 14 15 5 0	3 8 2 3 0 0 4 1	2 0 1 0 0 0 1 0 0	0 1 1 3 3 1 0 1	8S 4 0 1 0 0 2 2 0 0	BA 0 1 1 0 0 1 0 1 0	13 29 30 3 7 -3 6	1 <sup>st</sup> 2 <sup>nd</sup>	FG% 3PT% FT% FG% 3PT% FT% 1FG% 3PT% FT%	14-31 3-13 3-5 17-35 4-14 9-12 31-66 7-27 12-17	45.2% 23.1% 60% 48.6% 75% 47.0% 25.9% 70.6%
NO. 12 0 5 11 24 14 33 2 4 13	Name  Colin Castletor Myreon Jones Will Richard Kyle Lofton Riley Kugel Kowacie Reev Jason Jitoboh Trey Boham Niels Lane Aleks Szymcz	G G G G	Min 21:55 33:10 27:08 30:13 26:32 21:19 14:48 12:31 05:30 03:12	FG M-A 7-10 3-10 2-9 5-7 6-9 6-12 2-4 0-3 0-0 0-1	3P M-A 0-1 0-3 2-7 0-2 2-4 3-7 0-0 0-2 0-0 0-1	FT M-A 4-5 3-3 4-4 0-0 0-2 0-1 1-2 0-0 0-0 0-0	0R 1 3 1 0 0 0 0 0	2 7 6 3 1 4 2 3 0	TOT 3 10 7 3 1 4 2 3 0	9F 3 1 0 1 1 0 5 0 5	4 2 5 0 2 1 1 0 0	18 9 10 10 14 15 5 0 0	3 8 2 3 0 0 0 4 1	2 0 1 0 0 0 1 0 0 0	0 1 1 3 3 1 0 1 0	8S 4 0 1 0 0 2 2 0 0	BA 0 1 1 0 0 1 0 1 0 0 0	13 29 30 3 7 -3 6 -3	1 <sup>st</sup> 2 <sup>nd</sup>	FG% 3PT% FT% FG% 3PT% FT% 1FG% 3PT% FT%	14-31 3-13 3-5 17-35 4-14 9-12 31-66 7-27 12-17	45.2% 23.1% 60% 48.6% 75% 47.0% 25.9% 70.6%
NO. 12 0 5 11 24 14 33 2 4 13	Name Colin Castletor Myreon Jones Will Richard Kyle Lofton Riley Kugel Kowacie Reev Jason Jitoboh Trey Bonham Niels Lane Aleks Szymcz Denzel Aberde	G G G G	Min 21:55 33:10 27:08 30:13 26:32 21:19 14:48 12:31 05:30 03:12 01:58	FG M-A 7-10 3-10 2-9 5-7 6-9 6-12 2-4 0-3 0-0 0-1 0-1	3P M-A 0-1 0-3 2-7 0-2 2-4 3-7 0-0 0-2 0-0 0-1 0-0	FT M-A 4-5 3-3 4-4 0-0 0-2 0-1 1-2 0-0 0-0 0-0 0-0	0R 1 3 1 0 0 0 0 0 0 0 0 0 0 0 0	2 7 6 3 1 4 2 3 0 0	3 10 7 3 1 4 2 3 0 0	9F 3 1 0 1 1 0 5 0 5 0 0	4 2 5 0 2 1 1 0 0 0 0	18 9 10 10 14 15 5 0 0	3 8 2 3 0 0 0 4 1 0	2 0 1 0 0 0 1 0 0 1	0 1 1 3 3 1 0 1 0 0	8S 4 0 1 0 0 0 2 2 0 0 0 0 0 0	BA 0 1 1 0 0 1 1 0 0 0 0 0 0	13 29 30 3 7 -3 6 -3 -1	1 <sup>st</sup> 2 <sup>nd</sup>	FG% 3PT% FT% FG% 3PT% FT% 1FG% 3PT% FT%	14-31 3-13 3-5 17-35 4-14 9-12 31-66 7-27 12-17	45.2% 23.1% 60% 48.6% 75% 47.0% 25.9% 70.6%
NO. 12 0 5 11 24 14 33 2 4 13 10 20	Name Colin Castletor Myreon Jones Will Richard Kyle Lofton Riley Kugel Kowacie Reev Jason Jitoboh Trey Bonham Niels Lane Aleks Szymcz Denzel Aberde Jack May	G G G G	Min 21:55 33:10 27:08 30:13 26:32 21:19 14:48 12:31 05:30 03:12 01:58 00:52	FG M-A 7-10 3-10 2-9 5-7 6-9 6-12 2-4 0-3 0-0 0-1 0-1 0-0	3P M-A 0-1 0-3 2-7 0-2 2-4 3-7 0-0 0-2 0-0 0-1 0-0 0-0	FT M-A 4-5 3-3 4-4 0-0 0-2 0-1 1-2 0-0 0-0 0-0 0-0 0-0	0R 1 3 1 0 0 0 0 0 0 0 0 0 0 0 0 0 0	2 7 6 3 1 4 2 3 0 0	3 10 7 3 1 4 2 3 0 0 0 0 0 0	3 1 0 1 1 0 5 0 5 0 0	4 2 5 0 2 1 1 0 0 0 0	18 9 10 10 14 15 5 0 0 0	3 8 2 3 0 0 0 4 1 0 0	2 0 1 0 0 0 1 0 0 1 0	0 1 1 3 3 1 0 0 0 0 0	8S 4 0 1 0 0 2 2 0 0 0 0 0 0 0	BA 0 1 1 0 0 1 0 0 0 0 0 0	13 29 30 3 7 -3 6 -3 -1	1 <sup>st</sup> 2 <sup>nd</sup>	FG% 3PT% FT% FG% 3PT% FT% 1FG% 3PT% FT%	14-31 3-13 3-5 17-35 4-14 9-12 31-66 7-27 12-17	45.2% 23.1% 60% 48.6% 75% 47.0% 25.9% 70.6%
NO. 12 0 5 11 24 14 33 2 4 13 10 20 21	Name Colin Castleto Myreon Jones Will Richard Kyle Lofton Riley Kugel Kowacie Reev Jason Jitoboh Trey Bonham Niels Lane Aleks Szymcz Denzel Aberde Jack May Alex Klatsky	G G G G	Min 21:55 33:10 27:08 30:13 26:32 21:19 14:48 12:31 05:30 03:12 01:58	FG M-A 7-10 3-10 2-9 5-7 6-9 6-12 2-4 0-3 0-0 0-1 0-1	3P M-A 0-1 0-3 2-7 0-2 2-4 3-7 0-0 0-2 0-0 0-1 0-0	FT M-A 4-5 3-3 4-4 0-0 0-2 0-1 1-2 0-0 0-0 0-0 0-0	0R 1 3 1 0 0 0 0 0 0 0 0 0 0 0 0 0 0 0 0 0	2 7 6 3 1 4 2 3 0 0 0 0	3 10 7 3 1 4 2 3 0 0 0 0 0 0 0	9F 3 1 0 1 1 0 5 0 5 0 0	4 2 5 0 2 1 1 0 0 0 0	18 9 10 10 14 15 5 0 0 0 0	3 8 2 3 0 0 0 4 1 0	2 0 1 0 0 0 1 0 0 0 1 0 0	0 1 1 3 3 1 0 1 0 0	8S 4 0 1 0 0 0 2 2 0 0 0 0 0 0	BA 0 1 1 0 0 1 1 0 0 0 0 0 0	13 29 30 3 7 -3 6 -3 -1	1 <sup>st</sup> 2 <sup>nd</sup>	FG% 3PT% FT% FG% 3PT% FT% 1FG% 3PT% FT%	14-31 3-13 3-5 17-35 4-14 9-12 31-66 7-27 12-17	45.2% 23.1% 60% 48.6% 75% 47.0% 25.9% 70.6%
NO. 12 0 5 11 24 14 33 2 4 13 10 20 21 Tear	Name Colin Castleton Myreon Jones Will Richard Kyle Lofton Riley Kugel Kowacie Reev Jason Jitoboh Trey Bonham Niels Lane Aleks Szymcz Denzel Aberde Jack May Alex Klatsky	G G G G	Min 21:55 33:10 27:08 30:13 26:32 21:19 14:48 12:31 05:30 03:12 01:58 00:52	FG M-A 7-10 3-10 2-9 5-7 6-9 6-12 2-4 0-3 0-0 0-1 0-1 0-0 0-0	3P M-A 0-1 0-3 2-7 0-2 2-4 3-7 0-0 0-2 0-0 0-1 0-0 0-0	FT M-A 4-5 3-3 4-4 0-0 0-2 0-1 1-2 0-0 0-0 0-0 0-0 0-0 0-0	0R 1 3 1 0 0 0 0 0 0 0 0 0	2 7 6 3 1 4 2 3 0 0 0 0 0	3 10 7 3 1 4 2 3 0 0 0 0 0 0 3	9F 3 1 0 1 1 0 5 0 0 0 0 0	5 0 2 1 1 0 0 0 0	18 9 10 10 14 15 5 0 0 0 0	3 8 2 3 0 0 0 4 1 0 0 0	2 0 1 0 0 0 1 0 0 0 1 0 0 0	0 1 1 3 3 1 0 1 0 0 0	8S 4 0 1 0 0 2 2 0 0 0 0 0 0	BA 0 1 1 0 0 0 1 1 0 0 0 0 0 0 0	13 29 30 3 7 -3 3 6 -3 -1 -3 -3	1 <sup>st</sup> 2 <sup>nd</sup>	FG% 3PT% FT% FG% 3PT% FT% 1FG% 3PT% FT%	14-31 3-13 3-5 17-35 4-14 9-12 31-66 7-27 12-17	45.2% 23.1% 60% 48.6% 75% 47.0% 25.9% 70.6%
NO. 12 0 5 11 24 14 33 2 4 13 10 20 21	Name Colin Castleton Myreon Jones Will Richard Kyle Lofton Riley Kugel Kowacie Reev Jason Jitoboh Trey Bonham Niels Lane Aleks Szymcz Denzel Aberde Jack May Alex Klatsky	G G G G	Min 21:55 33:10 27:08 30:13 26:32 21:19 14:48 12:31 05:30 03:12 01:58 00:52	FG M-A 7-10 3-10 2-9 5-7 6-9 6-12 2-4 0-3 0-0 0-1 0-1 0-0	3P M-A 0-1 0-3 2-7 0-2 2-4 3-7 0-0 0-2 0-0 0-1 0-0 0-0	FT M-A 4-5 3-3 4-4 0-0 0-2 0-1 1-2 0-0 0-0 0-0 0-0 0-0	0R 1 3 1 0 0 0 0 0 0 0 0 0 0 0 0 0 0 0 0 0	2 7 6 3 1 4 2 3 0 0 0 0	3 10 7 3 1 4 2 3 0 0 0 0 0 0 0	3 1 0 1 1 0 5 0 5 0 0	FD 4 2 5 0 2 1 1 0 0 0 0 0 0 0 15	18 9 10 10 14 15 5 0 0 0 0 0 81	3 8 2 3 0 0 0 4 1 0 0 0 0	2 0 1 0 0 0 1 0 0 0 1 0 0 0 0 5	0 1 1 3 3 1 0 1 0 0 0 0	8S 4 0 1 0 0 2 2 2 0 0 0 0 0 0	BA 0 1 1 0 0 0 1 0 0 0 0 0 0 0 0	13 29 30 3 7 -3 3 6 -3 -1 -3 -3	1 <sup>st</sup> 2 <sup>nd</sup> GM	FG% 3PT% FT% FG% 3PT% FT% 1FG% 3PT% FT%	14-31 3-13 3-5 17-35 4-14 9-12 31-66 7-27 12-17	45.2% 23.1% 60% 48.6% 75% 47.0% 25.9% 70.6%
NO. 12 0 5 11 24 14 33 2 4 13 10 20 21 Tear	Name Colin Castleton Myreon Jones Will Richard Kyle Lofton Riley Kugel Kowacie Reev Jason Jitoboh Trey Bonham Niels Lane Aleks Szymcz Denzel Aberde Jack May Alex Klatsky	G G G G	Min 21:55 33:10 27:08 30:13 26:32 21:19 14:48 12:31 05:30 03:12 01:58 00:52	FG M-A 7-10 3-10 2-9 5-7 6-9 6-12 2-4 0-3 0-0 0-1 0-1 0-0 0-0	3P M-A 0-1 0-3 2-7 0-2 2-4 3-7 0-0 0-2 0-0 0-1 0-0 0-0 0-0	FT MA 4-5 3-3 4-4 0-0 0-2 0-1 1-2 0-0 0-0 0-0 0-0 0-0 12-17	0R 1 3 1 0 0 0 0 0 0 0 0 0	2 7 6 3 1 4 2 3 0 0 0 0 0 2 3 3	3 10 7 3 1 4 2 3 0 0 0 0 0 3 36	9F 3 1 0 1 1 1 0 5 0 0 0 0 0 0	FD 4 2 5 0 2 1 1 0 0 0 0 0 0 15	18 9 10 10 14 15 5 0 0 0 0 0 81	3 8 2 3 0 0 0 4 1 0 0 0 0 0 21	2 0 1 0 0 0 1 0 0 0 1 0 0 0 5	0 1 1 3 3 1 0 0 0 0 0 0	8S 4 0 1 0 0 2 2 0 0 0 0 0 0 0 0 0 D Lane	BA 0 1 1 0 0 0 1 0 0 0 0 0 0 0 0 0 0 0 0	13 29 30 3 7 -3 3 6 -3 -1 -3 -3	1 <sup>st</sup> 2 <sup>nd</sup> GM	FG% 3PT% FT% FG% 3PT% FT% 1FG% 3PT% FT%	14-31 3-13 3-5 17-35 4-14 9-12 31-66 7-27 12-17	45.2% 23.1% 60% 48.6% 75% 47.0% 25.9% 70.6%
NO. 12 0 5 11 24 14 33 2 4 13 10 20 21 Tear	Name Colin Castletor Myreon Jones Will Richard Kyle Lotton Riley Kugel Kowacie Reev Jason Jiboboh Trey Bonham Niels Lane Aleks Szymcz Denzel Aberde Jack May Alex Klatsky n Isl	G G G G G G G G G G G G G G G G G G G	Min 21:55 33:10 27:08 30:13 26:32 21:19 14:48 12:31 05:30 03:12 01:58 00:52 UF	FG M-A 7-10 3-10 2-9 5-7 6-9 6-12 2-4 0-3 0-0 0-1 0-0 0-0 31-66	3P M-A 0-1 0-3 2-7 0-2 2-4 3-7 0-0 0-2 0-0 0-1 0-0 0-0 7-27	FT M-A 4-5 3-3 4-4 0-0 0-2 0-1 1-2 0-0 0-0 0-0 0-0 0-0 12-17	0R 1 3 1 0 0 0 0 0 0 0 0 0	2 7 6 3 1 4 2 3 0 0 0 0 0 2 30	3 10 7 3 1 4 2 3 0 0 0 0 0 3 3 36	9F 3 1 0 1 1 0 5 0 0 0 0 0 0	FD 4 2 5 0 2 1 1 0 0 0 0 0 0 15	18 9 10 10 14 15 5 0 0 0 0 0 81 Tech	3 8 2 3 0 0 0 4 1 0 0 0 0 0 1 21 hnics	2 0 1 0 0 0 1 0 0 0 1 0 0 0 1 0 0 0 0 1 0	0 1 1 3 3 1 0 0 0 0 0 0 0 0	8S 4 0 1 0 0 2 2 0 0 0 0 0 0 0 0 0 0 D Corin	BA 0 1 1 0 0 0 1 0 0 0 0 0 0 0 0 0 0 0 0	13 29 30 3 7 -3 3 6 -3 -1 -3 -3	1 <sup>st</sup> 2 <sup>nd</sup> GM	FG% 3PT% FT% FG% 3PT% FT% 1FG% 3PT% FT%	14-31 3-13 3-5 17-35 4-14 9-12 31-66 7-27 12-17	45.2% 23.1% 60% 48.6% 75% 47.0% 25.9% 70.6%
NO. 12 0 5 11 24 14 33 2 4 13 10 20 21 Tear	Name Colin Castletot Myreon Jones Will Richard Kyle Lotton Riley Kugel Kowacie Reev Jason Jihoboh Trey Bonham Niels Lane Aleks Szymcz Denzel Aberde Jack May Alex Klatsky n jest lead	G G G G G G G G G G G G G G G G G G G	Min 21:55 33:10 27:08 30:13 26:32 21:19 14:48 12:31 05:30 00:52 UF	FG N-A 7-10 3-10 2-9 5-7 6-9 6-12 2-4 0-3 0-0 0-1 0-1 0-0 0-0 31-66	3P M-A 0-1 0-3 2-7 0-2 2-4 3-7 0-0 0-2 0-0 0-1 0-0 0-0 0-0 7-27	FT M-A 4-5 3-3 4-4 0-0 0-2 0-1 1-2 0-0 0-0 0-0 0-0 0-0 12-17	0R 1 3 1 0 0 0 0 0 0 0 0 0	2 7 6 3 1 4 2 3 0 0 0 0 0 2 30	3 10 7 3 1 4 2 3 0 0 0 0 0 3 3 36	9F 3 1 0 1 1 1 0 5 0 0 0 0 0 0 0	FD 4 2 5 0 2 1 1 0 0 0 0 0 0 15	18 9 10 10 14 15 5 0 0 0 0 0 81 Tech	3 8 2 3 0 0 0 4 1 0 0 0 0 0 21	2 0 1 0 0 0 1 0 0 0 1 0 0 0 5	0 1 1 3 3 1 0 0 0 0 0 0 0 0	8S 4 0 1 0 0 2 2 0 0 0 0 0 0 0 0 0 D Lane	BA 0 1 1 0 0 0 1 0 0 0 0 0 0 0 0 0 0 0 0	13 29 30 3 7 -3 3 6 -3 -1 -3 -3	1 <sup>st</sup> 2 <sup>nd</sup> GM	FG% 3PT% FT% FG% 3PT% FT% 1FG% 3PT% FT%	14-31 3-13 3-5 17-35 4-14 9-12 31-66 7-27 12-17	45.2% 23.1% 60% 48.6% 75% 47.0% 25.9% 70.6%
NO. 12 0 5 11 24 14 33 2 4 13 10 20 21 Tear Tota	Name Colin Castletot Myreon Jones Will Richard Kyle Lotton Riley Kugel Kowacie Reev Jason Jitoboh Trey Bonham Niels Lane Aleis Szymc Jack May Alex Klatsky n sigest lead gest lead t Scoring Run	G G G G G G G G G G G G G G G G G G G	Min 21:55 33:10 27:08 30:13 26:32 21:19 14:48 12:31 05:30 03:12 00:52 00:52	FG N-A 7-10 3-10 2-9 5-7 6-9 6-12 2-4 0-3 0-0 0-1 0-1 0-0 0-0 31-66	3P M-A 0-1 0-3 2-7 0-2 2-4 3-7 0-0 0-2 0-0 0-1 0-0 0-0 7-27 Points	FT MA 4-5 3-3 4-4 0-0 0-2 0-1 1-2 0-0 0-0 0-0 0-0 0-0 0-0 12-17 s from wers	0R 1 3 1 0 0 0 0 0 0 0 0 0 0 1 6	2 7 6 3 1 4 2 3 0 0 0 0 0 0 2 30	TOT 3 10 7 3 1 4 4 2 3 0 0 0 0 0 3 3 36 UI	9F 3 1 0 1 1 0 5 0 0 0 0 0 0	FD 4 2 5 0 2 1 1 0 0 0 0 0 0 15	18 9 10 10 14 15 5 0 0 0 0 0 81 Tecl	3 8 2 3 0 0 0 4 1 0 0 0 0 0 1 21 hnics	2 0 1 0 0 0 1 0 0 0 1 0 0 0 1 0 0 0 0 1 0	0 1 1 3 3 3 1 0 0 0 0 0 0 0 0 0 0 0 0 0	8S 4 0 1 0 0 2 2 0 0 0 0 0 0 0 0 0 0 D Corin	BA 0 1 1 0 0 0 1 0 0 0 0 0 0 0 0 0 0 0 0	13 29 30 3 7 -3 3 6 -3 -1 -3 -3	1 <sup>st</sup> 2 <sup>nd</sup> GM	FG% 3PT% FT% FG% 3PT% FT% 1FG% 3PT% FT%	14-31 3-13 3-5 17-35 4-14 9-12 31-66 7-27 12-17	45.2% 23.1% 60% 48.6% 75% 47.0% 25.9% 70.6%
NO. 12 0 5 11 24 14 33 2 4 13 10 20 21 Tear Tota	Name Colin Castletot Myreon Jones Will Richard Kyle Lofton Riley Kugel Kowacie Reev Jason Jitoboh Trey Bonham Niels Lane Aleks Szymcz Denzel Aberde Jask May Alex Klatsky m lis gest lead I Scoring Run I Changes	G G G G G G G G G G G G G G G G G G G	Min 21:55 33:10 27:08 30:13 26:32 21:19 14:48 12:31 05:30 03:12 01:58 00:52 UF	FG N-A 7-10 3-10 2-9 5-7 6-9 6-12 2-4 0-3 0-0 0-1 0-1 0-0 0-0 31-66	3P M-A 0-1 0-3 2-7 0-2 2-4 3-7 0-0 0-2 0-0 0-0 0-0 7-27 Points Turno Paint Secon	FT M-A 4-5 3-3 4-4 0-0 0-2 0-1 1-2 0-0 0-0 0-0 0-0 0-0 0-0 0-0 0-0 0-0 0	0R 1 3 1 0 0 0 0 0 0 0 0 0 0 1 6	2 7 6 3 1 4 2 3 0 0 0 0 0 2 30 <b>SC</b> 4 26 21	TOT 3 10 7 3 1 4 4 2 3 0 0 0 0 0 3 3 36 UI 16 40 7	9F 3 1 0 1 1 1 0 5 0 0 0 0 0 0	FD 4 2 5 0 2 1 1 0 0 0 0 0 0 15	18 9 10 10 14 15 5 0 0 0 0 0 81 Tecl	3 8 2 3 0 0 0 4 1 0 0 0 0 0 1 21 hnics	2 0 1 0 0 0 1 0 0 0 1 0 0 0 5 1 1 0 0 0 0	0 1 1 3 3 1 0 0 0 0 0 0 0 0 0 0 0 0 0 0	88 4 0 1 0 0 2 2 0 0 0 0 0 0 0 0 0 0 0 0 0	BA 0 1 1 0 0 0 1 0 0 0 0 0 0 0 0 0 0 0 0	13 29 30 3 7 -3 3 6 -3 -1 -3 -3	1 <sup>st</sup> 2 <sup>nd</sup> GM	FG% 3PT% FT% FG% 3PT% FT% 1FG% 3PT% FT%	14-31 3-13 3-5 17-35 4-14 9-12 31-66 7-27 12-17	45.2% 23.1% 60% 48.6% 75% 47.0% 25.9% 70.6%
NO. 12 0 5 11 24 14 33 2 4 13 10 20 21 Tear Tota  Bigg	Name Colin Castletot Myreon Jones Will Richard Kyle Lotton Riley Kugel Kowacie Reev Jason Jitoboh Trey Bonham Niels Lane Aleis Szymc Jack May Alex Klatsky n sigest lead gest lead t Scoring Run	G G G G G G G G G G G G G G G G G G G	Min 21:55 33:10 27:08 30:13 26:32 21:19 14:48 12:31 05:30 03:12 00:52 UF	FG M-A 7-10 3-10 2-9 5-7 6-9 6-12 2-4 0-3 0-0 0-1 0-1 0-0 0-0 31-66	3P M-A 0-1 0-3 2-7 0-2 2-4 3-7 0-0 0-2 0-0 0-0 0-0 7-27 Points Turno Paint Secon	FT M-A 4-5 3-3 4-4 0-0 0-2 0-1 1-2 0-0 0-0 0-0 0-0 12-17 s from wers	0R 1 3 1 0 0 0 0 0 0 0 0 0 0 1 6	2 7 6 3 1 4 2 3 0 0 0 0 0 0 2 30	TOT 3 10 7 3 1 4 4 2 3 0 0 0 0 0 3 3 36 UI	9F 3 1 0 1 1 0 5 0 0 0 0 0 0 1 1 6 5 0 0 0 0 0 0 0 0 0 0 0 0 0 0 0 0 0 0	FD 4 2 5 0 2 1 1 0 0 0 0 0 15	18 9 10 10 14 15 5 0 0 0 0 0 81 Tecl	3 8 2 3 0 0 0 0 4 1 0 0 0 0 0 1 21 bhnics	2 0 1 0 0 0 1 0 0 0 1 0 0 0 5 1 1 0 0 0 0	0 1 1 3 3 1 0 0 0 0 0 0 0 0 0 0 0 0 0 0	8S 4 0 1 0 0 0 2 2 0 0 0 0 0 0 0 0 0 0 TOT	BA 0 1 1 0 0 0 1 0 0 0 0 0 0 0 0 0 0 0 0	13 29 30 3 7 -3 3 6 -3 -1 -3 -3	1 <sup>st</sup> 2 <sup>nd</sup> GM	FG% 3PT% FT% FG% 3PT% FT% 1FG% 3PT% FT%	14-31 3-13 3-5 17-35 4-14 9-12 31-66 7-27 12-17	45.2% 23.1% 60% 48.6% 28.6% 75% 47.0% 25.9%

#### GAME 21

Period 43.8% 40.0% 75% 52.0% 60.0% 9.1% 16.7% 50% 41.2% 41.9% 64.3% bounds: 2,
43.8% 40.0% 75% 52.0% 66.7% 9.1% 16.7% 50% 41.2% 41.9% 64.3%
40.0% 75% 52.0% 60.0% 66.7% 9.1% 16.7% 50% 41.2% 41.9% 64.3%
75% 52.0% 60.0% 66.7% 9.1% 16.7% 50% 41.2% 41.9% 64.3%
52.0% 60.0% 66.7% 9.1% 16.7% 50% 41.2% 41.9% 64.3%
60.0% 66.7% 9.1% 16.7% 50% 41.2% 41.9% 64.3%
96.7% 9.1% 16.7% 50% 41.2% 41.9% 64.3%
9.1% 16.7% 50% 41.2% 41.9% 64.3%
50% 41.2% 41.9% 64.3%
41.2% 41.9% 64.3%
41.9% 64.3%
64.3%
bounds: 2,
Period
50.0%
71.4%
100%
46.2%
12.5%
76.5%
25.0%
0.0%
75%
46.4%
40.0%
79.3%
bounds: 4,



51



#### GAME 22

Columbia, S.C.
Colonial Life Arena
Jan. 31, 2023
Carolina has lost six-straight
games in conference play

**COLUMBIA, S.C.** – Shakeel Moore scored a career-high 22 points, Tolu Smith had 15 points and eight rebounds and Mississippi State beat South Carolina 66-51 on Tuesday night for its second SEC victory of the season.

Mississippi State (14-8, 2-7), which was coming off an 81-74 victory over No. 11 TCU behind Smith's career-high 27 points and 13 rebounds, posted back-to-back victories for the first time since opening the season 11-0.

Mississippi State closed the first half on an 11-4 run and opened the second by scoring six straight points for a 38-26 lead. The Bulldogs extended it to 66-46 after making seven straight shots and holding South Carolina without a field goal for four-plus minutes.

Gregory "GG" Jackson II led South Carolina with 15 points. Meechie Johnson also scored in double figures with 13.

Carolina shot just 34.0 percent (18-53) for the game. MSU shot 52.9 percent (27-51), including 61.9 percent (13-21) in the second half.

# 63

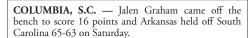


65

#### **GAME 23**

Columbia, S.C.
Colonial Life Arena
Feb. 4, 2023

Gray scores 20 points and pulls down 14 rebounds (both career highs)



Graham sank 8 of 10 shots from the floor for the Razorbacks (16-7, 5-5 Southeastern Conference), who earned their first true road win of the season. Davonte Davis hit four 3-pointers and scored 15. Anthony Black totaled 13 points six rebounds, four assists and two blocks. Ricky Council IV scored 10.

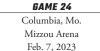
Josh Gray scored a career-high 20 points — 11 more than his previous best — for the Gamecocks (8-15, 1-9), who have lost seven straight. Gray matched his career best with 14 rebounds — set last time out in a loss to Mississippi State. Meechie Johnson also scored 20, sinking 5 of 8 shots from 3-point range. Hayden Brown added 10 points. Five players did all the scoring for the Gamecocks.

Graham had 12 points on 6-of-7 shooting and Davis buried a 3-pointer with 18 seconds left to send the Razorbacks into halftime with a 36-27 lead. Arkansas shot 57.7% from the floor before intermission (15 of 26).

The Razorbacks took their biggest lead at 47-35 on a jumper by Council with 14:05 left to play. Johnson sandwiched two 3-pointers around a Jacobi Wright layup — off a steal by Johnson — to pull the Gamecocks within 58-57 at the 5:09 mark. Gray followed with two free throws and South Carolina went ahead for the first time since leading 10-9.

Arkansas regained the lead with 2:53 remaining on two free throws from Black after he grabbed an offensive rebound and was fouled by Gray. Gray scored twice on dunks, but Council and Black answered with layups and the Razorbacks led 64-63 with 1:21 to go.





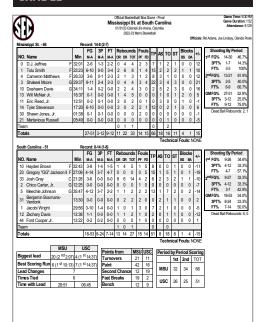
9 p.m. (ET) - SEC Network





## GAME 22

GAMECOCK



### GAME 23

۱	<b>\</b>		_						sketo													ime: 3:30
02/04/23 Colonial Life Avena, Columbia 2022-23 Ments Basketball																						ance: 11,5
Ľ	י							202	2-23 M	bris	Bask	efball					Off	rials:	Mior h	denne Vill	Howard	ucas Sant
rkan	sas - 65		R	ecord: 1																		
	Name		Min	FG M-A	3P M-A	FT M-A			Inds TOT	Fo	uls FD	ΤP	AS	то	ST	Blo	cks	+/-		Shootin		57.7%
	Makhi Mitchell	F		1-2	0-0	0-0	1	1	2	0	0	2	0	0	0	0	0	2	120	3PT%		40.0%
	Makhel Mitchel				0-0	1-2	1		4	2	2	5	0	0	0	1	0	-2		FT%	4-5	80%
0	Anthony Black			4-10	0-1	5-7	1	5	6	3	4	13	4	2	1	2	1	2	2 <sup>m</sup>	dFG%		37.9%
	Ricky Council		40:00	4-10	0-3	2-2	0		3	2	3	10	3	2	0	0	1	2		3PT% FT%	2-10 5-8	20.0%
	Davonte Davis	G	40:00		4-10	1-2	0		4	2	3	15	2	3	2	0	0	2	GA	AFG%		47.3%
	Jordan Walsh Jalen Graham		32:52	2-6 8-10	0-1	0-0	6	4	10	2	1	4 16	1	1	0	1	1	3	ľ	3PT%		26.7%
	Kamani Johns	on	01:07	0-0	0-0	0-0	0	0	0	0	0	0	0	0	0	1	0	-2	L	FT%	9-13	69.2%
ean			1				0	1	1	Ĺ		0		0	Ĺ	_		ì		Dead B	all Rebo	unds: 1, 0
otal	s			26-55	4-15	9-13	10	22	32	14	13	65	11	11	3	5	3	2				
													Te	chn	ical	Fou	ls: N	ONE				
outh	Carolina - 63		R	FG FG	3P	-9) FT	Do	hor	ınds	Fo	ule					Dic	cks		Н	Shootin	na Dr D	wlad
10.	Name		Min	M-A	M-A	M-A			TOT		FD	TP	AS	то	ST	BS		+/-		FG%		33.3%
	Havden Brown	1 F		4-13	0-3	2-4	3	1	4	3	4	10	1	2	4	0	1	-1	ľ	3PT%		25.0%
23	Gregory "GG" .	Jackson II F	33:01	3-8	2-3	1-2	0	7	7	2	3	9	0	3	0	1	0	4	L	FT%	5-8	62.5%
	Josh Gray	C		9-14	0-1	2-4	7	7	14	2	3	20	1	0	0	1	2	-2	201	dFG% 3PT%		50.0% 45.5%
	Chico Carter, . Meechie Johns		3 18:19 3 33:07	0-3 6-13	0-1 5-8	0-0 3-4	0		0	3	1	0 20	4	0	1	0	0	-7 7		5P1%	3-6	50%
															i i		•		GN	AFG%		
	Benjamin Bosi Verdonk	iidio	12:38	0-0	0-0	0-0	2		4	0	0	0	0	1	0	1	0	1		3PT%		36.8%
	Jacobi Wright		27:33	2-5	0-1	0-0		1	1	2	1	4	0	0	0	0	0	-2	L	FT%	8-14	57.1% unds: 5.
	Zachary Davis Daniel Hankins		13:14	0-2	0-2	0-0	0	0	0	1	0	0	2	1	1	0	1	-6 -4		Dead D	ali recoo	anas: o,
Геап		Tourioru	101.04		00	00	1	0	1	Ĭ	Ť	0	Ť	0	Ü	Ü	Ů	-				
Total				24-58	7-19	8-14	13		34	13	14	63	12	10	6	3	5	-2				
					•								Te	chn	ical	Fou	ls: N	ONE				
		ARK		USC	٦,	Point	e fr	om		ADL	ίlυ	ec.	-		11	D	- 10					
	est lead	13 (2 <sup>nd</sup> 17:	42) 1 (	1 <sup>st</sup> 16:5	55)	Turn			ť	8		14	P	erioc	15		oa e end	TO				
Best	Scoring Run	8 (1 <sup>st</sup> 10:0	05) 10 (	2 <sup>nd</sup> 4:1	03)	Paint		_	$\dashv$	38		34	H		+	+			_			
	Changes	ì	12			Seco			nce	10	•	12	1	RK	3	3	29	65	1			
	s Tied		3			Fast		aks	$\Box$	8		8	Ι,	JSC	2	,	36	63				
ime	with Lead	34:27		03:45		Beno	h			20	L	4	ľ,	<i>,</i>	-	'	30	6.	_			

#### GAME 24

_	
W 3 8	
1	
s	
_	

# THE LAST TIME IN SOUTH CAROLINA BASKETBALL...

## AN INDIVIDUAL ...

Scored 20 or more points:	South Carolina: Josh Gray and Meechie Johnson (20), vs. Arkansas (Feb. 4, 2023), in Columbia, S.C.
	Opponent: Shakeel Moore (22), Miss. State (Jan. 31, 2023) in Columbia, S.C.
Scored 30 or more points:	South Carolina: Gregory "GG" Jackson II (30) vs. No. 16/17 Auburn (Jan. 21, 2023) in Columbia, S.C.
Sacrad 25 an mana mainta	Opponent: Devontae Shuler (31), vs. Ole Miss (Feb. 13, 2021), in Columbia, S.C. South Carolina: Sindarius Thornwell (44) vs. Alabama (Feb. 7, 2017) in Columbia, S.C.
Scored 35 or more points:	Opponent: Emoni Bates (36), Eastern Michigan (Dec. 30, 2022), in Columbia, S.C.
Scored 40 or more points:	South Carolina: Sindarius Thornwell (44), vs. Alabama (Feb. 7, 2017) in Columbia, S.C.
Secretary of more points.	Opponent: Austin Carr (43), Notre Dame (Dec. 30, 1969) in New Orleans, La.
Collected 20 or more rebounds:	South Carolina: Sindarius Thornwell (21), vs. Alabama (Feb. 7, 2017) in Columbia, S.C.
	Opponent: Ekpe Udoh (20), Baylor, (Jan. 2, 2010) in Columbia, S.C.
Collected 15 or more rebounds:	South Carolina: Gregory "GG" Jackson II (16), vs. Western Kentucky (Dec. 22, 2022), in Columbia, S.C.
	Opponent: Henry Coleman III (15), Texas A&M (Jan. 29, 2022) in College Station, Texas
Made 12 or more field goals:	South Carolina: Jermaine Couisnard (12) vs. LSU (Feb. 19, 2022) in Columbia, S.C.
	Opponent: Johni Broome (12), No. 16/17 Auburn (Jan. 21, 2023) in Columbia, S.C.
Made 10 or more field goals:	South Carolina: Gregory "GG" Jackson II (10), vs. No. 16/17 Auburn (Jan. 21, 2023) in Columbia, S.C.
	Opponent: Olivier Nkamhoua (10), No. 8/9 Tennessee (Jan. 7, 2023), in Columbia, S.C.
Attempted 20 or more field goals:	South Carolina: Gregory "GG" Jackson II (21), vs. No. 16/17 Auburn (Jan. 21, 2023) in Columbia, S.C.
	Opponent: Iverson Molinar (20), Mississippi State (March 10, 2022) in Tampa, Fla.
Attempted 25 or more field goals:	South Carolina: Sindarius Thornwell (25), vs. Alabama (Feb. 7, 2017) in Columbia, S.C.
	Opponent: Emoni Bates (25), Eastern Michigan (Dec. 30, 2022), in Columbia, S.C.
Dished 10 or more assists:	South Carolina: Jermaine Couisnard (10), vs. Miss. State (March 3, 2020) in Columbia, S.C.
	Opponent: Wendell Green Jr. (12), No. 16/17 Auburn (Jan. 21, 2023) in Columbia, S.C.
Swiped 5 or more steals:	South Carolina: Erik Stevenson (6), vs. Princeton (Nov. 12, 2021) in Asheville, N.C.
	Opponent: Jusaun Holt (5), Georgia (Jan. 28, 2023) in Athens, Ga.
Blocked 5 or more shots:	South Carolina: Maik Kotsar (6), vs. North Greenville (Dec. 31, 2018) in Columbia, S.C.
W 1 5 2 2 4 C 11 1	Opponent: Liam Robbins (6), Vanderbilt (Jan. 3, 2023), in Nashville, Tenn.
Made 5 or more 3-point field goals:	South Carolina: Meechie Johnson (5), vs. Arkansas (Feb. 4, 2023), in Columbia, S.C.
Attempted 8 or more 3-point field goals:	Opponent: Mardrez McBride (5), Georgia (Jan. 28, 2023) in Athens, Ga. South Carolina: Meechie Johnson (8), vs. Arkansas (Feb. 4, 2023), in Columbia, S.C.
Attempted 8 of more 3-point neid goals:	Opponent: Davonte Davis (10), Arkansas (Feb. 4, 2023), in Columbia, S.C.
Made 10 or more free throws:	South Carolina: AJ Lawson (12), vs. Cleveland State (Nov. 15, 2019) in Columbia, S.C.
water to or more free throws.	Opponent: Kario Oquendo (10), Georgia (Jan. 28, 2023) in Athens, Ga.
Attempted 15 or more free throws:	South Carolina: Chris Silva (16), vs. Georgia (March 9, 2019) in Columbia, S.C.
	Opponent: Kario Oquendo (10), Georgia (Jan. 28, 2023) in Athens, Ga.
Played all 40 minutes of regulation:	South Carolina: AJ Lawson, at LSU (Jan. 16, 2021) in Baton Rouge, La.
•	Opponent: Anthony Black, Ricky Council IV & Davonte Davis, Arkansas (Feb. 4, 2023), in Columbia, S.C.
A player hit a last-second shot (within 3 seconds) to win a gan	· ·
	Opponent: JJ Frazier (Free Throws), Georgia (March 11, 2016) in Nashville, Tenn.
A player had a double-double:	South Carolina: Josh Gray (20 pts, 14 reb), vs. Arkansas (Feb. 4, 2023), in Columbia, S.C.
	Opponent: Johni Broome (27 pts, 11 reb), No. 16/17 Auburn (Jan. 21, 2023) in Columbia, S.C.
Two or more players had a double-double: South Carolina: Gregory	"GG" Jackson II (20 pts, 10 reb) & Josh Gray (11 pts, 13 reb), at Florida (Jan. 25, 2023), in Gainesville, Fla.
Opponent: Nicol	as Claxton (13 pts, 10 reb) & Derek Ogbeide (11 pts, 10 reb), Georgia (March 9, 2019) in Columbia, S.C
* *	Carolina: Sam Muldrow (16 points, 14 rebounds, 10 blocks) vs. Vanderbilt (Jan. 8, 2011) in Columbia, S.C.
**	Daniel Hackett (Southern California - 22 points, 10 rebounds, 10 assists) (Nov. 17, 2007) in Columbia, S.C.
	olina history (Chuck Eidson (25 points, 10 rebounds, 10 assists) vs. SC State (Nov. 29, 2002) in Columbia, S.C
Scored 30 or more points in back-to-back games:	South Carolina: Devan Downey, 30 vs. Kentucky (Jan. 26, 2010) in Columbia, S.C.
6 127	33 vs. Georgia (Jan. 30, 2010) in Columbia, S.C.
Scored 25 or more points in back-to-back games:	South Carolina: AJ Lawson, 25 vs. Florida A&M (Jan. 2, 2021)
	30 vs. Texas A&M (Jan. 6, 2021)

## A TEAM ...

Scored 100 or more points:	South Carolina: 105 vs. Army (Dec. 22, 2021) in Columbia, S.C.
	Opponent: 101, Arkansas (March 2, 2021) in Columbia, S.C.
Scored 50 points or less:	South Carolina: 42, vs. No. 8/9 Tennessee (Jan. 7, 2023), in Columbia, S.C.
	Opponent: 32, Wyoming (Nov. 10, 2019) in Columbia, S.C.
Scored 50 points in a half:	South Carolina: 61 (1st half), vs. Army (Dec. 22, 2021) in Columbia, S.C.
	Opponent: 50 (1st half), Texas A&M (Jan. 14, 2023), in Columbia, S.C.
Failed to score 25 points in a half:	South Carolina: 22 (1st half), vs. No. 16/17 Auburn (Jan. 21, 2023) in Columbia, S.C.
	Opponent: 24 (2nd half), Presbyterian (Dec. 11, 2022), in Columbia, S.C.

Collected 50 or more rebounds:	South Carolina: 51, vs. Western Kentucky (Dec. 22, 2022), in Columbia, S.C.
Shot 60% or better from the field:	Opponent: 51, Clemson (Dec. 18, 2021) in Clemson, S.C. South Carolina: 60.0% (39-65), vs. High Point (March 15, 2016) in Columbia, S.C.
	Opponent: 69.6% (32-46) Missouri (Feb. 28, 2013) in Columbia, S.C.
Shot 50% or better from the field:	South Carolina: 51.0% (26-51), vs. LSU (Feb. 19, 2022) in Columbia, S.C. Opponent: 52.9% (27-51), Miss. State (Jan. 31, 2023) in Columbia, S.C.
Shot less than 30% from the field:	South Carolina: 25.0% (12-48), vs. No. 8/9 Tennessee (Jan. 7, 2023), in Columbia, S.C.
Sl. 4500/ L. 440 fr 2 (4 L. 410 440 410 410 440 410 440 410 440 410 440 410 440 410 440 410 440 410 440 410 410 410 410 410	Opponent: 27.3% (15-55), Texas A&M (Feb. 8, 2020) in Columbia, S.C.
Shot 50% or better from 3-point range (at least 10 attempts):	South Carolina: 55.0% (11-20), at Kentucky (Jan. 10, 2023), in Lexington, Ky. Opponent: 51.9% (14-27), No. 22/20 Tennessee, (Feb. 5, 2022), in Columbia, S.C.
Shot 20% or less from 3-point range (at least 10 attempts):	South Carolina: 15.4% (4-26), No. 8/9 Tennessee (Jan. 7, 2023), in Columbia, S.C.
Dished 20 or more assists:	Opponent: 17.6% (3-17), No. 16/17 Auburn (Jan. 21, 2023) in Columbia, S.C. South Carolina: 21, at Georgia (Feb. 14, 2022) in Athens, Ga.
	Opponent: 21, Florida (Jan. 25, 2023), in Gainesville, Fla.
Made 35 or more shots:	South Carolina: 45, vs. Allen (Dec. 14, 2021) in Columbia, S.C.
Attempted 80 or more shots:	Opponent: 35, No. 8/9 Tennessee (Jan. 7, 2023), in Columbia, S.C. South Carolina: 82, vs. No. 5/4 Kentucky, (Feb. 8, 2022) in Columbia, S.C.
	Opponent: 83, LSU (Feb. 10, 1996) in Columbia, S.C.
Attempted 70 or more shots:	South Carolina: 72, at Vanderbilt (Jan. 3, 2023), in Nashville, Tenn. Opponent: 72, Army (Dec. 22, 2021) in Columbia, S.C.
Made 10 or more 3-pointers:	South Carolina: 13, at Georgia (Jan. 28, 2023) in Athens, Ga.
Did not make a 2 maintain	Opponent: 10, Ole Miss (Jan. 17, 2023), in Columbia, S.C.
Did not make a 3-pointer:	South Carolina: vs. USC Upstate (Nov. 6, 2018) in Columbia Opponent: Mississippi State (Feb. 23, 2022) in Columbia, S.C.
Attempted 30 or more 3-pointers:	South Carolina: 31, at Georgia (Jan. 28, 2023) in Athens, Ga.
Attempted 25 or more 3-pointers:	Opponent: 35, Wofford (Nov. 23, 2021) in Columbia, S.C. South Carolina: 28, vs. No. 16/17 Auburn (Jan. 21, 2023) in Columbia, S.C.
Attempted 25 of more 5 pointers.	Opponent: 27, Florida (Jan. 25, 2023), in Gainesville, Fla.
Made 30 or more free throws:	South Carolina: 35, vs. Alabama (Feb. 7, 2017) in Columbia, S.C.
Attempted 40 or more free throws:	Opponent: 34, Ole Miss (Feb. 13, 2021) in Columbia, S.C. South Carolina: 50, vs. Alabama (Feb. 7, 2017) in Columbia, S.C.
•	Opponent: 44, Ole Miss (Feb. 13, 2021) in Columbia, S.C.
Swiped 15 or more steals:	South Carolina: 15, at Georgia (Feb. 27, 2021) in Athens, Ga. Opponent: 15, Georgia (Jan. 28, 2023) in Athens, Ga.
Blocked 12 or more shots:	South Carolina: 12, vs. Coastal Carolina (Nov. 30, 2018) in Coulmbia, S.C.
DI 1 10 1 .	Opponent: 12, Florida (Feb. 3, 2021) in Gainesvlle, Fla.
Blocked 8 or more shots:	South Carolina: 8, vs. Army (Dec. 22, 2021) in Columbia, S.C. Opponent: 9, Florida (Jan. 25, 2023), in Gainesville, Fla.
Won by 30 or more points:	South Carolina: 30, vs. Army (Dec. 22, 2021) in Columbia, S.C.
Won by 20 or more points:	Opponent: 41, Texas A&M (Jan. 14, 2023), in Columbia, S.C. South Carolina: 30, vs. Army (Dec. 22, 2021) in Columbia, S.C.
,, on e, 20 or more points.	Opponent: 21, Florida (Jan. 25, 2023), in Gainesville, Fla.
Played a single overtime game:	Win: 74-71, at Georgetown (Dec. 3, 2022), in Washington, D.C.
Played a double overtime game:	Loss: 81-78, at Georgia (Jan. 28, 2023) in Athens, Ga. Win: 87-85 vs. WKU (Nov. 27, 2010) in Bowling Green, Ky.
	Loss: 98-88 vs. Louisville (Feb. 20, 1988) in Columbia, S.C.
South Carolina played a No. 1 Team in the country:	Win: 68-62 vs. No. 1/1 Kentucky (Jan. 26, 2010) in Columbia, S.C. Loss: 85-73 loss to No. 1/1 Tennessee (Feb. 13, 2019) in Knoxville, Tenn.
South Carolina played a top-5 opponent:	Win: 68-62 vs. No. 1/1 Kentucky, (Jan. 26, 2010) in Columbia, S.C.
South Carolina played a top-10 opponent:	Loss: 86-76 loss to No. 5/4 Kentucky, (Feb. 8, 2022) in Columbia, S.C. Win: 81-78 win vs. No. 10/12 Kentucky (Jan. 15, 2020) in Columbia, S.C.
South Caronna piayed a top-10 opponent:	Loss: 85-42 loss vs. No. 8/9 Tennessee (Jan. 7, 2023), in Columbia, S.C.
South Carolina played a top-25 opponent:	Win: 77-62 win at No. 22/23 Florida (Feb. 3, 2021) in Gainesvlle, Fla.
South Carolina defeated a ranked opponent:	Loss: 81-66 loss vs. vs. No. 16/17 Auburn (Jan. 21, 2023) in Columbia, S.C. Home: 81-78 win vs. No. 10/12 Kentucky (Jan. 15, 2020) in Columbia, S.C.
•	Away: 77-62 win at Florida (Feb. 3, 2021) in Gainesvlle, Fla.
	Neutral: 77-70 vs. No. 20/17 Florida (March 26, 2017) in New York City SEC Home: 81-78 win vs. No. 10/12 Kentucky (Jan. 15, 2020) in Columbia, S.C.
	SEC Away: 77-72 win at No. 20/22 Florida (Jan. 24, 2018) in Gainesville, Fla.
	Non-conference away: 70-59 win at No. 9/7 Virginia (Dec. 22, 2019) in Charlottesville, Va.
South Carolina defeated a top-10 opponent:	Home: 81-78 win vs. No. 10/12 Kentucky (Jan. 15, 2020) in Columbia, S.C. Away: 70-59 win at No. 9/7 Virginia (Dec. 22, 2019) in Charlottesville, Va.
	Neutral: 88-81 win vs. No. 7/7 Duke (March 19, 2017) in Greenville, S.C.
A South Carolina win opened the season:	Home: 80-77 win vs. SC State (Nov. 8, 2022), in Columbia, S.C.
	Away: 73-52 win at Wofford (Nov. 10, 2017) in Spartanburg, S.C. Neutral: 74-61 win vs. Chaminade (Nov. 19, 2001) in Maui, Hawaii (Maui Invite)
South Carolina opened SEC play:	Home: 85-42 loss vs. No. 8/9 Tennessee (Jan. 7, 2023), in Columbia, S.C.
	Away: 84-79 OT loss at Vanderbilt (Jan. 3, 2023), in Nashville, Tenn.

# 21 JA'VON BENSON JUH-Von

#### Jr. • Forward • 6-7 • 253 • Columbia, S.C. // Ridge View

CAREER HIGHS		
Single Game Highs		
Statistic	Value	
Points	8	vs Allen 12/14/21
Rebounds	8	vs USC Upstate 11/09/21
Assists	2	vs Florida A&M 01/02/21
Steals	1	at Clemson 12/18/21, vs Tennessee 02/05/22
Blocks	2	vs Army West Point 12/22/21
FG Made	3	vs Allen 12/14/21, at Clemson 12/18/21
FG Attempts	6	vs Allen 12/14/21, at Clemson 12/18/21
3FG Made	1	vs Florida A&M 01/02/21, at George Washington 11/30/22
3FG Attempts	2	4 times
FT Made	2	vs Allen 12/14/21
FT Attempts	4	vs Florida A&M 01/02/21, vs Allen 12/14/21

	'22-23	Caree
Double-figure scoring	-	-
Double-figure rebounding	-	-
Double-double	-	-
2+ blocks	-	1
Team high scoring	-	-
Team high rebounding	-	1
Team high blocks	1	2
Team high assists	-	1
Team high steals	-	1



INSTAGRAM: jbreeezzy
TWITTER: @jbrezzzzy

#### includes led, or shared team high

#### 2022-23 GAME-BY-GAME

			Tota	al	3-Pointe	ers	Free th	rows	Rebounds											
Opponent	Date	GS	MIN	FG-FGA	PCT	3FG-3FGA	PCT	FT-FTA	PCT	OFF	DEF	тот	AVG	PF	Α	то	BLK	STL	PTS	AVG
vs Colorado St.	11/17/2022		04:43	0-4	.000	0-2	.000	0-0	.000	0	2	2	2.0	1	0	0	0	0	0	0.0
at George Washington	11/30/2022		04:34	1-2	.500	1-2	.500	0-0	.000	0	1	1	1.5	0	0	0	0	0	3	1.5
Tennessee	01/07/2023		02:06	0-0	.000	0-0	.000	0-0	.000	0	0	0	1.0	0	0	0	0	0	0	1.0
Texas A&M	01/14/2023		01:57	0-0	.000	0-0	.000	0-0	.000	0	0	0	0.8	0	0	0	0	0	0	0.8
at Florida	01/25/2023		02:47	0-2	.000	0-0	.000	0-0	.000	0	1	1	0.8	0	0	1	1	0	0	0.6
Totals		0	16:07	1-8	.125	1-4	.250	0-0	.000	0	4	4	0.8	1	0	1	1	0	3	0.6

**Player Averages** 

Games Played	Minutes/ game	Points/ game	FG Pct	3FG Pct	FT Pct	Rebounds/ game	Assists/ game	Turnovers/ game	Assist/Turnover ratio	Steals/ game	Blocks/ game
5	3.2	0.6	12.5	25.0	0.0	0.8	0.0	0.2	0.0	0.0	0.2

#### PLAYER BIO

#### 2022-23

• Saw first action of the season vs. Colorado State (Nov. 17)

#### 2021-2

- Played in six games, averaging 3.3 points and 4.2 rebounds per contest
- Had six points and five rebounds in season-high 17 minutes at Clemson (Dec. 18)
- $\bullet$  Scored career-high eight points vs. Allen (Dec. 14) ; went 3-for-6 from the floor
- $\bullet$  Pulled down a career-high eight rebounds in season-opening win vs. USC Upstate (Nov. 9)

#### **CAREER HIGHLIGHTS**

- > Saw action in three games during rookie season (2020-21)
- > Helped high school team post back-to-back state championships during junior and senior seasons
- > Averaged 17.5 points and 11.2 rebounds per game as a senior en route to Class 4A Player of the Year honors

#### PERSONAL

- > Son of James Benson and Rennè Outen-Pinckney
- > Has four brothers, Kwali, Michael, Miles and Mali, and a sister, La'La
- > Credits Lebron James as his inspiration in his basketball career
- > His advice to young people is to "be yourself and be you!"
- > After basketball, would like to be a coach
- > Began playing basketball at the age of five
- > Chose South Carolina because "they believed in my academic and athletic abilities"
- > Major is undecided

				Field G	ioals	3-Poir	nt	F-Thr	ows	F	Rebo	und	5						Sco	ring
SEASON	TEAM	GP-GS	MIN/AVG	FG-FGA	FG%	3FG-3FGA	3FG%	FT-FTA	FT%	OFF	DEF	TOT	AVG	PF-FO	Α	то	BLK	STL	PTS	AVG
2020-21	USC	3-0	23/7.7	2-7	.286	1-3	.333	1-4	.250	3	3	6	2.0	1-0	2	0	1	0	6	2.0
2021-22	USC	6-0	57/9.6	9-22	.409	0-4	.000	2-6	.333	7	18	25	4.2	10-0	2	8	5	2	20	3.3
2022-23	USC	5-0	16/3.2	1-8	.125	1-4	.250	0-0	.000	0	4	4	0.8	1-0	0	1	1	0	3	0.6
TOTA	AL.	14-0	97/6.9	12-37	.324	2-11	.182	3-10	.300	10	25	35	2.5	12-0	4	9	7	2	29	2.1

# BENJAMIN BOSMANS-VERDONK BOSE-mans-ver-DONK

#### RJr. • Forward • 6-9 • 250 • Lommel, Belgium // Illinois // KA Pegasus

CAREER HIGHS												
Single Game Highs												
Statistic	Value											
Points	8	vs Arkansas St. 11/12/21, vs Michigan St. 01/25/22, vs USC Upstate 11/25/22										
Rebounds	10	vs Jackson St. 11/09/21, vs Arkansas St. 11/12/21										
Assists	6	vs UTRGV 11/26/21										
Steals	2	vs Hampton 11/23/19, vs Purdue 01/17/22, vs USC Upstate 11/25/22										
Blocks	2	vs The Citadel 11/20/19										
FG Made	4	vs Michigan St. 01/25/22, vs USC Upstate 11/25/22										
FG Attempts	7	vs Michigan St. 01/25/22, vs USC Upstate 11/25/22										
3FG Attempts	1	vs Nicholls 11/05/19, vs The Citadel 11/20/19										
FT Made	4	vs Ole Miss 01/17/23, vs Furman 11/20/22										
FT Attempts	6	vs Ole Miss 01/17/23										

SUPERLATIVES		
	'22-23	Career
Double-figure scoring	-	-
Double-figure rebounding	-	2
Double-double	-	-
5+ assists	-	1
2+ blocks	-	1
Team high scoring	-	-
Team high rebounding	1	1*
Team high blocks	3	3*
Team high assists	2	2*



includes led, or shared team high \*at Carolina only

#### 2022-23 GAME-BY-GAME

				Tot	al	3-Pointe	ers	Free th	irows		Rebo	unds	6							
Opponent	Date	GS	MIN	FG-FGA	PCT	3FG-3FGA	PCT	FT-FTA	PCT	OFF	DEF	тот	AVG	PF	Α	то	BLK	STL	PTS	AVG
Clemson	11/11/2022	*	15:28	1-1	1.000	0-0	.000	0-0	.000	1	3	4	4.0	4	2	7	0	0	2	2.0
vs Colorado St.	11/17/2022	*	20:49	1-3	.333	0-0	.000	0-0	.000	2	1	3	3.5	4	2	1	0	0	2	2.0
vs Davidson	11/18/2022	*	23:51	1-5	.200	0-0	.000	1-2	.500	2	4	6	4.3	3	2	1	0	1	3	2.3
vs Furman	11/20/2022	*	19:24	0-0	.000	0-0	.000	4-5	.800	2	2	4	4.3	0	1	1	0	0	4	2.8
USC Upstate	11/25/2022	*	29:52	4-7	.571	0-0	.000	0-0	.000	3	4	7	4.8	2	4	2	1	2	8	3.8
at George Washington	11/30/2022	*	19:38	1-6	.167	0-0	.000	1-4	.250	5	1	6	5.0	0	2	1	0	1	3	3.7
at Georgetown	12/03/2022	*	19:20	2-4	.500	0-0	.000	0-1	.000	5	1	6	5.1	4	2	2	0	0	4	3.7
Presbyterian	12/11/2022	*	08:52	2-4	.500	0-0	.000	0-0	.000	2	0	2	4.8	3	0	3	1	1	4	3.8
at UAB	12/14/2022	*	23:19	2-5	.400	0-0	.000	1-1	1.000	3	2	5	4.8	1	2	0	0	1	5	3.9
vs East Carolina	12/17/2022	*	15:53	2-3	.667	0-0	.000	2-3	.667	2	1	3	4.6	1	0	1	0	1	6	4.1
Western Ky.	12/22/2022	*	12:13	2-3	.667	0-0	.000	0-0	.000	4	1	5	4.6	4	0	1	0	0	4	4.1
Eastern Mich.	12/30/2022	*	14:23	0-0	.000	0-0	.000	0-1	.000	1	1	2	4.4	2	2	3	1	0	0	3.8
at Vanderbilt	01/03/2023	*	20:33	0-2	.000	0-0	.000	2-2	1.000	4	0	4	4.4	5	1	2	0	0	2	3.6
Tennessee	01/07/2023	*	14:37	0-1	.000	0-0	.000	0-0	.000	1	1	2	4.2	3	0	0	0	0	0	3.4
at Kentucky	01/10/2023		12:04	0-0	.000	0-0	.000	0-0	.000	0	0	0	3.9	3	2	0	0	0	0	3.1
Texas A&M	01/14/2023		13:44	0-1	.000	0-0	.000	0-0	.000	0	1	1	3.8	2	1	2	0	0	0	2.9
Ole Miss	01/17/2023		13:06	0-0	.000	0-0	.000	4-6	.667	0	1	1	3.6	1	1	3	0	1	4	3.0
Auburn	01/21/2023		06:13	0-0	.000	0-0	.000	0-0	.000	0	2	2	3.5	2	0	2	0	0	0	2.8
at Florida	01/25/2023		09:38	0-1	.000	0-0	.000	0-0	.000	0	1	1	3.4	1	0	3	1	0	0	2.7
at Georgia	01/28/2023		16:37	1-1	1.000	0-0	.000	1-2	.500	2	2	4	3.4	2	0	0	0	1	3	2.7
Mississippi St.	01/31/2023		13:30	0-0	.000	0-0	.000	0-0	.000	0	2	2	3.3	2	2	1	0	1	0	2.6
Arkansas	02/04/2023		12:38	0-0	.000	0-0	.000	0-0	.000	2	2	4	3.4	0	0	1	1	0	0	2.5
Totals		14	355:43	19-47	.404	0-0	.000	16-27	.593	41	33	74	3.4	49	26	37	5	10	54	2.5

**Player Averages** 

Games Played	Minutes/ game	Points/ game	FG Pct	3FG Pct	FT Pct	Rebounds/ game	Assists/ game	Turnovers/ game	Assist/Turnover ratio	Steals/ game	Blocks/ game
22	16.2	2.5	40.4	0.0	59.3	3.4	1.2	1.7	0.7	0.5	0.2

#### **PLAYER BIO**

#### 2022-23

- Had four points, six rebounds and two assists in just 19 minutes of action in a comeback, road win at Georgetown (Dec. 3)
- Matched career high with eight points, adding seven rebounds and a team-high four assists in victory over USC Upstate (Nov. 25); also had pair of steals and a block; led the team with a +/- of 22 in his 30 minutes on the floor
- Pulled down season-high six rebounds vs. Davidson (Nov. 18)
- Made Gamecock debut in 60-58 win vs. Clemson (Nov. 11)

#### PRE-SOUTH CAROLINA

- Saw limited action in 41 games with two starts in three seasons at Illinois (2019-22)
- Played in a career-high 24 games for the Illini in 2021-22, averaging 1.6 points and 2.1 rebounds in 7.8 minutes per contest
- Shot 47.2 percent (17-for-36) from the floor in redshirt sophomore season at Illinois
- $\bullet$  Was on pair of NCAA Tournament teams (2021, 2022) and a member of the 2021 Big Ten Tournament Champions and 2022 Big Ten Regular Season Co-Champions
- Scored career high eight points twice: vs. Arkansas State (11/12/21) and vs. Michigan State (1/25/22)
- Pulled down career-high 10 rebounds in back-to-back games to open the 2021-22 season vs. Jackson State (11/9/21) and Arkansas State (11/12/21)
- Dished out a career-high six assists vs. Texas-Rio Grande Valley (11/26/21)

#### PERSONAL

- Son of Rony Verdonk and Luana Bosmans
- Has a younger brother, Mauro
- Played handball, soccer and swam competitively growing up
- · List playing the piano as one of his hobbies Graduated from Illinois in three years with a degree in psychology
- · Currently enrolled in the University of South Carolina School of Law

				Field G	ioals	3-Poi	nt	F-Thr	ows		Rebo	ounds	6						Sco	ring
SEASON	TEAM	GP-GS	MIN/AVG	FG-FGA	FG%	3FG-3FGA	3FG%	FT-FTA	FT%	OFF	DEF	TOT	AVG	PF-FO	Α	то	BLK	STL	PTS	AVG
2019-20	Illini	9-0	57/6.3	4-11	.364	0-2	.000	3-4	.750	6	4	10	1.1	6-0	6	5	2	3	11	1.2
2020-21	Illini	8-0	18/2.2	1-3	.333	0-0	.000	0-0	.000	1	2	3	0.4	0-0	0	1	0	0	2	0.3
2021-22	Illini	24-2	186/7.8	17-36	.472	0-0	.000	5-17	.294	25	26	51	2.1	33-0	15	5	0	7	39	1.6
2022-23	USC	22-14	356/16.2	19-47	.404	0-0	.000	16-27	.593	41	33	74	3.4	49-1	26	37	5	10	54	2.5
TOTAL FO	R USC	22-14	356/16.2	19-47	.404	0-0	.000	16-27	.593	41	33	74	3.4	49-1	26	37	5	10	54	2.5
TOTA	<b>AL</b>	63-16	617/9.8	41-97	.423	0-2	.000	24-48	.500	73	65	138	2.2	88-1	47	48	7	20	106	1.7

# 10 HAYDEN BROWN

#### Gr. • Forward • 6-5 • 234 • Greer, S.C. // The Citadel // Byrnes HS (Duncan, S.C.)

#### **CAREER HIGHS**

Single Game Highs

Jingie dame mgm		
Statistic	Value	
Points	37	vs Chattanooga 01/09/21
Rebounds	21	vs Columbia Int'l 12/07/20
Assists	7	vs Columbia Int'l 12/07/20
Steals	4	5 times
Blocks	3	vs Davidson 11/18/22
FG Made	13	vs Columbia Int'l 12/07/20, vs Samford 02/05/22
FG Attempts	26	vs South Carolina St. 12/20/21
3FG Made	7	vs Chattanooga 01/09/21
3FG Attempts	10	vs Chattanooga 01/09/21
FT Made	11	at Longwood 12/19/20, vs Mercer 01/17/22
FT Attempts	14	vs Mercer 01/17/22

SUPERLATIVES		
	'22-23	Career
Double-figure scoring	12	77
Double-figure rebounding	1	30
Double-double	1	29
2+ blocks	1	5
2+ steals	5	5*
Team high scoring	2	2*
Team high rebounding	3	3
Team high blocks	3	3
Team high steals	10	10*

includes led, or shared team high; \*at Carolina only



**INSTAGRAM:** haybrochill **TWITTER:** @haybrochill

#### 2022-23 GAME-BY-GAME

				Tota	ıl	3-Pointe	ers	Free ti	irows		Rebo	unds	5							
Opponent	Date	GS	MIN	FG-FGA	PCT	3FG-3FGA	PCT	FT-FTA	PCT	OFF	DEF	тот	AVG	PF	Α	то	BLK	STL	PTS	AVG
South Carolina St.	11/08/2022	*	26:44	6-10	.600	0-1	.000	9-12	.750	1	4	5	5.0	4	0	0	1	1	21	21.0
Clemson	11/11/2022	*	27:22	3-12	.250	2-6	.333	1-2	.500	3	3	6	5.5	4	1	3	0	1	9	15.0
vs Colorado St.	11/17/2022	*	17:45	2-5	.400	1-3	.333	0-0	.000	0	6	6	5.7	4	1	2	1	0	5	11.7
vs Davidson	11/18/2022	*	31:42	3-14	.214	0-5	.000	4-4	1.000	1	3	4	5.3	3	0	4	3	2	10	11.3
vs Furman	11/20/2022	*	34:04	2-5	.400	1-4	.250	0-2	.000	1	4	5	5.2	3	1	4	1	1	5	10.0
USC Upstate	11/25/2022	*	30:20	6-9	.667	0-1	.000	3-3	1.000	3	6	9	5.8	5	2	1	0	2	15	10.8
at George Washington	11/30/2022	*	28:27	4-8	.500	0-1	.000	0-0	.000	0	5	5	5.7	1	1	5	1	1	8	10.4
at Georgetown	12/03/2022	*	36:23	6-10	.600	3-5	.600	1-2	.500	2	6	8	6.0	5	1	1	0	0	16	11.1
Presbyterian	12/11/2022	*	35:18	6-11	.545	2-4	.500	0-0	.000	0	3	3	5.7	1	3	1	0	0	14	11.4
at UAB	12/14/2022	*	36:24	5-12	.417	1-5	.200	2-4	.500	0	4	4	5.5	3	1	1	0	0	13	11.6
vs East Carolina	12/17/2022	*	38:52	6-11	.545	0-3	.000	3-3	1.000	2	3	5	5.5	2	0	3	0	0	15	11.9
Western Ky.	12/22/2022	*	33:08	3-14	.214	0-6	.000	5-9	.556	4	1	5	5.4	4	1	3	0	1	11	11.8
Eastern Mich.	12/30/2022	*	32:45	1-5	.200	0-2	.000	6-10	.600	1	5	6	5.5	2	2	0	1	1	8	11.5
at Vanderbilt	01/03/2023	*	32:36	5-14	.357	2-6	.333	0-0	.000	0	4	4	5.4	5	1	1	1	1	12	11.6
Tennessee	01/07/2023	*	19:53	2-3	.667	0-1	.000	2-2	1.000	0	2	2	5.1	4	1	1	1	2	6	11.2
at Kentucky	01/10/2023	*	26:36	5-14	.357	1-5	.200	0-0	.000	3	2	5	5.1	5	1	2	0	1	11	11.2
Ole Miss	01/17/2023	*	20:50	4-7	.571	0-2	.000	1-2	.500	0	2	2	4.9	5	1	1	0	1	9	11.1
Auburn	01/21/2023	*	19:29	1-4	.250	1-3	.333	4-6	.667	1	2	3	4.8	4	2	5	0	3	7	10.8
at Florida	01/25/2023	*	08:59	1-3	.333	0-1	.000	0-0	.000	0	1	1	4.6	5	0	3	0	1	2	10.4
at Georgia	01/28/2023	*	31:10	7-10	.700	2-5	.400	1-2	.500	6	4	10	4.9	5	2	0	0	0	17	10.7
Mississippi St.	01/31/2023	*	32:43	3-8	.375	1-4	.250	1-5	.200	1	4	5	4.9	1	0	0	0	1	8	10.6
Arkansas	02/04/2023	*	33:57	4-13	.308	0-3	.000	2-4	.500	3	1	4	4.9	3	1	2	0	4	10	10.5
Totals		22	635:28	85-202	.421	17-76	.224	45-72	.625	32	75	107	4.9	78	23	43	10	24	232	10.5

#### Player Averages

Games Played	Minutes/ game	Points/ game	FG Pct	3FG Pct	FT Pct	Rebounds/ game	Assists/ game	Turnovers/ game	Assist/Turnover ratio	Steals/ game	Blocks/ game
22	28.9	10.5	42.1	22.4	62.5	4.9	1.0	2.0	0.5	1.1	0.5

#### **PLAYER BIO**

#### 2022-23

- Had 17 points and 10 rebounds at Georgia (Jan. 28) for first double-double in Garnet & Black
- $\bullet$  Missed first game of season with deep thigh bruise vs. A&M (Jan. 14)
- Had 16 points and pulled down eight rebounds in comeback road win at Georgetown (Dec. 3)
- Scored 15 points and led team with nine rebounds in victory vs. USC Upstate (Nov. 25)
- Had 10 points, four rebounds and a career-high three blocks vs. Davidson (Nov. 18)
- Shined in Gamecock debut with game-high 21 points in an 80-77 win over SC State (Nov. 8)

#### PRE-SOUTH CAROLINA

- $\bullet$  In 111 career games at The Citadel (2017-2022), averaged 12.6 points, 6.7 rebounds and 1.7 assists while shooting 50.1 percent (516-of-1030) from the floor
- Scored 1,402 career points for The Citadel over five seasons, which is the seventh-most in program history
- Became the second player in The Citadel's program history to score 1,400 points and collect 700 rebounds

Two-time First Team All-Southern Conference selection (2021, 2022)

- Nearly averaged a double-double during the 2021-22 season, averaging 18.8 points and 9.5 rebounds per game
- Averaged a double-double in 2020-21 with 18.8 points and 10.5 rebounds per game
- Scored 20 or more points in 24 career games, including 30 points or more on four different occasions
- Notched 28 career double-doubles for The Citadel, which is a program record
- $\bullet$  Grabbed 10 or more rebounds 29 times over the course of five seasons
- Scored 20 points or more and grabbed 10 or more rebounds 13 times at The Citadel
- A standout off the court in the classroom, Brown made the Dean's List five times at The Citadel and was a three-time SoCon Honor Roll selection

#### PERSONAL

- Son of Jeff and Jackie
- Has a brother, Janson, who played lacrosse at Lincoln Memorial University
- Earned a degree in business administration from The Citadel

				Field Go	als	3-Poi	nt	F-Thro	ws		Rebo	unds							Sco	ring
SEASON	TEAM	GP-GS	MIN/AVG	FG-FGA	FG%	3FG-3FGA	3FG%	FT-FTA	FT%	OFF	DEF	TOT	AVG	PF-FO	Α	то	BLK	STL	PTS	AVG
2017-18	Cit	29-9	390/13.4	56-130	.431	12-43	.279	26-37	.703	22	57	79	2.7	55-3	26	31	6	23	150	5.2
2018-19	Cit	22-13	437/19.9	63-128	.492	15-52	.288	17-22	.773	46	65	111	5.0	68-4	19	28	8	23	158	7.2
2019-20	Cit	6-5	112/18.7	31-57	.544	8-19	.421	10-14	.714	4	16	20	3.3	13-0	7	16	2	8	80	13.3
2020-21	Cit	24-24	755/31.5	159-313	.508	26-91	.286	107-152	.704	55	197	252	10.5	67-3	67	60	9	27	451	18.8
2021-22	Cit	30-30	964/32.1	207-402	.515	33-116	.284	116-185	.627	67	219	286	9.5	74-3	68	68	5	33	563	18.8
2022-23	USC	22-22	635/28.9	85-202	.421	17-76	.224	45-72	.625	32	75	107	4.9	78-7	23	43	10	24	232	10.5
TOTAL FO	OR USC	22-22	635/28.9	85-202	.421	17-76	.224	45-72	.625	32	75	107	4.9	78-7	23	43	10	24	232	10.5
TOT	AL	133-103	3294/24.8	601-1232	.488	111-397	.280	321-482	.666	226	629	855	6.4	355-20	210	246	40	138	1634	12.3

# CHICO CARTER JR.

#### Sr. • Guard • 6-3 • 192 • Columbia, S.C. // Murray State // Cardinal Newman School (Columbia, S.C.)

CAREER HIGHS		
Single Game Highs		
Statistic	Value	
Points	27	at Tennessee Tech 02/27/21
Rebounds	6	at Vanderbilt 01/03/23
Assists	9	vs Brescia 11/16/19
Steals	3	4 times
Blocks	1	9 times
FG Made	9	5 times
FG Attempts	18	at Tennessee Tech 02/27/21
3FG Made	6	vs Davidson 11/18/22
3FG Attempts	8	at Georgetown 12/03/22, vs Davidson 11/18/22
FT Made	9	at Clemson 12/18/21
FT Attempts	10	at Clemson 12/18/21

	'22-23	Career
Double-figure scoring	10	38
Double-figure rebounding	-	-
Double-double	-	-
3+ assists	6	25
2+ steals	4	22
Team high scoring	4	16
Team high rebounding	-	-
Team high assists	3	3
Team high steals	8	8*

includes led, or shared team high \* indicates at South Carolina





INSTAGRAM: chicocarterjr TWITTER: @ccarterjr3

#### 2022-23 GAME-BY-GAME

				Tota	al	3-Point	ers	Free th	irows		Rebo	unds	5							
Opponent	Date	GS	MIN	FG-FGA	PCT	3FG-3FGA	PCT	FT-FTA	PCT	OFF	DEF	тот	AVG	PF	Α	то	BLK	STL	PTS	AVG
South Carolina St.	11/08/2022	*	37:40	2-11	.182	0-4	.000	1-3	.333	0	0	0	0.0	2	3	0	0	1	5	5.0
Clemson	11/11/2022	*	30:57	6-9	.667	4-6	.667	0-0	.000	0	1	1	0.5	0	3	3	0	2	16	10.5
vs Colorado St.	11/17/2022	*	28:33	2-9	.222	1-4	.250	0-0	.000	0	2	2	1.0	1	1	3	0	0	5	8.7
vs Davidson	11/18/2022	*	39:04	9-14	.643	6-8	.750	2-3	.667	0	4	4	1.8	2	2	2	0	0	26	13.0
vs Furman	11/20/2022	*	32:28	7-11	.636	3-4	.750	0-0	.000	0	2	2	1.8	1	2	2	0	0	17	13.8
at George Washington	11/30/2022	*	27:51	4-8	.500	3-4	.750	2-2	1.000	1	0	1	1.7	1	1	1	0	0	13	13.7
at Georgetown	12/03/2022	*	32:36	3-10	.300	1-8	.125	0-0	.000	1	2	3	1.9	1	3	3	0	0	7	12.7
Presbyterian	12/11/2022	*	36:28	2-4	.500	2-4	.500	0-0	.000	2	2	4	2.1	1	0	1	0	2	6	11.9
at UAB	12/14/2022	*	32:05	4-7	.571	4-4	1.000	1-2	.500	0	1	1	2.0	1	1	1	0	0	13	12.0
vs East Carolina	12/17/2022	*	21:51	2-7	.286	1-4	.250	0-1	.000	0	1	1	1.9	2	1	1	0	1	5	11.3
Western Ky.	12/22/2022	*	25:14	3-5	.600	1-2	.500	1-2	.500	0	1	1	1.8	4	3	0	0	0	8	11.0
Eastern Mich.	12/30/2022	*	28:53	6-7	.857	2-3	.667	1-2	.500	1	0	1	1.8	1	1	0	0	2	15	11.3
at Vanderbilt	01/03/2023	*	36:13	9-14	.643	4-6	.667	2-4	.500	3	3	6	2.1	2	4	0	0	0	24	12.3
Tennessee	01/07/2023	*	31:20	1-5	.200	1-5	.200	2-2	1.000	0	3	3	2.1	1	1	4	1	2	5	11.8
at Kentucky	01/10/2023	*	31:48	1-4	.250	1-2	.500	0-0	.000	0	1	1	2.1	1	0	1	0	0	3	11.2
Texas A&M	01/14/2023	*	30:49	4-9	.444	0-2	.000	0-0	.000	0	0	0	1.9	2	2	2	0	1	8	11.0
Ole Miss	01/17/2023	*	37:06	5-10	.500	2-4	.500	0-0	.000	1	3	4	2.1	5	2	2	0	1	12	11.1
Auburn	01/21/2023	*	38:22	3-8	.375	1-6	.167	1-2	.500	0	2	2	2.1	5	0	0	0	2	8	10.9
at Florida	01/25/2023	*	31:08	5-8	.625	2-3	.667	0-0	.000	0	2	2	2.1	0	0	1	0	0	12	10.9
at Georgia	01/28/2023	*	33:05	4-7	.571	4-5	.800	0-0	.000	0	0	0	2.0	1	1	2	0	1	12	11.0
Mississippi St.	01/31/2023	*	12:25	0-0	.000	0-0	.000	0-0	.000	0	0	0	1.9	1	0	0	0	0	0	10.5
Arkansas	02/04/2023	*	18:19	0-3	.000	0-1	.000	0-0	.000	0	0	0	1.8	0	4	3	0	0	0	10.0
Totals		22	674:15	82-170	.482	43-89	.483	13-23	.565	9	30	39	1.8	35	35	32	1	15	220	10.0

**Player Averages** 

Games Played	Minutes/ game	Points/ game	FG Pct	3FG Pct	FT Pct	Rebounds/ game	Assists/ game	Turnovers/ game	Assist/Turnover ratio	Steals/ game	Blocks/ game
22	30.6	10.0	48.2	48.3	56.5	1.8	1.6	1.5	1.1	0.7	0.0

#### PLAYER BIO

#### 2022-23

- Missed Upstate game (Nov. 25) with ankle injury
- Went 7-of-11 and 3-for-4 from distance, scoring 17 points vs. Furman (Nov. 20) in the team's final game of the Charleston Classic
- Had season-high 26 points vs. Davidson (Nov. 18), with six makes on eight attempts from behind the arc (both career highs)
- Hit game-winning bucket with 0.9 seconds left to knockoff in-state rival Clemson (Nov. 11), 60-58; had game-high 16 points and was 4-of-6 from 3

- Saw action in 24 games, making his lone start in a 105-75 rout of Army (Dec. 22); was 7-of-13 from the field and had 20 points
- Averaged 4.2 points per game in limited minutes
- Scored season-high 21 points at Clemson (Dec. 18); went 9-of-10 at the free throw line (both career highs) in the game
- Had one double figure outing in SEC play, scoring 12 points vs. Florida (Jan. 15) on 5-of-9 shooting

#### PRE-SOUTH CAROLINA

- Earned two letters at Murray State, averaging 9.7 points, 1.6 rebounds and 2.1 assists in 21.3 minutes per game (48 games played)
- As a sophomore for the Racers, started the final nine games of the season, averaging 16.9 points during the stretch, hitting 51.8 percent (57-110) of his attempts from the field
- As a freshman, saw action in 22 games, averaging 6.3 points per game with 51 assists on the year
- · Played high school basketball at Cardinal Newman School where he left the school's all-time leading scorer (1,868 points)
- Averaged 24.5 points, 5.6 rebounds and 4.0 assists per game as a senior when he helped Cardinal Newman to the state title

#### PERSONAL

- Son of Chico Sr. and Kitty Carter
- Has a sister, Cierra
- · Both parents played basketball at Morris College, and his sister played basketball at Furman University
- Cierra had a standout career on the court for Furman (2015-18), earning several postseason accolades
- After basketball, he would like to coach, or own his own business
- · Chose South Carolina because "I'm from Columbia, so when I got the opportunity to come back I couldn't pass it up. Coach Martin and I had a relationship coming out of high school, so that played a part in my coming to South Carolina as well."
- A sociology major

				Field G	oals	3-Poi	nt	F-Thro	ws		Rebo	unds							Sco	ring
SEASON	TEAM	GP-GS	MIN/AVG	FG-FGA	FG%	3FG-3FGA	3FG%	FT-FTA	FT%	OFF	DEF	TOT	AVG	PF-FO	Α	то	BLK	STL	PTS	AVG
2019-20	MUR	22-2	396/18.0	48-108	.444	13-34	.382	29-33	.879	3	31	34	1.5	39-0	51	34	3	13	138	6.3
2020-21	MUR	26-9	626/24.1	122-240	.508	46-104	.442	39-48	.813	3	41	44	1.7	36-0	50	52	3	29	329	12.7
2021-22	USC	24-1	228/9.5	35-86	.407	11-29	.379	19-23	.826	1	12	13	0.5	13-0	14	19	2	10	100	4.2
2022-23	USC	22-22	674/30.6	82-170	.482	43-89	.483	13-23	.565	9	30	39	1.8	35-2	35	32	1	15	220	10.0
TOTAL FO	OR USC	46-23	902/19.6	117-256	.457	54-118	.458	32-46	.696	10	42	52	1.1	48-2	49	51	3	25	320	7.0
TOT	AL	94-34	1924/20.5	287-604	.475	113-256	.441	100-127	.787	16	114	130	1.4	123-2	150	137	9	67	787	8.4

# 44 FORD COOPER JR.

#### Sr. • Guard • 6-3 • 193 • Charlotte, N.C. // Missouri State // United Faith Christian Academy (Charlotte, N.C.)

CAREER HIGHS											
single Game Highs											
Statistic	Value										
Points	7	at Evansville 01/18/20									
Rebounds	7	vs Valparaiso 01/23/20									
Assists	5	at Drake 01/26/20									
Steals	3	vs Bradley 01/15/20									
Blocks	1	vs Murray St. 12/03/19									
FG Made	2	vs Bradley 01/15/20, vs Saint Joseph's 11/22/19, vs Texas A&M 01/14/23									
FG Attempts	5	5 times									
3FG Made	2	vs Bradley 01/15/20, vs Saint Joseph's 11/22/19, vs Texas A&M 01/14/23									
3FG Attempts	4	at UNI 01/29/20, vs Bradley 01/15/20, at George Washington 11/30/22									
FT Made	5	at Evansville 01/18/20									
FT Attempts	5	at Evansville 01/18/20									

	'22-23	Career
Double-figure scoring	-	-
Double-figure rebounding	-	-
Double-double	-	-
2+ assists	1	11
Team high scoring*	-	-
Team high rebounding*	-	-
Team high assists*	-	-
Team high steals*	1	1

includes led, or shared team high \* at South Carolina



INSTAGRAM: fordcooper1\_
TWITTER: -

#### 2022-23 GAME-BY-GAME

		Tot	al	3-Point	ers	Free t	hrows	1	Rebo	unds	;									
Opponent	Date	GS	MIN	FG-FGA	PCT	3FG-3FGA	PCT	FT-FTA	PCT	OFF	DEF	тот	AVG	PF	Α	то	BLK	STL	PTS	AVG
vs Colorado St.	11/17/2022		02:44	0-0	.000	0-0	.000	0-0	.000	0	1	1	1.0	0	0	0	0	0	0	0.0
vs Furman	11/20/2022		01:24	0-0	.000	0-0	.000	0-0	.000	0	0	0	0.5	0	0	0	0	0	0	0.0
USC Upstate	11/25/2022		28:20	1-5	.200	0-3	.000	2-2	1.000	1	1	2	1.0	1	0	0	0	0	4	1.3
at George Washington	11/30/2022		13:14	1-5	.200	1-4	.250	0-0	.000	0	2	2	1.3	2	1	0	0	0	3	1.8
at Georgetown	12/03/2022		16:04	0-1	.000	0-1	.000	0-0	.000	0	1	1	1.2	1	0	0	0	1	0	1.4
Presbyterian	12/11/2022		02:39	0-0	.000	0-0	.000	0-0	.000	0	0	0	1.0	1	0	0	0	0	0	1.2
at UAB	12/14/2022		07:03	0-0	.000	0-0	.000	0-0	.000	0	2	2	1.1	1	1	1	0	0	0	1.0
vs East Carolina	12/17/2022		01:09	0-0	.000	0-0	.000	0-0	.000	0	0	0	1.0	0	0	0	0	0	0	0.9
Western Ky.	12/22/2022		04:58	0-1	.000	0-1	.000	0-0	.000	0	0	0	0.9	1	0	0	0	0	0	0.8
Eastern Mich.	12/30/2022		03:25	0-1	.000	0-1	.000	0-0	.000	0	1	1	0.9	0	0	0	0	0	0	0.7
Tennessee	01/07/2023		09:29	0-3	.000	0-2	.000	0-0	.000	0	0	0	0.8	0	0	1	0	0	0	0.6
Texas A&M	01/14/2023		09:52	2-3	.667	2-3	.667	0-0	.000	1	0	1	0.8	2	0	1	0	0	6	1.1
Ole Miss	01/17/2023		00:13	0-0	.000	0-0	.000	0-0	.000	0	0	0	0.8	0	0	0	0	0	0	1.0
at Florida	01/25/2023		08:11	1-1	1.000	1-1	1.000	0-0	.000	0	2	2	0.9	1	1	1	0	0	3	1.1
at Georgia	01/28/2023		05:14	0-1	.000	0-1	.000	0-0	.000	0	1	1	0.9	0	0	0	0	0	0	1.1
Mississippi St.	01/31/2023		13:22	0-2	.000	0-2	.000	0-0	.000	0	0	0	0.8	1	0	0	0	0	0	1.0
Totals		0	127:22	5-23	.217	4-19	.211	2-2	1.000	2	11	13	0.8	11	3	4	0	1	16	1.0

#### **Player Averages**

Games Played	Minutes/ game	Points/ game	FG Pct	3FG Pct	FT Pct	Rebounds/ game	Assists/ game	Turnovers/ game	Assist/Turnover ratio	Steals/ game	Blocks/ game
16	8.0	1.0	21.7	21.1	100.0	0.8	0.2	0.3	0.8	0.1	0.0

#### PLAYER BIO

#### 2022-23

- Hit two 3s and scored six points, his most as a Gamecock, vs. Texas A&M (Jan. 14)
- Had first career steal as a Gamecock at Georgetown (Dec. 3)
- Played career-high 28 minutes in a Gamecock uniform in comeback victory over USC Upstate (Nov. 25); had four points and pair of rebounds
- Made his first two appearnces of the season at the Charleston Classic vs. Colorado State (Nov. 18) and Furman (Nov. 20)
- Has not played yet this season

#### 2021-22

• Made season debut in blowout win vs. Allen (Dec. 14); scored first career points as a Gamecock knocking down a corner three; also had two assists in seven minutes of action

#### 2020-21

 $\bullet$  Saw first action career action in Garnet & Black vs. Texas A&M (Jan. 6)

#### PRE-SOUTH CAROLINA

- $\bullet\,$  Spent freshman season at Missouri State where he played in 27 games with five starts
- His 2.9 assist-to-turnover ratio in MVC games ranked third in the league (20 assists, 7 turnovers) in 2019-20

#### PERSONAL

- Son of Ruby and Ford Cooper Sr.
- Has two sisters, Riley and Elle
- $\bullet$  His advice to young people is "never stop imagining"
- Credits Mexico as his favorite vacation destination, and his favorite dessert is cake
- An African American Studies major

					Goals	3-Poi	nt	F-Thi	rows	ı	Rebo	und	5						Sco	ring
SEASON	TEAM	GP-GS	MIN/AVG	FG-FGA	FG%	3FG-3FGA	3FG%	FT-FTA	FT%	OFF	DEF	тот	AVG	PF-FO	Α	то	BLK	STL	PTS	AVG
2019-20	MOST	27-5	323/12.0	14-48	.292	13-35	.371	9-11	.818	2	24	26	1.0	38-1	31	21	1	14	50	1.9
2020-21	USC	1-0	2/1.6	0-0	.000	0-0	.000	0-0	.000	0	0	0	0.0	0-0	0	0	0	0	0	0.0
2021-22	USC	1-0	7/7.4	1-1	1.000	1-1	1.000	0-0	.000	0	0	0	0.0	0-0	2	1	0	0	3	3.0
2022-23	USC	16-0	127/8.0	5-23	.217	4-19	.211	2-2	1.000	2	11	13	0.8	11-0	3	4	0	1	16	1.0
TOTAL FO	OR USC	18-0	136/7.6	6-24	.250	5-20	.250	2-2	1.000	2	11	13	0.7	11-0	5	5	0	1	19	1.1
TOT	AL	45-5	460/10.2	20-72	.278	18-55	.327	11-13	.846	4	35	39	0.9	49-1	36	26	1	15	69	1.5

# 12 ZACHARY DAVIS

#### Fr. • 6-8 • 192 • Orangeburg, S.C. // Denmark-Olar (Denmark, S.C.)

#### **CAREER HIGHS**

Single Game High	ıs	
Statistic	Value	
Points	13	vs Texas A&M 01/14/23
Rebounds	6	vs Eastern Mich. 12/30/22
Assists	2	vs Tennessee 01/07/23, at Florida 01/25/23, vs Arkansas 02/04/23
Steals	2	vs Texas A&M 01/14/23
Blocks	2	vs Tennessee 01/07/23
FG Made	4	vs Texas A&M 01/14/23
FG Attempts	8	vs USC Upstate 11/25/22
3FG Made	1	vs USC Upstate 11/25/22, at Vanderbilt 01/03/23, vs Texas A&M 01/14/23
3FG Attempts	5	vs USC Upstate 11/25/22
FT Made	4	vs Texas A&M 01/14/23
FT Attempts	5	vs Texas A&M 01/14/23

#### SUPERLATIVES

	'22-23
Double-figure scoring	1
Double-figure rebounding	-
Double-double	-
3+ assists	-
2+ steals	1
Team high scoring	1
Team high rebounding	-
Team high assists	2
Team high steals	4

includes led, or shared team high

**INSTAGRAM:** therealzloo **TWITTER:** @ ZachDavis12

#### 2022-23 GAME-BY-GAME

						3-Pointers		Free throws			Rebo	und	5							
Opponent	Date	GS	MIN	FG-FGA	PCT	3FG-3FGA	PCT	FT-FTA	PCT	OFF	DEF	тот	AVG	PF	Α	то	BLK	STL	PTS	AVG
South Carolina St.	11/08/2022		18:53	2-5	.400	0-3	.000	0-0	.000	1	2	3	3.0	1	0	2	0	0	4	4.0
Clemson	11/11/2022		12:28	0-2	.000	0-2	.000	0-1	.000	1	2	3	3.0	0	1	0	0	1	0	2.0
vs Colorado St.	11/17/2022		17:23	0-1	.000	0-0	.000	0-0	.000	0	1	1	2.3	0	0	1	0	0	0	1.3
vs Davidson	11/18/2022		13:09	0-1	.000	0-1	.000	0-0	.000	0	2	2	2.3	2	1	1	0	1	0	1.0
vs Furman	11/20/2022		04:13	0-1	.000	0-0	.000	0-0	.000	0	1	1	2.0	1	0	0	0	1	0	0.8
USC Upstate	11/25/2022	*	24:32	3-8	.375	1-5	.200	0-0	.000	2	2	4	2.3	1	1	0	0	0	7	1.8
at George Washington	11/30/2022		14:06	2-3	.667	0-1	.000	0-0	.000	1	2	3	2.4	1	1	0	0	1	4	2.1
at Georgetown	12/03/2022		03:45	0-1	.000	0-1	.000	0-0	.000	0	0	0	2.1	0	0	0	0	0	0	1.9
vs East Carolina	12/17/2022		02:47	0-0	.000	0-0	.000	0-0	.000	0	1	1	2.0	0	0	1	0	0	0	1.7
Western Ky.	12/22/2022		06:46	0-1	.000	0-0	.000	0-0	.000	1	1	2	2.0	1	0	1	0	1	0	1.5
Eastern Mich.	12/30/2022		14:45	2-3	.667	0-1	.000	0-0	.000	3	3	6	2.4	0	1	0	1	0	4	1.7
at Vanderbilt	01/03/2023		09:51	1-1	1.000	1-1	1.000	0-0	.000	0	1	1	2.3	0	0	0	0	0	3	1.8
Tennessee	01/07/2023		13:25	0-2	.000	0-1	.000	0-0	.000	0	2	2	2.2	0	2	0	2	1	0	1.7
at Kentucky	01/10/2023		06:60	1-1	1.000	0-0	.000	0-0	.000	1	3	4	2.4	0	0	0	0	0	2	1.7
Texas A&M	01/14/2023	*	21:42	4-6	.667	1-2	.500	4-5	.800	0	2	2	2.3	3	1	2	0	2	13	2.5
Ole Miss	01/17/2023		17:09	3-4	.750	0-0	.000	0-0	.000	1	3	4	2.4	3	0	0	0	0	6	2.7
Auburn	01/21/2023		19:05	1-4	.250	0-2	.000	0-0	.000	0	0	0	2.3	4	1	1	0	0	2	2.6
at Florida	01/25/2023		15:50	0-2	.000	0-1	.000	2-2	1.000	2	1	3	2.3	2	2	0	0	0	2	2.6
at Georgia	01/28/2023		10:59	0-0	.000	0-0	.000	0-0	.000	0	3	3	2.4	1	0	2	0	0	0	2.5
Mississippi St.	01/31/2023		13:38	1-1	1.000	0-0	.000	0-0	.000	1	1	2	2.4	1	0	1	0	1	2	2.5
Arkansas	02/04/2023		13:14	0-2	.000	0-2	.000	0-0	.000	0	0	0	2.2	1	2	1	0	1	0	2.3
Totals		2	274:39	20-49	.408	3-23	.130	6-8	.750	14	33	47	2.2	22	13	13	3	10	49	2.3

**Player Averages** 

Games Played	Minutes/ game	Points/ game	FG Pct	3FG Pct	FT Pct	Rebounds/ game	Assists/ game	Turnovers/ game	Assist/Turnover ratio	Steals/ game	Blocks/ game
21	13.1	2.3	40.8	13.0	75.0	2.2	0.6	0.6	1.0	0.5	0.1

#### PLAYER BIO

#### 2022-23

- Scored in double-figures for the first time as a Gamecock vs. Texas A&M (Jan. 14); led team with 13 points and pair of steals
- $\bullet$  Logged first career start vs. USC Upstate (Nov. 25) ; had seven points and four rebounds
- Made Gamecock debut in 80-77 win vs. SC State (Nov. 8); had four points and three rebounds in 19 minutes of action

#### PRE-SOUTH CAROLINA

- $\bullet$  Three-star prospect, rated fourth-best player in the state via 247Sports and On3
- As a senior, led Denmark-Olar to an 18-7 record after averaging 24.2 points, 9.3 rebounds, 8.2 assists, 3.1 steals and 2.6 blocks per game
- Named 2022 1A Boys South Carolina Basketball Coaches Association Player of the Year
- Two-time all-state selection and three-time all-region pick
- Averaged 16.9 points per game as a junior and 16.6 points per game as a sophomore for the Vikings

#### Personal

- $\bullet$  Son of Hercules and Karla Davis has an older sister, Danielle
- Dad was his high school coach at Denmark-Olar
- Earned a spot on the A-B honor roll every year of high school
- Born on July 28
- Mass communication major

				Field G	oals	3-Poii	nt	F-Thr	ows	ı	Rebo	unds	5						Sco	ring
<b>SEASON</b>	TEAM	GP-GS	MIN/AVG	FG-FGA	FG%	3FG-3FGA	3FG%	FT-FTA	FT%	OFF	DEF	тот	AVG	PF-FO	Α	то	BLK	STL	PTS	AVG
2022-23	USC	21-2	275/13.1	20-49	.408	3-23	.130	6-8	.750	14	33	47	2.2	22-0	13	13	3	10	49	2.3
TOTA	<b>AL</b>	21-2	275/13.1	20-49	.408	3-23	.130	6-8	.750	14	33	47	2.2	22-0	13	13	3	10	49	2.3

# JOSH GRAY

#### Jr. • Forward • 7-0 • 255 • Brooklyn, N.Y. // LSU // Putnam Science Academy (Putnam, Conn.)

CAREER HIGHS											
Single Game Highs											
Statistic	Value										
Points	20	vs Arkansas 02/04/23									
Rebounds	14	vs Mississippi St. 01/31/23, vs Arkansas 02/04/23									
Assists	2	4 times									
Steals	2	4 times									
Blocks	3	4 times									
FG Made	9	vs Arkansas 02/04/23									
FG Attempts	14	vs Arkansas 02/04/23									
3FG Attempts	1	vs Western Ky. 11/14/21, vs Arkansas 02/04/23									
FT Made	3	vs Georgetown 12/05/21, at Florida 01/25/23									

7 at Florida 01/25/23

SUPERLATIVES		
	'22-23	Career
Double-figure scoring	2	2
Double-figure rebounding	4	5
Double-double	2	2
2+ blocks	4	7
Team high scoring	1	1
Team high rebounding	7	10*
Team high blocks	12	16*

includes led, or shared team high \* at South Carolina



INSTAGRAM: joshgrayofficial TWITTER: @NWNBJosh

#### 2022-23 GAME-BY-GAME

FT Attempts

				Tot	al	3-Point	ers	Free th	nrows	Rebounds										
Opponent	Date	GS	MIN	FG-FGA	PCT	3FG-3FGA	PCT	FT-FTA	PCT	OFF	DEF	TOT	AVG	PF	Α	то	BLK S	TL I	۲S	AVG
South Carolina St.	11/08/2022		13:56	1-1	1.000	0-0	.000	2-2	1.000	2	4	6	6.0	5	0	1	2	0	4	4.0
Clemson	11/11/2022		19:03	2-6	.333	0-0	.000	2-5	.400	5	5	10	8.0	1	1	0	3	0	6	5.0
vs Colorado St.	11/17/2022		05:29	1-1	1.000	0-0	.000	0-0	.000	1	0	1	5.7	3	0	0	1	0	2	4.0
vs Davidson	11/18/2022		05:36	1-1	1.000	0-0	.000	0-2	.000	1	1	2	4.8	1	0	0	1	0	2	3.5
vs Furman	11/20/2022		09:11	1-1	1.000	0-0	.000	1-2	.500	0	1	1	4.0	1	0	2	1	0	3	3.4
USC Upstate	11/25/2022		08:36	1-2	.500	0-0	.000	0-1	.000	1	1	2	3.7	1	0	0	1	0	2	3.2
at George Washington	11/30/2022		15:03	2-2	1.000	0-0	.000	0-0	.000	2	1	3	3.6	4	0	1	0	0	4	3.3
at Georgetown	12/03/2022		06:14	1-1	1.000	0-0	.000	0-0	.000	1	0	1	3.3	1	1	1	0	0	2	3.1
Presbyterian	12/11/2022		20:56	1-2	.500	0-0	.000	2-2	1.000	3	4	7	3.7	3	0	0	1	1	4	3.2
at UAB	12/14/2022		13:38	0-1	.000	0-0	.000	0-0	.000	2	5	7	4.0	3	2	1	2	0	0	2.9
vs East Carolina	12/17/2022		17:21	1-3	.333	0-0	.000	0-1	.000	4	3	7	4.3	3	0	1	1	0	2	2.8
Western Ky.	12/22/2022		06:22	0-0	.000	0-0	.000	0-0	.000	1	1	2	4.1	1	1	0	0	0	0	2.6
Eastern Mich.	12/30/2022		05:39	0-1	.000	0-0	.000	0-0	.000	2	1	3	4.0	1	0	0	0	0	0	2.4
at Vanderbilt	01/03/2023		06:10	2-2	1.000	0-0	.000	1-2	.500	1	2	3	3.9	3	0	1	0	0	5	2.6
Tennessee	01/07/2023		16:07	1-3	.333	0-0	.000	0-0	.000	5	0	5	4.0	1	0	1	0	2	2	2.5
at Kentucky	01/10/2023	*	24:14	2-6	.333	0-0	.000	0-0	.000	1	2	3	3.9	2	1	3	1	0	4	2.6
Texas A&M	01/14/2023	*	10:55	1-2	.500	0-0	.000	0-0	.000	0	1	1	3.8	3	0	0	1	0	2	2.6
Ole Miss	01/17/2023	*	12:49	2-3	.667	0-0	.000	0-0	.000	0	2	2	3.7	2	1	0	1	0	4	2.7
Auburn	01/21/2023		21:02	2-4	.500	0-0	.000	2-2	1.000	5	3	8	3.9	1	0	1	0	0	6	2.8
at Florida	01/25/2023		20:39	4-8	.500	0-0	.000	3-7	.429	5	8	13	4.4	3	0	0	1	0	11	3.3
at Georgia	01/28/2023	*	23:14	2-5	.400	0-0	.000	0-0	.000	2	4	6	4.4	4	0	2	2	0	4	3.3
Mississippi St.	01/31/2023	*	21:28	3-6	.500	0-0	.000	0-0	.000	8	6	14	4.9	4	2	3	1	2	6	3.4
Arkansas	02/04/2023	*	26:36	9-14	.643	0-1	.000	2-4	.500	7	7	14	5.3	2	1	0	1	0	20	4.1
Totals		6	330:19	40-75	.533	0-1	.000	15-30	.500	59	62	121	5.3	53	10	18	21	5	95	4.1

**Player Averages** 

Games Played	Minutes/ game	Points/ game	FG Pct	3FG Pct	FT Pct	Rebounds/ game	Assists/ game	Turnovers/ game	Assist/Turnover ratio	Steals/ game	Blocks/ game
23	14.4	4.1	53.3	0.0	50.0	5.3	0.4	0.8	0.6	0.2	0.9

#### PLAYER BIO

#### 2022-23

- Had best game in college with 20 points and 14 rebounds (both career highs) vs. Arkansas (Feb. 4); was 9-of-14 with five dunks
- Pulled down career-high 14 rebounds vs. Miss. State (Jan. 31); eight of them came on the offensive end
- Had career day at Florida (Jan. 25) with first double-double and first game in double figures scoring in college; finished with 11 points (first double figure scoring game in college) and 13 rebounds
- Gave the team big minutes off the bench in 60-58 rivalry game win vs. Clemson (Nov. 11); had six points, 10 rebounds (second career double figure rebounding performance) and matched his career high with three blocks

- Saw action in 25 games during first season in Garnet and Black; started the first three games then came off the bench the remainder of the season, averaging 11.3 minutes per contest
- Averaged 2.9 points and 3.5 rebounds per game ; was 30-for-58 from the field (51.7 percent)
- Had a career-high three blocks on three separate occasions: vs. Rider (Nov. 28), vs. Vanderbilt (Jan. 26) and at No. 5/5 Auburn (March 5)
- Pulled down 11 rebounds at Arkansas (Jan. 18); also had eight points and was 4-of-6 from the field
- Had nine points in 80-67 win vs. Georgetown (Dec. 5)

#### PRE-SOUTH CAROLINA

- Played freshman season at LSU where he averaged 0.8 points and 1.2 rebounds in 10 games
- Prior to college career, spent a season at Putnam Science Academy (Connecticut) helping his team capture the co-National Prep Championship and a 36-4 overall record
- At Putnam, averaged 9.8 points, 8.9 rebounds and 2.1 blocks per game
  • Also participated in track and soccer in high school

#### PERSONAL

- Son of Mr. and Mrs. Gray
- Is the youngest of three siblings
- Lists Giannis Antetokounmpo as his favorite professional basket-
- His favorite dessert is cheesecake, and his favorite vacation spot
- A mass communications major

				Field G	ioals	3-Poi	nt	F-Thr	ows	Rebounds							Scoring			
SEASON	TEAM	GP-GS	MIN/AVG	FG-FGA	FG%	3FG-3FGA	3FG%	FT-FTA	FT%	OFF	DEF	TOT	AVG	PF-FO	Α	то	BLK	STL	PTS	AVG
2020-21	LSU	10-0	33/3.3	3-6	.500	0-0	.000	2-7	.286	5	7	12	1.2	7-0	0	2	1	0	8	0.8
2021-22	USC	25-3	284/11.3	30-58	.517	0-1	.000	13-34	.382	36	51	87	3.5	37-0	9	12	17	11	73	2.9
2022-23	USC	23-6	330/14.4	40-75	.533	0-1	.000	15-30	.500	59	62	121	5.3	53-1	10	18	21	5	95	4.1
TOTAL FO	R USC	48-9	614/12.8	70-133	.526	0-2	.000	28-64	.438	95	113	208	4.3	90-1	19	30	38	16	168	3.5
TOTA	۱L	58-9	647/11.2	73-139	.525	0-2	.000	30-71	.423	100	120	220	3.8	97-1	19	32	39	16	176	3.0

# 30 DANIEL HANKINS-SANFORD

## Fr. • Forward • 6-8 • 233 • Charlotte, N.C. // Julius L. Chambers (Charlotte, N.C.)

#### **CAREER HIGHS**

Single Game Highs		
Statistic	Value	
Points	8	vs Eastern Mich. 12/30/22
Rebounds	8	vs Western Ky. 12/22/22
Assists	3	vs Furman 11/20/22
Steals	1	vs Tennessee 01/07/23, vs Ole Miss 01/17/23
Blocks	1	vs South Carolina St. 11/08/22
FG Made	4	vs Eastern Mich. 12/30/22
FG Attempts	8	vs Eastern Mich. 12/30/22
3FG Made	1	vs Tennessee 01/07/23, at Kentucky 01/10/23
3FG Attempts	2	vs Furman 11/20/22

#### SUPERLATIVES

	'22-23
Double-figure scoring	-
Double-figure rebounding	-
Double-double	-
2+ blocks	-
2+ steals	-
Team high scoring	-
Team high rebounding	1
Team high blocks	-
Team high steals	1

includes led, or shared team high

# 

**INSTAGRAM:** danwitthestackzz **TWITTER:** @danielsanford30

#### 2022-23 GAME-BY-GAME

				Tot	al	3-Point	ers	Free th	irows	Rebounds										
Opponent	Date	GS	MIN	FG-FGA	PCT	3FG-3FGA	PCT	FT-FTA	PCT	OFF	DEF	тот	AVG	PF	Α	то	BLK	STL	PTS	AVG
South Carolina St.	11/08/2022		09:15	1-3	.333	0-0	.000	3-3	1.000	0	1	1	1.0	1	0	1	1	0	5	5.0
Clemson	11/11/2022		07:00	1-5	.200	0-1	.000	0-0	.000	1	4	5	3.0	1	0	0	0	0	2	3.5
vs Colorado St.	11/17/2022		08:57	0-1	.000	0-0	.000	3-4	.750	3	0	3	3.0	1	0	2	0	0	3	3.3
vs Davidson	11/18/2022		10:04	1-2	.500	0-0	.000	0-0	.000	3	3	6	3.8	1	0	2	0	0	2	3.0
vs Furman	11/20/2022		14:20	1-5	.200	0-2	.000	0-1	.000	1	1	2	3.4	0	3	0	0	0	2	2.8
USC Upstate	11/25/2022		05:00	0-2	.000	0-0	.000	0-0	.000	2	0	2	3.2	0	0	1	0	0	0	2.3
vs East Carolina	12/17/2022		03:44	0-1	.000	0-0	.000	0-0	.000	1	1	2	3.0	0	0	0	0	0	0	2.0
Western Ky.	12/22/2022		12:27	1-4	.250	0-0	.000	0-4	.000	3	5	8	3.6	1	0	1	0	0	2	2.0
Eastern Mich.	12/30/2022		11:20	4-8	.500	0-1	.000	0-0	.000	2	1	3	3.6	0	0	0	0	0	8	2.7
at Vanderbilt	01/03/2023		07:55	0-3	.000	0-0	.000	0-0	.000	1	0	1	3.3	1	0	0	0	0	0	2.4
Tennessee	01/07/2023		08:50	1-3	.333	1-1	1.000	0-0	.000	0	1	1	3.1	1	0	0	0	1	3	2.5
at Kentucky	01/10/2023		11:18	2-2	1.000	1-1	1.000	0-0	.000	0	0	0	2.8	2	0	0	0	0	5	2.7
Texas A&M	01/14/2023		15:54	2-4	.500	0-1	.000	0-0	.000	2	1	3	2.8	1	0	1	0	0	4	2.8
Ole Miss	01/17/2023		04:05	0-2	.000	0-0	.000	0-0	.000	0	1	1	2.7	0	0	0	0	1	0	2.6
Auburn	01/21/2023		04:57	1-3	.333	0-0	.000	0-0	.000	1	0	1	2.6	1	0	0	0	0	2	2.5
at Florida	01/25/2023		09:14	2-3	.667	0-0	.000	0-0	.000	1	1	2	2.6	1	1	1	0	0	4	2.6
Arkansas	02/04/2023		01:34	0-0	.000	0-0	.000	0-0	.000	0	0	0	2.4	0	0	0	0	0	0	2.5
Totals		0	145:54	17-51	.333	2-7	.286	6-12	.500	21	20	41	2.4	12	4	9	1	2	42	2.5

**Player Averages** 

Games Played	Minutes/ game	Points/ game	FG Pct	3FG Pct	FT Pct	Rebounds/ game	Assists/ game	Turnovers/ game	Assist/Turnover ratio	Steals/ game	Blocks/ game
17	8.6	2.5	33.3	28.6	50.0	2.4	0.2	0.5	0.4	0.1	0.1

#### PLAYER BIO

#### 2022-23

- Grabbed a career-high eight rebounds in 65-58 win over WKU (Dec. 22) in just 12 minutes of action
- Did not travel due to illness and missed both of team's games on D.C. roadtrip: at George Washington (Nov. 30) and at Georgetown (Dec. 3)
- Had season-high six rebounds in just 10 minutes of action vs. Davidson (Nov. 18)
- Pulled down five rebounds in just 7 minutes of game time in a 60-58 win vs. in-state rival Clemson (Nov. 11)
- Made Gamecock debut in 80-77 win vs. SC State (Nov. 8); had five points, a rebound and a block in 9 minutes of action

#### PRE-SOUTH CAROLINA

- Three-star prospect, rated in the top-200 nationally and fifth in the state of the North Carolina via 247Sports
- Played varsity all four years at Julius L. Chambers High School (2018-22)
- As a senior, led the Cougars to a 22-7 overall record after averaging 16.5 points, 7.9 rebounds, 1.9 steals and 1.8 assists per game
- As a junior, averaged 21.4 points, 9.9 rebounds, 2.4 assists and 2.0 blocks per game

#### Personal

• Sport and entertainment management major

				Field G	ioals	3-Poii	nt	F-Thre	ows	Rebounds								Sco	ring
SEASON	TEAM	GP-GS	MIN/AVG	FG-FGA	FG%	3FG-3FGA	3FG%	FT-FTA	FT%	OFF	DEF	TOT AVO	PF-FO	Α	TO I	3LK	STL	PTS	AVG
2022-23	USC	17-0	146/8.6	17-51	.333	2-7	.286	6-12	.500	21	20	41 2.4	12-0	4	9	1	2	42	2.5
TOTA	<b>AL</b>	17-0	146/8.6	17-51	.333	2-7	.286	6-12	.500	21	20	41 2.4	12-0	4	9	1	2	42	2.5

## GREGORY "GG" JACKSON II 23

#### Jr. • Forward • 6-9 • 215 • Columbia, S.C. // Ridge View (Columbia, S.C.)

#### **CAREER HIGHS**

Single Game Highs

Statistic	Value	
Points	30	vs Auburn 01/21/23
Rebounds	16	vs Western Ky. 12/22/22
Assists	3	vs Ole Miss 01/17/23, at Georgia 01/28/23
Steals	4	at Georgia 01/28/23
Blocks	3	at George Washington 11/30/22
FG Made	10	vs Auburn 01/21/23
FG Attempts	21	vs Auburn 01/21/23
3FG Made	4	vs Eastern Mich. 12/30/22, vs Auburn 01/21/23
3FG Attempts	9	vs Eastern Mich. 12/30/22
FT Made	6	vs Auburn 01/21/23
FT Attempts	8	vs Auburn 01/21/23, at Florida 01/25/23

<b>SUPERLATIVES</b>
---------------------

	'22-23
Double-figure scoring	20
Double-figure rebounding	3
Double-double	3
2+ blocks	6
2+ steals	5
Team high scoring	12
Team high rebounding	12
Team high blocks	8
Team high steals	9

includes led, or shared team high



INSTAGRAM: gregupnxt TWITTER: @\_ggjackson

#### 2022-23 GAME-BY-GAME

				Tota	ı	3-Point	ers	Free th	nrows		Rebo	unds	5							
Opponent	Date	GS	MIN	FG-FGA	PCT	3FG-3FGA	PCT	FT-FTA	PCT	OFF	DEF	TOT	AVG	PF	Α	то	BLK	STL	PTS	AVG
South Carolina St.	11/08/2022	*	33:10	7-15	.467	2-2	1.000	2-4	.500	2	8	10	10.0	1	1	4	1	1	18	18.0
Clemson	11/11/2022	*	33:55	4-13	.308	1-3	.333	3-4	.750	3	5	8	9.0	1	0	1	0	2	12	15.0
vs Colorado St.	11/17/2022	*	30:50	8-18	.444	2-7	.286	2-3	.667	2	5	7	8.3	4	0	3	0	0	20	16.7
vs Davidson	11/18/2022	*	38:01	5-12	.417	0-2	.000	2-3	.667	3	6	9	8.5	3	0	2	2	3	12	15.5
vs Furman	11/20/2022	*	34:36	8-15	.533	2-5	.400	1-2	.500	1	5	6	8.0	0	1	5	1	1	19	16.2
USC Upstate	11/25/2022	*	33:04	8-14	.571	3-6	.500	3-4	.750	1	5	6	7.7	2	1	3	2	0	22	17.2
at George Washington	11/30/2022	*	26:28	4-17	.235	1-5	.200	2-3	.667	3	3	6	7.4	1	1	0	3	0	11	16.3
at Georgetown	12/03/2022	*	38:36	9-19	.474	2-5	.400	2-3	.667	3	5	8	7.5	2	2	3	0	1	22	17.0
Presbyterian	12/11/2022	*	33:55	6-12	.500	2-6	.333	4-6	.667	1	4	5	7.2	0	0	0	0	0	18	17.1
at UAB	12/14/2022	*	36:16	7-17	.412	3-8	.375	3-4	.750	3	0	3	6.8	3	1	5	2	0	20	17.4
vs East Carolina	12/17/2022	*	31:42	5-14	.357	2-6	.333	1-3	.333	1	4	5	6.6	4	0	2	0	2	13	17.0
Western Ky.	12/22/2022	*	32:13	4-14	.286	1-3	.333	3-5	.600	2	14	16	7.4	2	1	2	2	0	12	16.6
Eastern Mich.	12/30/2022	*	29:55	9-19	.474	4-9	.444	2-2	1.000	4	5	9	7.5	1	0	4	0	0	24	17.2
at Vanderbilt	01/03/2023	*	40:26	6-16	.375	0-7	.000	1-3	.333	2	5	7	7.5	3	1	2	0	2	13	16.9
Tennessee	01/07/2023	*	21:40	0-8	.000	0-4	.000	0-0	.000	0	1	1	7.1	1	0	4	0	0	0	15.7
at Kentucky	01/10/2023	*	34:54	6-10	.600	2-2	1.000	2-3	.667	1	2	3	6.8	0	1	1	0	0	16	15.8
Texas A&M	01/14/2023	*	32:19	2-13	.154	0-6	.000	1-2	.500	1	2	3	6.6	2	1	1	1	1	5	15.1
Ole Miss	01/17/2023	*	35:56	5-20	.250	2-8	.250	3-5	.600	0	7	7	6.6	0	3	1	0	1	15	15.1
Auburn	01/21/2023	*	33:37	10-21	.476	4-8	.500	6-8	.750	3	5	8	6.7	2	0	2	2	1	30	15.9
at Florida	01/25/2023	*	31:42	7-18	.389	1-3	.333	5-8	.625	2	8	10	6.9	1	2	2	1	1	20	16.1
at Georgia	01/28/2023	*	35:13	6-19	.316	2-7	.286	4-6	.667	5	4	9	7.0	3	3	7	0	4	18	16.2
Mississippi St.	01/31/2023	*	27:09	4-14	.286	3-7	.429	4-7	.571	0	0	0	6.6	0	1	5	0	1	15	16.1
Arkansas	02/04/2023	*	33:01	3-8	.375	2-3	.667	1-2	.500	0	7	7	6.7	2	0	3	1	0	9	15.8
Totals		23	758:38	133-346	.384	41-122	.336	57-90	.633	43	110	153	6.7	38	20	62	18	21	364	15.8

Player Averages

Games Played	Minutes/ game	Points/ game	FG Pct	3FG Pct	FT Pct	Rebounds/ game	Assists/ game	Turnovers/ game	Assist/Turnover ratio	Steals/ game	Blocks/ game
23	33.0	15.8	38.4	33.6	63.3	6.7	0.9	2.7	0.3	0.9	0.8

#### **PLAYER BIO**

#### 2022-23

- Had third double-double of season with 20 points and 10
- rebounds at Florida (Jan. 25)
   Had career-high 30 points vs. No. 16/17 Auburn (Jan. 21); missed his first eight shots and finished the game 10-of-13 (76.9) percent); first freshman since Bruce Ellington (12/22/10) to score 30 or more points in a game
  • Scored 24 points and had nine rebounds in win vs. EMU (Dec. 30)
- Had 22 points (all in the second half) in a comeback road win at Georgetown (Dec. 3); went 9-fo-19 from the floor (both career highs) and led team with eight rebounds
- Poured in 22 points in win over USC Upstate (Nov. 25); went 8-of-14 and 3-of-6 from 3 in the game
- Has scored in double figures in every game as a Gamecock
- Went 8-for-15 (53.3 percent) and scored 19 points vs. Furman (Nov. 20) in the team's final game of Charleston Classic
- Recorded 12 points, nine rebounds, three steals and a pair of

- Recorded 12 points, nine rebounds, three steals and a pair of blocks vs. Davidson (Nov. 18)
  Had first career 20 point game vs. Colorado State (Nov. 17)
  Named SEC Freshman of the Week (Nov. 14)
  Had 12 points, eight rebounds and a pair of steals in a 60-58 win vs. in-state rival Clemson (Nov. 11); had 10 points in the first half and helped Gamecocks jump out to 9-point lead at halftime
  Had 18 points and 10 rebounds in Gamecock debut, a 80-77 victory vs. SC State (Nov. 8)

#### PRE-SOUTH CAROLINA

- The consensus top player in the 2023 class, reclassified in late
- July to become a part of the 2022 class

   A five-star prospect, ranked No. 6 in the final 247Sports and No. 7 in the final On3 player rankings for the 2022 class
- In the little Offs player trainings for the 2022 class of Highest ranked incoming freshman in program history and joined former standout PJ Dozier as the only five-star signees all-time for the Gamecocks (recruit rankings started in early 2000s) of Played in the Nike Elite Youth Basketball League for Team CP3; in 20 games, averaged 12.8 points, 10.6 rebounds (led the league) and 1.9 blocks per game while shooting 49.5 percent from the feld and 35.1 persons from behind the arcs. field and 35.1 percent from behind the arc

  • Was named MVP of the 2022 National Basketball Players Asso-
- Was named MVP of the 2022 National Basketball Players Association (NBPA) Top 100 Camp in early July; over 300 alums have gone on to successful careers in the NBA since 1994
   Part of Team USA squad that brought home the Gold Medal at the 2022 FIBA U18 Americas Championship in Tijuana, Mexico
- As a junior, averaged 22.1 points, 10.9 rebounds and 2.3 blocks per game in helping lead the Blazers to the 2022 South Carolina Class 5A State Championship
- 2021-22 South Carolina Boys Basketball Gatorade Player of the Year ; 2022 5A Boys South Carolina Basketball Coaches Association Player of the Year

#### Personal

- · Son of Gregory Jackson and LaKeysha Alston
- · Has an older sister, Nyla, who is also a student at the University of South Carolina
- Born on Dec. 17, 2004
- · Sport and entertainment management major

			Field G	oals	3-Poi	nt	F-Thr	ows		Rebo	unds							Sco	ring
<b>SEASON TEAM</b>	GP-GS	MIN/AVG	FG-FGA	FG%	3FG-3FGA	3FG%	FT-FTA	FT%	OFF	DEF	TOT	AVG	PF-FO	Α	то	BLK	STL	PTS	AVG
2022-23 USC	23-23	759/33.0	133-346	.384	41-122	.336	57-90	.633	43	110	153	6.7	38-0	20	62	18	21	364	15.8
TOTAL	23-23	759/33.0	133-346	.384	41-122	.336	57-90	.633	43	110	153	6.7	38-0	20	62	18	21	364	15.8

# MEECHIE JOHNSON

#### So. • Guard • 6-2 • 180 • Cleveland, Ohio // Ohio State // Garfield Heights (Cleveland, Ohio)

CAREER HIGHS		
Single Game Highs		
Statistic	Value	
Points	26	at Kentucky 01/10/23
Rebounds	7	at Georgetown 12/03/22
Assists	8	at Georgetown 12/03/22
Steals	4	vs Bowling Green 11/15/21
Blocks	1	5 times
FG Made	9	at Kentucky 01/10/23
FG Attempts	17	vs Presbyterian 12/11/22, at Georgia 01/28/23
3FG Made	6	vs Western Ky. 12/22/22, at Kentucky 01/10/23
3FG Attempts	11	vs Western Ky. 12/22/22
FT Made	6	vs Tennessee 01/07/23, vs Auburn 01/21/23
FT Attempts	6	vs Tennessee 01/07/23, vs Auburn 01/21/23

SUPERLATIVES		
	'22-23	Career
Double-figure scoring	14	16
Double-figure rebounding	-	-
Double-double	-	-
3+ assists	14	14
2+ steals	4	5
Team high scoring	4	4
Team high assists	12	12*
Team high steals	7	7*

includes led, or shared team high \* at South Carolina



INSTAGRAM: meechie.1 TWITTER: @MeechieJohnson0

#### 2022-23 GAME-BY-GAME

				Tota	al	3-Pointe	ers	Free ti	nrows		Rebo	und	s							
Opponent	Date	GS	MIN	FG-FGA	PCT	3FG-3FGA	PCT	FT-FTA	PCT	OFF	DEF	тот	AVG	PF	Α	то	BLK	STL	PTS	AVG
South Carolina St.	11/08/2022	*	24:51	3-7	.429	2-5	.400	1-4	.250	1	3	4	4.0	0	3	1	0	0	9	9.0
Clemson	11/11/2022	*	31:15	1-8	.125	1-6	.167	0-1	.000	1	4	5	4.5	3	2	4	1	0	3	6.0
vs Colorado St.	11/17/2022	*	25:18	2-10	.200	2-5	.400	0-0	.000	0	3	3	4.0	1	4	3	0	2	6	6.0
vs Furman	11/20/2022	*	25:36	1-7	.143	1-6	.167	0-0	.000	0	1	1	3.3	2	5	2	0	0	3	5.3
at George Washington	11/30/2022		21:50	2-8	.250	2-6	.333	0-0	.000	0	2	2	3.0	1	1	3	0	1	6	5.4
at Georgetown	12/03/2022	*	40:36	5-13	.385	4-10	.400	3-5	.600	2	5	7	3.7	1	8	3	0	1	17	7.3
Presbyterian	12/11/2022	*	37:56	7-17	.412	2-8	.250	0-1	.000	1	2	3	3.6	0	4	1	0	1	16	8.6
at UAB	12/14/2022	*	31:24	5-12	.417	2-6	.333	1-2	.500	2	3	5	3.8	2	7	1	0	3	13	9.1
vs East Carolina	12/17/2022	*	36:18	4-11	.364	3-9	.333	2-2	1.000	0	5	5	3.9	2	3	2	0	0	13	9.6
Western Ky.	12/22/2022	*	35:01	8-16	.500	6-11	.545	3-5	.600	1	5	6	4.1	4	1	0	0	0	25	11.1
Eastern Mich.	12/30/2022	*	30:37	4-13	.308	1-7	.143	1-2	.500	1	5	6	4.3	1	3	1	0	1	10	11.0
at Vanderbilt	01/03/2023	*	40:55	7-15	.467	2-6	.333	2-2	1.000	1	4	5	4.3	3	3	4	0	0	18	11.6
Tennessee	01/07/2023	*	31:42	6-16	.375	1-9	.111	6-6	1.000	0	2	2	4.2	0	1	5	0	2	19	12.2
at Kentucky	01/10/2023	*	35:07	9-16	.563	6-10	.600	2-2	1.000	2	4	6	4.3	1	6	5	0	0	26	13.1
Texas A&M	01/14/2023	*	32:13	3-8	.375	3-7	.429	2-2	1.000	0	2	2	4.1	0	3	3	0	0	11	13.0
Ole Miss	01/17/2023	*	34:15	2-10	.200	1-7	.143	0-0	.000	1	3	4	4.1	2	1	2	0	1	5	12.5
Auburn	01/21/2023	*	37:57	2-11	.182	1-9	.111	6-6	1.000	0	6	6	4.2	3	5	1	0	0	11	12.4
at Florida	01/25/2023	*	29:56	1-7	.143	1-4	.250	0-0	.000	0	1	1	4.1	2	0	3	0	1	3	11.9
at Georgia	01/28/2023	*	37:09	4-17	.235	1-8	.125	2-2	1.000	2	3	5	4.1	1	5	3	0	1	11	11.8
Mississippi St.	01/31/2023	*	35:47	4-12	.333	3-7	.429	2-2	1.000	1	1	2	4.0	2	1	7	0	2	13	11.9
Arkansas	02/04/2023	*	33:07	6-13	.462	5-8	.625	3-4	.750	0	3	3	4.0	3	4	0	0	1	20	12.3
Totals		20	688:51	86-247	.348	50-154	.325	36-48	.750	16	67	83	4.0	34	70	54	1	17	258	12.3

**Player Averages** 

iames layed	Minutes/ game	Points/ game	FG Pct	3FG Pct	FT Pct	Rebounds/ game	Assists/ game	Turnovers/ game	Assist/Turnover ratio	Steals/ game	Blocks/ game
21	32.8	12.3	34.8	32.5	75.0	4.0	3.3	2.6	1.3	0.8	0.0

#### PLAYER BIO

- 2022-23
- Scored 20 points and went 5-of-8 from 3 vs. Arkansas (Feb. 4)
- Had career-high 26 points in helping team to first win at Rupp Arena over Kentucky (Jan. 10) since 2009; made six 3s and also led team with six rebounds and six assists
- Led team with 19 points (6-for-6 FT line) vs. No. 8/9 Tennessee (Jan. 7); marked his eighth-straight game in double-figures
- Had career-high 25 points and made 6 3s in a 65-58 win over Western Kentucky (Jan. 9)
- Played best game in college to date with career highs in points (17), assists (8) and rebounds (7) in a comeback road win at Georgetown (Dec. 3); went 4-of-10 from 3 and played 41 minutes of OT contest
- Missed Davidson (Nov. 18) and Upstate games (Nov. 25) with ankle injury
- Dished out career-high five assists vs. Furman (Nov. 20)
- Matched career high with five rebounds in 60-58 win vs. Clemson
- Made Gamecock debut vs. SC State (Nov. 8) and had nine points, four rebounds and three assists in a 80-77 win over the Bulldogs

#### PRE-SOUTH CAROLINA

- Played in 43 games in two seasons at Ohio State (2020-22) making five starts; saw action off the bench in both of the team's NCAA Tournament games in 2022
- Finished high school early and joined the Buckeyes for the start of Big Ten play in January of 2020
- Scored 10 or more points twice in a OSU uniform
- Scored a career-high 14 points against Xavier on Nov. 18, 2021
   Also scored in double figures on Nov. 15, 2021, against Bowling
- Green when he put up 13 points Shot 34.4 percent (33-of-96) from 3-point range as a Buckeye
  Collected five or more rebounds twice and swiped multiple steals
- in five games, including a career-high four steals against Bowling Green (11/15/21)
- Averaged 23 points per game as a sophomore at Garfield Heights before suffering a knee injury; did not compete as a junior while recovering from the injury
- · Elected to forgo his senior season of high school to enroll early at Ohio State
- $\bullet$  As a freshman in just his second high school game, scored 50points vs. Benedictine

#### PERSONAL

- Son of Meechie Johnson Sr. and Mannuella Cooper
- Full name is Demterius Johnson but goes by Meechie
- · Enjoys spending time with family and attending church

				Field G	oals	3-Poi	nt	F-Thr	ows		Rebo	unds							Sco	ring
SEASON	TEAM	GP-GS	MIN/AVG	FG-FGA	FG%	3FG-3FGA	3FG%	FT-FTA	FT%	OFF	DEF	TOT	AVG	PF-FO	Α	то	BLK	STL	PTS	AVG
2020-21	OSU	17-0	100/5.9	7-18	.389	6-12	.500	1-6	.167	1	6	7	0.4	6-0	3	5	1	3	21	1.2
2021-22	OSU	26-5	461/17.7	37-120	.308	27-84	.321	14-19	.737	8	32	40	1.5	40-0	31	35	3	17	115	4.4
2022-23	USC	21-20	689/32.8	86-247	.348	50-154	.325	36-48	.750	16	67	83	4.0	34-0	70	54	1	17	258	12.3
TOTAL FO	R USC	21-20	689/32.8	86-247	.348	50-154	.325	36-48	.750	16	67	83	4.0	34-0	70	54	1	17	258	12.3
TOTA	AL.	64-25	1250/19.5	130-385	.338	83-250	.332	51-73	.699	25	105	130	2.0	80-0	104	94	5	37	394	6.2

# 4

# TRE-VAUGHN MINOTT MY-not

#### Jr. • Forward • 6-9 • 258 • Montreal, Quebec, Canada // NBA Academy Latin America

CAREER HIGHS		
Single Game Highs		
Statistic	Value	
Points	8	vs Army West Point 12/22/21
Rebounds	6	vs Arkansas 03/02/21, at Clemson 12/18/21
Assists	1	at Mississippi St. 02/01/22, vs Tennessee 02/05/22
Steals	2	at Mississippi St. 02/01/22
Blocks	3	at Clemson 12/18/21
FG Made	4	vs Army West Point 12/22/21
FG Attempts	4	4 times
FT Made	2	vs Allen 12/14/21
FT Attemnts	2	5 times

SUPERLATIVES		
	'22-23	Career
D 11 C		
Double-figure scoring	-	-
Double-figure rebounding	-	-
Double-double	-	-
2+ blocks	-	1
Team high scoring	-	-
Team high rebounding	-	-
Team high blocks	-	2

includes led, or shared team high



**INSTAGRAM:** 4\_realtv **TWITTER:** @4\_realtv

#### 2022-23 GAME-BY-GAME

				Tota	al	3-Point	ers	Free th	rows		Rebo	und	5							
Opponent	Date	GS	MIN	FG-FGA	PCT	3FG-3FGA	PCT	FT-FTA	PCT	OFF	DEF 1	гот	AVG	PF	Α	то	BLK	STL	PTS	AVG
vs Colorado St.	11/17/2022		02:44	0-0	.000	0-0	.000	0-0	.000	0	0	0	0.0	0	0	0	0	0	0	0.0
USC Upstate	11/25/2022		00:41	0-0	.000	0-0	.000	0-0	.000	0	0	0	0.0	1	0	0	0	0	0	0.0
Tennessee	01/07/2023		05:00	0-0	.000	0-0	.000	0-1	.000	0	1	1	0.3	0	0	0	1	0	0	0.0
Texas A&M	01/14/2023		02:00	0-0	.000	0-0	.000	0-0	.000	0	0	0	0.3	0	0	0	0	0	0	0.0
at Florida	01/25/2023		03:38	0-0	.000	0-0	.000	1-2	.500	0	1	1	0.4	0	0	0	0	0	1	0.2
Totals		0	14:03	0-0	.000	0-0	.000	1-3	.333	0	2	2	0.4	1	0	0	1	0	1	0.2

#### **Player Averages**

Games Played	Minutes/ game	Points/ game	FG Pct	3FG Pct	FT Pct	Rebounds/ game	Assists/ game	Turnovers/ game	Assist/Turnover ratio	Steals/ game	Blocks/ game
5	5 2.8 0.3		0.0	0.0	33.3	0.4	0.0	0.0	0.0	0.0	0.2

#### PLAYER BIO

#### 2022-23

• Made first appearance of the season vs. Colorado State (Nov. 17)

#### 2021-2

- $\bullet$  Played in 14 games with a pair of starts, averaging 2.0 points and 1.9 rebounds per game
- Shot 81.3 percent from the floor (13-of-16)
- Made six appearances in SEC play scoring four points at Miss.
- State (Feb. 1) and four points vs. No. 22/20 Tennessee (Feb. 5)
- Had a career-high eight points in blowout win vs. Army (Dec. 22)
- Had six rebounds (tied career high) and three blocks (career high) at Clemson (Dec. 18)

#### PERSONAL

- Son of Michelle Minott
- Has one sister, Ann-Marie Wright
- His advice to young people is: "Keep working. Your time will come and neveral feel discouraged. Someone is out there watching you and they'll find you in time, just keep working and keep a positive spirit."
- Can play seven instruments: piano, drums, bass guitar, acoustic guitar, trumpet, tenor saxophone and the flute
- Wears jersey number four because it is the number of his birth month of April
- His favorite professional basketball player is LeBron James
- Began playing basketball at age seven
- Chose South Carolina because "I felt it was the perfect fit for the way I play."
- A sport and entertainment management major

				Field G	ioals	3-Point		F-Throws		Rebounds					Scoring					
SEASON	TEAM	GP-GS	MIN/AVG	FG-FGA	FG%	3FG-3FGA	3FG%	FT-FTA	FT%	OFF	DEF	тот	AVG	PF-FO	Α	то	BLK	STL	PTS	AVG
2020-21	USC	8-3	73/9.1	10-18	.556	0-0	.000	0-2	.000	8	11	19	2.4	9-0	0	3	4	0	20	2.5
2021-22	USC	14-2	106/7.5	13-16	.813	0-0	.000	2-8	.250	10	17	27	1.9	21-0	2	9	6	4	28	2.0
2022-23	USC	5-0	14/2.8	0-0	.000	0-0	.000	1-3	.333	0	2	2	0.4	1-0	0	0	1	0	1	0.2
TOT	AL	27-5	192/7.1	23-34	.676	0-0	.000	3-13	.231	18	30	48	1.8	31-0	2	12	11	4	49	1.8

# 14 ELI SPARKMAN

#### Fr. • Guard • 6-0 • 153 • Cleveland, Tenn. // Baylor School (Chattanooga, Tenn.)

#### **CAREER HIGHS**

 Single Game Highs

 Statistic
 Value

 Points
 2
 vs Colorado St. 11/17/22

 Rebounds
 2
 vs Texas A&M 01/14/23, at Florida 01/25/23

 Assists
 1
 vs South Carolina St. 11/08/22, vs Colorado St. 11/17/22, at George Washington 11/30/22

 Steals
 1
 vs Colorado St. 11/17/22, vs Texas A&M 01/14/23

 FG Attempts
 1
 vs Colorado St. 11/17/22, at George Washington 11/30/22

 3FG Attempts
 1
 vs Colorado St. 11/17/22

 FT Made
 2
 vs Colorado St. 11/17/22

 FT Attempts
 2
 vs Colorado St. 11/17/22

#### **SUPERLATIVES**

Double-figure scoring

Double-figure rebounding

Double-double

3+ assists

2+ steals

Team high assists

Team high stelas

Team high stelas

includes led, or shared team high

# SED.

**INSTAGRAM:** elisparkmann **TWITTER:** @SparkmanEli

#### 2022-23 GAME-BY-GAME

					Total		3-Pointers		Free throws		Rebounds									
Opponent	Date	GS	MIN	FG-FGA	PCT	3FG-3FGA	PCT	FT-FTA	PCT	OFF	DEF	тот	AVG	ΡF	Α	то	BLK	STL	PTS	AVG
South Carolina St.	11/08/2022		03:24	0-0	.000	0-0	.000	0-0	.000	0	0	0	0.0	2	1	1	0	0	0	0.0
vs Colorado St.	11/17/2022		08:05	0-1	.000	0-1	.000	2-2	1.000	0	0	0	0.0	0	1	0	0	1	2	1.0
USC Upstate	11/25/2022		01:48	0-0	.000	0-0	.000	0-0	.000	0	0	0	0.0	0	0	0	0	0	0	0.7
at George Washington	11/30/2022		03:54	0-1	.000	0-0	.000	0-0	.000	0	0	0	0.0	0	1	0	0	0	0	0.5
Texas A&M	01/14/2023		03:57	0-0	.000	0-0	.000	0-0	.000	1	1	2	0.4	1	0	0	0	1	0	0.4
at Florida	01/25/2023		02:47	0-0	.000	0-0	.000	0-0	.000	0	2	2	0.7	0	0	0	0	0	0	0.3
Totals		0	23:55	0-2	.000	0-1	.000	2-2	1.000	1	3	4	0.7	3	3	1	0	2	2	0.3

#### Player Averages

iaye. A	ive.uges										
Games Played	es Minutes/ Points/ FG ed game game Pct		3FG Pct	FT Pct	Rebounds/ game	Assists/ game	Turnovers/ game	Assist/Turnover ratio	Steals/ game	Blocks/ game	
6	4.0	0.3	0.0	0.0	100.0	0.7	0.5	0.2	3.0	0.3	0.0

#### PLAYER BIO

#### 2022-23

- Made Gamecock debut in 80-77 win vs. SC State (Nov. 8); had his first career assist in 3 minutes of action
- Joined the Gamecocks as a walk-on prior to the start of the academic year

#### PRE-SOUTH CAROLINA

- •Was a three-year starter for the Baylor School
- Member of the D2-AA East All-Region Team
- Led the Red Raiders to a state semifinal appearance and a pair of quarterfinal appearances
- Member of the National Honor Society

#### Persona

- Son of Jon and Libby Sparkman
- Has an older brother, Ben, who was his high school teammate at the Baylor School
- Born on Jan. 23, 2004
- International business major

			Field G	ioals	3-Point		F-Th	Rebounds					Scoring							
SEASON	TEAM	GP-GS	MIN/AVG	FG-FGA	FG%	3FG-3FGA	3FG%	FT-FTA	FT%	OFF	DEF	TOT A	٩VG	PF-FO	Α	то	BLK	STL	PTS /	<b>AVG</b>
2022-23	USC	6-0	24/4.0	0-2	.000	0-1	.000	2-2	1.000	1	3	4	0.7	3-0	3	1	0	2	2	0.3
TOT	AL	6-0	24/4.0	0-2	.000	0-1	.000	2-2	1.000	1	3	4	0.7	3-0	3	1	0	2	2	0.3

# JACOBI WRIGHT

## So. • Guard • 6-2 • 188 • Fort Mill, S.C. // Legacy Early College (Greenville, S.C.)

#### **CAREER HIGHS**

Single Game Highs		
Statistic	Value	
Points	14	vs South Carolina St. 11/08/22
Rebounds	6	vs Georgetown 12/05/21, vs Eastern Mich. 12/30/22
Assists	6	vs Georgetown 12/05/21
Steals	2	5 times
Blocks	1	vs Florida 01/15/22, vs Davidson 11/18/22
FG Made	5	vs USC Upstate 11/25/22
FG Attempts	12	vs USC Upstate 11/25/22
3FG Made	4	at Georgia 01/28/23
3FG Attempts	5	4 times
FT Made	4	vs Georgia 01/22/22, vs Tennessee 02/05/22, vs Tennessee 01/07/23
FT Attempts	5	vs Georgetown 12/05/21

	'22-23	Career
Double-figure scoring	4	6
Double-figure rebounding	-	-
Double-double	-	-
3+ assists	5	15
2+ steals	2	5
Team high scoring	-	-
Team high rebounding	-	-
Team high assists	6	14
Team high steals	4	5



INSTAGRAM: \_jacobi TWITTER: @JacobiWright

#### 2020-21 GAME-BY-GAME

				Tota	al	3-Point	ers	Free t	hrows	1	Rebo	und	5							
Opponent	Date	GS	MIN	FG-FGA	PCT	3FG-3FGA	PCT	FT-FTA	PCT	OFF	DEF	тот	AVG	PF	Α	то	BLK	STL	PTS	AVG
South Carolina St.	11/08/2022	*	32:06	4-7	.571	3-5	.600	3-4	.750	3	2	5	5.0	1	4	1	0	0	14	14.0
Clemson	11/11/2022		22:32	4-8	.500	2-2	1.000	0-0	.000	1	3	4	4.5	1	2	1	0	0	10	12.0
vs Colorado St.	11/17/2022		26:40	3-8	.375	2-4	.500	0-0	.000	0	0	0	3.0	0	2	0	0	0	8	10.7
vs Davidson	11/18/2022	*	38:33	2-7	.286	0-2	.000	1-1	1.000	0	0	0	2.3	3	2	3	1	1	5	9.3
vs Furman	11/20/2022		24:44	2-4	.500	0-1	.000	3-4	.750	0	2	2	2.2	2	0	1	0	0	7	8.8
USC Upstate	11/25/2022	*	37:47	5-12	.417	0-3	.000	0-1	.000	0	2	2	2.2	2	2	0	0	1	10	9.0
at George Washington	11/30/2022	*	24:55	0-5	.000	0-2	.000	0-0	.000	1	3	4	2.4	0	4	0	0	1	0	7.7
at Georgetown	12/03/2022		31:25	2-3	.667	0-1	.000	2-2	1.000	0	3	3	2.5	4	1	1	0	0	6	7.5
Presbyterian	12/11/2022		23:56	3-5	.600	0-0	.000	0-1	.000	0	0	0	2.2	0	3	0	0	0	6	7.3
at UAB	12/14/2022		19:51	3-7	.429	0-2	.000	0-0	.000	1	1	2	2.2	3	0	2	0	0	6	7.2
vs East Carolina	12/17/2022		30:23	1-5	.200	0-2	.000	0-0	.000	1	0	1	2.1	1	2	1	0	1	2	6.7
Western Ky.	12/22/2022		31:38	1-6	.167	1-5	.200	0-0	.000	0	5	5	2.3	0	3	1	0	0	3	6.4
Eastern Mich.	12/30/2022		28:18	2-6	.333	1-2	.500	0-0	.000	0	6	6	2.6	2	3	1	0	1	5	6.3
at Vanderbilt	01/03/2023		30:21	0-5	.000	0-3	.000	2-2	1.000	0	3	3	2.6	3	1	0	0	1	2	6.0
Tennessee	01/07/2023		25:51	1-4	.250	1-3	.333	4-4	1.000	0	0	0	2.5	0	0	1	0	0	7	6.1
at Kentucky	01/10/2023		17:00	1-3	.333	0-0	.000	2-2	1.000	3	0	3	2.5	1	0	0	0	1	4	5.9
Texas A&M	01/14/2023		24:38	1-4	.250	0-1	.000	2-4	.500	0	1	1	2.4	1	1	0	0	2	4	5.8
Ole Miss	01/17/2023		24:31	1-4	.250	1-3	.333	0-0	.000	0	1	1	2.3	2	0	0	0	0	3	5.7
Auburn	01/21/2023	*	19:18	0-1	.000	0-0	.000	0-0	.000	0	2	2	2.3	1	0	1	0	0	0	5.4
at Florida	01/25/2023	*	25:31	1-7	.143	0-1	.000	0-0	.000	0	1	1	2.3	0	2	0	0	2	2	5.2
at Georgia	01/28/2023		32:19	4-8	.500	4-5	.800	1-2	.500	0	1	1	2.2	4	2	1	0	0	13	5.6
Mississippi St.	01/31/2023		29:56	3-10	.300	1-4	.250	0-0	.000	1	0	1	2.1	3	2	1	0	0	7	5.6
Arkansas	02/04/2023		27:33	2-5	.400	0-1	.000	0-0	.000	0	1	1	2.1	2	0	0	0	0	4	5.6
Totals		6	629-46	46-134	343	16-52	308	20-27	741	11	37	48	2 1	36	36	16	1	11	128	5.6

#### **Player Averages**

Games Played	Minutes/ game	Points/ game	FG Pct	3FG Pct	FT Pct	Rebounds/ game	Assists/ game	Turnovers/ game	Assist/Turnover ratio	Steals/ game	Blocks/ game
23	27.4	5.6	34.3	30.8	74.1	2.1	1.6	0.7	2.3	0.5	0.0

#### PLAYER BIO

#### 2022-23

- Had 13 points off bench at Georgia, knocking down a career-high four 3s; first double-figure outing in SEC play of career
- Started and scored 10 points in 38 minutes in victory over USC Upstate (Nov .25)
- Played career high 39 minutes vs. Davidson (Nov. 18)
- Had 10 points and four rebounds off the bench in a 60-58 rivalry game win vs. Clemson (Nov. 11)
- Tallied career-high 14 points in a 80-77 win vs. SC State (Nov. 8); led the team with four assists and also had five rebounds

- Appeared in 31 games making nine starts in first season on campus
- Averaged 3.4 points, 1.8 assists and 1.6 rebounds per game Scored season-high 11 points at Coastal Carolina (Dec. 1) and vs. Army (Dec. 22)
- Had eight points, six rebounds and six assists (both season highs) in a 80-67 win vs. Georgetown (Dec. 5)
- Logged four games in SEC play with four assists ; team was 4-0 in those games
- Named to the SEC Community Service Team

#### PRE-SOUTH CAROLINA

- > A four star prospect according to ESPN.com and the No. 4 prospect in the state
- > Spent junior and senior seasons at Legacy Early College High School
- > Averaged 16.4 points, 3.6 rebounds, 3.7 assists and 1.2 steals per game as a senior; team captain as a senior
- > As a junior, averaged 17.4 points, 3.7 rebounds, 5.3 assists and 1.7 steals per game
- > Spent sophomore season at Fort Mill High School, averaging 25.3 points per game

#### Personal

- > Son of Chris and Mikisha Wright
- > Has a sister, Kiana
- > His advice to young people is "believe in yourself, or nobody else will, everyone's journey is different."
- > Chose South Carolina because "it feels like home, the family environment. I felt like I fit the system, and I felt like the coaching staff and style fit me. I wanted to play at the highest level in the SEC."
- > Began playing basketball at the age of five
- > Lists Devin Booker as his favorite professional basketball player
- > A sport and entertainment management major

#### **CAREER STATS**

	Field Goals		3-Point F-Throws			Rebounds									Scoring					
<b>SEASON</b> 7	TEAM	GP-GS	MIN/AVG	FG-FGA	FG%	3FG-3FGA	3FG%	FT-FTA	FT%	OFF	DEF	тот	AVG	PF-FO	Α	то	BLK	STL	PTS	AVG
2021-22	USC	30-9	465/15.5	36-113	.319	11-43	.256	20-28	.714	7	40	47	1.6	36-0	55	38	1	15	103	3.4
2022-23	USC	23-6	630/27.4	46-134	.343	16-52	.308	20-27	.741	11	37	48	2.1	36-0	36	16	1	11	128	5.6
TOTA	\L	53-15	1094/20.6	82-247	.332	27-95	.284	40-55	.727	18	77	95	1.8	72-0	91	54	2	26	231	4.4



## 2022-23 South Carolina Men's Basketball Combined Team Statistics All games

Page 1/1 as of Feb 04, 2023

**Game Records** 

Record	Overall	Home	Away	Neutral
ALL GAMES	8-15	6-6	2-5	0-4
CONFERENCE	1-9	0-6	1-3	0-0
NON-CONFERENCE	7-6	6-0	1-2	0-4

Score by Periods

	Team	1st	2nd	ОТ	тот
l	South Carolina	652	786	26	1464
ı	Opponents	809	833	31	1673

#### **Team Box Score**

Na	Diamer				Tota	I	3-Poir	nt	F-Thr	ow		Rebo	unds	,								
NO.	Player	GP-GS	MIN	AVG	FG-FGA	FG%	3FG-3FGA	3FG%	FT-FTA	FT%	OFF	DEF	TOT	AVG	PF	DQ	Α	то	BLK	STL	PTS	AVG
23	JACKSON II, Gregory "GG"	23-23	758:38	33.0	133-346	.384	41-122	.336	57-90	.633	43	110	153	6.7	38	0	20	62	18	21	364	15.8
5	JOHNSON, Meechie	21-20	688:51	32.8	86-247	.348	50-154	.325	36-48	.750	16	67	83	4.0	34	0	70	54	1	17	258	12.3
10	BROWN, Hayden	22-22	635:28	28.9	85-202	.421	17-76	.224	45-72	.625	32	75	107	4.9	78	7	23	43	10	24	232	10.5
2	CARTER, JR., Chico	22-22	674:15	30.6	82-170	.482	43-89	.483	13-23	.565	9	30	39	1.8	35	2	35	32	1	15	220	10.0
1	WRIGHT, Jacobi	23-6	629:46	27.4	46-134	.343	16-52	.308	20-27	.741	11	37	48	2.1	36	0	36	16	1	11	128	5.6
33	GRAY, Josh	23-6	330:19	14.4	40-75	.533	0-1	.000	15-30	.500	59	62	121	5.3	53	1	10	18	21	5	95	4.1
30	HANKINS-SANFORD, Daniel	17-0	145:54	8.6	17-51	.333	2-7	.286	6-12	.500	21	20	41	2.4	12	0	4	9	1	2	42	2.5
31	BOSMANS-VERDONK, Benjamin	22-14	355:43	16.2	19-47	.404	0-0	.000	16-27	.593	41	33	74	3.4	49	1	26	37	5	10	54	2.5
12	DAVIS, Zachary	21-2	274:39	13.1	20-49	.408	3-23	.130	6-8	.750	14	33	47	2.2	22	0	13	13	3	10	49	2.3
44	COOPER JR., Ford	16-0	127:22	8.0	5-23	.217	4-19	.211	2-2	1.000	2	11	13	0.8	11	0	3	4	0	1	16	1.0
21	BENSON, Ja'Von	5-0	16:07	3.2	1-8	.125	1-4	.250	0-0	.000	0	4	4	0.8	1	0	0	1	1	0	3	0.6
14	SPARKMAN, Eli	6-0	23:55	4.0	0-2	.000	0-1	.000	2-2	1.000	1	3	4	0.7	3	0	3	1	0	2	2	0.3
4	MINOTT, Tre-Vaughn	5-0	14:03	2.8	0-0	.000	0-0	.000	1-3	.333	0	2	2	0.4	1	0	0	0	1	0	1	0.2
Tea	am										37	29	66					15				
Tot	tal	23	4675		534-1354	.394	177-548	.323	219-344	.637	286	516	802	34.9	373	11	243	305	63	118	1464	63.7
Op	ponents	23	4675		633-1338	.473	159-459	.346	248-373	.665	236	572	808	35.1	347	4	339	248	87	168	1673	72.7

#### Team Statistics

	USC	OPF
Scoring	1464	1673
Points per game	63.7	72.7
Scoring margin	-9.1	-
Field goals-att	534-1354	633-1338
Field goal pct	.394	.473
3 point fg-att	177-548	159-459
3-point FG pct	.323	.346
3-pt FG made per game	7.7	6.9
Free throws-att	219-344	248-373
Free throw pct	.637	.665
F-Throws made per game	9.5	10.8
Rebounds	802	808
Rebounds per game	34.9	35.1
Rebounding margin	-0.3	-
Assists	243	339
Assists per game	10.6	14.7
Turnovers	305	248
Turnovers per game	13.3	10.8
Turnover margin	-2.5	-
Assist/turnover ratio	0.8	1.4
Steals	118	168
Steals per game	5.1	7.3
Blocks	63	87
Blocks per game	2.7	3.8
Winning streak	0	-
Home win streak	0	-
Attendance	126694	56824
Home games-Avg/Game	12-10558	7-8118
Neutral site-Avg/Game	-	4-3554

## **Team Results**

Date	Opponent		Score	Att.
11/08/2022	South Carolina St.	W	80-77	12012
11/11/2022	Clemson	W	60-58	13380
11/17/2022	vs Colorado St.	L	53-85	5017
11/18/2022	vs Davidson	L	60-69	3459
11/20/2022	vs Furman	L	60-79	1621
11/25/2022	USC Upstate	w	68-53	9347
11/30/2022	at George Washington	L	55-79	2216
12/03/2022	at Georgetown	Wot	74-71	5391
12/11/2022	Presbyterian	W	68-57	9276
12/14/2022	at UAB	L	70-84	5126
12/17/2022	vs East Carolina	L	56-64	4117
12/22/2022	Western Ky.	W	65-58	9163
12/30/2022	Eastern Mich.	w	74-64	9023
01/03/2023	at Vanderbilt	Lot	79-84	6344
01/07/2023	Tennessee	L	42-85	10704
01/10/2023	at Kentucky	w	71-68	19393
01/14/2023	Texas A&M	L	53-94	10883
01/17/2023	Ole Miss	L	58-70	9171
01/21/2023	Auburn	L	66-81	13048
01/25/2023	at Florida	L	60-81	7831
01/28/2023	at Georgia	Lot	78-81	10523
01/31/2023	Mississippi St.	L	51-66	9129
02/04/2023	Arkansas	L	63-65	11558





## 2022-23 South Carolina Men's Basketball Combined Team Statistics In Conference games

Page 1/1 as of Feb 04, 2023

**Game Records** 

Record	Overall	Home	Away	Neutral
ALL GAMES	1-9	0-6	1-3	0-0
CONFERENCE	1-9	0-6	1-3	0-0
NON-CONFERENCE	0-0	0-0	0-0	0-0

Score	bν	Periods

Team	1st	2nd	ОТ	тот
South Carolina	271	333	17	621
Opponents	365	385	25	775

**Team Box Score** 

Na	Player				Tota	ıl	3-Poir	nt	F-Thro	ow	w Rebounds		unds	;								
NO.	Player	GP-GS	MIN	AVG	FG-FGA	FG%	3FG-3FGA	3FG%	FT-FTA	FT%	OFF	DEF	TOT	AVG	PF	DQ	Α	то	BLK	STL	PTS	AVG
23	JACKSON II, Gregory "GG"	10-10	325:57	32.6	49-147	.333	16-55	.291	27-44	.614	14	41	55	5.5	14	0	12	28	5	11	141	14.1
5	JOHNSON, Meechie	10-10	348:08	34.8	44-125	.352	24-75	.320	25-26	.962	7	29	36	3.6	17	0	29	33	0	8	137	13.7
10	BROWN, Hayden	9-9	226:14	25.1	32-76	.421	7-30	.233	11-21	.524	14	22	36	4.0	37	5	9	15	2	14	82	9.1
2	CARTER, JR., Chico	10-10	300:35	30.1	32-68	.471	15-34	.441	5-8	.625	4	14	18	1.8	18	2	14	15	1	7	84	8.4
33	GRAY, Josh	10-6	183:16	18.3	28-53	.528	0-1	.000	8-15	.533	34	35	69	6.9	25	0	5	11	8	4	64	6.4
1	WRIGHT, Jacobi	10-2	256:57	25.7	14-51	.275	7-21	.333	11-14	.786	4	10	14	1.4	17	0	8	4	0	6	46	4.6
12	DAVIS, Zachary	10-1	141:52	14.2	11-23	.478	2-9	.222	6-7	.857	5	16	21	2.1	15	0	8	7	2	5	30	3.0
30	HANKINS-SANFORD, Daniel	8-0	63:47	8.0	8-20	.400	2-3	.667	0-0	.000	5	4	9	1.1	7	0	1	2	0	2	18	2.3
44	COOPER JR., Ford	6-0	46:21	7.7	3-10	.300	3-9	.333	0-0	.000	1	3	4	0.7	4	0	1	3	0	0	9	1.5
31	BOSMANS-VERDONK, Benjamin	10-2	132:41	13.3	1-6	.167	0-0	.000	7-10	.700	9	12	21	2.1	21	1	7	14	2	3	9	0.9
4	MINOTT, Tre-Vaughn	3-0	10:38	3.5	0-0	.000	0-0	.000	1-3	.333	0	2	2	0.7	0	0	0	0	1	0	1	0.3
21	BENSON, Ja'Von	3-0	06:50	2.3	0-2	.000	0-0	.000	0-0	.000	0	1	1	0.3	0	0	0	1	1	0	0	0.0
14	SPARKMAN, Eli	2-0	06:44	3.4	0-0	.000	0-0	.000	0-0	.000	1	3	4	2.0	1	0	0	0	0	1	0	0.0
Tea	ım										15	16	31					7				
Tot	tal	10	2050		222-581	.382	76-237	.321	101-148	.682	113	208	321	32.1	176	8	94	140	22	61	621	62.1
Op	ponents	10	2050		288-585	.492	62-181	.343	137-199	.688	116	262	378	37.8	148	2	159	108	48	80	775	77.5

#### **Team Statistics**

	USC	OPP
Scoring	621	775
Points per game	62.1	77.5
Scoring margin	-15.4	-
Field goals-att	222-581	288-585
Field goal pct	.382	.492
3 point fg-att	76-237	62-181
3-point FG pct	.321	.343
3-pt FG made per game	7.6	6.2
Free throws-att	101-148	137-199
Free throw pct	.682	.688
F-Throws made per game	10.1	13.7
Rebounds	321	378
Rebounds per game	32.1	37.8
Rebounding margin	-5.7	-
Assists	94	159
Assists per game	9.4	15.9
Turnovers	140	108
Turnovers per game	14.0	10.8
Turnover margin	-3.2	-
Assist/turnover ratio	0.7	1.5
Steals	61	80
Steals per game	6.1	8.0
Blocks	22	48
Blocks per game	2.2	4.8
Winning streak	0	
Home win streak	0	-
Attendance	64493	44091
Home games-Avg/Game	6-10749	4-11023
Neutral site-Avg/Game	-	0-0

#### **Team Results**

realli Nesalts							
Date	Opponent		Score	Att.			
01/03/2023	at Vanderbilt	Lot	79-84	6344			
01/07/2023	Tennessee	L	42-85	10704			
01/10/2023	at Kentucky	w	71-68	19393			
01/14/2023	Texas A&M	L	53-94	10883			
01/17/2023	Ole Miss	L	58-70	9171			
01/21/2023	Auburn	L	66-81	13048			
01/25/2023	at Florida	L	60-81	7831			
01/28/2023	at Georgia	Lot	78-81	10523			
01/31/2023	Mississippi St.	L	51-66	9129			
02/04/2023	Arkansas	L	63-65	11558			





## 2022-23 South Carolina Men's Basketball Category Leaders All games

Page 1/3 as of Feb 04, 2023

P	O	i	n	٠	c
	v	ı			-

##	Player	G	Pts	Pts/G
23	Jackson II, Gregory "GG"	23	364	15.8
5	Johnson, Meechie	21	258	12.3
10	Brown, Hayden	22	232	10.5
2	Carter, Jr., Chico	22	220	10.0
1	Wright, Jacobi	23	128	5.6
33	Gray, Josh	23	95	4.1
31	Bosmans-Verdonk, Benjamin	22	54	2.5
12	Davis, Zachary	21	49	2.3
30	Hankins-Sanford, Daniel	17	42	2.5
44	Cooper Jr., Ford	16	16	1.0
21	Benson, Ja'Von	5	3	0.6
14	Sparkman, Eli	6	2	0.3
4	Minott, Tre-Vaughn	5	1	0.2

Field Goal Percentage

riei	u doar rercentage			
##	Player	FG	Att	Pct
33	Gray, Josh	40	75	.533
2	Carter, Jr., Chico	82	170	.482
10	Brown, Hayden	85	202	.421
12	Davis, Zachary	20	49	.408
31	Bosmans-Verdonk, Benjamin	19	47	.404
23	Jackson II, Gregory "GG"	133	346	.384
5	Johnson, Meechie	86	247	.348
1	Wright, Jacobi	46	134	.343
30	Hankins-Sanford, Daniel	17	51	.333
44	Cooper Jr., Ford	5	23	.217
21	Benson, Ja'Von	1	8	.125

3-Point FG Percentage

##	Player	3FG	Att	Pct
2	Carter, Jr., Chico	43	89	.483
23	Jackson II, Gregory "GG"	41	122	.336
5	Johnson, Meechie	50	154	.325
1	Wright, Jacobi	16	52	.308
30	Hankins-Sanford, Daniel	2	7	.286
21	Benson, Ja'Von	1	4	.250
10	Brown, Hayden	17	76	.224
44	Cooper Jr., Ford	4	19	.211
12	Davis, Zachary	3	23	.130

**Scoring Average** 

##	Player	G	Pts	Pts/G
23	Jackson II, Gregory "GG"	23	364	15.8
5	Johnson, Meechie	21	258	12.3
10	Brown, Hayden	22	232	10.5
2	Carter, Jr., Chico	22	220	10.0
1	Wright, Jacobi	23	128	5.6
33	Gray, Josh	23	95	4.1
30	Hankins-Sanford, Daniel	17	42	2.5
31	Bosmans-Verdonk, Benjamin	22	54	2.5
12	Davis, Zachary	21	49	2.3
44	Cooper Jr., Ford	16	16	1.0
21	Benson, Ja'Von	5	3	0.6
14	Sparkman, Eli	6	2	0.3
4	Minott, Tre-Vaughn	5	1	0.2

**Field Goal Attempts** 

##	Player	G	Att	Att/G
23	Jackson II, Gregory "GG"	23	346	15.0
5	Johnson, Meechie	21	247	11.8
10	Brown, Hayden	22	202	9.2
2	Carter, Jr., Chico	22	170	7.7
1	Wright, Jacobi	23	134	5.8

#### **Field Goals Made**

##	Player	G	Made	Made/G
23	Jackson II, Gregory "GG"	23	133	5.8
5	Johnson, Meechie	21	86	4.1
10	Brown, Hayden	22	85	3.9
2	Carter, Jr., Chico	22	82	3.7
1	Wright, Jacobi	23	46	2.0

**3-Point FG Attempts** 

##	Player	G	Att	Att/G
5	Johnson, Meechie	21	154	7.3
23	Jackson II, Gregory "GG"	23	122	5.3
2	Carter, Jr., Chico	22	89	4.0
10	Brown, Hayden	22	76	3.5
1	Wright, Jacobi	23	52	2.3

### 3-Point FG Made

<b>-</b>	Jille I O Made			
##	Player	G	Made	Made/G
5	Johnson, Meechie	21	50	2.4
2	Carter, Jr., Chico	22	43	2.0
23	Jackson II, Gregory "GG"	23	41	1.8
10	Brown, Hayden	22	17	0.8
1	Wright, Jacobi	23	16	0.7





## 2022-23 South Carolina Men's Basketball Category Leaders All games

Page 2/3 as of Feb 04, 2023

_			
Free	Throw	Percentage	

##	Player	Made	Att	Pct
14	Sparkman, Eli	2	2	1.000
44	Cooper Jr., Ford	2	2	1.000
12	Davis, Zachary	6	8	.750
5	Johnson, Meechie	36	48	.750
1	Wright, Jacobi	20	27	.741
23	Jackson II, Gregory "GG"	57	90	.633
10	Brown, Hayden	45	72	.625
31	Bosmans-Verdonk, Benjamin	16	27	.593
2	Carter, Jr., Chico	13	23	.565
33	Gray, Josh	15	30	.500
30	Hankins-Sanford, Daniel	6	12	.500
4	Minott, Tre-Vaughn	1	3	.333

## Free Throw Attempts ## Player

##	Player	G	Att	Att/G
23	Jackson II, Gregory "GG"	23	90	3.9
10	Brown, Hayden	22	72	3.3
5	Johnson, Meechie	21	48	2.3
33	Gray, Josh	23	30	1.3
1	Wright, Jacobi	23	27	1.2

## **Free Throws Made**

##	Player	G	Made	Made/G
23	Jackson II, Gregory "GG"	23	57	2.5
10	Brown, Hayden	22	45	2.0
5	Johnson, Meechie	21	36	1.7
1	Wright, Jacobi	23	20	0.9
31	Bosmans-Verdonk, Benjamin	22	16	0.7

#### Rebounds

##	Player	G	Reb	Reb/G
23	Jackson II, Gregory "GG"	23	153	6.7
33	Gray, Josh	23	121	5.3
10	Brown, Hayden	22	107	4.9
5	Johnson, Meechie	21	83	4.0
31	Bosmans-Verdonk, Benjamin	22	74	3.4

#### **Assists**

##	Player	G	Ast	Ast/G
5	Johnson, Meechie	21	70	3.3
1	Wright, Jacobi	23	36	1.6
2	Carter, Jr., Chico	22	35	1.6
31	Bosmans-Verdonk, Benjamin	22	26	1.2
10	Brown, Hayden	22	23	1.0

## **Rebounds Average**

##	Player	G	Reb	Reb/G
23	Jackson II, Gregory "GG"	23	153	6.7
33	Gray, Josh	23	121	5.3
10	Brown, Hayden	22	107	4.9
5	Johnson, Meechie	21	83	4.0
31	Bosmans-Verdonk, Benjamin	22	74	3.4

## **Steals**

##	Player	G	Stl	StI/G
10	Brown, Hayden	22	24	1.1
23	Jackson II, Gregory "GG"	23	21	0.9
5	Johnson, Meechie	21	17	0.8
2	Carter, Jr., Chico	22	15	0.7
1	Wright, Jacobi	23	11	0.5

## Offensive Rebounds

##	Player	G	OReb	OReb/G	
33	Gray, Josh	23	59	2.6	
23	Jackson II, Gregory "GG"	23	43	1.9	
31	Bosmans-Verdonk, Benjamin	22	41	1.9	
10	Brown, Hayden	22	32	1.5	
30	Hankins-Sanford, Daniel	17	21	1.2	

## **Blocked Shots**

0.00	Joekea Silots				
##	Player	G	Blk	Blk/G	
33	Gray, Josh	23	21	0.9	
23	Jackson II, Gregory "GG"	23	18	0.8	
10	Brown, Hayden	22	10	0.5	
31	Bosmans-Verdonk, Benjamin	22	5	0.2	
12	Davis, Zachary	21	3	0.1	

## **Defensive Rebounds**

##	Player	G	DReb	DReb/G
23	Jackson II, Gregory "GG"	23	110	4.8
10	Brown, Hayden	22	75	3.4
5	Johnson, Meechie	21	67	3.2
33	Gray, Josh	23	62	2.7
1	Wright, Jacobi	23	37	1.6

## Minutes

##	Player	G	Min	Min/G
23	Jackson II, Gregory "GG"	23	759	32:59
5	Johnson, Meechie	21	689	32:48
2	Carter, Jr., Chico	22	674	30:39
10	Brown, Hayden	22	635	28:53
1	Wright, Jacobi	23	630	27:23

### Fouls

· • • · · · · · · · · · · · · · · · · ·				
##	Player	G	PF	PF/G
10	Brown, Hayden	22	78	3.5
33	Gray, Josh	23	53	2.3
31	Bosmans-Verdonk, Benjamin	22	49	2.2
23	Jackson II, Gregory "GG"	23	38	1.7
1	Wright, Jacobi	23	36	1.6

#### **Turnovers**

##	Player	G	TO	TO/G
23	Jackson II, Gregory "GG"	23	62	2.7
5	Johnson, Meechie	21	54	2.6
10	Brown, Hayden	22	43	2.0
31	Bosmans-Verdonk, Benjamin	22	37	1.7
2	Carter, Jr., Chico	22	32	1.5





## 2022-23 South Carolina Men's Basketball Category Leaders All games

Page 3/3 as of Feb 04, 2023

## **Foul Outs**

##	Player	G	FO
10	Brown, Hayden	22	7
2	Carter, Jr., Chico	22	2
33	Gray, Josh	23	1
31	Bosmans-Verdonk, Benjamin	22	1





Page 1/4 as of Feb 04, 2023

South Carolina - Individual Game Highs

South Carolina - Individual Game Highs			
POINTS	30		Gregory "GG" Jackson II vs Auburn (01/21/2023)
	26		Meechie Johnson at Kentucky (01/10/2023)
	26		Chico Carter, Jr. vs Davidson (N) (11/18/2022)
	25		Meechie Johnson vs Western Ky. (12/22/2022)
	24		Chico Carter, Jr. at Vanderbilt (01/03/2023)
	24		Gregory "GG" Jackson II vs Eastern Mich. (12/30/2022)
FIELD GOALS MADE	10		Gregory "GG" Jackson II vs Auburn (01/21/2023)
	9		Josh Gray vs Arkansas (02/04/2023)
	9		Meechie Johnson at Kentucky (01/10/2023)
	9		Chico Carter, Jr. at Vanderbilt (01/03/2023)
	9		Gregory "GG" Jackson II vs Eastern Mich. (12/30/2022)
	9		Gregory "GG" Jackson II at Georgetown (12/03/2022)
	9		Chico Carter, Jr. vs Davidson (N) (11/18/2022)
FIELD GOAL ATTEMPTS	21		Gregory "GG" Jackson II vs Auburn (01/21/2023)
TILLE GOAL ATTEMPTS	20		Gregory "GG" Jackson II vs Ole Miss (01/17/2023)
FIELD GOAL PERCENTAGE (min 5 made)	.857	(6-7)	Chico Carter, Jr. vs Eastern Mich. (12/30/2022)
I ILLD GOAL FERCENTAGE (IIIIII 3 IIIdue)	.700	(7-10)	Hayden Brown at Georgia (01/28/2023)
3 PT FG MADE		(7-10)	
3 FI FU MADE	6		Meechie Johnson at Kentucky (01/10/2023)
	6		Meechie Johnson vs Western Ky. (12/22/2022)
2 DT FC ATTEMPTS	6		Chico Carter, Jr. vs Davidson (N) (11/18/2022)
3 PT FG ATTEMPTS	11		Meechie Johnson vs Western Ky. (12/22/2022)
	10		Meechie Johnson at Kentucky (01/10/2023)
	10	(4.4)	Meechie Johnson at Georgetown (12/03/2022)
3 PT FG PERCENTAGE (min 2 made)	1.000	(4-4)	Chico Carter, Jr. at UAB (12/14/2022)
	1.000	(2-2)	Gregory "GG" Jackson II at Kentucky (01/10/2023)
	1.000	(2-2)	Jacobi Wright vs Clemson (11/11/2022)
	1.000	(2-2)	Gregory "GG" Jackson II vs South Carolina St. (11/08/2022)
FREE THROWS MADE	9		Hayden Brown vs South Carolina St. (11/08/2022)
	6		Meechie Johnson vs Auburn (01/21/2023)
	6		Gregory "GG" Jackson II vs Auburn (01/21/2023)
	6		Meechie Johnson vs Tennessee (01/07/2023)
	6		Hayden Brown vs Eastern Mich. (12/30/2022)
FREE THROW ATTEMPTS	12		Hayden Brown vs South Carolina St. (11/08/2022)
	10		Hayden Brown vs Eastern Mich. (12/30/2022)
FREE THROW PERCENTAGE (min 3 made)	1.000	(6-6)	Meechie Johnson vs Auburn (01/21/2023)
	1.000	(6-6)	Meechie Johnson vs Tennessee (01/07/2023)
	1.000	(4-4)	Jacobi Wright vs Tennessee (01/07/2023)
	1.000	(4-4)	Hayden Brown vs Davidson (N) (11/18/2022)
	1.000	(3-3)	Hayden Brown vs East Carolina (N) (12/17/2022)
	1.000	(3-3)	Hayden Brown vs USC Upstate (11/25/2022)
	1.000	(3-3)	Daniel Hankins-Sanford vs South Carolina St. (11/08/2022)
REBOUNDS	16		Gregory "GG" Jackson II vs Western Ky. (12/22/2022)
	14		Josh Gray vs Arkansas (02/04/2023)
	14		Josh Gray vs Mississippi St. (01/31/2023)
ASSISTS	8		Meechie Johnson at Georgetown (12/03/2022)
	7		Meechie Johnson at UAB (12/14/2022)
STEALS	4		Hayden Brown vs Arkansas (02/04/2023)
	4		Gregory "GG" Jackson II at Georgia (01/28/2023)
BLOCKED SHOTS	3		Gregory "GG" Jackson II at George Washington
BLOCKED SHUTS	3		(11/30/2022)
	3		Hayden Brown vs Davidson (N) (11/18/2022)
	3		Josh Gray vs Clemson (11/11/2022)
TURNOVERS	7		Meechie Johnson vs Mississippi St. (01/31/2023)
	7		Gregory "GG" Jackson II at Georgia (01/28/2023)
	7		Benjamin Bosmans-Verdonk vs Clemson (11/11/2022)
	:		· · · · · · · · · · · · · · · · · · ·





Page 2/4 as of Feb 04, 2023

**South Carolina - Individual Game Highs** 

Journ caronna marriadar came mgns		
FOULS	5	Hayden Brown at Georgia (01/28/2023)
	5	Hayden Brown at Florida (01/25/2023)
	5	Chico Carter, Jr. vs Auburn (01/21/2023)
	5	Hayden Brown vs Ole Miss (01/17/2023)
	5	Chico Carter, Jr. vs Ole Miss (01/17/2023)
	5	Hayden Brown at Kentucky (01/10/2023)
	5	Hayden Brown at Vanderbilt (01/03/2023)
	5	Benjamin Bosmans-Verdonk at Vanderbilt (01/03/2023)
	5	Hayden Brown at Georgetown (12/03/2022)
	5	Hayden Brown vs USC Upstate (11/25/2022)
	5	Josh Gray vs South Carolina St. (11/08/2022)





Page 3/4 as of Feb 04, 2023

**Opponent - Individual Game Highs** 

Opponent - Individual Game Highs			
POINTS	36		Emoni Bates vs Eastern Mich. (12/30/2022)
	28		Dayvion McKnight vs Western Ky. (12/22/2022)
	27		Johni Broome vs Auburn (01/21/2023)
	25		KJ Buffen at UAB (12/14/2022)
	24		Ezra Manjon at Vanderbilt (01/03/2023)
	24		James Bishop at George Washington (11/30/2022)
	24		James Moors vs Colorado St. (N) (11/17/2022)
FIELD GOALS MADE	13		Emoni Bates vs Eastern Mich. (12/30/2022)
	12		Johni Broome vs Auburn (01/21/2023)
FIELD GOAL ATTEMPTS	25		Emoni Bates vs Eastern Mich. (12/30/2022)
	19		James Bishop at George Washington (11/30/2022)
FIELD GOAL PERCENTAGE (min 5 made)	1.000	(10-10)	Olivier Nkamhoua vs Tennessee (01/07/2023)
	.833	(10-12)	James Moors vs Colorado St. (N) (11/17/2022)
	.833	(5-6)	Patrick Cartier vs Colorado St. (N) (11/17/2022)
3 PT FG MADE	8		Emoni Bates vs Eastern Mich. (12/30/2022)
	5		Mardrez McBride at Georgia (01/28/2023)
	5		Matthew Murrell vs Ole Miss (01/17/2023)
	5		Jordan Walker at UAB (12/14/2022)
	5		James Bishop at George Washington (11/30/2022)
3 PT FG ATTEMPTS	15		Emoni Bates vs Eastern Mich. (12/30/2022)
	12		Jordan Walker at UAB (12/14/2022)
3 PT FG PERCENTAGE (min 2 made)	1.000	(2-2)	James Moors vs Colorado St. (N) (11/17/2022)
	.750	(3-4)	Jordan Wright at Vanderbilt (01/03/2023)
	.750	(3-4)	Garrett Hien vs Furman (N) (11/20/2022)
FREE THROWS MADE	10		Kario Oquendo at Georgia (01/28/2023)
	10		Liam Robbins at Vanderbilt (01/03/2023)
FREE THROW ATTEMPTS	15		Kario Oquendo at Georgia (01/28/2023)
	15		Liam Robbins at Vanderbilt (01/03/2023)
FREE THROW PERCENTAGE (min 3 made)	1.000	(6-6)	Jusaun Holt at Georgia (01/28/2023)
	1.000	(6-6)	Jay Heath at Georgetown (12/03/2022)
	1.000	(5-5)	Jordan Walker at UAB (12/14/2022)
	1.000	(4-4)	Will Richard at Florida (01/25/2023)
	1.000	(4-4)	Zep Jasper vs Auburn (01/21/2023)
	1.000	(4-4)	Jayveous McKinnis vs Ole Miss (01/17/2023)
	1.000	(4-4)	KJ Buffen at UAB (12/14/2022)
	1.000	(4-4)	Foster Loyer vs Davidson (N) (11/18/2022)
	1.000	(3-3)	Myreon Jones at Florida (01/25/2023)
	1.000	(3-3)	Johni Broome vs Auburn (01/21/2023)
	1.000	(3-3)	Eric Gaines at UAB (12/14/2022)
	1.000	(3-3)	James Bishop at George Washington (11/30/2022)
REBOUNDS	12		Oscar Tshiebwe at Kentucky (01/10/2023)
	11		Johni Broome vs Auburn (01/21/2023)
	11		Henry Coleman III vs Texas A&M (01/14/2023)
ASSISTS	12		Wendell Green Jr. vs Auburn (01/21/2023)
	9		Terry Roberts at Georgia (01/28/2023)
STEALS	5		Jusaun Holt at Georgia (01/28/2023)
	4		Zakai Zeigler vs Tennessee (01/07/2023)
	4		Jahmai Mashack vs Tennessee (01/07/2023)
	4		Ezra Ausar vs East Carolina (N) (12/17/2022)
BLOCKED SHOTS	6		Liam Robbins at Vanderbilt (01/03/2023)
	4		Colin Castleton at Florida (01/25/2023)





Page 4/4 as of Feb 04, 2023

**Opponent - Individual Game Highs** 

TURNOVERS	6	Trae Broadnax vs USC Upstate (11/25/2022)
	4	Shakeel Moore vs Mississippi St. (01/31/2023)
	4	Terry Roberts at Georgia (01/28/2023)
	4	Wendell Green Jr. vs Auburn (01/21/2023)
	4	Javon Small vs East Carolina (N) (12/17/2022)
	4	Brendan Adams at George Washington (11/30/2022)
	4	James Bishop at George Washington (11/30/2022)
	4	Jalen Slawson vs Furman (N) (11/20/2022)
	4	Garrett Hien vs Furman (N) (11/20/2022)
	4	Foster Loyer vs Davidson (N) (11/18/2022)
FOULS	5	Jason Jitoboh at Florida (01/25/2023)
	5	Niels Lane at Florida (01/25/2023)
	5	Jairus Hamilton vs Western Ky. (12/22/2022)
	5	Baylor Hebb vs Colorado St. (N) (11/17/2022)





Page 1/4 as of Feb 04, 2023

**South Carolina - Game Highs** 

South Carolina - Game Highs			
POINTS	80		South Carolina St. (11/08/2022)
	79		at Vanderbilt (01/03/2023)
	78		at Georgia (01/28/2023)
	74		Eastern Mich. (12/30/2022)
	74		at Georgetown (12/03/2022)
FIELD GOALS MADE	30		at Vanderbilt (01/03/2023)
	28		at Georgia (01/28/2023)
	28		Eastern Mich. (12/30/2022)
	28		at Georgetown (12/03/2022)
	28		USC Upstate (11/25/2022)
FIELD GOAL ATTEMPTS	72		at Vanderbilt (01/03/2023)
	68		at Georgia (01/28/2023)
FIELD GOAL PERCENTAGE	.491	(27-55)	Presbyterian (12/11/2022)
	.482	(27-56)	at Kentucky (01/10/2023)
3 PT FG MADE	13		at Georgia (01/28/2023)
	11		at Kentucky (01/10/2023)
3 PT FG ATTEMPTS	31		at Georgia (01/28/2023)
	31		at Georgetown (12/03/2022)
3 PT FG PERCENTAGE	.550	(11-20)	at Kentucky (01/10/2023)
	.419	(13-31)	at Georgia (01/28/2023)
FREE THROWS MADE	21		South Carolina St. (11/08/2022)
	19		Auburn (01/21/2023)
FREE THROW ATTEMPTS	32		South Carolina St. (11/08/2022)
	25		Western Ky. (12/22/2022)
FREE THROW PERCENTAGE	.933	(14-15)	Tennessee (01/07/2023)
	.857	(6-7)	at Kentucky (01/10/2023)
REBOUNDS	51		Western Ky. (12/22/2022)
	50		Clemson (11/11/2022)
ASSISTS	18		at Georgetown (12/03/2022)
	15		at UAB (12/14/2022)
STEALS	10		Tennessee (01/07/2023)
	8		Mississippi St. (01/31/2023)
	8		vs Davidson (N) (11/18/2022)
BLOCKED SHOTS	7		vs Davidson (N) (11/18/2022)
	5		Tennessee (01/07/2023)
	5		South Carolina St. (11/08/2022)
TURNOVERS	19		Clemson (11/11/2022)
	18		Mississippi St. (01/31/2023)
	18		at Georgia (01/28/2023)
	18		Tennessee (01/07/2023)
FOULS	25		at Vanderbilt (01/03/2023)
	23		Auburn (01/21/2023)





Page 2/4 as of Feb 04, 2023

**Opponent - Game Highs** 

Opponent - Game Highs			
POINTS	94		Texas A&M (01/14/2023)
	85		Tennessee (01/07/2023)
	85		vs Colorado St. (N) (11/17/2022)
	84		at Vanderbilt (01/03/2023)
	84		at UAB (12/14/2022)
FIELD GOALS MADE	35		Tennessee (01/07/2023)
	35		vs Colorado St. (N) (11/17/2022)
FIELD GOAL ATTEMPTS	68		Tennessee (01/07/2023)
	67		at UAB (12/14/2022)
FIELD GOAL PERCENTAGE	.583	(35-60)	vs Colorado St. (N) (11/17/2022)
	.548	(34-62)	Texas A&M (01/14/2023)
3 PT FG MADE	12		at George Washington (11/30/2022)
	12		vs Furman (N) (11/20/2022)
3 PT FG ATTEMPTS	28		Eastern Mich. (12/30/2022)
	27		at Florida (01/25/2023)
	27		at George Washington (11/30/2022)
	27		vs Furman (N) (11/20/2022)
3 PT FG PERCENTAGE	.455	(10-22)	Tennessee (01/07/2023)
	.450	(9-20)	Texas A&M (01/14/2023)
FREE THROWS MADE	23		at Georgia (01/28/2023)
	23		at Vanderbilt (01/03/2023)
FREE THROW ATTEMPTS	35		at Vanderbilt (01/03/2023)
	29		at Georgia (01/28/2023)
FREE THROW PERCENTAGE	.941	(16-17)	:
	.889	(8-9)	vs Davidson (N) (11/18/2022)
REBOUNDS	48		Texas A&M (01/14/2023)
	48		Tennessee (01/07/2023)
ASSISTS	22		vs Furman (N) (11/20/2022)
	21		at Florida (01/25/2023)
	21		at George Washington (11/30/2022)
STEALS	15		at Georgia (01/28/2023)
	13		Tennessee (01/07/2023)
	13		at Georgetown (12/03/2022)
BLOCKED SHOTS	9		at Florida (01/25/2023)
	7		at Vanderbilt (01/03/2023)
TURNOVERS	16		Mississippi St. (01/31/2023)
	14		Tennessee (01/07/2023)
FOULS	24		South Carolina St. (11/08/2022)
	18		Tennessee (01/07/2023)
	18		Western Ky. (12/22/2022)





Page 3/4 as of Feb 04, 2023

## **South Carolina - Game Lows**

South Carolina - Game Lows			
POINTS	42		Tennessee (01/07/2023)
	51		Mississippi St. (01/31/2023)
	53		Texas A&M (01/14/2023)
	53		vs Colorado St. (N) (11/17/2022)
	55		at George Washington (11/30/2022)
FIELD GOALS MADE	12		Tennessee (01/07/2023)
	18		Mississippi St. (01/31/2023)
FIELD GOAL ATTEMPTS	48		Tennessee (01/07/2023)
	49		vs Furman (N) (11/20/2022)
FIELD GOAL PERCENTAGE	.250	(12-48)	Tennessee (01/07/2023)
	.311	(19-61)	vs Colorado St. (N) (11/17/2022)
3 PT FG MADE	4		Tennessee (01/07/2023)
	4		USC Upstate (11/25/2022)
3 PT FG ATTEMPTS	14		at Florida (01/25/2023)
	18		USC Upstate (11/25/2022)
	18		vs Davidson (N) (11/18/2022)
3 PT FG PERCENTAGE	.154	(4-26)	Tennessee (01/07/2023)
	.222	(4-18)	USC Upstate (11/25/2022)
FREE THROWS MADE	5		at George Washington (11/30/2022)
	6		at Kentucky (01/10/2023)
	6		Presbyterian (12/11/2022)
	6		Clemson (11/11/2022)
FREE THROW ATTEMPTS	7		at Kentucky (01/10/2023)
	9		at George Washington (11/30/2022)
	9		vs Colorado St. (N) (11/17/2022)
FREE THROW PERCENTAGE	.462	(6-13)	Clemson (11/11/2022)
	.480	(12-25)	Western Ky. (12/22/2022)
REBOUNDS	16		Texas A&M (01/14/2023)
	21		Tennessee (01/07/2023)
ASSISTS	5		Tennessee (01/07/2023)
	6		vs East Carolina (N) (12/17/2022)
STEALS	2		at Kentucky (01/10/2023)
	2		Western Ky. (12/22/2022)
BLOCKED SHOTS	0		at Georgetown (12/03/2022)
	1		Mississippi St. (01/31/2023)
	1		Ole Miss (01/17/2023)
	1		at Kentucky (01/10/2023)
	1		at Vanderbilt (01/03/2023)
	1		vs East Carolina (N) (12/17/2022)
TURNOVERS			Presbyterian (12/11/2022)
IONNOVERS	6		11030 y terrain (12/11/2022)
	6 8		USC Upstate (11/25/2022)
FOULS			
	8		USC Upstate (11/25/2022)





Page 4/4 as of Feb 04, 2023

Opponent - Game Lows			
POINTS	53		USC Upstate (11/25/2022)
	57		Presbyterian (12/11/2022)
	58		Western Ky. (12/22/2022)
	58		Clemson (11/11/2022)
	64		Eastern Mich. (12/30/2022)
	64		vs East Carolina (N) (12/17/2022)
FIELD GOALS MADE	20		Western Ky. (12/22/2022)
	22		vs East Carolina (N) (12/17/2022)
FIELD GOAL ATTEMPTS	44		vs East Carolina (N) (12/17/2022)
	46		Presbyterian (12/11/2022)
FIELD GOAL PERCENTAGE	.364	(20-55)	Western Ky. (12/22/2022)
	.377	(23-61)	Clemson (11/11/2022)
3 PT FG MADE	2		USC Upstate (11/25/2022)
	3		Mississippi St. (01/31/2023)
	3		Auburn (01/21/2023)
	3		at Kentucky (01/10/2023)
	3		Western Ky. (12/22/2022)
	3		at Georgetown (12/03/2022)
3 PT FG ATTEMPTS	10		at Kentucky (01/10/2023)
	12		Mississippi St. (01/31/2023)
	12		USC Upstate (11/25/2022)
3 PT FG PERCENTAGE	.136	(3-22)	Western Ky. (12/22/2022)
	.167	(3-18)	at Georgetown (12/03/2022)
	.167	(2-12)	USC Upstate (11/25/2022)
FREE THROWS MADE	3		USC Upstate (11/25/2022)
	4		Eastern Mich. (12/30/2022)
	4		Presbyterian (12/11/2022)
FREE THROW ATTEMPTS	7		Tennessee (01/07/2023)
	7		Presbyterian (12/11/2022)
FREE THROW PERCENTAGE	.333	(3-9)	USC Upstate (11/25/2022)
	.444	(4-9)	Eastern Mich. (12/30/2022)
REBOUNDS	25		Presbyterian (12/11/2022)
	28		at Kentucky (01/10/2023)
	28		vs East Carolina (N) (12/17/2022)
	28		USC Upstate (11/25/2022)
ASSISTS	4		Western Ky. (12/22/2022)
	8		USC Upstate (11/25/2022)
STEALS	3		Arkansas (02/04/2023)
	3		Ole Miss (01/17/2023)
	3		at Vanderbilt (01/03/2023)
	3		Presbyterian (12/11/2022)
	3		USC Upstate (11/25/2022)
BLOCKED SHOTS	1		vs East Carolina (N) (12/17/2022)
	1		vs Davidson (N) (11/18/2022)
TURNOVERS	5		at Florida (01/25/2023)
	6		at Kentucky (01/10/2023)
FOULS	11		at Kentucky (01/10/2023)
	11		at George Washington (11/30/2022)

