

# MISSISSIPPI STATE 2022-23 BASKETBALL

11 NCAA TOURNAMENT APPEARANCES 1963 • 1991 • 1995 • 1996 • 2002 • 2003 2004 • 2005 • 2008 • 2009 • 2019

MEN'S BASKETBALL CONTACT
MATT DUNAWAY • MDUNAWAY@ATHLETICS.MSSTATE.EDU
CELL (727) 215-3857 • OFFICE (662) 325-8881

**30** 

# [STATE]

# Mississippi State (19-10 • 7-9 SEC) vs. South Carolina (10-19 • 3-13 SEC)



GAME 30 • HUMPHREY COLISEUM • STARKVILLE, MISSISSIPPI • TUESDAY, FEBRUARY 28 • 8:05 PM CT
TV: SEC NETWORK • WATCH ESPN APP • RADIO: 100.9 WKBB-FM • STARKVILLE • ONLINE: HAILSTATE.COM • THE VARSITY NETWORK APP

NOV: 7-0 • DEC: 4-2 • JAN: 3-6 • FEB: 5-2 • MAR: 0-0 HOME: 11-4 • AWAY: 4-5 • NEUTRAL: 4-1 • OT: 2-1

DATE	OPPONENT • TV	SCORE • TIME				
11/07	Texas A&M-Corpus Christi • SEC	N+ W•63-44				
Barsto	ol Sports Invite • Philadelphia, I	Pennsylvania				
	vs. Akron • Barstool.TV	W • 73-54				
	Arkansas-Pine Bluff • SECN+	W • 80-47				
Fort Myers Tipoff Regional Round • Starkville						
	South Dakota • SECN	W • 79-42				
	yers Tipoff • Fort Myers, Florida					
	vs. Marquette • FS1	W • 58-55				
	vs. Utah • FS1	W • 52-49				
	Omaha • SECN+	W • 74-54				
12/03	Mississippi Valley State • SECN-	⊦ W•82-52				
12/11	at Minnesota • BTN	W • 69-51				
Magno	olia Madness • Jackson, Mississip	pi				
	vs. Jackson State • SECN+	W • 69-59				
12/17	Nicholls • SECN	W • 68-66				
Battle	in the Vault • Lincoln, Nebraska					
	vs. Drake • Baller.TV	L • 58-52				
12/28	No. 8 Alabama • SEC • SECN	L•78-67				
01/03		L•87-53				
	Ole Miss • SEC • CBS	W • 64-54				
01/11		L • 58-50				
01/14		L • 69-63				
	No. 9 Tennessee • SEC • ESPN2	L•70-59				
01/21	Florida • SEC • SECN	L•61-59				
01/25	at No. 2 Alabama • SEC • SECN	L•66-63				
SEC Ch	allenge/Big 12 Challenge • Starl	cville				
01/28		W • 81-74 • OT				
01/31	at South Carolina • SEC • SECN	W • 66-51				
	Missouri • SEC • SECN	W • 63-52				
02/08	LSU • SEC • SECN	W • 64-53				
02/11	at Arkansas • SEC • ESPNU	W • 70-64				
02/15		L • 71-68				
02/18	at Ole Miss • SEC • SECN	W • 69-61 • 0T				
02/21	at Missouri • SEC • SECN	L • 66-64 • 0T				
	No. 25 Texas A&M • SEC • SECN	W • 69-62				
02/28	South Carolina • SEC • SECN	8 PM				
03/04	at Vanderbilt • SEC • SECN	7:30 PM				
SEC To	urnament • Nashville, Tennesse	e				
03/08-	03/12	TBD				

Home Games in Maroon and Bolded • Rankings reflect AP Top 25 on gameday.

# WHAT'S INSIDE • TABLE OF CONTENTS

MUNI SINSIDE . INDIE OL CONTENIS	
Schedule & Results • Projected Starting Five	1
Off The Bench • Stats Comparison	2
TV/Radio Chart • 2022-23 Roster • Pronunciation Gu	iide 3
2022-23 Overall/SEC Stats	4-5
SEC Standings/Leaders • NET Rankings/Breakdown	6
Series History • South Carolina • Matchup Breakdow	n 7
Team Notebook	8-11
Game-by-Game Stats • Lineups • Lead/Trail/Tied Ha	lf 12
Speciality Stats • Scoring Breakdown	13
MSU/Coach Jans Record When • Top 25	14-15
2022-23 Box Scores	16-23
Coach Jans Records	24-26
Player Career Game-by-Game Stats	27-33
Player Season/Career Highs • Player Pages	34-47
Coach Jans	48

# MISSISSIPPI STATE PROJECTED STARTING FIVE • BASED ON PREVIOUS GAME

NO. 10 • DASHAWN DAVIS • G • 6-2 • 195 • SR. • THE BRONX, NEW YORK

2022-23 • 8.5 PPG • 71-190 FG • 34-99 3-PT FG • 44-58 FT • 3.4 APG • 2.0 RPG • 1.7 SPG

LAST GAME • NO. 25 TEXAS A&M • 6 PTS • 2-8 FG • 0-4 3-PT FG • 2-2 FT • 4 REB • 3 ASST • 3 STL

2021-22 • OREGON STATE • 10.9 PPG • 123-269 FG • 9-48 3-PT FG • 38-58 FT • 5.5 APG • 3.1 RPG • 1.4 SPG

- Davis has started 45 of 53 career GMS between MSU and ORST Posted 1.9 ASST-TO Ratio (6th), 3.8 APG (8th) and 2.0 SPG (5th) in SEC GMS (02/28)
- Registered 24 career GMS of 10+ PTS 2 career GMS of 20+ PTS 26 career GMS of 5+ ASST 15 of 28 career GMS with 2+ STL in 2022-23
- Secured a SEC-best 17 PTS at Arkansas (02/11)
   Posted 16 PTS vs. No. 11 TCU (01/28)
   Season's best 6 ASST on 4X: Last vs. LSU (02/08)
- Season's best 3 straight GMS with 10+ PTS (02/11-02/18) MSU best 15 of 18 PTS in 2nd half where he drained a career-best 6 treys vs. Utah (11/23)
- Paced Pac-12 with 5.5 APG in 2021-22 at Oregon State Last ORST player to lead Pac-12 in assists was Gary Payton, a Naismith Hall of Famer
- Played freshman and sophomore seasons at Trinity Valley CC in Texas where he was a 2020-21 NJCAA All-America First-Team pick.

NO. 3 • SHAKEEL MOORE • G • 6-1 • 190 • JR. • GREENSBORO, NORTH CAROLINA
2022-23 • 9.3 PPG • 94-229 FG • 30-108 3-PT FG • 32-42 FT • 3.0 RPG • 2.2 APG • 1.8 SPG

LAST GAME • NO. 25 TEXAS A&M • 14 PTS • 5-12 FG • 2-6 3-PT FG • 2-3 FT • 4 REB • 2 ASST • 1 BLK • 1 STL
2021-22 • 8.8 PPG • 108-271 FG • 44-140 3-PT FG • 39-51 FT • 3.0 RPG • 2.2 APG • 1.6 SPG

- Moore has played in 86 career GMS, while making 39 of 41 starts at MSU 1 of 15 on Naismith Defensive Player of the Year Watch List (01/26)
- 23 of 28 career GMS of 10+ PTS at MSU MSU and NCST are 20-8 when he scores 10+ PTS Provided 11.8 PPG over last 12 GMS (01/17-02/25)
- 10+ PTS in 4 of last 6 GMS (02/08-02/25) Career-high 22 PTS at SC (01/31) 20 PTS vs. No. 9 TENN (01/17) 103 STL in 61 GMS at MSU
- Recorded 2+ STL in 42 of 86 career GMS; 31X at MSU 2+ treys in 31 career GMS, 24X at MSU 3+ ASST in 24 GMS at MSU; 14x vs. SEC OPP
- 1.8 SPG are 7th in the SEC (02/28) 1.6 SPG were 12th in the SEC (2021-22) 1.4 SPG were 9th in the ACC (2020-21)

NO. 0 D.J. JEFFRIES • F • 6-7 • 215 • SR. • OLIVE BRANCH, MISSISSIPPI 2022-23: 8.9 PPG • 90-264 FG • 35-126 3-PT FG • 42-73 FT • 6.0 RPG • 1.9 APG • 1.2 SPG LAST GAME • NO. 25 TEXAS A&M • 9 PTS • 3-9 FG • 0-5 3-PT FG • 3-6 FT • 6 REB • 3 ASST • 1 BLK • 1 STL 2021-22 • 8.9 PPG • 110-260 FG • 29-99 3-PT FG • 53-73 FT • 4.2 RPG • 1.9 APG • 0.7 SPG • 0.5 BPG

- Jeffries has played in 110 career GMS Started 60 of 63 GMS at MSU 10+ PTS in 57 career GMS Surpassed 1,000 career PTS vs. LSU (02/08)
- MSU is 22-9, while MSU and Memphis are 43-14 when he scores 10+ PTS 5.1 of his 6.0 RPG on defensive end 6.0 RPG are 12th in SEC (02/28)
- MEM high 23 PTS vs. Ole Miss (11/23/19) MSU high 19 vs. Winthrop (12/21/21) 2022-23 and SEC career-high 18 PTS vs. LSU (02/08)
- •48 career GMS of 5+ REB 27 career GMS with 2+ 3-PT FGs 27 career GMS with 3+ ASST 24 career GMS with 2+ STL 19 career GMS with 2+ BLK
- Teammates with Cameron Matthews at Olive Branch HS where team won the 2017-18 Class 5A state title inside Jackson's Mississippi Coliseum.

NO. 4 • CAMERON MATTHEWS • F • 6-7 • 225 • JR. • OLIVE BRANCH, MISSISSIPPI 2022-23 • 7.6 PPG • 78-157 FG • 5-31 3-PT FG • 60-82 FT • 5.4 RPG • 2.3 APG • 1.6 SPG • 0.7 BPG LAST GAME • NO. 25 TEXAS A&M • 11 PTS • 2-4 FG • 0-0 3-PT FG • 7-9 FT • 5 REB • 4 ASST • 2 STL 2021-22 • 2.9 PPG • 36-68 FG • 4-13 3-PT FG • 21-36 FT • 3.9 RPG • 1.3 SPG • 1.3 APG • 0.5 BPG

- Matthews has played in 93 career GMS 21 of 39 career GMS with 2+ ASST; 18 of 36 career GMS of 5+ REB; 16 of 35 career GMS of 2+ STL in 2022-23
- 8 of 11 GMS with 10+ PTS in 2022-23 Career-high 19 PTS vs. Memphis (03/28/21) 2022-23 & SEC career-high 17 PTS at 0le Miss (02/18)
- 10+ PTS in season-high 3 straight GMS (02/11-02/18), 5 of last 7 GMS (02/04-02/25) and 6 of last 9 GMS (01/28-02/25) 11 career GMS of 10+ PTS
- Amassed 10.2 PPG, 6.0 RPG, 2.8 APG and 2.0 SPG in last 9 GMS (01/28-02/25)
   10 PTS, 10 REB for 1st career double-double vs. No. 11 TCU (01/28)
- Teammates with D.J. Jeffries at Olive Branch HS where team won the 2017-18 Class 5A state title inside Jackson's Mississippi Coliseum

NO. 1 • TOLU SMITH • F • 6-11 • 245 • R-SR. • BAY ST. LOUIS, MISSISSIPPI 2022-23 • 15.0 PPG • 161-272 FG • 0-0 3-PT FG • 112-198 FT • 8.3 RPG • 1.8 APG • 0.8 BPG LAST GAME • NO. 25 TEXAS A&M • 17 PTS • 6-8 FG • 0-0 3-PT FG • 5-8 FT • 6 REB • 2 STL • 1 ASST 2021-22 • 14.2 PPG • 110-191 FG • 0-0 3-PT FG • 78-120 FT • 6.5 RPG • 1.0 SPG • 1.0 APG

• Smith has started 79 of 80 career GMS at MSU • 10+ PTS in 60 of 80 GMS at MSU • 20+ PTS in 16 GMS • 10 of 16 GMS of 20+ PTS vs. SEC OPP • 2022-23 All-SEC Preseason First-Team • 2022-23 and non-con career-high 27 PTS vs. No. 11 TCU (01/28) • SEC career-best 27 PTS vs. Florida (01/16/21)

- Notched 16.6 PPG (216) and 9.2 RPG (119) in last 13 GMS (01/14-02/25) fueled by 7 double-doubles 2022-23 Bailey Howell Trophy Finalist
- Smith & UK's Oscar Tshiebwe are only SEC players to rank top 10 in PPG (15.0 10th) along with top 5 in RPG (8.3 3rd) and FG % (59.2 1st) (02/28)
- Career-high 16 REB vs. Marguette (11/21) and Utah (11/23) 22 career double-doubles; 9 in 2022-23 8 career GMS of 20+ PTS & 10+ REB
- 1,000 career PTS vs. Ole Miss (01/07) and 1,000 MSU PTS vs. Missouri (02/04) 1,109 PTS is 36th and 631 REB is 22nd at MSU (02/28)
- His 58.0 FG% is 5th at MSU among players with 400+ FGs Led MSU in REB in 51 of 80 GMS Last 20-10 GM: 25 PTS, 12 REB vs. Missouri (02/04)

#### STATS COMPARISON

MISS	ISSIPPI ST	CATEGORY	SOUTH CAROLINA
65.9	P	e 64.4	
59.6	Oppon.	ent Points Per	Game 73.4
+6.3	5	Scoring Margin	-9.0
42.4	Field	d Goal Percent	age 40.2
38.8	Opponent	t Field Goal Pe	rcentage 46.8
27.6	3-Pt. Fi	ield Goal Perce	entage 32.9
30.3	Opponent 3-	-Pt. Field Goal	Percentage 34.3
5.6	3	-Pts. Per Game	7.9
7.0	0ppon	ent 3-Pts. Per	Game 7.3
64.2	Free Throw Percentage		tage 65.1
12.4	Free Throws Made Per Game		r Game 9.9
10.8	Opponent Free Throws Made Per Game		de Per Game 11.3
37.2	Reb	ounds Per Gar	me 34.2
33.8	<b>Opponer</b>	nt Rebounds Pe	er Game 35.4
+3.4	Reb	ounding Marg	gin -1.2
14.4	A:	ssists Per Gam	e 10.9
12.6	Tur	novers Per Gar	me 13.1
14.9	Turnov	ers Forced Per	Game 10.3
+2.3	Turnover Margin		n -2.8
1.1	Assist/Turnover Ratio		atio 0.8
9.1	S	teals Per Game	4.9
3.6	Blocks Per Game		e 2.6

# HALF TOTALS • HIGHS/LOWS

#### MOST FIRST HALF POINTS

MSU	41	Arkansas-Pine Bluff • 11/13/2022
OPP	46	No. 8 Tennessee • 01/03/2023

#### **FEWEST FIRST HALF POINTS**

MSU	19	at Georgia • 01/11/2023
OPP	15	South Dakota • 11/17/2022

#### MOST SECOND HALF POINTS

MSU	44	Mississippi Valley State • 12/03/2022
OPP	47	No. 9 Tennessee • 01/17/2023

#### **FEWEST SECOND HALF POINTS**

MSU	21	vs. Drake • 12/20/2022
OPP	14	Texas A&M Corpus Christi • 11/07/2022

# LARGEST HALFTIME LEAD

MSU	23 • 38-15	South Dakota • 11/1//2022
OPP	24 • 46-22	No. 8 Tennessee • 01/03/2023

#### **LARGEST MARGIN OF VICTORY**

MSU	37 • 79-42	South Dakota •11/17/2022
OPP	34 • 87-53	No. 8 Tennessee • 01/03/2023

#### LARGEST DEFICIT ERASED TO WIN

MSU 12 • 20-8 Texas A&M Corpus Christi • 11/07/2022 OPP 11 • 20-9 at No. 2 Alabama • 01/25/2023

# ON THE AIR - SOCIAL MEDIA

#### **TELEVISION**

- SEC Network ESPN App
- Ch. 611 DirecTV Ch. 220 C-Spire
- Ch. 404/408 Dish Ch. 1026 MaxxSouth Mike Morgan • Play-by-Play Ron Slay • Analyst

#### **RADIO**

- WKBB-FM 100.9 Starkville West Point
- Hail State Live www.HailState.com/Watch
- Hail State App Varsity Network App Neal Price • Play-by-Play Richard Williams • Analyst

# SOCIAL MEDIA

- Facebook
  - www.Facebook.com/HailStateMBK
- Twitter Instagram Coach Jans @HailStateMBK • @CoachChrisJans

### MISSISSIPPI STATE OFF THE BENCH • NUMERICAL • TRANFERS • FRESHMEN

NO. 11 • ERIC REED JR. • G • 6-2 • 200 • G-SR. • BATON ROUGE, LOUISIANA
2022-23 • 4.4 PPG • 44-145 FG • 24-97 3-PT FG • 15-22 FT • 2.2 RPG • 0.9 APG
LAST GAME • NO. 25 TEXAS A&M • 5 PTS • 2-5 FG • 1-4 3-PT FG • 0-0 FT • 1 REB • 1 STL
2021-22 • SOUTHEAST MISSOURI • 16.1 PPG • 155-367 FG • 71-196 3-PT FG • 101-124 FT • 3.2 RPG • 1.7 APG • 1.0 SPG

- Reed Jr. has started 70 of 86 career GMS between MSU and SEMO Captured 2021-22 OVC First-Team & NABC All-District 18 Second Team
- Season-high 15 PTS vs. Marquette (11/21) SEC-bests of 9 PTS vs. Ole Miss (01/07) and at Missouri (02/21) Sits 94 away from 1,000 career PTS
- 39 career GMS of 10+ PTS 14 career GMS of 20+ PTS 43 career GMS with 2+ 3-PT FGs 27 career GMS of 2+ ASST 13 career GMS with 2+ STL
- The only Ohio Valley player in 2021-22 to rank among league's top 10 in PTS (16.1 6th), FT % (81.5 3rd) and 3-PT % (36.2 10th)
- Played freshman and sophomore seasons at Howard College in Texas where he was 2019-20 NJCAA All-Regon selection.

NO. 13 • WILL MCNAIR JR. • F • 6-11 • 265 • R-SR. • PHILADELPHIA, PENNSYLVANIA

2022-23 • 3.4 PPG • 41-88 FG • 3-17 3-PT FG • 14-24 FT • 3.4 RPG

LAST GAME • NO. 25 TEXAS A&M • 0 PTS • 0-1 FG • 0-0 3-PT FG • 0-0 FT • 2 REB • 2 BLK

2021-22 • NEW MEXICO STATE • 6.6 PPG • 101-184 FG • 4-18 3-PT FG • 19-36 FT • 5.0 RPG • 1.0 APG • 0.7 BPG

- McNair Jr. improved his stat averages during each of his first 3 seasons under Chris Jans at NMST Career-high 18 PTS at UTEP (12/03/21)
- 14 career GMS of 10+ PTS 36 career GMS of 5+ REB 13 career GMS of 2+ BLK 10 career GMS of 2+ ASST 3 career GMS of 2+ STL

Played for 2019-20 and 2021-22 WAC Championship teams at NMST • Connected on 53.8 percent of his field goal attempts

- Top 3 MSU scoring outings all against SEC teams: 13 PTS vs. Ole Miss (01/07), 10 PTS vs. No. 8 Alabama (12/28) and 10 PTS vs. Florida (01/21)
- 15-of-24 shooting in last 11 GMS (01/21-02/25) 11 efforts of 5+ PTS & 10 outings of 5+ REB in 2022-23 Averaging 5.0 PPG in 8 SEC home GMS
- 2 of top 3 rebounding efforts versus SEC teams: 7 REB vs. Ole Miss (01/07), 7 REB No. 8 Alabama (12/28) and 7 REB Arkansas-Pine Bluff (11/13)

NO. 14 • TYLER STEVENSON • F • 6-8 • 220 • G-SR. • COLUMBUS, MISSISSIPPI

2022-23 • 4.1 PPG • 49-109 FG • 0-1 3-PT FG • 21-28 FT • 1.9 RPG

LAST GAME • NO. 25 TEXAS A&M • 1 PT • 0-0 FG • 0-0 3-PT FG • 1-2 FT • 1 BLK

2021-22 • SOUTHERN MISS • 14.5 PPG • 167-339 FG • 1-7 3-PT FG • 70-104 FT • 7.5 RPG • 1.1 BPG • 0.6 SPG

- Stevenson started 74 of 99 career GMS at USM Notched 2021-22 All-Conference USA Honorable Mention 2021-22 Bailey Howell Trophy Finalist
- •72 career GMS of 10+ PTS 20 career GMS of 10+ REB 18 career double-doubles 8 career GMS 20+ PTS and 10+ REB 13 career GMS of 2+ BLK
- MSU bests are 15 PTS at No. 8 Tennessee (01/03) and 7 REB vs. Omaha (11/28) Collected 9 outings of 5+ PTS and 3 efforts of 5+ REB in 2022-23
- 3 straight GMS with 10+ PTS (01/28-02/04) 19 of 32 PTS in 2nd half over 3-game span 12 PTS on 6-of-10 shooting at South Carolina (01/31)
- Fixture among 2021-22 C-USA leaders in PTS (14.5 13th), FG % (49.3 3rd), REB (7.5 5th), Double-Doubles (9 T-4th) and BLK (1.1 10th)

NO. 12 KESHAWN MURPHY • F • 6-10 • 235 • R FR. • BIRMINGHAM, ALABAMA 2022-23 • 3.5 PPG • 20-48 FG • 9-28 3-PT FG • 7-11 FT • 1.7 RPG • 0.9 APG LAST GAME • NO. 25 TEXAS A&M • DNP • 0 PTS • 0-0 FG • 0-0 3-PT FG • 0-0 FT

- Murphy prepped for Denton Johnson at Ramsay High School in Alabama ESPN top 100 recruit and a two-time All-State First-Team pick
- Career-high 11 PTS versus No. 8 BAMA (12/28) Added 10 PTS against Jackson State (12/14) Secured 7 PTS and 3 REB versus Ole Miss (01/07)
- Registered 5+ PTS in 5 GMS and tallied 2+ ASST in 4 GMS 2+ treys in 3 GMS Season's best 5 REB versus Mississippi Valley State (12/03)

NO. 30 • SHAWN JONES JR. • G • 6-5 • 200 • FR. • HOUSTON, TEXAS 2022-23 • 2.8 PPG • 21-56 FG • 10-39 3-PT FG • 2-5 FT • 1.5 RPG • 0.7 SPG LAST GAME • NO. 25 TEXAS A&M • 6 PTS • 3-5 FG • 0-2 3-PT FG • 0-0 FT • 2 STL

- Jones Jr. prepped for David President at Shadow Creek High School in Texas
   Team went 29-4 where he earned 6A All-District First-Team in 2021-22
- MSU bests 6 PTS on 4X, most recently vs. No. 25 Texas A&M (02/25) Added 5 PTS at Arkansas (02/11), at 0le Miss (02/18) and at Missouri (02/21)
- Averaged 4.5 PPG on 12-of-24 shooting in last 6 GMS (02/08-02/25)
   Collected 5+ PTS in 6 GMS Grabbed season-high 5 REB vs Akron (11/11)

NO. 5 • KIMANI HAMILTON • F • 6-7 • 215 • FR. • CLINTON, MISSISSIPPI 2022-23 • 2.6 PPG • 10-26 FG • 4-13 3-PT FG • 7-9 FT • 1.0 RPG • 0.6 APG LAST GAME • NO. 25 TEXAS A&M • DNP • 0 PTS • 0-0 FG • 0-0 3-PT FG • 0-0 FT

- Hamilton prepped for Robert Green at Clinton High School in Mississippi 2021-22 Mississippi Gatorade POY and No. 80 prospect by ESPN.com
- Amassed 18.5 PPG, 9.8 RPG, 4.0 APG and 2.0 SPG as a senior 2020-21 & 2021-22 Class 6A State Champion Scored 24 PTS in 2021-22 title game
- MSU bests are 9 PTS at No. 8 Tennessee (01/03) followed by 5 REB and 4 ASST vs. South Dakota (11/17) 5+ PTS in 4 GMS
- Father, Tang Hamilton (1998-99-2000-01), sits among MSU's top 20 in PTS (1,307 20th) and REB (677 T-16th) Played for Miami Heat in 2001-02

NO. 21 MARTAVIOUS RUSSELL • G • 6-2 • 185 • FR. • COKER, ALABAMA
2022-23 • 1.7 PPG • 7-23 FG • 2-12 3-PT FG • 1-1 FT • 0.6 RPG
LAST GAME • NO. 25 TEXAS A&M • DNP • 0 PTS • 0-0 FG • 0-0 3-PT FG • 0-0 FT

- Russell prepped for Adrian Scott at Sipsey Valley High School in Alabama 2021-22 Class 5A POY, two-time All-State First-Team pick
- MSU bests are 7 PTS and 2 STL versus UAPB (11/13) One-handed dunk inside final minute was SportCenter Top 10 play (11/14)

### 2022-23 MISSISSIPPI STATE TV/RADIO ROSTER



D.J. Jeffries F•6-7•215 SR•1L Olive Branch Mississippi



Tolu Smith
F•6-11•245
R SR•2L
Bay St. Louis
Mississippi



Shakeel Moore G•6-1•190 JR•1L Greensboro North Carolina



Cameron Matthews F•6-7•225 JR•2L Olive Branch Mississippi



Kimani Hamilton F•6-7•215 FR•HS Clinton Mississippi



Dashawn Davis
G • 6-2 • 195
SR • TR
The Bronx
New York



Eric Reed Jr.
G • 6-2 • 200
G SR • TR
Baton Rouge
Louisiana



KeShawn Murphy F•6-10•235 R FR•HS Birmingham Alabama



Will McNair Jr.
F•6-11•265
R SR•TR
Philadelphia
Pennsylvania



Tyler Stevenson
F • 6-8 • 220
G SR • TR
Columbus
Mississippi



Justin Rumph
G•6-5•225
G SR•2L
Birmingham
Alabama



Martavious Russell G • 6-2 • 185 FR • HS Coker Alabama



Tyler Brumfield G • 6-2 • 180 SO • 1L Los Angeles California



Isaac Stansbury G • 6-1 • 180 SR • 2L Bowling Green Kentucky



Shawn Jones Jr. G•6-5•200 FR•HS Houston Texas



Chris Jans Head Coach 1st Season



James Miller Assistant Coach 1st Season



David Anwar Assistant Coach 1st Season



George Brooks Assistant Coach 13th Season



Patrice Days
Director of
Recruiting
1st Season



Scott Padgett
Assistant To The
Head Coach
1st Season



Jovan Austin
Director of
Operations
1st Season



Dillon Elder Director of Scouting & Anaytics 1st Season

#### 2022-23 MISSISSIPPI STATE ROSTER

	2022-23 MI33I	SSIL	וכוז	AIE	KOSIER
NO.	NAME	POS	HT.	WT.	CLEXP
0	D.J. Jeffries	F	6-7	215	Sr1L*
1	Tolu Smith	F	6-11	245	R Sr2L*
3	Shakeel Moore	G	6-1	190	Jr1L*
4	<b>Cameron Matthews</b>	F	6-7	225	Jr2L*
5	Kimani Hamilton	F	6-7	215	FrHS
10	Dashawn Davis	G	6-2	195	SrTR*
11	Eric Reed Jr.	G	6-2	200	G SrTR
12	KeShawn Murphy	F	6-10	235	R FrHS
13	Will McNair Jr.	F	6-11	265	R SrTR*
14	Tyler Stevenson	F	6-8	220	G SrTR
15	Justin Rumph	G	6-5	225	G Sr2L
21	Martavious Russell	G	6-2	185	FrHS
24	Tyler Brumfield	G	6-2	180	So1L
25	Isaac Stansbury	G	6-1	180	Sr2L
30	Shawn Jones Jr.	G	6-5	200	FrHS

# PRONUNCIATON GUIDE

KESHAWN Murphy KIMANI Hamilton MARTAVIOUS Russell TOLU Smith David ANWAR KEY-shawn kuh-MAH-knee MAR-tay-VEE-us TOE-loo ANN-wahr

# HOMETOWN [HIGH SCHOOL/PREVIOUS SCHOOL] Olive Branch, Mississippi [Olive Branch HS/Memphis]

Bay St. Louis, Mississippi [Kahuku HS – Hawaii/Western Kentucky]
Greensboro, North Carolina [Moravian Prep/North Carolina State]
Olive Branch, Mississippi [Olive Branch HS]
Clinton, Mississippi [Clinton HS]
The Bronx, N.Y. [Our Saviour Lutheran HS/Oregon State]
Baton Rouge, Louisiana [University Lab School/Southeast Missouri]
Birmingham, Alabama [Ramsay HS]
Philadelphia, Pennsylvania [Martin Luther King HS/New Mexico State]
Columbus, Mississippi [New Hope HS/Southern Miss]
Birmingham, Alabama [Hoover HS/Southern Union State CC]
Coker, Alabama [Sipsey Valley HS]
Los Angeles, California [Montverde Academy – State Team – Florida]

PATRICE Days

puh-TREECE (Like Rece Davis)

Bowling Green, Kentucky [Greenwood HS]

Houston, Texas [Shadow Creek HS]



Joe Rogers



**Dominick Walker** 



**Andrew Kegley** 

# **COACHES • SUPPORT STAFF**

Head Coach: Chris Jans (Loras College, 1991 • 1st)
Assistant Coach: James Miller (Colorado State, 2005 • 1st)
Assistant Coach: David Anwar (Fitchburg State, 1998 • 1st)
Assistant Coach: George Brooks (Mississippi State, 1997 • 13th)

Director of Recruiting: Patrice Days (New Orleans, 2010 • 1st)
Assistant To The Head Coach: Scott Padgett (Kentucky, 1999 • 1st)
Director of Operations: Jovan Austin (Texas A&M-Commerce, 2016 • 1st)
Director of Scouting & Analytics: Dillon Elder (Texas A&M, 2019 • 1st)
Coordinator of Operations: Joe Rogers (Georgia, 2019 • 1st)
Strength & Conditioning Coach: Dominick Walker (McMurry, 2013 • 1st)
Athletic Trainer: Andrew Kegley (Bridgewater College, 2019 • 1st)
Athletic Communications: Matt Dunaway (UCF, 2005 • 5th)
Graduate Assistant: Franklin Miskelly (Mississippi State, 2021 • 2nd)
Graduate Assistant: Shunn Buchanan (New Mexico State, 2020 • 1st)
Graduate Assistant: Carl Hall (Wichita State, 2013 • 1st)



# 2022-23 Mississippi St. Men's Basketball Combined Team Statistics All games

Page 1/1 as of Feb 25, 2023

Game Records

Record	Overall	Home	Away	Neutral
ALL GAMES	19-10	11-4	4-5	4-1
CONFERENCE	7-9	4-4	3-5	0-0
NON-CONFERENCE	12-1	7-0	1-0	4-1

Score by Periods				
Team	1st	2nd	ОТ	тот
Mississippi St.	868	1008	35	1911
Opponents	769	937	22	1728

#### **Team Box Score**

· cu	III BOX Score																					
Nο	Player				Tota	l	3-Poi	nt	F-Thr	ow		Reb	ounds									
	layer	GP-GS	MIN	AVG	FG-FGA	FG%	3FG-3FGA	3FG%	FT-FTA	FT%	OFF	DEF	TOT	AVG	PF	DQ	Α	то	BLK	STL	PTS	AVG
1	SMITH, Tolu	29-29	788:23	27.2	161-272	.592	0-0	.000	112-198	.566	99	142	241	8.3	57	1	52	69	22	17	434	15.0
3	MOORE, Shakeel	27-10	668:02	24.7	94-229	.410	30-108	.278	32-42	.762	16	65	81	3.0	45	1	60	52	8	49	250	9.3
0	JEFFRIES, D.J.	29-29	901:16	31.1	90-264	.341	35-126	.278	42-73	.575	28	147	175	6.0	41	1	54	44	12	34	257	8.9
10	DAVIS, Dashawn	26-24	761:47	29.3	71-190	.374	34-99	.343	44-58	.759	13	38	51	2.0	54	1	89	49	1	45	220	8.5
4	MATTHEWS, Cameron	29-28	783:44	27.0	78-157	.497	5-31	.161	60-82	.732	54	103	157	5.4	83	2	66	41	19	47	221	7.6
11	REED, JR., Eric	29-19	556:58	19.2	44-145	.303	24-97	.247	15-22	.682	35	28	63	2.2	42	0	27	6	3	14	127	4.4
14	STEVENSON, Tyler	29-2	331:25	11.4	49-109	.450	0-1	.000	21-28	.750	22	34	56	1.9	29	0	9	18	7	10	119	4.1
12	MURPHY, KeShawn	16-0	165:13	10.3	20-48	.417	9-28	.321	7-11	.636	11	16	27	1.7	13	0	14	12	8	10	56	3.5
13	MCNAIR JR., Will	29-1	376:47	13.0	41-88	.466	3-17	.176	14-24	.583	27	71	98	3.4	28	0	11	20	14	11	99	3.4
30	JONES, JR., Shawn	19-0	202:23	10.7	21-56	.375	10-39	.256	2-5	.400	13	15	28	1.5	21	0	9	13	7	14	54	2.8
5	HAMILTON, Kimani	12-0	83:23	6.9	10-26	.385	4-13	.308	7-9	.778	7	5	12	1.0	6	0	7	5	1	4	31	2.6
21	RUSSELL, Martavious	10-0	66:02	6.6	7-23	.304	2-12	.167	1-1	1.000	4	2	6	0.6	5	0	1	4	1	4	17	1.7
2	HORTON JR., Jamel	14-3	173:09	12.4	7-29	.241	4-15	.267	2-5	.400	2	12	14	1.0	16	0	19	13	1	5	20	1.4
15	RUMPH, Justin	7-0	07:47	1.1	2-2	1.000	2-2	1.000	0-0	.000	0	1	1	0.1	0	0	0	0	0	0	6	0.9
25	STANSBURY, Isaac	7-0	08:41	1.2	0-0	.000	0-0	.000	0-1	.000	0	0	0	0.0	1	0	1	1	0	0	0	0.0
Tea	am										28	40	68					18				
Tot	tal	29	5875		695-1638	.424	162-588	.276	359-559	.642	359	719	1078	37.2	441	6	419	365	104	264	1911	65.9
Op	ponents	29	5875		606-1561	.388	204-673	.303	312-434	.719	294	686	980	33.8	501	8	354	433	84	181	1728	59.6

# **Team Statistics**

	MSU	OPP
Scoring	1911	1728
Points per game	65.9	59.6
Scoring margin	+6.3	-
Field goals-att	695-1638	606-1561
Field goal pct	.424	.388
3 point fg-att	162-588	204-673
3-point FG pct	.276	.303
3-pt FG made per game	5.6	7.0
Free throws-att	359-559	312-434
Free throw pct	.642	.719
F-Throws made per game	12.4	10.8
Rebounds	1078	980
Rebounds per game	37.2	33.8
Rebounding margin	+3.4	-
Assists	419	354
Assists per game	14.4	12.2
Turnovers	365	433
Turnovers per game	12.6	14.9
Turnover margin	+2.3	-
Assist/turnover ratio	1.1	0.8
Steals	264	181
Steals per game	9.1	6.2
Blocks	104	84
Blocks per game	3.6	2.9
Winning streak	1	-
Home win streak	1	-
Attendance	115507	101435
Home games-Avg/Game	15-7700	9-11271
Neutral site-Avg/Game	-	5-2796

#### Team Results

ream Results				
Date	Opponent		Score	Att.
11/07/2022	A&M-Corpus Christi	W	63-44	6254
11/11/2022	vs Akron	w	73-54	5213
11/13/2022	ArkPine Bluff	W	80-47	5664
11/17/2022	South Dakota	w	79-42	6047
11/21/2022	vs Marquette	w	58-55	1894
11/23/2022	vs Utah	W	52-49	1144
11/28/2022	Omaha	w	74-54	6090
12/03/2022	Mississippi Val.	w	82-52	6343
12/11/2022	at Minnesota	W	69-51	8664
12/14/2022	vs Jackson St.	W	69-59	3206
12/17/2022	Nicholls	w	68-66	6023
12/20/2022	vs Drake	L	52-58	2523
12/28/2022	Alabama	L	67-78	9803
01/03/2023	at Tennessee	L	53-87	16697
01/07/2023	Ole Miss	W	64-54	9295
01/11/2023	at Georgia	L	50-58	7741
01/14/2023	at Auburn	L	63-69	9121
01/17/2023	Tennessee	L	59-70	8797
01/21/2023	Florida	L	59-61	8660
01/25/2023	at Alabama	L	63-66	11681
01/28/2023	TCU	Wot	81-74	8643
01/31/2023	at South Carolina	W	66-51	9129
02/04/2023	Missouri	W	63-52	8494
02/08/2023	LSU	W	64-53	7070
02/11/2023	at Arkansas	W	70-64	19200
02/15/2023	Kentucky	L	68-71	9297
02/18/2023	at Ole Miss	Wot	69-61	7188
02/21/2023	at Missouri	Lot	64-66	12014
02/25/2023	Texas A&M	W	69-62	9027





# 2022-23 Mississippi St. Men's Basketball Combined Team Statistics In Conference games

Page 1/1 as of Feb 25, 2023

Game Records

Record	Overall	Home	Away	Neutral
ALL GAMES	7-9	4-4	3-5	0-0
CONFERENCE	7-9	4-4	3-5	0-0
NON-CONFERENCE	0-0	0-0	0-0	0-0

Score by Periods				
Team	1st	2nd	ОТ	тот
Mississippi St.	457	534	20	1011
Opponents	466	543	14	1023

#### **Team Box Score**

NI -	Diaman				Tota	ı	3-Poir	nt	F-Thre	w		Rebo	ounds	,								
NO.	Player	GP-GS	MIN	AVG	FG-FGA	FG%	3FG-3FGA	3FG%	FT-FTA	FT%	OFF	DEF	тот	AVG	PF	DQ	Α	то	BLK	STL	PTS	AVG
1	SMITH, Tolu	16-16	434:43	27.2	81-148	.547	0-0	.000	58-111	.523	56	68	124	7.8	36	1	25	37	9	8	220	13.8
3	MOORE, Shakeel	16-9	437:39	27.4	61-145	.421	19-68	.279	27-33	.818	10	37	47	2.9	27	1	34	37	5	22	168	10.5
0	JEFFRIES, D.J.	16-16	501:26	31.3	46-135	.341	20-69	.290	24-43	.558	15	87	102	6.4	26	1	24	25	8	23	136	8.5
4	MATTHEWS, Cameron	16-15	464:19	29.0	44-87	.506	1-12	.083	39-55	.709	32	56	88	5.5	49	2	35	22	4	26	128	8.0
10	DAVIS, Dashawn	16-16	496:10	31.0	37-122	.303	14-61	.230	33-43	.767	8	26	34	2.1	41	1	60	31	0	32	121	7.6
13	MCNAIR JR., Will	16-0	211:22	13.2	25-48	.521	1-8	.125	8-14	.571	10	41	51	3.2	21	0	6	9	9	3	59	3.7
14	STEVENSON, Tyler	16-1	155:52	9.7	26-55	.473	0-1	.000	5-9	.556	6	13	19	1.2	17	0	1	5	1	5	57	3.6
12	MURPHY, KeShawn	7-0	74:45	10.7	8-19	.421	4-12	.333	4-7	.571	4	2	6	0.9	6	0	6	5	1	2	24	3.4
11	REED, JR., Eric	16-7	296:17	18.5	19-72	.264	10-47	.213	4-8	.500	21	14	35	2.2	22	0	12	3	3	8	52	3.3
5	HAMILTON, Kimani	3-0	12:43	4.2	3-5	.600	2-4	.500	1-2	.500	0	0	0	0.0	0	0	0	1	0	1	9	3.0
30	JONES, JR., Shawn	12-0	118:18	9.9	13-31	.419	4-19	.211	0-1	.000	5	6	11	0.9	16	0	4	8	4	6	30	2.5
2	HORTON JR., Jamel	3-0	26:10	8.7	2-4	.500	1-2	.500	0-2	.000	1	1	2	0.7	3	0	2	4	0	0	5	1.7
21	RUSSELL, Martavious	3-0	16:57	5.6	1-6	.167	0-2	.000	0-0	.000	1	0	1	0.3	1	0	0	1	0	0	2	0.7
15	RUMPH, Justin	1-0	00:44	0.7	0-0	.000	0-0	.000	0-0	.000	0	0	0	0.0	0	0	0	0	0	0	0	0.0
25	STANSBURY, Isaac	2-0	02:33	1.3	0-0	.000	0-0	.000	0-0	.000	0	0	0	0.0	0	0	0	1	0	0	0	0.0
Tea	m										10	22	32					12				
Tot	al	16	3250		366-877	.417	76-305	.249	203-328	.619	179	373	552	34.5	265	6	209	201	44	136	1011	63.2
Op	ponents	16	3250		346-843	.410	119-368	.323	212-290	.731	160	394	554	34.6	286	8	209	233	53	107	1023	63.9

# **Team Statistics**

	MSU	OPP
Scoring	1011	1023
Points per game	63.2	63.9
Scoring margin	-0.8	-
Field goals-att	366-877	346-843
Field goal pct	.417	.410
3 point fg-att	76-305	119-368
3-point FG pct	.249	.323
3-pt FG made per game	4.8	7.4
Free throws-att	203-328	212-290
Free throw pct	.619	.731
F-Throws made per game	12.7	13.3
Rebounds	552	554
Rebounds per game	34.5	34.6
Rebounding margin	-0.1	-
Assists	209	209
Assists per game	13.1	13.1
Turnovers	201	233
Turnovers per game	12.6	14.6
Turnover margin	+2.0	-
Assist/turnover ratio	1.0	0.9
Steals	136	107
Steals per game	8.5	6.7
Blocks	44	53
Blocks per game	2.8	3.3
Winning streak	1	-
Home win streak	1	-
Attendance	70443	92771
Home games-Avg/Game	8-8805	8-11596
Neutral site-Avg/Game		0-0

# **Team Results**

Date	Opponent		Score	Att.
12/28/2022	Alabama	L	67-78	9803
01/03/2023	at Tennessee	L	53-87	16697
01/07/2023	Ole Miss	w	64-54	9295
01/11/2023	at Georgia	L	50-58	7741
01/14/2023	at Auburn	L	63-69	9121
01/17/2023	Tennessee	L	59-70	8797
01/21/2023	Florida	L	59-61	8660
01/25/2023	at Alabama	L	63-66	11681
01/31/2023	at South Carolina	w	66-51	9129
02/04/2023	Missouri	w	63-52	8494
02/08/2023	LSU	w	64-53	7070
02/11/2023	at Arkansas	W	70-64	19200
02/15/2023	Kentucky	L	68-71	9297
02/18/2023	at Ole Miss	Wot	69-61	7188
02/21/2023	at Missouri	Lot	64-66	12014
02/25/2023	Texas A&M	W	69-62	9027



# RS • NET RANKINGS/BREAKDOWN

MISSISSIP		_		
2022-23 SEC STANI TEAM	OINGS • 0 SEC	2/28 PCT.	OVERALL	РСТ
Alabama	15-1	.938	25-4	.862
Texas A&M	13-3	.813	21-8	.72
Kentucky	11-5	.688	20-9	.690
Tennessee	10-6	.625	21-8	.72
Missouri	9-7	.563	21-8	.72
/anderbilt	9-7	.563	16-13	.530
Auburn	9-7	.563	19-10	.65
Arkansas	8-8	.500	19-10	.65
Florida	7-9	.438	14-15	.483
Mississippi State	7-9	.438	19-10	.65
Georgia	6-10	.375	16-13	.55.
South Carolina	3-13	.188	10-19	.34
Ole Miss	3-13	.188	11-18	.37
LSU	2-14	.125	13-16	.448
L30	Z-14	.123	13-10	.44
SATURDAY • FEBRU				
at Mississippi State			1 62	
at No. 2 Alabama 86, a at No. 11 Tennessee 8				
Missouri 85, at Georgi		ער מוווומים.		
at Kentucky 86, Aubu				
at Ole Miss 82, LSU 69				
at Vanderbilt 88, Flori				
TUESDAY • FEBRUA	RY 28			
Florida at Georgia [SE				6 p.m
South Carolina at M		i State [SECN	]	8 p.m
Arkansas at No. 11 Ter	nnessee [E	SPN2]		8 p.m
No. 25 Texas A&M at C	le Miss [E	SPNU]		8 p.m
WEDNESDAY • MAR	CII 1			
WEDNESDAT • MAK Auburn at No. 2 Alaba		121		6 n m
		IZ]		6 p.m
Vanderbilt at Kentuck				6 p.m
Missouri at LSU [SECN	J			8 p.m
SATURDAY • MARCH	14			
No. 2 Alabama at No.	25 Texas A	&M [CBS]		11 a.m
Georgia at South Caro	lina [SECN	l]		12 p.m
No. 11 Tennessee at A				1 p.m
Kentucky at Arkansas				1 p.m
Ole Miss at Missouri [			2	:30 p.m
LSU at Florida [SECN]	,,,,			5 p.m
Mississippi State at	Vanderb	oilt [SECN]	7:	30 p.m
<b>WEDNESDAY • MAR</b> Game 1: No. 12 seed v		cood [SECN]		6 n m
Game 2: No. 12 seed v			~8	6 p.m 30 p.m
Game 2. 110. 11 3CCU 1	J. 11U. 17	Jeen [JECH]	0.	.50 p.111
THURSDAY • MARCI				
Game 3: No. 8 seed vs				12 p.m
Game 4: No. 5 seed vs			~2	:30 p.m
Game 5: No. 7 seed vs				6 p.m
Game 6: No. 6 seed vs	. Game 2 v	winner [SECN]	~8	:30 p.m
FRIDAY • MARCH 10	)			
Game 7: No. 1 seed vs		winner [ESPN]		12 p.m
Game 8: No. 4 seed vs				:30 p.m
Game 9: No. 2 seed vs				6 p.m
Game 10: No. 3 seed v				:30 p.m
SATURDAY • MARCI	l 11			
Game 11: Game 7 wir		ıme 8 winner	ESPN1	12 p.m
Game 12: Game 9 wir				:30 p.m
	30			P. 11
SUNDAY • MARCH 1			recour.	12
Same 13: Game 11 w				12 p.m

[ESPN/ESPN2/ESPNU/SECN] - ESPN Family of Networks • ESPN APP [CBS/TBS/TNT/TRU-TV] - Turner Family • Paramount Plus

2022-23 NET RANKINGS NET WIN AVG • 171 STRENGTH OF SCHEDULE • 40	39 • 02/27/2023 NET LOSS AVG • 40 NON-CONFERENCE SOS • 238
Record vs. NET 1-25	3-5
Home	1-3
Away	1-2
Neutral	1-0
Record vs. NET 26-50	2-2
Home	2-1
Away	0-1
Neutral	0-0
Record vs. NET 51-100	2-2
Home	0-1
Away	0-0
Neutral	2-1
Record vs. NET 101-200	4-1
Home	3-0
Away	1-1
Neutral	0-0
Record vs. NET 201 +	8-0
Home	5-0
Away	2-0
Neutral	1-0

NON-CONFERENCE OPPONENT NET	RANKINGS • (	02/27
DATE • OPPONENT • SITE	RANK • QUA	D SCORE
11/07 • Texas A&M-Corpus Christi • H	194 • Q4	W • 63-44
11/11 • Akron • N	100 • Q2	W • 73-54
11/13 • Arkansas-Pine Bluff • H	328 • Q4	W • 80-47
11/17 • South Dakota • H	296 • Q4	W • 79-42
11/21 • Marquette • N	13 • Q1	W • 58-55
11/23 • Utah • N	69 • Q2	W • 52-49
11/28 • Omaha • H	320 • Q4	W • 74-54
12/03 • Mississippi Valley State • H	357 • Q4	W • 82-52
12/11 • Minnesota • A	237 • Q3	W • 69-51
12/14 • Jackson State • N	315 • Q4	W • 69-59
12/17 • Nicholls • H	257 • Q4	W • 68-66
12/20 • Drake • N	70 • Q2	L•58-52
01/28 • TCU • Texas Christian • H	22 • Q1	W • 81-74 • OT

QUADRANT 1 • H (1-30) • N (1-50) • A (1-75)
Overall: 4-7 • Home: 2-3 • Away: 1-4 • Neutral: 1-0
Remaining Quad 1 Games: 0
QUADRANT 2 • H (31-75) • N (51-100) • A (76-135)
Overall: 4-2 • Home: 1-1 • Away: 1-0 • Neutral: 2-1
Remaining Quad 2 Games: 1 (1 Away)
• • •
QUADRANT 3 • H (76-160) • N (101-200) • A (136-240)
Overall: 4-1 • Home: 2-0 • Away: 2-1 • Neutral: 1-0
Remaining Quad 3 Games: 0
-
QUADRANT 4 • H (161+) • N (201+) • A (241+)
Overall: 7-0 • Home: 6-0 • Away: 0-0 • Neutral: 1-0
Remaining Quad 4 Games: 1 (1 Home)

ADDITIONAL METRICS • 02/26

03/04 • Vanderbilt • A

ESPN BPI • Strength of Record • Strength of Schedule

KenPom.com • Jeff Sagarin		40 • 41
SEC OPPONENT RANKINGS	• 02/27	
DATE • OPPONENT • SITE	RANK • QUAD	SCORE
12/28 • Alabama • H	2 • Q1	L•78-67
01/03 • Tennessee • A	3 • Q1	L•87-53
01/07 • Ole Miss • H	130 • Q3	W • 64-54
01/11 • Georgia • A	147 • Q3	L • 58-50
01/14 • Auburn • A	36 • Q1	L•69-63
01/17 • Tennessee • H	3 • Q1	L•70-59
01/21 • Florida • H	64 • Q2	L•61-59
01/25 • Alabama • A	2 • Q1	L•66-63
01/31 • South Carolina • A	238 • Q3	W • 66-51
02/04 • Missouri • H	49 • Q2	W • 63-52
02/08 • LSU • H	155 • Q3	W • 64-53
02/11 • Arkansas • A	14 • Q1	W • 70-64
02/15 • Kentucky • H	20 • Q1	L•71-68
02/18 • Ole Miss • A	130 • Q2	W • 69-61 • 0T
02/21 • Missouri • A	49 • Q1	L • 66-64 • 0T
02/25 • Texas A&M • H	27 <b>•</b> Q1	W • 69-62
02/28 • South Carolina • H	238 • Q4	

87 • Q2

ALL • SEC

5.07 • 5.44

ALL • SEC

6th • 6th

34 • 40 • 41

40 • 41

MISSISSIPPI STATE	• 2022-23 SE	C RANKING	S & LEADERS • 02
CATEGORY	ALL • SEC	ALL • SEC	D.J. JEFFRIES
Points	65.90 • 63.19	13th • 13th	CATEGORY
OPP Points	59.59 • 63.94	2nd • 3rd	Defensive Rebounds
Scoring Margin	+6.31 • -0.75	6th • 7th	Rebounds
FG Percentage	42.4 • 41.7	9th • 9th	Minutes
OPP FG Percentage	38.8 • 41.0	3rd • 5th	Steals
3-PT Percentage	27.6 • 24.9	14th • 14th	
OPP 3-PT Percentage	30.3 • 32.3	4th • 6th	CAMERON MATTHEW
3-PT FG Made	5.59 • 4.75	13th • 14th	CATEGORY
FT Percentage	64.2 • 61.9	14th • 14th	Steals
Rebounds	37.17 • 34.50	5th • 9th	Offensive Rebounds
OPP Rebounds	33.79 • 34.63	5th • 5th	Rebounds
Rebounding Margin	+3.38 • -0.13	5th • 7th	
Offensive Rebounds	12.38 • 11.19	4th • T-6th	SHAKEEL MOORE
Offensive Rebounds Percentage	34.4 • 31.2	4th • 7th	CATEGORY
Defensive Rebounds	24.79 • 23.31	9th • 11th	Steals
Defensive Rebounds Percentage	71.0 • 70.0	6th • 8th	
Assists	14.45 • 13.06	5th • 6th	TOLU SMITH
Assist/Turnover Ratio	1.15 • 1.04	4th • 9th	CATEGORY
Turnover Margin	+2.34 • +2.00	3rd • 3rd	Field Goal Percentage
Steals	9.10 • 8.50	2nd • 2nd	Offensive Rebounds
Blocks	3.59 • 2.75	9th • T-9th	Rebounds
			Defensive Rebounds
DASHAWN DAVIS			Points

2nd • 3rd	Defensive Rebounds
6th • 7th	Rebounds
9th • 9th	Minutes
3rd • 5th	Steals
14th • 14th	
4th • 6th	CAMERON MATTHE
13th • 14th	CATEGORY
14th • 14th	Steals
5th • 9th	Offensive Rebounds
5th • 5th	Rebounds
5th • 7th	
4th • T-6th	SHAKEEL MOORE
4th • 7th	CATEGORY
0.1 44.1	Steals
9th • 11th	Steals
6th • 8th	Stedis
,	TOLU SMITH
6th • 8th	
6th • 8th 5th • 6th	TOLU SMITH
6th • 8th 5th • 6th 4th • 9th	TOLU SMITH CATEGORY
6th • 8th 5th • 6th 4th • 9th 3rd • 3rd	TOLU SMITH CATEGORY Field Goal Percentage
6th • 8th 5th • 6th 4th • 9th 3rd • 3rd 2nd • 2nd	TOLU SMITH CATEGORY Field Goal Percentage Offensive Rebounds
6th • 8th 5th • 6th 4th • 9th 3rd • 3rd 2nd • 2nd	TOLU SMITH CATEGORY Field Goal Percentage Offensive Rebounds Rebounds
6th • 8th 5th • 6th 4th • 9th 3rd • 3rd 2nd • 2nd	TOLU SMITH CATEGORY Field Goal Percentage Offensive Rebounds Rebounds Defensive Rebounds
6th • 8th 5th • 6th 4th • 9th 3rd • 3rd 2nd • 2nd 9th • T-9th	TOLU SMITH CATEGORY Field Goal Percentage Offensive Rebounds Rebounds Defensive Rebounds

9th • 5th

10th • 8th

Defensive negotinus	3.07 3.11	otii otii
Rebounds	6.03 • 6.38	12th • 14th
Minutes	31.08	15th • NR
Steals	1.44	NR • 12th
CAMEDON MATTUEWS		
CAMERON MATTHEWS		
CATEGORY	ALL • SEC	ALL • SEC
Steals	1.62 • 1.63	11th • 10th
Offensive Rebounds	2.00	NR • T-11th
Rebounds	5.41 • 5.50	20th • T-18th
SHAKEEL MOORE		
CATEGORY	ALL • SEC	ALL • SEC
Steals	1.81	7th • NR
TOLU SMITH		
CATEGORY	ALL • SEC	ALL • SEC
Field Goal Percentage	59.2 • 54.7	1st • 2nd
Offensive Rebounds	3.41 • 3.50	2nd • 2nd
Rebounds	8.31 • 7.75	3rd • T-6th
	4.00 4.25	7th • T-14th
Defensive Rebounds	4.90 • 4.25	/ UI • 1-14UI

ALL • SEC

1.82 • 1.94

1.73 • 2.00

3.42 • 3.75

CATEGORY

Steals

Assists

Assist/Turnover Ratio

# **SERIES HISTORY • MISSISSIPPI STATE VS. SOUTH CAROLINA**

OVERALL: MSU • 28-17 LAST 10: MSU • 7-3 OT: MSU • 4-1 H: MSU • 15-4 • A: SC • 11-10 • N: MSU • 3-2 H: MSU • 4-0 • A: SC • 3-2 • N: MSU • 1-0 H: MSU • 1-0 • A: MSU • 3-1 • N: TIED • 0-0

# LAST 20 SEASONS • SINCE 2003-04

LAST 20 SEASONS • SIN	ICE 2003-04				
OVERALL: MSU • 20-12			H: MSU	• 10-3 • A: SC •	8-7 • N: MSU • 3-1
SEASON • DATE	MSU • OPP	RESULT	STREAK	RECORD	LOCATION
2003-04 • 02/11/2004	6 • 25	W • 79-75 • 0T	W • 1	1-0	Columbia • A
2004-05 • 01/22/2005	17 • NR	W • 73-65	W • 2	2-0	Starkville • H
2005-06 • 02/11/2006		L • 83-61	L•1	2-1	Columbia • A
2005-06 • 03/09/2006		L • 59-44	L•2	2-2	Nashville, TN • N
2006-07 • 01/27/2007		L • 66-63	L•3	2-3	Starkville • H
2007-08 • 02/23/2008		W • 61-56 • 0T	W • 1	3-3	Columbia • A
2008-09 • 02/18/2009		W • 75-70	W • 2	4-3	Starkville • H
2008-09 • 03/13/2009		W • 82-68	W • 3	5-3	Tampa, FL • N
2009-10 • 02/27/2010		W • 76-63	W • 4	6-3	Columbia • A
2010-11 • 03/05/2011		W • 60-58	W • 5	7-3	Starkville • H
2011-12 • 02/29/2012		W • 69-67 • 0T	W • 6	8-3	Columbia • A
2012-13 • 01/09/2013		W • 56-54	W • 7	9-3	Starkville • H
2012-13 • 03/06/2013		L•79-72	L•1	9-4	Columbia • A
2012-13 • 03/13/2013		W • 70-59	W • 1	10-4	Nashville, TN • N
2013-14 • 03/08/2014		L • 74-62	L•1	10-5	Starkville • H
2014-15 • 02/28/2015		L • 81-68	L•2	10-6	Columbia • A
2015-16 • 01/26/2016		L • 84-74	L•3	10-7	Columbia • A
2015-16 • 02/27/2016		W • 68-58	W • 1	11-7	Starkville • H
2016-17 • 02/11/2017	NR • 19	L•77-73	L•1	11-8	Starkville • H
2016-17 • 02/28/2017		L•63-57	L•2	11-9	Columbia • A
2017-18 • 01/31/2018		W • 81-76	W • 1	12-9	Columbia • A
2017-18 • 02/24/2018		W • 72-68 • 0T	W • 2	13-9	Starkville • H
2018-19 • 01/08/2019	14 • NR	L • 87-82 • 0T	L•1	13-10	Columbia • A
2018-19 • 02/23/2019		W • 76-61	W • 1	14-10	Starkville • H
2019-20 • 02/19/2020		W • 79-76	W • 2	15-10	Starkville • H
2019-20 • 03/03/2020		L • 83-71	L•1	15-11	Columbia • A
2020-21 • 02/06/2021		W • 75-59	W • 1	16-11	Columbia • A
2020-21 • 02/24/2021		W • 69-48	W • 2	17-11	Starkville • H
2021-22 • 02/01/2022		W • 78-64	W • 3	18-11	Starkville • H
2021-22 • 02/23/2022		L • 66-56	L•1	18-12	Columbia • A
2021-22 • 03/10/2022		W • 73-51	W • 1	19-12	Tampa, FL • N
2022-23 • 01/31/2023		W • 66-51	W • 2	20-12	Columbia • A
2022-23 • 02/28/2023					Starkville • H
HNDED CHDIC IANG					

# UNDER CHRIS JANS

OVERALL: MSU • 1-0			H: TIED • 0-0 • A: MSU • 1-0 • N: TIED • 0		
SEASON • DATE	MSU • OPP	RESULT	STREAK	RECORD	LOCATION
2022-23 • 01/31/2023		W • 66-51	W • 1	1-0	Columbia • A
2022-23 • 02/28/2023					Starkville • H

## **SERIES HISTORY DISCREPANCIES**

				ES	

SEASON • DATE M	
1997-98 • 02/14/1998 L • 7	76-65 L • 74-63

# **GAME DATES**

SEASON	MSU	SC
1991-92	01/25/1992	01/26/1992

#### INSIDE THE SOUTH CAROLINA SERIES

INSIDE THE SOUTH CAROLINA SERIES	
Last MSU win • 66-51 • 01/31/2023	
Last SC win • 66-56 • 02/23/2022	
Current streak • MSU • 2	
Longest MSU streak • 7 • 02/23/2008-01/09/2013	

Longest SC streak • 3 • 3x • Last: 03/08/2014-01/26/2016

Most MSU points • 83 • 02/13/1993

Most SC points • 87 • 01/08/2019

Largest MSU win • +22 • 73-51 • 03/10/2022

Largest SC win • +22 • 83-61 • 02/11/2006

#### AT STARKVILLE • MSU LEADS 15-4

Largest SC win • +12 • 74-62 • 03/08/2014

Last MSU win • 78-64 • 02/01/2022

Last SC win • 77-73 • 02/11/2017

Current streak • MSU • 5

Longest MSU streak • 5 • 02/24/2018-02/01/2022

Longest SC streak • 1 • 4x • Last: 02/11/2017

Most MSU points • 83 • 02/13/1993

Most SC points • 77 • 02/11/2017

Largest MSU win • + 21 • 69-48 • 02/24/2021

#### **MSU POINTS**

RANK	PTS	SCORE	SEASON • DATE	LOCATION
1	83	83-61	1992-93 • 02/13/1993	Starkville
2	82	87-82	2018-19 • 01/08/2019	Columbia
	82	82-68	2008-09 • 03/13/2009	Tampa, FL
4	81	81-76	2017-18 • 01/31/2018	Columbia
5	79	79-76	2019-20 • 02/19/2020	Starkville
	79	79-75	2003-04 • 02/11/2004	Columbia

#### **SOUTH CAROLINA POINTS**

RANK	PTS	SCORE	SEASON • DATE	LOCATION
1	87	87-82	2018-19 • 01/08/2019	Columbia
2	84	84-74	2015-16 • 01/26/2016	Columbia
3	83	83-71	2019-20 • 03/03/2020	Columbia
	83	83-61	2005-06 • 02/11/2006	Columbia
5	81	81-68	2014-15 • 02/28/2015	Columbia

## MARGIN OF VICTORY

<b>PTS</b> 22	SCORE	SEASON • DATE	LOCATION
22			
22	73-51	2021-22 • 03/10/2022	Tampa, FL
21	69-48	2020-21 • 02/24/2021	Starkville
20	83-63	1992-93 • 02/13/1993	Starkville
16	75-59	2020-21 • 02/06/2021	Columbia
16	64-48	2002-03 • 01/22/2003	Starkville
15	66-51	2022-23 • 01/31/2023	Columbia
15	76-61	2018-19 • 02/23/2019	Starkville
15	71-56	1994-95 • 01/03/1995	Starkville
	21 20 16 16 15	21 69-48 20 83-63 16 75-59 16 64-48 15 66-51 15 76-61	21     69-48     2020-21 • 02/24/2021       20     83-63     1992-93 • 02/13/1993       16     75-59     2020-21 • 02/06/2021       16     64-48     2002-03 • 01/22/2003       15     66-51     2022-23 • 01/31/2023       15     76-61     2018-19 • 02/23/2019

# MARGIN OF DEFEAT

LOCATION	SEASON • DATE	SCORE	PTS	RANK
Columbia	2005-06 • 02/11/2006	83-61	22	1
Nashville, TN	2005-06 • 03/09/2006	59-44	15	2
Columbia	2014-15 • 02/28/2015	81-68	13	3
Columbia	2019-20 • 03/03/2020	83-71	12	4
Starkville	2013-14 • 03/08/2014	74-62	12	

# MATCHUP BREAKDOWN

# MISSISSIPPI STATE

 Record
 19-10 • 7-9 SEC

 Ranking
 NR • AP • USA Today

**Last Game** W • 69-62 • No. 25 Texas A&M • 02/25

Head CoachChris JansMSU Record19-10 • 1st SeasonNCAA Division I Record162-54 • 7th SeasonJans vs. South Carolina1-0

Leading ScorerTolu Smith • 15.0 PPGLeading RebounderTolu Smith • 8.3 RPGLeading AssistsDashawn Davis • 3.4 APGLeading BlocksTolu Smith • 0.8 BPGLeading StealsShakeel Moore • 1.8 SPG

#### **SOUTH CAROLINA**

 Record
 10-19 • 3-13 SEC

 Ranking
 NR • AP • USA Today

Last Game L • 85-45 • at No. 11 Tennessee • 02/25

Head CoachLamont ParisSchool Record10-19 • 1st SeasonNCAA Division I Record97-91 • 6th Season

Paris vs. MSU 0-1

Leading ScorerGG Jackson • 15.1 PPGLeading RebounderJosh Gray • 6.1 RPGLeading AssistsMeechie Johnson • 3.4 APGLeading BlocksJosh Gray • 0.9 BPGLeading StealsHayden Brown • 1.1 SPG

#### **JANSANITY**

- One of the staples of a Chris Jans' coach team is all-out effort and a suffocating defense.
- As of 02/27, Mississippi State are the only team to rank inside the nation's top 15 in scoring defense (59.6 2nd SEC 6th nationally), opponent field goal percentage (38.8 3rd SEC 7th nationally) and steals (9.10 2nd SEC 14th nationally).
- In 58 halves this season, State has allowed 25 points or fewer on 18 occasions (31.0 percent) and limited the opposition to under a 35 percent shooting clip 23 times (39.7 percent).
- State's defense limited its first 10 opponents to 60 points or less. The Bulldogs are joined by 2011-12 Virginia as the only teams during the 2000s to limit their season's first 10 opponents to 60 points or less.

#### NCAA SCORING DEFENSE - AS OF 02/27

RK	SCH00L	OPP PPG
1	Houston	55.9
2	North Texas	56.3
3	Tennessee	56.7
4	Sam Houston	58.6
5	Saint Mary's	59.3
6	Mississippi State	59.6
7	UCLA	59.7

#### NCAA FG PERCENTAGE DEFENSE - AS OF 02/27

RK	SCH00L	OPP FG%
1	Houston	35.8
2	Tennessee	35.9
3	Alabama	37.5
4	Grambling	38.4
5	Utah Valley	38.8
6	Rutgers	38.8
7	Mississippi State	38.8
8	USC • Southern Cal	38.9

• Historically at State, the 59.6 PPG allowed is the program's third-lowest average through 29 games in the modern era since 1955-56, which was Babe McCarthy's first season.

# MSU SCORING DEFENSE • SINCE 1955-56 THROUGH 29 GAMES

RK	SEASON • COACH	OPP PPG
1	1981-82 • Bob Boyd	57.5 • FINAL
2	1958-59 • Babe McCarthy	59.1 • FINAL
3	2022-23 • Chris Jans	59.6
4	2002-03 • Rick Stansbury	60.0
	1983-84 • Bob Boyd	60.0 • FINAL

• The 264 steals and 9.10 steals per contest are the secondhighest total for State through 29 games going back to the 1979-80 season.

# MSU STEALS RECORD • SINCE 1979-80 THROUGH 29 GAMES

RK	SEASON • COACH	STL • SPG
1	2003-04 • Rick Stansbury	269 • 9.3
2	2022-23 • Chris Jans	264 • 9.1
	1991-92 • Richard Williams	255 • 9.1 • FINAL
4	2001-02 • Rick Stansbury	258 • 8.9
5	2002-03 • Rick Stansbury	251 • 8.7

#### NCAA STEALS PER GAME • AS OF 02/27

RK	SCH00L	SPG
1	UMES • Maryland-Eastern Shore	10.8
2	Missouri	10.5
12	Texas A&M - Corpus Christi	9.1
13	ACU • Abilene Christian	9.1
14	Mississippi State	9.1
14	UTEP • Texas-El Paso	9.1
16	Marshall	9.1

• As of 02/27, State also is among the top 5 SEC and top 50 NCAA in 5 additional categories.

ATIO • SEC • NCAA RANKING
ge 30.3 • 4th • 22nd
12.38 • 3rd • 25th
14.93 • 3rd • 43rd
+2.34 • 3rd • 47th
15.20 • 1st • 50th

#### 1 OF 1 SEC • 1 OF 2 POWER 5 • 1 OF 4 NATIONALLY

• Before State suffered its first loss versus Drake (12/20), the Bulldogs were the last remaining undefeated SEC team, one of two unbeaten Power 5 schools (Purdue) and one of four unblemished programs in the nation (Connecticut, New Mexico).

#### 11-0 FOR THE 4TH TIME IN PROGRAM HISTORY

- Chris Jans was the only men's basketball coach at State to win his opening 11 contests. The previous mark was held by E.C. Hayes, who completed the 1911-12 season at 9-0 and won the opening game of the 1912-13 campaign.
- The 11-0 start for State was the program's best since its 2003-04 SEC regular season championship campaign.

# **MSU'S BEST STARTS • PROGRAM HISTORY**

RK	SEASON • COACH	START
1	2003-04 • Rick Stansbury	13-0
2	2022-23 • Chris Jans	11-0
	2001-02 • Rick Stansbury	11-0
	1957-58 • Babe McCarthy	11-0
5	1961-62 • Babe McCarthy	10-0

#### A LOOK BACK: FULLY-LOADED JANUARY SLATE

- State took on back-to-back top 25 opponents in No. 8 Alabama and No. 8 Tennessee to begin SEC action for the first time in program history.
- The Bulldogs wrapped up a loaded stretch with four of their last five opponents ranked inside the top 25: at No. 21 Auburn (01/14), No. 9 Tennessee (01/17), at No. 2 Alabama (01/25) and No. 11 TCU Texas Christian (01/28).
- In total, the five ranked opponents are the second-highest total in program history during a calendar month only behind the 1999-2000 squad, who faced six ranked foes in February that season.
- As of 02/27, 7 of State's 9 SEC losses are to NCAA NET Quad 1 squads with four of those setbacks coming on the road to Alabama (15-1), Tennessee (10-6), Auburn (9-7) and Missouri (9-7) who are among the top 6 in the SEC standings.

#### AMONG THE NATION'S BEST ON THE QUAD

 As of 02/27, Mississippi State is one of four programs in the nation to earn an undefeated mark with multiple wins against NCAA Quad 1 non-conference opponents.

RANK	SCH00L	Q1 NON-CON RECORD
1	Arizona	4-0
	Connecticut	4-0
	Purdue	4-0
4	Mississippi State	2-0

#### FROM 0-2 IN THE SEC TO THE BIG DANCE

- The SEC has had at least one team make the NCAA Tournament field during five of the last seven seasons after an 0-2 conference start when the Big Dance has been held.
- This season, Mississippi State, Florida, Ole Miss and South Carolina will attempt to join this list of recent teams below who have started 0-2 in the SEC and earned a berth to March Madness.

TEAM(S)	SEASON
Arkansas	2021-22
Mississippi State	2018-19
Tennessee • Texas A&M	2017-18
Vanderbilt	2015-16
Georgia	2014-15

#### **TOP 25 IN 2022-23**

- The last time Mississippi State received votes in both the Associated Press and USA Today Coaches Top 25 polls was on 01/09.
- State was ranked inside the AP Top 25 for four consecutive polls (12/05-12/26) and three straight USA Today Top 25 polls (12/12-12/26) earlier this season. The Bulldogs hold a 188-63 (.749) all-time mark as a AP Top 25 ranked team.
- The high watermark for the Bulldogs was a No. 15 ranking in both polls earlier this season on 12/19. Prior to this season, the last time State was a consensus top 15 team was when the Bulldogs carried a No. 14 ranking on 01/07/2019.

# THE KEN POM REPORT

• As of 02/27, State is among the nation's top 25 in 6 additional categories.

CATEGORY	RATIO • RANKING
Steal Percentage	13.8 • 4th
Adjusted Defensive Efficiency	90.3 • 4th
Effective FG Percentage Defense	45.4 • 11th
Two-Point FG Percentage Defense	45.3 • 18th
Defensive Turnover Percentage	22.7 • 20th
Offensive Rebounding Percentage	34.4 • 21st

• As of 02/27, KenPom projects State to finish with a 20-11 overall record and an 8-10 mark in the SEC.

# **ADDITIONAL SEC MARKS**

• As of 02/28, State has notched additional top 5 SEC marks with a 1.15 assist-to-turnover ratio (4th), grabbed 37.17 rebounds per game (5th), a +3.38 rebounding margin (5th) and dished out 14.45 assists per game (5th) .

#### MORE ON THE BENCH BOSS

• Chris Jans was the last first-year coach in 2022-23 to remain undefeated. He is 1 of 3 first-year coaches in SEC history to start his opening campaign with at least 11 straight victories.

### **SEC FIRST-YEAR COACHES STARTS • SEC HISTORY**

RK	COACH • SCHOOL • SEASON	RECORD
1	John Calipari • Kentucky • 2009-10	19-0
2	Floyd Burdette • Alabama • 1946-47	14-0
3	Chris Jans • Mississippi State • 2022-23	11-0
4	Jerry Green • Tennessee • 1997-98	10-0

- Jans, a three-time WAC Coach of the Year, owns an impressive .750 winning percentage (162-54) in his seventh season as a NCAA Division I head coach.
- The .750 winning percentage is 5th among NCAA active coaches (MIN: 5 seasons as NCAA Division I head coach).

# NCAA WINNING PERCENTAGE • ACTIVE COACHES NCAA DIVISION I RECORD ONLY • AS OF 02/26

RK	COACH • SCHOOL	WINNING % • RECORD
1	Mark Few • Gonzaga	.836 • 682-134
2	Bill Self • Kansas	.770 • 783-234
3	John Calipari • Kentucky	.761 • 788-248
4	Brian Dutcher • San Diego Sta	te .759 • 142-45
5	Chris Jans • Mississippi Stat	te .750 • 162-54
6	Eric Musselman • Arkansas	.737 • 202-72

- As a junior college head coach, Jans won the 1997-98 NJCAA Division II National Championship at Kirkwood Community College in Cedar Rapids, Iowa.
- Jans played a vital role as an assistant coach at Wichita State which was headed by a 2013 NCAA Final Four run, five NCAA Tournament trips and four Missouri Valley Conference regular season crowns.

#### THE STAFF

- Jans is assisted by James Miller, David Anwar and George Brooks.
- His New Mexico State program which Miller and Anwar were apart of became the Western Athletic Conference's (WAC) standard bearer after racking up four regular season championships, three NCAA Tournament appearances and three WAC Tournament titles.
- Brooks served as the lead recruiter for MSU's most recent NBA players which include 2021-22 NBA Champion Quinndary Weatherspoon along with Reggie Perry, Craig Sword and Robert Woodard II.
- His staff also features former Kentucky great Scott Padgett along with one of the nation's up-and-coming coaches in Patrice Days.
- Padgett piled up 1,224 of his 1,252 career points over the last three seasons of his highly decorated playing career at Kentucky for Hall of Fame coaches Rick Pitino and Tubby Smith. The Wildcats averaged 32.7 wins from 1997-99 which culminated with the 1998 National Championship.

• Jans has three of his former players on his coaching staff in Jovan Austin (Bowling Green • Player, MSU • Director of Operations), Carl Hall (Wichita State • Player, MSU • Graduate Assistant) and Shunn Buchanan (New Mexico State • Player, MSU • Graduate Assistant).

#### **TOLU SMITH**

- Tolu Smith (15.0 PPG, 8.3 RPG, 1.8 APG) was one of nine players to capture All-SEC Preseason First-Team from the league coaches.
- The Bulldogs have had a player secure preseason first-team honors during four of the last five seasons.
- Smith is joined by Quinndary Weatherspoon (2018-19), Reggie Perry (2019-20) and Iverson Molinar (2021-22), who each garnered All-SEC Preseason First-Team selections by the conference coaches.
- Smith is a finalist for the 2022-23 Bailey Howell Trophy which is awarded to the State of Mississippi's top college player.
- State has won the Howell Trophy during four of the last five seasons led by two-time recipient Weatherspoon (2018 & 2019), Perry (2020) and Molinar (2022).
- As of 02/28, Smith and UK's Oscar Tshiebwe are the only players in 2022-23 to rank inside the SEC'S top 10 in points (14.97 10th) along with top 5 in double-doubles (9 Tied 2nd), rebounds (8.31 3rd) and field goal percentage (59.2 1st).
- As of 02/27, Smith is 1 of 4 Power 5 players (Armando Bacot North Carolina, Azuolas Tubelis Arizona, Tshiebwe Kentucky) to average at least 15.0 PPG, 8.0 RPG, 1.5 APG and shoot 55 percent or better from the field.
- Smith has started 79 of his 80 career appearances in the Maroon and White where he has amassed 1,109 points, 631 rebounds and connected on 58.0 percent of his shot attempts.
- For his career, Smith reached the 1,000-point barrier against Ole Miss (01/07 • Scored 112 PTS at WKU). He became the 6th MSU player since 2017-18 and the 42nd player overall in program history to accomplish the feat against Missouri (02/04).

# **MSU CAREER POINTS • INDIVIDUAL**

RK	PLAYER • SEASONS	PTS
31	Gary Hooker • 1976-77-78	1,144
32	Wiley Peck • 1976-77-78-79	1,136
33	Greg Carter • 1988-89-90-91	1,123
34	Tyrone Washington • 1996-97-98-99	1,119
35	W.D. Stroud • 1961-62-63	1,115
36	Tolu Smith • 2021-22-23	1,109
37	Larry Fry • 1973-74-75	1,079

# **MSU CAREER REBOUNDS - INDIVIDUAL**

RK	PLAYER • SEASONS	REB
18	Quinndary Weatherspoon • 2016-17-18-19	675
19	Charles Hull • 1958-59-60	661
20	Lawrence Roberts • 2004-05	654
21	Tolu Smith • 2021-22-23	631
22	Larry Fry • 1973-74-75	628
23	Greg Carter • 1988-89-90-91	611

MSU (	CAREER FIELD GOAL PERCENTAG	E•INDIVIDUAL
RK	PLAYER • SEASONS	FG % • FGM-FGA
1	Abdul Ado • 2018-19-20-21	59.4 • 309-520
2	Jarvis Varnado • 2007-08-09-10	58.9 • 548-930
3	Erick Dampier • 1994-95-96	58.7 • 481-819
	Cameron Burns • 1989-90-91	58.7 • 563-959
5	Tolu Smith • 2021-22-23	58.0 • 415-716
6	Wiley Peck • 1976-77-78-79	57.8 • 439-759
7	Larry Fry • 1973-74-75	56.6 • 431-761

- Smith has piled up 60 career outings in double figures, 22 double-doubles and registered 10 of his 16 outings of 20-plus points versus SEC competition.
- Smith picked up this season where he finished the 2022-23 campaign. He has racked up double figures in 13 consecutive outings (01/14-02/25) where he has averaged 16.6 PPG and 31 of his last 36 games (02/23/2022-02/25/2023) dating back to last season.
- Smith dialed up a non-conference career-best 27 points on an 11-for-13 shooting clip versus No. 11 TCU (01/28). He also amassed a career-high 27 points versus Florida (01/16/2021).
- Smith has notched 8 career 20-10 games highlighted by a pair of 20-10 outings in 2022-23 versus ranked opponents. He tallied 20 points and 10 rebounds at No. 21 Auburn (01/14) followed by 27 points and 13 rebounds against No. 11 TCU (01/28).
- Smith produced consecutive 16-rebound performances against Marquette (11/21) and Utah (11/23) en route to Fort Myers Tip-Off MVP honors (11/23).

# THE RETURNING QUARTET

• In addition to Smith, State's returning group is highlighted by D.J. Jeffries, Cameron Matthews and Shakeel Moore.

#### **D.J. JEFFRIES**

- Jeffries (8.9 PPG, 6.0 RPG, 1.9 APG, 1.2 SPG) reached 1,000 career points in style with a season's best 18 points fueled by a career-high five treys against LSU (02/08).
- Jeffries has provided double figures in 4 of his 7 February outings and 15 total games this season, which is second on the squad.
- For his career, Jeffries has 57 career games of 10+ points where Mississippi State and Memphis has garnered a 43-14 combined record.
- Jeffries continues to showcase his versatility with 48 career games of 5+ rebounds, 27 outings with 2+ three-pointers made, 27 career outings with 3+ assists, 24 career games with 2+ steals and 19 career outings with 2+ blocks.
- Jeffries opened SEC action with his third career double-double fueled by a career-best 15 rebounds coupled with 11 points versus No. 8 Alabama (12/28).

#### **CAMERON MATTHEWS**

- Matthews (7.5 PPG, 5.4 RPG, 232 APG, 1.6 SPG) has played in 93 career games and already secured 8 of his top 11 career scoring performances in 2022-23.
- As of 02/27, Matthews is 1 of 3 SEC players (Anthony Black
   Arkansas and Kobe Brown Missouri) in addition to 1 of 8
   Power 5 players to average at least 7.5 PPG, 5.0 RPG, 2.0 APG and 1.5 SPG.
- Matthews has amassed 10.2 PPG, 6.0 RPG, 2.8 APG and 2.0 SPG over his last 9 outings (01/28-02/25).
- Matthews notched his season's best and a SEC career-high 17 points coupled with 7 rebounds and 3 assists at 0le Miss (02/18). He tucked away his first career double-double with 10 points and 10 rebounds against No. 11 TCU (01/28).
- Matthews dialed up 10+ PTS in a season-high three straight GMS (02/11-02/18) in addition to 5 of his last 7 outings (02/04-02/25) and 6 of his last 9 GMS (01/28-02/25).
- Like Jeffries, his high school teammate from Olive Branch where the duo won a state championship in 2017-18, he's a stat sheet stuffer.
- In total, Matthews has piled up 21 of his 39 outings with 2+ assists, 18 of his 36 performances of 5+ rebounds and 16 of his 35 games with 2+ steals and in 2022-23.
- Matthews is the only SEC player to have at least 5 blocks, 5 steals and 5 assists in a game this season (As of 02/21).
- Matthews registered a career-best 5 blocks versus Texas A&M Corpus Christi (11/07) in the season opener. He also has notched 5+ assists on three ocassions, most recently a career-high six dimes against Kentucky (02/15) along with 5 steals twice most recently versus LSU (02/08).

#### **SHAKEEL MOORE**

- Moore (9.3 PPG, 3.0 RPG, 2.2 APG, 1.8 SPG) has collected 23 of his 28 career games with 10-plus points in Maroon and White. Mississippi State and NC State are a combined 20-8 when Moore secures double figures.
- Moore was 1 of 3 SEC players joining Kentucky's Oscar Tshiebwe and Tennessee's Zakai Zeigler and one of 15 players nationally on the Naismith Defensive Player of the Year Watch List (01/26).
- Moore ripped off a career-best 22 points on a 9-for-11 shooting clip at South Carolina (01/31). He added 20 points against No. 9 Tennessee (01/17) followed by a non-conference careerhigh 19 points versus Detroit (11/17/2021).
- Over his last 12 games (01/17-02/25), Moore has accounted for 11.8 PPG. He has ripped off 10+ points in 4 of his last 6 games (02/08-02/25), 6 of his last 9 (01/28-02/25) and 8 of his last 12 outings (01/17-02/25).
- Moore has drained 2+ three-pointers in 24 of his 31 career games and handed out 3+ assists in 24 of 30 career outings while at State.
- Moore has tallied multiple steals in 42 of 86 career games and his 54 steals last season were the most by a MSU player since Lamar Peters in 2018-19.

- Moore has multiple steals in 13 of his 27 appearances during the 2022-23 season highlighted by career-high equaling five versus South Dakota (11/17). He has secured 4+ steals in 5 games this season.
- Moore's 1.81 SPG are 7th in the SEC this season as of 02/28. His 1.6 SPG were 12th in the SEC (2021-22), while his 1.4 SPG were 9th in the ACC (2020-21).
- Matthews and Moore became the 28th and 29th players at State to join the 100 steals club this season.

#### **MSU CAREER STEALS • INDIVIDUAL**

RK	PLAYER • SEASONS	STL
17	Fred Thomas • 2013-14-15-16	120
18	Jamont Gordon • 2006-07-08	118
19	Cameron Matthews • 2020-21-22	116
	Chauncy Robinson • 1983-84-85-86	116
	Jeff Norwood • 1982-83-84-85	116
24	Phil Turner • 2008-09-10	113
25	Doug Hartsfield • 1988-89-90-91	109
26	Marcus Grant • 1992-93-94-95	107
28	Shakeel Moore • 2022-23	103
	Marckell Patterson • 1999-2000-01-02	103

#### THE TALENTED TRANSFERS

• The Bulldogs have four talented transfers on the roster which include Dashawn Davis (Oregon State), Will McNair Jr. (New Mexico State), Eric Reed Jr. (Southeast Missouri) and Tyler Stevenson (Southern Miss).

#### **DASHAWN DAVIS**

- Davis was the Pac-12's leader in assists with 5.5 dimes per game and a solid 2.2 assist-to-turnover ratio with Oregon State.
- The last Oregon State player to lead the Pac-12 was Gary Payton, a Naismith Hall of Famer and NBA 75th Anniversary Team member.
- Davis (8.5 PPG, 3.4 APG, 2.0 RPG, 1.7 SPG) averaged 15.0 points per contest en route to Fort Myers Tip-off All-Tournament Team honors. He drained five of his career-high six treys against Utah (11/23) during the 2nd half.
- Davis secured a SEC-best 17 points at Arkansas (02/11) and chipped in 16 points aided by four treys during State's win over No. 11 TCU (01/28).
- $\bullet$  Davis secured 10+ PTS in three straight games (02/11-02/18) for the first time this season. He scored all 12 of his points during the 2nd half and in OT at Ole Miss (02/18).
- Davis' 1.94 ASST-TO ratio (6th), 3.75 APG (8th) and 2.00 SPG (5th) are ranked among the SEC's top 10 in league games as of 02/28.
- For his career, Davis has registered 24 games of 10+ points, 2 games of 20+ points, 28 games of 2+ steals and 26 games of 5+ assists.

#### **ERIC REED JR.**

 Reed Jr., a 2022 All-Ohio Valley First-Team and NABC All-District 18 Second-Team pick, has started 70 of his 81 career games between Mississippi State and Southeast Missouri.

- Reed Jr. was the only OVC player to rank among the league's top 10 in points (16.1 6th), free throw percentage (81.5 3rd) and three-point percentage (36.2 10th).
- Reed Jr. (4.4 PPG, 2.2 RPG) came away with a season's best 15 points during the Marquette game (11/21). His SEC-highs are 9 points against Ole Miss (01/07) and at Missouri (02/21).
- Reed Jr. has drained multiple triples in 6 games in 2022-23 and 43 career games. His 132 three's at SEMO ranked inside their program's top 10.
- For his career, Reed Jr. has 39 games of 10+ points, 14 games of 20+ points, 27 games of 2+ assists and 13 games of 2+ steals.

#### WILL MCNAIR JR.

- McNair Jr. improved his stat averages over his first three seasons under Coach Jans at New Mexico State. He started 27 games headlined by both NCAA Tournament outings during the 2021-22 season.
- McNair Jr. made his first career MSU start versus Omaha (11/28). His top 3 scoring efforts at MSU are against SEC opponents: 13 PTS against Ole Miss (01/07), 10 PTS versus No. 8 Alabama (12/28) and 10 PTS versus Florida (01/21).
- McNair Jr. (3.4 PPG, 3.4 RPG) has 11 efforts of 5+ points and 10 performances of 5+ rebounds in 2022-23. He grabbed 7 rebounds versus Ole Miss (01/07), No. 8 Alabama (12/28) and Arkansas-Pine Bluff (11/13).
- McNair Jr. has upped his averages to 5.0 PPG over his 8 SEC home games.
- For his career, McNair Jr. has 14 games of 10+ points, 36 games of 5+ rebounds, 13 games of 2+ blocks and 10 games of 2+ assists.

# **TYLER STEVENSON**

- Stevenson registered 74 starts over four seasons where he notched 2021-22 All-Conference USA Honorable Mention and was a Bailey Howell Trophy finalist at Southern Miss.
- Stevenson was one of three USM players to pile up over 1,200 career points and 600-plus rebounds during the 2000s.
- Stevenson finished 2021-22 a fixture among the C-USA leaders in points (14.5 13th), rebounds (7.5 5th) and blocks (1.1 10th).
- Stevenson (4.1 PPG, 1.9 RPG) has made two starts, most recently at No. 8 Tennessee (01/03) where he racked up 14 of his season-high 15 points during the 2nd half.
- Stevenson notched 3 straight games with 10+ points (01/28-02/04) and scored 19 of 32 points during the 2nd half over the 3-game span.
- Stevenson grabbed a season's best seven rebounds versus Omaha (11/28). He has 8 outings of 5+ points and 3 efforts of 5+ rebounds in 2022-23.
- For his career, Stevenson has 71 games of 10+ points, 20 games of 10+ rebounds, 18 double-doubles, 8 games of 20+ points/10+ rebounds and 13 games of 2+ blocks.

#### THE FRESHMEN

- Mississippi State freshmen class includes redshirt freshman KeShawn Murphy coupled with true freshmen Kimani Hamilton, Martavious Russell and Shawn Jones Jr.
- Hamilton and Murphy are ESPN top 100 prospects for their respective classes.
- Four times, Hamilton has notched 5+ points with a season's best 9 points at No. 8 Tennessee (01/03). His best all-around effort was 4 points, 5 rebounds and 4 assists against South Dakota (11/17).
- Hamilton's father, Tang (1998-99-2000-01), sits among MSU's top 20 in points (1,307 20th) and rebounds (677 Tied for 16th).
- Murphy' career-high is an 11-point effort against No. 8 Alabama (12/28) followed by a 10-point performance versus Jackson State (12/14).
- Murphy's additional season's bests include 5 rebounds and 3 steals versus Mississippi Valley State (12/03) followed by 3 blocks during the Omaha game (11/28).
- Jones Jr. has provided 5+ points on eight occasions and recorded a steal in 7 of first 8 appearances (11/07-01/14). His season's best of 6 points was hit for the 4th time, most recently against No. 25 Texas A&M (02/25).
- Jones Jr. missed 7 straight games (12/11-01/08) before he returned to action at Georgia (01/11). He has notched 4.5 PPG over his last 6 GMS (02/08-02/25) which also include 5-point efforts at Arkansas (02/11), at Ole Miss (02/18) and at Missouri (02/21).
- Russell collected season-highs of 7 points and 2 steals against Arkansas Pine Bluff (11/13). His one-handed flush inside the contest's final minute earned the No. 5 on SportsCenter's Top 10 (11/14).

# **NOVEMBER SIGNING CLASS**

• Gai Chol, Trey Fort, Adrian Myers and Jaquan Scott have officially inked their National Letters of Intent (NLI) during the fall signing period and are set to join the Mississippi State men's basketball in 2023-24.

"We're pleased to formally announce our fall 2023 recruiting class," Jans said. "We feel good about the quality of young men that will be joining our Bulldog basketball family next season."

#### **GAI CHOL**

Chol, a 7-footer from Atlanta, Georgia, won a 1-A Private State Championship at Greenforest Mccalep Christian Academy last season. He is originally from the South Sudan and moved to the United States five years ago.

"Gai is a very unique player due to not only his size but skill set on both ends of the floor. He plays with a high motor and has the ability to be disruptive on the defensive end while continuing to grow offensively. We look forward to working with Gai to help accomplish his goals on and off the court."

#### TREV FOR

Fort, a 6-4 guard from Jackson, Mississippi, has started his final junior college season with 23.8 points, 5.7 rebounds and 2.5 assists per contest over 27 games at Howard College in Texas (As of 02/26).

• Fort is coming off averaging 26.3 points per game, which was among the top three junior college scorers at Copiah-Lincoln in 2021-22.

"We're excited to welcome Trey into our Bulldog family. His skill set, work ethic and athleticism is going to allow him to be successful on and off the court. He's a great fit for what we're building in our Mississippi State program."

#### **ADRIAN MYERS**

Myers, a 6-7 wing from Stephens City, Virginia, posted 16 points, seven rebounds and three assists per contest at Massanutten Military Academy during his junior season.

"Adrian is someone we evaluated last summer and immediately zeroed in on. His ability to shoot the ball, his athleticism, and size for his position will be invaluable. We're happy to have Adrian join our program."

#### **JAQUAN SCOTT**

Scott, a 6-8 forward from Dallas, Texas, is already off to a fast start with 16.8 points, 10.0 rebounds, 1.6 assists per game in 21 games as a sophomore at Salt Lake Community College in Utah (As of 02/26).

• Scott collected 9.0 points, 5.0 rebounds, 1.5 steals and 1.5 blocks per game on a squad that went 35-2 last season.

"Jaquan is someone that we have known and recruited for many years. His competitiveness and physical toughness along with his versatility will be beneficial for our program. We're excited to welcome him to Starkville."

## **#STATETOTHELEAGUE • #PRODAWGS**

- Quinndary Weatherspoon (Golden State Warriors 2021-22) joined Bailey Howell (Boston Celtics 1967-68 & 1968-69) and Jarvis Varnado (Miami Heat 2012-13) as State players to win an NBA Championship.
- At one point in 2021-22, Mississippi State had 5 players on NBA rosters in Aric Holman (Miami Heat), Reggie Perry (Indiana Pacers Portland Trail Blazers), Craig Sword (Washington Wizards), Quinndary Weatherspoon (Golden State Warriors) and Robert Woodard II (Sacramento Kings).
- This season, Mississippi State has 6 players on NBA G League rosters which include Garrison Brooks (Westchester Knicks New York), Iverson Molinar (Wisconsin Herd Milwaukee), Perry (Raptors 905 Toronto), D.J. Stewart Jr. (Sioux Falls Skyforce Miami), Sword (Capital City Go Gos Washington) and Woodard II (Oklahoma City Blue Oklahoma City).
- In total, State has 14 players in professional basketball which also include these 1,000-point scorers: Dee Bost (Turkey), Tyson Carter (Spain), Travis Daniels (Germany), Aric Holman (Italy), Charles Rhodes (Saudia Arabia), Fred Thomas (France), Gavin Ware (France) and Quinndary Weatherspoon (China).

#### HALFTIME COMEBACKS UNDER COACH JANS

- Coach Jans has registered 23 halftime comebacks wins as a head coach. The last was turning a 33-32 deficit into a 69-61 overtime win at Ole Miss (02/18).
- The Bulldogs overcame a 30-25 halftime hole to flip the script to a 63-44 victory over Texas A&M Corpus Christi (11/07) during Jans' MSU debut.
- Below are the halftime comebacks for Coach Jans, 8 of the 23 comebacks for Jans have resulted in double-digit victories.

HALFTIM	E COMEBACKS • COACH J	ANS • 23	
DATE	OPPONENT	HALF	FINAL
2022-23	• 3 • MISSISSIPPI STATE		
02/18/23	at Ole Miss	33-32 • -1	69-61 • OT
12/17/22	Nicholls	30-27 • -3	68-66
11/07/22	Texas A&M - CC	30-25 • -5	63-44
2021-22	• 4 • NEW MEXICO STATE		
02/03/22	Cal Baptist [WAC]	33-23 • -10	68-57
12/15/21	at Washington State	35-22 • -13	64-61
12/06/21	at New Mexico	31-27 • -4	78-76 • OT
11/18/21	vs. Davidson	33-28 • -5	75-64
2019-20	• 2 • NEW MEXICO STATE		
02/09/20	at Kansas City [WAC]	30-27 • -3	67-61
01/05/20	at Cal Baptist [WAC]	37-36 • -1	86-71
2018-19	• 4 • NEW MEXICO STATE		
02/16/19		29-22 • -7	59-53
01/19/19	,	39-33 • -6	83-78
01/12/19	CS Bakersfield [WAC]	29-22 • -7	73-62
01/10/19	Grand Canyon [WAC]	41-38 • -3	77-75
2017-18	• 2 • NEW MEXICO STATE		
03/09/18	vs. Seattle U [WAC-T]	43-37 • -6	84-79
02/10/18	Grand Canyon [WAC]	40-34 • -6	74-70
	· 8 · BOWLING GREEN		
03/17/15	at Saint Francis [CIT]	33-30 • -3	67-64
02/07/15	at Northern Illinois [MAC]	31-28 • -3	69-65
02/04/15	at Central Michigan [MAC]	30-28 • -2	
01/17/15	Ball State [MAC]	27-23 • -4	58-46
01/07/15		35-26 • -9	68-64
12/28/14		34-31 • -3	79-70
12/13/14	Cleveland State	31-24 • -7	67-57
11/19/14	Wright State	28-27 • -1	70-55

#### ON THE HORIZON: A NEW LOOK TO THE HUMP

- Humphrey Coliseum will become one of the premier arenas in the nation as major renovation plans were announced on Oct. 30, 2018.
- Mississippi State has joined with Dale Partners Architects and AECOM Sports to design a comprehensive plan that will see the Hump revamped with modern amenities and the arena's first premium ticket options.
- One of those new options will be a new club level that offers premium ticket holders a dedicated entrance and lobby that leads down to a 6,000-square foot sideline club that offers nearly 580 club seats and 80 loge seats.
- The new-look Hump also will include nearly 160 terrace seats at the concourse level in addition to an expanded and updated concourse.
- The renovation plan includes two grand lobbies at the entrances on the east and west sides that feature direct views into the seating bowl.

GAME-BY-GAME (	OMP.	ARISON •	MISSISSIPPI S	TATE/OPPON	IENT								
DATE • OPPONENT	1ST	2ND • OT	SCORE • MARGIN	FGM-FGA	FG PCT	3PT	FT	REB • MARGIN	ASST	TO	BLK	STL	FOULS
11/07 • Texas A&M-Corpus Chris	ti 25-30	38- <b>14</b>	63-44 • +19	25-59 • 18-56	42.4 • 32.1	6-25 • 6-20	7-13 • <b>2-2</b>	42-33 • +9	16•9	16 • <b>21</b>	7•3	13 • 8	<b>7 •</b> 13
11/11 • vs. Akron	35-27	38-27	73-54 • +19	29-55 • 16-49	52.7 • 32.7	7-14 • 6-27	8-13 • 16-24	43-25 • +18	17 • 13	14•9	0 • 1	9 • 8	21 • 15
11/13 • Arkansas-Pine Bluff	<b>41</b> -19	39-28	80-47 • +33	29-62 • 18-61	46.8 • 29.5	7-26 • 6-29	15-19 • 5-7	46-34 • +12	18 • 9	12 • 18	6•2	<b>14</b> • 6	9 • 19
11/17 • South Dakota	38- <b>15</b>	41-27	79- <b>42 • +37</b>	<b>34-72 •</b> 16-54	47.2 • 29.6	7-25 • 5-25	4-9 • 5-6	<b>47</b> -32 • +15	18 • 11	<b>6 •</b> 17	6•3	<b>14 ·</b> 3	13 • 13
11/21 • vs. Marquette	23-17	35-38	58-55 • +3	20-55 • 21-51	36.4 • 41.2	7-16 • 8-28	11-21 • 5-8	42-30 • +12	13 • 9	16 • 16	1•2	11 • 7	10 • 19
11/23 • vs. Utah	25-21	27-28	52-49 • +3	17-67 • 17-52	25.4 • 32.7	<b>9-38 •</b> 4-19	9-16 • 11-18	49-45 • -4	10 • 9	<b>6 •</b> 14	6•3	8 • 0	18 • 16
11/28 • Omaha	34-24	40-30	74-54 • +20	28-65 • 22-54	43.1 • 40.7	7-23 • 6-18	11-15 • 4-7	39-33 • +6	15 • 11	9 • 18	<b>8 •</b> 4	12 • 5	12 • 17
12/03 • Mississippi Valley State	38-22	<b>44</b> -30	<b>82</b> -52 • +30	31-65 • 19-49	47.7 • 38.8	6-19 • 8- <b>15</b>	14-21 • 6-9	43- <b>24 · +19</b>	19 • 12	8 • 14	2 • 1	12 • 5	11 • 14
12/11 • at Minnesota	32-24	37-27	69-51 • +18	25-53 • 15-52	47.2 • <b>28.8</b>	6-14 • 7-22	13-17 • 14-17	36-35 • +1	16 • 12	12 • 15	6•7	8 • 3	17 • 16
12/14 • vs. Jackson State	31-26	38-33	69-59 • +10	23-49 • 23-50	46.9 • 46.0	8-26 • 7-18	15-20 • 6-11	31-24 • -7	17 • 13	16 • 20	5 <b>• 0</b>	12 • 9	12 • 15
12/17 • Nicholls	27-30	41-36	68-66 • +2	19-49 • 27-64	38.8 • 42.2	2-14 • 6-25	<b>28</b> -35 • 6-9	41-31 • +10	16 • 12	18 • 15	6•1	7 • 7	16 • <b>29</b>
12/20 • vs. Drake	31-23	21-35	58-52 • -6	20-52 • 21-58	38.5 • 36.2	7-19 • 10-32	5-9 • 6-6	36-36 • EVEN	12 • 12	17 • 13	0 • 2	2 • 6	15•9
12/28 • No. 8 Alabama [SEC]	30-34	37-44	78-67 • -11	20-55 • 26-57	36.4 • 45.6	<b>9</b> -24 • 12-32	18- <b>36 •</b> 14-18	41-38 • -3	14 • 17	15 • 19	3 • 4	9•6	17 • 25
01/03 • at No. 8 Tennessee [SEC]	22-46	31-41	87-53 • -34	21-53 • 36-52	39.6 • 69.2	4-18 • 12-21	7-17 • 3-3	34-19 • -15	12 • 28	12 • 15	1•5	7 • 8	10 • 18
01/07 • Ole Miss [SEC]	26-23	38-31	64-54 • +10	23-58 • 19-53	39.7 • 35.8	5-15 • 4-17	13-26 • 12-17	42-34 • +8	15 • 9	9 • 15	1 • 4	12 • 5	14 • 21
01/11 • at Georgia [SEC]	19-20	31-38	58-50 • -8	18-61 • <b>14</b> -47	29.5 • 29.8	7-27 • 5-23	7-22 • 25-31	47-39 • -8	11 • <b>7</b>	9 • 18	2 • 2	12 • 4	24 • 20
01/14 • at No. 21 Auburn [SEC]	22-30	41-39	69-63 • -6	21-56 • 24-55	37.5 • 43.6	0-18 • 11-25	21-28 • 10-13	38-32 • +6	7 • 11	16 • 20	4 • 1	9 • 10	14 • 22
01/17 • No. 9 Tennessee [SEC]	23-23	36-47	70-59 • -11	19-57 • 23-51	33.3 • 45.1	7-26 • 10-24	14-22 • 14-15	39-31 • -8	9 • 10	10 • 17	3 • 9	10 • 4	17 • 18
01/21 • Florida [SEC]	24-33	35-28	61-59 • -2	24-61 • 23-55	39.3 • 41.8	4-17 • 10-24	7-11 • 5-10	39-35 • +4	10 • 16	10 • 8	1 • 4	4 • 4	11 • 13
01/25 • at No. 2 Alabama [SEC]	36-29	27-37	66-63 • -3	26-56 • 21-57	46.4 • 36.8	3-15 • 5-28	8-12 • 19-22	36-33 • -3	13 • 11	15 • 12	6•3	8 • 5	23 • 15
01/28 • No. 11 TCU • Texas Christia	n 31-25	35-41 • 15-8	81-74 • +7	29-58 • 27-68	50.0 • 39.7	7-24 • 6-27	16-23 • 14-20	42-33 • +9	<b>23 ·</b> 13	14 • 10	7•2	6•7	15 • 20
01/31 • at South Carolina [SEC]	32-26	34-25	66-51 • +15	27-51 • 18-53	<b>52.9</b> • 34.0	3-12 • 8-24	9-12 • 7-14	33-27 •+6	18 • 8	16 • 18	4•1	11 • 8	14 • 15
02/04 • Missouri [SEC]	33-27	30-25	63-52 • +11	21-50 • 16-50	42.0 • 32.0	3-20 • 6-21	18-25 • 14-21	36-35 • +1	15 • 10	13 • 15	2 • 1	9 • 4	17 • 16
02/08 • LSU [SEC]	25-22	39-31	64-53 • +11	26-50 • 20-47	52.0 • 42.6	6-16 • 7-21	6-13 • 6-9	30-24 • +6	15 • 13	11 • 15	1•4	9•9	10 • 15
02/11 • at Arkansas [SEC]	34-25	36-39	70-64 • +6	27-57 • 21-49	47.4 • 42.9	6-10 • 4-18	10-16 • 18-26	34-31 • +3	15 • 12	12 • 13	2 • 7	5 • 8	21 • 16
02/15 • Kentucky [SEC]	35-36	33-35	71-68 • -3	24-48 • 25-55	50.0 • 45.5	6-20 • 6-20	14-19 • 15-20	38-22 • -16	15 • 19	10 • 12	5•2	6•7	18 • 19
02/18 • at Ole Miss [SEC]	32-33	24-23 • 13-5	69-61 • +8	24-62 • 20-62	46.2 • 32.3	3-18 • <b>3</b> -22	18-21 • 18-26	46-32 • +14	15 • 13	19•8	1•1	4 • 13	20 • 16
02/21 • at Missouri [SEC]	34-31	23-26 • 7-9	66-64 • -2	22-60 • 23-57	36.7 • 40.4	7-28 • 8-24	13-18 • 12-19	41-38 • +3	12 • 16	14 • 12	3 • 4	8 • 11	15 • 13
02/25 • No. 25 Texas A&M [SEC]	30-28	39-34	69-62 • +7	23-52 • 17- <b>43</b>	44.2 • 39.5	3-21 • 8-22	20-30 • 20-26	31-31 • EVEN	13 • 9	10 • 16	5 • 0	12 • 2	20 • 24
02/28 • South Carolina [SEC]													
03/04 • at Vanderbilt [SEC]													

# BREAKDOWN · LINEUP COMBOS · MARGIN OF VICTORY · FG PERCENTAGE · LEADING/TRAILING/TIED AT HALFTIME

# LINEUP COMBINATIONS

03/08-03/12 • SEC Tournament

GAMES	RECORD	STARTING FIVE • G-G-F-F-F • G-F-F-F-F	GAMES	RECORD	STARTING FIVE • G-G-F-F-F
1 • 5-6 • 9-13 • 15-19	7-6	Davis • Reed Jr. • Jeffries • Matthews • Smith	2-4	3-0	Horton Jr. • Reed Jr. • Jeffries • Matthews • Smith
7	1-0	Reed Jr. • Jeffries • Matthews • McNair Jr. • Smith	8	1-0	Reed Jr. • Jeffries • Matthews • Stevenson • Smith
14	0-1	Davis • Reed Jr. • Jeffries • Stevenson • Smith	20-29	7-3	Davis • Moore • Jeffries • Matthews • Smith

#### WINS • 19

+2 (NICH) • +3 (2x • vs. MARQ • vs. UTAH) • +6 (at ARK) • +7 (2x • #11 TCU • #25 TAMU) • +8 (at OM • +10 (vs. JSU • OM) • +11 (2x • MIZZOU • LSU) • +15 (at SC) • +18 (at MINN) • +19 (2x • TAMU-CC • vs. AKR) • +20 (OMAHA) • +30 (MVST) • +33 (UAPB) • +37 (SD) •

#### LOSSES • 1

-2 (2x • UF • at MIZZOU ) • -3 (2x • at #2 BAMA • UK) • -6 (2x • vs. DRAKE • at #21 AU) • -8 (at UGA) • -11 (2x • #8 BAMA • #9 TENN) • -34 (at #8 TENN) •

### MISSISSIPPI STATE FROM THE FIELD

30% - FG: vs. UTAH (25.4) • at UGA (29.5) •

30-39% FG: vs. MARQ (36.4) • NICH (38.8) • vs. DRAKE (38.5) • #8 BAMA (36.4) • at #8 TENN (39.6) • OM (39.7) • at #21 AU (37.5) • #9 TENN (33.3) • UF (39.3) • at MIZZOU (36.7) •

40-49% FG: TAMU-CC (42.4) • UAPB (46.8) • SD (47.2) • OMAHA (43.1) • MVST (47.7) • at MINN (47.2) • vs. JSU (46.9) • MIZZOU (42.0) • at ARK (47.4) • at OM (46.2) • #25 TAMU (44.2) •

50-59% FG: vs. AKRON (52.7) • #11 TCU (50.0) • SC (52.9) • LSU (52.0) • UK (50.0) •

60% + FG:

# OPPONENTS FROM THE FIELD

30% - FG: UAPB (29.5) • SD (29.6) • at MINN (28.8) • at UGA (29.8) • at OM (32.3) •

30-39% FG: TAMU-CC (32.1) • vs. AKRON (32.7) • vs. UTAH (32.6) • MVST (38.8) • vs. DRAKE (36.2) • OM (35.8) • #11TCU (39.7) • at SC (34.0) • MIZZOU (32.0) • #25 TAMU (39.5) •

40-49% FG: vs. MARQ (41.2) • OMAHA (40.7) • vs. JSU (46.0) • NICH (42.2) • #8 BAMA (45.6) • at #21 AU (43.6) • #9 TENN (45.1) • UF (41.8) • LSU (42.6) • at ARK (42.9) • UK (45.5) • at MIZZOU (40.4) • 50-59% FG:

60% + FG: at #8 TENN (69.2) •

## LEADING AT THE BREAK • 19 • 16-3

+7 (35-27 • vs. AKRON • W) • +22 (41-19 • UAPB • W) • +23 (38-15 • SD • W) • +6 (23-17 • vs. MARQ • W) • +4 (25-21 • vs. UTAH • W) • +10 (34-24 • 0MAHA • W) • +16 (38-22 • MVST • W) • +8 (32-24 • at MINN • W) • +5 (31-26 • vs. JSU • W) • +8 (31-23 • vs. DRAKE • L) • +3 (26-23 • 0M • W) • +7 (36-29 • at #2 BAMA • L) • +6 (31-25 • #11 TCU • W) • +6 (32-26 • at SC • W) • +6 (33-27 • MIZZOU • W) • +3 (25-22 • LSU • W) • +9 (34-25 • at ARK • W) • +3 (34-31 • at MIZZOU • L) • +2 (30-28 • #25 TAMU • W) •

#### TRAILING AT THE BREAK • 9 • 3-6

-5 (30-25 • TAMU-CC • W) • -3 (NICH • 30-27 • W) • -4 (34-30 • #8 BAMA • L) • -24 (46-22 • at #8 TENN • L) • -1 (20-19 • at UGA • L) • -8 (30-22 • at #21 AU • L) • -9 (33-24 • UF • L) • -1 (36-35 • UK • L) • -1 (33-32 • at OM • W)

## TIED AT THE BREAK • 1 • 0-1

0 (23-23 • #9 TENN • L) •

OPPONENT	POINTS IN THE PAINT	POINTS OFF TURNOVERS	SECOND CHANCE POINTS	FAST BREAK POINTS	BENCH POINTS
11/07 • Texas A&M-Corpus Christi	34-22	18-8	10-9	12-14	22-16
11/11 • vs. Akron	40-20	13-6	10-8	5-7	19-10
11/13 • Arkansas-Pine Bluff	38-22	20-9	13-11	13-7	47-6
11/17 • South Dakota	46-18	30-2	22-10	17-7	35-22
11/21 • vs. Marquette	22-24	15-18	12- <b>0</b>	7-7	15-10
11/23 • vs. Utah	14-22	10-5	16-13	2-8	0-15
11/28 • Omaha	40-30	18-2	17-10	17-7	31-22
2/03 • Mississippi Valley State	<b>50</b> -18	23-7	<b>26</b> -9	10-11	30-12
12/11 • at Minnesota	34-14	12-14	6-12	10- <b>1</b>	24-11
12/14 • vs. Jackson State	26-26	21-11	7-12	<b>24</b> -6	19-11
12/17 • Nicholls	24-34	13-10	10-15	13-11	19-19
2/20 • vs. Drake	20- <b>12</b>	14-13	9-3	0-10	14-17
12/28 • No. 8 Alabama [SEC]	18-26	17-11	11-6	11-14	32-16
01/03 • at No. 8 Tennessee [SEC]	20-42	13-20	3-9	8-6	21-36
1/07 • Ole Miss [SEC]	34-24	10-9	15-12	11-16	28-12
11/11 • at Georgia [SEC]	18-18	15-12	12-6	2-4	19-21
11/14 • at No. 21 Auburn [SEC]	40-24	17-14	17-9	3-11	11-12
01/17 • No. 9 Tennessee [SEC]	24-22	20-13	11-11	7-4	20- <b>6</b>
1/21 • Florida [SEC]	36-20	9-8	11-9	4-10	27-21
01/25 • at No. 2 Alabama [SEC]	40-26	9-22	9-5	0-7	14-32
01/28 • No. 11 TCU • Texas Christian	40-30	6-13	17-12	7-13	11-30
11/31 • at South Carolina [SEC]	42-16	21-11	12-19	19-2	12-9
02/04 • Missouri [SEC]	32-16	12-9	6-3	3-11	10-23
)2/08 • LSU [SEC]	34-26	20-10	6-3	6-9	15-17
02/11 • at Arkansas [SEC]	36-28	16-9	11-8	14-18	16-9
02/15 • Kentucky [SEC]	34-22	18-16	8-18	19-3	5-6
02/18 • at Ole Miss [SEC]	36-34	8-16	8-5	0-11	11-3
2/21 • at Missouri [SEC]	28-30	9-15	12-9	6-4	15-18
2/25 • No. 25 Texas A&M [SEC]	34-18	13-12	12-10	14-7	12-14
2/28 • South Carolina [SEC]					
3/04 • at Vanderbilt [SEC]					
03/08-03/12 • SEC Tournament					
TOTALS	934-684	440-325	339-266	264-246	554-456

SCORING BREAKDOW	N • PERCENTAGE IN	PARENTHESES			
OPPONENT	GUARDS	FORWARDS	STARTERS	BENCH	
11/07 • Texas A&M-Corpus Christi	27 • 42.9	36 • 57.1	41 • 65.1	22 • 34.9	
11/11 • vs. Akron	23 • 31.5	50 • 68.5	54 • 74.0	19 • 26.0	
11/13 • Arkansas-Pine Bluff	31 • 38.8	49 • 61.3	33 • 41.3	47 · 58.8	
11/17 • South Dakota	19 • 24.1	60 • 75.9	44 • 55.7	35 • 44.3	
11/21 • vs. Marquette	35 • 60.3	23 • 39.7	43 • 74.1	15 • 25.9	
11/23 • vs. Utah	21 • 40.4	31 • 59.6	52 <b>· 100.0</b>	0 • 0.0	
11/28 • Omaha	19 • 25.7	55 • 74.3	43 • 58.1	31 • 41.9	
12/03 • Mississippi Valley State	19 • 23.2	<b>63 •</b> 76.8	52 • 63.4	30 • 36.6	
12/11 • at Minnesota	24 • 34.8	45 • 65.2	45 • 65.2	24 • 34.8	
12/14 • vs. Jackson State	29 • 42.0	40 • 58.0	50 • 72.5	19 • 27.5	
12/17 • Nicholls	22 • 32.4	46 • 67.6	49 • 72.1	19 • 27.9	
12/20 • vs. Drake	20 • 38.5	32 • 61.5	38 • 73.1	14 • 26.9	
12/28 • No. 8 Alabama [SEC]	21 • 31.3	46 • 68.7	35 • 52.2	32 • 47.8	
01/03 • at No. 8 Tennessee [SEC]	9 • 17.0	44 • 83.0	32 • 60.4	21 • 39.6	
01/07 • Ole Miss [SEC]	20 • 31.3	44 • 68.8	36 • 56.3	28 • 43.8	
01/11 • at Georgia [SEC]	23 • 46.0	27 • 54.0	31 • 62.0	19 • 38.0	
01/14 • at No. 21 Auburn [SEC]	20 • 31.7	43 • 68.3	52 • 82.5	11 • 17.5	
01/17 • No. 9 Tennessee [SEC]	36 <b>· 61.0</b>	23 • 39.0	39 • 66.1	20 • 33.9	
01/21 • Florida [SEC]	24 • 40.7	35 • 59.3	32 • 54.2	27 • 45.8	
01/25 • at No. 2 Alabama [SEC]	21 • 33.3	42 • 66.7	49 • 77.8	14 • 22.2	
01/28 • No. 11 TCU • Texas Christian	27 • 33.3	54 • 66.7	<b>70 •</b> 86.4	11 • 13.6	
01/31 • at South Carolina [SEC]	24 • 36.4	42 • 63.6	54 • 81.8	12 • 18.2	
02/04 • Missouri [SEC]	8 • 12.7	55 <b>- 87.3</b>	53 • 84.1	10 • 15.9	
02/08 • LSU [SEC]	21 • 32.8	43 • 67.2	49 • 76.6	15 • 23.4	
02/11 • at Arkansas [SEC]	<b>37 •</b> 52.9	33 • 47.1	54 • 77.4	16 • 22.9	
02/15 • Kentucky [SEC]	32 • 47.1	36 • 52.9	63 • 92.6	5 • 7.4	
02/18 • at Ole Miss [SEC]	21 • 30.4	48 • 69.6	58 • 84.1	11 • 15.9	
02/21 • at Missouri [SEC]	30 • 46.9	34 • 53.1	49 • 76.6	15 • 23.4	
02/25 • No. 25 Texas A&M [SEC]	31 • 44.9	38 • 55.1	57 • 82.6	12 • 17.4	
02/28 • South Carolina [SEC]					
03/04 • at Vanderbilt [SEC]					
03/08-03/12 • SEC Tournament					
TOTALS	694 • 36.3	1217 • 63.7	1357 • 71.0	554 • 29.0	

# MISSISSIPPI STATE • RECORD WHEN • MISCELLANEOUS STATISTICS

MISSISSIPPI STAT	E • RE	CORD	WHEN	• MIS
MISSISSIPPI STATE RECORD B	BREAKD	OWN OVR	SEC	C
At Home		11-4	4-4	78-15
On Road		4-5	3-5	55-25
At Neutral Sites		4-1	0-0	29-14
Day Games		7-1	3-0	44-14
Night Games (At/After 5 p.m. loca	al time)	18-9	4-9	118-40
Overtime Games	ai tiiiic)	2-1	1-1	6-2
Games Decided by 10 Pts or Less		9-7	4-6	64-35
Games Decided by 5 Pts or Less		3-4	0-4	36-22
Games Following a Loss		4-6	3-5	38-13
Games Following a Win		14-4	4-3	121-41
In November		7-0	0-0	31-8
In December		4-2	0-0	32-12
In January		3-6	2-6	36-13
•		5-2	5-2	42-12
In February In March		0-0	0-0	21-9
econius.				
SCORING		OVR	SEC	127.12
Leads at Halftime		16-3	6-2	137-12
Trails at Halftime		3-6	1-6	23-36
Tied at Halftime		0-1	0-1	2-6
Scores Less Than 60		2-5	0-4	10-20
Scores 60-69		10-5	6-5	48-21
Scores 70-79		4-0	1-0	60-10
Scores 80-89		3-0	0-0	29-1
Scores 90+		0-0	0-0	15-2
Opponent Scores Less Than 60		14-2	4-1	75-7
Opponent Scores 60-69		4-4	3-4	57-21
Opponent Scores 70-79		1-3	0-3	27-15
Opponent Scores 80-89		0-1	0-1	2-9
Opponent Scores 90+		0-0	0-0	1-2
REBOUNDING		OVR	SEC	C
Out-Rebounds Opponent		16-3	6-3	138-24
Opponent Out-Rebounds		2-6	0-6	21-28
Equal Rebounds		1-1	1-0	3-2
Has 40+		11-1	2-1	67-8
Has Fewer Than 40		8-9	5-8	95-46
FIELD GOALS		OVR	SEC	C
Has Higher FG%		16-3	7-2	126-10
Has Lower FG%		3-7	0-7	32-43
Equal Field Goal Percentage		0-0	0-0	4-1
Shoots 40% or Higher		15-2	6-2	138-20
Shoots 40% or Lower		4-8	1-7	24-34
Opponent Shoots 40% or Higher		7-7	2-7	74-44
Opponent Shoots 40% or Lower		12-3	5-2	88-10
Shoots 50% or Higher		4-1	2-1	50-5
Opponent Shoots Shoots 50% or	Higher	0-1	0-1	8-15
FREE THROWS		OVR	SEC	C
Attempts More FTs		13-6	4-5	96-23
Attempts Fewer FTs		5-4	3-4	58-31
Equal Free Throw Attempts		3- <del>4</del> 1-0	0-0	36-31 8-0
Makes More FTs		11-5	3-5	91-18
Makes More FTs Makes Fewer FTs		5-4		63-30
			1-3	
Equal Free Throw Makes		3-1	3-1	8-6
Makes 15 or more FTs		6-2	3-2	67-11
BESTOR III OF MOVE I I -		2-1	1-1	26-6 6-3
		1 0		n-1
		1-0	0-0	
Makes 25 or more FTs  O - 2022-23 OVERALL SEC CJ - CHRIS JANS AS HEAD COA		1-0 -23 SEC	U-U	
Makes 25 or more FTs  O - 2022-23 OVERALL SEC CJ - CHRIS JANS AS HEAD COA  ALL GAMES	CH			
Makes 25 or more FTs  O - 2022-23 OVERALL SEC CJ - CHRIS JANS AS HEAD COA  ALL GAMES SCORE BY PERIOD 1	CH 2	-23 SEC OT	0-0 0T2	тота
Makes 25 or more FTs  0 - 2022-23 OVERALL SEC CJ - CHRIS JANS AS HEAD COA  ALL GAMES SCORE BY PERIOD 1  Mississippi State 868 1	CH	-23 SEC		<b>TOTA</b> I
Makes 25 or more FTs  0 - 2022-23 OVERALL SEC CJ - CHRIS JANS AS HEAD COA  ALL GAMES SCORE BY PERIOD 1  Mississippi State 868 1  Opponents 769	<b>2</b>	<b>OT</b> 35		<b>TOTA</b>
Makes 25 or more FTs  0 - 2022-23 OVERALL SEC CJ - CHRIS JANS AS HEAD COA  ALL GAMES SCORE BY PERIOD 1  Mississippi State 868 1 Opponents 769  SEC GAMES	<b>2</b> 1008 937	<b>OT</b> 35	0T2 - -	<b>TOTA</b> 191 1728
CJ - CHRIS JANS AS HEAD COA  ALL GAMES  SCORE BY PERIOD 1  Mississippi State 868 1  Opponents 769  SEC GAMES  SCORE BY PERIOD 1	<b>2</b>	<b>OT</b> 35 22		<b>TOTA</b> I

MISSISSIPPI STATE F 10+ POINTS	22-23	MSU	CAREER
Tyler Stevenson	5 • 4-1	5 • 4-1	72 • 26-46
Tolu Smith	24 • 18-6	60 • 36-24	60 • 36-24
D.J. Jeffries	15 • 11-4	31 • 22-9	57 • 43-14
Eric Reed Jr.	3 • 3-0	3 • 3-0	39 • 17-22
Shakeel Moore	11 • 7-4	23 • 16-7	28 • 20-8
Dashawn Davis	9 • 6-3	9 • 6-3	24 • 8-16
Will McNair Jr.	3 • 1-2	3 • 1-2	14 • 10-4
Cameron Matthews	8 • 7-1	11 • 9-2	11 • 9-2
KeShawn Murphy	2 • 1-1	2 • 1-1	2 • 1-1
10+ REBOUNDS	22-23	MSU	CAREER
Tolu Smith	10 • 6-4	25 • 15-10	25 • 15-10
Tyler Stevenson			20 • 6-14
D.J. Jeffries	1 • 0-1	2 • 1-1	5 • 3-2
Cameron Matthews	3 • 1-2	5 • 2-3	5 • 2-3
Will McNair Jr.			2 • 2-0
Shakeel Moore			1 • 0-1
DOUBLE-DOUBLES	22-23	MSU	CAREER
Tolu Smith	9 • 5-4	22 • 13-9	22 • 13-9
Tyler Stevenson			18 • 5-13
D.J. Jeffries	1 • 0-1	2 • 1-1	3 • 2-1
Will McNair Jr.			2 • 2-0
Dashawn Davis			1 • 0-1
Cameron Matthews	1 • 1-0	1 • 1-0	1 • 1-0
20+ SCORING	22-23	MSU	CAREER
Tolu Smith	7 • 5-2	16 • 9-7	16 • 9-7
Tyler Stevenson			16 • 7-9
Eric Reed Jr.			14 • 10-4
Dashawn Davis			2 • 0-2
D.J. Jeffries			2 • 2-0
Shakeel Moore	2 • 1-1	2 • 1-1	2 • 1-1
30+ SCORING	22-23	MSU	CAREER
Eric Reed Jr.			2 • 1-1
Dashawn Davis			1 • 0-1
10+ ASSISTS	22-23	MSU	CAREER
Dashawn Davis			1 • 0-1
5+ ASSISTS	22-23	MSU	CAREER
Dashawn Davis	8 • 5-3	8 • 5-3	27 • 7-20
D.J. Jeffries	1 • 1-0	5 • 5-0	8 • 8-0
Shakeel Moore	3 • 3-0	6 • 6-0	7 • 7-0
Cameron Matthews	3 • 2-1	4 • 3-1	4 • 3-1
Eric Reed Jr.			4 • 3-1
Tolu Smith	2 • 2-0	3 • 3-0	3 • 3-0
Will McNair Jr.			1 • 1-0
5+ BLOCKS	22-23	MSU	CAREER
D.J. Jeffries			1 • 1-0
Cameron Matthews	1 • 1-0	1 • 1-0	1 • 1-0
5+ STEALS	22-23	MSU	CAREER
Cameron Matthews	2 • 2-0	2 • 2-0	2 • 2-0
Shakeel Moore	1 • 1-0	2 • 2-0	2 • 2-0
Tolu Smith		1 • 1-0	1 • 1-0
MISSISSIPPI STATE F	RECORD BY ST	ARTING LINEU	P
1. Davis • Reed Jr. • Jeffr	ries • Matthews	• Smith	13 • 7-6
2. Davis • Moore • Jeffri			10 • 7-3
	1 . CC.: M - 44	haus Cmith	2 2 0
3. Horton Jr. • Reed Jr. •			3 • 3-0
3. Horton Jr. • Reed Jr. • 4. Reed Jr. • Jeffries • M			1 • 1 - 0

LEADING SCORER	22-23	MSU
Tolu Smith	17 • 12-5	32 • 18-14
Shakeel Moore	4 • 1-3	7 • 2-5
D.J. Jeffries	4 • 3-1	5 • 4-1
Dashawn Davis	2 • 2-0	2 • 2-0
Cameron Matthews	1 • 1-0	2 • 1-1
Eric Reed Jr.	2 • 1-1	2 • 1-1
Will McNair Jr.	1 • 1-0	1 • 1-0
KeShawn Murphy	1 • 0-1	1 • 0-1
Tyler Stevenson	1 • 0-1	1 • 0-1

• Jeffries and Smith each scored 10 PTS versus Arkansas - Pine Bluff (11/13); Jeffries and Murphy each scored 11 PTS versus No. 8 Alabama (12/28); Smith and Moore each scored 12 PTS versus Florida (01/21); Matthews and Smith each scored 17 PTS at Ole Miss (02/18);

R 22-23	MSU
22 • 16-6	51 • 30-21
10 • 6-4	14 • 8-6
3 • 0-3	11 • 4-7
	3 • 1-2
3 • 2-1	3 • 2-1
1 • 0-1	1 • 0-1
	22 • 16-6 10 • 6-4 3 • 0-3

• Smith and McNair Jr. each had 6 REB versus Mississippi Valley State (12/03); Smith and Jeffries each had 5 REB versus Jackson State (12/14); Jeffries, McNair Jr., Smith and Stevenson each had 2 REB at No. 8 Tennessee (01/03); Jeffries and McNair Jr. each had 8 REB versus Ole Miss (01/08); Smith and Matthews each had 11 REB versus Florida (01/21); Smith and Jeffries each had 7 REB at No. 2 Alabama (01/25) and versus LSU (02/08); Smith and Jeffries each had 6 REB versus No. 25 Texas A&M (02/25);

MSU

OPP

#### LARGEST LEADS • DEFICITS • RUNS

	M20	UPP	
	LEAD	LEAD M	SU RUN
11/07 • Texas A&M CC	19 • 63-44	12 • 20-8	8-0
11/11 • vs. Akron	20 • 73-53	1 • 39-38	9-0
11/13 • Arkansas-Pine Bluff	33 • 80-47	2 • 2x • 5-3	13-0
11/17 • South Dakota	<b>37 •</b> 79-42	2 • 2-0	15-0
11/21 • vs. Marquette	10 • 2x • 23-13	4 • 42-38	7-0
11/23 • vs. Utah	8 • 22-14	5 • 40-35	8-0
11/28 • Omaha	27 • 62-35	4 • 15-11	17-0
12/03 • Mississippi Valley State	30 • 82-52	3 • 3-0	8-0
12/11 • at Minnesota	18 • 69-51	4 • 2x • 8-4	16-0
12/14 • vs. Jackson State	11 • 2x • 69-58	10 • 16-6	13-0
12/17 • Nicholls	12 • 50-38	8 • 20-12	8-0
12/20 • vs. Drake	10 • 35-25	9 • 15-6	12-0
12/28 • [8] Alabama	2 • 2x • 10-8	17 • 70-53	8-0
01/03 • at [8] Tennessee		36 • 3x • 79-4	8-0
01/07 • Ole Miss	13 • 59-46	7 • 38-31	9-0
01/11 • at Georgia	4 • 5x • 34-30	8 • 58-50	8-0
01/14 • at [21] Auburn	2 • 2-0	13 • 45-32	6-0 • 2x
01/17 • [9] Tennessee	9 • 19-10	12 • 68-56	7-0
01/21 • Florida	3 • 3-0	16 • 33-17	9-0
01/25 • at [2] Alabama	11 • 20-9	8 • 65-57	8-0
01/28 • [11] TCU • Texas Christia	n 12 • 23-11	4 • 2x • 60-56	8-0
01/31 • at South Carolina	20 • 66-46	4 • 2x • 13-9	6-0 • 3x
02/04 • Missouri	15 • 2x • 61-46		8-0
02/08 • LSU	15 • 2x • 57-42	6 • 2x • 22-16	12-0
02/11 • at Arkansas	16 • 2x • 47-31	5 • 5-0	9-0
02/15 • Kentucky	3 • 2x • 41-38	13 • 56-43	9-0
02/18 • at Ole Miss	10 • 14-4	3 • 5x • 53-50	7-0
02/21 • at Missouri	6 • 42-36	4 • 2x • 56-52	6-0
02/25 • [25] Texas A&M	9 • 21-12	9 • 44-35	8-0
02/28 • South Carolina			
03/04 • at Vanderbilt			
SEC TOURNAMENT			
TRD			

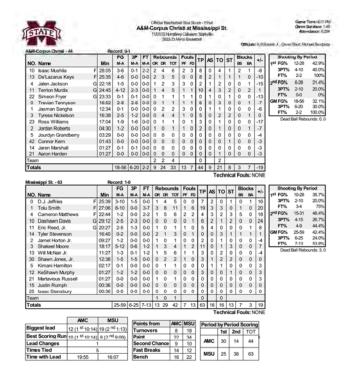
1 • 1-0

1 • 0-1

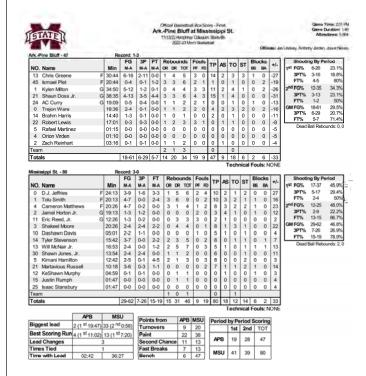
5. Reed Jr. • Jeffries • Matthews • Stevenson • Smith

6. Davis • Reed Jr. • Jeffries • Stevenson • Smith

# Game 1 • Mississippi State 63, Texas A&M-Corpus Christi 44 11/07/2022 • Starkville, Mississippi • Humphrey Coliseum



## Game 3 • Mississippi State 80, Arkansas-Pine Bluff 47 11/13/2022 • Starkville, Mississippi • Humphrey Coliseum



# Game 2 • Mississippi State 73, Akron 54 11/11/2022 • Philadelphia, Pennsylvania • Wells Fargo Center

NK.	ZAA						Mis	SISS 2 Well	sippi s Farg	St. a St. a Cente n's Bas	t Al	kro	n				Of	ficials:	: Tim Stewart. Al	Game Di Atten	ime: 7:50 Pf uration: 2:0 dance: 5,21 Brad Claus
lissi	ssippi St 73		R	cord: 2-	0																
				FG	3P	FT	Re	bou	nds	Foul	s.	TP	AS	то	ST	Blo	cks	+/-	Shooti	ng By P	eriod
NO.	Name		Min	M-A	M-A	M-A	OR	DR	тот	PF F	D	•	2	10	5	BS	BA	+/-	1st FG%	13-22	59.1%
0	D.J. Jeffries	F	26:12	6-11	2-3	1-2	0	2	2	2	2	15	1	0	0	0	0	9	3PT%	3-4	75.0%
1	Tolu Smith	F	26:2	11-13	0-0	4-6	4	4	8	1	5	26	1	3	0	0	0	14	FT%	6-10	60%
4	Cameron Mat	tthews F	15:59	3-3	1-1	0-0	1	3	4	3	)	7	1	0	0	0	0	13	2 <sup>nd</sup> FG%	16-33	48.5%
2	Jamel Horton	Jr. G	18:1	1-4	1-1	0-0	0	4	4	2	ш	3	0	1	1	0	1	-7	3PT%	4-10	40.0%
11	Eric Reed, Jr.	. 0	17:10	1-3	1-2	0-0	0	0	0	3		3	4	0	0	0	0	1	FT%	2-3	66.7%
3	Shakeel Moor	re	23:52	3-7	0-2	0-1	0	6	6	3	2	6	2	3	4	0	0	22	GM FG%	29-55	52.7%
13	Will McNair J	r.	11:42	0-2	0-1	0-0	0	2	2	1 (	)	0	1	2	1	0	0	6	3PT%	7-14	50.0%
10	Dashawn Day	vis	20:3	3-3	2-2	0-0	0	2	2	2	)	8	4	2	1	0	0	25	FT%	8-13	61.5%
14	Tyler Stevens	son	22:04	0-3	0-0	2-2	1	5	6	2	2	2	3	2	1	0	0	7	Dead	Ball Reb	ounds: 1, 0
30	Shawn Jones	, Jr.	10:49	1-3	0-1	1-2	3	2	5	1 :	2	3	0	1	1	0	0	7			
5	Kimani Hamil	ton	01:57	0-0	0-0	0-0	0	0	0	1	)	0	0	0	0	0	0	-1			
12	KeShawn Mu	rphy	01:57	0-2	0-1	0-0	1	0	1	0	)	0	0	0	0	0	0	-1			
21	Martavious R	ussell	01:5	0-1	0-0	0-0	0	0	0	0	)	0	0	0	0	0	0	-1			
15	Justin Rumph	1	01:13	0-0	0-0	0-0	0	0	0	0	)	0	0	0	0	0	0	1			
ear	n			•			1	2	3		7	0		0							
									-	_	-				_		_				
				29-55	7-14	8-13	11	32	43	21 1	5	73	17 Te	14 echn	9 ical	Fou	1 ls::N	19 ONE			
kroi	1 - 54			cord: 1-	1 3P	FT	Re	ebou	ınds	Fou	s .	73 TP		echn	-	Fou	ls::N	-		ng By P	
kroi	n - 54 . Name		Min	FG M-A	1 3P M-A	FT M-A	Re	bou	inds TOT	Fou PF I	s.	TP	AS	TO	ical ST	Fou Blo	ls::N	e-/-	1 <sup>st</sup> FG%	8-27	29.6%
NO.	Name Sammy Hunte		Min 23:40	FG M-A 2-8	3P M-A 1-5	FT M-A 0-1	Re or	DR 3	inds TOT	Fou PF I	s . D	<b>TP</b>	AS 0	TO 0	ST 0	Blo BS 0	ls::N	+/- -11	1 <sup>st</sup> FG% 3PT%	8-27 3-15	29.6% 20.0%
NO.	Name Sammy Hunte Enrique Freer	man F	Min 23:40 27:33	FG M-A 2-8 3-5	3P M-A 1-5 0-0	FT M-A 0-1 3-4	Re or 0	DR 3	nds TOT 3	Fou PF I	s .	<b>TP</b> 5 9	AS 0 0	TO 0 2	ST 0 2	Blo BS 0	ls::N	+/- -11 -12	1 <sup>st</sup> FG% 3PT% FT%	8-27 3-15 8-11	29.6% 20.0% 72.7%
NO. 11 25 2	Name Sammy Hunte Enrique Freer Greg Tribble	man F	Min 23:40 27:33 32:16	FG M-A 2-8 3-5 2-7	3P M-A 1-5 0-0 0-2	FT M-A 0-1 3-4 1-2	0 1 0	DR 3 2 2	3 3 2	Fou PF I	s . D	<b>TP</b> 5 9 5	AS 0 0 3	TO 0 2 0	ST 0 2 0	Blo BS 0 0	Is::N	+/- -11 -12 -14	1 <sup>st</sup> FG% 3PT% FT% 2 <sup>nd</sup> FG%	8-27 3-15 8-11 8-22	29.6% 20.0% 72.7% 36.4%
NO. 11 25 2 4	Name Sammy Hunte Enrique Freer Greg Tribble Trendon Hank	man F G kerson G	Min 23:40 27:33 32:16 27:16	FG M-A 2-8 3-5 2-7 1-7	3P M-A 1-5 0-0 0-2 1-4	FT M-A 0-1 3-4 1-2 2-2	0 1 0 1	DR 3 2 2	3 3 2 4	Fou PF 1 3 3 3	s . D	<b>TP</b> 5 9 5 5	0 0 0 3	TO 0 2 0 2	ST 0 2 0	Blo BS 0 0 0	Is::N	+/- -11 -12 -14 -16	1 <sup>st</sup> FG% 3PT% FT% 2 <sup>nd</sup> FG% 3PT%	8-27 3-15 8-11 8-22 3-12	29.6% 20.0% 72.7% 36.4% 25.0%
NO. 11 25 2 4 13	Name Sammy Hunti Enrique Freer Greg Tribble Trendon Hank Xavier Castar	nan F G kerson G neda G	Min 23:40 27:33 32:16 27:16 35:18	FG M-A 2-8 3-5 2-7 1-7 5-14	3P M-A 1-5 0-0 0-2 1-4 3-10	FT M-A 0-1 3-4 1-2 2-2 7-10	Re 0R 0 1 0 1	DR 3 2 2 3 3 3	3 3 2 4	Fou PF 1 1 3 3 3 2	5 - 5 - 3 - 1 - 5 - 5 - 5 - 5 - 5 - 5 - 5 - 5 - 5	TP 5 9 5 5 20	0 0 3 0 6	TO 0 2 0 2 2 2	ST 0 2 0 1 3	Blo BS 0 0 0 1	0 0 0 0 0	+/- -11 -12 -14 -16 -19	1 <sup>st</sup> FG% 3PT% FT% 2 <sup>nd</sup> FG% 3PT% FT%	8-27 3-15 8-11 8-22	29.6% 20.0% 72.7% 36.4%
NO. 11 25 2 4 13	Name Sammy Hunti Enrique Freer Greg Tribble Trendon Hanli Xavier Castar Garvin Clarke	man F G kerson G neda G	Min 23:40 27:33 32:16 27:16 35:18 22:35	FG M-A 2-8 3-5 2-7 1-7 5-14 2-5	3P M-A 1-5 0-0 0-2 1-4 3-10 1-4	FT M-A 0-1 3-4 1-2 2-2 7-10 3-5	Re or 0 1 0 1 1 1 2	DR 3 2 2 3 3 1	3 3 2 4 4 3	Fou PF 1 3 3 3 2 2	s . D 11 5 3 11 5 5 5	TP 5 9 5 5 20 8	AS 0 0 3 0 6 4	TO 0 2 0 2 2 2 2	ST 0 2 0 1 3 1	Bio BS 0 0 0 1 0	0 0 0 0 0 0 0 0 0 0 0 0 0 0 0 0 0 0 0	+/11 -12 -14 -16 -19 -15	1 <sup>st</sup> FG% 3PT% FT% 2 <sup>nd</sup> FG% 3PT% FT% GM FG%	8-27 3-15 8-11 8-22 3-12 8-13 16-49	29.6% 20.0% 72.7% 36.4% 25.0% 61.5% 32.7%
NO. 11 25 2 4 13 1 34	Name Sammy Hunte Enrique Freer Greg Tribble Trendon Hanle Xavier Castar Garvin Clarke Nate Johnson	man F G kerson G neda G	Min 23:40 27:33 32:16 32:16 35:18 22:35 18:51	PCOP 1- FG M-A 2-8 3-5 2-7 1-7 5-14 2-5 0-2	3P M-A 1-5 0-0 0-2 1-4 3-10 1-4 0-2	FT M-A 0-1 3-4 1-2 2-2 7-10 3-5 0-0	Re 0R 0 1 0 1 1 2	DR 3 2 2 3 3 1 1	3 3 2 4 4 3 1	Fou PF I 1 3 3 3 2 2	is .	TP 5 9 5 5 20 8 0	AS 0 0 3 0 6 4 0	TO 0 2 0 2 2 2 0	ST 0 2 0 1 3 1 0	Blo BS 0 0 0 1 0 0	0 0 0 0 0 0	+/- -11 -12 -14 -16 -19 -15	1 <sup>st</sup> FG% 3PT% FT% 2 <sup>nd</sup> FG% 3PT% FT% GM FG% 3PT%	8-27 3-15 8-11 8-22 3-12 8-13 16-49 6-27	29.6% 20.0% 72.7% 36.4% 25.0% 61.5% 32.7% 22.2%
NO. 11 25 2 4 13 1 34 0	Name Sammy Hunt Enrique Freer Greg Tribble Trendon Hank Xavier Castar Garvin Clarke Nate Johnson Amani Lyles	man F G Kerson G neda G	Min 23:40 27:33 32:16 27:16 35:18 22:35 18:51 04:10	Cord: 1- FG M-A 2-8 3-5 2-7 1-7 5-14 2-5 0-2	3P M-A 1-5 0-0 0-2 1-4 3-10 1-4 0-2 0-0	FT M-A 0-1 3-4 1-2 2-2 7-10 3-5 0-0 0-0	Re OR 0 1 0 1 1 1 2 0 0 0	DR 3 2 2 3 3 1 1	3 3 2 4 4 3 1	Fou PF II 1 3 3 3 2 2 1 1 0	s . D . 1 . 5 . 3 . 1 . 5 . 5 . 5 .	TP 5 9 5 5 20 8 0 0	AS 0 0 3 0 6 4 0 0	TO 0 2 0 2 2 2 0 1	ST 0 2 0 1 3 1 0 0 0	Bio BS 0 0 0 1 0 0 0	0 0 0 0 0 0 0 0 0 0 0 0 0 0 0 0 0 0 0	+/11 -12 -14 -16 -19 -15 -8	1st FG% 3PT% FT% 2nd FG% 3PT% FT% GM FG% 3PT% FT%	8-27 3-15 8-11 8-22 3-12 8-13 16-49 6-27 16-24	29.6% 20.0% 72.7% 36.4% 25.0% 61.5% 32.7% 22.2% 66.7%
NO. 11 25 4 13 1 34 0 5	Name Sammy Hunt Enrique Freer Greg Tribble Trendon Hank Xavier Castar Garvin Clarke Nate Johnson Amani Lyles Tavari Johnsor	man F G Kerson G neda G	Min 23:40 27:33 32:16 32:16 35:18 22:35 18:51 04:10 05:43	Property of the control of the contr	3P M-A 1-5 0-0 0-2 1-4 3-10 1-4 0-2 0-0	FT M-A 0-1 3-4 1-2 2-2 7-10 3-5 0-0 0-0 0-0	Re OR 0 1 0 1 1 2 0 0 0 0	DR 3 2 2 3 3 1 1 0 0	3 3 2 4 4 3 1 0	Fou PF 1 3 3 3 2 2 1 0	s . D . 11 . 55 . 33 . 11 . 55 . 56 . D . D .	TP 5 9 5 5 20 8 0 0 0	AS 0 0 0 3 0 6 4 0 0 0 0	TO 0 2 0 2 2 0 1 0	ST 0 2 0 1 3 1 0 0 0	Bio BS 0 0 0 0 0 0 0 0 0 0 0 0 0 0 0 0 0 0	0 0 0 0 0 0 0 0 0 0 0 0 0 0 0 0 0 0 0	+/11 -12 -14 -16 -19 -15 -8 0 -1	1st FG% 3PT% FT% 2nd FG% 3PT% FT% GM FG% 3PT% FT%	8-27 3-15 8-11 8-22 3-12 8-13 16-49 6-27 16-24	29.6% 20.0% 72.7% 36.4% 25.0% 61.5% 32.7% 22.2% 66.7%
NO. 11 25 2 4 13 1 34 0 5 3	Name Sammy Hunts Enrique Freer Greg Tribble Trendon Hank Xavier Castar Garvin Clarke Nate Johnson Amani Lyles Tavari Johnson Kobe Mitchell	man F G Kerson G neda G	Min 23:40 27:33 32:16 32:16 33:18 32:38 18:51 04:10 05:43 01:57	Property of the control of the contr	1 3P M-A 1-5 0-0 0-2 1-4 3-10 1-4 0-2 0-0 0-0	FT M-A 0-1 3-4 1-2 2-2 7-10 3-5 0-0 0-0 0-0	Re or 0 1 0 1 1 2 0 0 0 0 0	3 2 2 3 3 1 1 0 0	3 3 2 4 4 3 1 0 0	Fou PF 1 3 3 3 2 2 1 0 0 0	s	TP 5 9 5 5 20 8 0 0 0 2	AS 0 0 0 3 0 6 4 0 0 0 0 0 0	TO 0 2 0 2 2 2 0 1 0 0 0	ST 0 2 0 1 3 1 0 0 0 1	Bio 88 0 0 0 0 0 0 0 0 0 0 0 0 0 0 0 0 0 0	0 0 0 0 0 0 0 0 0 0 0 0 0 0 0 0 0 0 0	+/11 -12 -14 -16 -19 -15 -8 0 -1 1	1st FG% 3PT% FT% 2nd FG% 3PT% FT% GM FG% 3PT% FT%	8-27 3-15 8-11 8-22 3-12 8-13 16-49 6-27 16-24	29.6% 20.0% 72.7% 36.4% 25.0% 61.5% 32.7% 22.2% 66.7%
NO. 11 25 2 4 13 1 34 0 5 3 20	Name Sammy Hunteringue Freer Greg Tribble Grayin Clarke Savier Castar Garvin Clarke Nate Johnson Amani Lyles Tavari Johnsor Kobe Mitchell Evan Wilson	man F G Kerson G neda G	Min 23:40 27:33 32:16 32:16 35:18 22:35 18:51 04:10 05:43	Property of the control of the contr	3P M-A 1-5 0-0 0-2 1-4 3-10 1-4 0-2 0-0	FT M-A 0-1 3-4 1-2 2-2 7-10 3-5 0-0 0-0 0-0	Re OR 0 1 0 1 1 2 0 0 0 0 0 0	3 2 2 3 3 1 1 0 0 0	3 3 2 4 4 3 1 0 0 0 0 0	Fou PF 1 3 3 3 2 2 1 0 0 0	s . D . 11 . 55 . 33 . 11 . 55 . 56 . D . D .	TP 5 9 5 5 20 8 0 0 2 0	AS 0 0 0 3 0 6 4 0 0 0 0	TO 0 2 0 1 0 0 0 0	ST 0 2 0 1 3 1 0 0 0	Bio BS 0 0 0 0 0 0 0 0 0 0 0 0 0 0 0 0 0 0	0 0 0 0 0 0 0 0 0 0 0 0 0 0 0 0 0 0 0	+/11 -12 -14 -16 -19 -15 -8 0 -1	1st FG% 3PT% FT% 2nd FG% 3PT% FT% GM FG% 3PT% FT%	8-27 3-15 8-11 8-22 3-12 8-13 16-49 6-27 16-24	29.6% 20.0% 72.7% 36.4% 25.0% 61.5% 32.7% 22.2% 66.7%
NO. 11 25 2 4 13 1 34 0 5 3 20	Name Sammy Huntenique Freer Greg Tribble Trendon Hanh Xavier Castar Garvin Clarke Nate Johnson Amani Lyles Tavari Johnsot Kobe Mitchell Evan Wilson	man F G Kerson G neda G	Min 23:40 27:33 32:16 32:16 33:18 32:38 18:51 04:10 05:43 01:57	ecord: 1- FG M-A 2-8 3-5 2-7 1-7 5-14 2-5 0-2 0-0 1-1 0-0	3P M-A 1-5 0-0 0-2 1-4 3-10 1-4 0-2 0-0 0-0 0-0	FT M-A 0-1 3-4 1-2 2-2 7-10 3-5 0-0 0-0 0-0 0-0	Re or 0 1 1 2 0 0 0 0 0 1 1	3 2 2 3 3 1 1 0 0 0 0	3 3 2 4 4 3 1 0 0 0 0	Fou PF 1 1 3 3 3 2 2 1 1 0 0 0 0 0	s . p . 1 . 5 . 3 . 1 . 5 . 5 . 0 . 0 . 0 . 0 .	TP 5 9 5 5 20 8 0 0 2 0 0	AS 0 0 0 3 0 6 4 0 0 0 0 0 0 0	TO 0 2 0 2 2 2 0 1 0 0 0 0 0	ST 0 2 0 1 3 1 0 0 0 1 0	Bio BS 0 0 0 0 0 0 0 0 0 0 0 0 0 0 0 0 0 0	0 0 0 0 0 0 0 0 0 0 0 0 0 0 0 0 0 0 0	+/11 -12 -14 -16 -19 -15 -8 0 -1 1 0	1st FG% 3PT% FT% 2nd FG% 3PT% FT% GM FG% 3PT% FT%	8-27 3-15 8-11 8-22 3-12 8-13 16-49 6-27 16-24	29.6% 20.0% 72.7% 36.4% 25.0% 61.5% 32.7% 22.2%
NO. 11 25 2 4 13 1 34 0 5 3 20	Name Sammy Huntenique Freer Greg Tribble Trendon Hanh Xavier Castar Garvin Clarke Nate Johnson Amani Lyles Tavari Johnsot Kobe Mitchell Evan Wilson	man F G Kerson G neda G	Min 23:40 27:33 32:16 32:16 33:18 32:38 18:51 04:10 05:43 01:57	Property of the control of the contr	1 3P M-A 1-5 0-0 0-2 1-4 3-10 1-4 0-2 0-0 0-0	FT M-A 0-1 3-4 1-2 2-2 7-10 3-5 0-0 0-0 0-0	Re OR 0 1 0 1 1 2 0 0 0 0 0 0	3 2 2 3 3 1 1 0 0 0	3 3 2 4 4 3 1 0 0 0 0 0	Fou PF 1 3 3 3 2 2 1 0 0 0	s . p . 1 . 5 . 3 . 1 . 5 . 5 . 0 . 0 . 0 . 0 .	TP 5 9 5 5 20 8 0 0 2 0	AS 0 0 0 3 0 6 4 0 0 0 0 0 0 0 0 13	TO 0 2 0 2 2 2 0 1 0 0 0 0 9	ST 0 2 0 1 3 1 0 0 0 1 0	Blo BS 0 0 0 0 0 0 0 0 0 0 0 0 0 0 0 0 0 0	0 0 0 0 0 0 0 0 0 0 0 0 0 0 0 0 0 0 0	+/11 -12 -14 -16 -19 -15 -8 0 -1 1 0	1st FG% 3PT% FT% 2nd FG% 3PT% FT% GM FG% 3PT% FT%	8-27 3-15 8-11 8-22 3-12 8-13 16-49 6-27 16-24	29.6% 20.0% 72.7% 36.4% 25.0% 61.5% 32.7% 22.2% 66.7%
NO. 11 25 2 4 13 1 34 0 5 3	Name Sammy Huntenique Freer Greg Tribble Trendon Hanh Xavier Castar Garvin Clarke Nate Johnson Amani Lyles Tavari Johnso Kobe Mitchell Evan Wilson	man F G Kerson G neda G	Min 23:40 27:33 32:16 32:16 35:18 51 04:10 05:43 01:57 00:41	Cord: 1- FG M-A 2-8 3-5 2-7 1-7 5-14 2-5 0-2 0-0 1-1 0-0	3P M-A 1-5 0-0 0-2 1-4 3-10 1-4 0-2 0-0 0-0 0-0	FT M-A 0-1 3-4 1-2 2-2 7-10 3-5 0-0 0-0 0-0 0-0	Re or 0 1 1 2 0 0 0 0 0 1 1	3 2 2 3 3 1 1 0 0 0 0	3 3 2 4 4 3 1 0 0 0 0	Fou PF 1 1 3 3 3 2 2 1 1 0 0 0 0 0	s . p . 1 . 5 . 3 . 1 . 5 . 5 . 0 . 0 . 0 . 0 .	TP 5 9 5 5 20 8 0 0 2 0 0	AS 0 0 0 3 0 6 4 0 0 0 0 0 0 0 0 13	TO 0 2 0 2 2 2 0 1 0 0 0 0 9	ST 0 2 0 1 3 1 0 0 0 1 0	Blo BS 0 0 0 0 0 0 0 0 0 0 0 0 0 0 0 0 0 0	0 0 0 0 0 0 0 0 0 0 0 0 0 0 0 0 0 0 0	+/11 -12 -14 -16 -19 -15 -8 0 -1 1 0	1st FG% 3PT% FT% 2nd FG% 3PT% FT% GM FG% 3PT% FT%	8-27 3-15 8-11 8-22 3-12 8-13 16-49 6-27 16-24	29.6% 20.0% 72.7% 36.4% 25.0% 61.5% 32.7% 22.2% 66.7%
NO. 11 25 2 4 13 1 34 0 5 3 20 Fear	Name Sammy Hunti Resident Sammy Hunti Enrique Freer Greg Tribble Trendon Hank Xavier Castar Garvin Clarke Nate Johnson Amani Lyles Tavari Johns Kobe Mitchell Evan Wilson	man F Gerson G Heda G	Min 23:40 27:33 32:16 32:35 33:18:51 04:10 05:43 01:57 00:41	2-8 3-5 2-7 1-7 5-14 2-5 0-2 0-0 1-1 0-0	1 3P M-A 1-5 0-0 0-2 1-4 3-10 1-4 0-2 0-0 0-0 0-0 0-0	FT M-A 0-1 3-4 1-2 2-2 7-10 3-5 0-0 0-0 0-0 0-0	Record 0 1 0 0 0 0 0 0 0 1 6	3 2 2 3 3 1 1 0 0 0 0 4	3 3 2 4 4 3 1 0 0 0 0 5	Fou PF 1 1 3 3 3 2 2 1 1 0 0 0 0 0	s	TP 5 9 5 5 20 8 0 0 2 0 0 54	AS 0 0 0 3 0 6 4 0 0 0 0 0 0 0 13 Te	TO 0 2 0 2 2 2 0 0 1 0 0 0 9 9	ST 0 2 0 1 3 1 0 0 0 1 0 0 1 0 0 1 0 0 1 0 0 1 0 0 1 0 0 1 0 0 1 0 0 0 0 1 0	Blo BS 0 0 0 0 0 0 0 0 0 0 0 0 0 0 0 0 0 0	0 0 0 0 0 0 0 0 0 0 0 0 0 0 0 0 0 0 0	+/11 -12 -14 -16 -19 -15 -8 0 -1 1 0 -19 ONE	1st FG% 3PT% FT% 2nd FG% 3PT% FT% GM FG% 3PT% FT%	8-27 3-15 8-11 8-22 3-12 8-13 16-49 6-27 16-24	29.6% 20.0% 72.7% 36.4% 25.0% 61.5% 32.7% 22.2% 66.7%
NO. 11 25 2 4 13 1 34 0 5 3 20 Tear	Name Sammy Hunti Sammy Hunti Enrique Freer Greg Tribble Trendon Hank Xavier Castar Garvin Clarke Nate Johnson Amani Lyles Tavari Johnso Kobe Mitchell Evan Wilson Isls	man F Gerson G neda G n man  Mis St 20 (2 <sup>nd</sup> 2:03)	Min 1 (2nd 1)	Secord: 1- FG M-A 2-8 3-5 2-7 1-7 5-14 2-5 0-2 0-0 0-0 1-1 0-0	1 3P M-A 1-5 0-0 0-2 1-4 3-10 1-4 0-2 0-0 0-0 0-0 0-0	FT M-A 0-1 3-4 1-2 2-2 7-10 3-5 0-0 0-0 0-0 0-0 16-24 s from	Record 0 1 0 0 0 0 0 0 0 1 6	3 2 2 3 3 1 1 0 0 0 4 19	3 3 2 4 4 3 1 0 0 0 0 5 25	Fou PF 1 1 3 3 3 2 2 2 1 0 0 0 0 0 15 2	s	TP 5 9 5 5 20 8 0 0 2 0 0 54	AS 0 0 0 3 0 6 4 0 0 0 0 0 0 0 13 Te	TO 0 2 0 2 2 2 0 0 1 0 0 0 9 9	ST 0 2 0 1 3 1 0 0 0 1 0 8 ical	Blo BS 0 0 0 0 0 0 0 0 0 0 0 0 0 0 0 0 0 0	Is::N  OCKS  BA  OCC  OCC  OCC  OCC  OCC  OCC  OCC	+/11 -12 -14 -16 -19 -15 -8 0 -1 1 0 -19 ONE	1st FG% 3PT% FT% 2nd FG% 3PT% FT% GM FG% 3PT% FT%	8-27 3-15 8-11 8-22 3-12 8-13 16-49 6-27 16-24	29.6% 20.0% 72.7% 36.4% 25.0% 61.5% 32.7% 22.2% 66.7%
NO. 11 25 2 4 13 1 34 0 5 3 20 Tear	Name Sammy Hunti Resident Sammy Hunti Enrique Freer Greg Tribble Trendon Hank Xavier Castar Garvin Clarke Nate Johnson Amani Lyles Tavari Johns Kobe Mitchell Evan Wilson	man F Gerson G Heda G	Min 23:40 27:33 32:16 32:35 33:18:51 04:10 05:43 01:57 00:41	Secord: 1- FG M-A 2-8 3-5 2-7 1-7 5-14 2-5 0-2 0-0 0-0 1-1 0-0	1 3P M-A 1-5 0-0 0-2 1-4 3-10 1-4 0-2 0-0 0-0 0-0 0-0 0-0	FT M-A 0-1 3-4 1-2 2-2 7-10 3-5 0-0 0-0 0-0 0-0 16-24 s from	Record 0 1 0 0 0 0 0 0 0 1 6	3 2 2 3 3 1 1 0 0 0 4 19 Mie	3 3 2 4 4 3 1 0 0 0 0 5 25	Fou pF 1 1 3 3 3 2 2 1 0 0 0 0 0 15 2 4	s	TP 5 9 5 5 20 8 0 0 2 0 0 54	AS 0 0 0 3 0 6 4 0 0 0 0 0 0 0 0 0 0 0 0 0 0 0 0 0	TO 0 2 0 2 2 2 0 0 1 0 0 0 9 Pechn	ST 0 2 0 1 3 1 0 0 0 1 0 8 ical	Bio BS 0 0 0 0 0 0 0 0 0 0 0 0 0 0 0 0 0 0	Is::N   Cks   BA   0   0   0   0   0   0   0   0   0	+/11 -12 -14 -16 -19 -15 -8 0 -1 1 0 -19 ONE	1st FG% 3PT% FT% 2nd FG% 3PT% FT% GM FG% 3PT% FT%	8-27 3-15 8-11 8-22 3-12 8-13 16-49 6-27 16-24	29.6% 20.0% 72.7% 36.4% 25.0% 61.5% 32.7% 22.2% 66.7%
NO. 11 25 2 4 13 1 34 0 5 3 20 Feat	Name Sammy Hunti Sammy Hunti Enrique Freer Greg Tribble Trendon Hank Xavier Castar Garvin Clarke Nate Johnson Amani Lyles Tavari Johnso Kobe Mitchell Evan Wilson Isls	man F Gerson G neda G n man  Mis St 20 (2 <sup>nd</sup> 2:03)	Min 23:4(2) 23:4(2) 27:3(3) 23:16(3) 23	Secord: 1- FG M-A 2-8 3-5 2-7 1-7 5-14 2-5 0-2 0-0 0-0 1-1 0-0	1 3P M-A 1-5 0-0 0-2 1-4 3-10 1-4 0-2 0-0 0-0 0-0 0-0 0-0	FT M-A 0-1 3-4 1-2 2-2 7-10 3-5 0-0 0-0 0-0 0-0 16-24 s from	Re OR O 1 1 1 2 0 0 0 0 0 0 1 1 6	3 2 2 3 3 1 1 0 0 0 0 4 19 Mid	3 3 2 4 4 3 1 0 0 0 5 25 25	Fou PF 1 1 3 3 3 2 2 1 0 0 0 0 0 15 2 4 Akror 6	s	TP 5 9 5 5 20 8 0 0 2 0 0 54	AS 0 0 0 3 0 6 4 0 0 0 0 0 0 0 13 Te	TO 0 2 0 2 2 2 0 1 0 0 0 0 9 Peechn	ST 0 2 0 1 3 1 0 0 0 1 0 8 ical	Bio BS 0 0 0 0 0 0 0 0 0 0 0 0 0 0 0 0 0 0	0 0 0 0 0 0 0 0 0 0 0 0 0 0 0 0 0 0 0	+/11 -12 -14 -16 -19 -15 -8 0 -1 1 0 -19 ONE	1st FG% 3PT% FT% 2nd FG% 3PT% FT% GM FG% 3PT% FT%	8-27 3-15 8-11 8-22 3-12 8-13 16-49 6-27 16-24	29.6% 20.0% 72.7% 36.4% 25.0% 61.5% 32.7% 22.2% 66.7%
NO. 11 25 2 4 13 1 34 0 5 3 20 Fear Fotz	Name Sammy Hunti Sammy Hunti Enrique Freer Greg Trabble Trendon Hank Xavier Castar Garvin Clarke Nate Johnson Amani Lyles Tavari Johns Kobe Mitchell Evan Wilson Isl gest lead	Mis St 20 (2 <sup>nd</sup> 8:29)	Min 23:4(2) 27:3(3) 23:1(4) 27:1(6) 27:1(6) 27:1(6) 27:1(6) 27:1(6) 27:1(6) 27:1(7) 27	Secord: 1- FG M-A 2-8 3-5 2-7 1-7 5-14 2-5 0-2 0-0 0-0 1-1 0-0	1 3P M-A 1-5 0-0 0-2 1-4 3-10 1-4 0-2 0-0 0-0 0-0 0-0 0-0 Turno Paint Secon	FT M-A 0-1 3-4 1-2 2-2 7-10 0-0 0-0 0-0 0-0 0-0 0-0 0-0 0-0 0-0	Re OR 0 1 1 0 0 0 0 0 0 0 1 1 6	3 2 2 3 3 1 1 0 0 0 0 4 19 Min 1 4	3 3 2 4 4 3 1 0 0 0 5 25 SSt 3	Four PF I 1 3 3 3 2 2 1 0 0 0 0 0 15 2 4 Akror 6 20	s	TP 5 9 5 5 20 8 0 0 2 0 0 54 Per	AS 0 0 0 3 0 6 4 0 0 0 0 0 0 0 0 0 0 0 0 0 0 0 0 0	TO 0 2 0 2 2 2 0 0 1 0 0 0 9 Pechn	ST 0 2 0 1 3 1 0 0 0 1 0 8 ical	Bio BS 0 0 0 0 1 0 0 0 0 0 0 0 0 0 0 0 0 0 0	Is::N   Cks   BA   0   0   0   0   0   0   0   0   0	+/11 -12 -14 -16 -19 -15 -8 0 -1 1 0 -19 ONE	1st FG% 3PT% FT% 2nd FG% 3PT% FT% GM FG% 3PT% FT%	8-27 3-15 8-11 8-22 3-12 8-13 16-49 6-27 16-24	29.6% 20.0% 72.7% 36.4% 25.0% 61.5% 32.7% 22.2% 66.7%

# Game 4 • Mississippi State 79, South Dakota 42 11/17/2022 • Starkville, Mississippi • Humphrey Coliseum

51	TATE						wih	Dal	kota Lingino 2-22 M	at N	liss	issip	ppi S	St.				nai-	Tory Green Per	Atte	Himp: () Duration adamos
South	Dakota - 42		Riv	cord: 2	2													TLINOIS.	estil camparity	TOX ESTATE	
				FG	3P	FT		bou		Fo		TP	AS	то	ST		cks	+/-	Shootin		
	Name		Min	M-A	M-A	M-A	-	DR	TOT	PF	FD					BS	BA		1st FG%	4-26	15.4
	Tasos Kamati			1-3	1-3	0-0	1	0	1	1	1	3	2	2	1	1	0	-30	3PT%	2-13	15.4
2	Damani Hayes			1-6	0-0	1-2	4	2	6	2	2	3	0	1	0	0	4	-23	FT%	5-6	83.3
5	Kruz Perrott-H			2-10	1-7	0-0	0	3	3	2	0	5	5	3	0	0	0	-17	2 <sup>nd</sup> FG%	12-28	42.9
10	A.J. Plitzuweit	G	28:52	2-10	1-5	2-2	0	3	3	1	3	7	1	3	0	0	0	-27	3PT%	3-12	25.0
11	Mason Archar	mbault G		1-3	0-2	0-0	0	1	1	2	1	2	1	1	0	0	0	-22	FT%	0-0	
3	Max Burchill		10:16	0-2	0-0	0-0	0	2	2	1	1	0	1	1	0	0	0	-16	GM FG%	16-54	29.6
23	Paul Bruns		23:59	4-10	1-4	2-2	1	3	4	1	2	11	1	1	1	0	1	-19	3PT% FT%	5-25 5-6	20.0 83.3
33	Felix Brostrom	n	16:31	1-1	0-0	0-0	4	1	5	1	3	2	0	3	1	0	0	-10		Sall Reb	
55	Jeremiah Cole	eman	13:22	2-3	1-2	0-0	0	0	0	1	0	5	0	1	0	0	0	-12	Deadle	san reck	ounds: 1
13	Mihai Carcoan	13	10:47	2-6	0-2	0-0	0	1	1	1	0	4	0	0	0	2	1	-9			
Team	n						2	4	6			0		1					1		
Tota	ıls			16-54	5-25	5-6	12	20	32	13	13	42	11	17	3	3	6	-37	1		
																I For		NONE			
Vissis	sippi St 79		Re	cord: 4	0																
				FG	3P	FT	Re	bou	ınds	Fo	uls	ТР	AS	то	ST	Blo	ocks	+/-	Shootin	ng By P	eriod
NO.	Name		Min	M-A	M-A	M-A	OR	DR	TOT	PF	FD	''	~	10	31	BS	BA	77-	1st FG%	18-37	48.6
0	D.J. Jeffries	F	26:19	4-11	4-7	0-0	3	R	-	1	-	40	-	-		-		25	1   3PT%	1-9	11.1
								6	9	11	2	12	2	0	l 1	10	- 1	125			
1	Tolu Smith	F	22:09	7-12	0-0	2-4	5	1	6	2	2	16	1	1	1	1	0	19	FT%	1-2	
1 4	Tolu Smith Cameron Matt	F		4.11	4.1	0.0											-				50
		thews F	22:09 15:01	7-12	0-0	2-4	5	1	6	2	2	16	1	1	1	1	0	19	FT% 2 <sup>nd</sup> FG% 3PT%	1-2 16-35 6-16	45.7 37.5
4 2	Cameron Matt	thews F	22:09 15:01	7-12 6-6	0-0	2-4	5	1	6	2	2	16 14	1 3	1 0	1	1	0	19 19	FT% 2 <sup>nd</sup> FG% 3PT% FT%	1-2 16-35 6-16 3-7	45.7 37.5 42.9
4 2	Cameron Mat Jamel Horton	thews F	22:09 15:01 19:42	7-12 6-6 0-1	0-0 0-0 0-1	2-4 2-4 0-0	5 3 0	1 3 2	6 6 2	1 2	2 4 0	16 14 0	1 3 1	0 0	1 1 1	1 1 0	0	19 19 21	FT% 2nd FG% 3PT% FT% GM FG%	1-2 16-35 6-16 3-7 34-72	45.7 37.5 42.9 47.2
4 2 11 3	Cameron Matt Jamel Horton Eric Reed, Jr.	thews F Jr. G	22:09 15:01 19:42 14:54	7-12 6-6 0-1 1-6	0-0 0-0 0-1 0-3	2-4 2-4 0-0 0-0	5 3 0 1	1 3 2 2	6 6 2 3	1 2 0	2 4 0 0	16 14 0 2	1 3 1	1 0 0 0	1 1 1 0	1 1 0 0	0 0 0 1	19 19 21 22	FT% 2 <sup>nd</sup> FG% 3PT% FT% GM FG% 3PT%	1-2 16-35 6-16 3-7 34-72 7-25	45.7 37.5 42.9 47.2 28.0
4 2 11 3	Cameron Matt Jamel Horton Eric Reed, Jr. Shakeel Moore Will McNair Jr.	thews F Jr. G e	22:09 15:01 19:42 14:54 20:21	7-12 6-6 0-1 1-6 3-5	0-0 0-0 0-1 0-3 0-2	2-4 2-4 0-0 0-0 0-0	5 3 0 1 0	1 3 2 2 1	6 6 2 3 1	2 1 2 0 1 1	2 4 0 0	16 14 0 2 6	1 3 1 1 3 0	1 0 0 0	1 1 0 5	1 0 0 0	0 0 0 1 0	19 19 21 22 5	FT% 2 <sup>nd</sup> FG% 3PT% FT% GM FG% 3PT% FT%	1-2 16-35 6-16 3-7 34-72 7-25 4-9	45.7 37.5 42.9 47.2 28.0 44.4
4 2 11 3 13	Cameron Matt Jamel Horton Eric Reed, Jr. Shakeel Moon Will McNair Jr. Tyler Stevensi	thews F Jr. G G e	22:09 15:01 19:42 14:54 20:21 16:18	7-12 6-6 0-1 1-6 3-5 3-6	0-0 0-0 0-1 0-3 0-2 0-1	2-4 2-4 0-0 0-0 0-0 0-0	5 3 0 1 0 2	1 3 2 2 1 3 1	6 6 2 3 1 5	2 1 2 0 1 1 1 0	2 4 0 0 1	16 14 0 2 6 6	1 3 1 1 3	1 0 0 0 1 2	1 1 0 5 2	1 1 0 0 0 0 0	0 0 0 1 0 0 0	19 19 21 22 5 12 11	FT% 2 <sup>nd</sup> FG% 3PT% FT% GM FG% 3PT% FT%	1-2 16-35 6-16 3-7 34-72 7-25	45.7 37.5 42.9 47.2 28.0 44.4
4 2 11 3 13 14 5	Cameron Matt Jamel Horton Eric Reed, Jr. Shakeel Moon Will McNair Jr. Tyler Stevensi Kimani Hamilt	thews F Jr. G e e	22:09 15:01 19:42 14:54 20:21 16:18 16:37	7-12 6-6 0-1 1-6 3-5 3-6 4-7	0-0 0-0 0-1 0-3 0-2 0-1 0-0	2-4 2-4 0-0 0-0 0-0 0-0 0-0	5 3 0 1 0 2 0 3	1 3 2 2 1 3	6 6 2 3 1 5	2 1 2 0 1 1	2 4 0 0 1 0	16 14 0 2 6 6 8	1 3 1 1 3 0 0 4	1 0 0 0 1 2 0	1 1 1 0 5 2 0	1 1 0 0 0 0 0 0 1	0 0 0 1 0 0	19 19 21 22 5 12 11 12	FT% 2 <sup>nd</sup> FG% 3PT% FT% GM FG% 3PT% FT%	1-2 16-35 6-16 3-7 34-72 7-25 4-9	45.7 37.5 42.9 47.2 28.0 44.4
4 2 11 3 13 14 5 30	Cameron Matt Jamel Horton Eric Reed, Jr. Shakeel Moon Will McNair Jr. Tyler Stevensi Kimani Hamilt Shawn Jones,	thews F Jr. G e . on lon , Jr.	22:09 15:01 19:42 14:54 20:21 16:18 16:37 11:13 14:28	7-12 6-6 0-1 1-6 3-5 3-6 4-7 2-5 2-5	0-0 0-0 0-1 0-3 0-2 0-1 0-0 0-1 1-3	2-4 0-0 0-0 0-0 0-0 0-0 0-0	5 3 0 1 0 2 0 3 2	1 3 2 2 1 3 1 2 2	6 6 2 3 1 5 1 5 4	2 1 2 0 1 1 0 2 1	2 4 0 0 1 0 1 1	16 14 0 2 6 6 8 4 5	1 3 1 1 3 0 0 4 1	1 0 0 0 1 2 0 1 0	1 1 1 0 5 2 0 1	1 1 0 0 0 0 0 1 2	0 0 0 1 0 0 0 0	19 19 21 22 5 12 11 12 15	FT% 2 <sup>nd</sup> FG% 3PT% FT% GM FG% 3PT% FT%	1-2 16-35 6-16 3-7 34-72 7-25 4-9	50 45.7 37.5 42.9 47.2 28.0 44.4
4 2 11 3 13 14 5 30 21	Cameron Matt Jamel Horton Eric Reed, Jr. Shakeel Moon Will McNair Jr. Tyler Stevensi Kimani Hamilt Shawn Jones, Martavious Ru	thews F G G G G G G G G G G G G G G G G G G	22:09 15:01 19:42 14:54 20:21 16:18 16:37 11:13 14:28 11:30	7-12 6-6 0-1 1-6 3-5 3-6 4-7 2-5 2-5 0-4	0-0 0-0 0-1 0-3 0-2 0-1 0-0 0-1 1-3 0-3	2-4 0-0 0-0 0-0 0-0 0-0 0-0 0-0	5 3 0 1 0 2 0 3 2	1 3 2 2 1 3 1 2 2	6 6 2 3 1 5 1 5 4	2 1 2 0 1 1 0 2 1	2 4 0 0 1 0 1 1 0	16 14 0 2 6 6 8 4 5	1 3 1 1 3 0 0 4 1 0	1 0 0 0 1 2 0 1 0	1 1 1 0 5 2 0 1 1	1 1 0 0 0 0 0 1 2	0 0 0 1 0 0 0 0	19 19 21 22 5 12 11 12 15 5	FT% 2 <sup>nd</sup> FG% 3PT% FT% GM FG% 3PT% FT%	1-2 16-35 6-16 3-7 34-72 7-25 4-9	50 45.7 37.5 42.9 47.2 28.0 44.4
4 2 11 3 13 14 5 30 21 12	Cameron Matt Jamel Horton Eric Reed, Jr. Shakeel Moor Will McNair Jr. Tyler Stevens Kimani Hamilt Shawn Jones, Martavious Ru KeShawn Mur	Fithews F G G G G G G G G G G G G G G G G G G	22:09 15:01 19:42 14:54 20:21 16:18 16:37 11:13 14:28 11:30 08:22	7-12 6-6 0-1 1-6 3-5 3-6 4-7 2-5 2-5 0-4 0-2	0-0 0-0 0-1 0-3 0-2 0-1 0-0 0-1 1-3 0-3 0-2	2-4 2-4 0-0 0-0 0-0 0-0 0-0 0-0 0-0 0-0	5 3 0 1 0 2 0 3 2 1 0	1 3 2 2 1 3 1 2 2 0 2	6 6 2 3 1 5 1 5 4 1 2	2 1 2 0 1 1 0 2 1 1 1	2 4 0 0 1 0 1 1 0 1	16 14 0 2 6 6 8 4 5 0	1 3 1 1 3 0 0 4 1 0 2	1 0 0 0 1 2 0 1 0 0	1 1 1 0 5 2 0 1 1 1	1 1 0 0 0 0 0 1 2 0	0 0 0 1 0 0 0 1 0	19 19 21 22 5 12 11 12 15 5 7	FT% 2 <sup>nd</sup> FG% 3PT% FT% GM FG% 3PT% FT%	1-2 16-35 6-16 3-7 34-72 7-25 4-9	50 45.7 37.5 42.9 47.2 28.0 44.4
4 2 11 3 13 14 5 30 21 12 15	Cameron Matt Jamel Horton Eric Reed, Jr. Shakeel Moor Will McNair Jr. Tyler Stevens Kimani Hamilt Shawn Jones, Martavious Ru. KeShawn Mur Justin Rumph	thews F  Jr. G  e  . on on on ylr. Jr. usssell	22:09 15:01 19:42 14:54 20:21 16:18 16:37 11:13 14:28 11:30 08:22 01:33	7-12 6-6 0-1 1-6 3-5 3-6 4-7 2-5 2-5 0-4 0-2 2-2	0-0 0-0 0-1 0-3 0-2 0-1 0-0 0-1 1-3 0-3 0-2 2-2	2-4 2-4 0-0 0-0 0-0 0-0 0-0 0-0 0-0 0-0	5 3 0 1 0 2 0 3 2 1 0	1 3 2 2 1 3 1 2 2 0 2	6 6 2 3 1 5 1 5 4 1 2 0	2 1 2 0 1 1 0 2 1 1 1 0 0	2 4 0 0 1 0 1 1 0 1 1 0	16 14 0 2 6 6 8 4 5 0 6	1 3 1 1 3 0 0 4 1 0 2 0	1 0 0 0 1 2 0 1 0 0 0	1 1 1 0 5 2 0 1 1 1 0 0	1 1 0 0 0 0 0 1 2 0 1	0 0 0 0 0 0 0 0 0 0 0 0 0 0 0 0 0 0 0 0	19 19 21 22 5 12 11 12 15 5 7 6	FT% 2 <sup>nd</sup> FG% 3PT% FT% GM FG% 3PT% FT%	1-2 16-35 6-16 3-7 34-72 7-25 4-9	50 45.7 37.5 42.9 47.2 28.0 44.4
4 2 11 3 13 14 5 30 21 12 15 25	Cameron Matt Jamel Horton. Eric Reed, Jr. Shakeel Moor Will McNair Jr Tyler Stevens: Kimani Hamilt Shawn Jones, Martavious Ru KeShawn Mur Justin Rumph Isaac Stansbu	thews F  Jr. G  e  . on on on ylr. Jr. usssell	22:09 15:01 19:42 14:54 20:21 16:18 16:37 11:13 14:28 11:30 08:22	7-12 6-6 0-1 1-6 3-5 3-6 4-7 2-5 2-5 0-4 0-2	0-0 0-0 0-1 0-3 0-2 0-1 0-0 0-1 1-3 0-3 0-2	2-4 2-4 0-0 0-0 0-0 0-0 0-0 0-0 0-0 0-0	5 3 0 1 0 2 0 3 2 1 0	1 3 2 2 1 3 1 2 2 0 2	6 6 2 3 1 5 1 5 4 1 2 0	2 1 2 0 1 1 0 2 1 1 1	2 4 0 0 1 0 1 1 0 1	16 14 0 2 6 6 8 4 5 0	1 3 1 1 3 0 0 4 1 0 2	1 0 0 0 1 2 0 1 0 0	1 1 1 0 5 2 0 1 1 1	1 1 0 0 0 0 0 1 2 0	0 0 0 1 0 0 0 1 0	19 19 21 22 5 12 11 12 15 5 7	FT% 2 <sup>nd</sup> FG% 3PT% FT% GM FG% 3PT% FT%	1-2 16-35 6-16 3-7 34-72 7-25 4-9	45.7 37.5 42.9 47.2 28.0 44.4
4 2 11 3 13 14 5 30 21 12 15 25 Team	Cameron Matt Jamel Horton. Eric Reed, Jr. Shakeel Moor Will McNair Jr. Tyler Stevens: Kimani Hamilt Shawn Jones, Martavious Ru KeShawn Mur KeShawn Rungh Justin Rungh Isaac Stansbu	thews F  Jr. G  e  . on on on ylr. Jr. usssell	22:09 15:01 19:42 14:54 20:21 16:18 16:37 11:13 14:28 11:30 08:22 01:33	7-12 6-6 0-1 1-6 3-5 3-6 4-7 2-5 2-5 0-4 0-2 2-2 0-0	0-0 0-0 0-1 0-3 0-2 0-1 0-0 0-1 1-3 0-3 0-2 2-2 0-0	2-4 2-4 0-0 0-0 0-0 0-0 0-0 0-0 0-0 0-0 0-0	5 3 0 1 0 2 0 3 2 1 0 0 0 0	1 3 2 2 1 3 1 2 2 0 2 0 0	6 6 2 3 1 5 1 5 4 1 2 0 0	2 1 2 0 1 1 0 2 1 1 1 0 0	2 4 0 0 1 0 0 1 1 0 0 1 1 0 1	16 14 0 2 6 6 6 8 4 5 0 6 0 0	1 3 1 1 3 0 0 4 1 0 2 0 0	1 0 0 0 1 2 0 1 0 0 0 0 0	1 1 0 5 2 0 1 1 1 0 0 0 0	1 1 0 0 0 0 0 1 2 0 1 0 0	0 0 0 0 0 0 0 0 0 0 0 0	19 19 21 22 5 12 11 12 15 5 7 6	FT% 2 <sup>nd</sup> FG% 3PT% FT% GM FG% 3PT% FT%	1-2 16-35 6-16 3-7 34-72 7-25 4-9	50 45.7 37.5 42.9 47.2 28.0 44.4
4 2 11 3 13 14 5 30 21 12 15 25	Cameron Matt Jamel Horton. Eric Reed, Jr. Shakeel Moor Will McNair Jr. Tyler Stevens: Kimani Hamilt Shawn Jones, Martavious Ru KeShawn Mur KeShawn Rungh Justin Rungh Isaac Stansbu	thews F  Jr. G  e  . on on on ylr. Jr. usssell	22:09 15:01 19:42 14:54 20:21 16:18 16:37 11:13 14:28 11:30 08:22 01:33	7-12 6-6 0-1 1-6 3-5 3-6 4-7 2-5 2-5 0-4 0-2 2-2	0-0 0-0 0-1 0-3 0-2 0-1 0-0 0-1 1-3 0-3 0-2 2-2 0-0	2-4 2-4 0-0 0-0 0-0 0-0 0-0 0-0 0-0 0-0 0-0	5 3 0 1 0 2 0 3 2 1 0 0 0 0	1 3 2 2 1 3 1 2 2 0 2 0 0	6 6 2 3 1 5 1 5 4 1 2 0	2 1 2 0 1 1 0 2 1 1 1 0 0	2 4 0 0 1 0 0 1 1 0 0 1 1 0 1	16 14 0 2 6 6 8 4 5 0 6 0	1 3 1 1 3 0 0 4 1 0 2 0 0	1 0 0 0 1 2 0 1 0 0 0 0 0 0 1 0 0 0 0 0	1 1 1 1 0 5 2 0 1 1 1 0 0 0	1 1 0 0 0 0 0 1 2 0 1 0 0	0 0 0 0 1 0 0 0 0 0 0 0 0 0 0 0 0 0 0 0	19 19 21 22 5 12 11 12 15 5 7 6 6	PT% 2nd FG% 3PT% FT% GM FG% 3PT% FT% Dead 8	1-2 16-35 6-16 3-7 34-72 7-25 4-9	45.7 37.5 42.9 47.2 28.0 44.4
4 2 11 3 13 14 5 30 21 12 15 25 Team	Cameron Matt Jamel Horton. Eric Reed, Jr. Shakeel Moor Will McNair Jr. Tyler Stevens: Kimani Hamilt Shawn Jones, Martavious Ru KeShawn Mur KeShawn Rungh Justin Rungh Isaac Stansbu	thews F G G G G G G G G G G G G G G G G G G	22:09 15:01 19:42 14:54 20:21 16:18 16:37 11:13 14:28 11:30 08:22 01:33 01:33	7-12 6-6 0-1 1-6 3-5 3-6 4-7 2-5 2-5 0-4 0-2 2-2 0-0	0-0 0-0 0-1 0-3 0-2 0-1 0-0 0-1 1-3 0-3 0-2 2-2 0-0	2-4 2-4 0-0 0-0 0-0 0-0 0-0 0-0 0-0 0-0 0-0 0	5 3 0 1 0 2 0 3 2 1 0 0 0 0 1 1 0 0 1 1 0 1 1 1 1 1 1 1	1 3 2 2 1 3 1 2 2 0 2 0 0	6 6 2 3 1 5 1 5 4 1 2 0 0 2	2 1 2 0 1 1 0 2 1 1 1 0 0 0	2 4 0 0 1 0 0 1 1 0 1 0 1 1 0 1	16 14 0 2 6 6 6 8 4 5 0 6 0 0	1 3 1 1 3 0 0 4 1 0 2 0 0	1 0 0 0 1 2 0 1 0 0 0 0 0 0 1 0 0 0 0 0	1 1 1 1 0 5 2 0 1 1 1 0 0 0	1 1 0 0 0 0 0 1 2 0 1 0 0	0 0 0 0 1 0 0 0 0 0 0 0 0 0 0 0 0 0 0 0	19 19 21 22 5 12 11 12 15 5 7 6	PT% 2nd FG% 3PT% FT% GM FG% 3PT% FT% Dead 8	1-2 16-35 6-16 3-7 34-72 7-25 4-9	45.7 37.5 42.9 47.2 28.0 44.4
4 2 11 3 13 14 5 30 21 12 15 25 Team	Cameron Matt Jamel Horton. Eric Reed, Jr. Shakeel Moor Will McNair Jr. Tyler Stevens. Kimani Hamilt Shawn Jones, Martavious Ru. KeShawn Martavious Ru. KeShawn Hamilt Justin Rumph Isaac Stansbu.	thews F Jr. G e on on on Jr.	22:09 15:01 19:42 14:54 20:21 16:18 16:37 11:13 14:28 11:30 08:22 01:33 01:33	7-12 6-6 0-1 1-6 3-5 3-6 4-7 2-5 2-5 0-4 0-2 2-2 0-0	0-0 0-0 0-1 0-3 0-2 0-1 1-3 0-3 0-2 2-2 0-0	2-4 2-4 0-0 0-0 0-0 0-0 0-0 0-0 0-0 0-0 0-0 1-1	5 3 0 1 0 2 0 3 2 1 0 0 0 1 0 1 0 1 0 0 0 0	1 3 2 2 1 3 1 2 2 0 2 0 0	6 6 2 3 1 5 1 5 4 1 2 0 0 2 47	2 1 2 0 1 1 1 0 2 1 1 1 0 0 1	2 4 0 0 1 0 0 1 1 0 1 1 0 1 1 1 1 1 1 1 1	16 14 0 2 6 6 8 4 5 0 0 6 0 79	1 3 1 1 3 0 0 4 1 0 2 0 0	1 0 0 0 1 2 0 1 0 0 0 0 0 1 1 6 6 6 7	1 1 1 0 5 2 0 1 1 1 1 0 0 0 0 1 1 1 1 0 0	1 1 0 0 0 0 0 1 2 0 1 0 0	0 0 0 0 1 0 0 0 0 0 0 0 0 0 0 0	19 19 21 22 5 12 11 12 15 5 7 6 6	PT% 2nd FG% 3PT% FT% GM FG% 3PT% FT% Dead 8	1-2 16-35 6-16 3-7 34-72 7-25 4-9	45.7 37.5 42.9 47.2 28.0 44.4
4 2 111 3 13 14 5 30 21 12 15 25 Team	Cameron Matt Jamel Horton. Eric Reed, Jr. Shakeel Moor Will McNair Jr. Tyler Stevens Kimani Hamilt Shawn Jones, Martavious Ru KeShawn Mur Justin Rumph Isaac Stansbun	Fithews F G G G G G G G G G G G G G G G G G G	22:09 15:01 19:42 14:54 20:21 16:18 16:37 11:13 14:28 11:30 08:22 01:33 01:33	7-12 6-6 0-1 1-6 3-5 3-6 4-7 2-5 2-5 0-4 0-2 2-2 0-0 34-72	0-0 0-0 0-1 0-3 0-2 0-1 1-3 0-3 0-2 2-2 0-0	2-4 2-4 0-0 0-0 0-0 0-0 0-0 0-0 0-0 0-0 0-0 1 1-1 4-9	5 3 0 1 0 2 0 3 2 1 0 0 0 1 0 1 0 1 0 0 0 0	1 3 2 2 1 3 1 2 2 0 2 0 0	6 6 2 3 1 5 1 5 4 1 2 0 0 2 47	2 1 2 0 1 1 0 2 1 1 1 0 0 2 1 1 1 0 0 0 0	2 4 0 0 1 0 0 1 1 0 1 0 1 1 0 1 1 0 1	16 14 0 2 6 6 8 4 5 0 0 6 0 79	1 3 1 1 3 0 0 4 1 0 2 0 0	1 0 0 0 1 2 0 0 0 0 0 0 1 0 0 0 0 0 0 0	1 1 1 0 5 2 0 1 1 1 1 0 0 0 0 1 1 1 1 0 0	1 1 0 0 0 0 0 1 2 0 1 0 0 0 0 0 0 0 0 0	0 0 0 0 1 0 0 0 0 0 0 0 0 0 0 0	19 19 21 22 5 12 11 12 15 5 7 6 6	PT% 2nd FG% 3PT% FT% GM FG% 3PT% FT% Dead 8	1-2 16-35 6-16 3-7 34-72 7-25 4-9	45.7 37.5 42.9 47.2 28.0 44.4
4 2 11 3 13 14 5 30 21 12 15 25 Team	Cameron Matt Jamel Horton. Eric Reed, 4, Shakeel Moon Will McNair Jr Tyler Stevens Kimani Hamilt Shawn Jones. Martavious R. KeShawn Mur Justin Rumph Isaac Stansbu In Isaac Stansbu Isaac Stansbu	Fithews F Fithew	22:09 15:01 19:42 14:54 20:21 16:18 16:37 11:13 14:28 11:30 08:22 01:33 01:33	7-12 6-6 0-1 1-6 3-5 3-6 4-7 2-5 2-5 0-4 0-2 2-2 0-0 34-72	0-0 0-0 0-1 0-3 0-2 0-1 0-0 0-1 1-3 0-3 0-2 2-2 0-0 7-25	2-4 2-4 0-0 0-0 0-0 0-0 0-0 0-0 0-0 0-0 0-0 0	5 3 0 1 0 2 0 3 2 1 0 0 0 0 1 1 0 0 1 0 0 0 0 0 0 0 0 0	1 3 2 2 1 3 1 2 2 0 0 0 0	6 6 2 3 1 5 1 5 4 1 2 0 0 2 2 47	2 1 2 0 1 1 1 0 2 1 1 1 1 0 0 1 1 1 1 1	2 4 0 0 1 0 0 1 1 0 1 0 1 1 0 1 1 0 1 1 0 1	16 14 0 2 6 6 8 4 5 0 0 6 0 79	1 3 1 1 3 0 0 4 1 1 0 2 0 0 0 1 18	1 0 0 0 1 2 0 0 0 0 0 0 1 6 Tech	1 1 1 0 5 2 0 1 1 1 1 0 0 0 0	1 1 0 0 0 0 0 0 0 1 2 0 1 0 0 0 0 0 0 0	0 0 0 1 0 0 0 0 0 0 0 0 0 0 0 0 0 0 0 0	19 19 21 22 5 12 11 12 15 5 7 6 6	PT% 2nd FG% 3PT% FT% GM FG% 3PT% FT% Dead 8	1-2 16-35 6-16 3-7 34-72 7-25 4-9	45.7 37.5 42.9 47.2 28.0 44.4
4 2 11 3 13 14 5 30 21 12 15 25 Team Total	Cameron Matt Jamel Horton. Eric Reed, M. Shakeel Moon Will McNair Jr. Tyler Stevens. Kimani Hamilt Shawn Jones. Martavious Ri. KeShawn Mur Justin Rumph Isaac Stansbu n iss est lead Scoring Run I Changes	Fithews F F F F F F F F F F F F F F F F F F F	22:09 15:01 19:42 14:54 20:21 16:18 16:37 11:13 14:28 11:30 08:22 01:33 01:33	7-12 6-6 0-1 1-6 3-5 3-6 4-7 2-5 2-5 0-4 0-2 2-2 0-0 34-72	0-0 0-0 0-1 0-3 0-2 0-1 0-0 0-1 1-3 0-3 0-2 2-2 0-0 7-25	2-4 2-4 0-0 0-0 0-0 0-0 0-0 0-0 0-0 0-0 0-1 4-9	5 3 0 1 0 2 0 3 2 1 0 0 0 1 1 0 1 0 1 0 0 1 1 0 0 0 0 0	1 3 2 2 1 3 1 2 2 0 2 0 0 1 26	6 6 2 3 1 5 1 5 4 1 2 0 0 2 2 47 USC 2 18 10	2 1 2 0 1 1 1 0 2 1 1 1 1 0 0 1 1 1 1 1	2 4 0 0 1 0 0 1 1 0 1 0 1 1 0 1 1 0 1	16 14 0 2 6 6 8 4 5 0 0 6 0 79	1 3 1 1 3 0 0 4 1 0 2 0 0	1 0 0 0 1 2 0 1 0 0 0 0 0 1 1 6 6 6 7	1 1 1 0 5 2 0 1 1 1 1 0 0 0 0	1 1 0 0 0 0 0 1 2 0 1 0 0 0 0 0 0 0 0 0	0 0 0 1 0 0 0 0 0 0 0 0 0 0 0 0 0 0 0 0	19 19 21 22 5 12 11 12 15 5 7 6 6	PT% 2nd FG% 3PT% FT% GM FG% 3PT% FT% Dead 8	1-2 16-35 6-16 3-7 34-72 7-25 4-9	45.7 37.5 42.9 47.2 28.0 44.4
4 2 11 3 13 14 5 30 21 12 15 25 Team Total	Cameron Matt Jamel Horton. Eric Reed, 4, Shakeel Moon Will McNair Jr Tyler Stevens Kimani Hamilt Shawn Jones. Martavious R. KeShawn Mur Justin Rumph Isaac Stansbu In Isaac Stansbu Isaac Stansbu	Fithews F F F F F F F F F F F F F F F F F F F	22:09 15:01 19:42 14:54 20:21 16:18 16:37 11:13 14:28 11:30 08:22 01:33 01:33	7-12 6-6 0-1 1-6 3-5 3-6 4-7 2-5 2-5 0-4 0-2 2-2 0-0 34-72	0-0 0-0 0-1 0-3 0-2 0-1 0-0 0-1 1-3 0-3 0-2 2-2 0-0 7-25	2-4 2-4 0-0 0-0 0-0 0-0 0-0 0-0 0-0 0-0 0-0 0	5 3 0 1 0 2 0 3 2 1 0 0 0 1 1 0 1 0 1 0 0 1 1 0 0 0 0 0	1 3 2 2 1 3 1 2 2 0 2 0 0 1 26	6 6 2 3 1 5 1 5 4 1 2 0 0 2 2 47	2 1 2 0 1 1 1 0 2 1 1 1 1 0 0 1 1 1 1 1	2 4 0 0 1 0 0 1 1 0 1 1 0 1 1 1 0 1 1	16 14 0 2 6 6 8 4 5 0 0 6 0 0 79	1 3 1 1 3 0 0 4 1 1 0 2 0 0 0 1 18	1 0 0 0 1 2 0 0 0 0 0 0 1 6 Tech	1 1 1 0 5 2 0 1 1 1 1 0 0 0	1 1 0 0 0 0 0 0 0 1 2 0 1 0 0 0 0 0 0 0	0 0 0 1 0 0 0 0 0 0 0 0 0 0 0 0 0 0 0 0	19 19 21 22 5 12 11 12 15 5 7 6 6	PT% 2nd FG% 3PT% FT% GM FG% 3PT% FT% Dead 8	1-2 16-35 6-16 3-7 34-72 7-25 4-9	45.7 37.5 42.9 47.2 28.0 44.4

# Game 5 • Mississippi State 58, Marquette 55 11/21/2022 • Fort Myers, Florida • Suncoast Credit Union Arena

# Official Basketball Box Score - Final Marquette at Mississippi St.

Marqu	Jette - 55		Hee	cora: 3-2															
NO.	Name		Min	FG M-A	3P M-A	FT M-A		bou DR	nds тот	Fo	uls FD	TP	AS	то	ST	Blo BS	CKS BA	+/-	15
12	Olivier-Maxence Prosper	F	33:20	1-6	1-4	2-4	2	7	9	3	3	5	0	4	4	1	0	-7	ıl
13	Oso Ighodaro	F	34:25	1-4	0-0	0-0	1	3	4	4	0	2	5	2	0	1	0	4	ıl
1	Kam Jones	G	31:09	6-14	2-10	0-1	0	1	1	4	2	14	2	2	1	0	0	1	2 <sup>n</sup>
4	Stevie Mitchell	G	23:15	3-5	1-3	1-1	0	1	1	2	1	8	0	1	1	0	0	-9	ı
11	Tyler Kolek	G	31:49	6-11	4-6	0-0	1	3	4	3	0	16	2	5	0	0	0	-7	ı
23	David Joplin		19:45	0-5	0-4	2-2	0	4	4	2	2	2	0	2	0	0	0	3	GI
5	Chase Ross		11:04	0-1	0-1	0-0	0	2	2	0	1	0	0	0	1	0	0	-6	i II
22	Sean Jones		13:25	4-4	0-0	0-0	0	1	1	1	1	8	0	0	0	0	0	6	ıl
21	Ben Gold		01:48	0-1	0-0	0-0	0	0	0	0	0	0	0	0	0	0	1	0	_
Tear	n					•	1	3	4			0		0					ı
Tota	le			21-51	8,28	5.8	5	25	30	19	10	55	Q	16	7	2	1	-3	

Sho	oting By P	eriod
1 <sup>st</sup> FG9	6 7-23	30.4%
3PT	% 2-14	14.3%
FT%	1-1	100%
2 <sup>nd</sup> FG <sup>9</sup>	6 14-28	50.0%
3РТ	% 6-14	42.9%
FT9	6 4-7	57.1%
GM FG	6 21-51	41.2%
3PT	% 8-28	28.6%
FT9	5-8	62.5%
De	ad Ball Reb	ounds: 1.

Missi	ssippi St 58		Re	cord: 5-	0													
				FG	3P	FT	Re	bou	ınds	Fo	uls	TP	40	то	ет	Blo	cks	+/-
NO.	Name		Min	M-A	M-A	M-A	OR	DR	TOT	PF	FD	110	МЭ	10	31	BS	BA	+/-
0	D.J. Jeffries	F	27:58	1-5	0-2	0-2	0	4	4	0	1	2	0	2	0	0	0	3
1	Tolu Smith	F	29:18	3-8	0-0	1-6	4	12	16	1	6	7	6	4	1	0	0	3
4	Cameron Matthews	F	29:38	3-5	0-0	1-1	5	2	7	2	3	7	2	1	2	0	1	5
10	Dashawn Davis	G	26:33	4-6	1-2	3-4	1	0	1	1	2	12	1	3	1	0	0	7
11	Eric Reed, Jr.	G	23:34	3-5	3-5	6-7	0	2	2	2	3	15	0	0	0	0	0	5
14	Tyler Stevenson		10:22	1-4	0-0	0-0	1	2	3	1	0	2	1	0	1	0	0	-2
3	Shakeel Moore		21:56	3-12	2-3	0-1	0	2	2	2	4	8	0	2	3	0	0	3
2	Jamel Horton Jr.		13:27	0-5	0-2	0-0	0	0	0	0	0	0	3	1	1	0	1	-4
13	Will McNair Jr.		11:10	2-5	1-2	0-0	2	2	4	1	0	5	0	1	2	1	0	-2
5	Kimani Hamilton		06:04	0-0	0-0	0-0	0	1	1	0	0	0	0	1	0	0	0	-3
ter.			•		•		-	_	_			-					_	_

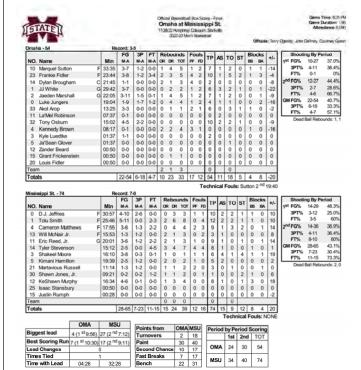
	Shooti	ng By Pe	riod
1 <sup>st</sup>	FG%	9-27	33.3%
	зрт%	4-10	40.0%
	FT%	1-4	25%
2 <sup>nd</sup>	FG%	11-28	39.3%
	3PT%	3-6	50.0%
	FT%	10-17	58.8%
GM	FG%	20-55	36.4%
	3PT%	7-16	43.8%
	FT%	11-21	52.4%

	`Marq	MSU
Biggest lead	4 (2 <sup>nd</sup> 7:29)	10 (1 <sup>st</sup> 4:10)
Best Scoring Run	9(2 <sup>nd</sup> 18:16)	7(1 <sup>st</sup> 17:43)
Lead Changes	- 1	7
Times Tied		5
Time with Lead	07:11	30:30

ints from	`Marq	MSU	Period by Period Scor									
rnovers	18	15	Г		1st	2nd	TOT					
int	24	22		Marg	į	38	55					
cond Chance	0	12		marq	17	38	55					
st Breaks	7	7	П	MSU	23	2E	58					
nch	10	15	1.	1130	23	33	30					

42 10 19 58 13 16 11 1 2 3

# Game 7 • Mississippi State 74, Omaha 54 11/28/2022 • Starkville, Mississippi • Humphrey Coliseum



# Game 6 • Mississippi State 52, Utah 49 11/23/2022 • Fort Myers, Florida • Suncoast Credit Union Arena



# Official Basketball Box Score - Final Utah at Mississippi St. Suncoast Credit Union Arena, Fort Myers, Fla. 2022-23 Men's Basketball

Utah -	- 49	R	cord: 4	2																
			FG	3P	FT	Re	bou	ınds	Fo	uls	TP	•	то	ОТ.	Blo	cks	+/-	Shooti	ng By Pe	eriod
NO.	Name	Min	M-A	M-A	M-A	OR	DR	TOT	PF	FD	IP	AS	10	51	BS	BA	+/-	1 <sup>st</sup> FG%	7-20	35.0%
1	Ben Carlson	F 23:26	4-6	1-2	1-2	2	2	4	4	3	10	0	0	0	0	0	8	3PT%	1-5	20.0%
35	Branden Carlson	26:45	0-6	0-1	0-0	1	7	8	3	1	0	1	5	0	0	2	-11	FT%	6-10	60%
10	Marco Anthony	32:51	3-9	0-0	4-8	2	6	8	1	5	10	1	1	0	1	2	-2	2 <sup>nd</sup> FG%	10-32	31.3%
25	Rollie Worster	32:26	3-6	0-2	0-0	0	9	9	2	2	6	3	1	0	0	0	-2	3PT%	3-14	21.4%
55	Gabe Madsen	29:40	2-14	2-10	2-2	1	1	2	2	2	8	2	3	0	1	2	-5	FT%	5-8	62.5%
0	Gavin Baxter	09:44	1-1	0-0	2-2	1	0	1	0	1	4	0	0	0	0	0	-4	GM FG%	17-52	32.7%
11	Wilguens Jr. Exacte	04:23	1-1	0-0	0-0	0	1	1	0	1	2	0	1	0	0	0	1	3PT%	4-19	21.1%
20	Lazar Stefanovic	19:28	1-6	1-4	2-2	0	1	1	0	1	5	2	2	0	0	0	0	FT%	11-18	61.1%
2	Mike Saunders Jr.	03:57	0-1	0-0	0-0	0	1	1	1	0	0	0	1	0	0	0	1	Dead	Ball Rebo	ounds: 3. 0
13	Keba Keita	17:20	2-2	0-0	0-2	3	4	7	3	2	4	0	0	0	1	0	-1			
Tear	n					3	4	7			0		0							
Tota	ls		17-52	4-19	11-18	13	36	49	16	18	49	9	14	0	3	6	-3			

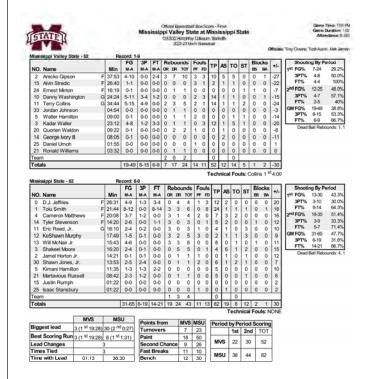
Missi	ssippi St 52		Red	ord: 6-0	)														
				FG	3P	FT	Re	bou	ınds	Fo	uls	TP	AS	то	СТ	Blo	cks	+/-	Г
NO.	Name		Min	M-A	M-A	M-A	OR	DR	TOT	PF	FD	115	AS	10	31	BS	BA	+/-	1
0	D.J. Jeffries	F	32:29	4-12	2-5	0-2	3	4	7	0	1	10	2	1	1	2	0	9	
1	Tolu Smith	F	36:01	5-10	0-0	6-10	7	9	16	3	8	16	0	3	1	2	1	6	
4	Cameron Matthews	F	29:23	1-7	0-4	3-3	1	3	4	4	5	5	3	1	1	1	1	4	2
10	Dashawn Davis	G	34:38	6-11	6-9	0-1	1	2	3	2	2	18	2	0	4	1	0	9	
11	Eric Reed, Jr.	G	24:09	1-11	1-11	0-0	0	1	1	1	0	3	0	1	0	0	1	11	
2	Jamel Horton Jr.		06:23	0-1	0-1	0-0	0	0	0	2	0	0	0	0	0	0	0	-5	c
3	Shakeel Moore		22:49	0-10	0-7	0-0	2	2	4	2	0	0	3	0	1	0	0	-9	
14	Tyler Stevenson		07:13	0-3	0-0	0-0	0	0	0	1	0	0	0	0	0	0	0	-5	
5	Kimani Hamilton		01:19	0-1	0-1	0-0	0	0	0	2	0	0	0	0	0	0	0	0	_
13	Will McNair Jr.		05:36	0-1	0-0	0-0	1	2	3	1	0	0	0	0	0	0	0	-5	
Tean	n						4	3	7			0		0					
Tota	ls			17-67	9-38	9-16	19	26	45	18	16	52	10	6	8	6	3	3	

Shooti	ng By Pe	riod
1st FG%	9-38	23.7%
3PT%	3-19	15.8%
FT%	4-6	66.7%
2 <sup>nd</sup> FG%	8-29	27.6%
3PT%	6-19	31.6%
FT%	5-10	50%
GM FG%	17-67	25.4%
3PT%	9-38	23.7%
FT%	9-16	56.3%
Dead	Ball Rebo	unds: 2, 0

	UTAH	MISS	l
Biggest lead	5 (2 <sup>nd</sup> 11:23)	8 (1 <sup>st</sup> 6:48)	
Best Scoring Run	11(2 <sup>nd</sup> 15:14)	8(1 <sup>st</sup> 17:11)	
Lead Changes	5		
Times Tied	4		
Time with Lead	11:20	24:43	

UIAII	MISS	Period b	y Per	riod S	coring
5	10		1st	2nd	TOT
22	14		~	-00	49
13	16	UIAH	21	28	49
8	2		or.	0.7	52
15	0	MISS	25	2/	52
	13	22 14 13 16 8 2	5 10 22 14 13 16 8 2 MISS	5 10 22 14 13 16 8 2 MISS 25	5 10 1st 2nd 22 14 13 16 UTAH 21 28 8 2 MISS 25 27

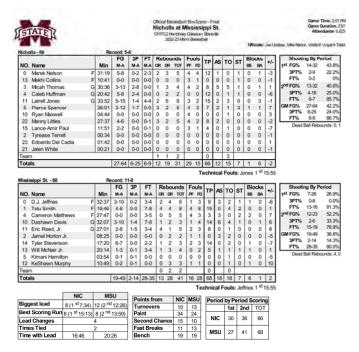
# Game 8 • Mississippi State 82, Mississippi Valley State 52 12/03/2022 • Starkville, Mississippi • Humphrey Coliseum



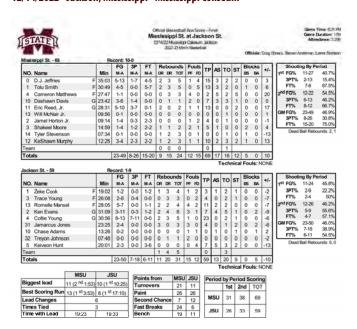
# Game 9 • No. 23 Mississippi State 69, Minnesota 51 12/11/2022 • Minneapolis, Minnesota • Williams Arena



## Game 11 • No. 17 Mississippi State 68, Nicholls 66 12/17/2022 • Starkville, Mississippi • Humphrey Coliseum



# Game 10 • No. 17 Mississippi State 69, Jackson State 59 12/14/2022 • Jackson, Mississippi • Mississippi Coliseum



# Game 12 • Drake 58, No. 15 Mississippi State 52 12/20/2022 • Lincoln, Nebraska • Pinnacle Bank Arena

NC.	ZAA						Mis	sissi 22 Pinn	opi cle B	St. a1 Bank An Basissippi	Dral	ke								Game Di Atten	ime: 5:00 Pi uration: 1:4 dance: 2,52
Missi	ssippi St 52		Rei	cord: 11	-1										Of	licials	: Kipp I	Gssinger, Jo	b Ha	rtness, Di	arron Georg
				FG	3P	FT	Reb	ound	s F	Fouls	тр	AS	то	ST	Blo	cks	,	Sh	ootir	ng By P	eriod
NO.	Name		Min	M-A	M-A	M-A	OR I	R TO	ТР	PF FD	IP	AS	10	51	BS	BA	+/-	1 <sup>st</sup> FG	%	13-32	40.6%
0	D.J. Jeffries	F	35:10	1-7	1-2	0-0	0	8 8	*	3 0	3	2	6	1	0	0	-4	3P	<b>Г</b> %	5-13	38.5%
1	Tolu Smith	F	30:41	4-6	0-0	1-3	1	5 6	-	4 2	9	1	1	0	0	2	-9	FT	%	0-1	0%
4	Cameron Mat	thews F	19:03	2-8	0-2	2-2	2	4 6	4	4 2	6	0	4	0	0	0	7	2 <sup>nd</sup> FG	%	7-20	35.0%
10	Dashawn Dav		30:12	4-9	1-3	0-0	0	1 1	1 2	2 2	9	3	2	0	0	0	-7	3P	<b>Г</b> %	2-6	33.3%
11	Eric Reed, Jr.	G	35:07	4-11	3-7	0-0	1	2 3		1 1	11	1	0	0	0	0	-12	FT	%	5-8	62.5%
	Jamel Horton		13:31	0-2	0-1	0-0		1 1		0 0	0	3	1	0	0	0	-1	GM FG	%	20-52	38.5%
	Tyler Stevens		10:51	1-2	0-0	1-2		1 2		0 1	3	1	1	0	0	0	-12	3P		7-19	36.8%
	KeShawn Mui		16:06	3-5	2-4	1-2		1 2		1 1	9	1	2	1	0	0	5	FT	%	5-9	55.6%
13	Will McNair Jr	r.	09:19	1-2	0-0	0-0		2 3	(	0 0	2	0	0	0	0	0	3	D	ead l	Ball Reb	ounds: 1, 0
Tean	n						2	2 4			0		0								
				20-52	7 10	5-9	9 :	27 38		15 9	52	12	17	2	0	2	-6				
Tota			Rei	cord: 9-3	3								echr		Fou	ls::N	ONE				
Orake			Red			FT M-A	Re	boun	is	Fouls	ТР		TO	nical	Fou			Sh 1st FG		ng By P 8-28	eriod 28.6%
Drake	- 58	) F		cord: 9-3	3P	FT	Re	bound DR T	is or	Fouls	ТР	Т		nical	Fou	ls::N	ONE		%	,	
Drake	- 58 . Name	F G	Min 24:02	FG M-A	3P M-A	FT M-A	Re OR	bound DR T	is or	Fouls	ТР	AS	то	ST	Blo BS	ls::N cks	ONE	1 <sup>st</sup> FG	96 196	8-28	28.6%
NO.	- 58  Name  Darnell Brodie	G G	Min 24:02 26:51 30:18	FG M-A 0-1	3P M-A 0-0	FT M-A	Re OR	bound DR T 3 1	is or 6	Fouls  PF FC  2 0  0 0  0 2	0 5 19	AS 1	то	ST 0	Blo BS 0	cks BA	+/- -1 -1	1 <sup>st</sup> FG 3P	% 1% %	8-28 5-15	28.6% 33.3%
NO. 51 0 1 3	- 58  Name  Darnell Brodie  D.J. Wilkins  Roman Penn  Garrett Sturtz	G G	Min 24:02 26:51 30:18 32:43	0-1 2-7 7-12 1-4	3P M-A 0-0 1-6 1-2 0-0	FT M-A 0-0 0-0 4-4 0-0	Re OR 3 0 0 0 2	bound DR T 3 1 3 7	is or 6 1 3	Fouls  PF FC  2 0  0 0  0 2  1 5	0 5 19 2	1 2	TO 3 1 1	ST 0 2 2	Blo BS 0	DCKS BA 0 0 0	+/- -1 -1 11 -3	1 <sup>st</sup> FG 3P'	% 1% % %	8-28 5-15 2-2	28.6% 33.3% 100%
NO. 51 0 1 3 12	Darnell Brodie D.J. Wilkins Roman Penn Garrett Sturtz Tucker DeVrie	G G G	Min 24:02 26:51 30:18 32:43 31:57	FG M-A 0-1 2-7 7-12 1-4 5-15	3P M-A 0-0 1-6 1-2 0-0 3-10	0-0 0-0 4-4 0-0 2-2	Re OR 3 0 0 2 2 2	3 1 3 7 3	is or 6 1 3 9	Fouls  PF FC  2 0  0 0  0 2  1 5  4 7	0 5 19 2	1 2 3 0 1	TO 3 1 1 1 2	ST 0 2 2 0 2	Bio BS 0 0 0 0	0 0 0 0 0	+/1 -1 11 -3	1 <sup>st</sup> FG 3P' FT' 2 <sup>nd</sup> FG	% 1% % % 1%	8-28 5-15 2-2 13-30	28.6% 33.3% 100% 43.3%
NO. 51 0 1 3 12 14	- 58  Name  Darnell Brodie  D.J. Wilkins  Roman Penn  Garrett Sturtz  Tucker DeVrie  Sardaar Calho	G G G es G oun	Min 24:02 26:51 30:18 32:43 31:57 28:05	FG M-A 0-1 2-7 7-12 1-4 5-15 6-14	3P M-A 0-0 1-6 1-2 0-0 3-10 5-11	0-0 0-0 4-4 0-0 2-2 0-0	Re OR 3 0 0 2 2 2 1 1	DR T 3 1 3 7 3 2	is or 6 1 3 9	Fouls PF FC 2 0 0 0 0 2 1 5 4 7 1 0	0 5 19 2 15	1 2 3 0 1 0	TO 3 1 1 1 2 4	ST 0 2 2 0 2 0	Bid BS 0 0 0 0 1	0 0 0 0 0	+/- -1 -1 11 -3 19	1st FG 3P' FT' 2nd FG 3P' FT' GM FG	% 1% % 1% 1% 1% %	8-28 5-15 2-2 13-30 5-17 4-4 21-58	28.6% 33.3% 100% 43.3% 29.4% 100% 36.2%
NO. 51 0 1 3 12 14 35	Name Darnell Brodie D.J. Wilkins Roman Penn Garrett Sturtz Tucker DeVrie Sardaar Calhe Eric Northwea	G G G es G bun	Min 24:02 26:51 30:18 32:43 31:57 28:05 12:39	Cord: 9-3 FG M-A 0-1 2-7 7-12 1-4 5-15 6-14 0-1	3P M-A 0-0 1-6 1-2 0-0 3-10 5-11 0-0	FT M-A 0-0 0-0 4-4 0-0 2-2 0-0	Re OR 3 0 0 0 2 2 1 1 0	3 1 3 7 3 2 2	is 3 1 3 9 5 3 3	Fouls  PF FC  2 0  0 0  0 2  1 5  4 7  1 0  1 1	0 5 19 2 15 17 0	AS 1 2 3 0 1 0 2	TO 3 1 1 1 2 4 1	ST 0 2 2 0 2 0 0	Blo BS 0 0 0 0 1 1 0	0 0 0 0 0 0	+/1 -1 11 -3 19 5	1 <sup>st</sup> FG 3P' FT' 2 <sup>nd</sup> FG 3P' FT' GM FG 3P'	% 1% % 1% 1% 1% 1%	8-28 5-15 2-2 13-30 5-17 4-4 21-58 10-32	28.6% 33.3% 100% 43.3% 29.4% 100% 36.2% 31.3%
NO. 51 0 1 3 12 14 35 4	P-58  Name  Darnell Brodie D.J. Wilkins Roman Penn Garrett Sturtz Tucker DeVric Saric Northwea Conor Enright	G G G es G oun	Min 24:02 26:51 30:18 32:43 31:57 28:05 12:39 10:17	record: 9-3 FG M-A 0-1 2-7 7-12 1-4 5-15 6-14 0-1 0-4	3P M-A 0-0 1-6 1-2 0-0 3-10 5-11 0-0 0-3	0-0 0-0 4-4 0-0 2-2 0-0 0-0	Re OR 3 0 0 0 2 2 1 1 0 0 1	DR T 3 1 3 7 3 2 2	is 5 1 3 9 5 3 2 3	Fouls  PF FC  2 0  0 0  0 2  1 5  4 7  1 0  1 1  0 0	0 5 19 2 15 17 0	1 2 3 0 1 0 2 3	TO 3 1 1 1 2 4 1	ST 0 2 2 0 0 0 0 0	Bio BS 0 0 0 0 1 1 0 0	0 0 0 0 0 0 0	+/1 -1 11 -3 19 5 -5	1st FG 3P' FT' 2nd FG 3P' FT' GM FG 3P' FT'	% 196 % 196 196 % 96 196 196	8-28 5-15 2-2 13-30 5-17 4-4 21-58 10-32 6-6	28.6% 33.3% 100% 43.3% 29.4% 100% 36.2% 31.3% 100.0%
NO. 51 0 1 3 12 14 35 4 24	P-58  Name  Darnell Brodie DJ. Wilkins Roman Penn Garrett Sturtz Tucker DeVris Sardaar Calho Eric Northwea Conor Enright Nate Ferguso	G G G es G oun	Min 24:02 26:51 30:18 32:43 31:57 28:05 12:39	Cord: 9-3 FG M-A 0-1 2-7 7-12 1-4 5-15 6-14 0-1	3P M-A 0-0 1-6 1-2 0-0 3-10 5-11 0-0	FT M-A 0-0 0-0 4-4 0-0 2-2 0-0	Re OR 3 0 0 2 2 1 1 0 1 1	DR T 3 1 3 7 3 2 2 0	6 11 3 9 5 3 3 2 3	Fouls  PF FC  2 0  0 0  0 2  1 5  4 7  1 0  1 1	0 5 19 2 15 17 0 0	AS 1 2 3 0 1 0 2	TO 3 1 1 1 2 4 1 0	ST 0 2 2 0 2 0 0	Blo BS 0 0 0 0 1 1 0	0 0 0 0 0 0	+/1 -1 11 -3 19 5	1st FG 3P' FT' 2nd FG 3P' FT' GM FG 3P' FT'	% 196 % 196 196 % 96 196 196	8-28 5-15 2-2 13-30 5-17 4-4 21-58 10-32 6-6	28.6% 33.3% 100% 43.3% 29.4% 100% 36.2% 31.3%
NO. 51 0 1 3 12 14 35 4 24 Team	Darnell Brodie D.J. Wilkins Roman Penn Garrett Sturtz Tucker DeVris Sardaar Calho Eric Northwee Conor Enright Nate Ferguson	G G G es G oun	Min 24:02 26:51 30:18 32:43 31:57 28:05 12:39 10:17	ord: 9-3 FG M-A 0-1 2-7 7-12 1-4 5-15 6-14 0-1 0-4	3P M-A 0-0 1-6 1-2 0-0 3-10 5-11 0-0 0-3 0-0	FT M-A 0-0 0-0 4-4 0-0 2-2 0-0 0-0 0-0	Re OR 3 0 0 0 2 2 1 1 0 0 1 1 1 0 0	DR T 3 1 3 7 3 2 2 2 0 3	is 5 1 3 9 5 3 3 1	Fouls  PF FC  2 0  0 0  0 2  1 5  4 7  1 0  1 1  0 0  0 0	5 19 2 15 17 0 0 0	AS 1 2 3 0 1 0 2 3 0	TO 3 1 1 1 2 4 1 0 0 0	ST 0 2 2 0 0 0 0 0	Bid Bs 0 0 0 0 1 1 0 0 0 0	0 0 0 0 0 0 0 0	+/1 -1 11 -3 19 5 5 -5 0	1st FG 3P' FT' 2nd FG 3P' FT' GM FG 3P' FT'	% 196 % 196 196 % 96 196 196	8-28 5-15 2-2 13-30 5-17 4-4 21-58 10-32 6-6	28.6% 33.3% 100% 43.3% 29.4% 100% 36.2% 31.3% 100.0%
NO. 51 0 1 3 12 14 35 4 24	Darnell Brodie D.J. Wilkins Roman Penn Garrett Sturtz Tucker DeVris Sardaar Calho Eric Northwee Conor Enright Nate Ferguson	G G G es G oun	Min 24:02 26:51 30:18 32:43 31:57 28:05 12:39 10:17	record: 9-3 FG M-A 0-1 2-7 7-12 1-4 5-15 6-14 0-1 0-4	3P M-A 0-0 1-6 1-2 0-0 3-10 5-11 0-0 0-3	FT M-A 0-0 0-0 4-4 0-0 2-2 0-0 0-0 0-0	Re OR 3 0 0 0 2 2 1 1 0 0 1 1 1 0 0	DR T 3 1 3 7 3 2 2 2 0 3	is 5 1 3 9 5 3 3 1	Fouls  PF FC  2 0  0 0  0 2  1 5  4 7  1 0  1 1  0 0	5 19 2 15 17 0 0 0	AS 1 2 3 0 1 0 2 3 0 1 12	TO 3 1 1 1 2 4 1 0 0 1 13	ST 0 2 2 0 0 0 0 0 0	Blo	0 0 0 0 0 0 0 0 0 0 0 0 0 0 0 0 0 0 0	+/1 -1 11 -3 19 5 5 -5 0	1st FG 3P' FT' 2nd FG 3P' FT' GM FG 3P' FT'	% 196 % 196 196 % 96 196 196	8-28 5-15 2-2 13-30 5-17 4-4 21-58 10-32 6-6	28.6% 33.3% 100% 43.3% 29.4% 100% 36.2% 31.3% 100.0%
NO. 51 0 1 3 12 14 35 4 24 Team	Darnell Brodie D.J. Wilkins Roman Penn Garrett Sturtz Tucker DeVris Sardaar Calho Eric Northwee Conor Enright Nate Ferguson	G G G es G oun	Min 24:02 26:51 30:18 32:43 31:57 28:05 12:39 10:17	Cord: 9-3 FG M-A 0-1 2-7 7-12 1-4 5-15 6-14 0-1 0-4 0-0	3P M-A 0-0 1-6 1-2 0-0 3-10 5-11 0-0 0-3 0-0	FT M-A 0-0 0-0 4-4 0-0 2-2 0-0 0-0 0-0	Re or 3 0 0 0 2 2 2 1 1 0 0 1 1 1 0 0 1 1 1 0 0 1 1 1 0 0 1 1 1 0 0 1 1 1 0 0 1 1 1 0 0 1 1 1 1 0 0 1	DR T 3 1 3 7 3 2 2 0 3 26 3	66 11 33 11 33 16 16	Fouls PF FC 2 0 0 0 0 2 1 5 4 7 1 0 0 0 0 0 0 9 15	0 5 19 2 15 17 0 0 0 0	AS 1 2 3 0 1 0 2 3 0 1 12 T	TO 3 1 1 1 2 4 1 0 0 13 echr	ST 0 2 2 0 0 0 0 0 6 6 6 6 6 6	Bld 88 0 0 0 0 0 1 1 0 0 0 0 0 0 0 0 0 0 0	0 0 0 0 0 0 0 0 0 0 0 0 0 0 0 0 0 0 0	+/1 -1 11 -3 19 5 5 -5 0	1st FG 3P' FT' 2nd FG 3P' FT' GM FG 3P' FT'	% 196 % 196 196 % 96 196 196	8-28 5-15 2-2 13-30 5-17 4-4 21-58 10-32 6-6	28.6% 33.3% 100% 43.3% 29.4% 100% 36.2% 31.3% 100.0%
NO. 51 0 1 3 12 14 35 4 24 Tean	Darnell Brodie D.J. Wilkins Roman Penn Garrett Sturtz Tucker DeVris Sardaar Calho Eric Northwee Conor Enright Nate Ferguson	G G G G G G G G G G G G G G G G G G G	Min 24:02 26:51 30:18 32:43 31:57 28:05 12:39 10:17 03:08	Cord: 9-3 FG M-A 0-1 2-7 7-12 1-4 5-15 6-14 0-1 0-4 0-0	3P M-A 0-0 1-6 1-2 0-0 3-10 5-11 0-0 0-3 0-0	FT M-A 0-0 0-0 4-4 0-0 2-2 0-0 0-0 0-0	Re OR 3 0 0 2 2 2 1 1 0 0 1 1 1 0 m	DR T 3 1 3 7 3 2 2 2 0 3	6 DI	Fouls PF FC 2 0 0 0 0 0 2 1 5 4 7 1 0 0 0 0 0 9 15	5 19 2 15 17 0 0 0	AS 1 2 3 0 1 0 2 3 0 0 12 Todd by	TO 3 1 1 1 2 4 1 0 0 13 echr	ST 0 2 2 0 0 0 0 0 6 hical	Bic   88   0   0   0   0   1   1   0   0   0     2     Four Score	0 0 0 0 0 0 0 0 0 0 0 0 0 0 0 0 0 0 0	+/1 -1 11 -3 19 5 5 -5 0	1st FG 3P' FT' 2nd FG 3P' FT' GM FG 3P' FT'	% 196 % 196 196 % 96 196 196	8-28 5-15 2-2 13-30 5-17 4-4 21-58 10-32 6-6	28.6% 33.3% 100% 43.3% 29.4% 100% 36.2% 31.3% 100.0%
NO. 51 0 1 3 12 14 35 4 24 Team	Name Darnell Brodle D.J. Wilkins Roman Penn Garrett Sturtz Tucker DeVrist Sardaar Calhx Eric Northwea Conor Enright Nate Ferguson	G G G G G G G G G G G G G G G G G G G	Min 24:02 26:51 30:18 32:43 31:57 28:05 12:39 10:17 03:08	FG M-A 0-1 2-7 7-12 1-4 5-15 6-14 0-1 0-4 0-0	3P M-A 0-0 1-6 1-2 0-0 3-10 5-11 0-0 0-3 0-0	FT M-A 0-0 0-0 4-4 0-0 2-2 0-0 0-0 0-0	Re OR 3 0 0 2 2 2 1 1 0 0 1 1 1 0 m	DR T 3 1 3 7 3 2 2 0 3 26 3	15 DI 1 1 1 1 1 1 1 1 1 1 1 1 1 1 1 1 1 1	Fouls PF FC 2 0 0 0 0 2 1 5 4 7 1 0 0 0 0 0 0 9 15	0 5 19 2 15 17 0 0 0 0	AS 1 2 3 0 1 0 2 3 0 0 1 12 T- od by	TO 3 1 1 1 2 4 1 0 0 13 echr	ST 0 2 2 0 0 0 0 0 0 6 6 iod \$2nd	Bid   BS   0   0   0   0   1   1   0   0   0     2     Four   TC   TC   TC   TC   TC   TC   TC   T	0 0 0 0 0 0 0 0 0 0 0 0 0 0 0 0 0 0 0	+/1 -1 11 -3 19 5 5 -5 0	1st FG 3P' FT' 2nd FG 3P' FT' GM FG 3P' FT'	% 196 % 196 196 % 96 196 196	8-28 5-15 2-2 13-30 5-17 4-4 21-58 10-32 6-6	28.6% 33.3% 100% 43.3% 29.4% 100% 36.2% 31.3% 100.0%
NO. 51 0 1 3 12 14 35 4 24 Team Tota  Bigg Best	Name Darnell Brodle D.J. Wilkins Roman Penn Garrett Sturtz Tucker DeVris Sardaar Callit- Eric Northwea Conor Enright Nate Ferguso n lis	G G G G G S G S G S G S G S G S G S G S	Min 24:02 26:51 30:18 32:43 31:57 28:05 12:39 10:17 03:08 DR 9 (1st 1 8(1st 1	FG M-A 0-1 2-7 7-12 1-4 5-15 6-14 0-1 0-4 0-0	3 3P M-A 0-0 1-6 1-2 0-0 3-10 5-11 0-0 0-3 0-0	FT M-A-A-A-A-A-A-A-A-A-A-A-A-A-A-A-A-A-A-A	Re or 3 0 0 0 2 2 1 1 0 0 1 1 1 0 0 1 1 1 0 0 1 1 1 0 0 1 1 1 0 0 1 1 1 0 0 1	DR T 3 1 3 7 3 2 2 2 0 3 3 26 3 14 20	Is or 66 1 1 3 3 3 3 1 1 3 3 6 1 1 1 1 1 1	Fouls PF FC 2 0 0 0 0 0 2 1 5 4 7 7 1 0 0 0 0 0 0 0 0 0 0 0 0 0 0 0 0 0	0 5 19 2 15 17 0 0 0 0	AS 1 2 3 0 1 0 2 3 0 0 1 12 T- od by	TO 3 1 1 1 2 4 1 0 0 13 echr	ST 0 2 2 0 0 0 0 0 6 hical	Bic   88   0   0   0   0   1   1   0   0   0     2     Four Score	0 0 0 0 0 0 0 0 0 0 0 0 0 0 0 0 0 0 0	+/1 -1 11 -3 19 5 5 -5 0	1st FG 3P' FT' 2nd FG 3P' FT' GM FG 3P' FT'	% 196 % 196 196 % 96 196 196	8-28 5-15 2-2 13-30 5-17 4-4 21-58 10-32 6-6	28.6% 33.3% 100% 43.3% 29.4% 100% 36.2% 31.3% 100.0%

# Game 13 • No. 8 Alabama 78, No. 21 Mississippi State 67 12/28/2022 • Starkville, Mississippi • Humphrey Coliseum



# Game 15 • Mississippi State 64, Ole Miss 54 01/07/2023 • Starkville, Mississippi • Humphrey Coliseum

SI	TATE					(	Ne M	liss a	t Mis	sissi hom	ppi :	St.				0	(ious:	Danier Shown, C	Atte	Mention admos:
No N	Nun - 54		FR	cord: 4	7 (0-3															
				FG	3P	FT		boun		ouls	TP	AS	то	ST	Blo		+/-		ng By P	
	Name		Min	M-A	M-A	M-A	-	DR T	-	F FD					BS	BA		1st FG%	7-25	28.05
3	Myles Burns		37:49	1-8	0-1	3-3	3			2 2	5	2	3	2	0	0	-11	3PT% FT%	1-5 8-12	66.7
4	Jaemyn Brake		34:48	4-6	1-3	1-2	2		7 1		10	0	1	0	1	0	-9	and EGN.	12-28	42.9
10	Theo Akwuba			0-0	0-0	0-0	0		0 3		0	0	3	1	1	0	-10	3PT%	3-12	25.0
2	TJ Caldwell	G		2-8	2-4	2-2	1		3 2		8	1	0	0	0	0	3	5P1%	4-5	20.0
11	Matthew Murre		37:18	7-16	1-7	4-5	1		1 2		19	2	3	0	0	0	-11	GM FG%	19-53	35.8
24	Daeshun Ruff		13:33	1-8	0-2	0-0	0		0 6		2	3	1	1	0	1	-11	3PT%	4-17	23.5
00	Jayveous McF		21:52	2-4	0-0	0-3	1		6 3		4	0	0	0	2	0	-1	FT%	12-17	70.6
1	Amaree Abrar	n	07:52	1-1	0-0	0-0	0		2 (		2	0	1	0	0	0	-1		Ball Reb	
21	Robert Allen		08:25	1-2	0-0	2-2	1		3 3	3 2	4	1	2	1	0	0	1	Dodd	DOI: 1100	Januo. o
Tear							2	0	2		0	_	1	_			_			
Tota	als			19-53	4-17	12-17	11	23	34 2	1 14	54	9	15	5	4	1	-10			
												Т	echr	ical	Fou	Is: N	ONE			
																	OIL			
dissi	ssippi St 64		R	cord: 1				_			_	_	_	_		_				
				FG	3P	FT		boun		ouls	TP	AS	то	ST		cks	+/-		ng By P	
NO.	Name		Min	FG M-A	3P M-A	FT M-A	OR	DR 1	TOT P	F FD				-	BS	BA	+/-	1st FG%	10-32	31.3
	Name D.J. Jeffries		Min 27:40	FG M-A 2-8	3P M-A 1-5	FT M-A 1-6	OR 0	DR T	OT P	F FD	6	1	0	4	BS 0	BA 0	+/-	1 <sup>st</sup> FG% 3PT%	10-32 1-5	31.35
NO. 0 1	Name D.J. Jeffries Tolu Smith	F	Min 27:40 14:47	FG M-A 2-8 5-7	3P M-A 1-5 0-0	FT M-A 1-6 2-3	0R 0 4	DR 1	8 1 5 4	F FD 4	6	1	0	4	0	0 1	+/- -3 -3	1 <sup>st</sup> FG% 3PT% FT%	10-32 1-5 5-6	31.3° 20.0° 83.3°
NO. 0 1 4	Name D.J. Jeffries Tolu Smith Cameron Mati	thews F	Min 27:40 14:47 31:23	FG M-A 2-8 5-7 2-9	3P M-A 1-5 0-0 0-1	FT M-A 1-6 2-3 1-2	0R 0 4 2	DR 1 8 1 3	8 : 5 :	F FD 4 4 2 5	6 12 5	1 1 5	0 3 2	4 1 1	0 0 0	0 1	+/- -3 -3 5	1 <sup>st</sup> FG% 3PT% FT% 2 <sup>nd</sup> FG%	10-32 1-5 5-6 13-26	31.3° 20.0° 83.3° 50.0°
NO. 0 1 4	Name D.J. Jeffries Tolu Smith Cameron Matt Dashawn Dav	thews F	Min 27:40 14:47 31:23 19:21	FG M-A 2-8 5-7 2-9 1-4	3P M-A 1-5 0-0 0-1 1-2	FT M-A 1-6 2-3 1-2 1-3	0R 0 4 2 0	8 1 3 0	8 1 5 4 5 5 1 6 0 2	F FD 4 4 2 5 2 2	6 12 5 4	1 1 5 2	0 3 2 0	4 1 1 2	0 0 0 0	0 1 1 0	+/- -3 -3 5 2	1 <sup>st</sup> FG% 3PT% FT% 2 <sup>nd</sup> FG% 3PT%	10-32 1-5 5-6 13-26 4-10	31.3° 20.0° 83.3° 50.0° 40.0°
NO. 0 1 4 10 11	Name D.J. Jeffries Tolu Smith Cameron Matt Dashawn Dav Eric Reed, Jr.	thews F	Min 27:40 14:47 31:23 19:21 28:30	FG M-A 2-8 5-7 2-9 1-4 3-9	3P M-A 1-5 0-0 0-1 1-2 2-3	FT M-A 1-6 2-3 1-2 1-3 1-2	0R 0 4 2 0 5	DR 1 8 1 3 0 3	8 5 5 5 5 5 5 6 8 3	F FD 1 4 4 2 1 5 2 2 3 1	6 12 5 4 9	1 1 5 2 1	0 3 2 0	4 1 1 2 1	0 0 0 0 0	0 1 1 0	+/- -3 -3 5 2 7	1st FG% 3PT% FT% 2nd FG% 3PT% FT%	10-32 1-5 5-6 13-26 4-10 8-20	31.3° 20.0° 83.3° 50.0° 40.0°
NO. 0 1 4 10 11 2	Name D.J. Jeffries Tolu Smith Cameron Matt Dashawn Dav Eric Reed, Jr. Jamel Horton	thews F vis G Jr.	Min 27:40 14:47 31:23 19:21 28:30 06:04	FG M-A 2-8 5-7 2-9 1-4 3-9 0-0	3P M-A 1-5 0-0 0-1 1-2 2-3 0-0	FT M-A 1-6 2-3 1-2 1-3 1-2 0-0	OR 0 4 2 0 5 1	DR 1 8 1 3 0 3 0	TOT P	F FD 4 4 2 1 5 2 2 3 1 0 0	6 12 5 4 9 0	1 1 5 2 1 0	0 3 2 0 0	4 1 1 2 1 0	0 0 0 0 0	0 1 1 0 1 0	+/- -3 -3 5 2 7 -1	1st FG% 3PT% FT% 2nd FG% 3PT% FT% GM FG%	10-32 1-5 5-6 13-26 4-10 8-20 23-58	31.3° 20.0° 83.3° 50.0° 40.0° 40° 39.7°
NO. 0 1 4 10 11 2 3	Name D.J. Jeffries Tolu Smith Cameron Mati Dashawn Dav Eric Reed, Jr. Jamel Horton Shakeel Moon	thews F vis G Jr.	Min 27:40 14:47 31:23 19:21 28:30 06:04 22:13	FG M-A 2-8 5-7 2-9 1-4 3-9 0-0 2-6	3P M-A 1-5 0-0 0-1 1-2 2-3 0-0 1-3	FT M-A 1-6 2-3 1-2 1-3 1-2 0-0 2-2	0R 0 4 2 0 5 1	DR 1 8 1 3 0 3 0 1	FOT P	F FD 4 4 2 1 5 2 2 3 1 0 0 2	6 12 5 4 9 0 7	1 1 5 2 1 0 3	0 3 2 0 0 0 3	4 1 1 2 1 0 2	0 0 0 0 0 0	0 1 1 0 1 0 0	+/- -3 -3 5 2 7 -1	1st FG% 3PT% FT% 2nd FG% 3PT% FT%	10-32 1-5 5-6 13-26 4-10 8-20	31.3° 20.0° 83.3° 50.0° 40.0° 40° 39.7° 33.3°
NO. 0 1 4 10 11 2 3 13	Name D.J. Jeffries Tolu Smith Cameron Matt Dashawn Das Eric Reed, Jr. Jamel Horton Shakeel Moon Will McNair Jr.	thews F ris G Jr.	Min 27:40 14:47 31:23 19:21 28:30 06:04 22:13 25:13	FG MA 2-8 5-7 2-9 1-4 3-9 0-0 2-6 5-7	3P M-A 1-5 0-0 0-1 1-2 2-3 0-0 1-3 0-0	FT M-A 1-6 2-3 1-2 1-3 1-2 0-0 2-2 3-4	0R 0 4 2 0 5 1 1 1 1	8 1 3 0 3 0 1 6	FOT P 8	F FD 1 4 4 2 1 5 2 2 3 1 0 0 0 2 1 3	6 12 5 4 9 0 7 13	1 1 5 2 1 0 3 0	0 3 2 0 0 0 3 0	4 1 1 2 1 0 2 0	0 0 0 0 0 0 0	BA 0 1 1 0 1 0 0 1 1	+/- -3 -3 5 2 7 -1 15 13	1st FG% 3PT% FT% 2nd FG% 3PT% FT% GM FG% 3PT% FT%	10-32 1-5 5-6 13-26 4-10 8-20 23-58 5-15	31.35 20.05 83.35 50.05 40.05 40.5 39.75 33.35 50.05
NO. 0 1 4 10 11 2 3 13	Name D.J. Jeffries Tolu Smith Cameron Mati Dashawn Dan Eric Reed, Jamel Horton Shakeel Moor Will McNair Jr Tyler Stevens	F thews F vis G G Jr. e	Min 27:40 14:47 31:23 19:21 28:30 06:04 22:13 25:13 07:29	FG MA 2-8 5-7 2-9 1-4 3-9 0-0 2-6 5-7 0-3	3P M-A 1-5 0-0 0-1 1-2 2-3 0-0 1-3 0-0 0-0	FT M-A 1-6 2-3 1-2 1-3 1-2 0-0 2-2 3-4 1-2	0R 0 4 2 0 5 1 1 1 1 1	B 1 3 0 3 0 1 6 1	FOT P	F FD 4 4 2 1 5 2 2 3 1 0 0 0 2 1 3 1 1	6 12 5 4 9 0 7 13	1 1 5 2 1 0 3 0 1	0 3 2 0 0 0 3 0	4 1 1 2 1 0 2 0 1	0 0 0 0 0 0 0 1	BA 0 1 1 0 0 0 1 0 0	+/- -3 -3 5 2 7 -1 15 13 3	1st FG% 3PT% FT% 2nd FG% 3PT% FT% GM FG% 3PT% FT%	10-32 1-5 5-6 13-26 4-10 8-20 23-58 5-15 13-26	31.3 20.0 83.3 50.0 40.0 40.0 39.7 33.3 50.0
NO. 0 1 4 10 11 2 3 13 14 12	Name D.J. Jeffries Tolu Smith Cameron Mat Dashawn Dan Eric Reed, Jr. Jamel Horton Shakeel Moon Will McNair Jr Tyler Stevens KeShawn Mur	F thews F vis G G Jr. e	Min 27:40 14:47 31:23 19:21 28:30 06:04 22:13 25:13	FG MA 2-8 5-7 2-9 1-4 3-9 0-0 2-6 5-7	3P M-A 1-5 0-0 0-1 1-2 2-3 0-0 1-3 0-0	FT M-A 1-6 2-3 1-2 1-3 1-2 0-0 2-2 3-4	OR 0 4 2 0 5 1 1 1 1 2	B 1 3 0 3 0 1 6 1 1	FOT P 8 5 5 6 5 7 6 8 3 1 0 2 0 7 1 2 1 3 1	F FD 4 4 2 1 5 2 2 3 1 0 0 0 2 1 3 1 1	6 12 5 4 9 0 7 13 1 7	1 1 5 2 1 0 3 0	0 3 2 0 0 0 3 0 0	4 1 1 2 1 0 2 0	0 0 0 0 0 0 0	BA 0 1 1 0 1 0 0 1 1	+/- -3 -3 5 2 7 -1 15 13	1st FG% 3PT% FT% 2nd FG% 3PT% FT% GM FG% 3PT% FT%	10-32 1-5 5-6 13-26 4-10 8-20 23-58 5-15 13-26	31.3 20.0 83.3 50.0 40.0 40.0 39.7 33.3 50.0
NO. 0 1 4 10 11 2 3 13 14 12 Tear	Name D.J. Jeffries Tolu Smith Cameron Mat Dashawn Dan Eric Reed, Jr. Jamel Horton Shakeel Moon Will McNair Jr. Tyler Stevens KeShawn Mur	F thews F vis G G Jr. e	Min 27:40 14:47 31:23 19:21 28:30 06:04 22:13 25:13 07:29	FG M-A 2-8 5-7 2-9 1-4 3-9 0-0 2-6 5-7 0-3 3-5	3P M-A 1-5 0-0 0-1 1-2 2-3 0-0 1-3 0-0 0-1	FT M-A 1-6 2-3 1-2 1-3 1-2 0-0 2-2 3-4 1-2 1-2	OR 0 4 2 0 5 1 1 1 1 2 0	DR 1 3 0 3 0 1 6 1 1 1	FOT P 8 1 5 4 5 6 0 2 8 3 1 0 2 0 7 1 2 1 3 1	F FD 1 4 2 1 5 2 2 3 1 0 0 2 1 3 1 1 1 1	6 12 5 4 9 0 7 13 1 7	1 1 5 2 1 0 3 0 1 1	0 3 2 0 0 0 3 0 0 1	4 1 1 2 1 0 2 0 1 0	0 0 0 0 0 0 0 1 0	0 1 1 0 1 0 0 1 0	+/3 -3 5 2 7 -1 15 13 3 12	1st FG% 3PT% FT% 2nd FG% 3PT% FT% GM FG% 3PT% FT%	10-32 1-5 5-6 13-26 4-10 8-20 23-58 5-15 13-26	31.35 20.05 83.35 50.05 40.05 40.5 39.75 33.35 50.05
NO. 1 4 10 11 2 3 13	Name D.J. Jeffries Tolu Smith Cameron Mat Dashawn Dan Eric Reed, Jr. Jamel Horton Shakeel Moon Will McNair Jr. Tyler Stevens KeShawn Mur	F thews F vis G G Jr. e	Min 27:40 14:47 31:23 19:21 28:30 06:04 22:13 25:13 07:29	FG M-A 2-8 5-7 2-9 1-4 3-9 0-0 2-6 5-7 0-3 3-5	3P M-A 1-5 0-0 0-1 1-2 2-3 0-0 1-3 0-0 0-1	FT M-A 1-6 2-3 1-2 1-3 1-2 0-0 2-2 3-4 1-2	OR 0 4 2 0 5 1 1 1 1 2 0	DR 1 3 0 3 0 1 6 1 1 1	FOT P 8 1 5 4 5 6 0 2 8 3 1 0 2 0 7 1 2 1 3 1	F FD 4 4 2 1 5 2 2 3 1 0 0 0 2 1 3 1 1	6 12 5 4 9 0 7 13 1 7	1 1 5 2 1 0 3 0 1 1	0 3 2 0 0 0 3 0 0 1	4 1 1 2 1 0 2 0 1 0	85 0 0 0 0 0 0 0 1 0 0	BA 0 1 1 0 0 1 0 0 1 0 0	+/3 -3 -5 2 7 -1 15 13 3 12	1st FG% 3PT% FT% 2nd FG% 3PT% FT% GM FG% 3PT% FT%	10-32 1-5 5-6 13-26 4-10 8-20 23-58 5-15 13-26	31.35 20.05 83.35 50.05 40.05 40.5 39.75 33.35 50.05
NO. 0 1 4 10 11 2 3 13 14 12 Tear	Name D.J. Jeffries Tolu Smith Cameron Mat Dashawn Dan Eric Reed, Jr. Jamel Horton Shakeel Moon Will McNair Jr. Tyler Stevens KeShawn Mur	thews F is G G Jr. e	Min 27:40 14:47 31:23 19:21 28:30 06:04 22:13 25:13 07:29 17:20	FG M-A 2-8 5-7 2-9 1-4 3-9 0-0 2-6 5-7 0-3 3-5	3P M-A 1-5 0-0 0-1 1-2 2-3 0-0 1-3 0-0 0-1	FT M-A 1-6 2-3 1-2 1-3 1-2 0-0 2-2 3-4 1-2 1-2	OR 0 4 2 0 5 1 1 1 1 2 0	DR 1 3 0 3 0 1 6 1 1 1	FOT P 8 1 5 4 5 6 0 2 8 3 1 0 2 0 7 1 2 1 3 1	F FD 1 4 2 1 5 2 2 3 1 0 0 2 1 3 1 1 1 1	6 12 5 4 9 0 7 13 1 7	1 1 5 2 1 0 3 0 1 1	0 3 2 0 0 0 3 0 0 1	4 1 1 2 1 0 2 0 1 0	85 0 0 0 0 0 0 0 1 0 0	BA 0 1 1 0 0 1 0 0 1 0 0	+/3 -3 -5 2 7 -1 15 13 3 12	1st FG% 3PT% FT% 2nd FG% 3PT% FT% GM FG% 3PT% FT%	10-32 1-5 5-6 13-26 4-10 8-20 23-58 5-15 13-26	31.35 20.05 83.35 50.05 40.05 40.5 39.75 33.35 50.05
NO. 0 1 4 10 11 2 3 13 14 12 Tear	Name D.J. Jeffries Tolu Smith Cameron Matt Dashawn Das Fric Reed, Jr. Jamel Horton Shakeel Moor Will McNair Jr. Tyler Stevens KeShawn Mur n	thews F is G G Jr. e	Min 27:40 14:47 31:23 19:21 28:30 06:04 22:13 07:29 17:20	FG MA 2-8 5-7 2-9 1-4 3-9 0-0 2-6 5-7 0-3 3-5 23-58	3P M-A 1-5 0-0 0-1 1-2 2-3 0-0 1-3 0-0 0-0 0-1 5-15	FT M-A 1-6 2-3 1-2 1-3 1-2 0-0 2-2 3-4 1-2 1-2	OR 0 4 2 0 5 1 1 1 1 2 0 17	DR 1 8 1 3 0 3 0 1 6 1 1 1 25	FOT P 8 1 5 4 5 9 8 1 1 0 2 0 7 1 2 1 3 1 1 42 1	F FD 1 4 2 1 5 2 2 3 1 0 0 2 1 3 1 1 1 1	6 12 5 4 9 0 7 13 1 7 0 64	1 1 5 2 1 0 3 0 1 1 1	0 3 2 0 0 0 3 0 0 1 0 9	4 1 1 2 1 0 2 0 1 0	0 0 0 0 0 0 0 1 0 0	BA 0 1 1 0 0 1 0 0 0 0 0 4 4 (fs: N	+/3 -3 -5 2 7 -1 15 13 3 12 10 ONE	1st FG% 3PT% FT% 2nd FG% 3PT% FT% GM FG% 3PT% FT%	10-32 1-5 5-6 13-26 4-10 8-20 23-58 5-15 13-26	31.35 20.05 83.35 50.05 40.05 40.5 39.75 33.35 50.05
NO. 0 1 4 10 11 2 3 13 14 12 Tear	Name D.J. Jeffries Tolu Smith Cameron Mat Dashawn Dan Eric Reed, Jr. Jamel Horton Shakeel Moon Will McNair Jr. Tyler Stevens KeShawn Mur	thews F is G G Jr. e	Min 27:40 14:47 31:23 19:21 28:30 06:04 22:13 07:29 17:20	FG MA 2-8 5-7 2-9 1-4 3-9 0-0 2-6 5-7 0-3 3-5 23-58	3P M-A 1-5 0-0 0-1 1-2 2-3 0-0 0-1 1-3 0-0 0-1 5-15	FT M-A 1-6 2-3 1-2 1-3 1-2 0-0 2-2 3-4 1-2 1-2 13-26	OR 0 4 2 0 5 1 1 1 1 2 0 17	DR 1 8 1 3 0 3 0 1 6 1 1 1 25	TOT P 8 1 5 4 5 1 6 2 8 3 1 (0 7 1 2 1 3 1	F FD 1 4 4 2 1 5 2 2 3 1 0 0 0 2 1 3 1 1 1 1	6 12 5 4 9 0 7 13 1 7 0 64	1 1 5 2 1 0 3 0 1 1 1	0 3 2 0 0 0 3 0 0 1 0 9	4 1 1 2 1 0 2 0 1 0 1 0	0 0 0 0 0 0 0 1 0 0	BA 0 1 1 0 0 1 0 0 0 0 0 0 0 0 0 0 0 0 0	+/3 -3 -5 2 7 -1 15 13 3 12 10 ONE	1st FG% 3PT% FT% 2nd FG% 3PT% FT% GM FG% 3PT% FT%	10-32 1-5 5-6 13-26 4-10 8-20 23-58 5-15 13-26	31.3 20.0 83.3 50.0 40.0 40.0 39.7 33.3 50.0
NO. 0 1 4 10 11 2 3 13 14 12 Tear Tota	Name D.J. Jeffries Tolu Smith Cameron Matt Dashawn Das Fric Reed, Jr. Jamel Horton Shakeel Moor Will McNair Jr. Tyler Stevens KeShawn Mur n	thews F Add G G G G G G G G G G G G G G G G G G	Min 27:40 14:47 31:23 19:21 28:30 06:04 22:13 25:13 07:29 17:20	FG MA 2-8 5-7 2-9 1-4 3-9 0-0 2-6 5-7 0-3 3-5 23-58	3P M-A 1-5 0-0 0-1 1-2 2-3 0-0 0-1 1-3 0-0 0-1 5-15	FT M-A 1-6 2-3 1-2 1-3 1-2 0-0 2-2 3-4 1-2 1-2 1-2	OR 0 4 2 0 5 1 1 1 1 2 0 17	DR 1 8 1 3 0 3 0 1 6 1 1 1 25 4	TOT F F F F F F F F F F F F F F F F F F	F FD 1 4 4 2 1 5 2 2 2 3 3 1 0 0 0 2 1 3 1 1 1 1 1 1 1 1 1 1 1 1 1 1 1 1 1	6 12 5 4 9 0 7 13 1 7 0 64	1 1 5 2 1 0 3 0 1 1 1 Tiod	0 3 2 0 0 0 3 0 0 1 0 9 echr	4 1 1 2 1 0 2 0 1 0 1 0 1 0 1 0	0 0 0 0 0 0 0 1 0 0 0 0 0 0 0	BA 0 1 1 0 0 1 0 0 0 0 0 0 0 0 0 0 0 0 0	+/3 -3 -5 2 7 -1 15 13 3 12 10 ONE	1st FG% 3PT% FT% 2nd FG% 3PT% FT% GM FG% 3PT% FT%	10-32 1-5 5-6 13-26 4-10 8-20 23-58 5-15 13-26	31.3 20.0 83.3 50.0 40.0 40.0 39.7 33.3 50.0
NO. 0 1 4 10 11 2 3 13 14 12 Tear Tota	Name D.J. Jeffries Tolu Smith Cameron Mat Dashawn Das Eric Reed. Jr. Jamel Horton Will McNair Jr. Tyler Stevens KeShawn Mur n gest lead	Finews F Ais G G Jr. e	Min 27:40 14:47 31:23 19:21 28:30 06:04 22:13 25:13 07:29 17:20	FG MA 2-8 5-7 2-9 1-4 3-9 0-0 2-6 5-7 0-3 3-5 23-58	3P M-A 1-5 0-0 0-1 1-2 2-3 0-0 1-3 0-0 0-1 5-15	FT M-A 1-6 2-3 1-2 1-3 1-2 0-0 2-2 3-4 1-2 1-2 1-2	OR 0 4 2 0 5 1 1 1 1 2 0 17	DR 1 8 1 3 0 3 0 1 6 1 1 1 1 25 4	TOT P  R  R  R  R  R  R  R  R  R  R  R  R  R	F FD 1 4 4 2 1 5 2 2 2 3 1 1 0 0 0 2 1 3 1 1 1 1 1 1 1 1 1 1 1 1 1 1 1 1 1	6 12 5 4 9 0 7 13 1 7 0 64	1 1 5 2 1 0 3 0 1 1 1 Tiod	0 3 2 0 0 0 3 0 0 1 0 9	4 1 1 2 1 0 2 0 1 0 1 0	0 0 0 0 0 0 0 1 0 0 0 0 0 0 0	BA 0 1 1 0 0 1 0 0 0 0 0 0 0 0 0 0 0 0 0	+/3 -3 -5 2 7 -1 15 13 3 12 10 ONE	1st FG% 3PT% FT% 2nd FG% 3PT% FT% GM FG% 3PT% FT%	10-32 1-5 5-6 13-26 4-10 8-20 23-58 5-15 13-26	31.35 20.05 83.35 50.05 40.05 40.5 39.75 33.35 50.05
NO. 0 1 4 10 11 2 3 13 14 12 Tear Tota	Name D.J. Jeffries Tolu Smith Cameron Matt Dashawn Dan Eric Reed, Jr. Jamel Horton Shakee Moon Will McNair Jr. Tyter Stevens Kn Mun als gest lead	Fine File File File File File File File Fil	Min 27:40 14:47 31:23 19:21 28:30 06:04 22:13 25:13 07:29 17:20 MS	FG MA 2-8 5-7 2-9 1-4 3-9 0-0 2-6 5-7 0-3 3-5 23-58	3P M-A 1-5 0-0 0-1 1-2 2-3 0-0 1-3 0-0 0-1 5-15 Poi Tui Pai See	FT M-A 1-6 2-3 1-2 1-3 1-2 0-0 2-2 3-4 1-2 1-2 1-3	OR 0 4 2 0 5 1 1 1 1 2 0 177	DR 1 8 1 3 0 3 0 1 6 1 1 1 1 25 4 4 1 25 4 4 1 2 2 5 4 1 2 2 5 4 1 2 5 6 1 1 2 5 6 1 1 1 1 1 2 5 6 1 1 1 1 1 1 1 1 1 1 1 1 1 1 1 1 1 1	TOT P P P P P P P P P P P P P P P P P P	F FD 1 4 4 2 1 5 2 2 2 3 1 1 1 1 1 1 1 1 1 1 1 1 1 1 1 1	6 12 5 4 9 0 7 13 1 7 0 64	1 1 5 2 1 0 3 0 1 1 1 Tiod	0 3 2 0 0 0 3 0 0 1 0 9 echr	4 1 1 2 1 0 2 0 1 0 1 0 1 0 1 0	0 0 0 0 0 0 0 0 0 0 0 0 0 0 0 0 0 0 0	BA 0 1 1 0 0 1 0 0 0 0 0 0 0 0 0 0 0 0 0	+/3 -3 -5 2 7 -1 15 13 3 12 10 ONE	1st FG% 3PT% FT% 2nd FG% 3PT% FT% GM FG% 3PT% FT%	10-32 1-5 5-6 13-26 4-10 8-20 23-58 5-15 13-26	31.39 20.09 83.39 50.09 40.09 40.9 39.79 33.39 50.09

# Game 14 • No. 8 Tennessee 87, Mississippi State 53 01/03/2023 • Knoxville, Tennessee • Thompson-Boling Arena

w	ZAA					0	Mis 1/03/23	Sis	sip	oi Sta	all Box ate at Arena	Ter	nne	SSE Tenn								Game D	me: 7:02 F uration: 1: unce: 16,6
	*							2022	2-23 T	ennes:	see Me	's Ba	sket	ball				Offic	ials: Pa	at Adan	ns, Joe Lin	ndsay, Co	urtney Gre
Missi	ssippi State - 5	3				-3 (0-2)		_					_										
NO	Name		Mi	11.	FG M-A	3P M-A	FT M-A		bou	TOT	Fou	S T	ſΡ	AS	то	ST	Blo	CKS BA	+/-		Shootii FG%	ng By P 7-23	eriod 30.4%
no.	D.J. Jeffries		F 231		2-8	0-5	1-3	n	2	2		-	5	0	0	2	0	0	-30	1-4	3PT%	2-11	18.2%
1	Tolu Smith				3-6	0-0	3-4	1	1	2			9	1	3	0	0	1	-28		3P1%	6-8	75%
14	Tyler Stevens				7-10	0-1	1-3	1	1	2			15	0	0	0	0	1	-14	one	FG%	14-30	46.7%
10	Dashawn Day				1-3	1-2	0-0	0	1	1			3	6	1	1	0	0	-16	2	3PT%	2-7	28.6%
11	Eric Reed, Jr.				0-2	0-1	0-0	1	0	1			0	1	0	1	0	1	-16		5P1%	1-9	11.1%
4	Cameron Mai		16:		1-2	0-0	0-0	0	1	1			2	0	3	2	1	0	-10	OM	FG%	21-53	39.6%
3	Shakeel Moor	re	16:	7	1-4	0-2	0-0	0	1	1			2	0	1	1	0	0	-16	Gir	3PT%	4-18	22 2%
13	Will McNair J		15:		0-3	0-0	0-0	2	0	2			0	0	0	0	0	0	-9		FT%	7-17	41.2%
2	Jamel Horton		12:		1-2	0-0	0-2	0	1	1			2	2	2	0	0	0	-15	_	Dead		nunds: 5
12	KeShawn Mu	rphy	18:	2	1-3	1-2	1-3	1	0	1			4	2	2	1	0	0	-10		Dette	Dun Hee	Junua. 0,
5	Kimani Hamil	ton	08:	0 :	3-4	2-3	1-2	0	0	0	0	1	9	0	0	0	0	0	0				
21	Martavious R	ussell	10:	2	1-6	0-2	0-0	1	0	1	1	1 :	2	0	0	0	0	2	-2				
25	Isaac Stansb	ury	010	9 (	0-0	0-0	0-0	0	0	0	0	0	0	0	0	0	0	0	-4				
Tear	n							3	1	4			0		0	_			_				
Tota	ıls			2	1-53	4-18	7-17	10	9	19	10	8 5	53	12	12	8	1	5	-34				
								•						Te	echr	ical	Fou	ls::N	IONE				
enn	essee - 87					-2 (2-0)					_			Te	echr	ical			IONE				
					FG	3P	FT			inds	Fou		ΤP	AS	TO	ST	Blo	ocks	+/-	, st		ng By P	
NO.	Name		Mi	n	FG M-A	3P M-A	M-A	OR	DR	тот	PF	D.		AS	то	ST	Blo	ocks BA	+/-	1 <sup>st</sup>	FG%	17-27	63.0%
<b>NO</b> .	Name Julian Phillips		Mi F 27:	n 1	FG M-A 5-6	3P M-A 1-1	M-A 0-0	OR 2	DR 5	<b>TOT</b>	PF 2	1	11	AS 1	<b>TO</b>	ST 0	BIG BS	BA 0	+/-	1 <sup>st</sup>			63.0% 64.3%
NO. 2 13	Name Julian Phillips Olivier Nkam	houa	Mi F 27: F 18:	n 18	FG M-A 5-6 5-5	3P M-A 1-1 0-0	M-A 0-0 0-0	0R	DR 5 0	7 0	PF 2 0	1 4	11	<b>AS</b> 1 2	TO 2 3	ST 0 0	BIG BS 0	DCKS BA 0 0	+/- 29 20	ľ	FG% 3PT% FT%	17-27 9-14 3-3	63.0% 64.3% 100%
2 13 33	Name Julian Phillips Olivier Nkam Uros Plavsic	houa	Mi F 27: F 18: F 15:	n 18 13 13 13 13 13 13 13 13 13 13 13 13 13	FG M-A 5-6 5-5 5-5	3P M-A 1-1 0-0 0-0	M-A 0-0 0-0 0-0	0 0 0	5 0 3	7 0 3	PF 2 0 2	1 4 0	11 10 10	1 2 1	TO 2 3 1	ST 0 0	BIG BS 0 0	DCKS BA 0 0	+/- 29 20 11	ľ	FG% 3PT% FT% FG%	17-27 9-14 3-3 19-25	63.0% 64.3% 100% 76.0%
NO. 2 13 33 4	Julian Phillips Olivier Nkam Uros Plavsic Tyreke Key	houa (	Mi F 27: F 18: F 15: G 20:	n 18 133 123 19 11	FG M-A 5-6 5-5	3P M-A 1-1 0-0	M-A 0-0 0-0	0R	DR 5 0	7 0	PF 2 0	1 4 0 0	11	<b>AS</b> 1 2	TO 2 3	ST 0 0	BIG BS 0	DCKS BA 0 0	+/- 29 20	ľ	FG% 3PT% FT% FG% 3PT%	17-27 9-14 3-3 19-25 3-7	63.0% 64.3% 100% 76.0% 42.9%
2 13 33	Name Julian Phillips Olivier Nkam Uros Plavsic	houa (	Mi F 27: F 18: F 15: G 20:	n 18 13 13 13 14 15 15 15 15 15 15 15 15 15 15 15 15 15	FG M-A 5-6 5-5 5-5 2-5	3P M-A 1-1 0-0 0-0 2-5	M-A 0-0 0-0 0-0 0-0	OR 2 0 0 0	5 0 3	7 0 3 3	PF 2 0 2 3	1 4 0 0	11 10 10 6	1 2 1 2	TO 2 3 1 2	ST 0 0 0	BIG BS 0 0 1	0 0 0 0	+/- 29 20 11 6	2 <sup>nc</sup>	FG% 3PT% FT% FG% 3PT% FT%	17-27 9-14 3-3 19-25 3-7 0-0	63.09 64.39 1009 76.09 42.99
2 13 33 4 25	Julian Phillips Olivier Nkam Uros Plavsic Tyreke Key Santiago Ves	houa (	Mi F 27: F 18: F 15: G 20: G 26:	n 18 133 149 149 149 149 149 149 149 149 149 149	FG M-A 5-6 5-5 5-5 2-5 4-8	3P M-A 1-1 0-0 0-0 2-5 4-8	M-A 0-0 0-0 0-0 0-0 2-2	0R 2 0 0 0	5 0 3 3	7 0 3 3 3	PF 2 0 2 3 1	1 4 0 0 2	11 10 10 6 14	1 2 1 2 2	TO 2 3 1 2	0 0 0 0 0	BIG BS 0 0 1 0 0	0 0 0 0 0	+/- 29 20 11 6 31	2 <sup>nc</sup>	FG% 3PT% FT% FG% 3PT%	17-27 9-14 3-3 19-25 3-7	63.0% 64.3% 100% 76.0% 42.9% 0% 69.2%
NO. 2 13 33 4 25 0	Julian Phillips Olivier Nkam Uros Plavsic Tyreke Key Santiago Ves Jonas Aidoo	houa (	Mi F 27: F 18: F 15: G 20: G 26: 13:	n 188 133 131 131 131 131 131 131 131 131	FG M-A 5-6 5-5 5-5 2-5 4-8 1-2	3P M-A 1-1 0-0 0-0 2-5 4-8 0-0	M-A 0-0 0-0 0-0 0-0 2-2 0-0	OR 2 0 0 0 0 1	5 0 3 3 3 4	7 0 3 3 3 5	PF 2 0 2 3 1 3	1 4 0 0 2 1	11 10 10 6 14 2	1 2 1 2 2 4	TO 2 3 1 2 1	0 0 0 0 2	Blo BS 0 0 1 0 0	0 0 0 0 0 1	+/- 29 20 11 6 31 7	2 <sup>nc</sup>	FG% 3PT% FT% FG% 3PT% FT%	17-27 9-14 3-3 19-25 3-7 0-0 36-52	63.0% 64.3% 100% 76.0% 42.9% 0% 69.2%
NO. 2 13 33 4 25 0 5	Julian Phillips Olivier Nkam Uros Plavsic Tyreke Key Santiago Ves Jonas Aidoo Zakai Zeigler	houa (Coovi Coovi Coovi	Mi F 27: F 18: F 15: G 20: G 26: 13: 23:	n 188 133 139 1319 1319 1319 1319 1319 13	FG M-A 5-6 5-5 5-5 2-5 4-8 1-2 4-7	3P M-A 1-1 0-0 0-0 2-5 4-8 0-0 3-5	0-0 0-0 0-0 0-0 2-2 0-0 0-0	OR 2 0 0 0 0 1 0	5 0 3 3 3 4 4	7 0 3 3 3 5 4	PF 2 0 2 3 1 3 2	1 4 0 0 2 1 1	11 10 10 6 14 2	1 2 1 2 2 4 10	TO 2 3 1 2 1 1 2	ST 0 0 0 0 2 1 3	Bio BS 0 0 1 0 0 1 0	0 0 0 0 0 1	+/- 29 20 11 6 31 7 24	2 <sup>nc</sup>	FG% 3PT% FT% FG% 3PT% FT% 1FG% 3PT% FT%	17-27 9-14 3-3 19-25 3-7 0-0 36-52 12-21 3-3	63.0% 64.3% 100% 76.0% 42.9% 69.2% 57.1% 100.0%
NO. 2 13 33 4 25 0 5 30	Julian Phillips Olivier Nkam Uros Plavsic Tyreke Key Santiago Ves Jonas Aidoo Zakai Zeigler Josiah-Jordan	houa (Coovi Coovi Coovi	Mi F 27: F 18: F 15: G 20: G 26: 13: 23: 16:	n   108   133   133   134   135   13	FG M-A 5-6 5-5 5-5 2-5 4-8 1-2 4-7 3-5	3P M-A 1-1 0-0 0-0 2-5 4-8 0-0 3-5 2-2	M-A 0-0 0-0 0-0 0-0 2-2 0-0 0-0	OR 2 0 0 0 0 1 0 0 0	5 0 3 3 4 4 0	7 0 3 3 3 5 4	PF 2 0 2 3 1 3 2 1	1 4 0 0 2 1 1 0 0	11 10 10 6 14 2 11 8	1 2 1 2 4 10 4	TO 2 3 1 2 1 1 2 0	ST 0 0 0 0 2 1 3	BIG BS 0 0 1 0 0 1 0 0	0 0 0 0 0 1 0 0	+/- 29 20 11 6 31 7 24 14	2 <sup>nc</sup>	FG% 3PT% FT% FG% 3PT% FT% 1FG% 3PT% FT%	17-27 9-14 3-3 19-25 3-7 0-0 36-52 12-21 3-3	63.0% 64.3% 100% 76.0% 42.9% 69.2% 57.1% 100.0%
NO. 2 13 33 4 25 0 5 30 15	Julian Phillips Olivier Nkam Uros Plavsic Tyreke Key Santiago Ves Jonas Aidoo Zakai Zeigler Josiah-Jordar Jahmai Mash	houa (Coovi (Coo	Mi F 27: F 18: F 15: G 20: G 26: 13: 23: 16: 17:	n 18 13 13 13 14 15 15 15 15 15 15 15 15 15 15 15 15 15	FG M-A 5-6 5-5 5-5 2-5 4-8 1-2 4-7 3-5 2-2	3P M-A 1-1 0-0 0-0 2-5 4-8 0-0 3-5 2-2 0-0	M-A 0-0 0-0 0-0 0-0 2-2 0-0 0-0 0-0	OR 2 0 0 0 0 1 0 0 1	5 0 3 3 3 4 4 0	7 0 3 3 3 5 4 0 2	PF 2 0 2 3 1 3 2 1 3	1 4 0 0 2 1 1 0 0	11 10 10 6 14 2 11 8 4	1 2 1 2 4 10 4 2	TO 2 3 1 2 1 1 2 0 2	0 0 0 0 2 1 3 1	Blo BS 0 0 1 0 0 1 0 0	0 0 0 0 0 1 0 0	+/- 29 20 11 6 31 7 24 14 6	2 <sup>nc</sup>	FG% 3PT% FT% FG% 3PT% FT% 1FG% 3PT% FT%	17-27 9-14 3-3 19-25 3-7 0-0 36-52 12-21 3-3	63.0% 64.3% 100% 76.0% 42.9% 69.2% 57.1% 100.0%
NO. 2 13 33 4 25 0 5 30 15	Julian Phillips Olivier Nkam Uros Plavsic Tyreke Key Santiago Ves Jonas Aidoo Zakai Zeigler Josiah-Jordat Jahmai Mash Tobe Awaka	houa (Coovi (Coo	Mi F 27: F 18: F 15: G 20: G 26: 13: 23: 16: 17: 15:	n 18 13 13 13 14 15 15 15 15 15 15 15 15 15 15 15 15 15	FG M-A 5-6 5-5 5-5 2-5 4-8 1-2 4-7 3-5 2-2 4-5	3P M-A 1-1 0-0 0-0 2-5 4-8 0-0 3-5 2-2 0-0 0-0	M-A 0-0 0-0 0-0 2-2 0-0 0-0 0-0 1-1	OR 2 0 0 0 0 1 0 0 1 3	5 0 3 3 3 4 4 0 1	7 0 3 3 3 5 4 0 2 6	PF 2 0 2 3 1 3 2 1 3 1 0	11 4 4 0 0 0 0 0 2 2 1 1 1 1 0 0 0 1 1 0 0 0 1	11 10 10 6 14 2 11 8 4	1 2 1 2 4 10 4 2 0	TO 2 3 1 2 1 1 2 0 2 1	ST 0 0 0 0 2 1 3 1 0 0	Blo BS 0 0 1 1 0 0 1 0 0 1 0 0	0 0 0 0 0 1 0 0 0	+/- 29 20 11 6 31 7 24 14 6 14	2 <sup>nc</sup>	FG% 3PT% FT% FG% 3PT% FT% 1FG% 3PT% FT%	17-27 9-14 3-3 19-25 3-7 0-0 36-52 12-21 3-3	63.0% 64.3% 100% 76.0% 42.9% 69.2% 57.1% 100.0%
NO. 2 13 33 4 25 0 5 30 15 11 31	Julian Phillips Olivier Nkam Uros Plavsic Tyreke Key Santiago Ves Jonas Aidoo Zakai Zeigler Josiah-Jordar Jahmai Mash Tobe Awaka Isaiah Sulack Colin Coyne	houa (Coovi (Coo	Mi F 27: F 18: F 15: G 20: G 26: 13: 23: 16: 17: 15: 01:	n 18 13 13 13 14 15 15 15 15 15 15 15 15 15 15 15 15 15	FG M-A 5-6 5-5 5-5 2-5 4-8 1-2 4-7 3-5 2-2 4-5 0-1	3P M-A 1-1 0-0 0-0 2-5 4-8 0-0 3-5 2-2 0-0 0-0	M-A 0-0 0-0 0-0 2-2 0-0 0-0 0-0 1-1 0-0	0R 2 0 0 0 0 1 0 0 1 3 0	5 0 3 3 3 4 4 0 1 3	7 0 3 3 3 5 4 0 2 6 0	PF 2 0 2 3 1 3 2 1 3 1 0	1 4 4 0 0 0 0 2 1 1 1 1 0 0 0 0 1 1 0 0 0 0 0	11 10 10 6 14 2 11 8 4 9	1 2 1 2 2 4 10 4 2 0 0	TO 2 3 1 2 1 1 2 0 2 1 0	ST 0 0 0 0 2 1 3 1 0 0 0 0	Bio	0 0 0 0 0 1 0 0 0 0 0 0	+/- 29 20 11 6 31 7 24 14 6 14 4	2 <sup>nc</sup>	FG% 3PT% FT% FG% 3PT% FT% 1FG% 3PT% FT%	17-27 9-14 3-3 19-25 3-7 0-0 36-52 12-21 3-3	63.0% 64.3% 100% 76.0% 42.9% 69.2% 57.1% 100.0%
NO. 2 13 33 4 25 0 5 30 15 11 31 35	Name Julian Phillips Olivier Nkam Uros Plavsic Tyreke Key Santiago Ves Jonas Aidoo Zakai Zeigler Josiah-Jordat Jahmai Mash Tobe Awaka Isaiah Sulack Colin Coyne	houa (Coovi (Coo	Mi F 27: F 18: F 15: G 20: G 26: 13: 23: 16: 17: 15: 01:	10 10 10 10 10 10 10 10 10 10 10 10 10 1	FG M-A 5-6 5-5 5-5 2-5 4-8 1-2 4-7 3-5 2-2 4-5 0-1	3P M-A 1-1 0-0 0-0 2-5 4-8 0-0 3-5 2-2 0-0 0-0 0-0	M-A 0-0 0-0 0-0 2-2 0-0 0-0 0-0 1-1 0-0 0-0	0R 2 0 0 0 0 1 0 0 1 3 0	5 0 3 3 3 4 4 0 1 3 0 1	7 0 3 3 3 5 4 0 2 6 0	PF 2 0 2 3 1 3 2 1 3 1 0 0 0	11 4 4 0 0 0 0 0 2 2 1 1 1 1 0 0 0 1 1 0 0 0 0	11 10 6 14 2 11 8 4 9 0 2	1 2 1 2 2 4 10 4 2 0 0	TO 2 3 1 2 1 1 2 0 2 1 0 0	ST 0 0 0 0 2 1 3 1 0 0 0 0	Bio	0 0 0 0 0 1 0 0 0 0 0 0	+/- 29 20 11 6 31 7 24 14 6 14 4	2 <sup>nc</sup>	FG% 3PT% FT% FG% 3PT% FT% 1FG% 3PT% FT%	17-27 9-14 3-3 19-25 3-7 0-0 36-52 12-21 3-3	63.0% 64.3% 100% 76.0% 42.9% 69.2% 57.1% 100.0%
NO. 2 13 33 4 25 0 5 30 15 11 31 35 Tear	Name Julian Phillips Olivier Nkam Uros Plavsic Tyreke Key Santiago Ves Jonas Aidoo Zakai Zeigler Josiah-Jordat Jahmai Mash Tobe Awaka Isaiah Sulack Colin Coyne	houa (Coovi (Coo	Mi F 27: F 18: F 15: G 20: G 26: 13: 23: 16: 17: 15: 01:	10 10 10 10 10 10 10 10 10 10 10 10 10 1	FG M-A 5-6 5-5 5-5 2-5 4-8 1-2 4-7 3-5 2-2 4-5 0-1 1-1	3P M-A 1-1 0-0 0-0 2-5 4-8 0-0 3-5 2-2 0-0 0-0 0-0	M-A 0-0 0-0 0-0 2-2 0-0 0-0 0-0 1-1 0-0 0-0	0R 2 0 0 0 0 1 0 0 1 3 0 0	5 0 3 3 3 4 4 0 1 3 0 1	7 0 3 3 3 5 4 0 2 6 0 1	PF 2 0 2 3 1 3 2 1 3 1 0 0	11 4 4 0 0 0 0 0 2 2 1 1 1 1 0 0 0 1 1 0 0 0 0	11 10 10 6 14 2 11 8 4 9 0 2	AS 1 2 1 2 2 4 10 4 2 0 0 0 0	TO 2 3 1 2 1 1 2 0 2 1 0 0 0 15	ST 0 0 0 0 2 1 3 1 0 0 0 0 0 7	Bld BS 0 0 1 1 0 0 1 1 0 0 2 2	0 0 0 0 0 1 0 0 0 0 0 0 0 0 0 0 0 0 0 0	+/- 29 20 11 6 31 7 24 14 6 14 4	2 <sup>nc</sup>	FG% 3PT% FT% FG% 3PT% FT% 1FG% 3PT% FT%	17-27 9-14 3-3 19-25 3-7 0-0 36-52 12-21 3-3	63.0% 64.3% 100% 76.0% 42.9% 69.2% 57.1% 100.0%
NO. 2 13 33 4 25 0 5 30 15 11 31 35 Tear	Name Julian Phillips Olivier Nkam Uros Plavsic Tyreke Key Santiago Ves Jonas Aidoo Zakai Zeigler Josiah-Jordat Jahmai Mash Tobe Awaka Isaiah Sulack Colin Coyne	houa (Coovi (Coo	Mi F 27: F 18: F 15: G 20: G 26: 13: 23: 16: 17: 15: 01:	10 10 10 10 10 10 10 10 10 10 10 10 10 1	FG M-A 5-6 5-5 5-5 5-5 2-5 4-8 1-2 4-7 3-5 2-2 4-5 0-1 1-1	3P M-A 1-1 0-0 0-0 2-5 4-8 0-0 3-5 2-2 0-0 0-0 0-0	M-A 0-0 0-0 0-0 0-0 0-0 0-0 0-0 0-0 0-0 0	0R 2 0 0 0 0 1 0 0 1 3 0 0 7	5 0 3 3 3 4 4 0 1 3 0 1 0 27	7 0 3 3 3 5 4 0 2 6 0 1 0 34	PF 2 0 2 3 1 3 2 1 3 1 0 0 0	11 4 0 0 0 0 0 0 1 1 0 0 0 0 0 0 0 0 0 0	11 10 10 6 14 2 11 8 4 9 0 2 0 87	1 2 1 2 2 4 110 4 2 0 0 0 0 Te	TO  2 3 1 2 1 1 2 0 2 1 0 0 15	ST 0 0 0 0 2 1 3 1 0 0 0 0 7	Blo BS 0 0 1 0 0 1 0 0 1 0 0 2	0 0 0 0 0 1 0 0 0 0 0 0 0 0 0 0 0 0 0 0	+/- 29 20 11 6 31 7 24 14 6 14 4 4	2 <sup>nc</sup>	FG% 3PT% FT% FG% 3PT% FT% 1FG% 3PT% FT%	17-27 9-14 3-3 19-25 3-7 0-0 36-52 12-21 3-3	63.0% 64.3% 100% 76.0% 42.9% 69.2% 57.1% 100.0%
NO. 2 13 33 4 25 0 5 30 15 11 31 35 Tear	Name Julian Phillips Olivier Nkam Uros Plavsic Tyreke Key Santiago Ves Jonas Aidoo Zakai Zeigler Josiah-Jordat Jahmai Mash Tobe Awaka Isaiah Sulack Colin Coyne	houa (covi (covi (management)) (covi (manageme	Mi F 27: F 18: F 15: G 20: G 26: 13: 23: 16: 17: 15: 01:	108 108 133 133 139 131 131 131 131 131 131 131	FG M-A 5-6 5-5 5-5 2-5 4-8 1-2 4-7 3-5 2-2 4-5 0-1 1-1	3P M-A 1-1 0-0 0-0 2-5 4-8 0-0 3-5 2-2 0-0 0-0 0-0 12-21	M-A 0-0 0-0 0-0 0-0 0-0 0-0 0-0 0-0 0-0 0	0R 2 0 0 0 0 1 0 0 1 3 0 0 7	5 0 3 3 3 4 4 0 1 1 3 0 27	7 0 3 3 3 5 4 0 2 6 0 1 0 34 SST 1	2 0 2 3 1 3 2 1 3 1 0 0	11 4 0 0 0 0 0 0 1 1 0 0 0 0 0 0 0 0 0 0	11 10 10 6 14 2 11 8 4 9 0 2 0 87	AS 1 2 1 2 2 4 10 4 2 0 0 0 0 0 28 To	TO 2 3 1 2 1 1 2 0 0 0 0 15 echn	ST 0 0 0 0 2 1 3 1 0 0 0 0 7 iical	Ble BS 0 0 1 1 0 0 1 1 0 0 1 2 5 Four Sco	0 0 0 0 0 1 0 0 0 0 0 0 0 0 0 0 0 0 0 0	+/- 29 20 11 6 31 7 24 14 6 14 4 4	2 <sup>nc</sup>	FG% 3PT% FT% FG% 3PT% FT% 1FG% 3PT% FT%	17-27 9-14 3-3 19-25 3-7 0-0 36-52 12-21 3-3	63.0% 64.3% 100% 76.0% 42.9% 69.2% 57.1% 100.0%
NO. 2 13 33 4 25 0 5 30 15 11 31 35 Tear	Name  Julian Phillips  Olivier Nikam  Uros Plavsic  Tyreke Key  Sanitago Ves  Jonas Aidoo  Zakai Zegler  Josiah-Jorda  Jahmai Mash  Tobe Awaka  Isaiah Sulack  Colin Coyne  Tils	n James nack  MSST 0 (1st 20:00)	Mi F 27: F 18: F 15: G 20: G 26: 13: 23: 16: 17: 15: 01:	n 1 1 1 1 1 1 1 1 1 1 1 1 1 1 1 1 1 1 1	FG M-A 5-6 5-5 5-5 5-5 2-5 4-8 11-2 4-7 3-5 2-2 4-5 0-1 1-1	3P M-A 1-1 0-0 0-0 2-5 4-8 0-0 3-5 2-2 0-0 0-0 0-0	M-A 0-0 0-0 0-0 0-0 0-0 0-0 0-0 0-0 0-0 0	0R 2 0 0 0 0 1 0 0 1 3 0 0 7	5 0 3 3 3 4 4 0 1 3 0 1 0 27	7 0 3 3 3 5 4 0 2 6 0 1 0 34	PF 2 0 2 3 1 3 2 1 3 1 0 0 0	1 4 0 0 0 0 22 11 1 0 0 0 1 0 0 0 0 0 0 0 0	11 10 10 6 14 2 11 8 4 9 0 2 0 87	AS  1 2 1 2 2 4 10 4 2 0 0 0 0 Te	TO 2 3 1 2 1 1 2 0 2 1 0 0 0 15 echr	ST 0 0 0 0 2 1 3 1 0 0 0 0 7 iical riod 2nd	Bld BS 0 0 1 0 0 1 0 0 1 0 0 2 5 Fou	0 0 0 0 0 0 0 0 0 0 0 0 0 0 0 0 0 0 0	+/- 29 20 11 6 31 7 24 14 6 14 4 4	2 <sup>nc</sup>	FG% 3PT% FT% FG% 3PT% FT% 1FG% 3PT% FT%	17-27 9-14 3-3 19-25 3-7 0-0 36-52 12-21 3-3	63.0% 64.3% 100% 76.0% 42.9% 69.2% 57.1% 100.0%
NO. 2 13 33 4 25 0 5 30 15 11 31 35 Tear	Name  Julian Philips Olivier Nkam Uros Plavsic Tyreke Key Santiago Ves Jonas Aidoo Zakai Zeigler Josiah-Jordal Jahmai Mast Tobe Awaka Isaiah Sulack Colin Coyne m Iss	msst 0 (1st 20:00)	Mi F 27: F 18: F 15: G 20: G 26: 13: 23: 16: 17: 15: 01: 01:	n 1 1 1 1 1 1 1 1 1 1 1 1 1 1 1 1 1 1 1	FG M-A 5-6 5-5 5-5 5-5 5-5 2-5 4-8 11-2 4-7 3-5 2-2 4-5 0-1 1-1	3P M-A 1-1 0-0 0-0 2-5 4-8 0-0 3-5 2-2 0-0 0-0 0-0 12-21 Points Turnov	M-A 0-0 0-0 0-0 0-0 0-0 0-0 0-0 0-0 0-0 0	0R 2 0 0 0 1 0 0 1 3 0 0 7	5 0 3 3 3 4 4 4 0 1 3 0 1 0 27	7 0 3 3 3 5 4 0 2 6 0 1 0 34 SST 1 3	PF 2 0 2 3 1 1 3 2 1 1 3 1 0 0 0 18	1 4 0 0 0 0 22 11 1 0 0 0 1 0 0 0 0 0 0 0 0	11 10 10 6 14 2 11 8 4 9 0 2 0 87	AS  1 2 1 2 2 4 10 4 2 0 0 0 0 Te	TO 2 3 1 2 1 1 2 0 0 0 0 15 echn	ST 0 0 0 0 2 1 3 1 0 0 0 0 7 iical	Bld BS 0 0 1 0 0 1 0 0 1 0 0 2 5 Fou	0 0 0 0 0 1 0 0 0 0 0 0 0 0 0 0 0 0 0 0	+/- 29 20 11 6 31 7 24 14 6 14 4 4	2 <sup>nc</sup>	FG% 3PT% FT% FG% 3PT% FT% 1FG% 3PT% FT%	17-27 9-14 3-3 19-25 3-7 0-0 36-52 12-21 3-3	63.0% 64.3% 100% 76.0% 42.9% 69.2% 57.1% 100.0%
13 33 4 25 0 5 30 15 11 31 35 Tear Tota	Name Julian Philips Olivier Nkam Uros Plavsics Tyreke Key Sanitago Ves Jonas Aidoo Zakai Zeigler JossiA-Jodad Jahmai Mash Tobe Awaka Isain Sulack Colin Coyne Tils  gest lead	MSST 0 (1st 20:00) 8(2nd 19:18)	Mi F 27: F 18: F 15: G 20: G 26: 13: 23: 16: 17: 15: 01: 01:	n 1 1 1 1 1 1 1 1 1 1 1 1 1 1 1 1 1 1 1	FG M-A 5-6 5-5 5-5 5-5 2-5 4-8 1-2 4-7 3-5 2-2 4-5 0-1 1-1 6-52	3P M-A 1-1 0-0 0-0 2-5 4-8 0-0 3-5 2-2 0-0 0-0 0-0 12-21 Points Turnov Paint	M-A 0-0 0-0 0-0 0-0 0-0 0-0 0-0 0-0 0-0 0	0R 2 0 0 0 0 1 0 0 1 3 0 0 7	5 0 3 3 3 4 4 0 1 1 3 0 1 0 27	7 0 3 3 3 5 4 0 2 6 0 1 0 34 SST 1 3 20	PF 2 0 2 3 1 1 3 2 1 1 3 1 0 0 0 18	1 4 4 0 0 0 2 1 1 1 0 0 0 1 1 0 0 0 1 1 0 0 0 1 1 0 0 0 1 1 0 0 0 1 1 0 0 0 1 1 0 0 0 1 1 0 0 0 1 1 0 0 0 1 1 0 0 0 0 1 1 0 0 0 0 1 1 0 0 0 0 1 1 0 0 0 0 1 1 0 0 0 0 1 1 0 0 0 0 1 1 0 0 0 0 1 1 0 0 0 0 0 1 1 0	11 10 10 6 14 2 11 8 4 9 0 2 0 87	AS 1 2 1 2 2 4 10 4 2 0 0 0 28 Te	TO 2 3 1 2 1 1 2 0 2 1 0 0 0 15 echr	ST 0 0 0 0 2 1 3 1 0 0 0 0 7 iical riod 2nd	Bid BS 0 0 1 0 0 1 0 0 1 0 0 2 5 Fou	0 0 0 0 0 0 0 0 0 0 0 0 0 0 0 0 0 0 0	+/- 29 20 11 6 31 7 24 14 6 14 4 4	2 <sup>nc</sup>	FG% 3PT% FT% FG% 3PT% FT% 1FG% 3PT% FT%	17-27 9-14 3-3 19-25 3-7 0-0 36-52 12-21 3-3	63.0% 64.3% 100% 76.0% 42.9% 69.2% 57.1%

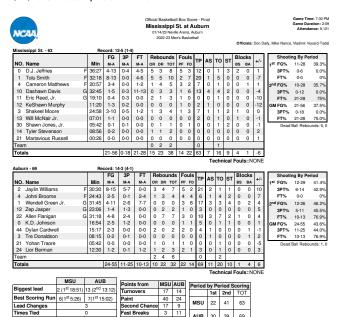
# Game 16 • Georgia 58, Mississippi State 50 01/11/2023 • Athens, Georgia • Stegeman Coliseum

w	ZAA <sub>e</sub>					- 1	Miss 01/11/	issip 23 Step	pi S	t. at ( Coliseus Basks	Geor	gia				Offic	ials: K	B Burdett Jr., Wi	Game Du Attend	me: 6:30 P gration: 2:1 dance: 7,74 Brian Dorse
Missi	ssippi St 50		Re	cord: 1	12-4 (1-3	)														
				FG	3P	FT	Reb	ound	ds F	Fouls	TP	AS	то	ST	Blo	cks	+/-	Shootii	ng By P	eriod
NO.	. Name		Min	M-A	M-A	M-A	OR E	DR T	OT F	F FD	115	АЗ	10	31	BS	BA	+/-	1 <sup>st</sup> FG%	7-32	21.9%
0	D.J. Jeffries	F		3-14	2-6	2-4				2 3	10	2	2	1	2	2	-5	3PT%	3-14	21.4%
1	Tolu Smith	F	27:38	1-4	0-0	3-11	2	3	5 4	4 7	5	2	0	1	0	0	-4	FT%	2-10	20%
4	Cameron Mat	thews F	24:56	4-7	0-2	0-2	5	5 1	10	5 3	8	0	1	1	0	0	-3	2 <sup>nd</sup> FG%	11-29	37.9%
10	Dashawn Day	ris G	27:41	2-8	2-6	0-1	0	3 :	3 4	4 1	6	3	1	0	0	0	-3	3PT%	4-13	30.8%
11	Eric Reed, Jr.	. G	26:55	1-4	0-2	0-2	3	2 !	5	1 1	2	1	1	2	0	0	-16	FT%	5-12	41.7%
3	Shakeel Moor	re .	30:20	5-14	3-8	2-2	1	2 :	3 :	2 3	15	2	1	4	0	0	-2	GM FG%	18-61	29.5%
14	Tyler Stevens	on	11:01	1-2	0-0	0-0	0	1 :	1 :	2 1	2	0	1	1	0	0	-3	3PT%	7-27	25.9%
13	Will McNair Jr		12:06	1-6	0-1	0-0	0	1	1 :	2 0	2	0	1	0	0	0	-2	FT%	7-22	31.8%
12	KeShawn Mu	rphy	03:17	0-1	0-1	0-0	1	0	1	1 1	0	0	0	1	0	0	0	Dead	Rall Reb	ounds: 7.
5	Kimani Hamilt	ton	02:19	0-0	0-0	0-0	0	0 1	0 1	0 0	0	0	1	1	0	0	-3			
30	Shawn Jones	. Jr.	06:32	0-1	0-1	0-0	0	0	0	1 0	0	1	0	0	0	0	1			
Tea	m	, .		-			1	2 :	3		0		0		-	_				
Tota				18-6	1 7-27	7-22		25 3	39 2	24 20	50	11	9	12	2	2	-8			
				100		,		-0 0	,0 1		00				Foul					
			_										eciii	licai	roui	SIV	OINE			
Geor	gia - 58		Re	FG	12-4 (2-1 3P		-	_									_		ng By P	
NO	Name		Min			FT		boun	as	Fouls	TP	AS	то	ST	Blo					
	Matthew-Alex										115	MO		31			+/-			
12				M-A	M-A	M-A	OR			PF FC	-	H	-	-	BS	ВА		1 <sup>st</sup> FG%	5-25	20.0%
	Moncrieffe	ander F	27:11	3-5	M-A 0-0	M-A 4-4	OR 2	DR 1		3 3	10	1	2	0			9	1 <sup>st</sup> FG% 3PT%	5-25 3-15	20.0% 20.0%
23		F					-	5	7		-	H	-	-	BS	ВА		1 <sup>st</sup> FG% 3PT% FT%	5-25 3-15 7-12	20.0% 20.0% 58.3%
23	Braelen Bridge	es C	21:16	3-5	0-0	4-4	2	5	7	3 3	10	1	2	0	BS 1	BA 1	9	1 <sup>st</sup> FG% 3PT% FT% 2 <sup>nd</sup> FG%	5-25 3-15 7-12 9-22	20.0% 20.0% 58.3% 40.9%
		es C	21:16	3-5 3-5	0-0	4-4 5-8	2	5 6	7 10 3	3 3	10	1	2	0	1 0	1 0	9	1 <sup>st</sup> FG% 3PT% FT% 2 <sup>nd</sup> FG% 3PT%	5-25 3-15 7-12 9-22 2-8	20.0% 20.0% 58.3% 40.9% 25.0%
0	Braelen Bridge Terry Roberts	es C	21:16 30:09 16:36	3-5 3-5 4-11	0-0 0-0 2-6	4-4 5-8 6-6	2 4 0	5 6 3	7 10 3 1	3 3 3 7 2 4	10 11 16	1 0 3	2 2 6	0 0 0	1 0 0	1 0 0	9 16 9	1 <sup>st</sup> FG% 3PT% FT% 2 <sup>nd</sup> FG% 3PT% FT%	5-25 3-15 7-12 9-22 2-8 18-19	20.0% 20.0% 58.3% 40.9% 25.0% 94.7%
0	Braelen Bridge Terry Roberts Kario Oquend	es C	21:16 30:09 16:36	3-5 3-5 4-11 0-3	0-0 0-0 2-6 0-2	4-4 5-8 6-6 0-0	2 4 0 0	5 6 3 1	7 10 3 1	3 3 3 7 2 4 2 1 1 1	10 11 16 0	1 0 3 0 0	2 6 2	0 0 0 0 1	1 0 0 1 0	1 0 0 0	9 16 9 -14 -3	1 <sup>st</sup> FG% 3PT% FT% 2 <sup>nd</sup> FG% 3PT% FT% GM FG%	5-25 3-15 7-12 9-22 2-8 18-19 14-47	20.0% 20.0% 58.3% 40.9% 25.0% 94.7% 29.8%
0 3 13	Braelen Bridge Terry Roberts Kario Oquend Mardrez McB Jusaun Holt	Fes C G G lo G iride G	21:16 30:09 16:36 14:51	3-5 3-5 4-11 0-3 0-3	0-0 0-0 2-6 0-2 0-3	4-4 5-8 6-6 0-0 0-0	2 4 0 0 0	5 6 3 1	7 10 3 1 1 3	3 3 3 7 2 4 2 1 1 1 3 3	10 11 16 0 0 6	1 0 3 0	2 2 6 2 2	0 0 0	1 0 0 1	1 0 0 0 0 0 0 0	9 16 9 -14	1st FG% 3PT% FT% 2nd FG% 3PT% FT% GM FG% 3PT%	5-25 3-15 7-12 9-22 2-8 18-19 14-47 5-23	20.0% 20.0% 58.3% 40.9% 25.0% 94.7% 29.8% 21.7%
0 3 13 4 5	Braelen Bridge Terry Roberts Kario Oquend Mardrez McB Jusaun Holt Frank Anseler	Fes C G G lo G iride G	21:16 30:09 16:36 14:51 15:43 18:31	3-5 4-11 0-3 0-3 1-3 0-1	0-0 2-6 0-2 0-3 1-3 0-0	4-4 5-8 6-6 0-0 0-0 3-4 0-0	2 4 0 0 0 1 2	5 6 3 1 1 2 6	7 10 3 1 1 3 8	3 3 3 7 2 4 2 1 1 1 3 3 2 1	10 11 16 0 0 6 0	1 0 3 0 0 0	2 6 2 2 1 0	0 0 0 0 1 0	1 0 0 1 0 0 0 0 0 0 0 0	1 0 0 0 0 0	9 16 9 -14 -3 17 -9	1st FG% 3PT% FT% 2nd FG% 3PT% FT% GM FG% 3PT% FT%	5-25 3-15 7-12 9-22 2-8 18-19 14-47 5-23 25-31	20.0% 20.0% 58.3% 40.9% 25.0% 94.7% 29.8% 21.7% 80.6%
0 3 13 4 5 15	Braelen Bridge Terry Roberts Kario Oquend Mardrez McB Jusaun Holt Frank Anseler Jailyn Ingram	Fes C G G lo G iride G	21:16 30:09 16:36 14:51 15:43 18:31 05:26	3-5 4-11 0-3 0-3 1-3 0-1 0-4	0-0 2-6 0-2 0-3 1-3 0-0 0-2	4-4 5-8 6-6 0-0 0-0 3-4 0-0	2 4 0 0 0 1 2	5 6 3 1 1 2 6 2	7 10 3 1 1 3 8 2	3 3 7 2 4 2 1 1 1 3 3 2 1 1 0	10 11 16 0 0 6 0	1 0 3 0 0 0	2 6 2 2 1 0	0 0 0 0 1 0 0	8S 1 0 0 0 1 0 0 0 0 0 0	BA 1 0 0 0 0 0 0 1 0 0 0	9 16 9 -14 -3 17 -9 -2	1st FG% 3PT% FT% 2nd FG% 3PT% FT% GM FG% 3PT% FT%	5-25 3-15 7-12 9-22 2-8 18-19 14-47 5-23 25-31	20.0% 20.0% 58.3% 40.9% 25.0% 94.7% 29.8% 21.7%
0 3 13 4 5 15	Braelen Bridge Terry Roberts Kario Oquend Mardrez McB Jusaun Holt Frank Anseler Jailyn Ingram Justin Hill	Fes Ci G G lo G rride G	21:16 30:09 16:36 14:51 15:43 18:31 05:26 27:27	3-5 4-11 0-3 0-3 1-3 0-1 0-4 3-7	0-0 2-6 0-2 0-3 1-3 0-0 0-2 2-3	4-4 5-8 6-6 0-0 0-0 3-4 0-0 0-0 4-4	2 4 0 0 1 2 0	5 6 3 1 1 2 6 2	7 10 3 1 1 3 8 2	3 3 7 2 4 2 1 1 1 3 3 2 1 1 0 2 2	10 11 16 0 0 6 0 0	1 0 3 0 0 0 0 0	2 6 2 2 1 0 1	0 0 0 0 1 0 0 0	8S 1 0 0 0 1 0 0 0 0 0 0 0 0 0	BA 1 0 0 0 0 0 1 0 0 0 0 0	9 16 9 -14 -3 17 -9 -2 13	1st FG% 3PT% FT% 2nd FG% 3PT% FT% GM FG% 3PT% FT%	5-25 3-15 7-12 9-22 2-8 18-19 14-47 5-23 25-31	20.0% 20.0% 58.3% 40.9% 25.0% 94.7% 29.8% 21.7% 80.6%
0 3 13 4 5 15 11	Braelen Bridge Terry Roberts Kario Oquend Mardrez McB Jusaun Holt Frank Anseler Jailyn Ingram Justin Hill Jabri Abdur-R	Fes Ci G G lo G rride G	21:16 30:09 16:36 14:51 15:43 18:31 05:26	3-5 4-11 0-3 0-3 1-3 0-1 0-4	0-0 2-6 0-2 0-3 1-3 0-0 0-2	4-4 5-8 6-6 0-0 0-0 3-4 0-0	2 4 0 0 0 1 2 0 0	5 6 3 1 1 2 6 2 1 3	7 10 3 1 1 3 8 2 1 4	3 3 7 2 4 2 1 1 1 3 3 2 1 1 0	10 11 16 0 0 6 0 12 3	1 0 3 0 0 0	2 6 2 2 1 0 1 1	0 0 0 0 1 0 0	8S 1 0 0 0 1 0 0 0 0 0 0	BA 1 0 0 0 0 0 0 1 0 0 0	9 16 9 -14 -3 17 -9 -2	1st FG% 3PT% FT% 2nd FG% 3PT% FT% GM FG% 3PT% FT%	5-25 3-15 7-12 9-22 2-8 18-19 14-47 5-23 25-31	20.0% 20.0% 58.3% 40.9% 25.0% 94.7% 29.8% 21.7% 80.6%
0 3 13 4 5 15 11 1 Tea	Braelen Bridgi Terry Roberts Kario Oquend Mardrez McB Jusaun Holt Frank Anseler Jailyn Ingram Justin Hill Jabri Abdur-Rim	Fes Ci G G lo G rride G	21:16 30:09 16:36 14:51 15:43 18:31 05:26 27:27	3-5 4-11 0-3 0-3 1-3 0-1 0-4 3-7 0-5	0-0 0-0 2-6 0-2 0-3 1-3 0-0 0-2 2-3 0-4	4-4 5-8 6-6 0-0 0-0 3-4 0-0 0-0 4-4 3-5	2 4 0 0 0 1 2 0 0 1 1	5 6 3 1 1 2 6 2 1 3	7 10 3 1 1 3 8 2 1 4	3 3 7 2 4 2 1 1 3 3 2 1 1 0 2 2 1 1 2	10 11 16 0 0 6 0 12 3	1 0 3 0 0 0 0 0 2 1	2 6 2 2 1 0 1 1 0	0 0 0 0 1 0 0 0 1 2	8S 1 0 0 1 0 0 0 0 0 0	BA 1 0 0 0 0 0 1 0 0 0 0 0 0 0 0 0 0 0 0	9 16 9 -14 -3 17 -9 -2 13 4	1st FG% 3PT% FT% 2nd FG% 3PT% FT% GM FG% 3PT% FT%	5-25 3-15 7-12 9-22 2-8 18-19 14-47 5-23 25-31	20.0% 20.0% 58.3% 40.9% 25.0% 94.7% 29.8% 21.7% 80.6%
0 3 13 4 5 15 11	Braelen Bridgi Terry Roberts Kario Oquend Mardrez McB Jusaun Holt Frank Anseler Jailyn Ingram Justin Hill Jabri Abdur-Rim	Fes Ci G G lo G rride G	21:16 30:09 16:36 14:51 15:43 18:31 05:26 27:27	3-5 4-11 0-3 0-3 1-3 0-1 0-4 3-7	0-0 0-0 2-6 0-2 0-3 1-3 0-0 0-2 2-3 0-4	4-4 5-8 6-6 0-0 0-0 3-4 0-0 0-0 4-4 3-5	2 4 0 0 0 1 2 0 0 1 1	5 6 3 1 1 2 6 2 1 3	7 10 3 1 1 3 8 2 1 4	3 3 7 2 4 2 1 1 1 3 3 2 1 1 0 2 2	10 11 16 0 0 6 0 12 3	1 0 3 0 0 0 0 0 2 1	2 6 2 2 1 0 1 1 0 1 1 1 0	0 0 0 0 1 0 0 0 1 2	8S 1 0 0 1 0 0 0 0 0 0 0	BA 1 0 0 0 0 0 1 0 0 0 0 0 0 0 0 0 0 0 0	9 16 9 -14 -3 17 -9 -2 13 4	1st FG% 3PT% FT% 2nd FG% 3PT% FT% GM FG% 3PT% FT%	5-25 3-15 7-12 9-22 2-8 18-19 14-47 5-23 25-31	20.0% 20.0% 58.3% 40.9% 25.0% 94.7% 29.8% 21.7% 80.6%
0 3 13 4 5 15 11 1 Tea	Braelen Bridgi Terry Roberts Kario Oquend Mardrez McB Jusaun Holt Frank Anseler Jailyn Ingram Justin Hill Jabri Abdur-Rim	es C ; G lo G wride G	21:16 30:09 16:36 14:51 15:43 18:31 05:26 27:27 22:50	3-5 3-5 4-11 0-3 0-3 1-3 0-1 0-4 3-7 0-5	0-0 0-0 2-6 0-2 0-3 1-3 0-0 0-2 2-3 0-4	4-4 5-8 6-6 0-0 0-0 3-4 0-0 0-0 4-4 3-5	2 4 0 0 0 1 2 0 0 1 1	5 6 3 1 1 2 6 2 1 3	7 10 3 1 1 3 8 2 1 4	3 3 7 2 4 2 1 1 3 3 2 1 1 0 2 2 1 1 2	10 11 16 0 0 6 0 12 3	1 0 3 0 0 0 0 0 2 1	2 6 2 2 1 0 1 1 0 1 1 1 0	0 0 0 0 1 0 0 0 1 2	8S 1 0 0 1 0 0 0 0 0 0	BA 1 0 0 0 0 0 1 0 0 0 0 0 0 0 0 0 0 0 0	9 16 9 -14 -3 17 -9 -2 13 4	1st FG% 3PT% FT% 2nd FG% 3PT% FT% GM FG% 3PT% FT%	5-25 3-15 7-12 9-22 2-8 18-19 14-47 5-23 25-31	20.0% 20.0% 58.3% 40.9% 25.0% 94.7% 29.8% 21.7% 80.6%
0 3 13 4 5 15 11 1 Tea	Braelen Bridgi Terry Roberts Kario Oquend Mardrez McB Jusaun Holt Frank Anseler Jailyn Ingram Justin Hill Jabri Abdur-Rim	Fes Ci G G lo G rride G	21:16 30:09 16:36 14:51 15:43 18:31 05:26 27:27	3-5 3-5 4-11 0-3 0-3 1-3 0-1 0-4 3-7 0-5	0-0 0-0 2-6 0-2 0-3 1-3 0-0 0-2 2-3 0-4	4-4 5-8 6-6 0-0 0-0 3-4 0-0 0-0 4-4 3-5	2 4 0 0 0 1 2 0 0 1 1 1 1	5 6 3 1 1 2 6 2 1 3 6	7 110 3 1 1 1 3 8 2 1 4 7	3 3 7 2 4 2 1 1 1 3 3 2 1 1 0 2 2 1 2 2 2 2 2 2 2 2 2 2 2 2 2	10 11 16 0 0 6 0 12 3 0	1 0 3 0 0 0 0 0 0 2 1 T	2 6 2 2 1 0 1 1 1 0 1 1 18	0 0 0 0 1 0 0 0 1 2	8S 1 0 0 1 0 0 0 0 0 0 0 0 0 0 Foul	BA 1 0 0 0 0 0 0 1 0 0 0 0 0	9 16 9 -14 -3 17 -9 -2 13 4	1st FG% 3PT% FT% 2nd FG% 3PT% FT% GM FG% 3PT% FT%	5-25 3-15 7-12 9-22 2-8 18-19 14-47 5-23 25-31	20.0% 20.0% 58.3% 40.9% 25.0% 94.7% 29.8% 21.7% 80.6%
0 3 13 4 5 15 11 1 Tear	Braelen Bridg Terry Roberts Kario Oquend Mardrez McB Jusaun Holt Frank Anseler Jailyn Ingram Justin Hill Jabri Abdur-R	es C i G io G ride G m	21:16 30:09 16:36 14:51 15:43 18:31 05:26 27:27 22:50	3-5 4-11 0-3 0-3 1-3 0-1 0-4 3-7 0-5	0-0 0-0 2-6 0-2 0-3 1-3 0-0 0-2 2-3 0-4 7 5-23	4-4 5-8 6-6 0-0 0-0 3-4 0-0 0-0 4-4 3-5	2 4 0 0 0 1 2 0 0 1 1 1 1	5 6 3 1 1 2 6 2 1 3 6	7 10 3 1 1 3 8 2 1 4 7 7 447 3	3 3 7 2 4 2 1 1 1 3 3 2 1 1 0 2 2 1 2 2 2 2 2 2 2 2 2 2 2 2 2	10 11 16 0 0 6 0 12 3 0	1 0 3 0 0 0 0 0 0 2 1 T	2 2 6 2 1 0 1 1 1 0 1 1 18 echn	0 0 0 0 1 0 0 1 2	8S 1 0 0 0 1 0 0 0 0 0 0 0 Foul coring	BA 1 0 0 0 0 0 0 1 0 0 0 0 0	9 16 9 -14 -3 17 -9 -2 13 4	1st FG% 3PT% FT% 2nd FG% 3PT% FT% GM FG% 3PT% FT%	5-25 3-15 7-12 9-22 2-8 18-19 14-47 5-23 25-31	20.0% 20.0% 58.3% 40.9% 25.0% 94.7% 29.8% 21.7% 80.6%
0 3 13 4 5 15 11 1 Tear	Braelen Bridg Terry Roberts Kario Oquend Mardrez McB Jusaun Holt Frank Anseler Jailyn Ingram Justin Hill Jabri Abdur-R m als	es C i G i G i G in G iride G im  MSU 4 (1st 13:03) 8	21:16 30:09 16:36 14:51 15:43 18:31 05:26 27:27 22:50 UGA	3-5 4-11 0-3 0-3 1-3 0-1 0-4 3-7 0-5 14-47	0-0 0-0 2-6 0-2 0-3 1-3 0-0 0-2 2-3 0-4 7 5-23 Points Turnov	4-4 5-8 6-6 0-0 0-0 3-4 0-0 0-0 4-4 3-5	2 4 0 0 0 0 1 1 2 0 0 0 1 1 1 1 1 1 M	5 6 3 1 1 2 6 2 1 3 6 36	7 10 3 1 1 3 8 2 1 4 7 47 1 UGA	3 3 7 2 4 2 1 1 1 3 3 2 1 1 0 2 2 1 2 2 2 2 2 2 2 2 2 2 2 2 2	10 11 16 0 0 6 0 12 3 0	1 0 3 0 0 0 0 0 0 2 1 T	2 6 2 2 1 0 1 1 1 0 1 1 18	0 0 0 0 1 0 0 1 2	8S 1 0 0 1 0 0 0 0 0 0 0 0 0 0 Foul	BA 1 0 0 0 0 0 0 1 0 0 0 0 0	9 16 9 -14 -3 17 -9 -2 13 4	1st FG% 3PT% FT% 2nd FG% 3PT% FT% GM FG% 3PT% FT%	5-25 3-15 7-12 9-22 2-8 18-19 14-47 5-23 25-31	20.0% 20.0% 58.3% 40.9% 25.0% 94.7% 29.8% 21.7% 80.6%
0 3 13 4 5 15 11 1 Tear Tota	Braelen Bridg Terry Roberts Kario Oquend Mardrez McB Jusaun Holt Frank Anseler Justin Hill Jabri Abdur-R m alls Gest lead	es C i G io G oride G m tahim  MSU 4 (1st 13:03) 8 8(1st 2:03)	21:16 30:09 16:36 14:51 15:43 18:31 05:26 27:27 22:50 UGA	3-5 3-5 4-11 0-3 0-3 1-3 0-1 0-4 3-7 0-5 14-47 14-47	0-0 0-0 2-6 0-2 0-3 1-3 0-0 0-2 2-3 0-4 7 5-23 Points Turnov Paint	4-4 5-8 6-6 0-0 0-0 3-4 0-0 0-0 4-4 3-5 25-31	2 4 0 0 0 1 2 0 0 1 1 1 1	5 6 3 1 1 2 6 2 1 3 6 36	7 10 3 1 1 3 8 2 1 1 4 7 47 1 12 18	3 3 3 7 2 4 4 2 1 1 1 3 3 3 2 1 1 0 2 2 2 1 2 2 2 2 4 2	10 11 16 0 0 6 0 0 12 3 0	1 0 3 0 0 0 0 0 0 2 1 T T T T T 1st	2 2 6 2 2 1 0 1 1 0 1 18 echn	0 0 0 0 1 0 0 1 2 4 4 dical	8S 1 0 0 0 1 0 0 0 0 0 0 0 0 0 0 0 0 0 0	BA 1 0 0 0 0 0 0 1 0 0 0 0 0	9 16 9 -14 -3 17 -9 -2 13 4	1st FG% 3PT% FT% 2nd FG% 3PT% FT% GM FG% 3PT% FT%	5-25 3-15 7-12 9-22 2-8 18-19 14-47 5-23 25-31	20.0% 20.0% 58.3% 40.9% 25.0% 94.7% 29.8% 21.7% 80.6%
0 3 13 4 5 15 11 1 Tear Tota Bigg Bes	Braelen Bridg Terry Roberts Kario Oquend Mardrez McB Jusaun Holt Frank Anseler Jailyn Ingram Justin Hill Jabri Abdur-R m Jest lead L Scoring Run d Changes	es C G G O G M MSU 4 (1st 13:03) 8 8(1st 2:03) 1	21:16 30:09 16:36 14:51 15:43 18:31 05:26 27:27 22:50 UGA	3-5 3-5 4-111 0-3 0-3 1-3 0-1 0-4 3-7 0-5 14-47	0-0 0-0 2-6 0-2 0-3 1-3 0-0 0-2 2-3 0-4 7 5-23 Points Turnov Paint Second	4-4 5-8 6-6 0-0 0-0 3-4 0-0 0-0 4-4 3-5 25-31	2 4 0 0 0 1 2 0 0 1 1 1 1	5 6 3 1 1 2 6 2 1 3 6 36 36	7 10 3 1 1 1 3 8 2 1 4 7 47 12 18 6	3 3 3 7 2 4 4 2 1 1 1 3 3 3 2 1 1 0 2 2 2 1 2 2 2 2 2 4	10 11 16 0 0 6 0 12 3 0	1 0 3 0 0 0 0 0 0 2 1 T	2 2 6 2 1 0 1 1 1 0 1 1 18 echn	0 0 0 0 1 0 0 1 2 4 4 dical	8S 1 0 0 0 1 0 0 0 0 0 0 0 Foul coring	BA 1 0 0 0 0 0 0 1 0 0 0 0 0	9 16 9 -14 -3 17 -9 -2 13 4	1st FG% 3PT% FT% 2nd FG% 3PT% FT% GM FG% 3PT% FT%	5-25 3-15 7-12 9-22 2-8 18-19 14-47 5-23 25-31	20.0% 20.0% 58.3% 40.9% 25.0% 94.7% 29.8% 21.7% 80.6%
0 3 13 4 5 15 11 1 Tear Tota	Braelen Bridg Terry Roberts Kario Oquend Mardrez McB Jusaun Holt Frank Anseler Justin Hill Jabri Abdur-R m alls Gest lead	es C i G io G oride G m tahim  MSU 4 (1st 13:03) 8 8(1st 2:03)	21:16 30:09 16:36 14:51 15:43 18:31 05:26 27:27 22:50 UGA	3-5 3-5 4-111 0-3 0-3 1-3 0-1 0-4 3-7 0-5 14-47	0-0 0-0 2-6 0-2 0-3 1-3 0-0 0-2 2-3 0-4 7 5-23 Points Turnov Paint	4-4 5-8 6-6 0-0 0-0 3-4 0-0 0-0 4-4 3-5 25-31	2 4 0 0 0 1 2 0 0 1 1 1 1	5 6 3 1 1 2 6 2 1 3 6 36	7 10 3 1 1 3 8 2 1 1 4 7 47 1 12 18	3 3 3 7 2 4 2 1 1 1 3 3 2 1 1 1 0 2 2 2 1 2 2 2 2 4	10 11 16 0 0 6 0 0 12 3 0	1 0 3 0 0 0 0 0 0 2 1 T T T T T 1st	2 2 6 2 2 1 0 1 1 0 1 18 echn	0 0 0 0 1 0 0 1 2 4	8S 1 0 0 0 1 0 0 0 0 0 0 0 0 0 0 0 0 0 0	BA 1 0 0 0 0 0 0 1 0 0 0 0 0	9 16 9 -14 -3 17 -9 -2 13 4	1st FG% 3PT% FT% 2nd FG% 3PT% FT% GM FG% 3PT% FT%	5-25 3-15 7-12 9-22 2-8 18-19 14-47 5-23 25-31	20.0% 20.0% 58.3% 40.9% 25.0% 94.7% 29.8% 21.7% 80.6%

Best Scoring Run 6(1st 5:26) 7(1st 15:02)

Lead Changes Times Tied

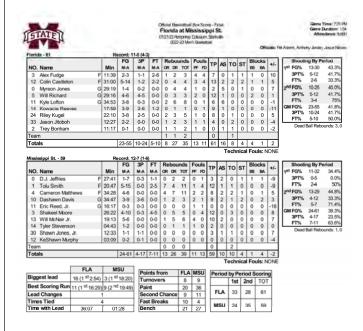
### Game 17 • No. 21 Auburn 69, Mississippi State 63 01/14/2023 • Auburn, Alabama • Neville Arena



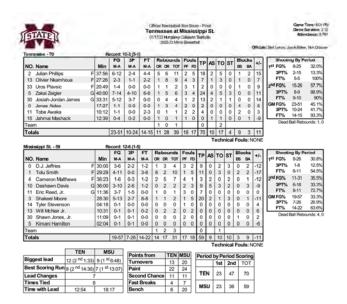
MSU 22 41 63

AUB 30

## Game 19 • Florida 61, Mississippi State 59 01/21/2023 • Starkville, Mississippi • Humphrey Coliseum



# Game 18 • No. 9 Tennessee 70, Mississippi State 59 01/17/2023 • Starkville, Mississippi • Humphrey Coliseum



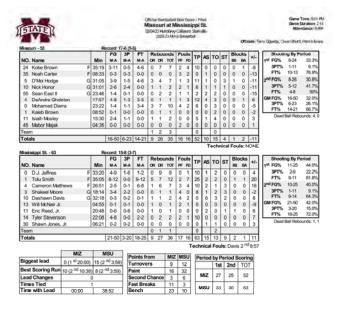
# Game 20 • No. 2 Alabama 66, Mississippi State 63 01/25/2023 • Tuscaloosa, Alabama • Coleman Coliseum

vc	AA,					Ň	Hississ /25/23 C 2022-23	ippi :	St. a	t Ala	aba	ma							Game Du	me: 8:00 P ration: 2:0 noe: 11,68
licolo	sippi St 63		Re	cord: 1	12-8 (1-7											Offi	cials: 1	erry Oglesby, N	lke Nance	, Wil Howa
	ыррі Оі 00		1.00	FG	3P	FT	Rebo	ınds	Fou	ıls .	TP	AS	τo	ST	Bloc	ks	+/-	Shooti	ng By Pe	riod
NO. I	Name		Min	M-A	M-A	M-A	OR DR		PF	FD	11	AS	10	31		BA	+/-	1st FG%	17-30	56.7%
0 1	D.J. Jeffries	F	34:11	4-11	1-6	0-0	1 6	7	3	1	9	1	4	1	2	0	1	3PT%	2-6	33.3%
1 1	Tolu Smith	F	21:07	6-9	0-0	3-5	2 5	7	3		15	3	3	0	1	1	7	FT%	0-3	0%
4 (	Cameron Matt		31:44	3-4	0-0	0-2	0 1	1	4	2	6	2	3	2	1	0	9	2 <sup>nd</sup> FG%	9-26	34.6%
3 :	Shakeel Moore	e G	35:32	2-10	1-5	0-0	1 4	5	2	1	5	4	2	0	1	1	2	3PT%	1-9	11.1%
10 I	Dashawn Dav	is G	36:06	4-10	1-2	5-5	2 2	4	4		14	2	3	4	0	1	2	FT%	8-9	88.9%
13 1	Will McNair Jr.		19:36	4-5	0-1	0-0	1 2	3	3	3	8	1	0	1	1	0	-12	GM FG%	26-56	46.4%
11	Eric Reed, Jr.		10:03	1-4	0-1	0-0	1 0	1	3	0	2	0	0	0	0	0	-12	3PT%	3-15	20.0%
14	Tyler Stevenso	on	11:41	2-3	0-0	0-0	0 3	3	1	1	4	0	0	0	0	0	-12	FT%	8-12	66.7%
eam							0 2	2			0		0					Dead	Ball Rebo	unds: 2, 0
otal	s			26-56	6 3-15	8-12	8 25	33	23	15	63	13	15	8	6	3	-3			
	Name		Min	M-A	M-A	M-A	OR DE			FD	TP	AS	то		ì	ВА	+/-	1 <sup>st</sup> FG%	10-30	33.3%
	Noah Clowney			3-10	0-6	7-8	1 7	8	1	6	13	0	3	0	0	0	3	3PT%	3-16	18.8%
	Brandon Miller	F	36:40	5-9	1-4	2-3	3 3	6	3	6	13	2	1	3	1	0	6	FT%	6-7	85.7%
	Charles Bedial			0-1	0-0	0-0	2 1	3	4	1	0	0	2	0	1	1	-11	2 <sup>nd</sup> FG%	11-27	40.7%
	Jaden Bradley	G		2-7	0-1	0-0	0 1	- 1	0	0	4	1	1	0	0	1	-8	3PT%	2-12	16.7%
	Mark Sears	G		1-7	0-5	2-2	0 1	- 1	1	2	4	3	1	2	0	1	2	FT%	13-15	86.7%
	Rylan Griffen		12:41	2-6	1-5	0-0	0 1	- 1	1	0	5	0	0	0	0	0	-2	GM FG%	21-57	36.8%
	Jahvon Quiner	ly	26:55	4-9	1-3	5-6	0 4	4	0	3	14	4	1	0	0	2	13	3PT%	5-28	17.9%
	Noah Gurley		12:01	0-1	0-1	0-0	3 1	4	2	0	0	1	1	0	1	0	0	FT%	19-22	86.4%
10 I	Dom Welch		09:48	2-5	2-3	0-0	0 1	1	1	0	6	0	1	0	0	1	10	Dead	Ball Rebo	unds: 2, 0
	Nick Pringle		08:07	2-2	0-0	3-3	0 1	1	2	4	7	0	0	0	0	0	4			
				0-0	0-0	0-0	0 0	0	0	1	0	0	0	0	0	U	-2			
25 I	Nimari Burnett		01.23	_				6			0		1	_	_					
25 I eam			01.23		-11															
25 I			01.23	21-57	7 5-28	19-22	12 24	36	15	23	66	11	12	5	3	6	3			
25 I eam				21-57	7 5-28	19-22		36	15	23	66				Foul					
eam otal	s	MSU	ALA		Points	from	12 24 MS	U AL	A			Te	echn	ical						
eam otal:	s est lead	11 (1 <sup>st</sup> 9:01) 8	ALA 3 (2 <sup>nd</sup> 3:	30)	Points Turnov	from	12 24 MS	U AL	A			Te	echn	Scr	Foul					
eam otal:	est lead Scoring Run	11 (1 <sup>st</sup> 9:01) 8 8(1 <sup>st</sup> 15:55)	ALA	30)	Points Turnov Paint	from ers	12 24 MS 9	U AL 22	A	Peri	od I	Te by Pe 1st	echn eriod 2nd	Scr	Foul: oring					
eam otal: Bigge Best :	s est lead	11 (1 <sup>st</sup> 9:01) 8	ALA 3 (2 <sup>nd</sup> 3:	30)	Points Turnov	from ers	12 24 MS 9	U AL	A		od I	Te by Pe	echn	Scr	Foul					
eam otal:	est lead Scoring Run	11 (1 <sup>st</sup> 9:01) 8 8(1 <sup>st</sup> 15:55)	ALA 3 (2 <sup>nd</sup> 3:	30)	Points Turnov Paint	from ers	12 24 MS 9	U AL 22	A	Peri	od I	Te by Pe 1st	echn eriod 2nd	Scr	Foul: oring					

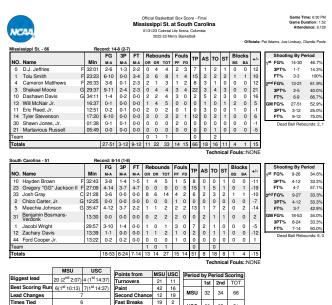
# Game 21 • Mississippi State 81, No. 11 TCU • Texas Christian 74 • OT 01/28/2023 • Starkville, Mississippi • Humphrey Coliseum



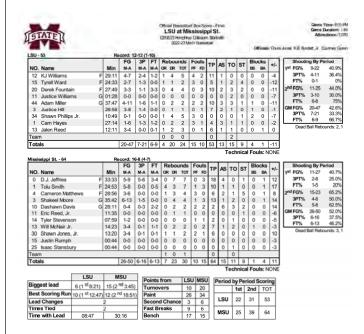
## Game 23 • Mississippi State 63, Missouri 52 02/04/2023 • Starkville, Mississippi • Humphrey Coliseum



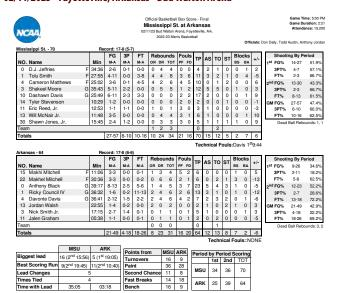
# Game 22 - Mississippi State 66, South Carolina 51 01/31/2023 - Columbia, South Carolina - Colonial Life Arena



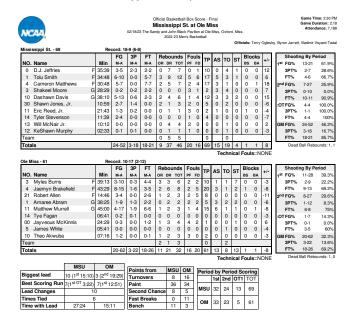
# Game 24 • Mississippi State 64, LSU 53 02/08/2023 • Starkville, Mississippi • Humphrey Coliseum



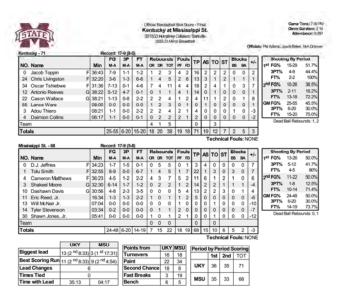
# Game 25 • Mississippi State 70, Arkansas 64 02/11/2023 • Fayetteville, Arkansas • Bud Walton Arena



# Game 27 • Mississippi State 69, Ole Miss 61 • OT 02/18/2023 • Oxford, Mississippi • The Sandy and John Black Pavilion at Ole Miss



# Game 26 • Kentucky 71, Mississippi State 68 02/15/2023 • Starkville, Mississippi • Humphrey Coliseum



# Game 28 • Missouri 66, Mississippi State 64 • OT 02/21/2023 • Columbia, Missouri • Mizzou Arena

						N	liss	issi 23 M	ppi lzzou 23 M	St. Aren	at N	liss	our			on	icials	: Sleve	n Anderson, Do	Game D Attend	Time: 6:001 Juration: 2: Sance: 12,0 s, Lee Cass
Wissi	issippi St 64		R	FG	18-10 (	6-0) FT	D.	h-m	nds	60	e de	_		_		Die	cks		Shootin	v. D. D	oriori
NO.	Name		Min	M-A	M-A	M-A		DR			FD	TP	AS	то	ST	88	BA	+/-	1st FG%	12-25	48.0%
0	D.J. Jeffries	F	29:18	4-8	2-5	0.0	2	5	7	3	0	10	2	2	2	0	0	-1	3PT%	6-15	40.0%
1	Tolu Smith	F		5-8	0-0	4-5	3	7	10	3	4	14	0	1	0	0	1	-1	FT%	4-5	80%
4	Cameron Matth	ews F	39:04	3-5	0-0	3-4	0	5	5	3	2	9	3	3	1	0	0	2	2nd FG%	7-27	25.9%
3	Shakeel Moore	G		3-7	2-6	1-2	2	1	3	1	1	9	1	2	1	0	0	2	3PT%	0-10	0.0%
10	Dashawn Davis	G	36:15	2-11	0-6	3-3	0	0	0	3	1	7	5	2	2	0	1	-2	FT%	9-13	69.2%
30	Shawn Jones, J	lr.	15:19	2-4	1-3	0-0	1	0	1	0	1	5	0	1	1	2	0	-3	OT FG%	3-8	37.5%
11			30:22	3-13	2-7	1-2	3	3	6	1	2	9	1	0	0	0	2	-4	3PT%	1-3	33.3%
13	Will McNair Jr.		08:33	0-1	0-1	1-2	0	5	5	0	2	1	0	1	1	1	0	-1	FT%	0-0	0%
14	Tyler Stevensor	n	08:20	0-3	0-0	0-0	0	1	1	1	0	0	0	0	0	0	0	-2	GMFG% 3PT%	22-60 7-28	36.7%
Tea	m						2	1	3			0		2					SP1% FT%	13-18	72.2%
Tot	als			22.60	7.28	13-18	13	28	41	45	13	64	12	14	8	3	4	-2			
	ouri - 66		R	scord:			10	20	-	113	13	04		chni	_	_	_	_	Dead B	all Rebo	unds: 3, 0
Wissa				FG	20-8 (8 3P	FT	Re	bou	nds	Fo	uls		Te	chni	ical	Foul	s: N	ONE	Shootin	ng By P	eriod
Missa NO.	. Name		Min	FG M-A	3P M-A	FT M-A	Re	bou	nds TOT	Fo	uls FD	TP	AS	TO	ST	Foul	s: N cks	ONE +/-	Shootin	ng By P 12-29	eriod 41.4%
NO.	Name Mohamed Diam		Min 17:05	FG M-A 2-4	3P M-A 0-1	FT M-A 1-4	Re or 2	bou DR	nds TOT	Fo PF	uls FD	TP 5	AS 2	TO 0	ST	Blo es	s: N cks BA 0	+/-	Shootin 1st FG% 3PT%	ng By P 12-29 4-13	eriod 41,4% 30.8%
NO.	. Name Mohamed Diam Kobe Brown	F	Min 17:05 41:31	FG M-A 2-4 6-17	3P M-A 0-1 1-4	FT M-A 1-4 4-5	Re or 2	DR 2	nds TOT 4 6	Fo PF 5	ro 2 5	TP 5	AS 2 2	TO 0 2	ST 0 5	Blo BS 1 0	s: N cks BA 0 1	+/- -1 2	Shootir 1st FG% 3PT% FT%	12-29 4-13 3-6	eriod 41,4% 30.8% 50%
NO. 0 24 4	. Name Mohamed Diarr Kobe Brown DeAndre Ghols	ton G	Min 17:05 41:31 15:59	FG M-A 2-4 6-17 0-3	3P M-A 0-1 1-4 0-2	FT M-A 1-4 4-5 0-0	Re OR 2 2	bou DR 2 4 2	nds TOT 4 6 2	5 3	ro 2 5 0	TP 5 17 0	AS 2 2 2	TO 0 2 3	ST 0 5 0	Blo BS 1 0 0	s: N cks BA 0 1	+/- -1 2 6	Shootir 1st FG% 3PT% FT% 2nd FG%	12-29 4-13 3-6 8-22	eriod 41,4% 30,8% 50% 36,4%
NO. 0 24 4 5	. Name Mohamed Diam Kobe Brown DeAndre Ghols D'Moi Hodge	ton G	Min 17:05 41:31 15:59 36:59	FG M-A 2-4 6-17 0-3 5-13	3P M-A 0-1 1-4 0-2 3-9	FT M-A 1-4 4-5 0-0 3-5	Re OR 2 2 0	DR 2 4 2 4	nds TOT 4 6 2 4	Fo pr 5 3 1 1	ro 2 5 0 5	TP 5 17 0 16	AS 2 2 2 2 2	TO 0 2 3 1	ST 0 5 0 3	Bio BS 1 0 0 3	ocks BA 0 1 0	+/- -1 2 6 -8	Shootir 1st FG% 3PT% FT% 2nd FG% 3PT%	12-29 4-13 3-6 8-22 1-8	eriod 41,4% 30,8% 50% 36,4% 12,5%
NO. 0 24 4 5 10	. Name Mohamed Diam Kobe Brown DeAndre Ghols: D'Moi Hodge Nick Honor	ton G	Min 17:05 41:31 15:59 36:59 37:13	FG M-A 2-4 6-17 0-3 5-13 3-6	3P M-A 0-1 1-4 0-2 3-9 2-3	FT M-A 1-4 4-5 0-0 3-5 2-2	Re 0R 2 0 0 1	DR 2 4 2 4 3	nds TOT 4 6 2 4	5 3 1 1 0	2 5 0 5	TP 5 17 0 16 10	AS 2 2 2 5	TO 0 2 3 1 2	ST 0 5 0 3 0	Bio BS 1 0 0 3 0	s: N ecks BA 0 1 0	+/- -1 2 6 -8 -2	Shootir 1st FG% 3PT% FT% 2nd FG% 3PT% FT%	12-29 4-13 3-6 8-22 1-8 9-13	eriod 41,4% 30,8% 50% 36,4% 12,5% 69,2%
NO. 0 24 4 5 10 2	Name Mohamed Diarr Kobe Brown DeAndre Gholst D'Moi Hodge Nick Honor Tre Gomillion	ton G	Min 17:05 41:31 15:59 36:59 37:13 28:11	FG M-A 2-4 6-17 0-3 5-13 3-6 3-5	3P M-A 0-1 1-4 0-2 3-9 2-3 0-0	FT M-A 1-4 4-5 0-0 3-5 2-2 2-3	Re OR 2 0 0 1 3	DR 2 4 2 4 3 7	nds TOT 4 6 2 4 4 10	5 3 1 1 0	2 5 0 5 1 2	5 17 0 16 10 8	AS 2 2 2 5 2	TO 0 2 3 1 2 2	ST 0 5 0 3 0 2	Blo BS 1 0 0 3 0 0	0 1 0 1 0 0	+/1 2 6 -8 -2 3	Shootin 1st FG% 3PT% FT% 2nd FG% 3PT% FT% OT FG%	12-29 4-13 3-6 8-22 1-8 9-13 3-6	eriod 41,4% 30,8% 50% 36,4% 12,5% 69,2% 50,0%
NO. 0 24 4 5 10 2 35	. Name Mohamed Diam. Kobe Brown DeAndre Ghols! D'Moi Hodge Nick Honor Tre Gomillion Noah Carter	ton G	Min 17:05 41:31 15:59 36:59 37:13 28:11 25:07	FG M-A 2-4 6-17 0-3 5-13 3-6 3-5 4-7	3P M-A 0-1 1-4 0-2 3-9 2-3 0-0 2-4	FT MA 1-4 4-5 0-0 3-5 2-2 2-3 0-0	Re OR 2 2 0 0 1 3 0	DR 2 4 2 4 3 7 3	nds TOT 4 6 2 4 4 10 3	Fc PF 5 3 1 1 0 1 2	2 5 0 5 1 2 0	5 17 0 16 10 8	AS 2 2 2 5 2 1	TO 0 2 3 1 2 2 1	ST 0 5 0 3 0 2 1	Blo BS 1 0 0 3 0 0	0 1 0 1 0 1	+/- -1 2 6 -8 -2 3 7	Shootir 1st FG% 3PT% FT% 2nd FG% 3PT% FT%	12-29 4-13 3-6 8-22 1-8 9-13	eriod 41,4% 30,8% 50% 36,4% 12,5% 69,2%
NO. 0 24 4 5 10 2 35 55	. Name Mohamed Diarr. Kobe Brown DeAndre Ghols! D'Mol Hodge Nick Honor Tre Gomillion Noah Carter Sean East II	ton G	Min 17:05 41:31 15:59 36:59 37:13 28:11 25:07 16:48	FG M-A 2-4 6-17 0-3 5-13 3-6 3-5 4-7 0-2	0-8 (8 3P M-A 0-1 1-4 0-2 3-9 2-3 0-0 2-4 0-1	FT M-A 1-4 4-5 0-0 3-5 2-2 2-3 0-0 0-0	Re OR 2 2 0 0 1 3 0 0	DR 2 4 2 4 3 7 3 1	nds 101 4 6 2 4 4 10 3	Fo PF 5 3 1 1 0 1 2 0	5 0 5 1 2 0 0	TP 5 17 0 16 10 8 10 0	AS 2 2 2 2 5 2 1 0	TO 0 2 3 1 2 2 1 0	ST 0 5 0 3 0 2 1 0	Bic 85 1 0 0 3 0 0 0 0 0	0 1 0 1 0 1 0	+/- -1 2 6 -8 -2 3 7	Shootin 1st FG% 3PT% FT% 2nd FG% 3PT% FT% OT FG% 3PT%	9 By P 12-29 4-13 3-6 8-22 1-8 9-13 3-6 3-3	eriod 41,4% 30,8% 50% 36,4% 12,5% 69,2% 50,0% 100,0%
NO. 0 24 4 5 10 2 35 55 45	Name Mohamed Diam Kobe Brown DeAndre Gholst D'Mol Hodge Nick Honor Tre Gomillion Nosh Carter Sean East II Mabor Majak	ton G	Min 17:05 41:31 15:59 36:59 37:13 28:11 25:07	FG M-A 2-4 6-17 0-3 5-13 3-6 3-5 4-7	3P M-A 0-1 1-4 0-2 3-9 2-3 0-0 2-4	FT MA 1-4 4-5 0-0 3-5 2-2 2-3 0-0	Re OR 2 2 0 0 1 3 0 0 2	DR 2 4 2 4 3 7 3 1 0	nds 101 4 6 2 4 4 10 3 1	Fc PF 5 3 1 1 0 1 2	2 5 0 5 1 2 0	TP 5 17 0 16 10 8 10 0	AS 2 2 2 5 2 1	TO 0 2 3 1 2 2 1 0 1	ST 0 5 0 3 0 2 1	Blo BS 1 0 0 3 0 0	0 1 0 1 0 1	+/- -1 2 6 -8 -2 3 7	Shootir 1st FG% 3PT% FT% 2nd FG% 3PT% OT FG% 3PT% FT%	9 By P 12-29 4-13 3-6 8-22 1-8 9-13 3-6 3-3 0-0	eriod 41.4% 30.8% 50% 36.4% 12.5% 69.2% 50.0% 100.0% 0% 40.4% 33.3%
NO. 0 24 4 5 10 2 35 55 45 Tea	Name Mohamed Diarr Kobe Brown DeAndre Gholst D'Mol Hodge Nick Honor Tre Gomillion Noah Carter Sean East II Mabor Majak	ton G	Min 17:05 41:31 15:59 36:59 37:13 28:11 25:07 16:48	FG M-A 2-4 6-17 0-3 5-13 3-6 3-5 4-7 0-2 0-0	3P M-A 0-1 1-4 0-2 3-9 2-3 0-0 2-4 0-1 0-0	FT MA 1-4 4-5 0-0 3-5 2-2 2-3 0-0 0-0	Re OR 2 2 0 0 1 3 0 0 2 1	0R 2 4 2 4 3 7 3 1 0	nds TOT 4 6 2 4 4 10 3 1 2 2	Fo pr 5 3 1 1 0 1 2 0 0	2 5 0 5 1 2 0 0	TP 5 17 0 16 10 8 10 0 0	AS 2 2 2 2 5 2 1 0 0	TO 0 2 3 1 2 2 1 0 1 0	ST 0 5 0 3 0 2 1 0 0	Bio 85 1 0 0 3 0 0 0 0 0	0 1 0 0 0 0 0 0 0 0 0 0 0 0 0 0 0 0 0 0	+/1 2 6 -8 -2 3 7 11 -8	Shootin 1st FG% 3PT% FT% 2nd FG% 3PT% FT% OT FG% 3PT% FT% GMFG%	9 By P 12-29 4-13 3-6 8-22 1-8 9-13 3-6 3-3 0-0 23-57	eriod 41.4% 30.8% 50% 36.4% 12.5% 69.2% 50.0% 100.0% 0%
NO. 0 24 4 5 10 2 35 55 45	Name Mohamed Diarr Kobe Brown DeAndre Gholst D'Mol Hodge Nick Honor Tre Gomillion Noah Carter Sean East II Mabor Majak	ton G	Min 17:05 41:31 15:59 36:59 37:13 28:11 25:07 16:48	FG M-A 2-4 6-17 0-3 5-13 3-6 3-5 4-7 0-2 0-0	3P M-A 0-1 1-4 0-2 3-9 2-3 0-0 2-4 0-1 0-0	FT M-A 1-4 4-5 0-0 3-5 2-2 2-3 0-0 0-0	Re OR 2 2 0 0 1 3 0 0 2 1	DR 2 4 2 4 3 7 3 1 0	nds 101 4 6 2 4 4 10 3 1	Fo PF 5 3 1 1 0 1 2 0 0	2 5 0 5 1 2 0 0	TP 5 17 0 16 10 8 10 0	AS 2 2 2 2 5 2 1 0 0	TO 0 2 3 1 2 2 1 0 1 1 0 12	ST 0 5 0 3 0 2 1 0 0 0	Bio 85 1 0 0 3 0 0 0 0 0	0 1 0 0 1 0 0 0 3	+/1 2 6 -8 -2 3 7 11 -8	Shootir 1st FG% 3PT% FT% 2nd FG% 3PT% FT% OT FG% 3PT% FT% GM FG% 3PT% FT%	9 By P 12-29 4-13 3-6 8-22 1-8 9-13 3-6 3-3 0-0 23-57 8-24 12-19	eriod 41.4% 30.8% 50% 36.4% 12.5% 69.2% 50.0% 100.0% 0% 40.4% 33.3%
NO. 0 24 4 5 10 2 35 55 45 Tea	Name Mohamed Diarr Kobe Brown DeAndre Gholst D'Mol Hodge Nick Honor Tre Gomillion Noah Carter Sean East II Mabor Majak	F ton G G	Min 17:05 41:31 15:59 36:59 37:13 28:11 25:07 16:48 06:07	FG M-A 2-4 6-17 0-3 5-13 3-6 3-5 4-7 0-2 0-0	3P M-A 0-1 1-4 0-2 3-9 2-3 0-0 2-4 0-1 0-0	FT MA 1-4 4-5 0-0 3-5 2-2 2-3 0-0 0-0	Re OR 2 2 0 0 1 3 0 0 2 1	0R 2 4 2 4 3 7 3 1 0	nds TOT 4 6 2 4 4 10 3 1 2 2	Fo PF 5 3 1 1 0 1 2 0 0	2 5 0 5 1 2 0 0	TP 5 17 0 16 10 8 10 0 0	AS 2 2 2 2 5 2 1 0 0	TO 0 2 3 1 2 2 1 0 1 0	ST 0 5 0 3 0 2 1 0 0 0	Bio 85 1 0 0 3 0 0 0 0 0	0 1 0 0 1 0 0 0 3	+/1 2 6 -8 -2 3 7 11 -8	Shootir 1st FG% 3PT% FT% 2nd FG% 3PT% FT% OT FG% 3PT% FT% GM FG% 3PT% FT%	9 By P 12-29 4-13 3-6 8-22 1-8 9-13 3-6 3-3 0-0 23-57 8-24 12-19	eriod 41.4% 30.8% 50% 36.4% 12.5% 69.2% 50.0% 100.0% 40.4% 33.3% 63.2%
NO. 0 24 4 5 10 2 35 55 45 Tea	. Name Mchamed Diarr Kobe Brown DeAndre Gholst D'Mol Hodge Nick Honor Tre Gomillion Nosh Carfer Sean East II Mabor Majak m als	fon G G G	Min 17:05 41:31 15:59 36:59 37:13 28:11 25:07 16:48 06:07	FG M-A 2-4 6-17 0-3 5-13 3-6 3-5 4-7 0-2 0-0	20-8 (8 3P M-A 0-1 1-4 0-2 3-9 2-3 0-0 2-4 0-1 0-0	FT MA 1-4 4-5 0-0 3-5 2-2 2-3 0-0 0-0	Re OR 2 2 0 0 1 3 0 0 2 1 11	DR 2 4 2 4 3 7 3 1 0 1 27	nds TOT 4 6 2 4 4 10 3 1 2 3 38	Fo PF 5 3 1 1 0 1 2 0 0 0	2 5 0 5 1 2 0 0	5 17 0 16 10 8 10 0 0 0 66	AS 2 2 2 2 5 2 1 0 0 Te	TO 0 2 3 1 2 2 1 0 1 1 0 12 chni	ST 0 5 0 3 0 2 1 0 0 0 111 ical	Bio Bio 0 0 0 0 0 0 0	s: N cks BA 0 1 0 0 1 0 0 0 3	+/1 2 6 -8 -2 3 7 11 -8	Shootir 1 <sup>81</sup> FG% 3PT% FT% 2 <sup>nd</sup> FG% 3PT% FT% OT FG% 3PT% FT% OM FG% 3PT% Dead B	9 By P 12-29 4-13 3-6 8-22 1-8 9-13 3-6 3-3 0-0 23-57 8-24 12-19	eriod 41.4% 30.8% 50% 36.4% 12.5% 69.2% 50.0% 100.0% 40.4% 33.3% 63.2%
NO. 0 24 4 5 10 2 35 55 45 Tea	Name Mohamed Diarr Kobe Brown DeAndre Ghost DeAndre Ghost O'Mol Hodge Nick Honor Tre Gomillion Noah Carter Sean East II Mabor Majak m als	F ton G G G G G MSU 5 (2 <sup>nd</sup> 15:10	Min 17:05 41:31 15:59 36:59 37:13 28:11 25:07 16:48 06:07	FG M-A 2-4 6-17 0-3 5-13 3-6 3-5 4-7 0-2 0-0 23-67	20-8 (8 3P M-A 0-1 1-4 0-2 3-9 2-3 0-0 2-4 0-1 0-0	FT MA 1-4 4-5 0-0 3-5 2-2 2-3 0-0 0-0 12-19	Re OR 2 2 0 0 1 3 0 0 2 1 111	DR 2 4 2 4 3 7 3 1 0 1 27	nds TOT 4 6 2 4 4 10 3 1 2 3 38	Fo PF 5 3 1 1 0 1 2 0 0 0 13	5 0 5 1 2 0 0 0	TP 5 17 0 16 10 8 10 0 0 66 66	AS 2 2 2 2 5 2 1 0 0 Te	TO 0 2 3 1 2 2 1 0 1 1 0 12 chni	ST 0 5 0 3 0 2 1 0 0 0 111 call	Bio 85 1 0 0 0 0 0 0 0 0 Per	s: N 6A 0 1 0 1 0 0 1 0 0 1 0 0 1 0 0 1 0 0 1	+/1 2 6 -8 -2 3 7 11 -8	Shootin 1st FG% 3PT% FT% 2rd FG% 3PT% FT% 3PT% FT% GM FG% 3PT% FT% Dead B	9 By P 12-29 4-13 3-6 8-22 1-8 9-13 3-6 3-3 0-0 23-57 8-24 12-19	eriod 41.4% 30.8% 50% 36.4% 12.5% 69.2% 50.0% 100.0% 40.4% 33.3% 63.2%
NO. 0 24 4 5 10 2 35 55 45 Tea	. Name Mchamed Diarr Kobe Brown DeAndre Gholst D'Mol Hodge Nick Honor Tre Gomillion Nosh Carfer Sean East II Mabor Majak m als	F ton G G G G G MSU 5 (2 <sup>nd</sup> 15:10	Min 17:05 41:31 15:59 36:59 37:13 28:11 25:07 16:48 06:07	FG M-A 2-4 6-17 0-3 5-13 3-6 3-5 4-7 0-2 0-0 23-67	20-8 (8 3P M-A 0-1 1-4 0-2 3-9 2-3 0-0 2-4 0-1 0-0	FT MA 1-4 4-5 0-0 3-5 2-2 2-3 0-0 0-0 12-19	Re OR 2 2 0 0 1 3 0 0 2 1 111	DR 2 4 2 4 3 7 3 1 0 1 27	nds TOT 4 6 2 4 4 10 3 1 2 2 38	Fo PF 5 3 1 1 0 0 0 0 13	15 0 0 0 0 0 0	TP 5 17 0 16 10 8 10 0 0 66 66	AS 2 2 2 2 5 2 1 0 0 Te	TO 0 2 3 1 2 2 1 0 1 1 2 chni	ST 0 5 0 3 0 2 1 0 0 0 11 ical id by	Bio 85 1 0 0 3 0 0 0 0 0 0 0 Per st 2r	8: N 0 1 0 1 0 0 1 0 0 3 s: N	+/1 2 6 -8 -2 3 7 11 -8 2 ONE	Shootir 1st FG% 3PT% FT% 2sd FG% 3PT% FT% OT FG% 3PT% FT% GMFG% 3PT% Dead B	9 By P 12-29 4-13 3-6 8-22 1-8 9-13 3-6 3-3 0-0 23-57 8-24 12-19	eriod 41.4% 30.8% 50% 36.4% 12.5% 69.2% 50.0% 100.0% 40.4% 33.3% 63.2%
NO. 0 24 4 5 10 2 35 55 45 Teal Tot	Name Mohamed Diarr Kobe Brown DeAndre Ghost DeAndre Ghost O'Mol Hodge Nick Honor Tre Gomillion Noah Carter Sean East II Mabor Majak m als	MSU  6 (2 <sup>nd</sup> 15:10  6 (2 <sup>nd</sup> 15:11	Min 17:05 41:31 15:59 36:59 37:13 28:11 25:07 16:48 06:07	FG M-A 2-4 6-17 0-3 5-13 3-6 3-5 4-7 0-2 0-0 23-67	20-8 (8 3P M-A 0-1 1-4 0-2 3-9 2-3 0-0 2-4 0-1 0-0	FT MA 1-4 4-5 0-0 3-5 2-2 2-3 0-0 0-0 12-19	Re OR 2 2 0 0 1 3 0 0 2 1 111	DR 2 4 2 4 3 7 3 1 0 1 27	nds TOT 4 6 2 4 4 10 3 1 2 2 38	Fo PF 5 3 1 1 0 0 0 1 1 3 SU	2 5 0 5 1 2 0 0 0 15 Mizz	TP 5 17 0 16 10 8 10 0 0 66 66	AS 2 2 2 2 5 2 1 0 0 Te	TO 0 2 3 1 2 2 1 0 1 1 0 12 chni	ST 0 5 0 3 0 2 1 0 0 0 11 ical id by	Bio 85 1 0 0 3 0 0 0 0 0 0 0 Per st 2r	8: N 0 1 0 1 0 0 1 0 0 3 s: N	+/1 2 6 -8 -2 3 7 11 -8 2 ONE	Shootin 1st FG% 3PT% FT% 2rd FG% 3PT% FT% 3PT% FT% GM FG% 3PT% FT% Dead B	9 By P 12-29 4-13 3-6 8-22 1-8 9-13 3-6 3-3 0-0 23-57 8-24 12-19	eriod 41.4% 30.8% 50% 36.4% 12.5% 69.2% 50.0% 100.0% 40.4% 33.3% 63.2%
NO. 0 24 4 5 10 2 35 55 45 Tea Tot	Name Mohamed Diarr Kobe Brown DeAndre Gholst DeAndre Gholst Drivel Hodge Nick Honor Tre Gomillion Noah Carter Sean East II Mabor Majak mals gest lead et Scoring Rune	MSU 6 (2 <sup>nd</sup> 15:10	Min 17:05 41:31 15:59 36:59 37:13 28:11 25:07 16:48 06:07 Min 0) 4 (2'	FG M-A 2-4 6-17 0-3 5-13 3-6 3-5 4-7 0-2 0-0 23-67	20-8 (8 3P M-A	1-4 4-5 0-0 3-5 2-2 2-3 0-0 0-0 12-19	Re or 2 2 0 0 1 3 0 0 2 1 11 11 rom	0R 2 4 2 4 3 7 3 1 0 1 27	nds TOT 4 6 2 4 4 10 3 1 2 2 38	Fo PF 5 3 1 1 0 0 1 2 0 0 0 8 2	5 0 5 1 2 0 0 0 15 Mizz	TP 5 17 0 16 10 8 10 0 0 66 cou	AS 2 2 2 2 5 2 1 0 0 Te	TO 0 2 3 1 2 2 1 0 1 1 2 chni	ST 0 5 0 3 0 2 1 0 0 0 111 ical i 3	Bio BS 1 0 0 3 0 0 0 0 0 0 0 Foul	8: N 0 1 0 1 0 0 1 0 0 3 s: N	+/1 2 6 -8 -2 3 7 11 -8 2 ONE	Shootir 1st FG% 3PT% FT% 2sd FG% 3PT% FT% OT FG% 3PT% FT% GMFG% 3PT% Dead B	9 By P 12-29 4-13 3-6 8-22 1-8 9-13 3-6 3-3 0-0 23-57 8-24 12-19	eriod 41.4% 30.8% 50% 36.4% 12.5% 69.2% 50.0% 100.0% 40.4% 33.3% 63.2%

# **2022-23 BOX SCORES**

Game 29 • Mississippi State 69, No. 25 Texas A&M 62 02/25/2023 • Starkville, Mississippi • Humphrey Coliseum



Game 31 • Mississippi State at Vanderbilt 03/04/2023 • Nashville, Tennessee • Memorial Gymnasium

Game 30 • Mississippi State vs. South Carolina 02/28/2023 • Starkville, Mississippi • Humphrey Coliseum

Game 32 • Mississippi State vs. TBD 03/08/2023 or 03/09/2023 • Nashville, Tennessee • Bridgestone Arena

# CHRIS JANS RECORDS • TEAM • ALL GAMES

POINT:	S SCOR	ED • ALL GAMES	
RANK	PTS	OPPONENT	DATE • SCHOOL
1	104	Northern New Mexico	12/29/2019 • NMST
2	100	New Mexico	12/04/2018 • NMST
3	98	at New Mexico	11/17/2018 • NMST
4	97	vs. Cal Baptist	02/06/2021 • NMST
	97	vs. Chicago State	03/08/2018 • NMST
	97	at Chicago State	01/06/2018 • NMST
7	96	Texas-El Paso • UTEP	11/09/2018 • NMST
8	94	New Mexico	11/30/2021 • NMST
	94	New Mexico Highlands	11/24/2021 • NMST
10	93	Northern New Mexico	12/18/2021 • NMST
	93	Chicago State	01/09/2020 • NMST

POINT	S ALLO	WED LOW • ALL GAMES	
RANK	PTS	OPPONENT	DATE • SCHOOL
1	30	Northern New Mexico	12/29/2019 • NMST
2	35	Chicago State	01/03/2015 • BG
3	39	Chicago State	02/02/2019 • NMST
4	40	Arkansas-Pine Bluff	12/18/2019 • NMST
5	41	vs. Western New Mexico	01/25/2021 • NMST
6	42	South Dakota	11/17/2022 • MSU
	42	Texas A&M International	02/19/2019 • NMST
8	43	Cal State Bakersfield	02/08/2018 • NMST
9	44	Texas A&M-Corpus Christi	11/07/2022 • MSU
10	45	vs South Florida • USF	11/26/2019 • NMST
	45	Northern New Mexico	01/30/2018 • NMST

RA	NK MOV	OPPONENT	DATE • SCHOOL
1	+74 • 104-30	Northern New Mexico	12/29/2019 • NMST
2	+46 • 92-46	Western New Mexico	11/05/2019 • NMST
3	+44 • 83-39	Chicago State	02/02/2019 • NMST
4	+39 • 93-54	Chicago State	01/09/2020 • NMST
5	+38 • 92-54	Benedictine Mesa • Arizona	12/01/2020 • NMST
	+38 • 80-42	Texas A&M International	02/19/2019 • NMST
7	+37 • 79-42	South Dakota	11/17/2022 • MSU
	+37 • 86-49	vs. Chicago State	03/14/2019 • NMST
	+37 • 97-60	at Chicago State	01/06/2018 • NMST
10	+35 • 92-57	Cal State Northridge	12/19/2018 • NMST
	+35 • 100-65	New Mexico	12/04/2018 • NMST

RANK	PTS	OPPONENT	DATE • SCHOOL
1	46	at Sam Houston State	01/20/2022 • NMST
2	48	vs. [17] Arkansas	03/19/2022 • NMST
3	50	at Georgia	01/11/2023 • MSU
	50	at Texas-El Paso • UTEP	11/12/2019 • NMST
	50	at Akron	01/14/2015 • BG

POINTS ALLOWED HIGH • ALL GAMES					
RANK	PTS	OPPONENT	DATE • SCHOOL		
1	101	New Mexico	11/30/2021 • NMST		
2	94	at New Mexico	11/17/2018 • NMST		
3	92	at [21] Saint Mary's	11/13/2017 • NMST		
4	87	at [8] Tennessee	01/03/2023 • MSU		
5	86	at Utah Valley	02/15/2018 • NMST		
6	85	vs. Utah State	11/19/2021 • NMST		

RA	NK MOD	OPPONENT	DATE • SCHOOL
1	-34 • 87-53	at [8] Tennessee	01/03/2023 • MSU
2	-30 • 83-53	at [19] Arizona	11/17/2019 • NMST
3	-27 • 85-58	vs. Utah State	11/19/2021 • NMST
4	-25 • 71-46	at Sam Houston State	01/20/2022 • NMST
5	-23 • 82-59	Canisius	03/21/2015 • BG

RANK	PTS	OPPONENT	DATE • SCHOOL
1	60	Northern New Mexico	12/29/2019 • NMST
2	52	Western New Mexico	11/05/2019 • NMST
3	51	Benedictine Mesa • Arizona	12/01/2020 • NMST
	51	Eastern New Mexico	11/21/2018 • NMST
5	50	vs. Cal Baptist [EP]	02/06/2021 • NMST
	50	at Seattle U	01/17/2019 • NMST
	50	New Mexico	12/04/2018 • NMST
	50	Ball State [Bowling Green]	03/09/2015 • BG
9	48	Cal Baptist	03/09/2019 • NMST
	48	at Texas-Rio Grande Valley	03/03/2018 • NMST

RANK	PTS	OPPONENT	DATE • SCHOOL
1	12	Northern New Mexico	12/29/2019 • NMST
2	14	Chicago State	01/03/2015 • BG
3	15	South Dakota	11/17/2022 • MSU
	15	Arkansas - Pine Bluff	12/18/2019 • NMST
	15	at Chicago State	03/02/2019 • NMST
6	16	Western New Mexico	11/05/2019 • NMST
7	17	vs. Marquette	11/21/2022 • MSU
	17	at Chicago State	02/06/2020 • NMST
9	18	Cal State Bakersfield	02/08/2018 • NMST
	18	Alabama A&M	12/06/2014 • BG
11	19	Arkansas - Pine Bluff	11/13/2022 • MSU
	19	vs. Texas-Rio Grande Valley [EP]	03/02/2021 • NMST

HA RA	LFTIME LEAD NK HL	ALL GAMES     OPPONENT	DATE • SCHOOL
1	+48 • 60-12	Northern New Mexico	12/29/2019 • NMST
2	+32 • 52-16	Western New Mexico	11/05/2019 • NMST
3	+28 • 43-15	Chicago State	03/02/2019 • NMST
	+28 • 50-22	New Mexico	12/04/2018 • NMST
5	+26 • 46-20	Cal Baptist	03/05/2020 • NMST
	+26 • 48-22	Cal Baptist	03/09/2019 • NMST
	+26 • 50-24	at Seattle U	01/17/2019 • NMST
8	+25 • 46-21	Chicago State	02/02/2019 • NMST
	+25 • 39-14	Chicago State	01/03/2015 • BG
10	+23 • 38-15	South Dakota	11/17/2022 • MSU
	+23 • 51-28	Benedictine Mesa • Arizona	12/01/2020 • NMST

S SCOR	ED LOW • 1ST HALF • ALL (	GAMES
PTS	OPPONENT	DATE • SCHOOL
16	vs. Utah State	11/19/2021 • NMST
17	vs. [17] Arkansas	03/19/2022 • NMST
18	at Sam Houston State	01/20/2022 • NMST
19	at Georgia	01/11/2023 • MSU
21	vs. Washington State	12/07/2019 • NMST
21	at [19] Arizona	11/17/2019 • NMST
21	Northern Illinois	01/27/2015 • BG
	PTS 16 17 18 19 21 21	16 vs. Utah State 17 vs. [17] Arkansas 18 at Sam Houston State 19 at Georgia 21 vs. Washington State 21 at [19] Arizona

POINT	POINTS ALLOWED HIGH • 1ST HALF • ALL GAMES				
RANK	PTS	OPPONENT	DATE • SCHOOL		
1	49	New Mexico	11/30/2021 • NMST		
2	48	at Seattle U	02/12/2021 • NMST		
3	47	at [21] Saint Mary's	11/13/2017 • NMST		
4	46	at [8] Tennessee	01/03/2023 • MSU		
5	44	vs. Clemson	03/16/2018 • NMST		

RA	NK HD	OPPONENT	DATE • SCHOOL
1	-25 • 41-16	vs. Utah State	11/19/2021 • NMST
2	-24 • 46-22	at [8] Tennessee	01/03/2023 • MSU
3	-22 • 43-21	at [19] Arizona	11/17/2019 • NMST
4	-20 • 38-18	at Sam Houston State	01/20/2022 • NMST
5	-16 • 38-22	at Akron	01/14/2015 • BG
6	-15 • 41-26	vs. Grand Canyon	03/13/2021 • NMST

POINT	s scor	ED • 2ND HALF • ALL GAMES	
RANK	PTS	OPPONENT	DATE • SCHOOL
1	57	New Mexico Highlands	11/24/2021 • NMST
2	55	at Chicago State	01/06/2018 • NMST
3	54	at New Mexico	11/17/2018 • NMST
4	53	Texas-El Paso • UTEP	11/09/2018 • NMST
5	52	New Mexico	11/30/2021 • NMST
	52	vs. Chicago State	03/08/2018 • NMST
7	51	vs. Chicago State	03/14/2019 • NMST
	51	Cal State Bakersfield	01/12/2019 • NMST
9	50	at Cal Baptist	01/04/2020 • NMST
	50	at Utah Valley	01/19/2019 • NMST
	50	New Mexico	12/04/2018 • NMST
	50	East Central	11/10/2017 • NMST

POINTS ALLOWED LOW • 2ND HALF • ALL GAMES			
RANK	PTS	OPPONENT	DATE • SCHOOL
1	14	Texas A&M - Corpus Christi	11/07/2022 • MSU
2	18	vs. Western New Mexico [EP]	01/25/2021 • NMST
	18	Northern New Mexico	12/29/2019 • NMST
	18	Chicago State	02/02/2019 • NMST
5	19	Ball State	01/17/2015 • BG
6	21	Chicago State	01/03/2015 • BG
7	22	at Utah Tech	03/06/2021 • NMST
	22	Texas A&M International	02/19/2019 • NMST
	22	at Grand Canyon	01/11/2018 • NMST
10	23	at Ole Miss	02/18/2023 • MSU

	2ND HALF MARGIN OF VICTORY • ALL GAMES			
RA	NK MOV	OPPONENT	DATE • SCHOOL	
1	+29 • 55-26	at Chicago State	01/06/2018 • NMST	
2	+26 • 44-18	Northern New Mexico	12/29/2019 • NMST	
3	+25 • 51-26	vs. Chicago State	03/14/2019 • NMST	
4	+24 • 57-33	New Mexico Highlands	11/24/2021 • NMST	
5	+23 • 53-30	Texas-El Paso • UTEP	11/09/2018 • NMST	
6	+21 • 45-24	Cal Baptist	02/03/2022 • NMST	
	+21 • 39-18	vs. Western New Mexico	01/25/2021 • NMST	
	+21 • 48-27	vs. Grand Canyon	03/16/2019 • NMST	
9	+20 • 50-30	East Central	11/10/2017 • NMST	
10	+19 • 37-18	Chicago State	02/02/2019 • NMST	

POINT	POINTS SCORED LOW • 2ND HALF • ALL GAMES				
RANK	PTS	OPPONENT	DATE • SCHOOL		
1	19	Chicago State	01/03/2015 • BG		
2	20	at Dayton	12/09/2014 • BG		
3	21	vs. Drake	12/20/2022 • MSU		
4	23	Miami • Ohio	02/18/2015 • BG		
5	24	at Ole Miss	02/18/2023 • MSU		

RANK	PTS	OPPONENT	DATE • SCHOOL
1	56	at New Mexico	11/17/2018 • NMST
2	52	New Mexico	11/30/2021 • NMST
3	50	at Cal Baptist	01/03/2019 • NMST
4	48	Utah Valley	02/15/2020 • NMST
5	47	No. 9 Tennessee	01/17/2023 • MSU
	47	at Arizona Christian	11/29/2020 • NMST
	47	Texas-Rio Grande Valley	02/23/2019 • NMST

2N	2ND HALF MARGIN OF DEFEAT • ALL GAMES				
RA	NK MOD	OPPONENT	DATE • SCHOOL		
1	-16 • 45-29	vs. George Mason	11/27/2019 • NMST		
2	-14 • 35-21	vs. Drake	12/20/2022 • MSU		
3	-13 • 45-32	at [21] Saint Mary's	11/13/2017 • NMST		
	-13 • 36-23	Miami • Ohio	02/18/2015 • BG		
	-13 • 45-32	Ferris State	12/21/2014 • BG		
6	-12 • 37-25	at Texas-El Paso • UTEP	11/12/2019 • NMST		
	-12 • 32-20	at Dayton	12/09/2014 • BG		

# **CHRIS JANS RECORDS • TEAM • ALL GAMES**

FIELD GOALS MADE • ALL GAMES			
RANK	FGM	OPPONENT	DATE • SCHOOL
1	41	Northern New Mexico	12/29/2019 • NMST
2	40	at Chicago State	01/06/2018 • NMST
3	37	at New Mexico	12/06/2021 • NMST
	37	vs. Cal Baptist [EP]	02/06/2021 • NMST
5	36	Benedictine Mesa • Arizona	12/01/2020 • NMST
	36	Texas-El Paso • UTEP	11/09/2018 • NMST
	36	vs. Chicago State	03/08/2018 • NMST
	36	Kansas City • UMKC	02/24/2018 • NMST
9	35	New Mexico Highlands	11/24/2021 • NMST
	35	at Colorado State	12/30/2018 • NMST
	35	Cal State Northridge	12/19/2018 • NMST
	35	New Mexico	12/04/2018 • NMST

#### FIELD GOALS ATTEMPTS • ALL GAMES

RANK	FGA	OPPONENT	DATE • SCHOOL
1	77	Eastern New Mexico	11/21/2018 • NMST
2	76	Northern New Mexico	12/18/2021 • NMST
	76	East Central	11/10/2017 • NMST
4	74	at New Mexico	12/06/2021 • NMST
	74	at Cal Baptist	01/03/2019 • NMST
6	73	Texas-El Paso • UTEP	11/09/2018 • NMST
	73	at Chicago State	01/06/2018 • NMST
8	72	South Dakota	11/17/2022 • MSU
	72	at Kansas City • UMKC	01/27/2018 • NMST
9	71	at Grand Canyon	02/27/2020 • NMST
	71	Cal State Northridge	12/19/2018 • NMST
	71	New Mexico	12/04/2018 • NMST

#### FIELD GOAL PERCENTAGE • ALL GAMES

RA	NK FG%	OPPONENT	DATE • SCHOOL
1	61.7 • 29-47	Kansas City • UMKC	01/11/2020 • NMST
2	59.7 • 37-62	vs. Cal Baptist	02/06/2021 • NMST
3	59.3 • 32-54	Eastern New Mexico	12/12/2017 • NMST
4	58.6 • 41-70	Northern New Mexico	12/29/2019 • NMST
	58.6 • 34-58	Colorado State	11/22/2017 • NMST
6	58.0 • 29-50	at Tarleton State	02/26/2021 • NMST
7	57.7 • 30-52	Utah Valley	02/15/2020 • NMST
8	56.6 • 30-53	at Texas-El Paso • UTEP	12/03/2021 • NMST
	56.6 • 30-53	at New Mexico	11/17/2018 • NMST
10	56.3 • 36-64	Kansas City • UMKC	02/24/2018 • NMST

# FIELD GOALS MADE • 1ST HALF • ALL GAMES

RANK	FGM	OPPONENT	DATE • SCHOOL
1	23	Northern New Mexico	12/29/2019 • NMST
2	21	Benedictine Mesa • Arizona	12/01/2020 • NMST
3	19	vs. Cal Baptist	02/06/2021 • NMST
	19	at Texas-Rio Grande Valley	03/03/2018 • NMST
	19	at Chicago State	01/06/2018 • NMST
	19	at Drake	11/15/2014 • BG
7	18	South Dakota	11/17/2022 • MSU
	18	Cal Baptist	03/09/2019 • NMST
	18	at Seattle U	01/17/2019 • NMST
	18	Northern Colorado	12/17/2018 • NMST
	18	Texas-El Paso • UTEP	11/09/2018 • NMST
	18	vs. Chicago State	03/08/2018 • NMST

### FIELD GOAL PERCENTAGE • 1ST HALF • ALL GAMES

NK FG%	OPPONENT	DATE • SCHOOL
77.3 • 17-22	Kansas City • UMKC	01/11/2020
69.6 • 16-23	at Tarleton State	02/26/2021
67.9 • 19-28	vs. Cal Baptist	02/06/2021
64.0 • 16-25	at New Mexico	11/17/2018
63.3 • 14-22	at Texas-Rio Grande Valley	01/25/2020
63.3 • 19-30	at Drake [Bowling Green]	11/15/2014 • BG
62.2 • 23-37	Northern New Mexico	12/29/2019
62.1 • 18-29	at Seattle U	01/17/2019
62.1 • 18-29	Northern Colorado	12/17/2018
61.9 • 13-21	at Ole Miss	02/18/2023 • MSU
60.7 • 17-28	Kansas City • UMKC	02/24/2018
	77.3 • 17-22 69.6 • 16-23 67.9 • 19-28 64.0 • 16-25 63.3 • 14-22 63.3 • 19-30 62.2 • 23-37 62.1 • 18-29 61.9 • 13-21	77.3 • 17-22 Kansas City • UMKC 69.6 • 16-23 at Tarleton State 67.9 • 19-28 vs. Cal Baptist 64.0 • 16-25 at New Mexico 63.3 • 14-22 at Texas-Rio Grande Valley 63.3 • 19-30 at Drake [Bowling Green] 62.2 • 23-37 Northern New Mexico 62.1 • 18-29 Art Seattle U 62.1 • 18-29 Northern Colorado 61.9 • 13-21 at Ole Miss

#### FIELD GOALS MADE • 2ND HALF • ALL GAMES

RANK	FGM	OPPONENT	DATE • SCHOOL
1	21	at Chicago State	01/06/2018 • NMST
2	20	at Utah Valley	02/12/2022 • NMST
	20	at New Mexico	12/06/2021 • NMST
	20	New Mexico Highlands	11/24/2021 • NMST
	20	New Mexico	12/04/2018 • NMST
	20	East Central	11/10/2017 • NMST
7	19	at Cal Baptist	01/04/2020 • NMST
	19	Cal State Northridge	12/19/2018 • NMST
	19	Kansas City • UMKC	02/24/2018 • NMST
10	18 • 11x	Last: Mississippi Valley St	12/03/2022 • MSU

# FIELD GOAL PERCENTAGE • 2ND HALF • ALL GAMES

RA	NK FG%	OPPONENT	DATE • SCHOOL
1	68.0 • 17-25	at Texas-El Paso	12/03/2021 • NMST
2	65.4 • 17-26	Eastern New Mexico	12/12/2017 • NMST
3	65.2 • 15-23	LSU	02/08/2023 • MSU
4	65.2 • 15-23	at Ball State	02/14/2015 • BG
5	63.6 • 14-22	Abilene Christian	01/15/2022 • NMST
	63.6 • 21-33	at Chicago State	01/06/2018 • NMST
7	61.9 • 13-21	at South Carolina	01/31/2023 • MSU
8	60.9 • 14-23	Utah Valley	02/15/2020 • NMST
	60.9 • 14-23	Cal State Bakersfield	01/12/2019 • NMST
10	60.7 • 17-28	Texas-Rio Grande Valley	01/20/2018 • NMST
11	60.6 • 20-33	at Utah Valley	02/12/2022 • NMST
12	60.0 • 18-30	Utah Valley	01/20/2018 • NMST

#### 3-POINT FIELD GOALS MADE • ALL GAMES

RAN	K 3FGM	OPPONENT	DATE • SCHOOL
1	20	Northern New Mexico	12/29/2019 • NMST
2	17	vs. Grand Canyon	03/16/2019 • NMST
3	16	Chicago State	01/09/2020 • NMST
4	15	New Mexico Highlands	11/24/2021 • NMST
	15	Chicago State	02/02/2019 • NMST
	15	Cal State Northridge	12/19/2018 • NMST
	15	Utah Valley	01/20/2018 • NMST
8	14	at Stephen F. Austin • SFA	01/22/2022 • NMST
	14	vs. Chicago State	03/08/2018 • NMST
10	13 • 5x	Last: at Grand Canyon	02/19/2022 • NMST

# 3-POINT FIELD GOAL ATTEMPTS • ALL GAMES

RANK	3FGA	OPPONENT	DATE • SCHOOL
1	40	New Mexico Highlands	11/24/2021 • NMST
2	39	Northern New Mexico	12/29/2019 • NMST
	39	vs. Grand Canyon	03/16/2019 • NMST
	39	Cal State Bakersfield	02/08/2018 • NMST
5	38	vs. Utah	11/23/2022 • MSU
6	37	vs. Chicago State	03/14/2019 • NMST
	37	Chicago State	02/02/2019 • NMST
	37	Cal State Northridge	12/19/2018 • NMST
9	36	Northern New Mexico	12/18/2021 • NMST
	36	Texas A&M International	02/19/2019 • NMST

# 3-POINT FIELD GOAL PERCENTAGE • ALL GAMES MIN • 10 3-PT FIELD GOAL ATTEMPTS

KA	NK 3FG%	OPPONENT	DATE • SCHOOL
1	64.7 • 11-17	vs. [21] Connecticut • UConn	03/17/2022 • NMST
2	59.1 • 13-22	at Tarleton State	02/26/2021 • NMST
3	53.8 • 14-26	vs. Chicago State	03/08/2018 • NMST
4	53.6 • 15-28	Utah Valley	01/20/2018 • NMST
5	52.4 • 11-21	vs. South Florida • USF	11/26/2019 • NMST
6	52.2 • 12-23	at New Mexico	11/17/2018 • NMST
	52.2 • 12-23	vs. Seattle U	03/09/2018 • NMST
8	52.0 • 13-25	at Grand Canyon	02/19/2022 • NMST
9	51.3 • 20-39	Northern New Mexico	12/29/2019 • NMST
10	50.0 • 14-28	at Stephen F. Austin • SFA	01/22/2022 • NMST
	50.0 • 12-24	vs. Texas-Rio Grande Valley	03/11/2021 • NMST
	50.0 • 10-20	Utah Valley	02/15/2020 • NMST

3-POINT FIELD GOALS MADE • 1ST HALF • ALL GAMES			
RANK	3FGM	OPPONENT	DATE • SCHOOL
1	12	Northern New Mexico	12/29/2019 • NMST
2	10	Chicago State	02/02/2019 • NMST
3	9	Benedictine Mesa • Arizona	12/01/2020 • NMST
	9	Cal Baptist	03/05/2020 • NMST
5	8 • 9v	Last: at Grand Canyon	02/19/2022 • NMST

# 3-POINT FIELD GOAL PERCENTAGE • 1ST HALF • ALL GAMES MIN • 5 3-PT FIELD GOAL MADE

RANK 3FG%		OPPONENT	DATE • SCHOOL	
1	88.9 • 8-9	at Tarleton State	02/26/2021 • NMST	
2	63.6 • 7-11	vs. Seattle U	03/09/2018 • NMST	
3	62.5 • 5-8	vs. [21] Connecticut • UConn	03/17/2022 • NMST	
	62.5 • 5-8	at Utah Tech	02/10/2022 • NMST	
5	60.0 • 6-10	Ball State	03/09/2015 • BG	

# 3-POINT FIELD GOALS MADE • 2ND HALF • ALL GAMES

RANK 3FGM		OPPONENT	DATE • SCHOOL	
1	12	New Mexico Highlands	11/24/2021 • NMST	
2	11	vs. Grand Canyon	03/16/2019 • NMST	
	11	Utah Valley	01/20/2018 • NMST	
4	10	at Chicago State	01/06/2018 • NMST	
5	9	Chicago State	01/09/2020 • NMST	

# 3-POINT FIELD GOAL PERCENTAGE • 2ND HALF • ALL GAMES MIN • 5 3-PT FIELD GOAL MADE

RANK 3FG%		OPPONENT	DATE • SCHOOL	
1	75.0 • 6-8	at Kent State	01/07/2015 • BG	
2	71.4 • 5-7	Utah Valley	02/15/2020 • NMST	
3	66.7 • 10-15	at Chicago State	01/06/2018 • NMST	
	66.7 • 6-9	vs. [21] Connecticut • UConn	03/17/2022 • NMST	
	66.7 • 6-9	Abilene Christian • ACU	01/15/2022 • NMST	

# FREE THROWS MADE • ALL GAMES

RANK	FTM	OPPONENT	DATE • SCHOOL
1	29	at Utah Valley	01/19/2019 • NMST
2	28	Nicholls	12/17/2022 • MSU
3	27	New Mexico	11/30/2021 • NMST
	27	Southern	11/14/2019 • NMST
5	26	at Seattle U	01/18/2020 • NMST
	26	at New Mexico	11/17/2018 • NMST
7	25	at Grand Canyon	01/29/2021 • NMST
8	24	Seattle U	02/05/2022 • NMST
	24	vs. Seattle U	03/09/2018 • NMST
	24	Cleveland State	12/13/2014 • BG

## FREE THROW ATTEMPTS • ALL GAMES

RANK	FTA	OPPONENT	DATE • SCHOOL
1	41	Grand Canyon	01/29/2022 • NMS
2	39	Southern	11/14/2019 • NMS
	39	at New Mexico	11/17/2018 • NMST
4	37	vs. Seattle U	03/09/2018 • NMS
5	36	[8] Alabama	12/28/2022 • MSU
	36	Seattle U	02/05/2022 • NMST
7	35	Nicholls	12/17/2022 • MSU
	35	New Mexico	11/30/2021 • NMS
	35	at Utah Valley	01/19/2019 • NMST
10	33	Grand Canyon	01/29/2021 • NMST
	33	at Cal State Bakersfield	02/07/2019 • NMST
	33	Grand Canyon	02/10/2018 • NMST

# **CHRIS JANS RECORDS • TEAM • ALL GAMES**

FREE THROW PERCENTAGE • ALL GAMES
MIN • 10 FT MADE

••••					
RA	NK FT%	OPPONENT	DATE • SCHOOL		
1	100.0 • 13-13	vs. [21] Connecticut • UConn	03/17/2022 • NMST		
	100.0 • 10-10	at Grand Canyon	02/27/2020 • NMST		
3	93.8 • 15-16	UC Irvine	11/09/2021 • NMST		
4	90.9 • 10-11	at Kent State	01/07/2015 • BG		
5	88.2 • 15-17	at Utah Valley	01/16/2020 • NMST		
6	87.5 • 14-16	vs. Colorado State	11/25/2019 • NMST		
7	86.7 • 13-15	Cal State Bakersfield	02/08/2018 • NMST		
8	85.7 • 18-21	at Ole Miss	02/18/2023 • MSU		
	85.7 • 18-21	Northern New Mexico	12/18/2021 • NMST		
	85.7 • 12-14	at Tarleton State	02/27/2021 • NMST		
11	85.2 • 23-27	Ball State	03/09/2015 • BG		

#### FREE THROWS MADE • 1ST HALF • ALL GAMES

RANK	FTM	OPPONENT	DATE • SCHOOL
1	16	Western New Mexico	11/05/2019 • NMST
2	15	New Mexico	12/04/2018 • NMST
3	13	Nicholls	12/17/2022 • MSU
	13	Texas-Rio Grande Valley	02/22/2020 • NMST
	13	Southern	11/14/2019 • NMST

# FREE THROW PERCENTAGE • 1ST HALF • ALL GAMES MIN • 10 FREE THROWS MADE

R/	NK FT%	OPPONENT	DATE • SCHOOL
1	100.0 • 11-11	Cal State Bakersfield	02/08/2018 • NMST
2	90.9 • 10-11	Chicago State	01/01/2022 • NMST
	90.9 • 10-11	at Utah Valley	01/19/2019 • NMST
	90.9 • 10-11	Ball State [Bowling Green]	03/09/2015 • BG
5	84.2 • 16-19	Western New Mexico	11/05/2019 • NMST

# FREE THROWS MADE • 2ND HALF • ALL GAMES

RANI	K FTM	OPPONENT	DATE • SCHOOL
1	21	at [21] Auburn	01/14/2023 • MSU
	21	at Grand Canyon	01/29/2021 • NMST
3	20	at Loyola Marymount	12/11/2021 • NMST
4	19	at Utah Valley	01/19/2019 • NMST
	19	at New Mexico	11/17/2018 • NMST

# FREE THROW PERCENTAGE • 2ND HALF • ALL GAMES MIN • 10 FREE THROWS MADE

RA	NK FT%	OPPONENT	DATE • SCHOOL
1	100.0 • 10-10	vs. [21] Connecticut • UConn	03/17/2022 • NMST
2	93.3 • 14-15	at Seattle U	01/18/2020 • NMST
3	91.7 • 11-12	Saint Mary's	11/14/2018 • NMST
	91.7 • 11-12	at Northern Illinois	02/07/2015 • BG
5	90.9 • 10-11	at Ole Miss	02/18/2023 • MSU

# **REBOUNDS • ALL GAMES**

REB	OPPONENT	DATE • SCHOOL
59	East Central	11/10/2017 • NMST
57	Grand Canyon	02/10/2018 • NMST
53	Cal State Bakersfield	02/08/2018 • NMST
52	New Mexico	12/04/2018 • NMST
51	Northern New Mexico	12/18/2021 • NMST
51	vs. Chicago State	03/08/2018 • NMST
50	at Seattle U	02/21/2022 • NMST
50	at Grand Canyon	01/11/2018 • NMST
50	New Mexico	11/17/2017 • NMST
49	at Texas-Rio Grande Valley	01/08/2022 • NMST
	59 57 53 52 51 51 50 50	59 East Central 57 Grand Canyon 53 Cal State Bakersfield 52 New Mexico 51 Northern New Mexico 51 vs. Chicago State 50 at Seattle U 50 at Grand Canyon 50 New Mexico

### **OFFENSIVE REBOUNDS • ALL GAMES**

RAN	K O-REB	OPPONENT	DATE • SCHOOL
1	26	at Cal Baptist	01/03/2019 • NMST
2	25	at Grand Canyon	02/27/2020 • NMST
	25	New Mexico	11/17/2017 • NMST
4	24	at Utah Tech	03/05/2021 • NMST
5	23	vs. Drake	12/22/2018 • NMST
6	22	Grand Canyon	02/10/2018 • NMST
7	21	South Dakota	11/17/2022 • MSU
	21	Northern New Mexico	12/18/2021 • NMST
	21	Eastern New Mexico	11/21/2018 • NMST
	21	at Kansas City • UMKC	01/27/2018 • NMST
	21	East Central	11/20/2017 • NMST

# **REBOUNDING MARGIN • ALL GAMES**

RA	NK RM	OPPONENT	DATE • SCHOOL
1	+29 • 59-30	East Central	11/10/2017 • NMST
2	+26 • 43-17	Kansas City • UMKC	01/31/2019 • NMST
3	+25 • 50-25	at Grand Canyon	01/11/2018 • NMST
	+25 • 50-25	New Mexico	11/17/2017 • NMST
5	+24 • 51-27	vs. Chicago State	03/08/2018 • NMST
6	+23 • 49-26	at Texas-Rio Grande Valley	01/08/2022 • NMST
7	+22 • 48-26	at Grand Canyon	02/27/2020 • NMST
	+22 • 40-18	Western New Mexico	11/05/2019 • NMST
	+22 • 45-23	vs. Chicago State	03/14/2019 • NMST
10	+21 • 45-24	at Seattle U	02/13/2021 • NMST
	+21 • 52-31	New Mexico	12/04/2018 • NMST

### **REBOUNDING DEFICIT • ALL GAMES**

RA	NK RD	OPPONENT	DATE • SCHOOL
1	-16 • 38-22	Kentucky	02/15/2023 • MSU
2	-15 • 34-19	at [8] Tennessee	01/03/2023 • MSU
3	-14 • 39-25	vs. Grand Canyon	03/13/2021 • NMST
4	-12 • 43-31	Buffalo	02/21/2015 • BG
5	-10 • 44-34	at UC Irvine	12/28/2017 • NMST

#### ASSISTS • ALL GAMES

RANK	ASST	OPPONENT	DATE • SCHOOL
1	30	Northern New Mexico	12/29/2019 • NMST
2	27	at Texas-Rio Grande Valley	03/03/2018 • NMST
3	26	at Chicago State	01/06/2018 • NMST
4	24	Chicago State	01/09/2020 • NMST
5	23	No. 11 TCU • Texas Christian	01/28/2023 • MSU
	23	at Texas-Rio Grande Valley	01/08/2022 • NMST
	23	Texas A&M International	02/19/2019 • NMST
	23	at Utah Valley	01/06/2018 • NMST
9	21	at New Mexico	12/06/2021 • NMST
	21	Cal State Northridge	12/19/2018 • NMST
	21	New Mexico	12/04/2018 • NMST
	21	Eastern New Mexico	12/12/2017 • NMST

# STEALS • ALL GAMES

STL	OPPONENT	DATE • SCHOOL
15	Northern New Mexico	12/29/2019 • NMST
14	South Dakota	11/17/2022 • MSU
14	Arkansas-Pine Bluff	11/13/2022 • MSU
13	Texas A&M-Corpus Christi	11/07/2022 • MSU
12	No. 25 Texas A&M	02/25/2023 • MSU
12	at Georgia	01/11/2023 • MSU
12	Ole Miss	01/07/2023 • MSU
12	vs. Jackson State	12/14/2022 • MSU
12	Mississippi Valley State	12/03/2022 • MSU
12	Omaha	11/28/2022 • MSU
12	Utah Tech	02/16/2022 • NMST
12	Chicago State	01/09/2020 • NMST
12	at Cal State Bakersfield	02/07/2019 • NMST
12	at Utah Valley	02/15/2018 • NMST
	15 14 14 13 12 12 12 12 12 12 12 12 12 12	15 Northern New Mexico 14 South Dakota 14 Arkansas-Pine Bluff 13 Texas A&M-Corpus Christi 12 No. 25 Texas A&M 12 at Georgia 12 Ole Miss 12 vs. Jackson State 14 Mississippi Valley State 15 Omaha 16 Utah Tech 17 Chicago State 18 at Cal State Bakersfield

### **BLOCKS • ALL GAMES**

RANK	BLK	OPPONENT	DATE • SCHOOL
1	11	at Drake	11/15/2014 • BG
2	8	0maha	11/28/2022 • MSU
	8	Northern New Mexico	01/30/2018 • NMST
	8	vs. Illinois	12/16/2017 • NMST
4	7	No. 11 TCU • Texas Christian	01/28/2023 · MSU
	7	Texas A&M-Corpus Christi	11/07/2022 • MSU
	7	Stephen F. Austin • SFA	03/02/2022 • NMST
	7	Tarleton State	01/13/2022 • NMST
	7	at Loyola Marymount	12/11/2021 • NMST
	7	vs. Washington State	12/07/2019 • NMST
	7	Wright State	11/19/2014 • BG

26 24 24	at Loyola Marymount Northern New Mexico	12/11/2021 • NMST 01/30/2018 • NMST
		01/30/2018 • NMST
24		
4-F	at Central Michigan	02/04/2015 • BG
22	at New Mexico	12/14/2019 • NMST
21	at Texas-El Paso • UTEP	11/30/2017 • NMST
20	at [19] Arizona	11/17/2019 • NMST
20	vs. Chicago State	03/08/2018 • NMST
20	Cleveland State	12/13/2014 • BG
19	at Ole Miss	02/18/2023 • MSU
19	vs. [17] Arkansas	03/19/2022 • NMST
19	at Stephen F. Austin • SFA	01/22/2022 • NMST
	22 21 20 20 20 20 19	22 at New Mexico 21 at Texas-El Paso • UTEP 20 at [19] Arizona 20 vs. Chicago State 20 Cleveland State 19 at Ole Miss 19 vs. [17] Arkansas

12/10/2019 • NMST

12/17/2018 • NMST

# TURNOVERS FORCED • ALL GAMES

at Denver

Northern Colorado

19

19

RANK	TO	OPPONENT	DATE • SCHOOL
1	24	Prairie View A&M	12/03/2017 • NMST
2	22	Northern New Mexico	12/29/2019 • NMST
	22	at Texas-El Paso • UTEP	11/28/2018 • NMST
4	21	Texas A&M-Corpus Christi	11/07/2022 • MSU
	21	Northern New Mexico	12/18/2021 • NMST
	21	Chicago State	02/02/2019 • NMST
7	20	at [21] Auburn	01/14/2023 • MSU
	20	vs. Jackson State	12/14/2022 • MSU
	20	vs. Colorado State	11/25/2019 • NMST
	20	Eastern New Mexico	11/21/2018 • NMST
	20	Northern New Mexico	01/30/2018 • NMST
	20	NOT CITCLE INCW MICKICO	01/30/2010 • 1414131

OPPONENT	GS	PTS	REB	ASST	BLK	STL
South Carolina State		5	4	4	4	1
Illinois-Chicago • UIC		14	4	0	0	2
vs. No. 14 Oregon		12	4	1	1	1
Alcorn State		15	4	3	0	3
Little Rock • UALR		15	3	0	2	0
Ole Miss		23	4	1	2	0
vs. North Carolina State	•	4	4	0	0	0
Bradley	•	10	9	0	2	0
at UAB	•	10	4	2	1	2
at No. 19 Tennessee	•	11	4	1	1	0
Jackson State	•	13	7	1	0	3
New Orleans	•	10	3	0	1	0
Tulane	•	14	7	8	3	0
Georgia	DNP					
at No. 23 Wichita State	•	3	4	0	1	0
at South Florida • USF	•	3	2	3	1	0
Cincinnati	•	18	4	1	1	0
at Tulsa	•	8	3	3	0	2
Southern Methodist • SM	U •	18	4	0	1	0
at Central Florida • UCF	•	0	4	0	0	0
Connecticut • UConn	DNP					
Temple	DNP					
South Florida • USF	DNP					
at Cincinnati	DNP					
at Connecticut • UConn	DNP					
East Carolina	DNP					
No. 22 Houston	DNP					
at Southern Methodist • SML	J DNP					
at Tulane	DNP					
Wichita State	DNP					
at No. 21 Houston	DNP					
TOTALS	13	206	82	28	21	14
NO. 0 D.J. JEFFRIES • 20						
OPPONENT	GS	PTS	REB	ASST	BLK	STL
vs. Saint Marv's		4	9	1	1	

OPPONENT	GS	PTS	REB	ASST	BLK	STL
vs. Saint Mary's	•	4	9	1	1	1
vs. Western Kentucky	•	6	10	2	0	0
vs. Va. Commonwealth • VCL	١.	17	5	1	1	0
Arkansas State	•	8	1	1	2	0
Central Arkansas	•	15	4	4	0	3
Mississippi Valley State	•	21	9	2	2	3
vs. Auburn	•	16	7	2	1	3
at Tulane	•	18	11	3	0	<b>3</b>
Tulsa	•	6	7	1	1	1
South Florida • USF	•	6	3	4	2	1
at Tulsa	•	5	2	0	0	1
Wichita State		5	10	2	0	0
at East Carolina		8	3	0	0	2
Southern Methodist • SMU		12	2	0	1	1
at Southern Methodist • SMU		1	2	2	1	0
Central Florida • UCF		9	7	0	0	1
Central Florida • UCF		11	4	2	0	1
East Carolina		12	4	1	0	0
Tulane		6	4	0	1	1
at Cincinnati		3	5	3	1	(
at South Florida • USF		9	4	4	1	(
at No. 9 Houston		6	3	1	0	1
vs. Central Florida • UCF		17	3	2	0	1
vs. No. 7 Houston		10	2	0	1	(
vs. Dayton		10	5	5	1	(
vs. Boise State		11	4	3	2	1
vs. Colorado State		9	7	6	0	(
vs. Mississippi State		15	5	2	5	1
TOTALS	11	276	142	54	24	26

NO. 13 D.J. JEFFRIES •						
OPPONENT	GS	PTS	REB	ASST	BLK	STL
North Alabama	•	7	4	1	2	2
Montana	•	15	2	0	0	1
Detroit • Mercy	•	10	5	0	0	1
Morehead State	•	13	10	2	0	0
vs. Louisville	•	4	3	1	2	1
vs. Richmond	•	13	4	1	2	0
Lamar	•	5	7	5	1	0
Minnesota	•	9	9	2	2	0
vs. Colorado State	•	7	6	3	0	0
Georgia State	•	15	4	1	1	0
Furman	•	14	4	2	0	0
vs. Winthrop	•	19	6	4	0	0
Arkansas	•	10	3	2	1	0
at Ole Miss	•	13	4	0	0	0
Georgia		7	5	5	3	0
No. 24 Alabama	•	5	2	1	1	1
at Florida	•	4	3	1	0	0
Ole Miss	•	11	4	2	1	3
at No. 12 Kentucky	•	5	4	1	0	0
at No. 13 Texas Tech		11	3	2	0	2
South Carolina	•	10	7	5	0	0
at Arkansas		5	6	3	0	1
No. 19 Tennessee	•	13	3	2	0	3
at LSU		8	6	2	0	0
at No. 25 Alabama	•	15	6	2	0	1
Missouri	•	12	2	5	0	2
at Missouri		6	2	0	1	1
at South Carolina	•	4	3	3	0	2
Vanderbilt	•	7	4	1	0	1
No. 5 Auburn	•	6	1	1	0	1
at Texas A&M	•	7	3	1	1	1
vs. South Carolina		0	2	2	0	0
vs. No. 9 Tennessee		12	6	1	0	0
at Virginia		0	1	0	0	0
TOTALS	31	302	144	63	18	24

OPPONENT	GS	PTS	REB	ASST	BLK	STL
Texas A&M-Corpus Christi	•	7	5	2	0	1
vs. Akron		15	2	1	0	0
Arkansas-Pine Bluff		10	6	2	0	2
South Dakota		12	9	2	0	1
vs. Marquette		2	4	0	0	0
vs. Utah		10	7	2	2	1
Omaha		10	3	2	1	1
Mississippi Valley State		12	4	2	0	0
at Minnesota		10	8	7	0	1
vs. Jackson State		15	5	3	0	2
Nicholls		9	6	3	1	1
vs. Drake	•	3	8	2	0	1
No. 8 Alabama		11	15	1	0	2
at No. 8 Tennessee		5	2	0	0	2
Ole Miss	•	6	8	1	0	4
at Georgia	•	10	7	2	2	1
at No. 21 Auburn	•	12	8	0	2	3
No. 9 Tennessee	•	9	4	0	0	3
Florida	•	3	2	2	1	1
at No. 2 Alabama	•	9	7	1	2	1
No. 11 TCU • Texas Christian	۱ •	6	6	2	0	0
at South Carolina	•	7	4	1	0	1
Missouri	•	10	9	1	0	0
LSU	•	18	7	4	0	1
at Arkansas	•	4	4	2	0	0
Kentucky	•	3	5	4	0	0
at Ole Miss	•	10	7	0	0	1
at Missouri	•	10	7	2	0	2
No. 25 Texas A&M	•	9	6	3	1	1
South Carolina						
at Vanderbilt						
TOTALS	29	257	175	54	12	34

OPPONENT (	S	PTS	REB	ASST	BLK	STL
at No. 25 Washington		3	0	0	0	0
UT Martin		6	7	0	0	0
vs. Valparaiso • Valpo		4	2	0	0	0
vs. West Virginia		9	2	1	0	0
vs. Central Florida • UCF		0	2	0	0	0
at Indiana State		0	1	0	0	0
Tennessee State		6	2	1	1	0
at Missouri State		2	0	0	0	0
at Arkansas		6	4	0	0	0
Troy		0	2	0	0	0
at Belmont		6	3	1	0	0
Saint Mary's		4	2	0	2	0
No. 15 Wisconsin		0	0	0	1	0
at Charlotte		4	3	0	2	0
at Old Dominion • ODU		2	1	0	0	0
at Marshall		6	3	0	1	0
Florida International • FIU		6	3	1	0	0
Florida Atlantic • FAU		1	1	1	0	0
Marshall [C-USA]		0	1	0	0	0
at Southern Miss • USM		0	1	0	0	0
at Louisiana Tech		5	9	1	2	0
Texas-San Antonio • UTSA		5	5	0	0	1
Texas-El Paso • UTEP		4	2	0	0	0
at Rice		4	3	0	0	0
at North Texas		4	3	0	0	0
Middle Tennessee		2	1	0	0	0
Alabama-Birmingham • UAI	3	4	5	0	0	1
at Old Dominion • ODU		4	1	0	0	0
at Alabama-Birmingham • l	JAB	4	2	0	0	0
Southern Miss • USM		4	3	0	0	0
Texas-San Antonio • UTSA		2	1	1	0	0
vs. North Texas		5	5	1	1	0
vs. Southern Miss • USM		0	4	0	0	1
vs. Old Dominion • ODU		0	0	0	0	0
TOTALS	0	112	89	8	10	3

OPPONENT	GS	PTS	REB	ASST	BLK	STL
vs. Clemson	•	12	10	1	2	0
vs. Liberty	•	20	7	1	2	0
Texas State	•	12	5	1	1	0
North Texas	•	12	8	0	1	0
Jackson State	•	19	12	1	0	0
vs. Dayton	•	13	7	0	0	0
Central Arkansas	•	10	10	0	1	0
Mississippi Valley State	•	13	12	2	0	0
at Georgia	•	7	6	3	1	2
Kentucky	•	7	12	2	3	0
No. 13 Missouri	•	15	9	1	1	1
at Vanderbilt	•	18	8	0	1	0
Texas A&M	•	8	6	1	1	0
Florida	•	27	14	0	3	0
Ole Miss	•	10	6	2	0	0
at No. 18 Alabama	•	8	9	2	0	3
at No. 18 Tennessee	•	5	6	0	0	1
Iowa State	•	16	7	2	0	2
at Arkansas	•	10	5	1	0	1
at South Carolina	•	9	8	1	0	0
LSU	•	24	11	2	1	0
Vanderbilt	•	7	6	0	1	0
at Ole Miss	•	12	6	2	0	1
South Carolina	•	9	13	2	0	0
No. 6 Alabama	•	12	13	0	0	1
at Texas A&M	•	8	6	5	1	1
at Auburn	•	20	9	0	0	2
vs. Kentucky	•	13	11	1	0	0
vs. No. 5 Alabama	•	13	6	1	0	0
vs. Saint Louis	•	8	6	1	0	2
vs. Richmond	DNP					
vs. Louisiana Tech	DNP					
vs. Memphis	DNP					
TOTALS	30	377	254	35	20	17

NO. 35 TOLU SMITH • 2	021-22	. RS II	INIOR .	MSII		
OPPONENT	GS	PTS	REB	ASST	BLK	STL
North Alabama	DNP					
Montana	DNP					
Detroit • Mercy	DNP					
Morehead State	DNP					
vs. Louisville	•	10	7	0	0	(
vs. Richmond	•	22	11	0	0	1
Lamar	•	14	11	1	0	2
Minnesota	•	7	4	1	0	0
vs. Colorado State	DNP					
Georgia State	DNP					
Furman	DNP					
vs. Winthrop Arkansas	DNP	18	6	0	0	5
at Ole Miss	DNP	10	0	U	U	
Georgia	DNP					
No. 24 Alabama	•	6	4	0	0	0
at Florida	•	17	6	0	0	2
Ole Miss	•	11	4	4	1	1
at No. 12 Kentucky	DNP					
at No. 13 Texas Tech	DNP					
South Carolina	DNP					
at Arkansas		11	6	3	1	0
No. 19 Tennessee	•	8	3	1	0	0
at LSU	•	15	7	0	1	1
at No. 25 Alabama	•	4	3	0	1	0
Missouri	•	16	3	1	0	0
at Missouri	•	6	8	1	1	1
at South Carolina	•	21	2	0	1	0
Vanderbilt		22	8	2	0	2
No. 5 Auburn	•	22	12	2	2	2
at Texas A&M	•	18	6	2	0	0
vs. South Carolina	•	20	12	0	0	2
	•	14	2	2	0	
at Virginia TOTALS	20	16 <b>298</b>	11 136	2	0 0 8	1
at Virginia TOTALS NO. 1 TOLU SMITH • 20. OPPONENT	20 22-23 GS	16 298 RS SEI PTS	11 136 NIOR • <i>I</i> REB	2 22 MSU ASST	0 8 BLK	0 1 20 STL
<b>OPPONENT</b> Texas A&M-Corpus Christ	20 22-23 GS	16 298 • RS SEI PTS 19	11 136 NIOR • I REB	2 22 MSU ASST 3	0 8 BLK 1	1 20 STL
at Virginia TOTALS NO. 1 TOLU SMITH - 20. OPPONENT Texas A&M-Corpus Christ vs. Akron	20 22-23 GS	16 298 • RS SEI PTS 19 26	11 136 NIOR • I REB 11 8	2 22 MSU ASST 3 1	0 8 BLK 1 0	31 20 STL
at Virginia TOTALS NO. 1 TOLU SMITH - 20. OPPONENT Texas A&M-Corpus Christ vs. Akron Arkansas-Pine Bluff	20 22-23 GS	16 298 • RS SEI PTS 19 26 10	11 136 NIOR • I REB 11 8 9	2 22 MSU ASST 3 1 3	0 8 BLK 1 0	5TL 0 0
at Virginia TOTALS  NO. 1 TOLU SMITH - 20. OPPONENT Texas A&M-Corpus Christ vs. Akron Arkansas-Pine Bluff South Dakota	20 22-23 GS i ·	16 298 • RS SEI PTS 19 26 10	11 136 NIOR • I REB 11 8 9 6	2 22 MSU ASST 3 1 3 1	0 8 8 BLK 1 0 1	5TL 0 0
at Virginia TOTALS  NO. 1 TOLU SMITH - 20: OPPONENT Texas A&M-Corpus Christ vs. Akron Arkansas-Pine Bluff South Dakota vs. Marquette	20 22-23 · GS i · · · · ·	16 298 • RS SEI PTS 19 26 10 16 7	11 136 NIOR • I REB 11 8 9 6	2 22 MSU ASST 3 1 3 1 6	0 8 BLK 1 0 1 1	5TL 0 0 1 1
at Virginia TOTALS  NO. 1 TOLU SMITH - 20. OPPONENT Texas A&M-Corpus Christ vs. Akron Arkansas-Pine Bluff South Dakota vs. Marquette vs. Utah	20 22-23 GS i ·	16 298 • RS SEI PTS 19 26 10 16 7	11 136 NIOR • 1 REB 11 8 9 6 16	2 22 MSU ASST 3 1 3 1 6	0 8 BLK 1 0 1 1 0	5TL 0 0 1 1 1
at Virginia TOTALS  NO. 1 TOLU SMITH - 20. OPPONENT Texas A&M-Corpus Christ vs. Akron Arkansas-Pine Bluff South Dakota vs. Marquette vs. Utah Omaha	. 20 22-23 · GS :i · · · · · · · · · · · · · · · · · · ·	16 298 • RS SEI PTS 19 26 10 16 7 16 12	11 136 NIOR • I REB 11 8 9 6 16 16 16	2 22 22 MSU ASST 3 1 3 1 6 0	0 8 BLK 1 0 1 1 0 2	5TL 00 11 11 11
at Virginia TOTALS  NO. 1 TOLU SMITH - 20. OPPONENT Texas A&M-Corpus Christ vs. Akron Arkansas-Pine Bluff South Dakota vs. Marquette vs. Utah Omaha Mississippi Valley State	20 22-23 · GS ii · · ·	16 298 • RS SEI PTS 19 26 10 16 7 16 12 24	11 136 NIOR • I REB 11 8 9 6 16 16 8 6	2 22 22 MSU ASST 3 1 3 1 6 0 2	0 8 BLK 1 0 1 1 0 2 1	5TL 0 0 0 1 1 1 1 1 1 1 1 1 1 1 1 1 1 1 1
at Virginia TOTALS  NO. 1 TOLU SMITH - 20. OPPONENT Texas A&M-Corpus Christ vs. Akron Arkansas-Pine Bluff South Dakota vs. Marquette vs. Utah Omaha Mississippi Valley State at Minnesota	. 20 22-23 · GS · · · · · · · · · · · · · · · · ·	16 298 • RS SEI PTS 19 26 10 16 7 16 12 24 20	11 136 NIOR • I REB 11 8 9 6 16 16 8 6 5	2 22 WSU ASST 3 1 3 1 6 0 2 1	0 8 BLK 1 0 1 1 0 2 1 0 2	31 200 STL 0 0 0 1 1 1 1 1 1 1 1 1 0 0
at Virginia TOTALS  NO. 1 TOLU SMITH - 20. OPPONENT Texas A&M-Corpus Christ vs. Akron Arkansas-Pine Bluff South Dakota vs. Marquette vs. Utah Omaha Mississippi Valley State at Minnesota vs. Jackson State	20 22-23 · GS ii · · ·	16 298 • RS SEI PTS 19 26 10 16 7 16 12 24 20 13	11 136 NIOR • 1 REB 11 8 9 6 16 16 8 6 5	2 22 WSU ASST 3 1 3 1 6 0 2 1 1 3	0 8 BLK 1 0 1 1 0 2 1 0 2	5TL 00 00 11 11 11 11 11 11 11 00 00 00 00
at Virginia TOTALS  NO. 1 TOLU SMITH - 20. OPPONENT Texas A&M-Corpus Christ vs. Akron Arkansas-Pine Bluff South Dakota vs. Marquette vs. Utah Omaha Mississippi Valley State at Minnesota vs. Jackson State Nicholls	20 22-23 · GS ii · · · · · · · · · · · · · · · · · ·	16 298 • RS SEI PTS 19 26 10 16 7 16 12 24 20 13 15	11 136 NIOR • 1 REB 11 8 9 6 16 16 8 6 5 5	2 22 22 MSU ASST 3 1 3 1 6 0 2 1 1 3 0	0 8 BLK 1 0 1 1 0 2 1 0 2 1 0	31 200 STL 00 00 11 11 11 11 11 11 11 11 11 11 11
at Virginia TOTALS  NO. 1 TOLU SMITH - 20. OPPONENT Texas A&M-Corpus Christ vs. Akron Arkansas-Pine Bluff South Dakota vs. Marquette vs. Utah Omaha Mississippi Valley State at Minnesota vs. Jackson State Nicholls vs. Drake	20 22-23 · GS ii · · · · · · · · · · · · · · · · · ·	16 298 PRS SEI PTS 19 26 10 16 7 16 12 24 20 13 15 9	11 136 NIOR • 1 REB 11 8 9 6 16 16 8 6 5	2 22 WSU ASST 3 1 3 1 6 0 2 1 1 3	0 8 BLK 1 0 1 1 0 2 1 0 2	5TL 00 00 11 11 11 11 11 11 11 11 11 11 11
at Virginia TOTALS  NO. 1 TOLU SMITH - 20. OPPONENT Texas A&M-Corpus Christ vs. Akron Arkansas-Pine Bluff South Dakota vs. Marquette vs. Utah Omaha Mississippi Valley State at Minnesota vs. Jackson State Nicholls vs. Drake No. 8 Alabama	20 CS	16 298 • RS SEI PTS 19 26 10 16 7 16 12 24 20 13 15	11 136 NIOR • I REB 11 8 9 6 16 16 8 6 5 5 8	2 22 22 MSU ASST 3 1 3 1 6 0 2 1 1 3 0 1	0 8 8 1 0 1 1 0 2 1 1 0 2 2 1 0 0	31 200 STL 00 00 00 11 11 11 11 11 11 11 11 11 11
at Virginia TOTALS  NO. 1 TOLU SMITH - 20. OPPONENT Texas A&M-Corpus Christ vs. Akron Arkansas-Pine Bluff South Dakota vs. Marquette vs. Utah Omaha Mississippi Valley State at Minnesota vs. Jackson State Nicholls vs. Drake No. 8 Alabama at No. 8 Tennessee	. 20 CS	16 298 RS SEI PTS 19 26 10 16 7 16 12 24 20 13 15 9	11 136 NNIOR - I REB 11 8 9 6 16 16 8 6 5 5 8 6 6	2 22 22 MSU ASST 3 1 6 0 2 1 1 3 0 1	BLK 1 0 1 1 1 0 2 1 0 0 1 1 1 0 1 1 1 0 1 1 1 1	31 200 STL 00 00 00 11 11 11 11 11 11 11 11 11 11
at Virginia TOTALS  NO. 1 TOLU SMITH - 20. OPPONENT Texas A&M-Corpus Christ vs. Akron Arkansas-Pine Bluff South Dakota vs. Marquette vs. Utah Omaha Mississippi Valley State at Minnesota vs. Jackson State Nicholls vs. Drake No. 8 Alabama at No. 8 Tennessee Ole Miss	20 22-23 GS GS · · · · · · · · · · · · · · · · ·	16 298 RS SEI PTS 19 26 10 16 7 16 12 24 20 13 15 9 5	111 136 NIOR - J REB 111 8 9 6 116 116 8 6 5 5 5 8 6 6	2 22 22 22 3 1 3 1 6 0 2 1 1 1 3 0 1 1	BLK  1 0 1 1 0 2 1 0 0 1 1 0 0 1 0 0 0 0 0	37L 200 STL 00 00 00 00 00 00 00 00 00 00 00 00 00
at Virginia TOTALS  NO. 1 TOLU SMITH - 20. OPPONENT Texas A&M-Corpus Christ vs. Akron Arkansas-Pine Bluff South Dakota vs. Marquette vs. Utah Omaha Mississippi Valley State at Minnesota vs. Jackson State Nicholls vs. Drake No. 8 Alabama at No. 8 Tennessee Ole Miss	20 22-23 GS GS · · · · · · · · · · · · · · · · ·	16 298 RS SEI PTS 19 26 10 16 7 16 12 24 20 13 15 9 5	111 136 NIOR - J REB 111 8 9 6 116 16 8 6 5 5 5 8 6 6 6 2	2 22 22 22 25 22 25 22 25 25 25 25 25 25	8 8 1 0 1 1 0 2 1 0 2 1 0 0 2 1 0 0 0 0 0 0	37L 00 00 00 00 00 00 00 00 11 11 11 11 11
at Virginia TOTALS  NO. 1 TOLU SMITH - 20: OPPONENT Texas A&M-Corpus Christ vs. Akron Arkansas-Pine Bluff South Dakota vs. Marquette vs. Utah Omaha Mississippi Valley State at Minnesota vs. Jackson State Nicholls vs. Drake No. 8 Alabama at No. 8 Tennessee Ole Miss at Georgia	20 22-23 GS GS · · · · · · · · · · · · · · · · ·	16 298 RS SEI PTS 19 26 10 16 7 16 12 24 20 13 15 9 5 9 12 5	11 136 NIOR - 1 136 NIOR - 1 136 NIOR - 1 15 NIOR - 1	2 22 22 22 ASSU ASST 3 1 3 3 1 6 6 0 2 1 1 1 3 3 0 1 1 1 1 1 1 2	BLK 1 0 1 1 0 2 1 0 0 0 0 0 0 0 0 0 0 0 0	37L 00 00 00 11 11 11 11 11 11 11 11 11 11
at Virginia TOTALS  NO. 1 TOLU SMITH - 20: OPPONENT Texas A&M-Corpus Christ vs. Akron Arkansas-Pine Bluff South Dakota vs. Marquette vs. Utah Omaha Mississippi Valley State at Minnesota vs. Jackson State Nicholls vs. Drake No. 8 Alabama at No. 8 Tennessee Ole Miss at Georgia at No. 21 Auburn	. 20 22-23 ·	16 298 PRS SEI 19 26 10 16 7 16 12 24 20 13 15 9 5 9 12 5 20	11 136 NIOR - 1 136 NIOR - 1 136 NIOR - 1 15 NIOR - 1	2 22 22 22 22 22 22 22 22 22 22 22 22 2	BLK  1 0 1 1 0 2 1 0 0 0 0 0 0 0 0 0 0	37L 00 00 00 00 00 00 00 00 00 00 00 00 00
at Virginia TOTALS  NO. 1 TOLU SMITH - 20: OPPONENT Texas A&M-Corpus Christ vs. Akron Arkansas-Pine Bluff South Dakota vs. Marquette vs. Utah Omaha Mississippi Valley State at Minnesota vs. Jackson State Nicholls vs. Drake No. 8 Alabama at No. 8 Tennessee Ole Miss at Georgia at No. 21 Auburn No. 9 Tennessee Florida	20 22-23 · GS · · · · · · · · · · · · · · · · ·	16 298 PRS SEI 19 26 10 16 7 16 12 24 20 13 15 9 5 9 12 5 20 11	11 136 NIOR - 1 13	2 22 22 22 22 22 22 22 22 22 22 22 22 2	BLK  1 0 1 1 0 2 1 0 0 0 0 0 0 0 0 0 2	\$\frac{1}{20}\$
at Virginia TOTALS  NO. 1 TOLU SMITH - 20: OPPONENT Texas A&M-Corpus Christ vs. Akron Arkansas-Pine Bluff South Dakota vs. Marquette vs. Utah Omaha Mississippi Valley State at Minnesota vs. Jackson State Nicholls vs. Drake No. 8 Alabama at No. 8 Tennessee Ole Miss at Georgia at No. 21 Auburn No. 9 Tennessee Florida	. 20 22-23 · GS · · · · · · · · · · · · · · · · ·	16 298 PRS SEI 19 26 10 16 7 16 12 24 20 13 15 9 15 9 12 5 20 11 12	11 136 NIOR - J 13	2 22 22 22 22 22 22 22 22 22 22 22 22 2	BLK  1 0 1 1 0 2 1 0 0 0 0 0 0 0 0 0 0 0	\$\frac{1}{20}\$
at Virginia TOTALS  NO. 1 TOLU SMITH - 20: OPPONENT Texas A&M-Corpus Christ vs. Akron Arkansas-Pine Bluff South Dakota vs. Marquette vs. Utah Omaha Mississippi Valley State at Minnesota vs. Jackson State Nicholls vs. Drake No. 8 Alabama at No. 8 Tennessee Ole Miss at Georgia at No. 21 Auburn No. 9 Tennessee Florida at No. 2 Alabama	. 20 22-23 · GS · · · · · · · · · · · · · · · · ·	16 298 PRS SEI 19 26 10 16 7 16 12 24 20 13 15 9 12 5 20 11 12 15	11 136 NIOR - 1 136 NIOR - 1 136 NIOR - 1 136 NIOR - 1 15 NIOR - 1	2 22 22 22 22 22 22 22 22 22 22 22 22 2	BLK  1 0 1 1 0 2 1 0 0 0 0 0 0 0 0 1 1 1 1	\$\frac{1}{200}\$ \$\frac{1}{200}
at Virginia TOTALS  NO. 1 TOLU SMITH - 20: OPPONENT Texas A&M-Corpus Christ vs. Akron Arkansas-Pine Bluff South Dakota vs. Marquette vs. Utah Omaha Mississippi Valley State at Minnesota vs. Jackson State Nicholls vs. Drake No. 8 Alabama at No. 8 Tennessee Ole Miss at Georgia at No. 21 Auburn No. 9 Tennessee Florida at No. 2 Alabama No. 11 TCU • Texas Christie	. 20 22-23 · GS · · · · · · · · · · · · · · · · ·	16 298 PRS SEI 19 26 10 16 7 16 12 24 20 13 15 9 12 5 9 12 13 15 15 19 10 11 11 11 12 13 14 15 16 17 17 18 18 18 18 18 18 18 18 18 18	11 136 NIOR - J 137 NIOR - J 13	2 22 22 22 22 22 22 22 22 22 22 22 22 2	BLK  1 0 1 1 0 2 1 0 0 0 0 0 0 0 0 1 1 4	37L 200 STL 200 CO
at Virginia TOTALS  NO. 1 TOLU SMITH - 20. OPPONENT Texas A&M-Corpus Christ vs. Akron Arkansas-Pine Bluff South Dakota vs. Marquette vs. Utah Omaha Mississippi Valley State at Minnesota vs. Jackson State Nicholls vs. Drake No. 8 Alabama at No. 8 Tennessee Ole Miss at Georgia at No. 21 Auburn No. 9 Tennessee Florida at No. 2 Alabama No. 11 TCU - Texas Christia at South Carolina Missouri	. 20 22-23 GS GS	16 298 PRS SEI 19 26 10 16 7 16 12 24 20 13 15 5 9 12 5 20 11 12 21 15 15 15 15 15 15 16 17 17 18 18 19 19 19 10 10 10 10 10 10 10 10 10 10	11 136 NIOR - 1 136 NIOR - 1 13	2 22 22 22 22 22 22 22 22 22 22 22 22 2	BLK  1 0 1 1 0 2 1 0 0 0 0 0 0 0 1 1 1 1 0 0 0 0	\$\frac{1}{20}\$
at Virginia TOTALS  NO. 1 TOLU SMITH - 20. OPPONENT Texas A&M-Corpus Christ vs. Akron Arkansas-Pine Bluff South Dakota vs. Marquette vs. Utah Omaha Mississippi Valley State at Minnesota vs. Jackson State Nicholls vs. Drake No. 8 Alabama at No. 8 Tennessee Ole Miss at Georgia at No. 21 Auburn No. 9 Tennessee Florida at No. 2 Alabama No. 11 TCU - Texas Christia at South Carolina Missouri LSU	. 20 22-23 · GS · · · · · · · · · · · · · · · · ·	16 298 PRS SEI 19 26 10 16 7 16 12 24 20 13 15 5 9 12 5 20 11 12 21 15 22 15 25 20 11 15 20 16 17 18 19 19 10 10 10 10 10 10 10 10 10 10	11 136 NIOR - P REB 11 8 9 6 16 16 8 6 5 5 8 6 6 6 2 5 5 10 10 11 7 7 13 8 12	2 22 22 22 22 22 22 22 22 22 22 22 22 2	BLK  1 0 1 1 0 2 1 0 0 0 0 0 0 0 1 1 1 1 1	\$\frac{1}{20}\$
at Virginia TOTALS  NO. 1 TOLU SMITH - 20. OPPONENT Texas A&M-Corpus Christ vs. Akron Arkansas-Pine Bluff South Dakota vs. Marquette vs. Utah Omaha Mississippi Valley State at Minnesota vs. Jackson State Nicholls vs. Drake No. 8 Alabama at No. 8 Tennessee Ole Miss at Georgia at No. 21 Auburn No. 9 Tennessee Florida at No. 2 Alabama No. 11 TCU - Texas Christia at South Carolina Missouri LSU at Arkansas	. 20 22-23 · GS	16 298 RS SEI PTS 19 26 10 16 7 16 12 24 20 13 15 9 12 5 9 12 5 20 11 12 24 20 13 15 9 15 15 15 15 15 16 17 17 18 18 18 18 18 18 18 18 18 18	11 136 NIOR - 1 136 NIOR - 1 136 NIOR - 1 13	2 22 22 22 22 22 22 22 23 2 2 2 2 2 2 2	BLK  1 0 1 1 0 2 1 0 0 0 0 0 1 1 0 0 1 1 0 0 1 1 0 0 0 1 1 0 0 0 0 0 1 1 0	5TL 00 00 00 00 00 00 00 00 00 00 00 00 00
at Virginia TOTALS  NO. 1 TOLU SMITH • 20. OPPONENT Texas A&M-Corpus Christ vs. Akron Arkansas-Pine Bluff South Dakota vs. Marquette vs. Utah Omaha Mississippi Valley State at Minnesota vs. Jackson State Nicholls vs. Drake No. 8 Alabama at No. 8 Tennessee Ole Miss at Georgia at No. 21 Auburn No. 9 Tennessee Florida at No. 21 Auburn No. 9 Tennessee Florida at No. 11 TCU • Texas Christi at South Carolina Missouri LSU at Arkansas Kentucky at Ole Miss	. 20 22-23 · GS	16 298 RS SEI PTS 19 26 10 16 7 16 12 24 20 13 15 9 12 5 9 12 5 9 12 5 9 12 5 10 11 11 12 13 15 15 15 16 17 17 18 18 18 18 18 18 18 18 18 18	11 136 NIOR - 1 136 NIOR - 1 136 NIOR - 1 136 NIOR - 1 13	2 22 22 22 3	BLK  1 0 1 1 0 2 1 0 0 0 0 0 1 1 0 0 0 1 1 0 0 0 0	5TL 00 00 00 00 00 00 00 00 00 00 00 00 00
at Virginia TOTALS  NO. 1 TOLU SMITH - 20. OPPONENT Texas A&M-Corpus Christ vs. Akron Arkansas-Pine Bluff South Dakota vs. Marquette vs. Utah Omaha Mississippi Valley State at Minnesota vs. Jackson State Nicholls vs. Drake No. 8 Alabama at No. 8 Tennessee Ole Miss at Georgia at No. 21 Auburn No. 9 Tennessee Florida at No. 2 Alabama No. 11 TCU - Texas Christi at South Carolina Missouri LSU at Arkansas Kentucky at Ole Miss at Missouri	. 20 22-23 · GS	16 298 RS SEI PTS 19 26 10 16 7 16 12 24 20 13 15 9 12 5 9 12 5 9 12 5 9 12 5 10 11 12 13 15 15 15 15 16 17 17 18 18 18 18 18 18 18 18 18 18	111 136 NIOR - I REB 11 8 9 6 16 16 8 6 5 5 8 6 6 6 2 5 5 5 10 10 11 7 7 13 8 8 12 7 8 8 5	2 22 22 22 22 22 22 22 23 2 2 2 2 2 2 2	BLK  1 0 1 1 0 2 1 0 0 0 0 0 1 1 0 0 0 1 1 0 0 0 0	5TL 00 00 00 00 00 00 00 00 00 00 00 00 00
at Virginia TOTALS  NO. 1 TOLU SMITH - 20. OPPONENT Texas A&M-Corpus Christ vs. Akron Arkansas-Pine Bluff South Dakota vs. Marquette vs. Utah Omaha Mississippi Valley State at Minnesota vs. Jackson State Nicholls vs. Drake No. 8 Alabama at No. 8 Tennessee Ole Miss at Georgia at No. 21 Auburn No. 9 Tennessee Florida at No. 21 Auburn LSU No. 11 TCU - Texas Christia at South Carolina Missouri LSU at Arkansas Kentucky at Ole Miss at Missouri No. 25 Texas A&M	20 22-23 GS GS	16 298 RS SEI 19 26 10 16 7 16 12 24 20 13 15 9 12 5 20 11 12 21 15 20 11 12 13 15 15 15 16 17 18 19 10 10 10 10 10 10 10 10 10 10	11 136 NIOR - 1 136 NIOR - 1 136 NIOR - 1 136 NIOR - 1 13	2 22 22 22 22 22 22 22 22 22 22 22 22 2	BLK  1 0 1 1 0 2 1 0 0 0 0 1 1 0 0 0 0 1 1 0 0 0 0	5TL 00 00 11 11 11 11 11 10 00 00 00 00 00
at Virginia TOTALS  NO. 1 TOLU SMITH - 20. OPPONENT Texas A&M-Corpus Christ vs. Akron Arkansas-Pine Bluff South Dakota vs. Marquette vs. Utah Omaha Mississippi Valley State at Minnesota vs. Jackson State Nicholls vs. Drake No. 8 Alabama at No. 8 Tennessee Ole Miss at Georgia at No. 21 Auburn No. 9 Tennessee Florida at No. 21 Alabama No. 11 TCU - Texas Christia at South Carolina Missouri LSU at Arkansas Kentucky at Ole Miss at Missouri No. 25 Texas A&M South Carolina	20 22-23 · GS · · · · · · · · · · · · · · · · · · ·	16 298 RS SEI 19 26 10 16 7 16 12 24 20 13 15 9 12 5 20 11 12 21 15 15 16 17 16 17 18 19 10 10 10 10 10 10 10 10 10 10	111 136 NIOR - I REB 11 8 9 6 16 16 8 6 6 5 5 8 6 6 6 2 5 5 10 10 11 7 13 8 8 11 14 15 16 16 17 17 18 18 18 18 18 18 18 18 18 18 18 18 18	2 22 22 22 22 22 22 22 22 22 22 22 22 2	BLK  1 0 1 1 0 2 1 0 0 0 0 1 1 0 0 0 1 1 0 0 0 0	5TL 00 00 11 11 11 11 11 10 00 00 00 00 00
at Virginia TOTALS  NO. 1 TOLU SMITH - 20. OPPONENT Texas A&M-Corpus Christ vs. Akron Arkansas-Pine Bluff South Dakota vs. Marquette vs. Utah Omaha Mississippi Valley State at Minnesota vs. Jackson State Nicholls vs. Drake No. 8 Alabama at No. 8 Tennessee Ole Miss at Georgia at No. 21 Auburn No. 9 Tennessee Florida at No. 2 Alabama No. 11 TCU - Texas Christi at South Carolina Missouri LSU at Arkansas Kentucky at Ole Miss at Missouri	20 22-23 · GS · · · · · · · · · · · · · · · · · · ·	16 298 RS SEI 19 26 10 16 7 16 12 24 20 13 15 9 12 5 20 11 12 21 15 15 16 17 16 17 18 19 10 10 10 10 10 10 10 10 10 10	111 136 NIOR - I REB 11 8 9 6 16 16 8 6 6 5 5 8 6 6 6 2 5 5 10 10 11 7 13 8 8 11 14 15 16 16 17 17 18 18 18 18 18 18 18 18 18 18 18 18 18	2 22 22 22 22 22 22 22 22 22 22 22 22 2	BLK  1 0 1 1 0 2 1 0 0 0 0 1 1 0 0 0 1 1 0 0 0 0	31 20 STL

OPPONENT	GS	PTS	REB	ASST	BLK	ST
Charleston Southern		9	4	0	0	
North Florida		2	1	0	0	
vs. UMass Lowell		2	1	2	0	
at Saint Louis		5	1	3	0	
Campbell		8	5	2	0	
No. 17 North Carolina • U	NC	17	1	0	0	
Boston College		12	2	2	0	
at No. 19 Clemson		7	10	3	2	
Miami • Florida		2	1	3	0	
at Florida State • FSU	•	6	1	1	0	
at North Carolina • UNC		0	0	1	0	
Wake Forest		9	3	2	2	
at Syracuse		5	0	1	0	
No. 14 Virginia • UVA		2	2	0	0	
at Boston College		19	6	2	1	
Syracuse		4	2	2	0	
Duke	•	13	2	1	1	
at Pittsburgh • Pitt		2	5	6	0	
at Wake Forest		8	2	0	0	
at No. 15 Virginia • UVA		12	4	1	1	
Pittsburgh • Pitt		2	5	3	0	
at Notre Dame		8	2	3	1	
vs. Syracuse		6	2	2	0	
vs. Davidson		2	0	1	0	
vs. Colorado State		8	1	2	0	
TOTALS	2	170	63	43	8	3
NO. 3 SHAKEEL MOORE	. 2021	1_22 . 0	припл	INDE . M	ıcıı	
OPPONENT	• 202 i	PTS	REB	ASST	BLK	ST
North Alabama	•	8	3	1	0	
Montana	•	15	4	2	1	
Detroit • Mercy	•	19	2	2	1	
Morehead State	•	13	0	0	1	
vs. Louisville		9	5	1	0	
vs. Richmond		8	5	4	0	
Lamar		7	1	2	3	
Minnesota		5	2	2	1	
vs. Colorado State		13	6	2	0	
				4	1	
Georgia State		9	6			
J	•	9 12	6			
Furman	•	12	6	4	0	
Furman vs. Winthrop	•	12 10	6	4	0	
Furman vs. Winthrop Arkansas	•	12 10 15	6 1 2	4 0 5	0 1 0	
Furman vs. Winthrop Arkansas at Ole Miss	•	12 10 15 7	6 1 2 1	4 0 5	0 1 0 0	
Furman vs. Winthrop Arkansas at Ole Miss Georgia	•	12 10 15 7 8	6 1 2 1 2	4 0 5 1 2	0 1 0 0	
Furman vs. Winthrop Arkansas at Ole Miss Georgia No. 24 Alabama	•	12 10 15 7 8 15	6 1 2 1 2 5	4 0 5 1 2	0 1 0 0 0	
Furman vs. Winthrop Arkansas at Ole Miss Georgia No. 24 Alabama at Florida	•	12 10 15 7 8 15 18	6 1 2 1 2 5 0	4 0 5 1 2 1	0 1 0 0 0 0	
Furman vs. Winthrop Arkansas at Ole Miss Georgia No. 24 Alabama at Florida Ole Miss	•	12 10 15 7 8 15 18	6 1 2 1 2 5 0	4 0 5 1 2 1 1	0 1 0 0 0 0 0	
Furman vs. Winthrop Arkansas at Ole Miss Georgia No. 24 Alabama at Florida Ole Miss at No. 12 Kentucky	•	12 10 15 7 8 15 18 10 9	6 1 2 1 2 5 0 3 3	4 0 5 1 2 1 1 7	0 1 0 0 0 0 0 0	
Furman vs. Winthrop Arkansas at Ole Miss Georgia No. 24 Alabama at Florida Ole Miss at No. 12 Kentucky at No. 13 Texas Tech	•	12 10 15 7 8 15 18 10 9	6 1 2 1 2 5 0 3 3	4 0 5 1 2 1 1 7 4	0 1 0 0 0 0 0	
Furman vs. Winthrop Arkansas at Ole Miss Georgia No. 24 Alabama at Florida Ole Miss at No. 12 Kentucky at No. 13 Texas Tech South Carolina	•	12 10 15 7 8 15 18 10 9	6 1 2 1 2 5 0 3 3 1 2	4 0 5 1 2 1 1 7 4 0	0 1 0 0 0 0 0 0 0	
Furman vs. Winthrop Arkansas at Ole Miss Georgia No. 24 Alabama at Florida Ole Miss at No. 12 Kentucky at No. 13 Texas Tech South Carolina at Arkansas	•	12 10 15 7 8 15 18 10 9 2 4	6 1 2 1 2 5 0 3 3 1 2 2	4 0 5 1 2 1 7 4 0 3	0 1 0 0 0 0 0 0 0 0	
Furman vs. Winthrop Arkansas at Ole Miss Georgia No. 24 Alabama at Florida Ole Miss at No. 12 Kentucky at No. 13 Texas Tech South Carolina at Arkansas No. 19 Tennessee	•	12 10 15 7 8 15 18 10 9 2 4 2 5	6 1 2 1 2 5 0 3 3 1 2 2 2 3	4 0 5 1 2 1 1 7 4 0 3 0 2	0 1 0 0 0 0 0 0 0 0 0 0	
Furman vs. Winthrop Arkansas at Ole Miss Georgia No. 24 Alabama at Florida Ole Miss at No. 12 Kentucky at No. 13 Texas Tech South Carolina at Arkansas No. 19 Tennessee at LSU	•	12 10 15 7 8 15 18 10 9 2 4 2 5 3	6 1 2 1 2 5 0 3 3 1 2 2 2 3 4	4 0 5 1 2 1 7 4 0 3 0 2	0 1 0 0 0 0 0 0 0 0 0 0 0 0 0 0 0 0 0 0	
Furman vs. Winthrop Arkansas at Ole Miss Georgia No. 24 Alabama at Florida Ole Miss at No. 12 Kentucky at No. 13 Texas Tech South Carolina at Arkansas No. 19 Tennessee at LSU at No. 25 Alabama	•	12 10 15 7 8 15 18 10 9 2 4 2 5 3 3	6 1 2 1 2 5 0 3 3 1 2 2 2 3 4 1	4 0 5 1 2 1 1 7 4 0 3 0 2 1 1	0 1 0 0 0 0 0 0 0 0 0 0 0 0 0 0 0 0 0 0	
Furman vs. Winthrop Arkansas at Ole Miss Georgia No. 24 Alabama at Florida Ole Miss at No. 12 Kentucky at No. 12 Kentucky at No. 13 Texas Tech South Carolina at Arkansas No. 19 Tennessee at LSU at No. 25 Alabama Missouri	•	12 10 15 7 8 15 18 10 9 2 4 2 5 3 3	6 1 2 1 2 5 0 3 3 1 2 2 2 3 4 1 4	4 0 5 1 2 1 7 4 0 3 0 2 1 1 1 4	0 1 0 0 0 0 0 0 0 0 0 0 0 0 0 0 0 0 0 0	
Furman vs. Winthrop Arkansas at Ole Miss Georgia No. 24 Alabama at Florida Ole Miss at No. 12 Kentucky at No. 13 Texas Tech South Carolina at Arkansas No. 19 Tennessee at LSU at No. 25 Alabama Missouri at Missouri	•	12 10 15 7 8 15 18 10 9 2 4 2 5 3 3 2	6 1 2 1 2 5 0 3 3 1 2 2 2 3 4 1 4	4 0 5 1 2 1 7 4 0 3 0 2 1 1 1 4 0	0 1 0 0 0 0 0 0 0 0 0 0 0 0 0 0 0 0 0 0	
Furman vs. Winthrop Arkansas at Ole Miss Georgia No. 24 Alabama at Florida Ole Miss at No. 12 Kentucky at No. 13 Texas Tech South Carolina at Arkansas No. 19 Tennessee at LSU at No. 25 Alabama Missouri at Missouri at Missouri at South Carolina	•	12 10 15 7 8 15 18 10 9 2 4 2 5 3 3 2 9	6 6 1 2 1 2 5 0 0 3 3 3 1 2 2 2 2 3 4 1 1 4 7 7 7 7 7 7 7 7 7 7 7 7 7 7 7 7	4 0 5 1 2 1 7 4 0 3 0 2 1 1 1 4 0 1	0 0 1 0 0 0 0 0 0 0 0 0 0 0 0 0 0 0 0 0	
Furman vs. Winthrop Arkansas at Ole Miss Georgia No. 24 Alabama at Florida Ole Miss at No. 12 Kentucky at No. 13 Texas Tech South Carolina at Arkansas No. 19 Tennessee at LSU at No. 25 Alabama Missouri at Missouri at South Carolina vanderbilt	•	12 10 15 7 8 15 18 10 9 2 4 4 2 5 3 3 3 2 9	6 1 2 1 2 5 0 3 3 3 1 2 2 2 3 4 1 4 7	4 0 5 1 1 2 1 1 7 4 0 0 3 0 2 1 1 1 1 1 4 0 0 1 1 1 1 1 1 1 1 1 1 1 1	0 0 0 0 0 0 0 0 0 0 0 0 0 0 0 0 0 0 0	
Furman vs. Winthrop Arkansas at Ole Miss Georgia No. 24 Alabama at Florida Ole Miss at No. 12 Kentucky at No. 13 Texas Tech South Carolina at Arkansas No. 19 Tennessee at LSU at No. 25 Alabama Missouri at Missouri at South Carolina vanderbilt No. 5 Auburn		12 10 15 7 8 15 18 10 9 2 4 4 2 5 3 3 3 2 9 6	6 1 2 1 2 5 0 3 3 3 1 2 2 2 3 4 1 4 7 2 1 1 2 2 1 1 2 1 1 2 1 1 2 1 1 1 1 2 1	4 0 5 1 1 2 1 1 7 4 0 0 3 0 2 2 1 1 1 1 1 1 4 0 0 1 1 1 1 1 1 1 1 1 1 1	0 0 0 0 0 0 0 0 0 0 0 0 0 0 0 0 0 0 0	
Georgia State Furman vs. Winthrop Arkansas at Ole Miss Georgia No. 24 Alabama at Florida Ole Miss at No. 12 Kentucky at No. 12 Kentucky at No. 13 Texas Tech South Carolina at Arkansas No. 19 Tennessee at LSU at No. 25 Alabama Missouri at Missouri at South Carolina vanderbilt No. 5 Auburn at Texas A&M		12 10 15 7 8 15 18 10 9 2 4 4 2 5 3 3 3 2 9 6 9	6 1 2 1 2 5 0 3 3 3 1 2 2 2 3 4 4 7 7 7 2 1 1 2 2 2 2 2 2 2 2 2 2 2 2 2 2	4 0 5 1 2 1 1 7 4 0 0 3 0 2 2 1 1 1 1 4 0 0 1 1 1 1 1 1 1 1 1 1 1 1 1	0 1 0 0 0 0 0 0 0 0 0 0 0 0 0 0 0 0 0 0	
Furman vs. Winthrop Arkansas at Ole Miss Georgia No. 24 Alabama at Florida Ole Miss at No. 12 Kentucky at No. 13 Texas Tech South Carolina at Arkansas No. 19 Tennessee at LSU at No. 25 Alabama Missouri at Missouri at South Carolina vanderbilt No. 5 Auburn at Texas A&M vs. South Carolina		12 10 15 7 8 15 18 10 9 2 4 4 2 5 3 3 3 2 9 6 9 9	6 1 2 1 2 5 0 3 3 1 2 2 2 3 4 4 7 7 2 1 1 2 2 5 1 1 1 2 2 2 2 2 3 3 3 4 4 7 2 2 2 2 2 2 3 3 3 3 4 3 4 3 4 3 2 2 2 3 3 3 3	4 0 5 1 1 2 1 1 7 4 0 0 3 0 2 1 1 1 1 4 0 0 1 1 1 1 1 1 1 1 1 1 1 1 1	0 1 0 0 0 0 0 0 0 0 0 0 0 0 0 0 0 0 0 0	
Furman vs. Winthrop Arkansas at Ole Miss Georgia No. 24 Alabama at Florida Ole Miss at No. 12 Kentucky at No. 13 Texas Tech South Carolina at Arkansas No. 19 Tennessee at LSU at No. 25 Alabama Missouri at Missouri at South Carolina vanderbilt No. 5 Auburn		12 10 15 7 8 15 18 10 9 2 4 4 2 5 3 3 3 2 9 6 9	6 1 2 1 2 5 0 3 3 3 1 2 2 2 3 4 4 7 7 7 2 1 1 2 2 2 2 2 2 2 2 2 2 2 2 2 2	4 0 5 1 2 1 1 7 4 0 0 3 0 2 2 1 1 1 1 4 0 0 1 1 1 1 1 1 1 1 1 1 1 1 1	0 1 0 0 0 0 0 0 0 0 0 0 0 0 0 0 0 0 0 0	

NO. 3 SHAKEEL MOORE	2022	22 1	HAHAD	MCII		
OPPONENT	• 2022 GS	PTS	REB	ASST	BLK	STL
Texas A&M-Corpus Christ		11	4	0	0	3
vs. Akron		6	6	2	0	4
Arkansas-Pine Bluff		8	4	1	0	1
South Dakota		6	1	3	0	5
vs. Marquette		8	2 4	3	0	<u>3</u>
vs. Utah Omaha		6	1	4	1	4
Mississippi Valley State		4	5	6	0	2
at Minnesota		17	3	1	0	4
vs. Jackson State		5	2	5	2	0
Nicholls	DNP					
vs. Drake	DNP					
No. 8 Alabama		6	2	4	0	1
at No. 8 Tennessee Ole Miss		7	1	3	0	1
at Georgia		15	3	2	0	2 4
at No. 21 Auburn		7	4	1	1	2
No. 9 Tennessee		20	2	2	0	3
Florida		12	5	0	0	0
at No. 2 Alabama	•	5	5	4	1	0
No. 11 TCU • Texas Christia	an •	11	2	5	0	0
at South Carolina	•	22	4	3	0	3
Missouri I SU	•	8	1	11	0	3
at Arkansas	•	13 12	<u>4</u> 5	1 5	0 1	0
Kentucky	•	14	2	2	<u>'</u> 1	0 1
at Ole Miss	•	2	0	3	0	0
at Missouri		9	3	1	0	1
No. 25 Texas A&M		14	4	2	1	1
South Carolina						
at Vanderbilt						
TOTALS	10	250	81	60	8	49
NO. 4 CAMERON MATTH	IFWS .	2020	34 50			
			71 a FRI	· 🖍 H NA A P		
OPPONENT	GS	PTS	ZT•FKI REB	SHMAI: ASST	N BLK	STL
						STL 3
OPPONENT	GS	PTS	<b>REB</b> 5 2	ASST	BLK	
opponent vs. Clemson vs. Liberty Texas State	• • •	8 2 0	5 2 3	0 2 5	0 0 0	1 2
opponent vs. Clemson vs. Liberty Texas State North Texas	• • • • • • • • • • • • • • • • • • •	8 2 0	5 2 3 2	0 2 5 3	0 0 0 0	1 2 0
vs. Clemson vs. Liberty Texas State North Texas Jackson State	• • • • • • • • • • • • • • • • • • •	PTS 8 2 0 0 2	5 2 3 2 4	0 2 5 3 2	0 0 0 0 0	3 1 2 0 1
opponent vs. Clemson vs. Liberty Texas State North Texas Jackson State vs. Dayton	• • • • • • • • • • • • • • • • • • •	PTS 8 2 0 0 0 2 5 5	5 2 3 2 4 2	0 2 5 3 2 1	0 0 0 0 1	3 1 2 0 1 2
opponent vs. Clemson vs. Liberty Texas State North Texas Jackson State vs. Dayton Central Arkansas	• • • • • • • • • • • • • • • • • • •	PTS 8 2 0 0 2 5 5	5 2 3 2 4 2	0 2 5 3 2 1 2	0 0 0 0 1 1 1	3 1 2 0 1 2 0
vs. Clemson vs. Liberty Texas State North Texas Jackson State vs. Dayton Central Arkansas Mississippi Valley State	• • • • • • • • • • • • • • • • • • •	PTS 8 2 0 0 2 5 5 2	5 2 3 2 4 2 2 3	ASST 0 2 5 3 2 1 2 3	0 0 0 0 1	3 1 2 0 1 2 0 1
opponent vs. Clemson vs. Liberty Texas State North Texas Jackson State vs. Dayton Central Arkansas	• • • • • • • • • • • • • • • • • • •	PTS 8 2 0 0 2 5 5	5 2 3 2 4 2	0 2 5 3 2 1 2	8LK 0 0 0 0 1 1 1	3 1 2 0 1 2 0
vs. Clemson vs. Liberty Texas State North Texas Jackson State vs. Dayton Central Arkansas Mississippi Valley State at Georgia	• • • • • • • • • • • • • • • • • • •	PTS 8 2 0 0 5 5 2 2	REB 5 2 3 2 4 2 2 3 3 2 2	ASST 0 2 5 3 2 1 2 3 1	0 0 0 0 1 1 1 0	3 1 2 0 1 2 0 1 2 0
opponent vs. Clemson vs. Liberty Texas State North Texas Jackson State vs. Dayton Central Arkansas Mississippi Valley State at Georgia Kentucky No. 13 Missouri at Vanderbilt	• • • • • • • • • • • • • • • • • • •	PTS 8 2 0 0 0 2 5 5 2 2 2 4 1 1	8 REB 5 2 3 2 4 2 2 3 2 4 3 0 0	ASST 0 2 5 3 2 1 2 3 1 0 0 0	BLK 0 0 0 1 1 1 0 0 0 1 1 0 0 0 0 0 0 0 0	1 2 0 1 2 0 1 2 0 1 2 2 0
opponent vs. Clemson vs. Liberty Texas State North Texas Jackson State vs. Dayton Central Arkansas Mississippi Valley State at Georgia Kentucky No. 13 Missouri at Vanderbilt Texas A&M	• • • • • • • • • • • • • • • • • • •	PTS 8 2 0 0 2 5 5 2 2 4 1 5	8 REB 5 2 3 2 4 2 2 3 3 2 4 3 3 0 3 3	ASST 0 2 5 3 2 1 2 3 1 1 0 0 1	BLK 0 0 0 1 1 1 0 0 0 1 1 1 1 0 1 0 1	3 1 2 0 1 2 0 1 2 2 2 0 1 2
opponent vs. Clemson vs. Liberty Texas State North Texas Jackson State vs. Dayton Central Arkansas Mississippi Valley State at Georgia Kentucky No. 13 Missouri at Vanderbilt Texas A&M Florida	• • • • • • • • • • • • • • • • • • •	PTS 8 2 0 0 2 5 5 2 2 4 1 5 2	8 REB 5 2 3 2 4 2 2 3 3 2 4 3 3 0 3 3 4	ASST 0 2 5 3 2 1 2 3 1 1 0 0 1 1	BLK 0 0 0 1 1 1 0 0 0 1 1 1 0 0 0 0 1 0	3 1 2 0 1 2 0 1 2 2 0 1 2 0 1 2 0 0
vs. Clemson vs. Liberty Texas State North Texas Jackson State vs. Dayton Central Arkansas Mississippi Valley State at Georgia Kentucky No. 13 Missouri at Vanderbilt Texas A&M Florida Ole Miss	• • • • • • • • • • • • • • • • • • •	PTS 8 2 0 0 0 2 5 5 5 2 2 2 2 4 4 1 5 5 2 0 0 0 0 0 0 0 0 0 0 0 0 0 0 0 0 0	8	ASST 0 2 5 3 2 1 2 3 1 1 0 0 1 1 2	BLK 0 0 0 1 1 1 0 0 0 1 1 1 0 0 0 0 0 0 0	3 1 2 0 1 2 0 1 2 2 0 1 2 0 1 0 1 0 0 1 0 0 0 0
vs. Clemson vs. Liberty Texas State North Texas Jackson State vs. Dayton Central Arkansas Mississippi Valley State at Georgia Kentucky No. 13 Missouri at Vanderbilt Texas A&M Florida Ole Miss at No. 18 Alabama	• • • • • • • • • • • • • • • • • • •	PTS 8 2 0 0 0 2 5 5 5 2 2 2 2 4 4 1 5 5 2 0 0 6	REB 5 2 3 2 4 2 2 3 2 4 3 0 3 4 0 7	ASST 0 2 5 3 2 1 2 3 1 1 0 0 1 1 2 0	BLK 0 0 0 1 1 1 1 0 0 0 1 1 0 0 0 0 0 0 0	3 1 2 0 1 2 0 1 2 2 0 1 2 2 0 0 1 2 0 0 1 0 0 0 0
vs. Clemson vs. Liberty Texas State North Texas Jackson State vs. Dayton Central Arkansas Mississippi Valley State at Georgia Kentucky No. 13 Missouri at Vanderbilt Texas A&M Florida Ole Miss at No. 18 Alabama at No. 18 Tennessee	• • • • • • • • • • • • • • • • • • •	PTS 8 2 0 0 0 2 5 5 5 2 2 2 2 4 4 1 5 5 2 0 0 6 6 4	8EB 5 2 3 2 4 2 2 3 3 2 4 3 0 3 4 0 7 2	ASST 0 2 5 3 2 1 2 3 1 1 0 0 1 1 2	BLK 0 0 0 1 1 1 0 0 0 1 1 1 0 0 0 0 0 0 0	3 1 2 0 1 2 0 1 2 2 2 0 0 1 2 2 0 0 1 0 0 0 0
vs. Clemson vs. Liberty Texas State North Texas Jackson State vs. Dayton Central Arkansas Mississippi Valley State at Georgia Kentucky No. 13 Missouri at Vanderbilt Texas A&M Florida Ole Miss at No. 18 Alabama	• • • • • • • • • • • • • • • • • • •	PTS 8 2 0 0 0 2 5 5 5 2 2 2 2 4 4 1 5 5 2 0 0 6	REB 5 2 3 2 4 2 2 3 2 4 3 0 3 4 0 7	ASST 0 2 2 5 3 2 1 1 2 2 3 3 1 1 1 0 0 0 1 1 2 2 0 0 0	BLK 0 0 0 0 0 1 1 1 1 1 1 0 0 0 0 1 1 1 0 0 0 0 1	3 1 2 0 1 2 0 1 2 2 0 1 2 2 0 0 1 2 0 0 1 0 0 0 0
vs. Clemson vs. Liberty Texas State North Texas Jackson State vs. Dayton Central Arkansas Mississippi Valley State at Georgia Kentucky No. 13 Missouri at Vanderbilt Texas A&M Florida Ole Miss at No. 18 Alabama at No. 18 Tennessee	• • • • • • • • • • • • • • • • • • •	PTS 8 2 0 0 0 2 5 5 5 2 2 2 4 4 1 5 5 2 0 6 6 4 2 2	\$\frac{\text{REB}}{5}\$ \$\frac{2}{3}\$ \$\frac{2}{4}\$ \$\frac{2}{2}\$ \$\frac{3}{3}\$ \$\frac{2}{4}\$ \$\frac{4}{3}\$ \$\frac{0}{7}\$ \$\frac{7}{2}\$ \$\frac{2}{2}\$	855T 0 2 2 5 5 3 2 2 1 1 2 2 3 3 1 1 1 0 0 0 1 1 1 2 2 0 0 0 1 1	BLK 0 0 0 0 0 1 1 1 0 0 0 0 0 0 1 1 1 1 1	3 1 2 0 1 2 0 1 2 2 0 1 2 2 2 0 0 1 0 0 0 0
vs. Clemson vs. Liberty Texas State North Texas Jackson State vs. Dayton Central Arkansas Mississippi Valley State at Georgia Kentucky No. 13 Missouri at Vanderbilt Texas A&M Florida Ole Miss at No. 18 Alabama at No. 18 Tennessee lowa State at Arkansas	• • • • • • • • • • • • • • • • • • •	PTS 8 2 0 0 0 2 5 5 5 2 2 2 2 4 4 1 5 5 2 0 6 6 4 2 0 0	\$\frac{\text{REB}}{5}\$ \$\frac{2}{3}\$ \$\frac{2}{4}\$ \$\frac{2}{2}\$ \$\frac{3}{3}\$ \$\frac{2}{4}\$ \$\frac{4}{3}\$ \$\frac{3}{6}\$ \$\frac{4}{5}\$ \$\frac{7}{7}\$ \$\frac{2}{2}\$ \$\frac{2}{2}\$	855T 0 2 2 5 5 3 2 2 1 1 2 2 3 3 1 1 1 0 0 0 1 1 1 2 0 0 0 1 1 0 0 0 1 1 0 0 0 0	BLK 0 0 0 0 0 1 1 1 0 0 0 0 0 1 1 1 0 0 0 0 0 0 1 1 1 0	3 1 2 0 1 2 0 1 2 2 0 1 2 2 0 0 1 2 2 0 0 1 0 0 0 0
vs. Clemson vs. Liberty Texas State North Texas Jackson State vs. Dayton Central Arkansas Mississippi Valley State at Georgia Kentucky No. 13 Missouri at Vanderbilt Texas A&M Florida Ole Miss at No. 18 Alabama at No. 18 Tennessee lowa State at Arkansas at South Carolina LSU Vanderbilt	6S	PTS 8 2 0 0 0 2 5 5 5 2 2 2 2 4 4 1 5 5 2 0 6 6 4 2 0 0	8EB 5 2 3 3 2 4 4 2 2 3 3 2 4 4 3 3 0 0 7 7 2 2 2 2 2 2 0 0	855T 0 2 2 5 5 3 2 2 1 1 2 2 3 3 1 1 1 0 0 0 1 1 1 2 0 0 0 1 1 0 0 0 1 1 0 0 0 0	BLK 0 0 0 0 0 1 1 1 0 0 0 0 0 1 1 1 0 0 0 0 0 0 1 1 1 0	3 1 2 0 1 2 0 1 2 2 0 1 2 2 0 0 1 2 2 0 0 1 0 0 0 0
opponent vs. Clemson vs. Liberty Texas State North Texas Jackson State vs. Dayton Central Arkansas Mississippi Valley State at Georgia Kentucky No. 13 Missouri at Vanderbilt Texas A&M Florida Ole Miss at No. 18 Alabama at No. 18 Tennessee lowa State at Arkansas at South Carolina LSU Vanderbilt at Ole Miss	6S	8 2 0 0 0 2 2 5 5 5 2 2 2 2 4 4 1 1 5 5 2 0 0 6 6 4 2 2 0 0 0 0 0 0 0 0 0 0	8EB 5 2 3 3 2 4 4 2 2 3 3 2 4 4 3 3 0 0 7 7 2 2 2 2 2 2 0 3 3 3	855T 0 2 2 5 5 3 2 2 1 1 2 2 3 3 1 1 1 0 0 0 1 1 1 2 2 0 0 0 1 1 0 0 0 0	BLK 0 0 0 0 1 1 1 0 0 0 0 1 1 1 0 0 0 0 0	3 1 2 0 1 2 0 1 2 2 0 1 0 1 2 2 0 0 1 2 0 0 1 0 0 0 0
opponent vs. Clemson vs. Liberty Texas State North Texas Jackson State vs. Dayton Central Arkansas Mississippi Valley State at Georgia Kentucky No. 13 Missouri at Vanderbilt Texas A&M Florida Ole Miss at No. 18 Alabama at No. 18 Tennessee lowa State at Arkansas at South Carolina LSU Vanderbilt at Ole Miss	6S	8 2 0 0 2 5 5 5 2 2 2 2 4 4 1 5 5 5 6 4 2 0 0 0 0 0 0 0 0 0 0 0 0 0 0 0 0 0 0	8EB 5 2 3 3 2 4 4 2 2 3 3 2 4 4 3 3 0 0 7 7 2 2 2 2 2 2 0 3 3 3 3 3	855T 0 2 2 5 5 3 2 2 1 1 2 2 3 3 1 1 1 0 0 0 1 1 1 2 2 0 0 0 0 0 0 0 0 0	BLK 0 0 0 0 1 1 1 1 0 0 0 0 1 1 1 0 0 0 0	3 1 2 0 1 2 0 1 2 2 0 1 2 2 0 0 1 2 2 0 0 1 2 0 0 0 0
opponent vs. Clemson vs. Liberty Texas State North Texas Jackson State vs. Dayton Central Arkansas Mississippi Valley State at Georgia Kentucky No. 13 Missouri at Vanderbilt Texas A&M Florida Ole Miss at No. 18 Alabama at No. 18 Tennessee lowa State at Arkansas at South Carolina LSU Vanderbilt at Ole Miss South Carolina No. 6 Alabama	GS · · · · · DNP	8 2 0 0 0 2 2 5 5 5 2 2 2 2 4 4 1 1 5 5 2 0 0 6 6 4 2 2 0 0 0 0 0 0 0 0 0 0	8EB 5 2 3 3 2 4 4 2 2 3 3 2 4 4 3 3 0 0 7 7 2 2 2 2 2 2 0 3 3 3	855T 0 2 2 5 5 3 2 2 1 1 2 2 3 3 1 1 1 0 0 0 1 1 1 2 2 0 0 0 1 1 0 0 0 0	BLK 0 0 0 0 1 1 1 0 0 0 0 1 1 1 0 0 0 0 0	3 1 2 0 1 2 0 1 2 2 0 1 0 1 2 2 0 0 1 2 0 0 0 1 0 0 0 0
opponent vs. Clemson vs. Liberty Texas State North Texas Jackson State vs. Dayton Central Arkansas Mississippi Valley State at Georgia Kentucky No. 13 Missouri at Vanderbilt Texas A&M Florida Ole Miss at No. 18 Alabama at No. 18 Tennessee lowa State at Arkansas at South Carolina LSU Vanderbilt at Ole Miss South Carolina No. 6 Alabama at Texas A&M	6S	8 2 0 0 0 2 2 5 5 5 2 2 2 2 4 4 1 5 5 2 0 0 6 6 4 2 2 0 0 0 0 0 0 0 0 0 0 0 0 0 0 0 0 0	8EB 5 2 3 3 2 4 4 2 2 3 3 2 4 4 3 3 0 7 7 2 2 2 2 2 2 0 3 3 3 3 0 0	855T 0 2 2 5 5 3 2 2 1 1 2 2 3 3 1 1 1 0 0 0 1 1 1 1 2 2 0 0 0 0 0 0 0 0	BLK 0 0 0 0 1 1 1 1 0 0 0 0 1 1 1 0 0 0 0	3 1 2 0 1 2 2 0 1 2 2 2 0 1 0 1 2 2 0 0 1 0 0 0 0
opponent vs. Clemson vs. Liberty Texas State North Texas Jackson State vs. Dayton Central Arkansas Mississippi Valley State at Georgia Kentucky No. 13 Missouri at Vanderbilt Texas A&M Florida Ole Miss at No. 18 Alabama at No. 18 Tennessee lowa State at Arkansas at South Carolina LSU Vanderbilt at Ole Miss South Carolina LSU Vanderbilt at Ole Miss South Carolina No. 6 Alabama at Texas A&M at Auburn	GS · · · · · DNP	8 2 0 0 2 5 5 2 2 2 4 1 1 5 2 0 0 6 4 2 0 0 0 2 2 5 0 0 0 0 0 0 0 0 0 0 0 0 0	8EB 5 2 3 3 2 4 4 2 2 3 3 2 4 4 3 3 0 0 7 7 2 2 2 2 2 2 0 3 3 3 3 3	855T 0 2 2 5 5 3 2 2 1 1 2 2 3 3 1 1 1 0 0 0 1 1 1 2 2 0 0 0 0 0 0 0 0 0	BLK 0 0 0 0 1 1 1 1 0 0 0 0 1 1 1 0 0 0 0	3 1 2 0 1 2 2 0 1 2 2 2 0 1 0 1 2 2 0 0 1 0 0 0 0
opponent vs. Clemson vs. Liberty Texas State North Texas Jackson State vs. Dayton Central Arkansas Mississippi Valley State at Georgia Kentucky No. 13 Missouri at Vanderbilt Texas A&M Florida Ole Miss at No. 18 Alabama at No. 18 Tennessee lowa State at Arkansas at South Carolina LSU Vanderbilt at Ole Miss South Carolina No. 6 Alabama at Texas A&M	GS · · · · · DNP	8 2 0 0 0 2 2 5 5 5 2 2 2 2 4 4 1 5 5 2 0 0 6 6 4 2 2 0 0 0 0 0 0 0 0 0 0 0 0 0 0 0 0 0	8EB 5 2 3 3 2 4 4 2 2 2 3 3 2 4 4 3 3 0 0 7 7 2 2 2 2 2 2 2 2 2 2 2 2 2 2 2 2	0 2 5 3 2 1 2 2 3 3 1 1 0 0 0 1 1 2 0 0 0 0	BLK 0 0 0 0 1 1 1 1 0 0 0 0 1 1 1 0 0 0 0	3 1 2 0 1 2 2 0 1 2 2 2 0 1 0 1 2 2 0 0 1 0 0 0 0
opponent vs. Clemson vs. Liberty Texas State North Texas Jackson State vs. Dayton Central Arkansas Mississippi Valley State at Georgia Kentucky No. 13 Missouri at Vanderbilt Texas A&M Florida Ole Miss at No. 18 Alabama at No. 18 Tennessee lowa State at Arkansas at South Carolina LSU Vanderbilt at Ole Miss South Carolina No. 6 Alabama at Texas A&M at Auburn vs. Kentucky	GS · · · · · DNP	8 2 0 0 2 5 5 2 2 2 4 1 5 2 0 0 6 4 2 0 0 0 2 2 5 0 0 0 0 0 0 0 0 0 0 0 0 0	8EB 5 2 3 3 2 4 4 2 2 2 3 3 2 4 4 3 0 0 3 3 4 4 0 0 7 7 2 2 2 2 2 2 2 2 2 2 2 2 2 2 2 2	855T 0 2 2 3 3 2 1 1 1 0 0 0 1 1 1 1 2 0 0 0 0 0 0 0 0	BLK 0 0 0 0 1 1 1 1 0 0 0 0 1 1 0 0 0 0 1 1 0 0 0 0 0 0 0 0 0 0 0 0 0 0 0 0	3 1 2 0 1 2 0 1 2 2 0 0 1 2 2 0 0 1 2 2 0 0 0 0
opponent vs. Clemson vs. Liberty Texas State North Texas Jackson State vs. Dayton Central Arkansas Mississippi Valley State at Georgia Kentucky No. 13 Missouri at Vanderbilt Texas A&M Florida Ole Miss at No. 18 Alabama at No. 18 Tennessee lowa State at Arkansas at South Carolina LSU Vanderbilt at Ole Miss South Carolina LSU Vanderbilt at Ole Miss South Carolina LSU Vanderbilt at Ole Miss South Carolina Vs. Kentucky vs. No. 5 Alabama vs. Saint Louis vs. Richmond	GS · · · · · DNP	8 2 0 0 2 5 5 2 2 2 4 4 1 5 2 0 0 6 4 2 0 0 0 2 2 5 0 0 0 0 0 0 0 0 0 0 0 0 0	REB           5           2           3           2           4           2           3           4           0           3           4           0           7           2           2           2           2           1           6           2	855T 0 2 2 3 3 2 1 1 2 2 3 3 1 1 1 0 0 0 1 1 1 2 2 0 0 0 0 0 0 0 0 0	BLK 0 0 0 0 1 1 1 0 0 0 0 1 1 0 0 0 1 1 0 0 0 0 0 0 0 0 0 0 0 0 0 0 0 0 0 0	3 1 2 0 1 2 0 1 2 2 0 0 1 2 2 0 0 1 2 0 0 0 0
vs. Clemson vs. Liberty Texas State North Texas Jackson State vs. Dayton Central Arkansas Mississippi Valley State at Georgia Kentucky No. 13 Missouri at Vanderbilt Texas A&M Florida Ole Miss at No. 18 Alabama at No. 18 Tennessee lowa State at Arkansas at South Carolina LSU Vanderbilt at Ole Miss South Carolina LSU Vanderbilt at Ole Miss South Carolina Vs. Galabama at Texas A&M at Auburn vs. Kentucky vs. No. 5 Alabama vs. Saint Louis vs. Richmond vs. Louisiana Tech	GS · · · · · DNP	8 2 0 0 2 5 5 2 2 2 4 1 1 5 2 0 0 0 0 4 2 2 0 0 0 0 0 0 0 0 0 0 0 0	REB           5           2           3           2           4           2           3           4           0           7           2           2           2           2           2           1           6           2           7	855T 0 2 2 3 3 1 1 2 2 3 3 1 1 1 0 0 0 1 1 1 2 2 0 0 0 0 0 0 0 0 0	BLK 0 0 0 0 1 1 1 0 0 0 0 1 1 1 0 0 0 0 0	3 1 2 0 1 2 0 1 2 2 0 0 1 2 2 0 0 1 2 0 0 0 0
opponent vs. Clemson vs. Liberty Texas State North Texas Jackson State vs. Dayton Central Arkansas Mississippi Valley State at Georgia Kentucky No. 13 Missouri at Vanderbilt Texas A&M Florida Ole Miss at No. 18 Alabama at No. 18 Tennessee lowa State at Arkansas at South Carolina LSU Vanderbilt at Ole Miss South Carolina LSU Vanderbilt at Ole Miss South Carolina LSU Vanderbilt at Ole Miss South Carolina Vs. Kentucky vs. No. 5 Alabama vs. Saint Louis vs. Richmond	GS · · · · · DNP	8 2 0 0 2 5 5 2 2 2 4 4 1 5 2 0 0 6 4 2 0 0 0 2 2 5 0 0 0 0 0 0 0 0 0 0 0 0 0	REB           5           2           3           2           4           2           3           4           0           3           4           0           7           2           2           2           2           1           6           2	855T 0 2 2 3 3 2 1 1 2 2 3 3 1 1 1 0 0 0 1 1 1 2 2 0 0 0 0 0 0 0 0 0	BLK 0 0 0 0 1 1 1 0 0 0 0 1 1 1 0 0 0 0 1 1 0 0 0 0 0 0 0 0 0 0 0 0 0 0 0 0 0	3 1 2 0 1 2 0 1 2 2 0 0 1 2 2 0 0 1 2 0 0 0 0

OPPONENT	GS	PTS	REB	ASST	BLK	STI
North Alabama	•	7	14	4	2	2
Montana	•	11	2	1	0	1
Detroit • Mercy	•	7	5	4	0	4
Morehead State		0	5	2	0	1
vs. Louisville		4	7	1	1	(
vs. Richmond		7	5	1	1	- :
Lamar		1	3	1	0	
Minnesota		2	1	1	0	
vs. Colorado State		2	3	0	0	(
Georgia State	DNP					
Furman		2	2	1	1	- :
vs. Winthrop		0	6	1	1	
Arkansas		0	1	1	0	(
at Ole Miss		9	10	4	0	- :
Georgia	•	10	4	4	2	
No. 24 Alabama		4	5	1	0	
at Florida		5	5	1	0	
Ole Miss		3	6	0	0	(
at No. 12 Kentucky		4	8	1	0	4
at No. 13 Texas Tech		0	2	1	0	- :
South Carolina	•	2	7	0	3	
at Arkansas		0	2	2	0	
No. 19 Tennessee		2	2	1	0	(
at LSU		0	2	0	0	(
at No. 25 Alabama		4	7	1	2	
Missouri		0	1	0	0	(
at Missouri		2	2	1	0	
at South Carolina		2	0	0	0	(
Vanderbilt		1	1	0	1	(
No. 5 Auburn		2	3	1	1	(
at Texas A&M		2	4	2	2	
vs. South Carolina		0	1	1	0	
va. No. 9 Tennessee		0	1	1	0	(
at Virginia		2	1	0	0	(
TOTALS	10	97	128	40	17	44
NO. 4 CAMERON MATTI OPPONENT	HEWS • GS	2022-: PTS	23 • JUI Reb	NIOR ASST	BLK	ST
Teyas A&M-Cornus Chris		Δ	6	3	5	-

OI I OILLIII					D	
Texas A&M-Corpus Christi	•	4	6	3	5	3
vs. Akron	•	7	4	1	0	0
Arkansas-Pine Bluff	•	8	4	3	1	2
South Dakota	•	14	6	3	1	1
vs. Marquette	•	7	7	2	0	2
vs. Utah	•	5	4	3	1	1
Omaha	•	9	4	1	0	2
Mississippi Valley State	•	7	4	3	0	0
at Minnesota	•	11	6	2	3	0
vs. Jackson State	•	2	3	5	0	5
Nicholls	•	3	5	3	2	2
vs. Drake	•	6	6	0	0	0
No. 8 Alabama	•	7	4	1	1	2
at No. 8 Tennessee		2	1	0	1	2
Ole Miss	•	5	5	5	0	1
at Georgia	•	8	10	0	0	1
at No. 21 Auburn	•	7	5	0	0	0
No. 9 Tennessee	•	3	7	2	0	2
Florida	•	8	11	2	0	1
at No. 2 Alabama	•	6	1	2	1	2
No. 11 TCU • Texas Christiar	۱ •	10	10	2	2	3
at South Carolina	•	8	3	3	0	0
Missouri	•	10	7	2	0	3
LSU	•	6	4	2	0	5
at Arkansas	•	10	6	0	0	2
Kentucky	•	11	7	6	1	2
at Ole Miss	•	17	7	3	0	0
at Missouri	•	9	5	3	0	1
No. 25 Texas A&M	•	11	5	4	0	2
South Carolina						

at Vanderbilt

TOTALS

28 221 157 66 19 47

OPPONENT	GS	PTS	REB	ASST	BLK	STL
Texas A&M-Corpus Christi		0	1	1	0	(
vs. Akron		0	0	0	0	(
Arkansas-Pine Bluff		8	3	0	0	2
South Dakota		4	5	4	1	•
vs. Marquette		0	1	0	0	(
vs. Utah		0	0	0	0	(
0maha		5	2	2	0	(
Mississippi Valley State		5	0	0	0	(
at Minnesota	DNP					
vs. Jackson State	DNP					
Nicholls		0	0	0	0	(
vs. Drake	DNP					
No. 8 Alabama	DNP					
at No. 8 Tennessee		9	0	0	0	(
Ole Miss	DNP					
at Georgia		0	0	0	0	•
at No. 21 Auburn	DNP					
No. 9 Tennessee		0	0	0	0	(
Florida	DNP					
at No. 2 Alabama	DNP					
No. 11 TCU • Texas Christian	DNP					
at South Carolina	DNP					
Missouri	DNP					
LSU	DNP					
at Arkansas	DNP					
Kentucky	DNP					
at Ole Miss	DNP					
at Missouri	DNP					
No. 25 Texas A&M	DNP					
South Carolina						
at Vanderbilt						
TOTALS	0	31	12	7	1	4

NO. 13 DASHAWN DAY	/IS • 202	IS • 2021-22 • JUNIOR • OREGON STATE						
OPPONENT	GS	PTS	REB	ASST	BLK	STL		
Portland State		5	5	4	0	2		
at Iowa State		3	1	1	0	1		
at Tulsa	DNP							
Samford		11	6	9	0	1		
Princeton	•	16	4	5	0	2		
vs. Wake Forest	•	2	4	0	1	(		
vs. Penn State	•	2	5	1	0	(		
at California • Cal		14	4	4	0	(		
No. 11 Arizona	•	9	3	8	0	2		
UC Davis	•	13	7	6	0	1		
Texas A&M		6	2	7	0	- 2		
Nicholls		12	5	6	0	4		
Utah	•	13	5	8	0	- 2		
Oregon	•	14	3	5	0	(		
at No. 5 Southern Cal		11	3	7	0	3		
at No. 3 UCLA	•	12	4	5	0	•		
Washington		17	0	8	0	7		
at Oregon	•	0	3	4	0	7		
at Utah		5	4	5	0	(		
at Colorado	DNP							
California • Cal	DNP							
Stanford		9	1	9	0	- 2		
Colorado	•	22	3	6	0			
at No. 3 Arizona		9	1	7	0	(		
at Arizona State	•	13	2	1	0	- 3		
No. 16 Southern Cal	•	31	1	7	0	3		
No. 12 UCLA		6	1	3	0			
Washington State		13	2	11	0	(		
at Washington State	DNP							
at Washington		17	2	6	0	7		
vs. Oregon	•	8	3	5	1	-		
TOTALS	21	293	84	148	2	38		

OPPONENT	GS	PTS	REB	ASST	BLK	STL
Texas A&M-Corpus Christ	i •	6	0	2	0	2
vs. Akron		8	2	4	0	1
Arkansas-Pine Bluff		5	0	1	0	1
South Dakota	DNP					
vs. Marquette	•	12	1	1	0	1
vs. Utah	•	18	3	2	1	4
0maha	DNP					
Mississippi Valley State	DNP					
at Minnesota	•	4	6	3	0	1
vs. Jackson State	•	7	1	3	0	1
Nicholls	•	14	3	6	0	1
vs. Drake	•	9	1	3	0	0
No. 8 Alabama	•	4	0	4	0	2
at No. 8 Tennessee	•	3	1	6	0	1
Ole Miss	•	4	0	2	0	2
at Georgia	•	6	3	3	0	0
at No. 21 Auburn	•	13	3	4	0	2
No. 9 Tennessee	•	9	2	5	0	2
Florida	•	9	3	2	0	2
at No. 2 Alabama	•	14	4	2	0	4
No. 11 TCU • Texas Christia	ın •	16	0	4	0	1
at South Carolina	•	2	4	5	0	3
Missouri	•	0	2	6	0	2
LSU	•	2	2	6	0	2
at Arkansas	•	17	0	2	0	0
Kentucky	•	13	0	2	0	3
at Ole Miss	•	12	6	3	0	2
at Missouri	•	7	0	5	0	2
No. 25 Texas A&M	•	6	4	3	0	3
South Carolina						
at Vanderbilt						

OPPONENT	GS	PTS	REB	ASST	BLK	STL
vs. Kansas City	•	0	0	0	0	0
Southern Illinois • C		17	5	0	1	1
Lipscomb		19	2	1	0	1
at Lipscomb		5	3	0	0	0
at Evansville		16	4	1	0	1
UT Martin		10	1	1	1	0
at Indiana State		6	3	0	0	1
at Tennessee Tech	•	14	2	1	0	0
Tennessee State	•	13	1	1	0	3
at Belmont	•	8	0	0	0	1
Morehead State	•	6	1	3	0	0
at Tennessee State	•	8	1	0	0	0
at Morehead State	•	6	0	3	0	0
at UT Martin	•	0	1	3	0	1
Southern Illinois • E	•	9	2	1	0	0
Eastern Illinois	•	3	3	0	0	0
Murray State	•	12	3	1	0	0
Tennessee Tech	•	5	2	3	0	3
Jacksonville State	•	12	3	0	0	0
at Murray State	•	8	3	0	0	0
at Austin Peay	•	21	5	2	0	0
Austin Peay	•	22	4	3	0	1
Eastern Kentucky	•	16	6	6	0	1
Eastern Kentucky	•	8	2	1	0	0
at Eastern Illinois	•	27	3	2	0	2
at Southern Illinois • E	•	9	5	1	0	0
vs. Morehead State	•	17	5	1	0	0
TOTALS	22	297	70	35	2	16

OPPONENT	GS	PTS	REB	ASST	BLK	STL
at Missouri State	•	21	2	0	0	2
Youngstown State	•	17	3	2	0	(
Arkansas State	•	15	2	3	0	3
Missouri Baptist	•	6	2	0	0	1
at Incarnate Word	•	23	4	1	0	2
vs. Portland	•	17	2	0	0	(
vs. Montana State	•	5	2	0	0	1
Webster	•	26	3	4	1	(
Evansville	DNP					
at Purdue Fort Wayne	•	14	2	2	0	1
at Southern Illinois • C	•	10	2	0	0	2
at Pepperdine	•	6	1	1	0	(
at Cal Baptist	•	11	4	3	0	
at Murray State	•	20	2	0	0	(
Austin Peay	•	34	8	5	0	
at Belmont	•	22	3	0	1	(
at Tennessee State	•	9	2	1	0	(
Tennessee State	•	14	5	2	0	
at Eastern Illnois	•	9	6	5	0	
Morehead State	•	11	6	3	0	4
Southern Illinois • E	•	18	2	0	0	(
at UT Martin	•	12	3	2	1	
Eastern Illinois	•	21	4	1	0	(
at Austin Peay		2	4	3	0	
Belmont	•	12	3	0	1	(
at Tennessee Tech	•	35	4	5	1	
at Morehead State	•	28	2	3	0	- 2
UT Martin	•	21	5	3	1	
Murray State	•	9	2	1	0	- 2
vs. Tennessee State	•	22	4	1	0	
vs. Murray State	•	12	1	1	0	
TOTALS	29	482	95	52	4	30

OPPONENT	GS	PTS	REB	ASST	BLK	STL
Texas A&M-Corpus Christi	•	5	1	4	0	0
vs. Akron	•	3	0	4	0	0
Arkansas-Pine Bluff	•	2	3	1	0	0
South Dakota	•	2	3	1	0	0
vs. Marquette	•	15	2	0	0	0
vs. Utah	•	3	1	0	0	0
0maha	•	9	3	1	0	1
Mississippi Valley State	•	4	3	1	0	3
at Minnesota	•	0	1	0	0	0
vs. Jackson State	•	13	2	0	0	2
Nicholls	•	8	5	0	0	0
vs. Drake	•	11	3	1	0	0
No. 8 Alabama	•	8	2	1	0	1
at No. 8 Tennessee	•	0	1	1	0	1
Ole Miss	•	9	8	1	0	1
at Georgia	•	2	5	1	0	2
at No. 21 Auburn		0	3	0	0	0
No. 9 Tennessee	•	7	1	0	0	0
Florida		0	0	0	0	0
at No. 2 Alabama		2	1	0	0	0
No. 11 TCU • Texas Christian	1	0	1	2	0	0
at South Carolina		0	2	3	1	0
Missouri		0	1	2	1	1
LSU		0	1	0	0	1
at Arkansas		3	1	1	0	0
Kentucky		5	1	0	0	(
at Ole Miss		2	1	1	1	(
at Missouri		9	6	1	0	0
No. 25 Texas A&M		5	1	0	0	1
South Carolina						
at Vanderbilt						
TOTALS	19	127	63	27	3	14

OPPONENT	GS	PTS	REB	ASST	BLK	STL
North Alabama	DNP					
Montana	DNP					
Detroit • Mercy	DNP					
Morehead State	DNP					
vs. Louisville	DNP					
vs. Richmond	DNP					
Lamar	DNP					
Minnesota	DNP					
vs. Colorado State	DNP					
Georgia State	DNP					
Furman	DNP					
vs. Winthrop	DNP					
Arkansas	DNP					
at Ole Miss	DNP					
Georgia	DNP					
No. 24 Alabama	DNP					
at Florida	DNP					
Ole Miss	DNP					
at No. 12 Kentucky	DNP					
at No. 13 Texas Tech	DNP					
South Carolina	DNP					
at Arkansas	DNP					
No. 19 Tennessee	DNP					
at LSU	DNP					
at No. 25 Alabama	DNP					
Missouri	DNP					
at Missouri	DNP					
at South Carolina	DNP					
Vanderbilt	DNP					
No. 5 Auburn	DNP					
at Texas A&M	DNP					
vs. South Carolina	DNP					
vs. No. 9 Tennessee	DNP					
at Virginia	DNP					
TOTALS	0	0	0	0	0	(

OPPONENT	GS	PTS	REB	ASST	BLK	STL
Texas A&M-Corpus Christ	ti	3	0	0	0	1
vs. Akron		0	1	0	0	0
Arkansas-Pine Bluff		0	1	1	1	0
South Dakota		0	2	2	1	0
vs. Marquette	DNP					
vs. Utah	DNP					
Omaha		8	4	1	3	1
Mississippi Valley State		2	5	1	0	3
at Minnesota	DNP					
vs. Jackson State		10	3	2	1	2
Nicholls		0	3	0	1	0
vs. Drake		9	2	1	0	1
No. 8 Alabama		11	0	2	1	0
at No. 8 Tennessee		4	1	2	0	1
Ole Miss		7	3	1	0	0
at Georgia		0	1	0	0	1
at No. 21 Auburn		2	0	1	0	0
No. 9 Tennessee	DNP					
Florida		0	0	0	0	0
at No. 2 Alabama	DNP					
No. 11 TCU • Texas Christian	n DNP					
at South Carolina	DNP					
Missouri	DNP					
LSU	DNP					
at Arkansas	DNP					
Kentucky	DNP					
at Ole Miss		0	1	0	0	0
at Missouri	DNP					
No. 25 Texas A&M	DNP					
South Carolina						
at Vanderbilt						
TOTALS	0	56	27	14	8	10

NO. 24 WILL MCNAIR JR	. • 20	19-20 •	RS FRE	SHMAN	• NMS	 Г
OPPONENT	GS	PTS	REB	ASST	BLK	STL
Western New Mexico		11	7	0	0	0
at Texas-El Paso • UTEP		0	3	0	0	1
Southern		1	1	0	1	0
at No. 19 Arizona		2	2	0	0	0
New Mexico		0	0	0	0	0
vs. Colorado State		2	2	0	0	0
vs. South Florida		2	1	0	0	0
vs. George Mason		2	1	0	0	0
Texas El Paso • UTEP		2	2	0	2	0
at Washington State		0	3	0	2	0
at Denver		2	0	0	0	0
at New Mexico		2	0	0	0	0
Arkansas-Pine Bluff		0	5	0	2	0
vs. Mississippi State		0	0	0	0	0
Northern New Mexico		8	3	1	0	0
at Cal Baptist		0	0	0	0	0
Chicago State		0	4	1	1	1
Kansas City		0	1	0	1	0
at Utah Valley		0	1	1	1	0
at Seattle U	DNP					
at Texas-Rio Grande Valley	DNP					
Cal State Bakersfield	DNP					
Grand Canyon		2	1	0	0	0
at Chicago State		4	2	0	0	0
at Kansas City		2	1	0	0	0
Seattle U		0	1	0	1	0
Utah Valley		3	0	0	0	0
Texas-Rio Grande Valley		0	0	0	0	0
at Grand Canyon		2	2	0	1	0
at CSU Bakersfield		2	0	0	0	0
Cal Baptist		0	2	0	1	0
TOTALS	0	49	45	3	12	2

OPPONENT	GS	PTS	REB	ASST	BLK	STL
at Arizona Christian		4	0	1	1	1
vs. Benedictine Mesa		8	3	0	1	0
at Cal State Northridge	•	3	6	0	0	0
vs. Western New Mexico		5	8	0	0	1
at Grand Canyon		4	6	0	0	1
at Grand Canyon		2	2	0	0	0
vs. Cal Baptist		6	4	0	1	0
vs. Cal Baptist		12	1	0	1	0
at Seattle U		3	3	1	0	0
at Seattle U		0	8	0	0	0
vs. Utah Valley		0	0	0	1	0
vs. Utah Valley		0	2	1	0	0
at Tarleton State		2	4	0	1	1
at Tarleton State		2	0	0	0	0
vs. Texas-Rio Grande Valley		4	1	0	1	0
at Utah Tech		2	0	1	0	0
at Utah Tech		2	6	0	1	0
vs. UTRGV		0	4	0	0	0
vs. Utah Valley		3	5	0	1	0
vs. Grand Canyon		0	1	1	0	0
TOTALS	1	62	64	5	9	4

NO. 13 WILL MCNAIR JR						CTI
OPPONENT	GS	PTS	REB	ASST	BLK	STL
UC Irvine	•	10	8	2	2	(
Texas El-Paso • UTEP	•	3	5	1	0	(
vs. Davidson	•	6	7	1	2	1
vs. Utah State	•	2	5	1	0	(
vs. Indiana State	٠	12	15	5	0	(
New Mexico Highlands	•	8	2	2	0	1
New Mexico	•	14	8	0	3	(
at Texas-El Paso • UTEP	•	18	0	0	0	(
at New Mexico	•	4	4	0	2	1
at Loyola Marymount		4	5	1	0	2
at Washington State	•	10	8	0	1	(
Northern New Mexico		10	5	1	0	(
Texas Permian Basin	•	4	5	3	0	(
Chicago State		2	2	3	1	1
at Lamar	DNP					
at Texas-Rio Grande Valley		17	6	2	0	(
Tarleton State		6	6	2	3	(
Abilene Christian	•	2	5	0	0	(
at Sam Houston State		2	4	1	0	(
at Stephen F. Austin • SFA		2	5	1	0	(
Grand Canyon		4	3	0	0	1
Cal Baptist		2	7	0	2	1
Seattle U		0	0	0	0	(
at Utah Tech		7	3	0	0	(
at Utah Vallev		9	2	0	0	(
Utah Tech		6	4	1	1	1
at Grand Canyon		2	1	0	1	(
at Seattle U		14	14	2	3	1
at Chicago State		8	2	0	0	(
Stephen F. Austin • SFA		11	3	1	1	(
Utah Valley		2	3	1	0	1
vs. Grand Canyon		6	3	0	0	(
vs. Abilene Christian		8	9	2	2	1
vs. No. 21 Connecticut		4	3	0	1	(
vs. No. 17 Arkansas		6	7	0	0	
TOTALS	27	225	169	33	25	12

OPPONENT	GS	PTS	REB	ASST	BLK	STL
Texas A&M-Corpus Christi		3	6	0	0	0
vs. Akron		0	2	1	0	1
Arkansas-Pine Bluff		5	7	1	1	1
South Dakota		6	5	0	0	2
vs. Marquette		5	4	0	1	2
vs. Utah		0	3	0	0	0
0maha	•	3	3	1	0	0
Mississippi Valley State		8	6	0	1	0
at Minnesota		2	1	0	0	1
vs. Jackson State		0	0	0	0	0
Nicholls		5	4	1	1	1
vs. Drake		2	3	0	0	0
No. 8 Alabama		10	7	0	0	0
at No. 8 Tennessee		0	2	0	0	0
Ole Miss		13	7	0	1	0
at Georgia		2	1	0	0	0
at No. 21 Auburn		2	0	0	1	0
No. 9 Tennessee		0	2	0	0	0
Florida		10	6	2	1	0
at No. 2 Alabama		8	3	1	1	1
No. 11 TCU • Texas Christian		1	3	1	1	0
at South Carolina		0	5	1	2	1
Missouri		0	1	0	0	0
LSU		7	2	1	1	0
at Arkansas		6	4	1	0	0
Kentucky		0	0	0	0	0
at Ole Miss		0	4	0	0	0
at Missouri		1	5	0	1	1
No. 25 Texas A&M		0	2	0	2	0
South Carolina						
at Vanderbilt						
TOTALS	1	99	98	11	14	11

NO. 14 TYLER STEVENSON • 2018-19 • FRESHMAN • USM								
OPPONENT	GS	PTS	REB	ASST	BLK	STL		
Southeastern Baptist		15	7	1	0	0		
at Troy	DNP							
vs. North Florida		3	1	0	0	0		
vs. Western Carolina		1	1	1	0	0		
William Carey		4	2	0	0	0		
South Alabama	DNP							
Rust		12	7	0	0	0		
Millsaps		0	2	1	0	1		
at Kansas State	DNP							
at South Dakota	DNP							
at Louisiana Tech		2	2	0	0	0		
at Rice		0	1	0	0	1		
at North Texas		2	1	0	0	0		
Middle Tennessee	DNP							
Alabama-Birmingham • UAB		0	0	0	0			
at Charlotte	DNP							
at Old Dominion • ODU	DNP							
Western Kentucky	DNP							
Marshall		4	3	0	1	0		
at Florida International • FIL	J	2	2	0	0	0		
at Florida Atlantic • FAU		DNP						
Louisiana Tech		DNP						
Texas-San Antonio • UTSA		DNP						
Texas-El Paso • UTEP		2	1	0	0	0		
Alabama-Birmingham • UAB		DNP						
at Western Kentucky		DNP						
at Old Dominion • ODU		DPP						
Texas-San Antonio • UTSA	ı	2	3	0	0	1		
vs. Marshall		DNP						
vs. Western Kentucky		DNP						
at Longwood		0	1	0	0	0		
TOTALS	0	49	34	3	1	3		

OPPONENT	GS	PTS	REB	ASST	BLK	STL
Delta State		18	4	1	0	1
at South Alabama		0	3	2	0	1
at North Florida		13	5	0	0	1
at Iowa State		2	6	2	0	0
William Carey		15	6	1	1	0
vs. Gonzaga	•	4	2	0	0	0
vs. Seton Hall		11	3	1	0	0
vs. Alabama		10	7	3	1	2
Tulane	•	10	9	1	0	1
Southern Illinois • C	•	15	1	0	0	0
North Florida	•	27	6	2	0	2
at Texas tech	•	9	4	0	2	0
Tougaloo	•	19	9	0	1	0
Louisiana Tech	•	12	6	3	0	0
at Louisiana Tech	•	14	11	0	0	0
at Texas-El Paso • UTEP	•	0	7	0	0	0
at Texas-San Antonio • UTSA	٠ ا	11	9	0	1	0
North Texas	٠	10	10	1	0	0
Rice	•	24	8	1	1	0
at Alabama-Birmingham • UAE	3 •	12	9	3	0	0
at Middle Tennessee	•	17	5	0	0	1
Old Dominion • ODU	•	18	10	0	2	0
Charlotte	٠	14	10	3	1	2
at Marshall	•	10	6	1	1	1
at Western Kentucky	•	14	6	1	0	0
Florida Atlantic • FAU	•	16	7	2	1	0
Florida International • FIU	•	22	11	2	0	2
Middle Tennesssee	•	16	6	3	1	0
at Texas-El Paso • UTEP	•	13	7	2	0	0
Rice		12	4	0	0	0
at Middle Tennesssee		9	7	0	1	1
TOTALS	23	397	204	32	14	15

OPPONENT	GS	PTS	REB	ASST	BLK	STL
at Jacksonville	•	7	8	3	0	0
William Carey		27	7	0	0	1
at Tulane		4	9	1	0	1
South Alabama		10	7	1	0	0
at Lamar		7	12	2	2	0
Louisiana-Monroe • ULM	•	6	3	0	0	0
Loyola • New Orleans	•	9	8	1	0	0
Texas-El Paso • UTEP	•	26	10	0	0	1
Texas-El Paso • UTEP		10	4	2	0	0
at Alabama-Birmingham • UAE	} •	15	3	1	1	1
at Alabama-Birmingham • UAE	} •	18	7	2	2	1
Middle Tennessee		12	7	2	0	1
Middle Tennessee	•	18	8	0	1	1
at Texas-San Antonio • UTSA	•	23	10	0	0	0
at Texas-San Antonio • UTSA	•	15	10	1	0	1
Louisiana Tech	•	15	5	4	0	1
at Louisiana Tech	•	20	7	4	1	0
at Rice	•	9	5	2	0	0
at Rice	•	29	10	0	1	2
North Texas	•	9	4	1	0	1
North Texas	•	12	7	0	0	3
at Florida International • FIU	•	26	9	2	0	0
Florida Atlantic • FAU	•	11	8	3	1	0
Florida Atlantic • FAU	•	2	6	1	3	0
vs. Rice	•	12	3	2	1	0
TOTALS	25	352	177	35	13	13

OPPONENT	GS	PTS	REB	ASST	BLK	STL
William Carey	•	7	6	0	1	(
Louisiana-Lafayette • ULL	•	2	7	0	1	2
Lamar	•	11	12	2	0	1
vs. North Carolina Wilmingto	n•	15	5	2	1	(
vs. UC San Diego	•	13	11	0	0	(
at Montana	•	21	11	1	2	(
at South Alabama	•	18	6	0	0	1
at Southern Illinois • C	•	9	14	1	3	1
Jacksonville	•	10	8	0	3	1
at Louisiana-Monroe • ULN	۸.	11	4	0	0	(
at East Carolina	•	16	8	1	2	(
at Texas-San Antonio • UTSA	٠.	11	6	0	1	(
at Texas-El Paso • UTEP	•	11	12	1	0	1
at Louisiana Tech	•	17	6	0	1	(
Louisiana Tech	•	21	10	0	1	(
Southeastern Baptist	•	29	6	2	2	(
at Middle Tennessee	•	20	11	2	0	(
North Texas	•	17	3	1	3	3
Rice	•	14	7	0	1	(
at Florida International • FIU		21	10	0	1	(
at Florida Atlantic • FAU	•	8	4	0	2	1
at Alabama-Birmingham • UAI	3 •	24	4	0	1	(
Western Kentucky	•	15	3	1	0	3
Texas-San Antonio • UTSA	•	19	12	1	1	1
Texas-El Paso • UTEP	•	0	4	2	0	1
Marshall	•	13	10	0	0	1
vs. Texas-San Antonio • UTS	Α•	22	7	0	2	1
vs. Florida Atlantic • FAU	•	10	3	1	1	(
TOTALS	26	405	210	18	30	18

OPPONENT	GS	PTS	REB	ASST	BLK	STI
Texas A&M-Corpus Christi		0	3	0	1	1
vs. Akron		2	6	3	0	1
Arkansas-Pine Bluff		8	5	0	0	1
South Dakota		8	1	0	0	(
vs. Marquette		2	3	1	0	1
vs. Utah		0	0	0	0	(
Omaha		8	7	1	1	(
Mississippi Valley State	•	5	3	2	1	(
at Minnesota		2	0	0	1	(
vs. Jackson State		0	3	0	1	(
Nicholls		14	3	0	1	(
vs. Drake		3	2	1	0	(
No. 8 Alabama		2	2	0	0	•
at No. 8 Tennessee		15	2	0	0	(
Ole Miss		1	2	1	0	•
at Georgia		2	1	0	0	•
at No. 21 Auburn		0	2	0	0	(
No. 9 Tennessee		0	0	0	0	(
Florida		2	1	0	0	(
at No. 2 Alabama		4	3	0	0	(
No. 11 TCU • Texas Christian	1	10	1	0	0	
at South Carolina		12	2	0	0	•
Missouri		10	2	0	0	(
LSU		2	0	0	0	(
at Arkansas		2	0	0	0	•
Kentucky		0	1	0	0	(
at Ole Miss		4	0	0	0	(
at Missouri		0	1	0	0	(
No. 25 Texas A&M		1	0	0	1	(
South Carolina						
at Vanderbilt						
TOTALS	2	119	56	9	7	10

OPPONENT	GS	PTS	REB	ASST	BLK	STL
Texas A&M-Corpus Christ	ti	0	1	0	0	0
vs. Akron		0	0	0	0	0
Arkansas-Pine Bluff		7	0	1	1	2
South Dakota		0	1	0	0	1
vs. Marquette	DNP					
vs. Utah	DNP					
Omaha		3	2	0	0	0
Mississippi Valley State		5	1	0	0	1
at Minnesota	DNP					
vs. Jackson State	DNP					
Nicholls	DNP					
vs. Drake	DNP					
No. 8 Alabama	DNP					
at No. 8 Tennessee		2	1	0	0	0
Ole Miss	DNP					
at Georgia	DNP					
at No. 21 Auburn		0	0	0	0	0
No. 9 Tennessee	DNP					
Florida	DNP					
at No. 2 Alabama	DNP					
No. 11 TCU • Texas Christia	an	0	0	0	0	0
at South Carolina		0	0	0	0	0
Missouri	DNP					
LSU	DNP					
at Arkansas	DNP					
Kentucky	DNP					
at Ole Miss	DNP					
at Missouri	DNP					
No. 25 Texas A&M	DNP					
South Carolina						
at Vanderbilt						
TOTALS	0	17	6	1	1	4

OPPONENT	GS	PTS	REB	ASST	BLK	STL
Texas A&M-Corpus Chris	ti	3	2	1	0	2
vs. Akron		3	5	0	0	1
Arkansas-Pine Bluff		6	2	0	0	1
South Dakota		5	4	1	2	1
vs. Marquette	DNP					
vs. Utah	DNP					
Omaha		1	2	0	1	2
Mississippi Valley State		6	1	1	0	1
at Minnesota	DNP					
vs. Jackson State	DNP					
Nicholls	DNP					
vs. Drake	DNP					
No. 8 Alabama	DNP					
at No. 8 Tennessee	DNP					
Ole Miss	DNP					
at Georgia		0	0	1	0	C
at No. 21 Auburn		0	1	0	0	2
No. 9 Tennessee		0	0	0	1	(
Florida		3	0	1	0	(
at No. 2 Alabama	DNP					
No. 11 TCU • Texas Christi	an	0	1	2	0	(
at South Carolina		0	0	0	0	(
Missouri		0	0	1	0	(
LSU		6	2	0	0	C
at Arkansas		5	3	1	1	1
Kentucky		0	1	0	0	(
at Ole Miss		5	3	0	0	C
at Missouri		5	1	0	2	1
No. 25 Texas A&M		6	0	0	0	2
South Carolina						
at Vanderbilt						
TOTALS	0	54	28	9	7	14

Florida International - FIU DNP Sam Houston State DNP Louisiana-Monroe - ULM DNP New Orleans DNP vs. Tulane DNP vs. No. 17 Villanova DNP at Coastal Carolina DNP Louisiana Tech DNP vs. Kansas State DNP Radford DNP vs. New Mexico State DNP Rent State DNP No. 8 Auburn DNP at Alabama DNP at LSU DNP Missouri DNP Georgia DNP Arkansas DNP at Oklahoma • OU [OKC] DNP at Florida DNP Tennessee DNP Tennessee DNP Vanderbilt DNP at Arkansas DNP at Oklahoma • DNP at No. 15 Kentucky DNP South Carolina DNP at Texas A&M DNP Alabama DNP at Texas A&M DNP Alabama DNP at Missouri DNP Alabama DNP at Texas A&M DNP Alabama DNP at Missouri DNP Alabama DNP at Missouri DNP	NO. 21 JUSTIN RUMPH				ACCT	DI V	CTI
Sam Houston State DNP Louisiana-Monroe • ULM DNP New Orleans DNP vs. Tulane DNP vs. No. 17 Villanova DNP at Coastal Carolina DNP Louisiana Tech DNP vs. Kansas State DNP Radford DNP vs. New Mexico State DNP No. 8 Auburn DNP at Alabama DNP at LSU DNP Missouri DNP Georgia DNP Arkansas DNP at Oklahoma • OU [OKC] DNP at Florida DNP at Role BNP at No. 15 Kentucky DNP Vanderbilt DNP at Arkansas DNP at Ole Miss DNP Arkansas DNP	OPPONENT FILL	GS	PTS	REB	ASST	BLK	STL
Louisiana-Monroe • ULM DNP New Orleans DNP vs. Tulane DNP vs. No. 17 Villanova DNP at Coastal Carolina DNP Louisiana Tech DNP vs. Kansas State DNP Radford DNP vs. New Mexico State DNP Kent State DNP No. 8 Auburn DNP at LSU DNP Missouri DNP deorgia DNP Arkansas DNP at Uslahoma • OU [OKC] DNP at Florida DNP Tennessee DNP at No. 15 Kentucky DNP vanderbilt DNP at Ole Miss DNP South Carolina DNP at Texas A&M DNP Alabama DNP at Texas A&M DNP Alabama DNP at Texas A&M DNP Alabama DNP at Missouri DNP DNP Arkansas DNP							
New Orleans DNP vs. Tulane DNP vs. No. 17 Villanova DNP at Coastal Carolina DNP Louisiana Tech DNP vs. Kansas State DNP Radford DNP vs. New Mexico State DNP Kent State DNP No. 8 Auburn DNP at Alabama DNP at LSU DNP Missouri DNP Georgia DNP Arkansas DNP at Oklahoma • OU [OKC] DNP at Florida DNP Tennessee DNP at No. 15 Kentucky DNP vanderbilt DNP at Ole Miss DNP at Texas A&M DNP Alabama DNP at Texas A&M DNP Alabama DNP at Missouri DNP Arkansas DNP							
vs. Tulane DNP vs. No. 17 Villanova DNP at Coastal Carolina DNP Louisiana Tech DNP vs. Kansas State DNP Radford DNP vs. New Mexico State DNP Kent State DNP No. 8 Auburn DNP at Alabama DNP at LSU DNP Missouri DNP Georgia DNP Arkansas DNP at Oklahoma • OU (DKC) DNP at Florida DNP Tennessee DNP at No. 15 Kentucky DNP vanderbilt DNP at Ole Miss DNP at Texas A&M DNP Alabama DNP at Texas A&M DNP Alabama DNP at Missouri DNP Arkansas DNP							
vs. No. 17 Villanova DNP at Coastal Carolina DNP Louisiana Tech DNP vs. Kansas State DNP Radford DNP vs. New Mexico State DNP Kent State DNP No. 8 Auburn DNP at Alabama DNP at LSU DNP Missouri DNP Georgia DNP Arkansas DNP at Oklahoma • OU [OKC] DNP at Florida DNP at No. 15 Kentucky DNP at No. 15 Kentucky DNP at Ole Miss DNP at Texas A&M DNP Alabama DNP at Texas A&M DNP Alabama DNP at Missouri DNP Alabama DNP at Missouri DNP Alabama DNP Alabama DNP Alabama DNP at Missouri DNP Alabama DNP Alabama DNP Al Missouri DNP Al Mis							
at Coastal Carolina DNP Louisiana Tech DNP vs. Kansas State DNP Radford DNP vs. New Mexico State DNP Kent State DNP No. 8 Auburn DNP at Alabama DNP dissouri DNP Georgia DNP Arkansas DNP at Oklahoma • OU [OKC] DNP at Florida DNP Tennessee DNP ta No. 15 Kentucky DNP ta No. 15 Kentucky DNP at Arkansas DNP at Arkansas DNP to D							
Louisiana Tech DNP vs. Kansas State DNP Radford DNP vs. New Mexico State DNP Kent State DNP No. 8 Auburn DNP at Alabama DNP at LSU DNP Missouri DNP Georgia DNP Arkansas DNP at Oldhahoma • OU [OKC] DNP at Florida DNP Tennessee DNP at No. 15 Kentucky DNP at Oldhais DNP at Arkansas DNP at No. 15 Kentucky DNP south Carolina DNP at Florida DNP at Florida DNP at No. 15 Kentucky DNP Alabama DNP at Arkansas DNP at Arkansas DNP at Arkansas DNP at Oldhiss DNP at Arkansas DNP South Carolina DNP at Texas A&M DNP Alabama DNP at Missouri DNP at South Carolina DNP at South Carolina DNP at South Carolina DNP at South Carolina DNP							
vs. Kansas State  NNP  Radford  DNP vs. New Mexico State  DNP No. 8 Auburn  DNP at Alabama  DNP dissouri  Georgia  DNP Arkansas  DNP  Arkansas  DNP at Oklahoma • OU [OKC]  DNP  Tennessee  DNP at No. 15 Kentucky  DNP at Ole Miss  DNP at Florida  DNP Arkansas  DNP DNP DNP DNP DNP DNP DNP DNP DNP DN							
Radford DNP vs. New Mexico State DNP Kent State DNP No. 8 Auburn DNP at Alabama DNP at LSU DNP Missouri DNP Georgia DNP Arkansas DNP at Olkahoma • OU [OKC] DNP at No. 15 Kentucky DNP Vanderbilt DNP at Ole Miss DNP at Texas A&M DNP at Texas A&M DNP Alabama DNP at Missouri DNP at Ole Miss DNP at South Carolina DNP at South Carolina DNP at Missouri DNP at South Carolina DNP							
vs. New Mexico State DNP Kent State DNP No. 8 Auburn DNP at Alabama DNP at LSU DNP Missouri DNP Georgia DNP Arkansas DNP at Oklahoma • OU (OKC) DNP at Florida DNP Tennessee DNP at No. 15 Kentucky DNP Vanderbilt DNP at Ole Miss DNP South Carolina DNP South Carolina DNP Alabama DNP Alabama DNP At Missouri DNP At Missouri DNP Alabama DNP At Missouri DNP At South Carolina DNP	vs. Kansas State	DNP					
Kent State DNP No. 8 Auburn DNP at Alabama DNP at LSU DNP Missouri DNP Georgia DNP Arkansas DNP at Oldahoma • OU (OKC) DNP at Florida DNP Tennessee DNP at No. 15 Kentucky DNP Vanderbilt DNP at Ole Miss DNP South Carolina DNP South Carolina DNP Alabama DNP Alabama DNP at Missouri DNP Alabama DNP at Missouri DNP at South Carolina DNP	naarora .	DNP					
No. 8 Auburn DNP at Alabama DNP at LSU DNP Missouri DNP Georgia DNP Arkansas DNP at Oklahoma • OU [OKC] DNP at Florida DNP Tennessee DNP at No. 15 Kentucky DNP Vanderbilt DNP at Ole Miss DNP at Arkansas DNP at Arkansas DNP at Ole Miss DNP at Florida DNP at Ole Miss DNP at Florida DNP at Florida DNP at Ole Miss DNP at Florida DNP at Ole Miss DNP at South Carolina DNP at Missouri DNP at South Carolina DNP at South Carolina DNP	vs. New Mexico State	DNP					
at Alabama DNP at LSU DNP Missouri DNP Georgia DNP Arkansas DNP at Oklahoma • OU [OKC] DNP at Florida DNP Tennessee DNP at N. 15 Kentucky DNP Vanderbilt DNP at Ole Miss DNP South Carolina DNP at Texas A&M DNP Alabama DNP at Missouri DNP at South Carolina DNP	Kent State	DNP					
at LSU DNP Missouri DNP Georgia DNP Arkansas DNP at Oklahoma • OU [OKC] DNP at Florida DNP Tennessee DNP at No. 15 Kentucky DNP Vanderbilt DNP at Ole Miss DNP at Arkansas DNP South Carolina DNP at Texas A&M DNP Alabama DNP at Missouri DNP at South Carolina DNP at South Carolina DNP at South Carolina DNP	No. 8 Auburn	DNP					
Missouri DNP Georgia DNP Arkansas DNP at Oklahoma • OU [OKC] DNP at Florida DNP Tennessee DNP at No. 15 Kentucky DNP Vanderbilt DNP at Ole Miss DNP at Arkansas DNP South Carolina DNP at Texas A&M DNP Alabama DNP at Missouri DNP at South Carolina DNP at South Carolina DNP at South Carolina DNP	at Alabama	DNP					
Georgia DNP Arkansas DNP at Oklahoma • OU [OKC] DNP at Florida DNP Tennessee DNP at No. 15 Kentucky DNP Vanderbilt DNP at Ole Miss DNP at Arkansas DNP South Carolina DNP at Texas A&M DNP Alabama DNP at Missouri DNP at South Carolina DNP at South Carolina DNP	at LSU	DNP					
Arkansas DNP at Oklahoma • OU [OKC] DNP at Florida DNP Tennessee DNP at No. 15 Kentucky DNP Vanderbilt DNP at Ole Miss DNP at Arkansas DNP South Carolina DNP at Texas A&M DNP Alabama DNP at Missouri DNP at South Carolina DNP at South Carolina DNP	Missouri	DNP					
at Oklahoma • OU [OKC] DNP at Florida DNP Tennessee DNP at No. 15 Kentucky DNP Vanderbilt DNP at Ole Miss DNP at Arkansas DNP South Carolina DNP at Texas A&M DNP Alabama DNP at Missouri DNP at South Carolina DNP	Georgia	DNP					
at Florida DNP Tennessee DNP at No. 15 Kentucky DNP Vanderbilt DNP at Ole Miss DNP South Carolina DNP at Texas A&M DNP Alabama DNP at Missouri DNP at South Carolina DNP at South Carolina DNP	Arkansas	DNP					
Tennessee DNP at No. 15 Kentucky DNP Vanderbilt DNP at Ole Miss DNP at Arkansas DNP South Carolina DNP at Texas A&M DNP Alabama DNP at Missouri DNP at South Carolina DNP	at Oklahoma • OU [OKC]	DNP					
at No. 15 Kentucky DNP Vanderbilt DNP at Ole Miss DNP at Arkansas DNP South Carolina DNP at Texas A&M DNP Alabama DNP at Missouri DNP at South Carolina DNP	at Florida	DNP					
Vanderbilt DNP at Ole Miss DNP at Arkansas DNP South Carolina DNP at Texas A&M DNP Alabama DNP at Missouri DNP at South Carolina DNP	Tennessee	DNP					
Vanderbilt DNP at Ole Miss DNP at Arkansas DNP South Carolina DNP at Texas A&M DNP Alabama DNP at Missouri DNP at South Carolina DNP ole Miss DNP	at No. 15 Kentucky	DNP					
at Arkansas DNP South Carolina DNP at Texas A&M DNP Alabama DNP at Missouri DNP at South Carolina DNP Ole Miss DNP		DNP					
South Carolina DNP at Texas A&M DNP Alabama DNP at Missouri DNP at South Carolina DNP Ole Miss DNP	at Ole Miss	DNP					
at Texas A&M DNP Alabama DNP at Missouri DNP at South Carolina DNP Ole Miss DNP	at Arkansas	DNP					
Alabama DNP at Missouri DNP at South Carolina DNP Ole Miss DNP	South Carolina	DNP					
at Missouri DNP at South Carolina DNP Ole Miss DNP	at Texas A&M	DNP					
at Missouri DNP at South Carolina DNP Ole Miss DNP							
at South Carolina DNP Ole Miss DNP							
Ole Miss DNP							
			0	0	0	0	0

OPPONENT	GS	PTS	REB	ASST	BLK	STL
vs. Clemson	DNP					
vs. Liberty	DNP					
Texas State	DNP					
North Texas	DNP					
Jackson State	DNP					
vs. Dayton	DNP					
Central Arkansas	DNP					
Mississippi Valley State		3	1	0	0	0
at Georgia	DNP					
Kentucky	DNP					
No. 13 Missouri	DNP					
at Vanderbilt	DNP					
Texas A&M	DNP					
Florida	DNP					
Ole Miss	DNP					
at No. 18 Alabama	DNP					
at No. 18 Tennessee	DNP					
Iowa State	DNP					
at Arkansas	DNP					
at South Carolina	DNP					
LSU	DNP					
Vanderbilt	DNP					
at Ole Miss	DNP					
South Carolina	DNP					
No. 6 Alabama	DNP					
at Texas A&M	DNP					
at Auburn	DNP					
vs. Kentucky	DNP					
vs. No. 5 Alabama	DNP					
vs. Saint Louis	DNP					
vs. Richmond	DNP					
vs. Louisiana Tech	DNP					
vs. Memphis	DNP					
TOTALS	0	3	1	0	0	0

vs. Memphis	DNP					
TOTALS	0	3	1	0	0	0
NO. 21 JUSTIN RUMP	H • 2021	-22 • R	S SENIC	)R		
OPPONENT	GS	PTS	REB	ASST	BLK	STL
North Alabama		3	0	0	0	0
Montana		0	0	0	0	0
Detroit • Mercy	DNP					
Morehead State	DNP					
vs. Louisville	DNP					
vs. Richmond	DNP					
Lamar	DNP					
Minnesota	DNP					
vs. Colorado State	DNP					
Georgia State		0	0	0	0	0
Furman	DNP					
vs. Winthrop		0	0	0	0	0
Arkansas	DNP					
at Ole Miss	DNP					
Georgia	DNP					
No. 24 Alabama	DNP					
at Florida	DNP					
Ole Miss	DNP					
at No. 12 Kentucky	DNP					
at No. 13 Texas Tech	DNP					
South Carolina	DNP					
at Arkansas	DNP					
No. 19 Tennessee	DNP					
at LSU	DNP					
at No. 25 Alabama	DNP					
Missouri	DNP					
at Missouri	DNP					
at South Carolina	DNP					
Vanderbilt	DNP					
No. 5 Auburn	DNP					
at Texas A&M	DNP					
vs. South Carolina		0	1	0	0	0
vs. No. 9 Tennessee	DNP					
at Virginia	DNP					
TOTALS	0	3	1	0	0	0

OPPONENT	GS	PTS	REB	ASST	BLK	STL
Texas A&M-Corpus Christi		0	0	0	0	0
vs. Akron		0	0	0	0	(
Arkansas-Pine Bluff		0	1	0	0	(
South Dakota		6	0	0	0	(
vs. Marquette	DNP					
vs. Utah	DNP					
0maha		0	0	0	0	(
Mississippi Valley State		0	0	0	0	(
at Minnesota	DNP					
vs. Jackson State	DNP					
Nicholls	DNP					
vs. Drake	DNP					
No. 8 Alabama	DNP					
at No. 8 Tennessee	DNP					
Ole Miss	DNP					
at Georgia	DNP					
at No. 21 Auburn	DNP					
No. 9 Tennessee	DNP					
Florida	DNP					
at No. 2 Alabama	DNP					
No. 11 TCU • Texas Christian	DNP					
at South Carolina	DNP					
Missouri	DNP					
LSU		0	0	0	0	(
at Arkansas	DNP					
Kentucky	DNP					
at Ole Miss	DNP					
at Missouri	DNP					
No. 25 Texas A&M	DNP					
South Carolina						
at Vanderbilt						
TOTALS	0	6	1	0	0	(

OPPONENT	GS	PTS	REB	ASST	BLK	STL
North Alabama		0	0	0	0	0
Montana		0	0	0	0	0
Detroit • Mercy	DNP					
Morehead State	DNP					
vs. Louisville	DNP					
vs. Richmond	DNP					
Lamar	DNP					
Minnesota	DNP					
vs. Colorado State	DNP					
Georgia State		2	0	0	1	0
Furman	DNP					
vs. Winthrop		0	0	0	0	0
Arkansas	DNP					
at Ole Miss	DNP					
Georgia	DNP					
No. 24 Alabama	DNP					
at Florida	DNP					
Ole Miss	DNP					
at No. 12 Kentucky	DNP					
at No. 13 Texas Tech	DNP					
South Carolina	DNP					
at Arkansas	DNP					
No. 19 Tennessee	DNP					
at LSU	DNP					
at No. 25 Alabama	DNP					
Missouri	DNP					
at Missouri	DNP					
at South Carolina	DNP					
Vanderbilt	DNP					
No. 5 Auburn	DNP					
at Texas A&M	DNP					
vs. South Carolina		0	0	0	0	0
vs. No. 9 Tennessee	DNP					
at Virginia	DNP					
TOTALS	0	2	0	0	1	0

OPPONENT	GS	PTS	REB	ASST	BLK	STL
Texas A&M-Corpus Christi	DNP					
vs. Akron	DNP					
Arkansas-Pine Bluff	DNP					
South Dakota	DNP					
vs. Marquette	DNP					
vs. Utah	DNP					
Omaha	DNP					
Mississippi Valley State	DNP					
at Minnesota	DNP					
vs. Jackson State	DNP					
Nicholls	DNP					
vs. Drake	DNP					
No. 8 Alabama	DNP					
at No. 8 Tennessee	DNP					
Ole Miss	DNP					
at Georgia	DNP					
at No. 21 Auburn	DNP					
No. 9 Tennessee	DNP					
Florida	DNP					
at No. 2 Alabama	DNP					
No. 11 TCU • Texas Christian	DNP					
at South Carolina	DNP					
Missouri	DNP					
LSU	DNP					
at Arkansas	DNP					
Kentucky	DNP					
at Ole Miss	DNP					
at Missouri	DNP					
No. 25 Texas A&M	DNP					
South Carolina						
at Vanderbilt						
TOTALS	0	0	0	0	0	(

OPPONENT	GS	PTS	REB	ASST	BLK	STL
vs. Clemson	DNP					
vs. Liberty	DNP					
Texas State	DNP					
North Texas	DNP					
Jackson State	DNP					
vs. Dayton	DNP					
Central Arkansas	DNP					
Mississippi Valley State		0	0	1	0	1
at Georgia	DNP					
Kentucky	DNP					
No. 13 Missouri	DNP					
at Vanderbilt	DNP					
Texas A&M	DNP					
Florida	DNP					
Ole Miss	DNP					
at No. 18 Alabama	DNP					
at No. 18 Tennessee	DNP					
Iowa State		0	0	0	0	1
at Arkansas	DNP					
at South Carolina	DNP					
LSU	DNP					
Vanderbilt	DNP					
at Ole Miss	DNP					
South Carolina	DNP					
No. 6 Alabama	DNP					
at Texas A&M	DNP					
at Auburn	DNP					
vs. Kentucky	DNP					
vs. No. 5 Alabama	DNP					
vs. Saint Louis	DNP					
vs. Richmond	DNP					
vs. Louisiana Tech	DNP					
vs. Memphis	DNP					
TOTALS	0	0	0	1	0	2

OPPONENT	GS	PTS	REB	ASST	BLK	STL
North Alabama		0	0	0	0	0
Montana		0	0	0	0	0
Detroit • Mercy	DNP					
Morehead State	DNP					
vs. Louisville	DNP					
vs. Richmond	DNP					
Lamar	DNP					
Minnesota	DNP					
vs. Colorado State	DNP					
Georgia State		2	0	0	0	0
Furman	DNP					
vs. Winthrop		3	1	0	0	0
Arkansas	DNP					
at Ole Miss	DNP					
Georgia		0	0	0	0	0
No. 24 Alabama	DNP					
at Florida	DNP					
Ole Miss	DNP					
at No. 12 Kentucky	DNP					
at No. 13 Texas Tech	DNP					
South Carolina	DNP					
at Arkansas	DNP					
No. 19 Tennessee	DNP					
at LSU	DNP					
at No. 25 Alabama	DNP					
Missouri	DNP					
at Missouri	DNP					
at South Carolina	DNP					
Vanderbilt	DNP					
No. 5 Auburn	DNP					
at Texas A&M	DNP					
vs. South Carolina	`	0	0	0	0	0
vs. No. 9 Tennessee	DNP					
at Virginia	DNP					
TOTALS	0	5	1	0	0	0

OPPONENT	GS	PTS	REB	ASST	BLK	STL
Texas A&M-Corpus Chri	sti	0	0	0	0	0
vs. Akron	DNP					
Arkansas-Pine Bluff		0	0	0	0	0
South Dakota		0	0	0	0	0
vs. Marquette	DNP					
vs. Utah	DNP					
Omaha		0	0	0	0	0
Mississippi Valley State		0	0	1	0	0
at Minnesota	DNP					
vs. Jackson State	DNP					
Nicholls	DNP					
vs. Drake	DNP					
No. 8 Alabama	DNP					
at No. 8 Tennessee		0	0	0	0	0
Ole Miss	DNP					
at Georgia	DNP					
at No. 21 Auburn	DNP					
No. 9 Tennessee	DNP					
Florida	DNP					
at No. 2 Alabama	DNP					
No. 11 TCU • Texas Christi	an DNP					
at South Carolina	DNP					
Missouri	DNP					
LSU		0	0	0	0	0
at Arkansas	DNP					
Kentucky	DNP					
at Ole Miss	DNP					
at Missouri	DNP					
No. 25 Texas A&M	DNP					
South Carolina						
at Vanderbilt						
TOTALS	0	0	0	1	0	0

NO. 0 D.J. JEFFRIES • SEAS	ON HIGHS
CATEGORY	SEASON HIGH • OPPONENT • DATE
POINTS	18 • LSU • 02/08/2023
REBOUNDS	15 • No. 8 Alabama • 12/28/2022
FIELD GOALS MADE	6 • vs. Akron • 11/11/2022
3-POINT FIELD GOALS MADE	5 • LSU • 02/08/2023
FREE THROWS MADE	4 • 2x • Last: No. 21 Auburn • 01/14/2023
ASSISTS	7 • at Minnesota • 12/11/2022
BLOCKS	2 • 4x • Last: at No. 2 Alabama • 01/25/2023
STEALS	4 • Ole Miss • 01/07/2023
MINUTES	39 • at Minnesota • 12/11/2022

# NO. 1 TOLU SMITH • SEASON HIGHS

CATEGORY	SEASON HIGH • OPPONENT • DATE
POINTS	27 • No. 11 TCU • Texas Christian • 01/28/2023
REBOUNDS	16 • 2x • Last: vs. Utah • 11/23/2022
FIELD GOALS MADE	11 • 2x • Last: No. 11 TCU • Texas Christian • 01/28/2023
3-POINT FIELD GOALS MADE	
FREE THROWS MADE	9 • Missouri • 02/04/2023
ASSISTS	6 • vs. Marquette • 11/21/2022
BLOCKS	4 • No. 11 TCU • Texas Christian • 01/28/2023
STEALS	2 • 3x • Last: No. 25 Texas A&M • 02/25/2023
MINUTES	36 • 3x • Last: at Missouri • 02/21/2023

# NO. 3 SHAKEEL MOORE • SEASON HIGHS

CATEGORY	SEASON HIGH • OPPONENT • DATE
POINTS	22 • at South Carolina • 01/31/2023
REBOUNDS	6 • vs. Akron • 11/11/2022
FIELD GOALS MADE	9 • at South Carolina • 01/31/2023
3-POINT FIELD GOALS MADE	3 • 3x • Last: No. 11 TCU • Texas Christian • 01/28/2023
FREE THROWS MADE	8 • No. 9 Tennessee • 01/17/2023
ASSISTS	6 • Mississippi Valley State • 12/03/2022
BLOCKS	2 • vs Jackson State • 12/14/2022
STEALS	5 • South Dakota • 11/17/2022
MINUTES	36 • 3x • Last: at Arkansas • 02/11/2023

# NO. 4 CAMERON MATTHEWS • SEASON HIGHS

CATEGORY	SEASON HIGH • OPPONENT • DATE
POINTS	17 • at Ole Miss • 02/18/2023
REBOUNDS	11 • Florida • 01/21/2023
FIELD GOALS MADE	6 • South Dakota • 11/17/2022
3-POINT FIELD GOALS MADE	1 • 5x • Last: Kentucky • 02/15/2023
FREE THROWS MADE	7 • 2x • Last: No. 25 Texas A&M • 02/25/2023
ASSISTS	6 • Kentucky • 02/15/2023
BLOCKS	5 • Texas A&M - Corpus Christi • 11/07/2022
STEALS	5 • 2x • Last: LSU • 02/08/2023
MINUTES	40 • No. 11 TCU • Texas Christian • 01/28/2023

# NO. 10 DASHAWN DAVIS • SEASON HIGHS

CATEGORY	SEASON HIGH • OPPONENT • DATE
POINTS	18 • vs. Utah • 11/23/2022
REBOUNDS	6 • 2x • Last: at Ole Miss • 02/18/2023
FIELD GOALS MADE	6 • 3x • Last: at Arkansas • 02/11/2023
3-POINT FIELD GOALS MADE	6 • vs. Utah • 11/23/2022
FREE THROWS MADE	11 • at No. 21 Auburn • 01/14/2023
ASSISTS	6 • 4x • Last: LSU • 02/08/2023
BLOCKS	1 • vs. Utah • 11/23/2022
STEALS	4 • 2x • Last: at No. 2 Alabama • 01/25/2023
MINUTES	39 • No. 11 TCU • Texas Christian • 01/28/2023

# NO. 0 D.J. JEFFRIES • CAREER HIGHS

CATEGORY	CAREER HIGH • OPPONENT • DATE • SCHOOL
POINTS	23 • Ole Miss • 11/23/2019 • Memphis
REBOUNDS	15 • No. 8 Alabama • 12/28/2022 • Mississippi State
FIELD GOALS MADE	10 • Ole Miss • 11/23/2019 • Memphis
3-POINT FIELD GOALS MADE	5 • LSU • 02/08/2023 • Mississippi State
FREE THROWS MADE	5 • 4x • Last: at Texas A&M • 03/05/2022 • Mississippi State
ASSISTS	8 • Tulane • 12/31/2019 • Memphis
BLOCKS	5 • vs. Mississippi State • 03/28/2021 • Memphis
STEALS	4 • Ole Miss • 01/07/2023 • Mississippi State
MINUTES	39 • at Minnesota • 12/11/2022 • Mississippi State

# NO. 1 TOLU SMITH • CAREER HIGHS

CATEGORY	CAREER HIGH • OPPONENT • DATE • SCHOOL
POINTS	27 • 2x • Last: No. 11 TCU • Texas Christian • 01/28/2023 • Mississippi State
REBOUNDS	16 • 2x • Last: vs. Utah • 11/23/2022 • Mississippi State
FIELD GOALS MADE	11 • 3x • Last: No. 11 TCU • Texas Christian • 01/28/2023 • Mississippi State
3-POINT FIELD GOALS MA	ADE
FREE THROWS MADE	9 • Missouri • 02/04/2023 • Mississippi State
ASSISTS	6 • vs. Marquette • 11/21/2022 • Mississippi State
BLOCKS	4 • No. 11 TCU • Texas Christian • 01/28/2023 • Mississippi State
STEALS	5 • Arkansas • 12/29/2021 • Mississippi State
MINUTES	39 • No. 5 Auburn • 03/02/2022 • Mississippi State

# NO. 3 SHAKEEL MOORE • CAREER HIGHS

CATEGORY	CAREER HIGH • OPPONENT • DATE • SCHOOL
POINTS	22 • at South Carolina • 01/31/2023 • Mississippi State
REBOUNDS	10 • at No. 19 Clemson • 01/05/2021 • North Carolina State
FIELD GOALS MADE	9 • at South Carolina • 01/31/2023 • Mississippi State
3-POINT FIELD GOALS MADE	4 • Detroit • Mercy • 11/17/2021 • Mississippi State
FREE THROWS MADE	9 • No. 24 Alabama • 01/15/2021 • Mississippi State
ASSISTS	7 • Ole Miss • 01/22/2022 • Mississippi State
BLOCKS	3 • Lamar • 12/02/2021 • Mississippi State
STEALS	5 • 2x • Last: South Dakota • 11/17/2022 • Mississippi State
MINUTES	38 • at No. 12 Kentucky • 01/25/2022 • Mississippi State

# NO. 4 CAMERON MATTHEWS • CAREER HIGHS

CATEGORY	CAREER HIGH • OPPONENT • DATE • SCHOOL
POINTS	19 • vs. Memphis • 03/28/2021 • Mississippi State
REBOUNDS	14 • North Alabama • 11/10/2021 • Mississippi State
FIELD GOALS MADE	6 • 2x • Last: South Dakota • 11/17/2022 • Mississippi State
3-POINT FIELD GOALS MADE	3 • 2x • Last: Montana • 11/13/2021 • Mississippi State
FREE THROWS MADE	7 • 2x • Last: No. 25 Texas A&M • 02/25/2023 • Mississippi State
ASSISTS	6 • Kentucky • 02/15/2023 • Mississippi State
BLOCKS	5 • Texas A&M - Corpus Christi • 11/07/2022 • Mississippi State
STEALS	5 • 2x • Last: LSU • 02/08/2023 • Mississippi State
MINUTES	40 • No. 11 TCU • Texas Christian • 01/28/2023 • Mississippi State

# NO. 10 DASHAWN DAVIS • CAREER HIGHS

CATEGORY	CAREER HIGH • OPPONENT • DATE • SCHOOL
POINTS	31 • USC • No. 16 Southern Cal • 02/24/2022 • Oregon State
REBOUNDS	7 • UC Davis • 12/14/2021 • Oregon State
FIELD GOALS MADE	14 • USC • No. 16 Southern Cal • 02/24/2022 • Oregon State
3-POINT FIELD GOALS MADE	6 • vs. Utah • 11/23/2022 • Mississippi State
FREE THROWS MADE	11 • at No. 21 Auburn • 01/14/2023 • Mississippi State
ASSISTS	11 • Washington State • 02/28/2022 • Oregon State
BLOCKS	1 • 3x • Last: vs. Utah • 11/23/2022 • Mississippi State
STEALS	4 • 3x • Last: at No. 2 Alabama • 01/25/2023 • Mississippi State
MINUTES	45 • No. 16 USC • Southern Cal • 02/24/2022 • Oregon State

NO. 11 ERIC REED JR. • SEASON HIGHS	
CATEGORY	SEASON HIGH • OPPONENT • DATE
POINTS	15 • vs. Marquette • 11/21/2022
REBOUNDS	8 • Ole Miss • 01/07/2023
FIELD GOALS MADE	5 • vs. Jackson State • 12/14/2022
3-POINT FIELD GOALS MADE	3 • 3x • Last: vs. Drake • 12/20/2022
FREE THROWS MADE	6 • vs. Marquette • 11/21/2022
ASSISTS	4 • 2x • Last: vs. Akron • 11/11/2022
BLOCKS	1 • 3x • Last: at Ole Miss • 02/18/2023
STEALS	3 • Mississippi Valley State • 12/03/2022
MINUTES	35 • vs. Drake • 12/20/2022

CATEGORY	SEASON HIGH • OPPONENT • DATI
POINTS	15 • vs. Marquette • 11/21/2022
REBOUNDS	8 • Ole Miss • 01/07/2023
FIELD GOALS MADE	5 • vs. Jackson State • 12/14/2022
3-POINT FIELD GOALS MADE	3 • 3x • Last: vs. Drake • 12/20/2022
FREE THROWS MADE	6 • vs. Marquette • 11/21/2022
ASSISTS	4 • 2x • Last: vs. Akron • 11/11/2022
BLOCKS	1 • 3x • Last: at Ole Miss • 02/18/2023
STEALS	3 • Mississippi Valley State • 12/03/2022
MINUTES	35 • vs. Drake • 12/20/2022

# NO. 13 WILL MCNAIR JR. • SEASON HIGHS

CATEGORY	SEASON HIGH • OPPONENT • DATE
POINTS	13 • Ole Miss • 01/07/2023
REBOUNDS	7 • 3x • Last: Ole Miss • 01/07/2023
FIELD GOALS MADE	5 • 2x • Last: Florida • 01/21/2023
3-POINT FIELD GOALS MADE	1 • 3x • Last: No. 8 Alabama • 12/28/2022
FREE THROWS MADE	3 • 3x • Last: Ole Miss • 01/07/2023
ASSISTS	2 • Florida • 01/21/2023
BLOCKS	2 • 2x • Last: No. 25 Texas A&M • 02/25/2023
STEALS	2 • 2x • Last: vs. Marquette • 11/21/2022
MINUTES	25 • Ole Miss • 01/07/2023

# NO. 14 TYLER STEVENSON • SEASON HIGHS

CATEGORY	SEASON HIGH • OPPONENT • DATE
POINTS	15 • at No. 8 Tennessee • 01/03/2023
REBOUNDS	7 • Omaha • 11/28/2022
FIELD GOALS MADE	7 • at No. 8 Tennessee • 01/03/2023
3-POINT FIELD GOALS MADE	
FREE THROWS MADE	4 • 2x • Last: No. 11 TCU • Texas Christian • 01/28/2023
ASSISTS	3 • vs. Akron • 11/11/2022
BLOCKS	1 • 7x • Last: No. 25 Texas A&M • 02/25/2023
STEALS	1 • 10x • Last: at Arkansas • 02/11/2023
MINUTES	22 • 2x • Last: Missouri • 02/04/2023

# NO. 5 KIMANI HAMILTON • SEASON & CAREER HIGHS

CATEGORY	SEASON/CAREER HIGH • OPPONENT • DATE
POINTS	9 • at No. 8 Tennessee • 01/03/2023
REBOUNDS	5 • South Dakota • 11/17/2022
FIELD GOALS MADE	3 • at No. 8 Tennessee • 01/03/2023
3-POINT FIELD GOALS MADE	2 • at No. 8 Tennessee • 01/03/2023
FREE THROWS MADE	4 • Arkansas - Pine Bluff • 11/13/2022
ASSISTS	4 • South Dakota • 11/17/2022
BLOCKS	1 • South Dakota • 11/17/2022
STEALS	2 • Arkansas - Pine Bluff • 11/13/2022
MINUTES	20 • Omaha • 11/28/2022

# NO. 12 KESHAWN MURPHY - SEASON & CAREER HIGHS

CATEGORY	SEASON/CAREER HIGH • OPPONENT • DATE
POINTS	11 • No. 8 Alabama • 12/28/2022
REBOUNDS	5 • Mississippi Valley State • 12/03/2022
FIELD GOALS MADE	4 • 0maha • 11/28/2022
3-POINT FIELD GOALS MADE	3 • No. 8 Alabama • 12/28/2022
FREE THROWS MADE	2 • 2x • Last: No. 8 Alabama • 12/28/2022
ASSISTS	2 • 4x • Last: at No. 8 Tennessee • 01/03/2023
BLOCKS	3 • Omaha • 11/28/2022
STEALS	3 • Mississippi Valley State • 12/03/2022
MINUTES	19 • No. 8 Alabama • 12/28/2022

# NO. 11 ERIC REED JR. • CAREER HIGHS

CATEGORY	CAREER HIGH • OPPONENT • DATE • SCHOOL
POINTS	35 • at Tennessee Tech • 02/17/22 • Southeast Missouri
REBOUNDS	8 • 2x • Last: Ole Miss • 01/07/2023 • Mississippi State
FIELD GOALS MADE	11 • at Tennessee Tech • 02/17/22 • Southeast Missouri
3-POINT FIELD GOALS MADE	7 • 2x • Last: Austin Peay • 01/01/22 • Southeast Missouri
FREE THROWS MADE	10 • 3x • Last: at Morehead State • 02/19/22 • Southeast Missouri
ASSISTS	6 • Eastern Kentucky • 02/20/21 • Southeast Missouri
BLOCKS	1 • 9x • Last: at Ole Miss • 02/18/23 • Mississippi State
STEALS	4 • Morehead State • 01/27/22 • Southeast Missouri
MINUTES	42 • Tennessee State • 01/02/21 • Southeast Missouri

# NO. 13 WILL MCNAIR JR. • CAREER HIGHS

CATEGORY	CAREER HIGH • OPPONENT • DATE • SCHOOL
POINTS	18 • UTEP • Texas-El Paso • 12/03/2021 • New Mexico State
REBOUNDS	15 • vs. Indiana State • 11/21/2021 • New Mexico State
FIELD GOALS MADE	9 • UTEP • Texas-El Paso • 12/03/2021 • New Mexico State
3-POINT FIELD GOALS MADE	1 • 8x • Last: No. 8 Alabama • 12/28/2022 • Mississippi State
FREE THROWS MADE	3 • 4x • Last: Ole Miss • 01/07/2023 • Mississippi State
ASSISTS	5 • vs. Indiana State • 11/21/2021 • New Mexico State
BLOCKS	3 • 3x • Last: at Seattle U • 02/21/2022 • New Mexico State
STEALS	2 • 3x • Last: vs. Marquette • 11/21/2022 • Mississippi State
MINUTES	35 • New Mexico • 11/30/2021 • New Mexico State

# NO. 14 TYLER STEVENSON • CAREER HIGHS

CATEGORY	CAREER HIGH • OPPONENT • DATE • SCHOOL
POINTS	29 • 2x • Last: Southeastern Baptist • 01/19/2022 • Southern Miss
REBOUNDS	14 • at Southern Illinois • Carbondale • 12/04/2021 • Southern Miss
FIELD GOALS MADE	13 • Southeastern Baptist • 01/19/2022 • Southern Miss
3-POINT FIELD GOALS MADE	1 • UAB • at Alabama-Birmingham • 02/10/2022 • Southern Miss
FREE THROWS MADE	10 • UTEP • Texas-El Paso • 01/01/2021 • Southern Miss
ASSISTS	4 • 2x • Last: at Louisiana Tech • 01/30/2021 • Southern Miss
BLOCKS	3 • 4x • Last: North Texas • 01/27/2022 • Southern Miss
STEALS	3 • 3x • Last: Western Kentucky • 02/14/2022 • Southern Miss
MINUTES	42 • 2x • Last: UTSA • Texas-San Antonio • 02/17/2022 • Southern Miss

# NO. 21 MARTAVIOIUS RUSSELL • SEASON & CAREER HIGHS

CATEGORY	SEASON/CAREER HIGH • OPPONENT • DATE
POINTS	7 • Arkansas - Pine Bluff • 11/13/2022
REBOUNDS	2 • Omaha • 11/28/2022
FIELD GOALS MADE	3 • Arkansas - Pine Bluff • 11/13/2022
3-POINT FIELD GOALS MADE	1 • 2x • Last: Mississippi Valley State • 12/03/2022
FREE THROWS MADE	1 • Arkansas - Pine Bluff • 11/13/2022
ASSISTS	1 • Arkansas - Pine Bluff • 11/13/2022
BLOCKS	1 • Arkansas - Pine Bluff • 11/13/2022
STEALS	2 • Arkansas - Pine Bluff • 11/13/2022
MINUTES	12 • South Dakota • 11/17/2022

# NO. 30 SHAWN JONES JR. • SEASON & CAREER HIGHS

CATEGORY	SEASON/CAREER HIGH • OPPONENT • DATE
POINTS	6 • 4x • Last: No. 25 Texas A&M • 02/25/2023
REBOUNDS	5 • vs. Akron • 11/11/2022
FIELD GOALS MADE	3 • 2x • Last: Texas A&M • 02/25/2023
3-POINT FIELD GOALS MADE	2 • 2x • Last: Mississippi Valley State • 12/03/2022
FREE THROWS MADE	1 • 2x • Last: Omaha • 11/28/2022
ASSISTS	2 • No. 11 TCU • Texas Christian • 01/28/2023
BLOCKS	2 • 2x • Last: at Missouri • 02/21/2023
STEALS	2 • 4x • Last: No. 25 Texas A&M • 02/25/2023
MINUTES	16 • at Arkansas • 02/11/2023



# #0 D.J. Jeffries



Forward • 6-7 • 225 • SR • 1L • Olive Branch, Mississippi • Olive Branch HS • Memphis

SPG

1.2

2022-23 OVERALL

2021-22 OVERALL

PPG 8.9 RPG APG 6.0 1.9

BPG 0.4 PPG RPG 8.9 4.2 APG SPG 1.9 0.7

BPG 0.5

D.J. JEFFRIES'	SEASON	•	CAREER	HIGHS
DOINTS				

Season 18 • LSU • 02/08/2023

Career 23 • Ole Miss • 11/23/2019 MEM

REBOUNDS

 Season
 15 • No. 8 Alabama • 12/28/2022

 Career
 15 • No. 8 Alabama • 12/28/2022
 MSU

FIELD GOALS MADE

 Season
 6 ⋅ vs. Akron ⋅ 11/11/2022

 Career
 10 ⋅ 0le Miss ⋅ 11/23/2019
 MEM

3-POINT FIELD GOALS MADE

 Season
 5 • LSU • 02/08/2023

 Career
 5 • LSU • 02/08/2023
 MSU

FREE THROWS MADE

Season 4 • at No. 21 Auburn • 01/14/2023 4 • vs. Jackson State • 12/14/2022

 Career
 5 • Texas A&M • 03/05/2022
 MSU

 5 • South Carolina • 02/02/2022
 MSU

 5 • Furman • 12/17/2021
 MSU

 5 • ECU • East Carolina • 02/06/2021
 MEM

ASSISTS

 Season
 7 • at Minnesota • 12/11/2022

 Career
 8 • Tulane • 12/31/2019
 MEM

RLOCKS

 Season
 2 • 4x • Last: at No. 2 Alabama • 01/25/2023

 Career
 5 • vs. Mississippi State • NIT • 03/28/2021
 MEM

STEALS

 Season
 4 • Ole Miss • 01/07/2023

 Career
 4 • Ole Miss • 01/07/2023
 MSU

MINUTES

 Season
 39 • at Minnesota • 12/11/2022

 Career
 39 • at Minnesota • 12/11/2022
 MSU

# D.J. JEFFRIES' TOP SCORING PERFORMANCES RK PTS OPPONENT

RK	PTS	OPPONENT	DATE • SCHOOL
1	23	Ole Miss	11/23/2019 • MEM
2	21	Mississippi Valley State	12/08/2020 • MEM
3	19	vs. Winthrop	12/21/2021 • MSU
4	18	LSU	02/08/2023 • MSU
	18	SMU • Southern Methodist	01/25/2020 • MEM
	18	Cincinatti	01/16/2020 • MEM
	18	at Tulane	12/16/2020 • MEM
8	17	vs. UCF • Central Florida	03/12/2021 • MEM
	17	vs. VCU • Virginia Commonwealth	11/27/2020 • MEM
10	16	vs. Auburn	12/12/2020 • MEM

D.J. JEFFRIES' GAME-BY-GAME STATIS	STICS • 202	2-23
DATE - OPPONENT	GS	MI

DATE • OPPONENT	GS	MIN	FG	3FG	FT	REB • O-D-T	PF/D	AST	TO	BLK	STL	PTS
11/07 • Texas A&M-Corpus Christi	•	26	3-10	1-5	0-0	1 • 4 • 5	0	2	0	0	1	7
11/11 • vs. Akron	•	26	<b>6</b> -11	2-3	1-2	0 • 2 • 2	2	1	0	0	0	15
11/13 • Arkansas - Pine Bluff	•	24	3-9	1-6	3-3	1.5.6	2	2	1	0	2	10
11/17 • South Dakota	•	26	4-11	4-7	0-0	3 • 6 • 9	1	2	0	0	1	12
11/21 • vs. Marquette	•	28	1-5	0-2	0-2	0 • 4 • 4	0	0	2	0	0	2
11/23 • vs. Utah	•	32	4-12	2-5	0-2	3 • 4 • 7	0	2	1	2	1	10
11/28 • Omaha	•	31	4-10	2-6	0-0	0 • 3 • 3	1	2	2	1	1	10
12/03 • Mississippi Valley State	•	27	4-9	1-3	3-4	0 • 4 • 4	1	2	0	0	0	12
12/11 • at Minnesota	•	39	4-10	0-2	2-4	0 • 8 • 8	1	7	1	0	1	10
12/14 • vs. Jackson State	•	35	5-13	1-7	<b>4</b> -5	2 • 3 • 5	1	3	2	0	2	15
12/17 • Nicholls	•	33	3-10	0-2	3-4	2 • 4 • 6	1	3	2	1	1	9
12/20 • vs. Drake	•	35	1-7	1-2	0-0	0 • 8 • 8	3	2	6	0	1	3
12/28 • No. 8 Alabama [SEC]	•	30	3-9	2-4	3-5	3 • 12 • <b>15</b>	3	1	1	0	2	11
01/03 • at No. 8 Tennessee [SEC]	•	23	2-8	0-5	1-3	0 • 2 • 2	0	0	0	0	2	5
01/07 • Ole Miss [SEC]	•	28	2-8	1-5	1-6	0 • 8 • 8	1	1	0	0	4	6
01/11 • at Georgia [SEC]	•	27	3-14	2-6	2-4	1 • 6 • 7	2	2	2	2	1	10
01/14 • at No. 21 Auburn [SEC]	•	36	4-13	0-4	<b>4</b> -5	5 • 3 • 8	5/D	0	1	2	3	12
01/17 • No. 9 Tennessee [SEC]	•	30	3-6	2-2	1-2	1 • 3 • 4	3	0	2	0	3	9
01/21 • Florida [SEC]	•	28	1-7	0-3	1-1	0 • 2 • 2	0	2	0	1	1	3
01/25 • at No. 2 Alabama [SEC]	•	34	4-11	1-6	0-0	1 • 6 • 7	3	1	4	2	1	9
01/28 • No. 11 TCU • Texas Christian	•	38	2-12	0-7	2-4	1 • 5 • 6	2	2	2	0	0	6
01/31 • at South Carolina [SEC]	•	32	2-6	1-3	2-2	0 • 4 • 4	2	1	2	0	1	7
02/04 • Missouri [SEC]	•	33	4-9	1-6	1-2	0.9.9	0	1	2	0	0	10
02/08 • LSU [SEC]	•	34	5-9	<b>5</b> -6	3-4	0 • 7 • 7	0	4	0	0	1	18
02/11 • at Arkansas [SEC]	•	35	2-6	0-1	0-0	0 • 4 • 4	0	2	1	0	0	4
02/15 • Kentucky [SEC]	•	34	1-7	1-5	0-1	0 • 5 • 5	0	4	0	0	0	3
02/18 • at Ole Miss [SEC]	•	36	3-5	2-3	2-2	0 • 7 • 7	0	0	4	0	1	10
02/21 • at Missouri [SEC]	•	29	4-8	2-5	0-0	2 • 5 • 7	3	2	2	0	2	10
02/25 • No. 25 Texas A&M [SEC]	•	32	3-9	0-5	3-6	2 • 4 • 6	4	3	4	1	1	9
02/28 • South Carolina [SEC]												
03/04 • at Vanderbilt [SEC]												

D.J. JEFFRIES' STANDOUT PERFORMANCES	19-20 • FR • MEM	20-21 • SO • MEM	21-22 • JR • MISS ST	22-23 • SR • MISS ST	CAREER
10+ Points	13	13	16	15	57
20+ Points	1	1	-	-	2
Led MSU in Scoring	-	-	-	4	4
5+ Rebounds	3	13	12	20	48
10+ Rebounds	-	3	1	1	5
Double-Doubles	-	1	1	1	3
20+PTS • 10+ REB	-	-	-	-	-
Led MSU in Rebounding	-	-	4	9	14
5+ Field Goals Made	10	9	7	3	29
10+ Field Goals Made	1	-	-	-	1
2+ 3-Point Field Goals Made	4	7	6	10	27
5+ 3-Point Field Goals Made	-	-	-	1	1
5+ Free Throws Made	-	1	3	-	4
10+ Free Throws Made	-	-	-	-	-
2+ Assists	6	16	17	17	56
5+ Assists	1	2	4	1	8
2+ Blocks	5	5	5	4	19
5+ Blocks	-	1	-	-	1
2+ Steals	5	5	6	8	24
5+ Steals	-	-	-	-	0

### **D.J. JEFFRIES' CAREER STATISTICS**

					INKEE-PU	JINI			KEDUUND								
YEAR	GP-GS	MIN - AVG	FG-FGA	PCT	FG-FGA	PCT	FT-FTA	PCT	OFF • DEF • TOT	AVG	PF-FO	AST	TO	BLK	STL	PTS • AVG	SCH00L
2019-20	19-13	512 • 27.0	82-160	51.3	16-41	39.0	26-35	74.3	19 • 63 • 82	4.3	50-1	28	33	21	14	206 • 10.8	MEMPHIS
2020-21	28-11	718 • 25.6	105-237	44.3	25-71	35.2	41-73	56.2	37 • 105 • 142	5.1	73-3	54	60	24	26	276 • 9.9	MEMPHIS
2021-22	34-31	954 • 28.0	110-260	42.3	29-99	29.3	53-73	72.6	27 • 117 • 144	4.2	52-1	63	59	18	24	302 • 8.9	MSU
2022-23	29-29	901 • 31.1	90-264	34.1	35-126	27.8	42-73	57.5	28 • 147 • 175	6.0	41-1	54	44	12	34	257 • 8.9	MSU
TOTALS	110-84	3085 • 28.0	387-921	42.0	105-337	31.2	162-254	63.8	111 • 432 • 543	4.9	216-6	199	196	75	98	1041 • 9.5	



# **#1 Tolu Smith**

**APG** 

1.8



Forward • 6-11 • 245 • R SR • 2L • Bay St. Louis, Mississippi • Kahuku HS - Hawaii • Western Kentucky

2022-23 OVERALL

2021-22 OVERALL

PPG RPG 15.0 8.3

SPG BPG 0.6 0.8

PPG RPG 14.2 6.5

APG SPG 1.0 1.0 BPG 0.4

# T. SMITH'S SEASON • CAREER HIGHS

**POINTS** 

 Season
 27 • No. 11 TCU • Texas Christian • 01/28/2023

 Career
 27 • No. 11 TCU • Texas Christian • 01/28/2023

 27 • Florida • 01/16/2021

#### **REBOUNDS**

Season 16 • vs. Utah • 11/23/2022 16 • vs. Marquette • 11/21/2022 Career 16 • 2x • Last: vs. Utah • 11/23/2022

#### FIELD GOALS MADE

Season 11 • 2x • Last: No. 11 TCU • Texas Christian • 01/28/2023

reer 11 • No. 11 TCU • Texas Christian • 01/28/2023 11 • vs. Akron • 11/11/2022 11 • Florida • 01/16/2021

# 3-POINT FIELD GOALS MADE

FREE THROWS MADE

Season Career

#### Career

Season 9 • Missouri • 02/04/2023 Career 9 • Missouri • 02/04/2023

#### ASSISTS

Season 6 • vs. Marquette • 11/21/2022 Career 6 • vs. Marquette • 11/21/2022

#### BLOCKS

Season 4 • No. 11 TCU • Texas Christian • 01/28/2023 Career 4 • No. 11 TCU • Texas Christian • 01/28/2023

#### STEALS

Season 2 • 3x • Last: No. 25 Texas A&M • 02/25/2023 Career 5 • Arkansas • 12/29/2021

# MINUTES

Season 36 • at Missouri • 02/21/2023 36 • No. 11 TCU • Texas Christian • 01/28/2023 36 • vs. Utah • 11/23/2022 Career 39 • No. 5 Auburn • 03/02/2022

# T. SMITH'S TOP SCORING PERFORMANCES RK PTS OPPONENT

ININ	113	OLLOWFIAL	DAIL
1	27	No. 11 TCU • Texas Christian	01/28/2023
	27	Florida	01/16/2021
3	26	vs. Akron	11/11/2022
4	25	Missouri	02/04/2023
5	24	Mississippi Valley State	12/03/2022
	24	LSU	02/10/2021
7	22	Kentucky	02/15/2023
	22	No. 5 Auburn	03/02/2022
	22	Vanderbilt	02/26/2022
	22	vs. Richmond	11/27/2021

DATE

T. SMITH'S	<b>GAME-BY-GAME STATISTICS</b>	• 2022-23

DATE • OPPONENT	GS	MIN	FG	3FG	FT	REB • O-D-T	PF/D	AST	TO	BLK	STL	PTS
11/07 • Texas A&M-Corpus Christi	•	27	8-10	0-0	3-7	3 • 8 • 11	1	3	3	1	0	19
11/11 • vs. Akron	•	26	<b>11</b> -13	0-0	4-6	4 • 4 • 8	1	1	3	0	0	26
11/13 • Arkansas - Pine Bluff	•	20	4-7	0-0	2-4	3 • 6 • 9	0	3	2	1	1	10
11/17 • South Dakota	•	22	7-12	0-0	2-4	5 • 1 • 6	2	1	1	1	1	16
11/21 • vs. Marquette	•	29	3-8	0-0	1-6	4 • 12 • <b>16</b>	1	6	4	0	1	7
11/23 • vs. Utah	•	36	5-10	0-0	6-10	7 • 9 • <b>16</b>	3	0	3	2	1	16
11/28 • Omaha	•	26	5-11	0-0	2-3	2 • 6 • 8	0	2	2	1	1	12
12/03 • Mississippi Valley State	•	22	8-12	0-0	8-14	3 • 3 • 6	0	1	1	0	1	24
12/11 • at Minnesota	•	27	6-9	0-0	8-9	1 • 4 • 5	2	1	4	2	0	20
12/14 • vs. Jackson State	•	31	4-5	0-0	5-7	2 • 3 • 5	0	3	2	1	0	13
12/17 • Nicholls	•	20	4-8	0-0	7-8	4 • 4 • 8	4	0	4	0	2	15
12/20 • vs. Drake	•	31	4-6	0-0	1-3	1 • 5 • 6	4	1	1	0	0	9
12/28 • No. 8 Alabama [SEC]	•	23	1-7	0-0	3-15	2 • 4 • 6	1	1	3	1	0	5
01/03 • at No. 8 Tennessee [SEC]	•	22	3-6	0-0	3-4	1 • 1 • 2	1	1	3	0	0	9
01/07 • Ole Miss [SEC]	•	15	5-7	0-0	2-3	4 • 1 • 5	4	1	3	0	1	12
01/11 • at Georgia [SEC]	•	28	1-4	0-0	3-11	2 • 3 • 5	4	2	0	0	1	5
01/14 • at No. 21 Auburn [SEC]	•	32	8-13	0-0	4-6	5 • 5 • 10	2	1	5	0	0	20
01/17 • No. 9 Tennessee [SEC]	•	29	4-11	0-0	3-6	8 • 2 • 10	1	0	3	2	0	11
01/21 • Florida [SEC]	•	21	5-15	0-0	2-5	7 • 4 • 11	1	1	1	0	0	12
01/25 • at No. 2 Alabama [SEC]	•	21	6-9	0-0	3-5	2 • 5 • 7	3	3	3	1	0	15
01/28 • No. 11 TCU • Texas Christian	•	36	<b>11</b> -13	0-0	5-6	4 • 9 • 13	3	5	2	4	1	27
01/31 • at South Carolina [SEC]	•	23	6-10	0-0	3-4	2 • 6 • 8	1	2	2	1	2	15
02/04 • Missouri [SEC]	•	35	8-12	0-0	<b>9</b> -12	5 • 7 • 12	2	2	2	1	0	25
02/08 • LSU [SEC]	•	25	5-8	0-0	0-5	4 • 3 • 7	1	1	1	0	0	10
02/11 • at Arkansas [SEC]	•	28	4-11	0-0	3-8	4 • 4 • 8	3	3	2	0	1	11
02/15 • Kentucky [SEC]	•	33	8-9	0-0	6-7	1 • 4 • 5	1	1	3	3	0	22
02/18 • at Ole Miss [SEC]	•	35	6-10	0-0	5-7	3 • 9 • 12	5/D	5	3	0	1	17
02/21 • at Missouri [SEC]	•	36	5-8	0-0	4-5	3 • 7 • 10	3	0	1	0	0	14
02/25 • No. 25 Texas A&M [SEC]	•	28	6-8	0-0	5-8	3 • 3 • 6	3	1	2	0	2	17
02/28 • South Carolina [SEC]												
03/04 • at Vanderbilt [SEC]												

T. SMITH'S STANDOUT PERFORMANCES	18-19 • FR • WKU	20-21 • SO • MISS ST	21-22 • MISS ST	22-23 • MISS ST	CAREER
10+ Points	-	20	16	24	60
20+ Points	-	4	5	7	16
Led MSU in Scoring	-	6	8	17	31
5+ Rebounds	6	31	13	28	78
10+ Rebounds	-	10	5	10	25
Double-Doubles	-	8	5	9	22
20+PTS • 10+ REB	-	2	3	3	8
Led MSU in Rebounding	-	21	8	22	51
5+ Field Goals Made	-	13	10	19	42
10+ Field Goals Made	-	2	1	2	5
2+ 3-Point Field Goals Made	-	-	-	-	0
5+ 3-Point Field Goals Made	-	-	-	-	0
5+ Free Throws Made	-	8	7	10	25
10+ Free Throws Made	-	-	-	-	0
2+ Assists	-	10	7	12	29
5+ Assists	-	1	-	3	4
2+ Blocks	3	4	1	5	13
5+ Blocks	-	-	-	-	0
2+ Steals	-	5	6	3	14
5+ Steals	-	-	1	-	1

### T. SMITH'S CAREER STATISTICS

					THREE-P	OINT			REBOUND								
YEAR	GP-GS	MIN - AVG	FG-FGA	PCT	FG-FGA	PCT	FT-FTA	PCT	OFF • DEF • TOT	AVG	PF-FO	AST	TO	BLK	STL	PTS • AVG	SCH00L
2018-19	34-0	343 • 10.1	42-72	58.3	0-0	0.0	28-49	57.1	30 • 59 • 89	2.6	52-0	8	35	10	3	112 • 3.3	WESTERN KENTUCKY
2020-21	30-30	924 • 30.8	144-253	56.9	0-0	0.0	89-151	58.9	100 • 154 • 254	8.5	78-2	35	68	20	17	377 • 12.6	MSU
2021-22	21-20	595 • 28.3	110-191	57.6	0-0	0.0	78-120	65.0	51 • 85 • 136	6.5	56-2	22	40	8	20	298 • 14.2	MSU
2022-23	29-29	788 • 27.2	161-272	59.2	0-0	0.0	112-198	56.6	99 • 142 • 241	8.3	57-1	52	69	22	17	434 • 15.0	MSU
TOTALS	114-79	2651 • 23.3	457-788	58.0	0-0	0.0	307-518	59.3	280 • 440 • 720	6.3	243-5	117	212	60	57	1221 • 10.7	



# **#3 Shakeel Moore**

J/#3

Guard • 6-1 • 190 • JR • 1L • Greensboro, North Carolina • Moravian Prep • North Carolina State

2022-23 OVERALL 2021-22 OVERALL

**PPG RPG APG** SPG **BPG** PPG **RPG APG SPG BPG** 9.3 3.0 2.2 1.8 0.3 8.8 3.0 2.2 1.6 0.3

	AOORI NTS	E'S SEASON • CAREER HIGHS	
	son	22 • at South Carolina • 01/31/2	023
	eer	22 • at South Carolina • 01/31/2	
cuit		ZZ desodali calonila 01/31/2	02550
REE	BOUNI	OS	
Sea	son	6 • vs. Akron • 11/11/2022	
Care	eer	10 • at No. 19 Clemson • 01/05/	2021 NC ST
FIE		ALS MADE	
		9 • at South Carolina • 01/31/20	
Care	eer	9 • at South Carolina • 01/31/20	23 MSU
		FIELD GOALS MADE	01/20/2022
Sea	son	3 • No. 11 TCU • Texas Christian	• 01/28/2023
		3 • at Georgia • 01/11/2023	
Care	205	3 • at Minnesota • 12/11/2022 4 • Detroit Mercy • 11/17/2021	MSU
Care	eer	4 • Detroit Mercy • 11/11/2021	INIOU
FRE	E THE	ROWS MADE	
	son	8 • No. 9 Tennessee • 01/17/202	3
Care		9 • No. 24 Alabama • 01/15/202	
ASS	SISTS		
Sea	son	6 • Mississippi Valley State • 12/	03/2022
Care	eer	7 • Ole Miss • 01/22/2022	MSU
BLC	OCKS		
	son	2 • vs. Jackson State • 12/14/202	
Care	eer	3 • Lamar • 12/02/2021	MSU
	ALS		
	son	5 • South Dakota • 11/17/2022	MCII
Care	eer	5 • South Dakota • 11/17/2022	MSU
		5 • Morehead State • 11/21/202	1 MSU
MAIN	NUTES		
	son	36 • at Arkansas • 02/11/2023	
Sea:	2011	36 • LSU • 02/08/2023	
		36 • at No. 2 Alabama • 01/25/2	022
Care	eer	38 • at No. 12 Kentucky • 01/25/	
Care	cci	30 ° at No. 12 Neittucky ° 0 1/23/	2022 10130
S. A	/OORI	E'S TOP SCORING PERFORMAN	ICES
RK	PTS		DATE • SCHOOL
1	22	at South Carolina	01/31/2023 • MSU
2	20	No. 9 Tennessee	01/17/2023 • MSU
3	19	Detroit Mercy	11/17/2021 • MSU
	19	at Boston College	02/06/2021 • NC ST
5	18	at Florida	01/19/2021 • MSU
6	17	at Minnesota	12/11/2022 • MSU
	17	No. 17 North Carolina	12/22/2020 • NC ST
8	15	at Georgia	01/11/2023 • MSU
	15	vs. No. 9 Tennessee • SEC-T	03/11/2022 • MSU
	15	No. 24 Alabama	01/15/2022 • MSU
	15	Arkansas	12/29/2021 • MSU
	1.	Montana	11/12/2021 MCII

DATE • OPPONENT	GS	MIN	FG	3FG	FT	REB • O • D • T	PF/D	AST	TO	BLK	STL	PTS
11/07 • Texas A&M-Corpus Christi		18	5-12	0-6	1-2	1 • 3 • 4	1	0	1	0	3	11
11/11 • vs. Akron		24	3-7	0-2	0-1	0 • 6 • <b>6</b>	3	2	3	0	4	6
11/13 • Arkansas - Pine Bluff		20	2-4	2-4	<b>2</b> -2	0 • 4 • 4	0	1	3	0	1	8
11/17 • South Dakota		20	3-5	0-2	0-0	0 • 1 • 1	1	3	1	0	5	6
11/21 • vs. Marquette		22	3-12	2-3	0-1	0 • 2 • 2	2	0	2	0	3	8
11/23 • vs. Utah		23	0-10	0-7	0-0	2 • 2 • 4	2	3	0	0	1	0
11/28 • Omaha		16	3-8	0-3	0-1	1 • 0 • 1	1	4	1	1	4	6
12/03 • Mississippi Valley State		16	2-4	0-1	0-0	0 • 5 • 5	0	6	1	0	2	4
12/11 • at Minnesota		27	7-9	3-4	0-0	0 • 3 • 3	3	1	2	0	4	17
12/14 • vs. Jackson State		15	1-4	1-2	2-2	1 • 1 • 2	2	1	0	2	0	5
12/17 • Nicholls	DNP											
12/20 • vs. Drake	DNP											
12/28 • No. 8 Alabama [SEC]		24	2-4	0-1	2-2	1 • 1 • 2	2	4	2	0	1	6
01/03 • at No. 8 Tennessee [SEC]		17	1-4	0-2	0-0	0 • 1 • 1	0	0	1	0	1	2
01/07 • Ole Miss [SEC]		22	2-6	1-3	2-2	1 • 1 • 2	0	3	3	0	2	7
01/11 • at Georgia [SEC]		30	5-14	<b>3</b> -8	2-2	1 • 2 • 3	2	2	1	0	4	15
01/14 • at No. 21 Auburn [SEC]		25	3-10	0-5	1-2	1 • 3 • 4	1	1	1	1	2	7
01/17 • No. 9 Tennessee [SEC]		29	5-13	2-7	<b>8</b> -8	1 • 1 • 2	1	2	1	0	3	20
01/21 • Florida [SEC]		26	4-10	0-3	4-5	0 • 5 • 5	0	0	3	0	0	12
01/25 • at No. 2 Alabama [SEC]	•	36	2-10	1-5	0-0	1 • 4 • 5	2	4	2	1	0	5
01/28 • No. 11 TCU • Texas Christian	•	28	4-9	<b>3</b> -6	0-0	1 • 1 • 2	3	5	1	0	0	11
01/31 • at South Carolina [SEC]	•	30	<b>9</b> -11	2-4	2-3	0 • 4 • 4	3	3	4	0	3	22
02/04 • Missouri [SEC]	•	18	3-4	2-2	0-0	0 • 1 • 1	4	1	2	0	3	8
02/08 • LSU [SEC]	•	36	6-13	1-5	0-0	0 • 4 • 4	1	1	2	0	0	13
02/11 • at Arkansas [SEC]	•	36	5-11	2-2	0-0	0 • 5 • 5	1	5	5	1	0	12
02/15 • Kentucky [SEC]		33	6-14	1-7	1-2	0 • 2 • 2	1	2	2	1	1	14
02/18 • at Ole Miss [SEC]	•	29	0-2	0-2	2-2	0 • 0 • 0	3	3	4	0	0	2
02/21 • at Missouri [SEC]	•	21	3-7	2-6	1-2	2 • 1 • 3	1	1	2	0	1	9
02/25 • No. 25 Texas A&M [SEC]	•	27	5-12	2-6	2-3	2 • 2 • 4	5/D	2	2	1	1	14
02/28 • South Carolina [SEC]												
03/04 • at Vanderbilt [SEC]												

S. MOORE'S STANDOUT PERFORMANCES	20-21 • FR • NC ST	21-22 • SO • MISS ST	22-23 • JR • MISS ST	CAREER
10+ Points	5	12	11	27
20+ Points	-	-	2	2
15+PTS • 5+ ASST	0	1	-	0
Led MSU in Scoring	-	3	4	7
5+ Rebounds	5	9	5	19
10+ Rebounds	1	-	-	1
Double-Doubles	-	-	-	0
Led MSU in Rebounding	-	3	-	3
5+ Field Goals Made	4	7	10	21
10+ Field Goals Made	-	-	-	0
2+ 3-Point Field Goals Made	7	13	11	31
5+ 3-Point Field Goals Made	-	-	-	0
5+ Free Throws Made	-	3	1	4
10+ Free Throws Made	-	-	-	0
2+ Assists	14	20	16	50
5+ Assists	1	3	3	7
2+ Blocks	2	1	1	4
5+ Blocks	-	-	-	0
2+ Steals	11	18	13	42
5+ Steals	-	1	1	2

5.	MOO	RE'S	CAREE	R STAT	ISTICS

11/13/2021 • MSU

15 Montana

					THREE-P	OINT			REBOUND								
YEAR	GP-GS	MIN - AVG	FG-FGA	PCT	FG-FGA	PCT	FT-FTA	PCT	OFF • DEF • TOT	AVG	PF-FO	AST	TO	BLK	STL	PTS • AVG	SCH00L
2020-21	25-2	466 • 18.6	67-153	43.8	21-61	34.4	15-29	51.7	9 • 54 • 63	2.5	48-0	43	43	8	35	170 • 6.8	NC STATE
2021-22	34-29	954 • 28.1	108-271	39.9	44-140	31.4	39-51	76.5	16 • 87 • 103	3.0	67-2	75	56	10	54	299 • 8.8	MSU
2022-23	27-10	668 • 24.7	94-229	41.0	30-108	27.8	32-42	76.2	16 • 65 • 81	3.0	45-1	60	52	8	49	250 • 9.3	MSU
TOTALS	86-41	2088 • 24.3	269-653	41.2	95-309	30.7	86-122	70.5	41 • 206 • 247	2.9	160-3	178	151	26	138	719 • 8.4	



# **#4 Cameron Matthews**



Forward • 6-7 • 225 • JR • 2L • Olive Branch, Mississippi • Olive Branch HS

2022-23 OVERALL 2021-22 OVERALL

SPG **PPG RPG APG BPG PPG RPG APG** SPG **BPG** 7.6 5.4 2.3 1.6 0.7 2.9 3.9 1.2 1.3 0.5

#### C. MATTHEWS' SEASON/CAREER HIGHS **POINTS**

Season 17 • at Ole Miss • 02/18/2023 19 • vs. Memphis • NIT • 03/28/2021 Career

#### REBOUNDS

Season 11 • Florida • 01/21/2023

14 • North Alabama • 11/10/2021

#### FIELD GOALS MADE

Season 6 • South Dakota • 11/17/2022 Career 6 • South Dakota • 11/17/2022 6 • vs. Memphis • NIT • 03/28/2021

#### 3-POINT FIELD GOALS MADE

Season 1 • 5x • Last: Kentucky • 02/15/2023 3 • Montana • 11/13/2021 3 • vs. Memphis • NIT • 03/28/2021

#### FREE THROWS MADE

7 • No. 25 Texas A&M • 02/25/2023 Season 7 • at Ole Miss • 02/18/2023

7 • 2x • Last: No. 25 Texas A&M • 02/25/2023

Season 6 • Kentucky • 02/15/2023 6 • Kentucky • 02/15/2023 Career

# **BLOCKS**

Season 5 • Texas A&M-Corpus Christi • 11/07/2022 5 • Texas A&M-Corpus Christi • 11/07/2022 Career

#### **STEALS**

5 • LSU • 02/08/2023 Season 5 • vs. Jackson State • 12/14/2022 5 • 2x • Last: LSU • 02/08/2023 Career

Season 40 • No. 11 TCU • Texas Christian • 01/28/2023 40 • No. 11 TCU • Texas Christian • 01/28/2023

# C. MATTHEWS' TOP SCORING PERFORMANCES

nn	113	OFFORENT	DAIL
1	19	vs. Memphis • NIT	03/28/2021
2	17	at Ole Miss	02/18/2023
3	14	South Dakota	11/17/2022
4	11	No. 25 Texas A&M	02/25/2023
	11	Kentucky	02/15/2023
	11	at Minnesota	12/11/2022
	11	Montana	11/13/2021
8	10	at Arkansas	02/11/2023
	10	Missouri	02/04/2023
	10	No. 11 TCU • Texas Christian	01/28/2023
	10	Georgia	01/12/2022

DATE - OPPONENT	GS	MIN	FG	3FG	FT	REB • O • D • T	PF/D	AST	TO	BLK	STL	PTS
11/07 • Texas A&M-Corpus Christi	•	23	1-2	0-0	2-2	1 • 5 • 6	2	3	2	5	3	4
11/11 • vs. Akron	•	16	3-3	<b>1</b> -1	0-0	1 • 3 • 4	3	1	0	0	0	7
11/13 • Arkansas - Pine Bluff	•	20	4-7	0-2	0-0	3 • 1 • 4	1	3	2	1	2	8
11/17 • South Dakota	•	15	<b>6</b> -6	0-0	2-4	3 • 3 • 6	1	3	0	1	1	14
11/21 • vs. Marquette	•	30	3-5	0-0	1-1	5 • 2 • 7	2	2	1	0	2	7
11/23 • vs. Utah	•	29	1-7	0-4	3-3	1 • 3 • 4	4	3	1	1	1	5
11/28 • Omaha	•	18	3-6	<b>1</b> -3	2-2	0 • 4 • 4	2	1	3	0	2	9
12/03 • Mississippi Valley State	•	20	3-7	<b>1</b> -2	0-0	3 • 1 • 4	2	3	2	0	0	7
12/11 • at Minnesota	•	34	4-12	<b>1</b> -4	2-2	2 • 4 • 6	2	2	1	3	0	11
12/14 • vs. Jackson State	•	28	1-1	0-0	0-0	0 • 3 • 3	4	5	2	0	5	2
12/17 • Nicholls	•	28	0-0	0-0	3-5	0 • 5 • 5	4	3	0	2	2	3
12/20 • vs. Drake	•	19	2-8	0-2	2-2	2 • 4 • 6	4	0	4	0	0	6
12/28 • No. 8 Alabama [SEC]	•	20	1-5	0-1	5-7	2 • 2 • 4	3	1	0	1	2	7
01/03 • at No. 8 Tennessee [SEC]		16	1-2	0-0	0-0	0 • 1 • 1	3	0	3	1	2	2
01/07 • Ole Miss [SEC]	•	31	2-9	0-1	1-2	2 • 3 • 5	1	5	2	0	1	5
01/11 • at Georgia [SEC]	•	25	4-7	0-2	0-2	5 • 5 • 10	5/D	0	1	0	1	8
01/14 • at No. 21 Auburn [SEC]	•	21	3-4	0-0	1-2	1 • 4 • 5	3	0	1	0	0	7
01/17 • No. 9 Tennessee [SEC]	•	36	1-6	0-3	1-2	2 • 5 • 7	4	2	0	0	2	3
01/21 • Florida [SEC]	•	34	4-6	0-0	0-0	4 • 7 • <b>11</b>	2	2	2	0	1	8
01/25 • at No. 2 Alabama [SEC]	•	32	3-4	0-0	0-2	0 • 1 • 1	4	2	3	1	2	6
01/28 • No. 11 TCU • Texas Christian	•	40	3-6	0-1	4-6	1 • 9 • 10	3	2	1	2	3	10
01/31 • at South Carolina [SEC]	•	27	3-6	0-1	2-3	2 • 1 • 3	1	3	1	0	0	8
02/04 • Missouri [SEC]	•	27	2-5	0-1	6-8	1 • 6 • 7	3	2	1	0	3	10
02/08 • LSU [SEC]		29	3-6	0-0	0-0	1 • 3 • 4	3	2	1	0	5	6
02/11 • at Arkansas [SEC]	•	25	3-6	0-1	4-5	4 • 2 • 6	4	0	1	0	2	10
02/15 • Kentucky [SEC]		36	4-5	<b>1</b> -2	2-2	4 • 3 • 7	5/D	6	1	1	2	11
02/18 • at Ole Miss [SEC]	•	31	5-7	0-0	<b>7</b> -7	2 • 5 • 7	2	3	1	0	0	17
02/21 • at Missouri [SEC]	•	39	3-5	0-0	3-4	0 • 5 • 5	3	3	3	0	1	9
02/25 • No. 25 Texas A&M [SEC]	•	35	2-4	0-0	<b>7</b> -9	2 • 3 • 5	3	4	1	0	2	11
02/28 • South Carolina [SEC]												

C. MATTHEWS' STANDOUT PERFORMANCES	20-21 • FR	21-22 • SO	22-23 • JR	CAREER
10+ Points	1	2	8	11
20+ Points	-	-	-	0
15+PTS • 5+ REB	-	-	1	1
Led MSU in Scoring	1	-	1	2
5+ Rebounds	5	13	18	36
10+ Rebounds	-	2	3	5
Double-Doubles	-	-	1	1
Led MSU in Rebounding	1	7	3	11
5+ Field Goals Made	1	1	2	4
10+ Field Goals Made	-	-	-	0
2+ 3-Point Field Goals Made	2	1	-	3
5+ 3-Point Field Goals Made	-	-	-	0
5+ Free Throws Made	-	1	4	5
10+ Free Throws Made	-	-	-	0
2+ Assists	11	7	21	39
5+ Assists	1	-	3	4
2+ Blocks	-	5	4	9
5+ Blocks	-	-	1	1
2+ Steals	7	12	16	35
5+ Steals	-	-	2	2

#### **C. MATTHEWS' CAREER STATISTICS**

				THREE-POINT				REBOUND								
YEAR	GP-GS	MIN - AVG	FG-FGA	PCT	FG-FGA	PCT	FT-FTA	PCT	OFF • DEF • TOT	AVG	PF-FO	AST	TO	BLK	STL	PTS • AVG
2020-21	31-10	518 • 16.7	33-75	44.0	7-26	26.9	10-32	31.3	37 • 49 • 86	2.8	53-2	38	35	8	25	83 • 2.7
2021-22	33-10	602 • 18.2	36-68	52.9	4-13	30.8	21-36	58.3	40 • 88 • 128	3.9	82-3	40	30	17	44	97 • 2.9
2022-23	29-28	784 • 27.0	78-157	49.7	5-31	16.1	60-82	73.2	54 • 103 • 157	5.4	83-2	66	41	19	47	221 • 7.6
TOTALS	93-48	1903 • 20.5	147-300	49.0	16-70	22.9	91-150	60.7	131 • 240 • 371	4.0	218-7	144	106	44	116	401 • 4.3

03/04 • at Vanderbilt [SEC]



# **#5 Kimani Hamilton**



Forward • 6-7 • 215 • FR • HS • Clinton, Mississippi • Clinton HS

2022-23 OVERALL

**RPG** 

1.0

2021-22 OVERALL • HIGH SCHOOL

PPG 2.6 APG 0.6 SPG BPG 0.3 0.1

PPG RPG APG S

APG SPG BPG

# K. HAMILTON'S SEASON • CAREER HIGHS

**POINTS** 

Season 9 • at No. 8 Tennessee • 01/03/2023 Career 9 • at No. 8 Tennessee • 01/03/2023

#### REBOUNDS

Season 5 • South Dakota • 11/17/2022 Career 5 • South Dakota • 11/17/2022

#### FIELD GOALS MADE

Season 3 • at No. 8 Tennessee • 01/03/2023 Career 3 • at No. 8 Tennessee • 01/03/2023

#### 3-POINT FIELD GOALS MADE

Season 2 • at No. 8 Tennessee • 01/03/2023 Career 2 • at No. 8 Tennessee • 01/03/2023

#### FREE THROWS MADE

Season 4 • Arkansas - Pine Bluff • 11/13/2022 Career 4 • Arkansas - Pine Bluff • 11/13/2022

#### ASSISTS

 Season
 4 • South Dakota • 11/17/2022

 Career
 4 • South Dakota • 11/17/2022

#### BLOCKS

Season 1 • South Dakota • 11/17/2022 Career 1 • South Dakota • 11/17/2022

#### STEALS

Season 2 • Arkansas - Pine Bluff • 11/13/2022 Career 2 • Arkansas - Pine Bluff • 11/13/2022

#### MINUTES

Season 20 • Omaha • 11/28/2022 Career 20 • Omaha • 11/28/2022

# K. HAMILTON'S TOP SCORING PERFORMANCES

KK	PIS	OPPONENT	DATE
1	9	at No. 8 Tennessee	01/03/2023
2	8	Arkansas - Pine Bluff	11/13/2022
3	5	Mississippi Valley State	12/03/2022
	5	Omaha	11/28/2022

DATE - OPPONENT	GS	MIN	FG	3FG	FT	REB • O • D • T	PF/D	AST	TO	BLK	STL	PTS
11/07 • Texas A&M-Corpus Christi		2	0-1	0-0	0-0	0 • 1 • 1	0	1	1	0	0	0
11/11 • vs. Akron		2	0-0	0-0	0-0	0 • 0 • 0	1	0	0	0	0	0
11/13 • Arkansas - Pine Bluff		13	2-5	0-1	<b>4</b> -5	2 • 1 • 3	0	0	0	0	2	8
11/17 • South Dakota		11	2-5	0-1	0-0	3 • 2 • <b>5</b>	2	4	1	1	1	4
11/21 • vs. Marquette		6	0-0	0-0	0-0	0 • 1 • 1	0	0	1	0	0	0
11/23 • vs. Utah		1	0-1	0-1	0-0	0 • 0 • 0	2	0	0	0	0	0
11/28 • Omaha		20	2-5	1-2	0-0	2 • 0 • 2	1	2	0	0	0	5
12/03 • Mississippi Valley State		12	1-3	1-3	2-2	0 • 0 • 0	0	0	0	0	0	5
12/11 • at Minnesota	DNP											
12/14 • vs. Jackson State	DNP											
12/17 • Nicholls		4	0-1	0-1	0-0	0 • 0 • 0	0	0	1	0	0	0
12/20 • vs. Drake	DNP											
12/28 • No. 8 Alabama [SEC]	DNP											
01/03 • at No. 8 Tennessee [SEC]		8	3-4	<b>2</b> -3	1-2	0 • 0 • 0	0	0	0	0	0	9
01/07 • Ole Miss [SEC]	DNP											
01/11 • at Georgia [SEC]		2	0-0	0-0	0-0	0 • 0 • 0	0	0	1	0	1	0
01/14 • at No. 21 Auburn [SEC]	DNP											
01/17 • No. 9 Tennessee [SEC]		2	0-1	0-1	0-0	0 • 0 • 0	0	0	0	0	0	0
01/21 • Florida [SEC]	DNP											
01/25 • at No. 2 Alabama [SEC]	DNP											
01/28 • No. 11 TCU • Texas Christian	DNP											
01/31 • at South Carolina [SEC]	DNP											
02/04 • Missouri [SEC]	DNP											
02/08 • LSU [SEC]	DNP											
02/11 • at Arkansas [SEC]	DNP											
02/15 • Kentucky [SEC]	DNP											
02/18 • at Ole Miss [SEC]	DNP											
02/21 • at Missouri [SEC]	DNP											
02/25 • No. 25 Texas A&M [SEC]	DNP											
02/28 • South Carolina [SEC]												
03/04 • at Vanderbilt [SEC]												

K. HAMILTON'S STANDOUT PERFORMANCES	22-23 • FR	CAREER
10+ Points	-	0
20+ Points	-	0
15+PTS • 5+ REB	-	 0
Led MSU in Scoring	-	0
5+ Rebounds	1	1
10+ Rebounds	-	0
Double-Doubles	-	0
20+PTS • 10+ REB	-	0
Led MSU in Rebounding	-	0
5+ Field Goals Made	-	0
10+ Field Goals Made	-	0
2+ 3-Point Field Goals Made	1	1
5+ 3-Point Field Goals Made	-	0
5+ Free Throws Made	-	0
10+ Free Throws Made	-	0
2+ Assists	2	2
5+ Assists	-	0
2+ Blocks	-	0
5+ Blocks	-	0
2+ Steals	1	1
5+ Steals	-	0

#### K. HAMILTON'S CAREER STATISTICS

					THREE-P	OINT			REBOUND							
YEAR	GP-GS	MIN • AVG	FG-FGA	PCT	FG-FGA	PCT	FT-FTA	PCT	OFF • DEF • TOT	AVG	PF-FO	AST	TO	BLK	STL	PTS • AVG
2022-23	12-0	83 • 6.9	10-26	38.5	4-13	30.8	7-9	77.8	7 • 5 • 12	1.0	6-0	7	5	1	4	31 • 2.6
TOTALS	12-0	83 • 6.9	10-26	38.5	4-13	30.8	7-9	77.8	7 • 5 • 12	1.0	6-0	7	5	1	4	31 • 2.6



# **#10 Dashawn Davis**



Guard • 6-2 • 195 • SR • TR • The Bronx, New York • Our Saviour Lutheran HS • Oregon State

2022-2	<b>3 OVERALL</b>				2021-2	2 OVERALL	• OREGON	STATE	
PPG	RPG	APG	SPG	BPG	PPG	RPG	APG	SPG	BPG
9.5	2.0	2 /	17	0.0	10.0	2 1	5.5	1 /	0.1

	' SEASON • CAREER HIGHS		D. DAVIS' GAME-BY-GAME STATISTICS						DED 6 5 -	DE /B		-	D	<b></b> .	
POINTS	10     11 /22 /2022		DATE • OPPONENT	GS	MIN	FG	3FG	FT	REB · O · D · T	PF/D	AST	TO	BLK	STL	PTS
Season	18 • vs. Utah • 11/23/2022	2/24/2022 OSU	11/07 • Texas A&M-Corpus Christi	•	29	2-5	2-3	0-0	0.0.0	0	2	1	0	2	6
Career	31 • No. 16 USC • Southern Cal • 0	2/24/2022 050	11/11 • vs. Akron		21 5	3-3 2-2	2-2	0-0	0 • 2 • 2	2	1	0	0	1	8 5
REBOUN	nc		11/13 • Arkansas - Pine Bluff	DND	)	2-2	1-1	0-0	0 • 0 • 0	1	- 1	U	U	- 1	
Season	6 • at Ole Miss • 02/18/2023		11/17 • South Dakota 11/21 • vs. Marguette	DNP	27	4-6	1-2	3-4	1.0.1	1	1	3	0	1	12
Jeason	6 • at Minnesota • 12/11/2022		11/23 • vs. Utah	•	35	<b>6</b> -11	<b>6</b> -9	0-1	1.2.3	2	2	0	1	4	18
Career	7 • UC Davis • 12/14/2021	OSU	11/28 • 0maha	DNP	33	0-11	0-9	0-1	1 • 2 • 3			U		4	10
curcer	7 00 00115 12/11/2021	050	12/03 • Mississippi Valley State	DNP											
FIELD GO	ALS MADE		12/11 • at Minnesota	•	24	1-5	1-2	1-2	2 • 4 • 6	1	3	1	0	1	4
Season	6 • at Arkansas • 02/11/2023		12/14 • vs. Jackson State	•	24	3-6	1-4	0-0	0 • 1 • 1	2	3	3	0	1	7
	6 • No. 11 TCU • Texas Christian • (	01/28/2023	12/17 • Nicholls		32	3-10	1-4	<b>7</b> -8	1.2.3	1	6	4	0	1	14
	6 • vs. Utah • 11/23/2022		12/20 • vs. Drake		30	4-9	1-3	0-0	0 • 1 • 1	2	3	2	0	0	9
Career	14 • No. 16 USC • Southern Cal • 0	2/24/2022 OSU	12/28 • No. 8 Alabama [SEC]		28	2-11	0-5	0-0	0 • 0 • 0	2	4	2	0	2	4
			01/03 • at No. 8 Tennessee [SEC]		26	1-3	1-2	0-0	0 • 1 • 1	3	6	1	0	1	3
	FIELD GOALS MADE		01/07 • Ole Miss [SEC]	•	19	1-4	1-2	1-3	0 • 0 • 0	2	2	0	0	2	4
Season	6 • vs. Utah • 11/23/2022		01/11 • at Georgia [SEC]		28	2-8	2-6	0-1	0 • 3 • 3	4	3	1	0	0	6
Career	6 • vs. Utah • 11/23/2022	MSU	01/14 • at No. 21 Auburn [SEC]	•	33	1-5	0-3	<b>11</b> -13	0 • 3 • 3	1	4	4	0	2	13
	DALUG LLABE		01/17 • No. 9 Tennessee [SEC]	•	36	3-10	2-6	1-2	0 • 2 • 2	2	5	3	0	2	9
	ROWS MADE	22	01/21 • Florida [SEC]	•	35	3-9	3-6	0-0	1 • 2 • 3	2	2	1	0	2	9
Season	11 • at No. 21 Auburn • 01/14/202		01/25 • at No. 2 Alabama [SEC]	•	36	4-10	1-2	5-5	2 • 2 • 4	4	2	3	0	4	14
Career	11 • at No. 21 Auburn • 01/14/202	23 MSU	01/28 • No. 11 TCU • Texas Christian	•	39	<b>6</b> -11	4-8	0-0	0 • 0 • 0	1	4	2	0	1	16
ASSISTS			01/31 • at South Carolina [SEC]	•	34	1-4	0-2	0-0	2 • 2 • 4	3	5	2	0	3	2
Season	6 • LSU • 02/08/2023		02/04 • Missouri [SEC]	•	32	0-3	0-2	0-1	1 • 1 • 2	4	6	3	0	2	0
Jeason	6 • Missouri • 02/04/2023		02/08 • LSU [SEC]	•	28	0-4	0-3	2-2	0 • 2 • 2	2	6	3	0	2	2
	6 • at No. 8 Tennessee • 01/03/20	23	02/11 • at Arkansas [SEC]	•	26	6-11	2-3	3-3	0 • 0 • 0	2	2	0	0	0	17
	6 • Nicholls • 12/17/2022	25	02/15 • Kentucky [SEC]	•	31	4-8	2-3	3-5	0 • 0 • 0	5/D	2	2	0	3	13
Career	11 • Washington State • 02/28/20	)22 OSU	02/18 • at Ole Miss [SEC]	•	38	5-13	0-6	2-3	2 • 4 • 6	1	3	3	0	2	12
	•		02/21 • at Missouri [SEC]	•	36	2-11	0-6	3-3	0 • 0 • 0	3	5	2	0	2	7
BLOCKS			02/25 • No. 25 Texas A&M [SEC]	•	30	2-8	0-4	2-2	0 • 4 • 4	1	3	1	0	3	6
Season	1 • vs. Utah • 11/23/2022		02/28 • South Carolina [SEC] 03/04 • at Vanderbilt [SEC]												
Career	1 • vs. Utah • 11/23/2022	MSU	03/04 • at validerbilt [SEC]												
	1 • vs Oregon • 03/09/2022	OSU	D. DAVIS' STANDOUT PERFORMANCES	21	I-22 • JR	• 0511	22-23	• SR • MSU	l						CAREER
	1 • vs Wake Forest • 11/26/2021	0SU	10+ Points		15	050		9	,						24
CTEALC			20+ Points		2			-							2
STEALS	4 Dy Lactuat No 2 Alabama O	1/25/2022	15+PTS • 5+ ASST		5			-							5
Season Career	4 • 2x • Last: at No. 2 Alabama • 0 4 • at No. 2 Alabama • 01/25/202		Led MSU in Scoring		_			2							2
Caleei	4 • vs. Utah • 11/23/2022	MSU MSU	5+ Rebounds		6			2							8
	4 • Nicholls • 12/21/2021	OSU	10+ Rebounds		0			-							0
	1 111(10113 12/21/2021	050	Led MSU in Rebounding		-			-							0
MINUTES	5		5+ Field Goals Made		16			4							20
Season	39 • No. 11 TCU • Texas Christian •	01/28/2023	10+ Field Goals Made		1			-							1
Career	45 • No. 16 USC • Southern Cal • 0	2/24/2022 OSU	2+ 3-Point Field Goals Made		1			9							10
			5+ 3-Point Field Goals Made		0			1							1
D. DAVIS	TOP SCORING PERFORMANCES	5	5+ Free Throws Made		1			3							4
RK PTS		DATE • SCHOOL	10+ Free Throws Made		0			1							1
1 31	No. 16 Southern Cal • USC	02/24/2022 • OSU	2+ Assists		23			24							47
2 22	Colorado	02/15/2022 • OSU	5+ Assists		19			7							26
3 18	vs. Utah	11/23/2022 • MSU	10+ Assists		1			-							1
4 17	at Arkansas	02/11/2023 • MSU	Double-Doubles					-							
17	at Washington	03/05/2022 • OSU	2+ Blocks		0			-							0
7 16	Washington	01/20/2022 • OSU	5+ Blocks 2+ Steals		13			15							28
<b>7 16</b> 16	No. 11 TCU • Texas Christian Princeton				0			-							28 0
9 14	at No. 2 Alabama	11/21/2021 • OSU 01/25/2023 • MSU	5+ Steals		U			-							- 0
9 14	Nicholls	12/17/2022 • MSU													
14	Oregon	01/10/2022 • MSU													
1/1	at California Cal	12/02/2022 030													

# D. DAVIS' CAREER STATISTICS

14 at California • Cal

12/02/2021 • OSU

	THREE-POINT					REBOUND											
YEAR	GP-GS	MIN • AVG	FG-FGA	PCT	FG-FGA	PCT	FT-FTA	PCT	OFF • DEF • TOT	AVG	PF-F0	AST	TO	BLK	STL	PTS • AVG	SCH00L
2021-22	27-21	875 • 32.4	123-269	45.7	9-48	18.8	38-58	65.5	17 • 67 • 84	3.1	49 -0	148	66	2	38	293 • 10.9	OREGON ST
2022-23	26-24	762 • 29.3	71-190	37.4	34-99	34.3	44-58	75.9	13 • 38 • 51	2.0	54-1	89	49	1	45	220 • 8.5	MSU
TOTALS	53-45	1637 • 30.9	194-459	42.3	43-147	29.3	82-116	70.7	30 • 105 • 135	2.5	103-1	237	115	3	83	513 • 9.7	



# #11 Eric Reed Jr.



Guard • 6-2 • 200 • G SR • TR • Baton Rouge, Louisiana • University Lab School • Southeast Missouri

2022-23	<b>OVERALL</b>				2021-22	2 OVERALL	• SOUTHE	IST MISSOL	JRI
PPG	RPG	APG	SPG	BPG	PPG	RPG	APG	SPG	BPG
4.4	2.2	0.9	0.5	0.1	16.1	3.2	1.7	1.0	0.1

POINTS			DATE - OPPONENT	GS	MIN	FG	3FG	FT	REB • O • D • T	PF/D	AST	T0	BLK	STL	PTS
Season	15 • vs. Marquette • 11/21/2022		11/07 • Texas A&M-Corpus Christi	•	20	2-5	1-3	0-0	1 • 0 • 1	1	4	0	0	0	5
Career	35 • at Tennessee Tech • 02/17/2022	SEM0	11/11 • vs. Akron	•	17	1-3	1-2	0-0	0 • 0 • 0	3	4	0	0	0	3
DEDAUL	IDS		11/13 • Arkansas - Pine Bluff	•	12	1-3	0-2	0-0	0 • 3 • 3	3	1	0	0	0	2
REBOUN			11/17 • South Dakota	•	15	1-6	0-3	0-0	1 • 2 • 3	0	1	0	0	0	2
Season	8 • Ole Miss • 01/07/2023	Mell	11/21 • vs. Marquette	•	24	3-5	<b>3</b> -5	6-7	0 • 2 • 2	2	0	0	0	0	15
Career	8 • Ole Miss • 01/07/2023	MSU	11/23 • vs. Utah	•	24	1-11	1-11	0-0	0 • 1 • 1	1	0	1	0	0	3
	8 • Austin Peay • 01/01/2022	SEM0	11/28 • Omaha	•	20	3-6	1-2	2-2	2 • 1 • 3	1	1	0	0	1	9
FIFT D.C.	DALCMARK		12/03 • Mississippi Valley State	•	16	2-4	0-2	0-0	3 • 0 • 3	1	1	0	0	3	4
	DALS MADE		12/11 • at Minnesota	•	14	0-0	0-0	0-0	0 • 1 • 1	3	0	0	0	0	0
Season Career	5 • vs. Jackson State • 12/14/2022 11 • at Tennessee Tech • 02/17/2022	SEMO	12/14 • vs. Jackson State	•	29	<b>5</b> -10	<b>3</b> -7	0-1	2 • 0 • 2	1	0	0	0	2	13
Career	11 • at Tennessee Tech • 02/17/2022	SEIMO	12/17 • Nicholls	•	27	2-8	1-5	3-4	4 • 1 • 5	2	0	1	0	0	8
2 DOINT	FIELD GOALS MADE		12/20 • vs. Drake	•	35	4-11	<b>3</b> -7	0-0	1 • 2 • 3	1	1	0	0	0	11
Season			12/28 • No. 8 Alabama [SEC]	•	25	3-6	2-5	0-0	0 • 2 • 2	0	1	1	0	1	8
Season	3 • vs. Jackson State • 12/14/2022		01/03 • at No. 8 Tennessee [SEC]	•	13	0-2	0-1	0-0	1 • 0 • 1	0	1	0	0	1	0
			01/07 • Ole Miss [SEC]	•	29	3-9	2-3	1-2	5 • 3 • <b>8</b>	3	1	0	0	1	9
Caraar	3 • vs. Marquette • 11/21/2022	CEMO	01/11 • at Georgia [SEC]	•	27	1-4	0-2	0-2	3 • 2 • 5	1	1	1	0	2	2
Career	7 • Austin Peay • 01/01/2022	SEMO SEMO	01/14 • at No. 21 Auburn [SEC]	•	19	0-4	0-3	0-0	2 • 1 • 3	1	0	1	0	0	0
	7 • at Eastern Illinois • 02/25/2021	SEMU	01/17 • No. 9 Tennessee [SEC]	•	12	3-7	1-5	0-0	1 • 0 • 1	3	0	0	0	0	7
EDEE TU	ROWS MADE		01/21 • Florida [SEC]	•	16	0-3	0-3	0-0	0 • 0 • 0	1	0	0	0	0	0
rnee in Season	6 • vs. Marguette • 11/21/2022		01/25 • at No. 2 Alabama [SEC]		10	1-4	0-1	0-0	1 • 0 • 1	3	0	0	0	0	2
Career	10 • at Morehead State • 02/19/2022	SEMO	01/28 • No. 11 TCU • Texas Christian		7	0-1	0-1	0-0	0 • 1 • 1	1	2	1	0	0	0
Career	10 • SIU Edwardsville • 01/29/2022	SEMO	01/31 • at South Carolina [SEC]		13	0-2	0-1	0-0	2 • 0 • 2	0	3	0	1	0	0
	10 • Youngstown State • 11/13/2021	SEMO	02/04 • Missouri [SEC]		21	0-6	0-6	0-0	1 • 0 • 1	0	2	0	1	1	0
	10 • Tourigstown State • 11/15/2021	SEIVIU	02/08 • LSU [SEC]		12	0-0	0-0	0-0	0 • 1 • 1	0	0	0	0	1	0
SSISTS			02/11 • at Arkansas [SEC]		13	1-1	1-1	0-0	1 • 0 • 1	3	1	0	0	0	3
	4 • vs. Akron • 11/11/2022		02/15 • Kentucky [SEC]		17	1-3	1-3	2-2	1 • 0 • 1	1	0	0	0	0	5
Season	4 • Vs. Aktoli • 11/11/2022 4 • Texas A&M-Corpus Christi • 11/07/202	2	02/18 • at Ole Miss [SEC]		22	1-3	0-2	0-0	0 • 1 • 1	3	1	0	1	0	2
Career	6 • Eastern Kentucky • 02/20/2021	SEMO	02/21 • at Missouri [SEC]		30	3-13	2-7	1-2	3 • 3 • 6	1	1	0	0	0	9
career	6 • Edsterii Keritucky • 02/20/2021	SEIVIU	02/25 • No. 25 Texas A&M [SEC]		19	2-5	1-4	0-0	0 • 1 • 1	2	0	0	0	1	5
BLOCKS			02/28 • South Carolina [SEC]												
Season	1 • at Ole Miss • 02/18/2023		03/04 • at Vanderbilt [SEC]												
casuii	1 • Missouri • 02/04/2023		E. REED JR'S STANDOUT PERFORMANCE		-21 • JR •	CEMO	21.22	SR • SEMO	22-23 • G SR •	MICC CT					CAREER
	1 • at South Carolina • 01/31/2023		10+ Points	.5 20	13	SEIVIO	21-22	23	22-23 · u 3h ·	וכ ככוואי					39
Career	1 • 9x • Last: at Ole Miss • 02/18/2023	MSU	20+ Points		3			11	3						14
			15+PTS • 5+ ASST					2	-						3
STEALS					1			2	2						2
Season	3 • Mississippi Valley State • 12/03/2022		Led MSU in Scoring		5				4						
Career	4 • Morehead State • 01/27/2022	SEMO	5+ Rebounds		0			5	4						14
			10+ Rebounds		-			0	-						0
MINUTE			Double-Doubles		0			0	-						0
Season	35 • vs. Drake • 12/20/2022		Led MSU in Rebounding		- 10			- 15	1						1
Career	42 • Tennessee State • 01/02/2021	SEMO	5+ Field Goals Made		10			15	1						26
			10+ Field Goals Made		1			1	-						2
	JR'S TOP SCORING PERFORMANCES		2+ 3-Point Field Goals Made		18			19	6						43
		TE • SCHOOL	5+ 3-Point Field Goals Made		3			5	-						8
1 35		/2022 • SEMO	5+ Free Throws Made		1			9	1						11
2 34		/2022 • SEMO	10+ Free Throws Made		0			3	-						3
		/2022 • SEMO	2+ Assists		8			14	5						27
	at Eactorn Illinoic 02/25	/2021 • SEMO	5+ Assists		1			3	-						4
4 27		/2021 • SEMO	2+ Blocks		0			0	-						0
4 27 5 26	Webster 12/04		5 DI I		0			0	-						
4 27 5 26 6 23	Webster 12/04 at Incarnate Word 11/26	/2021 • SEMO	5+ Blocks					_							13
4 27 5 26 6 23 7 22	Webster 12/04 at Incarnate Word 11/26 vs Tennessee Tech 03/03	/2021 • SEMO /2022 • SEMO	2+ Steals		3			7	3						
4 27 5 26 6 23 7 22 22	Webster         12/04           at Incarnate Word         11/26           vs Tennessee Tech         03/03           at Belmont         01/06	/2021 • SEMO /2022 • SEMO /2022 • SEMO						7	3 -						
4 27 5 26 6 23 7 22 22 22	Webster         12/04           at Incarnate Word         11/26           vs Tennessee Tech         03/03           at Belmont         01/06           Austin Peay         02/16	/2021 • SEMO /2022 • SEMO /2022 • SEMO /2021 • SEMO	2+ Steals		3			-							
4 27 5 26 6 23 7 22 22 22 10 21	Webster         12/04           at Incarnate Word         11/26           vs Tennessee Tech         03/03           at Belmont         01/06           Austin Peay         02/16           UT Martin         02/24	/2021 • SEMO /2022 • SEMO /2022 • SEMO /2021 • SEMO /2022 • SEMO	2+ Steals		3			-							
4 27 5 26 6 23 7 22 22 22 10 21 21	Webster         12/04           at Incarnate Word         11/26           vs Tennessee Tech         03/03           at Belmont         01/06           Austin Peay         02/16           UT Martin         02/24           Eastern Illinois         02/05	/2021 • SEMO /2022 • SEMO /2022 • SEMO /2021 • SEMO /2022 • SEMO /2022 • SEMO /2022 • SEMO	2+ Steals		3			-							0
4 27 5 26 6 23 7 22 22 22 10 21	Webster         12/04           at Incarnate Word         11/26           vs Tennessee Tech         03/03           at Belmont         01/06           Austin Peay         02/16           UT Martin         02/24           Eastern Illinois         02/05           at Missouri State         11/09	/2021 • SEMO /2022 • SEMO /2022 • SEMO /2021 • SEMO /2022 • SEMO	2+ Steals		3			-							

# E. REED JR'S CAREER STATISTICS

					THREE-PO	DINT			REBOUND								
YEAR	GP-GS	MIN - AVG	FG-FGA	PCT	FG-FGA	PCT	FT-FTA	PCT	OFF • DEF • TOT	AVG	PF-FO	AST	TO	BLK	STL	PTS • AVG	SCH00L
2020-21	27-22	796 • 29.6	106-224	47.3	61-133	45.9	24-39	61.5	25 • 45 • 70	2.6	48-0	35	33	2	16	297 • 11.0	SOUTHEAST MISSOURI
2021-22	30-29	962 • 32.1	155-370	41.9	71-199	35.7	101-124	81.5	26 • 71 • 97	3.2	61-0	51	50	4	29	482 • 16.1	SOUTHEAST MISSOURI
2022-23	29-19	557 • 19.2	44-145	30.3	24-97	24.7	15-22	68.2	35 • 28 • 63	2.2	42-0	27	6	3	14	127 • 4.4	MSU
TOTALS	86-70	2315 • 26.9	305-739	41.3	156-429	36.4	140-185	75.7	86 • 144 • 230	2.7	151-0	113	89	9	59	906 • 10.5	



# **#12 KeShawn Murphy**

X.Mg

Forward • 6-10 • 235 • R FR • HS • Birmingham, Alabama • Ramsay HS

**APG** 

0.9

2022-23 OVERALL

2021-22 OVERALL • REDSHIRT

PPG RPG 3.5 1.7

SPG BPG 0.6 0.5

PPG RPG 0.0

APG SPG 0.0 0.0

BPG 0.0

# K. MURPHY'S SEASON • CAREER HIGHS

**POINTS** 

Season 11 • No. 8 Alabama • 12/28/2022 Career 11 • No. 8 Alabama • 12/28/2022

#### REBOUNDS

Season 5 • Mississippi Valley State • 12/03/2022

Career 5 • Mississippi Valley State • 12/03/2022

#### FIELD GOALS MADE

Season 4 • 0maha • 11/28/2022 Career 4 • 0maha • 11/28/2022

#### 3-POINT FIELD GOALS MADE

Season 3 • No. 8 Alabama • 12/28/2022 Career 3 • No. 8 Alabama • 12/28/2022

#### FREE THROWS MADE

Season 2 • No. 8 Alabama • 12/28/2022 2 • Jackson State • 12/14/2022

Career 2 • 2x • Last: No. 8 Alabama • 12/28/2022

#### ASSISTS

Season 2 • at No. 8 Tennessee • 01/03/2023

2 • No. 8 Alabama • 12/28/2022 2 • Jackson State • 12/14/2022

2 • South Dakota • 11/17/2022

Career 2 • 4x • Last: at No. 8 Tennessee • 01/03/2023

#### BLOCKS

Season 3 • Omaha • 11/28/2022 Career 3 • Omaha • 11/28/2022

#### STEALS

Season 3 • Mississippi Valley State • 12/03/2022 Career 3 • Mississippi Valley State • 12/03/2022

#### MINUTES

Season 19 • No. 8 Alabama • 12/28/2022 Career 19 • No. 8 Alabama • 12/28/2022

#### K. MURPHY'S TOP SCORING PERFORMANCES

RK	PTS	OPPONENT	DATE
1	11	No 8 Alabama	12/28/2022
2	10	vs. Jackson State	12/14/2022
3	9	vs. Drake	12/20/2022
4	8	0maha	11/28/2022
5	7	Ole Miss	01/07/2023

K. MURPHY'S GAME-BY-GAME STATIS												
DATE - OPPONENT	GS	MIN	FG	3FG	FT	REB • O • D • T	PF/D	AST	TO	BLK	STL	PTS
11/07 • Texas A&M-Corpus Christi		1	1-2	1-2	0-0	0 • 0 • 0	0	0	0	0	1	3
11/11 • vs. Akron		2	0-2	0-1	0-0	1 • 0 • 1	0	0	0	0	0	0
11/13 • Arkansas - Pine Bluff		5	0-1	0-1	0-0	0 • 1 • 1	0	1	0	1	0	0
11/17 • South Dakota		8	0-2	0-2	0-0	0 • 2 • 2	1	2	0	1	0	0
11/21 • vs. Marquette	DNP											
11/23 • vs. Utah	DNP											
11/28 • Omaha		17	<b>4</b> -6	0-1	0-0	1 • 3 • 4	0	1	0	3	1	8
12/03 • Mississippi Valley State		18	1-5	0-1	0-0	3 • 2 • 5	3	1	1	0	3	2
12/11 • at Minnesota	DNP											
12/14 • vs. Jackson State		12	3-4	2-3	<b>2</b> -2	1 • 2 • 3	1	2	3	1	2	10
12/17 • Nicholls		11	0-2	0-1	0-0	0 • 3 • 3	1	0	1	1	0	0
12/20 • vs. Drake		16	3-5	2-4	1-2	1 • 1 • 2	1	1	2	0	1	9
12/28 • No. 8 Alabama [SEC]		19	3-4	3-4	<b>2</b> -2	0 • 0 • 0	2	2	1	1	0	11
01/03 • at No. 8 Tennessee [SEC]		18	1-3	1-2	1-3	1 • 0 • 1	0	2	2	0	1	4
01/07 • Ole Miss [SEC]		17	3-5	0-1	1-2	2 • 1 • 3	1	1	1	0	0	7
01/11 • at Georgia [SEC]		3	0-1	0-1	0-0	1 • 0 • 1	1	0	0	0	1	0
01/14 • at No. 21 Auburn [SEC]		11	1-3	0-2	0-0	0 • 0 • 0	1	1	0	0	0	2
01/17 • No. 9 Tennessee [SEC]	DNP											
01/21 • Florida [SEC]		3	0-2	0-1	0-0	0 • 0 • 0	0	0	0	0	0	0
01/25 • at No. 2 Alabama [SEC]	DNP											
01/28 • No. 11 TCU • Texas Christian	DNP											
01/31 • at South Carolina [SEC]	DNP											
02/04 • Missouri [SEC]	DNP											
02/08 • LSU [SEC]	DNP											
02/11 • at Arkansas [SEC]	DNP											
02/15 • Kentucky [SEC]	DNP											
02/18 • at Ole Miss [SEC]		3	0-1	0-1	0-0	0 • 1 • 1	1	0	1	0	0	0
02/21 • at Missouri [SEC]	DNP											
02/25 • No. 25 Texas A&M [SEC]	DNP											
02/28 • South Carolina [SEC]												
03/04 • at Vanderbilt [SEC]												

K. MURPHY'S STANDOUT PERFORMANCES	22-23 • R FR	CAREER
10+ Points	2	2
20+ Points	-	0
Led MSU in Scoring	1	1
5+ Rebounds	1	1
10+ Rebounds	-	0
Double-Doubles	-	0
20+PTS • 10+ REB	-	0
Led MSU in Rebounding	-	0
5+ Field Goals Made	-	0
10+ Field Goals Made	-	0
2+ 3-Point Field Goals Made	3	3
5+ 3-Point Field Goals Made	-	0
5+ Free Throws Made	-	0
10+ Free Throws Made	-	0
2+ Assists	4	4
5+ Assists	-	0
2+ Blocks	1	1
5+ Blocks	-	0
2+ Steals	2	2
5+ Steals	-	0

# **K. MURPHY'S CAREER STATISTICS**

					THREE-P	OINT			REBOUND								
YEAR	GP-GS	MIN - AVG	FG-FGA	PCT	FG-FGA	PCT	FT-FTA	PCT	OFF • DEF • TOT	AVG	PF-FO	AST	TO	BLK	STL	PTS • AVG	
2022-23	16-0	163 • 10.3	20-48	41.7	9-28	32.1	7-11	63.6	11 • 16 • 27	1.7	13-0	14	12	8	10	56 • 3.5	
TOTALS	16-0	163 • 10.3	20-48	41.7	9-28	32.1	7-11	63.6	11 • 16 • 27	1.7	13-0	14	12	8	10	56 • 3.5	



10 Northern New Mexico

UCI • UC Irvine

12/18/2021 • NMST

11/09/2021 • NMST

# #13 Will McNair Jr.



Forward • 6-11 • 265 • R SR • TR • Philadelphia, Pennsylvania • Martin Luther King HS • New Mexico State

2022-2	3 OVERALL	i			2021-2	2 OVERALL	• NEW ME	XICO STATE	
PPG	RPG	APG	SPG	BPG	PPG	RPG	APG	SPG	BPG
3.4	3.4	0.4	0.4	0.5	6.6	5.0	1.0	0.4	0.7

POINTS	AIR JR'S SEASON • CAREER HIGHS		W. MCNAIR JR'S GAME-BY-GAME STA DATE • OPPONENT	GS	MIN	FG	3FG	FT	REB • O • D • T	PF/D	AST	T0	BLK	STL	PTS
Season	13 • Ole Miss • 01/07/2023		11/07 • Texas A&M-Corpus Christi		11	1-3	0-1	1-2	1 • 5 • 6	1	0	2	0	0	3
Career	18 • at Texas-El Paso • UTEP • 12/03/2021	NMST	11/11 • vs. Akron		12	0-2	0-1	0-0	0 • 2 • 2	1	1	2	0	1	0
			11/13 • Arkansas - Pine Bluff		17	2-4	0-0	1-2	2 • 5 • <b>7</b>	0	1	0	1	1	5
REBOUN			11/17 • South Dakota		16	3-6	0-1	0-0	2 • 3 • 5	1	0	2	0	2	6
Season	7 • 3x • Last: Ole Miss • 01/07/2023		11/21 • vs. Marquette		11	2-5	<b>1</b> -2	0-0	2 • 2 • 4	1	0	1	1	2	5
Career	15 • vs. Indiana State • 11/21/2021	NMST	11/23 • vs. Utah		6	0-1	0-0	0-0	1 • 2 • 3	1	0	0	0	0	0
			11/28 • Omaha	•	16	1-3	<b>1</b> -2	0-0	2 • 1 • 3	0	1	0	0	0	3
	OALS MADE		12/03 • Mississippi Valley State		16	4-6	0-0	0-0	3 • 3 • 6	0	0	1	1	0	8
Season	5 • Florida • 01/21/2023		12/11 • at Minnesota		13	1-4	0-1	0-0	0 • 1 • 1	1	0	0	0	1	2
	5 • Ole Miss • 01/07/2023		12/14 • vs. Jackson State		10	0-1	0-0	0-0	0 • 0 • 0	0	0	1	0	0	0
Career	9 • at Texas-El Paso • UTEP • 12/03/2021	NMST	12/17 • Nicholls		20	1-3	0-1	3-4	1 • 3 • 4	0	1	1	1	1	5
			12/20 • vs. Drake		9	1-2	0-0	0-0	1 • 2 • 3	0	0	0	0	0	2
3-POINT	FIELD GOALS MADE		12/28 • No. 8 Alabama [SEC]		17	3-6	<b>1</b> -2	<b>3</b> -5	2 • 5 • <b>7</b>	1	0	2	0	0	10
Season	1 • 3x • Last: No. 8 Alabama • 12/28/2022		01/03 • at No. 8 Tennessee [SEC]		15	0-3	0-0	0-0	2 • 0 • 2	2	0	0	0	0	0
Career	1 • 8x • Last: No. 8 Alabama • 12/28/2022	MSU	01/07 • Ole Miss [SEC]		25	<b>5</b> -7	0-0	3-4	1 • 6 • 7	1	0	0	1	0	13
			01/11 • at Georgia [SEC]		12	1-6	0-1	0-0	0 • 1 • 1	2	0	1	0	0	2
FREE TH	ROWS MADE		01/14 • at No. 21 Auburn [SEC]		7	1-1	0-0	0-0	0 • 0 • 0	0	0	1	1	0	2
Season	3 • 3x • Last: Ole Miss • 01/07/2022		01/17 • No. 9 Tennessee [SEC]		11	0-1	0-1	0-2	0 • 2 • 2	0	0	0	0	0	0
Career	3 • Ole Miss • 01/07/2023	MSU	01/21 • Florida [SEC]		19	<b>5</b> -6	0-0	0-0	1.5.6	4	2	0	0	0	10
	3 • No. 8 Alabama • 12/28/2022	MSU	01/25 • at No. 2 Alabama [SEC]		20	4-5	0-1	0-0	1 • 2 • 3	3	1	0	1	1	8
	3 • Nicholls • 12/17/2022	MSU	01/28 • No. 11 TCU • Texas Christian		9	0-0	0-0	1-2	2 • 1 • 3	1	1	1	1	0	1
	3 • Western New Mexico • 11/05/2019	NMST	01/31 • at South Carolina [SEC]		17	0-1	0-0	0-0	1 • 4 • 5	0	1	0	2	1	0
			02/04 • Missouri [SEC]		5	0-1	0-1	0-0	1.0.1	2	0	0	0	0	0
ASSISTS			02/08 • LSU [SEC]		14	3-4	0-1	1-1	0 • 2 • 2	0	1	2	1	0	7
Season	2 • Florida • 01/21/2023		02/11 • at Arkansas [SEC]		12	3-5	0-0	0-0	0 • 4 • 4	3	1	0	0	0	6
Career	5 • vs. Indiana State • 11/21/2021	NMST	02/11 • Kentucky [SEC]		7	0-0	0-0	0-0	0.0.0	1	0	1	0	0	0
			02/18 • at Ole Miss [SEC]		10	0-0	0-0	0-0	0 • 4 • 4	2	0	1	0	0	0
<b>BLOCKS</b>			02/21 • at Missouri [SEC]		9	0-0	0-0	1-2	0.4.4	0	0	1	1	1	1
Season	2 • 2x • Last: No. 25 Texas A&M • 02/25/2023	3	02/21 • AC MISSOUR [SEC]		12	0-1	0-0	0-0	1.1.2	0	0	0	2	0	0
Career	3 • 3x • Last: at Seattle U • 02/21/2022	NMST	02/23 • No. 25 lexas Adm [SEC]		IZ	0-1	0-0	0-0	1 • 1 • 2	U	U	U		U	- 0
STEALS			03/04 • at Vanderbilt [SEC]												
Season	2 • 2x • Last: vs. Marquette • 11/21/2022		W MCMAID INC CTANDOUT DEDECOMA	NCTC 40 2		.c	24 60	WACT O	ID NIMET	22.22.6	D 14611				******
Career	2 • vs. Marquette •11/21/2022	MSU	W. MCNAIR JR'S STANDOUT PERFORMA	INCES 19-2		NSI 20-		NMSI 2		22-23 • 9					CAREER
	2 • South Dakota • 11/17/2022	MSU	10+ Points		1		1		9	3					14
	2 • at Loyola Marymount • 12/11/2021	NMST	20+ Points		0		0		0	-					0
			Led MSU in Scoring		-		-		-	1					1
MINUTES	5		5+ Rebounds		2		6		18	1	)				36
Season	25 • Ole Miss • 01/07/2023		10+ Rebounds		0		0		2	-					2
Career	35 • New Mexico • 11/30/2021	NMST	Double-Doubles		0		0		2	-					2
			20+PTS • 10+ REB		-		-		-	-					-
W. MCN/	AIR JR'S TOP SCORING PERFORMANCES		Led MSU in Rebounding		-		-		-	2					2
RK PTS	OPPONENT DATE	• SCHOOL	5+ Field Goals Made		0		1		7	2					10
1 18	at UTEP • Texas-El Paso 12/03/20	021 • NMST	10+ Field Goals Made		0		0		0	-					-
2 17	at UTRGV • Texas-Rio Grande Valley 01/08/20	022 • NMST	2+ 3-Point Field Goals Made		0		0		0	-					-
3 14	at Seattle U 02/21/20	022 • NMST	5+ 3-Point Field Goals Made		0		0		0	-					-
14	New Mexico 11/30/20	021 • NMST	5+ Free Throws Made		0		0		0	-					-
5 13		023 • MSU	10+ Free Throws Made		0		0		0	-					-
6 12		021 • NMST	2+ Assists		0		0		9	1					10
12		021 • NMST	5+ Assists		0		0		1	-					1
8 11	•	022 • NMST	2+ Blocks		3		0		8	2					13
11	•	019 • NMST	5+ Blocks		0		0		0	-					_
10 10		023 • MSU	2+ Steals		0		0		1	2					3
10		022 • MSU	5+ Steals		0		0		0	-					-
10		021 • NMST	<u> </u>		-		-		<u> </u>						
10	ata		I												

W. MCN	AIR JR'S (	CAREER STAT	TISTICS														
					THREE-PO	DINT			REBOUND								
YEAR	GP-GS	MIN - AVG	FG-FGA	PCT	FG-FGA	PCT	FT-FTA	PCT	OFF • DEF • TOT	AVG	PF-FO	AST	TO	BLK	STL	PTS • AVG	SCH00L
2019-20	28-0	232 • 8.3	21-36	58.3	0-0	0.0	7-11	63.6	13 • 32 • 45	1.6	25-0	3	11	12	2	49 • 1.8	NEW MEXICO ST
2020-21	20-1	258 • 12.9	27-47	57.4	1-1	100	7-14	50.0	21 • 43 • 64	3.2	32-0	5	16	9	4	62 • 3.1	NEW MEXICO ST
2021-22	34-27	777 • 22.9	101-184	54.9	4-18	22.2	19-36	52.8	56 • 113 • 169	5.0	66-0	33	31	25	12	225 • 6.6	NEW MEXICO ST
2022-23	29-1	377 • 13.0	41-88	46.6	3-17	17.6	14-24	58.3	27 •71 • 98	3.4	28-0	11	20	14	11	99 • 3.4	MISSISSIPPI ST
TOTALS	111-29	1644 • 14.8	190-355	53.5	8-36	22.2	47-85	55.3	117 • 259 • 376	3.4	151-0	52	78	60	29	435 • 3.9	



# **#14 Tyler Stevenson**

Jyl S#19

Forward • 6-8 • 220 • G SR • TR • Columbus, Mississippi • New Hope HS • Southern Miss

2022-2	3 OVERALL	i			2021-2	2 OVERALL	• SOUTHER	RN MISS	
PPG	RPG	APG	SPG	BPG	PPG	RPG	APG	SPG	BPG
4.1	1.9	0.3	0.3	0.2	14.5	7.5	0.6	0.6	1.1

T. STEVE POINTS	NSON'S SEASON • CAREER HIGHS		T. STEVENSON'S GAME-BY-GAME STAT	TISTICS • 20 GS		r.c	250		DED O D T	DE/D	ACT	TO	DIV	STL	DTC
	15 -+ N- 0.T 01/02/2022			G5	MIN	<b>FG</b> 0-2	3FG 0-0	FT 0-0	2 • 1 • 3	PF/D	<b>AST</b> 0	<b>TO</b>	BLK	31L 1	PTS 0
Season Career	15 • at No. 8 Tennessee • 01/03/2023	USM	11/07 • Texas A&M-Corpus Christi 11/11 • vs. Akron		17 <b>22</b>	0-2	0-0	2-2		2	3	2	0	1	2
Career	29 • Southeastern Baptist • 01/19/2022 29 • at Rice • 02/06/2021	USM			16	3-7	0-0	2-2	1 • 5 • 6	0	0	1	0	1	8
	29 • at rice • 02/00/2021	USIVI	11/13 • Arkansas - Pine Bluff 11/17 • South Dakota		17	4-7	0-0	0-0	0.1.1	0	0	0	0	0	8
REBOUN	ne		11/21 • vs. Marquette		10	1-4	0-0	0-0	1.2.3	1	1	0	0	1	2
Season	סט 7 • Omaha • 11/28/2022		11/23 • vs. Utah		7	0-3	0-0	0-0	0.0.0	1	0	0	0	0	0
Career	14 • at Southern Illinois • Carbondale • 12/04/202	1 HCM	11/23 • Vs. Otali 11/28 • Omaha		15	2-5	0-0	<b>4</b> -5	3 • 4 • 7	4	1	0	1	0	8
Career	14 • at Southern millions • Carbondale • 12/04/202	I USIVI	12/03 • Mississippi Valley State		14	2-5	0-0	1-1	3 • 0 • 3	0	2	0	1	0	5
EIEI D GO	ALS MADE		12/11 • at Minnesota	•	7	1-2	0-0	0-0	0.0.0	2	0	1	1	0	2
Season	7 • at No. 8 Tennessee • 01/03/2023		12/14 • vs. Jackson State		- 8	0-1	0-0	0-0	1 • 2 • 3	0	0	1	1	0	0
Career	13 • Southeastern Baptist • 01/19/2022	USM	12/17 • Nicholls		17	6-7	0-0	2-2	1 • 2 • 3	2	0	2	1	0	14
curcer	15 - 50utileastern buptist - 01/17/2022	OSIVI	12/20 • vs. Drake		11	1-2	0-0	1-2	1.1.2	0	1	1	0	0	3
3-POINT	FIELD GOALS MADE		12/28 • No. 8 Alabama [SEC]		6	1-1	0-0	0-0	1 • 1 • 2	0	0	1	0	1	2
Season	TIELD GONES MINDE		01/03 • at No. 8 Tennessee [SEC]		17	<b>7</b> -10	0-1	1-3	1.1.2	0	0	0	0	0	15
Career	1 • at UAB • Alabama-Birmingham • 02/10/202	2 IISM	01/07 • Ole Miss [SEC]		7	0-3	0-0	1-2	1.1.2	1	1	0	0	1	1
curcer	1 ut one masama simingham oz, ro, zoz	2 05111	01/11 • at Georgia [SEC]		11	1-2	0-0	0-0	0 • 1 • 1	2	0	1	0	1	2
FRFF TH	ROWS MADE		01/14 • at No. 21 Auburn [SEC]		9	0-2	0-0	0-0	1.1.2	0	0	0	0	0	0
Season	4 • No. 11 TCU • Texas Christian • 01/28/2023		01/17 • No. 9 Tennessee [SEC]		4	0-1	0-0	0-0	0 • 0 • 0	1	0	0	0	0	0
Jeason	4 • Omaha • 11/28/2022		01/21 • Florida [SEC]		5	1-2	0-0	0-0	0 • 1 • 1	1	0	0	0	0	2
Career	10 • UTEP • Texas-El Paso • 01/01/2021	USM	01/25 • at No. 2 Alabama [SEC]		12	2-3	0-0	0-0	0 • 3 • 3	1	0	0	0	0	4
curcer	10 01E1 1CAUS E11 USO 01/01/2021	03111	01/28 • No. 11 TCU • Texas Christian		14	3-5	0-0	<b>4</b> -5	1.0.1	0	0	2	0	1	10
ASSISTS			01/31 • at South Carolina [SEC]		17	6-10	0-0	0-0	2 • 0 • 2	2	0	2	0	1	12
Season	3 • vs. Akron • 11/11/2022		02/04 • Missouri [SEC]		22	4-8	0-0	2-2	0 • 2 • 2	2	0	0	0	0	10
Career	4 • at Louisiana Tech • 01/30/2021	USM	02/08 • LSU [SEC]		8	1-2	0-0	0-0	0 • 0 • 0	1	0	1	0	0	2
curcer	4 • Louisiana Tech • 01/28/2021	USM	02/11 • at Arkansas [SEC]		10	1-2	0-0	0-0	0.0.0	2	0	0	0	1	2
			02/15 • Kentucky [SEC]		4	0-2	0-0	0-0	0 • 1 • 1	2	0	0	0	0	0
BLOCKS			02/18 • at Ole Miss [SEC]		12	2-4	0-0	0-0	0 • 0 • 0	1	0	0	0	0	4
Season	1 • 7x • Last: No. 25 Texas A&M • 02/25/2023		02/21 • at Missouri [SEC]		8	0-3	0-0	0-0	0 • 1 • 1	1	0	0	0	0	0
Career	3 • North Texas • 01/27/2022	USM	02/25 • No. 25 Texas A&M [SEC]		4	0-0	0-0	1-2	0 • 0 • 0	0	0	0	1	0	1
	3 • Jacksonville • 12/14/2021	USM	02/28 • South Carolina [SEC]								-		-		
	3 • at Southern Illinois • Carbondale • 12/04/202		03/04 • at Vanderbilt [SEC]												
	3 • FAU • Florida Atlantic 02/27/2021	USM													
			T. STEVENSON'S' STANDOUT PERFORMA	NCES 18-1	9 • FR • U	SM 19	-20 • SO •	USM 2	0-21 • JR • USM	21-22 • 5	R • USM	22-23	• GR • MIS	SS ST C	AREER
STEALS			10+ Points		2		25		17	2:	3		5		72
Season	1 • 10x • Last: at Arkansas • 02/11/2023		20+ Points		0		3		6	7			-		16
Career	3 • Western Kentucky • 02/14/2022	USM	Led MSU in Scoring		-		-		-	-			1		1
	3 • North Texas • 01/27/2022	USM	5+ Rebounds		2		24		20	22	2		3		71
	3 • North Texas • 02/13/2021	USM	10+ Rebounds		0		5		5	10	)		-		20
			Double-Doubles		-		5		4	9			-		18
MINUTE			20+PTS • 10+ REB		-		1		3	4			-		8
Season	22 • 2x • Last: Missouri • 02/04/2023		Led MSU in Rebounding		-		-		-	-			1		1
Career	42 • 2x • Last: UTSA • Texas-San Antonio • 02/17/202	22 USM	5+ Field Goals Made		2		22		13	20	)		3		58
			10+ Field Goals Made		0		3		3	1			-		7
T. STEVE	NSON'S TOP SCORING PERFORMANCES		2+ 3-Point Field Goals Made		0		0		0	0			-		0
RK PTS	OPPONENT DATE • S	CH00L	5+ 3-Point Field Goals Made		0		0		0	0			-		0
1 29	Southeastern Baptist 01/19/202	2 • USM	5+ Free Throws Made		1		7		7	4			-		19
29	at Rice 02/06/202		10+ Free Throws Made		0		0		1	0			-		1
3 27	William Carey 12/02/202		2+ Assists		0		10		11	6			2		29
27	UNF • North Florida 12/14/201		5+ Assists		0		0		0	0			-		0
5 26	at FIU • Florida International 02/19/202		2+ Blocks		0		2		3	8			-		13
	UTEP • Texas-El Paso 01/01/202		5+ Blocks		0		0		0	0			-		0
26		2 LICM	2+ Steals		0		4		2	3			-		9
26 7 24	at UAB • Alabama-Birmingham 02/10/202		I .		-										
26 7 24 24	Rice 01/18/202		5+ Steals		0		0		0	0			-		0
26 7 24 24 9 23	Rice 01/18/202 at • UTSA Texas-San Antonio 01/22/202	0 • USM 1 • USM	I .		0		0		0	0	1		-		0
26 7 24 24	Rice         01/18/202           at • UTSA Texas-San Antonio         01/22/202           vs. • UTSA Texas-San Antonio         03/08/202	0 • USM 1 • USM 2 • USM	I .		0		0		0	0	<u> </u>		-		0

# T. STEVENSON'S CAREER STATISTICS

					THREE-PO	DINT			REBOUND								
YEAR	GP-GS	MIN - AVG	FG-FGA	PCT	FG-FGA	PCT	FT-FTA	PCT	OFF • DEF • TOT	AVG	PF-FO	AST	TO	BLK	STL	PTS • AVG	SCH00L
2018-19	15-0	115 • 7.6	20-41	48.8	0-0	0.0	9-19	47.4	11 • 23 • 34	2.3	11-0	3	7	1	3	49 • 3.3	SOUTHERN MISS
2019-20	31-23	855 • 27.6	161-289	55.7	0-0	0.0	75-110	68.2	52 • 152 • 204	6.6	75-2	32	49	14	15	397 • 12.8	SOUTHERN MISS
2020-21	25-25	838 • 33.5	138-264	52.3	0-0	0.0	76-113	67.3	45 • 133 • 178	7.1	47-0	36	46	13	14	352 • 14.1	SOUTHERN MISS
2021-22	28-26	896 • 32.0	167-339	49.3	1-7	14.3	70-104	67.3	45 • 165 • 210	7.5	60-0	18	50	30	18	405 • 14.5	SOUTHERN MISS
2022-23	29-2	331 • 11.4	49-109	45.0	0-1	0.0	21-28	75.0	22 • 34 • 56	1.9	29-0	9	18	7	10	119 • 4.1	MISSISSIPPI ST
TOTALS	128-76	3035 • 23.7	535-1042	51.3	1-8	12.5	251-374	67.1	175 • 507 • 682	5.3	222-2	98	170	65	60	1322 • 10.3	



# #21 Martavious Russell Winner

Guard • 6-2 • 185 • FR • HS • Coker, Alabama • Sipsey Valley HS

0.4

2022-23 OVERALL

2021-22 OVERALL • HIGH SCHOOL

**PPG** 1.7

**RPG APG** 0.6 0.1

SPG **BPG** 0.1

**RPG** 

**PPG** 

**APG** 

**BPG** 

# M. RUSSELL'S SEASON • CAREER HIGHS

**POINTS** 

Season 7 • Arkansas - Pine Bluff • 11/13/2022 7 • Arkansas - Pine Bluff • 11/13/2022 Career

### REBOUNDS

Season 2 • Omaha • 11/28/2022 2 • Omaha • 11/28/2022

#### FIELD GOALS MADE

Season 3 • Arkansas - Pine Bluff • 11/13/2022 3 • Arkansas - Pine Bluff • 11/13/2022

#### 3-POINT FIELD GOALS MADE

1 • Mississippi Valley State • 12/03/2022 Season

1 • Omaha • 11/28/2022

1 • 2x • Last: Mississippi Valley State • 12/03/2022

#### FREE THROWS MADE

Season 1 • Arkansas - Pine Bluff • 11/13/2022 1 • Arkansas - Pine Bluff • 11/13/2022 Career

#### **ASSISTS**

1 • Arkansas - Pine Bluff • 11/13/2022 Career 1 • Arkansas - Pine Bluff • 11/13/2022

#### BLOCKS

1 • Arkansas - Pine Bluff • 11/13/2022 Season 1 • Arkansas - Pine Bluff • 11/13/2022

2 • Arkansas - Pine Bluff • 11/13/2022

#### STEALS Season

2 • Arkansas - Pine Bluff • 11/13/2022

# MINUTES

Season 12 • South Dakota • 11/17/2022 12 • South Dakota • 11/17/2022

# M. RUSSELL'S TOP SCORING PERFORMANCES

m	113	OLLOWERI	DATE
1	7	Arkansas - Pine Bluff	11/13/2022
2	5	Mississippi Valley State	12/03/2022

DATE • OPPONENT	GS	MIN	FG	3FG	FT	REB • O • D • T	PF/D	AST	TO	BLK	STL	PTS
11/07 • Texas A&M-Corpus Christi		1	0-0	0-0	0-0	1 • 0 • 1	0	0	0	0	0	0
11/11 • vs. Akron		2	0-1	0-0	0-0	0 • 0 • 0	0	0	0	0	0	0
11/13 • Arkansas - Pine Bluff		10	<b>3</b> -6	0-3	<b>1</b> -1	0 • 0 • 0	0	1	1	1	2	7
11/17 • South Dakota		12	0-4	0-3	0-0	1 • 0 • 1	1	0	0	0	1	0
11/21 • vs. Marquette	DNP											
11/23 • vs. Utah	DNP											
11/28 • Omaha		11	1-3	<b>1</b> -2	0-0	1 • 1 • 2	2	0	1	0	0	3
12/03 • Mississippi Valley State		9	2-3	<b>1</b> -2	0-0	0 • 1 • 1	0	0	0	0	1	5
12/11 • at Minnesota	DNP											
12/14 • vs. Jackson State	DNP											
12/17 • Nicholls	DNP											
12/20 • vs. Drake	DNP											
12/28 • No. 8 Alabama [SEC]	DNP											
01/03 • at No. 8 Tennessee [SEC]		11	1-6	0-2	0-0	1 • 0 • 1	1	0	0	0	0	2
01/07 • Ole Miss [SEC]	DNP											
01/11 • at Georgia [SEC]	DNP											
01/14 • at No. 21 Auburn [SEC]		0+	0-0	0-0	0-0	0 • 0 • 0	0	0	0	0	0	0
01/17 • No. 9 Tennessee [SEC]	DNP											
01/21 • Florida [SEC]	DNP											
01/25 • at No. 2 Alabama [SEC]	DNP											
01/28 • No. 11 TCU • Texas Christian		4	0-0	0-0	0-0	0 • 0 • 0	1	0	1	0	0	0
01/31 • at South Carolina [SEC]		6	0-0	0-0	0-0	0 • 0 • 0	0	0	1	0	0	0
02/04 • Missouri [SEC]	DNP											
02/08 • LSU [SEC]	DNP											
02/11 • at Arkansas [SEC]	DNP											
02/15 • Kentucky [SEC]	DNP											
02/18 • at Ole Miss [SEC]	DNP											
02/21 • at Missouri [SEC]	DNP											
02/25 • No. 25 Texas A&M [SEC]	DNP											
02/28 • South Carolina [SEC]												
03/04 • at Vanderbilt [SEC]												

M. RUSSELL'S STANDOUT PERFORMANCES	22-23 • FR	CAREER
10+ Points	-	0
20+ Points	-	0
15+ PTS • 5+ ASST	-	0
Led MSU in Scoring	-	0
5+ Rebounds	-	0
10+ Rebounds	-	0
Double-Doubles	-	0
20+PTS • 10+ REB	-	0
Led MSU in Rebounding	-	0
5+ Field Goals Made	-	0
10+ Field Goals Made	-	0
2+ 3-Point Field Goals Made	-	0
5+ 3-Point Field Goals Made	-	0
5+ Free Throws Made	-	0
10+ Free Throws Made	-	0
2+ Assists	-	0
5+ Assists	-	0
2+ Blocks	-	0
5+ Blocks	-	0
2+ Steals	1	1
5+ Steals	-	0

#### M. RUSSELL'S CAREER STATISTICS

					THREE-P	OINT			REBOUND							
YEAR	GP-GS	MIN - AVG	FG-FGA	PCT	FG-FGA	PCT	FT-FTA	PCT	OFF • DEF • TOT	AVG	PF-FO	AST	TO	BLK	STL	PTS • AVG
2022-23	10-0	66 • 6.6	7-23	30.4	2-12	16.7	1-1	100.0	4 • 2 • 6	0.6	5-0	1	4	1	4	17 • 1.7
TOTALS	10-0	66 • 6.6	7-23	30.4	2-12	16.7	1-1	100.0	4.2.6	0.6	5-0	1	4	1	4	17 • 1.7



# #30 Shawn Jones Jr.

**BPG** 

Guard • 6-5 • 200 • FR • HS • Houston, Texas • Shadow Creek HS

2022-23 OVERALL

03/04 • at Vanderbilt [SEC]

1.5

2021-22 OVERALL • HIGH SCHOOL

**PPG** 2.8

**RPG APG** 0.5

SPG **BPG** 0.7 0.4

**PPG APG** 

S. JONES JR.'S SEASON • CAREER HIGHS **POINTS** 

Season 6 • No. 25 Texas A&M • 02/25/2023

6 • LSU • 02/08/2023

6 • Mississippi Valley State • 12/03/2022

6 • Arkansas - Pine Bluff • 11/13/2022

6 • 4x • Last: No. 25 Texas A&M • 02/25/2023

Season 5 • vs. Akron • 11/11/2022

5 • vs. Akron • 11/11/2022 Career

FIELD GOALS MADE

Season 3 • No. 25 Texas A&M • 02/25/2023

3 • LSU • 02/08/2023

3 • 2x • Last: No. 25 Texas A&M • 02/25/2023 Career

**3-POINT FIELD GOALS MADE** 

Season 2 • Mississippi Valley State • 12/03/2022

2 • Arkansas - Pine Bluff • 11/13/2022

2 • 2x • Last: Mississippi Valley State • 12/03/2022

FREE THROWS MADE

1 • Omaha • 11/28/2022

1 • vs. Akron • 11/11/2022

1 • 2x • Last: Omaha • 11/28/2022 Career

**ASSISTS** 

2 • No. 11 TCU • Texas Christian • 01/28/2023

2 • No. 11 TCU • Texas Christian • 01/28/2023

**BLOCKS** 

2 • at Missouri • 02/21/2023 Season

2 • South Dakota • 11/17/2022

2 • 2x • Last: at Missouri • 02/21/2023

STEALS

2 • No. 25 Texas A&M • 02/25/2023 Season

2 • at No. 21 Auburn • 01/14/2023

2 • Omaha • 11/28/2022

2 • Texas A&M - Corpus Christi • 11/07/2022

2 • 4x • Last: No. 25 Texas A&M • 02/25/2023 Career

MINUTES

Season 16 • at Arkansas • 02/11/2023

16 • at Arkansas • 02/11/2023

S. JONES JR'S TOP SCORING PERFORMANCES

RK	PTS	OPPONENT	DATE
1	6	No. 25 Texas A&M	02/25/2023
	6	LSU	02/08/2023
	6	Mississippi Valley State	12/03/2022
	6	Arkansas - Pine Bluff	11/13/2022
5	5	at Missouri	02/21/2023
	5	at Ole Miss	02/18/2023
	5	at Arkansas	02/12/2023
	5	South Dakota	11/17/2022

S. JONES JR'S GAME-BY-GAME STATIS  DATE • OPPONENT	GS 6S	MIN	FG	3FG	FT	REB • O • D • T	PF/D	AST	TO	BLK	STL	PTS
11/07 • Texas A&M-Corpus Christi	u3	13	1-5	1-5	0-0	0.2.2		A31 1	2	OLK ()	2	3
11/11 • vs. Akron		11	1-3	0-1	1-2	3 • 2 • <b>5</b>	1	0	1	0	1	3
11/11 • VS. AKTON 11/13 • Arkansas - Pine Bluff		14	2-4	0-1 <b>2-</b> 4	0-0	1.1.2	0	0	0	0	1	6
. ,								•				5
11/17 • South Dakota	DND	14	2-5	1-3	0-0	2 • 2 • 4	1	1	0	2	1	5
11/21 • vs. Marquette	DNP											
11/23 • vs. Utah	DNP											
11/28 • Omaha		9	0-2	0-2	1-2	1 • 1 • 2	0	0	0	1	2	1
12/03 • Mississippi Valley State		14	2-5	<b>2</b> -4	0-0	0 • 1 • 1	2	1	2	0	1	6
12/11 • at Minnesota	DNP											
12/14 • vs. Jackson State	DNP											
12/17 • Nicholls	DNP											
12/20 • vs. Drake	DNP											
12/28 • No. 8 Alabama [SEC]	DNP											
01/03 • at No. 8 Tennessee [SEC]	DNP											
01/07 • Ole Miss [SEC]	DNP											
01/11 • at Georgia [SEC]		7	0-1	0-1	0-0	0 • 0 • 0	1	1	0	0	0	0
01/14 • at No. 21 Auburn [SEC]		6	0-1	0-1	0-0	0 • 1 • 1	0	0	1	0	2	0
01/17 • No. 9 Tennessee [SEC]		11	0-1	0-1	0-0	0 • 0 • 0	2	0	0	1	0	0
01/21 • Florida [SEC]		13	1-1	1-1	0-0	0 • 0 • 0	0	1	1	0	0	3
01/25 • at No. 2 Alabama [SEC]	DNP											
01/28 • No. 11 TCU • Texas Christian		9	0-1	0-1	0-0	1 • 0 • 1	0	2	0	0	0	0
01/31 • at South Carolina [SEC]		2	0-1	0-1	0-0	0 • 0 • 0	2	0	0	0	0	0
02/04 • Missouri [SEC]		6	0-2	0-2	0-0	0 • 0 • 0	0	1	1	0	0	0
02/08 • LSU [SEC]		13	3-4	0-1	0-1	1 • 1 • 2	2	0	0	0	0	6
02/11 • at Arkansas [SEC]		16	2-4	1-2	0-0	0 • 3 • 3	3	1	1	1	1	5
02/15 • Kentucky [SEC]		6	0-0	0-0	0-0	1.0.1	2	0	1	0	0	0
02/18 • at Ole Miss [SEC]		11	2-7	1-4	0-0	2 • 1 • 3	2	0	2	0	0	5
02/21 • at Missouri [SEC]		15	2-4	1-3	0-0	1.0.1	0	0	1	2	1	5
02/25 • No. 25 Texas A&M [SEC]		13	<b>3</b> -5	0-2	0-0	0 • 0 • 0	2	0	0	0	2	6
02/28 • South Carolina [SEC]												

S. JONES JR'S STANDOUT PERFORMANCES	22-23 • FR	CAREER
10+ Points	-	0
20+ Points	-	0
15+ PTS • 5+ ASST	-	0
Led MSU in Scoring	-	0
5+ Rebounds	1	1
10+ Rebounds	-	0
Double-Doubles	-	0
20+PTS • 10+ REB	-	0
Led MSU in Rebounding	-	0
5+ Field Goals Made	-	0
10+ Field Goals Made	-	0
2+ 3-Point Field Goals Made	2	2
5+ 3-Point Field Goals Made	-	0
5+ Free Throws Made	-	0
10+ Free Throws Made	-	0
2+ Assists	1	1
5+ Assists	-	0
2+ Blocks	2	2
5+ Blocks	-	0
2+ Steals	4	4
5+ Steals	-	0

# S. JONES JR'S CAREER STATISTICS

					THREE-PO	DINT			REBOUND							
YEAR	GP-GS	MIN • AVG	FG-FGA	PCT	FG-FGA	PCT	FT-FTA	PCT	OFF • DEF • TOT	AVG	PF-FO	AST	TO	BLK	STL	PTS • AVG
2022-23	19-0	202 • 10.7	21-56	37.5	10-39	25.6	2-5	40.0	13 • 15 • 28	1.5	21-0	9	13	7	14	54 • 2.8
TOTALS	19-0	202 • 10.7	21-56	37.5	10-39	25.6	2-5	40.0	13 • 15 • 28	1.5	21-0	9	13	7	14	54 • 2.8



# **Chris Jans**

ali fa

Loras College • 1991
1st Season • Mississippi State
NCAA Record • 162-54 • 7th Season
MSU Record • 19-10 • 1st Season

#### COACH JANS FILE • HEAD COACHING EXPERIENCE Seasons • School • Position • Years at School

2023-Present - Mississippi State - Head Coach - 1 Season 2018-22 - New Mexico State - Head Coach - 5 Seasons 2015 - Bowling Green - Head Coach - 1 Season 2004 - Chipola College - 1 Season 2002-03 - Howard CC - 2 Seasons 1999 - Independence CC - 1 Season 1997-98 - Kirkwood CC - 2 Seasons

# COACH JANS • NCAA YEAR-BY-YEAR RECORD

WISSISSIN	OVK			
CONF	CONF			
SEASON	W-L	W-L	FINISH	POSTSEASON
2022-23	19-10	7-9		

#### NEW MEXICO STATE • 2018-22 • 122-32

	OVR	CONF	CONF	
SEASON	W-L	W-L	FINISH	POSTSEASON
2017-18	28-6	12-2	1st	NCAA • Round of 64
2018-19	30-5	15-1	1st	NCAA • Round of 64
2019-20	25-6	16-0	1st	COVID-19
2020-21	12-8	7-6	3rd	
2021-22	27-7	14-4	T-1st	NCAA • Round of 32

#### **BOWLING GREEN • 2015 • 21-12**

	OVR	CONF	CONF	
SEASON	W-L	W-L	FINISH	POSTSEASON
2014-15	21-12	11-7	T-4th	CIT • Round of 16

#### NCAA DIVISION I RECORD • 162-54 • 7 SEASONS

#### NJCAA RECORD • 159-45 • 6 SEASONS 1998 NJCAA DIVISION II NATIONAL CHAMPIONSHIP

#### COACH JANS FILE • NCAA DIVISION I ASSISTANT Seasons • School • Position • Years at School

2016-17 - Wichita State - Special Assistant - 2 Seasons 2008-14 - Wichita State - Assistant Coach - 7 Seasons 2005-07 - Illinois State - Assistant Coach - 3 Seasons

2000-01 • Idaho • Assistant Coach • 2 Seasons

#### NCAA TOURNAMENTS

2022 • New Mexico State • Round of 32 • Head Coach	1
2018 • 2019 • New Mexico State • Round of 64 • Head Coach	2
2013 • Wichita State • Final Four • Assistant	1
2014 • 2016 • 2017 • Wichita State • Round of 32 • Assistant	3
2012 • Wichita State • Round of 64 • Assistant	1
CONFERENCE REGULAR SEASON TITLES	8
2018 • 2019 • 2020 • 2022 • WAC • Head Coach	4
2012 • 2014 • 2016 • 2017 • Missouri Valley • Assistant	4
CONFERENCE TOURNAMENT TITLES	5
2018 • 2019 • 2022 • WAC • Head Coach	3
2014 • 2017 • Missouri Valley • Assistant	2
CONFERENCE COACH OF THE YEAR	6
2018 • 2019 • 2020 • WAC • Head Coach	3
2012 • 2013 • 2014 • Missouri Valley • Assistant	3
NIT	2
2011 • Wichita State • Champions • Assistant	1
2010 • Wichita State • Round of 32 • Assistant	1
CIT • CBI	2
2015 • Bowling Green • CIT Round of 16 • Head Coach	1

2009 • Wichita State • CBI Quarterfinals • Assistant

#### NCAA HEAD COACH

Chris Jans, one of the nation's premier bench bosses, has been chosen to lead the Mississippi State men's basketball program. The announcement came Sunday, March 20 from then MSU Director of Athletics John Cohen.

Jans ushered in an unprecedented run of success over the last five seasons at New Mexico State where "The Man" guided the Aggies to a 122-32 record fueled by three NCAA Tournament trips.

Most recently, New Mexico State pulled a patented 12-5 upset over Connecticut during the 2022 Big Dance in Buffalo, New York. Jans led the Aggies to the program's first win in the NCAA Tournament since 1993. In the Round of 32, the Aggies held No. 4 seed Arkansas to season lows in both points (53) and field-goal percentage (.275).

Jans owned an impressive .765 winning percentage (143-44) through his six seasons as an NCAA Division I head men's basketball coach. The .765 clip entered the 2022-23 season third nationally among active head coaches only behind Gonzaga's Mark Few (.837) and Kansas' Bill Self (.768). Jans' 143 career wins is one of the highest totals for a head coach over his first six seasons in NCAA history.

Jans' program has been the WAC's standard bearer racking up four regular season championships and three WAC Tournament titles. The Aggies have been nearly unbeatable in the WAC since his arrival and amassed a 64-13 record in conference games. The .831 clip is the second-highest conference winning percentage in the nation since 2017-18.

Jans, a three-time WAC Coach of the Year, hit the 25-plus wins plateau during each of his first three seasons at New Mexico State. He is one of eight active NCAA Division I head coaches to accomplish the feat. The prestigious list is headed by Few, Self and Kentucky's John Calipari.

Protecting its home floor has been a staple of Jans' success. New Mexico State defended the Pan American Center with a 61-7 record (.897) sparked by 32-game winning streak over WAC opponents.

The Aggies have been showered with numerous awards and accolades. Jemerrio Jones was tabbed the 2017-18 WAC Player of the Year and Teddy Allen captured the 2021-22 WAC Player of the Year. Allen had a performance for the ages with a 37-point performance during New Mexico State's 70-63 victory over the Huskies in the 2022 NCAA Tournament.

Jans coordinated one of the nation's best turnarounds in 2014-15 as the head man at Bowling Green. He took the Falcons program that lost 20 games in 2013-14 and guided it to a record-setting 21-12 overall mark in 2014-15.

With the 21 wins, Jans became the first head coach in Falcons history to lead the team to 20 wins or more in his first year at the helm. The 2014-15 campaign also saw Jans lead BGSU to its first national postseason tournament victory since 1975 when the Falcons defeated Saint Francis (Pa.) in the 2015 Collegeinsider.com Tournament (CIT).

The historic season was capped by Jans being chosen by his peers as the National Association of Basketball Coaches' (NABC) top first-year head coach with the 2015 Joe B. Hall National Coach of the Year award.

## NJCAA

8

Jans started his coaching career as an assistant coach at NCAA Division III Elmhurst College and NAIA Grande View College from 1991-96. He earned his first head coaching opportunity when he took the reigns at NJCAA Division II Kirkwood Community College in 1996-97.

Jans was named the Region XI Coach of the Year after guiding the Eagles to a 25-10 season, which included a conference title and the program's first-ever national tournament appearance. He followed up his rookie season with a 31-6 campaign highlighted by Kirkwood capturing the NJCAA Division II National Championship and Jans being named the National Coach of the Year.

Sandwiched in between his time at Independence Community College (1998-99) and Howard College (2001-03), Jans got his first taste of the Division I level as an assistant coach at Idaho (1999-2001) under David Farrar.

After Howard, he took over at Chipola Junior College and joined forces with Greg Heiar — who played for Jans in his first season as a head coach at Kirkwood CC and was a fellow assistant coach at Wichita State. Success continued to follow Jans as he led Chipola JC to its first conference title in a decade while finishing sixth at the NJCAA Division I National Tournament and finished 32-5 overall.

#### NCAA ASSISTANT/SPECIAL ASSISTANT

Jans returned to the Division I level, this time as an assistant coach at Illinois State (2004-07) on Porter Moser's staff before joining Gregg Marshall at Wichita State (2007-14).

The Shockers built the foundation of seven consecutive NCAA Tournament appearances with a 2010-11 NIT Championship which featured wins over Nebraska, Virginia Tech, Charleston, Washington State and Alabama.

Jans was instrumental in landing Ron Baker, a future All-American and NBA player, who helped guide WSU to its deep run to the NCAA Tournament Final Four in 2013

The Shockers broke a lot of brackets that season, taking down Pittsburgh and the overall No. 1 seed Gonzaga to reach the Sweet 16 before taking down a hot La Salle and Ohio State team to earn Wichita State its first NCAA Final Four appearance since 1965.

In the final season of his first stint with the Shockers, Jans helped Wichita State set an NCAA record with a 35-0 start to the 2013-14 season. During that stretch, WSU ran through the Missouri Valley and became the first program to go undefeated in nearly 30 years.

The magical season also saw Fred VanVleet, Cleanthony Early and Baker earn first-team all-conference selections while Early and VanVleet notched All-America honors on top of VanVleet adding MVC Player of the Year to his mantle of awards.

#### PERSONE

Jans was a three-year starter at Loras College (1987-91) and was named a captain as a senior. During his time in Dubuque, Iowa, he helped the Duhawks break 16 scoring records and two NCAA Division III records for three-point shooting.

A graduate of Loras College in 1991, Jans earned his bachelor's degrees in marketing and in finance. He and his wife Sheri have two kids, Nick and Maddie Gazda.