

Quick Facts

| | Columbia, S.C. |
|------------|---------------------------------|
| Founded | |
| | |
| Conference | Southeastern (Eastern Division) |
| Colors | Garnet (PMS 202C) & Black |
| Nickname | Gamecocks |
| Mascot | Cocky |
| Stadium | Williams-Brice (77,559) |
| Surface | Natural Grass |

| President Faculty Representative | Michael Amiridis |
|--|----------------------|
| Faculty Representative | Eva Monsma |
| Athletics Director | Ray Tanner |
| Senior Deputy Athletics Director | Chance Miller |
| Deputy AD/Internal Ops & Risk Mgm | nt Judy Van Horn |
| Chief Financial Officer | Jeff Tallant |
| Executive Associate AD/CCO | |
| Executive Associate AD/SWA/Diversit | yMaria Hickman |
| Executive Associate AD/Administration | |
| Senior Associate AD/Ops & Facilitie | sJeff Davis |
| Senior Associate AD/Ticketing | Lance Grantham |
| Senior Associate AD/Development | Wayne Hiott |
| Senior Associate AD/Compliance | Andy Humes |
| Senior Associate AD/Sports Medici | neJóhn Kasik |
| Associate AD/Academics | Charlie Ball-Burrell |
| Associate AD/Facility Services | Clark Cox |
| Associate AD/Administration | Hilary Cox |
| Associate AD/Communications & P | R Steve Fink |
| Associate AD/New and Creative Me | dia lustin King |
| Associate AD/Apparel Operations | Kyle Linsev |
| Associate AD/Video Operations | Joe Lisle |
| Associate AD/Revenue Generation. | Dan Stahl |
| Assistant AD/Compliance Services | |
| Assistant AD/Sports Turf Operation | |
| Associate AD/Event Operations | Jegan Kennington |
| Assistant AD/Communications & PF | Piana Koval |
| Assistant AD/Compliance/Eligibility | Δησίο Ιμάνισ |
| Assistant AD/Development | Tyson Lusk |
| Assistant AD/Marketing & Fan Expe | rience loe O'Clair |
| Assistant AD/S-A Development | Michael Stovall |
| Assistant AD/Ticket Operations | Clay Wilson |
| Assistant AD/Ticket Sales | Blake Woodward |
| Special Assistant to the AD | Iohnny Gregory |
| Special Assistant to the AD Special Assistant to the AD | Charles Wadell |
| | |
| Head Coach | Shane Beamer |
| Alma Mater Vi | rginia Tech (1999) |
| Overall Record | 15-11 (2 years) |
| Record at South Carolina | 15-11 (2 years) |
| Offensive Coord./Quarterbacks | Dowell Loggains |
| Defensive Coord./Inside Linebacker | rs Clavton White |
| Assoc. HC/Special Teams Coordinat | or Petelembo |
| Defensive Backs | Torrian Grav |
| Running Backs | Aontario Hardestv |
| Defensive Line | limmy Lindsov |
| Defensive Line Outside Linebackers/Defensive End | de Storling Lucas |
| Wide Receivers | luctin Stann |
| Offensive Line | Lonnio Tosclov |
| Tight Ends | Indy Wright |
| Director of Strength & Conditioning | |
| Head Football Athletic Trainer | Clint Haggard |
| Associate AD/Football Operations | |
| Associate AD/FOOLDall Operations. | |

| All-Time Record | |
|--------------------|-----------------------------------|
| | |
| | |
| 2022 SEC Record (| Finish) 4-4 (3rd East) |
| | ranceTaxSlayer Gator Bowl |
| 2022 DOWI Appea | |
| | Notre Dame, 45, South Carolina 38 |
| Lettermen Return | ing |
| | |
| | |
| | |
| Special Teams | |
| | |
| | |
| | |
| Defense | |
| Special Teams | |
| Starters Returning | |
| | |
| | |
| | |
| | 2 |
| Starters Lost | |
| Offense | 7 |
| | |
| Deletise | |
| | 0 |
| Website | www.gamecocksonline.com |
| | č |
| | |

| | | | ieuuie | |
|----------|--------------|--------------------|------------------------|-------------------|
| Day | Date | Opponent | Site | Series |
| Saturday | September 2 | North Carolina | Charlotte, N.C. | NC leads 35-20-4 |
| Saturday | September 9 | Furman | Columbia, S.C. | SC leads 28-20-1 |
| Saturday | September 16 | Georgia* | Athens, Ga. | UGA leads 54-19-2 |
| Saturday | September 23 | Mississippi State* | Columbia, S.C. | SC leads 9-7-0 |
| Saturday | September 30 | Tennessee* | Knoxville, Tenn. | UT leads 28-11-2 |
| Saturday | October 14 | Florida* | Columbia, S.C. | UF leads 30-10-3 |
| Saturday | October 21 | Missouri* | Columbia, Mo. | MU leads 8-5-0 |
| Saturday | October 28 | Texas A&M* | College Station, Texas | A&M leads 8-1-0 |
| Saturday | November 4 | Jacksonville State | Columbia, S.C. | First meeting |
| Saturday | November 11 | Vanderbilt* | Columbia, S.C. | SC leads 28-4-0 |
| Saturday | November 18 | Kentucky* | Columbia, S.C. | SC leads 19-14-1 |
| Saturday | November 25 | Clemson | Columbia, S.C. | CU leads 72-43-4 |

*Denotes SEC game

2022 Results

| Date | Opponent | Site | Result | Rec. | SEC | τv | Attend. | |
|-------|----------------------|--|----------|------|-----|-------|---------|--|
| 09/03 | Georgia State | Columbia, S.C. | W, 35-14 | 1-0 | 0-0 | ESPN+ | 78,297 | |
| 09/10 | #16/17 Arkansas* | Fayetteville, Ark. L, 30-44 1-1 0-1 ESPN | | | | | | |
| 09/17 | #1/2 Georgia* | Columbia, S.C. | L, 7-48 | 1-2 | 0-2 | ESPN | 78,212 | |
| 09/24 | Charlotte | Columbia, S.C. | W, 56-20 | 2-2 | 0-2 | ESPNU | 77,982 | |
| 09/29 | South Carolina State | Columbia, S.C. | W, 50-10 | 3-2 | 0-2 | SECN | 61,551 | |
| 10/08 | #13/13 Kentucky* | Lexington, Ky. | W, 24-14 | 4-2 | 1-2 | SECN | 61,612 | |
| 10/22 | Texas A&M* | Columbia, S.C. | W, 30-24 | 5-2 | 2-2 | SECN | 77,837 | |
| 10/29 | Missouri* | Columbia, S.C. | L, 10-23 | 5-3 | 2-3 | SECN | 77,578 | |
| 11/05 | Vanderbilt* | Nashville, Tenn. | W, 38-27 | 6-3 | 3-3 | SECN | 28,553 | |
| 11/12 | Florida* | Gainesville, Fla. | L, 6-38 | 6-4 | 3-4 | SECN | 89,454 | |
| 11/19 | #5/5 Tennessee* | Columbia, S.C. | W, 63-38 | 7-4 | 4-4 | ESPN | 79,041 | |
| 11/26 | #7/8 Clemson | Clemson, S.C. | W, 31-30 | 8-4 | 4-4 | ABC | 81,500 | |
| 12/30 | #19/20 Notre Dame | Jacksonville, Fla. | L, 38-45 | 8-5 | 4-4 | ESPN | 67,383 | |
| | T C C C | | | | | | | |

TaxSlayer Gator Bowl

*-Denotes SEC game

Table of Contents

| Staff/Administration | 15-22 |
|----------------------|-------|
| The 2023 Gamecocks | 23-50 |
| 2022 In Review | 51-80 |
| | |



CREDITS:

The 2023 South Carolina Spring Football Media Guide was published by the University of South Carolina Athletics Communications and Public Relations Office. The spring media guide was written, designed and edited by Steve Fink, Associate Athletics Director/ Communications and Public Relations, with assistance provided by David Fox and Kent Reichert. Information is based on that available as of March 7, 2023.

The University of South Carolina does not discriminate in educational or employment opportunities on the basis of race, sex, gender, age, color, religion, national origin, disability, sexual orientation, genetics, veteran status, pregnancy, childbirth or related medical conditions.

2023 Schedule

After consecutive campaigns in which the Gamecocks exceeded preseason expectations, excitement is at a fever pitch to see what's in store for 2023 as South Carolina Football opens its annual spring camp.

The Gamecocks, beginning the third season of the **Shane Beamer** Era, are coming off an 8-5 season, including a 4-4 mark in the SEC, a one-game improvement both overall and in the SEC, from the 7-6, 3-5 ledger that was posted in Coach Beamer's first year in 2021. The 2022 season was highlighted by three wins over top-15 opponents, as the Gamecocks knocked off No. 13 Kentucky, No. 5 Tennessee and No. 7 Clemson, the final two in back-to-back weeks that wrapped up the regular season. The 2022 season also saw Carolina top Texas A&M for the first time in school history, and continue its mastery over Vanderbilt, defeating the Commodores for the 14th-consecutive time.

By winning eight games in a season for just the 15th time in 129 seasons of intercollegiate football and for the first time since winning eight in 2017, the Gamecock finished the 2022 season ranked 23rd in the country in both the final Associated Press and USA Today Coaches' polls. It marked the first time since 2013 that the Gamecocks finished the season ranked in the top-25 and just the 10th time Carolina has finished the season ranked in the final AP poll.

With 15 wins at the helm of Gamecock Football, Coach Beamer has matched the school record for wins in his first two seasons in Columbia. After winning just six games combined in the two seasons prior to Coach Beamer's arrival, coupled with arrival of the country's 16th-ranked recruiting class, it's no wonder expectations around the program have ratcheted up immensely in the 15 months since Coach Beamer was hired.

But there is still plenty of work to be done between now and September to keep that trajectory heading in the right direction. After another off-season of high-intensity workouts led by strength & conditioning coach **Luke Day** and his staff, the next step takes place on the field with 15 spring practices.

Most who follow Gamecock Football are paying attention this spring to see what the offense will look like in 2023 under the guidance of first-year offensive coordinator/quarterbacks coach **Dowell Loggains**. Loggains, who has spent the past two seasons as the tight ends coach at Arkansas, brings a wealth of experience from the NFL, where he logged stints with six different organizations over 16 years, including seven seasons as an offensive coordinator. Coach Beamer identified Loggains early in the process following the departure of Marcus Satterfield, and was able to lure him away from his alma mater, turning over the keys of an offense that showed considerable improvement in 2022 to him. The only other off-season coaching change also came on the offensive side of the ball, where **Lonnie Teasley**, who served as an interim offensive line coach in 2022, takes over that role in a full-time capacity, replacing **Greg Adkins**, who remains on staff in an analyst role.

As is the case with most teams since the advent of the transfer portal and NIL, the Carolina roster for 2023 has been revamped, and in the case of some position groups, completely overhauled.

The Gamecocks return 37 lettermen from last year's squad, 13 on offense, 20 on the defensive side of the ball, and four specialists. Among that group are 10 returning starters, four on both offense and defense, and two specialists. Coach Beamer and his staff backfilled the losses of 31 lettermen including 14 starters, with eight scholarship transfers who enrolled in January and a 24-man recruiting class, many of whom are already on campus.

While the number of returnees isn't necessarily large, several players return at key positions, headlined by quarterback **Spencer Rattler**. Rattler threw for over 3,000 yards in his first season in Columbia and got better as the season progressed, turning in his best performances in the regular-season upset wins over Tennessee and Clemson, throwing for 798 yards and eight touchdowns in those two contests. While not technically considered a returning starter, Rattler has his top receiving target in **Antwane Wells Jr**. back for another season. "Juice" was a first-team All-SEC performer in his first year with the Garnet & Black after catching 68 passes for 928 yards.

The top returners for defensive coordinator **Clayton White** are defensive tackle **Tonka Hemingway**, who had 8.0 tackles for loss and 4.0 sacks a year ago, and Freshman All-American safety **Nick Emmanwori**. The defense will be buoyed by the return of linebacker **Mohamed Kaba** and EDGE rusher **Jordan Strachan**, both of whom suffered season-ending knee injuries early in the 2022 campaign.

The Gamecock special teams were simply the best in the country in 2022 and figure to be a strength again in 2023 under the direction of **Pete Lembo**. All-American punter **Kai Kroeger** returns, as does placekicker **Mitch Jeter**, who has yet to miss a field goal in a game. Also returning are deep snapper **Hunter Rogers**, who was a 2022 all-league selection, and **Xavier Legette**, who set the school's single-season kickoff return average record last season.

The road to reach Atlanta and the SEC Championship Game will be challenging, as the Gamecocks have to navigate what has been documented as the toughest schedule in the country. The first steps in making that journey become a reality begin in the spring.

Offense

The Gamecock offense made positive strides overall in 2022, scoring over 32 points per game, nearly 10 more than the previous year, but they are looking to become a more consistent offense week-to-week. Ball security will be a focal point, as the Game-

| 2022 St | tatistics |
|-----------------|-----------|
| Scoring Offense | |
| Rushing Offense | |
| Passing Offense | |
| Total Offense | |

cocks have been at the bottom of the league in turnovers surrendered over the past two years. Much of Dowell Loggains decision to come to South Carolina hinged on the return of quarterback Spencer Rattler. Rattler is the team's lone returning captain and has next-level ability. He has plenty of targets to work with, led by All-SEC performer Antwane Wells Jr. Returnees Ahmarean Brown, Dakereon Joyner and Xavier Legette and transfer Eddie Lewis provide veteran options at wide receiver. The tight end room has been completely overhauled, with transfers Trey Knox and Joshua Simon expected to make immediate contributions. Like the tight end position, the running back room will have a new look as well. Juju McDowell is the top returner, but transfer Mario Anderson figures to compete for a starting role as he makes the jump from the Division II level. The offensive line lost a lot of leadership to graduation in long-time starters Eric Douglas, Jovaughn Gwyn and Dylan Wonnum, but several players have game experience, led by left tackle Jaylen Nichols and left guard Jakai Moore. Trai Jones, Vershon Lee and Tyshawn Wannamaker figure to get long looks as potential starters when spring ball begins. Graduate transfer interior lineman Nick Gargiulo captained the Yale team last year and could work his way into the lineup as well as he transitions to the SEC and major college football.

Defense

The Carolina defense looks to build off another year in which they were again among the SEC leaders in turnovers forced and boasted one of the league's top pass defenses, but will focus this spring on stopping the run. Defensive coordinator **Clayton**

| 2022 Statistics |
|--------------------------------|
| Scoring Defense |
| Rushing Defense 198.0 (13/117) |
| Passing Defense |
| Total Defense |
| |

White is looking forward to starting back over from a team standpoint. It's the third time White and his staff are teaching the system, so they should be able to teach it a little faster and a little more thorough. The spring will help determine who will emerge as playmakers at the linebacker and EDGE positions. The strength of the defense may be in the interior of the line where **Tonka Hemingway**, Alex Huntley, Nick Barrett and T.J. Sanders, along with JUCO defensive tackle Elijah Davis headline a talented group. Jordan Strachan and Terrell Dawkins return at the EDGE position, but both are coming off seasonending knee injuries and hope to be at full strength this fall. The linebacking corps will get a big lift in the fall when Mohamed Kaba returns. The defensive backs have some experience, as three freshmen started the bowl game, led by Freshman All-American Nick Emmanwori and DQ Smith. Marcellas Dial figures to be the top cover corner.

Special Teams

The Gamecocks boasted the top-ranked special teams units in the country last season, and the corps group returns in 2023, which bodes well for Phil Steele's 2022 Special Teams Coach of the Year **Pete Lembo**. Highlighting the returnees is All-American punter **Kai Kroeger**. Kroeger also

| 2022 Stat | istics |
|---------------------|-------------|
| Kickoff Returns | 25.1 (2/5) |
| Kick Return Defense | 17.3 (2/23) |
| Punt Returns | 16.6 (2/4) |
| Punt Return Defense | 4.6 (4/27) |
| Net Punting | 42.8 (2/7) |
| | |

was a finalist for the Mortell Award, which goes to the nation's top holder, and is a perfect 6-for-6 in his career passing the ball. Speaking of being perfect, placekicker **Mitch Jeter** connected on all 11 of his field goal attempts last season, including two from beyond 50 yards. **Xavier Legette** set the school's single-season record with a 29.4-yard average on 15 kick returns in 2022, including one that he took 100 yards to the house against Texas A&M. Punt return duties will be up for grabs, but transfer **Eddie Lewis** earned second-team All-AAC honors as a returner a Memphis last season, and should get a long look at handling those duties. Snapper **Hunter Rogers** earned All-SEC honors.

ALPHABETICAL ROSTER

| No.Name | | HT | | | Hometown (High/Last School) |
|-------------------------|------|------|-----|---------|--|
| 24 Mario Anderson | RB | 5-9 | 208 | K-SK IK | Summerville, S.C. (Stratford/ |
| 58 Markee Anderson | OL | 6.4 | 307 | FR HS | Newberry) Roebuck, S.C. (Dorman) |
| 15 Tanner Bailey | | | | | Gordo, Ala. (Gordo) |
| 13 Kajuan Banks | | 5-10 | | | Tallahassee, Fla. (Godby) |
| 93 Nick Barrett | DB | | 325 | | |
| 31 DI Black | | | | - | Goldsboro, N.C. (Eastern Wayne) |
| 30 Jace Blackshear | DB | | | | Inman, S.C. (Chapman) Hilton Head, S.C. |
| JO Jace Diacksheat | DB | 5-0 | 175 | K-IK JQ | (Hilton Head Christian Academy) |
| 89 O'Mega Blake | \//R | 6-2 | 190 | R-SO SO | Rock Hill, S.C. (South Pointe) |
| 52 Stone Blanton | LB | | 235 | | Jackson, Miss. (Madison-Ridgeland |
| 52 Stone Dianton | LD | 02 | 255 | 50 IL | Academy) |
| 10 Ahmarean Brown | W/R | 5-9 | 167 | S-SR 21 | Tampa, Fla. (Jefferson/Georgia Tech) |
| 44 Maurice Brown II | TE | | 242 | FR HS | |
| 73 Ryan Brubaker | OL | | | | Stevens, Pa. (Cocalico) |
| 45 Colin Bryant | LB | | | | Mt. Pleasant, S.C. (Wando/Alabama) |
| 43 Joseph Byrnes | DB | | | | Camden, S.C. (Camden) |
| 41 Andrew Colasurdo | LB | | | | Inman, S.C. (Chapman) |
| 20 Judge Collier | DB | | 195 | | Rock Hill, S.C. (Legion Collegiate |
| | | | | | Academy) |
| 18 Connor Cox | TE | 6-5 | 225 | FR HS | Jacksonville, Fla. (The Bolles School) |
| 11 Braden Davis | QB | | | | Middletown, Del. (Middletown) |
| 11 Elijah Davis | DT | | 285 | - | Wagener, S.C. (Wagener-Salley/ |
| , | | | | | East Mississippi C.C.) |
| 4 Terrell Dawkins | EDGE | 6-4 | 260 | R-SR SQ | Concord, N.C. (Cox Mill/NC State) |
| 12 Marcellas Dial | DB | 6-0 | 190 | R-SR 2L | Woodruff, S.C. (Woodruff/ |
| | | | | | Georgia Military) |
| 9 Luke Doty | QB | 6-1 | 205 | R-JR 2L | Myrtle Beach, S.C. (Myrtle Beach) |
| 32 Bradley Dunn | RB | 5-9 | 208 | R-JR SQ | Columbia, S.C. (Hammond School) |
| 84 Nick Elksnis | TE | 6-6 | 252 | R-SO TR | Jacksonville, Fla. (Episcopal/Florida) |
| 21 Nick Emmanwori | DB | 6-4 | 220 | SO 1L | Irmo, S.C. (Irmo) |
| 8 Emory Floyd | DB | 6-1 | 192 | R-FR SQ | Marietta, Ga. (Hillgrove) |
| 47 King-Demenian Ford | DB | 6-2 | 208 | R-JR 1L | Blythewood, S.C. (Blythewood) |
| 3 O'Donnell Fortune | DB | 6-1 | 182 | R-JR 2L | Sumter, S.C. (Sumter) |
| 76 Sidney Fugar | OL | 6-5 | 315 | R-SO TR | Waldorf, Md. (St. Thomas More |
| | | | | | Academy/Western Illinois) |
| 69 Nick Gargiulo | OL | 6-5 | 310 | GR TR | Yorktown Heights, N.Y. (Somers/Yale) |
| 4 Colten Gauthier | QB | 6-3 | 214 | R-SO SQ | Bethlehem, Ga. (Hebron Christian |
| | | | | | Academy) |
| 17 DeAngelo Gibbs | DB | | 218 | | Oxford, Ga. (Grayson/Tennessee) |
| 36 B.J. Gibson | DB | | | | Marietta, Ga. (Walton/Navy) |
| 26 Landon Grier | DB | 5-9 | 175 | R-JR SQ | Fort Lauderdale, Fla. |
| | | | | | (St. Thomas Aquinas) |
| 65 Jackson Hall | OL | | | | Honea Path, S.C. (Belton-Honea Path) |
| 26 Nathan Harris-Waynic | | | | | Sumter, S.C. (Sumter) |
| 91 Tonka Hemingway | DT | | 290 | | Conway, S.C. (Conway) |
| 75 Cason Henry | OL | | | | Marietta, Ga. (Walton) |
| 40 Alex Herrera | | | | | Columbia, S.C. (Spring Valley) |
| 50 Felix Hixon | DT | | | | Jackson, Ga. (Jackson) |
| 20 Kylic Horton | | | | | Santee, S.C. (Clarendon Hall) |
| 5 Grayson Howard | LB | | 242 | | Jacksonville, Fla. (Andrew Jackson) |
| 95 Alex Huntley | DT | | 305 | | Blythewood, S.C. (Hammond School) |
| 98 Mitch Jeter | | 5-10 | | SR 3L | |
| 10 Tyreek Johnson | | | | R-SR 2L | |
| 72 Trai Jones | OL | | | | Abbeville, S.C. (Abbeville) |
| 45 William Joyce | P | | | | Spartanburg, S.C. (Spartanburg) |
| 5 Dakereon Joyner | | | | | N. Charleston, S.C. (Fort Dorchester) |
| 32 Mohamed Kaba | LB | | | | Clinton, N.C. (Clinton) |
| 24 Jalon Kilgore | DB | 0-1 | 207 | FR HS | Eatonton, Ga. (Putnam County) |

| No | .Name | POS. | ΗT | WT | CL | EXP | Hometown (High/Last School) |
|----|----------------------|-------|------|-----|--------------|-----|--|
| 1 | Trey Knox | TE | 6-5 | 250 | GR | TR | Murfreesboro, Tenn. (Blackman/ |
| | | | | | | | Arkansas) |
| 39 | Kai Kroeger | Р | 6-4 | 220 | SR | 3L | Lake Forest, III. (Lake Forest) |
| 53 | Vershon Lee | OL | 6-4 | 310 | R-JR | 2L | Woodbridge, Va. (Freedom) |
| 17 | Xavier Legette | WR | 6-3 | 220 | S-SR | 4L | Mullins, S.C. (Mullins) |
| 42 | Daniel Lester | PK | 6-2 | 212 | R-FR | SQ | Land O' Lakes, Fla. (Sunlake) |
| 85 | Eddie Lewis | WR | 6-0 | 185 | GR | TR | Harlem, N.Y. (Mater Dei/Memphis) |
| 57 | Grayson Mains | OL | 6-5 | 298 | R-FR | SQ | Cumming, Ga. (Lambert) |
| 13 | , Payton Mangrum | WR | | | | | Greenville, S.C. (Eastside) |
| | D'Andre Martin | DT | | | | | Durham, N.C. (Life Christian Academy) |
| | Bam Martin-Scott | LB | | | | | Fort Wayne, Ind. (Snider/ |
| | Barrinaran Beote | 20 | 0 2 | | | | Dodge City C.C.) |
| 35 | Chase McCracken | RB | 5-10 | 203 | P_EP | so | Hilton Head, S.C. (Hilton Head Island) |
| | Juju McDowell | RB | | 180 | JR | | Bainbridge, Ga. (Lee County) |
| | Xzavier McLeod | DT | | 320 | FR | | Camden, S.C. (Camden) |
| | | | | | | | |
| | Reid Mikeska | TE | | 242 | FR | | Cypress, Texas (Bridgeland) |
| 25 | Dante Miller | RB | 5-9 | 200 | GR | SQ | Rockingham, N.C. (Richmond/ |
| | | | | 705 | | | Columbia) |
| | Jakai Moore | OL | | | | | Nokesville, Va. (Patriot) |
| | JonDarius Morgan | OL | | | | | Birmingham, Ala. (Huffman) |
| | Joseph Morris | WR | | | | | Camden, S.C. (Camden/N. Greenville) |
| 81 | Aaron Morton | WR | 5-8 | 177 | R-SO | SQ | Cincinnati, Ohio (Loveland) |
| 18 | Keenan Nelson Jr. | DB | 6-1 | 205 | R-FR | SQ | Philadelphia, Pa. (St. Joseph's Prep) |
| 52 | Jaylen Nichols | OL | 6-5 | 318 | S-SR | 4L | Charlotte, N.C. (Myers Park) |
| 23 | Isaiah Norris | DB | 5-11 | 185 | R-SR | SQ | Anderson, S.C. (T.L. Hanna/ |
| | | | | | | | Georgia Military) |
| 40 | Ronnie Porter | LB | 6-1 | 240 | R-SO | SQ | Columbia, S.C. (Heathwood Hall) |
| 46 | Cole Rasmussen | LS | 5-11 | 212 | R-JR | SQ | Fort Mill, S.C. (Fort Mill/Charleston So.) |
| 7 | Spencer Rattler | QB | 6-1 | 218 | R-SR | 1L | Phoenix, Ariz. (Pinnacle/Oklahoma) |
| 12 | Eriq Rice | WR | 6-1 | 200 | R-SO | SQ | Columbia, S.C. (A.C. Flora) |
| 36 | Hunter Rogers | LS | 6-1 | 200 | R-JR | 2L | Columbia, S.C. (Spring Valley) |
| 19 | Ben Rollins | WR | 5-9 | 167 | R-JR | SQ | Inman, S.C. (Chapman) |
| 82 | Landon Samson | WR | 6-0 | 187 | | | Southlake, Texas (Southlake Carroll) |
| | T.J. Sanders | DT | | | | | Marion, S.C. (Marion) |
| 16 | LaNorris Sellers | QB | | 232 | | | Florence, S.C. (South Florence) |
| | Akhnaton Shabazz | LB | | | | | Marietta, Ga. (Harrison) |
| | Zavier Short | WR | | | | | Chapin, S.C. (Chapin) |
| | Joshua Simon | TE | | 242 | | | Dalzell, S.C. (Crestwood/ |
| 0 | Joshuu Simon | | 0 1 | 212 | Giv | | Western Kentucky) |
| 1 | DQ Smith | DB | 6-1 | 210 | SO | 11 | Columbia, S.C. (Spring Valley) |
| | David Spaulding | DB | | | R-SR | | |
| 29 | David Spadidilig | DB | 0-1 | 195 | N-3N | ZL | |
| 7 | laudan Stuachan | | сг | 245 | с с р | 11 | Georgia Southern) |
| / | Jordan Strachan | EDGE | 6-5 | 245 | 2-2K | ΙL | Kingsland, Ga. (Camden County/ |
| 67 | | ~ | | 705 | | | Georgia State) |
| | Chase Sweigart | OL | | | | | Chapin, S.C. (Chapin) |
| 46 | Bryan Thomas Jr. | EDGE | 6-2 | 235 | SO | 1L | Windermere, Fla. (Foundation |
| | | | | | | | Academy) |
| | D.J. Twitty | RB | | | S-SR | SQ | Inman, S.C. (Chapman/E. Tenn. State) |
| 9 | Desmond Umeozulu | EDGE | 6-6 | 240 | FR | HS | Upper Marlboro, Md. (C.H. Flowers) |
| 80 | Lukas Vozeh | TE | 6-4 | 246 | FR | HS | Franklin Lakes, N.J. (IMG Academy) |
| 66 | Mac Walters | OL | 6-6 | 300 | R-FR | SQ | Myrtle Beach, S.C. (Myrtle Beach) |
| 62 | Tyshawn Wannamake | er OL | 6-3 | 310 | R-JR | 2L | St. Matthews, S.C. (Calhoun County) |
| 94 | Demetrius Watson | DT | 6-3 | 285 | R-FR | SQ | Charleston, S.C. (Fort Dorchester) |
| 3 | Antwane Wells Jr. | WR | 6-1 | 210 | SR | 1L | Richmond, Va. (Highland Springs/ |
| | | | | | | | James Madison) |
| 15 | Donovan Westmoreland | d LB | 6-1 | 232 | SO | 1L | Griffin, Ga. (Griffin) |
| 54 | Jamaal Whyce | DT | 6-3 | 325 | R-FR | SQ | Miami, Fla. (Florida Christian) |
| 0 | Debo Williams | LB | 6-1 | 235 | R-JR | 2L | Smyrna, Del. (Smyrna/Delaware) |
| 31 | Peyton Williams | DB | | | | | Heath, Texas (Rockwall-Heath) |
| | Jaron Willis | LB | | | | | Leesburg, Ga. (Lee County/Ole Miss) |
| | - | - | | | | | <u>.</u> |

æ

M

| No.Name | POS. | нт | wт | CL | EXP | Hometown (High/Last School) | No.Name |
|-----------------------------------|------|------|------------|--------|-----|--|---------------------------------|
| 0 Debo Williams | LB | 6-1 | 235 | R-JR | 2L | Smyrna, Del. (Smyrna/Delaware) | 30 Jace Blacksh |
| 0 Juju McDowell | RB | 5-9 | 180 | JR | 2L | Bainbridge, Ga. (Lee County) | |
| 1 Trey Knox | TE | 6-5 | 250 | GR | TR | Murfreesboro, Tenn. (Blackman/ | 31 Peyton Will |
| 1.006.11 | | 6.4 | | | | Arkansas) | 31 DJ Black |
| 1 DQ Smith | | | 210 | SO | | Columbia, S.C. (Spring Valley) | 32 Mohamed H |
| 3 Antwane Wells Jr. | WR | 6-1 | 210 | SR | IL | Richmond, Va. (Highland Springs/ | 32 Bradley Dur |
| 3 O'Donnell Fortune | | 6 1 | 102 | ם ם | 21 | James Madison) Sumter, S.C. (Sumter) | 35 Chase McCr 35 Akhnaton S |
| | | | | | | Concord, N.C. (Cox Mill/NC State) | 36 B.J. Gibson |
| 4 Colten Gauthier | | | | | | Bethlehem, Ga. (Hebron Christian | 36 Hunter Roge |
| | QD | 0.5 | 217 | N SO | 50 | Academy) | 39 Kai Kroeger |
| 5 Dakereon Joyner | WR | 6-1 | 216 | S-SR | 41 | N. Charleston, S.C. (Fort Dorchester) | 40 Alex Herrera |
| 5 Grayson Howard | LB | | | | | Jacksonville, Fla. (Andrew Jackson) | 40 Ronnie Port |
| 6 Joshua Simon | TE | | | | | Dalzell, S.C. (Crestwood/ | 41 Andrew Col |
| | | | | | | Western Kentucky) | 42 Daniel Leste |
| 7 Jordan Strachan | EDGE | 6-5 | 245 | S-SR | 1L | Kingsland, Ga. (Camden County/ | 43 Joseph Byrr |
| | | | | | | Georgia State) | 44 Maurice Bro |
| 7 Spencer Rattler | QB | 6-1 | 218 | R-SR | 1L | Phoenix, Ariz. (Pinnacle/Oklahoma) | 45 Colin Bryant |
| 8 Emory Floyd | DB | 6-1 | 192 | R-FR | SQ | Marietta, Ga. (Hillgrove) | 45 William Joy |
| 9 Luke Doty | QB | 6-1 | 205 | R-JR | 2L | Myrtle Beach, S.C. (Myrtle Beach) | 46 Cole Rasmu |
| 9 Desmond Umeozulu | EDGE | 6-6 | 240 | FR | HS | Upper Marlboro, Md. (C.H. Flowers) | 46 Bryan Thom |
| 10 Ahmarean Brown | WR | 5-9 | 167 | S-SR | 2L | Tampa, Fla. (Jefferson/Georgia Tech) | |
| 10 Tyreek Johnson | edge | 6-3 | 270 | R-SR | 2L | Sumter, S.C. (Lakewood) | 47 King-Demer |
| 11 Elijah Davis | DT | 6-3 | 285 | JR | JC | Wagener, S.C. (Wagener-Salley/ | 50 Felix Hixon |
| | | | | | | East Mississippi C.C.) | 52 Jaylen Nich |
| 11 Braden Davis | QB | 6-5 | 202 | R-FR | SQ | Middletown, Del. (Middletown) | 52 Stone Blante |
| 12 Marcellas Dial | DB | 6-0 | 190 | R-SR | 2L | Woodruff, S.C. (Woodruff/ | |
| | | | | | | Georgia Military) | 53 Vershon Lee |
| 12 Eriq Rice | WR | 6-1 | 200 | R-SO | SQ | Columbia, S.C. (A.C. Flora) | 54 Jamaal Why |
| 13 Payton Mangrum | WR | 6-0 | 200 | R-JR | 2L | Greenville, S.C. (Eastside) | 55 Jakai Moore |
| 13 Kajuan Banks | DB | 5-10 | 187 | SO | 1L | Tallahassee, Fla. (Godby) | 57 Grayson Ma |
| 14 Jaron Willis | LB | | | | | Leesburg, Ga. (Lee County/Ole Miss) | 58 Markee And |
| 15 Donovan Westmoreland | | | | | | Griffin, Ga. (Griffin) | 62 Tyshawn Wa |
| 15 Tanner Bailey | | | | | | Gordo, Ala. (Gordo) | 64 JonDarius N |
| 16 LaNorris Sellers | | | 232 | | | Florence, S.C. (South Florence) | 64 Xzavier McL |
| 17 Xavier Legette | | | | | | Mullins, S.C. (Mullins) | 65 Jackson Hal |
| 17 DeAngelo Gibbs | DB | | | | | Oxford, Ga. (Grayson/Tennessee) | 66 Mac Walters |
| 18 Keenan Nelson Jr. | DB | | | | | Philadelphia, Pa. (St. Joseph's Prep) | 67 Chase Sweig |
| 18 Connor Cox | TE | | | | | Jacksonville, Fla. (The Bolles School) | 69 Nick Gargiul |
| 19 Ben Rollins 20 Kylic Horton | | | | | | Inman, S.C. (Chapman) | 72 Trai Jones |
| , | | | 208 195 | | | Santee, S.C. (Clarendon Hall) | 73 Ryan Brubal |
| 20 Judge Collier | DB | 0-1 | 195 | FK | ΠЗ | Rock Hill, S.C. (Legion Collegiate Academy) | 75 Cason Henr 76 Sidney Fuga |
| 21 Nick Emmanwori | DB | 6-4 | 220 | SO | 11 | Irmo, S.C. (Irmo) | 70 Sidney i uga |
| 22 Bam Martin-Scott | LB | | | | | Fort Wayne, Ind. (Snider/ | 80 Lukas Vozeł |
| | 20 | 02 | 227 | IN SIX | | Dodge City C.C.) | 81 Aaron Morte |
| 22 Zavier Short | WR | 6-2 | 220 | R-FR | so | Chapin, S.C. (Chapin) | 82 Landon Sam |
| 23 Isaiah Norris | | | | | | Anderson, S.C. (T.L. Hanna/ | 84 Nick Elksnis |
| | | | | | | Georgia Military) | 85 Eddie Lewis |
| 24 Mario Anderson | RB | 5-9 | 208 | R-SR | TR | Summerville, S.C. (Stratford/ | 86 Reid Mikesk |
| | | | | | | Newberry) | 87 Joseph Mor |
| 24 Jalon Kilgore | DB | 6-1 | 207 | FR | HS | Eatonton, Ga. (Putnam County) | 89 O'Mega Blak |
| 25 Dante Miller | RB | | 200 | | | Rockingham, N.C. (Richmond/ | 90 T.J. Sanders |
| | - | - | | | ì | Columbia) | 91 Tonka Hemi |
| 26 Landon Grier | DB | 5-9 | 175 | R-JR | SQ | Fort Lauderdale, Fla. | 93 Nick Barrett |
| | | | | | | (St. Thomas Aquinas) | 94 Demetrius \ |
| 26 Nathan Harris-Waynicl | < RB | 5-10 | 205 | R-SO | SQ | | 95 Alex Huntle |
| 27 D.J. Twitty | | | | | | Inman, S.C. (Chapman/E. Tenn. State) | 98 Mitch Jeter |
| 29 David Spaulding | | | | | | Riceboro, Ga. (Bradwell Institute/ | 99 D'Andre Ma |
| | | | | | | Georgia Southern) | |
| | | | | | | | |

NUMERICAL ROSTER

| ١o | .Name | POS. | нт | wт | CL | EXP | Hometown (High/Last School) |
|----|-----------------------------------|----------|------|-----|------|-----|---|
| 50 | Jace Blackshear | DB | 5-8 | 175 | R-FR | SQ | Hilton Head, S.C. |
| | | | | | | | (Hilton Head Christian Academy) |
| 51 | Peyton Williams | DB | 6-0 | 205 | R-FR | SQ | Heath, Texas (Rockwall-Heath) |
| 51 | DJ Black | WR | 6-1 | 195 | R-FR | SQ | Inman, S.C. (Chapman) |
| 52 | Mohamed Kaba | LB | 6-2 | 235 | R-JR | 2L | Clinton, N.C. (Clinton) |
| 2 | Bradley Dunn | RB | 5-9 | 208 | R-JR | SQ | Columbia, S.C. (Hammond School) |
| 5 | Chase McCracken | RB | 5-10 | 203 | R-FR | SQ | Hilton Head, S.C. (Hilton Head Island) |
| | Akhnaton Shabazz | LB | 6-0 | 212 | R-FR | SQ | Marietta, Ga. (Harrison) |
| | B.J. Gibson | DB | | | | | Marietta, Ga. (Walton/Navy) |
| | Hunter Rogers | LS | | | | | Columbia, S.C. (Spring Valley) |
| | Kai Kroeger | Р | | | | | Lake Forest, III. (Lake Forest) |
| | Alex Herrera | | | | | | Columbia, S.C. (Spring Valley) |
| | Ronnie Porter | LB | | | | | Columbia, S.C. (Heathwood Hall) |
| | Andrew Colasurdo Daniel Lester | LB PK | | | | | Inman, S.C. (Chapman) |
| | Joseph Byrnes | DB | | | | | Land O' Lakes, Fla. (Sunlake) Camden, S.C. (Camden) |
| | Maurice Brown II | TE | | | | | Upper Marlboro, Md. (C.H. Flowers) |
| | Colin Bryant | LB | | | | | Mt. Pleasant, S.C. (Wando/Alabama) |
| | William Joyce | Р | | | | | Spartanburg, S.C. (Spartanburg) |
| | Cole Rasmussen | | | | | | Fort Mill, S.C. (Fort Mill/Charleston So.) |
| | | | | | | | Windermere, Fla. (Foundation |
| | , | | | | | | Academy) |
| 17 | King-Demenian Ford | DB | 6-2 | 208 | R-JR | 1L | Blythewood, S.C. (Blythewood) |
| 0 | Felix Hixon | DT | | | | | Jackson, Ga. (Jackson) |
| 2 | Jaylen Nichols | OL | 6-5 | 318 | S-SR | 4L | Charlotte, N.C. (Myers Park) |
| 2 | Stone Blanton | LB | 6-2 | 235 | SO | 1L | Jackson, Miss. (Madison-Ridgeland |
| | | | | | | | Academy) |
| 3 | Vershon Lee | OL | 6-4 | 310 | R-JR | 2L | Woodbridge, Va. (Freedom) |
| 4 | Jamaal Whyce | DT | 6-3 | 325 | R-FR | SQ | Miami, Fla. (Florida Christian) |
| 5 | Jakai Moore | OL | 6-6 | 305 | R-SR | 3L | Nokesville, Va. (Patriot) |
| 7 | Grayson Mains | OL | 6-5 | 298 | R-FR | SQ | Cumming, Ga. (Lambert) |
| 8 | Markee Anderson | OL | 6-4 | 307 | FR | HS | Roebuck, S.C. (Dorman) |
| | | r OL | | | | | St. Matthews, S.C. (Calhoun County) |
| | JonDarius Morgan | OL | | | | | Birmingham, Ala. (Huffman) |
| | Xzavier McLeod | DT | 6-5 | | | | Camden, S.C. (Camden) |
| | Jackson Hall | OL | | | | | Honea Path, S.C. (Belton-Honea Path) |
| | Mac Walters | OL | | | | | Myrtle Beach, S.C. (Myrtle Beach) |
| | Chase Sweigart | OL | | | | | Chapin, S.C. (Chapin) |
| | Nick Gargiulo Trai Jones | OL OL | | 310 | GR | | Yorktown Heights, N.Y. (Somers/Yale) Abbeville, S.C. (Abbeville) |
| | Ryan Brubaker | OL | | | | | Stevens, Pa. (Cocalico) |
| | Cason Henry | OL | | | | | Marietta, Ga. (Walton) |
| | Sidney Fugar | OL | | | | | Waldorf, Md. (St. Thomas More |
| | | | | | | | Academy/Western Illinois) |
| 0 | Lukas Vozeh | TE | 6-4 | 246 | FR | HS | Franklin Lakes, N.J. (IMG Academy) |
| 1 | Aaron Morton | WR | 5-8 | 177 | | | Cincinnati, Ohio (Loveland) |
| | Landon Samson | WR | 6-0 | 187 | R-FR | SQ | Southlake, Texas (Southlake Carroll) |
| 4 | Nick Elksnis | TE | 6-6 | 252 | R-SO | TR | Jacksonville, Fla. (Episcopal/Florida) |
| 5 | Eddie Lewis | WR | 6-0 | 185 | GR | TR | Harlem, N.Y. (Mater Dei/Memphis) |
| 6 | Reid Mikeska | TE | 6-6 | 242 | FR | HS | Cypress, Texas (Bridgeland) |
| 7 | Joseph Morris | WR | 6-0 | 192 | R-SO | SQ | Camden, S.C. (Camden/N. Greenville) |
| 9 | O'Mega Blake | WR | 6-2 | 190 | R-SO | SQ | Rock Hill, S.C. (South Pointe) |
| 0 | T.J. Sanders | DT | 6-5 | 300 | R-SO | 1L | Marion, S.C. (Marion) |
| 1 | Tonka Hemingway | DT | 6-3 | 290 | SR | 3L | Conway, S.C. (Conway) |
| 3 | Nick Barrett | DT | 6-3 | 325 | JR | 2L | Goldsboro, N.C. (Eastern Wayne) |
| 4 | Demetrius Watson | DT | 6-3 | 285 | R-FR | SQ | Charleston, S.C. (Fort Dorchester) |
| | Alex Huntley | DT | | | R-JR | | Blythewood, S.C. (Hammond School) |
| | Mitch Jeter | | 5-10 | | SR | | Salisbury, N.C. (Cannon School) |
| 9 | D'Andre Martin | DT | 6-4 | 305 | R-FR | SQ | Durham, N.C. (Life Christian Academy) |

2023 SOUTH CAROLINA SPRING FOOTBALL MEDIA GUIDE

Offense

| WR | 10 5 17 3 13 19 89 87 81 12 31 | O'Mega Blake Joseph Morris Aaron Morton Eriq Rice DJ Black Kylic Horton | $\begin{array}{c} 6-0\\ 5-9\\ 6-1\\ 6-0\\ 5-9\\ 6-2\\ 6-0\\ 5-8\\ 6-1\\ 6-1\\ 6-1\\ 6-4\\ 6-0\\ 6-2 \end{array}$ | 185 167 216 220 210 167 190 192 177 200 195 208 187 220 | GR S-SR S-SR S-SR R-JR R-SO R-SO R-SO R-SO R-SO R-FR R-FR R-FR R-FR | TR 2L 4L 1L 2L SQ SQ SQ SQ SQ SQ SQ SQ SQ SQ | Harlem, N.Y. Tampa, Fla. North Charleston, S.C. Mullins, S.C. Richmond, Va. Greenville, S.C. Inman, S.C. Rock Hill, S.C. Camden, S.C. Cincinnati, Ohio Columbia, S.C. Inman, S.C. Santee, S.C. Southlake, Texas Chapin, S.C. |
|----|--|--|---|--|--|--|--|
| TE | | Trey Knox Joshua Simon Nick Elksnis Maurice Brown II Connor Cox Reid Mikeska Lukas Vozeh | 6-5 6-4 6-6 6-4 6-5 6-5 6-4 | 250 242 252 242 225 242 242 242 246 | GR GR R-SO FR FR FR FR | TR TR HS HS HS HS | Murfreesboro, Tenn. Dalzell, S.C. Jacksonville, Fla. Upper Marlboro, Md. Jacksonville, Fla. Cypress, Texas Franklin Lakes, N.J. |
| OL | 76 64 73 75 65 57 | Jaylen Nichols Nick Gargiulo Jakai Moore Trai Jones Vershon Lee Tyshawn Wannamaker Sidney Fugar JonDarius Morgan Ryan Brubaker Cason Henry Jackson Hall Grayson Mains Mac Walters Chase Sweigert Markee Anderson | 6-5 6-6 6-2 6-4 6-3 6-5 6-6 6-6 6-5 6-6 6-6 6-6 6-6 6-6 6-6 6-6 6-6 6-6 6-6 6-5 6-5 6-5 6-5 6-6 6-5 6-6 6-5 6-6 6-5 6-6 6-5 6-6 6-5 6-6 6-6 6-5 6-6 6-6 6-6 6-5 6-6 7 7 7 7 7 7 7 7 | 318 310 305 310 310 310 315 312 305 300 298 300 305 307 | S-SR GR R-SR R-JR R-JR R-JR R-SO R-FR R-FR R-FR R-FR R-FR R-FR R-FR FR | 4L TR 3L 2L 2L TR SQ SQ SQ SQ SQ SQ SQ HS | Charlotte, N.C. Yorktown Heights, N.Y. Nokesville, Va. Abbeville, S.C. Woodbridge, Va. St. Matthews, S.C. Waldorf, Md. Birmingham, Ala. Stevens, Pa. Marietta, Ga. Honea Path, S.C. Cumming, Ga. Myrtle Beach, S.C. Chapin, S.C. Roebuck, S.C. |
| QB | 7 9 4 15 11 16 | Spencer Rattler Luke Doty Colten Gauthier Tanner Bailey Braden Davis LaNorris Sellers | 6-1 6-3 6-1 6-5 6-3 | 218 205 214 200 202 232 | R-SR R-JR R-SO R-FR R-FR FR | 1L 2L SQ SQ SQ HS | Phoenix, Ariz. Myrtle Beach, S.C. Bethlehem, Ga. Gordo, Ala. Middletown, Del. Florence, S.C. |
| RB | 32 0 26 | Dante Miller D.J. Twitty Mario Anderson Bradley Dunn Juju McDowell Nathan Harris-Waynick Chase McCracken | 5-9 6-0 5-9 5-9 5-9 5-10 5-10 | | GR S-SR R-SR R-JR JR R-SO R-FR | SQ SQ TR SQ 2L SQ SQ | Rockingham, N.C. Inman, S.C. Summerville, S.C. Columbia, S.C. Leesburg, Ga. Sumter, S.C. Hilton Head, S.C. |

| | | De | efe | nse | 9 | | |
|------|--|--|--|--|--|--|--|
| DT | 91 95 93 11 90 50 99 94 54 64 | Elijah Davis T.J. Sanders Felix Hixon D'Andre Martin | 6-3 6-4 6-3 6-5 6-3 6-4 6-3 6-3 6-5 | 290 305 325 285 300 305 305 285 325 320 | SR R-JR JR R-SO R-FR R-FR R-FR R-FR FR | 3L 2L JC 1L SQ SQ SQ SQ HS | Conway, S.C. Blythewood, S.C. Goldsboro, N.C. Wagener, S.C. Marion, S.C. Jackson, Ga. Durham, N.C. Charleston, S.C. Miami, Fla. Camden, S.C. |
| EDGE | 7 4 10 46 9 | Jordan Strachan Terrell Dawkins Tyreek Johnson Bryan Thomas Jr. Desmond Umeozulu | 6-5 6-4 6-3 6-2 6-6 | 245 260 270 235 240 | S-SR R-SR R-SR SO FR | 1L SQ 2L 1L HS | Kingsland, Ga. Concord, N.C. Sumter, S.C. Windermere, Fla. Upper Marlboro, Md. |
| LB | 22 32 45 41 40 52 15 35 14 5 | | 6-2 6-1 6-3 6-1 6-1 6-2 6-1 6-0 6-2 6-4 | 227 235 235 240 240 235 232 212 235 242 | R-SR R-JR R-SO R-SO SO SO R-FR R-FR FR | SQ 1L 1L | Fort Wayne, Ind. Clinton, N.C. Smyrna, Del. Mount Pleasant, S.C. Inman, S.C. Columbia, S.C. Jackson, Miss. Griffin, Ga. Marietta, Ga. Leesburg, Ga. Jacksonville, Fla. |
| DB | | King-Demenian Ford O'Donnell Fortune Landon Grier Joseph Byrnes Kajuan Banks | $\begin{array}{c} 6\text{-1} \\ 6\text{-0} \\ 5\text{-11} \\ 6\text{-1} \\ 6\text{-1} \\ 6\text{-2} \\ 6\text{-1} \\ 5\text{-9} \\ 6\text{-0} \\ 6\text{-1} \\ 6\text{-1} \\ 6\text{-1} \\ 6\text{-1} \\ 6\text{-1} \\ 6\text{-1} \end{array}$ | 218 190 218 185 195 208 182 175 194 187 220 210 175 192 205 205 195 207 | GR R-SR R-SR R-SR R-JR R-SO SO SO R-FR R-FR R-FR R-FR R-FR FR | SQ 1L 1L SQ SQ SQ | Oxford, Ga. Woodruff, S.C. Marietta, Ga. Anderson, S.C. Riceboro, Ga. Blythewood, S.C. Sumter, S.C. Fort Lauderdale, Fla. Camden, S.C. Tallahassee, Fla. Irmo, S.C. Columbia, S.C. Hilton Head, S.C. Marietta, Ga. Philadelphia, Pa. Heath, Texas Rock Hill, S.C. Eatonton, Ga. |

| | | Sp | ecialists | oecialists | | | | | | |
|---------------|----|---|--|--------------------|------|--|--|--|--|--|
| | PK | 40 Alex Herrera98 Mitch Jeter42 Daniel Lester | 6-0 190 R-SR 2L Columbia, S.C. 5-10 197 SR 3L Salisbury, N.C. 6-2 212 R-FR SQ Land O Lakes, Fla. | 197 SR 3L Salisbur | Fla. | | | | | |
| or 1- | Ρ | 40 Alex Herrera 39 Kai Kroeger 45 William Joyce | 6-0 190 R-SR 2L Columbia, S.C. 6-4 220 SR 3L Lake Forest, Ill. 6-3 215 R-SO SQ Spartanburg, S.C. | 220 SR 3L Lake Fo | | | | | | |
| e ar ic | LS | 46 Cole Rasmussen 36 Hunter Rogers | 5-11 212 R-JR SQ Fort Mill, S.C. 6-1 200 R-JR 2L Columbia, S.C. | | | | | | | |

CLASS DISTINCTION: Since the NCAA awarded an extra year for anyone on the 2020 roster due to COVID-19, the SEC student-athlete classification subgroup recommended that schools advance student-athletes forward on their rosters as usual, adding a year on at the end of their eligibility. This more closely mirrors academic progress and is also consistent with criteria for a number of awards. Advancing a student-athlete also includes advancing him to the designation of redshirt freshman redshirt sophomore, etc.

| | 2023 Signing Class | | | | | | | | |
|-------------------|--------------------|------|-----|----|--|--|--|--|--|
| NAME | POS | HT | WT | CL | HOMETOWN (HIGH/LAST SCHOOL) | | | | |
| CJ Adams | WR | 6-2 | 210 | FR | Mableton, Ga. (Pebblebrook) | | | | |
| Markee Anderson* | OL | 6-4 | 307 | FR | Roebuck, S.C. (Dorman) | | | | |
| Tosin Babalade | OL | 6-5 | 320 | FR | Hyattsville, Md. (DeMatha Catholic) | | | | |
| Trovon Baugh | OL | 6-4 | 315 | FR | Atlanta, Ga. (Pace Academy) | | | | |
| Djay Braswell | RB | 5-11 | 200 | FR | Sandersville, Ga. (Washington County) | | | | |
| Elijah Caldwell | WR | 6-1 | 190 | FR | Rock Hill, S.C. (Northwestern) | | | | |
| Judge Collier* | DB | 6-1 | 195 | FR | Rock Hill, S.C. (Legion Collegiate Academy) | | | | |
| Connor Cox* | TE | 6-5 | 225 | FR | Jacksonville, Fla. (The Bolles School) | | | | |
| Elijah Davis* | DL | 6-3 | 285 | JR | Wagener, S.C. (Wagener-Salley/East Mississippi C.C.) | | | | |
| Nyckoles Harbor | ATH | 6-5 | 230 | FR | Washington, D.C. (Archbishop Carroll) | | | | |
| Kelton Henderson | WR | 6-0 | 175 | FR | Lehigh Acres, Fla. (Lehigh Senior) | | | | |
| Grayson Howard* | LB | 6-4 | 242 | FR | Jacksonville, Fla. (Andrew Jackson) | | | | |
| Jalon Kilgore* | DB | 6-1 | 207 | FR | Eatonton, Ga. (Putnam County) | | | | |
| Xzavier McLeod* | DL | 6-5 | 320 | FR | Camden, S.C. (Camden) | | | | |
| Reid Mikeska* | TE | 6-6 | 242 | FR | Cypress, Texas (Bridgeland) | | | | |
| Monteque Rhames* | EDGE | 6-5 | 240 | FR | Sumter, S.C. (Manning) | | | | |
| Tyshawn Russell | WR | 6-0 | 170 | FR | Harrisburg, Pa. (Bishop McDevitt) | | | | |
| Kamron Sandlin | TE | 6-3 | 220 | FR | Anniston, Ala. (Anniston) | | | | |
| Zahbari Sandy | DB | 6-2 | 200 | FR | Washington, D.C. (St. John's College) | | | | |
| LaNorris Sellers* | QB | 6-3 | 232 | FR | Florence, S.C. (South Florence) | | | | |
| Jatavius Shivers | OL | 6-6 | 295 | FR | Villa Rice, Ga. (Villa Rica) | | | | |
| Vicari Swain | DB | 6-1 | 185 | FR | Carrollton, Ga. (Central) | | | | |
| Desmond Umeozulu* | EDGE | 6-6 | 240 | FR | Upper Marlboro, Md. (C.H. Flowers) | | | | |
| Cam Upshaw* | DB | 6-1 | 190 | FR | Perry, Fla. (Taylor County) | | | | |

*Enrolled in January 2023

2023 "Super" Seniors

| NAME | POS | HT | wт | VL | HOMETOWN (HIGH/LAST SCHOOL) |
|-----------------|------|-----|-----|----|--|
| Ahmarean Brown | WR | 5-9 | 167 | 2L | Tampa, Fla. (Jefferson/Georgia Tech) |
| Nick Gargiulo | OL | 6-5 | 310 | TR | Yorktown Heights, N.Y. (Somers/Yale) |
| DeAngelo Gibbs | DB | 6-1 | 218 | TR | Oxford, Ga. (Grayson/Tennessee) |
| Dakereon Joyner | WR | 6-1 | 216 | 4L | North Charleston, S.C. (Fort Dorchester) |
| Trey Knox | TE | 6-5 | 250 | TR | Murfreesboro, Tenn. (Blackman/Arkansas) |
| Xavier Legette | WR | 6-3 | 220 | 4L | Mullins, S.C. (Mullins) |
| Eddie Lewis | WR | 6-0 | 185 | TR | Harlem, N.Y. (Mater Dei/Memphis) |
| Dante Miller | RB | 5-9 | 200 | SQ | Rockingham, N.C. (Richmond/Columbia) |
| Jaylen Nichols | OL | 6-5 | 318 | 4L | Charlotte, N.C. (Myers Park) |
| Jordan Strachan | EDGE | 6-5 | 245 | 1L | Kingsland, Ga. (Camden County/Georgia State) |
| D.J. Twitty | RB | 6-0 | 228 | SQ | Inman, S.C. (Chapman/East Tennessee State) |

2023 Spring Scholarship Transfers

| NAME | POS | HT | wт | CL | HOMETOWN (HIGH/LAST SCHOOL) |
|----------------|-----|-----|-----|------|---|
| Mario Anderson | RB | 5-9 | 208 | R-SR | Summerville, S.C. (Stratford/Newberry) |
| Nick Elksnis | TE | 6-6 | 252 | R-SO | Jacksonville, Fla. (Espiscopol/Florida) |
| Sidney Fugar | OL | 6-5 | 315 | R-SO | Waldorf, Md. (St. Thomas More Academy/Western Illinois) |
| Nick Gargiulo | OL | 6-5 | 310 | GR | Yorktown Heights, N.Y. (Somers/Yale) |
| Trey Knox | TE | 6-5 | 250 | GR | Murfreesboro, Tenn. (Blackman/Arkansas) |
| Eddie Lewis | WR | 6-0 | 185 | GR | Harlem, N.Y. (Mater Dei/Memphis) |
| Joshua Simon | TE | 6-4 | 242 | GR | Dalzell, S.C. (Crestwood/Western Kentucky) |
| Jaron Willis | LB | 6-2 | 235 | R-FR | Leesburg, Ga. (Lee County/Ole Miss) |

2023 Spring Walk-On Newcomers

| NAME | POS | нт | WT | CL | HOMETOWN (HIGH/LAST SCHOOL) |
|------------------|-----|-----|-----|----|------------------------------------|
| Maurice Brown II | TE | 6-4 | 242 | FR | Upper Marlboro, Md. (C.H. Flowers) |
| DeAngelo Gibbs | DB | 6-1 | 218 | GR | Oxford, Ga. (Grayson/Tennessee) |
| Lukas Vozeh | TE | 6-4 | 246 | FR | Franklin Lakes, N.J. (IMG Academy) |

Starters Returning (10)

Offense (4): WR Xavier Legette, LG Jakai Moore, LT Jaylen Nichols, QB Spencer Rattler.

Defense (4): CB Marcellas Dial, S Nick Emmanwori, DT Tonka Hemingway, S DQ Smith.

Specialists (2): PK Mitch Jeter, P Kai Kroeger.

Starters Lost (14)

Offense (7): TE Nate Adkins, WR Jalen Brooks, OC Eric Douglas, RG Jovaughn Gwyn, RB Marshawn Lloyd, TE Austin Stogner, RT Dylan Wonnum.

Defense (7): EDGE Jordan Burch, EDGE Gilber Edmond, LB Sherrod Greene, LB Brad Johnson, DT Zacch Pickens, CB Darius Rush, CB Cam Smith.

Specialists (0): None.

Lettermen Returning (37)

Offense (13): Ahmarean Brown, Luke Doty*, Trai Jones, Dakereon Joyner, Vershon Lee, Xavier Legette, Payton Mangrum, Juju McDowell, Jakai Moore, Jaylen Nichols, Spencer Rattler, Tyshawn Wannamaker, Antwane Wells Jr.

Defense (20): Kajuan Banks, Nick Barrett, Stone Blanton, Marcellas Dial, Nick Emmanwori, King-Demenian Ford, O'Donnell Fortune, B.J. Gibson, Tonka Hemingway, Alex Huntley, Tyreek Johnson, Mohamed Kaba*, Bam Martin-Scott, T.J. Sanders, DQ Smith, David Spaulding, Jordan Strachan*, Bryan Thomas Jr., Donovan Westmoreland, Debo Williams.

Specialists (4): Alex Herrera, Mitch Jeter, Kai Kroeger, Hunter Rogers.

Lettermen Lost (31)

Offense (16): Nate Adkins, Rashad Amos, Christian Beal-Smith, Jaheim Bell, Jalen Brooks, Wyatt Campbell, Lovasea Carroll, Eric Douglas, Jovaughn Gwyn, Traevon Kenion, MarShawn Lloyd, Hank Manos, Austin Stogner, Chad Terrell*, Josh Vann, Dylan Wonnum.

Defense (14): Jordan Burch, Gilber Edmond, Hot Rod Fitten*, Sherrod Greene, Brad Johnson, Zacch Pickens, Devonni Reed, R.J. Roderick*, Tyrese Ross, Darius Rush, Rick Sandidge*, Cam Smith, Darryle Ware, M.J. Webb.

Specialists (1): Matthew Bailey.

*Did not letter in 2022 but lettered in a previous season.

South Carolina Spring Practice Calendar

| SUNDAY | MONDAY | TUESDAY | WEDNESDAY | THURSDAY | FRIDAY | SATURDAY |
|---------|--|---|--|--|---|---|
| MARCH 5 | 6 | 7 | ⁸ - Spring Break - | 9 | 10 | 11 |
| 12 | 13 Pro Timing Day Noon | 14 Practice #1 - 9:20 Open Periods 1-6 Beamer PC - 12:30 | 15 Loggains/White/ Lembo PC - TBD | 16 Practice #2 - 9:20 | 17 | 18 Practice #3 9:10 am |
| 19 | 20 Offensive Players Press Conference TBD | 21 Practice #4 - 9:10 Beamer PC - 12:30 | 22 Defensive Players Press Conference TBD | 23 Practice #5 - 9:10 Open Periods 1-6 Stepp/Gray PC Noon | 24 | 25 Practice #6 - 11:20 High School Coaches Clinic |
| 26 | 27 Offensive Players Press Conference TBD | 28 Practice #7 - 9:10 Beamer PC - 12:30 | 29 Defensive Players Press Conference TBD | 30 Practice #8 - 9:10 Open Periods 1-6 Teasley/Lindsey/ Wright PC - Noon | 31 | APR 1 Practice #9 Scrimmage 9:30 am Ladies' Clinic |
| 2 | 3 Offensive Players Press Conference TBD | 4 Practice #10 - 9:10 Open Periods 1-6 Beamer PC - 12:30 | 5 Defensive Players Press Conference TBD | 6 Practice #11 - 9:10 Hardesty/Lucas PC Noon | 7 | 8 |
| 9 | 10 Offensive Players Press Conference TBD | 11 Practice #12 9:30 am Open Periods 1-5 Beamer PC - 12:30 | 12 Defensive Players Press Conference TBD | 13 Practice #13 9:10 am Loggains/White/ Lembo PC - Noon Carolina Calls - 6 | 14 Practice #14 9:10 am Open Periods 1-5 | 15 Garnet & Black Spring Game 7 pm |

All Dates and Times Subject To Change

SPRING NOTEBOOK



QUICKLY: Year three of the Shane Beamer Era at South Carolina gets underway with the start of spring drills on Tuesday, March 14. The Gamecocks are scheduled to practice 15 times during the spring. The team will generally practice on Tuesdays, Thursdays and Saturday for five-straight weeks, culminating with the annual Garnet & Black Spring Game on Saturday, April 15.

WE'RE TALKIN' ABOUT PRACTICE: Most practices will be held at the football practice fields, located at the west end of Gamecock Park adjacent to the Long Family Football Operations Center, or in the Jerri and Steve Spurrier indoor practice facility. All practices are scheduled for mornings, generally in the 9 o'clock hour.

SNEAK PEEK: Regularly-credentialed members of the media will have an opportunity to watch the first several periods of practice on Tuesday, March 14 (periods 1-6), Thursday, March 23 (1-6), Thursday, March 30 (1-6), Tuesday, April 4 (1-6), Tuesday, April 11 (1-5) and Friday, April 14 (1-5). No live streaming will be allowed during this time. Media will be asked to stay on the south end of the practice fields, near the indoor facility.

THE HEAD COACH SPEAKS: Head coach Shane Beamer will hold a press conference on each Tuesday during spring drills, beginning March 14 and continuing through April 11. The press conference will take place in the defensive team/media room, located on the second floor of the Long Family Football Operations Center beginning at 12:30 pm. Coach Beamer's press conferences will be streamed live on the official website of South Carolina Athletics, GamecocksOnline.com.

COORDINATING THE COORDINATORS: Offensive coordinator **Dowell Loggains**, defensive coordinator **Clayton White** and special teams coordinator **Pete Lembo** will meet with the media on Wednesday, March 15, and again on Thursday, April 13.

THURSDAYS WITH POSITION COACHES: The remaining seven position coaches will each be made available to the media once during spring ball. Wide receivers coach Justin Stepp and defensive backs coach Torrian Gray will be available on Thursday, March 23. Offensive line coach Lonnie Teasley, defensive line coach Jimmy Lindsey and tight ends coach Jody Wright will be available on Thursday, March 30. Running backs coach Montario Hardesty and outside linebackers/defensive ends coach Sterling Lucas are scheduled for Thursday, April 6. The three opportunities are set to begin at noon.

WHAT ABOUT THE PLAYERS?: Offensive players will be available to meet with the media on Monday, March 20, Monday, March 27, Monday, April 3, and Monday, April 10. Defensive players will be available on Wednesday, March 22, Wednesday, March 29, Wednesday, April 5, and Wednesday, April 12. Requests must be submitted to Steve Fink no less than two business days in advance of the media availability. We will attempt to fulfill every request. However, please be aware that there is a finite amount of time to conduct the interviews and some players will have conflicts.

PUBLIC VIEWING: All spring practices are closed to the general public with the exception of the Garnet & Black Spring Game.

THE SPRING GAME: The annual Garnet & Black Spring Game is scheduled for Saturday, April 15. Game time is set for 7 pm ET at Williams-Brice Stadium. Admission to the game is free.

BIG GAMECOCK WEEKEND: "Big Gamecock Weekend is set for April 14-16. It kicks off on Friday, April 14, when the Carolina softball team opens its series vs. Texas A&M at Carolina Softball Stadium at Beckham Field. They will also host the Aggies on Saturday at 2 p.m. and Sunday at 1 p.m. The Gamecock beach volleyball team will host four matches as part of the Palmetto Invitational, with two matches on Friday at 11 am and 5:30 pm, and two on Saturday at 1 pm and 5 pm. In addition to the annual Garnet & Black Spring Football Game, highlights of the weekend include the Cocky Trot 5K & Fun Run, a pre-game concert by Gamecock alum Patrick Davis & His Midnight Choir and guests in Gamecock Village, and a post-game fireworks and light show at Williams-Brice Stadium.

PRO TIMING DAY: South Carolina will hold its annual Pro Timing Day on Monday, March 13. The event will begin in the weight room at the football ops facility beginning at approximately noon before moving to the Jerri and Steve Spurrier indoor practice facility. Media will be able to observe the on-field portion of the workout. Selected players will be made available to the media as their schedule permits. Pro Day is closed to the general public.

COMBINE INVITES: Five Gamecocks were invited to the 2023 NFL Combine. Those players include wide receiver **Jalen Brooks**, offensive guard **Jovaughn Gwyn**, defensive tackle **Zacch Pickens**, defensive back **Darius Rush** and defensive back **Cam Smith**.

CAROLINA CALLS: Todd Ellis will host "Carolina Calls with Shane Beamer" on Thursday, April 13. The hour-long show airs live from Backstreets Grill, located at 2400 Devine Street in Columbia, on the flagship station of the Gamecocks, WNKT-FM (107.5) and over the internet at GamecocksOn-line.com, beginning at 6 pm.

HIGH SCHOOL COACHES CLINIC: The Third Annual Shane Beamer Football Coaches Clinic, hosted by Head Coach Shane Beamer and the South Carolina Football Coaching Staff, will take place March 24-25. During the clinic, attendees will be able to interact with the Gamecock coaching staff, learn from championship winning coaches, and talk a little football while enjoying great food and fellowship! Attendees will also be able to join the South Carolina Coaching Staff on the field for practice to observe demonstrations, drills and practice format. The entire staff including Directors of Strength & Conditioning, Operations, Recruiting, Nutrition, Sports Medicine and Player Development will be available to answer any questions about our program.

LADIES' CLINIC: Head Coach Shane Beamer and the South Carolina Coaching Staff will host a Ladies Day Clinic on Saturday, April 1. All those in attendance will be able to interact with the entire South Carolina coaching staff and also observe football practice, which will be held at Williams-Brice Stadium. Attendees will also be able to hear from the Director of Strength & Conditioning, Director of Nutrition, Director of Character & Player Development and our current student-athletes.

Career Start Chart

| Player | '18 | | '20 | | | All |
|--|--------|---------------------|----------------------------------|-------|----|-----|
| Xavier Legette | - | 3 | 6 | 4 | 7 | 20 |
| Jakai Moore | - | 2 | 6 | 3 | 8 | 19 |
| Jaylen Nichols | - | 4 | 0 | 7 | 7 | 18 |
| Marcellas Dial | - | JC | JC | 7 | 10 | 17 |
| Vershon Lee | - | - | 1 | 9 | 7 | 17 |
| Spencer Rattler | - | OK | OK | OK | 13 | 13 |
| Nick Emmanwori | - | - | - | - | 12 | 12 |
| Tonka Hemingway | - 1 | - | 3 | 0 | 9 | 12 |
| DQ Smith | - | - | - | - | 11 | 11 |
| T. Wannamaker | - | - | RS | 7 | 4 | 11 |
| Dakereon Joyner | RS | 0 | 2 | 7 | 1 | 10 |
| David Spaulding | - | RS | GSO | 5 | 2 | 7 |
| Luke Doty | - | - | 2 | 4 | 0 | 6 |
| Antwane Wells Jr. | - | - | JM | JM | 6 | 6 |
| Mohamed Kaba | - | RS | 3 | 0 | 2 | 5 |
| Juju McDowell | - | - | - | 2 | 2 | 4 |
| Ahmarean Brown | - | GT | GT | 1 | 2 | 3 |
| Alex Huntley | - | - | RS | 0 | 3 | 3 |
| Trai Jones | - | - | RS | 0 | 3 | 3 |
| O'Donnell Fortune | - 9 | - | RS | 0 | 2 | 2 |
| Jordan Strachan | GS | GS | GS | 0 | 2 | 2 |
| Debo Williams | - | - | D | 0 | 2 | 2 |
| B.J. Gibson | - | Ν | Ν | 0 | 1 | 1 |
| Keenan Nelson Jr. | - | - | - | - | 1 | 1 |
| Note: South Carolina Sta RS-Redshirt JC-Junior College D-Delaware GSO-Georgia Southern GS-Georgia State | rts Or | GT-C JM-J N-N | Georgia ames avy Oklaho | Madis | | |

THE HISTORY: 2023 will mark the 130th season of intercollegiate football at the University of South Carolina, dating back to 1892. It is the 117th-consecutive year in which South Carolina has competed on the gridiron. The University did not field a team in either 1893 or 1906. Carolina owns an all-time record of 629-606-44, a .509 winning pct.

IT JUST MEANS MORE: The 2023 season will mark South Carolina's 32nd year in the Southeastern Conference. South Carolina and Arkansas joined the SEC prior to the 1992 campaign. The Gamecocks earned the SEC Eastern Division title in the 2010 season. The Gamecocks are 106-143-1 (.426) all-time in SEC regular-season play, but posted a 42-38 (.525) record in conference action from 2010-19.

2022 *IN REVIEW:* South Carolina concluded the 2022 season with a record of 8-5, including a 4-4 mark in the SEC, a one-game improvement both overall and in the SEC from the 2021 season. After being pegged for fifth by the media in the preseason, the Gamecocks finished third in the SEC Eastern Division behind National Champion Georgia and No. 6 Tennessee. The Gamecocks won eight or more games in a season for just the 15th time in 129 seasons of intercollegiate football and for the first time since winning eight games in 2017.

IN THE POLLS: The Gamecocks were ranked 23rd in the country in both the final Associated Press and USA Today Coaches' polls. It marked the first time since the 2013 season that the Gamecocks finished the season ranked in the top-25 and the 10th time Carolina has finished the season ranked in the final AP poll.

SPRING NOTEBOOK



Associated Press

| | Associated | 11055 | |
|-----|---------------------|-------|------|
| 1. | Georgia (63) | 15-0 | 1575 |
| 2. | TCU | 13-2 | 1484 |
| 3. | Michigan | 13-1 | 1438 |
| 4. | Ohio State | 11-2 | 1394 |
| 5. | Alabama | 11-2 | 1303 |
| 6. | Tennessee | 11-2 | 1294 |
| 7. | Penn State | 11-2 | 1200 |
| 8. | Washington | 11-2 | 1097 |
| 9. | Tulane | 12-2 | 1025 |
| 10. | Utah | 10-4 | 876 |
| 11. | Florida State | 10-3 | 814 |
| 12. | Southern California | 11-3 | 795 |
| 13. | Clemson | 11-3 | 791 |
| 14. | Kansas State | 10-4 | 784 |
| 15. | Oregon | 10-3 | 758 |
| 16. | LSU | 10-4 | 757 |
| 17. | Oregon State | 10-3 | 742 |
| 18. | Notre Dame | 9-4 | 535 |
| 19. | Troy | 12-2 | 322 |
| 20. | Mississippi State | 9-4 | 320 |
| 21. | UCLA | 9-4 | 243 |
| 22. | Pittsburgh | 9-4 | 233 |
| 23. | South Carolina | 8-5 | 180 |
| 24. | Fresno State | 10-4 | 164 |
| 25. | Texas | 8-5 | 95 |

AFCA Coaches

| 1. | Georgia (63) | 15-0 | 1575 |
|-----|---------------------|------|------|
| 2. | TCU | 13-2 | 1482 |
| 3. | Michigan | 13-1 | 1423 |
| 4. | Ohio State | 11-2 | 1404 |
| 5. | Alabama | 11-2 | 1329 |
| 6. | Tennessee | 11-2 | 1273 |
| 7. | Penn State | 11-2 | 1199 |
| 8. | Washington | 11-2 | 1091 |
| 9. | Tulane | 12-2 | 981 |
| 10. | Florida State | 10-3 | 926 |
| 11. | Utah | 10-4 | 878 |
| 12. | Clemson | 11-3 | 839 |
| 13. | Southern California | 11-3 | 829 |
| 14. | Kansas State | 10-4 | 769 |
| 15. | LSU | 10-4 | 766 |
| 16. | Oregon | 10-3 | 708 |
| 17. | Oregon State | 10-3 | 690 |
| 18. | Notre Dame | 9-4 | 498 |
| 19. | Mississippi State | 9-4 | 364 |
| 20. | Troy | 12-2 | 314 |
| 21. | UCLA | 9-4 | 238 |
| 22. | Pittsburgh | 9-4 | 193 |
| 23. | South Carolina | 8-5 | 164 |
| 24. | Fresno State | 10-4 | 134 |
| 25. | Texas | 8-5 | 69 |
| | | | |

RARE AIR: The Gamecocks defeated No. 5 Tennessee and No. 7 Clemson in the final two games of the 2022 regular season, the first time Carolina has posted back-to-back wins over top-10 teams in school history. It was just the seventh time in history that a school has defeated AP Top-10 opponents in consecutive weeks as an unranked team, and the first to do so since 2003.

DOWN THEY GO: The Gamecocks posted three wins over ranked teams, defeating No. 13 Kentucky, No. 5 Tennessee and No. 7 Clemson during the 2022 season. It was the sixth time in school history that Carolina defeated three ranked teams in the same season and the first time since 2013. It was also the first time that Carolina defeated three teams that were all ranked in the top 15 in the country.

WHO'S NEW: The Gamecocks have two new onfield assistant coaches for the 2023 season. Dowell Loggains takes over as the Gamecocks' offensive coordinator and quarterbacks coach. Loggains most recently was at the University of Arkansas, but has spent much of his career in the NFL. Lonnie Teasley moves from an analyst role into an onfield position as the offensive line coach. Teasley, who begins his third year with the Gamecocks, served as the O-line coach last season on an interim basis. Greg Adkins, who served as Carolina's offensive line coach in each of the past two seasons, remains on staff in an analyst role.

THEY'RE BACK: The Gamecocks welcome 37 returning letterwinners to begin the 2023 spring session. The lettermen consist of 13 offensive players, 20 on defense and four specialists.

RETURNING STARTERS: The Gamecocks list 10 returning starters of a possible 24 (offense, defense, punter, placekicker) from the 2022 squad, four on offense, four on defense and both specialists. The returning offensive starters are WR **Xavier Legette**, LG **Jakai Moore**, LT **Jaylen Nichols**, and QB **Spencer Rattler**. The returning defensive starters are CB **Marcellas Dial**, S **Nick Emmanwori**, DT **Tonka Hemingway**, and S **DQ Smith**. The specialist are PK **Mitch Jeter** and P **Kai Kroeger**.

GONE BUT NOT FORGOTTEN: The Gamecocks said good-bye to 31 letterwinners including 14 starters off last year's team, seven on offense and seven on defense. The departed starters include TE Nate Adkins, WR Jalen Brooks, OC Eric Douglas, RG Jovaughn Gwyn, RB Marshawn Lloyd, TE Austin Stogner, and RT Dylan Wonnum on the offensive side of the ball, and EDGE Jordan Burch, EDGE Gilber Edmond, LB Sherrod Greene, LB Brad Johnson, DT Zacch Pickens, CB Darius Rush and CB Cam Smith on defense.

EVERY TIME OUT: The Gamecocks had four players start all 13 games in 2022 including EDGE **Jordan Burch**, OC **Eric Douglas**, RG **Jovaughn Gwyn**, and QB **Spencer Rattler**. Rattler is the only returnee.

IT'S A NUMBERS GAME: Carolina returns 33 percent of its rushing yards, 100 percent of its passing yards and 49 percent of its receiving yards from 2022. Juju McDowell (219 yards) is the only returning rusher who gained more than 100 yards on the ground last season, while Antwane Wells Jr. (928 yards) is the top returning receiver. The Gamecocks top returing passer is Spencer Rattler, who threw for 3,026 of the Gamecocks' 3,380 yards last season. Four of the squad's top seven tacklers return for the 2023 season, including team-leader **Nick Emmanwori** (85 tackles), **DQ Smith** (54), **Marcellas Dial** (45) and **Debo Williams** (43 tackles). **Tonka Hemingway** (8.0 tackles for loss, 4.0 sacks) is the top returner in those two categories, while **Marcellas Dial** recorded three interceptions and 12 pass breakups a year ago.

SPECIAL SPECIAL TEAMS: Under the direction of **Pete Lembo**, South Carolina boasted the nation's top special teams units in 2022, earning the No. 1 spot in ESPN's special teams efficiency ranking. South Carolina ranked fourth in the country in punt returns (16.6), fifth in kickoff returns (25.1), seventh in net punting (42.8), 23rd in opponent kickoff returns (17.3) and 27th in opponent punt returns (4.6). The Gamecocks tied for third in the country with six blocked kicks and tied for second with five blocked punts. The Gamecocks scored five special teams touchdowns – two blocked punt returns, one kick return, one fake punt and one fake field goal.

SUPER SENIORS: The Gamecocks list 11 players whose eligibility would have expired had not the NCAA allowed the 2020 season to be a "free" year. Those "super" seniors are WR Ahmarean Brown, OL Nick Gargiulo, DB DeAngelo Gibbs, WR Dakereon Joyner, TE Trey Knox, WR Xavier Legette, WR Eddie Lewis, RB Dante Miller, OL Jaylen Nichols, EDGE Jordan Strachan and RB D.J. Twitty.

ONE FOR THE THUMB: With the NCAA rule allowing for an extra year, three Gamecocks - WR **Dakereon Joyner**, WR **Xavier Legette** and OL **Jaylen Nichols** - can become five-year letterwinners.

UTILIZING THE PORTAL: The Gamecocks' spring roster features eight scholarship transfers who enrolled at Carolina in January. The list includes RB **Mario Anderson** (Newberry), TE **Nick Elksnis** (Florida), OL **Sidney Fugar** (Western Illinois), OL **Nick Gargiulo** (Yale), TE **Trey Knox** (Arkansas), WR **Eddie Lewis** (Memphis), TE **Joshua Simon** (Western Kentucky) and LB **Jaron Willis** (Ole Miss). In addition, DB **DeAngelo Gibbs** joined the team as a graduate transfer walk-on from Tennessee.

SEE YOU IN THE FALL: A handful of Gamecocks will either be limited or will not participate at all during the spring as they continue to recover from injuries. Those five are DT Tonka Hemingway, OL Cason Henry, LB Mohamed Kaba, DB David Spaulding and EDGE Jordan Strachan.

STARGAZING: The Gamecocks have several returning players whose names could appear on preseason watch lists, including CB Marcellas Dial, DB Nick Emmanwori, DT Alex Huntley, PK Mitch Jeter, P Kai Kroeger, RS Xavier Legette, QB Spencer Rattler, DT Tonka Hemingway, LS Hunter Rogers and WR Antwane Wells, Jr.

SIMPLY THE BEST: South Carolina returns an All-American in punter **Kai Kroeger**. Kroeger was a first-team All-American according to ESPN.com and The Athletic, and was a second-team selection by Walter Camp and AFCA. He was a consensus All-SEC selection. Wide receiver **Antwane Wells Jr**. was a first-team All-SEC selection by the league's coaches and Phil Steele. Safety **Nick Emmanwori** was a first-team Freshman All-American according to ESPN.com, PFF and On3 and highlighted the SEC's All-Freshman team.

2022 Final SEC Standings

EASTERN DIVISION

| School | SEC | Pct. | PF | PA | Overall | Pct. | PF | PA | Home | Away | Neutral | vs. Div. |
|----------------|-----|-------|-----|-----|---------|-------|-----|-----|------|------|---------|----------|
| Georgia*# | 8-0 | 1.000 | 301 | 97 | 15-0 | 1.000 | 616 | 214 | 6-0 | 4-0 | 5-0 | 6-0 |
| Tennesse | 6-2 | .750 | 347 | 215 | 11-2 | .846 | 599 | 296 | 7-0 | 3-2 | 1-0 | 4-2 |
| South Carolina | 4-4 | .500 | 208 | 256 | 8-5 | .615 | 418 | 375 | 5-2 | 3-2 | 0-1 | 3-3 |
| Kentucky | 3-5 | .375 | 140 | 180 | 7-6 | .538 | 265 | 250 | 5-3 | 2-2 | 0-1 | 2-4 |
| Florida | 3-5 | .375 | 231 | 229 | 6-7 | .462 | 384 | 375 | 5-2 | 1-3 | 0-2 | 2-4 |
| Missouri | 3-5 | .375 | 163 | 205 | 6-7 | .462 | 323 | 327 | 5-2 | 1-4 | 0-1 | 2-4 |
| Vanderbilt | 2-6 | .250 | 127 | 318 | 5-7 | .417 | 295 | 432 | 2-4 | 3-3 | 0-0 | 2-4 |

WESTERN DIVISION

| | SEC | Pct. | PF | PA | Overall | Pct. | PF | PA | Home | Away | Neutral | vs. Div. |
|-------------------|-----|------|-----|-----|---------|------|-----|-----|------|------|---------|----------|
| LSU | 6-2 | .750 | 223 | 207 | 10-4 | .714 | 483 | 315 | 6-1 | 3-1 | 1-2 | 5-1 |
| Alabama | 6-2 | .750 | 317 | 190 | 11-2 | .846 | 534 | 236 | 7-0 | 3-2 | 1-0 | 5-1 |
| Mississippi State | 4-4 | .500 | 203 | 229 | 9-4 | .692 | 411 | 300 | 6-1 | 2-3 | 1-0 | 4-2 |
| Ole Miss | 4-4 | .500 | 246 | 250 | 8-5 | .615 | 435 | 332 | 5-2 | 3-2 | 0-1 | 2-4 |
| Arkansas | 3-5 | .375 | 228 | 238 | 7-6 | .538 | 423 | 398 | 4-3 | 2-2 | 1-1 | 2-4 |
| Auburn | 2-6 | .250 | 178 | 264 | 5-7 | .417 | 297 | 354 | 5-3 | 0-4 | 0-0 | 1-5 |
| Texas A&M | 2-6 | .250 | 191 | 225 | 5-7 | .417 | 273 | 254 | 4-3 | 0-4 | 1-0 | 2-4 |

#-National Champion

*-SEC Champion

CAPTAIN, MY CAPTAIN: Quarterback Spencer Rattler returns after being one of five permanent team captains from the 2022 squad. The other permanent captains named for the 2022 season were OC Eric Douglas, OL Jovaughn Gwyn, LB Brad Johnson and DT Zacch Pickens.

ENROLLING EARLY: The Gamecocks' 2023 spring roster features a number of high school scholar-ship recruits who graduated a semester early and enrolled in time for spring drills. Here is the list of the Gamecock freshmen who have enrolled early since 2006:

- 2006: Clark Gaston
- 2007: Stephen Garcia, Travian Robertson
- 2008: Jay Spearman, C.C. Whitlock, Shaq Wilson
- 2009: Jarvis Giles, Stephon Gilmore, DeVonte Holloman
- 2010: Connor Shaw
- 2011: Martay Mattox
- 2012: Kelvin Rainey, Brock Stadnik, Clayton Stadnik
- 2013: Connor Mitch, D.J. Park
- 2014: None
- 2015: Jalen Henry, Christian Owens, Sherrod Pittman, Jerad Washington
- **2016:** Bryan Edwards, C.J. Freeman, Brandon Mcllwain, Chris Smith, Kobe Smith, Keir Thomas
- 2017: Summie Carlay, Jaylin Dickerson, OrTre Smith, M.J. Webb
- **2018:** Wyatt Campbell, Kingsley Enagbare, Deshaun Fenwick, Maxwell Iyama, Ernest Jones, Dakereon Joyner, Rosendo Louis Jr., Hank Manos, Israel Mukuamu, R.J. Roderick, Darius Rush, Lavonte Valentine
- **2019:** Joseph Anderson, Derek Boykins, Rodricus Fitten, Kevin Harris, Ryan Hilinski, Jalen Nichols, Zacch Pickens, KeShawn Toney

- **2020:** Luke Doty, O'Donnell Fortune, Dominick Hill, Trai Jones, Mohamed Kaba, Vershon Lee, MarShawn Lloyd, Tyshawn Wannamaker, Michael Wyman
- **2021:** Nick Barrett, Jordan Davis, Colten Gauthier, Sam Reynolds
- **2022:** Braden Davis, Felix Hixon, D'Andre Martin, Anthony Rose, Donovan Westmoreland, Jamaal Whyce, Peyton Williams
- 2023: Markee Anderson, Judge Collier, Connor Cox, Grayson Howard, Jalon Kilgore, Xzavier McLeod, Reid Mikeska, Monteque Rhames*, LaNorris Sellers, Desmond Umeozulu, Cameron Upshaw*

*-Did not participate in spring drills

IT JUST MEANS MORE: The Gamecocks are 40-13 in their last 53 non-conference games, a .755 winning percentage, with seven of the 13 losses in that stretch coming against Clemson. The Gamecocks went 4-1 against non-conference foes in 2022, posting wins over Georgia State, Charlotte, South Carolina State and Clemson and losing to Notre Dame in the TaxSlayer Gator Bowl.

PROTECT THIS HOUSE: South Carolina has won 36 of its last 42 home games (.857) against non-conference foes. The Gamecocks had won a school-record 22-straight home games against non-conference teams before dropping the final two games of the 2015 regular season to The Citadel and Clemson. The Gamecocks were 3-0 in home non-conference games in 2022, defeating Georgia State, Charlotte and South Carolina State.

TOTING THE SHEEPSKIN: The Gamecocks have 12 players who have earned their college degrees as they enter the 2023 spring football drills. Six of the 12 have a diploma from the University of South Carolina, including Ahmarean Brown, Terrell Dawkins, Tyreek Johnson, Dakereon Joyner, Jaylen Nichols and Jordan Strachan. Nick Garguilo (Yale), DeAngelo Gibbs (Tennessee), Trey Knox (Arkansas), Eddie Lewis (Memphis), Dante Miller (Columbia) and Joshua Simon (Western Kentucky) have degrees from other four-year institutions. Another seven players are slated to graduate from South Carolina in May, including Marcellas Dial, Alex Herrera, Bam Martin-Scott, Jakai Moore, David Spaulding, D.J. Twitty and Tyshawn Wannamaker. B.J. Gibson, Trai Jones and Xavier Legette are in line to graduate later this summer.

LOOKING AHEAD: The Gamecocks open the 2023 on Sept. 2 when they travel to Charlotte for a border-war tilt with the North Carolina Tar Heels. The home opener is set for Sept. 9 when the Furman Paladins visit Williams-Brice Stadium. The SEC opener is slated for Sept. 16 when the Gamecocks travel to Athens for a date with the Georgia Bulldogs. Mississippi State comes calling on Sept. 23, the Bulldogs first trip to the Palmetto State since 2013. The five-game September slate wraps up on the 30th when Carolina travels to Knoxville to face the Tennessee Volunteers. After an off week, the Gamecocks will host the Florida Gators on Oct. 14, before traveling to CoMo and an Oct. 21 meeting with the Missouri Tigers. The Gamecocks remain on the road the following week, traveling to College Station for a date with the Texas A&M Aggies that wraps up the month of October. South Carolina is home for four-straight contests in November, entertaining the Jacksonville State Gamecocks on Nov. 4, then hosting the Vanderbilt Commodores on Nov. 11 and the Kentucky Wildcats on Nov. 18, wrapping up the SEC slate. The 2023 regular season concludes on Nov. 25 with the annual Palmetto State showdown with the Clemson Tigers.

2023 SOUTH CAROLINA SPRING FOOTBALL MEDIA GUIDE



Pronunciation Guide

| Kajuan Banks | kuh-WAHN |
|------------------|----------------------|
| Ahmarean Brown | ah-MAR-e-un |
| Terrell Dawkins | turr-EL |
| Luke Doty | DOE-tee |
| Nick Emmanwori | EE-man-wore-ee |
| Sidney Fugar | FOO-garr |
| Nick Gargiulo | garr-JEW-low |
| Colten Gauthier | GOTH-e-air |
| Trai Jones | TREY |
| Dakereon Joyner | duh-CARE-ee-on |
| Mohamed Kaba | KAH-buh |
| Kai Kroeger | rhymes with sky |
| Xavier Legette | ZAY-v-ur la-GET |
| Xzavier McLeod | X-ZAY-v-ur |
| Reid Mikeska | muh-KESS-kuh |
| Jakai Moore | juh-KIGH |
| Akhnaton Shabazz | ahk-NOT-un shu-BAAZZ |
| Jordan Strachan | STRAHN |
| Desmond Umeozulu | u-MUH-zoo-loo |
| Lukas Vozeh | vo-ZAY |
| Jamaal Whyce | WHYSS |
| Jaron Willis | JARE-un |

2022 Carolina Rankings

| Category | Avg./No. | SEC | NCAA |
|--|------------------------------|---|--|
| Scoring Offense | 32.2 | 7 | 39 |
| Rushing Offense | 118.8 | 12 | 106 |
| Passing Offense | 260.0 | 6 | 41 |
| Passing Efficiency | 145.56 | 6 | 35 |
| Total Offense | 378.8 | 9 | 72 |
| Scoring Defense | 28.8 | 10 | 87 |
| Rushing Defense | 198.0 | 13 | 117 |
| Passing Defense | 206.7 | 5 | 34 |
| Pass Eff. Defense | 121.76 | 7 | 27 |
| Total Defense | 404.7 | 10 | 89 |
| Kickoff Returns | 25.13 | 2 | 5 |
| Opp. Kickoff Returns | 17.26 | 2 | 23 |
| Punt Returns | 16.57 | 2 | 4 |
| Opp. Punt Returns | 4.60 | 4 | 27 |
| Net Punting | 42.81 | 2 | 7 |
| Fumbles Recovered | 8 | 10 | 53 |
| Fumbles Lost | 13 | 14 | 123 |
| Passes Intercepted | 15 | 1 | 14 |
| Passes Had Intercepte | ed 14 | 14 | 109 |
| Turnovers Gained | 23 | 2 | 20 |
| Turnovers Lost | 27 | 14 | 126 |
| Turnover Margin | -0.31 | 13 | 95 |
| Sacks Sacks Allowed Tackles for Loss Tackles for Loss Allow 3rd Down Percentage Opp. 3rd Down Pct. 4th Down Percentage Opp. 4th Down Pct. | .388 .434 .591 .556 | 12 10 13 13 10 12 4 13 | 110 81 121 119 74 114 31 87 |
| Penalties/Game | 6.92 | 10 | 102 |
| Penalty Yards/Game | 63.77 | 12 | 115 |
| Time of Possession | 28:41 | 11 | 96 |

2022 Post-Season Award Winners

| ALL-AMERICA | | |
|--|-----------------|---|
| Kai Kroeger | Punter | First-Team All-America (ESPN.com) |
| Kai Kroeger | Punter | First-Team All-America (The Athletic) |
| Kai Kroeger | Punter | |
| Kai Kroeger | Punter | Second-Team All-America (AFCA) |
| Kai Kroeger | Punter | Fourth-Team All-American (Phil Steele) |
| Antwane Wells Jr | Wide Receiver | Honorable Mention All-American (Phil Steele) |
| Nick Emmanwori | Safety | . First-Team True Freshman All-America (ESPN.com) |
| Nick Emmanwori | Flex | First-Team True Freshman All-America (PFF) |
| Nick Emmanwori | Safety | First-Team True Freshman All-America (On3) |
| Nick Emmanwori | Safety | Second-Team Freshman All-America (CFN) |
| Nick Emmanwori | Safety | Second-Team Freshman All-America (The Athletic) |
| DQ Smith | Cornerback | Third-Team Freshman All-America (CFN) |
| ALL-SEC | | |
| | Punter | First-Team All-SEC (AP) |
| • | | |
| | | First-Team All-SEC (USA TODAY) |
| | | First-Team All-SEC (Phil Steele) |
| Antwane Wells Jr | Wide Receiver | |
| | | |
| | | First-Team All-SEC (Phil Steele) |
| Nick Emmanwori | Defensive Back | Freshman All-SEC (Coaches) |
| | | anSecond-Team All-SEC (Coaches) |
| | | Second-Team All-SEC (Phil Steele) |
| Kai Kroeger | Punter | Second-Team All-SEC (PFF) |
| | | Second-Team All-SEC (AP) |
| | | Second-Team All-SEC (Coaches) |
| - | | Second-Team All-SEC (Phil Steele) |
| | | Second-Team All-SEC (Phil Steele) |
| | | |
| Jaheim Bell | Tight End | |
| Tonka Hemingway | Defensive Line | Third-Team All-SEC (PFF) |
| Jordan Burch | Defensive End | |
| Jovaughn Gwyn | Offensive Guard | |
| MarShawn Lloyd | Running Back | SEC Community Service Team |
| COACHES' CHOICE AWARDS | | |
| Outstanding Student-Athlete | Award | Jovaughn Gwyn, Tonka Hemingway, Mitch Jeter |
| | | Jalen Brooks, Eric Douglas, Peyton Williams |
| Strength & Conditioning Awar | d | Jovaughn Gwyn |
| | | Jalen Brooks, Sherrod Greene, Josh Vann |
| | | Cason Henry |
| Defensive Scout Team Award. | | Donovan Westmoreland |
| Special Teams Scout Team Awa | ard | Colin Bryant, Joseph Byrnes |
| Nutrition Award | | Kai Kroeger, Devonni Reed |
| PLAYERS' CHOICE AWARDS | | |
| | | Jovaughn Gwyn, Zacch Pickens |
| | | |
| | | Nate Adkins, Dakereon Joyner |
| | | |
| | | Nick Emmanwori, Zacch Pickens |
| | | |
| | | Zacch Pickens, Spencer Rattler |
| | | Eric Douglas, Jovaughn Gwyn, Brad Johnson |
| U | | Zacch Pickens, Spencer Rattler |
| | | |
| | | |
| MISCELLANEOUS | ¢ | Shaun Alexander Freshman of the Year Semifinalist |
| Nick Emmanwori | | Shaun Alexander Freshman of the Year Semifinalist Ray Guy Award Semifinalist |
| Nick Emmanwori Kai Kroeger | | Ray Guy Award Semifinalist |
| Nick Emmanwori Kai Kroeger Kai Kroeger | | |

Pete Lembo...... Special Teams Coach of the Year Finalist (FootballScoop)

.....Special Teams Coach of the Year (Phil Steele)

Pete Lembo.....



• South Carolina finished the 2022 season with an 8-5 record overall and 4-4 in the SEC, a one-game improvement both overall and in the SEC from the 2021 season. After being pegged for fifth by the media in the preseason, the Gamecocks finished third in the SEC Eastern Division behind National Champion Georgia and No. 6 Tennessee.

• The Gamecocks won eight or more games in a season for just the 15th time in 129 seasons of intercollegiate football and for the first time since winning eight games in 2017.

• The Gamecocks were ranked 23rd in the country in both the final Associated Press and USA Today Coaches' polls. It marked the first time since the 2013 season that the Gamecocks finished the season ranked in the top-25 and the 10th time Carolina has finished the season ranked in the final AP poll.

• The Gamecocks defeated No. 5 Tennessee and No. 7 Clemson in the final two games of the regular season, the first time Carolina has posted back-to-back wins over top-10 teams in school history and just the seventh time in history that a school has defeated AP Top-10 opponents in consecutive weeks as an unranked team, the first since 2003.

• The Gamecocks posted three wins over ranked teams, defeating No. 13 Kentucky, No. 5 Tennessee and No. 7 Clemson. It was the sixth time in school history that Carolina defeated three ranked teams in the same season and the first time since 2013. It was also the first time that Carolina defeated three teams that were all ranked in the top 15 in the country.

• The Gamecocks posted their first win in nine tries against Texas A&M, won at Kentucky for the first time since 2012 and defeated Clemson for the first time since 2013.

• The Gamecocks won three road games, winning at Kentucky, Vanderbilt and Clemson. It marked the first time Carolina has won three true road games since the 2013 season.

• South Carolina was selected as the Cheez-It Bowl National Team of the Week as selected by the Football Writers Association of America (FWAA) after its win over Tennessee. It marked the fifth time since 2002 that the Gamecocks have been honored as the National Team of the Week.

• When the Gamecocks won at Clemson, it snapped the Tigers' 40-game home winning streak and brought the Palmetto Trophy home to Columbia for the first time since 2013.

• The TaxSlayer Gator Bowl, featuring South Carolina and Notre Dame, earned a TV rating of 3.1 with 5.766 million viewers. It was the highest rated non-New Year's Six bowl game of the 2022-23 season. Along with the Tennessee game (2.45 rating/4.867 million viewers), the two games were the fifth- and sixth-highest rated Gamecock football games of the last 10 seasons.

• The Gamecocks sold out all six of their Saturday home games and averaged 75,785 for seven home contests, ranking 16th in the country.

• The Gamecocks used 42 different starters on offense (20) and defense (22) in 2022.

Coaching Staff

• Head Coach Shane Beamer has logged a 15-11 record in two seasons as the Gamecocks' head coach. He is tied with Joe Morrison, Steve Spurrier and Will Muschamp for the most wins in his first two seasons at South Carolina.

• Shane Beamer is the third Carolina coach to take his team to a bowl game in each of his first two seasons, joining Steve Spurrier and Will Muschamp.

• Shane Beamer was recognized as the Bobby Dodd National Coach of the Week twice during the 2022 season, earning the national recognition following wins over Kentucky and Tennessee.

• Associate Head Coach/Special Teams Coordinator Pete Lembo was a semifinalist for the Broyles Award, which goes to the nation's top assistant coach, and was a finalist for the FootballScoop Special Teams Coach of the Year award.

Offense

• The Gamecocks averaged 32.2 points per game during the 2022 season, ranking 39th in the country. That was nearly a 10-points per game increase over the 2021 campaign when they averaged 22.6 points per game.

• The Gamecocks tallied 30 or more points in nine of 13 games. It marked the first time in school history that Carolina scored 30-plus points nine times in a season. The scored 30 or more points in a game just three times in 2021.

• Wide receiver Antwane "Juice" Wells Jr. earned first-team All-SEC honors after leading the squad with 68 receptions for 928 yards and six touchdowns. Both marks ranked eighth in school history for a single season.

• Spencer Rattler started every game at quarterback. He completed 264-of-399 passes (66.2 percent) for 3,026 yards with 18 touchdowns and 12 interceptions. The 3,026 passing yards was the sixth-highest mark in school history, while the 264 completions ranked second in school history, the 399 pass attempts ranked fifth, the 66.2 percent completion percentage ranked fourth and the 18 touchdowns ranked tied for eighth.

• Center Eric Douglas and second-team All-SEC right guard Jovaughn Gwyn started every game on the offensive line. Douglas played in 57 career games, tying for third on the all-time list with Rodney Paulk and teammate Josh Vann. Gwyn made 47-consecutive starts, tying for the second-longest streak in school history with Brandon Shell behind only T.J. Johnson.

Defense

• The Gamecocks were solid again in pass defense, ranking 27th in the country in pass efficiency defense and 34th in passing defense, allowing just 206.7 yards per game through the air.

• The Gamecock defense forced 23 turnovers, including eight fumble recoveries and 15 interceptions. The 23 turnovers forced ranked second in the SEC and 20th in the country, while the 15 picks ranked first in the league and 14th in the nation.

- Safety Nick Emmanwori earned true freshman All-America honors from several publications. Emmanwori was also named to the SEC All-Freshman team.
- The Gamecocks scored two defensive touchdowns, both on interception returns in the TaxSlayer Gator Bowl against Notre Dame.

• Linebacker Brad Johnson played in his 59th career game, second on the all-time list behind only Parker White.

Special Teams

The Gamecocks boasted the nation's top-ranked special teams unit, earning the No. 1 spot in ESPN's special teams efficiency ranking.

• South Carolina ranked fourth in the country in punt returns (16.6), fifth in kickoff returns (25.1), seventh in net punting (42.8), 23rd in opponent kickoff returns (17.3) and 27th in opponent punt returns (4.6).

- The Gamecocks tied for third in the country with six blocked kicks and tied for second with five blocked punts.
- The Gamecocks scored five special teams touchdowns two blocked punt returns, one kick return, one fake punt and one fake field goal.
- Junior punter Kai Kroeger was an All-American and first-team All-SEC selection. Long snapper Hunter Rogers earned second-team All-SEC honors.

• Placekicker Mitch Jeter was a perfect 11-for-11 in field goal attempts in 2022, including a pair of 50-plus yarders. Jeter and Eddie Leopard (12-for-12 in 1980) are the only kickers in school history to make all of their field goal attempts in a season with a minimum of 10 attempts.

2023 SOUTH CAROLINA SPRING FOOTBALL MEDIA GUIDE

August 26

Hawai'i at Vanderbilt

September 2

South Carolina vs North Carolina

UMass at Auburn UT Martin at Georgia South Dakota at Missouri Florida at Utah Alabama A&M at Vanderbilt Tennessee at Virginia Middle Tennessee State at Alabama Western Carolina at Arkansas Ball State at Kentucky Southeast Louisiana at Mississippi State Mercer at Ole Miss New Mexico at Texas A&M

September 3

LSU at Florida State

September 9

Furman at South Carolina Texas at Alabama Kent State at Arkansas McNeese at Florida Ball State at Georgia Eastern Kentucky at Kentucky Texas A&M at Miami (Fla.) Auburn at California Grambling at LSU Arizona at Mississippi State Middle Tennessee State at Missouri Austin Peay at Tennessee Ole Miss at Tulane Vanderbilt at Wake Forest

September 16

South Carolina at Georgia*

Tennessee at Florida* LSU at Mississippi State* BYU at Arkansas UL Monroe at Texas A&M Samford at Auburn Akron at Kentucky Kansas State at Missouri Georgia Tech at Ole Miss Alabama at South Florida Vanderbilt at UNLV

September 23

Mississippi State at South Carolina* Auburn at Texas A&M* Ole Miss at Alabama* Arkansas at LSU* Kentucky at Vanderbilt* UTSA at Tennessee Charlotte at Florida UAB at Georgia Missouri at Memphis

September 30

South Carolina at Tennessee* Texas A&M at Arkansas* Missouri at Vanderbilt* Georgia at Auburn* Florida at Kentucky* Alabama at Mississippi State* LSU at Ole Miss*

October 7

Kentucky at Georgia* LSU at Missouri* Arkansas at Ole Miss* Vanderbilt at Florida* Alabama at Texas A&M* Western Michigan at Mississippi State

October 14

Florida at South Carolina* Texas A&M at Tennessee* Arkansas at Alabama* Missouri at Kentucky* Auburn at LSU* Georgia Vanderbilt*

October 21

South Carolina at Missouri* Ole Miss at Auburn* Tennessee at Alabama* Mississippi State at Arkansas* Army at LSU

October 28

South Carolina at Texas A&M* Georgia at Florida* Vanderbilt at Ole Miss* Mississippi State at Auburn* Tennessee at Kentucky*



November 4

Jacksonville State at South Carolina

Missouri at Georgia* Texas A&M at Ole Miss* Auburn at Vanderbilt* LSU at Alabama* Arkansas at Florida* Kentucky at Mississippi State* UConn at Tennessee

November 11

Vanderbilt at South Carolina* Tennessee at Missouri* Auburn at Arkansas* Ole Miss at Georgia* Alabama at Kentucky* Florida at LSU* Mississippi State at Texas A&M*

November 18

Kentucky at South Carolina* Florida at Missouri* Georgia at Tennessee* Chattanooga at Alabama FIU at Arkansas Abilene Christian at Texas A&M New Mexico State at Auburn Georgia State at LSU Southern Miss at Mississippi State UL Monroe at Ole Miss

November 23

Ole Miss at Mississippi State*

November 25

Clemson at South Carolina

Vanderbilt at Tennessee* Missouri at Arkansas* Alabama at Auburn* Texas A&M at LSU* Georgia at Georgia Tech Kentucky at Louisville Florida St at Florida

December 2

2023 SEC Championship Game Mercedes-Benz Stadium Atlanta, Ga.





COACHING STAFF





| Full Name: Shane Oakley Beamer |
|--|
| Born: March 31, 1977 in Charleston, S.C. |
| Hometown: Blacksburg, Va. |
| Wife: Emily |
| Children: Sutton, Olivia and Hunter |
| High School: Blacksburg (1995) |
| College: Virginia Tech (1999) |
| Tennessee (2003) |
| |

Shane Beamer, one of the rising stars among coaches in college football, has completed two seasons as the University of South Carolina's head coach. He was named the Gamecocks' 36th head football coach on Dec. 6, 2020.

Beamer had a successful first season in Columbia, improving

the Gamecocks by 3.5 games, from a 2-8 mark in 2020 to a 7-6 campaign in 2021, including a convincing win over North Carolina in the Duke's Mayo Bowl. He tied the school record for wins by a first-year head coach, doubled the preseason's expected win total and surpassed the win total of the two previous seasons combined, earning him a share of the Steve Spurrier First-Year Coach of the Year Award, presented by the Football Writers Association of America (FWAA). Safety Jaylan Foster earned All-America honors and three players were selected in the NFL Draft following his inaugural season.

In 2022, the team again exceeded expectations, finishing third in the SEC East while recording eight wins, including three wins over ranked opponents. The Gamecocks won eight games for just the 15th time in 129 seasons and for the first time since winning eight in 2017. The Gamecocks were ranked 23rd in the country in both the final AP and USA Today Coaches' polls. It marked the first time since 2013 that the Gamecocks finished the season ranked in the top-25 and the 10th time Carolina has finished the season ranked in the final AP poll. The Gamecocks defeated No. 5 Tennessee and No. 7 Clemson in the final two games of the regular season, the first time Carolina has posted back-to-back wins over top-10 teams in school history and just the seventh time in history that a school has defeated AP Top-10 opponents in consecutive weeks as an unranked team, the first since 2003. Punter Kai Kroeger earned All-America honors, leading a special teams unit ranked No. 1 in the country.

With a 15-11 mark, Coach Beamer has matched Joe Morrison, Steve Spurrier and Will Muschamp for the most wins by a head football coach in his first two seasons at Carolina.

Prior to his first head coaching stint, Beamer had been an assistant coach at seven Football Bowl Subdivision schools for 21 seasons. During his career as an assistant, he coached in 17 bowl games, including a College Football Playoff National Championship Game, posted 18 non-losing seasons, six of those with double-digit victories, and his teams won 63 percent of its games. He has coached all three phases of the game - offense, defense and special teams.

Beamer is not new to South Carolina. The Charleston, S.C. native, served as an assistant coach with the Gamecocks for four seasons from 2007-10 under head coach Steve Spurrier. In 2007, he served as the outside linebackers coach and co-special teams coordinator. He mentored the cornerbacks in 2008, then coached the Spurs and strong safeties and was both the special teams coordinator in 2009 and 2010, setting the foundation for the most successful run in Gamecock Football history.

In 2009 at South Carolina, Beamer was nominated for the Frank Broyles Award, which goes annually to the nation's top assistant coach. His special teams' units recorded five blocked kicks that season, tying for the SEC lead and tying for the eighth-highest total in the nation. He also helped coach a defensive unit that ranked third in the SEC and 15th in the country in total defense, and second in the league and eighth in the country in passing defense.

As the Gamecocks' recruiting coordinator, his 2009 class was ranked 12th-

best in the country, and the 2010 and 2011 classes were ranked in the Top 25. During his tenure as recruiting coordinator, nine Gamecocks were selected in

the NFL Draft, including first round selection Stephen Gilmore (Buffalo) and second round picks Alshon Jeffery (Chicago) and D.J. Swearinger (Houston).

The Gamecocks all-time winningest quarterback, Connor Shaw, and rushing touchdown leader, Marcus Lattimore, were also in the 2010 class.

Beamer has been a part of building programs throughout his career. He has been on three coaching staffs where the head coach was in his first or second season at the school. He joined Sylvester Croom's staff at Mississippi State in his first season, Kirby Smart's program at Georgia in his first season, and Lincoln Riley's unit at Oklahoma in his second season.

Beamer came to Carolina from Oklahoma, where he served as the assistant head coach for offense and mentored the tight ends and H-backs for three highly-successful seasons. In 2020, Oklahoma ranked sixth in the country in scoring (43.0), 11th in total offense (494.7) and 14th in passing offense (315.0). In 2019, the Sooners led the nation in yards per play (8.0) and ranked third in total of fense (537.6) and fourth in passing efficiency rating (187.0). Oklahoma led the nation in total offense (570.3), scoring offense (48.4) and yards per play (FBS-record 8.6), and ranked second in passing efficiency rating (194.9) in 2018.

Prior to his arrival in Norman, Beamer spent two seasons on the staff at Georgia as tight ends coach and special teams coordinator under Kirby Smart. The Bulldogs posted a 21-7 combined record with Beamer on staff. In 2017, the Bulldogs won the SEC Championship and finished second in the nation, falling in the CFP title game to Alabama in overtime. His special teams ranked eighth nationally in net punting (41.7), and 20th in kickoff returns (23.5) while blocking four kicks.

The son of Hall of Fame coach, Frank Beamer, he worked with his father as the associate head coach and running backs coach at Virginia Tech from 2011-15. In his first year, he coached David Wilson, who broke the Tech single-season rushing record and was named All-American and ACC Player of the Year and went on to become a first-round NFL draft selection by the New York Giants. Shane served as the Hokies' acting head coach in the 2014 Military Bowl win while his father watched from the press box following throat surgery.

Beamer's first full-time coaching position was at Mississippi State, joining the Bulldogs in 2004 as cornerbacks coach and recruiting coordinator. In his first two seasons at State, he guided three defensive backs to SEC All-Freshman Team accolades. He maintained the recruiting coordinator title but made the move to running backs coach in the spring of 2006 where he tutored running back Anthony Dixon to SEC All-Freshman honors.

Beamer spent three seasons (2001-03) as a graduate assistant at Tennessee, helping with the cornerbacks and assisting in all special teams areas. He also oversaw game opponent scouting while earning a master's degree in sport management in December 2003.

Before joining the staff at Tennessee, he worked one season (2000) as a graduate assistant at Georgia Tech, helping with the Yellow Jacket quarterbacks and wide receivers.

A December 1999 graduate of Virginia Tech, Beamer was a member of five bowl teams (1995-99 seasons) and three Big East Conference championship squads on the Hokie football team as a long snapper and wide receiver. He was a long snapper on the 1999 Virginia Tech team that played for the BCS National Championship.

Beamer and his wife, Emily, are the parents of three children - two daughters, Sutton and Olivia, both born in Columbia, and a son, Hunter, born in Blacksburg, Va.

Beamer Through the Years

| Year | School | Position | Record | Conf. | Head Coach | Bowl Game |
|-------------|-------------------|--------------------|--------|-------|-----------------|------------------|
| 1995 | Virginia Tech | WR/Long Snapper | 10-2 | 6-1 | Frank Beamer | Sugar |
| 1996 | Virginia Tech | WR/Long Snapper | 10-2 | 6-1 | Frank Beamer | Orange |
| 1997 | Virginia Tech | WR/Long Snapper | 7-5 | 5-2 | Frank Beamer | Gator |
| <u>1998</u> | Virginia Tech | WR/Long Snapper | 9-3 | 5-2 | Frank Beamer | Music City |
| 1999 | Virginia Tech | WR/Long Snapper | 11-1 | 7-0 | Frank Beamer | Sugar |
| 2000 | Georgia Tech | Graduate Assistant | 9-3 | 6-2 | George O'Leary | Peach |
| 2001 | Tennessee | Graduate Assistant | 11-2 | 7-1 | Phillip Fulmer | Citrus |
| 2002 | Tennessee | Graduate Assistant | 8-5 | 5-3 | Phillip Fulmer | Peach |
| 2003 | Tennessee | Graduate Assistant | 10-3 | 6-2 | Phillip Fulmer | Peach |
| 2004 | Mississippi State | Cornerbacks/RC | 3-8 | 2-6 | Sylvester Croom | - |
| 2005 | Mississippi State | Cornerbacks/RC | 3-8 | 1-7 | Sylvester Croom | - |
| 2006 | Mississippi State | Running Backs/RC | 3-9 | 1-7 | Sylvester Croom | - |
| 2007 | South Carolina | OLB/Co-ST Coord. | 6-6 | 3-5 | Steve Spurrier | - |
| 2008 | South Carolina | Cornerbacks | 7-6 | 4-4 | Steve Spurrier | Outback |
| 2009 | South Carolina | Spurs/SS/STC/RC | 7-6 | 3-5 | Steve Spurrier | Papajohns.com |
| 2010 | South Carolina | Spurs/SS/STC/RC | 9-5 | 5-3 | Steve Spurrier | Chick-fil-A |
| 2011 | Virginia Tech | AHC/Running Backs | 11-3 | 7-1 | Frank Beamer | Sugar |
| 2012 | Virginia Tech | AHC/Running Backs | 7-6 | 4-4 | Frank Beamer | Russell Athletic |
| 2013 | Virginia Tech | AHC/Running Backs | 8-5 | 5-3 | Frank Beamer | Sun |
| 2014 | Virginia Tech | AHC/Running Backs | 7-6 | 3-5 | Frank Beamer | Military |
| 2015 | Virginia Tech | AHC/Running Backs | 7-6 | 4-4 | Frank Beamer | Independence |
| 2016 | Georgia | Tight Ends/STC | 8-5 | 4-4 | Kirby Smart | Liberty |
| 2017 | Georgia | Tight Ends/STC | 13-2 | 7-1 | Kirby Smart | Rose (CFP)/ |
| | | - | | | · | CFP Championship |
| 2018 | Oklahoma | AHC/TE/H-Backs | 12-2 | 8-1 | Lincoln Riley | Orange (CFP) |
| 2019 | Oklahoma | AHC/TE/H-Backs | 12-2 | 8-1 | Lincoln Riley | Peach (CFP) |
| 2020 | Oklahoma | AHC/TE/H-Backs | 9-2 | 6-2 | Lincoln Riley | Cotton |
| 2021 | South Carolina | Head Coach | 7-6 | 3-5 | Shane Beamer | Duke's Mayo |
| 2022 | South Carolina | Head Coach | 8-5 | 4-4 | Shane Beamer | TaxSlayer Gator |

TOTALS

| 101/125 | | | | |
|---------|-------------------|--------------------|---------|--------|
| 1995-99 | Virginia Tech | Player | 47-13 | 29-6 |
| 2000 | Georgia Tech | Graduate Assistant | 9-3 | 6-2 |
| 2001-03 | Tennessee | Graduate Assistant | 29-10 | 18-6 |
| 2004-06 | Mississippi State | Assistant Coach | 9-25 | 4-20 |
| 2007-10 | South Carolina | Assistant Coach | 29-23 | 15-17 |
| 2011-15 | Virginia Tech | Assistant Coach | 40-26 | 23-17 |
| 2016-17 | Georgia | Assistant Coach | 21-7 | 11-5 |
| 2018-20 | Oklahoma | Assistant Coach | 33-6 | 22-4 |
| 2021-22 | South Carolina | Head Coach | 15-11 | 7-9 |
| 1995-99 | TOTAL | Player | 47-13 | 29-6 |
| 2000-03 | TOTAL | Graduate Assistant | 38-13 | 24-8 |
| 2004-20 | TOTAL | Assistant Coach | 132-87 | 75-63 |
| 2021-22 | TOTAL | Head Coach | 15-11 | 7-9 |
| | OVERALL | | 232-124 | 135-86 |



Beamer in Bowl Games

| Year | School | Opponent | Bowl Game | Result |
|-------------|----------------|----------------|------------------|----------|
| 1995 | Virginia Tech | Texas | Sugar | W, 28-10 |
| <u>1996</u> | Virginia Tech | Nebraska | Orange | L, 21-41 |
| <u>1997</u> | Virginia Tech | North Carolina | Gator | L, 3-42 |
| 1998 | Virginia Tech | Alabama | Music City | W, 38-7 |
| <u>1999</u> | Virginia Tech | Florida State | Sugar | L, 29-46 |
| <u>2000</u> | Georgia Tech | LSU | Peach | L, 14-28 |
| 2001 | Tennessee | Michigan | Citrus | W, 45-17 |
| <u>2002</u> | Tennessee | Maryland | Peach | L, 3-30 |
| 2003 | Tennessee | Clemson | Peach | L, 14-27 |
| 2008 | South Carolina | lowa | Outback | L, 10-31 |
| <u>2009</u> | South Carolina | UConn | Papajohns.com | L, 7-20 |
| <u>2010</u> | South Carolina | Florida State | Chick-fil-A | L, 17-26 |
| 2011 | Virginia Tech | Michigan | Sugar | L, 20-23 |
| <u>2012</u> | Virginia Tech | Rutgers | Russell Athletic | W, 13-10 |
| <u>2013</u> | Virginia Tech | UCLA | Sun | L, 12-42 |
| 2014 | Virginia Tech | Cincinnati | Military | W, 33-17 |
| <u>2015</u> | Virginia Tech | Tulsa | Independence | W, 55-52 |
| 2016 | Georgia | TCU | Liberty | W, 31-23 |
| 2017 | Georgia | Oklahoma | Rose (CFP) | W, 54-48 |
| | | Alabama | CFP Championship | L, 23-26 |
| <u>2018</u> | Oklahoma | Alabama | Orange (CFP) | L, 34-45 |
| 2019 | Oklahoma | LSU | Peach (CFP) | L, 28-63 |
| <u>2021</u> | South Carolina | North Carolina | Duke's Mayo | W, 38-21 |
| <u>2022</u> | South Carolina | Notre Dame | TaxSlayer Gator | L, 38-45 |

Under Beamer

| | 2022 | |
|---|------------|---------------|
| Overall Home | 8-5 5-2 | 15-11 10-4 |
| Road | 3-2 | 4-6 |
| Neutral | 0-1 | 1-1 |
| August September | 0-0 3-2 | 0-0 5-4 |
| October | 2-1 | 4-3 |
| November December | 3-1 0-1 | 5-3 1-1 |
| January | 0-0 | 0-0 |
| Leading after 1st Quarter | 5-1 | 10-2 |
| Tied after 1st Quarter Trailing after 1st Quarter | 1-0 2-4 | 1-0 4-9 |
| Leading at Halftime | 6-1 | 11-1 |
| Tied at Halftime | 1-0 | 2-0 |
| Trailing at Halftime | 1-4 | 2-10 |
| Leading after 3rd Quarter Tied after 3rd Quarter | 7-0 0-1 | 12-0 1-1 |
| Trailing after 3rd Quarter | 1-4 | 2-10 |
| When Scoring First When Opp. Scores First | 7-1 1-4 | 12-2 3-9 |
| Largest Halftime Lead | 22 | 29 |
| Largest Halftime Deficit | 24 | 31 |
| Come From Behind Win | 14 | 14 |
| Score 20-plus Points Score 30-plus Points | 8-2 7-2 | 15-4 10-2 |
| Opponents Score 20 or less | s 4-0 | 10-1 |
| Decided by 3 or less Decided by 7 or less | 1-0 2-1 | 3-1 5-3 |
| Decided by 8 or less | 2-1 | 5-3 |
| Decided by 10 or less | 3-1 | 7-3 |
| Rush for 100-plus Yards Rush for 150-plus Yards | 6-0 5-0 | 12-1 8-1 |
| Pass for 200-plus Yards | 6-2 | 10-5 |
| Pass for 300-plus Yards Total 400-plus Yards | 2-1 5-1 | 3-1 9-1 |
| Opp. Rush 100 yards or less | | 3-0 |
| Opp. Pass 200 yards or less | 4-1 | 8-5 |
| Opp. Total 300 yards or less | | 4-0 |
| Commit More Turnovers Commit Fewer Turnovers | 1-4 4-1 | 3-7 7-3 |
| Commit Equal Turnovers | 3-0 | 5-1 |
| Lead in Time of Possession Trail in Time of Possession | 3-0 5-5 | 9-2 6-9 |
| Games with a Def. Score Games with a Blocked Kick | 0-1 3-1 | 4-1 5-2 |



2023 SOUTH CAROLINA SPRING FOOTBALL MEDIA GUIDE

ASSISTANT COACHES











DOWELL LOGGAINS Offensive Coordinator/ Quarterback Coach

First year at South Carolina.

- Spent the past two seasons as the tight ends coach at Arkansas.
- Spent 16 years in the NFL (2005-2020) with six different organiza tions, primarily as a quarterbacks coach, including seven seasons as an offensive coordinator.
- Walked-on at Arkansas where he became a four-year letterwinner.

MONTARIO HARDESTY Running Backs Coach

Third year at South Carolina.

- Had two players invited to the NFL Combine in 2022.
- Most recently was the wide receivers coach at Charlotte.
- Running back who played his collegiate ball at Tennessee.
- Was a second-round pick by the Cleveland Browns in the 2010 NEL Draft
- ♦ A native of New Bern, N.C.

JUSTIN STEPP Wide Receivers Coach

- Third year at South Carolina.
- Most recently served as the wide receivers coach at Arkansas.
- Was a finalist for the 2017 FootballScoop Wide Receivers Coach of the Year award.
- Local product who was raised in the Columbia area and attended Palion High School
- attended Pelion High School.
 Twin brother, Josh, is an assistant coach at Cincinnati.

LONNIE TEASLEY Offensive Line Coach

- Third year at South Carolina.
 First year as the full-time offensive line coach.
- Served as the O-line coach in 2022 on an interim basis.
- Was an analyst on Shane
 Desmorts first staff at Care
- Beamer's first staff at Carolina.
 Served as the offensive line coach at Tennessee Tech (2017).
- Coach at lennessee lech (2017), Arkansas-Pine Bluff (2018) and North Carolina Central (2019-20).

JODY WRIGHT Tight Ends Coach

- Second year at South Carolina.
- Spent the prior two seasons with the New York Football Giants.
- Also worked in the NFL for the Cleveland Browns.
- Last worked at the collegiate level in 2018 at UAB.
- Owns four national championship rings in two stints at Alabama under Nick Saban.
- Played at Jacksonville State.











CLAYTON WHITE Defensive Coordinator/ Inside Linebackers Coord

- Inside Linebackers Coach ◆ Third year at South Carolina.
- A four-time nominee for the Broyles Award including 2021.
- Mentored three defensive players who earned NFL Combine invites this past year.
- Most recently served as the DC at Western Kentucky.
- An NC State grad who logged three seasons in the NFL.

TORRIAN GRAY

Defensive Backs Coach ♦ Third year at South Carolina.

- Mentored safety Nick
 Emmanwori to Freshman All-America honors in 2022.
- America nonors in 2022.
 Most recently worked as the
- cornerbacks coach at Florida.
 Boasts NFL coaching experience with Washington and Chicago.
- Coached at Virginia Tech, his alma mater, for 10 years following his NFL career.

JIMMY LINDSEY Defensive Line Coach

- Third year at South Carolina.
 Most recently was on Lovie Smith's staff at Illinois.
- Worked on the Western Kentucky staff with Clayton White from 2017-19.
- Born in Cheraw, S.C. and grew up in Morven, N.C.
- Participated in the NFL's Minority Coaching Internship program with four teams.

STERLING LUCAS Outside Linebackers/ Defensive Ends Coach

- Second year at South Carolina.
- Orangeburg, S.C. native who joined the staff in January of '22.
 - Spent 2021 as an assistant defensive line coach for the Jacksonville Jaguars.
 - Spent five seasons (2016-20) with the Baltimore Ravens.
 - Began his coaching career at his alma mater, NC State.

PETE LEMBO Associate Head Coach/ Special Teams Coordinator

- Third year at South Carolina.
- A semifinalist for the Broyles Award, a finalist for Football Scoop's Special Teams Coach of The Year, and Phil Steele's Special Teams Coach of the Year in 2022.
- Led by All-America punter Kai Kroeger, his special teams units ranked No. 1 in the nation in 2022.
- Head coach at three stops.



BEHIND THE SCENES







Brandon Dubuy Asst. Dir. - FB Equipment Ops

David Fox Asst. Communications Director

Michael Johnson

Asst. Dir. - Strength & Conditioning





Taylor Edwards Director - Player Personnel





Kim Fields Asst to the HC/Asst. Dir. FB Ops





Bobby Fieman Football Academic Advisor





Josh Fike Asst. Football Athletic Trainer



Shuler Hayes Asst. Dir. - FB Equipment Ops







Julian Franklin Performance Dietitian & Chef



Zach Frehse Director - Graphic Design



Clint Haggard Head Football Athletic Trainer



Jayson Jeffers Graphic Designer



Rawn Miro Asst. Dir. - Video Services



Matt Ikawa G.A. - Strength & Conditioning



Justin Light Director - Football Academics



Jessica Jackson Director - On-Campus Recruiting



Grace Long Performance Nutrition Coord.



Charles Jackson Jr. Dir. - Character & Life Skills






BEHIND THE SCENES



Mark Mixon Asst. Dir. - Video Services



Will Mullins G.A. - Strength & Conditioning



Trey Money Graduate Assistant - Defense



Jared Muth Asst. Football Athletic Trainer









Abby Pilla Football Chef



Asst. Dir. - On-Campus Recruiting



Sarah Ptak Dietitian



Christian Raver Video Coordinator



Kent Reichert Assoc. Communications Director



John Rudnicki Graduate Assistant - Offense



Nate Sedergren Asst. Dir. - Strength & Conditioning



Patrick Shine Coord. - Performance Analytics



Ahmad Smith Analyst - Defense



Larry Waters Director - FB Equipment Ops



Riley Watkins Graduate Assistant - Offense



Shaq Wilson Analyst - Defense



Clyde Wrenn Dir. -High School Relations



George Wynn Associate AD - FB Operations









Michael Amiridis President



Jeff Tallant Chief Financial Officer



Charles Bloom Executive Associate AD/CCO



Ray Tanner Athletics Director



Maria Hickman Exec. Assoc. AD/SWA/Diversity



Senior Deputy Athletics Director



Chris Rogers Executive Associate AD/Admin.



ATHLETICS ADMINISTRATION

Jeff Davis Senior Assoc. AD/Ops & Facilities



Lance Grantham Senior Associate AD/Ticketing



Wayne Hiott Associate AD/Development



Andy Humes Sr. Assoc. AD/Compliance



John Kasik Sr. Assoc. AD/Sports Medicine



Associate AD/Academics



Clark Cox Associate AD/Facility Services

Joe Lisle Associate AD - Video Services



Hilary Cox Associate AD/Administration





Steve Fink Associate AD/Communications





Justin King Assoc. AD/New & Creative Media

Tim Flanagan Asst. AD/Sports Turf Operations



Kyle Lipsey Assoc. AD/Apparel Operations



Megan Kennington Asst. AD/Event Management



ATHLETICS ADMINISTRATION





Angie Ludwig Asst. AD/Compliance Eligibilty



Tyson Lusk Asst. AD/Development



JOE O Clair Asst. AD/Marketing & Fan Exp.





Clay Wilson Assistant AD/Ticketing



Blake Woodward Assistant AD/Ticket Sales



Johnny Gregory Special Assistant to the AD



Special Assistant to the AD



The Cyndi and Kenneth Long Family Football Operations Center opened in 2019 and is adjacent to the Jerri and Steve Spurrier Indoor Practice Facility and outdoor practice fields.





THE GAMECOCKS



Transfer running back who joined the squad in January... expected to compete for a starting role in his first season with the Gamecocks... played the last three seasons at Division II Newberry College where he accumulated 3,301 yards rushing, third in school history, and 35 rushing touchdowns... earned first-team All-America honors and was a finalist for the Harlon Hill Trophy... carried the pigskin 513 times for an average of 6.4-yards per tote during his career... rushed for over 100 yards in 16 of 29 games... coached by Todd Knight.

2022 (Redshirt Junior)

Named first-team All-America by the Associated Press, second-team All-America by the Division II Conference Commissioners Association, and first-team All-South Atlantic Conference... one of nine finalists for the Harlon Hill Trophy... named the Piedmont Division Offensive Player of the Year after rushing for a school record 1,560 yards, the sixth-highest mark in conference history... carried 211 times (7.4 per rush) with 19 touchdowns (second in school history and sixth in the country) in 10 games for Newberry... averaged 156.0 yards per game on the ground, third in the country... added six receptions for 25 yards... rushed for over 200 yards against both Catawba (246) and Lenoir-Rhyne (243) and had nine games of 100 or more yards rushing... set a new NCAA record for rushing yards in a quarter with 201 posted against Lenoir-Rhyne in the fourth quarter of that contest... scored a rushing touchdown in every game played... the Wolves posted a 9-2 record and won the conference championship.

2021 (Redshirt Sophomore)


Earned first-team All-South Atlantic Conference honors after rushing for 1,237 yards on 233 carries in 13 games for the Wolves... scored 12 rushing touchdowns and averaged 5.3-yards per carry... also caught 12 passes for 91 yards... Newberry posted a 10-3 record and reached the second round of the Division II playoffs.

2020 (Redshirt Freshman)

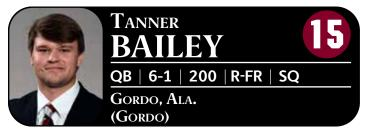
Played in all six games for Newberry... rushed 69 times for 504 yards, an average of 7.3-yards per carry... scored four rushing touchdowns... added three receptions for 19 yards... the Wolves posted a 5-1 record while playing in the spring of 2021, due to COVID-19.

2019 (Freshman)

Redshirted as a true freshman at Newberry.



True freshman who enrolled in January and will go through spring drills... powerful, athletic and smart... considered a combo guard/tackle, but will most likely get more reps at guard in the spring.



Highly-regarded quarterback prospect who will be going through his first spring practice... possesses super arm talent... can run well enough to protect himself to extend the play, but more of a true pocket passer... has a high football IQ and mental makeup.

2022 (Freshman)

Redshirted in his first season in Columbia... did not appear in any games... made several road trips with the squad as the third quarterback.



Defensive back who gained significant experience as a true freshman in 2022, primarily on special teams... will be going through his first spring drills with the squad... should challenge for a starting role at nickel or safety in 2023.

2022 (Freshman)

Played in all 13 games as a true freshman, primarily on special teams... logged six tackles including a pair of solo stops... credited with one pass breakup against Georgia State... notched two tackles on two occasions, getting a pair of stops against both Charlotte and Florida.

| | | | | BAI | NKS' STA | TISTI | CS | | | | |
|------|-------|----|----|-----|----------|-------|-----|-----|-----|----|----|
| Year | GP/GS | UT | AT | тт | TFL | QBS | INT | PBU | QBH | FF | FR |
| 2022 | 13/0 | 2 | 4 | 6 | 0.0-0 | 0.0-0 | 0 | 1 | 0 | 0 | 0 |



Third-year player who made strides over the past year... strong, powerful and smart player who does everything right, on and off the field... expected to be a leader in the room and on the field as his role increases.

2022 (Sophomore)

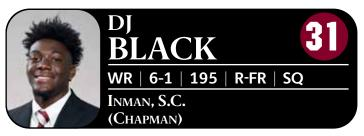
Played in all 13 games as a sophomore defensive lineman and special teams performer... credited with 14 tackles, one quarterback hurry, one pass breakup and one interception... posted a career-high three tackles in the TaxSlayer Gator Bowl against Notre Dame... logged his first quarterback hurry and intercepted his first career pass in that contest... credited with two stops each against Arkansas, South Carolina State, Missouri and Tennessee... named to the SEC Fall Academic Honor Roll.

2021 (Freshman)

Enrolled at South Carolina in January and went through spring drills... earned a letter after appearing in nine games, primarily on special teams... did not record any statistics... named to the SEC Fall Academic Honor Roll and the 2021-22 SEC First-Year Academic Honor Roll.

BARRETT'S STATISTICS

| Year | GP/GS | UT | AT | TT | TFL | QBS | INT | PBU | QBH | FF | FR |
|-------|-------|----|----|----|-------|-------|-----|-----|-----|----|----|
| 2021 | 9/0 | 0 | 0 | 0 | 0.0-0 | 0.0-0 | 0 | 0 | 0 | 0 | 0 |
| 2022 | 13/0 | 3 | 11 | 14 | 0.0-0 | 0.0-0 | 1 | 1 | 1 | 0 | 0 |
| Total | 22/0 | 3 | 11 | 14 | 0.0-0 | 0.0-0 | 1 | 1 | 1 | 0 | 0 |



Second year walk-on wide receiver... is young and raw but has shown some ability... needs to continue to develop... competed in track in the spring.

2022 (Freshman)

True freshman walk-on who joined the squad in the summer.... did not see any game action... redshirted in his first year in Columbia.



Second year walk-on who adds depth to the cornerback position.

2022 (Freshman)

True freshman walk-on defensive back... joined the squad in the summer... did not see any game action... redshirted in his first season with the Gamecocks.



Third-year wide receiver... has shown some flashes, but needs to gain consistency to see more regular playing time in the fall... two of his four career appearances and his only statistics have come in bowl games.

2022 (Redshirt Freshman)

Saw action in three games... targeted twice and caught one pass for one yard in the TaxSlayer Gator Bowl against Notre Dame... also saw brief action against

| Florida and Tennessee late in the | |
|-----------------------------------|--|
| season. | |

2021 (Freshman)

True freshman who worked with the scout team most of the year... made his Gamecock debut in the Duke's Mayo Bowl win over North Carolina... was tackled for a nine-yard loss on a reverse, the only time he touched the ball... redshirted.

| BLAK | (E'S S | STAT | ISTI | CS | |
|-------|--|--|---|---|---|
| | -RUS | SHING- | | | |
| GP/GS | Att | Yds | Avg | TD | Long |
| 1/0 | 1 | -9 | -9.0 | 0 | - |
| 3/0 | 0 | 0 | - | 0 | - |
| 3/0 | 1 | -9 | -9.0 | 0 | - |
| | -RECI | EIVING | i- | | |
| GP/GS | Rec | Yds | Avg | TD | Long |
| 1/0 | 0 | 0 | - | 0 | - |
| 3/0 | 1 | 1 | 1.0 | 0 | 1 |
| 3/0 | 1 | 1 | 1.0 | 0 | 1 |
| | GP/GS 1/0 3/0 3/0 GP/GS 1/0 3/0 | -RUS GP/GS Att 1/0 1 3/0 0 3/0 1 -RECI GP/GS Rec 1/0 1/0 0 3/0 1 | -RUSHING- GP/GS Att Yds 1/0 1 -9 3/0 0 0 3/0 1 -9 -RECEIVING GP/GS Rec Yds 1/0 0 0 0 3/0 3/0 1 1 -9 | -RUSHING- GP/GS Att Yds Avg 1/0 1 -9 -9.0 3/0 0 0 - 3/0 1 -9 -9.0 3/0 0 0 - GP/GS Rec Yds Avg 1/0 0 0 - 3/0 1 1 1.0 | GP/GS Att Yds Avg TD 1/0 1 -9 -9.0 0 3/0 0 0 - 0 3/0 1 -9 -9.0 0 -group -group -group -group 0 -RECEIVING- - - 0 D1/0 0 0 - 0 3/0 1 1 1.0 0 |



Second-year linebacker... gained some good experience as a true freshman in 2022... possesses good football IQ... can diagnose a play... needs to take more of a leadership role playing in the middle of the defense.

2022 (Freshman)

True freshman who saw action in 12 of 13 games... Did not see action against Charlotte... accumulated seven tackles, including five solo stops... credited with 1.5 tackles for loss and one pass breakup... logged a pair of tackles against both Texas A&M and Florida... notched his first career tackle for loss and pass breakup in the win over South Carolina State... also had a half-tackle for loss at Florida.

| | B | LAN | TON'S S | TATIS | TICS | 5 | | |
|--------------------------|---|-----|---------------------|---------------------|------|---|-----------------|----------------|
| GP/GS 12/0 | | | TFL 1.5-6 | QBS 0.0-0 | | | QBH 0 | FR 0 |





"Super Senior" who returns for his fifth year of collegiate football including his third at South Carolina... began his career at Georgia Tech... can help in the return game as well as at wide receiver... blessed with excellent speed... has appeared in 45 career games making 20 starts... has 66 career receptions for 871 yards and eight touchdowns... also has rushed for one touchdown, returned a block punt for a score and has thrown for another TD.

2022 (Senior)

Played in all 13 games, earning a pair of starts versus Charlotte and Tennessee... hauled in 23 passes for 188 yards, rushed five times for 50 yards and returned four punts for 55 yards and a score... returned a blocked punt 10 yards for a touchdown in the season-opener against Georgia State... caught a pass in 12 of 13 games... caught a season-high four passes for 22 yards in the Gator Bowl against Notre Dame... had a three-catch, 55-yard outing against Charlotte that included a season-long 26-yard reception... best rushing game was a three-carry, 39-yard effort versus Tennessee... returned a punt 37 yards at Clemson... tabbed a co-winner of the Most Improved award for the offense during spring drills... named to the SEC Fall Academic Honor Roll.

2021 (Junior)

Joined the Gamecocks in January... saw action in all 13 games, making one start against Auburn... caught 11 passes for 104 yards... logged two receptions for 15 yards in the season opener against Eastern Illinois... also had two catches against Troy... had his best game of the season in the Duke's Mayo Bowl win over North Carolina when he caught four passes for 61 yards, including a season-long 33-yard reception... recorded one carry for no yards and two punt returns for four yards... named to the SEC Fall Academic Honor Roll.

2020 (Sophomore)

Started each of the first seven games for Georgia Tech before sitting out the final three games with an injury... caught 11 passes for 183 yards, 16.6 yards per catch, with one touchdown... also had two rushes with a touchdown and one punt return... best game came against Boston College when he matched his career-high with four receptions for a career-best 75 yards and a touchdown... also had a two-yard TD run in that contest... had a 40-yard reception at Syracuse... completed a nine-yard pass for a touchdown against Louisville.

2019 (Freshman)

Appeared in all 12 games, making 10 starts for the Yellow Jackets... turned in an historic season, tying Calvin Johnson for most receiving touchdowns by a freshman at Tech with seven... amassed a team-leading 396 receiving yards on 21 receptions, 18.9 yards per catch... returned three kicks for 59 yards, including a 33-yarder against NC State... also took back 10 punts for 34 yards with a long of 23 against USF... hauled in seven catches for more than 25 yards... began his career with a 28-yard touchdown reception at Clemson... logged a season-best 64 receiving yards, including a 42-yard catch, at Temple... hauled in a 32yard TD against North Carolina and had a 59-yard TD reception at Virginia... caught a TD pass in three-straight games against Miami, Pitt and Virginia... had a season-high four catches for 61 yards, including a 51-yarder vs. Pitt... caught a career-high two touchdowns versus NC State.

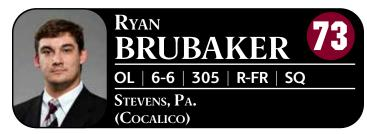
| Α | . BRO | WN'S | S ST | ATIS | TIC | S |
|--------------|----------|--------|-------|-------|-------|------|
| | | -PAS | SING | - | | |
| Year | GP/GS | C-A-I | P | ct. Y | ˈds T | DLg |
| <u>2020*</u> | 7/7 | 1-1-0 | 1.0 | 00 | 9 | 19 |
| Total | 45/20 | 1-1-0 | 1.0 | 00 | 9 | 19 |
| | | -RUS | HING | - | | |
| Year | GP/GS | Att | Yds | Avg | TD | Long |
| 2019* | 12/10 | 1 | 2 | 2.0 | 0 | 2 |
| 2020* | 7/7 | 2 | -1 | -0.5 | 1 | 2 |
| 2021 | 13/1 | 1 | 0 | 0.0 | 0 | 0 |
| <u>2022</u> | 13/2 | 5 | 50 | 10.0 | 0 | 34 |
| Total | 45/20 | 9 | 51 | 5.7 | 1 | 34 |
| | | -RECE | IVING | 5- | | |
| Year | GP/GS | Rec | Yds | Avg | TD | Long |
| 2019* | 12/10 | 21 | 396 | 18.9 | 7 | 59 |
| 2020* | 7/7 | 11 | 183 | 16.6 | 1 | 40 |
| 2021 | 13/1 | 11 | 104 | 9.5 | 0 | 26 |
| 2022 | 13/2 | 23 | 188 | 8.7 | 0 | 26 |
| Total | 45/20 | 66 | 871 | 13.2 | 8 | 59 |
| | - | KICK R | ETUR | NS- | | |
| Year | GP/GS | No | Yds | Avg | TD | Long |
| <u>2019*</u> | 12/10 | 3 | 59 | 19.7 | 0 | 33 |
| Total | 45/20 | 3 | 59 | 19.7 | 0 | 33 |
| | - | PUNT R | | NS- | | |
| Year | GP/GS | No | Yds | Avg | TD | Long |
| 2019* | 12/10 | 10 | 34 | 3.4 | 0 | 23 |
| 2020* | 7/7 | 1 | 4 | 4.0 | 0 | 4 |
| 2021 | 13/1 | 2 | 4 | 2.0 | 0 | 5 |
| <u>2022</u> | 13/2 | 4 | 55 | 13.8 | 1 | 37 |
| Total | 45/20 | 17 | 97 | 5.7 | 1 | 37 |
| *-Georg | gia Tech | | | | | |

2023 SOUTH CAROLINA SPRING FOOTBALL MEDIA GUIDE





Walk-on tight end who joined the team in January... Spent the fall of 2022 at West Point Prep prior to transferring to South Carolina.



Second-year offensive lineman who plays at guard... intelligent player who played in a Wing-T offense in high school... continues to learn the college game, especially pass protection.

2022 (Freshman)

True freshman offensive lineman... did not see any game action... redshirted.




Walk-on linebacker who is in his second season with the Gamecocks after transferring from Alabama in the spring of 2022... developmental player who could help on special teams.

2022 (Redshirt Freshman)

Second-year player who was in his first season with the Gamecocks... worked with the scout team as a linebacker... did not see any game action.

2021 (Freshman)

Did not appear in any games as a walk-on for the SEC Champion and national runner-up Alabama Crimson Tide... worked as a tight end... redshirted.



Walk-on who adds depth at the safety position in his third year in the program... has appeared in two contests... could earn a role on special teams.

2022 (Redshirt Freshman)

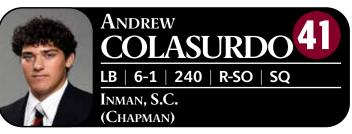
Redshirt freshman who worked primarily with the scout team... saw action in two contests, appearing in the wins over Georgia State and South Carolina State... credited with one assisted tackle against SC State... shown flashes that he can make plays, as exhibited by his two interceptions in the 2022 Garnet & Black Spring Game, including one in the final minute that sealed the win... named to the SEC Fall Academic Honor Roll.

2021 (Freshman)

Walk-on who joined the squad in the summer... worked with the scout team... did not see any game action... redshirted... named to the 2021-22 SEC First-Year Academic Honor Roll.

BYRNES' STATISTICS

| Year | GP/GS | UT | AT | тт | TFL | QBS | INT | PBU | QBH | FF | FR |
|-------|-------|----|----|----|-------|-------|-----|-----|-----|----|----|
| 2021 | 0/0 | 0 | 0 | 0 | 0.0-0 | 0.0-0 | 0 | 0 | 0 | 0 | 0 |
| 2022 | 2/0 | 0 | 1 | 1 | 0.0-0 | 0.0-0 | 0 | 0 | 0 | 0 | 0 |
| Total | 2/0 | 0 | 1 | 1 | 0.0-0 | 0.0-0 | 0 | 0 | 0 | 0 | 0 |




Walk-on linebacker who is in his third season with the program... developmental player who has shown some run-stopping ability... has appeared in one contest.

2022 (Redshirt Freshman)

Redshirt freshman linebacker who worked with the scout team... appeared in one contest, seeing limited action against South Carolina State... did not record any statistics... named to the SEC Fall Academic Honor Roll.

2021 (Freshman)

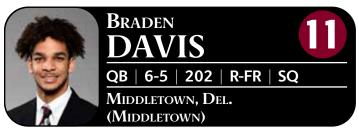
Walk-on linebacker who joined the squad in the summer... worked with the scout team... did not see any game action... redshirted... named to the 2021-22 SEC First-Year Academic Honor Roll.



True freshman defensive back who enrolled in January... will go through the spring learning the defense and showcasing his skill set... will compete for a role at cornerback and on special teams in his first campaign.



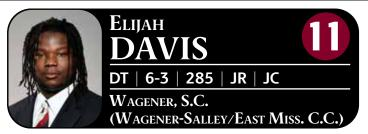
True freshman tight end who enrolled in January and will be going through his first spring.



Redshirt freshman quarterback who will be going through his second spring with the squad... possesses good size, length and speed... super athletic... can extend plays with his legs.

2022 (Freshman)

Joined the squad in January after graduating from high school early... worked on the scout team... did not see any game action in his first season at Carolina.



Highly-regarded junior college defensive tackle who joined the squad in January... was considered the No. 1 JUCO defensive tackle in the country... expected to come in and contribute right away.



EDGE rusher who begins his second season in Columbia after spending the previous three years at NC State... coming back from a season-ending knee injury... also capable of playing inside if needed... has appeared in 29 games in his career, including 26 with the Wolfpack... has six career starts.

2022 (Redshirt Junior)

Arrived in Columbia in the spring... appeared in three games, logging a pair of tackles... made his Gamecock debut against Georgia State and recorded his first tackle in a South Carolina uniform when he finished with two stops against Arkansas... injured his knee against Georgia and missed the remainder of the season.

2021 (Redshirt Sophomore)

Underwent off-season surgery which caused him to miss spring drills, the summer program and lingered into the fall... appeared in 10 games... credited with six tackles overall... had two stops against Furman.

2020 (Redshirt Freshman)

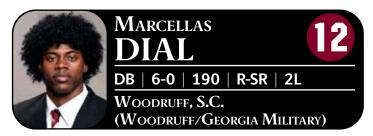
Was the recipient of the Philip Rivers Award, given to the team's top rookie... played in 12 contests, starting six games... credited with 36 tackles... logged 9.0 tackles for loss... led all ACC freshmen and with 4.5 sacks... tallied a careerbest nine tackles in the win over Duke, including 1.5 TFLs... forced a pair of fumbles.

2019 (Freshman)

Saw action in four games, all on special teams... redshirted.

| | | | | DAV | VKINS' S | TATIST | ICS | | | | |
|--------|-------|----|----|-----|----------|--------|-----|-----|-----|----|----|
| Year | GP/GS | UT | AT | тт | TFL | QBS | INT | PBU | QBH | FF | FR |
| 2019* | 4/0 | 0 | 0 | 0 | 0.0-0 | 0.0-0 | 0 | 0 | 0 | 0 | 0 |
| 2020* | 12/6 | 16 | 20 | 36 | 9.0-33 | 4.5-24 | 0 | 0 | 1 | 2 | 0 |
| 2021* | 10/0 | 1 | 5 | 6 | 0.0-0 | 0.0-0 | 0 | 0 | 1 | 0 | 0 |
| 2022 | 3/0 | 1 | 1 | 2 | 0.0-0 | 0.0-0 | 0 | 0 | 0 | 0 | 0 |
| Total* | 29/6 | 18 | 26 | 44 | 9.0-33 | 4.5-24 | 0 | 0 | 2 | 2 | 0 |

*-NC State



Veteran defensive back who figures to be the top cover corner for the Gamecocks in 2023... former junior college defensive back who begins his third year with the Gamecocks... continues to elevate his game... expected to take more of a leadership role this season... has made 17 career starts.

2022 (Redshirt Junior)

Played in all 13 games, starting 10 at cornerback... registered 45 tackles with a team-leading three interceptions and a team-high 12 pass breakups... his three interceptions and his 15 passes defended were the third-highest totals in the SEC... his 1.2 passes defended per game tied for 24th in the country... totaled three three tackles, a career-high three pass breakups and his first collegiate interception in the season-opener against Georgia State... picked off his second pass of the season against South Carolina State... credited with a career-high nine tackles in the win over Tennessee... earned SEC Defensive Player of the Week following his efforts against the Clemson when he finished with two tackles, one interception and tied his career high with three pass breakups (3)... allowed just one catch for 11 yards while being targeted 11 times in the contest.

2021 (Redshirt Sophomore)

Enrolled at South Carolina in January after transferring from Georgia Military College... played in all 13 games, making seven starts at cornerback... recorded 33 tackles including 25 solo stops... credited with six pass breakups, one forced fumble and one fumble recovery... collected four tackles five times.

2020 (Sophomore)


Spent his second fall at Georgia Military College in Milledgeville... the Bulldogs did not play a fall season... rated as the seventh-best JUCO cornerback and No. 51 overall by 247Sports Composite.

2019 (Freshman)

Began his collegiate career as a defensive back at Georgia Military College... played for coach Bert Williams... recorded 10 tackles and an interception.

| | | | | DI | AL'S STAT | ISTIC | S | | | | |
|-------------|-------|----|----|----|----------------|----------|-----|-----|-----|----|----|
| Year | GP/GS | UT | AT | TT | TFL | QBS | INT | PBU | QBH | FF | FR |
| 2019 | | | | -C | eorgia Militar | / Colleg | e- | | | | |
| 2020 | | | | -C | eorgia Militar | / Colleg | e- | | | | |
| 2021 | 13/7 | 25 | 8 | 33 | 0.0-0 | 0.0-0 | 0 | 6 | 0 | 1 | 1 |
| <u>2022</u> | 13/10 | 33 | 12 | 45 | 1.0-1 | 0.0-0 | 3 | 12 | 0 | 0 | 0 |
| Total | 26/17 | 58 | 20 | 78 | 1.0-1 | 0.0-0 | 3 | 18 | 0 | 1 | 1 |





Fourth-year quarterback... possesses all of the intangibles to lead the team... dual-threat quarterback who is one of the faster players on the team... Game-cock through-and-through... has played in 18 games, making six starts... has completed 61.0 percent of his passes (139-for-228) for 1,526 yards with nine touchdowns and eight interceptions... has rushed 80 times for 173 yards and a touchdown... is 2-4 as a starting quarterback in his career... still has three seasons of eligibility remaining.

2022 (Junior)

Took a redshirt season after appearing in five games... completed 10-of-14 passes (71.4 pct.) for 146 yards with two touchdowns and two interceptions as the Gamecocks' No. 2 quarterback... rushed five times for 63 yards, a 12.6-yard average with one rushing touchdown... best game came in late duty against Georgia when he completed 5-of-8 passes for 76 yards with a touchdown and an interception... the TD pass was a 13-yarder to Traveon Kenion... tossed a 52-yard touchdown pass to Corey Rucker late in the Charlotte win... took advantage of the NCAA rule that allowed him to play in the TaxSlayer Gator Bowl against Notre Dame as a fifth game without forfeiting his redshirt for the year... named to the SEC Fall Academic Honor Roll.

2021 (Sophomore)

Came out of the spring as the projected starter at quarterback and did nothing to change that early in fall camp... suffered a mid-foot sprain in his left foot on August 13 and was sidelined for the first two games... made his 2021 debut at Georgia in relief of an injured Zeb Noland and was the starter for the next four weeks, posting a 2-2 record with wins over Troy and Vanderbilt... went 17-for-25 for 158 yards with a touchdown against Kentucky... recorded career highs in completions (20), attempts (34) and passing yards (255) in the win over Troy... went 17-for-27 with a pair of TD passes, including a careerlong 82-yard pass to Jaheim Bell against Vanderbilt... re-injured the foot in the win over the Commodores and underwent season-ending surgery on Oct. 21... for the season, went 86-for-143 (60.1 pct.) for 975 yards with five TDs and three interceptions in five games, including four starts... named to the SEC Fall Academic Honor Roll.

2020 (Freshman)

Played in eight games, making a pair of starts... completed 43-of-71 passes (60.6 percent) for 405 yards with two touchdowns and three interceptions... also rushed 41 times for 91 yards with a long of 17... split reps early in camp between quarterback and wide receiver... made his debut as a wide receiver at Florida... saw his first action at quarterback in the win at Vanderbilt and had one carry for two yards... also saw brief action at LSU, Texas A&M and Ole Miss... took over the starting role after halftime against Missouri... completed 14-of-23 passes for 130 yards and rushed 11 times for an additional 59 yards against the Tigers... made his first career start against Georgia... was 18-of-22 for 190 yards... completed his first career touchdown pass, a 7-yarder to Nick Muse... made his second start in the season finale at Kentucky... completed 11-of-25 passes for 85 yards with a touchdown... named to the SEC First-Year Academic Honor Roll.

DOTY'S STATISTICS -PASSING-Year GP/GS C-A-I Pct. Yds TD Lg 2020 8/2 43-71-3 60.6 405 2 35 2021 5/4 86-143-3 60.1 975 5 82 2022 5/0 146 2 10-14-2 71.4 52 Total 18/6 139-228-8 61.0 1526 9 82 -RUSHING-Att Avg TD Long GP/GS Yds Year 91 2.2 0 2020 8/2 41 17 2021 5/4 34 19 0.6 0 23 5/02022 5 63 12.6 17 1 Total 18/6 80 173 2.2 23





Walk-on running back who is in his fourth year with the program... adds depth to the room... played fullback as a true freshman... has appeared in one game.

2022 (Redshirt Sophomore)

Third-year running back who worked with the scout team... did not see any game action... named to the SEC Fall Academic Honor Roll.

2021 (Redshirt Freshman)

Second-year back who worked with the scout team... appeared in one game, getting action late in the Eastern Illinois contest in the season opener... carried the ball twice for four yards.

| 2020 (Freshman) | | DUN | N'S S | STAT | ISTI | CS | |
|------------------------------|-------|-------|-------|--------|------|----|------|
| True freshman walk-on full- | | | | SHING- | | | |
| back joined the team in July | Year | GP/GS | Att | Yds | Avg | TD | Long |
| redshirted. | 2020 | 0/0 | 0 | 0 | - | 0 | - |
| leusiniteu. | 2021 | 1/0 | 2 | 4 | 2.0 | 0 | 2 |
| | 2022 | 0/0 | 0 | 0 | - | 0 | - |
| | Total | 1/0 | 2 | 4 | 2.0 | 0 | 2 |



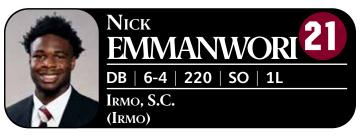
Traditional tight end who joined the team in the spring after spending the past two seasons at Florida... will compete for playing time in a completely overhauled tight end room... regarded as a solid blocker... appeared in nine games over the past two seasons for the Gators, primarily on special teams.

2022 (Redshirt Freshman)

Saw action primarily on special teams and occasionally at tight end in each of the first five games of the season... nursed multiple shoulder injuries during the season... did not record any statistics.

2021 (Freshman)

Appeared in four games and redshirted... did not record any statistics... made his collegiate debut in the season opener against Florida Atlantic... named to the SEC Fall Academic Honor Roll.



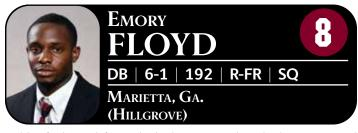
Sophomore safety who looks to build upon an outstanding freshman campaign in which he earned Freshman All-America honors... can play either safety position... has excellent size, willing to hit and will only get better as he continues to learn the nuances of the defense... looks to provide leadership.

2022 (Freshman)

True freshman safety who moved into the lineup replacing an injured R.J. Roderick in the first series of the season and remained in that role throughout the remainder of the season, starting the final 12 games... named to the ESPN. com, the PFF and the On3 True Freshman All-America team... named secondteam Freshman All-American by CFN and The Athletic... earned a spot on the SEC Coaches All-Freshman squad... shared the Joe Morrison Defensive Team MVP award with Zacch Pickens... was a Semifinalist for the Shaun Alexander Freshman of the Year Award... led the team with 85 tackles... tied for 15th in the SEC with 6.5 tackles per game... credited with 62 solo stops, second in the SEC and the most among freshmen in the FBS... the last freshman to lead the Gamecocks in tackles was Skai Moore in 2013... became the first member of the freshman class of 2022 to earn a starting assignment when he got the call at Arkansas in Game 2... responded with 11 tackles, the first of his two games with double-figures in stops... posted a career-high 14 tackles, all solo stops, in the loss to No. 1 Georgia... It was the most tackles by a Gamecock since Ernest Jones collected 18 tackles at Ole Miss in 2020... recovered the fumble in the waning minutes of the Clemson game, preserving the win.

| GP/GS UT AT T 13/12 62 23 8 | | | MAI | NWORI'S | STAT | ISTI | CS | | |
|---|--|--|-----|---------|------|------|----|--|--|
| | | | | | - | | | | |






Redshirt freshman defensive back who is expected to take the next step and challenge for more playing time at the cornerback position in his second season with the Gamecocks... possesses excellent speed... joined the Carolina track team in the spring.

2022 (Freshman)

True freshman cornerback who appeared in two contests... saw action against both Georgia State and Georgia early in the season... did not record any statistics... redshirted.



Walk-on who begins his third year in the program... provides quality depth at safety and help on special teams... earned his first letter in 2022... has appeared in eight contests... has recorded a pair of blocked punts.

2022 (Redshirt Sophomore)

Appeared in seven contests, primarily on special teams... credited with a pair of tackles and blocked two punts... both of his tackles came in the TaxSlayer Gator Bowl against Notre Dame... blocked punts against South Carolina State and Kentucky... saw his first action of the season in game 3 against Georgia and played in five-straight contests... named to the SEC Fall Academic Honor Roll.

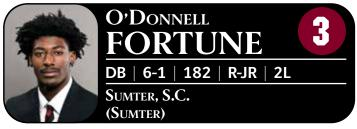
2021 (Redshirt Freshman)

Walk-on defensive back who was added to the roster in February... selected by the coaches as the Special Teams Scout Team Award winner... earned playing time on special teams in the Duke's Mayo Bowl... did not record any statistics... named to the SEC Fall Academic Honor Roll.

2020 (Freshman)

Enrolled at South Carolina but was not part of the football program.

| | | | | FO | RD'S ST <i>I</i> | ATISTI | CS | | | | |
|-------|-------|----|----|----|------------------|--------|-----|-----|-----|----|----|
| Year | GP/GS | UT | AT | TT | TFL | QBS | INT | PBU | QBH | FF | FR |
| 2021 | 1/0 | 0 | 0 | 0 | 0.0-0 | 0.0-0 | 0 | 0 | 0 | 0 | 0 |
| 2022 | 7/0 | 2 | 0 | 2 | 0.0-0 | 0.0-0 | 0 | 0 | 0 | 0 | 0 |
| Total | 8/0 | 2 | 0 | 2 | 0.0-0 | 0.0-0 | 0 | 0 | 0 | 0 | 0 |



Fourth-year player who looks to take the next step where he can become a consistent starter at the cornerback position... also a candidate for a special teams role... has appeared in 20 games with one career start.

2022 (Redshirt Sophomore)

Appeared in nine games including a start in the season finale against Notre Dame in the TaxSlayer Gator Bowl... credited with 16 tackles including 13 solo stops... logged a pair of pass interceptions and forced one fumble... set a career high in tackles against Georgia with four... notched two tackles, his first career interception and first career forced fumble in the win at Vanderbilt...

returned an interception 100 yards for a touchdown in the TaxSlayer Gator Bowl against Notre Dame... the return tied for the second-longest in school history and the longest since 1997.

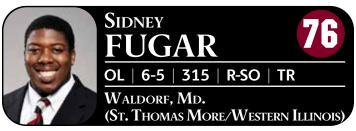
2021 (Redshirt Freshman)

Appeared in eight games... recorded three tackles... credited with two of his three stops against Auburn... recovered a fumble at Georgia.

2020 (Freshman)

Enrolled in January and went through the abbreviated spring drills... began the spring working at safety but was moved to cornerback... saw action in each of the final three games of the season... credited with three tackles, all coming in the season finale at Kentucky... redshirted.

| | | | F | OR | TUNE'S S | TATIS | TICS | ; | | | |
|-------|-------|----|----|----|----------|-------|------|-----|-----|----|----|
| Year | GP/GS | UT | AT | TT | TFL | QBS | INT | PBU | QBH | FF | FR |
| 2020 | 3/0 | 2 | 1 | 3 | 0.0-0 | 0.0-0 | 0 | 0 | 0 | 0 | 0 |
| 2021 | 8/0 | 2 | 1 | 3 | 0.0-0 | 0.0-0 | 0 | 0 | 0 | 0 | 1 |
| 2022 | 9/1 | 13 | 3 | 16 | 0.0-0 | 0.0-0 | 2 | 0 | 0 | 1 | 0 |
| Total | 20/1 | 17 | 5 | 22 | 0.0-0 | 0.0-0 | 2 | 0 | 0 | 1 | 1 |




Transfer from Western Illinois University in Macomb, Ill... joined the team in January... has demonstrated solid pass protection skills... uses his length to his advantage... played left tackle for the Leathernecks, but is expected to take reps at both tackle spots in the spring.

2022 (Redshirt Freshman)

Started all nine games in which he appeared for Western Illinois, playing in the FCS Missouri Valley Football Conference... coached by Myers Hendrickson.

2021 (Freshman)

Appeared in the Leathernecks' home finale versus South Dakota... redshirted.



Graduate transfer from Yale University in New Haven, Conn., who joined the team in January... brings tremendous leadership... played in 25 games for the Bulldogs... strong in the run game... can play center or guard... expected to compete for a starting role... graduated with a double major in economics and political science... coached by Tony Reno.

2022 (Senior)

Selected as the lone captain of Team 149 at Yale, a tradition that dates back to the 19th century... shifted from tackle to the center position where he played in all 10 games... coached by Tony Reno... the Bulldogs went 8-2 overall, including a 6-1 mark in the FCS lvy League.

2021 (Junior)

Appeared in four games for the Bulldogs at left tackle... suffered a broken right ankle/fibula, which required surgery and caused him to miss the remainder of the season... Yale posted a 5-5 mark, going 4-3 in the Ivy League.

2020 (Junior)

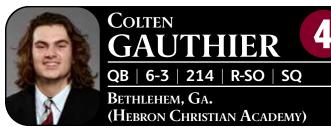
No season due to COVID-19.

2019 (Sophomore)

Starting left tackle in all 10 games for the Bulldogs... helped lead the top offense in the Ivy League... Yale went 9-1 overall including a 6-1 conference slate.

2018 (Freshman)

Served role as backup offensive tackle... Saw action in one game.



Redshirt sophomore signal-caller who will be going through his third spring with the squad... has a big arm... best trait is his physicality and size... very hard worker who understands the game.

2022 (Redshirt Freshman)

Reserve signal-caller... did not see any game action... named to the SEC Fall Academic Honor Roll.

2021 (Freshman)

Graduated from high school early and enrolled at South Carolina in January... went through the winter program and spring drills with the squad... saw action in one game, appearing in the season-opener against Eastern Illinois... connected his only pass attempt, a 19-yard completion... named to the SEC Fall Academic Honor Roll and the 2021-22 SEC First-Year Academic Honor Roll.



Graduate transfer from Tennessee who began his career as a highly-touted prospect at Georgia... joined the team in January as a walk-on... played two seasons with the Bulldogs before logging three with the Volunteers... penciled in to begin the spring at defensive back, but also has experience playing the wide receiver position... has not played in a game since 2018.

2022 (Redshirt Senior)

Did not participate in football after entering the transfer portal in May.

2021 (Redshirt Junior)

Worked at wide receiver for Tennessee... did not record any statistics.

2020 (Redshirt Junior)

Opted out of the 2020 season to focus on academics.

2019 (Junior)

Transferred to Tennessee and was not eligible due to transfer rules... redshirted... practiced at both wide receiver and defensive back.

2018 (Sophomore)

Lettered in his second year as a defensive back at Georgia... played in seven of 14 games and finished with seven tackles... did not participate in spring drills.

2017 (Freshman)

Lettered in his first season at Georgia while playing defensive back for the Bulldogs... appeared in six games and had three total stops... posted an assisted tackle vs. Mississippi State...made two tackles against App State... early enrollee who participated in spring drills.

| | | | GI | BBS' STA | TISTIC | S | | | | |
|----------------|-------|-----|--------|---------------|--------|-----|-----|-----|----|----|
| Year GP/GS | UT | AT | TT | TFL | QBS | INT | PBU | QBH | FF | FR |
| 2017* 6/0 | 1 | 2 | 3 | 0.0-0 | 0.0-0 | 0 | 0 | 0 | 0 | 0 |
| 2018* 7/0 | 1 | 6 | 7 | 0.0-0 | 0.0-0 | 0 | 0 | 0 | 0 | 0 |
| 2019** | | | -F | Redshirted- | | | | | | |
| 2020** | | | -(| Opted Out- | | | | | | |
| 2021** 0/0 | 0 | 0 | 0 | 0.0-0 | 0.0-0 | 0 | 0 | 0 | 0 | 0 |
| 2022** | | | -Did N | Not Participa | te- | | | | | |
| Total 13/0 | 2 | 8 | 10 | 0.0-0 | 0.0-0 | 0 | 0 | 0 | 0 | 0 |
| *-Georgia **-T | ennes | see | | | | | | | | |





Walk-on defensive back who is is in his third season with the Gamecocks... joined the squad in 2021 after spending two seasons at the Naval Academy... continues to elevate his role to where he is expected to be a strong contributor on special teams and provide great depth at the safety position... has appeared in 13 contests over the past four seasons with one start.

2022 (Redshirt Junior)

Lettered for the first time at South Carolina after appearing in six games... recorded eight tackles including seven solo stops... made his only career start in the win over Vanderbilt... responded with seven solo tackles in that contest... named to the SEC Fall Academic Honor Roll.

2021 (Redshirt Sophomore)

Redshirt sophomore defensive back who joined the squad during fall camp as a walk-on... played in one contest, appearing in the season-opener against Eastern Illinois... did not record any statistics... named to the 2021-22 SEC First-Year Academic Honor Roll.

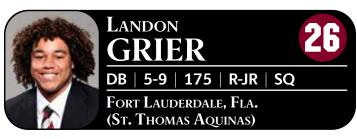
2020 (Redshirt Freshman)

Appeared in five games for Navy and head coach Ken Niumatalolo... saw action against Tulane, Air Force, Temple, East Carolina and Houston... played Bandit in Navy's dime package and on special teams... did not record any statistics.

2019 (Freshman)

Appeared in one contest as a true freshman for the Midshipmen... saw brief action in the win over UConn... did not record any statistics.

| | GIBSON'S STATISTICS | | | | | | | | | | | | |
|-------------|---------------------|----|----|----|-------|-------|-----|-----|-----|----|----|--|--|
| Year | GP/GS | UT | AT | тт | TFL | QBS | INT | PBU | QBH | FF | FR | | |
| 2019* | 1/0 | 0 | 0 | 0 | 0.0-0 | 0.0-0 | 0 | 0 | 0 | 0 | 0 | | |
| 2020* | 5/0 | 0 | 0 | 0 | 0.0-0 | 0.0-0 | 0 | 0 | 0 | 0 | 0 | | |
| 2021 | 1/0 | 0 | 0 | 0 | 0.0-0 | 0.0-0 | 0 | 0 | 0 | 0 | 0 | | |
| <u>2022</u> | 6/1 | 7 | 1 | 8 | 0.0-0 | 0.0-0 | 0 | 0 | 0 | 0 | 0 | | |
| Total | 13/1 | 7 | 1 | 8 | 0.0-0 | 0.0-0 | 0 | 0 | 0 | 0 | 0 | | |
| *-Navy | / | | | | | | | | | | | | |



Walk-on defensive back who provides depth at multiple positions in the secondary... is in his fourth season with the program... has appeared in two games.

2022 (Redshirt Sophomore)

Reserve defensive back who worked with the scout team... appeared in two contests, seeing action against Georgia State and South Carolina State... named to the SEC Fall Academic Honor Roll.

2021 (Redshirt Freshman)

Defensive back who worked with the scout team... did not see any game action... named to the SEC Fall Academic Honor Roll.

2020 (Freshman)


True freshman walk-on defensive back who joined the team in the summer... named to the SEC First-Year Academic Honor Roll.



Redshirt freshman offensive lineman who is in his second spring with the squad... walk-on who does whatever is asked of him.

2022 (Freshman)

Preferred walk-on offensive lineman who joined the squad in the spring of 2022 after graduating from high school mid-year... primarily worked at guard.



Walk-on running back who is in his third spring with the squad... adds depth to the unit as he continues to grow in the program.

2022 (Redshirt Freshman)

Worked with the scout team... did not see any game action.

2021 (Freshman)

Walk-on who enrolled at South Carolina in January... worked with the scout team... did not see any game action... redshirted.



Senior who is one of the team leaders in 2023 and an All-SEC candidate... has the size, quickness, athleticism, and bring a lot of versatility to the table... can and has played both inside and on the edge... has appeared in all 36 games over the past three seasons, making a dozen starts... will not be available in the spring while rehabbing from off-season surgery.

2022 (Junior)

Played in all 13 games starting nine... named second-team All-SEC by Phil Steele and earned a spot on the PFF Third Team All-SEC squad... one of three players presented with the Outstanding Student-Athlete Award at the team banquet... also was the 2022 Harold White GPA Award... logged 33 tackles overall... was second on the squad with 8.0 tackles for loss while leading the team with 4.0 sacks... also credited with six quarterback hurries and a pass breakup... had a nose for the football, recovering fumbles in back-to-back games against Kentucky and Texas A&M... credited with four tackles including 1.5 sacks and the fumble recovery at Kentucky... notched season- and careerhighs with five tackles including 2.0 tackles for loss against Missouri... showed his versatility and skills by running in a two-point conversion against South Carolina State and hauling in a 16-yard pass reception for a first down on a fake field goal against Vanderbilt... named to the SEC Fall Academic Honor Roll.

2021 (Sophomore)


Defensive lineman who transitioned to the interior of the line in the spring and held up well... saw action in all 13 games... credited with six tackles including four solo stops... earned the Gamecock Toughness Award for the defense in the spring as selected by the coaches... named to the SEC Fall Academic Honor Roll.

2020 (Freshman)

Saw action in all 10 games, making three starts at defensive end in his first season with the Garnet & Black... made his collegiate debut in the season-

opener against Tennessee and credited with a pass break up... credited with his first tackle and a forced fumble at Florida... made his first career start in the win over Auburn... responded with a pass break up and a quarterback hurry in that contest... notched his first tackle for loss in a start at LSU... logged a season high with four tackles against Texas A&M... started at Kentucky and matched his high with four tackles... named to the SEC First-Year Academic Honor Roll.

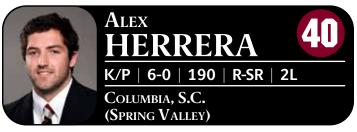
| | HEMINGWAY'S STATISTICS | | | | | | | | | | | | |
|-------|------------------------|----|----|----|--------|--------|-----|-----|-----|----|----|--|--|
| Year | GP/GS | UT | AT | тт | TFL | QBS | INT | PBU | QBH | FF | FR | | |
| 2020 | 10/3 | 11 | 5 | 16 | 1.0-2 | 0.0-0 | 0 | 2 | 1 | 1 | 0 | | |
| 2021 | 13/0 | 4 | 2 | 6 | 0.0-0 | 0.0-0 | 0 | 0 | 0 | 0 | 0 | | |
| 2022 | 13/9 | 19 | 14 | 33 | 8.0-37 | 4.0-23 | 0 | 1 | 6 | 0 | 2 | | |
| Total | 36/12 | 34 | 21 | 55 | 9.0-39 | 4.0-23 | 0 | 3 | 7 | 1 | 2 | | |



Redshirt freshman offensive lineman who figures to compete for the right tackle position... has a huge upside... will not be available in the spring while rehabbing from off-season surgery.

2022 (Freshman)

True freshman offensive lineman... worked at right tackle behind Dylan Wonnum and Tyshawn Wannamaker... saw action in two contests... played against Charlotte and South Carolina State... was a regular member of the travel roster... named the Offensive Scout Team Award winner.



Veteran versatile, dependable backup specialist who can punt and kick... accurate field goal kicker and solid kickoff specialist... is the most versatile specialist on the squad... has some game experience.

2022 (Redshirt Junior)

Saw action in three contests... played against Charlotte, South Carolina State and Kentucky... was 3-for-3 in extra point attempts, scoring twice against Charlotte and once against South Carolina State... also kicked off three times, twice against the 49ers and had an onside kick attempt against the Bulldogs... recognized as the co-Harold White GPA Award winner for the special teams at the 2022 Garnet & Black Spring Game... named to the SEC Fall Academic Honor Roll.

2021 (Redshirt Sophomore)

Appeared in four games, earning his first letter... handled kickoff duties against East Carolina, Troy, Vanderbilt HERRERA'S STATISTICS

East Carolina, Troy, Vanderbilt and Texas A&M... averaged 59.0 yards on nine kickoffs with two touchbacks... named to the SEC Fall Academic Honor Roll.

2020 (Redshirt Freshman)

Reserve placekicker and punter... did not see any game action... named to the SEC Fall Academic Honor Roll.

2019 (Freshman)

Reserve placekicker and punter as a true freshman... redshirted.

| | | | KICKOF | FS- | | | | | | | |
|-------|----|-----|--------|-------|-------|----------|--|--|--|--|--|
| Year | GP | No. | Yards | Avg. | ТВ | OB | | | | | |
| 2019 | | | -DNP- | | | | | | | | |
| 2020 | | | -DNP- | | | | | | | | |
| 2021 | 4 | 9 | 531 | 59.0 | 2 | 1 | | | | | |
| 2021 | 3 | 3 | 91 | 30.3 | 0 | 0 | | | | | |
| Total | 7 | 12 | 622 | 51.8 | 2 | 1 | | | | | |
| | | -PL | ACEKIC | KING- | | | | | | | |
| Year | GP | FG- | A Pct | Long | PAT-A | Pts. | | | | | |
| 2019 | | | -DNP- | | | | | | | | |
| 2020 | | | -DNP- | | | | | | | | |
| 2021 | 4 | 0-0 |) - | - | 0-0 | 0 | | | | | |
| 2022 | 3 | 0-0 |) - | - | 3-3 | <u>3</u> | | | | | |
| Total | 7 | 0-0 |) - | - | 3-3 | 3 | | | | | |



Redshirt freshman who needs to take the next step mentally and physically to work his way into the rotation... will be going through his second spring with the squad.

2022 (Freshman)

True freshman defensive lineman who worked with the scout team... did not see any game action... redshirted.




Redshirt freshman wide receiver who showed improvement over the fall as he continued to learn and grow.

2022 (Freshman)

True freshman wide receiver who spent the year adapting and learning after attending a small high school... did not see any game action... redshirted.



Nicknamed "Pup"... true freshman who gained some experience after enrolling early and working with the team in its 2022 TaxSlayer Gator Bowl practices... possesses great size... could help early, but will need to learn the system... a leader both on and off the field.



Experienced player who is very flexible and powerful in his lower body... a leader in the room who brings a great attitude and preparation to the game... earned Freshman All-SEC honors in 2021... nicknamed "Boogie."

2022 (Redshirt Sophomore)

Appeared in 11 games including three starts... battled an injury that limited him some during the season... logged 21 tackles with one sack, a pair of pass breakup and a fumble recovery... started the first two games of the season, collecting four tackles at Arkansas, but suffered a leg injury in that contest that hampered him for some time... did not play against Georgia... saw limited action against Charlotte and South Carolina State and did not play at Kentucky while battling the injury... tied a season and career high in tackles at Clemson with four... started the bowl game against Notre Dame and matched his career high with four tackles, including a 12-yard sack, the first of his career, and one pass breakup... recognized as the Spirit Award winner for the defense at the 2022 spring game... named to the SEC Fall Academic Honor Roll.

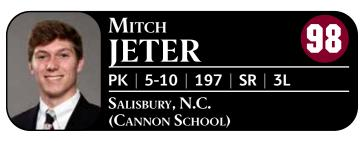
2021 (Redshirt Freshman)

Played in all 13 games along the defensive line... named to the Freshman All-SEC team by the league's 14 coaches... credited with 11 tackles, including nine solo stops... had two stops each against East Carolina, Tennessee and North Carolina... logged his first tackle for loss against the Tar Heels in the Duke's Mayo Bowl... named to the SEC Fall Academic Honor Roll.

2020 (Freshman)

True freshman who redshirted in his first season... appeared in one game, seeing action against Texas A&M... recorded one tackle... named to the SEC First-Year Academic Honor Roll.

| | HUNTLEY'S STATISTICS | | | | | | | | | | | |
|-------|----------------------|----|----|----|--------|--------|-----|-----|-----|----|----|--|
| Year | GP/GS | UT | AT | TT | TFL | QBS | INT | PBU | QBH | FF | FR | |
| 2020 | 1/0 | 0 | 1 | 1 | 0.0-0 | 0.0-0 | 0 | 0 | 0 | 0 | 0 | |
| 2021 | 13/0 | 9 | 2 | 11 | 1.0-2 | 0.0-0 | 0 | 0 | 0 | 0 | 0 | |
| 2022 | 11/3 | 12 | 9 | 21 | 1.0-12 | 1.0-12 | 0 | 2 | 0 | 0 | 1 | |
| Total | 25/3 | 21 | 12 | 33 | 2.0-14 | 1.0-12 | 0 | 2 | 0 | 0 | 1 | |



Hard-working placekicker who is the incumbent as both the placekicker and kickoff specialist... dedicated to his craft and very detailed in his performance... has shown outstanding leg strength and became a very accurate kicker...

2022 (Junior)

Took over the placekicking duties following the graduation of Parker White, the school's all-time leading scorer... also handled the kickoff duties... one of three player awarded the Outstanding Student-Athlete Award at the team banquet... successful on all 11 of his field goal attempts during the season, including a pair of 50-yarders... joined Eddie Leopold (12-for-12 in 1980) as the only kickers in school history to convert all of his field goal attempts in a season with a minimum of 10 made... also hit on 42-of-44 extra point attempts... connected on field goals of 53- and 51-yards out in his first two career at tempts in the season opener against Georgia State... nailed the game-winning held goal from 35-yards out in the fourth quarter in the win over Clemson... handled 75 kickoffs, averaging 62.1 yards per kickoff with 50 touchbacks... recognized as the co-Harold White GPA Award winner for the special teams at the 2022 Garnet & Black Spring Game... named to the SEC Fall Academic Honor Roll.

2021 (Sophomore)

Sophomore kicker who handled the bulk of the kickoff chores for a secondstraight season... appeared in 12 games... took 53 of the team's 65 kickoffs...


averaged 63.0-yards with 29 for touchbacks... connected on both of his extra point attempts against Eastern Illinois... named to the SEC Fall Academic Honor Roll.

2020 (Freshman)

True freshman who served as a kickoff specialist for much of the season... kicked off 41 times for a 58.2-yard average with 22 touchbacks (53.6 pct.)... named to the SEC First-Year Academic Honor Roll.

| | JE | TER'S | STA | FIST | ICS | | | | | | | |
|-------------------------|-----|-------|-------|-------------|-------|------|--|--|--|--|--|--|
| | | -KI | CKOFF | S- | | | | | | | | |
| Year No. Yds Avg. TB OB | | | | | | | | | | | | |
| 2020 | 41 | 2386 | 5 58 | 3.2 | 22 | 4 | | | | | | |
| 2021 | 53 | 3340 |) 63 | 3.0 | 29 | 0 | | | | | | |
| 2022 | 75 | 4660 |) 62 | 2.1 | 50 | 1 | | | | | | |
| Total | 169 | 10386 | 61 | l.5 | 101 | 5 | | | | | | |
| | | -PLAC | EKICK | ING- | | | | | | | | |
| Year | GP | FG-A | Pct | Long | PAT-A | Pts. | | | | | | |
| 2020 | 9 | 0-0 | - | - | 0-0 | 0 | | | | | | |
| 2021 | 12 | 0-0 | - | - | 2-2 | 2 | | | | | | |
| 2022 | 13 | 11-11 | 100.0 | 53 | 42-44 | 75 | | | | | | |
| Total | 34 | 11-11 | 100.0 | 53 | 44-46 | 77 | | | | | | |





Sixth-year player who has overcome a rash of injuries that plagued him early in his Gamecock career... physical player with heavy hands and a sneaky pass rusher.

2022 (Redshirt Junior)

Fifth-year player who saw action in 12 contests... credited with 10 tackles including seven solo stops... had a pair of tackles for loss and recovered a fumble... posted a career-best three tackles at Arkansas and followed that performance with two tackles against Georgia... had two stops, including a tackle for loss, while also recording his first career fumble recovery at Florida... named to the SEC Fall Academic Honor Roll for the fifth time.

2021 (Redshirt Sophomore)

Listed as a redshirt sophomore for the second-straight season after injuries derailed the first years of his Gamecock career... appeared in two games... played in the season opener versus Eastern Illinois and in the season finale against North Carolina in the Duke's Mayo Bowl... credited with his lone tackle against the Panthers... named to the SEC Fall Academic Honor Roll.

2020 (Redshirt Sophomore)

Worked his way back following off-season knee surgery... was not available in the spring after having surgery for a subluxed kneecap... did not see any game action... a member of the SEC Fall Academic Honor Roll.

2019 (Redshirt Freshman)

Redshirt freshman who was sidelined during the spring due while rehabbing an ACL injury... lone appearance came vs. Charleston Southern... credited with a pair of tackles... sidelined most of the season with a subluxed kneecap which required off-season surgery... named the Harold White GPA Award winner for the defense at the spring game... named to the SEC Fall Academic Honor Roll.

2018 (Freshman)

Enrolled in January 2018 after graduating from high school in 2017... suffered a torn ACL very early in fall camp and missed the entire season... named to the First-Year SEC Academic Honor Roll.

| | T. JOHNSON'S STATISTICS | | | | | | | | | | | | | |
|-------|-------------------------|----|----|----|------------|-------|-----|-----|-----|----|----|--|--|--|
| Year | GP/GS | UT | AT | TT | TFL | QBS | INT | PBU | QBH | FF | FR | | | |
| 2018 | | | | | -Redshirte | ed- | | | | | | | | |
| 2019 | 1/0 | 1 | 1 | 2 | 0.0-0 | 0.0-0 | 0 | 0 | 0 | 0 | 0 | | | |
| 2020 | | | | | -DNP- | | | | | | | | | |
| 2021 | 2/0 | 0 | 1 | 1 | 0.0-0 | 0.0-0 | 0 | 0 | 0 | 0 | 0 | | | |
| 2022 | 12/0 | 7 | 3 | 10 | 2.0-15 | 0.0-0 | 0 | 0 | 0 | 0 | 1 | | | |
| Total | 15/0 | 8 | 5 | 13 | 2.0-15 | 0.0-0 | 0 | 0 | 0 | 0 | 1 | | | |



Fourth-year offensive lineman who is expected to contend for a starting role at a guard position in 2023... powerful lineman who got his feet wet last year... ready to take another step in his growth and development... appeared in the Gamecocks' backfield as a blocking fullback in goal line and short yardage situations earlier in his career... has made three career starts.

2022 (Redshirt Sophomore)

Third-year offensive lineman who played in 12 contests including three starts... made appearances in the first five games of the season before sitting out against Kentucky... played in each of the final seven games, including starts at left guard against Missouri, Vanderbilt and Florida... named to the SEC Fall Academic Honor Roll.

2021 (Redshirt Freshman)

Appeared in nine games, primarily on special teams as a lineman, but also saw some action at the fullback position... played in just one of the first four games before he swapped his number 72 for number 44 and lined up in the backfield at Tennessee... touched the ball once, catching a three-yard touch-down pass from Jason Brown late in the first half against Auburn to knot the game at 14... it was the first time he had touched the ball in a game since his pre-teen days... earned SEC Freshman of the Week honors for his efforts in that contest... named to the SEC Fall Academic Honor Roll.

2020 (Freshman)

True freshman offensive lineman who enrolled in January and went through the abbreviated spring drills... suffered an ankle injury during preseason camp and was sidelined for the remainder of the season... redshirted... named to the SEC First-Year Academic Honor Roll.




Third-year performer who provides depth for the kickoff and punting roles... has improved significantly as a punter since his arrival on campus... also has become a very competent holder.

2022 (Redshirt Freshman)

Saw action in one contest, serving as the holder in the season-opener against Georgia State while Kai Kroeger nursed an injury... was the holder on both of Mitch Jeter's 50-plus yard field goals, the longest two of his career... named to the SEC Fall Academic Honor Roll.

2021 (Freshman)

Walk-on kicker/punter who joined the squad in the summer... redshirted... named to the 2021-22 SEC First-Year Academic Honor Roll.



Veteran versatile performer who returns for a sixth season in the Garnet & Black... in his fourth year working primarily at wide receiver, but has also been used at quarterback and as a deep returner on kickoffs... talented playmaker with the ball in his hands... great leader... can be used several different ways... was the MVP in the 2021 Duke's Mayo Bowl as a quarterback... has appeared in 45 games with 10 starts over the past five years... has completed his last 12 pass attempts for 261 yards and two scores over the past two seasons.

2022 (Redshirt Senior)

Fifth-year player who saw action as a wide receiver, quarterback and on special teams... appeared in all 13 games... Caught eight passes for 120 yards and a touchdown, rushed 12 times for 56 yards and two scores, completed all three of his pass attempts for 101 yards and a touchdown and returned one kickoff for 12 yards... became the first Gamecock since Deebo Samuel in 2016 to rush for a touchdown, pass for a touchdown and catch a touchdown pass in a season... completed a 68-yard touchdown strike to Antwane Wells, Jr. In the win over Vanderbilt... hauled in a 48-yard touchdown pass from Kai Kroeger at Florida, the longest reception of his career... finished that contest with two catches for a career-high 73 yards... rushed six times for 21 yards with a career-best two TDs, completed one pass for 15 yards and hauled in two catches for 13 yards against Tennessee... made his lone start of the season in the TaxSlayer Gator Bowl against Notre Dame... presented with the "Above All Else" award at the team's post-season banquet... represented the Gamecocks at the SEC Media Days in July.

2021 (Redshirt Junior)

Played in all 13 games, making seven starts... played in all 12 games of the regular season at wide receiver, making six starts, then started at quarterback in the Duke's Mayo Bowl win over North Carolina... ranked third on the team with 24 catches for 221 yards and a touchdown... rushed 18 times for 77 yards and returned a pair of kickoffs for 48 yards... caught five passes in the win at East Carolina, including a touchdown grab on a 13-yard reception that tied the game late in the third quarter... hauled in four passes for a season-high 40 yards at Tennessee... also notched four receptions at Georgia... named the MVP of the Duke's Mayo Bowl after completing all nine of his pass attempts for 160 yards, including a 69-yard touchdown strike on the first series of the game, and ran 10 times for 64 yards... named to the A.P. All-Bowl Team... served as a team captain in four games: East Carolina, Tennessee, Vanderbilt and Auburn... named the 2021 Joe Morrison Co-Offensive Player of the Spring, the 2021 Jim Carlen Special Teams Player of the Spring and the 2021 Harold White GPA Award winner for the offense at the Garnet & Black Spring Game.

2020 (Redshirt Sophomore)

Played in all 10 games making two starts... caught seven passes for 55 yards and a touchdown... also rushed twice for 61 yards and a score... returned seven kicks for 165 yards, a 23.6-yard average... made his first career start at wide receiver in the season-opener versus Tennessee... took a reverse 47 yards to paydirt in the win at Vanderbilt... had one carry for 14 yards and caught his first pass against Auburn... led the team with a career-high four catches for 43 yards at Kentucky, including a career-long 30-yard TD reception... also totaled

75 yards on two kick returns, including a career-long 52-yarder, against the Wildcats.

2019 (Redshirt Freshman)

Redshirt freshman who began the season as the No. 3 quarterback, moved to wide receiver, returned to quarterback on a full-time basis following a season-ending injury to Jake Bentley, then split time between quarterback and wide receiver... limited to eight games in part due to injury... was 16-of-28 passing for 168 yards, rushed 29 times for 107 yards and a TD, and had six receptions for 46 yards... saw his first extended action at quarterback at Missouri, completing 6-of-11 passes for 89 yards... was not available for the Kentucky game with a hamstring injury... despite being less than 100 percent, was forced into the Georgia game after Ryan Hilinski was injured and , went 6-for-12 for 39 yards and rushed six times for 28 yards in the upset win... sat out the next two games while allowing the hamstring to heal, before returning against Vanderbilt... played quarterback and wide receiver against both App State and Texas A&M... earned the coaches' Strength & Conditioning Award and the Unselfish Teammate Award for Offense from his peers following the season.

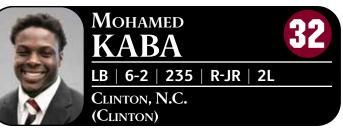
2018 (Freshman)

True freshman quarterback who primarily worked with the scout team while taking a redshirt... saw action against Chattanooga... completed 1-of-2 passes for 1 yard and rushed three times for 24 yards.

| JOYNER'S STATISTICS |
|---------------------|
| |

| -PASSING- | | | | | | | | | | | |
|-------------|-----------|----------|------|-----|-----|----|----|-----|--|--|--|
| Year | GP/GS | C-A-I | Р | ct. | Yds | T | D | Lg | | | |
| 2018 | 1/0 | 1-2-0 | 50 | 0.0 | 1 | | 0 | 1 | | | |
| 2019 | 8/0 | 16-28-0 | 57 | 7.1 | 168 | | 0 | 25 | | | |
| 2020 | 10/2 | 0-0-0 | | - | 0 | | 0 | 0 | | | |
| 2021 | 13/7 | 9-9-0 | 100 | 0.0 | 160 | | 1 | 69 | | | |
| 2022 | 13/1 | 3-3-0 | 100 | 0.0 | 101 | | 1 | 68 | | | |
| Total | 45/10 | 29-42-0 | 69 | 0.0 | 430 | | 2 | 69 | | | |
| | -RUSHING- | | | | | | | | | | |
| Year | GP/GS | Att | Yds | Av | g 1 | ٢D | Lo | ong | | | |
| 2018 | 1/0 | - | 24 | 8. | 0 | 0 | | 11 | | | |
| 2019 | 8/0 | 29 | 107 | 3. | 7 | 1 | | 41 | | | |
| 2020 | 10/2 | 2 | 61 | 30. | 5 | 1 | | 47 | | | |
| 2021 | 13/7 | 18 | 77 | 4. | 3 | 0 | | 17 | | | |
| <u>2022</u> | 13/1 | 12 | 56 | 4. | 7 | 2 | | 13 | | | |
| Total | 45/10 | 64 | 325 | 5. | 1 | 4 | | 47 | | | |
| | | -RECEI | VINC | 5- | | | | | | | |
| Year | GP/GS | Rec | Yds | Av | g 1 | ٢D | Lo | ong | | | |
| 2018 | 1/0 | 0 | 0 | | - | 0 | | 0 | | | |
| 2019 | 8/0 | | 46 | | - | 0 | | 13 | | | |
| 2020 | 10/2 | | 55 | | | 1 | | 30 | | | |
| 2021 | 13/7 | 24 | 221 | 9. | 2 | 1 | | 24 | | | |
| 2022 | 13/1 | | | | | | | | | | |
| Total | | | 442 | | | 3 | | 48 | | | |
| | | -KICK RE | | | | | | | | | |
| Year | GP/GS | Ret | Yds | Av | g 1 | ٢D | Lo | ong | | | |
| 2018 | 1/0 | 0 | 0 | | - | 0 | | 0 | | | |
| | 8/0 | 0 | 0 | | - | 0 | | 0 | | | |
| 2020 | 10/2 | | 165 | | | 0 | | 52 | | | |
| 2021 | 13/7 | | 48 | | 0 | | | 28 | | | |
| 2022 | 13/1 | 1 | 12 | 12. | 0 | 0 | | 12 | | | |
| Total | 45/10 | 10 | 225 | 22. | 5 | 0 | | 52 | | | |





Redshirt junior linebacker who missed most of the 2022 season after suffering a knee injury in the second game of the year at Arkansas... will be limited in the spring as he continues to rehab from the injury... physical presence who is an alpha-male... a strong, fast, productive player when healthy... can play two linebacker positions... was an SEC All-Freshman selection in 2020.

2022 (Junior)

Played in just two contests before suffering a torn ACL at Arkansas... started each of the first two games... recorded eight tackles including a half-tackle for loss... credited with four stops against both Georgia State and Arkansas... named the Most Improved Defensive Player of the Spring and the Jim Carlen Special Teams Player of the Spring... redshirted.

2021 (Sophomore)

Played in all 13 games in his second season for the Garnet & Black... credited with 32 tackles including a pair of tackles for loss... logged a season-high seven stops at Texas A&M, including a TFL... registered five tackles against both Auburn and Clemson... 25 of his 32 stops came in the season's final six games.

2020 (Freshman)

Linebacker who was named to the SEC Coaches' All-Freshman team... enrolled in January... did not participate in spring drills as he continued to rehab an ACL injury... saw more action as the season progressed... played in nine games, making three starts... recorded 13 tackles including a half tackle for loss... made his debut on special teams at Florida... logged his first two tackles at Vanderbilt... started each of the final three games against Missouri, Georgia and Kentucky... posted a season-high five tackles against Georgia and finished with four stops at Kentucky... named to the SEC First-Year Academic Honor Roll.

| | KABA'S STATISTICS | | | | | | | | | | | |
|-------------|-------------------|----|----|----|-------|-------|-----|-----|-----|----|----|--|
| Year | GP/GS | UT | AT | тт | TFL | QBS | INT | PBU | QBH | FF | FR | |
| 2020 | 9/3 | 4 | 9 | 13 | 0.5-3 | 0.0-0 | 0 | 0 | 0 | 0 | 0 | |
| 2021 | 13/0 | 17 | 15 | 32 | 2.0-4 | 0.0-0 | 0 | 0 | 1 | 0 | 0 | |
| <u>2021</u> | 2/2 | 5 | 3 | 8 | 0.5-1 | 0.0-0 | 0 | 1 | 0 | 0 | 0 | |
| Total | 24/5 | 26 | 27 | 53 | 3.0-8 | 0.0-0 | 0 | 1 | 1 | 0 | 0 | |



True freshman defensive back who enrolled in January and will go through spring drills for the first time... will work at safety initially, but could also cross-train at cornerback.



Veteran tight end who joins the squad this spring after spending the past four years with Arkansas... expected to be an immediate contributor at a position that has been completed retooled in the off-season... caught 81 passes for 892 yards and nine touchdowns for the Hogs in 45 games including 29 starts.



2022 (Senior)

Started all 12 games in which he appeared at Arkansas... caught 26 passes for 296 yards and five TDs... caught a season-high six passes for 75 yards with two scores in the season-opener against Cincinnati... logged four receptions for 66 yards with a touchdown in the win over BYU... had two catches, both for touchdowns, against Liberty... finished the season with seven catches in the last two contests vs Ole Miss (3) and Missouri (4)... had a pair of 36-yard receptions against Alabama and BYU... named to the SEC Fall Academic Honor Roll.

2021 (Junior)

Played in 12 games catching 20 passes for 141 yards and a touchdown... recorded six games with multiple receptions... totaled a season high five receptions for 37 yards and a score at Ole Miss... caught four passes for 26 yards in victory over Mississippi State... registered four catches for 47 yards with a long of 16 at Alabama... named to the SEC Fall Academic Honor Roll.

2020 (Sophomore)

Played in all 10 games and made six starts, recording seven catches for 70 yards... recorded season-highs of three catches for 31 yards in the win at Mississippi State... hauled in a season-long catch of 22 yards at Missouri... according to Pro Football Focus, saw action in 228 offensive snaps and 25 special teams snaps... tallied a 66.1 single-game offensive grade against Mississippi State, his highest of the year... named to the SEC Fall Academic Honor Roll.

2019 (Freshman)

Started all 11 games he played at wide receiver as a freshman for the Razorbacks in 2019... saw most of his snaps (512) out wide with 21 coming in the slot and four lined up in the backfield according to Pro Football Focus... hauled in 28 passes for 385 yards, scoring three times, averaging 13.8 yards per catch and 35.0 yards per game... ranked third among SEC freshman receivers in yards (385), yards per catch (13.8), receptions per game (2.5) and yards per game (35.0)... was third on the team in receiving yards... totaled 96 yards after catch... caught one pass in the season opener vs. Portland State for 38 yards... racked up a team-best six catches and 88 yards in the conference-opening

game at Ole Miss... had a 49-yard reception in the contest, which was the longest play from scrimmage for the second consecutive game and the longest reception by a true freshman since 2003... added six catches for a career-high 90 yards against Colorado State, scoring his first touchdown on a 24-yard pass... hauled in another touchdown the following week against San Jose State, with a season-high eight receptions on 83 yards and a touchdown... logged 20 receptions over a three-game stretch in September.

| KNOX'S STATISTICS | | | | | | | | | | |
|--------------------|------|--------|------|----|------|--|--|--|--|--|
| | -RU | SHING | - | | | | | | | |
| Year GP/GS | Att | Yds | Avg | TD | Long | | | | | |
| 2019* 11/11 | 0 | 0 | - | 0 | - | | | | | |
| 2020* 10/6 | 0 | 0 | - | 0 | - | | | | | |
| 2021* 12/0 | 0 | 0 | - | 0 | - | | | | | |
| <u>2022* 12/12</u> | 1 | 0 | 0.0 | 0 | 0 | | | | | |
| Total 45/29 | | | | | | | | | | |
| | -REC | EIVINC | i- | | | | | | | |
| Year GP/GS | Rec | Yds | Avg | TD | Long | | | | | |
| 2019* 11/11 | 28 | 385 | 13.8 | 3 | 49 | | | | | |
| 2020* 10/6 | 7 | 70 | 10.0 | 0 | 22 | | | | | |
| 2021* 12/0 | 20 | 141 | 7.0 | 1 | 16 | | | | | |
| <u>2022* 12/12</u> | 26 | 296 | 11.4 | 5 | 36 | | | | | |
| Total 45/29 | 81 | 892 | 11.0 | 9 | 49 | | | | | |
| *-Arkansas | | | | | | | | | | |



Returning All-American and All-SEC punter... emerging not just as a top punter in the SEC and nationally, but becoming one of the best leaders on the team... leads by example but becoming more of a vocal leader as well... does things the right way both on and off the field... averaging 44.2-yards per punt in his career, which ranks second on the school's all-time career list behind Joseph Charlton (45.5)... good athlete who is also one of the best holders in the country... is a perfect 6-for-6 in career pass attempts, including three touchdowns.

2022 (Junior)

Turned in arguably the best seasons by a punter in school history... named a First-Team All-American by ESPN.com and by The Athletic... was a secondteam All-American according to Walter Camp and AFCA and a fourth-teamer according to Phil Steele... named first-team All-SEC by the Associated Press, the league's 14 coaches, Phil Steele and USA TODAY... awarded the Jim Carlen Special Teams MVP Award and the Nutrition Award at the team banquet... one

of 10 semifinalists for the Ray Guy Award... listed on "Ray's 8" six times during the season and was the Ray Guy National Punter of the Week following the Georgia State game... one of four finalists for the Mortell Award, which recognizes the nation's top holder... named the SEC co-Special Teams Player of the Week following the Vanderbilt game and was the SEC's Special Teams Player of the Week for his performance at Clemson... averaged 46.1 yards per punt this season, the best mark in the SEC, fifth in the country and the secondbest single-season mark in school history... 18 of his 58 punts traveled 50 or more yards, including a season-long 79-yarder, the fourth-longest in FBS this season... 29 punts (50 pct.) pinned opponents inside their own 20-yard line... completed all four of his pass attempts, two on fake punts (vs. Georgia and at Florida) and two on fake field goal (vs. Vanderbilt and vs Notre Dame)... threw for 107 yards and two touchdowns, logging a passing efficiency rating of 489.7.. appeared on "Ray's 8" list for his performance against Georgia State, Georgia, Texas A&M, Missouri, Vanderbilt and Florida... averaged 49.1-yards on seven punts with a long of 79 in the season-opener against Georgia State, earning Ray Guy National Punter of the Week accolades... averaged 53.6-yards with a long of 69 yards on five punts at Vanderbilt... threw a 48-yard touchdown pass on a fake punt at Florida... saved his best game for last when he averaged 53.7 yards on seven punts at Clemson, with three inside the five-yard line... threw a 23-yard touchdown pass in the TaxSlayer Gator Bowl against Notre Dame... named to the SEC Fall Academic Honor Roll.

2021 (Sophomore)

Averaged 42.9 yards on 59 punts... ranked 10th in the SEC in punting average... logged 14 punts of 50-plus yards with 23 fair catches, 23 inside the 20 and just two touchbacks... boomed a pair of punts that traveled 70-plus yards including a career-long 73-yarder at Texas A&M... also had a 70-yarder against Vanderbilt... is the only Carolina punter to have two 70-yard punts since 1984... named the SEC Special Teams Player of the Week and Ray Guy National Punter of the Week for his efforts against Vanderbilt when he averaged 56.8 yards on four punts... listed on "Ray's 8" list for his efforts against Kentucky when he placed four of five punts inside the 20... threw a 44-yard touchdown pass on a fake punt at Tennessee... named to the SEC Fall Academic Honor Roll.

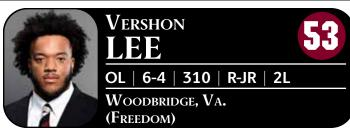
2020 (Freshman)

True freshman who enrolled in August and won the starting punting duties in fall camp... also served as the holder on placements... named to the SEC Coaches' All-Freshman team after averaging 43.3-yards per punt... boomed 39 punts for 1,690 yards with a long of 53... totaled seven punts of 50-plus yards and placed eight inside the 20 with just two touchbacks... ranked eighth in the SEC in punting average... got off to a slow start, with his first 10 punts over two games averaging just 37.8 yards... averaged 45.2 yards the rest of the season... averaged a single-game best 48.5 yards on two punts in the rain at

Vanderbilt... boomed five punts for 242 yards (48.4 avg.) including a season-best 53-yarder, with three balls spotted inside the 20 in the win over Auburn, earning him SEC Special Teams Player of the Week honors... averaged 44.5 yards on two punts against Texas A&M, then averaged 44.7 yards on a season-high seven punts against Missouri... averaged 46.0 yards on four punts, including a 52-yarder, against Georgia... completed his lone pass of the season, a 22-yarder to Dakereon Joyner on a fake punt for a first down at Kentucky... named to the SEC First-Year Academic Honor Roll.



| KROEGER'S STATISTICS | | | | | | | | | | | |
|----------------------|----|-------|-------|------|---------|----|---|----|-----|-----|--|
| | | | | -PU | INTING- | | | | | | |
| Year | GP | No. | Yards | Avg. | Long | т | В | FC | 120 | 50+ | |
| 2020 | 10 | 39 | 1690 | 43.3 | 53 | | 2 | 15 | 8 | 7 | |
| 2021 | 13 | 59 | 2534 | 42.9 | 73 | | 2 | 23 | 23 | 14 | |
| 2022 | 13 | 58 | 2675 | 46.1 | 79 | | 5 | 11 | 29 | 18 | |
| Total | 36 | 156 | 6899 | 44.2 | 79 | | 9 | 49 | 60 | 39 | |
| | | | | -PA | SSING- | | | | | | |
| Year | GP | C-A-I | Pct. | Yds | TD | Lg | | | | | |
| 2020 | 10 | 1-1-0 | 100.0 | 22 | 0 | 22 | | | | | |
| 2021 | 13 | 1-1-0 | 100.0 | 44 | 1 | 44 | | | | | |
| 2022 | 13 | 4-4-0 | 100.0 | 107 | 2 | 48 | | | | | |
| Total | 36 | 6-6-0 | 100.0 | 173 | 3 | 48 | | | | | |
| | | | | | | | | | | | |



Fourth-year offensive lineman who figures to work in the middle of the line again in 2023... will get a long look at center following the departure of Eric Douglas... also has extensive experience at guard... very smart and capable of making the offensive line calls... has appeared in 28 games, making 17 career starts.

2022 (Redshirt Sophomore)

Third-year player who appeared in 12 contests including seven starts... started at left guard in each of the first seven games this season... did not make the trip to Florida due to illness.

2021 (Redshirt Freshman)

Appeared in all 13 games, making nine starts... began the season as a reserve but moved into the starting lineup at left guard against Troy in week five and did not relinquish his starting role for the remainder of the season... named to the SEC Fall Academic Honor Roll.

2020 (Freshman)

True freshman offensive tackle who enrolled in January and went through the abbreviated spring drills... saw action in each of the season's first three games... made his collegiate debut against Tennessee... made his first career start at Vanderbilt, playing the right tackle position... redshirted... named to the SEC First-Year Academic Honor Roll.





Athletic player who hopes a big performance in the TaxSlayer Gator Bowl propels him to a breakout season in 2023... contributes both at wide receiver and on special teams... bigger body who has big play capabilities... has appeared in 41 games with 20 career starts... has 42 career receptions for 423 yards with five receiving touchdowns and one kickoff return for a score... set a school record with a 29.4-yard average on 15 kickoff returns in 2022 and is averaging 29.2-yards on 19 returns in his career, one return shy of qualifying for the school record held by Deebo Samuel at 29.0.

2022 (Senior)

Played in all 13 games, making seven starts... caught 18 passes for 167 yards and three touchdowns, rushed seven times for 21 yards and returned 15 kicks for 441 yards, a school-record 29.4-yard average (15 returns minimum) with one touchdown... took the opening kick against Texas A&M 100 yards for a touchdown... it tied for the second-longest return in school history and was the first kickoff return for a touchdown by a Gamecock since Deebo Samuel went the distance at Ole Miss in 2018... earned SEC Special Teams Player of the Week accolades for his performance... logged kickoff returns of 32- and 31-yards against Charlotte and Arkansas, respectively... caught two passes for 33 yards and a score at Vanderbilt, while also rushing twice for a career-high 28 yards... recorded a pair of catches against Georgia, Missouri and Florida... had the best game of his career in the TaxSlayer Gator Bowl against Notre Dame when he caught a career-high seven passes for a career-high 78 yards with two touchdowns, including an incredible 42-yard TD reception... had a huge spring, earning the Gamecocks' Toughness Award for the offense.

2021 (Junior)

Played in 11 games, making four starts... caught eight passes for 63 yards and a touchdown... missed some time during the season after being injured in an off-the-field accident... hauled in the game-winning touchdown, a nine-yard reception, with 37 seconds remaining in a 21-20 win vs. Vanderbilt... started the game and finished with four catches for 31 yards in his first significant action of the season... had a crucial 20-yard catch on a third down conversion in the second half of a 21-17 win vs. Auburn.

2020 (Sophomore)

Second-year receiver who appeared in six games, all starts... started the first six contests before injuries sidelined him for the final four games... caught seven passes for 113 yards, an average of 16.1 per catch... best game came in the season opener against Tennessee when he grabbed four passes for a career-high 61 yards, including a career-long 42-yard reception... had a pair of catches for 30 yards at Vanderbilt... named to the SEC Fall Academic Honor Roll.

2019 (Freshman)

True freshman who saw action in 11 games on special teams and at wide receiver... did not play in the season finale vs. Clemson... caught nine passes for 80 yards with a touchdown... also credited with four kickoff returns for 113 yards, a 28.2-yard average... started three contests, getting the nod against Vanderbilt, Appalachian State and Texas A&M... logged his first reception against Kentucky... made his first start against Vanderbilt and logged three catches for 34 yards, including a career-long 20-yard touchdown reception... also handled kickoff return duties for the first time in that contest... had his best game against Appalachian State when he recorded career highs with five receptions for 42 yards... made an impact on special teams at Texas A&M with two kickoff returns for 74 yards, including a career-long of 50 yards... named to the SEC First-Year Academic Honor Roll.

| | LEGE1 | TE'S | STA | TIST | ICS | ; |
|-------------|-------|--------|--------|-------------|-----|------|
| | | -RUS | SHING | - | | |
| Year | GP/GS | Att | Yds | Avg | TD | Long |
| 2019 | 11/3 | 0 | 0 | - | 0 | - |
| 2020 | 6/6 | 0 | 0 | - | 0 | - |
| 2021 | 11/4 | 0 | 0 | - | 0 | - |
| <u>2022</u> | 13/7 | 7 | 21 | 3.0 | 0 | 19 |
| Total | 41/20 | 7 | 21 | 3.0 | 0 | 19 |
| | | -REC | EIVING | 5- | | |
| Year | GP/GS | Rec | Yds | Avg | TD | Long |
| 2019 | 11/3 | 9 | 80 | 8.9 | 1 | 20 |
| 2020 | 6/6 | 7 | 113 | 16.1 | 0 | 42 |
| 2021 | 11/4 | 8 | 63 | 7.9 | 1 | 20 |
| <u>2022</u> | 13/7 | 18 | 167 | 9.3 | 3 | 42 |
| Total | 41/20 | 42 | 423 | 10.1 | 5 | 42 |
| | - | KICK I | RETUR | NS- | | |
| Year | GP/GS | No | Yds | Avg | TD | Long |
| 2019 | 11/3 | 4 | 113 | 28.2 | 0 | 50 |
| 2020 | 6/6 | 0 | 0 | - | 0 | - |
| 2021 | 11/4 | 0 | 0 | - | 0 | - |
| <u>2022</u> | 13/7 | 15 | 441 | 29.4 | 1 | 100 |
| Total | 41/20 | 19 | 554 | 29.2 | 1 | 100 |

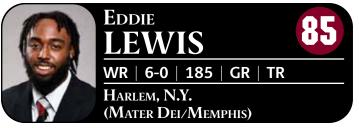




Redshirt freshman walk-on placekicker who joined the squad last summer... great fit in the room and in the program... strong guy who brings versatility as both a field goal kicker and a kickoff specialist... looking for a good winter in the weight room that translates to even more length strength and pop in spring practice.

2022 (Freshman)

Joined the team in the summer as a walk-on... redshirted in his first season.



Graduate transfer who joined the team in January after playing most recently at Memphis after beginning his career at Rutgers... expected to make an immediate contribution at the wide receiver position and as a returner on special teams... considered an explosive playmaker who has 93 career receptions for 1,161 yards in four years split between Rutgers and Memphis.

2022 (Redshirt Senior)

Earned second-team All-AAC honors as a returner at Memphis by PFF and Phil Steele... appeared in all 13 games, earning 11 starts... totaled 41 receptions for 603 yards and seven touchdowns... tied for the team lead in touchdown receptions... also had 27 punt returns for 255 yards and one score... ranked 14th in the NCAA and second in the AAC, averaging 9.4 yards per punt return... notched a season-high six catches against both Mississippi State and Houston... had three catches for a season-high 94 yards and two touchdowns at Tulane... returned a punt 60 yards for a touchdown in victory over North Alabama, earning a spot on the AAC Weekly Honor Roll... reeled in five receptions for 83 yards and two scores in win over Utah State in the SERVPRO First Responder Bowl... coached by Ryan Silverfield.

2021 (Redshirt Junior)

Appeared in all 12 games in his first season at Memphis, earning eight starts... caught 22 passes for 349 yards and four touchdowns... had three receptions for a season-high 93 yards, including a 75-yard touchdown against East Carolina... reeled in a season-best six receptions for 43 yards and a touchdown in win over No. 23/24 SMU... notched three receptions for 92 yards and a score in win over Navy.

2020 (Redshirt Sophomore)

Spent the season in the JUCO ranks at Butler Community College in El Dorado, Kan... the Grizzlies played their season in the spring of 2021... caught 23 passes for 512 yards in six games, an average of 22.3-yards per catch, with four touchdowns... added five kickoff returns for 112 yards, a 22.4-yard average, and three punt returns for four yards... averaged 104.7 all-purpose yards per game.

2019 (Sophomore)

Appeared in four games with one start in his second season at Rutgers... hauled in six passes for 36 yards and a touchdown... made his season de-

but against Maryland and had one reception... earned first collegiate start versus No. 20 Minnesota and recorded three receptions... scored first career touchdown in the win over Liberty... redshirted.

2018 (Freshman)

Played in all 12 games as a true freshman at Rutgers... coached by Chris Ash... totaled 24 receptions for 173 yards... recorded the most catches by a Rutgers true freshman since 2009... picked up nine first downs... recorded two receptions for 10 yards in collegiate debut against Texas State... led the team with four receptions for 43 yards at Kansas... totaled three catches versus Buffalo and Indiana... hauled in four passes versus Illinois and Northwestern... enrolled in January and participated in spring practice.

| LEW | 'IS' S | TAT | ISTIC | S | | | | | | | |
|--------------------|--------|----------|-------|----|------|--|--|--|--|--|--|
| | -RUS | SHING | _ | | | | | | | | |
| Year GP/GS | Att | Yds | Avg | TD | Long | | | | | | |
| 2018* 12/0 | 0 | 0 | - | 0 | - | | | | | | |
| 2019* 4/1 | 0 | 0 | - | 0 | - | | | | | | |
| 2020 | -E | Butler C | | | | | | | | | |
| 2021** 12/8 | 0 | 0 | - | 0 | - | | | | | | |
| <u>2022**13/11</u> | 2 | 10 | 5.0 | 0 | 11 | | | | | | |
| Total 41/20 | 2 | 10 | 5.0 | 0 | 11 | | | | | | |
| -RECEIVING- | | | | | | | | | | | |
| Year GP/GS | Rec | Yds | Avg | TD | Long | | | | | | |
| 2018* 12/0 | 24 | 173 | 7.2 | 0 | 26 | | | | | | |
| 2019* 4/1 | 6 | 36 | 6.0 | 1 | 11 | | | | | | |
| 2020 | -E | Butler C | | | | | | | | | |
| 2021** 12/8 | 22 | 349 | 15.9 | 4 | 75 | | | | | | |
| <u>2022**13/11</u> | 41 | 603 | 14.7 | 7 | 55 | | | | | | |
| Total 41/20 | 93 | 1161 | 12.5 | 12 | 75 | | | | | | |
| -1 | PUNT | RETUR | NS- | | | | | | | | |
| Year GP/GS | No | Yds | Avg | TD | Long | | | | | | |
| 2018* 12/0 | 0 | 0 | - | 0 | - | | | | | | |
| 2019* 4/1 | 0 | 0 | - | 0 | - | | | | | | |
| 2020 | -E | Butler C | C | | | | | | | | |
| 2021** 12/8 | - | 0 | - | 0 | - | | | | | | |
| 2022**13/11 | | | | | 60 | | | | | | |
| Total 41/20 | 27 | 255 | 9.4 | 1 | 60 | | | | | | |
| *-Rutgers **-Men | nphis | | | | | | | | | | |

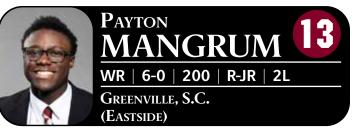


Redshirt freshman offensive lineman who is settling in as a tackle/guard guy after originally being projected as more of a center.

6-5 | 298 | R-FR | SQ

2022 (Freshman)

Worked with the scout team in his first season with the Garnet & Black... did not see any game action... redshirted.



Fourth-year player... adds depth to the wide receiving corps... can play all three wide receiver positions... valuable special teams performer... has appeared in 27 games over the past three seasons.

2022 (Redshirt Sophomore)

Awarded the Jake Manus scholarship prior to the start of the fall semester... nominated for the Burlsworth Trophy as a player who began his career as a walk-on... selected as the Most Inspirational Walk-on at the team's post-season banquet... saw action in all 13 games, primarily on special teams... credited with two tackles... named to the SEC Fall Academic Honor Roll.


2021 (Redshirt Freshman)

Played in all 13 games, primarily on special teams, earning his first varsity letter... caught a 44-yard touchdown pass from Kai Kroeger on a fake punt at Tennessee... named to the SEC Fall Academic Honor Roll.

2020 (Freshman)

True freshman walk-on wide receiver who joined the squad in the summer... made his collegiate debut in the season-finale at Kentucky... did not record any statistics... named to the SEC First-Year Academic Honor Roll.


| N | MANGRUM'S STATISTICS | | | | | | | | | | | |
|-------|----------------------|-----|-----|------|----|------|--|--|--|--|--|--|
| Year | GP/GS | Rec | Yds | Avg | TD | Long | | | | | | |
| 2020 | 1/0 | 0 | 0 | - | 0 | - | | | | | | |
| 2021 | 13/0 | 1 | 44 | 44.0 | 1 | 44 | | | | | | |
| 2022 | 13/0 | 0 | 0 | - | 0 | - | | | | | | |
| Total | 27/0 | 1 | 44 | 44.0 | 1 | 44 | | | | | | |



Redshirt freshman who works in the middle of the defensive line... considered a hard worker... advanced from where he was at this point last year... gaining confidence.

2022 (Freshman)

True freshman defensive tackle... graduated from high school at the semester and enrolled in January... saw action in the Charlotte contest... did not record any statistics.



Former junior college linebacker who begins his third season with the squad... versatile player who is long and super athletic... can play two spots.

2022 (Reshirt Junior)

Appeared in all 13 games as a reserve linebacker and on special teams... credited with 16 tackles including 10 solo stops... had an interception and three pass breakups... notched his lone tackle for loss against Georgia... recorded his first interception in the win over South Carolina State... posted a career-high four tackles and forced his first career fumble at Florida.

2021 (Junior)

Joined the team in August after spending two seasons at Dodge City (Kan.) Community College... appeared in four contests as a special teams contributor... saw action against Kentucky, Texas A&M, Auburn and Clemson... did not record any statistics... redshirted.

2020 (Sophomore)

Spent his second year at Dodge City (Kan.) C.C... the Conquistadors did not play in the fall of 2020 due to COVID-19.

2019 (Freshman)

Earned honorable mention all-KJCCC honors at Dodge City (Kan.) C.C... coached by Ricky Coon.

MARTIN-SCOTT'S STATISTICS

| Year | GP/GS | UT | AT | TT | TFL | QBS | INT | PBU | QBH | FF | FR | |
|-------------|-------|----|----|----|-------------|-----------|-----|-----|-----|----|----|--|
| 2019 | | | | -D | odge City (| Kan.) C.C | | | | | | |
| 2020 | | | | -D | odge City (| Kan.) C.C | | | | | | |
| 2021 | 4/0 | 0 | 0 | 0 | 0.0-0 | 0.0-0 | 0 | 0 | 0 | 0 | 0 | |
| <u>2022</u> | 13/0 | 10 | 6 | 16 | 1.0-2 | 0.0-0 | 1 | 3 | 1 | 1 | 0 | |
| Total | 17/0 | 10 | 6 | 16 | 1.0-2 | 0.0-0 | 1 | 3 | 1 | 1 | 0 | |
| | | | | | | | | | | | | |



Redshirt freshman who adds depth in a revamped running back room.

2022 (Freshman)

Walk-on running back who joined the squad in the summer... worked with the scout team... did not see any game action... redshirted.



Dynamic play-maker out of the backfield who figures to play a significant role again in 2023... has appeared in 25 games over the past two seasons, making four starts... has rushed 114 times for 467 yards with four rushing touchdowns... has added 33 receptions for 258 yards and a score... has 474 yards on 20 kick returns, a 23.7-yard average... earned two spots on the Coaches' Freshman All-SEC squad in 2021 as an all-purpose back and return specialist... was recognized as the school's Male Freshman of the Year at the 2022 All-Sports Gala.

.

2022 (Sophomore)

Second-year running back who played in all 13 games making a pair of starts... third on the team in rushing with 219 yards on 62 carries with two touchdowns... also caught 24 passes for 205 yards and a score... added five kickoff returns for 80 yards with a long of 27 yards... found the endzone against Arkansas, Charlotte and Tennessee... was on the receiving end of a career-high four passes against Charlotte... tallied his season-best performance on the ground in the win over Vanderbilt when he rushed five times for a seasonhigh 48 yards... hauled in a career-long 65 yard pass in the win over Clemson. earned the start against Tennessee and in the TaxSlayer Gator Bowl against Notre Dame.

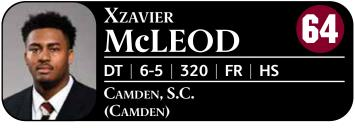
2021 (Freshman)

Played in 12 games, making two starts as a true freshman... earned Freshman All-SEC honors from the league's 14 coaches as both an all-purpose back and as a return specialist... earned fourth-team All-SEC accolades as a kick returner from Phil Steele... finished third on the squad in rushing with 248 yards on 52 carries... caught nine passes for 53 yards and returned 15 kicks for 394 yards, a 26.3-yard average... ranked third in the SEC in kickoff returns and fourth in kick return yards... ranked third in the SEC and 20th in the country in kick return av-

erage... best game came at East Carolina when he rushed for a game-high 71 yards on 11 carries and returned a kickoff a season-best 63 yards, setting up the game-tying score in the fourth quarter... returned three kicks for a season-high 81 yards at Tennessee... scored his first career touchdown against Florida on a 2-yard run... had a 35-yard touchdown run, his longest rush of the season, in the Duke's Mayo Bowl win over North Carolina... made starts against Tennessee and Texas A&M.

| M | CDO\ | NELI | <u>'S S</u> T | TATI! | STI | CS | | | | | | |
|-------------|-------|--------|---------------|-------|-----|------|--|--|--|--|--|--|
| | | -RUS | SHING | - | | | | | | | | |
| Year | GP/GS | Att | Yds | Avg | TD | Long | | | | | | |
| 2021 | 12/2 | 52 | 248 | 4.8 | 2 | 35 | | | | | | |
| <u>2022</u> | 13/2 | 62 | 219 | 3.5 | 2 | 27 | | | | | | |
| Total | 25/4 | 114 | 467 | 4.1 | 4 | 35 | | | | | | |
| -RECEIVING- | | | | | | | | | | | | |
| Year | GP/GS | Rec | Yds | Avg | TD | Long | | | | | | |
| 2021 | 12/2 | 9 | 53 | 5.9 | 0 | 13 | | | | | | |
| <u>2022</u> | 13/2 | 24 | 205 | 8.5 | 1 | 65 | | | | | | |
| Total | 25/4 | 33 | 258 | 7.8 | 1 | 65 | | | | | | |
| | - | KICK F | RETUR | NS- | | | | | | | | |
| Year | GP/GS | Ret | Yds | Avg | TD | Long | | | | | | |
| 2021 | 12/2 | 15 | 394 | 26.3 | 0 | 63 | | | | | | |
| 2022 | 13/2 | 5 | 80 | 16.0 | 0 | 27 | | | | | | |
| Total | 25/4 | 20 | 474 | 23.7 | 0 | 63 | | | | | | |



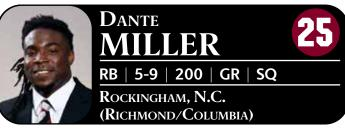


True freshman defensive tackle who graduated from high school early and enrolled at Carolina in January... big body... has natural skills for a player of his size.



True freshman who graduated from high school early and enrolled at South Carolina in January... will compete in a completely overhauled tight end room.

2023 SOUTH CAROLINA SPRING FOOTBALL MEDIA GUIDE



Running back who is appealing to gain another year of eligibility... if eligible, would add some experienced depth to the room... "Lil Turbo" came to South Carolina a year ago as a graduate transfer walk-on from Columbia University... smart, mature player who brings a lot of speed to the field... played in 26 games, making seven starts at Columbia from 2018-21... rushed for 1,281 yards on 258 carries with six TDs... career-long run of 83 yards ranks as the sixth-longest rush in school history... ranked ninth in career rushing yards (1,281), fourth in yards per carry (5.0), and seventh in rushing yards per game (49.3) in Columbia history... in Columbia season records, ranks sixth in rushing yards (814), fifth in yards per carry (5.6), and seventh in yards rushing per game (81.4).

2022 (Graduate)

Graduate transfer from Columbia University... appeared in each of the first six games of the season... rushed six times for 38 yards, an average of 6.3 yards per carry... best game came against South Carolina State when he carried twice for 29 yards, including a long of 23... also had carries against Georgia State, Georgia and Charlotte... earned his lvy League degree in May.

2021 (Senior)

Earned First Team All-Ivy League honors by Phil Steele... saw action in all 10 games with four starts... ranked second in the Ivy League in both rushing yards (814) and rushing yards per game (81.4), third in rushing yards per carry (5.6), and fourth in all-purpose yardage per game (92.2)... scored four touchdowns... ranked 26th nationally in rushing yards per carry and 30th in rushing yards per game... logged three 100-yard rushing games and three runs of 60 yards or more... had six runs of 40 yards or more and 12 rushes for over 20 yards... registered his first career 100-yard rushing game with 117 yards on 18 carries in the season opener against Marist... rushed for 136 yards on 18 carries, including a 65-yard score at Central Connecticut State... posted career-bests with 187 yards rushing, including a long run of 75 yards versus Penn... the 187 yards tied for the 11th-best single-game rushing performance and his 11.7-yards per carry ranked as the eighth-best mark in school history... accumulated 323 rushing yards, on 23 attempts for a 9.5 yards per carry average in back-to-back games at CCSU and Penn, ranking as the third-best total for rushing yards in consecutive games at Columbia.

2020 (Junior)

Season canceled due to COVID pandemic.

2019 (Sophomore)

Played in all 10 games with two starts... rushed for 150 yards and one touchdown on 52 carries... finished with a season-high 38 yards rushing, including a season-long 18-yard run in the season opener at Saint Francis, Pa... scored on a 17-yard touchdown run vs. Penn.

2018 (Freshman)

Saw action in six games with one start at Columbia before suffering a season-ending injury... rushed for 317 yards and one touchdown on 61 carries for a team-best 5.2 average and 52.8 average yards per game... was a two-time lvy League Rookie of the Week selection... named the lvy League Rookie of the Week after he led the Lions with 93 rushing yards on eight carries and scored his first career TD on an 83-yard burst at Central

MILLER'S STATISTICS

| | | -RU | SHING | - | | |
|-------------|------|-------|--------|------|----|------|
| Year | GP | Att | Yds | Avg | TD | Long |
| 2018* | 6 | 61 | 317 | 5.2 | 1 | 83 |
| 2019* | 10 | 52 | 150 | 2.9 | 1 | 18 |
| 2020* | | | -DNP- | | | |
| 2021* | 10 | 145 | 814 | 5.6 | 4 | 75 |
| <u>2022</u> | 6 | 6 | 38 | 6.3 | 0 | 23 |
| COLA* | 26 | 258 | 1281 | 5.0 | 6 | 83 |
| SC | 6 | 6 | 38 | 6.3 | 0 | 23 |
| Total | 32 | 264 | 1319 | 5.0 | 6 | 83 |
| | | -REC | EIVING | 5- | | |
| Year | GP | Rec | Yds | Avg | TD | Long |
| 2018* | 6 | 5 | 22 | 4.4 | 0 | 12 |
| 2019* | 10 | 6 | 8 | 1.3 | 0 | 10 |
| 2020* | | | -DNP- | | | |
| 2021* | 10 | 9 | 43 | 4.8 | 0 | 15 |
| <u>2022</u> | 6 | 0 | 0 | - | 0 | |
| COLA* | 26 | 20 | 73 | 3.7 | 0 | 15 |
| <u>SC</u> | 6 | 0 | 0 | - | 0 | |
| Total | 32 | 20 | 73 | 3.7 | 0 | 15 |
| | | -KICK | RETUR | NS- | | |
| Year | GP | Ret | Yds | Avg | TD | Long |
| 2018* | 6 | 0 | 0 | - | 0 | - |
| 2019* | 10 | 0 | 0 | - | 0 | - |
| 2020* | | | -DNP- | | | |
| 2021* | 10 | 4 | 63 | 15.8 | 0 | 28 |
| <u>2022</u> | 6 | 0 | 0 | - | 0 | |
| COLA* | 26 | 4 | 63 | 15.8 | 0 | 28 |
| <u>sc</u> | 6 | 0 | 0 | - | 0 | |
| Total | 32 | 4 | 63 | 15.8 | 0 | 28 |
| *-Colun | nbia | | | | | |

Connecticut State... the 83-yard run ranked as the longest run in school history for a first-year player and as the sixth-longest run in school history... his 11.6-yards per carry tied for the eighth best single-game mark in school history and the top mark for a first-year performer... the 93-yard effort against CCSU ranked as the third-most rushing yards for a freshman in school history... made his first career start versus Princeton... ran for 80 yards on a career-high 18 attempts vs. Marist... caught a career-high four passes at Penn.



Offensive lineman who is long and very athletic... uses his length to his advantage... combo guy who has seen action at both tackle and guard during his career... figures to open spring drills at a guard position... has appeared in 33 games, making 19 starts... has made 12 career starts at left tackle, four at right tackle and three at left guard.

2022 (Redshirt Junior)

Fourth-year offensive lineman... appeared in all 13 games, working at both left tackle and left guard... earned eight starts, five at left tackle and three at left guard... moved into the starting lineup in week 4 against Charlotte at left tackle... held that starting position for five-consecutive games... started the final three games at left guard, the wins over Tennessee and Clemson and the loss in the TaxSlayer Gator Bowl against Notre Dame.

2021 (Redshirt Sophomore)

Sat out spring ball after undergoing surgery for turf toe on his left foot... appeared in nine games, making three starts... earned starts at left tackle against Georgia, Kentucky and Troy... named to the SEC Fall Academic Honor Roll.

2020 (Redshirt Freshman)

Second-year player who appeared in eight games making six starts... started each of the first two games (Tennessee and Florida) at right tackle... came off the bench to play in two of the next four contests... moved to left tackle where he started the final four games (Ole Miss, Missouri, Georgia and Kentucky)... helped pave the way for Kevin Harris to become Carolina's first 1,000-yard rusher since 2013... named to the SEC Fall Academic Honor Roll.

2019 (Freshman)

True freshman who saw action in three games, making a pair of starts, but retained the year of eligibility... saw his first action in the win over Charleston Southern... got the starting nod at right tackle against Vanderbilt following injuries to Dylan Wonnum and Jaylen Nichols... also made the start at right tackle in the season finale against Clemson... named to the SEC First-Year Academic Honor Roll.




Third-year offensive lineman who works at a guard position... has displayed skills and appears ready to take a big jump... has played in two contests during his Gamecock career.

2022 (Redshirt Freshman)

Second-year offensive lineman... saw limited action in two contests... appeared against both Charlotte and South Carolina State.

2021 (Freshman)

Joined the squad in the summer... missed much of the campaign with an injury... redshirted in his first year in the Garnet & Black... named to the 2021-22 SEC First Year Academic Honor Roll.



Walk-on wide receiver who begins his second spring with the squad.... transferred from North Greenville where he played in one contest as a true freshman.

2022 (Redshirt Freshman)

First year with the program... joined the team in the spring and went through spring drills... worked with the scout team... did not see any game action.

2021 (Freshman)

Spent the fall as a member of the North Greenville Crusaders football team... appeared in one contest, seeing action against Delta State... coached by Jeff Farrington.



Walk-on wide receiver who is in his third year with the program.

2022 (Redshirt Freshman)

Wide receiver who was in his second season with the squad... worked with the scout team... did not see any game action... named to the SEC Fall Academic Honor Roll.

2021 (Freshman)

Joined the squad in the summer as a walk-on wide receiver... worked with the scout team... did not see any game action... redshirted... named to the 2021-22 SEC First-Year Academic Honor Roll.



Redshirt freshman defensive back... physically developed player with a great frame and length... looks to take the next step... has an opportunity to be a starter and help on special teams... plays Nickel and could also help at safety.

2022 (Freshman)

Appeared in four games as a true freshman, including a start in the TaxSlayer Gator Bowl against Notre Dame at the Nickel position... credited with four tackles and one quarterback hurry... saw action against Georgia State, Georgia and Clemson before getting the start in the bowl game... all of his stats came in the bowl game... retained his redshirt season.

| | NELSON JR.'S STATISTICS Year GP/GS UT AT TF TFL QBS INT PBU QBH FF FR | | | | | | | | | | |
|------|---|----|----|----|-------|-------|-----|-----|-----|----|----|
| Year | GP/GS | UT | AT | TT | TFL | QBS | INT | PBU | QBH | FF | FR |
| 2022 | 4/1 | 1 | 3 | 4 | 0.0-0 | 0.0-0 | 0 | 1 | 0 | 0 | 0 |



Big, strong, physical, experienced and powerful offensive lineman... multipositional player who can play either guard or tackle, but figures to begin the spring competing for the starting left tackle position... has appeared in 38 games over the past four campaigns including 18 starts... has started 11 times at left guard, four times at right tackle and three times at left tackle.

CHARLOTTE, N.C. (Myers Park)

HOLS

6-5 | 318 | S-SR | 4L

AYLEN

2022 (Senior)

Fourth-year offensive lineman... appeared in 12 games, making seven starts... started the first two games at left tackle before missing the Georgia game with an injury... made five-consecutive appearances off the bench before returning to the starting lineup at left tackle for the final five games... named to the SEC Fall Academic Honor Roll... named a co-winner of the 2022 Most Improved Player of the Spring Award for the offense.

2021 (Junior)

Appeared in 10 games, making seven starts... started each of the first four games (Eastern Illinois, East Carolina, Georgia and Kentucky) at the left guard position... was injured and missed some time... started each of the final three contests (Auburn, Clemson and North Carolina) at left tackle..

2020 (Sophomore)

Played in all 10 games, primarily on special teams, as a backup offensive lineman... named to the SEC Fall Academic Honor Roll.

2019 (Freshman)

Enrolled at South Carolina in January and went through spring drills... played in five games including four starts... saw his first collegiate action versus Charleston Southern... moved into the starting lineup at right tackle for the Kentucky game following an injury to Dylan Wonnum... held that starting slot for the next three games - Georgia, Florida and Tennessee - before suffering a high ankle sprain that limited him throughout the remainder of the season... named to the SEC First-Year Academic Honor Roll.



Former junior college defensive back who is working to play himself into a role on special teams and add depth in the secondary.

2022 (Redshirt Junior)

Saw action in three games, logging one solo tackle against Vanderbilt... also appeared in the Charlotte and South Carolina State games.

2021 (Redshirt Sophomore)

Joined the team in August... saw action in each of the final four games of the season, seeing his most action against Clemson and North Carolina... did not record any statistics.

2020 (Sophomore)

Spent his second fall at Georgia Military College in Milledgeville... the Bulldogs did not play a fall season... considered the eighth-best JUCO cornerback prospect and No. 71 overall by 247Sports Composite.

2019 (Freshman)

Began his collegiate career as a defensive back at Georgia Military College... played for Bert Williams.

| | NORRIS' STATISTICS | | | | | | | | | | | |
|-------|--------------------|----|----|----|-------|-------|-----|-----|-----|----|----|--|
| Year | GP/GS | UT | AT | TT | TFL | QBS | INT | PBU | QBH | FF | FR | |
| 2021 | 4/0 | 0 | 0 | 0 | 0.0-0 | 0.0-0 | 0 | 0 | 0 | 0 | 0 | |
| 2022 | 3/0 | 1 | 0 | 1 | 0.0-0 | 0.0-0 | 0 | 0 | 0 | 0 | 0 | |
| Total | 7/0 | 1 | 0 | 1 | 0.0-0 | 0.0-0 | 0 | 0 | 0 | 0 | 0 | |




Walk-on linebacker who begins his third year in the program... stout young player... has run-stopping ability.

2022 (Redshirt Freshman)

Linebacker who worked with the scout team... did not see any game action.

2021 (Freshman)

Local product who joined the squad in the summer... worked with the scout team as a true freshman... did not see any game action... redshirted.



Solid walk-on long snapper who is looking to improve his consistency... has an opportunity to move up the depth chart this spring... provides a solid backup option on both short and long snaps.

2022 (Redshirt Sophomore)

Reserve long snapper who provided depth to the squad... did not see any game action.

2021 (Redshirt Freshman)

Enrolled at South Carolina in January and joined the team in the spring of 2021 after a tryout... served as a reserve deep snapper... did not see any game action.

2020 (Freshman)

Spent the fall as a walk-on at Charleston Southern... the Buccaneers had their fall season postponed until the spring of 2021.



Veteran quarterback who returns to lead the Gamecock offense again in 2023... post-season honors candidate... looks to build off a great ending from the 2022 campaign, his first as a Gamecock... NFL-type talent with confidence, toughness and experience... owns a 23-7 record in 30 career starts... has completed 625-of-914 career passes (68.4 pct.) for 7,621 yards with 58 touchdowns and 24 interceptions... played in 23 games over three seasons at Oklahoma under head coach Lincoln Riley, posting a 15-2 record as a starter... threw at least one touchdown pass in 24 of his 30 career starts.

2022 (Redshirt Junior)

Junior quarterback who started all 13 games in his first season with the Gamecocks, logging an 8-5 record... along with defensive tackle Zacch Pickens, named the Steve Wadiak Team MVP and was one of five Rex Enright Captain's Award winners... completed 264-of-399 passes (66.2 pct.) for 4,026 yards with 18 touchdowns and 12 interceptions... rushed 73 times for 46 yards with three scores... also caught a 15-yard pass... ranked in the top-10 in the school's all-time single-season record book in passing yards (6th), pass attempts (5th), pass completions (2nd), completion percentage (4th), and passing touchdowns (T8th)... owns three of the top-18 single-game passing games in school history, with the fourth-highest mark against Tennessee at 438, the 13th-highest total at Arkansas with 377 and tied for the 18th-best mark at

Clemson with 360... threw a school-record six touchdown passes against Tennessee... had maybe the best game by a quarterback in school history in the win over No. 5 Tennessee... completed 30-of-37 passes for 438 yards and a school-record six TDs with no picks... the 30 completions, 438 yards and six TDs were all career highs... also caught a 15-yard pass, the first of his career... was selected as the Walter Camp National Offensive Player of the Week, the CFPA National Performer of the Week and the co-SEC Offensive Player of the Week for his efforts... led Carolina to another Top-10 win against No. 7 Clemson - finishing 25-of-39 for 360 yards and two touchdowns, while rushing for one touchdown as well... found Antwane Wells for a 72-yard touchdown, the longest passing touchdown of his career in that contest... finished the regular season as hot as any quarterback in the country... engineered wins over Tennessee and Clemson by completing 55-of-76 passes (72.4 pct.) for 798 yards and eight touchdowns with two interceptions... named to the SEC Fall Academic Honor Roll... named the Joe Morrison Offensive Player of the Spring... invited to the Manning Camp over the summer.

2021 (Redshirt Sophomore)

Played in nine games at Oklahoma, starting each of the first six... completed 140-of-187 passes for 1,483 yards with 11 touchdowns and five INTs... ranked first in the Big 12 and second nationally in completion percentage (74.9) and fourth in the Big 12 in passing efficiency rating (155.5)... matched his career high with 30 completions against Tulane when he threw for 304 yards in the season opener... tied a school record for TD passes in a half with five vs. Western Carolina... went 22-for-25 against Kansas State and completed 55 of his last 68 pass attempts (81 pct.).

2020 (Redshirt Freshman)

Davey O'Brien Award Semifinalist... named national freshman of the year by CBS Sports... became second OU quarterback to be named an FWAA Freshman All-American (Sam Bradford)... a first-team AP All-Big 12 selection and the organization's co-Big 12 newcomer of the year... an Academic All-Big 12 First Team honoree... started all 11 games... completed 214-of-317 passes for 3,031 yards and 28 touchdowns with seven interceptions... rushed 81 times for 160 yards and six TDs... passed for at least 200 yards in 10 games and for at least two TDs in nine contests... had 15 touchdown passes and just two interceptions in last seven games... his 92.5 passing grade by PFF ranked third nationally (behind BYU's Zach Wilson and Heisman finalist Mac Jones of Alabama)... ranked by PFF as nation's 13th-best player regardless of position... led nation's freshmen in passing touchdowns, passing offense (275.5 ypg) and total offense (290.1 ypg)... among all players who played at least six games, ranked eighth in passing TDs, ninth in yards per pass attempt (9.6), 10th in pass efficiency rating (172.6), 14th in completion percentage (67.5), 15th in passing offense and 16th in yards per completion (14.2)... completed 14 of 23 passes for 247 yards and three touchdowns, and rushed seven times for 40 yards and a score in Cotton Bowl win over No. 10 Florida... named Most Outstanding Player of Big 12 Championship after completing 22-of-34 passes for 272 yards and a touchdown and rushing for a 9-vard score in win over No. 8 Iowa State... accounted for five touchdowns (four passing, one rushing) in win over No. 14 Oklahoma State... completed 17-of-24 passes (71 pct.) for 301 yards, four TDs and no interceptions (good for his second-best passer rating of the season [231.2]) and rushed for a 9-yard score against OSU... named Davey O'Brien QB of the Week, Big 12 Offensive Player of the Week and Big 12 Newcomer of the Week following his performance vs. the Cowboys... registered 212 yards on 15 of 27 passing and a TD and rushed for a score in just over one half of play vs. Kansas... completed 21 of 30 passes for 288 yards and two touchdowns as Sooners mounted six consecutive scoring drives at Texas Tech... threw for 332 yards and two TDs (including a 61-yarder) on 13 of 22 passing at TCU... completed 23 of 35 passes for 209 yards and three TDs and rushed for a careerhigh 51 yards and a score on 14 carries in quadruple-overtime win over No. 22 Texas... was 15-of-22 for 135 yards and two TDs after halftime against the

Longhorns... completed 25-of-36 passes for 300 yards and two TDs and rushed for 20 yards and a score at lowa State... posted career highs of 30 completions, 41 attempts, 387 yards and four touchdowns vs. Kansas State... completed 14-of-17 passes for 290 yards and four touchdowns vs. Missouri State in first career start... became first Oklahoma freshman quarterback to throw four touchdown passes in first start... also set OU freshman records for passing efficiency

| | RAT | TLER' | S ST/ | ATIS | TIC | S | | | | | | | |
|---------------------------------|-------|----------|---------------|-------------|------|------|-----|--|--|--|--|--|--|
| | | -PA | SSING | i- | | | | | | | | | |
| Year GP/GS C-A-I Pct. Yds TD Lg | | | | | | | | | | | | | |
| 2019 | 3/0 | 7-11 | -0 6 | 3.6 | 81 | 1 | 33 | | | | | | |
| 2020 | 11/11 | 214-31 | 7-7 6 | 7.5 3 | 6031 | 28 | 61 | | | | | | |
| 2021 | 9/6 | 140-18 | 37-5 7 | 4.9 1 | 483 | 11 | 50 | | | | | | |
| 2022 | 13/13 | 264-39 | <u>9-12 6</u> | 6.2 3 | 6026 | 18 | 72 | | | | | | |
| Total | 36/30 | 625-91 | 4-246 | 8.4 7 | 621 | 58 | 72 | | | | | | |
| | | -RL | ISHING | i- | | | | | | | | | |
| Year | GP/G | S Att | Yds | Av | g TĽ |) Lo | ong | | | | | | |
| 2019 | 3/0 | 3 | 23 | 7. | 7 (| 0 | 8 | | | | | | |
| 2020 | 11/11 | 1 81 | 160 | 2. | 0 0 | 6 | 25 | | | | | | |
| 2021 | 9/6 | 43 | 77 | 1. | 8 3 | 3 | 22 | | | | | | |
| | | | | | | | | | | | | | |
| 2022 | 13/13 | <u> </u> | 46 | 0. | 6 | 3 | 17 | | | | | | |

rating (303.3), yards per completion (23.7) and yards per attempt (17.1) vs. MSU... his passing efficiency rating vs. Missouri State set a Big 12 freshman record and rated as the third highest in school history regardless of class.

2019 (Freshman)

Saw action in three games... completed 7-of-11 passes for 81 yards and a touchdown... ran three times for 23 yards... was 1-for-3 passing for eight yards and ran once for eight yards vs. No. 1 LSU in CFP Semifinal at the Peach Bowl... was 2 for 4 through the air for 23 yards vs. Texas Tech... completed all four pass attempts for 50 yards and his first career touchdown (9 yards) in collegiate debut vs. South Dakota... also ran for 15 yards on two carries in the contest.



Third-year wide receiver who adds depth to the unit as a walk-on... smart player who has some length and ability... has the potential to be one of the better walk-ons on the squad.

2022 (Redshirt Freshman)

Second-year wide receiver... worked with the scout team... did not see any game action... named to the SEC Fall Academic Honor Roll.

2021 (Freshman)

Walk-on wideout who worked with the scout team... did not see any game action... redshirted... named to the 2021-22 SEC First-Year Academic Honor Roll.



Fourth-year long snapper who handles both the long- and short-snapping assignments... returning All-SEC performer... tremendous athlete and student... won the starting job by being persistent and consistent... excellent in punt coverage.

2022 (Redshirt Sophomore)

Third-year deep snapper who handled both the short- and long-snapping duties for the Gamecocks... played in all 13 games... named to the Coaches All-SEC Second Team and the Second Team All-SEC by Phil Steele... rushed one time for five yards in a designed fake in the win over Georgia State, picking up a first down that enabled the Gamecocks to score their first touchdown of the season... scored from 23-yards out on a fake field goal pass reception in the TaxSlayer Gator Bowl against Notre Dame... credited with three tackles on the season... named to the SEC Fall Academic Honor Roll... placed on scholar-ship following the regular season.

2021 (Redshirt Freshman)

Local product who did not play in the first eight games... took over the long snapping duties on punts midway through the season... made his first appearance against Florida in week nine, snapping to punter Kai Kroeger and held that position over the final five games... did not record any statistics... named to the SEC Fall Academic Honor Roll.

2020 (Freshman)

Reserve long snapper... did not see any game action... redshirted.





Walk-on wide receiver who is in his fourth season with the squad.

INMAN, S.C.

(CHAPMAN)

Ben

2022 (Redshirt Sophomore)

Reserve wide receiver... worked with the scout team... did not see any game action... named to the SEC Fall Academic Honor Roll.

DLLINS

WR | 5-9 | 167 | R-JR | SQ

2021 (Redshirt Freshman)

Reserve wide receiver... worked with the scout team... did not see any game action.

2020 (Freshman)


Reserve walk-on freshman wide receiver who joined the team in the summer... did not see any game action.



Redshirt freshman wide receiver who will be going through his first spring with the squad... needs to continue to work hard in the weight room... considered a good route runner.

2022 (Freshman)

True freshman wide receiver... primarily worked with the scout team... put together some good practices leading up to the bowl game and saw his first action in the TaxSlayer Gator Bowl... did not record any statistics... redshirted.



Talented defensive lineman who continues to show progress... big, athletic player who will push to be an every-down guy in the fall... leader in the room.

2022 (Redshirt Freshman)

Appeared in 12 games... did not play against Charlotte... credited with 16 tackles including 1.0 sack, a pass breakup and two quarterback hurries... posted his first career tackle against Arkansas, first pass breakup against Georgia and first quarterback hurry of the season in the win over South Carolina State... also had a QB hurry at Vanderbilt... credited with a tackle in each of the final seven games... had three tackles including his first sack and tackle for loss at Florida... put together a solid TaxSlayer Gator Bowl game against Notre Dame with a career-high four stops.

2021 (Freshman)

True freshman defensive lineman who saw action in two contests... appeared in both the season opener against Eastern Illinois and in the season finale against North Carolina in the Duke's Mayo Bowl... credited with a quarterback hurry versus ElU... redshirted in his first season with the Garnet & Black.

| | SANDERS' STATISTICS | | | | | | | | | | | | |
|-------|---------------------|----|----|----|-------|-------|-----|-----|-----|----|----|--|--|
| Year | GP/GS | UT | AT | тт | TFL | QBS | INT | PBU | QBH | FF | FR | | |
| 2021 | 2/0 | 0 | 0 | 0 | 0.0-0 | 0.0-0 | 0 | 0 | 1 | 0 | 0 | | |
| 2022 | 12/0 | 6 | 10 | 16 | 1.0-6 | 1.0-6 | 0 | 1 | 2 | 0 | 0 | | |
| Total | 14/0 | 6 | 10 | 16 | 1.0-6 | 1.0-6 | 0 | 1 | 3 | 0 | 0 | | |



True freshman signal-caller who graduated from high school at the semester and enrolled at Carolina in January... will go through his first spring drills... athletic quarterback with excellent speed.



Walk-on linebacker who is beginning his second season with the squad... developmental player who is considered a strong, aggressive player.

2022 (Freshman)


True freshman who worked with the scout team... did not see any game action... redshirted.



Second-year player who figures to work at wide receiver after initially coming to South Carolina as a tight end... versatile, tough and crafty... figures to add depth and could help on special teams if fully healthy.

2022 (Freshman)

True freshman who joined the team as a tight end... showed flashes early in fall camp, but was limited for much of the fall due to injury... did not see any game action... redshirted.



Graduate transfer from Western Kentucky... figures to compete for a starting role at tight end in a completely revamped room... made 26 starts for the Hill-toppers over the past four seasons... caught 86 passes for 1,146 yards with 16 touchdowns... his 86 career receptions ranked third in WKU history for a tight end... scored a school record 16 touchdowns by a tight end... was an All-CUSA performer.

2022 (Redshirt Junior)

Played in all 14 games, making seven starts for Western Kentucky... caught 20 passes for 273 yards, an average of 13.7 yards per catch... scored seven touchdowns... caught two passes, both going for touchdowns, for 49 yards at Auburn... scored a touchdown in four-consecutive games... had a season-high four receptions at Middle Tennessee State... caught three passes for a season-high 55 yards against FIU... had a season-long 47-yard touchdown reception at Hawaii.

2021 (Junior)

Played just one game due to a season-ending injury in the season opener... in that one game, he caught three passes for 73 yards and two touchdowns... redshirted.

2020 (Sophomore)

Started all 12 games in his second campaign, making 33 receptions for 370 yards and three touchdowns... earned 2020 Conference USA Honorable Mention and Phil Steele All-CUSA Third Team honors... had multiple catches in 9-of-12 games, including a season-high six at UAB... reached the 80-yard mark twice, with 81 yards against the Blazers and a season-high 84 in the Lending-Tree Bowl vs. Georgia State... led the Hilltoppers with five "explosive" catches of 20+ yards, including a season-long 40-yard grab against the Panthers.

2019 (Freshman)

True freshman who appeared in all 13 games for the Hilltoppers, including six starts... earned Conference USA Honorable Mention honors and was named to the C-USA All-Freshman team... earned a spot on The Athletic Freshman Second-Team All-America unit... logged 30 receptions for 430 yards and four touchdowns in his debut season on The Hill... had one score in each of his

first four games, as four of his first eight collegiate catches went for six points... his 77-yard touchdown catch-and-run vs. Louisville was a season-high... put up season-highs of six receptions for 106 yards in WKU's First Responder Bowl victory... was the only tight end in the nation to have 100+ yards in a 2019-20 bowl game.

| SIMC | N'S | STA | risti | CS | |
|-------------------|-----|------|-------|----|------|
| Year GP/GS | Rec | Yds | Avg | TD | Long |
| 2019* 13/6 | 30 | 430 | 14.3 | 4 | 77 |
| 2020* 12/12 | 33 | 370 | 11.2 | 3 | 40 |
| 2021* 1/1 | 3 | 73 | 24.3 | 2 | 45 |
| <u>2022* 14/7</u> | 20 | 273 | 13.7 | 7 | 47 |
| Total* 40/26 | 86 | 1146 | 13.3 | 16 | 77 |

*-Western Kentucky



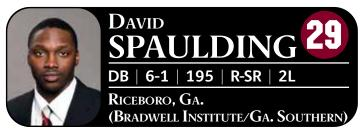
Sophomore defensive back who looks to build off a successful freshman campaign... can play Nickel or either safety spot... provide leadership with the group despite being an underclassman.

2022 (Freshman)

True freshman defensive back who saw action in all 13 games making 11 starts... started each of the final 11 games of the season, the first eight at Nickel and the final three at safety... earned a spot on the CFN Freshman All-American Third-Team... ranked fourth on the squad with 54 tackles including 40 solo stops... credited with one tackle for loss, two interceptions, five pass breakups, two quarterback hurries and a forced fumble... scored two touchdowns... accounted for one of the two special teams touchdowns against Georgia State, returning a blocked punt 26 yards for the score... notched his first career interception in the win over Charlotte... picked up his first collegiate sack and recorded his first career forced fumble in the win over Vanderbilt... tied Marcellas Dial with a team-high nine tackles in the win over Tennessee, setting a new career high... returned an interception 47 yards to paydirt in the TaxSlayer Gator Bowl against Notre Dame.

SMITH'S STATISTICS Year GP/GS UT AT TT TFL QBS INT PBU QBH FF FR 2022 13/11 40 14 54 1.0-3 1.0-3 2 5 2 1 0





Fifth-year player who is in his third year in Columbia after spending two seasons at Georgia Southern... will be limited in the spring and he rehabs from injury... continues to stay sharp mentally... has flexibility position-wise... if healthy, will contend for a starting role in the secondary... has appeared in 25 career games with seven starts, including 17 games in a Gamecock uniform.

2022 (Redshirt Junior)

Fourth-year defensive back... played in just four games, making a pair of starts, due to injury... played in the season-opener, then missed the next four games... made back-to-back starts against Kentucky and Texas A&M and also appeared in the Missouri game midseason... sidelined for the remainder of the season with an injury... tied a career high with five tackles at Kentucky... also forced his second career fumble and hauled in his first interception of the season in the win over the Wildcats... named to the SEC Fall Academic Honor Roll.

2021 (Redshirt Sophomore)

Transfer defensive back from Georgia Southern who enrolled at Carolina in January and went through spring drills... appeared in all 13 games, making five starts while splitting time at the nickel position with Carlins Platel... earned the starting assignment against Eastern Illinois, East Carolina, Kentucky, Troy and Tennessee... credited with 21 tackles... logged three pass breakups... returned an interception 74 yards for a touchdown in the win over Troy... also had a career-high five stops against the Trojans... forced a fumble against Kentucky... named to the SEC Fall Academic Honor Roll and 2021-22 SEC First-Year Academic Honor Roll... did not practice in the spring while recovering from offseason surgery.

2020 (Redshirt Freshman)

Played in eight games as a cornerback for Georgia Southern and head coach Chad Lunsford... saw action on 59 total snaps, 45 on defense and 14 on special teams... recorded seven tackles along with a pass break up and an interception... notched a pass breakup at Georgia State... highlight of his season came when he returned an interception 28 yards for the opening score against Appalachian State... finished with four tackles against the Mountaineers.

2019 (Freshman)

True freshman defensive back at Georgia Southern... did not see any game action... redshirted... earned a spot on the Honor Roll in the spring.

SPAULDING'S STATISTICS

| Year | GP/GS | UT | AT | TT | TFL | QBS | INT | PBU | QBH | FF | FR |
|-------|-------|----|----|----|--------|------------|-----|-----|-----|----|----|
| 2019* | | | | | -Dic | l Not Play | /- | | | | |
| 2020* | 8/0 | 4 | 3 | 7 | 0.0-0 | 0.0-0 | 1 | 1 | 0 | 0 | 0 |
| 2021 | 13/5 | 13 | 8 | 21 | 1.0-7 | 0.0-0 | 1 | 3 | 0 | 1 | 0 |
| 2022 | 4/2 | 5 | 2 | 7 | 1.0-8 | 0.0-0 | 1 | 3 | 0 | 1 | 0 |
| Total | 25/7 | 22 | 13 | 35 | 2.0-15 | 0.0-0 | 3 | 7 | 0 | 2 | 0 |

*-Georgia Southern



Second-year "Super Senior" who petitioned the NCAA for a seventh year of eligibility after suffering season-ending injuries early in two seasons... in his third year with the Gamecocks after transferring from Georgia State, where he began his career as a walk-on under the tutelage of former Gamecock coach Shawn Elliott... figures to be a key contributor if healthy in 2023... led the nation in sacks in 2020 and owns 14.5 career sacks... has appeared in 38 career contests, making 17 starts while recording 110 tackles, including 24.5 TFLs.

2022 (Super Senior)

EDGE rusher who started each of the first two contests... totaled 10 tackles including 3.0 tackles for loss and a sack... tied his career high with six tackles at Arkansas, including 1.5 tackles for loss and 1.0 sack, before leaving the contest with a season-ending torn ACL injury... named the Most Improved Special Teams player of the spring.

2021 (Redshirt Senior)

Played in all 13 games in his first season with the Garnet & Black... edge rusher who recorded 22 tackles, including 6.0 tackles for loss and 3.0 sacks... credited with a pair of pass breakups and five quarterback hurries... had a season-high four tackles, including a TFL and QB hurry at Texas A&M... logged 1.5 tackles for loss in the Duke's Mayo Bowl win over North Carolina... intercepted a pass against Vanderbilt, returning it 44 yards... a Nutrition Award winner as selected by the coaching staff... enrolled at Carolina in January and went through spring drills, but was hampered by a hamstring injury.

2020 (Redshirt Junior)

Returned to the lineup at outside linebacker after suffering a knee injury in 2019... earned third-team All-Sun Belt Conference honors... tied for first in FBS with a school-record 10.5 sacks... average of 1.05 sacks per game ranked seventh in the nation and fourth among players with at least six games played... also set the school record with 14.0 tackles for loss, ranking second in the Sun Belt with 1.4 TFLs per game... tied for the Sun Belt lead with two fumble recoveries and was second with three forced fumbles... part of a Georgia State defense that set a school record with 35 sacks... started all 10 games, totaling 41 tackles... made a big play at Arkansas State with a sack and forced fumble that teammate Blake Carroll picked up and returned 74 yards for a touchdown... named the Sun Belt Defensive Player of the Week for the win at Troy after logging three tackles for loss, including 2.5 sacks, two fumble recoveries and one forced fumble... got a strip-sack and recovered at the Troy 8-yard line to set up a TD and returned his other fumble recovery 63 yards... collected a career-high six tackles against Appalachian State... had two sacks and three tackles for loss at South Alabama... had a strip-sack, forcing a fumble that GSU recovered, with two minutes left against Georgia Southern to help seal the victory... finished the season with 1.5 sacks vs. WKU in the LendingTree Bowl victory... nominated for the Burlsworth Trophy... named to the Athletic Director's Honor Roll in the spring.

2019 (Redshirt Sophomore)

Suffered a season-ending knee injury in the opening game at Tennessee... named to the Athletic Director's Honor Roll in the fall and the Sun Belt Conference's Honor Roll.

2018 (Redshirt Freshman)

Played in every game for the Panthers... made four starts at outside linebacker, sharing the position with senior Michael Shaw... credited with 36 tackles... recovered a fumble in season-opening win over Kennesaw State... broke up a pass the following game at NC State... notched a season-high five tackles versus Western Michigan.... had four stops against Coastal Carolina... named to the Athletic Director's Honor Roll in the fall.


2017 (Freshman)

Joined the Georgia State program as a walk-on... took a redshirt year, during which he moved from safety to outside linebacker.

| | STRACHAN'S STATISTICS | | | | | | | | | | | | |
|-------------|-----------------------|----|-----|----------|---------|-----|-----|-----|----|----|--|--|--|
| Year GP/G | 5 UT | AT | TT | TFL | QBS | INT | PBU | QBH | FF | FR | | | |
| 2017* | | | | | -DNP- | | | | | | | | |
| 2018* 12/4 | 17 | 19 | 36 | 1.5-6 | 0.0-0 | 0 | 1 | 1 | 0 | 1 | | | |
| 2019* 1/1 | 1 | 0 | 1 | 0.0-0 | 0.0-0 | 0 | 0 | 0 | 0 | 0 | | | |
| 2020* 10/10 |) 24 | 17 | 41 | 14.0-64 | 10.5-59 | 0 | 0 | 4 | 3 | 2 | | | |
| 2021 13/0 | 15 | 7 | 22 | 6.0-35 | 3.0-24 | 1 | 2 | 5 | 0 | 0 | | | |
| 2022 2/2 | 5 | 5 | 10 | 3.0-11 | 1.0-8 | 0 | 0 | 0 | 0 | 0 | | | |
| Total 38/17 | 62 | 48 | 110 | 24.5-116 | 14.5-81 | 1 | 3 | 10 | 3 | 3 | | | |

*-Georgia State





Walk-on offensive lineman who begins his second season with the squad... combo tackle/guard who adds depth to the unit.

2022 (Freshman)

True freshman walk-on who worked with the scout team in his first season in the Garnet & Black... did not see any game action... redshirted.

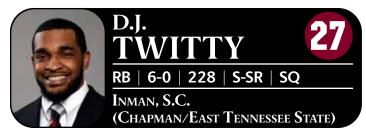


Sophomore EDGE rusher who has shown a burst... has an opportunity to see more regular duty in 2023 after getting limited action in 10 games in 2022.

2022 (Freshman)

True freshman EDGE rusher who saw action in 10 contests... did not appear in the first three games of the season, then saw action in each of the final 10 regular season contests... credited with six tackles and two quarterback hurries... notched three tackles each against South Carolina State and Florida.

| | | тно | MAS' ST | ATIST | ICS | | |
|--------------------------|--|-----|---------------------|-------|-----|-----------------|--|
| GP/GS 10/0 | | | TFL 0.0-0 | | | QBH 2 | |



Sixth-year transfer walk-on running back from East Tennessee State who begins his second season with the Gamecocks after joining the squad in January of 2022... adds a veteran presence to the running back room... was with the Bucs' program for four years.

2022 (Redshirt Senior)

Reserve running back who did not see any game action in the regular season... converted to tight end during the bowl practices to add depth at the position and entered the TaxSlayer Gator Bowl against Notre Dame tight end... did not record any statistics.

2021 (Redshirt Junior)

Saw action in seven contests for East Tennessee State... rushed seven times for 36 yards, with a long of 15... best game came against Virginia when he rushed four times for 27 yards, including a 15-yard dash... helped the Bucs to an 11-2 record, including a 7-1 mark in the SoCon... ETSU lost in the second round of the FBS playoffs to eventual national champion North Dakota State.

2020 (Redshirt Sophomore)

Season was played in the spring of 2021 due to the COVID-19 pandemic... appeared in all six games for ETSU... carried the ball three times for seven yards.

2019 (Redshirt Freshman)

Made six appearances... carried the ball six times for 43 yards... registered a career-high four attempts for 22 yards against Shorter... also logged a pair of carries for 21 yards against Appalachian State, including a career-long 19-yard burst.

2018 (Freshman)

Redshirted as a true freshman at East Tennessee State.


| | TWITTES STATISTICS | | | | | | | | | | | | | |
|-------------|--------------------|---------|------|-----|----|------|--|--|--|--|--|--|--|--|
| Year | GP/GS | Att | Yds | Avg | TD | Long | | | | | | | | |
| 2018* | | - | DNP- | | | | | | | | | | | |
| 2019* | 6/0 | 6 | 43 | 7.2 | 0 | 19 | | | | | | | | |
| 2020* | 6/0 | 3 | 7 | 2.3 | 0 | 4 | | | | | | | | |
| 2021* | 7/0 | 7 | 36 | 5.1 | 0 | 15 | | | | | | | | |
| <u>2022</u> | 1/0 | 0 | 0 | - | 0 | | | | | | | | | |
| Total* | 19/0 | 16 | 86 | 5.4 | 0 | 19 | | | | | | | | |
| *-East | Tenness | ee Stat | e | | | | | | | | | | | |



True freshman EDGE rusher who graduated from high school at the end of the semester and enrolled at South Carolina in January... will have an opportunity to showcase his skill set during spring drills.




Walk-on tight end who joined the squad in January after graduating from high school at the end of the semester.



Walk-on offensive lineman who is still learning the position after being more of a wrestler in high school... shows good athletic ability and toughness... has gained some good weight... adds depth at the guard position.

2022 (Freshman)

True freshman offensive lineman... worked with the scout team... redshirted.



Fourth-year offensive lineman... good energy guy who can play tackle or guard... athletic, big body with great mass... has some powerful explosion... has appeared in 20 contests, making 11 starts, all at right tackle, during his career... nicknamed "Scooter."

2022 (Redshirt Sophomore)

Third-year offensive lineman who appeared in six games, making four starts... appeared in the season-opener against Georgia State... moved into the starting lineup at right tackle against Georgia in week 3 following an injury to Dylan Wonnum... started in three-consecutive games, earning the nod against Georgia, Charlotte and South Carolina State... also saw action at Florida before

2023 SOUTH CAROLINA SPRING FOOTBALL MEDIA GUIDE

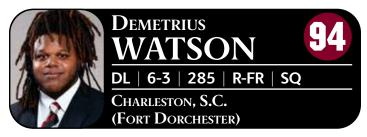
starting at right tackle again in the TaxSlayer Bowl game against Notre Dame... named to the SEC Fall Academic Honor Roll.

2021 (Redshirt Freshman)

Redshirt freshman who played in all 13 games, making seven starts at the right tackle position... named to the Freshman All-SEC by the league's 14 coaches... moved into the starting lineup midway through the season following an injury to Dylan Wonnum, and held that position throughout the remainder of the season... named to the SEC Fall Academic Honor Roll.

2020 (Freshman)

True freshman who enrolled in January and went through the abbreviated spring drills... saw action at Vanderbilt, his only game action... redshirted... named to the SEC First-Year Academic Honor Roll.



Redshirt freshman defensive tackle who begins his second season in the program... needs to continue to take steps and improve to become a candidate for a spot in the rotation this fall.

2022 (Freshman)

True freshman defensive lineman... worked with the scout team... did not appear in any games... redshirted.



Standout wide receiver who is an All-America candidate after earning All-SEC honors in 2022... became the go-to guy for Spencer Rattler last season... leads by example... spent the previous two seasons at FCS-level James Madison before transferring to South Carolina in January of 2022... ranks third all-time at JMU in career receiving touchdowns (21), ninth in career receiving yards (1,853) and ninth in career receptions (116)... holds the school's single-season records for receiving yards (1,250), receiving touchdowns (15) and receptions (83), all set in 2021... has 12 100-yard receiving games in his career, including four at South Carolina.

2022 (Junior)

Named First-Team All-SEC by the SEC Coaches, PFF and Phil Steele... earned Second Team All-SEC honors from the Associated Press... was a Phil Steele honorable mention All-American... awarded the Steve Spurrier Offensive MVP for the season... Gamecocks' top receiver with 68 catches for 928 yards and six touchdowns... had more catches and receiving yards than the next two receivers combined... ranked third in the SEC with 5.23 receptions per game and fourth with 71.38 receiving yards per game... his 68 receptions and 928 receiving yards both ranked as the eighth-best single-season marks in school history... recorded four 100-yard receiving games, including three in the last four regular season games... named the East-West Shrine Bowl Breakout Offensive Player of the Week at Arkansas after hauling in eight catches for a career-high 189 yards - tying for the 10th-most receiving yards in a single game in program history... logged four catches for 110 yards and two touchdowns against Vanderbilt... put together a career performance in the upset win over Tennessee, corralling a career-high 11 receptions for 177 yards... scored the first rushing touchdown of his career in the win... hauled in nine of his 11 targets for 131 yards and two touchdowns, including a season-long touchdown reception of 72 yards, in the upset win at Clemson... combined for 20 receptions, 308 yards and two touchdowns in the last two regular season games against Tennessee and Clemson.

2021 (Sophomore)

Started all 14 games at wide receiver... earned FCS second-team All-America

honors from Stats Perform and HERO Sports... also named a HERO Sports FCS Freshman All-American for the second time... Phil Steele listed him on the FCS fourth-team All-America and Freshman All-America lists... earned firstteam All-CAA honors for the Dukes... named the VaSID University Division Offensive Rookie of the Year and first-team all-state... logged 83 receptions for 1,250 yards and 15 touchdowns... tied the JMU single-season record for receptions and set the record for single-season receiving yards and receiving touchdowns... led the country in receiving touchdowns while ranking 10th in the FCS in total touchdowns, 16th in receiving yards per game (89.3) and 18th in receptions per game (5.9)... tallied six games of at least 100 receiving yards and eight games of at least 75... scored two or more touchdowns in five games... reeled in five or more catches in 10 games... had four catches of at least 40 yards... was the CAA Offensive Player of the Week after his performance against Maine in which he caught eight passes for a career-high 179 yards with two touchdowns, including a career-long 73-yard reception... added eight catches and two scores the following week against Weber State... posted six catches for 125 yards at Richmond... collected eight receptions for 114 yards and two TDs against Elon... had a career-high nine receptions for 134 yards against William & Mary and came back the following week with nine receptions for 107 yards and a career-high three touchdowns against Towson... had six catches for 123 yards and three scores in the FCS second round playoff matchup with Southeastern Louisiana... helped JMU to a 12-2 overall record, including a 7-1 mark in the CAA... the Dukes reached the FCS semifinals where they were eliminated by eventual national champion North Dakota State.

2020 (Freshman)

Played in all eight games, making four starts during the 2020 FCS season that was played in the spring of 2021... the Dukes went 7-1 and reached the FCS semifinals where they were eliminated by eventual national champion Sam Houston State... named a HERO Sports FCS Freshman All-American... was on the VaSID first-team all-state squad... caught 33 passes for 603 yards with six touchdowns, leading the Dukes in all three categories... averaged 18.3-yards per catch... ranked ninth nationally and led the CAA in receiving touchdowns... also ranked 26th in the FCS and led the league in yards per game (75.4) and eighth in CAA in receptions per contest (4.1)... turned in two 100-yard games,

including a season-high 143 receiving yards and two touchdowns on seven catches in FCS quarterfinals vs. North Dakota... had first career 100-yard game in FCS First Round with four receptions for 132 yards and a score vs. VMI... had 92 yards on four catches vs. Richmond... tallied a season-long 63-yard touchdown vs. UND... had three catches of at least 50 yards... scored first career touchdown vs. Robert Morris... tallied four or more catches in five games ... had at least 85 receiving yards in five games... earned a spot on the CAA Football Commissioner's Academic Honor Roll.

| WELLS' STATISTICS | | | | | | | | | | | | | |
|-------------------|-------|------|--------|------|----|------|--|--|--|--|--|--|--|
| | | -REC | EIVING | 5- | | | | | | | | | |
| Year | GP/GS | Rec | Yds | Avg | TD | Long | | | | | | | |
| 2020* | 8/4 | 33 | 603 | 1.83 | 6 | 63 | | | | | | | |
| 2021* | 14/14 | 83 | 1250 | 15.1 | 15 | 73 | | | | | | | |
| 2022 | 13/6 | 68 | 928 | 13.6 | 6 | 72 | | | | | | | |
| JMU | 22/18 | 116 | 1853 | 16.0 | 21 | 73 | | | | | | | |
| SC | 13/6 | 68 | 928 | 13.6 | 6 | 72 | | | | | | | |
| Total | 35/24 | 184 | 2781 | 15.1 | 27 | 73 | | | | | | | |
| | | -RU | SHING | - | | | | | | | | | |
| Year | GP/GS | Att | Yds | Avg | TD | Long | | | | | | | |
| 2020* | 8/4 | 0 | 0 | - | 0 | - | | | | | | | |
| 2021* | 14/14 | 0 | 0 | - | 0 | - | | | | | | | |
| 2022 | 13/6 | 3 | 10 | 3.3 | 1 | 9 | | | | | | | |
| JMU | 22/18 | 0 | 0 | - | 0 | - | | | | | | | |
| SC | 13/6 | 3 | 10 | 3.3 | 1 | 9 | | | | | | | |
| Total | 35/24 | 3 | 10 | 3.3 | 1 | 9 | | | | | | | |
| | | | | | | | | | | | | | |

*-James Madison



Sophomore linebacker who flashes at times... has pass rushing ability and brings a physical presence... figures to compete for a spot in the rotation at linebacker and also provide some special teams depth.

2022 (Freshman)

True freshman linebacker... appeared in seven games... saw action in each of the first five contests, then again in the season's last two games... did not record any statistics... selected as the Defensive Scout Team Award winner... named to the SEC Fall Academic Honor Roll.

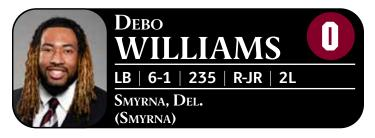
JAMS



Redshirt freshman defensive lineman who begins his second season with the program... talented player who shows flashes... has potential to be really good as he continues to mature.

2022 (Freshman)

Graduated at semester and enrolled at South Carolina in January... worked with the scout team as a true freshman... did not see any game action... redshirted in his first season in Columbia.



Linebacker who now is in his third year at South Carolina after beginning his career at Delaware... grew from year one to year two in Columbia... looking to move into more of a leadership role... has play-making ability... can diagnose plays and likes to hit... plays with a physical inside presence... also a key contributor on the special teams.

2022 (Redshirt Sophomore)

Linebacker who played in all 13 games, making a pair of starts... racked up 43 tackles, including 4.5 tackles for loss and 1.5 sacks... also credited with four quarterback hurries, a forced fumble and a blocked kick... blocked a punt in the win over South Carolina State... made his first start against Missouri and responded with a career-high nine tackles... finished with four tackles and a forced fumble in the win at Vanderbilt... earned his second start at Florida and finished with seven tackles, including 1.5 sacks, the first of his career.

2021 (Redshirt Freshman)

Joined the team in the spring... played in all 13 games, primarily on special teams... made a name for himself quickly when he blocked two punts in the season-opener against Eastern Illinois... became the first SEC player to record two blocked punts in a game since Florida's Chris Rainey in 2010... named the SEC Co-Freshman of the Week for his efforts... prior to that contest, the Gamecocks had not blocked a punt since 2014... credited with six tackles, including five solo stops... credited with one pass break up... notched a pair of tackles against both Vanderbilt and Texas A&M.

2020 (Freshman)

Spent the fall at the University of Delaware... the Blue Hens season was postponed until the spring of 2021.

| | | | D. | WI | LLIAMS' S | STATIS | STIC | S | | | |
|-------|-------|----|----|----|--------------|--------|------|-----|-----|----|----|
| Year | GP/GS | UT | AT | TT | TFL | QBS | INT | PBU | QBH | FF | FR |
| 2020 | | | | | - Delaware - | DNP - | | | | | |
| 2021 | 13/0 | 5 | 1 | 6 | 0.0-0 | 0.0-0 | 0 | 1 | 0 | 0 | 0 |
| 2022 | 13/2 | 27 | 16 | 43 | 4.5-16 | 1.5-9 | 0 | 0 | 4 | 1 | 0 |
| Total | 26/2 | 32 | 17 | 49 | 4.5-16 | 1.5-9 | 0 | 1 | 4 | 1 | 0 |





Redshirt freshman defensive back who begins his second spring with the squad... provides depth at either safety spot and can help on special teams.

2022 (Freshman)

Graduated at semester and enrolled at South Carolina in January... went through spring drills working at the safety position... saw action in three games, appearing in the South Carolina State, Tennessee and Notre Dame contests... recorded three tackles and a pass breakup... two of his three stops came against the Volunteers, while his other tackle came in the win over the Bulldogs.

| P. WILLIAMS' STATISTICS | | | | | | | | | | | | | |
|-------------------------|-------|----|----|----|-------|-------|-----|-----|-----|----|----|--|--|
| Year | GP/GS | UT | AT | TT | TFL | QBS | INT | PBU | QBH | FF | FR | | |
| 2022 | 3/0 | 1 | 2 | 3 | 0.0-0 | 0.0-0 | 0 | 1 | 0 | 0 | 0 | | |



Newcomer who joined the squad at the semester after transferring from Ole Miss... will go through his first spring drills with the Gamecocks... considered a good athlete... can run, is very physical and plays with aggression.

2022 (Freshman)

Spent his freshman campaign at Ole Miss... played in one game, appearing in the Central Arkansas contest... was redshirted... did not record any stats after rotating in on defense and special teams.

2023 SIGNING CLASS

CJ ADAMS Wide Receiver Mableton, Ga. (Pebblebrook)

Wide receiver prospect who played at Pebblebrook High School in Mableton, Ga... nicknamed "ShowTime"... led the Falcons to the Georgia 7A state playoffs in 2022... coached by Leroy Hood ... made the transition from quarterback to wide receiver in 2021... led Pebblebrook with 936 receiving yards and 11 touchdowns on 54 catches... also rushed for 133 yards and four scores... helped the Falcons make Georgia's AAAAAAA playoffs... primarily played quarterback as a sophomore in 2020... also played some free safety during his prep career... played on Pebblebrook's nationallyranked basketball squad... rated the 84th-best player in Georgia, the No. 116 wide receiver in the country and No. 849 overall according to 247Sports Composite... considered the 84th-best player in Georgia, the No. 131 wide receiver in the country and No. 880 overall according to On3 Composite... ESPN ranked him as the 91st-best player in the state and the No. 126 wide receiver in the country... full name is Craig Adams Jr.

6-2

210

MARKEE ANDERSON Offensive Line 6-4 307 Roebuck, S.C. (Dorman)

Highly-touted in-state offensive line prospect who prepped at Dorman High School... played for head coach Dustin Curtis... helped the Cavaliers to nine wins and a trip to the second-round of the Class 5A playoffs... named to the all-state team and was the Class 5A Upper State Lineman of the Year... selected to play in the Shrine Bowl of the Carolinas where he was the starting left tackle and in the Under Armour All-America game... considered the No. 2 player in the Palmetto State, the sixth-best interior offensive lineman and 156th overall in the 247Sports Composite... ranked as the second-best player in the state, the No. 10 interior offensive lineman in the country and No. 156 overall in On3 Consensus... ranked the third-best player in the state, the 15th-best offensive tackle in the country and No. 135 on the ESPN300.

TOSIN BABALADEOffensive Line6-5320Hyattsville, Md.(DeMatha Catholic)

Offensive line prospect who played left tackle for DeMatha Catholic High School in Maryland... nicknamed "Tree"... helped the Stags to a 10-2 record and a spot in the Washington Catholic Athletic Conference Capital Division championship game as a senior... coached by Bill McGregor... rated as the fourth-best player in Maryland, the 19th-best offensive tackle in the country and No. 227 overall by 247Sports Composite... considered the fourthbest player in Maryland, the No. 16 offensive tackle in the nation and No. 217 overall in the On3 Consensus... ranked as the seventh-best player in the state, the 11th-best offensive tackle in the nation and No. 264 on the ESPN300... given name is Oluwatosin Babalade.

TROVON BAUGH Offensive Line 6-4 315 Atlanta, Ga. (Pace Academy)

Offensive line prospect from Pace Academy in Atlanta... was an All-Region selection as a senior... lined up on the right side of Pace Academy's line getting snaps at both the tackle and guard positions.... helped the Knights to an 8-3 record and a spot in Georgia's AAAA playoffs... coached by Nick Bach... played primarily at right guard in 2021... helped pave the way for an offense that averaged over four yards per carry and rushed for more than 1,500 yards... selected to play in the Under Armour All-America game... rated the 47th-best player in the Peach State, the 32nd-best interior defensive lineman in the country and No. 437 overall by 247Sports Composite... considered the 35th-best player in Georgia, the country's 24th-best interior offensive lineman and No. 362 overall in the On3 Consensus... ESPN ranked him as the 37th-best player in the Peach State and the 16th-best offensive guard in the country.

DJAY BRASWELL Running Back 5-11 200 Sandersville, Ga. (Washington County)

Running back prospect who played for Washington County in Sandersville, Ga... rushed for 974 yards as a senior, averaging 6.8 yards per carry, leading the Golden Hawks to the state 2A playoffs as a senior... coached by former Georgia football star Robert Edwards... rushed 80 times for 1,091 yards and 11 touchdowns as a junior... also runs track at Washington County... won the Georgia 2A state 100-meter title as a junior with a clocking of 10.72 and captured the 200m gold in 21.99... was a state qualifier in the sprints as a sophomore after posting 10.75 and 22.02 marks... considered the 21st-best prospect in Georgia, the 16th-best running back in the nation and No. 245 overall, according to the 247Sports Composite... rated the 21st-best player in the Peach State, the 15th-best running back in the country and No. 223 overall in the On3 Consensus... ranked as the 22nd-best player in the state, the 15th-best running back in the country and No. 249 on the ESPN300... given name is Dontavius Braswell Jr.

ELIJAH CALDWELL Wide Receiver 6-1 190 Rock Hill, S.C. (Northwestern)

Wide receiver who prepped at Northwestern High School in Rock Hill, S.C... caught 77 passes for 1,365 yards and 20 touchdowns as a senior... helped the Trojans to a 13-2 mark and finished as the Upper State Champions in Class AAAA in 2022... coached by Page Wofford... earned a spot on the South Carolina squad in the Shrine Bowl of the Carolinas... rated the 11th-best player in the Palmetto State, the 122nd-best wide receiver in the country and No. 869 overall on the 247Sports Composite... ranked as the 11th-best player in South Carolina and the 80th-best wide receiver in the nation according to On3Consensus.

JUDGE COLLIER Defensive Back 6-1 195 Rock Hill, S.C. (Legion Collegiate Academy)

Played slot corner, box linebacker and deep safety at Legion Collegiate Academy in Rock Hill, S.C... the Lancers were coached by Strait Herron... credited with 26 tackles and three pass breakups as a junior... selected to play in the U.S. Army All-American Bowl... also played basketball... considered the 18th-best player in the Palmetto State and the 94th-best "athlete" in the country according to 247Sports Composite... ranked as the 21st-best player in the state and the 116th-best safety in the country by On3 Consensus... ESPN rated him as the 14th-best player in the state and the 87th-ranked "athlete" in the country.

CONNOR COXTight End6-5Jacksonville, Fla.(The Bolles School)

Tight end prospect from The Bolles School in Jacksonville, Fla... lined up split out, as an H-back and in-line... caught 30 passes for 322 yards and three touchdowns as a senior, helping Bolles to the state semifinals in Florida's 2M division... earned Florida Times-Union Super 11 recognition... as a junior in 2021, got snaps at both wide receiver and tight end... helped the Bulldogs to an 8-3 mark playing at the 4A level... coached by Matt Toblin... rated the 112th-best player in the state of Florida, the 33rdbest tight end in the country and No. 699 overall according to 247Sports Composite... ranked as the 106th-best player in Florida, the 38th-best tight end prospect in the country and No. 673 on the On3 Consensus... ESPN considered him the 173rdbest player in the Sunshine State and the 25thbest tight end in the land... comes from the same high school that produced former Gamecock tight end and first round draft pick Hayden Hurst.

ELIJAH DAVIS Defensive Line 6-3 285 Wagener, S.C. (Wagener-Salley/ East Mississippi C.C.)

Junior college defensive lineman who was a twoyear starter at East Mississippi Community College in Scooba, Miss... helped the Lions to an 8-3 record and the MACCC title in 2022... earned first team allconference and All-Region 23 honors... recorded 35 tackles with 3.5 tackles for loss and three sacks as a sophomore... led the Lions to a 9-1 record and the MACCC North Division title in 2021... collected 25 tackles including 4.5 tackles for loss as a freshman... coached by Buddy Stephens... ranked as the



top JUCO defensive lineman in the country and No. 4 overall in the 247Sports Composite... listed as the top JUCO defensive line prospect and No. 3 overall in On3 Consensus... rated No. 2 nationally on the 2023 ESPN JC50... played his high school ball in the Palmetto State at Wagener-Salley... was the 2020 Region 3-A Co-Defensive Player of the Year and a Class A All-sate selection as a senior... member of Team South Carolina (Border Bowl VIII) and the 2020 All-*Aiken Standard* Football Team, and was an *Aiken Standard* Defensive Player of the Year finalist... ranked by 247Sports as the state's No. 9 prospect coming out of high school.

NYCKOLES HARBOR Athlete 6-5 230 Washington, D.C. (Archbishop Carroll)

Two-sport athlete at Archbishop Carroll High School in the nation's capital... played both tight end and defensive end in high school and doubles as a world-class sprinter on the track... was a twotime Gatorade Player of the Year in the District of Columbia, a two-time DSCAA Football Class AA Player of the Year and a two-time all-conference honoree... named the co-Defensive Player of the Year in the Washington Catholic Athletic Conference Metro Division as a senior... offensively, he caught 15 passes for 439 yards and five touchdowns while helping the Lions to a conference championship and an appearance in the state semifinals with a 10-3 mark in 2022... recorded recorded 45 tackles including 16.5 tackles for loss with 5.5 sacks on defense, also forcing five fumbles and blocking two punts... as a junior in 2021, he caught 16 passes for 290 yards and five scores and racked up 17 sacks, six forced fumbles, three fumble recoveries and two blocked punts... the Lions went 13-1 and captured the DSCAA state championship at Class AA in 2021... coached by Robert Harris... participated in the Under Armour All-America Game following the season... has recorded times of 6.64 seconds in the 60 meters, 10.22 in the 100m, and 20.63 in the 200m on the track... was a two-time Gatorade Boys Track & Field Player of the Year in the District of Columbia (2021-22)... swept the 100- and 200-meter dashes at the 2021 and 2022 state meet, and is the state record-holder in both events... 247Sports Composite ranks him as the best player in D.C., the top "athlete" in the country and No. 19 in the nation overall... rated the top player in the District of Columbia, the No. 1-rated "athlete" in the country and No. 19 overall in the On3Consensus... Rivals considers him the top player in D.C., the No. 1 tight end in the country and the 26th-best player overall... ranked as the top player in the nation's capital, the No. 1 "athlete" in the country and No. 39 overall on the ESPN300... father, Robert Harris, played soccer for the United States men's national team.

KELTON HENDERSON Wide Receiver 6-0 175 Fort Myers, Fla. (Lehigh Senior)

Speedy wide receiver from Fort Myers, Fla. who prepped at Lehigh Senior High School... helped the Lightning and head coach James Chaney to a 5-4

record in 2022... selected to play in the Under Armour All-America game... also participate in track & field... gualified for Florida's 3A state track meet in the long jump where he placed sixth in 2022... played on both sides of the ball for Island Coast High School in 2021... earned NewsPress All-Area honorable mention honors... scored six touchdowns while catching 10 passes for 222 yards and rushed 17 times for 108 yards... also recorded 20 tackles with an interception... considered the 98th-best player in the Sunshine State. the 35thbest "athlete" in the country and No. 572 overall by 247Sports Composite... considered the 96thbest player in Florida, the 86th-best wide receiver in the country and No. 580 overall by On3 Consensus... ranked as the No. 78 player in the state and the 28th-best "athlete" in the country by ESPN.

GRAYSON HOWARD Linebacker 6-4 242 Jacksonville, Fla. (Andrew Jackson)

"Pup" played the MIKE linebacker position, helping Andrew Jackson (Jacksonville, Fla.) win its first district title since 2009 and make the Sunshine State's new 2M playoffs in 2022... totaled 188 tackles in 11 games with 106 solo stops... invited to play in the U.S. Army All-American Bowl... coached by Christopher Foy... was a News4JaxSports firstteam and an All-Gateway selection in 2021... made a team-leading 157 tackles with 14 tackles for loss... helped the Tigers to a 7-4 mark and a spot in the 4A playoffs, its best season in 12 years... as a sophomore in 2000, earned Florida Times-Union All First-Coast third-team honors after logging over 100 tackles in nine games... rated the 42ndbest prospect in the state of Florida, the 18th-best linebacker in the country and No. 183 overall, according to 247Sports Composite... considered the 40th-best player in Florida, the 19th-best linebacker in the country and No. 182 overall on On3 Consensus... ranked as the 42nd-best player in the state, the 15th-best outside linebacker and No. 177 on the ESPN300.

JALON KILGORE Defensive Back 6-1 207 Eatonton, Ga. (Putnam County)

Defensive back prospect from Putnam County in Georgia... played on both sides of the ball for the War Eagles, working at wide receiver on offense and safety on defense... coached by Shaun Pope... named the Georgia Region 4-AA Athlete of the Year as a junior in 2021... caught 34 passes for 921 vards and 11 TDs... credited with 88 tackles, eight pass breakups and four forced fumbles... also competes in track & field and on the basketball hardwood... owns personal bests of 11.62 in the 100, 51.71 in the 400 and 23-7 in the long jump... was the Georgia 2A long jump state champ as a sophomore... ranked as the 27th-best prospect in Georgia, the 26th-best safety in the country and No. 284 overall according to 247Sports Composite... rated the 25th-best player in the Peach State, the 20th-best safety in the country and No. 271 overall by On3 Composite... ESPN ranked him as the 48th-best player in the state and the No. 43 safety in the nation... has a twin brother, Gerald, who plays quarterback.

XZAVIER MCLEOD Defensive Line 6-5 320 Camden, S.C. (Camden)

Defensive lineman from Camden (S.C.) High School... named the state's Mr. Football following his senior season... helped the Bulldogs and head coach Brian Rimpf to a 9-4 record and into the third round of the state 3A playoffs as a senior... credited with 51 tackles including 17 tackles for loss in 2021, 45 tackles with 12 TFLs in 2020 and 20 stops with 5 TFLs in 2019... earned a 3A allstate selection from the South Carolina Football Coaches Association as a sophomore... selected to play in the Shrine Bowl of the Carolinas and in the Under Armour All-America game... ranked as the Palmetto State's third-best player, the 19thbest defensive lineman in the country and No. 176 overall by 247Sports Composite... considered the third-best prospect in the state, the 23rd-best defensive lineman in the country and No. 193 overall by On3 Composite... ranked second in South Carolina, 10th among defensive tackles and 133rd on the ESPN300 list.

REID MIKESKA Tight End 6-6 242 Cypress, Texas (Bridgeland)

Tight end prospect who played his high school ball at Bridgeland in Cypress, Texas... caught 21 passes for 201 yards and two touchdowns in 2022 as the Bears went 6-5... was a finalist for the Houston Touchdown Club Offensive Player of the Year and was a Texas District 16-6A second-team selection as a senior... coached by David Raffield... played tight end. H-back, and receiver as a junior... caught 24 passes for 229 yards and four touchdowns in 2021... helped the Bears to an 11-3 record and a Texas 6A D-II regional final... considered the 183rdbest player in the state of Texas and the 46th-best tight end in the country in the 247Sports Composite... ranked as the 198th-best player in the Lone Star State, and the 59th-best tight end in the nation according to On3 Consensus... ESPN ranked him as the 86th-best player in Texas and the 19thbest tight end-H in the country.

MONTEQUE RHAMES II EDGE 6-5 240 Sumter, S.C. (Manning)

In-state EDGE rusher who played his senior season for Manning High School after transferring from Sumter... helped the Monarchs and head coach Reggie Kennedy to a 9-3 record and the second round of the 3A state playoffs... compiled 82 tackles including 22.5 tackles for loss and seven sacks as a junior for Sumter High in 2021... helped Sumter to a 10-2 record and a spot in the 5A state quarterfinals... finished his sophomore season

2023 SIGNING CLASS

with 45 tackles including 10.5 tackles for loss and three sacks, helping Sumter to an 8-1 record and an appearance in the 5A state semifinals... selected to play in the Shrine Bowl of the Carolinas... rated the fifth-best player in South Carolina, the No. 40 EDGE rusher in the country and No. 378 overall according to 247Sports Composite... ranked as the state's fifth-best player, the 35th-best EDGE rusher in the nation and No. 355 overall on On3 Consensus... ESPN considered him as the state's sixth-best player and the 50th-best defensive end in the nation.

TYSHAWN RUSSELL WIDE RECEIVER 6-0 170 Harrisburg, Pa. (Bishop McDevitt)

Played wide receiver for Bishop McDevitt High School in Harrisburg, Pa.. helped the Crusaders to the 4A PIAA state championship... finished his senior season with 61 catches for 1,334 yards and 22 touchdowns... coached by Jeff Weachter... did not start playing wide receiver until his senior year of high school... played cornerback and safety as a junior, collecting 29 tackles with two interceptions... rated as the 24th-best player in the state and the 147th-best wide receiver in the nation by 247Sports Composite... ranked as the 25th-best player in the state and the 53rd-best "athlete" in the nation by On3 Composite... ESPN rated him as the 25th-best player in Pennsylvania and the No. 142 wide receiver in the country.

KAMRON SANDLIN Tight End 6-3 220 Anniston, Ala. (Anniston)

Quarterback at Anniston (Ala.) High School who figures to play tight end at the college level... helped the Bulldogs to an 11-1 record and into the third round of the state 4A playoffs... coached by Rico White... rated as the No. 34 player in the state of Alabama, the 83rd-rated "athlete" in the country and No. 974 overall according to 247Sports Composite... ranked as the 38th-best in the state, the 53rd-best tight end in the nation and No. 977 overall in the On3 Consensus... considered the 35th-best player in Alabama and the 101st-best "athlete" in the nation by ESPN.

ZAHBARI SANDY Defensive Back 6-2 200 Washington, D.C. (St. John's College)

Defensive back who was the first public commit for the class of 2023 for the Gamecocks... helped St. John's College in Washington, D.C. go 8-4 in his senior season and led the Cadets to a win over DeMatha in the Washington Catholic Athletic Conference Capital Division championship game... coached by Gary Fasching... primarily played safety during an abbreviated sophomore season in the spring of 2021... rated the fourth-best player in the District of Columbia, the 58th-best safety in the country and No. 624 overall according to 247Sports Composite... ranked as the fourth-best player in D.C., the 57th-best safety in the country and No. 602 overall by On3 Consensus... ESPN considered him the fifth-best player in D.C. and the 69th-best cornerback in the nation.

LANORRIS SELLERS Quarterback 6-3 232 Florence, S.C. (South Florence)

The lone quarterback signed by the Gamecocks in the 2023 class... played his high school ball at South Florence in the Palmetto State... threw for 2,948 yards (150-for-258) with 45 touchdowns and only two interceptions while rushing for 1.338 vards and 17 touchdowns as a senior, leading the Bruins to a 4A state championship... named the Florence Morning News Player of the Year... was a finalist for the state's Mr. Football... coached by Drew Marlowe... named offensive MVP in the Shrine Bowl of the Carolinas after leading the Sandlappers to the win by completing 9-of-13 passes for 121 yards and one touchdown... also rushed for 41 yards on 12 carries... ranked as the No. 4 prospect in the state, the 16th-best quarterback in the country and No. 246 overall in the 247Sports Composite... considered the fourth-best player in South Carolina, the 19th-best guarterback in the land and No. 348 overall in the On3 Consensus... ESPN rated him the No. 4 prospect in the state and the eighththbest dual-threat guarterback in the country and No. 293 on the ESPN300.

JATAVIUS SHIVERS Offensive Line 6-6 295 Villa Rica, Ga. (Villa Rica)

Offensive lineman who prepped at Villa Rica (Ga.) High School... coached by Tim Barron... the Wildcats went 4-6 in Class AAAAA in 2022... worked at both right tackle and left tackle in a run-heavy spread offense in 2021... earned Georgia Region 6-AAAAA second-team honors... considered the 84th-best player in the state of Georgia, the 62nd-best offensive tackle in the country and No. 849 overall according to 247Sports Composite... ranked as the 80th-best player in the state, the 50th-best offensive tackle in the land and No. 819 overall by On3 Consensus... ESPN rated him the 101st-best player in Georgia and the 84th-best offensive tackle in the country.

VICARI SWAIN Defensive Back 6-1 185 Carrollton, Ga. (Central)

Defensive back who played at Central High School in Carrollton, Ga... racked up nearly 2,000 receiving yards and 17 career touchdown receptions with 13 interceptions over his prep career... coached by Darius Smiley... scored 10 total TDs as a senior for the Trojans in 2022 with seven receiving, two interception returns, and one kickoff return... caught 41 passes for 660 yards, credited with 43 tackles, six interceptions, one forced fumble, two fumble recoveries, and two kick blocks... played a major role in Carrollton Central's 8-4 campaign and Georgia 4A second-round playoff appearance... named the 2021 Region 7-AAAA Athlete of the Year... got snaps on both sides of the ball for a Carrollton (Ga.) Central squad that went 5-6... caught 47 passes for 855 yards and eight touchdowns, credited with 28 tackles and six interceptions (three returned for touchdowns)... played in all three phases as a sophomore in 2020... posted 10 catches for 212 yards with two touchdowns and had one interception... also plays baseball... rated the 14th-best prospect in Georgia, the sixth-best "athlete" in the country and No. 180 overall, according to the 247Sports Composite... considered the 17th-best player in the state, the seventh-best "athlete" in the country and No. 214 on the On3 Consensus... listed as the 18th-best player in the Peach State, the 14th best "athlete" in the nation and No. 210 overall on the ESPN300.

DESMOND UMEOZULU EDGE 6-6 240 Upper Marlboro, Md. (C.H. Flowers)

EDGE rusher from C.H. Flowers High School in Springdale, Md... played tight end and defensive end... led the Jaguars to a 13-1 record and a spot in the 4A state championship game as a senior... coached by Dameon Powell... as a junior, helped the Jaguars to an 11-2 record and a spot in the Maryland 4A state semifinals... selected to play in the Under Armour All-America game... ranked as the third-best prospect in Maryland, the 21st-best EDGE rusher and No. 144 overall in the 247Sports Composite... rated as the third-best player in the state, the 18th-best EDGE rusher in the nation and No. 148 overall by On3 Composite... considered the third best player in Maryland, the 14th-best defensive end in the country and No. 114 on the ESPN300.

CAMERON UPSHAW Defensive Back 6-1 190 Perry, Fla. (Taylor County)

Defensive back prospect from Taylor County in Perry, Fla... coached by Ocho Ellis... the Bulldogs went 4-6 in his senior season... totaled 52 tackles and an interception as a junior in 2021 for Gadsden County... helped his squad make the 4A state playoffs... also played quarterback and threw for 490 yards and 6 scores while rushing for 268 yards and a touchdown... rated the No. 129 player in the state of Florida, the 75th-best safety in the country and No. 884 overall according to 247Sports Composite... ranked as the 141st-best player in the Sunshine State, the 93rd-best safety in the country and No. 999 overall by On3 Consensus... considered the 107th-best player in the state and the 50th-best safety in the nation by ESPN.





2022 IN REVIEW

| 2022 STATISTICS | | | |
|-----------------------------|--------------|--------------|---|
| | SC | OPP | RUSHING G Att Gain Loss Net Avg TD Long Avg/G |
| SCORING | 418 | 375 | MarShawn Lloyd 9 111 621 48 573 5.2 9 45 63.7 |
| Points Per Game | 32.2 | 28.8 | Jaheim Bell 12 73 275 14 261 3.6 3 18 21.8 Juju McDowell 13 62 241 22 219 3.5 2 27 16.8 |
| Points Off Turnovers | 76 | 65 | Christian Beal-Smith 9 39 171 15 156 4.0 5 52 17.3 |
| FIRST DOWNS | 247 | 292 | Luke Doty 5 5 63 0 63 12.6 1 17 12.6 |
| Rushing | 95 | 139 | Dakereon Joyner 13 12 59 3 56 4.7 2 13 4.3 |
| Passing | 126 | 122 | Jalen Brooks 12 4 55 4 51 12.8 1 24 4.2 |
| Penalty | 26 | 31 | Ahmarean Brown13 5 50 0 50 10.0 0 34 3.8 Spencer Rattler 13 73 234 188 46 0.6 3 17 3.5 |
| RUSHING YARDAGE | 1545 | 2574 | Dante Miller 6 6 39 1 38 6.3 0 23 6.3 |
| Yards gained rushing | 1863 | 2847 | Xavier Legette 13 7 28 7 21 3.0 0 19 1.6 |
| Yards lost rushing | 318 | 273 | Antwane Wells Jr.13 3 12 2 10 3.3 1 9 0.8 |
| Rushing Attempts | 411 | 522 | Rashad Amos 10 2 9 2 7 3.5 0 6 0.7 Hunter Rogers 13 1 5 0 5 5.0 0 5 0.4 |
| Average Per Rush | 3.8 | 4.9 | Nate Adkins 13 1 1 0 1 1.0 0 1 0.1 |
| Average Per Game | 118.8 | 198.0 | TEAM 13 7 0 12 -12 -1.7 0 0 -0.9 |
| TDs Rushing | 27 | 23 | Total 13 411 1863 318 1545 3.8 27 52 118.8 |
| PASSING YARDAGE | 3380 | 2687 | Opponents 13 522 2847 273 2574 4.9 23 85 198.0 |
| Comp-Att-Int | 281-421-14 | 217-404-15 | PASSING G Effic Cmp-Att-Int Pct Yds TD Lng Avg/G |
| Average Per Pass | 8.0 | 6.7 | Spencer Rattler 13 138.74 264-399-12 66.2 3026 18 72 232.8 |
| Average Per Catch | 12.0 | 12.4 | Luke Doty 5 177.60 10-14-2 71.4 146 2 52 29.2 |
| Average Per Game | 260.0 | 206.7 | Kai Kroeger 13 489.70 4-4-0 100.0 107 2 48 8.2 |
| TDs Passing | 23 | 24 | Dakereon Joyner 13 492.80 3-3-0 100.0 101 1 68 7.8 |
| TOTAL OFFENSE | 4925 | 5261 | TEAM 13 0.00 0-1-0 0.0 0 0 0.0 Total 13145.56281-421-1466.73380 23 72 260.0 |
| Total Plays | 832 | 926 | Opponents 13121.76217-404-1553.7 2687 24 78 206.7 |
| Average Per Play | 5.9 | 5.7 | •••••••••••••••••••••••••••••••••••••• |
| Average Per Game | 378.8 | 404.7 | RECEIVING G No. Yds Avg TD Long Avg/G |
| KICK RETURNS: #-Yards | 23-578 | 19-328 | Antwane Wells Jr. 13 68 928 13.6 6 72 71.4 |
| PUNT RETURNS: #-Yards | 14-232 | 20-92 | Jalen Brooks 12 33 504 15.3 1 54 42.0 Jaheim Bell 12 25 231 9.2 2 46 19.2 |
| INT RETURNS: #-Yards | 15-299 | 14-81 | Jaheim Bell 12 25 231 9.2 2 46 19.2 Juju McDowell 13 24 205 8.5 1 65 15.8 |
| KICK RETURN AVERAGE | 25.1 | 17.3 | Ahmarean Brown 13 23 188 8.2 0 26 14.5 |
| PUNT RETURN AVERAGE | 16.6 | 4.6 | Austin Stogner 12 20 210 10.5 1 25 17.5 |
| INT RETURN AVERAGE | 19.9 | 5.8 | Josh Vann 12 18 296 16.4 3 60 24.7 |
| FUMBLES-LOST | 22-13 | 17-8 | MarShawn Lloyd9181769.824319.6Xavier Legette13181679.334212.8 |
| PENALTIES-Yards | 90-829 | 84-702 | Xavier Legette13181679.334212.8Nate Adkins131316812.903212.9 |
| Average Per Game | 63.8 | 54.0 | Dakereon Joyner 13 8 120 15.0 1 48 9.2 |
| PUNTS-Yards | 58-2675 | 61-2478 | Christian Beal-Smith 9 5 26 5.2 0 9 2.9 |
| Average Per Punt | 46.1 | 40.6 | Traevon Kenion 12 3 54 18.0 1 21 4.5 |
| Net punt average | 42.8 | 36.9 | Corey Rucker 2 1 52 52.0 1 52 26.0 |
| KICKOFFS-Yards | 78-4751 | 71-4292 | Hunter Rogers 13 1 23 23.0 1 23 1.8 Tonka Hemingway13 1 16 16.0 0 16 1.2 |
| Average Per Kick | 60.9 | 60.5 | Spencer Rattler 13 1 15 15.0 0 15 1.2 |
| Net kick average | 39.0 | 37.2 | O'Mega Blake 3 1 1 1.0 0 1 0.3 |
| TIME OF POSSESSION/Gam | | 31:19 | Total 13 281 3380 12.0 23 72 260.0 |
| 3RD-DOWN Conversions | 62/160 | 79/182 | Opponents 13 217 2687 12.4 24 78 206.7 |
| 3rd-Down Pct | 39% | 43% | PUNT RETURNS No. Yds Avg TD Long |
| 4TH-DOWN Conversions | 13/22 | 10/18 | Josh Vann 10 151 15.1 0 37 |
| 4th-Down Pct | 59% | 56% | Ahmarean Brown 4 55 13.8 1 37 |
| SACKS BY-Yards | 20-143 | 31-188 | DQ Smith 0 26 - 1 26 |
| MISC YARDS | 0 | 0 | Total 14 232 16.6 2 37 |
| TOUCHDOWNS SCORED | 55 | 48 | Opponents 20 92 4.6 0 23 |
| FIELD GOALS-ATTEMPTS | 11-11 | 12-17 | INTERCEPTIONS No. Yds Avg TD Long |
| RED-ZONE SCORES | (44-52) 85% | (45-54) 83% | Marcellas Dial 3 3 1.0 0 3 |
| RED-ZONE TOUCHDOWNS | • • | (36-54) 67% | Darius Rush 2 59 29.5 0 59 |
| PAT-ATTEMPTS | (45-47) 96% | (45-45) 100% | O'Donnell Fortune 2 105 52.5 1 100 |
| ATTENDANCE | 530498 | 333556 | DQ Smith 2 50 25.0 1 47 David Spaulding 1 9 9.0 0 9 |
| Games/Avg Per Game | 7/75785 | 5/66711 | Sherrod Greene 1 26 26.0 0 26 |
| Neutral Site Games | | 1/67383 | Cam Smith 1 0 0.0 0 0 |
| | | | Nick Barrett 1 -5 -5.0 0 0 |
| SCORE BY QUARTERS 1s | t 2nd 3rd 4 | th OT Total | Bam Martin-Scott 1 37 37.0 0 37 |
| South Carolina 9 | 7 107 114 10 | 00 - 418 | Brad Johnson 1 15 15.0 0 15 Total 15 299 19.9 2 100 |
| Opponents 94 | 4 112 87 8 | 82 - 375 | Total |

Opponents.....

81

14

5.8

1

42

| | | - | - | |
|-----|----|---|----|----|
| 14 | | - | - | ۰. |
| 18 | а. | 5 | e, | |
| 165 | e | | 1 | e. |
| | | 2 | | |
| | | | | |

| 9 | | | | | | | | | | | |
|--|--------|--------------|------------|--------|-------------|---------|--------|----------|-------------------------------------|----------|----------|
| KICK RETURNS | No. | Yds | Avg | TD | Ŀ | ong | | | PUNTING No |)_ | Yds |
| Xavier Legette | 15 | 441 | 29.4 | 1 | | 100 | | | Kai Kroeger 5 | | 675 |
| Juju McDowell | 5 | 80 | 16.0 | 0 | | 27 | | | Total 58 | 32 | 675 |
| Josh Vann | 2 | 45 | 22.5 | 0 | | 26 | | | Opponents 62 | L 2 | 478 |
| Dakereon Joyner | 1 | 12 | 12.0 | 0 | | 12 | | | | | |
| Total | 23 | 578 | 25.1 | 1 | | 100 | | | KICKOFFS No | | Yds |
| Opponents | 19 | 328 | 17.3 | 0 | | 34 | | | Mitch Jeter 7 | | 1660 |
| | | | | | | | | | | 3 | 91 |
| FUMBLE RETURNS | No. | Yds | Avg | TD | L | ong | | | Total | | 751 |
| Tonka Hemingway | 2 1 | 32 0 | 16.0 | 0 0 | | 17 0 | | | Opponents 7 | L 4 | 292 |
| Tyreek Johnson Traveon Kenion | 1 | 0 | 0.0 0.0 | 0 | | 0 | | | TOTAL OFFENSE | | G PI |
| Nick Emmanwori | 1 | 0 | 0.0 | 0 | | 0 | | | Spencer Rattler | 1 | |
| Zacch Pickens | 1 | 0 | 0.0 | 0 | | 0 | | | MarShawn Lloyd | | 9 3 |
| Alex Huntley | 1 | Õ | 0.0 | Õ | | Ő | | | Jaheim Bell | | 2 |
| Jordan Burch | 1 | 0 | 0.0 | 0 | | 0 | | | Juju McDowell | 1 | |
| Total | 8 | 32 | 4.0 | 0 | | 17 | | | Luke Doty | | 5 |
| Opponents | 13 | 22 | 1.7 | 0 | | 11 | | | Dakereon Joyner | 1 | 3 |
| | | | | | | | | | Christian Beal-Smi | | 9 |
| | | | PAT | | | | | | Kai Kroeger | 1 | |
| SCORING TD | | | Rush | | | | | | Jalen Brooks | 1 | |
| | 11-11 | | 0-0 | 0 | 0-0 | 0 | 0 | 75 | Ahmarean Brown | 1 | |
| MarShawn Lloyd 11 Antwane Wells Jr. 7 | | 0-0 | 0-0 | 0 | 0-0 | 0 | 0 | 66 | Dante Miller | | 6 |
| Jaheim Bell 5 | | 0-0 0-0 | 0-0 1-1 | 0 0 | 0-0 0-0 | 0 0 | 0 0 | 42 32 | Xavier Legette Antwane Wells Jr. | 1 1 | |
| Christian Beal-Smith 5 | | 0-0 | 0-0 | 0 | 0-0 | 0 | 0 | 32 30 | Rashad Amos | | 0 |
| Xavier Legette 4 | | 0-0 | 0-0 | 0 | 0-0 | 0 | 0 | 24 | Hunter Rogers | | 3 |
| Spencer Rattler 3 | | 0-0 | 1-1 | Ő | 1-2 | 0 | 0 | 20 | Nate Adkins | 1 | |
| Josh Vann 3 | | 0-0 | 0-0 | Õ | 0-0 | Õ | Õ | 18 | TEAM | | 3 |
| Juju McDowell 3 | | 0-0 | 0-0 | 0 | 0-0 | 0 | 0 | 18 | Total | 1 | 3 8 |
| Dakereon Joyner 3 | | 0-0 | 0-0 | 0 | 0-0 | 0 | 0 | 18 | Opponents | 1 | 3 9 |
| Jalen Brooks 2 | | 0-0 | 0-0 | 0 | 0-0 | 0 | 0 | 12 | | | |
| DQ Smith 2 | | 0-0 | 0-0 | 0 | 0-0 | 0 | 0 | 12 | ALL PURPOSE | G | Rush |
| Traevon Kenion 1 | | 0-0 | 1-1 | 0 | 0-0 | 0 | 0 | 8 | Antwane Wells Jr. | | 10 |
| Ahmarean Brown 1 | | 0-0 | 0-0 | 1 | 0-0 | 0 | 0 | 8 | MarShawn Lloyd | 9 | 573 |
| Luke Doty 1 Austin Stogner 1 | | 0-0 0-0 | 0-0 0-0 | 0 0 | 0-0 0-0 | 0 0 | 0 0 | 6 6 | Xavier Legette Jalen Brooks | 13 12 | 21 51 |
| Austin Stogner 1 Corey Rucker 1 | | 0-0 | 0-0 | 0 | 0-0 | 0 | 0 | 6 | Juju McDowell | 13 | 219 |
| O'Donnell Fortune 1 | | 0-0 | 0-0 | 0 | 0-0 | 0 | 0 | 6 | Josh Vann | 12 | 21. |
| Hunter Rogers 1 | | 0-0 | 0-0 | Õ | 0-0 | Ő | Õ | 6 | Jaheim Bell | 12 | 261 |
| Alex Herrera 0 | 0-0 | 3-3 | 0-0 | 0 | 0-0 | 0 | 0 | 3 | Ahmarean Brown | | 50 |
| Tonka Hemingway 0 | 0-0 | 0-0 | 1-1 | 0 | 0-0 | 0 | 0 | 2 | Austin Stogner | 12 | (|
| TEAM 0 | 0-0 | 0-0 | 0-1 | 0 | 0-0 | 0 | 0 | 0 | Dakereon Joyner | 13 | 56 |
| Kai Kroeger 0 | | 0-0 | 0-0 | 0 | 0-1 | 0 | 0 | 0 | Christian Beal-Smit | | 156 |
| | 11-11 | | 4-5 | 1 | 1-3 | 0 | 0 | 418 | Nate Adkins | 13 | 1 |
| Opponents 48 | 12-17 | 45-45 | 0-1 | 1 | 1-2 | 0 | 2 | 375 | O'Donnell Fortun | | (|
| FIELD GOALS M-/ | A Pct | 01-192 | 0-293 | 0-39 | 40-49 | 50+ | Iσ | Blk | DQ Smith Luke Doty | 13 5 | (63 |
| | 1100.0 | | 4-4 | 4-4 | 1-1 | 2-2 | - | 0 | Spencer Rattler | 13 | 46 |
| | 1100.0 | 00 | • • | • • | | | 55 | Ū | Darius Rush | 10 | (|
| FG SEQUENCE | So | uth Car | olina | (| Орро | nents | ; | | Traevon Kenion | 12 | C |
| Georgia St. | | (53),(5 | 1) | | - | | | | Corey Rucker | 2 | C |
| Arkansas | | (28) | | | 50 | | | | Dante Miller | 6 | 38 |
| Georgia | | - | | | (42), | (21) | | | Bam Martin-Scott | | C |
| Charlotte | | (25),(2 | 7) | | - | | | | Hunter Rogers | 13 | 5 |
| South Carolina St. | | - (72) | | | (2: | | | | Sherrod Greene | 12 | 0 |
| Kentucky | | (32) | | // | 4 | | • | | Tonka Hemingway | | (|
| Texas A&M Missouri | | (23) | | | 51),(20 | | | | Brad Johnson | 12 | (|
| Missouri Vanderbilt | | (39) (31) | | (15 |),21,(4 | |)Z) | | David Spaulding Rashad Amos | 4 10 | 7 |
| Florida | | (31) | | | (28) | | | | Marcellas Dial | 10 | 0 |
| Tennessee | | _ | | | (28) | | | | O'Mega Blake | 3 | (|
| Clemson | | (35) | | | (2. | | | | Nick Barrett | 13 | C |
| Notre Dame | | (45) | | | (3 | 7) | | | TEAM | 13 | -12 |
| Numbers in (parent | 1 | | C 11 | | • | | | | Total | | 1545 |

Numbers in (parentheses) indicate field goal was made.

2022 STATISTICS Avg Long TB FC I20 50+ Blkd 46.1 46.1 40.6 2 18 Avg ΤВ OB Retn Net YdLn s

62.1

30.3

60.9

| Opponents 71 | | 92 | 60.9 60.5 | 30 38 | | 21 | 39 37.2 | |
|--|---|---|--|--|--|--|--|--|
| TOTAL OFFENSE | G | Play | , | Rush | Pass | | otal | Avg/G |
| Spencer Rattler | 13 | 47 | | 46 | 3026 | |)72 | 236.3 |
| MarShawn Lloyd | 9 12 | 11 | 73 | 573 | 0 | | 573 | 63.7 |
| Jaheim Bell Juju McDowell | 12 13 | | 5 52 | 261 219 | 0 | | 261 219 | 21.8 16.8 |
| Luke Doty | 15 | | .9 | 63 | 146 | | 209 | 41.8 |
| Dakereon Joyner | 13 | | 15 | 56 | 140 | | 157 | 12.1 |
| Christian Beal-Smit | | | 39 | 156 | 0 | | 156 | 17.3 |
| Kai Kroeger | 13 | - | 4 | 0 | 107 | | 107 | 8.2 |
| Jalen Brooks | 12 | | 4 | 51 | 0 | | 51 | 4.2 |
| Ahmarean Brown | 13 | | 5 | 50 | Ő | | 50 | 3.8 |
| Dante Miller | 6 | | 6 | 38 | Ő | | 38 | 6.3 |
| Xavier Legette | 13 | | 7 | 21 | Ő | | 21 | 1.6 |
| Antwane Wells Jr. | 13 | | 3 | 10 | 0 | | 10 | 0.8 |
| Rashad Amos | 10 | | 2 | 7 | 0 | | 7 | 0.7 |
| Hunter Rogers | 13 | | 1 | 5 | 0 | | 5 | 0.4 |
| Nate Adkins | 13 | | 1 | 1 | 0 | | 1 | 0.1 |
| TEAM | 13 | | 8 | -12 | 0 | | -12 | -0.9 |
| Total | 13 | 83 | 52 1 | 545 | 3380 | 49 | 925 | 378.8 |
| Opponents | 13 | 92 | 26 2 | 574 | 2687 | 52 | 261 | 404.7 |
| ALL PURPOSE | G | Rush | Rec | PR | KOR | IR | Tot | Avg/G |
| Antwane Wells Jr. | 13 | 10 | 928 | 0 | 0 | 0 | 938 | 72.2 |
| | | | | | | | | |
| MarShawn Lloyd | 9 | 573 | 176 | 0 | 0 | 0 | 749 | 83.2 |
| MarShawn Lloyd Xavier Legette | 9 13 | 573 21 | 176 167 | 0 0 | 0 441 | 0 0 | 749 629 | 83.2 48.4 |
| Xavier Legette Jalen Brooks | | 21 51 | | | | | | 48.4 46.2 |
| Xavier Legette Jalen Brooks Juju McDowell | 13 12 13 | 21 | 167 504 205 | 0 0 0 | 441 0 80 | 0 | 629 555 504 | 48.4 46.2 38.8 |
| Xavier Legette Jalen Brooks Juju McDowell Josh Vann | 13 12 13 12 | 21 51 219 0 | 167 504 205 296 | 0 0 0 151 | 441 0 80 45 | 0 0 0 0 | 629 555 504 492 | 48.4 46.2 38.8 41.0 |
| Xavier Legette Jalen Brooks Juju McDowell Josh Vann Jaheim Bell | 13 12 13 12 12 | 21 51 219 0 261 | 167 504 205 296 231 | 0 0 0 151 0 | 441 0 80 45 0 | 0 0 0 0 0 | 629 555 504 492 492 | 48.4 46.2 38.8 41.0 41.0 |
| Xavier Legette Jalen Brooks Juju McDowell Josh Vann Jaheim Bell Ahmarean Brown | 13 12 13 12 12 12 13 | 21 51 219 0 261 50 | 167 504 205 296 231 188 | 0 0 151 0 55 | 441 0 80 45 0 0 | 0 0 0 0 0 0 | 629 555 504 492 492 293 | 48.4 46.2 38.8 41.0 41.0 22.5 |
| Xavier Legette Jalen Brooks Juju McDowell Josh Vann Jaheim Bell Ahmarean Brown Austin Stogner | 13 12 13 12 12 12 13 12 | 21 51 219 0 261 50 0 | 167 504 205 296 231 188 210 | 0 0 151 0 55 0 | 441 0 80 45 0 0 0 | 0 0 0 0 0 0 | 629 555 504 492 492 293 210 | 48.4 46.2 38.8 41.0 41.0 22.5 17.5 |
| Xavier Legette Jalen Brooks Juju McDowell Josh Vann Jaheim Bell Ahmarean Brown Austin Stogner Dakereon Joyner | 13 12 13 12 12 12 13 12 13 | 21 51 219 0 261 50 0 56 | 167 504 205 296 231 188 210 120 | 0 0 151 0 55 0 0 | 441 0 80 45 0 0 0 12 | 0 0 0 0 0 0 0 | 629 555 504 492 492 293 210 188 | 48.4 46.2 38.8 41.0 41.0 22.5 17.5 14.5 |
| Xavier Legette Jalen Brooks Juju McDowell Josh Vann Jaheim Bell Ahmarean Brown Austin Stogner Dakereon Joyner Christian Beal-Smith | 13 12 13 12 12 13 12 13 12 13 12 | 21 51 219 0 261 50 0 56 156 | 167 504 205 296 231 188 210 120 26 | 0 0 151 0 55 0 0 0 | 441 0 80 45 0 0 0 12 0 | 0 0 0 0 0 0 0 0 0 | 629 555 504 492 293 210 188 182 | 48.4 46.2 38.8 41.0 41.0 22.5 17.5 14.5 20.2 |
| Xavier Legette Jalen Brooks Juju McDowell Josh Vann Jaheim Bell Ahmarean Brown Austin Stogner Dakereon Joyner Christian Beal-Smith Nate Adkins | 13 12 13 12 12 13 12 13 12 13 9 13 | 21 51 219 0 261 50 0 56 156 156 | 167 504 205 296 231 188 210 120 26 168 | 0 0 151 0 55 0 0 0 0 | 441 0 80 45 0 0 0 12 0 0 | 0 0 0 0 0 0 0 0 0 0 | 629 555 504 492 293 210 188 182 169 | 48.4 46.2 38.8 41.0 22.5 17.5 14.5 20.2 13.0 |
| Xavier Legette Jalen Brooks Juju McDowell Josh Vann Jaheim Bell Ahmarean Brown Austin Stogner Dakereon Joyner Christian Beal-Smith Nate Adkins O'Donnell Fortune | 13 12 13 12 12 13 12 13 12 13 12 13 13 9 13 2 9 | 21 51 219 0 261 50 0 56 156 156 1 0 | 167 504 205 296 231 188 210 120 26 168 0 | 0 0 151 0 55 0 0 0 0 0 0 | 441 0 80 45 0 0 0 12 0 0 0 0 | 0 0 0 0 0 0 0 0 0 0 0 0 105 | 629 555 504 492 293 210 188 182 169 105 | 48.4 46.2 38.8 41.0 22.5 17.5 14.5 20.2 13.0 11.7 |
| Xavier Legette Jalen Brooks Juju McDowell Josh Vann Jaheim Bell Ahmarean Brown Austin Stogner Dakereon Joyner Christian Beal-Smith Nate Adkins O'Donnell Fortune DQ Smith | 13 12 13 12 13 12 13 12 13 13 13 13 13 13 13 13 13 | 21 51 219 0 261 50 0 56 156 156 1 0 0 | 167 504 205 296 231 188 210 120 26 168 0 0 | 0 0 151 0 55 0 0 0 0 0 0 26 | 441 0 80 45 0 0 0 12 0 0 0 0 0 0 | 0 0 0 0 0 0 0 0 0 0 0 0 0 0 0 0 0 0 0 | 629 555 504 492 293 210 188 182 169 105 76 | 48.4 46.2 38.8 41.0 22.5 17.5 14.5 20.2 13.0 11.7 5.8 |
| Xavier Legette Jalen Brooks Juju McDowell Josh Vann Jaheim Bell Ahmarean Brown Austin Stogner Dakereon Joyner Christian Beal-Smith Nate Adkins O'Donnell Fortune DQ Smith Luke Doty | 13 12 13 12 13 12 13 12 13 12 13 13 13 13 13 13 13 5 | 21 51 219 0 261 50 0 56 156 156 1 0 0 63 | 167 504 205 296 231 188 210 120 26 168 0 0 0 | 0 0 151 0 55 0 0 0 0 0 0 26 0 | 441 0 80 45 0 0 0 12 0 0 0 0 0 0 0 0 | 0 0 0 0 0 0 0 0 0 0 0 0 0 0 0 0 0 0 0 | 629 555 504 492 293 210 188 182 169 105 76 63 | 48.4 46.2 38.8 41.0 22.5 17.5 14.5 20.2 13.0 11.7 5.8 12.6 |
| Xavier Legette Jalen Brooks Juju McDowell Josh Vann Jaheim Bell Ahmarean Brown Austin Stogner Dakereon Joyner Christian Beal-Smith Nate Adkins O'Donnell Fortune DQ Smith Luke Doty Spencer Rattler | 13 12 13 12 12 13 12 13 12 13 12 13 13 13 5 13 | $\begin{array}{c} 21 \\ 51 \\ 219 \\ 0 \\ 261 \\ 50 \\ 0 \\ 56 \\ 156 \\ 1 \\ 0 \\ 0 \\ 63 \\ 46 \end{array}$ | 167 504 205 296 231 188 210 120 26 168 0 0 0 15 | 0 0 151 0 55 0 0 0 0 0 0 26 0 0 | 441 0 80 45 0 0 0 12 0 0 0 0 0 0 0 0 0 0 0 | 0 0 0 0 0 0 0 0 0 0 0 0 0 0 105 50 0 0 | 629 555 504 492 293 210 188 182 169 105 76 63 61 | 48.4 46.2 38.8 41.0 22.5 17.5 14.5 20.2 13.0 11.7 5.8 12.6 4.7 |
| Xavier Legette Jalen Brooks Juju McDowell Josh Vann Jaheim Bell Ahmarean Brown Austin Stogner Dakereon Joyner Christian Beal-Smith Nate Adkins O'Donnell Fortune DQ Smith Luke Doty Spencer Rattler Darius Rush | 13 12 13 12 13 12 13 12 13 12 13 12 13 13 13 5 13 10 | $\begin{array}{c} 21 \\ 51 \\ 219 \\ 0 \\ 261 \\ 50 \\ 0 \\ 56 \\ 156 \\ 1 \\ 0 \\ 0 \\ 63 \\ 46 \\ 0 \\ \end{array}$ | 167 504 205 296 231 188 210 120 26 168 0 0 0 15 0 | 0 0 151 0 55 0 0 0 0 0 0 26 0 0 0 | 441 0 80 45 0 0 0 12 0 0 0 0 0 0 0 0 0 0 0 0 0 | 0 0 0 0 0 0 0 0 0 0 0 0 0 0 0 0 0 59 | 629 555 504 492 293 210 188 182 169 105 76 63 61 59 | 48.4 46.2 38.8 41.0 22.5 17.5 14.5 20.2 13.0 11.7 5.8 12.6 4.7 5.9 |
| Xavier Legette Jalen Brooks Juju McDowell Josh Vann Jaheim Bell Ahmarean Brown Austin Stogner Dakereon Joyner Christian Beal-Smith Nate Adkins O'Donnell Fortune DQ Smith Luke Doty Spencer Rattler Darius Rush Traevon Kenion | 13 12 13 12 13 12 13 12 13 12 13 13 9 13 5 13 10 12 | $\begin{array}{c} 21 \\ 51 \\ 219 \\ 0 \\ 261 \\ 50 \\ 0 \\ 56 \\ 156 \\ 1 \\ 0 \\ 0 \\ 63 \\ 46 \\ 0 \\ 0 \\ 0 \\ \end{array}$ | $\begin{array}{c} 167\\ 504\\ 205\\ 296\\ 231\\ 188\\ 210\\ 120\\ 26\\ 168\\ 0\\ 0\\ 15\\ 0\\ 54 \end{array}$ | $\begin{array}{c} 0 \\ 0 \\ 151 \\ 0 \\ 55 \\ 0 \\ 0 \\ 0 \\ 0 \\ 26 \\ 0 \\ 0 \\ 0 \\ 0 \\ 0 \\ 0 \\ 0 \\ 0 \\ 0 \\ $ | 441 0 80 45 0 0 0 12 0 0 0 0 0 0 0 0 0 0 0 0 0 | $\begin{array}{c} 0 \\ 0 \\ 0 \\ 0 \\ 0 \\ 0 \\ 0 \\ 0 \\ 0 \\ 105 \\ 50 \\ 0 \\ 0 \\ 59 \\ 0 \end{array}$ | 629 555 504 492 293 210 188 182 169 105 76 63 61 59 54 | 48.4 46.2 38.8 41.0 22.5 17.5 14.5 20.2 13.0 11.7 5.8 12.6 4.7 5.9 4.5 |
| Xavier Legette Jalen Brooks Juju McDowell Josh Vann Jaheim Bell Ahmarean Brown Austin Stogner Dakereon Joyner Christian Beal-Smith Nate Adkins O'Donnell Fortune DQ Smith Luke Doty Spencer Rattler Darius Rush Traevon Kenion Corey Rucker | 13 12 13 12 13 12 13 12 13 12 13 13 13 5 13 10 12 2 | $\begin{array}{c} 21 \\ 51 \\ 219 \\ 0 \\ 261 \\ 50 \\ 0 \\ 56 \\ 156 \\ 1 \\ 0 \\ 0 \\ 63 \\ 46 \\ 0 \\ 0 \\ 0 \\ 0 \\ 0 \\ 0 \end{array}$ | $\begin{array}{c} 167\\ 504\\ 205\\ 296\\ 231\\ 188\\ 210\\ 120\\ 26\\ 168\\ 0\\ 0\\ 15\\ 0\\ 54\\ 52\\ \end{array}$ | $\begin{array}{c} 0\\ 0\\ 151\\ 0\\ 55\\ 0\\ 0\\ 0\\ 0\\ 0\\ 26\\ 0\\ 0\\ 0\\ 0\\ 0\\ 0\\ 0\\ 0\\ 0\\ 0\\ 0\\ 0\\ 0\\$ | 441 0 80 45 0 0 0 12 0 0 0 0 0 0 0 0 0 0 0 0 0 0 0 | $\begin{array}{c} 0\\ 0\\ 0\\ 0\\ 0\\ 0\\ 0\\ 0\\ 0\\ 0\\ 105\\ 50\\ 0\\ 0\\ 59\\ 0\\ 0\\ 0\\ 0\\ 0\\ 0\\ 0\\ 0\\ 0\\ 0\\ 0\\ 0\\ 0\\$ | 629 555 504 492 293 210 188 182 169 105 76 63 61 59 54 52 | 48.4 46.2 38.8 41.0 22.5 17.5 14.5 20.2 13.0 11.7 5.8 12.6 4.7 5.9 4.5 26.0 |
| Xavier Legette Jalen Brooks Juju McDowell Josh Vann Jaheim Bell Ahmarean Brown Austin Stogner Dakereon Joyner Christian Beal-Smith Nate Adkins O'Donnell Fortune DQ Smith Luke Doty Spencer Rattler Darius Rush Traevon Kenion Corey Rucker Dante Miller | $ \begin{array}{c} 13\\12\\13\\12\\13\\12\\13\\12\\13\\13\\13\\13\\10\\12\\2\\6\end{array} $ | $\begin{array}{c} 21 \\ 51 \\ 219 \\ 0 \\ 261 \\ 50 \\ 0 \\ 56 \\ 156 \\ 1 \\ 0 \\ 0 \\ 63 \\ 46 \\ 0 \\ 0 \\ 0 \\ 38 \end{array}$ | $\begin{array}{c} 167\\ 504\\ 205\\ 296\\ 231\\ 188\\ 210\\ 120\\ 26\\ 168\\ 0\\ 0\\ 15\\ 0\\ 54\\ 52\\ 0\\ \end{array}$ | $\begin{array}{c} 0\\ 0\\ 151\\ 0\\ 55\\ 0\\ 0\\ 0\\ 0\\ 0\\ 0\\ 26\\ 0\\ 0\\ 0\\ 0\\ 0\\ 0\\ 0\\ 0\\ 0\\ 0\\ 0\\ 0\\ 0\\$ | 441 0 80 45 0 0 0 12 0 0 0 0 0 0 0 0 0 0 0 0 0 | $\begin{array}{c} 0\\ 0\\ 0\\ 0\\ 0\\ 0\\ 0\\ 0\\ 0\\ 0\\ 105\\ 50\\ 0\\ 0\\ 59\\ 0\\ 0\\ 0\\ 0\\ 0\\ 0\\ 0\\ 0\\ 0\\ 0\\ 0\\ 0\\ 0\\$ | 629 555 504 492 293 210 188 182 169 105 76 63 61 59 54 52 38 | 48.4 46.2 38.8 41.0 22.5 17.5 14.5 20.2 13.0 11.7 5.8 12.6 4.7 5.9 4.5 26.0 6.3 |
| Xavier Legette Jalen Brooks Juju McDowell Josh Vann Jaheim Bell Ahmarean Brown Austin Stogner Dakereon Joyner Christian Beal-Smith Nate Adkins O'Donnell Fortune DQ Smith Luke Doty Spencer Rattler Darius Rush Traevon Kenion Corey Rucker Dante Miller Bam Martin-Scott | 13 12 13 12 12 13 12 13 12 13 12 13 12 13 5 13 10 12 2 6 13 | $\begin{array}{c} 21 \\ 51 \\ 219 \\ 0 \\ 261 \\ 50 \\ 0 \\ 56 \\ 156 \\ 1 \\ 0 \\ 0 \\ 63 \\ 46 \\ 0 \\ 0 \\ 38 \\ 0 \end{array}$ | $\begin{array}{c} 167\\ 504\\ 205\\ 296\\ 231\\ 188\\ 210\\ 120\\ 26\\ 168\\ 0\\ 0\\ 15\\ 0\\ 54\\ 52\\ 0\\ 0\\ 0\\ 0\\ 0\\ 0\\ 0\\ 0\\ 0\\ 0\\ 0\\ 0\\ 0\\$ | $\begin{array}{c} 0\\ 0\\ 0\\ 151\\ 0\\ 55\\ 0\\ 0\\ 0\\ 0\\ 0\\ 0\\ 0\\ 0\\ 0\\ 0\\ 0\\ 0\\ 0\\$ | 441 0 80 45 0 0 0 12 0 0 0 0 0 0 0 0 0 0 0 0 0 | $\begin{array}{c} 0\\ 0\\ 0\\ 0\\ 0\\ 0\\ 0\\ 0\\ 0\\ 0\\ 105\\ 50\\ 0\\ 0\\ 0\\ 59\\ 0\\ 0\\ 0\\ 0\\ 37 \end{array}$ | 629 555 504 492 293 210 188 182 169 105 76 63 61 59 54 52 38 37 | 48.4 46.2 38.8 41.0 22.5 17.5 14.5 20.2 13.0 11.7 5.8 12.6 4.7 5.9 4.5 26.0 6.3 2.8 |
| Xavier Legette Jalen Brooks Juju McDowell Josh Vann Jaheim Bell Ahmarean Brown Austin Stogner Dakereon Joyner Christian Beal-Smith Nate Adkins O'Donnell Fortune DQ Smith Luke Doty Spencer Rattler Darius Rush Traevon Kenion Corey Rucker Dante Miller Bam Martin-Scott Hunter Rogers | 13 12 13 12 12 13 12 13 12 13 12 13 12 13 5 13 10 12 2 6 13 13 | $\begin{array}{c} 21 \\ 51 \\ 219 \\ 0 \\ 261 \\ 50 \\ 0 \\ 56 \\ 156 \\ 1 \\ 0 \\ 0 \\ 63 \\ 46 \\ 0 \\ 0 \\ 38 \\ 0 \\ 5 \end{array}$ | $\begin{array}{c} 167\\ 504\\ 205\\ 296\\ 231\\ 188\\ 210\\ 120\\ 26\\ 168\\ 0\\ 0\\ 15\\ 0\\ 54\\ 52\\ 0\\ 0\\ 23\\ \end{array}$ | $\begin{array}{c} 0\\ 0\\ 0\\ 151\\ 0\\ 55\\ 0\\ 0\\ 0\\ 0\\ 0\\ 0\\ 0\\ 0\\ 0\\ 0\\ 0\\ 0\\ 0\\$ | 441 0 80 45 0 0 0 12 0 0 0 0 0 0 0 0 0 0 0 0 0 | $\begin{array}{c} 0\\ 0\\ 0\\ 0\\ 0\\ 0\\ 0\\ 0\\ 0\\ 0\\ 105\\ 50\\ 0\\ 0\\ 0\\ 59\\ 0\\ 0\\ 0\\ 0\\ 37\\ 0\\ \end{array}$ | 629 555 504 492 293 210 188 182 169 105 76 63 61 59 54 52 38 37 28 | 48.4 46.2 38.8 41.0 22.5 17.5 14.5 20.2 13.0 11.7 5.8 12.6 4.7 5.9 4.5 26.0 6.3 2.8 2.2 |
| Xavier Legette Jalen Brooks Juju McDowell Josh Vann Jaheim Bell Ahmarean Brown Austin Stogner Dakereon Joyner Christian Beal-Smith Nate Adkins O'Donnell Fortune DQ Smith Luke Doty Spencer Rattler Darius Rush Traevon Kenion Corey Rucker Dante Miller Bam Martin-Scott Hunter Rogers Sherrod Greene | 13 12 13 12 12 13 12 13 12 13 12 13 13 5 13 10 12 2 6 13 13 12 | $\begin{array}{c} 21 \\ 51 \\ 219 \\ 0 \\ 261 \\ 50 \\ 0 \\ 56 \\ 156 \\ 1 \\ 0 \\ 0 \\ 63 \\ 46 \\ 0 \\ 0 \\ 0 \\ 38 \\ 0 \\ 5 \\ 0 \end{array}$ | $\begin{array}{c} 167\\ 504\\ 205\\ 296\\ 231\\ 188\\ 210\\ 120\\ 26\\ 168\\ 0\\ 0\\ 15\\ 0\\ 54\\ 52\\ 0\\ 0\\ 23\\ 0\end{array}$ | $\begin{array}{c} 0\\ 0\\ 0\\ 151\\ 0\\ 55\\ 0\\ 0\\ 0\\ 0\\ 0\\ 0\\ 0\\ 0\\ 0\\ 0\\ 0\\ 0\\ 0\\$ | $\begin{array}{c} 441 \\ 0 \\ 80 \\ 45 \\ 0 \\ 0 \\ 12 \\ 0 \\ 0 \\ 0 \\ 0 \\ 0 \\ 0 \\ 0 \\ 0 \\ 0 \\ $ | $\begin{array}{c} 0\\ 0\\ 0\\ 0\\ 0\\ 0\\ 0\\ 0\\ 0\\ 0\\ 105\\ 50\\ 0\\ 0\\ 0\\ 0\\ 59\\ 0\\ 0\\ 0\\ 0\\ 37\\ 0\\ 26 \end{array}$ | 629 555 504 492 293 210 188 182 169 105 76 63 61 59 54 52 38 37 28 26 | 48.4 46.2 38.8 41.0 22.5 17.5 14.5 20.2 13.0 11.7 5.8 12.6 4.7 5.9 4.5 26.0 6.3 2.8 2.2 2.2 |
| Xavier Legette Jalen Brooks Juju McDowell Josh Vann Jaheim Bell Ahmarean Brown Austin Stogner Dakereon Joyner Christian Beal-Smith Nate Adkins O'Donnell Fortune DQ Smith Luke Doty Spencer Rattler Darius Rush Traevon Kenion Corey Rucker Dante Miller Bam Martin-Scott Hunter Rogers | 13 12 13 12 12 13 12 13 12 13 12 13 13 5 13 10 12 2 6 13 13 12 | $\begin{array}{c} 21 \\ 51 \\ 219 \\ 0 \\ 261 \\ 50 \\ 0 \\ 56 \\ 156 \\ 1 \\ 0 \\ 0 \\ 63 \\ 46 \\ 0 \\ 0 \\ 38 \\ 0 \\ 5 \end{array}$ | $\begin{array}{c} 167\\ 504\\ 205\\ 296\\ 231\\ 188\\ 210\\ 120\\ 26\\ 168\\ 0\\ 0\\ 15\\ 0\\ 54\\ 52\\ 0\\ 0\\ 23\\ \end{array}$ | $\begin{array}{c} 0\\ 0\\ 0\\ 151\\ 0\\ 55\\ 0\\ 0\\ 0\\ 0\\ 0\\ 0\\ 0\\ 0\\ 0\\ 0\\ 0\\ 0\\ 0\\$ | 441 0 80 45 0 0 0 12 0 0 0 0 0 0 0 0 0 0 0 0 0 | $\begin{array}{c} 0\\ 0\\ 0\\ 0\\ 0\\ 0\\ 0\\ 0\\ 0\\ 0\\ 105\\ 50\\ 0\\ 0\\ 0\\ 59\\ 0\\ 0\\ 0\\ 0\\ 37\\ 0\\ \end{array}$ | 629 555 504 492 293 210 188 182 169 105 76 63 61 59 54 52 38 37 28 | 48.4 46.2 38.8 41.0 22.5 17.5 14.5 20.2 13.0 11.7 5.8 12.6 4.7 5.9 4.5 26.0 6.3 2.8 2.2 |

-5

578 299 6034 464.2

7

13 1545 3380 232 Total..... Opponents..... 13 2574 2687 92 328 7

-5

-12

81 5762 443.2

2.2

0.7

0.2

0.3

-0.4

-0.9

2022 DEFENSIVE STATISTICS

| No. PLVER OF Sole Astr Total Note mark to be provide Note mark to be provide | | | | | -Tackles | | | -Sacks- | Pas | s Def | | ∣Fumb | les | Blkd | |
|--|-----|--------------------|----|------|----------|-------|---------|----------|---------|-------|-----|---------|-----|----------|-----|
| 44 Sherod Greene 12 37 37 35.24 25.23 3 1.4 1.0 27 DQSrnith 13 40 1.4 54 1.0.3 1.0.3 2.50 5 2 1 19 Braid Johnson 12 31 1.7 48 1.15 </th <th>No.</th> <th>PLAYER</th> <th>GP</th> <th>Solo</th> <th>Ast</th> <th>Total</th> <th>TFL/Yds</th> <th>No-Yards</th> <th>Int-Yds</th> <th>BrUp</th> <th>QBH</th> <th>Rcv-Yds</th> <th>FF</th> <th>Kick</th> <th>Saf</th> | No. | PLAYER | GP | Solo | Ast | Total | TFL/Yds | No-Yards | Int-Yds | BrUp | QBH | Rcv-Yds | FF | Kick | Saf |
| 5 Jorgan Rurch 13 32 28 60 7.5-36 3.5-36 3.5-43 2.5-0 5 2 . | 21 | Nick Emmanwori | 13 | 62 | 23 | 85 | 1.0-2 | | | 1 | 2 | 1-0 | | | |
| 27 DGS mith 13 40 14 54 10-3 10-3 2.50 5 2 1 . . 19 Brad Johnson 12 31 17 48 . . 1.5 . | 44 | Sherrod Greene | 12 | 37 | 40 | 77 | 3.5-24 | 2.5-22 | 1-26 | 1 | 1 | | | - | |
| 19 Pach Johnson 12 31 17 48 . 1.15 5 . . . 24 Marcella Sch 13 32 12 14 1.15 33 12 .< | 5 | Jordan Burch | 13 | 32 | 28 | 60 | 7.5-36 | 3.5-23 | | 3 | 14 | 1-0 | | | |
| 24 Marcellas Dial 13 33 12 45 10-1 5-3 12 . 1 1 | 27 | DQ Smith | 13 | 40 | 14 | 54 | 1.0-3 | 1.0-3 | 2-50 | 5 | 2 | | 1 | | |
| 0 Debo Williams 13 27 16 43 45-16 15-9 . 4 1 1 6 Zacch Pickans 12 22 20 42 40-19 25-14 . 3 3 1-0 . <t< td=""><td>19</td><td>Brad Johnson</td><td>12</td><td>31</td><td>17</td><td>48</td><td></td><td></td><td>1-15</td><td></td><td>5</td><td></td><td></td><td></td><td></td></t<> | 19 | Brad Johnson | 12 | 31 | 17 | 48 | | | 1-15 | | 5 | | | | |
| 6 Zacch Pickers 12 22 20 4 4 09 5. 3 1.0 . 1 . 1 1 . 1 1 . . . 1 . . | 24 | Marcellas Dial | 13 | 33 | 12 | 45 | 1.0-1 | | 3-3 | 12 | | | | | |
| 8 Glber Edmond 12 15 24 39 90-36 2.0-23 . 1 . 9 Gand Stre< | 0 | Debo Williams | 13 | 27 | 16 | 43 | 4.5-16 | 1.5-9 | | | 4 | | 1 | 1 | |
| 3 Dervoni Reed 10 28 11 39 1.5-4 1 <t< td=""><td>6</td><td>Zacch Pickens</td><td>12</td><td>22</td><td>20</td><td>42</td><td>4.0-19</td><td>2.5-14</td><td></td><td>3</td><td>3</td><td>1-0</td><td></td><td></td><td></td></t<> | 6 | Zacch Pickens | 12 | 22 | 20 | 42 | 4.0-19 | 2.5-14 | | 3 | 3 | 1-0 | | | |
| 18 Darius Rush 10 28 10 38 20-14 2-59 7 1 <td>8</td> <td>Gilber Edmond</td> <td>12</td> <td>15</td> <td>24</td> <td>39</td> <td>9.0-36</td> <td>2.0-23</td> <td></td> <td>•</td> <td>9</td> <td></td> <td></td> <td></td> <td></td> | 8 | Gilber Edmond | 12 | 15 | 24 | 39 | 9.0-36 | 2.0-23 | | • | 9 | | | | |
| 91 10mka Hermingway 13 19 14 35 80-37 40-23 . 1 6 2-32 . . . 9 Gam Smith 11 12 23 44 277 10-2 1-0 5 2 . | 3 | Devonni Reed | 10 | 28 | 11 | 39 | 1.5-4 | | | 1 | | | | | |
| 9 Gam Smith 11 23 4 27 10-2 1-0 5 2 . 1 . 94 MJ. Webb 13 10 12 22 0.5-1 . | 28 | Darius Rush | 10 | 28 | 10 | 38 | 2.0-14 | | 2-59 | 7 | 1 | | 1 | | |
| 9 Gam Smith 11 23 4 27 1.0-2 1.0 5 2 . 1 94 M.J. Webb 13 10 12 22 0.5-1 . | 91 | Tonka Hemingway | 13 | 19 | 14 | 33 | 8.0-37 | 4.0-23 | | 1 | 6 | 2-32 | | | |
| 94 M.J.Webb 13 10 12 22 0.5-1 <th< td=""><td>9</td><td></td><td>11</td><td>23</td><td>4</td><td>27</td><td></td><td></td><td>1-0</td><td>5</td><td>2</td><td></td><td></td><td>1</td><td></td></th<> | 9 | | 11 | 23 | 4 | 27 | | | 1-0 | 5 | 2 | | | 1 | |
| 95 Alex Huntley 11 12 9 21 1-12 1-12 2 2 1-0 . . 90 TJ Sander 12 6 10 16 10-6 10-6 1 2 . 1.0 1 . <t< td=""><td>94</td><td></td><td>13</td><td>10</td><td>12</td><td></td><td></td><td></td><td></td><td></td><td></td><td></td><td></td><td><u>.</u></td><td></td></t<> | 94 | | 13 | 10 | 12 | | | | | | | | | <u>.</u> | |
| 90 LJ Sanders 12 6 10 16 1.0-6 1.0-6 1 2 . . 22 Bam Martin-Scott 15 10 6 16 1.0-2 . 1-37 3 1 . 1 1 . | 95 | Alex Huntley | | 12 | | | | 1-12 | _ | 2 | | 1-0 | | | |
| 22 Barn Martin-Scott 13 10 6 16 1.0-2 . 1-37 3 1 . 1 . . 25 ODonnell Fortune 9 13 3 16 . . 2-105 . | | ' | | | | | | | | | 2 | | | | • |
| 25 O'Donnell Fortune 9 13 3 16 . 2-105 . . 1 . . . 95 Nick Barrett 13 3 11 14 . </td <td></td> <td></td> <td></td> <td>-</td> <td>-</td> <td></td> <td></td> <td></td> <td>1-37</td> <td></td> <td></td> <td></td> <td>1</td> <td></td> <td></td> | | | | - | - | | | | 1-37 | | | | 1 | | |
| 93 Nick Barrett 13 3 11 14 . 1-5 1 1 . | | | | | | | | • | | 5 | - | • | | | • |
| 7 Jordan Strachan 2 5 5 10 3.0-11 1.0-8 .< | | | | | | | · | • | | 1 | 1 | • | Ŧ | • | · |
| 10 Tyreek Johnson 12 7 3 10 2.0-15 . . . 1-0 . . 36 B/Gibson 6 7 1 8 . | | | | - | | | 3 0_11 | 1 ೧-Ջ | J J | | T | • | • | • | · |
| 36 B'Gibson 6 7 1 8 </td <td></td> <td></td> <td></td> <td></td> <td></td> <td></td> <td></td> <td>1.0-0</td> <td>•</td> <td>•</td> <td>•</td> <td></td> <td>•</td> <td>•</td> <td>•</td> | | | | | | | | 1.0-0 | • | • | • | | • | • | • |
| 32 Mohamed Kaba 2 5 3 5 8 0.5-1 . 1 . | | - | | | | | 2.0-13 | | | • | • | 1-0 | • | • | |
| 20 Tyrese Ross 5 3 5 8 0.5-1 . | | | | - | | | 0 E 1 | | | 1 | • | | • | | |
| 29 David Spaulding 4 5 2 7 1.0-8 1-9 3 . . 1 . . 52 Stone Blanton 12 5 2 7 1.5-6 . 1 .< | | | | | | | | • | • | 1 | · | • | • | • | • |
| 52 Stone Blanton 12 5 2 7 1.5-6 . 1 1 . | - | - | | | | | | • | | 7 | • | • | | • | • |
| 1 R.J. Roderick 3 6 1 7 1.0-1 . | | | | | | | | | 1-9 | | • | | 1 | | |
| 33 Kajuan Banks 13 2 4 6 . . 1 46 Bryan Thomas Jr. 10 3 3 6 . . . 2 13 Jalen Brooks 12 3 1 4 . | | | | | | | | | | 1 | | | • | | |
| 46 Bryan Thomas Jr. 10 3 3 6 . . . 2 . | | | | | | | 1.0-1 | • | • | • | • | • | • | - | • |
| 13 Jale Brooks 12 3 1 4 . . . 1 1 . 1 12 Traevon Kenion 12 3 1 4 . . 1 1-0 1 . 18 Keenan Nelson Jr. 3 1 3 4 . . 1 31 Peyton Williams 3 1 2 3 . . 1 . | | , | | | | | • | • | • | 1 | · · | • | | • | • |
| 12 Traevon Kenion 12 3 1 4 . . 1 . 1-0 . 1 . 18 Keenan Nelson Jr. 3 1 2 3 . . 1 31 Peyton Williams 3 1 2 3 . . 1 36 Hunter Rogers 13 1 2 3 . | | | | | | | | | | | 2 | | | | |
| 18 Keenan Nelson Jr. 3 1 3 4 . 1 1 . . . 31 Peyton Williams 3 1 2 3 . . 1 36 Hunter Rogers 13 1 2 3 . | 13 | | | | | 4 | • | • | • | • | • | | 1 | • | • |
| 31 Peyton Williams 3 1 2 3 . . 1 . | 12 | | | | | 4 | • | • | • | • | • | 1-0 | | 1 | • |
| 36 Hunter Rogers 13 1 2 3 . | 18 | | | 1 | | | | | | 1 | | | | | |
| 17 Xavier Legette 13 2 1 3 . | 31 | Peyton Williams | 3 | 1 | 2 | 3 | • | • | | 1 | • | • | | | |
| 21 Juju McDowell 13 2 . 2 . | 36 | Hunter Rogers | 13 | 1 | 2 | 3 | | • | • | • | | | | - | |
| 7 Spencer Rattler 13 2 . 2 . | 17 | Xavier Legette | 13 | 2 | 1 | 3 | | | | | | | | | |
| 47 King-Demenian Ford 7 2 . 2 2 . 4 Terrell Dawkins 3 1 1 2 . | 21 | Juju McDowell | 13 | 2 | | 2 | • | • | | | | | | | |
| 4 Terrell Dawkins 3 1 1 2 . | 7 | Spencer Rattler | 13 | 2 | | 2 | | | | | | | | | |
| 85 Payton Mangrum 13 2 . 2 . | 47 | King-Demenian Ford | 7 | 2 | - | 2 | | | | | | | | 2 | |
| 44 Nate Adkins 13 1 < | 4 | Terrell Dawkins | 3 | 1 | 1 | 2 | | | | | | | | | |
| 44 Nate Adkins 13 1 < | 85 | Payton Mangrum | 13 | 2 | | | | | | | | | | | |
| 6 Josh Vann 12 1 | - | , , | 13 | 1 | | | | | | | | | 1 | | |
| 1 MarShawn Lloyd 9 . 1 1 <td< td=""><td>6</td><td></td><td></td><td>1</td><td>-</td><td></td><td></td><td></td><td></td><td></td><td></td><td></td><td></td><td></td><td></td></td<> | 6 | | | 1 | - | | | | | | | | | | |
| 23 Isaiah Norris 3 1 1 . | | | | - | | | | | | | | | | | |
| 89 O'Mega Blake 3 1 . 1 . < | | | | 1 | | | | | • | • | • | | • | • | • |
| 3 Antwane Wells Jr. 13 1 . 1 . | | | - | | | | • | • | • | • | • | • | • | • | • |
| 98 Mitch Jeter 13 1 1 <th< td=""><td></td><td>-</td><td></td><td>_</td><td></td><td></td><td>·</td><td>•</td><td>•</td><td>•</td><td>•</td><td>•</td><td>•</td><td>•</td><td>·</td></th<> | | - | | _ | | | · | • | • | • | • | • | • | • | · |
| 42 Darryle Ware 8 . 1 . < | | | | T | | | • | • | | • | • | • | • | • | |
| 5 Dakereon Joyner 13 1 | | | | | | | • | • | • | • | • | • | | | · |
| 8 Christian Beal-Smith 9 1 . 1 . | - | | | | T | | • | • | • | • | • | • | • | • | |
| 43 Joseph Byrnes 2 . 1 1 . | | | | _ | - | | • | · | • | · | • | • | • | • | · |
| 16 Hot Rod Fitten 1 . | | | | T | | | • | • | | • | • | • | • | · | • |
| 23 Rashad Amos 10 1 1 . . 1 1 . < | | | | • | 1 | 1 | | | | | | | • | • | |
| Total | | | | | | | • | • | | • | 1 | • | | • | |
| | 23 | | | | | | | | | | | | | | |
| Opponents 13 525 234 759 99-333 31-188 14-81 28 59 13-22 16 1 2 | | | | | | | | | | | | | | 6 | |
| | | Opponents | 13 | 525 | 234 | 759 | 99-333 | 31-188 | 14-81 | 28 | 59 | 13-22 | 16 | 1 | 2 |

2022 DEFENSIVE STATISTICS

| TOTAL TACKLES | UA-A | тот | GSU | ARK | UGA | CHAR | SCST | KENT | TAMU | MIZZ | VANDY | FLA | TENN | CU | ND |
|----------------------|-------|-----|-----|-----|------|------|------|------|------|------|-------|-----|------|-----|-----|
| Nick Emmanwori | 62-23 | 85 | 3-0 | 7-4 | 14-0 | 2-1 | 3-0 | 2-1 | 3-3 | 7-1 | 6-3 | 4-2 | 3-3 | 5-1 | 3-4 |
| Sherrod Greene | 37-40 | 77 | DNP | 2-6 | 2-3 | 3-1 | 2-1 | 6-6 | 3-2 | 2-1 | 3-0 | 4-6 | 1-6 | 4-1 | 5-7 |
| Jordan Burch | 32-28 | 60 | 3-2 | 4-6 | 0-1 | 2-1 | 1-1 | 3-3 | 3-4 | 2-0 | 3-1 | 4-3 | 4-2 | 1-2 | 2-2 |
| DQ Smith | 40-14 | 54 | 2-0 | 0-2 | 1-2 | 3-0 | 1-0 | 5-3 | 3-0 | 6-1 | 4-1 | 4-0 | 7-2 | 2-0 | 2-3 |
| Brad Johnson | 31-17 | 48 | 5-0 | 2-4 | 2-1 | 1-1 | 3-0 | 4-1 | 5-1 | DNP | 3-0 | - | 0-3 | 3-1 | 3-5 |
| Marcellas Dial | 33-12 | 45 | 3-0 | 1-2 | 4-1 | 3-0 | 3-0 | 2-1 | 2-0 | 2-1 | 0-1 | 2-2 | 6-3 | 2-0 | 3-1 |
| Debo Williams | 27-16 | 43 | 3-2 | 2-2 | 1-1 | 6-0 | 1-0 | - | 3-0 | 4-5 | 3-1 | 3-4 | - | 1-0 | 0-1 |
| Zacch Pickens | 22-20 | 42 | - | 4-8 | 1-5 | 2-0 | 3-0 | 2-2 | 1-1 | 2-1 | 3-0 | 1-1 | 1-1 | 2-1 | DNP |
| Devonni Reed | 28-11 | 39 | 4-1 | 0-4 | 3-0 | 5-1 | 3-1 | DNP | 4-0 | 6-1 | 1-0 | 2-3 | DNP | - | DNP |
| Gilber Edmond | 15-24 | 39 | 2-2 | 1-3 | 1-1 | 2-3 | 2-1 | 1-6 | 0-2 | 3-0 | 1-0 | 0-2 | 0-1 | 2-3 | DNP |
| Darius Rush | 28-10 | 38 | 1-0 | 1-3 | 2-0 | DNP | DNP | 2-2 | 6-2 | 3-1 | 6-1 | 1-1 | 3-0 | 3-0 | DNP |
| Tonka Hemingway | 19-14 | 33 | 0-1 | 3-0 | - | 1-0 | 1-1 | 1-3 | 2-1 | 3-2 | 1-1 | 2-2 | 1-1 | 2-0 | 2-2 |
| Cam Smith | 23-4 | 27 | 2-0 | 5-0 | DNP | 1-0 | 2-0 | 1-1 | 1-0 | 3-0 | 1-0 | 1-1 | 6-1 | 0-1 | DNP |
| M.J. Webb | 10-12 | 22 | 1-0 | 0-2 | 1-1 | 1-0 | 0-3 | - | 1-1 | - | - | 1-0 | - | 2-0 | 3-5 |
| Alex Huntley | 12-9 | 21 | 2-0 | 0-4 | DNP | - | - | DNP | 1-0 | 0-2 | 0-1 | 1-1 | 1-0 | 4-0 | 3-1 |
| Bam Martin-Scott | 10-6 | 16 | - | 1-0 | 1-0 | 3-0 | 1-0 | 1-2 | 0-1 | - | - | 3-1 | 0-1 | - | 0-1 |
| O'Donnell Fortune | 13-3 | 16 | DNP | 2-1 | 4-0 | 2-0 | - | DNP | DNP | DNP | 2-0 | - | - | 2-1 | 1-1 |
| T.J. Sanders | 6-10 | 16 | - | 0-2 | - | DNP | 0-1 | - | 0-1 | 1-0 | 1-0 | 2-1 | 1-1 | 0-1 | 1-3 |
| Nick Barrett | 3-11 | 14 | - | 0-2 | 0-1 | 1-0 | 1-1 | 0-1 | - | 0-2 | - | - | 0-2 | - | 1-2 |
| Jordan Strachan | 5-5 | 10 | 3-1 | 2-4 | DNP | DNP | DNP | DNP | DNP |
| Tyreek Johnson | 7-3 | 10 | 1-0 | 1-2 | 1-1 | - | 1-0 | DNP | - | - | - | 2-0 | - | - | 1-0 |
| Tyrese Ross | 3-5 | 8 | - | DNP | DNP | DNP | - | DNP | DNP | - | DNP | 2-3 | 1-2 | DNP | DNP |
| BJ Gibson | 7-1 | 8 | - | DNP | - | DNP | - | DNP | DNP | - | 7-0 | DNP | DNP | DNP | 0-1 |
| Mohamed Kaba | 5-3 | 8 | 3-1 | 2-2 | DNP | DNP | DNP | DNP | DNP |
| David Spaulding | 5-2 | 7 | - | DNP | DNP | DNP | DNP | 3-2 | 1-0 | 1-0 | DNP | DNP | DNP | DNP | DNP |
| R.J. Roderick | 6-1 | 7 | 2-0 | DNP | DNP | - | 4-1 | DNP | DNP | DNP | DNP | DNP | DNP | DNP | DNP |
| Stone Blanton | 5-2 | 7 | - | - | 0-1 | DNP | 1-0 | - | 2-0 | - | 1-0 | 0-1 | - | - | 1-0 |
| Kajuan Banks | 2-4 | 6 | - | 0-1 | 1-0 | 1-1 | - | - | - | - | - | 0-2 | - | - | - |
| Bryan Thomas Jr. | 3-3 | 6 | DNP | DNP | DNP | - | 2-1 | - | - | - | - | 1-2 | - | - | - |
| Traevon Kenion | 3-1 | 4 | - | - | 0-1 | 1-0 | - | - | - | - | - | 1-0 | - | 1-0 | DNP |
| Keenan Nelson Jr. | 1-3 | 4 | - | DNP | DNP | DNP | DNP | DNP | DNP | DNP | DNP | DNP | DNP | - | 1-3 |
| Jalen Brooks | 3-1 | 4 | - | - | 1-0 | - | - | - | - | - | - | 2-0 | 0-1 | - | DNP |
| Hunter Rogers | 1-2 | 3 | - | 0-1 | 1-0 | - | - | - | - | - | - | - | 0-1 | - | - |
| Xavier Legette | 2-1 | 3 | - | - | - | 1-0 | - | - | 1-0 | - | - | - | 0-1 | - | - |
| Peyton Williams | 1-2 | 3 | DNP | DNP | DNP | DNP | 0-1 | DNP | DNP | DNP | DNP | DNP | 1-1 | DNP | - |
| Payton Mangrum | 2-0 | 2 | - | - | - | 1-0 | - | - | - | - | 1-0 | - | - | - | - |
| Spencer Rattler | 2-0 | 2 | - | - | 1-0 | - | - | - | - | - | - | 1-0 | - | - | - |
| King-Demenian Ford | 2-0 | 2 | DNP | DNP | - | - | - | - | - | DNP | - | DNP | DNP | DNP | 2-0 |
| Juju McDowell | 2-0 | 2 | 1-0 | - | - | 1-0 | - | - | - | - | - | - | - | - | - |
| Terrell Dawkins | 1-1 | 2 | - | 1-1 | - | DNP | DNP | DNP | DNP | DNP | DNP | DNP | DNP | DNP | DNP |
| Mitch Jeter | 0-1 | 1 | - | - | - | - | - | - | - | - | - | - | 0-1 | - | - |
| Joseph Byrnes | 0-1 | 1 | - | DNP | DNP | DNP | 0-1 | DNP | DNP | DNP | DNP | DNP | DNP | DNP | DNP |
| Christian Beal-Smith | 1-0 | 1 | DNP | - | - | - | - | DNP | - | 1-0 | - | DNP | DNP | - | - |
| Dakereon Joyner | 1-0 | 1 | - | - | - | - | - | - | - | - | - | - | 1-0 | - | - |
| Nate Adkins | 1-0 | 1 | - | - | - | - | - | - | - | - | - | - | - | 1-0 | - |
| Darryle Ware | 0-1 | 1 | DNP | DNP | - | 0-1 | - | - | - | - | - | - | DNP | DNP | DNP |
| Isaiah Norris | 1-0 | 1 | DNP | DNP | DNP | - | - | DNP | DNP | DNP | 1-0 | DNP | DNP | DNP | DNP |
| Josh Vann | 1-0 | 1 | - | - | - | - | - | - | - | - | - | 1-0 | - | - | DNP |
| MarShawn Lloyd | 0-1 | 1 | - | - | - | - | - | - | 0-1 | - | DNP | DNP | DNP | - | DNP |
| O'Mega Blake | 1-0 | 1 | DNP | DNP | DNP | DNP | DNP | DNP | DNP | DNP | DNP | - | - | DNP | 1-0 |
| Antwane Wells Jr. | 1-0 | 1 | - | - | - | 1-0 | - | - | - | - | - | - | - | - | - |

2022 STATISTICS/STARTERS

| | | 1st | Rushing | Passing | Total Offense | Punts | Fumbles | Penalties | KO Ret. | Punt Ret. | Int. Ret. | 3rd | Time of |
|-------------|-------|-------|-----------|---------------|---------------|--------|---------|-----------|---------|-----------|-----------|-------|---------|
| Team | Score | Downs | No-Yds-TD | C-A-I-Yds-TD | Play-Yds-TD | No-Avg | No-Lost | No-Yds | No-Yds | No-Yds | No-Yds | Dns | Poss |
| E. Illinois | 0 | 9 | 22-31-0 | 13-22-2-78-0 | 44-109-0 | 8-32.6 | 0-0 | 5-45 | 1-21 | 0-0 | 0-0 | 0-9 | 25:20 |
| S. Carolina | 46 | 23 | 47-254-1 | 18-27-0-185-4 | 74-439-5 | 2-42.0 | 1-1 | 8-61 | 1-3 | 2-9 | 2-66 | 7-14 | 34:40 |
| S. Carolina | 20 | 16 | 39-99-0 | 13-24-1-225-1 | 63-324-1 | 8-40.8 | 3-2 | 7-55 | 3-111 | 0-0 | 2-63 | 2-12 | 31:01 |
| E. Carolina | 17 | 12 | 38-116-1 | 12-25-2-152-1 | 63-268-2 | 9-46.7 | 1-0 | 3-20 | 1-21 | 2-6 | 1-0 | 2-16 | 28:59 |
| S. Carolina | 13 | 13 | 34-90-0 | 14-29-1-214-1 | 63-304-1 | 5-41.8 | 1-1 | 9-70 | 1-12 | 0-0 | 2-35 | 8-17 | 31:57 |
| Georgia | 40 | 26 | 31-184-2 | 24-35-2-307-3 | 66-491-5 | 3-51.7 | 1-1 | 7-52 | 2-44 | 1-0 | 1-9 | 9-12 | 28:03 |
| Kentucky | 16 | 22 | 44-230-1 | 15-22-1-102-0 | 66-332-1 | 3-40.7 | 4-2 | 4-29 | 0-0 | 0-0 | 0-0 | 6-12 | 35:36 |
| S. Carolina | 10 | 12 | 26-58-0 | 17-25-0-158-1 | 51-216-1 | 5-42.8 | 0-0 | 5-45 | 1-19 | 1-7 | 1-(-1) | 3-12 | 24:24 |
| Troy | 14 | 21 | 31-145-2 | 22-38-2-163-0 | 69-308-2 | 5-33.8 | 2-2 | 2-16 | 3-62 | 0-0 | 0-0 | 8-15 | 29:32 |
| S. Carolina | 23 | 19 | 28-101-0 | 20-34-0-255-1 | 62-356-1 | 2-38.5 | 5-3 | 10-93 | 1-28 | 4-20 | 2-73 | 4-13 | 30:28 |
| S. Carolina | 20 | 22 | 41-153-2 | 21-34-1-217-1 | 75-370-3 | 5-45.6 | 2-1 | 5-35 | 3-81 | 0-0 | 0-0 | 7-16 | 33:55 |
| Tennessee | 45 | 24 | 49-247-3 | 17-23-0-225-3 | 72-472-6 | 5-44.0 | 0-0 | 2-30 | 1-18 | 2-33 | 1-0 | 12-17 | 26:05 |
| Vanderbilt | 20 | 15 | 39-106-1 | 11-21-1-206-1 | 60-312-2 | 6-48.2 | 3-1 | 3-15 | 3-35 | 0-0 | 2-16 | 5-14 | 31:13 |
| S. Carolina | 21 | 17 | 32-112-0 | 22-35-2-317-3 | 67-429-3 | 4-56.8 | 2-2 | 10-78 | 1-22 | 1-12 | 1-44 | 7-13 | 28:47 |
| S. Carolina | 14 | 13 | 31-71-1 | 15-26-2-114-1 | 57-185-2 | 7-46.9 | 5-1 | 6-57 | 1-36 | 1-20 | 1-0 | 3-13 | 24:30 |
| Texas A&M | 44 | 26 | 53-290-2 | 12-26-1-187-2 | 79-477-4 | 2-51.0 | 0-0 | 8-90 | 0-0 | 2-95 | 2-0 | 6-14 | 35:28 |
| Florida | 17 | 13 | 26-82-0 | 17-30-1-258-2 | 56-340-2 | 5-43.8 | 1-1 | 6-64 | 4-78 | 1-(-4) | 0-0 | 3-10 | 23:42 |
| S. Carolina | 40 | 21 | 42-284-1 | 14-24-0-175-2 | 66-459-3 | 3-35.7 | 1-0 | 1-5 | 2-45 | 0-0 | 1-0 | 2-12 | 36:18 |
| S. Carolina | 28 | 20 | 35-57-3 | 16-30-1-193-2 | 65-250-4 | 4-35.5 | 2-2 | 5-35 | 0-0 | 1-25 | 2-16 | 6-13 | 26:08 |
| Missouri | 31 | 20 | 46-258-1 | 15-23-2-180-2 | 69-438-3 | 4-38.2 | 1-1 | 8-90 | 5-70 | 0-0 | 1-0 | 7-14 | 33:52 |
| Auburn | 17 | 22 | 33-191-1 | 17-32-0-188-1 | 65-379-2 | 4-39.2 | 2-1 | 3-25 | 3-65 | 2-0 | 1-38 | 6-14 | 29:25 |
| S. Carolina | 21 | 15 | 41-149-0 | 10-15-1-157-3 | 56-306-3 | 6-43.3 | 0-0 | 3-25 | 3-60 | 0-0 | 0-0 | 1-9 | 30:35 |
| Clemson | 30 | 17 | 43-265-3 | 9-19-1-99-0 | 62-364-3 | 4-33.2 | 0-0 | 5-45 | 1-26 | 1-(-3) | 2-0 | 3-12 | 31:35 |
| S. Carolina | 0 | 12 | 20-43-0 | 19-42-2-163-0 | 62-206-0 | 6-40.0 | 1-0 | 3-20 | 3-62 | 0-0 | 1-0 | 4-16 | 28:25 |
| N. Carolina | 21 | 14 | 29-128-1 | 12-21-0-205-1 | 50-333-2 | 5-46.6 | 1-0 | 4-37 | 1-16 | 0-0 | 0-0 | 1-10 | 20:58 |
| S. Carolina | 38 | 27 | 51-301-2 | 12-15-0-242-2 | 66-543-4 | 2-41.5 | 1-0 | 4-20 | 0-0 | 1-(-7) | 0-0 | 6-11 | 39:02 |
| Notre Dame | 45 | 27 | 46-264-3 | 19-34-3-294-3 | 80-558-6 | 4-50.0 | 0-0 | 4-40 | 1-18 | 1-7 | 1-0 | 11-19 | 36:39 |
| S. Carolina | 38 | 20 | 22-75-0 | 31-49-1-287-3 | 71-362-3 | 6-40.0 | 1-1 | 8-73 | 2-52 | 2-7 | 3-142 | 5-15 | 23:21 |

2022 South Carolina Game-by-Game Starters

Affance

| | | | | | | C | Oπense | | | | | | | | | | |
|------|------------|------------|-------------|--------------|-------------------------|------------|------------|-----------|------------|-----------|------------|------------|-------------|--|--|--|--|
| POS. | GSU | ARK | UGA | CHAR | SCSU | KENT | TAMU | MIZZOU | VANDY | FLORIDA | TENN | CLEM | N. DAME | | | | |
| WR | Brooks | Brooks | Brooks | Brooks | Brooks | Brooks | Brooks | Brooks | Brooks | Brooks | Brooks | Brooks | Legette | | | | |
| WR | Legette | Legette | Legette | A. Brown | Legette | Wells Jr. | Wells Jr. | Wells Jr. | Legette | Legette | Wells Jr. | Weils Jr. | Wells Jr. | | | | |
| TE | Bell | Bell (WR) | Adkins | Adkins | Adkins | Adkins | Bell | Adkins | Adkins | Adkins | A. Brown | Adkins | Joyner (WR) | | | | |
| TE | Stogner | Stogner | Stogner | Stogner | Stogner | Campbell | Stogner | Stogner | Stogner | Stogner | Bell | Stogner | Adkins | | | | |
| LT | Nichols | Nichols | Wonnum | Moore | Moore | Moore | Moore | Moore | Nichols | Nichols | Nichols | Nichols | Nichols | | | | |
| LG | Lee | Lee | Lee | Lee | Lee | Lee | Lee | Jones | Jones | Jones | Moore | Moore | Moore | | | | |
| с | Douglas | Douglas | Douglas | Douglas | Douglas | Douglas | Douglas | Douglas | Douglas | Douglas | Douglas | Douglas | Douglas | | | | |
| RG | Gwyn | Gwyn | Gwyn | Gwyn | Gwyn | Gwyn | Gwyn | Gwyn | Gwyn | Gwyn | Gwyn | Gwyn | Gwyn | | | | |
| RT | Wonnum | Wonnum | Wannamake | r Wannamaker | [.] Wannamaker | Wonnum | Wonnum | Wonnum | Wonnum | Wonnum | Wonnum | Wonnum | Wannamaker | | | | |
| QB | Rattler | Rattler | Rattler | Rattler | Rattler | Rattler | Rattler | Rattler | Rattler | Rattler | Rattler | Rattler | Rattler | | | | |
| RB | Lloyd | Lloyd | Lloyd | Lloyd | Lloyd | Lloyd | Lloyd | Lloyd | Beal-Smith | Bell | McDowell | Bell | McDowell | | | | |
| | | | | | | D | efense | | | | | | | | | | |
| POS | GSU | ARK | UGA | CHAR | SCSU | KENT | TAMU | MIZZOU | VANDY | FLORIDA | TENN | CLEMSON | N. DAME | | | | |
| EDGE | Burch | Burch | Burch | Burch | Burch | Burch | Burch | Burch | Burch | Burch | Burch | Burch | Burch | | | | |
| DT | Pickens | Pickens | Pickens | Pickens | Pickens | Pickens | Pickens | Pickens | Pickens | Pickens | Pickens | Pickens | Webb | | | | |
| DT | Huntley | Huntley | Webb | Webb | Hemingway | Hemingway | Hemingway | Hemingway | Hemingway | Hemingway | Hemingway | Hemingway | Huntley | | | | |
| EDG | Strachan | Strachan | Edmond | Edmond | Edmond | Edmond | Edmond | Edmond | Edmond | Edmond | Edmond | Edmond | Hemingway | | | | |
| LB | B. Johnson | B. Johnson | B. Johnson | B. Johnson | B. Johnson | B. Johnson | B. Johnson | Williams | B. Johnson | Williams | B. Johnson | B. Johnson | Johnson | | | | |
| LB | Kaba | Kaba | Greene | Greene | Greene | Greene | Greene | Greene | Greene | Greene | Greene | Greene | Greene | | | | |
| NIK | C. Smith | Dial | DQ Smith | DQ Smith | DQ Smith | DQ Smith | DQ Smith | DQ Smith | DQ Smith | DQ Smith | C. Smith | C. Smith | Nelson Jr. | | | | |
| CB | Dial | C. Smith | Dial | Fortune | C. Smith | C. Smith | C. Smith | C. Smith | C Smith | Dial | Dial | Dial | Dial | | | | |
| S | Roderick | Emmanwor | i Emmanwori | Emmanwori | Emmanwori | Emmanwori | Emmanwori | Emmanwori | Emmanwori | Emmanwori | Emmanwori | Emmanwori | Emmanwori | | | | |
| S | Reed | Reed | Reed | Reed | Reed | Spaulding | Spaulding | Reed | Gibson | Reed | DQ Smith | DQ Smith | DQ Smith | | | | |
| CB | Rush | Rush | Rush | Dial | Dial | Dial | Rush | Rush | Rush | Rush | Rush | Rush | Fortune | | | | |
| | | | | | | | | | | | | | | | | | |

2022 South Carolina Game-by-Game Captains

| GSU | ARK | UGA |
|----------|------------|---------|
| Gwyn | Brooks | Gwyn |
| Joyner | B. Johnson | Pickens |
| Pickens | Kaba | Rattler |
| Strachan | Rattler | Webb |

SCSU CHAR A. Brown Douglas Hemingway Gwyn Reed

Douglas Gwyn Greene Lloyd Pickens Legette Rattler

KENT

TAMU MIZZOU Greene Adkins Gwyn Kroeger Hemingway Legette Rattler Pickens

VANDY Gwyn Pickens Rush Vann

FLORIDA TENN Burch Brooks Gwyn Gwyn Joyner Pickens Pickens Rush

CLEMSON N. DAME Gwyn Gwyn B. Johnson B. Johnson Joyner Joyner Pickens Rattler

2023 SOUTH CAROLINA SPRING FOOTBALL MEDIA GUIDE

Individual Rushing (Att-Yds/TD)

| PLAYER | TOTAL | GSU | ARK | UGA | CHAR | SCSU | KENT | TAMU | MIZZ | VANDY | FLA | TENN | CLEM | ND |
|----------------------|-----------|---------|--------|--------|----------|---------|----------|---------|--------|---------|---------|---------|---------|--------|
| MarShawn Lloyd | 111-573/9 | 11-30/1 | 7-23/1 | 9-22/0 | 15-169/3 | 11-80/1 | 22-110/1 | 18-92/2 | 7-30/0 | DNP | DNP | DNP | 11-17/0 | DNP |
| Jaheim Bell | 73-261/3 | 7-39/0 | 4-5/1 | - | - | 2-4/1 | 4-12/0 | 2-4/0 | - | 16-56/0 | 12-30/0 | 17-82/0 | 9-29/1 | DNP |
| Juju McDowell | 62-219/2 | 7-14/0 | 6-35/1 | 8-33/0 | 9-23/1 | 4-13/0 | 5-17/0 | 2-0/0 | 5-1/0 | 5-48/0 | 2-11/0 | 34/0 | - | 6-28/0 |
| Christian Beal-Smith | 39-156/5 | DNP | - | 5-6/0 | 9-55/2 | 6-15/1 | DNP | 8-12/1 | 3-3/0 | 3-55/1 | DNP | DNP | 2-2/0 | 3-8/0 |
| Luke Doty | 5-63/1 | - | DNP | 2-18/0 | 2-32/0 | 1-13/1 | DNP | DNP | DNP | DNP | DNP | DNP | DNP | - |
| Dakereon Joyner | 12-56/2 | - | - | 1-3/0 | - | - | - | - | - | 1-8/0 | 2-17/0 | 6-21/2 | 11/0 | 1-8/0 |
| Jalen Brooks | 4-51/1 | - | - | - | - | - | 1-24/1 | 1-16/0 | - | 14/0 | - | - | 1-15/0 | DNP |
| Ahmarean Brown | 5-50/0 | - | - | - | - | - | 1-9/0 | - | - | - | - | 3-39/0 | - | 1-2/0 |
| Spencer Rattler | 73-46/3 | 412/0 | 1223/0 | 2-8/0 | 3-5/0 | 5-31/1 | 8-7/0 | 46/0 | 82/1 | 3-13/0 | 613/0 | 5-16/0 | 65/1 | 7-27/0 |
| Dante Miller | 6-38/0 | 2-3/0 | - | 1-4/0 | 1-2/0 | 2-29/0 | - | DNP | DNP | DNP | DNP | DNP | DNP | DNP |
| Xavier Legette | 7-21/0 | - | - | - | - | - | - | - | - | 2-28/0 | 11/0 | 22/0 | - | 24/0 |
| Antwane Wells Jr. | 3-10/1 | - | - | - | - | - | - | - | - | 1-9/0 | - | 1-3/1 | - | 12/0 |
| Rashad Amos | 2-7/0 | - | - | - | 1-9/0 | - | - | - | DNP | DNP | - | DNP | - | 12/0 |
| Hunter Rogers | 1-5/0 | 1-5/0 | - | - | - | - | - | - | - | - | - | - | - | - |
| Nate Adkins | 1-1/0 | - | - | 1-1/0 | - | - | - | - | - | - | - | - | - | - |
| TEAM | 712/0 | - | - | 13/0 | - | - | 1-0/0 | - | - | 35/0 | - | 12/0 | 12/0 | - |

Individual Passing (Cmp-Att-Int-Yds-TD)

| | RATTLER | KROEGER | DOTY | JOYNER |
|------------|---------------|------------|------------|------------|
| GEORGIA | 22-37-2-227-1 | 0-0-0-0-0 | 0-0-0-0-0 | 0-0-0-0-0 |
| ARKANSAS | 24-39-1-377-1 | 0-0-0-0-0 | DNP | 0-0-0-0-0 |
| GEORGIA | 13-25-2-118-0 | 1-1-0-20-0 | 5-8-1-76-1 | 0-0-0-0-0 |
| CHARLOTTE | 17-23-0-187-0 | 0-0-0-0-0 | 2-3-1-63-1 | 0-0-0-0-0 |
| SC STATE | 21-27-2-212-2 | 0-0-0-0-0 | 3-3-0-7-0 | 0-0-0-0-0 |
| KENTUCKY | 14-19-1-177-1 | 0-0-0-0-0 | DNP | 0-0-0-0-0 |
| TEXAS A&M | 12-25-0-168-0 | 0-0-0-0-0 | DNP | 0-0-0-0-0 |
| MISSOURI | 20-30-1-171-0 | 0-0-0-0-0 | DNP | 0-0-0-0-0 |
| VANDERBILT | 18-26-0-200-3 | 1-1-0-16-0 | DNP | 1-1-0-68-1 |
| FLORIDA | 18-26-0-145-0 | 1-1-0-48-1 | DNP | 0-0-0-0-0 |
| TENNESSEE | 30-37-0-438-6 | 0-0-0-0-0 | DNP | 1-1-0-15-0 |
| CLEMSON | 25-39-2-360-2 | 0-0-0-0 | DNP | 0-0-0-0 |
| NOTRE DAME | 29-46-1-246-2 | 1-1-0-23-1 | 0-0-0-0 | 1-1-0-18-0 |

Individual Receiving (Rec-Yds/TD)

| | | | | | | | <u> </u> | | | - | | | | |
|--------------------|----------|--------|---------|--------|--------|--------|----------|--------|--------|---------|--------|----------|---------|--------|
| PLAYER | TOTAL | GSU | ARK | UGA | CHAR | SCSU | KENT | TAMU | MIZZ | VANDY | FLA | TENN | CLEM | ND |
| Antwane Wells Jr. | 68-928/6 | 7-55/0 | 8-189/1 | - | 2-27/0 | 7-38/0 | 3-66/1 | 3-37/0 | 7-52/0 | 4-110/2 | 2-16/0 | 11-177/0 | 9-131/2 | 5-30/0 |
| Jalen Brooks | 33-504/1 | 4-88/0 | 2-29/0 | 5-53/0 | 3-67/0 | 3-61/0 | 3-37/0 | - | 1-5/0 | 4-45/0 | 3-30/0 | 2-56/1 | 3-33/0 | DNP |
| Josh Vann | 18-296/3 | 1-9/0 | - | 11/0 | - | 1-5/0 | 2-16/0 | 2-41/0 | 1-20/0 | 3-32/1 | 3-40/0 | 2-78/2 | 2-56/0 | DNP |
| Jaheim Bell | 25-231/2 | 4-18/0 | - | 1-46/0 | 2-9/0 | 2-48/0 | 2-16/0 | 2-20/0 | - | 3-27/0 | 2-6/0 | 5-39/2 | 2-2/0 | DNP |
| Austin Stogner | 20-210/1 | 1-7/0 | 5-43/0 | 1-12/0 | 2-17/0 | 1-15/1 | - | 3-46/0 | 4-63/0 | 11/0 | - | 1-3/0 | 1-5/0 | DNP |
| Juju McDowell | 24-205/1 | 3-18/0 | 2-26/0 | 2-32/0 | 4-13/0 | 2-8/0 | 1-4/0 | - | 2-5/0 | - | 2-3/0 | 2-18/1 | 1-65/0 | 3-13/0 |
| Ahmarean Brown | 23-188/0 | 1-1/0 | 1-18/0 | 2-27/0 | 3-55/0 | 1-11/0 | 1-7/0 | - | 3-3/0 | 1-16/0 | 3-19/0 | 1-6/0 | 2-3/0 | 4-22/0 |
| MarShawn Lloyd | 18-176/2 | 2-31/1 | 6-72/0 | 2-4/0 | - | 3-11/1 | 2-31/0 | 2-24/0 | - | DNP | DNP | DNP | 1-3/0 | DNP |
| Nate Adkins | 13-168/0 | - | - | - | - | 1-2/0 | - | - | - | 1-6/0 | - | 2-20/0 | 4-62/0 | 5-78/0 |
| Xavier Legette | 18-167/3 | - | - | 2-9/0 | 1-4/0 | 1-7/0 | - | - | 2-23/0 | 2-33/1 | 2-6/0 | 1-7/0 | - | 7-78/2 |
| Dakereon Joyner | 8-120/1 | - | - | 11/0 | - | - | - | - | - | - | 2-73/1 | 2-13/0 | - | 3-35/0 |
| Traevon Kenion | 3-54/1 | - | - | 2-33/1 | - | - | - | - | - | - | - | 1-21/0 | - | DNP |
| Corey Rucker | 1-52/1 | DNP | DNP | DNP | 1-52/1 | - | DNP | DNP | DNP | DNP | DNP | DNP | DNP | DNP |
| Christian Beal-Smi | th5-26/0 | DNP | - | - | 1-6/0 | 2-13/0 | DNP | - | - | - | DNP | DNP | - | 2-7/0 |
| Hunter Rogers | 1-23/1 | - | - | - | - | - | - | - | - | - | - | - | - | 1-23/1 |
| Tonka Hemingway | y 1-16/0 | - | - | - | - | - | - | - | - | 1-16/0 | - | - | - | - |
| Spencer Rattler | 1-15/0 | - | - | - | - | - | - | - | - | - | - | 1-15/0 | - | - |
| O'Mega Blake | 1-1/0 | DNP | DNP | DNP | DNP | DNP | DNP | DNP | DNP | DNP | - | - | DNP | 1-1/0 |

Game-by-Game Leaders

| Opponent | Rushing | Passing | Receiving (No.) | Receiving (Yds.) | Tackles |
|---------------|-----------------|-----------------------|----------------------------|-----------------------------|---------------------------|
| GEORGIA STATE | Bell 7-40-0 | Rattler 23-27-2-227-1 | Wells 7-55-0 | Brooks 4-88-0 | Four with 5 |
| ARKANSAS | McDowell 6-35-1 | Rattler 24-39-1-377-1 | Wells 8-189-1 | Wells 8-189-1 | Pickens 4-8-12 |
| GEORGIA | McDowell 8-33-0 | Rattler 13-25-2-118-0 | Brooks 5-53-0 | Brooks 5-53-0 | Emmanwori 14-0-14 |
| CHARLOTTE | Lloyd 15-169-3 | Rattler 17-23-0-187-0 | McDowell 4-13-0 | Brooks 3-67-0 | Williams 6-0-6/Reed 5-1-6 |
| SC STATE | Lloyd 11-80-1 | Rattler 21-27-2-212-2 | Wells 7-38-0 | Brooks 3-61-0 | Roderick 4-1-5 |
| KENTUCKY | Lloyd 22-110-1 | Rattler 14-19-1-177-1 | Wells 3-66-1/Brooks 3-37-0 | 0 Wells 3-66-1 | Greene 6-6-12 |
| TEXAS A&M | Lloyd 18-92-2 | Rattler 12-25-0-168-0 | Stogner 3-46-0/Wells 3-37- | 0 Stogner 3-46-0 | Rush 6-2-8 |
| MISSOURI | Lloyd 7-34-0 | Rattler 20-30-1-171-0 | Wells 7-52-0 | Stogner 4-63-0 | Williams 4-5-9 |
| VANDERBILT | Bell 16-56-0 | Rattler 16-23-0-186-3 | Wells 4-110-2/Brooks 4-45- | 0 Wells 4-110-2 | Emmanwori 6-3-9 |
| FLORIDA | Bell 12-30-0 | Rattler 18-26-0-145-0 | Three with 3 | Joyner 2-73-1 | Greene 4-6-10 |
| TENNESSEE | Bell 17-82-0 | Rattler 30-37-0-438-6 | Wells 11-177-0 | Wells 11-177-0 | DQ Smith 7-2-9/Dial 6-3-9 |
| CLEMSON | Bell 9-29-1 | Rattler 25-29-2-260-2 | Wells 9-131-2 | Wells 9-131-2 | Emmanwori 5-1-6 |
| NOTRE DAME | McDowell 6-28-0 | Rattler 29-46-1-246-2 | Legette 7-78-2 Le | egette 7-78-2/Adkins 5-78-0 | Greene 5-7-12 |

2023 SOUTH CAROLINA SPRING FOOTBALL MEDIA GUIDE

2022 SCORING DRIVES

South Carolina

| Journ | | Jiiia | | | |
|--|--|--|--|--|--|
| Georgia State Lloyd 1-yard run Jeter 53-yard field goal Jeter 51-yard field goal Lloyd 16-yard pass from Rattler | Qtr 2 2 3 | Plays 9 6 8 9 | Yards 69 13 42 75 | TOP 4:27 1:52 1:48 4:23 | Result TD FG FG TD |
| Arkansas Jeter 28-yard field goal Lloyd 7-yard run Wells Jr. 62-yard pass from Rattler McDowell 1-yard run Bell 1-yard run | Qtr 1 2 3 4 4 | Plays 6 11 8 3 10 | Yards 65 70 88 76 75 | TOP 3:10 5:12 2:55 1:14 2:39 | Result FG TD TD TD TD TD |
| Georgia Kenion 13-yard pass from Doty | Qtr 4 | Plays 6 | Yards 45 | TOP 2:11 | Result TD |
| Charlotte Jeter 25-yard field goal Lloyd 25-yard run Beal-Smith 1-yard run Jeter 27-yard field goal Lloyd 14-yard run LLoyd 7-yard run Beal-Smith 1-yard run McDowell 4-yard run Rucker 52-yard pass from Doty | Qtr 1 2 2 2 3 3 4 4 | Plays 9 7 9 5 2 5 8 3 | Yards 54 75 60 85 70 7 33 54 53 | TOP 5:01 2:56 2:58 1:27 2:07 0:11 2:04 4:39 1:16 | Result FG TD FG TD TD TD TD TD TD |
| South Carolina State Lloyd 5-yard pass from Rattler Bell 1-yard run Rattler 6-yard run Stogner 15-yard pass from Rattler Beal-Smith 1-yard run Lloyd 2-yard run Doty 13-yard run | Qtr 1 2 3 3 4 4 | Plays 6 9 6 5 9 1 3 | Yards 53 95 63 58 73 2 32 | TOP 3:03 4:42 2:25 2:26 3:50 0:05 0:53 | Result TD TD TD TD TD TD TD |
| Kentucky Lloyd 2-yard run Wells Jr. 42-yard pass from Rattler Jeter 32-yard field goal Brooks 24-yard run | Qtr 1 3 3 4 | Plays 1 6 14 3 | Yards 2 75 70 72 | TOP 0:04 2:13 7:01 1:24 | Result TD TD FG TD |
| Texas A&M Jeter 23-yard field goal Beal-Smith 5-yard run Lloyd 18-yard run Lloyd 4-yard run | Qtr 1 3 4 | Plays 4 6 8 | Yards 0 36 51 80 | TOP 0:50 1:44 2:47 5:13 | Result FG TD TD TD TD |
| Missouri Rattler 7-yard run Jeter 39-yard field goal | Qtr 2 3 | Plays 12 12 | Yards 82 59 | TOP 4:02 4:03 | Result TD FG |
| Vanderbilt Legette 29-yard pass from Rattler Wells Jr. 68-yard pass from Joyner Jeter 31-yard field goal Beal-Smith 52-yard run Vann 19-yard pass from Rattler Wells Jr. 17-yard pass from Rattler | Qtr 1 1 2 2 3 | Plays 5 2 4 4 9 12 | Yards 70 70 4 80 72 65 | TOP 2:15 0:49 1:12 1:49 2:12 5:59 | Result TD TD FG TD TD TD |
| Florida Joyner 48-yard pass from Kroeger | Qtr 2 | Plays 9 | Yards 75 | TOP 4:32 | Result TD |
| Tennessee Bell 19-yard pass from Rattler Vann 60-yard pass from Rattler McDowell 11-yard pass from Rattler Joyner 1-yard run Vann 18-yard pass from Rattler Wells Jr. 3-yard run Bell 2-yard pass from Rattler Joyner 3-yard run Brooks 20-yard pass from Rattler | Qtr 1 1 2 2 3 4 4 4 | Plays 9 5 7 9 9 11 4 9 | Yards 75 65 64 74 75 65 75 17 82 | TOP 4:26 2:59 3:18 3:18 2:54 4:50 6:12 2:02 5:13 | Result TD TD TD TD TD TD TD TD TD TD |
| Clemson Wells Jr. 4-yard pass from Rattler Rattler 4-yard run Bell 2-yard run Wells Jr. 72-yard pass from Rattler Jeter 35-yard field goal | Qtr 2 2 3 3 4 | Plays 8 4 4 2 10 | Yards 51 37 26 75 54 | TOP 3:08 1:31 1:52 0:50 6:21 | Result TD TD TD TD FG |
| Notre Dame Legette 13-yard pass from Rattler Rogers 23-yard pass from Kroeger Jeter 45-yard field goal Legette 42-yard pass from Rattler | Qtr 1 2 3 | Plays 10 9 10 5 | Yards 75 75 48 67 | TOP 3:12 3:27 3:18 1:48 | Result TD TD FG TD |

Opponents Plays Yards TOP Georgia State Qtr Result Lewis 17-yard pass from Grainger 6 75 1:52 TD 3 Grainger 4-yard run 7 32 2:31 TD Arkansas Qtr Plays Yards TOP Result Sanders 1-yard run 5:38 63 TD Sanders 11-yard run 2 12 75 4:04 TD 2 Dubinion 1-yard run 12 61 4:53 TD Jefferson 2-yard run 4 Thompson 23-yard pass from Jefferson 4 14 59 5:17 TD 5 2 41 1:57 TD Green 1-yard rún 4 9 0:18 TD Qtr Plays TOP Result Georgia Yards Bowers 5-yard run 10 82 4:33 TD 1 Milton 1-yard run 43 2:04 TD 1 5 22 Bowers 6-yard pass from Bennett 9 3:27 67 TD Podlesny 42-yard field goal 9 3:38 60 FG Bowers 78-yard pass from Bennett 3 3 90 1:31 TD 3 8 3:49 ŤD Bennett 11-yard run 88 Delp 28-yard pass from Beck 3 2 54 0:59 TD Zirkel 21-yard field goal 4 13 88 6:37 FG Charlotte Qtr Plays Yards TOP Result Clemons 2-yard pass from Reynolds 90 7:00 1 13 12 TD Tucker 14-yard pass from Reynolds 2 5:02 81 TD Spencer 35-yard pass from Foster 4 4 62 1:19 TD South Carolina State Plays Yards TOP Result Qtr Nick 1-yard run 75 4:09 TD 8 4 Zimmerman 21-yard field goal 8 71 3:43 FG TOP Plays Yards Result Kentucky Qtr Dingle 16-yard pass from Sheron 56 75 3:23 TD Mcčlain 10-yard pass from Sheron 4 16 4:13 TD Texas A&M Qtr Plays Yards TOP Result Bond 51-yard field goal FG 8 41 3:23 1 Bond 26-yard field goal 6 20 1:25 FG 2 2 3 Wright 9-yard pass from King Achane 15-yard run 13 94 8:04 TD 3 7 24 1:21 TD Bond 28-yard field goal 4 83 0:51 FG Missouri Qtr Plays Yards TOP Result Cook 3-yard run 96 6:58 1 TD 22 Schrader 1-yard run 10 84 5:20 TD Mevis 17-yard field goal 10 75 4:40 FG 3 Mevis 50-yard field goal 6 42 2:25 FG Mevis 32-yard field goal 4 5 34 2:00 FG Vanderbilt Qtr Plays Yards TOP Result Skinner Jr. 66-yard pass from Swann 1:53 4 75 75 TD 1 Skinner Jr. 9-yard pass from Swann 2 4:13 ŤD 8 3 Smith 1-yard run 11 81 5:51 TD 4 Davis 5-yard pass from Wright 87 4:18 11 TD Florida Qtr Plays Yards TOP Result Richardson 3-yard run 14 7 5:43 75 TD Pearsall 15-yard pass from Richardson 1 64 2:40 TD Etienne 85-yard run 2 0:21 85 TD 1 82 12 Mihalik 28-yard field goal 23 11 6:19 FG TD Odom 4-yard pass from Richardson Johnson Jr. 8-yard run 1.153 8 4 48 4:08 TD Qtr Plays Yards TOP Result Tennessee Small 31-yard run 4 75 75 65 75 1:04 TD 1 2 2 2 Tillman 3-yard pass from Hooker 14 3:51 TD McGrath 27-yard field goal 12 4:08 FG McCoy 7-yard pass from Hooker 11 1:52 TD 74 75 Fant 41-yard pass from Hooker 3 4 1:01 TD 6 Tillman 21-yard pass from Milton III 4 0:46 TD Qtr Plays Yards TOP Result Clemson Uiagalelei 9-yard run 1 8 90 4:08 TD 75 Williams 11-yard pass from Uiagalelei 2 5 2:10 TD 6 Shipley 11-yard run 34 47 2:35 TD Plays Notre Dame Qtr Yards TOP Result Buchner 15-yard run 10 50 3:37 TD Grupe 37-yard field goal 2 12 56 7:08 FG Diggs 75-yard pass from Buchner 233 1 75 0:12 TD Buchner 11-yard run 5 68 2:21 TD 1 7 0:08 TD Lenzy 44-yard pass from Buchner 44 Diggs 39-yard run 4 73 2:13 TD 12 Evans 16-yard pass from Buchner 4 80 6:01 TD

Running Plays (12+ Yards)

| No. | Yds | Rusher | Opponent | Qtr | Play Result | Drive Result |
|--|----------------------------|----------------|----------------------------|---|---------------------------------------|--------------|
| 1. | 13 | Lloyd | Georgia St. | | First Down | TD |
| 2. | 13 | Bell | Georgia St. Georgia St. | 3 | First Down | TD |
| 3. | 14 | McDowell | Arkansas | 2 | First Down | TD |
| 4. | 13 | Lloyd | Georgia | 1 | First Down | Downs |
| 5. | 34 | Lloýd | Charlotte | 1 | First Down | FG |
| 6. | 22 | Lloýd | Charlotte | 1 | First Down | TD |
| 1. 2. 3. 4. 5. 6. 7. 8. | 34 22 25 16 | Lloyd | Charlotte | 2 | TD | TD |
| 8. | 16 | Beal-Smith | Charlotte | 2 | First Down | TD |
| 9. 10. | 20 | Lloyd | Charlotte | 3 | First Down | TD |
| 10. | 20 14 27 | Lloyd | Charlotte | 132111223334 | TD | TD |
| 11. | 27 | Beal-Smith | Charlotte | 5 | First Down | _ TD |
| 12. | 17 | Doty | Charlotte | 4 | First Down | Fumble |
| 12. 13. 14. | 15 15 | Doty | Charlotte | 4 | First Down | Fumble |
| 14. | 15 | Lloyd | S.C. State | 1 | First Down | Punt |
| 15. 16. 17. | 31 20 12 | Lloýd | S.C. State S.C. State | 17 | First Down First Down | TD TD |
| 10. | 20 | Lloýd Llovd | S.C. State | 2 | First Down | Downs |
| 18. | 23 | Miller | S.C. State | 4 | First Down | TD |
| 10. | 13 | Doty | S.C. State | 4 | TD | TD |
| 19. 20. | 18 | Lloyd | Kentucky | 4 | First Down | ťĎ |
| 21. | 23 13 18 45 | Lloyd | Kentucky | 4 | First Down | ŤĎ |
| 22 | 24 | Brooks | Kentucky | 4 | TD | ŤĎ |
| 22. 23. | 24 18 | Lloyd | Texas A&M | 4 1 1 3 4 4 4 3 4 4 3 4 4 3 4 | ŤĎ | ŤĎ |
| 24 | 24 | Lloyd | Texas A&M | 4 | First Down | TD |
| 25. 26. | 16 | Brooks | Texas A&M | 4 | First Down | TD |
| 26. | 12 | Lloyd | Texas A&M | 4 | First Down | Downs |
| 27. | 16 12 12 52 27 | Lloyd | Missouri | 2 | Second Down | TD |
| 29. 30. | 52 | Beal-Smith | Vanderbilt | 2 | TD | TD |
| <u>30</u> . | 27 | McDowell | Vanderbilt | 2 | First Down | TD |
| 31. | 15 | McDowell | Vanderbilt | 5 | First Down | TD |
| 32. 33. | 13 18 13 13 | Bell | Florida | 1 | First Down | Punt |
| 55. 34. | 15 | Joyner | Florida | 5 | First Down First Down | Punt TD |
| 24. ZE | 15 34 | Joyner | Tennessee | 1 | First Down | TD |
| 35. 36. | 14 | Brówn Bell | Tennessee Tennessee | 4 | First Down | TD |
| 30. 37. | 15 | Brooks | Clemson | 1 | First Down | TD |
| 38. | 15 13 12 | McDowell | Notre Dame | 1 | First Down | ŤĎ |
| 39. | 12 | Rattler | Notre Dame | 2 | First Down | INT |
| 40. | 17 | Rattler | Notre Dame | 442223131231124 | First Down | Downs |
| | | | | | | |
| | | 1/: -1- | Datering | 170 | · · · · · · · · · · · · · · · · · · · | |

Kick Returns (30+ yards)

| 1. | 31 32 | Returner Legette Legette Legette | Opponent Arkansas Charlotte | Qtr 4 2 | Drive Result INT TD TD |
|----|----------|--|--|----------------------|---------------------------------|
| 3. | 100 | Legette | Texas A&M | 1 | ID |

Punt Returns (20+ yards)

| No. 1. 2. 3. 4. 5. | Yds 26 21 30 37 37 | Returner DQ Smith Vann Vann Vann Brown | Opponent Georgia State Georgia S.C. State Florida Clemson | Qtr 4 4 4 3 | Drive Result TD TD TD Downs TD |
|--|--|--|---|--------------------------------|---|
| | ~ | | | - | ~ |

Special Teams/Defensive Scores

| No. | Yds | Player | Opponent | Qtr | Play |
|------------|-----|-------------------|---------------|----------|---------------------|
| 1. | 26 | DQ ʻ Smith | Georgia State | Qtr 3 | Punt Block Return |
| 2. | 10 | Brown | Georgia State | 4 | Punt Block Return |
| 3. | 100 | Legette | Texas A&M | 1 | Kick Return |
| 4. | | Joyner | Florida | 2 | Fake Punt |
| 5. 6. | 23 | Rogers | Notre Dame | 1 | Fake Field Goal |
| <u>6</u> . | | DQ Smith | Notre Dame | 1 | Interception Return |
| 7. | 100 | Fortune | Notre Dame | 4 | Inteception Return |

Passing Plays (18+ Yards)

|). | Yds | Connection | Opponent | Qtr | Play Result | Drive Result |
|----|--|------------------------------------|--|---------------------------------|--------------------------|--------------|
| | | Rattler-Brooks | Opponent Georgia St. | à | First Down | TD |
| | 39 23 | Rattler-Brooks | Georgia St. | 3 | First Down | ŤĎ |
| | 18 | Rattler-Brooks | Arkansas | 1 | First Down | Punt |
| | 43 | Rattler-Lloyd | Arkansas | 1 | First Down | Field Goal |
| | 43 18 62 | Rattler-Brown | Arkansas | 2 | First Down | Downs |
| | 62 30 | Rattler-Wells Rattler-Wells | Arkansas Arkansas | 1 2 3 4 | TD First Down | TD INT |
| | 64 | Rattler-Wells | Arkansas | 4 | First Down | TD |
| | Ž1 | Rattler-McDowell | Arkansas | 4 | First Down | ŤĎ |
| | 46 | Rattler-Bell | Georgia | 1 | First Down | INT |
| | 26 | Doty-Brown | Georgia | 4 | First Down | INT |
| • | 19 | Dotý-McDowell | Georgia | 4 | First Down First Down | INT TD |
| • | 19 26 | Doty-Brooks Rattler-Brown | Georgia Charlotte | 2 | First Down | FG |
| | 40 | Rattler-Brooks | Charlotte | 2 | First Down | FĞ |
| | 52 54 | Doty-Rucker | Charlotte | 4 | TD | TD |
| | 54 | Rattler-Brooks | S.C. State S.C. State S.C. State | 2 | First Down | TD |
| • | 25 | Rattler-Wells Rattler-Bell | S.C. State | 5 z | First Down First Down | TD TD |
| • | 22 | Rattler-Lloyd | Kentucky | 2 | First Down | Punt |
| | 23 35 28 42 | Rattler-Wells | Kentucky | 3 | TD | TD |
| | 30 | Rattler-Brooks | Kentucky | 3 | First Down | FG |
| | 22 | Rattler-Wells | Kentucký | 4 | First Down | Punt |
| • | 18 | Rattler-Stogner | Texas A&M | 1 | First Down | Punt |
| • | 20 26 | Rattler-Vann Rattler-Wells | Texas A&M Texas A&M | 2 | First Down First Down | Punt Punt |
| • | 20 | Rattler-Lloyd | Texas A&M | ź | First Down | Punt |
| | 20 21 25 | Rattler-Stogner | Texas A&M | 3 | First Down | TD |
| | 21 | Rattler-Vann | Texas A&M | 4 | First Down | TD |
| | 25 | Rattler-Stogner | Missouri | 2 | First Down | TD |
| • | 20 20 | Rattler-Vann | Missouri Missouri | 42242332334122334234 | First Down First Down | FG Punt |
| • | 29 | Rattler-Stogner Rattler-Legette | Vanderbilt | 4 | TD | TD |
| | 68 | Joyner-Wells | Vanderbilt | 1 2 2 3 1 2 4 | ŤĎ | ŤĎ |
| | 68 20 | Rattler-Wells | Vanderbilt | 2 | First Down | TD |
| | 19 | Rattler-Vann | Vanderbilt | 2 | TD | TD |
| • | 18 18 | Rattler-Bell Rattler-Vann | Vanderbilt Florida | 5 | First Down First Down | TD Punt |
| • | 48 | Kroeger-Joyner | Florida | 2 | TD | TD |
| | 25 21 | Rattler-Joyner | Florida | 4 | First Down | End of Game |
| | 21 | Rattler-Kenion | Tennessee | 1 | First Down | TD |
| | 19 | Rattler-Bell | Tennessee | 1 | TD | TD |
| • | 24 60 | Rattler-Wells Rattler-Vann | Tennessee Tennessee | 1 1 | First Down TD | TD TD |
| • | 36 | Rattler-Brooks | Tennessee | 1 | First Down | TD |
| | 27 | Rattler-Wells | Tennessee | 1 2 3 3 4 | First Down | ŤĎ |
| | 18 | Rattler-Vann | Tennessee | 2 | TD | TD |
| • | 28 | Rattler-Wells | Tennessee | 3 | First Down | TD |
| • | 25 36 | Rattler-Wells Rattler-Wells | Tennessee Tennessee | 2 | First Down First Down | TD TD |
| • | 20 | Rattler-Brooks | Tennessee | 4 | TD | TD |
| | 22 | Rattler-Vann | Clemson | 1 1 | First Down | Punt |
| | 34 | Rattler-Vann | Clemson | 1 | First Down | Punt |
| | 20 22 34 32 23 65 18 72 24 | Rattler-Adkins | Clemson | 1 2 3 3 1 | First Down | TD |
| • | 25 | Rattler-Brooks Rattler-McDowell | Clemson Clemson | 2 | First Down First Down | TD INT |
| • | 18 | Rattler-Adkins | Clemson | 4 | First Down | TD |
| | 72 | Rattler-Wells | Clemson | ž | TD | TD |
| | 24 | Rattler-Adkins | Notre Dame | | First Down | TD |
| | 18 | Rattler-Adkins | Notre Dame | | First Down | TD |
| • | 23 26 | Kroeger-Rogers Rattler-Joyner | Notre Dame Notre Dame | | TD First Down | TD FG |
| • | 20 42 | Rattler-Legette | Notre Dame | 4 | TD | TD |
| • | 72 | Hatter Legette | Touc Durne | 5 | | |

INT/Fumble Returns (20+ yards)

| No. | Yds | Returner | Opponent | Qtr | Play | Drive Result |
|-----|-----|--------------|------------|-----|------|--------------|
| 1. | 26 | Greene | S.C. State | 2 | INT | INT |
| 2. | 37 | Martin-Scott | S.C. State | 4 | INT | Downs |
| 3. | 59 | Rush | Texas A&M | 1 | INT | FG |
| 4. | 47 | DO Smith | Notre Dame | 1 | INT | TD |
| 5. | 100 | Fortune | Notre Dame | 4 | INT | ŤĎ |

2022 Drive Chart Summary

No.12345678901123456789012345678901234567890123456789012345678901234567890123456789012345678901234567890123

| South | Carolina | | | | | | | | | | | Oppor | nents | | | | | | | | | | |
|-------|----------|----|----|--------|------|-------|-----|-----|-----|------|-------|-------|--------|----|----|--------|------|-------|-----|-----|-----|------|-------|
| Opp. | Drives | TD | FG | MissFG | Punt | Downs | Fum | INT | SAF | Half | 3-Out | Opp. | Drives | TD | FG | MissFG | Punt | Downs | Fum | INT | SAF | Half | 3-Out |
| GSÜ | 13 | 2 | 2 | 0 | 7 | 0 | 0 | 2 | 0 | 0 | 5 | GSU | 15 | 2 | 0 | 0 | 9 | 2 | 0 | 1 | 0 | 1 | 7 |
| ARK | 13 | 4 | 1 | 0 | 3 | 1 | 2 | 1 | 1 | 0 | 3 | ARK | 12 | 6 | 0 | 1 | 3 | 1 | 0 | 0 | 0 | 1 | 1 |
| UGA | 11 | 1 | 0 | 0 | 5 | 1 | 0 | 3 | 0 | 1 | 2 | UGA | 11 | 6 | 2 | 0 | 2 | 0 | 0 | 0 | 0 | 1 | 2 |
| CHAR | 11 | 7 | 2 | 0 | 0 | 0 | 1 | 1 | 0 | 0 | 0 | CHAR | 11 | 3 | 0 | 0 | 4 | 0 | 0 | 3 | 0 | 1 | 4 |
| SCSU | 12 | 7 | 0 | 0 | 2 | 1 | 0 | 2 | 0 | 0 | 2 | SCSU | 14 | 1 | 1 | 0 | 7 | 0 | 0 | 3 | 0 | 2 | 7 |
| KENT | 12 | 3 | 1 | 0 | 4 | 2 | 1 | 1 | 0 | 0 | 4 | KENT | 12 | 2 | 0 | 1 | 6 | 0 | 1 | 1 | 0 | 1 | 3 |
| TAMU | 13 | 3 | 1 | 0 | 6 | 1 | 2 | 0 | 0 | 0 | 5 | TAMU | 16 | 2 | 3 | 0 | 6 | 1 | 1 | 1 | 0 | 2 | 3 |
| MIZZ | 11 | 1 | 1 | 0 | 6 | 0 | 1 | 1 | 0 | 1 | 4 | MIZZ | 11 | 2 | 3 | 1 | 4 | 0 | 0 | 0 | 0 | 1 | 3 |
| VANDY | / 13 | 5 | 1 | 0 | 5 | 0 | 1 | 0 | 0 | 1 | 4 | VANDY | 13 | 4 | 0 | 1 | 2 | 1 | 2 | 2 | 0 | 1 | 3 |
| FLA | 12 | 1 | 0 | 0 | 6 | 1 | 3 | 0 | 0 | 1 | 6 | FLA | 12 | 5 | 1 | 1 | 2 | 1 | 1 | 0 | 0 | 1 | 0 |
| TENN | 12 | 9 | 0 | 0 | 1 | 0 | 0 | 0 | 0 | 2 | 1 | TENN | 11 | 5 | 1 | 0 | 3 | 1 | 1 | 0 | 0 | 0 | 1 |
| CLEM | 17 | 4 | 1 | 0 | 7 | 0 | 0 | 2 | 1 | 2 | 6 | CLEM | 13 | 3 | 0 | 0 | 9 | 0 | 0 | 1 | 0 | 0 | 4 |
| ND | 13 | 3 | 1 | 0 | 6 | 1 | 1 | 1 | 0 | 0 | 5 | ND | 16 | 6 | 1 | 0 | 4 | 0 | 0 | 3 | 0 | 2 | 4 |
| TOT | 163 | 50 | 11 | 0 | 58 | 8 | 12 | 14 | 2 | 8 | 47 | TOT | 167 | 47 | 12 | 5 | 61 | 7 | 6 | 15 | 0 | 14 | 42 |

2023 SOUTH CAROLINA SPRING FOOTBALL MEDIA GUIDE

Carolina Team Game Highs

| Rushes | 42 | at Kentucky (Oct 08, 2022) |
|------------------|------|--------------------------------------|
| Yards Rushing | 295 | vs Charlotte (Sep 24, 2022) |
| Yards Per Rush | 7.4 | vs Charlotte (Sep 24, 2022) |
| TD Rushes | 6 | vs Charlotte (Sep 24, 2022) |
| Pass attempts | 49 | vs Notre Dame (Dec 30, 2022) |
| Pass completions | 31 | vs Tennessee (Nov 19, 2022) |
| | | vs Notre Dame (Dec 30, 2022) |
| Yards Passing | 453 | vs Tennessee (Nov 19, 2022) |
| Yards Per Pass | 11.9 | vs Tennessee (Nov 19, 2022) |
| TD Passes | 6 | vs Tennessee (Nov 19, 2022) |
| Total Plays | 76 | vs Tennessee (Nov 19, 2022) |
| Total Offense | 606 | vs Tennessee (Nov 19, 2022) |
| Yards Per Play | 8.3 | vs Charlotte (Sep 24, 2022) |
| Points | 63 | vs Tennessee (Nov 19, 2022) |
| Sacks By | 6 | at Kentucky (Oct 08, 2022) |
| First Downs | 35 | vs Tennessee (Nov 19, 2022) |
| Penalties | 12 | at Vanderbilt (Nov 05, 2022) |
| Penalty Yards | 116 | at Vanderbilt (Nov 05, 2022) |
| Turnovers | 3 | at Arkansas (Sep 10, 2022) |
| | | vs Georgia (Sep 17, 2022) |
| | | vs South Carolina St. (Sep 29, 2022) |
| | | at Florida (Nov 12, 2022) |
| Interceptions By | 3 | vs Charlotte (Sep 24, 2022) |
| | | vs South Carolina St. (Sep 29, 2022) |
| | | vs Notre Dame (Dec 30, 2022) |
| Punts | 7 | vs Georgia St. (Sep 03, 2022) |
| | | at Clemson (Nov 26, 2022) |
| Punting Avg | 55.0 | vs Tennessee (Nov 19, 2022) |
| Long Punt | 79 | vs Georgia St. (Sep 03, 2022) |
| Punts inside 20 | 5 | vs Georgia (Sep 17, 2022) |
| | | at Clemson (Nov 26, 2022) |
| Long Punt Return | 37 | at Florida (Nov 12, 2022) |
| | | at Clemson (Nov 26, 2022) |

Carolina Individual Game Highs

| Rushes | 22 | MarShawn Lloyd at Kentucky (Oct 08, 2022) |
|--------------------|-------|--|
| Yards Rushing | 169 | MarShawn Lloyd vs Charlotte (Sep 24, 2022) |
| TD Rushes | 3 | MarShawn Lloyd vs Charlotte (Sep 24, 2022) |
| Long Rush | 52 | C. Beal-Smith at Vanderbilt (Nov 05, 2022) |
| Pass attempts | 46 | Spencer Rattler vs Notre Dame (Dec 30, 2022) |
| Pass completions | 30 | Spencer Rattler vs Tennessee (Nov 19, 2022) |
| Yards Passing | 438 | Spencer Rattler vs Tennessee (Nov 19, 2022) |
| TD Passes | 6 | Spencer Rattler vs Tennessee (Nov 19, 2022) |
| Long Pass | 72 | Spencer Rattler at Clemson (Nov 26, 2022) |
| Receptions | 11 | Antwane Wells vs Tennessee (Nov 19, 2022) |
| Yards Receiving | 189 | Antwane Wells at Arkansas (Sep 10, 2022) |
| TD Receptions | 2 | Five with 2 |
| Long Reception | 72 | Antwane Wells at Clemson (Nov 26, 2022) |
| Field Goals | 2 | Mitch Jeter vs Georgia St. (Sep 03, 2022) |
| | | Mitch Jeter vs Charlotte (Sep 24, 2022) |
| Long Field Goal | 53 | Mitch Jeter vs Georgia St. (Sep 03, 2022) |
| Punts | 7 | Kai Kroeger vs Georgia St. (Sep 03, 2022) |
| | | Kai Kroeger at Clemson (Nov 26, 2022) |
| Punting Avg | 55.0 | Kai Kroeger vs Tennessee (Nov 19, 2022) |
| Long Punt | 79 | Kai Kroeger vs Georgia St. (Sep 03, 2022) |
| Punts inside 20 | 5 | Kai Kroeger vs Georgia (Sep 17, 2022) |
| | | Kai Kroeger at Clemson (Nov 26, 2022) |
| Long Punt Return | 37 | Joshn Vann at Florida (Nov 12, 2022) |
| | | Ahmarean Brown at Clemson (Nov 26, 2022) |
| Long Kickoff Retur | n 100 | Xavier Legette vs Texas A&M (Oct 22, 2022) |
| Tackles | 14 | Nick Emmanworivs Georgia (Sep 17, 2022) |
| Sacks | 1.5 | Jordan Burch at Kentucky (Oct 08, 2022) |
| | | Tonka Hemingway at Kentucky (Oct 08, 2022) |
| | | Debo Williams at Florida (Nov 12, 2022) |
| Tackles For Loss | 2.5 | Gilber Edmond vs Charlotte (Sep 24, 2022) |
| Interceptions | 1 | 15 with 1 |

Opponent Team Game Highs

| Yards Rushing374at Florida (Nov 12, 2022)Yards Per Rush6.9at Florida (Nov 12, 2022)TD Rushes5at Arkansas (Sep 10, 2022)Pass attempts50vs Tennessee (Nov 19, 2022)Pass completions29vs Tennessee (Nov 19, 2022)Yards Passing355vs Tennessee (Nov 19, 2022)Yards Per Pass11.3vs Georgia (Sep 17, 2022)TD Passes4vs Tennessee (Nov 19, 2022)Total Plays86at Arkansas (Sep 10, 2022)Total Offense558vs Notre Dame (Dec 30, 2022)Yards Per Play8.4vs Georgia (Sep 17, 2022)Points48vs Georgia (Sep 17, 2022)Points48vs Georgia (Sep 17, 2022)Points12vs South Carolina St. (Sep 29, 2022)Penalties12at Arkansas (Sep 10, 2022)Penalties12at Arkansas (Sep 10, 2022)Penalties12vs South Carolina St. (Sep 29, 2022)Penalties12at Arkansas (Sep 10, 2022)Puntorers4at Vanderbilt (Nov 05, 2022)Interceptions By3vs Georgia (Sep 17, 2022)Punting Avg58.0at Florida (Nov 12, 2022)Long Punt67at Florida (Nov 12, 2022)Punts inside 203at Clemson (Nov 26, 2022) | Rushes | 65 | at Arkansas (Sep 10, 2022) |
|---|------------------|------|--------------------------------------|
| TD Rushes5at Arkansas (Sep 10, 2022)Pass attempts50vs Tennessee (Nov 19, 2022)Pass completions29vs Tennessee (Nov 19, 2022)Yards Passing355vs Tennessee (Nov 19, 2022)Yards Per Pass11.3vs Georgia (Sep 17, 2022)TD Passes4vs Tennessee (Nov 19, 2022)Total Plays86at Arkansas (Sep 10, 2022)Total Offense558vs Notre Dame (Dec 30, 2022)Yards Per Play8.4vs Georgia (Sep 17, 2022)Points48vs Georgia (Sep 17, 2022)Points48vs Georgia (Sep 10, 2022)First Downs31vs Tennessee (Nov 19, 2022)Penalties12vs South Carolina St. (Sep 29, 2022)Penalties121at Arkansas (Sep 10, 2022)Interceptions By3vs Georgia (Sep 17, 2022)Punting Avg58.0at Florida (Nov 12, 2022)Punting Avg58.0at Florida (Nov 12, 2022)Punts inside 203at Clemson (Nov 26, 2022) | Yards Rushing | 374 | at Florida (Nov 12, 2022) |
| Pass attempts50vs Tennessee (Nov 19, 2022)Pass completions29vs Tennessee (Nov 19, 2022)Yards Passing355vs Tennessee (Nov 19, 2022)Yards Per Pass11.3vs Georgia (Sep 17, 2022)TD Passes4vs Tennessee (Nov 19, 2022)Total Plays86at Arkansas (Sep 10, 2022)Total Offense558vs Notre Dame (Dec 30, 2022)Yards Per Play8.4vs Georgia (Sep 17, 2022)Points48vs Georgia (Sep 17, 2022)Sacks By6at Arkansas (Sep 10, 2022)First Downs31vs Tennessee (Nov 19, 2022)Penalties12vs South Carolina St. (Sep 29, 2022)Penalties121at Arkansas (Sep 10, 2022)Interceptions By3vs Georgia (Sep 17, 2022)Punting Avg58.0at Florida (Nov 12, 2022)Long Punt67at Florida (Nov 12, 2022)Punts inside 203at Clemson (Nov 26, 2022) | Yards Per Rush | 6.9 | at Florida (Nov 12, 2022) |
| Pass completions29vs Tennessee (Nov 19, 2022)Yards Passing355vs Tennessee (Nov 19, 2022)Yards Per Pass11.3vs Georgia (Sep 17, 2022)TD Passes4vs Tennessee (Nov 19, 2022)Total Plays86at Arkansas (Sep 10, 2022)Total Offense558vs Notre Dame (Dec 30, 2022)Yards Per Play8.4vs Georgia (Sep 17, 2022)Points48vs Georgia (Sep 17, 2022)Sacks By6at Arkansas (Sep 10, 2022)First Downs31vs Tennessee (Nov 19, 2022)Penalties12vs South Carolina St. (Sep 29, 2022)Penalties121at Arkansas (Sep 10, 2022)Interceptions By3vs Georgia (Sep 17, 2022)Punts9vs Georgia St. (Sep 03, 2022)Punting Avg58.0at Florida (Nov 12, 2022)Long Punt67at Florida (Nov 12, 2022)Punts inside 203at Clemson (Nov 26, 2022) | TD Rushes | 5 | at Arkansas (Sep 10, 2022) |
| Yards Passing Yards Per Pass355vs Tennessee (Nov 19, 2022)Yards Per Pass11.3vs Georgia (Sep 17, 2022)TD Passes4vs Tennessee (Nov 19, 2022)Total Plays86at Arkansas (Sep 10, 2022)Total Offense558vs Notre Dame (Dec 30, 2022)Yards Per Play8.4vs Georgia (Sep 17, 2022)Points48vs Georgia (Sep 17, 2022)Sacks By6at Arkansas (Sep 10, 2022)First Downs31vs Tennessee (Nov 19, 2022)Penalties12vs South Carolina St. (Sep 29, 2022)Penalties121at Arkansas (Sep 10, 2022)Interceptions By3vs Georgia (Sep 17, 2022)Punts9vs Georgia St. (Sep 03, 2022)Punting Avg58.0at Florida (Nov 12, 2022)Long Punt67at Florida (Nov 12, 2022)Punts inside 203at Clemson (Nov 26, 2022) | Pass attempts | 50 | vs Tennessee (Nov 19, 2022) |
| Yards Per Pass11.3vs Georgia (Sep 17, 2022)TD Passes4vs Tennessee (Nov 19, 2022)Total Plays86at Arkansas (Sep 10, 2022)Total Offense558vs Notre Dame (Dec 30, 2022)Yards Per Play8.4vs Georgia (Sep 17, 2022)Points48vs Georgia (Sep 17, 2022)Sacks By6at Arkansas (Sep 10, 2022)First Downs31vs Tennessee (Nov 19, 2022)Penalties12vs South Carolina St. (Sep 29, 2022)Penalties121at Arkansas (Sep 10, 2022)Interceptions By3vs Georgia (Sep 17, 2022)Punts9vs Georgia St. (Sep 03, 2022)Punting Avg58.0at Florida (Nov 12, 2022)Long Punt67at Florida (Nov 12, 2022)Punts inside 203at Clemson (Nov 26, 2022) | Pass completions | 29 | vs Tennessee (Nov 19, 2022) |
| TD Passes4vs Tennessee (Nov 19, 2022)Total Plays86at Arkansas (Sep 10, 2022)Total Offense558vs Notre Dame (Dec 30, 2022)Yards Per Play8.4vs Georgia (Sep 17, 2022)Points48vs Georgia (Sep 17, 2022)Sacks By6at Arkansas (Sep 10, 2022)First Downs31vs Tennessee (Nov 19, 2022)Penalties12vs South Carolina St. (Sep 29, 2022)Penalties121at Arkansas (Sep 10, 2022)Penalty Yards121at Arkansas (Sep 10, 2022)Interceptions By3vs Georgia (Sep 17, 2022)Punts9vs Georgia St. (Sep 03, 2022)Punting Avg58.0at Florida (Nov 12, 2022)Long Punt67at Florida (Nov 12, 2022)Punts inside 203at Clemson (Nov 26, 2022) | Yards Passing | 355 | vs Tennessee (Nov 19, 2022) |
| Total Plays86at Arkansas (Sep 10, 2022)Total Offense558vs Notre Dame (Dec 30, 2022)Yards Per Play8.4vs Georgia (Sep 17, 2022)Points48vs Georgia (Sep 17, 2022)Sacks By6at Arkansas (Sep 10, 2022)First Downs31vs Tennessee (Nov 19, 2022)Penalties12vs South Carolina St. (Sep 29, 2022)Penalty Yards121at Arkansas (Sep 10, 2022)Turnovers4at Vanderbilt (Nov 05, 2022)Interceptions By3vs Georgia (Sep 17, 2022)Punts9vs Georgia St. (Sep 03, 2022)Punting Avg58.0at Florida (Nov 12, 2022)Long Punt67at Florida (Nov 12, 2022)Punts inside 203at Clemson (Nov 26, 2022) | Yards Per Pass | 11.3 | vs Georgia (Sep 17, 2022) |
| Total Offense558vs Notre Dame (Dec 30, 2022)Yards Per Play8.4vs Georgia (Sep 17, 2022)Points48vs Georgia (Sep 17, 2022)Sacks By6at Arkansas (Sep 10, 2022)First Downs31vs Tennessee (Nov 19, 2022)Penalties12vs South Carolina St. (Sep 29, 2022)Penalty Yards121at Arkansas (Sep 10, 2022)Turnovers4at Vanderbilt (Nov 05, 2022)Interceptions By3vs Georgia (Sep 17, 2022)Punts9vs Georgia St. (Sep 03, 2022)Punting Avg58.0at Florida (Nov 12, 2022)Long Punt67at Florida (Nov 12, 2022)Punts inside 203at Clemson (Nov 26, 2022) | TD Passes | 4 | vs Tennessee (Nov 19, 2022) |
| Yards Per Play 8.4 vs Georgia (Sep 17, 2022) Points 48 vs Georgia (Sep 17, 2022) Sacks By 6 at Arkansas (Sep 10, 2022) First Downs 31 vs Tennessee (Nov 19, 2022) Penalties 12 vs South Carolina St. (Sep 29, 2022) Penalty Yards 121 at Arkansas (Sep 10, 2022) Turnovers 4 at Vanderbilt (Nov 05, 2022) Interceptions By 3 vs Georgia (Sep 17, 2022) Punts 9 vs Georgia (Sep 17, 2022) Punting Avg 58.0 at Florida (Nov 12, 2022) Long Punt 67 at Florida (Nov 12, 2022) Punts inside 20 3 at Clemson (Nov 26, 2022) | Total Plays | 86 | at Arkansas (Sep 10, 2022) |
| Points48vs Georgia (Sep 17, 2022)Sacks By6at Arkansas (Sep 10, 2022)First Downs31vs Tennessee (Nov 19, 2022)Penalties12vs South Carolina St. (Sep 29, 2022)Penalty Yards121at Arkansas (Sep 10, 2022)Turnovers4at Vanderbilt (Nov 05, 2022)Interceptions By3vs Georgia (Sep 17, 2022)Punts9vs Georgia St. (Sep 03, 2022)Punting Avg58.0at Florida (Nov 12, 2022)Long Punt67at Florida (Nov 12, 2022)Punts inside 203at Clemson (Nov 26, 2022) | Total Offense | 558 | vs Notre Dame (Dec 30, 2022) |
| Sacks By6at Arkansas (Sep 10, 2022)First Downs31vs Tennessee (Nov 19, 2022)Penalties12vs South Carolina St. (Sep 29, 2022)Penalty Yards121at Arkansas (Sep 10, 2022)Turnovers4at Vanderbilt (Nov 05, 2022)Interceptions By3vs Georgia (Sep 17, 2022)Punts9vs Georgia St. (Sep 03, 2022)Punting Avg58.0at Florida (Nov 12, 2022)Long Punt67at Florida (Nov 12, 2022)Punts inside 203at Clemson (Nov 26, 2022) | Yards Per Play | 8.4 | vs Georgia (Sep 17, 2022) |
| First Downs31vs Tennessee (Nov 19, 2022)Penalties12vs South Carolina St. (Sep 29, 2022)Penalty Yards121at Arkansas (Sep 10, 2022)Turnovers4at Vanderbilt (Nov 05, 2022)Interceptions By3vs Georgia (Sep 17, 2022)Punts9vs Georgia St. (Sep 03, 2022)Punting Avg58.0at Florida (Nov 12, 2022)Long Punt67at Florida (Nov 12, 2022)Punts inside 203at Clemson (Nov 26, 2022) | Points | 48 | vs Georgia (Sep 17, 2022) |
| Penalties12vs South Carolina St. (Sep 29, 2022)Penalty Yards121at Arkansas (Sep 10, 2022)Turnovers4at Vanderbilt (Nov 05, 2022)Interceptions By3vs Georgia (Sep 17, 2022)Punts9vs Georgia St. (Sep 03, 2022)Punting Avg58.0at Florida (Nov 12, 2022)Long Punt67at Florida (Nov 12, 2022)Punts inside 203at Clemson (Nov 26, 2022) | Sacks By | 6 | at Arkansas (Sep 10, 2022) |
| Penalty Yards121at Arkansas (Sep 10, 2022)Turnovers4at Vanderbilt (Nov 05, 2022)Interceptions By3vs Georgia (Sep 17, 2022)Punts9vs Georgia St. (Sep 03, 2022)Punting Avg58.0at Florida (Nov 12, 2022)Long Punt67at Florida (Nov 12, 2022)Punts inside 203at Clemson (Nov 26, 2022) | First Downs | 31 | vs Tennessee (Nov 19, 2022) |
| Turnovers4at Vanderbilt (Nov 05, 2022)Interceptions By3vs Georgia (Sep 17, 2022)Punts9vs Georgia St. (Sep 03, 2022) at Clemson (Nov 26, 2022)Punting Avg58.0at Florida (Nov 12, 2022)Long Punt67at Florida (Nov 12, 2022)Punts inside 203at Clemson (Nov 26, 2022) | Penalties | 12 | vs South Carolina St. (Sep 29, 2022) |
| Interceptions By Punts3vs Georgia (Sep 17, 2022) vs Georgia St. (Sep 03, 2022) at Clemson (Nov 26, 2022)Punting Avg Long Punt58.0at Florida (Nov 12, 2022) at Florida (Nov 12, 2022)Punts inside 203at Clemson (Nov 26, 2022) | Penalty Yards | 121 | at Arkansas (Sep 10, 2022) |
| Punts9vs Georgia St. (Sep 03, 2022) at Clemson (Nov 26, 2022)Punting Avg58.0at Florida (Nov 12, 2022)Long Punt67at Florida (Nov 12, 2022)Punts inside 203at Clemson (Nov 26, 2022) | Turnovers | 4 | at Vanderbilt (Nov 05, 2022) |
| at Clemson (Nov 26, 2022)Punting Avg58.0Long Punt67at Florida (Nov 12, 2022)Punts inside 203at Clemson (Nov 26, 2022) | Interceptions By | 3 | vs Georgia (Sep 17, 2022) |
| Punting Avg58.0at Florida (Nov 12, 2022)Long Punt67at Florida (Nov 12, 2022)Punts inside 203at Clemson (Nov 26, 2022) | Punts | 9 | vs Georgia St. (Sep 03, 2022) |
| Long Punt67at Florida (Nov 12, 2022)Punts inside 203at Clemson (Nov 26, 2022) | | | at Clemson (Nov 26, 2022) |
| Punts inside 20 3 at Clemson (Nov 26, 2022) | Punting Avg | 58.0 | at Florida (Nov 12, 2022) |
| | Long Punt | 67 | at Florida (Nov 12, 2022) |
| | Punts inside 20 | 3 | at Clemson (Nov 26, 2022) |
| Long Punt Return 23 at Clemson (Nov 26, 2022) | Long Punt Return | 23 | at Clemson (Nov 26, 2022) |

Opponent Individual Game Highs

| Rushes | 24 | Raheim Sanders at Arkansas (Sep 10, 2022) |
|---------------------|------|---|
| | 4.67 | Mon Johnson Jr. at Florida (Nov 12, 2022) |
| Yards Rushing | 167 | Ray Davis at Vanderbilt (Nov 05, 2022) |
| TD Rushes | 2 | Raheim Sanders at Arkansas (Sep 10, 2022) Tyler Buchner vs Notre Dame (Dec 30, 2022) |
| Long Rush | 85 | Trevor Etienne at Florida (Nov 12, 2022) |
| Pass attempts | 42 | Hendon Hooker vs Tennessee (Nov 19, 2022) |
| Pass completions | 25 | Hendon Hooker vs Tennessee (Nov 19, 2022) |
| Yards Passing | 284 | Stetson Bennett vs Georgia (Sep 17, 2022) |
| TD Passes | 3 | Hendon Hooker vs Tennessee (Nov 19, 2022) Tyler Buchner vs Notre Dame (Dec 30, 2022) |
| Long Pass | 78 | Stetson Bennett vs Georgia (Sep 17, 2022) |
| Receptions | 10 | Dominic Lovett vs Missouri (Oct 29, 2022) |
| Yards Receiving | 148 | Dominic Lovett vs Missouri (Oct 29, 2022) |
| TD Receptions | 2 | Brock Bowers vs Georgia (Sep 17, 2022) |
| | | Skinner Jr.,Qui, at Vanderbilt (Nov 05, 2022) |
| | | Cedric Tillman vs Tennessee (Nov 19, 2022) |
| Long Reception | 78 | Brock Bowers vs Georgia (Sep 17, 2022) |
| Field Goals | 3 | Randy Bond vs Texas A&M (Oct 22, 2022) |
| | | Harrison Mevis vs Missouri (Oct 29, 2022) |
| Long Field Goal | 51 | Randy Bond vs Texas A&M (Oct 22, 2022) |
| Punts | 8 | Aidan Swanson at Clemson (Nov 26, 2022) |
| Punting Avg | 58.0 | Jeremy Crawshaw at Florida (Nov 12, 2022) |
| Long Punt | 67 | Jeremy Crawshaw at Florida (Nov 12, 2022) |
| Punts inside 20 | 3 | Aidan Swanson at Clemson (Nov 26, 2022) |
| Long Punt Return | 23 | Antoni Williams at Clemson (Nov 26, 2022) |
| Long Kickoff Return | | Bumper Pool at Arkansas (Sep 10, 2022) |
| Tackles | 11 | Drew Sanders at Arkansas (Sep 10, 2022) |
| | | K.J. Henry at Clemson (Nov 26, 2022) |
| Sacks | 2.0 | Drew Sanders at Arkansas (Sep 10, 2022) |
| | | Isaiah McGuire vs Missouri (Oct 29, 2022) |
| | | J. Trotter Jr. at Clemson (Nov 26, 2022) |
| Tackles For Loss | 3.0 | Drew Sanders at Arkansas (Sep 10, 2022) |
| | | Jamal McKinney vs South Carolina St. (Sep 29, 2022) |
| | | Isaiah McGuire vs Missouri (Oct 29, 2022) |
| | | Byron Young vs Tennessee (Nov 19, 2022) |
| | | Aaron Beasley vs Tennessee (Nov 19, 2022) |
| Interceptions | 2 | J. Trotter Jr. at Clemson (Nov 26, 2022) |
| interceptions | Z | Quavian White vs Georgia St. (Sep 03, 2022) |



The Last Time South Carolina...

SHUT OUT AN OPPONENT: 46-0, vs Eastern Illinois (9/4/21)

WAS SHUT OUT: 30-0, vs. Clemson (11/27/21)

SCORED ON A SAFETY: vs UCF (9/26/15)

ALLOWED A SAFETY: at Clemson (11/26/22)

FORCED 4+ TURNOVERS: 4, vs. Vanderbilt (11/5/22)

FORCED 5+ TURNOVERS: 5, vs. Michigan (1/1/18)

FORCED 6+ TURNOVERS: 6, vs. Clemson (11/30/13)

RETURNED A KICKOFF FOR A TD: Xavier Legette, 100 yards vs. Texas A&M (10/22/22)

ALLOWED KICK RET. FOR A TD: Trey Palmer, 93 yards vs. LSU (10/24/20)

ALLOWED 2 KICK RET. FOR TDs: Darrius Sims at Vanderbilt, 91 and 100 yards (9/20/14)

RETURNED A PUNT FOR A TD: Ace Sanders, 63 yards vs. Michigan (1/1/13)

ALLOWED A PUNT RET. FOR A TD: Ainias Smith, 95 yards at Texas A&M (10/23/21)

RETURNED AN INT FOR A TD: DQ Smith, 47 yards and O'Donnell Fortune, 100 yards vs. Notre Dame (12/30/22)

ALLOWED AN INT FOR A TD: Jeremiah Trotter, Clemson, 35 yards (11/26/22)

RETURNED A FUMBLE FOR A TD: Jabari Ellis, Florida, 18 yards (11/6/21)

ALLOWED FUMBLE RET. FOR A TD: Trajan Jeffcoat, Missouri, 0 yards (11/13/21)

HAD A DEFENSIVE PLAYER SCORE TWO TOUCHDOWNS IN A GAME: Melvin Ingram at Georgia, 68-yard fake punt & 5-yard fumble recovery (9/10/11)

SCORED THREE DEFENSIVE TOUCHDOWNS IN A GAME: vs. Arkansas (10/7/17)

HAD A PLAYER RUSH, PASS AND RECEIVE A TD IN A GAME: Pharoh Cooper, vs. Tennessee (11/1/14)

HAD A FAKE PUNT FOR A TD: Kai Kroeger to Dakereon Joyner, 48 yards, at Florida (11/12/22)

HAD A PLAYER PASS FOR 300+ YDS: 360, Spencer Rattler at Clemson (11/26/22)

HAD A PLAYER PASS FOR 350+ YDS: 360, Spencer Rattler at Clemson (11/26/22)

HAD A PLAYER PASS FOR 400+ YDS: 438, Spencer Rattler vs. Tennessee (11/19/22)

HAD A PLAYER PASS FOR 450+ YDS: 510, Jake Bentley, at Clemson (11/24/18)

HAD A PLAYER PASS FOR 500+ YDS: 510, Jake Bentley, at Clemson (11/24/18)

HAD A PLAYER COMP. 30+ PASSES: 30, Spencer Rattler vs. Tennessee (11/19/22)

HAD A PLAYER ATT. 40+ PASSES: 57, Ryan Hilinski, vs. Appalachian State (11/9/19)

HAD A PLAYER ATT. 50+ PASSES: 57, Ryan Hilinski, vs. Appalachian State (11/9/19)

HAD A PLAYER RUSH FOR 150+ YDS: 169, MarShawn Lloyd vs. Charlotte (9/24/22)

HAD A PLAYER RUSH FOR 200+ YDS: 210, Kevin Harris vs. Kentucky (12/5/20)

HAD A PLAYER RUSH FOR 250+ YDS: 278, Brandon Bennett, vs. East Tennessee State (10/5/91)

HAD TWO PLAYERS RUSH FOR 100+ YARDS: Kevin Harris (128) and ZaQuandre White RETURNED AN EXTRA POINT FOR A (111) vs. Florida (11/26/21)

HAD A PLAYER WITH 150+ YARDS **RFCEIVING:** 177, Antwane Wells Jr. vs. Tennessee (11/19/22)

HAD A PLAYER WITH 200+ YARDS RECEIVING: 210, Deebo Samuel, at Clemson (11/24/18)

HAD TWO PLAYERS WITH 100 YARDS **RECEIVING:** Deebo Samuel (210) and Shi Smith (109) at Clemson (11/24/18)

HAD TWO PLAYERS WITH 10+ RECEPTIONS: Bruce Ellington (10) and Mike Davis (10), at Missouri (10/26/13)

HAD A PLAYER WITH 500+ YARDS TOTAL OFFENSE: 512, Steve Taneyhill vs. Mississippi State (10/14/95)

HAD A PLAYER RUSH AND PASS FOR 100 YARDS EACH: Lorenzo Nuñez, vs. UCF, 123 rush, 184 pass (09/26/15)

HAD A PLAYER SCORE 4+ TDs: 5, Kevin Harris, at Ole Miss (11/14/20)

HAD A PLAYER PASS FOR 4 TDs: 4, Zeb Noland, vs. E. Illinois (9/4/21)

HAD A PLAYER PASS FOR 5 TDs: 5, Jake Bentley, at Clemson (11/24/18)

THE LAST TIME IT HAPPENED HAD A PLAYER RUSH FOR 3 TDs:

3, MarShawn Lloyd, vs Charlotte

HAD A PLAYER CATCH 3+ TDs:

HAD A PLAYER CATCH 4+ TDs:

HAD A PLAYER CATCH 5+ TDs:

5, 243, Kevin Harris, at Ole Miss

HAD A PLAYER KICK 4 FGs:

HAD A PLAYER KICK 5+ FGs:

HAD A PLAYER WITH 2 INTs:

HAD A PLAYER WITH 3 INTs:

BLOCKED A FIELD GOAL ATT .:

ATTEMPT FOR A TD:

81 yards, (10/11/08)

BLOCKED A PAT:

DEFENSIVE PAT

(11/17/18)

Cam Smith at Florida (11/12/22)

Captain Munnerlyn at Kentucky,

Kingsley Enagbare vs. Chattanooga

RETURNED A BLOCKED FIELD GOAL

3, Deebo Samuel at Clemson (11/24/18)

5, Sidney Rice vs. Fla. Atlantic (9/23/06)

5, Sidney Rice vs. Fla. Atlantic (9/23/06)

HAD A PLAYER ACCOUNT FOR 4+ TDs:

4, Parker White vs. Florida (11/6/21)

5, Spencer Lanning at Georgia (9/12/09)

2, Jaylan Foster at Georgia (9/18/21)

3, Israel Mukuamu at Georgia (10/12/19)

(9/24/22)

(11/14/20)

MADE A PAIR OF 2-PT CONVERSIONS: vs. Georgia State (9/3/22)

ATTEMPTED A 2-PT CONVERSION: at Florida (11/12/22)

RECOVERED OWN ONSIDE KICK: at Arkansas (9/10/22)

HAD LESS THAN 50 YDS RUSHING: 44, at Florida (11/12/22)

HAD 300+ YARDS RUSHING: 301, vs. North Carolina (12/30/21)

HAD 600+ TOTAL NET YARDS: 606, vs Tennessee (11/19/22)

HAD A 50+ YARD RUN: 52, Christian Beal-Smith vs. Vanderbilt (11/5/22)

HAD A 50+ YARD RECEPTION: 72, Spencer Rattler to Antwane Wells, at Clemson (11/26/22)

The Last an **Opponent Had...**

TEAM... LESS THAN 50 YARDS RUSHING: 31, vs Eastern Illinois (9/4/21) 300+ YARDS RUSHING: 374, at Florida (11/12/22) LESS THAN 100 YARDS PASSING: 99. at Clemson (11/26/22) 400+ YARDS PASSING: 513, at Ole Miss (11/14/20) LESS THAN 200 TOTAL NET YARDS: 109, vs. Eastern Illinois (9/4/21) 500+ TOTAL NET YARDS: 558, vs. Notre Dame (12/30/22) 600+ TOTAL NET YARDS: 708, at Ole Miss (11/14/20)

BLOCKED A PUNT: King-Demenian Ford vs Kentucky (10/8/22) INDIVIDUAL ...

BLOCKED TWO PUNTS IN A GAME: Debo Williams vs. E. Illinois (9/4/21)

Victor Hampton at Florida (10/20/12)

RETURNED A BLOCKED PUNT FOR A TD: Ahmarean Brown vs Georgia St (9/3/22)

BLOCKED A PUNT AND FIELD GOAL IN THE SAME GAME: at Florida (11/15/14)

HAD A PUNT BLOCKED: at Tennessee (10/26/19)

HAD A FIELD GOAL BLOCKED: vs. Michigan (1/1/13)

HAD A PAT BLOCKED: vs. Texas A&M (10/22/22)

ALLOWED PAT TO BE RETURNED FOR 2 POINTS Denzil Ware, vs. Kentucky (9/12/15)

MISSED A PAT: at Florida (11/12/22)

FAILED A PAT ATTEMPT: at Arkansas (9/10/22)

MADE A 2-PT CONVERSION: Hemingway rush, vs S.C. State (9/29/22)

350+ YARDS PASSING: 513, Matt Corral, Ole Miss (11/14/20) 400+ YARDS PASSING: 513, Matt Corral, Ole Miss (11/14/20) 150+ YARDS RUSHING: 161, Montrell Johnson, Florida (11/12/22) 200+ YARDS RUSHING: 209, Tyler Badie, at Missouri (11/13/21) 250+ YARDS RUSHING: 321, Darren McFadden, Ark. (11/3/07) 300+ YARDS RUSHING: 321, Darren McFadden, Ark. (11/3/07) 200+ YARDS RECEIVING: 225, Elijah Moore, Ole Miss (11/14/20) 50+ YARD RUN: 85, Trevor Etienne, Florida (11/12/22) 50+ YARD RECEPTION: 75, Tyler Buchner to Logan Diggs, Notre Dame (12/30/22) MADE 4+ FIELD GOALS: 4, Seth Small, Texas A&M (11/16/19) **RUSHED FOR 4+ TOUCHDOWNS:** 4, Chad Jasmin, Clemson (11/21/03) PASSED FOR 4+ TOUCHDOWNS: 4. Matt Corral. Ole Miss (11/14/20)

TWO PLAYERS WITH ... 100+ YARDS RUSHING: at Florida, Montrell Johnson (161) and Trevor Etienne (100), (11/12/22) 100+ YARDS RECEIVING: Ole Miss, Elijah Moore (225) & Braylon Sanders (141), (11/14/20)

2023 SOUTH CAROLINA SPRING FOOTBALL MEDIA GUIDE

SEC TEAM STATISTICS

| SCORING OFFENSE G 1. Tennessee 13 2. Alabama 13 3. Georgia 15 4. LSU 14 5. Ole Miss 13 6. Arkansas 13 7. South Carolina 13 8. Mississippi State 13 9. Florida 13 10. Missouri 13 11. Auburn 12 12. Vanderbilt 12 13. Texas A&M 12 14. Kentucky 13 RUSHING OFFENSE G 1. 1. Ole Miss 13 2. Arkansas 13 | 79 67 65 56 55 49 37 35 39 33 32 Att 614 | $\begin{array}{cccccccccccccccccccccccccccccccccccc$ | 43 61 | f Pts 599 534 616 483 423 423 418 411 384 323 297 295 273 265 TD 33 27 | Avg 46.1 41.1 34.5 33.5 32.5 32.2 31.6 29.5 24.9 24.8 24.6 22.8 20.4 Yds/G 256.6 236.7 | SCORING DEFENSE 1. Georgia 2. Alabama 3. Kentucky 4. Texas A&M 5. LSU 6. Tennessee 7. Mississippi State 8. Missouri 9. Ole Miss 10. South Carolina Florida 12. Auburn 13. Arkansas 14. Vanderbilt RUSHING DEFENSE 1. Georgia 2. Tennessee | G 115 13 12 14 13 13 13 13 13 13 12 13 12 13 12 15 13 | TD 23 27 29 31 38 37 36 41 41 48 45 51 56 Att 401 459 | XP 2XI 19 19 16 22 15 23 17 34 13 31 17 31 17 31 17 31 14 39 15 51 Yds 1156 1505 1505 | 0 2 2 0 1 2 1 0 1 1 1 1 0 5 | 0 0 0 0 0 0 0 0 0 0 0 0 0 0 | iaf Pts 0 214 0 236 2 250 0 254 0 315 0 296 0 300 0 322 2 375 0 354 0 398 0 432 TD 7 15 | 18.2 19.2 21.2 22.5 22.8 23.1 25.2 25.5 28.9 28.9 28.9 29.5 30.6 |
|--|--|--|--|--|--|---|---|---|---|---|--|---|---|
| 2. Auduburn 12 3. Auburn 12 4. Georgia 15 5. Florida 13 6. Tennessee 13 7. Alabama 13 8. LSU 14 9. Vanderbilt 12 10. Missouri 13 11. Texas A&M 12 12. South Carolina 13 13. Kentucky 13 14. Mississippi State 13 | 487 557 472 523 458 517 445 491 366 411 464 295 | 2470 5. 3080 5. 2603 5. 2593 4. 2542 5. 2574 4. 1919 4. 1098 4. 1698 4. 1545 3. 1511 3. 1062 3. mp Int Pct | 07 50 53 75 51 85 96 83 55 81 98 50 31 87 14 63 54 65 76 52 26 72 60 40 | 25 44 29 40 26 39 13 20 12 27 9 12 | 205.8 205.3 200.2 199.5 195.5 183.4 159.9 156.2 141.5 118.9 116.2 81.7 Yds/G | Minsouri Alabama Mississippi State Kentucky LSU Ole Miss Arkansas Vanderbilt Auburn Florida South Carolina Texas A&M PASS DEFENSE | 13 13 | 447 466 448 433 507 516 487 397 447 507 522 520 | 1632 1695 1758 1828 2077 2184 2216 2050 2072 2278 2574 2506 | 3.65 3.64 3.92 4.22 4.10 4.23 4.55 5.16 4.64 4.49 4.93 4.82 | 42 88 70 59 81 68 77 83 76 65 85 61 xds A | 19 15 20 16 18 26 25 28 29 23 13 | 125.5 130.4 135.2 140.6 148.4 168.0 170.5 170.8 172.7 175.2 198.0 208.8 Yds/G |
| 1. Tennessee 13 2. Mississippi State 13 3. Georgia 15 4. Alabama 13 5. LSU 14 6. South Carolina 13 7. Ole Miss 13 8. Arkansas 13 9. Florida 13 10. Texas A&M 12 11. Missouri 13 12. Kentucky 13 13. Vanderbilt 12 14. Auburn 12 | 290 42 428 63 336 49 280 43 322 48 281 42 239 38 231 35 220 35 220 35 250 39 224 34 200 34 | 22 3 68.7 34 9 67.5 92 7 68.2 38 8 63.9 80 7 67.0 21 14 66.7 7 7 64.7 66 9 54.3 91 6 56.2 95 9 63.2 49 13 64.1 46 6 57.8 | $\begin{array}{c} 103 & 103 \\ 103 & 103 \\ 14046 & 6.38 \\ 9 & 4437 & 9.02 \\ 3 & 3660 & 8.36 \\ 8 & 3770 & 7.85 \\ 5 & 3380 & 8.03 \\ 6 & 3117 & 8.05 \\ 1 & 3051 & 8.55 \\ 7 & 2910 & 7.95 \\ 7 & 2633 & 6.73 \\ 9 & 2778 & 7.03 \\ 8 & 2710 & 7.77 \\ 0 & 2248 & 6.56 \\ 2 & 2072 & 6.73 \end{array}$ | 5 38 3 36 2 31 5 37 5 23 5 23 5 22 5 26 5 18 5 14 7 21 0 22 | 326.1 311.2 295.8 281.5 269.3 269.3 269.3 239.8 234.7 223.9 219.4 213.7 208.5 187.3 172.7 | Texas A&M Kentucky Alabama LSU South Carolina Missispipi State Missouri Georgia Ole Miss Auburn Florida Tennessee Vanderbilt | 12 13 14 13 13 13 13 15 13 12 13 13 12 | 184 3 206 3 238 2 236 2 217 2 253 2 235 3 294 2 274 2 238 2 240 3 333 2 257 3 | $\begin{array}{cccccccccccccccccccccccccccccccccccc$ | 56.27 1 59.37 2 54.84 2 55.79 2 53.71 2 59.81 2 59.80 2 57.53 3 63.57 2 57.77 2 60.61 3 62.59 3 64.41 3 | 874 5.7 220 6.4 442 5.6 887 6.8 687 6.6 734 6.4 799 7.2 296 6.4 858 6.6 671 6.4 065 7.7 764 7.0 | 73 15 40 10 53 12 33 17 55 24 46 15 12 18 45 15 553 22 48 15 74 17 08 21 74 29 | 1562 170.8 187.9 206.2 206.7 210.3 215.3 219.7 219.9 222.6 235.8 289.5 290.5 294.7 |
| TOTAL OFFENSE G 1. Tennessee 13 2. Georgia 15 3. Ole Miss 13 4. Alabama 13 5. Arkansas 13 6. LSU 14 7. Florida 13 8. Mississippi State 13 9. South Carolina 13 10. Auburn 12 11. Missouri 13 12. Texas A&M 12 13. Vanderbilt 12 14. Kentucky 13 | 2593 3080 3336 2542 3077 2574 2603 1062 1545 2470 2031 1698 1919 | Pass Plays 4239 945 4437 1049 3117 1001 3660 896 3051 962 3770 997 2910 838 4046 929 3380 832 2072 795 2778 886 2633 757 2248 791 2710 813 | Yards Avg. 6832 7.2 7517 7.1 6453 6.4 6202 6.6 6128 6.3 5513 6.5 5108 5.5 4925 5.9 4542 5.7 4809 5.4 4331 5.7 4167 5.2 4221 5.1 | 3 78 7 75 5 55 9 63 7 53 6 62 8 47 0 48 2 50 1 34 3 34 2 30 7 35 | Yds/G 525.5 501.1 496.4 477.1 471.4 453.1 424.1 392.9 378.9 378.5 369.9 360.9 347.3 324.7 | Kentucky Alabama Missouri Mississippi State LSU Texas A&M Ole Miss Auburn South Carolina Tennessee Florida Vanderbilt | 13 13 13 | Rush 1156 1828 1695 1632 1758 2077 2506 2184 2072 2574 1505 2278 2050 2216 | 2220 2442 2799 2734 2887 1874 2858 2671 2687 3764 3605 3486 | 912 4 780 4 900 4 840 4 871 4 930 4 847 4 947 5 859 4 947 5 859 4 926 5 991 5 991 5 993 5 796 5 | 452 4. 048 5. 137 4. 431 5. 492 5. 492 5. 380 5. 042 5. 261 5. 261 5. 343 5. 536 6. | g/P TD 88 22 19 26 60 27 28 37 16 35 34 35 17 28 32 40 52 43 68 47 32 36 92 46 95 54 46 50 | Yds/G 296.8 340.1 318.2 434.2 344.8 377.5 365.0 420.6 373.9 404.7 421.7 411.0 457.7 465.2 |
| PASS EFFICIENCY G 1. Tennessee 13 2. Georgia 15 3. Alabama 13 4. Arkansas 13 5. LSU 14 6. South Carolina 13 7. Ole Miss 13 8. Kentucky 13 9. Mississippi State 13 10. Florida 13 11. Vanderbilt 12 12. Missouri 13 13. Texas A&M 12 14. Auburn 13 | 422 492 438 357 262 480 387 349 634 366 346 395 391 | CmpInt290333672808231732272811423912224134289199920062509220615912 | Pct. Yds 68.72 4239 69.29 4437 63.93 3660 64.71 3051 67.08 3770 66.75 3380 61.76 3117 64.18 2710 67.51 4046 54.37 2910 57.80 2248 63.29 2778 56.27 2633 51.62 2072 | 31 37 26 23 22 21 36 18 22 14 18 | Effic 181.4 162.0 158.3 156.6 146.0 145.6 142.0 141.8 137.0 132.5 129.9 129.5 129.0 110.0 | Alabama Georgia Kentucky Texas A&M Mississippi State Auburn South Carolina LSU Missouri Tennessee Ole Miss Florida Arkansas | G 13 15 12 13 12 13 14 13 13 13 13 13 12 | Att 238 294 347 327 423 412 404 423 393 532 431 396 449 399 | 434 511 1 206 1 184 253 1 238 217 1 235 1 235 1 333 1 274 240 275 | Pc 7 54. 2 57. 0 59. 4 56. 4 59. 5 53. 9 55. 1 59. 1 62. 8 63. 9 61. 6 64. | 84 244 53 329 37 222 187 81 277 267 77 268 79 288 293 376 593 376 593 376 597 285 61 306 225 383 | 12 12 12 12 15 15 10 10 14 15 15 11 15 15 16 15 17 17 18 22 15 17 16 22 17 17 18 22 19 18 18 22 17 17 17 24 | Effic 108.0 116.7 116.9 117.1 210.3 121.3 121.8 122.1 129.1 130.9 132.4 135.2 146.6 158.8 |



SEC TEAM STATISTICS

| KICKOFF COVERAGE 1. Alabama 2. Tennessee 3. LSU 4. Georgia 5. Auburn 6. Arkansas 7. Florida 8. Vanderbilt 9. Ole Miss 10. Mississippi State 11. Kentucky 12. Missouri 13. South Carolina 14. Texas A&M | 13 13 14 15 12 13 13 12 13 | No. 100 103 86 115 63 75 73 58 79 77 61 70 78 56 | Yds 6232 6096 5454 7353 3602 4835 4621 3540 4701 3922 4309 4751 3577 | 59.2 63.4 63.9 57.2 64.5 63.3 61.0 59.6 61.1 64.3 61.6 60.9 | Retn 593 718 706 460 694 194 449 448 596 334 150 328 200 | TB 47 34 49 77 16 64 42 26 41 38 44 56 50 47 | NetAvg 46.9 46.6 43.2 42.5 42.3 40.5 39.9 39.2 39.2 39.2 37.8 37.4 37.3 37.0 33.2 | KICKOFF RETURNS1.Mississippi State2.South Carolina3.Texas A&M4.Florida5.Vanderbilt6.Georgia7.Tennessee8.LSU9.Kentucky10.Arkansas11.Ole Miss12.Alabarna13.Auburn14.Missouri | | G 13 12 13 12 15 13 14 13 13 13 13 12 13 | No 29 23 27 24 22 17 17 27 9 25 21 23 14 | Yards 807 578 510 586 511 437 338 337 506 161 447 372 396 228 | 1 10 1 9 0 2 0 2 0 3 0 3 1 10 0 3 0 3 0 3 0 3 0 3 0 3 0 3 0 | 2 27.8 0 25.1 5 22.2 8 21.7 2 21.3 6 20.0 4 19.9 3 19.8 |
|---|--|--|---|--|--|---|--|---|--|---|---|---|--|--|
| PUNTING 1. Florida 2. South Carolina 3. Auburn 4. Georgia 5. Texas A&M 6. Ole Miss 7. LSU 8. Alabama 9. Vanderbilt 10. Tennessee 11. Missouri 12. Kentucky 13. Mississippi State 14. Arkansas | G 13 12 15 12 13 14 13 12 13 13 13 13 13 13 | No. 36 58 55 62 41 49 43 56 39 64 53 53 63 | Yards 1678 2675 2413 1620 2588 1727 2181 1773 2550 1486 2665 2128 2132 2497 | 41.7 42.1 44.5 41.2 45.5 38.1 41.6 40.2 40.2 | 92 41 110 1 58 71 186 1 67 379 1 5 204 1 150 1 117 | 8.0 1 4.6 4 4.7 2 6.5 2 6.5 2 6.1 2 5.2 2 5.7 2 5.7 2 3.6 2 7.3 3 | 43.4 5 42.8 2 42.4 41.4 40.5 2 39.4 4 39.1 2 38.7 2 38.1 1 37.5 4 37.2 | PUNT RETURNS 1. Alabama 2. South Carolina 3. Tennessee 4. Georgia 5. Missouri 6. Mississippi State 7. Arkansas 8. Auburn 9. Florida 10. Ole Miss 11. Texas A&M 12. Kentucky 13. Vanderbilt 14. LSU | | G 13 13 15 13 13 13 13 13 13 13 12 13 12 13 12 14 | No 26 14 20 21 13 21 16 20 16 16 22 23 9 16 | Yds 435 232 331 265 147 213 152 170 130 111 121 114 42 52 | 2 3 1 7 0 3 1 7 1 6 1 8 0 2 0 2 0 2 0 2 0 2 0 2 0 2 0 2 | g Avg 8 16.7 7 16.6 9 12.6 8 11.3 3 10.1 2 9.5 2 8.5 2 6.9 0 5.5 6 5.0 3 4.7 0 3.3 |
| FIRST DOWNS 1. Tennessee 2. Ole Miss 3. Georgia 4. LSU 5. Arkansas 6. Alabama 7. Mississippi State 8. Florida 9. Texas A&M 10. South Carolina 11. Missouri 12. Auburn 13. Kentucky 14. Vanderbilt | G 13 15 14 13 13 13 13 13 13 12 13 12 13 | | ush 134 176 149 139 167 121 70 113 94 95 102 120 90 94 | Pass 155 127 206 177 126 164 198 129 110 126 122 88 116 93 | Pen 41 25 20 31 18 25 28 18 30 26 18 9 23 23 | Total 330 328 375 347 311 296 260 234 247 242 217 229 210 | Avg/G 25.4 25.2 25.0 24.8 23.9 23.9 22.8 20.0 19.5 19.0 18.6 18.1 17.6 17.5 | OPP. FIRST DOWNS 1. Kentucky 2. Georgia. 3. Mississippi State 4. Alabama 5. Missouri 6. LSU 7. Auburn 8. Texas A&M 9. Ole Miss 10. Vanderbilt 11. South Carolina 12. Arkansas 13. Florida 14. Tennessee | G 13 15 13 13 14 12 12 13 12 13 13 13 13 | Rush 86 97 93 98 118 109 129 125 90 139 112 135 96 | Pass 98 141 110 127 119 95 128 145 122 156 140 178 | 13 24 33 34 28 19 17 25 24 21 31 27 21 | Total 197 232 240 241 242 264 245 249 277 256 292 295 296 308 | Avg/G 15.1 15.5 18.5 18.6 18.9 20.4 20.8 21.3 21.3 21.3 22.5 22.7 22.8 23.7 |
| 3RD-DOWN CONVER 1. Georgia 2. LSU 3. Ole Miss 4. Arkansas 5. Alabama 6. Tennessee 7. Florida 8. Missouri 9. Mississippi State 10. South Carolina 11. Vanderbilt 12. Auburn Texas A&M 14. Kentucky | | S G 15 14 13 13 13 13 13 13 13 13 13 13 12 12 12 12 13 | Conv 937 88 89 74 69 68 76 69 62 63 64 55 58 | 179 187 194 162 166 168 193 176 160 171 178 153 | 2 52 4 4 4 4 4 4 4 4 5 4 5 3 5 3 5 3 3 3 3 3 5 3 | Pct 1.1 8.6 7.1 5.9 5.7 1.6 0.5 9.4 9.2 8.8 6.8 6.0 6.0 4.1 | | OPP 3RD-DOWN CON 1. Georgia 2. Alabama 3. Kentucky 4. Mississippi State 5. Tennessee 6. Missouri 7. Texas A&M 8. Ole Miss 9. LSU 10. Vanderbilt 11. Auburn 12. South Carolina 13. Arkansas 14. Florida | IV. | G (15) 13 13 13 13 13 13 12 13 14 12 12 12 13 13 13 | 53 60 57 61 65 64 62 76 78 60 76 79 86 87 | Att 199 198 171 182 190 186 174 197 200 151 179 182 191 175 | Pct 26.6 30.3 33.5 34.2 34.4 35.6 38.6 39.0 39.7 42.5 43.4 45.0 49.7 | |
| 4TH-DOWN CONVER 1. Georgia 2. Tennessee 3. Kentucky 4. South Carolina 5. Auburn 6. Alabama 7. Mississippi State 8. Missouri 9. LSU 10. Ole Miss 11. Arkansas 12. Florida 13. Vanderbilt 14. Texas A&M | | S G 15 13 13 12 13 13 13 13 13 14 13 13 13 12 12 | Conv 13 22 16 13 13 13 9 15 10 11 17 9 15 11 4 | 15 33 26 22 22 16 29 20 20 20 20 20 20 20 20 20 20 20 20 20 | 5 86 66 65 66 62 55 55 55 56 52 55 52 55 52 54 4 4 30 33 | Pct 6.7 1.5 9.1 9.1 6.3 1.7 0.0 0.0 7.2 5.0 4.1 7.9 6.4 | | OPP 4TH-DOWN CON 1. Georgia 2. Alabama 3. Kentucky 4. LSU 5. Tennessee 6. Florida 7. Vanderbilt 8. Mississippi State 9. Ole Miss 10. Texas A&M 11. Auburn 12. Arkansas 13. South Carolina 14. Missouri | IV. | G G G 1 5 1 3 1 3 1 4 1 3 1 2 1 3 1 2 1 3 1 2 1 2 1 3 1 2 1 2 1 3 | Conv 12 10 12 12 14 10 12 17 11 6 12 12 10 12 | Att 33 26 30 30 33 23 27 26 36 22 12 22 18 21 | Pct 36.4 38.5 40.0 42.4 43.5 44.4 46.2 47.2 50.0 50.0 54.6 55.6 57.1 | |

SEC TEAM STATISTICS

| Tennessee Texas A&M Alabama Mississippi State Auburn LSU Vanderbilt South Carolina Arkansas Missouri Ole Miss Kentucky | 15 13 12 13 | Scores 81-83 63-67 34-38 57-64 40-45 37-42 56-65 30-35 44-59 38-47 51-64 37-47 39-52 G 13 15 12 13 13 13 13 13 13 13 13 13 13 | Pct. 97.6 94.0 89.5 89.1 88.9 88.1 86.2 85.7 84.6 83.1 80.9 79.7 78.7 75.0 No 74 66 63 76 89 86 83 90 82 89 80 82 89 101 90 103 105 Sacks 42 38 35 35 31 31 35 26 29 23 19 | TD 57 53 23 44 33 24 47 24 47 24 37 39 28 42 25 31 Yds 514 673 553 589 651 760 722 688 790 826 828 829 8905 Yards 250 230 257 210 211 205 231 179 193 146 106 106 107 107 107 107 107 107 107 107 | 2 | 5911111355385578766 G 299777444322118 | 2 2 4 5 4 6 2 8 9 5 5 11 | C C C C C C C C C C C C C C C C C C C | ED ZONE DEFENSE 1. Georgia 2. Texas A&M 3. Tennessee 4. Alabama 5. LSU 5. Mississippi State 7. Kentucky 8. South Carolina 9. Florida 0. Vanderbilt 1. Arkansas 2. Missouri 3. Ole Miss 4. Auburn PP. PENALTIES 1. Tennessee 2. Texas A&M 3. Arkansas 4. Auburn 5. LSU 5. Vanderbilt 7. South Carolina 8. Alabama 9. Kentucky 1. Mississippi State 1. Georgia 4. Georgia ACKS AGAINST 1. Georgia 4. Vanderbilt 5. Alabama 5. Kentucky 0. Mississippi State 1. Georgia ACKS AGAINST 1. Georgia ACKS AGAINST 1. Georgia 4. Vanderbilt 5. Alabama 5. Florida 4. Vanderbilt 5. Alabama 5. Florida 4. Vanderbilt 5. Alabama 5. Mississippi State 7. Tennessee Missouri 9. Texas A&M 0. South Carolina 4. Kansas | 15 12 13 14 14 13 13 13 13 13 13 12 13 13 12 12 | Scores 23-34 32-44 39-52 33-43 37-46 36-44 27-33 45-54 47-54 38-45 47-54 38-45 47-54 38-45 47-54 38-45 47-54 38-45 47-54 38-45 47-54 38-45 47-54 38-45 47-54 38-45 47-54 38-45 47-54 38-45 47-54 46-52 41-46 G 13 13 13 13 13 13 13 13 13 13 13 13 13 | Pct. 67.7 72.7 75.0 76.7 80.4 81.8 83.3 83.9 84.4 87.0 87.5 88.5 89.1 No 1111 84 93 91 82 72 84 87 74 87 72 84 87 72 84 87 74 83 Sacks 9 15 16 15 22 26 27 25 31 31 | TD 13 22 27 20 23 25 18 36 36 28 35 26 34 31 Yds 8766 7311 767 6999 7900 6577 7022 6633 644 6433 6122 5777 5632 612 Yards 67 97 96 876 877 153 243 138 1731 188 221 138 1731 158 243 153 243 153 243 153 151 188 221 188 221 188 225 188 288 288 288 288 288 288 288 | 1 1 1 2 2 2 2 2 2 2 2 2 | .4 9 0. 3 4 4 8 0. 0 5 5 5 1 4 4 5 8 | TO 8 6 9 7 8 7 5 7 5 5 4 2 6 3 |
|---|----------------------|---|--|--|--|--|---|---|---|--|---|--|---|--|--|--|
| South Carolina Kentucky Vanderbilt FIELD GOALS South Carolina Ole Miss Alabama Georgia Arkansas Tennessee Missouri Auburn LSU Mississippi State Texas A&M Kentucky Florida Vanderbilt TURNOVER MARGIN Tennessee Florida Vanderbilt TURNOVER MARGIN Tennessee Florida Vanderbilt TURNOVER MARGIN Tennessee Florida Vanderbilt Tennessee Florida Mississispipi State LSU Georgia Arkansas Alabama Vanderbilt Texas A&M Ole Miss Kentucky South Carolina Auburn | 13 13 | 13 13 12 G 13 13 13 13 13 13 13 13 13 13 | t Tot 5 11 6 14 7 19 7 18 7 18 7 18 6 17 5 17 5 17 2 21 3 19 9 21 4 27 | | 100. 88 84 84 81 80 78 75 71 70 70 70 66 66 | $\begin{array}{c} .5 \\ .4 \\ \textbf{ct} \\ .0 \\ .2 \\ .6 \\ .4 \\ .3 \\ .0 \\ .6 \\ .0 \\ .4 \\ .6 \\ .0 \\ .4 \\ .6 \\ .0 \\ .7 \\ .7 \\ .3 \\ \textbf{Mar} \\ \begin{array}{c} \textbf{Mar} \\ 11 \\ 10 \\ 4 \\ 1 \\ 1 \\ 0 \\ 0 \\ -11 \\ -1 \\ -2 \\ -3 \\ -4 \\ \end{array}$ | Per/G 0.85 0.77 0.31 0.07 0.00 -0.08 -0.08 -0.08 -0.08 -0.08 -0.08 -0.15 -0.23 -0.31 -0.92 | 1 1 1 1 1 1 1 1 1 1 1 1 1 1 1 1 1 1 1 | Auburn LSU Kentucky Kentucky AT KICKING Alabama Arkansas Vanderbilt Missouri Auburn Texas A&M Georgia Ole Miss Florida LSU Tennessee South Carolina Kentucky Mississippi State Met OF POSSESSIO Georgia Kentucky Vanderbilt South Carolina Alabama Arkansas Mississippi State Florida LSU Sentucky Missouri Kentucky South Carolina Florida South Carolina Texas A&M Ole Miss Tennessee | DN | 12 14 13 13 12 13 12 12 15 13 13 13 13 13 13 13 13 13 12 14 13 13 12 14 13 13 12 14 13 13 12 13 13 12 13 13 13 13 13 13 13 13 13 13 13 13 13 | 43 43 38 43 38 35 38 37 37 37 37 37 33 34 | 196 219 318 Att 64 50 36 33 31 74 43 61 74 49 802 1:29 9:466 7:34 2:57 3:50 9:466 7:34 2:57 3:50 9:466 7:34 2:57 3:50 9:466 7:34 2:57 3:50 | 3 3 | .0 .0 .0 .0 .0 .7 .7 .7 .7 .7 .7 .7 .6 .8 .8 .7 .7 .6 .8 .7 .7 .2 .0 .4 .7 .2 .7 .6 .8 .5 .0 .0 .7 .2 .2 .0 .0 .7 .2 .2 .0 .0 .7 .2 .2 .0 .0 .7 .2 .2 .0 .0 .7 .2 .2 .0 .0 .7 .2 .2 .0 .0 .2 .2 .2 .0 .0 .2 .2 .2 .2 .0 .0 .2 .2 .2 .2 .2 .2 .2 .2 .2 .2 | |

| RUSHING | Team | C. | Att | Yds | Avg | g TD | Long | Yds/G | PUNT RETUR | NIS | Team | G | Ret | Yds |
|--|---|--|--|--|--|--|---|--|---|--|--|---|--|---|
| 1. Quinshon Judkins | | 13 | 274 | 1567 | 5.7 | - | 61 | 120.5 | 1. Kool-Aid N | | | 13 | 21 | 332 |
| 2. Raheim Sanders | ARK | 13 | 222 | 1443 | 6.5 | | 76 | 120.5 | 2. Dee Willia | | UT | 9 | 15 | 281 |
| 3. Devon Achane | TAM | 10 | 196 | 1102 | 5.6 | | 65 | 111.0 | 3. Zavion Th | | MSU | 11 | 15 | 201 |
| 4. Ray Davis | VU | 12 | 232 | 1042 | 4.4 | | 45 | 86.8 | 4. Ladd McC | | UGA | 15 | 16 | 197 |
| 5. Tank Bigsby | AU | 12 | 179 | 970 | 5.4 | | 50 | 80.8 | 5. Josh Van | , | SC | 12 | 10 | 151 |
| • , | | | 179 | 970 936 | 5.4. 6.5 | | | | 6. Luther Bu | | | 12 | | |
| 6. Zach Evans | OM | 12 12 | | | | | 48 76 | 78.0 77.2 | | | MIZ | | 12 | 151 |
| 7. Jahmyr Gibbs | ALA | | 151 | 926 | 6.1 | | | | 7. Bryce Ste | • | ARK | 13 | 15 | 149 |
| 8. Jaylen Wright | UT | 13 | 146 | 875 | 5.9 | | 83 | 67.3 | 8. Keionte S | | AUB | 12 | 14 | 134 |
| 9. Montrell Johnson J | | 13 | 155 | 841 | 5.4 | | 62 | 64.7 | 9. Xzavier H | | | 11 | 11 | 108 |
| 10. Jayden Daniels | LSU | 14 | 186 | 885 | 4.7 | 5 11 | 37 | 63.2 | 10. Moose Mu | inammadii | ITAN | 10 | 14 | 94 |
| PASSING | Team | G | Att | Cmn | Int | Yds | TD | Avg/G | KICK RETURN | | Team | G | Ret | Yds |
| 1. Will Rogers | MS | 13 | 610 | Cmp 415 | 8 | 3974 | 35 | 305.7 | 1. Lideatrick | | MSU | 13 | 19 | 613 |
| 2. Hendon Hooker | UT | 11 | 329 | 229 | 2 | 3135 | 27 | 285.0 | 2. Xavier Leg | | SC | 13 | 15 | 441 |
| 3. Bryce Young | ALA | 12 | 380 | 245 | 5 | 3328 | 32 | 277.3 | 3. Devon Ac | | TAM | 10 | 11 | 312 |
| 4. Stetson Bennett | UGA | 12 | 454 | 245 310 | 7 | 4127 | 27 | 277.5 | 4. Barion Bro | | UK | 13 | 16 | 440 |
| 5. K.J. Jefferson | | 15 | 454 300 | 204 | , 5 | 2648 | 27 | 240.7 | | | UF | 13 | 10 | 440 421 |
| | ARK | | 399 | 204 264 | | | | | 5. Trevor Eti | | | 12 | | 421 384 |
| 6. Spencer Rattler | USC | 13 1 z | | | 12 | 3026 | 18 | 232.8 | 6. Jayden M | | VU | | 16 | |
| 7. Jaxson Dart | OM | 13 | 362 | 226 | 11 | 2974 | 20 | 228.8 | 7. Dayton W | | OM | 13 | 14 | 307 |
| 8. Will Levis | UK | 11 | 283 | 185 | 10 | 2406 | 19 | 218.7 | 8. Kearis Jac | | UGA | 15 | 18 | 391 |
| 9. Anthony Richardso | | 12 | 327 | 176 | 9 | 2549 | 17 | 212.4 | 9. Jarquez H | | AU | 12 | 14 | 302 |
| 10. Brady Cook | MIZ | 13 | 382 | 247 | 7 | 2734 | 14 | 210.3 | 10. Jimmy Ho | oliday | UT | 12 | 14 | 281 |
| | T | ~ | Dural | . D | | | T- 4-1 | Vd-/C | DUNTING | | T | C N | - 1 | /d |
| TOTAL OFFENSE | Team | G | Rush | | | lays | Total | Yds/G | PUNTING | | Team | | | ds Lg |
| 1. Hendon Hooker | UT | 11 | 430 | 313 | | 433 | 3565 | 324.1 | 1. Kai Kroge | | SC | | 58 26 | |
| 2. KJ Jefferson | ARK | 11 | 640 | 2648 | | 458 | 3288 | 298.9 | 2. Matt Hay | | VU | | 56 25 | |
| 3. Will Rogers | MSU | 13 | -165 | | | 654 | 3809 | 293.0 | 3. Oscar Cha | | AU | | | 13 61 |
| 4. Bryce Young | ALA | 12 | 185 | 3328 | | 429 | 3513 | 292.8 | 4. Jack Ston | | MIZ | | 46 19 | |
| 5. Stetson Bennett | UGA | 15 | 205 | | | 511 | 4332 | 288.8 | 5. Nik Const | tantinou | TAM | 12 (| 52 25 | 88 57 |
| 6. Jaxson Dart | OM | 13 | 614 | | | 490 | 3588 | 276.0 | | | | | | |
| 7. Jayden Daniels | LSU | 14 | 885 | 291. | | 574 | 3798 | 271.3 | | | | | | |
| 8. Anthony Richardso | | 12 | 654 | | | 430 | 3203 | 266.9 | | | | | | |
| 9. Brady Cook | MIZ | 13 | 585 | 2734 | | 521 | 3319 | 255.3 | | | | | | |
| 10. Spencer Rattler | SC | 13 | 46 | 3026 | 5 | 472 | 3072 | 236.3 | | | | | | |
| | | | | | | | | | | | | | | |
| DECEDITIONS | - | ~ | NI . | V 1 | TD | | N.L. (C | D | CODING | | - | ~ | TD | FC |
| RECEPTIONS | Team | G | No. | Yds | TD | - | Yds/G | | SCORING | | Team | G | TD | FG P |
| 1. Jalin Hyatt | UT | 12 | 67 | 1267 | 15 | 78 | 105.58 | 5.6 | 1. Jack Podl | esny | UGA | 15 | 0 | 26 |
| Jalin Hyatt Evan Steward | UT TAM | 12 10 | 67 53 | 1267 649 | 15 2 | 78 43 | 105.58 64.90 | 5.6 5.3 | Jack Podl Will Reich | esny nard | UGA ALA | 15 13 | 0 0 | 26 22 |
| 1. Jalin Hyatt 2. Evan Steward 3. Antwane Wells Jr. | UT TAM USC | 12 10 13 | 67 53 68 | 1267 649 928 | 15 2 6 | 78 43 72 | 105.58 64.90 71.38 | 5.6 5.3 5.2 | Jack Podl Will Reich Chase Model | esny nard :Grath | UGA ALA UT | 15 13 13 | 0 0 0 | 26 22 16 |
| Jalin Hyatt Evan Steward Antwane Wells Jr. Malik Nabers | UT TAM USC LSU | 12 10 13 14 | 67 53 68 72 | 1267 649 928 1017 | 15 2 6 3 | 78 43 72 75 | 105.58 64.90 71.38 72.64 | 5.6 5.3 5.2 5.1 | Jack Podl Will Reich Chase Mode Quinshor | esny hard :Grath h Judkins | UGA ALA UT OM | 15 13 13 13 | 0 0 0 17 | 26 22 16 0 |
| Jalin Hyatt Evan Steward Antwane Wells Jr. Malik Nabers Will Sheppard | UT TAM USC LSU VU | 12 10 13 14 12 | 67 53 68 72 60 | 1267 649 928 1017 776 | 15 2 6 3 9 | 78 43 72 75 31 | 105.58 64.90 71.38 72.64 64.67 | 5.6 5.3 5.2 5.1 5.0 | Jack Podl Will Reich Chase Mode Quinshor Harrison | esny hard CGrath h Judkins Mevis | UGA ALA UT OM MIZ | 15 13 13 13 13 | 0 0 17 0 | 26 22 16 22 22 22 |
| Jalin Hyatt Evan Steward Antwane Wells Jr. Malik Nabers Will Sheppard Jadon Haselwood | UT TAM USC LSU VU ARK | 12 10 13 14 12 12 | 67 53 68 72 60 59 | 1267 649 928 1017 776 702 | 15 2 6 3 9 3 | 78 43 72 75 31 68 | 105.58 64.90 71.38 72.64 64.67 58.50 | 5.6 5.3 5.2 5.1 5.0 4.9 | Jack Podl Will Reich Chase Model Quinshor Harrison Jalin Hyat | esny hard cGrath h Judkins Mevis tt | UGA ALA UT OM MIZ UT | 15 13 13 13 13 13 | 0 0 17 0 15 | 26 2 22 0 16 2 0 22 3 0 |
| Jalin Hyatt Evan Steward Antwane Wells Jr. Malik Nabers Will Sheppard Jadon Haselwood Dominic Lovett | UT TAM USC LSU VU ARK MU | 12 10 13 14 12 12 12 | 67 53 68 72 60 59 56 | 1267 649 928 1017 776 702 846 | 15 2 6 3 9 3 3 | 78 43 72 75 31 68 79 | 105.58 64.90 71.38 72.64 64.67 58.50 70.50 | 5.6 5.3 5.2 5.1 5.0 4.9 4.7 | Jack Podl Will Reich Chase Model Quinshor Quinshor Harrison Jalin Hyat Devon Action | esny hard CGrath h Judkins Mevis tt thane | UGA ALA UT OM MIZ UT TAM | 15 13 13 13 13 13 12 10 | 0 0 17 0 15 12 | 26 22 16 0 22 2 0 0 |
| Jalin Hyatt Evan Steward Antwane Wells Jr. Malik Nabers Will Sheppard Jadon Haselwood Dominic Lovett Malik Heah | UT TAM USC LSU VU I ARK MU OM | 12 10 13 14 12 12 12 12 13 | 67 53 68 72 60 59 56 60 | 1267 649 928 1017 776 702 846 971 | 15 2 6 3 9 3 3 5 | 78 43 72 75 31 68 79 53 | 105.58 64.90 71.38 72.64 64.67 58.50 70.50 74.69 | 5.6 5.3 5.2 5.1 5.0 4.9 4.7 4.6 | Jack Podl Will Reich Chase Model Quinshor Quinshor Harrison Jalin Hyat Devon Action Jonathan | esny hard Crath h Judkins Mevis tt chane Cruz | UGA ALA UT OM MIZ UT TAM OM | 15 13 13 13 13 12 10 13 | 0 0 17 0 15 12 0 | 26 22 0 16 2 0 22 2 0 0 15 4 |
| Jalin Hyatt Evan Steward Antwane Wells Jr. Malik Nabers Will Sheppard Jadon Haselwood Dominic Lovett Malik Heah Kayshon Boutte | UT TAM USC LSU VU ARK MU OM LSU | 12 10 13 14 12 12 12 13 11 | 67 53 68 72 60 59 56 60 48 | 1267 649 928 1017 776 702 846 971 538 | 15 2 6 3 9 3 5 2 | 78 43 72 75 31 68 79 53 53 | 105.58 64.90 71.38 72.64 64.67 58.50 70.50 74.69 48.91 | 5.6 5.3 5.2 5.1 5.0 4.9 4.7 4.6 4.4 | Jack Podl Will Reich Chase Model Quinshor Quinshor Harrison Jalin Hyat Jonathan Jabari Sm | esny ard Crath n Judkins Mevis tt thane Cruz nall | UGA ALA UT OM MIZ UT TAM OM UT | 15 13 13 13 13 12 10 13 13 | 0 0 17 0 15 12 0 15 | 26 22 0 16 7 0 22 2 0 0 15 4 0 |
| Jalin Hyatt Evan Steward Antwane Wells Jr. Malik Nabers Will Sheppard Jadon Haselwood Dominic Lovett Malik Heah | UT TAM USC LSU VU I ARK MU OM | 12 10 13 14 12 12 12 12 13 | 67 53 68 72 60 59 56 60 | 1267 649 928 1017 776 702 846 971 | 15 2 6 3 9 3 3 5 | 78 43 72 75 31 68 79 53 | 105.58 64.90 71.38 72.64 64.67 58.50 70.50 74.69 | 5.6 5.3 5.2 5.1 5.0 4.9 4.7 4.6 | Jack Podl Will Reich Chase Model Quinshor Quinshor Harrison Jalin Hyat Devon Action Jonathan | esny ard Crath n Judkins Mevis tt thane Cruz nall | UGA ALA UT OM MIZ UT TAM OM | 15 13 13 13 13 12 10 13 | 0 0 17 0 15 12 0 | 26 22 0 16 2 0 22 2 0 0 15 4 |
| Jalin Hyatt Evan Steward Antwane Wells Jr. Malik Nabers Will Sheppard Jadon Haselwood Dominic Lovett Malik Heah Kayshon Boutte Dillon Johnson | UT TAM USC LSU VU ARK MU OM LSU MS | 12 10 13 14 12 12 12 13 11 11 | 67 53 68 72 60 59 56 60 48 48 | 1267 649 928 1017 776 702 846 971 538 285 | 15 2 6 3 9 3 5 2 0 | 78 43 72 75 31 68 79 53 53 38 | 105.58 64.90 71.38 72.64 64.67 58.50 70.50 74.69 48.91 25.91 | 5.6 5.3 5.2 5.1 5.0 4.9 4.7 4.6 4.4 4.4 | Jack Podl Will Reich Chase Mod Quinshor Harrison Jalin Hyat Journa Ac Jonathan Jabari Sm Cam Little | esny hard CGrath h Judkins Mevis tt chane cruz hall e | UGA ALA UT OM MIZ UT TAM OM UT ARK | 15 13 13 13 13 12 10 13 13 13 | 0 0 17 0 15 12 0 15 0 | 26 22 16 0 22 0 0 15 0 15 0 13 |
| Jalin Hyatt Evan Steward Antwane Wells Jr. Malik Nabers Will Sheppard Jadon Haselwood Dominic Lovett Malik Heah Kayshon Boutte Dillon Johnson RECEIVING | UT TAM USC LSU VU ARK MU OM LSU MS | 12 10 13 14 12 12 12 13 11 11 G | 67 53 68 72 60 59 56 60 48 48 48 | 1267 649 928 1017 776 702 846 971 538 285 Yds | 15 2 6 3 9 3 5 2 0 TD | 78 43 72 75 31 68 79 53 53 38 Long | 105.58 64.90 71.38 72.64 64.67 58.50 70.50 74.69 48.91 25.91 Avg/C | 5.6 5.3 5.2 5.1 5.0 4.9 4.7 4.6 4.4 4.4 Yds/G | Jack Podl Will Reich Chase Mod Quinshor Harrison I Jalin Hyat Jonathan Jonathan Jabari Sm Cam Little | esny hard Grath h Judkins Mevis tt chane Cruz hall e CK) | UGA ALA UT OM MIZ UT TAM OM UT ARK | 15 13 13 13 13 12 10 13 13 13 G | 0 0 17 0 15 12 0 15 0 PA | 26 22 0 16 7 0 22 3 0 0 15 4 0 13 9 |
| Jalin Hyatt Evan Steward Antwane Wells Jr. Malik Nabers Will Sheppard Jadon Haselwood Dominic Lovett Malik Heah Kayshon Boutte Dillon Johnson RECEIVING Jalin Hyatt | UT TAM USC LSU VU ARK MU OM LSU MS Team UT | 12 10 13 14 12 12 12 13 11 11 11 G | 67 53 68 72 60 59 56 60 48 48 48 Rec 67 | 1267 649 928 1017 776 702 846 971 538 285 285 Yds 1267 | 15 2 6 3 9 3 5 2 0 TD | 78 43 72 75 31 68 79 53 53 38 Long 78 | 105.58 64.90 71.38 72.64 64.67 58.50 70.50 74.69 48.91 25.91 Avg/C 18.91 | 5.6 5.3 5.2 5.1 5.0 4.9 4.7 4.6 4.4 4.4 4.4 Yds/G 105.6 | Jack Podl Will Reich Chase Mod Quinshor Harrison I Jalin Hyat Devon Ac Jonathan Jabari Sm Cam Little SCORING (KI Jack Podl | esny hard Grath h Judkins Mevis tt chane Cruz hall e CK) esny | UGA ALA UT OM MIZ UT TAM OM UT ARK | 15 13 13 13 13 12 10 13 13 13 13 G 15 | 0 0 17 0 15 12 0 15 0 PA 73- | 26 22 0 16 22 2 0 22 2 0 0 15 4 0 13 2 Is 74 2 |
| Jalin Hyatt Evan Steward Antwane Wells Jr. Malik Nabers Will Sheppard Jadon Haselwood Dominic Lovett Malik Heah Kayshon Boutte Dillon Johnson RECEIVING Jalin Hyatt Malik Heath | UT TAM USC LSU VU ARK MU OM LSU MS Team UT OM | 12 10 13 14 12 12 12 13 11 11 G 12 13 | 67 53 68 72 60 59 56 60 48 48 48 Rec 67 60 | 1267 649 928 1017 776 702 846 971 538 285 Yds 1267 971 | 15 2 6 3 9 3 5 2 0 TD 15 5 | 78 43 72 75 31 68 79 53 53 38 Long 78 53 | 105.58 64.90 71.38 72.64 64.67 58.50 70.50 74.69 48.91 25.91 4 Kyg/C 18.91 16.18 | 5.6 5.3 5.2 5.1 5.0 4.9 4.7 4.6 4.4 4.4 4.4 Yds/G 105.6 74.7 | Jack Podl Will Reich Chase Mod Quinshor Harrison I Jalin Hyat Devon Ac Jonathan Jabari Sm Cam Little SCORING (KI Jack Podl Will Reich | esny hard Grath h Judkins Mevis tt chane Cruz hall e esny hard | UGA ALA UT OM MIZ UT TAM OM UT ARK Team UGA ALA | 15 13 13 13 13 12 10 13 13 13 G 15 13 | 0 0 17 0 15 12 0 15 0 PA 73- 64- | 26 22 0 16 2 0 22 2 0 0 15 4 0 15 4 0 13 2 Ts 74 2 64 2 |
| Jalin Hyatt Evan Steward Antwane Wells Jr. Malik Nabers Will Sheppard Jadon Haselwood Dominic Lovett Malik Heah Kayshon Boutte Dillon Johnson RECEIVING Jalin Hyatt Malik Heath Malik Nabers | UT TAM USC LSU VU ARK MU OM LSU MS Team UT OM LSU | 12 10 13 14 12 12 12 13 11 11 12 13 14 | 67 53 68 72 60 59 56 60 48 48 Rec 67 60 72 | 1267 649 928 1017 776 702 846 971 538 285 Yds 1267 971 1017 | 15 2 6 3 9 3 5 2 0 TD 15 5 3 | 78 43 72 75 31 68 79 53 53 38 Long 53 78 53 75 | 105.58 64.90 71.38 72.64 64.67 58.50 70.50 74.69 48.91 25.91 5 Avg/C 18.91 16.18 14.13 | 5.6 5.3 5.2 5.1 5.0 4.9 4.7 4.6 4.4 4.4 Yds/G 105.6 74.7 72.6 | Jack Podl Will Reich Chase Mc Quinshor Harrison I Jalin Hyat Devon Ac Jonathan Jabari Sm Cam Little SCORING (KI Jack Podl Will Reich Chase Mc | esny hard Grath h Judkins Mevis tt chane Cruz hall e esny hard cGrath | UGA ALA UT OM MIZ UT TAM OM UT ARK Team UGA ALA UT | 15 13 13 13 13 12 10 13 13 13 G 15 13 13 | 0 0 17 0 15 12 0 15 0 PA 73- 64- 70- | 26 22 0 16 2 0 22 2 0 0 15 4 0 13 2 TS 74 2 64 2 72 1 |
| Jalin Hyatt Evan Steward Antwane Wells Jr. Malik Nabers Will Sheppard Jadon Haselwood Dominic Lovett Malik Heah Kayshon Boutte Dillon Johnson RECEIVING Jalin Hyatt Malik Heath Malik Nabers Antwane Wells Jr. | UT TAM USC LSU VU ARK MU OM LSU MS Team UT OM LSU SC | 12 10 13 14 12 12 12 13 11 11 12 13 14 13 | 67 53 68 72 60 59 56 60 48 48 Rec 67 60 72 68 | 1267 649 928 1017 776 702 846 971 538 285 Yds 1267 971 1017 928 | 15 2 6 3 9 3 5 2 0 TD 15 5 3 6 | 78 43 72 75 31 68 79 53 53 38 Long 78 53 75 72 | 105.58 64.90 71.38 72.64 64.67 58.50 70.50 74.69 48.91 25.91 ; Avg/C 18.91 16.18 14.13 13.65 | 5.6 5.3 5.2 5.1 5.0 4.9 4.7 4.6 4.4 4.4 Yds/G 105.6 74.7 72.6 71.4 | Jack Podl Will Reich Chase Mc Quinshor Harrison Jalin Hyat Devon Ac Jonathan Jabari Sm Cam Little SCORING (KI Jack Podl Will Reich Chase Mc Harrison | esny hard Grath h Judkins Mevis tt hane Cruz hall e CK) esny hard Grath Mevis | UGA ALA UT OM MIZ UT TAM OM UT ARK Team UGA ALA UT MIZ | 15 13 13 13 12 10 13 13 13 13 G 15 13 13 13 | 0 0 17 0 15 12 0 15 0 PA 73- 64- 70- 33- | 26 22 0 16 2 0 22 2 0 0 15 4 0 13 2 TS 74 2 64 2 72 1 33 2 |
| Jalin Hyatt Evan Steward Antwane Wells Jr. Malik Nabers Will Sheppard Jadon Haselwood Dominic Lovett Malik Heah Kayshon Boutte Dillon Johnson RECEIVING Jalin Hyatt Malik Heath Malik Nabers Antwane Wells Jr. Dominic Lovett | UT TAM USC LSU VU ARK MU OM LSU MS Team UT OM LSU SC MU | 12 10 13 14 12 12 12 13 11 11 11 G 12 13 14 13 12 | 67 53 68 72 60 59 56 60 48 48 Rec 67 60 72 68 56 | 1267 649 928 1017 776 702 846 971 538 285 Yds 1267 971 1017 928 846 | 15 2 6 3 9 3 5 2 0 TD 5 3 6 3 | 78 43 72 75 31 68 79 53 53 38 Long 78 53 75 72 79 | 105.58 64.90 71.38 72.64 64.67 58.50 70.50 74.69 48.91 25.91 ; Avg/C 18.91 16.18 14.13 13.65 15.11 | 5.6 5.3 5.2 5.1 5.0 4.9 4.7 4.6 4.4 4.4 105.6 74.7 72.6 71.4 70.5 | Jack Podl Will Reich Chase Mc Quinshor Harrison I Jalin Hyat Devon Ac Jonathan Jabari Sm Cam Little SCORING (KI Jack Podl Will Reich Chase Mc Harrison I Jonathan | esny hard Grath h Judkins Mevis tt hane Cruz hall e CK) esny hard Grath Mevis Cruz | UGA ALA UT OM MIZ UT TAM OM UT ARK Team UGA ALA UT MIZ OM | 15 13 13 13 12 10 13 13 13 13 G 15 13 13 13 13 | 0 0 17 0 15 12 0 15 0 PA 73- 64- 70- 33- 48- | 26 22 0 16 2 0 22 2 0 0 15 4 0 13 2 Ts 74 22 64 22 72 1 33 2 49 1 |
| Jalin Hyatt Evan Steward Antwane Wells Jr. Malik Nabers Will Sheppard Jadon Haselwood Dominic Lovett Malik Heah Kayshon Boutte Dillon Johnson RECEIVING Jalin Hyatt Malik Nabers Antwane Wells Jr. Dominic Lovett Matik Nabers Antwane Wells Jr. Dominic Lovett Matt Landers | UT TAM USC LSU VU ARK MU OM LSU SC MU ARK | 12 10 13 14 12 12 12 12 13 11 11 11 G 12 13 14 13 12 13 | 67 53 68 72 60 59 56 60 48 48 Rec 67 60 72 68 56 47 | 1267 649 928 1017 776 702 846 971 538 285 Yds 1267 971 1017 928 846 901 | 15 2 6 3 9 3 5 2 0 TD 5 5 3 6 3 8 | 78 43 72 75 31 68 79 53 53 38 Long 78 53 75 72 79 59 | 105.58 64.90 71.38 72.64 64.67 58.50 70.50 74.69 48.91 25.91 6.18 14.13 13.65 15.11 19.17 | 5.6 5.3 5.2 5.1 5.0 4.9 4.7 4.6 4.4 4.4 4.4 Yds/G 105.6 74.7 72.6 71.4 70.5 69.3 | Jack Podl Will Reich Chase Mc Quinshor Harrison I Jalin Hyat Devon Ac Jonathan Jabari Sm Cam Little SCORING (KI Jack Podl Will Reich Chase Mc Harrison I Cam Little Can Little Can Little Can Little | esny hard Grath h Judkins Mevis tt chane Cruz hall e CK) esny hard Grath Mevis Cruz e | UGA ALA UT OM MIZ UT TAM OM UT ARK UGA ALA UT MIZ OM ARK | 15 13 13 13 12 10 13 13 13 13 15 13 13 13 13 13 | 0 0 17 0 15 12 0 15 0 PA 73- 64- 70- 33- 48- 50- | 26 22 0 16 2 0 22 2 0 0 15 4 0 13 2 TS TS 74 22 64 22 72 1 33 2 49 1 50 1 |
| Jalin Hyatt Evan Steward Antwane Wells Jr. Malik Nabers Will Sheppard Jadon Haselwood Dominic Lovett Malik Heah Kayshon Boutte Dillon Johnson RECEIVING Jalin Hyatt Malik Heath Malik Nabers Antwane Wells Jr. Dominic Lovett Matt Landers Jonathan Mingo | UT TAM USC LSU VU ARK MU OM LSU MU LSU SC MU ARK OM | 12 10 13 14 12 12 12 12 13 11 11 11 G 12 13 14 13 12 13 13 | 67 53 68 72 60 59 56 60 48 48 Rec 67 60 72 68 56 47 51 | 1267 649 928 1017 776 702 846 971 538 285 Yds 1267 971 1017 928 846 901 861 | 15 2 6 3 9 3 3 5 2 0 TD 15 5 3 6 3 8 5 | 78 43 72 75 31 68 79 53 53 38 Long 78 53 75 72 79 59 72 | 105.58 64.90 71.38 72.64 64.67 58.50 70.50 74.69 48.91 25.91 16.18 14.13 13.65 15.11 19.17 16.88 | 5.6 5.3 5.2 5.1 5.0 4.9 4.7 4.6 4.4 4.4 105.6 74.7 72.6 71.4 70.5 69.3 66.2 | Jack Podl Will Reich Chase Mc Quinshor Harrison I Jalin Hyat Devon Ac Jonathan Jabari Sm Cam Little SCORING (KI Jack Podl Will Reich Chase Mc Harrison I Jonathan Sonathan | esny hard Grath h Judkins Mevis tt chane Cruz hall esny hard Grath Mevis Cruz e halek | UGA ALA UT OM MIZ UT TAM OM UT ARK UGA ALA UT MIZ OM ARK UF | 15 13 13 13 12 10 13 13 13 13 15 13 13 13 13 13 13 | 0 0 17 0 15 12 0 15 0 PA 73- 64- 70- 33- 48- 50- 42- | 26 22 0 16 2 0 22 2 0 0 15 4 0 13 9 Ts 74 2 64 2 72 1 33 2 49 1 50 1 43 1 |
| Jalin Hyatt Evan Steward Antwane Wells Jr. Malik Nabers Will Sheppard Jadon Haselwood Dominic Lovett Malik Heah Kayshon Boutte Dillon Johnson RECEIVING Jalin Hyatt Malik Heath Malik Heath Malik Heath Malik Nabers Antwane Wells Jr. Dominic Lovett Matt Landers Jonathan Mingo Evan Stewart | UT TAM USC LSU VU ARK MU OM LSU MS Team UT OM LSU SC MU ARK OM TAM | 12 10 13 14 12 12 12 13 11 11 G 12 13 14 13 12 13 13 10 | 67 53 68 72 60 59 56 60 48 48 Rec 67 60 72 68 56 47 51 53 | 1267 649 928 1017 776 702 846 971 538 285 Yds 1267 971 1017 928 846 901 861 649 | 15 2 6 3 9 3 3 5 2 0 TD 15 5 3 6 3 8 5 2 | 78 43 72 75 31 68 79 53 53 38 Long 78 53 75 72 79 59 72 43 | 105.58 64.90 71.38 72.64 64.67 58.50 70.50 74.69 48.91 25.91 16.18 14.13 13.65 15.11 19.17 16.88 12.25 | 5.6 5.3 5.2 5.1 5.0 4.9 4.7 4.6 4.4 4.4 105.6 74.7 72.6 71.4 70.5 69.3 66.2 64.9 | Jack Podl Will Reich Chase Mc Quinshor Harrison I Jalin Hyat Devon Ac Jonathan Jabari Sm Cam Little SCORING (KI Jack Podl Will Reich Chase Mc Harrison I Jonathan Sonathan | esny hard Grath h Judkins Mevis tt chane Cruz hall esny hard Grath Mevis Cruz e halek arlson | UGA ALA UT OM MIZ UT TAM OM UT ARK UGA ALA UT MIZ OM ARK UF AU | 15 13 13 13 12 10 13 13 13 13 13 13 13 13 13 9 | 0 0 17 0 15 12 0 15 0 73 64- 70- 33- 48- 50- 42 22- | 26 22 0 16 2 0 22 2 0 0 15 4 0 13 9 Ts Ts Ts Ts Ts Ts Ts Ts Ts Ts Ts Ts Ts Ts Ts Ts Ts Ts Ts Ts Ts Ts Ts Ts Ts Ts Ts Ts Ts Ts Ts Ts Ts Ts Ts Ts Ts Ts Ts Ts Ts Ts Ts Ts Ts Ts Ts Ts Ts Ts Ts Ts Ts Ts Ts Ts Ts Ts Ts Ts Ts Ts Ts Ts Ts Ts Ts Ts Ts Ts Ts Ts Ts Ts Ts Ts Ts Ts Ts Ts Ts Ts Ts Ts Ts Ts Ts Ts Ts Ts Ts Ts Ts Ts Ts Ts Ts Ts Ts Ts Ts Ts Ts Ts Ts Ts Ts Ts Ts Ts Ts Ts Ts Ts Ts Ts Ts Ts Ts Ts Ts Ts Ts Ts Ts Ts Ts Ts Ts Ts Ts Ts Ts Ts Ts Ts Ts Ts Ts Ts Ts Ts Ts Ts Ts Ts Ts Ts Ts Ts Ts Ts Ts Ts Ts Ts Ts Ts Ts Ts Ts Ts Ts Ts Ts Ts Ts Ts Ts Ts Ts Ts Ts Ts Ts Ts Ts Ts Ts Ts Ts Ts Ts Ts Ts Ts Ts Ts Ts Ts Ts Ts Ts Ts Ts Ts Ts Ts Ts Ts Ts Ts Ts Ts Ts Ts Ts Ts Ts Ts Ts Ts Ts Ts Ts Ts Ts Ts Ts Ts Ts Ts Ts Ts Ts Ts Ts Ts Ts Ts Ts Ts Ts Ts Ts Ts Ts Ts Ts Ts Ts Ts Ts Ts Ts Ts Ts Ts Ts Ts Ts Ts Ts Ts Ts Ts Ts Ts Ts Ts Ts Ts Ts Ts Ts Ts Ts Ts Ts Ts Ts Ts Ts Ts Ts Ts Ts Ts Ts Ts Ts Ts Ts Ts Ts Ts Ts Ts Ts Ts Ts Ts Ts Ts Ts Ts Ts Ts Ts Ts Ts Ts Ts Ts Ts Ts Ts Ts Ts Ts Ts Ts Ts Ts Ts Ts Ts Ts Ts Ts Ts Ts Ts Ts Ts Ts Ts Ts Ts Ts Ts Ts Ts Ts |
| Jalin Hyatt Evan Steward Antwane Wells Jr. Malik Nabers Will Sheppard Jadon Haselwood Dominic Lovett Malik Heah Kayshon Boutte Dillon Johnson RECEIVING Jalin Hyatt Malik Heath Malik Heath Malik Nabers Antwane Wells Jr. Dominic Lovett Matt Landers Jonathan Mingo Evan Stewart Will Sheppard | UT TAM USC LSU VU ARK MU OM LSU MS Team UT OM LSU SC MU ARK OM TAM VU | 12 10 13 14 12 12 12 13 11 11 11 G 12 13 14 13 12 13 13 10 12 | 67 53 68 72 60 59 56 60 48 48 Rec 67 60 72 68 56 47 51 53 60 | 1267 649 928 1017 776 702 846 971 538 285 Yds 1267 971 1017 928 846 901 861 649 776 | 15 2 6 3 9 3 5 2 0 TD 15 5 3 6 3 8 5 2 9 | 78 43 72 75 31 68 79 53 53 38 Long 78 53 75 72 79 59 72 43 31 | 105.58 64.90 71.38 72.64 64.67 58.50 70.50 74.69 48.91 25.91 16.18 14.13 13.65 15.11 19.17 16.88 12.25 12.93 | 5.6 5.3 5.2 5.1 5.0 4.9 4.7 4.6 4.4 4.4 105.6 74.7 72.6 71.4 70.5 69.3 66.2 64.9 64.7 | Jack Podl Will Reich Chase Mc Quinshor Harrison I Jalin Hyat Devon Ac Jonathan Jabari Sm Cam Little SCORING (KI Jack Podl Will Reich Chase Mc Harrison I Jonathan Sonathan Cam Little Cam Little Chase Mc Harrison I Jonathan Cam Little Adam Mil Anders Cam Randy Bo | esny hard Grath h Judkins Mevis tt chane Cruz hall esny hard cGrath Mevis cGrath Mevis cruz e halek arlson ond | UGA ALA UT OM MIZ UT TAM OM UT ARK UGA ALA UT MIZ OM ARK UF AU TAM | 15 13 13 13 12 10 13 13 13 13 15 13 13 13 13 13 13 | 0 0 17 0 15 12 0 15 0 73- 64- 70- 33- 48- 50- 42- 22- 25- | 26 22 0 16 2 0 22 2 0 0 15 4 0 13 9 Ts Ts Ts Ts Ts Ts Ts Ts Ts Ts Ts Ts Ts Ts Ts Ts Ts Ts Ts Ts Ts Ts Ts Ts Ts Ts Ts Ts Ts Ts Ts Ts Ts Ts Ts Ts Ts Ts Ts Ts Ts Ts Ts Ts Ts Ts Ts Ts Ts Ts Ts Ts Ts Ts Ts Ts Ts Ts Ts Ts Ts Ts Ts Ts Ts Ts Ts Ts Ts Ts Ts Ts Ts Ts Ts Ts Ts Ts Ts Ts Ts Ts Ts Ts Ts Ts Ts Ts Ts Ts Ts Ts Ts Ts Ts Ts Ts Ts Ts Ts Ts Ts Ts Ts Ts Ts Ts Ts Ts Ts Ts Ts Ts Ts Ts Ts Ts Ts Ts Ts Ts Ts Ts Ts Ts Ts Ts Ts Ts Ts Ts Ts Ts Ts Ts Ts Ts Ts Ts Ts Ts Ts Ts Ts Ts Ts Ts Ts Ts Ts Ts Ts Ts Ts Ts Ts Ts Ts Ts Ts Ts Ts Ts Ts Ts Ts Ts Ts Ts Ts Ts Ts Ts Ts Ts Ts Ts Ts Ts Ts Ts Ts Ts Ts Ts Ts Ts Ts Ts Ts Ts Ts Ts Ts Ts Ts Ts Ts Ts Ts Ts Ts Ts Ts Ts Ts Ts Ts Ts Ts Ts Ts Ts Ts Ts Ts Ts Ts Ts Ts Ts Ts Ts Ts Ts Ts Ts Ts Ts Ts Ts Ts Ts Ts Ts Ts Ts Ts Ts Ts Ts Ts Ts Ts Ts Ts Ts Ts Ts Ts Ts Ts Ts Ts Ts Ts Ts Ts Ts Ts Ts Ts Ts Ts Ts Ts Ts Ts Ts Ts Ts Ts Ts Ts Ts Ts Ts Ts Ts Ts Ts Ts Ts Ts Ts Ts Ts Ts Ts Ts Ts Ts Ts Ts Ts Ts Ts Ts Ts Ts Ts Ts Ts Ts Ts Ts Ts Ts Ts Ts Ts Ts Ts Ts Ts Ts Ts Ts Ts Ts Ts Ts Ts Ts Ts Ts Ts Ts Ts Ts Ts Ts Ts Ts |
| Jalin Hyatt Evan Steward Antwane Wells Jr. Malik Nabers Will Sheppard Jadon Haselwood Dominic Lovett Malik Heah Kayshon Boutte Dillon Johnson RECEIVING Jalin Hyatt Malik Heath Malik Heath Malik Heath Malik Nabers Antwane Wells Jr. Dominic Lovett Matt Landers Jonathan Mingo Evan Stewart | UT TAM USC LSU VU ARK MU OM LSU MS Team UT OM LSU SC MU ARK OM TAM | 12 10 13 14 12 12 12 13 11 11 G 12 13 14 13 12 13 13 10 | 67 53 68 72 60 59 56 60 48 48 Rec 67 60 72 68 56 47 51 53 | 1267 649 928 1017 776 702 846 971 538 285 Yds 1267 971 1017 928 846 901 861 649 | 15 2 6 3 9 3 3 5 2 0 TD 15 5 3 6 3 8 5 2 | 78 43 72 75 31 68 79 53 53 38 Long 78 53 75 72 79 59 72 43 | 105.58 64.90 71.38 72.64 64.67 58.50 70.50 74.69 48.91 25.91 16.18 14.13 13.65 15.11 19.17 16.88 12.25 | 5.6 5.3 5.2 5.1 5.0 4.9 4.7 4.6 4.4 4.4 105.6 74.7 72.6 71.4 70.5 69.3 66.2 64.9 | Jack Podl Will Reich Chase Mc Quinshor Harrison I Jalin Hyat Devon Ac Jonathan Jabari Sm Cam Little SCORING (KI Jack Podl Will Reich Chase Mc Harrison I Jonathan Sonathan | esny hard Grath h Judkins Mevis tt chane Cruz hall esny hard cGrath Mevis cGrath Mevis cruz e halek arlson ond | UGA ALA UT OM MIZ UT TAM OM UT ARK UGA ALA UT MIZ OM ARK UF AU | 15 13 13 13 12 10 13 13 13 13 13 13 13 13 13 9 | 0 0 17 0 15 12 0 15 0 73 64- 70- 33- 48- 50- 42 22- | 26 22 0 16 2 0 22 2 0 0 15 4 0 13 9 Ts Ts Ts Ts Ts Ts Ts Ts Ts Ts Ts Ts Ts Ts Ts Ts Ts Ts Ts Ts Ts Ts Ts Ts Ts Ts Ts Ts Ts Ts Ts Ts Ts Ts Ts Ts Ts Ts Ts Ts Ts Ts Ts Ts Ts Ts Ts Ts Ts Ts Ts Ts Ts Ts Ts Ts Ts Ts Ts Ts Ts Ts Ts Ts Ts Ts Ts Ts Ts Ts Ts Ts Ts Ts Ts Ts Ts Ts Ts Ts Ts Ts Ts Ts Ts Ts Ts Ts Ts Ts Ts Ts Ts Ts Ts Ts Ts Ts Ts Ts Ts Ts Ts Ts Ts Ts Ts Ts Ts Ts Ts Ts Ts Ts Ts Ts Ts Ts Ts Ts Ts Ts Ts Ts Ts Ts Ts Ts Ts Ts Ts Ts Ts Ts Ts Ts Ts Ts Ts Ts Ts Ts Ts Ts Ts Ts Ts Ts Ts Ts Ts Ts Ts Ts Ts Ts Ts Ts Ts Ts Ts Ts Ts Ts Ts Ts Ts Ts Ts Ts Ts Ts Ts Ts Ts Ts Ts Ts Ts Ts Ts Ts Ts Ts Ts Ts Ts Ts Ts Ts Ts Ts Ts Ts Ts Ts Ts Ts Ts Ts Ts Ts Ts Ts Ts Ts Ts Ts Ts Ts Ts Ts Ts Ts Ts Ts Ts Ts Ts Ts Ts Ts Ts Ts Ts Ts Ts Ts Ts Ts Ts Ts Ts Ts Ts Ts Ts Ts Ts Ts Ts Ts Ts Ts Ts Ts Ts Ts Ts Ts Ts Ts Ts Ts Ts Ts Ts Ts Ts Ts Ts Ts Ts Ts Ts Ts Ts Ts Ts Ts Ts Ts Ts Ts Ts Ts Ts Ts Ts Ts Ts Ts Ts Ts Ts Ts Ts Ts Ts Ts Ts Ts Ts Ts Ts Ts Ts Ts Ts Ts Ts Ts Ts Ts Ts Ts Ts Ts Ts Ts Ts Ts Ts Ts Ts Ts Ts Ts Ts Ts Ts Ts Ts Ts Ts Ts Ts Ts Ts Ts Ts Ts Ts Ts |
| Jalin Hyatt Evan Steward Antwane Wells Jr. Malik Nabers Will Sheppard Jadon Haselwood Dominic Lovett Malik Heah Kayshon Boutte Dillon Johnson RECEIVING Jalin Hyatt Malik Heath Malik Heath Malik Nabers Antwane Wells Jr. Dominic Lovett Matik Nabers Antwane Wells Jr. Dominic Lovett Matt Landers Jonathan Mingo Evan Stewart Will Sheppard Brock Bowers | UT TAM USC LSU VU ARK MU OM LSU MS Team UT OM LSU SC MU ARK OM TAM VU UGA | 12 10 13 14 12 12 12 13 11 11 11 G 12 13 14 13 12 13 13 10 12 15 | 67 53 68 72 60 59 56 60 48 48 Rec 67 60 72 68 56 47 51 53 60 63 | 1267 649 928 1017 776 702 846 971 538 285 Yds 1267 971 1017 928 846 901 861 649 776 942 | 15 2 6 3 9 3 5 2 0 TD 15 5 3 6 3 8 5 2 9 7 | 78 43 72 75 31 68 79 53 53 38 Long 78 53 75 72 79 59 72 43 31 78 | 105.58 64.90 71.38 72.64 64.67 58.50 70.50 74.69 48.91 25.91 16.18 14.13 13.65 15.11 19.17 16.88 12.25 12.93 14.95 | 5.6 5.3 5.2 5.1 5.0 4.9 4.7 4.6 4.4 4.4 105.6 74.7 72.6 71.4 70.5 69.3 66.2 64.9 64.7 62.8 | Jack Podl Will Reich Chase Mc Quinshor Harrison I Jalin Hyat Devon Ac Jonathan Jabari Sm Cam Little SCORING (KI Jack Podl Will Reich Chase Mc Harrison I Sonathan Cam Little Chase Mc Harrison I Consultation Consultation Cam Little | esny hard Grath h Judkins Mevis tt chane Cruz hall e CK) esny hard cGrath Mevis Cruz e halek arlson ond folo | UGA ALA UT OM MIZ UT TAM OM UT ARK UGA ALA UT MIZ OM ARK UF AU TAM UK | 15 13 13 13 12 10 13 13 13 13 13 13 13 13 13 13 13 13 13 | 0 0 17 0 15 12 0 15 0 73- 64- 70- 33- 48- 50- 42- 22- 22- 25- 25- | 26 22 0 16 2 0 22 2 0 0 15 4 0 13 2 74 2 64 2 77 1 33 2 49 1 50 1 43 1 22 1 25 1 27 1 |
| Jalin Hyatt Evan Steward Antwane Wells Jr. Malik Nabers Will Sheppard Jadon Haselwood Dominic Lovett Malik Heah Kayshon Boutte Dillon Johnson RECEIVING Jalin Hyatt Malik Heath Malik Heath Malik Nabers Antwane Wells Jr. Dominic Lovett Mati Kabers Antwane Wells Jr. Dominic Lovett Matt Landers Jonathan Mingo Evan Stewart Will Sheppard Brock Bowers | UT TAM USC LSU VU ARK MU OM LSU MS Team UT OM LSU SC MU ARK OM TAM VU UGA Team | 12 10 13 14 12 12 12 13 11 11 11 G 12 13 13 12 13 13 10 12 15 G | 67 53 68 72 60 59 56 60 48 48 48 Rec 67 60 72 68 56 47 51 53 60 63 Rush | 1267 649 928 1017 776 702 846 971 538 285 Yds 1267 971 1017 928 846 901 861 649 776 942 Rcv | 15 2 6 3 9 3 5 2 0 TD 15 5 3 6 3 8 5 2 9 7 PR | 78 43 72 75 31 68 79 53 53 38 Long 53 75 72 79 59 72 43 31 78 KR | 105.58 64.90 71.38 72.64 64.67 58.50 70.50 74.69 48.91 25.91 6.18 14.13 13.65 15.11 19.17 16.88 12.25 12.93 14.95 Yds | 5.6 5.3 5.2 5.1 5.0 4.9 4.7 4.6 4.4 4.4 4.4 Yds/G 70.5 69.3 66.2 64.9 64.7 62.8 Avg/G | Jack Podl Will Reich Chase Mod Quinshor Harrison I Jalin Hyat Devon Ac Jonathan Jabari Sm Cam Little SCORING (KI Jack Podl Will Reich Chase Mod Harrison I Sonathan Cons Little Chase Mod Harrison I Cons Little Cons Little Adam Mil Anders Ca Randy Bo Matt Ruff | esny hard Grath h Judkins Mevis tt chane Cruz hall e CK) esny hard Cruz e halek arlson ond colo | UGA ALA UT OM MIZ UT TAM OM UT ARK UGA ALA UT MIZ OM ARK UF AU TAM UK TEAM | 15 13 13 13 12 10 13 13 13 13 13 13 13 13 13 13 13 13 13 | 0 0 17 0 15 12 0 15 0 PA 73- 64- 70- 33- 42- 22- 22- 22- 25- FG | 26 2 22 0 16 2 0 22 2 0 0 15 4 0 13 2 74 2 64 2 77 1 50 1 43 1 25 1 27 1 FGA |
| Jalin Hyatt Evan Steward Antwane Wells Jr. Malik Nabers Will Sheppard Jadon Haselwood Dominic Lovett Malik Heah Kayshon Boutte Dillon Johnson RECEIVING Jalin Hyatt Malik Heath Malik Heath Malik Nabers Antwane Wells Jr. Dominic Lovett Matik Nabers Antwane Wells Jr. Dominic Lovett Matt Landers Jonathan Mingo Evan Stewart Will Sheppard Brock Bowers ALL PURPOSE Devon Achane | UT TAM USC LSU VU ARK MU OM LSU MS Team UT OM LSU SC MU ARK OM TAM VU UGA Team | 12 10 13 14 12 12 12 13 11 11 11 G 12 13 13 12 13 13 10 12 15 G 10 | 67 53 68 72 60 59 56 60 48 48 48 Rec 67 60 72 68 56 47 51 53 60 63 Rush 1102 | 1267 649 928 1017 776 702 846 971 538 285 Yds 1267 971 1017 928 846 901 861 649 776 942 Rcv 196 | 15 2 6 3 9 3 5 2 0 TD 15 5 3 6 3 8 5 2 9 7 PR 0 | 78 43 72 75 31 68 79 53 53 38 Long 53 75 72 79 59 72 43 31 78 KR 312 | 105.58 64.90 71.38 72.64 64.67 58.50 70.50 74.69 48.91 25.91 6.18 14.13 13.65 15.11 19.17 16.88 12.25 12.93 14.95 Yds 1610 | 5.6 5.3 5.2 5.1 5.0 4.9 4.7 4.6 4.4 4.4 4.4 Yds/G 70.5 69.3 66.2 64.9 64.7 62.8 Avg/G 161.0 | Jack Podl Will Reich Chase Mod Quinshor Harrison I Jalin Hyat Devon Ac Jonathan Jabari Sm Cam Little SCORING (KI Jack Podl Will Reich Chase Mod Harrison I Sonathan Sonathan Sonathan Gam Little Kandy Bo Matt Ruff FIELD GOALS Jack Podl | esny hard CGrath h Judkins Mevis tt chane Cruz hall e CK) esny hard CGrath Mevis CGrath Mevis CGrath Mevis CGrath halek arlson halek arlson folo | UGA ALA UT OM MIZ UT TAM OM UT ARK UT MIZ OM ARK UF AU TAM UK Team UGA | 15 13 13 13 12 10 13 13 13 13 13 13 13 13 13 13 13 13 13 | 0 0 17 0 15 12 0 15 0 PA 73- 64- 70- 33- 48- 50- 42- 22- 22- 25- 25- FG 26 | 26 22 0 16 22 0 0 22 2 0 0 15 4 0 15 4 0 13 2 74 2 64 2 72 1 33 2 49 1 50 1 43 1 22 1 25 1 27 1 FGA 31 |
| Jalin Hyatt Evan Steward Antwane Wells Jr. Malik Nabers Will Sheppard Jadon Haselwood Dominic Lovett Malik Heah Kayshon Boutte Dillon Johnson RECEIVING Jalin Hyatt Malik Heath Malik Nabers Antwane Wells Jr. Dominic Lovett Matt Landers Jonathan Mingo Evan Stewart Will Sheppard Brock Bowers ALL PURPOSE Devon Achane Jahmyr Gibbs | UT TAM USC LSU VU ARK MU OM LSU MS Team UT OM LSU SC MU ARK OM TAM VU UGA Team | 12 10 13 14 12 12 12 13 11 11 11 G 12 13 14 13 12 15 G 10 12 | 67 53 68 72 60 59 56 60 48 48 48 Rec 67 60 72 68 56 47 51 53 60 63 Rush 1102 926 | 1267 649 928 1017 776 702 846 971 538 285 Yds 1267 971 1017 928 846 901 861 649 776 942 Rcv 196 444 | 15 2 6 3 9 3 5 2 0 TD 15 5 3 6 3 8 5 2 9 7 PR 0 0 | 78 43 72 75 31 68 79 53 53 38 Long 78 53 75 72 79 59 72 43 31 78 KR 312 258 | 105.58 64.90 71.38 72.64 64.67 58.50 70.50 74.69 48.91 25.91 16.18 14.13 13.65 15.11 19.17 16.88 12.25 12.93 14.95 Yds 1610 1628 | 5.6 5.3 5.2 5.1 5.0 4.9 4.7 4.6 4.4 4.4 Yds/G 105.6 74.7 72.6 71.4 70.5 69.3 66.2 64.9 64.7 62.8 Avg/G 161.0 135.7 | Jack Podl Will Reich Chase Mod Quinshor Harrison I Jalin Hyat Devon Ac Jonathan Jabari Sm Cam Little SCORING (KI Jack Podl Will Reich Chase Mod Harrison I Sonathan Sonathan Sonathan Sonathan Adam Mii Anders Ca Randy Bo Matt Ruff FIELD GOALS Jack Podl Will Reich | esny hard CGrath h Judkins Mevis tt chane Cruz hall e CK) esny hard Cruz e halek arlson halek arlson ond colo | UGA ALA UT OM MIZ UT TAM OM UT ARK UT ARK UGA ALA | 15 13 13 13 12 10 13 13 13 13 13 13 13 13 13 13 13 13 13 | 0 0 17 0 15 12 0 15 0 PA 73- 64- 70- 33- 48- 50- 42- 22- 25- 25- FG 26 22 | 26 22 0 16 2 0 22 2 0 0 15 4 0 15 4 0 13 2 74 2 64 2 72 1 33 2 49 1 50 1 43 1 22 1 49 1 50 1 43 1 22 1 FGA 31 26 |
| Jalin Hyatt Evan Steward Antwane Wells Jr. Malik Nabers Will Sheppard Jadon Haselwood Dominic Lovett Malik Heah Kayshon Boutte Dillon Johnson RECEIVING Jalin Hyatt Malik Heath Malik Nabers Antwane Wells Jr. Dominic Lovett Malik Nabers Antwane Wells Jr. Dominic Lovett Mati Landers Jonathan Mingo Evan Stewart Will Sheppard Brock Bowers ALL PURPOSE Devon Achane Jahmyr Gibbs Raheim Sanders | UT TAM USC LSU VU ARK MU OM LSU SC MU ARK OM LSU SC MU ARK OM TAM VU UGA TEER TAM ALA ARK | 12 10 13 14 12 12 12 13 11 11 11 G 12 13 13 13 10 12 15 G 10 12 13 | 67 53 68 72 60 59 56 60 48 48 48 Rec 67 60 72 68 56 47 51 53 60 63 Rush 1102 926 1443 | 1267 649 928 1017 776 702 846 971 538 285 Yds 1267 971 1017 928 846 901 861 649 776 942 Rcv 196 444 271 | 15 2 6 3 9 3 5 2 0 TD 15 5 3 6 3 8 5 2 9 7 PR 0 0 0 0 0 0 0 0 0 0 0 0 0 | 78 43 72 75 31 68 79 53 53 78 53 75 72 79 59 72 43 31 78 KR 312 258 0 | 105.58 64.90 71.38 72.64 64.67 58.50 70.50 74.69 48.91 25.91 6.18 14.13 13.65 15.11 19.17 16.88 12.25 12.93 14.95 Yds 1610 1628 1714 | 5.6 5.3 5.2 5.1 5.0 4.9 4.7 4.6 4.4 4.4 Yds/G 105.6 74.7 72.6 71.4 70.5 69.3 66.2 64.9 64.7 62.8 Avg/G 161.0 135.7 131.9 | Jack Podl Will Reich Chase Mc Quinshor Harrison I Jalin Hyat Devon Ac Jonathan Jabari Sm Cam Little SCORING (KI Jack Podl Will Reich Chase Mc Harrison I Cam Little Chase Mc Harrison I Chase Mc Harrison I Cam Little Cam Little Chase Mc Harrison I Conathan Cam Little Anders Ca Randy Bo Matt Ruff FIELD GOALS Jack Podl Will Reich Jack Podl Will Reich Jack Podl Will Reich Harrison I | esny hard Grath h Judkins Mevis tt chane Cruz hall e CK) esny hard Cruz e halek arlson ond folo 5 esny hard cruz e halek arlson ond folo | UGA ALA UT OM MIZ UT TAM OM UT ARK UGA ALA UT MIZ OM ARK UF AU TAM UF AU TAM UF AU TAM UF AU TAM | 15 13 13 13 12 10 13 13 13 13 13 13 13 13 13 13 13 13 12 G 12 G 15 13 13 13 13 13 | 0 0 17 0 15 12 0 15 0 PA 73- 64- 70- 33- 48- 50- 42- 25- 25- 25- 25- FG 26 22 22 | 26 22 0 16 2 0 0 15 4 0 15 4 0 1 15 1 0 1 1 1 1 0 1 1 1 1 0 1 1 1 1 1 1 1 1 1 1 1 1 1 1 1 1 1 1 1 |
| Jalin Hyatt Evan Steward Antwane Wells Jr. Malik Nabers Will Sheppard Jadon Haselwood Dominic Lovett Malik Heah Kayshon Boutte Dillon Johnson RECEIVING Jalin Hyatt Malik Heath Malik Nabers Antwane Wells Jr. Dominic Lovett Malik Nabers Antwane Wells Jr. Dominic Lovett Mati Landers Jonathan Mingo Evan Stewart Will Sheppard Brock Bowers ALL PURPOSE Devon Achane Jahmyr Gibbs Raheim Sanders Quinshon Judkins | UT TAM USC LSU VU ARK MU OM LSU SC MU ARK OM TAM VU UGA Team TAM ALA ARK OM | 12 10 13 14 12 12 12 13 11 11 11 G 12 13 13 13 10 12 15 G 10 12 13 13 13 | 67 53 68 72 60 59 56 60 48 48 48 Rec 67 60 72 68 56 47 51 53 60 63 Rush 1102 926 1443 1567 | 1267 649 928 1017 776 702 846 971 538 285 Yds 1267 971 1017 928 846 901 861 649 776 942 Rcv 196 444 271 132 | 15 2 6 3 9 3 5 2 0 TD 15 5 3 6 3 8 5 2 9 7 PR 0 0 0 0 0 0 0 0 0 0 0 0 0 | 78 43 72 75 31 68 79 53 53 78 53 75 72 79 59 72 43 31 78 KR 312 258 0 0 | 105.58 64.90 71.38 72.64 64.67 58.50 70.50 74.69 48.91 25.91 6.18 14.13 13.65 15.11 19.17 16.88 12.25 12.93 14.95 Yds 1610 1628 1714 1699 | 5.6 5.3 5.2 5.1 5.0 4.9 4.7 4.6 4.4 4.4 Yds/G 105.6 74.7 72.6 71.4 70.5 69.3 66.2 64.9 64.7 62.8 Avg/G 161.0 135.7 131.9 130.7 | Jack Podl Will Reich Chase Mc Quinshor Harrison I Jalin Hyat Devon Ac Jonathan Jabari Sm Cam Little SCORING (KI Jack Podl Will Reich Chase Mc Harrison I Chase Mc Harrison I Chase Mc Harrison I Cam Little Cam Little Cam Little Chase Mc Harrison I Conathan Cam Little Anders G Randy Bo Matt Ruff FIELD GOALS Jack Podl Will Reich Jack Podl Will Reich Jack Podl Will Reich Jack Podl Will Reich Harrison I Anders G | esny hard Grath h Judkins Mevis tt chane Cruz hall e CK) esny hard Cruz e halek arlson ond olo 5 esny hard Solo | UGA ALA UT OM MIZ UT TAM OM UT ARK UGA ALA UT MIZ OM ARK UF AU TAM UF AU TAM UF AU TAM UF AU TAM ALA UT MIZ OM ALA UT OM OM UT TAM OM ALA UT MIZ OM ALA UT TAM OM ALA UT TAM OM ALA UT TAM OM ALA UT TAM OM ALA UT TAM OM ALA UT TAM UT TAM OM ALA UT TAM UT TAM OM ALA UT TAM UT TAM UT TAM UT TAM OM ALA UT TAM UTAM U | 15 13 13 13 12 10 13 13 13 13 13 13 13 13 13 13 13 13 12 G 15 13 13 12 G 15 13 13 13 13 13 9 10 | 0 0 17 0 15 12 0 15 0 PA 73- 64- 70- 33- 48- 50- 42- 25- 25- 25- FG 26 22 22 12 | 26 22 0 16 2 0 0 22 2 0 0 13 2 74 2 64 2 72 1 33 2 49 1 50 1 43 1 22 1 22 1 25 1 27 1 FGA 31 26 28 17 |
| Jalin Hyatt Evan Steward Antwane Wells Jr. Malik Nabers Will Sheppard Jadon Haselwood Dominic Lovett Malik Heah Kayshon Boutte Dillon Johnson RECEIVING Jalin Hyatt Malik Heath Malik Nabers Antwane Wells Jr. Dominic Lovett Malik Nabers Antwane Wells Jr. Dominic Lovett Mati Landers Jonathan Mingo Evan Stewart Will Sheppard Brock Bowers ALL PURPOSE Devon Achane Jahmyr Gibbs Raheim Sanders Quinshon Judkins | UT TAM USC LSU VU ARK MU OM LSU SC MU ARK OM TAM VU UGA | 12 10 13 14 12 12 12 13 11 11 11 G 12 13 13 13 10 12 15 G 10 12 13 13 15 | 67 53 68 72 60 59 56 60 48 48 48 Rec 67 60 72 68 56 47 51 53 60 63 Rush 1102 926 1443 1567 829 | 1267 649 928 1017 776 702 846 971 538 285 Yds 1267 971 1017 928 846 901 861 649 776 942 Rcv 196 444 271 132 505 | 15 2 6 3 9 3 5 2 0 TD 15 5 3 6 3 8 5 2 9 7 PR 0 0 0 0 0 0 0 0 0 0 0 0 0 | 78 43 72 75 31 68 79 53 53 78 53 75 72 79 59 72 43 31 78 KR 312 258 0 0 0 | 105.58 64.90 71.38 72.64 64.67 58.50 70.50 74.69 48.91 25.91 64.8 14.13 13.65 15.11 19.17 16.88 12.25 12.93 14.95 Yds 1610 1628 1714 1699 1334 | 5.6 5.3 5.2 5.1 5.0 4.9 4.7 4.6 4.4 4.4 Yds/G 105.6 74.7 72.6 71.4 70.5 69.3 66.2 64.9 64.7 62.8 Avg/G 161.0 135.7 131.9 130.7 88.9 | Jack Podl Will Reich Chase Mc Quinshor Harrison I Jalin Hyat Devon Ac Jonathan Jabari Sm Cam Little SCORING (KI Jack Podl Will Reich Chase Mc Harrison I Cam Little Coroll Reich Chase Mc Harrison I Cam Little Cam Little Cam Little Chase Mc Harrison I Cam Little Jonathan Cam Little Anders Ca Randy Bo Matt Ruff FIELD GOALS Will Reich Harrison I Anders Ca Will Reich Harrison I Anders Ca | esny hard Grath h Judkins Mevis tt hane Cruz hall e CK) esny hard Grath Mevis Cruz e halek arlson ond folo 5 esny hard Solo 5 esny hard colo 5 esny hard colo | UGA ALA UT OM MIZ UT TAM OM UT ARK UGA ALA UT MIZ OM ARK UF AU TAM UK Team UGA ALA UK | 15 13 13 13 13 13 13 13 13 13 13 13 13 13 | 0 0 17 0 15 12 0 15 0 PA 73- 64- 70- 33- 48- 50- 42- 25- 25- 25- FG 26 22 22 12 16 | 26 22 0 16 2 0 22 2 0 0 15 4 0 13 2 74 2 64 2 72 1 33 2 49 1 50 1 43 1 22 1 25 1 27 1 FGA 31 26 28 17 24 |
| Jalin Hyatt Evan Steward Antwane Wells Jr. Malik Nabers Will Sheppard Jadon Haselwood Dominic Lovett Malik Heah Kayshon Boutte Dillon Johnson RECEIVING Jalin Hyatt Malik Heath Malik Nabers Malik Nabers Antwane Wells Jr. Dominic Lovett Malik Nabers Antwane Wells Jr. Dominic Lovett Matt Landers Jonathan Mingo Evan Stewart Will Sheppard Brock Bowers ALL PURPOSE Quinshon Judkins Kenny McIntosh Jalin Hyatt | UT TAM USC LSU VU ARK MU OM LSU MU ARK OM TAM VU UGA TEeam TAM ALA ARK OM UGA UT | 12 10 13 14 12 12 12 13 11 11 11 G 12 13 13 13 10 12 15 G 10 12 13 13 15 12 | 67 53 68 72 60 59 56 60 48 48 48 Rec 67 60 72 68 56 47 51 53 60 63 Rush 1102 926 1443 1567 829 0 | 1267 649 928 1017 776 702 846 971 538 285 Yds 1267 971 1017 928 846 901 861 649 776 942 Rcv 196 444 271 132 505 1267 | 15 2 6 3 9 3 5 2 0 TD 15 5 3 6 3 8 5 2 9 7 PR 0 0 0 0 0 0 0 0 0 0 0 0 0 | 78 43 72 75 31 68 79 53 53 75 72 79 59 72 43 31 78 KR 312 258 0 0 0 0 0 | 105.58 64.90 71.38 72.64 64.67 58.50 70.50 74.69 48.91 25.91 6.18 14.13 13.65 15.11 19.17 16.88 12.25 12.93 14.95 Yds 1610 1628 1714 1699 1334 1267 | 5.6 5.3 5.2 5.1 5.0 4.9 4.7 4.6 4.4 4.4 Yds/G 105.6 74.7 72.6 71.4 70.5 69.3 66.2 64.9 64.7 62.8 Avg/G 161.0 135.7 131.9 130.7 88.9 105.6 | Jack Podl Will Reich Chase Mc Quinshor Harrison I Jalin Hyat Devon Ac Jonathan Jabari Sm Cam Little SCORING (KI Jack Podl Will Reich Chase Mc Harrison I Cam Little Chase Mc Harrison I Coan Little Chase Mc Harrison I Cam Little Chase Mc Harrison I Coan Little Sonathan Cam Little Anders Ca Randy Bo Matt Ruff Jack Podl Will Reich Anders Ca Matt Ruff Anders Ca Matt Ruff Anders Ca Matt Ruff Anders Ca Matt Ruff | esny hard Grath h Judkins Mevis tt hane Cruz hall esny hard Grath Mevis Cruz e halek arlson hd olo s esny hard folo | UGA ALA UT OM MIZ UT TAM OM UT ARK UGA ALA UT MIZ OM ARK UF AU TAM UK TAM UK TAM | 15 13 13 13 13 13 13 13 13 13 13 13 13 13 | 0 0 17 0 15 12 0 15 0 73- 64- 70- 33- 48- 50- 42- 25- 25- 25- FG 26 22 22 12 16 13 | 26 22 0 16 2 0 0 22 3 0 0 15 4 0 13 4 74 2 64 2 72 1 33 2 49 1 50 1 43 1 22 1 22 1 22 1 24 1 27 1 FGA 31 26 28 17 24 17 24 17 |
| Jalin Hyatt Evan Steward Antwane Wells Jr. Malik Nabers Will Sheppard Jadon Haselwood Dominic Lovett Malik Heah Kayshon Boutte Dillon Johnson RECEIVING Jalin Hyatt Malik Heath Malik Nabers Malik Heath Malik Heath Malik Nabers Antwane Wells Jr. Dominic Lovett Mati Landers Jonathan Mingo Evan Stewart Will Sheppard Brock Bowers ALL PURPOSE Quinshon Judkins Kenny McIntosh Jalin Hyatt Kenny McIntosh | UT TAM USC LSU VU ARK MU OM LSU MU ARK OM TAM VU UGA TEam TAM ALA ARK OM UGA UT VU | $\begin{array}{c} 12\\ 10\\ 13\\ 14\\ 12\\ 12\\ 12\\ 12\\ 13\\ 11\\ 11\\ \end{array}$ | 67 53 68 72 60 59 56 60 48 48 48 Rec 67 60 72 68 56 47 51 53 60 63 Rush 1102 926 1443 1567 829 0 1042 | 1267 649 928 1017 776 702 846 971 538 285 Yds 1267 971 1017 928 846 901 861 649 776 942 Rcv 196 444 271 132 505 1267 169 | 15 2 6 3 9 3 5 2 0 TD 15 5 3 6 3 8 5 2 9 7 PR 0 0 0 0 0 0 0 0 0 0 0 0 0 | 78 43 72 75 31 68 79 53 53 38 Long 78 53 75 72 79 59 72 43 31 78 KR 312 258 0 0 0 0 0 0 0 | 105.58 64.90 71.38 72.64 64.67 58.50 70.50 74.69 48.91 25.91 6.18 14.13 13.65 15.11 19.17 16.88 12.25 12.93 14.95 Yds 1610 1628 1714 1699 1334 1267 1211 | 5.6 5.3 5.2 5.1 5.0 4.9 4.7 4.6 4.4 4.4 70.5 69.3 66.2 64.9 64.7 62.8 Avg/G 161.0 135.7 131.9 130.7 88.9 105.6 100.9 | Jack Podl Will Reich Chase Mc Quinshor Harrison I Jalin Hyat Devon Ac Jonathan Jabari Sm Cam Little SCORING (KI Jack Podl Will Reich Chase Mc Harrison I Cam Little Com Little Chase Mc Harrison I Cam Little Cam Little Chase Mc Harrison I Anders Ca Randy Bo Matt Ruff Jack Podl Will Reich Anders Ca Matt Ruff Anders Ca Matt Ruff Anders Ca Matt Ruff Chase Mc Chase Mc | esny hard Grath h Judkins Mevis tt hane Cruz hall esny hard Grath Mevis cruz e halek arlson hd olo s esny hard solo s esny hard cruz e halek arlson hard solo s cruz e halek arlson hard colo s cruz e | UGA ALA UT OM MIZ UT TAM OM UT ARK UGA ALA UT MIZ OM ARK UF AU TAM UK TAM UK TAM UK TAM UT | 15 13 13 13 13 13 13 13 13 13 13 13 13 13 | 0 0 17 0 15 12 0 15 0 PA 73- 64- 70- 33- 48- 50- 42- 25- 25- FG 22 12 16 13 16 | 26 22 0 16 2 0 0 15 4 0 1 13 2 74 2 64 2 72 1 33 2 49 1 50 1 43 1 22 1 22 1 25 1 26 2 8 17 26 28 17 26 28 17 20 24 17 20 |
| Jalin Hyatt Evan Steward Antwane Wells Jr. Malik Nabers Will Sheppard Jadon Haselwood Dominic Lovett Malik Heah Kayshon Boutte Dillon Johnson RECEIVING Jalin Hyatt Malik Heath Malik Heath Malik Nabers Antwane Wells Jr. Dominic Lovett Malik Heath Malik Nabers Antwane Wells Jr. Dominic Lovett Matt Landers Jonathan Mingo Evan Stewart Will Sheppard Brock Bowers ALL PURPOSE Devon Achane Jahmyr Gibbs Raheim Sanders Quinshon Judkins Kenny McIntosh Jalin Hyatt Ray Davis Trevor Etienne | UT TAM USC LSU VU ARK MU OM LSU MU ARK OM TAM VU UGA TEAM TAM ALA ARK OM UGA UT VU UF | $\begin{array}{c} 12\\ 10\\ 13\\ 14\\ 12\\ 12\\ 12\\ 12\\ 13\\ 11\\ 11\\ 11\\ \mathbf{G}\\ 12\\ 13\\ 13\\ 13\\ 13\\ 13\\ 13\\ 13\\ 13\\ 13\\ 15\\ 15\\ 12\\ 13\\ 15\\ 12\\ 12\\ 13\\ 15\\ 12\\ 12\\ 13\\ 15\\ 12\\ 12\\ 13\\ 13\\ 15\\ 12\\ 12\\ 13\\ 15\\ 12\\ 13\\ 13\\ 15\\ 12\\ 12\\ 13\\ 15\\ 12\\ 12\\ 13\\ 13\\ 15\\ 12\\ 12\\ 13\\ 13\\ 15\\ 12\\ 12\\ 13\\ 15\\ 12\\ 12\\ 13\\ 15\\ 15\\ 12\\ 12\\ 13\\ 15\\ 15\\ 12\\ 13\\ 15\\ 15\\ 12\\ 13\\ 15\\ 15\\ 12\\ 13\\ 15\\ 15\\ 12\\ 13\\ 15\\ 15\\ 12\\ 12\\ 13\\ 15\\ 15\\ 12\\ 12\\ 13\\ 15\\ 15\\ 12\\ 13\\ 15\\ 15\\ 12\\ 13\\ 15\\ 15\\ 12\\ 13\\ 15\\ 15\\ 12\\ 13\\ 15\\ 15\\ 12\\ 13\\ 15\\ 15\\ 12\\ 13\\ 15\\ 15\\ 12\\ 13\\ 15\\ 15\\ 12\\ 13\\ 15\\ 15\\ 12\\ 13\\ 15\\ 15\\ 12\\ 13\\ 15\\ 15\\ 12\\ 13\\ 15\\ 15\\ 12\\ 13\\ 15\\ 15\\ 12\\ 13\\ 13\\ 15\\ 15\\ 12\\ 13\\ 15\\ 15\\ 12\\ 13\\ 15\\ 15\\ 12\\ 13\\ 13\\ 15\\ 15\\ 12\\ 13\\ 13\\ 15\\ 15\\ 12\\ 13\\ 15\\ 15\\ 12\\ 13\\ 13\\ 15\\ 15\\ 12\\ 13\\ 15\\ 15\\ 12\\ 13\\ 13\\ 15\\ 15\\ 12\\ 13\\ 13\\ 15\\ 12\\ 13\\ 13\\ 15\\ 12\\ 12\\ 13\\ 13\\ 15\\ 12\\ 12\\ 13\\ 13\\ 15\\ 12\\ 12\\ 13\\ 13\\ 15\\ 12\\ 12\\ 13\\ 13\\ 15\\ 12\\ 12\\ 13\\ 13\\ 15\\ 12\\ 12\\ 13\\ 13\\ 15\\ 12\\ 12\\ 13\\ 13\\ 15\\ 12\\ 12\\ 13\\ 13\\ 15\\ 12\\ 12\\ 13\\ 13\\ 15\\ 12\\ 13\\ 13\\ 15\\ 12\\ 13\\ 13\\ 15\\ 12\\ 13\\ 13\\ 15\\ 12\\ 13\\ 13\\ 15\\ 12\\ 13\\ 13\\ 15\\ 12\\ 13\\ 13\\ 15\\ 12\\ 13\\ 13\\ 15\\ 12\\ 12\\ 13\\ 13\\ 15\\ 12\\ 12\\ 13\\ 13\\ 15\\ 12\\ 12\\ 13\\ 13\\ 15\\ 12\\ 13\\ 13\\ 15\\ 12\\ 13\\ 13\\ 15\\ 12\\ 13\\ 13\\ 12\\ 12\\ 13\\ 13\\ 12\\ 12\\ 13\\ 12\\ 12\\ 13\\ 12\\ 12\\ 13\\ 12\\ 12\\ 12\\ 12\\ 12\\ 13\\ 12\\ 12\\ 12\\ 12\\ 12\\ 12\\ 12\\ 12\\ 12\\ 12$ | 67 53 68 72 60 59 56 60 48 48 48 Rec 67 60 72 68 56 47 51 53 60 63 Rush 1102 926 1443 1567 829 0 1042 719 | 1267 649 928 1017 776 702 846 971 538 285 Yds 1267 971 1017 928 846 901 861 649 776 942 Rcv 1964 4271 132 505 1267 169 66 | 15 2 6 3 9 3 5 2 0 TD 15 5 3 6 3 8 5 2 9 7 PR 0 0 0 0 0 0 0 0 0 0 0 0 0 | 78 43 72 75 31 68 79 53 53 38 Long 78 53 75 72 79 59 72 43 31 78 KR 312 258 0 0 0 0 0 0 0 421 | 105.58 64.90 71.38 72.64 64.67 58.50 70.50 74.69 48.91 25.91 4.891 16.18 14.13 13.65 15.11 19.17 16.88 12.25 12.93 14.95 Yds 1610 1628 1714 1669 1334 1267 1211 1206 | 5.6 5.3 5.2 5.1 5.0 4.9 4.7 4.6 4.4 4.4 105.6 71.4 70.5 69.3 66.2 64.9 64.7 62.8 Avg/G 161.0 135.7 131.9 130.7 88.9 105.6 100.9 92.8 | Jack Podl Will Reich Chase Mc Quinshor Harrison I Jalin Hyat Devon Ac Jonathan Jabari Sm Cam Little SCORING (KI Jack Podl Will Reich Chase Mc Harrison I Cam Little Cam Little Chase Mc Harrison I Cam Little Cam Little Chase Mc Harrison I Anders Ca Randy Bo Matt Ruff FIELD GOALS Jack Podl Will Reich Anders Ca Matt Ruff Schase Mc Jonathan | esny hard Grath h Judkins Mevis tt hane Cruz hall e CK) esny hard Grath Mevis cruz e halek arlson hard olo 5 esny hard colo 5 esny hard colo 5 esny hard colo 5 esny hard colo 5 esny hard colo 5 esny hard colo 5 esny hard colo colo colo colo colo colo colo col | UGA ALA UT OM MIZ UT TAM OM UT ARK UGA ALA UT MIZ OM ARK UF AU TAM UK TEAM UK TAM UK TAM UK TAM UT OM | 15 13 13 13 13 13 13 13 13 13 13 13 13 13 | 0 0 17 0 15 12 0 15 0 PA 73- 64- 70- 33- 48- 50- 42- 25- 25- FG 26 22 12 16 13 16 15 12 15 15 15 15 15 15 15 15 15 15 | 26 22 16 0 22 0 0 15 4 74 22 74 26 42 72 1 33 22 74 27 1 33 22 1 27 1 50 1 43 1 22 1 27 1 33 22 1 27 1 27 1 33 22 1 27 1 33 22 1 27 1 33 22 1 33 22 1 2 1 2 1 33 2 1 2 1 2 1 2 1 3 2 1 2 1 3 3 2 1 1 3 2 1 1 3 2 1 1 3 2 1 1 3 2 1 1 3 2 1 1 3 2 1 1 3 2 1 1 3 2 1 1 3 2 1 1 2 1 1 2 1 1 2 1 1 3 2 1 1 2 1 1 2 1 1 2 1 1 2 1 1 2 1 1 2 1 1 2 1 1 2 1 2 1 2 1 1 2 1 2 1 1 2 2 1 2 2 1 2 1 2 1 2 1 2 1 2 1 2 1 2 1 2 2 1 2 2 1 2 2 1 2 2 1 2 1 2 2 1 2 1 2 1 2 2 1 2 2 1 2 2 1 2 2 2 1 2 2 1 2 2 1 2 1 2 2 1 2 2 1 2 2 1 2 2 2 1 2 2 2 1 2 2 2 2 2 1 2 1 2 2 1 2 1 2 1 2 1 2 2 2 1 2 1 2 1 2 1 2 1 2 1 2 1 2 1 2 1 2 1 2 1 2 1 2 1 2 1 2 1 1 1 2 1 1 1 1 1 1 1 1 1 1 1 1 1 |
| Jalin Hyatt Evan Steward Antwane Wells Jr. Malik Nabers Will Sheppard Jadon Haselwood Dominic Lovett Malik Heah Kayshon Boutte Dillon Johnson RECEIVING Jalin Hyatt Malik Heath Malik Heath Malik Heath Malik Nabers Antwane Wells Jr. Dominic Lovett Malik Nabers Antwane Wells Jr. Dominic Lovett Matt Landers Jonathan Mingo Evan Stewart Will Sheppard Brock Bowers ALL PURPOSE Devon Achane Jahmyr Gibbs Raheim Sanders Quinshon Judkinss Kenny McIntosh Jalin Hyatt Ray Davis Trevor Etienne Jarquez Hunter | UT TAM USC LSU VU ARK MU OM LSU MU ARK OM TAM VU UGA TAM ARK OM UGA UGA UT VU UF AU | $\begin{array}{c} 12\\ 10\\ 13\\ 14\\ 12\\ 12\\ 12\\ 12\\ 13\\ 11\\ 11\\ 11\\ \mathbf{G}\\ 12\\ 13\\ 13\\ 13\\ 10\\ 12\\ 15\\ \mathbf{G}\\ 10\\ 12\\ 15\\ \mathbf{G}\\ 10\\ 12\\ 13\\ 13\\ 15\\ 12\\ 13\\ 13\\ 15\\ 12\\ 12\\ 13\\ 12\\ 12\\ 13\\ 12\\ 12\\ 13\\ 12\\ 12\\ 13\\ 12\\ 12\\ 13\\ 12\\ 12\\ 13\\ 12\\ 12\\ 13\\ 12\\ 12\\ 13\\ 12\\ 12\\ 13\\ 12\\ 12\\ 13\\ 12\\ 12\\ 12\\ 13\\ 12\\ 12\\ 12\\ 13\\ 12\\ 12\\ 12\\ 12\\ 13\\ 12\\ 12\\ 12\\ 12\\ 12\\ 12\\ 12\\ 12\\ 12\\ 12$ | 67 53 68 72 60 59 56 60 48 48 48 Rec 67 60 72 68 56 47 51 53 60 63 Rush 1102 926 1443 1567 829 0 1042 719 668 | 1267 649 928 1017 776 702 846 971 538 285 Yds 1267 971 1017 928 846 901 861 649 776 942 Rcv 1964 4271 132 505 1267 169 66 224 | 15 2 6 3 9 3 5 2 0 TD 15 5 3 6 3 8 5 2 9 7 PR 0 0 0 0 0 0 0 0 0 0 0 0 0 | 78 43 72 75 31 68 79 53 53 38 Long 78 53 75 72 79 59 72 43 31 78 KR 312 258 0 0 0 0 0 0 421 302 | 105.58 64.90 71.38 72.64 64.67 58.50 70.50 74.69 48.91 25.91 Avg/C 18.91 16.18 14.13 13.65 15.11 19.17 16.88 12.25 12.93 14.95 Yds 1610 1628 1714 1669 1334 1206 1194 | 5.6 5.3 5.2 5.1 5.0 4.9 4.7 4.6 4.4 4.4 105.6 71.4 70.5 69.3 66.2 64.9 64.7 62.8 Avg/G 161.0 135.7 131.9 130.7 88.9 105.6 100.9 92.8 99.5 | Jack Podl Will Reich Chase Mc Quinshor Harrison I Jalin Hyat Devon Ac Jonathan Jabari Sm Cam Little SCORING (KI Jack Podl Will Reich Chase Mc Harrison I Chase Mc Harrison I Coan Little Sconthan Mil Anders Ca Randy Bo Matt Ruff FIELD GOALS Anders Ca Matt Ruff Randy Bo Chase Mc Jack Podl Will Reich Jack Podl Will Reich Harrison I Anders Ca Matt Ruff Randy Bo Chase Mc Jonathan Jonathan Mil | esny hard Grath h Judkins Mevis tt hane Cruz halk Gruz e halek arlson hard folo sesny hard folo | UGA ALA UT OM MIZ UT TAM OM UT ARK UGA ALA UT MIZ OM ARK UF AU TAM UK TEEAM UK TAM UK TAM UT OM UF | 15 13 13 13 13 13 13 13 13 13 13 13 13 13 | 0 0 17 0 15 12 0 15 0 73- 64- 70- 33- 48- 50- 42- 25- 25- FG 26 22 22 12 16 13 16 15 14 | 26 22 16 0 22 0 0 15 4 74 22 74 26 42 72 1 33 22 74 26 42 72 1 33 22 1 25 1 27 1 50 1 43 1 22 1 27 1 27 1 33 22 1 2 2 1 2 1 2 1 2 1 2 1 2 1 2 1 2 2 1 2 2 1 2 2 1 2 2 1 2 2 1 2 2 1 2 2 2 2 2 1 2 2 2 2 2 2 2 2 2 2 2 2 2 |
| Jalin Hyatt Evan Steward Antwane Wells Jr. Malik Nabers Will Sheppard Jadon Haselwood Dominic Lovett Malik Heah Kayshon Boutte Dillon Johnson RECEIVING Jalin Hyatt Malik Heath Malik Heath Malik Nabers Antwane Wells Jr. Dominic Lovett Malik Heath Malik Nabers Antwane Wells Jr. Dominic Lovett Matt Landers Jonathan Mingo Evan Stewart Will Sheppard Brock Bowers ALL PURPOSE Devon Achane Jahmyr Gibbs Raheim Sanders Quinshon Judkins Kenny McIntosh Jalin Hyatt Ray Davis Trevor Etienne | UT TAM USC LSU VU ARK MU OM LSU MU ARK OM TAM VU UGA TEAM TAM ALA ARK OM UGA UT VU UF | $\begin{array}{c} 12\\ 10\\ 13\\ 14\\ 12\\ 12\\ 12\\ 12\\ 13\\ 11\\ 11\\ 11\\ \mathbf{G}\\ 12\\ 13\\ 13\\ 13\\ 13\\ 13\\ 13\\ 13\\ 13\\ 13\\ 15\\ 15\\ 12\\ 13\\ 15\\ 12\\ 12\\ 13\\ 15\\ 12\\ 12\\ 13\\ 15\\ 12\\ 12\\ 13\\ 13\\ 15\\ 12\\ 12\\ 13\\ 15\\ 12\\ 13\\ 13\\ 15\\ 12\\ 12\\ 13\\ 15\\ 12\\ 12\\ 13\\ 13\\ 15\\ 12\\ 12\\ 13\\ 13\\ 15\\ 12\\ 12\\ 13\\ 15\\ 12\\ 12\\ 13\\ 15\\ 15\\ 12\\ 12\\ 13\\ 15\\ 15\\ 12\\ 13\\ 15\\ 15\\ 12\\ 13\\ 15\\ 15\\ 12\\ 13\\ 15\\ 15\\ 12\\ 13\\ 15\\ 15\\ 12\\ 12\\ 13\\ 15\\ 15\\ 12\\ 12\\ 13\\ 15\\ 15\\ 12\\ 13\\ 15\\ 15\\ 12\\ 13\\ 15\\ 15\\ 12\\ 13\\ 15\\ 15\\ 12\\ 13\\ 15\\ 15\\ 12\\ 13\\ 15\\ 15\\ 12\\ 13\\ 15\\ 15\\ 12\\ 13\\ 15\\ 15\\ 12\\ 13\\ 15\\ 15\\ 12\\ 13\\ 15\\ 15\\ 12\\ 13\\ 15\\ 15\\ 12\\ 13\\ 15\\ 15\\ 12\\ 13\\ 15\\ 15\\ 12\\ 13\\ 13\\ 15\\ 15\\ 12\\ 13\\ 15\\ 15\\ 12\\ 13\\ 15\\ 15\\ 12\\ 13\\ 13\\ 15\\ 15\\ 12\\ 13\\ 13\\ 15\\ 15\\ 12\\ 13\\ 15\\ 15\\ 12\\ 13\\ 13\\ 15\\ 15\\ 12\\ 13\\ 15\\ 15\\ 12\\ 13\\ 13\\ 15\\ 15\\ 12\\ 13\\ 13\\ 15\\ 12\\ 13\\ 13\\ 15\\ 12\\ 12\\ 13\\ 13\\ 15\\ 12\\ 12\\ 13\\ 13\\ 15\\ 12\\ 12\\ 13\\ 13\\ 15\\ 12\\ 12\\ 13\\ 13\\ 15\\ 12\\ 12\\ 13\\ 13\\ 15\\ 12\\ 12\\ 13\\ 13\\ 15\\ 12\\ 12\\ 13\\ 13\\ 15\\ 12\\ 12\\ 13\\ 13\\ 15\\ 12\\ 12\\ 13\\ 13\\ 15\\ 12\\ 13\\ 13\\ 15\\ 12\\ 13\\ 13\\ 15\\ 12\\ 13\\ 13\\ 15\\ 12\\ 13\\ 13\\ 15\\ 12\\ 13\\ 13\\ 15\\ 12\\ 13\\ 13\\ 15\\ 12\\ 13\\ 13\\ 15\\ 12\\ 12\\ 13\\ 13\\ 15\\ 12\\ 12\\ 13\\ 13\\ 15\\ 12\\ 12\\ 13\\ 13\\ 15\\ 12\\ 13\\ 13\\ 15\\ 12\\ 13\\ 13\\ 15\\ 12\\ 13\\ 13\\ 12\\ 12\\ 13\\ 13\\ 12\\ 12\\ 13\\ 12\\ 12\\ 13\\ 12\\ 12\\ 13\\ 12\\ 12\\ 12\\ 12\\ 12\\ 13\\ 12\\ 12\\ 12\\ 12\\ 12\\ 12\\ 12\\ 12\\ 12\\ 12$ | 67 53 68 72 60 59 56 60 48 48 48 Rec 67 60 72 68 56 47 51 53 60 63 Rush 1102 926 1443 1567 829 0 1042 719 | 1267 649 928 1017 776 702 846 971 538 285 Yds 1267 971 1017 928 846 901 861 649 776 942 Rcv 1964 4271 132 505 1267 169 66 | 15 2 6 3 9 3 5 2 0 TD 15 5 3 6 3 8 5 2 9 7 PR 0 0 0 0 0 0 0 0 0 0 0 0 0 | 78 43 72 75 31 68 79 53 53 38 Long 78 53 75 72 79 59 72 43 31 78 KR 312 258 0 0 0 0 0 0 0 421 | 105.58 64.90 71.38 72.64 64.67 58.50 70.50 74.69 48.91 25.91 4.891 16.18 14.13 13.65 15.11 19.17 16.88 12.25 12.93 14.95 Yds 1610 1628 1714 1669 1334 1267 1211 1206 | 5.6 5.3 5.2 5.1 5.0 4.9 4.7 4.6 4.4 4.4 105.6 71.4 70.5 69.3 66.2 64.9 64.7 62.8 Avg/G 161.0 135.7 131.9 130.7 88.9 105.6 100.9 92.8 | Jack Podl Will Reich Chase Mc Quinshor Harrison I Jalin Hyat Devon Ac Jonathan Jabari Sm Cam Little SCORING (KI Jack Podl Will Reich Chase Mc Harrison I Cam Little Cam Little Chase Mc Harrison I Cam Little Cam Little Chase Mc Harrison I Anders Ca Randy Bo Matt Ruff FIELD GOALS Jack Podl Will Reich Anders Ca Matt Ruff Schase Mc Jonathan | esny hard Grath h Judkins Mevis tt hane Cruz halk Gruz e halek arlson hard folo sesny hard folo | UGA ALA UT OM MIZ UT TAM OM UT ARK UGA ALA UT MIZ OM ARK UF AU TAM UK TEAM UK TAM UK TAM UK TAM UT OM | 15 13 13 13 13 13 13 13 13 13 13 13 13 13 | 0 0 17 0 15 12 0 15 0 PA 73- 64- 70- 33- 48- 50- 42- 25- 25- FG 26 22 12 16 13 16 15 12 15 15 15 15 15 15 15 15 15 15 | 26 22 0 16 22 0 0 22 2 0 0 15 4 0 13 2 74 22 64 22 72 1 33 2 49 1 50 1 43 1 22 1 25 1 27 1 FGA 31 26 28 17 24 17 20 17 |

SEC INDIVIDUAL LEADERS

TD

0

1

1

0

0

1

1

0

0

0

TD

1

1

1

1

0

0

0

0

0

0

Lg I20 50+

18 61 18 12 2

15

PAT 2XP

73

64

70

0

33

0

0

48

0

58

FGs

26-31

22-26

16-20

22-28

15-17

13-16

14-21

12-17

13-17

16-24

Long

50

52

56

46

50

51

51

53

52

51

0

0

0

0

0

0

0

0

0

0

Long

45

73

63

39

37

78

82

22

48

20

Long

92

100

95

100

48

42

38

36

31

34

ΤВ

5

2 14

4

Pts

151

130

118

102

99

90

72

93

90

89

Pts

151

130

118

99

93

89

84

58

64

73

Pct.

83.87

84.62

78.57

70.59

66.67

76.47

80.00

88.24

66.67

81.25

9

7 1 Avg

15.8

18.7

13.5

12.3

15.1

12.6

9.9

9.6

9.8

6.7

Avg

32.3

29.4

28.4

27.5

24.8

24.0

21.9

21.7

21.6

20.1

Avg.

46.1

45.5

43.9

42.4

41.7

Pts/G

10.1

10.0

9.1

7.9

7.6

7.5 7.2

7.3

6.9

6.9

Pts/G

10.1

10.0

9.1

7.6

7.2

6.9

6.5

6.4

6.4

6.1

FG/G

1.73

1.69

1.69

1.33

1.33

1.30

1.23

1.15

1.08

1.00

79 29 18

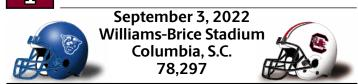
SEC INDIVIDUAL LEADERS

| PAT KICKING | Team | G | | Made | Att | Pc | + |
|-------------------------------------|-------|----------|-----|------|----------|----------|-------|
| 1. Will Reichard | ALA | 13 | | 64 | 64 | 100.0 | |
| | | | | | | | |
| Cam Little | ARK | 13 | | 50 | 50 | 100.0 | |
| Joseph Bulovas | VU | 12 | | 35 | 35 | 100.0 | |
| Harrison Mevis | MIZ | 13 | | 33 | 33 | 100.0 | |
| Randy Bond | TAM | 10 | | 25 | 25 | 100.0 | 0 |
| Anders Carlson | AU | 9 | | 22 | 22 | 100.0 | 0 |
| Jack Podlesny | UGA | 15 | | 73 | 74 | 98.6 | 5 |
| 8. Adam Mihalek | UF | 13 | | 42 | 43 | 97.6 | 7 |
| 9. Chase McGrath | UT | 13 | | 70 | 72 | 97.2 | 2 |
| 10. Jonathan Cruz | OM | 13 | | 48 | 49 | 97.9 | 6 |
| | | | | | | | |
| FIELD GOAL PCT | Team | G | FG | FGA | Long | Pc | t. |
| 1. Mitch Jeter | SC | 13 | 11 | 11 | 53 | 100.0 | |
| 2. Jonathan Cruz | ОМ | 13 | 15 | 17 | 53 | 88.2 | |
| 3. Will Reichard | ALA | 13 | 22 | 26 | 52 | 84.6 | |
| 5. Cam Little | ARK | 13 | 13 | 16 | 51 | 81.2 | |
| 6. Chase McGrath | UT | 13 | 16 | 20 | 51 | 81.2 | |
| | | | | | | | |
| 7. Harrison Mevis | MIZ | 13 | 22 | 28 | 56 | 78.5 | |
| 8. Randy Bond | TAM | 10 | 13 | 17 | 51 | 76.4 | |
| 9. Massimo Biscardi | MSU | 11 | 8 | 11 | 48 | 72.7 | |
| 10. Damian Ramos | LSU | 14 | 10 | 14 | 47 | 71.4 | -3 |
| | | | | | | | |
| FIELD GOAL ATT | Team | G | FG | FGA | Long | | |
| Jack Podlesny | UGA | 15 | 26 | 31 | 50 | 83.8 | 7 |
| Harrison Mevis | MIZ | 13 | 22 | 28 | 56 | 78.5 | 7 |
| Will Reichard | ALA | 13 | 22 | 26 | 52 | 84.6 | 2 |
| 4. Matt Ruffolo | UK | 12 | 16 | 24 | 50 | 66.6 | 7 |
| 5. Adam Mihalek | UF | 13 | 14 | 21 | 52 | 66.6 | 7 |
| 6. Chase McGrath | UT | 13 | 16 | 20 | 51 | 80.0 | 0 |
| 7. Randy Bond | TAM | 10 | 13 | 17 | 51 | 76.4 | |
| Anders Carlson | AU | 9 | 12 | 17 | 46 | 70.5 | |
| 9. Jonathan Cruz | OM | 13 | 15 | 17 | 53 | 88.2 | |
| 10. Cam Little | ARK | 13 | 13 | 16 | 51 | 81.2 | |
| IU. Calli Little | AININ | 15 | 15 | 10 | 51 | 01.2 | |
| FIELD GOAL MADE | Team | G | FG | FGA | Long | Po | t |
| 1. Jack Podlesny | UGA | 15 | 26 | 31 | 50 | 83.8 | |
| | | | | 26 | 50 | | |
| 2. Will Reichard | ALA | 13 | 22 | | | 84.6 | |
| 3. Harrison Mevis | MIZ | 13 | 22 | 28 | 56 | 78.5 | |
| 4. Matt Ruffolo | UK | 12 | 16 | 24 | 50 | 66.6 | |
| 5. Chase McGrath | UT | 13 | 16 | 20 | 51 | 80.0 | |
| 6. Jonathan Cruz | OM | 13 | 15 | 17 | 53 | 88.2 | |
| Adam Mihalek | UF | 13 | 14 | 21 | 52 | 66.6 | 7 |
| 8. Randy Bond | TAM | 10 | 13 | 17 | 51 | 76.4 | |
| 9. Cam Little | ARK | 13 | 13 | 16 | 51 | 81.2 | 5 |
| 10. Anders Carlson | AU | 9 | 12 | 17 | 46 | 70.5 | 9 |
| | | | | | | | |
| TACKLES PER GAME | Team | G | Pos | Solo | | | Avg/G |
| 1. Anfernee Orji | VU | 12 | LB | 54 | 54 | 108 | 9.00 |
| 2. Jett Johnson | MSU | 13 | LB | 48 | 67 | 115 | 8.85 |
| 3. Nathaniel Watson | | 13 | LB | 51 | 62 | 113 | 8.69 |
| 4. Drew Sanders | ARK | 12 | LB | 40 | 63 | 103 | 8.58 |
| 5. Bumper Pool | ARK | 11 | LB | 37 | 55 | 92 | 8.36 |
| DeMarcco Hellam | s ALA | 13 | LB | 67 | 41 | 108 | 8.31 |
| 7. Antonio Johnson | TAM | 9 | DB | 35 | 36 | 71 | 7.89 |
| 8. Owen Pappoe | AU | 12 | LB | 51 | 40 | 91 | 7.58 |
| 9. Henry To'oTo'o | ALA | 13 | LB | 44 | 49 | 93 | 7.15 |
| 10. Troy Brown | OM | 13 | LB | 44 | 49 | 93 | 7.15 |
| 11. Rashad Torrence I | UF | 12 | DB | 50 | 34 | 84 | 7.00 |
| 12. Brian Branch | ALA | 13 | DB | 58 | 32 | 90 | 6.92 |
| 13. Trey Dean III | UF | 12 | DB | 47 | 34 | 81 | 6.75 |
| 14. Ventrell Miller | UF | 11 | LB | 34 | 40 | 74 | 6.73 |
| 15. Nick Emmanwori | SC | 13 | DB | 62 | 23 | 85 | 6.54 |
| 16. Decamerion Richards | | 13 | DB | 50 | 35 | 85 | 6.54 |
| 17. Otis Reese | OM | 13 | DB | 37 | 47 | 85 | 6.46 |
| 17. Ous Reese 18. Sherrod Greene | SC | | | 37 | | | |
| | | 12 | LB | | 40 48 | 77 | 6.42 |
| 19. Micah Baskerville | LSU | 14 17 | | 41 | 48 21 | 89 81 | 6.36 |
| 20. Jaylon Carlies | MIZ | 13 | DB | 60 | 21 | 81 | 6.23 |
| 21. Demani Richardso | | 12 | DB | 48 | 25 | 73 | 6.08 |
| 22. Amari Burney | UF | 13 | DB | 41 | 38 | 79 70 | 6.08 |
| 23. Tysheem Johnson | | 13 | DB | 38 | 40 | 78 | 6.00 |
| 24. Ty'Ron Hopper | MIZ | 13 | LB | 59 | 18 | 77 | 5.92 |
| 25. Cam Riley | AU | 11 | LB | 39 | 26 | 65 | 5.91 |
| | | | | | | | |

| SACKS | Team | G | Pos | Solo | Ast | Total | Avg/G |
|---|--------------------|----------------|------------------|-------------------|----------|----------------------|----------------------|
| 1. Drew Sanders | ARK | 12 | LB | 8 | 3 | 9.5 | 0.79 |
| 2. Will Anderson Jr. | ALA | 13 | LB | 8 | 4 | 10.0 | 0.77 |
| Isaiah Mcguire | MIZ | 12 | DL | 7 | 1 | 7.5 | 0.63 |
| 4. Derick Hall | AU | 12 | DL | 7 | 0 | 7.0 | 0.58 |
| 5. Jordan Domineck | ARK | 13 | DL | 7 | 1 | 7.5 | 0.58 |
| 6. Tavius Robinson | OM | 13 | DE | 6 | 2 | 7.0 | 0.54 |
| Byron Young | UT | 13 | DL | 5 | 4 | 7.0 | 0.54 |
| 8. Harold Perkins Jr. | LSU | 14 | LB | 7 | 1 | 7.5 | 0.54 |
| 9. Tyrus Wheat | MSU | 12 | LB | 6 | 0 | 6.0 | 0.50 |
| 10. BJ Ojulari | LSU | 11 | DE | 4 | 3 | 5.5 | 0.50 |
| TACKLES FOR LOSS 1. Will Anderson Jr. | Team ALA | G 13 | Pos LB | Solo 13 | Ast 8 | Total 17.0 | Avg/G 1.31 |
| | | | | | | | |
| FUMBLES FORCED | | Team | | | Num | Avg/C | i |
| 1. Tavius Robinson | | OM | 13 | | 5 | 0.38 | |
| 2. Antonio Johnson | | TAM | | | 3 | 0.33 | |
| 3. Harold Perkins Jr. | | LSU | 14 | | 4 | 0.29 | |
| 4. DJ Coleman | | MIZ | 12 | | 3 | 0.25 | |
| 5. Drew Sanders | | ARK | 12 | | 3 | 0.25 | |
| 6. Colby Wooden | | AU | 12 | | 3 | 0.25 | |
| 7. Anfernee Orji | | VU | 12 | | 3 | 0.25 | |
| 8. Antwaun Powell-R | , | UF | 13 | | 3 | 0.23 | |
| 9. Ennis Rakestraw Jr. | | MIZ | 13 | | 3 | 0.23 | |
| 10. J.J. Weaver | | UK | 11 | | 2 | 0.18 | |
| FUMBLES RECOVERED | Team | G | Nur | n | Avg/G | | |
| 1. J.J. Weaver | UK | 11 | 3 | | 0.27 | | |
| 2. Xzavier Hendersor | | 11 | 2 | | 0.18 | | |
| Bryce Anderson | TAM | 11 | 2 | | 0.18 | | |
| Cooper Lutz | VU | 11 | 2 | | 0.18 | | |
| 3. Chris Russel Jr. | TAM | 12 | 2 | | 0.17 | | |
| Colby Wooden | AU | 12 | 2 | | 0.17 | | |
| Tyrus Wheat | MSU | 12 | 2 | | 0.17 | | |
| Trey Dean III | UF | 12 | 2 | | 0.17 | | |
| Anfernee Orji | VU | 12 | 2 | | 0.17 | | |
| CJ Taylor | VU | 12 | 2 | | 0.17 | | |
| | | | | | | | |
| INTERCEPTIONS | Team | G | No | Yds | TD | Long | Int/G |
| 1. Emmanuel Forbes | | 12 | 6 | 174 | 3 | 82 | 0.50 |
| 2. Dwight McGlother | | 13 | 4 | 48 | 0 | 51 | 0.31 |
| 3. De'Rickey Wright | VU | 12 | 3 | 41 | 0 | 35 | 0.25 |
| 4. Daylan Carnell | MU | 13 | 3 | 41 | 1 | 40 | 0.23 |
| Jaylon Carlies | MU | 13 | 3 | 14 | 0 | 14 | 0.23 |
| Marcellas Dial | SC | 13 | 3 | 3 | 0 | 3 | 0.23 |
| 7. Darius Rush | SC | 13 | 2 | 59 | 0 | 59 | 0.20 |
| Chris Smith | UGA | 15 | 3 | 29 | 0 | 22 | 0.20 |
| 9. Jardin Gilbert | TAM | 11 | 2 | 13 | 0 | 13 | 0.18 |
| Trevon Flowers | UT | 11 | 2 | 0 | 0 | 0 | 0.18 |
| PASSES DEFENDED | Team | G | Bru | ID | Int | Total | Avg/G |
| 1. Emmanuel Forbes | | 12 | 10 | • | 6 | 16 | 1.33 |
| 2. Kool-AidMcKinstry | | 13 | 15 | | 1 | 16 | 1.23 |
| 3. Kris Abrams-Draine | | 12 | 14 | | 0 | 14 | 1.25 |
| 4. Marcellas Dial | SC | 13 | 12 | | 3 | 15 | 1.17 |
| 5. Dwight McGlother | | 13 | 10 | | 4 | 14 | 1.08 |
| 6. Ennis Rakestraw Jr. | | 13 | 12 | | 1 | 13 | 1.00 |
| 7. Hudson Clark | ARK | 13 | 11 | | 1 | 12 | 0.92 |
| 8. Deantre Prince | OM | 13 | 11 | | 1 | 12 | 0.92 |
| 9. Carrington Valentir | | 12 | 10 | | 1 | 11 | 0.92 |
| 10. Darius Rush | SC | 10 | 7 | | 2 | 9 | 0.92 |
| | 20 | 10 | , | | - | - | 2.00 |



South Carolina 35 Georgia State 14



COLUMBIA, S.C. (AP) — South Carolina's special teams led the way toward a season-opening 35-14 victory over Georgia State on Saturday night.

Special teams have always been an emphasis for Gamecocks coach Shane Beamer, who watched his father, Frank, win game after game with "Beamer Ball," and its big special teams play.

The approach worked as the Gamecocks pulled away from Georgia State with 23 unanswered points in the second half.

The Gamecocks returned two blocked punts for touchdowns, new placekicker Mitch Jeter debuted by knocking two field goals of 50-plus yards and long snapper Hunter Rogers carried a fake field goal 5 yards for a first down that led to the Gamecocks' only first-half touchdown.

New quarterback Spencer Rattler took in a key two-point conversion in the third quarter to restore South Carolina's lead and it was just enough to squeak past a determined Panthers' squad that held a brief third-quarter advantage, 14-12.

The back-breaker also came in the third, when Rashad Amos blocked a Georgia State punt and DQ Smith retrieved the carom and ran it in for a touchdown.

Rattler showed off his dynamic playmaking ability. He finished 23 of 37 passing for 226 yards, a touchdown and two interceptions.

Following a scoreless first quarter, South Carolina sent out Jeter to attempt a 25-yard field goal. But special teams coordinator Pete Lembo's gang took over.

Long snapper Rogers took the snap and ran for just enough room for the first down. The Gamecocks lined up versatile tight end Jaheim Bell as a fullback at the goal line, then pitched to MarShawn Lloyd on the endaround for a touchdown.

A Rattler interception on the second play of the third quarter set up the Panthers' second score, a Grainger 4-yard rush to take a 14-12 lead. The Gamecocks immediately responded as Rattler hit Marshawn Lloyd for a 16-yard scoring pass to take the lead for good, 20-14.

Just over two minutes later, Rashad Amos blocked the punt and DQ Smith ran it back 26 yards for a 28-14 lead.

Later, Gamecocks' Traevon Kenion blocked a fourth-quarter punt and Ahmarean Brown took it 10 yards for the final score.

THE TAKEAWAY

Georgia State: The Panthers will cause a lot of trouble in the Sun Belt with their rushing attack. The Gamecocks' defense mostly held them in check, but GSU won't be playing the SEC anymore.

South Carolina: The Gamecocks' offense had some creative play-calls and greatly benefited from having a talent like Rattler behind center. He escaped trouble with his legs to keep numerous plays alive. Yet its offensive line struggled to protect Rattler and the Gamecocks' runners finished with 79 yards.

THE RETURN

Lloyd was the Gamecocks' most hyped running back recruit in a decade but tore an ACL in the first week of preseason camp two years ago and missed the season. He played in 2021 but was still very much not back to full strength.

On Saturday, he rushed for 30 yards, caught two passes for 31 yards and scored two touchdowns.

CLOWNEY COMES HOME

South Carolina held a halftime ceremony to honor former All-American and No. 1 overall NFL Draft pick Jadeveon Clowney. Clowney's jersey No. 7 was added alongside the Gamecocks' four retired numbers, although his number will continue to be worn as per a 2007 university policy.

| Georgia State | 0 | 7 | 7 | 0 | 14 |
|----------------|---|----|----|---|----|
| South Carolina | 0 | 12 | 16 | 7 | 35 |

SCORING SUMMARY

| 2nd | 13:38 | SC | Lloyd 1-yard run (rush failed) (9-69-4:27) | 6-0 |
|-----|-------|-----|--|-------|
| 2nd | 6:12 | SC | Jeter 53-yard field goal (6-13-1:52) | 9-0 |
| 2nd | 4:20 | GSU | Lewis 17-yard pass from Grainger (Hayes kick) (6-75-1:52) | 9-7 |
| 2nd | 0:00 | SC | Jeter 51-yard field goal (8-42-1:48) | 12-7 |
| 3rd | 11:43 | GSU | Grainger 4-yard run (Hayes kick) (7-32-2:31) | 12-14 |
| 3rd | 7:20 | SC | Lloyd 16-yard pass from Rattler (Rattler rush) (9-75-4:23) | 20-14 |
| 3rd | 5:12 | SC | D. Smith 26-yard blocked punt return (Bell rush) | 28-14 |
| 4th | 11:30 | SC | A. Brown 10-yard blocked punt return (Jeter kick) | 35-14 |
| | | | | |

TEAM STATISTICS

| | GSU | SC |
|--------------------------|--------|---------|
| <u>First Downs</u> | 14 | 19 |
| Rushing | 7 | 7 |
| Passing | 4 | 10 |
| Penalty | 3 | 2 |
| Net Yards Rushing | 200 | 79 |
| Rushing Attempts | 40 | 32 |
| Net Yards Passing | 111 | 227 |
| CmpAttInt. | 7-29-1 | 23-37-2 |
| Total Offense Yards | 311 | 306 |
| Total Offense Plays | 69 | 69 |
| Fumbles: NoLost | 0-0 | 0-0 |
| Penalties: NoYards | 8-75 | 5-70 |
| Punts-Yards | 9-320 | 7-344 |
| Avg. Yards Per Punt | 35.6 | 49.1 |
| Punt Returns: NoYards | 0-0 | 3-69 |
| Kickoff Returns: NoYards | 1-0 | 0-0 |
| Interceptions: NoYards | 2-5 | 1-3 |
| Possession Time | 24:44 | 35:16 |
| Third Down Conversions | 5-17 | 3-14 |
| Fourth Down Conversions | 1-3 | 2-2 |
| Red Zone Scores-Chances | 2-4 | 2-2 |
| Sacks By: NoYards | 3-18 | 0-0 |
| PAT Kicks | 2-2 | 1-1 |
| Field Goals | 0-0 | 2-2 |
| | | |

INDIVIDUAL STATISTICS

RUSHING: GSU: Williams 13-76; Carroll 5-57; Grainger 11-43; Gregg 11-24. **SC**: Bell 7-39; Lloyd 11-30; McDowell 7-14; Rogers 1-5; Miller 2-3; Rattler 4-(-12).

PASSING: GSU: Grainger 7-29-1-111. **SC**: Rattler 23-37-2-227.

RECEIVING: GSU: Thrash 4-70; Williams 2-24; Lewis 1-17. **SC**: Wells Jr. 7-55; Brooks 4-88; Bell 4-18; McDowell 3-18; Lloyd 2-31; Vann 1-9; Stogner 1-7; Brown 1-1.

PUNT RETURNS: GSU: None. **SC**: Vann 3-33; D. Smith 0-26; Brown 0-10.

KICKOFF RETURNS: GSU: Byrd 1-0. SC: None.

INTERCEPTION RETURNS: GSU: White 2-5. SC: Dial 1-3.



#16/17 Arkansas 44 South Carolina 30

September 10, 2022 Reynolds Razorback Stadium Fayetteville, Ark. 72,437

FAYETTEVILLE, ARK. (AP) — Darren McFadden and Felix Jones make for some serious company. Rocket Sanders can now say he's there with those all-time Arkansas running backs.

The Razorbacks' sophomore running back ran for a career-high 156 yards and two touchdowns in helping the No. 16 Razorbacks beat South Carolina 44-30 on Saturday.

Sanders joined McFadden, twice a Heisman Trophy finalist, and Jones, the player with the sixth-most yards rushing in school history, as the only three Arkansas players to run for 150 yards and two scores against the Gamecocks.

Sanders ran for 578 yards and five touchdowns in his first season last year. With returning starter Dominique Johnson still sidelined recovering from a knee injury suffered in the Outback Bowl, Sanders has taken nearly all of the first-team reps. The result has been a 2-0 start for his team and him becoming the first Razorbacks player since 2019 with back-toback 100-yard games.

Sanders scored the first two touchdowns of the game as Arkansas (2-0, 1-0 Southeastern Conference) found the end zone on each of its first three possessions against South Carolina and opened a 21-3 lead. The Gamecocks (1-1, 0-1) responded with two straight scores at the end of the first half and the beginning of the second to pull within 21-16.

Sanders wouldn't score again as KJ Jefferson was the keystone for a bulk of the Razorbacks' second-half touchdowns, but he ran for 95 of his 156 yards in the final 30 minutes.

Arkansas ran for 295 yards, and AJ Green and Rashod Dubinion also chipped in touchdowns.

"I was really proud of our offensive line. We asked them to kind of control the game and I felt like they did. I think the offensive line wore them down," Pittman said.

Jefferson led a 14-play, 59-yard drive capped with his own 2-yard rushing touchdown at the start of the fourth quarter to move Arkansas back ahead by two scores. South Carolina lost a fumble on its next possession and Jefferson added a touchdown pass to Warren Thompson in response, ultimately putting the Gamecocks too far behind to rally.

Spencer Rattler tried. The Oklahoma transfer threw for 377 yards and a touchdown on 24 of 39 passing with a touchdown for South Carolina, but was intercepted in the end zone midway through the fourth quarter by Dwight McGlothern. The Gamecocks had three turnovers.

Jefferson was 18 of 21 passing for 162 yards and a touchdown. He ran for another 67 yards and the score on 19 carries.

"I thought he played better today than he did last week. I thought he was more accurate," Pittman said. "I thought he was in total control. ... He pretty much can take over the game when he wants to."

Johnson is expected to return in Week 3 against Missouri State. He might find himself short on carries as Sanders' development has put the sophomore in high company.

"I think he's becoming an all-around back a little bit more," Pittman said. "I thought he played really, really well. Two 100-yard days back-to-back is pretty good. He's a better back than he was a year ago."

THE TAKEAWAY

South Carolina: The Gamecocks had moments, but consistency was lacking in coach Shane Beamer's second year.

Arkansas: The Razorbacks' defense held up well without two starters in the secondary, including former freshman All-American Jalen Catalon.

IT'S BEEN AWHILE

Arkansas' win over South Carolina was the Razorbacks' first since 2011. The teams had met only three times since before Saturday with the Gamecocks winning each.

| South Carolina | 3 | 6 | 7 | 14 | 30 |
|----------------|---|----|---|----|----|
| Arkansas | 7 | 14 | 0 | 23 | 44 |

SCORING SUMMARY

| 1st | 6:42 | ARK | Sanders 1-yard run (Little kick) (13-63-5:38) | 0-7 |
|-----|-------|-----|---|---------|
| 1st | 3:32 | SC | Jeter 28-yard field goal (6-65-3:10) | 3-7 |
| 2nd | 14:28 | ARK | Sanders 11-yard run (Little kick) (12-75-4:04) | 3-14 |
| 2nd | 8:13 | ARK | Dubinion 1-yard run (Little kick) (12-61-4:53) | 3-21 |
| 2nd | 2:56 | SC | Lloyd 7-yard run (Jeter kick failed) (11-70-5:12) | 9-21 |
| 3rd | 8:51 | SC | Wells Jr. 62-yard pass from Rattler (Jeter kick) (8-88-2:55) | 16-21 |
| 4th | 14:55 | ARK | Jefferson 2-yard run (Little kick) (14-59-5:17) | 16-28 |
| 4th | 12:09 | ARK | Thompson 23-yard pass from Jefferson (Little kick) (5-41-1:57 |) 16-35 |
| 4th | 6:25 | SC | McDowell 1-yard run (Brown pass from Rattler) (3-76-1:14) | 24-35 |
| 4th | 6:00 | ARK | Green 21-yard run (Little kick) (2-9-0:18) | 24-42 |
| 4th | 3:21 | SC | Bell 1-yard run (pass failed) (10-75-2:39) | 30-42 |
| 4th | 1:33 | ARK | Safety (Intentional grounding in the end zone) (0:06) | 30-44 |
| | | | | |

FEAM STATISTICS

| | SC | ARK | |
|--------------------------|---------|---------|--|
| <u>First Downs</u> | 23 | 28 | |
| Rushing | 5 | 20 | |
| Passing | 13 | 7 | |
| Penalty | 5 | 1 | |
| Net Yards Rushing | 40 | 295 | |
| Rushing Attempts | 29 | 65 | |
| Net Yards Passing | 377 | 162 | |
| CmpAttInt. | 24-39-1 | 18-21-0 | |
| Total Offense Yards | 417 | 457 | |
| Total Offense Plays | 68 | 86 | |
| Fumbles: NoLost | 5-2 | 0-0 | |
| Penalties: NoYards | 5-41 | 10-121 | |
| Punts-Yards | 3-104 | 3-107 | |
| Avg. Yards Per Punt | 34.7 | 35.7 | |
| Punt Returns: NoYards | 0-0 | 2-10 | |
| Kickoff Returns: NoYards | 2-55 | 1-34 | |
| Interceptions: NoYards | 0-0 | 1-0 | |
| Possession Time | 25:22 | 34:38 | |
| Third Down Conversions | 3-10 | 9-16 | |
| Fourth Down Conversions | 1-2 | 2-3 | |
| Red Zone Scores-Chances | 4-5 | 5-6 | |
| Sacks By: NoYards | 2-12 | 6-51 | |
| PAT Kicks | 1-2 | 6-6 | |
| Field Goals | 1-1 | 0-0 | |

INDIVIDUAL STATISTICS

RUSHING: SC: McDowell 6-35; Lloyd 7-23; Bell 4-5; Rattler 12-(-23). **ARK**: Sanders 24-156; Jefferson 19-67; Green 9-43; Dubinion 8-15; Hornsby 1-8; Landers 1-6; Haselwood 2-5; Team 1-(-5).

PASSING: SC: Rattler 24-39-1-377. ARK: Jefferson 18-21-0-162.

RECEIVING: SC: Wells Jr. 8-189; Lloyd 6-72; Stogner 5-43; Brooks 2-29; McDowell 2-26; Brown 1-18. **ARK**: Haselwood 5-30; Landers 4-45; Thompson 3-36; Sanders 3-30; Hornsby 1-9; Jackson Jr. 1-7; Knox 1-5.

PUNT RETURNS: SC: None. ARK: Stephens 2-10.

KICKOFF RETURNS: SC: Legette 2-55. ARK: Pool 1-34.

INTERCEPTION RETURNS: SC: None. ARK: McGlothern 1-0.



#1/2 Georgia 48 South Carolina 7



COLUMBIA, S.C. (AP) — Stetson Bennett went 16 for 23 for 284 yards and two touchdowns and ran for another score as No. 1 Georgia beat South Carolina 48-7 on Saturday.

The Bulldogs (3-0) nearly had a second shutout of the season in their Southeastern Conference opener, but the backups allowed a touchdown pass with 53 seconds to go.

Georgia has allowed just 10 points this season and the garbage-time score was the first offensive touchdown it gave up in its past five regularseason games.

South Carolina (1-2) started 0-2 in the SEC for the fourth straight year. The Georgia offense scored on eight of its first nine drives, gaining 551 yards and averaging nearly 10 yards a play before putting in the backups in the fourth quarter.

Tight end Brock Bowers had five catches for 121 yards and two touchdowns and also ran for a score. Georgia let 10 players carry the ball, rushing for 212 yards. Bennett didn't play the final 23 minutes of the game.

The Bulldogs' defensive line overwhelmed by South Carolina's front. A defender was in quarterback Spencer Rattler's face almost every time he dropped back more than three steps. The Oklahoma transfer got off just three deep balls, with two of them intercepted. He didn't play in the fourth quarter and was 13 of 25 for 118 yards.

The 41-point victory was Georgia's biggest against the Gamecocks in their 75 meetings. It was South Carolina's worst loss since a 56-6 defeat to Florida in 2008.

THE TAKEAWAY

Georgia: Struggles against teams like South Carolina used to define the Bulldogs. At one point when Steve Spurrier was Gamecocks coach in the early 2010s, South Carolina won four of five in the series. But after Saturday's win, Georgia has won 15 of its last 16 over SEC East teams and hasn't lost to an unranked team since the Gamecocks beat them 20-17 in double overtime in 2019.

South Carolina: Gamecocks coach Shane Beamer appears to be breathing life into a program that had lost 13 of its last 16 when he took over in 2021, but there is still a big gap to the best. In his second season, Beamer is 0-4 against Top 25 teams, losing by an average of nearly 24 points.

| Georgia | 14 | 10 | 21 | 3 | 48 |
|----------------|----|----|----|---|----|
| South Carolina | 0 | 0 | 0 | 7 | 7 |

SCORING SUMMARY

| 1st | 8:20 | UGA | Bowers 5-yard run (Podlesny kick) (10-82-4:33) | 0-7 |
|-----|-------|-----|--|------|
| 1st | 4:42 | UGA | Milton 1-yard run (Podlesny kick) (5-43-2:04) | 0-14 |
| 2nd | 11:25 | UGA | Bowers 6-yard pass from Bennett (Podlesny kick) (9-67-3:27) | 0-21 |
| 2nd | 0:30 | UGA | Podlesny 42-yard field goal (9-60-3:38) | 0-24 |
| 3rd | 13:21 | UGA | Bowers 78-yard pass from Bennett (Podlesny kick) (3-90-1:31) | 0-31 |
| 3rd | 7:13 | UGA | Bennett 11-yard run (Podlesny kick) (8-88-3:49) | 0-38 |
| 3rd | 6:00 | UGA | Delp 28-yard pass from Beck (Podlesny kick) (2-54-0:59) | 0-45 |
| 4th | 8:57 | UGA | Zirkel 21-yard field goal (13-88-6:37) | 0-48 |
| 4th | 0:53 | SC | Kenion 13-yard pass from Doty (Jeter kick) (6-45-2:11) | 7-48 |
| | | | | |

TEAM STATISTICS

| | UGA | SC |
|--------------------------|---------|---------|
| <u>First Downs</u> | 30 | 17 |
| Rushing | 15 | 7 |
| Passing | 13 | 9 |
| Penalty | 2 | 1 |
| Net Yards Rushing | 208 | 92 |
| Rushing Attempts | 35 | 30 |
| Net Yards Passing | 339 | 214 |
| CmpAttInt. | 21-30-0 | 19-34-3 |
| Total Offense Yards | 547 | 306 |
| Total Offense Plays | 65 | 64 |
| Fumbles: NoLost | 1-0 | 2-0 |
| Penalties: NoYards | 3-20 | 5-60 |
| Punts-Yards | 2-99 | 5-222 |
| Avg. Yards Per Punt | 49.5 | 44.4 |
| Punt Returns: NoYards | 3-8 | 1-21 |
| Kickoff Returns: NoYards | 1-19 | 1-25 |
| Interceptions: NoYards | 3-42 | 0-0 |
| Possession Time | 30:40 | 29:20 |
| Third Down Conversions | 5-9 | 4-13 |
| Fourth Down Conversions | 0-0 | 2-3 |
| Red Zone Scores-Chances | 5-5 | 1-2 |
| Sacks By: NoYards | 0-0 | 0-0 |
| PAT Kicks | 6-6 | 1-1 |
| Field Goals | 2-2 | 0-0 |

INDIVIDUAL STATISTICS

RUSHING: UGA: Bennett 3-36; Edwards 4-33; Milton 10-32; Robinson 6-32; Beck 2-25; McIntosh 4-20; McConkey 1-13; Morrissette 1-8; Jones 1-8; Bowers 1-5; Team 2-(-4). **SC**: McDowell 8-33; Lloyd 9-22; Doty 2-18; Rattler 2-8; Beal-Smith 5-6; Miller 1-4; Joyner 1-3; Adkins 1-1; Team 1-(-3).

PASSING: UGA: Bennett 16-23-0-284; Beck 5-6-0-55; Vandagriff 0-1-0-0. **SC**: Rattler 13-25-2-118; Doty 5-8-1-76; Kroeger 1-1-0-20.

RECEIVING: UGA: Bowers 5-121; McConkey 4-52; Milton 2-40; Delp 2-32; Jones 2-11; Balylock 1-19; Washington 1-15; Rosemy-Jacksaint 1-15; McIntosh 1-14; Speer 1-12; Jackson 1-8. **SC**: Brooks 5-53; Kenion 2-33; McDowell 2-32; Brown 2-26; Legette 2-9; Lloyd 2-4; Bell 1-46; Stogner 1-12; Vann 1-(-1); Joyner 1-(-1).

PUNT RETURNS: UGA: McConkey 2-12; Lassiter 1-(-4). SC: Vann 1-21.

KICKOFF RETURNS: UGA: K. Jackson 1-19. SC: Legette 1-25.

INTERCEPTION RETURNS: UGA: Starks 1-42; D. Jackson 1-0; Marshall 1-0. SC: None.



South Carolina 56 Charlotte 20



COLUMBIA, S.C. (AP) — Marshawn Lloyd ran for a career-high 169 yards and three touchdowns as South Carolina scored on its first eight possessions to put away Charlotte 56-20 on Saturday night.

The win ended a two-game losing streak for the Gamecocks (2-2) and was a welcome performance for an offense stuck near the bottom of the Southeastern Conference this season.

Lloyd had scoring runs of 25, 14 and 7 yards, the first two that left fans' jaws dropped and Charlotte defenders in disbelief.

On the first, Lloyd cleanly hurdled safety Wayne Jones in the open field on the way to the end zone. On his second, Lloyd was stood up for what looked like a short gain before breaking free to put South Carolina ahead 28-14.

Lloyd had some help on the last, converting after Gamecocks linebacker Brad Johnson intercepted Charlotte's Chris Reynolds deep in 49ers territory. Lloyd calmly found the end zone a final time and finished with South Carolina's most rushing yards since Kevin Harris gained 182 against North Carolina in its 38-21 Duke's Mayo Bowl victory last New Year's Eve.

Charlotte (1-4) of Conference USA entered with the country's 30th best passing attack at 289 yards a game and the one of the worst rushing defenses (129 out of 131) in the NCAA at 243 yards allowed per game. Both were evident at South Carolina.

The Gamecocks picked up 161 yards on the ground to score on all four of their first-half possessions. But the 49ers were largely on target behind sixth-year quarterback Chris Reynolds, converting their first seven third downs and throwing for 132 yards to keep things close at the half, 20-14. South Carolina finished with a season-best 545 yards of offense.

The Gamecocks' run of points each series ended when backup guarterback Luke Doty was intercepted by Jones — yes, the one who was hurdled by Lloyd — with 8:22 left in the game.

THE TAKEAWAY

Charlotte: The 49ers lost both Power Five games they've played this season, falling at Maryland, 56-21, before the South Carolina blowout. Charlotte has a face-paced attack behind Reynolds that had the Gamecocks defense on its heels in the first half. The school does leave with \$1.4 million in guarantees for playing at Williams-Brice Stadium.

South Carolina: There are still plenty of things to fix for the Gamecocks. This is certainly a start to gaining confidence and momentum once they return to SEC play in two weeks. The offense was efficient and powerful and the defense, after a sluggish first half, got three second-half interceptions that South Carolina turned into points.

| Charlotte | 7 | 7 | 0 | 6 | 20 |
|----------------|---|----|----|----|----|
| South Carolina | 3 | 17 | 22 | 14 | 56 |

SCORING SUMMARY

| 1st | 9:54 | SC | Jeter 25-yard field goal (12-72-5:01) | 3-0 |
|-----|-------|------|--|-------|
| 1st | 2:48 | CHAR | Clemons 2-yard pass from Reynolds (Zita kick) (13-90-7:00) | 3-7 |
| 2nd | 14:52 | SC | Lloyd 25-yard run (Jeter kick) (7-75-2:56) | 10-7 |
| 2nd | 9:43 | CHAR | Tucker 14-yard pass from Reynolds (Zita kick) (12-81-5:02) | 10-14 |
| 2nd | 6:29 | SC | Beal-Smith 1-yard run (Jeter kick) (9-60-2:58) | 17-14 |
| 2nd | 0:02 | SC | Jeter 27-yard field goal (9-85-1:27) | 20-14 |
| 3rd | 10:25 | SC | Lloyd 14-yard run (Kenion rush) (5-70-2:07) | 28-14 |
| 3rd | 8:34 | SC | Lloyd 7-yard run (Jeter kick) (2-7-0:11) | 35-14 |
| 3rd | 6:14 | SC | Beal-Smith 1-yard run (Jeter kick) (5-33-2:04) | 42-14 |
| 4th | 12:20 | SC | McDowell 4-yard run (Herrera kick) (8-54-4:39) | 49-14 |
| 4th | 6:43 | CHAR | Spencer 35-yard pass from Foster (Rush failed) (4-62-1:39) | 49-20 |
| 4th | 1:55 | SC | Rucker 52-yard pass from Doty (Herrera kick) (3-53-1:16) | 56-20 |
| _ | | | | |

TEAM STATISTICS

| | CHAR | SC |
|--------------------------|---------|---------|
| <u>First Downs</u> | 21 | 28 |
| Rushing | 4 | 16 |
| Passing | 13 | 9 |
| Penalty | 4 | 3 |
| Net Yards Rushing | 79 | 295 |
| Rushing Attempts | 29 | 40 |
| Net Yards Passing | 213 | 250 |
| CmpAttInt. | 20-35-3 | 19-26-1 |
| Total Offense Yards | 292 | 545 |
| Total Offense Plays | 64 | 66 |
| Fumbles: NoLost | 1-0 | 1-1 |
| Penalties: NoYards | 6-51 | 10-67 |
| Punts-Yards | 4-177 | 0-0 |
| Avg. Yards Per Punt | 44.2 | 0.0 |
| Punt Returns: NoYards | 0-0 | 2-8 |
| Kickoff Returns: NoYards | 5-77 | 2-52 |
| Interceptions: NoYards | 1-(-1) | 3-18 |
| Possession Time | 33:28 | 26:32 |
| Third Down Conversions | 8-14 | 5-8 |
| Fourth Down Conversions | 0-0 | 1-1 |
| Red Zone Scores-Chances | 2-2 | 7-8 |
| Sacks By: NoYards | 1-8 | 1-9 |
| PAT Kicks | 2-2 | 6-6 |
| Field Goals | 0-0 | 2-2 |
| | | |

INDIVIDUAL STATISTICS

RUSHING: CHAR: Byrd 9-33; McEachern 5-18; Williams 5-18; Rutledge 7-16; Brown 0-2; Foster 2-1; Reynolds 1-(-9). SC: Lloyd 15-169; Beal-Smith 9-55; Doty 2-32; McDowell 9-23; Amos 1-9; Rattler 3-5; Miller 1-2.

PASSING: CHAR: Reynolds 16-28-2-143; Foster 3-5-0-69; Williams 1-2-1-1. SC: Rattler 17-23-0-187; Doty 2-3-1-63.

RECEIVING: CHAR: Spencer 5-59; DuBost 4-60; Tucker 3-19; Clemons 2-3; McEachern 1-17; Groulx 1-17; Minter 1-12; Rutledge 1-11; Brown 1-9; Thompson 1-6. SC: McDowell 4-13; Brooks 3-67; A. Brown 3-55; Wells Jr. 2-27; Stogner 2-17; Bell 2-9; Rucker 1-52; Beal-Smith 1-6; Legette 1-4.

PUNT RETURNS: CHAR: None. SC: Vann 2-8.

KICKOFF RETURNS: CHAR: Byrd 4-77. SC: Legette 2-52.

INTERCEPTION RETURNS: CHAR: Jones 1-(-1). SC: Johnson 1-15; D. Smith 1-1; C. Smith 1-0.

GN 5

South Carolina 50 South Carolina State 10



COLUMBIA, S.C. (AP) — Spencer Rattler threw two touchdown passes and ran for a score in South Carolina's 50-10 victory over South Carolina State in a game moved from Saturday to Thursday night because of Hurricane Ian.

Rattler finished with 212 yards, completing 21 of 27 passes including a 5-yard scoring strike to tailback MarShawn Lloyd and an 11-yarder to tight end Austin Stogner, his teammate at Oklahoma, to help South Carolina (3-2) rout the FCS Bulldogs (1-3).

Administrators at both schools agreed to the change because of the hurricane's approach. Ian moved through Florida into the Atlantic and was expected to re-enter land in the Palmetto State as a Category 1 storm Friday.

Many parking areas were half-filled at best and the normal, Southeastern Conference-style tailgating setups were absent for this one. South Carolina said 61,551 were at Williams-Brice Stadium, which lists a capacity of 77,559. But the upper decks were largely empty and it wasn't a stretch to think only about the announced crowd came out.

The Gamecocks overcame a sluggish start, including two interceptions off Rattler's receivers' hands, to take control in the opening half.

The Gamecocks broke through on Rattler's first-quarter TD toss to Lloyd, which was followed by a funky, "swinging gate" formation on a successful two-point conversion by defensive lineman Tonka Hemingway.

South Carolina pulled out the wishbone on its next touchdown, a 1-yard handoff to versatile tight end Jaheim Bell. Rattler ran his way to a score from 6 yards out with 37 seconds left in the half to put Gamecocks up 22-0.

South Carolina State of the Mid-Eastern Athletic Conference had more penalty yards than offensive yards, 112 to 83, in the first 30 minutes. The Bulldogs got their only touchdown on Tyrece Nick's 1-yard touchdown run right after halftime, ending a drought where they had gone three straight quarters without points.

Nick accounted for 158 of the Bulldogs' 220 yards of offense.

THE TAKEAWAY

South Carolina State: The Bulldogs had lost their earlier FBS game, 56-10 at UCF to open the season. They certainly put up a better showing in their home state — the campuses are located about 40 miles apart and leave with \$500,000 for playing at Williams-Brice.

South Carolina: The Gamecocks got their run game going a week ago in a 56-20 win over Charlotte when they rushed for 295 yards. This time, they got Rattler and the passing game on track. Both will be needed when they return to SEC play at No. 7 Kentucky next week.

| S.C. State | 0 | 0 | 7 | 3 | 10 |
|----------------|---|----|----|----|----|
| South Carolina | 8 | 14 | 14 | 14 | 50 |

SCORING SUMMARY

| 1st | 4:48 | SC | Lloyd 5-yard pass from Rattler (Hemingway rush) (6-53-3:03) | 8-0 |
|-----|-------|------|---|-------|
| 2nd | 12:04 | SC | Bell 1-yard run (Jeter kick) (9-95-4:42) | 15-0 |
| 2nd | 0:37 | SC | Rattler 6-yard run (Jeter kick) (6-63-2:25) | 22-0 |
| 3rd | 10:51 | SCSU | Nick 1-yard run (Zimmerman kick) (8-75-4:09) | 22-7 |
| 3rd | 8:17 | SC | Stogner 15-yard pass from Rattler (Jeter kick) (5-58-2:26) | 29-7 |
| 3rd | 0:52 | SC | Beal-Smith 1-yard run (Jeter kick) (9-73-3:50) | 36-7 |
| 4th | 10:31 | SC | Lloyd 2-yard run (Jeter kick) (1-2-0:05) | 43-7 |
| 4th | 6:48 | SCSU | Zimmerman 21-yard field goal (8-71-3:43) | 43-10 |
| 4th | 1:46 | SC | Doty 13-yard run (Herrera kick) (3-32-0:53) | 50-10 |
| | | | | |

TEAM STATISTICS

| | SCSU | SC |
|--------------------------|--------|---------|
| First Downs | 13 | 21 |
| Rushing | 7 | 9 |
| Passing | 3 | 8 |
| Penalty | 3 | 4 |
| Net Yards Rushing | 145 | 185 |
| Rushing Attempts | 40 | 31 |
| Net Yards Passing | 75 | 219 |
| CmpAttInt. | 7-18-3 | 24-30-2 |
| Total Offense Yards | 220 | 404 |
| Total Offense Plays | 58 | 61 |
| Fumbles: NoLost | 2-0 | 3-1 |
| Penalties: NoYards | 12-117 | 5-57 |
| Punts-Yards | 7-241 | 2-75 |
| Avg. Yards Per Punt | 34.4 | 37.5 |
| Punt Returns: NoYards | 0-0 | 1-30 |
| Kickoff Returns: NoYards | 1-7 | 3-56 |
| Interceptions: NoYards | 2-0 | 3-63 |
| Possession Time | 30:54 | 29:06 |
| Third Down Conversions | 1-12 | 5-10 |
| Fourth Down Conversions | 0-0 | 0-1 |
| Red Zone Scores-Chances | 2-2 | 7-8 |
| Sacks By: NoYards | 0-0 | 1-1 |
| PAT Kicks | 1-1 | 6-6 |
| Field Goals | 1-1 | 0-0 |
| | | |

INDIVIDUAL STATISTICS

RUSHING: SCSU: Nick 14-95; Flowers 14-28; Smith 1-15; Austin 1-10; Benson 3-7; Shaw 3-0; Team 1-(-2); Fields Jr. 3-(-8). **SC**: Lloyd 11-80; Raattler 5-31; Miller 2-29; Beal-Smith 6-15; McDowell 4-13; Doty 1-13; Bell 2-4.

PASSING: SCSU: Fields Jr. 4-13-2-12; Nick 3-5-1-63. **SC**: Rattler 21-27-2-212; Doty 3-3-0-7.

RECEIVING: SCSU: Davis 3-62; James 2-11; White 1-3; Massey 1-(-1). **SC**: Wells Jr. 7-38; Brooks 3-61; Lloyd 3-11; Bell 2-48; Beal-Smith 2-13; McDowell 2-8; Stogner 1-15; A. Brown 1-11; Legette 1-7; Vann 1-5; Adkins 1-2.

PUNT RETURNS: SCSU: None. SC: Vann 1-30.

KICKOFF RETURNS: SCSU: Davis 1-7. SC: McDowell 3-56.

INTERCEPTION RETURNS: SCSU: Nichols 1-0; Keith 1-0. **SC**: Martin-Scott 1-37; Greene 1-26; Dial 1-0.



South Carolina 24 #13/13 Kentucky 14



GM

6

October 8, 2022 Kroger Field Lexington, Ky. 61,612



LEXINGTON, KY. (AP) — Spencer Rattler overcame two early turnovers and threw the go-ahead touchdown pass in the third quarter, Jalen Brooks ran for an insurance score midway through the fourth and South Carolina scored 17 unanswered points to beat No. 13 Kentucky 24-14 on Saturday night for its third consecutive victory.

Kentucky started freshman Kaiya Sheron at quarterback in place of injured senior Will Levis, who wore a protective on his left foot.

MarShawn Lloyd scored a 2-yard touchdown run on the Gamecocks' first snap, immediately after Kentucky's Chris Rodriguez Jr. fumbled on the opening play. That quickly seized momentum against the Wildcats (3-3, 1-2 Southeastern Conference).

South Carolina (4-2, 1-2) moved ahead early in the third quarter, when Rattler (14 of 19, 177 yards) hit Antwane Wells Jr. in the flat and the junior darted past a defender for a 42-yard touchdown and 14-7 lead.

Mitch Jeter's 32-yard field goal later in the period provided a 10-point cushion that Brooks extended to 17 points with a 24-yard TD run with 7:02 remaining.

Sheron (15 of 27, 178 yards) tossed a 10-yard TD pass JuTahn McClain with 2:49 left, his second of the game, but the Wildcats fell for the second consecutive week in league play.

Mystery preceded this defeat as Levis entered Kroger Field with a boot on his left foot and did not participate in warmups with teammates. Earlier this week, Kentucky coach Mark Stoops referred to a finger injury Levis sustained in last week's 22-19 loss to No. 9 Mississippi, but didn't mention any foot injury and remained mum on the quarterback's status on Thursday.

Disaster quickly followed with Rodriguez's fumble, a blocked punt and Matt Ruffolo's missed 45-yard field goal that bounced off the left upright. Sheron regrouped to fake a toss to Rodriguez and hit wide-open Jordan Dingle for the tying touchdown in the second quarter, but Kentucky was held to its lowest output since losing 30-13 to top-ranked Georgia 30-13 last season.

THE TAKEAWAY

South Carolina: Gifted with a turnover on the first snap, the Gamecocks converted but couldn't reach the end zone until the third quarter. Rattler fumbled on a sack and was intercepted, but found a groove with short passes that turned into big gains. The defense limited Sheron's passing options after the TD to earn a much-needed win.

Kentucky: Offensive falloff was to be expected without Levis, but the Wildcats quickly dug a hole with a first-play fumble and special teams failures. Other than Sheron, the offense stalled. More puzzling were the defensive breakdowns that allowed Rattler to pick them apart, which is not good with red-hot Mississippi State up next.

| South Car | olina | 7 | 0 | 10 | 7 | 24 | |
|--------------|---|--------------|----------------|--------------|---------------|--------|--|
| Kentucky | | 0 | 7 | 0 | 7 | 14 | |
| | SCORING SUMMARY | | | | | | |
| 1st 14:47 SC | Lloyd 2-ya | rd run (Jete | er kick) (1-2- | 0:04) | | 7-0 | |
| 2nd 8:30 UK | Dingle 16- | yard pass f | from Sheron | (Ruffolo kic | k) (7-56-3:23 | 3) 7-7 | |
| 3rd 12:47 SC | 3rd 12:47 SC Wells Jr. 42-yard pass from Rattler (Jeter kick) (6-75-2:13) | | | | | 14-7 | |
| 3rd 2:38 SC | 3rd 2:38 SC Jeter 32-yard field goal (14-70-7:01) | | | 17-7 | | | |
| 4th 7:02 SC | SC Brooks 24-yard run (Jeter kick (3-72-1:24) | | | 24-7 | | | |
| 4th 2:49 UK | | | | :13) 24-14 | | | |

TEAM STATISTICS

| | SC | UK |
|--------------------------|---------|---------|
| First Downs | 15 | 18 |
| Rushing | 8 | 9 |
| Passing | 7 | 8 |
| Penalty | 0 | 1 |
| Net Yards Rushing | 179 | 121 |
| Rushing Attempts | 42 | 36 |
| Net Yards Passing | 177 | 178 |
| CmpAttInt. | 14-19-1 | 15-27-1 |
| Total Offense Yards | 356 | 299 |
| Total Offense Plays | 61 | 63 |
| Fumbles: NoLost | 2-1 | 1-1 |
| Penalties: NoYards | 4-26 | 5-25 |
| Punts-Yards | 4-166 | 6-200 |
| Avg. Yards Per Punt | 41.5 | 33.3 |
| Punt Returns: NoYards | 2-35 | 1-11 |
| Kickoff Returns: NoYards | 1-24 | 0-0 |
| Interceptions: NoYards | 1-9 | 1-0 |
| Possession Time | 28:55 | 31:05 |
| Third Down Conversions | 6-14 | 3-12 |
| Fourth Down Conversions | 0-2 | 2-2 |
| Red Zone Scores-Chances | 2-3 | 2-2 |
| Sacks By: NoYards | 6-54 | 3-13 |
| PAT Kicks | 3-3 | 2-2 |
| Field Goals | 1-1 | 0-1 |

INDIVIDUAL STATISTICS

RUSHING: SC: Lloyd 22-110; Brooks 1-24; McDowell 5-17; Bell 4-12; A. Brown 1-9; Rattler 8-7; Team 1-0. **UK**: Rodriguez Jr. 22-126; McClain 3-19; Sheron 11-(-24).

PASSING: SC: Rattler 14-19-1-177. UK: Sheron 15-27-1-178.

RECEIVING: SC: Wells Jr. 3-66; Brooks 3-37; Lloyd 2-31; Vann 2-16; Bell 2-16; A. Brown 1-7; McDowell 1-4. **UK**: Magwood 2-37; Key 2-22; Bates 2-19; Brown 2-6; Robinson 1-27; Lewis 1-20; Dingle 1-16; Mc-Clain 2-10; Lewis 1-10; Harris 1-10; Rodriguez Jr. 1-7.

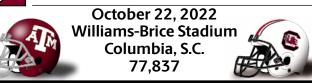
PUNT RETURNS: SC: Vann 1-18; Ford 1-17. UK: Brown 1-11.

KICKOFF RETURNS: SC: Legette 1-24. UK: None.

INTERCEPTION RETURNS: SC: Spaulding 1-9. UK: Wallace 1-0.



South Carolina 30 Texas A&M 24



COLUMBIA, S.C. (AP) — South Carolina opened strong with 17 points in the first six minutes — sparked when Xavier Legette took the opening kickoff 100 yards for a touchdown — then held on to beat Texas A&M 30-24 on Saturday night.

The Gamecocks (5-2, 2-2 Southeastern Conference) returned the opening kickoff for a touchdown and turned a fumble and interception deep in Aggies territory into 10 more points and a 17-0 hole for Texas A&M (3-4, 1-3) just over five minutes in.

It's the first time the Gamecocks have beaten the Aggies since the SEC made them their Western Division rival in 2014 and the first time they've won four in a row since 2013, shaking off a 48-7 loss to No. 1 Georgia in the third game of the season.

"A month ago, I was asked if this team quit. That look like this team has quit?" South Carolina coach Shane Beamer said.

MarShawn Lloyd ran 18 times for 92 yards and had both of South Carolina's touchdowns in the second half to keep Texas A&M from climbing back in it.

Spencer Rattler was 12-of-25 passing for 168 yards for South Carolina. "We never quit. We keep fighting. That's what we are about," Rattler said.

Devon Achane ran 20 times for 99 yards for the Aggies. Hayes King was 17-of-32 passing for 178 yards, with a touchdown and an interception before leaving with an injury to his throwing shoulder in the fourth quarter. Coach Jimbo Fisher said he kept Hayes out of the rest of the game as a precaution.

Freshman Conner Weigman filled in and threw for 91 yards but neither of his two final Hail Mary tries made it to the end zone after Texas A&M recovered an onside kick at midfield with nine seconds left.

The loss puts even more pressure on Texas A&M coach Jimbo Fisher, whose team started the season ranked No. 6. The Aggies seem to play just under the level of their opponents, losing by six to South Carolina, four to No. 6 Alabama and three to Appalachian State

"We have good players. We're right there, It's not like we're getting ran out of the stadium," Fisher said. "We've just got to find a way to make a play or two — all the sudden you will get over the hump. It's just the way it goes."

With a contract through 2031 paying him \$9 million a year, Fisher's job likely isn't in jeopardy. However, losing to South Carolina has been bad for several SEC coaches. Phillip Fulmer for Tennessee in 2008, Will Muschamp in 2014 and Dan Mullen in 2021 all lost their jobs shortly after losing to the Gamecocks.

THE TAKEAWAY

Texas A&M: Plenty of people expected the Aggies to challenge Alabama in the SEC West this season. Instead, it looks like a struggle to get to six wins and a bowl game. A win over UMass is probable. After that the Aggies need two wins out of four games — Ole Miss, Florida, at Auburn and at LSU.

South Carolina: Gamecocks fans chanted "Beamer Ball" during a lategame timeout in appreciation of second-year coach Shane Beamer. The Gamecocks only need to beat Missouri or Vanderbilt in the next two weeks to make a second straight bowl. And with the win, South Carolina has beaten every team in the current SEC.

| Texas A&M | 3 | 11 | 7 | 3 | 24 |
|----------------|----|----|---|---|----|
| South Carolina | 17 | 0 | 7 | 6 | 30 |

SCORING SUMMARY

| 1st | 14:46 | SC | Legette 100-yard kickoff return (Jeter kick) | 7-0 |
|-----|-------|------|---|---------|
| 1st | 12:22 | SC | Jeter 23-yard field goal (4-0-0:50) | 10-0 |
| 1st | 9:51 | SC | Beal-Smith 5-yard run (Jeter kick) (4-36-1:44) | 17-0 |
| 1st | 6:28 | TAMU | Bond 51-yard field goal (8-41-3:23) | 17-3 |
| 2nd | 13:30 | TAMU | Bond 26-yard field goal (6-20-1:25) | 17-6 |
| 2nd | 2:00 | TAMU | Wright 9-yard pass from King (Stewart pass from King) (13-94-8:04 | 4)17-14 |
| 3rd | 3:25 | SC | Lloyd 18-yard run (Jeter kick) (6-51-2:47) | 24-14 |
| 3rd | 0:27 | | Achane 15-yard run (Bond kick) (3-24-1:21) | 24-21 |
| 4th | 3:08 | SC | Lloyd 4-yard run (Jeter kick blocked) (8-80-5:13) | 30-21 |
| 4th | 0:10 | TAMU | Bond 28-yard field goal (7-83-0:51) | 30-24 |
| | | | | |

TEAM STATISTICS

| | TAMU | SC | |
|--------------------------|---------|---------|--|
| <u>First Downs</u> | 23 | 13 | |
| Rushing | 8 | 6 | |
| Passing | 11 | 7 | |
| Penalty | 4 | 0 | |
| Net Yards Rushing | 129 | 118 | |
| Rushing Attempts | 28 | 35 | |
| Net Yards Passing | 269 | 168 | |
| CmpAttInt. | 25-47-1 | 12-25-0 | |
| Total Offense Yards | 398 | 286 | |
| Total Offense Plays | 75 | 60 | |
| Fumbles: NoLost | 2-1 | 2-2 | |
| Penalties: NoYards | 8-38 | 6-62 | |
| Punts-Yards | 6-237 | 6-294 | |
| Avg. Yards Per Punt | 39.5 | 49.0 | |
| Punt Returns: NoYards | 4-14 | 1-4 | |
| Kickoff Returns: NoYards | 2-25 | 1-100 | |
| Interceptions: NoYards | 0-0 | 1-59 | |
| Possession Time | 33:08 | 26:52 | |
| Third Down Conversions | 5-14 | 8-16 | |
| Fourth Down Conversions | 0-1 | 0-1 | |
| Red Zone Scores-Chances | 4-4 | 4-5 | |
| Sacks By: NoYards | 2-7 | 0-0 | |
| PAT Kicks | 1-1 | 3-4 | |
| Field Goals | 3-3 | 1-1 | |
| | | | |

INDIVIDUAL STATISTICS

RUSHING: TAMU: Achane 20-99; King 3-19; Moss 2-9; Weigman 1-2; Team 1-0; Johnson Jr. 1-0. **SC**: Lloyd 18-92; Brooks 1-16; Beal-Smith 8-12; Bell 2-4; McDowell 2-0; Rattler 4-(-6).

PASSING: TAMU: King 17-32-1-178; Weigman 8-15-0-91. **SC**: Rattler 12-25-0-168.

RECEIVING: TAMU: Achane 7-57; Stewart 6-87; Green 4-38; Lane 3-20; Muhammad III 2-31; Wright 2-21; Brown 1-15. **SC**: Stogner 3-46; Wells Jr. 3-37; Vann 2-41; Lloyd 2-24; Bell 2-20.

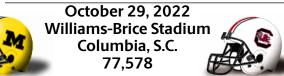
PUNT RETURNS: TAMU: Muhammad III 4-14. SC: Vann 1-4.

KICKOFF RETURNS: TAMU: Achane 2-25. SC: Legette 1-100.

INTERCEPTION RETURNS: TAMU: None. SC: Rush 1-59.



Missouri 23 #25/25 South Carolina 10



COLUMBIA, S.C. (AP) — Brady Cook ran for a touchdown and directed three long, first-half scoring drives as Missouri built a 17-0 lead on the way to its fourth straight win over No. 25 South Carolina, 23-10, on Saturday night.

Receiver Dominic Lovett had career highs with 10 catches for 148 yards while the Tigers' defense had 11 tackles behind the line of scrimmage and held the Gamecocks (5-3, 2-3 Southeastern Conference) to 203 total yards. The Tigers (4-4, 2-3) won their second straight after starting league play 0-3.

Missouri beat a ranked opponent for the first time since its 45-41 win over No. 17 LSU on Oct. 10, 2020.

It ended the Gamecocks four-game win streak — and also ended their stay in the national rankings after getting in this past week for the first time in four years.

Cook proved a steady hand against a South Carolina defense that was active and opportunistic in beating No. 19 Kentucky on Oct. 8 and Texas A&M last week.

Cook led a 15-play, 96-yard scoring drive that took up most of the first quarter and which he ended with his 3-yard burst to the end zone.

The Tigers went on another lengthy drive on their next possession, this one going 84 yards in 10 plays and finishing with Cody Schrader's 1-yard run.

Missouri looked to make it three-straight touchdown drives as it had a first-and-goal on the South Carolina 3. But the Gamecocks forced Cook into a couple of incompletes before settling for Harrison Mevis' 19-yard field goal and a 17-0 lead.

The Gamecocks could not dig themselves out of that hole and finished with its fewest points since losing to No. 1 Georgia 48-7 on Sept. 17.

Quarterback Spencer Rattler scored the team's lone touchdown on a 7-yard run right before halftime.

Rattler passed for just 146 yards with an interception and a fumble deep in Tigers' territory. Tailback MarShawn Lloyd, who ran for 451 yards and seven TDs as South Carolina won its past four, had just 30 yards on seven attempts.

Mevis added field goals of 50 and 32 yards for Missouri in the second half.

THE TAKEAWAY

Missouri: The Tigers moved the ball consistently on offense and were dominant on defense to totally take apart South Carolina. If Missouri can keep Cook protected and continue its defensive success on third downs (the Gamecocks converted just 5 of 13 chances), it will be in every game down the stretch.

South Carolina: All the good things the Gamecocks had gained on offense and defense during their four-game winning streak went up in smoke against Missouri. They'll have to get right in a hurry to reach a bowl game. After a trip to Vanderbilt, they finish with an Orange Crush of Florida, No. 3 Tennessee and No. 5 Clemson.

| Missouri | 7 | 10 | 3 | 3 | 23 |
|----------------|---|----|---|---|----|
| South Carolina | 0 | 7 | 3 | 0 | 10 |

SCORING SUMMARY

| 1st | 3:50 | MU | Cook 3-yard run (Mevis kick) (15-96-6:58) | 0-7 |
|-----|-------|----|---|-------|
| 2nd | 11:29 | MU | Schrader 1-yard run (Mevis kick) (10-84-5:20) | 0-14 |
| 2nd | 4:59 | MU | Mevis 19-yard field goal (10-75-4:40) | 0-17 |
| 2nd | 0:47 | SC | Rattler 7-yard run (Jeter kick) (12-82-4:02) | 7-17 |
| 3rd | 4:12 | SC | Jeter 39-yard field goal (12-59-4:03) | 10-17 |
| 3rd | 1:47 | MU | Mevis 50-yard field goal (6-42-2:25) | 10-20 |
| 4th | 12:51 | MU | Mevis 32-yard field goal (5-34-2:00) | 10-23 |
| | | | | |

TEAM STATISTICS

| | MU | SC |
|--------------------------|---------|---------|
| First Downs | 20 | 14 |
| Rushing | 9 | 5 |
| Passing | 10 | 7 |
| Penalty | 1 | 2 |
| Net Yards Rushing | 143 | 32 |
| Rushing Attempts | 43 | 23 |
| Net Yards Passing | 224 | 171 |
| CmpAttInt. | 17-26-0 | 20-30-1 |
| Total Offense Yards | 367 | 203 |
| Total Offense Plays | 69 | 53 |
| Fumbles: NoLost | 0-0 | 2-1 |
| Penalties: NoYards | 6-45 | 5-45 |
| Punts-Yards | 4-156 | 6-261 |
| Avg. Yards Per Punt | 39.0 | 43.5 |
| Punt Returns: NoYards | 1-(-3) | 0-0 |
| Kickoff Returns: NoYards | 1-16 | 3-60 |
| Interceptions: NoYards | 1-0 | 0-0 |
| Possession Time | 36:35 | 23:25 |
| Third Down Conversions | 8-16 | 5-13 |
| Fourth Down Conversions | 0-0 | 0-0 |
| Red Zone Scores-Chances | 4-5 | 1-1 |
| Sacks By: NoYards | 4-28 | 1-2 |
| PAT Kicks | 2-2 | 1-1 |
| Field Goals | 3-4 | 1-1 |

INDIVIDUAL STATISTICS

RUSHING: MU: Schrader 22-81; Cook 11-53; Young 3-20; Burden 2-10; Lovett 1-2; Team 4-(-23). **SC**: Lloyd 7-30; Beal-Smith 3-3; Mc-Dowell 5-1; Rattler 8-(-2).

PASSING: MU: Cook 17-26-0-224. SC: Rattler 20-30-1-171.

RECEIVING: MU: Lovett 10-148; Schrader 2-32; Banister 2-28; Burden 2-5; Young 1-11. **SC**: Wells Jr. 7-52; Stogner 4-63; A. Brown 3-3; Legette 2-23; McDowell 2-5; Vann 1-20; Brooks 1-5.

PUNT RETURNS: MU: Burden 1-(-3). SC: None.

KICKOFF RETURNS: MU: Young 1-16. SC: Legette 2-48; Joyner 1-12.

INTERCEPTION RETURNS: MU: Norwood 1-0. SC: None.



South Carolina 38 Vanderbilt 27



November 5, 2022 FirstBank Stadium Nashville, Tenn. 28,553



NASHVILLE, TENN. (AP) — Spencer Rattler threw three touchdown passes and South Carolina became bowl-eligible with its sixth win of the season, a 38-27 victory over Vanderbilt on Saturday night.

Rattler threw a 29-yard TD pass to Xavier Legette, a 19-yard TD to Josh Vann and a 17-yard TD to Antwane Wells.

The Gamecocks (6-3, 3-3 Southeastern Conference) won their 14th straight game over the Commodores (3-6, 0-5).

South Carolina built a commanding 31-14 halftime lead and handed Vanderbilt its fifth straight loss.

The Commodores suffered their 26th consecutive SEC defeat despite a career-high 167 rushing yards from senior running back Ray Davis, a Temple transfer.

South Carolina scored 10 points off turnovers in the first quarter.

Darius Rush intercepted an underthrown pass by AJ Swann at the Gamecocks 30-yard line, setting up the game's first touchdown.

Five plays later, Legette got behind the coverage in the middle of the end zone for a 29-yard scoring strike from Rattler to give South Carolina a 7-0 lead.

The teams traded long TD passes before Swann fumbled during a sack at the Commodores 17, setting up Mitch Jeter's 31-yard field goal which extended the Gamecocks' lead to 17-7 with 21 seconds left in the first quarter.

THE TAKEAWAY

South Carolina: The Gamecocks' offense rambled for 492 yards and never trailed. South Carolina faces a difficult finish with games against Florida, No. 2 Tennessee and No. 5 Clemson.

Vanderbilt: Defense continues to be a problem for the Commodores, who have allowed 38 or more points in four of their last five games. Three tough games remain for Vanderbilt: Kentucky, Florida and Tennessee.

TEMPERS FLARE

Gamecocks cornerback Cam Smith and Commodores wide receiver Will Sheppard were flagged with personal fouls after getting into a shoving match with 37 seconds left in the first half. Players from both teams surrounded Smith and Sheppard during the scuffle.

The teams appeared to be yelling at each other from close range as they jogged to their locker rooms for halftime, but nothing escalated beyond that.

| South Card | blina | 1/ | 14 | | 0 | - 58 | | |
|-----------------|-------------|--------------|----------------|-----------------|---------------|-------------|--|--|
| Vanderbil | t | 7 | 7 | 7 | 6 | 27 | | |
| SCORING SUMMARY | | | | | | | | |
| 1st 11:23 SC I | Legette 29 | -yard pass | from Rattle | r (Jeter kick) | (5-70-2:15) | 7-0 | | |
| 1st 9:30 VU 9 | Skinner Jr. | 66-yard pa | ass from Swa | ann (Bulovas | kick) (4-75- | -1:53) 7-7 | | |
| 1st 8:36 SC \ | Wells Jr. 6 | 8-yard pass | s from Joyne | er (Jeter kick) | (2-70-0:49) |) 14-7 | | |
| 1st 0:21 SC . | Jeter 31-y | ard field go | oal (4-4-1:12) |) | | 17-7 | | |
| 2nd 11:08 VU | Skinner Jr. | 9-yard pas | s from Swar | nn (Bulovas l | kick) (8-75-4 | l:13) 17-14 | | |
| 2nd 9:13 SC I | Beal-Smith | n 52-yard ri | un (Jeter kicl | k) (4-80-1:49 |)) | 24-14 | | |
| 2nd 1:22 SC | Vann 19-y | ard pass fr | om Rattler (J | Jeter kick) (9 | -72-2:12) | 31-14 | | |
| 3rd 6:50 VU 9 | Smith 1-ya | ard run (Bu | lovas kick) (2 | 11-81-5:51) | | 31-21 | | |
| 3rd 0:51 SC | Wells Jr. 1 | 7-yard pass | s from Rattle | er (Jeter kick) | (12-65-5:59 | 9) 38-21 | | |
| 4th 6:06 VU I | Davis 5-ya | rd pass fro | m Wright (p | ass failed) (1 | 11-87-4:18) | 38-27 | | |
| | | | | | | | | |

TEAM STATISTICS

| | SC | VU |
|--------------------------|---------|---------|
| First Downs | 17 | 24 |
| Rushing | 7 | 13 |
| Passing | 9 | 7 |
| Penalty | 1 | 4 |
| Net Yards Rushing | 208 | 226 |
| Rushing Attempts | 35 | 41 |
| Net Yards Passing | 284 | 228 |
| CmpAttInt. | 20-28-0 | 18-33-2 |
| Total Offense Yards | 492 | 454 |
| Total Offense Plays | 63 | 74 |
| Fumbles: NoLost | 1-1 | 3-2 |
| Penalties: NoYards | 12-116 | 5-37 |
| Punts-Yards | 5-268 | 2-103 |
| Avg. Yards Per Punt | 53.6 | 51.5 |
| Punt Returns: NoYards | 0-0 | 1-(-1) |
| Kickoff Returns: NoYards | 2-37 | 2-52 |
| Interceptions: NoYards | 2-5 | 0-0 |
| Possession Time | 29:13 | 30:47 |
| Third Down Conversions | 4-12 | 3-10 |
| Fourth Down Conversions | 1-2 | 1-2 |
| Red Zone Scores-Chances | 3-3 | 3-3 |
| Sacks By: NoYards | 2-13 | 1-2 |
| PAT Kicks | 5-5 | 3-3 |
| Field Goals | 1-1 | 0-1 |

INDIVIDUAL STATISTICS

RUSHING: SC: Bell 16-56; Beal-Smith 3-55; McDowell 5-48; Legette 2-28; Rattler 3-13; Wells Jr. 1-9; Joyner 1-8; Brooks 1-(-4); Team 3-(-5). **VU**: Davis 20-167; Wright 6-43; Smith 13-29; Swann 2-(-13).

PASSING: SC: Rattler 18-26-0-200; Joyner 1-1-0-68; Kroeger 1-1-0-16. **VU**: Swann 10-18-1-127; Wright 8-15-1-101.

RECEIVING: SC: Wells Jr. 4-110; Brooks 4-45; Vann 3-32; Bell 3-27; Legette 2-33; Brown 1-16; Hemingway 1-16; Adkins 1-6; Stogner 1-(-1). **VU**: Sheppard 6-95; Skinner Jr. 4-79; McGowan 4-20; Bresnahan 2-20; Ball 1-9; Davis 1-5.

PUNT RETURNS: SC: None. VU: Sheppard 1-(-1).

KICKOFF RETURNS: SC: Legette 1-20; McDowell 1-17. VU: McGowan 1-32; Lutz 1-20.

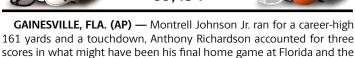
INTERCEPTION RETURNS: SC: Fortune 1-5; Rush 1-0. VU: None.



Florida 38 South Carolina 6



November 12, 2022 Ben Hill Griffin Stadium Gainesville, Fla. 89,454



Gators steamrolled South Carolina 38-6 on Saturday. Florida (6-4, 3-4 Southeastern Conference) avenged an ugly loss to the Gamecocks last season, won consecutive league games for the first time in nearly two years and became bowl eligible in coach Billy Napier's first season.

The Gators dominated from the start, scoring on their first four drives and leading 24-0 before South Carolina (6-4, 3-4) crossed midfield. Richardson opened the drubbing with a 3-yard run and doubled the lead with a 15-yard strike to Ricky Pearsall. Freshman Trevor Etienne had the play of the game: an 85-yard TD run that made it 21-0 late in the first quarter.

South Carolina's third quarter was somehow worse than its first. Coach Shane Beamer's team fumbled three times in its first four snaps out of the locker room, gift-wrapping three short fields for Florida that resulted in a missed field goal, a touchdown and a turnover on downs.

Florida's defense played its best game of the season, with the highlight coming when 415-pound defensive tackle Desmond Watson ripped the ball out of Jaheim Bell's arms and rambled 8 yards the other way. Watson was so tired that he barely celebrated when he reached teammates eagerly awaiting his arrival on the sideline.

Nonetheless, it was just the start of an hours-long party for the Gators, who finished with 374 yards rushing.

Richardson completed 11 of 23 passes for 112 yards and two touchdowns. He also ran for 96 yards and a score. Etienne finished with 100 yards on the ground.

At one point, Florida had three guys with at least 100 yards rushing — a feat last accomplished by the Gators in 1984. But Richardson lost 6 yards on a sack in the fourth before heading to the bench.

Little went right for South Carolina, which played without running back MarShawn Lloyd (thigh bruise).

FAKE PUNT

South Carolina's lone highlight was a fake punt late in the second quarter. Punter Kai Kroeger took the snap and connected with Dakereon Joyner for a 48-yard score. Joyner was all alone on the right side of the field and had one guy to beat, receiver Xzavier Henderson, for the touch-down.

| South Carolina | | 0 | 6 | 0 | 0 | 6 | | |
|----------------|---|----|---|------------|--------------|---------------|---|--------------|
| Florida | | 21 | 3 | 7 | 7 | 38 | | |
| | SCORING SUMMARY | | | | | | | |
| 1st | 9:17 | UF | Richardson 3-yard run (Mihalek kick) (14-75-5:43) | | | | | 0-7 |
| 1st | 4:31 | UF | Pearsall 15-yard pass from Richardson (Mihalek kick) (7-64-2:40) 0-14 | | | | | 4-2:40) 0-14 |
| 1st | 1:59 | UF | Etienne 85-yard run (Mihalek kick) (2-85-0:21) | | | | | 0-21 |
| 2nd | 6:24 | UF | Mihalek 28-yard field goal (11-82-6:19) | | | | | 0-24 |
| 2nd | 1:52 SC Joyner 48-yard pass from Kroeger (Kroeger pass failed) (9-75-4:32) 6- | | | | | 75-4:32) 6-24 | | |
| 3rd | 9:43 | UF | Odom 4-yard pass from Richardson (Mihalek kick) (3-12-1:15) | | | | | :15) 6-31 |
| 4th | 6:02 | UF | Johnson Jr. | 8-yard run | (Mihalei kic | k) (8-48-4:08 | 3 | 6-38 |

TEAM STATISTICS

| | SC | UF | |
|--------------------------|---------|---------|--|
| First Downs | 11 | 26 | |
| Rushing | 6 | 15 | |
| Passing | 4 | 10 | |
| Penalty | 1 | 1 | |
| Net Yards Rushing | 44 | 374 | |
| Rushing Attempts | 23 | 54 | |
| Net Yards Passing | 193 | 141 | |
| CmpAttInt. | 19-27-0 | 13-25-0 | |
| Total Offense Yards | 237 | 515 | |
| Total Offense Plays | 50 | 79 | |
| Fumbles: No -Lost | 3-3 | 4-1 | |
| Penalties: NoYards | 11-82 | 7-50 | |
| Punts-Yards | 6-270 | 2-116 | |
| Avg. Yards Per Punt | 45.0 | 58.0 | |
| Punt Returns: NoYards | 1-37 | 3-0 | |
| Kickoff Returns: NoYards | 2-30 | 0-0 | |
| Interceptions: NoYards | 0-0 | 0-0 | |
| Possession Time | 23:40 | 36:20 | |
| Third Down Conversions | 3-11 | 9-15 | |
| Fourth Down Conversions | 1-2 | 1-2 | |
| Red Zone Scores-Chances | 0-1 | 5-8 | |
| Sacks By: NoYards | 3-15 | 3-24 | |
| PAT Kicks | 0-0 | 5-5 | |
| Field Goals | 0-0 | 1-2 | |
| | | | |

INDIVIDUAL STATISTICS

RUSHING: SC: Bell 12-30; Joyner 2-17; McDowell 2-11; Legette 1-(-1); Rattler 6-(-13). **UF**: Johnson Jr. 24-161; Etienne 8-100; Richardson 15-96; Wright 3-15; Lingard 1-10; Pearsall 1-7; Team 1-(-5); Crawshaw 1-(-10).

PASSING: SC: Rattler 18-26-0-145; Kroeger 1-1-0-48. **UF**: Richardson 11-23-0-112; Kitna 2-2-0-29.

RECEIVING: SC: Vann 3-40; Brooks 3-30; A. Brown 3-19; Joyner 2-73; Wells Jr. 2-16; Bell 2-6; Legette 2-6; McDowell 2-3. **UF**: Douglas 3-53; Henderson 2-15; Odom 2-6; Jackson 1-23; Pearsall 1-15; Zanders 1-11; Burke 1-6; Johnson Jr. 1-6; Pouncey 1-6.

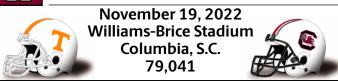
PUNT RETURNS: SC: Vann 1-37. UF: Henderson 2-(-11); Pearsall 1-11.

KICKOFF RETURNS: SC: Legette 1-23; McDowell 1-7. UF: None.

INTERCEPTION RETURNS: SC: None. UF: None.



South Carolina 63 #5/5 Tennessee 38



COLUMBIA, S.C. (AP) — Spencer Rattler had the best day of his unpredictable career, throwing for 438 yards and six touchdowns as South Carolina beat No. 5 Tennessee 63-38 on Saturday night, all but eliminating the Volunteers from the playoffs.

Tennessee (9-2, 6-2 Southeastern, No. 5 CFP) may have also lost Heisman Trophy candidate Hendon Hooker, who left the game in the fourth quarter with a leg injury, falling and fumbling without being hit.

Even before the injury, the quarterback of the night was Rattler, who went from Heisman contender to the bench at Oklahoma in 2021.

The junior came into the night with nine interceptions and eight touchdowns and averaging 198 yards a game passing. There were questions about whether the Gamecocks (7-4, 4-4) might want to test out the backup.

But Rattler was patient in the pocket, dropping passes into the narrowest of windows. He completed 30 of 37 passes and ran when he had to with five carries for 16 yards. And he even caught a pass in the red zone from Dakeron Joyner, who South Carolina typically uses as a running threat under center.

"He was on. You talk about players and being in the zone," South Carolina coach Shane Beamer said.

Rattler's best day before Saturday was 387 yards against Kansas State for Oklahoma in 2020 and five TDs for the Sooners against Western Carolina in 2021.

Antwane Wells Jr. caught 11 passes for 177 yards and Josh Vann and Jaheim Bell each caught two touchdowns for the Gamecocks. Joyner had two rushing scores.

"Our whole mindset going into this game was attack. You weren't gong to win this game punting on fourth down," said Beamer, whose team converted both of its fourth down tries and were 8 of 11 on third down.

The Tennessee defense could do almost nothing to stop the 11th best offense in the SEC. The Gamecocks gained 606 yards after failing to get over 300 yards in three of their past four games.

The 63 points were the most the Vols have ever allowed in an SEC game, eclipsing the 62-37 loss to Steve Spurrier's Florida in 1995.

"This one needs to hurt," Tennessee coach Josh Heupel said at his news conference under the stands as shouts of "Game!" "Cocks!" could be heard from students who rushed the field.

Hooker was 25 of 42 for 247 yards and three TDs before his injury. He didn't have his typical crisp game, overthrowing receivers and missing a few wide open throws. There was no immediate word on the severity of his hurt leg, but he did not return to the game.

SAND(STORM) THE FIELD

Beamer said before the game his youngest daughter Olivia texted him and said all she wanted for Christmas was to storm the field.

Sure enough, South Carolina fans rushed out of the stands after the win. It was so chaotic, Beamer couldn't find her. But he remembered.

"Santa will certainly bring you something, but Mom and I are certainly out of presents," Beamer said.

THE TAKEAWAY

Tennessee: A promising season for Tennessee imploded when the defense could not make a stop. South Carolina scored touchdowns on nine of 11 drives. One of the unsuccessful ones was a one-play drive that ended the first half.

South Carolina: The Gamecocks beat a Top 5 team for only the seventh time. It was their biggest win since knocking off No. 2 Georgia 20-17 in 2019 in double overtime. The 63 points were the most in an SEC game by the Gamecocks since they beat Mississippi State 65-39 in 1995.

| Terme | 3366 | - | / | - | - | 50 | |
|-----------------|----------------|--------------|-----------------|----------------|---------------|-------------|--|
| South | Carolina | 21 | 14 | 7 | 21 | 63 | |
| SCORING SUMMARY | | | | | | | |
| 1st 10:34 | SC Bell 19-ya | d pass fro | m Rattler (Je | ter kick) (9- | 75-4:26) | 7-0 | |
| 1st 9:30 | UT Small 31-y | ard run (N | lcGrath kick) | (4-75-1:04) | | 7-7 | |
| 1st 6:25 | SC Vann 60-y | ard pass fr | om Rattler (J | eter kick) (5 | 65-2:59) | 14-7 | |
| 1st 1:15 | SC McDowel | 11-yard pa | ass from Rat | tler (Jeter ki | ck) (7-64-3:1 | 18) 21-7 | |
| 2nd 12:24 | UT Tillman 3- | yard pass f | rom Hooker | (McGrath k | ick) (14-75-3 | 3:51) 21-14 | |
| 2nd 9:06 | SC Joyner 1-y | ard run (Je | eter kick) (7-7 | 74-3:18) | | 28-14 | |
| 2nd 4:58 | UT McGrath 2 | 7-yard fiel | d goal (12-6 | 5-4:08) | | 28-17 | |
| 2nd 2:04 | SC Vann 18-y | ard pass fr | om Rattler (9 | 9-75-2:54) | | 35-17 | |
| 2nd 0:12 | UT McCoy 7-y | ard pass fr | om Hooker | (McGrath ki | ck) (11-75-1 | :52) 35-24 | |
| 3rd 9:53 | UT Fant 41-ya | ird pass fro | m Hooker (I | McGrath kic | k) (6-74-1:01 | l) 35-31 | |
| 3rd 5:03 | SC Wells Jr. 3 | yard run (J | leter kick) (9 | -65-4:50) | | 42-31 | |
| 4th 11:41 | SC Bell 2-yard | pass from | n Rattler (Jete | er kick) (11- | 75-6:12) | 49-31 | |
| 4th 9:26 | SC Joyner 3-y | ard run (Je | eter kick) (4-1 | 7-2:02) | | 56-31 | |
| 4th 2:06 | SC Brooks 20 | -yard pass | from Rattler | (Jeter kick) | (9-82-5:13) | 63-31 | |

17

7

Tennessee

4th 1:14 UT Tillman 21-yard pass from Milton III (McGrath kick) (4-75-0:46) 63-38

TEAM STATISTICS

| | UT | SC |
|--------------------------|---------|---------|
| <u>First Downs</u> | 31 | 35 |
| Rushing | 8 | 12 |
| Passing | 18 | 19 |
| Penalty | 5 | 4 |
| Net Yards Rushing | 152 | 153 |
| Rushing Attempts | 28 | 38 |
| Net Yards Passing | 355 | 453 |
| CmpAttInt. | 29-50-0 | 31-38-0 |
| Total Offense Yards | 507 | 606 |
| Total Offense Plays | 78 | 76 |
| Fumbles: NoLost | 1-1 | 0-0 |
| Penalties: NoYards | 7-60 | 9-75 |
| Punts-Yards | 3-107 | 1-55 |
| Avg. Yards Per Punt | 35.7 | 55.0 |
| Punt Returns: NoYards | 1-9 | 0-0 |
| Kickoff Returns: NoYards | 3-53 | 2-45 |
| Interceptions: NoYards | 0-0 | 0-0 |
| Possession Time | 21:02 | 38:58 |
| Third Down Conversions | 5-12 | 8-11 |
| Fourth Down Conversions | 2-3 | 2-2 |
| Red Zone Scores-Chances | 4-5 | 8-8 |
| Sacks By: NoYards | 1-10 | 1-10 |
| PAT Kicks | 5-5 | 9-9 |
| Field Goals | 1-1 | 0-0 |

INDIVIDUAL STATISTICS

RUSHING: UT: Small 11-80; Wright 6-28; Hooker 5-25; Milton III 2-17; Sampson 4-2. **SC**: Bell 17-82; A. Brown 3-39; Joyner 6-21; Rattler 5-16; Wells Jr. 1-3; Legette 2-(-2); Teama 1-(-2); McDowell 3-(-4).

PASSING: UT: Hooker 25-42-0-247; Milton III 4-8-0-108. **SC**: Rattler 30-37-0-438; Joyner 1-1-0-15.

RECEIVING: UT: Tillman 9-81; Hyatt 6-65; White 5-96; McCoy 3-19; Fant 2-57; Keyton 2-33; Warren 1-6; Saampson 1-(-2). **SC**: Wells Jr. 11-177; Bell 5-39; Vann 2-78; Brooks 2-56; Adkins 2-20; McDowell 2-18; Joyner 2-13; Kenion 1-21; Rattler 1-15; Legette 1-7; A. Brown 1-6; Stogner 1-3.

PUNT RETURNS: UT: Williams 1-9. SC: None.

KICKOFF RETURNS: UT: Holiday 3-53. SC: Vann 2-45.

INTERCEPTION RETURNS: UT: None. SC: None.



South Carolina 31 #7/8 Clemson 30



November 26, 2022 Memorial Stadium Clemson, S.C. 81,500



CLEMSON, S.C. (AP) — Spencer Rattler threw for 360 yards and two touchdowns, Mitch Jeter hit the go-ahead field goal with 11 minutes left and South Carolina crushed the playoff hopes of a second straight top-10 team with a 31-30 victory at No. 7 Clemson on Saturday.

The Gamecocks (8-4, 3-2 SEC) were the talk of college football last week after their 63-38 dismantling of then fifth-ranked Tennessee, ending the Vols' hopes of a College Football Playoff berth.

South Carolina and Rattler, who threw for 438 yards and six touchdowns against Tennessee, ended any chance Clemson (10-2, 6-1 ACC, CFP No. 8) had of reaching the CFP. The Gamecocks rallied from 14-0 down 10 minutes in to end Clemson's seven-game series winning streak and 40-game home streak that dated to 2016.

Antwane Wells Jr. had nine catches for 131 yards, including touchdowns of 4 and 72 yards.

Clemson was looking to set a series record with its eighth in a row over South Carolina. And the Tigers were up 30-21 midway through the third period after Will Shipley's 11-yard burst to the end zone.

That's when Wells, the James Madison transfer, broke behind the defense for a 72-yard scoring catch two plays later.

After Clemson's three-and-out, Rattler moved the Gamecocks to the Tigers 10 before Jeter connected for a 35-yard kick to go 10 of 10 on the season.

Clemson had no answer after South Carolina took the lead. The Tigers managed only 15 yards on three series as DJ Uiagalelei went a combined 0-of-6 passing with an interception.

Clemson got the ball back a final time with 2:09 left, but Antonio Williams fumbled on a punt return and South Carolina's Nick Emmanwori recovered.

The Gamecocks went wild in celebration, rushing to the team's fans and band in Death Valley's West end zone.

Wells wrapped it up with his final catch for a first down with 1:04 left. Rattler took the final snap and heaved the ball high in the air in joy.

THE TAKEAWAY

South Carolina: The Gamecocks probably wish there was more left to the season. It's been a landmark regular season in Shane Beamer's second season as coach, with wins over ranked Kentucky, vs. Texas A&M and against the seemingly CFP-bound Vols before beating rival Clemson.

Clemson: This was not the way the Tigers hoped to head into the ACC title game against North Carolina next week. Clemson needed to win out and defeat the Tar Heels for any chance to reach the College Football Playoff.

| South C | South Carolina 0 | | 14 | 14 | 2 | 21 | |
|-----------------------------|---|--|--------------|---------------|-------|--------------|--|
| Clemso | on | 14 | 9 | 7 | 0 | 30 | |
| SCORING SUMMARY | | | | | | | |
| 1st 12:15 Cl | | | | (Potter kick) | | 0-7 | |
| 1st 5:52 Cl 2nd 13:59 SC | | | | | | 0-14 7-14 | |
| 2nd 10:05 Cl | SAFETY: Rattler tackled in end zone | | | | | 7-16 | |
| 2nd 8:24 SC | 8:24 SC Rattler 4-yard run (Jeter kick) (4-37-1:31) | | | | 14-16 | | |
| 2nd 6:14 Cl | | | | | | :10) 14-23 | |
| 3rd 12:06 SC | | Bell 2-yard run (Jeter kick) (4-26-1:52) | | | | | |
| 3rd 4:35 Cl | U Shipley 11-y | Shipley 11-yard run (Potter kick) (6-47-2:35) | | | | | |
| 3rd 3:45 SC | C Wells Jr. 72- | Wells Jr. 72-yard pass from Rattler (Jeter kick) (2-75-0:50) | | | | 28-30 | |
| 4th 10:54 SC | C Jeter 35-yar | d field goa | I (10-54-6:2 | 1) | | 31-30 | |

TEAM STATISTICS

| | SC | CU |
|--------------------------|---------|--------|
| First Downs | 14 | 17 |
| Rushing | 2 | 10 |
| Passing | 11 | 5 |
| Penalty | 1 | 2 |
| Net Yards Rushing | 55 | 237 |
| Rushing Attempts | 31 | 37 |
| Net Yards Passing | 360 | 99 |
| CmpAttInt. | 25-39-2 | 8-29-1 |
| Total Offense Yards | 415 | 336 |
| Total Offense Plays | 70 | 66 |
| Fumbles: NoLost | 0-0 | 2-2 |
| Penalties: NoYards | 5-55 | 3-23 |
| Punts-Yards | 7-376 | 9-410 |
| Avg. Yards Per Punt | 53.7 | 45.6 |
| Punt Returns: NoYards | 2-33 | 3-37 |
| Kickoff Returns: NoYards | 2-42 | 1-27 |
| Interceptions: NoYards | 1-0 | 2-35 |
| Possession Time | 32:57 | 27:03 |
| Third Down Conversions | 3-13 | 7-16 |
| Fourth Down Conversions | 2-2 | 0-0 |
| Red Zone Scores-Chances | 4-5 | 3-3 |
| Sacks By: NoYards | 1-6 | 4-12 |
| PAT Kicks | 4-4 | 4-4 |
| Field Goals | 1-1 | 0-0 |

INDIVIDUAL STATISTICS

RUSHING: SC: Bell 9-29; Lloyd 11-17; Brooks 10-15; Beal-Smith 2-2; Joyner 1-(-1); Team 1-(-2); Rattler 6(-5). **CU**: Shipley 15-132; Uiagelelei 12-51; Mafah 7-42; Pace 2-8; Williams 1-4.

PASSING: SC: Rattler 25-39-2-360. CU: Uiagalelei 8-29-1-99.

RECEIVING: SC: Wells Jr. 9-131; Adkins 4-62; Brooks 3-33; Vann 2-56; A. Brown 2-3; Bell 2-2; McDowell 1-65; Stogner 1-5; Lloyd 1-3. **CU**: Collins 2-65; Shipley 2-13; Williams 2-11; Ngata 1-7; Briningstool 1-3.

PUNT RETURNS: SC: A. Brown 2-33. CU: Williams 3-37.

KICKOFF RETURNS: SC: Legette 2-42. CU: Mafah 0-19; Shipley 1-8.

INTERCEPTION RETURNS: SC: Dial 1-0. **CU**: Trotter Jr. 1-35; Mickens 1-0.



#19/20 Notre Dame 45 #20/19 South Carolina 38

.

December 30, 2022 TIAA Bank Field Jacksonville, Fla. 67,383



JACKSONVILLE, FLA. (AP) — Tyler Buchner accounted for five touchdowns to help offset two interceptions returned for TDs, and No. 19 Notre Dame beat 20th-ranked South Carolina 45-38 in a wild TaxSlayer Bowl.

The highest-scoring game in Gator Bowl history was filled with big plays and memorable moments. But Buchner delivered the knockout blow when he found tight end Mitchell Evans wide open for a 16-yard touchdown on a third-and-7 play with 1:38 remaining.

Buchner, who regained the starting job after Drew Pyne entered the transfer portal following the regular-season finale, threw for 274 yards and three touchdowns. He also ran for 61 yards and two scores.

But his three interceptions nearly proved too much to overcome.

O'Donnell Fortune returned one of them 100 yards for a touchdown in the fourth quarter, and DQ Smith returned another 47 yards for a score in the first. But Buchner bounced back from both miscues to earn his first victory in three career starts.

Notre Dame (9-4, No. 21 CFP) overcame a 14-point deficit and won despite South Carolina's scoring on the two pick-6s and on special teams. Punter Kai Kroger connected with long-snapper Hunter Rogers for one of the oddest TDs in bowl lore.

Spencer Rattler completed 29 of 44 passes for 246 yards for the Gamecocks (8-5, No. 19 CFP), with an interception and two touchdowns to Xavier Legette.

South Carolina was missing a number of key starters, including running back MarShawn Lloyd, versatile tight end Jaheim Bell, tight end Austin Stogner, defensive lineman Zacch Pickens, safety Devonni Reed, cornerbacks Cam Smith and Darius Rush, and receivers Josh Vann and Jalen Brooks.

Notre Dame played without All-American tight end Michael Mayer, standout edge rusher Isaiah Foskey, cornerback Cam Hart and defensive lineman Jayson Ademilola.

| Notre Dame | 7 | 10 | 14 | 14 | 45 |
|----------------|----|----|----|----|----|
| South Carolina | 21 | 3 | 7 | 7 | 38 |

SCORING SUMMARY

| 1st | 11:48 | SC | Legette 13-yard pass from Rattler (Jeter kick) (10-75-3:12) | 7-0 |
|-----|-------|----|---|-------|
| 1st | 5:54 | ND | Buchner 15-yard run (Grupe kick) (10-50-3:37) | 7-7 |
| 1st | 2:27 | SC | Rogers 23-yard pass from Kroeger (Jeter kick) (9-75-3:27) | 14-7 |
| 1st | 0:44 | SC | Smith 47-yard interception return (Jeter kick) | 21-7 |
| 2nd | 8:36 | ND | Grupe 37-yard field goal (12-56-7:08) | 21-10 |
| 2nd | 5:18 | SC | Jeter 45-yard field goal (10-48-3:18) | 24-10 |
| 2nd | 5:06 | ND | Diggs 75-yard pass from Buchner (Grupe kick) (1-75-0:12) | 24-17 |
| 3rd | 10:28 | ND | Buchner 11-yard run (Grupe kick) (5-68-2:21) | 24-24 |
| 3rd | 8:31 | SC | Legette 42-yard pass from Rattler (Jeter kick) (5-67-1:48) | 31-24 |
| 3rd | 0:31 | ND | Lenzy 44-yard pass from Buchner (Grupe kick) (1-44-0:08) | 31-31 |
| 4th | 12:41 | ND | Diggs 39-yard run (Grupe kick) (7-73-2:13) | 31-38 |
| 4th | 7:42 | SC | Fortune 100-yard interception return (Jeter kick) | 38-38 |
| 4th | 1:38 | ND | Evans 16-yard pass from Buchner (Grupe kick) (12-80-6:01) | 38-45 |
| | | | | |

TEAM STATISTICS

| | ND | SC |
|--------------------------|---------|---------|
| <u>First Downs</u> | 27 | 20 |
| Rushing | 14 | 5 |
| Passing | 13 | 13 |
| Penalty | 0 | 2 |
| Net Yards Rushing | 264 | 75 |
| Rushing Attempts | 46 | 22 |
| Net Yards Passing | 294 | 287 |
| CmpAttInt. | 19-34-3 | 31-49-1 |
| Total Offense Yards | 558 | 362 |
| Total Offense Plays | 80 | 71 |
| Fumbles: NoLost | 0-0 | 1-1 |
| Penalties: NoYards | 4-40 | 8-73 |
| Punts-Yards | 4-200 | 6-240 |
| Avg. Yards Per Punt | 50.0 | 40.0 |
| Punt Returns: NoYards | 1-7 | 2-7 |
| Kickoff Returns: NoYards | 1-18 | 2-52 |
| Interceptions: NoYards | 1-0 | 3-142 |
| Possession Time | 36:39 | 23:21 |
| Third Down Conversions | 11-19 | 5-15 |
| Fourth Down Conversions | 1-1 | 1-2 |
| Red Zone Scores-Chances | 4-5 | 1-1 |
| Sacks By: NoYards | 3-6 | 2-21 |
| PAT Kicks | 6-6 | 5-5 |
| Field Goals | 1-1 | 1-1 |
| | | |

INDIVIDUAL STATISTICS

RUSHING: ND: Estime 14-95; Diggs 13-89; Buchner 12-61; Tyree 5-21; Team 2-(-2). **SC**: Rattler 7-37; McDowell 6-28; Beal-Smith 3-8; Joyner 1-8; Brown 1-2; Amos 1-(-2); Wells Jr. 1-(-2); Legette 2-(-4).

PASSING: ND: Buchner 18-33-3-274; Sherwood 1-1-0-20. **SC**: Rattler 29-46-1-246; Joyner 1-1-0-18; Kroeger 1-1-0-23; Team 0-1-0-0.

RECEIVING: ND: Thomas 5-67; Lenzy 4-89; Tyree 4-10; Evans 3-39; Diggs 2-81; Estime 1-8. **SC**: Legette 7-78; Adkins 5-78; Wells Jr. 5-30; Brown 4-22; Joyner 3-35; McDowell 3-13; Beal-Smith 2-7; Rogers 1-23; Blake 1-1.

PUNT RETURNS: ND: Salerno 1-7. SC: Brown 2-7.

KICKOFF RETURNS: ND: Tyree 1-18. SC: Legette 2-52.

INTERCEPTION RETURNS: ND: Morrison 1-0. **SC**: Fortune 1-100; Smith 1-47; Barrett 1-(-5).

