2023-24 MEN'S BASKETBALL GAME NOTES

Tuesday, February 6 | 5:30 p.m. CT | Colonial Life Arena (18,000)

| | 2023-24 SI | CHEDULE | |
|---------|------------------------|-------------|-------------|
| DATE | OPPONENT | TV | TIME/RESULT |
| Oct. 30 | TUSCULUM (Ex.) | None | W, 85-44 |
| Nov. 6 | ALABAMA STATE | SECN+ | W, 69-59 |
| Nov. 10 | EASTERN WASHINGTON | SECN+ | W, 75-64 |
| Nov. 14 | DETROIT MERCY | SECN+ | W, 70-69 |
| Nov. 17 | SAM HOUSTON ST. @ | SECN+ | W, 70-67 |
| Nov. 22 | at Temple | ESPN+ | W. 77-76 |
| Nov. 28 | NC STATE # | ESPN2 | W, 72-52 |
| Dec. 2 | MEMPHIS | ESPN2 | W, 80-77 |
| Dec. 5 | MOUNT ST. MARY'S | SECN+ | W, 77-68 |
| Dec. 10 | at UCF | ESPN+ | W, 70-68 |
| Dec. 16 | vs. California \$ | SEC Network | W, 88-78 |
| Dec. 19 | TROY | SECN+ | W, 74-53 |
| Dec. 23 | vs. Southern Miss % | N/A | W, 89-72 |
| Dec. 31 | BRYANT | SEC Network | W, 95-78 |
| Jan. 6 | at #5 Tennessee * | SEC Network | L, 64-90 |
| Jan. 10 | FLORIDA * | SEC Network | W, 103-85 |
| Jan. 13 | VANDERBILT * | SEC Network | W, 69-56 |
| Jan. 17 | at LSU * | SEC Network | L, 80-89 |
| Jan. 20 | at Auburn * | SEC Network | L, 59-82 |
| Jan. 24 | ARKANSAS * | ESPNU | W, 77-51 |
| Jan. 27 | at Texas A&M * | SEC Network | W, 71-68 |
| Jan. 30 | MISSISSIPPI STATE * | SEC Network | W, 86-82 |
| Feb. 3 | AUBURN * | SEC Network | L, 77-91 |
| Feb. 6 | at South Carolina * | SEC Network | k 5:30 p.m. |
| Feb. 13 | at Kentucky * | ESPN | 8 p.m. |
| Feb. 17 | MISSOURI * | SEC Network | 7:30 p.m. |
| Feb. 21 | at Mississippi State * | ESPN/ESPN2 | 8 p.m. |
| Feb. 24 | SOUTH CAROLINA * | SEC Network | 2:30 p.m. |
| Feb. 28 | ALABAMA * | ESPN2 | 8 p.m. |
| March 2 | at Missouri * | SEC Network | 7:30 p.m. |
| March 5 | at Georgia * | SEC Network | 6 p.m. |
| March 9 | TEXAS A&M * | CBS | 1 p.m. |

March 13-17 - SEC Tournament (Nashville, Tenn.) ^

ALL TIMES CENTRAL

Home games in all caps

- * SEC contest
- @ Throwback Game in the Tad Pad
- # ACC/SEC Challenge
- \$ 2023 Hall of Fame Series (San Antonio, Texas)
- % in Biloxi, Miss.
- ^ SEC Tournament (Nashville, Tenn.)



(RV) OLE MISS REBELS

18-4 (5-4 SEC)

Head Coach: Chris Beard Career: 255-102 (12th Year) at Ole Miss: 18-4 (1st Year)

VS.



SOUTH CAROLINA GAMECOCKS

19-3 (7-2 SEC)

Head Coach: Lamont Paris **Career**: 117-96 (7th Year)

at South Carolina: 30-24 (2nd Year)

ON THE AIR



SEC NETWORK Play-By-Play: Roy Philpott

Analyst: Jimmy Dykes



OLE MISS LEARFIELD

Radio: Ole Miss Network Online: OleMissSports.com Play-by-Play: David Kellum Analyst: Marc Dukes

((SiriusXM))

SIRIUSXM

SiriusXM 380 SiriusXM App 970

STARTING FIVE

- The Rebels and Gamecocks have faced off 47 times before, with Ole Miss leading the all-time series 25-22. The two first played back in 1960, and didn't take each other on until South Carolina joined the SEC in 1991.
- After setting a record for student attendance on Jan. 24th against Arkansas, the Ole Miss faithful showed out on Jan. 30th. Taking on Mississippi State, the Rebels picked up an 86-82 win in front of a record crowd of 10,630 fans.
- Chris Beard holds one of the highest career winning percentages in college basketball, ranking 11th among active head coaches with 10 or more years of experience at 71.4%.
- Guard Matthew Murrell became the 42nd member of the 1,000-point club at Ole Miss in their win over NC St. Currently with 1,294 points, he is tied for 22nd in program history with Stefan Moody.
- Now with 54 blocks on the season, Jamarion Sharp has entered the top-10 list for most in a single season at Ole Miss, and is currently seventh just behind David Dean's 56 blocks in 1993.

PROJECTED STARTERS



JAEMYN BRAKEFIELD

RFR AST STL FG% FT% .476

.865



JAYLEN MURRAY

REB AST PTS 14.5 2.5 4.2

STL FT% FG% .441 .714



Guard • 5-11 • 170 • Junior Bronx, N.Y. • Putnam Science Academy • Saint Peter's

Forward • 6-8 • 220 • Senior* Jackson, Miss. • Huntington Prep • Duke

ALLEN FLANIGAN

REB AST PTS

STL FG% FT%



Guard • 6-6 • 215 • Senior Little Rock, Ark. • Parkview Magnet • Auburn

Guard • 6-4 • 200 • Senior'

MATTHEW MURRELL

REB PTS

AST STL .473





MOUSSA CISSE

4.6

AST 0.3 0.7

FT% .604 .333

FT%

.750



Forward • 7-0 • 230 • Senior* Conakry, Guinea • Lausanne Collegiate • Oklahoma St.

QUICK FACTS

| Name Ole Miss (The | |
|------------------------------------|----------------------------|
| Nickname | Rebels |
| Location | Oxford, Mississippi |
| Founded | November 6, 1848 |
| Enrollment | 22,951 |
| School Colors Cardinal Red (PMS 18 | 36) & Navy Blue (PMS 2767) |
| Chancellor | |
| Faculty Representative | Dr. Ron Rychlak |
| Athletics Director | |
| Conference | Southeastern (SEC) |
| Stadium | |
| Capacity | 9,500 |
| Head Coach | |
| Record at Ole Miss | 18-4 (1st season) |
| Career Record | . 255-102 (12th season) |
| 2022-23 Record | 12-21 |
| SEC Record/Finish | 3-15/13th |
| Postseason | None |
| Letterwinners Returning/Lost | 3/10 |
| Starters Returning/Lost | 2/3 |
| All-Time Record | 1387-1388 (.499) |

MEDIA SERVICES

Please contact the Athletics Communications office for game credentials Requests for credentials should be emailed to mgswartz@olemiss.edu, and will be limited to working members of the media. Please email Mike Swartz no less than 24 hours before tip-off for all requests. Credentials will be held at will call located at the media entrance on the Hill Drive side of The Pavilion at Ole Miss at parking level 1 (southwest corner of The SJB Pavilion in the parking garage elevator lobby). Will call will open two hours before tipoff. Seating priority will be given to the media that cover Ole Miss basketball on a regular basis. Credentials are non-transferable and unauthorized use is

All interview requests - coaches and players - MUST be coordinated through Mike Swartz in the Athletics Communications office. During the week, head coach Chris Beard and Rebel student-athletes can be made available for interview before or after practice unless arranged otherwise. There will be no gameday player interviews until after the game.

Chris Beard and select student-athletes will be brought into the media room approximately 10 minutes after the game. Visiting coach and player interviews will be coordinated through the visiting team's media relations contact.

Media timeouts (2:15) will occur in the following manner

- The first deadball AT or UNDER 16:00, 12:00, 8:00 and 4:00 of each half; OR, if a timeout or officials' review is called within 30 seconds of those times
- First called timeout of the second half becomes a media timeout - If there is a free throw situation, shots will be taken following the timeout per NCAA regulations

Each team will have one full timeout (60 seconds) and three 30-second timeouts to call. The first called timeout of the SECOND HALF will be a media (full; 2:15) timeout. Three timeouts can be carried over to the second half, and each team receives one 30-second timeout for each extra period, in addition to any unused second half timeouts.

Credentialed media have a reserved seat in the media seating area, which is located in the southwest corner of SJB Pavilion on the concourse level.

The media workroom offers media a place to gather materials provided by the Ole Miss Athletics Communications staff, write and submit stories transmit photographs and participate in postgame press conferences. The workroom is located in the southwest corner of the floor level through the

Media parking for men's basketball is located in the garage or at the Ole Miss Track Complex. Visit OleMissGameday.com for a map and more information. Media members should request parking in advance. Media members that attend practices, press conferences and other on-campus events during the week should make arrangements with campus parking by visiting olemiss. edu/parking/media.html. Home game parking can be requested by emailing Mike Swartz (mgswartz@olemiss.edu) and should be sent no less than 24 hours prior to tipoff.

OLE MISS STYLE GUIDE

NAME Ole Miss (preferred) University of Mississippi Mississippi









NUMERICAL ROSTER

| # | NAME | POS. | HT./WT. | YREXP. | HOMETOWN / PREVIOUS SCHOOL |
|----|-------------------|------|----------|---------|--|
| 0 | Brandon Murray | G | 6-5/210 | JrTR | Germantown, Md. / Georgetown |
| 1 | Austin Nunez | G | 6-2/170 | SoTR | Garden Ridge, Texas / Arizona State |
| 2 | TJ Caldwell | G | 6-4/190 | So1L | Dallas, Texas / Faith Family Academy |
| 3 | Jamarion Sharp | F | 7-5/235 | SrTR | Hopkinsville, Ky. / Western Kentucky |
| 4 | Jaemyn Brakefield | F | 6-8/220 | Sr.*-2L | Jackson, Miss. / Duke |
| 5 | Jaylen Murray | G | 5-11/170 | JrTR | Bronx, N.Y. / Saint Peter's |
| 7 | Allen Flanigan | G | 6-6/215 | SrTR | Little Rock, Ark. / Auburn |
| 11 | Matthew Murrell | G | 6-4/200 | Sr.*-3L | Memphis, Tenn. / IMG Academy |
| 13 | Robert Cowherd | G | 6-4/200 | FrRS | Grayson, Ga. / Southern California Academy |
| 14 | Gavin Murphy | G | 5-11/165 | FrHS | Calabasas, Calif. / Calabasas |
| 23 | Cameron Barnes | F | 6-9/195 | FrHS | Duncanville, Texas / Duncanville |
| 24 | Jacob Gazzo | F | 6-8/215 | FrHS | McComb, Miss. / Parklane Academy |
| 25 | Rashaud Marshall | F | 6-8/220 | FrHS | Blytheville, Ark. / Blytheville |
| 30 | Cole McGrath | G | 6-3/175 | SrTR | Corinth, Miss. / Blue Mountain |
| 33 | Moussa Cisse | F | 7-0/230 | Sr.*-TR | Conakry, Guinea / Oklahoma State |
| 55 | Cam Brent | G | 5-5/130 | FrSQ | Jackson, Miss. / Jackson Prep |

ALPHABETICAL ROSTER

| # | NAME | POS. | HT. | YREXP. | HOMETOWN / PREVIOUS SCHOOL |
|----|--------------------|------|----------|---------|--|
| 23 | Barnes, Cameron | F | 6-9/195 | FrHS | Duncanville, Texas / Duncanville |
| 4 | Brakefield, Jaemyn | F | 6-8/220 | Sr.*-2L | Jackson, Miss. / Duke |
| 55 | Brent, Cam | G | 5-5/130 | FrSQ | Jackson, Miss. / Jackson Prep |
| 2 | Caldwell, TJ | G | 6-4/190 | So1L | Dallas, Texas / Faith Family Academy |
| 33 | Cisse, Moussa | F | 7-0/230 | Sr.*-TR | Conakry, Guinea / Oklahoma State |
| 13 | Cowherd, Robert | G | 6-4/200 | FrRS | Grayson, Ga. / Southern California Academy |
| 7 | Flanigan, Allen | G | 6-6/215 | SrTR | Little Rock, Ark. / Auburn |
| 24 | Gazzo, Jacob | F | 6-8/215 | FrHS | McComb, Miss. / Parklane Academy |
| 25 | Marshall, Rashaud | F | 6-8/220 | FrHS | Blytheville, Ark. / Blytheville |
| 30 | McGrath, Cole | G | 6-3/175 | SrTR | Corinth, Miss. / Blue Mountain |
| 14 | Murphy, Gavin | G | 5-11/165 | FrHS | Calabasas, Calif. / Calabasas |
| 0 | Murray, Brandon | G | 6-5/210 | JrTR | Germantown, Md. / Georgetown |
| 5 | Murray, Jaylen | G | 5-11/170 | JrTR | Bronx, N.Y. / Saint Peter's |
| 11 | Murrell, Matthew | G | 6-4/200 | Sr.*-3L | Memphis, Tenn. / IMG Academy |
| 1 | Nunez, Austin | G | 6-2/170 | SoTR | Garden Ridge, Texas / Arizona State |
| 3 | Sharp, Jamarion | F | 7-5/235 | SrTR | Hopkinsville, Ky. / Western Kentucky |

HEAD COACH

Chris Beard - First Year (Texas, 1995) Record at Ole Miss: 18-4 (First Year) Career Record: 255-102 (12th Year)

ASSISTANT COACHES

Wes Flanigan - First Year (Auburn, 1997) Al Pinkins - First Year (NC State, 1998)

Bob Donewald Jr. - First Year (Western Michigan, 1993)

PRONLINCIATION GUIDE

| I HONORCIATION GOIDE | |
|----------------------|-----------------|
| JAEMYN Brakefield | JAY-min |
| MOUSSA CISSE | MOO-suh SEE-say |
| Robert COWHERD | COW-herd |
| Jacob GAZZO | gaz-OH |
| RASHAUD Marshall | ruh-SHAUD |
| GAVIN Murphy | GA-vin |
| Matthew MÜRRELL | murr-ELL |
| Austin NUNEZ | NUNE-yez |
| JAMARION Sharp | juh-MARE-ion |
| | |

NICKNAMES

Gavin Murphy - Q Murphy Jaylen Murray - Juju Murray

SUPPORT STAFF

Win Case - Special Assistant to the Head Coach

John Reilly - Strength and Conditioning Coach
Anthony Johnson - Director of Player Development
Elliott De Wit - Director of Video Operations Parker Eidson - Director of Basketball Operations

John Raybon - Athletic Trainer

BY HOME CTATE

| BY HOME STATE | |
|-------------------|-----------------------------------|
| Mississippi (4) | Brakefield, Brent, Gazzo, McGrath |
| Texas (3) | Barnes, Caldwell, Nunez |
| Arkansas (2) | Flanigan, Marshall |
| California (1) | Murphy |
| Georgia (1) | Cowherd |
| Kentucky (1) | Sharp |
| Maryland (1) | B. Murray |
| New York (1) | J. Murray |
| Tennessee (1) | Murrell |
| International (1) | Cisse (Guinea) |
| | |

Seniors (6): Brakefield, Cisse, Flanigan, McGrath, Murrell, Sharp Juniors (2): B. Murray, J. Murray

Sophomores (2): Caldwell, Nunez

Freshmen (6): Branes, Brent, Cowherd, Gazzo, Marshall, Murphy

BY HEIGHT

| ם חבוטחו | |
|----------|-----------------------------|
| 7-5 (1) | Sharp |
| 7-0 (1) | Cisse |
| 6-9 (1) | Barnes |
| 6-8 (3) | Brakefield, Gazzo, Marshall |
| 6-6 (1) | Flanigan |
| 6-5 (1) | B. Murray |
| 6-4 (3) | Caldwell, Cowherd, Murrell |
| 6-3 (1) | McGrath |
| 6-2 (1) | Nunez |
| 5-11 (2) | J. Murray, Murphy |
| 5-5 (1) | Brent |



@olemissmbb



@OleMissMBB



Ole Miss Men's Basketball



@olemissmbb



| 0 | | BRANDON N | | | | | |
|--|--------------|--|---|---|--|--|--|
| | | 6-5 210 PTS | Jr. Ger REB | mantown, Mo | d. IMG Aca S | ademy Geo FG% | orgetown FT% |
| G | | 5.8 | 2.9 | 1.2 | 0.7 | .458 | .824 |
| 1 | | AUSTIN NUI | | | | | n: NUNE-yez |
| | | 6-2 170 PTS | So. Ga | rden Ridge, AST | Texas Wag | gner Arizo FG% | na State FT% |
| G | | 0.5 | 0.4 | 0.8 | 0.4 | .231 | .500 |
| 2 | | TJ CALDWEL | L | | | | |
| | | 6-4 190 | | allas, Texas | | , , | FT0/ |
| G | | PTS 6.0 | REB 2.5 | AST 1.0 | \$ 0.5 | FG% .397 | FT% .742 |
| 3 | | JAMARION S | | 1.0 | | | h-MARE-ion |
| J | | | | pkinsville, Ky | | | |
| F | | PTS 3.7 | REB 4.3 | AST 0.7 | \$ | .623 | FT% |
| 4 | | JAEMYN BR | | | 0.0 | | tion: JAY-min |
| 4 | 400 | 6-8 220 | | ickson, Miss. | 1 3 | | |
| F | 9 | PTS 12.0 | REB 5.0 | AST 2.5 | \$ 0,9 | FG% .476 | FT% .865 |
| | | JAYLEN MUI | | 2.5 | 0.9 | | ckname: Juju |
| 5 | | 5-11 170 | Jr. Bı | onx, N.Y. F | | | St. Peter's |
| G | | PTS | REB | AST | \$ | FG% | FT% |
| | | 14.5 ALLEN FLAN | 2.5 IIGAN | 4.2 | 1.3 | .441 | .714 |
| 7 | (ac) | | | le Rock, Ark | . Parkview | Magnet A | Auburn |
| G | | PTS | REB | AST | S | FG% | FT% |
| | | 15.3 MATTHEW N | 6.8 Mirrfii | 3.0 | 1.7 | .415 Pronunciatio | .826 n: murr-ELL |
| 11 | 86 | | | emphis, Teni | n. IMG Aca | ademy | |
| G | | PTS | REB | AST | S | FG% | FT% |
| | | 16.8 ROBERT COV | 3.4 NUEDN | 2.5 | 1.8 | .473 | .750 |
| | | | | | | Pronunciation | n: COW-nera |
| 13 | F | 6-4 200 | | ayson, Ga. | | Pronunciation Alifornia Acad | |
| | 6 | 6-4 200 PTS | Fr. Gra | AST | Southern Ca | alifornia Acad | demy FT% |
| G | | 6-4 200 PTS 1.0 | Fr. Gra REB 0.5 | | Southern Ca \$ 0.5 | alifornia Acad FG% .364 | FT% |
| | | 6-4 200 PTS 1.0 GAVIN MUR | Fr. Gra REB 0.5 PHY | AST | Southern Ca \$ 0.5 Pronunciation | Alifornia Acad FG% .364 on: GA-vin | demy FT% |
| G 14 | 6 | 6-4 200 PTS 1.0 GAVIN MUR 5-11 165 PTS | Fr. Gra REB 0.5 PHY Fr. Co | AST 0.2 alabasas, Cal | Southern Ca S 0.5 Pronunciation lif. Calabase S | FG% .364 on: GA-vin sas FG% | FT% .000 Nickname: Q |
| G 14 G | | 6-4 200 PTS 1.0 GAVIN MUR 5-11 165 PTS 0.0 | Fr. Gra REB | AST 0.2 alabasas, Cal | Southern Ca S 0.5 Pronunciatio | Ilifornia Acad FG% .364 on: GA-vin | FT% .000 Nickname: Q |
| G 14 | | 6-4 200 PTS 1.0 GAVIN MUR 5-11 165 PTS 0.0 CAMERON B | REB 0.5 PHY Fr. Core REB 0.0 ARNES | AST 0.2 alabasas, Cal AST 0.0 | Southern Ca \$ 0.5 Pronunciation lif. Calabase \$ 0.0 | Alifornia Acad FG% .364 on: GA-vin sas FG% .000 | FT% .000 Nickname: Q |
| G 14 G 23 | | 6-4 200 PTS 1.0 GAVIN MUR 5-11 165 PTS 0.0 CAMERON B | REB 0.5 PHY Fr. Core REB 0.0 ARNES | AST 0.2 alabasas, Cal | Southern Ca \$ 0.5 Pronunciation lif. Calabase \$ 0.0 | Alifornia Acad FG% .364 on: GA-vin sas FG% .000 | demy FT% .000 Nickname: Q FT% .000 |
| G 14 G 23 F | | 6-4 200 PTS 1.0 GAVIN MUR 5-11 165 PTS 0.0 CAMERON B 6-9 195 PTS 0.0 | Fr. Gra REB 0.5 PHY Fr. C REB 0.0 ARNES Fr. Du REB 0.0 | AST 0.2 alabasas, Cal AST 0.0 | Southern Ca S 0.5 Pronunciation lif. Calabas S 0.0 | Alifornia Acade F6% .364 on: GA-vin sas F6% .000 nville F6% .000 | FT% .000 FT% .000 FT% .000 |
| G 14 G 23 | | 6-4 200 PTS 1.0 GAVIN MUR 5-11 165 PTS 0.0 CAMERON B 6-9 195 PTS 0.0 JACOB GAZZ | Fr. Gra REB | AST 0.2 alabasas, Cal AST 0.0 ncanville, Tex | Southern Ca \$ 0.5 Pronunciation lif. Calabase \$ 0.0 xas Dunca \$ 0.0 | Alifornia Acade FGW .364 on: GA-vin sas FGW .000 nville FGW .000 Pronunciat | demy FT% .000 Nickname: Q FT% .000 |
| G 14 G 23 F 24 | | 6-4 200 PTS 1.0 GAVIN MUR 5-11 165 PTS 0.0 CAMERON B 6-9 195 PTS 0.0 JACOB GAZZ 6-8 215 PTS | Fr. Gra REB 0.5 PHY Fr. C REB 0.0 ARNES Fr. Du REB 0.0 0 Fr. Mc REB | AST 0.2 alabasas, Cal AST 0.0 ncanville, Tex AST 0.0 Comb, Miss. AST | Southern Ca S 0.5 Pronunciation lif. Calabases S 0.0 xas Dunca S 0.0 | alifornia Acad FGW .364 on: GA-vin sas FGW .000 nville FGW .000 Pronunciat Academy FGW | Hemy FI% .000 Nickname: Q FI% .000 FI% .000 FI% FI% |
| G 14 G 23 F 24 F | | 6-4 200 PTS 1.0 GAVIN MUR 5-11 165 PTS 0.0 CAMERON B 6-9 195 PTS 0.0 JACOB GAZZ 6-8 215 PTS 0.0 | Fr. Gra REB 0.5 PHY Fr. C REB 0.0 ARNES Fr. Du REB 0.0 C Fr. Mc REB 0.0 | AST 0.2 alabasas, Cal AST 0.0 ncanville, Tex AST 0.0 Comb, Miss. AST 0.0 | Southern Ca S 0.5 Pronunciatic lif. Calabas S 0.0 cas Dunca S 0.0 Parklane a S 0.0 | alifornia Acad FGW .364 on: GA-vin sas FGW .000 nville FGW .000 Pronunciat Academy FGW .000 | FT% .000 FT% .000 FT% .000 FT% .000 FT% .000 FT% .000 |
| G 14 G 23 F 24 | | 6-4 200 PTS 1.0 GAVIN MUR 5-11 165 PTS 0.0 CAMERON B 6-9 195 PTS 0.0 JACOB GAZZ 6-8 215 PTS 0.0 RASHAUD M | Fr. Gra REB | AST 0.2 alabasas, Cal AST 0.0 ncanville, Tex AST 0.0 Comb, Miss. AST 0.0 | Southern Ca S 0.5 Pronunciatic lif. Calabas S 0.0 (as Dunca S 0.0 Parklane A S 0.0 | alifornia Acad FGW .364 on: GA-vin sas FGW .000 nville FGW .000 Pronunciat Academy FGW .000 ronunciation: | FT% .000 FT% .000 FT% .000 FT% .000 FT% .000 FT% .000 |
| G 14 G 23 F 24 F | | 6-4 200 PTS 1.0 GAVIN MUR 5-11 165 PTS 0.0 CAMERON B 6-9 195 PTS 0.0 JACOB GAZZ 6-8 215 PTS 0.0 RASHAUD M 6-8 220 PTS | Fr. Gra REB | AST 0.2 alabasas, Cal AST 0.0 ncanville, Tex AST 0.0 Comb, Miss. AST 0.0 theville, Ark. AST | Southern Ca S 0.5 Pronunciatic lif. Calabas S 0.0 kas Dunca S 0.0 Parklane A S 0.0 Picklane A S 0.0 Blytheville S | alifornia Acad F6% .364 on: GA-vin sas F6% .000 nville F6% .000 Pronunciat Academy F6% .000 ronunciation: | Hemy FT% .000 Nickname: Q FT% .000 FT% .000 FT% .000 run-SHAUD FT% |
| G 14 G 23 F 24 F 25 F | | 6-4 200 PTS 1.0 GAVIN MUR 5-11 165 PTS 0.0 GAMERON B 6-9 195 PTS 0.0 JACOB GAZZ 6-8 215 PTS 0.0 RASHAUD M 6-8 220 PTS 1.4 | Fr. Gra REB | AST 0.2 alabasas, Cal AST 0.0 ncanville, Tex AST 0.0 Comb, Miss. AST 0.0 theville, Ark. | Southern Ca S 0.5 Pronunciatic lif. Calabas S 0.0 xas Dunca S 0.0 Parklane A S 0.0 Blytheville | alifornia Acad FGW .364 on: GA-vin sas FGW .000 nville FGW .000 Pronunciat Academy FGW .000 ronunciation: | demy F1% .000 Nickname: Q F1% .000 F1% .000 F1% .000 ruh-SHAUD |
| G 14 G 23 F 24 F | | 6-4 200 PTS 1.0 GAVIN MUR 5-11 165 PTS 0.0 CAMERON B 6-9 195 PTS 0.0 JACOB GAZZ 6-8 215 PTS 0.0 RASHAUD M 6-8 220 PTS 1.4 COLE MCGR | Fr. Gra REB | AST 0.2 alabasas, Cal AST 0.0 ncanville, Tex AST 0.0 Comb, Miss. AST 0.0 - theville, Ark. AST 0.3 | Southern Ca S 0.5 Pronunciation lif. Calabase S 0.0 kas Dunca S 0.0 Parklane A S 0.0 Pronunciation Purchase | alifornia Acad F6% .364 on: GA-vin sas F6% .000 nville F6% .000 Pronunciat Academy F6% .000 ronunciation: e F6% .625 | Hemy FI% .000 Nickname: Q FI% .000 FI% .000 FI% .000 run-SHAUD FI% .667 |
| G 14 G 23 F 24 F 25 F 30 | | 6-4 200 PTS 1.0 GAVIN MUR 5-11 165 PTS 0.0 CAMERON B 6-9 195 PTS 0.0 JACOB GAZZ 6-8 215 PTS 0.0 RASHAUD M 6-8 220 PTS 1.4 COLE MCGR | Fr. Gra REB | AST 0.2 alabasas, Cal AST 0.0 ncanville, Tex AST 0.0 Comb, Miss. AST 0.0 theville, Ark. AST 0.3 rinth, Miss. | Southern Ca S 0.5 Pronunciation lif. Calabase S 0.0 kas Dunca S 0.0 Parklane A S 0.0 Pronunciation S 0.0 kas Dunca S 0.0 Parklane A S 0.1 | alifornia Acad F6% .364 on: GA-vin sas F6% .000 nville F6% .000 Pronunciat Academy F6% .000 ronunciation: e F6% .625 | demy FI% .000 Nickname: Q FI% .000 FI% .000 FI% .000 ruh-SHAUD FI% .667 |
| G 14 G 23 F 24 F 25 F 30 G | | 6-4 200 PTS 1.0 GAVIN MUR 5-11 165 PTS 0.0 CAMERON B 6-9 195 PTS 0.0 JACOB GAZZ 6-8 215 PTS 0.0 RASHAUD M 6-8 220 PTS 1.4 COLE MCGR 6-3 175 PTS 0.0 | Fr. Gra REB | AST 0.2 alabasas, Cal AST 0.0 ncanville, Tex AST 0.0 Comb, Miss. AST 0.0 - theville, Ark. AST 0.3 | Southern Ca S 0.5 Pronunciatic lif. Calabas S 0.0 kas Dunca S 0.0 Parklane A S 0.1 Booneville S 0.0 | alifornia Acad FGW .364 on: GA-vin sas FGW .000 nville FGW .000 Pronunciat Academy FGW .000 ronunciation: e FGW .625 | ### demy #################################### |
| G 14 G 23 F 24 F 25 F 30 | | 6-4 200 PTS 1.0 GAVIN MUR 5-11 165 PTS 0.0 CAMERON B 6-9 195 PTS 0.0 JACOB GAZZ 6-8 215 PTS 0.0 RASHAUD M 6-8 220 PTS 1.4 COLE MCGR 6-3 175 PTS 0.0 MOUSSA CIS | Fr. Gra REB | AST 0.2 alabasas, Cal AST 0.0 ncanville, Tex AST 0.0 Comb, Miss. AST 0.0 theville, Ark. AST 0.3 rinth, Miss. | Southern Ca S O.5 Pronunciatic lif. Calabas S O.0 kas Dunca S O.0 Parklane A S O.0 Blytheville S O.1 Booneville S O.0 Pronunci | alifornia Acad F6% .364 on: GA-vin sas F6% .000 nville F6% .000 Pronunciat Academy F6% .000 ronunciation: e F6% .625 Blue Mout F6% .000 ation: MOO-s | Hemy FI% .000 Nickname: Q FI% .000 FI% .000 FI% .000 ruh-SHAUD FI% .667 htain FI% .000 suh SEE-say |
| G 14 G 23 F 24 F 25 F 30 G | | 6-4 200 PTS 1.0 GAVIN MUR 5-11 165 PTS 0.0 CAMERON B 6-9 195 PTS 0.0 JACOB GAZZ 6-8 215 PTS 0.0 RASHAUD M 6-8 220 PTS 1.4 COLE MCGR 6-3 175 PTS 0.0 MOUSSA CIS | Fr. Gra REB | AST 0.2 alabasas, Cal AST 0.0 ncanville, Tex AST 0.0 Comb, Miss. AST 0.0 theville, Ark. ASI 0.3 rinth, Miss. AST 0.0 | Southern Ca S O.5 Pronunciatic lif. Calabas S O.0 kas Dunca S O.0 Parklane A S O.0 Blytheville S O.1 Booneville S O.0 Pronunci | alifornia Acad F6% .364 on: GA-vin sas F6% .000 nville F6% .000 Pronunciat Academy F6% .000 ronunciation: e F6% .625 Blue Mout F6% .000 ation: MOO-s | Hemy FI% .000 Nickname: Q FI% .000 FI% .000 FI% .000 ruh-SHAUD FI% .667 htain FI% .000 suh SEE-say |
| G 14 G 23 F 24 F 25 F 30 G 33 F | | 6-4 200 PTS 1.0 GAVIN MUR 5-11 165 PTS 0.0 CAMERON B 6-9 195 PTS 0.0 JACOB GAZZ 6-8 215 PTS 0.0 RASHAUD M 6-8 220 PTS 1.4 COLE MCGR 6-3 175 PTS 0.0 MOUSSA CIS 7-0 230 PTS 4.5 | Fr. Gra REB | AST 0.2 alabasas, Cal AST 0.0 ncanville, Tex AST 0.0 Comb, Miss. AST 0.0 theville, Ark. AST 0.3 rinth, Miss. AST 0.0 | Southern Ca S 0.5 Pronunciatic lif. Calabas S 0.0 cas Dunca S 0.0 Parklane A S 0.0 Blytheville S 0.1 Booneville S 0.0 Pronunci Lausanne | alifornia Acad F6% .364 on: GA-vin sas F6% .000 nville F6% .000 Pronunciat Academy F6% .000 ronunciation: e F6% .625 Blue Mout F6% .000 ation: MOO-s Collegiate 0 | Hemy FI% .000 Nickname: Q FI% .000 FI% .000 FI% .000 FI% .000 ruh-SHAUD FI% .667 Intain FI% .000 suh SEE-say Oklahoma St. |
| G 14 G 23 F 24 F 25 F 30 G | | 6-4 200 PTS 1.0 GAVIN MUR 5-11 165 PTS 0.0 CAMERON B 6-9 195 PTS 0.0 JACOB GAZZ 6-8 215 PTS 0.0 RASHAUD M 6-8 220 PTS 1.4 COLE MCGR 6-3 175 PTS 0.0 MOUSSA CIS 7-0 230 PTS 4.5 CAM BRENT | Fr. Gra REB 0.5 PHY | AST 0.2 alabasas, Cal AST 0.0 ncanville, Tex AST 0.0 Comb, Miss. AST 0.0 theville, Ark. AST 0.3 rinth, Miss. AST 0.0 akry, Guinea AST 0.3 | Southern Ca S 0.5 Pronunciatic lif. Calabas S 0.0 kas Dunca S 0.0 Parklane A S 0.0 Blytheville S 0.1 Booneville S 0.0 Pronunci Lausanne S 0.7 | alifornia Acad F6% .364 on: GA-vin sas F6% .000 nville F6% .000 Pronunciat Academy F6% .000 ronunciation: e F6% .625 Blue Mour F6% .000 ation: MOO-s Collegiate 0 F6% .604 | demy F1% .000 Nickname: Q F1% .000 F1% .000 dion: gaz-OH F1% .000 ruh-SHAUD F1% .667 htain F1% .000 suh SEE-say Oklahoma St. F1% |
| G 14 G 23 F 24 F 25 F 30 G 33 F | | 6-4 200 PTS 1.0 GAVIN MUR 5-11 165 PTS 0.0 CAMERON B 6-9 195 PTS 0.0 JACOB GAZZ 6-8 215 PTS 0.0 RASHAUD M 6-8 220 PTS 1.4 COLE MCGR 6-3 175 PTS 0.0 MOUSSA CIS 7-0 230 PTS 4.5 CAM BRENT | Fr. Gra REB 0.5 PHY | AST 0.2 alabasas, Cal AST 0.0 ncanville, Tex AST 0.0 Comb, Miss. AST 0.0 - theville, Ark. AST 0.3 rinth, Miss. AST 0.0 akry, Guinea AST | Southern Ca S 0.5 Pronunciatic lif. Calabas S 0.0 kas Dunca S 0.0 Parklane A S 0.0 Blytheville S 0.1 Booneville S 0.0 Pronunci Lausanne S 0.7 | alifornia Acad F6% .364 on: GA-vin sas F6% .000 nville F6% .000 Pronunciat Academy F6% .000 ronunciation: e F6% .625 Blue Mour F6% .000 ation: MOO-s Collegiate 0 F6% .604 | demy F1% .000 Nickname: Q F1% .000 F1% .000 dion: gaz-OH F1% .000 ruh-SHAUD F1% .667 htain F1% .000 suh SEE-say Oklahoma St. F1% |
| G 14 G 23 F 24 F 25 F 30 G 33 F 55 G | School Bases | 6-4 200 PTS 1.0 GAVIN MUR 5-11 165 PTS 0.0 CAMERON B 6-9 195 PTS 0.0 JACOB GAZZ 6-8 215 PTS 0.0 RASHAUD M 6-8 220 PTS 1.4 COLE MCGR 6-3 175 PTS 0.0 MOUSSA CIS 7-0 230 PTS 4.5 CAM BRENT 5-5 130 PTS 0.0 | Fr. Gra REB 0.5 PHY | AST 0.2 alabasas, Cal AST 0.0 ncanville, Tex AST 0.0 Comb, Miss. AST 0.0 theville, Ark. AST 0.3 rinth, Miss. AST 0.0 nakry, Guinea AST 0.3 kson, Miss. AST 0.0 | Southern Ca S O.5 Pronunciatic lif. Calabas S O.0 (as Dunca S O.0 Parklane A S O.0 Blytheville S O.1 Booneville S O.0 Pronunci Lausanne S O.7 | alifornia Acad F6% .364 on: GA-vin sas F6% .000 nville F6% .000 Pronunciat Academy F6% .000 ronunciation: e F6% .000 ation: MOO-s Collegiate 0 F6% .604 | demy F1% .000 Nickname: Q F1% .000 F1% .000 F1% .000 ruh-SHAUD F1% .667 ntain F1% .000 suh SEE-say Oklahoma St. F1% .333 |

*(SR) - School Record | (CH) - Career-High | (SH) - Season-High

LAST GAME: 8 pts., 3-4 FG, 6 reb., 2 ast., 1 stl., 24 mins.

NOTES: Ole Miss debut vs Cal on 12/16 ... Tied career-best with 8 reb. at TAMU 1/27 ... Made 27 starts at Georgetown in 22-23: 13.7 PPG, led Hoyas with 38 stl., 3.9 RPG and 3.2 APG ... Spent 21-22 year at LSU: 32 GS, 10.0 PPG, 3.0 RPG and 40 3PFG ... 2022 SEC All-Fresh Team.

LAST GAME: 3 min.

NOTES: Career-high 4 assists at UCF ... Spent 22-23 season at Ariz. St.: 28 GP, 2 GS, 4.5 PPG and team-best 37.7% 3PFG ... Career-high 15 points against #20 Michigan and was named Pac 12 Fresh. of the Week ... No. 57 national recruit by Rivals.com.

LAST GAME: 2 ast., 12 mins.

NOTES: Career-high 18 points vs. Miss. St. 1/30 ... Played in 31 games for Ole Miss as freshman ... Made seven starts ... 4.7 PPG, 1.6 RPG, 1.2 APG in 17.2 MPG ... ESPN No. 97 overall, 4-star prospect ... No. 19 SG nationally, No. 10 player from Texas.

LAST GAME: 1 stl., 6 mins.

NOTES: School record 9 blks. vs. Fla. 1/10 ... 16th in NCAA history in career BPG (3.92) ... 1/5 ever to lead NCAA in blocks twice ... In 2 years at Western Ky.: 65 GP, 148 blk. in 2021-22, 131 in 2022-23 ... Tallest player in NCAA D1 ... Listed on Wikipedia as one of tallest humans.

LAST GAME: 15 pts., 4-7 FG, 6-6 FT, 1 reb., 5 ast., 2 blk., 32 mins.

NOTES: Career-best 28 pts. vs Fla. 1/10 ... 33 GP, 31 GS in 22-23: 2nd on team with 11.1 PPG, 5.8 RPG ... 1st career dbl-dbl at Vandy (2/4): 15 pts, career-high 12 rebs, 2nd dbl-dbl vs. LSU (2/25): 23 pts, 10 rebs ... 5-star, No. 29 in 2020.

LAST GAME: 4 pts., 1 reb., 6 ast., 2 stl., 32 mins.

NOTES: 11-straight games with 2+ 3PM ... Career-high 11 ast. vs MSU 1/30 ... Career-best 8 reb. at Tenn. 1/6 ... Career-best 26 points. vs. Mt. St. Mary's 12/5 ... Two seasons at Saint Peter's: 62 GP, 19.9 MPG, 8.9 PPG, 2.2 RPG, 1.9 APG ... 2022 All-Rookie MAAC Team.

LAST GAME: 20 pts., 6-15 FG,2-3 3PT, 5 reb., 1 ast., 1 stl., 33 mins.

NOTES: Career-high 29 pts. vs. EWU ... Passed 1K career pts. vs. EWU ... 4 double-doubles on season ... Four years at Aub.: 114 GP, 8.5 PPG, 4.2 RPG, 167 ast., 74 stl., 19 blk. ... Coaches' Preseason All-SEC 1st Team in 21 ... Son of Ole Miss asst. coach Wes Flanigan.

LAST GAME: 18 pts., 7-16 FG, 3-7 3PT, 5 reb., 3 ast., 1 stl., 36 mins.

NOTES: OM record and t-SEC record w/ 10 stls. 12/19 ... 42nd member of 1K pts. OM club 11/28 ... Tied career-high reb. in opener (9) ... OM lead, 14.4 PPG last year ... Career 8 3PM vs. TA&M last year (t3rd in OM history, Pavilion record) ... 18 20pt career gms ... 8 career gms 5+ 3PM, 14 w/4+, 25 w/3+, 49 w/2+.

LAST GAME: DNP

NOTES: Redshirted last year ... 4-star SG ... No. 29 SG nationally, No. 24 player from California ... GA Region 4-AAAAAAA 1st-Team All-Region ... 2nd-Team All-State in GA ... 2022 McDonald's All-America nominee (West Region).

LAST GAME: DNP

NOTES: First team all-league in 2022-23 ... Named to All-CIF 2AA SCIBCA second team ... Fourth in his HS's history in scoring with 1,404 points ... First in school history to make 100 3PFG and have 100 assists ... MVP of the Marmonte League in 2022.

LAST GAME: DNP

NOTES: Three-star prospect by ESPN, 247sports.com, Rivals.com ... No. 147 HS player in nation by Rivals ... Two-time national champion ... Three-time state champion ... Six PPG, 5 RPG as senior ... Shot 40% from three in senior season.

LAST GAME: DNP

NOTES: Three-star recruit and No. 3 player in Mississippi according to ESPN ... Tennessee Sports Writers Association All-State ... TSSAA West All-Region Team ... TSSAA Division 2AA All-State ... All-Metro by Daily Memphian and Commercial Appeal.

LAST GAME: 1 ast., 2 mins.

NOTES: A four-star recruit according to ESPN, 247sports.com, Rivals.com ... Rated top recruit in Arkansas by 247sports.com, On3 ... No. 83 player in nation by 247sports.com ... No. 86 nationally, On3 ... No. 12 center in country by 247sports.com.

LAST GAME: DNP

NOTES: Seen action in 6 games at OM ... Spent 2 seasons at NAIA Blue Mountain ... 53 GP, 29 GS, 6.5 PPG, 1.8 RPG, 1.2 APG, 40 stls. ... Avg. 9.0 PPG in 21-22 and second on team with 27 steals ... Played first two years at Northeast Mississippi CC, 40 GP.

LAST GAME: 12 pts. (SH), 6-7 FG, 4 blk., 24 mins.

NOTES: Made OM debut vs Memphis 12/2 ... At OSU: 61 GP, 7.0 PPG, 7.3 RPG, 1.9 BPG ... A two-time Big 12 All-Defensive Team selection ... 2022 Big 12 DPOY ... 2020-21 at Memphis: 28 GS, 6.6 PPG, 6.3 RPG, 1.6 BPG ... AAC Fresh. of the Year ... A 5-star HS recruit.

LAST GAME: DNP

NOTES: Saw his first career action on 12/19 vs. Troy ... Shortest men's basketball student-athlete in NCAA ... A member of the 2022-23 Ole Miss men's basketball team as a practice squad player ... Attended Jackson Prep in Jackson, Mississippi.

HEAD COACH CHRIS BEARD

CAREER RECORD AS HEAD COACH (NCAA ALL DIVISIONS): 255-102 (.714 pct. / 12 seasons)

CAREER RECORD AS HEAD COACH (NCAA DIVISION I): 189-77 (.711 pct. / 9 seasons)

CAREER RECORD AS COLLEGIATE HEAD COACH (ALL NCAA DIVISIONS, NICAA):

299-120 (.714 pct. / 14 seasons)



COACHING HONORS

- 2015 Lone Star Conference Coach of the Year
- 2016 Sun Belt Conference Coach of the Year
- 2016 Sun Belt Conference Champion (regular season and tournament)
- 2018 Big 12 Coach of the Year
- 2019 AP National Coach of the Year
- 2019 Big 12 Coach of the Year
- 2019 Big 12 Regular Season Co-Champion
- 2019 NCAA Tournament Runner-Up

COACHING CAREER

| Season | School | Position | Record/Postseason |
|-----------|------------------------|----------------------|-----------------------------|
| 1995-96 | Incarnate Word | Graduate Assistant | 20-9 |
| 1996-97 | Abilene Christian | Assistant Coach | 15-12 |
| 1997-98 | North Texas | Assistant Coach | 5-21 |
| 1998-99 | North Texas | Assistant Coach | 4-12 |
| 1999-2000 | Fort Scott CC | Head Coach | 19-12/NJCAA Regional |
| 2000-01 | Seminole State College | Head Coach | 25-6 |
| 2001-02 | Texas Tech | Assistant Coach | 23-9/NCAA Round of 64 |
| 2002-03 | Texas Tech | Assistant Coach | 22-13/NIT Third Place |
| 2003-04 | Texas Tech | Assistant Coach | 23-11/NCAA Round of 32 |
| 2004-05 | Texas Tech | Assistant Coach | 22-11/NCAA Sweet 16 |
| 2005-06 | Texas Tech | Assistant Coach | 15-17 |
| 2006-07 | Texas Tech | Assistant Coach | 21-13/NCAA Round of 64 |
| 2007-08 | Texas Tech | Assistant Coach | 16-15 |
| 2008-09 | Texas Tech | Associate Head Coach | 14-19 |
| 2009-10 | Texas Tech | Associate Head Coach | 19-16/NIT Quarterfinals |
| 2010-11 | Texas Tech | Associate Head Coach | 13-19 |
| 2011-12 | S.C. Warriors (ABA) | Head Coach | 29-2 |
| 2012-13 | McMurry | Head Coach | 19-10/NCAA Central Regional |
| 2013-14 | Angelo State | Head Coach | 19-9 |
| 2014-15 | Angelo State | Head Coach | 28-6/NCAA DII Sweet 16 |
| 2015-16 | Little Rock | Head Coach | 30-5/NCAA Round of 32 |
| 2016-17 | Texas Tech | Head Coach | 18-14 |
| 2017-18 | Texas Tech | Head Coach | 27-10/NCAA Elite Eight |
| 2018-19 | Texas Tech | Head Coach | 31-7/NCAA Runner-Up |
| 2019-20 | Texas Tech | Head Coach | 18-13/no postseason(COVID) |
| 2020-21 | Texas Tech | Head Coach | 18-11/NCAA Round of 32 |
| 2021-22 | Texas | Head Coach | 22-12/NCAA Round of 32 |
| 2022-23 | Texas | Head Coach | 7-1 |
| 2023-24 | Ole Miss | Head Coach | 18-4 |

EDUCATION: Bachelor's (1995) - University of Texas

FASTBREAK FACTS ON CHRIS BEARD

- Named the 23rd head men's basketball coach at Ole Miss on March 13
- Has led three different programs to the NCAA Tournament since 2016
- 2019 AP National Coach of the Year
- Guided Texas Tech to the 2019 National Championship Game
- Owns a 71.4% win-percentage as a head coach in the NCAA
- Has an all-time record of 11-5 at the NCAA Tournament, including a 5-0 record in opening round games
- A four-time conference coach of the year award winner
- 2018-19 Big 12 Regular Season Co-Champions
- Top-10 nationally ranked recruiting classes in 2022 (No. 8, Texas), 2020 (No. 7, Texas Tech), and 2018 (No. 8, Texas Tech), according to Rivals.com
- 2015-16 Sun Belt Regular Season and Tournament Champions at Little Rock
- Upset No. 5 seed Purdue in first round of the 2016 NCAA Tournament in double overtime with Little Rock
- Spent seven seasons as an assistant under Hall of Fame coach Bob Knight at Texas Tech
- Has three daughters: Avery, Ella, and Margo
- *Coach Beard's full bio can be found on OleMissSports.com





SERIES HISTORY VS. SOUTH CAROLINA (OM LEADS 25-22)

LAST 10 GAMES

| Date | Result | Location |
|------------|---------------|------------------|
| 03-08-2023 | W, 67-61 | Nashville, Tenn. |
| 02-11-23 | L, 61-64 | Oxford, Miss. |
| 01-17-23 | W, 70-58 | Columbia, SC |
| 02-15-22 | L, 74-77 (ot) | Oxford, Miss. |
| 03-11-21 | W, 76-59 | Nashville, Tenn. |
| 02-13-21 | W, 81-74 | Columbia, SC |
| 02-05-20 | W, 84-70 | .Oxford, Miss. |
| 02-19-19 | L, 64-79 | Columbia, SC |
| 03-07-18 | L, 84-85 | St. Louis, Mo. |
| 12-31-17 | W, 74-69 | Oxford, Miss. |
| | | |

SERIES NOTES

In Oxford: Ole Miss leads 15-4 In Columbia: South Carolina leads 12-4

Neutral Site: Tied 6-6 In OT: South Carolina leads 3-0 Last 10 Games: Ole Miss leads 6-4

1st Game: South Carolina def. Ole Miss. 85-79 (12/30/1960)

SERIES HISTORY VS. SOUTH CAROLINA

The Rebels and Gamecocks have faced off 47 times before, with Ole Miss leading the all-time series 25-22. The two first played back in 1960, and didn't take each other on until South Carolina joined the SEC in 1991. Each team holds an advantage when playing at home, with the Gamecocks leading the series in Columbia 12-4.

LAST MEETING: MARCH 8, 2023 (W, 67-61, NASHVILLE, TENN.)

- Meeting in the opening round of the SEC Tournament, Ole Miss took a one-point lead into halftime before winning by six.
- Myles Burns collected six steals, the most in a game at the SEC Tournament since 2011, and tied for the seventh-most all-time.
- Gregory "GG" Jackson led the Gamecocks with 24 points.

SCOUTING THE GAMECOCKS

South Carolina enters with a record of 19-3 overall and 7-2 in SEC games, and were most recently ranked No. 15 in the NCAA by the AP and No. 20 by the Coaches. The Gamecocks enter on a five-game win streak, including a pair of top-10 wins over No. 6 Kentucky and No. 5 Tennessee.

Meechie Johnson leads South Carolina in scoring, averaging 14.9 points per game. Second on the team with a scoring clip of 13.8 points per outing, B.J. Mack is the team's leading rebounder at 5.1 boards per game. Ta'lon Cooper has been one of the nation's best at running the point, with an assist-to-turnover ratio of 3.56, which ranks sixth in the country.

Their strength lies in the defense for South Carolina, as they hold opponents to an average of 64.1 points per game, the best in the SEC and 17th in the NCAA. The Gamecocks hold their foe to a field goal percentage of 40.8, the 45th-best mark in the country.

Head coach Lamont Paris is in his second season with South Carolina, and has quickly turned them into a national power. In seven seasons as a collegiate head coach, Paris has won 116 games, after spending five years at the helm of Chattanooga.

PARTY IN THE 'SIP

After setting a record for student attendance on January 24th against Arkansas, the Ole Miss faithful showed out on January 30th for the basketball iteration of the Egg Bowl. Taking on in-state rival Mississippi State, the Rebels picked up an 86-82 victory in front of a record crowd of 10,630 fans. The attendance number topped the record by over 1,000 for the largest crowd at a basketball game in Ole Miss history, and is the fifthlargest crowd ever at an on-campus college basketball game in the state of Mississippi.

In their next game against Auburn, the Rebel fans came out in droves once again, as they filled the SJB Pavilion beyond capacity with the second-largest crowd at 9,631.

BY THE NUMBERS

| Overall. 18-4 SEC Games 5-4 Streak 1L Overtime 0-0 Home Overall (SEC) 13-1 (4-1) Road Overall (SEC) 3-3 (1-3) Neutral Games 2-0 vs. Ranked Opponents 0-3 |
|---|
| Day Games |
| • Monday Games 1-0 • Tuesday Games 5-0 • Wednesday Games 3-1 • Thursday Games 0-0 • Friday Games 2-0 • Saturday Games 5-3 • Sunday Games 2-0 |
| • Red Jerseys |

REBELS RECORD WHEN.

| • Leading at the half |
|--|
| Scores 90 points or more Scores 80-89 points Scores 70-79 points Scores less than 70 points |
| Out-rebounds opponent |
| • Shoots 50 percent or better 5-0 • Shoots between 40-49 percent 12-2 • Shoots under 40 percent |
| Shoots 40 percent or better from 3-pt11-1 Shoots between 30-39 percent from 3-pt4-1 Shoots under 30 percent from 3-pt3-2 |
| Shoots 70 percent or better from FT line 15-4 Shoots 60-69 percent from FT line 2-0 Shoots under 60 percent from FT line 1-0 |
| Opp. shoots 50 percent or better 1-2 Opp. shoots 40-49 percent 10-2 Opp. shoots under 40 percent |
| Opp. shoots 40 percent or better from 3-pt 4-3 Opp. shoots between 30-39% from 3-pt 6-1 Opp. shoots under 30 percent from 3-pt 8-0 |
| • Commits 15 turnovers or more 1-1 • Commits less than 15 turnovers 17-3 |
| • Forces 15 turnovers or more |
| Has less (or same) turnovers than opp 13-2 Has more turnovers than opponent 5-2 |

BY THE NUMBERS (UNDER BEARD)

| Overall. SEC Games Streak Overtime Home Overall (SEC) Road Overall (SEC) Neutral Games Ne. Ranked Opponents O-3 |
|--|
| Day Games |
| • Monday Games 1-0 • Tuesday Games 5-0 • Wednesday Games 3-1 • Thursday Games 0-0 • Friday Games 2-0 • Saturday Games 5-3 • Sunday Games 2-0 |
| Red Jerseys |

| REBELS' RECORD WHEN (UNDER BEARD) |
|--|
| Leading at the half Tied at the half Behind at the half 2-3 |
| Scores 90 points or more Scores 80-89 points Scores 70-79 points Scores less than 70 points |
| • Out-rebounds opponent |
| • Shoots 50 percent or better 5-0 • Shoots between 40-49 percent 12-2 • Shoots under 40 percent |
| Shoots 40 percent or better from 3-pt11-1 Shoots between 30-39 percent from 3-pt4-1 Shoots under 30 percent from 3-pt3-2 |
| Shoots 70 percent or better from FT line 15-4 Shoots 60-69 percent from FT line 2-0 Shoots under 60 percent from FT line 1-0 |
| • Opp. shoots 50 percent or better |
| Opp. shoots 40 percent or better from 3-pt 4-3 Opp. shoots between 30-39% from 3-pt 6-1 Opp. shoots under 30 percent from 3-pt 8-0 |
| • Commits 15 turnovers or more 1-1 • Commits less than 15 turnovers |
| • Forces 15 turnovers or more |
| • Has less (or same) turnovers than opp 13-2 • Has more turnovers than opponent 5-2 |

"THE FUTURE IS NOW, OLD MAN"

The 2024 early signing class for Ole Miss is already making its mark for the program. Ranked as the second-highest recruit according to 247Sports in school history, forward John Bol was selected to play in the prestigious McDonald's All-American game on April 2nd. The two rosters, representing the east and west, are made up of 24 of the best high school basketball players the country has to offer.

Joining Bol in the early signing period in November, Eduardo Klafke has enrolled at Ole Miss early and began taking classes in the 2024 spring semester. The quard, who trained with the NBA Academy Latin

America, has been able to train with the team recently since beginning school.

| COMPARING THE TEAMS | | | | | | |
|-------------------------|----------|----------------|--|--|--|--|
| Statistic | Ole Miss | South Carolina | | | | |
| Scoring Offense | 76.9 | 72.7 | | | | |
| Scoring Defense | 71.6 | 64.1 | | | | |
| Scoring Margin | +5.3 | +8.6 | | | | |
| Field Goal Pct. | .457 | .440 | | | | |
| Opp. Field Goal Pct. | .426 | .408 | | | | |
| 3-Point Pct. | .387 | .346 | | | | |
| Opp. 3-Point Pct. | .326 | .322 | | | | |
| Free Throw Pct. | .750 | .722 | | | | |
| Rebounds Per Game | 34.3 | 36.5 | | | | |
| Opp. Rebounds Per Game | 37.2 | 32.1 | | | | |
| Rebound Margin | -2.9 | +4.4 | | | | |
| Assists Per Game | 15.9 | 15.5 | | | | |
| Turnovers Per Game | 10.2 | 10.5 | | | | |
| Opp. Turnovers Per Game | 13.2 | 10.3 | | | | |
| Turnover Margin | +3.0 | -0.2 | | | | |
| Steals Per Game | 8.6 | 4.9 | | | | |
| Blocks Per Game | 6.1 | 3.1 | | | | |

LOOKIN' FOR A DIME THAT'S TOP OF THE LINE

Against Mississippi State on January 30, Jaylen Murray put on a MasterClass in pointguard play. The junior dished out 11 assists to just one turnover, tying him for the 10th-most dimes in a single game in school history.

Murray didn't just dish out the points, as he scored a team-best 21 as well. He became the first player since Chris Warren in November of 2007 to score 20 or more points with 10 or more assists.

"PUT ME ANYWHERE ON GOD'S GREEN EARTH, I'LL TRIPLE MY WORTH"

Jaylen Murray has been on fire from the three-point line this season, especially as of late. Over 11 of the last 12 games, "Juju" has connected on two or more threes, sinking 35 total buckets on 75 attempts from beyond the arc. The Bronx native is averaging 14.5 points on the season, is shooting an SEC-leading 43.1 percent from three, and owns an assist-to-turnover ratio of 2.56 while averaging 4.18 assists per game.

SHARING IS CARING

With 22 assists on January 30 against Mississippi State and 20 assists on February 3 against Auburn, Ole Miss posted back-to-back 20-plus assist games against SEC opponents for the first time in 34 seasons. The last time that happened was February 14 and 17 in 1990, when they had 22 assists against Tennessee and 20 against Auburn.

"TEN OUGHTA DO IT. DON'T YOU THINK?"

On December 19 against Troy, Matthew Murrell secured 10 steals to set a new program record for Ole Miss, adding 18 points for the first double-double involving steals in school history. His 10 steals also tied the SEC record for most in a game, the most since 1991, and tie him for the 25th-most in a game in NCAA history. Murrell helped Ole Miss collect 16 steals in the game against Troy, setting a new SJB Pavilion

With an average of 1.86 steals per game on the season, Murrell ranks fifth in the SEC and 78th in the nation.

| ĭ | R INDIN | NO SI I POXI |
|---|---|--|
| | GAME L | EADERS |
| | POINTS Flanigan - 7 J. Murray - 7 Brakefield - 4 Murrell - 4 | 20-PT GAMES J. Murray - 7 Flanigan - 6 Murrell - 6 Brakefield - 4 |
| | REBOUNDS Flanigan - 11 Sharp - 5 Brakefield - 4 Cisse - 2 B. Murray - 2 J. Murray - 1 Murrell - 1 | DOUBLE-DIGITS PTS Flanigan - 20 Murrell - 19 J. Murray - 17 Brakefield - 12 Caldwell - 5 Cisse - 2 |
| | ASSISTS J. Murray - 12 Flanigan - 7 Brakefield - 3 Caldwell - 2 | DOUBLE-DIGIT REBS Flanigan - 4 Sharp - 2 Brakefiled - 1 DOUBLE-DIGIT ASTS |
| | MII 2 | I Manager 1 |

Murrell - 2

| Nunez - 2 | J. Harray |
|---------------|--|
| B. Murray - 1 | DOUBLE-DOUBLES Flanigan - 4 J. Murray - 1 Murrell - 1 |

J. Murray - 1

TEAM RANKINGS (NCAA TOP-100) • FEB. 4

| | NCAA | SEC | Category |
|----------|------|-----|--------------------------|
| Ole Miss | 6 | 3 | Blocks/Game (6.1) |
| Ole Miss | 14 | 2 | 3PFG% (38.7) |
| Ole Miss | 20 | 4 | Assist-TO Ratio (1.55) |
| Ole Miss | 35 | 2 | Steals/Game (8.6) |
| Ole Miss | 40 | 2 | TO Margin (+3.0) |
| Ole Miss | 40 | 4 | Assist/Game (15.9) |
| Ole Miss | 44 | 3 | TO/Game (10.2) |
| Ole Miss | 53 | 4 | FT% (75.0) |
| Ole Miss | 64 | 2 | Fouls/Game (15.4) |
| Ole Miss | 78 | 5 | Fastbreak Points (12.23) |
| Ole Miss | 91 | 4 | TO Forced/Game (13.18) |

INDIVIDUAL RANKINGS (NCAA TOP-100) • FEB. 4

| | NCAA | SEC | Category |
|------------|------|-----|------------------------|
| Sharp | 7 | 1 | Blocks/Game (2.57) |
| Sharp | 7 | 1 | Blocks (54) |
| Flanigan | 56 | 3 | FTM (100) |
| J. Murray | 60 | 5 | Assist-TO Ratio (2.56) |
| Brakefield | 69 | 6 | FT% (86.5) |
| Murrell | 77 | 5 | Steals (40) |
| Flanigan | 78 | 3 | FTA (121) |
| Murrell | 85 | 5 | Steals/Game (1.82) |
| Flanigan | 94 | 6 | Steals (38) |

INDIVIDUAL RANKINGS (SEC TOP-10) • FEB. 4

| J. Murray Sharp Murrell Flanigan J. Murray J. Murray Murrell J. Murray Murrell Brakefield | Rank 1 1 3 4 5 6 6 | Category 3PFG% (43.1) Blocks/Game (2.57) Minutes/Game (33:45) Def. Reb./Game (2.41) Assists/Game (4.18) Steals/Game (1.82) Assist-TO Ratio (2.56) Points/Game (16.8) FT% (86.5) |
|--|---------------------------|---|
| Murrell ' | 6 | Points/Game (16.8) |
| Murrell ' | _ | Points/Game (16.8) |
| Murray Flanigan | 6 7 | Minutes/Game (32:10) Steals/Game (1.73) |
| Murrell Flanigan Murrell | 8 8 10 | 3PFG/Game (2.32) Minutes/Game (31:41) FG% (47.3) |

| GAME-BY-GAME SPECIALTY STATS (OLE MISS/OPPONENT) | | | | | | | |
|--|-------|-----------|---------|---------|------------|---------|---------|
| Opponent | Date | Result | Paint | Off TO | 2nd Chance | FB | Bench |
| Alabama State | 11/6 | W, 69-59 | 30/10 | 11/9 | 13/10 | 17/9 | 18/22 |
| E. Washington | 11/10 | W, 75-64 | 38/38 | 17/9 | 11/12 | 10/5 | 17/25 |
| Detroit Mercy | 11/14 | W, 70-69 | 20/26 | 11/4 | 9/6 | 9/0 | 10/8 |
| Sam Houston St. | 11/17 | W, 70-67 | 32/22 | 15/17 | 9/9 | 13/10 | 12/10 |
| Temple | 11/22 | W, 77-76 | 30/26 | 13/13 | 13/17 | 6/4 | 19/6 |
| NC State | 11/28 | W, 72-52 | 22/32 | 13/4 | 12/11 | 5/2 | 8/24 |
| Memphis | 12/2 | W, 80-77 | 30/50 | 16/13 | 10/18 | 9/12 | 9/35 |
| Mount St. Mary's | 11/5 | W, 77-68 | 34/36 | 18/16 | 9/16 | 18/2 | 9/33 |
| UCF | 12/10 | W, 70-68 | 20/32 | 15/14 | 7/12 | 15/15 | 22/12 |
| California | 12/16 | W, 88-78 | 26/36 | 10/6 | 6/9 | 13/2 | 14/10 |
| Troy | 12/19 | W, 74-53 | 32/16 | 32/9 | 9/11 | 18/2 | 6/22 |
| Southern Miss | 12/23 | W, 89-72 | 24/26 | 26/9 | 10/5 | 18/11 | 16/40 |
| Bryant | 12/31 | W, 85-78 | 46/26 | 13/10 | 13/8 | 13/3 | 25/26 |
| Tennessee | 1/6 | L, 64-90 | 30/42 | 16/16 | 5/22 | 20/12 | 10/22 |
| Florida | 1/10 | W, 103-85 | 42/42 | 24/8 | 10/20 | 21/5 | 17/22 |
| Vanderbilt | 1/13 | W, 69-56 | 18/26 | 14/6 | 13/3 | 5/5 | 4/16 |
| LSU | 1/17 | L, 80-89 | 28/34 | 16/10 | 12/9 | 21/12 | 4/19 |
| Auburn | 1/20 | L, 59-82 | 28/42 | 17/22 | 17/22 | 11/8 | 18/40 |
| Arkansas | 1/24 | W, 77-51 | 38/20 | 22/4 | 17/11 | 12/2 | 15/29 |
| Texas A&M | 1/27 | W, 71-68 | 24/34 | 13/11 | 9/19 | 2/12 | 16/13 |
| Mississippi St. | 1/30 | W, 86-82 | 32/44 | 18/4 | 4/16 | 3/5 | 26/19 |
| Auburn | 2/3 | L, 77-91 | 32/44 | 13/11 | 9/15 | 10/9 | 8/36 |
| South Carolina | | | | | | | |
| Kentucky | | | | | | | |
| Missouri | | | | | | | |
| Mississippi St. | | | | | | | |
| South Carolina | | | | | | | |
| Alabama | | | | | | | |
| Missouri | | | | | | | |
| Georgia | | | | | | | |
| Texas A&M | | | | | | | |
| Totals | | | 656/704 | 363/216 | 227/281 | 270/147 | 303/489 |

| | GAME-BY-GAME LEAD/DEFICIT | | | | | | |
|------------------|---------------------------|-----------|-----------------|-----------------|----------|--------------|-----------|
| Opponent | Date | Result | Largest Lead | Largest Deficit | Time Led | Time Trailed | Time Tied |
| Alabama State | 11/6 | W, 69-59 | 15 (2nd, 3:53) | 2 (1st, 5:17) | 38:38 | 0:18 | 1:04 |
| E. Washington | 11/10 | W, 75-64 | 15 (2nd, 1:56) | 3 (2nd, 13:59) | 31:59 | 4:00 | 4:01 |
| Detroit Mercy | 11/14 | W, 70-69 | 10 (1st, 15:13) | 3 (2nd, 14:27) | 30:05 | 4:41 | 5:14 |
| Sam Houston St. | | W, 70-67 | 11 (1st, 8:47) | 5 (2nd, 4:12) | 23:47 | 9:33 | 6:40 |
| Temple | 11/22 | W, 77-76 | 13 (1st, 7:54) | 1 (2nd, 1:39) | 37:19 | 1:30 | 1:11 |
| NC State | 11/28 | W, 72-52 | 24 (2nd, 3:52) | | 39:48 | 0:00 | 0:12 |
| Memphis | 12/2 | W, 80-77 | 7 (1st, 18:06) | 11 (2nd, 18:49) | 4:21 | 33:26 | 2:13 |
| Mount St. Mary's | | W, 77-68 | 17 (2nd, 6:31) | 4 (1st, 18:43) | 32:03 | 3:51 | 4:06 |
| UCF | 12/10 | W, 70-68 | 9 (1st, 0:39) | 3 (1st, 15:33) | 24:21 | 8:22 | 7:17 |
| California | 12/16 | W, 88-78 | 24 (2nd, 12:56) | | 38:52 | 0:00 | 1:08 |
| Troy | 12/19 | W, 74-53 | 23 (2nd, 0:27) | 1 (1st, 15:05) | 38:05 | 0:26 | 1:29 |
| Southern Miss | 12/23 | W, 89-72 | 21 (2nd, 1:45) | | 39:49 | 0:00 | 0:11 |
| Bryant | 12/31 | W, 95-78 | 19 (2nd, 0:44) | 1 (1st, 15:26) | 39:20 | 0:22 | 0:18 |
| Tennessee | 1/6 | L, 64-90 | 1 (1st, 18:45) | 29 (2nd, 0:38) | 0:49 | 37:35 | 1:36 |
| Florida | 1/10 | W, 103-85 | 23 (2nd, 2:22) | 5 (1st, 13:38) | 30:13 | 6:53 | 2:54 |
| Vanderbilt | 1/13 | W, 69-56 | 14 (2nd, 13:19) | 1 (1st, 6:02) | 39:23 | 0:24 | 0:13 |
| LSU | 1/17 | L, 80-89 | 7 (1st, 9:30) | 16 (2nd, 9:48) | 14:41 | 21:41 | 3:38 |
| Auburn | 1/20 | L, 59-82 | 2 (1st, 19:27) | 35 (2nd, 8:14) | 0:40 | 38:05 | 1:15 |
| Arkansas | 1/24 | W, 77-51 | 29 (2nd, 2:05) | | 39:39 | 0:00 | 0:21 |
| Texas A&M | 1/27 | W, 71-52 | 11 (2nd, 15:33) | 9 (1st, 3:13) | 12:29 | 25:02 | 2:29 |
| Mississippi St. | 1/30 | W, 86-82 | 11 (2nd, 14:54) | 7 (1st, 7:11) | 21:31 | 15:20 | 3:09 |
| Auburn | 2/3 | L, 77-91 | 13 (1st, 3:29) | 15 (2nd, 0:51) | 25:45 | 11:46 | 2:29 |
| South Carolina | | | | | | | |
| Kentucky | | | | | | | |
| Missouri | | | | | | | |
| Mississippi St. | | | | | | | |
| South Carolina | | | | | | | |
| Alabama | | | | | | | |
| Missouri | | | | | | | |
| Georgia | | | | | | | |
| Texas A&M | | | | | | | |
| Totals | | | | | 10:03:37 | 3:43:15 | 53:08 |
| | | | | | | | |

NOTES / PSS

| Ran | k Team (1st-Place) | W-L | Points | Last |
|-----|--------------------|------|--------|------|
| 1 | UConn (45) | 20-2 | 1509 | 1 |
| 2 | Purdue (16) | 21-2 | 1479 | 2 |
| | North Carolina | 18-4 | 1352 | 3 |
| 4 | Kansas | 18-4 | 1322 | 8 |
| 5 | Houston | 19-3 | 1273 | 4 |
| 6 | Tennessee | 16-5 | 1211 | 5 |
| 7 | Marquette | 17-5 | 1173 | 9 |
| 8 | Arizona | 17-5 | 1077 | 11 |
| 9 | Duke | 16-5 | 924 | 7 |
| 10 | Illinois | 17-5 | 893 | 14 |
| 11 | Wisconsin | 16-6 | | 6 |
| 12 | Auburn | 18-4 | | 16 |
| 13 | Baylor | 16-5 | | 18 |
| 14 | Iowa State | 16-5 | | 12 |
| 15 | South Carolina | 19-3 | | NR |
| 16 | Alabama | 16-6 | | 24 |
| 17 | Kentucky | 15-6 | 513 | 10 |
| 18 | Dayton | 18-3 | | 21 |
| 19 | Creighton | 16-6 | | 13 |
| 20 | Florida Atlantic | 18-4 | 431 | 20 |
| 21 | BYU | 16-5 | | 22 |
| 22 | Utah State | 19-3 | 286 | 17 |
| 23 | Texas Tech | 16-5 | 156 | 15 |
| 24 | San Diego State | 17-5 | 141 | NR |
| 25 | New Mexico | 18-4 | 123 | 19 |

Others receiving votes: Saint Mary's 73, TCU 72, Indiana St. 53, Boise St. 49, Colorado St. 43, Virginia 32, Texas 22, Oklahoma 17, Ole Miss 10, Washington St 6, Memphis 5, Appalachian St 4, Gonzaga 2, Grand Canyon 1, Michigan St. 1

USA TODAY COACHES TOP-25 • FEB. 5

| Rk | Team, Record | Pts | 1st | Prev |
|----|------------------------|-----|-----|-------------|
| 1 | UConn, 20-2 | 793 | 25 | 1 |
| 2 | Purdue, 21-2 | 775 | 7 | 2 |
| 3 | North Carolina, 18-4 | 710 | 0 | 2 3 9 |
| 4 | Kansas, 18-4 | 683 | 0 | 9 |
| 5 | Houston, 19-3 | 662 | 0 | 4 |
| 6 | Tennessee, 16-5 | 647 | 0 | 5 |
| 7 | Marquette, 17-5 | 573 | 0 | 10 |
| 8 | Arizona, 17-5 | 525 | 0 | 12 |
| 9 | Wisconsin, 16-6 | 505 | 0 | 6 |
| 10 | Duke, 16-5 | 469 | 0 | 7 |
| 11 | Auburn, 18-4 | 450 | 0 | 16 |
| 12 | Illinois, 17-5 | 430 | 0 | 14 |
| 13 | Baylor, 16-5 | 394 | 0 | 18 |
| 14 | Iowa State, 16-5 | 387 | 0 | 11 |
| 15 | Kentucky, 15-6 | 297 | 0 | 8 |
| 16 | Alabama, 16-6 | 285 | 0 | 22 |
| 17 | Dayton, 18-3 | 265 | 0 | 19 |
| 18 | Creighton, 16-6 | 261 | 0 | 13 |
| 19 | BYU, 16-5 | 234 | 0 | 21 |
| 20 | South Carolina, 19-3 | 221 | 0 | NR |
| 21 | Utah State, 19-3 | 167 | 0 | 17 |
| 22 | Florida Atlantic, 18-4 | 161 | 0 | 23 |
| 23 | Texas Tech, 16-5 | 133 | 0 | 15 |
| 24 | San Diego State, 17-5 | 68 | 0 | NR |
| 25 | New Mexico, 18-4 | 60 | 0 | 20 |

Others receiving votes: Saint Mary's 57; Indiana State 45; TCU 36; Colorado State 32; Virginia 17; Oklahoma 12; Grand Canyon 12; Northwestern 8; Boise State 7; Gonzaga 6; Texas 5; Michigan State 4; Ole Miss 2; App State 2;

A NEW 1K KING

With 12 points in Ole Miss' win over NC State, **Matthew Murrell** surpassed the 1,000-career point mark, becoming the 42nd student-athlete in program history to do so. Now at 1,294 points in his career with the Rebels, Murrell is tied for 22nd in school history with Stefan Moody and sits 19 points behind next on the list, Cob Jarvis.

20. Devontae Shuler (2017-2021): 1,319

21. Cob Jarvis (1951-54): 1,313

t22. Matthew Murrell (2020-): 1,294

t22. Stefan Moody (2014-16): 1,294

24. Marshall Henderson (2012-14): 1,293

ALL-AMERICAN DR. PARTY

The Rebels hosted a block party on January 10 in the SJB Pavilion, setting a school record with 16 team blocks. Breaking the previous best by three, their total against the Gators tied the SEC record for most blocks in a conference game all-time. Ole Miss was led in the paint by forward **Jamarion Sharp**, who set a program record of his own with a nine-block performance.

A NEW ERA BEGINS

With the hiring of **Chris Beard** last March, the Ole Miss men's basketball program is prepared to take the next step forward, bringing in one of the most successful coaches of the last decade.

Compiling a record of 255-102 as an NCAA head coach since 2012, Beard holds one of the highest win percentages in the nation, ranking 11th among active head coaches with 10 or more years of experience at 71.4%.

The 2019 AP National Coach of the Year has led three different programs to the NCAA Tournament over the previous eight years, and is undefeated in the opening round at 5-0. His all-time record in the NCAA Tournament is 11-5 (.688).

A RECORD START

Ole Miss matched the program record for best start to a season and longest overall win streak, going a perfect 13-0 in non-conference play (also in 2007-08). The Rebels were one of three teams in the nation to start 13-0, joined by James Madison and Houston.

Ole Miss is the third different program head coach **Chris Beard** has taken to a 10-0 start to begin a season during his nine years as a Division-I coach, having done so in 2015-16 with Little Rock and 2018-19 at Texas Tech.

"I TAKE THE WORK. FLIP IT. ACROBATIC"

Ole Miss has shown elite ball control and movement on the offensive side. With a total of 349 assists compared to 225 turnovers, the Rebels' ratio of 1.55 ranks 20th in the nation.

The team is led in assists by **Jaylen Murray** (92 assists to 36 turnovers), who ranks fifth in the SEC in both assists per game (4.18) and assist-to-turnover ratio (2.56).

| TANDINGS | |
|----------|--|
| SEC | Overall |
| 8-1 | 16-6 |
| 7-2 | 19-3 |
| 7-2 | 18-4 |
| 6-2 | 16-5 |
| 5-4 | 18-4 |
| 5-4 | 15-6 |
| 5-4 | 15-7 |
| 4-4 | 13-8 |
| 4-4 | 12-9 |
| 4-5 | 14-8 |
| 3-6 | 14-8 |
| 2-7 | 11-11 |
| 1-7 | 6-15 |
| 0-9 | 8-14 |
| | 8-1 7-2 7-2 6-2 5-4 5-4 4-4 4-5 3-6 2-7 |



THA BLOCK IS HOT

Ole Miss ranks sixth in college basketball averaging 6.1 blocks per game. The muscle in the paint for the Rebels has been **Jamarion Sharp**, who leads the SEC in blocks per game (2.57) and blocks (54), ranking seventh in the nation in each category.

With 134 blocks through 22 games, Ole Miss is on pace to best the program record for blocks in a season of 185 set during the 2012-13 season. Sharp has also already entered the top-10 for most blocks in a single season at Ole Miss, now with 54 which ranks seventh.

Blocked Shots in a Single Season

- 1. 98, Reginald Buckner (36 games, 2013)
- 2. 95, Reginald Buckner (34 games, 2011)
- 3. 69, Aaron Jones (33 games, 2014)
 - 69, Reginald Buckner (32 games, 2012)
- 5. 64, Reginald Buckner (31 games, 2010)
- 6. 56, David Dean (28 games, 1993)

7. 54, Jamarion Sharp (21 games, 2024)

- 8. 52, David Dean (22 games, 1994)
- 9. 49, Rahim Lockhart (35 games, 2001)
 - 49, Sean Murphy (28 games, 1991)

MIKE BREEN VOICE "BANG!"

Shooting 38.7 percent from the three-point line this season, Ole Miss currently ranks 14th in the country in efficiency beyond the arc and second in the SEC. The Rebels have shot 50 percent or better from deep five times, the most in a single season since they hit that mark or better five times during the 2014-15 campaign.

• Nov. 14 vs. Detroit Mercy: 9-18 (50.0%)

• Nov. 22 at Temple: 10-18 (55.6%)

• Dec. 2 vs. Memphis: 11-22 (50.0%)

Dec. 16 vs. California: 12-21 (57.1%)

• Dec. 23 vs. Southern Miss: 11-19 (57.9%)

I'LL TAKE A 20 PIECE, PLEASE

With their current record of 18-4, Ole Miss is currently on track to record the 13th 20-win season for the Rebels since 2000. The team has a chance to tie the quickest to 20 wins in program history, when the 2000-01 team led by Rod Barnes hit the mark in just 24 games. That year, the Rebels broke the program record with 27 total wins, which was later matched by the 2012-13 squad.

In his first year at the helm, head coach **Chris Beard** could become the 29th coach in SEC history to win 20 games during their initial season.

AMONG THE BEST

Forwards **Jamarion Sharp** and **Moussa Cisse** rank among the nation's best in active career leaders in a handful of statistical categories. After becoming the fifth player ever to lead the NCAA in blocks in two seasons, Sharp ranks first in both career blocks (333) and career blocked shots per game (3.92). Establishing himself as a premier shot blocker as well, Cisse ranks 17th in blocks per game (1.75) and 19th in total blocks (184). Cisse also ranks 76th among active players in total rebounds with 696.

SUPERLATIVES

BIGGEST OLE MISS LEAD:

29, vs. Arkansas (1-24-24)

BIGGEST OLE MISS DEFICIT:

35, at Auburn (1-20-24)

BIGGEST OLE MISS LEAD IN A LOSS:

13, vs. Auburn (2-3-24)

BIGGEST OLE MISS DEFICIT IN A WIN:

11, vs. Memphis (12-2-23)

BIGGEST OLE MISS HALFTIME LEAD:

17, vs. Southern Miss (12-23-23)

BIGGEST OLE MISS HALFTIME DEFICIT:

19, at Auburn (1-20-24)

BEST OLE MISS 1ST HALF FG%:

59.3%, vs. California (12-16-23)

WORST OLE MISS 1ST HALF FG%:

33.3%, vs. Memphis (12-2-23)

BEST OLE MISS 2ND HALF FG%: 75.0%, vs. Florida (1-10-24)

WORST OLE MISS 2ND HALF FG%:

25.8%, vs. Vanderbilt (1-13-24)

MOST POINTS BY OLE MISS IN 1ST HALF: 47, vs. Southern Miss (12-23-23)

FEWEST POINTS BY OLE MISS IN 1ST HALF:

27, at Auburn (1-20-24)

 ${\tt MOST\ POINTS\ BY\ OPPONENT\ IN\ 1ST\ HALF:}$

46, at Auburn (1-20-24)

FEWEST POINTS BY OPPONENT IN 1ST HALF:

22, vs. Troy (12-19-23)

 ${\tt MOST\ POINTS\ BY\ OLE\ MISS\ IN\ 2ND\ HALF:}$

59, vs. Florida (1-10-24)

FEWEST POINTS BY OLE MISS IN 2ND HALF:

28, vs. Vanderbilt (1-13-24)

 ${\tt MOST\ POINTS\ BY\ OPPONENT\ IN\ 2ND\ HALF:}$

56, vs. Auburn (2-3-24)

FEWEST POINTS BY OPPONENT IN 2ND HALF:

24, vs. Vanderbilt (1-13-24)

BIGGEST HALFTIME LEAD BLOWN:

9, vs. Auburn (2-3-24)

BIGGEST HALFTIME DEFICIT ERASED:

7, vs. Memphis (12-2-23)

BIGGEST MARGIN OF VICTORY:

26, vs. Arkansas (1-24-24)

BIGGEST MARGIN OF DEFEAT:

26, at Tennessee (1-6-23)

Sharp ranks as the second-most efficient active shot maker in the nation as well, with a career field goal percentage of 67.1. While he doesn't qualify for the minimum made field goals for the all-time list, his career field goal percentage would rank as the fifth-highest in college basketball history.



"I CAN BE YOUR LONG LOST PAL"

After posting the third double-double of his career in the season opener (15 points, career-best 12 rebounds), **Allen Flanigan** followed it up with a career-best 29 points against Eastern Washington. The senior guard surpassed the 1,000 career-point mark against the Eagles, and played a key part in securing the victory by scoring eight of the last 11 points for the Rebels.

He once again led the team in scoring with 23 against Sam Houston, connecting on a career-best 14 makes from the free throw line. The senior helped lead Ole Miss to victory in their first road game at Temple with 26 points, the second-most scored in a game for his career, while tallying a then career-best seven assists. Flanigan added his second double-double of the year in a 20-point win over NC State in the ACC/SEC Challenge with 15 points and 10 rebounds and helped Ole Miss take down Memphis with 18. Against Troy, he increased his career-mark for most assists in a game with nine, following that up with his third double-double of the year against Southern Miss in Biloxi with 10 points and 11 boards. Flanigan helped the Rebels take down Arkansas 77-51 on January 24 with his sixth double-double of his career. He posted his sixth 20-point performance of the season on January 3 against Auburn.

| OLE MISS IN WINS VS. LOSSES | | | | | | | | | | | |
|-----------------------------|-------|--------|--------|--|--|--|--|--|--|--|--|
| Category | Wins | Losses | Change | | | | | | | | |
| Scoring | 78.4 | 70.0 | -8.4 | | | | | | | | |
| Scoring Defense | 67.9 | 88.0 | +20.1 | | | | | | | | |
| Scoring Margin | +10.5 | -18.0 | -28.5 | | | | | | | | |
| FG% | .469 | .403 | 066 | | | | | | | | |
| 3PT% | .402 | .316 | 086 | | | | | | | | |
| FT% | .741 | .790 | +.049 | | | | | | | | |
| Opp. FG% | .405 | .518 | +.113 | | | | | | | | |
| Opp. 3PT% | .302 | .427 | +.125 | | | | | | | | |
| Rebounds | 35.6 | 28.8 | -6.8 | | | | | | | | |
| Reb. Margin | -1.0 | -11.3 | -10.3 | | | | | | | | |
| Assists | 16.7 | 12.3 | -4.4 | | | | | | | | |
| Steals | 8.8 | 7.8 | -1.0 | | | | | | | | |
| Blocks | 6.4 | 4.5 | -1.9 | | | | | | | | |
| Turnovers | 9.9 | 11.5 | +1.6 | | | | | | | | |
| Turnovers Forced | 13.2 | 13.0 | -0.2 | | | | | | | | |

RUNNING THE COURT LIKE MCKENZIE LONG

Ole Miss is averaging just over 12 fastbreak points per game this season, with their clip of 12.23 ranking No. 78 in the NCAA. Outscoring their opponents 270-147 in fastbreak points this year, the Rebels have scored equal or more fastbreak points in 19 of 22 games.

Ole Miss has created their opportunities for quick points by ranking sixth in the country in blocks per game and 35th in steals per game.

CLIMBING THE LEADERBOARDS

Senior **Matthew Murrell** has been a consistent threat from three-point range throughout his four years at Ole Miss. This season, he has entered the top-10 career lists in school history for three-point field goals made and attempts.

Three-Point Field Goals Made

- 1. 334, Chris Warren (115 games, 2008-11)
- 2. 278, Aaron Harper (123 games, 2001-04)
- 3. 267, Marshall Henderson (66 games, 2013-14)
- 4. 249, Keith Carter (117 games, 1996-99)
- 5. 214, Joe Harvell (114 games, 1990-93)
- 6. 207, Breein Tyree (130 games, 2017-20)

7. 191, Matthew Murrell (111 games, 2020-)

- 8. 181, Stefan Moody (65 games, 2014-16)
- 9. 178, Devontae Shuler (124 games, 2018-21)
- 10. 176, Terence Davis (121 games (2016-19)

Three-Point Field Goals Attempted

- 1. 900, Chris Warren (115 games, 2008-11)
- 2. 771, Marshall Henderson (66 games, 2013-2014)
- 3. 720, Aaron Harper (123 games, 2001-04)
- 4. 686, Keith Carter (117 games, 1996-99)
- 5. 581, Breein Tyree (130 games, 2017-20)

6. 550, Matthew Murrell (111 games, 2020-)

- 7. 528, Joe Harvell (114 games, 1990-93)
- 8. 523, Devontae Shuler (124 games, 2018-21)
- 9. 519, Terence Davis (121 games, 2016-19)
- 10. 494, Stefan Moody (65 games, 2015-16)



SKEE-LO'S HERO

Transfer forward **Jamarion Sharp** stands as the tallest student-athlete in NCAA Division I men's basketball this season at 7'5", a title he has held for three-straight seasons now, and is even listed as one of the tallest living humans on Wikipedia. After spending his first two college years at John A. Logan College, Sharp played two years at Western Kentucky from 2021 to 2023. In 64 games played, he averaged 7.8 points per game, 7.6 rebounds per game, and became just the fifth person ever to lead the NCAA in blocks twice. His margin of 3.92 blocks per game during his career is currently the 16th-best average in college basketball history, while his 333 total blocks are tied for 68th all time. Against Vanderbilt on January 13, Sharp passed former Rebel-great Reginald Buckner who had 326 swats during his career.

With career block No. 300, Sharp became the 95th player in NCAA history to hit that mark. He is one of just 14 on that list to hit the 300-block mark in three years or less.

Career Blocked Shot Average (min. 225 blocks)

- 1. 5.87 Keith Closs, Central Conn. St. (54 GP, 317 blks.)
- 2. 5.66 Adonal Foyle, Colgate (87 GP, 492 blks.)
- 3. 5.34 Shawn James, Northeastern/Duquesne (83 GP, 443 blks.)
- 4. 5.24 David Robinson, Navy (67 GP, 351 blks.)
- 5. 4.66 Mickell Gladness, Alabama A&M (85 GP, 396 blks.)
- 6. 4.65 Wojciech Myrda, La.-Monroe (115 GP, 535 blks.)
- 7. 4.58 Shaquille O'Neal, LSU (90 GP, 412 blks.)
- 8. 4.48 Jerome James, Florida A&M (81 GP, 363 blks.)
- 9. 4.42 Deng Gai, Fairfield (100 GP, 442 blks.)
- 10. 4.28 Emeka Okafor, UConn (103 GP, 441 blks.)
- 11. 4.21 Justin Williams, Wyoming (58 GP, 244 blks.)
- 12. 4.17 Hasheem Thabeet, UConn (100 GP, 417 blks.)
- 13. 4.11 Justin Rowe, Maine (55 GP, 226 blks.)
- 14. 4.00 Jarvis Varnado, Mississippi St. (141 GP, 564 blks.)
- 15. 3.96 Travis Williams, Hampton (114 GP, 452 blks.)
- 16. 3.92 Jamarion Sharp, Western Ky./Ole Miss (85 GP, 333 blks.)

Career Blocked Shots

66. 334 - Kenny Green, Rhode Island

67. 334 - Elden Campbell, Clemson

t68. 333 - Jerome Jordan, Tulsa

t68. 333 - Jamarion Sharp, Western Ky./Ole Miss

"THE SMOOTH CRIMINAL ON BEAT BRAKES"

From December 16 to January 10, senior **Jaemyn Brakefield** was playing in a unique state of mind. The forward from Jackson, Miss. shot 67.2 percent from the field (45-67) and 56.5 percent from three (13-23), averaging 20.8 points, 4.7 rebounds, 2.0 assists, and 1.8 steals per game. He set career-highs for points in a game twice during that stretch, first with 27 against Cal before scoring 28 in the Rebels' win over Florida.

PACING THE GAME LIKE VERSTAPPEN

Through 22 games this season in 14 hours and 40 minutes of total gameplay, Ole Miss has held a lead for 10 hours, three minutes, and 37 seconds, over 68 percent of action during the 2023-24 campaign. The Rebels have led their opponent for 30 or more minutes in 13 games and for 38 minutes or more in eight games.

PREPARED FOR A CHALLENGE

The remainder of the Ole Miss schedule ranks as one of the toughest in the country, as their upcoming opponents win-percentage of 64.9% ranks 31st in the NCAA. Among their 9 games left on the schedule, 7 are against a top-100 NET team, and 6 against a top-50 team. ESPN's BPI ranks Ole Miss' remaining strength of schedule 29th-hardest in the nation.

| OPPONENT NET RATINGS | | | | | | | | | | |
|----------------------|-----|-----------|--|--|--|--|--|--|--|--|
| Opponent | NET | Result | | | | | | | | |
| Alabama State | 278 | W, 69-59 | | | | | | | | |
| Eastern Washington | 116 | W, 75-64 | | | | | | | | |
| Detroit Mercy | 361 | W, 70-69 | | | | | | | | |
| Sam Houston St. | 190 | W, 70-67 | | | | | | | | |
| Temple | 255 | W, 77-76 | | | | | | | | |
| NC State | 77 | W, 72-52 | | | | | | | | |
| Memphis | 80 | W, 80-77 | | | | | | | | |
| Mount St. Mary's | 242 | W, 77-68 | | | | | | | | |
| UCF | 67 | W, 70-68 | | | | | | | | |
| California | 123 | W, 88-78 | | | | | | | | |
| Troy | 142 | W, 74-53 | | | | | | | | |
| Southern Miss | 233 | W, 89-72 | | | | | | | | |
| Bryant | 155 | W, 95-78 | | | | | | | | |
| Tennessee | 6 | L, 64-90 | | | | | | | | |
| Florida | 39 | W, 103-85 | | | | | | | | |
| Vanderbilt | 226 | W, 69-56 | | | | | | | | |
| LSU | 93 | L, 80-89 | | | | | | | | |
| Auburn | 8 | L, 59-82 | | | | | | | | |
| Arkansas | 131 | W, 77-51 | | | | | | | | |
| Texas A&M | 50 | W, 71-68 | | | | | | | | |
| Mississippi State | 44 | W, 86-82 | | | | | | | | |
| Auburn | 8 | L, 77-91 | | | | | | | | |
| South Carolina | 38 | | | | | | | | | |
| Kentucky | 26 | | | | | | | | | |
| Missouri | 136 | | | | | | | | | |
| Mississippi State | 44 | | | | | | | | | |
| South Carolina | 38 | | | | | | | | | |
| Alabama | 5 | | | | | | | | | |
| Missouri | 136 | | | | | | | | | |
| Georgia | 88 | | | | | | | | | |
| Texas A&M | 50 | | | | | | | | | |
| OLE MISS NET RATING | | | | | | | | | | |

| | NET | Record |
|----------|-----|--------|
| Ole Miss | 61 | 18-4 |



"AROUND THE 'ARC', A PERIMETER CREATE"

Ole Miss has been strong at defending the three-point shot this season, holding opponents to 32.6% from deep. The Rebels have kept their foe under 25% in seven games this year:

- Nov. 10 vs. Eastern Washington: 4-22 (18.2%)
- Nov. 28 vs. NC State: 3-25 (12.0%)
- Dec. 2 vs. Memphis: 3-18 (16.7%)
- Dec. 5 vs. Mount St. Mary's: 5-25 (20.0%)
- Dec. 10 at UCF: 4-22 (18.2%)
- Jan. 13 vs. Vanderbilt: 4-18 (22.2%)
- Jan. 24 vs. Arkansas: 5-22 (22.7%)

IT'S ELITE IN THE 'SIP

Ole Miss is one of just three FBS programs in the country to start at 10-0 in hoops and compile a 10-win season in football. They are joined by James Madison and Oklahoma.

The No. 11 Ole Miss football team defeated No. 10 Penn State 38-25 in the Chick-fil-A Peach Bowl on December 30 in Atlanta.

"IT AIN'T GON' NEVER STOP"

Head coach **Chris Beard** and staff continue to work on securing the future for Ole Miss basketball, and did so with a pair of signees in the NLI early signing period in November:

John Bol • F • 7-1 • Buma • Overtime Elite

Ranked as the second-highest recruit in program history according to 247Sports, Bol is a consensus four-star recruit, ranking as high as No. 38 in the nation by 247Sports and No. 40 by ESPN. He is an elite shot blocker and rebounder who stands at 7'1" and is able to affect the game on both ends of the floor. Ranked as the top player in the state of Georgia by ESPN, Bol has developed a reputation as one of the hardest playing big men in the country.

Eduardo Klafke • G • 6-5 • Fanca-Sao Paulo, Brazil • NBA Academy Latin America

A combo guard from the prestigious NBA Academy Latin America, Klafke will come to Oxford from Franca-Sao Paulo, Brazil. One of the top international players in his age group, he has consistently played above his age while representing Brazil on the national stage, playing in U19 games as a 17-year-old. Klafke will help bring a spark to the offense as an elite shooter and is excellent in playing both on and off the ball.

HOW'S THE WEATHER?

The roster for Ole Miss this season has the tallest student-athlete in Division I in forward **Jamarion Sharp**, and has the shortest student-athlete in the country in guard **Cam Brent**. The two stand a full two feet apart in height, with Sharp at 7'5" and Brent at 5'5".

VALUED LEADERSHIP

The Ole Miss men's basketball coaching staff is one of the more experienced around the country. In his 14th year as a collegiate head coach, **Chris Beard** is joined on the court by former head coaches **Win Case** (16 years), **Brian Burg** (three years), and **Wes Flanigan** (two years). Assistant coach **Bob Donewald Jr.** has 16 years of head coaching experience at the professional and national level, while assistant **Al Pinkins** has been an associate or assistant coach at six different NCAA Division-I programs, including four within the SEC. The Ole Miss coaching staff has experience at five other SEC programs: Auburn, Florida, LSU, Mississippi State, and Tennessee.

"WE BALLIN' LIKE THE MARCH MADNESS"

Among the seven transfers for the Rebels, over half have been to the NCAA Tournament during their collegiate career, with a total of five appearances. **Brandon Murray** (LSU, 2022 First Round), **Austin Nunez** (Arizona State, 2023 First Round), and **Jaylen Murray** (Saint Peter's, 2022 Elite Eight) have each been to the postseason once in their careers, while **Allen Flanigan** has been twice (Auburn, 2022 and 2023 Second Round).



| GAME-BY-GAME STARTING LINEUPS | | | | | | | | | | | |
|-------------------------------|-------|-----------|--------|---------|----------|------------|-------|--------|--------|--|--|
| Opponent | Date | Result | PG | G | G | G/F | F/C | Lineup | Record | | |
| Alabama State | 11-06 | W, 69-59 | Murray | Murrell | Flanigan | Brakefield | Sharp | #1 | 1-0 | | |
| Eastern Washington | 11-10 | W, 75-64 | Murray | Murrell | Flanigan | Brakefield | Sharp | #1 | 2-0 | | |
| Detroit Mercy | 11-14 | W, 70-69 | Murray | Murrell | Flanigan | Brakefield | Sharp | #1 | 3-0 | | |
| Sam Houston State | 11-17 | W, 70-67 | Murray | Murrell | Flanigan | Brakefield | Sharp | #1 | 4-0 | | |
| Temple | 11-22 | W, 77-76 | Murray | Murrell | Flanigan | Brakefield | Sharp | #1 | 5-0 | | |
| NC State | 11-28 | W, 72-52 | Murray | Murrell | Flanigan | Brakefield | Sharp | #1 | 6-0 | | |
| Memphis | 12-2 | W, 80-77 | Murray | Murrell | Flanigan | Brakefield | Sharp | #1 | 7-0 | | |
| Mount St. Mary's | 12-5 | W, 77-68 | Murray | Murrell | Flanigan | Brakefield | Sharp | #1 | 8-0 | | |
| UCF | 12-10 | W, 70-68 | Murray | Murrell | Flanigan | Brakefield | Sharp | #1 | 9-0 | | |
| California | 12-16 | W, 88-78 | Murray | Murrell | Flanigan | Brakefield | Sharp | #1 | 10-0 | | |
| Troy | 12-19 | W, 74-53 | Murray | Murrell | Flanigan | Brakefield | Sharp | #1 | 11-0 | | |
| Southern Miss | 12-23 | W, 89-72 | Murray | Murrell | Flanigan | Brakefield | Sharp | #1 | 12-0 | | |
| Bryant | 12-31 | W, 95-78 | Murray | Murrell | Flanigan | Brakefield | Sharp | #1 | 13-0 | | |
| Tennessee | 1-6 | L, 64-90 | Murray | Murrell | Flanigan | Brakefield | Sharp | #1 | 13-1 | | |
| Florida | 1-10 | W, 103-85 | Murray | Murrell | Flanigan | Brakefield | Cisse | #2 | 1-0 | | |
| Vanderbilt | 1/13 | W, 69-56 | Murray | Murrell | Flanigan | Brakefield | Cisse | #2 | 2-0 | | |
| LSU | 1/17 | L, 80-89 | Murray | Murrell | Flanigan | Brakefield | Cisse | #2 | 2-1 | | |
| Auburn | 1/20 | L, 59-82 | Murray | Murrell | Flanigan | Brakefield | Cisse | #2 | 2-2 | | |
| Arkansas | 1/24 | W, 77-51 | Murray | Murrell | Flanigan | Brakefield | Cisse | #2 | 3-2 | | |
| Texas A&M | 1/27 | W, 71-68 | Murray | Murrell | Flanigan | Brakefield | Cisse | #2 | 4-2 | | |
| Mississippi State | 1/30 | W, 86-82 | Murray | Murrell | Flanigan | Brakefield | Cisse | #2 | 5-2 | | |
| Auburn | 2/3 | L, 77-91 | Murray | Murrell | Flanigan | Brakefield | Cisse | #2 | 5-3 | | |
| South Carolina | | | | | | | | | | | |
| Kentucky | | | | | | | | | | | |
| Missouri | | | | | | | | | | | |
| Mississippi State | | | | | | | | | | | |
| South Carolina | | | | | | | | | | | |
| Alabama | | | | | | | | | | | |
| Missouri | | | | | | | | | | | |
| Georgia | | | | | | | | | | | |
| Texas A&M | | | | | | | | | | | |

| | F | REBEL STARTING/GA | MES PLAYED HISTORY | | |
|-------------------|----------------------|-------------------|--------------------|---------------------|--------|
| | <u>Career Starts</u> | | | CAREER GAMES PLAYED | |
| Name | Season | Career | Name | Season | Career |
| Cameron Barnes | 0 | 0 | Cameron Barnes | 0 | 0 |
| Jaemyn Brakefield | 22 | 80 | Jaemyn Brakefield | 22 | 109 |
| Cam Brent | 0 | 0 | Cam Brent | 5 | 5 |
| TJ Caldwell | 0 | 7 | TJ Caldwell | 22 | 53 |
| Moussa Cisse | 8 | 97 | Moussa Cisse | 16 | 90 |
| Robert Cowherd | 0 | 0 | Robert Cowherd | 10 | 10 |
| Allen Flanigan | 22 | 91 | Allen Flanigan | 22 | 136 |
| Jacob Gazzo | 0 | 0 | Jacob Gazzo | 0 | 0 |
| Rashaud Marshall | 0 | 0 | Rashaud Marshall | 18 | 18 |
| Cole McGrath | 0 | 0 | Cole McGrath | 6 | 6 |
| Gavin Murphy | 0 | 0 | Gavin Murphy | 0 | 0 |
| Brandon Murray | 0 | 59 | Brandon Murray | 13 | 73 |
| Jaylen Murray | 22 | 36 | Jaylen Murray | 22 | 84 |
| Matthew Murrell | 22 | 78 | Matthew Murrell | 22 | 111 |
| Austin Nunez | 0 | 2 | Austin Nunez | 20 | 48 |
| Jamarion Sharp | 14 | 74 | Jamarion Sharp | 21 | 85 |



OVERALL STATS

Game Records

| Record | Overall | Home | Away | Neutral |
|----------------|---------|------|------|---------|
| ALL GAMES | 18-4 | 13-1 | 3-3 | 2-0 |
| CONFERENCE | 5-4 | 4-1 | 1-3 | 0-0 |
| NON-CONFERENCE | 13-0 | 9-0 | 2-0 | 2-0 |

Team Box Score

| N.a | Diamen | | | | Tota | | 3-Poir | nt | F-Thre | ow | | Rebo | unds | ; | | | | | | | | |
|-----|--------------------|-------|--------|------|----------|------|----------|------|---------|------|-----|------|------|------|-----|----|-----|-----|-----|-----|------|------|
| NO. | Player | GP-GS | MIN | AVG | FG-FGA | FG% | 3FG-3FGA | 3FG% | FT-FTA | FT% | OFF | DEF | TOT | AVG | PF | DQ | Α | то | BLK | STL | PTS | AVG |
| 11 | MURRELL, Matthew | 22-22 | 742:23 | 33.7 | 132-279 | .473 | 51-132 | .386 | 54-72 | .750 | 9 | 66 | 75 | 3.4 | 46 | 1 | 55 | 39 | 7 | 40 | 369 | 16.8 |
| 7 | FLANIGAN, Allen | 22-22 | 696:60 | 31.7 | 112-270 | .415 | 12-40 | .300 | 100-121 | .826 | 31 | 118 | 149 | 6.8 | 55 | 0 | 66 | 47 | 18 | 38 | 336 | 15.3 |
| 5 | MURRAY, Jaylen | 22-22 | 707:41 | 32.2 | 113-256 | .441 | 53-123 | .431 | 40-56 | .714 | 7 | 49 | 56 | 2.5 | 31 | 1 | 92 | 36 | 11 | 29 | 319 | 14.5 |
| 4 | BRAKEFIELD, Jaemyn | 22-22 | 629:14 | 28.6 | 88-185 | .476 | 25-68 | .368 | 64-74 | .865 | 34 | 76 | 110 | 5.0 | 36 | 1 | 54 | 28 | 12 | 20 | 265 | 12.0 |
| 2 | CALDWELL, TJ | 22-0 | 422:34 | 19.2 | 46-116 | .397 | 18-46 | .391 | 23-31 | .742 | 15 | 41 | 56 | 2.5 | 31 | 0 | 23 | 18 | 0 | 12 | 133 | 6.0 |
| 0 | MURRAY, Brandon | 13-0 | 268:31 | 20.7 | 27-59 | .458 | 8-19 | .421 | 14-17 | .824 | 11 | 27 | 38 | 2.9 | 23 | 0 | 16 | 11 | 5 | 9 | 76 | 5.8 |
| 33 | CISSE, Moussa | 16-8 | 269:47 | 16.9 | 32-53 | .604 | 0-0 | .000 | 8-24 | .333 | 33 | 41 | 74 | 4.6 | 34 | 1 | 5 | 16 | 22 | 11 | 72 | 4.5 |
| 3 | SHARP, Jamarion | 21-14 | 350:04 | 16.7 | 33-53 | .623 | 0-0 | .000 | 11-22 | .500 | 35 | 55 | 90 | 4.3 | 42 | 0 | 15 | 11 | 54 | 16 | 77 | 3.7 |
| 25 | MARSHALL, Rashaud | 18-0 | 94:02 | 5.2 | 10-16 | .625 | 0-0 | .000 | 6-9 | .667 | 6 | 10 | 16 | 0.9 | 13 | 0 | 6 | 6 | 2 | 2 | 26 | 1.4 |
| 13 | COWHERD, Robert | 10-0 | 89:44 | 9.0 | 4-11 | .364 | 2-8 | .250 | 0-0 | .000 | 1 | 4 | 5 | 0.5 | 14 | 0 | 2 | 3 | 2 | 5 | 10 | 1.0 |
| 1 | NUNEZ, Austin | 20-0 | 118:41 | 5.9 | 3-13 | .231 | 2-5 | .400 | 1-2 | .500 | 2 | 6 | 8 | 0.4 | 13 | 0 | 15 | 3 | 1 | 7 | 9 | 0.5 |
| 55 | BRENT, Cam | 5-0 | 04:51 | 1.0 | 0-0 | .000 | 0-0 | .000 | 0-0 | .000 | 0 | 0 | 0 | 0.0 | 1 | 0 | 0 | 0 | 0 | 0 | 0 | 0.0 |
| 30 | MCGRATH, Cole | 6-0 | 05:28 | 0.9 | 0-1 | .000 | 0-1 | .000 | 0-0 | .000 | 0 | 0 | 0 | 0.0 | 0 | 0 | 0 | 0 | 0 | 0 | 0 | 0.0 |
| Tea | m | | | | | | | | | | 41 | 37 | 78 | | | | | 7 | | | | |
| Tot | al | 22 | 4400 | | 600-1312 | .457 | 171-442 | .387 | 321-428 | .750 | 225 | 530 | 755 | 34.3 | 339 | 4 | 349 | 225 | 134 | 189 | 1692 | 76.9 |
| Ор | ponents | 22 | 4400 | | 568-1334 | .426 | 162-497 | .326 | 277-390 | .710 | 292 | 526 | 818 | 37.2 | 374 | 6 | 312 | 290 | 66 | 143 | 1575 | 71.6 |

Score by Periods

| Team | 1st | 2nd | ОТ | ТОТ |
|-----------|-----|-----|----|------|
| Ole Miss | 806 | 886 | 0 | 1692 |
| Opponents | 726 | 849 | 0 | 1575 |



CONFERENCE

Game Records

| Record | Overall | Home | Away | Neutral |
|----------------|---------|------|------|---------|
| ALL GAMES | 5-4 | 4-1 | 1-3 | 0-0 |
| CONFERENCE | 5-4 | 4-1 | 1-3 | 0-0 |
| NON-CONFERENCE | 0-0 | 0-0 | 0-0 | 0-0 |

Team Box Score

| NI - | Diaman | | | | Tota | I | 3-Poi | nt | F-Thr | ow | | Rebo | ounds | | | | | | | | | |
|------|--------------------|-------|--------|------|---------|------|----------|-------|---------|-------|-----|------|-------|------|-----|----|-----|-----|-----|-----|-----|------|
| NO. | Player | GP-GS | MIN | AVG | FG-FGA | FG% | 3FG-3FGA | 3FG% | FT-FTA | FT% | OFF | DEF | TOT | AVG | PF | DQ | Α | то | BLK | STL | PTS | AVG |
| 11 | MURRELL, Matthew | 9-9 | 294:36 | 32.7 | 55-118 | .466 | 20-54 | .370 | 18-21 | .857 | 2 | 20 | 22 | 2.4 | 19 | 1 | 17 | 12 | 3 | 10 | 148 | 16.4 |
| 5 | MURRAY, Jaylen | 9-9 | 302:41 | 33.6 | 45-111 | .405 | 24-60 | .400 | 14-19 | .737 | 5 | 24 | 29 | 3.2 | 11 | 0 | 44 | 12 | 3 | 13 | 128 | 14.2 |
| 4 | BRAKEFIELD, Jaemyn | 9-9 | 262:50 | 29.2 | 41-82 | .500 | 11-29 | .379 | 32-35 | .914 | 9 | 23 | 32 | 3.6 | 20 | 1 | 25 | 15 | 3 | 10 | 125 | 13.9 |
| 7 | FLANIGAN, Allen | 9-9 | 280:09 | 31.1 | 40-103 | .388 | 4-20 | .200 | 35-39 | .897 | 7 | 45 | 52 | 5.8 | 25 | 0 | 23 | 21 | 7 | 16 | 119 | 13.2 |
| 0 | MURRAY, Brandon | 9-0 | 193:50 | 21.5 | 19-45 | .422 | 6-14 | .429 | 8-10 | .800 | 9 | 19 | 28 | 3.1 | 16 | 0 | 10 | 6 | 4 | 6 | 52 | 5.8 |
| 33 | CISSE, Moussa | 9-8 | 169:26 | 18.8 | 22-29 | .759 | 0-0 | .000 | 4-11 | .364 | 23 | 25 | 48 | 5.3 | 23 | 1 | 4 | 9 | 11 | 6 | 48 | 5.3 |
| 2 | CALDWELL, TJ | 9-0 | 113:32 | 12.6 | 12-39 | .308 | 5-15 | .333 | 2-2 | 1.000 | 5 | 10 | 15 | 1.7 | 9 | 0 | 3 | 1 | 0 | 5 | 31 | 3.4 |
| 3 | SHARP, Jamarion | 8-1 | 111:52 | 14.0 | 10-15 | .667 | 0-0 | .000 | 5-12 | .417 | 16 | 14 | 30 | 3.8 | 18 | 0 | 6 | 6 | 21 | 4 | 25 | 3.1 |
| 25 | MARSHALL, Rashaud | 7-0 | 30:31 | 4.4 | 2-5 | .400 | 0-0 | .000 | 3-5 | .600 | 3 | 0 | 3 | 0.4 | 4 | 0 | 1 | 1 | 0 | 0 | 7 | 1.0 |
| 1 | NUNEZ, Austin | 8-0 | 36:36 | 4.6 | 1-4 | .250 | 1-1 | 1.000 | 0-0 | .000 | 1 | 3 | 4 | 0.5 | 5 | 0 | 5 | 2 | 1 | 2 | 3 | 0.4 |
| 55 | BRENT, Cam | 2-0 | 01:59 | 1.0 | 0-0 | .000 | 0-0 | .000 | 0-0 | .000 | 0 | 0 | 0 | 0.0 | 0 | 0 | 0 | 0 | 0 | 0 | 0 | 0.0 |
| 30 | MCGRATH, Cole | 2-0 | 01:59 | 1.0 | 0-1 | .000 | 0-1 | .000 | 0-0 | .000 | 0 | 0 | 0 | 0.0 | 0 | 0 | 0 | 0 | 0 | 0 | 0 | 0.0 |
| Tea | ım | | | | | | | | | | 18 | 12 | 30 | | | | | 4 | | | | |
| Tot | al | 9 | 1800 | | 247-552 | .447 | 71-194 | .366 | 121-154 | .786 | 98 | 195 | 293 | 32.6 | 150 | 3 | 138 | 89 | 53 | 72 | 686 | 76.2 |
| Op | ponents | 9 | 1800 | | 252-547 | .461 | 69-191 | .361 | 121-174 | .695 | 129 | 216 | 345 | 38.3 | 146 | 0 | 149 | 114 | 33 | 54 | 694 | 77.1 |

NON-CONFERENCE

Game Records

| Record | Overall | Home | Away | Neutral |
|----------------|---------|------|------|---------|
| ALL GAMES | 13-0 | 9-0 | 2-0 | 2-0 |
| CONFERENCE | 0-0 | 0-0 | 0-0 | 0-0 |
| NON-CONFERENCE | 13-0 | 9-0 | 2-0 | 2-0 |

Team Box Score

| NI - | DI | | | | Tota | I | 3-Poir | nt | F-Thre | ow | | Rebo | unds | | | | | | | | | |
|------|--------------------|-------|--------|------|---------|------|----------|------|---------|------|-----|------|------|------|-----|----|-----|-----|-----|-----|------|------|
| NO. | Player | GP-GS | MIN | AVG | FG-FGA | FG% | 3FG-3FGA | 3FG% | FT-FTA | FT% | OFF | DEF | TOT | AVG | PF | DQ | Α | TO | BLK | STL | PTS | AVG |
| 11 | MURRELL, Matthew | 13-13 | 447:47 | 34.4 | 77-161 | .478 | 31-78 | .397 | 36-51 | .706 | 7 | 46 | 53 | 4.1 | 27 | 0 | 38 | 27 | 4 | 30 | 221 | 17.0 |
| 7 | FLANIGAN, Allen | 13-13 | 416:50 | 32.1 | 72-167 | .431 | 8-20 | .400 | 65-82 | .793 | 24 | 73 | 97 | 7.5 | 30 | 0 | 43 | 26 | 11 | 22 | 217 | 16.7 |
| 5 | MURRAY, Jaylen | 13-13 | 404:60 | 31.2 | 68-145 | .469 | 29-63 | .460 | 26-37 | .703 | 2 | 25 | 27 | 2.1 | 20 | 1 | 48 | 24 | 8 | 16 | 191 | 14.7 |
| 4 | BRAKEFIELD, Jaemyn | 13-13 | 366:24 | 28.2 | 47-103 | .456 | 14-39 | .359 | 32-39 | .821 | 25 | 53 | 78 | 6.0 | 16 | 0 | 29 | 13 | 9 | 10 | 140 | 10.8 |
| 2 | CALDWELL, TJ | 13-0 | 309:02 | 23.8 | 34-77 | .442 | 13-31 | .419 | 21-29 | .724 | 10 | 31 | 41 | 3.2 | 22 | 0 | 20 | 17 | 0 | 7 | 102 | 7.8 |
| 0 | MURRAY, Brandon | 4-0 | 74:42 | 18.7 | 8-14 | .571 | 2-5 | .400 | 6-7 | .857 | 2 | 8 | 10 | 2.5 | 7 | 0 | 6 | 5 | 1 | 3 | 24 | 6.0 |
| 3 | SHARP, Jamarion | 13-13 | 238:12 | 18.3 | 23-38 | .605 | 0-0 | .000 | 6-10 | .600 | 19 | 41 | 60 | 4.6 | 24 | 0 | 9 | 5 | 33 | 12 | 52 | 4.0 |
| 33 | CISSE, Moussa | 7-0 | 100:21 | 14.3 | 10-24 | .417 | 0-0 | .000 | 4-13 | .308 | 10 | 16 | 26 | 3.7 | 11 | 0 | 1 | 7 | 11 | 5 | 24 | 3.4 |
| 25 | MARSHALL, Rashaud | 11-0 | 63:31 | 5.8 | 8-11 | .727 | 0-0 | .000 | 3-4 | .750 | 3 | 10 | 13 | 1.2 | 9 | 0 | 5 | 5 | 2 | 2 | 19 | 1.7 |
| 13 | COWHERD, Robert | 10-0 | 89:44 | 9.0 | 4-11 | .364 | 2-8 | .250 | 0-0 | .000 | 1 | 4 | 5 | 0.5 | 14 | 0 | 2 | 3 | 2 | 5 | 10 | 1.0 |
| 1 | NUNEZ, Austin | 12-0 | 82:05 | 6.8 | 2-9 | .222 | 1-4 | .250 | 1-2 | .500 | 1 | 3 | 4 | 0.3 | 8 | 0 | 10 | 1 | 0 | 5 | 6 | 0.5 |
| 55 | BRENT, Cam | 3-0 | 02:53 | 1.0 | 0-0 | .000 | 0-0 | .000 | 0-0 | .000 | 0 | 0 | 0 | 0.0 | 1 | 0 | 0 | 0 | 0 | 0 | 0 | 0.0 |
| 30 | MCGRATH, Cole | 4-0 | 03:29 | 0.9 | 0-0 | .000 | 0-0 | .000 | 0-0 | .000 | 0 | 0 | 0 | 0.0 | 0 | 0 | 0 | 0 | 0 | 0 | 0 | 0.0 |
| Tea | m | | | | | | | | | | 23 | 25 | 48 | | | | | 3 | | | | |
| Tot | al | 13 | 2600 | | 353-760 | .464 | 100-248 | .403 | 200-274 | .730 | 127 | 335 | 462 | 35.5 | 189 | 1 | 211 | 136 | 81 | 117 | 1006 | 77.4 |
| Op | oonents | 13 | 2600 | | 316-787 | .402 | 93-306 | .304 | 156-216 | .722 | 163 | 310 | 473 | 36.4 | 228 | 6 | 163 | 176 | 33 | 89 | 881 | 67.8 |

- - - -



HOME STATS

Game Records

| Record | Overall | Home | Away | Neutral |
|----------------|---------|------|------|---------|
| ALL GAMES | 13-1 | 13-1 | 0-0 | 0-0 |
| CONFERENCE | 4-1 | 4-1 | 0-0 | 0-0 |
| NON-CONFERENCE | 9-0 | 9-0 | 0-0 | 0-0 |

Team Box Score

| N.a | Diaman | | | | Tota | I | 3-Poir | nt | F-Thre | ow | | Rebo | unds | | | | | | | | | |
|-----|--------------------|-------|--------|------|---------|------|----------|------|---------|------|-----|------|------|------|-----|----|-----|-----|-----|-----|------|------|
| NO. | Player | GP-GS | MIN | AVG | FG-FGA | FG% | 3FG-3FGA | 3FG% | FT-FTA | FT% | OFF | DEF | TOT | AVG | PF | DQ | Α | то | BLK | STL | PTS | AVG |
| 11 | MURRELL, Matthew | 14-14 | 477:60 | 34.1 | 90-187 | .481 | 36-91 | .396 | 39-54 | .722 | 6 | 50 | 56 | 4.0 | 27 | 0 | 35 | 22 | 7 | 32 | 255 | 18.2 |
| 7 | FLANIGAN, Allen | 14-14 | 428:33 | 30.6 | 75-176 | .426 | 8-25 | .320 | 61-76 | .803 | 19 | 72 | 91 | 6.5 | 35 | 0 | 41 | 27 | 14 | 18 | 219 | 15.6 |
| 5 | MURRAY, Jaylen | 14-14 | 465:59 | 33.3 | 71-167 | .425 | 31-80 | .388 | 32-43 | .744 | 3 | 30 | 33 | 2.4 | 14 | 0 | 72 | 23 | 11 | 18 | 205 | 14.6 |
| 4 | BRAKEFIELD, Jaemyn | 14-14 | 413:04 | 29.5 | 55-121 | .455 | 13-41 | .317 | 33-39 | .846 | 23 | 51 | 74 | 5.3 | 21 | 0 | 39 | 17 | 11 | 10 | 156 | 11.1 |
| 0 | MURRAY, Brandon | 7-0 | 154:12 | 22.0 | 18-34 | .529 | 5-12 | .417 | 3-5 | .600 | 5 | 21 | 26 | 3.7 | 15 | 0 | 9 | 5 | 2 | 6 | 44 | 6.3 |
| 2 | CALDWELL, TJ | 14-0 | 283:59 | 20.3 | 29-71 | .408 | 12-30 | .400 | 13-19 | .684 | 12 | 29 | 41 | 2.9 | 16 | 0 | 17 | 13 | 0 | 8 | 83 | 5.9 |
| 33 | CISSE, Moussa | 9-5 | 124:41 | 13.9 | 21-31 | .677 | 0-0 | .000 | 3-9 | .333 | 20 | 19 | 39 | 4.3 | 21 | 1 | 1 | 8 | 10 | 7 | 45 | 5.0 |
| 3 | SHARP, Jamarion | 13-9 | 233:13 | 17.9 | 26-39 | .667 | 0-0 | .000 | 7-13 | .538 | 23 | 45 | 68 | 5.2 | 28 | 0 | 10 | 7 | 38 | 13 | 59 | 4.5 |
| 25 | MARSHALL, Rashaud | 13-0 | 66:50 | 5.1 | 8-13 | .615 | 0-0 | .000 | 3-4 | .750 | 3 | 8 | 11 | 0.8 | 11 | 0 | 5 | 4 | 2 | 1 | 19 | 1.5 |
| 13 | COWHERD, Robert | 8-0 | 84:57 | 10.6 | 3-10 | .300 | 1-7 | .143 | 0-0 | .000 | 1 | 3 | 4 | 0.5 | 12 | 0 | 2 | 3 | 2 | 5 | 7 | 0.9 |
| 1 | NUNEZ, Austin | 12-0 | 58:30 | 4.9 | 1-4 | .250 | 0-1 | .000 | 0-0 | .000 | 0 | 5 | 5 | 0.4 | 5 | 0 | 7 | 1 | 1 | 4 | 2 | 0.2 |
| 55 | BRENT, Cam | 4-0 | 03:43 | 0.9 | 0-0 | .000 | 0-0 | .000 | 0-0 | .000 | 0 | 0 | 0 | 0.0 | 0 | 0 | 0 | 0 | 0 | 0 | 0 | 0.0 |
| 30 | MCGRATH, Cole | 5-0 | 04:20 | 0.9 | 0-1 | .000 | 0-1 | .000 | 0-0 | .000 | 0 | 0 | 0 | 0.0 | 0 | 0 | 0 | 0 | 0 | 0 | 0 | 0.0 |
| Tea | m | | | | | | | | | | 29 | 27 | 56 | | | | | 3 | | | | |
| Tot | al | 14 | 2800 | | 397-854 | .465 | 106-288 | .368 | 194-262 | .740 | 144 | 360 | 504 | 36.0 | 205 | 1 | 238 | 133 | 98 | 122 | 1094 | 78.1 |
| Ор | ponents | 14 | 2800 | | 351-854 | .411 | 94-310 | .303 | 156-229 | .681 | 183 | 339 | 522 | 37.3 | 232 | 4 | 199 | 188 | 44 | 82 | 952 | 68.0 |

AWAY STATS

Game Records

| Record | Overall | Home | Away | Neutral |
|----------------|---------|------|------|---------|
| ALL GAMES | 3-3 | 0-0 | 3-3 | 0-0 |
| CONFERENCE | 1-3 | 0-0 | 1-3 | 0-0 |
| NON-CONFERENCE | 2-0 | 0-0 | 2-0 | 0-0 |

Team Box Score

| N.a | Diaver | | | | Tota | ıl | 3-Poi | nt | F-Thr | ow | | Rebo | ounds | 5 | | | | | | | | |
|-----|--------------------|-------|--------|------|---------|-------|----------|-------|--------|------|-----|------|-------|------|-----|----|----|----|-----|-----|-----|------|
| NO. | Player | GP-GS | MIN | AVG | FG-FGA | FG% | 3FG-3FGA | 3FG% | FT-FTA | FT% | OFF | DEF | TOT | AVG | PF | DQ | Α | то | BLK | STL | PTS | AVG |
| 7 | FLANIGAN, Allen | 6-6 | 201:58 | 33.7 | 30-73 | .411 | 4-14 | .286 | 31-33 | .939 | 7 | 32 | 39 | 6.5 | 16 | 0 | 15 | 18 | 4 | 16 | 95 | 15.8 |
| 5 | MURRAY, Jaylen | 6-6 | 186:34 | 31.1 | 28-63 | .444 | 17-36 | .472 | 6-11 | .545 | 3 | 16 | 19 | 3.2 | 12 | 1 | 15 | 9 | 0 | 7 | 79 | 13.2 |
| 11 | MURRELL, Matthew | 6-6 | 192:23 | 32.1 | 27-68 | .397 | 7-27 | .259 | 8-10 | .800 | 2 | 7 | 9 | 1.5 | 14 | 1 | 13 | 13 | 0 | 5 | 69 | 11.5 |
| 4 | BRAKEFIELD, Jaemyn | 6-6 | 158:24 | 26.4 | 20-44 | .455 | 6-17 | .353 | 21-24 | .875 | 9 | 18 | 27 | 4.5 | 14 | 1 | 11 | 11 | 1 | 6 | 67 | 11.2 |
| 2 | CALDWELL, TJ | 6-0 | 113:04 | 18.8 | 13-36 | .361 | 4-11 | .364 | 9-11 | .818 | 3 | 12 | 15 | 2.5 | 11 | 0 | 2 | 3 | 0 | 4 | 39 | 6.5 |
| 0 | MURRAY, Brandon | 4-0 | 79:47 | 19.9 | 6-21 | .286 | 2-6 | .333 | 7-8 | .875 | 5 | 4 | 9 | 2.3 | 4 | 0 | 2 | 4 | 2 | 1 | 21 | 5.3 |
| 33 | CISSE, Moussa | 5-3 | 110:52 | 22.2 | 9-16 | .563 | 0-0 | .000 | 5-13 | .385 | 8 | 17 | 25 | 5.0 | 12 | 0 | 3 | 7 | 11 | 3 | 23 | 4.6 |
| 3 | SHARP, Jamarion | 6-3 | 81:25 | 13.6 | 6-10 | .600 | 0-0 | .000 | 3-7 | .429 | 10 | 8 | 18 | 3.0 | 9 | 0 | 4 | 4 | 10 | 2 | 15 | 2.5 |
| 25 | MARSHALL, Rashaud | 4-0 | 26:04 | 6.5 | 2-3 | .667 | 0-0 | .000 | 3-5 | .600 | 3 | 2 | 5 | 1.3 | 2 | 0 | 1 | 2 | 0 | 1 | 7 | 1.8 |
| 13 | COWHERD, Robert | 2-0 | 04:47 | 2.4 | 1-1 | 1.000 | 1-1 | 1.000 | 0-0 | .000 | 0 | 1 | 1 | 0.5 | 2 | 0 | 0 | 0 | 0 | 0 | 3 | 1.5 |
| 1 | NUNEZ, Austin | 6-0 | 44:44 | 7.5 | 1-5 | .200 | 1-2 | .500 | 0-0 | .000 | 2 | 1 | 3 | 0.5 | 6 | 0 | 7 | 2 | 0 | 2 | 3 | 0.5 |
| Tea | ım | | | | | | | | | | 12 | 6 | 18 | | | | | 4 | | | | |
| Tot | tal | 6 | 1200 | | 143-340 | .421 | 42-114 | .368 | 93-122 | .762 | 64 | 124 | 188 | 31.3 | 102 | 3 | 73 | 77 | 28 | 47 | 421 | 70.2 |
| Op | ponents | 6 | 1200 | | 166-364 | .456 | 51-142 | .359 | 90-124 | .726 | 87 | 141 | 228 | 38.0 | 106 | 1 | 91 | 75 | 20 | 53 | 473 | 78.8 |



IN WINS

Game Records

| Record | Overall | Home | Away | Neutral |
|----------------|---------|------|------|---------|
| ALL GAMES | 18-0 | 13-0 | 3-0 | 2-0 |
| CONFERENCE | 5-0 | 4-0 | 1-0 | 0-0 |
| NON-CONFERENCE | 13-0 | 9-0 | 2-0 | 2-0 |

Team Box Score

| NI - | DI | | | | Total | | 3-Poir | nt | F-Thre | ow | | Rebo | unds | 3 | | | | | | | | |
|------|--------------------|-------|--------|------|----------|------|----------|------|---------|------|-----|------|------|------|-----|----|-----|-----|-----|-----|------|------|
| No. | Player | GP-GS | MIN | AVG | FG-FGA | FG% | 3FG-3FGA | 3FG% | FT-FTA | FT% | OFF | DEF | тот | AVG | PF | DQ | Α | то | BLK | STL | PTS | AVG |
| 11 | MURRELL, Matthew | 18-18 | 605:36 | 33.6 | 111-227 | .489 | 46-112 | .411 | 47-63 | .746 | 7 | 60 | 67 | 3.7 | 38 | 0 | 48 | 32 | 7 | 35 | 315 | 17.5 |
| 7 | FLANIGAN, Allen | 18-18 | 567:04 | 31.5 | 94-216 | .435 | 9-28 | .321 | 79-99 | .798 | 29 | 98 | 127 | 7.1 | 46 | 0 | 60 | 35 | 18 | 31 | 276 | 15.3 |
| 5 | MURRAY, Jaylen | 18-18 | 584:49 | 32.5 | 96-214 | .449 | 45-102 | .441 | 36-49 | .735 | 4 | 39 | 43 | 2.4 | 25 | 1 | 78 | 31 | 11 | 22 | 273 | 15.2 |
| 4 | BRAKEFIELD, Jaemyn | 18-18 | 516:06 | 28.7 | 73-152 | .480 | 20-57 | .351 | 42-51 | .824 | 31 | 65 | 96 | 5.3 | 24 | 0 | 46 | 22 | 9 | 16 | 208 | 11.6 |
| 2 | CALDWELL, TJ | 18-0 | 373:22 | 20.7 | 43-100 | .430 | 18-41 | .439 | 23-31 | .742 | 13 | 37 | 50 | 2.8 | 28 | 0 | 21 | 18 | 0 | 10 | 127 | 7.1 |
| 0 | MURRAY, Brandon | 9-0 | 186:29 | 20.7 | 20-41 | .488 | 5-12 | .417 | 10-12 | .833 | 10 | 21 | 31 | 3.4 | 19 | 0 | 13 | 7 | 4 | 7 | 55 | 6.1 |
| 33 | CISSE, Moussa | 12-5 | 184:42 | 15.4 | 21-38 | .553 | 0-0 | .000 | 7-18 | .389 | 24 | 32 | 56 | 4.7 | 26 | 1 | 3 | 13 | 14 | 10 | 49 | 4.1 |
| 3 | SHARP, Jamarion | 18-13 | 302:49 | 16.8 | 30-49 | .612 | 0-0 | .000 | 9-18 | .500 | 29 | 48 | 77 | 4.3 | 37 | 0 | 12 | 8 | 48 | 14 | 69 | 3.8 |
| 25 | MARSHALL, Rashaud | 14-0 | 78:14 | 5.6 | 9-14 | .643 | 0-0 | .000 | 3-4 | .750 | 4 | 10 | 14 | 1.0 | 11 | 0 | 5 | 5 | 2 | 2 | 21 | 1.5 |
| 13 | COWHERD, Robert | 10-0 | 89:44 | 9.0 | 4-11 | .364 | 2-8 | .250 | 0-0 | .000 | 1 | 4 | 5 | 0.5 | 14 | 0 | 2 | 3 | 2 | 5 | 10 | 1.0 |
| 1 | NUNEZ, Austin | 16-0 | 100:46 | 6.3 | 3-11 | .273 | 2-5 | .400 | 1-2 | .500 | 1 | 5 | 6 | 0.4 | 10 | 0 | 12 | 1 | 1 | 6 | 9 | 0.6 |
| 55 | BRENT, Cam | 5-0 | 04:51 | 1.0 | 0-0 | .000 | 0-0 | .000 | 0-0 | .000 | 0 | 0 | 0 | 0.0 | 1 | 0 | 0 | 0 | 0 | 0 | 0 | 0.0 |
| 30 | MCGRATH, Cole | 6-0 | 05:28 | 0.9 | 0-1 | .000 | 0-1 | .000 | 0-0 | .000 | 0 | 0 | 0 | 0.0 | 0 | 0 | 0 | 0 | 0 | 0 | 0 | 0.0 |
| Tea | im | | | | | | | | | | 34 | 34 | 68 | | | | | 4 | | | | |
| Tot | :al | 18 | 3600 | | 504-1074 | .469 | 147-366 | .402 | 257-347 | .741 | 187 | 453 | 640 | 35.6 | 279 | 2 | 300 | 179 | 116 | 158 | 1412 | 78.4 |
| Op | ponents | 18 | 3600 | | 439-1085 | .405 | 121-401 | .302 | 224-322 | .696 | 239 | 419 | 658 | 36.6 | 304 | 6 | 230 | 238 | 49 | 113 | 1223 | 67.9 |

IN LOSSES

Game Records

| Record | Overall | Home | Away | Neutral |
|----------------|---------|------|------|---------|
| ALL GAMES | 0-4 | 0-1 | 0-3 | 0-0 |
| CONFERENCE | 0-4 | 0-1 | 0-3 | 0-0 |
| NON-CONFERENCE | 0-0 | 0-0 | 0-0 | 0-0 |

Team Box Score

| | | | | | Tota | 1 | 3-Poi | nt | F-Thi | 'OW | | Reh | ounds | | | | | | | | | |
|-----|--------------------|-------|--------|------|---------|------|----------|------|--------|------|-----|-----|-------|------|----|----|----|----|-----|-----|-----|------|
| Nο. | Player | | | | | | | | | | | | | | | | | | | | | |
| | , | GP-GS | MIN | AVG | FG-FGA | FG% | 3FG-3FGA | 3FG% | FT-FTA | FT% | OFF | DEF | TOT | AVG | PF | DQ | Α | то | BLK | STL | PTS | AVG |
| 7 | FLANIGAN, Allen | 4-4 | 129:56 | 32.5 | 18-54 | .333 | 3-12 | .250 | 21-22 | .955 | 2 | 20 | 22 | 5.5 | 9 | 0 | 6 | 12 | 0 | 7 | 60 | 15.0 |
| 4 | BRAKEFIELD, Jaemyn | 4-4 | 113:08 | 28.3 | 15-33 | .455 | 5-11 | .455 | 22-23 | .957 | 3 | 11 | 14 | 3.5 | 12 | 1 | 8 | 6 | 3 | 4 | 57 | 14.3 |
| 11 | MURRELL, Matthew | 4-4 | 136:48 | 34.2 | 21-52 | .404 | 5-20 | .250 | 7-9 | .778 | 2 | 6 | 8 | 2.0 | 8 | 1 | 7 | 7 | 0 | 5 | 54 | 13.5 |
| 5 | MURRAY, Jaylen | 4-4 | 122:51 | 30.7 | 17-42 | .405 | 8-21 | .381 | 4-7 | .571 | 3 | 10 | 13 | 3.3 | 6 | 0 | 14 | 5 | 0 | 7 | 46 | 11.5 |
| 33 | CISSE, Moussa | 4-3 | 85:05 | 21.3 | 11-15 | .733 | 0-0 | .000 | 1-6 | .167 | 9 | 9 | 18 | 4.5 | 8 | 0 | 2 | 3 | 8 | 1 | 23 | 5.8 |
| 0 | MURRAY, Brandon | 4-0 | 82:02 | 20.5 | 7-18 | .389 | 3-7 | .429 | 4-5 | .800 | 1 | 6 | 7 | 1.8 | 4 | 0 | 3 | 4 | 1 | 2 | 21 | 5.3 |
| 3 | SHARP, Jamarion | 3-1 | 47:15 | 15.7 | 3-4 | .750 | 0-0 | .000 | 2-4 | .500 | 6 | 7 | 13 | 4.3 | 5 | 0 | 3 | 3 | 6 | 2 | 8 | 2.7 |
| 2 | CALDWELL, TJ | 4-0 | 49:12 | 12.3 | 3-16 | .188 | 0-5 | .000 | 0-0 | .000 | 2 | 4 | 6 | 1.5 | 3 | 0 | 2 | 0 | 0 | 2 | 6 | 1.5 |
| 25 | MARSHALL, Rashaud | 4-0 | 15:48 | 4.0 | 1-2 | .500 | 0-0 | .000 | 3-5 | .600 | 2 | 0 | 2 | 0.5 | 2 | 0 | 1 | 1 | 0 | 0 | 5 | 1.3 |
| 1 | NUNEZ, Austin | 4-0 | 17:55 | 4.5 | 0-2 | .000 | 0-0 | .000 | 0-0 | .000 | 1 | 1 | 2 | 0.5 | 3 | 0 | 3 | 2 | 0 | 1 | 0 | 0.0 |
| Tea | im | | | | | | | | | | 7 | 3 | 10 | | | | | 3 | | | | |
| Tot | al | 4 | 800 | | 96-238 | .403 | 24-76 | .316 | 64-81 | .790 | 38 | 77 | 115 | 28.8 | 60 | 2 | 49 | 46 | 18 | 31 | 280 | 70.0 |
| Op | ponents | 4 | 800 | | 129-249 | .518 | 41-96 | .427 | 53-68 | .779 | 53 | 107 | 160 | 40.0 | 70 | 0 | 82 | 52 | 17 | 30 | 352 | 88.0 |



TEAM GAME-BY-GAME

| | | | | Total | | 3-Point | ers | Free thi | ows | | Rebo | unds | | | | | | | | |
|-------------------|------------|--------|---|----------|------|----------|------|----------|------|-----|------|------|------|-----|-----|-----|-----|-----|------|------|
| Opponent | Date | Score | | FG-FGA | PCT | 3FG-3FGA | PCT | FT-FTA | PCT | OFF | DEF | тот | AVG | PF | Α | то | BLK | STL | PTS | AVG |
| Alabama St. | 11/06/2023 | 69-59 | W | 25-68 | .368 | 7-29 | .241 | 12-25 | .480 | 17 | 35 | 52 | 52.0 | 15 | 14 | 8 | 8 | 6 | 69 | 69.0 |
| Eastern Wash. | 11/10/2023 | 75-64 | W | 29-61 | .475 | 3-12 | .250 | 14-19 | .737 | 6 | 23 | 29 | 40.5 | 12 | 15 | 8 | 3 | 14 | 75 | 72.0 |
| Detroit Mercy | 11/14/2023 | 70-69 | W | 28-62 | .452 | 9-18 | .500 | 5-6 | .833 | 10 | 18 | 28 | 36.3 | 16 | 22 | 8 | 4 | 9 | 70 | 71.3 |
| Sam Houston | 11/17/2023 | 70-67 | W | 20-46 | .435 | 3-18 | .167 | 27-34 | .794 | 9 | 26 | 35 | 36.0 | 13 | 15 | 13 | 8 | 6 | 70 | 71.0 |
| at Temple | 11/22/2023 | 77-76 | W | 30-59 | .508 | 10-18 | .556 | 7-9 | .778 | 14 | 22 | 36 | 36.0 | 14 | 18 | 13 | 5 | 7 | 77 | 72.2 |
| NC State | 11/28/2023 | 72-52 | W | 24-59 | .407 | 7-20 | .350 | 17-20 | .850 | 10 | 29 | 39 | 36.5 | 14 | 11 | 7 | 9 | 7 | 72 | 72.2 |
| Memphis | 12/02/2023 | 80-77 | W | 29-64 | .453 | 11-22 | .500 | 11-15 | .733 | 10 | 29 | 39 | 36.9 | 14 | 19 | 13 | 10 | 6 | 80 | 73.3 |
| Mount St. Mary's | 12/05/2023 | 77-68 | W | 26-54 | .481 | 5-15 | .333 | 20-25 | .800 | 8 | 28 | 36 | 36.8 | 11 | 16 | 13 | 7 | 11 | 77 | 73.8 |
| at UCF | 12/10/2023 | 70-68 | W | 20-45 | .444 | 6-15 | .400 | 24-34 | .706 | 7 | 22 | 29 | 35.9 | 23 | 11 | 15 | 6 | 8 | 70 | 73.3 |
| vs California | 12/16/2023 | 88-78 | W | 31-59 | .525 | 12-21 | .571 | 14-16 | .875 | 6 | 26 | 32 | 35.5 | 13 | 21 | 8 | 6 | 9 | 88 | 74.8 |
| Troy | 12/19/2023 | 74-53 | W | 27-59 | .458 | 10-24 | .417 | 10-15 | .667 | 11 | 21 | 32 | 35.2 | 12 | 16 | 14 | 8 | 16 | 74 | 74.7 |
| vs Southern Miss. | 12/23/2023 | 89-72 | W | 29-59 | .492 | 11-19 | .579 | 20-28 | .714 | 11 | 20 | 31 | 34.8 | 19 | 17 | 7 | 2 | 11 | 89 | 75.9 |
| Bryant | 12/31/2023 | 95-78 | W | 35-65 | .538 | 6-17 | .353 | 19-28 | .679 | 8 | 36 | 44 | 35.5 | 13 | 16 | 9 | 5 | 7 | 95 | 77.4 |
| at Tennessee | 01/06/2024 | 64-90 | L | 23-54 | .426 | 6-16 | .375 | 12-17 | .706 | 4 | 20 | 24 | 34.7 | 14 | 11 | 11 | 4 | 8 | 64 | 76.4 |
| Florida | 01/10/2024 | 103-85 | W | 39-66 | .591 | 8-20 | .400 | 17-20 | .850 | 10 | 24 | 34 | 34.7 | 21 | 17 | 8 | 16 | 9 | 103 | 78.2 |
| Vanderbilt | 01/13/2024 | 69-56 | W | 24-59 | .407 | 10-25 | .400 | 11-15 | .733 | 12 | 30 | 42 | 35.1 | 15 | 18 | 8 | 6 | 6 | 69 | 77.6 |
| at LSU | 01/17/2024 | 80-89 | L | 24-65 | .369 | 6-24 | .250 | 26-29 | .897 | 10 | 25 | 35 | 35.1 | 19 | 7 | 10 | 5 | 8 | 80 | 77.8 |
| at Auburn | 01/20/2024 | 59-82 | L | 21-57 | .368 | 4-17 | .235 | 13-18 | .722 | 16 | 14 | 30 | 34.8 | 13 | 11 | 17 | 3 | 10 | 59 | 76.7 |
| Arkansas | 01/24/2024 | 77-51 | W | 31-66 | .470 | 7-19 | .368 | 8-10 | .800 | 16 | 27 | 43 | 35.3 | 17 | 17 | 9 | 6 | 8 | 77 | 76.7 |
| at Texas A&M | 01/27/2024 | 71-68 | W | 25-60 | .417 | 10-24 | .417 | 11-15 | .733 | 13 | 21 | 34 | 35.2 | 19 | 15 | 11 | 5 | 6 | 71 | 76.5 |
| Mississippi St. | 01/30/2024 | 86-82 | W | 32-63 | .508 | 12-30 | .400 | 10-13 | .769 | 9 | 16 | 25 | 34.7 | 18 | 22 | 7 | 2 | 12 | 86 | 76.9 |
| Auburn | 02/03/2024 | 77-91 | L | 28-62 | .452 | 8-19 | .421 | 13-17 | .765 | 8 | 18 | 26 | 34.3 | 14 | 20 | 8 | 6 | 5 | 77 | 76.9 |
| Total | | 1692 | | 600-1312 | .457 | 171-442 | .387 | 321-428 | .750 | 225 | 530 | 755 | 34.3 | 339 | 349 | 225 | 134 | 189 | 1692 | 76.9 |
| Opponents | | 1575 | | 568-1334 | .426 | 162-497 | .326 | 277-390 | .710 | 292 | 526 | 818 | 37.2 | 374 | 312 | 290 | 66 | 143 | 1575 | 71.6 |

Ole Miss Averages

| Games Played | Points/ game | FG Pct | 3FG Pct | FT Pct | Rebounds/ game | Assists/ game | Turnovers/ game | Assist/Turnover ratio | Steals/ game | Blocks/ game |
|-----------------|-----------------|--------|------------|--------|-------------------|------------------|--------------------|-----------------------|-----------------|-----------------|
| 22 | 76.9 | 45.7 | 38.7 | 75.0 | 34.3 | 15.9 | 10.2 | 1.6 | 8.6 | 6.1 |



THE LAST TIME ...

| AN | OLE | MISS | TEAM | |
|----|-----|------|------|--|
|----|-----|------|------|--|

| AN ULE MISS TEAM | |
|---|--|
| Scored 100+ points at home | 103 vs. Florida (Jan. 10, 2024) |
| Scored 100+ points on the road | 104 at Mississippi St. (4ot) (Jan. 24, 1990) |
| Scored 100+ points and lost | |
| Scored 110+ points | 111 vs. Mississippi Valley Št. (Nov. 22, 2013) |
| Scored 50 points or less | 48 vs. Western Kentucky (Dec. 11, 2021) |
| Scored 40 points or less | 37 vs. Oklahoma St. (Nov. 29, 2019) |
| Scored 50 or less and won | |
| Held opponent to 50 or less | 46 vs. Vanderbilt (March 6, 2021) |
| Won an overtime game | |
| Lost an overtime game | 61-69 vs. Mississippi State (Feb. 18, 2023) |
| Won a double overtime game | |
| Lost a double overtime game | |
| Played a triple overtime gamePlayed a four-overtime game | 104 102 at Mississippi St. (lan. 24, 1000) |
| riayed a lour-over time game | 104-102 at Mississippi 3t. (Jan. 24, 1990) |
| Made 10+ three-point field goals | 12 vs. Mississinni State (Jan. 30, 2024) |
| Made 12+ three-point field goals | |
| Made 15+ three-point field goals | 15 at Syracuse (March 18, 2017) |
| Allowed 10+ three-point field goals | 12 vs. Auburn (Feb. 3, 2024) |
| Had 15+ rebound margin | 15 vs. Arkansas (Jan. 24, 2024) |
| Had 20+ rebound margin | |
| Had 25+ rebound margin | |
| Had 50+ rebounds | |
| Had 60+ rebounds | |
| Had two players with 10+ rebounds | vs. Rider (Nov. 30, 2021) |
| Had three players with 10+ rebounds | |
| Sebastian Saiz (10), Mar | tavious Newby (10) and Rasheed Brooks (10) |
| Had two players with 20+ points | |
| | Javlen Murray (21). Matthew Murrell (20) |
| Had two players with a double-double | vs. Kentucky (March 2, 2021) |
| KJ Buffen (16 points, 10 rebo | ounds), Romello White (11 points, 10 rebounds) |
| Attempted 30+ free throws | |
| Attempted 40+ free throws | |
| Attempted 50+ free throws | 55 vs. Missouri (March 9, 2017) |
| Made 25+ free throws | |
| Made 30+ free throws | |
| Made 35+ free throws | |
| Made 40+ free throws Shot 100% from FT line (min. 10 att.) | 40 vs. Georgia Southern (Nov. 17, 2015) |
| Shot 100% from F1 line (film, 10 att.) | 13-13 VS. AFKAHSAS (JAH. 20, 2022) |
| Shot 100% trom El line (min 20 att) | 10 10 vs Mississippi St (Eph 28 1959) |
| Shot 100% from F1 line (min. 20 att.) | 10-10, vs. Mississippi St. (Feb. 28, 1959) |
| Shot 100% from F1 line (min. 20 att.) | 10-10, vs. Mississippi St. (Feb. 28, 1959) |
| Shot 90% or better from FT line Had 20+ assists | |
| Shot 90% or better from FT line Had 20+ assists | |
| Shot 90% or better from FT line Had 20+ assists | |
| Shot 90% or better from FT line Had 20+ assists | |
| Shot 90% or better from FT line Had 20+ assists | |
| Shot 90% or better from FT line Had 20+ assists | |
| Shot 90% or better from FT line Had 20+ assists | |
| Shot 90% or better from FT line | |
| Shot 90% or better from FT line | |
| Shot 90% or better from FT line | |
| Shot 90% or better from FT line | |
| Shot 90% or better from FT line | |
| Shot 90% or better from FT line | |
| Shot 90% or better from FT line | |
| Shot 90% or better from FT line | |
| Shot 90% or better from FT line | |
| Shot 90% or better from FT line | |
| Shot 90% or better from FT line | |
| Shot 90% or better from FT line | |
| Shot 90% or better from FT line | |
| Shot 90% or better from FT line | |
| Shot 90% or better from FT line | |
| Shot 90% or better from FT line | |
| Shot 90% or better from FT line | |
| Shot 90% or better from FT line | |
| Shot 90% or better from FT line | |
| Shot 90% or better from FT line | |
| Shot 90% or better from FT line | |
| Shot 90% or better from FT line | |
| Shot 90% or better from FT line | |
| Shot 90% or better from FT line | |
| Shot 90% or better from FT line | |
| Shot 90% or better from FT line | |
| Shot 90% or better from FT line | |
| Shot 90% or better from FT line | |
| Shot 90% or better from FT line | |
| Shot 90% or better from FT line | |

AN OLE MISS PLAYER...

| AN OLL MIGS I CATEN | |
|--|---|
| Scored 20+ points.20, Allen Flanigan vs. Auburn (Feb.Scored 30+ points.33, Jarkel Joiner vs. Alabama (Feb.Scored 35+ points.40, Breein Tyree vs. Mississippi St. (Feb.Scored 40+ points.40, Breein Tyree vs. Mississippi St. (Feb.Scored 50+ points.53, Gerald Glass vs. LSU (Mar. | . 9, 2022) 11, 2020) 11, 2020) |
| Scored 20+ points in 5 straight games | 28, 2016) 28, 2016) 28, 1957) |
| Made 5+ 3-pointers6, Matthew Murrell vs. Vanderbilt (Jan. Made 7+ 3-pointers8, Matthew Murrell vs. #24 Texas A&M (Feb. Made 8+ 3-pointersMade 9+ 3-pointers8, Matthew Murrell vs. #24 Texas A&M (Feb. Made 9+ 3-pointers9, Deandre Burnett vs. Oral Roberts (Nov. Made 10+ 3-pointers10, Marshall Henderson vs. Oregon (Dec. Attempted 10+ 3-pointers11, Jaylen Murray vs. Mississippi State (Jan. Attempted 15+ 3-pointers | 28, 2023) 28, 2023) 18, 2016) . 8, 2013) 30, 2024) |
| Had a double-double | 7-3/9/17) 7-2/4/17) 7-2/8/17) 6-1/3/17) 6-1/7/17) -12/4/99) 17 season 17 season 17 season |
| Had 20+ double-doubles in a season | ts/15 rebs 1 4, 2017) ts/22 rebs 1 1, 1975) rebounds) |
| Had 20+ points and 10+ assistsJaylen Murray (21 pts., 11 ast.) vs. Miss. St. (Jan. | , |
| Had 15+ rebounds | 24, 2010) 12/20/22) 25, 2006) |
| Had 10+ assists | 26, 1980) . 9. 2022) |
| Had 5+ blocks | 10, 2024) 10, 2024) |
| Had 5+ steals 10, Matthew Murrell vs. Troy (Dec. Had 7+ steals 10, Matthew Murrell vs. Troy (Dec. Had 8+ steals 10, Matthew Murrell vs. Troy (Dec. Had 10+ steals | 19, 2023) 19, 2023) |
| Made 10+ free throws | 13, 2016) 17, 2024) 17, 2023) 18, 1995) |
| Shot 100% from the floor (min. 5) | n. 8, 2022) |
| Played 40+ minutes45, Matthew Murrell, 44 Jaemyn Brakefield vs. Miss. St. (Feb. | 18, 2023) |
| Played 45+ minutes | 18, 2023) |
| Fouled outJaemyn Brakefield, Matthew Murrell at LSU (Jan. | 17, 2024) |
| | |



GAME HIGHS/LOWS

OLE MISS SEASON HIGHS

| Stat | Game |
|--------------|---|
| 103 | vs. Florida (1-10-24) |
| 39 | vs. Florida (1-10-24) |
| 68 | vs. Alabama State (11-6-23) |
| .591 (39-66) | vs. Florida (1-10-24) |
| 12 | 2x, MR: vs. Mississippi State (1-30-24) |
| 30 | vs. Mississippi State (1-30-24) |
| .579 (11-19) | vs. Southern Miss (12-23-23) |
| 27 | vs. Sam Houston State (11-17-23) |
| 34 | 2x, MR at UCF (12-11-23) |
| .897 (26-29) | at LSU (1-17-24) |
| 52 | vs. Alabama State (11-6-23) |
| 22 | 2x, MR vs. Mississippi State (1-30-24) |
| 16 | vs. Troy (12-19-23) |
| 16 | vs. Florida (1-10-24) |
| 17 | at #11 Auburn (1-20-24) |
| 23 | at UCF (12-11-23) |
| | 103 |

OLE MISS SEASON LOWS

| Category | Stat | Game |
|-----------------------|--------------|--|
| Points | 59 | at #11 Auburn (1-20-24) |
| Field Goals Made | 20 | 2x, MR: at UCF (12-11-23) |
| Field Goal Attempts | 45 | at UCF (12-11-23) |
| Field Goal Percentage | .368 (21-57) | 2x, MR: at #11 Auburn (1-20-24) |
| 3 Pt Field Goals Made | 3 | 2x, MR: vs. Sam Houston State (11-17-23) |
| 3 Pt Fg Attempts | 12 | vs. Eastern Washington (11-10-23) |
| 3 Pt Fg Percentage | .167 (3-18) | vs. Sam Houston State (11-17-23) |
| Free Throws Made | 5 | vs. Detroit Mercy (11-14-23) |
| Free Throw Attempts | 6 | vs. Detroit Mercy (11-14-23) |
| Free Throw Percentage | .480 (12-25) | vs. Alabama State (11-6-23) |
| Rebounds | 24 | at #5 Tennessee (1-6-24) |
| Assists | 7 | at LSU (1-17-24) |
| Steals | 5 | vs. Auburn (2-3-24) |
| Blocked Shots | 2 | 2x, MR vs. Mississippi State (1-30-24) |
| Turnovers | 7 | 3x, MR: vs. Mississippi State (1-30-24) |
| Fouls | 11 | vs. Mount St. Mary's (12-5-23) |

OPPONENT SEASON HIGHS

| Category | Stat | Game |
|-----------------------|--------------|----------------------------------|
| Points | 91 | vs. Auburn (2-3-24) |
| Field Goals Made | 35 | vs. Auburn (2-3-24) |
| Field Goal Attempts | 75 | vs. Florida (1-10-24) |
| Field Goal Percentage | .582 (32-55) | at #11 Auburn (1-20-24) |
| 3 Pt Field Goals Made | 12 | 3x, MR: vs. Auburn (2-3-24) |
| 3 Pt Fg Attempts | 31 | at Temple (11-22-23) |
| 3 Pt Fg Percentage | .476 (10-21) | at LSU (1-17-24) |
| Free Throws Made | 23 | 2x, MR: at LSU (1-17-24) |
| Free Throw Attempts | 34 | at UCF (12-11-23) |
| Free Throw Percentage | .923 (12-13) | at Temple (11-22-23) |
| Rebounds | 47 | at #5 Tennessee (1-6-24) |
| Assists | 25 | 2x, MR: vs. Auburn (2-3-24) |
| Steals | 13 | at UCF (12-11-23) |
| Blocked Shots | 8 | vs. Arkansas (1-24-24) |
| Turnovers | 25 | vs. Troy (12-19-23) |
| Fouls | 23 | vs. Sam Houston State (11-17-23) |
| | | |

OPPONENT SEASON LOWS

| Category | Stat | Game |
|-----------------------|---------------|--------------------------------------|
| Points | 51 | vs. Arkansas (1-24-24) |
| Field Goals Made | 17 | 3x, MR: vs. Arkansas (1-24-24) |
| Field Goal Attempts | 44 | vs. Southern Miss (12-23-23) |
| Field Goal Percentage | .274 (17-62) | vs. Alabama State (11-6-23) |
| 3 Pt Field Goals Made | 3 | 2x, MR: vs. Memphis (12-2-23) |
| 3 Pt Fg Attempts | 15 | 2x, MR: vs. Southern Miss (12-23-23) |
| 3 Pt Fg Percentage | .120 (3-25). | vs. NC State (11-28-23) |
| Free Throws Made | 5 | vs. Mount St. Mary's (12-5-23) |
| Free Throw Attempts | 8 | vs. Mount St. Mary's (12-5-23) |
| Free Throw Percentage | .471 (8-17) . | vs. Bryant (12-31-23) |
| Rebounds | 28 | vs. Arkansas (1-24-24) |
| Assists | | vs. Southern Miss (12-23-23) |
| Steals | 2 | vs. NC State (11-28-23) |
| Blocked Shots | 0 | vs. Bryant (12-31-23) |
| Turnovers | 10 | 4x, MR: vs. Texas A&M (1-27-24) |
| Fouls | 13 | 2x, MR: vs. Arkansas (1-24-24) |
| | | |

OLE MISS INDIVIDUAL HIGHS

| Category | Stat | Ga | me |
|--------------------------|-------------|---|-----|
| Points | 29 All | en Flanigan vs. Eastern Washington (11-10- | 23) |
| Field Goals Made | 11 | 2x, MR: Jaemyn Brakefield vs. Florida (1-10- | 24) |
| Field Goal Att. | 22 All | en Flanigan vs. Eastern Washington (11-10- | 23) |
| Fg Pct (Min 5 Made) | .875 (7-8) | Jaemyn Brakefield at Tennessee (1-6- | 24) |
| 3-Point Fg Made | 6 | 2x, MR: Matthew Murrell vs. Vanderbilt (1-13- | 24) |
| 3-Point Fg Att. | 12 | Matthew Murrell vs. Vanderbilt (1-13- | 24) |
| 3-Pt Fg Pct (Min 2 Made) | 1.000 (2-2) | 4x, MR: Jaemyn Brakefield at Tenn. (1-6- | 24) |
| Free Throws Made | 14 Al | llen Flanigan vs. Sam Houston State (11-17- | 23) |
| Free Throw Att. | 18 Al | llen Flanigan vs. Sam Houston State (11-17- | 23) |
| Rebounds | 13Ja | emyn Brakefield vs. Mount St. Mary's (12-5- | 23) |
| Assists | 11 | Jaylen Murray vs. Mississippi State (1-30- | 24) |
| Steals | 10 | Matt Murrell vs. Troy (12-19- | 23) |
| Blocked Shots | 9 | Jamarion Sharp vs. Florida (1-10- | 24) |
| Turnovers | 5 | Allen Flanigan at UCF (12-11- | 23) |
| Minutes | 39:39 | Jaylen Murray vs. vs. Memphis (12-2- | 23) |
| | | | |

OPPONENT INDIVIDUAL HIGHS

| Category | Stat | Game |
|--------------------------|------------|---|
| Points | 30 | |
| Field Goals Made | 10 | 2x, MR: Wade Taylor IV at Texas A&M (1-27-24) |
| Field Goal Att. | 22 | Rafael Pinzon vs Bryant (12-31-23) |
| Fg Pct (Min 5 Made) | .833 (5-6) | |
| 3-Point Fg Made | 5 | 2x, MR: Wade Taylor IV at Texas A&M (1-27-24) |
| 3-Point Fg Att. | 12 | 2x, MR: Rafael Pinzon vs Bryant (12-31-23) |
| 3-Pt Fg Pct (Min 2 Made) | 1.000 (3-3 |)Tayton Conerway vs Troy (12-19-23) |
| Free Throws Made | 8 | CJ Hines vs Alabama State (11-6-23) |
| Free Throw Att. | 11 | CJ Hines vs Alabama State (11-6-23) |
| Rebounds | 15 | Alex Condon vs Florida (1-10-24) |
| Assists | 10 | Zakai Zeigler at Tennessee (1-6-24) |
| Steals | 7 | Jordan Wright at LSU (1-17-24) |
| Blocked Shots | 3 | 3x, MR: Johni Broome vs Auburn (2-3-24) |
| Turnovers | 8 | Christyon Eugene vs Troy (12-19-23) |



GAME 1 • vs. ALABAMA STATE • NOV. 6

NC44

Ole Miss - 69

NO. Name

4 Jaemyn Brakefield 3 Jamarion Sharp 5 Jaylen Murray7 Allen Flanigan

11 Matthew Murrell 2 TJ Caldwell 13 Robert Cowherd

25 Rashaud Marshall

Austin Nunez

Official Basketball Box Score - Fina Alabama St. at Ole Miss

25.79 31.39 709

70% 29.6% 44.4% 81.8% 27.4% 36.0% 76.2%

34.3% 20.0% 50% 39.4% 28.6% 44.4% 36.8% 24.1% 48.0%

| Alaba | ma St 59 | | Re | cord: 0- | 1 | | | | | | | | | | | | | | | |
|-------|----------------------|---|-------|----------|------|-------|----|-----|------|----|-----|-----|----|------|-------|-----|-------|-----|---------------------|----------|
| | | | | FG | 3P | FT | Re | bou | ınds | Fo | uls | TD | AS | то | от | Blo | cks | +/- | Shootii | ng By P |
| NO. | Name | | Min | M-A | M-A | M-A | OR | DR | TOT | PF | FD | 115 | AS | 10 | 31 | BS | BA | +/- | 1st FG% | 9-35 |
| 22 | Darrell Reed | F | 27:07 | 1-3 | 0-0 | 0-0 | 2 | 2 | 4 | 1 | 1 | 2 | 0 | 0 | 1 | 1 | 2 | -17 | 3PT% | 5-16 |
| 23 | Eric Coleman | F | 21:05 | 2-4 | 2-3 | 0-0 | 2 | 2 | 4 | 2 | 0 | 6 | 0 | 4 | 0 | 0 | 0 | 0 | FT% | 7-10 |
| 3 | CJ Hines | G | 27:09 | 2-13 | 0-4 | 8-11 | 0 | 3 | 3 | 2 | 6 | 12 | 1 | 0 | 1 | 1 | 1 | -5 | 2 nd FG% | 8-27 |
| 11 | Micah Octave | G | 28:25 | 1-5 | 1-3 | 2-2 | 2 | 5 | 7 | 2 | 2 | 5 | 1 | 0 | 1 | 0 | 1 | -7 | 3PT% | 4-9 |
| 20 | Antonio "TJ" Madlock | G | 24:44 | 4-12 | 0-1 | 4-6 | 0 | 8 | 8 | 3 | 4 | 12 | 3 | 1 | 0 | 1 | 2 | -10 | FT% | 9-11 |
| 35 | Ubong Okon | | 08:46 | 0-0 | 0-0 | 0-0 | 1 | 1 | 2 | 4 | 1 | 0 | 0 | 1 | 0 | 0 | 0 | 6 | GM FG% | 17-62 |
| 25 | Jasteven Walker | | 21:52 | 3-8 | 3-7 | 0-0 | 0 | 4 | 4 | 1 | 0 | 9 | 0 | 0 | 1 | 0 | 0 | -9 | 3PT% | 9-25 |
| 1 | Amarr Knox | | 23:56 | 3-9 | 3-5 | 2-2 | 0 | 3 | 3 | 1 | 1 | 11 | 0 | 2 | 1 | 0 | 2 | -5 | FT% | 16-21 |
| 55 | Sean Smith | | 16:56 | 1-8 | 0-2 | 0-0 | 0 | 3 | 3 | 4 | 0 | 2 | 4 | 3 | 1 | 0 | 0 | -3 | Dead | Ball Reb |
| Tear | n | | | - | | | 6 | 2 | 8 | | | 0 | | 0 | | • | | | | |
| Tota | ls | | | 17-62 | 9-25 | 16-21 | 13 | 33 | 46 | 20 | 15 | 59 | თ | 11 | 6 | 3 | 8 | -10 | | |
| | | | | | | | | | | | | | T | echr | nical | Fou | ls::N | ONE | | |

| | Re | cord: 1- | 0 | | | | | | | | | | | | | | | | |
|---|-------|----------|-----|-----|----|-----|------|----|-----|----|----|-----|----|-----|-----|-----|-----------------|--------|------------|
| | | FG | 3P | FT | Re | bοι | ınds | Fo | uls | ΤP | AS | то. | ST | Blo | cks | | | Shooti | ng By Per |
| | Min | M-A | M-A | M-A | OR | DR | TOT | PF | FD | IP | AS | 10 | 51 | BS | ВА | +/- | 1 st | FG% | 12-35 |
| F | 26:46 | 1-10 | 0-3 | 1-2 | 3 | 3 | 6 | 3 | 2 | 3 | 2 | 0 | 0 | 1 | 2 | 16 | | 3PT% | 3-15 |
| С | 21:28 | 1-2 | 0-0 | 0-2 | 2 | 2 | 4 | 2 | 2 | 2 | 1 | 0 | 2 | 4 | 0 | -2 | | FT% | 8-16 |
| G | 32:28 | 4-10 | 2-7 | 5-9 | 0 | 5 | 5 | 1 | 5 | 15 | 4 | 3 | 1 | 0 | 0 | 6 | 2 ^{nc} | FG% | 13-33 |
| G | 28:40 | 6-12 | 1-2 | 2-5 | 3 | 9 | 12 | 1 | 6 | 15 | 1 | 4 | 3 | 1 | 0 | 3 | | 3PT% | 4-14 |
| G | 35:13 | 6-18 | 1-8 | 3-5 | 1 | 8 | 9 | 1 | 3 | 16 | 4 | 1 | 0 | 0 | 1 | 7 | | FT% | 4-9 |
| | 29:53 | 6-13 | 2-6 | 1-2 | 1 | 2 | 3 | 2 | 1 | 15 | 1 | 0 | 0 | 0 | 0 | 10 | GN | FG% | 25-68 |
| | 18:22 | 1-3 | 1-3 | 0-0 | 1 | 1 | 2 | 2 | 0 | 3 | 0 | 0 | 0 | 1 | 0 | 5 | | 3PT% | 7-29 |
| | 04:15 | 0-0 | 0-0 | 0-0 | 0 | 2 | 2 | 1 | 1 | 0 | 1 | 0 | 0 | 1 | 0 | 4 | | FT% | 12-25 |
| | 02:55 | 0-0 | 0-0 | 0-0 | 0 | 0 | 0 | 2 | 0 | 0 | 0 | 0 | 0 | 0 | 0 | 1 | _ | Dead | Ball Rebou |
| | | | | | 6 | 3 | 9 | | | 0 | | 0 | | | | | | | |
| | | | | | | | | | | | | | | | | | | | |

8 6 8 3 10

Technical Fouls::NONE

| | | | | | | | Tec | hnical | Fouls: |
|------------------|-------------------------|---------------------------|---------------|-------|----|----------|------|--------|--------|
| | AL ST | OM | Points from | AL ST | ОМ | Period b | v Do | ind C | ooring |
| | | 15 (2 nd 3:53) | | 9 | 11 | Period D | | 2nd | TOT |
| Best Scoring Run | 6(1 st 5:17) | 8(2 nd 9:39) | Paint | 10 | 30 | | | | |
| Lead Changes | | 2 | Second Chance | 10 | 13 | AL ST | 30 | 29 | 59 |
| Times Tied | | 2 | Fast Breaks | 9 | 17 | ОМ | 35 | 34 | 69 |
| Time with Lead | 00:18 | 38:20 | Bench | 22 | 18 | JIVI | 33 | J# | 09 |

GAME 2 • vs. EASTERN WASHINGTON • NOV. 10



NO. Name

O Cedric Coward

10 Ethan Price

31 Casey Jones

13 Jake Kyman

55 Ellis Magnuson

5 Andre Mulibea

32 Dane Erikstrup

4 LeJuan Watts

21 Sebastian Hartmann

2 Mason Williams

Team

Official Basketball Box Score - Final Eastern Wash. at Ole Miss

| Record: 0-2 | Min | M-A | M-Record: 0.2

| Record: 0.2 | Record: 0.2 | Record: 0.2 | Record: 0.2 | Record: 0.2 | Record: 0.2 | Record: 0.2 | Record: 0.2 | Record: 0.2 | Record: 0.2 | Record: 0.2 | Record: 0.2 | Record: 0.2 | Record: 0.2 | Record: 0.2 | Record: 0.2 | Record: 0.2 | Record: 0.2 | Record: 0.2 | Record: 0.2 | Record: 0.2 | Record: 0.2 | Record: 0.2 | Record: 0.2 | Record: 0.2 | Record: 0.2 | Record: 0.2 | Record: 0.2 | Record: 0.2 | Record: 0.2 | Record: 0.2 | Record: 0.2 | Record: 0.2 | Record: 0.2 | Record: 0.2 | Record: 0.2 | Record: 0.2 | Record: 0.2 | Record: 0.2 | Record: 0.2 | Record: 0.2 | Record: 0.2 | Record: 0.2 | Record: 0.2 | Record: 0.2 | Record: 0.2 | Record: 0.2 | Record: 0.2 | Record: 0.2 | Record: 0.2 | Record: 0.2 | Record: 0.2 | Record: 0.2 | Record: 0.2 | Record: 0.2 | Record: 0.2 | Record: 0.2 | Record: 0.2 | Record: 0.2 | Record: 0.2 | Record: 0.2 | Record: 0.2 | Record: 0.2 | Record: 0.2 | Record: 0.2 | Record: 0.2 | Record: 0.2 | Record: 0.2 | Record: 0.2 | Record: 0.2 | Record: 0.2 | Record: 0.2 | Record: 0.2 | Record: 0.2 | Record: 0.2 | Record: 0.2 | Record: 0.2 | Record: 0.2 | Record: 0.2 | Record: 0.2 | Record: 0.2 | Record: 0.2 | Record: 0.2 | Record: 0.2 | Record: 0.2 | Record: 0.2 | Record: 0.2 | Record: 0.2 | Record: 0.2 | Record: 0.2 | Record: 0.2 | Record: 0.2 | Record: 0.2 | Record: 0.2 | Record: 0.2 | Record: 0.2 | Record: 0.2 | Record: 0.2 | Record: 0.2 | Record: 0.2 | Record: 0.2 | Record: 0.2 | Record: 0.2 | Record: 0.2 | Record: 0.2 | Record: 0.2 | Record: 0.2 | Record: 0.2 | Record: 0.2 | Record: 0.2 | Record: 0.2 | Record: 0.2 | Record: 0.2 | Record: 0.2 | Record: 0.2 | Record: 0.2 | Record: 0.2 | Record: 0.2 | Record: 0.2 | Record: 0.2 | Record: 0.2 | Record: 0.2 | Record: 0.2 | Record: 0.2 | Record: 0.2 | Record: 0.2 | Record: 0.2 | Record: 0.2 | Record: 0.2 | Record: 0.2 | Record: 0.2 | Record: 0.2 | Record: 0.2 | Record: 0.2 | Record: 0.2 | Record: 0.2 | Record: 0.2 | Record: 0.2 | Record: 0.2 | Record: 0.2 | Record: 0.2 | Record: 0.2 | Record: 0.2 | Record: 0.2 | Record: 0.2 | R FT% 6-7 85.7%
2nd FG% 13-29 44.8%
3PT% 2-12 16.7%
FT% 4-6 66.7%
GM FG% 25-58 43.1%
3PT% 4-22 18.2%
FT% 10-13 76.9%

| Ole N | liss - 75 | Re | cord: 2- | 0 | | | | | | | | | | | | | | | | |
|-------|---------------------|-------|----------|------|-------|----|-----|-----|----|-----|----|----|----|----|-----|-----|-----|---------------------|-----------|------------|
| | | | FG | 3P | FT | Re | bou | nds | Fo | uls | TP | 40 | то | СТ | Blo | cks | +/- | Shooti | ng By Pe | riod |
| NO. | Name | Min | M-A | M-A | M-A | OR | DR | TOT | PF | FD | IP | AS | 10 | 51 | BS | BA | +/- | 1st FG% | 13-32 | 40.6% |
| 4 | Jaemyn Brakefield F | 26:22 | 2-6 | 1-2 | 3-4 | 1 | 3 | 4 | 1 | 2 | 8 | 1 | 1 | 0 | 0 | 0 | 17 | 3PT% | 3-9 | 33.3% |
| 3 | Jamarion Sharp C | 14:57 | 1-4 | 0-0 | 0-0 | 1 | 3 | 4 | 2 | 0 | 2 | 1 | 0 | 1 | 2 | 0 | 3 | FT% | 5-6 | 83.3% |
| 5 | Jaylen Murray G | 18:09 | 3-6 | 1-3 | 0-0 | 0 | 2 | 2 | 1 | 1 | 7 | 3 | 2 | 1 | 0 | 0 | -5 | 2 nd FG% | 16-29 | 55.2% |
| 7 | Allen Flanigan G | 37:16 | 11-22 | 0-1 | 7-8 | 0 | 5 | 5 | 2 | 10 | 29 | 1 | 1 | 3 | 1 | 1 | 14 | 3PT% | 0-3 | 0.0% |
| 11 | Matthew Murrell G | 35:38 | 5-12 | 0-3 | 2-4 | 0 | 3 | 3 | 2 | 4 | 12 | 2 | 2 | 3 | 0 | 0 | 12 | FT% | 9-13 | 69.2% |
| 2 | TJ Caldwell | 24:59 | 2-5 | 1-3 | 1-1 | 1 | 3 | 4 | 0 | 1 | 6 | 4 | 1 | 2 | 0 | 0 | 6 | GM FG% | 29-61 | 47.5% |
| 25 | Rashaud Marshall | 16:15 | 4-4 | 0-0 | 1-2 | 1 | 0 | 1 | 2 | 1 | 9 | 1 | 0 | 0 | 0 | 0 | 9 | 3PT% | 3-12 | 25.0% |
| 13 | Robert Cowherd | 20:52 | 0-1 | 0-0 | 0-0 | 0 | 0 | 0 | 2 | 0 | 0 | 2 | 1 | 3 | 0 | 0 | 0 | FT% | 14-19 | 73.7% |
| 1 | Austin Nunez | 05:32 | 1-1 | 0-0 | 0-0 | 0 | 0 | 0 | 0 | 0 | 2 | 0 | 0 | 1 | 0 | 0 | -1 | Dead | Ball Rebo | unds: 3, 0 |
| Tear | n | • | | | | 2 | 4 | 6 | | | 0 | | 0 | | | | | | | |
| Tota | ls | | 29-61 | 3-12 | 14-19 | 6 | 23 | 29 | 12 | 19 | 75 | 15 | 8 | 14 | 3 | 1 | 11 | | | |

| | | | | | | | 16 | Cillica | rouis | IVOI |
|------------------|--------------------------|---------------------------|---------------|----|----|-------|--------|---------|---------|------|
| | EW | OM | Points from | EW | ОМ | _ | | | | |
| Biggest lead | 2 (200 12:EQ) | 15 (2 nd 1:56) | | | | Perio | d by F | eriod S | Scoring | i |
| | , | - () | Turnovers | 9 | 17 | | 1st | 2nd | TOT | i |
| Best Scoring Run | 5(1 st 12:15) | 8(2 nd 7:30) | Paint | 38 | 38 | | | | | 1 |
| Lead Changes | 1 | 5 | Second Chance | 12 | 11 | EW | 32 | 32 | 64 | ı |
| Times Tied | | 7 | Fast Breaks | 5 | 10 | ОМ | 34 | 41 | 75 | ı |
| Time with Lead | 04:00 | 31:59 | Bench | 25 | 17 | OW | 34 | 41 | 75 | |

GAME 3 • vs. DETROIT MERCY • NOV. 14



Official Basketball Box Score - Fina Detroit Mercy at Ole Miss

40.6% 60.0% 100% 50.0% 37.5% 75% 45.2% 50.0% 83.3%

| Detro | it Mercy - 69 | Re | cord: 0 | 3 | | | | | | | | | | | | | | | | |
|-------|-------------------|---------|---------|------|-------|----|-----|-----|----|-----|----|----|----|-----|-----|-----|-----|---------------------|-----------|-----------|
| | | | FG | 3P | FT | Re | bou | nds | Fo | uls | Ŧ | AS | τ0 | ОТ. | Blo | cks | . , | Shoo | ing By Pe | eriod |
| NO. | . Name | Min | M-A | M-A | M-A | OR | DR | TOT | PF | FD | IP | AS | 10 | 51 | BS | BA | +/- | 1st FG% | 13-26 | 50.0% |
| 23 | Edoardo Del Cadia | F 34:10 | 5-8 | 0-0 | 6-9 | 2 | 8 | 10 | 2 | 8 | 16 | 3 | 3 | 1 | 1 | 0 | -2 | 3PT% | 3-9 | 33.3% |
| 1 | Mak Manciel | 3 12:14 | 0-0 | 0-0 | 2-2 | 0 | 0 | 0 | 3 | 1 | 2 | 0 | 1 | 1 | 0 | 0 | 0 | FT% | 2-4 | 50% |
| 4 | Marcus Tankersley | 38:01 | 8-13 | 1-2 | 2-2 | 0 | 4 | 4 | 1 | 2 | 19 | 5 | 2 | 0 | 0 | 1 | -3 | 2 nd FG% | 12-26 | 46.2% |
| 7 | Abdullah Olajuwon | 3 11:55 | 1-5 | 0-1 | 0-0 | 1 | 2 | 3 | 0 | 0 | 2 | 0 | 3 | 0 | 0 | 1 | -3 | 3PT% | 3-6 | 50.0% |
| 14 | Jayden Stone | G 40:00 | 8-21 | 3-9 | 3-4 | 0 | 6 | 6 | 4 | 4 | 22 | 2 | 0 | 2 | 0 | 2 | -1 | FT% | 11-14 | 78.6% |
| 12 | Trenton Johnson | 32:52 | 3-4 | 2-3 | 0-0 | 2 | 1 | 3 | 2 | 0 | 8 | 2 | 2 | 1 | 0 | 0 | 1 | GM FG% | 25-52 | 48.1% |
| 5 | Kyle LeGreair | 28:08 | 0-1 | 0-0 | 0-1 | 3 | 2 | 5 | 1 | 1 | 0 | 3 | 0 | 0 | 0 | 0 | 4 | 3PT% | 6-15 | 40.0% |
| 13 | Tyree Davis | 02:40 | 0-0 | 0-0 | 0-0 | 0 | 0 | 0 | 1 | 0 | 0 | 0 | 0 | 0 | 0 | 0 | -1 | FT% | 13-18 | 72.2% |
| Tea | m | | | | | 2 | 0 | 2 | | | 0 | | 0 | | | | | Dea | Ball Rebo | ounds:3,0 |
| Tota | als | | 25-52 | 6-15 | 13-18 | 10 | 23 | 33 | 14 | 16 | 69 | 15 | 11 | 5 | 1 | 4 | -1 | | | |

| Ole M | iss - 70 | | Red | ord: 3-0 | | | | | | | | | | | | | | | | |
|-------|-------------------|---|-------|----------|------|-----|----|-----|-----|----|-----|----|----|-------|-------|-----|-------|------|---------------------|------------|
| | | | | FG | 3P | FT | Re | bou | nds | Fo | uls | Ŧ | | то | ОТ. | Blo | cks | . , | Shooti | ng By Pe |
| NO. | Name | | Min | M-A | M-A | M-A | OR | DR | TOT | PF | FD | IP | AS | 10 | 51 | BS | BA | +/- | 1st FG% | 13-32 |
| 4 | Jaemyn Brakefield | F | 19:51 | 2-7 | 1-3 | 0-0 | 2 | 2 | 4 | 2 | 5 | 5 | 2 | 1 | 0 | 0 | 0 | 0 | 3PT% | 6-10 |
| 3 | Jamarion Sharp | С | 22:28 | 4-6 | 0-0 | 0-0 | 5 | 5 | 10 | 1 | 2 | 8 | 2 | 0 | 2 | 2 | 0 | 6 | FT% | 2-2 |
| 5 | Jaylen Murray | G | 36:06 | 9-14 | 3-6 | 1-2 | 0 | 0 | 0 | 1 | 2 | 22 | 7 | 1 | 2 | 1 | 1 | 5 | 2 nd FG% | 15-30 |
| 7 | Allen Flanigan | G | 28:13 | 3-16 | 0-1 | 2-2 | 2 | 2 | 4 | 2 | 3 | 8 | 1 | 0 | 1 | 0 | 0 | -1 | 3PT% | 3-8 |
| 11 | Matthew Murrell | G | 29:15 | 6-12 | 3-5 | 2-2 | 0 | 3 | 3 | 4 | 1 | 17 | 6 | 1 | 1 | 1 | 0 | 10 | FT% | 3-4 |
| 2 | TJ Caldwell | | 30:25 | 3-6 | 2-3 | 0-0 | 1 | 4 | 5 | 3 | 1 | 8 | 2 | 1 | 0 | 0 | 0 | -3 | GM FG% | 28-62 |
| 1 | Austin Nunez | | 14:23 | 0-0 | 0-0 | 0-0 | 0 | 1 | 1 | 0 | 0 | 0 | 2 | 1 | 2 | 0 | 0 | -10 | 3PT% | 9-18 |
| 13 | Robert Cowherd | | 11:54 | 0-0 | 0-0 | 0-0 | 0 | 0 | 0 | 2 | 0 | 0 | 0 | 0 | 1 | 0 | 0 | 2 | FT% | 5-6 |
| 25 | Rashaud Marshall | | 07:25 | 1-1 | 0-0 | 0-0 | 0 | 0 | 0 | 1 | 0 | 2 | 0 | 3 | 0 | 0 | 0 | -4 | Dead | Ball Rebox |
| Tear | n | | | - | | | 0 | 1 | 1 | | | 0 | | 0 | | • | | | | |
| Tota | ls | | | 28-62 | 9-18 | 5-6 | 10 | 18 | 28 | 16 | 14 | 70 | 22 | 8 | 9 | 4 | 1 | 1 | | |
| | | | | | | | | | | | | | 7 | Techi | nical | Fou | ls::N | IONE | | |

| | | | | | | | | Tec | hnical | Fouls:: |
|------------------|---------------------------|----------------|---------------|----|----|-----|-------|--------|----------|---------|
| | DM | OM | Points from | DM | ОМ | De | riod | l by D | lariad 9 | Scoring |
| Biggest lead | 3 (2 nd 14:27) | 10 (1st 15:13) | Turnovers | 4 | 11 | FE | 31100 | 1st | 2nd | TOT |
| Best Scoring Run | 8(1 st 8:30) | 10(1st 15:13) | Paint | 26 | 20 | Н | | | | |
| Lead Changes | 1 | 14 | Second Chance | 6 | 9 | 0 | M | 31 | 38 | 69 |
| Times Tied | | 9 | Fast Breaks | 0 | 9 | - | м | 34 | 36 | 70 |
| Time with Lead | 04:41 | 30.05 | Rench | 8 | 10 | ١,٠ | /IVI | 34 | 30 | 70 |

GAME 4 • vs. SAM HOUSTON STATE • NOV. 17



| | | | | FG | 3P | FT | Re | bou | nds | Fo | uls | - | : | | | Blo | cks | | Shooti | ng By Pe | riod |
|------|--------------------|---|-------|-------|-------|------|----|-----|-----|----|-----|----|----|----|----|-----|-----|-----|---------------------|-----------|----------|
| NO. | Name | | Min | M-A | M-A | M-A | OR | DR | тот | PF | FD | IP | AS | 10 | 51 | BS | BA | +/- | 1st FG% | 11-30 | 36.7% |
| 2 | Davon Barnes | F | 33:46 | 7-14 | 4-10 | 4-4 | 1 | 1 | 2 | 3 | 4 | 22 | 3 | 2 | 1 | 0 | 1 | -9 | 3PT% | 7-14 | 50.0% |
| 31 | Souleymane Doumbia | С | 24:56 | 1-3 | 0-1 | 1-2 | 2 | 2 | 4 | 2 | 1 | 3 | 2 | 0 | 0 | 0 | 1 | 0 | FT% | 4-7 | 57.1% |
| 3 | Lamar Wilkerson | G | 29:41 | 3-9 | 3-7 | 2-2 | 1 | 0 | 1 | 3 | 1 | 11 | 1 | 2 | 2 | 0 | 1 | -9 | 2 nd FG% | 13-28 | 46.4% |
| 10 | Damon Nicholas Jr. | G | 31:58 | 4-9 | 0-0 | 1-2 | 3 | 4 | 7 | 3 | 1 | 9 | 1 | 0 | 3 | 1 | 1 | 1 | 3PT% | 3-12 | 25.0% |
| 13 | Jaden Ray | G | 30:23 | 5-10 | 2-4 | 0-1 | 1 | 6 | 7 | 3 | 2 | 12 | 5 | 7 | 2 | 0 | 1 | 9 | FT% | 5-7 | 71.4% |
| 4 | Anthony Wrzeszcz | | 21:03 | 0-4 | 0-3 | 0-0 | 0 | 0 | 0 | 5 | 2 | 0 | 2 | 0 | 2 | 0 | 1 | 14 | GM FG% | 24-58 | 41.4% |
| 5 | Marcus Boykin | | 09:37 | 1-3 | 1-1 | 1-2 | 1 | 1 | 2 | 1 | 1 | 4 | 1 | 1 | 0 | 0 | 1 | -12 | 3PT% | 10-26 | 38.5% |
| 40 | Kian Scroggins | | 15:04 | 3-6 | 0-0 | 0-1 | 1 | 4 | 5 | 2 | 1 | 6 | 2 | 0 | 0 | 0 | 1 | -3 | FT% | 9-14 | 64.3% |
| 0 | Owen McGlashan | | 03:32 | 0-0 | 0-0 | 0-0 | 0 | 0 | 0 | 1 | 0 | 0 | 0 | 0 | 1 | 0 | 0 | -6 | Dead | Ball Rebo | unds: 2. |
| Tear | n | | | | | | 1 | 2 | 3 | | | 0 | | 0 | | | | | | | |
| Tota | ls | | | 24-58 | 10-26 | 9-14 | 11 | 20 | 31 | 23 | 13 | 67 | 17 | 12 | 11 | 1 | 8 | -3 | | | |

| | | | | | | | | | | | | | Cilli | cai | · oui | 3v | JIVL | | | |
|-------------------|--|--|---|------|-------|------|------|------|---|---|---|------|---|------|-------|------|------|--|-----------|---|
| liss - 70 | | Re | cord: 4- | 0 | | | | | | | | | | | | | | | | |
| | | | FG | 3P | FT | Re | bou | nds | Fo | uls | Ŧ | 40 | τ0 | ОТ. | Blo | cks | | Shoot | ng By Pe | riod |
| Name | | Min | M-A | M-A | M-A | OR | DR | TOT | PF | FD | IP | AS | 10 | 51 | BS | ВА | +/- | 1st FG% | 11-24 | 45.8% |
| Jaemyn Brakefield | F | 30:43 | 1-4 | 0-2 | 3-3 | 1 | 3 | 4 | 2 | ω | 5 | 3 | 0 | 1 | 0 | 1 | 10 | 3PT% | 2-10 | 20.0% |
| Jamarion Sharp | C | 23:08 | 4-4 | 0-0 | 0-0 | 1 | 3 | 4 | 1 | 1 | 8 | 1 | 1 | 1 | 3 | 0 | 0 | FT% | 7-10 | 70% |
| Jaylen Murray | G | 29:56 | 2-9 | 1-6 | 2-2 | 0 | 2 | 2 | 2 | 1 | 7 | 4 | 4 | 1 | 2 | 0 | 6 | 2 nd FG% | 9-22 | 40.9% |
| Allen Flanigan | G | 33:16 | 4-11 | 1-2 | 14-18 | 2 | 5 | 7 | 3 | 11 | 23 | 1 | 2 | 0 | 1 | 0 | 0 | 3PT% | 1-8 | 12.5% |
| Matthew Murrell | G | 38:45 | 5-12 | 1-6 | 4-5 | 1 | 5 | 6 | 2 | 3 | 15 | 3 | 2 | 1 | 1 | 0 | 8 | FT% | 20-24 | 83.3% |
| TJ Caldwell | | 24:07 | 1-2 | 0-1 | 2-4 | 1 | 2 | 3 | 2 | 2 | 4 | 1 | 3 | 2 | 0 | 0 | -6 | GM FG% | 20-46 | 43.5% |
| Rashaud Marshall | | 08:34 | 1-1 | 0-0 | 2-2 | 1 | 2 | 3 | 1 | 2 | 4 | 1 | 0 | 0 | 1 | 0 | -1 | 3PT% | 3-18 | 16.7% |
| Austin Nunez | | 05:04 | 0-0 | 0-0 | 0-0 | 0 | 0 | 0 | 0 | 0 | 0 | 1 | 0 | 0 | 0 | 0 | 4 | FT% | 27-34 | 79.4% |
| Robert Cowherd | | 06:27 | 2-3 | 0-1 | 0-0 | 0 | 1 | 1 | 0 | 0 | 4 | 0 | 1 | 0 | 0 | 0 | -6 | Dead | Ball Rebo | unds: 4, 0 |
| n | | | | | 2 | 3 | 5 | | | 0 | | 0 | | | | | | | | |
| ls | | | 20-46 | 3-18 | 27-34 | 9 | 26 | 35 | 13 | 23 | 70 | 15 | 13 | 6 | 8 | 1 | 3 | | | |
| | Jamarion Sharp Jaylen Murray Allen Flanigan Matthew Murrell TJ Caldwell Rashaud Marshall | Name Jaemyn Brakefield F Jamarion Sharp C Jaylen Murray G Allen Flanigan G Matthew Murrell G T J Caldwell Rashaud Marshall Austin Nunez Robert Cowherd | Name Min Jaemyn Brakefield F 30.43 Jamarion Sharp G 2256 Jaylen Murray G 2956 Allen Flanigan G 38.56 Allen Flanigan G 38.45 TJ Caldwell 24.07 Rashaud Marchall 08.94 Austin Nunez 05.04 Robert Cowherd 06.27 The Company of the Company o | Name | Name | Name | Name | Name | Name Min FG 3P FT Rebounds Jaemyn Brakefield F 30x3 1.4 0.2 3.3 1 3 4 0.2 3.3 1 3 4 3 3 1 3 4 3 4 0.2 0.2 3 3 1 3 4 3 4 0.0 0.0 0 0 1 3 4 3 4 1 1 1 1 4 2 0 2 2 0 2 2 0 2 2 0 2 2 0 2 2 0 2 2 0 2 2 0 2 2 0 2 2 0 2 2 0 2 2 0 2 2 0 2 2 0 2 2 0 2 2 0 2 2 3 3 4 1 1 | Fig. Fig. | Name Min FG bar | Name | Name Name | Name | Name | Name | Name | Name Fig. 27 Fig. 27 | Name | Record - 40 Record - 40 |

| • | | | | | | | | Tec | hnical | Fouls | ::1 |
|------------------|-------------------------|---------------------------|---------------|------|----|------|-------|-----|--------|---------------|-----|
| | SHSU | OM | Points from | SHSU | OM | Desi | - 4 6 | D. | | | 1 |
| | | 11 (1 st 8:47) | Turnovers | 17 | 15 | Peri | oa b | 1st | 2nd | coring TOT | ŀ |
| Best Scoring Run | 7(2 nd 8:32) | 9(1 st 8:47) | Paint | 22 | 32 | 1 | | | | | ŀ |
| Lead Changes | | 8 | Second Chance | 9 | 9 | SH | SU | 33 | 34 | 67 | |
| Times Tied | 1 | 1 | Fast Breaks | 10 | 13 | 0 | м | 31 | 39 | 70 | ĺ |
| Time with Lead | 09:33 | 23:47 | Bench | 10 | 12 | 0 | IVI | 31 | 39 | 70 | |



GAME 5 • at TEMPLE • NOV. 22

NC44

Official Basketball Box Score - Final Ole Miss at Temple

30-59 10-18 7-9 14 22 36 14 13 77 18 13 7 5 2 1

Game Time: 3:30 PM Game Duration: 2:03 Attendance: 2,334

| le M | liss - 77 | Red | ord: 5-0 | 1 | | | | | | | | | | | | | | |
|------|---------------------|-------|----------|-----|-----|----|-----|------|----|-----|-----|----|----|----|-----|-----|-----|----|
| | | | FG | 3P | FT | Re | bοι | ınds | Fo | uls | TP | 40 | то | СТ | Blo | cks | +/- | łΓ |
| NO. | Name | Min | M-A | M-A | M-A | OR | DR | TOT | PF | FD | 11- | AS | 10 | 31 | BS | BA | +/- | Н |
| 4 | Jaemyn Brakefield F | 21:52 | 2-5 | 0-2 | 0-0 | 2 | 3 | 5 | 1 | 1 | 4 | 3 | 2 | 0 | 0 | 1 | -3 | Н |
| 3 | Jamarion Sharp C | 17:11 | 2-3 | 0-0 | 1-1 | 2 | 1 | 3 | 2 | 2 | 5 | 0 | 1 | 0 | 3 | 0 | 6 | Н |
| 5 | Jaylen Murray G | 33:01 | 4-11 | 3-5 | 0-0 | 0 | 3 | 3 | 1 | 1 | 11 | 1 | 3 | 2 | 0 | 0 | 0 | H |
| 7 | Allen Flanigan G | 31:12 | 9-13 | 2-2 | 6-7 | 4 | 4 | 8 | 3 | 6 | 26 | 7 | 1 | 2 | 2 | 0 | 7 | Н |
| 11 | Matthew Murrell G | 37:26 | 5-13 | 2-6 | 0-1 | 1 | 3 | 4 | 0 | 2 | 12 | 5 | 2 | 1 | 0 | 0 | -4 | Н |
| 13 | Robert Cowherd | 04:21 | 1-1 | 1-1 | 0-0 | 0 | 1 | 1 | 2 | 0 | 3 | 0 | 0 | 0 | 0 | 0 | 1 | Н |
| 2 | TJ Caldwell | 32:45 | 6-12 | 2-2 | 0-0 | 0 | 2 | 2 | 3 | 0 | 14 | 1 | 1 | 0 | 0 | 1 | -1 | Н |
| 25 | Rashaud Marshall | 12:44 | 1-1 | 0-0 | 0-0 | 1 | 2 | 3 | 1 | 1 | 2 | 1 | 2 | 1 | 0 | 0 | -1 | Н |
| 1 | Austin Nunez | 09:29 | 0-0 | 0-0 | 0-0 | 0 | 0 | 0 | 1 | 0 | 0 | 0 | 0 | 1 | 0 | 0 | 0 | ľ |
| Tear | n | | | | | 4 | 3 | 7 | | | 0 | | 1 | | | | | 1 |

| | Shooti | ng By Pe | riod |
|-----------------|--------|-----------|------------|
| 1 st | FG% | 15-28 | 53.6% |
| П | 3PT% | 5-10 | 50.0% |
| П | FT% | 3-3 | 100% |
| 2 ^{nc} | FG% | 15-31 | 48.4% |
| | 3PT% | 5-8 | 62.5% |
| | FT% | 4-6 | 66.7% |
| GN | IFG% | 30-59 | 50.8% |
| | 3PT% | 10-18 | 55.6% |
| | FT% | 7-9 | 77.8% |
| | Dead | Ball Rebo | unds: 0, 0 |
| | | | |

| FT% 3-3 100% 2 nd FG% 15-31 48.4% 3PT% 5-8 62.5% FT% 4-6 66.7% GM FG% 30-59 50.8% 3PT% 10-18 55.6% FT% 7-9 77.8% | 2 nd FG% 15-31 48.4% 3PT% 5-8 62.5% FT% 4-6 66.7% GM FG% 30-59 50.8% 3PT% 10-18 55.6% | 3P 176 | 5-10 | 50.0% |
|---|--|---------------------|-------|-------|
| 3PT% 5-8 62.5% FT% 4-6 66.7% GM FG% 30-59 50.8% 3PT% 10-18 55.6% | 3PT% 5-8 62.5% FT% 4-6 66.7% GM FG% 30-59 50.8% 3PT% 10-18 55.6% FT% 7-9 77.8% | FT% | 3-3 | 100% |
| FT% 4-6 66.7% GM FG% 30-59 50.8% 3PT% 10-18 55.6% | FT% 4-6 66.7% GM FG% 30-59 50.8% 3PT% 10-18 55.6% FT% 7-9 77.8% | 2 nd FG% | 15-31 | 48.4% |
| GM FG% 30-59 50.8% 3PT% 10-18 55.6% | GM FG% 30-59 50.8% 3PT% 10-18 55.6% FT% 7-9 77.8% | 3PT% | 5-8 | 62.5% |
| 3PT% 10-18 55.6% | 3PT% 10-18 55.6% FT% 7-9 77.8% | FT% | 4-6 | 66.7% |
| | FT% 7-9 77.8% | GM FG% | 30-59 | 50.8% |
| FT% 7-9 77.8% | | 3PT% | 10-18 | 55.6% |
| | Dead Ball Rebounds: 0, 0 | FT% | 7-9 | 77.8% |

| | | | | | | | | | | | | | | ···· | ·oui | · ou. | J | | | | | |
|------|------------------|---|-------|----------|-------|-------|----|-----|-----|----|-----|----|----|------|------|-------|-----------|------------|-----------------|--------|----------|-------|
| Temp | ole - 76 | | Re | cord: 3- | 2 | | | | | | | | | | | | | | | | | |
| | | | | FG | 3P | FT | Re | bou | nds | Fo | uls | TD | AS | τ0 | ОТ. | Blo | cks | . , | | Shooti | ng By Pe | eriod |
| NO. | Name | | Min | M-A | M-A | M-A | OR | DR | тот | PF | FD | IP | AS | 10 | 51 | BS | BA | +/- | 1 st | FG% | 12-30 | 40.0% |
| 33 | Sam Hofman | F | 34:17 | 3-6 | 3-6 | 2-2 | 2 | 1 | 3 | 2 | 2 | 11 | 5 | 1 | 1 | 0 | 0 | 3 | | 3PT% | 5-16 | 31.3% |
| 1 | Zion Stanford | G | 34:33 | 6-11 | 0-1 | 2-2 | 2 | 5 | 7 | 4 | 1 | 14 | 3 | 3 | 1 | 1 | 0 | -2 | | FT% | 4-5 | 80% |
| 3 | Hysier Miller | G | 40:00 | 7-21 | 3-12 | 4-5 | 1 | 2 | 3 | 0 | 4 | 21 | 3 | 2 | 2 | 0 | 4 | -1 | 2 nd | FG% | 14-29 | 48.3% |
| 4 | Jordan Riley | G | 24:51 | 4-9 | 2-3 | 0-0 | 3 | 4 | 7 | 2 | 0 | 10 | 0 | 1 | 2 | 1 | 1 | -8 | | 3PT% | 7-15 | 46.7% |
| 34 | Matteo Picarelli | G | 36:50 | 5-8 | 4-7 | 0-0 | 0 | 0 | 0 | 3 | 4 | 14 | 1 | 1 | 0 | 0 | 0 | 2 | | FT% | 8-8 | 100% |
| 21 | Emmanuel Okpomo | | 02:32 | 0-0 | 0-0 | 0-0 | 0 | 0 | 0 | 2 | 1 | 0 | 0 | 1 | 0 | 0 | 0 | -3 | GM | FG% | 26-59 | 44.1% |
| 0 | Quante Berry | | 23:47 | 1-3 | 0-1 | 4-4 | 1 | 3 | 4 | 0 | 2 | 6 | 1 | 1 | 1 | 0 | 0 | 7 | | 3PT% | 12-31 | 38.7% |
| 10 | Taj Thweatt | | 03:10 | 0-1 | 0-1 | 0-0 | 0 | 0 | 0 | 0 | 0 | 0 | 0 | 0 | 0 | 0 | 0 | -3 | | FT% | 12-13 | 92.3% |
| Tea | n | | 3 | 2 | 5 | | | 0 | | 0 | | | | | | Dead | Ball Rebo | unds: 0, 0 | | | | |
| Tota | ils | | | 26-59 | 12-31 | 12-13 | 12 | 17 | 29 | 13 | 14 | 76 | 13 | 10 | 7 | 2 | 5 | -1 | | | | |
| | | | | | | | • | | | | | | Te | chn | ical | Foul | s::N | ONE | | | | |

| | | | 26-59 | 12-31 | 12-13 | 12 | 17 | 29 | 13 | 14 | 76 | 13 | 10 | / | 2 | 5 | L |
|---|---------------------------|----------------------|--------------|---------|--------|-----|----|------|-----|----|-------|------|------|-----|-----|--------|---|
| | | | | | | | | | | | | Te | chni | cal | Fou | ıls::N | 0 |
| | MISS | TEMPL | — Р | oints f | rom | MIS | SS | TEM | PLE | lп | Perio | d by | Per | hoi | Sc | orina | 1 |
| _ | 13 (1 st 7:54) | | | urnove | rs | 10 | 3 | - 13 | 3 | ľ | | u ., | | | | TOT | |
| n | 6(1st 13:20) | 6(2 nd 3: | 55) P | aint | | 30 |) | 2 | ô | lt | MI | 20 | 00 | | | 77 | |
| | - 2 | 2 | S | econd | Chance | 10 | 3 | - 1 | 7 | Ш | IVIII | 55 | 38 | ٥ | 19 | // | |
| | | 3 | F | ast Bre | aks | 6 | | 4 | | lſ | ТЕМ | DI E | 22 | | 13 | 76 | |
| | 37:19 | 01:30 | В | ench | | 19 | Э | 6 | | lL | IEW | FLE | 33 | ' " | 2 | 76 | |
| | | | | | | | | | | | | | | | | | |

GAME 6 • vs. NC STATE • NOV. 28



NC State at Ole Miss

| NC S | tate - 52 | Re | cord: 4- | 2 | | | | | | | | | | | | | |
|------|----------------------|-------|----------|------|------|----|-----|------|----|-----|----|----|------|-------|-----|-------|-----|
| | | | FG | 3P | FT | Re | bou | ınds | Fo | uls | TP | • | то | ОТ. | Blo | cks | |
| NO. | Name | Min | M-A | M-A | M-A | OR | DR | TOT | PF | FD | IP | AS | 10 | 51 | BS | BA | +/- |
| 30 | D.J. Burns Jr. F | 27:13 | 2-6 | 0-0 | 1-2 | 3 | 1 | 4 | 3 | 2 | 5 | 0 | 3 | 0 | 0 | 2 | -25 |
| 0 | DJ Horne G | 35:07 | 2-12 | 1-8 | 0-0 | 1 | 0 | 1 | 0 | 0 | 5 | 3 | 0 | 0 | 0 | 1 | -17 |
| 1 | Jayden Taylor G | 23:08 | 2-8 | 1-6 | 1-2 | 1 | 6 | 7 | 1 | 3 | 6 | 1 | 2 | 0 | 0 | 1 | -10 |
| 11 | Dennis Parker, Jr. 0 | 15:56 | 0-5 | 0-2 | 0-0 | 1 | 1 | 2 | 0 | 0 | 0 | 0 | 0 | 1 | 0 | 1 | -16 |
| 14 | Casey Morsell G | 31:28 | 5-14 | 0-4 | 2-2 | 1 | 4 | 5 | 4 | 3 | 12 | 2 | 3 | 0 | 0 | 2 | -18 |
| 12 | Michael O'Connell | 19:08 | 2-6 | 0-3 | 0-0 | 2 | 2 | 4 | 1 | 1 | 4 | 0 | 2 | 0 | 0 | 0 | -14 |
| 23 | Mohamed Diarra | 03:48 | 0-0 | 0-0 | 0-0 | 0 | 0 | 0 | 0 | 0 | 0 | 0 | 0 | 0 | 0 | 0 | -5 |
| 4 | LJ Thomas | 21:49 | 2-5 | 1-1 | 2-2 | 1 | 3 | 4 | 3 | 2 | 7 | 4 | 1 | 0 | 0 | 1 | 3 |
| 34 | Ben Middlebrooks | 22:23 | 6-10 | 0-1 | 1-4 | 6 | 5 | 11 | 3 | 3 | 13 | 0 | 2 | 1 | 2 | 1 | 2 |
| Tear | n | | - | | | 2 | 3 | 5 | | | 0 | | 0 | | | | |
| Tota | ls | | 21-66 | 3-25 | 7-12 | 18 | 25 | 43 | 15 | 14 | 52 | 10 | 13 | 2 | 2 | 9 | -20 |
| | | | | | | | | | | | | т | achr | nical | Eou | le··N | ONE |

| 3PT% : FT% : 2 nd FG% 9 3PT% 1 | 2-32 37.5 2-9 22.2 1-4 25 -34 26.5 -16 6.3 | 2% 5% 5% |
|--|--|----------------|
| FT% 2 nd FG% 9 3PT% 1 | -4 25 -34 26.5 | 5% |
| 2 nd FG% 9 3PT% 1 | -34 26.5 | 5% |
| 3PT% 1 | | |
| | -16 63 | 19% |
| FT% | | |
| | 5-8 75 | 5% |
| GM FG% 2 | 1-66 31.8 | 3% |
| 3PT% 3 | -25 12.0 | 19% |
| FT% 7 | -12 58.3 | 3% |
| Dead Bal | Rebounds: | 3, ' |

| Ole N | liss - 72 | | Re | cord: 6-0 |) | | | | | | | | | | | | | |
|-------|-------------------|---|-------|-----------|------|-------|----|-----|-----|----|-----|-----|----|-----|------|------|------|----|
| | | | | FG | 3P | FT | Re | bou | nds | Fo | uls | ΤP | AS | то | ст | Blo | cks | +/ |
| NO. | Name | | Min | M-A | M-A | M-A | OR | DR | TOT | PF | FD | 115 | АЗ | 10 | 31 | BS | BA | +/ |
| 4 | Jaemyn Brakefield | Ŧ | 32:34 | 8-12 | 2-4 | 7-7 | 3 | 5 | 8 | 2 | 5 | 25 | 2 | 2 | 1 | 2 | 1 | 27 |
| 3 | Jamarion Sharp | С | 19:39 | 0-2 | 0-0 | 0-0 | 1 | 5 | 6 | 3 | 0 | 0 | 1 | 0 | 2 | 3 | 0 | 11 |
| 5 | Jaylen Murray | G | 35:33 | 5-14 | 1-7 | 1-2 | 0 | 2 | 2 | 1 | 2 | 12 | 4 | 0 | 0 | 1 | 0 | 16 |
| 7 | Allen Flanigan | G | 35:24 | 5-11 | 1-1 | 4-4 | 1 | 9 | 10 | 2 | 3 | 15 | 3 | 1 | 0 | 3 | 1 | 21 |
| 11 | Matthew Murrell | G | 34:11 | 3-8 | 1-4 | 5-7 | 0 | 2 | 2 | 3 | 5 | 12 | 0 | 3 | 4 | 0 | 0 | 23 |
| 2 | TJ Caldwell | | 27:37 | 3-6 | 2-2 | 0-0 | 3 | 2 | 5 | 1 | 0 | 8 | 1 | 1 | 0 | 0 | 0 | 8 |
| 25 | Rashaud Marshall | | 03:54 | 0-3 | 0-0 | 0-0 | 0 | 0 | 0 | 0 | 0 | 0 | 0 | 0 | 0 | 0 | 0 | -5 |
| 13 | Robert Cowherd | | 07:00 | 0-1 | 0-1 | 0-0 | 0 | 1 | 1 | 2 | 0 | 0 | 0 | 0 | 0 | 0 | 0 | 1 |
| 1 | Austin Nunez | | 04:08 | 0-2 | 0-1 | 0-0 | 0 | 2 | 2 | 0 | 0 | 0 | 0 | 0 | 0 | 0 | 0 | -2 |
| Tear | m | | | | | | 2 | 1 | 3 | | | 0 | | 0 | | | | |
| Tota | nls | | | 24-59 | 7-20 | 17-20 | 10 | 29 | 39 | 14 | 15 | 72 | 11 | 7 | 7 | 9 | 2 | 20 |
| | | | | | | | | | | | | | Te | chn | ical | Foul | s::N | ON |

| Shooti | ng By Pe | riod |
|---------------------|----------|-------|
| 1 st FG% | 12-27 | 44.4% |
| 3PT% | 3-10 | 30.0% |
| FT% | 8-9 | 88.9% |
| 2 nd FG% | 12-32 | 37.5% |
| 3PT% | 4-10 | 40.0% |
| FT% | 9-11 | 81.8% |
| GM FG% | 24-59 | 40.7% |
| 3PT% | 7-20 | 35.0% |
| FT% | 17-20 | 85.0% |

| | NC St. | OM | | | |
|------------------|---------------------------|---------------------------|---------------|--------|----|
| | | - | Points from | NC St. | OM |
| Biggest lead | 0 (1 st 20:00) | 24 (2 nd 3:52) | Turnovers | 4 | 13 |
| Best Scoring Run | 8(1 st 6:48) | 10(1 st 14:13) | Paint | 32 | 22 |
| Lead Changes | | 0 | Second Chance | 11 | 12 |
| Times Tied | | 0 | Fast Breaks | 2 | 5 |
| Time with Lead | 00:00 | 39:48 | Bench | 24 | 8 |

| l | Period b | y Per | iod S | coring |
|---|----------|-------|-------|--------|
| l | | 1st | 2nd | TOT |
| | NC St. | 27 | 25 | 52 |
| | ОМ | 35 | 37 | 72 |

GAME 7 • vs. MEMPHIS • DEC. 2



Biggest lead

Lead Changes

Best Scoring Run 6(1st 13:20) 6(2nd 3:55)

Memphis at Ole Miss

Game Time: 1:00 PM Game Duration: 2:23 Attendance: 9,416

| Mem | phis - 77 | | Re | cord: 5- | 2 | | | | | | | | | | | | | | | |
|------|-------------------|---|-------|----------|------|-------|----|-----|-----|----|-----|----|----|------|------|-----|-------|-----|---------------------|------------|
| | | | | FG | 3P | FT | Re | bou | nds | Fo | uls | Τ. | 40 | то | от. | Blo | cks | +/- | Shooti | ng By Per |
| NO. | Name | | Min | M-A | M-A | M-A | OR | DR | TOT | PF | FD | IP | AS | 10 | 51 | BS | BA | +/- | 1st FG% | 14-34 |
| 3 | Jordan Brown | F | 06:39 | 1-2 | 0-0 | 0-0 | 0 | 1 | 1 | 2 | 1 | 2 | 0 | 0 | 0 | 0 | 0 | -4 | 3PT% | 2-8 |
| 8 | David Jones | F | 33:47 | 9-17 | 2-8 | 2-3 | 2 | 5 | 7 | 2 | 2 | 22 | 2 | 1 | 3 | 1 | 1 | 0 | FT% | 7-9 |
| 9 | Caleb Mills | G | 28:31 | 2-7 | 0-0 | 2-3 | 0 | 1 | 1 | 2 | 2 | 6 | 1 | 2 | 2 | 0 | 2 | -2 | 2 nd FG% | 17-39 |
| 10 | Jaykwon Walton | G | 24:19 | 2-8 | 0-2 | 1-1 | 1 | 3 | 4 | 2 | 1 | 5 | 2 | 0 | 1 | 1 | 1 | 3 | 3PT% | 1-10 |
| 11 | Jahvon Quinerly | G | 31:23 | 2-12 | 0-4 | 3-3 | 0 | 3 | 3 | 2 | 3 | 7 | 6 | 2 | 0 | 0 | 4 | -3 | FT% | 5-6 |
| 23 | Malcolm Dandridge | | 20:02 | 6-9 | 0-0 | 1-1 | 2 | 2 | 4 | 2 | 1 | 13 | 0 | 3 | 0 | 3 | 1 | 9 | GM FG% | 31-73 |
| 25 | Jayden Hardaway | | 08:21 | 1-1 | 0-0 | 1-2 | 1 | 3 | 4 | 0 | 1 | 3 | 0 | 0 | 0 | 0 | 0 | -1 | 3PT% | 3-18 |
| 1 | Jayhlon Young | | 13:49 | 2-6 | 0-1 | 0-0 | 1 | 1 | 2 | 0 | 1 | 4 | 1 | 1 | 3 | 0 | 1 | -2 | FT% | 12-15 |
| 2 | Nick Jourdain | | 19:35 | 4-5 | 0-1 | 2-2 | 4 | 3 | 7 | 4 | 2 | 10 | 0 | 0 | 0 | 0 | 0 | -17 | Dead | Ball Rebou |
| 4 | Ashton Hardaway | | 13:34 | 2-6 | 1-2 | 0-0 | 0 | 1 | 1 | 1 | 0 | 5 | 0 | 0 | 0 | 0 | 0 | 2 | | |
| Tear | n | | | | | | 5 | 3 | 8 | | | 0 | | 4 | | | | | | |
| Tota | ıls | | | 31-73 | 3-18 | 12-15 | 16 | 26 | 42 | 17 | 14 | 77 | 12 | 13 | 9 | 5 | 10 | -3 | | |
| | | | | | | | | | | | | | T | echn | ical | Fou | ls::N | ONE | , | |

| cks | +/- | S | hooti | ng By Pe | eriod |
|-----|-----|-------------------|------------|-----------|------------|
| BA | +/- | 1 st F | G % | 14-34 | 41.2% |
| 0 | -4 | 3 | PT% | 2-8 | 25.0% |
| 1 | 0 | F | T% | 7-9 | 77.8% |
| 2 | -2 | 2 nd F | G% | 17-39 | 43.6% |
| 1 | 3 | 3 | РТ% | 1-10 | 10.0% |
| 4 | -3 | F | T% | 5-6 | 83.3% |
| 1 | 9 | GM F | G% | 31-73 | 42.5% |
| 0 | -1 | 3 | PT% | 3-18 | 16.7% |
| 1 | -2 | F | T% | 12-15 | 80.0% |
| 0 | -17 | | Dead | Ball Rebo | unds: 0, 2 |
| 0 | 2 | | | | |
| | | | | | |

|) | 16 2 | 26 | 42 | 1/ | 14 | // | 12 | 13 | 9 | 5 | 10 | -3 | | | | |
|---|------|-----|------|----|-----|----|----|------|--------|------|-------|-----|-----------------|--------|----------|-------|
| | | | | | | | Te | chni | ical I | Foul | s::N0 | ONE | | | | |
| | | | | | | | | | | | | | | | | |
| • | Re | bou | ınds | Fo | uls | TP | | то | ОТ | Blo | cks | , | Г | Shooti | ng By Pe | eriod |
| ı | OR | DR | TOT | PF | FD | IP | AS | 10 | 51 | BS | BA | +/- | 1 st | FG% | 10-30 | 33.3% |
| ļ | 3 | 3 | 6 | 0 | 7 | 3 | 1 | 1 | 0 | 4 | 1 | 14 | | 3PT% | 6-11 | 54.5% |
| 1 | 0 | 3 | 3 | 3 | 1 | 8 | 0 | 2 | 1 | 1 | 0 | -2 | Ш | FT% | 4-4 | 100% |
| ŀ | 1 | 3 | 4 | 0 | 3 | 22 | 9 | 1 | 1 | 2 | 1 | 2 | 2 nd | FG% | 19-34 | 55.9% |
| 6 | 1 | 5 | 6 | 4 | 3 | 18 | 2 | 4 | 0 | 1 | 1 | -3 | | 3PT% | 5-11 | 45.5% |
|) | 1 | 5 | 6 | 3 | 1 | 20 | 5 | 3 | 3 | 1 | 1 | 2 | | FT% | 7-11 | 63.6% |
|) | 1 | 4 | 5 | 0 | 0 | 7 | 2 | 2 | 1 | 0 | 0 | 5 | GM | IFG% | 29-64 | 45.3% |
|) | 0 | 1 | 1 | 1 | 0 | 0 | 0 | 0 | 0 | 0 | 0 | -2 | | 3PT% | 11-22 | 50.0% |
|) | 1 | 4 | 5 | 2 | 2 | 2 | 0 | 0 | 0 | 1 | 1 | 1 | 11 | FT% | 11-15 | 73.3% |

GM FG% 29-64 3PT% 11-22 FT% 11-15

45.3% 50.0% 73.3%

| Ole M | iss - 80 | | Re | cord: 7- | -0 | | | | | | | | | | | | | |
|-------|----------------|----------------------------|--------------------|----------|--------|--------|-----|-----|-----|----|----------|-------|----|-----|-------------|------|------|-----|
| | | | | FG | 3P | FT | Re | bou | nds | Fo | uls | TP | AS | τO | ет | Blo | cks | +/- |
| NO. | Name | | Min | M-A | M-A | M-A | OR | DR | тот | PF | FD | l'' | | .0 | 31 | BS | BA | T/* |
| 4 | Jaemyn Brake | efield F | 33:19 | 1-7 | 0-3 | 1-4 | 3 | 3 | 6 | 0 | 7 | 3 | 1 | 1 | 0 | 4 | 1 | 14 |
| 3 | Jamarion Sha | rp C | 13:47 | 4-4 | 0-0 | 0-1 | 0 | 3 | 3 | 3 | 1 | 8 | 0 | 2 | 1 | 1 | 0 | -2 |
| 5 | Jaylen Murray | G | 39:39 | 7-14 | 4-6 | 4-4 | 1 | 3 | 4 | 0 | 3 | 22 | 9 | 1 | 1 | 2 | 1 | 2 |
| 7 | Allen Flanigan | G | 27:51 | 6-15 | 0-2 | 6-6 | 1 | 5 | 6 | 4 | 3 | 18 | 2 | 4 | 0 | 1 | 1 | -3 |
| 11 | Matthew Murr | ell G | 35:14 | 7-12 | 6-7 | 0-0 | 1 | 5 | 6 | 3 | 1 | 20 | 5 | 3 | 3 | 1 | 1 | 2 |
| 2 | TJ Caldwell | | 28:18 | 3-8 | 1-4 | 0-0 | 1 | 4 | 5 | 0 | 0 | 7 | 2 | 2 | 1 | 0 | 0 | 5 |
| 25 | Rashaud Mars | shall | 00:58 | 0-0 | 0-0 | 0-0 | 0 | 1 | 1 | 1 | 0 | 0 | 0 | 0 | 0 | 0 | 0 | -2 |
| 33 | Moussa Cisse | • | 14:59 | 1-4 | 0-0 | 0-0 | 1 | 4 | 5 | 2 | 2 | 2 | 0 | 0 | 0 | 1 | 1 | 1 |
| 13 | Robert Cowhe | erd | 05:55 | 0-0 | 0-0 | 0-0 | 0 | 0 | 0 | 1 | 0 | 0 | 0 | 0 | 0 | 0 | 0 | -2 |
| Team | ı | | | • | | • | 2 | 1 | 3 | | | 0 | | 0 | | • | | • |
| Total | ls | | | 29-64 | 11-22 | 11-15 | 10 | 29 | 39 | 14 | 17 | 80 | 19 | 13 | 6 | 10 | 5 | 3 |
| | | | | | | | | | | | | | Te | chn | ical | Foul | s::N | ONE |
| | | MEM | 0 | M | Doint | s from | | ME | м с | M | - | | | | | | _ | |
| Bigg | est lead | 11 (2 nd 18:49) | 7 (1 st | 18:06) | Turno | | | 13 | | 16 | Pe | erioc | 15 | | oa s 2nd | TO | | |
| Best | Scoring Run | 10(1 st 15:33) | 7(1 st | 18:06) | Paint | | | 50 | | 30 | \vdash | | _ | - | _ | - | _ | |
| Lead | Changes | 6 | | | Seco | nd Cha | nce | 18 | 1 1 | 0 | ı | MEM | 37 | 7 | 40 | 77 | ' | |
| Time | s Tied | 3 | | | Fast E | Breaks | | 12 | | 9 | Τ. | ^** | 30 | | 50 | 80 | | |
| - | | 00.00 | | • | _ | | | 0.5 | | 4 | | OM | 30 | , , | οu | 80 | , , | |

GAME 8 • vs. MOUNT ST. MARY'S • DEC. 5



| Record: 2-6 | Min | FG | 30 | FT | Rebounds | Fouls | To | Min | FG | MA | MA | MA | OR | OR | TOT | FF | FD | TO | MA | TO | ST | Blocks | Ba | Ba | FT | Color | Tot | Ma | MA | MA | OR | OR | TOT | FF | FD | TO | MA | TO | ST | Blocks | Ba | Ar | To | Tot | To Mount St. Mary's - 68 | shooting By Pe | 1st FG% | 15-35 | 3PT% | 2-11 | FT% | 2-2 | 2nd FG% | 14-35 | 3PT% | 3-16 | FT% | 3-6 | GM FG% | 29-70 | 3PT% | 5-25 | FT% | 5-8 | Depart By Pen | September | Septembe NO. Name 42.9% 18.2% 100% 40.0% 21.4% 50% 41.4% 20.0% 62.5% NO. Name

11 George Tinsley
12 Jedy Cordilia
1 Dakota Leffew
13 Dallas Hobbs
23 Joshua Reaves
2 De'Shapre Montgomery
4 Dola Adebayo
24 Frantisek Barton
21 Ronald Jessamy
Team

4 1 5 0 0 0 29-70 5-25 5-8 15 22 37 16 11 68 12 12 9 5 7 9

| | | | | | | | | | | | | | | Cilli | icai | Oui | J 141 | DIVL | |
|-------|-------------------|---|-------|----------|------|-------|----|-----|-----|----|-----|-----|----|-------|------|-----|-------|------|-----------------|
| Ole N | liss - 77 | | Re | cord: 8- | 0 | | | | | | | | | | | | | | |
| | | | | FG | 3P | FT | Re | bou | nds | Fo | uls | TD | 40 | то | от | Blo | cks | +/- | |
| NO. | Name | | Min | M-A | M-A | M-A | OR | DR | TOT | PF | FD | 115 | AS | 10 | 31 | BS | BA | +/- | 1 st |
| 4 | Jaemyn Brakefield | F | 28:48 | 1-3 | 1-1 | 3-4 | 2 | 11 | 13 | 0 | 3 | 6 | 4 | 4 | 0 | 1 | 1 | 7 | 1 : |
| 3 | Jamarion Sharp | С | 14:59 | 1-3 | 0-0 | 0-0 | 1 | 4 | 5 | 0 | 0 | 2 | 1 | 0 | 1 | 2 | 0 | 6 | ı l |
| 5 | Jaylen Murray | G | 37:28 | 9-15 | 1-2 | 7-8 | 0 | 3 | 3 | 0 | 4 | 26 | 6 | 1 | 1 | 1 | 2 | 16 | 2 nd |
| 7 | Allen Flanigan | G | 29:29 | 5-11 | 0-1 | 0-1 | 3 | 0 | 3 | 3 | 1 | 10 | 3 | 1 | 2 | 1 | 2 | 7 | 1 : |
| 11 | Matthew Murrell | G | 34:32 | 7-11 | 3-7 | 7-9 | 0 | 4 | 4 | 1 | 4 | 24 | 1 | 3 | 2 | 0 | 0 | 12 | 1 |
| 2 | TJ Caldwell | | 26:35 | 3-7 | 0-2 | 3-3 | 0 | 2 | 2 | 2 | 3 | 9 | 0 | 1 | 1 | 0 | 0 | -3 | GM I |
| 25 | Rashaud Marshall | | 03:26 | 0-0 | 0-0 | 0-0 | 0 | 2 | 2 | 1 | 0 | 0 | 1 | 0 | 1 | 0 | 0 | 7 | ıl : |
| 1 | Austin Nunez | | 02:38 | 0-0 | 0-0 | 0-0 | 0 | 0 | 0 | 0 | 0 | 0 | 0 | 0 | 0 | 0 | 0 | -6 | 1 |
| 33 | Moussa Cisse | | 08:56 | 0-2 | 0-0 | 0-0 | 1 | 0 | 1 | 2 | 1 | 0 | 0 | 1 | 2 | 1 | 0 | -6 | |
| 13 | Robert Cowherd | | 12:59 | 0-2 | 0-2 | 0-0 | 0 | 0 | 0 | 2 | 0 | 0 | 0 | 1 | 1 | 1 | 0 | 5 | ı |
| 30 | Cole McGrath | | 00:10 | 0-0 | 0-0 | 0-0 | 0 | 0 | 0 | 0 | 0 | 0 | 0 | 0 | 0 | 0 | 0 | 0 | 1 |
| Tear | n | | | | | | 1 | 2 | 3 | | | 0 | | 1 | | | | | ì |
| Tota | ls | | | 26-54 | 5-15 | 20-25 | 8 | 28 | 36 | 11 | 16 | 77 | 16 | 13 | 11 | 7 | 5 | 9 | 1 |

| 1 st FG% | 14-26 | 53.8% |
|---------------------|-------|-------|
| 3PT% | 3-7 | 42.9% |
| FT% | 8-11 | 72.7% |
| 2 nd FG% | 12-28 | 42.9% |
| 3PT% | 2-8 | 25.0% |
| FT% | 12-14 | 85.7% |
| GM FG% | 26-54 | 48.1% |
| 3PT% | 5-15 | 33.3% |
| FT% | 20-25 | 80.0% |

| | Mount | OM | Points from | Mount | 011 | | | | |
|------------------|--------------------------|---------------------------|---------------|-------|-----|----------|-------------|-----|-----|
| Biggest lead | A (18110-A2) | 17 (2 nd 6:31) | | | _ | Period b | | | |
| | , | () | Turriovers | 16 | 18 | | 1st | 2nd | TOT |
| Best Scoring Run | 7(2 nd 13:17) | 9(1 st 14:52) | Paint | 36 | 34 | Mount | 34 | 34 | 68 |
| ead Changes | | 3 | Second Chance | 16 | 9 | Mount | 34 | 34 | 68 |
| imes Tied | | 6 | Fast Breaks | 2 | 18 | ОМ | 39 | 38 | 77 |
| ime with Lead | 03:51 | 32:03 | Bench | 33 | 9 | OM | 39 | 38 | " |
| | | | | • | | | • | • | |

OM UCF Biggest lead 9 (1st 0:39) 3 (1st 15:33) | Lead Changes | 10 | Times Tied | 10 | Time with Lead | 24:21 | 08:22 |



GAME 9 • at UCF • DEC. 10

NC44

Official Basketball Box Score - Final Ole Miss at UCF

Game Time: 4:00 PM Game Duration: 2:25

9-23 39.1%
9-23 39.1%
10-17 20.0%
10-17 58.8%
12-34 35.3%
12-12 16.7%
12-17 70.6%
21-57 36.8%
14-22 18.2%
22-34 64.7%

| JIE N | liss - 70 | | Re | cord: 9- | _ | | _ | | | _ | | _ | _ | | _ | | | _ | | | |
|-------|-------------------|---|-------|----------|------|-------|----|-----|-----|----|-----|----|----|-----|------|------|------|-------------|---------------------|-----------|----------|
| | | | | FG | 3P | FT | Re | bou | nds | Fo | uls | TP | AS | то | ет | Blo | cks | +/- | Shoot | ing By Pe | riod |
| NO. | Name | | Min | M-A | M-A | M-A | OR | DR | TOT | PF | FD | | 73 | | ٥. | BS | BA | T /- | 1 st FG% | 14-28 | 50.09 |
| 4 | Jaemyn Brakefield | F | 31:30 | 2-6 | 0-2 | 2-2 | 3 | 4 | 7 | 2 | 1 | 6 | 2 | 1 | 1 | 0 | 1 | 4 | 3PT% | 5-11 | 45.5% |
| 3 | Jamarion Sharp | C | 10:02 | 1-1 | 0-0 | 0-0 | 0 | 0 | 0 | 1 | 0 | 2 | 0 | 0 | 0 | 1 | 0 | -1 | FT% | 4-6 | 66.7% |
| 5 | Jaylen Murray | G | 25:51 | 3-8 | 2-5 | 2-4 | 0 | 2 | 2 | 5 | 4 | 10 | 1 | 0 | 0 | 0 | 0 | -6 | 2nd FG% | 6-17 | 35.3% |
| 7 | Allen Flanigan | G | 37:59 | 5-11 | 1-2 | 7-8 | 0 | 7 | 7 | 4 | 4 | 18 | 1 | 5 | 5 | 0 | 0 | 7 | 3PT% | 1-4 | 25.09 |
| 11 | Matthew Murrell | G | 27:26 | 5-9 | 2-3 | 0-0 | 1 | 1 | 2 | 4 | 0 | 12 | 3 | 4 | 0 | 0 | 1 | 0 | FT% | 20-28 | 71.49 |
| 33 | Moussa Cisse | | 23:40 | 2-5 | 0-0 | 4-9 | 1 | 3 | 4 | 3 | 6 | 8 | 0 | 3 | 1 | 4 | 1 | 7 | GM FG% | 20-45 | 44.4% |
| 2 | TJ Caldwell | | 26:20 | 2-3 | 1-2 | 9-11 | 0 | 5 | 5 | 3 | 7 | 14 | 0 | 2 | 1 | 0 | 1 | -3 | 3PT% | 6-15 | 40.0% |
| 1 | Austin Nunez | | 16:45 | 0-2 | 0-1 | 0-0 | 1 | 0 | 1 | 1 | 0 | 0 | 4 | 0 | 0 | 0 | 2 | 3 | FT% | 24-34 | 70.6% |
| 13 | Robert Cowherd | | 00:26 | 0-0 | 0-0 | 0-0 | 0 | 0 | 0 | 0 | 0 | 0 | 0 | 0 | 0 | 0 | 0 | -1 | Dead | Ball Rebo | unds: 7, |
| Tear | n | | | | • | | 1 | 0 | 1 | | | 0 | | 0 | | | | | | | |
| Tota | ls | | | 20-45 | 6-15 | 24-34 | 7 | 22 | 29 | 23 | 22 | 70 | 11 | 15 | 8 | 5 | 6 | 2 | | | |
| _ | | | | | | | | | | | | | Te | chn | ical | Foul | s::N | ONE | | | |

| UCF - | 68 | | Re | cord: 6- | 3 | | | | | | | | | | | | | | |
|-------|---------------------|---|-------|----------|------|-------|----|----|-----|----|-----|----|----|-----|------|------|------|-----|-------------------|
| | | | | FG | 3P | FT | | | nds | | uls | TP | AS | то | ST | | cks | +/- | S |
| NO. | Name | | Min | M-A | M-A | M-A | OR | DR | TOT | PF | FD | | | | | BS | BA | | 1 st F |
| 5 | Omar Payne | F | 23:48 | 2-2 | 0-0 | 2-4 | 4 | 6 | 10 | 3 | 3 | 6 | 2 | 0 | 0 | 2 | 0 | -5 | 31 |
| 31 | Thierno Sylla | F | 16:09 | 0-5 | 0-3 | 0-1 | 1 | 1 | 2 | 1 | 1 | 0 | 0 | 1 | 0 | 2 | 2 | -4 | F |
| 2 | Shemarri Allen | G | 26:14 | 5-10 | 0-2 | 4-4 | 0 | 3 | 3 | 5 | 4 | 14 | 2 | 1 | 0 | 0 | 0 | -1 | 2 nd F |
| 3 | Darius Johnson | G | 35:41 | 9-16 | 2-5 | 5-8 | 0 | 1 | 1 | 2 | 4 | 25 | 3 | 4 | 5 | 1 | 1 | -1 | 31 |
| 24 | Jaylin Sellers | G | 32:19 | 3-12 | 0-5 | 5-7 | 2 | 2 | 4 | 3 | 6 | 11 | 1 | 3 | 4 | 0 | 1 | -7 | F |
| 11 | Ibrahima Diallo | | 13:09 | 0-2 | 0-0 | 1-2 | 3 | 0 | 3 | 3 | 1 | 1 | 0 | 2 | 1 | 1 | 0 | -1 | GM F |
| 13 | Marchelus Avery | | 28:22 | 2-8 | 2-6 | 2-2 | 3 | 1 | 4 | 3 | 1 | 8 | 0 | 0 | 3 | 0 | 0 | -3 | 31 |
| 22 | Nils Machowski | | 02:59 | 0-0 | 0-0 | 0-0 | 0 | 0 | 0 | 0 | 0 | 0 | 0 | 0 | 0 | 0 | 0 | -1 | F |
| 1 | Antwann Jones | | 15:55 | 0-2 | 0-1 | 3-6 | 2 | 2 | 4 | 1 | 3 | 3 | 3 | 0 | 0 | 0 | 1 | 7 | _ |
| 12 | DeMarr Langford Jr. | | 05:24 | 0-0 | 0-0 | 0-0 | 0 | 1 | 1 | 1 | 0 | 0 | 0 | 2 | 0 | 0 | 0 | 6 | |
| Tear | n | | | | | | 3 | 4 | 7 | | | 0 | | 1 | | | | | |
| Tota | ls | | | 21-57 | 4-22 | 22-34 | 18 | 21 | 39 | 22 | 23 | 68 | 11 | 14 | 13 | 6 | 5 | -2 | |
| | | | | | | | • | | | • | | | Te | chn | ical | Foul | s::N | ONE | |

| | | | | - | | |
|---------------|----|-----|--------|------|---------|-------|
| Points from | OM | UCF | Period | by P | eriod S | corin |
| Turnovers | 15 | 14 | | 1st | 2nd | TOT |
| Paint | 20 | 32 | ОМ | 37 | 33 | 70 |
| Second Chance | 7 | 12 | OW | 3/ | 33 | 70 |
| Fast Breaks | 15 | 15 | UCF | 30 | 38 | 68 |
| Bench | 22 | 12 | UCF | 30 | 38 | 68 |

GAME 10 • vs. CALIFORNIA • DEC. 16



Official Basketball Box Score - Final California at Ole Miss

Game Time: 6:30 PM Game Duration: 1:49 Attendance: 2,279

| Califo | rnia - 78 | | Re | cord: 3- | 7 | | | | | | | | | | | | | | | | | |
|--------|------------------|---|-------|----------|-------|------|----|-----|-----|----|-----|----|----|------|------|-----|-------|-----|----|---------|-----------|-------|
| | | | | FG | 3P | FT | Re | bou | nds | Fo | uls | TD | AS | то. | ОТ | Blo | cks | +/- | | Shootii | ng By Pe | eriod |
| NO. | Name | | Min | M-A | M-A | M-A | OR | DR | TOT | PF | FD | IP | AS | 10 | 51 | BS | BA | +/- | 15 | t FG% | 16-37 | 43. |
| 14 | Grant Newell | F | 26:10 | 6-12 | 1-3 | 0-0 | 2 | 5 | 7 | 1 | 1 | 13 | 0 | 1 | 1 | 0 | 0 | -15 | | 3PT% | 2-11 | 18. |
| 00 | Fardaws Aimaq | С | 33:45 | 5-16 | 0-2 | 1-1 | 5 | 7 | 12 | 1 | 4 | 11 | 1 | 1 | 1 | 0 | 5 | -9 | | FT% | 1-1 | 10 |
| 3 | Keonte Kennedy | G | 34:37 | 3-7 | 2-6 | 3-4 | 2 | 5 | 7 | 4 | 3 | 11 | 6 | 5 | 1 | 0 | 0 | -17 | 21 | d FG% | 14-35 | 40. |
| 15 | Jalen Cone | G | 37:14 | 4-12 | 3-9 | 0-0 | 1 | 2 | 3 | 1 | 1 | 11 | 2 | 0 | 0 | 0 | 0 | -8 | | 3PT% | 8-19 | 42. |
| 20 | Jaylon Tyson | G | 32:12 | 9-17 | 1-5 | 3-3 | 2 | 2 | 4 | 2 | 2 | 22 | 3 | 4 | 0 | 1 | 0 | -5 | | FT% | 7-9 | 77. |
| 32 | Jalen Celestine | | 14:28 | 1-4 | 1-2 | 0-0 | 0 | 0 | 0 | 4 | 0 | 3 | 0 | 0 | 0 | 0 | 1 | -6 | G | M FG% | 30-72 | 41. |
| 13 | Devin Curtis | | 06:15 | 0-0 | 0-0 | 0-0 | 0 | 0 | 0 | 1 | 1 | 0 | 1 | 0 | 0 | 0 | 0 | -1 | | 3PT% | 10-30 | 33. |
| 31 | Gus Larson | | 03:47 | 0-1 | 0-0 | 1-2 | 1 | 1 | 2 | 1 | 1 | 1 | 0 | 0 | 0 | 0 | 0 | 8 | | FT% | 8-10 | 80. |
| 1 | Rodney Brown Jr. | | 11:25 | 2-3 | 2-3 | 0-0 | 0 | 0 | 0 | 1 | 0 | 6 | 2 | 0 | 0 | 0 | 0 | 3 | _ | Dead | Ball Rebo | unds |
| 12 | Jack McCloskey | | 80:00 | 0-0 | 0-0 | 0-0 | 0 | 0 | 0 | 0 | 0 | 0 | 0 | 0 | 0 | 0 | 0 | 0 | | | | |
| Tear | n | | | | | | 3 | 1 | 4 | | | 0 | | 0 | | | | | | | | |
| Tota | ls | | | 30-72 | 10-30 | 8-10 | 16 | 23 | 39 | 16 | 13 | 78 | 15 | 11 | 3 | 1 | 6 | -10 | | | | |
| | | | | | | | | | | | | | T | echn | ical | Fou | ls::N | ONE | | | | |

| Ole N | liss - 88 | | Re | cord: 10 | I-O | | | | | | | | | | | | | | | | |
|-------|-------------------|---|-------|----------|-------|-------|----|-----|-----|----|-----|----|----|------|-------|------|-----|-----|---------------------|-----------|------------|
| | | | | FG | 3P | FT | Re | bou | nds | Fo | uls | Τ. | • | то | | Blo | cks | +/- | Shoot | ng By Pe | riod |
| NO. | Name | | Min | M-A | M-A | M-A | OR | DR | TOT | PF | FD | IP | AS | 10 | 51 | BS | BA | +/- | 1 st FG% | 16-27 | 59.3% |
| 4 | Jaemyn Brakefield | F | 27:34 | 8-11 | 5-7 | 6-7 | 0 | 2 | 2 | 1 | 5 | 27 | 1 | 0 | 3 | 0 | 0 | 15 | 3PT% | 8-12 | 66.7% |
| 3 | Jamarion Sharp | С | 13:32 | 1-3 | 0-0 | 0-0 | 0 | 2 | 2 | 3 | 0 | 2 | 1 | 0 | 0 | 4 | 0 | 2 | FT% | 6-7 | 85.7% |
| 5 | Jaylen Murray | G | 31:29 | 7-14 | 0-1 | 0-0 | 1 | 3 | 4 | 1 | 2 | 14 | 4 | 3 | 1 | 0 | 1 | 11 | 2 nd FG% | 15-32 | 46.9% |
| 7 | Allen Flanigan | G | 32:30 | 4-10 | 0-1 | 4-4 | 2 | 6 | 8 | 2 | 4 | 12 | 6 | 1 | 1 | 0 | 0 | 13 | 3PT% | 4-9 | 44.4% |
| 11 | Matthew Murrell | G | 37:24 | 6-9 | 4-6 | 3-4 | 1 | 6 | 7 | 3 | 2 | 19 | 2 | 1 | 2 | 0 | 0 | 11 | FT% | 8-9 | 88.9% |
| 33 | Moussa Cisse | | 20:28 | 0-2 | 0-0 | 0-0 | 2 | 4 | 6 | 0 | 0 | 0 | 0 | 0 | 1 | 1 | 0 | 8 | GM FG% | 31-59 | 52.5% |
| 0 | Brandon Murray | | 17:04 | 1-2 | 1-1 | 0-0 | 0 | 1 | 1 | 1 | 1 | 3 | 4 | 1 | 0 | 1 | 0 | -7 | 3PT% | 12-21 | 57.1% |
| 2 | TJ Caldwell | | 17:06 | 4-7 | 2-4 | 1-1 | 0 | 0 | 0 | 2 | 2 | 11 | 3 | 2 | 0 | 0 | 0 | -5 | FT% | 14-16 | 87.5% |
| 1 | Austin Nunez | | 02:54 | 0-1 | 0-1 | 0-0 | 0 | 0 | 0 | 0 | 0 | 0 | 0 | 0 | 1 | 0 | 0 | 2 | Dead | Ball Rebo | unds: 1, 0 |
| Tea | m | | | | | | 0 | 2 | 2 | | | 0 | | 0 | | | | | | | |
| Tota | nls | | | 31-59 | 12-21 | 14-16 | 6 | 26 | 32 | 13 | 16 | 88 | 21 | 8 | 9 | 6 | 1 | 10 | | | |
| | | | | | | | | | | | | | Te | chni | cal l | Foul | eNi | ONE | | | |

| | Cal | OMU | | | _ | | | | |
|------------------|-------------------------|----------------------------|---------------|-----|-----|--------|-------|---------|--------|
| Biggest lead | | 04 (000) 40 50) | Points from | Cal | OMU | Period | by Pe | eriod S | coring |
| | | 24 (2 nd 12:56) | Turnovers | 6 | 10 | | 1st | 2nd | TOT |
| Best Scoring Run | 9(2 nd 0:59) | 7(1 st 14:47) | Paint | 36 | 26 | | | | 70 |
| Lead Changes | | 0 | Second Chance | 9 | 6 | Cal | 35 | 43 | 78 |
| Times Tied | | 0 | Fast Breaks | 2 | 13 | оми | 46 | 42 | 88 |
| Time with Lead | 00:00 | 38:52 | Bench | 10 | 14 | OWIO | 40 | 42 | 00 |

GAME 11 • vs. TROY • DEC. 19



Shooting By Period
st FG% 11-27 40.7%
3PT% 5-12 41.7%
FT% 4-7 57.1%
pnd FG% 16-32 50.0%
3PT% 5-12 41.7%
FT% 6-8 75%
3M FG% 27-59 45.8%
3PT% 10-24 41.7%
FT% 10-15 66.7%

| Troy | - 53 | | Re | cord: 5- | 6 | | | | | | | | | | | | | | | | |
|------|------------------|---|-------|----------|------|-------|----|-----|-----|----|-----|-----|----|------|------|-----|-------|-----|---------------------|-----------|-----------|
| | | | | FG | 3P | FT | Re | bou | nds | Fo | uls | тп | AS | то. | СТ | Blo | cks | +/- | Shooti | ng By Pe | eriod |
| NO. | Name | | Min | M-A | M-A | M-A | OR | DR | TOT | PF | FD | 11- | АЗ | 10 | 31 | BS | BA | +/- | 1st FG% | 8-28 | 28.6% |
| 4 | Myles Rigsby | F | 28:09 | 0-7 | 0-3 | 5-6 | 0 | 3 | 3 | 2 | 5 | 5 | 1 | 1 | 0 | 0 | 0 | -14 | 3PT% | 6-12 | 50.0% |
| 15 | Jackson Fields | F | 24:04 | 1-5 | 1-2 | 1-2 | 3 | 1 | 4 | 0 | 1 | 4 | 2 | 4 | 0 | 2 | 3 | -10 | FT% | 0-0 | 0% |
| 33 | Theo Seng | F | 19:10 | 1-1 | 0-0 | 0-0 | 2 | 0 | 2 | 2 | 0 | 2 | 2 | 1 | 1 | 0 | 0 | -14 | 2 nd FG% | 9-19 | 47.4% |
| 5 | Christyon Eugene | G | 26:46 | 3-8 | 3-5 | 0-0 | 1 | 3 | 4 | 3 | 1 | 9 | 1 | 8 | 2 | 0 | 2 | -19 | 3PT% | 2-10 | 20.0% |
| 23 | Aamer Muhammad | G | 28:53 | 3-10 | 1-6 | 4-4 | 0 | 2 | 2 | 1 | 3 | 11 | 2 | 0 | 3 | 0 | 0 | -6 | FT% | 11-14 | 78.6% |
| 1 | Thomas Dowd | | 16:46 | 0-3 | 0-2 | 0-0 | 0 | 2 | 2 | 2 | 0 | 0 | 0 | 3 | 0 | 0 | 1 | -2 | GM FG% | 17-47 | 36.2% |
| 12 | Tayton Conerway | | 21:14 | 5-7 | 3-3 | 0-0 | 0 | 5 | 5 | 1 | 1 | 13 | 1 | 2 | 1 | 2 | 2 | -19 | 3PT% | 8-22 | 36.4% |
| 24 | Randarius Jones | | 14:59 | 2-3 | 0-0 | 1-2 | 0 | 0 | 0 | 3 | 1 | 5 | 0 | 0 | 0 | 0 | 0 | -11 | FT% | 11-14 | 78.6% |
| 11 | Victor Valdes | | 17:35 | 2-3 | 0-1 | 0-0 | 1 | 5 | 6 | 0 | 0 | 4 | 2 | 2 | 1 | 1 | 0 | -11 | Dead | Ball Rebo | ounds: 2, |
| 21 | Braydon Whitaker | | 01:27 | 0-0 | 0-0 | 0-0 | 0 | 1 | 1 | 0 | 0 | 0 | 0 | 0 | 0 | 0 | 0 | 1 | | | |
| 13 | Randi Ovalle | | 00:57 | 0-0 | 0-0 | 0-0 | 0 | 0 | 0 | 0 | 0 | 0 | 0 | 0 | 0 | 0 | 0 | 0 | | | |
| Tear | n | | | | | | 2 | 2 | 4 | | | 0 | | 4 | | | | | | | |
| Tota | ls | | | 17-47 | 8-22 | 11-14 | 9 | 24 | 33 | 14 | 12 | 53 | 11 | 25 | 8 | 5 | 8 | -21 | | | |
| | | | | | | | | | | • | | | T | echn | ical | Fou | ls::N | ONE | | | |

| Die N | liss - 74 | | Re | cord: 11 | 1-0 | | | | | | | | | | | | | |
|-------|-------------------|---|-------|----------|-------|-------|----|-----|-----|----|-----|----|----|----|----|-----|-----|----|
| | | | | FG | 3P | FT | Re | bou | nds | Fo | uls | TD | 40 | то | ст | Blo | cks | + |
| NO. | Name | | Min | M-A | M-A | M-A | OR | DR | тот | PF | FD | IP | AS | 10 | 51 | BS | BA | + |
| 4 | Jaemyn Brakefield | F | 30:18 | 7-11 | 2-4 | 1-2 | 2 | 3 | 5 | 0 | 4 | 17 | 1 | 0 | 2 | 1 | 0 | 1 |
| 3 | Jamarion Sharp | С | 26:47 | 2-2 | 0-0 | 0-0 | 2 | 5 | 7 | 3 | 1 | 4 | 1 | 1 | 1 | 6 | 0 | 2 |
| 5 | Jaylen Murray | G | 32:26 | 6-12 | 4-6 | 0-0 | 0 | 0 | 0 | 0 | 0 | 16 | 1 | 3 | 2 | 1 | 2 | 2 |
| 7 | Allen Flanigan | G | 34:13 | 4-11 | 1-3 | 4-5 | 2 | 5 | 7 | 2 | 3 | 13 | 9 | 4 | 1 | 0 | 0 | 1 |
| 11 | Matthew Murrell | G | 31:29 | 6-15 | 2-8 | 4-6 | 0 | 2 | 2 | 1 | 3 | 18 | 2 | 1 | 10 | 0 | 2 | 2 |
| 0 | Brandon Murray | | 15:34 | 1-4 | 1-3 | 1-2 | 1 | 2 | 3 | 1 | 0 | 4 | 0 | 2 | 0 | 0 | 0 | 1 |
| 33 | Moussa Cisse | | 01:44 | 0-0 | 0-0 | 0-0 | 0 | 0 | 0 | 0 | 2 | 0 | 0 | 0 | 0 | 0 | 0 | ŀ |
| 2 | TJ Caldwell | | 14:54 | 0-3 | 0-0 | 0-0 | 1 | 2 | 3 | 1 | 0 | 0 | 0 | 2 | 0 | 0 | 1 | |
| 1 | Austin Nunez | | 04:33 | 0-0 | 0-0 | 0-0 | 0 | 0 | 0 | 2 | 0 | 0 | 2 | 0 | 0 | 0 | 0 | ١. |
| 25 | Rashaud Marshall | | 04:08 | 1-1 | 0-0 | 0-0 | 0 | 1 | 1 | 1 | 1 | 2 | 0 | 0 | 0 | 0 | 0 | |
| 55 | Cam Brent | | 01:00 | 0-0 | 0-0 | 0-0 | 0 | 0 | 0 | 0 | 0 | 0 | 0 | 0 | 0 | 0 | 0 | ŀ |
| 13 | Robert Cowherd | | 01:27 | 0-0 | 0-0 | 0-0 | 0 | 0 | 0 | 1 | 0 | 0 | 0 | 0 | 0 | 0 | 0 | |
| 30 | Cole McGrath | | 01:27 | 0-0 | 0-0 | 0-0 | 0 | 0 | 0 | 0 | 0 | 0 | 0 | 0 | 0 | 0 | 0 | ١. |
| Tear | n | | | | | | 3 | 1 | 4 | | | 0 | | 1 | | | | |
| Tota | ls | | | 27-59 | 10-24 | 10-15 | 11 | 21 | 32 | 12 | 14 | 74 | 16 | 14 | 16 | 8 | 5 | 2 |

| | | | | | | | 100 | Jiiiica | i i ouis. | |
|------------------|---------------------------|---------------------------|---------------|------|----|--------|-----|---------|-----------|---|
| | Troy | OM | Points from | Trov | OM | | | | | 1 |
| Biggest lead | 1 (1 st 15:05) | 23 (2 nd 0:27) | Turnovers | iioy | - | Period | | | | 1 |
| | | | Turnovers | 9 | 32 | | 1st | 2nd | TOT | l |
| Best Scoring Run | 6(2110 19:25) | 8(1 st 5:34) | Paint | 16 | 32 | Trov | 22 | 31 | 53 | |
| Lead Changes | | 2 | Second Chance | 11 | 9 | iioy | | 31 | 35 | |
| Times Tied | | 1 | Fast Breaks | 2 | 18 | ОМ | 31 | 43 | 74 | Ī |
| Time with Lead | 00:26 | 38:05 | Bench | 22 | 6 | OM | 31 | 43 | /4 | |

GAME 12 • vs. SOUTHERN MISS • DEC. 23



Game Time: 1:01 PM Game Duration: 2:02

| | | | | | | | | | | | | | | | 0 | fficial | s: Joe L | indsay, K.I | B. Bur | dett, Jr., L | ucas Santo |
|----------------------|---|-------|----------|------|-------|----|-----|------|----|-----|----|----|------|------|------|---------|----------|--------------------|--------|--------------|------------|
| Southern Miss - 72 | | Re | cord: 6- | 6 | | | | | | | | | | | | | | | | | |
| | | | FG | 3P | FT | Re | bou | ınds | Fo | uls | TD | • | то | от. | Blo | cks | . , | Sh | ootii | ng By Pe | riod |
| NO. Name | | Min | M-A | M-A | M-A | OR | DR | TOT | PF | FD | IP | AS | 10 | 51 | BS | ВА | +/- | 1 st FG | 1% | 8-19 | 42.1% |
| Victor Iwuakor | F | 27:00 | 3-6 | 1-2 | 6-6 | 0 | 4 | 4 | 4 | 3 | 13 | 2 | 1 | 1 | 0 | 0 | -23 | 3P | T% | 4-9 | 44.4% |
| 2 Victor Hart | F | 31:52 | 5-8 | 0-1 | 3-5 | 2 | 9 | 11 | 3 | 4 | 13 | 0 | 4 | 2 | 0 | 0 | -17 | FT | % | 10-12 | 83.3% |
| 22 Tegra Izay | С | 13:04 | 0-4 | 0-0 | 0-0 | 0 | 0 | 0 | 0 | 0 | 0 | 0 | 0 | 0 | 0 | 1 | -12 | 2 nd FG | 1% | 13-25 | 52.0% |
| 1 Austin Crowley | G | 14:10 | 0-2 | 0-2 | 0-0 | 0 | 1 | 1 | 2 | 0 | 0 | 1 | 3 | 1 | 1 | 0 | -7 | 3P | T% | 3-6 | 50.0% |
| 3 Mo Arnold | G | 29:35 | 2-5 | 0-0 | 2-2 | 0 | 2 | 2 | 2 | 1 | 6 | 2 | 1 | 0 | 0 | 1 | -16 | FT | % | 13-15 | 86.7% |
| 11 Andre Curbelo | | 24:32 | 4-4 | 1-1 | 4-6 | 1 | 2 | 3 | 5 | 4 | 13 | 1 | 3 | 0 | 0 | 0 | -10 | GM FG | 96 | 21-44 | 47.7% |
| 24 Bryson Hall | | 12:14 | 0-1 | 0-0 | 4-4 | 1 | 2 | 3 | 2 | 4 | 4 | 0 | 0 | 1 | 0 | 0 | 7 | 3P | T% | 7-15 | 46.7% |
| 15 Donovan Ivory | | 19:40 | 2-5 | 2-4 | 0-0 | 0 | 1 | 1 | 0 | 0 | 6 | 1 | 2 | 0 | 0 | 0 | -1 | FT | % | 23-27 | 85.2% |
| 10 Cobie Montgomery | | 21:55 | 5-9 | 3-5 | 2-2 | 1 | 1 | 2 | 2 | 2 | 15 | 0 | 1 | 0 | 0 | 0 | -15 | D | ead | Ball Rebo | unds: 1, 0 |
| 20 Jeffery Armstrong | | 02:02 | 0-0 | 0-0 | 0-0 | 0 | 0 | 0 | 0 | 0 | 0 | 0 | 1 | 0 | 0 | 0 | 2 | | | | |
| 4 Luke Ladner | | 01:08 | 0-0 | 0-0 | 0-0 | 0 | 0 | 0 | 0 | 0 | 0 | 0 | 0 | 0 | 0 | 0 | 2 | | | | |
| 14 Trey Alfonso | | 01:08 | 0-0 | 0-0 | 2-2 | 0 | 0 | 0 | 0 | 1 | 2 | 0 | 0 | 0 | 0 | 0 | 2 | | | | |
| 55 Tate Ryder | | 01:08 | 0-0 | 0-0 | 0-0 | 0 | 0 | 0 | 0 | 0 | 0 | 0 | 0 | 0 | 0 | 0 | 2 | | | | |
| 23 Jose Benitez | | 00:32 | 0-0 | 0-0 | 0-0 | 0 | 0 | 0 | 0 | 0 | 0 | 0 | 0 | 0 | 0 | 0 | 1 | | | | |
| Team | | | | | | 1 | 1 | 2 | | | 0 | | 0 | | | | | | | | |
| Totals | | | 21-44 | 7-15 | 23-27 | 6 | 23 | 29 | 20 | 19 | 72 | 7 | 16 | 5 | 1 | 2 | -17 | | | | |
| | | | | • | | | | | | | | T | echn | ical | Foul | s::N | ONE | | | | |

| | | | | | | | | | | | | | Te | chni | cal | Foul | s::N | DNE | | | | |
|-------|-------------------|---|-------|----------|-------|-------|----|-----|-----|----|-----|----|----|------|-----|------|------|-----|---------------------------------|-------|----------|-------------|
| Ole N | liss - 89 | | Re | cord: 12 | 2-0 | | | | | | | | | | | | | | | | | |
| | | | | FG | 3P | FT | Re | bou | nds | Fo | uls | TD | AS | τ0 | ОТ | Blo | cks | +/- | Sho | oting | g By Pe | riod |
| NO. | Name | | Min | M-A | M-A | M-A | OR | DR | TOT | PF | FD | IP | AS | 10 | 51 | BS | BA | +/- | 1st FG9 | 6 | 17-31 | 54.8% |
| 4 | Jaemyn Brakefield | T | 30:12 | 5-9 | 1-3 | 4-4 | 2 | 5 | 7 | 0 | 3 | 15 | 3 | 0 | 1 | 0 | 0 | 17 | 3PT | % | 8-13 | 61.5% |
| 3 | Jamarion Sharp | С | 21:55 | 0-1 | 0-0 | 1-2 | 2 | 0 | 2 | 2 | 1 | 1 | 0 | 0 | 1 | 2 | 0 | 6 | FT% | 6 | 5-7 | 71.4% |
| 5 | Jaylen Murray | G | 23:39 | 7-12 | 5-6 | 2-2 | 0 | 0 | 0 | 4 | 2 | 21 | 1 | 1 | 3 | 0 | 0 | 16 | 2 nd FG ⁹ | 6 | 12-28 | 42.9% |
| 7 | Allen Flanigan | G | 33:59 | 3-11 | 0-0 | 4-8 | 3 | 8 | 11 | 2 | 7 | 10 | 4 | 1 | 3 | 0 | 0 | 21 | 3РТ | % | 3-6 | 50.0% |
| 11 | Matthew Murrell | G | 34:37 | 9-15 | 4-8 | 4-4 | 0 | 3 | 3 | 2 | 3 | 26 | 5 | 3 | 1 | 0 | 0 | 21 | FT% | | 15-21 | 71.4% |
| 2 | TJ Caldwell | | 08:26 | 0-2 | 0-1 | 0-0 | 0 | 0 | 0 | 2 | 0 | 0 | 1 | 0 | 0 | 0 | 0 | 0 | GM FG9 | 6 | 29-59 | 49.2% |
| 0 | Brandon Murray | | 17:28 | 2-2 | 0-0 | 4-4 | 1 | 1 | 2 | 3 | 2 | 8 | 1 | 1 | 2 | 0 | 0 | 1 | 3PT | % | 11-19 | 57.9% |
| 33 | Moussa Cisse | | 13:46 | 2-4 | 0-0 | 0-2 | 3 | 1 | 4 | 1 | 1 | 4 | 1 | 1 | 0 | 0 | 1 | 9 | FT% | | 20-28 | 71.4% |
| 1 | Austin Nunez | | 12:34 | 1-3 | 1-1 | 1-2 | 0 | 0 | 0 | 2 | 1 | 4 | 1 | 0 | 0 | 0 | 0 | 0 | De | ad B | all Rebo | ounds: 4, 0 |
| 25 | Rashaud Marshall | | 01:08 | 0-0 | 0-0 | 0-0 | 0 | 0 | 0 | 0 | 0 | 0 | 0 | 0 | 0 | 0 | 0 | -2 | | | | |
| 30 | Cole McGrath | | 01:08 | 0-0 | 0-0 | 0-0 | 0 | 0 | 0 | 0 | 0 | 0 | 0 | 0 | 0 | 0 | 0 | -2 | | | | |
| 55 | Cam Brent | | 01:08 | 0-0 | 0-0 | 0-0 | 0 | 0 | 0 | 1 | 0 | 0 | 0 | 0 | 0 | 0 | 0 | -2 | | | | |
| Tea | n | | | | | | 0 | 2 | 2 | | | 0 | | 0 | | | | | | | | |
| Tota | ıls | | | 29-59 | 11-19 | 20-28 | 11 | 20 | 31 | 19 | 20 | 89 | 17 | 7 | 11 | 2 | 1 | 17 | | | | |

| | | | | | | | le | cnnica | Fouls: |
|------------------|--------------------------|---------------------------|---------------|-----|----|--------|-----|--------|--------|
| | USM | OM | Points from | USM | ОМ | | | | |
| Biggest lead | 0 (1st 20:00) | 21 (2 nd 1:45) | Turnovers | 9 | 26 | Period | 1st | 2nd | TOT |
| Best Scoring Run | 8(1 st 10:02) | 10(1 st 2:45) | Paint | 26 | 24 | | | | |
| Lead Changes | | 0 | Second Chance | 5 | 10 | USM | 30 | 42 | 72 |
| Times Tied | | 0 | Fast Breaks | 11 | 18 | OM | 47 | 42 | 89 |
| Time with Lead | 00:00 | 39:49 | Bench | 40 | 16 | OW | 4/ | 42 | 09 |
| | | | | | | | | | |



GAME 13 • vs. BRYANT • DEC. 31

NC44

Official Basketball Box Score - Final Bryant at Ole Miss

30.6% 35.3% 33.3% 54.5% 46.2% 54.5% 42.0% 40.0% 47.1%

Shooting By Peri st FG% 11-36 3PT% 6-17 FT% 2-6 nd FG% 18-33 3PT% 6-13 FT% 6-11 MM FG% 29-69 3PT% 12-30 FT% 8-17

Shooting By Period

st FG% 14-28 50.0

3PT% 4-9 44.0

FT% 9-14 64.3

3PT% 2-8 25.1

3PT% 2-8 25.1

3PT% 35-65 61.7

3ST% 6-17 35.5

FF% 19-28 67.1 50.0% 44.4% 64.3% 56.8% 25.0% 71.4% 53.8% 67.9%

| , yui | it - 78 | | 110 | FG | 3P | ЕТ | п. | h | ınds | Fo | | | | | | Blo | -1 | |
|-------|----------------------|---|-------|-------|-------|------|----|----|------|----|----|----|----|----|----|-----|----|----|
| | | | | | | FT | | | | - | - | TP | AS | то | ST | | | +/ |
| NO. | Name | | Min | M-A | M-A | M-A | OR | DR | TOT | PF | FD | | | | | BS | BA | |
| 5 | Daniel Rivera | F | 10:35 | 1-2 | 0-0 | 1-5 | 0 | 2 | 2 | 5 | 4 | 3 | 1 | 0 | 1 | 0 | 0 | -3 |
| 7 | Connor Withers | F | 35:29 | 1-6 | 1-3 | 0-0 | 0 | 6 | 6 | 2 | 0 | 3 | 3 | 1 | 1 | 0 | 1 | -1 |
| 0 | Earl Timberlake | G | 32:22 | 8-10 | 0-0 | 3-7 | 5 | 7 | 12 | 4 | 5 | 19 | 4 | 3 | 2 | 0 | 0 | -1 |
| 2 | Tyler Brelsford | G | 28:13 | 1-4 | 1-3 | 0-0 | 0 | 4 | 4 | 2 | 1 | 3 | 3 | 0 | 1 | 0 | 0 | -6 |
| 3 | Sherif Gross-Bullock | G | 34:58 | 9-20 | 4-9 | 2-3 | 1 | 1 | 2 | 5 | 2 | 24 | 5 | 5 | 1 | 0 | 3 | -1 |
| 24 | Rafael Pinzon | | 35:12 | 7-22 | 5-12 | 2-2 | 1 | 2 | 3 | 1 | 0 | 21 | 0 | 2 | 0 | 0 | 1 | -2 |
| 25 | Doug Edert | | 17:35 | 1-3 | 1-2 | 0-0 | 0 | 2 | 2 | 0 | 0 | 3 | 0 | 0 | 0 | 0 | 0 | - |
| 10 | Todd Rochelle | | 02:04 | 0-1 | 0-1 | 0-0 | 0 | 0 | 0 | 0 | 0 | 0 | 0 | 0 | 0 | 0 | 0 | -3 |
| 15 | John Shannon | | 01:24 | 1-1 | 0-0 | 0-0 | 1 | 0 | 1 | 0 | 0 | 2 | 0 | 0 | 0 | 0 | 0 | - |
| 22 | Keyshawn Mitchell | | 01:24 | 0-0 | 0-0 | 0-0 | 0 | 0 | 0 | 0 | 0 | 0 | 0 | 0 | 0 | 0 | 0 | - |
| 12 | Timmy Kiggins | | 00:45 | 0-0 | 0-0 | 0-0 | 0 | 0 | 0 | 0 | 0 | 0 | 0 | 0 | 0 | 0 | 0 | 2 |
| Tear | n | | | | | | 1 | 1 | 2 | | | 0 | | 0 | | | | |
| Tota | ls | | | 29-69 | 12-30 | 8-17 | 9 | 25 | 34 | 19 | 12 | 78 | 16 | 11 | 6 | 0 | 5 | -1 |

| 12 | 78 | 16 | 11 | 6 | 0 | 5 | -17 | |
|-----|------|------|-------|-----|------|------|-------|--|
| ahn | امما | Eaul | lo.Ti | mho | doka | and- | 16:00 | |

| | liss - 95 | | - 110 | cord: 13 | _ | | | _ | _ | _ | _ | _ | | _ | | _ | | |
|-----|-------------------|---|-------|----------|------|-------|----|-----|-----|----|-----|----|----|----|----|-----|-----|----|
| | | | | FG | 3P | FT | Re | bou | nds | Fo | uls | тп | AS | то | от | Blo | cks | + |
| NO. | Name | | Min | M-A | M-A | M-A | OR | DR | TOT | PF | FD | 11 | AS | 10 | 31 | BS | BA | 1 |
| 4 | Jaemyn Brakefield | F | 26:36 | 7-12 | 1-3 | 1-1 | 1 | 6 | 7 | 2 | 1 | 16 | 4 | 1 | 1 | 0 | 0 | 2 |
| 3 | Jamarion Sharp | С | 18:19 | 2-3 | 0-0 | 4-4 | 2 | 8 | 10 | 1 | 2 | 8 | 0 | 0 | 0 | 0 | 0 | 1 |
| 5 | Jaylen Murray | G | 29:15 | 2-6 | 2-3 | 2-4 | 0 | 0 | 0 | 3 | 2 | 8 | 3 | 2 | 1 | 0 | 0 | 1 |
| 7 | Allen Flanigan | G | 26:49 | 7-13 | 1-2 | 5-6 | 1 | 8 | 9 | 0 | 4 | 20 | 4 | 1 | 1 | 0 | 0 | 1 |
| 11 | Matthew Murrell | G | 36:38 | 7-15 | 2-7 | 2-3 | 1 | 1 | 2 | 1 | 3 | 18 | 0 | 1 | 2 | 1 | 0 | ŀ |
| 33 | Moussa Cisse | | 16:48 | 5-7 | 0-0 | 0-2 | 2 | 4 | 6 | 3 | 2 | 10 | 0 | 2 | 1 | 4 | 0 | - |
| 0 | Brandon Murray | | 24:36 | 4-6 | 0-1 | 1-1 | 0 | 4 | 4 | 2 | 1 | 9 | 1 | 1 | 1 | 0 | 0 | 1: |
| 2 | TJ Caldwell | | 17:37 | 1-3 | 0-1 | 4-7 | 1 | 3 | 4 | 1 | 3 | 6 | 4 | 1 | 0 | 0 | 0 | |
| 1 | Austin Nunez | | 01:11 | 0-0 | 0-0 | 0-0 | 0 | 0 | 0 | 0 | 0 | 0 | 0 | 0 | 0 | 0 | 0 | ١. |
| 25 | Rashaud Marshall | | 00:45 | 0-0 | 0-0 | 0-0 | 0 | 0 | 0 | 0 | 0 | 0 | 0 | 0 | 0 | 0 | 0 | - |
| 30 | Cole McGrath | | 00:45 | 0-0 | 0-0 | 0-0 | 0 | 0 | 0 | 0 | 0 | 0 | 0 | 0 | 0 | 0 | 0 | ١. |
| 55 | Cam Brent | | 00:45 | 0-0 | 0-0 | 0-0 | 0 | 0 | 0 | 0 | 0 | 0 | 0 | 0 | 0 | 0 | 0 | |
| ear | n | | | | | | 0 | 2 | 2 | | | 0 | | 0 | | | | _ |
| ota | ls | | | 35-65 | 6-17 | 19-28 | 8 | 36 | 44 | 13 | 18 | 95 | 16 | 9 | 7 | 5 | 0 | 1 |

| Technical Fouls: Murray 2nd 4 | |
|-------------------------------|-----|
| | :Of |

| | Bryant | OM | l۲ |
|------------------|-------------------------|---------------------------|----|
| Biggest lead | 1 (1st 15:26) | 19 (2 nd 0:44) | ŀ |
| Best Scoring Run | 6(2 nd 7:38) | 13(1st 12:29) | ŀ |
| Lead Changes | | 2 | П |
| Times Tied | | 0 | lſ |
| Time with Lead | 00:22 | 39:20 | lſ |

| Points from | Bryant | OM | Period by | y Per | iod S | coring |
|---------------|--------|----|-----------|-------|-------|--------|
| Turnovers | 10 | 13 | | 1st | 2nd | TOT |
| Paint | 26 | 46 | | | | 70 |
| Second Chance | 8 | 13 | Bryant | 30 | 48 | 78 |
| Fast Breaks | 3 | 13 | ОМ | 41 | 54 | 95 |
| Bench | 26 | 25 | OW | 41 | 34 | 90 |

GAME 14 • at TENNESSEE • JAN. 6



Ole Miss at Tennessee

| Ole N | liss - 64 | | Re | cord: 13 | 3-1 (0-1 |) | | | | | | | | | | | | | | | |
|-------|-------------------|---|-------|----------|----------|-------|----|-----|-----|----|-----|----|----|----|-----|-----|-----|-----|---------------------|-----------|----------|
| | | | | FG | 3P | FT | Re | bou | nds | Fo | uls | TD | | то | ОТ. | Blo | cks | | Shootii | ng By Pe | riod |
| NO. | Name | | Min | M-A | M-A | M-A | OR | DR | тот | PF | FD | IP | AS | 10 | SI | BS | BA | +/- | 1 st FG% | 12-29 | 41.4% |
| 4 | Jaemyn Brakefield | F | 26:55 | 7-8 | 2-2 | 6-7 | 0 | 2 | 2 | 2 | 5 | 22 | 0 | 1 | 2 | 0 | 0 | -5 | 3PT% | 3-10 | 30.0% |
| 3 | Jamarion Sharp | С | 18:48 | 1-1 | 0-0 | 0-0 | 0 | 2 | 2 | 2 | 0 | 2 | 1 | 1 | 2 | 3 | 0 | -17 | FT% | 4-6 | 66.7% |
| 5 | Jaylen Murray | G | 31:30 | 3-10 | 2-5 | 3-5 | 0 | 8 | 8 | 2 | 4 | 11 | 3 | 1 | 1 | 0 | 2 | -11 | 2 nd FG% | 11-25 | 44.0% |
| 7 | Allen Flanigan | G | 31:38 | 4-12 | 1-3 | 1-1 | 0 | 5 | 5 | 2 | 2 | 10 | 4 | 3 | 1 | 0 | 1 | -28 | 3PT% | 3-6 | 50.0% |
| 11 | Matthew Murrell | G | 33:30 | 4-12 | 1-5 | 0-0 | 0 | 0 | 0 | 1 | 0 | 9 | 1 | 1 | 0 | 0 | 0 | -20 | FT% | 8-11 | 72.7% |
| 0 | Brandon Murray | | 14:24 | 2-5 | 0-0 | 2-2 | 0 | 0 | 0 | 1 | 1 | 6 | 0 | 1 | 1 | 0 | 0 | -25 | GM FG% | 23-54 | 42.6% |
| 33 | Moussa Cisse | | 22:52 | 1-1 | 0-0 | 0-2 | 3 | 2 | 5 | 2 | 4 | 2 | 2 | 2 | 1 | 1 | 0 | -9 | 3PT% | 6-16 | 37.5% |
| 2 | TJ Caldwell | | 14:30 | 1-5 | 0-1 | 0-0 | 1 | 1 | 2 | 1 | 0 | 2 | 0 | 0 | 0 | 0 | 0 | -10 | FT% | 12-17 | 70.6% |
| 1 | Austin Nunez | | 03:43 | 0-0 | 0-0 | 0-0 | 0 | 0 | 0 | 1 | 0 | 0 | 0 | 1 | 0 | 0 | 0 | -4 | Dead | Ball Rebo | unds: 4. |
| 25 | Rashaud Marshall | | 02:10 | 0-0 | 0-0 | 0-0 | 0 | 0 | 0 | 0 | 0 | 0 | 0 | 0 | 0 | 0 | 0 | -1 | | | |
| Tea | n | | | | | | 0 | 0 | 0 | | | 0 | | 0 | | | | | | | |
| Tota | ıls | | | 23-54 | 6-16 | 12-17 | 4 | 20 | 24 | 14 | 16 | 64 | 11 | 11 | 8 | 4 | 3 | -26 | | | |

| Tenn | essee - 90 | | Re | cord: 11 | 1-3 (1-0) | | | | | | | | | | | | | | | | |
|------|---------------------|---|-------|----------|-----------|-------|----|-----|-----|----|-----|----|----|----|----|-----|-----|-----|----------------|-----------------|----|
| | | | | FG | 3P | FT | Re | bou | nds | Fo | uls | TP | AS | то | ст | Blo | cks | +/- | Г | Sho | 00 |
| NO. | Name | | Min | M-A | M-A | M-A | OR | DR | тот | PF | FD | IP | AS | 10 | 51 | BS | BA | +/- | 15 | t FG | % |
| 0 | Jonas Aidoo | F | 31:42 | 10-19 | 0-0 | 4-5 | 5 | 5 | 10 | 3 | 4 | 24 | 2 | 0 | 0 | 0 | 3 | 18 | | 3P1 | r9 |
| 3 | Dalton Knecht | G | 19:05 | 3-6 | 1-3 | 1-2 | 0 | 2 | 2 | 3 | 3 | 8 | 1 | 2 | 1 | 0 | 0 | 1 | | FT ^s | % |
| 5 | Zakai Zeigler | G | 36:42 | 6-13 | 4-11 | 1-1 | 2 | 3 | 5 | 1 | 1 | 17 | 10 | 2 | 1 | 1 | 0 | 21 | 2 ⁿ | d FG | % |
| 25 | Santiago Vescovi | G | 34:53 | 4-9 | 3-8 | 0-0 | 1 | 3 | 4 | 3 | 0 | 11 | 4 | 1 | 0 | 0 | 0 | 28 | | 3P1 | 19 |
| 30 | Josiah-Jordan James | G | 30:53 | 4-10 | 0-3 | 0-0 | 4 | 4 | 8 | 3 | 0 | 8 | 4 | 0 | 2 | 0 | 1 | 28 | | FT9 | % |
| 2 | Jordan Gainey | | 12:12 | 1-3 | 1-2 | 0-0 | 0 | 2 | 2 | 0 | 0 | 3 | 0 | 2 | 0 | 1 | 0 | 4 | GI | M FG | % |
| 11 | Tobe Awaka | | 11:21 | 2-4 | 0-0 | 5-5 | 1 | 2 | 3 | 3 | 4 | 9 | 0 | 1 | 1 | 0 | 0 | 3 | | 3P1 | r9 |
| 15 | Jahmai Mashack | | 23:12 | 4-8 | 2-3 | 0-0 | 3 | 1 | 4 | 0 | 2 | 10 | 4 | 2 | 2 | 1 | 0 | 27 | | FT9 | % |
| Tea | m | | | | | | 3 | 6 | 9 | | | 0 | | 0 | | | | | _ | D | ea |
| Tota | als | | | 34-72 | 11-30 | 11-13 | 19 | 28 | 47 | 16 | 14 | 90 | 25 | 10 | 7 | 3 | 4 | 26 | | | |
| | | | | | | | _ | | | _ | | | τ. | -1 | | | N I | ONE | | | |

hooting By Period

19% 16-35 45.7%

5-16 31.3%

17% 3-3 100%

18-37 48.5%

19% 6-14 42.9%

19% 8-10 80%

19% 34-72 47.2%

11-30 36.7%

11-30 84.6%

| | | | | | | | recn | nicai | -ouis:: | NO |
|------------------|---------------------------|---------------------------|---------------|------|------|----------|------|-------|---------|----|
| | MISS | TENN | Points from | MICC | TENN | | | | | |
| Biggest lead | 1 (1 st 18:45) | 29 (2 nd 0:38) | Turnovers | 16 | 16 | Period b | y Pe | _ | TOT | r |
| Best Scoring Run | 9(1 st 7:44) | 12(1 st 10:41) | | 30 | 42 | | | | | ſ |
| Lead Changes | | 2 | Second Chance | 5 | 22 | MISS | 31 | 33 | 64 | ı |
| Times Tied | | 2 | Fast Breaks | 20 | 12 | TENN | 40 | 50 | 90 | Ĺ |
| Time with Lead | 00:49 | 37:35 | Bench | 10 | 22 | IENN | 40 | 30 | 8 | ı |

GAME 15 • vs. FLORIDA • JAN. 10



Official Basketball Box Score - Final Florida at Ole Miss

| | | _ | | | | | | | | | | | | | | 01111 | . O. | oux dolles, 10 | ou riuaun, t | AREI DOISE |
|--------|----------------------|-------|----------|----------|-------|----|-----|------|----|-----|-----|----|----|----|-----|-------|------|---------------------|--------------|------------|
| Floric | la - 85 | Re | cord: 10 | 0-5 (0-2 |) | | | | | | | | | | | | | | | |
| | | | FG | 3P | FT | Re | bou | ınds | Fo | uls | тп | AS | то | от | Blo | cks | +/- | Shooti | ng By Pe | riod |
| NO. | Name | Min | M-A | M-A | M-A | OR | DR | TOT | PF | FD | 115 | AS | 10 | 31 | BS | BA | +/- | 1st FG% | 14-31 | 45.2% |
| 4 | Tyrese Samuel F | 23:29 | 4-5 | 0-0 | 3-5 | 0 | 2 | 2 | 4 | 3 | 11 | 3 | 5 | 2 | 0 | 1 | -13 | 3PT% | 3-11 | 27.3% |
| 3 | Micah Handlogten C | 21:38 | 3-6 | 0-0 | 0-0 | 6 | 2 | 8 | 3 | 0 | 6 | 3 | 0 | 0 | 1 | 1 | 1 | FT% | 9-13 | 69.2% |
| 0 | Zyon Pullin G | 34:32 | 6-16 | 0-1 | 6-6 | 1 | 0 | 1 | 3 | 3 | 18 | 4 | 1 | 1 | 0 | 4 | -17 | 2 nd FG% | 17-44 | 38.6% |
| 1 | Walter Clayton Jr. G | 36:04 | 9-21 | 3-8 | 2-3 | 1 | 4 | 5 | 2 | 3 | 23 | 1 | 2 | 0 | 0 | 3 | -17 | 3PT% | 2-6 | 33.3% |
| 5 | Will Richard G | 28:57 | 2-4 | 1-2 | 0-0 | 1 | 3 | 4 | 1 | 0 | 5 | 2 | 1 | 0 | 0 | 1 | -11 | FT% | 9-13 | 69.2% |
| 21 | Alex Condon | 25:27 | 4-10 | 0-0 | 3-6 | 10 | 5 | 15 | 1 | 8 | 11 | 1 | 2 | 0 | 0 | 3 | -9 | GM FG% | 31-75 | 41.3% |
| 2 | Riley Kugel | 03:34 | 0-3 | 0-2 | 0-0 | 0 | 0 | 0 | 0 | 0 | 0 | 0 | 0 | 0 | 0 | 1 | -5 | 3PT% | 5-17 | 29.4% |
| 11 | Denzel Aberdeen | 12:13 | 2-7 | 1-3 | 2-2 | 1 | 0 | 1 | 1 | 2 | 7 | 1 | 0 | 0 | 0 | 1 | -3 | FT% | 18-26 | 69.2% |
| 10 | Thomas Haugh | 14:06 | 1-3 | 0-1 | 2-4 | 3 | 1 | 4 | 2 | 2 | 4 | 0 | 1 | 1 | 1 | 1 | -16 | Dead | Ball Rebo | unds: 2, 1 |
| Tear | n | | | | | 3 | 1 | 4 | | | 0 | | 1 | | | | | | | |
| Tota | ls | | 31-75 | 5-17 | 18-26 | 26 | 18 | 44 | 18 | 21 | 85 | 15 | 13 | 4 | 2 | 16 | -18 | | | |
| | | | • | | | | | | | | | | | | | | _ | | | |

| Tech | nnica | ıl Fo | uls: | Beno | h 2 ⁿ | ¹ 3:13 | |
|------|-------|-------|------|------|------------------|-------------------|--|

| Shooting By Period |
| 18:38 | 47.4% |
| 39T% | 411 | 36.4% |
| FT% | 4-5 | 80% |
| M FG% | 21:28 | 75.0% |
| 39T% | 4-9 | 44.4% |
| FT% | 13:15 | 86.7% |
| M FG% | 39:66 | 59:1% |
| 39T% | 8:20 | 40.0% |
| FT% | 17:20 | 85.0% |

| ne m | iss - 103 | | ne | cord: 14 | _ | | _ | | - | - | _ | _ | _ | _ | _ | | | _ |
|------|-------------------|---|-------|----------|------|-------|----|-----|-----|----|-----|-----|----|----|----|-----|-----|----|
| | | | | FG | 3P | FT | Re | bou | nds | Fo | uls | TP | AS | то | ST | Blo | cks | +/ |
| NO. | Name | | Min | M-A | M-A | M-A | OR | DR | TOT | PF | FD | | | | ٠. | BS | BA | |
| 4 | Jaemyn Brakefield | F | 35:46 | 11-16 | 2-4 | 4-4 | 3 | 2 | 5 | 2 | 4 | 28 | 3 | 1 | 2 | 0 | 1 | 1 |
| 33 | Moussa Cisse | C | 12:00 | 3-3 | 0-0 | 0-0 | 3 | 3 | 6 | 5 | 1 | 6 | 0 | 1 | 1 | 0 | 0 | 9 |
| 5 | Jaylen Murray | G | 33:52 | 4-11 | 2-7 | 2-2 | 1 | 3 | 4 | 2 | 1 | 12 | 8 | 1 | 1 | 1 | 0 | 2 |
| 7 | Allen Flanigan | G | 34:34 | 6-11 | 0-1 | 5-6 | 0 | 4 | 4 | 4 | 3 | 17 | 2 | 1 | 1 | 3 | 0 | 1 |
| 11 | Matthew Murrell | G | 31:53 | 8-12 | 3-6 | 4-4 | 0 | 3 | 3 | 2 | 3 | 23 | 4 | 3 | 3 | 1 | 0 | 1 |
| 0 | Brandon Murray | | 22:54 | 4-5 | 1-1 | 0-0 | 0 | 1 | 1 | 3 | 1 | 9 | 0 | 0 | 0 | 2 | 0 | 1 |
| 3 | Jamarion Sharp | | 17:25 | 3-4 | 0-0 | 2-4 | 0 | 2 | 2 | 3 | 3 | 8 | 0 | 1 | 1 | 9 | 0 | 6 |
| 2 | TJ Caldwell | | 07:11 | 0-3 | 0-1 | 0-0 | 1 | 2 | 3 | 0 | 1 | 0 | 0 | 0 | 0 | 0 | 0 | 1 |
| 25 | Rashaud Marshall | | 02:30 | 0-1 | 0-0 | 0-0 | 1 | 0 | 1 | 0 | 0 | 0 | 0 | 0 | 0 | 0 | 1 | 1 |
| 1 | Austin Nunez | | 00:40 | 0-0 | 0-0 | 0-0 | 0 | 0 | 0 | 0 | 0 | 0 | 0 | 0 | 0 | 0 | 0 | - |
| 30 | Cole McGrath | | 00:40 | 0-0 | 0-0 | 0-0 | 0 | 0 | 0 | 0 | 0 | 0 | 0 | 0 | 0 | 0 | 0 | - |
| 55 | Cam Brent | | 00:40 | 0-0 | 0-0 | 0-0 | 0 | 0 | 0 | 0 | 0 | 0 | 0 | 0 | 0 | 0 | 0 | -3 |
| Гear | n | | | | | | 1 | 4 | 5 | | | 0 | | 0 | | | | Τ |
| Γota | ls | | | 39-66 | 8-20 | 17-20 | 10 | 24 | 34 | 21 | 17 | 103 | 17 | 8 | 9 | 16 | 2 | 1 |

| | | | | | | | 16 | CHILICA | i rouis. |
|------------------|--------------|---------------------------|---------------|-----|----|-------|--------|---------|----------|
| | FLA | OM | Points from | FLA | OM | | | | |
| Biggest lead | E (48 42:20) | 23 (2 nd 2:22) | | _ | _ | Perio | d by P | eriod S | Scoring |
| 33 | - () | - \ | Turnovers | 8 | 24 | | 1st | 2nd | TOT |
| Best Scoring Run | 7(1st 13:38) | 9(1 st 8:55) | Paint | 42 | 42 | | | | |
| Lead Changes | | 7 | Second Chance | 20 | 10 | FLA | 40 | 45 | 85 |
| Times Tied | | 4 | Fast Breaks | 5 | 21 | ОМ | 44 | 59 | 103 |
| Time with Lead | 06:53 | 30:13 | Bench | 22 | 17 | OM | -14 | 59 | 103 |

GAME 16 • vs. VANDERBILT • JAN. 13



Vanderbilt - 56 | Record: 511 (0-3) | FI | Rebounds | Fouls | TP | AS | TO | ST | Blocks | FI | Rebounds | Fouls | TP | AS | TO | ST | Blocks | FI | Rebounds | FI | NO. Name

2 Ven-Allen Lubin

13 Mailk Presley

4 JaQualon "JO" Roberts

0 Tyrin Lawrence

5 Ezra Manjon

23 Jason Rivera-Torres

12 Evan Taylor

21 Tasos Kamateros

10 Jordan Williams

Toarm Shooting By Pe

1st FG% 13-29
3PT% 3-10
FT% 3-5
2nd FG% 7-24
3PT% 1-8
FT% 9-15
GM FG% 20-53
3PT% 4-18
FT% 12-20
Dead Bull Rebr 44.8% 30.0% 60% 29.2% 12.5% 60% 37.7% 22.2% 60.0%

| Ole N | liss - 69 | | Re | cord: 15 | 5-1 (2-1) | | | | | | | | | | | | | | | | |
|-------|-------------------|---|-------|----------|-----------|-------|----|-----|------|----|-----|-----|----|----|----|-----|-----|-----|---------------------|-------------|-------------|
| | | | | FG | 3P | FT | Re | bou | ınds | Fo | uls | тп | AS | то | от | Blo | cks | +/- | Shoo | ting By Pe | eriod |
| NO. | Name | | Min | M-A | M-A | M-A | OR | DR | TOT | PF | FD | 115 | АЗ | 10 | 31 | BS | BA | +/- | 1 st FG% | 16-28 | 57.1% |
| 4 | Jaemyn Brakefield | F | 22:15 | 2-5 | 0-1 | 0-0 | 1 | 2 | 3 | 0 | 0 | 4 | 2 | 0 | 0 | 0 | 1 | -5 | 3PT9 | 7-12 | 58.3% |
| 33 | Moussa Cisse | C | 19:06 | 3-3 | 0-0 | 3-4 | 4 | 2 | 6 | 0 | 5 | 9 | 0 | 3 | 1 | 0 | 0 | 5 | FT% | 2-4 | 50% |
| 5 | Jaylen Murray | G | 37:59 | 3-11 | 3-6 | 3-4 | 0 | 5 | 5 | 2 | 2 | 12 | 3 | 2 | 2 | 1 | 2 | 9 | 2 nd FG% | 8-31 | 25.8% |
| 7 | Allen Flanigan | G | 34:03 | 5-12 | 1-3 | 5-7 | 0 | 5 | 5 | 4 | 6 | 16 | 8 | 2 | 1 | 2 | 0 | 19 | 3PT9 | 3-13 | 23.1% |
| 11 | Matthew Murrell | G | 36:38 | 9-17 | 6-12 | 0-0 | 0 | 6 | 6 | 1 | 0 | 24 | 2 | 0 | 2 | 0 | 1 | 16 | FT% | 9-11 | 81.8% |
| 0 | Brandon Murray | | 23:28 | 2-6 | 0-2 | 0-0 | 1 | 4 | 5 | 3 | 0 | 4 | 1 | 0 | 0 | 0 | 1 | 16 | GM FG% | 24-59 | 40.7% |
| 3 | Jamarion Sharp | | 16:55 | 0-1 | 0-0 | 0-0 | 4 | 4 | 8 | 4 | 1 | 0 | 2 | 1 | 0 | 3 | 0 | 10 | 3PT9 | 10-25 | 40.0% |
| 2 | TJ Caldwell | | 09:36 | 0-4 | 0-1 | 0-0 | 0 | 0 | 0 | 1 | 0 | 0 | 0 | 0 | 0 | 0 | 0 | -5 | FT% | 11-15 | 73.3% |
| Tea | n | | | | | | 2 | 2 | 4 | | | 0 | | 0 | | | | | Dea | d Ball Rebo | ounds: 3, 0 |
| Tota | ıls | | | 24-59 | 10-25 | 11-15 | 12 | 30 | 42 | 15 | 14 | 69 | 18 | 8 | 6 | 6 | 5 | 13 | | | |

| | | | | | | | lecn | nicai F | ouis::r |
|------------------|-------------------------|----------------------------|---------------|-------|----|----------|------|---------|---------|
| | Vandy | OM | Points from | Vandv | ОМ | Period b | D- | -110 | |
| Biggest lead | 1 (1st 6:02) | 14 (2 nd 13:19) | Turnovers | 6 | 14 | Period E | 1st | 2nd | TOT |
| Best Scoring Run | 8(2 nd 8:17) | 10(2 nd 6:23) | Paint | 26 | 18 | | | | |
| Lead Changes | | 2 | Second Chance | 3 | 13 | Vandy | 32 | 24 | 56 |
| Times Tied | | 0 | Fast Breaks | 5 | 5 | ОМ | 41 | 28 | 69 |
| Time with Lead | 00:24 | 39:23 | Bench | 16 | 4 | OW | 41 | 28 | 69 |



GAME 17 • at LSU • JAN. 17

NC44

Official Basketball Box Score - Final Ole Miss at LSU

Game Time: 6:00 PM Game Duration: 2:08 Attendance: 8,777

| | Offic | ials: Pa | t Adams, | Don Daily, | Mike Nanc |
|----|-------|-----------------|----------|------------|------------|
| (S | +/- | | Shooti | ng By Pe | riod |
| BA | +/- | 1 st | FG% | 12-28 | 42.9% |
| 0 | -3 | | 3PT% | 3-9 | 33.3% |
| 1 | 4 | | FT% | 6-8 | 75% |
| 0 | -12 | 2 nd | FG% | 12-37 | 32.4% |
| 2 | -4 | | 3PT% | 3-15 | 20.0% |
| 0 | -13 | | FT% | 20-21 | 95.2% |
| 0 | -5 | GM | FG% | 24-65 | 36.9% |
| 0 | -7 | | 3PT% | 6-24 | 25.0% |
| 0 | -5 | | FT% | 26-29 | 89.7% |
| 0 | 2 | _ | Dead | Ball Rebo | unds: 2, 0 |
| | | | | | |

| | | | | FG | 3P | FT | Re | bou | nds | Fo | uls | | | | | Blo | cks | | ıГ |
|------|-------------------|---|-------|-------|------|-------|----|-----|-----|----|-----|----|----|----|----|-----|-----|-----|----|
| NO. | Name | | Min | M-A | M-A | M-A | OR | DR | тот | PF | FD | IP | AS | 10 | 51 | BS | BA | +/- | Н |
| 4 | Jaemyn Brakefield | F | 29:52 | 1-8 | 1-4 | 10-10 | 3 | 6 | 9 | 5 | 5 | 13 | 3 | 2 | 1 | 1 | 0 | -3 | Н |
| 33 | Moussa Cisse | С | 20:23 | 0-3 | 0-0 | 1-2 | 1 | 4 | 5 | 2 | 2 | 1 | 0 | 0 | 0 | 3 | 1 | 4 | Н |
| 5 | Jaylen Murray | G | 32:13 | 9-14 | 4-7 | 1-2 | 1 | 2 | 3 | 3 | 3 | 23 | 2 | 1 | 3 | 0 | 0 | -12 | Н |
| 7 | Allen Flanigan | G | 36:06 | 5-17 | 0-5 | 10-10 | 2 | 6 | 8 | 3 | 7 | 20 | 0 | 3 | 3 | 0 | 2 | -4 | H |
| 11 | Matthew Murrell | G | 37:11 | 7-16 | 1-6 | 4-5 | 0 | 2 | 2 | 5 | 4 | 19 | 1 | 3 | 1 | 0 | 0 | -13 | H |
| 0 | Brandon Murray | | 22:12 | 1-4 | 0-1 | 0-0 | 0 | 0 | 0 | 0 | 0 | 2 | 0 | 0 | 0 | 0 | 0 | -5 | Н |
| 3 | Jamarion Sharp | | 10:38 | 0-0 | 0-0 | 0-0 | 1 | 2 | 3 | 1 | 0 | 0 | 1 | 1 | 0 | 1 | 0 | -7 | H |
| 2 | TJ Caldwell | | 09:06 | 1-3 | 0-1 | 0-0 | 0 | 2 | 2 | 0 | 0 | 2 | 0 | 0 | 0 | 0 | 0 | -5 | H |
| 25 | Rashaud Marshall | | 02:14 | 0-0 | 0-0 | 0-0 | 0 | 0 | 0 | 0 | 0 | 0 | 0 | 0 | 0 | 0 | 0 | 2 | ľ |
| 1 | Austin Nunez | | 00:05 | 0-0 | 0-0 | 0-0 | 0 | 0 | 0 | 0 | 0 | 0 | 0 | 0 | 0 | 0 | 0 | -2 | l |
| Tear | n | | | | | | 2 | 1 | 3 | | | 0 | | 0 | | | | | l |
| Tota | le | | | 24-65 | 6.24 | 26,20 | 10 | 2E | 25 | 10 | 21 | ΩΩ | 7 | 10 | Ω | - | 3 | ٥. | 1 |

|) | 8 | 5 | 3 | -9 |
|---|---|---|---|----|

| 1 Gai | | | | | | | - | | 9 | | | 0 | | 0 | | | | |
|-------|-------------------|---|-------|----------|-------|-------|----|-----|------|----|-----|-----|-----|------|------|------|------|-------------|
| Tota | ils | | | 24-65 | 6-24 | 26-29 | 10 | 25 | 35 | 19 | 21 | 80 | 7 | 10 | 8 | 5 | 3 | -9 |
| | | | | | | | | | | | | | Te | chni | ical | Foul | s::N | ONE |
| SU- | - 89 | | Re | cord: 11 | | | | | | | | | | | | | | |
| | | | | FG | 3P | FT | Re | bou | ınds | Fo | uls | TP | Λς. | то | ет | Blo | cks | +/- |
| NO. | Name | | Min | M-A | M-A | M-A | OR | DR | TOT | PF | FD | ••• | ? | - | 31 | BS | BA | T /- |
| 13 | Jalen Reed | F | 31:05 | 3-6 | 1-1 | 1-2 | 2 | 5 | 7 | 2 | 1 | 8 | 1 | 2 | 0 | 2 | 2 | 1 |
| 9 | Will Baker | С | 25:15 | 3-7 | 1-1 | 2-4 | 3 | 5 | 8 | 2 | 2 | 9 | 2 | 2 | 0 | 0 | 1 | 3 |
| 2 | Mike Williams III | G | 22:19 | 2-6 | 2-5 | 4-7 | 0 | 4 | 4 | 3 | 4 | 10 | 1 | 0 | 3 | 0 | 0 | 6 |
| 3 | Jalen Cook | G | 29:51 | 4-12 | 1-6 | 7-7 | 0 | 4 | 4 | 3 | 4 | 16 | 1 | 4 | 0 | 0 | 2 | 5 |
| 6 | Jordan Wright | G | 35:11 | 9-16 | 2-4 | 7-8 | 2 | 5 | 7 | 3 | 5 | 27 | 5 | 4 | 7 | 0 | 0 | 9 |
| 12 | Hunter Dean | | 14:45 | 1-1 | 0-0 | 2-3 | 1 | 7 | 8 | 1 | 2 | 4 | 0 | 2 | 0 | 0 | 0 | 6 |
| 0 | Trae Hannibal | | 17:41 | 1-2 | 0-0 | 0-0 | 0 | 0 | 0 | 0 | 1 | 2 | 1 | 1 | 0 | 0 | 0 | 3 |
| 20 | Derek Fountain | | 08:55 | 1-3 | 0-0 | 0-0 | 1 | 2 | 3 | 3 | 0 | 2 | 1 | 0 | 0 | 0 | 0 | 8 |
| 15 | Tyrell Ward | | 14:58 | 4-5 | 3-4 | 0-0 | 0 | 0 | 0 | 4 | 0 | 11 | 1 | 0 | 0 | 1 | 0 | 4 |
| Tear | m | | | | | • | 1 | 0 | 1 | | | 0 | | 0 | | | | |
| Tota | ıls | | | 28-58 | 10-21 | 23-31 | 10 | 32 | 42 | 21 | 19 | 89 | 13 | 15 | 10 | 3 | 5 | 9 |
| | | | | | | | | | | | | | τ. | -1 | | EI | | ONII |

| | 0 | 3 | 0 | 0 | 6 | 2 nd FG% | 16-29 | 55.29 |
|---|---|---|---|---|---|---------------------|-----------|----------|
| | 4 | 0 | 0 | 2 | 5 | 3PT% | 5-8 | 62.59 |
| 5 | 4 | 7 | 0 | 0 | 9 | FT% | 17-21 | 819 |
|) | 2 | 0 | 0 | 0 | 6 | GM FG% | 28-58 | 48.39 |
| | 1 | 0 | 0 | 0 | 3 | 3PT% | 10-21 | 47.69 |
| | 0 | 0 | 0 | 0 | 8 | FT% | 23-31 | 74.29 |
| | 0 | 0 | 1 | 0 | 4 | Dead | Ball Rebo | unds: 3. |
| | 0 | | | | | | | |
| | | | | | | | | |

| | MIS | LSU | Points from | MIS | LSU | Period | hv P | eriod S | Scoring |
|------------------|--------------------------|---------------------------|---------------|-----|-----|--------|------|---------|---------|
| Biggest lead | 7 (1st 9:30) | 16 (2 nd 9:48) | Turnovers | 16 | 10 | | 1st | 2nd | TOT |
| Best Scoring Run | 10(2 nd 1:41) | 9(2 nd 19:09) | Paint | 28 | 34 | | | | |
| Lead Changes | | 5 | Second Chance | 12 | 9 | MIS | 33 | 47 | 80 |
| Times Tied | | 4 | Fast Breaks | 21 | 12 | LSU | 35 | 54 | 89 |
| Time with Lead | 14:41 | 21:41 | Bench | 4 | 19 | LSU | 33 | 54 | -09 |
| | | | | | | | | | |

GAME 18 • at AUBURN • JAN. 20



Official Basketball Box Score - Final Ole Miss at Auburn 01/20/24 Nevile Arena, Auburn 2023-24 Men's Basketball

| | iss - 59 | | | FG | 3P | FT | Do | hou | nds | Ea | uls | | | | | Dia | cks | |
|-----|-------------------|---|-------|-------|------|-------|----|-----|-----|----|-----|----|----|----|----|-----|-----|-----|
| NO. | Name | | Min | M-A | M-A | M-A | OR | | | | FD | TP | AS | то | ST | BS | BA | +/- |
| 4 | Jaemyn Brakefield | F | 23:48 | 3-10 | 1-4 | 0-0 | 0 | 2 | 2 | 1 | 0 | 7 | 0 | 1 | 1 | 0 | 1 | -10 |
| 33 | Moussa Cisse | C | 18:11 | 4-4 | 0-0 | 0-0 | 3 | 2 | 5 | 2 | 3 | 8 | 0 | 1 | 0 | 0 | 0 | -10 |
| 5 | Jaylen Murray | G | 26:44 | 3-6 | 2-5 | 0-0 | 1 | 0 | 1 | 1 | 0 | 8 | 3 | 2 | 1 | 0 | 0 | -30 |
| 7 | Allen Flanigan | G | 28:54 | 3-10 | 0-1 | 4-4 | 0 | 4 | 4 | 1 | 5 | 10 | 1 | 3 | 2 | 0 | 1 | -21 |
| 11 | Matthew Murrell | G | 29:39 | 3-8 | 0-2 | 2-2 | 0 | 1 | 1 | 0 | 1 | 8 | 2 | 2 | 3 | 0 | 0 | -27 |
| 0 | Brandon Murray | | 21:07 | 1-5 | 1-3 | 2-3 | 1 | 0 | 1 | 2 | 3 | 5 | 1 | 3 | 0 | 1 | 0 | -13 |
| 3 | Jamarion Sharp | | 17:49 | 2-3 | 0-0 | 2-4 | 5 | 3 | 8 | 2 | 2 | 6 | 1 | 1 | 0 | 2 | 0 | -10 |
| 2 | TJ Caldwell | | 13:20 | 1-7 | 0-2 | 0-0 | 1 | 1 | 2 | 2 | 0 | 2 | 0 | 0 | 2 | 0 | 0 | -6 |
| 1 | Austin Nunez | | 11:33 | 0-2 | 0-0 | 0-0 | 1 | 1 | 2 | 1 | 0 | 0 | 3 | 1 | 1 | 0 | 2 | 5 |
| 25 | Rashaud Marshall | | 08:56 | 1-2 | 0-0 | 3-5 | 2 | 0 | 2 | 1 | 3 | 5 | 0 | 0 | 0 | 0 | 1 | 7 |
| ean | n | | | | | | 2 | 0 | 2 | | | 0 | | 3 | | | | |
| ota | ls | | | 21-57 | 4-17 | 13-18 | 16 | 14 | 30 | 13 | 17 | 59 | 11 | 17 | 10 | 3 | 5 | -23 |

| | 2110001 | ng By Pe | erioa |
|-----------------|---------|----------|-------|
| 1 st | FG% | 12-26 | 46.2% |
| | 3PT% | 2-9 | 22.2% |
| | FT% | 1-2 | 50% |
| 2 nd | FG% | 9-31 | 29.0% |
| | 3PT% | 2-8 | 25.0% |
| | FT% | 12-16 | 75% |
| GM | FG% | 21-57 | 36.8% |
| | 3PT% | 4-17 | 23.5% |
| | FT% | 13-18 | 72.2% |

| lubu | rn - 82 | | Re | cord: 16 | -2 (5-0 |) | | | | | | | | | | | | |
|------|-------------------|---|-------|----------|---------|-------|----|-----|-----|----|-----|-----|----|-----|------|------|-------|-----|
| | | | | FG | 3P | FT | Re | bou | nds | Fo | uls | ΤP | 40 | то | от | Blo | cks | +/- |
| NO. | Name | | Min | M-A | M-A | M-A | OR | DR | TOT | PF | FD | 11- | АЗ | 10 | 31 | BS | BA | +/- |
| 2 | Jaylin Williams | F | 21:44 | 5-7 | 1-1 | 2-2 | 1 | 0 | 1 | 2 | 2 | 13 | 1 | 1 | 0 | 1 | 0 | 16 |
| 4 | Johni Broome | F | 21:15 | 5-9 | 1-2 | 2-2 | 2 | 3 | 5 | 2 | 3 | 13 | 2 | 4 | 3 | 1 | 1 | 13 |
| 5 | Chris Moore | F | 15:07 | 1-2 | 0-0 | 0-0 | 0 | 0 | 0 | 0 | 0 | 2 | 0 | 1 | 0 | 0 | 0 | -7 |
| 1 | Aden Holloway | G | 22:01 | 3-7 | 1-4 | 2-2 | 1 | 0 | 1 | 0 | 1 | 9 | 3 | 0 | 1 | 0 | 0 | 14 |
| 12 | Denver Jones | G | 20:09 | 2-4 | 1-2 | 0-0 | 0 | 1 | 1 | 1 | 0 | 5 | 1 | 1 | 0 | 0 | 0 | 12 |
| 10 | Chad Baker-Mazara | | 13:38 | 2-2 | 1-1 | 0-0 | 0 | 1 | 1 | 1 | 1 | 5 | 2 | 1 | 1 | 0 | 0 | 20 |
| 0 | K.D. Johnson | | 18:49 | 3-8 | 1-4 | 1-1 | 0 | 2 | 2 | 3 | 2 | 8 | 1 | 1 | 2 | 0 | 1 | 11 |
| 3 | Tre Donaldson | | 16:57 | 1-2 | 1-2 | 0-0 | 0 | 0 | 0 | 1 | 0 | 3 | 3 | 1 | 1 | 0 | 0 | 9 |
| 44 | Dylan Cardwell | | 17:43 | 5-6 | 0-0 | 2-2 | 2 | 1 | 3 | 1 | 3 | 12 | 3 | 4 | 1 | 0 | 0 | 10 |
| 31 | Chaney Johnson | | 18:16 | 3-4 | 0-0 | 0-0 | 0 | 5 | 5 | 2 | 0 | 6 | 2 | 1 | 0 | 1 | 0 | 7 |
| 24 | Lior Berman | | 10:14 | 1-2 | 1-2 | 1-2 | 1 | 2 | 3 | 3 | 1 | 4 | 0 | 0 | 0 | 0 | 0 | 10 |
| 20 | Carter Sobera | | 01:02 | 0-0 | 0-0 | 0-0 | 0 | 1 | 1 | 0 | 0 | 0 | 0 | 0 | 0 | 0 | 0 | 0 |
| 21 | Blake Muschalek | | 01:02 | 0-0 | 0-0 | 0-0 | 0 | 0 | 0 | 0 | 0 | 0 | 1 | 0 | 0 | 0 | 0 | 0 |
| 23 | Addarin Scott | | 01:02 | 1-1 | 0-0 | 0-0 | 0 | 0 | 0 | 1 | 0 | 2 | 0 | 0 | 0 | 2 | 0 | 0 |
| 55 | Jalen Harper | | 01:02 | 0-1 | 0-0 | 0-0 | 0 | 0 | 0 | 0 | 0 | 0 | 0 | 0 | 0 | 0 | 1 | 0 |
| Team | | | | | | | | | 6 | | | 0 | | 1 | | | | |
| Tota | ls | | | 32-55 | 8-18 | 10-11 | 10 | 19 | 29 | 17 | 13 | 82 | 19 | 16 | 9 | 5 | 3 | 23 |
| | | | | | | | | | | | | | Te | chn | ical | Foul | s::N0 | ONE |

| | | ing by re | |
|-----------------|------|-----------|-------|
| 1 st | FG% | 18-27 | 66.7% |
| | 3PT% | 6-10 | 60.0% |
| | FT% | 4-4 | 100% |
| 2 nd | FG% | 14-28 | 50.0% |
| | 3PT% | 2-8 | 25.0% |
| | FT% | 6-7 | 85.7% |
| GM | FG% | 32-55 | 58.2% |
| | 3PT% | 8-18 | 44.4% |
| | FT% | 10-11 | 90.9% |

| | | | | | | | iec | iiiiicai | rouis |
|------------------|---------------------------|---------------------------|---------------|-----|-----|---------|------|----------|-------|
| | OLE | AUB | Points from | OLE | AUB | Desired | b D. | ! | |
| Biggest lead | 2 (1 st 19:27) | 35 (2 nd 8:14) | Turnovers | 17 | 22 | Period | 1st | 2nd | TOT |
| Best Scoring Run | 11(2 nd 1:39) | 14(2 nd 12:20) | Paint | 28 | 42 | | | | |
| Lead Changes | | 1 | Second Chance | 17 | 22 | OLE | 27 | 32 | 59 |
| Times Tied | | 2 | Fast Breaks | 11 | 8 | AUB | 46 | 36 | 82 |
| Time with Lead | 00:40 | 38:05 | Bench | 18 | 40 | AUB | 46 | 36 | 82 |
| | | | | | | | | | |

GAME 19 • vs. ARKANSAS • JAN. 24



Arkansas at Ole Miss
01/24/24 The Sandy and John Black Pavilion at Ole Miss, Oxford, Miss.
2023-24 Men's Baskerball

Game Time: 8:00 PM Game Duration: 1:59 Attendance: 8,207

| Officials: Bart Lenox, Vladimir Voyard- | Tadal, Robe Rorke |
|---|-------------------|
| | |

| | | | | FG | 3P | FT | Re | bou | nds | Fo | uls | TD | AS | то | от | Blo | cks | +/- | ιГ |
|------|---------------------|---|-------|-------|------|-------|----|-----|-----|----|-----|----|----|----|----|-----|-----|-----|----|
| NO. | Name | | Min | M-A | M-A | M-A | OR | DR | тот | PF | FD | IP | AS | 10 | 51 | BS | ВА | +/- | 1 |
| 7 | Denijay Harris | F | 13:08 | 1-1 | 0-0 | 0-0 | 1 | 0 | 1 | 0 | 1 | 2 | 0 | 0 | 0 | 1 | 0 | -15 | Н |
| 8 | Chandler Lawson | F | 05:49 | 1-2 | 0-0 | 0-0 | 0 | 0 | 0 | 0 | 0 | 2 | 0 | 0 | 1 | 0 | 1 | -7 | П |
| 0 | Khalif Battle | G | 27:52 | 2-9 | 1-5 | 6-7 | 1 | 3 | 4 | 1 | 6 | 11 | 2 | 1 | 0 | 1 | 1 | -16 | 1 |
| 1 | Keyon Menifield Jr. | G | 24:10 | 3-10 | 1-3 | 0-0 | 0 | 1 | 1 | 1 | 1 | 7 | 1 | 1 | 1 | 0 | 1 | -23 | П |
| 4 | Davonte Davis | G | 07:30 | 0-1 | 0-0 | 0-0 | 0 | 0 | 0 | 0 | 0 | 0 | 0 | 1 | 0 | 0 | 0 | -12 | П |
| 15 | Makhi Mitchell | | 12:08 | 2-4 | 0-0 | 0-0 | 1 | 0 | 1 | 3 | 2 | 4 | 0 | 1 | 0 | 1 | 0 | -15 | И |
| 2 | Trevon Brazile | | 12:04 | 0-1 | 0-1 | 3-4 | 1 | 3 | 4 | 0 | 2 | 3 | 0 | 3 | 1 | 0 | 0 | -5 | ı |
| 3 | El Ellis | | 23:55 | 1-4 | 0-2 | 0-0 | 1 | 2 | 3 | 0 | 0 | 2 | 1 | 2 | 0 | 0 | 1 | 0 | ı |
| 5 | Joseph Pinion | | 21:44 | 3-6 | 2-5 | 2-2 | 0 | 1 | 1 | 3 | 2 | 10 | 2 | 0 | 0 | 3 | 0 | -9 | Ī |
| 24 | Jeremiah Davenport | | 15:12 | 1-5 | 1-5 | 0-0 | 0 | 3 | 3 | 1 | 0 | 3 | 2 | 2 | 0 | 0 | 0 | -13 | ì |
| 11 | Jalen Graham | | 12:43 | 3-3 | 0-0 | 0-2 | 2 | 0 | 2 | 3 | 1 | 6 | 2 | 0 | 0 | 1 | 0 | -2 | ì |
| 6 | Layden Blocker | | 17:37 | 0-5 | 0-1 | 0-0 | 0 | 2 | 2 | 1 | 0 | 0 | 3 | 0 | 0 | 1 | 2 | -13 | ì |
| 10 | Baye Fall | | 06:08 | 0-0 | 0-0 | 1-3 | 1 | 0 | 1 | 0 | 2 | 1 | 0 | 1 | 0 | 0 | 0 | 0 | ì |
| Tear | n | | | | | | 1 | 4 | 5 | | | 0 | | 2 | | | | | 1 |
| Tota | ls | | | 17-51 | 5-22 | 12-18 | 9 | 19 | 28 | 13 | 17 | 51 | 13 | 14 | 3 | 8 | 6 | -26 | i |

Record: 10-9 (1-5)

| 2 nd FG% | 9-30 | 30.0% |
|---------------------|-----------|------------|
| 3PT% | 3-14 | 21.4% |
| FT% | 4-9 | 44.4% |
| GM FG% | 17-51 | 33.3% |
| 3PT% | 5-22 | 22.7% |
| FT% | 12-18 | 66.7% |
| | | |
| Dead | Ball Hebo | unds: 4, 0 |
| Dead | ван нево | unds: 4, 0 |
| Dead | ван нево | unds: 4, 0 |
| Dead | ван нево | unds: 4, 0 |

Technical Fouls::NONE

| JIE M | liss - 77 | | Hec | ord: 16 | | | _ | | | _ | | _ | _ | _ | _ | _ | | _ | | | |
|-------|-------------------|------|-------|---------|-----|-----|----|-----|-----|----|-----|-----|----|----|----|-----|-----|-----|---------------------|-----------|----------|
| | | | | FG | 3P | FT | Re | bou | nds | Fo | uls | тп | AS | то | от | Blo | cks | +/- | Shooti | ng By Pe | eriod |
| NO. | Name | | Min | M-A | M-A | M-A | OR | DR | TOT | PF | FD | 11- | AS | 10 | 31 | BS | BA | +/- | 1st FG% | 14-31 | 45.29 |
| 4 | Jaemyn Brakefield | Ŧ | 28:47 | 4-10 | 1-5 | 2-2 | 1 | 3 | 4 | 3 | 5 | 11 | 3 | 4 | 0 | 0 | 1 | 19 | 3PT% | 4-10 | 40.09 |
| 33 | Moussa Cisse | C | 16:19 | 1-2 | 0-0 | 0-0 | 4 | 3 | 7 | 3 | 1 | 2 | 1 | 0 | 2 | 0 | 1 | 7 | FT% | 6-8 | 759 |
| 5 | Jaylen Murray | G | 32:04 | 8-15 | 3-6 | 2-2 | 0 | 1 | 1 | 0 | 1 | 21 | 3 | 1 | 2 | 0 | 0 | 31 | 2 nd FG% | 17-35 | 48.69 |
| 7 | Allen Flanigan | G | 26:04 | 5-12 | 0-2 | 0-0 | 1 | 10 | 11 | 2 | 1 | 10 | 3 | 1 | 2 | 0 | 2 | 27 | 3PT% | 3-9 | 33.3% |
| 11 | Matthew Murrell | G | 30:34 | 7-13 | 2-4 | 2-2 | 0 | 4 | 4 | 2 | 1 | 18 | 2 | 0 | 0 | 2 | 0 | 28 | FT% | 2-2 | 100% |
| 3 | Jamarion Sharp | | 16:52 | 4-4 | 0-0 | 1-2 | 4 | 1 | 5 | 3 | 2 | 9 | 0 | 1 | 0 | 3 | 0 | 19 | GM FG% | 31-66 | 47.0% |
| 0 | Brandon Murray | | 25:49 | 1-5 | 1-1 | 1-2 | 2 | 1 | 3 | 3 | 2 | 4 | 3 | 1 | 1 | 0 | 1 | -3 | 3PT% | 7-19 | 36.8% |
| 2 | TJ Caldwell | | 04:00 | 1-2 | 0-0 | 0-0 | 0 | 1 | 1 | 0 | 0 | 2 | 0 | 0 | 0 | 0 | 0 | 4 | FT% | 8-10 | 80.0% |
| 1 | Austin Nunez | | 13:34 | 0-1 | 0-0 | 0-0 | 0 | 2 | 2 | 0 | 0 | 0 | 2 | 0 | 1 | 1 | 1 | 5 | Dead | Ball Rebo | unds: 2, |
| 25 | Rashaud Marshall | | 03:19 | 0-1 | 0-0 | 0-0 | 0 | 0 | 0 | 1 | 0 | 0 | 0 | 0 | 0 | 0 | 1 | -1 | | | |
| 30 | Cole McGrath | | 01:19 | 0-1 | 0-1 | 0-0 | 0 | 0 | 0 | 0 | 0 | 0 | 0 | 0 | 0 | 0 | 1 | -3 | | | |
| 55 | Cam Brent | | 01:19 | 0-0 | 0-0 | 0-0 | 0 | 0 | 0 | 0 | 0 | 0 | 0 | 0 | 0 | 0 | 0 | -3 | | | |
| Tear | n | | | | | | 4 | 1 | 5 | | | 0 | | 1 | | | | | | | |
| Tota | ls | 7-19 | 8-10 | 16 | 27 | 43 | 17 | 13 | 77 | 17 | 9 | 8 | 6 | 8 | 26 | | | | | | |

| T /- | 1 | st FG% | 14-31 | 45.2% |
|-------------|---|--------|-----------|------------|
| 19 | Ш | 3PT% | 4-10 | 40.0% |
| 7 | Ш | FT% | 6-8 | 75% |
| 31 | 2 | nd FG% | 17-35 | 48.6% |
| 27 | ш | 3PT% | 3-9 | 33.3% |
| 28 | Ш | FT% | 2-2 | 100% |
| 19 | l | GM FG% | 31-66 | 47.0% |
| -3 | Ш | 3PT% | 7-19 | 36.8% |
| 4 | Ш | FT% | 8-10 | 80.0% |
| 5 | - | Dead | Ball Rebo | unds: 2, 0 |
| -1 | | | | |

| | ARK | ОМ | | | | | | | |
|------------------|---------------------------|---------------------------|---------------|-----|----|--------|-------|---------|---------|
| | | | Points from | ARK | ОМ | Period | by Pr | eriod S | Scoring |
| Biggest lead | 0 (1 st 20:00) | 29 (2 nd 2:05) | Turnovers | 4 | 22 | | 1st | | TOT |
| Best Scoring Run | 5(1st 8:55) | 10(2 nd 6:11) | Paint | 20 | 38 | | | | |
| Lead Changes | | 0 | Second Chance | 11 | 17 | ARK | 26 | 25 | 51 |
| Times Tied | | 0 | Fast Breaks | 2 | 12 | ОМ | 38 | 39 | 77 |
| Time with Lead | 00:00 | 39:39 | Bench | 29 | 15 | OW | 38 | 39 | // |

otes:2nd Half 4:08 - after review goal tend reversed, ARK Pinion awarded 2 FT •

GAME 20 • at TEXAS A&M • JAN. 27



| | | | | | | | | | | | | | | | | Offi | cials: | Terry | Oglesb | y, Mike N | ance, Garri | ick Shanno |
|-------|-------------------|---|-------|----------|----------|-------|----|----|-----|----|-----|----|----|----|-----|------|--------|-------|-----------------|-----------|-------------|------------|
| Ole N | liss - 71 | | Re | cord: 17 | -3 (4-3) | | | | | | | | | | | | | | | | | |
| | FG 3P | | | | | | | | nds | Fo | uls | Ŧ | AS | τ0 | ОТ. | Blo | cks | +/- | | Shooti | ng By Pe | riod |
| NO. | Name | | Min | M-A | M-A | M-A | OR | DR | TOT | PF | FD | IP | AS | 10 | 51 | BS | BA | +/- | 1 st | FG% | 12-32 | 37.5% |
| 4 | Jaemyn Brakefield | F | 24:27 | 5-7 | 2-3 | 3-5 | 1 | 1 | 2 | 3 | 5 | 15 | 3 | 4 | 1 | 0 | 0 | -4 | | 3PT% | 6-12 | 50.0% |
| 33 | Moussa Cisse | C | 25:46 | 2-3 | 0-0 | 0-0 | 0 | 6 | 6 | 3 | 0 | 4 | 1 | 1 | 1 | 3 | 0 | 0 | | FT% | 1-3 | 33.3% |
| 5 | Jaylen Murray | G | 37:14 | 6-14 | 4-9 | 0-0 | 1 | 1 | 2 | 0 | 0 | 16 | 5 | 2 | 0 | 0 | 1 | 2 | 2 ^{nc} | FG% | 13-28 | 46.4% |
| 7 | Allen Flanigan | G | 36:09 | 4-10 | 0-1 | 3-3 | 1 | 6 | 7 | 3 | 3 | 11 | 2 | 3 | 3 | 1 | 0 | 7 | | 3PT% | 4-12 | 33.3% |
| 11 | Matthew Murrell | G | 27:11 | 3-10 | 1-5 | 2-2 | 0 | 0 | 0 | 4 | 1 | 9 | 1 | 1 | 0 | 0 | 0 | 0 | | FT% | 10-12 | 83.3% |
| 3 | Jamarion Sharp | | 06:57 | 0-2 | 0-0 | 0-2 | 2 | 0 | 2 | 1 | 1 | 0 | 1 | 0 | 0 | 0 | 0 | -7 | GN | IFG% | 25-60 | 41.7% |
| 0 | Brandon Murray | | 22:05 | 2-7 | 1-2 | 3-3 | 4 | 4 | 8 | 1 | 6 | 8 | 1 | 0 | 0 | 1 | 0 | 8 | | 3PT% | 10-24 | 41.7% |
| 2 | TJ Caldwell | | 17:03 | 2-6 | 1-3 | 0-0 | 1 | 1 | 2 | 2 | 1 | 5 | 1 | 0 | 1 | 0 | 0 | 8 | | FT% | 11-15 | 73.3% |
| 1 | Austin Nunez | | 03:08 | 1-1 | 1-1 | 0-0 | 0 | 0 | 0 | 2 | 0 | 3 | 0 | 0 | 0 | 0 | 0 | 1 | _ | Dead | Ball Rebo | unds: 2, 1 |
| Tea | n | | | | | | 3 | 2 | 5 | | | 0 | | 0 | | | | | | | | |
| Tota | ıls | | | 25-60 | 10-24 | 11-15 | 13 | 21 | 34 | 19 | 17 | 71 | 15 | 11 | 6 | 5 | 1 | 3 | | | | |

| recinical rousv | | | | | | | | | | | | | OIVE | | | | | | | | |
|-----------------|--------------------|---|-------|----------|---------|-------|----|-----|------|----|-----|-----|------|----|----|-----|-----|-----|---------------------|-----------|------------|
| Texas | A&M - 68 | | Re | cord: 12 | -8 (3-4 |) | | | | | | | | | | | | | | | |
| | | | | FG | 3P | FT | Re | bou | ınds | Fo | uls | ΤP | AS | то | от | Blo | cks | +/- | Shoot | ing By Pe | eriod |
| NO. | Name | | Min | M-A | M-A | M-A | OR | DR | TOT | PF | FD | 115 | AS | 10 | 31 | BS | BA | +/- | 1 st FG% | 10-30 | 33.3% |
| 10 | Wildens Leveque | F | 09:17 | 0-2 | 0-0 | 0-0 | 3 | 0 | 3 | 1 | 0 | 0 | 0 | 1 | 0 | 0 | 0 | -8 | 3PT% | 3-12 | 25.0% |
| 13 | Solomon Washington | F | 21:23 | 1-5 | 0-2 | 3-4 | 1 | 1 | 2 | 2 | 3 | 5 | 0 | 2 | 1 | 0 | 0 | 5 | FT% | 6-12 | 50% |
| 0 | Jace Carter | G | 32:09 | 3-9 | 1-4 | 0-0 | 5 | 7 | 12 | 1 | 1 | 7 | 2 | 0 | 2 | 0 | 1 | -4 | 2nd FG% | 15-33 | 45.5% |
| 4 | Wade Taylor IV | G | 36:14 | 10-20 | 5-9 | 5-8 | 1 | 5 | 6 | 3 | 7 | 30 | 3 | 3 | 2 | 0 | 0 | 0 | 3PT% | 3-8 | 37.5% |
| 23 | Tyrece Radford | G | 36:01 | 5-16 | 0-4 | 3-4 | 0 | 3 | 3 | 0 | 3 | 13 | 2 | 0 | 0 | 0 | 2 | -10 | FT% | 6-10 | 60% |
| 11 | Andersson Garcia | | 31:39 | 3-4 | 0-1 | 0-2 | 3 | 3 | 6 | 4 | 3 | 6 | 3 | 1 | 2 | 1 | 0 | 2 | GM FG% | 25-63 | 39.7% |
| 15 | Henry Coleman III | | 21:30 | 3-6 | 0-0 | 1-4 | 4 | 3 | 7 | 3 | 2 | 7 | 0 | 1 | 0 | 0 | 2 | -1 | 3PT% | 6-20 | 30.0% |
| 2 | Hayden Hefner | | 10:27 | 0-0 | 0-0 | 0-0 | 0 | 1 | 1 | 3 | 0 | 0 | 0 | 1 | 0 | 0 | 0 | 4 | FT% | 12-22 | 54.5% |
| 35 | Manny Obaseki | | 01:20 | 0-1 | 0-0 | 0-0 | 0 | 0 | 0 | 0 | 0 | 0 | 0 | 0 | 0 | 0 | 0 | -3 | Dead | Ball Rebo | unds: 8, 0 |
| Tear | n | | | - | | | 1 | -1 | 2 | | | 0 | | 1 | | | | | | | |
| Tota | ls | | | 25-63 | 6-20 | 12-22 | 18 | 24 | 42 | 17 | 19 | 68 | 10 | 10 | 7 | 1 | -5 | -3 | | | |

| Technical | Fouls::NONE |
|-----------|-------------|
| | |

| | MISS | TAMU | Points from | | TAMU | | | | |
|------------------|----------------------------|--------------------------|---------------|----|------|----------|------|--------|--------|
| Biggest lead | 11 (2 nd 15:33) | 0 (48) 0.40) | | | IAMU | Period b | y Pe | riod S | coring |
| | , , | | Turnovers | 13 | 11 | | 1st | 2nd | TOT |
| Best Scoring Run | 10(1st 1:02) | 9(2 nd 13:24) | Paint | 24 | 34 | | | | |
| Lead Changes | 5 | | Second Chance | 9 | 19 | MISS | 31 | 40 | 71 |
| Times Tied | 4 | | Fast Breaks | 2 | 12 | TAMU | 29 | 39 | 68 |
| Time with Lead | 12:29 | 25:02 | Bench | 16 | 13 | IAMU | 29 | 39 | 68 |
| | | | | | | • | | | |



GAME 21 • vs. MISSISSIPPI STATE • JAN. 30

NC44

Official Basketball Box Score - Final Mississippi St. at Ole Miss

88.9% 57.1% 62.5% 54.5% 53.6% 44.4% 70.0%

44.1% 40.0% 75% 58.6% 40.0% 77.8% 50.8% 40.0%

| Officials: | Don | Daily, | Chuck | Jones, | William | Coving |
|------------|-----|--------|-------|--------|---------|--------|
| | | | | | | |

Shooting By Pe
st FG% 15-34
3PT% 6-15
FT% 3-4
nd FG% 17-29
3PT% 6-15
FT% 7-9
SM FG% 32-63
3PT% 12-30
FT% 10-13

| Missi | ssippi St 82 | | Re | cord: 14 | 1-7 (3-5 |) | | | | | | | | | | | | | | | |
|-------|------------------|---|-------|----------|----------|-------|----|------|------|----|-----|----|----|----|----|-----|-----|-----|----------------|--------|----------|
| | | | | FG | 3P | FT | Re | eboι | ınds | Fo | uls | TD | 40 | то | от | Blo | cks | +/- | | Shooti | ng By F |
| NO. | Name | | Min | M-A | M-A | M-A | OR | DR | TOT | PF | FD | 11 | AS | 10 | 31 | BS | BA | +/- | 151 | FG% | 14-28 |
| 0 | D.J. Jeffries | F | 32:37 | 1-4 | 1-3 | 0-1 | 1 | 4 | 5 | 2 | 2 | 3 | 1 | 2 | 1 | 0 | 0 | -2 | | 3PT% | 3-10 |
| 1 | Tolu Smith III | F | 24:35 | 2-5 | 0-0 | 5-7 | 2 | 5 | 7 | 4 | 4 | 9 | 1 | 4 | 0 | 0 | 1 | 0 | | FT% | 8-9 |
| 4 | Cameron Matthews | F | 33:18 | 8-11 | 0-0 | 0-3 | 5 | 7 | 12 | 3 | 2 | 16 | 5 | 4 | 0 | 0 | 0 | -1 | 2 ⁿ | FG% | 16-28 |
| 3 | Shakeel Moore | G | 35:04 | 5-11 | 2-6 | 2-2 | 0 | 0 | 0 | 2 | 4 | 14 | 2 | 2 | 2 | 0 | 1 | -5 | | 3PT% | 5-8 |
| 13 | Josh Hubbard | G | 33:35 | 7-15 | 3-7 | 4-4 | 0 | 4 | 4 | 2 | 4 | 21 | 7 | 0 | 1 | 0 | 0 | -1 | | FT% | 6-11 |
| 5 | Shawn Jones, Jr. | | 14:05 | 1-1 | 0-0 | 0-0 | 2 | 0 | 2 | 0 | 0 | 2 | 2 | 1 | 0 | 0 | 0 | -3 | GM | IFG% | 30-56 |
| 10 | Dashawn Davis | | 15:34 | 6-8 | 2-2 | 1-1 | 1 | 0 | 1 | 2 | 0 | 15 | 0 | 2 | 0 | 0 | 0 | -5 | | 3PT% | 8-18 |
| 15 | Jimmy Bell Jr. | | 11:12 | 0-1 | 0-0 | 2-2 | 1 | 1 | 2 | 0 | 2 | 2 | 1 | 0 | 0 | 0 | 0 | -3 | | FT% | 14-20 |
| Tear | n | | | | | | 2 | 3 | 5 | | | 0 | | 0 | | | | | _ | Dead | Ball Reb |
| Tota | ıls | | | 30-56 | 8-18 | 14-20 | 14 | 24 | 38 | 15 | 18 | 82 | 19 | 15 | 4 | 0 | 2 | -4 | | | |

Technical Fouls: NONE

| le M | iss - 86 | | Re | cord: 18 | 3-3 (5-3) | | | | | | | | | | | | | |
|------|-------------------|---|-------|----------|-----------|-------|----|-----|-----|----|-----|----|----|----|----|-----|-----|-----|
| | | | | FG | 3P | FT | Re | bou | nds | Fo | uls | TP | AS | то | ст | Blo | cks | +/- |
| NO. | Name | | Min | M-A | M-A | M-A | OR | DR | TOT | PF | FD | 11 | АЗ | 10 | 31 | BS | BA | +/- |
| 4 | Jaemyn Brakefield | П | 38:28 | 4-11 | 1-5 | 1-1 | 0 | 4 | 4 | 0 | 4 | 10 | 6 | 0 | 3 | 0 | 0 | 5 |
| 33 | Moussa Cisse | C | 11:11 | 2-3 | 0-0 | 0-1 | 3 | 2 | 5 | 4 | 1 | 4 | 0 | 1 | 0 | 0 | 0 | 0 |
| 5 | Jaylen Murray | G | 38:41 | 7-18 | 4-11 | 3-4 | 0 | 4 | 4 | 1 | 3 | 21 | 11 | 1 | 1 | 1 | 0 | 6 |
| 7 | Allen Flanigan | G | 19:24 | 2-4 | 0-1 | 1-1 | 3 | 0 | 3 | 3 | 3 | 5 | 2 | 2 | 2 | 1 | 0 | -4 |
| 11 | Matthew Murrell | G | 31:33 | 7-14 | 3-7 | 3-4 | 0 | 1 | 1 | 2 | 2 | 20 | 1 | 1 | 0 | 0 | 0 | 4 |
| 0 | Brandon Murray | | 17:32 | 3-4 | 0-1 | 0-0 | 1 | 3 | 4 | 2 | 0 | 6 | 2 | 1 | 3 | 0 | 0 | -1 |
| 3 | Jamarion Sharp | | 06:28 | 0-0 | 0-0 | 0-0 | 0 | 0 | 0 | 2 | 0 | 0 | 0 | 0 | 1 | 0 | 0 | -1 |
| 2 | TJ Caldwell | | 26:31 | 6-8 | 4-5 | 2-2 | 1 | 2 | 3 | 3 | 2 | 18 | 0 | 1 | 2 | 0 | 0 | 6 |
| 1 | Austin Nunez | | 01:19 | 0-0 | 0-0 | 0-0 | 0 | 0 | 0 | 0 | 0 | 0 | 0 | 0 | 0 | 0 | 0 | -2 |
| 25 | Rashaud Marshall | | 08:54 | 1-1 | 0-0 | 0-0 | 0 | 0 | 0 | 1 | 0 | 2 | 0 | 0 | 0 | 0 | 0 | 7 |
| Tear | n | | | | | | 1 | 0 | 1 | | | 0 | | 0 | | | | |
| Tota | ls | | | 32-63 | 12-30 | 10-13 | 9 | 16 | 25 | 18 | 15 | 86 | 22 | 7 | 12 | 2 | 0 | 4 |

| | MSU | OM |
|------------------|--------------------------|----------------------------|
| Biggest lead | 7 (1 st 7:11) | 11 (2 nd 14:54) |
| Best Scoring Run | 6(1st 9:03) | 9(2 nd 17:49) |
| Lead Changes | | 5 |
| Times Tied | | 5 |
| Time with Lead | 15:20 | 21:31 |

| oints from | MSU | ОМ | Period | by Pe | eriod S | coring |
|--------------|-----|----|--------|-------|---------|--------|
| urnovers | 4 | 18 | | 1st | 2nd | TOT |
| aint | 44 | 32 | MSU | 39 | 43 | 82 |
| econd Chance | 16 | 4 | MSU | 39 | 43 | 82 |
| ast Breaks | 5 | 3 | OM | 39 | 47 | 86 |
| ench | 19 | 26 | OM | 39 | 4/ | 86 |

GAME 22 • vs. AUBURN • FEB. 3



Official Basketball Box Score - Final Auburn at Ole Miss

Game Time: 5:00 PM Game Duration: 2:00 Attendance: 9,631

| uou | 111-91 | | 110 | coru. 10 | | _ | _ | | - | _ | | | | | | | | _ |
|------|-------------------|---|-------|----------|-------|------|----|-----|-------|----|-----|----|----|---------|------|-----|-------|----|
| | | | | FG | 3P | FT | Re | bou | nds | Fo | uls | TP | ΛC | то | ет | Blo | cks | +/ |
| NO. | Name | | Min | M-A | M-A | M-A | OR | DR | TOT | PF | FD | | 2 | 2 | 5 | BS | BA | Ψ/ |
| 2 | Jaylin Williams | F | 27:42 | 6-11 | 1-4 | 3-4 | 2 | 3 | 5 | 2 | 3 | 16 | 2 | 3 | 0 | 0 | 1 | 9 |
| 4 | Johni Broome | F | 25:27 | 7-13 | 1-3 | 0-2 | 2 | 7 | 9 | 4 | 2 | 15 | 7 | 1 | 0 | 3 | 1 | 17 |
| 5 | Chris Moore | F | 10:54 | 1-2 | 1-1 | 0-0 | 0 | 2 | 2 | 0 | 0 | 3 | 0 | 0 | 0 | 0 | 1 | -2 |
| 3 | Tre Donaldson | G | 25:04 | 4-8 | 2-3 | 0-0 | 0 | 0 | 0 | 0 | 0 | 10 | 6 | 1 | 1 | 0 | 1 | 5 |
| 12 | Denver Jones | G | 26:22 | 4-8 | 2-5 | 1-1 | 2 | 1 | 3 | 1 | 2 | 11 | 1 | 3 | 1 | 0 | 1 | 3 |
| 10 | Chad Baker-Mazara | | 26:32 | 5-10 | 3-6 | 2-2 | 1 | 8 | 9 | 4 | 1 | 15 | 2 | 1 | 0 | 1 | 1 | 20 |
| 31 | Chaney Johnson | | 12:18 | 2-2 | 0-0 | 0-0 | 1 | 3 | 4 | 2 | 1 | 4 | 0 | 1 | 0 | 0 | 0 | 5 |
| 0 | K.D. Johnson | | 13:38 | 4-4 | 1-1 | 2-2 | 1 | 1 | 2 | 2 | 1 | 11 | 3 | 0 | 1 | 0 | 0 | 11 |
| 1 | Aden Holloway | | 14:56 | 2-5 | 1-4 | 1-2 | 0 | 0 | 0 | 1 | 1 | 6 | 3 | 1 | 0 | 0 | 0 | 9 |
| 44 | Dylan Cardwell | | 14:33 | 0-1 | 0-0 | 0-0 | 1 | 1 | 2 | 0 | 1 | 0 | 1 | 0 | 1 | 2 | 0 | -3 |
| 24 | Lior Berman | | 02:34 | 0-0 | 0-0 | 0-0 | 0 | 0 | 0 | 0 | 1 | 0 | 0 | 0 | 0 | 0 | 0 | -4 |
| Tear | n | | | | • | • | 4 | 2 | 6 | | | 0 | | 0 | | | | |
| Tota | ls | | | 35-64 | 12-27 | 9-13 | 14 | 28 | 42 | 16 | 13 | 91 | 25 | 11 | 4 | 6 | 6 | 14 |
| | | | | | | _ | - | | nicol | F | | | 4 | et a. a | 71-1 | | - 000 | in |

Shooting By Per

st FG% 13-34
3PT% 7-19
FT% 2-3
and FG% 22-30
3PT% 5-8
FT% 7-10
SM FG% 35-64
3PT% 12-27
FT% 9-13
Dead Ball Behou 38.2% 36.8% 66.7% 73.3% 62.5% 70% 54.7% 44.4% 69.2%

| New York NO. Name

4 Jaemyn Brakefield
33 Moussa Cisse
5 Jaylen Murray
7 Allen Flanigan
11 Matthew Murrell
0 Brandon Murray
2 TJ Caldwell
25 Rashaud Marshall
1 Austin Nunez
Team 28-62 8-19 13-17 8 18 26 14 14 77 20 8 5 6 6 -14

Shooting By Pi
1st FG% 17-33
3PT% 6-12
FT% 4-5
2nd FG% 11-29
3PT% 2-7
FT% 9-12
GM FG% 28-62
3PT% 8-19
FT% 13-17
Dead Ball Rebe

| | | Points from | AU | OM | Period | hv P | eriod 9 | Scoring |
|---------------------------|--------------------------|---|--|--|--|--|--|---|
| 15 (2 nd 0:51) | 13 (1st 3:29) | Turnovers | 11 | 13 | | 1st | 2nd | TOT |
| 8(2 nd 19:07) | 7(1st 6:44) | Paint | 44 | 32 | | | | |
| 5 | | Second Chance | 15 | 9 | AU | 35 | 56 | 91 |
| 4 | | Fast Breaks | 9 | 10 | 011 | | 00 | 77 |
| 11:46 | 25:45 | Bench | 36 | 8 | OW | 44 | 33 | // |
| | 8(2 nd 19:07) | 15 (2 nd 0:51) 13 (1 st 3:29) 8(2 nd 19:07) 7(1 st 6:44) 5 4 | 15 (2 nd 0:51) 13 (1 st 3:29) Turnovers 8(2 nd 19:07) 7(1 st 6:44) Paint 5 Second Chance 4 Fast Breaks | 15 (2 nd 0.51) 13 (1 st 3.29) 8(2 nd 19.07) 7(1 st 6.44) | 15 (2 nd 0.51) 13 (1 st 3.29) Points from AU OM 8(2 nd 19.07) 7(1 st 6:44) Paint 44 32 5 6 7 7 7 7 7 7 7 7 7 | 15 (2 nd 0.51) 13 (1 st 3.29) Points from AU OM Perior Turnovers 11 13 13 15 15 15 15 15 | 5 (2 nd 0.51) 13 (1 st 3.29) Points from AU OM Period by F | 15 (2 rd 0.51) 13 (1 st 3.29) Points from AU OM Period by Period 2 Period Second Chance 15 9 AU 35 Second Chance 15 9 AU Second Chance |

GAME 23 • at SOUTH CAROLINA • FEB. 6

GAME 24 • at KENTUCKY • FEB. 13



CAREER HIGHS

BRANDON MURRAY | Jr. • G • 6-5 • 210

Points: 29, at DePaul (12/29/22)
Rebounds: 8, 3x, MR: at Texas A&M (1/27/24)
Assists: 9, vs. Missouri (3/10/22)
Steals: 4, 3x, MR: vs. DePaul (1/24/23)
Blocks: 2, 5x, MR: vs. Florida (1/10/24)
Field Goals: 11, at DePaul (12/29/22)
Free Throws: 6, 2x, MR: at Villanova (1/16/23)
Three Pointers: 5, at DePaul (12/29/22)

3 JAMARION SHARP | Sr. • F • 7-5 • 235

Points: 18, at Austin Peay (11/30/22) Rebounds: 14, 2x, MR: at Fla. Atlantic (1/28/23) Assists: 2, 3x, MR: vs. Vanderbilt (1/13/24) Steals: 4, at Memphis (11/19/21) Blocks: 10, vs. Alabama A&M (11/24/21) Field Goals: 8, vs. Ole Miss (12/11/21) Free Throws: 6, vs. UTEP (3/8/23)

7 ALLEN FLANIGAN | Sr. • G • 6-6 • 215

Points: 29, vs. Eastern Washington (11/10/23) Rebounds: 12, vs. Alabama State (11/6/23) Assists: 9, vs. Troy (12/19/23) Steals: 5, at UCF (12/11/23)

Blocks: 3, 2x, MR: vs. Florida (1/10/24) Field Goals: 11, vs. E. Washington(11/10/23) Free Throws: 14, vs. Sam Houston (11/17/23) Three Pointers: 4, 4x, MR: at S. Carolina (1/23/21)

14 GAVIN MURPHY | Fr. • G • 5-11 • 165

Points: -Rebounds: -Assists: -Steals: -Blocks: -Field Goals: -Free Throws: -Three Pointers: --

Three Pointers: --

25 RASHAUD MARSHALL | Fr. • F • 6-8 • 220

Points: 9, vs. Eastern Washington (11/10/23) Rebounds: 4, vs. Sam Houston (11/17/23) Assists: 1, 6x, MR: vs. Auburn (2/3/24) Steals: 1, 2x, MR: vs. Mount St. Mary's (12/5/23) Blocks: 1, 2x, MR: vs. Sam Houston (11/17/23) Field Goals: 4, vs. E. Washington (11/10/23) Free Throws: 3, at Auburn (1/20/24)

Three Pointers: --

AUSTIN NUNEZ | So. • G • 6-2 • 170

Points: 15, vs. Michigan (11/17/22) **Rebounds:** 4, 3x, MR: vs. San Diego (12/18/22)

Assists: 4, at UCF (12/11/23) Steals: 3, at Colorado (12/1/22)

Steals: 3, at Colorado (12/1/22)
Blocks: 1, 2x, MR: vs. Arkansas (1/24/24)
Field Goals: 6, vs. Michigan (11/17/22)
Free Throws: 5, at Oregon State (1/14/23)
Three Pointers: 3, vs. Michigan (11/17/22)

JAEMYN BRAKEFIELD | Sr.* • F • 6-8 • 220

Points: 28, vs. Florida (1/10/24) Rebounds: 13, vs. Mount St. Mary's (12/5/23) Assists: 6, 2x, MR: vs. Mississippi State (1/30/24) Steals: 4, vs. South Carolina (2/11/23) Blocks: 4, 2x, MR: vs. Memphis (12/2/23) Field Goals: 11, 2x, MR: Florida (1/10/24) Free Throws: 10, at LSU (1/17/24) Three Pointers: 5, vs. California (12/16/23)

11 MATTHEW MURRELL | Sr.* • G • 6-4 • 200

Points: 31, vs. Mississippi St. (1/08/22) **Rebounds:** 9, 2x, MR: vs. Alabama St. (11/6/23)

Assists: 7, vs. FAU (11/11/22) Steals: 10, vs. Troy (12/19/23)

Blocks: 2, 3x, MR: vs. Arkansas (1/24/24) Field Goals: 10, vs. Mississippi St. (1/08/22) Free Throws: 9, 2x, MR: at Auburn (2/22/23) Three Pointers: 8, vs. #24 Texas A&M (2/28/23)

23 CAMERON BARNES | Fr. • F • 6-9 • 195

Points: -Rebounds: -Assists: -Steals: -Blocks: -Field Goals: -Free Throws: -Three Pointers: --

30 COLE MCGRATH | Sr. • G • 6-3 • 175

Points: 20, vs. Crowley's Ridge (12/18/21) Rebounds: 4, 2x, MR: vs. Dalton St. (2/2/23) Assists: 2, 6x, MR: vs. Faulkner (2/24/23) Steals: 2, 3x, MR: vs. Faulkner (2/24/23) Blocks: 1, 2x, MR: vs. William Carey (1/28/23) Field Goals: 8, vs. Crowley's Ridge (12/18/21) Free Throws: 2, 6x, MR: vs. Middle Ga. St. (2/16/23) Three Pointers: 5, vs. Camp. Uni.-Harrodsburg (11/13/21)

55 CAM BRENT | Fr. • G • 5-5 • 130

Points: -Rebounds: -Assists: -Steals: -Blocks: -Field Goals: -Free Throws: -Three Pointers: --

TJ CALDWELL | So. • G • 6-4 • 190

Points: 18, vs. Mississippi State (1/30/24) Rebounds: 5, 5x, MR: at UCF (12/11/23) Assists: 5, vs. Missouri (1/24/23) Steals: 3, vs. Siena (11/25/22)

Blocks: 1, 3x, MR: vs. South Carolina (2/11/23) Field Goals: 6, 3x, vs. Mississippi State (1/30/24)

Free Throws: 9, at UCF (12/11/23)

Three Pointers: 4, vs. Mississippi State (1/30/24)

5 JAYLEN MURRAY | Jr. • G • 5-11 • 170

Points: 26, vs. Mount St. Mary's (12/5/23) Rebounds: 8, at Tennessee (1/6/24) Assists: 11, vs. Mississippi State (1/30/24) Steals: 4, at Providence (11/27/21) Blocks: 2, 2x, MR: vs. Memphis (12/2/23) Field Goals: 9, 5x, MR: at LSU (1/17/24) Free Throws: 7, Mount St. Mary's (12/5/23) Three Pointers: 5, 2x, MR: vs. Southern Miss (3/2/23)

13 ROBERT COWHERD | Fr. • G • 6-4 • 200

Points: 4, vs. Sam Houston (11/17/23) Rebounds: 2, vs. Alabama State (11/6/23) Assists: 2, vs. Eastern Washington (11/10/23) Steals: 3, vs. Eastern Washington (11/10/23) Blocks: 1, 2x, MR: vs. Mount St. Mary's (12/5/23) Field Goals: 2, vs. Sam Houston (11/17/23) Free Throws: --

Three Pointers: 1, 2x, MR: at Temple (11/22/23)

24 JACOB GAZZO | Fr. • F • 6-8 • 215

Points: -Rebounds: -Assists: -Steals: -Blocks: -Field Goals: -Free Throws: -Three Pointers: --

33 MOUSSA CISSE | Sr.* • F • 7-0 • 230

Points: 18, 2x, MR: vs. Oklahoma (2/1/23) Rebounds: 15, vs. Southern Illinois (11/10/22) Assists: 3, at Texas Tech (3/4/23) Steals: 2, 6x, MR: vs. Arkansas (1/24/24) Blocks: 6, 2x, MR: vs. UCF (11/18/22) Field Goals: 8, 2x, MR: at Oklahoma (2/1/23) Free Throws: 6, vs. Virginia Tech (12/11/22) Three Pointers: --

SEASON HIGHS

BRANDON MURRAY | Jr. • G • 6-5 • 210

Points: 9, 2x, MR: vs. Florida (1/10/24) Rebounds: 8, at Texas A&M (1/27/24) Assists: 4, vs. California (12/16/2023) Steals: 3, vs. Mississippi State (1/30/24) Blocks: 2, vs. Florida (1/10/24)

Field Goals: 4, 2x, MR: vs. Florida (1/10/24) Free Throws: 4, vs. Southern Miss (12/23/23) Three Pointers: 2, vs. Auburn (2/3/24)

3 JAMARION SHARP | Sr. • F • 7-5 • 235

Points: 9, vs. Arkansas (1/24/24) Rebounds: 10, 2x, MR: vs. Bryant (12/31/23) Assists: 2, 2x, MR: vs. Vanderbilt (1/13/24) Steals: 2, 4x, MR: at Tennessee (1/6/24) Blocks: 9, vs. Florida (1/10/24)

Field Goals: 4, 4x, MR: vs. Arkansas (1/24/24) Free Throws: 4, vs. Bryant (12/31/23)

Three Pointers: --

ALLEN FLANIGAN | Sr. • G • 6-6 • 215

Points: 29, vs. Eastern Washington (11/10/23) Rebounds: 12, vs. Alabama State (11/6/23) Assists: 9, vs. Troy (12/19/23)

Assists: 9, vs. 1roy (12/19/23)

Steals: 5, vs. UCF (12/11/23)

Blocks: 3, 2x, MR: vs. Florida (1/10/24)

Field Goals: 11, vs. F. Washington (11/2)

Field Goals: 11, vs. E. Washington (11/10/23) Free Throws: 14, vs. Sam Houston (11/17/23) Three Pointers: 2, 2x, MR: vs. Auburn (2/3/24)

14 GAVIN MURPHY | Fr. • G • 5-11 • 165

Points: -Rebounds: -Assists: -Steals: -Blocks: -Field Goals: -Free Throws: -Three Pointers: --

25 RASHAUD MARSHALL | Fr. • F • 6-8 • 220

Points: 9, vs. Eastern Washington (11/10/23) Rebounds: 4, vs. Sam Houston (11/17/23) Assists: 1, 6x, MR: vs. Auburn (2/3/24) Steals: 1, 2x, MR: vs. Mount St. Mary's (12/5/23) Blocks: 1, 2x, MR: vs. Sam Houston (11/17/23) Field Goals: 4, vs. E. Washington (11/10/23) Free Throws: 3, at Auburn (1/20/24)

Three Pointers: --

AUSTIN NUNEZ | So. • G • 6-2 • 170

Points: 4, vs. Southern Miss (12/23/23) **Rebounds:** 2, 2x, MR: vs. California (12/16/2023)

Assists: 4, vs. UCF (12/11/23) Steals: 2, vs. Detroit Mercy (11/14/23) Blocks: 1, vs. Arkansas (1/24/24)

Field Goals: 1, 3x, MR: at Texas A&M (1/27/24) Free Throws: 1, vs. Southern Miss (12/23/23) Three Pointers: 1, 2x, MR: at Texas A&M (1/27/24)

JAEMYN BRAKEFIELD | Sr.* • F • 6-8 • 220

Points: 28, vs. Florida (1/10/24)

Rebounds: 13, vs. Mount St. Mary's (12/5/23) Assists: 6, 2x, MR: vs. Mississippi State (1/30/24) Steals: 3, 2x, MR: vs. Mississippi State (1/30/24) Blocks: 4, vs. Memphis (12/2/23)

Field Goals: 11, vs. Florida (1/10/24) Free Throws: 10, at LSU (1/17/24)

Three Pointers: 5, vs. California (12/16/23)

11 MATTHEW MURRELL | Sr.* • G • 6-4 • 200

Points: 26, vs. Southern Miss (12/23/23) Rebounds: 9, vs. Alabama State (11/6/23) Assists: 6, vs. Detroit Mercy (11/14/23) Steals: 10, vs. Troy (12/19/23) Blocks: 2, vs. Arkansas (1/24/24)

Field Goals: 9, 2x, MR: vs. Vanderbilt (1/13/24) Free Throws: 7, vs. Mount St. Mary's (12/5/23) Three Pointers: 6, 2x, MR: vs. Vanderbilt (1/13/24)

23 CAMERON BARNES | Fr. • F • 6-9 • 195

Points: -Rebounds: -Assists: -Steals: -Blocks: -Field Goals: -Free Throws: -Three Pointers: --

30 COLE MCGRATH | Sr. • G • 6-3 • 175

Points: -Rebounds: -Assists: -Steals: -Blocks: -Field Goals: -Free Throws: -Three Pointers: --

55 CAM BRENT | Fr. • G • 5-5 • 130

Points: -Rebounds: -Assists: -Steals: -Blocks: -Field Goals: -Free Throws: -Three Pointers: --

2 TJ CALDWELL | So. • G • 6-4 • 190

Points: 18, vs. Mississippi State (1/30/24) Rebounds: 5, 4x, MR: at UCF(12/11/23) Assists: 4, 2x, MR: vs. Bryant (12/31/23) Steals: 2, 4x, MR: vs. Mississippi State (1/30/24) Blocks: --

Field Goals: 6, 3x, vs. Mississippi State (1/30/24)

Free Throws: 9, at UCF(12/11/23)

Three Pointers: 4, vs. Mississippi State (1/30/24)

5 JAYLEN MURRAY | Jr. • G • 5-11 • 170

Points: 26, vs. Mount St. Mary's (12/5/23) Rebounds: 8, at Tennessee (1/6/24) Assists: 11, vs. Mississippi State (1/30/24) Steals: 3, 2x, MR: at LSU (1/17/24) Blocks: 2, 2x, MR: vs. Memphis (12/2/23) Field Goals: 9, 3x, MR: at LSU (1/17/24)

Free Throws: 7, vs. Mount St. Mary's (12/5/23) Three Pointers: 5, vs. Southern Miss (12/23/23)

13 ROBERT COWHERD | Fr. • G • 6-4 • 200

Points: 4, vs. Sam Houston (11/17/23) Rebounds: 2, vs. Alabama State (11/6/23) Assists: 2, 2x, MR: at Tennessee (1/6/24) Steals: 3, vs. Eastern Washington (11/10/23) Blocks: 1, 3x, MR: at Tennessee (1/6/24) Field Goals: 2, vs. Sam Houston (11/17/23) Free Throws: --

Three Pointers: 1, 2x, MR: at Temple (11/22/23)

24 JACOB GAZZO | Fr. • F • 6-8 • 215

Points: -Rebounds: -Assists: -Steals: -Blocks: -Field Goals: -Free Throws: -Three Pointers: --

33 MOUSSA CISSE | Sr.* • F • 7-0 • 230

Points: 12, vs. Auburn (2/3/24) Rebounds: 7, vs. Arkansas (1/24/24) Assists: 1, 3x, MR: at Texas A&M (1/27/24) Steals: 2, 2x, MR: vs. Arkansas (1/24/24) Blocks: 4, 3x, MR: vs. Auburn (2/3/24) Field Goals: 6, vs. Auburn (2/3/24) Free Throws: 4, vs. UCF (12/11/23) Three Pointers: --





AT GEORGETOWN - SOPHOMORE (2022-23)

Started in all 27 games he appeared in for Georgetown ... Finished second on the team with an average of 13.7 points per game ... Finished third on the team in made three pointers with 35 ... Led the team with 38 steals while adding 13 blocks ... Averaged 3.9 rebounds and 3.2 assists per game.

AT LSU - FRESHMAN (2021-22)

Appeared in 33 games for LSU, making 32 starts ... Finished third on the team in scoring with 10.0 points per game ... Second on the Tigers with 40 makes from three ... Averaged 3.0 rebounds, 1.9 assists, and 1.1 steals per game ... Scored in double figures in 16 games, including a season-best 21 points on January 26 against Texas A&M ... Named to the SEC All-Freshman Team.

HIGH SCHOOL

Played his senior season at IMG Academy in Bradenton, Florida, after playing at Poly High in Baltimore ... Averaged 21.7 points in 2019-20 for Poly High, shooting 65% from the floor ... Named Mr. Basketball in Maryland by the state basketball coaches association ... Helped his team in the Maryland 3A state title ... A consensus fourstar recruit ... Went from the No. 146 recruit to No. 85 recruit in the nation according to 247sports.com during his senior year at IMG.

Son of Rachel and Danny Murray ... Has two older siblings: Daivon and Savoan ... Born February 7, 2002 ... Criminal Justice major.

PERSONAL

| | THE MURRAY FILE |
|----------|----------------------------|
| BIRTHDAY | FEBRUARY 7, 2002 |
| MAJOR | MULTI-DISCIPLINARY STUDIES |

CAREER HIGHS

Points: 29, at DePaul (12/29/22)

Rebounds: 8, 3x, MR: at Texas A&M (1/27/24)

Assists: 9, vs. Missouri (3/10/22) Steals: 4, 3x, MR: vs. DePaul (1/24/23)

Blocks: 2, 5x, MR: vs. Florida (1/10/24) Field Goals: 11, at DePaul (12/29/22) Free Throws: 6, 2x, MR: at Villanova (1/16/23)

Three Pointers: 5, at DePaul (12/29/22)

SEASON HIGHS

Points: 9, 2x, MR: vs. Florida (1/10/24) **Rebounds:** 8, at Texas A&M (1/27/24) **Assists**: 4, vs. California (12/16/2023)

Steals: 3, vs. Mississippi State (1/30/24)

Blocks: 2, vs. Florida (1/10/24)

Field Goals: 4, 2x, MR: vs. Florida (1/10/24) Free Throws: 4, vs. Southern Miss (12/23/23) Three Pointers: 2, vs. Auburn (2/3/24)

SEASON SUPERLATIVES

Double-Figure Points: --Double-Figure Rebounds: --

Double-Doubles: --5+ Rebounds: 3x 5+Assists: --

Led Team in Points: --Led Team in Rebounds: 2x Led Team in Assists: 1x

<u>Season game-by-game</u>

| | | | | | al | 3-Point | ers | Free th | hrows | | Rebo | und | 5 | | | | | | | |
|-------------------|------------|----|--------|--------|-------|----------|-------|---------|-------|-----|------|-----|-----|----|----|----|-----|-----|-----|-----|
| Opponent | Date | GS | MIN | FG-FGA | PCT | 3FG-3FGA | PCT | FT-FTA | PCT | OFF | DEF | тот | AVG | PF | Α | то | BLK | STL | PTS | AVG |
| vs California | 12/16/2023 | | 17:04 | 1-2 | .500 | 1-1 | 1.000 | 0-0 | .000 | 0 | 1 | 1 | 1.0 | 1 | 4 | 1 | 1 | 0 | 3 | 3.0 |
| Troy | 12/19/2023 | | 15:34 | 1-4 | .250 | 1-3 | .333 | 1-2 | .500 | 1 | 2 | 3 | 2.0 | 1 | 0 | 2 | 0 | 0 | 4 | 3.5 |
| vs Southern Miss. | 12/23/2023 | | 17:28 | 2-2 | 1.000 | 0-0 | .000 | 4-4 | 1.000 | 1 | 1 | 2 | 2.0 | 3 | 1 | 1 | 0 | 2 | 8 | 5.0 |
| Bryant | 12/31/2023 | | 24:36 | 4-6 | .667 | 0-1 | .000 | 1-1 | 1.000 | 0 | 4 | 4 | 2.5 | 2 | 1 | 1 | 0 | 1 | 9 | 6.0 |
| at Tennessee | 01/06/2024 | | 14:24 | 2-5 | .400 | 0-0 | .000 | 2-2 | 1.000 | 0 | 0 | 0 | 2.0 | 1 | 0 | 1 | 0 | 1 | 6 | 6.0 |
| Florida | 01/10/2024 | | 22:54 | 4-5 | .800 | 1-1 | 1.000 | 0-0 | .000 | 0 | 1 | 1 | 1.8 | 3 | 0 | 0 | 2 | 0 | 9 | 6.5 |
| Vanderbilt | 01/13/2024 | | 23:28 | 2-6 | .333 | 0-2 | .000 | 0-0 | .000 | 1 | 4 | 5 | 2.3 | 3 | 1 | 0 | 0 | 0 | 4 | 6.1 |
| at LSU | 01/17/2024 | | 22:12 | 1-4 | .250 | 0-1 | .000 | 0-0 | .000 | 0 | 0 | 0 | 2.0 | 0 | 0 | 0 | 0 | 0 | 2 | 5.6 |
| at Auburn | 01/20/2024 | | 21:06 | 1-5 | .200 | 1-3 | .333 | 2-3 | .667 | 1 | 0 | 1 | 1.9 | 2 | 1 | 3 | 1 | 0 | 5 | 5.6 |
| Arkansas | 01/24/2024 | | 25:49 | 1-5 | .200 | 1-1 | 1.000 | 1-2 | .500 | 2 | 1 | 3 | 2.0 | 3 | 3 | 1 | 0 | 1 | 4 | 5.4 |
| at Texas A&M | 01/27/2024 | | 22:05 | 2-7 | .286 | 1-2 | .500 | 3-3 | 1.000 | 4 | 4 | 8 | 2.5 | 1 | 1 | 0 | 1 | 0 | 8 | 5.6 |
| Mississippi St. | 01/30/2024 | | 17:32 | 3-4 | .750 | 0-1 | .000 | 0-0 | .000 | 1 | 3 | 4 | 2.7 | 2 | 2 | 1 | 0 | 3 | 6 | 5.7 |
| Auburn | 02/03/2024 | | 24:20 | 3-4 | .750 | 2-3 | .667 | 0-0 | .000 | 0 | 6 | 6 | 2.9 | 1 | 2 | 0 | 0 | 1 | 8 | 5.8 |
| Totals | | 0 | 268:31 | 27-59 | .458 | 8-19 | .421 | 14-17 | .824 | 11 | 27 | 38 | 2.9 | 23 | 16 | 11 | 5 | 9 | 76 | 5.8 |

Player Averages

| Games Played | Minutes/ game | Points/ game | FG Pct | 3FG Pct | FT Pct | Rebounds/ game | Assists/ game | Turnovers/ game | Assist/Turnover ratio | Steals/ game | Blocks/ game |
|-----------------|------------------|-----------------|--------|------------|--------|-------------------|------------------|--------------------|--------------------------|-----------------|-----------------|
| 13 | 20.7 | 5.8 | 45.8 | 42.1 | 82.4 | 2.9 | 1.2 | 0.8 | 1.5 | 0.7 | 0.4 |

| | | | | | | | CARE | ER STATS | 3 | | | | | | | | | | | |
|---------|--------|-------|-----------|---------|------|----------|------|----------|------|-----|------|------|-----|-------|-----|-----|-----|-----|-----|------|
| | | | | Field G | oals | 3-Poir | nt | F-Thro | ws | | Rebo | unds | | | | | | | Sco | ring |
| SEASON | I TEAM | GP-GS | MIN/AVG | FG-FGA | FG% | 3FG-3FGA | 3FG% | FT-FTA | FT% | OFF | DEF | TOT | AVG | PF-FO | Α | то | BLK | STL | PTS | AVG |
| 2021-22 | LSU | 33-32 | 1022/31.0 | 123-289 | .426 | 40-119 | .336 | 44-65 | .677 | 25 | 74 | 99 | 3.0 | 55-3 | 64 | 54 | 7 | 36 | 330 | 10.0 |
| 2022-23 | GTown | 27-27 | 933/34.5 | 138-348 | .397 | 35-110 | .318 | 59-91 | .648 | 23 | 83 | 106 | 3.9 | 54-4 | 87 | 72 | 13 | 38 | 370 | 13.7 |
| 2023-24 | ОМ | 13-0 | 269/20.7 | 27-59 | .458 | 8-19 | .421 | 14-17 | .824 | 11 | 27 | 38 | 2.9 | 23-0 | 16 | 11 | 5 | 9 | 76 | 5.8 |
| TOTAL | FOR OM | 13-0 | 269/20.7 | 27-59 | .458 | 8-19 | .421 | 14-17 | .824 | 11 | 27 | 38 | 2.9 | 23-0 | 16 | 11 | 5 | 9 | 76 | 5.8 |
| TO. | TAL | 73-59 | 2223/30.5 | 288-696 | .414 | 83-248 | .335 | 117-173 | .676 | 59 | 184 | 243 | 3.3 | 132-7 | 167 | 137 | 25 | 83 | 776 | 10.6 |





AT ARIZONA STATE - FRESHMAN (2022-23)

Started in two games and played in 28 during his first collegiate season ... Averaged 4.5 points per game, shooting a team-best 37.7% from three, while averaging 1.1 rebounds and dishing out 24 assists ... Scored a career-high 15 points against No. 20 Michigan on November 17 and was named the Pac 12 Freshman of the Week ... Had multiple makes from three in seven contests ... Career-high three assists in final game played against Utah ... Missed Arizona State's final eight games of the year due to injury.

HIGH SCHOOL

A four-star recruit by Rivals.com and ESPN ... Ranked as the No. 57 recruit in the country by Rivals.com ... A McDonald's All-American nominee his senior year in high school ... Averaged 28.5 points per game and was named the San Antonio Player of the Year in 2022.

PERSONAL

Son of Lupe and Tameka ... Born Nov. 3, 2002 ... Has two siblings: Jaxon and Taylor ... Multi-Disciplinary Studies major.

THE NUNEZ FILE
BIRTHDAY NOVEMBER 3, 2002
MAJOR MULTI-DISCIPLINARY STUDIES

CAREER HIGHS

Points: 15, vs. Michigan (11/17/22)

Rebounds: 4, 3x, MR: vs. San Diego (12/18/22)

Assists: 4, at UCF (12/11/23) Steals: 3, at Colorado (12/1/22)

Blocks: 1, 2x, MR: vs. Arkansas (1/24/24) Field Goals: 6, vs. Michigan (11/17/22) Free Throws: 5, at Oregon State (1/14/23) Three Pointers: 3, vs. Michigan (11/17/22)

SEASON HIGHS

Points: 4, vs. Southern Miss (12/23/23)

Rebounds: 2, 2x, MR: vs. California (12/16/2023)

Assists: 4, vs. UCF (12/11/23)

Steals: 2, vs. Detroit Mercy (11/14/23) **Blocks:** 1, vs. Arkansas (1/24/24)

Field Goals: 1, 3x, MR: at Texas A&M (1/27/24) Free Throws: 1, vs. Southern Miss (12/23/23)

Three Pointers: 1, 2x, MR: at Texas A&M (1/27/24)

SEASON SUPERLATIVES

Double-Figure Points: -Double-Figure Rebounds: --

Double-Doubles: --5+ Rebounds: --5+Assists: --

Led Team in Points: --Led Team in Rebounds: --Led Team in Assists: 2x

SEASON GAME-BY-GAME

| | | | | Tot | al | 3-Point | ers | Free th | irows | I | Rebo | und | 5 | | | | | | | |
|-------------------|------------|----|--------|--------|-------|----------|-------|---------|-------|-----|------|-----|-----|----|----|----|-----|-----|-----|-----|
| Opponent | Date | GS | MIN | FG-FGA | PCT | 3FG-3FGA | PCT | FT-FTA | PCT | OFF | DEF | тот | AVG | PF | Α | то | BLK | STL | PTS | AVG |
| Alabama St. | 11/06/2023 | | 02:55 | 0-0 | .000 | 0-0 | .000 | 0-0 | .000 | 0 | 0 | 0 | 0.0 | 2 | 0 | 0 | 0 | 0 | 0 | 0.0 |
| Eastern Wash. | 11/10/2023 | | 05:32 | 1-1 | 1.000 | 0-0 | .000 | 0-0 | .000 | 0 | 0 | 0 | 0.0 | 0 | 0 | 0 | 0 | 1 | 2 | 1.0 |
| Detroit Mercy | 11/14/2023 | | 14:23 | 0-0 | .000 | 0-0 | .000 | 0-0 | .000 | 0 | 1 | 1 | 0.3 | 0 | 2 | 1 | 0 | 2 | 0 | 0.7 |
| Sam Houston | 11/17/2023 | | 05:04 | 0-0 | .000 | 0-0 | .000 | 0-0 | .000 | 0 | 0 | 0 | 0.3 | 0 | 1 | 0 | 0 | 0 | 0 | 0.5 |
| at Temple | 11/22/2023 | | 09:29 | 0-0 | .000 | 0-0 | .000 | 0-0 | .000 | 0 | 0 | 0 | 0.2 | 1 | 0 | 0 | 0 | 1 | 0 | 0.4 |
| NC State | 11/28/2023 | | 04:08 | 0-2 | .000 | 0-1 | .000 | 0-0 | .000 | 0 | 2 | 2 | 0.5 | 0 | 0 | 0 | 0 | 0 | 0 | 0.3 |
| Mount St. Mary's | 12/05/2023 | | 02:38 | 0-0 | .000 | 0-0 | .000 | 0-0 | .000 | 0 | 0 | 0 | 0.4 | 0 | 0 | 0 | 0 | 0 | 0 | 0.3 |
| at UCF | 12/10/2023 | | 16:45 | 0-2 | .000 | 0-1 | .000 | 0-0 | .000 | 1 | 0 | 1 | 0.5 | 1 | 4 | 0 | 0 | 0 | 0 | 0.3 |
| vs California | 12/16/2023 | | 02:54 | 0-1 | .000 | 0-1 | .000 | 0-0 | .000 | 0 | 0 | 0 | 0.4 | 0 | 0 | 0 | 0 | 1 | 0 | 0.2 |
| Troy | 12/19/2023 | | 04:33 | 0-0 | .000 | 0-0 | .000 | 0-0 | .000 | 0 | 0 | 0 | 0.4 | 2 | 2 | 0 | 0 | 0 | 0 | 0.2 |
| vs Southern Miss. | 12/23/2023 | | 12:34 | 1-3 | .333 | 1-1 | 1.000 | 1-2 | .500 | 0 | 0 | 0 | 0.4 | 2 | 1 | 0 | 0 | 0 | 4 | 0.5 |
| Bryant | 12/31/2023 | | 01:11 | 0-0 | .000 | 0-0 | .000 | 0-0 | .000 | 0 | 0 | 0 | 0.3 | 0 | 0 | 0 | 0 | 0 | 0 | 0.5 |
| at Tennessee | 01/06/2024 | | 03:43 | 0-0 | .000 | 0-0 | .000 | 0-0 | .000 | 0 | 0 | 0 | 0.3 | 1 | 0 | 1 | 0 | 0 | 0 | 0.5 |
| Florida | 01/10/2024 | | 00:39 | 0-0 | .000 | 0-0 | .000 | 0-0 | .000 | 0 | 0 | 0 | 0.3 | 0 | 0 | 0 | 0 | 0 | 0 | 0.4 |
| at LSU | 01/17/2024 | | 00:05 | 0-0 | .000 | 0-0 | .000 | 0-0 | .000 | 0 | 0 | 0 | 0.3 | 0 | 0 | 0 | 0 | 0 | 0 | 0.4 |
| at Auburn | 01/20/2024 | | 11:33 | 0-2 | .000 | 0-0 | .000 | 0-0 | .000 | 1 | 1 | 2 | 0.4 | 1 | 3 | 1 | 0 | 1 | 0 | 0.4 |
| Arkansas | 01/24/2024 | | 13:34 | 0-1 | .000 | 0-0 | .000 | 0-0 | .000 | 0 | 2 | 2 | 0.5 | 0 | 2 | 0 | 1 | 1 | 0 | 0.4 |
| at Texas A&M | 01/27/2024 | | 03:08 | 1-1 | 1.000 | 1-1 | 1.000 | 0-0 | .000 | 0 | 0 | 0 | 0.4 | 2 | 0 | 0 | 0 | 0 | 3 | 0.5 |
| Mississippi St. | 01/30/2024 | | 01:19 | 0-0 | .000 | 0-0 | .000 | 0-0 | .000 | 0 | 0 | 0 | 0.4 | 0 | 0 | 0 | 0 | 0 | 0 | 0.5 |
| Auburn | 02/03/2024 | | 02:34 | 0-0 | .000 | 0-0 | .000 | 0-0 | .000 | 0 | 0 | 0 | 0.4 | 1 | 0 | 0 | 0 | 0 | 0 | 0.5 |
| Totals | | 0 | 118:41 | 3-13 | .231 | 2-5 | .400 | 1-2 | .500 | 2 | 6 | 8 | 0.4 | 13 | 15 | 3 | 1 | 7 | 9 | 0.5 |

Player Averages

| . luye. r | ive.uges | | | | | | | | | | |
|-----------------|------------------|-----------------|--------|------------|--------|-------------------|------------------|--------------------|-----------------------|-----------------|-----------------|
| Games Played | Minutes/ game | Points/ game | FG Pct | 3FG Pct | FT Pct | Rebounds/ game | Assists/ game | Turnovers/ game | Assist/Turnover ratio | Steals/ game | Blocks/ game |
| 20 | 5.0 | 0.5 | 23.1 | 40.0 | 50.0 | 0.4 | 0.8 | 0.2 | 5.0 | 0.4 | 0.1 |

| | | | | | | C | AREER | STATS | | | | | | | | | | | | |
|----------|-------|-------|----------|---------|------|----------|-------|--------|------|-----|------|------|-----|-------|----|----|-----|-----|-----|------|
| | | | | Field G | oals | 3-Poi | nt | F-Thr | ows | F | Rebo | unds | 6 | | | | | | Sco | ring |
| SEASON | TEAM | GP-GS | MIN/AVG | FG-FGA | FG% | 3FG-3FGA | 3FG% | FT-FTA | FT% | OFF | DEF | тот | AVG | PF-FO | Α | то | BLK | STL | PTS | AVG |
| 2022-23 | ASU | 28-2 | 457/16.3 | 44-106 | .415 | 20-53 | .377 | 18-22 | .818 | 8 | 24 | 32 | 1.1 | 51-1 | 24 | 33 | 1 | 19 | 126 | 4.5 |
| 2023-24 | ОМ | 20-0 | 119/5.9 | 3-13 | .231 | 2-5 | .400 | 1-2 | .500 | 2 | 6 | 8 | 0.4 | 13-0 | 15 | 3 | 1 | 7 | 9 | 0.5 |
| TOTAL FO | OR OM | 20-0 | 119/5.9 | 3-13 | .231 | 2-5 | .400 | 1-2 | .500 | 2 | 6 | 8 | 0.4 | 13-0 | 15 | 3 | 1 | 7 | 9 | 0.5 |
| TOTA | AL. | 48-2 | 576/12.0 | 47-119 | .395 | 22-58 | .379 | 19-24 | .792 | 10 | 30 | 40 | 0.8 | 64-1 | 39 | 36 | 2 | 26 | 135 | 2.8 |





FRESHMAN (2022-23)

Saw action in 31 games for Ole Miss, making seven starts ... Averaged 17.2 minutes, 4.7 points, 1.6 rebounds, and 1.2 assists per game ... Scored 10 points in his collegiate debut against Alcorn State on November 7 ... Dished out a season-high five assists on January 24 against Missouri ... Scored a season-best 12 points in back-to-back games at Oklahoma State on January 28 and vs. Kentucky on January 31.

HIGH SCHOOL

A four-star shooting guard, rated as the No. 97 overall player in ESPN 100's rankings ... Ranked as the No. 19 shooting guard in the nation and the No. 10 player from the state of Texas in the ESPN 100 ... An All-State and All-Region selection while

playing at Faith Family Academy, while also being a First-Team All-District honoree ... Helped lead Faith Family Academy to three UIL Class 4A Texas State Championships (2022, 2020, 2019) ... Named 2022 TABC Class 4A Player of the Year ... Named MVP of the 2022 UIL Class 4A State Championship game, scoring 20 points on 8-of-14 shooting while going 4-of-8 from behind the arc ... Selected to participate in the 24K Showcase at the 2022 Iverson Classic ... Concluded his junior season averaging 17.0 points and 5.0 assists per game while shooting 39.0% from the field.

THE CALDWELL FILE **BIRTHDAY** MARCH 23, 2004 **MAJOR** FRESHMAN STUDIES

CAREER HIGHS

Points: 18, vs. Mississippi State (1/30/24) **Rebounds:** 5, 5x, MR: at UCF (12/11/23) **Assists:** 5, vs. Missouri (1/24/23) Steals: 3, vs. Siena (11/25/22)

Blocks: 1, 3x, MR: vs. South Carolina (2/11/23) Field Goals: 6, 3x, vs. Mississippi State (1/30/24)

Free Throws: 9, at UCF (12/11/23)

Three Pointers: 4, vs. Mississippi State (1/30/24)

SEASON HIGHS

Points: 18, vs. Mississippi State (1/30/24) **Rebounds:** 5, 4x, MR: at UCF(12/11/23) Assists: 4, 2x, MR: vs. Bryant (12/31/23) Steals: 2, 4x, MR: vs. Mississippi State (1/30/24)

Blocks: --

Field Goals: 6, 3x, vs. Mississippi State (1/30/24)

Free Throws: 9, at UCF(12/11/23)

Three Pointers: 4, vs. Mississippi State (1/30/24)

SEASON SUPERLATIVES

Double-Figure Points: 5x Double-Figure Rebounds: --

Double-Doubles: --5+ Rebounds: 4x 5+Assists: --

Led Team in Points: --Led Team in Rebounds: --Led Team in Assists: 2x

SEASON GAME-BY-GAME

| | | | | Tota | ıl | 3-Point | ers | Free ti | nrows | | Rebo | und | s | | | | | | | |
|-------------------|------------|----|--------|--------|------|----------|-------|---------|-------|-----|------|-----|-----|----|----|----|-----|-----|-----|------|
| Opponent | Date | GS | MIN | FG-FGA | PCT | 3FG-3FGA | PCT | FT-FTA | PCT | OFF | DEF | тот | AVG | PF | Α | то | BLK | STL | PTS | AVG |
| Alabama St. | 11/06/2023 | | 29:53 | 6-13 | .462 | 2-6 | .333 | 1-2 | .500 | 1 | 2 | 3 | 3.0 | 2 | 1 | 0 | 0 | 0 | 15 | 15.0 |
| Eastern Wash. | 11/10/2023 | | 24:59 | 2-5 | .400 | 1-3 | .333 | 1-1 | 1.000 | 1 | 3 | 4 | 3.5 | 0 | 4 | 1 | 0 | 2 | 6 | 10.5 |
| Detroit Mercy | 11/14/2023 | | 30:25 | 3-6 | .500 | 2-3 | .667 | 0-0 | .000 | 1 | 4 | 5 | 4.0 | 3 | 2 | 1 | 0 | 0 | 8 | 9.7 |
| Sam Houston | 11/17/2023 | | 24:07 | 1-2 | .500 | 0-1 | .000 | 2-4 | .500 | 1 | 2 | 3 | 3.8 | 2 | 1 | 3 | 0 | 2 | 4 | 8.3 |
| at Temple | 11/22/2023 | | 32:45 | 6-12 | .500 | 2-2 | 1.000 | 0-0 | .000 | 0 | 2 | 2 | 3.4 | 3 | 1 | 1 | 0 | 0 | 14 | 9.4 |
| NC State | 11/28/2023 | | 27:37 | 3-6 | .500 | 2-2 | 1.000 | 0-0 | .000 | 3 | 2 | 5 | 3.7 | 1 | 1 | 1 | 0 | 0 | 8 | 9.2 |
| Memphis | 12/02/2023 | | 28:18 | 3-8 | .375 | 1-4 | .250 | 0-0 | .000 | 1 | 4 | 5 | 3.9 | 0 | 2 | 2 | 0 | 1 | 7 | 8.9 |
| Mount St. Mary's | 12/05/2023 | | 26:35 | 3-7 | .429 | 0-2 | .000 | 3-3 | 1.000 | 0 | 2 | 2 | 3.6 | 2 | 0 | 1 | 0 | 1 | 9 | 8.9 |
| at UCF | 12/10/2023 | | 26:20 | 2-3 | .667 | 1-2 | .500 | 9-11 | .818 | 0 | 5 | 5 | 3.8 | 3 | 0 | 2 | 0 | 1 | 14 | 9.4 |
| vs California | 12/16/2023 | | 17:06 | 4-7 | .571 | 2-4 | .500 | 1-1 | 1.000 | 0 | 0 | 0 | 3.4 | 2 | 3 | 2 | 0 | 0 | 11 | 9.6 |
| Troy | 12/19/2023 | | 14:54 | 0-3 | .000 | 0-0 | .000 | 0-0 | .000 | 1 | 2 | 3 | 3.4 | 1 | 0 | 2 | 0 | 0 | 0 | 8.7 |
| vs Southern Miss. | 12/23/2023 | | 08:26 | 0-2 | .000 | 0-1 | .000 | 0-0 | .000 | 0 | 0 | 0 | 3.1 | 2 | 1 | 0 | 0 | 0 | 0 | 8.0 |
| Bryant | 12/31/2023 | | 17:37 | 1-3 | .333 | 0-1 | .000 | 4-7 | .571 | 1 | 3 | 4 | 3.2 | 1 | 4 | 1 | 0 | 0 | 6 | 7.8 |
| at Tennessee | 01/06/2024 | | 14:30 | 1-5 | .200 | 0-1 | .000 | 0-0 | .000 | 1 | 1 | 2 | 3.1 | 1 | 0 | 0 | 0 | 0 | 2 | 7.4 |
| Florida | 01/10/2024 | | 07:11 | 0-3 | .000 | 0-1 | .000 | 0-0 | .000 | 1 | 2 | 3 | 3.1 | 0 | 0 | 0 | 0 | 0 | 0 | 6.9 |
| Vanderbilt | 01/13/2024 | | 09:36 | 0-4 | .000 | 0-1 | .000 | 0-0 | .000 | 0 | 0 | 0 | 2.9 | 1 | 0 | 0 | 0 | 0 | 0 | 6.5 |
| at LSU | 01/17/2024 | | 09:06 | 1-3 | .333 | 0-1 | .000 | 0-0 | .000 | 0 | 2 | 2 | 2.8 | 0 | 0 | 0 | 0 | 0 | 2 | 6.2 |
| at Auburn | 01/20/2024 | | 13:20 | 1-7 | .143 | 0-2 | .000 | 0-0 | .000 | 1 | 1 | 2 | 2.8 | 2 | 0 | 0 | 0 | 2 | 2 | 6.0 |
| Arkansas | 01/24/2024 | | 04:00 | 1-2 | .500 | 0-0 | .000 | 0-0 | .000 | 0 | 1 | 1 | 2.7 | 0 | 0 | 0 | 0 | 0 | 2 | 5.8 |
| at Texas A&M | 01/27/2024 | | 17:03 | 2-6 | .333 | 1-3 | .333 | 0-0 | .000 | 1 | 1 | 2 | 2.7 | 2 | 1 | 0 | 0 | 1 | 5 | 5.8 |
| Mississippi St. | 01/30/2024 | | 26:30 | 6-8 | .750 | 4-5 | .800 | 2-2 | 1.000 | 1 | 2 | 3 | 2.7 | 3 | 0 | 1 | 0 | 2 | 18 | 6.3 |
| Auburn | 02/03/2024 | | 12:17 | 0-1 | .000 | 0-1 | .000 | 0-0 | .000 | 0 | 0 | 0 | 2.5 | 0 | 2 | 0 | 0 | 0 | 0 | 6.0 |
| Totals | | 0 | 422:34 | 46-116 | .397 | 18-46 | .391 | 23-31 | .742 | 15 | 41 | 56 | 2.5 | 31 | 23 | 18 | 0 | 12 | 133 | 6.0 |

Player Average

| i luyel z | weruges | | | | | | | | | | |
|-----------------|------------------|-----------------|--------|------------|--------|-------------------|------------------|------------|-----------------------|-----------------|-----------------|
| Games Plaved | Minutes/ game | Points/ game | FG Pct | 3FG Pct | FT Pct | Rebounds/ game | Assists/ game | Turnovers/ | Assist/Turnover ratio | Steals/ game | Blocks/ game |
| . , | | 3. | | | | | 3 | | | J | |
| 22 | 19.2 | 6.0 | 39.7 | 39.1 | 74.2 | 2.5 | 1.0 | 0.8 | 1.3 | 0.5 | 0.0 |

CAREER STATS **Field Goals** 3-Point Scoring F-Throws Rebounds SEASON TEAM GP-GS MIN/AVG FG-FGA FG% 3FG-3FGA 3FG% FT-FTA FT% OFF DEF TOT AVG PF-FO A TO BLK STL **PTS AVG** 2022-23 OM 31-7 534/17.2 51-153 333 19-68 .279 26-33 .788 10 41 51 16 40-0 38 37 3 10 147 4.7 2023-24 OM 22-0 423/19.2 46-116 .397 18-46 .391 23-31 .742 15 41 56 2.5 31-0 23 18 0 12 133 6.0 **TOTAL** 53-7 957/18.1 97-269 .361 37-114 .325 49-64 .766 25 82 107 2.0 71-0 61 55 3 22 280 5.3





AT WESTERN KENTUCKY - SENIOR* (2022-23) AND JUNIOR (2021-22)

Spent two seasons at Western Kentucky, playing in 64 of 65 games with 60 starts during that time, before transferring to Ole Miss ... Led the nation in blocks as a senior with 131 and blocks per game at 4.1, and 148 as a junior ... One of five players all-time to lead NCAA in blocks in two seasons ... Averaged 28.3 minutes with 7.8 points and 7.6 rebounds per game ... Named the 2023 Conference USA Defensive Player of the Year, and earned a spot on the all-conference defensive team and third team all-conference \dots Named to the 2023 Naismith Defensive Player of the Year Watch List ... Earned 2023 CollegeInsider.com Zelmo Beaty Award ... Named 2023 C-USA Preseason All-Conference ... Named to the 2023 Kareem Abdul Jabbar Watch List ... Named 2022 C-USA Defensive Player of the Year and to the C-USA All-Defensive Team ... An all-conference honorable mention selection ... A semifinalist for the 2022 Naismith National Defensive Player of the Year Award ... Selected as a finalist for 2022 Lefty Driesell Defensive Player of the Year.

AT JOHN A. LOGAN COLLEGE

Spent two seasons at John A. Logan College ... Averaged 7.7 points, 7.3 rebounds, and 5.8 blocks as a sophomore ... Named an all-conference and all-region selection ... As a freshman, averaged 5.5 points, five rebounds, and 3.7 blocks per game while shooting 64.1% from the field ... Helped Logan finish undefeated in conference play for the first time in school history ... Ranked a four-star prospect and the top junior-college player in the nation by 247sports.com.

HIGH SCHOOL

Averaged 7.6 points and 7.9 rebounds as a senior at Hopkinsville High School ... Named to the All-Eighth District Team and a member of the Kentucky All-Stars.

PERSONAL

The tallest player in NCAA Division I basketball at 7'5" and is one of the tallest living humans.

| | THE SHARP FILE |
|----------|----------------------------|
| BIRTHDAY | AUGUST 26, 2001 |
| MAJOR | MULTI-DISCIPLINARY STUDIES |

CAREER HIGHS

Points: 18, at Austin Peay (11/30/22)

Rebounds: 14, 2x, MR: at Fla. Atlantic (1/28/23)

Assists: 2, 3x, MR: vs. Vanderbilt (1/13/24)

Steals: 4, at Memphis (11/19/21) Blocks: 10, vs. Alabama A&M (11/24/21) Field Goals: 8, vs. Ole Miss (12/11/21) Free Throws: 6, vs. UTEP (3/8/23)

Three Pointers: --

SEASON HIGHS

Points: 9, vs. Arkansas (1/24/24)

Rebounds: 10, 2x, MR: vs. Bryant (12/31/23) Assists: 2, 2x, MR: vs. Vanderbilt (1/13/24) Steals: 2, 4x, MR: at Tennessee (1/6/24)

Blocks: 9, vs. Florida (1/10/24)

Field Goals: 4, 4x, MR: vs. Arkansas (1/24/24)

Free Throws: 4, vs. Bryant (12/31/23)

Three Pointers: --

SEASON SUPERLATIVES

Double-Figure Points: -Double-Figure Rebounds: 2x

Double-Doubles: --5+ Rebounds: 8x 5+Assists: --

Led Team in Points: --Led Team in Rebounds: 5x Led Team in Assists: --

SEASON GAME-BY-GAME

| | | | | Tot | al | 3-Pointe | ers | Free t | hrows | | Rebo | unds | 5 | | | | | | | |
|-------------------|------------|----|--------|--------|-------|----------|------|--------|-------|-----|------|------|-----|----|----|----|-----|-----|-----|-----|
| Opponent | Date | GS | MIN | FG-FGA | PCT | 3FG-3FGA | PCT | FT-FTA | PCT | OFF | DEF | тот | AVG | PF | Α | то | BLK | STL | PTS | AVG |
| Alabama St. | 11/06/2023 | * | 21:28 | 1-2 | .500 | 0-0 | .000 | 0-2 | .000 | 2 | 2 | 4 | 4.0 | 2 | 1 | 0 | 4 | 2 | 2 | 2.0 |
| Eastern Wash. | 11/10/2023 | * | 14:57 | 1-4 | .250 | 0-0 | .000 | 0-0 | .000 | 1 | 3 | 4 | 4.0 | 2 | 1 | 0 | 2 | 1 | 2 | 2.0 |
| Detroit Mercy | 11/14/2023 | * | 22:28 | 4-6 | .667 | 0-0 | .000 | 0-0 | .000 | 5 | 5 | 10 | 6.0 | 1 | 2 | 0 | 2 | 2 | 8 | 4.0 |
| Sam Houston | 11/17/2023 | * | 23:08 | 4-4 | 1.000 | 0-0 | .000 | 0-0 | .000 | 1 | 3 | 4 | 5.5 | 1 | 1 | 1 | 3 | 1 | 8 | 5.0 |
| at Temple | 11/22/2023 | * | 17:11 | 2-3 | .667 | 0-0 | .000 | 1-1 | 1.000 | 2 | 1 | 3 | 5.0 | 2 | 0 | 1 | 3 | 0 | 5 | 5.0 |
| NC State | 11/28/2023 | * | 19:39 | 0-2 | .000 | 0-0 | .000 | 0-0 | .000 | 1 | 5 | 6 | 5.2 | 3 | 1 | 0 | 3 | 2 | 0 | 4.2 |
| Memphis | 12/02/2023 | * | 13:47 | 4-4 | 1.000 | 0-0 | .000 | 0-1 | .000 | 0 | 3 | 3 | 4.9 | 3 | 0 | 2 | 1 | 1 | 8 | 4.7 |
| Mount St. Mary's | 12/05/2023 | * | 14:59 | 1-3 | .333 | 0-0 | .000 | 0-0 | .000 | 1 | 4 | 5 | 4.9 | 0 | 1 | 0 | 2 | 1 | 2 | 4.4 |
| at UCF | 12/10/2023 | * | 10:02 | 1-1 | 1.000 | 0-0 | .000 | 0-0 | .000 | 0 | 0 | 0 | 4.3 | 1 | 0 | 0 | 1 | 0 | 2 | 4.1 |
| vs California | 12/16/2023 | * | 13:32 | 1-3 | .333 | 0-0 | .000 | 0-0 | .000 | 0 | 2 | 2 | 4.1 | 3 | 1 | 0 | 4 | 0 | 2 | 3.9 |
| Troy | 12/19/2023 | * | 26:47 | 2-2 | 1.000 | 0-0 | .000 | 0-0 | .000 | 2 | 5 | 7 | 4.4 | 3 | 1 | 1 | 6 | 1 | 4 | 3.9 |
| vs Southern Miss. | 12/23/2023 | * | 21:55 | 0-1 | .000 | 0-0 | .000 | 1-2 | .500 | 2 | 0 | 2 | 4.2 | 2 | 0 | 0 | 2 | 1 | 1 | 3.7 |
| Bryant | 12/31/2023 | * | 18:19 | 2-3 | .667 | 0-0 | .000 | 4-4 | 1.000 | 2 | 8 | 10 | 4.6 | 1 | 0 | 0 | 0 | 0 | 8 | 4.0 |
| at Tennessee | 01/06/2024 | * | 18:48 | 1-1 | 1.000 | 0-0 | .000 | 0-0 | .000 | 0 | 2 | 2 | 4.4 | 2 | 1 | 1 | 3 | 2 | 2 | 3.9 |
| Florida | 01/10/2024 | | 17:25 | 3-4 | .750 | 0-0 | .000 | 2-4 | .500 | 0 | 2 | 2 | 4.3 | 3 | 0 | 1 | 9 | 1 | 8 | 4.1 |
| Vanderbilt | 01/13/2024 | | 16:55 | 0-1 | .000 | 0-0 | .000 | 0-0 | .000 | 4 | 4 | 8 | 4.5 | 4 | 2 | 1 | 3 | 0 | 0 | 3.9 |
| at LSU | 01/17/2024 | | 10:38 | 0-0 | .000 | 0-0 | .000 | 0-0 | .000 | 1 | 2 | 3 | 4.4 | 1 | 1 | 1 | 1 | 0 | 0 | 3.6 |
| at Auburn | 01/20/2024 | | 17:49 | 2-3 | .667 | 0-0 | .000 | 2-4 | .500 | 5 | 3 | 8 | 4.6 | 2 | 1 | 1 | 2 | 0 | 6 | 3.8 |
| Arkansas | 01/24/2024 | | 16:52 | 4-4 | 1.000 | 0-0 | .000 | 1-2 | .500 | 4 | 1 | 5 | 4.6 | 3 | 0 | 1 | 3 | 0 | 9 | 4.1 |
| at Texas A&M | 01/27/2024 | | 06:57 | 0-2 | .000 | 0-0 | .000 | 0-2 | .000 | 2 | 0 | 2 | 4.5 | 1 | 1 | 0 | 0 | 0 | 0 | 3.9 |
| Mississippi St. | 01/30/2024 | | 06:28 | 0-0 | .000 | 0-0 | .000 | 0-0 | .000 | 0 | 0 | 0 | 4.3 | 2 | 0 | 0 | 0 | 1 | 0 | 3.7 |
| Totals | | 14 | 350:04 | 33-53 | .623 | 0-0 | .000 | 11-22 | .500 | 35 | 55 | 90 | 4.3 | 42 | 15 | 11 | 54 | 16 | 77 | 3.7 |

Player Averages

| Games Played | Minutes/ game | Points/ game | FG Pct | 3FG Pct | FT Pct | Rebounds/ game | Assists/ game | Turnovers/ game | Assist/Turnover ratio | Steals/ game | Blocks/ game |
|-----------------|------------------|-----------------|--------|------------|--------|-------------------|------------------|--------------------|-----------------------|-----------------|-----------------|
| 21 | 16.7 | 3.7 | 62.3 | 0.0 | 50.0 | 4.3 | 0.7 | 0.5 | 1.4 | 0.8 | 2.6 |

| | | | | | | C | AREER | STATS | | | | | | | | | | | | |
|---------|--------|-------|-----------|---------|------|----------|-------|--------|------|-----|------|------|-----|-------|----|----|-----|-----|-----|------|
| | | | | Field G | oals | 3-Poir | nt | F-Thro | ows | | Rebo | unds | | | | | | | Sco | ring |
| SEASON | TEAM | GP-GS | MIN/AVG | FG-FGA | FG% | 3FG-3FGA | 3FG% | FT-FTA | FT% | OFF | DEF | TOT | AVG | PF-FO | Α | то | BLK | STL | PTS | AVG |
| 2021-22 | WestKy | 32-28 | 895/28.0 | 119-164 | .726 | 0-0 | .000 | 23-58 | .397 | 69 | 173 | 242 | 7.6 | 73-2 | 9 | 34 | 148 | 24 | 261 | 8.2 |
| 2022-23 | WestKy | 32-32 | 916/28.6 | 93-148 | .628 | 0-1 | .000 | 52-104 | .500 | 69 | 176 | 245 | 7.7 | 75-2 | 7 | 23 | 131 | 32 | 238 | 7.4 |
| 2023-24 | ОМ | 21-14 | 350/16.7 | 33-53 | .623 | 0-0 | .000 | 11-22 | .500 | 35 | 55 | 90 | 4.3 | 42-0 | 15 | 11 | 54 | 16 | 77 | 3.7 |
| TOTAL F | OR OM | 21-14 | 350/16.7 | 33-53 | .623 | 0-0 | .000 | 11-22 | .500 | 35 | 55 | 90 | 4.3 | 42-0 | 15 | 11 | 54 | 16 | 77 | 3.7 |
| TOT | AL | 85-74 | 2160/25.4 | 245-365 | .671 | 0-1 | .000 | 86-184 | .467 | 173 | 404 | 577 | 6.8 | 190-4 | 31 | 68 | 333 | 72 | 576 | 6.8 |



DEC. 19. 2000 **MULTI-DISCIPLINARY STUDIES**

THE BRAKEFIELD FILE

CAREER HIGHS

Rebounds: 13, vs. Mount St. Mary's (12/5/23)

Assists: 6, 2x, MR: vs. Mississippi State (1/30/24) Steals: 4, vs. South Carolina (2/11/23)

Blocks: 4, 2x, MR: vs. Memphis (12/2/23)

Field Goals: 11, 2x, MR: Florida (1/10/24)

Three Pointers: 5, vs. California (12/16/23)

SEASON HIGHS

Rebounds: 13, vs. Mount St. Mary's (12/5/23)

Assists: 6, 2x, MR: vs. Mississippi State (1/30/24)

Steals: 3, 2x, MR: vs. Mississippi State (1/30/24)

Free Throws: 10, at LSU (1/17/24)

Points: 28, vs. Florida (1/10/24)

Blocks: 4, vs. Memphis (12/2/23)

Field Goals: 11, vs. Florida (1/10/24)

Points: 28, vs. Florida (1/10/24)

BIRTHDAY

MAJOR



BIO

JUNIOR (2022-23)

Appeared in all 33 games for Ole Miss, starting in 31 of them. Second on the team with 11.1 points per game ... Averaged 5.7 rebounds and 1.7 assists ... Was perfect from three-point range in four games, making two or more in each ... On December 28 against No. 7 Tennessee, became just the eighth player in program history to shoot 100 percent from three in a game with a minimum of four attempts ... Named to the 2023 SEC Men's Basketball Community Service Team.

SOPHOMORE (2021-22)

Appeared in all 32 games for the Rebels on the year, making 25 starts while averaging 25.5 minutes per game ... Averaged 7.7 points and 4.2 rebounds on the year while also tallying 24 assists and 22 steals ... Named to the SEC First-Year Academic Honor Roll.

AT DUKE - FRESHMAN (2020-21)

Spent one season at Duke, playing in 22 games ... Averaged 3.5 ppg and 2.5 rpg ... Versus Bellarmine (Dec. 4), became the first freshman in Cameron Indoor Stadium history to go a perfect 4 do it in any game throughout program history ... Named to the All-ACC Academic Team.

HIGH SCHOOL

A five-star power forward, rated as the No. 29 overall in ESPN 100's rankings ... Ranked as the No. 4 power forward in the nation and the No. 1 player from the state of Mississippi in the ESPN 100 ... Named the West Virginia Gatorade Player of the Year as a sophomore, junior and senior, becoming the first player to win the honor three times in the award's history ... Averaged 19.2 points, 8.3 rebounds and 3.0 assists per game as a senior at Huntington Prep ... Was selected to participate in the 2020 Jordan Brand Classic prior to the event's cancellation.

Son of Pamela Root and James Brakefield ... Has six siblings: Jake, Andrew, Jamal, Daimen, Kristen and Jennifer ... Born December 19, 2000 ... Majoring in multi-disciplinary studies with minors in recreation administration, education and criminal

for 4 from beyond the arc and only the third Duke freshman to

Free Throws: 10, at LSU (1/17/24) Three Pointers: 5, vs. California (12/16/23)

SEASON SUPERLATIVES **Double-Figure Points:** 12x

Double-Figure Rebounds: 1x

Double-Doubles: --5+ Rebounds: 11x 5+Assists: 2x

Led Team in Points: 4x Led Team in Rebounds: 4x Led Team in Assists: 3x

| c | ГΛ | C | ואה | \mathbf{c} | VIII. | DV | \mathbf{v} | MI |
|---|-----|---|------|--------------|-------|-----|--------------|-----|
| 7 | E A | ы | UN I | GAI | VIC- | BY- | IJΑ | WI: |

| | | | | Tota | al | 3-Point | ers | Free t | hrows | | Rebo | unds | ; | | | | | | | |
|-------------------|------------|----|--------|--------|------|----------|-------|--------|-------|-----|------|------|-----|----|----|----|-----|-----|-----|------|
| Opponent | Date | GS | MIN | FG-FGA | PCT | 3FG-3FGA | PCT | FT-FTA | PCT | OFF | DEF | TOT | AVG | PF | Α | то | BLK | STL | PTS | AVG |
| Alabama St. | 11/06/2023 | * | 26:46 | 1-10 | .100 | 0-3 | .000 | 1-2 | .500 | 3 | 3 | 6 | 6.0 | 3 | 2 | 0 | 1 | 0 | 3 | 3.0 |
| Eastern Wash. | 11/10/2023 | * | 26:22 | 2-6 | .333 | 1-2 | .500 | 3-4 | .750 | 1 | 3 | 4 | 5.0 | 1 | 1 | 1 | 0 | 0 | 8 | 5.5 |
| Detroit Mercy | 11/14/2023 | * | 19:51 | 2-7 | .286 | 1-3 | .333 | 0-0 | .000 | 2 | 2 | 4 | 4.7 | 2 | 2 | 1 | 0 | 0 | 5 | 5.3 |
| Sam Houston | 11/17/2023 | * | 30:43 | 1-4 | .250 | 0-2 | .000 | 3-3 | 1.000 | 1 | 3 | 4 | 4.5 | 2 | 3 | 0 | 0 | 1 | 5 | 5.3 |
| at Temple | 11/22/2023 | * | 21:52 | 2-5 | .400 | 0-2 | .000 | 0-0 | .000 | 2 | 3 | 5 | 4.6 | 1 | 3 | 2 | 0 | 0 | 4 | 5.0 |
| NC State | 11/28/2023 | * | 32:34 | 8-12 | .667 | 2-4 | .500 | 7-7 | 1.000 | 3 | 5 | 8 | 5.2 | 2 | 2 | 2 | 2 | 1 | 25 | 8.3 |
| Memphis | 12/02/2023 | * | 33:19 | 1-7 | .143 | 0-3 | .000 | 1-3 | .333 | 3 | 3 | 6 | 5.3 | 0 | 1 | 1 | 4 | 0 | 3 | 7.6 |
| Mount St. Mary's | 12/05/2023 | * | 28:48 | 1-3 | .333 | 1-1 | 1.000 | 3-4 | .750 | 2 | 11 | 13 | 6.3 | 0 | 4 | 4 | 1 | 0 | 6 | 7.4 |
| at UCF | 12/10/2023 | * | 31:30 | 2-6 | .333 | 0-2 | .000 | 2-2 | 1.000 | 3 | 4 | 7 | 6.3 | 2 | 2 | 1 | 0 | 1 | 6 | 7.2 |
| vs California | 12/16/2023 | * | 27:34 | 8-11 | .727 | 5-7 | .714 | 6-7 | .857 | 0 | 2 | 2 | 5.9 | 1 | 1 | 0 | 0 | 3 | 27 | 9.2 |
| Troy | 12/19/2023 | * | 30:18 | 7-11 | .636 | 2-4 | .500 | 1-2 | .500 | 2 | 3 | 5 | 5.8 | 0 | 1 | 0 | 1 | 2 | 17 | 9.9 |
| vs Southern Miss. | 12/23/2023 | * | 30:12 | 5-9 | .556 | 1-3 | .333 | 4-4 | 1.000 | 2 | 5 | 7 | 5.9 | 0 | 3 | 0 | 0 | 1 | 15 | 10.3 |
| Bryant | 12/31/2023 | * | 26:36 | 7-12 | .583 | 1-3 | .333 | 1-1 | 1.000 | 1 | 6 | 7 | 6.0 | 2 | 4 | 1 | 0 | 1 | 16 | 10.8 |
| at Tennessee | 01/06/2024 | * | 26:55 | 7-8 | .875 | 2-2 | 1.000 | 6-7 | .857 | 0 | 2 | 2 | 5.7 | 2 | 0 | 1 | 0 | 2 | 22 | 11.6 |
| Florida | 01/10/2024 | * | 35:45 | 11-16 | .688 | 2-4 | .500 | 4-4 | 1.000 | 3 | 2 | 5 | 5.7 | 2 | 3 | 1 | 0 | 2 | 28 | 12.7 |
| Vanderbilt | 01/13/2024 | * | 22:15 | 2-5 | .400 | 0-1 | .000 | 0-0 | .000 | 1 | 2 | 3 | 5.5 | 0 | 2 | 0 | 0 | 0 | 4 | 12.1 |
| at LSU | 01/17/2024 | * | 29:52 | 1-8 | .125 | 1-4 | .250 | 10-10 | 1.000 | 3 | 6 | 9 | 5.7 | 5 | 3 | 2 | 1 | 1 | 13 | 12.2 |
| at Auburn | 01/20/2024 | * | 23:48 | 3-10 | .300 | 1-4 | .250 | 0-0 | .000 | 0 | 2 | 2 | 5.5 | 1 | 0 | 1 | 0 | 1 | 7 | 11.9 |
| Arkansas | 01/24/2024 | * | 28:47 | 4-10 | .400 | 1-5 | .200 | 2-2 | 1.000 | 1 | 3 | 4 | 5.4 | 3 | 3 | 4 | 0 | 0 | 11 | 11.8 |
| at Texas A&M | 01/27/2024 | * | 24:27 | 5-7 | .714 | 2-3 | .667 | 3-5 | .600 | 1 | 1 | 2 | 5.3 | 3 | 3 | 4 | 0 | 1 | 15 | 12.0 |
| Mississippi St. | 01/30/2024 | * | 38:28 | 4-11 | .364 | 1-5 | .200 | 1-1 | 1.000 | 0 | 4 | 4 | 5.2 | 0 | 6 | 0 | 0 | 3 | 10 | 11.9 |
| Auburn | 02/03/2024 | * | 32:32 | 4-7 | .571 | 1-1 | 1.000 | 6-6 | 1.000 | 0 | 1 | 1 | 5.0 | 4 | 5 | 2 | 2 | 0 | 15 | 12.0 |
| Totals | | 22 | 629:14 | 88-185 | .476 | 25-68 | .368 | 64-74 | .865 | 34 | 76 | 110 | 5.0 | 36 | 54 | 28 | 12 | 20 | 265 | 12.0 |

| i luyel z | weruges | | | | | | | | | | |
|-----------------|------------------|-----------------|--------|------------|--------|-------------------|------------------|--------------------|-----------------------|-----------------|-----------------|
| Games Played | Minutes/ game | Points/ game | FG Pct | 3FG Pct | FT Pct | Rebounds/ game | Assists/ game | Turnovers/ game | Assist/Turnover ratio | Steals/ game | Blocks/ game |
| 22 | 28.6 | 12.0 | 47.6 | 36.8 | 86.5 | 5.0 | 2.5 | 1.3 | 1.9 | 0.9 | 0.5 |

CAREER STATS Field Goals 3-Point F-Throws Rebounds Scoring SEASON TEAM **GP-GS** MIN/AVG FG-FGA FG% 3FG-3FGA 3FG% FT-FTA FT% OFF DEF TOT AVG PF-FO **BLK STL** PTS AVG TO Α 78 31-76 408 15 9 2020-21 DU 273/12.4 11-35 .314 .417 41 56 2.5 27-0 10 10 8 3.5 22-2 5-12 32-25 2021-22 OM 808/25.2 90-191 .471 31-83 .373 35-51 .686 26 108 134 4.2 43-1 24 50 22 246 7.7 2022-23 OM33-31 958/29.0 132-246 .537 34-97 .351 69-94 .734 47 142 189 5.7 55 51 6 24 367 11.1 51-0 2023-24 OM 22-22 629/28.6 88-185 .476 25-68 .368 64-74 .865 34 76 110 5.0 36-1 54 28 12 20 265 12.0 87-78 433 TOTAL FOR OM 2395/27.5 310-622 .498 90-248 363 168-219 .767 107 326 5.0 130-2 133 129 25 66 878 10.1 **TOTAL** 109-80 2669/24.5 341-698 .489 101-283 .357 173-231 .749 122 367 489 4.5 157-2 143 139 34 74 956 8.8





AT ST. PETER'S - SOPH. (2022-23) AND FRESH. (2021-22)

Played two seasons at Saint Pater's where he appeared in 62 games, making 14 starts, and averaged 19.9 minutes, 8.9 points, 2.2 rebounds, and 1.9 assists per game ... Finished second on the team in scoring with an average of 12.5 points per game as a sophomore ... Finished first on the team with 46 makes from three in 2022-23 and led the team in free throw percentage after shooting 83.3 percent from the charity stripe ... Helped Saint Peter's defeat Rider in the second round of their conference tournament with 22 points ... Averaged 5.8 points, 1.6 rebounds, and 1.6 assists per contest with a 1.2 assist-to-turnover ratio as a freshman ... Earned a spot on the all-rookie MAAC team.

HIGH SCHOOL

Attended Putnam high school as a senior after spending his previous two years at Cardinal Hayes ... Was MVP of the SLAM Summer Classic Vol. 2.

PFRSONAI

Son of Barry Murray and Shentane Franklin ... Born June 9, 2003 ... Has three siblings: Kia, Aaron, and Sterling ... Business major.

THE MURRAY FILE
BIRTHDAY
JUNE 9, 2003
MAJOR
MULTI-DISCIPLINARY STUDIES

CAREER HIGHS

Points: 26, vs. Mount St. Mary's (12/5/23) Rebounds: 8, at Tennessee (1/6/24) Assists: 11, vs. Mississippi State (1/30/24) Steals: 4, at Providence (11/27/21) Blocks: 2, 2x, MR: vs. Memphis (12/2/23) Field Goals: 9, 5x, MR: at LSU (1/17/24) Free Throws: 7, Mount St. Mary's (12/5/23) Three Pointers: 5, 2x, MR: vs. Southern Miss (3/2/23)

SEASON HIGHS

Points: 26, vs. Mount St. Mary's (12/5/23) Rebounds: 8, at Tennessee (1/6/24) Assists: 11, vs. Mississippi State (1/30/24) Steals: 3, 2x, MR: at LSU (1/17/24) Blocks: 2, 2x, MR: vs. Memphis (12/2/23) Field Goals: 9, 3x, MR: at LSU (1/17/24)

Free Throws: 7, vs. Mount St. Mary's (12/5/23) Three Pointers: 5, vs. Southern Miss (12/23/23)

SEASON SUPERLATIVES

Double-Figure Points: 16x Double-Figure Rebounds: --Double-Doubles: 1x

5+ Rebounds: 3x **5+Assists:** 6x

Led Team in Points: 6x Led Team in Rebounds: 1x Led Team in Assists: 12x

| | | | | Tota | ı | 3-Pointe | ers | Free t | nrows | | Rebo | unds | 5 | | | | | | | |
|-------------------|------------|----|--------|---------|------|----------|------|--------|-------|-----|------|------|-----|----|----|----|-----|-----|-----|------|
| Opponent | Date | GS | MIN | FG-FGA | PCT | 3FG-3FGA | PCT | FT-FTA | PCT | OFF | DEF | тот | AVG | PF | Α | то | BLK | STL | PTS | AVG |
| Alabama St. | 11/06/2023 | * | 32:28 | 4-10 | .400 | 2-7 | .286 | 5-9 | .556 | 0 | 5 | 5 | 5.0 | 1 | 4 | 3 | 0 | 1 | 15 | 15.0 |
| Eastern Wash. | 11/10/2023 | * | 18:09 | 3-6 | .500 | 1-3 | .333 | 0-0 | .000 | 0 | 2 | 2 | 3.5 | 1 | 3 | 2 | 0 | 1 | 7 | 11.0 |
| Detroit Mercy | 11/14/2023 | * | 36:06 | 9-14 | .643 | 3-6 | .500 | 1-2 | .500 | 0 | 0 | 0 | 2.3 | 1 | 7 | 1 | 1 | 2 | 22 | 14.7 |
| Sam Houston | 11/17/2023 | * | 29:56 | 2-9 | .222 | 1-6 | .167 | 2-2 | 1.000 | 0 | 2 | 2 | 2.3 | 2 | 4 | 4 | 2 | 1 | 7 | 12.8 |
| at Temple | 11/22/2023 | * | 33:01 | 4-11 | .364 | 3-5 | .600 | 0-0 | .000 | 0 | 3 | 3 | 2.4 | 1 | 1 | 3 | 0 | 2 | 11 | 12.4 |
| NC State | 11/28/2023 | * | 35:33 | 5-14 | .357 | 1-7 | .143 | 1-2 | .500 | 0 | 2 | 2 | 2.3 | 1 | 4 | 0 | 1 | 0 | 12 | 12.3 |
| Memphis | 12/02/2023 | * | 39:39 | 7-14 | .500 | 4-6 | .667 | 4-4 | 1.000 | 1 | 3 | 4 | 2.6 | 0 | 9 | 1 | 2 | 1 | 22 | 13.7 |
| Mount St. Mary's | 12/05/2023 | * | 37:28 | 9-15 | .600 | 1-2 | .500 | 7-8 | .875 | 0 | 3 | 3 | 2.6 | 0 | 6 | 1 | 1 | 1 | 26 | 15.3 |
| at UCF | 12/10/2023 | * | 25:51 | 3-8 | .375 | 2-5 | .400 | 2-4 | .500 | 0 | 2 | 2 | 2.6 | 5 | 1 | 0 | 0 | 0 | 10 | 14.7 |
| vs California | 12/16/2023 | * | 31:29 | 7-14 | .500 | 0-1 | .000 | 0-0 | .000 | 1 | 3 | 4 | 2.7 | 1 | 4 | 3 | 0 | 1 | 14 | 14.6 |
| Troy | 12/19/2023 | * | 32:26 | 6-12 | .500 | 4-6 | .667 | 0-0 | .000 | 0 | 0 | 0 | 2.5 | 0 | 1 | 3 | 1 | 2 | 16 | 14.7 |
| vs Southern Miss. | 12/23/2023 | * | 23:39 | 7-12 | .583 | 5-6 | .833 | 2-2 | 1.000 | 0 | 0 | 0 | 2.3 | 4 | 1 | 1 | 0 | 3 | 21 | 15.3 |
| Bryant | 12/31/2023 | * | 29:15 | 2-6 | .333 | 2-3 | .667 | 2-4 | .500 | 0 | 0 | 0 | 2.1 | 3 | 3 | 2 | 0 | 1 | 8 | 14.7 |
| at Tennessee | 01/06/2024 | * | 31:30 | 3-10 | .300 | 2-5 | .400 | 3-5 | .600 | 0 | 8 | 8 | 2.5 | 2 | 3 | 1 | 0 | 1 | 11 | 14.4 |
| Florida | 01/10/2024 | * | 33:51 | 4-11 | .364 | 2-7 | .286 | 2-2 | 1.000 | 1 | 3 | 4 | 2.6 | 2 | 8 | 1 | 1 | 1 | 12 | 14.3 |
| Vanderbilt | 01/13/2024 | * | 37:59 | 3-11 | .273 | 3-6 | .500 | 3-4 | .750 | 0 | 5 | 5 | 2.8 | 2 | 3 | 2 | 1 | 2 | 12 | 14.1 |
| at LSU | 01/17/2024 | * | 32:13 | 9-14 | .643 | 4-7 | .571 | 1-2 | .500 | 1 | 2 | 3 | 2.8 | 3 | 2 | 1 | 0 | 3 | 23 | 14.6 |
| at Auburn | 01/20/2024 | * | 26:44 | 3-6 | .500 | 2-5 | .400 | 0-0 | .000 | 1 | 0 | 1 | 2.7 | 1 | 3 | 2 | 0 | 1 | 8 | 14.3 |
| Arkansas | 01/24/2024 | * | 32:04 | 8-15 | .533 | 3-6 | .500 | 2-2 | 1.000 | 0 | 1 | 1 | 2.6 | 0 | 3 | 1 | 0 | 2 | 21 | 14.6 |
| at Texas A&M | 01/27/2024 | * | 37:14 | 6-14 | .429 | 4-9 | .444 | 0-0 | .000 | 1 | 1 | 2 | 2.6 | 0 | 5 | 2 | 0 | 0 | 16 | 14.7 |
| Mississippi St. | 01/30/2024 | * | 38:41 | 7-18 | .389 | 4-11 | .364 | 3-4 | .750 | 0 | 4 | 4 | 2.6 | 1 | 11 | 1 | 1 | 1 | 21 | 15.0 |
| Auburn | 02/03/2024 | * | 32:24 | 2-12 | .167 | 0-4 | .000 | 0-0 | .000 | 1 | 0 | 1 | 2.5 | 0 | 6 | 1 | 0 | 2 | 4 | 14.5 |
| Totals | | 22 | 707:41 | 113-256 | .441 | 53-123 | .431 | 40-56 | .714 | 7 | 49 | 56 | 2.5 | 31 | 92 | 36 | 11 | 29 | 319 | 14.5 |

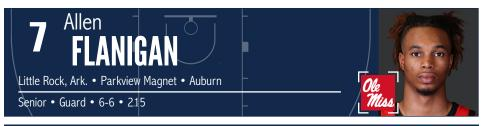
Player Averages

| Games Played | Minutes/ game | Points/ game | FG Pct | 3FG Pct | FT Pct | Rebounds/ game | Assists/ game | Turnovers/ game | Assist/Turnover ratio | Steals/ game | Blocks/ game |
|-----------------|------------------|-----------------|--------|------------|--------|-------------------|------------------|--------------------|-----------------------|-----------------|-----------------|
| 22 | 32.2 | 14.5 | 44.1 | 43.1 | 71.4 | 2.5 | 4.2 | 1.6 | 2.6 | 1.3 | 0.5 |

|--|

| | | | | Field G | oals | 3-Poi | nt | F-Thro | ws | | Rebo | unds | | | | | | | Sco | ring |
|---------|-------|-------|-----------|---------|------|----------|------|---------|------|-----|------|------|-----|-------|-----|-----|-----|-----|-----|------|
| SEASON | TEAM | GP-GS | MIN/AVG | FG-FGA | FG% | 3FG-3FGA | 3FG% | FT-FTA | FT% | OFF | DEF | TOT | AVG | PF-FO | Α | то | BLK | STL | PTS | AVG |
| 2021-22 | SP | 33-3 | 514/15.6 | 74-193 | .383 | 20-61 | .328 | 24-37 | .649 | 12 | 41 | 53 | 1.6 | 34-0 | 53 | 45 | 0 | 15 | 192 | 5.8 |
| 2022-23 | SP | 29-11 | 714/24.6 | 128-342 | .374 | 46-129 | .357 | 60-72 | .833 | 25 | 58 | 83 | 2.9 | 53-0 | 66 | 46 | 1 | 21 | 362 | 12.5 |
| 2023-24 | ОМ | 22-22 | 708/32.2 | 113-256 | .441 | 53-123 | .431 | 40-56 | .714 | 7 | 49 | 56 | 2.5 | 31-1 | 92 | 36 | 11 | 29 | 319 | 14.5 |
| TOTAL F | OR OM | 22-22 | 708/32.2 | 113-256 | .441 | 53-123 | .431 | 40-56 | .714 | 7 | 49 | 56 | 2.5 | 31-1 | 92 | 36 | 11 | 29 | 319 | 14.5 |
| тот | AL | 84-36 | 1936/23.0 | 315-791 | .398 | 119-313 | .380 | 124-165 | .752 | 44 | 148 | 192 | 2.3 | 118-1 | 211 | 127 | 12 | 65 | 873 | 10.4 |





AT AUBURN - SR.* (2022-23), JR. (21-22), SO. (20-21), AND FR. (19-20)

Spent four years at Auburn where he played in 114 games, averaging 8.5 points and 4.2 rebounds per game before transferring to Ole Miss ... Team's fourth-leading scorer (10.1 ppg) and second-leading rebounder (5.0 rpg) as a senior ... Ranked 14th in the SEC in defensive rebounds (4.1) in 22-23 ... Recorded his second career double-double with 10 points and a career-high tying 10 rebounds versus lowa in the NCAA First Round on March 16, 23 ... Coaches' Preseason All-SEC First Team selection in 21-22 ... Averaged 14.3 points, 5.5 rebounds, 2.9 assists and 0.9 steals as a sophomore ... Was the most improved scorer in the SEC after raising his output +11.1 from 3.2 points per game as a freshman to 14.3 points per game as a sophomore ... His scoring average ranked 14th in the SEC ... Averaged 14.7 points, 5.9 rebounds, 2.9 assists and 1.0 steals per game in league play ... Was the only guard to rank in the Top 15 in both points and rebounds per game in the SEC during conference play ... Shot 45.5 percent from the floor including 33.8 percent from long range and 77.6 percent from the free throw line ... Made the sixth-most free throws in the SEC (97)

and attempted the ninth-most free throws (125) ... One of eight players in the SEC to have at least 350 points, 100 rebounds and 75 assists ... Scored in double figures in 22 of the team's 27 games including six games with 20-or-more points.

HIGH SCHOOL

Rated as a four-star prospect by ESPN and a three-star prospect by Rivals and 247Sports.com ... Selected as the No. 1 player in the state of Arkansas by ESPN and No. 3 by 247Sports.com ... Attended Parkview Magnet High School, where he played for his grandfather and local legend, Alfred Flanigan ... Won two state championship titles ... Named the 5A Gatroade Arkansas Player of the Year ... Played for the Joe Johnson Hawks in the Adidas Gauntlet Circuit averaging 8.4 points, 3.6 rebounds and 1.2 assists per game.

PERSONAL

Son of Wes and Katrina Flanigan ... Has two siblings, Collin and Mike ... His father, Wes, is an assistant coach at Ole Miss, and has coached at Auburn, Little Rock, Miss. State, Nebraska, UAB, and NW Miss. CC.

| I | HE FLANIGAN FILE |
|----------|------------------------------------|
| BIRTHDAY | APRIL 24, 2001 |
| MAJOR | ATHLETIC ADMINISTRATION (MASTER'S) |

CAREER HIGHS

Points: 29, vs. Eastern Washington (11/10/23) Rebounds: 12, vs. Alabama State (11/6/23)

Assists: 9, vs. Troy (12/19/23) **Steals**: 5, at UCF (12/11/23)

Blocks: 3, 2x, MR: vs. Florida (1/10/24)
Field Goals: 11, vs. E. Washington(11/10/23)
Free Throws: 14, vs. Sam Houston (11/17/23)
Three Pointers: 4, 4x, MR: at S. Carolina (1/23/21)

SEASON HIGHS

Points: 29, vs. Eastern Washington (11/10/23) **Rebounds:** 12, vs. Alabama State (11/6/23)

Assists: 9, vs. Troy (12/19/23) **Steals**: 5, vs. UCF (12/11/23)

Blocks: 3, 2x, MR: vs. Florida (1/10/24) Field Goals: 11, vs. E. Washington (11/10/23) Free Throws: 14, vs. Sam Houston (11/17/23) Three Pointers: 2, 2x, MR: vs. Auburn (2/3/24)

SEASON SUPERLATIVES

Double-Figure Points: 20x **Double-Figure Rebounds:** 4x

Double-Doubles: 4x 5+ Rebounds: 16x 5+Assists: 4x

Led Team in Points: 7x Led Team in Rebounds: 11x Led Team in Assists: 7x

SEASON GAME-BY-GAME

| | | | | Tota | I | 3-Point | ers | Free th | rows | | Rebo | ounds | 6 | | | | | | | |
|-------------------|------------|----|--------|---------|------|----------|-------|---------|-------|-----|------|-------|------|----|----|----|-----|-----|-----|------|
| Opponent | Date | GS | MIN | FG-FGA | PCT | 3FG-3FGA | PCT | FT-FTA | PCT | OFF | DEF | TOT | AVG | PF | Α | то | BLK | STL | PTS | AVG |
| Alabama St. | 11/06/2023 | * | 28:40 | 6-12 | .500 | 1-2 | .500 | 2-5 | .400 | 3 | 9 | 12 | 12.0 | 1 | 1 | 4 | 1 | 3 | 15 | 15.0 |
| Eastern Wash. | 11/10/2023 | * | 37:16 | 11-22 | .500 | 0-1 | .000 | 7-8 | .875 | 0 | 5 | 5 | 8.5 | 2 | 1 | 1 | 1 | 3 | 29 | 22.0 |
| Detroit Mercy | 11/14/2023 | * | 28:13 | 3-16 | .188 | 0-1 | .000 | 2-2 | 1.000 | 2 | 2 | 4 | 7.0 | 2 | 1 | 0 | 0 | 1 | 8 | 17.3 |
| Sam Houston | 11/17/2023 | * | 33:16 | 4-11 | .364 | 1-2 | .500 | 14-18 | .778 | 2 | 5 | 7 | 7.0 | 3 | 1 | 2 | 1 | 0 | 23 | 18.8 |
| at Temple | 11/22/2023 | * | 31:12 | 9-13 | .692 | 2-2 | 1.000 | 6-7 | .857 | 4 | 4 | 8 | 7.2 | 3 | 7 | 1 | 2 | 2 | 26 | 20.2 |
| NC State | 11/28/2023 | * | 35:24 | 5-11 | .455 | 1-1 | 1.000 | 4-4 | 1.000 | 1 | 9 | 10 | 7.7 | 2 | 3 | 1 | 3 | 0 | 15 | 19.3 |
| Memphis | 12/02/2023 | * | 27:51 | 6-15 | .400 | 0-2 | .000 | 6-6 | 1.000 | 1 | 5 | 6 | 7.4 | 4 | 2 | 4 | 1 | 0 | 18 | 19.1 |
| Mount St. Mary's | 12/05/2023 | * | 29:29 | 5-11 | .455 | 0-1 | .000 | 0-1 | .000 | 3 | 0 | 3 | 6.9 | 3 | 3 | 1 | 1 | 2 | 10 | 18.0 |
| at UCF | 12/10/2023 | * | 37:59 | 5-11 | .455 | 1-2 | .500 | 7-8 | .875 | 0 | 7 | 7 | 6.9 | 4 | 1 | 5 | 1 | 5 | 18 | 18.0 |
| vs California | 12/16/2023 | * | 32:30 | 4-10 | .400 | 0-1 | .000 | 4-4 | 1.000 | 2 | 6 | 8 | 7.0 | 2 | 6 | 1 | 0 | 1 | 12 | 17.4 |
| Troy | 12/19/2023 | * | 34:13 | 4-11 | .364 | 1-3 | .333 | 4-5 | .800 | 2 | 5 | 7 | 7.0 | 2 | 9 | 4 | 0 | 1 | 13 | 17.0 |
| vs Southern Miss. | 12/23/2023 | * | 33:59 | 3-11 | .273 | 0-0 | .000 | 4-8 | .500 | 3 | 8 | 11 | 7.3 | 2 | 4 | 1 | 0 | 3 | 10 | 16.4 |
| Bryant | 12/31/2023 | * | 26:48 | 7-13 | .538 | 1-2 | .500 | 5-6 | .833 | 1 | 8 | 9 | 7.5 | 0 | 4 | 1 | 0 | 1 | 20 | 16.7 |
| at Tennessee | 01/06/2024 | * | 31:38 | 4-12 | .333 | 1-3 | .333 | 1-1 | 1.000 | 0 | 5 | 5 | 7.3 | 2 | 4 | 3 | 0 | 1 | 10 | 16.2 |
| Florida | 01/10/2024 | * | 34:33 | 6-11 | .545 | 0-1 | .000 | 5-6 | .833 | 0 | 4 | 4 | 7.1 | 4 | 2 | 1 | 3 | 1 | 17 | 16.3 |
| Vanderbilt | 01/13/2024 | * | 34:03 | 5-12 | .417 | 1-3 | .333 | 5-7 | .714 | 0 | 5 | 5 | 6.9 | 4 | 8 | 2 | 2 | 1 | 16 | 16.3 |
| at LSU | 01/17/2024 | * | 36:06 | 5-17 | .294 | 0-5 | .000 | 10-10 | 1.000 | 2 | 6 | 8 | 7.0 | 3 | 0 | 3 | 0 | 3 | 20 | 16.5 |
| at Auburn | 01/20/2024 | * | 28:54 | 3-10 | .300 | 0-1 | .000 | 4-4 | 1.000 | 0 | 4 | 4 | 6.8 | 1 | 1 | 3 | 0 | 2 | 10 | 16.1 |
| Arkansas | 01/24/2024 | * | 26:04 | 5-12 | .417 | 0-2 | .000 | 0-0 | .000 | 1 | 10 | 11 | 7.1 | 2 | 3 | 1 | 0 | 2 | 10 | 15.8 |
| at Texas A&M | 01/27/2024 | * | 36:09 | 4-10 | .400 | 0-1 | .000 | 3-3 | 1.000 | 1 | 6 | 7 | 7.1 | 3 | 2 | 3 | 1 | 3 | 11 | 15.6 |
| Mississippi St. | 01/30/2024 | * | 19:24 | 2-4 | .500 | 0-1 | .000 | 1-1 | 1.000 | 3 | 0 | 3 | 6.9 | 3 | 2 | 2 | 1 | 2 | 5 | 15.0 |
| Auburn | 02/03/2024 | * | 33:18 | 6-15 | .400 | 2-3 | .667 | 6-7 | .857 | 0 | 5 | 5 | 6.8 | 3 | 1 | 3 | 0 | 1 | 20 | 15.3 |
| Totals | | 22 | 696:60 | 112-270 | .415 | 12-40 | .300 | 100-121 | .826 | 31 | 118 | 149 | 6.8 | 55 | 66 | 47 | 18 | 38 | 336 | 15.3 |

Player Averages

| Games Played | Minutes/ game | Points/ game | FG Pct | 3FG Pct | FT Pct | Rebounds/ game | Assists/ game | Turnovers/ game | Assist/Turnover ratio | Steals/ game | Blocks/ game |
|-----------------|------------------|-----------------|--------|------------|--------|-------------------|------------------|--------------------|-----------------------|-----------------|-----------------|
| 22 | 31.7 | 15.3 | 41.5 | 30.0 | 82.6 | 6.8 | 3.0 | 2.1 | 1.4 | 1.7 | 0.8 |

| | | | | | | | CARE | ER STAT | S | | | | | | | | | | | |
|----------|-------|--------|-----------|----------|------|----------|------|---------|------|-----|------|------|-----|-------|-----|-----|-----|-----|------|------|
| | | | | Field Go | als | 3-Poi | nt | F-Thro | ws | | Rebo | unds | | | | | | | Sco | ring |
| SEASON | TEAM | GP-GS | MIN/AVG | FG-FGA | FG% | 3FG-3FGA | 3FG% | FT-FTA | FT% | OFF | DEF | TOT | AVG | PF-FO | Α | то | BLK | STL | PTS | AVG |
| 2019-20 | AUB | 31-3 | 424/13.7 | 39-99 | .394 | 5-35 | .143 | 17-37 | .459 | 24 | 59 | 83 | 2.7 | 52-0 | 11 | 25 | 4 | 8 | 100 | 3.2 |
| 2020-21 | AUB | 27-27 | 821/30.4 | 122-268 | .455 | 44-130 | .338 | 97-125 | .776 | 27 | 122 | 149 | 5.5 | 62-0 | 78 | 89 | 5 | 24 | 385 | 14.3 |
| 2021-22 | AUB | 22-20 | 537/24.4 | 49-124 | .395 | 8-39 | .205 | 33-51 | .647 | 14 | 64 | 78 | 3.5 | 42-0 | 28 | 47 | 2 | 14 | 139 | 6.3 |
| 2022-23 | AUB | 34-19 | 917/27.0 | 117-265 | .442 | 36-108 | .333 | 72-95 | .758 | 29 | 140 | 169 | 5.0 | 70-2 | 50 | 60 | 8 | 28 | 342 | 10.1 |
| 2023-24 | ОМ | 22-22 | 697/31.7 | 112-270 | .415 | 12-40 | .300 | 100-121 | .826 | 31 | 118 | 149 | 6.8 | 55-0 | 66 | 47 | 18 | 38 | 336 | 15.3 |
| TOTAL FO | OR OM | 22-22 | 697/31.7 | 112-270 | .415 | 12-40 | .300 | 100-121 | .826 | 31 | 118 | 149 | 6.8 | 55-0 | 66 | 47 | 18 | 38 | 336 | 15.3 |
| TOTA | AL . | 136-91 | 3396/25.0 | 439-1026 | .428 | 105-352 | .298 | 319-429 | .744 | 125 | 503 | 628 | 4.6 | 281-2 | 233 | 268 | 37 | 112 | 1302 | 9.6 |





JUNIOR (2022-23)

Played in 30 games for the Rebels, making 29 starts ... Averaged a team-best 34.3 minutes per game, which ranked second in the SEC ... Led the team in scoring with an average of 14.4 points per game ... Grabbed 2.9 rebounds and dished out a team-best 2.6 assists per game ... Finished second on the team in steals with 34 ... Hit a team-best 62 three pointers on the season ... Scored in double figures 23 times on the season, hitting 20 points or more in eight contests.

SOPHOMORE (2021-22)

Started in 24 of his 31 appearances for the Rebels ... Finished the year averaging 12.1 points per game, 3.0 rebounds per game, 1.7 assists per game and 0.8 steals per game ... Closed out the season with double-digit scoring performances in eight of his last nine games of the season including scoring 20 against Texas A&M and 25 against Kentucky in back-to-back contests ... Earned the No. 4 spot in the Sportscenter Top 10 (Nov. 30) following his windmill dunk against Rider ... Named to SEC Winter Academic Honor Roll.

FRESHMAN (2020-21)

One of four Rebels to play in all 28 games, making three starts ... Averaged 4.2 ppg and 2.0 rpg ... In the opening round of

the NIT versus Louisiana Tech (March 19), tallied nine points to go along with career bests in rebounds (7), assists (3) and blocks (2) ... Named to the SEC First-Year Academic Honor Roll.

HIGH SCHOOL

Rated as a four-star guard by 247Sports, ESPN and Rivals ... Ranked as the No. 39 player in the country by ESPN and 247Sports' composite rankings ... No. 2 prospect out of Tennessee ... Spent his final season at IMG Academy in Bradenton, Florida ... Played his first three high school seasons at Whitehaven High School in Memphis ... As a junior, averaged 20.1 ppg, 4.0 rpg and 3.2 apg ... First-team all-metro selection ... As a sophomore, averaged 15.4 ppg to guide Whitehaven to the Class AAA Championship game and earned all-region honors ... Averaged 15.2 ppg, 2.0 rpg and 1.2 apg as a member of Team Thad at the AAU level, leading the team to the 2019 Under Armour Association national championship.

PERSONAL

Son of Carl Murrell and Gladys Robinson ... Has three brothers, Carl Jr., Cameron and Joshua ... His older brother Carl attended Ole Miss ... Full name is Matthew Everett Murrell ... Born December 19, 2001 ... Majoring in public health and health sciences with an emphasis on community health.

FASON GAMF-RY-GAMF

| | | | | Tota | I | 3-Point | ers | Free t | hrows | | Rebo | unds | 5 | | | | | | | |
|-------------------|------------|----|--------|---------|------|----------|------|--------|-------|-----|------|------|-----|----|----|----|-----|-----|-----|------|
| Opponent | Date | GS | MIN | FG-FGA | PCT | 3FG-3FGA | PCT | FT-FTA | PCT | OFF | DEF | тот | AVG | PF | Α | то | BLK | STL | PTS | AVG |
| Alabama St. | 11/06/2023 | * | 35:13 | 6-18 | .333 | 1-8 | .125 | 3-5 | .600 | 1 | 8 | 9 | 9.0 | 1 | 4 | 1 | 0 | 0 | 16 | 16.0 |
| Eastern Wash. | 11/10/2023 | * | 35:38 | 5-12 | .417 | 0-3 | .000 | 2-4 | .500 | 0 | 3 | 3 | 6.0 | 2 | 2 | 2 | 0 | 3 | 12 | 14.0 |
| Detroit Mercy | 11/14/2023 | * | 29:15 | 6-12 | .500 | 3-5 | .600 | 2-2 | 1.000 | 0 | 3 | 3 | 5.0 | 4 | 6 | 1 | 1 | 1 | 17 | 15.0 |
| Sam Houston | 11/17/2023 | * | 38:45 | 5-12 | .417 | 1-6 | .167 | 4-5 | .800 | 1 | 5 | 6 | 5.3 | 2 | 3 | 2 | 1 | 1 | 15 | 15.0 |
| at Temple | 11/22/2023 | * | 37:26 | 5-13 | .385 | 2-6 | .333 | 0-1 | .000 | 1 | 3 | 4 | 5.0 | 0 | 5 | 2 | 0 | 1 | 12 | 14.4 |
| NC State | 11/28/2023 | * | 34:11 | 3-8 | .375 | 1-4 | .250 | 5-7 | .714 | 0 | 2 | 2 | 4.5 | 3 | 0 | 3 | 0 | 4 | 12 | 14.0 |
| Memphis | 12/02/2023 | * | 35:14 | 7-12 | .583 | 6-7 | .857 | 0-1 | .000 | 1 | 5 | 6 | 4.7 | 3 | 5 | 3 | 1 | 3 | 20 | 14.9 |
| Mount St. Mary's | 12/05/2023 | * | 34:32 | 7-11 | .636 | 3-7 | .429 | 7-9 | .778 | 0 | 4 | 4 | 4.6 | 1 | 1 | 3 | 0 | 2 | 24 | 16.0 |
| at UCF | 12/10/2023 | * | 27:26 | 5-9 | .556 | 2-3 | .667 | 0-0 | .000 | 1 | 1 | 2 | 4.3 | 4 | 3 | 4 | 0 | 0 | 12 | 15.6 |
| vs California | 12/16/2023 | * | 37:24 | 6-9 | .667 | 4-6 | .667 | 3-4 | .750 | 1 | 6 | 7 | 4.6 | 3 | 2 | 1 | 0 | 2 | 19 | 15.9 |
| Troy | 12/19/2023 | * | 31:29 | 6-15 | .400 | 2-8 | .250 | 4-6 | .667 | 0 | 2 | 2 | 4.4 | 1 | 2 | 1 | 0 | 10 | 18 | 16.1 |
| vs Southern Miss. | 12/23/2023 | * | 34:37 | 9-15 | .600 | 4-8 | .500 | 4-4 | 1.000 | 0 | 3 | 3 | 4.3 | 2 | 5 | 3 | 0 | 1 | 26 | 16.9 |
| Bryant | 12/31/2023 | * | 36:38 | 7-15 | .467 | 2-7 | .286 | 2-3 | .667 | 1 | 1 | 2 | 4.1 | 1 | 0 | 1 | 1 | 2 | 18 | 17.0 |
| at Tennessee | 01/06/2024 | * | 33:30 | 4-12 | .333 | 1-5 | .200 | 0-0 | .000 | 0 | 0 | 0 | 3.8 | 1 | 1 | 1 | 0 | 0 | 9 | 16.4 |
| Florida | 01/10/2024 | * | 31:53 | 8-12 | .667 | 3-6 | .500 | 4-4 | 1.000 | 0 | 3 | 3 | 3.7 | 2 | 4 | 3 | 1 | 3 | 23 | 16.9 |
| Vanderbilt | 01/13/2024 | * | 36:38 | 9-17 | .529 | 6-12 | .500 | 0-0 | .000 | 0 | 6 | 6 | 3.9 | 1 | 2 | 0 | 0 | 2 | 24 | 17.3 |
| at LSU | 01/17/2024 | * | 37:11 | 7-16 | .438 | 1-6 | .167 | 4-5 | .800 | 0 | 2 | 2 | 3.8 | 5 | 1 | 3 | 0 | 1 | 19 | 17.4 |
| at Auburn | 01/20/2024 | * | 29:39 | 3-8 | .375 | 0-2 | .000 | 2-2 | 1.000 | 0 | 1 | 1 | 3.6 | 0 | 2 | 2 | 0 | 3 | 8 | 16.9 |
| Arkansas | 01/24/2024 | * | 30:34 | 7-13 | .538 | 2-4 | .500 | 2-2 | 1.000 | 0 | 4 | 4 | 3.6 | 2 | 2 | 0 | 2 | 0 | 18 | 16.9 |
| at Texas A&M | 01/27/2024 | * | 27:11 | 3-10 | .300 | 1-5 | .200 | 2-2 | 1.000 | 0 | 0 | 0 | 3.5 | 4 | 1 | 1 | 0 | 0 | 9 | 16.6 |
| Mississippi St. | 01/30/2024 | * | 31:33 | 7-14 | .500 | 3-7 | .429 | 3-4 | .750 | 0 | 1 | 1 | 3.3 | 2 | 1 | 1 | 0 | 0 | 20 | 16.7 |
| Auburn | 02/03/2024 | * | 36:28 | 7-16 | .438 | 3-7 | .429 | 1-2 | .500 | 2 | 3 | 5 | 3.4 | 2 | 3 | 1 | 0 | 1 | 18 | 16.8 |
| Totals | | 22 | 742:23 | 132-279 | .473 | 51-132 | .386 | 54-72 | .750 | 9 | 66 | 75 | 3.4 | 46 | 55 | 39 | 7 | 40 | 369 | 16.8 |

Player Averages

| Games Played | Minutes/ game | Points/ game | FG Pct | 3FG Pct | FT Pct | Rebounds/ game | Assists/ game | Turnovers/ game | Assist/Turnover ratio | Steals/ game | Blocks/ game |
|-----------------|------------------|-----------------|--------|------------|--------|-------------------|------------------|--------------------|-----------------------|-----------------|-----------------|
| 22 | 33.7 | 16.8 | 47.3 | 38.6 | 75.0 | 3.4 | 2.5 | 1.8 | 1.4 | 1.8 | 0.3 |

THE MURRELL FILE
BIRTHDAY DECEMBER 19, 2001
MAJOR PUBLIC HEALTH & HEALTH SCIENCES

CAREER HIGHS

Points: 31, vs. Mississippi St. (1/08/22)

Rebounds: 9, 2x, MR: vs. Alabama St. (11/6/23)

Assists: 7, vs. FAU (11/11/22) **Steals:** 10, vs. Troy (12/19/23)

Blocks: 2, 3x, MR: vs. Arkansas (1/24/24) Field Goals: 10, vs. Mississippi St. (1/08/22) Free Throws: 9, 2x, MR: at Auburn (2/22/23) Three Pointers: 8, vs. #24 Texas A&M (2/28/23)

SEASON HIGHS

Points: 26, vs. Southern Miss (12/23/23) Rebounds: 9, vs. Alabama State (11/6/23) Assists: 6, vs. Detroit Mercy (11/14/23) Steals: 10, vs. Troy (12/19/23)

Blocks: 2, vs. Arkansas (1/24/24)

Field Goals: 9, 2x, MR: vs. Vanderbilt (1/13/24) Free Throws: 7, vs. Mount St. Mary's (12/5/23) Three Pointers: 6, 2x, MR: vs. Vanderbilt (1/13/24)

SEASON SUPERLATIVES

Double-Figure Points: 19x Double-Figure Rebounds: --

Double-Doubles: 1x 5+ Rebounds: 6x 5+Assists: 4x

Led Team in Points: 4x Led Team in Rebounds: 1x Led Team in Assists: 2x

| | | | | | | | CARE | ER STAT | S | | | | | | | | | | | |
|---------|------|--------|-----------|----------|------|----------|------|---------|------|-----|------|------|-----|-------|-----|-----|-----|-----|------|------|
| | | | | Field Go | als | 3-Poii | nt | F-Thro | ws | | Rebo | unds | ; | | | | | | Sco | ring |
| SEASON | TEAM | GP-GS | MIN/AVG | FG-FGA | FG% | 3FG-3FGA | 3FG% | FT-FTA | FT% | OFF | DEF | TOT | AVG | PF-FO | Α | то | BLK | STL | PTS | AVG |
| 2020-21 | OM | 28-3 | 483/17.2 | 42-130 | .323 | 19-61 | .311 | 15-27 | .556 | 16 | 40 | 56 | 2.0 | 29-0 | 22 | 39 | 8 | 13 | 118 | 4.2 |
| 2021-22 | ОМ | 31-24 | 917/29.6 | 123-288 | .427 | 59-153 | .386 | 69-92 | .750 | 14 | 79 | 93 | 3.0 | 52-0 | 53 | 41 | 4 | 24 | 374 | 12.1 |
| 2022-23 | ОМ | 30-29 | 1032/34.4 | 140-384 | .365 | 62-204 | .304 | 91-108 | .843 | 22 | 82 | 104 | 3.5 | 56-3 | 79 | 58 | 5 | 34 | 433 | 14.4 |
| 2023-24 | ОМ | 22-22 | 742/33.7 | 132-279 | .473 | 51-132 | .386 | 54-72 | .750 | 9 | 66 | 75 | 3.4 | 46-1 | 55 | 39 | 7 | 40 | 369 | 16.8 |
| тот | AL | 111-78 | 3174/28.6 | 437-1081 | .404 | 191-550 | .347 | 229-299 | .766 | 61 | 267 | 328 | 3.0 | 183-4 | 209 | 177 | 24 | 111 | 1294 | 11.7 |



JUNE 23. 2003

MULTI-DISCIPLINARY STUDIES

THE COWHERD FILE

CAREER HIGHS

Points: 4, vs. Sam Houston (11/17/23)

Rebounds: 2, vs. Alabama State (11/6/23)

Assists: 2, 2x, MR: at Tennessee (1/6/24) Steals: 3, vs. Eastern Washington (11/10/23)

Field Goals: 2, vs. Sam Houston (11/17/23)

Blocks: 1, 3x, MR: at Tennessee (1/6/24)

BIRTHDAY

MAJOR

Free Throws: --



BIO

FRESHMAN (2022-23)

Did not see action his freshman year and was redshirted.

HIGH SCHOOL

A four-star shooting guard, rated as the No. 216 overall player in 247Sports' rankings ... Ranked as the No. 29 shooting guard in the nation and No. 24 player from the state of California according to 247Sports ... A former First-Team All-Region selection for Georgia's Region 4-AAAAAA whilst playing at Grayson High and Denmark High in Georgia ... Second-Team All-State selection for the state of Georgia prior to his playing at Southern California Academy ... Helped lead Southern California Academy to a 2022 Saint James Invitational Tournament Championship win ... Claimed a

tournament title at the 2021 John Wall Holiday Invitational, with SCA winning the tournament's TJ Warren Bracket ... Selected to play in The 24 High School All-Star Game presented by Academy Sports in 2022 ... A nominee for the West Region for the

PERSONAL

Son of Stacey and Robert Cowherd ... Born June 23, 2003 ... Business major.

2022 McDonald's All-American Game.

Three Pointers: 1, 2x, MR: at Temple (11/22/23) **SEASON HIGHS**

Points: 4, vs. Sam Houston (11/17/23) Rebounds: 2, vs. Alabama State (11/6/23) Assists: 2, 2x, MR: at Tennessee (1/6/24) Steals: 3, vs. Eastern Washington (11/10/23) Blocks: 1, 3x, MR: at Tennessee (1/6/24) Field Goals: 2, vs. Sam Houston (11/17/23) Free Throws: --

Three Pointers: 1, 2x, MR: at Temple (11/22/23) SEASON SUPERLATIVES

Double-Figure Points: --Double-Figure Rebounds: --Double-Doubles: --

5+ Rebounds: --5+Assists: --

Led Team in Points: --Led Team in Rebounds: --Led Team in Assists: --

| SEASON GAME-BY-GAME |
|---------------------|
|---------------------|

| | | | | Tot | al | 3-Point | ers | Free th | rows | | Rebo | und | 5 | | | | | | | |
|------------------|------------|----|-------|--------|-------|----------|-------|---------|------|-----|------|-----|-----|----|---|----|-----|-----|-----|-----|
| Opponent | Date | GS | MIN | FG-FGA | PCT | 3FG-3FGA | PCT | FT-FTA | PCT | OFF | DEF | тот | AVG | PF | Α | то | BLK | STL | PTS | AVG |
| Alabama St. | 11/06/2023 | | 18:22 | 1-3 | .333 | 1-3 | .333 | 0-0 | .000 | 1 | 1 | 2 | 2.0 | 2 | 0 | 0 | 1 | 0 | 3 | 3.0 |
| Eastern Wash. | 11/10/2023 | | 20:52 | 0-1 | .000 | 0-0 | .000 | 0-0 | .000 | 0 | 0 | 0 | 1.0 | 2 | 2 | 1 | 0 | 3 | 0 | 1.5 |
| Detroit Mercy | 11/14/2023 | | 11:54 | 0-0 | .000 | 0-0 | .000 | 0-0 | .000 | 0 | 0 | 0 | 0.7 | 2 | 0 | 0 | 0 | 1 | 0 | 1.0 |
| Sam Houston | 11/17/2023 | | 06:27 | 2-3 | .667 | 0-1 | .000 | 0-0 | .000 | 0 | 1 | 1 | 0.8 | 0 | 0 | 1 | 0 | 0 | 4 | 1.8 |
| at Temple | 11/22/2023 | | 04:21 | 1-1 | 1.000 | 1-1 | 1.000 | 0-0 | .000 | 0 | 1 | 1 | 0.8 | 2 | 0 | 0 | 0 | 0 | 3 | 2.0 |
| NC State | 11/28/2023 | | 07:00 | 0-1 | .000 | 0-1 | .000 | 0-0 | .000 | 0 | 1 | 1 | 0.8 | 2 | 0 | 0 | 0 | 0 | 0 | 1.7 |
| Memphis | 12/02/2023 | | 05:55 | 0-0 | .000 | 0-0 | .000 | 0-0 | .000 | 0 | 0 | 0 | 0.7 | 1 | 0 | 0 | 0 | 0 | 0 | 1.4 |
| Mount St. Mary's | 12/05/2023 | | 12:59 | 0-2 | .000 | 0-2 | .000 | 0-0 | .000 | 0 | 0 | 0 | 0.6 | 2 | 0 | 1 | 1 | 1 | 0 | 1.3 |
| at UCF | 12/10/2023 | | 00:26 | 0-0 | .000 | 0-0 | .000 | 0-0 | .000 | 0 | 0 | 0 | 0.6 | 0 | 0 | 0 | 0 | 0 | 0 | 1.1 |
| Troy | 12/19/2023 | | 01:27 | 0-0 | .000 | 0-0 | .000 | 0-0 | .000 | 0 | 0 | 0 | 0.5 | 1 | 0 | 0 | 0 | 0 | 0 | 1.0 |
| Totals | | 0 | 89:44 | 4-11 | .364 | 2-8 | .250 | 0-0 | .000 | 1 | 4 | 5 | 0.5 | 14 | 2 | 3 | 2 | 5 | 10 | 1.0 |

Player Averages

| Games Played | Minutes/ game | Points/ game | FG Pct | 3FG Pct | FT Pct | Rebounds/ game | Assists/ game | Turnovers/ game | Assist/Turnover ratio | Steals/ game | Blocks/ game |
|-----------------|------------------|-----------------|--------|------------|-----------|-------------------|------------------|--------------------|-----------------------|-----------------|-----------------|
| 10 | 9.0 | 1.0 | 36.4 | 25.0 | 0.0 | 0.5 | 0.2 | 0.3 | 0.7 | 0.5 | 0.2 |

CAREER STATS **Field Goals** 3-Point F-Throws Rebounds **Scoring** 3FG-3FGA 3FG% FT-FTA FT% SEASON TEAM GP-GS MIN/AVG FG-FGA FG% OFF DEF TOT AVG PF-FO A TO BLK STL PTS AVG 2023-24 OM 10-0 90/9.0 4-11 .364 2-8 .250 0-0 .000 1 5 0.5 14-0 2 3 5 10 1.0 **TOTAL** 10-0 90/9.0 4-11 .364 2-8 .250 0-0 .000 1 4 5 0.5 14-0 2 5 10 1.0





HIGH SCHOOL

First team all-league in 2022-23 ... Named to the All-CIF 2AA SCIBCA second team ... Finished his time as the fourth-leading scorer in school history with 1,404 points ... Became the first in Calabasas history to hit 100 three pointers and dish out 100 assists ... Named MVP of the Marmonte League in 2022.

PERSONAL

Son of Allison and Greg Murphy ... Born Jan. 11, 2005 ... Has two siblings: Luke and Ryan ... Business major.

SEASON GAME-BY-GAME

THE MURPHY FILE
BIRTHDAY JANUARY 11, 2005
MAJOR GENERAL BUSINESS

CAREER HIGHS

Points: -Rebounds: -Assists: -Steals: -Blocks: -Field Goals: -Free Throws: -Three Pointers: --

SEASON HIGHS

Points: -Rebounds: -Assists: -Steals: -Blocks: -Field Goals: -Free Throws: -Three Pointers: --

SEASON SUPERLATIVES

Double-Figure Points: -Double-Figure Rebounds: -Double-Doubles: -5+ Rebounds: -5+Assists: -Led Team in Points: -Led Team in Rebounds: -Led Team in Assists: --

CAREER STATS





HIGH SCHOOL

Rated as a three-star prospect by ESPN, 247sports.com, and Rivals ... Ranked the No. 147th player in the nation by Rivals ... A two-time national and three-time state champion ... Averaged six points and five rebounds per game as a senior while shooting 40% from three-point range.

PERSONAL

Son of Jamai Barnes ... Born April 30, 2004 ... Has and siblings: Jarez and Jaisa ... Sports & Recreation Administration major.

SEASON GAME-BY-GAME

THE BARNES FILE
BIRTHDAY APRIL 30, 2004
MAJOR FRESHMAN STUDIES

CAREER HIGHS

Points: -Rebounds: -Assists: -Steals: -Blocks: -Field Goals: -Free Throws: -Three Pointers: --

SEASON HIGHS

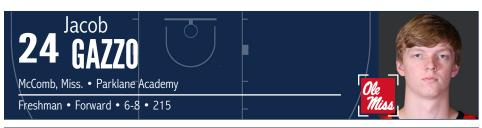
Points: -Rebounds: -Assists: -Steals: -Blocks: -Field Goals: -Free Throws: -Three Pointers: --

SEASON SUPERLATIVES

Double-Figure Points: -Double-Figure Rebounds: -Double-Doubles: -5+ Rebounds: -5+Assists: -Led Team in Points: -Led Team in Rebounds: -Led Team in Assists: --

CAREER STATS





HIGH SCHOOL

Named to the Tennessee Sports Writers Association All-State Team in basketball ... A member of the TSSAA West All-Region Team and a TSSAA Division 2AA All-State Team selection ... All-Metro Team by the Daily Memphian and Commercial Appeal ... A three-star recruit and ranked the No. 3 player in Mississippi according to ESPN.

PERSONAL

Son of Amy and Jake ... Born Aug. 17, 2004 ... Has one sibling: Kiley.

SEASON GAME-BY-GAME

THE GAZZO FILE
BIRTHDAY AUGUST 17, 2004
MAJOR CRIMINAL JUSTICE

CAREER HIGHS

Points: -Rebounds: -Assists: -Steals: -Blocks: -Field Goals: -Free Throws: -Three Pointers: --

SEASON HIGHS

Points: -Rebounds: -Assists: -Steals: -Blocks: -Field Goals: -Free Throws: -Three Pointers: --

SEASON SUPERLATIVES

Double-Figure Rebounds: -Double-Doubles: -5+ Rebounds: -5+Assists: -Led Team in Points: -Led Team in Rebounds: -Led Team in Assists: --

Double-Figure Points: --

CAREER STATS





HIGH SCHOOL

A four-star recruit according to ESPN, 247Sports, and Rivals ... Rated the number one recruit in the state of Arkansas by 247Sports and On3 ... No. 83 player in nation according to 247Sports ... No. 86 nationally by On3 ... Ranked as the No. 12 center in the country by 247Sports.

PERSONAL

Son of Almeda Marshall ... Born Aug. 5, 2004.

THE MARSHALL FILE
BIRTHDAY AUGUST 5, 2004
MAJOR FRESHMAN STUDIES

CAREER HIGHS

Points: 9, vs. Eastern Washington (11/10/23) Rebounds: 4, vs. Sam Houston (11/17/23) Assists: 1, 6x, MR: vs. Auburn (2/3/24) Steals: 1, 2x, MR: vs. Mount St. Mary's (12/5/23) Blocks: 1, 2x, MR: vs. Sam Houston (11/17/23) Field Goals: 4, vs. E. Washington (11/10/23) Free Throws: 3, at Auburn (1/20/24)

Three Pointers: --

SEASON HIGHS

Points: 9, vs. Eastern Washington (11/10/23) Rebounds: 4, vs. Sam Houston (11/17/23) Assists: 1, 6x, MR: vs. Auburn (2/3/24) Steals: 1, 2x, MR: vs. Mount St. Mary's (12/5/23) Blocks: 1, 2x, MR: vs. Sam Houston (11/17/23) Field Goals: 4, vs. E. Washington (11/10/23) Free Throws: 3, at Auburn (1/20/24)

Three Pointers: --

SEASON SUPERLATIVES

Double-Figure Rebounds: -Double-Doubles: --

5+ Rebounds: -- 5+Assists: --

Led Team in Points: --Led Team in Rebounds: --Led Team in Assists: --

| | | | | Tot | al | 3-Point | ers | Free th | irows | F | Rebo | unds | ; | | | | | | | |
|-------------------|------------|----|-------|--------|-------|----------|------|---------|-------|-----|------|------|-----|----|---|----|-----|-----|-----|----|
| Opponent | Date | GS | MIN | FG-FGA | PCT | 3FG-3FGA | PCT | FT-FTA | PCT | OFF | DEF | тот | AVG | PF | Α | то | BLK | STL | PTS | ΑV |
| Alabama St. | 11/06/2023 | | 04:15 | 0-0 | .000 | 0-0 | .000 | 0-0 | .000 | 0 | 2 | 2 | 2.0 | 1 | 1 | 0 | 1 | 0 | 0 | 0. |
| Eastern Wash. | 11/10/2023 | | 16:15 | 4-4 | 1.000 | 0-0 | .000 | 1-2 | .500 | 1 | 0 | 1 | 1.5 | 2 | 1 | 0 | 0 | 0 | 9 | 4. |
| Detroit Mercy | 11/14/2023 | | 07:25 | 1-1 | 1.000 | 0-0 | .000 | 0-0 | .000 | 0 | 0 | 0 | 1.0 | 1 | 0 | 3 | 0 | 0 | 2 | 3. |
| Sam Houston | 11/17/2023 | | 08:34 | 1-1 | 1.000 | 0-0 | .000 | 2-2 | 1.000 | 1 | 2 | 3 | 1.5 | 1 | 1 | 0 | 1 | 0 | 4 | 3. |
| at Temple | 11/22/2023 | | 12:44 | 1-1 | 1.000 | 0-0 | .000 | 0-0 | .000 | 1 | 2 | 3 | 1.8 | 1 | 1 | 2 | 0 | 1 | 2 | 3. |
| NC State | 11/28/2023 | | 03:54 | 0-3 | .000 | 0-0 | .000 | 0-0 | .000 | 0 | 0 | 0 | 1.5 | 0 | 0 | 0 | 0 | 0 | 0 | 2. |
| Memphis | 12/02/2023 | | 00:58 | 0-0 | .000 | 0-0 | .000 | 0-0 | .000 | 0 | 1 | 1 | 1.4 | 1 | 0 | 0 | 0 | 0 | 0 | 2. |
| Mount St. Mary's | 12/05/2023 | | 03:26 | 0-0 | .000 | 0-0 | .000 | 0-0 | .000 | 0 | 2 | 2 | 1.5 | 1 | 1 | 0 | 0 | 1 | 0 | 2. |
| Troy | 12/19/2023 | | 04:08 | 1-1 | 1.000 | 0-0 | .000 | 0-0 | .000 | 0 | 1 | 1 | 1.4 | 1 | 0 | 0 | 0 | 0 | 2 | 2. |
| vs Southern Miss. | 12/23/2023 | | 01:08 | 0-0 | .000 | 0-0 | .000 | 0-0 | .000 | 0 | 0 | 0 | 1.3 | 0 | 0 | 0 | 0 | 0 | 0 | 1. |
| Bryant | 12/31/2023 | | 00:45 | 0-0 | .000 | 0-0 | .000 | 0-0 | .000 | 0 | 0 | 0 | 1.2 | 0 | 0 | 0 | 0 | 0 | 0 | 1. |
| at Tennessee | 01/06/2024 | | 02:10 | 0-0 | .000 | 0-0 | .000 | 0-0 | .000 | 0 | 0 | 0 | 1.1 | 0 | 0 | 0 | 0 | 0 | 0 | 1. |
| Florida | 01/10/2024 | | 02:30 | 0-1 | .000 | 0-0 | .000 | 0-0 | .000 | 1 | 0 | 1 | 1.1 | 0 | 0 | 0 | 0 | 0 | 0 | 1. |
| at LSU | 01/17/2024 | | 02:14 | 0-0 | .000 | 0-0 | .000 | 0-0 | .000 | 0 | 0 | 0 | 1.0 | 0 | 0 | 0 | 0 | 0 | 0 | 1. |
| at Auburn | 01/20/2024 | | 08:56 | 1-2 | .500 | 0-0 | .000 | 3-5 | .600 | 2 | 0 | 2 | 1.1 | 1 | 0 | 0 | 0 | 0 | 5 | 1. |
| Arkansas | 01/24/2024 | | 03:19 | 0-1 | .000 | 0-0 | .000 | 0-0 | .000 | 0 | 0 | 0 | 1.0 | 1 | 0 | 0 | 0 | 0 | 0 | 1. |
| Mississippi St. | 01/30/2024 | | 08:54 | 1-1 | 1.000 | 0-0 | .000 | 0-0 | .000 | 0 | 0 | 0 | 0.9 | 1 | 0 | 0 | 0 | 0 | 2 | 1. |
| Auburn | 02/03/2024 | | 02:28 | 0-0 | .000 | 0-0 | .000 | 0-0 | .000 | 0 | 0 | 0 | 0.9 | 1 | 1 | 1 | 0 | 0 | 0 | 1. |
| Totals | | 0 | 94:02 | 10-16 | .625 | 0-0 | .000 | 6-9 | .667 | 6 | 10 | 16 | 0.9 | 13 | 6 | 6 | 2 | 2 | 26 | 1. |

Player Averages

| Games Played | Minutes/ game | Points/ game | FG Pct | 3FG Pct | FT Pct | Rebounds/ game | Assists/ game | Turnovers/ game | Assist/Turnover ratio | Steals/ game | Blocks/ game |
|-----------------|------------------|-----------------|--------|------------|--------|-------------------|------------------|--------------------|-----------------------|-----------------|-----------------|
| 18 | 5.2 | 1.4 | 62.5 | 0.0 | 66.7 | 0.9 | 0.3 | 0.3 | 1.0 | 0.1 | 0.1 |

| | | | | | C | AREER | STATS | | | | | | | | | | | | |
|--------------------|-------|---------|---------|-------|----------|-------|--------|------|-----|------|------|-----|-------|---|----|-----|-----|-----|------|
| | | | Field G | ioals | 3-Poir | nt | F-Thr | ows | F | Rebo | unds | 5 | | | | | | Sco | ring |
| SEASON TEAM | GP-GS | MIN/AVG | FG-FGA | FG% | 3FG-3FGA | 3FG% | FT-FTA | FT% | OFF | DEF | тот | AVG | PF-FO | Α | то | BLK | STL | PTS | AVG |
| 2023-24 OM | 18-0 | 94/5.2 | 10-16 | .625 | 0-0 | .000 | 6-9 | .667 | 6 | 10 | 16 | 0.9 | 13-0 | 6 | 6 | 2 | 2 | 26 | 1.4 |
| TOTAL | 18-0 | 94/5.2 | 10-16 | .625 | 0-0 | .000 | 6-9 | .667 | 6 | 10 | 16 | 0.9 | 13-0 | 6 | 6 | 2 | 2 | 26 | 1.4 |





AT BLUE MOUNTAIN - SENIOR* (2022-23), JUNIOR (2021-22)

Spent two seasons at NAIA Blue Mountain College, where he played in 53 total games, making 29 starts ... Scored 343 points while adding 96 rebounds, 64 assists, 40 steals, and three blocks ... Finished fifth on the team with 9.0 points per game as a junior ... Finished his junior year second in steals with 27.

AT NE MISS. CC - SOPH. (2020-21), FRESH. (2019-20)

Began his college career at Northeast Mississippi Community College, where he was a member of the basketball team for two seasons ... Saw action in 19 games, scoring 48 points with 20 rebounds and 20 assists as a sophomore ... Played in 21 games during his first college season, scoring 45 points with 18 boards, 24 assists and 10 steals.

THE MCGRATH FILE

BIRTHDAY DECEMBER 10, 2000

MAJOR ATHLETIC ACADEMIC SUPPORT (MASTER'S)

CAREER HIGHS (NAIA INCLUDED)

Points: 20, vs. Crowley's Ridge (12/18/21) Rebounds: 4, 2x, MR: vs. Dalton St. (2/2/23) Assists: 2, 6x, MR: vs. Faulkner (2/24/23) Steals: 2, 3x, MR: vs. Faulkner (2/24/23) Blocks: 1, 2x, MR: vs. William Carey (1/28/23) Field Goals: 8, vs. Crowley's Ridge (12/18/21) Free Throws: 2, 6x, MR: vs. Middle Ga. St. (2/16/23)

Three Pointers: 5, vs. Camp. Uni.-Harrodsburg (11/13/21)

SEASON HIGHS

Points: --

Rebounds: --

Assists: --

Steals: --Blocks: --

Field Goals: --

Free Throws: --

Three Pointers: --

SEASON SUPERLATIVES

Double-Figure Points: --

Double-Figure Rebounds: --

Double-Doubles: --

5+ Rebounds: --

5+Assists: --

Led Team in Points: --Led Team in Rebounds: --

Led Team in Assists: --

SEASON GAME-BY-GAME

| | | | | Tota | al | 3-Pointe | ers | Free th | rows | - 1 | Rebo | unds | 5 | | | | | | | |
|-------------------|------------|----|-------|--------|------|----------|------|---------|------|-----|------|------|-----|----|---|----|-----|-----|-----|-----|
| Opponent | Date | GS | MIN | FG-FGA | PCT | 3FG-3FGA | PCT | FT-FTA | PCT | OFF | DEF | тот | AVG | PF | Α | то | BLK | STL | PTS | AVG |
| Mount St. Mary's | 12/05/2023 | | 00:10 | 0-0 | .000 | 0-0 | .000 | 0-0 | .000 | 0 | 0 | 0 | 0.0 | 0 | 0 | 0 | 0 | 0 | 0 | 0.0 |
| Troy | 12/19/2023 | | 01:27 | 0-0 | .000 | 0-0 | .000 | 0-0 | .000 | 0 | 0 | 0 | 0.0 | 0 | 0 | 0 | 0 | 0 | 0 | 0.0 |
| vs Southern Miss. | 12/23/2023 | | 01:08 | 0-0 | .000 | 0-0 | .000 | 0-0 | .000 | 0 | 0 | 0 | 0.0 | 0 | 0 | 0 | 0 | 0 | 0 | 0.0 |
| Bryant | 12/31/2023 | | 00:45 | 0-0 | .000 | 0-0 | .000 | 0-0 | .000 | 0 | 0 | 0 | 0.0 | 0 | 0 | 0 | 0 | 0 | 0 | 0.0 |
| Florida | 01/10/2024 | | 00:39 | 0-0 | .000 | 0-0 | .000 | 0-0 | .000 | 0 | 0 | 0 | 0.0 | 0 | 0 | 0 | 0 | 0 | 0 | 0.0 |
| Arkansas | 01/24/2024 | | 01:19 | 0-1 | .000 | 0-1 | .000 | 0-0 | .000 | 0 | 0 | 0 | 0.0 | 0 | 0 | 0 | 0 | 0 | 0 | 0.0 |
| Totals | | 0 | 05:28 | 0-1 | .000 | 0-1 | .000 | 0-0 | .000 | 0 | 0 | 0 | 0.0 | 0 | 0 | 0 | 0 | 0 | 0 | 0.0 |

Player Averages

| Games Played | Minutes/ game | Points/ game | FG Pct | 3FG Pct | FT Pct | Rebounds/ game | Assists/ game | Turnovers/ game | Assist/Turnover ratio | Steals/ game | Blocks/ game |
|-----------------|------------------|-----------------|-----------|------------|-----------|-------------------|------------------|--------------------|-----------------------|-----------------|-----------------|
| 6 | 0.9 | 0.0 | 0.0 | 0.0 | 0.0 | 0.0 | 0.0 | 0.0 | 0.0 | 0.0 | 0.0 |

| | | | | | | OLE M | ISS CA | REER S | TATS | | | | | | | | | | |
|---------|------|-------|---------|---------|-------|----------|--------|--------|------|-------|------|---------|-------|---|----|-----|-----|-----|------|
| | | | | Field G | ioals | 3-Poir | nt | F-Thr | ows | Re | bou | unds | | | | | | Sco | ring |
| SEASON | TEAM | GP-GS | MIN/AVG | FG-FGA | FG% | 3FG-3FGA | 3FG% | FT-FTA | FT% | OFF D | EF 1 | TOT AVG | PF-FO | Α | то | BLK | STL | PTS | AVG |
| 2023-24 | ОМ | 6-0 | 5/0.9 | 0-1 | .000 | 0-1 | .000 | 0-0 | .000 | 0 | 0 | 0.0 | 0-0 | 0 | 0 | 0 | 0 | 0 | 0.0 |
| TOTA | \L | 6-0 | 5/0.9 | 0-1 | .000 | 0-1 | .000 | 0-0 | .000 | 0 | 0 | 0.0 | 0-0 | 0 | 0 | 0 | 0 | 0 | 0.0 |





AT OKLAHOMA STATE - JUNIOR (2022-23), SOPHOMORE (2021-22)

Spent two seasons at Oklahoma State, playing in 61 games and averaging 7.0 points, 7.3 rebounds, and 1.9 blocks per game ... Averaged 6.8 points, 8.0 rebounds, and 1.9 blocks per game as a junior ... Recorded a double-double in four of the first seven games of the 22-23 season ... Named to the Big 12 All-Defensive Team for the second year in a row ... Averaged 20 minutes, 7.2 points, 6.5 rebounds, and 1.8 blocks per game as a sophomore ... Led the Big 12 in blocked shots ... Named the 2022 Big 12 Defensive Player of the Year and to the 2022 All-Big 12 Defensive Team.

AT MEMPHIS - FRESHMAN (2020-21)

Played for one season at Memphis where he started in all 28 games for the Tigers, averaging 6.6 points, 6.3 rebounds, and 1.6 blocks per game ... Rebounding average was 10th among freshman in a season in school history ... Was named the 2021 American Athletic Conference Freshman of the Year and had a spot on the AAC All-Freshman Team ... Was a three-time AAC Freshman of the Week ... Ranked seventh in the conference in rebounding ... Was second in blocked shots per game ... Named to the Kareem Abdul-Jabbar Award Watch List.

HIGH SCHOOL

During the 2019-20 season at Lausanne Collegiate School in Memphis, led the Lynx to the Division II-A state title ... Scored 10 points in the second half ... For the season, averaged 18.4 points, 15.3 rebounds and 9.2 blocks ... In one game in late November 2019, posted a triple-double of 31 points, 22 rebounds and 21 blocks ... Posted 17 triple-doubles during the season ... Was named Tennessee's Mr. Basketball in Division II-A after the season ... Ranked the No. 2 center in the nation by 247Sports Composite and a 5-star recruit ... Spent childhood in Guinea before moving to the United States in December 2015 ... Transferred to Lausanne in the summer of 2019 from Middle Village, N.Y., after playing for Christ the King Regional ... Playing on the Nike EYBL circuit during the summer of 2019, averaged 11.8 points, 11.2 rebounds and 3.8 blocks.

PERSONAI

Born Sept. 10, 2002.

SEASON GAME-BY-GAME

| | | | | Tot | al | 3-Point | ers | Free th | irows | | Rebo | unds | 5 | | | | | | | |
|-------------------|------------|----|--------|--------|-------|----------|------|---------|-------|-----|------|------|-----|----|---|----|-----|-----|-----|-----|
| Opponent | Date | GS | MIN | FG-FGA | PCT | 3FG-3FGA | PCT | FT-FTA | PCT | OFF | DEF | тот | AVG | PF | Α | то | BLK | STL | PTS | AVG |
| Memphis | 12/02/2023 | | 14:59 | 1-4 | .250 | 0-0 | .000 | 0-0 | .000 | 1 | 4 | 5 | 5.0 | 2 | 0 | 0 | 1 | 0 | 2 | 2.0 |
| Mount St. Mary's | 12/05/2023 | | 08:56 | 0-2 | .000 | 0-0 | .000 | 0-0 | .000 | 1 | 0 | 1 | 3.0 | 2 | 0 | 1 | 1 | 2 | 0 | 1.0 |
| at UCF | 12/10/2023 | | 23:40 | 2-5 | .400 | 0-0 | .000 | 4-9 | .444 | 1 | 3 | 4 | 3.3 | 3 | 0 | 3 | 4 | 1 | 8 | 3.3 |
| vs California | 12/16/2023 | | 20:28 | 0-2 | .000 | 0-0 | .000 | 0-0 | .000 | 2 | 4 | 6 | 4.0 | 0 | 0 | 0 | 1 | 1 | 0 | 2.5 |
| Troy | 12/19/2023 | | 01:44 | 0-0 | .000 | 0-0 | .000 | 0-0 | .000 | 0 | 0 | 0 | 3.2 | 0 | 0 | 0 | 0 | 0 | 0 | 2.0 |
| vs Southern Miss. | 12/23/2023 | | 13:46 | 2-4 | .500 | 0-0 | .000 | 0-2 | .000 | 3 | 1 | 4 | 3.3 | 1 | 1 | 1 | 0 | 0 | 4 | 2.3 |
| Bryant | 12/31/2023 | | 16:48 | 5-7 | .714 | 0-0 | .000 | 0-2 | .000 | 2 | 4 | 6 | 3.7 | 3 | 0 | 2 | 4 | 1 | 10 | 3.4 |
| at Tennessee | 01/06/2024 | | 22:52 | 1-1 | 1.000 | 0-0 | .000 | 0-2 | .000 | 3 | 2 | 5 | 3.9 | 2 | 2 | 2 | 1 | 1 | 2 | 3.3 |
| Florida | 01/10/2024 | * | 12:00 | 3-3 | 1.000 | 0-0 | .000 | 0-0 | .000 | 3 | 3 | 6 | 4.1 | 5 | 0 | 1 | 0 | 1 | 6 | 3.6 |
| Vanderbilt | 01/13/2024 | * | 19:06 | 3-3 | 1.000 | 0-0 | .000 | 3-4 | .750 | 4 | 2 | 6 | 4.3 | 0 | 0 | 3 | 0 | 1 | 9 | 4.1 |
| at LSU | 01/17/2024 | * | 20:23 | 0-3 | .000 | 0-0 | .000 | 1-2 | .500 | 1 | 4 | 5 | 4.4 | 2 | 0 | 0 | 3 | 0 | 1 | 3.8 |
| at Auburn | 01/20/2024 | * | 18:11 | 4-4 | 1.000 | 0-0 | .000 | 0-0 | .000 | 3 | 2 | 5 | 4.4 | 2 | 0 | 1 | 0 | 0 | 8 | 4.2 |
| Arkansas | 01/24/2024 | * | 16:19 | 1-2 | .500 | 0-0 | .000 | 0-0 | .000 | 4 | 3 | 7 | 4.6 | 3 | 1 | 0 | 0 | 2 | 2 | 4.0 |
| at Texas A&M | 01/27/2024 | * | 25:46 | 2-3 | .667 | 0-0 | .000 | 0-0 | .000 | 0 | 6 | 6 | 4.7 | 3 | 1 | 1 | 3 | 1 | 4 | 4.0 |
| Mississippi St. | 01/30/2024 | * | 11:11 | 2-3 | .667 | 0-0 | .000 | 0-1 | .000 | 3 | 2 | 5 | 4.7 | 4 | 0 | 1 | 0 | 0 | 4 | 4.0 |
| Auburn | 02/03/2024 | * | 23:39 | 6-7 | .857 | 0-0 | .000 | 0-2 | .000 | 2 | 1 | 3 | 4.6 | 2 | 0 | 0 | 4 | 0 | 12 | 4.5 |
| Totals | | 8 | 269:47 | 32-53 | .604 | 0-0 | .000 | 8-24 | .333 | 33 | 41 | 74 | 4.6 | 34 | 5 | 16 | 22 | 11 | 72 | 4.5 |

Player Averages

| | Games Played | Minutes/ game | Points/ game | FG Pct | 3FG Pct | FT Pct | Rebounds/ game | Assists/ game | Turnovers/ game | Assist/Turnover ratio | Steals/ game | Blocks/ game |
|---|-----------------|------------------|-----------------|--------|------------|--------|-------------------|------------------|--------------------|--------------------------|-----------------|-----------------|
| ı | 16 | 16.9 | 4.5 | 60.4 | 0.0 | 33.3 | 4.6 | 0.3 | 1.0 | 0.3 | 0.7 | 1.4 |

THE CISSE FILE

BIRTHDAY

SEPTEMBER 10, 2002

MAJOR

MULTI-DISCIPLINARY STUDIES

CAREER HIGHS

Points: 18, 2x, MR: vs. Oklahoma (2/1/23) Rebounds: 15, vs. Southern Illinois (11/10/22) Assists: 3, at Texas Tech (3/4/23) Steals: 2, 6x, MR: vs. Arkansas (1/24/24) Blocks: 6, 2x, MR: vs. UCF (11/18/22) Field Goals: 8, 2x, MR: at Oklahoma (2/1/23) Free Throws: 6, vs. Virginia Tech (12/11/22) Three Pointers: --

SEASON HIGHS

Points: 12, vs. Auburn (2/3/24) Rebounds: 7, vs. Arkansas (1/24/24) Assists: 1, 3x, MR: at Texas A&M (1/27/24) Steals: 2, 2x, MR: vs. Arkansas (1/24/24) Blocks: 4, 3x, MR: vs. Auburn (2/3/24) Field Goals: 6, vs. Auburn (2/3/24) Free Throws: 4, vs. UCF (12/11/23)

Three Pointers: --

SEASON SUPERLATIVES

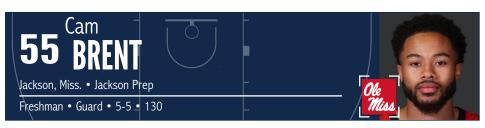
Double-Figure Points: 2x
Double-Figure Rebounds: --

Double-Doubles: --5+ Rebounds: 10x 5+Assists: --

Led Team in Points: --Led Team in Rebounds: 2x Led Team in Assists: --

| | | | | | | | C | AREE | R STATS | | | | | | | | | | | | |
|--------|-----|------|--------|-----------|---------|------|----------|------|---------|------|-----|------|------|-----|-------|----|-----|-----|-----|-----|------|
| | | | | | Field G | oals | 3-Poir | nt | F-Thro | ws | | Rebo | unds | | | | | | | Sco | ring |
| SEASO | N 1 | ГЕАМ | GP-GS | MIN/AVG | FG-FGA | FG% | 3FG-3FGA | 3FG% | FT-FTA | FT% | OFF | DEF | TOT | AVG | PF-FO | Α | то | BLK | STL | PTS | AVG |
| 2020-2 | 1 | Mem | 28-28 | 519/18.5 | 80-145 | .552 | 0-1 | .000 | 24-74 | .324 | 63 | 113 | 176 | 6.3 | 66-2 | 13 | 44 | 46 | 8 | 184 | 6.6 |
| 2021-2 | 2 | OSU | 29-26 | 580/20.0 | 80-143 | .559 | 0-0 | .000 | 50-89 | .562 | 77 | 112 | 189 | 6.5 | 65-1 | 10 | 38 | 54 | 12 | 210 | 7.2 |
| 2022-2 | 3 | OSU | 32-20 | 722/22.6 | 92-158 | .582 | 0-0 | .000 | 34-83 | .410 | 75 | 182 | 257 | 8.0 | 65-1 | 20 | 37 | 62 | 11 | 218 | 6.8 |
| 2023-2 | 4 | ОМ | 16-8 | 270/16.9 | 32-53 | .604 | 0-0 | .000 | 8-24 | .333 | 33 | 41 | 74 | 4.6 | 34-1 | 5 | 16 | 22 | 11 | 72 | 4.5 |
| TOTAL | FOI | R OM | 16-8 | 270/16.9 | 32-53 | .604 | 0-0 | .000 | 8-24 | .333 | 33 | 41 | 74 | 4.6 | 34-1 | 5 | 16 | 22 | 11 | 72 | 4.5 |
| TC | TAL | L | 105-82 | 2092/19.9 | 284-499 | .569 | 0-1 | .000 | 116-270 | .430 | 248 | 448 | 696 | 6.6 | 230-5 | 48 | 135 | 184 | 42 | 684 | 6.5 |





FRESHMAN (2022-23)

Did not appear in any games.

PERSONAL

Son of Wayne Brent and Dedra Martin ... Born Sept. 27, 2002 ... Has two siblings: Kristian and Taylor ... Business major.

THE BRENT FILE
BIRTHDAY SEPTEMBER 27, 2002
MAJOR MULTI-DISCIPLINARY STUDIES

CAREER HIGHS

Points: -Rebounds: -Assists: -Steals: -Blocks: -Field Goals: -Free Throws: -Three Pointers: --

SEASON HIGHS

Points: -Rebounds: -Assists: -Steals: -Blocks: -Field Goals: -Free Throws: -Three Pointers: --

SEASON SUPERLATIVES

Double-Figure Points: -Double-Figure Rebounds: -Double-Doubles: -5+ Rebounds: -5+Assists: --

Led Team in Points: --Led Team in Rebounds: --Led Team in Assists: --

SEASON GAME-BY-GAME

| | | | | Tota | al | 3-Point | ers | Free th | rows | F | Rebo | unds | ; | | | | | | | |
|-------------------|------------|----|-------|--------|------|----------|------|---------|------|-----|------|------|-----|----|---|----|-----|------|-----|-----|
| Opponent | Date | GS | MIN | FG-FGA | PCT | 3FG-3FGA | PCT | FT-FTA | PCT | OFF | DEF | тот | AVG | PF | Α | то | BLK | STLI | PTS | AVG |
| Troy | 12/19/2023 | | 01:00 | 0-0 | .000 | 0-0 | .000 | 0-0 | .000 | 0 | 0 | 0 | 0.0 | 0 | 0 | 0 | 0 | 0 | 0 | 0.0 |
| vs Southern Miss. | 12/23/2023 | | 01:08 | 0-0 | .000 | 0-0 | .000 | 0-0 | .000 | 0 | 0 | 0 | 0.0 | 1 | 0 | 0 | 0 | 0 | 0 | 0.0 |
| Bryant | 12/31/2023 | | 00:45 | 0-0 | .000 | 0-0 | .000 | 0-0 | .000 | 0 | 0 | 0 | 0.0 | 0 | 0 | 0 | 0 | 0 | 0 | 0.0 |
| Florida | 01/10/2024 | | 00:39 | 0-0 | .000 | 0-0 | .000 | 0-0 | .000 | 0 | 0 | 0 | 0.0 | 0 | 0 | 0 | 0 | 0 | 0 | 0.0 |
| Arkansas | 01/24/2024 | | 01:19 | 0-0 | .000 | 0-0 | .000 | 0-0 | .000 | 0 | 0 | 0 | 0.0 | 0 | 0 | 0 | 0 | 0 | 0 | 0.0 |
| Totals | | 0 | 04:51 | 0-0 | .000 | 0-0 | .000 | 0-0 | .000 | 0 | 0 | 0 | 0.0 | 1 | 0 | 0 | 0 | 0 | 0 | 0.0 |

Player Averages

| iuyci A | verages | | | | | | | | | | |
|-----------------|------------------|-----------------|-----------|------------|-----------|-------------------|------------------|--------------------|-----------------------|-----------------|-----------------|
| Games Played | Minutes/ game | Points/ game | FG Pct | 3FG Pct | FT Pct | Rebounds/ game | Assists/ game | Turnovers/ game | Assist/Turnover ratio | Steals/ game | Blocks/ game |
| 5 | 1.0 | 0.0 | 0.0 | 0.0 | 0.0 | 0.0 | 0.0 | 0.0 | 0.0 | 0.0 | 0.0 |

| | | | | | | | C | AREEF | R STATS | | | | | | | | | | | |
|--------|------|-----|-------|---------|---------|-------|----------|-------|---------|------|-------|-----|---------|-------|---|----|-----|-----|-----|------|
| | | | | | Field G | ioals | 3-Poii | nt | F-Thr | ows | R | ebo | unds | | | | | | Sco | ring |
| SEASO | N TE | EAM | GP-GS | MIN/AVG | FG-FGA | FG% | 3FG-3FGA | 3FG% | FT-FTA | FT% | OFF I | DEF | TOT AVG | PF-FO | Α | то | BLK | STL | PTS | AVG |
| 2023-2 | 4 (| ОМ | 5-0 | 5/1.0 | 0-0 | .000 | 0-0 | .000 | 0-0 | .000 | 0 | 0 | 0.0 | 1-0 | 0 | 0 | 0 | 0 | 0 | 0.0 |
| TO | TAL | | 5-0 | 5/1.0 | 0-0 | .000 | 0-0 | .000 | 0-0 | .000 | 0 | 0 | 0.0 | 1-0 | 0 | 0 | 0 | 0 | 0 | 0.0 |



SJB PAVILION RECORD BOOK

| | OUD I ATILION NECOUN | | | | | | | | |
|-------------|----------------------|---|-----------------------|-------|--|--|--|--|--|
| INDIVIDUAL | (OLE MISS) | | INDIVIDUAL (OPPONENT) | | | | | | |
| Points: | 43 | Stefan Moody vs. Mississippi St. (03-03-16) | Points: | 34 | 2x, MR: Isaiah Joe, Arkansas (1-11-20) | | | | |
| FG att: | 25 | Stefan Moody vs. Vanderbilt (02-06-16) | FG att: | 24 | Bryce Brown, #10 Auburn (1-9-19) | | | | |
| FG made: | 13 | 2x, MR: Breein Tyree vs. Mississippi St. (02-11-20) | FG made: | 12 | Malik Monk, #8 Kentucky (12-29-16) | | | | |
| 3-pt att: | 15 | Stefan Moody vs. Vanderbilt (02-06-16) | 3-pt att: | 19 | Bryce Brown, #10 Auburn (1-9-19) | | | | |
| 3-pt made: | 8 | 2X, MR: Matthew Murrell vs. Texas A&M (2-28-23) | 3-pt made: | 8 | Jaden Shackelford, Alabama (2-9-22) | | | | |
| FT att: | 18 | 3x, MR: D. Shuler vs. No. 16 Auburn (01-28-20) | FT att: | 18 | Keith Stone, Florida (1-13-18) | | | | |
| FT made: | 15 | 2x, MR: Stefan Moody vs. Mississippi St. (03-03-16) | FT made: | 13 | Keith Stone, Florida (1-13-18) | | | | |
| Rebounds: | 19 | Sebastian Saiz vs. UMass (11-14-16) | Rebounds: | 16 | Mark Smith, Kansas State (1-29-22) | | | | |
| Assists: | 11 | Jaylen Murray vs. Mississippi State (1-30-24) | Assists: | 11 | 2x, MR: Malachi Smith, Dayton (12-18-21) | | | | |
| Blocks: | 9 | Jamarion Sharp vs. Florida (1-10-24) | Blocks: | 8 | Clevon Brown, Vanderbilt (3-3-18) | | | | |
| Steals: | 10 | Matthew Murrell vs. Troy (12-19-23) | Steals: | 5 | J.J. Frazier, Georgia (1-9-16) | | | | |
| | | | | | | | | | |
| TEAM (OLE N | 1ISS) | | TEAM (OPPO | NENT) | | | | | |
| Points: | 103 | vs. Florida (1-10-24) | Points: | 103 | Alabama (2-22-20) | | | | |
| Few points: | 47 | vs. Georgia (01-11-17) | Few points: | 43 | 2x, MR: UT Martin (12-22-20) | | | | |
| FG att: | 75 | vs. Charleston Southern (11-12-21) | FG att: | 75 | vs. Florida (1-10-24) | | | | |
| FG made: | 41 | vs. Valparaiso (12-10-22) | FG made: | 38 | #24 Iowa State (1-26-19) | | | | |
| FG pct: | 61.5 | vs. Chattanooga (12-16-18) | FG pct: | 69.1 | #24 Iowa State (1-26-19) | | | | |
| 3-pt att: | 33 | 2x, MR: vs. Montana (11-24-16) | 3-pt att: | 41 | South Dakota State (11-28-17) | | | | |
| 3-pt made: | 14 | 2x, MR: vs. Middle Tennessee (12-14-19) | 3-pt made: | 18 | South Dakota State (11-28-17) | | | | |
| 3-pt pct: | 63.6 | 14-22 vs. Middle Tennessee (12-14-19) | 3-pt pct: | 63.6 | Alabama (2-9-22) | | | | |
| FT att: | 46 | vs. UMass (11-14-16) | FT att: | 37 | #18 Memphis (12-4-21) | | | | |
| FT made: | 33 | vs. UMass (11-14-16) | FT made: | 26 | 2x, MR: #16 Auburn (1-28-20) | | | | |
| FT pct: | 100.0 | (15-15) vs. #4 Auburn (01-15-22) | FT pct: | 93.3 | 14-15, LSU (2-25-23) | | | | |
| Rebounds: | 57 | vs. Rider (11-30-21) | Rebounds: | 49 | 2x, MR: Illinois State (12-16-17) | | | | |
| Assists: | 26 | vs. Vanderbilt (02-29-20) | Assists: | 26 | #24 Iowa State (1-26-19) | | | | |
| Blocks: | 16 | vs. Florida (1-10-24) | Blocks: | 9 | #4 Auburn (1-15-22) | | | | |
| Steals: | 16 | vs. Troy (12-19-23) | Steals: | 12 | 3x, MR: UT Martin (11-19-22) | | | | |

SJB PAVILION FAQ

What is the official name?

The official name as of 2023 is the Sandy and John Black Pavilion at Ole Miss, or SJB Pavilion for short.

Does The Pavilion have a nickname like the Tad Pad? No.

When did SJB Pavilion open?

January 7, 2016

What was the total cost?

\$96.5 million

Where is media parking?

Media parking is in either the garage or the lot in front of the track and field facility, and will be distributed by men's basketball contact Mike Swartz.

Where is the media entrance?

The media will-call table is located in the southwest corner of The Pavilion. For those parking inside the garage, media will-call is located on the Parking Level 1 of the parking garage (P1 on elevators). The media entrance will open 2 hours prior to tipoff.

Where is the media workroom?

In The Pavilion, the workroom is located in the southwest corner of the floor level through the visiting team tunnel.

Where is the media seating?

Media seating is located in the at the top of section 101 in the southwest corner of The Pavilion.

How do I obtain media credentials for games at the

Media credentials may be requested through the Athletics Communications Office for game credentials. Requests for credentials should be emailed to Mike Swartz (mgswartz@ olemiss.edu) and will be limited to working members of the media.

Where are the scouting seats located?

Scouting seats are available in the media seating area at the top of section 101. Additional seating may be purchased by contacting Mike Swartz in the Athletics Communications office.

What is the postgame interview policy?

Both team locker rooms are CLOSED to the media following the game. Ole Miss head coach Chris Beard will be brought into the media room approximately 10 minutes after the game. Selected players will join Coach Beard. Visiting coach and player interviews will be coordinated through the visiting team's communications contact.

SJB PAVILION QUICK FACTS

| Arena Name | SJB Pavilion |
|--------------------|----------------------|
| Ground Breaking | July 31, 2014 |
| Opening Date | Jan. 7, 2016 |
| Capacity | 9,500 |
| Record Crowd | 10,630 (1/30/24) |
| All-Time Record | 93-50 (.650) |
| Current Streak | L1 |
| Longest Win Streak | 12 (11/6/23-1/30/24) |

THE PAVILION FIRSTS

| First Game vs. Alabama (1/7/16) |
|--|
| First Win vs. Alabama (1/7/16) |
| First Overtime Gamevs. USC (1/19/16) |
| First Point Tomasz Gielo (3FG, 19:11/1H) |
| First FG Tomasz Gielo (3FG, 19:11/1H) |
| First 3-PointerTomasz Gielo (19:11/1H) |
| First Dunk Jimmie Taylor, Alabama (11:00/1H) |
| First Dunk (OM)Sebastian Saiz (17:09/2H) |

(1/2/1/18/S)

MEDIA ROSTER









































