<< 2023-24 SOUTH CAROLINA MEN'S BASKETBALL >>

2023-24 SCHEDULE

OVERALL: 26-6 | SEC: 13-5

HOME: 14-3 | AWAY: 8-3 | NEUTRAL: 4-0 | NET: 50

NOVEMBER

1	-/-	Wofford (exhibition)	W, 60-57
6	-/-	USC Upstate	W, 82-59
10	-/-	vs. Virginia Tech [^]	W, 79-77
13	-/-	VMI % (unbracketed game)	W, 74-64
17	-/-	vs. DePaul %	W, 73-68
19	-/-	vs. Grand Canyon %	W, 75-68
28	-/-	Notre Dame \$	W, 65-53

DECEMBED

1	-/-	George Washington	W, 89-67
6	#24/20	at Clemson	L, 67-72
9	-/-	at East Carolina	W, 68-62
16	5 -/-	Charleston Southern	W, 73-69
19) -/-	Winthrop	W, 72-62
22	2 -/-	Elon	W, 70-43
30) -/-	Florida A&M	W, 94-62

JANUARY

6	-/-	Mississippi State*	W, 68-62
9	-/-	at Alabama*	L, 47-74
13	-/-	at Missouri*	W, 71-69 (OT)
16	-/-	Georgia*	L, 69-74
20	-/-	at Arkansas*	W, 77-64
23	#6/6	Kentucky*	W, 79-62
27	-/-	Missouri*	W, 72-64
30	#5/5	at Tennessee*	W, 63-59

FEBRUARY

3	-/-	at Georgia*	W, 72-62
6	-/-	Ole Miss*	W, 68-65
10	-/-	Vanderbilt*	W, 75-60
14	#13/12	at Auburn*	L, 61-101
17	-/-	LSU*	L, 63-64
24	-/-	at Ole Miss*	W, 72-59
28	-/-	at Texas A&M*	W, 70-68

MARCH

#24/24	Florida*	۷۷, ٤	32-/6
#4/4	Tennessee*	L, 5	9-66
-/-	at Mississippi State	W, 93-89	(OT)
-/-	Arkansas &	W, 8	30-66
#12/12	Auburn &	3:30 p.m.	ESPN
-/-	SEC Semifinals &	1 p.m.,	ESPN
-/-	SEC Championship &	1 p.m.,	ESPN
-/-	NCAA Tournament First Rou	ınd =	TBA
-/-	NCAA Tournament Second I	Round =	TBA
-/-	Reginal Semifinal - Sweet 16	5 #	TBA
-/-	Regional Final - Elite 8 #		TBA
	# 4/4 -/- -/- #12/12 -/-	-/- at Mississippi State -/- Arkansas & #12/12 Auburn & -/- SEC Semifinals & -/- SEC Championship & -/- NCAA Tournament First Rou -/- NCAA Tournament Second I -/- Reginal Semifinal - Sweet 16	#4/4 Tennessee* L, E -/- at Mississippi State W, 93-89 -/- Arkansas & W, 4 #12/12 Auburn & 3:30 p.m/- SEC Semifinals & 1 p.m., -/- SEC Championship & 1 p.m., -/- NCAA Tournament First Round = -/- NCAA Tournament Second Round = -/- Reginal Semifinal - Sweet 16 #

APRIL

6-8 -/-Final Four /

All home games in **bold** | All times listed Eastern | **SECN+** - SEC Network + | SECN - SEC Network | CBSSN - CBS Sports Network | * indicates SEC contest | ^ - Hall of Fame Series (Charlotte, N.C.) | % - Arizona Tipoff (Glendale, Ariz.) | \$ - ACC/SEC Challenge | & - SEC Tournament (Nashville, Tenn.) | = - NCAA Tournament First and Second Rounds (various sites) | # - NCAA Regionals (various sites) | /- Final Four (Phoenix, Ariz.) | ** rankings listed are at time of game



ASSOCIATE DIRECTOR

COMMUNICATIONS & PUBLIC RELATIONS:

MICHAEL DeBATES // MDEBATES@MAILBOX.SC.EDU

CELL: 712-348-5863 // X: @MDEBATES

CAROLINA MEN'S BASKETBALL ON SOCIAL MEDIA:

#GAMECOCKS // #FOREVERTOTHEE

X AND INSTAGRAM: @GAMECOCKMBB

FACEBOOK: /GAMECOCKMBB

ON THE WEB: GAMECOCKSONLINE.COM

26-6. 13-5 SEC #15/16 SOUTH CAROLINA

VS.

HEAD COACH: Bruce Pearl (Boston College, '99) **AT AUBURN:** 211-118 (10th season)

CAREER: 442-217 (29th season)

HEAD COACH: Lamont Paris

VS. AUBURN: 0-2

(Wooster, '96: Indiana State, '00) AT CAROLINA: 37-27 (2nd season) **CAREER:** 124-99 (7th season)

TOP SCORER: Johnson (14.1 ppg)

TOP ASSIST MAKER: Cooper (4.3 apg)

TOP REBOUNDER: Murray-Boyles (5.8 rpg)

TOP SHOT BLOCKER: Murray-Boyles (0.9 bpg)

TOP STEALS LEADER: Murray-Boyles (1.1 spg)

COMMUNICATIONS/PR: Michael DeBates

X UPDATES: @GamecockMBB

VS. CAROLINA: 21-6 (includes UT) TOP SCORER: Broome (16.3 ppg) **TOP REBOUNDER:** Broome (8.5 rpg) TOP ASSIST MAKER: Donaldson (3.2 apg) **TOP SHOT BLOCKER:** Broome (2.3 bpg)

TOP STEALS LEADER: Johnson (1.2 spg) COMMUNICATIONS/PR: Marlene Navor

X UPDATES: @AuburnMBB



24-7, 13-5 SEC #12/12 Auburn

TIPOFF NOTABLES

> A New Chapter of Gamecock Men's Basketball is underway with second-year head coach Lamont Paris this season. Paris, who has been a part of nine NCAA Division I Tournaments and 18 twenty-win seasons as a college head and assistant coach, was named the University of South Carolina's 33rd head coach by Director of Athletics Ray Tanner on Thursday, March

> Paris, the SEC Coach of the Year, has helped engineer the greatest single-season turnaround in program history as the team has improved its win total by 15 games this season. The Gamecocks 26 wins are tied for the most single-season victories in program history with the 2016-17 Final Four team, who won 26 games.

GAME 33

VENUE: Bridgestone Arena

Broadcast: Espn

PLAY-BY-PLAY: Karl Ravech **ANALYST:** Jimmy Dykes **REPORTER:** Marty Smith

RADIO: Gamecock Radio Network IN COLUMBIA: 107.5 The Game PLAY-BY-PLAY: Derek Scott ANALYST: Casey Manning

SIRIUSXM: 106 or 190 | **SXM APP:** 961

WATCH: espn.com/watch

LIVE STATS: GamecocksOnline.com

SERIES: Tigers lead, 31-19 **NEUTRAL:** Tied. 3-3

SERIES TREND: Auburn has won sixstraight dating back to an 80-67 home

win on Jan. 22, 2020.

LAST MEETING: 101-61 Auburn win on

Feb. 14, 2024 at Neville Arena.

NUMBERS OF NOTE

18 - The Gamecocks are one of 18 teams in the country with multiple top-10 victories this season. 5 - Carolina is one of only 5 teams in the nation with a top-5 road win this season (Arizona, Clemson, James Madison & Washington State other four).

25 - Carolina has held 25 opponents below 70 points this season, which leads the SEC and is T-3rd nationally. 6th - Ta'Lon Cooper is 6th in the country (2nd in SEC) in assist-to-turnover ratio thru 32 games with 137 assists against just 39 turnovers (3.51:1).

50.0% - The Gamecocks have shot 50.0 percent or higher in eight of the team's 32 games this season and are 8-0 in those games (only happend once last season in 2022-23 and that was at Missouri).

46.7% - The team's 46.7% 2-point FG% defense via KenPom is 42nd nationally (third in SEC behind only Auburn & Tennessee). Last year, Carolina was 320th (53.7%) in 2-point FG% defense.

+15 - The Gamecocks 15-win turnaround is the greatest single season turnaround in program history, surpassing the 11-win improvement from 2002-03 to 2003-04 under Dave Odom.

PROBABLE GAMECOCK STARTERS

#	Name	Ht.	Wt.	Cl.	Hometown	PPG I	RPG	APG	Misc.
55	Ta'Lon Cooper	6-4	200	Gr.	Roebuck, S.C.	9.8	4.3	4.3*	One of 6 active players in D1 with 1,300+ points & 700+ assists
5	Meechie Johnson	6-2	184	Jr.	Cleveland, Ohio	14.1*	4.2	2.9	Career-best, 9 20-pt games this season; 55 made 3s lead the team
12	Zachary Davis	6-6	209	Jr.	Orangeburg, S.C.	5.7	3.5	1.2	Career-high 16 at A&M (Feb. 28) & made game-winning layup
30	Collin-Murray Boyles	6-7	231	Fr.	Columbia, S.C.	10.8	5.8*	1.8	4-star freshman; 16.7 ppg & 8.1 rpg last 11 & 78-for-111 FGs (70.3%)
2	B.J. Mack	6-8	260	Gr.	Charlotte, N.C.	13.6	4.6	1.3	Five 20-pt games (team 5-0); 16+ pts in nine SEC games
* inc	dicates team leader								

COMING UP NEXT

> With another victory, the Gamecocks will face the winner of No. 5/5 Tennessee and Mississippi State in the SEC semifinals. Tip-off is set for 1 p.m. (ET) at Bridgestone Arena on Saturday. Tom Hart (pxp), Jimmy Dykes (analyst) and Marty Smith (sideline) will be on the call for the ESPN broadcast.

- projected starters shaded in gray ; projected starters based on previous game 2023-24 South Carolina Basketball Broadcast Spot Chart - * career high reached this season



SOUTH

Ebrima Dibba Ee-BRIME-uh DIB-ah

AROLINA	• F
FT%	C
25.0	• F
70 1	- /

	MIN	PTS	REB	AST	FG%	3FG%	FT%
23-24	3.9	0.6	0.6	0.4	20.0	0.0	25.0
Career	30.7	7.8	4.5	4.9	44.8	31.9	78.1
Career High	is: 19 poi	nts, 10 re	ebounds	, 12 assis	ts, 6 ste	als	

<u>AST</u>

1.8

AST

MILL.

REB

1.9

60 - CHARLOTTE, N.C.

REB

Jacobi Wright

MIN

22.7

MIN

B.J. Mack

Career

PTS

5.6

Career Highs: 18 points, 6 rebounds, 6 assists.

• Saw first action since opener at A&M (Feb. 28); scored first points since April 1, 2022 vs. Fresno State with an and-1 opportunity against the Aggies in half one
• Back after missing the entire 2022-23 season with an Achilles injury suffered in
summer workouts in June of 2022

Played in 90 career games at Coastal Carolina (2018-22) Averaged 8.2 pts 5.2 ast and 4.8 reh per game over his four seasons as a Chant

• Standout student and was named to President's List (4.0 GPA) while at Coastal in 2021
• Season-high 16 pts off bench in comeback win vs. LIF (March 2): 36.8% from 3 (21-of-57) in SEC plane

Season-riigh to bis on bench in corneback win vs. Or (March 2), 58.8% from 5 (21-01-57) in Sec play
 14 pts in 27 min off bench in win over #6 Kentucky (Jan. 23); was 4-of-6 from behind the arc
 Made the game-winning shot with 13 seconds left in OT at Mizzou (Jan. 13); finished with 11 points
 Also made late crucial buckets in wins over VT (Nov. 10) and Grand Canyon (Nov. 19)

Team is 8-0 when he scores 10 or more this season
 Became key contributor in sophomore campaign in 2022-23; played in 32 games with 15 starts
 Averaged 7.3 pts, 2.1 reb and 1.8 ast per game; scored in double figures 9 times; scored an instal LSU (1/18/23) and 17 points at OIA with 15 points at LSU.

(2/18/23) and 17 points at Ole Miss (2/11/23), leading team to pair of road wins last season in
• 19 points and nine rebounds in an 80-66 win over Arkansas in R2 of the SEC Tourney (March 14)
25 points and the resources in the section of the s

• 19 points and nine rebounds in an 80-66 win over Arkansas in R2 of the SEC Tourney (March 14)
• 25 points, a high in SEC play, in OT road win at Miss. State (March 9); went 8-for-11 and 7-of-8 at FT line
Had 17 points and hit a trio of 3s to help lead team to road win at Ole Miss (Feb. 24)

Had 1 / points and hit a trio of 5s to help lead team to road win at Ole Miss (Heb. 24)
Matched career high with 5 5s in win vs. Vanderbilt (Feb. 10); finished with 18 pts & 6 reb
Led team to wire-2-wire win at Arkansas (Jan. 20); had 19 pts, 9 reb, 3 ast and was 3-of-4 from 3
Has four 20 point games with season-high 27 (21 in second half) against Grand Canyon (Nov. 19) in Arizona Tip-Off title game; had 21 in each game vs. Mizzo v; team 5-0 when he scores 20+
In 85 games played (69 starts) in three seasons at Wofford (2020-23), averaged 14.1 pts, 5.2 reb and 1.5 ast **PTS 3FG**% FT% Career 23.7 12.3 4.5 1.3 48.1 34.6 80.9 SOUTH Career Highs: 28 points, 13 rebounds*, 6 assists, 3 steals*, 2 blocks* Pulled down season-high nine rebounds in win over Florida A&M (Dec. 30)
 Had 10 points and five rebounds at No. 20/24 Clemson (Dec. 6), his first double-figure game at SC

FT%

72.5

S.C. // LEGACY EARLY COLLEGE FG% 3FG%

2 steals, 1 block

// WOFFORD

FG%

31.8

36.4



Stephen Clark - 6-8 - 208 - CHARLOTTE, N.C. // THE CITADEL <u>MIN</u> **PTS REB BLK FG%** 3FG% FT% 23 - 24489 Career 243 82 4.5 1.6 520 23.0 60.7

 Played in 109 games, making 88 starts in four seasons at The Citadel (2019-23); had 48 career games in double figures
• Averaged 9.5 points, 5.1 rebounds, 2.6 assists and 1.8 blocks per game; scored 1,038 career points for the Bulldogs; shot 52.1 percent from the field for his career (428-of-821); had the best season of his career as a senior in 2022-23, averaging 16.3 ppg, 6.5 rpg, 2.8 apg and 1.8 bpg

SOUTH

Meechie Johnson - 2nd Team All-SEC									
JR G - 6	6-2 - 184	- CLEVEL	.AND, OH	10 // OHI	O STATE				
	MIN	PTS	REB	AST	FG%	3FG %	FT%		
23-24	29.0	14.1	4.2	2.9	40.0	31.1	79.8		
Career	23.6	92	2.8	23	371	32 4	76.3		

Career Highs: 29 points*, 8 assists, 8 rebounds*, 4 steals, 1 block*

Career Highs: 28 points, 15 rebounds, 8 assists, 6 blocks, 4 steals

• Second Team All-SEC guard and leads team with team-high 20 games in double figures
• Scored 20+ on 9 occasions this season, a carer best mark; had 25 (21 in 2nd half) in win vs. UF (March 2); went 10-of-15 in game (career-high made FGs) and won SEC POTW and Lute Olson National Player of the Week (first Gamecock since SIndarius Thornwell in 2017 to receive honon; had 22pts in road win at A&M (Feb. 28)
• 21.5 ppg over his last three and shooting 52.1%; 24 pts in SEC opener against Miss. State (Jan. 6) and earned SEC POTW for the first time in his career; first POTW honor by a Gamecock since Jair Bolden (12/23/19)
• Team is 10-3 the last two seasons in games when he scores 20 or more points
• Career-high 29 points on 9-of-15 shooting in ACC/SEC Challenge win over Notre Dame (Nov. 28)



Myles Stute STEW-tee SHINGTON DC // VANDERBILT MIN **PTS REB** FG% **3FG**% FT% 23-24 3.6 22.8 7.6 0.6 38.8 38.2 69.9 Career Career Highs: 22 points, 11 rebounds, 3 assists*, 4 steals, 2 blocks

• Missed 3 games with left knee sprain and returned vs. #4 Tenn. (March 6), hitting pair of 3s
• Missed 3 games with left shoulder strain back in Jan.; returned at #5 Tenn. (Jan. 30) and had 13 points off bench
• Team 13-0 in games when he scores 10+ this season; had 21 and made five 3s in win vs. VT (Nov. 10)
• Has 7 games with 3 or more 3s this season (team 7-0); went 4-0f-5 from 3 in win vs. Ole Miss (Feb. 6)
• Played in 91 games in three seasons at Vanderbilt (2020-23), making 59 starts; averaged 7.4 points and
3.7 rebounds per game in 22.6 minutes per contest
• Logged the best season of his career to date in 2022-23, averaging 8.4 pts and 4.6 reb in 34 games (26 starts)
• Was 78-0f-183 from deep as a junior in 2021-22, leading the SEC in 3-point field goal percentage; averaged 8.3 ppg





• Long, lengthy guard who has developed into one of the team's best defenders
• Has started last 15 games; had career-high 16 points at A&M (Feb. 28) and made game-winning layup with 3.0 sec left; had 13 points in OT road win at Miss. State (March 9)
• Had 14 points at Ole Miss (Feb. 24) and had 14 points and nine rebounds; was 4-of-9 from the floor and 6-of-8 at the free throw line

• Scored 12 points and had four rebounds in first start of season (3rd career) at Arkansas (Jan. 20) • 9 points and four rebounds to lead bench players in win vs. Miss. State (Jan. 6)

GOUTH

Eli S	Eli Sparkman								
SO G -	- 6-0 <i>- 1</i>	60 - CL	EVELAN	ID, TENN	V. // BAY	LOR SC	HOOL		
	MIN	PTS	REB	AST	FG%	3FG%	FT%		
23-24	5.3	1.0	1.0	0.0	20.0	0.0	100		
Career	6.0	1.3	0.8	0.2	40.0	41.7	100		
Career High	s: 6 poir	nts, 3 reb	ounds*,	1 assist,	1 steal				

 Joined the Gamecocks as a walk-on prior to the start of the academic year in 2022-23
 Appeared in 12 games (eight in SEC play) off the bench, averaging 1.4 points in 6.2 minutes per game; 15 of his 17 points came from behind the arc; also logged three assists and three steals

Made a 3-pointer in four of the team's final five games of the season
Played season-high 11 minutes at Mississppi State (Feb. 28) and knocked down a pair of 3s for a season-high six points



	is Ug							
FR G -	6-4 - 160	- HELSIN	IKI, FINLA	AND // DF	RIVE BAS	KETBALL	ACADEM)
	MIN	PTS	REB	AST	FG%	3FG%	FT%	
23-24	10.3	2.2	0.7	0.6	33.3	29.8	77.8	

• Talented first-year player who has been a key reserve in spots this season when needed • Had 10 points off the bench in 72-64 win vs. Mizzou (Jan. 27); was 2-for-2 from 3 in game • Career-high 11 points vs. FAMU (Dec. 30); hit trio of 3s in first career game with 10+ points • Led team with career-high five assists and no turnovers in win over Charleston Southern (Dec. 16) • Averaged 17.2 points, 5.3 assists, 4.3 rebounds and 2.2 steals per game for Drive Basketball Academy • Represented his home country at the 2022 FIBA U18 European Championship; averaged 9.1 points, 3.1 rebounds, 2.9 assists and 1.7 steals per game in the tournament; was efficient as he played just 19.7 minutes per game in seven appearances helping Finland to a third-place finish



Season nig	season riigiis. 11 points, 5 assists, 5 rebounds, 2 steals, 1 block									
Collin	Murr	ay-Bo	yles -	SEC A	\//-Fre	shmar	Tear	n		
FR F -	- 6-7 - 23	1 - COLU	JMBIA, S	.C.// WA	ASATCH	<i>ACADEN</i>	1Y (UTA	H)		
	MIN	PTS	REB	BLK	FG%	3FG%	FT%			
27-24	226	10.8	5.0	$\cap \circ$	626	$\cap \cap$	68.4			

Season Highs: 31 points*, 12 rebounds*, 5 assists*, 4 blocks*, 4 steals*

• Was sidelined with mono but returned to full-practice Nov. 29 and made season debut vs. GW(Dec.1)
• 24 pts, 7 reb & 4 stls in R2 SEC Tourney win over Arkansas; his 11 made FGs a school SEC Tourney record
• 19 pts, 8 reb, 6 ast and 4 stls in OT win at Miss. State (March 9); 15 pts, 11 reb & 4 blks in win vs. UF (March 2)
• Over last 11 games, 16.7 ppg and 8.1 rpg; shooting 70.3% (78-of-111) from the field & 82-4% (28-of-34) from FT line
• Breakout game with 31 points (14-of-17 FGs) vs. Vanderbilt (Feb. 10); named SEC FOTW (Feb. 12)
• Consensus four-star recruit and top player in the state, ranked No. 64 in final ESPN Top-100
• Played his senior year at Wasatch Academy, which is a part of the newly formed National Interscholastic Raskethall Conference (NIBC). Updat be team averaging 15,0 ppg. 88 rpg. 21 apr. 18 ppg. and 10 spg. tic Basketball Conference (NIBC), led the team averaging 15.0 ppg, 8.8 rpg, 2.1 apg, 1.8 bpg and 1.0 spg



Benjamin Bosmans-Verdonk BOSE-mans-ver-DONK <u>MIN</u> **PTS REB** BLK FG% <u>3FG%</u> 23 - 2460.7 667 Career 101 18 2.4 0.1 455 00 53.3

Career Highs: 10 points*, 10 rebounds, 6 assists, 2 block, 2 steals

 Appeared in 31 games, making 14 starts in first season in Garnet & Black in 2022-23; averaged 1.9 points, 3.1 rebounds and 1.1 assists per game

• Had eight points, seven rebounds, four assists and two steals vs. USC Upstate (11/25/22) in the 2022 season opener

• Had career high 10 points in win over FAMU (Dec. 30); first career game in double figures

• Second year law school student and one of only law school students in NCAA Division I men's hoops



Josh Gray **PTS REB BLK** FG% 3FG% MIN FT% 11.9 3.3 4.0 0.7 52.1 0.0 44.6 Career Career Highs: 20 points, 14 rebounds, 3 blocks, 2 assists, 2 steals

Ta'Lon Cooper TUH-lon - 2nd Team All-SEC

- Has come on as of late and had best game of season with 15 pts & 8 reb in road win at UGA (Feb. 3)
 In the team's 7-game win streak, averaged 6.6 ppg and 5.0 rpg in just 13.9 mpg; 20-of-32 from the field (62.5%)
 Played in all 32 games om 2022-23, making 15 starts (all in SEC play); averaged 4.3 points and 6.5 rebounds (led the team) in 16.8 minutes per game; his 27 blocks (0.8 per game average), 22 dunks and 51.2 field goal percentage (44-of-86) also led the team; averaged 5.8 points and 7.9 rebounds per game in SEC play; had career-best three games in double figures
 Logged double-digit rebounds on 8 different occasions, 7 of which came in SEC action
 Had best game of his career with 20 points and 14 rebounds vs. Arkansas (Feb. 4)
- **PTS REB** FG% 3FG% SOUTH Career 31.5 8.8 3.6 4.7 42.5 38.7 67.2 Career Highs: 20 points*, 11 rebounds, 12 assists, 5 steals, 4 blocks
- 1,391 career points; 5th in SEC in assists per game (4.3) and ranks 6th nationally in assist-to-turnover ratio (3.51:1) with 137 ast and just 39 TOs on the year; season-high 9 ast at A&M (Feb. 28); has a trio of 7 ast, 0 TO games; one of 6 active players in the country with 700+ career ast, 1300+ pts eled team with 18 pts in upset win at #5 Tenn. (Jan. 30), which is still their only home loss of the year Matched career-high with 20 points in win vs. #6 Kentucky (Jan. 23); also had 5 reb, 5 ast and no TOs Spent the 2022-25 season at Minnesota after three years at Morehead State; served as team captain starting all 30 games for the Gophers; averaged 9.9 points (third on team) and 6.3 assists per game (led team); his 196 assists were 12th in the country and his assist per game average was seventh nationally



SED SOUTH SO



EXTRA! EXTRA! READ ALL ABOUT 'EM

- > The Gamecocks had a nice haul after one of the best regular seasons in program history with the announcement of SEC Awards on Monday, March 11. Head coach Lamont Paris was named SEC Coach of the Year by the league's coaches and the AP. He became the third coach in program history, joining Eddie Fogler (1997) and Dave Odom (2004) to be named coach of the year by the league's 13 other coaches. He is the first coach in program history to win AP SEC Coach of the Year.
- > Guards Ta'Lon Cooper and Meechie Johnson were named Second Team All-SEC by the league's coaches. The last time the Gamecocks had multiple players earn All-SEC honors in the same season was Devan Downey (Coaches and AP First Team), Dominique Archie (Coaches Second Team, AP Honorable Mention) and Zam Fredrick (Coaches Second Team) in 2009
- > Cooper averaged 9.7 points, 4.3 rebounds and 4.3 assists (team high and fifth in the SEC), starting all 31 games this season. He matched a career-high with 20 points in the team's victory against No. 6/6 Kentucky. The Roebuck, S.C., native had 18 points in the team's road win at No. 5/5 Tennessee. His 3.53-to-1 assist-to-turnover ratio is seventh in the nation and second in the SEC. Cooper has had 19 games this season with one or zero turnovers. He's had a team-high 13 games with five or more assists. Cooper has knocked down a career-best 51 triples this season and his 45.1 percent 3-point field goal percentage leads the team. The team is 8-1 in games when Cooper makes three or more 3s this season. The Gamecocks are 15-1 in games when he scores 10 or more points this season.
- > The team's offensive rebound percentage of 33.0 is 56th in the country (sixth in the SEC behind Florida, Texas A&M, Miss. State, Alabama, and Auburn).
- > Johnson averaged 14.4 points (team and career high), 4.2 rebounds and 3.0 assists per game. He was 143-of-355 from the floor, good for a career-best 40.3 field goal percentage. His 55 made 3s led the Gamecocks. Johnson had 20 or more points in nine games which led the team and was a career high mark. He won SEC Player of the Week honors twice and was also named the Lute Olson National Player of the Week (first Gamecock since Sindarius Thornwell in 2017). He had 24 points in the SEC opener against Mississippi State on Jan. 6. Johnson also had 22 points in a road win at Texas A&M (Feb. 28) and 25 points (21 in the second half) in a victory over No. 24/24 Florida (March 2). Against the Gators, Johnson went 10-of-15 from the floor and his 10 made field goals were a new career high. He scored in double-figures a team-high 21 times this season.
- > Standout freshman forward Collin Murray-Boyles was named to the All-SEC Freshman Team. He's the third straight Gamecock to be named to the all-freshman team (Gregory "GG" Jackson II in 2023 and Devin Carter in 2022). He's the 14th player in program history to be named to the all-rookie squad. Cooper and Johnson are the 30th and 31st All-SEC honorees in program history.
- > Murray-Boyles missed six games to start the season but he returned in December and found his form in the middle of SEC play. He averaged 10.3 points, 5.7 rebounds (team high), 1.8 assists and 1.0 steals per game in 25 games played (16 starts). In SEC play, Murray-Boyles averaged 11.9 points, 7.1 rebounds, 2.1 assists, 1.3 steals and 1.2 blocks per game. He won SEC Freshman of the Week honors after scoring 31 points in a double-digit win over Vanderbilt (Feb. 10). He went 14-of-17 (82.4 percent) from the floor. He became the first SEC freshman since Bobby Portis of Arkansas in 2014 to record 30 or more points with 13 or more made field goals while shooting above 80 percent. He's the third Gamecock freshman to record a 30-point game since Carolina joined the SEC (Gregory "GG" Jackson II in 2023 and Bruce Ellington in 2010 the others). He also became just the third Gamecock the last 25 seasons to record 30 points on 80 percent or better shooting in an SEC game. Over his last 10 outings, Murray-Boyles has averaged 16.0 points, 8.2 rebounds, 1.9 assists, 1.5 steals and 1.2 blocks per game while shooting 69.8 percent (67-of-96) from the floor and 83.9 percent (26-of-31) at the free throw line. His 61.7 field goal percentage (103-of-167) leads the team.

A SEASON TO REMEMBER...

25 regular season wins - the most in program history

26 total wins - tied for the most in a single seasons in program history with the 2016-17 Final Four Team

13 SEC wins - the second most in program history

7 SEC road wins - tied with the 1996-97 team for the most in program history

+15 in the win column - the greatest single season turnaround in program history, surpassing the 11-win improvement under Dave Odom from 2002-03 to 2003-04

12-3 record away from home tied for the best record in Power Six in true road/neutral site games with Houston, Purdue & UCONN **3-3 record against ranked teams** - Gamecocks were 3-17
combined the last four seasons
against top-25 opponents

ONE of FIVE teams in the nation with a top-five, true road win

ONE of 18 teams in the nation with multiple top-10 wins

ONE of FOUR teams in the SEC to rank in the top-50 of adj, efficiency on both offense and defense via KenPom

25 opponents held below 70 points - T-5th best mark in the country

Allowing just 66.4 ppg - the best scoring defense in the SEC

Seven-game win streak in SEC play - the longest SEC win streak in program history since the 1996-97 SEC Champion Gamecocks started league play 11-0

INTERVIEW POLICIES

In general, ALL interview requests must be made in advance to Associate Director Michael DeBates in the South Carolina Athletics Communications and Public Relations Office.

Post-Game Interview Policy: All participating coaches and student-athletes shall be available for interviews. Throughout the SEC championship event or tournament, press conferences are scheduled for the convenience of the media, coaches and student-athletes. Regardless of any personal regular-season radio or television contracts, the coach first is obligated to the entire media staffing the tournament and must report to the interview room immediately after the cooling-off period. After fulfilling the commitment to the general media staffing the tournament, the coach and players may be available to participate in special interviews. The cooling-off period will be five minutes for the winning team and 15 minutes for the losing team. The WINNING coach and players will appear first in the media interview room, followed by the losing coach and players. Dressing rooms will open to the media following the cooling-off period. Dressing rooms will remain open for 30 minutes after the cooling-off period expired, provided media representatives are present the entire time. All participating student-athletes, except those participating in the press conference, must remain in the locker room until the locker room closes to the media.

All interviews are to be coordinated through the Communications and Public Relations Office. This allows the staff to arrange the interview when it best suits the student-athlete's and the reporter's schedules. Please contact the Communications and Public Relations Office in advance to make your interview requests. Media are not permitted to contact student-athletes on their own at any time. All interviews will take place at the designated media interview site for that day as listed in the weekly availability schedule.

Dormitory, apartment and cell phone numbers for student-athletes will not be provided to the media. Should you need to conduct a telephone interview with a student-athlete, a call will be placed to you from the student-athlete at a mutually agreeable time.

SOUTH CAROLINA ATHLETICS COMMUNICATIONS & PR

Michael DeBates, primary contact

Associate Director

cell: 712-348-5863

e-mail: mdebates@mailbox.sc.edu

X: @mdebates

SOUTH CAROLINA MEN'S BASKETBALL ONLINE

Website: www.GamecocksOnline.com/sports/mens-basketball Facebook: www.Facebook.com/GamecockMBB X: @GamecockMBB Instagram: @GamecockMBB

NOTABLE NUMBERS

16.1 PPG

> Freshman Collin Murray-Boyles has averaged 16.1 points and 8.1 rebounds the last 11 games. He's shooting 70.3% (78-of-111) in the stretch and 82.4% (28-of-34) at the charity stripe for a high volume of efficiency in

29.0 minutes per game.

> Lamont Paris was a part of the Wisconsin coaching staff that made seven straight appearances in the NCAA Tournament. Included in that stretch was a National Championship Game appearance (2015), Final Four (2014) and four Sweet 16s (2011-12, > The Gamecocks 17-point win over No. 6 Kentucky (Jan. 23) was the program's largest ever over a top-10 opponent. The previous high was 14 against N.C. State (75-61 on 12/12/56)

and 14 over Cincinnati

(97-83 on 2/15/97).

> South Carolina, the SEC's best scoring defense, is 21-0 this season when the team scores 70 or more points. The Gamecocks went 10-0 in non-conference action when scoring 70 or more and 10-0 in SEC play during the regular season.

A SOUTH CAROLINA WIN WOULD ...

- Give head coach Lamont Paris his 27th victory this season, the most by a second-year head coach in program history. George Felton is second behind Paris with 19 wins in his second season (1987-88).
- The 27 victories would be a new program record for single season wins.
- Be the team's first SEC semifinal appearance since 2006 when Carolina defeated UK 65-61 in Nashville.
- Be the program's seventh SEC semifinal appearance in 33 all-time SEC Tournaments played since joining the league in 1991-92.

BUILT FOR THIS

> Carolina continued its standout play on neutral floors this season improving to 4-0 with an 80-66 second round SEC Tournament win over Arkansas. It was the first conference tournament victory for the Gamecocks since 2018. The Razorbacks took an early 8-point lead but Carolina responded to take a 3-point lead into halftime. The Gamecocks did not look back, leading the rest of the way. Standout All-SEC Freshman Collin Murray-Boyles continued to roll with 24 points, seven rebounds, four steals and two assists. B.J. Mack had a nice game as well with 19 points and nine rebounds. Ta'Lon Cooper joined the duo in double-figures with 11 points. Carolina shot almost 60 percent in the second half and made 32 field goals overall for the game, a new school record in SEC Tournament play. CMB's 11 made field goals were also a new school record in SEC Tournament play. The Gamecocks improve 12-3 in true road/neutral site games this season, tied for the best mark in the country amongst the Power Six with Houston, Purdue and UCONN.

HISTORY IN THE MAKING

> The Gamecocks historic season marched on with a 93-89 overtime victory at Miss. State in the regular season finale on March 9. B.J. Mack led the Gamecocks with 25 points (8of-11 FGs) at The Hump, his high in SEC play. The team improved to 5-0 when he scores 20 or more this seaosn. The victory marked the 25th win of the regular season, a new program record. The 25 wins are T-2nd most all-time at South Carolina with the 1969-70 squads and the 2015-16 team. The win also was the team's seventh on the road in SEC play, which tied the 1996-97 SEC Championship squad for the most SEC road wins in program history. Carolina's 11-3 record away from home during the regular season was the best in the SEC.

MAMA THERE GOES THAT MAN MEECHIE

> Meechie Johnson was named SEC Player of the Week for the second time and Lute Olson Award National Player of the Week on Monday. March 4 after leading the Gamecocks to a pair of big wins last week on the road at A&M (Feb. 28) and at home vs. No. 24/24 Florida (March 2). He's the second Gamecock to earn the National Player of the Week honor from the organization since it started in 2016. All-American Sindarius Thornwell was the last South Carolina player to win the award back in 2017. Johnson averaged 23.5 points, 4.5 rebounds, 3.0 assists and 1.5 steals in two games. He was 17-of-29 from the floor, good for 58.6 percent. The Cleveland, Ohio, native had 22 points, five rebounds, three assists, a block and a steal in the two-point road win in College Station. He went 7-of-14 from the floor and hit a trio of 3s. He followed up his strong performance with 25 points, four rebounds, three assists and two steals in a comeback, 82-76 win over No. 24/24 Florida on Saturday. Johnson set a new career-high with 10 made field goals on 15 shot attempts. He scored 21 of his 25 points in the second half in a game that the Gators led by 10 points with just over 13 minutes to play. Johnson has a career-best nine 20-point games this season and the team improves to 10-3 the last two seasons when he scores 20 or more

ALL WE DO IS WIN ... ON THE ROAD!

> The Gamecocks led for nearly 35 minutes in the team's sixth road victory of the season, 70-68 over Texas A&M on Wednesday night. Zachary Davis had the game-winning layup with 3 seconds remaining. Wade Taylor IV tied the game with 9 seconds left and head coach Lamont Paris elected not to take a timeout as Meechie Johnson drove the length of the floor and fed Davis at the rim, who calmly laid it in. The six road victories are the second most in program history, trailing only the 1997 SEC Champion Gamecocks who won seven games away from Carolina Coliseum in league action en route to the title. Davis, who had a career day at Ole Miss last Saturday, poured in a new career high with 16 points. Johnson added a game-high 22 points on 7-of-14 shooting with

CAROLINA BENCH PRODUCTION

			SC HIGH
GAME	SC-OPP	DIFF.	BENCH SCORER
USC Upstate	25-13	+12	J. Wright, 9
vs. Virginia Tech	14-17	-3	J. Wright, 12
VMI	20-23	-3	J. Wright, 9
vs. DePaul	27-16	+11	Z. Davis, 10
vs. Grand Canyon	19-4	+15	J. Wright, 10
Notre Dame	9-7	+2	J. Wright, 7
George Washington	1 20-29	-9	M. Ugusuk, 6
at #24/20 Clemsor	n 12-9	+3 Z.	Davis, C. Murray-Boyles, 5
at East Carolina	15-6	+9	Z. Davis, 9
Charleston Southern	n 24-6	+18	C. Murray-Boyles, 7
Winthrop	17-8	+9	J. Wright, 7
Elon	17-11	+6	C. Murray-Boyles, 10
Florida A&M	52-24	+28	C. Murray-Boyles, 17
Miss. State	20-30	-10	Z. Davis, 9
at Alabama	14-18	-4 Z.	Davis, C. Murray-Boyles, 4
at Mizzou	18-14	+4	J. Wright, 11
Georgia	13-32	-19	J. Wright, 7
at Arkansas	17-22	-5	J. Gray, 6
#6/6 Kentucky	26-24	+2	J. Wright, 14
Mizzou	26-15	+11	J. Wright, 11
at #5/5 Tennesse	e 22-8	+14	M. Stute, 13
at Georgia	20-15	+15	J. Gray, 15
Ole Miss	23-6	+17	M. Stute, 12
Vanderbilt	12-15	-3	M. Stute, 8
at #12/13 Auburr	า 1-39	-38	S. Clark, 1
LSU	20-26	-6	J. Wright, 8
at Ole Miss	15-10	+5	J. Wright, 10
at A&M	7-30	-23	J. Wright, 3
#24/24 Florida	21-25	-4	J. Wright, 16
#4/4 Tennessee	8-5	+3	M. Stute, 6
at Miss. State	13-4	+9	M. Stute, 6
vs. Arkansas	12-34	-22	J. Gray, 8

CAROLINA SPECIALTY STATS

(PP) points in paint; (OT) points off turnovers; (2nd) second chance points; (FB) fast break points

(South Carolina-Opponent)

GAME	PP	OT	2ND	FB
USC Upstate	34-30	11-15	12-6	12-15
vs. Virginia Tech	36-36	7-11	12-7	0-6
VMI	32-30	14-10	12-6	14-2
vs. DePaul	30-36	13-14	13-8	6-6
vs. Grand Canyon	28-24	12-16	5-12	0-12
Notre Dame	14-18	11-5	9-8	4-8
George Washington	24-26	14-4	12-4	11-16
at #24/20 Clemson	24-30	8-10	12-16	2-2
at East Carolina	22-26	13-16	8-4	5-4
Charleston Southern	36-28	11-10	19-11	6-6
Winthrop	40-16	18-13	16-11	6-8
Elon	26-18	17-11	9-7	7-7
Florida A&M	38-22	13-15	19-13	7-14
Miss. State	24-34	12-11	16-6	6-3
at Alabama	24-20	10-17	5-15	7-16
at Mizzou	32-36	4-15	16-15	2-3
Georgia	32-30	9-8	17-17	6-10
at Arkansas	38-32	4-8	5-14	7-8
#6/6 Kentucky	26-26	12-10	9-12	5-7
Mizzou	20-40	15-12	6-4	3-18
at #5/5 Tennessee	18-28	7-6	10-13	4-8
at Georgia	40-24	7-9	6-2	5-5
Ole Miss	32-28	13-11	16-6	4-7
Vanderbilt	38-36	8-7	14-6	0-0
at #12/13 Auburn	30-36	8-25	13-5	2-16
LSU	38-38	10-11	11-13	3-12
at Ole Miss	34-22	12-13	16-10	2-11
at A&M	38-32	5-6	6-12	2-0
#24/24 Florida	24-30	13-9	5-6	10-9
#4/4 Tennessee	30-18	12-6	15-3	5-13
at Miss. State	44-42	13-8	15-15	0-7
vs. Arkansas	52-38	17-9	19-6	10-6
SC Total	998	353	383	163
SC Average	31.2	11.0	12.0	5.1
Opp Total	930	343	282	265
Opp Average	29.1	10.7	8.8	8.3



SOUTHEASTERN CONFERENCE FINAL REGULAR SEASON STANDINGS

As of Sunday, March 10, 2024

Team	Conference	Overall
1. #5/5 Tennessee	14-4	24-7
T2. #9/9 Kentucky	13-5	23-8
T2. #19/19 Alabam	a 13-5	21-10
T2. #12/12 Auburn	13-5	24-7
T2. #15/16 South Card	olina 13-5	25-6
6. Florida	11-7	21-10
T7. Texas A&M	9-9	18-13
T7. LSU	9-9	17-14
9. Mississippi State	8-10	19-12
10. Ole Miss	7-11	20-11
T11. Georgia	6-12	16-15
T11. Arkansas	6-12	15-16
13. Vanderbilt	4-14	9-22
14. Missouri	0-18	8-23

SCORES AND SCHEDULE IN THE SEC

2024 SEC Basketball Tournament

Wednesday, March 8

12 Arkansas 90, 13 Vanderbilt 85 ot 11 Georgia 64, 14 Missouri 59

Thursday, March 9

9 Mississippi St. 70, 8 LSU 60

5 South Carolina 80, 12 Arkansas 66

7 Texas A&M 80, 10 Ole Miss 71

6 Florida 85, 11 Georgia 80

Friday, March 10

1 Tennessee vs. Mississippi State ESPN 1:00 pm 4 Auburn vs. 5 South Carolina ESPN 3:30 pm

2 Kentucky vs. 7 Texas A&M SEC Network 7:00 pm

3 Alabama vs. 6 Florida SEC Network 9:30 pm

Saturday, March 11

Winner of Game 7 vs. Winner of Game 8 ESPN 1:00 pm Winner of Game 9 vs. Winner of Game 10 ESPN 3:00 pm

Sunday, March 12

Winner of Game 11 vs. Winner of Game 12 ESPN 1:00 pm

All times listed Eastern Time

ASSOCIATED PRESS POLL

Week 19 (March 11, 2024)

RK	TEAN	4	REC	PTS	TREN
1	W	Houston (62)	28-3	1540	-
2	0	UConn (6)	28-3	1471	-
3	P	Purdue (4)	28-3	1453	-
4	(6)	North Carolina	25-6	1361	Φ3
5	T	Tennessee	24-7	1291	41
6	A	Arizona	24-7	1125	Ψ1
7	4	Iowa State	24-7	1120	Ψ1
8	8	Creighton	23-8	1094	Φ2
9	W	Kentucky	23-8	1018	Λ6
10	TU-	Marquette	23-8	1011	√ 2
11	II	Duke	24-7	976	4 2
12	ø	Auburn	24-7	914	Φ1
13	I	Minois	23-8	802	Ψ1
14	图	Baylor	22-9	786	√ 3
15	Œ	South Carolina	25-6	567	Φ2
16	\$	Kansas	22-9	558	4 2
17	(%)	Gonzaga	24-6	511	Λ2
18	69	Utah State	26-5	486	Φ4
19	A	Alabama	21-10	432	43
20	0	BYU	22-9	381	-
21	*	Saint Mary's	24-7	306	Φ2
22	1	Washington State	23-8	239	Ψ_4
23	-9-	Nevada	26-6	223	Λ3
24	Œ	Dayton	24-6	155	11
25	T	Texas Tech	22-9	149	11

Others receiving votes: Boise State 46, South Florida 27, San Diego State 21, Drake 16, James Madison 14, Texas 14, Florida Atlantic 11, Florida 8, Princeton 7, Nebraska 6, New Mexico 4, McNeese 2, Colorado 2, Indiana State 1, Wake Forest 1, Colorado State 1

Dropped from rankings: San Diego State 21, South Florida 24

COACHES POLL TOP 25

Week 18 (March 4, 2024)

RK	TEAN	А	REC	PTS	TREND
1	W	Houston (29)	28-3	772	-
2	0	UConn	28-3	732	-
3	P	Purdue (2)	28-3	728	-
4	68	North Carolina	25-6	671	1 ↑ 3
5	T	Tennessee	24-7	653	41
6	8	Creighton	23-8	569	114
7	A	Arizona	24-7	566	4 2
8	4	Iowa State	24-7	546	4 2
9	W.	Kentucky	23-8	513	114
10	T	Marquette	23-8	487	₩1
11	II	Duke	24-7	481	√ 3
12	ø	Auburn	24-7	423	Λ2
13	昼	Baylor	22-9	387	4 2
14	I	Illinois	23-8	385	4 2
15	(%)	Gonzaga	24-6	274	13
16	(E	South Carolina	25-6	273	
17	8	Kansas	22-9	256	↓ 2
18	69	Utah State	26-5	249	+4
19	A	Alabama	21-10	217	4 2
20	oğ:	Saint Mary's	24-7	193	Φ1
21	0	BYU	22-9	166	Φ2
22	*	Nevada	26-6	109	Φ4
23	Ŧ	Texas Tech	22-9	104	13
24	₹D	Dayton	24-6	103	1 1 2
25	A.	Washington State	23-8	82	45

Others receiving votes: Boise State 30, James Madison 19, San Diego State 19, Florida 17, Drake 15, South Florida 11, Nebraska 7, Florida Atlantic 6, Oklahoma 6, Colorado 3, Indiana State 1, Princeton 1, Northwestern 1

Dropped from rankings: San Diego State 19, South Florida 24, Florida 25

SERIES BREAKDOWN

- > Tigers have won eight of the last nine matchups dating back to a pair of wins in March of the 2018 season.
- > Carolina's lone win in the stretch came on its home floor on Jan. 22, 2019; Chris Silva had a monster game with 32 points and 14 rebounds.
- > The two teams last met in the SEC Tournament in 2019 in the SEC Quarterfinals.

SC ALL-TIME RECORD VS. AUBURN H: 8-14; A: 8-14; N: 3-3

Last 10 games in the series...

F. 17, 2018	Н	84-75	W	
M. 3, 2018	Α	70-79		L
J. 22, 2019	Н	80-77	W	
M. 15, 2019	Ν	64-73		L
J. 22, 2020	Α	67-80		L
J. 23, 2021	Н	86-109		L
J. 4, 2022	Н	66-81		L
M. 5, 2022	Α	71-82		L
J. 21, 2023	Н	66-81		L
F. 14, 2024	Α	61-101		L

Experience, Experience, EXPERIENCE

> Below is a table of total starts and games played by all players on rosters amongst SEC schools heading into the 2023-24 season.

GAMES PLAYED GAMES STARTED 1. Missouri - 997 1. Miss. State - 514 2. Texas A&M - 940 2. Texas A&M - 502 3. Arkansas - 927 3. South Carolina - 480 4. Miss. State - 842 4. Missouri - 468 5. South Carolina - 836 5. Arkansas - 463 6. LSU - 816 6. Ole Miss - 428 7. Georgia - 715 7. LSU - 380 8. Auburn - 712 8. Georgia - 376 9. Ole Miss - 677 9. Vanderbilt - 347 10. Tennessee - 598 10. Tennessee - 339 11. Auburn - 268 11. Florida - 579 12. Vanderbilt - 515 12. Alabama - 267 13. Alabama - 473 13. Florida - 271 14. Kentucky - 299 14. Kentucky - 167



Junior transfer Myles Stute played three seasons at Vanderbilt, making 59 starts in 91 games played. He averaged 7.4 ppg and 3.7 rpg for the Commodores, leading the SEC in 3-point FG% in 2021-22 (.426).

NOTABLE NUMBERS

#50 IN NET

South Carolina is #50 in the

as high as 26 this season, a

The Gamecocks are 11-4 in

Ouad 1 victories.

NET. The team's NET has been

program-best mark. The team

is one of eight in the SEC in the top-50 of the NET Rankings.

Quad 1 and 2 games with four

15 GAMES

The Gamecocks had 19 assists and just three turnovers in the team's blowout win over George Washington (Dec. 1). It marked the fewest turnovers in a game for the Gamecocks since the team had just one in a 73-65 win over Tulane on Feb. 11, 1985. The team's 15, single-digit turnover games this season are the most in program history since joining the SEC in 1991-92.

20 ASSISTS

The Gamecocks had 20 assists in back-to-back SEC games (20 at Arkansas on Jan. 20 and 20 vs. #6 Kentucky on Jan. 23) for just the second time since joining the league in 1991-92. Feb. 7. 1996 at Auburn (22) and Feb. 10. 1996 at LSU (23) was the last time it happened. Since 2020, only nine schools have had back-to-back SEC games with 20 or more assists (six progams have done it this season in league play). The Gamecocks have had 20 or more assists in six SEC games this season, tied with Kentucky and Tennessee for the most in the league.

three triples. Ta'Lon Cooper filled up the stat sheet with 11 points, a season-high nine assists and eight rebounds. Collin Murray-Boyles pulled down a new career high 12 rebounds, with eight coming in the second half. The Gamecocks held the nation's best offensive rebounding team to just 11 rebouns on that end of the floor, nearly eight below the Aggies' season average of 17.8 offensive rebounds per.

ROAD COCKS

> After trailing early, South Carolina dominated the remaining 36:43 never surrending the lead again in a 72-59 victory at Ole Miss (Feb. 24) on Saturday. Sophomore Zachary Davis stepped up in his 10th straight start with 14 points and nine rebounds, both career highs. The Gamecocks controlled the game inside, holding a 44-34 edge on the glass, a 34-22 edge in points in the paint and 16-10 advantage in second chance points. B.J. Mack led the way with 17 knocking down a trio of 3s. Collin-Murray Boyles (12) and Jacobi Wright (10) joined Davis and Mack in double figures. The Gamecocks picked up the team's 10th SEC win, which marks the eighth team in program history the team has had double-digit league wins since joining the conference in 1991-92. Carolina also improved to 5-2 on the road in SEC action. The five SEC wins away from home are T-2nd most all-time by the 2016-17 team. The 1996-97 SEC Champion Gamecocks won seven road games, the most in program history.

ADVERSITY HITS

> For the first time all season, the top-25 Game-cocks lost back-to-back games last week falling at Auburn and at home to LSU by a point on Saturday. Carolina has a tough schedule down the stretch with five of its remaining games against teams ranked in the top-70 of the latest NET Rankings (thru games played Feb. 21).

MOVING ON UP

>South Carolina jumped to No. 11 in both major top-25 polls on Monday, Feb. 12. The Gamecocks ranking of 11th in the AP Poll is the highest for the program since being ranked No. 11 in Week 7 (Dec. 29) of the 1997-98 season. The team's nine-spot jump in the Coaches Poll was the most by teams ranked in last week's top-25.

A STAR IS BORN

> Freshman Collin Murray-Boyles brokeout for 31 points in a 15-point home victory against Vanderbilt (Feb. 10). He went 14-of-17 from the floor, good for 82.4 percent shooting. Murray-Boyles became the first SEC player since Bobby Portis in

2014 to record a game with 30 or more points and 13 or more made FGs while shooting above 80.0 percent. He became just the third Gamecock freshman to score 30 or more since joining the SEC in 1991-92. The local product from Columbia also became just the third Gamecock in the last 25 seasons to score 30 or more while shooting 80.0 percent in an SEC contest. He was named SEC Freshman of the Week on Monday (Feb. 12) for the breakout performance.

BACK IN THE POLLS

>South Carolina reentered the top-25 of the Associated Press and USA TODAY Coaches Poll on Monday, Feb. 5 for the first time since February of 2017. The Gamecocks are ranked No. 15 in the AP Poll and No. 20 in the Coaches Poll.

The No. 15 rating in the AP Poll is the highest ranking for Carolina since being ranked No. 14 in the final AP Poll of the 1997-98 season. The last time the Gamecocks were ranked in the regular season top-25 was Week 15 (Feb. 13, 2017) during the 2016-17 Final Four season. Carolina was 20-5 and ranked No. 21 in the AP Poll and No. 19 in the Coaches Poll.

PURE. TEAM. BASKETBALL.

>The Gamecocks had a season-high 25 assists on 29 made field goals in a double-digit road win at Georgia on Feb. 3. Carolina trailed by 10 in the first half and clawed back to make it a 2-point game at halftime. The Gamecocks ramped up the defense in second half and held the Bulldogs to just 22 points and 29.2 percent shooting (7-of-24) in the second half. Collin Murray-Boyles (16) and Josh Gray (15) combined for 31 points, 15 rebounds and five dunks as the Gamecocks dominated inside, holding a 40-24 points in the paint edge.

COCKY TOP

>The Gamecocks rocked the college basketball world yet again with a 63-59 victory at No. 5/5 Tennessee on Jan. 30. Carolina, the SEC's top scoring defense, was stout as the Gamecocks led for 30 minutes in front of a crowd of 20.667 at Food City Center. Ta'Lon Cooper led the way with 18 points, knocking down four of his five shots from behind the arc. Myles Stute returned after missing three games and scored 13 points off the bench. It was Carolina's first win at Rocky Top since January of 2017 and snapped a five-game losing streak to the Vols. It marked the team's second win over an AP Top-10 team in three games, marking the first time the Gamecocks have beat two top-10 opponents in a three-game stretch since 1968. It was also the team's first road win over a top-five opponent since defeating No. 3 Kentucky, 72-66, on March 2 1997 at Rupp Arena.

DON'T LET ME DOWN

>There was no let down after the team's big win over No. 6/6 Kentucky on Saturday (Jan. 27) as South Carolina led for 35 minutes in a 72-64 victory over a scrappy Missouri team. It marked the first SEC sweep of an opponent under head coach Lamont Paris. It also marked the ninth 5-2 or better start in SEC play since the team joined the league in 1991-92. B.J. Mack had 21 points (15 in the first half) and Jacobi Wright (11) and Morris Ugusuk (10) each scored in double figures off the bench. Carolina is 4-0 when Mack scores 20 or more this season and 6-0 when Wright scores 10 or more off the bench. The team had 10 3s and has made double-digit 3s now in two-straight SEC games.

LET'S MAKE HISTORY, SHALL WE?

>South Carolina routed No. 6/6 Kentucky at home, 79-62, in front of a sellout crowd at CLA on Tuesday (Jan. 23) last week. The Gamecocks opened an 8-point lead at halftime and never looked back. The 17-point win was the largest ever over a top-10 opponent in program history. It was also the team's highest ranked win since defeating the top-ranked Wildcats on Jan. 26, 2010 and the first top-25 win for Lamont Paris in his seven seasons as a head coach. Ta'Lon Cooper led all scorers, matching a career high with 20 points (also had five assists and no turnovers). Meechie Johnson (14) and Jacobi Wright (14) also scored in double figures for Carolina, who knocked down 11 3s in the game. The team had 20 assists again for the second straight SEC game. It marked the first time the Gamecocks had 20 or more assists in consectuive games since 2014.

SHARING THE SUGAR

>The Gamecocks were efficent and effective on both ends of the floor in a 77-64 triumph at Arkansas last Saturday (Jan. 20). Carolina never trailed in the game in what was the team's second-largest margin of victory at Bud Walton Arena in six all-time road wins over the Hogs. B.J. Mack had 18 points and nine rebounds, knocking down 3-of-4 from behind the arc. Zachary Davis, who started for the first time this season, had 12. Ta'Lon Cooper (11) and Collin Murray-Boyles (11) each scored in double figures as well. The Gamecocks had 20 assists and 28 made baskets. The team shot 51.9 percent (28-of-54) and 50.0 percent (9-of-18) from distance. Arkansas entered the game 8-1 on its home floor, the only loss to a top-10 Auburn team.

FREE THROW CONTEST

> South Carolina fell at home, 74-69, in a hard-fought game against Georgia (Jan. 16), snapping a 10-game home win streak that dated back to last season. The Gamecocks opened up a 9-point lead early in the second half but were unable to sustain after being plauged with poor shooting from the floor and the foul line. Both teams shot 32 free throws. South Carolina was a season-low 53.1 percent (17-of-32) at the charity stripe and the Bull-dogs were 78.1 percent (25-of-32) at the foul line, including 83.3 percent (20-of-24) in the seocn half. The Gamecocks shot 47.6 percent (10-of-21) from the foul line in half two. Meechie Johnson led all scorers with 19, hitting four 3s.

TUESDAY TOOK AN L, BUT SATURDAY WE BOUNGED BACK

> Trailing for most of the second half at Missouri (Jan. 13), Ta'Lon Cooper hit a game-tying 3 with 25 seconds left to send the game to OT tied at 62-62. Jacobi Wright then hit the game-winning bucket with 13 seconds left in OT over the out-stretched arms of 7-5 Connor Vanover as the Gamecocks prevailed 71-69 for the team's first win at Mizzou Arena since 2017. B.J. Mack was 7-of-13 with 21 points to lead Carolina, his third 20-point game of the season and first in SEC action. Over the final 10:38 of regulation and OT, the South Carolina defense held Missouri to just 17 points on 33.3 percent shooting (7-for-21). The Gamecocks were also 16-of-18 at the free throw line (88.9%).

WHO WAS THAT TEAM IN HALF TWO IN T-TOWN?

>The Gamecocks saw the team's six game win streak come to an end with a 74-47 loss at Coleman Coliseum on Tuesday night. Carolina, who led for most of the opening 20 minutes, trailed by one, 30-29, at halftime (first time trailing at half all year). The Gamecocks would shoot just 22.2% (6-of-27) in the second half and a season-low 30.9% (17-of-55) for the game. Carolina tied a season-high with 17 turnovers and the Crimson Tide knocked down 15 triples, including nine in the second half. Alabama opened a double-digit lead to start the second half and it was the first time Carolina trailed by double-digits all season.

BIG LOVE FOR BIG MEECH

> Meechie Johnson was named SEC Player of the Week for the first time in his career on Jan. 8 after scoring 24 points (15 in second half) in a 68-62 SEC opening win over Miss. State (Jan. 6). It was his first POTW recognition and the first POTW honor for a Gamecock since Jair Bolden won it back on Dec. 23, 2019 after scoring 22 and helping led the team to an upset win at No. 9 Virgnia. Johnson was also one of 30 players named to the Lute Olson Award Mid-Season Watch List on Jan. 10.

JOY TO THE WORLD

> After a tough loss in a tightly contested in-state rivalry matchup to then No. 24/20 Clemson (Dec. 6), the Gamecocks rattled off six-straight wins to improve to 13-1 for just the sixth time in program history (first 13-1 start since 2015-16). The team's most recent win over Miss. State marked the 10th-straight home victory for Carolina dating back to a Senior Day win over Georgia last season. It's the team's longest home win streak since the 2015-16 Gamecocks started the year 13-0 at home.

RECORD BREAKING SZN

>South Carolina sunk a school record 18 3s in the team's blowout, 89-67 victory over George Washington (Dec. 1). Meechie Johnson had 24 points (5-of-7 3FGs) and B.J. Mack had 20 (4-of-8 3FGs) as seven different players hit shots from behind the arc for the Gamecocks. Carolina had a season-high 19 assists and just three turnovers, the lowest turnover total in a game since the team had one on in a 73-65 win over Tulane on Feb. 11, 1985. The Gamecocks scored 89 points on 63 possesions, good for 1.4 points per possession.

3HREECHIE JOHNSON

>Meechie Johnson hit four 3s and went 9-of-15 from the floor en route to a career-high 29 points

in leading the team to a 65-53 victory over Notre Dame in the ACC/SEC Challenge (Nov. 28). His previous career high was 26 in last season's historic win at Rupp Arena over Kentucky. With the victory, the Gamecocks earned the team's 10th 6-0 start in program history.

MURRAY BOYLES CLEARED

>Star freshman forward Collin Murray-Boyles was cleared to resume full practice on Wednesday, Nov. 29 after being sidelined since the start of the season (Nov. 1) with mononucleosis. The local product from AC Flora is expected to play a vital role for the Gamecocks this season when he returns to the court.

NCAA ACTIVE ASSISTS LEADERS LIST

- 1. Isaiah Stevens (Colorado State) 846
- 2. Sahvir Wheeler (Washington) 844
- 3. Darius Brown II (Utah State) 796
- 4. Ta'Lon Cooper (South Carolina) 737
- 5. Tyler Kolek (Marquette) 722
- 6. Tristen Newton (UCONN) 703
- 7. Pierre Crockrell II (UC Irvine) 692
- 8. Xavier Johnson (Indiana) 687
- 9. Ray J Dennis (Baylor) 686
- 10. Braden Norris (Loyola Chicago) 674
- 11. Caleb Fields (Arkansas State) 659
- 12. Dajuan Harris Jr. (Kansas) 658
- 13. Jamal Shead (Houston) 653
- 14. Keishawn Davidson (Belmont 627
- 15. Reece Beekman (Virginia) 612

* rankings thru games played March 14



Graduate transfer Ta'Lon Cooper has 74 career games with five or more assists on his resume with 13 of those coming this season. The Roebuck, S.C., native returns to his home state after stints at Morehead State (2019-22) and Minnesota (2022-23).

KEY STAT



Lamont Paris' teams are 39-4 when scoring 80 or more points dating back to his first season as head coach at Chattanooga (2017-18). He's 7-0 at South Carolina when his team scores 80 or more.

In 2022-23, Murray-Boyles played his senior year at Wasatch Academy (Mt. Pleasant, Utah), which is a part of the newly formed National Interscholastic Basketball Conference (NIBC), a league that features that top high school programs in the nation. He led the team averaging 15.0 points, 8.8 rebounds, 2.1 assists, 1.8 blocks and 1.0 steals per game. His 15.0 points per game were third in the NIBC and his 8.8 rebounds led the conference.

Murray-Boyles rose up the recruiting rankings after his standout season in Utah and was pegged a consensus four-star prospect ranked inside the top-100 players in the country. The Athletic has him slotted as the No. 13 freshmen you absolutely can't afford to miss and On3.com has him ranked the No. 6 impact freshmen in the SEC.

WE ARE THE CHAMPIONS

>B.J. Mack scored 21 of his 27 points in the second half of a 75-68 victory over Grand Canyon in the Arizona Tip-Off Cactus Division Championship Game (Nov. 19). The grad transfer was 4-of-7 from downtown and 9-for-9 at the free throw line en route to tournament MVP honors. He was joined on the all-tournament team by Meechie Johnson. Jacobi Wright came through in the clutch again off the bench for the Gamecocks with 10 points, including pivotal baskets with 46 seconds and 2:01 remaining. After nine turnovers in the first half, Carolina committed just one giveaway the final 20 minutes at Desert Diamond Arena.

MEECHIE WAS FEELIN' IT IN THE DESERT

>Meechie Johnson had his first 20-point outing of the season, helping lead the team to a 78-63 win over DePaul in the semifinals of the Arizona Tip-Off (Nov. 17). He had 18 of his 24 points in the first half and was also 7-of-10 from the floor in the game's opening 20 minutes. Zachary Davis was the only other player in double figures for Carolina with 10 points off the bench, his second career game in double figures.

BIG MACK ATTACK

>B.J. Mack had 17 points and matched a career high with 13 rebounds to lead the Gamecocks to a 10-point win over VMI (Nov. 13) in an unbracketed game, part of the Arizona Tip-Off. It was the big man's 8th career double-double. Ta'Lon Cooper had another seven assist, zero turnover night.

TOTAL TEAM EFFORT

>Five players scored in double figures for South Carolina in a big, 79-77 win over Virginia Tech in the Hall of Fame Series in Charlotte on Nov. 10. B.J. Mack scored the game-winning bucket with 20 seconds to go. The hometown kid scored 15 of his 19 points in the second half, going 9-of-16. Myles Stute led the way 21 points thanks to 5-of-6 shooting from behind the arc. Jacobi Wright (12), Ta'Lon Cooper (12) and Meechie Johnson (11) also scored in double figures for Carolina who shot a sizzling 56.4 percent (31-of-55) from the floor. The Gamecocks were also 10-of-21 (47.6 percent) from behind the 3-point arc. Cooper had seven assists and zero turnovers in 31 minutes of action. It was head coach Lamont Paris' 100th career win as head coach

MAKING IT RAIN

>South Carolina started the season with an emphatic 82-53 victory over USC Upstate on Nov. 6. It was the largest margin of victory in a season-opening win since the team defeated Longwood, 82-44 (38 points), on Nov. 9, 2013. The Gamecocks shot 52.7 percent (29-of-55) from the field and 54.5 percent (12-of-22) from downtown. The team made double-digit 3s on seven occasions last season, posting a 5-2 record in those games. Ta'Lon Cooper and Meechie Johnson led all scorers with 15 each. B.J. Mack had 13 and Myles Stute had 10. Zachary Davis was a spark off the bench with a team-high eight rebounds and three steals.

COMEBACK KIDS

>South Carolina erased a 17-point halftime deficit in a 60-57 charity exhibition win over Wofford on Nov. 1. After a rough first half shooting the ball, the Gamecocks shot 42.9 percent (12-of-28) and 44.4 percent (8-of-18)from behind the arc. B.J. Mack led all Carolina players with 14 points, adding seven rebounds and three steals. Myles Stute had a double-double with 11 points and 11 rebounds. Zachary Davis came off the bench and scored 13 points in 20 minutes. The team was +11 with him on the floor.

PRESEASON TRIP TO THE COMMONWEALTH

- > The team went on its first foreign tour since a 2016 trip to Costa Rica in August, spending five days at Atlantis in the Bahamas (Aug. 3-8). Carolina was one of a handful of teams in paradise (Texas A&M and LSU also there from the SEC) and played a pair of games in the same ballroom that host the Battle 4 Atlantis in November.
- > In game one, the Gamecocks defeated Žalgiris-2 from Lithuania, 86-60. The team knocked down 16 3s and forced 22 turnovers (14 steals). Four players scored in double figures led by Meechie Johnson with 20. He and Myles Stute each made four 3s. Ta'Lon Cooper and B.J. Mack each hit three 3s.
- > In game two, dominated from start to finish in a 106-67 victory over Club Obras from Argentina. It was another outstanding shooting performance for South Carolina in the Imperial Ballroom, as the team knocked down 17s. Six different players hit multiple shots from behind the arc. Freshmen Collin-Murray Boyles and Arden Conyers scored in double figures as Murray-Boyles had 16 points on 7-of-7 shooting to led the team.

KenPom RUNDOWN

- > By the end of the 2022-23 season, South Carolina was statistically one of the youngest teams in the nation. The Gamecocks finished the season with an average of 1.50 years of Division I experience, which ranked 269th nationally. This year, Carolina ranks 25th in the country in the same category with an average of 2.80 years of Division I experience on the roster. That number is third in the SEC behind only Missouri (2.87 years) and Ole Miss (2.83 years).
- > The Gamecocks are one of four teams in the SEC to rank in the top-50 in Adj. Efficiency on offense and defense: Auburn, Tennessee and Texas A&M are the other three schools in the top-50 in both categories.

- > Thru 31 games, Carolina's 2-point FG percentage defense (46.2%) is 33rd nationally. Last season the team ranked 320th (53.7 percent).
- > The team's offensive rebound percentage of 33.1 is 56th in the country (sixth in the SEC behind Florida, Texas A&M, Miss. State, Alabama, and Auburn)
- > The Gamecocks' 47.4 effective FG percentage on defense is 37th in the country compared to 52.6% last year, which ranked 290th, a 253-spot jump up the rankings.
- > Carolina is No. 44 in adjusted efficiency rating on offense (115.4) compared to a No. 205 ranking last year (103.5).
- > Overall, Carolina's KenPom ranking of 47th is a 174-spot jump from the team's final ranking of 221st last season. It's the biggest single-season rankings jump in the SEC by a wide margin. Georgia is second with an 61-spot jump from 154th to 93rd.
- > Collin Murray-Boyles' offensive rating of 124.8 (22.8% usage) is 21st in the country amongst players with 20.0% of possessions used.
- > Big man Josh Gray was third in offensive rebound percentage and 25th in defensive rebound percentage last season. He joined Erik Stevenson (21-22), Chris Silva (17-18, 18-19), Brenton Williams (13-14) and Devon Downey (09-10) as the only Gamecocks since 2009 to finish the season ranked within the top-five of one or more of the 18 KenPom indvidual player rankings.

ORDER ON THE COURT

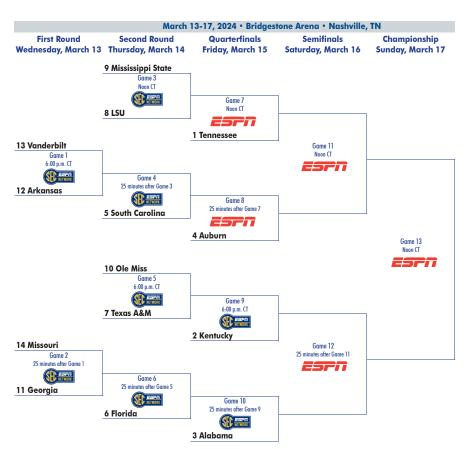
- > The Honorable L. Casey Manning enters his 31st season as an analyst for men's basketball games on the Gamecock Radio Network. He joined the broadcast team for the 1993-94 season and worked alongside legendary South Carolina playby-play man Bob Fulton. Manning has worked alongside current play-by-play man Derek Scott since 2016-17. The Gamecocks advanced to the school's first ever Final Four their first year working together. Manning, a Dillon, S.C. native, played for the Gamecocks from 1970-73 and made history as the first African-American scholarship player in program history. He graduated from the South Carolina School of Law in 1977 and has served as Circuit Court Judge for the Fifth Judicial Court since 1994. Manning retired on Dec. 31, 2022.
- > On Dec. 8, 2022, at a retirement function at the USC Alumni Center, Manning received the Order of the Plametto from Gov. Henry McMaster, the highest civilian honor granted in the state of South Carolina.
- > Two streets were also named after him, one in downtwon Columbia near the courthouse he worked in and the other in his hometown of Dillon, S.C.
- > On May 7, 2022, Manning received an honorary doctor of laws degree from the Board of Trustees at commencement. It is the highest degree you can receive from the university.
- > He joins Dave Kellum (34th season as Ole Miss pxp) as the only members of the 30-year club on radio broadcast in the SEC.

BY THE NUMBERS

- **430** The Gamecocks four transfers (Clark, Cooper, Mack and Stute) entered this season having played a combined **430** games at the Division I level with 299 starts across the quartet of players.
- **3rd** The entire team's **480** combined Division I starts entering the season ranked **third** in the SEC behind only Mississippi State (514) and Texas A&M (502).
- **26th** South Carolina ranks **26th** nationally in average Division I experience per KenPom at 2.80 years. The Gamecocks ranked 269th in the country last season in the same category at 1.5 years.
- **1st** The Gamecocks' scoring defense is **1st** in the SEC (33rd nationally) at **66.4 ppg**.
- **25** Carolina has held **25** opponents to less than 70 points this season, which is T-3rd nationally land leads the SEC.
- **13** The Gamecocks held **13** league opponents below 70 points this season, which lead the conference in front of Tennessee (10), Texas A&M (9) and Auburn (8).
- **62** Carolina held Kentucky, the nation's top scoring offense at 91.6 points per game entering the matchup, to a season low 62 points on Jan. 23 in the team's 17-point win over the top-10 Cats.
- **1997** The Gamecocks picked up the program's first top-five road win since **1997** on Jan. 30 with a 63-59 victory over No. 5/5 Tennessee. The previous top-five road win was a 72-66 win at No. 3 Kentucky on March 2, 1997.
- **59** The **59** points by Tennessee on its home floor was a season-low for the Vols. It was also the first home loss of the season for UT, snapping a 13-game home winning streak.
- **5** Carolina is one of just **5** teams in the country with a top-five true road win this season (Arizona, Clemson, James Madison and Washington State).
- **18** The Gamecocks are one of just **18** teams in the nation with multiple top-10 wins this season. Kentucky (2), Miss. State (2) and Texas A&M (2) are also on the list from the SEC.
- **15** Carolina has had **15** single-digit turnover games this season which surpassed the 2007-08 team for the most single-digit give-aways by a Gamecock team since entering the SEC in 1991-92.
- **6** The Gamecocks had **6** SEC games with 20 or more assists. That tied for the most in the league with Tennessee and Kentucky.
- **19-1** Carolina is **19-1** this season when out-rebounding its opponents. The lone loss was to No. 4/4 Tennessee at home (March 6).
- **21-0** The Gamecocks are **21-0** when scoring 70 or more points this season.
- **16-4** Carolina is **16-4** in games decided by 10 or less points this season with the only losses at No. 24/20 Clemson, vs. Georgia on Jan. 16. vs. LSU on Feb. 17 and vs. No. 4/4 Tennessee on March 6.

- **2-0** The Gamecocks picked up the first overtime victory in SEC play under head coach Lamont Paris with the team's 71-69 win at Mizzou (Jan. 13). Carolina picked up another SEC overtime win on the road at Miss. State (March 9) in the regular season finale. Carolina was 0-3 in SEC overtime games last season in Paris' first year.
- **740** Ta'Lon Cooper is **4th** on the NCAA active assists leaders list with **740** career helpers. He is one of just five players in NCAA Divison I with 700 or more career assists.
- **6th** Cooper is **6th** in the country with a 3.51-to-1 assist to turnover rate (thru games played March 13). He has three games with seven assists and zero turnovers in wins over Virginia Tech (Nov. 10), VMI (Nov. 13) and Vanderbilt (Feb. 10). Cooper had a season-high nine assists (one turnover) in the team's recent win at Texas A&M (Feb. 28). He has 20 games this season with zero or one turnovers.
- **5th** Cooper is **5th** in the SEC with a **4.3** assist per game average.
- **6.3** Cooper averaged **6.3** assists per game at Minnesota last season, which was good for seventh in the nation.
- **18** The Gamecocks sunk a school record **18** 3s in a blowout win at home over George Washington (Dec. 1).
- 10-3 Carolina is 10-3 in games where Meechie Johnson scores 20 or more points. He scored 20 or more in wins at LSU, at Kentucky and vs. Western Kentucky during the 2022-23 season. He had 24 vs. DePaul (Nov. 17), a career-high 29 in the team's ACC/SEC Challenge win over Notre Dame (Nov. 28), 24 in the team's win over GW (Dec. 1), 26 at No. 24/20 Clemson (Dec. 6), 20 in a victory over Wintrhop (Dec. 19), 24 in a win over Miss. State (Jan. 6), 22 in a victory at Texas A&M (Feb. 28) and 25 (21 in second half alone) in comeback win vs. No. 24/24 Florida (March 2).
- **11-3** The Gamecocks are **11-3** under head coach Lamont Paris when the team makes 10 or more 3s. The three losses have all come on the road.
- **15-5** In games when South Carolina has single-digit turnovers under Paris, the team is **15-5** the past two seasons. The Gamecocks three turnovers against GW (Dec. 1) were the team's fewest in a game since having one vs. Tulane on Feb. 11, 1985. Carolina has had 13 games this season with single-digit TOs (9-4 record).
- **9-0** The Gamecocks are **9-0** under Paris when holding opponents to 60 points or less the last two seasons. Carolina held USC Upstate to 59 on Nov. 6, Notre Dame to 53 on Nov. 28, Elon to 43 (season-low and lowest in Paris era at SC) on Dec. 22, #5 Tennessee to 59 (season-low for Vols) on Jan. 30 in Knoxville and Ole Miss to 59 (tied season-low for Rebels) on Feb. 24 in Oxford.
- **.691** Paris spent five seasons as head coach at Chattanooga from 2017-22. He led the team to a 65-29 record **(.691)** in his last three seasons and a berth in the 2022 NCAA Tournament after winning the SoCon Tournament Championship.

- 12 Paris was an assistant for 17 seasons prior to becoming a head coach in 2017-18. He was a part of 12 NCAA Tournament appearances (Division I and II) as an assistant, including a pair of Final Fours at Wisconsin in 2014 and 2015.
- 18 In 23 seasons as a head or assistant coach in college, Paris has been a part of 18 teams that have won 20-or-more games in a season.





00111				Wasany		2004	F.7	4.	A 1	W 04 04	A.I
SOUT	TH CAR	rolina s	SEC TOURNAN	MENT HISTORY		2004	E3	1st	Arkansas	W, 91-81	Atlanta
								2nd	LSU	W, 85-64	Atlanta
ALL-TII	ME RECO	ORD: 22-31	1 (.415)			2005	Ε4	Semis	Kentucky	L, 63-78	Atlanta
		PEARANCE	` '			2005	E4	1st	Ole Miss	L, 52-53	Atlanta
		RANCES: 2				2006	E5	1st	Miss. State	W, 59-44	Nashville
IIIVAL	JAIILA	ittritees. 2	. (0 2)					2nd	Tennessee	W, 79-71	Nashville
All-Tim	e SEC Tou	irnament De	ecords Versus Opp	onents				Semis	Kentucky	W, 65-61	Nashville
All-Tilli	e sec iou	imament ic	Record	Officials	Last Played			Finals	Florida	L, 47-49	Nashville
Alaban	กว		2-5	20	17, QF Round, Loss	2007	E6	1st	Arkansas	L, 52-82	Atlanta
Arkans			3-3		Second Round, Win	2008	E5	1st	LSU	W, 77-73	Atlanta
Auburr			1-3		19, QF Round, Loss			2nd	Tennessee	L, 87-89	<u>Atlanta</u>
Florida			1-2	20	2006. Finals, Loss	2009	E2	2nd	Miss. State	L, 68-82	Tampa
Georgi			0-3	20	16, QF Round, Loss	2010	E5	1st	Alabama	L, 63-68	Nashville
			2-3	20		2011	E6	1st	Ole Miss	L, 55-66	Atlanta
Kentuc LSU	.ку		2-5 3-0	200	2006, Semis, Win	2012	12	1st	Alabama	L, 57-63	New Orleans
					8, First Round, Win	2013	12	1st	Miss. State	L, 59-70	Nashville
Ole Mis			5-6		3, First Round, Loss	2014	13	1st	Auburn	W, 74-56	Atlanta
Miss. St			2-3		econd Round, Loss		13	2nd	Arkansas	W, 71-69	Atlanta
Missou			1-0		.5, First Round, Win		13	QF	Tennessee	L, 44-59	Atlanta
Tennes			2-3	20	14, QF Round, Loss	2015	11	1st	Missouri	W, 63-54	Nashville
Texas A			0-0		Never Played		11	2nd	Ole Miss	W, 60-58	Nashville
Vander	rbilt		0-0		Never Played		11	QF	Georgia	L, 62-74	Nashville
						2016	3	QF	Georgia	L, 64-65	Nashville
			ent Record			2017	4	QF	Alabama	L, 53-64	Nashville
Year	Seed	Round	Opponent	Result	Location	2018	11	1st	Ole Miss	W, 85-84	St. Louis
1992	E6	1st	Tennessee	L, 63-70	Birmingham		11	2nd	Arkansas	L, 64-69	St. Louis
1993	E5	1st	Alabama	L, 87-79	Lexington	2019	4	QF	Auburn	L, 73-64	Nashville
1994	E5	1st	Ole Miss	W, 80-57	Memphis	2020	6	-	-	-	Nashville *
		2nd	Florida	L, 57-84	Memphis	2021	11	2nd	Ole Miss	L, 59-76	Nashville
1995	E5	1st	Auburn	L, 66-81	Atlanta	2022	7	2nd	Miss. State	L, 51-73	Tampa
1996	E3	1st	LSU	W, 85-76	New Orleans	2023	12	1st	Ole Miss	L, 61-67	Nashville
		2nd	Arkansas	L, 58-80	New Orleans	2024	5	2nd	Arkansas	W, 80-66	Nashville
1997	E1	2nd	Alabama	W, 72-61	Memphis		5	QF	Auburn		Nashville
		Semis	Georgia	L, 63-78	Memphis						
1998	E2	2nd	Florida	W, 71-60	Atlanta	Record	By Venue	!			
		Semis	Ole Miss	W, 87-77	Atlanta	City		Venue		Record	
		Finals	Kentucky	L, 56-86	Atlanta	Atlanta	, Ga.	Georgia	a Dome	11-11	
1999	E6	1st	Ole Miss	L, 60-64	Atlanta	Birming	sham, Ala.	Birming	ham-Jefferson Civi	Ctr. 0-1	
2000	E5	1st	Alabama	W, 69-59	Atlanta	Lexingt	on, Ky.	Rupp A	rena	0-1	
		2nd	Tennessee	W, 75-68	Atlanta		nis, Tenn.	The Pyr		2-2	
		Semis	Auburn	L, 72-77 (OT)	Atlanta		le, Tenn.		et Center	4-2	
2001	E5	1st	Miss. State	W, 69-62	Nashville		le, Tenn.		tone Arena	3-8	
		2nd	Kentucky	L, 65-78	Nashville		rleans, La.		na Superdome	1-2	
2002	E6	1st	Ole Miss	W, 69-67	Atlanta		rleans, La.		rleans Arena	0-1	
		2nd	Kentucky	W, 70-57	Atlanta	St. Loui			de Center	1-1	
		Semis	Alabama	L, 57-65	Atlanta	Tampa,	Fla.	St. Pete	Times Forum/Amalie	Arena 0-2	
2003	E4	1st	Ole Miss	L, 56-62	New Orleans						
						^ - 2020	SEC Touri	nament ca	anceled due to the	COVID-19 pandemic	

SOUTH CAROLINA SEC TOURNAMENT RECORDS

SEC TOURNAMENT TEAM SUPERLATIVES

POINTS

Most: 91, vs. Arkansas, 3-11-04 Opponents: 89 by Tennessee, 3-14-08

Fewest: 44 vs. Tennessee, 3-14-14

Opponents: 44 by Mississippi State, 3-9-06

Most In One Half: 53, second half vs. Ole Miss, 3-7-98 Opponents: 63, second half by Arkansas, 3-11-04 Fewest In One Half: 17, second half vs. Miss. State, 3-10-22

Opponents: 18, first half by Arkansas, 3-11-04

FIELD GOALS

Most Made: 32 vs. Arkansas, 3-14-24

Opponents: 35 by Tennessee, 3-14-08

Most Attempted: 76 vs. Mississippi State, 3-13-09

Opponents: 76 by Ole Miss, 3-7-98

Best Percentage: .605 (26-43), vs. Alabama, 3-7-97 Opponents: .565 (35-62), 89 by Tennessee, 3-14-08 Worst Percentage: .283 (17-60) vs. Miss. State, 3-10-22 Opponents: .302 (16-53) vs. Ole Miss, 3-12-15

Best One-Half Percentage: .700 (20-30), second half vs. Tennessee, 3-10-06 Opponents: .731 (19-26), second half by Tennessee, 3-14-08

Worst One-Half Percentage: .129 (4-31), second half vs. Miss. State, 3-10-22

3-10-22

Opponents: .226 (7-31), second half by Ole Miss, 3-10-94

3-POINT FIELD GOALS

Most Made: 12 vs. Ole Miss, 3-7-18

Opponents: 13 by Kentucky, 3-8-98; by Auburn, 3-15-19

Most Attempted: 31 vs. Mississippi State, 3-13-13

Opponents: 34 by Auburn, 3-15-19

Best Percentage: .733 (11-15) vs. Auburn, 3-12-14 Opponents: .571 (4-7), by Tennessee, 3-12-92

FREE THROWS

Most Made: 39 vs. Ole Miss, 3-7-98, 39 vs. Arkansas, 3-11-04

Opponents: 26 vs. Arkansas, 3-11-04 **Most Attempted**: 50 vs. Arkansas, 3-11-04 Opponents: 31 vs. Arkansas, 3-11-04

Best Percentage: .900 (18-20) vs. Ole Miss, 3-13-03 Opponents: .923 (12-13), vs. Tennessee, 3-10-00 Worst Percentage: .375 (3-8), vs. Alabama, 3-9-02

Opponents: .429 (9-21), by Kentucky, 3-9-01; (3-7), by Ole Miss, 3-10-05

Best One-Half Percentage: 1.000, (8-8), first half vs. Tennessee, 3-14-08 Opponents: 1.000 (11-11), first half by Tennessee, 3-10-00

1.000 (10-10), first half by Mississippi State, 3-10-22

Worst One-Half Percentage: .000 (0-1), first half vs. Ole Miss, 3-4-99

Opponents: .222 (2-9), first half by Alabama, 3-11-93

MISCELLANEOUS

Most Rebounds: 43 vs. Ole Miss, 3-10-11 Opponents: 50 by Mississippi State, 3-13-09 Most Assists: 22 vs. Louisiana State, 3-7-96

Opponents: 27 by Tennessee, 3-14-08 **Most Steals**: 13 vs. Alabama, 3-9-00 Opponents: 14 by Kentucky, 3-9-01

Most Blocked Shots: 10 vs. Ole Miss, 3-10-11

Opponents: 9 by Ole Miss, 3-10-94; by Auburn, 3-12-14

Most Turnovers: 23 vs. Kentucky, 3-9-01 Opponents: 23 by Ole Miss, 3-10-94

Fewest Turnovers: 5 vs. Mississippi State, 3-13-09

Opponents: 4 by Arkansas, 3-08-07

SEC TOURNAMENT INDIVIDUAL SUPERLATIVES

POINTS

Most: 37, BJ McKie vs. Ole Miss, 3-7-98 Opponents: 27, Jared Harper, Auburn, 3-15-19

FIELD GOALS

Most Made: 11, Collin Murray-Boyles vs. Arkansas, 3-14-24

Opponents: 10, Jason Smith, Ole Miss, 3-4-99; David Sanders, Ole Miss, 3-7-02 **Most Attempted**: 22, Jo Jo English vs. Tennessee, 3-12-92; BJ McKie vs. Ole Miss, 3-4-99

Opponents: 26, Brian Williams, Alabama, 3-7-97

3-POINT FIELD GOALS

Most Made: 6, Mike Boynton, Jr. vs. Louisiana State, 3-12-04; 6, Frank

Booker, vs. Ole Miss, 3-7-18

Opponents: 7, Pat Bradley, Arkansas, 3-8-96 **Most Attempted**: 13, BJ McKie vs. Ole Miss, 3-4-99 Opponents: 15, Brian Williams, Alabama, 3-7-97

FREE THROWS

Most Made: 20, BJ McKie vs. Ole Miss, 3-7-98 Opponents: 12, Jared Harper, Auburn, 3-15-19 Most Attempted: 22, BJ McKie vs. Ole Miss, 3-7-98 Opponents: 14, Jared Harper, Auburn, 3-15-19

MISCELLANEOUS

Most Rebounds: 16, Brandon Wallace vs. Arkansas, 3-11-07

Opponents: 15, Chris Davis, Auburn, 3-9-95; Jarnell Stokes, Tennessee, 3-14-

Most Assists: 11, Devan Downey vs. LSU, 3-13-08

Opponents: 8, Marlon Towns, Arkansas, 3-8-96; Rajon Rondo, Kentucky, 3-11-

06

Most Steals: 5, Carey Rich vs. Auburn, 3-9-95; Chuck Eidson vs. Tennessee,

3-10-00; Devan Downey vs. Tennessee, 3-14-08 Opponents: 6, Myles Burns, Ole Miss, 3-8-23

Most Blocked Shots: 7, Sam Muldrow vs. Ole Miss, 3-10-11

Opponents: 7, Asauhn Dixon-Tatum, Auburn, 3-12-14



Gamecock great Tre' Kelley drives to the basket in the 2006 SEC Championship game against eventual National Champion Florida. The Gators won 49-47. It was the Gamecocks' second SEC title game appearance all-time. Kelley averaged 15.3 ppg in the team's four games at Gaylord Entertiainment Center in Nashville. With a victory, Carolina would have joined Arkansas (2000) as the only teams to win four games en route to the title.

ROSTER BREAKDOWN

Returning Letterwinners (6)

#1 Jacobi Wright

#5 Meechie Johnson

#12 Zachary Davis

#14 Eli Sparkman

#31 Benjamin Bosmans-Verdonk

#33 Josh Gray

Guards (11)

#0 Ebrima Dibba

#1 Jacobi Wright

#5 Meechie Johnson

#10 Myles Stute

#12 Zachary Davis

#13 Austin Herro

#14 Eli Sparkman

#15 Morris Ugusuk

#20 Danny Grajzl

#21 Arden Convers

#55 Ta'Lon Cooper

Forwards (5)

#2 B.J. Mack

#4 Stephen Clark

#30 Collin Murray-Boyles

#31 Benjamin Bosmans-Verdonk

#33 Josh Gray

By Height

#14 Eli Sparkman (6-0)

#20 Danny Grajzl (6-0)

#13 Austin Herro (6-1)

#5 Meechie Johnson (6-2)

#1 Jacobi Wright (6-2)

#55 Ta'Lon Cooper (6-4)

#15 Morris Ugusuk (6-4)

#0 Ebrima Dibba (6-5)

#10 Myles Stute (6-6)

#12 Zachary Davis (6-7)

#21 Arden Conyers (6-7)

#30 Collin-Murray Boyles (6-7)

#4 Stephen Clark (6-8)

#2 B.J. Mack (6-8)

#31 Benjamin Bosmans-Verdonk (6-9) #33 Josh Gray (7-0)

Stear Maker.....

* at least 75 attempts \$ at least 20 attempts

2023-24 SOUTH CAROLINA MEN'S BASKETBALL ROSTER

Alphabetical Roster

No.	Name	Pos.	Ht.	Wt.	CI.	Ехр.	Hometown // Last School
31	Benjamin Bosmans-Verdonl	κF	6-9	238	RSR	1L	Lommel, Belgium // Illinois
4	Stephen Clark	F	6-8	208	GR	TR	Charlotte, N.C. // The Citadel
21	Arden Conyers	G	6-7	204	FR	HS	Columbia, S.C. // Westwood (Blythewood, S.C.)
55	Ta'Lon Cooper	G	6-4	200	GR	TR	Roebuck, S.C. // Minnesota
12	Zachary Davis	G	6-7	194	SO	1L	Orangeburg, S.C. // Denmark-Olar
0	Ebrima Dibba	G	6-5	214	RSR	TR	Bredäng, Sweden // Coastal Carolina
20	Danny Grajzl	G	6-0	175	FR	HS	Cleveland, Ohio // Hawken School (Gates Mills, Ohio)
33	Josh Gray	F	7-0	265	SR	3L	Brooklyn, N.Y. // LSU
13	Austin Herro	G	6-1	174	FR	HS	Milwaukee, Wisc. // Whitnall (Greenfield, Wisc.)
5	Meechie Johnson	G	6-2	184	JR	1L	Cleveland, Ohio // Ohio State
2	B.J. Mack	F	6-8	260	GR	TR	Charlotte, N.C // Wofford
30	Collin Murray-Boyles	F	6-7	231	FR	HS	Columbia, S.C. // Wasatch Academy (Mt Pleasant, Utah)
14	Eli Sparkman	G	6-0	160	SO	1L	Cleveland, Tenn. // Baylor School (Chattanooga, Tenn.)
10	Myles Stute	G	6-6	209	JR	TR	Washington, D.C. // Vanderbilt
15	Morris Ugusuk	G	6-4	160	FR	HS	Helsinki, Finalnd // Omnia Basketball Academy (Finland)
1	Jacobi Wright	G	6-2	182	JR	2L	Fort Mill, S.C. // Legacy Early College

Numerical Roster

No.	Name	Pos.	Ht.	Wt.	Cl.	Ехр.	Hometown // Last School
0	Ebrima Dibba	G	6-5	214	RSR	TR	Bredäng, Sweden // Coastal Carolina
1	Jacobi Wright	G	6-2	182	JR	2L	Fort Mill, S.C. // Legacy Early College
2	B.J. Mack	F	6-8	260	GR	TR	Charlotte, N.C // Wofford
4	Stephen Clark	F	6-8	208	GR	TR	Charlotte, N.C. // The Citadel
5	Meechie Johnson	G	6-2	184	JR	1L	Cleveland, Ohio // Ohio State
10	Myles Stute	G	6-6	209	JR	TR	Washington, D.C. // Vanderbilt
12	Zachary Davis	G	6-7	194	SO	1L	Orangeburg, S.C. // Denmark-Olar
13	Austin Herro	G	6-1	174	FR	HS	Milwaukee, Wisc. // Whitnall (Greenfield, Wisc.)
14	Eli Sparkman	G	6-0	160	SO	1L	Cleveland, Tenn. // Baylor School (Chattanooga, Tenn.)
15	Morris Ugusuk	G	6-4	160	FR	HS	Helsinki, Finalnd // Omnia Basketball Academy (Finland)
20	Danny Grajzl	G	6-0	175	FR	HS	Cleveland, Ohio // Hawken School (Gates Mills, Ohio)
21	Arden Conyers	G	6-7	204	FR	HS	Columbia, S.C. // Westwood (Blythewood, S.C.)
30	Collin Murray-Boyles	F	6-7	231	FR	HS	Columbia, S.C. // Wasatch Academy (Mt Pleasant, Utah)
31	Benjamin Bosmans-Verdon	k F	6-9	238	RSR	1L	Lommel, Belgium // Illinois
33	Josh Gray	F	7-0	265	SR	3L	Brooklyn, N.Y. // LSU
55	Ta'Lon Cooper	G	6-4	200	GR	TR	Roebuck, S.C. // Minnesota

Head Coach: Lamont Paris (Wooster, '96; Indiana State '00)

Assistant Coach: Tim Buckley (Bemidji State, '88) Assistant Coach: Tanner Bronson (Wisconsin, '08) Assistant Coach: Eddie Shannon (Florida, '99)

Special Assistant to the Head Coach: Carey Rich (South Carolina, '95)

Director of Player Development: David McKinley (Ohio, '13)

Director of Basketball Operations: Colby Arendale (Chattanooga, '18) **Director of Video Services:** Roman DiPasquale (Wisconsin, '11)

Strength & Conditioning Coach: Scott Greenawalt (Muskingum College, '98)

Athletic Trainer: Mark Rodger (Buffalo, '01)

Associate Director of Athletics Communications and Public Relations: Michael DeBates (lowa State, '14)

TOP RETURNING

Scorer	Johsnon, 12.7 ppg
Rebounder	Gray, 6.3 rpg
Assist Maker	Johnson, 3.6 apg
FG Shooter *	Gray, 51.4%
3-Point FG Shooter \$	Wright, 35.0%
FT Shooter \$	Johnson, 76.3%
Shot Blocker	Gray, 0.8 bpg
Steal Maker	Johnson, 0.7 spg

PRONUNCIATION GUIDE

Benjamin BOSE-mans-ver-DONK TUH-lon Cooper Ee-BRIME-uh DIB-ah Danny GRAZ-al Myles STEW-tee Morris OO-GAH-suk



HEAD COACH LAMONT PARIS

HEAD COACH | SEVENTH SEASON OVERALL | 124-99 (.556) | SECOND SEASON AT SOUTH CAROLINA | 37-27 (.578)

THE PARIS FILE

COACHING

Experience 27th year

<u>College Head Coach Experience</u> 7th season

Hire Date At Carolina Thursday, March 24, 2022

PERSONAL

<u>Hometown</u>

Findlay, Ohio

<u>Alma Mater</u>

Wooster, 1996 (Bachelors - Economics) Indiana State, 2000 (Masters - Rec. & Sport Mgmt.)

COACHING RESUME

College Assistant Coach Wooster, 1997-98 DePauw, 1998-99 IUP, 2000-04 Akron, 2004-10 Wisconsin, 2010-17

<u>College Head Coach</u> Chattanooga, 2017-22 South Carolina, 2022-present Lamont Paris, who has been a part of nine NCAA Division I Tournaments and 18 twenty-win seasons as a college head and assistant coach, was named the University of South Carolina's 33rd head coach by Director of Athletics Ray Tanner on Thursday, March 24, 2022.

Paris, 47, is the first African-American head coach in the history of the Gamecock men's basketball program.

In his first season (2022-23), South Carolina had an overhauled roster with eight new players, including just 14.9 percent of the team's scoring and 18.4 percent of the minutes played returning from the season prior. The Gamecocks defeated Clemson at home, 60-58, for the first time since Dec. 19, 2014. Chico Carter Jr. hit the game-winning bucket with 0.9 seconds remaining. Paris became the first Gamecock head coach since Dave Odom in 2001 to defeat the in-state Tigers in his first season. The conference slate was highlighted by road wins at Kentucky, at Ole Miss and at LSU. The Gamecocks wire-to-wire victory at Rupp Arena on Jan. 10 was the team's first there since 2009 and just the program's third all-time win in Lexington since joining the SEC (1992). Ohio State transfer Meechie Johnson made six 3s and scored a career-high 26 points to lead the Gamecocks. Paris joined Eddie Fogler (1997) and Darrin Horn (2009) as the only Gamecock head coaches all-time to win in the historic building. Carolina nearly knocked off SEC Champion and No. 2/2 Alabama at home but fell in overtime, 78-76, thanks to a late bucket from SEC Player of the Year Brandon Miller.

Several players had their most productive seasons to date under Paris and his staff in year one in Columbia. Sophomore Jacobi Wright averaged 7.3 points, 2.1 rebounds and 1.8 assists per game. He had a career-best six games in double figures in SEC play. Josh Gray led the team in rebounding, averaging 6.3 per game and 7.9 rebounds per contest in league action. He had a career-best eight games with 10 or more rebounds, seven of which came in SEC action. Gray also had the best game of his career with 20 points and 14 rebounds vs. Arkansas. Johnson averaged 12.7 points (second on team) and 3.6 assists per contest (eighth in the SEC). He led the team with 70 makes from behind the arc and was one of just eight players in the SEC to make 70 or more 3s.

The staff made early in-roads recruiting over the summer in 2022 with local product Gregory "GC" Jackson II reclassifying and enrolling early. The consensus top player in the 2023 class, Jackson was the highest rated signee in program history (recruit rankings started in early 2000s) and joined PJ Dozier (2015-17) as the only five-star Gamecock freshmen. Jackson would go on to earn All-SEC Freshman honors while leading the team in scoring at 15.4 points per game. He had 11 20-point games, the most by a Carolina freshman since

joining the SEC in 1991-92. Jackson would go on to be selected 45th overall by the Memphis Grizzles in the 2023 NBA Draft. He became the first NBA Draft pick for the program since All-American Sindarius Thornwell in 2017.

Paris came to Carolina after five seasons as the head coach at University of Tennessee at Chattanooga, coaching the Mocs to an 87-72 overall record (.547), including a 65-29 mark his last three seasons.

In his final year, he led the Mocs to their first Southern Conference title and NCAA berth since 2016. Chattanooga finished the season with a 27-8 mark. He was one of 20 finalists for the Hugh Durham Award, given by CollegeInsider.com to the top Division I mid-major coach in college basketball. The Mocs' NCAA NET ranking improved in each of his seasons at Chattanooga, finishing with a 63 ranking this season.

In his 17 seasons as a collegiate assistant coach prior to becomming head coach at Chattanooga, teams associated with Paris were 497-217 (.696) with five conference titles and 12 NCAA Tournament appearances (Division I and II), reaching two Final Fours.

Paris spent seven seasons as an assistant at Wisconsin from 2010-17 working for Bo Ryan and Greg Gard. The Badgers went to the NcAA Tournament every year with four Sweet 16 appearances and back-to-back trips to the Final Four in 2014 and 2015. Wisconsin played for the National Championship in 2015 after going 36-4 and winning both the Big Ten regular season and tournament titles. The Badgers took down No. 1 overall seed Kentucky in the National Semifinal, ending the Wildcats' previously undefeated season.



PARIS' CAREER RECORD. YEAR-BY-YEAR

SEASON	RECORD	CONFERENCE (FINISH)	POSTSEASON
2017-18 (CHATT	10-23	3-15 (10th)	-
2018-19 (CHATT	12-20	7-11 (5th)	-
2019-20 (CHATT	20-13	10-8 (T-5th)	-
2020-21 (CHATT	18-7	9-7 (4th)	-
2021-22 (CHATT	27-8	14-4 (1st)	0-1; NCAA First Round
2022-23 (SC)	11-21	4-14 (12th)	-
2023-24 (SC)	26-6	13-5 (T-2nd)	-
Totals	124-99 (.556)	60-64 (.484)	0-1 (.000) • 1 NCAA

THE LP QUARTER-ZIP - IT'S A WAY OF LIFE


The quarter-zip has been a featured staple of head coach Lamont Paris' wardrobe since he arrived on campus in late March of 2022. Gamecock fans across the country began to quickly realize through various posts on social media and appearances made by Paris throughout the community how important this article of clothing was to him. His commitment to wearing the 1/4 zip in any and all situations with weather playing zero factor also became very apparent. If it's 95 degrees with 100 percent humidity in the heart of July in famously hot Columbia, the chances of seeing Paris in a 1/4 zip are in the 99th percentile.

The Q-zip, as its affectionally become known by South Carolina fans far and wide, is a popular choice for fall and winter weather. It's versatile and dynamic. It's light and comfortable enough to be worn indoors, but it also is thick and durable enough to layer up when a jacket is too heavy for full comfort. Every quarter-zip is different with different features like zippered pockets for added storage. You have a number of different options to style it by simply just adjusting the zipper height.


A 1/4 zip camera has been added to all home games at CLA this season in honor of Paris' fashion icon status amongst the Gamecock faithful.

To the right is a breakdown of his record during the 2023-24 season in each 1/4 zip he has worn on the sidelines. Zip through it quickly and enjoy.






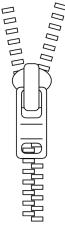












GAMECOCK SUPERLATIVES UNDER PARIS (FIRST SEASON WAS 2022-23)

Most Field Goals Made

1. 33, George Washington, Dec. 1, 2023 T2. 32, Arkansas, Mar. 14, 2024 T2. 32, Mississippi State, Mar. 9, 2024 4. 31, vs. Virginia Tech, Nov. 10, 2023 5. 30, vs. Vanderbilt, Feb. 10, 2024

Most Field Goals Attempted 1. 72, at Vanderbilt, Jan. 5, 2023 2. 71, VMI, Nov. 13, 2023 T3. 68, Winthrop, Dec. 19, 2023 T3. 68, at Georgia, Jan. 28, 2023 5. 66, Mississippi State, Mar. 9, 2024

Highest Field Goal Percent

1. 56.4 percent (31-55), vs. Virginia Tech, Nov. 10, 2023 2. 54.0 percent (27-50), vs. Grand Canyon, Nov. 19, 2023 3. 52.7 percent (29-55), USC Upstate, Nov. 6, 2023 4. 52.5 percent (32-61), Arkansas, Mar. 14, 2024 5. 52.0 percent (26-50), at Missouri, Feb. 7, 2023

Lowest Field Goal Percent

1. 25.0 percent (12-48), #8/9 Tennessee, Jan. 7, 2023 2. 30.9 percent (17-55), at Alabama, Jan. 9, 2024 3. 31.1 perecent (19-61), vs. Colorado State, Nov. 17, 2022 4. 32.3 percent (21-65), at George Washington, Nov. 30, 2022 5. 34.0 percent (18-53), Miss. State, Jan. 31, 2023

Most 3-Point Field Goals Made

1. 18, George Washington, Dec. 1, 2023 2. 15, at LSU, Feb. 18, 2023 2. 13, at L30, reb. 16, 2023 3. 13, at Georgia, Jan. 28, 2023 4. 12, USC Upstate, Nov. 6, 2023 5. 11, vs Kentucky, Jan. 23, 2024

Most 3-Point Field Goals Attempted 1. 35, George Washington, Dec. 1, 2023 2. 32, at LSU, Feb. 18, 2023 T3. 31, at Georgia, Jan. 28, 2023 T3. 31, at Georgetown, Dec. 3, 2022 T5. 30, Elon, Dec. 22, 2023 T5. 30, at #24/20 Clemson, Dec. 6, 2023

Highest 3-Point Field Goal Percentage (min. 10 attempts)

1. 55.0 (11-20), at Kentucky, Jan. 10, 2023 2. 54.5 (12-22), USC Upstate, Nov. 6, 2023 3. 51.4 (18-35), George Washington, Dec. 1, 2023 4. 50.0 (9-18), at Arkansas, Jan. 20, 2024 5. 47.6 (10-21), vs. Virginia Tech, Nov. 10, 2024

Most Free Throws Made

1. 23, #24/24 Florida, Mar. 2, 2024 T2. 22, #13/12 Auburn, Feb. 14, 2024 T2. 22, Florida A&M, Dec. 30, 2023 4. 21, SC State, Nov. 8, 2022 T5. 20, Mississippi State, Mar. 9, 2024 T5. 20, Notre Dame, Nov. 28, 2023

Most Free Throws Attempted

1. 34, vs. DePaul, Nov. 17, 2023 2. 32, vs. Georgia, Jan. 16, 2024 T3. 31, vs. #24/24 Florida, Mar. 2, 2024 T3. 31, Georgia, March 4, 2023 5. 30, SC State, Nov. 8, 2022

Highest Free Throw Percentage (min. 10 attempts)
1. 100 percent (12-12), Winthrop, Dec. 19, 2023
2. 94.4 percent (17-18), at LSU, Feb. 18, 2023
3. 93.3 percent (14-15), #8/9 Tennessee, Jan. 7, 2023
4. 88.9 percent (16-18), at Missouri, Jan. 13, 2024
5. 87.5 percent (14-16), vs. Grand Canyon, Nov. 19, 2023

Most Offensive Rebounds 1. 21, VMI, Nov. 13, 2023 2. 19, Clemson, Nov. 11, 2022 T3. 18, Winthrop, Dec. 19, 2023 T3. 18, Eastern Michigan, Dec. 30, 2022 T5. 17, Elon, Dec. 22, 2023 T5. 17, Elon, Dec. 22, 2023 T5. 17, at Georgia, Jan. 28, 2023 T5. 17, WKU, Dec. 22, 2022

Most Defensive Rebounds

1. 38, at Vanderbilt, Jan. 5, 2022 2. 35, USC Upstate, Nov. 6, 2023 3. 34, WKU, Dec. 22, 2022 4. 33, at Florida, Jan. 25, 2023 5. 31, Clemson, Nov. 11, 2022 & at Arkansas, Jan. 20,

Most Total Rebounds

1. 51, WKU, Dec. 22, 2022 2. 50, Clemson, Nov. 11, 2022 3. 46, Eastern Michigan, Dec. 30, 2022 T4. 45, USC Upstate, Nov. 6, 2023 T4. 45, at Florida, Jan. 25, 2023

Most Personal Fouls

1. 25, at Vanderbilt, Jan. 5, 2022 T2. 24, vs. Georgia, Jan. 16, 2024 T2. 24, vs. Grand Canyon, Nov. 19, 2023 T2. 24, vs. DePaul, Nov. 17, 2023 5. 23, #16/17 Auburn, Jan. 21, 2023

Most Points

1. 94, Florida A&M, Dec. 30, 2023 3. 93, Horida Kakii, Dec. 31, 2024 3. 89, George Washington, Dec. 1, 2023 T4. 82,#24/24 Florida, Mar. 2, 2024 T4. 82, USC Upstate, Nov. 6, 2023 T4. 82, at LSU, Feb. 18, 2023

Fewest Points

1. 42, #8/9 Tennessee, Jan. 7, 2023 2. 45, at #11/13 Tennessee, Feb. 25, 2023 3. 47, at Alabama, Jan. 9, 2024 4. 51, Miss. State, Jan. 31, 2023 T5. 53, Texas A&M, Jan. 14, 2023 T5. 53, vs. Colorado State, Nov. 17, 2022

Most Assists

1. 25, at Georgia, Feb. 3, 2024 2. 22, at Texas A&M, Feb. 28, 2024 T3. 21, vs. Vanderbilt, Feb. 10, 2024 T3. 21, vs. Florida A&M, Dec. 30, 2023 5. 20, at Mississippi State, Mar. 9, 2024

Fewest Turnovers

1. 3, George Washington, Dec. 1, 2023 T2. 6, Charleston Southern, Dec. 16, 2023 T2. 6, Presbyterian, Dec. 11, 2022 4. 7, Vanderbilt, Feb. 10, 2024 T5. 8, Arkansas, Mar. 14, 2024 T5. 8, at Mississippi State, Mar. 9, 2024 T5. 8, vs. #24/24 Florida, Mar. 2, 2024

Most Turnovers

1. 19, Clemson, Nov. 11, 2022 T2. 18, Miss. State, Jan. 31, 2023 T2. 18, at Georgia, Jan. 28, 2023 T2. 18, #8/9 Tennessee, Jan. 7, 2023 T5. 17, at Alabama, Jan. 9, 2024 T5. 17, vs. DePaul, Nov. 17, 2023 T5. 17, vs. Furman, Nov. 20, 2022

Most Blocks

1. 8, vs Georgia, Jan. 16, 2024 2. 7, vs. Davidson, Nov. 18, 2022 73. 6, vs. #24/24 Florida, Mar. 2, 2024 T3. 6, vs. Kentucky, Jan. 23, 2024 T3. 6, George Washington, Dec. 1, 2023 T3. 6, Georgia, March 4, 2023 T4. 5, Miss. State, Jan. 6, 2024 T4. 5, Florida A&M, Dec. 30, 2023

1. 10, #8/9 Tennessee, Jan. 7, 2023 2. 9, vs. ECU, Dec. 17, 2022 T3. 8, vs. #24/24 Florida, Mar. 2, 2024 T3. 8, vs. Missouri, Jan. 27, 2024 T3. 8, at Alabama, Jan. 9, 2024 T3. 8, vs. Virginia Tech, Nov. 10, 2023 T3. 8, Miss. State, Jan. 31, 2023

Most Points By Opponent 1. 101, #13/12 Auburn, Feb. 14, 2024 2. 94, Texas A&M, Jan. 14, 2023 3. 89, Mississippi State, Mar. 9, 2024 T4. 85, at #11/13 Tennessee, Feb. 25, 2023 T4. 85, #8/9 Tennessee, Jan. 7, 2023

Fewest Points By Opponent1. 43, Elon, Dec. 22, 2023
T2. 53, Notre Dame, Nov. 28, 2023 T2. 53, USC Upstate, Nov. 25, 2022 4. 57, Presbyterian, Dec. 11, 2022 5. 58, WKU, Dec. 22, 2022

Most Field Goals Made By Opponent

T1. 36, at #13/12 Auburn, Feb. 14, 2024 T1. 36, at #11/13 Tennessee, Feb. 25, 2023 T3. 35, #8/9 Tennessee, Jan. 7, 2023 T3, 35, Colorado State, Nov. 17, 2022 5. 34, Texas A&M, Jan. 14, 2023

Fewest Field Goals Made By Opponent

T1. 16, Elon, Dec. 22, 2023 T1. 16, Winthrop, Dec. 19, 2023 3. 17, Notre Dame, Nov. 28, 2023 4. 18, Ole Miss, Feb. 24, 2024 T5. 20, #4/4 Tennessee, Mar. 6, 2024 T5. 20, vs. Grand Canyon, Nov. 19, 2023

Highest Opponent Field Goal Percent By Opponent

1. 61.0 (36-59), at #13/12 Auburn, Feb. 14, 2024 2. 58.3 (35-60), Colorado State, Nov. 17, 2022 3. 58.1 (36-62), at #11/13 Tennessee, Feb. 25, 2023 4. 54.8 (34-62), Texas A&M, Jan. 14, 2023 5. 52.9 (27-51), Miss. State, Jan. 31, 2023

Lowest Opponent Field Goal Percent By Opponent

1. 32.0 percent (16-50), Elon, Dec. 22, 2023 2. 32.7 percent (17-52), Notre Dame, Nov. 28, 2023 3. 33.3 percent (18-54), Ole Miss, Feb. 24, 2024 4. 34.0 percent (16-57), Winthrop, Dec. 19, 2023 5. 35.6 percent (21-59), USC Upstate, Nov. 6, 2023

Most Rebounds By Opponent T1. 48, Vanderbilt, Feb. 14, 2023

T1. 48, Texas A&M, Jan. 14, 2023 T1. 48, #8/9 Tennessee, Jan. 7, 2023 4. 45, vs. Georgia, Jan. 16, 2024 5. 44, at Vanderbilt, Jan. 5, 2023

Fewest Rebounds By Opponent

T. 23, vs. Virginia Tech, Nov. 10, 2023 T2. 25, Georgia, March 4, 2023 T2. 25, Presbyterian, Dec. 11, 2022 T4. 26, Arkansas, Mar. 14, 2024 T4. 26, Vanderbilt, Feb. 10, 2024 T4. 26, Miss. State, Jan. 6, 2024

Most Turnovers By Opponent T1. 16, VMI, Nov. 13, 2023 T1. 16, Miss. State, Jan. 31, 2023 T3. 15, at Alabama, Jan. 9, 2024 T3. 15, Elon, Dec. 22, 2023 T5. 14, Arkansas, Mar. 14, 2024 T5. 14, Winthrop, Dec. 19, 2023 T5. 14, #8/9 Tennessee, Jan. 7, 2023

GAMECOCK BASKETBALL ASSISTANT COACHES & SUPPORT STAFF



> Tanner Bronson, Assistant Coach (Wisconsin, '08)

- Served in same capacity at Chattanooga for five seasons (2017-22) under Paris
- Was assistant at St. Louis (2012-16) prior to joining the Mocs; team won 103 games in his five seasons there and made three NCAA appearances, winning a game each time
- Went from manager, to walk-on to scholarship player at Wisconsin under Bo Ryan; was on four NCAA teams (Elite Eight in 05' and Sweet Sixteen in 08')



> Tim Buckley, Assistant Coach (Bemidji State, '88)

- Second season at Carolina and was previously at UNLV (2019-22); also was scout with the Minnesota Timberwolves (2017-19)
- Was on staff for the entire Tom Crean tenure at Indiana where he was a part of two Big Ten titles (2013, 2016), four NCAA Appearances, including three trips to the Sweet Sixteen; the Hooisers went 138-69 (.667) the last six seasons he was there
- Has had two stints as a head coach at Ball State (2000-06) and Rockford (1989-93)



> Eddie Shannon, Assistant Coach (Florida, '99)

- Second season at Carolina; spent three seasons at Chattanooga (2019-22) under Paris; also was assistant at Canisius (2017-19)
- Played professionally overseas for 10 seasons with stops in Italy, France, Russia, Sweden, Croatia, Latvia, Greece, Australia, and Cyprus
- Four-year starter at Florida (1995-99), helping usher in the Billy Donovan era in Gainesville; scored 1,168 career points and left as the career leader in steals (204); only player in school history with 200+ steals and he was also second in assists (493)



> David McKinley, Assistant Coach (Ohio, '13)

- Second season at Carolina ; was on Paris' staff at Chattanooga for five seasons (2017-22) in variety of roles
- Served as Director of Player Development in first season at Carolina (2022-23); was assistant coach for the Mocs for three seasons (2019-22)
- Played collegiately at Ohio University where he was a four-year letterwinner from 2010-13; team captain his last two years and member of Bobcat team that won school record 29 games and advanced to the Sweet Sixteen



> Colby Arendale, Director of Operations (Chattanooga, '18)

- Second season at Carolina; served in the same capacity at Chattanooga under Paris for the past three seasons (2019-22)
- Was a student manager in 2017-18 and then a graduate manager for the Mocs from 2018-19
- Recently completed his MBA



> Carey Rich, Special Assistant to the Head Coach (South Carolina, '95)

- First official hire of the Paris era at South Carolina; enters his second season with the team
- Served seven years as superintendent with the City of Columbia's Parks and Recreation Department
- Played one season at Western Carolina before returning home to finish his career with the Gamecocks (1993-95); scored 784 career points in Garnet & Black and dished out 340 assists in 79 games; his 4.30 assists per game average is sixth all-time at Carolina



> Roman DiPasquale, Director of Video Services (Wisconsin, '11)

- Second season at South Carolina; was on the Chattanooga staff all five seasons (2017-22) under Paris serving in a variety of roles
- Worked as the video coordinator at Stanford (2014-16)
- Also has stints in the NBA with Portland (2013-14) and Philadelphia (2011-12); was a student manager at Wisconsin



Scott Greenawalt, Strength & Conditioning Coach (Muskingum College, '98)

- Enters his 12th season with men's basketball program in 2023-24; worked with men's and women's basketball at Kansas State from 2006-12 before coming to South Carolina with head coach Frank Martin
- Was a part of the staff for the best season in school history which culminated with a trip to the 2017 Final Four
- Worked at Cincinnati for eight years prior to his time in Manhattan; was an all-conference linebacker in in for Muskingum College



Rodger
Athletic Trainer



Jack Samonsky Graduate Assistant



Tada Stricklen Graduate Assistant



Michael DeBates Associate Director Communications & Public Relations



Sam StrakerCreative Media
Producer



Ford
Sports Dietician



Charles Waddell Special Assistant to the AD // Sport Admin

2023-24 GAMECOCK SUPERLATIVES

GAMECOCKS'	
REGORD WHEN	
At home	14-3
On the road	8-3
At neutral sites In overtime	4-0 2-0
vs. Top 25 team	3-3
vs. Top 10 team	1-1
vs. Top 5 team	1-1
Leading at half	22-3
Trailing at half	4-3
Tied at half	8-0
Shooting 50% or better Shooting between 39-49.9%	16-1
Shooting less than 39%	3-3
Opp. shooting 50% or better	4-0
Opp. shooting between 39-49.9%	13-4
Opp. shooting less than 39%	8-3
Shooting better than opp.	17-2
Shooting worse then/equal to opp.	9-4 17-2
Starters out-score opp. starter Opp. starters score/equal more	9-4
Bench out-scores opp. bench	17-2
Opp. bench scores/equals more	9-4
Having more FTs than opp.	18-2
Having equal/less FTs than opp.	8-4
Have more TOs than opp.	13-4
Having equal/less TOs than opp.	13-2 19-1
Having more rebounds than opp. Having equal/less rebounds than opp.	7-5
Making 6 or more 3FGs	24-4
Having 15 or more assists	18-1
Score more points in paint than opp.	15-3
Scoring equal/less points in paint than opp.	11-3
Scoring more points off TOs than opp.	15-2
Scoring equal/less points off TOs than opp.	11-4 19-1
Scoring more 2nd-chance points than opp. Scoring equal/less 2nd-chance points than opp.	
Scoring more fast break points than opp.	7-0
Scoring equal/less fast break points than opp.	19-6
Wearing White uniforms	16-2
Wearing Garnet uniforms	4-0
Wearing Black uniforms Wearing Throwback White uniforms	6-3 4-1
Playing on live TV/live broadcast	26-6
Playing in November	6-0
Playing in December	6-1
Playing in January	6-2
Playing in February	5-2
Playing in March	3-1
Playing a day-game	12-1
Playing a night-game Playing on a Monday	14-5 2-0
Playing on a Tuesday	5-2
Playing on a Wednesday	1-3
Playing on a Thursday	1-0
Playing on a Friday	4-0
Playing on a Saturday	11-1
Playing on a Sunday	1-0
Scoring margin is 5 points or less Margin is between 6-10	8-3 8-1
Margin is between 11-20	6-0
Margin is more than 20	4-2
Scoring 59 points or less	0-2
Scoring 60-69 points	5-4
Scoring 70-79 points	15-0
Scoring 80-89 points	4-0
Scoring 90-99 points	2-0
Scoring 100+ points MISCELLANEOUS	
	14/0
Current streak Home court streak	W2 L1
Away streak	W3
AVVAV SUCAN	
Neutral court streak	W4

Scoring Leaders	'23-24	Career
Meechie Johnson	14	21*
B.J. Mack	9 2	9*
Myles Stute	2	2*
Ta'Lon Cooper	3	3*
Collin Murray-Boyles Josh Gray	5	5 1*
Zachary Davis		1
Rebounding Leaders	'23-24	Career
Josh Gray	3	21*
B.J. Mack Meechie Johnson	9 6	9* 7*
Ta'Lon Cooper	4	/ 4*
Benjamin Bosmans-Verdonk	1	2*
Myles Stute	2	2*
Stephen Clark	1	1*
Zachary Davis Collin Murray-Boyles	2 10	2 10
Assists Leaders	'23-24 11	Career 30*
Meechie Johnson Jacobi Wright	4	22
Ta'Lon Cooper	20	20*
Benjamin Bosmans-Verdonk		3*
Morris Ugusuk	2	2
Zachary Davis	2	4 3
Collin Murray-Boyles Myles Stute	1	5 1*
B.J. Mack	1	1*
Josh Gray		1*
Blocks Leaders	'23-24	Career
Josh Gray	9 8	30* 8*
Stephen Clark B.J. Mack	8	8*
Benjamin Bosmans-Verdonk	2	7*
Zachary Davis	4	7
Morris Ugusuk	3 2	3
Myles Stute	2 8	2*
Collin Murray-Boyles Ta'Lon Cooper	1	8 1*
Jacobi Wright	1	2
Steals Leaders	'23-24	Career
Zachary Davis Meechie Johnson	8 12	17 21*
Jacobi Wright	5	11
Josh Gray	1	5*
Benjamin Bosmans-Verdonk		4*
B.J. Mack Ta'Lon Cooper	4 6	4* 6*
Myles Stute	4	4*
Collin Murray-Boyles	12	12
Morris Ugusuk	2	2
Stephen Clark	1	1*
Double-Figure Scoring B.J. Mack	23-24	Career 81
Ta'Lon Cooper	17	68
Stephen Clark	1	50
Myles Stute	13	43
Meechie Johnson Jacobi Wright	21 8	43 19
Josh Gray	1	4
Zachary Davis	5	6
Benjamin Bosmans-Verdonk	1	1 13
Collin Murray-Boyles Morris Ugusuk	13 2	2
20+ points	'23-24	Career
B.J. Mack	5	25
Stephen Clark	_	11
Meechie Johnson	9	13
Myles Stute Ta'Lon Cooper	1 1	5 2
Josh Gray	1	1
Collin Murray-Boyles	2	2
30+ points	'23-24	Career
Collin Murray-Boyles	1	1
Double-Figure Rebounding Stephen Clark	'23-24	Career 11
Stephien clark		
Josh Gray		8

Miscellaneous		
Largest Halftime Lead SC 28, vs. Florida A&	M Dec 30	2023
Opp 11, vs. #4/4 Tenne		
Smallest Halftime Lead		
SC 1, vs. Grand Cany		23) & at
Mississippi State Opp 1, at Missouri (1/	(3/9/24) 13/24) at	
Alabama (1/9/24		rgia
(1/16/24)		
Fewest Points In First Half SC 24, vs. #4/4 Tenn	occoo Mar	6 2024
Opp 20, Elon, Dec. 22,		0, 2024
Most Points In First Half		
SC 49, Florida A&M,		23
Opp 40, Georgia, Feb. Fewest Points In Second Half	3, 2024	
SC 18, at Alabama, Ja		
Opp 22, Georgia, Feb.	3, 2024	
Most Points In Second Half SC 51, vs. #24/24 Flo	orida Marí	2024
Opp 49, #24/20 Clems		
Most Points in Overtime	, ,	
SC 16, at Mississippi		
Opp 12, Mississippi St. Largest Margin of Victory	ate, Mar. 9,	2024
SC 32, Florida A&M,	Dec. 30. 20	23
Opp 40, at Auburn, Fel		
Smallest Margin of Victory	- /11 /10 /0:	7\ -+
SC 2, vs. Virginia Tech Missouri (1/13/24) & at Texas	1 (11/10/2) A&M (2/28	6), at (/24)
Opp 1, vs. LSU, Feb. 17	. 2024	/ 24)
	, -	
B.J. Mack	1	8
Ta'Lon Cooper	-	2
Myles Stute		1
Collin Murray-Boyles	3	3
5+ assists	'23-24	Career
Ta'Lon Cooper	13	74
Stephen Clark		19
Meechie Johnson	6	15 3
B.J. Mack Morris Ugusuk	1	3 1
Jacobi Wright	1	2
Benjamin Bosmans-Verdonk	0	1
Collin Murray-Boyles	2	2
3+ steals	'23-24	Career
Ta'Lon Cooper	2	11
Stephen Clark Zachary Davis	1	8 3
Meechie Johnson	1	3
Myles Stute		2
B.J. Mack	1	2
Collin Murray-Boyles	4	4
2+ blocks	'23-24	Career
Stephen Clark	2	58
Ta'Lon Cooper	_	15
B.J. Mack Josh Gray	5 4	12 12
Myles Stute	4	1
Zachary Davis		1
Collin Murray-Boyles	6	6
Double-Doubles	'23-24	Career
Stephen Clark	23 2 .	11
B.J. Mack	1	8
Ta'Lon Cooper Josh Gray		6 2
Myles Stute		1
Collin Murray-Boyles	2	2
Dunke	'2Z_2A	Caroor
Dunks Josh Gray	23-24 15	Career 41*
Zachary Davis	9	13
Collin Murray-Boyles	21	21
Benjamin-Bosmans Verdonk	2 3	4* 3*
Stephen Clark Myles Stute	2	5^ 2*
Ta'Lon Cooper	1	1*
Meechie Johnson	1	1*
Morris Ugusuk	1	1

					20	23-24	GAM	E-BY-	GAME								
	Date	Result	FG-A	Pct	3FG-A	Pct	FT-A	Pct	O-D-Total	PF	Pts	Α	то	Blk	Stl	Min	Half
USC Upstate at			21-59	35.6%	4-16	25.0%	7-14	50.0%	6-21-27	16	53	13	11	5	11	200	28
South Carolina 2	11/6/23	W, 82-53	29-55	52.7%	12-22	54.5%	12-19	62.2%	10-35-45	18	82	16	15	4	7	200	42
& - Virginia Tech vs.			26-52	50.0%	7-22	31.8%	18-22	81.8%	6-17-23	12	77	13	5	1	8	200	31
South Carolina 1	1/10/23	W, 79-70	31-55	56.4%	10-21	47.6%	7-8	87.5%	8-22-30	16	79	16	10	2	2	200	38
/MI at			25-59	42.4%	4-13	30.8%	10-17	58.8%	11-29-40	22	64	11	16	5	5	200	33
South Carolina 1	1/13/23	W, 74-64	25-71		7-23	30.4%	17-25	68.0%	21-23-44	13	74	14	9	3	10	200	41
`- DePaul vs.	4 (47 (07	NA 77 60	23-56	41.1%	4-16	25.0%	18-24	75.0%	6-23-29	26	68	11	13	3	5	200	32
	1/17/23	W, 73-68	24-51	47.1%	5-21	23.8%	20-34	58.8%	9-29-38	24	73	12	17	3	6	200	41
`- Grand Canyon vs. South Carolina 1	1/19/23	W, 75-68	20-51 27-50	39.2% 54.0%	5-16 7-17	31.3% 41.2%	23-27 14-16	85.2% 87.5%	11-19-30 4-19-23	21 24	68 75	7 18	13 10	1 1	3 3	200 200	29 30
Notre Dame at	11/13/23	VV, 7 3-08	17-52		6-21	28.6%	13-20	65.0%	12-24-36	20	53	8	12	4	2	200	28
South Carolina 1	1/13/23	W, 65-53	19-50	38.0%	7-25	28.0%	20-26	76.9%	9-23-32	18	65	11	8	4	5	200	31
GW at	17 13, 23	11, 03 33	25-60	41.7%	11-22	50.0%	6-8	75.0%	11-25-36	9	67	15	10	4	3	200	32
South Carolina 1	12/1/23	W, 89-67	33-66	50.0%	18-35	51.4%	5-7	71.4%	9-23-32	9	89	19	3	6	7	200	42
South Carolina at			22-61	36.1%	10-30	33.3%	13-19	68.4%	10-28-38	15	67	13	8	3	5	200	30
#24/20 Clemson	12/6/23	L, 67-72	25-56	44.6%	8-18	44.4%	14-20	70.0%	9-33-42	16	72	13	9	7	5	200	23
South Carolina at			21-48	43.8%	9-26	34.6%	17-24	70.8%	7-28-35	17	68	13	9	4	2	200	35
	12/9/23	W, 68-62	21-53	39.6%	5-17	29.4%	15-23	65.2%	7-25-32	18	62	8	8	2	6	200	28
Charleston Southern			28-58	48.3%	7-18	38.9%	6-8	75.0%	7-19-26	11	69	11	5	7	4	200	36
South Carolina 1	2/16/23	W, 73-69	29-63		6-25	24.0%	9-11	81.8%	15-24-39	7	73	18	6	0	3	200	39
Winthrop at	- / /	== ==	16-47	34.0%	7-21	33.3%	23-29	79.3%	12-20-32	14	62	13	14	6	6	200	28
South Carolina 1	.2/19/23	W, 72-62	27-68	39.7%	6-26	23.1%	12-12	100%	18-20-38	20	72	15	10	5	6	200	33
Elon at	2/22/27	W 70 47	16-50	32.0%	2-14 8-30	14.3%	9-13 10-16	69.2% 62.5%	7-24-31	13 15	43 70	8 14	15	4 3	4 7	200 200	20
South Carolina 1 Florida A&M at	.2/22/23	W, 70-43	26-63 25-63	41.3% 39.7%	7-13	26.7% 53.8%	5-10	50.0%	17-27-44 11-19-30	18	62	12	10 10	4	6	200	30 21
	2/30/23	W, 94-62	30-62	48.4%	10-29	34.5%	24-28	85.7%	15-29-44	9	94	21	10	5	5	200	49
Miss. State at		11, 5 - 02	25-52		3-13	23.1%	9-14	64.3%	8-18-26	23	62	9	13	4	10	200	28
	1/6/24	W, 68-62	21-52	40.4%	8-23	34.8%	18-26	69.2%	15-20-36	15	68	12	14	5	3	200	30
South Carolina at		,	17-55	30.9%	5-25	20.0%	8-9	88.9%	12-19-31	13	47	8	17	2	8	200	29
Alabama	1/9/24	L, 47-74	26-54	48.1%	15-34	44.1%	7-9	77.8%	9-27-36	12	74	15	15	4	10	200 30) Sout
South Carolina at			24-59	40.7%	7-24	29.2%	16-18	88.9%	15-28-43	17	71	12	16	0	2	205	32
Missouri :	1/13/24	W, 71-69 (OT)	26-62	41.9%	5-22	22.7%	12-18	66.7%	11-21-32	16	69	13	7	3	11	205	33
Georgia at			23-61		3-13	23.1%	25-32	78.1%	18-27-45	20	74	8	8	7	5	200	33
	1/16/24	L, 69-74	23-58	39.7%	6-26	23.1%	17-32	53.1%	15-21-36	24	69	12	9	8	2	200	34
South Carolina at			28-54	51.9%	9-18	50.0%	12-17	70.6%	8-31-39	16	77	20	10	1	1	200	39
	1/20/24	W, 77-64	23-62	37.1%	5-18	27.8%	13-16	81.3%	8-19-27	17	64	9	5	3	4	200	27
#6/6 Kentucky at	1/27/24	W, 79-62	25-62	40.3% 48.3%	4-13 11-24	30.8%	8-9 10-14	88.9% 71.4%	12-21-33	17 14	62 79	7 20	9 9	6 6	5 5	200 200	25 33
South Carolina 1 Missouri at	1/23/24	VV, 79-62	29-60 24-51		2-8	45.8% 25.0%	10-14	82.4%	12-24-36 5-24-29	18	64	10	12	4	5	200	29
	1/27/24	W, 72-64	23-52	44.2%	10-25	40.0%	16-24	66.7%	6-22-28	17	72	16	11	4	8	200	39
South Carolina at	1/21/24	VV, 72 04	19-56	33.9%	10-29	34.5%	15-18	83.3%	9-31-40	18	63	15	10	0	5	200	30
	1/30/24	W, 63-59	21-58	36.2%	5-21	23.8%	12-20	60.0%	9-28-37	16	59	11	6	2	5	200	26
South Carolina at		,	29-56	51.8%	7-20	35.0%	7-11	63.6%	9-25-34	10	72	25	9	0	5	200	38
Georgia	2/4/24	W, 72-62	22-56	39.3%	9-28	32.1%	9-9	100.0%	8-20-28	14	62	10	9	6	5	200	40
Ole Miss at			28-55		4-10	40.0%	5-7	71.4%	7-21-28	12	65	13	9	5	4	200	31
15/20 South Carolina	2/6/24	W, 68-65	28-60	46.7%	9-27	33.3%	3-7	42.9%	10-22-32	10	68	16	10	3	3	200	43
/anderbilt at				48.1%	5-15	33.3%	3-10	30.0%	11-15-26	12	60	8	6	1	4	200	32
15/20 South Carolina 2		W, 75-60		51.7%	9-29	31.0%	6-8	75.0%	12-19-31	14	75	21	7	3	2	200	28
11/11 South Carolina			18-52	34.6%	3-15	20.0%	22-28	78.6%	11-18-29	19	61	5	13	4	6	200	28
	2/14/24	L, 61-101	36-59	61.0%	12-20	60.0%	17-19	89.5%	5-24-29	18	101	22	7	6	10	200	50
SU at	2/47/24	1 67 64		43.1%	5-13	38.5%	9-14	64.3%	12-26-38	10	64	6	10	6	6	200	25
11/11 South Carolina 2		L, 63-64		41.9%	6-20	30.0%	5-6 12-18	83.3%	9-24-33	12 21	63	15 17	9 11	2 1	7 5	200	32
20/20 South Carolir Die Miss	1a at 2/24/24	W, 72-59	26-59 18-54	44.1% 33.3%	8-17 3-16	47.1% 18.8%	12-18 20-32	66.7% 62.5%	15-29-44 12-22-34	21 16	72 59	17	9	11	6	200 200	36 22
18/18 South Carolir		vv, / Z-39	28-61	45.9%	3-16 8-25	32.0%	6-13	46.2%	12-22-34	21	70	22	9	4	2	200	32
	2/28/24	W, 70-68		38.6%	2-17	11.8%	22-25	88.0%	11-27-38	15	68	10	4	3	3	200	29
24/24 Florida at		**, 70 00		48.2%	10-23	43.5%	12-15	80.0%	9-25-34	20	76	16	12	6	5	200	37
18/18 South Carolina		W, 82-76		47.2%	9-24	37.5%	23-31	74.2%	7-22-29	14	82	13	8	6	8	200	31
4/4 Tennessee at		, 02 70		35.7%	7-20	35.0%	19-22	86.4%	10-28-38	13	66	14	8	4	6	200	35
17/16 South Carolina		L, 59-66		38.3%	8-29	27.6%	5-10	50.0%	12-28-40	17	59	11	10	4	4	200	24
17/16 South Carolin		,	32-66	48.5%	9-28	32.1%	20-24	83.3%	13-19-32	20	93	20	8	5	6	205	38
	3/9/24	W, 93-89 (OT)	31-62	50.0%	8-20	40.0%	19-25	76.0%	16-23-39	18	89	13	12	4	7	205	37
Arkansas vs.			27-52		3-13	23.1%	9-10	90.0%	4-22-26	17	66	12	14	5	5	200	35
‡15/16 South Carolina	3/14/24	W, 80-66	32-61	52.5%	3-15	20.0%	13-21	61.9%	12-21-33	15	80	18	8	0	7	200	38

BOLD - home game | & - Hall of Fame Series (Charlotte, N.C.) | ^ - Arizona Tip-Off (Glendale, Ariz.) | * - indicates SEC conteset



2023-24 SOUTH CAROLINA BASKETBALL OVERALL: 26-6 // SEC: 13-5 // HOME: 14-3 // AWAY: 8-3 // NEUTRAL: 4-0

DATE OPP.	W/L	SCORE	RECORD (SEC)	POINTS	REBOUNDS	ASSISTS	BLOCKS	STEALS	ATTENDANCE
11/6/23 USC Upstate	w	82-53	1-0	Johnson/Cooper (15)	Davis (8)	Three tied (3)	Four tied (1)	Davis (3)	11,216
11/10/23 Virginia Tech - &	W	79-77	2-0	Stute (21)	Mack (6)	Cooper (7)	Davis/Ugusuk (1)	Wright/Davis (1)	6,783
11/13/23 VMI	w	74-64	3-0	Mack (17)	Mack (13)	Cooper (7)	Three tied (1)	Mack (3)	10,449
11/17/23 DePaul - ^	W	73-68	4-0	Johnson (24)	Cooper/Gray (7)	Cooper (5)	Three tied (1)	Johnson/Gray (5)	3,214
11/19/23 Grand Canyon - ^	W	75-68	5-0	Mack (27)	Johnson (6)	Cooper (5)	Clark (1)	Three tied (1)	2,589
11/28/23 Notre Dame	w	65-53	6-0	Johnson (29)	Cooper/Johnson (5)	Cooper (4)	Four tied (1)	Five tied (1)	15,215
12/1/23 George Wash.	w	89-63	7-0	Johnson (24)	Johnson (8)	Cooper (8)	Clark/Mack (2)	Davis (2)	10,936
12/6/23 at #24/20 Clemson	L	67-72	7-1	Johnson (26)	Mack (7)	Johnson (4)	Three tied (1)	Johnson (3)	9,000
12/9/23 at East Carolina	W	68-62	8-1	Johnson/Stute (15)	Mack (8)	Cooper/Wright (3)	Clark (3)	Davis/Johnson (1)	5,568
12/16/23 Charleston So.	W	73-69	9-1	Mack (16)	Johnson (6)	Ugusuk (5)	None	Three tied (1)	10,006
12/19/23 Wintrhop	W	72-62	10-1	Johnson (20)	Mack (7)	Johnson (5)	Mack (2)	Davis/Wright (2)	9.455
12/22/23 Elon	W	70-43	11-1	Cooper (17)	Stute (8)	Three tied (3)	Three tied (1)	Wright (2)	10,203
12/30/23 Florida A&M	W	94-62	12-1	C. Murray-Boyles (17)	Clark (9)	Johnson (6)	Mack (2)	Murray-Boyles (2)	11,070
1/6/24 Miss. State	W	68-62	13-1 (1-0)	Johnson (24)	Three tied (6)	Cooper (7)	Mack (2)	Three tied (1)	11,382
1/9/24 at Alabama	L	47-74	13-2 (1-1)	Johnson (16)	Mack (6)	Johnson/Stute (2)	Gray/Ugusuk (1)	Cooper (3)	10, 208
1/13/24 at Missouri	W	71-69 (OT)	14-2 (2-1)	Mack (21)	Cooper (8)	Three tied (3)	None	Johnson/Stute (1)	11,135
1/16/24 Georgia	L	69-74	14-3 (2-2)	Johnson (19)	CMB/Cooper (6)	Davis/Cooper (3)	Murray-Boyles (4)	Johnson/Cooper (1)	12,404
1/20/24 at Arkansas	W	77-64	15-3 (3-2)	Mack (18)	Mack (9)	Wright/Cooper (5)	Murray-Boyles (1)	Gray (1)	19,200
1/23/24 #6/6 Kentucky	W	79-62	16-3 (4-2)	Cooper (20)	Murray-Boyles (9)	CMB/Cooper (5)	Murray-Boyles (3)	CMB/Davis (2)	18,000
1/27/24 Missouri	w	72-64	17-3 (5-2)	Mack (21)	CMB (8)	Cooper (4)	Murray-Boyles (2)	CMB (4)	13,553
1/30/24 at #5/5 Tennessee	W	63-59	18-3 (6-2)	Cooper (18)	Gray (7)	Johnson (6)	None	Johnson/Stute (2)	20,667
2/4/24 at Georgia	W	72-62	19-3 (7-2)	Murray-Boyles (16)	Gray (8)	Cooper (8)	None	Murray-Boyles (2)	10,523
2/6/24 Ole Miss	W	68-65	20-3 (8-2)	Murray-Boyles (16)	CMB (9)	Johnson (8)	Murray-Boyles (2)	Three tied (1)	18,000
2/10/24 Vanderbilt	W	75-60	21-3 (9-2)	Murray-Boyles (31)	CMB (7)	Cooper (7)	Gray (2)	Johnson/CMB (1)	14,310
2/4/24 at #13/12 Auburn	L	61-101	21-4 (9-3)	Johnson (22)	CMB/Johnson (7)	Johnson (2)	Gray (2)	CMB/Ugusuk (2)	9,121
2/17/24 LSU	L	63-64	21-5 (9-4)	Mack (18)	Mack (9)	Johnson (4)	Gray/Davis (1)	CMB (3)	16,570
2/24/24 at Ole Miss	W	72-59	22-5 (10-4)	Mack (17)	Davis (9)	Cooper (6)	Gray (1)	Johnson (2)	8,486
2/28/24 at Texas A&M	W	70-68	23-5 (11-4)	Johnson (22)	CMB (12)	Cooper (9)	Gray (2)	Johnson/Clark (1)	9,255
3/2/24 #24/24 Florida	W	82-76	24-5 (12-4)	Johnson (25)	CMB (11)	Cooper (4)	CMB (4)	Cooper (4)	16,978
3/6/24 #4/4 Tennessee	L	59-66	24-6 (12-5)	Johnson (18)	CMB (11)	Johnson/Wright (3)	CMB (3)	CMB (2)	18,000
3/9/24 at Mississippi State	W	93-89 (OT)	25-6 (13-5)	Mack (25)	CMB (8)	CMB (6)	Gray/Mack (2)	CMB (4)	9,289
3/9/24 vs. Arkansas	W	80-66	26-6 (13-5)	CMB (24)	Mack (9)	Davis (4)	None	CMB (4)	11,638

&-Hall of Fame Series (Charlotte, N.C.) | ^- Arizona Tip-Off (Glendale, Ariz.) | *- indicates SEC conteset | home games in **bold**





GAME 1

Columbia, S.C. Colonial Life Arena Nov. 6, 2023 Transfers make immediate impact as team knocks down 12 3s

COLUMBIA, S.C. – (AP) Meechie Johnson and Ta'Lon Cooper each scored 15 points and South Carolina beat South Carolina Upstate 82-53 in a season opener on Monday night.

B.J. Mack added 13 points and Myles Stute had 10 for South Carolina.

Justin Bailey scored 13 points and Trae Broadnax added 10 for SC Upstate.

Bailey's 3-pointer almost 3 1/2 minutes in gave SC Upstate its only lead of the game at 5-3. South Carolina led 42-28 at halftime and outscored the Spartans 40-25 after intermission.

South Carolina leads the overall series 8-1, including 4-1 in Columbia. The 29-point win nearly doubles the previous average of 15.4 points per game for margin of victory the Gamecocks have over SC Upstate.

South Carolina's four transfers (Cooper, Mack, Stute and Stephen Clark) entered having played a combined 430 games at the Division I level with 299 starts among them. The entire team's 480 combined Division I starts ranks third in the Southeastern Conference behind only Mississippi State (514) and Texas A&M (502) entering this season.







GAME 2

Charlotte, N.C. Spectrum Center Nov. 10, 2023 100th career victory for head coach Lamont Paris

CHARLOTTE, N.C. – (AP) B.J. Mack made the go-ahead basket with 20 seconds left and South Carolina prevented Virginia Tech from getting off a shot on its next possession and the Gamecocks beat the Hokies 79-77 on Friday night.

In the first game played between the programs since 1997, Myles Stute scored 21 points shooting 7 for 11 including 5 for 6 from 3-point range, Mack scored 19 and secured six rebounds, Talon Cooper and reserve Jacobi Wright each scored 12 and Meechie Johnson scored 11 for the Gamecocks (2-0).

On his game winner, Mack methodically backed down Mylyjael Poteat on the left side, drove to the baseline and converted the reverse layup. Following a Hokies (1-1) timeout, South Carolina disrupted a dribble-handoff attempt a few feet beyond the 3-point line to force a turnover to all but end it.

Mack missed the front end of a 1-and-1 with two seconds left, and an errant heave attempt by the Hokies sealed it.

Sean Pedulla scored 26 points, Hunter Catoor 13 and Lynn Kidd 12 for Virginia Tech.





GAME 3

Columbia, S.C. Colonial Life Arena Nov. 13, 2023 Mack leads way with 17 & 13 for 8th career double-double

COLUMBIA, S.C. – (AP) B.J. Mack scored 17 points and grabbed 13 rebounds to lead South Carolina to a 74-64 victory over VMI on Monday night.

Mack, a 6-foot-8 forward transfer from Wofford, shot 5 of 11 from the floor and made 6 of 7 free throws. Meechie Johnson added 13 points and Myles Stute had 10 for South Carolina, which is 3-0 for the first time since the 2019-2020 season.

Mack scored five points and Stute added four during a 16-7 run to open the second half that stretched the Gamecocks' lead to 57-40 with 13:48 to play. It was their largest lead of the game. Jacobi Wright, who finished with nine points, ended the surge with a 3-pointer.

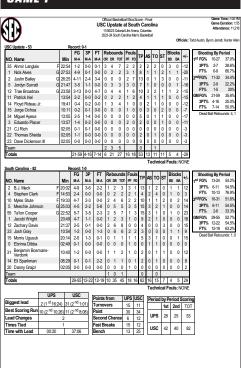
VMI had a 10-2 run to pull to 70-62 with 1:34 left but couldn't get closer.

Freshman reserve Tyran Cook scored 16 points on 6-of-11 shooting to lead VMI (1-2). DJ Nussbaum made 6 of 9 field goals for 14 points. Koree Cotton added 10 points for the Keydets.

South Carolina led for most of the first half and by as many 14 points, building a 41-33 advantage at the break. Mack scored eight points and Johnson chipped in seven in the first half.

GAME 1

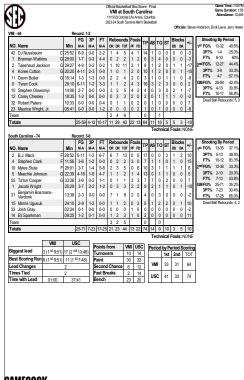
GAMECOCK



GAME 2

<u>a Livestats</u>

					_	OWA!	I Par	ketba	I Day	· Sm	m . S	leal	_	_	_	_	_		_	Game T	me: 9:30 PM
								ch a					10								uration: 2:05
NCAA								trum (Atten	dance: 6,783
MCAM								24 Me													
																Offi	cials:	Tony Gre	ene, Te	d Valentin	e, KB Burdett
Virginia Tech - 77		Re	cord: 1			_			_					_	_		_	_			
			FG	3P	FT		ebou			uls	TP	AS	то	ST		icks	+/-			ng By P	
NO. Name		Min	M-A	M-A	M-A		DR	TOT	PF	FD					BS	BA			G%	11-30	36.7%
31 Robbie Beran	F		3-5	1-3	0-0	1	0	1	0	0	7	1	0	0	1	0	3		PT%	2-14	14.3%
15 Lynn Kidd	C		5-7	0-0	2-2	1		6	2	2	12	2	2	2	0	0	4		T%	7-8	87.5%
Hunter Cattoor			4-12	3-10	2-2	0	4	4	3	4	13	0	0	0	0	0	-2	2 nd F		15-22	68.2%
2 MJ Collins	G		1-3	0-0	0-0	0		0	1	0	2	2	0	2	0	1	2		PT%	5-8	62.5%
 Sean Pedulla 	G		7-13	3-6	9-11	1		9	1	5	26	5	2	1	0	1	-2		T%	11-14	78.6%
23 Tyler Nickel		22:09	0-3	0-2	2-2	0	0	0	0	1	2	1	0	0	0	0	-4	GM F		26-52	50.0%
34 Mylyjael Potea	et	13:30	3-3	0-0	3-4	1	0	1	2	3	9	0	1	1	0	0	-6		PT%	7-22	31.8%
4 Mekhi Long		22:51	3-5	0-0	0-1	1		1	3	1	6	2	0	2	0	0	-5	F	T%	18-22	81.8%
10 Brandon Rech	steiner	01:31	0-1	0-1	0-0	0	0	0	0	0	0	0	0	0	0	0	0		Dead	Ball Reb	ounds: 2, 0
Team						1	0	1	_		0	_	0								
Totals			26-52	7-22	18-22	6	17	23	12	16	77	13	5 echn	8	1	2	-2				
South Carolina - 79		De.	cord: 2	.0								16	ecnn	ICBI	rou	S::N	UNE				
COURT OF CHIEF - 15		1	FG	3P	FT	Re	bou	nds	Fo	uls	TP	AS	**	ST	Blo	cks			Shooti	ng By P	eriod
NO. Name		Min	M-A	M-A	M-A	OR	DR	TOT	PF	FD	IP	AS	то	51	BS	BA	+/-	1st F	G%	15-26	57.7%
2 B.J. Mack	F	25:46	9-16	1-4	0-1	1	5	6	3	3	19	1	1	0	0	0	-3	3	PT%	6-11	54.5%
4 Stephen Clark	F	12:10	1-3	0-0	0-0	1	1	2	1	0	2	1	0	0	0	1	-5	F	T%	2-2	100%
10 Myles Stute	F	34:36	7-11	5-6	2-2	3	2	5	3	2	21	0	1	0	0	0	5	ond F	G%	16-29	55.2%
5 Meechie John	son G	28:40	4-8	1-4	2-2	0	4	4	1	1	11	5	4	0	0	0	-7	3	PT%	4-10	40.0%
55 Ta'lon Cooper	G	31:16	5-8	2-4	0-0	0	2	2	2	1	12	7	0	0	0	0	0	F	T%	5-6	83.3%
1 Jacobi Wright		22:13	4-7	1-2	3-3	0	1	1	2	2	12	0	2	1	0	0	8	GM F	'G%	31-55	56.4%
12 Zachary Davis		17:31	0-1	0-1	0-0	0	0	0	1	1	0	0	0	1	1	0	4		PT%	10-21	47.6%
15 Morris Ugusuk		12:24	0-0	0-0	0-0	0	1	1	1	0	0	2	1	0	1	0	3	F	T%	7-8	87.5%
31 Benjamin Bosi Verdonk	mans-	15:24	1-1	0-0	0-0	3	4	7	2	2	2	0	1	0	0	0	5		Dead	Ball Reb	ounds: 0, 0
Team			_			0	2	2	_		0	Н	0	_	_		Н				
Totals			31-55	10-2	1 7-8	8	22	30	16	10	79	16	10	2	2	1	2				
Totals			31-00	10-2	1 /-0	٥	22	30	10	12	79		echn								
	1		_									16	ecnn	icai	rou	IS::N	ONE				
m:	VT	USC		Points	from		VT	US	С	Per	iod	bv P	erioc	i Sc	orine	3					
	5 (1 st 16:13) 1	- 1	-41	Turnov	ers		11	7	٦	Т		1st	2n	В.	TOT	٦					
		12(1 st 8:		Paint			36	38		٧	4	31	46		77	1					
Lead Changes	3			Secon		nce	7	12		٧	1	31	46	١.	//						
Times Tied	6			Fast B	reaks	_	6	0		US	SC.	38	41		79						
Time with Lead	06:16	30:33		Bench			17	14	Ц							J					





GAME 4

Glendale, Ariz. Desert Diamond Arena Nov. 17, 2023 Transfers make immediate impact as team knocks down 12 3s

GLENDALE, **Ariz**. **(AP)** — Meechie Johnson scored 24 points Friday night and South Carolina never trailed in its 73-68 win over DePaul at the Arizona Tip-Off.

South Carolina (4-0) is off to its best start since the 2016-17 team, which lost 77-73 to Gonzaga in the Final Four, won its first eight games.

Johnson scored 12 points in a 20-6 run that gave the Gamecocks a 24-10 lead when he capped the spurt with a jumper and then a three-point play midway through the first half. South Carolina took a nine-point lead into intermission and stretched its lead to 58-44 when Benjamin Bosmans-Verdonk made a layup with 12:18 to play.

Elijah Fisher and K.T. Raimey each hit a 3-pointer as the Blue Demons scored 11 of 14 points to trim their deficit to six with 5 minutes to go and Da'Sean Nelson hit 1 of 2 free throws to make it 67-62 with 2:35 remaining. Johnson answered with two free throws 13 seconds and the Gamecocks, who shot just 59% (20 of 34) from the charity stripe, made 4 of 6 from the foul line from there to seal it.

Chico Carter Jr. — a native of Columbia and a graduate transfer from South Carolina — scored 24 points on 8-of-13 shooting for DePaul (1-3).

Zachary Davis added 10 points for the Gamecocks.







GAME 5

Glendale, Ariz. Desert Diamond Arena Nov. 19, 2023 Mack scores 21 of 27 in second half to lead Gamecocks to title

GLENDALE, Ariz. (AP) - B.J. Mack hit four 3-pointers and scored 27 points — 21 in the second half - to help South Carolina beat Grand Canyon 75-68 Sunday to win the Cactus Division at the Arizona Tip-Off.

Mack made 7 of 12 from the field and 9 of 9 from the free-throw line. Myles Stute scored 12 points and Jacobi Wright added 10 — including two baskets in the final 2-plus minutes — on 4-of-5 shooting for South Carolina (5-0).

Gabe McGlothan made two free throws to open the scoring in the second half and give Grand Canvon a 31-30 lead but Mack answered with a 3-pointer that gave South Carolina the lead for good with 19:29 to play and the Lopes trailed the rest of the way.

Mack made a layup and then hit two free throws to stretch the lead to 54-43 midway through the second half but Collin Moore hit a 3-pointer to spark a 14-5 that trimmed Grand Canyon's deficit to two points with 5:32 remaining. Mack hit a 3-pointer and made three free throws after he was fouled on another 3-point shot to make it 67-58 with 4 minutes to go.

McGlothan led Grand Canyon (3-1) with 18 points, Tyon Grant-Foster scored 16, Moore 15 and Ray Harrison added 12.

65



Columbia, S.C. Colonial Life Arena Nov. 28, 2023 Johnson scores career-high 29 points on 9-of-15 shooting

GAME 6

COLUMBIA, S.C. (AP) — Meechie Johnson scored a career-high 29 points and B.J. Mack scored 17 points and South Carolina used the second half to distance itself from Notre Dame and beat the Irish 65-53 on Tuesday night in an ACC/SEC Challenge contest.

South Carolina (6-0) is off to its best start since former coach Frank Martin took the program to the Final Four in 2017.

Johnson finished 9-for-15 shooting, Mack was 6 for 15 and the rest of the Gamecocks went 4 for 20. South Carolina made 38% (19 of 50) of its shot attempts.

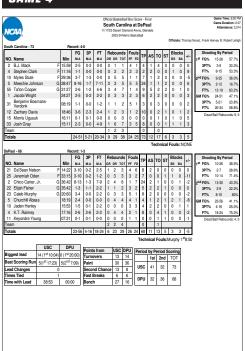
Trae Davis scored 15 points, J.R. Konieczny 11 and Julian Roper II 10 for Notre Dame (3-3).

South Carolina capitalized on Notre Dame's 1-for-13 shooting stretch in the second half, and when Johnson made a pull-up bank shot in the lane, the Gamecocks reached their biggest lead to that point, 48-41, with 8:23 left. Less than a minute later, Johnson made a 3-pointer and the Gamecocks led by double figures for most of the remainder.

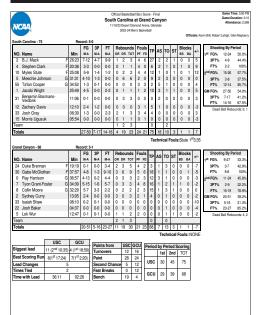
Braeden Shrewsberry gave Notre Dame its last lead at 40-38 with 14:14 left. South Carolina led 31-28 at halftime.

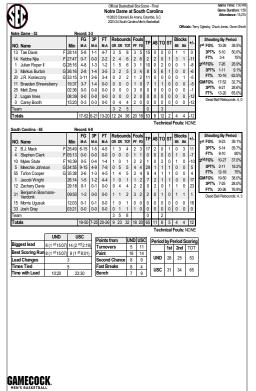
GAME 4

<u> LIVESTATS</u>



GAME 5









GAME 7

Columbia, S.C. Colonial Life Arena Nov. 6, 2023 Gamecocks knock down school record 18 3s in blowout win

COLUMBIA, S.C. (AP) – Meechie Johnson knocked down 5 of 7 3-pointers to put up 24 points and B.J. Mack hit 4 of 8 from deep to add another 20 points as South Carolina rode 18 treys to an 89-67 win over George Washington on Friday night.

The Gamecocks (7-0) came into the game shooting 37% from beyond the arc and hit 18 of 35 (51%) against the Revolutionaries. Overall they hit 33 of 66 from the field.

Johnson entered after scoring 29 points in South Carolina's 65-53 win over Notre Dame and wasted little time dialing in from distance, hitting his first 3-pointer two minutes into the game and hit three treys in the final 6:49 to put the game away.

Johnson added eight rebounds and Mack blocked a pair of shots. Ta'lon Cooper contributed 14 points and eight assists and Myles Stute added 11 points.

George Washington (6-2) shot 42% (25 of 60) from the field, including 11 of 22 from beyond the arc. Darren Buchanan Jr. had 18 points, six rebounds and two assists. James Bishop IV had 14 points and four assists, Trey Autry hit 3 of 6 from deep and added 13 points and Jacoi Hutchinson contributed 10 points.







GAME 8

Clemson, S.C. Littlejohn Coliseum Dec. 6, 2023 Tigers use late run to rally against the Gamecocks

CLEMSON, S.C. (AP) – Chauncey Wiggins scored 13 of his career high 15 points in the second half, lan Schieffelin had 12 points and 12 rebounds and No. 24 Clemson rallied to beat South Carolina 72-67 on Wednesday night.

The game marked the first time in the 173-game series between the instate rivals — dating to the 1912-13 season — that both teams went in 7-0.

Schieffelin — who picked up his fourth personal foul moments earlier — hit a 3-pointer, grabbed a rebound on the other end and then threw down a contested two-hand dunk in a 29-second span to give Clemson a 59-56 lead with 4:53 to play. Schieffelin's steal led to a Chase Hunter layup with 3:04 left. After PJ Hall missed the second of two free throws, Schieffelin sent the offensive rebound to Hunter who gave the Tigers a 65-59 lead — their biggest of the game — with 1:52 remaining.

Hall had 14 points, eight rebounds and four blocks, Joseph Girard III added 12 points for Clemson (8-0) and Hunter scored all of his 10 points in the second half.

Meechie Johnson hit 6 of 10 from 3-point range and led South Carolina with 26 points. B.J. Mack had 10 points and seven rebounds and Stephen Clark — who left the game due to an injury with about 7 minutes to play and did not return — also scored 10.

Johnson made two free throws to give South Carolina (7-1) an 11-point lead — its biggest of the game — with 15 minutes left. RJ Godfrey sandwiched two layups around a 3-pointer by Girard to tie it 4 minutes later and Ta'Lon Cooper answered with a 3 with 10:32 remaining.

Wiggins made back-to-back 3s to put Clemson up 54-51 before Johnson missed a 3-point shot on the other end but Collin Murray-Boyles grabbed the offensive rebound and kicked it back to Johnson at the same spot for a 3-pointer to tie it with 6:50 left.





GAME 9

Greenville, N.C. Williams Arena Dec. 9, 2023 Johnson scores 13 of 15 in second half of first road win

GREENVILLE, N.C. (AP) — Meechie Johnson and Myles Stute scored 15 points apiece and South Carolina held on to beat East Carolina 68-62 on Saturday.

B.J. Mack added 13 points for the Gamecocks (8-1) which shot 43.8% (21 for 48 overall). Johnson, Stute and Mack combined to make 14 of the team's 21-made baskets.

RJ Felton scored 15 points, Ezra Ausar and Bobby Pettiford Jr. scored 14 points apiece and Brandon Johnson 10 for East Carolina (6-4).

Mack's 3-pointer with 1:22 left gave South Carolina a 62-60 lead and it never trailed again. Pettiford tied it after an ECU timeout before Mack made 1 of 2 foul shots with 37 seconds left for a 63-62 advantage. On its next possession, Ausar lost control of the ball underneath the basket and it went out of bounds. Ta'Lon Cooper made 1 of 2 fouls shots on South Carolina's next possession for a two-point lead. ECU's Pettiford turned it over on the Pirates next possession and Davis sank two foul shots with four seconds left for the final margin.

East Carolina rallied from a 35-28 halftime deficit and outscored the Gamecocks 12-3 and took its first lead at 40-38 on Ausar's soft layin in the lane.

The Gamecocks turned an 11-10 lead into a 23-12 margin with 3-pointers coming from Davis, two from Cooper and Morris Ugusuk with each make off an assist as South Carolina worked the ball around the perimeter to counter the Pirates' 2/3 zone.

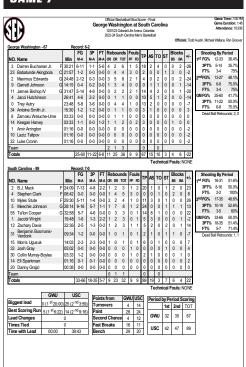
East Carolina responded with a 12-3 run pushing the pace to get within 26-24 with 3:27 before halftime, but South Carolina outscored the Pirates 9-4 and went to intermission up 35-28.

Saturday marked the first time the Pirates had welcomed a Southeastern Conference opponent to Minges Coliseum since 2002 when ECU beat Ole Miss, 65-58.

The Gamecocks hadn't visited Minges Coliseum since Jan. 13, 1988, when South Carolina defeated ECU 78-51. The Pirates now are 2/3 in home games against South Carolina

GAME 7

GAMECOCK



GAME 8

<u>a Livestats</u>

2 B.J. Mack F 3' 4 Stephen Clark F 16' 10 Myles Stute F 2' 5 Meechle Johnson G 25' 55 Ta'lon Cooper G 3' 1 Jacobil Wright 2' 33 Josh Gray 0' 12 Zachary Davis 22'	Min 81:40 16:29 24:18 29:57 32:56 20:44	FG M-A 3-13 3-5	3P M-A	FT	Re														
2 B.J. Mack F 3' 4 Stephen Clark F 16' 10 Myles Stute F 2' 5 Meechle Johnson G 25' 55 Ta'lon Cooper G 3' 1 Jacobil Wright 2' 31 Josh Gray 0' 12 Zachary Davis 22'	31:40 16:29 24:18 29:57 32:56	M-A 3-13 3-5		FT	Re														.,
2 B.J. Mack F 3' 4 Stephen Clark F 16' 10 Myles Stute F 2' 5 Meechle Johnson G 25' 55 Ta'lon Cooper G 3' 1 Jacobil Wright 2' 31 Josh Gray 0' 12 Zachary Davis 22'	31:40 16:29 24:18 29:57 32:56	3-13 3-5	M-A			ebo	ınds	Fo	uls				ST	Blo	cks		Shootin	ng By Pe	eriod
4 Stephen Clark F 16 10 Myles Stute F 24 5 Meechie Johnson G 25 5 Meechie Johnson G 33 1 Jacobi Wright 21 33 Josh Gray 02 12 Zachary Davis 22	16:29 24:18 29:57 32:56	3-5		M-A	OR	DR	TOT	PF	FD	IP	AS	то	SI	BS	ВА	+/-	1st FG%	12-31	38.7%
10 Myles Stute F 24 5 Meechie Johnson G 25 55 Ta'lon Cooper G 33 1 Jacobi Wright 23 3 Josh Gray 0 12 Zachary Davis 22	94:18 9:57 82:56		0-6	4-6	1	6	7	2	4	10	1	2	0	1	2	5	3PT%	5-14	35.7%
5 Meechie Johnson G 25 55 Ta'lon Cooper G 33 1 Jacobi Wright 20 33 Josh Gray 03 12 Zachary Davis 22	9:57 32:56		1-2	3-3	1	4	5	3	3	10	0	1	1	1	0	4	FT%	1-2	50%
55 Ta'lon Cooper G 33 1 Jacobi Wright 20 33 Josh Gray 03 12 Zachary Davis 22	2:56	1-8	1-5	1-2	0	4	4	3	1	4	2	1	1	0	2	-17	2 nd FG%	10-30	33.3%
1 Jacobi Wright 20 33 Josh Gray 03 12 Zachary Davis 22		8-16	6-10	4-4	2	1	3	1	5	26	4	1	3	0	1	2	3PT%	5-16	31.3%
33 Josh Gray 03 12 Zachary Davis 23	20:44	2-4	1-1	0-0	1	2	3	3	0	5	3	1	0	0	1	-10	FT%	12-17	70.6%
12 Zachary Davis 22		0-5	0-2	0-0	0	1	1	0	0	0	1	1	0	0	0	-3	GM FG%	22-61	36.1%
	220	1-1	0-0	0-0	0	2	2	0	0	2	0	0	0	0	0	-3	3PT%	10-30	33.3%
30 Collin Murroy-Royles 16	22:07	2-4	1-3	0-0	0	5	5	1	0	5	1	0	0	0	0	7	FT%	13-19	68.4%
	6:37	2-5	0-1	1-4	1	3	4	2	2	5	1	1	0	1	1	-3	Dead I	Ball Rebo	unds: 2,
** Verdonk	2:54	0-0	0-0	0-0	0	0	0	0	1	0	0	0	0	0	0	-7			
Team					4	0	4			0		0							
Totals		22-61	10-30	13-19	10	28	38	15	16	67	13	8	5	3	7	ċ			
											Te	echn	ical	Fou	ls::N	ONE			
Jemson - 72	Day	oord: 8																	
- 12		FG	3P	FT	Re	hou	nds	For	ıls	П				Blo	cks		Shootin	na By Pr	riod
NO. Name	Min	M-A	M-A	N-A	OR	DR	TOT	PF	FD	TP	AS	TO	ST	BS	ВА	+/-	1St FG%	9-29	31.0%
4 Ian Schieffelin F 2	24:31	4-6	1-1	3-5	3	9	12	4	3	12	0	1	2	0	1	6	3PT%	2-8	25.0%
21 Chauncey Wiggins F 2	27:05	5-8	3-5	2-2	0	1	1	1	1	15	2	0							60%
24 PJ Hall F 3:	32:47	5-11	1-3	3-5	3								0	0	0	4	FT%	3-5	
1 Chase Hunter G 3	34:44	4-11	1-4			5	8	3	5	14	3	0	0	0	0	4 10	FT% and FG%	3-5	59.3%
				1-2	1	3	8	3	5										59.3%
11 Joseph Girard III G 3	36:49	3-7	2-5	1-2						14	3	0	0	4	0	10	2 nd FG%	16-27	60.0%
	36:49 11:02	3-7 0-1			1	3	4	2	2	14 10	3	0	0	4	0	10 9	2 nd FG% 3PT%	16-27 6-10	60.0% 73.3%
2 Dillon Hunter 1			2-5	4-4	1	3	4	2	2	14 10 12	3 3	0 0 3	0 0 1	4 1 0	0 1 0	10 9 13	2 nd FG% 3PT% FT%	16-27 6-10 11-15	60.0% 73.3%
2 Dillon Hunter 1: 33 Bas Leyte 0	11:02	0-1	2-5 0-0	4-4 0-0	1 0	3 7 0	4 7 0	2 2	2 2 0	14 10 12 0	3 3 1	0 0 3 0	0 0 1 0	4 1 0	0 1 0 0	10 9 13 -10	2 nd FG% 3PT% FT% GM FG%	16-27 6-10 11-15 25-56	60.0% 73.3% 44.6%
2 Dillon Hunter 1: 33 Bas Leyte 0: 10 RJ Godfrey 1:	11:02 04:32	0-1	2-5 0-0 0-0	4-4 0-0 1-2	1 0 0	3 7 0 2	4 7 0 2	2 1 1	2 2 0 1	14 10 12 0 3	3 3 1 0	0 0 3 0 1	0 0 1 0 0	4 1 0 0 0	0 1 0 0 1	10 9 13 -10 -4	2 nd FG% 3PT% FT% GM FG% 3PT% FT%	16-27 6-10 11-15 25-56 8-18 14-20	60.0% 73.3% 44.6% 44.4% 70.0%
2 Dillon Hunter 1: 33 Bas Leyte 0: 10 RJ Godfrey 1: 0 Josh Beadle 1:	11:02 04:32 15:06	0-1 1-2 2-7	2-5 0-0 0-0 0-0	4-4 0-0 1-2 0-0	1 0 0 0	3 7 0 2 3	4 7 0 2 3	2 1 1 2	2 0 1 1	14 10 12 0 3 4	3 3 1 0 1	0 0 3 0 1 2	0 0 1 0 0 2	4 1 0 0 0 2	0 1 0 0 1 0	10 9 13 -10 -4	2 nd FG% 3PT% FT% GM FG% 3PT% FT%	16-27 6-10 11-15 25-56 8-18 14-20	60.0% 73.3% 44.6% 44.4% 70.0%
2 Dillon Hunter 1: 33 Bas Leyte 0: 10 RJ Godfrey 1: 0 Josh Beadle 1: Team	11:02 04:32 15:06	0-1 1-2 2-7 1-3	2-5 0-0 0-0 0-0 0-0	4-4 0-0 1-2 0-0 0-0	1 0 0 0 0 0 2	3 7 0 2 3 2	4 7 0 2 3 2	2 1 1 2 0	2 0 1 1 0	14 10 12 0 3 4 2	3 3 1 0 1	0 0 3 0 1 2 2 1	0 0 1 0 2 0	4 1 0 0 0 2	0 1 0 0 1 0 0	10 9 13 -10 -4 -3 0	2 nd FG% 3PT% FT% GM FG% 3PT% FT%	16-27 6-10 11-15 25-56 8-18 14-20	60.0% 73.3% 44.6% 44.4%
2 Dillon Hunter 1: 33 Bas Leyte 0: 10 RJ Godfrey 1: 0 Josh Beadle 1:	11:02 04:32 15:06	0-1 1-2 2-7	2-5 0-0 0-0 0-0 0-0	4-4 0-0 1-2 0-0 0-0	1 0 0 0 0 0 2	3 7 0 2 3 2	4 7 0 2 3 2	2 1 1 2 0	2 0 1 1	14 10 12 0 3 4 2	3 3 3 1 0 1 0	0 0 3 0 1 2 2 1	0 0 1 0 2 0	4 1 0 0 0 2 0	0 1 0 0 1 0 0	10 9 13 -10 -4 -3 0	2 nd FG% 3PT% FT% GM FG% 3PT% FT%	16-27 6-10 11-15 25-56 8-18 14-20	60.0% 73.3% 44.6% 44.4% 70.0%
Dillon Hunter 1: 33 Bas Leyte 0. 10 RJ Godfrey 1: 0 Josh Beadle 1: Totals	11:02 04:32 15:06 13:25	0-1 1-2 2-7 1-3	2-5 0-0 0-0 0-0 0-0	4-4 0-0 1-2 0-0 0-0	1 0 0 0 0 0 2	3 7 0 2 3 2	4 7 0 2 3 2	2 1 1 2 0	2 0 1 1 0	14 10 12 0 3 4 2	3 3 3 1 0 1 0	0 0 3 0 1 2 2 1	0 0 1 0 2 0	4 1 0 0 0 2 0	0 1 0 0 1 0 0	10 9 13 -10 -4 -3 0	2 nd FG% 3PT% FT% GM FG% 3PT% FT%	16-27 6-10 11-15 25-56 8-18 14-20	60.0% 73.3% 44.6% 44.4% 70.0%
2 Dilion Hunter 1 1 33 Bas Leyte 0 10 RJ Godfrey 11 10 RJ Godfrey 11 Team Totals	11:02 04:32 15:06 13:25	0-1 1-2 2-7 1-3 25-56	2-5 0-0 0-0 0-0 0-0 8-18	4-4 0-0 1-2 0-0 0-0	1 0 0 0 0 0 2 9	3 7 0 2 3 2 1	4 7 0 2 3 2	2 1 1 2 0	2 2 0 1 1 0	14 10 12 0 3 4 2 0 72	3 3 3 1 0 1 0 1 1 0 Te	0 0 3 0 1 2 2 1 10 echn	0 0 1 0 0 2 0	4 1 0 0 0 2 0	0 1 0 0 1 0 0 3	10 9 13 -10 -4 -3 0	2 nd FG% 3PT% FT% GM FG% 3PT% FT%	16-27 6-10 11-15 25-56 8-18 14-20	60.0% 73.3% 44.6% 44.4% 70.0%
2 Dilion Hunter 1 1 33 Bas Leyte 0 10 RJ Godfrey 11 10 RJ Godfrey 11 Team Totals	11:02 04:32 15:06 13:25	0-1 1-2 2-7 1-3	2-5 0-0 0-0 0-0 0-0 8-18	4-4 0-0 1-2 0-0 0-0	1 0 0 0 0 0 2 9	3 7 0 2 3 2 1	4 7 0 2 3 2 3 42	2 2 1 1 2 0	2 2 0 1 1 0	14 10 12 0 3 4 2 0 72	3 3 3 1 0 1 0 1 Te	0 0 3 0 1 2 2 1 10 echn	0 0 1 0 0 2 0	4 1 0 0 0 2 0	0 1 0 0 1 0 0 3	10 9 13 -10 -4 -3 0	2 nd FG% 3PT% FT% GM FG% 3PT% FT%	16-27 6-10 11-15 25-56 8-18 14-20	60.0% 73.3% 44.6% 44.4% 70.0%
2 Dillon Hunter 1 33 Bas Leyte 0 10 RJ Godfrey 19 0 Josh Beade 11 Totals SC Bilggest lead 11 (2 rd 15.02) 8	11:02 04:32 15:06 13:25 C	0-1 1-2 2-7 1-3 25-56	2-5 0-0 0-0 0-0 0-0 8-18	4-4 0-0 1-2 0-0 0-0 14-20	1 0 0 0 0 0 2 9	3 7 0 2 3 2 1	4 7 0 2 3 2 3 42	2 2 1 1 2 0	2 2 0 1 1 0	14 10 12 0 3 4 2 0 72	3 3 3 1 0 1 0 1 1 0 Te	0 0 3 0 1 2 2 1 10 echn	0 0 1 0 0 2 0 5 sical	4 1 0 0 0 2 0 7 Fou	0 1 0 0 1 0 0 0 3 Is::N	10 9 13 -10 -4 -3 0	2 nd FG% 3PT% FT% GM FG% 3PT% FT%	16-27 6-10 11-15 25-56 8-18 14-20	60.0% 73.3% 44.6% 44.4% 70.0%
2 Dillon Hunter 1 33 Bas Leyte 0 10 RJ Godfrey 11 0 Josh Beadle 11 Team Team SC Biggest lead 11 (2 nd 15.02) 2 Best Scoring Run 9 (2 nd 19.00) 1	11:02 04:32 15:06 13:25 C	0-1 1-2 2-7 1-3 25-56	2-5 0-0 0-0 0-0 0-0 Turn	4-4 0-0 1-2 0-0 0-0 14-20 nts fro	1 0 0 0 0 0 2 9	3 7 0 2 3 2 1 33	4 7 0 2 3 2 3 42 8 8 24	2 2 1 1 2 0 16	2 2 0 1 1 0	14 10 12 0 3 4 2 0 72	3 3 3 1 0 1 0 1 Te	0 0 3 0 1 2 2 1 10 echn	0 0 1 0 0 2 0	4 1 0 0 0 2 0 7 Fou	0 1 0 0 1 0 0 3	10 9 13 -10 -4 -3 0	2 nd FG% 3PT% FT% GM FG% 3PT% FT%	16-27 6-10 11-15 25-56 8-18 14-20	60.0% 73.3% 44.6% 44.4% 70.0%
2 Dillon Hunter 1 3 Bas Leyte 0 10 RJ Godfrey 1 11 Color Basede 1 11 Casm Totals SC SC Signest lead 11 (2 rd 15.02) 8 Best Scoring Run 9(2 rd 19.40) 1	11:02 04:32 15:06 13:25 C	0-1 1-2 2-7 1-3 25-56	2-5 0-0 0-0 0-0 0-0 8-18 Poir Turn Sec	4-4 0-0 1-2 0-0 0-0 14-20	1 0 0 0 0 0 0 2 9	3 7 0 2 3 2 1 33	4 7 0 2 3 2 3 42	2 2 1 1 2 0	2 2 0 1 1 0	14 10 12 0 3 4 2 0 72	3 3 3 1 0 1 0 1 1 0 Te	0 0 3 0 1 2 2 1 10 echn	0 0 1 0 0 2 0 5 sical	4 1 0 0 0 2 0 7 Fou	0 1 0 0 1 0 0 0 3 Is::N	10 9 13 -10 -4 -3 0	2 nd FG% 3PT% FT% GM FG% 3PT% FT%	16-27 6-10 11-15 25-56 8-18 14-20	60.0% 73.3% 44.6% 44.4% 70.0%

South Carolina - 68		Official Basketball Box Score - Final South Carolina at East Carolina 12/09/23 Williams Avana at Minges, Greenville, N.C.																re: 12:00 i ration: 2 fance: 5,5			
					1209/2			24 Ma				VIII.	I.G.								
		De.	cord: 8-	1										Of	ficials	c Gan	ick Sh	amor	n, Lucas S	antos, Mich	aal Swob
		-	FG	3P	FT	Re	bou	nds	Fo	uls	TP	AS	то		Blo	cks		IΓ	Shoot	ing By P	eriod
NO. Name		Min	M-A	M-A	M-A		DR			FD					BS	ВА	+/-	15	f FG%	13-27	48.15
2 B.J. Mack	F		4-11	1-4	4-7	1	7	8	4	4	13	2	0	0	1	2	5	Ш	3PT%	6-17	35.35
4 Stephen Clar				0-1	1-2	0	1	1	4	2	1	2	0	0	3	0	7	Ш	FT%	3-4	75
10 Myles Stute	F		5-9	3-5	2-3	2	1	3	2	3	15	1	2	0	0	0	-9	2"	id FG%	8-21	38.1
5 Meechie Joh			5-8	1-4	4-4	0	1	1	2	4	15	2	2	1	0	0	9	Ш	3PT%	3-9	33.3
55 Ta'lon Coope			2-4	2-4	3-4	0	7	7	0	3	9	3	2	0	0	0	8	Ш	FT%	14-20	70
12 Zachary Dav	is	21:52	3-5	1-2	2-2	0	5	5	2	1	9	0	1	1	0	0	5	G	M FG%		43.8
33 Josh Gray		07:37	0-0	0-0	0-0	0	1	1		0	0	0	1	0	0	0	-5	Ш	3PT%	9-26	34.6
1 Jacobi Wrigh		19:21		0-4	0-0	1	2	3	0	0	0	3	1	0	0	0	7	ΙL	FT%	17-24	70.8
15 Morris Ugusi		09:48	1-2	1-2	0-0	0	0	0	1	0	3	0	0	0	0	0	3		Dead	Ball Reb	ounds: 2
30 Collin Murray	-Boyles	09:03	1-2	0-0	1-2	1	2	2	2	1	3	0	0	0	0	0	0				
Team							_	_			٠			_		_					
Totals			21-48	9-26	17-24	7	28	35	17	18	68	13	9	2	4	2	6				
												Te	chn	ical	Fou	s::N	ONE				
East Carolina - 62		Re	cord: 6-		FT				-		_				D.					ing By P	
NO. Name		Min	FG M-A	3P M-A	FT M-A		boui DR		Fo		TP	AS	то	ST	Blo	CKS BA	+/-	Н.	Shoot FG%	10-28	25.7
2 Ezra Ausar	F		3-8	0-0	8-11	1	3	4	2	6	14	0	5	0	1	2		1111	3PT%	3-12	25.0
6 Brandon Joh				2-6	2-4	1	7	8	4	3	10	1	0	2	0	1	-1 -7	Ш	3PI% FT%	3-12 5-8	62.5
Brandon Joh Bobby Pettifo			6-14	2-8	0-0	1	4	5	2	2	10	2	1	0	1	1	-/	Н.	d FG%	11-25	44.0
3 RJ Felton	iiu G		6-13	0-4	3-4	2	5	7	3	3	15	0	1	1	0	0	3	2"	3PT%	2-5	40.0
7 Quentin Dibo			1-4	0-4	1-2		1	1	2	2	3	1	0	1	0	0	-4	Ш	3PT% FT%	10-15	66.7
1 Kalib LaCour		09:28	1-2	1-1	0-0	0	0	0	0	0	3	1		1	0	0	-13	L	M FG%	21-53	39.6
21 Jaden Walke		27:32	1-3	0-0	1-2	0	3	3	4	1	3	3	0	1	0	0	-8	۱۲	3PT%	5-17	29.4
50 Callum Richa		04:53	0-0	0-0	0-0	1	0	1	1	0	0	0	0	0	0	0	1	Ш	FT%	15-23	65.21
11 Valentino Pin		01:35	0-0	0-0	0-0	0	0	0	0	0	0	0	0	0	0	0	-6	-		Ball Reb	
Team						1	2	3			0		1	_			ļ		Demo	Dan Heb	/union 4
Totals			21-53	5-17	15-23	7	25	32	18	17	62	8	8	6	2	4	-6				
							_	_	_			Te	echn	ical	Fou	s::N	ONE				
	USC	ECL	<u> </u>						_												
Biggest lead		3 (2 nd 12		Points			USC			Pe	riod	by P	erio	d Sc	orin	g					
35				Turno	vers		13			Г		1st	2n	ıd	TO	7					
Best Scoring Rur	0(1 0.04)	9(2 nd 15		Paint			22				sc	35	3	2	68	1					
Lead Changes	10				d Char	nce	8	4		١٠	30	33	3	٠,	00						
Times Tied	9			Fast B			5	4		Б	cu	28	3	4	62	٦.					
Time with Lead	26:53	05:1	7	Bench	1		15	6	ŝ	Ľ		3	ľ	•	-						





GAME 10

Columbia, S.C.
Colonial Life Arena
Dec. 16, 2023
Mack and Johnson score in
double figures again

COLUMBIA, S.C. (AP) – B.J. Mack scored 16 points, Meechie Johnson added 15 and South Carolina pulled away late to beat Charleston Southern 73-69 on Saturday night.

Collin Murray-Boyles' dunk with 9:34 left gave South Carolina the lead for good at 55-53. Johnson scored seven points during a 9-2 surge that stretched the Gamecocks' lead to 70-62 with 1:39 to play. It was their largest lead of the game.

Mack and Johnson were a combined 11-of-30 from the field and each made a pair of 3-pointers. Ta'Lon Cooper added nine points, five rebounds and three assists for South Carolina (9-1), which shot 65% (17 of 26) in the first half but just 32% (12 of 37) in the second.

Taje' Kelly scored 22 points on 11-of-17 shooting and grabbed seven rebounds to lead Charleston Southern (3-7). A'lahn Sumler added 15 points and DJ Patrick and RJ Johnson each had 13.

Mack scored 10 points and Johnson had six in the first half to help South Carolina take a 39-36 lead into the break. Kelly scored 16 first-half points on 8-of-11 shooting for the Buccaneers.

South Carolina hosts Winthrop on Tuesday. Charleston Southern plays at Loyola Chicago on Tuesday.







GAME 11

Columbia, S.C.
Colonial Life Arena
Dec. 19, 2023
Johnson Scores 20 Again and
Goes Perfect 8-for-8 at line

COLUMBIA, S.C. (AP) – Meechie Johnson scored 20 points to lead South Carolina to a 72-62 victory over Winthrop on Tuesday night.

South Carolina has won three straight since its 72-67 loss to then-No. 24 Clemson. The Gamecocks improved to 6-0 at home and are 10-1 for the first time since the 2015-16 season.

Ta'Lon Cooper added 13 points and Myles Stute had 10 for the Gamecocks, who shot 40% (27 of 68) from the floor and made all 12 of their free throws. Stute made two of their six 3-pointers.

Kelton Talford made 10 of 11 free throws and scored 20 points to lead Winthrop (8-5). K.J. Doucet made three 3-pointers and finished with 16 points. Alex Timmerman chipped in 13 points.

Doucet and Sin'Cere McMahon each made a 3-pointer in a 13-5 surge that pulled Winthrop to 55-53 with 7:20 to play. The Gamecocks scored the next six points and the Eagles didn't get closer.

Johnson scored 10 points on 4-of-11 shooting to help South Carolina build a 33-28 halftime lead. Talford scored 10 first-half points and Doucet had eight for the Eagles.



43

Columbia, S.C. Colonial Life Arena Dec. 22, 2023 Cooper leads Gamecocks with

17 points in blowout

COLUMBIA, S.C. (AP) – Ta'Lon Cooper scored 17 points to lead South Carolina to a 70-43 victory over Elon on Friday night.

South Carolina has won four in a row and is off to an 11-1 start for the fourth time in program history. The Gamecocks have won eight straight at home, their longest streak since a 13-game run during the 2015-16 season. Cooper made 7 of 11 shots with three 3-pointers for the Gamecocks. He added six rebounds and three assists.

Myles Stute finished with 14 points and eight rebounds. Jacobi Wright scored 10 with three assists. Freshman Collin Murray-Boyles scored a season-best 10 points off the bench.

Wright had eight points, Cooper scored seven and the pair accounted for half of South Carolina's output in building a 30-20 lead at halftime. The Gamecocks shot 39.3% and made just 2 of 13 from 3-point range (15.4%). Elon shot 26.7% and hit 2 of 8 from distance.

Sam Sherry led the Phoenix (6-6) with 12 points, while Max Mackinnon scored 11.

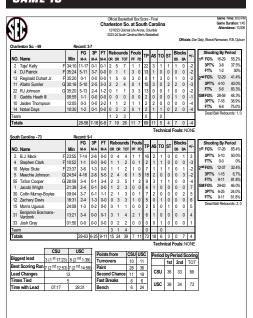
South Carolina shot 41.3% overall and made 8 of 30 from beyond the arc (26.7%). Elon shot 32% and missed all six of its second-half shots from distance.

The Gamecocks snapped a two-game skid against the Phoenix, losing 65-53 at home in the last meeting in November 2012. They lead the series 3-2.

South Carolina's only loss this season was a 72-67 set-back at Clemson, which was ranked 24th at the time.

GAME 10

GAMECOCK



GAME 11

GAMECOCK

\mathfrak{P}					W	int	hro	sketba pat l blonial	Sou	ıth (Car	rolin	a							Game E	ime: 7:00 Juration: 2 Idance: 9,4
עו					2	023-2	34 So	uth Car	olina	Ment	Bas	sketta	d				Winish	- De i	Arlane I	Hon Callin	ev. A.J. De
Winthrop - 62		R	ecord:	8-5																	-,,
			FG	3P	FT				Fo		TP	AS	то	от	Blo		+/-			ng By P	
NO. Name		Min	M-A	M-A	M-A	OR		TOT	PF	FD	Ŀ	2	10		88	BA	77-	1 st	FG%	8-26	30.8%
4 Kelton Talford			5-9	0-0	10-11	4	2	6	1	7	20	1	2	2	1	2	-6		3PT%	3-10	30.0%
12 K.J. Doucet	F	33:42	4-14	3-10	5-6	1	4	5	5	3	16	1	1	1	2	2	-6		FT%	9-10	90%
33 Chase Claxto			1-1	0-0	0-1	2	5	7	1	1	2	1	1	1	1	0	-9	200	FG%	8-21	38.1%
40 Alex Timmerr	nan F	27:42	3-5	1-1	6-7	0	0	0	1	4	13	3	1	0	1	0	1		3PT%	4-11	36.4%
10 Nick Johnson			1-4	1-3	0-0	1	2	3	1	1	3	2	2	0	1	0	-12		FT%	14-19	73.7%
11 Kasen Harris		32:09	1-8	1-3	1-2	0	3	3	2	2	4	4	2	2	0	0	-5	GW			33.3%
0 Sin'Cere McN		10:21	1-3	1-3	1-2	0	0	0	1	1	4	0	1	0	0	1	-3		321% FT%	23-29	79.3%
Xavier McKel	y	09:28	0-2	0-1	0-0	0	3	3	0	1	0	1	0	0	0	0	-6	L			ra.3/s
5 Yoro Diallo		01:19	0-0	0-0	0-0	1	0	1	1	0	0	0	0	0	0	0	-3		Dead t	MI PREDO	unas: 3, c
14 Noah Van Bib	ber	02:04	0-1	0-0	0-0	0	0	0	1	0	0	0	0	0	0	0	-1				
Team		•				3	1	4			0		4								
Totals			16-47	7-21	23-29	12	20	32	14	20	62	13	14	6	6	5	-10				
			•		•							Te	chn	ical	Foul	s:N	ONE				
outh Carolina - 72		R	ecord:	10-1																	
			FG	3P	FT			ınds			ΤP	AS	то	ST		icks	4			ng By P	
NO. Name		Min	M-A	M-A	M-A			TOT		FD	:			31	BS	BA	*/-	1 st	FG%	14-37	37.8%
2 B.J. Mack	F	24:21	3-9	0-1	2-2	2	5	7	3	3	8	3	3	0	2	2	0		3PT%		21.4%
4 Stephen Clar	k F	10:45	2-5	0-0	0-0	1	1	2	1	0	4	0	0	0	1	1	0		FT%	2-2	100%
10 Myles Stute	F		4-9	2-5	0-0	3	2	5	4	0	10		3	1	0	0	12	200	FG%	13-31	41.9%
5 Meechie John	ison G	33:21	6-16	0-5	8-8	0	2	2	2	5	20		0	1	0	2	13			3-12	25.0%
55 Ta'lon Coope	r G	31:41	6-12	1-5	0-0	2	4	6	0	1	13		3	0	1	1	14		FT%	10-10	100%
1 Jacobi Wright		21:00	3-5	1-2	0-0	0	0	0	3	0	7	2	0	2	0	0	10	GN	IFG% 3PT%	27-68	39.7%
31 Benjamin Bos Verdonk		12:24	1-1	0-0	2-2	4	1	5	3	2	4	0	0	0	0	0	9	L	FT%	12-12	100.0%
12 Zachary Davi		11:19		0-2	0-0	2	3	5	0	1	0	0	1	2	1	0	-1		Dead E	all Rebo	unds: 3, 2
30 Collin Murray-		09:45	0-0	0-0	0-0	0	1	1	2	0	0	0	0	0	0	0	-3				
15 Morris Ugusu	k	13:27	2-6	2-6	0-0	0	0	0	1	1	6	0	0	0	0	0	-4				
33 Josh Gray		02:48	0-1	0-0	0-0	0	0	0	1	1	0	0	0	0	0	0	0				
20 Danny Grajzl		00:33	0-0	0-0	0-0	0	0	0	0	0	0	0	0	0	0	0	0				
Team			_	_	_	4	1	5	L		0	┺	0	_	_		_				
Totals			27-68	6-26	12-12	18	20	38	20	14	72			6	5	6	10				
				_								Te	chn	ical	Foul	s:N	ONE				
	WN	_	JSC	l F	oints f	fron	n	W	IN	USC	1	Por	indl	ny P	orio	180	orine	1			
Biggest lead	1 (1 st 16:0)	7) 11 (1	1 st 7:38	0 1	urnov	ers		1	3	18	t		1	1st	2n		TOT	4			
Best Scoring Rur	7 (2 nd 10:2	7) 7 (1	st 10:34	() F	aint			1	6	40	Ť					-		1			
Lead Changes		2		1	econd	Ch	anc	e 1	1	16	T	W	IN	28	34	١,	62				
Times Tied		1		F	ast Br	eak	s	8	3	6	T	125	_	33	36	,	70	1			
Time with Lead	01:12	3	6:51] [Bench			8	3	17	1	US	36	33	- 55	1	72	1			

1 4 7						E	ial Ba on a	ıt Sc	outh	Ca	roli	na								Game I Atten	Ouration dance: 1
117							2/23 C 24 So											_			
3on - 43		D.	cord: 6	6-6											0	micial	s:Db	ag S	Shows, Jeffn	ey Anders	on, Chri
2011-40		-	FG	3P	FT	Re	bou	nds	Fou	is .	ΤP	AS	то	ST	Blo	cks	+/-	11	Shooti	ng By P	eriod
NO. Name		Min	M-A	M-A	M-A		DR		PF	Æ	•		!	•	BS			Ш	1st FG%	8-30	26.7
55 Deandre Sma		15:26	0-1	0-0	0-0	2	2	4	2	0	0	0	3	1	1	0	-3	Ш	3PT% FT%	2-8	25.0 50
4 Sam Sherry 3 Max Mackinno	n G	23:56 28:22	4-7 5-10	1-1 0-3	3-5 1-2	1	1 2	2	2		12	1 2	2	0	1	0	-12 -14	Ш	2nd FG%	8-20	40.0
10 Rob Higgins	n G	27:46	3-6	0-0	0-0	0	1	1			6	1	2	0	0	0	-14	П	3PT%		0.0
11 TK Simpkins	G	22:06	0-9	0-0	3-4	0	8	8	2	5	3	2	2	1	0	1	-10	Ш	FT%	7-9	77.8
Nick Dorn	Ŭ	21:14	2-6	0-2	0-0	1	2	3			4	0	1	0	1	0	-21	Ш	GMFG%	16-50	32.0
1 Kendall Camp	bell	10:46	1-2	0-0	0-0	1	2	3	2		2	0	2	1	0	0	-8	Ш	3PT% FT%	2-14 9-13	14.3
14 Zac Ervin		14:34	0-1	0-1	0-0	1	0	1	0	0	0	0	1	0	0	0	-11	יון		9-13 Ball Rebo	
22 LA Pratt		17:54	1-6	1-4	2-2	0	3	3	1		5	2	1	1	0	0	-17	ı	Dead	sali Reco	unds: 4
12 Isaac Harrell		12:06	0-2	0-1	0-0	0	1	1			0	0	0	0	0	1	-9	ı			
2 JaDun Michae	el	02:55	0-0	0-0	0-0	0	0	0	0		0	0	0	0	0	0	-5	ı			
15 Ned Hull Team		02:55	0-0	0-0	0-0	0	2	3	0	0	0	0	0	0	0	0	-5	ı			
						1	_	_			•	_	•	_				ı			
Totals			16-50	Z-14	9-13	7	24	31	13	15	43	8	15	4	4	3	-27	ļ			
South Carolina - 70		R	ecord:	11-1								le	chn	iical	Fou	IS: N	ONE	-			
NO N			FG	3P	FT		ebor				TP	AS	то	ST		ocks	+/-	П		ng By P	
NO. Name		Min	M-A 4-10	M-A 1-2	M-A 0-0	2	DR O	2	PF	FD	_	Ŀ			BS	BA	Ŀ	H	1 st FG%	2-13	39.3
2 B.J. Mack 4 Stephen Clark	F F	23:34	1-4	0-0	1-2	1		3	0	1	9	3	1	1 0	0	1	-3	П	SP1%	6-8	75
4 Stephen Clark 10 Myles Stute	F	27:48	5-13	3-9	1-1	0		8	2	1	14	1	2	1	0	0	27	Ш	and FG%	15-35	42.9
		27:01	4-9	0-4	2-2			3	2	3	10	3	1	2	1	1	17	П	3PT%		35.3
 Jacobi Wright Ta'lon Conner 			7-11		0-1	4		6	1	1	17	3	1	1				Н	FT%	4-8	50
55 Ta'lon Cooper 12 Zachary Davis	G	33:28 18:42		3-7 1-3			2	6		1	17 3	3	1 2	1	0	0	27	Ш	GMFG%	26-63	41.3
55 Ta'lon Cooper	G S	33:28	7-11	3-7	0-1	4	2		1						0	0	27			26-63	41.3 26.7
55 Ta'lon Cooper 12 Zachary Davis 31 Benjamin Bos Verdonk	G mans-	33:28 18:42	7-11 1-3	3-7 1-3	0-1 0-0	1 2	2	3	1	1	3	1	2	1	0	0	27 9		GMFG% 3PT% FT%	26-63 8-30	41.3 26.7 62.5
55 Ta'lon Cooper 12 Zachary Davis	G s imans- Boyles	33:28 18:42 21:12	7-11 1-3 1-3	3-7 1-3 0-0	0-1 0-0 2-4	1 2	2 3 0	3	1 1 2	1	3	1 0	0	1	1	0	27 9 21		GMFG% 3PT% FT%	26-63 8-30 10-16	41.3 26.7 62.5
55 Ta'lon Cooper 12 Zachary Davis 31 Benjamin Bos Verdonk 30 Collin Murray-	G s imans- Boyles	33:28 18:42 21:12 17:16	7-11 1-3 1-3 3-5	3-7 1-3 0-0 0-0	0-1 0-0 2-4 4-6	1 2 3	2 2 3 0 1	3 5 3	1 2 3	1 2 3	3 4 10 0	1 0 2	0 2	1 1 0	0 1 1	0 0 0 1	27 9 21 22		GMFG% 3PT% FT%	26-63 8-30 10-16	41.3 26.7 62.5
55 Ta'lon Cooper 12 Zachary Davis 31 Benjamin Bos Verdonk 30 Collin Murray- 15 Morris Ugusuk 14 Eli Sparkman	G s imans- Boyles	33:28 18:42 21:12 17:16 17:54	7-11 1-3 1-3 3-5 0-4	3-7 1-3 0-0 0-0 0-4	0-1 0-0 2-4 4-6 0-0	4 1 2 3 0	2 2 3 0 1	3 5 3 1	1 1 2 3 2	1 2 3 0	3 4 10 0	1 0 2 1	0 2 1	1 0 0	0 1 1 0 0	0 0 0 1 0	27 9 21 22 9		GMFG% 3PT% FT%	26-63 8-30 10-16	41.3 26.7 62.5
55 Ta'lon Cooper 12 Zachary Davis 31 Benjamin Bos Verdonk 30 Collin Murray- 15 Morris Ugusuk 14 Eli Sparkman Team	G s imans- Boyles	33:28 18:42 21:12 17:16 17:54	7-11 1-3 1-3 3-5 0-4 0-1	3-7 1-3 0-0 0-0 0-4 0-1	0-1 0-0 2-4 4-6 0-0	4 1 2 3 0 0	2 2 3 0 1	3 5 3 1 0	1 1 2 3 2	1 2 3 0	3 4 10 0	1 0 2 1 0	2 0 2 1 0 0	1 0 0 0	0 1 1 0 0 0	0 0 0 1 0 0	27 9 21 22 9 0		GMFG% 3PT% FT%	26-63 8-30 10-16	41.3 26.7 62.5
55 Ta'lon Cooper 12 Zachary Davis 31 Benjamin Bos Verdonk 30 Collin Murray- 15 Morris Ugusuk 14 Eli Sparkman Team	r G s smans- Boyles	33:28 18:42 21:12 17:16 17:54 02:11	7-11 1-3 1-3 3-5 0-4 0-1 26-63	3-7 1-3 0-0 0-0 0-4 0-1 8-30	0-1 0-0 2-4 4-6 0-0 0-0	4 1 2 3 0 0 4 5	2 2 3 0 1 0 6	3 5 3 1 0 10	1 1 2 3 2 0	1 2 3 0 0	3 4 10 0 0 70	1 0 2 1 0	2 0 2 1 0 0	1 0 0 0	0 1 1 0 0	0 0 0 1 0 0	27 9 21 22 9 0		GMFG% 3PT% FT%	26-63 8-30 10-16	41.3 26.7 62.5
55 Ta'lon Cooper 12 Zachary Davis 31 Benjamin Bos Verdorik 30 Collin Murray- 15 Morris Ugusul 14 Eli Sparkman Team	G G G G G G G G G G G G G G G G G G G	33:28 18:42 21:12 17:16 17:54 02:11	7-11 1-3 1-3 3-5 0-4 0-1 26-63	3-7 1-3 0-0 0-0 0-4 0-1 8-30	0-1 0-0 2-4 4-6 0-0 0-0	4 1 2 3 0 0 4 4 5	2 2 3 0 1 0 6	3 5 3 1 0 10 44	1 1 2 3 2 0	1 2 3 0 0	3 4 10 0 0 0 70	1 0 2 1 0	2 0 2 1 0 0 10	1 1 0 0 0 0	0 1 1 0 0 0 8	0 0 1 0 0 4 ds: N	27 9 21 22 9 0	9	GMFG% 3PT% FT%	26-63 8-30 10-16	41.3 26.7 62.5
55 Ta'lon Cooper 12 Zachary Davis 31 Benjamin Bos Verdonk 30 Collin Murray- 15 Morris Ugusuh 41 Eli Sparkman Team Totals Biggest lead	G S smans-Boyles C ELU 4 (1 st 17:33	33:28 18:42 21:12 17:16 17:54 02:11	7-11 1-3 1-3 3-5 0-4 0-1 26-63	3-7 1-3 0-0 0-0 0-4 0-1 8-30	0-1 0-0 2-4 4-6 0-0 0-0 10-16	4 1 2 3 0 0 4 4 5	2 2 3 0 1 0 6	3 5 3 1 0 10 44	1 1 2 3 2 0	1 2 3 0 0 0 13	3 4 10 0 0 0 70	1 0 2 1 0	2 0 2 1 0 0 10	1 1 0 0 0 0 7	0 1 1 0 0 0 8	0 0 1 0 0 4 ds: N	27 9 21 22 9 0	9	GMFG% 3PT% FT%	26-63 8-30 10-16	41.3 26.7 62.5
55 Ta'lon Cooper 12 Zachary Davis 31 Benjami Sachary Davis 30 Collin Murray 15 Morris Ugusul 14 Eli Sparkman Team Totals Biggest lead Best Scoring Run	G S S S S S S S S S S S S S S S S S S S	33:28 18:42 21:12 17:16 17:54 02:11 U 27 (2 9 (1	7-11 1-3 1-3 3-5 0-4 0-1 26-63	3-7 1-3 0-0 0-0 0-4 0-1 8-30	0-1 0-0 2-4 4-6 0-0 0-0 10-16	4 1 2 3 0 0 4 5 17	2 2 3 0 1 0 6	3 5 3 1 0 10 44	1 1 2 3 2 0 15 LU 1 1 1 8	1 2 3 0 0 0 13	3 4 10 0 0 0 70	1 0 2 1 0	2 0 2 1 0 0 10	1 1 0 0 0 0	0 1 1 0 0 0 8	0 0 1 0 0 4 d Sc	27 9 21 22 9 0	9	GMFG% 3PT% FT%	26-63 8-30 10-16	41.3 26.7 62.5
55 Ta'lon Cooper 12 Zachary Davis 31 Benjamin Bos Verdonk 30 Collin Murray- 15 Morris Ugusuk	G S smans-Boyles C ELU 4 (1 st 17:33	33:28 18:42 21:12 17:16 17:54 02:11	7-11 1-3 1-3 3-5 0-4 0-1 26-63	3-7 1-3 0-0 0-0 0-4 0-1 8-30	0-1 0-0 2-4 4-6 0-0 0-0 10-16	4 1 2 3 0 0 4 5 17	2 2 3 0 1 0 6 7 27	3 5 3 1 0 10 44	1 1 2 3 2 0	1 2 3 0 0 0 13	3 4 10 0 0 0 70	1 0 2 1 0 14 Te	0 2 1 0 0 10 echr	1 1 0 0 0 0 0	0 1 1 0 0 0 8 Fou	0 0 0 1 0 0 4 dis: N	27 9 21 22 9 0	9	GMFG% 3PT% FT%	26-63 8-30 10-16	26.7 62.5





GAME 13

Columbia, S.C.
Colonial Life Arena
Dec. 30, 2023
Murray-Boyles scores career-high
17 in just 14 minutes of action

COLUMBIA, S.C. (AP) — Collin Murray-Boyles scored 17 points, Myles Stute added 16 and South Carolina rolled to a 94-62 victory over Florida A&M on Saturday.

South Carolina (12-1) is 8-0 at home and won its fifth straight game since its 72-67 loss to then-No. 24 Clemson on Dec. 6.

Murray-Boyles was 5-of-6 from the floor and made 7-of-8 free throws. Stute shot 5-of-10 overall and was 4-of-9 shooting from long range. Meechie Johnson and Morris Ugusuk added 11 points apiece for the Gamecocks, who shot 48% (30-of-62) from the floor and made 24-of-28 (86%) free throws.

Ja'Derryus Eatmon scored 14 points and Keith Lamar had 13 for Florida A&M (2-9).

Stute made three 3-pointers and scored 11 points and Ugusuk added nine points on three 3s in the first half to help South Carolina build a 49-21 lead at the break. The Gamecocks shot 52% (16-of-31) from the floor and made 8 of 15 from long range in the half

South Carolina begins Southeastern Conference play on Saturday hosting Mississippi State

Florida A&M plays at Bethune-Cookman in a Southwestern Athletic Conference opener on Saturday.

68 GAME 14



62

Columbia, S.C.
Colonial Life Arena
Jan. 6, 2024
Johnson records sixth 20 point
game of season

COLUMBIA, S.C. (AP) — Meechie Johnson had a clutch steal and hit four free throws in the final seconds to allow South Carolina to hold off Mississippi State 68-62 in the Southeastern Conference opener for both teams Saturday afternoon.

Johnson scored 15 of his team-high 24 points over the final 11 minutes, hitting 8 of 8 from the free throw line with a key steal and an assist to help hold off the Bulldogs.

Mississippi State never led in the second half but tied the game at 42 on Dashawn Davis' jumper with 11:51 to play. The Gamecocks responded with a Collin Murray-Boyles jumper and Johnson hit 2 of 3 from the line and followed up with a 3 in a 9-0 run with just under 10 minutes left.

Josh Hubbard turned a four-point play with 22 seconds left to get the Bulldogs within 64-62. Ta'Lon Cooper drew a foul with:17 left but missed both free throws. D.J. Jeffries pulled in the rebound, but Johnson forced Dashawn Davis to pick up his dribble well behind the 3-point line, then stole the ball and drew a foul with:07 left. His two free throws made it a two-possession game, then he added two more to set the final score.

Johnson hit 6 of 12 from the field, including 3 of 7 from behind the arc, and was 9 of 11 from the line to finish with 24 points. Myles Stute added 15 points. South Carolina (13-1, 1-0) hit 21 of 52 from the field (40.4%) and was 18 of 26 from the line. The Gamecocks had a 35-26 advantage on the boards and scored 16 second-chance points on 15 offensive rebounds.

Mississippi State (11-3, 0-1) was 25 of 52 from the field (48.1%), but hit just 3 of 13 from distance and was 9 of 14 from the line. Tolu Smith and Hubbard both scored 13 points off the bench to lead the Bulldogs. Shakeel Moore had 10 points.

4





GAME 15Greenville, N.C.

Coleman Coliseum Jan. 9, 2024

Gamecocks score season-low 47 points in first SEC road game

TUSCALOOSA, Ala. (AP) — Mark Sears hit six 3-pointers and scored 31 points, Aaron Estrada added 17 on 7-of-11 shooting and Alabama used two second-half runs to pull away as it beat South Carolina 74-47 Tuesday night and snapped the Gamecocks' six-game win streak.

Sears made 10 of 13 from the field, grabbed six rebounds and had three steals. Estrada, who hit 7 of 11 from 3-point range, finished with seven rebounds and two steals.

Alabama (10-5, 2-0 SEC) has won four straight following a three-game skid to No. 1 Purdue, No. 22 Creighton and No. 8 Arizona last month

Meechie Johnson led South Carolina (13-2, 1-1) with 16 points on 6-of-18 shooting, 2 of 9 from behind the arc. Ta'lon Cooper scored 10.

The Gamecocks made 10 of their first 21 field-goal attempts but just 1 of 7 to close the first half and missed their first 10 of the second as Alabama turned a two-point deficit into a 14-point lead. Sears hit a 3-pointer and Estrada added two more in a 13-0 run that made it 42-29 with 14 minutes left.

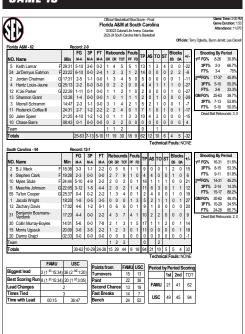
Johnson hit a 3 with 13:28 left that snapped a scoring drought of eight-plus minutes and a layup by Collin Murray-Boyles about a minute later cut South Carolina's deficit to 10. Jarin Stevenson answered with a 3-pointer seven seconds later and Sam Walters hit another to cap a 10-0 run for a 54-34 advantage with 8:57 remaining.

The Gamecocks shot a season-low 31% (17 of 55) from the field while scoring their fewest points this season in a game and a half (16 in the second).

Alabama made 15 3-pointers and, despite a 12-9 deficit in offensive rebounds, outscored South Carolina 15-5 in second-chance points.

GAME 13

GAMECOCK



GAME 14

lacksquare						siss	sipp 8/24 C	i St. Idonial 3-24 M	at S	Aren	th C	luntia				Officia	ls:Ba	rt Lenaxx, (Sami	Atten	Duration: 2 dance: 11, on, Mile Na
Mississippi St 62		R	ecord:																		
			FG	3P	FT		bou		Foi		ΤP	AS	то	ST	Blo		+/-			ng By F	
NO. Name		Min	M-A	M-A	M-A		DR		PF					٠.	BS	BA		1 st FC		13-26	50.0%
0 D.J. Jeffries	F		2-5	0-2	0-2	2	1	3	2	2	4	3	2	1	1	0	-7		T%	1-5	20.0%
4 Cameron Matth	news F	29:41	3-5	0-0	0-0	1	4	5	5	2	6	2	3	4	1	1	4	FT		1-3	33.3%
15 Jimmy Bell Jr.	F	19:39	3-6	0-0	0-2		0	0	3	4	6	0	1	2	0	0	-1	2 nd FG		12-26	46.2%
3 Shakeel Moore	G	24:15	3-5	1-2	3-4	0	2	2	4	2	10	2	1	1	0	0	-3		T%	2-8	25.0%
10 Dashawn Davis	s G	33:26	3-11	0-2	0-0	0	5	5	1	0	6	1	1	0	0	2	-10	FT		8-11	72.7%
1 Tolu Smith III		19:34	4-6	0-0	5-5	1	3	4	5	4	13	0	3	1	1	1	-3	GMFG	1% T%	25-52	48.1%
5 Shawn Jones, J	Jr.	14:15	0-1	0-0	0-0	1	0	1	1	0	0	1	1	1	1	1	-3	SP FT		9-14	64.3%
13 Josh Hubbard		23:23	5-11	2-7	1-1	1	3	4	2	1	13	0	1	0	0	0	-1		,,,		unds: 2.2
11 Trey Fort		02:25	0-0	0-0	0-0	0	0	0	0	0	0	0	0	0	0	0	0	De	90 6	saii reco	ounds: 2, 2
12 KeShawn Murpi	hy	05:19	2-2	0-0	0-0	0	0	0	0	0	4	0	0	0	0	0	-6				
Team						2	0	2			0		0								
Totals			25-52	3-13	9-14	8	18	26	23	15	62	9	13	10	4	5	-6				
												16	cnr	ical	Fou	ls: N	ONE				
South Carolina - 68		R	ecord:									16	cnn	ical	_		ONE	_			
			FG	3P	FT			unds		uls	TP	_	TO		Blo	ocks	e e			ng By F	
NO. Name		Min	FG M-A	3P M-A	FT M-A	OF	R DR	TOT	PF	FD		AS	то	ST	Blo	ocks BA	+/-	1st FG	%	9-23	39.1%
NO. Name 2 B.J. Mack	F	Min 30:01	FG M-A 1-9	3P M-A 0-3	FT M-A 3-6	2	DR 4	TOT	PF 3	FD 5	5	AS 0	TO	ST 1	Blo BS	BA 1	+/- 10	1 st FG 3P	% T%	9-23 5-14	39.1% 35.7%
NO. Name 2 B.J. Mack 4 Stephen Clark	F	Min 30:01 12:56	FG M-A 1-9 0-0	3P M-A 0-3 0-0	FT M-A 3-6 0-0	2	4 0	6 1	PF 3	FD 5	5	AS 0 0	0 3	ST 1 0	Blo BS 2 0	BA 1 0	+/- 10 -3	1st F0 3P FT	% T% %	9-23 5-14 7-8	39.1% 35.7% 87.5%
NO. Name 2 B.J. Mack 4 Stephen Clark 10 Myles Stute	F	Min 30:01 12:56 28:45	FG M-A 1-9 0-0 6-11	3P M-A 0-3 0-0 3-5	FT M-A 3-6 0-0 0-0	2 1	4 0 5	6 1 6	3 1	5 0 3	5 0 15	0 0 0	0 3 2	ST 1 0 0	Blo BS 2 0 1	DCKS BA 1 0	+/- 10 -3 -8	1 st FG 3P FT 2 nd FG	% T% %	9-23 5-14 7-8 12-29	39.1% 35.7% 87.5% 41.4%
NO. Name 2 B.J. Mack 4 Stephen Clark 10 Myles Stute 5 Meechie Johnsi	F on G	Min 30:01 12:56 28:45 32:25	FG M-A 1-9 0-0 6-11 6-12	3P MA 0-3 0-0 3-5 3-7	FT MA 3-6 0-0 0-0 9-11	2 1 1	4 0 5	6 1 6 6	3 1 1	5 0 3 5	5 0 15 24	0 0 0 0 2	0 3 2 2	1 0 0	Blo BS 2 0 1	0 1 1	+/- 10 -3 -8 5	1 st F0 3P FT 2 nd F0 3P	7% 7% % 7% 7%	9-23 5-14 7-8 12-29 3-9	39.1% 35.7% 87.5% 41.4% 33.3%
NO. Name 2 B.J. Mack 4 Stephen Clark 10 Myles Stute 5 Meechie Johnsi 55 Ta'lon Cooper	F on G G	Min 30:01 12:56 28:45 32:25 33:17	FG M-A 1-9 0-0 6-11 6-12 1-6	3P M-A 0-3 0-0 3-5 3-7 0-2	FT M-A 3-6 0-0 0-0 9-11 2-4	2 1 1 1 0	4 0 5 5	6 1 6 6 6 3	3 1 1 1 0	5 0 3 5 6	5 0 15 24 4	0 0 0 2 7	0 3 2 2	1 0 0 1	Blo BS 2 0 1 0	1 0 1 1 0	+/- 10 -3 -8 5 3	1 st FG 3P FT 2 nd FG 3P FT	7% 7% % 7% 7%	9-23 5-14 7-8 12-29 3-9 11-18	39.1% 35.7% 87.5% 41.4% 33.3% 61.1%
NO. Name 2 B.J. Mack 4 Stephen Clark 10 Myles Stute 5 Meechie Johns 55 Ta'lon Cooper 30 Collin Murray-B	F on G G	Min 30:01 12:56 28:45 32:25 33:17 16:43	FG M-A 1-9 0-0 6-11 6-12 1-6 3-4	3P M-A 0-3 0-0 3-5 3-7 0-2 0-0	FT M-A 3-6 0-0 0-0 9-11 2-4 2-3	2 1 1 1 0 2	4 0 5 5 3	6 1 6 6 3 2	3 1 1 1 0 4	5 0 3 5 6 2	5 0 15 24 4 8	0 0 0 2 7	0 3 2 2 1	ST 1 0 0 1 1 0 1 1	2 0 1 0 1 0	1 0 1 1 0 1	+/- 10 -3 -8 5 3	1 st FG 3P FT 2 nd FG 3P FT GM FG	% T% % T% T%	9-23 5-14 7-8 12-29 3-9 11-18 21-52	39.1% 35.7% 87.5% 41.4% 33.3% 61.1% 40.4%
NO. Name 2 B.J. Mack 4 Stephen Clark 10 Myles Stute 5 Meechie Johnsi 55 Ta'lon Cooper 30 Collin Murray-B 33 Josh Gray	F on G G	Min 30:01 12:56 28:45 32:25 33:17 16:43 05:43	FG M-A 1-9 0-0 6-11 6-12 1-6 3-4 0-0	3P M-A 0-3 0-0 3-5 3-7 0-2 0-0 0-0	FT M-A 3-6 0-0 0-0 9-11 2-4 2-3 0-0	0F 2 1 1 1 0 2	4 0 5 5 3 0	6 1 6 6 3 2 0	3 1 1 1 0 4 3	5 0 3 5 6 2	5 0 15 24 4 8 0	0 0 0 2 7 1	0 3 2 2 1 2	1 0 0 1 0 1	2 0 1 0 1 0	1 0 1 1 0 1 0	+/- 10 -3 -8 5 3 10 -5	1 st FG 3P FT 2 nd FG 3P FT GM FG	7% % % 7% 7% 7%	9-23 5-14 7-8 12-29 3-9 11-18	39.1% 35.7% 87.5% 41.4% 33.3% 61.1%
NO. Name 2 B.J. Mack 4 Stephen Clark 10 Myles Stute 5 Meachin Johns 5 Tallon Cooper 30 Collin Murray-B 33 Josh Gray 12 Zachary Davis	F on G G	Min 30:01 12:56 28:45 32:25 33:17 16:43 05:43 24:57	FG M-A 1-9 0-0 6-11 6-12 1-6 3-4 0-0 3-4	3P M-A 0-3 0-0 3-5 3-7 0-2 0-0 0-0 1-2	FT M-A 3-6 0-0 9-11 2-4 2-3 0-0 2-2	0F 2 1 1 1 0 2 0 3	4 0 5 5 3 0 0	TOT 6 1 6 6 3 2 0 4	PF 3 1 1 1 0 4 3 2	5 0 3 5 6 2 0 1	5 0 15 24 4 8 0 9	0 0 0 2 7 1	0 3 2 2 1 2 0 2	1 0 0 1 0 1 0 0	Bic BS 2 0 1 0 1 0 1 0 1 0	0 1 0 1 1 0 1 0 0	+/- 10 -3 -8 5 3 10 -5 9	1st FG 3P FT 2 nd FG 3P FT GM FG 3P FT	7% 7% 7% 7% 7% 7% 7%	9-23 5-14 7-8 12-29 3-9 11-18 21-52 8-23 18-26	39.1% 35.7% 87.5% 41.4% 33.3% 61.1% 40.4% 34.8% 69.2%
NO. Name 2 B.J. Mack 4 Stephen Clark 10 Myles Stute 5 Meechie Johns 55 Ta'lon Cooper 30 Collin Murray-B 33 Josh Gray 12 Zachary Davis 1 Jacobi Wright	F on G G	Min 30:01 12:56 28:45 32:25 33:17 16:43 05:43 24:57 11:12	FG M-A 1-9 0-0 6-11 6-12 1-6 3-4 0-0 3-4 1-4	3P M-A 0-3 0-0 3-5 3-7 0-2 0-0 1-2 1-2	FT M-A 3-6 0-0 9-11 2-4 2-3 0-0 2-2 0-0	2 1 1 1 1 0 2 0 3	4 0 5 5 3 0 0 1	TOT 6 1 6 6 3 2 0 4	PF 3 1 1 1 1 0 4 3 2 0	5 0 3 5 6 2 0 1	5 0 15 24 4 8 0 9	0 0 0 2 7 1 0 1	TO 3 2 2 1 2 0 2	ST 1 0 0 1 0 0 0 0	Blo BS 2 0 1 0 1 0 0 0 0 0	1 0 1 1 0 0 0 0	+/- 10 -3 -8 5 3 10 -5 9	1st FG 3P FT 2 nd FG 3P FT GM FG 3P FT	7% 7% 7% 7% 7% 7% 7%	9-23 5-14 7-8 12-29 3-9 11-18 21-52 8-23 18-26	39.1% 35.7% 87.5% 41.4% 33.3% 61.1% 40.4% 34.8% 69.2%
NO. Name 2 B.J. Mack 4 Stephen Clark 10 Myles Stute 5 Meechie Johns 55 Tal'on Cooper 30 Collin Murray-B 30 Collin Murray-B 31 Zachary Davis 1 Jacobi Wright 15 Morris Ugusuk	F on G G	Min 30:01 12:56 28:45 32:25 33:17 16:43 05:43 24:57	FG M-A 1-9 0-0 6-11 6-12 1-6 3-4 0-0 3-4	3P M-A 0-3 0-0 3-5 3-7 0-2 0-0 0-0 1-2	FT M-A 3-6 0-0 9-11 2-4 2-3 0-0 2-2	2 1 1 1 1 0 2 0 3 0	4 0 5 5 3 0 0 1 1	TOT 6 1 6 6 3 2 0 4 1 0	PF 3 1 1 1 0 4 3 2	5 0 3 5 6 2 0 1	5 0 15 24 4 8 0 9 3	0 0 0 2 7 1	0 3 2 2 1 2 0 2 0	1 0 0 1 0 1 0 0	Bic BS 2 0 1 0 1 0 1 0 1 0	0 1 0 1 1 0 1 0 0	+/- 10 -3 -8 5 3 10 -5 9	1st FG 3P FT 2 nd FG 3P FT GM FG 3P FT	7% 7% 7% 7% 7% 7% 7%	9-23 5-14 7-8 12-29 3-9 11-18 21-52 8-23 18-26	39.1% 35.7% 87.5% 41.4% 33.3% 61.1% 40.4% 34.8% 69.2%
NO. Name 2 B.J. Mack 4 Stephen Clark 10 Myles Stute 5 Meechie Johns 55 Tallon Cooper 30 Collin Murray-B 33 Josh Gray 12 Zachary Davis 1 Jacobi Wright 15 Morris Ugusuk	F on G G	Min 30:01 12:56 28:45 32:25 33:17 16:43 05:43 24:57 11:12	FG M-A 1-9 0-0 6-11 6-12 1-6 3-4 0-0 3-4 1-4 0-2	3P M-A 0-3 0-0 3-5 3-7 0-2 0-0 1-2 1-2 0-2	FT M-A 3-6 0-0 9-11 2-4 2-3 0-0 2-2 0-0 0-0	2 1 1 1 0 2 0 3 0 0	4 0 5 5 3 0 0 1 1 0 1	6 1 6 6 3 2 0 4 1 0 6	9F 3 1 1 1 0 4 3 2 0 0	5 0 3 5 6 2 0 1 0	5 0 15 24 4 8 0 9 3 0	0 0 0 2 7 1 0 1 1	0 3 2 2 1 2 0 2 0 0	ST 1 0 0 1 0 0 0 0 0	Bid BS 2 0 1 0 1 0 1 0 0 0	0 1 1 0 0 0 0 0	+/- 10 -3 -8 5 3 10 -5 9 3 6	1st FG 3P FT 2 nd FG 3P FT GM FG 3P FT	7% 7% 7% 7% 7% 7% 7%	9-23 5-14 7-8 12-29 3-9 11-18 21-52 8-23 18-26	39.1% 35.7% 87.5% 41.4% 33.3% 61.1% 40.4% 34.8%
2 B.J. Mack 4 Stephen Clark 10 Myles Stute 5 Meechie Johnsi 55 Ta'lon Cooper 30 Collin Murray-B 33 Josh Gray 12 Zachary Davis 1 Jacobi Wright 15 Morris Ugusuk	F on G G	Min 30:01 12:56 28:45 32:25 33:17 16:43 05:43 24:57 11:12	FG M-A 1-9 0-0 6-11 6-12 1-6 3-4 0-0 3-4 1-4	3P M-A 0-3 0-0 3-5 3-7 0-2 0-0 1-2 1-2 0-2	FT M-A 3-6 0-0 9-11 2-4 2-3 0-0 2-2 0-0 0-0	2 1 1 1 0 2 0 3 0 0	4 0 5 5 3 0 0 1 1	6 1 6 6 3 2 0 4 1 0 6	PF 3 1 1 1 1 0 4 3 2 0	5 0 3 5 6 2 0 1 0	5 0 15 24 4 8 0 9 3	0 0 0 2 7 1 0 1 1 0	TO 0 3 2 2 1 2 0 2 0 0 2	ST 1 0 0 1 0 0 0 0 0 0 3	Bld BS 2 0 1 0 1 0 0 0 0 0 5	0 1 0 1 1 0 0 0 0 0	+/- 10 -3 -8 5 3 10 -5 9 3 6	1st FG 3P FT 2 nd FG 3P FT GM FG 3P FT	7% 7% 7% 7% 7% 7% 7%	9-23 5-14 7-8 12-29 3-9 11-18 21-52 8-23 18-26	39.1% 35.7% 87.5% 41.4% 33.3% 61.1% 40.4% 34.8% 69.2%
NO. Name 2 B.J. Mack 4 Stephen Clark 10 Myles Stute 5 Meechie Johns 55 Tallon Cooper 30 Collin Murray-B 33 Josh Gray 12 Zachary Davis 1 Jacobi Wright 15 Morris Ugusuk	F F con G G loyles	Min 30:01 12:56 28:45 32:25 33:17 16:43 05:43 24:57 11:12 04:01	FG M-A 1-9 0-0 6-11 6-12 1-6 3-4 0-0 3-4 1-4 0-2	3P M-A 0-3 0-0 3-5 3-7 0-2 0-0 1-2 1-2 0-2	FT M-A 3-6 0-0 9-11 2-4 2-3 0-0 2-2 0-0 0-0	2 1 1 1 0 2 0 3 0 0	4 0 5 5 3 0 0 1 1 0 1	6 1 6 6 3 2 0 4 1 0 6	9F 3 1 1 1 0 4 3 2 0 0	5 0 3 5 6 2 0 1 0	5 0 15 24 4 8 0 9 3 0	0 0 0 2 7 1 0 1 1 0	TO 0 3 2 2 1 2 0 2 0 0 2	ST 1 0 0 1 0 0 0 0 0 0 3	Bld BS 2 0 1 0 1 0 0 0 0 0 5	0 1 0 1 1 0 0 0 0 0	+/- 10 -3 -8 5 3 10 -5 9 3 6	1st FG 3P FT 2 nd FG 3P FT GM FG 3P FT	7% 7% 7% 7% 7% 7% 7%	9-23 5-14 7-8 12-29 3-9 11-18 21-52 8-23 18-26	39.1% 35.7% 87.5% 41.4% 33.3% 61.1% 40.4% 34.8% 69.2%
NO. Name 2 B.J. Mack 4 Stephen Clark 10 Myles Stute 55 Tallon Cooper 30 Collin Murray-B 30 Josh Gray 12 Zachary Davis 1 Jacobi Wright 15 Morris Ugusuk Team Totals	F F F F F G G G G G G G G G G G G G G G	Min 30:01 12:56 28:45 32:25 33:17 16:43 05:43 24:57 11:12 04:01	FG M-A 1-9 0-0 6-11 6-12 1-6 3-4 0-0 3-4 1-4 0-2 21-52	3P M-A 0-3 0-0 3-5 3-7 0-2 0-0 0-0 1-2 1-2 0-2	FT M-A 3-6 0-0 9-11 2-4 2-3 0-0 2-2 0-0 0-0	2 1 1 1 0 2 0 3 0 0 5 5	4 0 5 5 3 0 0 1 1 0 1 5 20	6 1 6 6 3 2 0 4 1 0 6	9F 3 1 1 1 0 4 3 2 0 0	5 0 3 5 6 2 0 1 0	5 0 15 24 4 8 0 9 3 0 0 68	0 0 0 0 2 7 1 0 1 1 0	0 3 2 2 1 2 0 2 0 0 2 14	ST 1 0 0 1 0 1 0 0 0 0 0 3 ical	Blc BS 2 0 1 0 1 0 0 0 0 5 Fou	1 0 1 1 0 0 0 0 0 0 1 ls: N	+/- 10 -3 -8 5 3 10 -5 9 3 6	1st FG 3P FT 2 nd FG 3P FT GM FG 3P FT	7% 7% 7% 7% 7% 7% 7%	9-23 5-14 7-8 12-29 3-9 11-18 21-52 8-23 18-26	39.1% 35.7% 87.5% 41.4% 33.3% 61.1% 40.4% 34.8% 69.2%
NO. Name 2 B.J. Mack 4 Stephen Clark 4 Stephen Clark 5 Meechie Johns 55 Talon Cooper 30 Colin Murray-B 33 Josh Gray 12 Zachary Davis 1 Jacobi Wright 15 Merris Ugusuk Totals Biggest lead	F F F F F F F F F F F F F F F F F F F	Min 30.01 12:56 28:45 32:25 33:17 16:43 24:57 11:12 04:01 U	FG M-A 1-9 0-0 6-11 6-12 1-6 3-4 0-0 3-4 1-4 0-2 21-52	3P M-A 0-3 0-0 3-5 3-7 0-2 0-0 0-0 1-2 1-2 0-2	FT M-A 3-6 0-0 0-0 9-11 2-4 2-3 0-0 2-2 0-0 0-0 18-26	2 1 1 1 1 0 2 0 3 0 0 5 5	4 0 5 5 3 0 0 1 1 0 1 5 20	1 6 6 3 2 0 4 1 0 6 35	9F 3 1 1 1 1 0 4 3 2 0 0 0	5 0 3 5 6 2 0 1 0 1	5 0 15 24 4 8 0 9 3 0 0 68	0 0 0 2 7 1 0 1 1 0	0 3 2 2 1 2 0 2 0 0 2 14 chr	ST 1 0 0 1 0 1 0 0 0 0 0 3 ical	Blc BS 2 0 1 0 1 0 0 0 0 5 Fou	1 0 1 1 0 0 0 0 0 Wis: N	+/- 10 -3 -8 5 3 10 -5 9 3 6	1st FG 3P FT 2 nd FG 3P FT GM FG 3P FT	7% 7% 7% 7% 7% 7% 7%	9-23 5-14 7-8 12-29 3-9 11-18 21-52 8-23 18-26	39.1% 35.7% 87.5% 41.4% 33.3% 61.1% 40.4% 34.8% 69.2%
NO. Name 2 B.J. Mack 4 Stephen Clark 10 Myles Stude 5 Meschie Johns 55 Talon Cooper 30 Collin Murray-B 33 Josh Gray 12 Zachary Davis 1 Jacobi Wright 15 Morris Ugusuk Team Totals Biggest lead Best Scoring Run	F F F F F G G G G G G G G G G G G G G G	Min 30.01 12:56 28:45 32:25 33:17 16:43 24:57 11:12 04:01 U	FG M-A 1-9 0-0 6-11 6-12 1-6 3-4 0-0 3-4 1-4 0-2 21-52	3P M-A 0-3 0-0 3-5 3-7 0-2 0-0 0-0 1-2 1-2 0-2	FT M-A 3-6 0-0 0-0 9-11 2-4 2-3 0-0 2-2 0-0 0-0 18-26 iints f	08 2 1 1 1 1 0 2 0 3 0 0 5 5 15	4 0 5 5 3 0 0 1 1 0 1 5 20	TOT 6 1 6 6 3 2 0 4 1 0 6 35 MS	9F 3 1 1 1 0 4 3 2 0 0 0 15	5 0 3 5 6 2 0 1 0 1 23	5 0 15 24 4 8 0 9 3 0 0 68	0 0 0 0 1 1 1 0 1 1 Te	0 3 2 2 1 2 0 0 2 14 ochr	1 0 0 1 0 0 0 0 0 ical	8 2 0 1 0 1 0 1 0 0 0 0 Four riod 2nd	1 0 1 1 0 0 0 0 0 1 Is: N	+/- 10 -3 -8 5 3 10 -5 9 3 6 ONE	1st FG 3P FT 2 nd FG 3P FT GM FG 3P FT	7% 7% 7% 7% 7% 7% 7%	9-23 5-14 7-8 12-29 3-9 11-18 21-52 8-23 18-26	39.1% 35.7% 87.5% 41.4% 33.3% 61.1% 40.4% 34.8% 69.2%
NO. Name 2 B.J. Mack 4 Stephen Clark 4 Stephen Clark 5 Meechie Johns 5 Meechie Johns 30 Collin Murray-B 30 Collin Murray-B 31 Josh Gray 12 Zachary Davis 1 Jacobi Wright 15 Morris Ugusuk Team Totals Biggest lead Best Scorring Run Lead Changes	F F F F F F F F F F F F F F F F F F F	Min 30.01 12:56 28:45 32:25 33:17 16:43 32:4:57 11:12 04:01 U U U Q Q D Q D Q D Q D Q D Q D Q D Q D	FG M-A 1-9 0-0 6-11 6-12 1-6 3-4 0-0 3-4 1-4 0-2 21-52	3P M-A 0-3 0-0 3-5 3-7 0-2 0-0 0-0 1-2 1-2 0-2 8-23	FT M-A 3-6 0-0 0-0 9-11 2-4 2-3 0-0 2-2 0-0 0-0 18-26 iints f	08 2 1 1 1 1 0 2 0 3 0 0 0 5 5 15	4 0 5 5 3 0 0 1 1 0 1 5 20	TOT 6 1 6 6 3 2 0 4 1 0 6 35 MS 11 34 6	9F 3 1 1 1 0 4 3 2 0 0 0 15	5 0 3 5 6 2 0 1 0 1 23	5 0 15 24 4 8 0 9 3 0 0 68	0 0 0 0 2 7 1 0 1 1 0	0 3 2 2 1 2 0 0 2 14 ochr	ST 1 0 0 1 0 1 0 0 0 0 0 0 0 0 0 0 0 0 0	Blc BS 2 0 1 1 0 1 0 0 0 0 0 5 Four riod	1 0 1 1 0 0 0 0 0 1 Is: N	+/- 10 -3 -8 5 3 10 -5 9 3 6 ONE	1st FG 3P FT 2 nd FG 3P FT GM FG 3P FT	7% 7% 7% 7% 7% 7% 7%	9-23 5-14 7-8 12-29 3-9 11-18 21-52 8-23 18-26	39.1% 35.7% 87.5% 41.4% 33.3% 61.1% 40.4% 34.8% 69.2%
NO. Name 2 B.J. Mack 4 Stephen Clark 10 Myles Stude 5 Meschie Johns 55 Talon Cooper 30 Collin Murray-B 33 Josh Gray 12 Zachary Davis 1 Jacobi Wright 15 Morris Ugusuk Team Totals Biggest lead Best Scoring Run	F F F F F F F F F F F F F F F F F F F	Min 30.01 12:56 28:45 32:25 33:17 16:43 05:43 24:57 11:12 04:01 U U U U U Q Q D Q D Q D D Q D D Q D D D D	FG M-A 1-9 0-0 6-11 6-12 1-6 3-4 0-0 3-4 1-4 0-2 21-52	3P M-A 0-3 0-0 3-5 3-7 0-2 0-0 0-0 1-2 1-2 0-2 8-23	FT M-A 3-6 0-0 0-0 9-11 2-4 2-3 0-0 2-2 0-0 0-0 18-26 iints f	08 2 1 1 1 1 0 2 0 3 0 0 0 5 5 15	4 0 5 5 3 0 0 1 1 0 1 5 20	TOT 6 1 6 6 3 2 0 4 1 0 6 35 MS	9F 3 1 1 1 0 4 3 2 0 0 0 15	5 0 3 5 6 2 0 1 0 1 23	5 0 15 24 4 8 0 9 3 0 0 68	0 0 0 0 1 1 1 0 1 1 Te	0 3 2 2 1 2 0 2 2 14 chr	1 0 0 1 0 0 0 0 0 ical	8 2 0 1 0 1 0 1 0 0 0 0 Four riod 2nd	0 1 1 0 0 0 0 0 1 Is: N	+/- 10 -3 -8 5 3 10 -5 9 3 6 ONE	1st FG 3P FT 2 nd FG 3P FT GM FG 3P FT	7% 7% 7% 7% 7% 7% 7%	9-23 5-14 7-8 12-29 3-9 11-18 21-52 8-23 18-26	39.1% 35.7% 87.5% 41.4% 33.3% 61.1% 40.4% 34.8% 69.2%

																	Offici	als: K	B. I	Burdett Jr., Bri	an Dorsey	, WI How
South	Carolina - 47		Re	cord: 13	3-2 (1-1) 3P	FT			nds	Fo			_	_	_	n.	ocks			01	ng By Po	
NO	Name		Min	M-A	M-A	FI M-A		DOU		PF	JIIS FD	TP	AS	TO	ST	BS.	BA	+/-	Ш	500011 1 st FG%	11-28	39.31
	B.J. Mack	F		2-10	1-4	2-2	2	4	6	1	2	7	1	4	1	8	1	-15	H	3PT%	3-13	23.15
	Stephen Clark			0-2	0-1	0-0	1	0	1	1	0	0	0	1	0	0	1	-1	П	FT%	4-4	100
	Myles Stute			0-3	0-3	0-0	2	1	3	1	2	0	2	2	2	0	0	-17	Ш	ond FG%	6-27	22.2
	Meechie John	son G	27:51	6-18	2-9	2-2	0	4	4	1	2	16	2	4	2	0	1	-8	П	3PT%	2-12	16.7
55	Ta'lon Cooper	G	31:54	4-8	2-5	0-0	3	1	4	1	0	10	1	1	3	0	0	-17	Ш	FT%	4-5	80*
	Colin Murray-	Boyles	20:49	2-5	0-1	0-0	1	4	5	3	3	4	1	3	0	0	0	-17	П	GM FG%	17-55	30.9
31	Benjamin Bos	mans-	06:11	0-1	0-0	0-0	2	4	3	2	0	0	0	1	0	0	n	-2	Ш	3PT%	5-25	20.0
	Verdonk						-		-				ŭ		-				П	FT%	8-9	88.9
	Jacobi Wright		20:46	1-3	0-1	0-0	0	0	0	2	0	2	0	0	0	0	1	-18	ľ	Dead I	Ball Rebo	unds: 0
	Morris Ugusul Zachary Davis		16:42		0-0	2-2	1	1	2	0	1	4	0	0	0	0	0	-11	ı			
	Josh Gray	5	04:01	1-1	0-0	0-1	0	0	0	1	0	2	0	0	0	1	0	-8	ı			
Tean			04.01	121	0-0	0.1	0	2	2	÷	٥	0	0	1	0	÷	0	-0	ł			
Tota				17-55	5-25	8-9	12	_	31	13	11	47	8	17	8	2	4	-27	ł			
1010				11 00	0 20	0 0	-	10	-	10	_			_								
			_								T	echr	iical	Foul	Silo	hns	on 2 ⁿ	8:09	9			
Naba	ma - 74		He	FG	3P	FT	Гр	oho	unds	I c.	ouls	-	_	_	_	DI	ocks	_	1 1	Chastis	ng By Po	ala d
NO.	Name		Min	M-A	M-A	M-A		DE		PE		TP	AS	то	ST	89		+/-	Ш	1 st FG%	11-25	44.01
2	Grant Nelson	F		0-3	0-2	0-0		3	3	2	0	0	2	1	1	1	0	11	ı	3PT%	6-16	37.5
	Nick Pringle	F		1-2	0-0	1-2		4	4	3	3	3	2	2	1	2	0	22	П	FT%	2-2	100
	Mark Sears	G	35:44	10-13	6-8	5-5		6	6	0	5	31	3	2	3	0	0	25	Ш	and FG%	15-29	51.7
3	Rylan Griffen	G	27:09	2-6	1-5	0-0	0	3	3	1	1	5	3	3	2	0	0	22	П	3PT%	9-18	50.0
55	Aaron Estrada	. G	29:32	7-11	3-4	0-0	2	5	7	0	0	17	2	5	2	0	0	19	Ш	FT%	5-7	71.45
	Latrell Wrights	ell Jr.	18:25	1-5	1-5	0-0	0	0	0	2	1	3	1	0	0	0	0	7	П	GM FG%	26-54	48.15
	Sam Walters		10:14	2-6	2-4	0-0		0	- 1	1	0	6	0	0	0	0	0	5	Ш	3PT%	15-34	44.15
	Jarin Stevens		12:16		1-5	0-0		-1	- 1	0	-1	3	0	0	0	0	- 1	13	Ш	FT%	7-9	77.85
	Mouhamed Di		09:13	1-1	0-0	1-2		4	6	0	1	3	1	0	1	1	0	11	Г	Dead I	Ball Rebo	unds: 2
	Davin Cosby		01:25	1-1	1-1	0-0			0	1	0	3	0	0	0	0	0	0	ı			
	Max Scharnov	wski	01:25	0-0	0-0	0-0			0	2	0	0	0	1	0	0	0	0	ı			
	Kai Spears		0125	0-1	0-0	0-0		0	1	0	0	0	1	0	0	0	- 1	0	l			
Tean				26-54	15-34	170	3		4		12		15	15	10	4	2	27	ł			
1018	IS .			20-04	15-34	7-8	9	21	30	_				_		_			ı			
										T	echr	nical	Foul	s :So	hari	10W	ski 2 ⁿ	°8:09	9			
		USC	BAN		Point	s fro	m	Ti	JSC	BAI	IΑ	D		D.			oring	1				
Bigg	est lead	7 (1 st 17:13)	29 (2 nd	0:49)	Turno			Ť	10	17		Per	100 0	1s			TOT	4				
	Scoring Run	10(1 st 17:13)	15(2 nd	14:17)	Paint			+	24	20		\vdash			-		_	1				
Best				,	Seco	nd C	han	ce	5	15		U	SC	29	1	8	47					
			_		Fast I	Breal	cs	1	7	16	_	H	MA	30	Τ.	. 1	74	1				
Lead	Changes s Tied	-													1 4							



/1



GAME 16

Columbia, Mo. Mizzou Arena Jan. 13, 2024 Wright hits game-winner in OT; Mack scores 21 to lead team

COLUMBIA, Mo. (AP) – South Carolina reserve Jacobi Wright scored 11 points and his fadeaway jumper over Missouri's 7-foot-5 Connor Vanover with 13 seconds left in overtime served as the game winner and the Gamecocks beat the Tigers 71-69 on Saturday.

BJ. Mack led South Carolina (14-2, 2-1 SEC) with 21 points, shooting 7 for 13 and making all six of his foul shots. Ta'Lon Cooper scored 11 and Myles Stute 10 for South Carolina.

Noah Carter led Missouri (8-8, 0-3) with 23 points, shooting 9 for 20 overall but just 2 for 10 from 3-point range. Carter's final miss from 3 was an off-balance, contested shot as time expired to end the game.

Sean East II added 15 points for Missouri and Tamar Bates scored 12. Missouri never trailed in the second half until overtime.

Wright made two foul shots with 2:58 left in overtime to give South Carolina a 64-62 lead, the Gamecocks' first since Cooper's dunk for a 32-31 lead with 1:12 left before halftime. After Wright's foul shots, Cooper converted a three-point play to push the lead to 67-62.

After Carter and Mack traded layups to make it 69-64, Carter made a pair of foul shots with 1:22 left and made a 3 to tie it at 69 with 36 seconds to go before Wright's game winner.

Cooper's 3-pointer with 25 seconds left in regulation knotted it at 62. Missouri called timeout with 19 seconds remaining to set a play. East dribbled for a final shot before Cooper fouled him with 7.4 seconds for just the Gamecocks' sixth foul of the half. Off the dead ball, East missed a tough jumper at the buzzer that Cooper almost blocked.

South Carolina survived 16 turnovers, one off its season-high 17.

69





GAME 17

Columbia, S.C. Colonial Life Arena Jan. 16, 2024 Gamecocks go cold at FT line and from behind the arc

COLUMBIA, S.C. (AP) – Silas Demary Jr. scored 15 points, Justin Hill scored all nine of his points in the second half and Georgia beat South Carolina 74-69 on Tuesday night.

Hill missed a contested layup with 1:03 remaining and it went out of bounds. The call was overturned after a video review, giving the ball back to Georgia. Hill used a crossover dribble to create separation and he sank a jumper from the freethrow line for a 70-64 lead.

Meechie Johnson answered at the other end with a long 3-pointer from the wing to make it 70-67 with 33.1 left. RJ Melendez sealed it by making two free throws with 17 seconds left for his first points of the second half.

Melendez finished with 12 points for Georgia (13-4, 3-1 SEC). Jabri Abdur-Rahim added 11 points.

Johnson led South Carolina (14-3, 3-1) with 19 points and B.J. Mack added 16. South Carolina was undone by going 17 of 32 from the free-throw line

Johnson made a 3-pointer with 4:50 remaining in the first half to give him 12 of South Carolina's opening 27 points. The Gamecocks led 34-33 at halftime.

South Carolina took a 48-39 lead with 14:05 remaining in the second half. But the Gamecocks didn't make another field goal until Johnson's 3-pointer with 4:57 remaining to get within 58-56.

Georgia took its first lead of the second half — 51-50 with 9:14 remaining — during South Carolina's field-goal drought of over nine minutes.





GAME 18

Fayetteville, Ark.
Bud Walton Arena
Jan. 20, 2024
Mack leads team with 19
points and nine rebounds

FAYETTEVILLE, Ark. (AP) – B.J. Mack had 18 points, nine rebounds and three assists to lead South Carolina to a 77-64 victory over Arkansas on Saturday.

Zachary Davis had 12 points, Ta'lon Cooper 11, and Collin Murray-Boyles 11 for the Gamecocks (15-3, 3-2 SEC), who led all the way.

Tramon Mark led Arkansas (10-8, 1-4) with 18 points.

After a dunk by Davis gave South Carolina a 49-36 lead six minutes into the second half, Mark hit back-to-back 3-pointers to get the Razorbacks within 49-42. Cooper then hit a 3-pointer to start a 13-1 run by the Gamecocks and they led by double digits for the remainder.

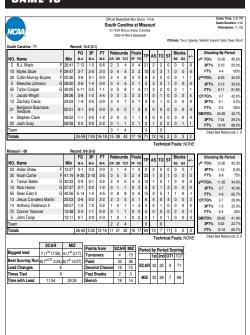
Mack made three 3-pointers and Collin Murray-Boyles added a dunk in a stretch where South Carolina turned a four-point lead into a 29-19 advantage near the six-minute mark of the first half. Mack scored 12 points in the first half and the Gamecocks led 39-27 at the break.

South Carolina finished the game at 53% from the field with 9 of 18 3-pointers and 12 of 17 free throws.

The Razorbacks shot 37% and made only 5 of 18 3-pointers. They were 13 for 16 from the line and had only five turnovers.

GAME 16

<u> LIVEST</u>ATS



GAME 17

GAMECOCK

MO. Name	6 2.9 22.29 58 62.59 10-27 37.09 6 1-4 25.09 20-24 83.39 23-61 37.79 6 3-13 23.19
MO Nome	13-34 38.29 6 2-9 22.29 5-8 62.59 10-27 37.09 6 1-4 25.09 20-24 83.39 23-61 37.79 6 3-13 23.19
MO. Name	6 2.9 22.29 58 62.59 10-27 37.09 6 1-4 25.09 20-24 83.39 23-61 37.79 6 3-13 23.19
Section Control Cont	5-8 62.59 10-27 37.09 6 1-4 25.09 20-24 83.39 23-61 37.79 6 3-13 23.19
Se Malser (Lettered William) 2	10-27 37.09 6 1-4 25.09 20-24 83.39 23-61 37.79 6 3-13 23.19
3 Next Thomsston C 2242 22 63 53 00 0 1 1 7 0 1 0 0 2 4 5 5 6 6 6 6 6 6 6 6	6 1-4 25.09 20-24 83.39 23-61 37.79 6 3-13 23.19
Standard	20-24 83.39 23-61 37.79 4 3-13 23.19
15 Statistically 2. Global 427 54 5-21 1 7 2 2 1 12 0 2 0 2 0 5 0 0 3 0 0 0 0 0 0 0 0 0 0 0 0 0 0 0	23-61 37.79
15 FJakembrook 160 4-1 24 22 1 2 2 1 2 0 2 0 0 0 0 0 0 0	6 3-13 23.19
11 Justin Hi	
0 Blue Gan 2237 2-5 0-2 2-2 0 5 5 2 1 6 1 0 2 0 1 18 Death St.	
23 Jalen DeLoach 06:15 0-2 0-0 0-0 2 1 3 3 0 0 1 0 0 0 0 5 5 Frank Anselem-lbe 13:55 23 0-0 1-2 1 4 5 3 1 5 0 0 0 0 2 2 0 10 10 10 10 10 10 10 10 10 10 10 10 1	25-32 78.19 Rall Rehounds: 6
Feam 8 4 12 0 1	Ball Rebounds: 6,
Totals 23-61 3-13 25-32 18 27 45 20 24 74 8 8 5 7 8 5	
Technical Fouls: NONE	
iouth Carolina - 69 Record: 14-3 (2-2)	
EC 30 ET Pohounde Foule Blocke Sho	ting By Period
NO. Name Min MA MA MA OR DR TOT PF FD TP AS TO ST BS BA +/- 1st FG	12-26 46.29
2 B.J Mack F 27:35 5-13 1-6 5-6 3 2 5 3 3 16 0 1 0 1 1 -11 3PT	6 3-13 23.19
10 M/es Stute F 19:59 2-6 1-3 0-0 1 0 1 3 3 5 1 1 0 0 1 9 FT9	7-11 63.69
30 Collin Murray-Boyles F 22:09 2-3 0-0 4-10 2 4 6 3 6 8 2 2 0 4 0 -4 2nd FG	11-32 34.49
5 Meechie Johnson G 31:28 6-11 4-7 3-4 0 4 4 5 1 19 1 1 1 0 2 -6 3PT	6 3-13 23.19
55 Tallon Cooper G 37:14 3-7 0-2 2-2 2 4 6 3 1 8 3 1 1 1 0 -5 FT9	
12 Zachary Davis 23:16 0-5 0-3 1-2 1 2 3 3 1 1 3 0 0 0 1 -3 GMFG	
1. Jacobi Wright 27:28 3-8 0-4 1-2 0 1 1 2 1 7 0 2 0 0 0 1-3	
12 Zachary Uaws 23:16 U-5 U-3 1-2 1 2 3 3 1 1 1 3 U U U 1 -3 37 1 1 3 U U U 1 -3 37 1 1 3 U U U 1 -3 37 1 1 3 U U U 1 -3 37 1 3 U U U 1 -3 3 37 1 3 U U U 1 -3 3 37 1 3 U U U 1 -3 3 37 1 3 U U U 1 -3 3 37 1 3 U U U 1 -3 3 3 3 1 1 1 1 3 U U U 1 -3 3 3 3 1 1 1 3 U U U 1 -3 3 3 3 1 1 1 3 U U U 1 -3 3 3 3 1 1 1 3 U U U 1 -3 3 3 3 1 1 1 3 U U U 1 -3 3 3 3 1 1 1 3 U U U 1 -3 3 3 3 1 1 1 3 U U U 1 -3 3 3 3 1 1 1 3 U U U 1 -3 3 3 3 1 1 1 3 U U U 1 -3 3 3 3 1 1 1 3 U U U 1 -3 3 3 3 1 1 1 3 U U U 1 -3 3 3 3 1 1 1 3 U U U 1 -3 3 3 3 1 1 1 3 U U 1 U 1 -3 3 3 3 1 1 1 3 U U 1 U 1 -3 3 3 3 1 1 1 3 U U 1 U 1 -3 3 3 3 1 1 1 3 U U 1 U 1 -3 3 3 3 1 1 1 3 U U 1 U 1 -3 3 3 3 1 1 1 3 U U 1 U 1 -3 3 3 3 1 1 1 3 U U 1 U 1 -3 3 3 3 1 1 1 3 U U 1 U 1 -3 3 3 3 1 1 1 3 U U 1 U 1 -3 3 3 3 1 1 1 3 U U 1 U 1 -3 3 3 3 1 1 1 3 U U 1 U 1 -3 3 3 3 1 1 1 3 U U 1 U 1 -3 3 3 3 1 1 1 3 U U 1 U 1 -3 3 3 3 1 1 1 3 U U 1 U 1 -3 3 3 3 1 1 1 3 U U 1 U 1 -3 3 3 1 1 1 1 3 U U 1 U 1 -3 3 3 1 1 1 1 3 U U 1 U 1 -3 3 3 1 1 1 1 3 U U 1 U 1 -3 3 3 1 1 1 1 3 U U 1 U 1 -3 3 3 1 1 1 1 3 U U 1 U 1 -3 3 3 1 1 1 1 3 U U 1 U 1 -3 3 3 1 1 1 1 3 U U 1 U 1 -3 3 3 1 1 1 1 3 U U 1 U 1 -3 3 1 1 1 1 1 1 1 1 1 1 1 1 1 1 1 1	Ball Rebounds: 7,
12 Zachary Uaws 23:16 U-5 U-3 1-2 1 2 3 3 1 1 1 3 U U U 1 -3 37 1 1 3 U U U 1 -3 37 1 1 3 U U U 1 -3 37 1 1 3 U U U 1 -3 37 1 3 U U U 1 -3 3 37 1 3 U U U 1 -3 3 37 1 3 U U U 1 -3 3 37 1 3 U U U 1 -3 3 37 1 3 U U U 1 -3 3 3 3 1 1 1 1 3 U U U 1 -3 3 3 3 1 1 1 3 U U U 1 -3 3 3 3 1 1 1 3 U U U 1 -3 3 3 3 1 1 1 3 U U U 1 -3 3 3 3 1 1 1 3 U U U 1 -3 3 3 3 1 1 1 3 U U U 1 -3 3 3 3 1 1 1 3 U U U 1 -3 3 3 3 1 1 1 3 U U U 1 -3 3 3 3 1 1 1 3 U U U 1 -3 3 3 3 1 1 1 3 U U U 1 -3 3 3 3 1 1 1 3 U U U 1 -3 3 3 3 1 1 1 3 U U U 1 -3 3 3 3 1 1 1 3 U U 1 U 1 -3 3 3 3 1 1 1 3 U U 1 U 1 -3 3 3 3 1 1 1 3 U U 1 U 1 -3 3 3 3 1 1 1 3 U U 1 U 1 -3 3 3 3 1 1 1 3 U U 1 U 1 -3 3 3 3 1 1 1 3 U U 1 U 1 -3 3 3 3 1 1 1 3 U U 1 U 1 -3 3 3 3 1 1 1 3 U U 1 U 1 -3 3 3 3 1 1 1 3 U U 1 U 1 -3 3 3 3 1 1 1 3 U U 1 U 1 -3 3 3 3 1 1 1 3 U U 1 U 1 -3 3 3 3 1 1 1 3 U U 1 U 1 -3 3 3 3 1 1 1 3 U U 1 U 1 -3 3 3 3 1 1 1 3 U U 1 U 1 -3 3 3 3 1 1 1 3 U U 1 U 1 -3 3 3 1 1 1 1 3 U U 1 U 1 -3 3 3 1 1 1 1 3 U U 1 U 1 -3 3 3 1 1 1 1 3 U U 1 U 1 -3 3 3 1 1 1 1 3 U U 1 U 1 -3 3 3 1 1 1 1 3 U U 1 U 1 -3 3 3 1 1 1 1 3 U U 1 U 1 -3 3 3 1 1 1 1 3 U U 1 U 1 -3 3 3 1 1 1 1 3 U U 1 U 1 -3 3 1 1 1 1 1 1 1 1 1 1 1 1 1 1 1 1	
12 Zadray Urakis	
12. Zalchary Lawar 27:28 38 04 1-2 07 1 2 1 2 1 7 0 2 0 0 0 1 5 5 5 5 5 5 5 5 5	
12 Abbreal (1994) 12 Abbreal (1994) 13 Abbreal (1994) 14 Abbreal (1994) 15 Abbreal (1994) 15 Abbreal (1994) 16 Abbreal (1994) 16 Abbreal (1994) 17 Abbreal (1994) 17 Abbreal (1994) 18 Abbreal (1	
12. Zalzany Justie	
12 datamay Law 12 12 13 14 15 15 15 15 15 15 15	
12 Abstract	
12 data 12 data 12 data 13 data 14 data 15 d	
12 Azindro United 272 28 24 12 28 3 1 1 7 0 2 0 0 0 1 2 2 2 2 3 3 1 1 7 0 2 0 0 0 1 2 2 2 2 3 3 0 0 0 0 1 2 2 2 2 3 3 0 3 2 2 0 0 0 0 1 2 2 2 3 3 0 3 2 2 0 0 0 0 0 0 0 0	
12 Azland University 12 - 12 - 13 - 13 - 14 - 14 - 14 - 14 - 14 - 14	
12 Action 12 A	
12 Azland University 12 - 12 - 13 - 13 - 14 - 14 - 14 - 14 - 14 - 14	

					C	fficial	Basi	kethal	Bas	Sco	re - F	inal							Game Tin	
								rolin											Game Du	nation:
MCAA					01/2			lation A				e, Ark.							Attenda	ince: 19
							2023	24 Mgr	Ys B	skett	ial.									
																0	fficials	k: Don Daily, Mik	e Nance, L	ucas Sa
South Carolina - 77		Re	cord: 15			_			_		_		_	_						
			FG	3P	FT		bou			uls	TP	AS	то	ST	Blo	ocks	+/-		ng By Po	
NO. Name	-	Min 24:20	M-A 6-10	M-A 3-4	M-A 3-5		DR 8	9		FD 6				0	0	BA		1 st FG% 3PT%	12-28	42.5
2 B.J. Mack			4-9			1	2		1	3	18	3	0	0	1	2	8		5-12	41.7
 Collin Murra Meechie Joh 			2-7	0-0 2-3	3-3 2-3	0	7	4	1	3	11	2	1 2	0	0	1	16	FT%	10-13	76.9
12 Zachary Da			5-8	0-1	2-3	1		4	4	1	12	0	1	0	0	0	5	2 nd FG%		61.
			4-5	3-3		0	4	4		1	11	5	1	0	0	0		3PT%	4-6	66.7
55 Ta'lon Coop 1 Jacobi Wrigi		26:18	2-7	1-5	0-0	0		0	1	0	5	5	0	0	0	0	14 -1	FT%	2-4	50
33 Josh Grav	ц	09:20	3-4	0-0	0-0	1	3	4	1	0	6	2	2	1	0	0	4	GM FG% 3PT%	28-54 9-18	51.9
4 Stephen Cla	el.	13:15	0-0	0-0	1-2	2		4	3	2	1	1	1	0	0	0	0	3P1% FT%	12-17	70.6
15 Morris Ugus		09:22	2-4	0-2	1-2	0	0	0	1	1	5	0	1	0	0	0	8		Ball Rebo	
Team	un	33.60	2-4	0-2	1-2	1	2	3	ľ	÷	0	٠	1	٥	0	-	0	Dead	Ball Hebs	ounas:
Totals			28-54	0.10	12-17		31	39	16	17	77	20	10	1	1	3	13			
Totals			20-34	5-10	12-17	0	JI	33	10	17	11									
												16	cnn	ICBI	rou	IS::N	ONE			
urkansas - 64		Re	cord: 10				_						_				_	-		
			FG	3P	FT		bou		Fo		TP	AS	то	ST	Blo		+/-		ng By Po	
NO. Name		Min	M-A	M-A	M-A		DR		PF			-	-	-	BS	BA		1st FG%	11-31	35.5
2 Trevon Braz		24:45	1-3	0-1	1-2	0	6	6	1	1	3	0	0	1	1	0	-16	3PT%	2-8	25.0
8 Chandler La 3 FI Filis	wson F		2-6	0-1	0-0	1	6	7	3	1 2	9	1	0	0	1	0	-7 -10	FT%	3-4	75
						1	1		2		9	2	1					2 nd FG%	12-31	38.7
4 Davonte Da 12 Tramon Mar		34:39		0-4 2-3	2-2	0	3	3	1 2	3	8 18	1	0	1	0	1	-8	3PT%	3-10	30.
12 Tramon Mar 11 Jalen Graha		32:24	6-13	0-0	1-2	0	0	0	2	1	18	1	1	1	1	0	-11 -5	FT%	10-12	83.0
24 Jeremiah Da		20:43	2-6	1-4	3-4	1	0	1	3	3	8	1	1	0	0	0	-4	GM FG%	23-62	37.
6 Layden Bloc		17:16		0-0	0-0	1	0	1	0	1	0	1	0	1	0	0	-4	3PT% FT%	5-18	27.1
Khalif Battle	KU	04:56	1-3	1-2	0-0	0	0	0	0	0	3	0	0	0	0	0	-2			
15 Makhi Mitch	all	04:54	2-3	0-0	0-0	0	1	1	3	0	4	1	1	0	0	0	2	Dead	Ball Rebo	unds:
Keyon Meni		01:56	1-2	0-0	0-0	0	0	0	0	0	2	0	0	0	0	0	-1			
7 Denijay Han		01:27	0-0	0-0	0-0	0	0	0	0	0	0	0	0	0	0	0	-1			
5 Joseph Pinio		02:25	1-1	0-0	0-0	1	0	1	0	0	2	0	0	0	0	0	2			
Team		UL.LU		0.0		3	0	3	•		0		0		_	_	-			
Totals			23-62	5.18	13-16	8	19	27	17	16	64	9	5	4	3	1	-13			
TOILLIS			20 02	0 10	10 10	Ü			"		04		_	•	-	-	ONE			
												16	cnn	icai	rou	IS:.IV	UNE			
	USC	AF		Poin	ts fron	1	US	C A	RK	Б	orio	d by	Dori	ad C	· nor	ina				
Biggest lead	19 (2 nd 10:03)	0 (1약2	20:00)		overs		-		8	F	CIIO	15		and	TC					
Best Scoring Ru	n 8(2 nd 10:03)	6(2 nd	12:54)	Pain			3		32	۱H						\neg				
Lead Changes	0(2 10.00))		nd Ch	anc			14	ш	JSC	38	9 :	38	7	7				
Times Tied					Break		1		8	۱H		+	+		H	-				
Time with Lead	39:19	00:	nn	Beno		_	1		22	1	ARK	2	7 :	37	6	4				
Tillie With Leau			00		411			, ,												





GAME 19

Columbia, S.C. Colonial Life Arena Jan. 23, 2024 Cooper matches career high with 20 points in rout of Wildcats

COLUMBIA, S.C. (AP) — Ta'Lon Cooper scored 20 points and Jacobi Wright had 14 with four 3-pointers as South Carolina pulled away in the second half and beat No. 6 Kentucky 79-62 on Tuesday night.

The Gamecocks (16-3, 4-2 Southeastern Conference) beat their highest-ranked opponent at home since taking down No. 1 Kentucky 68-62 14 years ago. In that game South Carolina overcame future NBA Alf-Stars John Wall and DeMarcus Cousins for the victory

In this one, they held the nation's top scoring team that averaged more than 91 points to its lowest output of the season.

Fans easily burst through the thin yellow ropes to rush the court and celebrate the latest high point in surprising season. It should cost South Carolina a \$100,000 fine from the SEC under league policy, but no one was concerned about that at the moment.

It's the third straight loss at South Carolina for the Wildcats (14-4, 4-2) and fourth in their last seven meetings in the series.

It sure didn't look like the Wildcats would struggle in this one. Kentucky hit five straight shots on the way to a 21-16 lead midway through the opening period.

But South Carolina and its SEC-leading defense kicked in after that to close the period on a 17-4 run.

The Wildcats missed nine of their final 10 shots of the period and were held to their lowest scoring half of the season.

Antonio Reeves, Kentucky's leading scorer at 19.6 points a game, shook off a 1-for-7 shooting first half with seven points early after halftime and the Wildcats were within 40-38 with 15:04 to play.

But the Gamecocks took off again on a 22-6 run to open an 18-point lead with less than eight minutes left.

Kentucky could not get within single digits the rest of the

The sold-out crowd — Colonial Life Arena seats 18,000 — was encouraged to wear black. The fans, including football coach Shane Beamer, yelled and screamed as time ticked down on the victory

GAME 20





Columbia, S.C. Colonial Life Arena Jan. 27, 2024 Mack leads way with 21, scoring 15 in first half

COLUMBIA, **S.C.** (**AP**) — B.J. Mack scored 21 points to help South Carolina hold off a Missouri team and earn a 72-64 win Saturday to sweep the regular season series.

South Carolina came into the game on a high after beating No. 6 Kentucky, 79-62 on Tuesday. Mack led South Carolina with 21 points in its 71-69 overtime win over the Tigers January 13

Mack scored 15 of his points in the first half as the Gamecocks built a 10-point lead, 39-29, at the break. South Carolina forced 12 Missouri turnovers in the first half, turning them into 10 points, but managed just five points off a dozen second-half Missouri turnovers.

Missouri grabbed the lead three minutes into the second half on a layup by Tamar Bates, but Mack answered with a three-point play and the Gamecocks did not trail again. The Tigers tied the game twice, but South Carolina answered each threat. Josh Gray bit the first of two free through and label. Wight hit the first of two free throws and Jacobi Wright and Ta'Lon Cooper each buried a 3-pointer to make it 53-46. Bates dunked and followed it with a layup with 2:28 left to make it 67-62. but the Tigers were able to add only a layup by East in the final minute.

Meechie Johnson, who averages 43.4% from the field and just under 17 points per game, did not score for the Gamecocks, going 0-for-9 from the field and 0-7 from 3-point range.

Mack hit 6-of-11 shots from the field, including 2-of-5 from distance, and hit 7-of-11 from the free throw line to lead South Carolina (17-3, 5-2 Southeastern Conference). Cooper added 12 points, Wright chipped in 10 and Morris Ugusuk was a perfect 3-for-3 off the bench, hitting two 3-pointers and knocking down both free throw attempts to add 10 points off the bench.

East finished with 21 points and seven assists to lead Missouri (8-12, 0-7). Bates contributed 16 points and seven rebounds.

63



GAME 21

Knoxville, Tenn. Thompson-Boling Arena Jan. 30, 2024 Cooper scores 18 and Mack 16 in another top-10 win for SC

KNOXVILLE, Tenn. (AP) — Ta'Lon Cooper hit a critical 3-pointer with 40 seconds left and scored 18 points, and B.J. Mack added 16 points to lead South Carolina to a 63-59 victory over No. 5 Tennessee on Tuesday night.

Myles Stute scored 13 points for the Game-cocks (18-3, 6-2 Southeastern Conference), who have beaten the conference's two high-est-ranked teams. They knocked off No. 10 Kentucky on Jan. 23.

Dalton Knecht scored 12 points in the final three minutes and finished with 31 points, and Santiago Vescovi added 10 points for the Volunteers (15-5, 5-2), who had won four straight games and 11 of their last 12 entering the game.

South Carolina led by three points with 30 seconds left when Stute hit two free throws. Knecht hit a 3-pointer with 5 seconds remaining that cut the Tennessee deficit to two points. Stute hit two more free throws with 4 seconds left to seal the win.

Tennessee shot 36% (21 for 58) from the field and 24% (5 for 21) from 3-point dis-

South Carolina handled Tennessee's aggressive defense in the first half and led 30-26 at the break.

Cooper had 10 points and Mack nine for the Gamecocks in the first half. Knecht had 13 points to pace Tennessee which shot 2 for 11 (18%) from long distance.

The Gamecocks had a 21-19 rebounding edge and limited Tennessee to 36% (12 for 33) shooting to build its lead in the first half.

GAME 19

									I Box S									Game 1	uration:
117							tuck					a							tance: 1
ווו ו							3/24 Ct -34 Sm											Panella	aurou. n
11/						2023	124 JUL	III Cast	ii ia wo	IS DAY	MCLUG			O	ficial	s:KB	Burdett Jr., Byr	on Jarrett	Ron Gn
entucky - 62		Re	cord: 1		-2)														
		T	FG	3P	FT		boun		ouls	TP	AS	TO	ST	Blo		+/-	Shootii		
NO. Name		Min	M-A	M-A	M-A	i	DR T				?		•		BA	-,	1st FG%	11-32	34.4
2 Aaron Brads			2-3	0-1	0-0	3		В 3		4	0	0	0	1	0	4	3PT%	2-10	20.0
4 Tre Mtchell	F		5-8	1-1	2-2			5 3		13	2	2	0	2	0	-22	FT%	1-2	50
 Justin Edwar 			0-1	0-0	2-2	0		2 2		2	0	1	0	0	0	-5	2 nd FG%	14-30	46.7
12 Antonio Ree			6-18	1-3	2-2	0		4 2		15	0	1	0	1	3	-18	3PT% FT%	2-3 7-7	66.7
21 D.J. Wagner		30:13	2-10	0-1	0-0	0		0 1		4	3	1	3	0	3	-9	GM FG%	25-62	40.3
0 Rob Dillingha		26:18	7-14	1-4	1-1	0		2 2		16	2	1	1	0	0	-10	3PT%	4-13	30.8
15 Reed Shepp		14:21	1-4	1-2	0-0	0		3 (3	0	2	1	0	0	-11	5P1%	8-9	88.9
44 Zvonimir Ivisi		10:01	1-3	0-1	1-2	2		2 3		3	0	1	0	2	0	-13		Vall Rebo	
33 Ugonna Ony	enso	10:13	1-1	0-0	0-0	0	1	1 1	0	2	0	0	0	0	0	-1	Dead b	Sall PREDC	unas: u
eam						5	1	6		0		0							
otals			25-62	4 12	0.0	12	21 1	3 1	7 14	62	7	9	5	6	9	-17			
		Re	ecord: 1				lebou	- 1	Foul	si				Foul			Shootii	ng By P	eriod
outh Carolina - 79		R:		16-3 (4-	-2)	R		ınds					ST				Shootii	ng By P 13-31	
outh Carolina - 79	F	Min	FG	16-3 (4- 3P	-2) F1	R	lebou	ınds	Foul:	TF	AS		ST	Blo	cks BA				41.9
outh Carolina - 79 NO. Name 2 B.J. Mack	F	Min 28:29	FG M-A	16-3 (4- 3P M-A	-2) FT M-3	R 0	R DR	inds TOT	Foul:	TF		TC		Blo	cks	+/-	1 st FG% 3PT% FT%	13-31 6-13 1-3	41.9 46.2 33.3
outh Carolina - 79 NO. Name 2 B.J. Mack	F -Boyles F	Min 28:29 29:27	FG M-A 3-13	16-3 (4- 3P M-A 2-5	-2) FT M-3	R 0	Rebou	inds TOT	Foul:	8 6	AS 1 5	TC	ST	Blo BS	cks BA	+/- 8	1 st FG% 3PT%	13-31 6-13	41.9 46.2 33.3
outh Carolina - 79 NO. Name B.J. Mack Collin Murray Meechie John	F-Bayles F	Min 28:29 29:27 29:37	FG M-A 3-13 2-5	16-3 (4- 3P M-A 2-5 0-1	2) F1 M-3	R 0	Rebou	nds TOT 6 9	Foul:	8 6 14	1 5 4	1 2	ST 0 2	Blo BS 0 3	cks BA 2 0	+/- 8 21	1 st FG% 3PT% FT% 2 nd FG% 3PT%	13-31 6-13 1-3 16-29 5-11	41.9 46.2 33.3 55.2 45.5
NO. Name 2 B.J. Mack 30 Colin Murray 5 Meechie Johr 12 Zachary Davi	F-Boyles F	Min 28:29 29:27 29:37 24:21	FG M-A 3-13 2-5 5-10	3P M-A 2-5 0-1 2-5	2) FT M-3 0-0 2-1 2-1	R 0	R DR DR 1 5 1 2 1 2	nds TOT 6 9	Foul: PF FI 2 3 2 1 3 3	8 6 14 5	1 5 4 3	1 2 1	0 2 0	Blo BS 0 3	cks BA 2 0 2	+/- 8 21 9	1 st FG% 3PT% FT% 2 nd FG% 3PT% FT%	13-31 6-13 1-3 16-29 5-11 9-11	41.9 46.2 33.3 55.2 45.5 81.8
outh Carolina - 79 NO. Name 2 B.J. Mack 30 Collin Murray 5 Meechie Joh 12 Zachary Davi 55 Ta'lon Coope	F-Boyles F	Min 28:29 29:27 29:37 24:21	FG M-A 3-13 2-5 5-10 2-4	3P M-A 2-5 0-1 2-5 1-2	0-0 2-2 2-2 0-0	R 0 0 0 0 0 0 1 1 1 1 1 1 1 1 1 1 1 1 1	R DR	nds TOT 6 9 3	Foul: PF FI 2 3 2 1 3 3 1 1	8 6 14 5	1 5 4 3 5	1 2 1 3	0 2 0 2	Blo BS 0 3 1	2 0 2 0	*/- 8 21 9	1 st FG% 3PT% FT% 2 nd FG% 3PT% FT% GM FG%	13-31 6-13 1-3 16-29 5-11 9-11 29-60	41.9 46.2 33.3 55.2 45.5 81.8 48.3
outh Carolina - 79 NO. Name 2 B.J. Mack 30 Collin Murray 5 Meechie Joh 12 Zachary Davi 55 Ta'lon Coope	F-Boyles Frison Gis G	Min 28:29 29:27 29:37 24:21 3 36:31	FG M-A 3-13 2-5 5-10 2-4 8-11	3P M-A 2-5 0-1 2-5 1-2 2-4	2) FT M-3 0-0 2-2 0-0 2-2	R 0 0 0 0 0 0 0 0 0 0 0 0 0 0 0 0 0 0 0	Rebou R DR 0 6 4 5 1 2 1 2 3 2 1 5	nds TOT 6 9 3 3	Foul: PF FI 2 3 2 1 3 3 1 1 1 2	8 6 14 5 20 9	1 5 4 3 5 0	1 2 1 3 0	0 2 0 2 0	Blo BS 0 3 1 0 2	2 0 2 0 0	#/- 8 21 9 12	1st FG% 3PT% FT% 2nd FG% 3PT% FT% GM FG% 3PT%	13-31 6-13 1-3 16-29 5-11 9-11 29-60 11-24	41.9 46.2 33.3 55.2 45.5 81.8 48.3 45.8
NO. Name 2 B.J. Mack 30 Collin Murray 5 Meechie Joh 12 Zachary Dav 55 Ta'lon Coope 33 Josh Gray	F-Boyles F rson G is G er G	Min 28:29 29:27 29:37 24:21 36:31 11:14	FG M-A 3-13 2-5 5-10 2-4 8-11 4-6	16-3 (4- 3P M-A 2-5 0-1 2-5 1-2 2-4 0-0	2) FT M-3 0-0 2-1 0-0 2-1	RA 00 (122 44 122 131 131 131 131 131 131 131 131 131	R DR	nds TOT 6 9 3 3 5 6	Foul: PF FI 2 3 2 1 3 3 1 1 1 2 2 1	8 6 14 5 20 9	1 5 4 3 5 0	1 2 1 3 0	0 2 0 2 0	Blo BS 0 3 1 0 2 0	2 0 2 0 1	#/- 8 21 9 12 12	1st FG% 3PT% FT% 2nd FG% 3PT% FT% GM FG% 3PT% FT%	13-31 6-13 1-3 16-29 5-11 9-11 29-60 11-24 10-14	41.9 46.2 33.3 55.2 45.5 81.8 48.3 45.8 71.4
Outh Carolina - 75 No. Name B.J. Mack Colin Murray Colin Murray Leading David Zachary David Zachary David Jacobi Wrigh Stephen Clar	F-Boyles F nson G is G er G	Min 28:29 29:27 29:37 24:21 3:36:31 11:14 27:16	FG M-A 3-13 2-5 5-10 2-4 8-11 4-6 4-8	16-3 (4-3P M-A 2-5 0-1 2-5 1-2 2-4 0-0 4-6	2) FT M-3 0-0 2-2 0-0 2-2 1-1	R R O	Rebou R DR 0 6 4 5 1 2 1 2 3 2 1 5 0 2 0 0	nds TOT 6 9 3 3 5 6 2 0	Foul: PF FI 2 3 2 1 3 3 1 1 1 2 2 1 1 2	8 6 14 5 20 9	1 5 4 3 5 0 1 1	1 2 1 3 0 0 0 0	0 2 0 2 0 0 1	Blo BS 0 3 1 0 2 0 0	2 0 2 0 1	#/- 8 21 9 12 12 13	1st FG% 3PT% FT% 2nd FG% 3PT% FT% GM FG% 3PT% FT%	13-31 6-13 1-3 16-29 5-11 9-11 29-60 11-24	41.9 46.2 33.3 55.2 45.5 81.8 48.3 45.8 71.4
outh Carolina - 79 NO. Name B.J. Mack B.J. Mack Mechie Joh Zachary Dev Tallon Coope And Stephen Clai Morris Ugust Morris Ugust	F-Boyles F nson G is G er G	Min 28:29 29:27 329:37 324:21 336:31 11:14 27:16 08:11	FG M-A 3-13 2-5 5-10 2-4 8-11 4-6 4-8 1-2	2-5 0-1 2-5 1-2 2-4 0-0 4-6 0-0	2) FT M-J 0-0 2-0 0-0 2-0 1-1 1-1	RA 00 (22 44 11 11 11 11 11 11 11 11 11 11 11 11	Rebou R DR 0 6 4 5 1 2 1 2 3 2 1 5 0 2 0 0	100 6 9 3 3 5 6 2 0	Foul: PF FI 2 3 2 1 3 3 1 1 1 2 2 1 1 2 2 3	8 6 14 5 20 9 14 3	1 5 4 3 5 0 1 1 1	1 2 1 3 0 0 0	0 ST 0 2 0 2 0 0 1 0	Blo BS 0 3 1 0 2 0 0	2 0 2 0 1 1	*/- 8 21 9 12 12 13 16 -9	1st FG% 3PT% FT% 2nd FG% 3PT% FT% GM FG% 3PT% FT%	13-31 6-13 1-3 16-29 5-11 9-11 29-60 11-24 10-14	41.9 46.2 33.3 55.2 45.5 81.8 48.3 45.8 71.4
outh Carolina - 79 NO. Name 2 B.J. Mack 30 Colin Murray 5 Meechie Joh 12 Zachary Dav 55 Ta'lon Coope 33 Josh Gray 1 Jacobi Wrigi 4 Stephen Clai 15 Morris Ugust	F-Boyles F nson G is G er G	Min 28:29 29:27 3 24:21 3 36:31 11:14 27:16 08:11 04:54	FG M-A 3-13 2-5 5-10 2-4 8-11 4-6 4-8 1-2	16-3 (4-3P M-A 2-5 0-1 2-5 1-2 2-4 0-0 4-6 0-0 0-1	2) F1 M-J 2-4 2-4 1-1 2-4 1-5 0-0	RA 0	Rebou R DR 0 6 4 5 1 2 1 2 3 2 1 5 0 2 0 0	nds TOT 6 9 3 3 5 6 2 0	Foul: PF FI 2 3 2 1 3 3 1 1 1 2 2 1 1 2 2 3	TF 8 8 6 6 144 5 5 200 9 144 3 0 0 0	1 5 4 3 3 5 0 1 1 1 0	1 2 1 3 0 0 0 0 0 0 0	0 ST 0 2 0 2 0 0 1 0	Blo BS 0 3 1 0 2 0 0	2 0 2 0 1 1	*/- 8 21 9 12 12 13 16 -9	1st FG% 3PT% FT% 2nd FG% 3PT% FT% GM FG% 3PT% FT%	13-31 6-13 1-3 16-29 5-11 9-11 29-60 11-24 10-14	41.9 46.2 33.3 55.2 45.5 81.8 48.3 45.8 71.4
outh Carolina - 79 No. Name B.J. Mack Colin Murray Mechie Joh Z. Zachary Dav T. Zacobi Wrigi A. Stephen Clai Morris Ugust Geam	F-Boyles F nson G is G er G	Min 28:29 29:27 3 24:21 3 36:31 11:14 27:16 08:11 04:54	FG M-A 3-13 2-5 5-10 2-4 8-11 4-6 4-8 1-2 0-1	16-3 (4-3P M-A 2-5 0-1 2-5 1-2 2-4 0-0 4-6 0-0 0-1	2) F1 M-J 2-4 2-4 1-1 2-4 1-5 0-0	RA 0	Rebot R DR 0 6 4 5 1 2 1 2 3 2 1 5 0 0 0 0	100 6 9 3 3 5 6 2 0 0 0 2	Foul: PF RI 2 3 3 3 1 1 1 1 2 2 1 1 1 2 2 3 0 1 1	TF 8 8 6 6 144 5 5 200 9 144 3 0 0 0	1 5 4 3 5 0 1 1 1 0 20	1 2 1 3 0 0 0 0 0 0 2 9	0 ST 0 2 0 2 0 0 1 0 0 0	Blo BS 0 3 1 0 2 0 0 0	2 0 2 0 1 1 0 0 0	*/- 8 21 9 12 13 16 -9 3	1st FG% 3PT% FT% 2nd FG% 3PT% FT% GM FG% 3PT% FT%	13-31 6-13 1-3 16-29 5-11 9-11 29-60 11-24 10-14	41.9 46.2 33.3 55.2 45.5 81.8 48.3 45.8 71.4
outh Carolina - 79 NO. Name 2 B.J. Mack 30 Colin Murray 5 Meechie Joh 12 Zachary Dav 55 Ta'lon Coope 33 Josh Gray 1 Jacobi Wrigi 4 Stephen Clai 15 Morris Ugust	F-Boyles F nson G is G er G	Min 28:29 29:27 3 24:21 3 36:31 11:14 27:16 08:11 04:54	FG M-A 3-13 2-5 5-10 2-4 8-11 4-6 4-8 1-2 0-1	163 (4-3P M-A 2-5 0-1 2-5 1-2 2-4 0-0 4-6 0-0 0-1	2) FT M-J 0-0 2-2 1-2 1-3 0-0	RA 0 0 (2 4 2 11 11 14 (3 10 0 0 0 0 0 0 0 0 0 0 0 0 0 0 0 0 0 0	Rebou R DR 0 6 4 5 1 2 1 2 3 2 1 5 0 0 0 0 0 0 2 24	100 6 9 3 3 5 6 2 0 0 2 36	Foul: PF FI 2 3 3 3 1 1 1 2 2 1 1 2 2 3 0 1 1 1 4 1 1	TF 8 8 6 6 14 5 20 9 9 14 3 0 0 0 7 79	1 5 4 3 5 0 1 1 0 Te	1 2 1 3 0 0 0 0 0 0 2 9 echr	0 ST 0 2 0 2 0 0 1 0 0 0	Blo BS 0 3 1 0 2 0 0 0 0 0 Foul	2 0 2 0 0 1 1 0 0 6	*/- 8 21 9 12 12 13 16 -9 3 17 ONE	1st FG% 3PT% FT% 2nd FG% 3PT% FT% GM FG% 3PT% FT%	13-31 6-13 1-3 16-29 5-11 9-11 29-60 11-24 10-14	41.9 46.2 33.3 55.2 45.5 81.8 48.3 45.8 71.4
NO. Name 2 B.J. Mack 30 Collin Murray 5 Meschie John Lora 12 Zachary Davis 5 Meschie John Coop 33 Josh Gray 1 Jacobi Wigh 4 Stephen Clar 15 Morris Ugust earn Totals	F-Boyles F- nson G is G of G of t	Min 28:29 29:27 29:37 24:21 36:31 11:14 27:16 08:11 04:54	FG M-A 3-13 2-5 5-10 2-4 8-11 4-6 4-8 1-2 0-1 29-60	163 (4 3P M-A 2-5 0-1 2-5 1-2 2-4 0-0 4-6 0-0 0-1	2) FT M-3 0-0 2-4 1-1 2-4 1-1 0-0 10-1	R (0) (0) (1) (2) 44 (1) (1) (1) (1) (1) (1) (1) (1) (1) (1)	Rebou R DR 0 6 4 5 1 2 1 2 3 2 1 5 0 0 0 0 0 0 2 24	nds TOT 6 9 3 3 5 6 2 0 0 2 36	Foul: PF FI 2 3 2 1 3 3 3 1 1 1 2 2 1 1 1 2 2 3 0 1 1 1 4 1 1	TF 8 8 6 6 14 5 20 9 9 14 3 0 0 0 7 79	1 5 4 3 5 0 1 1 0 Te	1 2 1 3 0 0 0 0 0 0 2 9 echrood b	0 ST 0 2 0 0 1 0 0 0 5 iical	880 0 3 1 0 2 0 0 0 0 0 Foul	0 0 0 1 1 0 0 Sco	*/- 8 21 9 12 13 16 -9 3 17 ONE	1st FG% 3PT% FT% 2nd FG% 3PT% FT% GM FG% 3PT% FT%	13-31 6-13 1-3 16-29 5-11 9-11 29-60 11-24 10-14	41.9 46.2 33.3 55.2 45.5 81.8 48.3 45.8 71.4
No. Name S. J. Mack J. Mack J. Mack Mack Mack Mack Mack Mack Mack Mack	F-Boyles F -Boyles F -Boyl	Min 28:29 29:27 3 29:37 5 24:21 5 36:31 11:14 27:16 08:11 04:54	FG M-A 3-13 2-5 5-10 2-4 8-11 4-6 4-8 1-2 0-1 29-60	163 (4 3P M-A 2-5 0-1 2-5 1-2 2-4 0-0 4-6 0-0 0-1	2) FI M-J 0-0 2-2 1-1 2-4 1-5 0-0 10-1	R (0) (0) (1) (2) 44 (1) (1) (1) (1) (1) (1) (1) (1) (1) (1)	Rebou R DR 0 6 4 5 1 2 1 2 3 2 1 5 0 0 0 0 0 0 2 24	100 6 9 3 3 5 6 2 0 0 2 36	Foul: PF FI 2 3 3 3 1 1 1 2 2 1 1 2 2 3 0 1 1 1 4 1 1	TF 8 8 6 6 14 5 20 9 9 14 3 0 0 0 7 79	AS 1 5 4 3 5 0 1 1 1 0 Te	1 2 1 3 0 0 0 0 0 0 2 9 9 chm	0 ST 0 2 0 2 0 0 1 0 0 0 5 iical	Blo BS 0 3 1 0 2 0 0 0 0 Foul riod 2nd	Cks BA 2 0 2 0 0 1 1 0 0 0 S: N	*/- 8 21 9 12 13 16 -9 3 17 ONE ring	1st FG% 3PT% FT% 2nd FG% 3PT% FT% GM FG% 3PT% FT%	13-31 6-13 1-3 16-29 5-11 9-11 29-60 11-24 10-14	41.9 46.2 33.3 55.2 45.5 81.8 48.3 45.8 71.4
NO. Name 2 B.J. Meck 2 B.J. Meck 3 Colin Nurray 5 Meechie Joh 12 Zechary Dav 5 Talva Coops 33 Josh Gray 1 Jacobi Wirst 2 Jacobi Wirst 2 Jacobi Wirst 2 Jacobi Wirst 3 Jacobi Wirst 4 Jacobi Wirst 4 Jacobi Wirst 5 Jacobi Wirst 5 Jacobi Wirst 6 Jacobi Wirst 7 Jacob	F-Boyles F -Boyles F -Boyl	Min 28:29 29:27 3 29:37 5 24:21 5 36:31 11:14 27:16 08:11 04:54	FG M-A 3-13 2-5 5-10 2-4 8-11 4-6 4-8 1-2 0-1 29-60	163 (4-3P M-A 2-5 0-1 2-5 1-2 2-4 0-0 0-1 11-24 Po Tu Pa'	2) FI M-J 0-0 2-2 1-1 2-4 1-5 0-0 10-1	RA 00 (22 44 11 11 11 11 11 11 11 11 11 11 11 11	R DR	100 minds 100 mi	Foul PF FI 2 3 3 3 1 1 1 2 2 1 1 1 2 2 3 0 1 1 1 4 1 1 1 1 1 1 1 1 1 1 1 1 1 1 1	TF 8 8 6 6 14 5 20 9 9 14 3 0 0 0 7 79	1 5 4 3 5 0 1 1 0 Te	1 2 1 3 0 0 0 0 0 0 2 9 9 chm	0 ST 0 2 0 0 1 0 0 0 5 iical	880 0 3 1 0 2 0 0 0 0 0 Foul	Cks BA 2 0 2 0 0 1 1 0 0 0 S: N	*/- 8 21 9 12 13 16 -9 3 17 ONE	1st FG% 3PT% FT% 2nd FG% 3PT% FT% GM FG% 3PT% FT%	13-31 6-13 1-3 16-29 5-11 9-11 29-60 11-24 10-14	41.9 46.2 33.3 55.2 45.5 81.8 48.3 45.8 71.4
outh Carolina - 75 NO. Name B.J. Mack Collin Murray Coll	F-Boyles F -Boyles F -Boyl	Min 28:29 29:27 29:37 24:21 36:31 11:14 27:16 08:11 04:54 US 20 (2 nd	FG M-A 3-13 2-5 5-10 2-4 8-11 4-6 4-8 1-2 0-1 29-60	16-3 (4- 3P M-A 2-5 0-1 2-5 1-2 2-4 0-0 4-6 0-0 0-1 11-24 Po Tu Pa' Se	2) FT Ms 0-0 2-2 2-2 1-1 2-1 10-1 ints 1 mov	RA 00 (22 44 11 11 11 11 11 11 11 11 11 11 11 11	Rebou R DR 0 6 4 5 1 2 1 2 3 2 1 5 0 0 0 0 0 0 2 2 4	100 minds 100 mi	Foul: PF FI 2 3 3 3 1 1 1 2 2 1 1 2 2 3 0 1 1 14 1 1 1 1 1 1 1 1 1 1 1 1 1 1 1	TF 8 8 6 6 14 5 20 9 9 14 3 0 0 0 7 79	AS 1 5 4 3 5 0 1 1 1 0 Te	1 2 1 3 0 0 0 0 0 0 2 9 echn	0 ST 0 2 0 2 0 0 1 0 0 0 5 iical	Blo BS 0 3 1 0 2 0 0 0 0 Foul riod 2nd	2 0 0 1 1 0 0 Sco	*/- 8 21 9 12 13 16 -9 3 17 ONE ring	1st FG% 3PT% FT% 2nd FG% 3PT% FT% GM FG% 3PT% FT%	13-31 6-13 1-3 16-29 5-11 9-11 29-60 11-24 10-14	41.9 46.2 33.3 55.2 45.5 81.8 48.3 45.8 71.4

GAME 20

M	744							Mis	sou	iat	Sou	ox Soo oth C Arena,	aro	lina								Game Di	me: 1:00 Pf. uration: 2:0 ance: 13,55
۳	700							2023	24 So	uth Ca	rolina	Men's	Bask	ethall				errora.	e: Todo	Aueste	Anthon	Inches	leb Hartness
liss	ouri - 64			Re	cord: 8	12 (0-7	n											1110,181	2. 100.	- August	, Austrij	, across, c	10110100
NO.	. Name			Min	FG MA	3P M-A	FT NA		ebou		Fo	ouls FD	TP	AS	то	ST	Blo	cks RA	+/-		Shootii	ng By P	eriod 50.0%
n n	Jordan Butler		F	13:06	1-1	0-0	0.0	0	2	2	5	0	2	0	1	0	2	n.	0	т.	3PT%	1.3	33.3%
13		m Martin		09:21	1-4	0-1	0-0	0	1	1	0	0	2	0	1	1	0	0	-6		FT%	4-7	57.1%
2	Tamar Bates	io main	G	34:25	8-14	0-0	0-0	2	5	7	2	3	16	1	1	0	1	2	-1	401	FG%	12-27	44.4%
	Nick Honor			34:35	3-6	2-3	0-0	0	1	1	2	2	8	0	2	1	0	0	-5		3PT%	1-5	20.0%
				38:38	7-11	0-2	7-7	0	3	3	2	5	21	7	1	2	0	0	-8		FT%	10-10	100%
23	Aidan Shaw			08:59	1-1	0-0	1-2	1	2	3	2	1	3	0	2	0	1	0	-8		FG%	24-51	47 1%
4	Curt Lewis			15:14	0-1	0-1	0-0	0	2	2	0	1	0	0	0	1	0	0	-11		3PT%	2-8	25.0%
35	Noah Carter			27:24	3-10	0-1	1-2	0	2	2	4	2	7	1	1	0	0	2	-1	1	FT%	14-17	82.4%
75	Connor Vanov	er		18:19	0-3	0-0	5-6	2	5	7	1	3	5	1	1	0	0	0	0	_	Dead	Rall Reb	nunds:3 1
Tea	m							0	1	1	t		0		2								
Tota	als				24-51	2-8	14-17	5	24	29	18	17	64	10	12	5	4	4	-8				
10[8														Т	echn	ical	Fou	le•·N	ONE				
	h Carolina - 72			Re	cord: 1																		
out					FG	3P	FI		Reb			Fouls			то	ST		ocks	4/-			ng By P	
Sout NO.	. Name			Min	FG M-A	3P M-A	FT M-2		OR D	R TO)T	F FE	, TF	AS			BS	ocks BA	+/-	1 st	FG%	15-27	55.6%
NO.	Name B.J. Mack			Min 25:49	FG M-A 6-11	3P M-A 2-5	FT M-2 7-1	1	OR D	R TO	T I	2 8	21	AS	2	0	BS 1	BA 0	-5	158	FG% 3PT%	15-27 6-13	55.6% 46.2%
NO.	. Name B.J. Mack Collin Murray-		F	Min 25:49 30:49	FG M-A 6-11 3-9	3P M-A 2-5 0-0	7-1 1-3	1	2 : 1 :	R TO	ot a	2 8 1 3	21	AS	2 2	0 4	BS 1 2	DCKS BA 0 0	-5 2	1 st	FG% 3PT% FT%	15-27 6-13 3-4	55.6% 46.2% 75%
NO. 2 30 5	. Name B.J. Mack Collin Murray- Meechie John	son	F	Min 25:49 30:49 24:12	FG M-A 6-11 3-9 0-9	3P M-A 2-5 0-0 0-7	7-1 1-3 0-0	1 3	2 : 1 :	R TO	5 :	2 8 1 3 2 2	21 7	1 1 2 3	2 2 0	0 4 1	1 2 0	DCKS BA 0 0 2	-5 2 8	1 st 2 nd	FG% 3PT% FT% FG%	15-27 6-13 3-4 8-25	55.6% 46.2% 75% 32.0%
NO. 2 30 5 12	B.J. Mack Collin Murray- Meechie John Zachary Davis	son	F G	Min 25:49 30:49 24:12 26:22	FG M-A 6-11 3-9 0-9 2-6	3P M-A 2-5 0-0 0-7 2-4	7-1 1-3 0-0 0-0	1 3	2 : 1 : 0 :	R TO	5 : 6 :	2 8 1 3 2 2 3 0	21 7	1 1 2 3 2	2 2 0 1	0 4 1 0	1 2 0	0 0 0 2	-5 2 8 -7	1 st 2 nd	FG% 3PT% FT% FG% 3PT%	15-27 6-13 3-4 8-25 4-12	55.6% 46.2% 75% 32.0% 33.3%
NO. 2 30 5 12 55	B.J. Mack Collin Murray- Meechie John Zachary Davis Ta'lon Cooper	son	F G G	Min 25:49 30:49 24:12 26:22 36:15	FG M-A 6-11 3-9 0-9 2-6 4-5	3P M-A 2-5 0-0 0-7 2-4 2-3	7-1 1-3 0-0 0-0 2-4	1 3	2 : 1 : 0 : 0 :	R T0	от в В	2 8 1 3 2 2 3 0 3 1	21 7 9 9 9 9 9 9	AS 1 1 2 3 2 4	2 2 0 1 3	0 4 1 0 1	1 2 0 0	0 0 0 2 1	-5 2 8 -7 3	1 st 2 nd	FG% 3PT% FT% FG% 3PT% FT%	15-27 6-13 3-4 8-25 4-12 13-20	55.6% 46.2% 75% 32.0% 33.3% 65%
NO. 2 30 5 12 55 4	B.J. Mack Collin Murray- Meechie John Zachary Davis Ta'lon Cooper Stephen Clark	son	F G G	Min 25:49 30:49 24:12 26:22 36:15 06:33	FG M-A 6-11 3-9 0-9 2-6 4-5 0-0	3P M-A 2-5 0-0 0-7 2-4 2-3 0-0	7-1 1-5 0-0 0-0 2-2 0-0	1 3 0	2 : 1 : 0 : 0 : 0 :	R TO	от я 5 3 1 1	2 8 1 3 2 2 3 0 3 1 1 0	21 7 9 9 9 9 9 9 9 9 9 9 9 9 9 9 9 9 9 9	1 1 2 3 2 4 1	2 2 0 1 3	0 4 1 0 1	1 2 0 0 0	0 0 0 2 1 0	-5 2 8 -7 3	1 st 2 nd GM	FG% 3PT% FT% FG% 3PT% FT% FG%	15-27 6-13 3-4 8-25 4-12 13-20 23-52	55.6% 46.2% 75% 32.0% 33.3% 65% 44.2%
NO. 2 30 5 12 55 4 33	. Name B.J. Mack Collin Murray- Meechie John Zachary Davis Ta'lon Cooper Stephen Clark Josh Gray	son	F G G G	Min 25:49 30:49 24:12 26:22 36:15 06:33 13:10	FG M-A 6-11 3-9 0-9 2-6 4-5 0-0 2-4	3P M-A 2-5 0-0 0-7 2-4 2-3 0-0 0-0	7-1 1-3 0-0 0-0 2-4 0-0	1 3 0 0 0 0 0 0 0 0 0 0 0 0 0 0 0 0 0 0	2 : 1 : 0 : 0 : 0 : 1 :	RTO	5 : 5 : 5 : 5 : 5 : 5 : 5 : 5 : 5 : 5 :	2 8 1 3 2 2 3 0 3 1 1 0	21 7 0 6 12 0 5	AS 1 1 2 3 2 4 1	2 2 0 1 3 0	0 4 1 0 1 1	88 1 2 0 0 0 0	0 0 0 2 1 0 0	-5 2 8 -7 3 8 13	1 st 2 nd GM	FG% 3PT% FT% FG% 3PT% FG% 3PT%	15-27 6-13 3-4 8-25 4-12 13-20 23-52 10-25	55.6% 46.2% 75% 32.0% 33.3% 65% 44.2% 40.0%
NO. 2 30 5 12 55 4 33 1	Name B.J. Mack Collin Murray- Meechie John Zachary Davis Ta'lon Cooper Stephen Clark Josh Gray Jacobi Wright	son	F G G	Min 25:49 30:49 24:12 26:22 36:15 06:33 13:10 25:39	FG M-A 6-11 3-9 0-9 2-6 4-5 0-0 2-4 3-5	3P M-A 2-5 0-0 0-7 2-4 2-3 0-0 0-0 2-4	7-1 1-3 0-0 0-0 2-3 0-0 1-2 3-4	1 8 0	0 1 0 1 0 1 0 1 0 1 0 1 0 1 0 1 0 1 0 1	R T0	5 : 5 : 5 : 5 : 5 : 5 : 5 : 5 : 5 : 5 :	2 8 1 3 2 2 3 0 3 1 1 0 3 1 2 2	21 7 9 9 9 9 9 9 9 9 9 9 9 9 9 9 9 9 9 9	ASS ASS 2 2 4 1 0 3 3 1 3	2 2 0 1 3 0 1	0 4 1 0 1 1 0	8S 1 2 0 0 0 0 1 0	0 0 0 2 1 0 0	-5 2 8 -7 3 8 13	1 st 2 nd GM	FG% 3PT% FF% FG% 3PT% FF% SPT% FF%	15-27 6-13 3-4 8-25 4-12 13-20 23-52 10-25 16-24	55.6% 46.2% 75% 32.0% 33.3% 65% 44.2% 40.0% 66.7%
NO. 2 30 5 12 55 4 33 1 15	Name B.J. Mack Collin Murray- Meechie John Zachary Davis Ta'lon Cooper Stephen Clark Josh Gray Jacobi Wright Morris Ugusul	son	F G G	Min 25:49 30:49 24:12 26:22 36:15 06:33 13:10	FG M-A 6-11 3-9 0-9 2-6 4-5 0-0 2-4	3P M-A 2-5 0-0 0-7 2-4 2-3 0-0 0-0	7-1 1-3 0-0 0-0 2-4 0-0	11 13 13 13 13 13 13 13 13 13 13 13 13 1	0 1 0 1 0 1 0 1 0 0 1 0 0 0 0 0 0 0 0 0	R TO	33 :: 33 ::	2 8 1 3 2 2 3 0 3 1 1 0	21 7 9 9 9 9 9 9 9 9 9 9 9 9 9 9 9 9 9 9	ASS ASS 2 2 4 1 0 0 1 3	2 0 1 3 0 1 0 0	0 4 1 0 1 1	88 1 2 0 0 0 0	0 0 0 2 1 0 0	-5 2 8 -7 3 8 13	1 st 2 nd GM	FG% 3PT% FF% FG% 3PT% FF% SPT% FF%	15-27 6-13 3-4 8-25 4-12 13-20 23-52 10-25 16-24	55.6% 46.2% 75% 32.0% 33.3% 65% 44.2% 40.0%
NO. 2 30 5 12 55 4 33 1 15 Tea	. Name B.J. Mack Collin Murray- Meechie John Zachary Davis Ta'lon Cooper Stephen Clark Josh Gray Jacobi Wright Morris Ugusulim	son	F G G	Min 25:49 30:49 24:12 26:22 36:15 06:33 13:10 25:39	FG M-A 6-11 3-9 0-9 2-6 4-5 0-0 2-4 3-5 3-3	3P M-A 2-5 0-0 0-7 2-4 2-3 0-0 0-0 2-4 2-2	7-1 1-3 0-0 0-0 2-3 0-0 1-2 3-4 2-3	11 13 13 13 13 13 13 13 13 13 13 13 13 1	2 : 1 : 0 : 0 : 0 : 0 : 0 : 0 : 0 : 0 : 0	R TO	33 : : : : : : : : : : : : : : : : : :	2 8 1 3 2 2 3 0 3 1 1 0 3 1 2 2 0 1	1 21 21 7 7 1 1 1 1 1 1 1 1 1 1 1 1 1 1	AS AS 2 2 4 1 0 0 0 0	2 2 0 1 3 0 1 0 0	0 4 1 0 1 1 0 1	8S 1 2 0 0 0 0 1 1 0 0	0 0 0 2 1 0 0 1 0	-5 2 8 -7 3 8 13 12 6	1 st 2 nd GM	FG% 3PT% FF% FG% 3PT% FF% SPT% FF%	15-27 6-13 3-4 8-25 4-12 13-20 23-52 10-25 16-24	55.6% 46.2% 75% 32.0% 33.3% 65% 44.2% 40.0% 66.7%
NO. 2 30 5 12 55 4 33 1 15	. Name B.J. Mack Collin Murray- Meechie John Zachary Davis Ta'lon Cooper Stephen Clark Josh Gray Jacobi Wright Morris Ugusulim	son	F G G	Min 25:49 30:49 24:12 26:22 36:15 06:33 13:10 25:39	FG M-A 6-11 3-9 0-9 2-6 4-5 0-0 2-4 3-5	3P M-A 2-5 0-0 0-7 2-4 2-3 0-0 0-0 2-4 2-2	7-1 1-3 0-0 0-0 2-3 0-0 1-2 3-4 2-3	11 13 13 13 13 13 13 13 13 13 13 13 13 1	0 1 0 1 0 1 0 1 0 0 1 0 0 0 0 0 0 0 0 0	R TO	33 : : : : : : : : : : : : : : : : : :	2 8 1 3 2 2 3 0 3 1 1 0 3 1 2 2	1 21 21 7 7 1 1 1 1 1 1 1 1 1 1 1 1 1 1	AS AS 2 2 4 1 0 0 0 0	2 2 0 1 3 0 1 0 0 2	0 4 1 0 1 1 1 0 1 0 8	8S 1 2 0 0 0 0 1 1 0 0	0 0 0 2 1 0 0 1 0 0	-5 2 8 -7 3 8 13 12 6	1 st 2 nd GM	FG% 3PT% FF% FG% 3PT% FF% SPT% FF%	15-27 6-13 3-4 8-25 4-12 13-20 23-52 10-25 16-24	55.6% 46.2% 75% 32.0% 33.3% 65% 44.2% 40.0% 66.7%
NO. 2 30 5 12 55 4 33 1 15 Tea	. Name B.J. Mack Collin Murray- Meechie John Zachary Davis Ta'lon Cooper Stephen Clark Josh Gray Jacobi Wright Morris Ugusulim	son	F G G	Min 25:49 30:49 24:12 26:22 36:15 06:33 13:10 25:39	FG M-A 6-11 3-9 0-9 2-6 4-5 0-0 2-4 3-5 3-3	3P M-A 2-5 0-0 0-7 2-4 2-3 0-0 0-0 2-4 2-2 10-2	7-1 1-3 0-0 0-0 2-3 0-0 1-3 3-4 2-5 5 16-3	11 33 3 3 3 3 3 3 3 3 3 3 3 3 3 3 3 3 3	0 1 0 1 0 1 0 1 0 1 0 1 0 1 0 1 0 1 0 1	R T0	55 :: 55 ::	2 8 1 3 2 2 3 0 3 1 1 0 3 1 1 0 7 18	12: 7 2: 7 2: 0 12: 7 10: 0 5 11: 10: 0 10: 0 10	AS AS 2 2 4 1 0 0 0 0 T	2 2 0 1 3 0 1 0 0 2 1 1 1 0 0	0 4 1 0 1 1 0 1 0 8	88 1 2 0 0 0 0 1 0 0 0	0 0 0 2 1 0 0 1 0 0 4	-5 2 8 -7 3 8 13 12 6	1 st 2 nd GM	FG% 3PT% FF% FG% 3PT% FF% SPT% FF% 3PT%	15-27 6-13 3-4 8-25 4-12 13-20 23-52 10-25 16-24	55.6% 46.2% 75% 32.0% 33.3% 65% 44.2% 40.0% 66.7%
NO. 2 30 5 12 55 4 33 1 15 Tear	. Name B.J. Mack Collin Murray- Meechie John Zachary Davis Ta'lon Cooper Stephen Clark Josh Gray Jacobi Wright Morris Ugusulm m	son :	F G G G	Min 25:49 30:49 24:12 26:22 36:15 06:33 13:10 25:39 11:12	FG M-A 6-11 3-9 0-9 2-6 4-5 0-0 2-4 3-5 3-3 23-52	3P M-A 2-5 0-0 0-7 2-4 2-3 0-0 0-0 2-4 2-2 10-2	7-1 1-5 0-0 0-0 2-2 0-0 1-3 3-4 2-2 5 5 16-2	11 33 3 3 3 3 3 3 3 3 3 3 3 3 3 3 3 3 3	0 1 0 1 0 1 0 1 1 1 1 1 1 1 1 1 1 1 1 1	R TO) : : : : : : : : : : : : : : : : : : :	2 8 1 3 2 2 3 0 3 1 1 0 3 1 1 0 7 18	12: 7 2: 7 2: 0 12: 7 10: 0 5 11: 10: 0 10: 0 10	AS AS 2 2 4 1 0 0 0 0 T	2 2 0 1 3 0 1 0 0 2	0 4 1 0 1 1 0 1 0 8	88 1 2 0 0 0 0 1 0 0 0	0 0 0 2 1 0 0 1 0 0 4	-5 2 8 -7 3 8 13 12 6	1 st 2 nd GM	FG% 3PT% FF% FG% 3PT% FF% SPT% FF% 3PT%	15-27 6-13 3-4 8-25 4-12 13-20 23-52 10-25 16-24	55.6% 46.2% 75% 32.0% 33.3% 65% 44.2% 40.0% 66.7%
NO. 2 30 5 12 55 4 33 1 15 Tear	Name B.J. Mack Collin Murray- Meechie John Zachary Davie Ta'bin Cooper Stephen Clark Josh Gray Jacobi Wright Morris Ugusuim als	MIZ 4 (1 st 183	F G G G	Min 25:49 30:49 24:12 26:22 36:15 06:33 13:10 25:39 11:12	FG M-A 6-11 3-9 0-9 2-6 4-5 0-0 2-4 3-5 3-3 23-52 C 8:36)	3P M-A 2-5 0-0 0-7 2-4 2-3 0-0 0-0 2-4 2-2 10-2	7-1 1-3 0-0 0-0 2-2 0-0 1-2 3-4 2-2 5 16-3	11 33 3 3 3 3 3 3 3 3 3 3 3 3 3 3 3 3 3	2 : 1 : 0 : 0 : 0 : 0 : 0 : 0 : 0 : 0 : 0	R TO)) :: 1 :: 1 :: 1 :: 1 :: 1 :: 1 :: 1 :	2 8 1 3 2 2 3 0 3 1 1 0 3 1 1 0 7 18	12: 7 2: 7 2: 0 12: 7 10: 0 5 11: 10: 0 10: 0 10	AS AS 2 2 4 1 0 0 0 0 T	2 2 0 1 3 0 1 0 0 0 2 i 11 Perio	0 4 1 0 1 1 0 1 0 8	88 1 2 0 0 0 0 1 0 0 0	0 0 2 1 0 0 1 0 0 4 Is::N	-5 2 8 -7 3 8 13 12 6	1 st 2 nd GM	FG% 3PT% FF% FG% 3PT% FF% SPT% FF% 3PT%	15-27 6-13 3-4 8-25 4-12 13-20 23-52 10-25 16-24	55.6% 46.2% 75% 32.0% 33.3% 65% 44.2% 40.0% 66.7%
NO. 2 30 5 12 55 4 33 1 15 Tea Tota	Name B.J. Mack Collin Murray- Meschie John Zachary Davie Ta'on Cooper Stephen Clark Josh Gray Jacobi Winghit Morris Ugusui m als gest lead t Scoring Run	MIZ 4 (1 st 183	F G G G G	Min 25:49 30:49 24:12 26:22 36:15 06:33 13:10 25:39 11:12	FG M-A 6-11 3-9 0-9 2-6 4-5 0-0 2-4 3-5 3-3 23-52 C 8:36)	3P M-A 2-5 0-0 0-7 2-4 2-3 0-0 0-0 2-4 2-2 10-2	F1 M-4	11 13 3 3 3 3 3 3 3 3 3 3 3 3 3 3 3 3 3	0 1 0 0 0 1 0 0 1 1 1 1 1 1 1 1 1 1 1 1	R TO	JSC 15 20	P P P P P P P P P P P P P P P P P P P	12: 7 2: 7 2: 0 12: 7 10: 0 5 11: 10: 0 10: 0 10	AS AS 2 2 4 1 0 0 0 0 0 0 0 0 0 0 0 0 0 0 0 0 0 0	2 2 0 1 1 3 0 1 1 0 0 0 2 2 ii 11 eechn	0 4 1 0 1 1 0 1 0 8 ical	88 1 2 0 0 0 0 1 0 0 0	0 0 2 1 0 0 1 0 0 0 4 Is::N	-5 2 8 -7 3 8 13 12 6	1 st 2 nd GM	FG% 3PT% FF% FG% 3PT% FF% SPT% FF% 3PT%	15-27 6-13 3-4 8-25 4-12 13-20 23-52 10-25 16-24	55.6% 46.2% 75% 32.0% 33.3% 65% 44.2% 40.0% 66.7%
NO. 2 30 5 12 55 4 33 1 15 Tear Tota Bigg Bess Lear	Name B.J. Mack Collin Murray- Meechie John Zachary Davis Ta'on Cooper Stephen Clark Josh Gray Jacobi Wright Morris Ugusui m als gest lead t Scoring Run d Changes	MIZ 4 (1 st 183	F G G G G 31)	Min 25:49 30:49 24:12 26:22 36:15 06:33 13:10 25:39 11:12	FG M-A 6-11 3-9 0-9 2-6 4-5 0-0 2-4 3-5 3-3 23-52 C 8:36)	3P M-A 2-5 0-0 0-7 2-4 2-3 0-0 0-0 2-4 2-2 10-2 Point Paint Seco	FT M-4	11 13 3 3 3 3 3 3 3 3 3 3 3 3 3 3 3 3 3	0 1 0 0 1 0 0 1 1 1 1 1 1 1 1 1 1 1 1 1	R TO	JSC 15 20 6	P P P P P P P P P P P P P P P P P P P	21: 77: 0 6: 12: 0 6: 12: 11: 10: 0 7: 11: 10: 10: 10: 10: 10: 10: 10: 10: 10	AS AS 3 2 3 4 1 1 0 0 0 0 0 0 0 1 1 1 1 1 1 1 1 1 1	2 2 0 1 1 3 0 1 1 0 0 0 2 2 ii 11 Periot	0 4 1 0 1 1 0 1 0 8 ical	88 1 2 0 0 0 0 1 0 0 0 Four	0 0 2 1 0 0 1 0 0 0 4 Is::N	-5 2 8 -7 3 8 13 12 6	1 st 2 nd GM	FG% 3PT% FF% FG% 3PT% FF% SPT% FF% 3PT%	15-27 6-13 3-4 8-25 4-12 13-20 23-52 10-25 16-24	55.6% 46.2% 75% 32.0% 33.3% 65% 44.2% 40.0% 66.7%
NO. 2 30 5 12 55 4 33 1 15 Tea Tota Bigg	Name B.J. Mack Collin Murray- Meschie John Zachary Davie Ta'on Cooper Stephen Clark Josh Gray Jacobi Winghit Morris Ugusui m als gest lead t Scoring Run	MIZ 4 (1 st 183	F G G G G	Min 25:49 30:49 24:12 26:22 36:15 06:33 13:10 25:39 11:12	FG M-A 6-11 3-9 0-9 2-6 4-5 0-0 2-4 3-5 3-3 23-52 C 8:36)	3P M-A 2-5 0-0 0-7 2-4 2-3 0-0 0-0 2-4 2-2 10-2 Point Paint Seco	7-11 1-5 0-6 0-6 2-2 0-6 1-2 3-4 2-2 8 16-3 8 Break	11 13 3 3 3 3 3 3 3 3 3 3 3 3 3 3 3 3 3	0 1 0 0 1 0 0 1 0 0 1 0 0 1 0 0 1 0 0 1 0 0 1 0 0 1 0 0 1 0 0 1 0 0 0 1 0 0 0 1 0	R TO	JSC 15 20	2 88 2 2 2 3 3 0 3 3 1 1 0 0 1 1 7 18	21: 77: 0 6: 12: 0 6: 12: 11: 10: 0 7: 11: 10: 10: 10: 10: 10: 10: 10: 10: 10	AS AS 3 2 3 4 1 1 0 0 0 0 0 0 0 1 1 1 1 1 1 1 1 1 1	2 2 0 1 3 0 1 0 0 2 2 ii 11 eechn	0 4 1 0 1 1 0 1 0 8 ical	88 1 2 0 0 0 0 1 0 0 0 Four	0 0 0 0 0 0 0 0 0 0 0 0 0 0 0 0 0 0 0	-5 2 8 -7 3 8 13 12 6	1 st 2 nd GM	FG% 3PT% FF% FG% 3PT% FF% SPT% FF% 3PT%	15-27 6-13 3-4 8-25 4-12 13-20 23-52 10-25 16-24	55.6% 46.2% 75% 32.0% 33.3% 65% 44.2% 40.0% 66.7%

GAME 21

<u>a Livestats</u>

						U					core - F	nal								Game T	
											ennes										iration: 2 ince: 20.6
MC	20.0					01/300					cvile, Te	nnesse	e							Allena	ance: 200
•	-						20	23-20	34 Mer	i's Basi	ketball										
																Offic	als: P	at Ada	ıms, Oland	lis Poole, 1	ony Chia
South	Carolina - 63		B	ecord: 18			1-			_			_				_	-			
			l	FG	3P	FT		bou		Fou		AS	то	ST		cks	+/-			ng By P	
	Name		Min	M-A	M-A	M-A		DR		PF F		Ľ			BS	BA		15	FG%	11-30	36.7
	B.J. Mack		F 26:22		1-8	7-8	1	4	5		6 16	1	2	0	0	1	-2		3PT%	4-13	30.8
	Collin Murray-E		F 20:07		0-0	0-2	1	4	5		3 4	3	0	1	0	0	5	Ш	FT%	4-6	66.7
	Meechie Johns		29:52		1-5	0-0	0	6	6		1 3	6	0	2	0	0	3	2 ⁿ	d FG%	8-26	30.8
	Zachary Davis		19:17		0-4	0-0	1	1	2		0 0	2	3	0	0	0	5		3PT%	6-16	37.5
	Ta'lon Cooper	(33:25		4-5	2-2	1	4	5		1 18	2	2	0	0	0	9		FT%	11-12	91.7
	Jacobi Wright		26:53		1-2	0-0	1	2	3		1 3	1	0	0	0	0	-2	GI	I FG%	19-56	33.9
	Myles Stute		20:12		3-3	4-4	1	2	3		3 13	0	2	2	0	0	-1		3PT%	10-29	34.5
33	Josh Gray		13:38	2-4	0-0	2-2	2	5	7	2	1 6	0	1	0	0	1	6		FT%	15-18	83.3
15	Morris Ugusuk		10:14	0-3	0-2	0-0	1	3	4	0	0 0	0	0	0	0	0	-3		Dead	Ball Reb	ounds: 3
Tean	n		•	•	•	•	0	0	0		0		0								
Tota	ıls			19-56	10-29	15-18	9	31	40	18 1	16 63	15	10	5	0	2	4				
				1		.,	-									s:N	ONE				
												10	Cilli	ILGI	r oui	5	DIVL				
Tenne	essee - 59		В		5-5 (5-2			_			_		_					_	01		2.4
				FG	3P	FT		bour		Foul		AS	то	ST		cks	+/-	Γ.		ng By P	
NO.	Name		Min	FG M-A	3P M-A	FT M-A		DR '	гот	PF F	D TP		•••	ï	BS	ВА		15	FG%	12-33	36.4
NO.	Name Jonas Aidoo		Min F 20:38	FG M-A 2-8	3P M-A 0-0	FT M-A 2-4	OR 1	DR 4	гот 5	PF F	TP 6	0	0	0	BS 2	BA 0	-2	15	FG% 3PT%	12-33 2-11	36.4 18.2
NO. 0 3	Name Jonas Aidoo Dalton Knecht	-	Min F 20:38 3 33:49	FG M-A 2-8 11-24	3P M-A 0-0 3-8	FT M-A 2-4 6-10	0R 1	DR 1	гот 5 7	PF FI 4 3 2 7	TP 3 6 7 31	0 2	0	0	2 0	0 0	-2 -4	Ĺ	FG% 3PT% FT%	12-33 2-11 0-0	36.4 18.2 0
NO. 0 3 5	Name Jonas Aidoo Dalton Knecht Zakai Zeigler		Min F 20:38 G 33:49 G 32:44	FG M-A 2-8 11-24 0-6	3P M-A 0-0 3-8 0-4	FT M-A 2-4 6-10 2-4	0R 1 1	DR 4 6	5 7	PF F	TP 3 6 7 31 2 2	0 2 3	0 0 2	0 0	2 0 0	0 0 0	-2 -4 3	Ĺ	FG% 3PT% FT% 4 FG%	12-33 2-11 0-0 9-25	36.4 18.2 0 36.0
NO. 0 3 5 25	Name Jonas Aidoo Dalton Knecht Zakai Zeigler Santiago Veso	ovi i	Min F 20:38 G 33:49 G 32:44 G 25:58	FG M-A 2-8 11-24 0-6 4-7	3P M-A 0-0 3-8 0-4 2-4	FT M-A 2-4 6-10 2-4 0-0	0R 1 1 0	DR 4 6 1 2	5 7 1	PF FI 4 3 2 7 0 2 2 2	TP 3 6 7 31 2 2 2 10	0 2 3 1	0 0 2 1	0 0 0 2	2 0 0 0	0 0 0 0	·2 ·4 ·3 ·5	Ĺ	FG% 3PT% FT% FG% 3PT%	12-33 2-11 0-0 9-25 3-10	36.4 18.2 0 36.0 30.0
NO. 0 3 5 25 30	Name Jonas Aidoo Dalton Knecht Zakai Zeigler Santiago Veso Josiah-Jordan	ovi i	Min F 20:38 G 33:49 G 32:44 G 25:58 G 29:54	FG M-A 2-8 11-24 0-6 4-7 1-3	3P M-A 0-0 3-8 0-4 2-4 0-2	FT M-A 2-4 6-10 2-4 0-0 0-0	OR 1 1 0 1 1 1	0R - 4 6 1 2 6	5 7 1 3	PF F F F F F F F F F F F F F F F F F F	TP 3 6 7 31 2 2 2 10 1 2	0 2 3 1 3	0 0 2 1 2	0 0 0 2 2	2 0 0 0 0	0 0 0 0 0	-2 -4 3 -5 -6	2 ⁿ	FG% 3PT% FT% FG% 3PT% FT%	12-33 2-11 0-0 9-25 3-10 12-20	36.4 18.2 0 36.0 30.0 60
NO. 0 3 5 25 30 2	Name Jonas Aidoo Dalton Knecht Zakai Zeigler Santiago Veso Josiah-Jordan Jordan Gainey	ovi i	Min F 20:38 3 33:49 3 32:44 3 25:58 3 29:54 22:28	FG M-A 2-8 11-24 0-6 4-7 1-3 0-3	3P M-A 0-0 3-8 0-4 2-4 0-2 0-3	FT M-A 2-4 6-10 2-4 0-0 0-0 0-0	0R 1 1 0 1 1	4 6 1 2 6	5 7 1 3 7	PF F F F F F F F F F F F F F F F F F F	TP 8 6 7 31 2 2 10 1 2 0 0	0 2 3 1 3	0 0 2 1 2	0 0 0 2 2 1	8S 2 0 0 0 0 0 0 0	0 0 0 0 0 0	-2 -4 3 -5 -6 0	2 ⁿ	FG% 3PT% FT% 4 FG% 3PT% FT%	12-33 2-11 0-0 9-25 3-10 12-20 21-58	36.4 18.2 0 36.0 30.0 60 36.2
NO. 0 3 5 25 30 2	Name Jonas Aidoo Dalton Knecht Zakai Zeigler Santiago Veso Josiah-Jordan Jordan Gainey Tobe Awaka	ovi I	Min F 20:38 3 33:49 3 32:44 3 25:58 3 29:54 22:28 15:28	FG M-A 2-8 11-24 0-6 4-7 1-3 0-3 2-5	3P M-A 0-0 3-8 0-4 2-4 0-2 0-3 0-0	FT M-A 2-4 6-10 2-4 0-0 0-0 2-2	0R 1 1 0 1 1 0 4	DR 4 6 1 2 6 2 4	5 7 1 3 7 2	PF F F F F F F F F F F F F F F F F F F	TP 8 6 7 31 2 2 10 1 2 0 0 6	0 2 3 1 3 1	0 0 2 1 2 1 0	0 0 0 2 2 1	2 0 0 0 0 0	0 0 0 0 0 0 0	-2 -4 3 -5 -6 0 -9	2 ⁿ	FG% 3PT% FT% 3PT% FT% 4 FG% 3PT% 4 FG% 3PT%	12:33 2:11 0:0 9:25 3:10 12:20 21:58 5:21	36.4 18.2 0 36.0 30.0 60 36.2 23.8
NO. 0 3 5 25 30 2 11 15	Name Jonas Aidoo Dalton Knecht Zakai Zeigler Santiago Veso Josiah-Jordan Jordan Gainey Tobe Awaka Jahmai Masha	ovi I	Min F 20:38 G 33:49 G 32:44 G 25:58 G 29:54 22:28 15:28 15:16	FG M-A 2-8 11-24 0-6 4-7 1-3 0-3 2-5 0-0	3P M-A 0-0 3-8 0-4 2-4 0-2 0-3 0-0 0-0	FT M-A 2-4 6-10 2-4 0-0 0-0 2-2 0-0	0R 1 1 0 1 1 0 4 0	DR 4 6 1 2 6 2 4	5 7 1 3 7 2 8	PF F F F F F F F F F F F F F F F F F F	TP 3 6 7 31 2 2 10 1 2 0 0 0 0 1 0	0 2 3 1 3 1 0	0 0 2 1 2 1 0	0 0 0 2 2 1 0	8S 2 0 0 0 0 0 0 0 0 0 0	0 0 0 0 0 0 0	-2 -4 3 -5 -6 0 -9 -1	2 ⁿ	FG% 3PT% FT% 4 FG% 3PT% FT%	12-33 2-11 0-0 9-25 3-10 12-20 21-58	36.4 18.2 0 36.0 30.0 60 36.2 23.8
NO. 0 3 5 25 30 2 11 15	Name Jonas Aidoo Dalton Knecht Zakai Zeigler Santiago Veso Josiah-Jordan Jordan Gainey Tobe Awaka	ovi I	Min F 20:38 3 33:49 3 32:44 3 25:58 3 29:54 22:28 15:28	FG M-A 2-8 11-24 0-6 4-7 1-3 0-3 2-5 0-0	3P M-A 0-0 3-8 0-4 2-4 0-2 0-3 0-0	FT M-A 2-4 6-10 2-4 0-0 0-0 2-2	0R 1 1 0 1 1 0 4	0R 4 6 1 2 6 2 4 1 2	5 7 1 3 7 2	PF F F F F F F F F F F F F F F F F F F	31 6 7 31 2 2 10 1 2 0 0 0 2 6 1 0 2 1 0 2 1 0 1 2 1 0 1 1 2 1 1 1 1 1	0 2 3 1 3 1	0 0 2 1 2 1 0 0	0 0 0 2 2 1	2 0 0 0 0 0	0 0 0 0 0 0	-2 -4 3 -5 -6 0 -9	2 ⁿ	FG% 3PT% FT% 4 FG% 3PT% FT% 4 FG% 3PT% 5 FT%	12:33 2:11 0:0 9:25 3:10 12:20 21:58 5:21	36.4 18.2 0 36.0 30.0 60 36.2 23.8 60.0
NO. 0 3 5 25 30 2 11	Name Jonas Aidoo Dalton Knecht Zakai Zeigler Santiago Veso Josiah-Jordan Jordan Gainey Tobe Awaka Jahmai Masha J.P. Estrella	ovi I	Min F 20:38 G 33:49 G 32:44 G 25:58 G 29:54 22:28 15:28 15:16	FG M-A 2-8 11-24 0-6 4-7 1-3 0-3 2-5 0-0	3P M-A 0-0 3-8 0-4 2-4 0-2 0-3 0-0 0-0	FT M-A 2-4 6-10 2-4 0-0 0-0 2-2 0-0	0R 1 1 0 1 1 0 4 0	DR 4 6 1 2 6 2 4	5 7 1 3 7 2 8	PF F F F F F F F F F F F F F F F F F F	TP 3 6 7 31 2 2 10 1 2 0 0 0 0 1 0	0 2 3 1 3 1 0	0 0 2 1 2 1 0	0 0 0 2 2 1 0	8S 2 0 0 0 0 0 0 0 0 0 0	0 0 0 0 0 0 0	-2 -4 3 -5 -6 0 -9 -1	2 ⁿ	FG% 3PT% FT% 4 FG% 3PT% FT% 4 FG% 3PT% 5 FT%	12-33 2-11 0-0 9-25 3-10 12-20 21-58 5-21 12-20	36.4 18.2 0 36.0 30.0 60 36.2 23.8 60.0
NO. 0 3 5 25 30 2 11 15 13	Name Jonas Aidoo Dalton Knecht Zakai Zeigler Santiago Veso Josiah-Jordan Jordan Gainey Tobe Awaka Jahmai Masha J.P. Estrella	ovi I	Min F 20:38 G 33:49 G 32:44 G 25:58 G 29:54 22:28 15:28 15:16	FG M-A 2-8 11-24 0-6 4-7 1-3 0-3 2-5 0-0 1-2	3P M-A 0-0 3-8 0-4 2-4 0-2 0-3 0-0 0-0	FT M-A 2-4 6-10 2-4 0-0 0-0 0-0 2-2 0-0 0-0	OR 1 1 0 1 1 0 4 0 0 1 1	DR 4 6 1 2 6 2 4 1 2	5 7 1 3 7 2 8 1 2	PF F F F F F F F F F F F F F F F F F F	3 6 7 31 2 2 10 1 2 0 0 0 2 6 1 0 0 2 0 0	0 2 3 1 3 1 0	0 0 2 1 2 1 0 0	0 0 0 2 2 1 0	8S 2 0 0 0 0 0 0 0 0 0 0	0 0 0 0 0 0 0	-2 -4 3 -5 -6 0 -9 -1	2 ⁿ	FG% 3PT% FT% 4 FG% 3PT% FT% 4 FG% 3PT% 5 FT%	12-33 2-11 0-0 9-25 3-10 12-20 21-58 5-21 12-20	36.4 18.2 0 36.0 30.0 60 36.2 23.8 60.0
NO. 0 3 5 25 30 2 11 15 13 Tean	Name Jonas Aidoo Dalton Knecht Zakai Zeigler Santiago Veso Josiah-Jordan Jordan Gainey Tobe Awaka Jahmai Masha J.P. Estrella	ovi I	Min F 20:38 G 33:49 G 32:44 G 25:58 G 29:54 22:28 15:28 15:16	FG M-A 2-8 11-24 0-6 4-7 1-3 0-3 2-5 0-0 1-2	3P M-A 0-0 3-8 0-4 2-4 0-2 0-3 0-0 0-0	FT M-A 2-4 6-10 2-4 0-0 0-0 0-0 2-2 0-0 0-0	OR 1 1 0 1 1 0 4 0 0 1 1	DR 4 6 1 2 6 2 4 1 2	5 7 1 3 7 2 8 1 2	PF FI 4 3 2 7 0 2 2 2 4 1 0 0 1 2 2 1	31 2 2 10 1 2 0 0 0 2 6 1 0 0 0 0 0 0 0 0 0 0 0 0 0 0 0 0 0 0	0 2 3 1 3 1 0 0	0 0 2 1 2 1 0 0 0	0 0 0 2 2 1 0 0	8S 2 0 0 0 0 0 0 0 0 0 0 0 0 0 0 0 0 0 0	BA 0 0 0 0 0 0 0 0 0 0 0 0 0 0	-2 -4 3 -5 -6 0 -9 -1 4	2 ⁿ	FG% 3PT% FT% 4 FG% 3PT% FT% 4 FG% 3PT% 5 FT%	12-33 2-11 0-0 9-25 3-10 12-20 21-58 5-21 12-20	36.4* 18.2* 0* 36.0* 30.0* 60* 36.2* 23.8* 60.0*
NO. 0 3 5 25 30 2 11 15 13 Tean	Name Jonas Aidoo Dalton Knecht Zakai Zeigler Santiago Veso Josiah-Jordan Jordan Gainey Tobe Awaka Jahmai Masha J.P. Estrella	ovi I James I	Min F 20:38 3 33:49 3 32:44 3 25:58 3 29:54 22:28 15:28 15:16 03:45	FG M-A 2-8 11-24 0-6 4-7 1-3 0-3 2-5 0-0 1-2	3P M-A 0-0 3-8 0-4 2-4 0-2 0-3 0-0 0-0	FT M-A 2-4 6-10 2-4 0-0 0-0 0-0 2-2 0-0 0-0	OR 1 1 0 1 1 0 4 0 0 1 1	DR 4 6 1 2 6 2 4 1 2	5 7 1 3 7 2 8 1 2	PF FI 4 3 2 7 0 2 2 2 4 1 0 0 1 2 2 1	31 2 2 10 1 2 0 0 0 2 6 1 0 0 0 0 0 0 0 0 0 0 0 0 0 0 0 0 0 0	0 2 3 1 3 1 0 0	0 0 2 1 2 1 0 0 0	0 0 0 2 2 1 0 0	8S 2 0 0 0 0 0 0 0 0 0 0 0 0 0 0 0 0 0 0	BA 0 0 0 0 0 0 0 0 0 0 0 0 0 0 0 0 0 0 0	-2 -4 3 -5 -6 0 -9 -1 4	2 ⁿ	FG% 3PT% FT% 4 FG% 3PT% FT% 4 FG% 3PT% 5 FT%	12-33 2-11 0-0 9-25 3-10 12-20 21-58 5-21 12-20	36.4* 18.2* 0* 36.0* 30.0* 60* 36.2* 23.8* 60.0*
NO. 0 3 5 25 30 2 11 15 13 Tean	Name Jonas Aidoo Dalton Knecht Zakai Zeigler Santiago Vesc Josiah-Jordan Jordan Gainey Tobe Awaka Jahmai Masha J.P. Estrella n	ovi James Ck	Min F 20:38 3 33:49 3 32:44 3 25:58 3 29:54 22:28 15:28 15:16 03:45	FG M-A 2-8 11-24 0-6 4-7 1-3 0-3 2-5 0-0 1-2	3P M-A 0-0 3-8 0-4 2-4 0-2 0-3 0-0 0-0	FT M-A 2-4 6-10 2-4 0-0 0-0 0-0 2-2 0-0 0-0	0R 1 1 0 1 1 0 4 0 0 1 1 9	0R 4 6 1 2 6 2 4 1 2 0 28	5 7 1 3 7 2 8 1 2	PF R 4 3 2 7 0 2 2 2 4 1 0 0 0 1 2 1 1 0 0 1 1 1 1 1 1 1 1 1 1	TP 3 6 7 31 2 2 10 1 2 0 0 2 6 1 0 2 6 1 0 2 8 59	0 2 3 1 3 1 0 0 1	0 0 2 1 2 1 0 0 0 0	0 0 0 2 2 1 0 0 0	8S 2 0 0 0 0 0 0 0 0 0 0 0 0 0 0 0 0 0 0	BA 0 0 0 0 0 0 0 0 0 0 0 0 0 0 0 0 0 0 0	-2 -4 3 -5 -6 0 -9 -1 4	2 ⁿ	FG% 3PT% FT% 4 FG% 3PT% FT% 4 FG% 3PT% 5 FT%	12-33 2-11 0-0 9-25 3-10 12-20 21-58 5-21 12-20	36.4* 18.2* 0* 36.0* 30.0* 60* 36.2* 23.8* 60.0*
NO. 0 3 5 25 30 2 11 15 13 Tean	Name Jonas Aldoo Jonas Aldoo Jonas Aldoo Dalton Knecht Zakai Zeigler Santiago Veso Josiah-Jordan Jordan Gainey Tobe Awaka Jahmai Masha J.P. Estrella n ils	James Ck	Min F 20:38 3 33:49 3 32:44 3 25:58 3 29:54 22:28 15:28 15:16 03:45	FG M-A 2-8 11-24 0-6 4-7 1-3 0-3 2-5 0-0 1-2	3P M-A 0-0 3-8 0-4 2-4 0-2 0-3 0-0 0-0 0-0	FT M-A 2-4 6-10 2-4 0-0 0-0 0-0 2-2 0-0 0-0 12-20	0R 1 1 0 1 1 0 4 0 0 0 1 1 9	0R 4 6 1 2 6 2 4 1 2 0 28	5 7 1 3 7 2 8 1 2 1 1 337	PF R 4 3 2 7 0 2 2 2 4 1 0 0 0 1 2 1 1 0 0 1 1 1 1 1 1 1 1 1 1	31 2 2 10 1 2 0 0 0 2 6 1 0 0 0 0 0 0 0 0 0 0 0 0 0 0 0 0 0 0	0 2 3 1 3 1 0 0 1 1 Te	0 0 2 1 2 1 0 0 0 0 6 chn	0 0 0 2 2 1 0 0 0	8S 2 0 0 0 0 0 0 0 0 0 0 0 0 0 0 0 0 0 0	BA 0 0 0 0 0 0 0 0 0 0 0 0 0 0 0 0 0 0 0	-2 -4 3 -5 -6 0 -9 -1 4	2 ⁿ	FG% 3PT% FT% 4 FG% 3PT% FT% 4 FG% 3PT% 5 FT%	12-33 2-11 0-0 9-25 3-10 12-20 21-58 5-21 12-20	36.4* 18.2* 0* 36.0* 30.0* 60* 36.2* 23.8* 60.0*
NO. 0 3 5 25 30 2 11 15 13 Tean	Name Jonas Aldoo Jonas Aldoo Jonas Aldoo Dalton Knecht Zakai Zeigler Santiago Veso Josiah-Jordan Jordan Gainey Tobe Awaka Jahmai Masha J.P. Estrella n ils	James SCAR 9 (2 rd 3.05)	Min F 20:38 3 33:49 3 32:44 3 25:58 3 29:54 22:28 15:28 15:16 03:45	FG M-A 2-8 11-24 0-6 4-7 1-3 0-3 2-5 0-0 1-2 21-58	3P M-A 0-0 3-8 0-4 2-4 0-2 0-3 0-0 0-0 0-0	FT M-A 2-4 6-10 2-4 0-0 0-0 0-0 2-2 0-0 0-0 12-20	0R 1 1 0 1 1 0 4 0 0 1 1 9	0R 4 6 1 2 6 2 4 1 2 0 28	5 7 1 3 7 2 8 1 2 1 37 TEN	PF R 4 3 2 7 0 2 2 2 4 1 1 0 0 1 1 1 1 1 1 1 1 1 1 1 1 1 1 1	TP	0 2 3 1 3 1 0 0 1 Te	0 0 2 1 2 1 0 0 0 0 chn	0 0 0 2 2 1 0 0 0	2 0 0 0 0 0 0 0 0 0 0 TO	BA 0 0 0 0 0 0 0 0 0 0 0 0 0 T Mg	-2 -4 3 -5 -6 0 -9 -1 4	2 ⁿ	FG% 3PT% FT% 4 FG% 3PT% FT% 4 FG% 3PT% 5 FT%	12-33 2-11 0-0 9-25 3-10 12-20 21-58 5-21 12-20	36.4* 18.2* 0* 36.0* 30.0* 60* 36.2* 23.8* 60.0*
NO. 0 3 5 25 30 2 11 15 13 Tean Tota	Name Jonas Aidoo Dalton Knecht Zakai Zeigler Santiago Veso Santiago Veso Josiah Jordan Jordan Gainey Tobe Awaka J.P. Estrela n justification Jordan Gainey Sest lead	SCAR 9 (2 nd 3:05) 7(1 st 17:55)	Min F 20:38 3 33:49 3 32:44 3 25:58 3 29:54 22:28 15:16 03:45 TENI 4 (1st 8:	FG M-A 1-24 0-6 4-7 1-3 0-3 2-5 0-0 1-2 21-58	3P M-A 0-0 3-8 0-4 2-4 0-2 0-3 0-0 0-0 0-0 5-21	FT M-A 2-4 6-10 2-4 0-0 0-0 0-0 12-20 0-0 12-20 from	0R 1 1 0 1 1 0 4 0 0 1 1 9	0R 1 2 6 2 4 1 2 0 28 CAR 7	5 7 1 3 7 2 8 1 2 1 337 TEN 6 28	PF R 4 3 2 7 0 2 2 2 4 1 1 0 0 1 1 1 1 1 1 1 1 1 1 1 1 1 1 1	TP 3 6 7 31 2 2 10 1 2 0 0 2 6 1 0 2 6 1 0 2 8 59	0 2 3 1 3 1 0 0 1 Te	0 0 2 1 2 1 0 0 0 0 chn	0 0 0 2 2 1 0 0 0	8S 2 0 0 0 0 0 0 0 0 0 0 0 0 0 0 0 0 0 0	BA 0 0 0 0 0 0 0 0 0 0 0 0 0 T Mg	-2 -4 3 -5 -6 0 -9 -1 4	2 ⁿ	FG% 3PT% FT% 4 FG% 3PT% FT% 4 FG% 3PT% 5 FT%	12-33 2-11 0-0 9-25 3-10 12-20 21-58 5-21 12-20	36.4* 18.2* 0* 36.0* 30.0* 60* 36.2* 23.8* 60.0*
NO. 0 3 5 25 30 2 11 15 13 Tean Total	Name Jonas Aldoo Jonas Aldoo Jonas Aldoo Dalton Knecht Zakai Zeigler Santiago Veso Josiah-Jordan Jordan Gainey Tobe Awaka Jahmai Masha J.P. Estrella n ils	James Ck	Min F 20:36 3 33:45 3 32:44 5 22:26 15:26 03:45 5 20:34 5 20:3	FG MA 2-8 11-24 0-6 4-7 1-3 0-3 2-5 0-0 1-2 21-58 N Ph Ti	3P M-A 0-0 3-8 0-4 2-4 0-2 0-3 0-0 0-0 0-0 5-21	FT M-A 2-4 6-10 2-4 0-0 0-0 0-0 2-2 0-0 0-0 12-20 rom ers	0R 1 1 0 1 1 0 4 0 0 1 1 9	0R 1 4 6 1 2 6 2 4 1 2 0 28 CAR 7 18	5 7 1 3 7 2 8 1 2 1 37 TEN 6 28 13	PF FI 4 3 2 7 0 2 2 2 4 1 0 0 1 2 1 1 1 0 1 1 1 1 1 1 1 1 1 1 1	TP	0 2 3 1 3 1 0 0 1 Te	0 0 2 1 2 1 0 0 0 6 chn	0 0 0 2 2 1 0 0 0 5 ical	2 0 0 0 0 0 0 0 0 0 0 0 0 0 0	BA 0 0 0 0 0 0 0 0 0 0 0 T 1	-2 -4 3 -5 -6 0 -9 -1 4	2 ⁿ	FG% 3PT% FT% 4 FG% 3PT% FT% 4 FG% 3PT% 5 FT%	12-33 2-11 0-0 9-25 3-10 12-20 21-58 5-21 12-20	36.4* 18.2* 0* 36.0* 30.0* 60* 36.2* 23.8* 60.0*
NO. 0 3 5 25 30 2 11 15 13 Tean Total Bigg Best Lead	Name Jonas Aldoo Datton Knecht Zakai Zetjer Santiago Veso Josiah-Jordan Gäney Tobe Awaka Jahmai Masha J.P. Estrela n Is Scoring Run I Scoring Run	ovi James Ck SCAR 9 (2nd 3:05) 7(1st 17:55)	Min F 20:36 3 33:45 3 32:44 5 22:26 15:26 03:45 5 20:34 5 20:3	PG MA 2-8 11-24 0-6 4-7 1-3 0-3 2-5 0-0 1-2 21-58 V P Pi 119 P Pi 119 P P P P P P P P P P P P P P P P P P	3P M-A 0-0 3-8 0-4 2-4 0-2 0-3 0-0 0-0 0-0 0-0 5-21	FT M-A 2-4 6-10 2-4 0-0 0-0 0-0 2-2 0-0 0-0 12-20 rom ers	0R 1 1 0 1 1 0 4 0 0 1 9	0R 1 4 6 1 2 6 2 4 1 2 0 28 CAR 7 18 10	5 7 1 3 7 2 8 1 2 1 337 TEN 6 28	PF FI 4 3 2 7 0 2 2 2 4 1 0 0 1 2 1 1 1 0 1 1 1 1 1 1 1 1 1 1 1	TP	0 2 3 1 3 1 0 0 0 1 Te	0 0 2 1 2 1 0 0 0 6 chn	0 0 0 2 2 1 0 0 0	2 0 0 0 0 0 0 0 0 0 0 TO	BA 0 0 0 0 0 0 0 0 0 0 0 T 1	-2 -4 3 -5 -6 0 -9 -1 4	2 ⁿ	FG% 3PT% FT% 4 FG% 3PT% FT% 4 FG% 3PT% 5 SPT% FT%	12-33 2-11 0-0 9-25 3-10 12-20 21-58 5-21 12-20	36.4° 18.2° 0° 36.0° 30.0° 60° 36.2° 23.8° 60.0°

<u>LIVESTATS</u>

GAMECOCK





GAME 22

Athens, Ga.
Stegeman Coliseum
Feb. 3, 2024
Murray-Boyles (16) & Gray (15)
combine for 31 in road win

ATHENS, Ga. (AP) – Collin Murray-Boyles scored 16 points, Josh Gray added 15 off the bench and South Carolina pulled away for a 72-62 win over Georgia on Saturday.

Murray-Boyles and Gray both were 7-of-9 shooting and the Gamecocks shot 52% (29 of 56), making it easy with assists on 25 baskets despite a soldout, hostile crowd at Stegeman Coliseum.

South Carolina has won five straight since a 74-69 home loss to the Bulldogs, including wins against then No. 6 Kentucky and No. 5 Tennessee.

Meechie Johnson had 11 points and Ta'lon Cooper 10 with eight assists for the Gamecocks (19-3, 7-2 Southeastern Conference).

Jabri Abdur-Rahim scored 20 points for the Bulldogs (14-8, 4-5). Blue Cain added 11 and Noah Thomasson 10.

After Murray-Boyles opened the game with a dunk, South Carolina didn't lead again until Zachary Davis had a pair of layups and Gray another to make it 49-47 with 14:02 to go.

Georgia got two quick baskets but then went 7:47 without a field goal. Gray had two baskets to start an 8-0 run and after Abdur-Rahim made two free throws Johnson drilled a 3-pointer for a 60-53 South Carolina lead with 6:30 to play.

Justin Hill ended the drought but BJ Mack started a 9-2 run with a 3-point play and the Gamecocks led 69-57 with 2:30 Left

Georgia had eight 3-pointers in the first half, seven in about eight minutes, and the Bulldogs took a 29-19 lead when RJ Melendez capped a fastbreak with a dunk. After making 7 of 10 behind the arc, Georgia went 2 of 18 the rest of the way.

Following the Melendez dunk the Gamecocks drained three-straight 3-pointers and added two more down the stretch and trailed 40-38 at the break.

Abdur-Rahim had 11 points for Georgia and Murray-Boyles had 10 for South Carolina in the first half. The visiting Gamecocks had 16 assists on 16 baskets.

68 GAME 23 Columbia. S.C.



65

Colonial Life Arena Feb. 6, 2024 Murray-Boyles dominates with 16 points and 9 rebounds

COLUMBIA, **S.C. (AP)** — Collin Murray-Boyles scored 16 points and No. 15 South Carolina reached 20 victories for the first time in seven years with a 68-65 victory over Mississippi on Tuesday night.

The Gamecocks (20-3, 8-2 Southeastern Conference) won their first game as a ranked team — and sixth in a row overall — after not appearing in the Top 25 since 2017. That was also the last time they reached 20 victories on the way to the Final Four.

Ta'Lon Cooper and Myles Stute had 12 points each for South Carolina.

Allen Flanigan led all scorers with 26 points, including 16 in the second half to fuel the Rebels' comeback try in the second half.

It looked as if South Carolina had this one in hand in the second half, ahead 53-36 on B.J. Mack's basket with 15:41 to go.

But the Rebels (18-5, 5-5), behind Flanigan, went on a 24-9 run over the next 12 minutes and cut it to 62-60. But Stute followed with his fourth 3-pointer and Murray-Boyles, a freshman, took an inside pass from Josh Gray to extend the lead.

When it looked as if 7-foot-5 Jamarion Sharp had a can't miss basket with 1:20 to go, Murray-Boyles, 10 inches shorter, rose up to knock the shot away.

Mississippi cut it to 68-65 on Flanigan's inside layup with 38 seconds left. It had a final chance after Meechie Johnson's long 3 clanged away, but Murrell's running 3 attempt was way off the mark.

The Rebels lost their second straight and fell for the fifth time in eight games.

South Carolina seemed to answer any concerns about how it would hold up after finally getting ranked by shooting 68% (18 for 29) in the opening half, with seven 3-pointers, to build a 43-31 lead.

75



GAME 24

Columbia, S.C.
Colonial Life Arena
Feb. 10, 2024
Murray-Boyles scores career-high
31 points (20 in second half)

COLUMBIA, S.C. (AP) — Collin Murray-Boyles scored a career-high 31 points and No. 15 South Carolina beat Vanderbilt 75-60 on Saturday for its 21st victory of the season a year after losing 21 games.

The Gamecocks (21-3, 9-2 Southeastern Conference) took control in the second half with a 24-10 run that including 12 points and a monster block from Murray-Boyles, the 6-foot-7 freshman who has helped the team to seven straight wins.

Murray-Boyles chased down Vanderbilt guard Ezra Manjon, who had what looked like an open lane to the basket early in the second half. But Murray-Boyles pinned the shot against the backboard as the crowd went crazy.

The Commodores (6-17, 1-9) entered the game in the bottom of the league in points per game and field-goal percentage.

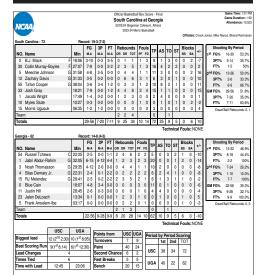
But Vanderbilt used a patient approach to South Carolina's suffocating defense that got the better of Kentucky and Tennessee in the past three weeks. The Commodores often let the shot clock get inside of five seconds before finding a makeable shot.

Tyrin Lawrence had seven points, including an allalone layup under the basket off an inbounds play, as Vanderbilt closed the half with a 14-6 run to lead 32-28 at the break before South Carolina took over.

Murray-Boyles made 14 of 17 shots, his last one a rim-rattling dunk in the final minute. B.J. Mack hit five 3-pointers and finished with 18 points for the Gamerocks

Lawrence led Vanderbilt with 15 points.

GAME 22



GAME 23

GAMECOCK

$\overline{\mathbb{D}}$						02	Mis 08/24	ss at Coloni Couth C	So al Life	uth Are	na, Co	olin	a							Game I Game I Attend	
Die Miss - 65		D.	ecord: 1	85 (5	.sı										Offi	cials:	Doug S	Shows, Jel	ffrey A	inderson	Jeb Hart
Die Miss - GO			FG	3P	FT	Re	bou	ınds	Fo	uls					Blo	ocks		Sł	hootir	ıg By P	eriod
NO. Name		Min	M-A	M-A	M-A	OR	DR	TOT	PF	FD	TP	AS	TO	SI	BS	BA	+/-	1st FI	G%	14-25	56.09
4 Jaemyn Brai	efield F	16:43	2-5	0-0	0-0	0	1	1	1	0	4	2	2	0	0	0	-15		PT%	2-4	50.0
33 Moussa Cist	e C	16:00	1-2	0-0	0-0	1	1	2	1	0	2	1	1	0	1	0	-8		T%	1-1	100
5 Jaylen Murra	y G	24:18	4-9	1-4	1-1	0	1	1	1	2	10	1	1	1	1	1	-18	2 nd FI		14-30	46.7
7 Allen Flaniga	n G	36:41	11-15	0-0	4-6	0	6	6	1	3	26	2	2	1	0	0	-2		PT%	2-6	33.3
11 Matthew Mur		35:43		3-5	0-0	3	6	9	4	1	17	2	1	2	0	1	2		T%	4-6	66.7
0 Brandon Mu	ray	28:13	0-5	0-0	0-0	1	2	3	1	2	0	5	0	0	0	0	8	GMF		28-55 4-10	50.9
3 Jamarion Sh	arp	18:24	3-5	0-0	0-0	1	1	2	2	1	6	0	1	0	3	1	7		PT% T%	4-10 5-7	40.0 71.4
2 TJ Caldwell		05:56	0-0	0-0	0-0	0	1	1	1	0	0	0	0	0	0	0	-1			all Reho	
1 Austin Nune.	:	18:02	0-1	0-1	0-0	0	1	1	0	1	0	0	0	0	0	0	12	D	eau b	ai reco	unos: (
Team						1	1	2			0		1								
Totals			28-55	4-10	5-7	7	21	28	12	10	65	13	9	4	5	3	-3				
												- "	Cili	licqi	1 00	JIS. IV	ONE				
South Carolina - 68		R	cord: 2	0-3 (8 3P	-2) FT	Re	ebor	ınds	Fo	uls				_		ncks			nootin	ıa Bv P	eriod
		Min						ınds TOT	Fo		TP		то	ST		ocks	+/-			ig By P 18-29	
	F	Min	FG	3P	FT						TP 6			_	Ble	ocks		Sh 1st Fi			62.1 50.0
NO. Name	F	Min 23:25	FG M-A	3P M-A	FT M-A	OR	DR	TOT	PF	FD		AS	то	ST	Ble	ocks BA	+/-	Sh 1st Fi 3F	G% PT% T%	18-29 7-14 0-0	62.1 50.0
NO. Name 2 B.J. Mack	F-Boyles F	Min 23:25 24:39	FG M-A 2-9	3P M-A 0-4	FT M-A 2-4	OR 1	DR 2	TOT	PF 2	FD 3	6	AS 0	TO 2	ST 0	Ble BS	ocks BA	+/-	Sh 1 st Fi	G% PT% T%	18-29 7-14 0-0 10-31	62.1 50.0 32.3
NO. Name 2 B.J. Mack 30 Collin Murray	F-Boyles F	Min 23:25 24:39	FG M-A 2-9 8-11	3P M-A 0-4 0-0	FT M-A 2-4 0-1	0R	2 6	3 9	PF 2 3	3 3	6	AS 0 1	TO 2 0	ST 0 1	Blo BS 0 2	ocks BA 1	+/- 0 6	Sh 1 st Fi 3i Fi 2 nd Fi 3i	G% PT% T% G% PT%	18-29 7-14 0-0 10-31 2-13	62.1 50.0 32.3 15.4
NO. Name 2 B.J. Mack 30 Collin Murra 5 Meechie Joh	F-Boyles F	Min 23:25 24:39 32:25 19:36	FG M-A 2-9 8-11 2-9	3P M-A 0-4 0-0 1-6 1-3 2-4	FT M-A 2-4 0-1 1-2	0R 1 3	2 6 4	3 9 5	2 3 0	3 3 2	6 16 6 5	AS 0 1 8	2 0 1 0 2	0 1 1 1 0	BI 0 2 0	0cks BA 1 1 1 0 0	+/- 0 6 11 0 2	Sh 1st Fi 36 Fi 2 nd Fi 36 Fi	G% PT% T% G% PT% T%	18-29 7-14 0-0 10-31 2-13 3-7	62.1 50.0 32.3 15.4 42.9
NO. Name 2 B.J. Mack 30 Collin Murra 5 Meechie Joh 12 Zachary Dav	F-Boyles Frason Gis G	Min 23:25 24:39 32:25 19:36	FG M-A 2-9 8-11 2-9 2-4	3P M-A 0-4 0-0 1-6 1-3	FT M-A 2-4 0-1 1-2 0-0	1 3 1 0	2 6 4 2	3 9 5 2	2 3 0 0	3 3 2 0	6 16 6 5	0 1 8	2 0 1	0 1 1	Bio 0 2 0 0	ocks BA 1 1 1	+/- 0 6 11 0	Sh 1st Fi 3i F 2 nd Fi 3i GM Fi	G% PT% T% G% PT% T% G%	18-29 7-14 0-0 10-31 2-13 3-7 28-60	62.1 50.0 32.3 15.4 42.9 46.1
NO. Name 2 B.J. Mack 30 Collin Murra; 5 Meechie Joh 12 Zachary Dav 55 Ta'lon Coop 1 Jacobi Wrigl 10 Myles Stute	F-Boyles F rson G is G r G	Min 23:25 24:39 32:25 19:36 35:32	FG M-A 2-9 8-11 2-9 2-4 5-10	3P M-A 0-4 0-0 1-6 1-3 2-4	PT M-A 2-4 0-1 1-2 0-0 0-0 0-0 0-0	1 3 1 0	2 6 4 2	3 9 5 2 4	2 3 0 0 1 1	3 3 2 0 0	6 16 6 5 12 3	0 1 8 1 2	2 0 1 0 2	0 1 1 1 0 0	BI 0 2 0 0 0	0 BA 1 1 1 1 0 0 0 0 0 0	+/- 0 6 11 0 2 3 -7	Sh 1st Fi 3r F 2 ^{nd Fi} 3r F GMFr 3r	G% T% G% PT% T% G% PT%	18-29 7-14 0-0 10-31 2-13 3-7 28-60 9-27	62.1 50.0 32.3 15.4 42.9 46.1 33.3
NO. Name 2 B.J. Mack 30 Collin Murra 5 Meechie Joh 12 Zachary Dav 55 Ta'lon Coop 1 Jacobi Wrigl	F-Boyles F rson G is G r G	Min 23:25 24:39 32:25 19:36 35:32 15:31 22:39 09:38	FG M-A 2-9 8-11 2-9 2-4 5-10 1-3	3P M-A 0-4 0-0 1-6 1-3 2-4 1-3	FT M-A 2-4 0-1 1-2 0-0 0-0 0-0	0R 1 3 1 0 0	2 6 4 2 4 0	3 9 5 2 4	2 3 0 0 1	3 3 2 0 0 1 0	6 16 6 5 12 3	0 1 8 1 2	2 0 1 0 2	ST 0 1 1 1 0 0 0 0 0	Bio 2 0 0 0 0	0 Cks BA 1 1 1 0 0 0 0	+/- 0 6 11 0 2 3	Sh 1st Fi 3r 2nd Fi 3r Fi GM Fi 3R F	G% PT% T% G% PT% T% G% PT%	18-29 7-14 0-0 10-31 2-13 3-7 28-60 9-27 3-7	62.1 50.0 32.3 15.4 42.9 46.1 33.3 42.9
NO. Name 2 B.J. Mack 30 Collin Murra; 5 Meechie Joh 12 Zachary Dav 55 Ta'lon Coop 1 Jacobi Wrigl 10 Myles Stute	F-Boyles F rson G is G r G	Min 23:25 24:39 32:25 19:36 35:32 15:31 22:39	FG M-A 2-9 8-11 2-9 2-4 5-10 1-3 4-5	3P M-A 0-4 0-0 1-6 1-3 2-4 1-3 4-5	PT M-A 2-4 0-1 1-2 0-0 0-0 0-0 0-0	0R 1 3 1 0 0 1	2 6 4 2 4 0	3 9 5 2 4 1	2 3 0 0 1 1	3 3 2 0 0 1	6 16 6 5 12 3	0 1 8 1 2 1	TO 2 0 1 0 2 1 0 0	0 1 1 1 0 0	Ble BS 0 2 0 0 0 0 1	0 BA 1 1 1 1 0 0 0 0 0 0	+/- 0 6 11 0 2 3 -7	Sh 1st Fi 3r 2nd Fi 3r Fi GM Fi 3R F	G% PT% T% G% PT% T% G% PT%	18-29 7-14 0-0 10-31 2-13 3-7 28-60 9-27	62.1 50.0 32.3 15.4 42.9 46.1 33.3 42.9
NO. Name 2 B.J. Mack 30 Collin Murray 5 Meechie Joh 12 Zechary Dav 55 Ta'lon Coop 1 Jacobi Wrigl 10 Myles Stute 15 Morris Ugus 33 Josh Gray	F-Boyles F rson G is G r G	Min 23:25 24:39 32:25 19:36 35:32 15:31 22:39 09:38	FG M-A 2-9 8-11 2-9 2-4 5-10 1-3 4-5 2-4	3P M-A 0-0 1-6 1-3 2-4 1-3 4-5 0-2	FT MA 2-4 0-1 1-2 0-0 0-0 0-0 0-0	0R 1 3 1 0 0 1 0	2 6 4 2 4 0 1	3 9 5 2 4 1 1	2 3 0 1 1 2 0	3 3 2 0 0 1 0	6 16 6 5 12 3 12 4	0 1 8 1 2 1 1	TO 2 0 1 0 2 0 2	ST 0 1 1 1 0 0 0 0 0	Ble BS 0 2 0 0 0 0 1 0	0 Cks BA 1 1 1 0 0 0 0	+/- 0 6 11 0 2 3 -7 -3	Sh 1st Fi 3r 2nd Fi 3r Fi GM Fi 3R F	G% PT% T% G% PT% T% G% PT%	18-29 7-14 0-0 10-31 2-13 3-7 28-60 9-27 3-7	62.1 50.0 0 32.3 15.4 42.9 46.7 33.3 42.9
30 Collin Murra 5 Meechie Joh 12 Zachary Dav 55 Talon Coop 1 Jacobi Wrigl 10 Myles Stute 15 Morris Ugus	F-Boyles F rson G is G r G	Min 23:25 24:39 32:25 19:36 35:32 15:31 22:39 09:38	FG M-A 2-9 8-11 2-9 2-4 5-10 1-3 4-5 2-4	3P M-A 0-4 0-0 1-6 1-3 2-4 1-3 4-5 0-2 0-0	FT M-A 2-4 0-1 1-2 0-0 0-0 0-0 0-0 0-0 0-0	0R 1 3 1 0 0 1 0 1 3	2 6 4 2 4 0 1 0 2	3 9 5 2 4 1 1 0 3	2 3 0 1 1 2 0	3 3 2 0 0 1 0 1 2	6 16 6 5 12 3 12 4 4	0 1 8 1 2 1 1	TO 2 0 1 0 2 1 0 0	ST 0 1 1 1 0 0 0 0 0	Ble BS 0 2 0 0 0 0 1 0	0 Cks BA 1 1 1 0 0 0 0	+/- 0 6 11 0 2 3 -7 -3	Sh 1st Fi 3r 2nd Fi 3r Fi GM Fi 3R F	G% PT% T% G% PT% T% G% PT%	18-29 7-14 0-0 10-31 2-13 3-7 28-60 9-27 3-7	62.1 50.0 0 32.3 15.4 42.9 46.7 33.3 42.9
NO. Name 2 B.J. Mack 30 Collin Murra; 5 Meechie Joh 12 Zachary Dav 55 Ta¹lon Coop 1 Jacobi Wrigl 10 Myles Stute 15 Morris Ugus 33 Josh Gray Team	F-Boyles F rson G is G r G	Min 23:25 24:39 32:25 19:36 35:32 15:31 22:39 09:38	FG M-A 2-9 8-11 2-9 2-4 5-10 1-3 4-5 2-4 2-5	3P M-A 0-4 0-0 1-6 1-3 2-4 1-3 4-5 0-2 0-0	FT M-A 2-4 0-1 1-2 0-0 0-0 0-0 0-0 0-0 0-0	0R 1 3 1 0 0 1 0 1 3	2 6 4 2 4 0 1 0 2	TOT 3 9 5 2 4 1 0 3 4	2 3 0 0 1 1 2 0	3 3 2 0 0 1 0 1 2	6 16 6 5 12 3 12 4 4	0 1 8 1 2 1 1 1 1	TO 2 0 1 0 2 0 2 1 0 2 1 0 2	0 1 1 1 0 0 0 0	Bi- BS 0 2 0 0 0 0 1 0 0 0 0 1	0 BA 1 1 1 0 0 0 0 0 0 2	+/- 0 6 111 0 2 3 -7 -3 3	Sh 1st Fi 36 Fi 2nd Fi 36 Fi GM Fi 36	G% PT% T% G% PT% T% G% PT%	18-29 7-14 0-0 10-31 2-13 3-7 28-60 9-27 3-7	62.1 50.0 0 32.3 15.4 42.9 46.7 33.3 42.9
NO. Name 2 B.J. Mack 30 Collin Murra; 5 Meechie Joh 12 Zachary Dav 55 Ta'lon Coop 1 Jacobii Wrigl 10 Myles Stute 15 Morris Ugus 33 Josh Gray Team	F-Boyles F rson G is G r G	Min 23:25 24:39 32:25 19:36 35:32 15:31 22:39 09:38 16:35	FG M-A 2-9 8-11 2-9 2-4 5-10 1-3 4-5 2-4 2-5	3P M-A 0-4 0-0 1-6 1-3 2-4 1-3 4-5 0-2 0-0	FT M-A 2-4 0-1 1-2 0-0 0-0 0-0 0-0 0-0 0-0	0R 1 3 1 0 0 1 0 1 3 10	2 6 4 2 4 0 1 0 2 1	TOT 3 9 5 2 4 1 0 3 4	2 3 0 0 1 1 2 0 1	3 3 2 0 0 1 0 1 2	6 16 6 5 12 3 12 4 4 0 68	0 1 8 1 2 1 1 1 1 1 1 7	TO 2 0 1 0 2 0 2 1 0 2 1 0 2 1 0 2 topochr	ST 0 1 1 1 0 0 0 0 0 0 0 0 0 0 0 0 0 0 0	Bli BS 0 2 0 0 0 1 0 0 7	00cks BA 1 1 1 1 0 0 0 0 0 2	+/- 0 6 111 0 2 3 -7 -3 3	Sh 1st Fi 3r F 2 nd Fi 3r GM Fi 3r D	G% PT% T% G% PT% T% G% PT%	18-29 7-14 0-0 10-31 2-13 3-7 28-60 9-27 3-7	62.1 50.0 0 32.3 15.4 42.9 46.7 33.3 42.9
NO. Name 2 B.J. Mack 30 Collin Murrar 5 Meechie Joh 12 Zachary Dav 15 Tatlon Coop 1 Jacobi Wrigl 10 Myles Stute 15 Morris Usab 33 Josh Gray Team Totals	F-Bayles F-Boyles F-B	Min 23:25 24:39 32:25 19:36 35:32 15:31 22:39 09:38 16:35	FG M-A 2-9 8-11 2-9 2-4 5-10 1-3 4-5 2-4 2-5 28-60	3P M-A 0-4 0-0 1-6 1-3 2-4 1-3 4-5 0-2 0-0	FT M-A 2-4 0-1 1-2 0-0 0-0 0-0 0-0 0-0 0-0	0R 1 3 1 0 0 1 0 0 1 3 10	2 6 4 2 4 0 1 0 2 1 1 22 rom	TOT 3 9 5 2 4 1 0 3 4	PF 2 3 0 0 1 1 2 0 1 1 1 1 1 1 1 1 1 1 1 1 1 1	3 3 2 0 0 1 1 2	6 16 6 5 12 3 12 4 4 0 68	0 1 8 1 2 1 1 1 1 1 1 7	TO 2 0 1 0 2 0 2 1 0 2 1 0 2 1 0 2 topochr	ST 0 1 1 1 0 0 0 0 0 0 0 0 0 0 0 0 0 0 0	Bli 88 0 2 0 0 0 0 0 1 0 0 0 For	00ks BA 1 1 1 1 0 0 0 0 0 2	+/- 0 6 11 0 2 3 -7 -3 3 ONE	Sh 1st Fi 3F 2nd Fi 3F GM Fi 3G F	G% PT% T% G% PT% T% G% PT%	18-29 7-14 0-0 10-31 2-13 3-7 28-60 9-27 3-7	62.1 50.0 0 32.3 15.4 42.9 46.7 33.3 42.9
NO. Name 2 B.J. Mack 30 Collin Murrar 5 Meechie Joh 12 Zachary Dav 12 Zachary Dav 14 Jacobi Wrigl 10 Myles Stute 15 Morris Usab 33 Josh Gray Team Totals Biggest lead	-Bayles F nson C is C is C it	Min 23:25 24:39 32:25 19:36 35:32 15:31 22:39 09:38 16:35	FG M-A 2-9 8-11 2-9 2-4 5-10 1-3 4-5 2-4 2-5 28-60	3P M-A 0-4 0-0 1-6 1-3 2-4 1-3 4-5 0-2 0-0 9-27	2-4 0-1 1-2 0-0 0-0 0-0 0-0 0-0	0R 1 3 1 0 0 0 1 0 1 3 10 ts fr	2 6 4 2 4 0 1 0 2 1 1 22 rom	TOT 3 9 5 2 4 1 0 3 4	2 3 0 0 1 1 2 0 1	3 3 2 0 0 1 0 1 2	6 16 6 5 12 3 12 4 4 0 68	0 1 8 1 2 1 1 1 1 1 Pe	10 2 0 1 0 2 0 2 1 0 2 1 0 2 1 0 2 1 0 2 1 0 2 1 0 1 0	ST 0 1 1 1 0 0 0 0 0 0 0 0 1 1 by 1 1 s	8 8 0 2 0 0 0 0 0 1 0 0 0 0 0 0 0 0 0 0 0 0	0 0 0 0 0 0 2 5 slis: N	+/- 0 6 11 0 2 3 -7 -3 3 ONE	Sh 1st Fi 3i Fi 2nd Fi 3i Fi GMFi 3i Fi Di	G% PT% T% G% PT% T% G% PT%	18-29 7-14 0-0 10-31 2-13 3-7 28-60 9-27 3-7	62.1 50.0 0 32.3 15.4 42.9 46.7 33.3 42.9
NO. Name 2 B.J. Mack 30 Collin Murra; 5 Meechie Joh 12 Zachary Dav 55 Ta¹lon Coop 1 Jacobi Wrigl 10 Myles Stute 15 Morris Ugus 33 Josh Gray Team	-Bayles F nson G is G is C it	Min 23:25 24:39 32:25 19:36 35:32 15:31 22:39 09:38 16:35	FG M-A 2-9 8-11 2-9 2-4 5-10 1-3 4-5 2-4 2-5 28-60 USC	3P M-A 0-4 0-0 1-6 1-3 2-4 1-3 4-5 0-2 0-0 9-27	FT MA 2-4 0-1 1-2 0-0 0-0 0-0 0-0 0-0 Turn	0R 1 3 1 0 0 1 0 0 1 3 10 ts fr	2 6 4 2 4 0 1 0 2 1 1 22 2 2 2 2 2 2 2 2 2 2 2 2	101 3 9 5 2 4 1 1 0 3 4 32	9F 2 3 0 0 1 1 2 0 1 1 10	3 3 2 0 0 1 1 2	6 16 6 5 12 3 12 4 4 0 68	0 1 8 1 2 1 1 1 1 1 Pe	TO 2 0 1 0 2 0 2 1 0 2 1 0 2 1 0 2 topochr	ST 0 1 1 1 0 0 0 0 0 0 0 0 0 0 0 0 0 0 0	8 8 0 2 0 0 0 0 0 1 0 0 0 0 0 0 0 0 0 0 0 0	00ks BA 1 1 1 1 0 0 0 0 0 2	+/- 0 6 11 0 2 3 -7 -3 3 ONE	Sh 1st Fi 3i Fi 2nd Fi 3i Fi GMFi 3i Fi Di	G% PT% T% G% PT% T% G% PT%	18-29 7-14 0-0 10-31 2-13 3-7 28-60 9-27 3-7	62.1 50.0 0 32.3 15.4 42.9 46.7 33.3 42.9
NO. Name 2 B.J. Mack 30 Collin Murrar 5 Meechie Joh 12 Zachary Dav 55 Ta'lon Coop 1 Jacobi Wrigle 16 Morris Ugus 37 Josh Gray Team Totals Biggest lead Best Scoring Ru	-Bayles F nson G is G is C it	Min 23:25 24:39 3:32:25 3:19:36 3:35:32 15:31 22:39 09:38 16:35	FG M-A 2-9 8-11 2-9 2-4 5-10 1-3 4-5 2-4 2-5 28-60 USC	3P M-A 0-4 0-0 1-6 1-3 2-4 1-3 4-5 0-2 0-0 9-27	FT MA 2-4 0-1 1-2 0-0 0-0 0-0 0-0 0-0 Turn Paint	0R 1 3 1 0 0 1 0 1 3 10 ts fr	2 6 4 2 4 0 1 0 2 1 1 22 Cha	101 3 9 5 2 4 1 1 0 3 4 32	2 3 0 0 1 1 2 0 1 1 10 MIS	3 3 2 0 0 1 1 2	6 16 6 5 12 3 12 4 4 0 68	0 1 8 1 2 1 1 1 1 1 1 1 Pi	10 2 0 1 0 2 0 2 1 0 2 1 0 2 1 0 2 1 0 2 1 0 2 1 0 1 0	ST 0 1 1 1 0 0 0 0 0 0 0 0 1 1 by 1 1 s	88 0 2 0 0 0 0 1 0 0 0 Peri	0 0 0 0 0 0 2 5 slis: N	+/- 0 6 11 0 2 3 -7 -3 3 ONE	Shift of the state	G% PT% T% G% PT% T% G% PT%	18-29 7-14 0-0 10-31 2-13 3-7 28-60 9-27 3-7	62.1 50.0 0 32.3 15.4 42.9 46.7 33.3 42.9

GAME 24

1	9				٧	ande	erbi œ		No.	15/2 Life	20 S	out	luntia	arol	ina		04		Dandis Roole, Jo	Attend	Ouration dance: 1
/and	erbilt - 60		R	ecord: 6	i-17 (1	-9)											Umi	325: (aanois Hoole, Jo	oe Linosay	/, Jason
				FG	3P	FT		bou			uls	ΤP	AS	то	ет		cks	+/-		ng By P	
	Name		Min	M-A	M-A	M-A		DR			FD					BS	BA		1st FG%	13-28	46.4
2	Ven-Allen Lubin	F		6-9	0-0	1-4	2	2	4	2	4	13	2	0	0	0	0	-12	3PT%	4-9	44.4
	Malik Presley	F	15:37	2-2	0-0	0-2	1	0	1	2	1	4	0	1	1	0	0	-12	FT%	2-6	33.3
	Tyrin Lawrence		36:00	6-17	2-7	1-2	0	4	4	0	3	15	1	0	1	0	1	-14	2 nd FG%	13-26	50.0
	Ezra Manjon		37:18	3-10	0-2	1-2	0	4	4	1	4	7	3	1	2	0	1	-13	3PT% FT%	1-6	16.7
	Evan Taylor	G		2-5	2-4	0-0	1	2	3	4	1	6	0	0	0	1	0	-9	GMFG%	26-54	48
	Carter Lang		16:14	0-1	0-0	0-0	4	0	4	0	0	0	2	2	0	0	1	-7	GMFG% 3PT%		33.0
	Paul Lewis		22:10	4-7	0-1	0-0	0	0	0	0	0	8	0	0	0	0	0	-6	SP1%	3-10	30.0
	Jordan Williams		06:36	1-1	1-1	0-0	0	-1	1	2	0	3	0	0	0	0	0	2		Relia Reho	
	JaQualon "JQ" Rob	perts	08:52	2-2	0-0	0-0	1	0	1	0	1	4	0	1	0	0	0	-2	Deau	aaii Neuu	ulius.
4	Isaiah West		02:19	0-0	0-0	0-0	0	0	0	1	0	0	0	0	0	0	0	-2			
Tear	n						2	2	4			0		1							
				26-54			11	15			14	60	8	6	4	1	3	-15			
	5/20 South Carolina	-75	R	cord: 2	-			bou	26 nds	Fo			Te	chr	ical	Fou	_	ONE	Shooti	ng By P	eriod
lo. 1		-75	R	ecord: 2	1-3 (9	-2)	Re		nds		uls	TP	Te		ical	Fou	is: N		Shooti	ng By P 12-26	
lo. 1	5/20 South Carolina			FG	1-3 (9 3P	-2) FT	Re	bou	nds	For	uls		Te	chr	ical	Fou	is: N	ONE	1 st FG% 3PT%	12-26 1-11	46. 9.
lo. 1 NO.	5/20 South Carolina	F	Min 23:51	FG M-A	1-3 (9 3P M-A	-2) FT M-A	Re	bou DR	nds TOT	For PF 2	uls FD	TP 18 31	AS 2 2	TO	ical	Fou Blo BS	ls: N ocks BA	ONE +/-	1 st FG% 3PT% FT%	12-26 1-11 3-4	46. 9. 7
NO. 2 30 5	Name B.J. Mack Collin Murray-Boyle Meechie Johnson	F es F	Min 23:51 31:34 28:39	FG M-A 6-13 14-17 3-7	1-3 (9 3P M-A 5-9 0-0 0-4	-2) FT M-A	Re or 1 6	bou DR 5 1	nds TOT 6 7 3	For PF 2 2 2 2	uls FD 1 6	TP 18 31 6	AS 2 2 5	TO 0 1 2	ST 0 1	Blo BS 0 1	ls: Nocks BA 0 0	+/- 9 13	1 st FG% 3PT% FT% 2 nd FG%	12-26 1-11 3-4 18-32	46. 9. 7. 56.
NO. 2 30 5	Name B.J. Mack Collin Murray-Boyle Meechie Johnson Zachary Davis	F es F G	Min 23:51 31:34 28:39 22:13	FG M-A 6-13 14-17 3-7 1-2	1-3 (9 3P M-A 5-9 0-0 0-4 1-2	2) FT M-A 1-1 3-3 0-0 0-0	Re OR 1 6 0	DR 5 1 3	nds TOT 6 7 3	For PF 2 2 2 2 2	uls FD 1 6 1	TP 18 31 6 3	AS 2 2 5 1	0 1 2 0	ST 0 1 1	Blo BS 0 1 0 0	ls: Nocks BA 0 0 0	9 13 12 11	1 st FG% 3PT% FT% 2 nd FG% 3PT%	12-26 1-11 3-4 18-32 8-18	46. 9. 7. 56. 44.
NO. 2 30 5 12 55	S/20 South Carolina - Name B.J. Mack Collin Murray-Boyle Meechie Johnson Zachary Davis Ta'lon Cooper	F es F	Min 23:51 31:34 28:39 22:13 34:55	FG M-A 6-13 14-17 3-7 1-2 2-6	1-3 (9 3P M-A 5-9 0-0 0-4 1-2 1-5	-2) FT M-A 1-1 3-3 0-0 0-0 0-0	Re or 1 6 0 0	5 1 3 2	nds TOT 6 7 3 2	For pr 2 2 2 2 1	uls FD 1 6 1 0	TP 18 31 6 3 5	AS 2 2 5 1 7	TO 0 1 2 0 0	ST 0 1 1 0 0	Blo BS 0 1 0 0	is: Nocks BA 0 0 0 0 0	+/- 9 13 12 11	1 st FG% 3PT% FT% 2 nd FG% 3PT% FT%	12-26 1-11 3-4 18-32 8-18 3-4	46. 9. 7. 56. 44. 7.
NO. 2 30 5 12 55	Name B.J. Mack Collin Murray-Boyle Meechie Johnson Zachary Davis	F es F G	Min 23:51 31:34 28:39 22:13	FG M-A 6-13 14-17 3-7 1-2 2-6 3-10	1-3 (9 3P M-A 5-9 0-0 0-4 1-2 1-5 1-7	2) FT M-A 1-1 3-3 0-0 0-0 0-0 1-1	Re OR 1 6 0 0 1	DR 5 1 3 2 2 3	nds TOT 6 7 3	For pr 2 2 2 2 1 3	uls FD 1 6 1 0	TP 18 31 6 3	AS 2 2 5 1 7 0	TO 0 1 2 0 0 0	ST 0 1 1 0 0 0 0	Bld BS 0 1 0 0 0 0 0	0 0 0 0 1	9 13 12 11 17 5	1st FG% 3PT% FT% 2nd FG% 3PT% FT% GMFG%	12-26 1-11 3-4 18-32 8-18 3-4 30-58	46. 9. 7. 56. 44. 7.
NO. 1 2 30 5 12 55 10 33	Name B.J. Mack Collin Murray-Boyle Meechie Johnson Zachary Davis Tallon Cooper Myles Stute Josh Gray	F es F G	Min 23:51 31:34 28:39 22:13 34:55 19:59 14:40	FG M-A 6-13 14-17 3-7 1-2 2-6 3-10 0-0	1-3 (9 3P M-A 5-9 0-0 0-4 1-2 1-5 1-7 0-0	2) FT M-A 1-1 3-3 0-0 0-0 1-1 1-3	Re OR 1 6 0 0 1 1 2	5 1 3 2 2 3 2	nds TOT 6 7 3 2 2 4 4	PF 2 2 2 2 1 3 1	uls FD 1 6 1 0 1 1 2	TP 18 31 6 3 5 8	AS 2 2 5 1 7 0 1	TO 0 1 2 0 0 0 3	ST 0 1 1 0 0 0 0 0	Blc BS 0 1 0 0 0 0 2	0 0 0 0 1 0 0 0 0 0 0 0 0 0 0 0 0 0 0 0	9 13 12 11 17 5	1st FG% 3PT% FT% 2nd FG% 3PT% FT% GM FG% 3PT%	12-26 1-11 3-4 18-32 8-18 3-4 30-58 9-29	46.1 9.: 75 56.1 44.4 75 51.3 31.0
NO. 2 30 5 12 55 10 33 1	S/20 South Carolina - Name B.J. Mack Collin Murray-Boyle Meechie Johnson Zachary Davis Ta'lon Cooper Myles Stute Josh Gray Jacobi Wright	F es F G	Min 23:51 31:34 28:39 22:13 34:55 19:59 14:40 20:09	FG M-A 6-13 14-17 3-7 1-2 2-6 3-10 0-0 1-3	1-3 (9 3P M-A 5-9 0-0 1-2 1-5 1-7 0-0 1-2	-2) FT M-A 1-1 3-3 0-0 0-0 1-1 1-3 0-0	Re 0R 1 6 0 0 1 1 2 0	5 1 3 2 2 3 2 0	nds TOT 6 7 3 2 2 4 4 0	For PF 2 2 2 1 3 1 1	uls FD 1 6 1 0 1 1 2	TP 18 31 6 3 5 8 1 3	AS 2 2 5 1 7 0 1 3	TO 0 1 2 0 0 0 3 0	ST 0 1 1 0 0 0 0 0 0 0	Bic BS 0 1 0 0 0 0 2 0	0 0 0 0 1 0 0 0 0 0 0 0 0 0 0 0 0 0 0 0	+/- 9 13 12 11 17 5 6 1	1st FG% 3PT% FT% 2nd FG% 3PT% FT% GM FG% 3PT% FT%	12-26 1-11 3-4 18-32 8-18 3-4 30-58 9-29 6-8	46.0 9.7 56.0 44.4 75 51.0 31.0 75.0
NO. 2 30 5 12 55 10 33 1 15	Name B.J. Mack Collin Murray-Boyle Meechie Johnson Zachary Davis Taflon Cooper Myles Stute Josh Gray Jacobi Wright Morris Ugusuk	F es F G	Min 23:51 31:34 28:39 22:13 34:55 19:59 14:40	FG M-A 6-13 14-17 3-7 1-2 2-6 3-10 0-0	1-3 (9 3P M-A 5-9 0-0 0-4 1-2 1-5 1-7 0-0	2) FT M-A 1-1 3-3 0-0 0-0 1-1 1-3	Re OR 1 6 0 0 1 2 0 0	5 1 3 2 2 3 2 0 0	nds TOT 6 7 3 2 2 4 4 0 0	PF 2 2 2 2 1 3 1	uls FD 1 6 1 0 1 1 2	TP 18 31 6 3 5 8 1 3 0	AS 2 2 5 1 7 0 1	TO 0 1 2 0 0 0 3 0 0 0	ST 0 1 1 0 0 0 0 0	Blc BS 0 1 0 0 0 0 2	0 0 0 0 1 0 0 0 0 0 0 0 0 0 0 0 0 0 0 0	9 13 12 11 17 5	1st FG% 3PT% FT% 2nd FG% 3PT% FT% GM FG% 3PT% FT%	12-26 1-11 3-4 18-32 8-18 3-4 30-58 9-29	46.0 9.7 56.0 44.4 75 51.0 31.0 75.0
NO. 1 2 30 5 12 55 10 33 1 15 Tear	Name B.J. Mack Collin Murray-Boyle Mechie Johnson Zachary Davis Ta'lon Cooper Myles Stute Josh Gray Jacobi Wright Morris Ugusuk	F es F G	Min 23:51 31:34 28:39 22:13 34:55 19:59 14:40 20:09	6-13 14-17 3-7 1-2 2-6 3-10 0-0 1-3 0-0	1-3 (9 3P M-A 5-9 0-0 0-4 1-2 1-5 1-7 0-0 1-2 0-0	2) FT M-A 1-1 3-3 0-0 0-0 1-1 1-3 0-0 0-0	Re OR 1 6 0 0 1 2 0 0 2	DR 5 1 3 2 2 3 2 0 0 1 1	nds ror 6 7 3 2 2 4 4 0 0 3	For ppF 2 2 2 2 1 3 1 1 0	uls FD 1 6 1 0 1 1 2 0	TP 18 31 6 3 5 8 1 3 0 0	AS 2 2 5 1 7 0 1 3 0	TO 0 1 2 0 0 0 3 0 0 1	ST 0 1 1 0 0 0 0 0 0 0	Blc BS 0 1 0 0 0 0 2 0 0	0 0 0 1 0 0 0 0 0 0 0 0 0 0 0 0 0 0 0 0	9 13 12 11 17 5 6 1	1st FG% 3PT% FT% 2nd FG% 3PT% FT% GM FG% 3PT% FT%	12-26 1-11 3-4 18-32 8-18 3-4 30-58 9-29 6-8	46.0 9.7 56.0 44.4 75 51.0 31.0 75.0
NO. 1 2 30 5 12 55 10 33 1 15 Tear	Name B.J. Mack Collin Murray-Boyle Mechie Johnson Zachary Davis Ta'lon Cooper Myles Stute Josh Gray Jacobi Wright Morris Ugusuk	F es F G	Min 23:51 31:34 28:39 22:13 34:55 19:59 14:40 20:09	FG M-A 6-13 14-17 3-7 1-2 2-6 3-10 0-0 1-3	1-3 (9 3P M-A 5-9 0-0 1-2 1-5 1-7 0-0 1-2	2) FT M-A 1-1 3-3 0-0 0-0 1-1 1-3 0-0 0-0	Re OR 1 6 0 0 1 2 0 0	DR 5 1 3 2 2 3 2 0 0 1 1	nds TOT 6 7 3 2 2 4 4 0 0	For ppF 2 2 2 2 1 3 1 1 0	uls FD 1 6 1 0 1 1 2	TP 18 31 6 3 5 8 1 3 0	AS 2 2 5 1 7 0 1 3 0 21	TO 0 1 2 0 0 0 3 0 0 1 7	ST 0 1 1 0 0 0 0 0 0 0 0 0	Bic BS 0 1 0 0 0 0 2 0 0 0 0 3	0 0 0 0 0 0 0 0 0 0 0 0 0 0 0 0 0 0 0	9 13 12 11 17 5 6 1 1	1st FG% 3PT% FT% 2nd FG% 3PT% FT% GM FG% 3PT% FT%	12-26 1-11 3-4 18-32 8-18 3-4 30-58 9-29 6-8	46.0 9.7 56.0 44.4 75 51.0 31.0 75.0
NO. 2 30 5 12 55 10 33 1	Si20 South Carolina - Name B.J. Mack Collin Murray-Boyle Meechie Johnson Zachary Davis Tal'on Cooper Myles Stute Josh Gray Jacobi Wright Morris Ugusuk	Fes F	Min 23:51 31:34 28:39 22:13 34:55 19:59 14:40 20:09 04:00	FG M-A 6-13 14-17 3-7 1-2 2-6 3-10 0-0 1-3 0-0	1-3 (9 3P M-A 5-9 0-0 0-4 1-2 1-5 1-7 0-0 1-2 0-0	2) FT M-A 1-1 3-3 0-0 0-0 1-1 1-3 0-0 0-0	Re OR 1 6 0 0 1 2 0 0 2	DR 5 1 3 2 2 3 2 0 0 1 1	nds ror 6 7 3 2 2 4 4 0 0 3	For ppF 2 2 2 2 1 3 1 1 0	uls FD 1 6 1 0 1 1 2 0	TP 18 31 6 3 5 8 1 3 0 0	AS 2 2 5 1 7 0 1 3 0 21	TO 0 1 2 0 0 0 3 0 0 1 7	ST 0 1 1 0 0 0 0 0 0 0 0 0	Bic BS 0 1 0 0 0 0 2 0 0 0 0 3	0 0 0 0 0 0 0 0 0 0 0 0 0 0 0 0 0 0 0	9 13 12 11 17 5 6 1	1st FG% 3PT% FT% 2nd FG% 3PT% FT% GM FG% 3PT% FT%	12-26 1-11 3-4 18-32 8-18 3-4 30-58 9-29 6-8	46.0 9.7 56.0 44.4 75 51.0 31.0 75.0
NO. 1 2 30 5 12 55 10 33 1 15 Teal	Si20 South Carolina - Name B.J. Mack Collin Murray-Boyle Meechie Johnson Zachary Davis Ta'lon Cooper Myles Stute Josh Gray Jacobi Wright Moris Ugusuk Ta'lon	Fes F G G G	Min 23:51 31:34 28:39 22:13 34:55 19:59 14:40 20:09 04:00	FG M-A 6-13 14-17 3-7 1-2 2-6 3-10 0-0 1-3 0-0	11-3 (9 M-A 5-9 0-0 0-4 1-2 1-5 1-7 0-0 1-2 0-0	2) FT M-A 1-1 3-3 0-0 0-0 1-1 1-3 0-0 0-0	Re OR 1 6 0 0 1 2 0 0 2 12	5 1 3 2 2 3 2 0 0 1 19	nds TOT 6 7 3 2 2 4 4 0 0 3 31	For ppF 2 2 2 2 1 3 1 1 0	uls FD 1 6 1 0 1 1 2 0	TP 18 31 6 3 5 8 1 3 0 75	AS 2 2 5 1 7 0 1 3 0 21 Te	TO 0 1 2 0 0 0 3 0 0 1 7	ST 0 1 1 0 0 0 0 0 0 0 0 0 0 0 0 0 0 0 0	Bic BS 0 1 0 0 0 0 2 0 0 0 Ten 5 Ten	0 0 0 0 0 0 0 0 0 0 0 0 0 0 0 0 0 0 0	9 13 12 11 17 5 6 1 1 1 ONE	1st FG% 3PT% FT% 2nd FG% 3PT% FT% GMFG% 3PT% FT% Dead E	12-26 1-11 3-4 18-32 8-18 3-4 30-58 9-29 6-8	46.0 9.7 56.0 44.4 75 51.0 31.0 75.0
NO. 1 2 30 5 12 55 10 33 1 15 Tear	Si20 South Carolina - Name B.J. Mack Collin Murray-Boyle Meechie Johnson Zachary Davis Ta'lon Cooper Myles Stute Josh Gray Jacobi Wright Moris Ugusuk Ta'lon	Fes F	Min 23:51 31:34 28:39 22:13 34:55 19:59 14:40 20:09 04:00	FG M-A 6-13 14-17 3-7 1-2 2-6 3-10 0-0 1-3 0-0	11-3 (9 M-A 5-9 0-0 0-4 1-2 1-5 1-7 0-0 1-2 0-0	2) FT M-A 1-1 3-3 0-0 0-0 0-0 1-1 1-3 0-0 0-0	Re or 1 6 0 0 0 1 2 0 0 2 12	5 1 3 2 2 3 2 0 0 1 19	nds TOT 6 7 3 2 2 4 4 0 0 3 31	For pp 2 2 2 2 1 3 1 1 0	uls FD 1 6 1 0 1 1 2 0 0	TP 18 31 6 3 5 8 1 3 0 75	AS 2 2 5 1 7 0 1 3 0 21 Te	TO 0 1 2 0 0 0 3 0 0 1 7	ST 0 1 1 0 0 0 0 0 0 0 0 0 0 0 0 0 0 0 0	Blo BS 0 1 0 0 0 0 0 0 0 0 0 0 0 0 0 0 0 0 0	0 0 0 0 0 0 0 0 0 0 0 0 0 0 0 0 0 0 0	9 13 12 11 17 5 6 1 1 1 SONE	1st FG% 3PT% FT% 2nd FG% 3PT% FT% GMFG% 3PT% FT% Dead E	12-26 1-11 3-4 18-32 8-18 3-4 30-58 9-29 6-8	46.0 9.7 56.0 44.4 75 51.0 31.0 75.0
NO. 1 2 30 5 12 55 10 33 1 15 Tear	Si20 South Carolina - Name B.J. Mack Collin Murray-Boyle Meechie Johnson Zachary Davis Ta'lon Cooper Myles Stute Josh Cray Jacobi Wright Morris Ugusuk Tallon Josh Cray Jacobi Wright	Fes F G G G	Min 23:51 31:34 28:39 22:13 34:55 19:59 14:40 20:09 04:00	FG M-A 6-13 14-17 3-7 1-2 2-6 3-10 0-0 1-3 0-58	11-3 (9 MA 5-9 0-0 0-4 1-2 1-5 1-7 0-0 1-2 0-0	2) FT M-A 1-1 3-3 0-0 0-0 1-1 1-3 0-0 0-0 0-0 0-0 0-0 0-0 0-0 0-0 0-0 0	Re or 1 6 0 0 0 1 2 0 0 2 12	5 1 3 2 2 3 2 0 0 1 19	nds TOT 6 7 3 2 2 4 4 0 0 3 31	For PF 2 2 2 2 1 3 1 1 0 14	uls FD 1 6 1 0 1 1 2 0 0	TP 18 31 6 3 5 8 1 3 0 75	AS 2 2 5 1 7 0 1 3 0 Per	TO 0 1 2 0 0 0 3 0 0 1 7 echriod	ST 0 1 1 0 0 0 0 0 0 0 0 0 0 0 0 0 0 0 0	Blc BS 0 1 0 0 0 0 2 0 0 0 0 0 0 0 0 0 0 0 0 0	0 0 0 0 0 0 0 0 0 0 0 0 0 0 0 0 0 0 0	9 13 12 11 17 5 6 1 1 1 ONE oring	1st FG% 3PT% FT% 2nd FG% 3PT% FT% GMFG% 3PT% FT% Dead E	12-26 1-11 3-4 18-32 8-18 3-4 30-58 9-29 6-8	46.0 9.7 56.0 44.4 75 51.0 31.0 75.0
NO. 1 2 30 5 12 55 10 33 1 15 Tear Tota	Si20 South Carolina - Name B.J. Mack Collin Murray-Boyle Meechie Johnson Zachary Davis Ta'lon Cooper Myles Stute Josh Cray Jacobi Wright Morris Ugusuk Tallon Josh Cray Jacobi Wright	Fes F G G G	Min 23:51 31:34 28:39 22:13 34:55 19:59 14:40 20:09 04:00	FG M-A 6-13 14-17 3-7 1-2 2-6 3-10 0-0 1-3 0-58	11-3 (9 3P M-A 5-9 0-0 1-2 1-5 1-7 0-0 1-2 0-0 1-2 0-0	2) FT M-A 1-1 3-3 0-0 0-0 0-0 1-1 1-3 0-0 0-0 0-0	Re OR 1 6 0 0 1 2 0 0 2 12 s fro	5 1 3 2 2 3 2 0 0 1 19 ms	nds TOT 6 7 3 2 2 4 4 0 0 3 31	For pr 2 2 2 2 1 3 1 1 0 14	uls FD 1 6 1 0 1 1 2 0 0	TP 18 31 6 3 5 8 1 3 0 75	AS 2 2 5 1 7 0 1 3 0 21 Te	TO 0 1 2 0 0 0 3 0 0 1 7 echriod	ST 0 1 1 0 0 0 0 0 0 0 0 0 0 0 0 0 0 0 0	Blo BS 0 1 0 0 0 0 0 0 0 0 0 0 0 0 0 0 0 0 0	0 0 0 0 0 0 0 0 0 0 0 0 0 0 0 0 0 0 0	9 13 12 11 17 5 6 1 1 1 SONE	1st FG% 3PT% FT% 2nd FG% 3PT% FT% GMFG% 3PT% FT% Dead E	12-26 1-11 3-4 18-32 8-18 3-4 30-58 9-29 6-8	46.0 9.7 56.0 44.4 75 51.0 31.0 75.0
NO. 1 2 30 5 12 55 10 33 1 15 Tear Tota	Name B.J. Mack Collin Murray-Boyle Meechie Johnson Tachary Davis Ta'lon Cooper Myles Stute Josh Gray Jacobi Wright Morris Ugusuk Talas Cooper Jacobi Wright Morris Ugusuk Talas Scoring Run 5 (1.1	Fes F G G G	Min 23:51 31:34 28:39 22:13 34:55 19:59 14:40 20:09 04:00 U U U I 7 (2	FG M-A 6-13 14-17 3-7 1-2 2-6 3-10 0-0 1-3 0-58	1-3 (9 M-A 5-9 0-0 0-4 1-2 1-5 1-7 0-0 1-2 0-0 P-29 P-29 S-1-5 S-1-7 S-1	2) FT M-A 1-1 3-3 0-0 0-0 1-1 1-3 0-0 0-0 0-0 0-0 0-0 0-0 0-0 0-0 0-0 0	Re or 1 6 0 0 0 1 2 0 0 2 12 12 s fro	5 1 3 2 2 3 2 0 0 1 19	nds ror 6 7 3 2 2 4 4 0 0 3 31	PF 2 2 2 2 1 3 1 1 0 14	uls FD 1 6 1 0 1 1 2 0 0 0	TP 18 31 6 3 5 8 1 3 0 75	AS 2 2 5 1 7 0 1 3 0 Per	0 1 2 0 0 0 3 0 0 1 7 echn	ST 0 1 1 0 0 0 0 0 0 0 0 0 0 0 0 0 0 0 0	Blc BS 0 1 0 0 0 0 2 0 0 0 0 0 0 0 0 0 0 0 0 0	1s: Nocks BA 0 0 0 0 1 1 1s: Nocks BA 0 0 0 0 0 1 8	9 13 12 11 17 5 6 1 1 1 ONE oring	1st FG% 3PT% FT% 2nd FG% 3PT% FT% GMFG% 3PT% FT% Dead E	12-26 1-11 3-4 18-32 8-18 3-4 30-58 9-29 6-8	46.0 9.7 56.0 44.4 75 51.0 31.0 75.0

GAMECOCK







GAME 25

Auburn, Ala Neville Arena Feb. 14, 2024

Johnson leads Gamecocks with 22 points in tough night on road

AUBURN, Ala. (AP) — Jaylin Williams scored 23 points and Johni Broome added 21 to lead No. 13 Auburn to a 101-61 blowout of 11th-ranked South Carolina on Wednesday night, the Tigers' most lopsided win over a ranked team.

The Tigers (20-5, 9-3 Southeastern Conference) rolled to a 22-point halftime lead and snapped South Carolina's seven-game winning streak. They moved into a second-place tie with the Camecocks (21-4, 9-3) in the league standings, just behind Alabama at 9-2.

Both big men for Auburn did much of their damage from long range, and the team secured its sixth 20-win season in the last seven years.

Williams shot 5 of 7 on 3-pointers, making four in the first half. Broome was 4 of 5 and drained all three attempts in the second half.

Tre Donaldson had 11 points and Chad Baker-Mazara added 10 for the Tigers, who blitzed the SECs leading defense. The Gamecocks came in allowing just 64 points per game and hadn't permitted more than 77.

Meechie Johnson had 22 points for the Gamecocks but was called for a technical foul after shoving Baker-Mazara late.

Collin Murray-Boyles added 19 points and seven rebounds for South Carolina. The freshman was coming off a 31-point performance against Vanderbilt when he made 14 of 17 shots. BJ. Mack scored 14.

The Tigers got off to a blazing start, building a 50-28 halftime lead capped by Baker-Mazara's 3-pointer with two seconds left. Williams made three straight 3s during one sequence after Auburn took control with an 18-3 run.

South Carolina did manage to cut it to 16 early in the second half but Broome scored Auburn's next eight points, including a pair of 3s. The margin just kept growing wider from there.

The teams have met 50 times, and this was the first time both entered the game ranked.

GAME 26 63



64

Columbia SC Colonial Life Arena Feb. 17, 2024 Gamecocks suffer just second loss at home all seaso

COLUMBIA, S.C. (AP) — Jordan Wright had 14 points including two free throws with five seconds left as LSU erased a 16-point second half deficit to beat No. 11 South Carolina 64-63 on Saturday.

The Tigers (13-12, 5-7 Southeastern Conference) trailed 41-25 after Zachary Davis' 3 pointer with 16:58 to play. That's when LSU found its offensive flow.

South Carolina (21-5, 9-4) had a final chance, but Jacobi Wright's 3-pointer from the left corner hit off the rim and bounced away.

LSU players jumped and screamed in celebration while the large home crowd stood in shock.

Tyrell Ward led the Tigers with 16 points. Point guard Trae Hannibal, who played two seasons at South Carolina, had a game-high 12 rebounds.

This one looked over as South Carolina opened the second half with a 9-0 burst for their 16-point lead. Instead, the Gamecocks lost two in a row for the first time this season.

B.J. Mack had 18 points and nine rebounds to lead South Carolina. It looked like the Gamecocks might escape with victory after Ta'Lon Cooper made a 3-pointer from the top of the key for a 63-60 lead with 28.1 seconds left.

But Jordan Wright drove for a layup with 15.9 seconds to play to cut into the lead and the Tigers forced a tie up on the inbounds pass to Mack.

Jordan Wright, the team's leading scorer this season drove inside again and was fouled by Collin Mur-ray-Boyles. He swished both foul shots for the win-

After trailing by five midway through opening half, South Carolina seemed to take control with a 21-4 run led by Myles Stute and Murray-Boyles.

Stute, a Vanderbilt transfer, hit a 3-pointer to tie things at 13-all, then Mack had a 3-point play that put South Carolina up.

Murray-Boyles added another inside shot and Stute a 3-point play. When Mack hit a short shot, South Caro-lina was up 29-17.

59

GAME 27 Oxford Miss

The Sandy and John Black Pavilion at Ole Miss Feb. 24, 2024 Four score in double figures led by Mack with 17

OXFORD, Miss. (AP) — B.J. Mack scored 17 points and No. 20 South Carolina snapped a two-game losing skid with a 72-59 win over Mississippi on Saturday.

The victory helped the Gamecocks (22-5, 10-4 SEC) hold on to their spot among the top four teams in the conference giving them a shot at earning the double-bye in the conference tournament. They have four games left in the regular season.

South Carolina played solid defense and frustrated Ole Miss' best scorer Matthew Murrell. The Rebels (19-8, 6-8) shot just 33% from the field. Murrell, who averages 17.3 points, got in early foul trouble, picking up two in the game's first four minutes.

The Gamecocks led 36-22 at the half.

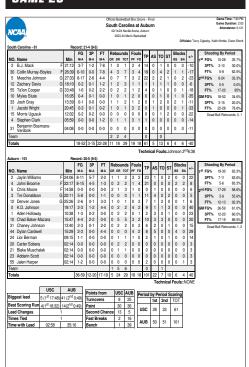
Ole Miss started playing better in the second half until Allen Flanigan was ejected after a flagrant foul with 16:53 left, and seconds later Murrell picked up his third foul. He finished with 10 points.

Flanigan had 11 points when he departed.

Jaemyn Brakefield's 3-pointer with 11:32 left got the Rebels back within 11, but that was as close as the Rebels could get.

GAME 25

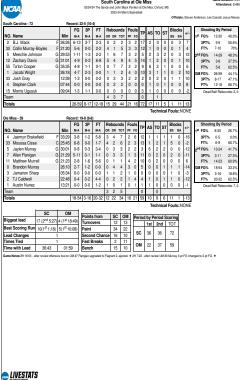
<u>a Livestats</u>



GAME 26

GAMECOCK

$\{$						LS	U at	t No		11 S	Aver	a, Co	arc	olina							Game I Atten	Duration: 16,
SU-				ecord: 1	12 42 /	E 71											Off	icials:	Don Daily	Rst A	dams, Go	arrick Shan
L3U -	- 04		Pe	FG.	3P	FT	Re	hou	ınds	For	ıls					Blo	cks		SI	ootir	na By P	eriod
NO.	Name		Min	M-A	M-A	M-A	OR	DR	TOT	PF	FD	ΤP	AS	то	ST	BS	BA	+/-	1st F	G%	10-30	33.3%
15	Tyrell Ward	F	15:38	6-8	3-4	1-2	0	0	0	4	1	16	1	0	1	0	0	11	3	PT%	1-6	16.7%
	Derek Fountai	in F	18:06	0-4	0-1	0-0	2	0	2	1	0	0	0	3	0	1	1	-15	F	T%	4-9	44.4%
9	Will Baker	C	24:38	1-6	0-1	0-0	2	4	6	1	0	2	0	0	0	1	0	-2	2 nd F	G%	15-28	53.6%
0	Trae Hannibal		31:58	2-7	0-1	2-2	4	8	12	2	2	6	2	1	1	0	0	2		PT%	4-7	57.1%
6	Jordan Wright	G	35:23	4-11	0-0	6-7	1	6	7	1	5	14	3	3	2	2	0	4	F	T%	5-5	100%
	Mike Williams		24:00	2-7	1-4	0-1	0	3	3	1	2	5	0	2	1	0	0	-14	GMF		25-58	43.1%
	Mwani Wilkins		13:01	0-1	0-1	0-0	0	1	1	0	0	0	0	0	0	0	0	0		PT%	5-13	38.5%
	Hunter Dean	- Contract of the Contract of	15:22	4-5	0-0	0-0	1	1	2	0	0	8	0	0	0	0	1	3		T%	9-14	64.3%
	Jalen Reed		21:54	6-9	1-1	0-0	2	2	4	0	2	13	0	1	1	2	0	16	- 0	ead B	all Rebo	unds: 1, I
Tean			21.54	0-0	1-1	0-2				۰	-		٥		-	-	U					
	4-			05.50	- 40	0.44	0	1	1		40	0	•	0		_	_					
	als			25-58	5-13	9-14	-	26	38	10	12	64	6	10	6	6	2	1				
Tota		olina 62					-	_		10	12			-								
Tota	als 1/11 South Care	olina - 63	R	25-58 ecord: 2	21-5 (9	-4)	12	26	38			64	T	10 echn	ical	Fou	ls: N	ONE	SI	ootis	na Bv P	eriod
Tota		olina - 63	Ri	ecord: 2			12 Re	_	38 nds	10 Fou	ls			10 echn		Fou			SI 1st F		ng By P 13-33	eriod 39.4%
Tota	1/11 South Care	olina - 63	Min	cord: 2	21-5 (9 3P	4) FT	12 Re	26 bour	38 nds	Fou	ls	64	T	10 echn	ical	Fou	ls: N	ONE	1st F			
Tota 40. 1 NO.	1/11 South Care Name B.J. Mack	F	Min 26:31	FG M-A 8-13	3P M-A 1-3	-4) FT M-A 1-1	Re OR	26 bour DR 8	38 nds TOT 9	Fou PF	ils FD	64 TP	AS 3	10 echn	ST 0	Blo BS	is: N cks BA	+/- 8	1 st F	G%	13-33	39.4%
NO. 1	1/11 South Care	F Boyles F	Min 26:31 26:35	FG M-A	21-5 (9 3P M-A	-4) FT M-A	12 Re or	26 bour	38 nds TOT	Four PF	ls FD	64 TP	AS	10 echn	ST	Fou Blo BS	ls: N cks BA	+/-	1 st F	G% PT% T%	13-33 2-12	39.4% 16.7%
NO. 1:	Name B.J. Mack Collin Murray- Meechie John	F Boyles F son G	Min 26:31 26:35 26:44	FG M-A 8-13 6-14 0-4	3P M-A 1-3 0-0 0-1	4) FT MA 1-1 1-2 0-0	12 Re 0R 1 4 0	26 bour pr 8 3 0	38 TOT 9 7 0	Four PF I	is FD 1 2	64 TP 18 13 0	AS 3 0 4	TO 1 2	ST 0 3	Blo BS 0 0	cks BA 1 1	*/- 8 1	1 st F 3 F 2 nd F	G% PT% T%	13-33 2-12 4-4	39.4% 16.7% 100%
NO. 1: NO. 2: 30: 5: 12:	Name B.J. Mack Collin Murray- Meechie John Zachary Davis	F Boyles F son G	Min 26:31 26:35	FG M-A 8-13 6-14	3P M-A 1-3 0-0	4) FT MA 1-1 1-2	12 Re 0R 1 4 0	bour DR 8 3	38 nds TOT 9 7	Fou PF 1 3 1 2	is FD 1	64 TP 18 13	AS 3 0 4 2	TO 1 2	ST 0 3	Blo BS 0	cks BA 1	+/- 8 1	1 st F 3 F 2 nd F 3	G% PT% T% G%	13-33 2-12 4-4 13-29	39.4% 16.7% 100% 44.8%
NO. 11 NO. 2 30 5 12 55	Name B.J. Mack Collin Murray- Meechie John Zachary Davis Ta'lon Cooper	F Boyles F son G	Min 26:31 26:35 26:44 19:12 32:26	FG M-A 8-13 6-14 0-4 3-3 2-8	3P M-A 1-3 0-0 0-1 1-1 1-4	4) FT MA 1-1 1-2 0-0 0-0 0-0	12 Re or 1 4 0 0 2	26 boui pr 8 3 0 2 2	38 nds TOT 9 7 0 2 4	Fou 1 3 1 2	1 2 0 1 1	18 13 0 7 5	AS 3 0 4 2 3	10 echn 1 2 1 2	ST 0 3 1 0 2	Blo BS 0 0 0 1	cks BA 1 1 0 0	*/- 8 1 13 -14	1 st F 3 F 2 nd F 3	G% PT% T% G% PT% T%	13-33 2-12 4-4 13-29 4-8 1-2 26-62	39.4% 16.7% 100% 44.8% 50.0% 41.9%
NO. 1 NO. 1 30 5 12 55 10	Name B.J. Mack Collin Murray- Meechie John Zachary Davis Ta'lon Cooper Myles Stute	F Boyles F son G	Min 26:31 26:35 26:44 19:12	FG M-A 8-13 6-14 0-4 3-3	3P M-A 1-3 0-0 0-1 1-1	4) FT MA 1-1 1-2 0-0 0-0	12 Re OR 1 4 0 0 2	26 bour DR 8 3 0 2	38 TOT 9 7 0 2	Four PF 1 3 1 2 0 2	1 2 0 1	64 TP 18 13 0 7	AS 3 0 4 2	10 echn 1 2 1 2	ST 0 3 1	Blo BS 0 0 0	cks BA 1 1 0	*/- 8 1 13	1 st F 3 F 2 nd F 3 F GMF	G% PT% T% G% PT% T% G% PT%	13-33 2-12 4-4 13-29 4-8 1-2 26-62 6-20	39.4% 16.7% 100% 44.8% 50.0% 50% 41.9% 30.0%
NO. 1 NO. 1 2 30 5 12 55 10 33	Name B.J. Mack Collin Murray- Meechie John Zachary Davis Ta'lon Cooper Myles Stute Josh Gray	F Boyles F son G s G r G	Min 26:31 26:35 26:44 19:12 32:26 25:34 10:14	FG M-A 8-13 6-14 0-4 3-3 2-8 2-7 1-2	21-5 (9 3P M-A 1-3 0-0 0-1 1-1 1-4 1-5 0-0	4) FT MA 1-1 1-2 0-0 0-0 0-0 1-1 2-2	12 Re 0R 1 4 0 0 2 0 0	26 boul DR 8 3 0 2 2 1 3	38 nds TOT 9 7 0 2 4 1 3	Fou PF 1 1 3 1 2 0 2 1	1s FD 1 2 0 1 1 3	TP 18 13 0 7 5 6 4	AS 3 0 4 2 3 3 0	10 echn 1 2 1 2 1 2 0	ST 0 3 1 0 2 0 0	Blo BS 0 0 0 1 0 0	1 1 0 0 1 0 0 0 0 0 0 0 0 0 0 0 0 0 0 0	*/- 8 1 13 13 -14 -7 -5	1 st F 3 F 2 nd F 3 F GM F	G% PT% T% G% PT% T% G% PT%	13-33 2-12 4-4 13-29 4-8 1-2 26-62 6-20 5-6	39.4% 16.7% 100% 44.8% 50.0% 50% 41.9% 30.0% 83.3%
NO. 1 NO. 2 30 5 12 55 10 33 1	Name B.J. Mack Collin Murray- Meechie John Zachary Davis Tal'on Cooper Myles Stute Josh Gray Jacobi Wright	F Boyles F son G s G r G	Min 26:31 26:35 26:44 19:12 32:26 25:34 10:14 21:55	8-13 6-14 0-4 3-3 2-8 2-7 1-2 3-7	3P M-A 1-3 0-0 0-1 1-1 1-4 1-5 0-0 2-5	4) FT MA 1-1 1-2 0-0 0-0 1-1 2-2 0-0	12 Re OR 1 4 0 0 2 0 0 0	boul DR 8 3 0 2 2 1 3 1	38 TOT 9 7 0 2 4 1 3 1	Four PF 1 3 1 2 0 2 1 1	1 2 0 1 1 3 1 1	TP 18 13 0 7 5 6 4 8	AS 3 0 4 2 3 3 0 0	10 echn 1 2 1 2 1 2 0 0	ST 0 3 1 0 2 0 0 1	Blo BS 0 0 0 1 0 0 1 0	0 0 1 0 0 1 1 0 0 1 1 0 0 1 1 0 0 1 1 0 0 1 1 0 0 1 1 0 0 1 1 0 0 1 1 0 0 1 1 0 0 1 1 0 0 1 1 0 0 1 1 0 0 1 1 0 0 1 1 0 0 0 1 1 0 0 0 1 1 0 0 0 1 1 0 0 0 1 1 0 0 0 1 1 0 0 0 1 1 0 0 0 0 1 1 0 0 0 0 1 1 0 0 0 0 1 1 0 0 0 0 1 1 0 0 0 0 0 1 1 0 0 0 0 0 0 0 1 1 0	*/- 8 1 13 13 -14 -7 -5 -8	1 st F 3 F 2 nd F 3 F GM F	G% PT% T% G% PT% T% G% PT%	13-33 2-12 4-4 13-29 4-8 1-2 26-62 6-20 5-6	39.4% 16.7% 100% 44.8% 50.0% 50% 41.9% 30.0% 83.3%
NO. 1: NO. 2: 30: 5: 12: 55: 10: 33: 1: 15:	Name B.J. Mack Collin Murray- Meechie John Zachary Davis Tarlon Cooper Myles Stute Josh Gray Jacobi Wright Morris Ugusul	F Boyles F son G F G	Min 26:31 26:35 26:44 19:12 32:26 25:34 10:14 21:55 01:59	8-13 6-14 0-4 3-3 2-8 2-7 1-2 3-7 0-1	3P M-A 1-3 0-0 0-1 1-1 1-4 1-5 0-0 2-5 0-0	4) FT MA 1-1 1-2 0-0 0-0 1-1 2-2 0-0 0-0	12 Re 0R 1 4 0 0 2 0 0 0 0	26 boul DR 8 3 0 2 2 1 3 1 0	38 nds TOT 9 7 0 2 4 1 3 1 0	Four PF 1 3 1 2 0 2 1 1 0 0	1 2 0 1 1 3 1 1 0	TP 18 13 0 7 5 6 4 8 0	AS 3 0 4 2 3 3 0 0 0 0	10 echn 1 2 1 2 1 2 0 0	ST 0 3 1 0 2 0 0 1 0	Bio 88 0 0 0 1 0 0 1 0 0 0 0 0 0 0 0 0 0 0 0 0	cks BA 1 1 0 0 1 0 1 1	*/- 8 1 13 13 -14 -7 -5 -8 -5	1 st F 3 F 2 nd F 3 F GM F	G% PT% T% G% PT% T% G% PT%	13-33 2-12 4-4 13-29 4-8 1-2 26-62 6-20 5-6	39.4% 16.7% 100% 44.8% 50.0% 50% 41.9% 30.0% 83.3%
NO. 1 NO. 2 30 5 12 55 10 33 1 15 4	Name B.J. Mack Collin Murray- Meechie John Zachary Davis Ta'lon Cooper Myles Stute Josh Gray Jacobi Wright Morris Ugusul Stephen Clark	F Boyles F son G F G	Min 26:31 26:35 26:44 19:12 32:26 25:34 10:14 21:55	8-13 6-14 0-4 3-3 2-8 2-7 1-2 3-7	3P M-A 1-3 0-0 0-1 1-1 1-4 1-5 0-0 2-5	4) FT MA 1-1 1-2 0-0 0-0 1-1 2-2 0-0	12 Re 0R 1 4 0 0 2 0 0 0 0 1	26 boul pr 8 3 0 2 2 1 3 1 0 2	38 nds ror 9 7 0 2 4 1 3 1 0 3	Four PF 1 3 1 2 0 2 1 1 0 0	1 2 0 1 1 3 1 1	TP 18 13 0 7 5 6 4 8 0 2	AS 3 0 4 2 3 3 0 0	10 echnology 1 2 1 2 1 2 0 0 0 0	ST 0 3 1 0 2 0 0 1	Blo BS 0 0 0 1 0 0 1 0	0 0 1 0 0 1 1 0 0 1 1 0 0 1 1 0 0 1 1 0 0 1 1 0 0 1 1 0 0 1 1 0 0 1 1 0 0 1 1 0 0 1 1 0 0 1 1 0 0 1 1 0 0 1 1 0 0 1 1 0 0 0 1 1 0 0 0 1 1 0 0 0 1 1 0 0 0 1 1 0 0 0 1 1 0 0 0 1 1 0 0 0 0 1 1 0 0 0 0 1 1 0 0 0 0 1 1 0 0 0 0 1 1 0 0 0 0 0 1 1 0 0 0 0 0 0 0 1 1 0	*/- 8 1 13 13 -14 -7 -5 -8	1 st F 3 F 2 nd F 3 F GM F	G% PT% T% G% PT% T% G% PT%	13-33 2-12 4-4 13-29 4-8 1-2 26-62 6-20 5-6	39.4% 16.7% 100% 44.8% 50.0% 50% 41.9% 30.0% 83.3%
NO. 12 30 5 12 55 10 33 1 15 4	Name B.J. Mack Collin Murray- Meechie John Zachary Davis Ta'lon Cooper Myles Stute Josh Gray Jacobi Wright Morris Ugusul Stephen Clark	F Boyles F son G F G	Min 26:31 26:35 26:44 19:12 32:26 25:34 10:14 21:55 01:59	8-13 6-14 0-4 3-3 2-8 2-7 1-2 3-7 0-1 1-3	21-5 (9 3P M-A 1-3 0-0 0-1 1-1 1-4 1-5 0-0 2-5 0-0	4) FT MA 1-1 1-2 0-0 0-0 1-1 2-2 0-0 0-0 0-0	12 Re 0R 1 4 0 0 0 0 0 1 1	26 DR 8 3 0 2 2 1 3 1 0 2 2	38 nds ror 9 7 0 2 4 1 3 1 0 3 3	Four PF 1 3 1 2 0 2 1 1 0 1	1 2 0 1 1 3 1 1 0 0	18 13 0 7 5 6 4 8 0 2	AS 3 0 4 2 3 3 0 0 0 0 0	TO 1 2 1 2 0 0 0 0 0 0 0	ST 0 3 1 0 2 0 0 1 0 0 0	Blo BS 0 0 0 1 0 0 0 0 0 0 0 0 0 0 0 0 0 0 0	ls: N cks BA 1 1 0 0 1 0 0 1 1 1	*/- 8 1 13 13 -14 -7 -5 -8 -5	1 st F 3 F 2 nd F 3 F GM F	G% PT% T% G% PT% T% G% PT%	13-33 2-12 4-4 13-29 4-8 1-2 26-62 6-20 5-6	39.4% 16.7% 100% 44.8% 50.0% 50% 41.9% 30.0% 83.3%
NO. 12 30 5 12 55 10 33 1 15 4	Name B.J. Mack Collin Murray- Meechie John Zachary Davis Ta'lon Cooper Myles Stute Josh Gray Jacobi Wright Morris Ugusul Stephen Clark	F Boyles F son G F G	Min 26:31 26:35 26:44 19:12 32:26 25:34 10:14 21:55 01:59	8-13 6-14 0-4 3-3 2-8 2-7 1-2 3-7 0-1	21-5 (9 3P M-A 1-3 0-0 0-1 1-1 1-4 1-5 0-0 2-5 0-0	4) FT MA 1-1 1-2 0-0 0-0 1-1 2-2 0-0 0-0 0-0	12 Re 0R 1 4 0 0 0 0 0 1 1	26 DR 8 3 0 2 2 1 3 1 0 2 2	38 nds ror 9 7 0 2 4 1 3 1 0 3	Four PF 1 3 1 2 0 2 1 1 0 0	1s FD 1 2 0 1 1 3 1 1 0 0	TP 18 13 0 7 5 6 4 8 0 2	AS 3 0 4 2 3 3 0 0 0 0 0 15	10 echnology 1 2 1 2 1 2 0 0 0 0 0 0	ST 0 3 1 0 2 0 0 1 0 0 0 7	Blo BS 0 0 0 0 1 0 0 0 0 0 0 0 0 0 0 0 0 0 0	cks BA 1 1 0 0 1 0 1 1 1 0 6	*/- 8 1 13 13 -14 -7 -5 -8 -5 -1	1 st F 3 F 2 nd F 3 F GM F	G% PT% T% G% PT% T% G% PT%	13-33 2-12 4-4 13-29 4-8 1-2 26-62 6-20 5-6	39.4% 16.7% 100% 44.8% 50.0% 50% 41.9% 30.0% 83.3%
NO. 12 30 5 12 55 10 33 1 15 4	Name B.J. Mack Collin Murray- Meechie John Zachary Davis Ta'lon Cooper Myles Stute Josh Gray Jacobi Wright Morris Ugusul Stephen Clark	FBoyles F Son G G G C C C C C C C C C C C C C C C C C	Min 26:31 26:35 26:44 19:12 32:26 25:34 10:14 21:55 01:59 08:51	8-13 6-14 0-4 3-3 2-8 2-7 1-2 3-7 0-1 1-3	21-5 (9 3P M-A 1-3 0-0 0-1 1-1 1-4 1-5 0-0 2-5 0-0	4) FT MA 1-1 1-2 0-0 0-0 1-1 2-2 0-0 0-0 0-0	12 Re OR 1 4 0 0 0 0 0 0 1 1 1 9	500 boul DR 8 3 0 2 2 1 3 1 0 2 2 2 2 4	38 nds ror 9 7 0 2 4 1 3 1 0 3 3	Four PF 1 3 1 2 0 2 1 1 0 1 1 1 2 1 1 1 1 2 1 1 1 1	1 2 0 1 1 3 1 1 0 0 10	TP 18 13 0 7 5 6 4 8 0 2 0 63	AS 3 0 4 2 3 3 0 0 0 0 To	10 echnology 1 2 1 2 1 2 0 0 0 0 0 0 9 echnology	ST 0 3 1 0 2 0 0 1 0 0 0 7 iical	Blo BS 0 0 0 1 0 0 0 0 0 0 0 0 0 0 0 0 0 0 0	Is: N cks BA 1 1 0 0 1 0 0 1 1 1 1 6 Is: N	*/- 8 1 13 13 -14 -7 -5 -8 -5 -1 ONE	1st F 3 F 2nd F 3 F GMF 3 F	G% PT% T% G% PT% T% G% PT%	13-33 2-12 4-4 13-29 4-8 1-2 26-62 6-20 5-6	39.4% 16.7% 100% 44.8% 50.0% 50% 41.9% 30.0% 83.3%
NO. 10. 11. NO. 2 30 5 12 55 10 33 1 15 4 Tean	Name B.J. Mack Collin Murray- Mecchie John Zachary Davis Ta'lon Cooper Myles Stute Josh Gray Jacobi Wright Morris Ugusul Stephen Clark 11	F Boyles F Son G G G G G G G G G G G G G G G G G G G	Min 26:31 26:35 26:44 19:12 32:26 25:34 10:14 21:55 01:59 08:51	ecord: 2 FG MA 8-13 6-14 0-4 3-3 2-8 2-7 1-2 3-7 0-1 1-3	21-5 (9 M-A 1-3 0-0 0-1 1-1 1-4 1-5 0-0 2-5 0-0 0-1	4) FT MA 1-1 1-2 0-0 0-0 0-0 1-1 2-2 0-0 0-0 0-0 0-0	Re OR 1 4 0 0 0 0 1 1 9 0 0 0 1 1 9	8 3 0 2 2 1 3 1 0 2 2 2 4	38 nds ror 9 7 0 2 4 1 3 1 0 3 3	Four PF 1 3 1 2 0 2 1 1 0 1 1 1 1 1 1 1	1 2 0 1 1 3 1 1 0 0	64 TP 18 13 0 7 5 6 4 8 0 2 0 63	AS 3 0 4 2 3 3 0 0 0 0 To	10 echnology 1 2 1 2 1 2 0 0 0 0 0 0	ST 0 3 1 0 2 0 0 1 0 0 7 iical d by	Blo BS 0 0 0 1 0 0 0 1 0 0 0 Per	6 is: N	*/- 8 1 13 13 -14 -7 -5 -8 -5 -1 -1 ONE	1st F 3 F 2nd F 3 F GMF 3 F	G% PT% T% G% PT% T% G% PT%	13-33 2-12 4-4 13-29 4-8 1-2 26-62 6-20 5-6	39.4% 16.7% 100% 44.8% 50.0% 50% 41.9% 30.0% 83.3%
NO. 12 30 5 12 55 10 33 1 15 4 Tean	Name B.J. Mack Collin Murray- Meechie John Zachary Davis Ta'ton Coopes Myles Stute Josh	Boyles F son G s G r G	Min 26:31 26:35 26:44 19:12 32:26 25:34 10:14 21:55 01:59 08:51	FG MA 8-13 8-14 0-4 3-3 2-8 2-7 1-2 3-7 0-1 1-3 26-62 USC nd 16:5	1-5 (9 M-A 1-3 0-0 0-1 1-1 1-4 1-5 0-0 2-5 0-0 0-1	4) FT MA 1-1 1-2 0-0 0-0 1-1 2-2 0-0 0-0 0-0 0-0 Turr	Re OR 1 4 0 0 0 0 0 1 1 1 9 10 10 10 10 10 10 10 10 10 10 10 10 10	8 3 0 2 2 1 3 1 0 2 2 2 4	38 nds ror 9 7 0 2 4 1 3 1 0 3 3	Four PF 1 3 1 2 0 2 1 1 0 1 1 1 2 1 1 1 1 1 1 1 1 1	1 2 0 1 1 3 1 1 0 0 0	64 TP 18 13 0 7 5 6 4 8 0 2 0 63	AS 3 0 4 2 3 3 0 0 0 0 To	10 echnology 1 2 1 2 1 2 0 0 0 0 0 0 9 echnology	ST 0 3 1 0 2 0 0 1 0 0 0 7 iical	Blo BS 0 0 0 1 0 0 0 1 0 0 0 Per	Is: N cks BA 1 1 0 0 1 0 0 1 1 1 1 6 Is: N	*/- 8 1 13 13 -14 -7 -5 -8 -5 -1 ONE	1st F 3 F 2nd F 3 F GMF 3 F	G% PT% T% G% PT% T% G% PT%	13-33 2-12 4-4 13-29 4-8 1-2 26-62 6-20 5-6	39.4% 16.7% 100% 44.8% 50.0% 50% 41.9% 30.0% 83.3%
NO. 12 30 5 12 55 10 33 1 15 4 Tean Tota	Name B.J. Mack Collin Murray Meechie John Zachary Davie Josh Gray Josh Gray Josh Gray Stephen Clarin als gest lead t Scoring Run	Boyles F son G s G r G	Min 26:31 26:35 26:44 19:12 32:26 25:34 10:14 21:55 01:59 08:51	ecord: 2 FG MA 8-13 6-14 0-4 3-3 2-8 2-7 1-2 3-7 0-1 1-3	1-5 (9 M-A 1-3 0-0 0-1 1-1 1-4 1-5 0-0 2-5 0-0 0-1	4) FT MA 1-1 1-2 0-0 0-0 1-1 2-2 0-0 0-0 0-0 Turr Pain	12 Re or 1 4 0 0 2 0 0 0 1 1 1 9	50 boul DR 8 3 0 2 2 1 1 3 1 0 2 2 2 4 2 4 2 4	38 nds ror 9 7 0 2 4 1 3 1 0 3 3 33	Four pr 1 3 1 2 0 2 1 1 0 1 1 1 1 1 1 1	1 2 0 1 1 3 1 1 0 0 1 1 1 U	64 TP 18 13 0 7 5 6 4 8 0 2 0 63	AS 3 0 4 2 3 3 0 0 0 0 0 T 15 T 1	10 echnology 1 2 1 2 1 2 0 0 0 0 0 0 9 echnology	ST 0 3 1 0 2 0 0 1 0 0 7 iical d by	Blo BS 0 0 0 1 0 0 0 0 0 0 0 0 0 0 0 0 0 0 0	6 is: N	*/- 8 1 13 13 -14 -7 -5 -8 -5 -1 -1 ONE	1st F 3 F 2nd F 3 F GMF 3 S F	G% PT% T% G% PT% T% G% PT%	13-33 2-12 4-4 13-29 4-8 1-2 26-62 6-20 5-6	39.4% 16.7% 100% 44.8% 50.0% 50% 41.9% 30.0% 83.3%
NO. 12 30 5 12 55 10 33 1 15 4 Team Tota	Name B.J. Mack Collin Murray- Mecchie John Zachary Davis Tal'nor Cooper Myles Stute Josh Gray Jacobi Wrigh Morris Ugusul Stephen Clari Tals gest lead I Scoring Run I Changes	Boyles F son G s G r G	Min 26:31 26:35 26:44 19:12 32:26 25:34 10:14 21:55 01:59 08:51	FG MA 8-13 8-14 0-4 3-3 2-8 2-7 1-2 3-7 0-1 1-3 26-62 USC nd 16:5	1-5 (9 M-A 1-3 0-0 0-1 1-1 1-4 1-5 0-0 2-5 0-0 0-1	4) FT MA 1-1 1-2 0-0 0-0 0-0 1-1 2-2 0-0 0-0 0-0 Turr Pain Seco	12 Re or 1 4 0 0 0 0 1 1 1 9	boul pr 8 3 0 2 2 1 3 1 0 2 24	38 nds ror 9 7 0 2 4 1 3 1 0 3 3 33	Four PF 1 3 1 2 0 2 1 1 0 1 1 1 2 1 1 1 3 8 1 3	1 2 0 1 1 3 1 1 0 0 1 1 0	64 TP 18 13 0 7 5 6 4 8 0 2 0 63	AS 3 0 4 2 3 3 0 0 0 0 0 T 15 T 1	10 echn 1 2 1 2 1 2 0 0 0 0 0 0 9 echn	0 3 1 0 2 0 0 1 0 0 0 7 iical d by	Blo BS 0 0 0 1 0 0 0 0 0 0 0 0 0 0 0 0 0 0 0	ls: N cks BA 1 1 0 0 1 0 0 1 1 1 1 1 1 1 1 1 1 1 1	+/- 8 1 13 13 -14 -7 -5 -8 -5 -1 ONE	1st F 3 F 2nd F 3 F GMF 3 S F	G% PT% T% G% PT% T% G% PT%	13-33 2-12 4-4 13-29 4-8 1-2 26-62 6-20 5-6	39.4% 16.7% 100% 44.8% 50.0% 50% 41.9% 30.0% 83.3%
Tota No. 1: NO. 2: 30: 5: 12: 55: 10: 33: 1: 15: 4 Tean Tota Bigg Best Leac Time	Name B.J. Mack Collin Murray Meechie John Zachary Davie Josh Gray Josh Gray Josh Gray Stephen Clarin als gest lead t Scoring Run	Boyles F son G s G r G	Min 26:31 26:35 26:44 19:12 32:26 25:34 10:14 21:55 01:59 08:51 12 (8 8 5	FG MA 8-13 8-14 0-4 3-3 2-8 2-7 1-2 3-7 0-1 1-3 26-62 USC nd 16:5	1-5 (9 M-A 1-3 0-0 0-1 1-1 1-4 1-5 0-0 2-5 0-0 0-1	4) FT MA 1-1 1-2 0-0 0-0 1-1 2-2 0-0 0-0 0-0 Turr Pain	12 Re OR 1 4 0 0 2 0 0 0 1 1 9 9 tts fr	boul pr 8 3 0 2 2 1 3 1 0 2 24	38 nds ror 9 7 0 2 4 1 3 1 0 3 3 33	Four pr 1 3 1 2 0 2 1 1 0 1 1 1 1 1 1 1	1 2 0 1 1 1 3 1 1 0 0 1 1 0 1 1 0 1 1 0 1 1 0 1 1 0 1 1 0 1 1 1 0 1	64 TP 18 13 0 7 5 6 4 8 0 2 0 63	AS 3 0 4 2 3 3 0 0 0 0 T T P	10 echn 1 2 1 2 1 2 0 0 0 0 0 0 9 echn	0 3 1 0 2 0 0 1 0 0 0 7 iical d by	Bio	ls: N cks BA 1 1 0 0 1 0 0 1 1 1 1 1 1 1 1 1 1 1 1	+/- 8 1 13 13 -14 -7 -5 -8 -5 -1 ONE	1st F 3 F 2nd F 3 F GMF 3 F GMF 1 T 1	G% PT% T% G% PT% T% G% PT%	13-33 2-12 4-4 13-29 4-8 1-2 26-62 6-20 5-6	39.4% 16.7% 100% 44.8% 50.0% 50% 41.9% 30.0%







GAME 28

College Station, Texas Reed Arena Feb. 28, 2024 Davis scores career-high 16, including game-winner with 3.0 sec left

COLLEGE STATION, Texas (AP) – Zachary Davis scored on a layup with three seconds remaining to give No. 18 South Carolina a 70-68 victory over Texas A&M on Wednesday night.

Meechie Johnson took an inbounds pass with less than 10 seconds remaining and drove down the lane before dishing off to Davis, who banked in a layup for the lead. Texas A&M had a chance to send it to overtime, but Wade Taylor IV tripped and lost the ball getting it past half court, sealing the South Carolina win. South Carolina win.

Johnson scored 22 points as South Carolina (23-5, 11-4 Southeastern Conference) won its second straight game after losing two in a row. Davis finished with 16 points.

Tyrece Radford led the Aggies (15-13, 6-9) with 19 points and 10 rebounds, and Taylor added 15 points

South Carolina led by seven points before the Aggies used a 7-2 spurt, with five points from Manny Obaseki, to cut the lead to 68-66 with just more than a minute to go.

Ta'lon Cooper missed a free throw for the Gamecocks before A&M tied it at 68 on a driving layup by Taylor with nine seconds left.

Texas A&M continued its recent freefall, extending its season-worst skid to five games. The Aggies haven't won since beating then-No. 6 Tennessee on Feb. 10.

The Aggies trailed by 13 points before scoring the next 10 points to cut the Gamecocks' lead to 46-43 midway through the second half.

Mack made one of two free throws for South Carolina, but Texas A&M scored the next seven points, capped by a 3-pointer by Solomon Washington, to take a 50-47 lead with 8½ minutes remaining.

The Gamecocks missed seven consecutive shots and went more than six minutes without a field goal, allowing Texas A&M to move ahead.

Texas A&M had a two-point lead after two free throws by Taylor before South Carolina used a 9-0 run to take a 66-59 lead with 2 1/2 minutes left. Johnson led the way in that stretch, grabbing a steal and finishing with a layup at the other end before making a three-point play on the next possession.

GAME 29



76

Columbia, S.C. Colonial Life Arena March 2, 2024 Johnson scores 21 of 25 in second half to lead comeback charge

COLUMBIA, S.C. (AP) - Meechie Johnson scored 25 points including a tie-breaking 3-pointer with 43.4 seconds to play as No. 18 South Carolina rallied for an 82-76 victory over No. 24 Florida on Saturday.

The Gamecocks (24-5, 12-4 Southeastern Conference) trailed 56-46 with 12 minutes to play, but behind Johnson and Collin Murray-Boyles turned things around with a 26-12 surge in front of a cheering crowd. They kept themselves in the chase for an SEC title, a game behind co-leaders No. 4 Tennessee and No. 14 Alabama when the day started.

The Gators (20-9, 10-6) had relied on strong defense to build their second-half lead, but could not contain Johnson, the team's top scorer this season. His driving layup with five minutes to play gave South Carolina its first lead since early in the game, 65-63, and he followed with a pair of tie-breaking shots including his 3.

Florida tied things at 74-all with 1:12 left on Walter Clayton Jr.'s sixth 3-pointer before Johnson struck for the game-winner.

Murray-Boyles, a freshman, finished with his first career double-double with 15 points and 11 rebounds.

Jacobi Wright had 16 points, 12 in the first half, to keep South Carolina close enough to rally down the stretch

Clayton had 20 points and Zyon Pullin scored 18 for the Gators.

59





GAME 30

Columbia, S.C. Colonial Life Arena March 6, 2024 Gamecocks unable to mount comeback to stay in SEC title race

COLUMBIA, S.C. (AP) — Dalton Knecht had 26 points as No. 4 Tennessee withstood a late run by No. 17 South Carolina for a 66-59 victory Wednesday night that wrapped up its first Southeastern Conference regular-season title since 2018.

The Gamecocks (24-6, 12-5 SEC) cut a 14-point second-half deficit to 59-56 on Meechie Johnson's inside shot with 1:13 to go.

But the Volunteers (24-6, 14-3) hit seven foul shots the rest of the way to hold on and open a two-game cushion in the SEC with one to play.

Tennessee shared the regular-season title six years ago with Auburn. The last time the Vols had won it outright was 2008.

The game was billed as a showdown for the SEC lead and a full house turned out at the 18,000-seat arena for the chance to see South Carolina, picked last by the media in the SEC preseason poll, chase a title

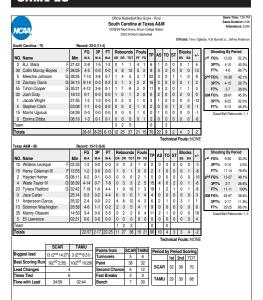
And the Gamecocks kept things close much of the first half, trailing 24-22 after Myles Stute's 3-pointer with less than four minutes left before the break.

That's when Knecht took over. He had 3-pointers on three of four possessions as Tennessee went on an 11-2 run over the final 3:29 of the period to lead 35-24 at the break.

Knecht made the opening basket of the second half and kept pouring it on. Midway through the peri-od, with Tennessee ahead 42-34, Knecht drained a 3-pointer, got fouled and hit the free throw to extend the lead back to double digits

Johnson led South Carolina with 18 points.

GAME 28



GAME 29

GAMECOCK

\bigcirc					24/24 F	lo	rida 124 C	at N Idonial oth Car	Life A	8/18 rena,	Sch	out		roli	-	cials	Steve	πAnderso			lance: 1
lo. 24/24 Florida - 76		R	ecord: 2			_					_	_		_	_		_				
NO. Name		Min	FG M-A	3P M-A	FT M-A			unds TOT	Fo PF		TP	AS	то	ST	Blo BS	cks BA	+/-	Shi 1st FC		g By P 15-33	eriod 45.5
4 Tyrese Samuel	F	25:23	5-10	0-0	3-3	1	3	4	3	2	13	2	1	2	2	2	-4		T%	4-9	44.4
3 Micah Handlogten	C	22:27	0-1	0-0	0-0	1	4	5	4	0	0	1	1	0	1	0	1	FT		3-5	60
0 Zyon Pullin	G	37:21	6-11	1-1	5-7	1	3	4	3		18	7	1	0	0	1	-3	2 nd FC		12-23	52.2
1 Walter Clayton Jr.	. G	32:28	6-12	6-11	2-3	0	3	3	4	4	20	2	6	0	2	1	-19			6-14	42.9
5 Will Richard	G	26:27	0-4	0-3	0-0	2	1	3	2	0	0	0	1	2	1	1	-3	FT		9-10	90
21 Alex Condon		14:03	2-6	0-2	2-2	0	2	2	1	1	6	1	0	0	0	1	-3	GMFG		27-56	48.2
2 Riley Kugel		29:25	4-7	2-4	0-0	2	3	5	1		10	1	2	1	0	0	-4			10-23	43.5 80.0
10 Thomas Haugh		11:36	4-5	1-2	0-0	2	4	6	2	0	9	2	0	0	0	0	4	FT		12-15 Il Rebo	
11 Denzel Aberdeen		00:50	0-0	0-0	0-0	0	0	0	0	0	0	0	0	0	0	0	1	De	ad Ba	il Rebo	unds:
eam		•				0	2	2		T	0		0								
otals			27-56	10-23	12-15	9	25	34	20	14	76	16	12	5	6	6	-6				
																	ONE				
o. 18/18 South Carolina	a - 82	R	ecord: 2									10	um	icai			ONE		_		
	a - 82	Min	FG M-A	24-5 (1 3P M-A	2-4) FT M-A			inds TOT	Fou		ſΡ		то		Blo		one +/-	Shi 1st FO		g By P 10-27	
	a - 82 F	Min	FG	3P	FT				PF	FD	TP				Blo	cks		1 st FG 3P	3% T%	10-27 4-13	37.0 30.8
NO. Name	F	Min 19:39	FG M-A	3P M-A	FT M-A	OR	DR	TOT	PF 1	PD 0 7	2	AS	то	ST	Blo	cks BA	+/-	1st FG 3P FT	3% T% 1%	10-27 4-13 7-9	37.0 30.8 77.8
NO. Name 2 B.J. Mack	F les F	Min 19:39	FG M-A 1-7 3-5	3P M-A 0-5	FT M-A	OR 0	DR 0	TOT	PF 1 2	PD 0 7	2	AS 3 0 3	TO 1	ST 0	Blo BS	cks BA	+/-	1 st FG 3P FT 2 nd FG	3% T% 1% 3%	10-27 4-13 7-9 15-26	37.0 30.8 77.8 57.7
NO. Name 2 B.J. Mack 30 Collin Murray-Boyl	F les F	Min 19:39 33:20 31:26	FG M-A 1-7 3-5	3P M-A 0-5 0-0	FT M-A 0-0 9-10	0R	0 9	0 11	PF 1 2 1	0 7 3	2	AS 3 0	TO 1 2	ST 0	Blo BS 0 4	cks BA 1	+/- -11 -1	1 st FG 3P FT 2 nd FG 3P	3% T% 1% 3%	10-27 4-13 7-9 15-26 5-11	37.0 30.8 77.8 57.7 45.5
NO. Name 2 B.J. Mack 30 Collin Murray-Boyl 5 Meechie Johnson	F les F G	Min 19:39 33:20 31:26	FG M-A 1-7 3-5 10-15 1-4	3P M-A 0-5 0-0 2-5	0-0 9-10 3-5	0R 0 2	0 9 3	0 11 4	PF 1 2 1	0 7 3	2 15 25	AS 3 0 3	TO 1 2 2	ST 0 0 2	Blo BS 0 4	cks BA 1 0	+/- -11 -1 3	1 st FG 3P FT 2 nd FG 3P FT	3% 'T% '% 3% 'T% 'T%	10-27 4-13 7-9 15-26 5-11 16-22	37.0 30.8 77.8 57.7 45.5 72.7
NO. Name 2 B.J. Mack 30 Collin Murray-Boyl 5 Meechie Johnson 12 Zachary Davis 55 Ta'lon Cooper	F les F G	Min 19:39 33:20 31:26 30:41	FG M-A 1-7 3-5 10-15 1-4 4-8	3P M-A 0-5 0-0 2-5 0-2	9-10 3-5 6-6	0R 0 2 1	0 9 3 2	0 11 4 3	1 2 1 2 4	0 7 3 3	2 15 25 8	AS 3 0 3 2	1 2 2 0	ST 0 0 2 2	Blo BS 0 4 0	0 0 1	+/- -11 -1 3 21	1 st FG 3P FT 2 nd FG 3P FT GM FG	3% 17% 1% 3% 17% 17%	10-27 4-13 7-9 15-26 5-11 16-22 25-53	37.0 30.8 77.8 57.7 45.5 72.7 47.2
NO. Name 2 B.J. Mack 30 Collin Murray-Boyl 5 Meechie Johnson 12 Zachary Davis 55 Ta'lon Cooper	F les F G	Min 19:39 33:20 31:26 30:41 35:48	FG M-A 1-7 3-5 10-15 1-4 4-8	3P M-A 0-5 0-0 2-5 0-2 3-4	9-10 3-5 6-6 0-0	0R 0 2 1 1	0 9 3 2	0 11 4 3	PF 1 2 1 2 4 2	0 7 3 3 1 3	2 15 25 8 11	AS 3 0 3 2 4	1 2 2 0 2	0 0 2 2 4	Blo BS 0 4 0 1	0 0 1 3	+/- -11 -1 3 21 8	1st FG 3P FT 2 nd FG 3P FT GM FG	3% 17% 1% 3% 17% 17% 17%	10-27 4-13 7-9 15-26 5-11 16-22 25-53 9-24	37.0 30.8 77.8 57.7 45.5 72.7 47.2 37.5
NO. Name 2 B.J. Mack 30 Collin Murray-Boyl 5 Meechie Johnson 12 Zachary Davis 55 Ta'lon Cooper 33 Josh Gray	F les F G	Min 19:39 33:20 31:26 30:41 35:48 16:35	FG M-A 1-7 3-5 10-15 1-4 4-8 1-2 5-12	3P M-A 0-5 0-0 2-5 0-2 3-4 0-0	FT MA 0-0 9-10 3-5 6-6 0-0 3-5	0 2 1 1 0	0 9 3 2 1	0 11 4 3 1 2	PF 1 2 1 2 4 2 1	0 7 3 3 3 1 3 3 3 3	2 15 25 8 11 5	3 0 3 2 4 1 0 0	1 2 2 0 2	0 0 2 2 4 0	Blo BS 0 4 0 1 0	0 0 1 3 0	+/- -11 -1 3 21 8 15	1st FG 3P FT 2nd FG 3P FT GM FG 3P	3% 17% 17% 3% 17% 17% 17%	10-27 4-13 7-9 15-26 5-11 16-22 25-53 9-24 23-31	37.0 30.8 77.8 57.7 45.5 72.7 47.2 37.5 74.2
NO. Name 2 B.J. Mack 30 Collin Murray-Boyl 5 Meechie Johnson 12 Zachary Davis 55 Ta'lon Cooper 33 Josh Gray 1 Jacobi Wright 4 Stephen Clark 0 Ebrima Dibba	F les F G	Min 19:39 33:20 31:26 30:41 35:48 16:35 26:23 02:19 01:55	FG M-A 1-7 3-5 10-15 1-4 4-8 1-2 5-12 0-0 0-0	3P M-A 0-5 0-0 2-5 0-2 3-4 0-0 4-8 0-0 0-0	FT M-A 0-0 9-10 3-5 6-6 0-0 3-5 2-5 0-0 0-0	0R 0 2 1 1 0 1 1 0 0	0 9 3 2 1 1 1 0	0 11 4 3 1 2 2 1 0	PF 1 2 1 2 4 2 1 1 0	PD 7 3 3 3 3 3 3 0 0 0	2 15 25 8 11 5 16 0	3 0 3 2 4 1 0 0 0	1 2 2 0 2 0 0 0 0 0 0	ST 0 0 2 2 4 0 0 0 0 0	Blo 88 0 4 0 1 0 1 0 0 0	0 0 1 3 0 0 0 0 0 0 0 0 0 0 0 0 0 0 0 0	+/11 -1 3 21 8 15 -7 6 -2	1st FG 3P FT 2nd FG 3P FT GM FG 3P	3% 17% 17% 3% 17% 17% 17%	10-27 4-13 7-9 15-26 5-11 16-22 25-53 9-24	37.0 30.8 77.8 57.7 45.5 72.7 47.2 37.5 74.2
NO. Name 2 B.J. Mack 30 Collin Murray-Boyl 5 Meechie Johnson 12 Zachary Davis 55 Ta'lon Cooper 33 Josh Gray 4 Stephen Clark 0 Ebrima Dibba	F les F G	Min 19:39 33:20 31:26 30:41 35:48 16:35 26:23 02:19	FG M-A 1-7 3-5 10-15 1-4 4-8 1-2 5-12 0-0	3P M-A 0-5 0-0 2-5 0-2 3-4 0-0 4-8 0-0	FT MA 0-0 9-10 3-5 6-6 0-0 3-5 2-5 0-0	0R 0 2 1 1 0 1 1 0	0 9 3 2 1 1 1	0 11 4 3 1 2 2	PF 1 2 1 2 4 2 1 1 0	PD 7 3 3 3 3 3 3 0 0 0	2 15 25 8 11 5 16 0	3 0 3 2 4 1 0 0	1 2 2 0 2 0 0 0	ST 0 0 2 2 4 0 0	Blo BS 0 4 0 1 0 1 0	0 0 1 3 0 1 0	+/11 -1 3 21 8 15 -7 6	1st FG 3P FT 2nd FG 3P FT GM FG 3P	3% 17% 17% 3% 17% 17% 17%	10-27 4-13 7-9 15-26 5-11 16-22 25-53 9-24 23-31	37.0 30.8 77.8 57.7 45.5 72.7 47.2 37.5 74.2
NO. Name 2 B.J. Mack 30 Collin Murray-Boyl 5 Meechie Johnson 12 Zachary Davis 5 Tarlon Cooper 33 Josh Gray 1 Jacobi Wright 4 Stephen Clark 0 Ebrima Dibba 15 Morris Ugusuk	F les F G	Min 19:39 33:20 31:26 30:41 35:48 16:35 26:23 02:19 01:55	FG M-A 1-7 3-5 10-15 1-4 4-8 1-2 5-12 0-0 0-0	3P M-A 0-5 0-0 2-5 0-2 3-4 0-0 4-8 0-0 0-0	FT M-A 0-0 9-10 3-5 6-6 0-0 3-5 2-5 0-0 0-0	0R 0 2 1 1 0 1 1 0 0	0 9 3 2 1 1 1 0	0 11 4 3 1 2 2 1 0	PF 1 2 1 2 4 2 1 1 0	FD 0 7 3 3 3 1 3 3 0 0 0 0 0	2 15 25 8 11 5 16 0	3 0 3 2 4 1 0 0 0	1 2 2 0 2 0 0 0 0 0 0	ST 0 0 2 2 4 0 0 0 0 0	Blo 88 0 4 0 1 0 1 0 0 0	0 0 1 3 0 0 0 0 0 0 0 0 0 0 0 0 0 0 0 0	+/11 -1 3 21 8 15 -7 6 -2	1st FG 3P FT 2nd FG 3P FT GM FG 3P	3% 17% 17% 3% 17% 17% 17%	10-27 4-13 7-9 15-26 5-11 16-22 25-53 9-24 23-31	37.0 30.8 77.8 57.7 45.5 72.7 47.2 37.5 74.2
NO. Name 2 B.J. Mack 30 Collin Murray-Boyl 5 Meechie Johnson 12 Zachary Davis 55 Tarlon Cooper 33 Josh Gray 1 Jacobi Wright 4 Stephen Clark 0 Ebrima Dibba 15 Morris Ugusuk	F les F G	Min 19:39 33:20 31:26 30:41 35:48 16:35 26:23 02:19 01:55	FG M-A 1-7 3-5 10-15 1-4 4-8 1-2 5-12 0-0 0-0	3P M-A 0-5 0-0 2-5 0-2 3-4 0-0 4-8 0-0 0-0	FT M-A 0-0 9-10 3-5 6-6 0-0 3-5 2-5 0-0 0-0	0R 0 2 1 1 0 1 1 0 0 0	0 9 3 2 1 1 1 1 0	0 11 4 3 1 2 2 1 0	PF 1 2 1 2 4 2 1 1 0	FD 0 7 3 3 3 3 3 3 3 0 0 0 0 0	2 15 25 8 11 5 16 0 0	3 0 3 2 4 1 0 0 0	1 2 2 0 2 0 0 0 0 0 0	ST 0 0 2 2 4 0 0 0 0 0	Blo 88 0 4 0 1 0 1 0 0 0	0 0 1 3 0 0 0 0 0 0 0 0 0 0 0 0 0 0 0 0	+/11 -1 3 21 8 15 -7 6 -2	1st FG 3P FT 2nd FG 3P FT GM FG 3P	3% 17% 17% 3% 17% 17% 17%	10-27 4-13 7-9 15-26 5-11 16-22 25-53 9-24 23-31	37.0 30.8 77.8 57.7 45.5 72.7 47.2 37.9 74.2
NO. Name 2 B.J. Mack 30 Collin Murray-Boyl 5 Meechie Johnson 12 Zachary Davis 55 Tarlon Cooper 33 Josh Gray 1 Jacobi Wright 4 Stephen Clark 0 Ebrima Dibba 15 Morris Ugusuk	Fles F G G	Min 19:39 33:20 31:26 30:41 35:48 16:35 26:23 02:19 01:55	FG M-A 1-7 3-5 10-15 1-4 4-8 1-2 5-12 0-0 0-0 0-0	3P M-A 0-5 0-0 2-5 0-2 3-4 0-0 4-8 0-0 0-0	FT M-A 0-0 9-10 3-5 6-6 0-0 3-5 2-5 0-0 0-0 0-0	0R 0 2 1 1 0 1 1 0 0 0	0 9 3 2 1 1 1 1 0 1	TOT 0 11 4 3 1 2 2 1 0 1	1 2 1 2 4 2 1 1 0 0	FD 0 7 3 3 3 3 3 3 3 0 0 0 0 0	2 15 25 8 11 5 16 0 0	3 0 3 2 4 1 0 0 0 0 13	1 2 2 0 2 0 0 0 0 0	ST 0 0 2 2 4 0 0 0 0 0 0 0	Blo BS 0 4 0 1 0 1 0 0 0 0	0 0 1 3 0 0 0 0 0 0 0	+/- -11 -1 3 21 8 15 -7 6 -2 -2	1st FG 3P FT 2nd FG 3P FT GM FG 3P	3% 17% 17% 3% 17% 17% 17%	10-27 4-13 7-9 15-26 5-11 16-22 25-53 9-24 23-31	37.0 30.8 77.8 57.7 45.5 72.7 47.2 37.5 74.2
NO. Name 2 B.J. Mack 30 Collin Murray-Boyl 5 Meechie Johnson 55 Tarlon Cooper 33 Josh Gray 1 Jacobi Wright 4 Stephen Clark 0 Ebrima Dibba 15 Morris Ugusuk Feam Fotals	FLA FLA	Min 19:39 33:20 31:26 30:41 35:48 16:35 26:23 02:19 01:55 01:55	FG M-A 1-7 3-5 10-15 1-4 4-8 1-2 5-12 0-0 0-0 0-0 25-53	3P M-A 0-5 0-0 2-5 0-2 3-4 0-0 4-8 0-0 0-0 0-0	FT M-A 0-0 9-10 3-5 6-6 0-0 3-5 2-5 0-0 0-0 0-0 23-31	0R 0 2 1 1 0 1 1 0 0 0 1 7	0 9 3 2 1 1 1 1 0 1 3 22	0 11 4 3 1 2 2 1 0 1 4 2 2	1 2 1 2 4 2 1 1 0 0 0 14 :	PD 0 7 3 3 3 3 1 3 3 0 0 0 0 0 USC	2 15 25 8 11 5 16 0 0 0	3 0 3 2 4 1 0 0 0 Te	1 2 2 0 2 0 0 0 0 0 1 8 chni	ST 0 0 2 2 4 0 0 0 0 0 0 0 8 ical	Blo BS 0 4 0 1 0 0 0 0 0 0 0 0	0 0 1 3 0 0 0 0 0 0 0 0 0 0 0 0 0 0 0 0	+/11 -1 3 21 8 15 -7 6 -2 -2	1st FG 3P FT 2nd FG 3P FT GM FG 3P FT De	3% 17% 17% 3% 17% 17% 17%	10-27 4-13 7-9 15-26 5-11 16-22 25-53 9-24 23-31	37.0 30.8 77.8 57.7 45.5 72.7 47.2 37.5 74.2
NO. Name 2 B.J. Mack 30 Colin Murray-Boyl 5 Meachie Johnson 12 Zachary Davis 55 Tarlon Cooper 33 Josh Gray 1 Jacobi Wright 4 Stephen Clark 0 Ebrima Dibba 15 Morris Ugusuk Feam Totals	FLA	Min 19:39 33:20 31:26 30:41 35:48 16:35 26:23 02:19 01:55 01:55	FG MA 1-7 3-5 10-15 1-4 4-8 1-2 0-0 0-0 0-0 USC USC	3P M-A 0-5 0-0 2-5 0-2 3-4 0-0 4-8 0-0 0-0 0-0 9-24	FT MA 0-0 9-10 9-10 3-5 6-6 0-0 0-0 0-0 23-31 Turnov	0R 0 2 1 1 0 1 1 0 0 0 1 7	0 9 3 2 1 1 1 1 0 1 3 22	TOT 0 11 4 3 1 2 2 1 0 1 4 29 F	1 2 1 2 4 2 1 1 0 0 0 14 :	PD 0 7 3 1 3 3 1 3 3 0 0 0 0 0 USC 13	2 15 25 8 11 5 16 0 0 0	3 0 3 2 4 1 0 0 0 Te	1 2 2 0 2 0 0 0 0 0 1 8 chni	ST 0 0 2 2 4 0 0 0 0 0 0 0 8 ical	0 4 0 1 0 1 0 0 0 0 0	0 0 1 3 0 0 0 0 0 0 0 0 0 0 0 0 0 0 0 0	+/11 -1 3 21 8 15 -7 6 -2 -2 6 ONE	1st FG 3P FT 2nd FG 3P FT GM FG 3P FT De	3% 17% 17% 3% 17% 17% 17%	10-27 4-13 7-9 15-26 5-11 16-22 25-53 9-24 23-31	37.0 30.8 77.8 57.7 45.5 72.7 47.2 37.5 74.2
NO. Name 2 B.J. Mack 30 Colin Murray-Boyl 5 Meechie Johnson 12 Zachary Davis 5 Taflon Cooper 33 Josh Gray 1 Jacobi Wright 4 Stephen Clark 0 Ebrima Dibba 15 Morris Ugusuk ream Cotals liggest lead 10. Best Scoring Run 14	FLA FLA	Min 19:39 33:20 31:26 30:41 35:48 16:35 26:23 02:19 01:55 01:55	FG M-A 1-7 3-5 10-15 1-4 4-8 1-2 5-12 0-0 0-0 0-0 25-53	3P M-A 0-5 0-0 2-5 0-2 3-4 0-0 4-8 0-0 0-0 0-0 9-24	FT MA 0-0 9-10 3-5 6-6 0-0 3-5 2-5 0-0 0-0 0-0 23-31 Points Turnov Paint	0 2 1 1 0 1 1 0 0 0 1 7	0 9 3 2 1 1 1 1 0 1 3 22 mms	0 11 4 3 1 2 2 1 0 1 4 2 2 1	1 2 1 2 4 2 1 1 0 0 0 14 :	PD 0 7 3 3 3 3 3 3 3 0 0 0 0 13 24	2 15 25 8 11 5 16 0 0 0	AS 3 0 3 2 4 1 0 0 0 0 Te	1 2 2 0 2 0 0 0 0 0 1 8 chni	ST 0 0 2 2 4 0 0 0 0 0 0 8 ical	Blo 88 0 4 0 1 0 0 0 0 0 0 0	0 0 1 3 0 0 0 0 0 0 0 0 0 0 0 0 0 0 0 0	+/11 -1 3 21 8 15 -7 6 -2 -2 6 ONE	1st FG 3P FT 2nd FG 3P FT GM FG 3P FT De	3% 17% 17% 3% 17% 17% 17%	10-27 4-13 7-9 15-26 5-11 16-22 25-53 9-24 23-31	37.0 30.8 77.8 57.7 45.5 72.7 47.2 37.5 74.2
NO. Name 2 B.J. Mack 30 Colin Murray-Boyl 5 Meachie Johnson 12 Zachary Davis 55 Ta'lon Cooper 33 Josh Gray 1 Jacobi Wright 4 Stephen Clark 0 Ebrima Dibba 15 Morris Ugusuk Eeam Totals 3iggest lead 10. 3est Scoring Run 14	FLA	Min 19:39 33:20 31:26 30:41 35:48 16:35 26:23 02:19 01:55 01:55 48 (17) 8 (17)	FG MA 1-7 3-5 10-15 1-4 4-8 1-2 0-0 0-0 0-0 USC USC	3P M-A 0-5 0-0 2-5 0-2 3-4 0-0 4-8 0-0 0-0 0-0 9-24	FT MA 0-0 9-10 3-5 6-6 0-0 3-5 2-5 0-0 0-0 0-0 23-31 Points Turnov Paint Second	0 2 1 1 0 1 1 0 0 0 1 7 7 From the contract of	0 9 3 2 1 1 1 1 0 1 3 22 m	TOT 0 11 4 3 1 2 2 1 0 1 4 29 Fee	1 2 1 2 4 2 1 1 0 0 0 14 :	0 7 3 3 3 3 3 3 3 3 3 3 0 0 0 0 0 13 24 5	2 15 25 8 11 5 16 0 0 0 82	AS 3 0 3 2 4 1 0 0 0 0 Te	1 2 2 0 2 0 0 0 0 0 1 8 chni	ST 0 0 2 2 4 0 0 0 0 0 0 8 ical by i	Blo 88 0 4 0 1 0 0 0 0 0 0 0	0 0 1 3 0 0 0 0 0 0 0 0 0 0 0 0 0 0 0 0	+/11 -1 3 21 8 15 -7 6 -2 -2 -2 ONE	1st FG 3P FT 2nd FG 3P FT GM FG 3P FT De	3% 17% 17% 3% 17% 17% 17%	10-27 4-13 7-9 15-26 5-11 16-22 25-53 9-24 23-31	37.0 30.8 77.8 57.7 45.5 72.7 47.2 37.5 74.2
30 Collin Murray-Boyl 5 Meschie Johnson 12 Zachary Davis 55 Tarlon Cooper 33 Josh Gray 1 Jacobi Wright 4 Stephen Clark 0 Ebrima Dibba 15 Morris Ugusuk Team Totals	FLA	Min 19:39 33:20 31:26 30:41 35:48 16:35 26:23 02:19 01:55 01:55	FG MA 1-7 3-5 10-15 1-4 4-8 1-2 0-0 0-0 0-0 USC USC	3P M-A 0-5 0-0 2-5 0-2 3-4 0-0 4-8 0-0 0-0 0-0 9-24 12)	FT MA 0-0 9-10 3-5 6-6 0-0 3-5 2-5 0-0 0-0 0-0 23-31 Points Turnov Paint	0 2 1 1 0 1 1 0 0 0 1 7 7 From the contract of	0 9 3 2 1 1 1 1 0 1 3 22 m	TOT 0 11 4 3 1 2 2 1 0 1 4 29 F	1 2 1 2 4 2 1 1 0 0 0 14 :	PD 0 7 3 3 3 3 3 3 3 0 0 0 0 13 24	2 15 25 8 11 5 16 0 0 0 82	AS 3 0 3 2 4 1 0 0 0 0 Tel	1 2 2 0 2 0 0 0 0 0 1 8 chni	ST 0 0 2 2 4 0 0 0 0 0 0 8 ical by i	Blo BS 0 4 0 1 0 0 0 0 0 0 0 0 0 0 0 0 0 0 0 0	0 0 1 3 0 0 0 0 0 0 0 0 0 0 0 0 0 0 0 0	+/11 -1 3 21 8 15 -7 6 -2 -2 -2 ONE	1st FG 3P FT 2nd FG 3P FT GM FG 3P FT De	3% 17% 17% 3% 17% 17% 17%	10-27 4-13 7-9 15-26 5-11 16-22 25-53 9-24 23-31	37.0 30.8 77.8 57.7 45.5 72.7 47.2 37.9 74.2

GAME 30

GAMECOCK.

No. 4/4 Tennessee -	66					030	SSEE 9/24 Cci 24 Sout	onial Li	e Ares	a, Coli	ıntia		arol	ina					
	-66					2023	24 300	i Caru	na we	is Date	POLUS			0	ficial	s: Jbe	Lindsay, Brian	Dorsey, C	burtney
		R	cord:									_	_		_	_			
		Min	FG M-A	3P M-A	FT M-A		bour		ouls	TP	AS	то	ST	Blo	CKS RA	+/-	Shooti	ng By F 13-31	eriod 41.9
NO. Name	F		6-13	0-0	2-5	5	4		1 4	14	0	0	2	0	3	-2	3PT%	5-11	45.5
3 Dalton Knech			9-23	5-11	3-3	0			1 3	26	1	2	0	1	0	0	FT%	4-4	100
5 Zakai Zeigler			3-8	1-5	6-6	0			1 4	13	7	1	1	0	0	10	and FG%	7-25	28.0
25 Santiago Vesi			0-2	0-2	2-2	0			3 2	2	2	2	2	0	0	10	3PT%	2-9	22.2
30 Josiah-Jordan		34:24	0-2	0-2	6-6	1			1 3	6	0	0	0	2	1	8	FT%	15-18	83.3
11 Tohe Awaka	I Jailles G	12-12	1-4	0-0	0-0	2			1 1	2	0	0	0	1	0	4	GMFG%		35.7
15 Jahmai Mash	ank	16:34	0-2	0-0	0-0	1	2		3 0	0	2	0	1	0	0	0	3PT%		35.0
Jordan Gainer		13:09	1-1	1-1	0-0	1	1		2 0	3	2	2	0	0	0	5	FT%	19-22	86.4
Team		13.08	1-1	151	0-0	0	2	2	2 0	0	-	1	0	U	U	J	Dead I	Ball Rebo	unds: 1
Totals		_	20.66	7 20	19-22				3 17	66	14	8	6	4	4	7			
I Utalo			20-30	1-20	10-22	10	40	JU	J 11	30				·	s: N				
lo. 17/16 South Car		_	ecord:								ıe	cnn	icai	roui	S: N	UNE			
to. 1//16 South Can	olina - 59	R		3P	FT	-			ouls				_	DI.		_			
																	Chart	D. F	
NO Name		Min	FG				boun			TP	AS	TO	ST		cks	+/-		ng By F	
		Min	M-A	M-A	M-A	OR	DR T	OT P	F FD					BS	BA		1 st FG%	10-31	32.3
2 B.J. Mack	F. Davidson F.	25:28	M-A 3-9	M-A 2-4	M-A 0-0	OR 0	DR T	OT P	F FD	8	0	1	0	BS 0	BA 2	-6		10-31	32.3 23.5
2 B.J. Mack 30 Collin Murray-	-Boyles F	25:28 32:40	M-A 3-9 5-9	M-A 2-4 0-0	M-A 0-0 1-2	OR 0 5	DR T	OT P	0 2	8	0 2	1	0 2	BS 0 3	BA 2 2	-6 -4	1 st FG% 3PT% FT%	10-31 4-17	32.3 23.5
2 B.J. Mack 30 Collin Murray- 5 Meechie John	Boyles F	25:28 32:40 29:45	M-A 3-9 5-9 8-19	M-A 2-4 0-0 0-7	M-A 0-0 1-2 2-4	0R 0 5	DR T	OT P	0 2 6	8 11 18	0 2 3	1 1 2	0 2 0	0 3 0	2 2 0	-6 -4 -10	1 st FG% 3PT%	10-31 4-17 0-0 13-29	32.3 23.5 0 44.8
2 B.J. Mack 30 Collin Murray- 5 Meechie John 12 Zachary Davis	-Boyles F nson G s G	25:28 32:40 29:45 18:20	M-A 3-9 5-9 8-19 1-5	M-A 2-4 0-0 0-7 1-5	M-A 0-0 1-2 2-4 0-0	0R 0 5 2 0	DR T	OT P	0 2 6	8 11 18 3	0 2 3 0	1 1 2 1	0 2 0 0	0 3 0 0	2 2 0 0	-6 -4 -10 -13	1 st FG% 3PT% FT% 2 nd FG%	10-31 4-17 0-0 13-29	32.3 23.5 0 44.8 33.3
2 B.J. Mack 30 Collin Murray- 5 Meechie John 12 Zachary Davis 55 Ta'lon Cooper	Boyles F	25:28 32:40 29:45 18:20 36:02	M-A 3-9 5-9 8-19 1-5 4-10	M-A 2-4 0-0 0-7 1-5 3-8	M-A 0-0 1-2 2-4 0-0 0-0	0R 0 5 2 0 3	2 6 3 1 5	or P	0 2 6	8 11 18 3 11	0 2 3 0 2	1 1 2 1 1	0 2 0 0	0 3 0 0	2 2 0 0	-6 -4 -10 -13	1 st FG% 3PT% FT% 2 nd FG% 3PT%	10-31 4-17 0-0 13-29 4-12 5-10	32.3 23.5 0 44.8 33.3 50
2 B.J. Mack 30 Collin Murray- 5 Meechie John 12 Zachary Davis 55 Ta'lon Cooper 1 Jacobi Wright	Boyles F	25:28 32:40 29:45 18:20 36:02 28:35	M-A 3-9 5-9 8-19 1-5 4-10 0-3	M-A 2-4 0-0 0-7 1-5 3-8 0-2	M-A 0-0 1-2 2-4 0-0 0-0 1-2	0R 0 5 2 0 3	DR T	OT P 2 3 11 2 5 3 11 2 8 2 4 0	0 2 6 1 1	8 11 18 3 11	0 2 3 0 2 3	1 1 2 1 1 2	0 2 0 0 0	0 3 0 0 0	2 2 0 0 0	-6 -4 -10 -13 -10 5	1 st FG% 3PT% FT% 2 nd FG% 3PT% FT%	10-31 4-17 0-0 13-29 4-12 5-10 23-60	32.3 23.5 0 44.8 33.3 50 38.3 27.6
2 B.J. Mack 30 Collin Murray- 5 Meechie John 12 Zachary Davis 55 Ta'lon Cooper 1 Jacobi Wright 10 Myles Stute	Boyles F	25:28 32:40 29:45 18:20 36:02 28:35 21:13	M-A 3-9 5-9 8-19 1-5 4-10 0-3 2-4	M-A 2-4 0-0 0-7 1-5 3-8 0-2 2-3	M-A 0-0 1-2 2-4 0-0 0-0 1-2 0-0	0R 0 5 2 0 3 0	DR T 2 6 1 3 1 5 4 1	OT P 2 3 11 2 5 3 11 2 8 2 4 0 11 3	F FD 2 6 1 1 1 1 0	8 11 18 3 11 1 6	0 2 3 0 2 3 0	1 1 2 1 1 2	0 2 0 0 0 1	0 3 0 0 0 1	2 2 0 0 0 0	-6 -4 -10 -13 -10 5	1st FG% 3PT% FT% 2nd FG% 3PT% FT% GMFG% 3PT% FT%	10-31 4-17 0-0 13-29 4-12 5-10 23-60 8-29 5-10	32.3 23.5 0 44.8 33.3 50 38.3 27.6 50.0
2 B.J. Mack 30 Collin Murray- 5 Meechie John 12 Zachary Davis 55 Ta'lon Cooper 1 Jacobi Wright 10 Myles Stute 33 Josh Gray	Boyles F	25:28 32:40 29:45 18:20 36:02 28:35	M-A 3-9 5-9 8-19 1-5 4-10 0-3	M-A 2-4 0-0 0-7 1-5 3-8 0-2	M-A 0-0 1-2 2-4 0-0 0-0 1-2	0R 0 5 2 0 3 0 0 2	DR T 2 6 1 3 1 5 4 1 3	OT P 2 3 11 2 5 3 11 2 8 2 4 0 11 3 5 2	F FD 2 6 1 1 1 1 0	8 11 18 3 11 1 6	0 2 3 0 2 3	1 1 2 1 1 2 1 0	0 2 0 0 0	0 3 0 0 0	2 2 0 0 0	-6 -4 -10 -13 -10 5	1st FG% 3PT% FT% 2nd FG% 3PT% FT% GMFG% 3PT% FT%	10-31 4-17 0-0 13-29 4-12 5-10 23-60 8-29	32.3 23.5 0 44.8 33.3 50 38.3 27.6 50.0
2 B.J. Mack 30 Collin Murray- 5 Meechie John 12 Zachary Davis 55 Ta'lon Cooper 1 Jacobi Wright 10 Myles Stute 33 Josh Gray Team	Boyles F	25:28 32:40 29:45 18:20 36:02 28:35 21:13	M-A 3-9 5-9 8-19 1-5 4-10 0-3 2-4 0-1	M-A 2-4 0-0 0-7 1-5 3-8 0-2 2-3 0-0	M-A 0-0 1-2 2-4 0-0 0-0 1-2 0-0 1-2	0R 0 5 2 0 3 0 0 2	DR T 2 6 1 3 1 5 4 1 3 3	or P 2 3 1 2 5 3 1 2 8 2 4 0 1 3 5 2	F FD 0 2 6 1 1 1 1 1 0 2 2	8 11 18 3 11 1 6 1	0 2 3 0 2 3 0 1	1 1 2 1 1 2 1 0	0 2 0 0 0 1 1	88 0 3 0 0 0 1 0	BA 2 2 0 0 0 0 0 0 0	-6 -4 -10 -13 -10 5 2	1st FG% 3PT% FT% 2nd FG% 3PT% FT% GMFG% 3PT% FT%	10-31 4-17 0-0 13-29 4-12 5-10 23-60 8-29 5-10	32.3 23.5 0 44.8 33.3 50 38.3 27.6 50.0
2 B.J. Mack 30 Collin Murray- 5 Meechie John 12 Zachary Davis 55 Ta'lon Cooper 1 Jacobi Wright 10 Myles Stute 33 Josh Gray Team	Boyles F	25:28 32:40 29:45 18:20 36:02 28:35 21:13	M-A 3-9 5-9 8-19 1-5 4-10 0-3 2-4	M-A 2-4 0-0 0-7 1-5 3-8 0-2 2-3 0-0	M-A 0-0 1-2 2-4 0-0 0-0 1-2 0-0 1-2	0R 0 5 2 0 3 0 0 2	DR T 2 6 1 3 1 5 4 1 3 3	or P 2 3 1 2 5 3 1 2 8 2 4 0 1 3 5 2	F FD 2 6 1 1 1 1 0	8 11 18 3 11 1 6	0 2 3 0 2 3 0 1	1 1 2 1 1 2 1 0	0 2 0 0 0 1 1	8S 0 3 0 0 0 1 0 0 0 0 4	BA 2 2 0 0 0 0 0 0 0 0 0	-6 -4 -10 -13 -10 5 2 1	1st FG% 3PT% FT% 2nd FG% 3PT% FT% GMFG% 3PT% FT%	10-31 4-17 0-0 13-29 4-12 5-10 23-60 8-29 5-10	32.3 23.5 0 44.8 33.3 50 38.3 27.6 50.0
2 B.J. Mack 30 Collin Murray- 5 Meechie John 12 Zachary Davis 55 Ta'lon Cooper 1 Jacobi Wright 10 Myles Stute 33 Josh Gray Team	-Boyles F nson G s G r G	25:28 32:40 29:45 18:20 36:02 28:35 21:13 07:58	M-A 3-9 5-9 8-19 1-5 4-10 0-3 2-4 0-1 23-60	M-A 2-4 0-0 0-7 1-5 3-8 0-2 2-3 0-0	M-A 0-0 1-2 2-4 0-0 0-0 1-2 0-0 1-2	0R 0 5 2 0 3 0 0 2	DR T 2 6 1 3 1 5 4 1 3 3	or P 2 3 1 2 5 3 1 2 8 2 4 0 1 3 5 2	F FD 0 2 6 1 1 1 1 1 0 2 2	8 11 18 3 11 1 6 1	0 2 3 0 2 3 0 1	1 1 2 1 1 2 1 0	0 2 0 0 0 1 1	8S 0 3 0 0 0 1 0 0 0 0 4	BA 2 2 0 0 0 0 0 0 0 0 0	-6 -4 -10 -13 -10 5 2	1st FG% 3PT% FT% 2nd FG% 3PT% FT% GMFG% 3PT% FT%	10-31 4-17 0-0 13-29 4-12 5-10 23-60 8-29 5-10	32.3 23.5 0 44.8 33.3 50 38.3 27.6 50.0
B.J. Mack Collin Murray- Meechie John Z. Zachary Davis Tal'on Cooper Jacobi Wright Myes Stute S. Jacobi Gray Team Totals	Boyles Fision G s G r G t	25:28 32:40 29:45 18:20 36:02 28:35 21:13 07:58	M-A 3-9 5-9 8-19 1-5 4-10 0-3 2-4 0-1 23-60	MA 2-4 0-0 0-7 1-5 3-8 0-2 2-3 0-0	M-A 0-0 1-2 2-4 0-0 0-0 1-2 0-0 1-2	0R 0 5 2 0 3 0 0 2 0	DR T 2 6 1 3 1 5 4 1 3 3 28 4	or P 2 3 1 2 5 3 1 2 8 2 4 0 1 3 5 2	F FD i 0 ! 2 i 6 ! 1 ! 1 i 0 ! 2	8 11 18 3 11 1 6 1 0	0 2 3 0 2 3 0 1	1 1 2 1 1 2 1 1 0 1 1 1 1 0 chn	0 2 0 0 0 1 1 0	0 3 0 0 0 1 0 0	BA 2 2 0 0 0 0 0 0 0 0 4 s: N	-6 -4 -10 -13 -10 5 2 1	1st FG% 3PT% FT% 2nd FG% 3PT% FT% GMFG% 3PT% FT% Dead is	10-31 4-17 0-0 13-29 4-12 5-10 23-60 8-29 5-10	32.3 23.5 0 44.8 33.3 50 38.3 27.6 50.0
B.J. Mack Collin Murray- Meechie John Z. Alexany Davis Tarlon Cooper Jacobi Wright Myes Stute Sal Josh Gray Team Totals	-Boyles F nson G s G r G	25:28 32:40 29:45 18:20 36:02 28:35 21:13 07:58	M-A 3-9 5-9 8-19 1-5 4-10 0-3 2-4 0-1 23-60	MA 2-4 0-0 0-7 1-5 3-8 0-2 2-3 0-0	M-A 0-0 1-2 2-4 0-0 0-0 1-2 0-0 1-2 5-10	0R 0 5 2 0 3 0 0 2 0	DR T 2 6 1 3 1 5 4 1 3 3 3 28 4	or P 2 3 11 2 5 3 11 2 8 2 4 0 11 3 3 3	F FD i 0 ! 2 i 6 ! 1 ! 1 i 0 ! 2	8 11 18 3 11 1 6 1 0 59	0 2 3 0 2 3 0 1	1 1 2 1 1 2 1 1 0 1 1 1 1 0 chn	0 2 0 0 1 1 0	88 0 3 0 0 0 1 0 0 4 Foul	BA 2 2 0 0 0 0 0 0 0 0 4 s: N	-6 -4 -10 -13 -10 5 2 1	1st FG% 3PT% FT% 2nd FG% 3PT% FT% GMFG% 3PT% FT% Dead is	10-31 4-17 0-0 13-29 4-12 5-10 23-60 8-29 5-10	32.3 23.5 0 44.8 33.3 50 38.3 27.6 50.0
B.J. Mack Collin Murray- Meechie John Z. Alexany Davis Tarlon Coope Jacobi Wright Myles Stute Jasobi Gray Team Totals	Boyles F Isson G Is G If TEN	25:28 32:40 29:45 18:20 36:02 28:35 21:13 07:58	M-A 3-9 5-9 8-19 1-5 4-10 0-3 2-4 0-1 23-60 JSC	M-A 2-4 0-0 0-7 1-5 3-8 0-2 2-3 0-0 8-29	M-A 0-0 1-2 2-4 0-0 0-0 1-2 0-0 1-2 5-10	0R 0 5 2 0 3 0 0 2 0	DR T 2 6 1 3 1 5 4 1 3 3 3 28 4	OT P 2 3 11 2 5 3 11 2 8 2 4 0 11 3 5 2 10 1	F FD 1 0 2 2 1 6 1 1 1 1 1 0 1 2 7 13	8 11 18 3 11 1 6 1 0 59	0 2 3 0 2 3 0 1 11 Te	1 1 2 1 1 2 1 1 0 1 1 1 1 1 1 1 1 1 1 1	0 2 0 0 0 1 1 1 0	88 0 3 0 0 0 0 1 0 0 0 4 Foul 2r	BA 2 2 0 0 0 0 0 0 0 0 0 0 d Sc N d Sc N	-6 -4 -10 -13 -10 5 2 1	1st FG% 3PT% FT% 2nd FG% 3PT% FT% GMFG% 3PT% FT% Dead is	10-31 4-17 0-0 13-29 4-12 5-10 23-60 8-29 5-10	32.3 23.5 0 44.8 33.3 50 38.3 27.6 50.0
2 B.J. Mack 30 Collin Murray- 5 Meechie John 12 Zachary Davis 55 Ta'lon Cooper 1 Jacobi Wright 10 Myles Stude 33 Josh Gray Team Totals Biggest lead Best Scoring Rur	Boyles F soon G s G r G t	25:28 32:40 29:45 18:20 36:02 28:35 21:13 07:58	M-A 3-9 5-9 8-19 1-5 4-10 0-3 2-4 0-1 23-60	MAA 2-4 0-0 0-7 1-5 3-8 0-2 2-3 0-0 8-29 00)	M-A 0-0 1-2 2-4 0-0 0-0 1-2 0-0 1-2 5-10	0R 0 5 2 0 3 0 0 2 0 12	DR T 2 6 1 3 1 5 4 1 3 3 28 4	OT P 2 3 11 2 5 3 11 2 5 3 11 3 5 2 11 3 11 3 11 3 11 3 11 3 11 3 11 3 11	F FD 0 2 2 6 6 1 1 1 1 1 1 1 1 1 1 1 1 1 1 1 1	8 11 18 3 11 1 6 1 0 59	0 2 3 0 2 3 0 1	1 1 2 1 1 2 1 1 0 1 1 1 1 1 1 1 1 1 1 1	0 2 0 0 1 1 0	88 0 3 0 0 0 1 0 0 4 Foul	BA 2 2 0 0 0 0 0 0 0 0 0 0 d Sc N d Sc N	-6 -4 -10 -13 -10 5 2 1	1st FG% 3PT% FT% 2nd FG% 3PT% FT% GMFG% 3PT% FT% Dead is	10-31 4-17 0-0 13-29 4-12 5-10 23-60 8-29 5-10	32.3 23.5 0 44.8 33.3 50 38.3 27.6 50.0
30 Collin Murray- 5 Meechie John 12 Zachary Davis 55 Ta'lon Cooper 1 Jacobi Wright 10 Myles Stute	Boyles F soon G s G r G t	25:28 32:40 29:45 18:20 36:02 28:35 21:13 07:58	M-A 3-9 5-9 8-19 1-5 4-10 0-3 2-4 0-1 23-60 JSC	MAA 2-4 0-0 0-7 1-5 3-8 0-2 2-3 0-0 8-29 00)	M-A 0-0 1-2 2-4 0-0 0-0 1-2 0-0 1-2 0-0 1-2 0-0 1-2	0R 0 5 2 0 3 0 0 2 0 12	DR T 2 6 1 3 1 5 4 1 3 3 28 4 mm	OT P 2 3 11 2 5 3 11 2 5 3 11 3 5 2 11 3 11 3 11 3 11 3 11 3 11 3 11 3 11	F FD 1 0 1 1 1 1 1 1 1 1 1 1 1 1 1 1 1 1 1	8 11 18 3 11 1 6 1 0 59	0 2 3 0 2 3 0 1 11 Te	1 1 2 1 1 2 1 0 1 10 10	0 2 0 0 0 1 1 1 0	88 0 3 0 0 0 0 1 0 0 0 4 Foul 2r	BA 2 2 0 0 0 0 0 0 0 0 0 0 0 0 0 0 0 0 0	-6 -4 -10 -13 -10 5 2 1	1st FG% 3PT% FT% 2nd FG% 3PT% FT% GMFG% 3PT% FT% Dead is	10-31 4-17 0-0 13-29 4-12 5-10 23-60 8-29 5-10	32.3 23.5 0 44.8 33.3 50 38.3 27.6 50.0

<u> LIVESTATS</u>





GAME 31

Starkville, Miss. Humphrey Coliseum March 9, 2024 Mack scores 25 to power Gamecocks to overtime road win

STARKVILLE, Miss. (AP) – B.J. Mack had 25 points and Collin Murray-Boyles scored 19 to lead No. 17 South Carolina to a 93-89 overtime victory against Mississippi State on Saturday.

Mack had seven points in overtime for South Carolina (25-6, 13-5 Southeastern Conference), which improved to 2-0 this season in overtime games. Meechie Johnson had 16 points for the Gamecocks.

Freshman Josh Hubbard had 28 points for the Bulldogs (19-12, 8-10), who dropped their fourth straight game. Cameron Matthews had 18 points and 11 rebounds for Mississippi State. Dashawn Davis added 16 points and Tolu Smith had 14 points and 10 rebounds for his seventh double-double of the season.

For the third straight game, Mississippi State has a slow start. South Carolina took a 17-8 lead after a Myles Stute 3-pointer with 12:48 remaining in the first half. The Bulldogs kept chipping away and would tie the game at 27-27 with 5:14 left in the opening half. South Carolina eventually took a 38-37 advantage at halftime.

| FG% 1429 48.31 SPT% 3-11 27.31 FT% 7-10 7.31 d FG% 14.32 43.81 SPT% 4-14 28.81 FF% 7-8 87.51 SPT% 2-9 66.71 FF% 2-6 1001 M FG% 2-66 48.31 SPT% 9-28 32.11 SPT% 9-28 32.11 SPT% 9-28 33.31

FG% 13-28 46.41
3PT% 3-9 33.37
FT% 8-8 1001
4 FG% 15-28 53.61
3PT% 5-8 62.51
FT% 5-8 62.51
FTG% 3-6 50.01
3PT% 0-3 0.01
3PT% 0-3 0.01
3PT% 0-3 0.01
3PT% 8-9 66.77
4 FG% 31-62 50.01
3PT% 8-20 40.01







Conference Tournament.

0 || -

Nashville, Tenn. Bridgestone Arena March 14, 2024 Gamecocks score season-high 52 points & dominate inside

GAME 32

NASHVILLE, Tenn. (AP) — Collin Murray-Boyles scored 24 points and No. 15 South Carolina beat Arkansas 80-66 on Thursday at the Southeastern

South Carolina (26-6), the No. 5 seed, took control of a back-and-forth game with a 16-0 run spanning halftime to put the Gamecocks into Friday's quarterfinals against No. 12 Auburn, the fourth seed

The Gamecocks gave AP SEC coach of the year Lamont Paris his first conference tourney win, and they tied the 2017 Final Four team for most wins in program history. Paris' performance already has earned him a big pay raise and extension, a person familiar with the deal told The Associated Press.

B.J. Mack added 19 points for South Carolina, which won its first game at this tournament since beating Ole Miss in the opening round of 2018. Ta'Lon Cooper scored 11 points.

Khalif Battle led 12th-seeded Arkansas with 20 points. Makhi Mitchell added 15 and Jalen Graham had 11.

Arkansas (16-17) faced a quick turnaround after rallying from a 14-point halftime deficit Wednesday night to beat Vanderbilt 90-85. The Razorbacks jumped out to an 11-3 lead before South Carolina got going with Murray-Boyle leading the way.

The Gamecocks scored the final six points, capped by Johnson beating the buzzer driving for a layup out of a timeout with 4.3 seconds left, to take a 38-35 halftime lead.

South Carolina then opened the second half by scoring the first 10 points. The Gamecocks led by 21 in the final minutes.

GAME 33



GAME 33Nashville, Tenn.

Nashville, Tenn.
Bridgestone Arena
March 15, 2024
3:30 p.m. (ET) - ESPN

GAME 32

| Advances 19 | Control Caroline | Control Caroline

LIVESTATS

<u>LIVESTATS</u>

GAME 31

Meechie Johnso Zachary Davis Ta'lon Cooper Jacobi Wright Myles Stute Josh Gray Ebrima Dibba

Morris Ugusu

D.J. Jeffries
Tolu Smith III
Cameron Matt
Dashawn Davi
Josh Hubbard

30

THE LAST TIME IN SOUTH CAROLINA BASKETBALL...

AN INDIVIDUAL ...

Sored 30 or more points: South Carolina: Collini Murray-Boyles (31) vs. Vanderbilt (Feb. 10, 2024) in Columbia, S.C. Opponent: Dalton Knecht (31), Tennessee (Jan. 30, 2024), in Knowille, Tenn. Sored 35 or more points: South Carolina: Sindarius Informed (44) vs. Alabama (Feb. 7, 2017) in Columbia, S.C. Opponent: Emoni Bates (36), Eastern Michigan (Dec. 30, 2022), in Columbia, S.C. Opponent: Brand on Millier (41), No. 227 Alabama (Feb. 7, 2017) in Columbia, S.C. Opponent: Brand on Millier (41), No. 227 Alabama (Feb. 7, 2017) in Columbia, S.C. Opponent: Brand on Millier (41), No. 227 Alabama (Feb. 7, 2017) in Columbia, S.C. Opponent: Brand on Millier (41), No. 227 Alabama (Feb. 7, 2017) in Columbia, S.C. Opponent: Brand on Millier (41), No. 227 Alabama (Feb. 7, 2017) in Columbia, S.C. Opponent: Brand on Millier (41), No. 227 Alabama (Feb. 7, 2017) in Columbia, S.C. Opponent: Brand on Millier (41), No. 227 Alabama (Feb. 7, 2017) in Columbia, S.C. Opponent: Brand on Millier (41), No. 227 Alabama (Feb. 22, 2022) in College Station, Texas Made 12 or more field goals: South Carolina: Collin Murray-Boyles (14) vs. Yanderbilt (Feb. 10, 2024) in Columbia, S.C. Opponent: Henry Coleman III (15), Texas A&M (Jan. 29, 2022) in College Station, Texas Made 10 or more field goals: South Carolina: Collin Murray-Boyles (14) vs. Yanderbilt (Feb. 10, 2024) in Columbia, S.C. Attempted 20 or more field goals: South Carolina: Cregory 'GC' Jackson II (20) vs. Ole Miss (March 8, 2022), in Nashville, Tenn. Opponent: Allen Filangian (11), Ole Miss (Feb. 2022), in Columbia, S.C. Attempted 25 or more field goals: South Carolina: Sindarius: Thornwell (25), vs. Alabama (Feb. 7, 2017) in Columbia, S.C. Opponent: Blanch Render (13), 444 Tennessee (Render, 2022), in Columbia, S.C. Opponent: Blanch Render (14), vs. Alabama (Feb. 7, 2017) in Columbia, S.C. Opponent: Blanch Render (14), vs. Alabama (Feb. 7, 2017) in Columbia, S.C. Opponent: Blanch Render (14), vs. Alabama (Feb. 7, 2017) in Columbia, S.C. Opponent: Blanch Render (14), vs. Alabama (F	Scored 20 or more points:	South Carolina: Collin Murray-Boyles (24), vs. Arkansas (Mar. 14, 2024), in Nashville, Tenn.
Scored 35 or more points: South Carolina Sindarius Thornwell (44), vs. Alabama (Feb. 7, 2017) in Columbia, S.C Opponent Emonia Brites (56), Eastern McDine Ces. 30, 2021, in Columbia, S.C Opponent: Brand non Miller (41), No. 2/2 Alabama (Feb. 7, 2017) in Columbia, S.C Collected 20 or more rebounds: South Carolina: Sindarius Thornwell (21), vs. Alabama (Feb. 7, 2017) in Columbia, S.C Collected 20 or more rebounds: South Carolina: Gregory "GC" Jackson III (61), vs. Western Kendam (Feb. 7, 2017) in Columbia, S.C Opponent: Expe Udoh (20), Baylor, (Jan. 2, 2010) in Columbia, S.C Opponent: Expe Udoh (20), Baylor, (Jan. 2, 2010) in Columbia, S.C Opponent: Expe Udoh (20), Baylor, (Jan. 2, 2010) in Columbia, S.C Opponent: Expe Udoh (20), Baylor, (Jan. 2, 2010) in Columbia, S.C Opponent: Brandon Miller (14), No. 2/2 Alabama (Feb. 2, 2012) in Columbia, S.C Opponent: Brandon Miller (14), No. 2/2 Alabama (Feb. 2, 2012) in Columbia, S.C Opponent: Brandon Miller (14), No. 2/2 Alabama (Feb. 2, 2012) in Columbia, S.C Opponent: Brandon Miller (14), No. 2/2 Alabama (Feb. 2, 2012) in Columbia, S.C Opponent: Brandon Miller (14), No. 2/2 Alabama (Feb. 2, 2012) in Columbia, S.C Opponent: Brandon Miller (14), No. 2/2 Alabama (Feb. 2, 2012) in Columbia, S.C Opponent: Brandon Miller (14), No. 3/2 Alabama (Feb. 2, 2012) in Columbia, S.C Opponent: Brandon Miller (14), No. 5/2 Alabama (Feb. 2, 2012) in Columbia, S.C Opponent: Brandon Miller (14), No. 5/2 Alabama (Feb. 2, 2012) in Columbia, S.C Opponent: Brandon Miller (15), No. 5/2 Alabama (Feb. 2, 2012) in Columbia, S.C Opponent: Brandon Miller (15), No. 5/2 Alabama (Feb. 2, 2012) in Columbia, S.C Opponent: Brandon Miller (15), No. 5/2 Alabama (Feb. 2, 2012) in Columbia, S.C Opponent: Brandon Miller (15), No. 2/2 Alabama (Feb. 2, 2012) in Columbia, S.C Opponent: Brandon Miller (15), No. 2/2 Alabama (Feb. 2, 2012) in Columbia, S.C Opponent: Brandon Miller (15), No. 2/2 Alabama (Feb. 2, 2012) in Columbia, S.C Opponent: Brandon Miller (15), No. 2/2 Alabama (Feb. 2, 2012) in Columbia,	Scored 30 or more points:	
Scored 40 or more points: South Carolina. Sindarius Thornwell (44), x. Alabama (Feb. 72.017) in Columbia. S.C. Collected 20 or more rebounds: South Carolina. Sindarius Thornwell (42), x. Alabama (Feb. 72.017) in Columbia. S.C. Collected 20 or more rebounds: South Carolina. Sindarius Thornwell (21), xs. Alabama (Feb. 72.017) in Columbia. S.C. Collected 15 or more rebounds: South Carolina. Sindarius Thornwell (21), xs. Alabama (Feb. 72.017) in Columbia. S.C. Collected 15 or more rebounds: South Carolina. Cregory "Co" Jackson II (16), xs. Western Kentucky (Dec. 22.022), in Columbia. S.C. Opponent Elent (15), ress. Alabama (Feb. 22.022), in Columbia. S.C. Opponent Elent (14), no. 27.4 Alabama (Feb. 22.023), in Columbia. S.C. Opponent Elent (14), no. 27.4 Alabama (Feb. 22.023), in Columbia. S.C. Opponent Elent (14), no. 27.4 Alabama (Feb. 20.024), in Columbia. S.C. Opponent Elent (14), no. 27.4 Alabama (Feb. 20.024), in Columbia. S.C. Opponent Elent (14), no. 27.4 Alabama (Feb. 20.024), in Columbia. S.C. Opponent Elent (14), no. 27.4 Alabama (Feb. 20.024), in Columbia. S.C. Attempted 20 or more field goals: South Carolina. Gregory "Co" Jackson II (20), vs. Ole Miss. (March 8.9033), in Nashville. Tenn. Opponent Elent (15), in Carolina. Sindarius Thornwell (25), vs. Alabama (Feb. 7.2017) in Columbia. S.C. Attempted 25 or more field goals: South Carolina. Sindarius Thornwell (25), vs. Alabama (Feb. 7.2017) in Columbia. S.C. Opponent Elent (15), no. 1713 Tennessee (Mar. 6.2024), in Columbia. S.C. Opponent Elent (15), no. 1713 Tennessee (Mar. 6.2024), in Columbia. S.C. Opponent Elent (15), no. 1713 Tennessee (Feb. 25.0023) in Knowlle. Tenn. South Carolina. Malk Kotsar (16), vs. North Carolina. See, 2023, in Columbia. S.C. Opponent Elent (15), no. 1713 Tennessee (Mar. 6.2024), in Columbia. S.C. Opponent. Myles Burns (6), Ole Miss. (March 8.2023), in Nashville. Tenn. South Carolina. Malk Kotsar (16), vs. North Carolina. See, 2023, in Columbia. S.C. Opponent. Myles Burns (6)		
South Carolinas Sindarius Thornwell (44), vs. Alabama (Feb. 7, 2017) in Columbia, S.C. Opponent Brandon Miller (41), no. 27 223) in Columbia, S.C. Collected 20 or more rebounds: South Carolinas Sindarius Thornwell (21), vs. Alabama (Feb. 7, 2017) in Columbia, S.C. Opponent Etpe Udoh (20), Baylor, (an. 2, 2010) in Columbia, S.C. Opponent Etpe Udoh (20), Baylor, (an. 2, 2010) in Columbia, S.C. Opponent Etpers (16), vs. Wester Mentacy (Dec. 22, 2022) in Columbia, S.C. Opponent Brandon Miller (14), b. 22, Vanderbilt (Feb. 10, 2022) in Columbia, S.C. Opponent Brandon Miller (14), b. 22, Vanderbilt (Feb. 10, 2024) in Columbia, S.C. Opponent Brandon Miller (14), b. 22, Vanderbilt (Feb. 10, 2024) in Columbia, S.C. Opponent Brandon Miller (14), b. 22, Vanderbilt (Feb. 10, 2024) in Columbia, S.C. Opponent Brandon Miller (14), b. 22, Vanderbilt (Feb. 10, 2023) in Columbia, S.C. Attempted 20 or more field goals: South Carolina: Collin Murray-Boyles (11) vs. ArAbabama (Feb. 22, 2023) in Columbia, S.C. Attempted 20 or more field goals: South Carolina: Gregory 'GG' Jackson II (20), vs. Ole Miss (March 8, 2025), in Ashabilta, Fenn. Opponent Brandon Miller (14), b. 22, Vs. Alabama (Feb. 22, 2023) in Columbia, S.C. Opponent Brandon Miller (25), b. 22, 23) in Columbia, S.C. Opponent Brandon Miller (25), b. 22, 23) in Columbia, S.C. Opponent Brandon Miller (25), b. 22, 23) in Columbia, S.C. Opponent Brandon Miller (25), b. 22, 23) in Columbia, S.C. Opponent Brandon Miller (25), b. 22, 23) in Columbia, S.C. Opponent Brandon Miller (25), b. 22, 23) in Columbia, S.C. Opponent Brandon Miller (25), b. 22, 23) in Columbia, S.C. Opponent Brandon Miller (25), b. 22, 23) in Columbia, S.C. Opponent Brandon Miller (25), b. 22, 23) in Columbia, S.C. Opponent Brandon Miller (25), b. 22, 23) in Columbia, S.C. Opponent Brandon Miller (25), b. 22, 23) in Columbia, S.C. Opponent Brandon Miller (25), b. 22, 23) in Columbia, S.C. Opponent Brandon Miller (25), b. 22, 23) in Columbia, S.C. Opponent Brandon Miller (25), b. 22, 23) in Columbia, S.C. Opp	Scored 35 or more points:	
Opponent. Brandom Miller (41), No. 27 Alabama (Feb. 22. 2023) in Columbia, S.C. Collected 20 or more rebounds: South Carolina: Sindarius Thornwell (21), Ababama (Feb. 22. 2023) in Columbia, S.C. Collected 15 or more rebounds: South Carolina: Gregory "Ci" Jackson II (16), vs. Western Kentucky (Dec. 22. 2022), in Columbia, S.C. Opponent. Henry Coleman III (15), Feas Ababama (Feb. 22. 2023) in Columbia, S.C. Opponent. Brandom Miller (14), No. 27 Alabama (Feb. 22. 2023) in Columbia, S.C. Opponent. Brandom Miller (14), No. 27 Alabama (Feb. 22. 2023) in Columbia, S.C. Opponent. Brandom Miller (14), No. 27 Alabama (Feb. 22. 2023) in Columbia, S.C. Made 10 or more field goals: South Carolina: Collin Murray-Boyles (11), vs. Arkansas (Mar. 14. 2024) in Nashville. Tenn. Opponent. Brandom Miller (14), No. 27 Alabama (Feb. 22. 2023) in Columbia, S.C. Attempted 20 or more field goals: South Carolina: Cregory "Ci" Jackson II (20), vs. Ole Miss (Feb. 6. 2024), in Columbia, S.C. Attempted 25 or more field goals: South Carolina: Gregory "Ci" Jackson II (20), vs. Ole Miss (Feb. 6. 2024), in Columbia, S.C. Opponent. Brandom Miller (25), No. 22 Alabama (Feb. 22. 2023) in Nashville. Tenn. Opponent. Brandom Miller (25), No. 22 Alabama (Feb. 22. 2023) in Columbia, S.C. Opponent. Brandom Miller (25), No. 22 Alabama (Feb. 22. 2023) in Columbia, S.C. Opponent. Brandom Miller (25), No. 22 Alabama (Feb. 22. 2023) in Columbia, S.C. Opponent. Brandom Miller (25), No. 22 Alabama (Feb. 22. 2023) in Knoxville. Tenn. Swipe 45 or more steals: South Carolina: Erik Stevenson (6), No. Princeton (Nov. 12, 2021) in Ashville. Tenn. Blocked 5 or more shots: South Carolina: Erik Stevenson (6), No. Princeton (Nov. 12, 2021) in Ashville. Tenn. Blocked 5 or more 3-point field goals: South Carolina: Erik Stevenson (6), No. Princeton (Nov. 12, 2021) in Ashville. Tenn. Columbia, S.C. Opponent. Dalaton Knecht (5), #4/4 Tennessee (Mar. 6, 2024), in Columbia, S.C. Opponent. Dalaton (Nover) State (Mar. 9, 2024), in Columbia, S.C. Opponent. Dalaton (Nover) State (M	C	
Collected 20 or more rebounds: South Carolinas Indadrius Thormwell (21), vs. Alabama (Feb. 7, 2017) in Columbia, S.C. Collected 15 or more rebounds: South Carolina: Gregory "GC" Jackson II (16), vs. Western Kentucky (Dec. 22, 2022), in Columbia, S.C. Opponent: Henry Coleman III (15), vs. Wastern Kentucky (Dec. 22, 2022), in Columbia, S.C. Opponent: Brandon Miller (14), No. 22 Alabama (Feb. 22, 2023) in Columbia, S.C. Opponent: Brandon Miller (14), No. 22 Alabama (Feb. 22, 2023) in Columbia, S.C. Opponent: Brandon Miller (14), No. 22 Alabama (Feb. 22, 2023) in Columbia, S.C. Attempted 20 or more field goals: South Carolina: Collin Murray-Boyles (11) vs. Arkansas (Mar. 14, 2024), in Nashville, Tenn. Opponent: Dalton Kencett (23), #44 (2024), in Columbia, S.C. Attempted 20 or more field goals: South Carolina: Gregory "CG" Jackson II (20), vs. Ole Miss (March 8, 2023), in Nashville, Tenn. Opponent: Dalton Kencett (23), #44 (2024), in Columbia, S.C. Attempted 25 or more field goals: South Carolina: Gregory "CG" Jackson II (20), vs. Ole Miss (March 8, 2023), in Nashville, Tenn. Opponent: Brandon Miller (25), No. 22 Alabama (Feb. 22, 2023) in Columbia, S.C. Dished 10 or more assists: South Carolina: Jennier Coulsard (10), vs. Miss. State (March 3, 2020) in Columbia, S.C. Dished 10 or more assists: South Carolina: Jennier Coulsard (10), vs. Miss. State (March 3, 2020) in Columbia, S.C. Opponent: Zakal Zeigler (11), No. 11/13 Tennessee (Feb. 25, 2023) in Nashville, Tenn. Blocked 5 or more shots: South Carolina: Jennier Coulsard (10), vs. Miss. State (March 3, 2020) in Columbia, S.C. Opponent: Allance Malk Rostora (6), vs. North cerville (Dec. 21, 2022) in Assiville, N.C. Opponent: Allance Malk Rostora (6), vs. North cerville (Dec. 21, 2022) in Assiville, N.C. Opponent: Allance (6), vs. North cerville (Dec. 21, 2022) in Assiville, N.C. Opponent: Allance (6), vs. North cerville (Dec. 21, 2022) in Columbia, S.C. Opponent: Allance (6), vs. North cerville (10), vs. 2022) in Assiville, N.C. Opponent: Allance (6), vs. North ce	Scored 40 or more points:	
Opponent: Ekpe Udoh (20), Baylor, (Jan. 2, 2010) in Columbia, S.C. Collected 15 or more rebounds: South Carolina: Gregory "GG" Jackson II (16), vs. Western Kentucky (Dec. 22, 2022), in Columbia, S.C. Opponent: Henry Coleman III (15), Toxas A&M Clan. 29, 2022) in Columbia, S.C. Opponent: Brandon Miller (14), No. 274 Alabama (Feb. 22, 2023) in Columbia, S.C. Adde 10 or more field goals: South Carolina: Collin Murray-Boyles (14) vs. Vanderbill (Feb. 10, 20, 2023) in Columbia, S.C. Adde 10 or more field goals: South Carolina: Collin Murray-Boyles (11), vs. Arkansas (Mar. 14, 2024), in Nashville. Tenn. Opponent: Blanch Finalingan (11), 10le Miss (Feb. 6, 2024), in Columbia, S.C. Attempted 20 or more field goals: South Carolina: Gregory "GG" Jackson II (20), vs. Ole Miss (March 8, 2023), in Nashville. Tenn. Opponent: Dalton Knecht (23), #44 Tennessee (Mar. 6, 2024), in Columbia, S.C. Attempted 25 or more field goals: South Carolina: Sindains Thornwell (25), vs. Alabama (Feb. 22, 2023) in Columbia, S.C. Opponent: Brandon Miller (25), No. 2/2 Alabama (Feb. 22, 2023) in Columbia, S.C. Opponent: Brandon Miller (25), No. 2/2 Alabama (Feb. 22, 2023) in Columbia, S.C. Opponent: Alai Zeigler (11), No. 11/13 Tennessee (Feb. 25, 2023) in Knoxville. Tenn. Swiped 5 or more steals: South Carolina: Jernaine Coulina: Jernaine Coulina: Jernaine (Feb. 25, 2023) in Nashville, Tenn. Blocked 5 or more shots: South Carolina: Malk Kotsar (6), vs. North Greenville (Dec. 31, 2018) in Columbia, S.C. Opponent: Alwies Burns (6), Ole Miss (Feb. 10, 2024), in Columbia, S.C. Opponent: Myels Burns (6), Ole Miss (Feb. 10, 2024), in Columbia, S.C. Opponent: Myels Burns (6), Ole Miss (Feb. 10, 2024), in Columbia, S.C. Opponent: Moussa Giss, Ole Miss (March 8, 2023), in Nashville, Nics. Opponent: Miss (March 8, 2023), in Nashville, Miss. Opponent: Malk Carolina: B.L. Mack (5), vs. Vanderbilt (Feb. 10, 2024), in Columbia, S.C. Opponent: Brandon Miller (Feb. 10, 2024), in Columbia, S.C. Opponent: Brandon Miller	Collected 20 or more rehounds:	
South Carolina: Gregory "GC" Jackson II (16), vs. Western Kentucky (Dec. 22, 2022), in Columbia, S.C. Made 12 or more field goals: South Carolina: Collin Murray-Boyles (1,4) vs. Vanderbilt (Feb. 10, 2024) in Columbia, S.C. Made 10 or more field goals: South Carolina: Collin Murray-Boyles (1,1), vs. Atabama (Feb. 22, 2023) in Columbia, S.C. Made 10 or more field goals: South Carolina: Collin Murray-Boyles (1,1), vs. Atabama (Feb. 22, 2023) in Columbia, S.C. Attempted 20 or more field goals: South Carolina: Collin Murray-Boyles (1,1), vs. Atabama (Feb. 22, 2023), in Columbia, S.C. Attempted 25 or more field goals: South Carolina: Sindarius Thornwell (25), vs. Atabama (Feb. 2024), in Columbia, S.C. Attempted 25 or more field goals: South Carolina: Sindarius Thornwell (25), vs. Atabama (Feb. 22, 2023) in Columbia, S.C. Dished 10 or more assists: South Carolina: Sindarius Thornwell (25), vs. Atabama (Feb. 22, 2023), in Columbia, S.C. Dished 10 or more assists: South Carolina: Jernaine Couisnard (10), vs. Miss. State (March 3, 2020) in Columbia, S.C. Dished 10 or more steals: South Carolina: Erik Stevenson (6), vs. Princeton (Nov. 12, 2021) in Ashawille, Tenn. Swiped 5 or more shots: South Carolina: Erik Stevenson (6), vs. Princeton (Nov. 12, 2021) in Ashawille, Tenn. South Carolina: Erik Stevenson (6), vs. Princeton (Nov. 12, 2021) in Ashawille, Tenn. Blocked 5 or more 3-point field goals: South Carolina: Mechie Johnson (11), at Mississippl State (Mar. 9, 2024), in Columbia, S.C. Attempted 8 or more 3-point field goals: South Carolina: Mechie Johnson (11), at Mississippl State (Mar. 9, 2024), in Starkville, Miss. Made 10 or more free throws: South Carolina: Gregory "CG" Jackson II (11), at Mississippl State (Mar. 9, 2024), in Starkville, Miss. Attempted 15 or more free throws: South Carolina: Carolina (11), at Mississippl State (Mar. 9, 2024), in Starkville, Miss. Made 10 or more free throws: South Carolina: Carolina (11), at Mississippl State (Mar. 9, 2024), in Starkville, Miss. A player had a doub	Collected 20 of more repoditios.	
Made 12 or more field goals: South Garolina: Collin Murray-Boyles (14) vs. Vanderbill (Feb. 10, 2022) in College Station, Texas A&M dade 10 or more field goals: South Garolina: Collin Murray-Boyles (14) vs. Vanderbill (Feb. 10, 2023) in Columbia, S.C. Alade 10 or more field goals: South Carolina: Collin Murray-Boyles (11), vs. Arkansas (Mar. 14, 2024), in Nashville, Tenn. Opponent: Brandon Miller (14), No. 22/ Alabama (Feb. 22, 2023) in Columbia, S.C. Attempted 20 or more field goals: South Carolina: Gregory "GG" Jackson II (20), vs. Oie Miss (March 8, 2023), in Nashville, Tenn. Opponent: Dalton Knecht (23), #4/4 Tennessee (March 8, 2023), in Nashville, Tenn. Opponent: Dalton Knecht (23), #4/4 Tennessee (March 8, 2023), in Nashville, Tenn. Opponent: Brandon Miller (25), No. 2/2 Alabama (Feb. 22, 2023) in Columbia, S.C. Opponent: Brandon Miller (25), No. 2/2 Alabama (Feb. 22, 2023) in Columbia, S.C. Opponent: Brandon Miller (25), No. 2/2 Alabama (Feb. 22, 2023) in Kolumbia, S.C. Opponent: Brandon Miller (25), No. 2/2 Alabama (Feb. 22, 2023) in Kolumbia, S.C. Opponent: Brandon Miller (25), No. 2/2 Alabama (Feb. 22, 2023) in Kolumbia, S.C. Opponent: Brandon Miller (25), No. 2/2 Alabama (Feb. 22, 2023) in Kolumbia, S.C. Opponent: Brandon Miller (25), No. 2/2 Alabama (Feb. 22, 2023) in Kolumbia, S.C. Opponent: Dalton Knecht (10), vs. Miller (March 20), Vs. Princetton (Nov. 12, 2021) in Ashville, Tenn. Opponent: Myller Survival (10), vs. Miller (10), vs. North Greenville (Dec. 31, 2018) in Columbia, S.C. Opponent: Myller Survival (10), vs. North Greenville (Dec. 31, 2018) in Columbia, S.C. Opponent: Dalton Knecht (5), vs. Vanderbil (Feb. 10, 2024), in Columbia, S.C. Opponent: Dalton Knecht (5), vs. Vanderbil (Feb. 28, 2023), in Sahville, Miss. Opponent: Dalton Knecht (5), vs. Vanderbil (Feb. 28, 2023), in Sahville, Miss. Opponent: Dalton Knecht (5), vs. Vanderbil (Feb. 28, 2023), in Sahville, Miss. Opponent: Dalton Knecht (5), vs. Vanderbil (Feb. 28, 2023), in Sahville, Miss. Opponent: Dalton Knecht (5), vs. Van	Collected 15 or more rebounds:	
South Carolina: Collin Murray-Boyles (14) vs. Vanderbitt (Feb. 10, 2024) in Columbia, S.C. Made 10 or more field goals: South Carolina: Collin Murray-Boyles (11), vs. Arkansas (Mar. 14, 2024), in Nashville, Tenn. Attempted 20 or more field goals: South Carolina: Gregory "CG" Jackson II (20), vs. Bel Miss (March 8, 2023), in Starkville, Tenn. Opponent: Dalton Knecht (23), #4/4 Tennessee (Mar. 6, 2024), in Columbia, S.C. Attempted 25 or more field goals: South Carolina: Gregory "CG" Jackson II (20), vs. Alabama (Feb. 22, 2023) in Columbia, S.C. Attempted 25 or more field goals: South Carolina: Sindarius Thornwell (25), vs. Alabama (Feb. 22, 2023) in Columbia, S.C. Dished 10 or more assists: South Carolina: Jermaine Couisnard (10), vs. Miss. State (March 3, 2020) in Columbia, S.C. Opponent: Zakal Zeigler (11), No. 113 Fennessee (Pob. 2, 2023) in Columbia, S.C. Opponent: Zakal Zeigler (11), No. 113 Fennessee (Pob. 2, 2023) in Columbia, S.C. Opponent: Zakal Zeigler (11), No. 113 Fennessee (Pob. 2, 2023) in Ashaville, Tenn. Blocked 5 or more steals: South Carolina: Bulk Kotasr (6), vs. Vs. Vanderbitt (Feb. 10, 2024), in Columbia, S.C. Made 5 or more 3-point field goals: South Carolina: Bulk Mack, Vs. Vs. Vanderbitt (Feb. 10, 2024), in Columbia, S.C. Attempted 8 or more 3-point field goals: South Carolina: Macchie Johnson (11), at Mississippi State (Mar. 9, 2024), in Columbia, S.C. Attempted 8 or more free throws: South Carolina: Macchie Johnson (11), at Mississippi State (Mar. 9, 2024), in Columbia, S.C. Attempted 15 or more free throws: South Carolina: Gregory "CG" Jackson II (11), at Mississippi State (Mar. 9, 2024), in Starkville, Miss. Adea 10 or more free throws: South Carolina: Gregory "CG" Jackson II (11), at Mississippi State (Mar. 9, 2024), in Starkville, Miss. All All Maninutes of regulation: South Carolina: Chris Silva (16), vs. Ceorgia (March 9, 2024), in Columbia, S.C. A player had a double-double: South Carolina: Collin Murray-Boyles (11) ps. 1 reb), vs. #4/4 Tennessee (Mar. 6, 2024), in Co		
Made 10 or more field goals: South Carolina: Collin Murray-Boyles (11), vs. Arkansas (Mar. 14, 2024), in Nashville, Tenn. Opponent: Allen Flanigan (11), Ole Miss (Feb. 6, 2024), in Columbia, S.C. Attempted 20 or more field goals: South Carolina: Ciregory "GG" Jackson II (20), vs. Ole Miss (March 8, 2023), in Nashville, Tenn. Opponent: Datton Knecht (25), vs. Alabama (Feb. 72, 2023) in Columbia, S.C. Attempted 25 or more field goals: South Carolina: Sindarius Thornwell (25), vs. Alabama (Feb. 72, 2023) in Columbia, S.C. Opponent: Brandon Millier (25), No. 272 Alabama (Feb. 72, 2023) in Columbia, S.C. Opponent: Brandon Millier (25), No. 272 Alabama (Feb. 72, 2023) in Columbia, S.C. Opponent: Brandon Millier (25), No. 272 Alabama (Feb. 72, 2023) in Columbia, S.C. Opponent: Brandon Millier (25), No. 272 Alabama (Feb. 72, 2023) in Columbia, S.C. Opponent: Brandon Millier (25), No. 272 Alabama (Feb. 72, 2023) in Columbia, S.C. Opponent: Brandon Millier (25), No. 272 Alabama (Feb. 72, 2023) in Columbia, S.C. Opponent: Brandon Millier (25), No. 272 Alabama (Feb. 72, 2023) in Columbia, S.C. Opponent: Brandon Millier (25), No. 272 Alabama (Feb. 72, 2023) in Columbia, S.C. Opponent: More substance (Feb. 25, 2023) in Knoxville, Tenn. Blocked 5 or more shots: South Carolina: Malik Kotsar (6), vs. North Creenville (Dec. 31, 2018) in Columbia, S.C. Opponent: More substance (6), Ole Miss (March 8, 2023), in Nashville, Tenn. Attempted 8 or more 3-point field goals: South Carolina: Mechie Johnson (11), at Mississipp) State (Mar. 9, 2024), in Columbia, S.C. Opponent: Dosh Hubbard (10), Mississipp) State (Mar. 9, 2024), in Columbia, S.C. Opponent: Dosh Hubbard (10), Mississipp) State (Mar. 9, 2024), in Starkville, Miss. Attempted 15 or more free throws: South Carolina: Ceregory "GG" Jackson II (11), at Miss. State (Feb. 28, 2023), in Starkville, Miss. Opponent: Dosh Hubbard (10), Mississipp) State (Mar. 9, 2024), in Starkville, Miss. Opponent: Brandon Miller (left-handed layup), No. 227 Alabama (Feb. 22, 2023) in Columbia, S.C. Op	Made 12 or more field goals:	
Opponent: Allen Flanigan (11), Ole Miss (Feb. 6, 2024), in Columbia, S.C. Attempted 20 or more field goals: South Carolina: Gregory "GG" Jackson II (20), vs. Dok Miss (March 8, 2023), in Nashville, Tenn. Opponent: Dation Knecht (23), #4/4 Tennessee (Mar. 6, 2024), in Columbia, S.C. Attempted 25 or more field goals: South Carolina: Sindarius Thormwell (25), vs. Alabama (Feb. 22, 2023) in Columbia, S.C. Opponent: Brandon Miller (25), No. 2/2 Alabama (Feb. 22, 2023) in Columbia, S.C. Opponent: Data (10), vs. Miss. State (March 3, 2020) in Columbia, S.C. Opponent: Zakal Zeigler (11), No. 11/13 Tennessee (Feb. 25, 2023) in Knowville, Tenn. Swiped 5 or more steals: South Carolina: Erik Stevenson (6), vs. Princeton (Nov. 12, 2021) in Ashville, No. Opponent: Malk Kotsar (6), vs. North Greenville (Dec. 31, 2018) in Columbia, S.C. Opponent: Mousa Gisse (5), Ole Miss (March 8, 2023), in Nashville, Tenn. Blocked 5 or more 3-point field goals: South Carolina: B.J. Mack (5), vs. North Greenville (Dec. 31, 2018) in Columbia, S.C. Opponent: Dalton Knecht (5), #4/4 Tennessee (Mar. 6, 2024), in Columbia, S.C. Attempted 8 or more 3-point field goals: South Carolina: Mecchie Johnson (11), at Mississippi State (Mar. 9, 2024), in Starkville, Miss. Opponent: Josh Hubbard (10), Mississippi State (Mar. 9, 2024), in Starkville, Miss. Opponent: Josh Hubbard (10), Mississippi State (Mar. 9, 2024), in Starkville, Miss. Opponent: Kario Oquendo (15), Georgia (March 9, 2019) in Columbia, S.C. Attempted 15 or more free throws: South Carolina: Cregory "GG" Jackson II (11), at Miss. State (Feb. 28, 2023), in Starkville, Miss. Opponent: Kario Oquendo (15), Georgia (March 9, 2024), in Starkville, Miss. Opponent: Mario Oquendo (15), Georgia (March 9, 2024), in Starkville, Miss. Opponent: Mario Oquendo (15), Georgia (March 9, 2024), in Columbia, S.C. Opponent: Mario Oquendo (15), Georgia (March 9, 2024), in Columbia, S.C. Opponent: Mario Oquendo (15), Georgia (March 9, 2024), in Columbia, S.C. Opponent: Mario Oquendo (15), Georgia (March 9, 202	· ·	
Attempted 20 or more field goals: South Carolina: Gregory "GG" Jackson II (20), vs. Ole Miss (March 8, 2023), in Nashville, Tenn. Opponent: Dalton Knecht (23), #4/4 Tennessee (Mar. 6, 2024), in Columbia, S.C. Attempted 25 or more field goals: South Carolina: Sindarius Thornwell (25), vs. Alabama (Feb. 7, 2017) in Columbia, S.C. Opponent: Brandon Miller (25), No. 2/2 Alabama (Feb. 7, 2017) in Columbia, S.C. Opponent: Zakai Zeigler (11), No. 11/13 Tennessee (Feb. 25, 2023) in Columbia, S.C. Opponent: Zakai Zeigler (11), No. 11/13 Tennessee (Feb. 25, 2023) in Knoxville, Tenn. Swiped 5 or more steals: South Carolina: Jermaine (couisnard (10), vs. Princeton (Nov. 12, 2021) in Ashville, No. Opponent: Myles Burns (6), Ole Miss (March 8, 2023), in Nashville, Nor. Blocked 5 or more shots: South Carolina: Malk Kotsar (6), vs. North Greenville (Dec. 31, 2018) in Columbia, S.C. Opponent: Myles Burns (6), Ole Miss (Feb. 24, 2024), in Columbia, S.C. Opponent: Moussa Gisse (5), Ole Miss (Feb. 24, 2024), in Columbia, S.C. Attempted 8 or more 3-point field goals: South Carolina: B.J. Mack (5), vs. Vanderbilt (Feb. 10, 2024), in Columbia, S.C. Attempted 8 or more 3-point field goals: South Carolina: Meechie Johnson (11), at Mississippi State (Mar. 9, 2024), in Starkville, Miss. Opponent: Josh Hubbard (10), Mississippi State (Mar. 9, 2024), in Starkville, Miss. Attempted 15 or more free throws: South Carolina: Gregory "CG" Jackson II (11), at Miss. State (Feb. 28, 2023), in Starkville, Miss. Opponent: Josh Hubbard (10), Mississippi State (Mar. 9, 2024), in Starkville, Miss. Opponent: Josh Hubbard (10), Mississippi State (Mar. 9, 2024), in Starkville, Miss. Opponent: Josh Hubbard (10), Mississippi State (Mar. 9, 2024), in Starkville, Miss. Opponent: Josh Hubbard (10), Mississippi State (Mar. 9, 2024), in Starkville, Miss. Opponent: Josh Hubbard (10), Mississippi State (Mar. 9, 2024), in Starkville, Miss. Opponent: Josh Hubbard (10), Mississippi State (Mar. 9, 2024), in Starkville, Miss. Opponent: Josh Hubbard (10), Mississippi	Made 10 or more field goals:	South Carolina: Collin Murray-Boyles (11), vs. Arkansas (Mar. 14, 2024), in Nashville, Tenn.
Attempted 25 or more field goals: South Carolina: Sindarius Thornweil (25), #4/4 Tennessee (Mar. 6, 2024), in Columbia, S.C. Opponent: Brandon Miller (25), No. 2/24 Alabama (Feb. 27, 2017) in Columbia, S.C. Dished 10 or more assists: South Carolina: Jermaine Couisnard (10), vs. Miss. State (March 3, 2020) in Columbia, S.C. Opponent: Zakai Zeigler (11), No. 11/13 Tennessee (Feb. 25, 2023) in Knoxville, Tenn. Swiped 5 or more steals: South Carolina: Jermaine Couisnard (10), vs. Miss. State (March 3, 2020) in Columbia, S.C. Opponent: Alakai Zeigler (11), No. 11/13 Tennessee (Feb. 25, 2023) in Knoxville, Tenn. Blocked 5 or more shots: South Carolina: Maik Kotsar (6), vs. North Greenville (Dec. 31, 2013) in Anshville, Tenn. Blocked 5 or more 3-point field goals: South Carolina: Maik Kotsar (6), vs. North Greenville (Dec. 31, 2018) in Columbia, S.C. Opponent: Dalton Knecht (5), #4/4 Tennessee (Mar. 6, 2024), in Columbia, S.C. Opponent: Josh Hubbard (10), Mississippi State (Mar. 9, 2024), in Starkville, Miss. Made 10 or more free throws: South Carolina: Gregory "GG" Jackson II (11), at Miss. State (Feb. 28, 2023), in Starkville, Miss. Attempted 15 or more free throws: South Carolina: Gregory "GG" Jackson II (11), at Miss. State (Feb. 28, 2023), in Starkville, Miss. Attempted 15 or more free throws: South Carolina: Crist (10), Mississippi State (Mar. 9, 2014), in Starkville, Miss. Attempted 15 or more free throws: South Carolina: Crist (11), at Miss. State (Feb. 28, 2023), in Starkville, Miss. Attempted 15 or more free throws: South Carolina: Crist (11), at Miss. State (Feb. 28, 2023), in Nathens, Ga. Played all 40 minutes of regulation: Opponent: Brandon Miller (11), at Miss. State (Feb. 28, 2024), in Starkville, Miss. South Carolina: At Lawson, at LSU (Jan. 16, 2024), in Starkville, Miss. Opponent: Brandon Miller (Fet- handed Javup), at Texas A&M, (Feb. 28, 2024), in Columbia, S.C. Opponent: Brandon Miller (Fet- handed Javup), at Texas A&M, (Feb. 28, 2024), in Columbia, S.C. Opponent: Tyrece Radford (19 pts, 10 reb),		Opponent: Allen Flanigan (11), Ole Miss (Feb. 6, 2024), in Columbia, S.C.
Attempted 25 or more field goals: Opponent: Brandon Miller (25), vs. Alabama (Feb. 7, 2017) in Columbia, S.C. Opponent: Brandon Miller (25), vs. Alabama (Feb. 22, 2023) in Columbia, S.C. Dished 10 or more assists: South Carolina: Jermaine Countard (10), vs. Milss. State (March 5, 2020) in Columbia, S.C. Opponent: Zakai Zeigler (11), No. 11/13 Tennessee (Feb. 25, 2023) in Knoxville, Tenn. Swiped 5 or more steals: South Carolina: Erik Stevenson (6), vs. Princeton (Nov. 12, 2021) in Asheville, N.C. Opponent: Mylss Burns (6), Ole Miss (March 8, 2023), in Nashville, Tenn. Blocked 5 or more shots: South Carolina: Malk Kotsar (6), vs. North Greenville (Dec. 31, 2018) in Columbia, S.C. Opponent: Moussa Cisse (5), Ole Miss (Feb. 24, 2024), in Columbia, S.C. Opponent: Moussa Cisse (5), Ole Miss (Feb. 10, 2024), in Columbia, S.C. Opponent: Dalton Reacht (5), #4/4 Tennessee (Mar. 6, 2024), in Columbia, S.C. Attempted 8 or more 3-point field goals: South Carolina: Meechie Johnson (11), at Mississippi State (Mar. 9, 2024), in Starkville, Miss. Opponent: Dalton Meecht (5), #4/4 Tennessee (Mar. 6, 2024), in Starkville, Miss. Opponent: Josh Hubbard (10), Mississippi State (Mar. 9, 2024), in Starkville, Miss. Opponent: Josh Hubbard (10), Mississippi State (Mar. 9, 2024), in Starkville, Miss. Opponent: Josh Hubbard (10), Mississippi State (Mar. 9, 2024), in Starkville, Miss. Opponent: Brain (11), at Mississippi State (Mar. 9, 2024), in Starkville, Miss. Opponent: Brain (11), at Mississippi State (Mar. 9, 2024), in Starkville, Miss. Opponent: Brain (11), at Mississippi State (Mar. 9, 2024), in Starkville, Miss. Opponent: Brain (11), at Mississippi State (Mar. 9, 2024), in Starkville, Miss. Opponent: Brain (11), at Mississippi State (Mar. 9, 2024), in Starkville, Miss. Opponent: Brain (11), at Mississippi State (Mar. 9, 2024), in Starkville, Miss. Opponent: Brain (11), at Mississippi State (Mar. 9, 2024), in Starkville, Miss. Opponent: Brain (11), at Mississippi State (Mar. 9, 2024), in Starkville, Miss. Opponent: Brain (11), at Mi	Attempted 20 or more field goals:	South Carolina: Gregory "GG" Jackson II (20), vs. Ole Miss (March 8, 2023), in Nashville, Tenn.
Opponent: Brandon Miller (25), No. 2/2 Alabama (Feb. 22, 2023) in Columbia, S.C. Dished 10 or more assists: South Carolina: Jermaine Couisnard (10), vs. Miss. State (March 3, 2020) in Columbia, S.C. Opponent: Zakai Zeigler (11), No. 11/13 Fennessee (Feb. 25, 2023) in Knowlle, Tenn. Swiped 5 or more steals: South Carolina: Erik Stevenson (6), vs. Princeton (Nov. 12, 2021) in Asheville, N.C. Opponent: Myles Burns (6), Ole Miss (March 8, 2023), in Nashville, Tenn. Blocked 5 or more shots: South Carolina: Malk Kotsar (6), vs. North Greenville (Dec. 31, 2018) in Columbia, S.C. Opponent: Moussa Cisse (5), Ole Miss (Feb. 24, 2024), in Oxford, Miss. Made 5 or more 3-point field goals: South Carolina: B.J. Mack (6), vs. Vanderbilt (Feb. 10, 2024), in Columbia, S.C. Opponent: Dalton Knecht (5), #4/4 Tennessee (Mar. 6, 2024), in Columbia, S.C. Opponent: Josh Hubbard (10), Mississippi State (Mar. 9, 2024), in Starkville, Miss. Opponent: Josh Hubbard (10), Mississippi State (Mar. 9, 2024), in Starkville, Miss. Opponent: Josh Hubbard (10), Mississippi State (Mar. 9, 2024), in Starkville, Miss. Opponent: Josh Hubbard (10), Mississippi State (Mar. 9, 2024), in Starkville, Miss. Opponent: Josh Hubbard (10), Mississippi State (Mar. 9, 2024), in Starkville, Miss. Opponent: Josh Hubbard (10), Mississippi State (Mar. 9, 2024), in Starkville, Miss. Opponent: Josh Hubbard (10), Mississippi State (Mar. 9, 2024), in Starkville, Miss. Opponent: South Carolina: Chris Silva (16), vs. Georgia (Mar. 19, 2019) in Columbia, S.C. Opponent: Brandon Miller (Feb. 28, 2024), in Columbia, S.C. Opponent: Brandon Miller (Feb. 28, 2024), in Nashville, Tenn. A player hit a last-second shot (within 3 seconds) to win a game:South Carolina: Zachary Davis (right-handed layup), No. 2/2 Alabama (Feb. 22, 2023) in Columbia, S.C. Opponent: Brandon Miller (Jeft-handed layup), No. 2/2 Alabama (Feb. 22, 2023) in Columbia, S.C. Opponent: Brandon Miller (Jeft-handed layup), No. 2/2 Alabama (Feb. 22, 2023) in Columbia, S.C. Opponent: Daniel Hackett (Southern Cal		Opponent: Dalton Knecht (23), #4/4 Tennessee (Mar. 6, 2024), in Columbia, S.C.
Dished 10 or more assists: South Carolina: Jermaine Couisnard (10), vs. Miss. State (March 3, 2020) in Columbia, S.C. Opponent: Zakai Zeigler (11), No. 1/1/3 Tennessee (Feb. 25, 2023) in Knoxville, Tenn. Swiped 5 or more steals: South Carolina: Erik Stevenson (6), vs. Princeton (Nov. 12, 2021) in Asheville, N.C. Opponent: Myles Burns (6), Ole Miss (March 8, 2023), in Nashville, Tenn. Blocked 5 or more shots: South Carolina: Malk Kotsar (6), vs. North Greenville (Dec. 51, 2018) in Columbia, S.C. Opponent: Molussa Cisse (5), Ole Miss (Feb. 24, 2024), in Oxford, Miss. Made 5 or more 3-point field goals: Made 5 or more 3-point field goals: South Carolina: B.J. Mack (5), vs. Vanderbilt (Feb. 10, 2024), in Columbia, S.C. Opponent: Dalton Knecht (5), #4/4 Tennessee (Mar. 6, 2024), in Columbia, S.C. Opponent: Dalton Knecht (5), #4/4 Tennessee (Mar. 6, 2024), in Starkville, Miss. Opponent: Josh Hubbard (10), Mississippi State (Mar. 9, 2024), in Starkville, Miss. Opponent: Josh Hubbard (10), Mississippi State (Mar. 9, 2024), in Starkville, Miss. Opponent: Josh Hubbard (10), Mississippi State (Mar. 9, 2024), in Starkville, Miss. Opponent: Josh Hubbard (10), Mississippi State (Mar. 9, 2024), in Starkville, Miss. Opponent: Josh Hubbard (10), Mississippi State (Mar. 9, 2024), in Starkville, Miss. Opponent: Josh Hubbard (10), Mississippi State (Mar. 9, 2024), in Starkville, Miss. Opponent: Josh Hubbard (10), Mississippi State (Mar. 9, 2024), in Starkville, Miss. Opponent: Josh Hubbard (10), Mississippi State (Mar. 9, 2024), in Starkville, Miss. Opponent: Mario Oquendo (15), Georgia (March 9, 2024), in Starkville, Miss. Opponent: Mario Oquendo (15), Georgia (March 9, 2024), in Starkville, Miss. Opponent: Mario Oquendo (15), Georgia (March 9, 2024), in Columbia, S.C. Opponent: Mario Oquendo (15), Georgia (March 9, 2024), in Columbia, S.C. Opponent: Mario Oquendo (15), Georgia (March 9, 2024), in Columbia, S.C. Opponent: Brandon Miller (left-handed layup), No. 2/2 Alabama (Feb. 22, 2023) in Columbia, S.C. Opponent: Tyrece R	Attempted 25 or more field goals:	South Carolina: Sindarius Thornwell (25), vs. Alabama (Feb. 7, 2017) in Columbia, S.C.
Opponent: Zakai Zeigler (11), No. 11/13 Tennessee (Feb. 25, 2023) in Knoxville, Tenn. Swiped 5 or more steals: South Carolina: Erik Stevenson (6), vs. Princeton (Nov. 12, 2021) in Asheville, Nc. Opponent: Myles Burns (6), Ole Miss (March 8, 2023), in Nashville, Tenn. Blocked 5 or more shots: South Carolina: B.J. Mack (5), vs. North Greenville (Dec. 31, 2018) in Columbia, S.C. Opponent: Moussa Cisse (5), Ole Miss (Feb. 24, 2024), in Oxford, Miss. Made 5 or more 3-point field goals: South Carolina: B.J. Mack (5), vs. Vanderbilt (Feb. 10, 2024), in Columbia, S.C. Attempted 8 or more 3-point field goals: South Carolina: Mechie Johnson (11), at Mississippi State (Mar. 9, 2024), in Starkville, Miss. Opponent: Josh Hubbard (10), Mississippi State (Mar. 9, 2024), in Starkville, Miss. Opponent: Josh Hubbard (10), Mississippi State (Mar. 9, 2024), in Starkville, Miss. Opponent: Josh Hubbard (10), Mississippi State (Mar. 9, 2024), in Starkville, Miss. Opponent: Josh Hubbard (10), Mississippi State (Mar. 9, 2024), in Starkville, Miss. Opponent: Josh Hubbard (10), Mississippi State (Mar. 9, 2024), in Starkville, Miss. Opponent: Josh Hubbard (10), Mississippi State (Mar. 9, 2024), in Starkville, Miss. Opponent: Josh Hubbard (10), Mississippi State (Mar. 9, 2024), in Starkville, Miss. Opponent: All State (Feb. 28, 2024), in Starkville, Miss. Opponent: Brain (10), Josepia (Josepia (Josepi		Opponent: Brandon Miller (25), No. 2/2 Alabama (Feb. 22, 2023) in Columbia, S.C.
Swiped 5 or more steals: South Carolina: Erik Stevenson (6), vs. Princeton (Nov. 12, 2021) in Asheville, N.C. Opponent: Myles Burns (6), Ole Miss (March 8, 2023), in Nashville, Fenn. South Carolina: Maik Kotsar (6), vs. North Greenville (Dec. 31, 2018) in Columbia, S.C. Opponent: Moussa Cisse (5), Ole Miss (Feb. 24, 2024), in Oxford, Miss. Made 5 or more 3-point field goals: South Carolina: B.J. Mack (5), vs. Vanderbilt (Feb. 10, 2024), in Columbia, S.C. Attempted 8 or more 3-point field goals: South Carolina: Meechie Johnson (11), at Mississippi State (Mar. 9, 2024), in Starkville, Miss. Opponent: Josh Hubbard (10), Mississippi State (Mar. 9, 2024), in Starkville, Miss. Opponent: Josh Hubbard (10), Mississippi State (Mar. 9, 2024), in Starkville, Miss. Opponent: Josh Hubbard (10), Mississippi State (Mar. 9, 2024), in Starkville, Miss. Opponent: Josh Hubbard (10), Mississippi State (Mar. 9, 2024), in Starkville, Miss. Opponent: Josh Hubbard (10), Mississippi State (Mar. 9, 2024), in Starkville, Miss. Opponent: Josh Hubbard (10), Mississippi State (Mar. 9, 2024), in Starkville, Miss. Opponent: Josh Hubbard (10), Mississippi State (Mar. 9, 2024), in Starkville, Miss. Opponent: Gario Oquendo (15), Georgia (Jan. 28, 2023), in Starkville, Miss. Opponent: Kario Oquendo (15), Georgia (Jan. 28, 2023) in Starkville, Miss. Opponent: Kario Oquendo (15), Georgia (Jan. 28, 2023) in Starkville, Miss. Opponent: Kario Oquendo (15), Georgia (Jan. 28, 2023) in Starkville, Ernn. A player hit a last-second shot (within 3 seconds) to win a game:South Carolina: Zachary Davis (right-handed Jayup), at Texas A&M, (Feb. 28, 2024), in Nashville, Texas Opponent: Tyrece Radford (19 pts, 10 reb), Vs. #4/4 Tennessee (Mar. 6, 2024), in College Station, Texas Opponent: Tyrece Radford (19 pts, 10 reb), Ns. #3/4 Tennessee (Mar. 6, 2024), in Columbia, S.C. Opponent: Daniel Hackett (Southern California - 22 points, 10 reb). Mississippi State (March 9, 2024), in Columbia, S.C. Opponent: Daniel Hackett (Southern California - 22 points, 10 rebound	Dished 10 or more assists:	South Carolina: Jermaine Couisnard (10), vs. Miss. State (March 3, 2020) in Columbia, S.C.
Blocked 5 or more shots: South Carolina: Malik Kotsar (6), vs. North Greenville (Dec. 31, 2018) in Columbia, S.C. Opponent: Moussa Cisse (5), Ole Miss (Feb. 24, 2024), in Oxford, Miss. Made 5 or more 3-point field goals: South Carolina: B.J. Mack (5), vs. Vanderbilt (Feb. 10, 2024), in Columbia, S.C. Opponent: Dalton Knecht (5), #4/4 Tennessee (Mar. 6, 2024), in Columbia, S.C. Attempted 8 or more 3-point field goals: South Carolina: Meechie Johnson (11), at Misssissippi State (Mar. 9, 2024), in Starkville, Miss. Opponent: Josh Hubbard (10), Mississippi State (Mar. 9, 2024), in Starkville, Miss. Made 10 or more free throws: South Carolina: Gregory "CG" Jackson II (11), at Miss. State (Feb. 28, 2023), in Starkville, Miss. Opponent: Josh Hubbard (10), Mississippi State (Mar. 9, 2024), in Starkville, Miss. Opponent: Josh Hubbard (10), Mississippi State (Mar. 9, 2024), in Starkville, Miss. Opponent: Josh Hubbard (10), Mississippi State (Mar. 9, 2024), in Starkville, Miss. Opponent: Josh Hubbard (10), Mississippi State (Mar. 9, 2024), in Starkville, Miss. Opponent: Brain Oquendo (15), Georgia (March 9, 2019) in Columbia, S.C. Opponent: Kario Oquendo (15), Georgia (Jan. 28, 2023) in Athens, Ga. Played all 40 minutes of regulation: South Carolina: All Lawson, at LSU (Jan. 16, 2021) in Baton Rouge, La. Opponent: Kario Oquendo (15), Georgia (Jan. 28, 2024), in College Station, Texas Opponent: Braindo Miller (Jeft-handed Jayup), No. 2/2 Alabama (Feb. 28, 2024), in Collumbia, S.C. A player had a double-double: South Carolina: Collin Murray-Boyles (11 pts, 11 reb), vs. #4/4 Tennessee (Mar. 6, 2024), in Collumbia, S.C. Opponent: Tyrece Radford (19 pts, 10 reb), Josh Gray (11 pts, 13 reb), at Florida (Jan. 25, 2023), in Galmesville, Fla. Opponent: Daniel Hackett (Southern California - 22 points, 10 rebounds, 10 assists) vs. SC State (Nov. 29, 2002) in Starkville, Miss. Opponent: Daniel Hackett (Southern California - 22 points, 10 rebounds, 10 assists) vs. SC State (Nov. 29, 2002) in Columbia, S.C. Scored 30 or more points i		Opponent: Zakai Zeigler (11), No. 11/13 Tennessee (Feb. 25, 2023) in Knoxville, Tenn.
Blocked 5 or more shots: South Carolina: Maik Kotsar (6), vs. North Greenville (Dec. 31, 2018) in Columbia, S.C. Opponent: Moussa Gisse (5), Ole Miss (Feb. 24, 2024), in Columbia, S.C. Opponent: Moussa Gisse (5), Ole Miss (Feb. 24, 2024), in Columbia, S.C. Opponent: Dalton Knecht (5), **4/4 Tennessee (Mar. 6, 2024), in Columbia, S.C. Attempted 8 or more 3-point field goals: South Carolina: Meechie Johnson (11), at Mississippi State (Mar. 9, 2024), in Starkville, Miss. Opponent: Josh Hubbard (10), Mississippi State (Mar. 9, 2024), in Starkville, Miss. Opponent: Josh Hubbard (10), Mississippi State (Mar. 9, 2024), in Starkville, Miss. Opponent: Josh Hubbard (10), Mississippi State (Mar. 9, 2024), in Starkville, Miss. Opponent: Josh Hubbard (10), Mississippi State (Mar. 9, 2024), in Starkville, Miss. Opponent: Josh Hubbard (10), Mississippi State (Mar. 9, 2024), in Starkville, Miss. Opponent: Josh Hubbard (10), Mississippi State (Mar. 9, 2024), in Starkville, Miss. Opponent: Barbon (11), at Miss. State (Feb. 28, 2023), in Starkville, Miss. Opponent: Barbon (11), at Miss. State (Feb. 28, 2024), in Columbia, S.C. Opponent: Kario Oquendo (15), Georgia (March 9, 2019) in Columbia, S.C. Opponent: Kario Oquendo (15), Georgia (March 9, 2019) in Columbia, S.C. Opponent: Brandon Miller (left-handed layup), at Texas A&M, (Feb. 28, 2024), in College Station, Texas Opponent: Brandon Miller (left-handed layup), No. 2/2 Alabama (Feb. 22, 2023) in Columbia, S.C. Opponent: Tyrece Radford (19 pts, 10 reb), Texas A&M (Feb. 28, 2024), in College Station, Texas Two or more players had a double-double: South Carolina: Gregory "CG" Jackson II (20 pts, 10 reb), Texas A&M (Feb. 28, 2024), in College Station, Texas Two or more players had a double-double: South Carolina: Gregory "CG" Jackson II (20 pts, 10 reb), Texas A&M (Feb. 28, 2024), in Columbia, S.C. Opponent: Tyrece Radford (19 pts, 10 reb), Texas A&M (Feb. 28, 2024), in Columbia, S.C. Opponent: Daniel Hackett (Southern California - 22 points, 10 rebounds, 10 assists) (Nov. 17, 20	Swiped 5 or more steals:	South Carolina: Erik Stevenson (6), vs. Princeton (Nov. 12, 2021) in Asheville, N.C.
Made 5 or more 3-point field goals: Made 5 or more 3-point field goals: South Carolina: B.J. Mack (5), vs. Vanderbilt (Feb. 10, 2024), in Columbia, S.C. Opponent: Dalton Knecht (5), #4/4 Tennessee (Mar. 6, 2024), in Columbia, S.C. Opponent: Dalton Meechie Johnson (11), at Mississippi State (Mar. 9, 2024), in Starkville, Miss. Opponent: Josh Hubbard (10), Mississippi State (Mar. 9, 2024), in Starkville, Miss. Opponent: Josh Hubbard (10), Mississippi State (Mar. 9, 2024), in Starkville, Miss. Opponent: Josh Hubbard (10), Mississippi State (Mar. 9, 2024), in Starkville, Miss. Opponent: Josh Hubbard (10), Mississippi State (Mar. 9, 2024), in Starkville, Miss. Opponent: Josh Hubbard (10), vs. Georgia (March 9, 2014), in Starkville, Miss. Opponent: All (10), Joseorgia (March 9, 2014), in Starkville, Miss. Opponent: All (10), Joseorgia (March 9, 2014), in Starkville, Miss. Opponent: Krairo Oquendo (15), Georgia (March 9, 2014), in All (10), Mississippi State (Mar. 9, 2024), in Starkville, Miss. Opponent: All (10), Joseorgia (March 9, 2014), in All (10), Mississippi State (Mar. 9, 2024), in Starkville, Miss. Opponent: All (10), vs. Georgia (March 9, 2014), in Columbia, S.C. Opponent: Brandon Miller (left-handed layup), vs. 2/2 Alabama (Feb. 22, 2023) in Athens, Ga. Opponent: Brandon Miller (left-handed layup), No. 2/2 Alabama (Feb. 22, 2023) in Columbia, S.C. Opponent: Grandon Miller (left-handed layup), No. 2/2 Alabama (Feb. 22, 2023) in Columbia, S.C. Opponent: Tyrece Radford (19 pts, 10 reb), Texas A&M (Feb. 28, 2024), in College Station, Texas Two or more players had a double-double: South Carolina: Gregory "CG" Jackson II (20 pts, 10 reb), Bosh Gray (11 pts, 13 reb), at Florida (Jan. 25, 2023), in Calinesville, Fla. Opponent: Tolu Smith III (14 pts, 10 reb), Sobr Gray (11 pts, 13 reb), at Florida (Jan. 25, 2023), in Calinesville, Fla. Opponent: Daliel Hackett (Southern California - 22 points, 10 rebounds, 10 assists) (Nov. 17, 2007) in Columbia, S.C. Scored 30 or more points in back-to-back games: South Caroli		Opponent: Myles Burns (6), Ole Miss (March 8, 2023), in Nashville, Tenn.
Made 5 or more 3-point field goals: Opponent: Dalton Knecht (5), ws. Vanderbilt (Feb. 10, 2024), in Columbia, S.C. Opponent: Dalton Knecht (5), #4/4 Tennessee (Mar. 6, 2024), in Columbia, S.C. Attempted 8 or more 3-point field goals: South Carolina: Meechie Johnson (11), at Mississippi State (Mar. 9, 2024), in Starkville, Miss. Opponent: Josh Hubbard (10), Mississippi State (Mar. 9, 2024), in Starkville, Miss. Made 10 or more free throws: South Carolina: Gregory "GG" Jackson II (11), at Miss. State (Feb. 28, 2023), in Starkville, Miss. Opponent: Josh Hubbard (10), Mississippi State (Mar. 9, 2024), in Starkville, Miss. Opponent: Josh Hubbard (10), Mississippi State (Mar. 9, 2024), in Starkville, Miss. Opponent: Josh Hubbard (10), Mississippi State (Mar. 9, 2024), in Starkville, Miss. Opponent: Josh Hubbard (10), Mississippi State (Mar. 9, 2024), in Starkville, Miss. Opponent: Arairo Oquendo (15), Georgia (Jan. 28, 2023) in Athens, Ga. Opponent: Krairo Oquendo (15), Georgia (Jan. 28, 2023) in Athens, Ga. Opponent: Arairo Oquendo (15), Georgia (Jan. 28, 2023) in Athens, Ga. Opponent: Arairo Oquendo (15), Georgia (Jan. 28, 2023) in Athens, Ga. Opponent: Arairo Oquendo (15), Georgia (Jan. 28, 2023) in Athens, Ga. Opponent: Arairo Oquendo (15), Georgia (Jan. 28, 2024), in College Station, Texas Opponent: Brandon Miller (Jeft-handed Jayup), at Texas A&M. (Feb. 28, 2024), in College Station, Texas Opponent: Brandon Miller (Jeft-handed Jayup), No. 2/2 Alabama (Feb. 22, 2023) in Columbia, S.C. A player had a double-double: South Carolina: Georgyn "CG" Jackson II (20 pts, 10 reb), Texas A&M. (Feb. 28, 2024), in College Station, Texas Two or more players had a double-double: South Carolina: Gregory "CG" Jackson II (20 pts, 10 reb), Sons Gray (11 pts, 13 reb), at Florida (Jan. 25, 2023), in Gainesville, Fla. Opponent: Toliu Smith III (14 pts, 10 reb) & Cameron Matthews (18 pts, 11 reb), Mississippi State (March 9, 2024) in Columbia, S.C. Opponent: Daniel Hackett (Southern California - 22 points, 10 rebounds, 10 assists) vs.	Blocked 5 or more shots:	South Carolina: Maik Kotsar (6), vs. North Greenville (Dec. 31, 2018) in Columbia, S.C.
Attempted 8 or more 3-point field goals: South Carolina: Meechie Johnson (11), at Mississippi State (Mar. 9, 2024), in Starkville, Miss. Opponent: Josh Hubbard (10), Mississippi State (Mar. 9, 2024), in Starkville, Miss. Made 10 or more free throws: South Carolina: Gregory "GG" Jackson II (11), at Miss. State (Feb. 28, 2023), in Starkville, Miss. Opponent: Josh Hubbard (10), Mississippi State (Mar. 9, 2024), in Starkville, Miss. Opponent: Josh Hubbard (10), Mississippi State (Mar. 9, 2024), in Starkville, Miss. Opponent: Josh Hubbard (10), Mississippi State (Mar. 9, 2024), in Starkville, Miss. Opponent: Silva (16), vs. Georgia (March 9, 2019) in Columbia, S.C. Opponent: Kario Oquendo (15), Georgia (Jan. 28, 2023) in Athens, Ga. Played all 40 minutes of regulation: South Carolina: AJ Lawson, at LSU (Jan. 16, 2021) in Baton Rouge, La. Opponent: Khalif Battle, Arkansas (Mar. 14, 2024), in Nashville, Tenn. A player hit a last-second shot (within 3 seconds) to win a game:South Carolina: Zachary Davis (right-handed layup), at Texas A&M. (Feb. 28, 2024), in College Station, Texas Opponent: Brandon Miller (left-handed layup), No. 2/2 Alabama (Feb. 22, 2023) in Columbia, S.C. A player had a double-double: South Carolina: Collin Murray-Boyles (11 pts, 11 reb), vs. #4/4 Tennessee (Mar. 6, 2024), in College Station, Texas Two or more players had a double-double: South Carolina: Collin Murray-Boyles (11 pts, 11 reb), Mississippi State (March 9, 2024), in College Station, Texas Opponent: Tolu Smith III (14 pts, 10 reb) & Cameron Matthews (18 pts, 11 reb), Mississippi State (March 9, 2024), in College Station, Texas Opponent: Daniel Hackett (Southern California - 22 points, 10 rebounds, 10 assists) (Nov. 17, 2007) in Columbia, S.C. ****Only second triple-double: South Carolina: Sam Muldrow (16 points, 14 rebounds, 10 assists) vs. SC State (Nov. 29, 2002) in Columbia, S.C. ****Only second triple-double in South Carolina history (Chuck Eidson (25 points, 10 rebounds, 10 assists) vs. SC State (Nov. 29, 2002) in Columbia		• • • • • • • • • • • • • • • • • • • •
Attempted 8 or more 3-point field goals: Opponent: Josh Hubbard (10), Mississippi State (Mar. 9, 2024), in Starkville, Miss. Made 10 or more free throws: South Carolina: Gregory "GC" Jackson II (11), at Miss. State (Feb. 28, 2023), in Starkville, Miss. Attempted 15 or more free throws: Opponent: Josh Hubbard (10), Mississippi State (Mar. 9, 2024), in Starkville, Miss. Opponent: Josh Hubbard (10), Mississippi State (Mar. 9, 2024), in Starkville, Miss. Opponent: Goald (10), Mississippi State (Mar. 9, 2024), in Starkville, Miss. Opponent: Kario Oquendo (15), Georgia (March 9, 2019) in Columbia, S.C. Opponent: Kario Oquendo (15), Georgia (Jan. 28, 2023) in Athens, Ga. Played all 40 minutes of regulation: South Carolina: AJ Lawson, at LSU (Jan. 16, 2021) in Baton Rouge, La. Opponent: Khalif Battle, Arkansas (Mar. 14, 2024), in Nashville, Tenn. A player hit a last-second shot (within 3 seconds) to win a game:South Carolina: Zachary Davis (right-handed layup), No. 2/2 Alabama (Feb. 22, 2023) in Columbia, S.C. A player had a double-double: South Carolina: Collin Murray-Boyles (11 pts, 11 reb), vs. #4/4 Tennessee (Mar. 6, 2024), in Columbia, S.C. Opponent: Tyrece Radford (19 pts, 10 reb), Texas A&M (Feb. 28, 2024), in College Station, Texas Two or more players had a double-double: South Carolina: Gregory "GG" Jackson II (20 pts, 10 reb) & Josh Gray (11 pts, 13 reb), at Florida (Jan. 25, 2023), in Gainesville, Fla. Opponent: Tolu Smith III (14 pts, 10 reb) & Cameron Matthews (18 pts, 11 reb), Mississippi State (March 9, 2024) in Starkville, Miss. A player had a triple-double: South Carolina: Sam Muldrow (16 points, 14 rebounds, 10 assists) vs. Vanderbilt (Jan. 8, 2011) in Columbia, S.C. Opponent: Daniel Hackett (Southern California -22 points, 10 rebounds, 10 assists) vs. SC State (Nov. 29, 2002) in Columbia, S.C. Scored 30 or more points in back-to-back games: South Carolina: Devan Downey, 30 vs. Kentucky (Jan. 26, 2010) in Columbia, S.C. South Carolina: AJ Lawson, 25 vs. Florida A&M (Jan. 2, 2021)	Made 5 or more 3-point field goals:	
Made 10 or more free throws: South Carolina: Gregory "GG" Jackson II (11), at Miss. State (Mar. 9, 2024), in Starkville, Miss. Matempted 15 or more free throws: Opponent: Josh Hubbard (10), Mississippi State (Mar. 9, 2024), in Starkville, Miss. Attempted 15 or more free throws: South Carolina: Chris Silva (16), vs. Georgia (March 9, 2019) in Columbia, S.C. Opponent: Kario Oquendo (15), Georgia (Jan. 12, 2023) in Athens, Ga. Played all 40 minutes of regulation: South Carolina: AJ Lawson, at LSU (Jan. 16, 2021) in Baton Rouge, La. Opponent: Khalif Battle, Arkansas (Mar. 14, 2024), in Nashville, Tenn. A player hit a last-second shot (within 3 seconds) to win a game:South Carolina: Zachary Davis (right-handed layup), at Texas A&M, (Feb. 28, 2024), in College Station, Texas Opponent: Brandon Miller (left-handed layup), No. 2/2 Alabama (Feb. 22, 2023) in Columbia, S.C. A player had a double-double: South Carolina: Collin Murray-Boyles (11 pts, 11 reb), vs. #4/4 Tennessee (Mar. 6, 2024), in College Station, Texas Two or more players had a double-double: South Carolina: Gregory "GG" Jackson II (20 pts, 10 reb), Texas A&M (Feb. 28, 2024), in College Station, Texas Two or more players had a double-double: South Carolina: Gregory "GG" Jackson II (20 pts, 10 reb), Jackson Jack		• • • • • • • • • • • • • • • • • • • •
Made 10 or more free throws: South Carolina: Gregory "GG" Jackson II (11), at Miss. State (Feb. 28, 2023), in Starkville, Miss. Attempted 15 or more free throws: South Carolina: Chris Silva (16), vs. Georgia (March 9, 2019) in Columbia, S.C. Opponent: Kario Oquendo (15), Georgia (Jan. 28, 2023) in Athens, Ga. Played all 40 minutes of regulation: A player hit a last-second shot (within 3 seconds) to win a game: South Carolina: Zachary Davis (right-handed layup), at Texas A&M, (Feb. 28, 2024), in Columbia, S.C. A player had a double-double: South Carolina: Collin Murray-Boyles (11 pts, 11 reb), vs. #4/4 Tennessee (Mar. 6, 2024), in Columbia, S.C. Opponent: Tyrece Radford (19 pts, 10 reb), Texas A&M (Feb. 28, 2024), in College Station, Texas Two or more players had a double-double: South Carolina: Gregory "GG" Jackson II (20 pts, 10 reb) & Josh Gray (11 pts, 13 reb), at Florida (Jan. 25, 2023), in Gainesville, Pla. Opponent: Toliu Smith III (14 pts, 10 reb) & Cameron Matthews (18 pts, 11 reb), Mississippi State (March 9, 2024) in Scouth Carolina: Sam Muldrow (16 points, 14 rebounds, 10 assists) vs. SC State (Mov. 29, 2002) in Columbia, S.C. A player had a triple-double: South Carolina: Sam Muldrow (16 points, 14 rebounds, 10 assists) vs. SC State (Nov. 29, 2002) in Columbia, S.C. A player had a triple-double in South Carolina history (Chuck Eidson (25 points, 10 rebounds, 10 assists) vs. SC State (Nov. 29, 2002) in Columbia, S.C. Scored 30 or more points in back-to-back games: South Carolina: Devan Downey, 30 vs. Kentucky (Jan. 26, 2010) in Columbia, S.C. Scored 25 or more points in back-to-back games: South Carolina: AJ Lawson, 25 vs. Florida A&M (Jan. 2, 2021)	Attempted 8 or more 3-point field goals:	
Opponent: Josh Hubbard (10), Mississippi State (Mar. 9, 2024), in Starkville, Miss. Attempted 15 or more free throws: South Carolina: Chris Silva (16), vs. Georgia (March 9, 2019) in Columbia, S.C. Opponent: Kario Oquendo (15), Georgia (Jan. 28, 2023) in Athens, Ga. Played all 40 minutes of regulation: South Carolina: AJ Lawson, at LSU (Jan. 16, 2021) in Baton Rouge, La. Opponent: Khalif Battle, Arkansas (Mar. 14, 2024), in Nashville, Tenn. A player hit a last-second shot (within 3 seconds) to win a game:South Carolina: Zachary Davis (right-handed layup), at Texas A&M, (Feb. 28, 2024), in College Station, Texas Opponent: Brandon Miller (left-handed layup), No. 2/2 Alabama (Feb. 22, 2023) in Columbia, S.C. A player had a double-double: South Carolina: Collin Murray-Boyles (11 pts, 11 reb), vs. #4/4 Tennessee (Mar. 6, 2024), in College Station, Texas Two or more players had a double-double: South Carolina: Collin Murray-Boyles (11 pts, 11 reb), vs. #4/4 Tennessee (Mar. 6, 2024), in College Station, Texas Two or more players had a double-double: South Carolina: Gregory "GG" Jackson II (20 pts, 10 reb), B Josh Gray (11 pts, 13 reb), at Florida (Jan. 25, 2023), in Gainesville, Fla. Opponent: Tolu Smith III (14 pts, 10 reb) & Cameron Matthews (18 pts, 11 reb), Mississippi State (March 9, 2024) in Starkville, Miss. A player had a triple-double: South Carolina: Sam Muldrow (16 points, 14 rebounds, 10 assists) Vis. Vanderbilt (Jan. 8, 2011) in Columbia, S.C. ***Only second triple-double in South Carolina history (Chuck Eidson (25 points, 10 rebounds, 10 assists) Vis. SC State (Nov. 29, 2002) in Columbia, S.C. Scored 30 or more points in back-to-back games: South Carolina: Devan Downey, 30 vs. Kentucky (Jan. 26, 2010) in Columbia, S.C. Scored 25 or more points in back-to-back games: South Carolina: AJ Lawson, 25 vs. Florida A&M (Jan. 2, 2021)		
Attempted 15 or more free throws: South Carolina: Chris Silva (16), vs. Georgia (March 9, 2019) in Columbia, S.C. Opponent: Kario Oquendo (15), Georgia (Jan. 28, 2023) in Athens, Ga. Played all 40 minutes of regulation: South Carolina: AJ Lawson, at LSU (Jan. 16, 2021) in Baton Rouge, La. Opponent: Khalif Battle, Arkansas (Mar. 14, 2024), in Nashville, Tenn. A player hit a last-second shot (within 3 seconds) to win a game:South Carolina: Zachary Davis (right-handed layup), at Texas A&M. (Feb. 28, 2024), in College Station, Texas Opponent: Brandon Miller (left-handed layup), No. 2/2 Alabama (Feb. 22, 2023) in Columbia, S.C. A player had a double-double: South Carolina: Collin Murray-Boyles (11 pts, 11 reb), vs. #4/4 Tennessee (Mar. 6, 2024), in College Station, Texas Two or more players had a double-double: South Carolina: Gregory "CG" Jackson II (20 pts, 10 reb) & Josh Gray (11 pts, 13 reb), at Florida (Jan. 25, 2023), in Gainesville, Fla. Opponent: Tolu Smith III (14 pts, 10 reb) & Cameron Matthews (18 pts, 11 reb), Mississippi State (March 9, 2024) in Starkville, Miss. A player had a triple-double: South Carolina: Sam Muldrow (16 points, 14 rebounds, 10 blocks) vs. Vanderbilt (Jan. 8, 2011) in Columbia, S.C. Opponent: Daniel Hackett (Southern California - 22 points, 10 rebounds, 10 assists) (Nov. 17, 2007) in Columbia, S.C. ***Only second triple-double in South Carolina history (Chuck Eidson (25 points, 10 rebounds, 10 assists) vs. SC State (Nov. 29, 2002) in Columbia, S.C. Scored 30 or more points in back-to-back games: South Carolina: Devan Downey, 30 vs. Kentucky (Jan. 26, 2010) in Columbia, S.C. Scored 25 or more points in back-to-back games: South Carolina: AJ Lawson, 25 vs. Florida A&M (Jan. 2, 2021)	Made 10 or more free throws:	9 /
Opponent: Kario Oquendo (15), Georgia (Jan. 28, 2023) in Athens, Ga. Played all 40 minutes of regulation: South Carolina: AJ Lawson, at LSU (Jan. 16, 2021) in Baton Rouge, La. Opponent: Khalif Battle, Arkansas (Mar. 14, 2024), in Nashville, Tenn. A player hit a last-second shot (within 3 seconds) to win a game: South Carolina: Zachary Davis (right-handed layup), at Texas A&M, (Feb. 28, 2024), in College Station, Texas Opponent: Brandon Miller (left-handed layup), No. 2/2 Alabama (Feb. 22, 2023) in Columbia, S.C. A player had a double-double: South Carolina: Collin Murray-Boyles (11 pts, 11 reb), vs. #4/4 Tennessee (Mar. 6, 2024), in College Station, Texas Two or more players had a double-double: South Carolina: Gregory "GG" Jackson II (20 pts, 10 reb), Texas A&M (Feb. 28, 2024), in College Station, Texas Two or more players had a triple-double: South Carolina: Gregory "GG" Jackson II (20 pts, 10 reb) & Josh Gray (11 pts, 13 reb), at Florida (Jan. 25, 2023), in Gainesville, Fla. Opponent: Tolu Smith III (14 pts, 10 reb) & Cameron Matthews (18 pts, 11 reb), Mississippi State (March 9, 2024) in Starkville, Miss. A player had a triple-double: South Carolina: Sam Muldrow (16 points, 14 rebounds, 10 blocks) vs. Vanderbilt (Jan. 8, 2011) in Columbia, S.C. ***Only second triple-double in South Carolina history (Chuck Eidson (25 points, 10 rebounds, 10 assists) (Nov. 17, 2007) in Columbia, S.C. Scored 30 or more points in back-to-back games: South Carolina: Devan Downey, 30 vs. Kentucky (Jan. 26, 2010) in Columbia, S.C. Scored 25 or more points in back-to-back games: South Carolina: AJ Lawson, 25 vs. Florida A&M (Jan. 2, 2021)	A	
Played all 40 minutes of regulation: South Carolina: AJ Lawson, at LSU (Jan. 16, 2021) in Baton Rouge, La. Opponent: Khalif Battle, Arkansas (Mar. 14, 2024), in Nashville, Tenn. A player hit a last-second shot (within 3 seconds) to win a game:South Carolina: Zachary Davis (right-handed layup), No. 2/2 Alabama (Feb. 28, 2024), in College Station, Texas Opponent: Brandon Miller (left-handed layup), No. 2/2 Alabama (Feb. 22, 2023) in Columbia, S.C. A player had a double-double: South Carolina: Collin Murray-Boyles (11 pts, 11 reb), vs. #4/4 Tennessee (Mar. 6, 2024), in College Station, Texas Two or more players had a double-double: South Carolina: Gregory "GG" Jackson II (20 pts, 10 reb), Lexas A&M (Feb. 28, 2024), in College Station, Texas Two or more players had a double-double: South Carolina: Gregory "GG" Jackson II (20 pts, 10 reb) & Josh Gray (11 pts, 13 reb), at Florida (Jan. 25, 2023), in Gainesville, Fla. Opponent: Tolu Smith III (14 pts, 10 reb) & Cameron Matthews (18 pts, 11 reb), Mississippi State (March 9, 2024) in Starkville, Miss. A player had a triple-double: South Carolina: Sam Muldrow (16 points, 14 rebounds, 10 blocks) vs. Vanderbilt (Jan. 8, 2011) in Columbia, S.C. Opponent: Daniel Hackett (Southern California - 22 points, 10 rebounds, 10 assists) (Nov. 17, 2007) in Columbia, S.C. **** Only second triple-double in South Carolina history (Chuck Eidson (25 points, 10 rebounds, 10 assists) vs. SC State (Nov. 29, 2002) in Columbia, S.C. Scored 30 or more points in back-to-back games: South Carolina: Devan Downey, 30 vs. Kentucky (Jan. 26, 2010) in Columbia, S.C. Scored 25 or more points in back-to-back games: South Carolina: AJ Lawson, 25 vs. Florida A&M (Jan. 2, 2021)	Attempted 15 or more free throws:	
Opponent: Khalif Battle, Arkansas (Mar. 14, 2024), in Nashville, Tenn. A player hit a last-second shot (within 3 seconds) to win a game:South Carolina: Zachary Davis (right-handed layup), at Texas A&M, (Feb. 28, 2024), in College Station, Texas Opponent: Brandon Miller (left-handed layup), No. 2/2 Alabama (Feb. 22, 2023) in Columbia, S.C. A player had a double-double: South Carolina: Collin Murray-Boyles (11 pts, 11 reb), vs. #4/4 Tennessee (Mar. 6, 2024), in Collumbia, S.C. Opponent: Tyrece Radford (19 pts, 10 reb), Texas A&M (Feb. 28, 2024), in College Station, Texas Two or more players had a double-double: South Carolina: Gregory "GG" Jackson II (20 pts, 10 reb) & Josh Gray (11 pts, 13 reb), at Florida (Jan. 25, 2023), in Gainesville, Fla. Opponent: Tolu Smith III (14 pts, 10 reb) & Cameron Matthews (18 pts, 11 reb), Mississippi State (March 9, 2024) in Starkville, Miss. A player had a triple-double: South Carolina: Sam Muldrow (16 points, 14 rebounds, 10 blocks) vs. Vanderbilt (Jan. 8, 2011) in Columbia, S.C. Opponent: Daniel Hackett (Southern California - 22 points, 10 rebounds, 10 assists) (Nov. 17, 2007) in Columbia, S.C. **** Only second triple-double in South Carolina history (Chuck Eidson (25 points, 10 rebounds, 10 assists) vs. SC State (Nov. 29, 2002) in Columbia, S.C. Scored 30 or more points in back-to-back games: South Carolina: Devan Downey, 30 vs. Kentucky (Jan. 26, 2010) in Columbia, S.C. Scored 25 or more points in back-to-back games: South Carolina: AJ Lawson, 25 vs. Florida A&M (Jan. 2, 2021)	Disyond all 40 minutes of regulations	
A player hit a last-second shot (within 3 seconds) to win a game: South Carolina: Zachary Davis (right-handed layup), at Texas A&M, (Feb. 28, 2024), in College Station, Texas Opponent: Brandon Miller (left-handed layup), No. 2/2 Alabama (Feb. 22, 2023) in Columbia, S.C. A player had a double-double: South Carolina: Collin Murray-Boyles (11 pts, 11 reb), vs. #4/4 Tennessee (Mar. 6, 2024), in Collumbia, S.C. Opponent: Tyrece Radford (19 pts, 10 reb), Texas A&M (Feb. 28, 2024), in College Station, Texas Two or more players had a double-double: South Carolina: Gregory "GG" Jackson II (20 pts, 10 reb) & Josh Gray (11 pts, 13 reb), at Florida (Jan. 25, 2023), in Gainesville, Fla. Opponent: Tolu Smith III (14 pts, 10 reb) & Cameron Matthews (18 pts, 11 reb), Mississippi State (March 9, 2024) in Starkville, Miss. A player had a triple-double: South Carolina: Sam Muldrow (16 points, 14 rebounds, 10 blocks) vs. Vanderbilt (Jan. 8, 2011) in Columbia, S.C. Opponent: Daniel Hackett (Southern California - 22 points, 10 rebounds, 10 assists) (Nov. 17, 2007) in Columbia, S.C. *** Only second triple-double in South Carolina history (Chuck Eidson (25 points, 10 rebounds, 10 assists) vs. SC State (Nov. 29, 2002) in Columbia, S.C. Scored 30 or more points in back-to-back games: South Carolina: Devan Downey, 30 vs. Kentucky (Jan. 26, 2010) in Columbia, S.C. Scored 25 or more points in back-to-back games: South Carolina: AJ Lawson, 25 vs. Florida A&M (Jan. 2, 2021)	Played all 40 millutes of regulation.	
Opponent: Brandon Miller (left-handed layup), No. 2/2 Alabama (Feb. 22, 2023) in Columbia, S.C. A player had a double-double: South Carolina: Collin Murray-Boyles (11 pts, 11 reb), vs. #4/4 Tennessee (Mar. 6, 2024), in College Station, Texas Two or more players had a double-double: South Carolina: Gregory "GG" Jackson II (20 pts, 10 reb) & Josh Gray (11 pts, 13 reb), at Florida (Jan. 25, 2023), in Gainesville, Fla. Opponent: Tolu Smith III (14 pts, 10 reb) & Cameron Matthews (18 pts, 11 reb), Mississippi State (March 9, 2024) in Starkville, Miss. A player had a triple-double: South Carolina: Sam Muldrow (16 points, 14 rebounds, 10 blocks) vs. Vanderbilt (Jan. 8, 2011) in Columbia, S.C. Opponent: Daniel Hackett (Southern California - 22 points, 10 rebounds, 10 assists) (Nov. 17, 2007) in Columbia, S.C. **** Only second triple-double in South Carolina history (Chuck Eidson (25 points, 10 rebounds, 10 assists) vs. SC State (Nov. 29, 2002) in Columbia, S.C. Scored 30 or more points in back-to-back games: South Carolina: AJ Lawson, 25 vs. Florida A&M (Jan. 2, 2021) Scored 25 or more points in back-to-back games: South Carolina: AJ Lawson, 25 vs. Florida A&M (Jan. 2, 2021)	A player hit a last-second shot (within 3 se	
A player had a double-double: South Carolina: Collin Murray-Boyles (11 pts, 11 reb), vs. #4/4 Tennessee (Mar. 6, 2024), in Columbia, S.C. Opponent: Tyrece Radford (19 pts, 10 reb), Texas A&M (Feb. 28, 2024), in College Station, Texas Two or more players had a double-double: South Carolina: Gregory "GG" Jackson II (20 pts, 10 reb) & Josh Gray (11 pts, 13 reb), at Florida (Jan. 25, 2023), in Gainesville, Fla. Opponent: Tolu Smith III (14 pts, 10 reb) & Cameron Matthews (18 pts, 11 reb), Mississippi State (March 9, 2024) in Starkville, Miss. A player had a triple-double: South Carolina: Sam Muldrow (16 points, 14 rebounds, 10 blocks) vs. Vanderbilt (Jan. 8, 2011) in Columbia, S.C. Opponent: Daniel Hackett (Southern California - 22 points, 10 rebounds, 10 assists) (Nov. 17, 2007) in Columbia, S.C. **** Only second triple-double in South Carolina history (Chuck Eidson (25 points, 10 rebounds, 10 assists) vs. SC State (Nov. 29, 2002) in Columbia, S.C. Scored 30 or more points in back-to-back games: South Carolina: Devan Downey, 30 vs. Kentucky (Jan. 26, 2010) in Columbia, S.C. 33 vs. Georgia (Jan. 30, 2010) in Columbia, S.C. Scored 25 or more points in back-to-back games: South Carolina: AJ Lawson, 25 vs. Florida A&M (Jan. 2, 2021)	A player file a last-second shot (within 5 se	, , , , , , , , , , , , , , , , , , , ,
Opponent: Tyrece Radford (19 pts, 10 reb), Texas A&M (Feb. 28, 2024), in College Station, Texas Two or more players had a double-double: South Carolina: Gregory "GG" Jackson II (20 pts, 10 reb) & Josh Gray (11 pts, 13 reb), at Florida (Jan. 25, 2023), in Gainesville, Fla. Opponent: Tolu Smith III (14 pts, 10 reb) & Cameron Matthews (18 pts, 11 reb), Mississippi State (March 9, 2024) in Starkville, Miss. A player had a triple-double: South Carolina: Sam Muldrow (16 points, 14 rebounds, 10 blocks) vs. Vanderbilt (Jan. 8, 2011) in Columbia, S.C. Opponent: Daniel Hackett (Southern California - 22 points, 10 rebounds, 10 assists) (Nov. 17, 2007) in Columbia, S.C. *** Only second triple-double in South Carolina history (Chuck Eidson (25 points, 10 rebounds, 10 assists) vs. SC State (Nov. 29, 2002) in Columbia, S.C. Scored 30 or more points in back-to-back games: South Carolina: Devan Downey, 30 vs. Kentucky (Jan. 26, 2010) in Columbia, S.C. 33 vs. Georgia (Jan. 30, 2010) in Columbia, S.C. Scored 25 or more points in back-to-back games: South Carolina: AJ Lawson, 25 vs. Florida A&M (Jan. 2, 2021)	A player had a double-double:	
Two or more players had a double-double: South Carolina: Gregory "GG" Jackson II (20 pts, 10 reb) & Josh Gray (11 pts, 13 reb), at Florida (Jan. 25, 2023), in Gainesville, Fla. Opponent: Tolu Smith III (14 pts, 10 reb) & Cameron Matthews (18 pts, 11 reb), Mississippi State (March 9, 2024) in Starkville, Miss. A player had a triple-double: South Carolina: Sam Muldrow (16 points, 14 rebounds, 10 blocks) vs. Vanderbilt (Jan. 8, 2011) in Columbia, S.C. Opponent: Daniel Hackett (Southern California - 22 points, 10 rebounds, 10 assists) (Nov. 17, 2007) in Columbia, S.C. *** Only second triple-double in South Carolina history (Chuck Eidson (25 points, 10 rebounds, 10 assists) vs. SC State (Nov. 29, 2002) in Columbia, S.C. Scored 30 or more points in back-to-back games: South Carolina: Devan Downey, 30 vs. Kentucky (Jan. 26, 2010) in Columbia, S.C. 33 vs. Georgia (Jan. 30, 2010) in Columbia, S.C. Scored 25 or more points in back-to-back games: South Carolina: AJ Lawson, 25 vs. Florida A&M (Jan. 2, 2021)	A player flad a double double.	
Opponent: Tolu Smith III (14 pts, 10 reb) & Cameron Matthews (18 pts, 11 reb), Mississippi State (March 9, 2024) in Starkville, Miss. A player had a triple-double: South Carolina: Sam Muldrow (16 points, 14 rebounds, 10 blocks) vs. Vanderbilt (Jan. 8, 2011) in Columbia, S.C. Opponent: Daniel Hackett (Southern California - 22 points, 10 rebounds, 10 assists) (Nov. 17, 2007) in Columbia, S.C. *** Only second triple-double in South Carolina history (Chuck Eidson (25 points, 10 rebounds, 10 assists) vs. SC State (Nov. 29, 2002) in Columbia, S.C. Scored 30 or more points in back-to-back games: South Carolina: Devan Downey, 30 vs. Kentucky (Jan. 26, 2010) in Columbia, S.C. Scored 25 or more points in back-to-back games: South Carolina: AJ Lawson, 25 vs. Florida A&M (Jan. 2, 2021)	Two or more players had a double-double:	
A player had a triple-double: South Carolina: Sam Muldrow (16 points, 14 rebounds, 10 blocks) vs. Vanderbilt (Jan. 8, 2011) in Columbia, S.C. Opponent: Daniel Hackett (Southern California - 22 points, 10 rebounds, 10 assists) (Nov. 17, 2007) in Columbia, S.C. *** Only second triple-double in South Carolina history (Chuck Eidson (25 points, 10 rebounds, 10 assists) vs. SC State (Nov. 29, 2002) in Columbia, S.C. Scored 30 or more points in back-to-back games: South Carolina: Devan Downey, 30 vs. Kentucky (Jan. 26, 2010) in Columbia, S.C. 33 vs. Georgia (Jan. 30, 2010) in Columbia, S.C. Scored 25 or more points in back-to-back games: South Carolina: AJ Lawson, 25 vs. Florida A&M (Jan. 2, 2021)		
Opponent: Daniel Hackett (Southern California - 22 points, 10 rebounds, 10 assists) (Nov. 17, 2007) in Columbia, S.C. *** Only second triple-double in South Carolina history (Chuck Eidson (25 points, 10 rebounds, 10 assists) vs. SC State (Nov. 29, 2002) in Columbia, S.C. Scored 30 or more points in back-to-back games: South Carolina: Devan Downey, 30 vs. Kentucky (Jan. 26, 2010) in Columbia, S.C. 33 vs. Georgia (Jan. 30, 2010) in Columbia, S.C. Scored 25 or more points in back-to-back games: South Carolina: AJ Lawson, 25 vs. Florida A&M (Jan. 2, 2021)		·
*** Only second triple-double in South Carolina history (Chuck Eidson (25 points, 10 rebounds, 10 assists) vs. SC State (Nov. 29, 2002) in Columbia, S.C Scored 30 or more points in back-to-back games: South Carolina: Devan Downey, 30 vs. Kentucky (Jan. 26, 2010) in Columbia, S.C. 33 vs. Georgia (Jan. 30, 2010) in Columbia, S.C. Scored 25 or more points in back-to-back games: South Carolina: AJ Lawson, 25 vs. Florida A&M (Jan. 2, 2021)		
Scored 30 or more points in back-to-back games: South Carolina: Devan Downey, 30 vs. Kentucky (Jan. 26, 2010) in Columbia, S.C. 33 vs. Georgia (Jan. 30, 2010) in Columbia, S.C. Scored 25 or more points in back-to-back games: South Carolina: AJ Lawson, 25 vs. Florida A&M (Jan. 2, 2021)		
Scored 25 or more points in back-to-back games: South Carolina: AJ Lawson, 25 vs. Florida A&M (Jan. 2, 2021)		
· · · · · · · · · · · · · · · · · · ·		33 vs. Georgia (Jan. 30, 2010) in Columbia, S.C.
30 vs. Texas A&M (Jan. 6, 2021)	Scored 25 or more points in back-to-back	
		30 vs. Texas A&M (Jan. 6, 2021)

A TEAM ...

Scored 100 or more points:	South Carolina: 105 vs. Army (Dec. 22, 2021) in Columbia, S.C.
	Opponent: 101, Auburn (Feb. 14, 2024) in Auburn, Ala.
Scored 50 points or less:	South Carolina: 47, at Alabama (Jan. 9, 2024), in Tuscaloosa, Ala.
	Opponent: 43, vs. Elon (Dec. 19, 2023), in Columbia, S.C
Scored 50 points in a half:	South Carolina: 51 (2nd half), vs. No. 24/24 Florida (Mar. 2, 2024) in Columbia, S.C.
	Opponent: 51 (2nd half), No. 13/12 Auburn (Feb. 14, 2024), in Auburn, Ala.
Failed to score 25 points in a half:	South Carolina: 24 (1st half), vs. No. 4/4 Tennessee (Mar. 6, 2024), in Columbia, S.C.
	Opponent: 22 (1st half), Ole Miss (Feb. 24, 2024), in Oxford, Miss.

Collected 50 or more rebounds:	South Carolina: 51, vs. Western Kentucky (Dec. 22, 2022), in Columbia, S.C.
Shot 60% or better from the field:	Opponent: 51, Clemson (Dec. 18, 2021) in Clemson, S.C. South Carolina: 60.0% (39-65), vs. High Point (March 15, 2016) in Columbia, S.C.
Shot 50% or better from the field:	Opponent: 61.0% (36-59) No. 13/12 Auburn (Feb. 14, 2024) in Auburn, Ala. South Carolina: 52.5% (32-61), vs. Arkansas (Mar. 14, 2024), in Nashville, Tenn.
Shot less than 30% from the field:	Opponent: 51.9% (27-52), Arkansas (Mar. 14, 2024), in Nashville, Tenn. South Carolina: 25.0% (12-48), vs. No. 8/9 Tennessee (Jan. 7, 2023), in Columbia, S.C.
Shot 50% or better from 3-point range (at least 10 attempts):	Opponent: 27.3% (15-55), Texas A&M (Feb. 8, 2020) in Columbia, S.C. South Carolina: 50.0% (9-18), at Arkansas (Jan. 20, 2024), in Fayetteville, Ark.
Shot 20% or less from 3-point range (at least 10 attempts):	Opponent: 60.0% (12-20), No. 13/12 Auburn (Feb. 14, 2024), in Auburn, Ala. South Carolina: 20.0% (3-15), vs. Arkansas (Mar. 14, 2024), in Nashville, Tenn.
Dished 20 or more assists:	Opponent: 11.8% (2-17), Texas A&M (Feb. 28, 2024), in College Station, Texas South Carolina: 20, at Mississippi State (Mar. 9, 2024), in Starkville, Miss.
Made 35 or more shots:	Opponent: 22, No. 13/12 Auburn (Feb. 14, 2024) in Auburn, Ala. South Carolina: 45, vs. Allen (Dec. 14, 2021) in Columbia, S.C.
Attempted 80 or more shots:	Opponent: 36, No. 13/12 Auburn (Feb. 14, 2024) in Auburn, Ala. South Carolina: 82, vs. No. 5/4 Kentucky, (Feb. 8, 2022) in Columbia, S.C.
Attempted 70 or more shots:	Opponent: 83, LSU (Feb. 10, 1996) in Columbia, S.C. South Carolina: 71,vs. VMI (Nov. 13, 2023), in Columbia, S.C.
Made 10 or more 3-pointers:	Opponent: 72, Army (Dec. 22, 2021) in Columbia, S.C. South Carolina: 10, at Tennessee (Jan. 30, 2024), in Knoxville, Tenn.
Did not make a 3-pointer:	Opponent: 10, No. 24/24 Florida (Mar. 2, 2024), in Columbia, S.C. South Carolina: vs. USC Upstate (Nov. 6, 2018) in Columbia
Attempted 30 or more 3-pointers:	Opponent: Mississippi State (Feb. 23, 2022) in Columbia, S.C. South Carolina: 30, vs. Elon (Dec. 19, 2023), in Columbia, S.C.
Attempted 25 or more 3-pointers:	Opponent: 37, Vanderbilt (Feb. 14, 2023) in Columbia, S.C. South Carolina: 28, at Mississippi State (Mar. 9, 2024), in Starkville, Miss.
Made 30 or more free throws:	Opponent: 28, Georgia (Feb. 3, 2024) in Athens, Ga. South Carolina: 35, vs. Alabama (Feb. 7, 2017), in Columbia, S.C.
Attempted 40 or more free throws:	Opponent: 34, Ole Miss (Feb. 13, 2021) in Columbia, S.C. South Carolina: 50, vs. Alabama (Feb. 7, 2017) in Columbia, S.C.
Swiped 15 or more steals:	Opponent: 44, Ole Miss (Feb. 13, 2021) in Columbia, S.C. South Carolina: 15, at Georgia (Feb. 27, 2021) in Athens, Ga.
Blocked 12 or more shots:	Opponent: 15, Georgia (Jan. 28, 2023) in Athens, Ga. South Carolina: 12, vs. Coastal Carolina (Nov. 30, 2018) in Coulmbia, S.C.
Blocked 8 or more shots:	Opponent: 12, Florida (Feb. 3, 2021) in Gainesvlle, Fla. South Carolina: 8, vs. Georgia (Jan. 16, 2024) in Columbia, S.C.
Won by 30 or more points:	Opponent: 11, Ole Miss (Feb. 24, 2024), in Oxford, Miss. South Carolina: 32, vs. Florida A&M (Jan. 3, 2023), in Columbia, S.C.
Won by 20 or more points:	Opponent: 40, No. 13/12 Auburn (Feb. 14, 2024) in Auburn, Ala. South Carolina: 27, vs. Elon (Dec. 19, 2023), in Columbia, S.C.
Played a single overtime game:	Opponent: 21, Florida (Jan. 25, 2023), in Gainesville, Fla. Win: 71-69, at Mississippi State (Mar. 9, 2024), in Starkville, Miss.
Played a double overtime game:	Loss: 78-76, vs. No. 2/2 Alabama (Feb. 22, 2023) in Columbia, S.C. Win: 87-85 vs. WKU (Nov. 27, 2010) in Bowling Green, Ky.
South Carolina played a No. 1 Team in the country:	Loss: 98-88 vs. Louisville (Feb. 20, 1988) in Columbia, S.C. Win: 68-62 vs. No. 1/1 Kentucky (Jan. 26, 2010) in Columbia, S.C.
South Carolina played a top-5 opponent:	Loss: 85-73 loss to No. 1/1 Tennessee (Feb. 13, 2019) in Knoxville, Tenn. Win: 63-59 at No. 5/5 Tennessee, (Jan. 30, 2024) in Knoxville, Tenn.
South Carolina played a top-10 opponent:	Loss: 59-66 loss to No. 4/4 Tennessee (Mar. 6, 2023) in Columbia, S.C. Win: 63-59 win at No. 5/5 Tennessee (Jan. 30, 2024) in Knoxville, Tenn.
South Carolina played a top-25 opponent:	Loss: 85-42 loss vs. No. 8/9 Tennessee (Jan. 7, 2023), in Columbia, S.C. Win: 82-76 win vs. No. 24/24 Florida (Mar. 2, 2024) in Columbia, S.C.
South Carolina defeated a ranked opponent:	Loss: 61-101 loss at No. 13/12 Auburn (Feb. 14, 2024), in Auburn, Ala. Home: 82-76 win vs. No. 24/24 Florida (Mar. 2, 2024) in Columbia, S.C.
	Away: 63-59 win at No.5/5 Tennessee (Jan. 30, 2024) in Knoxville, Tenn. Neutral: 77-70 vs. No. 20/17 Florida (March 26, 2017) in New York City
	SEC Home: 82-76 win vs. No. 24/24 Florida (Mar. 2, 2024) in Columbia, S.C. SEC Away: 63-59 win at No.5/5 Tennessee (Jan. 30, 2024) in Knoxville, Tenn.
South Carolina defeated a top-10 opponent	Home: 79-62 win vs. No. 6/6 Kentucky (Jan. 23, 2024) in Columbia, S.C. Away: 63-59 win at No. 5/5 Tennessee (Jan. 30, 2024) in Knoxville, Tenn.
A South Carolina win opened the season:	Neutral: 88-81 win vs. No. 7/7 Duke (March 19, 2017) in Greenville, S.C. Home: 82-53 win vs. USC Upstate (Nov. 6, 2023), in Columbia, S.C.
	Away: 73-52 win at Wofford (Nov. 10, 2017) in Spartanburg, S.C. Neutral: 74-61 win vs. Chaminade (Nov. 19, 2001) in Maui, Hawaii (Maui Invite)
South Carolina opened SEC play:	Home: 68-62 win vs. Miss. State (Jan. 6, 2024), in Columbia, S.C. Away: 84-79 OT loss at Vanderbilt (Jan. 3, 2023), in Nashville, Tenn.
	2,. 2 2

RSr. • Guard • 6-5 • 214 • Bredäng, Sweden // Coastal Carolina

CAREER HIGHS										
Single Game Highs										
Statistic	Value									
Points	19	vs Utah 11/21/19								
Rebounds	10	vs Ga. Southern 02/21/21, vs App State 03/07/21, at South Alabama 03/28/22								
Assists	12	vs ULM 12/30/21								
Steals	6	vs Columbia Int'l 12/03/20								
Blocks	1	7 times								
FG Made	7	4 times								
FG Attempts	15	at DePaul 03/27/19								
3FG Made	2	7 times								
3FG Attempts	6	at DePaul 03/27/19								
FT Made	9	vs Winthrop 12/04/21								

SUPERLATIVES		
	'23-24	Career
Double-figure scoring Double-figure rebounding Double-figure assists Double-double 5+ assists 2+ steals Team high scoring Team high rebounding Team high assists Team high steals	-	39 3 5 4 1 34 - -



INSTAGRAM: @ebrimadibba_ TWITTER: @_EbrimaDibba

includes led, or shared team high; * Carolina ONLY

2023-24 GAME-BY-GAME

12 vs Winthrop 12/04/21

			Tota	al	3-Point	Free th	Rebounds													
Opponent	Date	GS	MIN	FG-FGA	PCT	3FG-3FGA	PCT	FT-FTA	PCT	OFF	DEF	тот	AVG	PF	Α	то	BLK	STL	PTS	AVG
USC Upstate	11/06/2023		02:49	0-1	.000	0-0	.000	0-0	.000	0	0	0	0.0	1	1	1	0	0	0	0.0
at Texas A&M	02/28/2024		06:19	1-3	.333	0-1	.000	0-1	.000	0	0	0	0.0	0	0	0	0	0	2	1.0
Florida	03/02/2024		01:55	0-0	.000	0-0	.000	0-0	.000	0	0	0	0.0	0	0	0	0	0	0	0.7
at Mississippi St.	03/09/2024		06:30	0-1	.000	0-0	.000	0-0	.000	0	2	2	0.5	0	1	0	0	0	0	0.5
vs Arkansas	03/14/2024		01:58	0-0	.000	0-0	.000	1-3	.333	0	1	1	0.6	0	0	0	0	0	1	0.6
Totals		0	19:31	1-5	.200	0-1	.000	1-4	.250	0	3	3	0.6	1	2	1	0	0	3	0.6

Player Averages

FT Attempts

uyc	ive.uges										
Games Played	Minutes/ game	Points/ game	FG Pct	3FG Pct	FT Pct	Rebounds/ game	Assists/ game	Turnovers/ game	Assist/Turnover ratio	Steals/ game	Blocks/ game
5	3.9	0.6	20.0	0.0	25.0	0.6	0.4	0.2	2.0	0.0	0.0

PLAYER BIO

2023-24 · Experienced player who eturns after suffering a season-ending achilles injury in summer workouts back in June of 2022

PRE-SOUTH CAROLINA

- Scored his first career points as a Gamecock in win at Texas A&M on Feb. 28.
- Played 90 games at Coastal Carolina and started 87 games
- Averaged 8.2 points, 5.2 assists and 4.8 rebounds per game over his four seasons as a Chanticleer
- •Scored 10 or more points in 39 games in a Coastal Carolina uniform
- Assisted on 10 or more made baskets in five games, two of which notched him a double-double
- Earned a points/assists double-double on Feb. 2, 2019, against Louisiana and on Dec. 6, 2021, against Mercer
- Collected 10 or more rebounds on three different occasions, two of which clinched a double-double
- Earned a points/rebounds double-double against Georgia Southern on Feb. 21, 2021, and against March 7, 2021, against Appalachian State
- Scored a career-high 19 points against Utah on Nov. 21, 2019 and made seven of his 11 field goal attempts
- Dished a career-high 12 assists against Louisiana-Monroe on Dec. 30, 2021
- Swiped multiple steals in 34 games, including grabbing a career-high six steals on Dec. 3, 2021, against Columbia International
- Was named to the 2021 Sun Belt Conference Commissioner's List; was also named to the Coastal Carolina President's List in 2021 (4.0 GPA)

PERSONAL

- Son of
- Has two brothers and two sisters
- Sport & entertainment managment major
- Diehard fan of Chelsea Football Club ; soccer is favorite sport other than basketball
- Close friends with Alexander Isak, striker for Newcastle United of the English Premier League
- Earliest basketball memory is playing with his big brother around 9-10 years old

				Field G	oals	3-Poi	nt	F-Thro	F-Throws		Rebounds							Scoring		
SEASON	TEAM	GP-GS	MIN/AVG	FG-FGA	FG%	3FG-3FGA	3FG%	FT-FTA	FT%	OFF	DEF	TOT	AVG	PF-FO	Α	то	BLK	STL	PTS	AVG
2018-19	CCU	26-24	797/30.6	74-163	.454	13-43	.302	60-78	.769	9	98	107	4.1	48-0	123	67	4	34	221	8.5
2019-20	CCU	6-6	183/30.5	23-52	.442	2-4	.500	17-18	.944	7	18	25	4.2	10-0	29	9	0	10	65	10.8
2020-21	CCU	26-26	856/32.9	70-160	.438	11-37	.297	45-60	.750	21	124	145	5.6	42-0	143	78	3	40	196	7.5
2021-22	CCU	32-31	1063/33.2	85-185	.459	11-31	.355	77-96	.802	19	133	152	4.8	55-1	173	92	0	45	258	8.1
2023-24	USC	5-0	20/3.9	1-5	.200	0-1	.000	1-4	.250	0	3	3	0.6	1-0	2	1	0	0	3	0.6
TOTAL FO	R USC	5-0	20/3.9	1-5	.200	0-1	.000	1-4	.250	0	3	3	0.6	1-0	2	1	0	0	3	0.6
TOTA	AL.	95-87	2919/30.7	253-565	.448	37-116	.319	200-256	.781	56	376	432	4.5	156-1	470	247	7	129	743	7.8



JACOBI WRIGHT

Jr. • Guard • 6-2 • 182 • Fort Mill, S.C. // Legacy Early College (Greenville, S.C.)

CAREER HIGHS

Single Game Highs		
Statistic	Value	
Points	18	at LSU 02/18/23, vs Alabama 02/22/23
Rebounds	6	vs Georgetown 12/05/21, vs Eastern Mich. 12/30/22
Assists	6	vs Georgetown 12/05/21
Steals	2	9 times
Blocks	1	4 times
FG Made	7	vs Alabama 02/22/23
FG Attempts	12	vs USC Upstate 11/25/22, vs Florida 03/02/24
3FG Made	5	at LSU 02/18/23
3FG Attempts	8	at LSU 02/18/23, vs Florida 03/02/24
FT Made	5	vs Georgia 03/04/23
FT Attempts	8	vs Georgia 03/04/23

SUPERLATIVES		
	'23-24	Career
Double-figure scoring Double-figure assists Double-double 5+ assists 2+ steals Team high scoring Team high rebounding Team high assists Team high steals	8 - - 1 2 - - 4 5	19 - - 2 9 - - 22 11

includes led, or shared team high



INSTAGRAM: @_jacobi
TWITTER: @JacobiWright
TIKTOK: @_jacobiwright

2023-24 GAME-BY-GAME

				Tota	al	3-Point	ers	Free ti	rows		Rebo	unds	s							
Opponent	Date	GS	MIN	FG-FGA	PCT	3FG-3FGA	PCT	FT-FTA	PCT	OFF	DEF	тот	AVG	PF	Α	то	BLK	STL	PTS	AVO
USC Upstate	11/06/2023		20:49	4-7	.571	1-1	1.000	0-0	.000	1	2	3	3.0	1	2	1	0	0	9	9.
vs Virginia Tech	11/10/2023		22:13	4-7	.571	1-2	.500	3-3	1.000	0	1	1	2.0	2	0	2	0	1	12	10.
VMI	11/13/2023		25:29	3-7	.429	2-2	1.000	1-2	.500	0	3	3	2.3	2	2	1	0	1	9	10.
vs DePaul	11/17/2023		24:27	2-5	.400	0-2	.000	2-2	1.000	0	3	3	2.5	2	2	2	0	0	6	9.
vs Grand Canyon	11/19/2023		25:49	4-5	.800	0-0	.000	2-2	1.000	0	1	1	2.2	1	3	1	0	1	10	9.
Notre Dame	11/28/2023		26:14	1-5	.200	1-2	.500	4-4	1.000	1	0	1	2.0	1	2	1	0	1	7	8.
George Washington	12/01/2023		19:48	1-6	.167	1-3	.333	2-2	1.000	1	2	3	2.1	0	3	0	0	0	5	8.
at Clemson	12/06/2023		20:44	0-5	.000	0-2	.000	0-0	.000	0	1	1	2.0	0	1	1	0	0	0	7.
at East Carolina	12/09/2023		19:21	0-4	.000	0-4	.000	0-0	.000	1	2	3	2.1	0	3	1	0	0	0	6.
Charleston So.	12/16/2023		21:39	2-4	.500	0-1	.000	0-0	.000	1	2	3	2.2	0	1	0	0	0	4	6.
Winthrop	12/19/2023		21:00	3-5	.600	1-2	.500	0-0	.000	0	0	0	2.0	3	2	0	0	2	7	6.
Elon	12/22/2023	*	27:01	4-9	.444	0-4	.000	2-2	1.000	0	3	3	2.1	2	3	1	1	2	10	6.
Florida A&M	12/30/2023		18:20	1-8	.125	0-5	.000	3-5	.600	0	0	0	1.9	1	2	1	0	1	5	6.
Mississippi St.	01/06/2024		11:12	1-4	.250	1-2	.500	0-0	.000	0	1	1	1.9	0	1	0	0	0	3	6.
at Alabama	01/09/2024		20:46	1-3	.333	0-1	.000	0-0	.000	0	0	0	1.7	2	0	0	0	0	2	5.
at Missouri	01/13/2024		29:26	3-8	.375	1-2	.500	4-4	1.000	0	3	3	1.8	3	0	1	0	0	11	6.
Georgia	01/16/2024		27:28	3-8	.375	0-4	.000	1-2	.500	0	1	1	1.8	2	0	2	0	0	7	6.
at Arkansas	01/20/2024		26:18	2-7	.286	1-5	.200	0-0	.000	0	0	0	1.7	3	5	0	0	0	5	6.
Kentucky	01/23/2024		27:16	4-8	.500	4-6	.667	2-4	.500	0	2	2	1.7	1	1	0	0	1	14	6.
Missouri	01/27/2024		25:39	3-5	.600	2-4	.500	3-4	.750	0	4	4	1.8	2	3	0	0	1	11	6.
at Tennessee	01/30/2024		26:53	1-4	.250	1-2	.500	0-0	.000	1	2	3	1.9	3	1	0	0	0	3	6.
at Georgia	02/03/2024		17:49	1-4	.250	0-2	.000	0-0	.000	1	2	3	1.9	0	4	0	0	0	2	6.
Ole Miss	02/06/2024		15:31	1-3	.333	1-3	.333	0-0	.000	1	0	1	1.9	1	1	0	0	0	3	6.
Vanderbilt	02/10/2024		20:09	1-3	.333	1-2	.500	0-0	.000	0	0	0	1.8	1	3	0	0	0	3	6.
at Auburn	02/14/2024		20:45	0-3	.000	0-1	.000	0-2	.000	1	0	1	1.8	3	1	0	0	0	0	5.
LSU	02/17/2024		21:55	3-7	.429	2-5	.400	0-0	.000	0	1	1	1.7	1	0	0	0	1	8	6.
at Ole Miss	02/24/2024		26:18	4-7	.571	2-3	.667	0-0	.000	1	1	2	1.7	4	3	1	0	1	10	6.
at Texas A&M	02/28/2024		21:55	1-3	.333	1-2	.500	0-0	.000	0	2	2	1.8	1	1	0	0	0	3	6.
Florida	03/02/2024		26:23	5-12	.417	4-8	.500	2-5	.400	1	1	2	1.8	1	0	0	0	0	16	6.
Tennessee	03/06/2024		28:35	0-3	.000	0-2	.000	1-2	.500	0	4	4	1.8	0	3	2	1	1	1	6.
at Mississippi St.	03/09/2024		17:58	1-6	.167	0-3	.000	1-1	1.000	3	0	3	1.9	3	2	1	0	0	3	6.
vs Arkansas	03/14/2024		21:28	0-5	.000	0-1	.000	0-0	.000	0	2	2	1.9	0	3	0	0	0	0	5.
Totals		1	726:38	64-180	.356	28-88	.318	33-46	.717	14	46	60	1.9	46	58	19	2	14	189	5.

Player Averages

Game Playe		Minutes/ game	Points/ game	FG Pct	3FG Pct	FT Pct	Rebounds/ game	Assists/ game	Turnovers/ game	Assist/Turnover ratio	Steals/ game	Blocks/ game
	32	22.7	5.9	35.6	31.8	71.7	1.9	1.8	0.6	3.1	0.4	0.1

PLAYER BIO

AWARDS/HONORS

- SEC Academic Honor Roll 2021-22, 2022-23
- SEC Community Service Team 2022

2023-2

- Led Carolina in assists vs. No. 4/4 Tennessee (Mar. 6).
- Vital off the bench in Carolina's 79-62 win over No. 6/6 Kentucky on Jan. 23, 2024. Had 14 points knocking down four triples.
- Eight double-figure scoring games this season ; team 8-0 when he scores 10+
- Made first start of season in place of injured Meechie Johnson in blowout win over Elon (Dec. 22); had 10 points, three assists and team-high two steals

CAREER HIGHLIGHTS

- Became key contributor in sophomore campaign, playing in 32 games with 15 starts including the final nine games of the season
- \bullet Averaged 7.3 points, 2.1 rebounds and 1.8 assists per game ; scored in double figures nine times and dished out three or more assists on 10 occasions
- Came off the bench in rivalry win vs. Clemson (Nov. 11) and had 10 points, four rebounds and two assists
- Had 13 points off the bench in overtime game at Georgia (Jan. 28); was his first career SEC game in double figures
- Led the team to a comeback victory on the road at Ole Miss (Feb. 11) with 17 points, five rebounds and four assists; nailed a go-ahead corner 3 with 44 seconds remaining in the 64-61 victory
- Led the team to victory again on the road with a career-high 18 points at LSU (Feb. 18); went 5-of-8 from behind the arc, marking career highs in both categories
- Scored 18 points again the ensuing game vs. No. 2/2 Alabama (Feb. 22); went 7-of-10 from the field and 4-for-4 at the free throw line in the back-and-forth, overtime thriller
- Appeared in 31 games making nine starts in first season on campus in 2021-22
- Averaged 3.4 points, 1.8 assists and 1.6 rebounds per game

PERSONAL

- Son of Chris and Mikisha Wright; has a younger sister, Kiana
 His advice to young people is "believe in yourself, or no-
- His advice to young people is "believe in yourself, or nobody else will, everyone's journey is different."
- Began playing basketball at the age of five
- Lists Devin Booker as his favorite professional basketball player
- A sport and entertainment management major

				Field G	oals	3-Poi	nt	F-Thre	ows		Rebo	unds							Scoi	ring
SEASON	TEAM	GP-GS	MIN/AVG	FG-FGA	FG%	3FG-3FGA	3FG%	FT-FTA	FT%	OFF	DEF	TOT	AVG	PF-FO	Α	то	BLK	STL	PTS	AVG
2021-22	USC	30-9	465/15.5	36-113	.319	11-43	.256	20-28	.714	7	40	47	1.6	36-0	55	38	1	15	103	3.4
2022-23	USC	32-15	941/29.4	82-207	.396	28-80	.350	42-57	.737	14	53	67	2.1	56-0	57	31	1	17	234	7.3
2023-24	USC	31-1	705/22.7	64-175	.366	28-87	.322	33-46	.717	14	44	58	1.9	46-0	55	19	2	14	189	6.1
TOT	AL	93-25	2110/22.7	182-495	.368	67-210	.319	95-131	.725	35	137	172	1.8	138-0	167	88	4	46	526	5.7

Gr. • Forward • 6-8 • 260 • Charlotte, N.C. // Wofford

GAREER HIGH	15	
Single Game Highs		
Statistic	Value	
Points	28	at Gardner-Webb 12/08/21, at UNC Greensboro 02/12/23
Rebounds	13	at Gardner-Webb 12/08/21, vs VMI 11/13/23
Assists	6	vs Hampton 11/19/21
Steals	3	at Chattanooga 01/25/23, vs VMI 11/13/23
Blocks	2	12 times
FG Made	10	at Gardner-Webb 12/08/21, at ETSU 01/08/22
FG Attempts	20	at UNC Greensboro 02/12/23
3FG Made	5	at UNC Greensboro 02/12/23, vs Vanderbilt 02/10/24
3FG Attempts	9	vs Vanderbilt 02/10/24
ET Made	0	vs Samford 01/28/23, vs Grand Capyon 11/10/23

11 at Gardner-Webb 12/08/21, vs Missouri 01/27/24

SUPERLATIVES		
	'23-24	Career
Double-figure scoring Double-figure rebounding Double-double 5+ assists 2+ blocks 3+ steals Team high scoring Team high rebounding Team high assists Team high blocks	20 1 1 - 5 1 9 9	81 8 8 3 12 2 9* 9* 1* 8*



INSTAGRAM: athebjmack **TWITTER:** @thebjmack33 TIKTOK: @thebjmack

includes led, or shared team high; * Carolina ONLY

2023-24 GAME-BY-GAME

FT Attempts

				Tota	ıl	3-Point	ers	Free th	rows		Rebo	unds								
Opponent	Date	GS	MIN	FG-FGA	PCT	3FG-3FGA	PCT	FT-FTA	PCT	OFF	DEF	TOT	AVG	PF	Α	то	BLK	STL	PTS	AVC
USC Upstate	11/06/2023	*	20:02	4-9	.444	3-6	.500	2-2	1.000	1	2	3	3.0	3	1	2	1	0	13	13.0
vs Virginia Tech	11/10/2023	*	25:46	9-16	.563	1-4	.250	0-1	.000	1	5	6	4.5	3	1	1	0	0	19	16.0
VMI	11/13/2023	*	28:52	5-11	.455	1-3	.333	6-7	.857	6	7	13	7.3	0	0	0	1	3	17	16.
vs DePaul	11/17/2023	*	15:59	2-5	.400	0-3	.000	0-0	.000	0	1	1	5.8	4	1	4	0	0	4	13.
vs Grand Canyon	11/19/2023	*	26:23	7-12	.583	4-7	.571	9-9	1.000	1	2	3	5.2	4	2	2	0	1	27	16.
Notre Dame	11/28/2023	*	26:49	6-15	.400	1-5	.200	4-5	.800	1	3	4	5.0	2	2	0	0	1	17	16.
George Washington	12/01/2023	*	24:09	7-13	.538	4-8	.500	2-2	1.000	1	2	3	4.7	1	1	0	2	1	20	16.
at Clemson	12/06/2023	*	31:39	3-13	.231	0-6	.000	4-6	.667	1	6	7	5.0	2	1	2	1	0	10	15.
at East Carolina	12/09/2023	*	27:42	4-11	.364	1-4	.250	4-7	.571	1	7	8	5.3	4	2	0	1	0	13	15.0
Charleston So.	12/16/2023	*	23:55	7-14	.500	2-6	.333	0-0	.000	0	4	4	5.2	1	2	1	0	0	16	15.0
Winthrop	12/19/2023	*	24:21	3-9	.333	0-1	.000	2-2	1.000	2	5	7	5.4	3	3	3	2	0	8	14.9
Elon	12/22/2023	*	23:34	4-10	.400	1-2	.500	0-0	.000	2	0	2	5.1	2	3	1	0	1	9	14.
Florida A&M	12/30/2023	*	18:38	3-3	1.000	1-1	1.000	2-2	1.000	0	5	5	5.1	1	0	0	2	1	9	14.
Mississippi St.	01/06/2024	*	30:01	1-9	.111	0-3	.000	3-6	.500	2	4	6	5.1	3	0	0	2	1	5	13.
at Alabama	01/09/2024	*	26:31	2-10	.200	1-4	.250	2-2	1.000	2	4	6	5.2	1	1	4	0	1	7	12.
at Missouri	01/13/2024	*	26:41	7-13	.538	1-5	.200	6-6	1.000	2	2	4	5.1	0	2	2	0	0	21	13.
Georgia	01/16/2024	*	27:35	5-13	.385	1-6	.167	5-6	.833	3	2	5	5.1	3	0	1	1	0	16	13.
at Arkansas	01/20/2024	*	24:20	6-10	.600	3-4	.750	3-5	.600	1	8	9	5.3	1	3	0	0	0	18	13.
Kentucky	01/23/2024	*	28:29	3-13	.231	2-5	.400	0-0	.000	0	6	6	5.4	2	1	1	0	0	8	13.
Missouri	01/27/2024	*	25:48	6-11	.545	2-5	.400	7-11	.636	2	3	5	5.4	2	1	2	1	0	21	13.
at Tennessee	01/30/2024	*	26:22	4-15	.267	1-8	.125	7-8	.875	1	4	5	5.3	3	1	2	0	0	16	14.
at Georgia	02/03/2024	*	18:06	3-10	.300	0-3	.000	3-5	.600	0	1	1	5.1	1	1	3	0	0	9	13.
Ole Miss	02/06/2024	*	23:25	2-9	.222	0-4	.000	2-4	.500	1	2	3	5.0	2	0	2	0	0	6	13.
Vanderbilt	02/10/2024	*	23:51	6-13	.462	5-9	.556	1-1	1.000	1	5	6	5.1	2	2	0	0	0	18	13.
at Auburn	02/14/2024	*	21:12	3-7	.429	1-2	.500	7-8	.875	1	0	1	4.9	2	0	1	0	0	14	13.
LSU	02/17/2024	*	26:31	8-13	.615	1-3	.333	1-1	1.000	1	8	9	5.1	1	3	1	0	0	18	13.
at Ole Miss	02/24/2024	*	26:26	6-13	.462	3-7	.429	2-3	.667	0	2	2	5.0	3	2	0	0	0	17	13.
at Texas A&M	02/28/2024	*	21:43	2-8	.250	1-5	.200	1-2	.500	0	1	1	4.8	4	1	0	0	0	6	13.
Florida	03/02/2024	*	19:39	1-7	.143	0-5	.000	0-0	.000	0	0	0	4.7	1	3	1	0	0	2	13.
Tennessee	03/06/2024	*	25:27	3-9	.333	2-4	.500	0-0	.000	0	2	2	4.6	3	0	1	0	0	8	13.
at Mississippi St.	03/09/2024	*	30:55	8-11	.727	2-5	.400	7-8	.875	0	2	2	4.5	2	1	3	2	0	25	13.
vs Arkansas	03/14/2024	*	26:02	5-9	.556	2-4	.500	7-7	1.000	1	8	9	4.6	3	2	1	0	0	19	13.
Totals		32	796:56	145-344	.422	47-147	.320	99-126	.786	35	113	148	4.6	69	43	41	16	10	436	13.0

Player Averages

Games Played	Minutes/ game	Points/ game	FG Pct	3FG Pct	FT Pct	Rebounds/ game	Assists/ game	Turnovers/ game	Assist/Turnover ratio	Steals/ game	Blocks/ game
32	24.9	13.6	42.2	32.0	78.6	4.6	1.3	1.3	1.0	0.3	0.5

PLAYER BIO

- AWARDS/HONORS

 NABC First Team All-District (2022, 2023)

 First Team All-SoCon (2023)

- Second Team All-SoCon (2022)
 Arizona Tip-Off All-Tournament Team/MVP (2023)
 SoCon All-Tournament Team (2022)
- SoCon Academic Honor Roll (2022)

2023-24

- · Scored 19 points and led Carolina with nine rebounds in SEC tournament win vs. Arkansas (Mar. 14).
- Led Carolina with 25 points on 8-of-11 shooting in win at Mississippi State (Mar. 9).
- Had 18 points and tied a career-high with five 3s in win vs. Vanderbilt on (Feb. 10).
 Scored 16 points and grabbed five rebounds in win at No. 5/5 Tennessee on (Jan. 30).
- Led Carolina with 21 points in win vs. Missouri on (Jan. 27). Team is 5-0 when he
- scores 20+.

 Led team with 18 points and nine rebounds in road win at Arkansas (Jan. 20). Scored
- in double-figures in three consecutive games.
- Led team with 21 points in road win at Mizzou (Jan. 13).
 Had second 20 point game of season in blowout win over George Washington (Dec.
- 1); hit four 3s as team made school record 18 triples

 Named Arizona Tip-Off MVP after scoring 21 of his 27 points in the second half of the title game against Grand Canyon (Nov. 19); hit four 3s and went 9-for-9 at the FT line
- 17 points and 13 rebounds for 8th career double-double in 74-64 win over VMI (Nov.
- Scored game-winning bucket with 20 sec remaining in 79-77 win over Virginia Tech (Nov. 10) in the Hall of Fame Series at the Spectrum Center; 15 of his 19 pts came in 2nd half

CAREER HIGHLIGHTS

- In 85 games played (69 starts) in three seasons at Wofford (2020-23), Mack averaged 14.1 points, 5.2 rebounds and 1.5 assists per game
- Started all 32 games in 2022-23 and averaged 16.6 points, 5.6 rebounds and 1.4 as-
- Started all 32 games again in 2021-22, averaging 16.5 points, 6.1 rebounds and 2.2 assists per game; shot 53.6 percent (199-of-371) from the field and 44.8 percent from 3 (39-of-87)
- Owned a career 50.6 (443-of-876) field goal percentage for the Terriers
- A threat from behind the arc, shot 36.6 percent (108-of-225) from distance in his three seasons at Wofford
- Shot a career-best 44.8 percent (39-of-87) from 3-point territory as a junior in 2021-22; also a career 82.1 percent (211-of-257) free throw shooter

 • Began his college career at USF in 2019-20 and averaged 2.1 points and 1.2 rebounds
- per game in limited action for the Bulls
- Chose the Gamecocks over offers from Alabama, Iowa, Arkansas, LSU, Vanderbilt. Florida and Ole Miss

PERSONAL

- Son of Brian and Larrietta Mack has a younger sister, Briah
- Graduated with a degree in sociology and anthropology from Wofford
 Two of his uncles helped construct the safe rooms at The White House
 Favorite food is Chipotle and favorite movie is Rush Hour 3

- Dream car is Lamborghini Urus truck

				Field Go	als	3-Poir	nt	F-Thro	ws		Rebo	unds							Sco	ring
SEASON	TEAM	GP-GS	MIN/AVG	FG-FGA	FG%	3FG-3FGA	3FG%	FT-FTA	FT%	OFF	DEF	TOT	AVG	PF-FO	Α	TO	BLK	STL	PTS	AVG
2019-20	USF	19-0	142/7.5	15-34	.441	3-14	.214	6-6	1.000	5	18	23	1.2	13-0	1	4	3	2	39	2.1
2020-21	WOF	21-5	374/17.8	53-117	.453	17-53	.321	19-22	.864	21	49	70	3.3	44-1	14	24	9	8	142	6.8
2021-22	WOF	32-32	917/28.7	199-371	.536	39-87	.448	90-110	.818	74	123	197	6.2	66-0	70	78	17	20	527	16.5
2022-23	WOF	32-32	996/31.1	191-388	.492	52-155	.335	96-119	.807	36	142	178	5.6	53-0	44	45	14	19	530	16.6
2023-24	USC	32-32	797/24.9	145-344	.422	47-147	.320	99-126	.786	35	113	148	4.6	69-0	43	41	16	10	436	13.6
TOTAL FO	OR USC	32-32	797/24.9	145-344	.422	47-147	.320	99-126	.786	35	113	148	4.6	69-0	43	41	16	10	436	13.6
TOT	AL	136-101	3227/23.7	603-1254	.481	158-456	.346	310-383	.809	171	445	616	4.5	245-1	172	192	59	59	1674	12.3



Gr. • Forward • 6-8 • 208 • Charlotte, N.C. // The Citadel

CAREER HIGH	S	
Single Game Highs		
Statistic	Value	
Points	28	vs Western Caro. 01/14/23
Rebounds	15	at South Carolina St. 11/28/21
Assists	8	5 times
Steals	4	vs Furman 02/15/23
Blocks	6	at Western Caro. 01/05/22
FG Made	11	vs Presbyterian 11/10/22, vs IUPUI 11/25/22, vs ETSU 01/11/23
FG Attempts	20	vs Western Caro. 01/14/23
3FG Made	2	5 times
3FG Attempts	5	vs VMI 02/02/23
FT Made	7	vs Western Caro. 01/14/23
FT Attempts	11	at Furman 01/04/23

SUPERLATIVES		
	'23-24	Career
Double-figure scoring Double-figure rebounding Double-double 5+ assists 3+ steals 2+ blocks Team high scoring Team high rebounding Team high assists Team high blocks	1 - - - 2 - 1 - 8	50 11 11 19 8 58 - 1* - 8*



INSTAGRAM: @stephen_clark4 **TWITTER:** @stephen_clark1

includes led, or shared team high; * Carolina ONLY

2023-24 GAME-BY-GAME

				Tot	al	3-Pointe	ers	Free t	hrows	1	Rebo	unds	5							
Opponent	Date	GS	MIN	FG-FGA	PCT	3FG-3FGA	PCT	FT-FTA	PCT	OFF	DEF	тот	AVG	PF	Α	то	BLK	STL	PTS	AVC
USC Upstate	11/06/2023	*	14:53	2-4	.500	0-0	.000	0-0	.000	0	2	2	2.0	2	2	4	1	0	4	4.0
vs Virginia Tech	11/10/2023	*	12:10	1-3	.333	0-0	.000	0-0	.000	1	1	2	2.0	1	1	0	0	0	2	3.0
VMI	11/13/2023	*	11:56	3-6	.500	1-2	.500	0-0	.000	0	2	2	2.0	3	1	1	1	0	7	4.3
vs DePaul	11/17/2023	*	11:16	1-1	1.000	0-0	.000	0-0	.000	0	2	2	2.0	2	2	0	1	0	2	3.8
vs Grand Canyon	11/19/2023	*	20:36	3-3	1.000	0-0	.000	0-0	.000	0	1	1	1.8	4	2	1	1	0	6	4.2
Notre Dame	11/28/2023	*	05:13	0-0	.000	0-0	.000	0-0	.000	0	0	0	1.5	1	0	0	1	0	0	3.5
George Washington	12/01/2023	*	08:42	0-0	.000	0-0	.000	0-0	.000	1	4	5	2.0	3	0	1	2	0	0	3.0
at Clemson	12/06/2023	*	16:29	3-5	.600	1-2	.500	3-3	1.000	1	4	5	2.4	3	0	1	1	1	10	3.9
at East Carolina	12/09/2023	*	14:12	0-3	.000	0-1	.000	1-2	.500	0	1	1	2.2	4	2	0	3	0	1	3.6
Charleston So.	12/16/2023	*	10:52	1-1	1.000	0-0	.000	0-0	.000	1	1	2	2.2	0	1	1	0	0	2	3.4
Winthrop	12/19/2023	*	10:45	2-5	.400	0-0	.000	0-0	.000	1	1	2	2.2	1	0	0	1	0	4	3.5
Elon	12/22/2023	*	10:54	1-4	.250	0-0	.000	1-2	.500	1	2	3	2.3	0	0	0	0	0	3	3.4
Florida A&M	12/30/2023	*	19:28	2-3	.667	0-0	.000	0-0	.000	2	7	9	2.8	1	4	0	1	0	4	3.5
Mississippi St.	01/06/2024	*	12:56	0-0	.000	0-0	.000	0-0	.000	1	0	1	2.6	1	0	3	0	0	0	3.2
at Alabama	01/09/2024	*	08:50	0-2	.000	0-1	.000	0-0	.000	1	0	1	2.5	1	0	1	0	0	0	3.0
at Missouri	01/13/2024		08:52	1-1	1.000	0-0	.000	1-2	.500	2	0	2	2.5	1	0	0	0	0	3	3.0
Georgia	01/16/2024		00:08	0-0	.000	0-0	.000	0-0	.000	0	1	1	2.4	0	0	0	0	0	0	2.8
at Arkansas	01/20/2024		13:15	0-0	.000	0-0	.000	1-2	.500	2	2	4	2.5	3	1	1	0	0	1	2.7
Kentucky	01/23/2024		08:11	1-2	.500	0-0	.000	1-3	.333	0	0	0	2.4	2	1	0	0	0	3	2.7
Missouri	01/27/2024		06:33	0-0	.000	0-0	.000	0-0	.000	0	1	1	2.3	1	1	0	0	1	0	2.6
at Auburn	02/14/2024		05:59	0-0	.000	0-0	.000	1-2	.500	0	1	1	2.2	3	0	0	0	0	1	2.5
LSU	02/17/2024		08:51	1-3	.333	0-1	.000	0-0	.000	1	2	3	2.3	1	0	0	0	0	2	2.5
at Ole Miss	02/24/2024		07:44	0-0	.000	0-0	.000	0-0	.000	0	2	2	2.3	0	1	0	0	1	0	2.4
at Texas A&M	02/28/2024		03:08	1-1	1.000	0-0	.000	0-0	.000	0	0	0	2.2	1	0	0	0	1	2	2.4
Florida	03/02/2024		02:19	0-0	.000	0-0	.000	0-0	.000	0	1	1	2.1	1	0	0	0	0	0	2.3
Totals		15	254:11	23-47	.489	2-7	.286	9-16	.563	15	38	53	2.1	40	19	14	13	4	57	2.3

Player Averages

Games Played	Minutes/ game	Points/ game	FG Pct	3FG Pct	FT Pct	Rebounds/ game	Assists/ game	Turnovers/ game	Assist/Turnover ratio	Steals/ game	Blocks/ game	
25	10.2	2.3	48.9	28.6	56.3	2.1	0.8	0.6	1.4	0.2	0.5	

PLAYER BIO

AWARDS/HONORS

• SoCon Honor Roll (2019-20)

2023-24

- Led the team in steals in win at Texas A&M on (Feb. 28).
- Has recorded a block in 10 games this season.
- Had season-high three blocks in win at East Carolina (Dec. 9) in team's first true road victory of the season.

CAREER HIGHLIGHTS

- Played in 109 games, making 88 starts in four seasons at The Citadel (2019-23); had 48 career games in double figures
- Averaged 9.5 points, 5.1 rebounds, 2.6 assists and 1.8 blocks per game
- Scored 1,038 career points for the Bulldogs
- Shot 52.1 percent from the field for his career (428-of-821)
- Had the best season of his career as a senior in 2022-23, averaging 16.3 points, 6.5 rebounds, 2.8 assists and 1.8 blocks per game
- Logged 10, 20-point performances in final season in Charleston; scored career-high 28 points in a 65-51 win over Western Carolina (1/14/23)
- Averaged 9.7 points, 6.1 rebounds, 3.6 assists and 2.4 blocks per game as a junior in 2021-22; shot 53.9 percent from the floor (125-of-232)

PERSONAL

- Son of Drew and Missy Clark
- Graduated from The Citadel with a degree in mechanical engineering
- Favorite pregame meal is steak and potatoes
- Winning is what motivates him
- His biggest red flag in a person is if they are on social media too much

				Field Goals		3-Point		F-Throws		Rebounds									Scoring	
SEASON	TEAM	GP-GS	MIN/AVG	FG-FGA	FG%	3FG-3FGA	3FG%	FT-FTA	FT%	OFF	DEF	TOT	AVG	PF-FO	Α	то	BLK	STL	PTS	AVG
2019-20	Cit	21-7	326/15.5	31-62	.500	3-19	.158	4-8	.500	11	29	40	1.9	27-0	23	24	16	8	69	3.3
2020-21	Cit	25-18	584/23.4	62-100	.620	2-12	.167	22-41	.537	30	86	116	4.6	49-0	53	41	46	19	148	5.9
2021-22	Cit	31-31	981/31.6	125-232	.539	10-35	.286	40-73	.548	41	147	188	6.1	96-4	112	72	75	19	300	9.7
2022-23	Cit	32-32	1106/34.6	210-427	.492	11-49	.224	90-134	.672	49	160	209	6.5	80-6	91	94	58	29	521	16.3
2023-24	USC	25-15	254/10.2	23-47	.489	2-7	.286	9-16	.563	15	38	53	2.1	40-0	19	14	13	4	57	2.3
TOTAL FOR USC		25-15	254/10.2	23-47	.489	2-7	.286	9-16	.563	15	38	53	2.1	40-0	19	14	13	4	57	2.3
TOTAL		134-103	3251/24.3	451-868	.520	28-122	.230	165-272	.607	146	460	606	4.5	292-10	298	245	208	79	1095	8.2



Jr. • Guard • 6-2 • 184 • Cleveland, Ohio // Ohio State

CAREER HIGHS										
Single Game Hig	hs									
Statistic	Value									
Points	29	vs Notre Dame 11/28/23								
Rebounds	8	vs George Washington 12/01/23								
Assists	8	at Georgetown 12/03/22, vs Ole Miss 02/06/24								
Steals	4	vs Bowling Green 11/15/21								
Blocks	1	9 times								
FG Made	10	vs Florida 03/02/24								
FG Attempts	19	vs Tennessee 03/06/24								
3FG Made	6	vs Western Ky. 12/22/22, at Kentucky 01/10/23, at Clemson 12/06/23								
3FG Attempts	11	vs Western Ky. 12/22/22, at Mississippi St. 03/09/24								
FT Made	9	vs Mississippi St. 01/06/24								
FT Attempts	11	vs Georgia 03/04/23, vs DePaul 11/17/23, vs Mississippi St. 01/06/24								

SUPERLATIVES		
	'23-24	Career
Double-figure scoring Double-figure assists Double-double	21 - -	43 - -
5+ assists 3+ steals	6 1	15 3
Team high scoring	14	21*
Team high rebounding Team high assists	6 11	7* 30*
Team high steals	12	21*

includes led, or shared team high; * Carolina ONLY



INSTAGRAM: @meechie.1 TWITTER: @ MeechieJohnson0 TIKTOK: ameechie.1

2023-24 GAME-BY-GAME

				Tota	I	3-Point	ers	Free th	rows		Rebo	unds								
Opponent	Date	GS	MIN	FG-FGA	PCT	3FG-3FGA	PCT	FT-FTA	PCT	OFF	DEF	тот	AVG	PF	Α	то	BLK	STL	PTS	AVC
USC Upstate	11/06/2023	*	25:03	4-5	.800	2-2	1.000	5-8	.625	0	5	5	5.0	3	3	2	0	1	15	15.0
vs Virginia Tech	11/10/2023	*	28:40	4-8	.500	1-4	.250	2-2	1.000	0	4	4	4.5	1	5	4	0	0	11	13.
VMI	11/13/2023	*	22:39	4-16	.250	1-6	.167	4-7	.571	1	1	2	3.7	1	0	1	0	1	13	13.
vs DePaul	11/17/2023	*	28:47	8-16	.500	1-7	.143	7-11	.636	2	3	5	4.0	5	1	1	0	2	24	15.
vs Grand Canyon	11/19/2023	*	31:31	4-10	.400	1-3	.333	0-0	.000	0	6	6	4.4	2	2	3	0	0	9	14.
Notre Dame	11/28/2023	*	34:55	9-15	.600	4-9	.444	7-8	.875	0	5	5	4.5	4	1	1	0	1	29	16.
George Washington	12/01/2023	*	28:14	9-16	.563	5-7	.714	1-1	1.000	1	7	8	5.0	1	0	0	1	1	24	17.
at Clemson	12/06/2023	*	29:57	8-16	.500	6-10	.600	4-4	1.000	2	1	3	4.8	1	4	1	0	3	26	18.
at East Carolina	12/09/2023	*	27:28	5-8	.625	1-4	.250	4-4	1.000	0	1	1	4.3	2	2	2	0	1	15	18.
Charleston So.	12/16/2023	*	24:54	4-16	.250	2-8	.250	5-5	1.000	2	4	6	4.5	1	2	0	0	0	15	18.
Winthrop	12/19/2023	*	33:21	6-16	.375	0-5	.000	8-8	1.000	0	2	2	4.3	2	5	0	0	1	20	18.
Florida A&M	12/30/2023	*	22:05	3-12	.250	1-5	.200	4-4	1.000	2	0	2	4.1	1	6	3	1	0	11	17.
Mississippi St.	01/06/2024	*	32:25	6-12	.500	3-7	.429	9-11	.818	1	5	6	4.2	1	2	2	0	1	24	18.
at Alabama	01/09/2024	*	27:51	6-18	.333	2-9	.222	2-2	1.000	0	4	4	4.2	1	2	4	0	2	16	18.
at Missouri	01/13/2024	*	28:20	2-6	.333	1-4	.250	0-0	.000	0	4	4	4.2	2	3	5	0	1	5	17.
Georgia	01/16/2024	*	31:28	6-11	.545	4-7	.571	3-4	.750	0	4	4	4.2	5	1	1	0	1	19	17.
at Arkansas	01/20/2024	*	32:17	2-7	.286	2-3	.667	2-3	.667	0	7	7	4.4	1	2	2	0	0	8	16.
Kentucky	01/23/2024	*	29:37	5-10	.500	2-5	.400	2-2	1.000	1	2	3	4.3	3	4	1	1	0	14	16.
Missouri	01/27/2024	*	24:12	0-9	.000	0-7	.000	0-0	.000	0	1	1	4.1	2	3	0	0	1	0	15.
at Tennessee	01/30/2024	*	29:52	1-8	.125	1-5	.200	0-0	.000	0	6	6	4.2	4	6	0	0	2	3	15.
at Georgia	02/03/2024	*	31:58	4-8	.500	3-5	.600	0-0	.000	0	4	4	4.2	1	3	0	0	0	11	14.
Ole Miss	02/06/2024	*	32:25	2-9	.222	1-6	.167	1-2	.500	1	4	5	4.2	0	8	1	0	1	6	14.
Vanderbilt	02/10/2024	*	28:39	3-7	.429	0-4	.000	0-0	.000	0	3	3	4.2	2	5	2	0	1	6	14.
at Auburn	02/14/2024	*	27:33	8-17	.471	2-6	.333	4-4	1.000	0	7	7	4.3	3	2	2	0	1	22	14.
LSU	02/17/2024	*	26:44	0-4	.000	0-1	.000	0-0	.000	0	0	0	4.1	1	4	1	0	1	0	13.
at Ole Miss	02/24/2024	*	29:53	1-11	.091	1-3	.333	2-2	1.000	1	6	7	4.2	3	2	3	0	2	5	13.
at Texas A&M	02/28/2024	*	28:25	7-14	.500	3-8	.375	5-7	.714	1	4	5	4.3	3	3	2	1	1	22	13.
Florida	03/02/2024	*	31:26	10-15	.667	2-5	.400	3-5	.600	1	3	4	4.3	1	3	2	0	2	25	14.
Tennessee	03/06/2024	*	29:45	8-19	.421	0-7	.000	2-4	.500	2	3	5	4.3	3	3	2	0	0	18	14.
at Mississippi St.	03/09/2024	*	29:13	4-16	.250	3-11	.273	5-6	.833	0	2	2	4.2	3	3	0	0	0	16	14.
vs Arkansas	03/14/2024	*	28:18	3-10	.300	0-4	.000	0-0	.000	2	1	3	4.2	2	1	1	0	0	6	14.
Totals		31	897:55	146-365	.400	55-177	.311	91-114	.798	20	109	129	4.2	65	91	49	4	28	438	14.

Player Averages

Games Played	Minutes/ game	Points/ game	FG Pct	3FG Pct	FT Pct	Rebounds/ game	Assists/ game	Turnovers/ game	Assist/Turnover ratio	Steals/ game	Blocks/ game
31	29.0	14.1	40.0	31.1	79.8	4.2	2.9	1.6	1.9	0.9	0.1

PLAYER BIO

AWARDS/HONORS

• Lute Olson Award Mid-Season Watch List - 1/10/24
• SEC Player of the Week - 1/8/24
• SEC Academic Honor Roll - 2022-23
• Big Ten Academic Honor Roll - 2021-22

2023-24

Def Carolina with 25 points on 10-of-15 shooting in win vs. #24/24
Florida (Mar. 2).

Team-high 22 points in win at Texas A&M on (Feb. 28).

Led Carolina in points (22), rebounds (7) and assists (2) at #13/12

Auburn.

• Missed first and only game of season against Elon (Dec. 22) with right

• Missed first and only game of season against Elon (Dec. 22) with right knee injury
• Double-figures in 21 of 31 games with a team-leading nine games with 20 or more points; team is 10-3 last two seasons when he scores 20 or more
• His 40.0 percent FG% is a career-high so far this season
• Made 27-straight FTs in a recent stretch; has made 73-of-86 (84.8%) dating back to win over ND (Nov. 28).
• Had 24 (15 in second half) in SEC opener vs. Miss. State (Jan. 6); performance earned him SEC POTW honors for first time in career
• Led team with 20 points in win over Wintrhop (Dec. 19).
• Had game-high 26 points at No. 24/20 Clemson (Dec. 6).
• Led team with 24 points in blowout win over George Wasington (Dec. 1); hit five 3 sa st eam made as chool record 18 triples; also led the team with eight rebounds in the game
• Had Career-high 29 points in ACC/SEC Challenge win over Notre Dame (Nov. 28); hit four 3s in the game

CAREER HICHLIGHTS

• Played in 30 games, making 29 starts in first season on campus in 2022-23; was teams second leading scorer, averaging 12.7 points per game; led the Gamecocks averaging 3.6 assists per contest, which ranked eighth in the SEC

• Scored in double figures 20 times with four 20-point performances (team 3-1 in those games); had 15 games with four or more assists

• Only player on the team to start all 18 SEC games and led the team in scoring (13.7 ppg) and assists (3.5 apg)

• Shot 32.7 percent (70-of-214) and was one of eight players in the SEC to make 70 3s on the year; had 11 games with three or more makes from behind the arc

• Led the team with a 76.3 percent (58-of-76) clip at the free throw line; was 44-of-50 (880 percent) at the line in SEC play

• After a slow start to the year, burst onto the scene with 17 points, eight assists and seven rebounds in a comeback road win in overtime at Georgetown (12/3/22); hit the game-winning 3 with 25-y seconds to go as Carolina prevailed, 74-71; would go on to score in double-figures in ite straight games

• Had 25 points and six rebounds in a victory over Western Kentucky (12/12/22); knocked down a career-high six 3s

• Scored then career-high 26 points to lead the team to a 71-68, wire-to-wire victory at Kentucky (17/10/23); went 9-of-16 from the field and knocked down is x triples again; also had six rebounds and six assists; became the first Gamecock since All-American Sindarius Thornwell (in 2017) with 25 five and five in a game; was the teams first win at Rupp Arena since 2009 and snapped a 28-game home win streak

- PERSONAL
 Son of Meechie Johnson Sr. and Mannuella Cooper
 Full name is Demterius Johnson but goes by Meechie
 Enjoys spending time with family and attending church
 Has 93.4K followers on TikTok
 Enjoys spending time with his Golden Doodle, Nemo

				Field Goals		3-Point		F-Throws		Rebounds									Scoring		
SEASON	TEAM	GP-GS	MIN/AVG	FG-FGA	FG%	3FG-3FGA	3FG%	FT-FTA	FT%	OFF	DEF	TOT	AVG	PF-FO	Α	то	BLK	STL	PTS	AVG	
2020-21	OSU	17-0	100/5.9	7-18	.389	6-12	.500	1-6	.167	1	6	7	0.4	6-0	3	5	1	3	21	1.2	
2021-22	OSU	26-5	461/17.7	37-120	.308	27-84	.321	14-19	.737	8	32	40	1.5	40-0	31	35	3	17	115	4.4	
2022-23	USC	30-29	999/33.3	126-349	.361	70-214	.327	58-76	.763	19	91	110	3.7	52-1	109	72	1	22	380	12.7	
2023-24	USC	31-31	898/29.0	146-365	.400	55-177	.311	91-114	.798	20	109	129	4.2	65-2	91	49	4	28	438	14.1	
TOTAL FO	R USC	61-60	1897/31.1	272-714	.381	125-391	.320	149-190	.784	39	200	239	3.9	117-3	200	121	5	50	818	13.4	
TOTA	AL.	104-65	2458/23.6	316-852	.371	158-487	.324	164-215	.763	48	238	286	2.8	163-3	234	161	9	70	954	9.2	

Jr. • Guard • 6-6 • 209 • Washington, D.C. // Vanderbilt

CAREER HIGHS

Single Game Highs		
Statistic	Value	
Points	22	at Texas A&M 01/28/23
Rebounds	11	vs Southern Miss. 11/11/22
Assists	3	4 times
Steals	4	vs Winthrop 11/20/21
Blocks	2	vs Mississippi Val. 11/29/21
FG Made	7	4 times
FG Attempts	15	at Texas A&M 01/28/23
3FG Made	7	at Temple 11/15/22, at Texas A&M 01/28/23
3FG Attempts	14	at Texas A&M 01/28/23
FT Made	8	vs Arkansas 01/14/23
FT Attempts	8	vs South Carolina 01/08/22, vs Arkansas 01/14/23, vs VMI 11/13/23

SUPERLATIVES		
	'23-24	Career
Double-figure scoring Double-figure rebounding Double-figure assists Double-double 5+ assists 3+ steals Team high scoring Team high rebounding Team high assists Team high steals	13 - - - 2 2 2 1 4	43 1 - 1 - 2 2* 2* 2* 1* 4*



IWITTER: @mylesxstute **TIKTOK:** @mylesxstute

includes led, or shared team high; * Carolina ONLY

2023-24 GAME-BY-GAME

				Tota	ıl	3-Point	ers	Free throws			Rebo	unds	5							
Opponent	Date	GS	MIN	FG-FGA	PCT	3FG-3FGA	PCT	FT-FTA	PCT	OFF	DEF	тот	AVG	PF	Α	то	BLK	STL	PTS	AVG
USC Upstate	11/06/2023	*	19:33	4-7	.571	2-3	.667	0-0	.000	2	4	6	6.0	2	1	1	0	2	10	10.0
vs Virginia Tech	11/10/2023	*	34:36	7-11	.636	5-6	.833	2-2	1.000	3	2	5	5.5	3	0	1	0	0	21	15.5
VMI	11/13/2023	*	28:01	2-7	.286	1-4	.250	5-8	.625	2	3	5	5.3	0	3	1	1	1	10	13.7
vs DePaul	11/17/2023	*	29:36	3-7	.429	1-3	.333	0-0	.000	0	5	5	5.3	1	1	2	0	0	7	12.0
vs Grand Canyon	11/19/2023	*	25:08	5-9	.556	1-4	.250	1-2	.500	0	2	2	4.6	4	1	0	0	1	12	12.0
Notre Dame	11/28/2023	*	16:39	0-5	.000	0-4	.000	1-4	.250	1	0	1	4.0	2	0	2	1	0	1	10.2
George Washington	12/01/2023	*	29:30	5-11	.455	1-4	.250	0-0	.000	2	2	4	4.0	1	3	0	0	1	11	10.3
at Clemson	12/06/2023	*	24:18	1-8	.125	1-5	.200	1-2	.500	0	4	4	4.0	3	2	1	0	1	4	9.5
at East Carolina	12/09/2023	*	27:15	5-9	.556	3-5	.600	2-3	.667	2	1	3	3.9	2	1	2	0	0	15	10.1
Charleston So.	12/16/2023	*	23:37	3-6	.500	1-3	.333	0-0	.000	1	1	2	3.7	1	1	1	0	1	7	9.8
Winthrop	12/19/2023	*	28:36	4-9	.444	2-5	.400	0-0	.000	3	2	5	3.8	4	2	3	0	1	10	9.8
Elon	12/22/2023	*	27:48	5-13	.385	3-9	.333	1-1	1.000	0	8	8	4.2	2	1	2	0	1	14	10.2
Florida A&M	12/30/2023	*	24:44	5-10	.500	4-9	.444	2-2	1.000	2	0	2	4.0	0	1	1	0	1	16	10.6
Mississippi St.	01/06/2024	*	28:45	6-11	.545	3-5	.600	0-0	.000	1	5	6	4.1	1	0	2	1	0	15	10.9
at Alabama	01/09/2024	*	29:03	0-3	.000	0-3	.000	0-0	.000	2	1	3	4.1	1	2	2	0	2	0	10.2
at Missouri	01/13/2024	*	29:47	3-7	.429	2-5	.400	2-3	.667	0	4	4	4.1	2	0	3	0	1	10	10.2
Georgia	01/16/2024	*	19:59	2-6	.333	1-3	.333	0-0	.000	1	0	1	3.9	3	1	1	0	0	5	9.9
at Tennessee	01/30/2024		20:12	3-4	.750	3-3	1.000	4-4	1.000	1	2	3	3.8	0	0	2	0	2	13	10.1
at Georgia	02/03/2024		10:27	0-3	.000	0-2	.000	0-0	.000	0	0	0	3.6	1	1	0	0	1	0	9.5
Ole Miss	02/06/2024		22:39	4-5	.800	4-5	.800	0-0	.000	0	1	1	3.5	2	1	2	1	0	12	9.7
Vanderbilt	02/10/2024		19:59	3-10	.300	1-7	.143	1-1	1.000	1	3	4	3.5	3	0	0	0	0	8	9.6
at Auburn	02/14/2024		16:05	0-4	.000	0-1	.000	0-0	.000	1	0	1	3.4	2	0	1	1	0	0	9.1
LSU	02/17/2024		25:34	2-7	.286	1-5	.200	1-1	1.000	0	1	1	3.3	2	3	2	0	0	6	9.0
Tennessee	03/06/2024		21:13	2-4	.500	2-3	.667	0-0	.000	0	1	1	3.2	3	0	1	0	1	6	8.9
at Mississippi St.	03/09/2024		14:50	2-6	.333	2-5	.400	0-0	.000	1	1	2	3.2	1	0	0	0	0	6	8.8
vs Arkansas	03/14/2024		12:46	1-3	.333	1-3	.333	0-0	.000	0	1	1	3.1	1	1	0	0	0	3	8.5
Totals		17	610:41	77-185	.416	45-114	.395	23-33	.697	26	54	80	3.1	47	26	33	5	17	222	8.5

Player Averages

Games Played	Minutes/ game	Points/ game	FG Pct	3FG Pct	FT Pct	Rebounds/ game	Assists/ game	Turnovers/ game	Assist/Turnover ratio	Steals/ game	Blocks/ game
26	23.5	8.5	41.6	39.5	69.7	3.1	1.0	1.3	0.8	0.7	0.2

PLAYER BIO

AWARDS/HONORS

• SEC Academic Honor Roll – 2022-23

- Returned against No. 4/4 Tennessee after sustaining a knee injury in
- practice on (Feb. 22). Scored six points knocking down two 3s.

 Returned to action in win at No. 5/5 Tennessee. Scored 13 points off the bench knocking down three triples.
- Double-figures in 13 of 26 games this season; team is 13-0 when he scores 10+
- Has seven games with three or more treys this season
 Efficent and effective with 15 points and six rebounds in SEC opening win vs. Miss. State (Jan. 6)
- After tough shooting start, bounced back with 14 points (all in second half) in blowout win over Elon (Dec. 22); also had team-high eight rebounds in the game
- Tied for team lead with 15 points in 68-62 road win at ECU (Dec. 9), hitting a trio of 3s
- Led team with 21 points in 79-77 win over Virginia Tech (Nov. 10) in the Hall of Fame Series at the Spectrum Center; went 5-of-6 from downtown in the game

CAREER HIGHLIGHTS

- Played in 91 games in three seasons at Vanderbilt (2020-23), making 59 starts
- Averaged 7.4 points and 3.7 rebounds per game in 22.6 minutes
- Logged the best season of his career to date in 2022-23, averaging 8.4 points and 4.6 rebounds in 34 games (26 starts); his 74 made 3s were T-6th most in the league with Kentucky's Antonio Reeves
- Scored in double figures 14 times during the 2022-23 season with three 20-point performances; made 3 or more 3s on 14 occasions as will and had two games where he knocked down seven 3s: at Temple (11/15/22) and at Texas A&M (1/28/23)
- Was 78-of-183 from deep as a junior in 2021-22, leading the SEC in
- A year 3 of of 13 o

PERSONAL

- Son of Natalie and Will Stute ; has an older brother, Kai, and two younger brothers: Malik and Malcom
- Mother was a bowler at Florida A&M and grandfather, Melvin Henderson, played football at Minnesota
- Born in Minneapolis, Minn.
- Has close bond with former Gamecock point guard and fellow D.C. native, Tre' Kelley (2003-07)
- Go-to food spot is Chipotle and always orders a bowl
- Played bass cello growing up and first job was a custodian at the neighborhood barbershop when he was 11-years-old.

Field Goals 3-Point F-TI					F-Thro	ows		Rebo	unds				Scoring							
SEASON	TEAM	GP-GS	MIN/AVG	FG-FGA	FG%	3FG-3FGA	3FG%	FT-FTA	FT%	OFF	DEF	TOT	AVG	PF-FO	Α	TO	BLK	STL	PTS	AVG
2020-21	Vandy	21-3	315/15.0	22-76	.289	18-63	.286	19-25	.760	12	37	49	2.3	25-0	11	17	2	6	81	3.9
2021-22	Vandy	36-30	865/24.0	99-221	.448	79-183	.432	29-42	.690	27	105	132	3.7	85-1	13	25	10	24	306	8.5
2022-23	Vandy	34-26	874/25.7	93-268	.347	74-205	.361	24-36	.667	29	127	156	4.6	79-1	19	45	4	19	284	8.4
2023-24	USC	26-17	611/23.5	77-185	.416	45-114	.395	23-33	.697	26	54	80	3.1	47-0	26	33	5	17	222	8.5
TOTAL F	OR USC	26-17	611/23.5	77-185	.416	45-114	.395	23-33	.697	26	54	80	3.1	47-0	26	33	5	17	222	8.5
TOT	AL	117-76	2665/22.8	291-750	.388	216-565	.382	95-136	.699	94	323	417	3.6	236-2	69	120	21	66	893	7.6

12 ZACHARY DAVIS

So. • Guard • 6-7 • 194 • Orangeburg, S.C. // Denmark-Olar (Denmark, S.C.)

CAREER HI	GHS	
Single Game High	ıs	
Statistic	Value	
Points	16	at Texas A&M 02/28/24
Rebounds	9	at Ole Miss 02/24/24
Assists	4	vs Arkansas 03/14/24
Steals	3	vs Alabama 02/22/23, vs Georgia 03/04/23, vs USC Upstate 11/06/23
Blocks	2	vs Tennessee 01/07/23
FG Made	8	at Texas A&M 02/28/24
FG Attempts	14	at Texas A&M 02/28/24
3FG Made	2	vs Alabama 02/22/23, vs DePaul 11/17/23, vs Missouri 01/27/24
3FG Attempts	5	vs USC Upstate 11/25/22, vs Tennessee 03/06/24
FT Made	6	at Ole Miss 02/24/24, vs Florida 03/02/24
FT Attempts	8	at Ole Miss 02/24/24

SUPERLATIVES		
	'23-24	Career
Double-figure scoring Double-figure rebounding Double-figure assists Double-double 5+ assists 3+ steals Team high scoring Team high rebounding Team high assists Team high steals	5 - - 1 - 2 2	6 - - 1 3 1 2 4



INSTAGRAM: @therealzlo **TWITTER:** @ZacharyDavis12_ **TIKTOK:** @zlo.12

includes led, or shared team high

2023-24 GAME-BY-GAME

				Tota	al	3-Point	ers	Free t	nrows		Rebo	unds	;							
Opponent	Date	GS	MIN	FG-FGA	PCT	3FG-3FGA	PCT	FT-FTA	PCT	OFF	DEF	TOT	AVG	PF	Α	то	BLK	STL	PTS	AVG
USC Upstate	11/06/2023		21:37	2-5	.400	0-1	.000	0-0	.000	2	6	8	8.0	0	0	0	0	3	4	4.0
vs Virginia Tech	11/10/2023		17:31	0-1	.000	0-1	.000	0-0	.000	0	0	0	4.0	1	0	0	1	1	0	2.0
vs DePaul	11/17/2023		18:46	3-6	.500	2-3	.667	2-4	.500	1	2	3	3.7	1	0	2	0	1	10	4.7
vs Grand Canyon	11/19/2023		12:10	2-4	.500	1-2	.500	0-0	.000	0	0	0	2.8	3	1	0	0	0	5	4.8
Notre Dame	11/28/2023		29:18	0-1	.000	0-1	.000	0-0	.000	0	4	4	3.0	2	2	0	1	1	0	3.8
George Washington	12/01/2023		22:36	2-5	.400	1-3	.333	0-2	.000	1	2	3	3.0	1	2	0	0	2	5	4.0
at Clemson	12/06/2023		22:07	2-4	.500	1-3	.333	0-0	.000	0	5	5	3.3	1	1	0	0	0	5	4.1
at East Carolina	12/09/2023		21:52	3-5	.600	1-2	.500	2-2	1.000	0	5	5	3.5	2	0	1	0	1	9	4.8
Charleston So.	12/16/2023		18:31	2-4	.500	1-3	.333	0-0	.000	0	3	3	3.4	1	0	1	0	0	5	4.8
Winthrop	12/19/2023		11:19	0-4	.000	0-2	.000	0-0	.000	2	3	5	3.6	0	0	1	1	2	0	4.3
Elon	12/22/2023		18:42	1-3	.333	1-3	.333	0-0	.000	1	2	3	3.5	1	1	2	1	1	3	4.2
Florida A&M	12/30/2023		17:02	4-6	.667	1-2	.500	0-1	.000	0	6	6	3.8	0	1	0	0	0	9	4.6
Mississippi St.	01/06/2024		24:57	3-4	.750	1-2	.500	2-2	1.000	3	1	4	3.8	2	1	2	0	0	9	4.9
at Alabama	01/09/2024		16:42	1-4	.250	0-1	.000	2-2	1.000	1	1	2	3.6	0	0	0	0	0	4	4.9
at Missouri	01/13/2024		24:24	1-4	.250	0-2	.000	0-0	.000	3	4	7	3.9	2	0	1	0	0	2	4.7
Georgia	01/16/2024		23:16	0-5	.000	0-3	.000	1-2	.500	1	2	3	3.8	3	3	0	0	0	1	4.4
at Arkansas	01/20/2024	*	25:50	5-8	.625	0-1	.000	2-2	1.000	1	3	4	3.8	4	0	1	0	0	12	4.9
Kentucky	01/23/2024	*	24:21	2-4	.500	1-2	.500	0-0	.000	1	2	3	3.8	1	3	3	0	2	5	4.9
Missouri	01/27/2024	*	26:22	2-6	.333	2-4	.500	0-0	.000	0	0	0	3.6	3	2	1	0	0	6	4.9
at Tennessee	01/30/2024	*	19:17	0-5	.000	0-4	.000	0-0	.000	1	1	2	3.5	2	2	3	0	0	0	4.7
at Georgia	02/03/2024	*	31:33	3-5	.600	0-2	.000	0-0	.000	0	6	6	3.6	3	3	0	0	1	6	4.8
Ole Miss	02/06/2024	*	19:36	2-4	.500	1-3	.333	0-0	.000	0	2	2	3.5	0	1	0	0	1	5	4.8
Vanderbilt	02/10/2024	*	22:13	1-2	.500	1-2	.500	0-0	.000	0	2	2	3.5	2	1	0	0	0	3	4.7
at Auburn	02/14/2024	*	18:10	0-2	.000	0-1	.000	1-2	.500	1	2	3	3.5	1	1	1	0	1	1	4.5
LSU	02/17/2024	*	19:12	3-3	1.000	1-1	1.000	0-0	.000	0	2	2	3.4	2	2	2	1	0	7	4.6
at Ole Miss	02/24/2024	*	31:01	4-9	.444	0-2	.000	6-8	.750	5	4	9	3.6	4	1	2	0	0	14	5.0
at Texas A&M	02/28/2024	*	34:13	8-14	.571	0-3	.000	0-2	.000	2	1	3	3.6	2	2	0	0	0	16	5.4
Florida	03/02/2024	*	30:41	1-4	.250	0-2	.000	6-6	1.000	1	2	3	3.6	2	2	0	1	2	8	5.5
Tennessee	03/06/2024	*	18:20	1-5	.200	1-5	.200	0-0	.000	0	1	1	3.5	2	0	1	0	0	3	5.4
at Mississippi St.	03/09/2024	*	29:48	4-5	.800	1-1	1.000	4-6	.667	1	3	4	3.5	2	2	1	0	0	13	5.7
vs Arkansas	03/14/2024	*	24:37	4-7	.571	0-1	.000	0-3	.000	1	1	2	3.5	3	4	2	0	2	8	5.7
Totals		15	696:05	66-148	.446	18-68	.265	28-44	.636	29	78	107	3.5	53	38	27	6	21	178	5.7

Player Averages

Games Played	Minutes/ game	Points/ game	FG Pct	3FG Pct	FT Pct	Rebounds/ game	Assists/ game	Turnovers/ game	Assist/Turnover ratio	Steals/ game	Blocks/ game
31	22.5	5.7	44.6	26.5	63.6	3.5	1.2	0.9	1.4	0.7	0.2

PLAYER BIO

2023-24

- Led Carolina with four helpers in SEC tournament win vs. Arkansas (Mar. 14).
 Vital on the defensive end in Carolina's win vs. #24/24 Florida (Mar. 2). Team forced eight steals over final 11:29 out of the 1-3-1.
- Back-to-back games setting new career-highs in points. Scored career best 16 in win at Texas A&M on (Feb. 28).
- Has led Carolina in steals eight times this season.
- Made first start of the season in win at Arkansas. Contributed key minutes scoring 12 points on 5-of-8 shooting and grabbed four rebounds.
- Lengthy guard with impressive wingspan, has developed into one of the team's top defenders
- Has made 18 3s on the year, surpassing his season total of six made 3s as a freshman in 2022-23
- Pulled down seven crucial rebounds in OT road win at Mizzou (Jan. 13) ; led team with a +/- of +9
- Led the bench with nine points and four rebounds in SEC opening win over Miss. State (Jan. 6)
- Scored nine points with six rebounds in win vs. FAMU (Dec. 30)
- Had nine points and five rebounds in team's first true road win of the season at ECU (Dec. 9)
- Had 10 points off the bench in win over DePaul in the semifinals of the Arizona Tip-Off (Nov. 17)
- Led team with eight rebounds and three steals in season-opening win vs. USC Upstate (Nov. 6)
- Missed the VMI game (Nov. 13) due to illness

CAREER HIGHLIGHTS

- Appeared in 30 games making a pair of starts; averaged 2.2 points, 2.2 rebounds and 0.7 assists per game while shooting 38.2 percent (26-of-68) from the floor
- Made his Gamecock debut in a season-opening win vs. SC State (Nov. 8); scored four points and pulled down three rebounds in 19 minutes of action
 Started for the first time in a 68-53 win vs. USC Upstate (Nov. 25) and
- finished the game with seven points, four rebounds and an assist
- Started for the first time in SEC play vs. Texas A&M (Jan. 14) and had a season-high 13 points in 22 minutes; went 4-of-6 from the field in what was his only game in double figures on the season
- Had six points, five rebounds (season high) and three steals (season high) in 26 minutes (season high) during a tough 78-76, overtime loss vs. No. 2/2 Alabama (Feb. 22)

PERSONAL

- Son of Hercules and Karla Davis has an older sister, Danielle
- Dad was his high school coach at Denmark-Olar
- Earned a spot on the A-B honor roll every year of high school
- Thinks he can beat coach Paris in HORSE but that it would be a 'good game'
- \bullet Shrimp alfredo is favorite meal and go-to spot for a meal is Zaxby's
- Mass communication major

					Field G	ioals	3-Poi	nt	F-Thr	ows		Rebo	unds							Sco	ring
SEAS	ON	TEAM	GP-GS	MIN/AVG	FG-FGA	FG%	3FG-3FGA	3FG%	FT-FTA	FT%	OFF	DEF	TOT	AVG	PF-FO	Α	то	BLK	STL	PTS	AVG
2022	-23	USC	30-2	418/13.9	26-68	.382	6-35	.171	8-12	.667	16	51	67	2.2	33-0	22	18	5	21	66	2.2
2023	-24	USC	31-15	696/22.5	66-148	.446	18-68	.265	28-44	.636	29	78	107	3.5	53-0	38	27	6	21	178	5.7
Т	OTA	۱L	61-17	1114/18.3	92-216	.426	24-103	.233	36-56	.643	45	129	174	2.9	86-0	60	45	11	42	244	4.0

So. • Guard • 6-0 • 160 • Cleveland, Tenn. // Baylor School (Chattanooga, Tenn.)

CAREER HIGHS

Single Game H	lighs	
Statistic	Value	
Points	6	at Mississippi St. 02/28/23
Rebounds	3	vs VMI 11/13/23
Assists	1	vs South Carolina St. 11/08/22, vs Colorado St. 11/17/22, at George Washington 11/30/22
Steals	1	vs Colorado St. 11/17/22, vs Texas A&M 01/14/23, vs Ole Miss 03/08/23
FG Made	2	at Mississippi St. 02/28/23
FG Attempts	3	at Mississippi St. 02/28/23
3FG Made	2	at Mississippi St. 02/28/23
3FG Attempts	3	at Mississippi St. 02/28/23
FT Made	2	vs Colorado St. 11/17/22, vs USC Upstate 11/06/23
FT Attempts	2	vs Colorado St. 11/17/22, vs USC Upstate 11/06/23

'23-24	Career
-	- - - - - -
	'23-24

includes led, or shared team high



INSTAGRAM: @elisparkmann **TWITTER:** @SparkmanEli **TIKTOK:** @sparkyyyyyyyy

2023-24 GAME-BY-GAME

				Tota	al	3-Pointe	ers	Free t	hrows	- 1	Rebo	unds	5							
Opponent	Date	GS	MIN	FG-FGA	PCT	3FG-3FGA	PCT	FT-FTA	PCT	OFF	DEF	тот	AVG	PF	A ·	то	BLK	STL	PTS	AVG
USC Upstate	11/06/2023		08:29	0-1	.000	0-1	.000	2-2	1.000	0	1	1	1.0	0	0	1	0	0	2	2.0
VMI	11/13/2023		09:25	1-2	.500	0-1	.000	0-0	.000	1	2	3	2.0	1	0	0	0	0	2	2.0
George Washington	12/01/2023		01:16	0-1	.000	0-1	.000	0-0	.000	0	0	0	1.3	0	0	0	0	0	0	1.3
Elon	12/22/2023		02:11	0-1	.000	0-1	.000	0-0	.000	0	0	0	1.0	0	0	0	0	0	0	1.0
Totals		0	21:21	1-5	.200	0-4	.000	2-2	1.000	1	3	4	1.0	1	0	1	0	0	4	1.0

Player Averages

Games Played	Minutes/ game	Points/ game	FG Pct	3FG Pct	FT Pct	Rebounds/ game	Assists/ game	Turnovers/ game	Assist/Turnover ratio	Steals/ game	Blocks/ game
4	5.3	1.0	20.0	0.0	100.0	1.0	0.0	0.3	0.0	0.0	0.0

PLAYER BIO

AWARDS/HONORS

• SEC Academic Honor Roll (2022-23)

2023-24

- Has appeared in four games so far this season
- Pulled down career-high three rebounds in double-digit victory over VMI (Nov. 13) in season-high 9 minutes of work

CAREER HIGHLIGHTS

- Joined the Gamecocks as a walk-on prior to the start of the academic year in 2022-23
- Appeared in 12 games (eight in SEC play) off the bench, averaging 1.4 points in 6.2 minutes per game; 15 of his 17 points came from behind the arc; also logged three assists and three steals
- Made his debut in Garnet & Black in season opening win vs. SC State (Nov. 8); logged three minutes and dished out an assist
- Scored his first career points with a pair of free throws vs. Colorado State (Nov. 17) in the team's opening game of the Charleston Classic
- Made a 3-pointer in four of the team's final five games of the season
- Played season-high 11 minutes at Mississppi State (Feb. 28) and knocked down a pair of 3s for a season-high six points
- Saw 10 minutes of action in the opening game of the SEC Tournament vs. Ole Miss (March 8); had three points and a steal

PERSONAL

- Son of Jon and Libby Sparkman
- Has an older brother, Ben, who was his high school teammate at the Baylor School
- •Born on Jan. 23, 2004
- International business major

				Field G	ioals	3-Poir	nt	F-Thi	ows	I	Rebo	unds	5						Sco	ring
SEASON	TEAM	GP-GS	MIN/AVG	FG-FGA	FG%	3FG-3FGA	3FG%	FT-FTA	FT%	OFF	DEF	TOT	AVG	PF-FO	Α	то	BLK	STL	PTS	AVG
2022-23	USC	12-0	74/6.2	5-10	.500	5-8	.625	2-2	1.000	2	6	8	0.7	6-0	3	2	0	3	17	1.4
2023-24	USC	4-0	21/5.3	1-5	.200	0-4	.000	2-2	1.000	1	3	4	1.0	1-0	0	1	0	0	4	1.0
ТОТ	AL	16-0	95/6.0	6-15	.400	5-12	.417	4-4	1.000	3	9	12	0.8	7-0	3	3	0	3	21	1.3

| MORRIS UGUSUK 000-gah-SUK

Fr. • Guard • 6-4 • 160 • Helsinki, Finland // DRIVE Academy

CAREER HIGHS

Single Game Highs	;	
Statistic	Value	
Points	11	vs Florida A&M 12/30/23
Rebounds	4	at Tennessee 01/30/24
Assists	5	vs Charleston So. 12/16/23
Steals	2	vs VMI 11/13/23, at Auburn 02/14/24
Blocks	1	vs Virginia Tech 11/10/23, vs DePaul 11/17/23, at Alabama 01/09/24
FG Made	3	vs Florida A&M 12/30/23, vs Missouri 01/27/24
FG Attempts	9	vs VMI 11/13/23
3FG Made	3	vs Florida A&M 12/30/23
3FG Attempts	6	vs Winthrop 12/19/23
FT Made	2	vs Florida A&M 12/30/23, at Alabama 01/09/24, vs Missouri 01/27/24
FT Attempts	2	4 times

SUPERLATIVES

	'23-24
Double-figure scoring Double-figure assists	2
5+ assists	1
2+ steals 2+ blocks	-
Team high scoring	-
Team high assists	2
Team high blocks	3
Team high steals	2

includes led, or shared team high

SOUTH

INSTAGRAM: @morrisugusuk **TWITTER:** @morris_ugusuk **TIKTOK:** @morrisugusuk23

2023-24 GAME-BY-GAME

				Tot	al	3-Point	ers	Free ti	hrows	-	Rebo	unds	5							
Opponent	Date	GS	MIN	FG-FGA	PCT	3FG-3FGA	PCT	FT-FTA	PCT	OFF	DEF	тот	AVG	PF	Α	то	BLK	STL	PTS	AVG
USC Upstate	11/06/2023		20:14	2-5	.400	1-3	.333	0-1	.000	0	1	1	1.0	1	3	1	0	0	5	5.0
vs Virginia Tech	11/10/2023		12:24	0-0	.000	0-0	.000	0-0	.000	0	1	1	1.0	1	2	1	1	0	0	2.5
VMI	11/13/2023		24:10	2-9	.222	1-3	.333	0-0	.000	1	1	2	1.3	0	1	2	0	2	5	3.3
vs DePaul	11/17/2023		16:11	0-1	.000	0-1	.000	0-0	.000	0	0	0	1.0	0	0	1	1	0	0	2.5
vs Grand Canyon	11/19/2023		05:54	0-0	.000	0-0	.000	0-0	.000	0	1	1	1.0	0	0	0	0	0	0	2.0
Notre Dame	11/28/2023		12:03	0-1	.000	0-1	.000	0-0	.000	1	0	1	1.0	0	0	0	0	0	0	1.7
George Washington	12/01/2023		14:03	2-3	.667	2-3	.667	0-0	.000	1	0	1	1.0	0	0	1	0	0	6	2.3
at East Carolina	12/09/2023		09:48	1-2	.500	1-2	.500	0-0	.000	0	0	0	0.9	1	0	0	0	0	3	2.4
Charleston So.	12/16/2023		24:08	1-3	.333	0-2	.000	0-0	.000	0	1	1	0.9	0	5	0	0	1	2	2.3
Winthrop	12/19/2023		13:27	2-6	.333	2-6	.333	0-0	.000	0	0	0	0.8	1	0	0	0	0	6	2.7
Elon	12/22/2023		17:54	0-4	.000	0-4	.000	0-0	.000	0	1	1	0.8	2	1	1	0	0	0	2.5
Florida A&M	12/30/2023		20:09	3-6	.500	3-5	.600	2-2	1.000	1	2	3	1.0	0	0	0	0	0	11	3.2
Mississippi St.	01/06/2024		04:01	0-2	.000	0-2	.000	0-0	.000	0	0	0	0.9	0	0	0	0	0	0	2.9
at Alabama	01/09/2024		07:22	0-0	.000	0-0	.000	2-2	1.000	0	1	1	0.9	0	1	0	1	0	2	2.9
Georgia	01/16/2024		03:21	0-1	.000	0-1	.000	0-0	.000	0	0	0	0.9	0	0	0	0	0	0	2.7
at Arkansas	01/20/2024		09:22	2-4	.500	0-2	.000	1-2	.500	0	0	0	0.8	1	0	1	0	0	5	2.8
Kentucky	01/23/2024		04:54	0-1	.000	0-1	.000	0-0	.000	0	0	0	0.8	0	0	0	0	0	0	2.6
Missouri	01/27/2024		11:12	3-3	1.000	2-2	1.000	2-2	1.000	0	1	1	0.8	0	0	0	0	0	10	3.1
at Tennessee	01/30/2024		10:14	0-3	.000	0-2	.000	0-0	.000	1	3	4	0.9	0	0	0	0	0	0	2.9
at Georgia	02/03/2024		06:35	1-2	.500	1-2	.500	0-0	.000	0	0	0	0.9	0	0	0	0	0	3	2.9
Ole Miss	02/06/2024		09:38	2-4	.500	0-2	.000	0-0	.000	0	0	0	0.9	0	1	1	0	0	4	3.0
Vanderbilt	02/10/2024		04:00	0-0	.000	0-0	.000	0-0	.000	0	0	0	0.8	0	0	0	0	0	0	2.8
at Auburn	02/14/2024		12:02	0-2	.000	0-2	.000	0-0	.000	0	0	0	0.8	0	0	1	0	2	0	2.7
LSU	02/17/2024		01:59	0-1	.000	0-0	.000	0-0	.000	0	0	0	0.8	0	0	0	0	0	0	2.6
at Ole Miss	02/24/2024		09:04	1-3	.333	1-1	1.000	0-0	.000	0	0	0	0.7	0	1	0	0	0	3	2.6
at Texas A&M	02/28/2024		04:39	0-0	.000	0-0	.000	0-0	.000	0	0	0	0.7	1	1	0	0	0	0	2.5
Florida	03/02/2024		01:55	0-0	.000	0-0	.000	0-0	.000	0	1	1	0.7	0	0	0	0	0	0	2.4
at Mississippi St.	03/09/2024		02:26	0-0	.000	0-0	.000	0-0	.000	0	0	0	0.7	0	0	1	0	0	0	2.3
vs Arkansas	03/14/2024		05:34	0-0	.000	0-0	.000	0-0	.000	0	0	0	0.7	1	0	3	0	0	0	2.2
Totals		0	298:43	22-66	.333	14-47	.298	7-9	.778	5	14	19	0.7	9	16	14	3	5	65	2.2

Player Averages

Games Played	Minutes/ game	Points/ game	FG Pct	3FG Pct	FT Pct	Rebounds/ game	Assists/ game	Turnovers/ game	Assist/Turnover ratio	Steals/ game	Blocks/ game
29	10.3	2.2	33.3	29.8	77.8	0.7	0.6	0.5	1.1	0.2	0.1

PLAYER BIO

2023-24

- Team-high two steals at #13/12 Auburn on (Feb. 14).
- Had 10 points off the bench in win vs. Missouri on (Jan. 27).
- Talented first-year player expected to be vital piece off the Gamecocks' bench this season
- Scored career-high 11 points off bench in victory over FAMU (Dec. 30); hit a trio of 3s in the game
- Had six points in blowout win over George Washington (Dec. 1); hit pair of 3s as team knocked down school record 18 triples in the game
- Scored his first career points as a Gamecock in team's season-opening win over USC Upstate (Nov. 6); finished the 82-59 blowout with five points and three assists in 20 minutes

PRE-SOUTH CAROLINA

- Averaged 17.2 points, 5.3 assists, 4.3 rebounds and 2.2 steals per game in final season playing for Drive Basketball Academy
- Played for Pantterit Helsinki in the Finnish 1stDivision and averaged 12.0 points, 2.8 assists and 2.8 rebounds in five games; shot 58.5 percent from the floor and 60.0 percent from behind the arc; team was undefeated in his five appearances for the club
- Represented his home country at the 2022 FIBA U18 European Championship
- Averaged 9.1 points, 3.1 rebounds, 2.9 assists and 1.7 steals per game in the tournament; was efficient as he played just 19.7 minutes per game in seven appearances helping Finland to a third-place finish
- Teammates at DRIVE Academy with Gamecock signee Okku Federiko

PERSONAL

- Son of Michael Ugusuk and Sunday Lado
- Has two older sisters, Sara and Maklin, and a younger sister Gloria
- List mac and cheese as his favorite food
- Favorite pro players to watch/learn from are Kyrie Irving, Shai Gilgeous-Alexander and LeBron James
- Greece is favorite vacation spot
- Chose South Carolina because it felt like HOME
- Mass communications major

				ioals	3-Poii	nt	F-Thr	ows	ı	Rebo	unds							Sco	ring
SEASON TE	AM GP-GS	MIN/AVG	FG-FGA	FG%	3FG-3FGA	3FG%	FT-FTA	FT%	OFF	DEF	TOT A	۷G	PF-FO	Α	то	BLK	STL	PTS	AVG
2023-24 US	SC 29-0	299/10.3	22-66	.333	14-47	.298	7-9	.778	5	14	19 ().7	9-0	16	14	3	5	65	2.2
TOTAL	29-0	299/10.3	22-66	.333	14-47	.298	7-9	.778	5	14	19 0	.7	9-0	16	14	3	5	65	2.2



| COLLIN-MURRAY BOYLES

Fr. • Forward • 6-7 • 231 • Columbia, S.C. // Wasatch Academy (Mt. Pleasant, Utah)

CAREER HIGHS											
OAIILLII III	,,,,										
Single Game Highs											
Statistic	Value										
Points	31	vs Vanderbilt 02/10/24									
Rebounds	12	at Texas A&M 02/28/24									
Assists	6	at Mississippi St. 03/09/24									
Steals	4	vs Missouri 01/27/24, at Mississippi St. 03/09/24, vs Arkansas 03/14/24									
Blocks	4	vs Georgia 01/16/24, vs Florida 03/02/24									
FG Made	14	vs Vanderbilt 02/10/24									
FG Attempts	17	vs Vanderbilt 02/10/24									
3FG Attempts	1	5 times									
FT Made	9	vs Florida 03/02/24									
FT Attempts	10	vs Georgia 01/16/24, vs Florida 03/02/24									

SUPERLATIVES	
	'23-24
Double-figure scoring	13
Double-figure rebounding	3
Double-double	2
5+ assists	1
2+ blocks	6
2+ steals	8
Team high scoring	5
Team high rebounding	10
Team high assists	3
Team high blocks	8
Team high steals	12



INSTAGRAM: @30murrayjr **TWITTER:** @boyles_murray

includes led, or shared team high

2023-24 GAME-BY-GAME

	Total 3-Pointers Free thro		irows		Rebo	ounds	5													
Opponent	Date	GS	MIN	FG-FGA	PCT	3FG-3FGA	PCT	FT-FTA	PCT	OFF	DEF	TOT	AVG	PF	Α	то	BLK	STL	PTS	AV
George Washington	12/01/2023		03:33	1-2	.500	0-0	.000	0-0	.000	0	0	0	0.0	1	1	0	0	0	2	2.
at Clemson	12/06/2023		16:36	2-5	.400	0-1	.000	1-4	.250	1	3	4	2.0	2	1	1	1	0	5	3.
at East Carolina	12/09/2023		09:03	1-2	.500	0-0	.000	1-2	.500	1	1	2	2.0	2	0	0	0	0	3	3.
Charleston So.	12/16/2023		09:04	3-7	.429	0-1	.000	1-1	1.000	2	1	3	2.3	0	2	0	0	0	7	4.
Winthrop	12/19/2023		09:45	0-0	.000	0-0	.000	0-0	.000	0	1	1	2.0	2	0	0	0	0	0	3.
Elon	12/22/2023		17:16	3-5	.600	0-0	.000	4-6	.667	3	0	3	2.2	3	2	2	0	0	10	4.
Florida A&M	12/30/2023		14:01	5-6	.833	0-0	.000	7-8	.875	2	1	3	2.3	1	1	1	0	2	17	6.
Mississippi St.	01/06/2024		16:42	3-4	.750	0-0	.000	2-3	.667	2	0	2	2.3	4	1	2	0	1	8	6.
at Alabama	01/09/2024		20:49	2-5	.400	0-1	.000	0-1	.000	1	4	5	2.6	3	1	3	0	0	4	6.
at Missouri	01/13/2024	*	25:36	3-6	.500	0-1	.000	0-0	.000	2	4	6	2.9	3	3	0	0	0	6	6.
Georgia	01/16/2024	*	22:09	2-3	.667	0-0	.000	4-10	.400	2	4	6	3.2	3	2	2	4	0	8	6.
at Arkansas	01/20/2024	*	22:48	4-9	.444	0-0	.000	3-3	1.000	2	2	4	3.3	1	2	1	1	0	11	6.
Kentucky	01/23/2024	*	29:27	2-5	.400	0-1	.000	2-2	1.000	4	5	9	3.7	2	5	2	3	2	6	6.
Missouri	01/27/2024	*	30:49	3-9	.333	0-0	.000	1-3	.333	1	7	8	4.0	1	2	2	2	4	7	6.
at Tennessee	01/30/2024	*	20:07	2-3	.667	0-0	.000	0-2	.000	1	4	5	4.1	3	3	0	0	1	4	6.
at Georgia	02/03/2024	*	27:07	7-9	.778	0-0	.000	2-2	1.000	2	3	5	4.1	1	4	2	0	2	16	7.
Ole Miss	02/06/2024	*	24:39	8-11	.727	0-0	.000	0-1	.000	3	6	9	4.4	3	1	0	2	1	16	7.
Vanderbilt	02/10/2024	*	31:34	14-17	.824	0-0	.000	3-3	1.000	6	1	7	4.6	2	2	1	1	1	31	8.
at Auburn	02/14/2024	*	26:39	6-10	.600	0-0	.000	7-8	.875	4	3	7	4.7	3	0	4	1	2	19	9.
LSU	02/17/2024	*	26:35	6-14	.429	0-0	.000	1-2	.500	4	3	7	4.8	3	0	2	0	3	13	9.
at Ole Miss	02/24/2024	*	21:20	5-6	.833	0-0	.000	2-2	1.000	4	1	5	4.8	3	1	0	0	0	12	9.
at Texas A&M	02/28/2024	*	26:05	4-5	.800	0-0	.000	0-0	.000	4	8	12	5.1	5	3	2	0	0	8	9.
Florida	03/02/2024	*	33:20	3-5	.600	0-0	.000	9-10	.900	2	9	11	5.4	2	0	2	4	0	15	9.
Tennessee	03/06/2024	*	32:40	5-9	.556	0-0	.000	1-2	.500	5	6	11	5.6	2	2	1	3	2	11	10.
at Mississippi St.	03/09/2024	*	38:35	9-10	.900	0-0	.000	1-1	1.000	2	6	8	5.7	3	6	0	1	4	19	10.
vs Arkansas	03/14/2024	*	30:18	11-15	.733	0-0	.000	2-3	.667	3	4	7	5.8	4	2	0	0	4	24	10.
Totals		17	586:37	114-182	.626	0-5	.000	54-79	.684	63	87	150	5.8	62	47	30	23	29	282	10.

Player Averages

Games Played	Minutes/ game	Points/ game	FG Pct	3FG Pct	FT Pct	Rebounds/ game	Assists/ game	Turnovers/ game	Assist/Turnover ratio	Steals/ game	Blocks/ game
26	22.6	10.8	62.6	0.0	68.4	5.8	1.8	1.2	1.6	1.1	0.9

PLAYER BIO

2023-24

- In SEC tournament debut, led Carolina with 24 points on 11-of-15 shooting and four steals in win vs. Arkansas (Mar. 14).
- Led Carolina in rebounds (8), assists (6), and steals (4) in win at Mississippi State (Mar. 9).
- Back-to-back double-doubles against No. 4/4 Tennessee (11 pts, 11 reb) & No. 24/24 Florida (15 pts, 11 reb).
- Career-high 12 rebounds in win at Texas A&M on (Feb. 28).
- Career-high 31 points in win vs. Vanderbilt on (Feb. 10). One of three Gamecock freshman to score 30+ since Carolina joined the SEC in 1991-92.
- Led team in points (16), rebounds (9), and blocks (2) in win vs. Ole Miss on (Feb. 6). Had a critical block with 1:22 remaining to keep the lead at five.
- Team-high 16 points in win at Georgia on Feb. 3, 2024.
- Led team in rebounds (8), steals (4), and blocks (2) in win vs Missouri on (Jan. 27).
- Effective on both ends in win over No. 6/6 Kentucky on Jan. 23, 2024. Led team in rebounds (9), assists (5), blocks (3), and steals (2).
- Made third consecutive start and scored 11 points in win at Arkansas (Jan.20).
- Had a career-high four blocks vs. Georgia (Jan. 16).
- Started for the first time at Mizzou (Jan. 13); had six points, six rebounds and three assists in the OT victory at Mizzou Arena
- Had team-high 17 points in just 14 minutes in blowout win vs. FAMU (Dec. 30); went 5-of-6 from the floor and 7-of-8 at the free throw line; also had team-high two steals
 Recorded first game in double-figures at Carolina with 10 points in season-high 17 minutes in
- Recorded first game in double-figures at Carolina with 10 points in season-high 17 minutes in blowout win over Elon (Dec. 22); also had three rebounds and pair of assists
- \bullet Made season debut in blowout win over George Washington (Dec. 1) ; scored his first career points with a late layup
- Was ruled out indefinitely after contracting mono shortly before the team's Garnet & Black Scrimmage on (Oct. 25) . Cleared and returned to full contact practice on Wednesday, (Nov. 29).

PRE-SOUTH CAROLINA

- Consensus four-star recruit and top player in the state, ranked No. 64 in final ESPN Top-100, No. 89 in 247Sports rankings and No. 104 by On3
- Played his senior year at Wasatch Academy, which is a part of the newly formed National Interscholastic Basketball Conference (NIBC), a league that features that top high school programs in the nation
- Led the team averaging 15.0 points, 8.8 rebounds, 2.1 assists, 1.8 blocks and 1.0 steals per game
- His 15.0 points per game were third in the NIBC and his 8.8 rebounds led the conference
- \bullet Played three seasons at AC Flora in Columbia before attending Wasatch
- \bullet Led the Falcons to a 24-7 record as a junior and an appearance in the state title game; averaged 18.3 points, 11.4 rebounds, 5.3 blocks and 2.5 assists per game
- Was named 2022 4A Player of the Year in South Carolina

PERSONAL

- Son of Yvonne and Sean has two older brothers: Armani and James
- James was standout at UNC Pembroke (2015-19), scoring 1,369 career points; he currently plays professionally overseas
- Mass communications major

			Field G	oals	3-Poir	nt	F-Thr	ows	ı	Rebo	unds	;						Sco	ring
SEASON TEAM	1 GP-GS	MIN/AVG	FG-FGA	FG%	3FG-3FGA	3FG%	FT-FTA	FT%	OFF	DEF	TOT	AVG	PF-FO	Α	то	BLK	STL	PTS	AVG
2023-24 USC	26-17	587/22.6	114-182	.626	0-5	.000	54-79	.684	63	87	150	5.8	62-1	47	30	23	29	282	10.8
TOTAL	26-17	587/22.6	114-182	.626	0-5	.000	54-79	.684	63	87	150	5.8	62-1	47	30	23	29	282	10.8



BENJAMIN BOSMANS-VERDONK BOSE-mans ver-DONK

RSr. • Forward • 6-9 • 238 • Lommel, Belgium // Illinois

CAREER HIGHS												
Single Game Highs												
Statistic	Value											
Points	10	vs Florida A&M 12/30/23										
Rebounds	10	vs Jackson St. 11/09/21, vs Arkansas St. 11/12/21										
Assists	6	vs UTRGV 11/26/21										
Steals	2	vs Hampton 11/23/19, vs Purdue 01/17/22, vs USC Upstate 11/25/22										
Blocks	2	vs The Citadel 11/20/19										
FG Made	4	vs Michigan St. 01/25/22, vs USC Upstate 11/25/22, vs Florida A&M 12/30/23										
FG Attempts	7	vs Michigan St. 01/25/22, vs USC Upstate 11/25/22										
3FG Attempts	1	vs Nicholls 11/05/19, vs The Citadel 11/20/19										
FT Made	4	vs Ole Miss 01/17/23, vs Furman 11/20/22										
FT Attempts	6	vs Ole Miss 01/17/23										

SUPERLATIVES		
	23-24	Career
Double-figure scoring Double-figure rebounding Double-double 5+ assists 2+ steals Team high scoring Team high rebounding Team high assists Team high steals	1 1	1 - - 1 3 - 2* 3* 4*



includes led, or shared team high; * Carolina ONLY

TWITTER: @BosmansVerdonk

2023-24 GAME-BY-GAME

				Tot	al	3-Point	ers	Free ti	hrows		Rebo	unds	5							
Opponent	Date	GS	MIN	FG-FGA	PCT	3FG-3FGA	PCT	FT-FTA	PCT	OFF	DEF	тот	AVG	PF	Α	то	BLK :	STL	PTS	AVG
USC Upstate	11/06/2023		10:40	1-2	.500	0-0	.000	0-0	.000	1	1	2	2.0	1	0	1	0	1	2	2.0
vs Virginia Tech	11/10/2023		15:24	1-1	1.000	0-0	.000	0-0	.000	3	4	7	4.5	2	0	1	0	0	2	2.0
VMI	11/13/2023		13:38	2-3	.667	0-0	.000	0-0	.000	7	1	8	5.7	2	0	3	0	0	4	2.7
vs DePaul	11/17/2023		08:19	1-1	1.000	0-0	.000	1-2	.500	1	1	2	4.8	5	0	3	0	0	3	2.8
vs Grand Canyon	11/19/2023		11:06	0-1	.000	0-0	.000	0-0	.000	0	3	3	4.4	0	2	0	0	0	0	2.2
Notre Dame	11/28/2023		09:50	1-2	.500	0-0	.000	0-0	.000	1	1	2	4.0	3	0	1	1	0	2	2.2
George Washington	12/01/2023		09:34	1-2	.500	0-0	.000	0-0	.000	1	0	1	3.6	0	1	0	1	1	2	2.1
at Clemson	12/06/2023		02:54	0-0	.000	0-0	.000	0-0	.000	0	0	0	3.1	0	0	0	0	0	0	1.9
Charleston So.	12/16/2023		13:21	3-4	.750	0-0	.000	0-1	.000	3	1	4	3.2	2	1	0	0	0	6	2.3
Winthrop	12/19/2023		12:24	1-1	1.000	0-0	.000	2-2	1.000	4	1	5	3.4	3	0	0	0	0	4	2.5
Elon	12/22/2023		21:12	1-3	.333	0-0	.000	2-4	.500	2	3	5	3.5	2	0	0	1	1	4	2.6
Florida A&M	12/30/2023		17:23	4-4	1.000	0-0	.000	2-2	1.000	4	3	7	3.8	4	2	2	0	0	10	3.3
at Alabama	01/09/2024		06:11	0-1	.000	0-0	.000	0-0	.000	2	1	3	3.8	2	0	1	0	0	0	3.0
at Missouri	01/13/2024		02:51	0-1	.000	0-0	.000	0-0	.000	0	0	0	3.5	1	0	0	0	0	0	2.8
Georgia	01/16/2024		03:19	1-2	.500	0-0	.000	1-1	1.000	0	0	0	3.3	2	2	0	0	0	3	2.8
at Auburn	02/14/2024		04:08	0-0	.000	0-0	.000	0-0	.000	0	0	0	3.1	0	0	0	0	0	0	2.6
Totals		0	162:14	17-28	.607	0-0	.000	8-12	.667	29	20	49	3.1	29	8	12	3	3	42	2.6

Player Averages

Games Played	Minutes/ game	Points/ game	FG Pct	3FG Pct	FT Pct	Rebounds/ game	Assists/ game	Turnovers/ game	Assist/Turnover ratio	Steals/ game	Blocks/ game
16	10.1	2.6	60.7	0.0	66.7	3.1	0.5	0.8	0.7	0.2	0.2

PLAYER BIO

AWARDS/HONORS

• SEC Academic Honor Roll – 2022-23

- Career-high 10 points in 17 minutes off the bench in blowout win over FAMU (Dec. 30)
- Scored six points with four rebounds in win over Charleston Southern (Dec. 16)
- Had seven rebounds, including three offensive, in 79-77 win over Virginia Tech (Nov. 10) in the Hall of Fame Series at Spectrum Center; was effective in just 15 minutes of action
 Scored four points with eight rebounds, seven on the of-
- fensive end of the floor, in 13 min of action during 74-64 win over VMI (Nov. 13)

CAREER HIGHLIGHTS

- Appeared in 31 games, making 14 starts in first season in Garnet & Black; averaged 1.9 points, 3.1 rebounds and 1.1 assists per game
 • Shot 39.3 percent (22-of-56) from the floor
 • Made his Gamecock debut in a 60-58 rivalry win over
- Clemson (Nov. 11); played 15 minutes and had two points, four rebounds and two assists
- Matched career high in points (8) and steals (2) in victory over USC Upstate (Nov. 25); logged season highs in re-bounds (7) and assists (4) as well in the game
- Tied season high again with four assists in road win at LSU (Feb. 18)
- (Feb. 18)

 Saw limited action in 41 games with two starts in three seasons at Illinois (2019-22)

 Played in a career-high 24 games for the Illini in 2021-22, averaging 1.6 points and 2.1 rebounds in 7.8 minutes per
- Shot 47.2 percent (17-for-36) from the floor in redshirt
- Snot 47.2 percent (17-10r-36) from the floor in redshift sophomore season at Illinois
 Was on pair of NCAA Tournament teams (2021, 2022) and a member of the 2021 Big Ten Tournament Champions and 2022 Big Ten Regular Season Co-Champions

PERSONAL

- Son of Rony Verdonk and Luana Bosmans
- Has a younger brother, Mauro Played handball, soccer and swam competitively growing
- List playing the piano as one of his hobbies
 Graduated from Illinois in three years with a degree in psy-
- Currently enrolled as a second-year student in the University of South Carolina School of Law and is one of only active law students in NCAA Divison I basketball

				Field G	oals	3-Poir	nt	F-Thr	ows		Rebo	unds							Sco	ring
SEASON	TEAM	GP-GS	MIN/AVG	FG-FGA	FG%	3FG-3FGA	3FG%	FT-FTA	FT%	OFF	DEF	TOT	AVG	PF-FO	Α	то	BLK	STL	PTS	AVG
2019-20	Illini	9-0	57/6.3	4-11	.364	0-2	.000	3-4	.750	6	4	10	1.1	6-0	6	5	2	3	11	1.2
2020-21	Illini	8-0	18/2.2	1-3	.333	0-0	.000	0-0	.000	1	2	3	0.4	0-0	0	1	0	0	2	0.3
2021-22	Illini	24-2	186/7.8	17-36	.472	0-0	.000	5-17	.294	25	26	51	2.1	33-0	15	5	0	7	39	1.6
2022-23	USC	31-14	463/14.9	22-56	.393	0-0	.000	16-27	.593	56	40	96	3.1	68-1	35	40	7	11	60	1.9
2023-24	USC	16-0	162/10.1	17-28	.607	0-0	.000	8-12	.667	29	20	49	3.1	29-1	8	12	3	3	42	2.6
TOTAL FO	R USC	47-14	625/13.3	39-84	.464	0-0	.000	24-39	.615	85	60	145	3.1	97-2	43	52	10	14	102	2.2
TOTA	AL.	88-16	886/10.1	61-134	.455	0-2	.000	32-60	.533	117	92	209	2.4	136-2	64	63	12	24	154	1.8


33 JOSH GRAY

Sr. • Forward • 7-0 • 265 • Brooklyn, N.Y. // LSU

CAREER HIGHS

Single Game Highs		
Statistic	Value	
Points	20	vs Arkansas 02/04/23
Rebounds	14	vs Mississippi St. 01/31/23, vs Arkansas 02/04/23
Assists	2	8 times
Steals	2	4 times
Blocks	3	4 times
FG Made	9	vs Arkansas 02/04/23
FG Attempts	14	vs Arkansas 02/04/23
3FG Attempts	1	vs Western Ky. 11/14/21, vs Arkansas 02/04/23
FT Made	4	vs DePaul 11/17/23
FT Attempts	9	vs DePaul 11/17/23

SUPERLATIVES		
	'23-24	Career
Double-figure scoring Double-figure rebounding Double-double 2+ blocks 2+ steals Team high scoring Team high rebounding Team high blocks	1 - - 2 - - 3 9	4 8 2 10 4 1* 21* 30* 5*
Team high steals	1	5^





INSTAGRAM: @ joshgrayofficial **TWITTER:** @NWNBJosh

2023-24 GAME-BY-GAME

				Tot	al	3-Pointe	ers	Free th	nrows	I	Rebo	unds	5							
Opponent	Date	GS	MIN	FG-FGA	PCT	3FG-3FGA	PCT	FT-FTA	PCT	OFF	DEF	тот	AVG	PF	Α	то	BLK	STL	PTS	AVO
USC Upstate	11/06/2023		10:54	1-2	.500	0-0	.000	1-3	.333	0	6	6	6.0	2	0	0	1	0	3	3.0
VMI	11/13/2023		02:24	0-1	.000	0-0	.000	0-0	.000	0	0	0	3.0	1	0	0	0	0	0	1.5
vs DePaul	11/17/2023		15:11	2-3	.667	0-0	.000	4-9	.444	1	6	7	4.3	3	0	0	1	1	8	3.7
vs Grand Canyon	11/19/2023		06:30	1-3	.333	0-0	.000	2-3	.667	2	1	3	4.0	3	0	0	0	0	4	3.8
Notre Dame	11/28/2023		03:21	0-0	.000	0-0	.000	0-0	.000	0	1	1	3.4	1	0	0	0	0	0	3.0
George Washington	12/01/2023		05:02	0-0	.000	0-0	.000	0-0	.000	0	0	0	2.8	1	0	0	0	1	0	2.5
at Clemson	12/06/2023		02:20	1-1	1.000	0-0	.000	0-0	.000	0	2	2	2.7	0	0	0	0	0	2	2.4
at East Carolina	12/09/2023		07:37	0-0	.000	0-0	.000	0-0	.000	0	1	1	2.5	0	0	1	0	0	0	2.1
Charleston So.	12/16/2023		01:50	0-0	.000	0-0	.000	0-0	.000	0	2	2	2.4	0	0	1	0	0	0	1.9
Winthrop	12/19/2023		02:48	0-1	.000	0-0	.000	0-0	.000	0	0	0	2.2	1	0	0	0	0	0	1.7
Mississippi St.	01/06/2024		05:43	0-0	.000	0-0	.000	0-0	.000	0	0	0	2.0	3	0	0	1	0	0	1.5
at Alabama	01/09/2024		04:01	1-1	1.000	0-0	.000	0-0	.000	0	0	0	1.8	1	0	0	1	0	2	1.6
at Missouri	01/13/2024		08:58	0-2	.000	0-0	.000	2-2	1.000	0	1	1	1.8	2	1	2	0	0	2	1.6
Georgia	01/16/2024		04:03	1-2	.500	0-0	.000	0-5	.000	2	1	3	1.9	0	0	1	2	0	2	1.6
at Arkansas	01/20/2024		09:20	3-4	.750	0-0	.000	0-0	.000	1	3	4	2.0	1	2	2	0	1	6	1.9
Kentucky	01/23/2024		11:14	4-6	.667	0-0	.000	1-1	1.000	1	5	6	2.3	2	0	0	0	0	9	2.4
Missouri	01/27/2024		13:09	2-4	.500	0-0	.000	1-2	.500	1	2	3	2.3	3	0	1	1	0	5	2.5
at Tennessee	01/30/2024		13:38	2-4	.500	0-0	.000	2-2	1.000	2	5	7	2.6	2	0	1	0	0	6	2.7
at Georgia	02/03/2024		18:21	7-9	.778	0-0	.000	1-2	.500	4	4	8	2.8	2	1	1	0	0	15	3.4
Ole Miss	02/06/2024		16:35	2-5	.400	0-0	.000	0-0	.000	1	2	3	2.9	1	1	0	0	0	4	3.4
Vanderbilt	02/10/2024		14:40	0-0	.000	0-0	.000	1-3	.333	2	2	4	2.9	1	1	3	2	0	1	3.3
at Auburn	02/14/2024		13:39	0-1	.000	0-0	.000	0-0	.000	1	1	2	2.9	1	1	2	2	0	0	3.1
LSU	02/17/2024		10:14	1-2	.500	0-0	.000	2-2	1.000	0	3	3	2.9	1	0	0	1	0	4	3.2
at Ole Miss	02/24/2024		12:39	1-2	.500	0-0	.000	0-2	.000	0	3	3	2.9	2	0	2	1	0	2	3.1
at Texas A&M	02/28/2024		18:12	0-1	.000	0-0	.000	0-0	.000	1	0	1	2.8	2	2	0	2	0	0	3.0
Florida	03/02/2024		16:35	1-2	.500	0-0	.000	3-5	.600	1	1	2	2.8	2	1	0	1	0	5	3.1
Tennessee	03/06/2024		07:58	0-1	.000	0-0	.000	1-2	.500	2	3	5	2.9	2	1	0	0	0	1	3.0
at Mississippi St.	03/09/2024		13:49	1-2	.500	0-0	.000	2-2	1.000	2	0	2	2.8	4	0	2	2	0	4	3.0
vs Arkansas	03/14/2024		13:54	4-6	.667	0-0	.000	0-1	.000	2	0	2	2.8	1	2	0	0	0	8	3.2
Totals		0	284:38	35-65	.538	0-0	.000	23-46	.500	26	55	81	2.8	45	13	19	18	3	93	3.2

Player Averages

Games Played	Minutes/ game	Points/ game	FG Pct	3FG Pct	FT Pct	Rebounds/ game	Assists/ game	Turnovers/ game	Assist/Turnover ratio	Steals/ game	Blocks/ game
29	9.8	3.2	53.8	0.0	50.0	2.8	0.4	0.7	0.7	0.1	0.6

PLAYER BIO

AWARDS/HONORS

2023-24

- Scored eight points on 4-of-6 shooting (four dunks) in SEC tournament win vs. Arkansas (Mar. 14).
- Has led Carolina in blocks nine times this season.
- \bullet Season-high 15 points and a team-high eight rebounds in win at Georgia on Feb. 3, 2024.
- Team-high seven rebounds in win at No. 5/5 Tennessee on (Jan. 30).
- Huge off the bench in win over No. 6/6 Kentucky on Jan. 23, 2024. Scored nine points and grabbed six rebounds.
- Hit a pair of critical 1-and-1 free throws with 1:04 remaining to help send the game to OT in road win at Mizzou (Jan. 13)
- Missed the Virginia Tech game on Nov. 10 due to illness

CAREER HIGHLIGHTS

- Played in all 32 games, making 15 starts (all in SEC play); averaged 4.3 points and 6.3 rebounds (led the team) in 16.8 minutes per gam; his 27 blocks (0.8 per game average), 22 dunks and 51.2 field goal percentage (44-of-86) also led the team
- Logged double-digit rebounds on eight different occasions, seven of which came in conference action; scored in double-figures a career-best three times
- Averaged 5.8 points and 7.9 rebounds per game in SEC
- Scored six points, pulled down 10 rebounds and had three blocks in 60-58 rivalry win vs. Clemson (Nov. 11)
- Recorded the first double-double of his career with 11 points and 13 rebounds at Florida (Jan. 25) in just 21 minutes of action
- Had six points and a new career-high 14 rebounds (eight offensive) vs. Mississippi State (Jan. 31)
- Followed that performance with the best game of his career to date, scoring 20 points and pulling down 14 rebounds vs. Arkansas (Feb. 4); was his first career 20-point game; set career highs for field goals made (9) and field goals attempted (14)

Had double-digit rebounds four more times in SEC action with 13 in a road win at Ole Miss (Feb. 11), 12 vs. Vanderbilt (Feb. 14), 10 at Tennessee (Feb. 25) and 13 in a Senior Day win vs. Georgia (March 4)

PERSONAL

- Son of Mr. and Mrs. Gray
- Is the youngest of three siblings
- Lists Giannis Antetokounmpo as his favorite professional basketball player
- \bullet His favorite dessert is cheese cake and his favorite vacation spot is France
- A mass communications major

				Field G	oals	3-Poir	nt	F-Thro	ows		Rebo	unds							Sco	ring
SEASON	TEAM	GP-GS	MIN/AVG	FG-FGA	FG%	3FG-3FGA	3FG%	FT-FTA	FT%	OFF	DEF	TOT	AVG	PF-FO	Α	то	BLK	STL	PTS	AVG
2020-21	LSU	10-0	33/3.3	3-6	.500	0-0	.000	2-7	.286	5	7	12	1.2	7-0	0	2	1	0	8	0.8
2021-22	USC	25-3	284/11.3	30-58	.517	0-1	.000	13-34	.382	36	51	87	3.5	37-0	9	12	17	11	73	2.9
2022-23	USC	32-15	537/16.8	57-111	.514	0-1	.000	24-52	.462	86	115	201	6.3	74-1	15	31	27	9	138	4.3
2023-24	USC	29-0	285/9.8	35-65	.538	0-0	.000	23-46	.500	26	55	81	2.8	45-0	13	19	18	3	93	3.2
TOTAL FO	R USC	86-18	1106/12.9	122-234	.521	0-2	.000	60-132	.455	148	221	369	4.3	156-1	37	62	62	23	304	3.5
TOTA	AL.	96-18	1139/11.9	125-240	.521	0-2	.000	62-139	.446	153	228	381	4.0	163-1	37	64	63	23	312	3.3

Gr. • Guard • 6-4 • 200 • Roebuck, S.C. // Minnesota

CAREER H	IGHS	
Single Game Hi	ghs	
Statistic	Value	
Points	20	vs Alice Lloyd 12/28/19, vs Kentucky 01/23/24
Rebounds	11	at Ohio St. 01/12/23
Assists	12	vs Transylvania 11/18/21, vs Presbyterian 12/06/21, vs Nebraska 03/08/23
Steals	5	vs Tennessee Tech 02/03/22
Blocks	4	vs Murray St. 03/05/22, vs Penn St. 02/18/23
FG Made	8	vs Kentucky 01/23/24
FG Attempts	16	at Michigan 01/22/23
3FG Made	4	5 times
3FG Attempts	10	at SIUE 02/26/22
FT Made	8	vs Nebraska 03/08/23
FT Attemnts	10	vs Nehraska 03/08/23

SUPERLATIVES		
	'23-24	Career
Double-figure scoring Double-figure rebounding Double-figure assists Double-double 5+ assists 3+ steals Team high scoring Team high assists Team high assists Team high steals	17 - - 13 2 3 4 20 6	68 2 3 6 74 11 3* 4* 20* 6*



INSTAGRAM: @taloncooper 55 **TWITTER:** @LatrellT313 TIKTOK: @tlc_55

includes led, or shared team high; * Carolina ONLY

2023-24 GAME-BY-GAME

				Tota	I	3-Point	ers	Free ti	irows		Rebo	unds	,							
Opponent	Date	GS	MIN	FG-FGA	PCT	3FG-3FGA	PCT	FT-FTA	PCT	OFF	DEF	TOT	AVG	PF	Α	то	BLK	STL	PTS	AVG
USC Upstate	11/06/2023	*	22:52	5-7	.714	3-5	.600	2-3	.667	2	5	7	7.0	1	3	1	1	0	15	15.0
vs Virginia Tech	11/10/2023	*	31:16	5-8	.625	2-4	.500	0-0	.000	0	2	2	4.5	2	7	0	0	0	12	13.5
VMI	11/13/2023	*	33:26	3-9	.333	0-2	.000	1-1	1.000	0	1	1	3.3	3	7	0	0	2	7	11.3
vs DePaul	11/17/2023	*	31:27	2-6	.333	1-2	.500	4-6	.667	3	4	7	4.3	1	5	2	0	2	9	10.8
vs Grand Canyon	11/19/2023	*	34:52	1-3	.333	0-1	.000	0-0	.000	0	0	0	3.4	3	5	1	0	0	2	9.0
Notre Dame	11/28/2023	*	35:38	2-6	.333	1-3	.333	4-5	.800	1	4	5	3.7	2	4	1	0	1	9	9.0
George Washington	12/01/2023	*	32:58	5-7	.714	4-6	.667	0-0	.000	0	3	3	3.6	0	8	1	0	0	14	9.7
at Clemson	12/06/2023	*	32:56	2-4	.500	1-1	1.000	0-0	.000	1	2	3	3.5	3	3	1	0	0	5	9.1
at East Carolina	12/09/2023	*	35:42	2-4	.500	2-4	.500	3-4	.750	0	7	7	3.9	0	3	2	0	0	9	9.1
Charleston So.	12/16/2023	*	28:09	3-4	.750	0-1	.000	3-4	.750	2	3	5	4.0	1	3	1	0	1	9	9.1
Winthrop	12/19/2023	*	31:41	6-12	.500	1-5	.200	0-0	.000	2	4	6	4.2	0	3	3	1	0	13	9.5
Elon	12/22/2023	*	33:28	7-11	.636	3-7	.429	0-1	.000	4	2	6	4.3	1	3	1	0	1	17	10.1
Florida A&M	12/30/2023	*	25:37	0-4	.000	0-2	.000	2-2	1.000	1	3	4	4.3	0	4	0	1	0	2	9.5
Mississippi St.	01/06/2024	*	33:17	1-6	.167	0-2	.000	2-4	.500	0	3	3	4.2	0	7	1	1	0	4	9.1
at Alabama	01/09/2024	*	31:54	4-8	.500	2-5	.400	0-0	.000	3	1	4	4.2	1	1	1	0	3	10	9.1
at Missouri	01/13/2024	*	40:05	4-11	.364	2-5	.400	1-1	1.000	3	5	8	4.4	1	3	2	0	0	11	9.3
Georgia	01/16/2024	*	37:14	3-7	.429	0-2	.000	2-2	1.000	2	4	6	4.5	3	3	1	1	1	8	9.2
at Arkansas	01/20/2024	*	36:30	4-5	.800	3-3	1.000	0-0	.000	0	4	4	4.5	1	5	1	0	0	11	9.3
Kentucky	01/23/2024	*	36:31	8-11	.727	2-4	.500	2-2	1.000	3	2	5	4.5	1	5	0	2	0	20	9.8
Missouri	01/27/2024	*	36:15	4-5	.800	2-3	.667	2-2	1.000	0	3	3	4.5	3	4	3	0	1	12	10.0
at Tennessee	01/30/2024	*	33:25	6-10	.600	4-5	.800	2-2	1.000	1	4	5	4.5	1	2	2	0	0	18	10.3
at Georgia	02/03/2024	*	38:04	3-6	.500	3-4	.750	1-2	.500	0	3	3	4.4	1	8	2	0	1	10	10.3
Ole Miss	02/06/2024	*	35:32	5-10	.500	2-4	.500	0-0	.000	0	4	4	4.4	1	2	2	0	0	12	10.4
Vanderbilt	02/10/2024	*	34:55	2-6	.333	1-5	.200	0-0	.000	0	2	2	4.3	1	7	0	0	0	5	10.2
at Auburn	02/14/2024	*	33:48	1-6	.167	0-2	.000	2-2	1.000	0	2	2	4.2	1	0	1	0	0	4	9.9
LSU	02/17/2024	*	32:26	2-8	.250	1-4	.250	0-0	.000	2	2	4	4.2	0	3	1	0	2	5	9.7
at Ole Miss	02/24/2024	*	35:35	4-8	.500	1-1	1.000	0-1	.000	0	7	7	4.3	2	6	2	0	1	9	9.7
at Texas A&M	02/28/2024	*	35:21	4-12	.333	3-6	.500	0-1	.000	1	7	8	4.4	2	9	2	1	0	11	9.8
Florida	03/02/2024	*	35:48	4-8	.500	3-4	.750	0-0	.000	0	1	1	4.3	4	4	2	0	4	11	9.8
Tennessee	03/06/2024	*	36:02	4-10	.400	3-8	.375	0-0	.000	3	5	8	4.4	2	2	1	0	0	11	9.8
at Mississippi St.	03/09/2024	*	40:55	3-9	.333	1-3	.333	0-0	.000	0	1	1	4.3	2	5	0	0	2	7	9.7
vs Arkansas	03/14/2024	*	35:05	4-6	.667	0-2	.000	3-4	.750	2	3	5	4.3	0	3	1	0	1	11	9.8
Totals		32	1088:44	113-237	.477	51-115	.443	36-49	.735	36	103	139	4.3	44	137	39	8	23	313	9.8

Player Averages

Games Played	Minutes/ game	Points/ game	FG Pct	3FG Pct	FT Pct	Rebounds/ game	Assists/ game	Turnovers/ game	Assist/Turnover ratio	Steals/ game	Blocks/ game
32	34.0	9.8	47.7	44.3	73.5	4.3	4.3	1.2	3.5	0.7	0.3

PLAYER BIO

AWARDS/HONORS

• First Team All-Ohio Valley (2022)

- Scored 11 points and dished three assists in SEC tournament win vs. Arkansas (Mar.
- Śeason-high nine assists in win at Texas A&M Feb. (28). Became one of four active players with 1300 career points and 700 assists in win vs Ole Miss on (Feb. 6).
- Team-high 18 points in win at No. 5/5 Tennessee on (Jan. 30). Scored 61 points over a four games marking the best scoring stretch of his career. Scored 57 over a four-game stretch last year at Minnesota.
- Scored 12 points and had a team-high four assists in win vs Missouri on (Jan. 27).
 Tied a career-high with 20 points on 8-of-11 shooting in win over No. 6/6 Kentucky on Jan. 23, 2024. Had a team-high five assists and no turnovers.
- Fifth in the SEC in assists per game (4.3)
 Ranks 6th in the country and 2nd in the SEC with a 3.53:1 assist-to-turnover ratio; 137 assists and just 39 turnovers on the season
- Seven assists and just one TO in win vs. Miss. State (Jan. 6)
 Season-high 17 points in blowout win over Elon (Dec. 22); matched career-high with seven made FGs; hit trio of 3s for the third time this season in game
- Scored 14 points and dished out eight assists with just one turnover in blowout win over George Washington (Dec. 1); matched his career high with four made 3s
 Had 12 points, seven assists and no turnovers, in 79-77 win over Virginia Tech (Nov.
- in the Hall of Fame Series at Spectrum Center

CAREER HIGHLIGHTS

- In four collegiate seasons, has played in 126 games, averaging 8.5 points, 4.8 assists and 3.4 rebounds per game
- Ended the last season 21st on the NCAA active leaders for career assists list with 603
 Spent the 2022-23 season at Minnesota ; served as team captain starting all 30 games for the Gophers
- Averaged 99 points (third on team) and 6.3 assists per game (led team); his 196 assists were 12th in the country and his assist per game average was seventh nationally
 He also averaged 37 minutes per game and led the team in minutes played (1,096)
- ; he had 16 double-figure outings and 21 games with five or more assists (three with double-figure assists) in his lone season at Minnesota
- In three seasons at Morehead State, played in 95 games making 52 starts
- He averaged 8.1 points and 4.3 assists per game for the Eagles Earned First Team All-OVC honors in 2022 after averaging 9.1 points, 5.9 assists and
- Helped team to an OVC title in 2021 and an NCAA Tournament appearances; played two seasons with All-SEC forward Johni Broome of Auburn while at Morehead

PERSONAL

- Son of Curtis and Nataki; has a brother, Curtis Jr., and a pair of sisters, Carneisha and
- Graduated with a degree in sport management from Minnesota
- Born on Nov. 26, 1999
- Would like to become a coach when playing days are over
 List Space Jam as favorite movie

- Dream car is 1968 Mustang
 Magic Johnson is favorite NBA player to watch

				Field Go	als	3-Poir	nt	F-Thro	ws		Rebo	unds							Scor	ing
SEASON	TEAM	GP-GS	MIN/AVG	FG-FGA	FG%	3FG-3FGA	3FG%	FT-FTA	FT%	OFF	DEF	TOT	AVG	PF-FO	Α	то	BLK	STL	PTS	AVG
2019-20	More	30-7	696/23.2	66-146	.452	31-80	.388	46-57	.807	17	68	85	2.8	42-1	94	37	10	27	209	7.0
2020-21	More	31-11	907/29.3	89-217	.410	39-99	.394	39-64	.609	10	55	65	2.1	49-1	111	60	16	28	256	8.3
2021-22	More	34-34	1154/33.9	106-260	.408	40-120	.333	56-86	.651	23	131	154	4.5	60-0	202	74	23	31	308	9.1
2022-23	MINN	31-31	1137/36.7	107-271	.395	37-98	.378	54-88	.614	18	107	125	4.0	66-1	196	83	28	33	305	9.8
2023-24	USC	32-32	1089/34.0	113-237	.477	51-115	.443	36-49	.735	36	103	139	4.3	44-0	137	39	8	23	313	9.8
TOTAL FO	R USC	32-32	1089/34.0	113-237	.477	51-115	.443	36-49	.735	36	103	139	4.3	44-0	137	39	8	23	313	9.8
TOTA	\L	158-115	4983/31.5	481-1131	.425	198-512	.387	231-344	.672	104	464	568	3.6	261-3	740	293	85	142	1391	8.8



2023-24 SOUTH CAROLINA BASKETBALL STATS



2023-24 South Carolina Men's Basketball Combined Team Statistics All games

Page 1/1 as of Mar 14, 2024

Record Overall Home Away Neutral ALL GAMES 26-6 14-3 8-3 4-0 CONFERENCE 13-5 6-3 7-2 0-0 NON-CONFERENCE 13-1 8-0 1-1 4-0

	Score by Periods				
4	Team	1st	2nd	ОТ	тот
l	South Carolina	1115	1182	25	2322
l	Opponents	973	1132	19	2124

ea	m Box Score						2.5					D . I										
Nο.	Player				Tota		3-Poi		F-Thr	-			ounds									
	,	GP-GS	MIN	AVG	FG-FGA	FG%	3FG-3FGA	3FG%	FT-FTA	FT%	OFF	DEF	тот	AVG	PF	DQ	Α	то	BLK	STL	PTS	AVG
5	JOHNSON, Meechie	31-31	897:55	29.0	146-365	.400	55-177	.311	91-114	.798	20	109	129	4.2	65	2	91	49	4	28	438	14.1
2	MACK, B.J.	32-32	796:56	24.9	145-344	.422	47-147	.320	99-126	.786	35	113	148	4.6	69	0	43	41	16	10	436	13.6
30	MURRAY-BOYLES, Collin	26-17	586:37	22.6	114-182	.626	0-5	.000	54-79	.684	63	87	150	5.8	62	1	47	30	23	29	282	10.8
55	COOPER, Ta'lon	32-32	1088:44	34.0	113-237	.477	51-115	.443	36-49	.735	36	103	139	4.3	44	0	137	39	8	23	313	9.8
10	STUTE, Myles	26-17	610:41	23.5	77-185	.416	45-114	.395	23-33	.697	26	54	80	3.1	47	0	26	33	5	17	222	8.5
1	WRIGHT, Jacobi	32-1	726:38	22.7	64-180	.356	28-88	.318	33-46	.717	14	46	60	1.9	46	0	58	19	2	14	189	5.9
12	DAVIS, Zachary	31-15	696:05	22.5	66-148	.446	18-68	.265	28-44	.636	29	78	107	3.5	53	0	38	27	6	21	178	5.7
33	GRAY, Josh	29-0	284:38	9.8	35-65	.538	0-0	.000	23-46	.500	26	55	81	2.8	45	0	13	19	18	3	93	3.2
31	BOSMANS-VERDONK, Benjamin	16-0	162:14	10.1	17-28	.607	0-0	.000	8-12	.667	29	20	49	3.1	29	1	8	12	3	3	42	2.6
4	CLARK, Stephen	25-15	254:11	10.2	23-47	.489	2-7	.286	9-16	.563	15	38	53	2.1	40	0	19	14	13	4	57	2.3
15	UGUSUK, Morris	29-0	298:43	10.3	22-66	.333	14-47	.298	7-9	.778	5	14	19	0.7	9	0	16	14	3	5	65	2.2
14	SPARKMAN, Eli	4-0	21:21	5.3	1-5	.200	0-4	.000	2-2	1.000	1	3	4	1.0	1	0	0	1	0	0	4	1.0
0	DIBBA, Ebrima	5-0	19:31	3.9	1-5	.200	0-1	.000	1-4	.250	0	3	3	0.6	1	0	2	1	0	0	3	0.6
20	GRAJZL, Danny	4-0	05:48	1.5	0-0	.000	0-0	.000	0-0	.000	0	0	0	0.0	1	0	0	0	0	0	0	0.0
Tea	am										67	55	122					24				
Tot	tal	32	6450		824-1857	.444	260-773	.336	414-580	.714	366	778	1144	35.8	512	4	498	323	101	157	2322	72.6
Op	ponents	32	6450		763-1797	.425	187-564	.332	411-558	.737	301	736	1037	32.4	519	9	359	317	143	184	2124	66.4

Team Statistics

	USC	OPP
Scoring	2322	2124
Points per game	72.6	66.4
Scoring margin	+6.2	-
Field goals-att	824-1857	763-1797
Field goal pct	.444	.425
3 point fg-att	260-773	187-564
3-point FG pct	.336	.332
3-pt FG made per game	8.1	5.8
Free throws-att	414-580	411-558
Free throw pct	.714	.737
F-Throws made per game	12.9	12.8
Rebounds	1144	1037
Rebounds per game	35.8	32.4
Rebounding margin	+3.3	-
Assists	498	359
Assists per game	15.6	11.2
Turnovers	323	317
Turnovers per game	10.1	9.9
Turnover margin	-0.2	-
Assist/turnover ratio	1.5	1.1
Steals	157	184
Steals per game	4.9	5.8
Blocks	101	143
Blocks per game	3.2	4.5
Winning streak	2	
Home win streak	0	-
Attendance	227747	122452
Home games-Avg/Game	17-13397	11-11132
Neutral site-Avg/Game	-	4-6056

Team Results

Date	Opponent		Score	Att.
11/06/2023	USC Upstate	W	82-53	11216
11/10/2023	vs Virginia Tech	W	79-77	6783
11/13/2023	VMI	W	74-64	10449
11/17/2023	vs DePaul	W	73-68	3214
11/19/2023	vs Grand Canyon	W	75-68	2589
11/28/2023	Notre Dame	W	65-53	15215
12/01/2023	George Washington	W	89-67	10936
12/06/2023	at Clemson	L	67-72	9000
12/09/2023	at East Carolina	W	68-62	5568
12/16/2023	Charleston So.	W	73-69	10006
12/19/2023	Winthrop	W	72-62	9455
12/22/2023	Elon	W	70-43	10203
12/30/2023	Florida A&M	W	94-62	11070
01/06/2024	Mississippi St.	W	68-62	11382
01/09/2024	at Alabama	L	47-74	10208
01/13/2024	at Missouri	Wot	71-69	11135
01/16/2024	Georgia	L	69-74	12404
01/20/2024	at Arkansas	W	77-64	19200
01/23/2024	Kentucky	W	79-62	18000
01/27/2024	Missouri	W	72-64	13553
01/30/2024	at Tennessee	W	63-59	20667
02/03/2024	at Georgia	W	72-62	10523
02/06/2024	Ole Miss	W	68-65	18000
02/10/2024	Vanderbilt	W	75-60	14310
02/14/2024	at Auburn	L	61-101	9121
02/17/2024	LSU	L	63-64	16570
02/24/2024	at Ole Miss	W	72-59	8486
02/28/2024	at Texas A&M	W	70-68	9255
03/02/2024	Florida	W	82-76	16978
03/06/2024	Tennessee	L	59-66	18000
03/09/2024	at Mississippi St.	Wot	93-89	9289
03/14/2024	vs Arkansas	W	80-66	11638











2023-24 South Carolina Men's Basketball **Combined Team Statistics In Conference games**

Page 1/1 as of Mar 14, 2024

Game Records Record
ALL GAMES
CONFERENCE 7-2 7-2 0-0 Neutral 6-3 6-3 13-5 13-5 0-0 0-0 NON-CONFERENCE

Score by Periods				
Team	1st	2nd	ОТ	тот
South Carolina	596	640	25	1261
Opponents	569	650	19	1238

Team Box Score

Na	Never			Tota	1	3-Poir	nt	F-Thr	ow		Rebo	unds										
NO.	Player	GP-GS	MIN	AVG	FG-FGA	FG%	3FG-3FGA	3FG%	FT-FTA	FT%	OFF	DEF	TOT	AVG	PF	DQ	Α	то	BLK	STL	PTS	AVG
2	MACK, B.J.	18-18	453:04	25.2	76-194	.392	26-87	.299	57-76	.750	17	56	73	4.1	36	0	22	24	6	2	235	13.1
5	JOHNSON, Meechie	18-18	532:02	29.6	75-201	.373	30-103	.291	40-52	.769	8	69	77	4.3	39	1	59	30	2	17	220	12.2
30	MURRAY-BOYLES, Collin	18-16	477:00	26.5	88-140	.629	0-3	.000	38-55	.691	51	76	127	7.1	47	1	38	26	22	23	214	11.9
55	COOPER, Ta'lon	18-18	643:37	35.8	66-146	.452	33-70	.471	14-19	.737	18	60	78	4.3	27	0	76	24	5	15	179	9.9
10	STUTE, Myles	12-4	258:34	21.5	27-70	.386	19-47	.404	8-9	.889	8	19	27	2.3	21	0	8	16	3	7	81	6.8
12	DAVIS, Zachary	18-14	439:56	24.4	41-93	.441	9-41	.220	24-32	.750	21	39	60	3.3	37	0	26	18	2	7	115	6.4
1	WRIGHT, Jacobi	18-0	412:16	22.9	35-98	.357	21-57	.368	14-24	.583	9	24	33	1.8	31	0	29	7	1	5	105	5.8
33	GRAY, Josh	18-0	212:47	11.8	26-48	.542	0-0	.000	16-30	.533	21	36	57	3.2	32	0	11	17	16	1	68	3.8
15	UGUSUK, Morris	16-0	102:45	6.4	9-26	.346	4-17	.235	5-6	.833	1	6	7	0.4	2	0	4	4	1	2	27	1.7
4	CLARK, Stephen	12-2	86:46	7.2	4-9	.444	0-2	.000	4-9	.444	7	10	17	1.4	15	0	4	5	0	3	12	1.0
31	BOSMANS-VERDONK, Benjamin	4-0	16:29	4.1	1-4	.250	0-0	.000	1-1	1.000	2	1	3	0.8	5	0	2	1	0	0	3	0.8
0	DIBBA, Ebrima	3-0	14:44	4.9	1-4	.250	0-1	.000	0-1	.000	0	2	2	0.7	0	0	1	0	0	0	2	0.7
Tea	am										39	29	68					18				
To	tal	18	3650		449-1033	.435	142-428	.332	221-314	.704	202	427	629	34.9	292	2	280	190	58	82	1261	70.1
Op	ponents	18	3650		448-1029	.435	107-324	.330	235-313	.751	181	416	597	33.2	287	4	204	161	85	111	1238	68.8

	USC	OPP
Scoring	1261	1238
Points per game	70.1	68.8
Scoring margin	+1.3	-
Field goals-att	449-1033	448-1029
Field goal pct	.435	.435
3 point fg-att	142-428	107-324
3-point FG pct	.332	.330
3-pt FG made per game	7.9	5.9
Free throws-att	221-314	235-313
Free throw pct	.704	.751
F-Throws made per game	12.3	13.1
Rebounds	629	597
Rebounds per game	34.9	33.2
Rebounding margin	+1.8	-
Assists	280	204
Assists per game	15.6	11.3
Turnovers	190	161
Turnovers per game	10.6	8.9
Turnover margin	-1.6	-
Assist/turnover ratio	1.5	1.3
Steals	82	111
Steals per game	4.6	6.2
Blocks	58	85
Blocks per game	3.2	4.7
Winning streak	1	-
Home win streak	0	-
Attendance	139197	107884
Home games-Avg/Game	9-15466	9-11987
Neutral site-Avg/Game	-	0-0

Team Results

Date	Opponent		Score	Att.
01/06/2024	Mississippi St.	W	68-62	11382
01/09/2024	at Alabama	L	47-74	10208
01/13/2024	at Missouri	Wot	71-69	11135
01/16/2024	Georgia	L	69-74	12404
01/20/2024	at Arkansas	W	77-64	19200
01/23/2024	Kentucky	W	79-62	18000
01/27/2024	Missouri	w	72-64	13553
01/30/2024	at Tennessee	W	63-59	20667
02/03/2024	at Georgia	w	72-62	10523
02/06/2024	Ole Miss	W	68-65	18000
02/10/2024	Vanderbilt	W	75-60	14310
02/14/2024	at Auburn	L	61-101	9121
02/17/2024	LSU	L	63-64	16570
02/24/2024	at Ole Miss	W	72-59	8486
02/28/2024	at Texas A&M	w	70-68	9255
03/02/2024	Florida	W	82-76	16978
03/06/2024	Tennessee	L	59-66	18000
03/09/2024	at Mississippi St.	Wot	93-89	9289







2023-24 South Carolina Men's Basketball Overall Team Statistics All games

Page 1/1 as of Mar 14, 2024

Team Statistics

	USC	OPP
Scoring	2322	2124
Points per game	72.6	66.4
Scoring margin	+6.2	-
Field goals-att	824-1857	763-1797
Field goal pct	.444	.425
3 point fg-att	260-773	187-564
3-point FG pct	.336	.332
3-pt FG made per game	8.1	5.8
Free throws-att	414-580	411-558
Free throw pct	.714	.737
F-Throws made per game	12.9	12.8
Rebounds	1144	1037
Rebounds per game	35.8	32.4
Rebounding margin	+3.3	-
Assists	498	359
Assists per game	15.6	11.2
Turnovers	323	317
Turnovers per game	10.1	9.9
Turnover margin	-0.2	-
Assist/turnover ratio	1.5	1.1
Steals	157	184
Steals per game	4.9	5.8
Blocks	101	143
Blocks per game	3.2	4.5
Winning streak	2	-
Home win streak	0	-
Attendance	227747	122452
Home games-Avg/Game	17-13397	11-11132
Neutral site-Avg/Game	-	4-6056

Score by Periods

Team	1st	2nd	ОТ	TOT
South Carolina	1115	1182	25	2322
Opponents	973	1132	19	2124









2023-24 South Carolina Men's Basketball Category Leaders All games

Page 1/3 as of Mar 14, 2024

Points

##	Player	G	Pts	Pts/G
5	Johnson, Meechie	31	438	14.1
2	Mack, B.J.	32	436	13.6
55	Cooper, Ta'lon	32	313	9.8
30	Murray-Boyles, Collin	26	282	10.8
10	Stute, Myles	26	222	8.5
1	Wright, Jacobi	32	189	5.9
12	Davis, Zachary	31	178	5.7
33	Gray, Josh	29	93	3.2
15	Ugusuk, Morris	29	65	2.2
4	Clark, Stephen	25	57	2.3
31	Bosmans-Verdonk, Benjamin	16	42	2.6
14	Sparkman, Eli	4	4	1.0
0	Dibba, Ebrima	5	3	0.6

Field Goal Percentage

##	Player	FG	Att	Pct
30	Murray-Boyles, Collin	114	182	.626
31	Bosmans-Verdonk, Benjamin	17	28	.607
33	Gray, Josh	35	65	.538
4	Clark, Stephen	23	47	.489
55	Cooper, Ta'lon	113	237	.477
12	Davis, Zachary	66	148	.446
2	Mack, B.J.	145	344	.422
10	Stute, Myles	77	185	.416
5	Johnson, Meechie	146	365	.400
1	Wright, Jacobi	64	180	.356
15	Ugusuk, Morris	22	66	.333
14	Sparkman, Eli	1	5	.200
0	Dibba, Ebrima	1	5	.200

3-Point FG Percentage

##	Player	3FG	Att	Pct
55	Cooper, Ta'lon	51	115	.443
10	Stute, Myles	45	114	.395
2	Mack, B.J.	47	147	.320
1	Wright, Jacobi	28	88	.318
5	Johnson, Meechie	55	177	.311
15	Ugusuk, Morris	14	47	.298
4	Clark, Stephen	2	7	.286
12	Davis, Zachary	18	68	.265

Scoring Average

##	Player	G	Pts	Pts/G
5	Johnson, Meechie	31	438	14.1
2	Mack, B.J.	32	436	13.6
30	Murray-Boyles, Collin	26	282	10.8
55	Cooper, Ta'lon	32	313	9.8
10	Stute, Myles	26	222	8.5
1	Wright, Jacobi	32	189	5.9
12	Davis, Zachary	31	178	5.7
33	Gray, Josh	29	93	3.2
31	Bosmans-Verdonk, Benjamin	16	42	2.6
4	Clark, Stephen	25	57	2.3
15	Ugusuk, Morris	29	65	2.2
14	Sparkman, Eli	4	4	1.0
0	Dibba, Ebrima	5	3	0.6

Field Goal Attempts

##	Player	G	Att	Att/G
5	Johnson, Meechie	31	365	11.8
2	Mack, B.J.	32	344	10.8
55	Cooper, Ta'lon	32	237	7.4
10	Stute, Myles	26	185	7.1
30	Murray-Boyles, Collin	26	182	7.0

Field Goals Made

##	Player	G	Made	Made/G
5	Johnson, Meechie	31	146	4.7
2	Mack, B.J.	32	145	4.5
30	Murray-Boyles, Collin	26	114	4.4
55	Cooper, Ta'lon	32	113	3.5
10	Stute, Myles	26	77	3.0

3-Point FG Attempts

##	Player	G	Att	Att/G
5	Johnson, Meechie	31	177	5.7
2	Mack, B.J.	32	147	4.6
55	Cooper, Ta'lon	32	115	3.6
10	Stute, Myles	26	114	4.4
1	Wright, Jacobi	32	88	2.8

3-Point FG Made

.	5 Tome To Flade			
##	Player	G	Made	Made/G
5	Johnson, Meechie	31	55	1.8
55	Cooper, Ta'lon	32	51	1.6
2	Mack, B.J.	32	47	1.5
10	Stute, Myles	26	45	1.7
1	Wright, Jacobi	32	28	0.9









2023-24 South Carolina Men's Basketball Category Leaders All games

Page 2/3 as of Mar 14, 2024

Free Throw Percentage

##	Player	Made	Att	Pct
14	Sparkman, Eli	2	2	1.000
5	Johnson, Meechie	91	114	.798
2	Mack, B.J.	99	126	.786
15	Ugusuk, Morris	7	9	.778
55	Cooper, Ta'lon	36	49	.735
1	Wright, Jacobi	33	46	.717
10	Stute, Myles	23	33	.697
30	Murray-Boyles, Collin	54	79	.684
31	Bosmans-Verdonk, Benjamin	8	12	.667
12	Davis, Zachary	28	44	.636
4	Clark, Stephen	9	16	.563
33	Gray, Josh	23	46	.500
0	Dibba, Ebrima	1	4	.250

Rebounds

##	Player	G	Reb	Reb/G
30	Murray-Boyles, Collin	26	150	5.8
2	Mack, B.J.	32	148	4.6
55	Cooper, Ta'lon	32	139	4.3
5	Johnson, Meechie	31	129	4.2
12	Davis, Zachary	31	107	3.5

Rebounds Average

##	Player	G	Reb	Reb/G
30	Murray-Boyles, Collin	26	150	5.8
2	Mack, B.J.	32	148	4.6
55	Cooper, Ta'lon	32	139	4.3
5	Johnson, Meechie	31	129	4.2
12	Davis, Zachary	31	107	3.5

Offensive Rebounds

##	Player	G	OReb	OReb/G
30	Murray-Boyles, Collin	26	63	2.4
55	Cooper, Ta'lon	32	36	1.1
2	Mack, B.J.	32	35	1.1
12	Davis, Zachary	31	29	0.9
31	Bosmans-Verdonk, Benjamin	16	29	1.8

Defensive Rebounds

##	Player	G	DReb	DReb/G
2	Mack, B.J.	32	113	3.5
5	Johnson, Meechie	31	109	3.5
55	Cooper, Ta'lon	32	103	3.2
30	Murray-Boyles, Collin	26	87	3.3
12	Davis, Zachary	31	78	2.5

Fouls

	04.5				
##	Player	G	PF	PF/G	
2	Mack, B.J.	32	69	2.2	
5	Johnson, Meechie	31	65	2.1	
30	Murray-Boyles, Collin	26	62	2.4	
12	Davis, Zachary	31	53	1.7	
10	Stute, Myles	26	47	1.8	

Free Throw Attempts

##	Player	G	Att	Att/G
2	Mack, B.J.	32	126	3.9
5	Johnson, Meechie	31	114	3.7
30	Murray-Boyles, Collin	26	79	3.0
55	Cooper, Ta'lon	32	49	1.5
1	Wright, Jacobi	32	46	1.4

Free Throws Made

ree imons ridge				
##	Player	G	Made	Made/G
2	Mack, B.J.	32	99	3.1
5	Johnson, Meechie	31	91	2.9
30	Murray-Boyles, Collin	26	54	2.1
55	Cooper, Ta'lon	32	36	1.1
1	Wright, Jacobi	32	33	1.0

Assists

##	Player	G	Ast	Ast/G
55	Cooper, Ta'lon	32	137	4.3
5	Johnson, Meechie	31	91	2.9
1	Wright, Jacobi	32	58	1.8
30	Murray-Boyles, Collin	26	47	1.8
2	Mack, B.J.	32	43	1.3

Steals

##	Player	G	Stl	StI/G
30	Murray-Boyles, Collin	26	29	1.1
5	Johnson, Meechie	31	28	0.9
55	Cooper, Ta'lon	32	23	0.7
12	Davis, Zachary	31	21	0.7
10	Stute, Myles	26	17	0.7

Blocked Shots

##	Player	G	Blk	Blk/G
30	Murray-Boyles, Collin	26	23	0.9
33	Gray, Josh	29	18	0.6
2	Mack, B.J.	32	16	0.5
4	Clark, Stephen	25	13	0.5
55	Cooper, Ta'lon	32	8	0.3

Minutes

##	Player	G	Min	Min/G
55	Cooper, Ta'lon	32	1089	34:01
5	Johnson, Meechie	31	898	28:58
2	Mack, B.J.	32	797	24:54
1	Wright, Jacobi	32	727	22:42
12	Davis, Zachary	31	696	22:27

Turnovers

##	Player	G	TO	TO/G
5	Johnson, Meechie	31	49	1.6
2	Mack, B.J.	32	41	1.3
55	Cooper, Ta'lon	32	39	1.2
10	Stute, Myles	26	33	1.3
30	Murray-Boyles, Collin	26	30	1.2









South Carolina - Individual Game Highs			
POINTS	31		Collin Murray-Boyles vs Vanderbilt (02/10/2024)
	29		Meechie Johnson vs Notre Dame (11/28/2023)
	27		B.J. Mack vs Grand Canyon (N) (11/19/2023)
	26		Meechie Johnson at Clemson (12/06/2023)
	25		B.J. Mack at Mississippi St. (03/09/2024)
	25		Meechie Johnson vs Florida (03/02/2024)
FIELD GOALS MADE	14		Collin Murray-Boyles vs Vanderbilt (02/10/2024)
	11		Collin Murray-Boyles vs Arkansas (N) (03/14/2024)
FIELD GOAL ATTEMPTS	19		Meechie Johnson vs Tennessee (03/06/2024)
	18		Meechie Johnson at Alabama (01/09/2024)
FIELD GOAL PERCENTAGE (min 5 made)	.900	(9-10)	Collin Murray-Boyles at Mississippi St. (03/09/2024)
The second of th	.833	(5-6)	Collin Murray-Boyles at Ole Miss (02/24/2024)
	.833	(5-6)	Collin Murray-Boyles vs Florida A&M (12/30/2023)
3 PT FG MADE	6	(3 0)	Meechie Johnson at Clemson (12/06/2023)
31116 MASE	5		B.J. Mack vs Vanderbilt (02/10/2024)
	5		Meechie Johnson vs George Washington (12/01/2023)
	5		Myles Stute vs Virginia Tech (N) (11/10/2023)
3 PT FG ATTEMPTS	11		Meechie Johnson at Mississippi St. (03/09/2024)
31116 ATTEM 13	10		Meechie Johnson at Clemson (12/06/2023)
3 PT FG PERCENTAGE (min 2 made)	1.000	(3-3)	Myles Stute at Tennessee (01/30/2024)
311101ERCENTAGE (IIIII E IIIIde)	1.000	(3-3)	Ta'lon Cooper at Arkansas (01/20/2024)
	1.000	(2-2)	Morris Ugusuk vs Missouri (01/27/2024)
	1.000	(2-2)	Jacobi Wright vs VMI (11/13/2023)
	1.000	(2-2)	Meechie Johnson vs USC Upstate (11/06/2023)
FREE THROWS MADE	9	(2-2)	Collin Murray-Boyles vs Florida (03/02/2024)
TREE TIMOWS PIADE	9		Meechie Johnson vs Mississippi St. (01/06/2024)
	9		B.J. Mack vs Grand Canyon (N) (11/19/2023)
FREE THROW ATTEMPTS	11		B.J. Mack vs Missouri (01/27/2024)
TREE TIMOW ATTEMITS	11		Meechie Johnson vs Mississippi St. (01/06/2024)
	11		Meechie Johnson vs DePaul (N) (11/17/2023)
FREE THROW PERCENTAGE (min 3 made)	1.000	(9-9)	B.J. Mack vs Grand Canyon (N) (11/19/2023)
THE TIMOW I ENCENTAGE (IIIII 5 IIIdde)	1.000	(8-8)	Meechie Johnson vs Winthrop (12/19/2023)
	1.000	(7-7)	B.J. Mack vs Arkansas (N) (03/14/2024)
	1.000	(6-6)	Zachary Davis vs Florida (03/02/2024)
	1.000	(6-6)	B.J. Mack at Missouri (01/13/2024)
	1.000	(5-5)	Meechie Johnson vs Charleston So. (12/16/2023)
	1.000	(4-4)	Meechie Johnson at Auburn (02/14/2024)
	1.000		Myles Stute at Tennessee (01/30/2024)
	1.000	(4-4)	Jacobi Wright at Missouri (01/13/2024)
	1.000	(4-4)	Meechie Johnson vs Florida A&M (12/30/2023)
	1.000	(4-4)	Meechie Johnson at East Carolina (12/09/2023)
	1.000	(4-4)	Meechie Johnson at Clemson (12/06/2023)
	1.000	(4-4)	Jacobi Wright vs Notre Dame (11/28/2023)
	1.000	(3-3)	Collin Murray-Boyles vs Vanderbilt (02/10/2024)
	1.000	(3-3)	Collin Murray-Boyles at Arkansas (01/20/2024)
	1.000	(3-3)	Stephen Clark at Clemson (12/06/2023)
	1.000	(3-3)	Jacobi Wright vs Virginia Tech (N) (11/10/2023)
REBOUNDS	13		B.J. Mack vs VMI (11/13/2023)
	12		Collin Murray-Boyles at Texas A&M (02/28/2024)
ASSISTS	9		Ta'lon Cooper at Texas A&M (02/28/2024)
	8		Meechie Johnson vs Ole Miss (02/06/2024)
	8		Ta'lon Cooper at Georgia (02/03/2024)
	8		Ta'lon Cooper vs George Washington (12/01/2023)





2023-24 SOUTH CAROLINA BASKETBALL STATS



2023-24 South Carolina Men's Basketball Player Highs Analysis All games

Page 2/4 as of Mar 14, 2024

South Carolina - Individual Game Highs

STEALS	4	Collin Murray-Boyles vs Arkansas (N) (03/14/2024)
	4	Collin Murray-Boyles at Mississippi St. (03/09/2024)
	4	Ta'lon Cooper vs Florida (03/02/2024)
	4	Collin Murray-Boyles vs Missouri (01/27/2024)
BLOCKED SHOTS	4	Collin Murray-Boyles vs Florida (03/02/2024)
	4	Collin Murray-Boyles vs Georgia (01/16/2024)
TURNOVERS	5	Meechie Johnson at Missouri (01/13/2024)
	4	Collin Murray-Boyles at Auburn (02/14/2024)
	4	Meechie Johnson at Alabama (01/09/2024)
	4	B.J. Mack at Alabama (01/09/2024)
	4	B.J. Mack vs DePaul (N) (11/17/2023)
	4	Meechie Johnson vs Virginia Tech (N) (11/10/2023)
	4	Stephen Clark vs USC Upstate (11/06/2023)
FOULS	5	Collin Murray-Boyles at Texas A&M (02/28/2024)
	5	Meechie Johnson vs Georgia (01/16/2024)
	5	Meechie Johnson vs DePaul (N) (11/17/2023)
	5	Benjamin Bosmans-Verdonk vs DePaul (N) (11/17/2023)







Page 3/4 as of Mar 14, 2024

Opponent - Individual Game Highs			
POINTS	31		Dalton Knecht at Tennessee (01/30/2024)
	31		Mark Sears at Alabama (01/09/2024)
	28		Josh Hubbard at Mississippi St. (03/09/2024)
	26		Dalton Knecht vs Tennessee (03/06/2024)
	26		Allen Flanigan vs Ole Miss (02/06/2024)
	26		Sean Pedulla vs Virginia Tech (N) (11/10/2023)
FIELD GOALS MADE	11		Allen Flanigan vs Ole Miss (02/06/2024)
	11		Dalton Knecht at Tennessee (01/30/2024)
	11		Taje' Kelly vs Charleston So. (12/16/2023)
FIELD GOAL ATTEMPTS	24		Dalton Knecht at Tennessee (01/30/2024)
	23		Dalton Knecht vs Tennessee (03/06/2024)
FIELD GOAL PERCENTAGE (min 5 made)	.833	(5-6)	Jalen Graham vs Arkansas (N) (03/14/2024)
	.769	(10-13)	Mark Sears at Alabama (01/09/2024)
3 PT FG MADE	6		Walter Clayton Jr. vs Florida (03/02/2024)
	6		Mark Sears at Alabama (01/09/2024)
3 PT FG ATTEMPTS	12		Jabri Abdur-Rahim at Georgia (02/03/2024)
	11		Dalton Knecht vs Tennessee (03/06/2024)
	11		Walter Clayton Jr. vs Florida (03/02/2024)
3 PT FG PERCENTAGE (min 2 made)	1.000	(3-3)	Collin Moore vs Grand Canyon (N) (11/19/2023)
•	1.000	(2-2)	Chad Baker-Mazara at Auburn (02/14/2024)
	1.000	(2-2)	Jacoi Hutchinson vs George Washington (12/01/2023)
FREE THROWS MADE	10		Josh Hubbard at Mississippi St. (03/09/2024)
	10		Kelton Talford vs Winthrop (12/19/2023)
FREE THROW ATTEMPTS	12		Silas Demary Jr. vs Georgia (01/16/2024)
	11		Josh Hubbard at Mississippi St. (03/09/2024)
	11		Kelton Talford vs Winthrop (12/19/2023)
	11		Ezra Ausar at East Carolina (12/09/2023)
	11		Sean Pedulla vs Virginia Tech (N) (11/10/2023)
FREE THROW PERCENTAGE (min 3 made)	1.000	(7-7)	Sean East II vs Missouri (01/27/2024)
	1.000	(6-6)	Zakai Zeigler vs Tennessee (03/06/2024)
	1.000	(6-6)	Josiah-Jordan James vs Tennessee (03/06/2024)
	1.000	(5-5)	Khalif Battle vs Arkansas (N) (03/14/2024)
	1.000	(5-5)	Manny Obaseki at Texas A&M (02/28/2024)
	1.000	(5-5)	Mark Sears at Alabama (01/09/2024)
	1.000	(5-5)	Tolu Smith III vs Mississippi St. (01/06/2024)
	1.000	(4-4)	Tyrece Radford at Texas A&M (02/28/2024)
	1.000	(4-4)	Jace Carter at Texas A&M (02/28/2024)
	1.000	(4-4)	TJ Caldwell at Ole Miss (02/24/2024)
	1.000	(4-4)	K.D. Johnson at Auburn (02/14/2024)
	1.000	(4-4)	Dylan Cardwell at Auburn (02/14/2024)
	1.000	(4-4)	Jabri Abdur-Rahim at Georgia (02/03/2024)
	1.000	(4-4)	Tramon Mark at Arkansas (01/20/2024)
	1.000	(4-4)	Joseph Girard III at Clemson (12/06/2023)
	1.000	(4-4)	Ray Harrison vs Grand Canyon (N) (11/19/2023)
	1.000	(4-4)	Brennan Watkins vs VMI (11/13/2023)
	1.000	(3-3)	Dalton Knecht vs Tennessee (03/06/2024)
	1.000	(3-3)	Tyrese Samuel vs Florida (03/02/2024)
	1.000	(3-3)	Denver Jones at Auburn (02/14/2024)
REBOUNDS	12		Andersson Garcia at Texas A&M (02/28/2024)
	12		Trae Hannibal vs LSU (02/17/2024)
	12		lan Schieffelin at Clemson (12/06/2023)
ASSISTS	7		Zakai Zeigler vs Tennessee (03/06/2024)
	7		Zyon Pullin vs Florida (03/02/2024)
	7 7		2y0111 dilli1 v3 11011dd (03/02/2024)









Page 1/4 as of Mar 14, 2024

South Carolina - Game Highs

South Carolina - Game Highs			
POINTS	94		Florida A&M (12/30/2023)
	93		at Mississippi St. (03/09/2024)
	89		George Washington (12/01/2023)
	82		Florida (03/02/2024)
	82		USC Upstate (11/06/2023)
FIELD GOALS MADE	33		George Washington (12/01/2023)
	32		vs Arkansas (N) (03/14/2024)
	32		at Mississippi St. (03/09/2024)
FIELD GOAL ATTEMPTS	71		VMI (11/13/2023)
	68		Winthrop (12/19/2023)
FIELD GOAL PERCENTAGE	.564	(31-55)	vs Virginia Tech (N) (11/10/2023)
	.540	(27-50)	
3 PT FG MADE	18		George Washington (12/01/2023)
	12		USC Upstate (11/06/2023)
3 PT FG ATTEMPTS	35		George Washington (12/01/2023)
	30		Elon (12/22/2023)
	30		at Clemson (12/06/2023)
3 PT FG PERCENTAGE	.545	(12-22)	
	.514	` '	George Washington (12/01/2023)
FREE THROWS MADE	24	` '	Florida A&M (12/30/2023)
	23		Florida (03/02/2024)
FREE THROW ATTEMPTS	34		vs DePaul (N) (11/17/2023)
	32		Georgia (01/16/2024)
FREE THROW PERCENTAGE	1.000	(12-12)	
	.889	(16-18)	· · · · · · · · · · · · · · · · · · ·
	.889	(8-9)	at Alabama (01/09/2024)
REBOUNDS	45		USC Upstate (11/06/2023)
	44		at Ole Miss (02/24/2024)
	44		Florida A&M (12/30/2023)
	44		Elon (12/22/2023)
	44		VMI (11/13/2023)
ASSISTS	25		at Georgia (02/03/2024)
	22		at Texas A&M (02/28/2024)
STEALS	10		VMI (11/13/2023)
	8		Florida (03/02/2024)
	8		Missouri (01/27/2024)
	8		at Alabama (01/09/2024)
BLOCKED SHOTS	8		Georgia (01/16/2024)
	6		Florida (03/02/2024)
	6		Kentucky (01/23/2024)
	6		George Washington (12/01/2023)
TURNOVERS	17		at Alabama (01/09/2024)
	17		vs DePaul (N) (11/17/2023)
FOULS	24		Georgia (01/16/2024)
	24		vs Grand Canyon (N) (11/19/2023)
	24		vs DePaul (N) (11/17/2023)
			:









Page 2/4 as of Mar 14, 2024

Opponent - Game Highs

Opponent - Game Highs			
POINTS	101		at Auburn (02/14/2024)
	89		at Mississippi St. (03/09/2024)
	77		vs Virginia Tech (N) (11/10/2023)
	76		Florida (03/02/2024)
	74		Georgia (01/16/2024)
	74		at Alabama (01/09/2024)
FIELD GOALS MADE	36		at Auburn (02/14/2024)
	31		at Mississippi St. (03/09/2024)
FIELD GOAL ATTEMPTS	63		Florida A&M (12/30/2023)
	62		at Mississippi St. (03/09/2024)
	62		Kentucky (01/23/2024)
	62		at Arkansas (01/20/2024)
	62		at Missouri (01/13/2024)
FIELD GOAL PERCENTAGE	.610	(36-59)	at Auburn (02/14/2024)
	.519	(27-52)	vs Arkansas (N) (03/14/2024)
3 PT FG MADE	15		at Alabama (01/09/2024)
	12		at Auburn (02/14/2024)
3 PT FG ATTEMPTS	34		at Alabama (01/09/2024)
	28		at Georgia (02/03/2024)
3 PT FG PERCENTAGE	.600	(12-20)	at Auburn (02/14/2024)
	.538	(7-13)	Florida A&M (12/30/2023)
FREE THROWS MADE	25		Georgia (01/16/2024)
	23		Winthrop (12/19/2023)
	23		vs Grand Canyon (N) (11/19/2023)
FREE THROW ATTEMPTS	32		at Ole Miss (02/24/2024)
	32		Georgia (01/16/2024)
FREE THROW PERCENTAGE	1.000	(9-9)	at Georgia (02/03/2024)
	.900	(9-10)	vs Arkansas (N) (03/14/2024)
REBOUNDS	45		Georgia (01/16/2024)
	42		at Clemson (12/06/2023)
ASSISTS	22		at Auburn (02/14/2024)
	16		Florida (03/02/2024)
STEALS	11		at Missouri (01/13/2024)
	11		USC Upstate (11/06/2023)
BLOCKED SHOTS	11		at Ole Miss (02/24/2024)
	7		Georgia (01/16/2024)
	7		Charleston So. (12/16/2023)
	7		at Clemson (12/06/2023)
TURNOVERS	16		VMI (11/13/2023)
	15		at Alabama (01/09/2024)
	15		Elon (12/22/2023)
FOULS	26		vs DePaul (N) (11/17/2023)
	23		Mississippi St. (01/06/2024)









Page 3/4 **as of Mar 14, 2024**

South Carolina - Game Lows

South Carolina - Game Lows			
POINTS	47		at Alabama (01/09/2024)
	59		Tennessee (03/06/2024)
	61		at Auburn (02/14/2024)
	63		LSU (02/17/2024)
	63		at Tennessee (01/30/2024)
FIELD GOALS MADE	17		at Alabama (01/09/2024)
	18		at Auburn (02/14/2024)
FIELD GOAL ATTEMPTS	48		at East Carolina (12/09/2023)
	50		Notre Dame (11/28/2023)
	50		vs Grand Canyon (N) (11/19/2023)
FIELD GOAL PERCENTAGE	.309	(17-55)	at Alabama (01/09/2024)
	.339	(19-56)	at Tennessee (01/30/2024)
3 PT FG MADE	3		vs Arkansas (N) (03/14/2024)
	3		at Auburn (02/14/2024)
3 PT FG ATTEMPTS	15		vs Arkansas (N) (03/14/2024)
	15		at Auburn (02/14/2024)
3 PT FG PERCENTAGE	.200	(5-25)	at Alabama (01/09/2024)
	.200	(3-15)	vs Arkansas (N) (03/14/2024)
	.200	(3-15)	at Auburn (02/14/2024)
FREE THROWS MADE	3		Ole Miss (02/06/2024)
	5		Tennessee (03/06/2024)
	5		LSU (02/17/2024)
	5		George Washington (12/01/2023)
FREE THROW ATTEMPTS	6		LSU (02/17/2024)
	7		Ole Miss (02/06/2024)
	7		George Washington (12/01/2023)
FREE THROW PERCENTAGE	.429	(3-7)	Ole Miss (02/06/2024)
	.462	(6-13)	at Texas A&M (02/28/2024)
REBOUNDS	23		vs Grand Canyon (N) (11/19/2023)
	28		Missouri (01/27/2024)
ASSISTS	5		at Auburn (02/14/2024)
	8		at Alabama (01/09/2024)
STEALS	1		at Arkansas (01/20/2024)
	2		at Texas A&M (02/28/2024)
	2		Vanderbilt (02/10/2024)
	2		Georgia (01/16/2024)
	2		at Missouri (01/13/2024)
	2		at East Carolina (12/09/2023)
	2		vs Virginia Tech (N) (11/10/2023)
BLOCKED SHOTS	0		vs Arkansas (N) (03/14/2024)
	0		at Georgia (02/03/2024)
	0		at Tennessee (01/30/2024)
	0		at Missouri (01/13/2024)
	0		Charleston So. (12/16/2023)
TURNOVERS	3		George Washington (12/01/2023)
	6		Charleston So. (12/16/2023)
FOULS	7		Charleston So. (12/16/2023)
FOULS			Charleston So. (12/16/2023) Florida A&M (12/30/2023) George Washington (12/01/2023)







Page 4/4 as of Mar 14, 2024

Opponent - Game Lows

Opponent - Game Lows			
POINTS	43		Elon (12/22/2023)
	53		Notre Dame (11/28/2023)
	53		USC Upstate (11/06/2023)
	59		at Ole Miss (02/24/2024)
	59		at Tennessee (01/30/2024)
FIELD GOALS MADE	16		Elon (12/22/2023)
	16		Winthrop (12/19/2023)
FIELD GOAL ATTEMPTS	47		Winthrop (12/19/2023)
	50		Elon (12/22/2023)
FIELD GOAL PERCENTAGE	.320	(16-50)	Elon (12/22/2023)
	.327	(17-52)	Notre Dame (11/28/2023)
3 PT FG MADE	2		at Texas A&M (02/28/2024)
	2		Missouri (01/27/2024)
	2		Elon (12/22/2023)
3 PT FG ATTEMPTS	8		Missouri (01/27/2024)
	10		Ole Miss (02/06/2024)
3 PT FG PERCENTAGE	.118	(2-17)	at Texas A&M (02/28/2024)
	.143		Elon (12/22/2023)
FREE THROWS MADE	3		Vanderbilt (02/10/2024)
	5		Ole Miss (02/06/2024)
	5		Florida A&M (12/30/2023)
FREE THROW ATTEMPTS	7		Ole Miss (02/06/2024)
	8		Charleston So. (12/16/2023)
	8		George Washington (12/01/2023)
FREE THROW PERCENTAGE	.300	(3-10)	Vanderbilt (02/10/2024)
	.500	(7-14)	USC Upstate (11/06/2023)
	.500	(5-10)	Florida A&M (12/30/2023)
REBOUNDS	23	, ,	vs Virginia Tech (N) (11/10/2023)
	26		vs Arkansas (N) (03/14/2024)
	26		Vanderbilt (02/10/2024)
	26		Mississippi St. (01/06/2024)
	26		Charleston So. (12/16/2023)
ASSISTS	6		LSU (02/17/2024)
	7		Kentucky (01/23/2024)
	7		vs Grand Canyon (N) (11/19/2023)
STEALS	2		Notre Dame (11/28/2023)
	3		at Texas A&M (02/28/2024)
	3		George Washington (12/01/2023)
	3		vs Grand Canyon (N) (11/19/2023)
BLOCKED SHOTS	1		Vanderbilt (02/10/2024)
	1		vs Grand Canyon (N) (11/19/2023)
	1		vs Virginia Tech (N) (11/10/2023)
TURNOVERS	4		at Texas A&M (02/28/2024)
	5		at Arkansas (01/20/2024)
	5		Charleston So. (12/16/2023)
	5		vs Virginia Tech (N) (11/10/2023)
FOULS	9		George Washington (12/01/2023)
	10		LSU (02/17/2024)











#5 MEECHIE JOHNSON



#14 ELI SPARKMAN



#30 COLLIN MURRAY-BOYLES



LAMONT PARIS



#1 JACOBI WRIGHT



#10 MYLES STUTE



#15 MORRIS UGUSUK





TIM BUCKLEY



#2 B.J. MACK



#12 ZACHARY DAVIS



#20 DANNY GRAJZL



#33 JOSH GRAY



TANNER BRONSON



#4 STEPHEN CLARK



#13 AUSTIN HERRO



#21 ARDEN CONYERS





EDDIE SHANNON 58