2023-24 **SCHEDULE**

NOVEMBER

Day	Opponent	TV	Time/Result
Mon.	Georgia%	TRUTV	W, 82-71
Fri.	MONTANA	P12N	W, 75-61
Fri.	TENNESSEE STATE	P12N	W, 92-67
Mon.	at Florida A&M	ESPN+	W, 67-54
Fri.	Santa Clara\$	CBS Sports	L, 88-82
Sat.	#17 Alabama\$	FloSports	L, 99-91
	Mon. Fri. Fri. Mon. Fri.	Mon. Georgia% Fri. MONTANA Fri. TENNESSEE STATE Mon. at Florida A&M Fri. Santa Clara\$	Mon. Georgia% TRUTV Fri. MONTANA P12N Fri. TENNESSEE STATE P12N Mon. at Florida A&M ESPN+ Fri. Santa Clara\$ CBS Sports

DECEMBER

Date	Day	Opponent	TV	Time/Result
2	Sat.	MICHIGAN	FS1	W, 86-83 OT
9	Sat.	UTEP	P12N	W, 71-49
12	Tue.	CAL BAPTIST	P12N	W, 76-55
17	Sun.	Syracuse#	CBS	L, 83-63
21	Thu.	KENT STATE	P12N	W, 84-70
28	Thu.	USC*	ESPN2	W, 82-74
30	Sat.	UCLA*	CBS	W, 64-59

JANUARY

Date	Day	Opponent	TV	Time/Result
4	Thu.	at Washington*	P12N	W, 76-74
6	Sat.	at Washington State*	ESPNU	W, 89-84
13	Sat.	CALIFORNIA*	P12N	W, 80-73
18	Thu.	at Colorado*	FS1	L, 86-70
21	Sun.	at Utah*	ESPN	L, 80-77
25	Thu.	ARIZONA STATE*	P12N	W, 80-61
27	Sat.	#9 ARIZONA*	FOX	L, 87-78

FEBRUARY

Date	Day	Opponent	TV	Time/Result
1	Thu.	at USC*	ESPN	W, 78-69
3	Sat.	at UCLA*	ESPN2	L, 71-63
8	Thu.	WASHINGTON*	FS1	W, 85-80
10	Sat.	WASHINGTON STATE*	[•] P12N	L, 62-56
17	Sat.	at Oregon State*	P12N	W, 60-58
22	Thu.	at Stanford*	ESPN2	W, 78-65
24	Sat.	at California*	P12N	L, 69-64
28	Wed.	OREGON STATE*	FS1	W, 78-71

MARCH

Date	Day	Opponent	τv	Time/Result
2	Sat.	at #6 Arizona*	ESPN	L, 103-83
7	Thu.	COLORADO*	ESPN2	L, 79-75
9	Sat.	UTAH*	P12N	W, 66-65
14	Thu.	UCLA^	P12N	W, 68-66
15	Fri.	#6 Arizona^	P12N	W, 67-59
16	Sat.	Colorado^	FOX	W, 75-68
21	Thu.	# 16 South Carolina >	TNT	1 p.m. PT

Home games in BOLD CAPS at Matthew Knight Arena % Hall of Fame Classic, Las Vegas, Nev. \$ Emerald Coast Classic, Niceville, Fla. # Sioux Falls, S.D. | * Pac-12 Conference game ^ Pac-12 Tournament held in Las Vegas, Nev. > NCAA Tournament

STREAKS

Overall: Won 4	Season record
Home: Won 1	13-3
Road: Lost 2	6-5
Neutral: Won 3	4-3

> BROADCAST INFORMATION

TV: TNT

Andrew Catalon, Steve Lappas & Evan Washburn **RADIO:** OREGON SPORTS NETWORK Joey McMurry



Game 35 Oregon vs. South Carolina March 21, 2024 PPG Paints Arena || PITTSBURGH

@OREGONMBB

THE MATCHUP



OREGON DUCKS (23-11, 12-8 PAC-12) Head Coach: Dana Altman (Eastern New Mexico 1980; Western State 1981)

Record at Oregon: 344-151 (14th season) Career Div. I Record: 754-394 (35th season)

______VS

SOUTH CAROLINA GAMECOCKS (26-7, 13-5 SEC)

Head Coach: Lamont Paris (Wooster 1996) Record at South Carolina: 37-28 (2nd season) Career Div. I Record: 124-100 (7th season)

TALKING POINTS

TOURNAMENT QUICK FACTS

Oregon is making their 18th NCAA Tournament appearance and eighth under coach Altman.

 The Ducks are 26-16 all time and 14-7 with Altman at the helm. Altman has led the Ducks to five Sweet Sixteen berths.
 Oregon last reached the tournament in 2021, reaching the Sweet Sixteen. The Ducks have never been an 11 seed and are 4-2 as the 12 seed.

 $\pmb{\gg}$ This is the 16th NCAA Tournament for Altman, who has led Kansas State (1), Creighton (7) and Oregon (8) to the tourny.

PAC-12 TOURNAMENT CHAMPS

Oregon won their sixth Pac-12 Tournament on Saturday, defeating Colorado 75-68. It was Altman's fourth title (tied with Lute Olson, Arizona, for most in conference history). > The Ducks tied a tournament record with just 3 turnovers. > N'Faly Dante set a single-game tournament record for most makes without a miss (12-for-12). His 25 points were a career high. He scored 61 points over the three wins and earned tournament Most Outstanding Player honors. > Jermaine Couisnard made the All-Tournament Team after three-straight double-digit outings, including 20 points, 7 assists and 6 rebounds vs. No. 6 Arizona.

» Jackson Shelstad also made the All-Tournament Team, scoring 21 points against Arizona, adding a career-high three blocks. The freshman scored 17 in the title game.

WIN OVER THE WILDCATS

The Ducks handed Arizona their first conference tournament loss under Tommy Lloyd on 3/15, defeating the No. 6 ranked Wildcats 67-59.

>>> U0 held Arizona to their season low in points, improving to 4-2 all time against UA in the tournament and 3-2 against the No. 1 seed.

» The 14 point comeback was the second largest of the season (18 vs. Cal).

QUARTERFINALS WIN

Oregon defeated UCLA 68-66 on 3/14, advancing to the semifinals for the second consecutive season.

» Five players scored in double-digits, led by N'Faly Dante with 22 (8-11 FG).

>> The Ducks snapped a two-game losing streak to UCLA in tournament play, picking up the first win over the Bruins since the 2013 title game.

DID YOU KNOW?



N'Faly Dante is averaging 20.0 pts, 9.8 reb, 3.0 stl, 2.2 blk & 2.0 ast over the last five games, shooting 87.8% (43-49) from the field.

NUMBERS TO KNOW



Coach Altman became the 24th coach in DI history to reach 750 wins on 2/28 and the fifth active coach with 750 or more.

Altman's Ducks have now won 20+ games in each of his 14 years at the helm. This marks his 26th 20 win season overall.

8

Jermaine Couisnard has eight-straight double-figure outings. He scored a careerhigh 39 on 3/2 at Arizona.

Jackson Shelstad scored a game-high 21 points in the Pac-12 Tournament win over No. 6 Arizona, netting 17 in the second half.



20

6

The Pac-12 Tournament title was the sixth all-time for Oregon and fourth under Coach Altman.

LAST GAME'S STARTERS

Pos.	Name	Yr.	PPG	RPG	APG
F	Jadrian Tracey	Jr.	7.7	3.6	1.7
F	Kwame Evans Jr.	Fr.	7.5	4.9	1.1
С	N'Faly Dante	Sr.	16.2	8.8	1.5
G	Jackson Shelstad	Fr.	13.1	2.8	2.8
G	Jermaine Couisnard	r-Sr.	15.4	4.5	3.3

NUMERICAL ROSTER

<u>NO.</u>	NAME	POS	HT	WT	CLASS	HOMETOWN (HIGH SCHOOL / COLLEGE)
0	Kario Oquendo	G	6-4	220	Sr.	Titusville, Fla. (Astronaut HS / Florida SW CC / Georgia)
1	N'Faly Dante	С	6-11	265	Sr.	Bamako, Mali (Sunrise (Kan.) Christian Academy)
2	Jesse Zarzuela	G	6-2	185	Sr.	Houston (Spring Woods) / Coppin State / Central Michigan)
3	Jackson Shelstad	G	6-0	170	Fr.	West Linn, Ore. (West Linn HS)
4	Brennan Rigsby	G	6-3	185	Jr.	De Beque, Colo. (Wasatch Acad. (Utah) / NW Fla. St. College)
5	Jermaine Couisnard	G	6-4	210	R-Sr.	East Chicago, Ind. (Central HS / South Carolina)
9	Keeshawn Barthelemy	G	6-1	180	Sr.	Montreal, Quebec (Thornlea Secondary / Colorado)
10	Kwame Evans Jr.	F	6-9	220	Fr.	Baltimore, M.D. (Montverde Academy (Fla.)
11	Mookie Cook	F	6-6	210	Fr.	Portland, Ore. (Compass Prep (Ariz.)
12	James Cooper	F	6-7	215	Jr.	Mauldin, S.C. (Mauldin HS)
13	Jack Farnham	G	6-1	160	Fr.	Los Angeles (Notre Dame HS)
15	Andre Warren	G	6-3	175	So.	Stockton, Calif. (Lincoln HS)
20	Kaleb McCloud	G	6-2	185	So.	Honolulu, Hawaii / (Jamesville-DeWitt HS (N.Y.)
22	Jadrian Tracey	G	6-5	210	R-Jr.	Fort Myers, Fla. (West Oak HS / St Joseph's / Fla. SouthWestern)
23	Gabe Reichle	G	6-2	200	Sr.	Wilsonville, Ore. (Wilsonville HS)
24	Mahamadou Diawara	С	6-10	250	Sr.	Bamako, Mali (Massanutten Academy / Stetson)
32	Nate Bittle	С	7-0	220	Jr.	Central Point, Ore. (Crater HS / Prolific Prep)

ROSTER BREAKDOWN

BY CLASS
RS Senior: Couisnard
Seniors (6): Oquendo, Dante, Zarzuela,
Barthelemy, Reichle, Diawara
RS Junior: Tracey
Juniors (3): Rigsby, Bittle, Cooper
Sophomore (2): McCloud, Warren
Freshman(4): Shelstad, Evans Jr., Cook,
Farnham
Farnham

BY POSITION		
Guard	Foward	Center
Oquendo	Evans Jr.	Bittle
Zarzuela	Cook	Dante
Shelstad	Cooper	Diawara
Rigsby		
Couisnard		
Barthelemy		
Farnham		
Tracey		
Reichle		
Warren/McCloud	d	

BA HOW	15 2I	ALF	COUNTRY			
Oregon Cook	(4):	Bittle,	Reichle,	Shelstad,		
Florida	(2): 0	quendo	, Tracey			
Mali (2):	Dant	e, Diaw	ara			
Californ	ia: Fa	rnham,	Warren			
Canada:	Bart	helemy				
Colorad	o: Rig	jsby				
Indiana:	Indiana: Couisnard					
Maryland: Evans Jr.						
Hawaii: McCloud						
South C	aroliı	na: Cooj	ber			
Texas: Z	arzu	ela				

ALPHABETICAL ROSTER

NO.	NAME	POS.
3	Keeshawn Barthelemy	G
32	Nate Bittle	С
11	Mookie Cook	F
12	James Cooper	F
5	Jermaine Couisnard	G
1	N'Faly Dante	С
24	Mahamadou Diawara	С
10	Kwame Evans Jr.	F
13	Jack Farnham	G
20	Kaleb McCloud	G
0	Kario Oquendo	G
23	Gabe Reichle	G
4	Brennan Rigsby	G
3	Jackson Shelstad	G
22	Jadrian Tracey	G
15	Andre Warren	G
2	Jesse Zarzuela	G

pro•nun•ci•a•tion GUIDE

Kario Oquendo (carry-0 0-quinn-doe) N'Faly Dante (nn-FALL-ee) Jermaine Couisnard (coos-nard) Keeshawn Barthelemy (bar-thel-emi) Kwame Evans Jr. (Quaw-may) Gabe Reichle (RIKE-ul) Mahamadou Diawara (muh-hama-dew Dee-uh-war-uh) Mike Mennenga (Men-eh-gah)

*broadcast roster on back page



Dana Altman Head Coach 14th Season



Brian Fish Assistant Coach 2nd Season



COACHING & SUPPORT STAFF

Mike Mennenga Assistant Coach 10th Season



Louis Rowe Assistant Coach 1st Season



Kevin McKenna Dir. Player Development



Scott McByrne Asst. Director of Operations



Clay Jamieson Athletic Trainer



Cliff Spiller Director of Strength and Conditioning



Markhuri Sanders-Frison Graduate Manager



Olu Ashaolu Graduate Manager



Jason Calliste Graduate Manager





>

2023-24 Oregon Men's Basketball **Combined Team Statistics** All games

Page 1/1 as of Mar 18, 2024

Game Records					Score by Periods				
Record	Overall	Home	Away	Neutral	Team	1st	2nd	ОТ	тот
ALL GAMES	23-11	13-3	6-5	4-3		1197	1351	13	2561
CONFERENCE	12-8	7-3	5-5	0-0	Oregon		1551		
NON-CONFERENCE	11-3	6-0	1-0	4-3	Opponents	1178	1255	10	2443

Теа	m Box Score																					
No	Player				Tota	I	3-Poi	nt	F-Thre	w		Reb	ounds									
NO.	Flayer	GP-GS	MIN	AVG	FG-FGA	FG%	3FG-3FGA	3FG%	FT-FTA	FT%	OFF	DEF	тот	AVG	PF	DQ	Α	то	BLK	STL	PTS	AVG
1	DANTE, N'Faly	20-19	607:32	30.4	134-191	.702	0-0	.000	55-91	.604	52	124	176	8.8	42	0	30	45	37	34	323	16.2
5	COUISNARD, Jermaine	34-34	1109:15	32.6	172-443	.388	62-190	.326	119-160	.744	37	115	152	4.5	76	1	111	58	5	55	525	15.4
3	SHELSTAD, Jackson	30-28	969:19	32.3	151-332	.455	47-135	.348	44-52	.846	13	72	85	2.8	45	0	84	51	7	19	393	13.1
2	ZARZUELA, Jesse	5-5	139:19	27.9	16-42	.381	5-19	.263	13-15	.867	1	11	12	2.4	10	0	11	6	0	2	50	10.0
32	BITTLE, Nate	5-5	86:04	17.2	19-39	.487	4-12	.333	8-11	.727	7	15	22	4.4	10	0	4	3	5	3	50	10.0
9	BARTHELEMY, Keeshawn	18-6	416:08	23.1	54-117	.462	15-39	.385	20-30	.667	3	36	39	2.2	24	0	42	19	2	17	143	7.9
22	TRACEY, Jadrian	34-20	896:45	26.4	96-231	.416	36-100	.360	35-45	.778	34	87	121	3.6	82	3	57	44	4	28	263	7.7
0	OQUENDO, Kario	34-3	620:01	18.2	85-182	.467	24-70	.343	66-100	.660	26	56	82	2.4	63	0	35	23	11	12	260	7.6
10	EVANS JR., Kwame	34-27	741:35	21.8	88-196	.449	20-73	.274	58-74	.784	50	116	166	4.9	82	0	38	26	34	43	254	7.5
4	RIGSBY, Brennan	34-13	763:48	22.5	80-194	.412	36-100	.360	20-29	.690	20	75	95	2.8	47	0	40	26	4	22	216	6.4
24	DIAWARA, Mahamadou	34-10	380:46	11.2	22-45	.489	0-1	.000	28-45	.622	37	61	98	2.9	69	3	15	24	12	8	72	2.1
11	COOK, Mookie	5-0	32:18	6.5	3-5	.600	0-2	.000	0-0	.000	0	3	3	0.6	3	0	1	1	0	2	6	1.2
12	COOPER, James	11-0	30:19	2.8	2-2	1.000	0-0	.000	0-0	.000	2	3	5	0.5	8	0	0	1	0	1	4	0.4
23	REICHLE, Gabe	11-0	18:35	1.7	1-2	.500	0-0	.000	0-0	.000	0	0	0	0.0	0	0	0	1	0	0	2	0.2
15	WARREN, Andre	1-0	00:33	0.5	0-0	.000	0-0	.000	0-0	.000	0	0	0	0.0	0	0	0	0	0	0	0	0.0
20	MCCLOUD, Kaleb	2-0	01:26	0.7	0-0	.000	0-0	.000	0-0	.000	0	1	1	0.5	1	0	0	0	0	0	0	0.0
Теа	m										56	50	106					19				
Tot	al	34	6814		923-2021	.457	249-741	.336	466-652	.715	338	825	1163	34.2	562	7	468	347	121	246	2561	75.3
Ор	ponents	34	6825		874-1928	.453	239-695	.344	456-632	.722	306	841	1147	33.7	597	6	438	420	119	182	2443	71.9

Team Statistics

	OREGON	OPP	Date	Opponent		Score	Att.
Scoring	2561	2443	11/06/2023	vs Georgia	W	82-71	7595
Points per game	75.3	71.9	11/10/2023	Montana	w	75-61	7141
Scoring margin	+3.5	-	11/17/2023	Tennessee St.	w	92-67	5279
Field goals-att	923-2021	874-1928	11/20/2023	at Florida A&M	w	67-54	2587
Field goal pct	.457	.453	11/24/2023	vs Santa Clara	L	82-88	2196
3 point fg-att	249-741	239-695	11/25/2023	vs Alabama	L	91-99	2196
3-point FG pct	.336	.344	12/02/2023	Michigan	Wot	86-83	11241
3-pt FG made per game	7.3	7.0	12/09/2023	UTEP	w	71-49	5084
Free throws-att	466-652	456-632	12/12/2023	California Baptist	w	76-55	4582
Free throw pct	.715	.722	12/17/2023	vs Syracuse	L	63-83	3138
F-Throws made per game	13.7	13.4	12/21/2023	Kent St.	w	84-70	5056
Rebounds	1163	1147	12/28/2023	Southern California	w	82-74	8934
Rebounds per game	34.2	33.7	12/30/2023	UCLA	w	64-59	7268
Rebounding margin	+0.5	-	01/04/2024	at Washington	w	76-74	8522
Assists	468	438	01/06/2024	at Washington St.	w	89-84	2892
Assists per game	13.8	12.9	01/13/2024	California	w	80-73	6748
Turnovers	347	420	01/18/2024	at Colorado	L	70-86	8177
Turnovers per game	10.2	12.4	01/21/2024	at Utah	L	77-80	7919
Turnover margin	+2.1	12.4	01/25/2024	Arizona St.	w	80-61	6170
Assist/turnover ratio	1.3	1.0	01/27/2024	Arizona	L	78-87	12364
Steals	246	182	02/01/2024	at Southern California	w	78-69	4862
Steals per game	7.2	5.4	02/03/2024	at UCLA	L	63-71	8723
Blocks	121	119	02/08/2024	Washington	w	85-80	7584
	3.6	3.5	02/10/2024	Washington St.	L	56-62	7617
Blocks per game		3.5	02/17/2024	at Oregon St.	w	60-58	7865
Winning streak	4	-	02/22/2024	at Stanford	w	78-65	3284
Home win streak	1	-	02/24/2024	at California	L	64-69	6105
Attendance	119895	75624	02/28/2024	Oregon St.	w	78-71	8365
Home games-Avg/Game	16-7493	11-6875	03/02/2024	at Arizona	L	83-103	14688
Neutral site-Avg/Game	-	7-6016	03/07/2024	Colorado	L	75-79	7794
			03/09/2024	Utah	w	66-65	8668
			03/14/2024	vs UCLA	w	68-66	14076
			03/15/2024	vs Arizona	w	67-59	0
			03/16/2024	vs Colorado	l w	75-68	12912

NCAA TOURNAMENT RESULTS



Led by First Team All-Pac-10 guard Orlando Williams, the 1994-95 team ended a 34-year NCAA Tournament drought for the Ducks.

NCAA TOURNAMENT RESULTS

>

NCAA	TOURNAMENT	RESULTS			OREGON IN THE N
Year	Round	Location	Result	Score	Appearances
2021	First Round	Indianapolis, Ind.	(7) Oregon advances over (10) VCU	no contest	Overall Record
	Second Round	Indianapolis, Ind.	(7) Oregon def. (2) Iowa	95-80	Round of 64
	Sweet 16	Indianapolis, Ind.	(6) USC def. (7) Oregon	82-68	Round of 32
2019	First Round	San Jose, Calif.	(12) Oregon def. (5) Wisconsin	72-54	In the Sweet 16
	Second Round	San Jose, Calif.	(12) Oregon def. (13) UC Irvine	73-54	In the Elite Eight
	Sweet 16	Louisville, Ky.	(2) Virginia def. (12) Oregon	53-49	In the Final Four
2017	First Round	Sacramento, Calif.	(3) Oregon def. (14) Iona	93-77	In Championship Game
	Second Round	Sacramento, Calif.	(3) Oregon def. (11) Rhode Island	75-72	In Regional 3rd Place Game
	Sweet 16	Kansas City, Mo.	(3) Oregon def. (7) Michigan	69-68	As a No. 1 Seed
	Elite Eight	Kansas City, Mo.	(3) Oregon def. (1) Kansas	74-60	As a No. 2 Seed
	Final Four	Glendale, Ariz.	(1) North Carolina def. (3) Oregon	77-76	As a No. 3 Seed
2016	First Round	Spokane, Wash.	(1) Oregon def. (16) Holy Cross	91-52	As a No. 6 Seed
	Second Round	Spokane, Wash.	(1) Oregon def. (8) Saint Joseph's	69-64	As a No. 7 Seed
	Sweet 16	Anaheim, Calif.	(1) Oregon def. (4) Duke	82-68	As a No. 8 Seed
	Elite Eight	Anaheim, Calif.	(2) Oklahoma def. (1) Oregon	80-68	As a No. 9 Seed
2015	First Round	Omaha, Neb.	(8) Oregon def. (9) Oklahoma State	79-73	As a No. 12 Seed
	Second Round	Omaha, Neb.	(1) Wisconsin def. (8) Oregon	72-65	
2014	First Round	Milwaukee, Wis.	(7) Oregon def. (10) BYU	87-68	
	Second Round	Milwaukee, Wis.	(2) Wisconsin def. (7) Oregon	85-77	
2013	First Round	San Jose, Calif.	(12) Oregon def. (5) Oklahoma State	68-55	
	Second Round	San Jose, Calif.	(12) Oregon def. (4) Saint Louis	74-57	
	Sweet 16	Indianapolis, Ind.	(1) Louisville def. (12) Oregon	77-69	
2008	First Round	Little Rock, Ark.	(8) Mississippi State def. (9) Oregon	76-69	
2007	First Round	Spokane, Wash.	(3) Oregon def. (14) Miami (OH)	58-56	WIGHS ///
	Second Round	Spokane, Wash.	(3) Oregon def. (11) Winthrop	75-61	
	Sweet 16	Saint Louis	(3) Oregon def. (7) UNLV	76-72	
	Elite Eight	Saint Louis	(1) Florida def. (3) Oregon	85-77	
2003	First Round	Nashville, Tenn.	(9) Utah def. (8) Oregon	60-58	
2002	First Round	Sacramento, Calif.	(2) Oregon def. (15) Montana	81-62	
	Second Round	Sacramento, Calif.	(2) Oregon def. (7) Wake Forest	92-87	
	Sweet 16	Madison, Wis.	(2) Oregon def. (6) Texas	72-70	
	Elite Eight	Madison, Wis.	(1) Kansas def. (2) Oregon	104-86	
2000	First Round	Buffalo, N.Y.	(10) Seton Hall def. (7) Oregon	72-71 (OT)	
1995	First Round	Salt Lake City	(11) Texas def. (6) Oreogon	90-73	
1961	First Round	Portland, Ore.	USC def. Oregon	81-79	
1960	First Round	Corvallis, Ore.	Oregon def. New Mexico	68-60	
	Sweet 16	Seattle	Oregon def. Utah	65-54	
	Elite Eight	Seattle	California def. Oregon	70-49	
1945	Elite Eight	Kansas City	Arkansas def. Oregon	79-76	
	Regional 3rd Place	Kansas City	Oregon def. Utah	69-66	
1939	Elite Eight	San Francisco	Oregon def. Texas	56-41	IN A COL
	Final Four	San Francisco	Oregon def. Oklahoma	55-37	
	Championship	Evanston, III.	Oregon def. Ohio State	46-33	

OREGON IN THE NCAA TOURNAMENT

Appearances	18th
Overall Record	26-16
Round of 64	8-4
Round of 32	8-2
In the Sweet 16	5-3
In the Elite Eight	2-5
In the Final Four	1-1
In Championship Game	1-0
In Regional 3rd Place Game	1-0
As a No. 1 Seed	3-1
As a No. 2 Seed	3-1
As a No. 3 Seed	7-2
As a No. 6 Seed	0-1
As a No. 7 Seed	2-3
As a No. 8 Seed	1-2
As a No. 9 Seed	0-1
As a No. 12 Seed	4-2



Jordan Bell was named to the 2017 NCAA Tournament All-Region team, helping Oregon reach their first Final Four since 1939.

4






SINGLE GAME TOURNAMENT RECORDS


ORE Poir		CAA INDIVIDUAL SI	NGLE GAME RECORDS	
1.	33	Tajuan Porter	vs. Nevada-Las Vegas	3/23/2007
2.	32	Fred Jones	vs. Kansas	3/24/2002
3.	30	Joseph Young	vs. Wisconsin	3/22/2015
4.	29	Luke Jackson	vs. Kansas	3/24/2002
	29	Joseph Young	vs. Wisconsin	3/22/2014
6.	28	Luke Ridnour	vs. Wake Forest	3/16/2002
	28	Eugene Omoruyi	vs. USC	3/28/2021
8.	27	Aaron Brooks	vs. Florida	3/25/2007
	27	Joseph Young	vs. Oklahoma State	3/20/2015
	27	Tyler Dorsey	vs. Rhode Island	3/17/2017
	27	Tyler Dorsey	vs. Kansas	3/25/2017
Fiel	d Goals	Made		
1.	13	Fred Jones	vs. Kansas	3/24/2002
2.	12	Joseph Young	vs. Wisconsin	3/22/2015
3.	11	Aaron Brooks	vs. Florida	3/25/2007
4.	10	Dick Wilkins	vs. Arkansas	3/23/1945
	10	Luke Jackson	vs. Texas	3/22/2002
	10	Joseph Young	vs. Wisconsin	3/22/2014
Fiel	d Goals	Attempted		
1.	25	Joseph Young	vs. Wisconsin	3/22/2015
2.	23	Fred Jones	vs. Kansas	3/24/2002
3.	20	Orlando Williams	vs. Texas	3/16/1995
0.	20	Fred Jones	vs. Wake Forest	3/16/2002
	20	Dillon Brooks	vs. Rhode Island	3/17/2017
3-P	oint Fie	ld Goals Made		
1.	8	Taiuan Porter	vs. Nevada-Las Vegas	3/23/2007
2.	7	Luke Ridnour	vs. Wake Forest	3/16/2002
3.	6	Tyler Dorsey	vs. Kansas	3/25/2017
4.	5	Orlando Williams	vs. Texas	3/16/1995
	5	Aaron Brooks	vs. Winthrop	3/18/2007
	5	Damyean Dotson	vs. Saint Louis	3/23/2013
	5	Tyler Dorsey	vs. Michigan	3/23/2017
	5	LJ Figueroa	vs. Iowa	3/22/2021
2-D	aint Fia	ld Goals Attempted		
з-го 1.	15	Orlando Williams	vs. Texas	3/16/1995
ı. 2.	13	Taiuan Porter	vs. Mississippi State	3/21/2008
2. 3.	13	Taiuan Porter	vs. Nevada-Las Vegas	3/23/2008
3. 4.	12	Luke Ridnour	vs. Wake Forest	3/25/2007
4. 5.	10	Taiuan Porter	vs. Florida	3/16/2002
J.	10	.,	vs. Kansas	3/25/2007
	10	Tyler Dorsey	vs. Ndlisds	5/25/2011

>

Free	Throws	Made		
1.	12	Tyler Dorsey	vs. North Carolina	4/1/2017
2.	11	Jason Calliste	vs. Brigham Young	3/20/2014
	11	Jason Calliste	vs. Wisconsin	3/22/2014
	11	Elgin Cook	vs. Oklahoma	3/26/2016
5.	10	Luke Jackson	vs. Wake Forest	3/16/2002
	10	Luke ouckson	vs. Mulle Forest	5/10/2002
		Attempted		
	12	Jason Calliste	vs. Brigham Young	3/20/2014
	12	Elgin Cook	vs. Oklahoma	3/26/2016
	12	Tyler Dorsey	vs. North Carolina	4/1/2017
4.	11	Dale Herron	vs. California	3/12/1960
	11	Robert Johnson	vs. Montana	3/14/2002
	11	lan Crosswhite	vs. Utah	3/23/2003
	11	Jason Calliste	vs. Wisconsin	3/22/2014
Rebo	unds			
	17	Arsalan Kazemi	vs. Oklahoma State	3/21/2013
2.	16	Arsalan Kazemi	vs. Saint Louis	3/23/2013
	16	Jordan Bell	vs. North Carolina	4/1/201
4.	13	Elgin Cook	vs. Holy Cross	3/18/2016
т.	13	Jordan Bell	vs. Michigan	3/23/201
	13	Jordan Bell	vs. Kansas	3/25/201
Assi: 2.	9 8	Kenya Wilkins Luke Jackson	vs. Texas vs. Texas	3/16/1995 3/22/2002
۷.	8	Casey Benson	vs. Duke	3/24/2016
	8	Payton Pritchard	vs. Wisconsin	3/22/2019
5.	7	Luke Ridnour	vs. Kansas	3/24/2002
J.	7	Payton Pritchard	vs. UC Irvine	3/24/2002
	7	Chris Duarte	vs. lowa	3/22/202
	7	Will Richardson	vs. lowa	3/22/202
	I		vs. iuwa	JILLILUL
Bloc				
1.	8	Jordan Bell	vs. Kansas	3/25/201
2.	7	Kenny Wooten	vs. UC Irvine	3/24/2019
3.	4	Chris Christofferson	vs. Texas	3/22/2002
	4	Jordan Bell	vs. Oklahoma State	3/20/2015
	4	Jordan Bell	vs. Wisconsin	3/22/2015
	4	Jordan Bell	vs. North Carolina	4/1/2017
	4	Kenny Wooten	vs. Wisconsin	3/22/2019
Stea	ls			
1.	4	Fred Jones	vs. Kansas	3/24/2002
	4	Dominic Artis	vs Oklahoma State	3/21/2013
3.	3	(13 tied)		-,,
	-	(



The 2001-02 squad captured the school's first outright conference title in 63 years and advanced to the NCAA Regional final for the first time in 42 years.



The Ducks won 29 games in 2006-07, including the Pac-10 tournament championship, and advanced to the Elite 8 for the second time this decade where they fell to eventual national champion Florida.

>

SINGLE GAME TOURNAMENT RECORDS

	REGON NC	AA TEAM SINGLE	GAME RECORDS*	*SINCE 2011
1.	95	vs. Iowa	W, 95-80	3/22/2021
2.	93	vs. Iona	W, 93-77	3/17/2017
3.	91	vs. Holy Cross	W, 93-77	3/18/2016
4.	87	vs. BYU	W, 87-68	3/20/2014
5.	82	vs. Duke	W, 82-68	3/24/2016
Fi	eld Goals M	lade		
1.	38 (38-68)	vs. Iowa	W, 95-80	3/22/2021
2.	35 (35-63)	vs. Iona	W, 93-77	3/17/2017
3.	34 (34-61)	vs. Holy Cross	W, 93-77	3/18/2016
4.	32 (32-65)	vs. Duke	W, 82-68	3/24/2016
5.	29 (29-57)	vs. Kansas	W, 74-60	3/25/2017
Fi	eld Goal Pe	rcentage		
1.	.559 (38-68)	vs. Iowa	W, 95-80	3/22/2021
2.	.557 (34-61)	vs. Holy Cross	W, 93-77	3/18/2016
3.	.556 (35-63)	vs. Iona	W, 93-77	3/17/2017
4.	.549 (28-51)	vs. Wisconsin	W, 72-54	3/22/2019
5.	.547 (29-53)	vs. Oklahoma State	W, 79-73	3/20/2015
3-	Point Field	Goals Made		
1.	13 (13-25)	vs. UC Irvine	W, 73-54	3/24/2019
2.	11 (11-25)	vs. Iowa	W, 95-80	3/22/2021
	11 (11-25)	vs. Kansas	W, 74-60	3/25/2017
4.	10 (10-23)	vs. Duke	W, 82-68	3/24/2016
5.	9 (9-25)	vs. Virginia	L, 53-49	3/28/2019
	9 (9-23)	vs. Iona	W, 93-77	3/17/2017
3-	Point Field	Goals Attempted		
1.	26 (7-26)	vs. North Carolina	L, 77-76	4/1/2017
2.	25 (11-25)	vs. Iowa	W, 95-80	3/22/2021
	25 (9-25)	vs. Virginia	L, 53-49	3/28/2019
	25 (13-25)	vs. UC Irvine	W, 73-54	3/24/2019
	25 (11-25)	vs. Kansas	W, 74-60	3/25/2017
3-	Point Field	Goal Percentage		
1.	.727 (8-11)	vs. Saint Louis	W, 74-57	3/23/2013
2.	.520 (13-25)	vs. UC Irvine	W, 73-54	3/24/2019
3.	.471 (8-17)	vs. Michigan	W, 69-68	3/23/2017
4.	.467 (7-15)	vs. Wisconsin	W, 72-54	3/22/2019
E	444 (0 10)	Wieconcin	1 05 77	2/22/2014

Free Throws Made 1. 31 (31-38) vs. BYU W	N, 87-68	
1 (1,1,20) VC DVII	N. 87-68 3	
	,	3/20/2014
	_, 77-76	4/1/2017
		3/26/2016
		3/20/2016
21 (21-23) vs. Wisconsin L	., 85-77	3/22/2014
Free Throws Attempted		
1. 38 (31-38) vs. BYU W	N, 87-68 3	3/20/2014
2. 30 (22-30) vs. Oklahoma L	_, 80-68	3/26/2016
3. 28 (25-28) vs. North Carolina L	_, 77-76	4/1/2017
4. 27 (18-27) vs. Rhode Island W	N, 75-72	3/19/2017
5. 25 (21-25) vs. St. Joseph's W	N, 69-64	3/20/2016
Rebounds		
1. 44 vs. Oklahoma State W	N, 68-55	3/21/2013
2. 42 vs. North Carolina L	., 77-76	4/1/2017
		3/18/2016
,	N, 93-77	3/17/2017
		3/24/2016
Assists		
	N, 95-80	3/22/2021
		3/24/2016
		3/20/2014
		3/23/2013
		3/28/2021
* three tied, most recent	-, 02 00	5/20/2021
Blocks		
		3/24/2019
		3/25/2017
	_, 77-76	4/1/2017
	•	3/20/2016
	N, 95-80	3/22/2021
* three tied, most recent		
Steals		
1. 10 vs. Oklahoma L	., 80-68	3/26/2016

W, 74-57

W, 79-73 W, 75-72 3/23/2013

3/20/2015

3/19/2017

3. 8* vs. Rhode Island * three tied, most recent

10

9

2.

vs. Saint Louis

vs. Oklahoma State



THE 2017 DUCKS reached the Final Four for the first time since the 1939 Tall Firs won the first-ever National Championship. Tyler Dorsey, Dillon Brooks, Jordan Bell, Chris Boucher and Payton Pritchard would all later play in the NBA.

6



1939 NATIONAL CHAMPIONS

Oregon's 1939 basketball team earned a niche in sports history by winning the first NCAA championship basketball tournament ever held.

With a first unit composed of four native Oregonians and one Washingtonian, Coach Howard Hobson guided the Tall Firs to a 29-5 season record and Oregon's only NCAA basketball title. The starting five listed three All-Americans in 6-foot 8-inch Urgel 'Slim' Wintermute from Longview. Wash., sharp-shooting Laddie Gale, a 6-4 forward from Oakridge and 5-8 guard Bobby Anet from Astoria. In addition, John Dick, a 6-4 forward from The Dalles, earned All-America honors the following season.

The guard spots were manned by Astorians Anet and 5-11 Wally Johansen. The two had teamed since their grade school days in Astoria. For reserve strength, Hobson called on the likes of Bob Hardy, Red McNeely, Ford Mullen, Matt Pavalunas, Earl Sandness and Ted Sarpola. Gale, Wintermute, Anet, Johansen and Mullen played on three consecutive Northern Division championship teams.

The Ducks posted a 10-3 non-conference record, highlighted by a two-week Christmas tour that opened in Madison Square Garden with a 38-36 loss to CCNY and concluded with a 50-46 defeat at the hands of Stanford. In between, however, the Tall Firs won six of seven games giving them a highly respectable 6-3 road mark against some of the nation's finest teams. Oregon powered to the Northern Division title with a 14-2 record, sweeping four-game series from Idaho and Washington and capturing three of four battles each with Oregon State and Washington State.


That set the stage for a best-of-three playoff with Southern Division champion California at McArthur Court. Before capacity crowds, the Ducks captured the Pacific Coast Conference title in two games. Gale scored 18 points and Wintermute added 11 as the Ducks won the opener, 54-40, and Wintermute and Dick each tallied 16 points in the 53-47 triumph that put Oregon in the NCAA Western Playoffs. Oregon quickly went to work in the Western Playoffs at Treasure Island, knocking off Texas, 56-41, and dumping Oklahoma, 55-37.

On March 27, the Tall Firs faced Ohio State on the neutral Northwestern University court at Evanston, III., for the national title. Dick scored 13 points and Gale and Anet contributed 10 apiece as the Ducks rolled to a 46-33 victory and the NCAA crown.

Huge crowds welcomed them in Portland and Eugene to climax one of the legendary events in the state's athletic history.



THE WEBFOOTS victory was front-page news in Oregon.



PLAYERS were welcomed by fans all along the valley as they traveled back to Eugene.



SLIM WINTERMUTE stood at 6-foot-8, helping the team earn the nickname of the "Tall Firs."



THE TALL FIRS; Front (L-R): Wally Johansen, Slim Wintermute, Bobby Anet, Coach Howard Hobson, Laddie Gale, John Dick; Back (L-R): Bob Hardy, Red McNeely, Jay Langston, Ford Mullen, Matt Pavalunas, Trainer Bob Officer, Ted Sarpola, Earl Sandness



2023-24 GAME NOTES continued

ALL-CONFERENCE DUCKS

N'Faly Dante, Jermaine Couisnard and Jackson Shelstad earned All-Pac-12 honors this season.

» Dante was named to the All-Pac-12 First Team for the second-straight season and the All-Defensive Team.

 ${\it >\!\!\!>}$ Couisnard made the All-Pac-12 Second Team after averaging a team-high 15.5 points in 32 consecutive starts.

 $\pmb{\gg}$ Shelstad started the last 25 games of the season, tallying 12.7 points, 3.0 assists and 2.7 rebounds per game.

FRESHMAN OF THE WEEK

Oregon's Jackson Shelstad earned Pac-12 Freshman of the Week honors on March 11. He averaged 17.5 points and 3.5 assists between the Colorado and Utah games.

The Oregonian net a career-high 23 points (10-15 FG) and six assists against Colorado.

UTAH REMATCH

» N'Faly Dante record his third-straight double-double with 19 points and 12 rebounds. He went a combined 18-19 from the field the last two games.

BEAVERS SWEEP

UO picked up their 7th win in a row over OSU on 2/28/24, defeating the Beavers 78-71. Wame Evans Jr. tied his career high of 22 points, adding seven rebounds, three steals and a block.

The win was No. 750 for coach Altman for his career, the fifth active coach to reach 750.
 Jermaine Couisnard tied a season-high with six assists, scoring 13 of his 16 points in the second half.

» Oregon improved to 6-0 this season when Brennan Rigsby scores in double-figures (14 vs. OSU).

» U0 made 23 of 32 free throws. The 23 makes were 15 more than OSU attempted (8).

STANFORD VICTORY

» Jadrian Tracey scored a career-high 20 points (8-13 FG, 4-5 3FG), adding five rebounds and finishing a plus-18 to lead the team.

» Jackson Shelstad scored 15-plus for the second game in a row, totaling 19 points, seven assists and five rebounds.

» The Ducks dished out 19 assists on 31 made field goals and won the rebound battle 38-31. Oregon net 48% of three point attempts, going 12-15 on the night.

RIVALRY SERIES WIN

The Ducks defeated in-state rivals OSU 60-58 on 2/17/24, the sixth straight win over the Beavers.

» N'Faly Dante scored the game-winning basket on an assist from Jermaine Couisnard with a second to play.

» Oregon outscored OSU 44-28 in the paint and 18-10 on second chance points. The Ducks secured 16 offensive rebounds.

» The Ducks improved to 6-1 in games decided by 5 or fewer points.

3RD IN A ROW VS. UW

U0 beat Washington for the third-straight time on 2/8, improving to 9-1 against UW at home in the Pac-12 era.

» The Ducks dished out 19 assists on 26 field goals (73%).

» Jermaine Couisnard tied a season-high with 27 points, his sixth 20-point game of the season.

 ${\it >\!\!\!>}$ KJ Evans scored 15 points, most since scoring 15 on the road against Washington on 1/4/24.

USC SWEEP

The Ducks defeated USC 78-69 in LA behind 20 points and six assists from Jackson Shelstad. UO swept the home-and-home against the Trojans for the first time since 2016-17. All five starters for the Ducks scored in double-figures, with Kario Oquendo making his first start of the season. (11 points, career-high five assists).

DUCKS DEFEAT SUN DEVILS

UO beat ASU 80-61 on 1/26, outscoring the Sun Devils 52-28 in the second half. The Ducks net 11 consecutive during a 15-0 run in the second half, fueled by Jermaine Couisnard (19 pts), N'Faly Dante (16 pts) and Keeshawn Barthelemy (12 pts, 5-6 FG). UO finished 15-16 from the FT line, best FT% since hitting 18-19 on 1/30/2014 vs. UCLA (min. 2 attempts).

CAL COMEBACK

Oregon trailed by 18 points in the first half against Cal on 1/13, before closing the half on a 16-2 run and opening the second half with an 11-0 run.

>> It was the largest UO comeback since trailing by 19 against #13 Seton Hall on 11/27/19, winning 71-69.

The Ducks improved to 5-0 in conference play for the first time since 2016-17, starting 9-0 at home for the first time since 2019-20.

WASHINGTON ROAD SWEEP

The Ducks defeated WSU 89-84 on 1/6, sweeping the Washington schools on the road for the first time since '18-19.

- $\overset{1}{\gg}$ The 89 points were the most in a Pac-12 road game since scoring 91 at ASU on 1/31/16.
- > UO shot 69.2% in the first half, tied for the highest in a conference road game by the
- Ducks since at least 96-97. Shot 69.2 in 2nd half at OSU on 3/4/17.

ROAD WIN AT WASHINGTON

UO defeated UW 76-74 on 1/5, outscoring the Huskies 46-38 in the second half. It's the 4th 3-0 Pac-12 start under Altman.

>> It was the first win of the season after trailing at the half (down 3). Couisnard scored 11 of his 16 points in the 2nd, including the go-ahead basket.

9 players scored, including Mookie Cook in his first game back from injury (4 points, 1 steal and plus-4 in 6 minutes).

LA SWEEP

Oregon defeated UCLA 64-59 on 12/30, sweeping the LA schools at home for the first time since 2019-20.

The Ducks improved to 5-1 in the last six games decided by five points or fewer and 35-0 since 2013-14 when holding Pac-12 opponents under 60 points.

» Shelstad recorded his 2nd consecutive 20-point game and his 5th straight with 15 or more.

FRESHMEN PACE DUCKS IN USC WIN

10 defeated USC 82-74 on 12/28 behind 20-point career highs from Kwame Evans Jr. (22 pts) and Jackson Shelstad (21).

>> Evans Jr.'s 22 points were the most by a UO freshman since Louis King scored 22 on 1/29/19 ys. WSU.

Shelstad's career-high was his 7th consecutive double-digit scoring game, averaging 17.3 points the last 4 games.





ALTMAN-LED DUCKS IN THE PAC-12

The Ducks entered Pac-12 play with a 155-83 (.651) record in the conference with coach Altman at the helm.

» U0 starts 2024 3rd overall in conference wins since 2010-11, also ranking third in home wins with 94.

» The Ducks have found success on the road and rank 2nd with 64 Pac-12 road wins under Altman through the 2022-23 season.

» Altman has a winning record against every Pac-12 opponent outside of Colorado, with the Ducks/Buff series at 10-14, CU.

*Research assistance provided by Greg Mroz, Pac-12.org.

WIRE-TO-WIRE KENT STATE WIN

UO defeated Kent State 84-70 on 12/21, leading for 39:13 with no ties or lead changes. » Jermaine Couisnard net a season-high 27 pts with a career-best 10 reb, his first-career double-double

» Kario Oquendo added 20 pts (6-11 FG, 3-8 3FG) and has scored 20 points in two of the last three games.

» Jackson Shelstad recorded 15 pts, 5 ast and a career-high 4 stl.

SECOND HALF SURGE DOWNS CBU

The Ducks beat CBU 76-55 on 12/12 behind a season-high 20 points from Kario Oquendo (7-12 FG). UO outscored CBU 40-24 in the second half.

 $\pmb{\gg}$ Jackson Shelstad dished out 8 assists with 17 points (8-14 FG), adding 2 steals and 3 rebounds.

DEFENSE DEFEATS MINERS

UO defeated UTEP 71-49 on 12/9, the fifth time since 2020 the Ducks have held an opponent to 50 or fewer points.

» The Ducks outscored the Miners 43-24 in the second half, forcing 18 turnovers on the night, resulting in a season-best 29 points off turnovers.

» Both Kwame Evans Jr. and Jermaine Couisnard recorded career highs of five steals, with Couisnard adding 18 points.

THRILLING OT WIN OVER MICHIGAN

The Ducks defeated Michigan 86-83 in overtime on 12/2.

» Jackson Shelstad drilled a go-ahead three with less than 2 seconds to play in his first game at Matthew Knight. He finished with 14 points, one assist and one block that was a pivotal moment in the game.

» Brennan Rigsby notched a team-high 19 points (8-12 FG), netting all three of his threepoint attempts.

» Each of the last two games against the Wolverines have gone to overtime, Oregon winning both. The last three contests have been decided by three points or less.

EFFICIENT TENNESSEE STATE WIN

U0 defeated TSU 92-67 on 11/17, shooting 53.0% from the field, 45.0% from 3PT range and 72.2% from the line.

» The Ducks outscored the Tigers 50-34 in the paint, forcing 15 turnovers that resulted in 27 points off turnovers.

BALL SECURITY

Oregon recorded just 2 turnovers vs. Montana, the fewest by the team since at least 1996-97. UO joins UCLA (1 TO vs. USC on 3/5/22) as the only Pac-12 teams to record two or fewer turnovers in that time frame.

» The Ducks recorded a 6.5 assist-to-turnover ratio (13 ast, 2 TO) against the Griz. That's the best UO ratio on record; the previous record was 5.0 against Arizona in 2018 (20 ast, 4 TO).

» With Altman at the helm, the Ducks are now 194-19 when recording fewer turnovers than the opponent.

DOWNING THE GRIZZLIES

Oregon defeated Montana 75-61 behind five double-digit scorers in the home opener. » Nate Bittle net a team-high 17 pts with 8 reb and 4 blk.

He was joined in double-digits by Rigsby (12), Couisnard (11), Barthelemy (11) and Oquendo (11).

SEASON-OPENING WIN

Oregon defeated Georgia 82-71 to open the season in just the second ever meeting between the programs.

» N'Faly Dante grabbed a career-high 21 rebounds, most by a Ducks player since Gerald Willett (21) at Duquesne on 12/7/74).

» Dante and Brennan Rigsby led the team with 16 points apiece, with Jermaine Couisnard (14 pts) and Nate Bittle (13) rounding out the double-digit scorers.

 \gg UO gained the lead 22 seconds into the game and did not relinquish it. The Ducks outscored the Bulldogs 38-20 in the paint and grabbed 63 rebounds, most since the 2016-17 season.

RETURNING PRODUCTION

Seven Ducks return from last year's team, including three starters.

» N'Faly Dante, Nate Bittle and Jermaine Couisnard started the majority of games they played in last season. Keeshawn Barthelemy and Brennan Rigsby also were in the starting rotation, while contributing off the bench.

FRESH FACES

Oregon welcomes three DI transfers, one JuCo transfer and four freshmen to the team. » Guards Jesse Zarzuela (Central Michigan) and Kario Oquendo (Georgia) averaged 10-plus points last year, while Mahamadou Diawara (Stetson) grabbed 20 rebounds in the last game of the season.

» Jadrian Tracey was a NJCAA honorable mention All-American last season, averaging 14.4 points, 5.7 rebounds and 2.9 assists for Florida SouthWestern.

» Back-to-back Oregon Gatorade Player of the Year Jackson Shelstad joins the Ducks, along with McDonald's All-Americans Mookie Cook and Kwame Evans Jr.

PRESEASON RECOGNITION

N'Faly Dante earned First Team All-Pac-12 honors last season and enters the season on the preseason first team. Dante was also one of 20 centers named to the Kareem Abdul-Jabbar watch list. Most recently, he was one of 50 players named to the Wooden Award watch list. > He averaged career highs in points (13.5), rebounds (8.2) and blocks (1.4), finishing the regular season with a career-best 61.5 FT% and recorded nine double-doubles.

Led the team in points, rebounds, blocks, field goal percentage (.642), and plus/minus
 (+9.3). He will finish his career as the school's all-time leader in field goal percentage at over

64%. » He's the first true center at UO to earn all-conference honors since Jerry Adams in 1986.

» First first-team Duck since Chris Duarte and Eugene Omoruyi in 2021.

ALTMAN'S DUCKS...

» Are 203-22 when totaling fewer turnovers than the opponent.

- » Are 232-99 when outrebounding the opponent.
- » Are 239-30 when holding opponents to 69 or fewer points.

OREGON'S 2023-24 RECORD WHEN...

||||

At Matthew Knight Arena	
On the road Neutral site	
Overtime games	
vs. Top-25 team	
Leading at the half	
Behind at the half	
Tied at the half	
Game decided by 1-4 points	5-2
Game decided by 5-9 points	7-6
Game decided by 10-14 points	
Game decided by 15 points or more	
UO scores under 50 points UO scores 50-59 points	
U0 scores 60-69 points	
UO scores 70-79 points	
U0 scores 80-89 points	
UO scores 90-99 points UO scores 100+ points	
Opponent scores 80 or more points	
Opponent scores 70-79 points	
Opponent scores 60-69 points	8-2
Opponent scores 50-59 points	
Opponent scores under 50 points	
U0 out-rebounds the opponent	
UO is out-rebounded by opponents Same number of rebounds	
UO has more assists than opponents	
U0 has fewer assists than opponents	
Same number of assists	
UO has more steals than opponents	17-4
UO has fewer steals than opponents	3-5
Same number of steals	
U0 has more blocks than opponents	
UO has fewer blocks than opponents Same number of blocks	
UO has a better shooting percentage UO has a worse shooting percentage	
Same shooting percentage	
UO shoots 50 percent or better on FGs	
UO shoots less than 50 percent on FGs	
UO with more TOs than opponents	2-4
U0 with fewer TOs than opponents	
Same number of TOs	
U0 with more fouls than opponents	
UO with fewer fouls than opponents Same number of fouls	
UO wearing white "Ducks" uniforms	
UO wearing white "Duck's uniforms UO wearing white "Duck logo" uniforms	0-3 1-0
UO wearing green "Oregon" uniforms	
UO wearing grey "Mighty Oregon" uniforms	
UO wearing green "Fighting Ducks" uniforms UO wearing yellow uniforms	
U0 wearing black uniforms	
UO record in November	
U0 record in December	
UO record in January UO record in February	
U0 record in March	

	F	F	C/F/G	G	G
Georgia (W)	Bittle	Couisnard	Dante	Zarzuela	Barthelemy
Montana (W)	Evans Jr.	Couisnard	Bittle	Rigsby	Barthelemy
Tennesse State (W)	Evans Jr.	Couisnard	Bittle	Zarzuela	Barthelemy
Florida A&M (W)	Evans Jr.	Couisnard	Tracey	Zarzuela	Barthelemy
Santa Clara (L)	Evans Jr.	Couisnard	Tracey	Zarzuela	Barthelemy
Alabama (L)	Evans Jr.	Couisnard	Tracey	Zarzuela	Barthelemy
Michigan (W)	Evans Jr.	Couisnard	Diawara	Rigsby	Shelstad
UTEP (W)	Evans Jr.	Couisnard	Diawara	Rigsby	Shelstad
Cal Baptist (W)	Evans Jr.	Couisnard	Diawara	Rigsby	Shelstad
Syracuse (L)	Evans Jr.	Couisnard	Diawara	Rigsby	Shelstad
Kent State (W)	Evans Jr.	Couisnard	Diawara	Rigsby	Shelstad
USC (W)	Evans Jr.	Couisnard	Diawara	Rigsby	Shelstad
UCLA (W)	Evans Jr.	Couisnard	Diawara	Rigsby	Shelstad
Washington (W)	Evans Jr.	Couisnard	Diawara	Rigsby	Shelstad
Washington State (W)	Evans Jr.	Couisnard	Diawara	Rigsby	Shelstad
California (W)	Evans Jr.	Couisnard	Diawara	Rigsby	Shelstad
Colorado (L)	Evans Jr.	Couisnard	Dante	Rigsby	Shelstad
Utah (L)	Tracey	Couisnard	Dante	Rigsby	Shelstad
Arizona State (W)	Tracey	Bittle	Dante	Couisnard	Shelstad
Arizona (L)	Tracey	Bittle	Dante	Couisnard	Shelstad
USC (W)	Tracey	Oquendo	Dante	Couisnard	Shelstad
UCLA (L)	Tracey	Oquendo	Dante	Couisnard	Shelstad
Washington (W)	Tracey	Oquendo	Dante	Couisnard	Shelstad
Washington State (L)	Tracey	Evans Jr.	Dante	Couisnard	Shelstad
Oregon State (W)	Tracey	Evans Jr.	Dante	Couisnard	Shelstad
Stanford (W)	Tracey	Evans Jr.	Dante	Couisnard	Shelstad
California (L)	Tracey	Evans Jr.	Dante	Couisnard	Shelstad
Oregon State (W)	Tracey	Evans Jr.	Dante	Couisnard	Shelstad
Arizona (L)	Tracey	Evans Jr.	Dante	Couisnard	Shelstad
Colorado (L)	Tracey	Evans Jr.	Dante	Couisnard	Shelstad
Utah (W)	Tracey	Evans Jr.	Dante	Couisnard	Shelstad
UCLA (W)	Tracey	Evans Jr.	Dante	Couisnard	Shelstad
Arizona (W)	Tracey	Evans Jr.	Dante	Couisnard	Shelstad
Colorado (W)	Tracey	Evans Jr.	Dante	Couisnard	Shelstad
South Carolina	,				

4 5		2023- <u>2</u> 4	GAME-B	Y-GAME	LEADERS	
, ,	Opponent (W/L)	Pts	Reb	Ast	Stl	Blk
-	Georgia (W)	Dante/Rigsby (16)	Dante (21)	Couisnard (5)	Dante/Couisnard (2)	Evans Jr./Diawara (1)
5	Montana (W)	Bittle (17)	Evans Jr. (10)	Oquendo/Tracey (3)	5 tied (1)	Bittle (4)
5	Tennesse State (W)	Tracey (15)	Evans Jr. (8)	Barthelemy (6)	Evans Jr. (3)	Bittle/Couisnard (1)
1	Florida A&M (W)	Zarzuela (14)	Tracey/Diawara (6)	5 tied (1)	Couisnard (3)	Diawara (3)
	Santa Clara (L)	Barthelemy (17)	Evans Jr. (6)	Oquendo (4)	Evans Jr. (2)	Evans Jr. (3)
1	Alabama (L)	Couisnard (24)	Diawara (6)	Couisnard (6)	Couisnard (2)	Oquendo (4)
)	Michigan (W)	Rigsby (19)	Tracey (7)	Couisnard (6)	Tracey (3)	Evans Jr. (2)
)	UTEP (W)	Couisnard (18)	Diawara (9)	Shelstad/Cousinard	(3)Evans Jr./Couisnard (5)	Evans Jr. (1)
	Cal Baptist (W)	Oquendo (20)	Couisnard (8)	Shelstad (8)	Shelstad/Couisnard (2)	Three tied (1)
5	Syracuse (L)	Evans Jr. (17)	Evans Jr. (8)	Evans Jr/Tracey (3)	Evans Jr. (4)	Three tied (1)
)	Kent State (W)	Couisnard (27)	Couisnard (10)	Shelstad (5)	Shelstad (4)	Evans Jr. (6)
1	USC (W)	Evans Jr. (22)	Evans Jr. (8)	Couisnard (3)	Evans Jr. (5)	Evans Jr. (1)
r -)	UCLA (W)	Shelstad (20)	Evans Jr. (8)	Tracey (4)	Barthelemy/Couisnard(3) Evans Jr. (3)
	Washington (W)	Shelstad (17)	Evans Jr. (8)	Barthelemy (5)	Evans Jr./Couisnard (2)	Evans Jr. (3)
	Washington State (W)	Rigbsy (18)	Cousinard (7)	4 tied (3)	Cousinard (3)	Evans Jr./Oquendo (1)
	California (W)	Couisnard (18)	Shelstad (6)	Barthelemy (5)	Shelstad/Tracey (1)	Evans Jr. (2)
,	Colorado (L)	Tracey (14)	Dante (5)	4 tied (2)	Three tied (3)	Dante/Diawara (1)
	Utah (L)	Cousinard (26)	Dante (10)	Dante (6)	Tracey (2)	Dante (2)
,	Arizona State (W)	Couisnard (19)	Tracey (8)	Tracey (4)	Dante (2)	Dante (3)
;	Arizona (L)	Couisnard (20)	Dante/Evans Jr.	Couisnard (5)	Dante/Couisnard (3)	Dante/Evans Jr. (2)
)	USC (W)	Shelstad (20)	Couisnard (7)	Shelstad (6)	Three tied (2)	Dante/Evans Jr. (2)
	UCLA (L)	Dante (16)	Dante (8)	Dante (4)	Tracey/Shelstad (1)	Dante/Oquendo (1)
	Washington (W)	Couisnard (27)	Dante (9)	Shelstad (6)	Couisnard (4)	Dante (3)
í	Washington State (L)	Couisnard (16)	Dante (13)	Shelstad (4)	Dante (4)	Dante (3)
	Oregon State (W)	Dante (22)	Tracey/Couisnard (8)	Tracey (5)	Evans Jr. (2)	Dante (2)
	Stanford (W)	Tracey (20)	Dante (11)	Shelstad (7)	Rigsby (2)	Tracey (1)
	California (L)	Couisnard (19)	Dante (9)	Couisnard (3)	3 tied (1)	Dante (3)
	Oregon State (W)	Evans Jr. (22)	Evans Jr. (9)	Couisnard (6)	Evans Jr. (3)	Dante (2)
	Arizona (L)	Couisnard (39)	Dante (10)	Cousinard (5)	3 tied (2)	Evans Jr. (2)
}	Colorado (L)	Shelstad (23)	Dante (12)	Shelstad (6)	Tracey/Dante (3)	Dante (5)
3	Utah (W)	Dante (19)	Dante (12)	Couisnard (4)	Dante (4)	Evans Jr./Dante (1)
,	UCLA (W)	Dante (22)	Dante (11)	Couisnard (6)	Dante (2)	Shelstad (1)
	Arizona (W)	Shelstad (21)	Dante (10)	Couisnard (7)	Dante/Rigsby (3)	Dante (4)
	Colorado (W)	Dante (25)	Dante (9)	Couisnard (8)	Dante (3)	Dante (1)
	Souoth Carolina					

0 2023-24 DREGON MEN'S BASKETBALL

>

QUICK FACTS

University Quick Facts

Name	University of Oregon
Location	Eugene, Ore.
Founded	
Enrollment	
Nickname	Ducks
Mascot	The Duck
Colors	Green and Yellow
President	John Karl Scholz
Athletic Director	Rob Mullens
Faculty Representative	Les Groscup
Facility	Matthew Knight Arena
Capacity	

Athletic Dept. Phone	(541) 346-4481
Ticket Office Phone	(541) 346-4461

Basketball Quick Facts

First Season	1902-03 (117th year)
All-Time Record	1,753-1,408
All-Time Postseason Record 4	8-31 (31 Appearances)
NCAA Tournament Appearances	17 (26-16, Last: 2021)
	8, '07-'08, '13-'17, '19, '21
National Championships	
NIT Appearances	13 (17-14, Last: 2022)
	97, '99, '04, '12, '18, '22
CBI Appearances	1 (5-1, Last: 2011+)
	+CBI Champions
2022-23 Overall Record	
2022-23 Pac-12 Record (Finish)	12-8 (4th)
2022-23 NCAA Tournament	N/A
Final Ranking	NA
Letterwinners Returning/Lost	5/8
Starters Returning/Lost	
Newcomers	8
Head CoachDa	ina Altman (14th year)
Record at Oregon (entering the season))321-140
Career Record (entering the season)	
NCAA DI Record (entering the season)	731-383 (34th year)
Assistant Coach	Brian Fish
Assistant Coach	Mike Mennenga
Assistant Coach	Louis Rowe
Director of Player Development	
Assistant Director of Operations	
Strength Coach	
Athletic Trainer	,
Men's Basketball Contact	Will Patterson
Cell Phone	
Email	
Sr. Assoc. A.D., Communications	
Office Phone	(541) 346-5538
Cell Phone	
Emailj	-
Athletics Website	GoDucks.com

MATTHEW KNIGHT ARENA

Matthew Knight Arena was the first LEED (Leadership in Energy and Environmental Design) Gold certified Arena in the NCAA. LEED provides standards to recognize Green buildings. A kiosk explaining Matthew Knight Arena's LEED features is located on the main concourse near the West entrance.

- » The lower bowl of Matthew Knight Arena is closer to the floor and steeper than Mac Court.
- » Over 50 Point of Sale lines are available to purchase food and beverage in 20 different locations.
- » Over 200 TVs are located in the arena and over 100 of
- these are located throughout the concourses.
- **»** There are four loading dock bays with room underground to turn a 70" truck 360 degrees.
- » The clean span roof trusses are over 260' long.

CONSTRUCTION FACTS

 >> 1,890 employees worked at the site, each earning a wage during one of the worst economies in Oregon history.
 >> 330,000 cubic yards of dirt were excavated (that's 30,000

dump truck loads). >> 50,000 cubic yards of rock.

39,000 cubic yards of concrete were poured in the arena
 and the generation (the fig 2.000 minutes full)

and the garage (that's 3,900 mixers full). » 4,840 tons (over 9 million lbs.) of reinforcing steel was

placed in the concrete.

» 580,000 lbs. of precast concrete forms the seating bowl.

- » Over 2,900 tons of structural steel were placed.
- » Over 800,000 man hours.

BASKETBALL FLOOR

 » A nod to the Tall Firs, the nickname of Oregon's National Championship Basketball team in the 1939.
 » A unique perspective looking up from a clearing in the forest that celebrates Oregon's beautiful environment.
 » Deep in the Woods - Where opponents will find themselves as they play Oregon in this new arena.
 » The Oregon "O" combined with the Matt Arena Logo at center court.

 >> Unique letter forms spell out "MATT" in a toothy grin reminiscing Matthew Knight as a child.
 >> A smile, and a Japanese-inspired Torii gate shape, (A Torii gate is a symbol of a sacred place in Japanese culture).
 >> Curved arena forms that connect the Oregon Graphic Identity with the heroic proportions of the arena architecture.



MKA **Records**

Matthew Knight Arena Records **TEAM RECORDS** Scoring Scoring, One Half70 vs. Savannah State, 12-3-2016 3-18-2012 Scoring, Two Teams, One Half110, Oregon (66) vs. Western Carolina (44), 11-13-2013 Scoring, Fewest Points35 by Idaho State, 12-8-2012 Field Goals Made 54 vs. Savannah State, 12-3-2016 Field Goal %700 (42-60) vs. Boise State, 11-9-2019 3-Point FGM......16 vs. Arizona, 2-4-2017; 16 vs. Colorado, 2-18-2017 3-Point FGA ...50 by Savannah State, 12-3-2016 (Oregon Record: 35 vs. Savannah State, 12-3-2016) Free Throws Made...... 35 vs. Western Carolina, 11-13-2013 Free Throw Attempts 47 vs. vs. Western Carolina, 11-13-2013 Free Throw Percentage . 1.000 (14-14) by Valparaiso, 11-17-2016 (Oregon Record: 1.000 (11-11) vs. USC, 1-18-2018 Rebounds.... Fouls.... (Oregon Record: 28 vs. Washington State, 2-4-2021) Fouls, Two Teams..... 53, Oregon (19) vs. Western Carolina (34), 11-13-2013 ...36 vs. Savannah State, 12-3-2016 Assists Blocks 13 vs. Arkansas State, 11-25-2015; 13 vs. Army, 11-10-2016 Steals 16 vs. USC, 2-1-2014 Winning Streak...... 46 games, 1-10-2015 vs. Arizona State to 11-19-2017 vs. Ball State INDIVIDUAL RECORDS Scoring...... 36, Joseph Young vs. Western Carolina, 11-13-2013 Caleb Love Arizona 1-27-2023 Field Goals Made13, Tyler Haws, Brigham Young, 12-21-2013; 13, Bol Bol vs. Texas Southern, 11-26-2018 Field Goal Attempts.....25, Troy Huff, North Dakota, 11-30-2013 (Oregon Record: 24, Dillon Brooks vs. Valparaiso, 11-22-2015) Field Goal % (Min. 7 att.) 1.000 (10-10),N'Faly Dante vs. Florida A&M 12-9-2020 3-Point FGM.......9, Anthony Mathis vs. Boise State, 11-9-2019 3-Point FGA14, Scott Bamforth, Weber State, 3-16-2011; 14, Eddie Stansberry, Hawaii, 12-7-2019 (Oregon Record: 12, Joseph Young vs. Detroit, 11-17-2014; 12, Joseph Young vs. USC, 1-22-2015; 12 Elijah Brown vs. Portland State, 12-13-2017) 3-Point FG% (Min. 5 att.) 1.000 (6-6), Tyler Dorsey vs. Arizona, 2-4-2017 Free Throws Made......16, E.J. Singler vs. UCLA, 1-21-2012; 16, Joseph Young vs. California 1-9-2014 Free Throw Attempts 17, (4x most recent) Payton Pritchard vs. Texas Southern, 12-21-2019) Brigham Young, 12-21-2013 Rebounds......19, Chris Boucher vs. Montana, 12-13-201613, (3x, most recent) Payton Pritchard vs. Assists..... Savannah State, 12-3-2016 Turnovers (Oregon Record: 7, E.J. Singler vs. Washington, 1-26-2013; 7, E.J. Singler vs. Nevada, 12-31-2012) Blocks......9, Chris Boucher vs. Arkansas State, 11-25-2015

(Oregon Best in Parentheses)

Fast Break Points: 3

LAST 4 BOX SCORES

Oregon (23-11,12-8 Pac-12) -vs- Colorado (24-10,13-7 Pac-12)

>

	b: 03/16/24					Score B	y Period					1	2		Total
	e: 6:00 PM ndance: 12.912					Oregon					3	3	42	2	75
Site	T-Mobile Arena, Las Vegas, NV					Colorad	D				3	0	38	t.	68
Dre	srees: Marques Pettigrew, Michael gon 75														
*	Player			IIN_	FG	3PT	FT	ORB-DRB	REB	PF	Α.		BLK		
01	Dante,N'Faly		*		12-12	0-0	1-1	2-7	9	3	1	1	1	3	25
03	Shelstad, Jackson		*	37	4-12	1-4	8-10	1-4	5	1	1	0	0	0	1
05	Couisnard, Jermaine		*	25	5-18	0-5	4-5	0-3	3	3	8	1	0	2	14
22	Tracey,Jadrian		*	37	3-6	1-2	1-2	1-2	3	2	1	1	0	2	8
10	Evans Jr.,Kwame		*	25	1-4	0-2	2-4	1-2	3	0	1	0	0	1	
04	Rigsby,Brennan			15	2-3	0-1	0-0	0-0	0	2	0	0	0	1	
00	Oquendo,Kario			20	1-5	0-2	1-2	3-1	4	4	2	0	0	0	
24	Diawara, Mahamadou			9	0-1	0-1	0-0	0-2	2	1	0	0	0	0	
ТΜ	TEAM			0	0-0	0-0	0-0	1-1	2	0	0	0	0	0	
	Totals		- 2	00	28-61	2-17	17-24	9-22	31	16	14	3	1	9	7
Tea	m Summary		FG				3P	r				F			
		13-32	40.63				2-10 20	0.00 %			5-5	1.0/	0.00 9	6	
First	t Hait	13-32	40.63	%			2-10 20	1.00 %				100			
	nd Half		40.63					00 %					3.16		
First Sec Tota	ond Half	15-29		%				00 %			12-1	19 6		%	
Sec Tota Tecl	ond Half	15-29 28-61 Chance Points:	51.72 45.9 9	% 6	Tied: 8 Points: 7	times(s)	0-7 0. 2-17 1 Poin	00 %			12-1 17-	19 6 24 7	3.16	- % 6	
Sec Tota Tecl	ond Half I Innical Fouls: none Second C	15-29 28-61 Chance Points:	51.72 45.9 9	% 6		times(s)	0-7 0. 2-17 1 Poin	00 % 1.8 % ts in the Pal		1	12-1 17-	19 6 24 7	3.16 70.8 9	- % 6	
Sec Tota Tecl Lea Colc	ond Half I Initical Fouls: none Second C d Changed: 10 times(s) Points off Prado 68 Pisyer	15-29 28-61 Chance Points: Turnovers: 23	51.72 45.9 9 10 Sc 8 Be	% oresi nch l	FG	times(s)	0-7 0. 2-17 1 Poin Larg	00 % 1.8 % ts in the Pai est Lead: 0 ORB-DRB	0 REB	PF	12-1 17- Fast B	<u>19 6</u> 24 ; ireak <u>TO</u>	3.16 70.8 9 Points BLK	5 6 8:4 STL	
Sec Tota Tecl Leas Colo	and Half II Initical Fouls: none Second C d Changed: 10 times(s) Points off orrado 68 Pisyer Simpson,KJ	15-29 28-61 Chance Points: Turnovers: 23	51.72 45.9 9 10 Sc 8 Be <u>GS N</u> *	% ores nch I	FG 6-12	times(s) 7 3PT 3-8	0-7 0. 2-17 1 Poin Larg FT 8-8	00 % 1.8 % ts in the Pai est Lead: 0 ORB-DRB 0-6	0 REB 6	PF 3	12-1 17- Fast B	<u>19 6</u> 24 3 ireak <u>T0</u> 4	3.16 70.8 9 Points BLK 0	6 6 8: 4 <u>STL</u> 1	2
Sec Tota Tec Leas Colo # 02 00	and Half I Innical Fouls: none Second C d Changed: 10 times(s) Points off orrado 68 <u>Player</u> Simpson,KO O'Brien,Luke	15-29 28-61 Chance Points: Turnovers: 23	51.72 45.9 9 10 Sc 8 Be 65 N * *	6 ores nch I 10 39 26	FG 6-12 3-9	times(s) 7 3PT 3-8 3-6	0-7 0. 2-17 1 Poin Larg FT 8-8 2-2	00 % 1.8 % ts in the Pai est Lead: 0 ORB-DRB 0-6 1-3	0 REB 6 4	PF 3 4	12-1 17- Fast B A 4	19 6 24 3 Break TO 4 2	3.16 70.8 9 Points BLK 0 0	6 6 8:4 5TL 1 0	2
Sec Totz Tec Lea Colc # 02 00 23	and Half I Initical Foulis: none Second C Changed: 10 times(s) Points off prado 68 <u>Player</u> Simpson, KJ O'Brien, Luke de Silva, Tristan	15-29 28-61 Chance Points: Turnovers: 23	51.72 45.9 9 10 Sc Be GS N * *	6 ores nch I 39 26 38	FG 6-12 3-9 3-10	times(s) 7 3 -8 3-8 3-6 1-4	0-7 0. 2-17 1 Poin Larg FT 8-8 2-2 2-2	00 % 1.8 % ts in the Pai est Lead: 0 ORB-DRB 0-6 1-3 0-3	0 REB 6 4 3	PF 3 4 3	12-1 17- Fast B 4 1 5	19 6 24 3 Break TO 4 2 1	3.16 70.8 9 Points BLK 0 0 0	5 6 5: 4 5TL 1 0 0	2
Seco Tota Tech Leas Colo 20 23	and Half I Innical Fouls: none Second C d Changed: 10 times(s) Points off orrado 68 <u>Player</u> Simpson,KO O'Brien,Luke	15-29 28-61 Chance Points: Turnovers: 23	51.72 45.9 9 10 Sc Be GS N * *	6 ores nch I 10 39 26	FG 6-12 3-9 3-10 1-3	3PT 3-8 3-6 1-4 0-1	0-7 0. 2-17 1 Poin Larg FT 8-8 2-2 2-2 5-6	00 % 1.8 % ts in the Pai est Lead: 0 ORB-DRB 0-6 1-3 0-3 2-5	0 REB 6 4 3 7	PF 3 4 3 4	12-1 17- Fast B 4 1 5 2	19 6 24 5 sreak TO 4 2 1 2	3.16 70.8 9 Points BLK 0 0 0	5 5 5 5 5 7 1 0 0 0 0	2
Sec Totz Tec Lease 02 00 23 01	and Half I Initical Foulis: none Second C Changed: 10 times(s) Points off prado 68 <u>Player</u> Simpson, KJ O'Brien, Luke de Silva, Tristan	15-29 28-61 Chance Points: Turnovers: 23	51.72 45.9 9 10 Sc Be GS N * *	6 ores nch I 39 26 38 38 30	FG 6-12 3-9 3-10	times(s) 7 3 -8 3-8 3-6 1-4	0-7 0. 2-17 1 Poin Larg FT 8-8 2-2 2-2 5-6 1-2	00 % 1.8 % ts in the Pai est Lead: 0 ORB-DRB 0-6 1-3 0-3 2-5 1-3	0 REB 6 4 3 7 4	PF 3 4 3	12-1 17- Fast B 4 1 5 2 2 2	19 6 24 5 Break TO 4 2 1 2 1	3.16 70.8 9 Points BLK 0 0 0	5 6 5: 4 5TL 1 0 0	2
Sec Tota Tec Lea Colc # 02 00 23 01 44	and Half I Second C d Changed: 10 times(s) Points off vrado 68 Player Simpson,KJ O'Brien, Luke ds Silva, Tristan Haddey,7/Vonne	15-29 28-61 Chance Points: Turnovers: 23	51.72 45.9 9 10 Sc Be GS N * *	6 ores nch 1 39 26 38 38	FG 6-12 3-9 3-10 1-3	3PT 3-8 3-6 1-4 0-1	0-7 0. 2-17 1 Poin Larg FT 8-8 2-2 2-2 5-6	00 % 1.8 % ts in the Pai est Lead: 0 ORB-DRB 0-6 1-3 0-3 2-5	0 REB 6 4 3 7	PF 3 4 3 4	12-1 17- Fast B 4 1 5 2	19 6 24 5 sreak TO 4 2 1 2	3.16 70.8 9 Points BLK 0 0 0	5 5 5 5 5 7 1 0 0 0 0	2
Sec Totz Tec Lea Colc # 00 23 01 44 10	and Half d d d Changed: 10 times(s) Points of practo 68 Player Simpson,KJ O'Bren,Luke da Silva,7irstan Hadley,JVonne Lampkin,Eddle Williams,Cody Dak,Bangot	15-29 28-61 Chance Points: Turnovers: 23	51.72 45.9 9 10 Sc Be GS N * *	6 ores nch I 39 26 38 38 30	FG 6-12 3-9 3-10 1-3 3-5	3PT 3-8 3-6 1-4 0-1 0-0	0-7 0. 2-17 1 Poin Larg FT 8-8 2-2 2-2 5-6 1-2	00 % 1.8 % ts in the Pai est Lead: 0 ORB-DRB 0-6 1-3 0-3 2-5 1-3	0 REB 6 4 3 7 4	PF 3 4 3 4 4	12-1 17- Fast B 4 1 5 2 2 2	19 6 24 5 Break TO 4 2 1 2 1	3.16 70.8 9 Points BLK 0 0 0 0	5 5 5 5 7 1 0 0 0 0	2
Sec Totz Tec Lea O2 00 23 01 44 10 12	and Half I I Initial Foulis: none Second C I Changed: 10 times(s) Points off Vrado 68 Player Simpson,KI O'Brien, Luke da Silva, Tristan Hadey,TVonne Lampkin,Eddie Williams,Cody	15-29 28-61 Chance Points: Turnovers: 23	51.72 45.9 9 10 Sc Be GS N * *	00000000000000000000000000000000000000	FG 6-12 3-9 3-10 1-3 3-5 3-6	3PT 3-8 3-6 1-4 0-1 0-0 0-1	0-7 0. 2-17 1 Poin Larg FT 8-8 2-2 2-2 5-6 1-2 3-3	00 % 1.8 % ts in the Pai est Lead: 0 ORB-DRB 0-6 1-3 0-3 2-5 1-3 1-4	0 REB 6 4 3 7 4 5	PF 3 4 3 4 4 4 1	12-1 17- Fast B 4 1 5 2 2 1	19 6 24 3 3reak 10 4 2 1 2 1 3	3.16 70.8 9 Points BLK 0 0 0 0 0 0	5 5 5 5 7 1 0 0 0 0 0 0 0	PTS 22 11 9 12 12 12 12 12 12 12 12 12 12 12 12 12
Sec Tota Tecl Leas 02 00 23 01 44 10 12 11	and Half d d d Changed: 10 times(s) Points of practo 68 Player Simpson,KJ O'Bren,Luke da Silva,7irstan Hadley,JVonne Lampkin,Eddle Williams,Cody Dak,Bangot	15-29 28-61 Chance Points: Turnovers: 23	51.72 45.9 9 10 Sc Be GS N * *	6 ores nch I 39 26 38 38 30 17 10	FG 6-12 3-9 3-10 1-3 3-5 3-6 1-2	times(s) 7 3-8 3-6 1-4 0-1 0-0 0-1 0-1	0-7 0. 2-17 1 Poin Larg FT 8-8 2-2 2-2 5-6 1-2 3-3 0-0	00 % 1.8 % ts In the Pal est Lead: 0 0-6 1-3 0-3 2-5 1-3 1-4 0-1	0 REB 6 4 3 7 4 5 1	PF 3 4 3 4 4 4 1 1	12-1 17- Fast B 4 1 5 2 2 1 1	19 6 24 3 3 3 4 2 1 2 1 3 0	3.16 70.8 9 Points 0 0 0 0 0 0 0 0 0	5 5 5 5 7 5 7 6 5 7 6 7 7 7 7 7 7 7 7 7	2
Sec Tota Tecl Leas 02 00 23 01 44 10 12 11	and Half I I Initial Foulis: none Second C Second C	15-29 28-61 Chance Points: Turnovers: 23	GS N * *	6 ores nch I 39 26 38 38 30 17 10 2 0	FG 6-12 3-9 3-10 1-3 3-5 3-6 1-2 0-1	3PT 3-8 3-6 1-4 0-1 0-0 0-1 0-1 0-1	0-7 0. 2-17 1 Poin Larg FT 8-8 2-2 2-2 5-6 1-2 3-3 0-0 0-0	00 % 1.8 % ts in the Pal est Lead: 0 0-6 1-3 0-3 2-5 1-3 1-4 0-1 0-0	0 REB 6 4 3 7 4 5 1 0	PF 3 4 3 4 4 1 1 1	12-1 17- Fast B A 4 1 5 2 2 1 1 0	19 6 24 3 ireak TO 4 2 1 2 1 3 0 0 0	3.16 Pointa BLK 0 0 0 0 0 0 0 0 0 0 0 0 0	5 5 5 5 5 5 5 6 5 6 5 6 5 7 6 5 7 6 5 7 6 5 7 6 5 7 6 5 7 6 5 7 6 5 7 7 7 7	2
Sec Tota Tecl Leas 02 00 23 01 44 10 12 11 TM	nd Half d d d Changed: 10 times(s) Points of practo 68 Player Simpson, KJ O'Bren, Luke da Silva, J'ristan Hadley, J'Vonne Lampkin, Edde Williams, Cody Williams, Cody Eampton TEAM	15-29 28-61 28-61 28-61 28-61 28-61 28-61 29-610	GS N * *	6 ores nch I 39 26 38 38 30 17 10 2 0	FG 6-12 3-9 3-10 1-3 3-5 3-6 1-2 0-1 0-0	3PT 3-8 3-6 1-4 0-1 0-1 0-1 0-1 0-1 0-1 0-0	0-7 0. 2-17 1 Poin Larg 8-8 2-2 2-2 5-6 1-2 3-3 0-0 0-0 0-0	00 % 1.8 % ts in the Palest Lead: 0 0-6 1-3 0-3 2-5 1-3 1-4 0-1 1-3 0-0 1-3 6-28	0 REB 6 4 3 7 4 5 1 0 4	PF 3 4 3 4 4 1 1 1 1 0	12-1 17- Fast B A 4 1 5 2 2 1 1 0 0 0	19 6 24 3 ireak TO 4 2 1 2 1 3 0 0 0 0 0	<u>BLK</u> 0 0 0 0 0 0 0 0 0 0 0 0 0 0 0 0 0 0 0	5 5 5 5 5 5 5 6 5 6 5 7 6 5 7 6 5 7 7 7 7	2
Sec Tota Ted Lead 02 00 23 01 44 10 12 11 17 M	nd Half d d d Changed: 10 times(s) Points of prado 68 Player Simpson, KJ O'Bren, Luke da Silva, Tristan Hadley, JVonne Lampkin, Eddie Williams, Cody Williams, Cody TeAM Totals	15-29 28-61 Zhance Points: Turnovers: 23	51.72 45.9 9 10 Sc 8 Be • * * * * *	6 ores nch I 39 26 38 38 30 17 10 2 0 000	FG 6-12 3-9 3-10 1-3 3-5 3-6 1-2 0-1 0-0	3PT 3-8 3-6 1-4 0-1 0-1 0-1 0-1 0-1 0-1 0-1 0-1 0-1 0-1	0-7 0. 2-17 1 Poin Larg FT 8-8 2-2 2-2 5-6 1-2 3-3 0-0 0-0 0-0 21-23	00 % 1.8 % ts in the Pale est Lead: 0 0-6 1-3 0-3 2-5 1-3 0-1 0-1 0-1 0-1 0-1 0-1 0-2 1-3 6-28	0 REB 6 4 3 7 4 5 1 0 4	PF 3 4 3 4 4 1 1 1 1 0	12-1 17- Fast B A 4 1 5 2 2 1 1 0 0 0	19 6 24 : break TO 4 2 1 1 2 1 3 0 0 0 13	<u>BLK</u> 0 0 0 0 0 0 0 0 0 0 0 0 0 0 0 0 0 0 0	36 6 5 5 5 6 5 5 6 5 6 5 6 5 6 5 7 6 6 5 7 6 5 7 6 5 7 6 5 7 6 5 7 6 5 7 6 5 7 7 7 7	2

 Technical Fouls: none
 Second Chance Points: 1
 Scores Tied: 8 times(s)
 Points in the Paint: 18

 Lead Changed: 10 times(s)
 Points off Turnovers: 0
 Bench Points: 11
 Largest Lead: 0 0

	n - 67			cord: 2													0		· only ·		ona meia,	Deldre Ca
Jiego	M1 - 6/		ne	FG	3P	FT	D.	hou	inds	Fo	ulo	1	1			Blo	aka			Shooti	na By Pe	nind
NO	Name		Min	M-A	M-A	M-A			TOT		FD	TP	AS	то	ST	BS	BA	+/-	15	FG%	9-27	33.39
	Kwame Evans	sulr. F		3-6	0.2	0.0	1	1	2	2	1	6	0	0	1	0	1	6	1	3PT%	1-12	8.39
	Jadrian Trace			0-3	0-2	0-0	2	6	8	1	1	0	5	4	0	0	1	10		FT%	4-6	66.79
	N'Faly Dante	, . c		5-7	0-0	4-6	3	7	10	3	4	14	0	2	3	4	0	19	oDI	FG%	16-32	50.09
	Jackson Shels		35:39	7-16	3-7	4-4	0	4	4	3	2	21	1	0	0	3	2	5	4	3PT%	6-11	54.59
	Jermaine Cou		38:06	8-21	4-8	0-0	2	4	6	2	4	20	7	2	1	0	3	7		FT%	6-6	1009
	Mahamadou D		05:56	0-0	0-0	0-0	0	1	1	2	0	0	0	0	0	0	0	-1	GA	FG%	25-59	42 49
0	Kario Oquende		29:30	2-4	0.2	2-2	0	2	2	4	3	6	0	0	2	0	0	0	,	3PT%	7-23	30.49
4	Brennan Rigst		12:43	0-2	0-2	0.0	0	1	1	2	0	Ō	0	2	3	0	0	-6		FT%	10-12	83.39
Tean		.,					3	1	4			0		0					-	Dead	Ball Rebo	unds: 1.
Tota				25.59	7.23	10-12	11	27	38	19	15	67	13	10	10	7	7	8				
	na - 59		1	cord: 2 FG	3P	FT	Re	bou	nds	Fo	uls	TP	AS	то		Bloc	ks		Г	Shootin	ng By Pe	riod
NO.	Name		Min	M-A	M-A	M-A	OR	DR	тот	PF	FD	IP	AS	10	51	BS	BA	+/-	151	FG%	11-26	42.3%
	Keshad Johns			3-7	1-3	1-3	0	3	3	3	2	8	3	1	2	1	2	-3		3PT%	3-9	33.3%
11	Oumar Ballo	C		5-5	0-0	4-9	2	10	12	2	7	14	0	1	1	5	0	-10		FT%	8-14	57.1%
2	Caleb Love	G		2-11	1-7	1-4	0	2	2	2	3	6	2	4	0	0	1	-19	2 ⁿ	FG%	7-21	33.3%
	Pelle Larsson	G		3-6	3-5	2-2	1	1	2	0	1	11	3	4	1	1	0	-8		3PT%	2-10	20.0%
4	Kylan Boswell	G		1-6	0-3	2-2	0	1	1	0	2	4	3	1	1	0	1	-9		FT%	10-14	71.4%
5	KJ Lewis		14:55	0-3	0-1	2-2	0	1	1	4	1	2	2	0	1	0	1	-5	GN	I FG%	18-47	38.3%
	Jaden Bradley		22:28	2-4	0-0	4-4	1	1	2	3	2	8	1	2	0	0	0	7		3PT%	5-19	26.3%
	Motiejus Kriva	IS	07:53	2-5	0-0	2-2	2	1	3	1	1	6	0	1	0	0	2	7		FT%	18-28	64.3%
Tean								4						÷		-	-			Dead	Ball Rebo	unds: 3,
Tota	IS			18-47	5-19	18-28	9	24	33	15	19	59	14	14	6	<u> </u>	/	-8				
	,			_									Ie	ecnn	ical	Foul	S::N	JNE				
		ORE	ARI		Points	s from		OR	EAR	łΖ	Pe	riod	by P	Perio	d So	orin	a					
		13 (2 nd 5:18)	14 (1 st (6:52)	Turno	vers		15	1.	4	-		1st			TOT	2					
	Scoring Run	10(2nd 8:12)	11/1516	3-52)	Paint			34	20	0	\vdash		-	+		-	+					
Best	oconing main	10(2 0.12)	11(1 (
	Changes	10(2 0.12)				nd Cha	nce	15		3	C	RE	23	4	4	67						

Game Time: 5:00 PM Game Duration: 2:15

NC	ZAA							UC	ketbal LA a -Mobile -24 Me	t Or Arer	ego ia, La	on s Veg					Offici	als: To	v Padilla, Broo	Game Du Attenda	ne: 2:30 P ration: 2:1 ince: 14,07
JCLA	- 66		Re	cord: 16																,	
				FG	3P	FT			nds		uls	тр	AS	то	ST	-	cks	+/-		ing By Pe	
NO.	Name		Min	M-A	M-A	M-A			TOT	PF				-		BS	BA		1 st FG%	12-25	48.0%
3	Adem Bona	F	16:57	3-4	0-0	2-2	2	2	4	4	2	8	1	3	1	0	0	7	3PT%	3-10	30.0%
2	Dylan Andrews	G	36:54	10-21	2-8	2-5	0	4	4	4	3	24	2	3	1	0	0	-3	FT%	7-9	77.8%
5	Brandon Williams	G	22:33	1-3	0-1	0-1	1	0	1	1	1	2	1	0	0	0	0	-15	2 nd FG%	10-25	40.0%
10	Lazar Stefanovic	G	24:26	2-5	1-3	2-2	2	4	6	2	1	7	0	0	1	0	0	-6	3PT%	2-11	18.2%
12	Sebastian Mack	G	28:04	3-9	1-6	9-11	0	5	5	2	8	16	1	1	0	1	0	-6	FT%	10-15	66.7%
4	Will McClendon		23:17	1-2	1-2	0-1	2	1	3	1	2	з	0	1	1	0	0	7	GM FG%	22-50	44.0%
15	Aday Mara		08:24	0-0	0-0	2-2	0	0	0	2	2	2	1	0	0	3	0	-4	3PT%	5-21	23.8%
9	Berke Buyuktuncel		00:38	0-0	0-0	0-0	0	0	0	0	0	0	0	1	0	0	0	1	FT%	17-24	70.8%
27	Jan Vide		24:33	2-6	0-1	0-0	0	2	2	1	1	4	0	1	0	0	1	13	Dead	Ball Rebo	unds: 2, 0
14	Kenneth Nwuba		14:13	0-0	0-0	0-0	1	2	3	5	0	0	1	1	1	0	0	-3			
8	Ilane Fibleuil		00:01	0-0	0-0	0-0	0	0	0	0	0	0	0	0	0	0	0	-1			
Tear	n						2	3	5			0		0							
Tota	ls			22-50	5-21	17-24	10	23	33	22	20	66	7	11	5	4	1	-2			
													Te	echn	ical	Fou	ls::N	IONE			
Drege	on - 68		Re	cord: 21	-11																
-				FG	3P	FT	B	boi	Inds	Eo	ule					Bk	ocks		Shoot	ing By Pe	ariod

				FG	3P	FT	Re	ebou	inds	Fo	uls	TD		то	ст	Blo	cks		Shootir	ng By Pe	riod
NO.	Name		Min	M-A	M-A	M-A	OR	DR	тот	PF	FD	IP	AS	10	51	BS	BA	+/-	1 st FG%	10-27	37.0%
10	Kwame Evans Jr.	F	19:20	1-3	0-2	0-1	0	5	5	4	1	2	0	0	1	0	0	5	3PT%	3-10	30.0%
22	Jadrian Tracey	F	32:02	3-6	1-2	3-4	1	2	3	2	3	10	1	0	1	0	1	0	FT%	6-9	66.7%
1	N'Faly Dante	С	32:46	8-11	0-0	6-8	2	4	6	3	11	22	4	3	2	0	0	1	2 nd FG%	14-29	48.3%
3	Jackson Shelstad	G	37:34	5-10	1-4	1-2	1	2	3	2	2	12	2	1	0	1	0	-3	3PT%	1-10	10.0%
5	Jermaine Couisnard	G	34:41	3-16	0-5	4-4	4	3	7	4	3	10	6	1	1	0	3	5	FT%	10-12	83.3%
0	Kario Oquendo		26:03	3-7	2-6	2-2	1	1	2	3	2	10	0	2	0	0	0	2	GM FG%	24-56	42.9%
4	Brennan Rigsby		10:41	1-3	0-1	0-0	0	2	2	1	0	2	0	0	0	0	0	3	3PT%	4-20	20.0%
24	Mahamadou Diawara		06:53	0-0	0-0	0-0	1	0	1	1	0	0	0	1	0	0	0	-3	FT%	16-21	76.2%
Tear	n						1	4	5			0		0					Dead I	Ball Rebo	unds: 3, 0
T	1-			04.50	4 00	10.01	4.4	00	0.4	00	00	00	10	0			4	0			

20 16-21 11 23 34 20 22 68 13 8 5 1 4 2 Technical Fouls::NONE

	UCLA	ORE							
		-	Points from	UCLA	ORE	Period b	v Pe	C hoir	coring
	- ()	10 (2 nd 4:13)	Turnovers	14	6			2nd	TOT
Best Scoring Run	9(2nd 1:44)	8(2nd 8:01)	Paint	20	38				
Lead Changes		5	Second Chance	10	6	UCLA	34	32	66
Times Tied		4	Fast Breaks	6	11	ORE	29	39	68
Time with Lead	18:18	16:55	Bench	9	12	URE	29	39	66

NC	-65		Be	cord: 18	-13 (9-1	03	3/09/2	Bask Uta 4 Matt 2023-2	h at	Ore	go Aren:	n a, Eug					Offici	als: To	ny Pa	dilla, Matt i	Game Du Attend	me: 4:00 PM iration: 2:00 lance: 8,668 e Selle Dean
				FG	3P	FT	Bel	bour	nds	For	ıls					Blo	cks			Shooti	na By Pe	eriod
NO.	Name		Min	M-A	M-A	M-A	OR		тот		FD	TP	AS	то	ST	BS	BA	+/-	1st	FG%	14-28	50.0%
34	Lawson Lover	rina C	25:56	3-4	0-0	0-0	3	2	5	2	1	6	4	3	0	0	0	-3		3PT%	6-13	46.2%
35	Branden Carls		22:27	7-12	3-5	2-2	1	4	5	2	2	19	0	2	0	1	1	4		FT%	3-4	75%
2	Cole Baiema	G	23:20	0-0	0-0	0-0	0	3	3	1	0	0	0	3	1	0	0	-13	200	FG%	9-28	32.1%
5	Deivon Smith	G	35:27	5-12	1-3	4-4	0	6	6	2	3	15	3	2	0	0	1	-7	~	3PT%	4-13	30.8%
55	Gabe Madser		35:03	5-13	4-8	0-0	0	1	1	3	5	14	3	2	1	õ	0	5		FT%	6-8	75%
0	Hunter Fricks	on	21:37	2-6	2-5	0-0	0	4	4	4	0	6	3	0	0	0	0	6	G	I FG%	23-56	41.1%
1	Ben Carlson		26:23	1-8	0.5	3-6	2	3	5	0	4	5	0	1	1	0	0	2	Gin	3PT%	10-26	38.5%
13	Keba Keita		08:08	0-1	0-0	0-0	0	3	3	4	0	0	Ō	0	1	1	0	3		FT%	9-12	75.0%
	Jake Wahlin		01:39	0-0	0-0	0-0	0	0	0	0	0	õ	0	0	0	0	0	-2	-		Ball Rebr	ounds: 3, 1
Tear	n						1	3	4	-		0		1	-			-		Deud	Dunnicot	Junua. 0, 1
Tota				23-56	10-26	9-12	7	29	36	18	15	65	13	14	4	2	2	-1				
2000	- 66		Po	oord: 20	11 /12	-01											Is::N					
Orego	on - 66		Re	FG	-11 (12 3P	-8) FT	Re	boui	nds	Fo	uls	тр		то			ocks		Г	Shooti	ng By Pe	eriod
	Name		Re Min		<u>`</u>		Re or		тот	-	uls FD	ТР	AS	то	ST		-	+/-	1 st		ng By Pe 10-29	ariod 34.5%
NO. 10	Name Kwame Evan		Min 22:38	FG	3P M-A 1-2	FT M-A 0-0	0R 2	DR 3	тот 5	PF 3		7	AS 2	0	ST	Blo	BA 0	+/- 7	1 st	FG% 3PT%	10-29 3-12	34.5% 25.0%
NO. 10	Name Kwame Evan: Jadrian Trace	y F	Min 22:38 28:37	FG M-A 3-7 1-4	3P M-A 1-2 1-2	FT M-A 0-0 0-0	OR 2 2	DR 3 1	тот 5 3	PF 3 2	FD 0 1	7	AS 2	0	ST 0	Blo BS 1 0	BA 0	+/- 7 0	Ĺ	FG% 3PT% FT%	10-29	34.5%
NO. 10 22 1	Name Kwame Evans Jadrian Trace N'Faly Dante	y F C	Min 22:38 28:37 34:37	FG M-A 3-7 1-4 8-9	3P M-A 1-2 1-2 0-0	FT M-A 0-0 0-0 3-6	OR 2 2 4	DR 3 1 8	тот 5 3 12	PF 3 2 4	FD 0 1 9	7 3 19	AS 2 1	0 2 1	ST 0 0 4	Blo BS 1 0 1	0 0 1 0	*/- 7 0 3	Ĺ	FG% 3PT%	10-29 3-12	34.5% 25.0%
NO. 10 22 1 3	Name Kwame Evans Jadrian Trace N'Faly Dante Jackson Shels	y F C stad G	Min 22:38 28:37 34:37 33:38	FG M-A 3-7 1-4 8-9 5-14	3P M-A 1-2 1-2 0-0 2-8	FT M-A 0-0 0-0 3-6 0-0	OR 2 2 4 0	DR 3 1 8 1	тот 5 3 12 1	PF 3 2 4	FD 0 1 9 0	7 3 19 12	AS 2 1 1 1 1	0 2 1 1	ST 0 0 4	Blc BS 1 0 1 0	0 BA 0 1 0 0	+/- 7 0 3 8	Ĺ	FG% 3PT% FT%	10-29 3-12 9-11	34.5% 25.0% 81.8%
NO. 10 22 1 3 5	Name Kwame Evan Jadrian Trace N'Faly Dante Jackson Shel Jermaine Cou	y F C stad G iisnard G	Min 22:38 28:37 34:37 33:38 32:56	FG M-A 3-7 1-4 8-9 5-14 4-17	3P M-A 1-2 1-2 0-0 2-8 0-5	FT M-A 0-0 0-0 3-6 0-0 6-9	OR 2 4 0 0	DR 3 1 8 1 5	TOT 5 3 12 1 5	PF 3 2 4 1 3	FD 0 1 9 0 6	7 3 19 12 14	AS 2 1 1 1 4	0 2 1 1 5	ST 0 4 1	Blo BS 1 0 1 0 0	0 BA 0 1 0 0 1	+/- 7 0 3 8 -2	Ĺ	FG% 3PT% FT% FG%	10-29 3-12 9-11 15-31	34.5% 25.0% 81.8% 48.4%
NO. 10 22 1 3 5 0	Name Kwame Evans Jadrian Trace N'Faly Dante Jackson Shel Jermaine Cou Kario Oquend	y F C stad G iisnard G o	Min 22:38 28:37 34:37 33:38 32:56 23:13	FG M-A 3-7 1-4 8-9 5-14 4-17 1-3	3P M-A 1-2 1-2 0-0 2-8 0-5 0-1	FT M-A 0-0 0-0 3-6 0-0 6-9 3-4	OR 2 4 0 0	DR 3 1 8 1 5 3	TOT 5 3 12 1 5 4	PF 3 2 4 1 3 1	FD 0 1 9 0 6 2	7 3 19 12 14 5	AS 2 1 1 1 4 3	0 2 1 1 5 0	ST 0 4 1 1 2	Blo BS 1 0 1 0 0 0 0	0 0 1 0 0 1 0 1 0	+/- 7 0 3 8 -2 -8	2 ^{ne}	FG% 3PT% FT% FG% 3PT%	10-29 3-12 9-11 15-31 1-8	34.5% 25.0% 81.8% 48.4% 12.5%
NO. 10 22 1 3 5 0 4	Name Kwame Evans Jadrian Trace N'Faly Dante Jackson Shel Jermaine Cou Kario Oquend Brennan Rigsl	y F C stad G uisnard G o by	Min 22:38 28:37 34:37 33:38 32:56 23:13 18:37	FG M-A 3-7 1-4 8-9 5-14 4-17 1-3 3-6	3P M-A 1-2 1-2 0-0 2-8 0-5 0-1 0-2	FT M-A 0-0 0-0 3-6 0-0 6-9 3-4 0-0	OR 2 4 0 0 1	DR 3 1 8 1 5 3 2	TOT 5 3 12 1 5 4 2	PF 3 2 4 1 3 1 0	FD 0 1 9 0 6 2 0	7 3 19 12 14 5 6	AS 2 1 1 4 3 0	0 2 1 1 5 0 0	ST 0 4 1 1 2 0	Blo BS 1 0 1 0 0 0 0	0 BA 0 1 0 0 1 0 0 1 0 0	+/- 7 0 3 8 -2 -8 -1	2 ^{ne}	FG% 3PT% FT% 4 FG% 3PT% FT% 4 FG% 3PT%	10-29 3-12 9-11 15-31 1-8 3-8 25-60 4-20	34.5% 25.0% 81.8% 48.4% 12.5% 37.5% 41.7% 20.0%
NO. 10 22 1 3 5 0 4 24	Name Kwame Evans Jadrian Trace N'Faly Dante Jackson Shel Jermaine Cou Kario Oquend Brennan Rigsl Mahamadou I	y F C stad G uisnard G o by Diawara	Min 22:38 28:37 34:37 33:38 32:56 23:13 18:37 05:23	FG M-A 3-7 1-4 8-9 5-14 4-17 1-3 3-6 0-0	3P M-A 1-2 1-2 0-0 2-8 0-5 0-1 0-2 0-0	FT M-A 0-0 0-0 3-6 0-0 6-9 3-4 0-0 0-0 0-0	OR 2 4 0 0 1 0 0	DR 3 1 8 1 5 3 2 1	TOT 5 3 12 1 5 4 2 1	PF 3 2 4 1 3 1 0 1	FD 0 1 9 0 6 2 0 0	7 3 19 12 14 5 6 0	AS 2 1 1 4 3 0 0	0 2 1 1 5 0 0 0	ST 0 4 1 1 2 0 0	Blo BS 1 0 1 0 0 0 0 0 0	0 0 1 0 1 0 1 0 0 1 0 0 0 0 0 0 0 0 0 0 0 0 0	+/- 7 0 3 8 -2 -8 -1 -2	2 ^{ne}	FG% 3PT% FT% 3PT% FT% FG% 3PT% 5PT%	10-29 3-12 9-11 15-31 1-8 3-8 25-60 4-20 12-19	34.5% 25.0% 81.8% 48.4% 12.5% 37.5% 41.7% 20.0% 63.2%
NO. 10 22 1 3 5 0 4 24 23	Name Kwame Evans Jadrian Trace N'Faly Dante Jackson Shel Jermaine Cou Kario Oquend Brennan Rigsl Mahamadou I Gabe Reichle	y F C stad G uisnard G o by Diawara	Min 22:38 28:37 34:37 33:38 32:56 23:13 18:37	FG M-A 3-7 1-4 8-9 5-14 4-17 1-3 3-6	3P M-A 1-2 1-2 0-0 2-8 0-5 0-1 0-2	FT M-A 0-0 0-0 3-6 0-0 6-9 3-4 0-0	OR 2 4 0 0 1	DR 3 1 8 1 5 3 2 1 0	TOT 5 3 12 1 5 4 2 1 0	PF 3 2 4 1 3 1 0	FD 0 1 9 0 6 2 0	7 3 19 12 14 5 6 0 0	AS 2 1 1 4 3 0	0 2 1 1 5 0 0 0 0	ST 0 4 1 1 2 0	Blo BS 1 0 1 0 0 0 0	0 BA 0 1 0 0 1 0 1 0 0	+/- 7 0 3 8 -2 -8 -1	2 ^{ne}	FG% 3PT% FT% 3PT% FT% FG% 3PT% 5PT%	10-29 3-12 9-11 15-31 1-8 3-8 25-60 4-20 12-19	34.5% 25.0% 81.8% 48.4% 12.5% 37.5% 41.7% 20.0%
NO. 10 22 1 3 5 0 4 24 23 Tear	Name Kwame Evan Jadrian Trace N'Faly Dante Jackson Shel Jermaine Cou Kario Oquend Brennan Rigsu Mahamadou Gabe Reichle n	y F C stad G uisnard G o by Diawara	Min 22:38 28:37 34:37 33:38 32:56 23:13 18:37 05:23	FG M-A 3-7 1-4 8-9 5-14 4-17 1-3 3-6 0-0 0-0 0-0	3P M-A 1-2 1-2 0-0 2-8 0-5 0-1 0-2 0-0 0-0 0-0	FT M-A 0-0 0-0 3-6 0-0 6-9 3-4 0-0 0-0 0-0 0-0	OR 2 4 0 0 1 0 0 0 1	DR 3 1 8 1 5 3 2 1 0 2	TOT 5 3 12 1 5 4 2 1 0 3	PF 3 2 4 1 3 1 0 1 0	FD 0 1 9 0 6 2 0 0 0 0 0	7 3 19 12 14 5 6 0 0 0	AS 2 1 1 1 4 3 0 0 0 0	0 2 1 1 5 0 0 0 0 2	ST 0 4 1 1 2 0 0 0 0	Blo BS 1 0 1 0 0 0 0 0 0 0 0	BA 0 1 0 0 1 0 0 0 0 0 0 0	+/- 7 0 3 8 -2 -8 -1 -2 0	2 ^{ne}	FG% 3PT% FT% 3PT% FT% FG% 3PT% 5PT%	10-29 3-12 9-11 15-31 1-8 3-8 25-60 4-20 12-19	34.5% 25.0% 81.8% 48.4% 12.5% 37.5% 41.7% 20.0% 63.2%
NO. 10 22 1 3 5 0 4 24 23	Name Kwame Evan Jadrian Trace N'Faly Dante Jackson Shel Jermaine Cou Kario Oquend Brennan Rigsu Mahamadou Gabe Reichle n	y F C stad G uisnard G o by Diawara	Min 22:38 28:37 34:37 33:38 32:56 23:13 18:37 05:23	FG M-A 3-7 1-4 8-9 5-14 4-17 1-3 3-6 0-0	3P M-A 1-2 1-2 0-0 2-8 0-5 0-1 0-2 0-0	FT M-A 0-0 0-0 3-6 0-0 6-9 3-4 0-0 0-0 0-0	OR 2 4 0 0 1 0 0	DR 3 1 8 1 5 3 2 1 0	TOT 5 3 12 1 5 4 2 1 0	PF 3 2 4 1 3 1 0 1	FD 0 1 9 0 6 2 0 0 0 0 0	7 3 19 12 14 5 6 0 0	AS 2 1 1 4 3 0 0	0 2 1 1 5 0 0 0 0	ST 0 4 1 1 2 0 0	Blo BS 1 0 1 0 0 0 0 0 0	0 0 1 0 1 0 1 0 0 1 0 0 0 0 0 0 0 0 0 0 0 0 0	+/- 7 0 3 8 -2 -8 -1 -2	2 ^{ne}	FG% 3PT% FT% 3PT% FT% FG% 3PT% 5PT%	10-29 3-12 9-11 15-31 1-8 3-8 25-60 4-20 12-19	34.5% 25.0% 81.8% 48.4% 12.5% 37.5% 41.7% 20.0% 63.2%
NO. 10 22 1 3 5 0 4 24 23 Tear	Name Kwame Evan Jadrian Trace N'Faly Dante Jackson Shel Jermaine Cou Kario Oquend Brennan Rigsu Mahamadou Gabe Reichle n	y F C stad G uisnard G o by Diawara	Min 22:38 28:37 34:37 33:38 32:56 23:13 18:37 05:23	FG M-A 3-7 1-4 8-9 5-14 4-17 1-3 3-6 0-0 0-0 0-0	3P M-A 1-2 1-2 0-0 2-8 0-5 0-1 0-2 0-0 0-0 0-0	FT M-A 0-0 0-0 3-6 0-0 6-9 3-4 0-0 0-0 0-0 0-0	OR 2 4 0 0 1 0 0 0 1	DR 3 1 8 1 5 3 2 1 0 2	TOT 5 3 12 1 5 4 2 1 0 3	PF 3 2 4 1 3 1 0 1 0	FD 0 1 9 0 6 2 0 0 0 0 0	7 3 19 12 14 5 6 0 0 0	AS 2 1 1 1 4 3 0 0 0 0 12	0 2 1 1 5 0 0 0 0 2 11	ST 0 0 4 1 1 2 0 0 0 0 0 8	Blo BS 1 0 1 0 0 0 0 0 0 0 0 2	BA 0 1 0 0 1 0 0 0 0 0 0 2	+/- 7 0 3 8 -2 -8 -1 -2 0	2 ^{ne}	FG% 3PT% FT% 3PT% FT% FG% 3PT% 5PT%	10-29 3-12 9-11 15-31 1-8 3-8 25-60 4-20 12-19	34.5% 25.0% 81.8% 48.4% 12.5% 37.5% 41.7% 20.0% 63.2%
NO. 10 22 1 3 5 0 4 24 23 Tear	Name Kwame Evan Jadrian Trace N'Faly Dante Jackson Shel Jermaine Cou Kario Oquend Brennan Rigsu Mahamadou Gabe Reichle n	y F C stad G uisnard G o by Diawara	Min 22:38 28:37 34:37 33:38 32:56 23:13 18:37 05:23	FG M-A 3-7 1-4 8-9 5-14 4-17 1-3 3-6 0-0 0-0 25-60	3P M-A 1-2 1-2 0-0 2-8 0-5 0-1 0-2 0-0 0-0 0-0 4-20	FT M-A 0-0 0-0 3-6 0-0 6-9 3-4 0-0 0-0 0-0 0-0 12-19	OR 2 2 4 0 0 1 0 0 0 1 1 0 0 0 1 10	DR 3 1 8 1 5 3 2 1 0 2 26	TOT 5 3 12 1 5 4 2 1 0 3 36	PF 3 2 4 1 3 1 0 1 0 1 0 1 5	FD 0 1 9 0 6 2 0 0 0 0 0 1 8	7 3 19 12 14 5 6 0 0 0 66	AS 2 1 1 1 4 3 0 0 0 12 Te	0 2 1 1 5 0 0 0 0 2 11 1 1 5	ST 0 0 4 1 1 2 0 0 0 0 8 sical	Blo BS 1 0 1 0 0 0 0 0 0 0 0 5 0	BA 0 1 0 0 1 0 0 0 0 0 2 2 85::N	+/- 7 0 3 8 -2 -8 -1 -2 0	2 ^{ne}	FG% 3PT% FT% 3PT% FT% FG% 3PT% 5PT%	10-29 3-12 9-11 15-31 1-8 3-8 25-60 4-20 12-19	34.5% 25.0% 81.8% 48.4% 12.5% 37.5% 41.7% 20.0% 63.2%
NO. 10 22 1 3 5 0 4 24 23 Tear Tota	Name Kwame Evan: Jadrian Trace N'Faly Dante Jackson Shel Jarmaine Cou Kario Oquend Brennan Rigsl Mahamadou I Gabe Reichle m Is	y F C stad G iisnard G o by Diawara	Min 22:38 28:37 34:37 33:38 32:56 23:13 18:37 05:23 00:21 05:23 00:21	FG M-A 3-7 1-4 8-9 5-14 4-17 1-3 3-6 0-0 0-0 25-60 E	3P M-A 1-2 1-2 0-0 2-8 0-5 0-1 0-2 0-0 0-0 0-0 4-20 Point	FT M-A 0-0 0-0 3-6 0-0 6-9 3-4 0-0 0-0 0-0 0-0	OR 2 2 4 0 0 1 0 0 0 1 1 0 0 0 1 10	DR 3 1 8 1 5 3 2 1 0 2	TOT 5 3 12 1 5 4 2 1 0 3 36 A O	PF 3 2 4 1 3 1 0 1 0	FD 0 1 9 0 6 2 0 0 0 0 0 1 8	7 3 19 12 14 5 6 0 0 0 66	AS 2 1 1 1 4 3 0 0 0 0 12 Te	0 2 1 1 5 0 0 0 0 2 11 2 11 echn	ST 0 0 4 1 1 2 0 0 0 0 8 ical	Blo BS 1 0 1 0 0 0 0 0 0 0 0 2 Foul	Cks BA 0 1 0 0 1 0 0 0 0 2 (s::N	+/- 7 0 3 8 -2 -8 -1 -2 0	2 ^{ne}	FG% 3PT% FT% 3PT% FT% FG% 3PT% 5PT%	10-29 3-12 9-11 15-31 1-8 3-8 25-60 4-20 12-19	34.5% 25.0% 81.8% 48.4% 12.5% 37.5% 41.7% 20.0% 63.2%
NO. 10 22 1 3 5 0 4 23 Tear Tota Bigg	Name Kwame Evan: Jadrian Trace N'Faly Dante Jackson Shel Jarmaine Cou Kario Oquend Brennan Rigsl Mahamadou I Gabe Reichle m Is	y F C Stad G isoard G o by Diawara UTA 8 (2 nd 17:59)	Min 22:38 28:37 34:37 33:38 32:56 23:13 18:37 05:23 00:21 05:23 00:21	FG MA 3-7 1-4 8-9 5-14 4-17 1-3 3-6 0-0 0-0 25-60 E 5:16)	3P M-A 1-2 1-2 0-0 2-8 0-5 0-1 0-2 0-0 0-0 0-0 4-20 Point	FT M-A 0-0 0-0 3-6 0-0 6-9 3-4 0-0 0-0 0-0 0-0 12-19 12-19 s from	OR 2 2 4 0 0 1 0 0 0 1 1 0 0 0 1 10	DR 3 1 8 1 5 3 2 1 0 2 26 UT	TOT 5 3 12 1 5 4 2 1 0 3 36 A O	PF 3 2 4 1 3 1 0 1 0 1 0 1 5 RE	FD 0 1 9 0 6 2 0 0 0 0 0 1 8	7 3 19 12 14 5 6 0 0 0 66	AS 2 1 1 1 4 3 0 0 0 12 Te 1 1 1 1 1 1 1 1 1 1 1 1 1	0 2 1 1 5 0 0 0 0 2 11 1 0 0 0 2 11 1 1 5 0 0 0 0 2 1 1 1 5 0 0 0 0 2 1 1 1 5 0 0 0 0 0 2 1 1 1 1 5 5 0 0 0 0 0 0 0 0 0 0 0 0 0 0	ST 0 0 4 1 1 2 0 0 0 0 0 8 ical od S	Blo BS 1 0 1 0 0 0 0 0 0 0 0 0 0 0 0 0 0 0 0	BA 0 1 0 0 1 0 0 1 0 0 0 1 0 0 0 1 0 0 0 0 0 0 0 0 0 0 0 0 0 0 0 0 0	+/- 7 0 3 8 -2 -8 -1 -2 0	2 ^{ne}	FG% 3PT% FT% 3PT% FT% FG% 3PT% 5PT%	10-29 3-12 9-11 15-31 1-8 3-8 25-60 4-20 12-19	34.5% 25.0% 81.8% 48.4% 12.5% 37.5% 41.7% 20.0% 63.2%
NO. 10 22 1 3 5 0 4 24 23 Tear Tota Bigg	Name Kwame Evan Jadrian Trace N'Faly Dante Jackson Shel Jackson Shel Jackson Shel Jackson Shel Jackson Shel Rennan Rigs Mahamadou I Gabe Reichle n Ils	y F C Stad G isoard G o by Diawara UTA 8 (2 nd 17:59)	Min 22:38 28:37 33:38 32:56 23:13 18:37 05:23 00:21 05:23 00:21 01:0	FG MA 3-7 1-4 8-9 5-14 4-17 1-3 3-6 0-0 0-0 25-60 E 5:16)	3P M-A 1-2 1-2 0-0 2-8 0-5 0-1 0-2 0-0 0-0 0-0 0-0 Point Turn Paint	FT M-A 0-0 0-0 3-6 0-0 6-9 3-4 0-0 0-0 0-0 0-0 12-19 12-19 s from	0R 2 2 4 0 0 1 0 0 0 0 1 10	DR 3 1 8 1 5 3 2 1 0 2 26 UT 8 20 UT	TOT 5 3 12 1 5 4 2 1 0 3 36 A O	PF 3 2 4 1 3 1 0 1 0 1 0 1 5 RE 13	FD 0 1 9 0 6 2 0 0 0 0 0 1 8	7 3 19 12 14 5 6 0 0 0 66	AS 2 1 1 1 4 3 0 0 0 0 12 Te	0 2 1 1 5 0 0 0 0 2 11 1 1 5 0 0 0 2 11 1 5 0 0 0 0 2 11 1 5 0 0 0 0 0 0 1 1 1 5 0 0 0 0 0 0 0 0 0 0 0 0 0	ST 0 0 4 1 1 2 0 0 0 0 8 ical	Blo BS 1 0 1 0 0 0 0 0 0 0 0 2 Foul	BA 0 1 0 0 1 0 0 1 0 0 0 1 0 0 0 1 0 0 0 0 0 0 0 0 0 0 0 0 0 0 0 0 0	+/- 7 0 3 8 -2 -8 -1 -2 0	2 ^{ne}	FG% 3PT% FT% 3PT% FT% FG% 3PT% 5PT%	10-29 3-12 9-11 15-31 1-8 3-8 25-60 4-20 12-19	34.5% 25.0% 81.8% 48.4% 12.5% 37.5% 41.7% 20.0% 63.2%
NO. 10 22 1 3 5 0 4 23 Tear Tota Bigg Best Lead	Name Kwame Evan Jadrian Trace N'Faly Dante Jackson Shel Jermaine Cou Kario Oquend Brennan Rigs Mahamadou I Gabe Reichle n Is Jest lead Scoring Run	y F C Stad G iisnard G o by Diawara UTA 8 (2 nd 17:59) 7(1 st 13:39)	Min 22:38 28:37 33:38 32:56 23:13 18:37 05:23 00:21 05:23 00:21 01:0	FG MA 3-7 1-4 8-9 5-14 4-17 1-3 3-6 0-0 0-0 25-60 E 5:16)	3P M-A 1-2 1-2 0-0 2-8 0-1 0-2 0-0 0-0 0-0 4-20 Point Turne Paint Seco	FT M-A 0-0 0-0 3-6 0-0 6-9 3-4 0-0 0-0 0-0 0-0 12-19 12-19	OR 2 2 4 0 0 1 0 0 0 1 10	DR 3 1 8 1 5 3 2 1 0 2 26 UT 8 20 UT	TOT 5 3 12 1 5 4 2 1 0 3 36 A 0 3 0 3 0 3 0 3 0 3 0 3 0 3 0 3 0 0 1 1 1 1 1 1 1 1 1 1 1 1 1	PF 3 2 4 1 3 1 0 1 0 1 0 1 5 7 8 8 8 8 8 8 8 8 8 8 8 8 8 8 8 8 8 8	FD 0 1 9 0 6 2 0 0 0 0 1 8 18	7 3 19 12 14 5 6 0 0 0 66	AS 2 1 1 1 4 3 0 0 0 12 Te 1 1 1 1 1 1 1 1 1 1 1 1 1	0 2 1 1 5 0 0 0 0 2 11 1 0 0 0 0 2 11 1 1 5 0 0 0 0 2 1 1 1 5 0 0 0 0 0 2 1 1 1 5 7 0 0 0 0 0 0 1 1 1 1 1 1 1 1 1 1 1 1 1	ST 0 4 1 1 2 0 0 0 0 8 ical od S	Blo BS 1 0 1 0 0 0 0 0 0 0 0 0 0 0 0 0 0 0 0	BA 0 0 1 0 1 0 0 1 0 0 0 1 0 0 0 1 0 0 0 0 0 2 0 1 0 0 0 0 0 0 0 1 0 1 0 0 0 0 0 0 0 1 0 1 0 1 0 0 0 1 0 1 0 1 0 1 0 1 0 1 0 1 0 1 0 1 0 1 0 1 0	+/- 7 0 3 8 -2 -8 -1 -2 0	2 ^{ne}	FG% 3PT% FT% 3PT% FT% FG% 3PT% 5PT%	10-29 3-12 9-11 15-31 1-8 3-8 25-60 4-20 12-19	34.5% 25.0% 81.8% 48.4% 12.5% 37.5% 41.7% 20.0% 63.2%

NC	ZAA.					-	03/15	Dreg	ketball JON 8 -Mobile 24 Mer	t A Aren	rizo a, La	na s Veg	
	on - 67		Re	FG M-A	3P M-A	FT M-A			nds TOT	Fo	uls FD	TP	A
10	Kwame Evans Jr.	F	19:25	3-6	0-2	0-0	1	1	2	2	1	6	0
22	Jadrian Tracey	F	31:53	0-3	0-2	0-0	2	6	8	1	1	0	5
1	N'Faly Dante	С	26:48	5-7	0-0	4-6	3	7	10	3	4	14	0
3	Jackson Shelstad	G	35:39	7-16	3-7	4-4	0	4	4	3	2	21	1
5	Jermaine Couisnard	G	38:06	8-21	4-8	0-0	2	4	6	2	4	20	7
24	Mahamadou Diawara		05:56	0-0	0-0	0-0	0	1	1	2	0	0	0
0	Kario Oquendo		29:30	2-4	0-2	2-2	0	2	2	4	3	6	0
4	Brennan Rigsby		12:43	0-2	0-2	0-0	0	1	1	2	0	0	0
Tea	m						3	1	4			0	
	ls					10-12		27	38	19	15		13

			Points from		ARIZ				
Biggest lead	13 (2 nd 5:18)	44 (481 0-50)				Period	Dy Pe	erioa S	coring
55				15	14		1st	2nd	TOT
Best Scoring Run	10(2nd 8:12)	11(1st 6:52)	Paint	34	20				
Lead Changes	4	ļ.	Second Chance	15	8	ORE	23	44	67
Times Tied	3	3	Fast Breaks	7	12	ARIZ	33	26	59
Time with Lead	13:57	22:44	Bench	6	16	Aniz	33	20	39

THE LAST TIME...

T		-	_		
L	е	d	п	п.	

>

Team		Individual
Scored 100+ pts		Scored 43+
Scored 107+ pts		Scored 41+
Scored 115+ pts.		Scored 39+
Held opponent under 50 pts.		Scored 32+
Held opponent under 41 pts.		Scored 30+
Held opponent under 40 pts Held opponent under 38 pts		Five player
Won by 30+pts	33(84-51) vs. Cal (3-2-23)	The player
Won by 40+ pts		
Won by 50+ pts		Six players
Won by 60+ pts		
Made 56%+ FG		
Made 60%+ FG		Seven+ pla
Made 61%+ FG		
Made 63%+ FG		
Made 70%+ FG		
Held opponent under 30%		Two player
Made 55%+ 3-pt. FGs		Three playe
Made 56%+ 3-pt. FGs	65.2% (15-of-23), at Oregon State (3-7-21)	
Made 66%+ 3-pt. FGs		Had 15+ reb
Made 71%+ 3-pt. FGs		Had 18+ reb
Held opponent under 20% 3-pts		Had 20+ re
Held opponent under 18% 3-pts		Had 21+ reb
Held opponent under 16% 3-pts		
Held opponent under 15% 3-pts		Tura alarraa
Held opponent under 10% 3-pts		Two player
Held opponent under 8.7% 3-pts		Three playe
Made 13+ 3-pt FGs		
Made 16+ 3-pt FGs		Had 12+ ass
Made 17+ 3-pt FGs		Had 13+ ass
Held opponent under five 3-pt FGs		Had 15+ ass
Held opponent under four 3-pt FGs Held opponent under three 3-pt FGs		Had 16+ ass
Held opponent under two 3-pt FGs	0-of-12 vs California (1-6-16)	Had 5+ stea
Made 85%+ FT		Had 6+ stea
Made 88%+ FT		Had 7+ stea
Made 90%+ FT		Had 9+ stea
Made 91%+ FT		
Made 100% FT		Had 5+ bloo
Attempted 40+ FTs		Had 8+ blo
Attempted 50+ FTs		Had 9+ blo
Made 30+ FTs		Made 5+ 3-
Had 50+ rebounds		Made 6+ 3-
Had 60+ rebounds	63, vs. Georgia (11-6-23)	Made 7+ 3-
Had 67+ rebounds	67, vs. Savannah State (12-3-16)	Made 10+ 3
+20 rebound margin		
+24 rebound margin		Made 10+ F
+30 rebound margin		Recorded a
Had 20+ assists		
Had 26+ assists		
Had 29+ assists		Two player
Had 30+ assists		
Forced 20+ TOs	1	Player reco
Forced 24+ TOs		
Blocked 10+ shots Blocked 12+ shots		
Blocked 12+ shots		Player reco
Committed under 7 TOs		
Committed under 4 TOs		
Had 10+ steals		
Had 12+ steals		20 points, 2
Had 13+ steals		
Had 15+ steals		
Went to OT		Recorded a
Went to 20T		
Went to 30T		
Went to 40T+		
Led wire-to-wire		
Beat a ranked opponent		

scored 41+ pts scored 39+ pts	Greg Ballard (*43) at Oral Roberts (3-9-77) Luke Jackson (42) vs. Arizona (2-19-04) Jermaine Couisnard (39) at Arizona (3-2-24)
	Payton Pritchard (38) at Arizona (2-22-20) Eugene Omoruyi (31) vs. Missouri (12-2-20)
	Jackson Shelstad (20), Kario Oquendo (12), Jadrian Tracey,
	N'Faly Dante, Jermaine Couisnard (11), at USC (2-1-2024)
Seven+ players w/10+ pts Keith Smit	N'Faly Dante (12), Quincy Guerrier (11), De'Vion Harmon (10), Eric Williams Jr. (10), at UCLA (1-13-22)
	kson Shelstad (23), N'Faly Dante (20) vs. Colorado (3-7-2024) Luke Jackson (29), Luke Ridnour (28),
ład 15+ rebounds ład 18+ rebounds ład 20+ rebounds ład 21+ rebounds	
hree players w/10+ rebs	incy Guerrier (13) and N'Faly Dante (11), vs Colorado (3-10-22) Balderston (13), Sprague (13) and Adams (10), vs. Tennessee Tech (12-29-85)
lad 13+ assists lad 15+ assists	Will Richardson (12) vs. Portland (12-17-22) Payton Pritchard (13) vs. Savannah State (12-3-16) Johnathan Loyd (15) at Ole Miss (12-8-13) Ron Lee (*17) vs. Villanova (12-23-74)
lad 6+ steals lad 7+ steals	Kwame Evans Jr. (5) vs. USC (12-28-23) Jacob Young (6) vs. Colorado (1-25-22) Chris Duarte (8) vs. USC (1-23-20) Kenya Wilkins (*9) at Boise State (12-20-96)
lad 8+ blocks	
Nade 6+ 3-pt. FGs Nade 7+ 3-pt. FGs	Jermaine Couisnard (6-of-9) vs. Arizona (1-14-23) Jermaine Couisnard (6-of-9) vs. Arizona (1-14-23) Anthony Mathis (9-of-11) vs. Boise State (11-9-19) Tajuan Porter (*10-of-12) vs. Portland State (11-12-06)
	N'Faly Dante (19 points, 12 rebounds) vs. Utah (3-9-24)
wo players w/double-doubles	
Player records four straight dou	uble-doubles
Player records five straight dou 	ble-doubles
	Greg Ballard (41 pts, 20 reb) at California, 50T (2-10-77)

* - denotes school record

			LEAD	S AND DEF	ICITS	
Opponent	Largest Lead	Largest Deficit	Time Led	Time Trailed	Times Tied/Lead Changes	Result
Georgia	20 (2nd, 9:47)	1 (1st, 19:18)	38:51	0:22	0/1	W, 82-71
Montana	16 (2nd, 1:30)	7 (1st, 16;48)	26:16	6:47	13/11	W, 75-61
Tennessee State	27 (2nd, 7:24)	1 (1st, 18:16)	38:39	0:07	2/2	W, 92-67
Florida A&M	14 (2nd, 5:04)	3 (1st, 6:52)	28:22	6:41	5/9	W, 67-54
Santa Clara	2 (2nd, 16:17)	11 (2nd, 2:04)	3:02	35:13	5/4	L, 88-82
Alabama	7 (1st, 14:11)	18 (2nd, 8:09)	9:13	29:24	4/4	L, 99-91
Michigan	6 (2nd, 19:35)	5 (2nd, 15:43)	27:34	10:51	9/10	W, 86-83
UTEP	24 (2nd, 0:32)	8 (1st, 8:36)	27:58	8:33	3/4	W, 71-49
California Baptist	22 (2nd, 1:10)	0	38:56	0:00	2/0	W, 76-55
Syracuse	10 (1st, 13:03)	24 (2nd, 2:29)	11:56	27:50	0/5	L, 83-63
Kent State	21 (2nd, 3:58)	0	39:13	0:00	0/0	W, 84-70
USC	20 (1st, 1:30)	2 (1st, 18:09)	37:49	0:20	1/1	W, 82-74
UCLA	7 (2nd, 9:01)	5 (2nd, 15:17)	28:35	6:41	7/10	W, 64-59
Washington	7 (2nd, 10:43)	7 (1st, 12:00)	12:56	21:11	6/6	W, 76-74
Washington State	12 (2nd, 17:46)	2 (1st, 6:14)	38:11	00:43	1/4	W, 89-84
California	9 (2nd, 2:38)	18 (1st, 3:59)	14:07	22:39	7/8	W, 80-73
Colorado	2 (1st, 19:29)	16 (2nd, 2:58)	4:00	34:34	4/11	L, 86-70
Utah	5 (2nd, 14:53)	6(1st, 13:58)	13:55	20:31	9/15	L., 80-77
Arizona State	22 (2nd, 4:02)	10 (1st, 10:30)	17:32	20:13	6/5	W, 80-61
Arizona	0	16 (2nd, 10:30)	0	39:13	0/0	L, 87-78
USC	18 (2nd, 4:30)	3 (1st, 19:46)	38:25	1:28	3/1	W, 78-69
UCLA	3 (2nd, 18:30)	18 (1st, 12:20)	3:07	33:23	8/6	L, 71-63
Washington	20 (2nd, 10:25)	3 (1st, 16:18)	36:26	1:54	3/5	W, 85-80
Washington State	3 (1st, 17:49)	9 (2nd, 9:41)	1:26	30:30	6/4	L, 62-56
Oregon State	13 (2nd, 19:42)	2 (1st, 12:49)	34:25	1:33	6/2	W, 60-58
Stanford	17 (2nd, 12:27)	5 (1st, 15:24)	32:34	3:08	3/3	W, 78-65
California	7 (1st, 8:10)	8 (2nd, 6:31)	11:23	27:58	1/1	L, 69-64
Oregon State	11 (2nd, 1:47)	6 (1st, 10:08)	20:21	14:13	12/11	W, 78-71
Arizona	2 (1st, 18:19)	28 (2nd, 5:38)	1:33	36:09	3/2	L. 103-83
Colorado	12 (1st, 12:44)	9 (2nd, 3:22)	21:20	12:14	6/12	L, 79-75
Utah	10 (1st, 15:16)	8 (2nd, 17:59)	20:43	18:41	12/7	W, 66-65
UCLA	10 (2nd, 4:13)	8 (1st, 0:52)	16:55	18:18	4/5	W, 68-66
Arizona	13 (2nd, 5:18)	14 (1st, 6:52)	13:57	22:44	3/4	W, 67-59
Colorado	9 (2nd, 00:16)	9 (1st, 8:52)	23:59	12:58	8/10	W, 75-68
00101000	(LING, 00.10)	(13t, 0.0E)	20.07	12.00	0,10	1,1000

Opponent Result UO Opp. Diff. UO Diff. UO </th <th>Paint Points Off Turnovers 2nd Chance Points Fast Break Poin</th> <th>Bench Points</th>	Paint Points Off Turnovers 2nd Chance Points Fast Break Poin	Bench Points
Ceorgia W 82-71 48 20 28 28 20 8 15 9 6 4 13 -9 28 22 Montana W 75-61 32 28 4 9 3 6 9 0 9 10 2 8 20 25 Tennessee State W 92-67 50 34 16 27 6 21 15 7 8 17 13 4 38 19 Florida AAM W 67-54 20 20 0 9 4 5 6 7 1 14 0 14 15 8 3 5 16 17 17 10 14 18 9 9 15 12 3 13 1 12 25 17 17 9 8 9 9 0 9 4 5 34 8 5 33 13 12 10		
Montana W, 75-61 32 28 4 9 3 6 9 0 9 10 2 8 20 25 Tennessee State W, 92-67 50 34 16 27 6 7 8 17 13 4 38 19 Florida A&M W, 67-54 20 00 9 4 5 6 7 1 4 0 14 10 6 4 28 27 40 38 16 18 9 9 15 12 3 1 12 25 17 Alabama/Ohio State L, 99-91 44 42 29 11 18 6 5 1 17 7 10 24 10 UTEP W, 71-49 28 24 4 29 11 18 6 5 1 7 10 18 44 23 16 13 14 17	and the second sec	
Tennessee State W, 92-67 50 34 16 27 6 21 15 7 8 17 13 4 38 19 Florida AMM W, 67-54 20 0 9 4 5 6 7 1 14 0 14 15 8 87 13 14 0 14 16 16 14 18 14 4 0 16 14 0 14 4 0 8 8 0 18 24 -6 9 21 -12 40 18 Michigan W, 86-83 44 29 11 18 8 0 18 24 -6 9 21 -12 40 18 VIEP W, 76-55 28 30 -2 17 9 8 9 9 0 9 4 5 34 8 9 30 31 15 16 17 7 10 18 44 115 7 14 10 7 10		
Florida A&M W, 67-54 20 20 0 9 4 5 6 7 -1 14 0 14 15 8 Santa Clara L, 88-82 28 42 -14 2 16 -14 18 14 4 10 6 4 28 27 Mabama/Ohio State L, 99-91 44 44 0 8 8 0 18 12 3 13 1 12 25 17 Michigan W, 86-83 44 28 16 18 9 9 15 12 3 13 1 12 25 17 UTEP W, 7149 28 24 4 29 11 18 6 5 1 17 7 100 24 40 10 Calfornia Baptist W, 767 34 14 20 21 7 14 13 5 8 17 7 10 18 94 30 31 32 32 32 33 32 <td></td> <td></td>		
Santa Clara L 88-82 28 42 -14 2 16 -14 18 14 4 10 6 4 28 27 Alabama/Dhio State L 99-91 44 44 0 8 8 0 18 24 -6 9 21 -12 40 18 Michigan W, 86-83 44 28 16 18 9 9 15 12 3 13 1 12 25 17 UTEP W, 71-49 28 24 4 29 11 18 6 5 1 17 7 10 24 10 California Baptist W, 76-55 28 30 -22 18 23 -5 12 6 6 7 7 10 18 4 6 17 7 10 15 9 12 13 1 6 1 7 10 15 9 11 7 10 15 9 11 7 22 4 1 13 </td <td></td> <td></td>		
Alabama/Ohio State L, 99-91 44 44 0 8 8 0 18 24 -6 9 21 -12 40 18 Michigan W, 86-83 44 28 16 18 9 9 15 12 3 13 1 12 25 17 California Baptist W, 76-55 28 30 -2 17 9 8 9 9 0 9 4 5 34 8 Syracuse L, 83-63 28 50 -22 18 23 -5 12 6 6 7 17 9 8 9 9 0 9 4 6 17 7 100 18 44 Kent State W, 84-70 34 14 20 21 7 14 6 11 -5 17 7 100 15 16 11 7 100 15 30 31 29 30 31 29 32 32 32 32 32		
Michigan W, 86-83 44 28 16 18 9 9 15 12 3 13 1 12 25 17 UTEP W, 7t-49 28 24 4 29 11 18 6 5 1 17 7 10 24 40 California Baptist W, 7t-49 28 24 44 29 11 18 6 5 1 17 7 10 24 40 California Baptist W, 7t-55 28 30 -22 18 23 -5 12 6 6 7 17 10 18 44 Kent State W, 84-70 34 14 20 21 7 14 13 5 8 17 8 9 30 31 20 10 15 4 5 15 10 20 14 6 17 7 10 15 9 11 20 24 4 5 31 13 28 13 29 <t< td=""><td></td><td></td></t<>		
UTEP W, 71-49 28 24 4 29 11 18 6 5 1 17 7 10 24 10 California Baptist W, 76-55 28 30 -2 17 9 8 9 9 0 9 4 5 34 8 Syracuse L, 83-63 28 50 -22 18 23 -5 12 6 6 7 17 10 18 44 Kent State W, 84-70 34 14 20 21 7 14 13 5 8 17 8 9 30 31 32 33 18 34 <		
California Baptist W, 76-55 28 30 -2 17 9 8 9 9 0 9 4 5 34 8 Syracuse L, 83-63 28 50 -22 18 23 -5 12 6 6 7 17 -10 18 44 Kent State W, 84-70 34 14 20 21 7 14 13 5 8 17 8 9 30 31 USC W, 82-74 24 32 -8 19 15 4 5 15 -10 20 14 6 17 27 10 15 9 Washington W, 76-74 42 32 10 9 13 -4 17 9 8 8 5 3 13 29 Washington State W, 89-84 34 24 10 15 10 10 8 2 5 4 1 13 32 22 12 12 14 16 12 <td></td> <td></td>		
Syracuse L 83-63 28 50 -22 18 23 -5 12 6 6 7 17 -10 18 44 Kent State W, 84-70 34 14 20 21 7 14 13 5 8 17 8 9 30 31 USC W, 82-74 24 32 -8 19 15 4 5 15 -10 20 14 6 17 27 7 14 13 5 8 17 7 10 15 5 WLLA W, 64-59 18 28 -10 9 13 -4 17 9 8 8 5 3 13 29 Washington W, 66-73 34 26 8 7 7 0 10 8 2 5 4 1 33 32 32 32 32 32 32 32 32 32 32 32 32 32 32 32 32 5		
Kent State W, 84-70 34 14 20 21 7 14 13 5 8 17 8 9 30 31 USC W, 82-74 24 32 -8 19 15 4 5 15 -10 20 14 6 17 27 UCLA W, 84-79 18 28 -10 9 13 -4 17 9 8 8 5 3 13 29 Washington W, 76-74 42 32 10 9 13 -4 17 9 8 8 5 3 13 29 Washington State W, 89-84 34 24 10 15 16 -1 7 6 1 4 11 -7 32 33 18 34 36 -2		
USC W, 82-74 24 32 -8 19 15 4 5 15 -10 20 14 6 17 27 UCLA W, 64-59 18 28 -10 12 13 -1 6 11 -5 17 7 10 15 9 Washington State W, 89-74 42 32 10 9 13 -4 17 9 8 8 5 3 13 29 Washington State W, 80-73 34 24 10 15 16 -1 7 6 1 4 11 -7 32 32 32 32 32 12 12 10 8 2 5 4 1 13 28 +15 32 12 12 14 6 10 -4 16 12 14 16 12 13 15 5 10 10 8 2 6 10 -4 16 12 16 13 15 17 17		
UCLA W, 64-59 18 28 -10 12 13 -1 6 11 -5 17 7 10 15 9 Washington W, 76-74 42 32 10 9 13 -4 17 9 8 8 5 3 13 29 Washington W, 89-84 34 24 10 15 16 -1 7 6 1 4 11 -7 32 32 23 California W, 80-73 34 26 8 7 7 0 10 8 2 5 4 1 39 11 Colorado L, 86-70 28 40 -12 20 24 -4 5 4 1 13 28 -15 32 12 12 A 10 8 2 6 10 -4 16 12 13 15 -2 14 16 -2 8 8 0 13 24 12 14 16 -2 8 8 0<		
Washington W, 76-74 42 32 10 9 13 -4 17 9 8 8 5 3 13 29 Washington State W, 89-84 34 24 10 15 16 -1 7 6 1 4 11 -7 32 33 33 32 33 33 32 33 33 33 33 33 33 33 33 34 36 32 33 33 34 32 35 33 33 33		
California W, 80-73 34 26 8 7 7 0 10 8 2 5 4 1 39 11 Colorado L, 86-70 28 40 -12 20 24 -4 5 4 1 13 28 -15 32 12 Utah L, 80-77 32 30 2 15 5 10 10 8 2 6 10 -4 16 12 Arizona State W, 80-61 28 36 -8 8 5 3 2 5 -3 9 11 -2 33 18 Arizona State W, 80-61 28 36 -6 13 15 -2 14 16 -2 38 8 0 13 24 14 16 -2 8 8 0 13 24 18 12 8 4 6 4 2 9 12 14 16 5 13 7 6 14 17 -3 <t< td=""><td>10 9 13 -4 17 9 8 8 5 3</td><td>13 29 -16</td></t<>	10 9 13 -4 17 9 8 8 5 3	13 29 -16
Colorado L, 86-70 28 40 -12 20 24 -4 5 4 1 13 28 -15 32 12 Utah L, 80-77 32 30 2 15 5 10 10 8 2 6 10 -4 16 12 Arizona State W, 80-61 28 36 -8 8 5 3 2 5 -3 9 11 -2 33 18 Arizona L, 87-78 34 36 -2 11 17 -6 19 12 7 14 8 6 27 8 USC W, 78-69 20 26 -6 13 15 -2 14 16 -2 8 8 0 13 24 24 9 12 8 4 6 4 2 9 12 2 21 15 6 13 7 6 14 17 -3 22 21 14 16 23 26 10 <td>10 15 16 -1 7 6 1 4 11 -7</td> <td>32 32 0</td>	10 15 16 -1 7 6 1 4 11 -7	32 32 0
Utah L, 80-77 32 30 2 15 5 10 10 8 2 6 10 -4 16 12 Arizona State W, 80-61 28 36 -8 8 5 3 2 5 -3 9 11 -2 33 18 Arizona L, 87-78 34 36 -2 11 17 -6 19 12 7 14 8 6 27 8 USC W, 78-69 20 26 -6 13 15 -2 14 16 -2 8 8 0 13 24 UCLA L, 71-63 32 26 6 6 14 -8 12 8 4 6 4 2 9 12 24 10 10 18 13 7 6 14 17 -3 22 21 13 14 7 7 4 5 -1 4 1 10 02 9 12 24 10 <	8 7 7 0 10 8 2 5 4 1	39 11 28
Arizona State W, 80-61 28 36 -8 8 5 3 2 5 -3 9 11 -2 33 18 Arizona L, 87-78 34 36 -2 11 17 -6 19 12 7 14 8 6 27 8 USC W, 78-69 20 26 -6 13 15 -2 14 16 -2 8 8 0 13 24 UCLA L, 71-63 32 26 6 6 14 -8 12 8 4 6 4 2 9 12 Washington W, 85-80 30 46 -16 21 15 6 13 7 6 14 17 -3 22 21 14 16 -2 8 8 0 13 24 10 Washington W, 85-80 30 46 -16 21 15 6 13 7 7 4 5 1 4 1	-12 20 24 -4 5 4 1 13 28 -1'	32 12 20
Arizona L, 87-78 34 36 -2 11 17 -6 19 12 7 14 8 6 27 8 USC W, 78-69 20 26 -6 13 15 -2 14 16 -2 8 8 0 13 24 UCLA L, 71-63 32 26 6 6 14 -8 12 8 4 6 4 2 9 12 Washington W, 85-80 30 46 -16 21 15 6 13 7 6 14 17 -3 22 21 21 15 6 13 7 7 4 5 -1 4 1 0 9 12 7 14 15 -1 4 1 1 17 -3 22 21 21 15 6 13 7 6 14 17 -3 22 21 13 14 7 7 4 5 -1 4 1	2 15 5 10 10 8 2 6 10 -4	16 12 4
USC W, 78-69 20 26 -6 13 15 -2 14 16 -2 8 8 0 13 24 UCLA L, 71-63 32 26 6 6 14 -8 12 8 4 6 4 2 9 12 Washington W, 85-80 30 46 -16 21 15 6 13 7 6 14 17 -3 22 21 Washington State L, 62-56 28 28 0 18 15 3 14 7 7 4 5 -1 4 1 Oregon State W, 60-58 44 28 16 5 13 -8 18 10 8 6 2 4 0 0 Stanford W, 78-65 32 28 4 9 9 0 6 5 1 1 11 11 10 12 9 California L, 69-64 26 32 -6 13	-8 8 5 3 2 5 -3 9 11 -2	33 18 -15
UCLA L, 71-63 32 26 6 14 -8 12 8 4 6 4 2 9 12 Washington W, 85-80 30 46 -16 21 15 6 13 7 6 14 17 -3 22 21 Washington State L, 62-56 28 28 0 18 15 3 14 7 7 4 5 -1 4 1 Oregon State W, 60-58 44 28 16 5 13 -8 18 10 8 6 2 4 0 0 Stanford W, 78-65 32 28 4 9 9 0 6 5 1 1 11 10 12 9 California L, 69-64 26 32 -6 13 8 5 7 13 -6 6 4 2 11 2 9 12 9 12 9 12 11 12 12 11	-2 11 17 -6 19 12 7 14 8 6	27 8 19
Washington W, 85-80 30 46 -16 21 15 6 13 7 6 14 17 -3 22 21 Washington State L, 62-56 28 28 0 18 15 3 14 7 7 4 5 -1 4 1 Oregon State W, 60-58 44 28 16 5 13 -8 18 10 8 6 2 4 0 0 Stanford W, 78-65 32 28 4 9 9 0 6 5 1 1 11 10 12 9 California L, 69-64 26 32 -6 13 8 5 7 13 -6 6 4 2 11 2 Oregon State W, 78-71 34 24 10 9 11 -2 11 8 3 15 4 11	-6 13 15 -2 14 16 -2 8 8 0	13 24 -9
Washington State L, 62-56 28 28 0 18 15 3 14 7 7 4 5 -1 4 1 Oregon State W, 60-58 44 28 16 5 13 -8 18 10 8 6 2 4 0 0 Stanford W, 78-65 32 28 4 9 9 0 6 5 1 1 11 -10 12 9 California L, 69-64 26 32 -6 13 8 5 7 13 -6 6 4 2 11 2 Oregon State W, 78-71 34 24 10 9 11 -2 11 8 3 15 4 11 14 7 Arizona L, 103-83 48 40 8 9 19 -10 11 15 -4 12 31 -19 6 27 Colorado L, 79-75 42 48 -6 21 <th< td=""><td>6 6 14 -8 12 8 4 6 4 2</td><td>9 12 -3</td></th<>	6 6 14 -8 12 8 4 6 4 2	9 12 -3
Oregon State W, 60-58 44 28 16 5 13 -8 18 10 8 6 2 4 0 0 Stanford W, 78-65 32 28 4 9 9 0 6 5 1 1 11 10 12 9 California L, 69-64 26 32 -6 13 8 5 7 13 -6 6 4 2 11 12 9 California L, 69-64 26 32 -6 13 8 5 7 13 -6 6 4 2 11 2 Oregon State W, 78-71 34 24 10 9 11 -2 11 8 3 15 4 11 14 7 Arizona L, 103-83 48 40 8 9 19 -10 11 15 -4 12 31 -19 6 27 Colorado L, 79-75 42 48 -6 21 <td>-16 21 15 6 13 7 6 14 17 -3</td> <td>22 21 1</td>	-16 21 15 6 13 7 6 14 17 -3	22 21 1
Oregon State W, 60-58 44 28 16 5 13 -8 18 10 8 6 2 4 0 0 Stanford W, 78-65 32 28 4 9 9 0 6 5 1 1 11 10 12 9 California L, 69-64 26 32 -6 13 8 5 7 13 -6 6 4 2 11 12 9 California L, 69-64 26 32 -6 13 8 5 7 13 -6 6 4 2 11 2 Oregon State W, 78-71 34 24 10 9 11 -2 11 8 3 15 4 11 14 7 Arizona L, 103-83 48 40 8 9 19 -10 11 15 -4 12 31 -19 6 27 Colorado L, 79-75 42 48 -6 21 <td>0 18 15 3 14 7 7 4 5 -1</td> <td>4 1 3</td>	0 18 15 3 14 7 7 4 5 -1	4 1 3
California L, 69-64 26 32 -6 13 8 5 7 13 -6 6 4 2 11 2 Oregon State W, 78-71 34 24 10 9 11 -2 11 8 3 15 4 11 14 7 Arizona L, 103-83 48 40 8 9 19 -10 11 15 -4 12 31 -19 6 27 Colorado L, 79-75 42 48 -6 21 13 8 8 11 -3 12 7 5 4 7 Utah W, 66-65 36 20 16 13 8 5 12 7 5 9 12 -5 11 11	16 5 13 -8 18 10 8 6 2 4	0 0 0
Oregon State W, 78-71 34 24 10 9 11 -2 11 8 3 15 4 11 14 7 Arizona L, 103-83 48 40 8 9 19 -10 11 15 -4 11 14 7 Arizona L, 103-83 48 40 8 9 19 -10 11 15 -4 12 31 -19 6 27 Colorado L, 79-75 42 48 -6 21 13 8 8 11 -3 12 7 5 4 7 Utah W, 66-65 36 20 16 13 8 5 12 7 5 9 12 -5 11 11	4 9 9 0 6 5 1 1 11 -1	12 9 3
Arizona L, 103-83 48 40 8 9 19 -10 11 15 -4 12 31 -19 6 27 Colorado L, 79-75 42 48 -6 21 13 8 8 11 -3 12 7 5 4 7 Utah W, 66-65 36 20 16 13 8 5 12 7 5 9 12 -5 11 11	-6 13 8 5 7 13 -6 6 4 2	11 2 9
Arizona L, 103-83 48 40 8 9 19 -10 11 15 -4 12 31 -19 6 27 Colorado L, 79-75 42 48 -6 21 13 8 8 11 -3 12 7 5 4 7 Utah W, 66-65 36 20 16 13 8 5 12 7 5 9 12 -5 11 11	10 9 11 -2 11 8 3 15 4 11	14 7 7
Utah W, 66-65 36 20 16 13 8 5 12 7 5 9 12 -5 11 11	8 9 19 -10 11 15 -4 12 31 -1	6 27 -21
	-6 21 13 8 8 11 -3 12 7 5	4 7 -3
	16 13 8 5 12 7 5 9 12 -5	11 11 0
Pac-12 Tournament		

#0 KARIO OQUENDO

2023.	-24 S	EAS	50N	HIGI	HS ·	*multip	le, most	recent	M	SCE	LAN	EOU	S STA	TS				; 0	ARE	ER H	IGHS			*multip	le, most	recent
Categor	y	Stat		Орро	nent			Date	Ca	tegory			202	3-24			Career	C	ategor	y s	Stat	Oppon	ent			Date
Points		20*				Kent	State1	2/21/23	Do	uble-di	git scori	ing		10			51	P	oints		33	Texas	A&M		2	22/22
Rebound	ls	5		TSU				1/17/23	20	⊦ point	games			1			15	R	ebound	S	8	Florida	1			2/9/22
Assists		5		at US	С			2/1/24	Do	uble-di	git assis	sts		-			-	A	ssists		5	at USC				2/1/24
Steals		2		at US	С			2/1/24	Do	uble-do	ubles			-			-	S	teals		4	Florida	1			2/9/22
Blocks		4		Alaba	ama		1	1/25/23	Leo	d UO in	scoring			1			1	В	locks		4	Alabar	na		11,	/25/23
FG Made		7		CBU			1	2/12/23	Leo	d UO in	reboun	ding		1			1	F	G Made		12	Texas	A&M		2	/22/22
FG Atterr	npts	12		CBU			1	2/12/23	Leo	1 UO in	assists			-			-	F	G Atterr	npts	22	Texas	A&M		2	/22/22
3FG Mad	е	4		WSU				1/6/24	Leo	d UO in	steals			1			1	3	FG Mad	е	6	Texas	A&M		2	/22/22
3FG Atte	mpts	8		Kent	State		1	2/21/23	Leo	1 UO in	blocks			4			4	3	FG Atte	mpts	13	Texas	A&M		2	/22/22
FT Made		7		Syrac	cuse		1	2/17/23	5+	assists				1			1	F	T Made		10	Florida	1		2	/28/23
FT Atterr	npts	12		Syrac	cuse		1	2/17/23	3+	steals				-			5	F	T Attem	ipts	15*	Florida	1		2	/28/23
Season	Schoo	bl	G	GS	MP	FG	FGA	FG%	2P	2PA	2P%	3P	3PA	3P%	FT	FTA	FT%	ORB	DRB	TRB	AST	STL	BLK	TOV	PF	PTS
2021-22	Georg	ia	31	31	29.5	5.3	11.6	.453	4.1	7.2	.563	1.2	4.4	.272	3.5	4.9	.712	0.9	3.4	4.3	0.8	1.2	0.5	2.4	2.0	15.2
2022-23	Georg	ia	29	28	25.4	3.9	9.9	.392	2.7	5.3	.497	1.2	4.5	.267	3.8	5.0	.747	0.9	1.7	2.6	0.6	0.5	0.3	1.6	1.3	12.7
2023-24	Orego	n	34	3	18.2	2.5	5.4	.467	1.8	3.3	.545	0.7	2.1	.343	1.9	2.9	.660	0.8	1.6	2.4	1.0	0.4	0.3	0.7	1.9	7.6
Career	Orego	n	94	62	24.2	3.8	8.8	.435	2.8	5.2	.538	1.0	3.6	.285	3.0	4.2	.712	0.8	2.2	3.1	0.8	0.7	0.4	1.5	1.7	11.7

2022-23 (Georgia)

Averaged 12.7 points, 2.6 rebounds and 0.6 assists playing 25.4 minutes per game for the Bulldogs ... Shot 39.2 percent (112-of-286) from the field, 26.7 percent (35-of-131) from three and 74.7 percent (109-of-146) from the line ... Played in 29 of 32 games last year ... Season high 22 points (7-11 FG, 2-5 3FG) in a win over Chattanooga ... 20 double-figure scoring efforts including 20 points in a victory over Kentucky.

#1 N'FALY DANTE

center / 6-11 / 265 / senior

guard / 6-3 / 220 / senior

2023-	24 SI	EASO	N	HIGH	IS	*multip	ole, mos	t recent	M	ISCEI	LAN	EOU	S ST/	TS				-	CARE	ER H	IGHS			* multi	ple, mos	st recent
Categor	y :	Stat		Орро	nent			Date	Ca	tegory			2023	-24			Career	6	Categoi	y	Stat	Орро	nent			Date
Points	1	25		Color	ado			3/16/24	Do	uble-di	git scor	ing	18				49	Ē	Points		25	Color	ado			3/16/24
Rebound	S i	21		Georg	gia			11/6/23	20	+ point	games		5		8			j F	Rebound	ls	21	Georg	jia			11/6/23
Assists		6		Utah				1/21/24	Do	uble-di	git rebo	unds	8		25			ł	Assists		6	Utah				1/21/24
Steals		4		WSU				2/10/24	Do	uble-do	ubles		8		18			5	Steals		4*	WSU				2/10/24
Blocks		5		Color	ado			3/7/24	Le	d UO in	scoring		5		17			E	Blocks		5*	Color	ado			3/7/24
FG Made		12		Color	ado			3/16/24	Le	d UO in	reboun	ding	14		42			F	G Made		12	Color	ado			3/16/24
FG Attem	pts '	15		Utah				1/21/24	Le	d UO in	assists		2				4	i F	G Atten	npts	16*	WSU				12/1/22
3FG Made	j .	-		-					Le	d UO in	steals		9				16	3	FG Mad	е	-					
3FG Atter	npts -	-		-					Le	d UO in	blocks		9		37			3	BFG Atte	mpts	-					
FT Made		6		UCLA				3/14/24	3+	blocks			5				14	F	T Made		6*	UCLA				3/14/24
FT Attem	pts '	10		Georg	gia			11/6/23	3+	steals			6				10	Ē	T Atten	npts	11*	Arizo	าล			1/14/23
Season	School	G	;	GS	MP	FG	FGA	FG%	2P	2PA	2P%	3P	3PA	3P%	FT	FTA	FT%	ORB	DRB	TRB	AST	STL	BLK	TOV	PF	PTS
2019-20	Oregon	12	2	0	13.6	2.7	4.3	.627	2.7	4.3	.627	0.0	0.0		0.5	1.3	.400	1.0	1.8	2.8	0.6	0.9	0.6	0.9	2.5	5.8
2020-21	Oregon	6		6	17.7	3.5	5.3	.656	3.5	5.3	.656	0.0	0.0		1.2	2.7	.438	2.0	3.8	5.8	0.2	1.5	1.2	1.0	2.0	8.2
2021-22	Oregon	3	2	27	20.0	3.4	5.1	.675	3.4	5.1	.675	0.0	0.0		1.3	2.1	.588	2.2	4.1	6.3	0.7	0.7	1.0	1.5	1.8	8.1
2022-23	Oregon	3	1	30	26.2	5.5	9.0	.614	5.5	9.0	.614	0.0	0.0		2.3	3.7	.617	3.0	5.4	8.4	1.1	1.1	1.4	2.1	2.2	13.4
2023-24	Oregon	2	0	19	30.4	6.7	9.6	.702	6.7	9.6	.702	0.0	0.0		2.8	4.6	.604	2.6	6.2	8.8	1.5	1.7	1.9	2.3	2.1	16.2
Career	Oregon	1	01	82	23.1	4.6	7.1	.654	4.6	7.1	.654	0.0	0.0		1.8	3.0	.587	2.4	4.6	7.0	0.9	1.1	1.3	1.7	2.1	11.1

2022-23

Named to All-Pac-12 First Team ... Averaged team highs in points (13.5), rebounds (8.2), blocks (1.4) and field goal percentage (.642), along with 1.1 assists and 1.1 steals per game ... Ranked second in the conference in field goal percentage and his career average of over 64 percent is the best in school history ... Improved his points per game averages by five points and his rebounds and blocks averages were also career bests ... Recorded nine double-doubles including four in the last five games ... Notched two 15-point, 15-rebound games ... Grabbed a career-high 18 rebounds at Oregon State ... Finished with three 20-point games and 23 double-digit scoring outings ... Blocked at least one shot in 23 games with 12 multi-block games.

PERSONAL

From Bamako, Mali ... Attended Sunrise Christian Academy in Kansas ... Five star recruit, ranked 13th in the nation by Scout.com ... No. 1 recruit out of Kansas.

____ GAME NOTES » 2023-24

> #2 JESSE ZARZUELA

guard / 6-2 / 185 / senior

2023-	24 SE/	SON	I HIG	HS *n	nultiple,	most re	ecent	M	SCE	LAN	EOU	S STA	TS				; C.	AREE	ER H	IGHS			*multip	ile, most	: recent
Categor	y St	at	Орр	onent			Date	Ca	tegory			2023	-24			Career	Ca	tegor	y	Stat	Opp	onent			Date
Points	14*	¢	FAM	U		1	1/20/23	Doi	uble-di	git scori	ing	3				30	Po	ints		29	Buf	alo			1/14/23
Rebound	ls 5		Geor	rgia			11/6/23	20-	⊦ point	games		-				11	Re	bound	S	7	UNC	Greens	boro		11/15/21
Assists	4		TSU				11/17/23	Doi	uble-di	git assis	sts	-				-	As	sists		7*	You	ngstowr	ı St	.1	2/21/22
Steals	1*		Geor	rgia			11/6/23	Doi	uble-do	ubles		-				-	Sto	eals		8	UNC	Greens	boro		11/15/21
Blocks	-		-					Leo	1 UO in	scoring		1				1	Blo	ocks		-	-				-
FG Made	5		TSU				11/17/23	Leo	1 UO in	reboun	ding	-				-	FG	Made		10	St. E	Bonaver	ture	1	2/01/21
FG Atterr	npts 15		Sant	a Clara		1	1/24/23	Leo	1 UO in	assists		-				-	FG	Attem	pts	23	UNC	Greens	boro		11/15/21
3FG Mad	e 3		TSU				11/17/23	Lec	1 UO in	steals		-				-	j 3F	G Made	ć	6	N.C.	Central			3/11/22
3FG Atte	mpts 8		Sant	a Clara		1	1/24/23	Leo	1 UO in	blocks		-				-	3F	G Atter	npts	15	UNC	Greens	boro		11/15/21
FT Made	7		FAM	U		1	1/20/23	4+	assists			1				14	FT	Made		13	Mia	mi (OH)			1/03/23
FT Attem	npts 7		Geor	rgia			11/6/23	3+	steals			-				-	FT	Attem	pts	12	Mia	mi (OH)			1/03/23
Season	School	G	GS	MP	FG	FGA	FG%	2P	2PA	2P%	3P	3PA	3P%	FT	FTA	FT%	ORB	DRB	TRB	AST	STL	BLK	TOV	PF	PTS
2021-22	Coppin St.	20	18	31.9	5.0	13.5	.367	2.8	6.3	.448	2.2	7.3	.297	2.7	3.5	.757	0.4	2.8	3.1	3.3	1.4	0.0	3.1	2.2	14.7
2022-23	Cent. Mich	17	7	31.8	5.4	13.4	.399	2.9	6.5	.445	2.5	6.9	.356	3.1	3.8	.828	0.6	2.2	2.8	2.7	0.9	0.0	2.9	2.5	16.3
2023-24	Oregon	5	5	27.8	3.2	8.4	.381	2.2	4.6	.478	1.0	3.8	.263	2.6	3.0	.867	0.2	2.2	2.4	2.2	0.4	0.0	1.2	2.0	10.0
Career	Oregon	42	30	31.4	4.9	12.9	.381	2.8	6.1	.450	2.1	6.7	.319	2.8	3.5	.799	0.4	2.5	2.9	2.9	1.1	0.0	2.8	2.3	14.8

2022-23 (Central Michigan)

17 games played with seven starts at Central Michigan ... Notched 16.3 points, 2.8 rebounds and 2.7 assists in 31.8 minutes per game ... Finished at 39.9 percent from the field and 35.6 percent from three-point range ... Reached double-digits in 13 games, including six 20-point outings ... Recorded seven consecutive double-digits games in December/January, including a stretch of four-straight 20-point games ... Scored his season-high of 29 on Jan. 14 vs. Buffalo ... Net five three pointers vs. Western Michigan (5-11 3FG) and again vs. Akron (5-9 3FG).

> #3 JACKSON SHELSTAD

guard / 6-0 / 170 / freshman

2023-2	24 S	EAS	SON	HIG	HS	*multip	ole, mo	st recent	; M	ISCE	LLAN	EOU	S ST	ATS					CA	RE	ER H	IIGHS			* multi	ple, mos	st recent
Category	/	Stat	t	Орро	nent			Date	Ca	tegory	/		202	2-23			Caree	r	Cat	egor	y	Stat	0p	ponent			Date
Points		23		Color	ado			3/7/24	Do	ouble-d	igit sco	ring	22				2	2	Poi	nts		23	Со	lorado			3/7/24
Rebounds	S	7		Wash	ington			2/8/24	20	+ point	games		5					5 ¦	Ret	ound	ls	7	Wa	shingto	l		2/8/24
Assists		8		CBU				12/12/23	Do	ouble-d	git ass	ists	-					- 1	Ass	ists		8	CB	U			12/12/23
Steals		4		Kent	State			12/21/23	Do	ouble-d	oubles		-					-	Ste	als		4	Ke	nt State			12/21/23
Blocks		3		Arizo	na			3/15/24	Le	d UO in	scorin	g	7					7	Blo	cks		3	Ar	izona			3/15/24
FG Made		10		Color	ado			3/7/24	Le	d UO in	reboui	nding	1					1	FG	Made		10	Со	lorado			3/7/24
FG Attemp	pts	16		Syrac	cuse			12/17/23	Le	d UO in	assists	5	8					8	FG	Atten	npts	16	Sy	racuse			12/17/23
3FG Made	<u>i</u>	4		UCLA				12/30/23	Le	d UO in	steals		4					4 ¦	3FG	Mad	е	4	UC	LA		1	2/30/23
3FG Atterr	npts	10		Syrac	cuse			12/17/23	Le	d UO in	blocks		1					1	3FG	Atte	mpts	10	Sy	racuse			12/17/23
FT Made		8		Color	ado			3/16/24	5-	assist	5		6					6 ¦	FT	Made		8	Со	lorado			3/16/24
FT Attemp	pts	10		Color	ado			3/16/24	3+	steals			1					1	FT .	Atten	npts	10	Со	lorado			3/16/24
Season	School		G	GS	MP	FG	FGA	FG%	2P	2PA	2P%	3P	3PA	3P%	FT	FTA	FT%	0	RB	DRB	TRB	AST	STL	BLK	TOV	PF	PTS
2023-24	Oregon	1	30	28	32.3	5.0	11.1	.455	3.5	6.6	.528	1.6	4.5	.348	1.5	1.7	.846	0.4	4	2.4	2.8	2.8	0.6	0.2	1.7	1.5	13.1
Career	Oregor	n	30	28	32.3	5.0	11.1	.455	3.5	6.6	.528	1.6	4.5	.348	1.5	1.7	.846	0.	4	2.4	2.8	2.8	0.6	0.2	1.7	1.5	13.1

PERSONAL

Two-time Oregon Gatorade Player of the Year ... Four-star recruit by ESPN and 247Sports ... 36th ranked player in the ESPN 100 and 26th by 247Sports ... Played for Team USA in the Nike Hoop Summit and was a member of the 2023 Jordan Brand National Team ... Native of West Linn, Oregon and helped the Lions to a 30-2 record as a senior.

📏 #4 BRENNAN RIGSBY

2023-2	24 S	EAS	ON	HIG	HS	*multi	ple, mo	st recent	; N	ISCE	LLAN	IEOU	IS ST	ATS				ł	CARE	ER H	IGHS	5		*mult	iple, mo	st recent
Category	,	Stat		Орр	onent			Date	C	ategor	/		202	3-234			Care	er	Catego	ry	Stat	0	pponent			Date
Points		19		Mich	nigan			12/02/23	D	ouble-d	igit sco	ring	6					8	Points		19	М	ichigan			12/02/23
Rebounds	5	7		at 0	SU			2/17/24	2	0+ poin	games	5	-						Reboun	ds	7*	at	OSU			2/17/24
Assists		4		Utał	ı			1/21/24	D	ouble-d	igit ass	ists	-					1	Assists		4	U	ah			1/21/24
Steals		3		Ariz	ona			3/15/24	D	ouble-d	oubles		-						Steals		3	Ai	izona			3/15/24
Blocks		1*		Was	hington			1/04/24	i b	ed UO iı	i scorin	g	3					2	Blocks		2	U	/U			12/20/22
FG Made		8		Mich	nigan			12/02/23	Ŀ	ed UO iı	rebou	nding	1					1	FG Made	è	8	М	ichigan			12/02/23
FG Attemp	ots	12		Mich	nigan			12/02/23	÷ D	ed UO iı	ı assist	S	-					1	FG Attei	npts	12	М	ichigan			12/02/23
3FG Made		4		at W	ISU			1/06/24	Ŀ	ed UO iı	steals		3					3	3FG Ma	le	4	at	WSU			1/06/24
3FG Attem	npts	8		Sant	ta Clara			11/24/23	i D	ed UO iı	blocks	i	2					2	3FG Atte	empts	8	Sa	anta Clar	а		1/24/23
FT Made		4*		Oreg	gon Stat	е		2/28/24	5	+ assist	S		-						FT Made	j	4*	0	egon St	ate		2/28/24
FT Attemp	ots	6*		Oreg	gon Stat	е		2/28/24	3	+ steals			1					1	FT Atter	npts	6*	0	egon St	ate		2/28/24
Season S	School	(3	GS	MP	FG	FGA	FG%	2P	2PA	2P%	3P	3PA	3P%	FT	FTA	FT%	OR	B DRB	TRB	AST	STL	BLK	TOV	PF	PTS
2022-23 0)regon	2	21	8	17.8	1.6	4.0	.400	1.0	1.8	.553	0.6	2.2	.277	0.3	0.4	.778	0.6	1.7	2.3	0.8	0.7	0.2	0.6	1.2	4.2
2023-24 0)regon	3	34	13	22.5	2.4	5.7	.412	1.3	2.8	.468	1.1	2.9	.360	0.6	0.9	.690	0.6	2.2	2.8	1.2	0.6	0.1	0.8	1.4	6.4
Career O	Dregon	5	55	21	20.7	2.1	5.1	.409	1.2	2.4	.492	0.9	2.7	.333	0.5	0.7	.711	0.6	2.0	2.6	1.0	0.7	0.2	0.7	1.3	5.5

2022-23

Played in 21 games, making eight starts, averaging 4.2 points (.400 FG%) and 2.3 rebounds in 17.8 minutes per game ... Missed early season and late season games due to injury ... Scored a season-best 19 points (7-9 FG) against UC Riverside, had 14 points and six rebounds the next game vs. Portland ... Went 4-1 as a starter in the nonconference season ... 10.2 points, 3.8 rebounds, 1.8 assists, 1.0 steals as a starter.

PERSONAL

A native of De Beque, Colo. and attended Wasatch Academy in Utah ... Led Northwest Florida State College to the NJCAA national championship in 2022, scoring a gamehigh 24 points on nine-of-14 attempts, including hitting four-of-seven three pointers in the championship game ... On the season, averaged 11.6 points (.461 FG%, .370 3P%) 3.6 rebounds and 1.2 assists in 33 games.

> #5 JERMAINE COUISNARD

guard / 6-4 / 210 / rs. senior

guard / 6-3 / 185 / junior

2023-	24 SEAS	50N	HIGI	HS	*multip	le, mos	t recent	M	SCEL	LAN.	EOU	S ST/	TS				1	ARE	ER H	IGHS			*multip	ole, most	t recent
Category	y Stat	:	Oppo	onent			Date	Ca	tegory			2023	-24			Career	C	ategor	y s	Stat	Орро	nent			Date
Points	39		Arizo	na			3/02/24	Do	uble-dig	git scor	ing	29				80	P	oints		39	Arizo	na		3	3/02/24
Rebound	s 10		Kent	State		1	2/21/23	20	⊦ point	games		7				16	R	ebound	S	10	Kent	State		12	2/21/23
Assists	8		Color	ado			3/16/24	Do	uble-dig	git assis	sts	-				1	A	ssists		10	Miss.	State			3/3/20
Steals	5		UTEP	1			12/9/23	Do	uble-do	ubles		2				2	S	teals		5	UTEP			1	12/9/23
Blocks	1*		CAL				2/24/24	Leo	1 UO in	scoring		11				13	B	locks		1*	CAL			2	2/24/24
FG Made	14		Arizo	na			3/02/24	Leo	1 UO in	reboun	ding	7				7	F	G Made		14	Arizo	na		3	3/02/24
FG Attem	pts 24		Arizo	na			3/02/24	Leo	1 UO in	assists		10				12	Ē	G Attem	ipts	24	Arizo	na		3	3/02/24
3FG Made	e 7		Utah				1/21/24	Leo	1 UO in	steals		7				9	3	FG Mad	e	7	Utah				1/21/24
3FG Atter	npts 10		Utah				1/21/24	Leo	1 UO in	blocks		-				-	3	FG Atte	mpts	11	Texas	A&M			1/6/21
FT Made	9		Wash	ington			2/8/24	5+	assists			10				25	F	T Made		9*	Washi	ington			2/8/24
FT Attem	pts 12		Wash	ington			2/8/24	3+	steals			4				15	F	T Attem	ipts	13	at Ole	Miss			2/5/20
Season	School	G	GS	MP	FG	FGA	FG%	2P	2PA	2P%	3P	3PA	3P%	FT	FTA	FT%	ORB	DRB	TRB	AST	STL	BLK	TOV	PF	PTS
2018-19-RS	S. Carolina											Redsh	irt												
2019-20	S. Carolina	30	16	26.0	4.1	10.5	.392	2.9	6.3	.458	1.2	4.1	.290	2.7	4.0	.669	0.7	2.1	2.8	3.2	0.8	0.1	2.2	2.8	12.1
2020-21	S. Carolina	17	14	27.0	3.4	11.3	.302	1.9	6.0	.314	1.5	5.3	.289	1.7	2.9	.580	0.8	2.2	3.0	3.2	1.3	0.1	2.6	1.9	10.1
2021-22	S. Carolina	26	16	24.8	4.2	10.6	.396	2.7	5.8	.457	1.5	4.8	.323	2.1	3.1	.679	0.5	2.0	2.5	3.2	1.1	0.1	3.0	1.4	12.0
2022-23	Oregon	19	16	28.5	4.2	10.4	.399	2.5	5.3	.465	1.7	5.1	.330	2.8	3.5	.791	0.6	2.4	3.1	2.2	0.9	0.1	2.0	2.3	12.8
2023-24	Oregon	34	34	32.6	5.1	13.0	.388	3.2	7.4	.435	1.8	5.6	.326	3.5	4.7	.744	1.1	3.4	4.5	3.3	1.6	0.1	1.7	2.2	15.4
Career	Oregon	126	96	28.0	4.3	11.3	.380	2.7	6.3	.433	1.6	5.0	.314	2.7	3.8	.704	0.8	2.5	3.3	3.0	1.2	0.1	2.3	2.2	12.8

2022-23

Played in 19 games (16 starts) after missing the first 14 games of the season due to injury ... Season-high 27 points (9-14 FG, 6-9 3FG) in the win over No. 9 Arizona ... Averaged 12.8 points, 3.1 rebounds and 2.2 assists ... 11 double-figure scoring efforts, including 17 points in the Pac-12 Tournament win against Washington State ... Had one or more steal in 12 contests and four games with four assists ... Eclipsed 1,000 career points on Feb. 9 against USC.

PERSONAL

From East Chicago, Indiana and attended East Chicago Central ... Averaged 29.2 points, 4.3 rebounds and 3.1 assists per game during senior campaign at East Chicago Central High School ... Named an Indiana All-Star as a senior ... Played one season at Montverde ... Son of Jermaine Couisnard and Raven Merkerson ... has two sisters.

#9 KEESHAWN BARTHELEMY

2023-	24 SE	ASON	HIGI	HS [,]	*multip	le, most	recent	M	SCEL	.LAN	EOU	S ST/	ATS				C	ARE	ER H	IGHS			*multij	ole, most	: recent
Categor	y St	at	Орро	onent			Date	Ca	tegory			2023	-24			Career	Ca	itegor	y	Stat	Oppor	ent			Date
Points	17		Santa	a Clara		1	1/24/23	Doi	uble-dig	git scori	ing	7				32	Po	oints		22	Maine			1	11/15/21
Rebound	s 5		Mont	ana		1	1/10/23	20-	⊦ point	games		-				2	Re	bound	ls	9*	at Ariz	ona Sta	te		1/15/21
Assists	6		TSU				1/17/23	Doi	uble-dig	git assis	sts	-				-	As	sists		6*	TSU			1	1/17/23
Steals	3		at Co	lorado			1/18/24	Doi	uble-do	ubles		-				-	¦ St	eals		3*	at Colo	orado		1	1/18/24
Blocks	1		Santa	a Clara		1	1/24/23	Leo	1 UO in	scoring		1				2	BI	ocks		2*	South	ern Illin	ois	1	11/19/21
FG Made	7		Santa	a Clara		1	1/24/23	Leo	1 UO in	reboun	ding	-				-	FC	Made		9	Maine			1	11/15/21
FG Attem	ipts 11		FAMU	J		1	1/20/23	Leo	1 UO in	assists		2				4	FC	Attem	npts	13	Arizon	а		2	2/26/22
3FG Made	e 3		Santa	a Clara		1	1/24/23	Leo	1 UO in	steals		-				3	38	G Mad	е	4*	Stanfo	rd			2/5/21
3FG Attei	mpts 5		Santa	a Clara		1	1/24/23	Leo	1 UO in	blocks		-				-	3F	G Atte	mpts	8*	at Was	hingtor		1	1/27/22
FT Made	3		Geor	gia			11/6/23	4+	assists			3				18	E1	Made		9	at Ore	gon		1	1/25/22
FT Attem	pts 5		Geor	gia			11/6/23	3+	steals			1				3	FT	Atterr	ipts	9*	at Ore	gon		1	1/25/22
Season	School	G	GS	MP	FG	FGA	FG%	2P	2PA	2P%	3P	3PA	3P%	FT	FTA	FT%	ORB	DRB	TRB	AST	STL	BLK	TOV	PF	PTS
2020-21	Colorado	30	1	11.5	1.4	4.0	.353	0.8	2.1	.397	0.6	1.9	.304	0.4	0.4	.917	0.2	0.5	0.8	1.4	0.2	0.2	0.7	0.4	3.7
2021-22	Colorado	33	28	25.8	3.7	8.9	.420	2.4	5.1	.473	1.3	3.8	.347	2.3	2.8	.826	0.4	2.0	2.4	2.4	0.6	0.2	1.3	1.1	11.1
2022-23	Oregon	24	8	26.0	3.3	8.0	.411	1.9	4.0	.464	1.4	4.0	.358	1.3	1.7	.800	0.3	1.7	2.0	2.4	0.6	0.1	1.0	1.3	9.3
2023-24	Oregon	18	6	23.1	3.0	6.5	.462	2.2	4.3	.500	0.8	2.2	.385	1.1	1.7	.667	0.2	2.0	2.2	2.3	0.9	0.1	1.1	1.3	7.9
Career	Oregon	105	43	21.3	2.8	6.9	.413	1.8	3.9	.464	1.0	3.0	.347	1.3	1.7	.799	0.3	1.5	1.8	2.1	0.6	0.2	1.0	1.0	8.0

2022-23

Played in 24 games (eight starts) after missing 12 games due to injury ... Notched 9.3 points (.411 FG%), 2.4 assists and 2.0 rebounds in 26.0 minutes per game ... Season-high 17 points on two occasions, both against Washington State, with the most recent being in the Pac-12 Tournament win ... 11 games in double-figures ... Season-high eight assists in the NIT matchup vs. UCF, five games with five or more assists (5-0) ... One or more steal in 11 games ... Season-high three steals in the road win over ASU, along with 15 points, five assists and two rebounds.

PERSONAL

Born in Montreal, son of Jerry Barthelemy and Francesca Decopain ... Has one younger sister ... Averaged 5.4 points and 2.1 assists for Team Canada in the 2018 FIBA U17 World Cup, helping the team to a fourth place finish ... Attended Thornlea Secondary School in Toronto and was AAU teammates with Quincy Guerrier at Brookwood Elite in Montreal.

#10 KWAME EVANS JR.

forward / 6-9 / 220 / freshman

guard / 6-1 / 180 /

junior

2023-24	4 SEA	SO	N HIG	HS	*multipl	le, mos	t recent	M	SCEL	LANI.	EOU	S ST/	\TS				- {	CAR	EER	HIGHS			*multip	le, most i	recent
Category	Sta	at	Оррс	onent			Date	Ca	egory			2022	-23			Career	1	Categ	ory	Stat	Ор	ponent			Date
Points	22*		Oregon	State		i	2/28/24	Doi	uble-dig	jit scori	ing	7				7	11	Points		22*	Orego	n State		2/	/28/24
Rebounds	10		Santa C	lara		1	1/24/23	20-	- point	games		2				2		Rebou	nds	10	Santa	Clara		11,	/24/23
Assists	4		TSU				11/17/23	Doi	uble-dig	jit rebo	unds	2				2	t i	Assist	S	4	TSU			11	1/17/23
Steals	5		UTEP				12/9/23	Doi	uble-do	ubles		1				1		Steals		5	UTEP			12	2/9/23
Blocks	6		Kent Sta	ate		1	2/21/23	Lec	U0 in	scoring		2				2	t i	Blocks	;	6	Kent S	State		12	2/21/23
FG Made	7		Washing	gton			1/4/23	Leo	l UO in	rebound	ding	6				6		FG Ma	de	7	Washi	ngton			1/4/23
FG Attempts	ts 13		Washing	gton			1/4/23	Lec	I UO in	assists		1				1	L İ.	FG Att	empts	13	Washi	ngton			1/4/23
3FG Made	3		Santa C	lara		1	1/24/23	Leo	I UO in	steals		6				6		3FG M	ade	3	Santa	Clara		11,	/24/23
3FG Attemp	pts 6		Santa C	lara		1	1/24/23	Lec	I UO in	blocks		7				7	11	3FG A	tempts	6	Santa	Clara		11,	/24/23
FT Made	9		Oregon	State		i	2/28/24	5+	assists			-				-	- 1	FT Ma	de	9	Orego	on State		2/	/28/24
FT Attempts	ts 12		Oregon	State		i	2/28/24	3+	steals			5				5		FT Att	empts	12	Orego	on State		2/	/28/24
Season S	School	G	GS	MP	FG	FGA	FG%	2P	2PA	2P%	3P	3PA	3P%	FT	FTA	FT%	0	RB DI	B TRI	B AST	STL	BLK	TOV	PF	PTS
2023-24 0	Oregon	34	27	21.8	2.6	5.8	.449	2.0	3.6	.553	0.6	2.1	.274	1.7	2.2	.784	1.5	5 3.4	4.9	1.1	1.3	1.0	0.8	2.4	7.5
Career O	Oregon	34	4 27	21.8	2.6	5.8	.449	2.0	3.6	.553	0.6	2.1	.274	1.7	2.2	.784	1.	53.	4 4.9	1.1	1.3	1.0	0.8	2.4	7.5

PERSONAL

2023 McDonald's All-American and a five-star recruit by 247Sports and ESPN ... ranked the No. 14 player in the ESPN top 100 ... From Baltimore, M.D. and attended Montverde Academy in Florida ... Was a member of the 2022 national championship team ... Named to the 2023 Jordan Brand National Team ... Ranked the fourth-highest recruit in Oregon history according to 247Sports.

#11 MOOKIE COOK

2023-2	24 S	EASC	N H	GH	S	*multip	ole, mos	t recent	M	ISCE	LLAN	EOU	S ST	ATS				C	ARE	ER H	IGHS			*multi	ole, most	t recent
Category	,	Stat	0	ppon	ent			Date	Ca	tegory	1		2023	3-24			Career	· C	atego	ry	Stat	Орро	nent			Date
Points		4	at	Was	hingto	n		1/4/24	Do	uble-d	igit scor	ing	-				-	· P	oints		4	at	Washing	ton		1/4/24
Rebounds		2	at	WSU	J			1/6/24	20	+ point	games		-				-	R	eboun	ds	2	at	WSU			1/6/24
Assists		1	at	WSU	J			1/6/24	Do	uble-d	igit assi	sts	-				-	· A	ssists		1	at	WSU			1/6/24
Steals		1*	U	tah				1/21/24	Do	uble-d	oubles		-				-	- S	teals		1*	Uta	ah			1/21/24
Blocks									Le	d UO ir	scoring	ļ	-				-	B	locks							
FG Made		2	at	Was	hingto	n		1/4/24	Le	d UO ir	reboun	ding	-				-	· F	G Made	ć	2	at	Washing	ton		1/4/24
FG Attemp	ots	3	at	Was	hingto	n		1/4/24	Le	d UO ir	assists		-				-	· F	G Atter	npts	3	at	Washing	ton		1/4/24
3FG Made									Le	d UO ir	steals		-				-	- 3	FG Mac	le						
3FG Attem	npts	1	at	Was	hingto	n		1/4/24	Le	d UO ir	blocks		-				-	• 3	FG Atte	empts	1	at	Washing	ton		1/4/24
FT Made									5+	assist	S		-				-	· F	T Made	į						
FT Attemp	ots								3+	steals			-				-	· F	T Atter	npts						
Season S	School	G	G	S	MP	FG	FGA	FG%	2P	2PA	2P%	3P	3PA	3P%	FT	FTA	FT%	ORB	DRB	TRB	AST	STL	BLK	TOV	PF	PTS
2023-24	Oregon	4	0		6.8	0.8	1.3	.600	0.8	0.8	1.000	0.0	0.5	.000	0.0	0.0		0.0	0.8	0.8	0.3	0.3	0.0	0.3	0.8	1.5
Career (Oregon	4	0		6.8	0.8	1.3	.600	0.8	0.8	1.000	0.0	0.5	.000	0.0	0.0		0.0	0.8	0.8	0.3	0.3	0.0	0.3	0.8	1.5

PERSONAL

2023 McDonald's All-American and a consensus four-star recruit ... The 21st ranked prospect in the ESPN top 100 and the 40th ranked prospect by 247Sports ... Named to the 2023 Jordan Brand National Team ... From Portland and attended Compass Prep in Arizona ... Invited to participate in the Team USA U19 training camp in 2023.

> #12 JAMES COOPER

forward / 6-7 / 215 / junior

forward / 6-6 / 210 / freshman

2022-	23 SI	EASC	N	HIGH	IS	*multip	ile, most	t recent	M	ISCE	LLAN	EOUS	S ST/	TS				С	AREE	R H	IGHS		* mu	ltiple, mo	ost rece	nt listed
Category	/	Stat		Орро	nent			Date	Ca	tegory	1		2022	-23			Career	· Ca	ategory	y St	at	Орро	nent			Date
Points		2*		CBU			1	2/12/23	Do	uble-di	git scor	ing	-					· Po	oints		3	UC	Irvine			3/15/23
Rebounds	S	2		CBU			1	2/12/23	20	+ point	games		-					- Re	ebound	S	3	Cal	fornia			3/2/23
Assists		-		-				-	Do	uble-di	git assi	sts	-					· As	ssists		1	UC	Irvine			3/15/23
Steals		-		-				-	Do	uble-d	oubles		-					- St	eals		1	Cal	fornia			3/2/23
Blocks		-		-				-	Le	d UO in	scoring	l	-					BI	ocks		1	UCO	DNN			11/24/22
FG Made		1*		CBU			1	2/12/23	Le	d UO in	reboun	ding	-					· FC	G Made		1*	CBL	J			12/12/23
FG Attem	pts	1*		CBU			1	2/12/23	Le	d UO in	assists		-					· FC	G Attem	pts	2	UC	Irvine			3/15/23
3FG Made	į	-		-				-	Le	d UO in	steals		-					· 3F	G Made	į	1	UC	Irvine			3/15/23
3FG Atter	npts	-		-				-	Le	d UO in	blocks		-					· 3F	G Atter	npts	1	UC	Irvine			3/15/23
FT Made		-		-				-	5+	assists	5		-					• F1	「 Made		-	-				-
FT Attem	pts	-		-				-	3+	steals			-					• F1	۲ Attem	pts	2	Cal	fornia			3/2/23
Season	School	Ģ	;	GS	МР	FG	FGA	FG%	2P	2PA	2P%	3P	3PA	3P%	FT	FTA	FT%	ORB	DRB	TRB	AST	STL	BLK	TOV	PF	PTS
2021-22	Oregon	1		0	3.0	0.0	0.0		0.0	0.0		0.0	0.0		0.0	0.0		0.0	2.0	2.0	0.0	0.0	0.0	1.0	0.0	0.0
2022-23	Oregon	1	2	0	2.5	0.2	0.5	.400	0.1	0.4	.250	0.1	0.1	1.000	0.0	0.2	.000	0.3	0.1	0.4	0.1	0.1	0.1	0.0	0.1	0.5
2023-24	Oregon	t		0	3.3	0.3	0.3	1.000	0.3	0.3	1.000	0.0	0.0		0.0	0.0		0.3	0.3	0.5	0.0	0.0	0.0	0.1	0.9	0.5
Career	Oregon	2	3	0	2.8	0.2	0.4	.571	0.2	0.3	.500	0.1	0.1	1.000	0.0	0.1	.000	0.3	0.3	0.5	0.1	0.1	0.1	0.1	0.4	0.5

2022-23

10 games played, scored five total points with six rebounds ... three rebounds vs. Cal ... Net his first career three-pointer on 3.15 vs. UC Irvine ... Scored two points vs. Florida A&M.

2021-22

Played in one game as a freshman, finishing with two rebounds vs. Portland on Dec. 15.

PERSONAL

From Mauldin, South Carolina ... Attended Mauldin High School and averaged 7.7 points and 6.0 rebounds in 20 games as a senior.

22 **JADRIAN TRACEY**

guard / 6-5 / 210 / r-sophomore

2023-	24 SEAS	50N	I HIG	HS	*multip	le, mos	t recent	; M	ISCE	LLAN	EOU	S ST/	ATS				ł	CARE	ER H	IIGHS			*multi	ole, mos	st recent
Categor	y Stat	t (Oppone	ent			Date	Ca	tegory	1		2022	-23			Caree	r	Catego	ry	Stat	Орј	onent			Date
Points	20	i	at Stani	ford		í	2/22/24	Do	uble-di	git scor	ing	15				15	5	Points		20	at s	Stanford			2/22/24
Rebound	s 8*	i	at OSU				2/17/24	20	+ point	games		1					1	Reboun	ds	11	Due	quesne			1/30/21
Assists	5	i	at OSU				2/17/24	Do	uble-di	git assi	sts	-					-	Assists		5	at (UZU			2/17/24
Steals	3*	(Colorad	0			3/7/24	Do	uble-do	oubles		-						Steals		3*	Col	orado			3/7/24
Blocks	1*		Washing	gton			2/8/24	Le	d UO in	scoring	J	3				1	3	Blocks		1	La	Salle			1/18/21
FG Made	8		Stanfor	d		í	2/22/24	Le	d UO in	reboun	ding	3					3 ¦	FG Mad	5	8*	Sta	nford			2/22/24
FG Atterr	npts 13		Stanfor	d		í	2/22/24	Le	d UO in	assists		2				4	4	FG Atte	mpts	11*	at l	ICLA			2/3/24
3FG Mad	e 4		Stanfor	d		í	2/22/24	Le	d UO in	steals		2				i	2	3FG Ma	de	4	Sta	nford			2/22/24
3FG Atte	mpts 7	i	at UCLA	L			2/3/24	Le	d UO in	blocks		-					-	3FG Att	empts	7	at l	ICLA			2/3/24
FT Made	4	I	UTEP				12/9/23	5+	assists	5		2				i	2 ¦	FT Made	è	6	VCI	J			12/30/21
FT Atterr	ipts 4		Montan	а		1	1/10/23	3+	steals			2				i	2	FT Attei	npts	6	VCI	J			12/30/21
Season	School	G	GS	MP	FG	FGA	FG%	2P	2PA	2P%	3P	3PA	3P%	FT	FTA	FT%	OR	B DRB	TRB	AST	STL	BLK	TOV	PF	PTS
2020-21	St. Joseph's	20	4	12.5	1.4	3.4	.418	1.0	1.9	.500	0.5	1.5	.310	0.8	1.2	.696	0.9	1.7	2.6	0.5	0.6	0.1	1.0	1.9	4.1
2021-22	St. Joseph's	2	0	9.5	0.5	2.5	.200	0.5	2.5	.200	0.0	0.0		0.0	0.0		1.0	0.5	1.5	0.5	0.5	0.0	0.5	2.0	1.0
2023-24	Oregon	34	20	26.4	2.8	6.8	.416	1.8	3.9	.458	1.1	2.9	.360	1.0	1.3	.778	1.0	2.6	3.6	1.7	0.8	0.1	1.3	2.4	7.7
Career	Oregon	56	24	20.8	2.2	5.4	.413	1.4	3.1	.460	0.8	2.3	.349	0.9	1.2	.750	1.0	2.2	3.1	1.2	0.7	0.1	1.1	2.2	6.2

2022-2023 (St. Joseph's / Florida Southwestern State)

Tracey comes back home to play for the Bucs this season after transferring from St. Joes where he played in two games last season for the Hawks ... Played in 29 of 31 games last season averaging 14.4 points, 5.7 rebounds and 2.9 assists while shooting 44.6% from the field and 43.3% from three ... Scored a career high 34 points vs. State College of Florida shooting 12-16 from the field and 7-10 from three ... Named an Honorable Mention NJCAA All- American last season.

\$ #23 GABE REICHLE

guard / 6-2 / 200 / senior

2022-	23 SE	ASON	HIG	HS *r	nultiple	, most r	ecent	M	ISCE	LLAN	EOU	S ST/	ATS				; (ARE	ER H	IGHS			*multi	ole, most	t recent
Categor	y S	Stat	Орро	onent			Date	Ca	tegory			2022	-23			Career	C	ategoi	y	Stat	Орро	nent			Date
Points	2		Syra	cuse			12/17/23	Do	uble-di	git scor	ing	-				-	F	oints		3*	at Cha	minade		1	1/22/21
Rebound	s -		-				-	20	+ point	games		-				-	F	ebound	ls	6	Villan	ova		1	1/27/22
Assists	-		-				-	Do	uble-di	git assi	sts	-				-	A	ssists		1*	Cal				3/2/23
Steals	-		-				-	Do	uble-do	oubles		-				-	S	teals		2*	MTST				11/15/21
Blocks	-		-				-	Le	d UO in	scoring	ļ	-				-	B	locks		-					
FG Made	1		Syra	cuse			12/17/23	Le	d UO in	reboun	ding	-				-	F	G Made		1*	at Cha	minade		1	1/22/21
FG Atterr	ipts 1		Syra	cuse			12/17/23	Le	d UO in	assists		-				-	F	G Atten	npts	7	Villan	ova		1	1/27/22
3FG Mad	- ê		-				-	Le	d UO in	steals		1				1	3	FG Mad	e	1*	at Cha	minade		1	1/22/21
3FG Atte	mpts -		-				-	Le	d UO in	blocks		-				-	3	FG Atte	mpts	7	Villan	ova		1	1/27/22
FT Made	-		-				-	5+	assists			-				-	F	T Made		2	Monta	ina		1	1/29/21
FT Attem	pts -		-				-	3+	steals			-				-	' F	T Atten	npts	2*	Monta	ina		1	1/29/21
Season	School	G	GS	MP	FG	FGA	FG%	2P	2PA	2P%	3P	3PA	3P%	FT	FTA	FT%	ORB	DRB	TRB	AST	STL	BLK	TOV	PF	PTS
2020-21	Oregon	4	0	2.5	0.3	0.5	.500	0.0	0.3	.000	0.3	0.3	1.000	0.0	0.3	.000	0.0	0.0	0.0	0.0	0.3	0.0	0.0	0.5	0.8
2021-22	Oregon	12	0	2.1	0.1	0.3	.333	0.0	0.0		0.1	0.3	.333	0.2	0.2	1.000	0.1	0.3	0.3	0.3	0.0	0.0	0.1	0.1	0.4
2022-23	Oregon	17	1	6.7	0.1	0.8	.154	0.0	0.2	.000	0.1	0.5	.222	0.1	0.2	.500	0.0	0.6	0.6	0.4	0.1	0.1	0.4	0.5	0.5
2023-24	Oregon	11	0	2.1	0.1	0.3	.500	0.1	0.3	.500	0.0	0.0		0.0	0.0		0.0	0.0	0.0	0.0	0.0	0.0	0.1	0.0	0.3
Career	Oregon	44	1	4.0	0.1	0.5	.250	0.0	0.2	.143	0.1	0.3	.308	0.1	0.2	.571	0.0	0.3	0.3	0.2	0.1	0.0	0.2	0.3	0.4

2022-23

Career-best 17 games played, including one start in the win against Villanova ... Career-high four points against UC Irvine in the NIT, scored in three games ... Two steals and a rebound against Montana State ... One assist in six games ... Career-high six rebounds vs. Villanova.

PERSONAL

Born in Tualatin, Ore. ... Parents are Bill and Sarah Reichle ... Brother Zach Reichle played at Oregon State ... Mother Sarah played at the University of Portland for current Oregon women's basketball coach Kelly Graves ... Major is business.



🕨 #24 MAHAMADOU DIAWARA

Opponent TSU UTEP Michigan Michigan FAMU Santa Clara		1 12, 12,	Date 1/17/23 2/9/23 /02/23 /02/23	Doi 20+ Doi	t egory uble-dig point uble-dig		,	2023 -	-24			Career 1		itegory ints	S	Stat 28	Oppon North	ient Florida		2,	Date
UTEP Michigan Michigan FAMU Santa Clara		1 12, 12,	2/9/23 /02/23 /02/23	20+ Doi	- point	games	,	1				1	Pc	ints		28	North	Florida		2	/27/20
Michigan Michigan FAMU Santa Clara		12, 12,	/02/23 /02/23	Dou	1			-													1 - 1 - 0
Michigan FAMU Santa Clara		12	/02/23		uble-dig	it accie						-	Re	bounds		20	Milwau	ikee		3	3/19/23
FAMU Santa Clara				Doi		jir assis	ts	-				-	As	sists		3*	Michig	an		12/	/02/23
Santa Clara		11,	100100		uble-do	ubles		-				-	¦ St	eals		3*	at Cen	tral Arka	ansas		3/1/22
			/20/23	Lec	UO in s	scoring		-				-	BI	ocks		4	Emmai	nuel		11/	/30/20
Canta Class		11	/24/23	Lec	I UO in I	rebound	ding	3				3	FG	Made		11	North	Florida		2	/27/20
Santa Clara	1	11	/24/23	Lec	UO in a	assists		-				-	FG	Attem	ots	18	North	Florida		2	/27/20
-				Lec	UO in s	steals		1				1	¦ 3F	G Made		1*	Bethur	1e-Cook	man		12/3/9
-				Lec	I UO in I	blocks		-				-	; 3F	G Atten	npts	2	Bethur	ne-Cook	man		12/3/9
UTEP		1	2/9/23	5+	assists			-				-	FT	Made		8*	Milwau	ukee		3	8/19/23
UTEP		1	2/9/23	3+ :	steals			-				-	FT	Attemp	ots	13	Longw	ood		12	2/15/19
CS MD	FC	FCA	FC0/4	2D	204	2004	2D	204	200%	FT	ETA	ET0/		NDD	TDD	лст	сті		τον	DE	PTS
							•.			•••											12.6
																•					9.8
									.000												6.2
														•							4.1
									000										•		2.1
								0.0 0.1	.143	1.7							0.2	0.4	1.7	2.0 2.5	6.9
3 5 9 4 51	- UTEP UTEP 31 26.0 25 22.0 20 18.1 5 12.8 10 11.2	- UTEP UTEP UTEP 31 26.0 4.9 25 22.0 3.7 20 18.1 2.3 5 12.8 1.6 10 11.2 0.6	- UTEP 1 UTEP 1 GS MP FG FGA 31 26.0 4.9 8.3 25 22.0 3.7 6.6 20 18.1 2.3 4.8 5 12.8 1.6 3.0 10 11.2 0.6 1.3	- UTEP 12/9/23 UTEP 12/9/23 GS MP FG FGA FG% 31 26.0 4.9 8.3 5.89 25 22.0 3.7 6.6 5.67 20 18.1 2.3 4.8 .471 5 12.8 1.6 3.0 5.39 10 11.2 0.6 1.3 .489	- Lec UTEP 12/9/23 5+ UTEP 12/9/23 5+ UTEP 12/9/23 3+ GS MP FG FGA FG% 2P 31 26.0 4.9 8.3 5.89 4.8 25 22.0 3.7 6.6 5.67 3.7 20 18.1 2.3 4.8 4.71 2.3 5 12.8 1.6 3.0 5.39 1.6 10 11.2 0.6 1.3 4.89 0.6	- Led UO in Led UO in 1 UTEP 12/9/23 Led UO in 1 UTEP 12/9/23 3+ steals UTEP 12/9/23 3+ steals GS MP FG FGA FG% 2P 2PA 31 26.0 4.9 8.3 5.89 4.8 8.0 25 22.0 3.7 6.6 5.67 3.7 6.5 20 18.1 2.3 4.8 4.71 2.3 4.8 5 12.8 1.6 3.0 5.39 1.6 3.0 10 11.2 0.6 1.3 4.89 0.6 1.3	Image: Point of the state in the	- Led UO in steals - Led UO in blocks UTEP 12/9/23 UTEP 12/9/23 31 26.0 4.9 25 22.0 3.7 6.6 567 20 18.1 2.3 4.8 4.71 2.3 4.8 5 12.8 1.6 3.0 539 1.6 3.0 539 10 11.2 0.6 1.3 489 0.6 1.3 500 0.0	- Led U0 in steals 1 - Led U0 in blocks - UTEP 12/9/23 5+ assists - UTEP 12/9/23 3+ steals - GS MP FG FGA FG% 2P 2P% 2P% 3P 3PA 31 26.0 4.9 8.3 589 4.8 8.0 608 0.1 0.4 25 22.0 3.7 6.6 567 3.7 6.5 571 0.0 0.0 20 18.1 2.3 4.8 .471 2.3 4.8 .471 0.0 0.0 5 12.8 1.6 3.0 .539 1.6 3.0 .539 0.0 0.0 10 11.2 0.6 1.3 .489 0.6 1.3 .500 0.0 0.0	- Led U0 in steals 1 - Led U0 in blocks - UTEP 12/9/23 5+ assists - JUTEP 12/9/23 3+ steals - GS MP FG FG% 2P 2PA 2P% 3P 3PA 3P% 31 26.0 4.9 8.3 589 4.8 8.0 .608 0.1 0.4 .167 25 22.0 3.7 6.6 .567 3.7 6.5 .571 0.0 0.0 .000 20 18.1 2.3 4.8 .471 2.3 4.8 .471 0.0 0.0 5 12.8 1.6 3.0 .539 1.6 3.0 .539 0.0 0.0 10 11.2 0.6 1.3 .489 0.6 1.3 .500 0.0 0.0 0.00	- Led U0 in steals 1 - 12/9/23 5+ assists - UTEP 12/9/23 5+ assists - MP FG FGA FG% 2P 2P% 3P 3PA 3P% FT 31 26.0 4.9 8.3 .589 4.8 8.0 .608 0.1 0.4 .167 2.7 25 22.0 3.7 6.6 .567 3.7 6.5 .571 0.0 0.00 .24 20 18.1 2.3 4.8 .471 2.3 4.8 .471 0.0 0.0 .000 1.6 5 12.8 1.6 3.0 .539 1.6 3.0 .539 0.0 0.0 .000 0.8 10 11.2 0.6 1.3 .489 0.6 1.3 .500 0.0 0.0 .000 0.8	Image: Problem in the series Image: Probl	- - Led U0 in steals 1 1 - 1Led U0 in blocks -	- - Led U0 in steals 1 1 3F - Led U0 in blocks - - 5 3F UTEP 12/9/23 5+ assists - - FT FT	- - Led U0 in steals 1 1 3FG Made - Led U0 in blocks - - 3FG Made UTEP 12/9/23 5+ assists - - - FT Made UTEP 12/9/23 3+ steals - - - - - - FT Made 31 26.0 4.9 8.3 .589 4.8 8.0 .608 0.1 0.4 .167 2.7 4.5 .601 3.0 3.4 25 22.0 3.7 6.6 .567 3.7 6.5 .571 0.0 0.00 .000 2.4 4.2 .566 2.2 4.2 20 18.1 2.3 4.8 .471 0.0 0.0 .000 1.6 2.6 .627 2.3 3.7 5 12.8 1.6 3.0 .539 1.6 3.0 .539 0.0 0.0 .000 0.8 1.3 .622 1.1 1.8 10 11.2 0.6 1.3 .489 0.6 1.3 <td>$\begin{array}{c c c c c c c c c c c c c c c c c c c$</td> <td>$\begin{array}{c c c c c c c c c c c c c c c c c c c$</td> <td>- Led U0 in steals 1 1 3FG Made 1* Bethur - Led U0 in blocks - - 3FG Made 1* Bethur UTEP 12/9/23 5+ assists - - - - FT Made 8* Milwau GS MP FG FGA F6% 2P 2P 2P 3P 3P 3P% FT FTA FT% RB RB RB AST STL 31 26.0 4.9 8.3 .589 4.8 8.0 .608 0.1 0.4 .167 2.7 4.5 .601 3.0 3.4 6.5 0.7 0.5 25 22.0 3.7 6.6 .567 3.7 6.5 .571 0.0 0.0 .000 2.4 4.2 .566 2.2 4.2 6.3 0.3 0.5 20 18.1 2.3 4.8 .471 0.0 0.0 .00 1.6 2.6 .627 2.3 3.7 6.0 0.7 0.3 5</td> <td>- Led U0 in steals 1 Image: Constraint of the straint of the st</td> <td>$\begin{array}{c c c c c c c c c c c c c c c c c c c$</td> <td>- Led U0 in steals 1 1 3FG Made 1* Bethune-Cookman UTEP 12/9/23 12/9/23 5+ assists - - - - 5 3FG Made 1* Bethune-Cookman 3FG Milwaukee 3FG Made 1* Bethune-Cookman 3FG Milwaukee 3FG Milw</td>	$ \begin{array}{c c c c c c c c c c c c c c c c c c c $	$ \begin{array}{c c c c c c c c c c c c c c c c c c c $	- Led U0 in steals 1 1 3FG Made 1* Bethur - Led U0 in blocks - - 3FG Made 1* Bethur UTEP 12/9/23 5+ assists - - - - FT Made 8* Milwau GS MP FG FGA F6% 2P 2P 2P 3P 3P 3P% FT FTA FT% RB RB RB AST STL 31 26.0 4.9 8.3 .589 4.8 8.0 .608 0.1 0.4 .167 2.7 4.5 .601 3.0 3.4 6.5 0.7 0.5 25 22.0 3.7 6.6 .567 3.7 6.5 .571 0.0 0.0 .000 2.4 4.2 .566 2.2 4.2 6.3 0.3 0.5 20 18.1 2.3 4.8 .471 0.0 0.0 .00 1.6 2.6 .627 2.3 3.7 6.0 0.7 0.3 5	- Led U0 in steals 1 Image: Constraint of the straint of the st	$ \begin{array}{c c c c c c c c c c c c c c c c c c c $	- Led U0 in steals 1 1 3FG Made 1* Bethune-Cookman UTEP 12/9/23 12/9/23 5+ assists - - - - 5 3FG Made 1* Bethune-Cookman 3FG Milwaukee 3FG Made 1* Bethune-Cookman 3FG Milwaukee 3FG Milw

2022-23

Played in 30 of 31 games last season ... Recorded 9 season high statistics on March 19th vs Wis.-Milwaukee ... On March 19th vs Wis.-Milwaukee he played a career high 30 minutes in route to career highs in points (18) and rebounds (20) ... Averaged 4.1 points, 4.4 rebounds and 0.2 assists a game ... Shot 54% from the field.

#32 NATE BITTLE

center / 7-0 / 220 / junior

center / 6-10 / 250 / senior

2023-	24 S	EAS	50N	HIGI	HS *m	nultiple,	most re	ecent	M	SCEI	LAN	EOU	S STA	TS				C	ARE	ER H	GHS			*multip	le, most	recent
Category	у	Stat		Орро	onent		Dat	te	Ca	tegory			2023	-24			Career	Ca	tegor	y S	itat	Oppor	ent			Date
Points		17		Mont	ana		1	1/10/23	Do	uble-di	git scor	ing	2				8	Po	ints		17	Monta	na		11	/10/23
Rebound	S	9		Geor	gia			11/6/23	20	+ point	games		-				-	Re	bound	S	13	Colora	do		1	/26/23
Assists		2		Mont	ana		1	1/10/23	Do	uble-di	git assis	sts	-				-	As	sists		2*	Monta	na		11,	/10/23
Steals		1*		Mont	ana		1	1/10/23	Do	uble-do	ubles		-				-	St	eals		2	Washir	ngton		1,	/23/22
Blocks		4		Mont	ana		1	1/10/23	Leo	d UO in	scoring		1				1	Blo	ocks		4	Monta	na		11,	/10/23
FG Made		7		Mont	ana		1	1/10/23	Leo	d UO in	reboun	ding	-				-	FG	Made		7	Monta	na		11,	/10/23
FG Attem	ipts	14		Mont	ana		1	1/10/23	Leo	d UO in	assists		-				-	FG	Attem	pts	14	Monta	na		11	/10/23
3FG Made	5	2		Mont	ana		1	1/10/23	Leo	d UO in	steals		-				1	3F	G Made	è	2*	Monta	na		11,	/10/23
3FG Atter	mpts	4		Mont	ana		1	1/10/23	Leo	d UO in	blocks		2				8	3F	G Atter	npts	4*	Monta	na		11,	/10/23
FT Made		2		Geor	gia			11/6/23	3+	blocks			-				2	FT	Made		5	UC Irvi	ne		1	1/11/22
FT Attem	pts	4		Geor	gia			11/6/23	3+	steals			-				-	FT	Attem	pts	7	UC Irvi	ne		1	1/11/22
Season	Schoo	1	G	GS	MP	FG	FGA	FG%	2P	2PA	2P%	3P	3PA	3P%	FT	FTA	FT%	ORB	DRB	TRB	AST	STL	BLK	TOV	PF	PTS
2021-22	Oregoi	n	23	0	6.9	0.7	1.3	.500	0.6	1.1	.560	0.0	0.2	.200	0.4	0.7	.529	0.6	1.3	1.9	0.2	0.2	0.7	0.3	1.3	1.7
2022-23	Oregoi	n	28	22	18.3	2.6	5.3	.490	1.8	3.0	.600	0.8	2.2	.339	1.4	2.1	.667	1.1	4.0	5.1	0.8	0.4	1.2	0.8	2.2	7.3
2023-24	Oregoi	n	5	5	17.2	3.8	7.8	.487	3.0	5.4	.556	0.8	2.4	.333	1.6	2.2	.727	1.4	3.0	4.4	0.8	0.6	1.0	0.6	2.0	10.0
Career	Orego	n	56	27	13.5	1.9	3.9	.491	1.4	2.4	.584	0.5	1.4	.329	1.0	1.6	.648	0.9	2.8	3.7	0.5	0.3	1.0	0.6	1.8	5.3

2022-23

Averaged 7.3 points (.490 FG%, .339 3P%), 5.1 rebounds, 1.2 blocks and 0.8 assists in 18.3 minutes per game ... Played in 28 games (22 starts) and missed eight games due to injury ... Started the final 19 games, a stretch in which he tallied 8.2 points (.509 FG%), 5.6 rebounds and 1.2 blocks ... Had 17 or more points in consecutive games in the NIT, setting consecutive career-highs ... First 20-10 game in the second round of the NIT vs. UCF, finishing with 21 points and 13 rebounds ... Season-high four blocks vs. Colorado, multiple blocks in 10 games ... Six or more rebounds 13 times, with a career-high of 13 twice (vs. Colorado and UCF) ... Scored 10 or more points 11 times.

PERSONAL

From Central Point, Ore. and was the eighth Oregon commitment to be named to the McDonald's All-American game ... Is the highest rated Oregonian to play for the Ducks.



ALL-TIME RECORDS

CAREER RECORD: 877-418 (39th season) DIVISION I RECORD: 754-394 (35th season) OREGON RECORD: 344-151 (14th season) JUNIOR COLLEGE RECORD: 123-24 (4 seasons)

COACHING HONORS

University of Oregon (2010-present)

- 2013 Jim Phelan National Coach of the Year
- 2016 Pac-12 Coach of the Year
- 2015 Pac-12 Coach of the Year
- 2013 Pac-12 Coach of the Year
- 2016 NABC District 20 Coach of the Year
- 2016 USBWA District IX Coach of the Year
- Creighton University (1994-2010)
- 2018 Creighton Hall of Fame
- MVC MBB All-Centennial Team Coach
- 2003 Naismith National Coach of the Year Finalist
- 2003 NABC District 12 Coach of the Year
- 2003 USBWA District VI Coach of the Year
- 2002 Rawlings MVC Coach of the Year
- 2001 Rawlings MVC Coach of the Year
- 1999 NABC District 12 Coach of the Year
- Kansas State University (1990-94)

• 1993 Big Eight Conference Coach of the Year Marshall University (1989-90)

• 1990 Southern Conference Coach of the Year

Moberly (Mo.) Junior College (1983-86)

- 1986 Region 16 Coach of the Year
- 1986 Finalist, NJCAA Coach of the Year
- 1985 Region 16 Coach of the Year

Southeast (Neb.) Junior College (1982-83)

- 1983 Neb. State College Coach of the Year
- 1983 Region 9 Coach of the Year Collegiate Plaving Experience
- Conegiate Flaying Experience
- Eastern New Mexico 1978-80, Guard • Southeast Junior College - 1976-78, Guard

EDUCATION

- Western State University M.B.A., 1981
- Eastern New Mexico B.A., Business, 1980
- Southeast J.C. A.A., Business, 1978

NUMBERS TO KNOW



Altman has consecutive winning seasons as a head coach, one of three active coaches with 27s-straight winning seasons.

Altman has led the Ducks to 20 + wins in **14 straight seasons**, one of four D1 programs with 20+ wins in at least 12-straight years.





Coach enters the season as head coach for the **35**th consecutive season. Thirdmost among active coaches. (Larranaga 38, Barnes 37).

9 Ducks have been drafted to the NBA since Altman's arrival in 2010.

HEAD COACH DANA ALTMAN

Dana Altman is one of only three active coaches in NCAA Division I with 26 consecutive winning seasons. He is part of an exclusive fraternity that includes Hall-of-Famers Tom Izzo and Bill Self.

Altman became the 24th head coach to record 700 career wins at the Division I level in 2021-22 and is the winningest head coach in Oregon history with 321 wins. In 2016-17, Altman led Oregon back to the Final Four for the first time in 78 years and coached the Ducks to consecutive Pac-12 titles in 2020 and 2021.

In 2019, he became the winningest coach in Pac-12 Tournament history and now has 22 victories. Oregon is one of four DI program with 20-plus wins in 13-straight seasons, alongside Belmont, Gonzaga, and Kansas. Coach Altman is one of three coaches to have been named a DI conference coach of the year at four schools, joining Kermit Davis (Ole Miss) and Cliff Ellis (Coastal Carolina).

The 2013 National Coach of the Year and three-time Pac-12 Coach of the Year, Altman is 321-140 in Eugene, and 731-383 in 34 seasons as a head coach at the NCAA Division I level in stints at Oregon, Creighton, Kansas State and Marshall.

2022-23 season:

» Became the sixth-fastest Pac-12 coach to 150 conference wins (229 games). Altman also eclipsed 1,100 DI games as head coach, one of 7 active coaches and the 24th all-time to reach the mark.

» N'Faly Dante earned first team All-Pac-12 honors, the first true center at UO to earn all-conference honors since Jerry Adams in 1986.

» The Ducks extended their 20-game winning season streak to 13 consecutive seasons.

2021-22 season:

» Coach Altman won his 700th career game on Jan. 13, picking up a win over No. 3 UCLA in Los Angeles.

» The Ducks extended his Altman's 20-win season streak to 12. The 20th win gave Altman his 300th win at Oregon.

2020-21 season:

» Oregon garnered its second consecutive national position player of the year honor under Altman when Chris Duarte was named the 2021 Jerry West Shooting Guard of the Year.

» Duarte was a seven-time All-American and was named to the all-Pac-12 team along with Eugene Omoruyi.

2019-20 season:

» Altman helped Payton Pritchard earn the Bob Cousy National Point Guard of the Year award for the first time in program history.
» The Pac-12 player of the year was Oregon's first consensus first team All-American in 80 years as the Ducks won the Pac-12 regular season title for the third time in the last five years.

» The Ducks' win at No. 5 Michigan was the highest-ranked nonconference win in program history as Oregon went 6-2 against ranked foes in 2019-20.

2018-19 season:

» Oregon's 2018-19 season will be remembered for the Ducks' winning four games in four days to claim the Pac-12 Tournament title.
» Oregon rode that momentum to a Sweet 16 appearance, losing to eventual national champion Virginia.

2017-18 season:

» The Ducks finished 23-13, advancing to the second round of the NIT.

» In addition to another 20-win season and a postseason appearance, the 2017-18 season saw another first for Altman when Troy Brown Jr. became his first career NBA first round draft choice (No. 15 overall, Washington).

2016-17 season:

» Oregon won the Pac-12 title for the second consecutive season and advanced to the Final Four for the first time since 1939.

» The Ducks won a program-record 33 games and also reached a high-water mark for conference victories with 16.

» Dillon Brooks was named the Pac-12 player of the year and a consensus all-American, while Jordan Bell was the Pac-12 defensive player of the year and the NCAA Midwest Regional most outstanding player.

» Jordan, Brooks and Tyler Dorsey were all selected in the 2017 NBA Draft.

2015-16 season:

» Altman guided Oregon to the Pac-12's regular season and conference title in the same year for the first time in school history.
» He also reached the NCAA's Elite Eight for the first time and was named Pac-12 Coach of the Year for the third time in four seasons, a feat matched only by Hall of Famer Lute Olson of Arizona.

» The individual honors won by players under his guidance included all-American Brooks, Pac-12 Tournament MOP Elgin Cook, Pac-12 all-defensive selection Chris Boucher and Pac-12 all-freshman pick Dorsey.

2014-15 season:

» Altman guided a team that had only three returning scholarship players to a 26-10 record, a runner-up finish in the Pac-12 (13-5) and the second round of the NCAA Tournament. He was the runaway choice for Pac-12 Coach of the Year.

- » Joe Young tied the school single-season scoring record in being named Pac-12 Player of the Year.
- » Cook was an all-Pac-12 second-team selection, while Bell and Brooks made the Pac-12's all-freshman team.

2013-14 season:

» Altman won his 500th game as a Division I head coach when Oregon defeated Washington on Feb. 19.

- » He joined Basketball Hall of Famer Howard Hobson as the only men to lead Oregon to four consecutive 20-win seasons.
- » Young was an all-conference second team selection and an all-Pac-12 tournament pick, while Mike Moser was an honorable mention selection by the conference.

2012-13 season:

- » Altman's 2012-13 Oregon Ducks became the first UO team since 2008 to qualify for the NCAA Tournament.
- » The Ducks finished the season 28-9 and won the Pac-12 Tournament.
- » Altman was named the Pac-12 Coach of the Year before going on to earn Jim Phelan National Coach of the Year honors.
- » Senior E.J. Singler was a Pac-12 first team selection, while Johnathan Loyd was named MOP of the Pac-12 Tournament
- » Senior Arsalan Kazemi was a Pac-12 all-defensive pick before being drafted as a second round pick to Philadelphia.

2011-12 season:

- » Altman led the Ducks to a 24-10 overall record and a 13-5 Pac-12 Conference mark which was good for a share of second place in the final league standings.
- » The Ducks earned a bid to the National Invitation Tournament and recorded victories over LSU and Iowa before falling at top-seed Washington in the tournament quarterfinals.
- » Under Altman's tutelage, Devoe Joseph became the first Duck since the 2006-07 season to be named first team all-conference, while Singler was named to the all-conference second team.

2010-11 season:

» In his first season at Oregon, Altman led the Ducks to just the 12th season of 20+ victories in the history of the program.

- » He became just the third UO head coach to tally 20+ wins in his first season on the job. Oregon went 21-18 overall and 7-11 in Pac-12 play.
- » Altman posted the second-highest win total of any first-year UO head coach. Only John Warren (30 wins in 1944-45) posted more in his first year on the sidelines.

Creighton:

Altman arrived at U0 after spending 16 seasons at Creighton where he became the school's all-time winningest coach with a record of 327-176 (.650). He led the Blue Jays to 13 consecutive postseason appearances, a stretch of 11 straight seasons with 20-plus wins, all while producing 10 or more league victories in each of the last 14 seasons. Those three feats were unmatched in the 103 years of the Missouri Valley Conference.

» He won four Coach-of-the-Year awards from three different conferences in a span of 13 seasons, was a finalist for the Naismith National Coach of the Year Award and was named the NABC District 12 and USBWA District VI Coach of the Year following the 2002-03 campaign.

» Creighton participated in seven NCAA Men's Basketball Tournaments and five National Invitation Tournaments under Altman, advancing to the second round of the NCAA championships in both the 1998-99 and 2001-02 seasons.

» He led the school to a MVC regular-season title in 2000-01 - its first in 10 years. The Bluejays posted a school-record 29 wins in 2002-03, finishing the season 15th in the Associated Press poll and 23rd in the coaches' voting.

- » Altman finished his career at Creighton ranking third all-time on the MVC list of all-time wins (327). In 2007, he was one of 10 coaches named as part of the MVC's All-Centennial Team.
- » His teams claimed shares of three regular-season Missouri Valley Conference championships (including the 2008-09 crown) and six conference post-season tournament titles.
- » Creighton inducted Altman into its athletics hall of fame in 2018.
- » Three players he coached at Creighton Kyle Korver, Rodney Buford and Anthony Tolliver have played in the NBA.

Kansas State:

Altman compiled a 68-54 record in four seasons (1990-94) at Kansas State and led the Wildcats to three straight postseason tourneys and was named the Big Eight Conference Coach of the Year after leading KSU to a 19-11 record and an appearance in the NCAA Tournament in 1993.

» Altman's final Kansas State club turned heads nationally with a 68-64 win at No. 1 Kansas on Jan. 17.

Marshall:

Altman's success at KSU followed him from a brief head coaching stint at Marshall where he was named Southern Conference Coach of the Year in 1990.

Personal:

Altman completed his undergraduate education and playing career at Eastern New Mexico University. After earning his associate degree in business administration from Southeast in 1978, Altman graduated magna cum laude from Eastern New Mexico in 1980 with his bachelor's degree in the same field.

- » Altman received his master of business administration degree from Western (Colo.) State in 1981. He served as an assistant coach on the Western State staff from 1980-82.
- » At Wilber (Neb.) High School, Altman was a two-sport letterman, earning all-conference honors as a quarterback on the football team and as a guard in basketball.
- » Elected to the Eastern New Mexico Hall of Honors in 2023.

» Altman was born June 16, 1958, in Crete, Neb. He and his wife, the former Reva Phillips of Stanton, Neb., have three sons, Jordan, Chase and Spencer, and one daughter, Audra.

» He is a proud grandparent to Jade and Carter.



TEAM & INDIVIDUAL RECORDS

TEAM RECORDS

>

Game	
Field Goal Percentage	
	vs. UCLA, 2-17-2018 (13 made)
	vs. Washington, 1-22-1987 (6-7)
Free Throws Made	
Free Throw Percentage	1.000 vs. Washington State, 1-25-2003 (19-19)
Rebounds	
	41 vs. Oregon State, 11-9-1947;
	at California, 2-10-1977
	at Illinois-Chicago, 11-23-1999
	13 vs. Arkansas State, 11-25-2015;
	vs. Army, 11-10-2016
	17 vs. West Florida, 11-30-1995;
	vs. Grambling State, 11-24-2002;
	vs. San Jose State, 11-20-2010
Season	
Rebounds	
Rebound Average	
Personal Fouls	
Blocks	
Ctople	201 2010 11

GAME NOTES » 2023-24

INDIVIDUAL RECORDS

Game	
Points	
Field Goals Made	
Field Goal Percentage	
	10, Tajuan Porter vs. Port. St., 11-12-2006 (12 attempts)+
	15, Kevin Mixon at Nevada, 12-15-1990 (4 made);
	Orlando Williams at California, 3-3-1994 (6 made);
	Orlando Williams vs. Texas, 3-16-1995 (5 made);
	James Davis vs. Arizona State, 2-21-2004 (6 made);
	Chamberlain Oguchi, at Arizona, 2-9-2006 (6 made);
	Tajuan Porter vs. Nebraska, 12-15-2007 (7 made)
	18, Chuck Rask vs. Oregon State, 3-5-1960 (19 attempts);
	e Franklin vs. Washington State, 1-25-1967 (21 attempts)
	Washington State, 1-25-1967 (18 made)
Blocked Shots	
Steals Season	
Steals Season Points	
Steals Season Points	
Steals Season Points Scoring Average	
Steals Season Points Scoring Average Field Goals Made	
Steals Season Points Scoring Average Field Goals Made Field Goals Percentage	
Steals Season Points Scoring Average Field Goals Made Field Goal Percentage 3-Point FG Made 3-Point FG Percentage (Min. 25 made)	
Steals Season Points Scoring Average Field Goals Made Field Goal Percentage 3-Point FG Made 3-Point FG Percentage (Min. 25 made) Free Throws Made	
Steals Season Points Scoring Average Field Goals Made Field Goal Percentage 3-Point FG Made Free Throws Made Free Throws Made Free Throw Percentage (Min. 50 made)	
Steals Season Points Scoring Average Field Goals Made Field Goal Percentage 3-Point FG Made Free Throws Made Free Throws Made Free Throw Percentage (Min. 50 made)	
Steals Season Points Scoring Average Field Goals Made Field Goal Percentage 3-Point FG Made Free Throws Made Free Throws Made Free Throw Percentage (Min. 50 made) Consecutive Free Throws Made	
Steals Season Points Scoring Average Field Goals Made Field Goal Percentage 3-Point FG Made Free Throws Made Free Throws Made Free Throw Percentage (Min. 50 made) Consecutive Free Throws Made Rebounds Personal Fouls	
Steals Season Points Scoring Average Field Goals Made Field Goal Percentage 3-Point FG Made 3-Point FG Percentage (Min. 25 made) Free Throws Made Free Throw Percentage (Min. 50 made) Consecutive Free Throws Made Rebounds Personal Fouls	
Steals Season Points Scoring Average Field Goals Made Field Goal Percentage 3-Point FG Made 3-Point FG Percentage (Min. 25 made) Free Throws Made Free Throw Percentage (Min. 50 made) Consecutive Free Throws Made Rebounds Personal Fouls Disqualifications	
Steals Season Points Scoring Average Field Goals Made Field Goal Percentage 3-Point FG Made 3-Point FG Percentage (Min. 25 made) Free Throws Made Free Throw Percentage (Min. 50 made) Consecutive Free Throws Made Rebounds Personal Fouls Disqualifications Assists	
Steals Season Points Scoring Average Field Goals Made Field Goal Percentage 3-Point FG Made 3-Point FG Percentage (Min. 25 made) Free Throws Made Free Throw Percentage (Min. 50 made) Consecutive Free Throws Made Rebounds Personal Fouls Disqualifications Assists Turnovers	
Steals Season Points Scoring Average Field Goals Made Field Goal Percentage 3-Point FG Made Free Throws Made Free Throws Made Free Throw Percentage (Min. 50 made) Consecutive Free Throws Made Rebounds Personal Fouls Disqualifications Assists Turnovers Blocked Shots	
Steals Season Points Scoring Average Field Goals Made Field Goal Percentage 3-Point FG Made Free Throws Made Free Throws Made Free Throw Percentage (Min. 50 made) Consecutive Free Throws Made Rebounds Personal Fouls Disqualifications Assists Turnovers Blocked Shots	

* - Includes three-point field goals

+ - Pac-12 Record

.....321, 2010-11

^ - Also Oregon career record

& - NCAA Record + - Pac-12 Record

Steals...





>

2023-24 Oregon Men's Basketball Team Game-by-Game All games

Page 1/1 as of Mar 18, 2024

				Total		3-Point	ers	Free thr	rows		Reb	ounds								-
Opponent	Date	Score		FG-FGA	РСТ	3FG-3FGA	РСТ	FT-FTA	РСТ	OFF	DEF	тот	AVG	PF	Α	то	BLK	STL	PTS	AVG
vs Georgia	11/06/2023	82-71	W	31-73	.425	6-15	.400	14-29	.483	21	42	63	63.0	23	13	15	2	9	82	82.0
Montana	11/10/2023	75-61	W	26-63	.413	7-23	.304	16-28	.571	12	33	45	54.0	13	13	2	5	5	75	78.5
Tennessee St.	11/17/2023	92-67	W	35-66	.530	9-20	.450	13-18	.722	12	24	36	48.0	11	22	8	2	10	92	83.0
at Florida A&M	11/20/2023	67-54	W	19-43	.442	7-18	.389	22-36	.611	5	29	34	44.5	15	5	8	4	7	67	79.0
vs Santa Clara	11/24/2023	82-88	L	29-65	.446	12-36	.333	12-21	.571	11	25	36	42.8	23	12	10	4	5	82	79.6
vs Alabama	11/25/2023	91-99	L	36-69	.522	7-20	.350	12-15	.800	11	17	28	40.3	24	20	13	5	9	91	81.5
Michigan	12/02/2023	86-83	Wot	34-67	.507	10-16	.625	8-12	.667	12	19	31	39.0	15	19	9	3	8	86	82.1
UTEP	12/09/2023	71-49	W	24-44	.545	4-17	.235	19-25	.760	5	27	32	38.1	15	13	18	1	11	71	80.8
California Baptist	12/12/2023	76-55	W	27-52	.519	9-18	.500	13-15	.867	6	28	34	37.7	20	16	14	3	6	76	80.2
vs Syracuse	12/17/2023	63-83	L	22-61	.361	4-27	.148	15-22	.682	12	19	31	37.0	19	9	19	3	9	63	78.5
Kent St.	12/21/2023	84-70	W	28-60	.467	7-29	.241	21-27	.778	8	28	36	36.9	14	16	5	6	8	84	79.0
Southern California	12/28/2023	82-74	W	24-52	.462	8-20	.400	26-32	.813	9	24	33	36.6	12	12	12	1	9	82	79.3
UCLA	12/30/2023	64-59	W	22-54	.407	10-25	.400	10-14	.714	10	20	30	36.1	16	10	11	4	12	64	78.1
at Washington	01/04/2024	76-74	W	30-62	.484	6-18	.333	10-13	.769	12	21	33	35.9	19	15	11	6	9	76	77.9
at Washington St.	01/06/2024	89-84	W	32-55	.582	14-24	.583	11-14	.786	7	21	28	35.3	18	18	10	2	5	89	78.7
California	01/13/2024	80-73	W	29-63	.460	10-28	.357	12-19	.632	5	26	31	35.1	16	11	4	5	2	80	78.8
at Colorado	01/18/2024	70-86	L	26-56	.464	8-22	.364	10-17	.588	5	20	25	34.5	20	9	13	2	9	70	78.2
at Utah	01/21/2024	77-80	L	29-65	.446	12-24	.500	7-11	.636	10	24	34	34.4	19	20	8	5	7	77	78.2
Arizona St.	01/25/2024	80-61	W	28-55	.509	9-23	.391	15-16	.938	3	32	35	34.5	11	16	9	4	4	80	78.3
Arizona	01/27/2024	78-87	L	26-58	.448	7-18	.389	19-24	.792	12	21	33	34.4	18	15	14	6	6	78	78.3
at Southern California	02/01/2024	78-69	W	24-65	.369	12-32	.375	18-21	.857	17	18	35	34.4	11	19	9	6	8	78	78.2
at UCLA	02/03/2024	63-71	L	23-54	.426	6-22	.273	11-15	.733	8	22	30	34.2	16	10	10	2	2	63	77.5
Washington	02/08/2024	85-80	W	26-65	.400	8-24	.333	25-33	.758	13	25	38	34.4	19	19	11	4	9	85	77.9
Washington St.	02/10/2024	56-62	L	22-61	.361	4-18	.222	8-14	.571	15	22	37	34.5	18	9	11	3	8	56	77.0
at Oregon St.	02/17/2024	60-58	W	26-60	.433	2-19	.105	6-10	.600	16	24	40	34.7	17	9	11	3	4	60	76.3
at Stanford	02/22/2024	78-65	W	31-62	.500	12-25	.480	4-5	.800	8	30	38	34.8	9	19	10	1	5	78	76.3
at California	02/24/2024	64-69	L	20-57	.351	4-18	.222	20-23	.870	8	27	35	34.9	14	5	9	5	3	64	75.9
Oregon St.	02/28/2024	78-71	W	25-51	.490	5-18	.278	23-32	.719	8	24	32	34.8	14	14	12	3	8	78	76.0
at Arizona	03/02/2024	83-103	L	35-67	.522	6-20	.300	7-9	.778	10	17	27	34.5	17	14	12	3	8	83	76.2
Colorado	03/07/2024	75-79	L	32-60	.533	7-24	.292	4-6	.667	6	18	24	34.1	16	14	7	7	9	75	76.2
Utah	03/09/2024	66-65	W	25-60	.417	4-20	.200	12-19	.632	10	26	36	34.2	15	12	11	2	8	66	75.8
vs UCLA	03/14/2024	68-66	W	24-56	.429	4-20	.200	16-21	.762	11	23	34	34.2	20	13	8	1	5	68	75.6
vs Arizona	03/15/2024	67-59	W	25-59	.424	7-23	.304	10-12	.833	11	27	38	34.3	19	13	10	7	10	67	75.3
vs Colorado	03/16/2024	75-68	W	28-61	.459	2-17	.118	17-24	.708	9	22	31	34.2	16	14	3	1	9	75	75.3
Total		2561		923-2021	.457	249-741	.336	466-652	.715	338	825	1163	34.2	562	468	347	121	246	2561	75.3
Opponents		2443		874-1928	.453	239-695	.344	456-632	.722	306	841	1147	33.7	597	438	420	119	182	2443	71.9

Oregon Averages

Games Played	Points/ game	FG Pct	3FG Pct	FT Pct	Rebounds/ game	Assists/ game	Turnovers/ game	Assist/Turnover ratio	Steals/ game	Blocks/ game
34	75.3	45.7	33.6	71.5	34.2	13.8	10.2	1.3	7.2	3.6

OREGON RECORD - 23-11, 12-8 PAC-12

Career Highs

Assists

4 v. TSU

11/17/23

Career Highs

Assists

1@WSU

1/6/24

» 4 points and 1 steal in 6 minutes @UW. Finished plus-4 in 1st game.

Rebounds

2/10/24

23-24 5 0 6.4 .600 .000

Career 5 0 6.4 .600 .000

Rebounds

1/6/24

Mookie Cook

4 @ UW 2 @ WSU

Points

1/4/24

G GS Min FG% 3P% FT% TRB AST STL BLK PTS

G GS Min FG% 3P% FT% TRB AST STL BLK PTS

Steals

5* v. USC

12/28/23

Steals

1@WSU

1/6/24

F • 6-6 • 210 • Fr.

0.6 0.2 0.4 0.0 1.2

0.6 0.2 0.4 0.0 1.2

*most recent

Blocks

6 v. Kent St.

12/21/23

*most recent

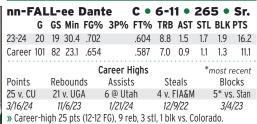
Blocks



Carry-O O-guin-doe G • 6-3 • 220 • Sr. G GS Min FG% 3P% FT% TRB AST STL BLK PTS 23-24 34 3 18.2 .467 .343 .660 2.4 1.0 0.4 0.3 7.6 Career 94 62 24.2 .435 .285 .712 3.1 0.8 0.7 0.4 11.7 *most recent **Career Highs** Points Rebounds Assists Steals Blocks

4* @ Fla 33 @ TA&M 8 @ Fla 5 @ USC 4 v. Ala 2/9/22 2/22/22 2/9/22 1/2/24 11/25/23 » 3 pts. 4 reb. 2 ast vs. Colorado, 6 pts. 2 reb. 2 stl vs. Arizona.







	Jack	SO	n S	She	lstac	1	G •	6-0	0 •	170) •	Fr.
		G	GS	Min	FG%	3P%	FT%	TRB	AST	STL	BLK	PTS
	23-24	30	28	32.3	.455	.348	.846	2.8	2.8	0.6	0.2	13.1
	Career	30	28	32.3	.455	.348	.846	2.8	2.8	0.6	0.2	13.1
	•••••				Cá	areer H	lighs	• • • • •		*n	nost r	ecent
	Points		Ret	oun	ds	Assist	S	Ste	eals		Blo	cks
	23 v. Cl	J	7 v	. Was	h	8 v. CB	U	4 v. K	ent Si	t.	3 v.	UA
1	3/7/24		2	/8/24		12/12/2	23	12/2	21/23		3/15	5/24
	» 17 po	ints,	(8-1	0 FT)	, 5 reb	vs. Col	orado.	All-To	urnar	nent	team	

Career Highs

Assists

3 v. Por

12/17/22

G • 6-3 • 185 • Jr.

Steals

3 v. UA

3/15/24


*most recent

Blocks

1/7/23

1* @ Utah

24





<i>"</i> 4 poin											
Jerm											
	G	GS	Min	FG%	3P%	FT%	TRB	AST	STL	BLK	PTS
23-24	34	34	32.6	.388	.326	.744	4.5	3.3	1.6	0.1	15.4
Career	126	96	28.0	.380	.314	.704	3.3	3.0	1.2	0.1	12.8
				C	areer H	lighs			*r	nost i	ecent
Points		Ret	ound	ls	Assist	S	Ste	eals		Blo	ocks
39 @ UA	10) v.	Kent	St. 10) v, Mis	s. St	5 v.	UTEP		1* @) Cal
3/2/24		12,	/21/23	}	3/3/20)	12/	9/23		2/2	4/24
» 14 poir	nts, l	8 as	isists,	2 stea	als vs. C	olorad	o. All-	Tourn	amer	ı tean	n.

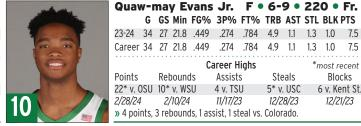


Kees	ha	wn	ba	r-the	el-en	ni G	• 6	-1 •	18	0 •	Jr.
	G	GS	Min	FG%	3P%	FT%	TRB	AST	STL	BLK	PTS
23-24	18	6	23.1	.462	.385	.667	2.2	2.3	0.9	0.1	7.9
Career	105	43	21.3	.413	.347	.799	1.8	2.1	0.6	0.2	8.0
• • • • • • •		•••		Cá	reer H	lighs			*n	nost re	ecent
Points		Ret	ouno	ds	Assist	S	Ste	eals		Blo	cks
22 v. M	aine	9*	v. AS	U	8 v, UC	F	3* @	ASU		2* v.	S. III
11/11/21		1/	'15/22		3/19/2	3	2/4	!/23		11/19	9/21
» Seve	n po	ints	and	four re	bound	s vs. A	rizon	a in F	ebrua	arv.	

#12 James Cooper - Mauldin, S.C. » Seen action in 11 games this season

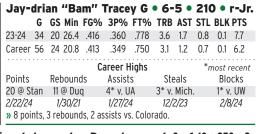
#13 Jack Farnham - Los Angeles » First season at Oregon.	G • 6-1 • 160 • Fr.
#15 Andre Warren - Stockton, Calif. » First career minutes vs. UTEP.	G • 6-3 • 175 • So.
#20 Kaleb McCloud - Honolulu, Hawaii	G • 6-2 • 185 • Sr.
» First career minutes vs. UTEP.	

#23 Gabe RIKE-ul - Wilsonville, Ore. G • 6-2 • 200 • Sr. » Started vs. Villanova last season. Played in 11 games this season.









muh-	ha	ma	-de	w De	e-uh	war	-uh (C • 6	-10 (250) • Sr.
	G	GS	Min	FG%	3P%	FT%	TRB	AST	STL	BLK	PTS
23-24	34	10	11.2	.489	.000	.622	2.9	0.4	0.2	0.4	2.1
Career	151	91	17.9	.548	.143	.598	5.1	0.5	0.4	0.5	6.9
• • • • • •	••••	• • •		Cá	areer H	lighs			*n	nost r	ecent
Points		Ret	ooun	ds	Assist	S	Ste	eals		Blo	cks
28 v. N.	Fla	20	v. Mil	w 3	3 v, N. A	Ala 3	}* @ C	en. A	rk 4	1 v. Ei	mman
2/27/20		3/	/19/23	1	2/13/2	0	3/1	/22		11/30	0/20
» Two r	ebo	unds	5 vs. (Colorad	0.						

	Nate	Bi	ittl	e			С •	7-0)•	22(0 •	Jr.
		G	GS	Min	FG%	3P%	FT%	TRB	AST	STL	BLK	PTS
	23-24	5	5	17.2	.487	.333	.727	4.4	0.8	0.6	1.0	10.0
	Career	56	27	13.5	.491	.329	.648	3.7	0.5	0.3	1.0	5.3
					Cá	areer H	lighs			*п	nost r	ecent
	Points		Ret	ound	ls	Assist	S	Ste	als		Blo	cks
	21 vs. U	CF	13*	v. UC	F	3 v. Wi	SC	2* v.	WSU		4* v.	Mont
100	3/19/23		3/	/19/23		3/21/2	3	3/9)/23		11/10	0/23
	<mark>»</mark> 5 gam	ies p	laye	d thi	s seaso	n.						

Head Coach Dana Altman

- » 14th season as head coach at Oregon, most wins in school history.
- » 24th coach in DI history to reach 750 career wins.
- » Has 27-straight winning seasons.
- » One of 3 coaches with 27 or more conecutive winning seasons.
- » Has won 20+ games in 14-straight season. (1-of-4 D1 programs).
- » Making his 16th NCAA Tournament appearance.
- » His Ducks have reached the Sweet Sixteen five times.

F • 6-6 • 210 • Jr. Team and Opponent Averages

	FG%	3P%	FT%	TRB	AST	STL	BLK	TO	PTS
Team	.457	.336	.715	34.2	13.8	7.2	3.6	10.2	75.3
Opponent	.453	.344	.722	33.7	12.9	5.4	3.5	12.4	71.9

2023-24 BROADCAST ROSTER