

# **G** : A POSIT JGHN ACCOUNTA COMPET









# WELCOME HOME

The South Carolina Gamecocks are set for their 131st season of intercollegiate football in 2024. An overview of the 2024 football season, including the schedule, outlook, roster, squad breakdown and other notes of interest, is provided. For the latest up-to-date information, visit the team's official website:

www.gamecocksonline.com



#### 141 RECORDS

Spencer Rattler, and Xavier Legette etched their names in the South Carolina single-game and single-season record books with standout performances during the 2023 campaign. Rattler threw for 3,186 yards, the third-highest mark in school history, while Legette was on the receiving end of 71 balls for 1,255 yards, the second-highest single-season total in Gamecock history.



# **39** FOOTBALL STAFF

Shane Beamer begins his fourth season guiding the Gamecocks in 2024. Four of his 10 on-field assistant coaches are new in 2024, including running backs coach Marquel Blackwell, associate head coach/special teams coordinator Joe DeCamillis, run game coordinator/tight ends coach Shawn Elliott and wide receivers coach Mike Furrey.



#### 161 HISTORY

The Gamecocks have a long and storied history. Alshon Jeffery became the sixth player to have his name added to the press box exterior after having his jersey retired during the season. Carolina had four players selected in the 2024 NFL Draft, the sixth-straight year in which at least three Gamecocks were taken in the draft.



# 65 THE GAMECOCKS

South Carolina returns 44 letterwinners, including 14 starters from the 2023 squad. The offense returns five starters while the defense has eight starters back from the 2023 campaign, including All-SEC linebacker Debo Williams. 2022 All-American punter Kai Kroeger also is back for a final season



# **213**BOWL GAMES

South Carolina has celebrated a victory in six of its last nine bowl games, defeating Nebraska (2012 Capital One Bowl), Michigan (2013 and 2018 Outback Bowl), Wisconsin (2014 Capital One Bowl), Miami (Fla.) (2014 Independence Bowl) and North Carolina (2021 Duke's Mayo Bowl) during that stretch.



# **109** 2023 IN REVIEW

The Gamecocks featured one of the top passing tandems in college football in quarterback Spencer Rattler and wide receiver Xavier Legette. The squad finished the season strong, winning three of its four games in November, to log a 5-7 record, including a 3-5 conference mark in the final year of divisional play in the Southeastern Conference.



# 239 INFORMATION

As the flagship institution in the Palmetto State, the University of South Carolina is a proud member of the Southeastern Conference. Located in Columbia, the capital city, the Gamecocks are known for their loyal fanbase. The 2021 and 2022 "Super 11" athletics communication staff, led by Associate AD Steve Fink, is ready and willing to assist in the coverage of Gamecock Athletics.





#### WELCOME HOME Table of Contents.....2-3 Williams-Brice Stadium ......4-7 This is Carolina Football.....8-9 Gameday Traditions.....10 Outstanding Coaches.....11 Long Family Ops Center.....14-15 Spurrier Indoor Facility......16 Dodie Academic Center.....18 Academic Success ......19 Gamecocks in the Community...... 20 Next Level Gamecocks.....21 Columbia, S.C......22 The University......23 Athletics Success......24 Quick Facts.....25 2024 Schedule ......25 2023 Results......25 Future Schedules ......25 2024 Team Hotels ......25 Alphabetical Roster.....26 Numerical Roster.....27 Position Roster......28 2024 Roster Breakdown ......29-30 2024 Season Preview......30-33 2024 Roster Breakdown ......34 2024 Notebook......35-38 2023 Final Polls.......35 Career Starts Chart ......36 Pronunciation Guide......36 2024 Spring Award Winners......37

#### **COACHING STAFF**

Head Coach Shane Beamer	.40-43
Coaches' Families	44
Assistant Coach Capsules	45
Marquel Blackwell	46
Joe DeCamillis	47
Shawn Elliott	
Mike Furrey	49
Torrian Gray	50
Dowell Loggains	
Sterling Lucas	52
Travian Robertson	53
Lonnie Teasley	54
Clayton White	55
Strength & Conditioning	56
Athletic Trainers	57
Football Staff	.58-59
Football Analysts	.60-61
Quality Control/Grad. Assistan	ts 62
Football Support Staff	.63-64

THE GAMECOC	KS
Adams-Anderson	
Argent-Babalade	
Barrett-Bell	
Bennett-Blackshear	
Braswell-J. Brown	
M. Brown II-Bryant	
Bucey-Caldwell	72
Campbell-Colasurdo	73
Collier-Davis	
Doty	75
Dunn-Elksnis	
Emmanwori-Floyd	
Ford-Francis	
Franke-Geer	
Goodwine-Harbor	
Harris-Waynick-Hemingway	
Henry-Herrera	82
Howell-Huggins-Bruce	83
Hunt-Huntley	
Jacobs-Johnson	
Joyce-Kaba	86
Kamara-Kennard	
Kibble-J. Kilgore	
Knight Jr	
Kroeger	
Kurtz-Lee	91
Lester-Mack III	92
Mangrum-Mansell	93
Martin-Scott-McDowell	
Mikeska-Moore Morton-Rond. Porter	95
Ronn. Porter-Reno	
Rice-Rogers	
Russell-R. Sanders	
T. Sanders-Sandy	
Scott-Shivers	
Simon-Simpkins D. Smith-M. Smith	
Solomon-Stewart	
Swain-Thomas Jr	
Thompson-Vozeh	
Walters-D. Williams	
P. Williams-Yocum	1U/
P. Williams-Yocum	

#### **2023 IN REVIEW**

SEC Standings	110
All-SEC Teams	110
Season Highlights	111
Team Stat Rankings	112
Post-Season Award Winners	s112
Team/Opponent Statistics	113
Game-by-Game Starters	113
Game Captains	113
Team Statistics	.114-115

Defensive Statistics	. 116-11
Offensive Individual Stats	118
Scoring Drives	119
Explosive Plays	
Drive Chart Summary	120
Game Highs	12
Last Time It Happened	122
SEC Team Statistics	. 123-12
SEC Individual Statistics	. 126-127
Game 1: North Carolina	128
Game 2: Furman	129
Game 3: Georgia	130
Game 4: Mississippi State	13
Game 5: Tennessee	13
Game 6: Florida	13
Game 7: Missouri	13
Game 8: Texas A&M	13
Game 9: Jacksonville State	130
Game 10: Vanderbilt	13
Game 11: Kentucky	
Game 12: Clemson	139
2023 Team Photo	140

#### **RECORDS**

Team Records	142
Single Game Scoring	143
Attendance Records	143
Milestone Wins	143
Records by Decade	143
Season Openers	143
Team Year-by-Year Marks	144
Team Single-Season Highs	145
Team Single-Game Highs	146
Passing Records	147-150
Rushing Records	150-152
Receiving Records	153-154
Scoring Records	155
Freshman Records	
Opponent Records	155
Miscellaneous Records	
Kicking Records	
Return Records	158-159
Defensive Records	

#### **HISTORY**

Year-by-Year Records	162
,	
Head Coaching Records	163
Assistant Coaches	163
Year-by-Year Results	164-182
Year-by-Year Starters	183-185
Series History	185-189
Greatest Comebacks	189
Heisman Trophy	190
Retired Numbers	
Retired Jerseys	192
First-Team All-Americans	197

National Coach of the Year.	193
National Award Winners	194
SEC Award Winner	195
Academic All-SEC	196-197
Pre-SEC Award Winners	197
NFL Draft	198
NFL First-Round Picks	199
NFL Pipeline	200-201
Gamecocks in the NFL	
Super Bowl Gamecocks	202
All-Time Letterwinners	203-218
Carolina Hall of Fame	209-212

#### **BOWL GAMES**

Bowl Scoreboard	214
Bowl MVPs	214
Bowl Records	215
2022 TaxSlayer Gator Bowl	216
2021 Duke's Mayo Bowl	217
2018 Belk Bowl	
2018 Outback Bowl	219
2016 Birmingham Bowl	
2014 Independence Bowl	221
2014 Capital One Bowl	222
2013 Outback Bowl	
2012 Capital One Bowl	
2010 Chick-fil-A Bowl	225
2010 Papajohns.com Bowl	226
2009 Outback Bowl	
2006 Liberty Bowl	228
2005 Independence Bowl	229
2002 Outback Bowl	230
2001 Outback Bowl	231
1995 Carquest Bowl	232
1988 Liberty Bowl	
1987 Gator Bowl	234
1984 Gator Bowl	235
1980 Gator Bowl	
1979 Hall of Fame Bowl	237
1975 Tangerine Bowl	237
1969 Peach Bowl	238
1946 Gator Bowl	238

#### **INFORMATION**

Board of Trustees	240
President Michael Amiridis	241
Athletics Director Ray Tanner	242
Athletics Communications	243
Athletics Administration 244-2	245
Media Policies246-2	247
Gamecock Radio Network	248
Southeastern Conference	249
2024 Opponents2502	253
SEC Football Contacts	254
2024 SEC Weekly Schedule	255
2024 Composite Schedule	256

CREDITS: The 2024 University of South Carolina Football Media Guide was published by the South Carolina Athletics Communications and Public Relations Department. The media guide was written, designed and edited by Steve Fink, Associate Athletics Director/Communications and Public Relations, with assistance provided by Kent Reichert, David Fox and Maggie Behling. The covers were designed by Jacob Reeves. Photography provided by Juan Blas, Tim Cowie, Jenny Dilworth, Zach Frehse, Jayson Jefers, James Quantz, Jacob Reeves, Allen Sharpe and Wes Wilson. Information is as of July 1, 2024.

The University of South Carolina does not discriminate in educational or employment opportunities on the basis of race, sex, gender, age, color, religion, national origin, disability, sexual orientation, genetics, veteran status, pregnancy, child-birth or related medical conditions.











Under a Carolina sky I stand.

Under the palmettos and beneath the crescent moon.

I am a structure forged from concrete and time.

As strong as our pride, as enduring as our passion, tradition originates from my core.

History echoes through my walls.

For eight decades, I've given rise to legends and today, I await the next one.

I am not a desert, but a Sandstorm builds within me.

I am a sea of garnet and black with a sound that doesn't just pierce the air, it penetrates your soul.

I am the place where every odyssey starts with 2001.

Where your wakeup call is our battle cry.

Trespassers beware, to enter is to sacrifice.

It is Saturday in South Carolina.

WELCOME TO WILLIAMS-BRICE.



SOUTH CAROLINA 6



Built during the Great Depression with help from federal Works Progress Administration (WPA) funds, the stadium was completed in 1934 and was known as Carolina Municipal Stadium. The original seating was 17,600 and included seating along the sidelines only.

During the 1940s and 1950s, endzone seating was added which turned the stadium into a bowl and increased capacity to over 40,000.

Martha Williams-Brice's husband, Thomas H. Brice, was a Gamecock football letterman from 1922-24, and her family operated the Williams Furniture Company in Sumter. She left a substantial inheritance from the furniture fortune to her nephews, Thomas W. and Philip L. Edwards, much of which they passed on to the University of South Carolina. That included a bequest from her estate for stadium renovations in the early 1970s which included the addition of over 14,000 seats, an Astroturf playing surface and a west upper deck. This brought the seat count up to 54,000. The name was officially changed from Carolina Stadium to Williams-Brice Stadium in dedication ceremonies during the Sept. 9, 1972 opener with Virginia.

The east upper deck was added in 1982 and capacity grew to 72,400.

In the 1990s, the Kay and Eddie Floyd Building was added behind the north endzone and suites, clubs and a new press box were added on the west side. This was quickly followed by a south upper deck which increased total seat count to over 80,000.

Added in 2012 was a \$6.5 million state-of-the-art videoboard that sits above the north stands. It measures 36' x 124'.

In 2015, the \$14.5 million Springs Brooks Plaza transformed the circumference of Williams-Brice Stadium into an aesthetically-pleasing footprint.

#### **Williams-Brice Stadium Facts**

- First game as Carolina Stadium: Oct. 6, 1934 (USC 22, VMI 6)
- Dedicated as Williams-Brice Stadium: Sept. 9, 1972 (UVA 24, USC 16)
- Capacity: 77,559
- Stadium Record: 317-205-14 (.604)
- When the Gamecocks take the field on gameday, Williams-Brice Stadium is packed with approximately 80,000 screaming Gamecock fans, making it more populated than all but four cities in the state of South Carolina.
- Williams-Brice Stadium is recognized as one of the finest facilities in all
  of college football. Carolina annually ranks among the nation's leaders in
  attendance, and Gamecock fans are regarded as some of the most loyal in
  the country.
- South Carolina established a school record for football season tickets sold in 2005, selling 62,604 season tickets, surpassing the previous mark of 62,103 set in 2002. The numbers do not include student tickets and tickets contractually obligated to visiting teams.
- South Carolina ranked 16th in the nation in home attendance in 2023, averaging 77,833 fans for seven games with five sellouts.

# HOME OF THE GAMECOCKS
























# Home of the Toughest, Hardest Working, Most Competitive & Closest Team in the Nation













# With over 77,000 LOYAL fans, Williams-Brice Stadium is one of the LOUDEST and most INTIMIDATING venues in the country.

#### **USC ATTENDANCE 2023-24**

05671112112711162 2023 2 1			
	Average	NCAA	
Sport	Attend.	Rank	
Women's Basketball	12,942	1st	
Men's Soccer	4,306	1st	
Women's Soccer	4,150	1st	
Baseball	7,045	6th	
Softball	1,736	14th	
Football	78,833	16th	
Men's Basketball	13,397	21st	







#### **Nickname: The Fighting Gamecocks**

The University of South Carolina is the only major college athletic program in the country that uses "Fighting Gamecocks" as its official nickname and mascot. The University's athletic teams have been known as Gamecocks since the early 1900s.

At the turn of the 20th century, after struggling for more than decade under numerous nicknames, the school's football team was the impetus of the new moniker. In 1903, Columbia's morning newspaper, *The State*, shortened the name to one word and Carolina teams have been Gamecocks ever since.

Those early teams must have been a feisty and spirited group. A gamecock is a fighting rooster known for its spirit and courage. A cock fight, which was a popular sport throughout the United States in the 19th century, would last until the death of one of the combatants. Cock fighting has been outlawed by most states for humanitarian reasons, but it is still held surreptitiously in many areas.

#### The South Carolina Mascot

The State of South Carolina has long been closely connected with the breeding and training of fighting gamecocks. General Thomas Sumter, famed guerrilla fighter of the Revolutionary War, was known as "The Fighting Gamecock."

Beginning in 1971, John Nelson, an undergraduate biology student, began attending games in a Gamecock costume. He was known as "The Rooster". This evolved to Big Spur, who appeared during the 1970s and was a bit intimidating.

At the 1980 Homecoming game, the current version of Cocky, by Robert Lane, made his debut as Big Spur's son. Cocky became the University of South Carolina's official mascot after this appearance and has maintained this role ever since.

Cocky soon won the hearts of Gamecock fans and is one of the most recognizable figures in college athletics. In 1986, he was chosen as America's First "National Mascot" by the Universal Cheerleading Association, Ford Motor Company and American Airlines.



That same year, Cocky brought home his first UCA Mascot Championship. He continued his success by capturing his second championship in 1994 and also won the Capital One mascot championship in 2003.

Cocky can be seen pepping the crowd up at a variety of athletics events and also makes numerous community service appearances throughout the year.

#### Sir Big Spur

Sir Big Spur, is the official live mascot of the Gamecock Athletics. Sir Big Spur is an Old English Black Breasted Red Gamecock. He debuted in 1999 at a Carolina baseball game and his first game at Williams-Brice Stadium was in 2006. He can now be seen at all home football games, various baseball games and other events supporting the Gamecocks.

#### "2001"

The South Carolina Gamecocks feature perhaps the most unique and electrifying pregame entry in all of college football. In fact, Sporting News rated USC's "2001" as the most exciting pregame entry in all of college football. As the minutes wind down on the game clock prior to the opening kickoff, the Gamecocks leave the locker room following final pregame instruction from their coaching staff and assemble in the tunnel in the southwest corner of Williams-Brice Stadium. Then, as the crowd of nearly 80,000 begins its roar of anticipation, the first notes of the theme song from "2001-A Space Odyssey" blare over the stadium sound system. As the music continues, the enthusiasm of the crowd is feverish. Finally, at just the exact moment, in perfect coordination with the music, the Gamecocks hit the field running.

#### Sandstorm

Visit Williams-Brice Stadium a few hours before kickoff on any gameday and one will see a series of white towels being distributed at seats throughout the stadium. A visitor may pause and wonder upon seeing this activity but Gamecock fans know exactly why the towels are there. A sandstorm is coming...

"Sandstorm" is an instrumental piece by Finnish DJ and record producer Darude that was originally released in the late 1990s. The piece was played during the South Carolina-Ole Miss game in 2009 and was instantly embraced by the student body. Since then, it has been incorporated into football opening game festivities, is heard after football scores and is used at other sports venues as a rally cry for fans and players alike. A sequence of up and down motions are executed in unison as the music starts and these ultimately culminate in a flurry of waving white towels as the song progresses. Chants of "USC" are also repeated in rhythm with the music. What began as a celebration tune toward the end of a big game has become one of the most loved traditions at University of South Carolina athletics events.

#### **Gamecock Walk**

Approximately two hours and 20 minutes prior to every home game, the Carolina team buses drop the players off on the Garnet Way in Gamecock Park. Through a throng of Gamecock fans and well-wishers along with the Carolina Marching Band, the team walks on the Garnet Way, crosses Bluff Road and the stadium tarmac and heads to the locker room, located in the southwest corner of Williams-Brice Stadium, to prepare for the game ahead.

#### **School Colors**

Garnet and Black were adopted near the turn of the century as the official colors of the University of South Carolina athletic teams. The colors are the dominant ones on the gamecock, which is the University's official mascot.

#### The Cockaboose Railroad

What is perhaps the most unique form of tailgating and featured throughout the years in numerous magazines and television shows, the Cockaboose Railroad has made its way to Columbia and University of South Carolina football. Twenty-two cabooses line a railroad track just outside of Williams-Brice Stadium - but these rail cars don't move and they certainly aren't something you would see passing by on the rear end of a train.

In the late 1980s, a local businessman and his wife dreamt up a highly unique concept of combining tailgating for University of South Carolina football games with an abandoned set of railroad tracks running along the south end of the Williams-Brice Stadium property. In 1990, the beautifully-designed Cockaboose Railroad began catering to the serious Gamecock tailgater with amenities never before associated with in tailgating: running water, cable television, air conditioning, and heating, and a living room highlight each and every Cockaboose.

The Cockaboose Railroad - it's different, it's unique, and it's exciting; and there's nothing else like it in the nation.



#### Alma Mater: "We Hail Thee Carolina'

Set to the tune of Robert Burns' "Flow Gently, Sweet Afton", the alma mater was written in 1911 by George A. Wauchope, an English professor at the university. At the time, several songs submitted as candidates for the alma mater were collectively placed in a songbook and sung at chapel; however, Wauchope's emerged as the most popular and later became the official alma mater.

The first stanza of the alma mater is sung at all athletics events and the custom of raising one's right hand with fingers cupped as if offering a toast is visible among fans when the phrase "Here's a Health, Carolina" is sung at the end.

We hail thee, Carolina, and sing thy high praise; With loyal devotion, remembering the days; When proudly we sought thee, thy children to be: Here's a health, Carolina, forever to thee!

#### Fight Song: "The Fighting Gamecocks Lead the Way"

The lyrics listed below comprise the official university fight song entitled "The Fighting Gamecocks Lead the Way". The song's tune is from the musical "How Now, Dow Jones" and the original song in the musical was titled "Step to the Rear". The music was chosen as the fight song by former football coach and Athletics Director, Paul Dietzel, who also wrote the lyrics. The song is played by the school band during athletics events to motivate players and inspire fans, many of whom throw a hearty fist pump when they hear "Go Cocks!" toward the end of the song.

Hey, Let's give a cheer, Carolina is here, The Fighting Gamecocks lead the way. Who gives a care, If the going gets tough, And when it is rough, That's when the 'Cocks get going. Hail to our colors of garnet and black, In Carolina pride have we. So, Go Gamecocks Go - FIGHT! Drive for the goal - FIGHT! USC will win today - GO COCKS! So, let's give a cheer, Carolina is here. The Fighting Gamecocks All The Way!



# FOALEWIE STAFF

SHANE BEAMER



DOWELL LOGGAINS



TORRIAN GRAY



DEFENSIVE COORDINATOR/INSIDE LINERACKERS



STERLING LUCAS



JUL DEGAMILLS
ASSOCIATE HC/SPECIAL TEAMS COORDINATOR



TRAVIAN ROBERTSON



SHAWN FLUOTT



LONNIE TEASLEY



MARQUEL BLACKWELL



UEHKUK MUUHE EXECUTIVE DIRECTOR OF CHARACTER &



MIKE FURREY



HEAD STRENGTH & CONDITIONING






"We wear many hats, but the No. 1 role for the strength and conditioning coach is to serve as the executive branch of the vision Coach Beamer has for this program. We are executing that vision or projecting that vision and putting it into action every single day."

- Luke Day

The process for a student-athlete to reach his maximum potential doesn't happen overnight. It continues year-round from preseason practices to off-season strength and conditioning workouts.











Gamecock Football works out in a 24,000square foot weight room/ cardio deck that rivals any in the country. It features 20 customized Armor Camp House Racks from Sorinex. Twenty Olympic drop zones are built into the floor. There is a motion capture machine, and a recovery nutrition station inside the weight room, in addition to the nutrition hub outside the locker room.



The University of South Carolina provides its studentathletes with high-quality health care from nationally recognized surgeons and athletic trainers. This care includes a comprehensive physical medical exam with lab tests (e.g., sickle cell, CBC blood test, and Ferritin) and comprehensive medical, dental, vision, psychological, rehabilitation and associated health care services for injuries or illnesses sustained by a student-athlete while practicing or competing in a varsity sport.





The University of South Carolina cares about the mental health and well-being of its student-athletes. The Gamecock Athletics staff includes a director of mental health, two psychologists and a psychiatrist available to assist in dealing with issues affecting the student-athletes' lives and sports performance.



# TEAM DOCTORS













Jeff Guy



Ben Jackson





Chris Mazoue























Opened in January 2019, the Cyndi and Kenneth Long Family Football Operations Center provides the Gamecocks' program with a recruiting center, locker room, weight ro3om, athletic training room, coaches' offices, meeting rooms, dining room, equipment room and player lounges; all in one convenient location.



# State-of-the-Art Facilities Shows A COMMITMENT to Excellence











The Jerri and Steve Spurrier Indoor Practice Facility opened in 2015 at the west end of Gamecock Park.

The state-of-the-art facility houses a full indoor field. The graphics honor the program's retired numbers, major award winners and Gamecock Greats.










Two full-length natural grass football fields run adjacent to the indoor facility, giving the team the opportunity to change practice sites as quickly as the weather.









# South Carolina Student-Athletes Have Put Together a Streak of 35-Consecutive Semesters with a 3.0 GPA




The Dodie Anderson Academic Enrichment Center strives to synthesize the traditional architectural values associated with the University of South Carolina and the dynamic movement of athleticism. The building appeals

to student-athletes and also the recruits evaluating the role South Carolina may play in their development as a student-athlete. The building's primary purpose is to foster a sense of community among student-athletes as well as promote excellence in academics.

#### **Quick Facts**

- Year Opened: 2010
- Square Feet: 40,500
- Overall Dimensions: 160' x 80'
- Height at Highest Point: 54'
- Project Cost: \$13 Million
- Lobby/Academic Hall of Fame (1,850 square feet)
- Full service kitchen (2,000 square feet)

- Servery (1,300 square ft)
- Dining room (2,650 sf) seating for 200
- Computer labs (3)
- **❖** Seminar rooms (12)
- Tutor rooms (20)
- Offices (21)
- Small study lounge (1,500 square feet)
- Large study lounge (2,400 square feet)







The Gamecocks have 24 players who have earned their college degrees entering the 2024 season. Fifteen own degrees from the University of South Carolina. All will be sporting the SEC Graduate patch this fall.

The list of graduates includes:
Oscar Adaway III, Kamaar Bell, Davis
Beville, Dalevon Campbell, Luke Doty,
O'Donnell Fortune, Tonka Hemingway,
Alex Herrera, Brady Hunt, Alex Huntley,
William Joyce, DeAndre Jules,
Mohamed Kaba, Demetrius Knight Jr.,
Kai Kroeger, Vershon Lee, Buddy Mack III,
Payton Mangrum, Bam Martin-Scott, Jakai
Moore, Hunter Rogers, Joshua Simon,
David Spaulding and Debo Williams.



"When you recruit a young man out of high school, that's the ultimate goal - to graduate. We've had a bunch of guys graduate since I became head coach that didn't have a chance to go on to the NFL and play professionally. It's really cool to see so many of those guys accomplish that goal."

- Shane Beamer





Recognizing their role and the importance of giving back, Gamecock Football student-athletes are active at various events throughout Columbia and the Midlands.

























# COLUMBIA, S.C. THE REAL SOUTHERN HOT SPOT

SURE WE'VE GOT GRITS, BUT WE'VE ALSO GOT GRIT.

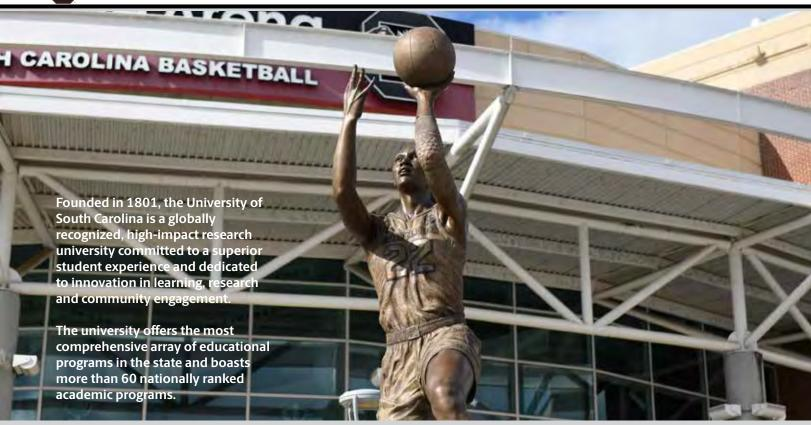
In the heart of South Carolina, tradition and tomorrow pair perfectly. As a creative hub that's fed by university and capital city communities, a gritty spirit and vibrant energy can be felt all around. It's a city where stately buildings buzz with new businesses and centuries-old sites give rise to fresh perspectives - all this in the midst of surrounding natural beauty. With an unexpected food & drink scene, festivals year-round and a local shopping scene, Columbia SC will leave you looking forward to what's next.











#### **#1 FIRST-YEAR EXPERIENCE**

Led by its pioneering, globally recognized freshman seminar University 101, South Carolina is ranked No. 1 for its first- year experience (U.S. News).

#### GAMECOCK FAMILY - 360,000+ ALUMNI

Alumni of South Carolina join a global family bound by loyalty. The university system includes more than 360,000 alumni worldwide and more than 220,000 alumni in South Carolina.

#### **TOP 10 PERCENT GRADUATION RATE**

The University of South Carolina's graduation rate is more than 20 percent higher than the national average, making it among the Top 10 percent for public universities.

#### **BEST VALUE**

The University of South Carolina offers a high-quality education at a reasonable cost; U.S. News named it a Best Value School (2024). USC has held in-state tuition steady for six consecutive years.

#### **ENGINE OF OPPORTUNITY**

South Carolina provides more opportunities for African American and minority students than any other institution in South Carolina, leading in both enrollment and graduation. Two-thirds of all students in the University of South Carolina system are in-state students.

#### MEETING SOUTH CAROLINA'S HEALTH CARE NEEDS

The University of South Carolina is filling the state's need for new nurses, awarding nearly 900 nursing degrees per year systemwide. Overall, South Carolina awards more than 4,000 health science degrees each year, spanning 100 degree programs.

#### **SCHOLAR ATHLETES**

Nearly 75 percent of all Gamecock student-athletes make the SEC Academic Honor Roll each year. As of 2023, South Carolina has led the SEC Academic Honor Roll for five consecutive years. Since 2015, USC has led all SEC teams in the Academic Honor Roll, with 3,507 student-athletes earning the distinction.

#### **MILITARY-FRIENDLY**

South Carolina welcomes and supports veterans and military service members: The university is ranked No. 9 on the 2023 Military Times Best for Vets: Colleges list.

#### **60 NATIONALLY RANKED ACADEMIC PROGRAMS**

The University of South Carolina is South Carolina's academic leader with more U.S. News-ranked graduate programs than any other college or university in the state combined.

#### SOUTH CAROLINA'S TOP EDUCATOR

The University of South Carolina system develops critical thinkers who become leaders advancing our state, awarding more than 12,000 degrees a year.

#### **#1 INTERNATIONAL BUSINESS**

South Carolina develops world-class leaders who thrive in the global economy, with the top-ranked undergraduate and graduate international business programs in the nation.

#### **LEADING IN INNOVATION**

The University of South Carolina is a leader in advancing innovation and invention, ranking among the Top 50 patent-producing universities in the United States (No. 41) and among the Top 100 patent-producing universities in the world (No. 63). USC is the top patent-producing university in South Carolina. (National Academy of Inventors)

#### **ELITE SPORT SCIENCE**

The University of South Carolina's sport science programs rank in the top 5 in the country. The ranking includes the Arnold School of Public Health's exercise science and athletic training programs and the College of Hospitality, Retail and Sport Management's sport and entertainment management program (Global Ranking of Sport Science Schools and Departments).

#### **TOP PUBLIC HONORS COLLEGE**

The South Carolina Honors College holds the top rating among public honors college programs (Inside Honors 2020-21).





9

All nine of Carolina's team national championships have occurred in the last 22 years. Women's basketball claimed the title in 2024. **15** 

15 Gamecock studentathletes have won individual national championships since 2010. 19

19 of South Carolina's 21 programs have at least one Top 20 national finish since 2010, including nine top 25 finishes in 2023-24.

35

South Carolina studentathletes have earned a cumulative GPA of 3.0 or higher in 35-consecutive semesters. 94

South Carolina ranks tied for second in the SEC in the latest NCAA Graduate Success Rate with a 94 percent score. 108

South Carolina has 108 CoSIDA/CSC Academic All-Americans in its history, including 46 first-team honorees.

**133** 

133 Gamecock studentathletes earned their degrees in the 2023-24 academic year. 3,507

Since 2015, South Carolina ranks first in the SEC with 3,507 student-athletes on the Academic Honor Roll.

1.3 M

More than 1.3 million fans attended home Gamecock athletic events in 2023-24.



#### **Quick Facts**

LocationColumbia, S.C.
Founded
Enrollment36,200
ConferenceSoutheastern (Eastern Division)
Colors
NicknameGamecocks
MascotCocky
StadiumWilliams-Brice (77,559)
SurfaceNatural Grass
PresidentMichael Amiridis
Faculty Representative Eva Monsma
Athletics DirectorRay Tanner
Senior Deputy Athletics DirectorJeff Crane
Deputy AD/Internal Ops & Risk Mgmt Judy Van Horn
Chief Financial OfficerJeff Tallant
Executive Associate AD/CCOCharles Bloom
Executive Associate AD/CCO
Executive Associate AD/SWA/DiversityMaria Hickman
Executive Associate AD/Administration Chris Rogers
Sr. Associate AD/Facilities & Capital Projects Jeff Davis
Sr. Associate AD/Ticketing & Parking. Lance Grantham
Sr. Associate AD/ComplianceAndy Humes
Sr. Associate AD/Sports MedicineJohn Kasik
Sr. Associate AD/FB Creative & Branding Justin King
Associate AD/Compliance ServicesErin Abbey
Associate AD/AcademicsCharlie Ball-Burrell
Associate AD/Facility ServicesClark Cox
Associate AD/Creative MediaEichel Davis
Associate AD/Communications & PR Steve Fink
Associate AD/Event OperationsMegan Kennington
Associate AD/Apparel Operations
Associate AD/Video Operations Joe Lisle
Assistant AD/Sports Turf OperationsTim Flanagan
Assistant AD/Communications & PRDiana Koval
Assistant AD/Compliance/Eligibility Angie Ludwig
Assistant AD/Marketing & Fan Experience Joe O'Clair
Assistant AD/S-A DevelopmentMichael Stovall
Assistant AD/Ticket OperationsClay Wilson
Special Assistant to the AD Johnny Gregory
Special Assistant to the ADCharles Waddell
Head CoachShane Beamer
Alma MaterVirginia Tech (1999)
Alma Mater
Alma Mater Virginia Tech (1999) Overall Record 20-18 (3 years) Record at South Carolina 20-18 (3 years)
Alma Mater
Alma Mater
Alma Mater Virginia Tech (1999) Overall Record 20-18 (3 years) Record at South Carolina 20-18 (3 years)
Alma Mater Virginia Tech (1999) Overall Record 20-18 (3 years) Record at South Carolina 20-18 (3 years) Offensive Coord./Quarterbacks 20-18 (3 years) Defensive Coord./Inside Linebackers 20-18 (3 years) Loggains Defensive Coord./Inside Linebackers 20-18 (1940 White Assoc. HC/Special Teams Coordinator 20-19 DeCamillis
Alma Mater Virginia Tech (1999) Overall Record 20-18 (3 years) Record at South Carolina 20-18 (3 years) Offensive Coord/Quarterbacks 20-18 (3 years) Defensive Coord/Inside Linebackers Clayton White Assoc. HC/Special Teams Coordinator Joe DeCamillis Run Game Coordinator/Tight Ends 50-18 (1999)
Alma Mater Virginia Tech (1999) Overall Record 20-18 (3 years) Record at South Carolina 20-18 (3 years) Offensive Coord./Quarterbacks Dowell Loggains Defensive Coord./Inside Linebackers Clayton White Assoc. HC/Special Teams Coordinator. Joe DeCamillis Run Game Coordinator/Tight Ends Shawn Elliott Running Backs Marquel Blackwell
Alma Mater
Alma Mater Virginia Tech (1999) Overall Record 20-18 (3 years) Record at South Carolina 20-18 (3 years) Offensive Coord./Quarterbacks Dowell Loggains Defensive Coord./Inside Linebackers Clayton White Assoc. HC/Special Teams Coordinator. Joe DeCamillis Run Game Coordinator/Tight Ends Shawn Elliott Running Backs Marquel Blackwell Wide Receivers Mike Furrey Defensive Backs Torrian Grav
Alma Mater Virginia Tech (1999) Overall Record 20-18 (3 years) Record at South Carolina 20-18 (3 years) Offensive Coord./Quarterbacks Dowell Loggains Defensive Coord/Inside Linebackers Clayton White Assoc. HC/Special Teams Coordinator. Joe DeCamillis Run Game Coordinator/Tight Ends Shawn Elliott Running Backs Marquel Blackwell Wide Receivers Mike Furrey Defensive Backs Torrian Gray Outside Linebackers/Defensive Ends Sterling Lucas
Alma Mater Virginia Tech (1999) Overall Record 20-18 (3 years) Record at South Carolina 20-18 (3 years) Offensive Coord./Quarterbacks Dowell Loggains Defensive Coord./Inside Linebackers Clayton White Assoc. HC/Special Teams Coordinator. Joe DeCamillis Run Game Coordinator/Tight Ends Shawn Elliott Running Backs Marquel Blackwell Wide Receivers Mike Furrey Defensive Backs Torrian Gray Outside Linebackers/Defensive Ends Sterling Lucas Defensive Line 70-18 (3 years)
Alma Mater Virginia Tech (1999) Overall Record 20-18 (3 years) Record at South Carolina 20-18 (3 years) Offensive Coord/Quarterbacks Defensive Coord/Inside Linebackers Clayton White Assoc. HC/Special Teams Coordinator Joe DeCamillis Run Game Coordinator/Tight Ends Marquel Blackwell Wide Receivers Mike Furrey Defensive Backs Torrian Gray Outside Linebackers/Defensive Ends Sterling Lucas Defensive Line Travian Robertson Offensive Line Lonnie Teasley
Alma Mater Virginia Tech (1999) Overall Record 20-18 (3 years) Record at South Carolina 20-18 (3 years) Offensive Coord./Quarterbacks Dowell Loggains Defensive Coord./Inside Linebackers Clayton White Assoc. HC/Special Teams Coordinator. Joe DeCamillis Run Game Coordinator/Tight Ends Shawn Elliott Running Backs Marquel Blackwell Wide Receivers Mike Furrey Defensive Backs Torrian Gray Outside Linebackers/Defensive Ends Sterling Lucas Defensive Line Travian Robertson Offensive Line Lonnie Teasley Director of Strength & Conditioning Luke Day
Alma Mater Virginia Tech (1999) Overall Record 20-18 (3 years) Record at South Carolina 20-18 (3 years) Offensive Coord./Quarterbacks Dowell Loggains Defensive Coord./Inside Linebackers Clayton White Assoc. HC/Special Teams Coordinator. Joe DeCamillis Run Game Coordinator/Tight Ends Shawn Elliott Running Backs Marquel Blackwell Wide Receivers Mike Furrey Defensive Backs Torrian Gray Outside Linebackers/Defensive Ends Sterling Lucas Defensive Line Travian Robertson Offensive Line Lonnie Teasley Director of Strength & Conditioning Luke Day Head Football Athletic Trainer Clint Haggard
Alma Mater Virginia Tech (1999) Overall Record 20-18 (3 years) Record at South Carolina 20-18 (3 years) Offensive Coord./Quarterbacks Dowell Loggains Defensive Coord./Inside Linebackers Clayton White Assoc. HC/Special Teams Coordinator. Joe DeCamillis Run Game Coordinator/Tight Ends Shawn Elliott Running Backs Marquel Blackwell Wide Receivers Mike Furrey Defensive Backs Torrian Gray Outside Linebackers/Defensive Ends Sterling Lucas Defensive Line Travian Robertson Offensive Line Lonnie Teasley Director of Strength & Conditioning Luke Day
Alma Mater Virginia Tech (1999) Overall Record 20-18 (3 years) Record at South Carolina 20-18 (3 years) Offensive Coord./Quarterbacks Dowell Loggains Defensive Coord./Inside Linebackers Clayton White Assoc. HC/Special Teams Coordinator. Joe DeCamillis Run Game Coordinator/Tight Ends Shawn Elliott Running Backs Marquel Blackwell Wide Receivers Mike Furrey Defensive Backs Torrian Gray Outside Linebackers/Defensive Ends Sterling Lucas Defensive Line Travian Robertson Offensive Line Lonnie Teasley Director of Strength & Conditioning Luke Day Head Football Athletic Trainer Clint Haggard Associate AD/Football Operations George Wynn
Alma Mater Virginia Tech (1999) Overall Record 20-18 (3 years) Record at South Carolina 20-18 (3 years) Offensive Coord./Quarterbacks Dowell Loggains Defensive Coord./Inside Linebackers Clayton White Assoc. HC/Special Teams Coordinator. Joe DeCamillis Run Game Coordinator/Tight Ends Shawn Elliott Running Backs Marquel Blackwell Wide Receivers Mike Furrey Defensive Backs Torrian Gray Outside Linebackers/Defensive Ends Sterling Lucas Defensive Line Travian Robertson Offensive Line Lonnie Teasley Director of Strength & Conditioning Luke Day Head Football Athletic Trainer Clint Haggard Associate AD/Football Operations George Wynn All-Time Record 634-613-44
Alma Mater Virginia Tech (1999) Overall Record 20-18 (3 years) Record at South Carolina 20-18 (3 years) Offensive Coord./Quarterbacks Dowell Loggains Defensive Coord./Inside Linebackers Clayton White Assoc. HC/Special Teams Coordinator. Joe DeCamillis Run Game Coordinator/Tight Ends Shawn Elliott Running Backs Marquel Blackwell Wide Receivers Mike Furrey Defensive Backs Torrian Gray Outside Linebackers/Defensive Ends Sterling Lucas Defensive Line Travian Robertson Offensive Line Lonnie Teasley Director of Strength & Conditioning Luke Day Head Football Athletic Trainer Clint Haggard Associate AD/Football Operations George Wynn All-Time Record 634-613-44 2023 Record 5-7
Alma Mater Virginia Tech (1999) Overall Record 20-18 (3 years) Record at South Carolina 20-18 (3 years) Offensive Coord./Quarterbacks Dowell Loggains Defensive Coord./Inside Linebackers Clayton White Assoc. HC/Special Teams Coordinator. Joe DeCamillis Run Game Coordinator/Tight Ends Shawn Elliott Running Backs Marquel Blackwell Wide Receivers Mike Furrey Defensive Backs Torrian Gray Outside Linebackers/Defensive Ends Sterling Lucas Defensive Line Travian Robertson Offensive Line Lonnie Teasley Director of Strength & Conditioning Luke Day Head Football Athletic Trainer Clint Haggard Associate AD/Football Operations George Wynn  All-Time Record 634-613-44 2023 Record 5-7 2023 SEC Record (Finish) 3-5 (T4th East)
Alma Mater Virginia Tech (1999) Overall Record 20-18 (3 years) Record at South Carolina 20-18 (3 years) Offensive Coord./Quarterbacks Dowell Loggains Defensive Coord./Inside Linebackers Clayton White Assoc. HC/Special Teams Coordinator. Joe DeCamillis Run Game Coordinator/Tight Ends Shawn Elliott Running Backs Marquel Blackwell Wide Receivers Mike Furrey Defensive Backs Torrian Gray Outside Linebackers/Defensive Ends Sterling Lucas Defensive Line Travian Robertson Offensive Line Lonnie Teasley Director of Strength & Conditioning Luke Day Head Football Athletic Trainer Clint Haggard Associate AD/Football Operations George Wynn All-Time Record 634-613-44 2023 Record 5-7
Alma Mater Virginia Tech (1999) Overall Record 20-18 (3 years) Record at South Carolina 20-18 (3 years) Offensive Coord./Quarterbacks Dowell Loggains Defensive Coord./Inside Linebackers Clayton White Assoc. HC/Special Teams Coordinator. Joe DeCamillis Run Game Coordinator/Tight Ends Shawn Elliott Running Backs Marquel Blackwell Wide Receivers Mike Furrey Defensive Backs Torrian Gray Outside Linebackers/Defensive Ends Sterling Lucas Defensive Line Travian Robertson Offensive Line Lonnie Teasley Director of Strength & Conditioning Luke Day Head Football Athletic Trainer Clint Haggard Associate AD/Football Operations George Wynn  All-Time Record 634-613-44 2023 Record 5-7 2023 SEC Record (Finish) 3-5 (T4th East)
Alma Mater Virginia Tech (1999) Overall Record 20-18 (3 years) Record at South Carolina 20-18 (3 years) Offensive Coord./Quarterbacks Dowell Loggains Defensive Coord./Inside Linebackers Clayton White Assoc. HC/Special Teams Coordinator. Joe DeCamillis Run Game Coordinator/Tight Ends Shawn Elliott Running Backs Marquel Blackwell Wide Receivers Mike Furrey Defensive Backs Torrian Gray Outside Linebackers/Defensive Ends Sterling Lucas Defensive Line Travian Robertson Offensive Line Lonnie Teasley Director of Strength & Conditioning Luke Day Head Football Athletic Trainer Clint Haggard Associate AD/Football Operations George Wynn  All-Time Record 5-7 2023 SEC Record (Finish) 3-5 (T4th East) 2023 Bowl Appearance N/A
Alma Mater Virginia Tech (1999) Overall Record 20-18 (3 years) Record at South Carolina 20-18 (3 years) Offensive Coord./Quarterbacks Dowell Loggains Defensive Coord./Inside Linebackers Clayton White Assoc. HC/Special Teams Coordinator. Joe DeCamillis Run Game Coordinator/Tight Ends Shawn Elliott Running Backs Marquel Blackwell Wide Receivers Mike Furrey Defensive Backs Torrian Gray Outside Linebackers/Defensive Ends Sterling Lucas Defensive Line Travian Robertson Offensive Line Lonnie Teasley Director of Strength & Conditioning Luke Day Head Football Athletic Trainer Clint Haggard Associate AD/Football Operations George Wynn All-Time Record 5-7 2023 SEC Record (Finish) 3-5 (T4th East) 2023 Bowl Appearance N/A Lettermen Returning 44
Alma Mater Virginia Tech (1999) Overall Record 20-18 (3 years) Record at South Carolina 20-18 (3 years) Record at South Carolina 20-18 (3 years) Offensive Coord./Quarterbacks Dowell Loggains Defensive Coord./Inside Linebackers Clayton White Assoc. HC/Special Teams Coordinator. Joe DeCamillis Run Game Coordinator/Tight Ends Shawn Elliott Running Backs Marquel Blackwell Wide Receivers Mike Furrey Defensive Backs Torrian Gray Outside Linebackers/Defensive Ends Sterling Lucas Defensive Line Travian Robertson Offensive Line Lonnie Teasley Director of Strength & Conditioning Luke Day Head Football Athletic Trainer Clint Haggard Associate AD/Football Operations George Wynn  All-Time Record 5-7 2023 SEC Record (Finish) 3-5 (T4th East) 2023 Bowl Appearance N/A Lettermen Returning 44 Offense 25
Alma Mater Virginia Tech (1999) Overall Record 20-18 (3 years) Record at South Carolina 20-18 (3 years) Offensive Coord./Quarterbacks Dowell Loggains Defensive Coord./Inside Linebackers Clayton White Assoc. HC/Special Teams Coordinator. Joe DeCamillis Run Game Coordinator/Tight Ends Shawn Elliott Running Backs Marquel Blackwell Wide Receivers Mike Furrey Defensive Backs Torrian Gray Outside Linebackers/Defensive Ends. Sterling Lucas Defensive Line Travian Robertson Offensive Line Lonnie Teasley Director of Strength & Conditioning Luke Day Head Football Athletic Trainer Clint Haggard Associate AD/Football Operations George Wynn  All-Time Record 5-7 2023 SEC Record (Finish) 3-5 (T4th East) 2023 Bowl Appearance N/A Lettermen Returning 44 Offense 16 Defense 25 Special Teams 3
Alma Mater Virginia Tech (1999) Overall Record. 20-18 (3 years) Record at South Carolina. 20-18 (3 years) Offensive Coord./Quarterbacks
Alma Mater Virginia Tech (1999) Overall Record. 20-18 (3 years) Record at South Carolina. 20-18 (3 years) Offensive Coord./Quarterbacks Dowell Loggains Defensive Coord./Inside Linebackers Clayton White Assoc. HC/Special Teams Coordinator. Joe DeCamillis Run Game Coordinator/Tight Ends Shawn Elliott Running Backs Marquel Blackwell Wide Receivers Mike Furrey Defensive Backs Torrian Gray Outside Linebackers/Defensive Ends Sterling Lucas Defensive Line Travian Robertson Offensive Line Lonnie Teasley Director of Strength & Conditioning Luke Day Head Football Athletic Trainer Clint Haggard Associate AD/Football Operations George Wynn All-Time Record 5-7 2023 SEC Record (Finish) 3-5 (T4th East) 2023 Bowl Appearance N/A Lettermen Returning 44 Offense 16 Defense 25 Special Teams 3 Lettermen Lost 22 Offense 16
Alma Mater Virginia Tech (1999) Overall Record. 20-18 (3 years) Record at South Carolina. 20-18 (3 years) Offensive Coord./Quarterbacks Dowell Loggains Defensive Coord./Inside Linebackers Clayton White Assoc. HC/Special Teams Coordinator. Joe DeCamillis Run Game Coordinator/Tight Ends Shawn Elliott Running Backs Marquel Blackwell Wide Receivers Mike Furrey Defensive Backs Torrian Gray Outside Linebackers/Defensive Ends Sterling Lucas Defensive Line Travian Robertson Offensive Line Lonnie Teasley Director of Strength & Conditioning Luke Day Head Football Athletic Trainer Clint Haggard Associate AD/Football Operations George Wynn  All-Time Record 5-7 2023 SEC Record (Finish) 3-5 (T4th East) 2023 Bowl Appearance N/A Lettermen Returning 44 Offense 25 Special Teams 35 Lettermen Lost 28 Offense 16 Defense 11
Alma Mater Virginia Tech (1999) Overall Record 20-18 (3 years) Record at South Carolina 20-18 (3 years) Record at South Carolina 20-18 (3 years) Offensive Coord./Quarterbacks Dowell Loggains Defensive Coord./Inside Linebackers Clayton White Assoc. HC/Special Teams Coordinator. Joe DeCamillis Run Game Coordinator/Tight Ends Shawn Elliott Running Backs Marquel Blackwell Wide Receivers Mike Furrey Defensive Backs Torrian Gray Outside Linebackers/Defensive Ends Sterling Lucas Defensive Line Lonnie Teasley Director of Strength & Conditioning Luke Day Head Football Athletic Trainer Clint Haggard Associate AD/Football Operations George Wynn  All-Time Record 5-7 2023 SEC Record (Finish) 3-5 (T4th East) 2023 Bowl Appearance N/A Lettermen Returning 44 Offense 16 Defense 25 Special Teams 3 Lettermen Lost 28 Offense 11 Special Teams 1
Alma Mater Virginia Tech (1999) Overall Record. 20-18 (3 years) Record at South Carolina. 20-18 (3 years) Offensive Coord./Quarterbacks Dowell Loggains Defensive Coord./Inside Linebackers Clayton White Assoc. HC/Special Teams Coordinator. Joe DeCamillis Run Game Coordinator/Tight Ends Shawn Elliott Running Backs Marquel Blackwell Wide Receivers. Mike Furrey Defensive Backs Torrian Gray Outside Linebackers/Defensive Ends Sterling Lucas Defensive Line. Travian Robertson Offensive Line. Lonnie Teasley Director of Strength & Conditioning. Luke Day Head Football Athletic Trainer Clint Haggard Associate AD/Football Operations George Wynn  All-Time Record 634-613-44 2023 Record 5-7 2023 SEC Record (Finish) 3-5 (T4th East) 2023 Bowl Appearance N/A Lettermen Returning 44 Offense 16 Defense 25 Special Teams 3 Lettermen Lost 28 Offense 16 Defense 11 Special Teams 1 Starters Returning 1
Alma Mater Virginia Tech (1999) Overall Record. 20-18 (3 years) Record at South Carolina. 20-18 (3 years) Offensive Coord./Quarterbacks Dowell Loggains Defensive Coord./Inside Linebackers Clayton White Assoc. HC/Special Teams Coordinator. Joe DeCamillis Run Game Coordinator/Tight Ends Shawn Elliott Running Backs Marquel Blackwell Wide Receivers. Mike Furrey Defensive Backs Torrian Gray Outside Linebackers/Defensive Ends Sterling Lucas Defensive Line. Travian Robertson Offensive Line. Lonnie Teasley Director of Strength & Conditioning Luke Day Head Football Athletic Trainer Clint Haggard Associate AD/Football Operations George Wynn All-Time Record 634-613-44 2023 Record 5-7 2023 SEC Record (Finish) 3-5 (T4th East) 2023 Bowl Appearance N/A Lettermen Returning 44 Offense 16 Defense 25 Special Teams 3 Lettermen Lost 28 Offense 11 Special Teams 11 Special Teams 11 Starters Returning 14 Offense 5
Alma Mater Virginia Tech (1999) Overall Record
Alma Mater Virginia Tech (1999) Overall Record
Alma Mater Virginia Tech (1999) Overall Record
Alma Mater Virginia Tech (1999) Overall Record
Alma Mater Virginia Tech (1999) Overall Record
Alma Mater         Virginia Tech (1999)           Overall Record         20-18 (3 years)           Record at South Carolina         20-18 (3 years)           Offensive Coord./Quarterbacks         Dowell Loggains           Defensive Coord./Inside Linebackers         Clayton White           Assoc. HC/Special Teams Coordinator. Joe DeCamillis         Run Game Coordinator/Tight Ends         Shawn Elliott           Running Backs         Marquel Blackwell           Wide Receivers         Mike Furrey           Defensive Backs         Torrian Gray           Outside Linebackers/Defensive Ends         Sterling Lucas           Defensive Line         Travian Robertson           Offensive Line         Lonnie Teasley           Director of Strength & Conditioning         Luke Day           Head Football Athletic Trainer         Clint Haggard           Associate AD/Football Operations         George Wynn           All-Time Record         634-613-44           2023 Record         5-7           2023 SEC Record (Finish)         3-5 (T4th East)           2023 Bowl Appearance         N/A           Lettermen Returning         44           Offense         16           Defense         25           Special Teams         1
Alma Mater Virginia Tech (1999) Overall Record

#### 2024 Schedule

Date	Opponent	Site	Game Time	TV	Series
08/31	Old Dominion	Columbia, S.C.	4:15 pm	SECN	First Meeting
09/07	Kentucky*	Lexington, Ky.	3:30 pm	ABC	SC leads 20-14-1
09/14	LSU*	Columbia, S.C.	Noon	ABC	LSU leads 19-2-1
09/21	Akron	Columbia, S.C.	Night	TBA	SC leads 1-0-0
10/05	Ole Miss*	Columbia, S.C.	Flex	TBA	Miss leads 9-8-0
10/12	Alabama*	Tuscaloosa, Ala.	Noon	ABC or ESPN	Bama leads 13-3-0
10/19	Oklahoma*	Norman, Okla.	Early	TBA	First Meeting
11/02	Texas A&M*	Columbia, S.C.	Night	TBA	A&M leads 9-1-0
11/09	Vanderbilt*	Nashville, Tenn.	Afternoon	TBA	SC leads 29-4-0
11/16	Missouri*	Columbia, S.C.	Afternoon	TBA	Mizzou leads 9-5-0
11/23	Wofford	Columbia, S.C.	4 pm	ESPN+/SECN+	SC leads 20-4-0
11/30	Clemson	Clemson, S.C.	TBA	TBA	CU leads 73-43-4

#### 2023 Results

Date	Opponent	Site	Result	Rec.	SEC	TV	Attend.
09/02	#21 North Carolina	Charlotte, N.C.	L, 17-31	0-1	0-0	ABC	68,723
09/09	Furman	Columbia, S.C.	W, 47-21	1-1	0-0	SECN+	78,281
09/16	#1 Georgia*	Athens, Ga.	L, 14-24	1-2	0-1	CBS	92,746
09/23	Mississippi State*	Columbia, S.C.	W, 37-30	2-2	1-1	SECN	78,311
09/30	#21 Tennessee*	Knoxville, Tenn.	L, 20-41	2-3	1-2	SECN	101,915
10/14	Florida*	Columbia, S.C.	L, 39-41	2-4	1-3	SECN	79,247
10/21	#20 Missouri*	Columbia, Mo.	L, 12-34	2-5	1-4	SECN	62,621
10/28	Texas A&M*	College Station, Tex.	L, 17-30	2-6	1-5	ESPN	95,297
11/04	Jacksonville State	Columbia, S.C.	W, 38-28	3-6	1-5	ESPNU	75,348
11/11	Vanderbilt*	Columbia, S.C.	W, 47-6	4-6	2-5	SECN	75,682
11/18	Kentucky*	Columbia, S.C.	W, 17-14	5-6	3-5	SECN	77,788
11/25	Clemson	Columbia, S.C.	L, 7-16	5-7	3-5	SECN	80,172

<sup>\*-</sup>Denotes SEC game

\*Denotes SEC game

#### **Future Schedules**

2025 08/31 vs Virginia Tech (Atlanta) 09/06 South Carolina State 11/22 Coastal Carolina	<b>2026</b> 09/05 09/12 11/28	Miami (Fla.) Towson at Clemson	2029 09/01 09/08 11/24	at North Carolina Appalachian State Clemson
11/29 Clemson  SEC Home Games: Alabama, Kentucky, Oklahoma, Vanderbilt	<b>2027</b> 09/11 09/18 11/27	Appalachian State at Miami (Fla.) Clemson	2030 09/07 09/14 11/30	East Carolina NC State at Clemson
SEC Road Games: LSU, Ole Miss, Missouri, Texas A&M	<b>2028</b> 09/02 09/09 11/25	North Carolina Wofford at Clemson	2031 08/30 11/29 NOTE: All	at NC State Clemson games & dates subject to change

#### 2024 Team Hotels

#### Kentucky

Marriott Resort Griffin Gate 1800 Newtown Pike Lexington, KY 40511 859-288-6134

#### Alabama

Marriott Birmingham 3590 Granview Parkway Birmingham, AL 35243 205-968-3775

#### Oklahoma

Embassy Suites Norman Hotel 2501 Conference Drive Norman, OK 73069 405-253-3529

#### Vanderbilt

Sonesta Nashville Airport 600 Marriott Drive Nashville, TN 37214 615-889-9300

#### Clemson

Greenville Marriott One Parkway East Greenville, SC 29615 864-297-0300

#### **Home Games**

DoubleTree by Hilton Columbia 2100 Bush River Road Columbia, SC 29210 803-731-0300



VELIIVAELIIAVI	Lille	וטי											
No.Name	POS.	ΗТ	WT	CL	EXP	Hometown (High/Last School)	No.Name	POS.	нт	WT	CI	FXP	Hometown (High/Last School)
85 CJ Adams						Mableton, Ga. (Pebblebrook)	23 Gerald Kilgore						Eatonton, Ga. (Putnam County/
27 Oscar Adaway III						North Little Rock, Ark. (North Little	25 00:010 10:0010		0 0				Tennessee Tech)
27 Oscal Addivay III	II.D	0 0	223	3 310		Rock/North Texas)	24 Jalon Kilgore	DR	6-2	219	SO	11	Eatonton, Ga. (Putnam County)
58 Markee Anderson	ΟI	6-4	327	R-FR	so	Roebuck, S.C. (Dorman)	17 Demetrius Knight Jr.						Locust Grove, Ga. (Strong Rock
48 Peyton Argent						Hoover, Ala. (Hoover)	17 Demetrius Kriightsi.	LD	0-2	243	2-21(	H	Christian/Charlotte)
, ,							70 Vai Vrooger	D	<i>C</i> 1	217	c cn	41	
4 Robby Ashford						Hoover, Ala., (Hoover/Auburn)	39 Kai Kroeger	Р					Lake Forest, III. (Lake Forest)
51 Tree Babalade						Hyattsville, Md. (DeMatha Catholic)	36 Landon Kurtz	DB					Fort Mill, S.C. (Fort Mill)
93 Nick Barrett						Goldsboro, N.C. (Eastern Wayne)	7 Gage Larvadain	WR	5-9	180	SR	IK	Donaldsonville, La. (Riverside
78 Trovon Baugh						Atlanta, Ga. (Pace Academy)							Academy/Miami (OH))
52 Kamaar Bell						Moultrie, Ga. (Colquitt County/FAU)	63 Parker Lawson						Lexington, S.C. (Lexington)
3 Mazeo Bennett Jr.						Greenville, S.C. (Greenville)	53 Vershon Lee						Woodbridge, Va. (Freedom)
11 Davis Beville	QB	6-6	232	S-SR	TR	Greenville, S.C. (Greenville/	42 Daniel Lester	PK	6-1	220	R-SO	SQ	Land O' Lakes, Fla. (Sunlake)
						Oklahoma)	83 Emazon Littlejohn	WR	6-0	188	FR	HS	Gaffney, S.C. (Gaffney)
30 Jace Blackshear	DB	5-9	180	R-SO	SQ	Hilton Head, S.C.	24 Mason Love	PK/P	6-0	192	FR	HS	Riverside, Mo. (Park Hill South)
						(Hilton Head Christian Academy)	33 Buddy Mack III	DB	6-1	210	R-SR	TR	Greer, S.C. (Byrnes/Pitt)
23 Djay Braswell	RB	6-0	210	SO	1L	Sandersville, Ga. (Washington County)	13 Payton Mangrum	WR	5-11	201	R-SR	3L	Greenville, S.C. (Eastside)
14 Jared Brown	WR	5-11	195	R-JR	TR	Lilburn, Ga. (Parkview/Coastal Carolina)	61 Ni Mansell	OL	6-3	300	R-SR	SQ	Anderson, S.C. (Westside/Mercer)
44 Maurice Brown II	TE	6-3	252	SO	1L	Upper Marlboro, Md. (C.H. Flowers)	22 Bam Martin-Scott	LB	6-2	241	S-SR	2L	Fort Wayne, Ind. (Snider/
73 Ryan Brubaker	OL	6-6	309	R-SO	SQ	Stevens, Pa. (Cocalico)							Dodge City C.C.)
45 Colin Bryant	LB	6-3	231	R-JR	1L	Mt. Pleasant, S.C. (Wando/Alabama)	26 Isaiah McClary	DB	6-1	170	FR	HS	Irmo, S.C. (Irmo)
13 David Bucey	DB	6-1	204	FR	HS	Savannah, Ga. (Savannah Christian)	35 Chase McCracken						Hilton Head, S.C. (Hilton Head Island)
35 Jackson Burger						Fort Mill, S.C. (Catawba Ridge)	Juju McDowell	RB					Bainbridge, Ga. (Lee County)
43 Joseph Byrnes						Camden, S.C. (Camden)	86 Reid Mikeska						Cypress, Texas (Bridgeland)
82 Elijah Caldwell						Rock Hill, S.C. (Northwestern)	55 Jakai Moore						Nokesville, Va. (Patriot)
15 Dalevon Campbell						Missouri City, Texas (Fort Bend	81 Aaron Morton						Cincinnati, Ohio (Loveland)
13 Daievon Campbell	VVIX	0-4	220	3-31	IIX								
20. A. du Calaada		<i>c</i> 1	275	ם ום	41	Marshall/Nevada)	60 Aaryn Parks	OL	0-5	303	K-SK	IK	Seat Pleasant, Md. (National
28 Andrew Colasurdo						Inman, S.C. (Chapman)	40.5						Christian Academy/Oklahoma)
20 Judge Collier	DB	6-1	201	SO	1L	York County, S.C. (Legion Collegiate	49 Rondarius Porter	DT	6-2	280	R-SO	TR	Columbia, S.C. (Heathwood Hall/
						Academy)							Lenoir-Rhyne)
18 Connor Cox						Jacksonville, Fla. (The Bolles School)	40 Ronnie Porter	LB	6-1	244	R-JR	1L	Columbia, S.C. (Heathwood Hall)
11 Elijah Davis	EDGE	6-3	256	SR	1L	Wagener, S.C. (Wagener-Salley/	54 Kam Pringle	OL	6-8	345	FR	HS	Dorchester, S.C. (Woodland)
						East Mississippi C.C.)	46 Cole Rasmussen	LS	6-0	213	R-SR	SQ	Fort Mill, S.C. (Fort Mill/Charleston So.)
9 Luke Doty	ATH	6-1	218	R-SR	3L	Myrtle Beach, S.C. (Myrtle Beach)	70 Jake Recker	OL	6-5	300	FR	HS	Indian Land, S.C. (Indian Land)
32 Bradley Dunn	RB	5-8	210	R-SR	1L	Columbia, S.C. (Hammond School)	10 Dante Reno	QB	6-2	214	FR	HS	Boston, Mass. (Cheshire Academy)
55 Gilber Edmond	EDGE	6-4	255	R-SR	TR	Fort Pierce, Fla. (Westwood/	12 Eriq Rice	WR	6-1	202	R-JR	SQ	Columbia, S.C. (A.C. Flora)
						Florida State)	34 Jamian Risher Jr.	LB	6-1	225	R-SO	1L	Varnville, S.C. (Wade Hampton)
84 Nick Elksnis	TE	6-6	255	R-JR	1L	Jacksonville, Fla. (Episcopal/Florida)	36 Hunter Rogers	LS	6-1	206	R-SR	3L	Columbia, S.C. (Spring Valley)
7 Nick Emmanwori						Irmo, S.C. (Irmo)	21 Tyshawn Russell	WR					Harrisburg, Pa. (Bishop McDevitt)
8 Emory Floyd						Marietta, Ga. (Hillgrove)	31 Neil Salvage III						Waxhaw, N.C. (Charlotte Latin)
27 King-Demenian Ford						Blythewood, S.C. (Blythewood)	5 Raheim Sanders						Rockledge, Fla. (Rockledge/Arkansas)
3 O'Donnell Fortune						Sumter, S.C. (Sumter)	90 T.J. Sanders						Marion, S.C. (Marion)
25 Jimmy Francis						Dallas, Texas (St. Mark's School	25 Zahbari Sandy						Washington, D.C. (St. John's College)
23 Jillilly Halicis	QВ	2-11	. 193	I IX	113	•	· · · · · · · · · · · · · · · · · · ·						
40. Jandan Franks	1.0	Г 10	107	D ED		of Texas )	39 Larry Scott						Port Wentworth, Ga. (South Effingham)
49 Jordan Franke						Verona, Wis. (Verona)	16 LaNorris Sellers						Florence, S.C. (South Florence)
71 Blake Franks						Greenville, S.C. (Greenville)	50 Jatavius Shivers						Villa Rica, Ga. (Villa Rica)
28 Matthew Fuller						Jesup, Ga. (Wayne County)	6 Joshua Simon	IE	6-4	259	2-2K	IL	Dalzell, S.C. (Crestwood/
17 Debron Gatling						Alpharetta, Ga. (Milton)							Western Kentucky)
12 Jatius Geer	EDGE	6-4	256	R-JR	1L	Anderson, S.C. (Belton-Honea Path/	76 Torricelli Simpkins III	OL	6-5	319	R-SR	TR	Charlotte, N.C. (Olympic/
						Syracuse)							North Carolina Central)
44 Monkell Goodwine	DT	6-3	311	R-JR	TR	Upper Marlboro, Md. (Rock Creek	1 DQ Smith						Columbia, S.C. (Spring Valley)
						Christian/Alabama)	20 Michael Smith						Savannah, Ga. (Calvary Day School)
10 Wendell Gregory	LB	6-3	245	FR	HS	Marietta, Ga. (Walton)	16 Jalewis Solomon	DB	6-1	195	FR	HS	Ellaville, Ga. (Schley County)
8 Nyck Harbor	WR	6-5	235	SO	1L	Washington, D.C. (Archbishop Carroll)	29 David Spaulding	DB	6-1	197	S-SR	3L	Riceboro, Ga. (Bradwell Institute/
26 Nathan Harris-Wayni	ck RB	5-10	205	R-JR	SQ	Sumter, S.C. (Sumter)							Georgia Southern)
91 Tonka Hemingway	DT	6-3	288	S-SR	4L	Conway, S.C. (Conway)	6 Dylan Stewart	EDGE	6-6	248	FR	HS	Washington, D.C. (Friendship Academy)
75 Cason Henry	OL	6-6	310	R-SO	SQ	Marietta, Ga. (Walton)	4 Vicari Swain	DB	6-1	190	R-FR	SQ	Carrollton, Ga. (Central)
40 Alex Herrera	PK	6-0	198	S-SR	2L	Columbia, S.C. (Spring Valley)	67 Chase Sweigart	OL	6-6	305	R-SO	SQ	Chapin, S.C. (Chapin)
22 Jawarn Howell	RB	6-1	217	SO	TR	Mooresville, N.C. (Mooresville/	46 Bryan Thomas Jr.	EDGE	6-2	247	JR	2L	Windermere, Fla. (Foundation
						South Carolina State)	,						Academy)
1 Ahmari Huggins-Rruc	e WR	5-11	180	SR	TR	Dillon, S.C. (Dillon/Louisville)	74 Josiah Thompson	OI	6-7	300	FR	HS	Dillon, S.C. (Dillon)
87 Brady Hunt						Muncie, Ind. (Delta/Ball State)	9 Desmond Umeozulu						Upper Marlboro, Md. (C.H. Flowers)
21 Kelvin Hunter						Florence, S.C. (West Florence)	68 Campbell Vandiver	OL	U-0	JUU	N-FK	эŲ	Brentwood, Tenn. (Lipscomb
95 Alex Huntley						Blythewood, S.C. (Hammond School)	80 Tukas Vozah	тг	67	247	D ED	<b>C</b>	Academy)  Franklin Lakos N. L. (IMC Academy)
19 Vandrevius Jacobs						Fort Pierce, Fla. (Vero Beach/FSU)	80 Lukas Vozeh						Franklin Lakes, N.J. (IMG Academy)
15 Fred "JayR" Johnson						Norfolk, Va. (Maury)	66 Mac Walters						Myrtle Beach, S.C. (Myrtle Beach)
45 William Joyce						Spartanburg, S.C. (Spartanburg)	54 Jamaal Whyce						Miami, Fla. (Florida Christian)
99 DeAndre Jules						Germantown, Md. (Northwest/Pitt)	0 Debo Williams	LB					Smyrna, Del. (Smyrna/Delaware)
32 Mohamed Kaba						Clinton, N.C. (Clinton)	31 Peyton Williams						Heath, Texas (Rockwall-Heath)
18 Bangally Kamara	LB	6-2	229	S-SR	TR	Akron, Ohio (East/Pitt)	14 Jaron Willis	LB	6-2	235	R-SO	1L	Albany, Ga. (Lee County/Ole Miss)
5 Kyle Kennard	EDGE	6-5	254	S-SR	TR	Atlanta, Ga. (Riverwood/Georgia Tech)	29 Gunnar Yocum	LS	6-0	200	FR	HS	Huger, S.C. (Phillip Simmons)
59 Chase Kibble	DT	6-5	285	FR	HS	Leesburg, Va. (Loudoun County)							

SOUTH CAROLINA 26



	/.							
No	o.Name	POS.	НТ	WT	CL	EXP	Hometown (High/Last School)	No.Name
0	Debo Williams	LB					Smyrna, Del. (Smyrna/Delaware)	30 Jace Bla
0	Juju McDowell	RB		184	SR		Bainbridge, Ga. (Lee County)	
	Ahmari Huggins-Bruce				SR		Dillon, S.C. (Dillon/Louisville)	31 Peyton
	DQ Smith	DB		215	JR		Columbia, S.C. (Spring Valley)	31 Neil Sal
	O'Donnell Fortune	DB		185			· -	
							Sumter, S.C. (Sumter)	32 Mohan
	Mazeo Bennett Jr.		5-11				Greenville, S.C. (Greenville)	32 Bradley
	Robby Ashford						Hoover, Ala., (Hoover/Auburn)	33 Buddy
	Vicari Swain	DB	6-1	190	R-FR	SQ	Carrollton, Ga. (Central)	34 Jamian
	Raheim Sanders	RB	6-0	230	SR	TR	Rockledge, Fla. (Rockledge/Arkansas)	35 Chase N
_5	Kyle Kennard	EDGE	6-5	254	S-SR	TR	Atlanta, Ga. (Riverwood/Georgia Tech)	35 Jacksor
6	Joshua Simon	TE	6-4	259	S-SR	1L	Dalzell, S.C. (Crestwood/	36 Hunter
							Western Kentucky)	36 Landor
6	Dylan Stewart	EDGE	6-6	248	FR	HS	Washington, D.C. (Friendship Academy)	39 Kai Kro
	Gage Larvadain		5-9		SR		Donaldsonville, La. (Riverside	39 Larry So
	0						Academy/Miami (OH))	40 Alex He
7	Nick Emmanwori	DB	6-3	227	JR	21	Irmo, S.C. (Irmo)	40 Ronnie
	Emory Floyd	DB					Marietta, Ga. (Hillgrove)	42 Daniel I
	Nyck Harbor		6-5		SO		Washington, D.C. (Archbishop Carroll)	43 Joseph
	Luke Doty						Myrtle Beach, S.C. (Myrtle Beach)	44 Monke
	Desmond Umeozulu				SO		Upper Marlboro, Md. (C.H. Flowers)	
10	Dante Reno	QB	6-2	214	FR	HS	Boston, Mass. (Cheshire Academy)	44 Maurice
10	Wendell Gregory	LB	6-3	245	FR	HS	Marietta, Ga. (Walton)	45 Colin Bı
11	Elijah Davis	EDGE	6-3	256	SR	1L	Wagener, S.C. (Wagener-Salley/	45 William
							East Mississippi C.C.)	46 Cole Ra
11	Davis Beville	OB	6-6	232	S-SR	TR	Greenville, S.C. (Greenville/	46 Bryan T
	. Baris Berine	ų,	0 0		5 5		Oklahoma)	10 5., a
12	! Jatius Geer	EDCE	6.1	256	D ID	11	Anderson, S.C. (Belton-Honea Path/	48 Peyton
12	. Jatius Geei	LDGL	0-4	250	אניא	ıL		, ,
							Syracuse)	49 Jordan
	! Eriq Rice						Columbia, S.C. (A.C. Flora)	49 Rondar
_	Payton Mangrum	WR					Greenville, S.C. (Eastside)	
13	David Bucey	DB	6-1	204	FR	HS	Savannah, Ga. (Savannah Christian)	50 Jatavius
14	Jared Brown	WR	5-11	195	R-JR	TR	Lilburn, Ga. (Parkview/Coastal Carolina)	51 Tree Ba
14	Jaron Willis	LB	6-2	235	R-SO	1L	Albany, Ga. (Lee County/Ole Miss)	52 Kamaai
15	Dalevon Campbell	WR	6-4	220	S-SR	TR	Missouri City, Texas (Fort Bend	53 Versho
							Marshall/Nevada)	54 Jamaal
15	Fred "JayR" Johnson	LB	6-4	240	FR	HS	Norfolk, Va. (Maury)	54 Kam Pr
_	LaNorris Sellers	QB					Florence, S.C. (South Florence)	55 Jakai M
	Jalewis Solomon	DB		195			Ellaville, Ga. (Schley County)	55 Gilber E
	Demetrius Knight Jr.	LB					Locust Grove, Ga. (Strong Rock	33 GIIDEI E
17	Demethus Knight Ji.	LD	0-2	243	3-31	111	Christian/Charlotte)	EQ Markon
4-	Debues Cettine	WD	г 11	105	ED		<b>,</b>	58 Markee
	Debron Gatling		5-11				Alpharetta, Ga. (Milton)	59 Chase k
_	Bangally Kamara	LB					Akron, Ohio (East/Pitt)	60 Aaryn P
	Connor Cox	TE		251	SO		Jacksonville, Fla. (The Bolles School)	
19	Vandrevius Jacobs	WR	6-0	195	R-FR	TR	Fort Pierce, Fla. (Vero Beach/FSU)	61 Ni Man
20	Judge Collier	DB	6-1	201	SO	1L	York County, S.C. (Legion Collegiate	63 Parker I
							Academy)	66 Mac Wa
20	Michael Smith	TE	6-6	255	FR	HS	Savannah, Ga. (Calvary Day School)	67 Chase S
21	Tyshawn Russell	WR	5-11	195	SO	1L	Harrisburg, Pa. (Bishop McDevitt)	68 Campb
21	Kelvin Hunter	DB	6-0	202	FR	HS	Florence, S.C. (West Florence)	
22	Bam Martin-Scott	LB	6-2	241	S-SR		Fort Wayne, Ind. (Snider/	70 Jake Re
							Dodge City C.C.)	71 Blake Fi
22	Jawarn Howell	RB	6-1	217	SO	TD	Mooresville, N.C. (Mooresville/	73 Ryan Br
22	Jawaiiiiloweii	ND	0-1	217	30	111	South Carolina State)	
27	C	DD	<i>-</i> 0	216	D.CO	TD		74 Josiah 1
25	Gerald Kilgore	DB	6-0	216	K-SO	IR	Eatonton, Ga. (Putnam County/	75 Cason I
							Tennessee Tech)	76 Torricel
_	Djay Braswell	RB	6-0	210	SO		Sandersville, Ga. (Washington County)	
24	Jalon Kilgore	DB	6-2	219	SO	1L	Eatonton, Ga. (Putnam County)	78 Trovon
24	Mason Love	PK/P	6-0	192	FR	HS	Riverside, Mo. (Park Hill South)	80 Lukas V
25	Zahbari Sandy	DB	6-2	204	R-FR	SQ	Washington, D.C. (St. John's College)	81 Aaron N
25	Jimmy Francis	QB	5-11	195	FR	HS	Dallas, Texas (St. Mark's School	82 Elijah C
	•						of Texas)	83 Emazor
26	Nathan Harris-Waynic	k RB	5-10	205	R-IR	SO	Sumter, S.C. (Sumter)	84 Nick Elk
	Isaiah McClary	DB		170			Irmo, S.C. (Irmo)	85 CJ Adar
	•							
2/	Oscar Adaway III	RB	0-0	225	3-2K	ıĸ	North Little Rock, Ark. (North Little	86 Reid Mi
			_				Rock/North Texas)	87 Brady F
	King-Demenian Ford	DB					Blythewood, S.C. (Blythewood)	90 T.J. Sand
	Matthew Fuller	RB	5-11				Jesup, Ga. (Wayne County)	91 Tonka F
<u>28</u>	Andrew Colasurdo	LB	6-1	235	R-JR	1L	Inman, S.C. (Chapman)	93 Nick Ba
29	David Spaulding	DB	6-1	197	S-SR	3L	Riceboro, Ga. (Bradwell Institute/	95 Alex Hι
							Georgia Southern)	99 DeAndı
29	Gunnar Yocum	LS	6-0	200	FR	HS	Huger, S.C. (Phillip Simmons)	
								ı

-							
	.Name	POS.					Hometown (High/Last School)
30	Jace Blackshear	DB	5-9	180	R-SO S	SQ	Hilton Head, S.C.
	5						(Hilton Head Christian Academy)
	Peyton Williams	DB					Heath, Texas (Rockwall-Heath)
	Neil Salvage III	RB	5-9				Waxhaw, N.C. (Charlotte Latin)
	Mohamed Kaba	LB		241			Clinton, N.C. (Clinton)
_	Bradley Dunn	RB			R-SR :		
33	Buddy Mack III	DB	6-1	210	R-SR	TR	Greer, S.C. (Byrnes/Pitt)
34	Jamian Risher Jr.	LB	6-1	225	R-SO 2	1L	Varnville, S.C. (Wade Hampton)
35	Chase McCracken	RB	5-11	210	R-SO S	SQ	Hilton Head, S.C. (Hilton Head Island)
35	Jackson Burger	DB	6-2	190	FR H	HS	Fort Mill, S.C. (Catawba Ridge)
<u>36</u>	Hunter Rogers	LS	6-1	206	R-SR 3	3L	Columbia, S.C. (Spring Valley)
36	Landon Kurtz	DB	6-1	195	FR H	HS	Fort Mill, S.C. (Fort Mill)
39	Kai Kroeger	Р	6-4	213	S-SR 4	4L	Lake Forest, III. (Lake Forest)
39	Larry Scott	RB	5-11	224	R-JR H	HS	Port Wentworth, Ga. (South Effingham)
40	Alex Herrera	PK	6-0	198	S-SR 2	2L	Columbia, S.C. (Spring Valley)
40	Ronnie Porter	LB	6-1	244	R-JR	1L	Columbia, S.C. (Heathwood Hall)
42	Daniel Lester	PK					Land O' Lakes, Fla. (Sunlake)
43	Joseph Byrnes	DB	5-11				Camden, S.C. (Camden)
	Monkell Goodwine	DT	6-3	311			Upper Marlboro, Md. (Rock Creek
							Christian/Alabama)
44	Maurice Brown II	TE	6-3	252	SO :	11	Upper Marlboro, Md. (C.H. Flowers)
	Colin Bryant	LB		231		1L	
_	,	PK		217			
	William Joyce	LS					Spartanburg, S.C. (Spartanburg)
	Cole Rasmussen			213			Fort Mill, S.C. (Fort Mill/Charleston So.)
46	Bryan Thomas Jr.	EDGE	6-2	247	JR 2	2L	Windermere, Fla. (Foundation
		517					Academy)
	Peyton Argent	PK					Hoover, Ala. (Hoover)
	Jordan Franke	LS					Verona, Wis. (Verona)
49	Rondarius Porter	DT	6-2	280	R-SO 1	TR	Columbia, S.C. (Heathwood Hall/
							Lenoir-Rhyne)
50	Jatavius Shivers	OL	6-7	320	R-FR S	SQ	Villa Rica, Ga. (Villa Rica)
51	Tree Babalade	OL	6-6	338	SO 2	1L	Hyattsville, Md. (DeMatha Catholic)
52	Kamaar Bell	OL	6-2	319	S-SR T	TR	Moultrie, Ga. (Colquitt County/FAU)
53	Vershon Lee	OL	6-4	314	R-SR 3	3L	Woodbridge, Va. (Freedom)
54	Jamaal Whyce	DT	6-4	299	R-SO 2	1L	Miami, Fla. (Florida Christian)
54	Kam Pringle	OL	6-8	345	FR F	HS	Dorchester, S.C. (Woodland)
55	Jakai Moore	OL	6-6	306	S-SR 4	4L	Nokesville, Va. (Patriot)
55	Gilber Edmond	EDGE	6-4	255	R-SR 1	TR	Fort Pierce, Fla. (Westwood/
							Florida State)
58	Markee Anderson	OL	6-4	327	R-FR S	SO	Roebuck, S.C. (Dorman)
59	Chase Kibble	DT	6-5	285		HS	Leesburg, Va. (Loudoun County)
60	Aaryn Parks	OL	6-5	303	R-SR 1		Seat Pleasant, Md. (National
	,						Christian Academy/Oklahoma)
61	Ni Mansell	OL	6-3	300	R-SR S	SO	Anderson, S.C. (Westside/Mercer)
	Parker Lawson	OL		300			Lexington, S.C. (Lexington)
	Mac Walters	OL	6-6		R-SO 1		Myrtle Beach, S.C. (Myrtle Beach)
_	Chase Sweigart	OL			R-SO S		Chapin, S.C. (Chapin)
	<del>-</del>						Brentwood, Tenn. (Lipscomb
00	Campbell Vandiver	OL	0-0	300	K-FK 3	sQ	Academy)
70	Jake Recker	OI	с г	700	רם ו	ııc	**
		OL		300			Indian Land, S.C. (Indian Land)
	Blake Franks	OL		337		HS	, ,
_	Ryan Brubaker	OL			R-SO S		
	Josiah Thompson	OL		300		HS	Dillon, S.C. (Dillon)
	Cason Henry	OL				-	Marietta, Ga. (Walton)
76	Torricelli Simpkins III	OL	6-5	319	R-SR 1	TR	Charlotte, N.C. (Olympic/
							North Carolina Central)
78	Trovon Baugh	OL	6-4	337	SO 2	1L	Atlanta, Ga. (Pace Academy)
80	Lukas Vozeh	TE	6-3	247	R-FR S	SQ	Franklin Lakes, N.J. (IMG Academy)
81	Aaron Morton	WR	5-8	180	R-JR S	SQ	Cincinnati, Ohio (Loveland)
82	Elijah Caldwell	WR	6-0	199	R-FR S	SQ	Rock Hill, S.C. (Northwestern)
83	Emazon Littlejohn	WR	6-0	188	FR F	HS	Gaffney, S.C. (Gaffney)
84	Nick Elksnis	TE	6-6	255	R-JR 1	1L	Jacksonville, Fla. (Episcopal/Florida)
	CJ Adams	WR					Mableton, Ga. (Pebblebrook)
	Reid Mikeska	TE					Cypress, Texas (Bridgeland)
	Brady Hunt	TE		253	R-JR 1		Muncie, Ind. (Delta/Ball State)
	T.J. Sanders	DT		290			Marion, S.C. (Marion)
	Tonka Hemingway	DT		288			Conway, S.C. (Conway)
	Nick Barrett	DT		309		3L	Goldsboro, N.C. (Eastern Wayne)
	Alex Huntley	DT			R-SR 3		Blythewood, S.C. (Hammond School)
	DeAndre Jules	DT					Germantown, Md. (Northwest/Pitt)
JJ	Devilare Jaigs	νı	U-4	213	ا ۱۱د د	111	Germanicown, ivid. (Northwest/Fitt)



## Offense

14/0	1 -	Dalayan Cananhall	<i>c</i> 1	220	C CD	TD	Missouri City Toyon
WR	15	•	6-4	220	S-SR	TR	Missouri City, Texas
		Luke Doty	6-1	218	R-SR	3L	Myrtle Beach, S.C.
	13	, 0	5-11	201	R-SR	3L	Greenville, S.C.
	1	00	5-11	180	SR	TR	Dillon, S.C.
	7	O	5-9	180	SR	TR	Donaldsonville, La.
	14	Jared Brown	5-11	195	R-JR	TR	Lilburn, Ga.
	81	Aaron Morton	5-8	180	R-JR	SQ	
	12	Eriq Rice	6-1	202	R-JR	SQ	Columbia, S.C.
	8	Nyck Harbor	6-5	235	SO	1L	Washington, D.C.
	21	Tyshawn Russell	5-11	195	SO	1L	Harrisburg, Pa.
	85	CJ Adams	6-2	215	R-FR	SQ	Mableton, Ga.
	82	Elijah Caldwell	6-0	199	R-FR	SQ	Rock Hill, S.C.
	19	Vandrevius Jacobs	6-0	195	R-FR	TR	Fort Pierce, Fla.
	3	Mazeo Bennett Jr.	5-11	185	FR	HS	Greenville, S.C.
	17	Debron Gatling	5-11	195	FR	HS	Alpharetta, Ga.
	83	Emazon Littlejohn	6-0	188	FR	HS	Gaffney, S.C.
ΤE	6	Joshua Simon	6-4	259	S-SR	1L	Dalzell, S.C.
IL	84	Nick Elksnis	6-6	255	R-JR	1L	Jacksonville, Fla.
	87	Brady Hunt	6-5	253	R-JR	TR	Muncie, Ind.
	44	,	6-3	252	SO	1L	Upper Marlboro, Md.
	18		6-6	251	SO	1L	Jacksonville, Fla.
	86		6-5	254			
					R-FR	SQ	**
	80	Lukas Vozeh	6-3	247	R-FR	SQ	
	20	Michael Smith	6-6	255	FR	HS	Savannah, Ga.
	<b>-</b> -2	Managan Dall	<i>c</i> 2	710	C CD	TD	Mandaia Ca
OL	52	Kamaar Bell	6-2	319	S-SR	TR	Moultrie, Ga.
	55	Jakai Moore	6-6	306	S-SR	4L	Nokesville, Va.
	53	Vershon Lee	6-4	314	R-SR	3L	Woodbridge, Va.
	61		6-3	300	R-SR	SQ	
	60	•	6-5	303	R-SR	TR	Seat Pleasant, Md.
	76	Torricelli Simpkins III	6-5	319	R-SR	TR	Charlotte, N.C.
	73	Ryan Brubaker	6-6	309	R-SO	SQ	Stevens, Pa.
	75	Cason Henry	6-6	310	R-SO	SQ	Marietta, Ga.
	67	Chase Sweigart	6-6	305	R-SO	SQ	Chapin, S.C.
	66	Mac Walters	6-6	307	R-SO	1L	Myrtle Beach, S.C.
	51	Tree Babalade	6-6	338	SO	1L	Hyattsville, Md.
	78	Trovon Baugh	6-4	337	SO	1L	Atlanta, Ga.
	63	Parker Lawson	6-4	300	SO	HS	Lexington, S.C.
	58	Markee Anderson	6-4	327	R-FR	SQ	-
	50	Jatavius Shivers	6-7	320	R-FR		Villa Rica, Ga.
	68	Campbell Vandiver	6-8	285	R-FR	SQ	
	71	Blake Franks	6-6	337	FR	HS	Greenville, S.C.
		Kam Pringle	6-8	345	FR	HS	Dorchester, S.C.
		Jake Recker	6-5	300	FR		Indian Land, S.C.
		Josiah Thompson	6-7	300	FR	HS	Dillon, S.C.
		- Josian mompson					5o., 5.c.
$\cap P$	11	Davis Beville	6-6	232	S-SR	TR	Greenville, S.C.
ŲВ	4		6-2	229	R-SR	TR	Hoover, Ala.
		Luke Doty	6-1	218	R-SR	3L	Myrtle Beach, S.C.
	16	,	6-3	242	R-FR	SQ	Florence, S.C.
	25	Jimmy Francis	5-11	195	FR	HS	Dallas, Texas
	10	Dante Reno	6-2	214	FR	HS	Boston, Mass.
	10	Durite Reno	0 2	217	111	113	DOSCOTI, IVIUSS.
DD	27	Oscar Adaway III	6-0	223	S-SR	TR	North Little Rock, Ark.
RB	32	· · · · · · · · · · · · · · · · · · ·	5-8	210	R-SR	1L	Columbia, S.C.
	0	•	5-9	184	SR	3L	Bainbridge, Ga.
		Raheim Sanders			SR	TR	-
			6-0	230			Rockledge, Fla.
	26	,	5-10	205	R-JR	SQ	
	39	•	5-11	224	R-JR	HS	Port Wentworth, Ga.
		Chase McCracken	5-11	210	R-SO	SQ	
	23		6-0	210	SO	1L	Sandersville, Ga.
	22		6-1	217	SO	TR	Mooresville, N.C.
	28	Matthew Fuller	5-11	225	FR	HS	Jesup, Ga.
	31	Neil Salvage III	5-9	195	FR	HS	Waxhaw, N.C.

#### Defense

DT	93 44 90	Tonka Hemingway DeAndre Jules Alex Huntley Nick Barrett Monkell Goodwine T.J. Sanders Rondarius Porter Jamaal Whyce	6-3 6-4 6-4 6-2 6-3 6-4 6-2 6-4	288 315 303 309 311 290 280 299	S-SR S-SR R-SR SR R-JR R-JR R-SO R-SO	4L TR 3L 3L TR 2L TR 1L	Conway, S.C. Germantown, Md. Blythewood, S.C. Goldsboro, N.C. Upper Marlboro, Md. Marion, S.C. Columbia, S.C. Miami, Fla.
	59	,	6-5	285	FR	HS	Leesburg, Va.
EDGE	11 12 46 9	Kyle Kennard Gilber Edmond Elijah Davis Jatius Geer Bryan Thomas Jr. Desmond Umeozulu Dylan Stewart	6-5 6-4 6-3 6-4 6-2 6-6	254 255 256 256 247 258 248	S-SR R-SR SR R-JR JR SO FR	TR TR 1L 1L 2L 1L HS	Atlanta, Ga. Fort Pierce, Fla. Wagener, S.C. Anderson, S.C. Windermere, Fla. Upper Marlboro, Md. Washington, D.C.
LB	0 45 28		6-2 6-2 6-3 6-1 6-3 6-1 6-1 6-2 6-3 6-4	229 243 241 241 232 231 235 244 225 235 245 240	S-SR S-SR S-SR R-SR R-JR R-JR R-JR R-SO R-SO FR FR	TR TR 2L 2L 3L 1L 1L 1L 1L HS HS	Akron, Ohio Locust Grove, Ga. Fort Wayne, Ind. Clinton, N.C. Smyrna, Del. Mt. Pleasant, S.C. Inman, S.C. Columbia, S.C. Varnville, S.C. Albany, Ga. Marietta, Ga. Norfolk, Va.
DB	33 43 7 1 30 8 23 31 20 24 25 4 13 35 21 36 26	Zahbari Sandy Vicari Swain David Bucey	6-1 6-1 6-1 5-11 6-3 6-1 5-9 6-1 6-0 6-0 6-1 6-2 6-2 6-1 6-1 6-1 6-1 6-1	197 219 185 210 195 227 215 180 201 219 204 190 204 190 202 195 170 195	S-SR R-SR R-SR R-SR R-JR JR R-SO R-SO R-SO SO R-FS R-FR FR FR FR FR FR FR FR	1L 1L SQ	Irmo, S.C. Columbia, S.C. Hilton Head, S.C. Marietta, Ga. Eatonton, Ga. Heath, Texas York County, S.C. Eatonton, Ga. Washington, D.C Carrollton, Ga. Savannah, Ga. Fort Mill, S.C. Florence, S.C.

# Specialists

PK	40	Alex Herrera	6-0	198	S-SR	2L	Columbia, S.C.
1 1	45	William Joyce	6-3	217	R-JR	SQ	Spartanburg, S.C.
	42	Daniel Lester	6-1	220	R-SO	SQ	Land O' Lakes, Fla.
	48	Peyton Argent	6-0	218	R-FR	SQ	Hoover, Ala.
	24	Mason Love	6-0	192	FR	HS	Riverside, Mo.
D	39	Kai Kroeger	6-4	213	S-SR	41	Lake Forest. III.
r		Mason Love	6-0	192	FR		Riverside, Mo.
1 C	46	Cole Rasmussen	6-0	213	R-SR	SO	Fort Mill, S.C.
LS		Hunter Rogers	6-1	206	R-SR		Columbia, S.C.
	49	Jordan Franke	5-10	193	R-FR	SQ	Verona, Wis.
	29	Gunnar Yocum	6-0	200	FR	HS	Huger, S.C.

SOUTH CAROLINA 28



### 2024 Signing Class

NAME	POS	HT W	T CL	HOMETOWN (LAST SCHOOL)
Mazeo Bennett Jr.*	WR 5	5-11 18	5 FR	Greenville, S.C. (Greenville)
David Bucey*	DB	6-1 20	4 FR	Savannah, Ga. (Savannah Christian)
Blake Franks*	OL	6-6 33	7 FR	Greenville, S.C. (Greenville)
Matthew Fuller	RB 5	5-11 22	5 FR	Jesup, Ga. (Wayne County)
Debron Gatling*	WR 5	5-11 19	5 FR	Alpharetta, Ga. (Milton)
Wendell Gregory*	LB	6-3 24	5 FR	Marietta, Ga. (Walton)
Kelvin Hunter*	DB	6-0 20	2 FR	Florence, S.C. (West Florence)
Fred "JayR" Johnson*	LB	6-4 24	0 FR	Norfolk, Va. (Maury)
Mason Love*	K/P	6-0 19	2 FR	Riverside, Mo. (Park Hill South)
Kam Pringle*	OL	6-8 34	5 FR	Dorchester, S.C. (Woodland)
Dante Reno*	QB	6-2 21	4 FR	Boston, Mass. (Cheshire Academy)
Jerome Simmons	DL	6-4 33	3 JR	Bamberg, S.C. (Highland (Kan.) C.C.)
Michael Smith	TE	6-6 25	5 FR	Savannah, Ga. (Calvary Day School)
Jalewis Solomon	DB	6-1 19	5 FR	Ellaville, Ga. (Schley County)
Dylan Stewart*	EDGE	6-6 24	8 FR	Washington, D.C. (Friendship Coll.)
Josiah Thompson*	OL	6-7 30	0 FR	Dillon, S.C. (Dillon)

## 2024 "Super" Seniors#

NAME	POS	нт	WT	VL	HOMETOWN (LAST SCHOOL)
Oscar Adaway III*	RB	6-0	223	TR	North Little Rock, Ark. (North Texas)
Kamaar Bell*	OL	6-2	319	TR	Moultrie, Ga. (Florida Atlantic)
Davis Beville*	QB	6-6	232	TR	Greenville, S.C. (Oklahoma)
Dalevon Campbell	WR	6-4	220	TR	Missouri City, Texas (Nevada)
Tonka Hemingway*	DT	6-3	288	4L	Conway, S.C. (Conway HS)
Alex Herrera*	PK	6-0	198	2L	Columbia, S.C. (Spring Valley HS)
DeAndre Jules*	DT	6-4	315	TR	Germantown, Md. (Pitt)
Bangally Kamara*	LB	6-2	229	TR	Akron, Ohio (Pitt)
Kyle Kennard*	EDGE	6-5	254	TR	Atlanta, Ga. (Georgia Tech)
Demetrius Knight Jr.*	LB	6-2	243	TR	Locust Grove, Ga. (Charlotte)
Kai Kroeger*	Р	6-4	213	4L	Lake Forest, III. (Lake Forest HS)
Bam Martin-Scott*	LB	6-2	241	2L	Fort Wayne, Ind. (Dodge City C.C.)
Jakai Moore*	OL	6-6	306	4L	Nokesville, Va. (Patriot HS)
Joshua Simon*	TE	6-4	259	1L	Dalzell, S.C. (Western Kentucky)
David Spaulding*	DB	6-1	197	3L	Riceboro, Ga. (Georgia Southern)


<sup>\*</sup>With the squad in the spring of 2024  $\,$ 

### 2024 Scholarship Transfers

NAME	POS	HT	WT	CL	HOMETOWN (LAST SCHOOL)
Oscar Adaway III*	RB	6-0	223	S-SR	North Little Rock, Ark. (North Texas)
Robby Ashford*	QB	6-2	229	R-SR	Hoover, Ala. (Auburn)
Kamaar Bell*	OL	6-2	319	S-SR	Moultrie, Ga. (Florida Atlantic)
Jared Brown*	WR	5-11	195	R-JR	Lilburn, Ga. (Coastal Carolina)
Dalevon Campbell	WR	6-4	220	S-SR	Missouri City, Texas (Nevada)
Gilber Edmond*	EDGE	6-4	255	R-SR	Fort Pierce, Fla. (Florida State)
Monkell Goodwine*	DT	6-3	311	R-JR	Upper Marlboro, Md. (Alabama)
Jawarn Howell*	RB	6-1	217	SO	Mooresville, N.C. (South Carolina St.)
Ahmari Huggins-Bruce	* WR	5-11	180	SR	Dillon, S.C. (Louisville)
Brady Hunt*	TE	6-5	253	R-JR	Muncie, Ind. (Ball State)
Vandrevius Jacobs	WR	6-0	195	R-FR	Fort Pierce, Fla. (Florida State)
DeAndre Jules*	DT	6-4	315	S-SR	Germantown, Md. (Pitt)
Bangally Kamara*	LB	6-2	229	S-SR	Akron, Ohio (Pitt)
Kyle Kennard*	EDGE	6-5	254	S-SR	Atlanta, Ga. (Georgia Tech)
Gerald Kilgore*	DB	6-0	216	R-SO	Eatonton, Ga. (Tennessee Tech)
Demetrius Knight Jr.*	LB	6-2	243	S-SR	Locust Grove, Ga. (Charlotte)
Gage Larvadain*	WR	5-9	180	SR	Donaldsonville, La. (Miami (OH))
Aaryn Parks*	OL	6-5	303	R-SR	Seat Pleasant, Md. (Oklahoma)
Raheim Sanders*	RB	6-0	230	SR	Rockledge, Fla. (Arkansas)
Torricelli Simpkins III*	OL	6-5	319	R-SR	Charlotte, N.C. (N.C. Central)

#### 2024 Walk-On Newcomers

NAME	POS	HT	WT	CL	HOMETOWN (LAST SCHOOL)
Davis Beville*	QB	6-6	232	S-SR	Greenville, S.C. (Oklahoma)
Jackson Burger	DB	6-2	190	FR	Fort Mill, S.C. (Fort Mill HS)
Jimmy Francis	QB	5-11	195	FR	Dallas, Texas (St. Mark's School of Texas)
Chase Kibble	DL	6-5	285	FR	Leesburg, Va. (Loudoun County HS)
Landon Kurtz	DB	6-1	195	FR	Fort Mill, S.C. (Fort Mill HS)
Parker Lawson*	OL	6-4	300	SO	Lexington, S.C. (Lexington HS))
Emazon Littlejohn	WR	6-0	188	FR	Gaffney, S.C. (Gaffney HS)
Buddy Mack III*	DB	6-1	210	R-SR	Greer, S.C. (Ptt)
Isaiah McClary*	DB	6-1	170	FR	Irmo, S.C. (Irmo HS)
Rondarius Porter*	DL	6-2	280	R-SO	Columbia, S.C. (Lenoir-Rhyne)
Jake Recker	OL	6-5	300	FR	Indian Land, S.C. (Indian Land HS)
Neil Salvage III	RB	5-9	195	FR	Waxhaw, N.C. (Charlotte Latin HS)
Larry Scott*	RB	5-11	224	R-JR	Port Wentworth, Ga.
					(South Effingham HS)
Gunnar Yocum	DS	6-0	200	FR	Huger, S.C. (Philip Simmons HS)



<sup>#-</sup>Eligibility extended to 2024 due to COVID-19

#### **Starters Returning (14)**

Offense (5): LT Tree Babalade, RG Trovon Baugh, WR Nyck Harbor, RT Vershon Lee, LG Jakai Moore.

Defense (8): S Nick Emmanwori, CB O'Donnell Fortune, DT Alex Huntley, N Jalon Kilgore, DT T.J. Sanders, S DQ Smith, DE Bryan Thomas Jr., LB Debo Williams

Specialists (1): P Kai Kroeger.

#### Starters Lost (10)

Offense (6): RB Mario Anderson, WR Ahmarean Brown, OC Nick Gargiulo, TE Trev Knox, WR Xavier Legette, QB Spencer Rattler.

**Defense (3):** CB Marcellas Dial, LB Stone Blanton, EDGE Jordan Strachan

Specialists (1): PK Mitch Jeter.

#### **Lettermen Returning (44)**

Offense (16): Tree Babalade, Trovon Baugh, Djay Braswell, Maurice Brown II, Connor Cox, Luke Doty, Bradley Dunn, Nick Elksnis, Nyck Harbor, Vershon Lee, Payton Mangrum, Juju McDowell, Jakai Moore, Tyshawn Russell, Josh Simon, Mac Walters.

Defense (25): Nick Barrett, Colin Bryant, Andrew Colasurdo, Judge Collier, Elijah Davis, Nick Emmanwori, Emory Floyd, King-Demenian Ford, O'Donnell Fortune, Jatius Geer, Tonka Hemingway, Alex Huntley, Mohamed Kaba\*, Jalon Kilgore, Bam Martin-Scott, Ronnie Porter, Jamian Risher Jr., T.J. Sanders, DQ Smith, David Spaulding, Bryan Thomas Jr., Desmond Umeozulu, Debo Williams, Jamaal Whyce, Jaron Willis.

Specialists (3): Alex Herrera\*, Kai Kroeger, Hunter Rogers.

#### Lettermen Lost (28)

Offense (16): Mario Anderson, O'Mega Blake, Ahmarean Brown, Sidney Fugar, Nick Gargiulo, Dakereon Joyner, Trai Jones, Trey Knox, Xavier Legette. Eddie Lewis. Gravson Mains. JonDarius Morgan, Jaylen Nichols\*, Spencer Rattler, Tyshawn Wannamaker, Antwane Wells Jr.\*.

**Defense (11):** Kajuan Banks, Stone Blanton, Terrell Dawkins, Marcellas Dial, B.J. Gibson\*, Landon Grier, Grayson Howard, Tyreek Johnson, Keenan Nelson Jr., Jordan Strachan, Donovan Westmoreland\*.

Specialists (1): Mitch Jeter.

\*Did not letter in 2023 but lettered in a previous season.

#### **Geographical Breakdown**

#### Alabama (2)

Hoover

Peyton Argent Robby Ashford

#### Arkansas (1)

**North Little Rock** Oscar Adaway III

#### Delaware (1)

Smyrna Debo Williams

District of Columbia (3) Washington D.C.

Nyckoles Harbor Zahbari Sandy Dylan Stewart

#### Florida (8)

**Fort Pierce** 

Gilber Edmond Vandrevius Jacobs

Jacksonville Connor Cox

Nick Elksnis

Land O' Lakes Daniel Lester

Miami Jamaal Whyce

Rockledge aRaheim Sanders

Windemere Bryan Thomas Jr.

#### Georgia (23)

**Albany** Jaron Willis

**Alpharetta** 

Debron Gatling

Trovon Baugh Kyle Kennard

Carrollton

Vicari Swain

Eatonton

Gerald Kilgore Jalon Kilgore

**Fllaville** 

Jalewis Solomon

Fort Wentworth

Larry Scott

Jesup Matthew Fuller

Leesburg Juju McDowell

Lilburn Jared Brown

**Locust Grove** Demetrius Knight Jr.

Mableton

CJ Adams

#### Marietta

Emory Floyd Wendell Gregory Cason Henry

Moultrie Kamaar Bell

Riceboro David Spaulding

Sandersville Djay Braswell

Savannah

David Bucey Michael Smith

Villa Rica Jatavius Shivers

#### Illinois (1)

**Lake Forest** Kai Kroeger

#### Indiana (2)

Fort Wayne Bam Martin-Scott

Muncie **Brady Hunt** 

#### Louisiana (1)

Donaldsonville Gage Larvadain

Maryland (6)

Germantown DeAndre Jules

Hvattsville

Tree Babalade

**Upper Marlboro** 

Maurice Brown II Monkell Goodwine Desmond Umeozulu

**Seat Pleasant** 

Aaryn Parks

#### Massachusetts (1)

Dante Reno

#### Missouri (1)

Riverside

Mason Love

New Jersey (1)

Franklin Lakes

North Carolina (5)

Charlotte

Torricelli Simpkins

Clinton

Mohamed Kaba

Goldsboro

Nick Barrett

Mooresville Jawarn Howell

Waxhaw Neil Salvage III

#### Ohio (2)

Akron

Bengally Kamara

Cincinnati Aaron Morton

#### Pennsylvania (2)

Harrisburg

Stevens Ryan Brubaker

#### South Carolina (50)

Anderson Jatius Geer Ni Mansell

Blythewood King-Demenian Ford

Alex Huntley

Joseph Byrnes

Camden

Chapin Chase Sweigart

Columbia

**Bradley Dunn** Alex Herrera Rondarius Porter Ronnie Porter Eriq Rice Hunter Rogers DQ Smith

Conway Tonka Hemingway

Dalzell Joshua Simon

Ahmari Huggins-Bruce Josiah Thompson

Dorchester

Kam Pringle

Florence Kelvin Hunter

LaNorris Sellers Fort Mill

Jackson Burger Landon Kurtz Cole Rasmussen

Gaffney

Emazon Littlejohn

Greenville

Mazeo Bennett Jr. Davis Reville Blake Franks Payton Mangrum

**Buddy Mack III** 

Hilton Head Jace Blackshear Chase McCracken

Huger

Gunnar Yocum

Indian Land Jake Recker

Inman

Andrew Colasurdo

Irmo

Nick Emmanwori Isaiah McClarv

Lexington Parker Lawson

Marion T I Sanders

Mt. Pleasant Colin Bryant

Myrtle Beach Luke Doty

Mac Walters Rock Hill

Elijah Caldwell

Roebuck Markee Anderson

Spartanburg William Joyce

Sumter

O'Donnell Fortune Nathan Harris-Waynick

Varnville

Jamian Risher Jr.

Wagener Elijah Davis

York County Judge Collier

Tennessee (1)

**Brentwood** Campbell Vandiver

Texas (4)

Cypress

Reid Mikeska

Dallas

Jimmy Francis

Peyton Williams

Missouri City Dalevon Campbell

Virginia (4)

**Leesburg** Chase Kibble

Nokesville

Jakai Moore Norfolk

Woodbridge Vershon Lee

Wisconsin (1)

Fred "JayR" Johnson

Verona

Jordan Franke

30 SOUTH CAROLINA





The trajectory of building a program and getting it to the level that meets expectations is rarely linear.

After exceeding expectations in each of his first two seasons in Columbia, head coach **Shane Beamer**'s Gamecocks took a small step back in 2023. Coach Beamer took over a program that went 2-8 in 2020 and improved it to 7-6 in 2021, earning him a share of the Steve Spurrier First-Year Coach of the Year Award. He followed that up with an 8-5 campaign and a national ranking in 2022, again surpassing the preseason prognostications, before slipping back to a 5-7 mark last fall in a season that was marred by numerous injuries, most notably on the offensive line.

Undeterred, Coach Beamer is driven to right the ship and guide the Game-cocks as they compete in the new-look, ultra-competitive, 16-team Southeastern Conference with a goal of earning a spot in the expanded College Football Playoffs.

After the disappointing 2023 season changes were inevitable, and Coach Beamer did not shy away from making moves both on and off the field in an effort to recapture the program's upward trajectory.

Coach Beamer went to work to upgrade his on-field coaching staff. SEC coaching veteran Marquel Blackwell was brought on board to mentor a revamped running backs room after working at Ole Miss and Texas A&M over the past two seasons. When special teams guru Pete Lembo left to take a head coaching position at Buffalo, Coach Beamer did what most thought was not possible - find another special teams savant to at least match and possibly even improve the South Carolina special teams units. Coach Beamer was able to do that with the hiring of Joe DeCamillis as associate head coach/special teams coordinator. DeCamillis, who has family ties to the Carolina football program through his late father-in-law, Gamecock Legend Dan Reeves, brings over 30 years of NFL special teams experience to Columbia, including a pair of Super Bowl rings. The next move of the coaching carousel saw the return of Shawn Elliott to Columbia as the run game coordinator/tight ends coach. Elliott, a Camden, S.C. native who served as the Georgia State head coach for the past seven seasons, was an assistant under Steve Spurrier at Carolina during the glory days when the Gamecocks posted three-straight 11-win campaigns from 2011-2013. Elliott brings the wisdom of running his own program coupled with his intense, high-energy brand of coaching back to Columbia. The final piece of the puzzle was the addition of Mike Furrey as wide receivers coach. Furrey, who played in the NFL for eight years and coached in the league for an additional four, has spent the past two seasons as the head coach at Division II Limestone University.

Coach Beamer also went to work to upgrade the roster. South Carolina added 20 incoming scholarship transfers, along with 15 freshmen newcomers, most of whom arrived in January and got an early start by going through spring drills. Coupled with a bevy of newcomers from a year ago, nearly two-thirds of the Gamecocks' spring roster is built on players who are in either their first or second year in the program. The areas that received the biggest influx of transfer talent were at wide receiver where five players were brought in and at running back where three players were added. Three transfers joined the offensive line, while four defensive linemen and a pair of linebackers also came through the portal.

The coaching staff will be tasked with getting those newcomers to buy into a culture already established and getting them to gel with the returners to build a cohesive squad all working together and towards the same goals.

The Gamecocks return 44 lettermen from last year's squad, 16 on offense, 25 on the defensive side of the ball, and three specialists. Among that group are 14 returning starters, five on offense, eight on defense and one specialist.

Offensive coordinator **Dowell Loggains** must replace arguably the most talented quarterback ever to wear the Garnet & Black in Spencer Rattler, and Xavier Legette, who turned in one of the best individual seasons by a wide receiver in school history. With a new quarterback at the helm and a slew of established running backs on board, the Gamecocks are looking for improvement in the run game and a more balanced look on offense overall.

Redshirt freshman signal-caller LaNorris Sellers was named the starting quarterback coming out of the spring. Sellers is cut from a completely different cloth than what Rattler provided over the past two seasons, so look for Loggains to adjust accordingly, taking advantage of Sellers' exceptional size and athleticism. While last year's strength was in the passing game, this year's offense, at least on paper, figures to make more of a concerted effort to establish the run. All-SEC caliber running back Raheim "Rocket" Sanders looks to bounce back to his 2022 form after struggling with injuries last season at Arkansas. He will be complemented by transfers Oscar Adaway III and Jawarn Howell, along with returner Juju McDowell, giving the backfield much more quality depth than they've had in a number of years. The offensive line, which was decimated by injuries a year ago, has four starters returning, including left tackle Tree Babalade, left guard Jakai Moore, right guard Trovon Baugh and right tackle Vershon Lee, and have an influx of talent which should make for great competition and improved depth as the coaches determine the best five and their best positions. The tight end room features a pair of veterans in Joshua Simon and Brady Hunt and should see no drop off. Nyck Harbor, fresh off an All-American track season, is the lone returning starter at wide receiver, but that unit has been overhauled with five transfers looking to make an impact, so starters and rotational players will need to be decided in the fall.

Defensive coordinator **Clayton White** has eight returning starters who have been through the SEC wars, with leaders at every level of his Flex-Nickel package. A trio of veterans in **Tonka Hemingway**, **Alex Huntley** and **T.J. Sanders** are forces in the middle of the defensive line. The EDGE position is loaded with experienced veterans and talented youngsters who will push for early playing time. All-SEC performer **Debo Williams** returns at linebacker where the Gamecocks will be much more athletic and deeper than they were a year ago when Williams was asked to be on the field for virtually every meaningful snap. The secondary features a pair of safeties in **Nick Emmanwori** and **DQ Smith**, who figure to be one of the top tandems in the country. In addition, Nickel **Jalon Kilgore** was a Freshman All-American a season ago. **O'Donnell Fortune** returns as a starter at one of the cornerback positions, giving defensive backs coach Torrian Gray four returning starters among the five secondary positions.

**Joe DeCamillis** will have a chance to put his stamp on the special teams units which feature two of the nation's best in punter **Kai Kroeger**, a 2022 All-American, and returning All-SEC long snapper **Hunter Rogers**.

When you want to be the best, you have to play the best. As has regularly been the case, South Carolina boasts one of the nation's toughest schedules. With the expanded SEC, the 2024 slate, will have a different look than in past years. The Gamecocks will not face traditional rivals Florida, Georgia or Tennessee, but have games against Blue Bloods like LSU, Alabama and Oklahoma. With that on tap, the opportunity is there to keep the trajectory headed up.





#### QUARTERBACK

The quarterback position will look a lot different in 2024 than it has in the past two seasons when Spencer Rattler, a fifth-round draft pick by the New Orleans Saints, took every meaningful snap. Following spring drills, head coach Shane Beamer anointed redshirt freshman LaNorris Sellers as QB1 heading into fall camp. Sellers was impressive in limited duty as a true freshman and has worked extremely hard to gain a better understanding of the offense. His skill set is different than Rattler's, so offensive coordinator Dowell Loggains will look to take advantage of Sellers' God-given athletic abilities. Don't be surprised if Auburn transfer Robby Ashford works his way into a regular role. Ashford has excellent speed and has experience playing in the SEC, which can only serve him well. Luke Doty is another player with SEC experience at quarterback. While Doty spends much of his time in the wide receivers' room, he is more than capable of filling in at quarterback, should that situation present itself. Davis Beville returns to his home state to finish out his playing career. Beville is more of a traditional dropback passer and doesn't have the speed or elusiveness of the other quarterbacks in the room, but has big-game experience, playing at both Pitt and Oklahoma, including a start in the Red River Rivalry. **Dante Reno** is a true freshman who joined the squad in the spring and flashes potential. Jimmy Francis a walk-on from the Lonestar State, joined the team in the summer.

#### **RUNNING BACK**

No area has been upgraded more in terms of experience, depth and talent than at running back. The addition of **Raheim "Rocket" Sanders**, a transfer from Arkansas who was an All-SEC performer two years ago after rushing for more than 1,400 yards, immediately gives the room credibility. While Sanders can certainly become the bell cow, he is not the only capable performer out of the backfield. **Juju McDowell** is the top returner. McDowell has proven to be effective and can make people miss when he has the ball in space. **Oscar Adaway III** brings plenty of game experience following a stint at North Texas. He, along with South Carolina State transfer **Jawarn Howell**, who may have the most upside in the room, and sophomore **Djay Braswell**, who showed flashes in a limited role last season, give new running backs coach Marquel Blackwell plenty of viable options. Incoming freshman **Matthew Fuller** joins the squad this summer with high expectations. **Bradley Dunn**, **Nathan Harris-Waynick**, **Larry Scott**, **Chase McCracken** and **Neil Salvage III** are all walk-ons that add depth to the room.

#### WIDE RECEIVER

Another area of the offense that received an influx of new talent is at wide receiver. Heading into the fall, no one has established themselves as the "goto" guy for new wide receivers coach Mike Furrey, but the same could have been said a year ago before Xavier Legette burst onto the season and played his way into a first-round draft selection. The key for the new faces is to overcome the learning curve and understand the playbook to be able to play fast. The lone returning starter is two-sport standout **Nyck Harbor**. Harbor, did not participate in spring drills instead taking his freakish talents to the track where he earned All-America honors as a sprinter. Versatile **Luke Doty** has honed his skills as a receiver after beginning his career at quarterback and has experience at this level. Five transfers were brought in to compete for spots in the rotation. The quintet includes **Jared Brown** (Coastal Carolina), **Dalevon** 

Campbell (Nevada),
Ahmari Huggins-Bruce
(Louisville), Vandrevius
Jacobs (Florida State),
and Gage Larvadain
(Miami (OH)). All but
Jacobs were here in
the spring and had an
opportunity to adjust
to Gamecock Football.

2023 Statistics		
Scoring Offense	26.0 (12/75)	
Rushing Offense	85.1 (14/126)	
Passing Offense		
Passing Efficiency	149.64 (7/26)	
3rd Down Percentage	338 (11/110)	

Total Offense......363.1 (9/81)

**Tyshawn Russell, CJ Adams** and **Elijah Caldwell** are all in their second seasons in the program and look to take the next step in their development. Former walk-on **Payton Mangrum** has become a regular on special teams and is someone the coaches trust with his consistency and leadership. True freshmen **Mazeo Bennett Jr.** and **Debron Gatling** arrived in the spring and began to showcase their talents and make a bid for early playing time. **Eriq Rice, Aaron Morton** and **Emazon Littlejohn** are walk-ons who add depth.

#### TIGHT END

After undergoing a complete overhaul a year ago, the tight end room has a lot of familiar faces returning in 2024 but has a change in leadership with Shawn Elliott returning to Columbia to mentor the group. **Joshua Simon** is the top returning receiver on the squad after hauling in 28 passes for 256 yards a season ago. **Brady Hunt**, who earned Freshman All-America honors in 2022 at Ball State, is the lone new transfer in the room and should make an early impact. **Nick Elksnis, Connor Cox** and **Maurice Brown II** all lettered a season ago and are vying for a consistent role. True freshman **Michael Smith** is well thought of and could make an early impression despite not arriving until the summer. **Reid Mikeska** and **Lukas Vozeh** return for their second season.

#### OFFENSIVE LINE

Injuries completely decimated an already thin unit a year ago, so Coach Beamer and offensive line coach Lonnie Teasley made it a point to find some additional help to avoid finding themselves in that situation again. Four starters return including a pair of veterans in left guard Jakai Moore and right tackle Vershon Lee, and a pair of youngsters who were forced into the fray as true freshmen a year ago in left tackle Tree Babalade and right guard **Trovon Baugh**. All four are certainly in the mix to start again, but they will face some challengers to hold onto a starting role, and the position they played last season may not be the same in 2024. In addition, Cason Henry was the Day 1 starter at right tackle in 2023 and Markee Anderson was slated to compete for a starting role, but both were plagued by injuries. If they are back to full strength, expect them to play prominent roles as well. Three transfers in Kamaar Bell (FAU), Aaryn Parks (Oklahoma) and Torricelli Simpkins III (North Carolina Central) were brought in to immediately figure into the twodeep and possibly start. Scholarship players Ryan Brubaker and Jatavius Shivers, along with walk-ons Ni Mansell, Chase Sweigert, Mac Walters and Campbell Vandiver have been with the program and provide depth. The future looks bright with a trio of highly decorated freshmen in **Blake Franks**, Kam Pringle and Josiah Thompson on board. All three got an early taste of big-time football by going through spring drills. First-year walk-ons Parker Lawson and Jake Recker round out the unit.





#### **DEFENSIVE TACKLE**

The Carolina defensive tackle position may be the most experienced unit on the field, littered with older players who have earned their stripes. Second-year coach Travian Robertson, a former standout in his own right at the position, will lean on the trio of **Tonka Hemingway**, **Alex Huntley** and **T.J. Sanders** to set the tone. The three have been interchangeable, combining for 111 games played and 38 starts (Hemingway 48/17; Huntley 37/14; Sanders (26/7). Senior **Nick Barrett** is strong at the point of attack and has appeared in 34 games over the past three seasons. A pair of veteran transfers joins the unit, giving the Gamecocks a solid three-deep at the position. **DeAndre Jules** has spent the past five seasons at Pitt and logged 7.5 tackles for loss a season ago. **Monkell Goodwine** saw limited action over the past three seasons at Alabama, but his stint with that program has to pay dividends. **Jamaal Whyce** is in his third season with the program. He has shown flashes as he works to gain more consistency. **Rondarius Porter** and **Chase Kibble** are a pair of walkons new to the program in 2024.

#### **EDGE**

The EDGE position lists seven players on the roster, and all seven figure to see extensive playing time this fall, making this position one of the most interesting to watch this fall. The group features the most depth in recent years which should lead to more productivity. The top returning player is Bryan Thomas Jr., who has added some weight while maintaining his speed. The additional weight will help him in the run game, while his arsenal of pass rush moves makes him a threat off the edge. Seniors Kyle Kennard and Gilber Edmond are the two portal additions from the ACC. Kennard is a veteran player who logged a half dozen sacks at Georgia Tech last season. Edmond is very familiar with South Carolina, having played for the Gamecocks from 2020-2022 before spending last season at Florida State. Senior Elijah Davis, redshirt junior Jatius Geer and sophomore Desmond Umeozulu all are in their second season with the Gamecocks and look for their role in increase as they have a better understanding of the defense. Davis was a junior college transfer, while Geer, who has been hampered with some injuries, spent two seasons at Syracuse before coming to Carolina. The coaching staff raves about true freshman Dylan Stewart, who joined the squad in January. The most coveted player in the 2024 signing class, Stewart appeared to be as good as advertised in the spring and could make an immediate impact.

#### LINEBACKERS

The linebackers room showcases more depth from top to bottom and should be solid in 2024. Leading the way is All-SEC performer **Debo Williams**, who was the Gamecocks MVP for the defense and selected as a permanent team captain in 2023. An aggressive player who loves contact, Williams collected a team-leading 113 tackles a season ago, the most for a Gamecock since 2002. **Bam Martin-Scott** continues to see his stock rise. A versatile linebacker, Martin-Scott has good speed, can blitz and can cover. A pair of portal pickups in **Bangally Kamara** and **Demetrius Knight Jr.**, give defensive coordinator Clayton White more veteran options this season. Kamara spent the past four seasons at Pitt where he played in 48 contests including 21 starts. Knight began his career at Georgia Tech where he spent four seasons, before having a breakout campaign in 2023 at Charlotte where he earned All-AAC honors after collecting 96 tackles for the 49ers. The wild card to the unit is **Mohamed Kaba**.

Kaba was a Freshman All-SEC selection in 2020, but a pair of ACL injuries over the past two seasons has derailed a promising career. If he can get healthy and back to the player he was, it would be a huge bonus. Redshirt sophomore **Jaron Willis** 

#### 2023 Statistics

Scoring Defense	26.3 (9/63)
Rushing Defense	149.4 (8/65)
Passing Defense	246.2 (12/99)
Pass Efficiency Defense	131.18 (5/59)
Opponents' 3rd Down Pct	429 (11/101)
Total Defense	395.7 (12/87)

is a role player who can provide a pass rush. Four walk-ons in **Colin Bryant**, **Andrew Colasurdo**, **Ronnie Porter** and **Jamian Risher Jr.**, all lettered last season, provide depth at the position and could all figure in prominently on special teams. Two true freshmen in **Wendell Gregory** and **Fred "JayR" Johnson** joined the squad in January and have bright futures in the program.

#### **DEFENSIVE BACKS**

The Carolina secondary, under the guidance of Torrian Gray, has a core of excellent players that can line up with anyone. Continuing to build trust in the depth beyond that first-line unit will be key as the fall progresses. The safety position is a strength with the return of a pair of juniors in Nick Emmanwori and DQ Smith. Both have been starters almost since they first arrived on campus and now combine that experience with their God-given ability, making them one of the top safety tandems in the SEC if not the country. Jalon Kilgore was a Freshman All-American a season ago and figures to be the top candidate for the Nickel position in Clayton White's Flex-Nickel base defense. David Spaulding is a veteran who makes plays but has been sidelined with some injuries. Redshirt senior O'Donnell Fortune figures to hold down one of the starting cornerback positions. The Gamecocks have produced a number of NFL-ready corners, and Fortune is looking to become the next in that line. The competition for the corner position opposite of Fortune was a three-person tussle between Emory Floyd, Judge Collier and Vicari Swain. Floyd is a former member of the track team, Collier made a pair of starts last season and Swain has displayed excellent ball skills. All are looking for the consistency to earn the coaches' trust. Tennessee Tech transfer Gerald Kilgore, Jalon's older brother by about 16 months, joined the squad in the spring and could factor in at safety, along with **Peyton Williams**, who was working his way back from an ankle injury last fall. **Zahbari Sandy** suffered an ACL injury in the spring and will miss the 2024 season. Three scholarship true freshmen are vying for a role as well. David Bucey and Kelvin Hunter went through spring drills, while highly regarded Jalewis Solomon was a summer addition. Walk-ons King-Demenian Ford, Joseph Byrnes and Jace Blackshear have been with the program and add depth and special teams help. Greer, S.C. product **Buddy Mack III** returns to his home state to finish out his career after spending the past four years at Pitt where he saw action primarily on special teams. Jackson Burger, Landon Kurtz and Isaiah McClary are true freshmen walk-ons. Burger and Kurtz joined the squad in the summer, while McClary was an early enrollee and had a highlight with an interception in the Garnet & Black Spring Game.





#### **PLACEKICKER**

The Gamecocks have been nearly automatic on field goal attempts in the three seasons under head coach Shane Beamer and special teams coordinator Pete Lembo, connecting on 39-of-42 field goal tries (93 percent) since the start of the 2021 season. New special teams coordinator Joe DeCamillis will look to keep that same efficiency, but will have to do it with an unproven kicker. Alex Herrera was placed on scholarship in the spring, enticing him to come back for a sixth year with an opportunity to win the starting job. Herrera has never attempted a field goal during a collegiate game but has been successful on all four of his extra point attempts. Herrera struggled with an injury in the spring leaving the door open for his competition. Redshirt junior William Joyce focused more on placements and took advantage of the opportunity presented and put together a big spring propelling him solidly into the mix. Daniel Lester a redshirt sophomore has an explosive leg, maybe the strongest on the squad, but needs to continue to hone his craft and become more consistent. Peyton Argent is a redshirt freshman with a strong leg who continues to improve and develop.

#### **PUNTER**

There may be no one more secure with their starting role on the squad than punter **Kai Kroeger**. Kroeger, a 6-4, 213-pounder from Lake Forest, Ill., is in his fifth season punting for the Gamecocks. He has been the starter since setting foot on campus in August of 2020, earning All-SEC and All-America honors in 2022 when he averaged 46.1-yards per punt. He looks to get back to that All-America form this season after he saw his average dip a bit to 43.2-yards per punt a year ago. Kroeger is also a weapon with fakes, as he has completed 7-of-8 passes in his career for 205 yards and three touchdowns, an incredible 426.5 career quarterback rating. True freshman **Mason Love** figures to be the backup punter. Despite standing just 5-11, Love has shown some power in his leg and will benefit from learning from Kroeger for a year.

#### KICKOFF SPECIALIST

The kickoff specialist role is wide open entering the fall following the departure of Mitch Jeter. **Alex Herrera** is the only kicker with experience as he has handled a dozen kickoffs over the last three seasons. **William Joyce, Daniel Lester, Peyton Argent** and **Mason Love** are all candidates as well. They all have the ability, but consistency is the key that eventually will win out.

#### LONG SNAPPER

If punter Kai Kroeger doesn't have the biggest stranglehold on a starting role, that would go to long snapper **Hunter Rogers**. Rogers, a redshirt senior from Columbia, has handled the snapping duties since midway through the 2021 season. Rogers' work has paid off, as he was recognized as a first-team All-SEC selection by the league's coaches a yar ago after earning second-team honors in 2022. In addition, he is Phil Steele's 2024 preseason first-team All-SEC and second-team All-America deep snapper. Redshirt senior **Cole Rasmussen** and redshirt freshman **Jordan Franke** compete for the backup role, should something unfortunate happen to Rogers. True freshman Gunnar Yocum joined the team in the summer. Yocum has an interesting story to tell, as he was granted an extra year of eligibility in high school after missing a year while undergoing cancer treatment.

#### HOLDER

There may be no better holder in the country than **Kai Kroeger**. Not only does he have excellent hands, he is adept at throwing the ball off a fake placement, making him even more dangerous. Kroeger should be

#### 2023 Statistics

	Kickoff Returns	
	Kick Return Defense	18.9 (5/52)
	Punt Returns	7.5 (14/80)
	Punt Return Defense	3.7 (4/17)
	Net Punting	41.2 (7/24)
ı	_ ~	, ,

on the Mortell Award list again this year and is a key part of the equation as to why the Gamecocks have converted 93 percent of their field goal attempts over the past three seasons. **Mason Love** worked in the spring as the holder and goes into the fall as the backup to Kroeger in this important but often overlooked role.

#### **KICK RETURNER**

Plenty of candidates will compete for the kick returner role, which has been a strong suit for Carolina Football in the recent past with the likes of Deebo Samuel and Xavier Legette leading the charge. **Juju McDowell** has the most experience, as he has returned 24 kicks for a 22.3-yard average during his career, with a long of 63. Sophomore **Tyshawn Russell** and **Oscar Adaway III** got a look in the spring, along with **Luke Doty**. A wild card who would be interesting to see would be **Nyck Harbor**, who has the prolific size and speed that would make every return something to witness.

#### **PUNT RETURNER**

As is the case with kick returner, the punt return role is up for grabs with numerous candidates who could emerge as the starter. **Jalon Kilgore** is the incumbent, logging nine of the team's 13 punt returns in 2023. He is steady and smart. **Juju McDowell** catches it freely and can make the first man miss. Transfer **Gage Larvadain** gained experience at the role at both Southwestern Louisiana and Miami. **Payton Mangrum** catches the ball well, while **Ahmari Huggins-Bruce** and **Vicari Swain** could get an opportunity as well.

#### **GUNNER**

The Gamecocks will need to replace one of the game's top gunners in Xavier Legette, who used his speed and size to be a force on both punts and kickoff coverage. Some of the top candidates coming out of the spring to handle those roles include DQ Smith, Vicari Swain, O'Donnell Fortune, Gerald Kilgore, Nyck Harbor, Payton Mangrum and Gage Larvadain.



# 2023 Final Polls

#### Associated Press

	Associated	1 1 1 633	
1.	Michigan (61)	15-0	1525
2.	Washington	14-1	1459
3.	Texas	12-2	1356
4.	Georgia	13-1	1328
5.	Alabama	12-2	1321
6.	Florida State	13-1	1175
	Oregon	12-2	1175
8.	Missouri	11-2	1092
9.	Ole Miss	11-2	1030
10.	Ohio State	11-2	1006
11.	Arizona	10-3	861
12.	LSU	10-3	853
13.	Penn State	10-3	796
14.	Notre Dame	10-3	745
15.	Oklahoma	10-3	691
16.	Oklahoma State	10-4	528
17.	Tennessee	9-4	442
18.	Kansas State	9-4	402
19.	Louisville	10-4	398
20.	Clemson	9-4	327
21.	NC State	9-4	244
22.	SMU	11-3	183
23.	Kansas	9-4	153
24.	Iowa	10-4	150
25.	Liberty	13-1	139

### **AFCA Coaches**

	AFCA COO	icnes	
1.	Michigan (61)	15-0	1575
2.	Washington	14-1	1507
3.	Georgia	13-1	1389
4.	Texas	12-2	1382
5.	Alabama	12-2	1356
6.	Florida State	13-1	1218
7.	Oregon	12-2	1213
8.	Missouri	11-2	1143
9.	Ole Miss	11-2	1082
10.	Ohio State	11-2	1014
11.	Arizona	10-3	898
12.	LSU	10-3	890
13.	Penn State	10-3	811
14.	Notre Dame	10-3	772
15.	Oklahoma	10-3	691
16.	Oklahoma State	10-4	575
17.	Tennessee	9-4	529
18.	Louisville	10-4	460
19.	Kansas State	9-4	386
20.	Clemson	9-4	334
21.	NC State	9-4	271
22.	Iowa	10-4	249
23.	Kansas	9-4	158
24.	SMU	11-3	119
25.	West Virginia	9-4	117

**QUICKLY:** 2024 marks year four of the Shane Beamer Era and the 131st season of intercollegiate football at the University of South Carolina, dating back to 1892. It is the 118th-consecutive year in which South Carolina has competed on the gridiron. The University did not field a team in either 1893 or 1906. Carolina owns an all-time record of 634-613-44, a .508 winning percentage. Since the start of the 21st century, the Gamecocks have posted a 168-131 record, a .562 winning clip. Under Coach Beamer, the Gamecocks are 20-18, a .526 winning clip.

IT JUST MEANS MORE: The 2024 season will mark South Carolina's 33rd year in the Southeastern Conference. South Carolina and Arkansas joined the SEC prior to the 1992 campaign. The Gamecocks earned the SEC Eastern Division title in the 2010 season. The Gamecocks are 109-148-1 (.424) all-time in SEC regular season play, but posted a 42-38 (.525) record in conference action from 2010-19. Under Coach Beamer, the Gamecocks are 10-14 in SEC play, a .417 winning percentage.

**YOU'RE SIXTEEN:** The Southeastern Conference will take on a new look in 2024 with the addition of blue blood programs Texas and Oklahoma. The Gamecocks will not face the Longhorns in 2024 but will travel to Norman for their first encounter with the Sooners on Oct. 19. With the additions of the two schools, the league will no longer be divided into two divisions, but rather just one 16-team conference with the top two finishers advancing to Atlanta for the SEC Championship game.

FIRST TIME FOR EVERYTHING: South Carolina will face two opponents on the gridiron in 2024 for the first time in school history. The Old Dominion Monarchs, out of the Sun Belt Conference, will come to Columbia on Aug. 31 to kickoff the season, while the Gamecocks will travel to Norman, Okla. on Oct. 19 to take on new SEC rival Oklahoma.

**MISSING YOU:** With the addition of Texas and Oklahoma to the SEC and the subsequent dissolution of divisional play, the Gamecocks do not have long-time Eastern Division rivals Georgia, Florida or Tennessee on the 2024 slate. They have met each of those schools every year since joining the conference in 1992.

THE FALL CALENDAR: The 2024 edition of South Carolina Football gets underway when the team officially reports for fall camp on Thursday, Aug. 1. The first practice is scheduled for Friday, Aug. 2. The Gamecocks will generally practice in the mornings. The first two days will be in helmets. Shells will be added for practices 3, 4 and 5. The

first day of full pads will be practice No. 6, tentatively set for Thursday, Aug. 8. Scrimmages are set for Saturday, Aug. 10 and Saturday, Aug. 17. Fall classes will begin on Thursday, Aug. 20.

**BIG WEEKENDS:** South Carolina has several big weekends on tap for home football games in 2024. The Akron game on Sept. 21 has been tabbed as Family Weekend on the USC campus. The annual Homecoming week festivities culminate on Nov. 2 when the Gamecocks host Texas A&M. The popular "Salute the Troops" game is scheduled for Nov. 23 when USC faces Wofford.

**TOUGH SLATE:** South Carolina traditionally has one of the nation's toughest schedules and 2024 is no exception. 247Sports and Sports Illustrated are in agreement, both tabbing the Gamecocks as having the fourth-toughest schedule in the country. 247Sports said this:

"South Carolina's football schedule is always a challenge, but one would think missing annual rivals Georgia, Tennessee and Florida for the first time in decades would make things easier on the Gamecocks. Hardly. South Carolina hosts LSU and Ole Miss and travels to Alabama, Oklahoma and Clemson next season. That's five games against teams who could likely be inside the top 15 at the time of contest. That Week 2 road game against Kentucky is pivotal for both based on the difficult schedules for each."

**2023 IN REVIEW:** South Carolina concluded the 2023 season with a record of 5-7, including a 3-5 mark in the SEC. After dropping six of their first eight games, including four in a row, the Gamecocks finished the season strong, winning three of four games in the month of November. Four of their seven losses came to teams that finished the season ranked in the Associated Press Top-20, including No. 4 Georgia, No. 8 Missouri, No. 17 Tennessee and No. 20 Clemson.

WHO ARE THESE GUYS?: The Gamecocks have four new on-field assistant coaches for the 2024 season, including three on the offensive side of the ball. Regarded as an outstanding recruiter. Marquel Blackwell, who also has SEC ties having coached most recent with Coley at A&M and before that Ole Miss, takes over as the new running backs coach. Long-time NFL special teams savant Joe DeCamillis assumes the duties vacated by Pete Lembo as associate head coach and special teams coach. DeCamillis has ties to Carolina, as his father-in-law, Dan Reeves, is a Gamecock Legend and former NFL head coach. DeCamillis owns two Super Bowl rings of his own. Former Gamecock assistant and Georgia State head coach Shawn Elliott returns to Columbia as the run game coordinator/







South Carolina have three "trophy games" this season, all in the month of November. The Gamecocks take on Texas A&M for the Bonham Trophy on Nov. 2, battle Missouri on Nov. 16 for the Mayor's Cup and wrap up the season against Clemson on Nov. 30 with the Palmetto Bowl trophy on the line.



# **Career Start Chart**

Player	'19	'20	'21	'22	'23	All
Jakai Moore	2	6	3	8	9	28
Vershon Lee	-	1	9	7	10	27
Nick Emmanwori	-	-	-	12	11	23
DQ Smith	-	-	-	11	11	22
Tonka Hemingway	-	3	0	9	5	17
Alex Huntley	-	RS	0	3	11	14
Debo Williams	-	DE	0	2	12	14
O'Donnell Fortune	-	RS	0	2	10	12
Jalon Kilgore	-	-	-	-	11	11
Tree Babalade	-	-	-	-	9	9
Luke Doty	-	2	4	0	2	8
Trovon Baugh	-	-	-	-	8	8
David Spaulding	RS	GSO	5	2	0	7
T.J. Sanders	-	-	RS	0	7	7
Bryan Thomas Jr	-	-	-	0	6	6
Mohamed Kaba	RS	3	0	2	0	5
Juju McDowell	-	-	2	2	1	5
Nyck Harbor	-	-	-	-	5	5
Joshua Simon	WK	WK	WK	WK	4	4
Judge Collier	-	-	-	-	2	2
Bam Martin-Scott	JC	JC	RS	0	3	3
Nick Barrett	-	-	0	0	1	1
Elijah Davis	-	-	JC	JC	1	1
Cason Henry	-	-	-	RS	1	1
l						

Note: South Carolina Starts Only

RS-Redshirt JC-Junior College DE-Delaware GSO-Georgia Southern WK-Western Kentucky

#### **Pronunciation Guide**

Tree Babalade	bab-uh-LAH-day
Mazeo Bennett Jr	, MAZE-e-o
Davis Beville	
Djay Braswell	
Dalevon Campbell	
Luke Doty	
Nick Elksnis	ELKS-nis
Nick Emmanwori	EE-man-WORE-ee
Mike Furrey	
Jordan Franke	Frawn-kee
Debron Gatling	duh-BRON
Jatius Geer	juh-TY-us GEAR
JayR Johnson	JAY-R
Mohamed Kaba	KAH-buh
Bengally Kamara	ben-GOLL-ee
Jalon Kilgore	JAY-lun
Kai Kroeger	rhymes with sky
Gage Larvadain	LAR-vuh-dan
Emazon Littlejohn	uh-MAZE-un
Dowell Loggains	LOG-uns
Ni Mansell	NIGH man-SELL
Reid Mikeska	muh-KESS-kuh
Jakai Moore	juh-KIGH
Jatavius Shiversju	ıh-TAY-vee-us SHIV-urs
Torricelli Simpkins III	
Jalewis Solomon	
Desmond Umeozulu	you-MUH-zoo-loo
Lukas Vozeh	vo-ZAY
Jamaal Whyce	WHYSS
Jaron Willis	JARE-un

tight ends coach. Elliott, a Camden, S.C. native, was the head coach at GSU for the past seven seasons and served as a Gamecock assistant from 2010-16 under Steve Spurrier and Will Muschamp. **Mike Furrey**, who spent seven seasons in the NFL as a player and four more as a wide receivers coach, is the newest member of the staff. He spent the past two seasons as the head coach at Limestone.

**NEXT LEVEL COACHING EXPERIENCE:** Six of the Gamecocks 10 assistant coaches have coaching experience in the NFL. Those who have earned their stripes with NFL teams include **Joe DeCamillis, Mike Furrey, Torrian Gray, Dowell Loggains, Sterling Lucas** and **Lonnie Teasley**.

**RUN IT BACK:** The Gamecocks welcome 44 returning letterwinners to begin the 2024 fall session. The lettermen consist of 16 offensive players, 25 on the defensive side of the ball and three specialists.

RETURNING STARTERS: The Gamecocks list 14 returning starters of a possible 24 (offense, defense, punter, placekicker) from the 2023 squad, five on offense, eight on defense and one specialist. The returning offensive starters are LT Tree Babalade, RG Trovon Baugh, WR Nyck Harbor, RT Vershon Lee and LG Jakai Moore. The eight returning starters on defense are S Nick Emmanwori, CB O'Donnell Fortune, DT Alex Huntley, N Jalon Kilgore, DT T.J. Sanders, S DQ Smith, DE Bryan Thomas Jr. and LB Debo Williams. Kai Kroeger returns to handle the punting duties.

GONE BUT NOT FORGOTTEN: The Gamecocks said good-bye to 28 letterwinners including 10 starters off last year's team - six on offense, three on defense and one specialist. The departed starters include RB Mario Anderson, WR Ahmarean Brown, OC Nick Gargiulo, TE Trey Knox, WR Xavier Legette, and QB Spencer Rattler on offense, along with CB Marcellas Dial, LB Stone Blanton and EDGE Jordan Strachan on defense, and placekicker Mitch Jeter.

**EVERY TIME OUT:** The Gamecocks had six players start all 12 games in 2023 including QB **Spencer Rattler**, WR **Xavier Legette** and OL **Nick Gargiulo** 

on offense and LB **Debo Williams**, LB **Stone Blanton** and CB **Marcellas Dial** on defense. Williams is the lone returner for 2024.

THE DANDY DOZEN: Twelve players have been on the Gamecocks' roster since head coach Shane Beamer's arrival in Columbia in December of 2020. The dozen includes Luke Doty, Bradley Dunn, O'Donnell Fortune, Tonka Hemingway, Alex Herrera, Alex Huntley, Mohamed Kaba, Kai Kroeger, Vershon Lee, Payton Mangrum, Jakai Moore and Hunter Rugers.

JUST CAN'T GET ENOUGH: Eleven Gamecocks began their collegiate careers in 2019. Oscar Adaway III, Kamaar Bell, Davis Beville, Dalevon Campbell, Alex Herrera, DeAndre Jules, Demetrius Knight Jr., Bam Martin-Scott, Jakai Moore, Joshua Simon and David Spaulding all were 2019 high school graduates.

**UTILIZING THE PORTAL:** The Gamecocks' fall roster features 22 players who were on other team's rosters last fall including 20 scholarship players. Of the 22 transfers, 12 are coming from Power-5 conferences, including seven from the ACC, three from the SEC and two from the Big 12.

**EARLY ENROLLEES:** The Gamecocks had 13 true freshmen enroll in January including a dozen from the 16-player signing class. The four signees who joined the team during the summer include freshmen **Matthew Fuller, Michael Smith** and **Jalewis Solomon**, and JUCO transfer **Jerome Simmons**.

**THE PITT STOP:** The 2024 transfer portal had a distinct Pitt Panther vibe to it as defensive tackle **DeAndre Jules**, linebacker **Bangally Kamara** and defensive back Bu**ddy Mack III** all made their way down to Columbia from the confluence of the Allegheny, Monogahela and Ohio rivers. In addition, quarterback **Davis Beville** spent his first three collegiate seasons on the Pitt campus before transferring to Oklahoma for the last two campaigns.

**ROSTER TURNOVER:** Seventy-seven of the 120 players on the spring roster (64 percent) are in either their first or second year in the Gamecock program.



Four Gamecocks, including Xavier Legette (1st round-Panthers), Spencer Rattler (5th round-Saints), Marcellas Dial (6th round-Patriots) and Nick Gargiulo (7th round-Broncos) were selected in the 2024 NFL Draft.



**BEEN THERE, DONE THAT:** The 2024 fall roster features 24 players who have made at least one start for the Gamecocks in their career. **Jakai Moore** leads the way with 28 career starts, while fellow offensive lineman **Vershon Lee** is just one behind with 27 career starts. Junior safeties **Nick Emmanwori** (23 starts) and **DQ Smith** (22) have the most starts as Gamecocks on defense.

BY THE NUMBERS: Carolina returns 15 percent of its rushing yards, four percent of its passing yards and 25 percent of its receiving yards from 2023. Juju McDowell (63 yards) is the top returning rusher while tight end Joshua Simon (256 yards) is the top returning receiver. The Gamecocks' top returning passer is LaNorris Sellers, who threw just four passes for 86 yards a year ago. The top four tacklers from 2023 all return, including teamleader Debo Williams (113 tackles), Jalon Kilgore (76), DQ Smith (73) and Nick Emmanwori (71 tackles). T.J. Sanders (9.5 tackles for loss, 4.5 sacks) is back after leading the squad in those two categories, while Nick Emmanwori (2 interceptions, 8 pass breakups) and O'Donnell Fortune (2 INT, 6 PBU) are the top returners in those categories.





LaNorris Sellers (Joe Morrison Offensive Player of the Spring) and DQ Smith (Rex Enright Defensive Player of the Spring & Jim Carlen Special Teams Player of the Spring) were honored at the Garnet & Black Spring Game.

**HEY TURN ME OVER:** The Gamecock defense has been opportunistic under the leadership of defensive coordinator **Clayton White.** The Gamecocks forced 17 turnovers a year ago and have forced 64 turnovers over the past three seasons, tops in the SEC. Alabama is second during that span with 58.

TUF	RNOVER	S FORC	ED	
TEAM	2021	2022	2023	TOTAL
South Carolina	24	23	17	64
Alabama	22	17	19	58
Ole Miss	20	20	18	58
Georgia	21	19	17	57
Tennessee	16	22	18	56
Missouri	16	18	19	53
Arkansas	17	18	17	52
Mississippi State	16	23	12	51
Vanderbilt	16	17	16	49
Kentucky	12	17	18	47
LSU	13	20	14	47
Texas A&M	15	16	13	44
Auburn	12	13	18	43
Florida	12	24	7	43

**BLOCK THAT KICK:** When your head coach is named Beamer, special teams are a big part of the game. The Gamecocks have been among the leaders in blocked kicks over the past three seasons, topping the conference with 14 during that time, nearly double any other school.

ı	BLOCKE	D KICKS	,	
TEAM	2021	2022	2023	TOTAL
South Carolina	4	6	4	14
Georgia	5	2	1	8
Tennessee	2	2	4	8
Alabama	3	2	2	7
Ole Miss	0	3	3	6
Texas A&M	1	2	3	6
Florida	2	1	2	5
Kentucky	1	2	2	5
Missouri	2	2	1	5
Auburn	4	0	0	4
Mississippi State	2	1	1	4
Vanderbilt	1	1	2	4
Arkansas	1	2	0	3
LSU	2	1	0	3

**ALMOST AUTOMATIC:** Dating back to 2021, the Gamecocks have successfully converted 39 of their last 42 field goal attempts (92.9 pct.), the best mark in the SEC.

TEAM	2021	2022	2023	TOTAL	PCT.
South Carolina	16-17	11-11	12-14	39-42	.929
Alabama	23-29	22-26	22-25	67-80	.838
Georgia	21-26	27-32	21-25	69-83	.831
Missouri	23-25	22-28	24-30	69-83	.831
Arkansas	20-24	13-16	20-24	53-64	.828
Ole Miss	15-20	15-17	19-24	49-61	.803
LSU	15-18	10-14	12-15	37-47	.787
Tennessee	12-16	16-20	19-24	47-60	.783
Auburn	19-27	18-24	13-13	50-64	.781
Kentucky	10-13	16-24	10-11	36-48	.750
Texas A&M	22-28	14-20	26-35	62-83	.747
Florida	10-15	14-21	18-24	42-60	.700
Vanderbilt	14-19	7-12	7-10	28-41	.683
Miss State	14-25	12-17	17-23	43-65	.661

BROTHERLY LOVE: The Gamecocks have two sets of brothers on their roster, all of whom play on defense. Jalon Kilgore was a Freshman All-American for the Gamecocks in 2023, while his older brother, Gerald Kilgore, joined the team in the spring as a transfer after two seasons at Tennessee Tech. Both play in the secondary. Walk-on linebacker Ronnie Porter begins his fourth season in the program. This year he is joined by his younger brother, Rondarius Porter, who plays defensive tackle.

**TWO-SPORT STAR:** Gamecocks wide receiver **Nyck Harbor** is one of the fastest players in college football. The two-sport star posted a 20.87 clocking in the 200 meters and 6.73 in the 60 meters during the indoor season. He earned All-America honors during the outdoor season after logging personal bests of 10.11 in the 100m and 20.30 in the 200.

STARGAZING: The Gamecocks 2024 roster features several players who have established a resumé that should have them under consideration for preseason All-SEC accolades. On offense, running back Raheim "Rocket" Sanders, tight end Joshua Simon, wide receivers Jared Brown and Gage Larvadain and center Vershon Lee have earned their way. Defensively, the standouts have been defensive tackles Tonka Hemingway, Alex Huntley and T.J. Sanders, linebackers Debo Williams and Bam Martin-Scott, and defensive backs Nick Emmanwori, O'Donnell Fortune, Jalon Kilgore and DQ Smtih. Special teams are headed up by 2022 All-American punter Kai Kroeger and long snapper Hunter Rogers.

# **2024 Spring Award Winners**

Joe Morrison Offensive Player of the Spring Rex Enright Defensive Player of the Spring Jim Carlen Special Teams Player of the Spring The President's Outstanding Student-Athlete Award	DQ Smith DQ Smith
Harold White GPA Award: Offense Defense Special Teams.	Ryan Brubaker Tonka Hemingway William Joyce
Most Improved Award: Offense Defense Special Teams	Cason Henry Bam Martin-Scott Maurice Brown II
Gamecock Toughness Award: Offense Defense	Torricelli Simpkins IIITonka Hemingway
South Carolina Spirit Award: Offense Defense	,



**WELCOME HOME:** The Gamecocks' roster features 12 high school scholarship recruits who graduated at mid-semester, enrolled in January and went through spring drills, the most in school history. Here is the list of the scholarship freshmen who have enrolled early since 2006:

2006: Clark Gaston

2007: Stephen Garcia, Travian Robertson

**2008**: Jay Spearman, C.C. Whitlock, Shaq Wilson

**2009**: Jarvis Giles, Stephon Gilmore, DeVonte Holloman

2010: Connor Shaw

2011: Martay Mattox

**2012:** Kelvin Rainey, Brock Stadnik, Clayton Stadnik

2013: Connor Mitch, D.J. Park

2014: None

**2015:** Jalen Henry, Christian Owens, Sherrod Pittman, Jerad Washington

**2016:** Bryan Edwards, C.J. Freeman, Brandon McIlwain, Chris Smith, Kobe Smith, Keir Thomas

**2017:** Summie Carlay, Jaylin Dickerson, OrTre Smith, M.J. Webb

2018: Wyatt Campbell, Kingsley Enagbare, Deshaun Fenwick, Maxwell Iyama, Ernest Jones, Dakereon Joyner, Rosendo Louis Jr., Hank Manos, Israel Mukuamu, R.J. Roderick, Darius Rush, Lavonte Valentine

**2019:** Joseph Anderson, Derek Boykins, Rodricus Fitten, Kevin Harris, Ryan Hilinski, Jalen Nichols, Zacch Pickens, KeShawn Toney

**2020:** Luke Doty, O'Donnell Fortune, Dominick Hill, Trai Jones, Mohamed Kaba, Vershon Lee, MarShawn Lloyd, Tyshawn Wannamaker, Michael Wyman

**2021:** Nick Barrett, Jordan Davis, Colten Gauthier, Sam Reynolds

**2022:** Braden Davis, Felix Hixon, D'Andre Martin, Anthony Rose, Donovan Westmoreland, Jamaal Whyce, Peyton Williams

2023: Markee Anderson, Judge Collier, Connor Cox, Grayson Howard, Jalon Kilgore, Xzavier McLeod, Reid Mikeska, Monteque Rhames\*, LaNorris Sellers, Desmond Umeozulu. Cameron Upshaw\*

2024: Mazeo Bennett, David Bucey, Blake Franks, Debron Gatling, Wendell Gregory, Kelvin Hunter, JayR Johnson, Mason Love, Kam Pringle, Dante Reno, Dylan Stewart, Josiah Thompson

\*-Did not participate in spring drills



The Gamecocks have 24 players who will be wearing graduate patches this fall, including several who graduated from the University of South Carolina in May, 2024.

**CAPTAIN, MY CAPTAIN:** Defensive tackle **Alex Huntley** and linebacker **Debo Williams** return after being two of six permanent team captains from the 2023 squad. The other permanent captains named for the 2023 season were QBV **Spencer Rattler** OL **Nick Gargiulo**, WR **Xavier Legette** and RB **Dakereon Joyner**.

YOU'RE NOT WORTHY: The Gamecocks are 42-15 in their last 57 non-conference games, a .737 winning percentage, with eight of the 15 losses in that stretch coming against Clemson. The Gamecocks went 2-2 against non-conference foes in 2023, posting wins over Furman and Jacksonville State and bookending losses to ACC rivals North Carolina and Clemson. The 2024 non-conference slate includes home games against Old Dominion (Aug. 31), Akron (Sept. 21) and Wofford (Nov. 23) and a road contest at Clemson (Nov. 30).

**PROTECT THIS HOUSE:** South Carolina has won 38 of its last 45 home games (.844) against non-conference foes. The Gamecocks had won a school-record 22-straight home games against non-conference teams before dropping the final two games of the 2015 regular season to The Citadel and Clemson. The Gamecocks were 2-1 in home non-conference games in 2023, defeating Furman and Jacksonville State and losing to Clemson.

**WORKING OVERTIME:** The Gamecocks are 3-4 in games decided in overtime since the rule was added in 1996, the most recent being a double-overtime win at Georgia in 2019, a victory that earned them National Team of the Week honors.

Date	Opponent	Score	OTs
09/27/03	at #8 Tennessee	L, 20-23	1OT
10/27/07	at Tennessee	L, 24-27	1OT
10/26/13	at #5 Missouri	W, 27-24	2OT
11/02/14	vs Tennessee	L, 42-45	1OT
11/15/14	at Florida	W, 23-20	1OT
12/29/16	#25 USF (Birmingham)	L, 39-46	1OT
10/12/19	at #3 Georgia	W, 20-17	2OT

TOTING THE SHEEPSKIN: The Gamecocks have 24 players who have already earned their college degrees as they enter the 2024 fall camp. Eight of the 15 own degrees from the University of South Carolina. The list of graduates includes Oscar Adaway III, Kamaar Bell, Davis Beville, Dalevon Campbell, Luke Doty, O'Donnell Fortune, Tonka Hemingway, Alex Herrera, Brady Hunt, Alex Huntley, William Joyce, DeAndre Jules, Mohamed Kaba, Demetrius Knight Jr., Kai Kroeger, Vershon Lee, Buddy Mack III, Payton Mangrum, Bam Martin-Scott, Jakai Moore, Hunter Rogers, Joshua Simon, David Spaulding and Debo Williams.

**FINAL AP RANKINGS:** Here are the 10 seasons in which Carolina finished ranked in the AP final poll:

Year	RK	Yea	ar	RK
2013	4	195	58	15
2012	8	198	37	15
2011	9	200	00	19
1984	11	203	10	22
2001	13	202	22	23

LOOKING AHEAD: The 2025 schedule will have a similar look at the 2024 slate with the same contests taking place, just at the opposite venue. South Carolina will host Alabama, Kentucky, Oklahoma and Vanderbilt, and will travel to LSU, Ole Miss, Missouri and Texas A&M. The non-conference slate includes an Aug. 31 date in Atlanta against Virginia Tech, and three home games against in-state opponents. The Gamecocks will host FCS South Carolina State on Sept. 6, entertain Coast Carolina on Nov. 22 and wrap up the season with the annual Palmetto Bowl against Clemson on Nov. 29.

			FOOTE	BALL - 2025 C	ONFERENCE O	PPONENTS		
		2	<b>Q</b>		300	100 Marie	<b>P</b> II	<b>Q. 100</b>
П	LSV	ADDONN	ALABAMA.	CEGSCIN.	ALABAMA	FLOREA	ARKANSAS	ARKANSAS
= [	DRIAMONA	MISSISSIPPI STATE	GEOGRA	PRESISSIPPE STATE	KENTUCKY	OLI MISS	FLORIDA	FLOREDA
-	TEMPESSEE	MISSOURI	KENTUCKY	TENNESSEE	OLE MISS	TENNESSEE	SOUTH CAROLINA	159
П	HANDERBET	TEXASAM	MISSOURI	TEXAS	TEXAS	TEXAS	TEXASAM	SOUTH CAROLINA
	AUDUM	150	ARRANSAS	RENTUCKY	AUBURN	AUBURN	BLABAMA	CEORCIA
	GEMBUA	OLE MISS	DELANOMA	LSO	PLORIDA"	DEDROIA	OLEMBS	KENTUCKY
1	MISSOURI	TENNESSEE	TEXAS ALM	OLE MISS	MISSISSIPH STATE	SOUTH CAROLINA	DELAHOMA	MISSISSIPPI STATE
	SOUTH CAROLINA	TEXAS	VANDERSELT	TEXAS ASM	TOWESSEE	VANDERBILT	VANDERELT	DILAHOMA
		8	200	& WHITE	@ TE	保証	25 開報	2
П	OCCUPA	ALABAMA	AUGURN	ALAEAMA	ARKANSAS	APKANSAS	AURURN	AUBURN
e i	QUE MISS	MISSISSIPPI STATE	LSU	KENTUCKY	GEORGIA	OKLAHOMA"	FLORIDA	KENTUCKY
100	TENNESSEE	SOUTH CAROLINA	0.2 805	DALAHOMA	DRIAHOMA	TEXAS ABM	MISSESSIM STREE	150
	TEXAS	TEXAS ABR	MISSOURI	WANDERST	VANDERSILT	VANDERSILT	SOUTH CAROLINA	MISSOURI
п	BRANCES	ARKANSAS	ALABAMA	150	ALABAMA	FLORIDA	ADMANSAS	ALABAMA
	PLININA	AMORN	SOUTH CARGLINA	DEF MISS	FLORIDA	DEDROIA	LSU	SOUTH CARGLINA
AMA	MISSING.	DECARONS	TOMOSSIE	MISSOURI	AUNTUCKY	KINTYCKY	MISSOURE	TENNESSEE
	TEXASAM	MANGREELT	TERRY	TEXASAM	MISSISSIPH STATE	PRESIDENTE	TUAS	TIDAS









# SHANE BEAMER

**HEAD COACH** 

(VIRGINIA TECH, 1999)
FOURTH YEAR AT SOUTH CAROLINA

#### The Beamer File

Born:	March 31, 1977
Hometown:	Blacksburg, Va.
Wife:	Emily
Children:	Sutton, Olivia and Hunter

Shane Beamer is in his fourth season leading the South Carolina program in 2024. He was named the Gamecocks' 36th head football coach on Dec. 6, 2020. Coach Beamer owns a 20-18 mark through three seasons in Columbia. During his tenure he has posted victories over three coaches who have won national championships—Jimbo Fisher, Dabo Swinney and Mack Brown.

Beamer had a successful first season in Columbia, improving the Gamecocks by 3.5 games, from a 2-8 mark in 2020 to a 7-6 campaign in 2021, including a convincing win over North Carolina in the Duke's Mayo Bowl. He tied the school record for wins by a first-year head coach, doubled the preseason's expected win total and surpassed the win total of the two previous seasons combined, earning him a share of the Steve Spurrier First-Year Coach of the Year Award, presented by the Football Writers Association of America (FWAA). Safety Jaylan Foster earned All-America honors and three players were selected in the NFL Draft following his inaugural season.

In 2022, the team again exceeded expectations by recording eight wins, including three wins over ranked opponents. The Gamecocks won eight games for just the 15th time in 129 seasons and for the first time since 2017. The Gamecocks were ranked 23rd in the country in the final AP and USA Today Coaches' polls. It marked the first time since 2013 that the Gamecocks finished the season ranked in the top-25 and the 10th time Carolina has finished the season ranked in the final AP poll. The Gamecocks defeated No. 5 Tennessee and No. 7 Clemson in the final two games of the regular season, the first time Carolina has posted back-to-back wins over top-10 teams and just the seventh time in history that a school has defeated AP Top-10 opponents in consecutive weeks as an unranked team, the first since 2003. Punter Kai Kroeger earned All-America honors, leading a special teams unit ranked No. 1 in the country. Five players were selected in the NFL Draft off that squad, the most since 2013.

Challenged by one of the toughest schedules in the FBS, the 2023 Gamecocks finished the campaign with a 5-7 mark, including a 3-5 ledger in the SEC. The squad was led all season by senior quarterback Spencer Rattler and senior wide receiver Xavier Legette. Rattler set the school's single-season record for completions (275) and completion percentage (68.9), while his 3,186 passing yards was the third-highest total in school history. Legette, a semifinalist for the Biletnikoff Award, led the team with 71 receptions for 1,255 yards and seven receiving touchdowns. His 1,255 receiving yards was the second-highest single-season mark in school history.

Prior to his first head coaching stint, Beamer had been an assistant coach at seven Football Bowl Subdivision schools for 21 seasons. During his career as an assistant, he coached in 17 bowl games, including a College Football Playoff National Championship Game, posted 18 non-losing seasons, six of those with double-digit victories, and his teams won 63 percent of its games. He has coached all three phases of the game – offense, defense and special teams.

Beamer is not new to Carolina. The Charleston, S.C. native, served as an assistant coach with the Gamecocks for four seasons from 2007-10 under head coach Steve Spurrier. In 2007, he served as the outside linebackers coach and co-special teams coordinator. He mentored the cornerbacks in 2008, then coached the Spurs and strong safeties and was the special teams coordinator and recruiting coordinator in 2009 and 2010, setting the foundation for the most successful run in school history.

In 2009 at South Carolina, Beamer was nominated for the Frank Broyles Award. His special teams' units recorded five blocked kicks, tying for the SEC lead and for the eighth-highest total in the nation. He also helped coach a defensive unit that ranked third in the SEC and 15th in the country in total defense, and second in the league and eighth in the country in passing defense.

As the Gamecocks' recruiting coordinator, his 2009 class was ranked 12th-best in the country, and the 2010 and 2011 classes were ranked in the Top 25.

During his tenure as recruiting coordinator, nine Gamecocks were selected in the NFL Draft, including first round selection Stephen Gilmore (Buffalo) and second round picks Alshon Jeffery (Chicago) and D.J. Swearinger (Houston).

The Gamecocks all-time winningest quarterback, Connor Shaw, and rushing touchdown leader, Marcus Lattimore, were also in the 2010 class.

Beamer has been a part of building programs throughout his career. He has been on three coaching staffs where the head coach was in his first or second season at the school. He joined Sylvester Croom's staff at Mississippi State in his first season, Kirby Smart's program at Georgia in his first season, and Lincoln Riley's unit at Oklahoma in his second season.

Beamer came to Carolina from Oklahoma, where he served as the assistant head coach for offense and mentored the tight ends and H-backs for three highly-successful seasons. In 2020, Oklahoma ranked sixth in the country in scoring (43.0), 11th in total offense (494.7) and 14th in passing offense (315.0). In 2019, the Sooners led the nation in yards per play (8.0) and ranked third in total offense (537.6) and fourth in passing efficiency rating (187.0). Oklahoma led the nation in total offense (570.3), scoring offense (48.4) and yards per play (FBS-record 8.6), and ranked second in passing efficiency rating (194.9) in 2018.

Prior to his arrival in Norman, Beamer spent two seasons on the staff at Georgia as tight ends coach and special teams coordinator under Kirby Smart. The Bulldogs posted a 21-7 combined record with Beamer on staff. In 2017, the Bulldogs won the SEC Championship and finished second in the nation, falling in the CFP title game to Alabama in overtime. His special teams ranked eighth nationally in net punting (41.7), and 20th in kickoff returns (23.5) while blocking four kicks.

The son of Hall of Fame coach, Frank Beamer, he worked with his father as the associate head coach and running backs coach at Virginia Tech from 2011-15. In his first year, he coached David Wilson, who broke the Tech single-season rushing record and was named All-American and ACC Player of the Year and went on to become a first-round NFL draft selection by the New York Giants. Shane served as the Hokies' acting head coach in the 2014 Military Bowl win while his father watched from the press box following throat surgery.

Beamer's first full-time coaching position was at Mississippi State, joining the Bull-dogs in 2004 as cornerbacks coach and recruiting coordinator. In his first two seasons at State, he guided three defensive backs to SEC All-Freshman Team accolades. He maintained the recruiting coordinator title but made the move to running backs coach in the spring of 2006 where he tutored running back Anthony Dixon to SEC All-Freshman honors.

Beamer spent three seasons (2001-03) as a graduate assistant at Tennessee, helping with the cornerbacks and assisting in all special teams areas. He also oversaw game opponent scouting while earning a master's degree in sport management in December 2003

Before joining the staff at UT, he worked one season (2000) as a graduate assistant at Georgia Tech, helping with the Yellow Jacket quarterbacks and wide receivers.

A December 1999 graduate of Virginia Tech, Beamer was a member of five bowl teams (1995-99 seasons) and three Big East Conference championship squads on the Hokie football team as a long snapper and wide receiver. He was a long snapper on the 1999 Virginia Tech team that played for the BCS National Championship.

Beamer and his wife, Emily, are the parents of three children – two daughters, Sutton and Olivia, both born in Columbia, and a son, Hunter, born in Blacksburg, Va.

2023

ΑII



2007-10 South Carolina

Georgia

TOTAL

**OVERALL** 

Oklahoma

South Carolina

2011-15 Virginia Tech

2016-17

2018-20

2021-23

2000-03

1995-99 TOTAL

2004-20 TOTAL

2021-23 TOTAL

# **Beamer Through the Years**

Year	School	Position	Record	Conf.	Head Coach
1995	Virginia Tech	WR/Long Snapper	10-2	6-1	Frank Beamer
1996	Virginia Tech	WR/Long Snapper	10-2	6-1	Frank Beamer
1997	Virginia Tech	WR/Long Snapper	7-5	5-2	Frank Beamer
1998	Virginia Tech	WR/Long Snapper	9-3	5-2	Frank Beamer
1999	Virginia Tech	WR/Long Snapper	11-1	7-0	Frank Beamer
2000	Georgia Tech	Graduate Assistant	9-3	6-2	George O'Leary
2001	Tennessee	Graduate Assistant	11-2	7-1	Phillip Fulmer
2002	Tennessee	Graduate Assistant	8-5	5-3	Phillip Fulmer
2003	Tennessee	Graduate Assistant	10-3	6-2	Phillip Fulmer
2004	Mississippi State	Cornerbacks/RC	3-8	2-6	Sylvester Croom
2005	Mississippi State	Cornerbacks/RC	3-8	1-7	Sylvester Croom
2006	Mississippi State	Running Backs/RC	3-9	1-7	Sylvester Croom
2007	South Carolina	OLB/Co-ST Coord.	6-6	3-5	Steve Spurrier
2008	South Carolina	Cornerbacks	7-6	4-4	Steve Spurrier
2009	South Carolina	Spurs/SS/STC/RC	7-6	3-5	Steve Spurrier
2010	South Carolina	Spurs/SS/STC/RC	9-5	5-3	Steve Spurrier
2011	Virginia Tech	AHC/Running Backs	11-3	7-1	Frank Beamer
2012	Virginia Tech	AHC/Running Backs	7-6	4-4	Frank Beamer
2013	Virginia Tech	AHC/Running Backs	8-5	5-3	Frank Beamer
2014	Virginia Tech	AHC/Running Backs	7-6	3-5	Frank Beamer
2015	Virginia Tech	AHC/Running Backs	7-6	4-4	Frank Beamer
2016	Georgia	Tight Ends/STC	8-5	4-4	Kirby Smart
2017	Georgia	Tight Ends/STC	13-2	7-1	Kirby Smart
					,
2018	Oklahoma	AHC/TE/H-Backs	12-2	8-1	Lincoln Riley
2019	Oklahoma	AHC/TE/H-Backs	12-2	8-1	Lincoln Riley
2020	Oklahoma	AHC/TE/H-Backs	9-2	6-2	Lincoln Riley
2021	South Carolina	Head Coach	7-6	3-5	Shane Beamer
2022	South Carolina	Head Coach	8-5	4-4	Shane Beamer
2023	South Carolina	Head Coach	5-7	3-5	Shane Beamer
TOTALS					
1995-99	Virginia Tech	Player	47-13	29-6	
2000	Georgia Tech	Graduate Assistant	9-3	6-2	-
2001-03	Tennessee	Graduate Assistant	29-10	18-6	And I wanted
2004-06	Mississippi State	Assistant Coach	9-25	4-20	1. 9.
2007.10	Cauth Carolina	Assistant Coash	20.27	15 17	

**Assistant Coach** 

Assistant Coach

**Assistant Coach** 

Assistant Coach

**Graduate Assistant** 

**Assistant Coach** 

**Head Coach** 

Head Coach

Player



**Bowl Game** 

Sugar

Peach Citrus

Peach Peach

Outback Papajohns.com

Chick-fil-A

Russell Athletic

Independence

CFP Championship Orange (CFP)

Sugar

Sun

Military

Liberty

Rose (CFP)/

Peach (CFP) Cotton

Duke's Mayo

TaxSlayer Gator

Orange Gator

Music City Sugar

### **Beamer in Bowl Games**

29-23

40-26

21-7

33-6

20-18

47-13

38-13

132-87

11-5

22-4

24-8

Year	School	Opponent	<b>Bowl Game</b>	Result
1995	Virginia Tech	Texas	Sugar	W, 28-10
1996	Virginia Tech	Nebraska	Orange	L, 21-41
1997	Virginia Tech	North Carolina	Gator	L, 3-42
1998	Virginia Tech	Alabama	Music City	W, 38-7
<u> 1999</u>	Virginia Tech	Florida State	Sugar	L, 29-46
2000	Georgia Tech	LSU	Peach	L, 14-28
2001	Tennessee	Michigan	Citrus	W, 45-17
2002	Tennessee	Maryland	Peach	L, 3-30
2003	Tennessee	Clemson	Peach	L, 14-27
2008	South Carolina	lowa	Outback	L, 10-31
2009	South Carolina	UConn	Papajohns.com	L, 7-20
2010	South Carolina	Florida State	Chick-fil-A	L, 17-26
2011	Virginia Tech	Michigan	Sugar	L, 20-23
2012	Virginia Tech	Rutgers	Russell Athletic	W, 13-10
2013	Virginia Tech	UCLA	Sun	L, 12-42
2014	Virginia Tech	Cincinnati	Military	W, 33-17
<u>2015</u>	Virginia Tech	Tulsa	Independence	W, 55-52
2016	Georgia	TCU	Liberty	W, 31-23
2017	Georgia	Oklahoma	Rose (CFP)	W, 54-48
		Alabama	CFP Championship	L, 23-26
2018	Oklahoma	Alabama	Orange (CFP)	L, 34-45
2019	Oklahoma	LSU	Peach (CFP)	L, 28-63
2021	South Carolina	North Carolina	Duke's Mayo	W, 38-21
2022	South Carolina	Notre Dame	TaxSlayer Gator	L, 38-45

# **Under Beamer**

	2023	
Overall Home Road Neutral	5-7 5-2 0-4 0-1	20-18 15-6 4-10
August September October November December January	0-0 2-3 0-3 3-1 0-0 0-0	1-2 0-0 7-7 4-6 8-4 1-1 0-0
Leading after 1st Quarter	4-3	14-5
Tied after 1st Quarter	1-1	2-1
Trailing after 1st Quarter	0-3	4-12
Leading at Halftime	5-1	16-2
Tied at Halftime	0-0	2-0
Trailing at Halftime	0-6	2-16
Leading after 3rd Quarter	2-0	14-0
Tied after 3rd Quarter	2-0	3-1
Trailing after 3rd Quarter	1-7	3-17
When Scoring First	4-2	16-4
When Opp. Scores First	1-5	4-14
Largest Halftime Lead	13	29
Largest Halftime Deficit	21	31
> Come From Behind Win	7	14
Score 20-plus Points	4-2	19-6
Score 30-plus Points	4-1	14-3
Opponents Score 20 or les	ss 2-1	12-2
Decided by 3 or less	1-1	4-2
Decided by 7 or less	2-1	7-4
Decided by 8 or less	2-1	7-4
Decided by 10 or less	3-3	10-6
Rush for 100-plus Yards	3-2	15-3
Rush for 150-plus Yards	0-1	8-2
Pass for 200-plus Yards	5-5	15-10
Pass for 300-plus Yards	3-2	6-3
Total 400-plus Yards	4-1	13-2
Opp. Rush 100 yards or les Opp. Pass 200 yards or les Opp. Total 300 yards or les	s 3-2	5-1 11-7 6-0
Commit More Turnovers	0-5	3-12
Commit Fewer Turnovers	4-2	11-5
Commit Equal Turnovers	1-0	6-1
Lead in Time of Possession Trail in Time of Possession		13-4 7-14
Games with a Def. Score	1-0	5-1
Games with a Blocked Kicl	k 1-2	6-4



# **Beamer vs. All Opponents**

Arkansas0-1	Kentucky2-1
Auburn1-0	Mississippi State1-0
Charlotte1-0	Missouri0-3
Clemson1-2	North Carolina1-1
East Carolina1-0	Notre Dame0-1
Eastern Illinois1-0	South Carolina State1-0
Florida1-2	Tennessee1-2
Furman1-0	Texas A&M1-2
Georgia0-3	Troy1-0
Georgia State1-0	Vanderbilt3-0
Jacksonville State1-0	TOTALS20-18

# Beamer vs. the SEC

∆lahama	0-0	Mississippi State	1-0
		Missouri	
		Oklahoma	
Florida	1-2	Tennessee	1-2
Georgia	0-3	Texas	0-0
Kentucky	2-1	Texas A&M	1-2
Louisiana State	0-0	Vanderbilt	3-0
Mississippi	0-0	TOTALS	10-14

# **Gamecock Single-Game Superlatives Unde**

		Udl	песоск
		Most Points Scored	
1.	63	Tennessee	11/19/22
2.	56	vs Charlotte	
3.	50	vs South Carolina State	09/29/22
4.	47	vs Furman	09/09/23
	47	vs Vanderbilt	11/11/23
		Fewest Points Allowe	d
1.	0	vs Eastern Illinois	09/04/21
2.	10	vs South Carolina State	9/29/22
3.	14	vs Georgia State	09/03/22
	14	at Kentucky	10/08/22
	14	vs Kentucky	11/18/23
		Most First Downs	
1.	35	vs Tennessee	11/19/22
2.	28	vs Charlotte	09/24/22
3.	27	vs North Carolina	12/30/21
4.	25	vs Furman	09/09/23
5.	23	vs Eastern Illinois	09/04/21
	23	at Arkansas	09/10/22
	23	vs Florida	10/14/23
	F	ewest First Downs Allo	wed
1.	9	vs Eastern Illinois	09/04/21
2.	12	at East Carolina	09/11/21
3.	13	vs Florida	11/06/21
	13	vs South Carolina State	9/29/22
5.	14	vs North Carolina	12/30/21
	14	vs Georgia State	09/03/22
		Most Rushing Attemp	ts
1.	51	vs North Carolina	12/30/21
2.	47	vs Eastern Illinois	09/04/21
	47	vs Mississippi State	09/23/23
4.	42	vs Florida	11/06/21
	42	at Kentucky	10/08/22
	Op	pp. Fewest Rushing Atte	mpts
1.	22	vs Eastern Illinois	09/04/21
2.	23	vs Mississippi State	
3.	26	vs Florida	
4.	27	vs Kentucky	
5.	28	vs Texas A&M	10/22/22
	28	vs Tennessee	11/19/22
		Most Rushing Yards	
1.	301	vs North Carolina	12/30/21
2.	295	vs Charlotte	
3.	284	vs Florida	
4.	254	vs Eastern Illinois	
5.	208	at Vanderbilt	
٥.	_ 50		

U	<u>'                                    </u>	•	
	Fe	west Rushing Yards Allov	ved
1.	31	vs Eastern Illinois	09/04/21
2.	32	vs Mississippi State	
3.	71	vs Florida	
4.	79	vs Charlotte	
5.	80	vs Furman	
		Most Passes Attempted	
1.	49	vs Notre Dame	12/30/22
2.	42	vs Clemson	11/27/21
	42	at Georgia	09/16/23
4.	40	at Missouri	
5.	39	at Arkansas	09/10/22
	39	at Clemson	11/26/22
	39	vs North Carolina	09/02/23
	39	vs Jacksonville State	11/04/23
	Орр	onents Fewest Pass Atte	mpts
1.	18	vs South Carolina State	09/29/22
1. 2.	18 19	vs South Carolina State vs Clemson	
			11/27/21
2.	19	vs Clemson	11/27/21
2.	19 21	vs Clemsonvs Vanderbilt	11/27/21 10/16/21 12/30/21
2.	19 21 21	vs Clemsonvs Vanderbiltvs North Carolinavs	11/27/21 10/16/21 12/30/21 09/10/22
2.	19 21 21	vs Clemsonvs Vanderbiltvs North Carolinaat Arkansas	11/27/21 10/16/21 12/30/21 09/10/22
2. 3.	19 21 21 21	vs Clemsonvs Vanderbiltvs North Carolinaat Arkansas	11/27/21 10/16/21 12/30/21 09/10/22 09/09/23
2. 3.	19 21 21 21 21	vs Clemsonvs Vanderbiltvs North Carolinaat Arkansas	11/27/21 10/16/21 12/30/21 09/10/22 09/09/23 11/19/22
2. 3.	19 21 21 21 21 32 31	vs Clemsonvs Vanderbiltvs North Carolinaat Arkansas	11/27/21 10/16/21 12/30/21 09/10/22 09/09/23 11/19/22 12/30/22
2. 3. 1. 2.	19 21 21 21 21 32 31 31	vs Clemsonvs Vanderbiltvs North Carolinaat Arkansas	11/27/21 10/16/21 12/30/21 09/10/22 09/09/23 11/19/22 12/30/22 09/02/23
2. 3. 1. 2.	19 21 21 21 21 32 31 31 30 28	vs Clemsonvs Vanderbiltvs North Carolinaat Arkansas	11/27/21 10/16/21 12/30/21 09/10/22 09/09/23 11/19/22 12/30/22 09/02/23 11/11/23
1. 2. 4. 5.	19 21 21 21 21 32 31 31 30 28	vs Clemson	11/27/21 10/16/21 12/30/21 09/10/22 09/09/23 11/19/22 12/30/22 09/02/23 11/11/23
1. 2. 4. 5.	32 31 31 30 28	vs Clemson	11/27/21 10/16/21 12/30/21 09/10/22 09/09/23 11/19/22 12/30/22 09/02/23 11/11/23 ipleted 09/03/22
2. 3. 1. 2.	32 31 31 31 30 28	vs Clemson	11/27/21 10/16/21 12/30/21 09/10/22 09/09/23 11/19/22 12/30/22 09/02/23 11/11/23 npleted 09/03/22 09/03/22 09/29/22
2. 3. 1. 2. 4. 5.	19 21 21 21 32 31 31 30 28 <b>Oppo</b>	vs Clemson	11/27/21 10/16/21 12/30/21 09/10/22 09/09/23 11/19/22 09/02/23 11/11/23 npleted 09/03/22 09/29/22 11/26/22

Most Passing Yards 463 vs Furman ...... 09/09/23 453 vs Tennessee......11/19/22 399 vs Jacksonville State ...... 11/04/23

377 at Arkansas......09/10/22

78 vs Eastern Illinois ...... 09/04/21

99 vs Clemson.....11/27/21

at Clemson ...... 11/26/22 100 vs Clemson......11/25/23

Opponents Fewest Passing Yards 75 vs South Carolina State ...... 09/29/22

at Clemson ...... 11/26/22

la	le	r Be	amer	
			Most Yards Total Offense	
	1.	606	vs Tennessee	11/19/22
	2.	571	vs Furman	
	3.	545	vs Charlotte	
	4.	543	vs North Carolina	
	5.	492	at Vanderbilt	11/05/22
		Oppor	nents Fewest Yards Total C	Offense
	1.	109	vs Eastern Illinois	
	2.	220	vs South Carolina State	09/29/22
	3.	234	vs Vanderbilt	11/11/23
	4.	268	at East Carolina	
	5.	292	vs Charlotte	09/24/22
		Best	Punting Average (Min. 3 P	unts)
	1.	56.8	vs Vanderbilt	10/16/21
	2.	53.7	at Clemson	
	3.	53.6	at Vanderbilt	
	4.	49.1	vs Georgia State	
	5.	49.0	vs Texas A&M	10/22/22
			Most Time of Possession	
	1.	39:02	vs North Carolina	
	2.	38:58	vs Tennessee	
	3.	36:18	vs Florida	
	4.	35:16	vs Georgia State	
	5.	34:40	vs Eastern Illinois	09/04/21
		Lo	ngest Scoring Drive: By Ya	rds
	1.	99	vs Mississippi State	09/23/23
	2.	98	vs Mississippi State	
	3.	95	vs South Carolina State	
		95	vs Vanderbilt	
	4.	93	vs North Carolina	12/30/21
		Lo	ngest Scoring Drive: By Ti	me
	1.	7:50	at Missouri	
	2.	7:15	vs Mississippi State	09/23/23
	3.	7:03	at Tennessee	10/09/21
	4.	7:02	vs Florida	11/06/21
	5.	7:01	at Kentucky	10/08/22
		Lo	ngest Scoring Drive: By Pla	ays
	1.	16	vs Mississippi State	09/23/23
	2.	15	vs Troy	
		15	at Tennessee	
	4.	14	vs Eastern Illinois	09/04/21
		1/	at Kantucky	10/09/22

14 at Kentucky......10/08/22

**SOUTH CAROLINA** 

4.

5.


3.

99

































SHANE BEAMER



JOE DECAMILLIS



Marquel Blackwell



SHAWN ELLIOTT



Mike Furrey



Torrian Gray



DOWELL LOGGAINS



STERLING LUCAS



TRAVIAN ROBERTSON



LONNIE TEASLEY



CLAYTON WHITE





# DOWELL LOGGAINS Offensive Coordinator/ Quarterback Coach

- Second year at South Carolina.
- Spent the previous two years as the tight ends coach at Arkansas.
- Spent 16 years in the NFL (2005-2020) with six different organiza tions, primarily as a quarterbacks coach, including seven seasons as an offensive coordinator.
- Walked-on at Arkansas where he became a four-year letterwinner.



#### CLAYTON WHITE Defensive Coordinator/ Inside Linebackers Coach

- ◆ Fourth year at South Carolina.
- A four-time nominee for the Broyles Award including 2021.
- Gamecocks have forced the most turnovers in the SEC over the past three seasons.
- Prior to his arrival in Columbia, most recently served as the DC at Western Kentucky.
- ◆ Played three seasons in the NFL.



#### SHAWN ELLIOTT Running Game Coordinator/ Tight Ends Coach

- First year at Carolina, but in his second stint with the program.
- Spent the past seven seasons as the head coach at Georgia State, posting a 41-44 record with four bowl wins.
- Was on the Gamecocks' staff from 2010-16 under Steve Spurrier and Will Muschamp.



#### JOE DECAMILLIS Special Teams Coordinator

- First year at South Carolina.
- Spent the 2023 season as a special assistant to Steve Sarkisian at Texas.
- Previously spent 34 years in the NFL, primarily coaching special teams
- Won a pair of Super Bowls.
- Son-in-law of the late great Gamecock and NFL star player and head coach, Dan Reeves.



# MARQUEL BLACKWELL Running Backs Coach

- ◆ First year at South Carolina.
- Experienced in the SEC after spending the 2022 season at Ole Miss and 2023 at Texas A&M.
- Previously had stints at Western Kentucky, USF, Toledo, West Virginia and Houston.
- Was a four-year starter and three-year captain as a quarterback at USF and played professionally with the NY Jets.



#### TORRIAN GRAY Defensive Backs Coach

- ◆ Fourth year at South Carolina.
- Has mentored Nick Emmanwori and Jalon Kilgore to Freshman All-America honors.
- Most recently worked as the cornerbacks coach at Florida.
- Boasts NFL coaching experience with Washington and Chicago.
- Coached at Virginia Tech, his alma mater, for 10 years following his NFL career.



#### MIKE FURREY Wide Receivers Coach

- ◆ First year at South Carolina.
- Most recently served for two years as the head coach at Limestone University.
- Spent four years as the wide receivers coach for the Chicago Bears.
- Spent seven seasons in the NFL as a player for St. Louis, Detroit, and Cleveland.
- Graduated from Northern Iowa.



# STERLING LUCAS Outside Linebackers/ Defensive Ends Coach

- Third year at South Carolina.
- Orangeburg, S.C. native who joined the staff in January of '22.
- Spent 2021 as an assistant defensive line coach for the Jacksonville Jaguars.
- ◆ Spent five seasons (2016-20) with the Baltimore Ravens.
- .◆ Began his coaching career at his alma mater, NC State.



# LONNIE TEASLEY Offensive Line Coach

- Fourth year at South Carolina.
- Second year as the full-time offensive line coach.
- Served as the O-line coach in 2022 on an interim basis.
- Was an analyst on Shane Beamer's first staff at Carolina.
- Served as the offensive line coach at Tennessee Tech (2017), Arkansas-Pine Bluff (2018) and North Carolina Central (2019-20).



# TRAVIAN ROBERTSON Defensive Line Coach

- Second year at South Carolina.
- Spent the 2022 season at Tulane, helping the Geen Wave to a 12-2 record.
- Prior to that, logged a three-year stint at Georgia State under Shawn Elliott.
- ◆ Lettered four years at South Carolina, serving as the team captain in 2011.
- ◆ Played four seasons in the NFL.







# MARQUEL BLACKWELL

**RUNNING BACKS** 

(USF, 2002)

FIRST YEAR AT SOUTH CAROLINA

### The Blackwell File

Born:	July 29, 1979
Hometown:	St. Petersburg, Fla.
Wife:	Sharvettye
Children:	LeOuay, Shaye, Shyeloh

# **Coaching History**

2024	South Carolina Running Backs
2023	Texas A&M Running Backs
2022	Ole Miss Running Backs
2020-21	Houston co-Offensive Coordinator/Running Backs
2019	Houston co-Offensive Coordinator/Quarterbacks
2018	West Virginia Running Backs
2016-17	Toledo Running Backs
2015	Florida Quality Control
2014	Lakewood (Fla.) H.S. Assistant Head Coach/Offensive Coordinator
2013	USF Director of Player Development
2012	Western Kentucky Running Backs
2009-11	USF Quarterbacks
2007-08	Freedom (Fla.) H.S. Head Coach
2006	Freedom (Fla.) H.S. Offensive Coordinator

#### **Bowls Coached**

2023	Texas	2016	Camelia
2022	Texas	2015	Citrus
2021	Birmingham	2012	Little Caesars Pizza
2020	New Mexico	2010	Meineke Car Care
2018	Camping World	2009	International
2017	Dollar General		

Marquel Blackwell is in his first season with the Gamecocks after joining the staff as the running backs coach on January 19, 2024.

Blackwell came to Carolina following a one-year stint at Texas A&M. Prior to his arrival in Aggieland, Blackwell spent the 2022 season at Ole Miss after three seasons at Houston.

At Ole Miss, Blackwell helped lead one of the best rushing offenses in the nation, as the Rebels ranked third in the country and led the SEC with 256.5 yards per game. Freshman Quinshon Judkins led the SEC and ranked among the top 10 nationally with 1,565 yards and 16 TDs in his debut season.

Blackwell began his time at Houston as the co-offensive coordinator and quarterbacks coach in 2019 before taking over the running backs for the 2020 and 2021 seasons.

In his second season as running backs coach, Blackwell saw the total rushing production improve by 847 yards. Cougar running backs found the end zone 27 times in 2021 compared to 12 in 2020.

Blackwell helped freshman phenom Alton McCaskill to a record-setting season in 2021 that concluded with him being named American Athletic Conference Rookie of the Year. McCaskill's 961 rushing yards were the most by a UH running back since 2015 while his 16 rushing touchdowns led all true freshmen across the country.

Blackwell spent the 2018 season at West Virginia and helped lead a Mountaineer offense that eclipsed the 500-yard and 40-point marks eight times during the season, including 704 yards and 56 points vs. Oklahoma.

West Virginia had three different running backs register 100-yard rushing games during the 2018 season in Leddie Brown, Kennedy McKoy and Martell Pettaway. Brown became the first WVU true freshman to record multiple 100-yard rushing games since 2007.

Blackwell arrived at West Virginia after serving as the running backs coach at Toledo in 2016-17. He was part of a staff that led the Rockets to a 20-7 mark through two seasons, including an 11-3 record in 2017, the 2017 Mid-American Conference championship and two bowl appearances.

In 2017, Terry Swanson led the Mid-American Conference with 1,363 rushing yards and was third in the league with 14 touchdowns. That same season saw Shakif Symour run for 704 yards and 12 touchdowns, No. 3 in the MAC and No. 4 among all freshmen in FBS. Against Bowling Green, Seymour tied a school record with five rushing touchdowns.

In 2016, Kareem Hunt led the MAC and was No. 15 nationally with 1,475 yards while rushing for at least 100 yards eight times. A third-round NFL Draft selection by the Kansas City Chiefs, Hunt finished with a Toledo-record 4,945 yards, ranking No. 3 in MAC history.

Prior to his time at Toledo, Blackwell coached 20 high school players who earned Division I scholarships, as well as three college players who became first-round NFL draft picks.

Blackwell's first coaching positions came at Freedom High in New Tampa, Fla., first as the offensive coordinator in 2006, then as the head coach from 2007-08. He served at his alma mater, USF, from 2009-11 as a quality control coach.

Following a year as the running backs coach at Western Kentucky in 2012, Blackwell returned to USF, as the director of player development in 2013. He returned to the high school ranks in 2014 as the offensive coordinator at Lakewood High before spending the 2015 season at Florida as a quality control specialist, working with the Gator quarterbacks.

Blackwell was USF's starting quarterback for four years, leading the Bulls to a 30-12 mark. He threw for 9,108 yards and 57 touchdowns and had 1,235 rushing yards and 20 touchdowns in his career. He set most of the Bulls' career passing records and is among the tops in rushing yards and touchdowns. The three-year captain led the Bulls to a 9-2 record as a senior before playing in the NFL with the New York Jets.

Blackwell and his wife, Sharvettye, have three daughters, LeQuay, Shaye, and Shyeloh.







# DECAMILLIS ASSOC. HC/SPECIAL TEAMS COORD

(Wyoming, 1988) First Year at South Carolina

# The DeCamillis File

Born:	June 29, 1965
Hometown:	Arvada, Colo.
Wife:	Dana
Children:	Caitlin and Ashley

	Coacning History
2024	South Carolina Associate Head Coach/Special Teams Coordinator
2023	Texas Special Assistant to the Head Coach
2021-22	Los Angeles Rams (NFL) Special Teams Coordinator
2017-20	Jacksonville (NFL) Special Teams Coordinator
2015-18	Denver (NFL) Special Teams Coordinator
2013-14	Chicago (NFL) Assistant Head Coach & Special Teams Coordinator
2009-12	Dallas (NFL) Special Teams Coordinator
2007-08	Jacksonville (NFL) Special Teams Coach
1997-06	Atlanta (NFL) Special Teams Coach
1993-96	New York Giants (NFL) Special Teams Coach
1991-92	Denver (NFL) Assistant Special Teams Coach
1989-90	Denver (NFL) Administrative Assistant

Longtime NFL special teams coach Joe DeCamillis was named as the Game-cocks' associate head coach/special teams coordinator on Jan. 29, 2024.

DeCamillis spent the 2023 season on Steve Sarkisian's staff at the University of Texas where he served as a special assistant to the head coach while sharing ideas and analysis of the Longhorns' special teams units with special teams coordinator/tight ends coach Jeff Banks.

Texas ranked 20th in the country in special teams efficiency in 2023, according to ESPN analytics. The Longhorns tied for 10th in the nation with three blocked kicks, ranked 11th in the nation with a 15.9-yard punt return average and 16th in the country with a net punting average of 41.8 yards. The Longhorns won the Big 12 title and advanced to the College Football Playoffs in DeCamillis Ione season in Austin.

Prior to his stint at UT, DeCamillis spent the previous 34 years in the NFL including 32 as a special teams coach. He helped lead his squad to seven AFC or NFC Championship Game appearances and four Super Bowls, winning Super Bowl titles with the Denver Broncos in 2015 and the Los Angeles Rams in 2021.

DeCamillis began his NFL career as an administrative assistant for his father-in-law, then Denver Broncos head coach Dan Reeves, a former Gamecock football standout. DeCamillis was promoted to a position on Reeves' coaching staff in 1991 as a special teams assistant and spent two years in that post with the Broncos.

DeCamillis continued to work for Coach Reeves as a special teams coach for the New York Giants from 1993-96 and the Atlanta Falcons from 1997-2003. After Reeves' departure, DeCamillis remained on the Falcons' staff through the 2006 season. He has also served as the special teams coach for the Jacksonville Jaguars (2007-08), and as the special teams coordinator for the Dallas Cowboys (2009-12), Chicago Bears (2013-14), Denver Broncos (2015-16), Jacksonville Jaguars (2017-20) and Los Angeles Rams (2021-22). He also held the title of Assistant Head Coach while with the Bears.

On Oct. 13, 2016, DeCamillis served as the interim head coach for Denver's game against the San Diego Chargers while Gary Kubiak was recovering from an illness. The Broncos dropped a 21-13 decision in his head coaching debut.

Born June 29, 1965, and raised in Arvada, Colo. where he was an all-state quarterback and wrestler, DeCamillis did not play football in college. He wrestled for the University of Wyoming where he was a two-time All-Western Athletic Conference performer and an All-American after placing eighth at the 1988 NCAA Division I Wrestling Championships.

DeCamillis and his wife, Dana, have two children, Caitlin and Ashley, and four grandchildren, Decker, Annabelle, Brooks and Reeves.







# SHAWN ELLIOTT

RUN GAME COORD./TIGHT ENDS

(Appalachian State, 1996) Eighth Year at South Carolina

### The Elliott File

Born:	June 26, 1973
Hometown:	Camden, S.C.
Wife:	Summer
Children:	Maddyn and Max

### **Coaching History**

2024	South Carolina Run Game Coordinator/Tight Ends
2017-23	Georgia State Head Coach
2016	South Carolina Offensive Line
2015	South Carolina Interim Head Coach
2012-15	South Carolina co-Offensive Coordinator/Offensive Line
2010-11	South Carolina Run Game Coordinator/Offensive Line
2001-09	Appalachian State Offensive Line
1999-00	Appalachian State Tight Ends
1997-98	Appalachian State Defensive Assistant

#### **Bowls Coached**

2023	Famous Idaho Potato	2014	Independence
2021	Camellia	2014	Capital One
2020	Lending Tree	2013	Outback
2019	Arizona	2012	Capital One
2017	Cure	2010	Chick-fil-A

# **FCS Playoffs**

2009	Semifinals	2002	First Round	
2008	Quarterfinals	2001	Quarterfinals	
2007	National Champions	2000	Semifinals	
2006	National Champions	1999	First Round	
2005	National Champions	1998	Quarterfinals	

Shawn Elliott returns for his second stint with Carolina Football. He was named the Gamecocks' run game coordinator and tight ends coach, on Feb. 16, 2024.

The Camden, S.C., native has been part of 23 winning campaigns and 21 postseason appearances in 27 seasons as a college coach. Most recently, he served for seven seasons as the head coach at Georgia State where he posted a 41-44 record and led the Panthers to four bowl wins in five appearances. A long-time offensive line coach, Elliott built the GSU program by establishing one of the nation's most productive rushing attacks. Over the last five seasons, the Panthers averaged 214 yards rushing per game.

During his tenure in Atlanta, Elliott posted GSU's first winning season as an FBS program in 2017. He logged the school's first consecutive winning seasons and three-straight bowl berths from 2019-21, culminating with a school-record eight wins in 2021. He pulled a stunning upset in 2019 with a win at Tennessee for the program's first Power 5 win, earning him Dodd Trophy National Coach of the Week honors, and engineered the school's first win over a ranked opponent with a win at No. 21 Coastal Carolina in 2021.

While at Georgia State, Elliott produced 71 All-Sun Belt Conference players, one All-American and one Freshman All-American. Eleven of his players signed NFL free agent contracts, including five who played in the league. In addition, GSU had eight Academic All-District selections and one Academic All-American during his tenure.

Before taking over the Georgia State program, Elliott worked seven seasons (2010-16) at South Carolina under Steve Spurrier and Will Muschamp, highlighted by three consecutive 11-win seasons from 2011-13 during the most successful run in the Gamecocks' history. In addition to coaching the offensive line, he was the running game coordinator in 2010 and 2011, was elevated to co-offensive coordinator in 2012, and then served as the interim head coach following Spurrier's retirement midway through the 2015 season.

Elliott originally joined the South Carolina staff in 2010 and helped the Gamecocks reach five-straight bowl games while coaching some of the most prolific and balanced offenses in school history. The Gamecocks turned in the program's best offensive season, statistically, in 2013, averaging 34.1 points while rolling up a school-record 452.3 yards per game.

South Carolina's 2014 unit scored nearly 33 points per game while averaging over 440 yards of offense as All-America and All-Southeastern Conference offensive guard A.J. Cann paved the way. In 2010, Elliott's first season in Columbia, his offensive line blocked for record-setting running back Marcus Lattimore, the National Freshman of the Year.

In addition to Cann, a third-round draft pick by the Jacksonville Jaguars in 2015, Elliott developed future NFL linemen Corey Robinson, Ronald Patrick, Brandon Shell, T.J. Johnson and Rokevious Watkins.

Before coming to South Carolina in 2010, Elliott coached his entire career at Appalachian State, his alma mater. In 13 seasons, he was an integral part of App State's three consecutive NCAA titles from 2005-07 and the Mountaineers' historic upset at Michigan in 2007.

Beginning in 1997, he worked two seasons as a defensive assistant (1997-98) and then two seasons as the tight ends coach (1999-00) before taking over the offensive line in 2001.

In nine seasons as the Mountaineers' offensive line coach, Elliott's players earned All-America distinction on 12 occasions, including four different linemen who received first-team All-America accolades. He also coached All-American and future NFL tight end Daniel Wilcox in 2000. In 2003, offensive lineman Wayne Smith was the first pick in the Canadian Football League Draft. From 2005-07, Elliott coached three-consecutive Southern Conference Jacobs Blocking Trophy recipients.

Elliott helped lead the Mountaineers to 10 NCAA playoff berths in 13 seasons with two trips to the national semifinals and three appearances in the quarterfinals in addition to the three championships.

He was one of three App State coaches to earn the NCAA's Award of Valor for their efforts in rescuing two individuals from an automobile accident in 2000.

The two head coaches under whom Elliott spent the bulk of his time as an assistant coach, Spurrier at South Carolina, and Jerry Moore at Appalachian State, are both enshrined in the College Football Hall of Fame.

Elliott was the first player in Mountaineer annals to appear in the NCAA Division I-AA playoffs four separate seasons. He was a four-year letterwinner, helping the Mountaineers to two Southern Conference titles and a combined record of 36-16. He served as a co-captain of the 1995 Appalachian State squad that finished 12-1 while earning all-league distinction as a defensive end.

Born June 26, 1973, Elliott earned his bachelor's degree from Appalachian State in 1996. He is married to the former Summer Scruggs, also an App State grad and a standout tennis player for the Mountaineers, and the couple has two children, Maddyn and Max







2024

2022-23

2018-21

2016-17

2013-15

2011-12

### **WIDE RECEIVERS**

(Northern Iowa, 2000) FIRST YEAR AT SOUTH CAROLINA

# The Furrey File

Born:	March 12, 1977
Hometown:	Hilliard, Ohio
Wife:	Koren
Children:	Makayla, Stone and Kanon

Coaching History
South Carolina Wide Receivers
Limestone (S.C.) Head Coach
Chicago (NFL) Wide Receivers
Limestone (S.C.) Head Coach
Marshall Wide Receivers

# **Division II Playoffs**

Kentucky Christian Head Coach

2023	First Round
2022	First Round

Mike Furrey is in his first season with the Gamecock Football program. He was tapped as the Gamecocks' wide receivers coach on February 29, 2024.

Furrey, 47, has spent the past two seasons as the head coach at Limestone University, a Division II school located in Gaffney, S.C. He led the Saints to back-to-back 8-4 campaigns, including a share of the title in the South Atlantic Conference's Piedmont Division and a spot in the Division II playoffs in both seasons, in his second stint at the school. He previously served as the Saints' head coach in 2016 and 2017.

Sandwiched between the two stints at Limestone, Furrey logged four seasons as the wide receivers coach on Matt Nagy's staff with the Chicago Bears. He helped Chicago to an NFC North title in 2018, while the Bears reached the playoffs in both 2018 and 2020. The Bears posted a 34-31 record during his four-year tenure in the Windy City.

Furrey began his coaching career in 2011 as the head coach at Kentucky Christian University, an NAIA program in Grayson, Ky. He turned the struggling program around from an 0-11 campaign in the year prior to his arrival to a 7-4 season and a Top-25 ranking in 2012. He left KCU after two seasons to become the wide receivers coach at Marshall University, a position he held for three years. During his tenure with the Thundering Herd, Furrey helped guide the program to three-straight bowl wins and the 2014 Conference USA

Championship. Marshall led Conference USA in scoring offense while ranking in the Top-5 nationally in total offense during the 2013 and 2014 campaigns.

Through six years as a head coach, Furrey owns a combined record of 33-34, including an 8-14 mark at Kentucky Christian and a 25-20 ledger at Limestone. He is Limestone's all-time leader in wins.

Furrey played a combined seven years in the NFL with the St. Louis Rams (2003-05), Detroit Lions (2006-08), and Cleveland Browns (2009). His best season as a professional came during the 2006 season with the Lions when he led the NFC with 98 receptions for 1,086 yards and seven touchdowns. His 98 catches that season set an NFL record for most receptions in a season after having none the previous year. He played on defense with the Rams in the prior season.

After signing with the Indianapolis Colts as an undrafted free agent in 2000, Furrey spent one season with the Las Vegas Outlaws in the XFL before playing two years with the New York Dragons of the Arena Football League. He would then sign with the St. Louis Rams in 2003, playing in 13 games during his rookie year. He helped guide the Rams to the NFC Divisional Round as a safety a year later.

Twice nominated for the NFL Walter Payton Man of the Year Award while with the Lions, Furrey was a finalist for the prestigious award during the 2009 season as a member of the Cleveland Browns. The Walter Payton Man of the Year Award honors a player's volunteer and charitable work as well as his excellence on the field.

Furrey won the 2009 JB Award, an accolade given to those who specialize in community service by then CBS studio host James Brown, and was selected as the 2009 NFL Ed Block Courage Award recipient, an honor that highlights courage, compassion, commitment, and community service.

After spending his freshman season as a walk-on at Ohio State, Furrey transferred to the University of Northern Iowa, where he was a three-time All-American. He was inducted into the UNI Athletics Hall of Fame in 2017.

In 2007, he founded the Mike Furrey Foundation, raising money to help improve the lives of those who are hurting, hungry, hopeful and/or homeless. He also served as the board president for Basket of Hope with former NFL coach Tony Dungy as the organization's spokesperson.

Furrey graduated from UNI in 2000 with a Bachelor of Arts in Liberal Studies. He and his wife Koren have three children, Makayla, Stone and Kanon.







# TORRIAN GRAY

### **DEFENSIVE BACKS**

(Virginia Tech, 1996) Fourth Year at South Carolina

### The Gray File

Born: March 18, 1974
Hometown: Lakeland, Fla.
Children: Tori and Lexi

# **Coaching History**

2021-24	South Carolina Defensive Backs
2019-20	Florida Cornerbacks
2017-18	Washington (NFL) Defensive Backs
2016	Florida Defensive Backs
2006-15	Virginia Tech Defensive Backs
2004-05	Chicago (NFL) Assistant Defensive Backs
2002-03	UConn Defensive Backs
2000-01	Maine Defensive Backs

#### **Bowls Coached**

2022	Gator	2012	Russell Athletic
2021	Duke's Mayo	2012	Sugar
2020	Cotton	2011	Orange
2019	Orange	2009	Chick-fil-A
2017	Outback	2009	Orange
2015	Independence	2008	Orange
2014	Military	2006	Chick-fil-A
2013	Sun		

#### **FCS Playoffs**

2001 Quarterfinal	s
-------------------	---

Torrian Gray is in his fourth season in Columbia. He was named the Gamecocks' defensive backs coach on Jan. 15, 2021.

Gray has coached the secondary for 24 years, including 20 at the collegiate level and four in the NFL. He has developed a number of NFL defensive backs, including Brandon Flowers, Kam Chancellor, Kyle Fuller and Kendall Fuller at Virginia Tech; Teez Tabor, Marcus Maye, Quincy Wilson, Duke Dawson and C.J. Henderson at Florida and Cam Smith and Darius Rush at South Carolina.

In 2023, Gray mentored a young defensive secondary that featured Freshman All-America defensive back Jalon Kilgore. Kilgore also earned Freshman All-SEC accolades. Carolina ranked fifth in the SEC in defensive passing efficiency.

In 2022, the Gamecocks ranked 27th in the country in pass efficiency defense and

34th in passing defense, allowing just 206.7 yards per game through the air. Carolina intercepted 15 passes, which ranked first in the SEC and 14th in the nation. They scored two touchdowns on interception returns in the TaxSlayer Gator Bowl against Notre Dame. Safety Nick Emmanwori earned first-team Freshman All-America honors and was named to the SEC All-Freshman team, while freshman DQ Smith was a third-team Freshman All-American according to CollegeFootballNews.

In 2021, Carolina surrendered 180.8 yards per game through the air, the fewest since 2011. They ranked first in the SEC and seventh in the nation in passing yards allowed per game. Carolina intercepted 15 passes, tying for second in the SEC lead and for 14th in the country. Safety Jaylan Foster earned second-team All-America and first-team All-SEC honors after leading the team with 96 tackles and five interceptions, tied for fourth in the country. Corner Cam Smith defended 14 passes with three INTs and 11 PBUs.

Prior to his arrival in Columbia, Gray spent two seasons coaching the cornerbacks at Florida, his second stint with the Gators. In 2019, the Gators tied for ninth in the FBS with 16 interceptions. UF was one of only two FBS teams (FAU) to feature four players with at least three interceptions. Cornerbacks CJ Henderson (First Team) and Kaiir Elam (Freshman) earned All-SEC honors. Henderson was the ninth pick in the 2020 NFL Draft, while Elam earned first-team All-SEC honors.

Prior to his stint with the Gators, Gray worked with the defensive backs for the Washington franchise in the NFL. In 2017, his first season in the nation's capital, Gray's unit helped produce the team's strongest season against the pass in nearly a decade. They ranked third in completion percentage allowed (57.6 percent), the team's best ranking since leading the NFL in the category in 2005 (54.4), while finishing ninth in passing yards allowed per game (213.8, the team's lowest since 2009) and 10th in opponent passer rating (81.0, lowest since 2008). One of his standout performers was former Gamecock D.J. Swearinger.

In 2016, Gray served as the defensive backs coach at Florida. Under Gray's guidance, cornerback Teez Tabor earned first-team All-SEC and second-team All-American honors. Gray also helped defensive back Quincy Wilson earn second-team All-SEC accolades.

Gray spent a decade (2006-15) at his alma mater, Virginia Tech, leading some of the nation's best defensive backfields. In his 10 seasons coaching the secondary in Blacksburg under head coach Frank Beamer, his unit allowed just 185.0 passing yards per game and a 106.5 opponent passer rating – both ranked second in the nation over that span. Opposing quarterbacks completed just 50.4 percent of their passes in those 10 seasons, the lowest percentage of any defense in the nation. The Virginia Tech secondary ranked in the top 15 nationally in opponent passer rating eight times in Gray's 10 seasons leading the unit, including three top-five finishes. During Gray's tenure, a total of 11 Hokie defensive backs were selected in the NFL Draft.

In 2014, the Hokies had the fourth-best pass defense (189.2 ypg) in the Atlantic Coast Conference despite losing All-American Kendall Fuller early in the season due to injury. His unit allowed opponents to complete just 49.6 percent of their passes, second-best in the conference.

In 2006, his first year leading the group, they ranked first in the country in passing yards allowed per game (128.2) and second in opponent passer rating (91.3).

Before returning to Virginia Tech, Gray spent two seasons in the NFL as assistant defensive backs coach for the Chicago Bears from 2004-05. In 2005, the Bears ranked fifth in the NFL in passing defense and finished tied for second in interceptions (24) as defensive backs Nathan Vasher and Mike Brown both earned Pro Bowl selections.

Gray began his coaching career at the University of Maine, serving as defensive backs coach for two seasons from 2000-01. He then spent the 2002-03 seasons as defensive backs coach at the University of Connecticut. During his time with the Huskies, he coached cornerback Justin Perkins, helping him to two all-conference selections and 12 career interceptions.

Following a standout career at Kathleen High in Lakeland, Fla., Gray played collegiately at Virginia Tech and became a three-time all-conference selection. He helped lead the Hokies to a pair of conference titles and was drafted by the Minnesota Vikings in the second round (49th overall) of the 1997 NFL Draft. He spent three seasons with the Vikings before retiring after a career-ending knee injury in the spring of 2000.

A native of Lakeland, Fla., Gray has two daughters, Tori and Lexi.







# LOGGAINS OFFENSIVE COORD./QUARTERBACKS (ARKANSAS, 2003) SECOND YEAR AT SOUTH CAROLINA

# The Loggains File

Born:	October 1, 1980				
Hometown:	Newport, Ark.				
Wife:	Beth				
Children:	Reese, Aven, Connor and Ryne				

Coaching History					
2023-24	South Carolina Offensive Coordinator/Quarterbacks				
2021-22	Arkansas Tight Ends				
2019-20	New York Jets Offensive Coordinator/Quarterbacks				
2018	Miami Dolphins Offensive Coordinator				
2015-17	Chicago Bears Offensive Coordinator/Quarterbacks				
2014	Cleveland Browns Quarterbacks				
2013	Tennessee Titans Offensive Coordinator				
2010-12	Tennessee Titans Passing Game Coordinator/Quarterbacks				
2008-09	Tennessee Titans Quality Control				
2006-07	Tennessee Titans Coaching Administrative Assistant				
2005	Dallas Cowboys Scouting Assistant				

# Bowls Coached 2022 Liberty 2021 Outback

Dowell Loggains is in his second season as the Gamecocks' offensive coordinator and quarterbacks coach. He was named to that post on Dec. 13, 2022.

In his first season in Columbia, Loggains turned quarterback Spencer Rattler and wide receiver Xavier Legette into one of the most lethal pass-and-catch combinations in the country. Rattler set a school record by completing 68.9 percent of his pass attempts for 3,186 yards, the third-highest single-season total in school history. Legette caught 71 passes for 1,255 yards, the second-highest receiving yards mark in the Carolina record books, while earning all-conference recognition. In addition, offensive guard Trovon Baugh was named to the SEC All-Freshman team

Loggains spent the previous two seasons as the tight ends coach at the University of Arkansas as part of Sam Pittman's staff. Equipped with a wealth of experience as an offensive coordinator and quarterbacks coach from his time in the NFL, Loggains has also established himself as an excellent recruiter in his two-year stint with the Razorbacks, ranking in the top 25 nationally.

Loggains spent 16 years in the NFL (2005-2020) with six different organizations, primarily as a quarterbacks coach, including seven seasons as an offensive

coordinator. He served as either an offensive coordinator or quarterbacks coach for the Tennessee Titans (2010-13), Cleveland Browns (2014), Chicago Bears (2015-17), Miami Dolphins (2018) or New York Jets (2019-20).

Loggains served as the New York Jets offensive coordinator and quarterbacks coach in 2019 and 2020. During his first season in The Meadowlands, he guided an offense that was among the league's most proficient on opening drives, scoring 40 first-possession points. Quarterback Sam Darnold's numbers improved from his rookie campaign, increasing his completion percentage, passing yards, touchdown passes and passer rating while also lowering his interceptions.

Loggains oversaw a Miami offense that averaged 4.68 yards per rush in 2018, the NFL's ninth-best mark. The Dolphins also ranked second in the league with 14 passing touchdowns of 20+ yards. Running back Kenyan Drake become one of just nine players in the league to register at least four rushing and receiving touchdowns while producing over 1,000 total yards.

Loggains began a three-year stint in Chicago in 2015 as the Bears' quarterbacks coach, where he mentored Jay Cutler to a career season as the veteran posted then single-season bests in passer rating and yards per attempt, all while reducing his interception total by seven from the previous season.

Loggains was promoted to the Bears' offensive coordinator in 2016 and helped running back Jordan Howard finish sixth in the league with 1,313 yards rushing as a rookie. In 2017, he helped Mitchell Trubisky, the second overall selection in the draft, transition to NFL starter as the quarterback finished second among rookie passers in yards and passer rating in 12 starts.

He also groomed another rookie, fourth-round pick Tarik Cohen, that season. The running back became the first rookie since 1965 and first player since 1975 to record a rushing, passing, receiving and punt return touchdown in the same season. Both running back Jordan Howard and guard Josh Sitton earned Pro Bowl selections under Loggains' watch during the year as Howard again produced 1,000+ yards rushing.

Loggains worked as the Cleveland Browns quarterbacks coach in 2014 under offensive coordinator Kyle Shanahan. He helped quarterback Brian Hoyer to a career season as the six-year veteran won seven games (in 13 starts) and threw for over 3,000 yards while the offense produced 31 passes of 25+ yards, the 10th most of any team in the league.

Loggains began his coaching career with Tennessee in 2006, and spent eight seasons with the Titans in a variety of roles, ultimately serving as the offensive coordinator for part of 2012 and all of 2013. After head coach Mike Munchak elevated him to full-time offensive coordinator, he helped wide receiver Kendall Wright and running back Chris Johnson become just the organization's fifth 1,000-yard receiving/rushing combo as Wright brought in 94 catches for 1,079 yards and Johnson gained 1,077 rushing yards.

Loggains joined the Titans as a coaching administrative assistant (2006-07) and quality control coach (2008-09) before spending the next three seasons as the quarterbacks/passing game coordinator, helping Vince Young achieve a careerhigh passer rating in 2010, garnering a Pro Bowl appearance.

Loggains first professional experience came with the Dallas Cowboys as a scouting assistant in 2005. In that role, he helped the Cowboys with opponent film breakdown and statistical analysis to be used for game-plan preparation.

Loggains graduated from the University of Arkansas with a bachelor's degree in kinesiology in 2003 and a master's degree in education in 2005. He walked-on to the Razorback football program in 2000 as a quarterback and holder before earning a scholarship and becoming a four-year letterman, appearing in 50 games.

Loggains and his wife, Beth, have four children: daughters Reese, Aven and Connor and son, Ryne.







# STERLING LUCAS

# **OUTSIDE LINEBACKERS/DEF. ENDS**

(North Carolina State, 2012) Third Year at South Carolina

### The Lucas File

Born:	January 7, 1990
Hometown:	Orangeburg, S.C.
Wife:	Brittany
Children:	Londyn, Ari, Nova and Zuri

### **Coaching History**

2022-24	South Carolina Defensive Ends/Outside Linebackers
2021	Jacksonville (NFL) Assistant Defensive Line
2020	Baltimore (NFL) Defensive Assistant/Defensive Line
2019	Baltimore (NFL) Defensive Assistant/Linebackers
2018	Baltimore (NFL) Quality Control - Defense
2017	Baltimore (NFL) Administrative Assistant - Defense
2016	Baltimore (NFL) Defensive Asst./Strength & Conditioning Asst.
2014-15	NC State Defensive Graduate Assistant
2013	NC State Strength & Conditioning Graduate Assistant

#### **Bowls Coached**

2022	Gator	
2015	Belk	
2014	St. Petersburg	

Sterling Lucas is in his third season on the Gamecocks' coaching staff. He officially joined the Gamecocks' on-field coaching staff on Jan. 14, 2022 as the defensive ends/outside linebackers coach.

In 2023, the Gamecock defense surrendered 149.4 rushing yards per game, the fewest since 2017 and the second-fewest since 2012, while forcing 17 turnovers in 12 games.

In his first season in Columbia in 2022, the Gamecocks ranked 27th in the country in pass efficiency defense and 34th in passing defense, allowing just 206.7 yards per game through the air. The Gamecock defense forced 23 turnovers, including eight fumble recoveries and 15 interceptions. The 23 turnovers forced ranked second in the SEC and 20th in the country, while the 15 picks ranked first in the league and 14th in the nation.

Lucas, an Orangeburg, S.C., native, spent the previous year as an assistant defensive line coach for the NFL's Jacksonville Jaguars. Prior to that, he spent five seasons (2016-20) working with the Baltimore Ravens.

Lucas began his tenure in Baltimore in 2016 and held various roles on the defensive side of the ball until 2020, when he worked with the defensive line under current Jaguars defensive coordinator Joe Cullen. With Lucas on staff from 2016-20, the Ravens led the NFL in total defense (314.1 yards per game), allowed the second-fewest rushing yards per game (97.1) and produced the third-most takeaways (126). Lucas worked closely with several Pro Bowl players while in Baltimore, including DL Calais Campbell (2020), OLB Matthew Judon (2019 and 2020) and LB C.J. Mosley (2017 and 2018).

In 2020, Lucas helped the Ravens advance to the AFC Divisional round as their defense allowed the second-fewest points (18.9) and seventh-fewest yards (329.8) per game in the NFL. He was promoted from defensive quality control coach to defensive assistant/linebackers coach in 2019 and assisted with the team's linebackers, which helped the team allow the NFL's third-fewest points per game (17.6) and the fourth-fewest yards per game (300.6). Baltimore earned a franchise-best 14-2 record and its second-straight AFC North title.

In 2018, Lucas worked with the NFL's No. 1 ranked defense (292.2 yards per game allowed), which permitted the league's second-fewest points per games (17.9). He served as an administrative assistant for the defense in 2017, helping Baltimore post NFL bests in takeaways (34), INTs (22) and shutouts (three). He originally joined the team in 2016 working on the defensive side of the ball, while also assisting the strength and conditioning staff.

Lucas began his coaching career at North Carolina State where he spent 2013 as a graduate assistant in the strength and conditioning department prior to spending 2014-15 as a defensive graduate assistant, with a primary focus on coaching the linebackers and nickelbacks. South Carolina's defensive coordinator Clayton White was on the NC State defensive staff during that time, coaching the safeties.

A product of Orangeburg-Wilkinson High School, Lucas graduated from North Carolina State in 2012 with a bachelor's degree in communications and played linebacker for the Wolfpack from 2008-12, finishing his career with 167 tackles, 4.0 sacks and one INT.

Lucas and his wife, Brittany, have four girls, Londyn, Ari, Nova and Zuri.







# ROBERTSON

**DEFENSIVE LINE** 

(South Carolina, 2011) SECOND YEAR AT SOUTH CAROLINA

### The Robertson File

Born:	December 9, 1988
Hometown:	Laurinburg, N.C.
Wife:	Kettiany
Children:	Travian Jr., Trenton and Tristan

Coaching mistory
South Carolina Defensive Line
Tulane Defensive Line
Georgia State Defensive Line
Albany State Defensive Line
Georgia State Graduate Assistant

#### **Bowls Coached** 2023 Cotton 2021 Camellia

2019 Arizona

Lending Tree

2017 Cure

2023-24

2019-21

2022

2018

2017

2020

Travian Robertson is in his second season as the Gamecocks' defensive line coach. He was named to the post on May 1, 2023.

In his first season back in Columbia, the Carolina alum led a defensive line that surrendered 149.4 rushing yards per game, the fewest since 2017 and the second fewest since 2012. Both T.J. Sanders and Alex Huntley were recognized as SEC Defensive Lineman of the Week during the 2023 campaign. Sanders led the team with 9.5 tackles for loss and 4.5 sacks from his defensive tackle position.

Robertson spent the 2022 season at Tulane, where he helped head coach Willie Fritz and the Green Wave to a 12-2 record overall, including a win over Southern California in the 2023 Cotton Bowl. The Green Wave went 7-1 in the American Athletic Conference, defeated UCF in the conference championship game for their first-ever AAC football title, and finished the season ranked ninth in both the AP and Coaches' polls. Tulane allowed 22.2 points and 360.4 yards per game, surrendering just 3.9 yards per rush. Defensive tackle Patrick Jenkins and defensive end Darius Hodges both earned second-team all-AAC

Robertson came to Tulane after serving as a defensive line coach at Georgia State, where he worked under former Gamecock assistant and interim head coach Shawn Elliott for three years. During that three-year stint, the Panthers collected 94 sacks (2.4 per game), including a school-record 38 sacks in 2021.

The Panthers earned back-to-back-to-back bowl berths in his three seasons, and under Robertson's tutelage, defensive linemen Dontae Wilson and Hardrick Willis earned All-Sun Belt Conference honors. Willis also became the Panthers' career sack leader.

In 2021, GSU ranked 15th nationally in tackles for loss at 7.1 per game. The team was second in the Sun Belt Conference and 23rd nationally in sacks, averaging 2.92 per contest.

In 2020, Robertson helped the GSU defense rank No. 8 in FBS with 21 turnovers forced while allowing a program-record 3.86 yards per rush. The Panthers' average of 136.6 rushing yards allowed per game was the second-best mark in school history, while boasting four of the program's top 11 singlegame performances against the run.

A former graduate assistant on the Georgia State staff, Robertson returned to Atlanta in June 2019 after one season as the defensive line coach at Albany State. He helped the Rams to a 7-4 record, including the SIAC East title, in 2018.

Robertson originally served on Elliott's staff in 2017 as a graduate assistant working with the defensive line. The Panthers posted a 7-5 record, capped by the program's first bowl victory over Western Kentucky in the AutoNation Cure Bowl. The GSU defense set school records for fewest points allowed per game, fewest rushing yards allowed per game (136.4) and fewest yards per rushing attempt (4.13) as well as most sacks in a game (7) and season (24.0).

Robertson was an outstanding defensive lineman himself, lettering four years at South Carolina from 2007-11, where he earned Southeastern Conference All-Academic honors and served as team captain in 2011.

He was selected by the Atlanta Falcons in the seventh round of the 2012 NFL Draft and played for the Falcons as well as the Seattle Seahawks and Washington Redskins over four seasons.

Born Dec. 9, 1988, Robertson is a native of Laurinburg, N.C. He and his wife Kettiany, who ran track at South Carolina, have three sons: Travian Jr., Trenton and Tristan.







# TEASLEY

**OFFENSIVE LINE** 

(WINSTON-SALEM STATE, 2008)
FOURTH YEAR AT SOUTH CAROLINA

# The Teasley File

Born:	April 6, 1984
Hometown:	Willingboro, N.J.
Wife:	Carma
Children:	Elizabeth, Ava and Olivia

Coaching History					
2023-24	South Carolina Offensive Line				
2021-22	South Carolina Offensive Analyst				
2019-20	North Carolina Central Offensive Line				
2018	Arkansas-Pine Bluff Offensive Line				
2017	Tennessee Tech Offensive Line				
2015-16	Baltimore Ravens Offensive Line Assistant				
2014	Temple Assistant Offensive Line				
2013	Delaware State Linebackers				
2011-12	Delaware State Tight Ends				
2008-10	Brunswick (Ga.) High School Defensive Line				

# Bowls Coached 2022 Gator 2021 Duke's Mayo

Lonnie Teasley is in his second season as the Gamecocks' offensive line coach. He assumed that role on a full-time basis on Jan. 6, 2023, replacing Greg Adkins as one of the Gamecocks' 10 on-field coaches.

In 2023, Teasley's unit was besieged by a rash of injuries, many of which were season ending. Teasley pieced together a unit that used a different starting combination in each of the first nine games. The Gamecocks started three left tackles, three left guards, two centers, two right guards and four right tackles during the season. Offensive guard Trovon Baugh was recognized on the Freshman All-SEC squad as selected by the league's coaches.

Teasley took over the on-field coaching duties with the Gamecocks' offensive line early in the 2022 season while Adkins was dealing with a minor health issue that limited his availability. Under his guidance, Jovaughn Gwyn earned second-team All-SEC honors from the league's coaches, was invited to the Reese's Senior Bowl and to the 2023 NFL Combine and was a seventh round draft selection by the Atlanta Falcons.

Teasley joined the South Carolina staff in 2021 as an offensive analyst after spending the previous two years as the offensive line coach at North Carolina Central University. Prior to that, he worked as the offensive line coach at Arkansas-Pine Bluff (2018) and Tennessee Tech (2017). He also has NFL experience, having worked for two seasons (2015-16) with the Baltimore Ravens, assisting the offensive line coach. He also served as an assistant offensive line coach at Temple for the 2014 campaign.

Teasley coached for three years in the MEAC as an assistant coach and graduate assistant at Delaware State, leading the linebackers (2013) and tight ends (2011-12). He began his coaching career at Brunswick (Ga.) High School as a defensive line coach for three seasons (2008-10).

Teasley played on the offensive line at Hofstra and Winston-Salem State, graduating from WSSU in 2008.

Born April 6, 1984, Teasley and his wife, Carma, have three daughters, Elizabeth, Ava and Olivia.

SOUTH CAROLINA 54







# CLAYTON WHITE

#### **DEFENSIVE COORD./INSIDE LB**

(North Carolina State, 2001)
FOURTH YEAR AT SOUTH CAROLINA

# The White File

Born:	December 2, 1977
Hometown:	Dunn, N.C.
Wife:	Kelly
Children:	Chase and Macy

#### Coaching History 2021-24 South Carolina Defensive Coordinator/Inside Linebackers Western Kentucky Defensive Coordinator/Cornerbacks 2017-20 2013-16 NC State Safeties/Co-Special Teams Coordinator 2011-12 UConn Running Backs/Special Teams Coordinator 2010 Western Kentucky Defensive Backs/Co-Special Teams Coordinator Stanford Defensive Backs 2007-09 2006 Western Michigan Defensive Backs 2004-05 Western Carolina Cornerbacks 2003 Sanderson (N.C.) HS Defensive Backs

Bowls Coached					
2022	Gator	2016	Independence		
2021	Duke's Mayo	2015	Belk		
2020	Lending Tree	2014	St. Petersburg		
2019	First Responders	2009	Sun		
2017	Cure	2007	International		

Clayton White, a four-time Frank Broyles Award nominee for the nation's top assistant coach (2017, 2019, 2020 and 2021) and a 21-year coaching veteran, returns for his fourth season in Columbia. He was named the defensive coordinator on Jan. 10, 2021 and also coaches the inside linebackers.

Over his three seasons in Columbia, White's defenses have forced 64 turnovers, the highest mark in the SEC during that stretch.

In 2023, the Gamecock defense surrendered 149.4 rushing yards per game, the fewest since 2017 and the second-fewest since 2012. Opponents rushed for just 3.88 yards per carry, the best mark since 2012. The Gamecocks posted the SEC's second-best redzone defense and forced 17 turnovers in 12 games. Linebacker Debo Williams was a first-team All-SEC selection, while Nickel Jalon Kilgore earned Freshman All-America accolades.

In 2022, the Gamecocks ranked 27th in the country in pass efficiency defense and 34th in passing defense, allowing 206.7 yards per game through the air. They forced 23 turnovers, ranking second in the SEC and 20th in the country. Fifteen picks ranked first in the league and 14th in the nation. The defense scored two touchdowns, both on interception returns in the TaxSlayer Gator Bowl against Notre Dame. Safety Nick Emmanwori earned true freshman All-America honors and was named to the SEC All-Freshman team.

Three defensive players – Cam Smith, Zacch Pickens and Darius Rush – were selected in the 2023 NFL Draft.

In his first season in Columbia, the Carolina defense allowed 24.0 points per game, ranking 46th in the nation, with six of its 13 opponents scoring 17 points or less. That was following a 2020 season in which they allowed 36.0 points per game and ranked 105th in scoring defense. The Gamecocks forced 24 turnovers, ranking first in the SEC and tied for 14th in the country in turnovers gained. Fifteen interceptions tied for second in the SEC lead and for 14th in the country. Nine fumble recoveries tied for the SEC lead and for 25th in the nation. The defense scored four times – three pick-sixes and a scoop-and score, tying for the SEC lead and for seventh in the nation. Carolina surrendered 180.8 yards per game through the air, the fewest since 2011, ranking atop the SEC and seventh in the nation. Safety Jaylan Foster earned All-America honors.

White spent the prior four seasons as the defensive coordinator and cornerbacks coach at Western Kentucky University.

In 2020, the Hilltoppers ranked 28th in total defense, including eighth in the nation in passing defense, allowing just 177.3 yards per game though the air. WKU was third in the nation with 68 passes defended and the defense scored three touchdowns.

In 2019, WKU produced a top 25 overall defense. WKU allowed 20.1 total points per game, the lowest mark for the program since 2004 and ranked No. 22 in FBS. Defensive end DeAngelo Malone was voted 2019 CUSA Defensive Player of the Year after producing 99 total tackles – including 21 for loss – with 11.5 sacks and 16 quarterback hurries.

The Hilltoppers were one of the nation's stingiest inside the red zone in 2018. WKU allowed just a 103.41 passer rating with their backs against the wall, good for the sixth-best mark nationally. Even better, the Hilltoppers allowed opposing quarterbacks to complete passes at just a 32.7 percent clip, the best mark in the nation.

During White's first campaign as the defensive playcaller in 2017, the Hilltoppers enjoyed a historic stretch, holding opponents to their fewest point totals through the season's first seven games in 15 years and a record over that span in the FBS era.

The pass defense was also one of the nation's stinglest in allowing passing touchdowns, as opposing teams found the end zone just 11 times through the air, a mark which ranked No. 5 nationally. The Hilltoppers ranked No. 40 nationally in pass defense – an improvement of 79 spots from the previous season.

Prior to his arrival in Bowling Green, White spent four seasons as the co-Special Teams Coordinator/Safeties Coach at NC State (2013-16). The Wolfpack ranked in the top-30 in total defense in both 2015 and 2016. In 2015, NC State was one of only two schools in the FBS to finish in the Top 20 in both kickoff return and punt return. Defensive back Dontae Johnson was selected in the fourth round of the 2014 NFL Draft by the San Francisco 49ers.

White served as the Special Teams Coordinator/Running Backs Coach at UConn from 2011-12. While in Storrs, the Huskies tied for the national lead with three punt returns for touchdowns and led the Big East with a 12.5 punt return average, good for No. 18 nationally. Running back Lyle McCombs was named an FWAA Freshman All-American after becoming just the second Husky to rush for more than 1,000 yards in his freshman campaign.

White spent one season in Bowling Green on Willie Taggart's first staff in 2010 and helped to build the WKU program during the FCS-to-FBS transition. He served as the Co-Special Teams Coordinator and Defensive Backs Coach.

White had a three-year run at Stanford (2007-09) where he coached the Cardinal defensive backs, including future NFL Pro Bowler Richard Sherman, and future NFL players Michael Thomas, Johnson Bademosi and Delano Howell. The Cardinal rose to No. 14 in the polls in 2009 and reached a bowl game for the first time since 2001 that year.

White's first coaching stop came as a defensive backs coach at Sanderson (N.C.) High in 2003. He also had stints at Western Carolina and Western Michigan.

White was a three-year letterman at linebacker at NC State (1997-2000), ending his career in the Wolfpack record book in several categories including career tackles for loss (33), single-season tackles for loss (16) and tackles in a single game (23). He had a three-year NFL career with the New York Giants (2001-02) and Tampa Bay (2003).

Originally from Dunn, N.C., and a 2001 graduate with a degree in sport management from NC State, White and his wife Kelly have two children, Chase and Macy.





LUKE
DAY

DIRECTOR - FOOTBALL

STRENGTH & CONDITIONING

(MIAMI [OHIO], 2011)

Luke Day is in his fourth season at Carolina after being tabbed to lead Gamecock football's strength and conditioning program on Jan. 10, 2021.

Day, who has experience at both the collegiate and professional levels, came to Columbia after spending the 2020 season as the head strength & conditioning coach at Marshall University, his second stint with the Thundering Herd. Day worked on the staff at the University of Colorado in 2019.

Day initially joined the Herd as the head strength and conditioning coach in January of 2016, a position he held for three seasons. He was recommended by Scott Sinclair, Day's predecessor, who in three years transformed the Herd strength and conditioning philosophy during a run of three-straight seasons of 10 or more wins by Coach Doc Holliday's team. Day and Sinclair – who moved from MU to the strength and conditioning director's role at Georgia – previously worked together at UCF under veteran strength coach Ed Ellis.

Prior to his arrival in Huntington, Day spent one year as an assistant on the Cincinnati Bengals' strength and conditioning staff.

Day is a native of Hamilton, Ohio, where he was significantly involved with inner-city ministry for the Hamilton Dream Center. Prior to his year with the Bengals, he spent two years as an assistant in strength and conditioning at UCF, following stints at USF (2012) and Cincinnati (2011-12). He also served as a summer volunteer in strength and conditioning with the New Orleans Saints in 2010.

Day graduated from Hamilton High School in 2006 and went to Morehead State, where he played defensive line for two years. He transferred "back home" to Miami (Ohio) and started working as a strength room intern and graduated with a degree in physical education.

His first job was designing, developing and implementing a weight room and strength program at Mount Healthy High School in Cincinnati, and through that work he made connections to the University of Cincinnati, where he spent 14 months on the strength and conditioning staff.

Day and his wife, Trisha, have a son, Jay and a daughter, Norah.



CHIP
MORTON
SENIOR ASSOCIATE DIRECTOR FB STRENGTH & CONDITIONING
(North Carolina, 1985)

(NORTH GAROLINA, 1986

Chip Morton is in his fourth season in Columbia after joining the Gamecock football strength & conditioning staff in 2021.

Morton coached in the National Football League for 27 seasons from 1992 to 2018, working as an assistant strength and conditioning coach for the San Diego Chargers (1992-94), as the head strength and conditioning coach for the Carolina Panthers (1995-98), as an assistant for the Baltimore Ravens (1999-2001), and again as the head strength and conditioning coach for the Washington Redskins (2002) and Cincinnati Bengals (2003-18).

During his NFL career his teams compiled a cumulative record of 228-201-3. In addition, Morton has coached two Super Bowl teams – the 1994 Chargers and the 2000 World Champion Ravens.

Prior to working in the NFL, Morton served as an assistant strength and conditioning coach for Ohio State (1985-86) and Penn State (1987-91).

Morton earned a bachelor's degree from the University of North Carolina in 1985, and a master's degree from Ohio State in 1986. He and his wife, Stacey, have seven children, including Gamecock wide receiver Aaron.



OKEY

ASSISTANT DIRECTOR - FOOTBALL
STRENGTH & CONDITIONING

(Flagler College, 2015)

Mitch Okey is in his fourth season with the Gamecocks. He came to Columbia after a one-year stint at Marshall. Prior to his arrival in Huntington, Okey worked on the Georgia football strength staff in a part-time role.

Мітсн

Okey spent two years (2016-17) at Georgia Southern. In 2016, he was in a G.A. role before serving as Interim Head Strength Coach for Football from July to December. In 2017, he was in an assistant role for football and served as the Head Strength Coach for women's tennis, track & field and cross-country.

Prior to that, he logged a year at UCF, working as an intern for four months before serving as an assistant strength coach for the remainder of his tenure.

Okey played baseball and interned as a strength coach for the softball, volleyball and men's soccer teams while earning a bachelor's degree in sport management from Flagler College in 2015. He earned his Master's in kinesiology from Georgia Southern in 2017 and is a certified strength & conditioning specialist – NSCA. He and his wife, Jennifer, have two children, Michael and Ella.



NATE
SEDERGREN
ASSISTANT DIRECTOR - FOOTBALL
STRENGTH & CONDITIONING
(WESTERN CAROLINA, 2012)

Nate Sedergren is in his fourth season with the Gamecocks He spent the 2020 season working at Marshall as an assistant strength and conditioning coach. Prior to that, he worked at UT-Martin for five years as the Director of Sports Performance for football and baseball.

Sedergren began his career working as an assistant strength coach at Gardner-Webb where he was responsible for training women's basketball, men's and women's track, men's and women's swimming, men's and women's golf and softball. He also assisted with football and men's basketball.

A 2012 graduate of Western Carolina with a degree in communications, Sedergren played linebacker for the Catamounts and was a team captain as a senior. He is a Certified Strength and Conditioning Specialist (CSCS) through the National Strength and Conditioning Association and has a Level 1 Performance Coach Certification through United States Weightlifting (USAW).



JAMIL
WALKER

ASSISTANT DIRECTOR - FOOTBALL
STRENGTH & CONDITIONING

(Wisconsin, 2008)

Jamil Walker joined the Carolina strength staff in June of 2023 after a threeyear stint as the Director of Strength & Conditioning for Arkansas Football.

Walker joined the Razorbacks from Georgia, where he was the associate strength and conditioning coach for the Bulldogs for three years.

Prior to Georgia, he was an assistant strength coach at Wisconsin. The former Badger remained at his alma mater as an intern in the strength and conditioning program in 2008 and became an assistant during the spring of 2009.

Walker graduated from UW with a bachelor's degree in 2008. At the time of his graduation, Walker was part of the winningest senior class in Wisconsin history, going 40-11 over his four-year playing career.

Walker is originally from Rolling Meadows, III. and has a son, Julian. He is certified through the CSCCA and USAW





CLINT HAGGARD

HEAD FOOTBALL ATHLETIC TRAINER

(Georgia, 2002)

Named Head Football Athletic Trainer on July 22, 2009, Clint Haggard is in his 16th season at the University of South Carolina.

In addition to his duties with Carolina Football, Haggard serves as an adjunct instructor in the Athletic Training Education Program and serves on numerous committees for the South Carolina Athletic Trainers Association. He has been a speaker at numerous conferences around the country, has published many articles and has successfully procured several athletic training related grants. He served as the coordinator of the SEC officials physicals and is Past-President of the SEC Sports Medicine Committee. He was selected as the 2024 NCAA Division I Head Athletic Trainer of the Year by the National Athletic Trainers Association (NATA) Intercollegiate Council for Sports Medicine.

Prior to his arrival in Columbia, Haggard served as the Assistant AD for medical services/head athletic trainer at Rice University from 2006-09.

Haggard began his career in athletic training as a graduate assistant at Alabama before working as an assistant football athletic trainer for the Crimson Tide. During his four-year stint in Tuscaloosa, he developed and implemented the Alabama Sports Medicine Workshop that provided learning opportunities for high school athletic trainers across the Southeast.

In the fall of 2001, Haggard served as coordinator of medical services for the Georgia State Flag Football Championships, providing medical coverage for more than 700 athletes. He also served internships for the Indianapolis Colts and the Cincinnati Reds.

Haggard received his bachelor's degree in exercise and sport science from Georgia in 2002 and his master's in health sciences from Alabama in 2003.

Haggard is certified by the National Athletic Trainers Association and is certified as an emergency medical technician basic. He holds memberships with numerous national, state and district athletic training associations.

Haggard and his wife, Erin, have a daughter, Reagan, and a son, Brewer.



Josh
FIKE
ASSISTANT FOOTBALL
ATHLETIC TRAINER

(South Carolina, 2015)

Josh Fike returned to his alma mater in 2022 as assistant athletic trainer for football with several years of NCAA Division I experience.

Before returning to Columbia, Fike served over two years as the Head Athletic Trainer for football and golf at Howard University in Washington, DC. He was able to enhance the sports performance department at Howard by securing a multi-year partnership with WHOOP, providing WHOOP bands to all athletes and staff to track player readiness, recovery, and sleep throughout the year. He also served as the Head Athletic Trainer for women's basketball at Howard for the 2021-22 season. During that year the Lady Bison won their first conference championship in 21 seasons, allowing them to play in the NCAA tournament for the first time since 2001 and achieving their first NCAA tournament win in program history during the play-in game against Incarnate Word.

Prior to joining Howard University in 2020, Fike was the Head Athletic Trainer for football, track and field, and men's & women's tennis at Morgan State University. While at Morgan State, Fike garnered a pair of MEAC Championships with the men's and women's tennis team.

Fike graduated from the University of South Carolina Athletic Training Education Program in 2015 with a Bachelor of Science degree. Four years later, he received a pair of Master of Sciences in Injury Prevention and Performance Enhancement and Rehabilitation Sciences from California University of Pennsylvania. Fike has been a BOC Certified Athletic Trainer since June of 2015.

Fike and his wife, Evely, have a daughter, Bella.



KELSEY HOUNSHELL

ASSISTANT FOOTBALL ATHLETIC TRAINER

(South Carolina, 2016)

Kelsey Hounshell returned to her alma mater in 2019 to serve as an assistant athletic trainer for football.

Hounshell earned a bachelor's degree in athletic training from the University of South Carolina in 2016 and a master's degree in kinesiology from Louisiana State University in 2018.

During her undergraduate career, she worked with the Carolina softball, track & field, men's soccer and women's basketball teams. While serving as a graduate assistant at LSU, she worked with the Tigers' beach volleyball and football teams.

Hounshell's first full-time position came as an athletic training assistant at Coastal Carolina, where she worked with the volleyball and beach volleyball teams during the 2018-19 academic year.

Originally from Raleigh, N.C., Hounshell is certified by the National Athletic Trainers Association and is a certified emergency medical responder. In addition, she is a National Academy of Sports Medicine Performance Enhancement Specialist and a Certified Strength & Conditioning Specialist.



JARED
MUTH
ASSISTANT FOOTBALL
ATHLETIC TRAINER
(LOUISIANA STATE, 2012)

Jared Muth joined the Gamecocks' football athletic training staff in 2022 as an assistant athletic trainer under the tutelage of Clint Haggard.

Muth most recently worked at Marshall University in Huntington, W. Va., for seven years, the first two (2015-17) as an assistant athletic trainer for football and women's tennis, and the final five (2017-22) as an associate head athletic trainer overseeing the Thundering Herd football program.

Muth earned a Bachelor of Science degree in kinesiology with a concentration in athletic training from Louisiana State University in 2012.

He worked as a graduate assistant with the volleyball and women's tennis programs at the University of Memphis from 2012-14, while earning a Master's degree in sport commerce in 2013.

Muth also served as an intern athletic trainer with the football program for one year at Samford University in Birmingham, Ala.

Muth is a member of the National Athletic Trainers Association, and the South Carolina Athletic Trainers Association. He is dry needle certified, is a corrective exercise specialist and a blood flow restriction specialist.





JACKSON JR.

CHARACTER & LIFE SKILLS

(South Carolina State, 2000)

Reverend Charles B. Jackson, Jr. is in his eighth season as the Gamecock Football's Director of Character and Life Skills.

A Columbia native, Jackson graduated from South Carolina State with a business management degree.

Jackson continued his education at the Morehouse School of Religion on the campus of the ITC in Atlanta where earned the Master of Divinity degree with a concentration in Homiletics. Jackson is also clinically certified by Palmetto Health, having completed an extensive unit of Clinical Pastoral Education.

Jackson received his license to preach the Gospel in 2001 and was ordained into the ministry in 2002. He is presently the pastor of the New Laurel Street Missionary Baptist Church.

Jackson and his wife, Iva, have four children, Charles III ("Tre"), Caleb, Carter and Kayla.



# JESSICA JACKSON DIRECTOR -

ON-CAMPUS RECRUITING

(ALABAMA, 2014)

Jessica Jackson has served as Director of On-Campus Recruiting since January 2016. Her responsibilities include coordination of official and unofficial visits, managing compliance records, gameday operations and a database of over 12,000 recruits. She is the eligibility center liaison and ensures smooth transitions for players. She has helped recruit over 30 active NFL athletes.

Jackson attended the University of Alabama where she served as a football recruiting and operations assistant. She was a part of the 2011 & 2012 BCS National Championship staff and contributed to four-consecutive No. 1 ranked recruiting classes. While at Alabama she was a member of the rowing and weightlifting teams as well as the Theta Sigma Chapter of Alpha Kappa Alpha Sorority, Inc. She graduated in 2014 with a degree in kinesiology.

Jackson joined the Chick-fil-A Peach Bowl event staff and assisted in coordinating the Chick-fil-A Peach Bowl's inaugural year in the College Football Playoffs, along with coordinating two season-opening kickoff games.

Jackson earned her MBA from LSU in 2020 with a 4.0 GPA. Jackson is passionate about creating opportunities and curriculums to properly train those interested in working at the highest level in sports.

A native of Fayetteville, Ga,, she owns one dog, Mason.



JOE LISLE ASSOCIATE ATHLETICS DIRECTOR -VIDEO OPERATIONS

(Middle Tennessee State, 1990)

Joe Lisle is in his 28th year as the Football Video Coordinator. In 2021, he was promoted to Associate AD/Video Operations.

Lisle also serves as the director of the athletic department's Live Video Operations unit, which produces events for linear and digital live broadcast and video board operations.

Lisle has twice been honored as the Collegiate Sports Video Association's Outstanding SEC Video Coordinator and was Carolina's Teammate of the Year in 2008-09.

Lisle came to Columbia after two years as the video coordinator at Memphis

Lisle received his degree in mass communications with an emphasis in broadcast production from Middle Tennessee State in 1990. He assumed the role of video coordinator at his alma mater while in his last year of undergraduate study. Lisle also coached kickers at MTSU, including four who earned all-conference honors and one All-American.

A placekicker at MTSU, Lisle led the nation in field goals as a senior.

He and his wife, Anne, have three children, Mark, Gordon and Maggie Grace.



DERRICK MOORE

EXECUTIVE DIRECTOR -CHARACTER & DEVELOPMENT

(Northeastern State, 1992)

Derrick Moore was named the program's Executive Director of Character and Player Development on Jan. 21, 2021. He brings his leadership, passion, energy, experience of inspiring student-athletes, coaches, and administrators to Columbia. He is also one of the most sought-after speakers in the nation.

Moore worked with the Georgia Tech football program from 2001-20. He originally was on staff with the FCA and later became the Director of Character Development for Georgia Tech Athletics. He was a key member of the renowned Georgia Tech Total Person Program.

A native of Albany, Ga., Moore is a 1992 graduate of Northeastern State University where he was an All-American running back. He was selected by Atlanta in the 1992 NFL Draft and played six years in the NFL with stops in Detroit, Carolina and Arizona. After his pro career, he coached running backs and special teams for three years at Morehouse College in Atlanta.

Moore and his wife, Stephanie Perry Moore, have three adult children, Dustyn, Sydni and Sheldyn.



YIMY QUEIPO RODRIGUEZ

DIRECTOR - FOOTBALL PERFORMANCE NUTRITION

(State University of NY at Buffalo. 2017)

Yimy Queipo Rodriguez joined the Gamecocks' staff in the spring of 2023 as the team's Director - Football Performance Nutrition.

In that role, he is responsible for managing all aspects of performance nutrition for the team which includes coordinating all meals throughout the year, counseling athletes, and analyzing the athletes body compositions and hydration needs. He collaborates with the coaching and training staffs to provide updates on nutrition concerns, priorities, and accomplishments for each individual player.

A former minor league baseball pitcher in the Los Angeles Dodgers organization, Rodriguez came to Columbia after serving as the Coordinator and Performance Dietitian for the Chicago Cubs. Prior to that, he spent five and a half years as the lead sports dietitian at the University of Rochester Sports Medicine.

On the side, Rodriguez provides professional pitching instruction to baseball athletes of all ages.

Rodriguez graduated from State University of New York College at Buffalo with a bachelor's degree in dietetics. He completed a clinical internship at Buffalo (N.Y.) General Hospital allowing him to become a Registered Dietitian. He is also a certified sports dietitian specialist and strength and conditioning coach.





# DARREN USCHER

DIRECTOR - PLAYER PERSONNEL AND RECRUITING

(South Carolina, 2009)

Darren Uscher was named as the Gamecocks' Director of Player Personnel and Recruiting on July 8, 2024.

Uscher returns to his alma mater after most recently serving in a personnel and recruiting role at Oregon. In 2023, the Ducks posted a 12-2 record, reaching the Pac-12 Championship Game, while Uscher helped construct a recruiting class for the 2024 season that has been ranked as high as No. 3 nationally. He briefly joined Chip Kelly's staff at UCLA as the executive director for recruiting for the 2024 season before returning to Eugene following a coaching change in Westwood.

Prior to his time in Eugene, Uscher spent two seasons (2021-2022) in the SEC as Auburn's director of football recruiting. During his time on The Plains, he oversaw all areas of recruiting, player personnel and roster management, while also serving as football's liaison with the compliance department. Uscher helped produce a pair of top-25 recruiting classes, including the No. 21 class for the 2022 season and the No. 18-ranked group for 2023.

Uscher came to Auburn after spending seven seasons (2014-2020) at Boise State, serving as the Broncos' football operations/recruiting coordinator for two years before being promoted to director of football recruiting and player personnel. The program boasted the Mountain West Conference's No. 1 recruiting class in each of his seven years on staff and posted a 69-19 record during his tenure.

Uscher's first full-time position came at Georgetown, where he served as the director of operations, assistant recruiting coordinator and video coordinator for the 2013 season. He earned his master's degree in sports industry management during his time at Georgetown.

Uscher, who earned a degree in sport and entertainment management from the University of South Carolina in 2009, got his start in college athletics as an undergrad in the Gamecocks' marketing department when he helped execute marketing plans for the football, baseball, men's and women's basketball and men's and women's soccer programs. He also interned with the Washington franchise in the NFL and Major League Soccer's D.C. United during his collegiate days.



WATERS

DIRECTOR - FOOTBALL EQUIPMENT OPERATIONS

(Mississippi State, 2010)

Larry Waters joined the Carolina football staff in 2016 as Director – Football Equipment Operations.

Waters came to Columbia following a five-year stint as an assistant equipment manager for football at Alabama. During that time, the Crimson Tide won a pair of football national championships.

Waters earned a degree in political science from Mississippi State in 2010. While an undergrad, he served as a football student manager.

In 2010, Waters worked first as an equipment intern for the New Orleans Saints in the NFL, before being named a full-time equipment assistant for the Saints upon graduation. He left New Orleans in 2012 to join the Alabama football equipment staff.

Waters, who hails from Collins, Miss., and his wife, Sarah Weed Waters, have two daughters, Harper and Mary Collins.



CLYDE WRENN

DIRECTOR -HIGH SCHOOL RELATIONS

(NC STATE, 1965)

Clyde Wrenn returned to the football offices in 2016 after working in the development arm of Gamecock Athletics. He has accrued more than 35 years of experience at the high school, college and professional levels.

Wrenn spent 11 years at South Carolina as an Assistant Athletics Director from 1993-2004, first as Football Recruiting Coordinator and later for High School Relations, before leaving to pursue other opportunities. Prior to his return to Columbia, he spent one year as the director of football operations at Southern Miss under Ellis Johnson.

A native of Chester, S.C., Wrenn was a football coach at the high school level for seven years and worked as the recruiting coordinator at Clemson for 11 seasons. He also spent two years as a scout with the NFL's Denver Broncos.

Wrenn earned his bachelor's degree from NC State in 1965. He later received a master's degree from Western Carolina in 1969.



George WYNN

FOOTBALL OPERATONS

(Georgia, 1992)

George Wynn was named Director of Football Operations at the University of South Carolina on February 1, 2018. Prior to his arrival in Columbia, Wynn logged stops as DFO at Arizona State (1999-05), Texas (2005-11) and at Florida (2011-17).

Wynn oversees the logistics relating to the spring, preseason and postseason practices, serves as the liaison to the compliance office and several other athletics and university departments, coordinates team travel arrangements and oversees the football budget.

Wynn was a three-year starter in football at Georgia. A team captain as a senior (operation turnaround), Wynn earned his bachelor's degree in criminal justice in 1992. He played football professionally for two seasons in the CFL with the Saskatchewan Roughriders.

Following his retirement as a player, Wynn returned to Georgia, where he earned a master's degree in sports management in 1995 while serving as a recruiting coordinator assistant for the Bulldog football team. He then logged a stint as a compliance services intern for the NCAA before taking a position as a regional marketing director for the Harlem Globetrotters working with Geese Ausbie from 1996-1999.

Wynn and his wife, Leesha, have two children, Royce and Lena.





GREG ADKINS

**ASSISTANT OFFENSIVE LINE COACH** 

(Marshall, 1990) Fourth Year at South Carolina

Greg Adkins is in his fourth season at South Carolina. He spent the 2021 and 2022 seasons serving as an offensive line coach on Shane Beamer's staff before transitioning into an analyst role with the offensive line in 2023. He was named an assistant offensive line coach in 2024.

Adkins came to Carolina after having spent the previous three seasons as the offensive line coach and recruiting coordinator at Marshall University, working under head coach Doc Holliday. Marshall posted a 24-12 record from 2018-20 in what was his second tour of duty with the Thundering Herd.

Adkins has a long history at Marshall, as he began his coaching career at his alma mater, mentoring the defensive line, tight ends and offensive line in Huntington for five seasons from 1991-95. He was on the staff that won the 1992 Division I-AA national championship and appeared in three other I-AA title games (1991, '93 and '95).

Between his two tours of duty at Marshall, Adkins coached the offensive line at six schools, including four Power-5 schools, two of which are in the SEC. His resume includes stints at Georgia (1996-2000), Troy (2001-02), Tennessee (2003-08), Syracuse (2009-12), Oklahoma State (2015-17) and Charlotte (2018). He also handled recruiting duties at Syracuse, Tennessee and Troy; coached tight ends and defensive line at Georgia; mentored the tight ends at Tennessee; and served as Charlotte's run game coordinator and interim offensive coordinator.

Adkins also has NFL experience, having a two-year stint in Buffalo as the Bills' tight ends coach from 2013-14.

Born March 25, 1968, Adkins is a native of Cross Lanes, West Virginia. He played four seasons as an offensive lineman at Marshall, graduating in 1990.

Adkins has three children: Nick, a former lefthanded pitcher at Marshall; Nate, a former Gamecock tight end who is in his second season with the Denver Broncos; and Natalie, a senior at Tennessee.



HUBBARD

ASSISTANT DEFENSIVE LINE COACH
(NC STATE, 2004)

Kevin Hubbard is in his second season with the Gamecocks' defense. He was named an assistant defensive line coach in 2024 after joining the staff as an analyst for the defense in the summer of 2023.

SECOND YEAR AT SOUTH CAROLINA

Hubbard spent the previous four seasons at Catholic University in Washington, D.C., including the final three as the team's assistant head coach/ defensive coordinator after working with the team's inside linebackers.In June 2019, Hubbard was invited to attend a mandatory minicamp with the Washington Football Team as part of the Bill Walsh NFL Diversity Coaching Fellowship. He was one of the eight selections from a field of more than 130 candidates. During his five days with the three-time Super Bowl champions, Hubbard worked under inside linebackers coach Rob Ryan and attended all meetings while participating on the field during practices.

Hubbard joined the Cardinals after spending one season as the linebackers coach at Division II Black Hills State in South Dakota in 2018.

Prior to Black Hills State, Hubbard was the head football coach at New Smyrna Beach High School in Florida from 2015-17.

Hubbard also spent one season as the defensive coordinator and defensive backs coach at New Smyrna Beach in 2011 before spending three years as the athletic director, assistant football coach and head wrestling coach at Pageland Central High School in South Carolina.

Hubbard was a defensive graduate assistant at Jacksonville in 2009 and 2010. The Dolphins went 10-1 and won a share of the PFL championship in

2010. In 2008, he served as the defensive coordinator and linebackers coach at Edward Waters College, champions of the Gulf Coast Athletic Conference.

From 2005-07, Hubbard was the defensive coordinator, defensive line, and linebackers coach at Mandarin High School in Jacksonville.

Hubbard began his coaching career in 2004 as an assistant coach at Division II Shaw University where the Bears won the CIAA championship.

Hubbard was an All-American running back and linebacker at Forest Hills High School in Marshville, N.C. He played football while earning a bachelor's degree in sociology from NC State in 2004 and later received his master's in sports management from Jacksonville in 2011.

He and his wife, Jackie, have three children: JD, Dakota and London.



TIM
MCCONNELL

ASSISTANT SPECIAL TEAMS COACH
(DUOUESNE, 2017)
FIRST YEAR AT SOUTH CAROLINA

Tim McConnell is in his first season with the Gamecock football program. He joined the staff as a special teams analyst after serving in a similar role for one season at North Texas and was named assistant special teams coach prior to the start of the 2024 fall camp.

Prior to joining the North Texas staff, McConnell spent two seasons as a Special Teams Quality Control coach at Memphis from 2021-22. In 2022, he helped Memphis kicker Chris Howard earn first team All-AAC honors after leading the league with 20 made field goals.

A New Jersey native, McConnell previously worked as a Special Teams graduate assistant at Rice from 2019-20.

He joined the Owls after spending one season at Villanova as an assistant coach where he worked with the cornerbacks in addition to serving as the special teams quality control coach.

McConnell graduated from Duquesne University in Pittsburgh, Pa., in December of 2017 with a degree in Communications Studies where he also was a member of the football team as a defensive back and long snapper. The Dukes won a pair of NEC championships during his career. He began his coaching career at Duquesne after graduation, assisting with the defensive backs



TREY
MONEY
ASSISTANT LINEBACKERS COACH
(Appalachian State, 2017)
Third Year at South Carolina

Trey Money is in his third season working on the Carolina football staff. He served as a G.A. in 2022, then was an analyst in 2023 working with the line-backers before being named an assistant linebackers coach in 2024.

Money came to Columbia after a two-year stint at his alma mater, Appalachian State, working in quality control with the Mountaineer linebackers.

Money began his coaching career at App State, where he spent four seasons – three as a student assistant (2014-16) and one as a G.A. (2017). During that time, App State compiled a 37-14 record, won bowl games in each of its first three seasons as full-fledged members of NCAA Division I FBS (2015-17) and claimed back-to-back Sun Belt Conference championships (2016-17).

He then spent one year at Georgia Tech as a G.A. working with the inside linebackers, then one year at Louisville as a G.A. assisting the safeties.

Money, who graduated from App State in 2017 with a degree in finance, has a wife named Alli.

SOUTH CAROLINA





MIKE SHULA

#### **SENIOR OFFENSIVE ASSISTANT COACH**

(ALABAMA, 1987) First Year at South Carolina

Mike Shula joined the Gamecocks' staff as an offensive analyst on March 18, 2024 as spring camp opened. He was named senior offensive assistant coach prior to the start of the 2024 fall camp.

Shula, who played quarterback at Alabama and served as the school's head coach from 2003-06, most recently served as the senior offensive assistant for the Buffalo Bills for the past two seasons.

Other than his four-year stretch as the head coach of the Crimson Tide, Shula has spent his entire coaching career in the NFL. He logged stints with Tampa Bay (1988-90 and 1996-99), Miami (1991-92 and 2000-02), Chicago (1993-95), Jacksonville (2007-10), Carolina (2011-17), the New York Giants (2018-19) and Denver (2020-21) before his two-year stint in Buffalo.

Born in Baltimore, Md., he is the son of the late Don Shula, the NFL's all-time winningest coach. He graduated from the University of Alabama in 1987 with a degree in labor relations. As the Tide's starting quarterback, he logged a 24-11-1 mark over three seasons, and was selected in the 12th round of the 1987 draft by Tampa Bay.

He has three grown daughters, Samantha, Brooke and Ryan.



AHMAD
SMITH
ASSISTANT DEFENSIVE BACKS COACH
(Indiana State, 2015)
FOURTH YEAR AT SOUTH CAROLINA

Ahmad Smith begins his fourth season with the Gamecock defense. He was named an assistant defensive backs coach in 2024 after spending the three previous seasons as a defensive analyst on Shane Beamer's staff at South Carolina.

Smith spent the previous three seasons as a G.A. at Western Kentucky, including the final two (2019-20) where he worked with the nickels. In his first season at WKU he worked mostly with the running backs.

Smith came to WKU after one season at Rose-Hulman Institute of Technology where he served as defensive line coach in 2017.

Smith spent the 2016 season as a defensive backs coach and academic support services G.A. at Indiana State. Previously, he coached outside line-backers as a student assistant in 2015. He played two seasons at Indiana State as a defensive end and linebacker, earning Missouri Valley academic honors.

Smith owns a bachelor's (2015) and a master's (2017) degree from ISU. He also earned a Master's degree from WKU in 2020.



RYAN **YURACHEK** 

**ASSISTANT TIGHT ENDS COACH** 

(Marshall, 2017) Second Year at South Carolina

Myrtle Beach, S.C. native Ryan Yurachek is in his second season with the Gamecocks. He served as an offensive analyst in 2023 and is the Gamecocks' assistant tight ends coach in 2024.

Yurachek came to Columbia after spending one season as the tight ends coach at Austin Peay, where the Governors were crowned ASUN Champions.

Yurachek served on the Arkansas football staff the prior two seasons (2020-21) as a G.A., working primarily with the offensive line group.

Yurachek was a three-year starter and captain as a tight end at Marshall University in Huntington, W.Va., and was a four-time All-CUSA performer. He holds the Thundering Herd mark for consecutive games with a reception (42). A 2018 undrafted free agent, Yurachek logged NFL brief stints with the Saints, Raiders and Cowboys.

Yurachek earned a bachelor's degree in marketing and management from Marshall in 2017 and a Master's in adult education from Arkansas in 2021.

Ryan is the son of Arkansas Director of Athletics Hunter Yurachek. His brother Jake, who was a four-year letterwinner as a linebacker for the Razorbacks, is Assistant Director of Athletics at SMU.

Ryan and his wife, Morgan, have one son, Trace.





JORDAN DOVE

**GRADUATE ASSISTANT - DEFENSE** 

(South Carolina, 2023) Second Year at South Carolina

Jordan Dove is in his second season as a graduate assistant with the Game-cocks. He works primarily with the defensive tackles.

Dove began working in the South Carolina Football equipment room as a student intern, then transitioned to a role assisting with the defensive line as an undergrad. He earned his bachelor's degree in sport and entertainment management from South Carolina in 2023.



JAYLAN
FOSTER
GRADUATE ASSISTANT - DEFENSE
(SOUTH CAROLINA, 2020)
SECOND YEAR AT SOUTH CAROLINA

Jaylan Foster is in his second season as a graduate assistant for the Carolina defense.

Foster played collegiately for Gardner-Webb for one season, earning Big South Conference Freshman of the Year honors before transferring to South Carolina as a walk-on. He worked his way up over his four-year Gamecock career from a scout team performer to special teams contributor to starter at safety to second-team All-America honors.

Foster earned his bachelor's degree in retail management from South Carolina in 2020.



TANNER
JACKSON

QUALITY CONTROL - DEFENSE

(Appalachian State, 2021)
First Year at South Carolina

Tanner Jackson joined the Gamecocks' staff in 2024 as a quality control coach for the defense. He came to Columbia after a one-year stint on the Appalachian State staff in a similar role. Previously, he was a student assistant with the App State football program from 2018-21.

In 2022, Jackson worked on the ULM coaching staff as a defensive analyst. Jackson graduated from App State in 2021, earning his bachelor's degree in kinesiology and exercise science. While working as a student assistant, he was tasked with making scouting reports, breaking down opponent film and coaching the scout team at practice.

Jackson's wife's name is Abbie.



JENERETTE

OUALITY CONTROL - OFFENSE

(South Carolina, 2021)
FOURTH YEAR AT SOUTH CAROLINA

Caleb Jenerette is in his fourth season as a quality control coach for the offense on the Gamecock football staff. He worked with the tight ends in 2021 and 2022 and is in his second season assisting with the running backs.

CALER

Jenerette graduated from the University of South Carolina in 2021 with a degree in sport and entertainment management. While an undergraduate, Jenerette was a walk-on tight end on the football squad. He spent the 2020 season as a student assistant for Gamecock Football after an ACL injury prematurely ended his playing career.

A native of Aynor, S.C., Jenerette comes from a football family. He was coached in high school by his uncle, Jody Jenerette, and is married to the former Allie Graham, a member of the football recruiting staff at South Carolina.



JOHN
RUDNICKI
GRADUATE ASSISTANT - OFFENSE
(Alabama, 2021)
SECOND YEAR AT SOUTH CAROLINA

John Rudnicki is in his second season in Columbia working as a G.A. for the offense. He served in a similar role. at South Alabama in 2022, working with the offensive line.

Born in Buffalo, N.Y. and a 2021 graduate of the University of Alabama with a degree in marketing, Rudnicki worked for four years with Alabama football as a undergraduate student assistant coach, focusing on the offensive line.



WATKINS
GRADUATE ASSISTANT - OFFENSE
(PITTSBURG STATE, 2022)
SECOND YEAR AT SOUTH CAROLINA

Riley Watkins is in his second season with Gamecock Football working as a graduate assistant for the offense.

A 2022 graduate of Pittsburg State in Kansas with a general studies degree, Watkins worked at Arkansas in 2021 as an offensive/recruiting undergraduate assistant. He spent 2022 at Missouri as an offensive quality control coach. A native of Republic, Mo., Watkins' wife's name is Kaylee.

SOUTH CAROLINA 62





REX

BENNETT
ASSISTANT DIRECTOR FOOTBALL EQUIPMENT OPERATIONS



SHULER
HAYES
ASSISTANT DIRECTOR FOOTBALL EQUIPMENT OPERATIONS



CLAUDIA
CARRILLO
PERFORMANCE CHEF



JAYSON
JEFFERS
FOOTBALL GRAPHIC DESIGNER
AND PRODUCER



CAROLINE
COLEMAN
COORDINATOR FOOTBALL OPERATIONS

Кім

Zach



Justin

KING
SR. ASSOCIATE ATHLETICS DIRECTOR FOOTBALL CREATIVE & BRANDING



FIELDS

ASSISTANT TO THE HEAD COACH ASST. DIRECTOR FB OPERATIONS



Justin **LIGHT** FOOTBALL - ACADEMIC ADVISOR



FREHSE
DIRECTOR - FOOTBALL
GRAPHIC DESIGN



MARINELLI CREATIVE MEDIA PRODUCER -FOOTBALL



ELIZABETH
GLORIA
FOOTBALL - ACADEMIC ADVISOR



PAUL MCGEE
DIRECTOR - VIDEO SERVICES

BRANDON





MIDDLETON
DIRECTOR OF RECRUITING DEFENSE



HAVEK
DIRECTOR - FOOTBALL
VIDEO SERVICES

CHRISTIAN



RAWN
MIRO
VIDEO COORDINATOR



SERBAY
DIRECTOR OF RECRUITING OFFENSE



MARK
MIXON
POST-PRODUCTION VIDEO




JOHNATHAN
SPICER
FOOTBALL - ACADEMIC ADVISOR



MULLINS
FOOTBALL - STRENGTH &
CONDITIONING ASSISTANT

WILL

MIKE



STYLL
SENIOR PRODUCER FOOTBALL CREATIVE



POHRTE
FOOTBALL - ACADEMIC ADVISOR



WINFREE
SPORT SCIENCE COORDINATOR



PROCINO
FOOTBALL - STRENGTH &
CONDITIONING ASSISTANT



EMMA
WORLEY
CATAPULT







# CJ Adams

85

WR / 6-2 / 215 / R-FR / SQ

MABLETON, GA. (PEBBLEBROOK)

Big-bodied, physical receiver who is in his second season with the program... considered a good runner after the catch... injured a finger prior to the start of spring ball and was not able to participate... nicknamed "ShowTime."

#### 2023 (Freshman)

True freshman wide receiver who joined the squad in the summer... worked with the scout team... did not see any game action... redshirted.

#### HICH SCHOOL

Graduated from Pebblebrook High School in Mableton, Ga. in 2023... coached by Leroy Hood... helped the Falcons to the Georgia 7A state playoffs in 2022... began his prep career as a quarterback, but made the transition to wide receiver in 2021... led Pebblebrook with 936 receiving yards and 11 touchdowns on 54 catches as a junior... also rushed for 133 yards and four scores... led the Falcons to a 9-2-1 record and a berth in the second round Georgia's 2021 AAAAAAA playoffs... primarily played quarterback as a sophomore in 2020... also played free safety during his prep career... played on Pebblebrook's nationally-ranked basketball squad before focusing full-time to football... rated the 84th-best player in Georgia, the No. 116 wide receiver in the country and No. 849 overall according to 247Sports Composite... considered the 84th-best player in Georgia, the No. 131 wide receiver in the country and No. 880 overall according to On3 Composite... ESPN ranked him as the 91st-best player in the state and the No. 126 wide receiver in the country.

#### **PERSONAL**

Craig J. Adams Jr. was born Nov. 24, 2004... pursuing a degree in public health... enjoys drawing and making sketches of different cartoon characters... grew up in Fitzgerald, Ga. before moving to Mableton as a ninth grader.



# Oscar <mark>ADAWAY III</mark>

/ 6-0 / 223 / S-SR / TR

NORTH LITTLE ROCK, ARK.
(NORTH LITTLE ROCK/NORTH TEXAS)

Transfer running back from North Texas who is in his sixth year of collegiate football... joined the squad in January... talented, smart and experienced... can do all three phases out of the backfield - run, catch and block... appeared in 31 contests for the Mean Green... rushed 344 times for 1,935 yards and 14 touchdowns... caught 21 passes for 126 yards and a score... owns seven career 100-yard rushing games, including a career-high 126 against Tulsa in 2023 that featured a career-long 77-yard scamper.

#### 2023 (Redshirt Senior)

Carried the ball 123 times for 738 yards and six touchdowns for North Texas... had a pair of 100-yard rushing games... finished the season strong with 329 yards rushing and a pair of touchdowns over the final three games... added 14 receptions for 89 yards... had seven carries for 94 yards, including a 43-yard touchdown burst against Temple... carried the ball six times for 87 yards including a 67-yard scamper versus Memphis... had 11 totes for 90 yards and a score at SMU... logged 16 carries for a season-high 126 yards, including a career-long 77-yard touchdown run... finished the season with a season-high 18 carries for 113 yards against UAB... the Mean Green finished 5-7 in head coach Eric Morris' first season.

#### 2022 (Redshirt Junior)

Named to the CSC Comeback Player of the Year Watch List... appeared in nine games with two starts... had 118 rushes for 583 yards and five touchdowns... added five catches for 29 yards and a score... logged a pair of 100-yard rushing games... ran 20 times for 117 yards against SMU... scored a pair of touch-

downs on 17 rushes for 85 yards against Texas Southern... ran 14 times for 73 yards and also caught a touchdown pass at UNLV... rushed for 113 yards and a touchdown on 16 carries to help UNT break the single-game school rushing record against Louisiana Tech... the Mean Green, under head coach Seth Littrell, finished 7-7, falling to UTSA in the C-USA Championship Game and to Boise State in the Frisco Bowl.

#### 2021 (Redshirt Sophomore)

Missed the entire season due to ACL injury suffered in fall camp.

#### 2020 (Redshirt Freshman)

Rushed 99 times for 572 yards and three touchdowns for Conference USA's top rushing team, while catching two passes for eight yards in seven games... logged a trio of 100-yard rushing games... carried five times for a team-high 118 yards, including a season-best 47-yard burst, and two touchdowns, the first of his career, in the season-opening win vs. Houston Baptist... had team-highs with 20 carries and 104 yards vs. SMU on Sept. 19... missed the next two months of the season... returned to action on Nov. 21 against Rice, rushing 14 times for 72 yards... rushed for team-highs 101 yards on 15 carries at UTSA... also collected his only two pass receptions in that contest... led the team with 26 carries and rushed for 97 yards and a touchdown in the Myrtle Beach Bowl against Appalachian State... the Mean Green finished the season with a 4-6 record

#### 2019 (Freshman)

Redshirted his first year on the North Texas campus after appearing in three games... made his collegiate debut and rushed four times for 42 yards in the win vs. UTEP.

#### **HIGH SCHOOL**

Graduated from North Little Rock (Ark.) High School... as a senior, had 139 rushes for 953 yards and 12 touchdowns... added 42 receptions for 656 yards and six scores... ranked the No. 95 running back in the nation and the No. 9 recruit in Arkansas by ESPN... considered the No. 100 running back in the nation and No. 12 recruit in Arkansas by 247Sports Composite... rated the No. 69 running back in the nation and No. 11 recruit in Arkansas by 247Sports.

#### **PERSONAL**

Oscar Adaway III was born Oct. 17, 2000... earned his bachelor's degree in kinesiology from UNT.

#### **ADAWAY'S STATISTICS**

-RUSHING-						
Year	GP/GS	Att	Yds	Avg	TD	Long
2019*	3/0	4	42	10.5	0	25
2020*	7/2	99	572	5.8	3	47
2021*	- In	jured	- Did N	ot Play	-	
2022*	9/2	118	583	4.9	5	35
2023*	12/2	123	738	6.0	6	77
Total*	31/6	344	1935	5.6	14	77
		-REC	EIVING	<u>;</u> –		
Year	GP/GS	Rec	Yds	Avg	TD	Long
2019*	3/0	0	0	-	0	-
2020*	7/2	2	8	4.0	0	5
2021*	- In	jured	- Did N	ot Play	-	
2022*	9/2	5	29	5.8	1	11
2023*	12/2	14	89	6.4	0	15
Total*	31/6	21	126	6.0	1	15
*-North Texas						

#### **ADAWAY'S HIGHS**

ı	
	Carries26, Appalachian State, 2020
	Rushing Yards126, Tulsa, 2023
	Long Rush77, Tulsa, 2023
	Rushing TDs2, Texas Southern, 2022 &
	Houston Baptist, 2020
	100-yard Rushing GamesSeven times
	Receptions3, Memphis, 2023 &
	Tulsa, 2023
	Receiving Yards31, Memphis, 2023
	Long Reception15, Memphis, 2023
	Receiving TDs1, UNLV, 2022



# MARKEE ANDERSON

OL / 6-4 / 327 / R-FR / SQ

ROEBUCK, S.C. (DORMAN)

#### ◆ 2023 SEC Fall Academic Honor Roll

Talented redshirt freshman offensive lineman... powerful, athletic and smart... interior player who figures into the two-deep and is a candidate for a starting role at a guard position if he can remain healthy... missed all of the 2023 season following knee surgery and was limited in the spring.

#### 2023 (Freshman)

True freshman offensive lineman... graduated from high school early and went through spring drills... underwent a procedure for a knee injury in September and missed the entire season... named to the SEC Fall Academic Honor Roll.



#### **HIGH SCHOOL**

Highly-touted in-state offensive line prospect who prepped at Dorman High School... graduated mid-year... played for head coach Dustin Curtis... helped the Cavaliers to nine wins and a trip to the second-round of the Class 5A playoffs as a senior... named to the all-state team and was the Class 5A Upper State Lineman of the Year... selected to play in the Shrine Bowl of the Carolinas where he was the starting left tackle and in the Under Armour All-America game... considered the No. 2 player in the Palmetto State, the sixth-best interior offensive lineman and 156th overall in the 247Sports Composite... ranked as the second-best player in the state, the No. 10 interior offensive lineman in the country and No. 156 overall in On3 Consensus... ranked the third-best player in the state, the 15th-best offensive tackle in the country and No. 135 on the ESPN300.

#### **PERSONAL**

Markee J. Anderson was born Dec. 14, 2004... is a sport and entertainment management major.



# PEYTON ARGENT

PK / 6-0 / 218 / R-FR / SQ

Hoover, Ala. (Hoover)

#### ◆ 2023-24 SEC First-Year Academic Honor Roll

Redshirt freshman walk-on placekicker... blessed with a powerful leg... will focus on competing for the kicking duties following the departure of Mitch Jeter... big, strong athlete who comes from an outstanding high school program... shown the ability to hit directional kickoffs and, with his size and athletic ability, has room to improve and develop.

#### 2023 (Freshman)

True freshman kicker/punter who redshirted in his first season... did not see any game action... named to the SEC First-Year Academic Honor Roll.

#### **HIGH SCHOOL**

Graduated from Hoover (Ala.) High School in 2023... was a four-year starter for the Bucs... earned first team all-state and first-team All Over the Mountain honors in 2022... in 2021 he was named first-team All-South Metro 7A, first-team All Over the Mountain, first-team Birmingham All-Region and second-team 7A All-State... connected on 17-of-20 field goal attempts and 108-of-109 extra points over his final two seasons... participated in the Kohl's Kicking Camps, where he was regarded as one of the best combo prospects in the country... ranked as the 16th-best kicker in the 2023 class.

#### **PERSONAL**

Peyton N. Argent was born Feb. 7, 2005... is a sport and entertainment management major.



# Robby ASHFORD

OB / 6-2 / 229 / R-SR / TR

Hoover, Ala. (Hoover/Auburn)

#### ◆ 2022 Auburn Offensive Player of the Year

Fifth-year player who has appeared in 22 career contests with 10 starts... logged two seasons at Oregon before spending the last two years at Auburn... looks to compete for playing time and have a role that features his excellent running ability... has completed 137-of-277 passes for 1,758 yards with nine touchdowns and nine interceptions... also has rushed 199 times for 927 yards with a dozen touchdowns... owns career highs of 121 yards rushing against Alabama and 337 yards passing against LSU.

#### 2023 (Redshirt Junior)

Appeared in 10 games for the Auburn Tigers making one start... completed 14-of-27 passes for 145 yards and two touchdowns with two interceptions... also rushed 46 times for 217 yards and five touchdowns... caught one pass for two yards... lone start came against Ole Miss... completed 3-of-4 passes against Samford (58 yards and a TD), LSU (52 yards and a TD) and Ole Miss (22 yards)... rushed a season-high nine times for a season-high 51 yards in the opener versus UMass with a career-best three rushing touchdowns.

#### 2022 (Redshirt Sophomore)

Transfer quarterback who became the Auburn starter in week 4 and held that position for the remainder of the season making nine starts... selected as the Tigers' Offensive Player of the Year... completed 123-of-250 passes for 1,613 yards and seven touchdowns... added 709 yards rushing with seven scores... was 4-for-7 passing for 100 yards and rushed for 68 yards on six carries with a 49-yard long gain against Mercer... was the Tigers' top rusher vs. San José State gaining 61 yards on seven carries... first start came against Missouri, where he was 12-for-18 for 127 yards and rushed for 46 yards and a TD... went 19-for-38 for 337 passing yards with 2 scores vs. LSU... had a 62-yard touchdown pass at Georgia... rushed for two TDs at Ole Miss... went 24-for-33 for 285 yards and a touchdown and 19 carries for 87 yards vs. Arkansas... logged 108 rushing yards at Mississippi State with 2 TDs, the first 100-yd rush game by an Auburn QB since 2014... totaled a career-high 121 yards rushing versus Alabama and became the first Auburn player to rush for two Iron Bowl TDs since 1983.

#### 2021 (Redshirt Freshman)

Reserve quarterback on the Oregon football team... did not see any game action... played 20 games as an outfielder for the Ducks' baseball team in the spring of 2021, making 10 starts.

#### 2020 (Freshman)

Did not see any game action as a true freshman at Oregon... redshirted

#### **HIGH SCHOOL**

Graduated from Hoover (Ala.) High School in 2020... threw for 1,088 yards and 10 TD in six games as a senior for Coach Josh Niblett... earned AL.com all-Birmingham honors... National High School Quarterback of the Year Award watch list... selected for the Under Armour All-American Game in both football and baseball... picked for the 2020 Polynesian Bowl... was the Elite 11 top OB in Alabama... also the top-ranked baseball prospect in Alabama by Perfect Game and No. 2 according to Prep Baseball Report.... as a senior, earned Hoover Sun All-South Metro honors after batting .353 with 18 RBI, 15 runs scored and six stolen bases.

#### PERSONAL

Robert L. Ashford was born Oct. 1, 2002... is a services management major.

#### ASHFORD'S STATISTICS

#### -PASSING-

Year GP/GS C-A-I Pct. Yds TD Lg - Redshirted - Did Not Play -2020\* 2021\* - Did Not Play 2022\*\* 12/9 123-250-7 49.2 1613 7 62 2023\*\* 10/1 14-27-2 51.9 145 Total 22/10 137-277-9 49.5 1758 9 62 -RUSHING-Year GP/GS Att Yds Avg TD Long 2020\* - Redshirted - Did Not Play -2021\* - Did Not Play -2022\*\* 12/9 153 710 4.6 2023\*\* 10/1 46 217 47 Total 22/10 199 927 4.7 12

#### **ASHFORD'S HIGHS**

\*-Oregon; \*\*-Auburn

Pass AttemptsLSU,	38, Twice: 2022 & Georgia, 2022
Pass Completions	24, Arkansas, 2022
Passing Yards	337, LSU, 2022
Passing TDs	2, LSU, 2022
Long Pass	62, Georgia, 2022
Rushing Attempts	19, Arkansas, 2022
Rushing Yards	121, Alabama, 2022
Long Rush	49, Mercer, 2022
Rushing TDs	3, UMass, 2023
100-yard Rushing Gam	esTwo
Receptions	1, Alabama, 2023
Receiving Yards	2, Alabama, 2023
Long Reception	2, Alabama, 2023



# TREE Babalade

L / 6-6 / 338 / SO / 1L

HYATTSVILLE, MD. (DeMatha Catholic)

Second-year offensive lineman... gained significant experience in his first season with the Garnet & Black... incumbent starter at left tackle but has some position flexibility... given name is Oluwatosin but prefers to go by Tree.

#### 2023 (Freshman)

True freshman who played in 11 contests, starting nine... moved into the starting lineup at the left tackle position in Week 3 and held that role for the remainder of the season... named the 247Sports' True Freshman of the Week after posting a 90 PFF pass-blocking grade, the fourth-best among all offensive tackles in his starting debut at Georgia.

#### HIGH SCHOOL

Graduated from DeMatha Catholic High School in Maryland in 2023 where he played left tackle... helped the Stags to a 10-2 record and a spot in the Washington Catholic Athletic Conference Capital Division championship game as a senior... coached by Bill McGregor... rated as the fourth-best player in Maryland, the 19th-best offensive tackle in the country and No. 227 overall by 247Sports Composite... considered the fourth-best player in Maryland, the No. 16 offensive tackle in the nation and No. 217 overall in the On3 Consensus... ranked as the seventh-best player in the state, the 11th-best offensive tackle in the nation and No. 264 on the ESPN300.

#### **PERSONAL**

Oluwatosin N. Babalade was born Sept. 13, 2004... major is undeclared.



# Nick Barrett

OT / 6-2 / 309 / SR / 3L

GOLDSBORO, N.C. (EASTERN WAYNE)

- 2023 SEC Fall Academic Honor Roll
- ◆ 2022 SEC Fall Academic Honor Roll
- 2021-22 SEC First-Year Academic Honor Roll
- ♦ 2021 SEC Fall Academic Honor Roll

Senior defensive tackle who is strong at the point of attack... does everything right on and off the field... worked hard in the off-season to reshape his body and improve his lateral movement... has appeared in 34 games over the past three seasons recording 25 tackles... a regular on the SEC Academic Honor Roll.

#### 2023 (Junior)

Appeared in all 12 games as a reserve defensive tackle... recorded 11 tackles and one pass breakup... credited with two stops each against Tennessee, Missouri and Texas A&M... named to the SEC Fall Academic Honor Roll.

#### 2022 (Sophomore)

Played in all 13 games as a sophomore defensive lineman and special teams performer... credited with 14 tackles, one quarterback hurry, one pass break-up and one interception... had his best game when he posted a career-high three tackles, logged his first quarterback hurry and his first career interception in the TaxSlayer Gator Bowl against Notre Dame... credited with two stops each against Arkansas, South Carolina State, Missouri and Tennessee... named to the SEC Fall Academic Honor Roll.

#### 2021 (Freshman)

Enrolled at South Carolina in January and went through spring drills... earned a letter after appearing in nine games, primarily on special teams... did not record any statistics... named to the SEC Fall Academic Honor Roll and the 2021-22 SEC First-Year Academic Honor Roll.

#### **HIGH SCHOOL**

Graduated from Eastern Wayne High School in Goldsboro, N.C. in December of 2020... did not play in the fall of 2020 as North Carolina football pushed its schedule to the spring... was a starter at defensive tackle on the Warriors varsity team since his freshman season... co-captain... collected 66 tackles including 15 sacks as a junior in 2019... coached by Leander Oates... was an honor roll student... 247Sports Composite considered him the 48th-best prospect in the Tar Heel State and No. 61 in the country at defensive tackle... Rivals ranked him as the 39th-best player in North Carolina.

#### **PERSONAL**

Nicholas Brian Barrett was born July 28, 2003... is a sport and entertainment management major.

#### **BARRETT'S HIGHS**

Tackles	3, Notre Dame, 2022
Interceptions	1, Notre Dame, 2022
QB Hurry	1, Notre Dame, 2022
Pass Breakups	1, Twice

BARRETT'S STATISTICS											
Year	GP/GS	UT	AT	TT	TFL	QBS	INT	PBU	QBH	FF	FR
2021	9/0	0	0	0	0.0-0	0.0-0	0	0	0	0	0
2022	13/0	3	11	14	0.0-0	0.0-0	1	1	1	0	0
2023	12/0	3	8	11	0.0-0	0.0-0	0	1	0	0	0_
Total	34/0	6	19	25	0.0-0	0.0-0	1	2	1	0	0



Trovon BAUGH

DL / 6-4 / 337 / SO / 1L

ATLANTA, GA. (PACE ACADEMY)

- 2023 Freshman All-American (PFF)
- ◆ 2023 Freshman All-SEC
- ◆ 2023-24 SEC First-Year Academic Honor Roll

Sophomore offensive lineman who earned Freshman All-SEC and Freshman All-America honors in his first season with the Garnet & Black... incumbent who made eight starts at right guard as a true freshman... expected to compete for a starting guard position again in 2024.

#### 2023 (Freshman)

True freshman who played in 11 contests, starting eight... moved into a starting role at right guard in game 5 and held that position for the remainder of the season... named to the Freshman All-SEC team by the league's 14 coaches and named a Freshman All-American by PFF... named to the SEC First-Year Academic Honor Roll.

#### **HIGH SCHOOL**

Graduated from Pace Academy in Atlanta in 2023... was an All-Region selection as a senior... lined up on the right side of Pace Academy's line getting snaps at both the tackle and guard positions.... helped the Knights to an 8-3 record and a spot in Georgia's AAAA playoffs in 2022... coached by Nick Bach... played primarily at right guard in 2021... helped pave the way for an offense that averaged over four yards per carry and rushed for more than 1,500 yards... selected to play in the Under Armour All-America game... rated the 47th-best player in the Peach State, the 32nd-best interior defensive lineman in the country and No. 437 overall by 247Sports Composite... considered the 35th-best player in Georgia, the country's 24th-best interior offensive lineman and No. 362 overall in the On3 Consensus... ESPN ranked him as the 37th-best player in the Peach State and the 16th-best offensive guard in the country.

#### PERSONAL

Trovon P. Baugh was born July 8, 2004... is a public health major.



Kamaar RFII

L / 6-2 / 319 / S-SR / TR

Moultrie, Ga. (Colouitt County/Florida Atlantic)

Sixth-year offensive lineman who logged two years at Auburn before spending the last three seasons at FAU... expected to compete for a starting role in the interior of the line, most likely at offensive guard... has appeared in 33 games during his career including 29 starts.

#### 2023 (Redshirt Senior)

Earned the starting job at right guard in his second year at Florida Atlantic... started all 12 games for the Owls... FAU was one of just nine starting units nationally to have the same starting rotation throughout the regular season.

#### 2022 (Redshirt Junior)

Was a regular component of the Owls' offensive line... played in eight games making five starts during the season at right guard.



#### 2021 (Redshirt Sophomore)

Joined the Owls and made an immediate impact on the offensive line... started all 12 games in his first season at FAU... was part of a starting five rotation that worked together through the first five games.

#### 2020 (Redshirt Freshman)

Appeared in one game for Auburn... saw action in the LSU contest.

#### 2019 (Freshman)

Did not see any game action as a true freshman at Auburn... redshirted.

#### HIGH SCHOOL

Graduated from Colquitt County High School in Georgia in 2019... was a two-time GHSAA 1-7A All-Region First Team member... credited with 151 pancake blocks in three years, and 33 games, at CCHS... that included 67 in 12 games as a senior; and 53 in 13 games as a junior... led the Packers to a 14-1 mark and a state championship game appearance, the No. 1 ranking in the state of Georgia and No. 14 national MaxPreps ranking as a senior... named the team's Offensive Player of the Year, as they outscored opponents by an average of 39.3 to 10.4... the Packers were 11-4 during his junior season and won four games in their postseason playoff run... ranked No. 18 (ESPN), No. 24 (Rivals), and No. 34 (247Sports) nationally among offensive guard prospects... ESPN rated him as the No. 49 overall player in the state of Georgia, while Rivals had him at No. 55 in GA and 24/7 at No. 63.

#### **PERSONAL**

Kamaar Bell was born March 12, 2001... earned a degree in criminal justice from Florida Atlantic.



MAZEO BENNETT JR.

WR / 5-11 / 185 / FR / HS

GREENVILLE, S.C. (GREENVILLE)

Talented true freshman wide receiver who graduated early from Greenville (S.C.) High School and enrolled in January... highly-touted pass-catcher who looks to work his way into the rotation and get on the field early in his collegiate career... plays with a high motor and great attitude.

#### HIGH SCHOOL

Graduated from Greenville (S.C.) High School in December 2023... led the Red Raiders to a 10-4 mark in his senior season and a spot in the Upper State Class AAAA Championship... named to the Class 4A All-State team by the high school coaches in 2023... coached by Greg Porter... the Red Raiders also reached the Upper State AAAA Finals in 2022... caught 31 passes for 541 yards as a senior, 47 passes for 857 yards and 14 touchdowns as a junior and 25 passes for 661 yards as a sophomore... totaled 103 receptions for 2,059 yards and 23 touchdowns over a three-year prep career... averaged 20.0 yards per reception... added 559 yards rushing with 17 TDs and returned kickoffs for 1,136 yards... also played basketball.

#### **PERSONAL**

Mazeo D. Bennett Jr. was born Oct. 16, 2005... is a sport and entertainment management major.



Davis B**eville** 

DB / 6-6 / 232 / S-SR / TR

GREENVILLE, S.C. (GREENVILLE/OKLAHOMA)

Graduate transfer quarterback who brings a veteran presence to the quarterback room... spent three seasons at Pitt before playing the last two years at Oklahoma... has played in 16 career games, making one start... has completed 37-of-62 passes (59.7 pct.) for 339 yards with one touchdown and two picks.

#### 2023 (Redshirt Senior)

Played in two games at Oklahoma... did not attempt a pass but rushed three times for seven yards in the season opener vs. Arkansas State... also saw limited action vs. West Virginia.

#### 2022 (Redshirt Junior)

Enrolled at Oklahoma in June... played in five games and made one start... completed 15-of-30 passes for 102 yards with one interception... made his lone start as a Sooner in the Red River Rivalry vs. Texas, completing six passes for 38 yards... entered in the second quarter at TCU and completed 7-of-16 passes for a season-high 50 yards... was 2-for-2 passing for 14 yards and rushed three times for 13 yards at Nebraska... also saw action vs. Kent State and UTEP... had one carry for four yards vs. UTEP.

#### 2021 (Redshirt Sophomore)

Played in three games for the Pitt Panthers... completed 17-of-22 passes (77 pct.) for 207 yards with one touchdown and one interception... most significant action came off the bench in the Chick-fil-A Peach Bowl against Michigan State when he completed 14-of-18 passes for 149 yards with a touchdown and an interception... completed one pass for 13 yards against New Hampshire... completed 2-of-3 passes for 45 yards against UMass.

#### 2020 (Redshirt Freshman)

Appeared in six games... completed 5-of-10 passes for 30 yards... made his collegiate debut against Austin Peay and completed 3-of-5 passes for 13 yards.

#### 2019 (Freshman)

Enrolled at Pitt in January... did not see any game action... redshirted.

#### **HIGH SCHOOL**

Graduated from Greenville (S.C.) High School in December of 2018... started at quarterback for three years, throwing for 6,759 yards and 88 touchdowns... led his teams to a 25-12 record and three South Carolina Class AAAA playoff berths... completed 141-of-237 passes as a senior, throwing for 2,035 yards and 24 touchdowns... won the Region 1-AAAA championship as a junior... selected to play in the Shrine Bowl of the Carolinas all-star game following his senior season... was the game's leading passer completing 9-of-16 attempts for 114 yards and a touchdown.

#### **PERSONAL**

Davis Beville was born Oct. 11, 2000... graduated from Pitt with a degree in marketing and earned his MBA from Oklahoma... father, Scott, was a three-year long snapper for Clemson from 1988-90.

#### **BEVILLE'S STATISTICS**

-PASSING-						
Year GP/GS	C-A-I	Pct.	Yds 1	D Lg		
2019* - Re	edshirted	l - Did No	t Play -	-		
2020* 6/0	5-10-0	50.0	30	0 16		
2021* 3/0	17-22-1	77.3	207	1 52		
2022** 5/1	15-30-1	50.0	102	0 16		
2023** 2/0	0-0-0	-	0	0 -		
Total 16/1	37-62-2	59.7	339	1 52		
-RUSHING-						
Year GP/GS	Att \	rds Av	g TD	Long		
2019* - Re	edshirted	- Did No	t Play -	-		
2020* 6/0	4	-9 -2.	3 0	10		
2021* 3/0	7 -	-30 -4.	3 0	8		
2022** 5/1	15 -	-15 -1.	0 0	13		
2023** 2/0	3	7 2.	3 0	3		
Total 16/1	29 -	47 -1.	6 0	13		
*-Pitt; **-Oklahoma						

#### **BEVILLE'S HIGHS**

Pass Attempts	18, Michigan State, 2021
Pass Completions	14, Michigan State, 2021
Passing Yards14	49, Michigan State, 2021
Passing TDs	1, Michigan State, 2021
Long Pass5	52, Michigan, State, 2021
Rushing Attempts	7, Michigan State, 2021
Rushing Yards	13, Nebraska, 2022
Long Rush	13, Nebraska, 2022



# JACE **BLACKSHEAR**

3 / 5-9 / 180 / R-SO / SQ

HILTON HEAD, S.C. (HILTON HEAD CHRISTIAN ACADEMY)

#### 2023 co-Special Teams Scout Team Award

Third-year walk-on defensive back who adds depth at the cornerback position and on special teams... has appeared in one collegiate game.

#### 2023 (Redshirt Freshman)

Reserve cornerback... saw action in one game, appearing in the Furman contest, his first collegiate outing... did not record any statistics... shared the Special Teams Scout Team Award with Joseph Byrnes.

#### 2022 (Freshman)

True freshman walk-on defensive back... joined the squad in the summer... did not see any game action... redshirted in his first season with the Gamecocks.

#### **HIGH SCHOOL**

Graduated from Hilton Head (S.C.) Christian Academy in 2022... coached by Ron Peduzzi... led the Eagles to back-to-back SCISA AA football championships in 2020 and 2021 after finishing second in 2019... was one of 10 finalists for the 2022 Bridge Builder Excellence Award, which rewards and encourages excellence in the community, in the classroom and on the field... played all over the field in high school... caught 21 passes for 483 yards and seven scores, completed 101 of 162 passes for 1,677 yards and 27 TDs and rushed for 956 yards on 121 carries with 21 touchdowns as a senior... appeared in over 50 varsity games since the eighth grade... also played baseball.

#### **PERSONAL**

Jace Aaron Blackshear was born Feb. 10, 2004... is a management major.



# Djay **Braswell**

RB / 6-0 / 210 / SO / 1L

SANDERSVILLE, GA.
(WASHINGTON COUNTY)

#### 2023-24 SEC First-Year Academic Honor Roll

Second-year running back who looks to compete for playing time in a completely revamped room... has top-end speed and is a home run threat with the ball in his hands... saw limited action as a true freshman in 2023.

#### 2023 (Freshman)

True freshman running back who joined the team in the summer... appeared in six contests... carried the ball a dozen times for 25 yards... caught three passes for 35 yards... made his debut against Furman, rushing four times for 17 yards including a season-long nine yard burst... had five carries for four yards and caught two passes for 28 yards, including a long of 30 against Vanderbilt... also saw action against Mississippi State, Jacksonville State, Kentucky and Clemson... named to the SEC First-Year Academic Honor Roll.

#### **HIGH SCHOOL**

Running back prospect who graduated from Washington County in Sandersville, Ga. in 2022... rushed for 974 yards as a senior, averaging 6.8 yards per carry, leading the Golden Hawks to the state 2A playoffs as a senior... coached by former Georgia football star Robert Edwards... rushed 80 times for 1,091 yards and 11 touchdowns as a junior... also runs track at Washington County... won the Georgia 2A state 100-meter title as a junior with a clocking of 10.72 and captured the 200m gold in 21.99... was a state qualifier in the sprints as a sophomore after posting 10.75 and 22.02 marks... considered the 21st-best prospect in Georgia, the 16th-best running back in the nation and No.

245 overall, according to the 247Sports Composite... rated the 21st-best player in the Peach State, the 15th-best running back in the country and No. 223 overall in the On3 Consensus... ranked as the 22nd-best player in the state, the 15th-best running back in the country and No. 249 on the ESPN300.

#### **PERSONAL**

Dontavius B. Braswell Jr. was born Dec. 29, 2004... is a sport and entertainment management major.

#### **BRASWELL'S STATISTICS**

-RUSHING-						
Year	GP/GS				TD	Long
	6/0					9
-RECEIVING-						
Year	GP/GS	Rec	Yds	Avg	TD	Long
2023	6/0	3	35	11.7	0	30

#### **BRASWELL'S HIGHS**

Carries	5, Vanderbilt, 2023
Rushing Yards	
Long Rush	9, Furman, 2023
Receptions	2, Vanderbilt, 2023
Receiving Yards	28, Vanderbilt, 2023
Long Reception	30. Vanderbilt. 2023



# Jared BROWN



WR / 5-11 / 195 / R-JR / TR Пириры Са

LILBURN, GA. (PARKVIEW/COASTAL CAROLINA)

- ◆ 2023 Honorable Mention All-Sun Belt Conference
- ◆ 2022 Freshman All-America (FWAA)
- ◆ 2022 Second-Team Freshman All-America (CFN)
- ◆ 2022 Sun Belt Conference Freshman of the Year
- ◆ 2022 Fourth Team All-Sun Belt Conference (Phil Steele)
- 2022 Coastal Carolina Male Freshman of the Year

Productive transfer wide receiver from Coastal Carolina... is a game-changer with the ball in his hands... played in 27 contests over the past three seasons with 20 starts... caught 108 passes for 1,534 yards with 11 touchdowns as a Chanticleer... also rushed 35 carries for 439 yards and two touchdowns... averaging 14.2 yards per reception and 12.5 yards per carry... returned one kick for 18 yards and six punts for 69 yards... owns five career 100-yard receiving games... was the Sun Belt Conference Freshman of the Year and was a Freshman All-American as a redshirt freshman in 2022... has two years of eligibility remaining.

#### 2023 (Redshirt Sophomore)

Played in 12 contests for Coastal Carolina earning honorable mention All-Sun Belt honors... accounted for 1,061 all-purpose yards... caught 58 passes for 740 yards and four touchdowns... added 15 carries for 252 yards and a score... also returned six punts for 69 yards including a long of 51 yards... logged a trio of 100-yard receiving games... caught seven passes for 93 yards and a score against Jacksonville State... added a 77-yard touchdown run... caught a season-high eight passes for 106 yards at Georgia Southern... logged five receptions for a season-high 117 yards and two scores against Marshall... included was a 59-yard TD catch... matched his season-high with eight catches for 116 yards and a TD at Army, including his second 59-yard TD reception of the season... added a 48-yard run and 69 total rushing yards against the Black Knights... coached by Tim Beck.

#### 2022 (Redshirt Freshman)

Played in all 13 games on the season, starting 11 contests... lined up as a wideout, slot receiver, and running back... earned a spot on the 2022 Football Writers Association of America (FWAA) Freshman All-America team... named to the 2022 College Football News (CFN) Freshman All-American second team... tabbed the 2022 Sun Belt Conference Freshman of the Year... earned a spot on the 2022 Phil Steele Sun Belt Conference All-Conference fourth team... voted the Male Freshman of the Year by his fellow student-athletes at the 2022-23 SAAC Student-Athlete Excellence Awards... became the first freshman in Coastal Carolina history to post back-to-back 100-yard receiving games in wins over Georgia State and Georgia Southern... caught at least one pass in all 13 games... was second on the team in receptions with 49, receiving yards with 789, and receiving yards per game at 60.69... led the team with six receiving touchdowns... also had a team-high seven total touchdowns adding a rushing score... each one of his seven touchdowns was from 30 yards or more... fourth on the team in rushing yards with 187 on just 20 carries... averaged a teamhigh 9.4 yards per rush... had five catches for a season-high 139 yards and a touchdown in the win over Georgia Southern... logged five receptions for 129 yards and two touchdowns at Georgia State... caught a season-high six passes for 57 yards and rushed five times for 34 yards in the win at Marshall... caught five passes for 79 yards and rushed three times for 84 yards including a 45yard TD run against Appalachian State... finished with five catches, 90 yards, and a 75-yard touchdown catch versus Old Dominion... totaled four catches for 83 yards and a touchdown in the road win at ULM... recorded five catches for 73 yards and a touchdown in the 2022 Hercules Tires Sun Belt Conference Football Championship game at Troy... named a 2022 Pro Football Network Midseason All-American honorable mention... named to the 2022 The Athletic Midseason Freshman All-America first-team... earned a spot on the 2022 College Football News Midseason Freshman All-America first-team.

#### 2021 (Freshman)

Saw action in two games, playing against UMass and against ULM... had one catch for five yards and a touchdown in the win over ULM... redshirted.



#### **HIGH SCHOOL**

Lined up at wide receiver and cornerback at Parkview High School in Lilburn, Ga. for head coach Eric Godfree... set the school record for most career receiving yards with 1,987... recorded 35 touchdowns over his high school career... helped his team get ranked as high as No. 21 overall in the state of Georgia his senior season... guided his team to an 8-4 record and a spot in the quarterfinals of the Class AAAAAA state playoffs... totaled 854 receiving yards and 14 touchdowns his senior season... also carried the ball 10 times for 43 yards and a score as a senior... named to the 7-AAAAAA all-region second team by the Atlanta Journal-Constitution his junior season... ranked as high as the 69th-best prospect for the Class of 2021 in the state of Georgia by ESPN... ranked as high as the 91st-best prospect for the Class of 2021 in the state of Georgia by 247Sports... also lettered in track & field at Parkview.

Jared Brown was born May 1, 2003... is a services management major.

#### J. BROWN'S STATISTICS

-RECEIVING-												
Rec	Yds	Avg	TD	Long								
1	5	5.0	1	5								
49	789	16.1	6	75								
58	740	12.8	4	59								
108	1534	14.2	11	75								
-RU	SHING	-										
Att	Yds	Avg	TD	Long								
20	187	9.4	1	45								
15	252	16.8	1	77								
35	439	12.5	2	77								
KICK	RETUR	NS-										
Att	Yds	Avg	TD	Long								
1	18	18.0	0	18								
PUNT	RETUR	NS-										
Att	Yds	Avg	TD	Long								
6	69	11.5	0	51								
	Rec 1 49 58 108 -RU Att 20 15 35 -KICK Att 1 PUNT Att	Rec Yds 1 5 49 789 58 740 108 1534 -RUSHING Att Yds 20 187 15 252 35 439 -KICK RETUR Att Yds 1 18 PUNT RETUR Att Yds	Rec         Yds         Avg           1         5         5.0           49         789         16.1           58         740         12.8           108         1534         14.2           -RUSHING-         Att         Yds         Avg           20         187         9.4         15         252         16.8           35         439         12.5         KICK RETURNS-         Att         Yds         Avg         1         18         18.0         PUNT RETURNS-         Att         Yds         Avg         Avg	Rec         Yds         Avg         TD           1         5         5.0         1           49         789         16.1         6           58         740         12.8         4           108         1534         14.2         11           -RUSHING								

#### J. BROWN'S HIGHS

\*-Coastal Carolina

Carries 5, Marshall, 2022
Yards Rushing84, Appalachian State, 2022
Long Rush77, Jacksonville, State, 2023
Rushing TDs1, twice:
App State, 2022 & Jacksonville State, 2023
Receptions8, Georgia Southern, 2023
Yards Receiving139, Ga. Southern, 2022
Long Reception75, Old Dominion, 2022
Receiving TDs2, twice:
Georgia State, 2022 & Marshall, 2023
100-Yard Receiving GamesFive
Kickoff Return Yards 18, East Carolina, 2022
Long Kickoff Return 18, East Carolina, 2022
Punt Return Yards 62, Duquesne, 2023
Longest Punt Return 51, Duquesne, 2023



TE / 6-3 / 252 / SO / 1L

UPPER MARLBORO. MD. (C.H. FLOWERS)

#### ◆ 2024 Most Improved Player of the Spring - Special Teams

Second-year walk-on tight end who lettered in his first season in Columbia as a special teams performer... figures to help on teams again as a sophomore after being recognized as the Most Improved player on special teams during the spring and could figure in a role at tight end.

#### 2023 (Freshman)

True freshman walk-on who joined the team in January... worked his way into regular action as a special teams performer... saw action in each of the final 11 games of the regular season... credited with one tackle against Texas A&M.

#### 2022 (Prep School)

Was a member of Army Prep's 2022 football team.

#### **HIGH SCHOOL**

Graduated from C.H. Flowers High School in Springdale, Md., in 2022... played tight end but also saw action at wide receiver, quarterback and running back... coached by Dameon Powell... helped the Jaguars to an 11-2 record and a spot in the Maryland 4A state semifinals as a senior in 2021... caught 18 passes for 300 yards and scored 11 touchdowns, including five receiving and six rushing... earned Washington Post All-Met honors and was a first-team Maryland 4A performer... selected to play in the Maryland All-Star game.

Maurice L. Brown II was born May 21, 2004... is a public health major... traveled to Germany and India as a youth leader while in high school.



RYAN RUBAKER

OL / 6-6 / 309 / R-SO / SQ

STEVENS. PA. ( Cocalico )

- 2024 Harold White GPA Award Offense
- 2023 SEC Fall Academic Honor Roll
- 2022-23 SEC First-Year Academic Honor Roll

Third-year offensive lineman who is working his way back after a knee injury derailed his 2023 season... plays in the interior of the line, primarily at center... recognized as the Harold White GPA Award winner for the offense at the 2024 Garnet & Black Spring Game.

#### 2023 (Redshirt Freshman)

Second-year player who did not open camp due to a right knee injury that required surgery... missed the entire season... named to the SEC Fall Academic Honor Roll

#### 2022 (Freshman)

True freshman offensive lineman... did not see any game action... redshirted... named to the SEC First-Year Academic Honor Roll.

Graduated from Cocalico High in Denver, Pa. in 2022... played offensive tackle... coached by Bryan Strohl... the Eagles went 6-5 in his senior campaign... helped his team to the state semifinals as a sophomore... was a three-sport athlete, including swimming... rated the 16th-best prospect in Pennsylvania, the 41st-best offensive tackle in the country and No. 539 overall in the 247Sports Composite rankings... rated the 17th-best player in the state and the 50th-best offensive tackle in the country by Rivals.

Ryan Jeffrey Brubaker was born Sept. 16, 2003... pursuing a degree in political science... father, Jeff, played offensive line at Penn State.



6-3 / 231 / R-JR / 1L

Mt. Pleasant. S.C. (WANDO/ALABAMA)

- 2023 co-Defensive Scout Team Award
- 2022 co-Special Teams Scout Team Award

Fourth-year walk-on linebacker who is in his third season with the program after beginning his career at Alabama... has improved his stock as he has gotten bigger, stronger and faster... earned his first letter in 2023 on special teams.

#### 2023 (Redshirt Sophomore)

Reserve linebacker who earned his first letter after appearing in eight games primarily as a special teams performer... made his collegiate debut against Furman... played in just two of the next five games, appearing against both Mississippi State and Tennessee... played in each of the final five games of the regular season... did not record any statistics... shared the Defensive Scout Team Award as selected by the coaches following the season with Landon Grier and Joseph Byrnes.

#### 2022 (Redshirt Freshman)

Worked with the scout team as a linebacker in his first season at Carolina... did not see any game action... co-winner of the Special Teams Scout Team Award.

#### 2021 (Freshman)

Did not appear in any games as a walk-on for the SEC Champion and national runner-up Alabama Crimson Tide... worked as a tight end... redshirted.

#### **HIGH SCHOOL**

Graduated from Wando High School in Mount Pleasant, S.C. in 2021... played linebacker and tight end for the Warriors.

#### **PERSONAL**

Colin James Bryant was born Aug. 15, 2003... is a sport and entertainment management major



DAVID BUCEY 13

DB / 6-1 / 204 / FR / HS

SAVANNAH, GA. (SAVANNAH CHRISTIAN)

First-year defensive back who graduated from Savannah (Ga.) Christian Prep School in December and enrolled at South Carolina in January... went through his first spring drills with the squad working at safety.

#### **HIGH SCHOOL**

Graduated from Savannah (Ga.) Christian Prep in December 2023... was a two-way player, working at both linebacker and wide receiver... expected to play safety at the collegiate level... led the Raiders to 12-3 mark and a spot in the 3A state championship game for the first time since 2011 as a senior... logged 111 tackles including 17.0 for loss and with a pair of sacks, an interception and eight passes defended... caught 52 passes for 769 yards and six touchdowns... coached by Baker Woodward... named the 2022 Georgia 3-AAA Athlete of the Year after helping his squad reach the quarterfinals of Peach State's playoffs... totaled 100 tackles including 18 for loss with four sacks and five interceptions on defense... added 747 yards and nine touchdowns as a receiver on offense... also played lacrosse.

#### **PERSONAL**

David Bucey was born June 11, 2006... is an environmental studies major.



JACKSON Burger

DB / 6-2 / 190 / FR / HS

FORT MILL, S.C. (CATAWBA RIDGE)

True freshman walk-on defensive back who joined the squad in the summer.

#### **HIGH SCHOOL**

Graduated from Catawba Ridge High School in Fort Mill, S.C. in 2024... spent most of his time on defense playing defensive back and linebacker but was also used as a wide receiver... logged 122 solo tackles in three seasons and 157 total tackles during his time with the Copperheads to go with two sacks and five fumble recoveries... coached by Zac Lendyak.

#### **PERSONAL**

Jackson Burger was born Dec. 19, 2005.





### Joseph Byrnes

DB / 5-11 / 195 / R-JR / SQ

CAMDEN, S.C. (CAMDEN)

- ♦ 2023 co-Defensive Scout Team Award
- ◆ 2023 co-Special Teams Scout Team Award
- ◆ 2023 SEC Fall Academic Honor Roll
- ◆ 2023 Harold White GPA Award Defense
- ◆ 2022 co-Special Teams Scout Team Award
- ▶ 2022 SEC Fall Academic Honor Roll
- ♦ 2021-22 SEC First-Year Academic Honor Roll

Fourth-year walk-on from nearby Camden, S.C... adds depth at the safety position and could figure in as a special teams performer... excellent student in the classroom.

#### 2023 (Redshirt Sophomore)

Walk-on defensive back who saw action against Furman, Vanderbilt and Kentucky... credited with four tackles including three against the Paladins... also had a stop in the Vanderbilt win... won a pair of coaches' awards following the season... shared the Defensive Scout Team Award with Colin Bryant and Landon Grier and shared the Special Teams Scout Team Award with Jace Blackshear... named the Harold White GPA Award winner for the defense during the spring... named to the SEC Fall Academic Honor Roll.

#### 2022 (Redshirt Freshman)

Redshirt freshman who worked primarily with the scout team... saw action in two contests, appearing in the wins over Georgia State and South Carolina State... credited with one assisted tackle against SC State... co-winner of the Special Teams Scout Team Award... logged two interceptions in the 2022 Garnet & Black Spring Game, including one in the final minute that sealed the win... named to the SEC Fall Academic Honor Roll.

#### 2021 (Freshman)

Walk-on who worked with the scout team... did not see any game action... redshirted... named to the 2021-22 SEC First-Year Academic Honor Roll.

#### **HIGH SCHOOL**

Graduated from Camden (S.C.) High School in 2021... was a two-time Class 3A all-state defensive back for the Bulldogs... coached by Brian Rimpf... led the Bulldogs with four interceptions and 10 pass breakups while adding 52 tackles as a senior... was a team captain... Camden posted a 9-2 record in his senior season and played in the state championship game in Class AAA... the Bulldogs reached the state semifinals in 2019.

#### **PERSONAI**

Joseph David Byrnes was born July 7, 2002... is a mechanical engineering major.

	BYRNES' STATISTICS											
Year	GP/GS	UT	AT	TT	TFL	QBS	INT	PBU	QBH	FF	FR	
2021				- F	Redshirted - [	Did Not Pl	ay -					
2022	2/0	0	1	1	0.0-0	0.0-0	0	0	0	0	0	
2023	3/0	3	1	4	0.0-0	0.0-0	0	0	0	0	0	
Total	5/0	3	2	5	0.0-0	0.0-0	0	0	0	0	0	



Elijah **Caldwell** 

/ 6-0 / 199 / R-FR / SQ

ROCK HILL, S.C. (NORTHWESTERN)

Second-year in-state wide receiver... showed progress in the spring after redshirting in his first season with the Garnet & Black.



#### 2023 (Freshman)

True freshman wide receiver who joined the team in the summer... worked with the scout team... did not see any game action.

#### **HIGH SCHOOL**

Wide receiver who graduated from Northwestern High School in Rock Hill, S.C. in 2023... caught 77 passes for 1,365 yards and 20 touchdowns as a senior... helped the Trojans to a 13-2 mark and finished as the Upper State Champions in Class AAAA in 2022... coached by Page Wofford... earned a spot on the South Carolina squad in the Shrine Bowl of the Carolinas... rated the 11th-best player in the Palmetto State, the 122nd-best wide receiver in the country and No. 869 overall on the 247Sports Composite... ranked as the 11th-best player in South Carolina and the 80th-best wide receiver in the nation according to On3Consensus.

#### **PERSONAL**

Elijah Caldwell-Peele was born Nov. 2, 2004... has not declared a major.



# DALEVON CAMPBELL

WR / 6-4 / 220 / S-SR / TR

MISSOURI CITY, TEXAS
(FORT BEND MARSHALL/NEVADA)

### 2023 All-Mountain West Honorable Mention 2021 Academic All-Big Ten

Sixth-year player who joined the Gamecock program in the summer after transferring from Nevada... played two seasons for the Wolf Pack after spending three years at Illinois... possesses elite speed and size... presents a big target on the outside... expected to make an immediate impact... has appeared in 47 games at the Division I level with 17 starts... credited with 76 receptions for 1,159 yards, an average of 15.3 yards per catch, with three touchdowns.

#### 2023 (Redshirt Senior)

Named All-Mountain West Honorable Mention... appeared in all 12 games, making nine starts for the Wolf Pack... led Nevada with 594 receiving yards and two touchdown, while making 31 catches... had five receptions of at least 40 yards, and nine of at least 30 yards... his 19.2 yards-per-catch over all games led all Mountain West receivers with at least 30 receptions, and his 21.2 yards-per-catch over eight Mountain West games also paced the conference... hauled in a 53-yard pass for his only reception against Kansas... caught three passes for 93 yards, including a 43-yard touchdown, against UNLV... brought in a 44-yard reception at San Diego State... grabbed four balls for 88 yards against Hawai'i... caught his second touchdown of the season, finishing with five receptions for 74 yards at Utah State... had five more catches for 72 yards at Colorado State.

#### 2022 (Redshirt Junior)

Transferred to Nevada in June... appeared in all 12 games for the Wolf Pack, making seven starts... caught 39 passes for 467 yards and a touchdown, ranking second on the team in receiving yards and third in receptions... had three catches for 64 yards against Incarnate Word... made a five catches against San Diego State... caught eight balls for 79 yards at San José State... hauled in a career-long 73-yard touchdown pass against Fresno State, finishing the game with three receptions for a career-best 120 yards, his first 100-yard receiving game... set a career high of nine catches for 71 yards against UNLV.

#### 2021 (Redshirt Sophomore)

Played in 11 contests... made three catches for 50 yards in his third season at Illinois... top game was a two-catch, 43-yard effort against Virginia... earned Academic All-Big Ten honors.

#### 2020 (Redshirt Freshman)

Played in seven games making one start at wide receiver... caught three passes for 48 yards in his second season with the Fighting Illini... earned his first career start at Penn State.

#### 2019 (Freshman

Appeared in five games as a true freshman for Illinois, primarily on special teams... made his debut in the season opener against Akron... received a hard-ship redshirt.

#### **HIGH SCHOOL**

Graduated from Fort Bend Marshall High School in Missouri City, Texas in 2019... caught 21 passes for 545 yards and seven touchdowns as a senior... also ran track... was a member of the Texas 5A 4x200 meter relay state championship unit that posted a school record time of 1:23.52, helping the Buffs to the team title.

#### **PERSONAL**

Davelon Campbell was born Dec. 5, 2001... graduated from Nevada in the spring of 2024.

### **CAMPBELL'S STATISTICS**

-RECEIVING-											
Year GP/GS	Rec	Yds	Avg	TD	Long						
2019* 5/0	0	0	-	0	-						
2020* 7/1	3	48	16.0	0	24						
2021* 11/0	3	50	16.7	0	31						
2022** 12/7	39	467	12.0	1	73						
2023** 12/9	31	594	19.2	2	53						
Total 47/17	76	1159	15.3	3	73						
*-Illinois, **-Neva	*-Illinois, **-Nevada										

#### **CAMPBELL'S HIGHS**

Receptions	9, UNLV, 2022
Receiving Yards120,	Fresno State, 2022
Long Reception73,	Fresno State, 2022
Receiving TDs	1, 3 times, Last:
	Utah State, 2023
100-yard Receiving Games	s One



### Andrew COLASURDO

3 / 6-1 / 235 / R-JR / 1L

Inman, S.C. (Chapman)

- ◆ 2022 SEC Fall Academic Honor Roll
- ♦ 2021-22 SEC First-Year Academic Honor Roll

Fourth-year walk-on linebacker... figures to provide depth in the linebacking corps and contribute on special teams in 2024... developmental player who can play both the Mike and Will positions... has shown run-stopping ability and can diagnose plays... has appeared in 13 contests.

#### 2023 (Redshirt Sophomore)

Earned his first letter after appearing in all 12 games, primarily as a special teams performer... credited with three tackles... logged stops against Georgia, Missouri and Vanderbilt... credited with a half-tackle for loss against the Commodores.

#### 2022 (Redshirt Freshman)

Redshirt freshman linebacker who worked with the scout team... appeared in one contest, seeing limited action against South Carolina State... did not record any statistics... named to the SEC Fall Academic Honor Roll.

#### 2021 (Freshman)

Walk-on linebacker who joined the squad in the summer... worked with the scout team... did not see any game action... redshirted... named to the 2021-22 SEC First-Year Academic Honor Roll.

#### **HIGH SCHOOL**

Graduated from Chapman High School in Inman, S.C. in 2021... selected as the Region 3-3A Defensive Player of the Year as an outside linebacker and safety... named to the South Carolina Football Coaches Association 3A All-State team as an "athlete"... the Panthers posted a 7-1 record and reached the second round of the AAA playoffs in 2020 under head coach Harris Cabaniss... was selected for the Shrine Bowl of the Carolinas... Chapman captured the AAA state title in 2019.

#### **PERSONAL**

Andrew Brock Colasurdo was born Jan. 30, 2002... is a public health major.

COLASURDO'S HIGHS	
Tackles1, Three time	s
Tackles for Loss 0.5, Vanderbilt, 202	3

	COLASURDO'S STATISTICS										
Year	GP/GS	UT	AT	TT	TFL	QBS	INT	PBU	QBH	FF	FR
2021				- R	edshirted - [	Did Not Pl	ay -				
2022	1/0	0	0	0	0.0-0	0.0-0	0	0	0	0	0
2023	12/0	11	2	3	0.5-1	0.0-0	0	0	0	0	0
Total	13/0	1	2	3	0.5-1	0.0-0	0	0	0	0	0





### Judge Collier

DB / 6-1 / 201 / SO / 1L

YORK COUNTY, S.C. (LEGION COLLEGIATE ACADEMY)

Second-year defensive back who figures to compete for a starting role at cornerback... possesses good natural ability to play the corner position... has appeared in a dozen games making a pair of starts.

#### 2023 (Freshman)

True freshman defensive back who enrolled in January and went through spring drills... played in all 12 games making two starts at corner... got the starting nod against Texas A&M and Kentucky... credited with 10 tackles including nine solo stops... logged three tackles each against Mississippi State and Kentucky... returned a fumble 25 yards in the win over Mississippi State.

#### HIGH SCHOOL

Played slot corner, box linebacker and deep safety at Legion Collegiate Academy in Rock Hill, S.C., graduating in December, 2022... the Lancers were coached by Strait Herron... credited with 26 tackles and three pass breakups as a junior... selected to play in the U.S. Army All-American Bowl... also played basketball... considered the 18th-best player in the Palmetto State and the 94th-best "athlete" in the country according to 247Sports Composite... ranked as the 21st-best player in the state and the 116th-best safety in the country by On3 Consensus... ESPN rated him as the 14th-best player in the state and the 87th-ranked "athlete" in the country.

#### **PERSONAL**

Judge M. Collier II was born June 23, 2005... is undeclared on his major field of study.

#### **COLLIER'S HIGHS**

#### **COLLIER'S STATISTICS**

 Year
 GP/GS
 UT
 AT
 TT
 TFL
 QBS
 INT
 PBU
 QBH
 FF
 FR

 2023
 12/2
 9
 1
 10
 0.0-0
 0.0-0
 0
 0
 0
 0
 0
 1



### Connor COX

TE / 6-6 / 251 / SO / 1L

JACKSONVILLE, FLA.
(THE BOLLES SCHOOL)

#### 2023 SEC Fall Academic Honor Roll

Second-year tight end who gained some valuable game experience as a true freshman playing behind a pair of veteran tight ends... has shown to be a willing blocker... could also factor on special teams.

#### 2023 (Freshman)

True freshman tight end who enrolled in January and went through spring drills... saw action in five games, earning his first letter... made his collegiate debut against Furman... saw action in four-straight games later in the season, appearing against Missouri, Texas A&M, Jacksonville State and Vanderbilt... did not record any statistics... named to the SEC Fall Academic Honor Roll.

#### **HIGH SCHOOL**

Graduated from The Bolles School in Jacksonville, Fla. in December, 2022... lined up split out, as an H-back and in-line... caught 30 passes for 322 yards and three touchdowns as a senior, helping Bolles to the state semifinals in Florida's 2M division... earned *Florida Times-Union* Super 11 recognition... as a junior in 2021, got snaps at both wide receiver and tight end... primarily served as a blocker in a run-first offense... caught seven passes for 148 yards...

helped the Bulldogs to an 8-3 mark playing at the 4A level... coached by Matt Toblin... began his high school career at Cardinal Gibbons High School in Raleigh, N.C... played lacrosse prior to COVID, then turned his focus to football... rated the 112th-best player in the state of Florida, the 33rd-best tight end in the country and No. 699 overall according to 247Sports Composite... ranked as the 106th-best player in Florida, the 38th-best tight end prospect in the country and No. 673 on the On3 Consensus... ESPN considered him the 173rd-best player in the Sunshine State and the 25th-best tight end in the land... comes from the same high school that produced former Gamecock tight end and first round draft pick Hayden Hurst.

#### **PERSONAL**

Connor J. Cox was born Oct. 8, 2004... is a management major.



## Elijah **Davis**

EDGE / 6-3 / 256 / SR / 1L

Wagener, S.C. (Wagener-Salley/East Mississippi C.C.)

Former junior college defensive lineman who is in his second season in the Gamecock program... has some position flexibility, having played both inside and on the edge, but focused on the EDGE position in the spring... is twitchy and has good feet... has one career start at the Division I level.

#### 2023 (Junior)

JUCO transfer who joined the squad in January... considered the top JUCO defensive tackle recruit in the country... was initially penciled in at defensive tackle but ended up working more on the edge... appeared in all 12 games... got the starting assignment against Florida... finished the season with six tackles and one quarterback hurry against Jacksonville State... recorded a season-best three tackles against Tennessee.

#### 2022 (Sophomore)

Second-year starter at East Mississippi Community College in Scooba, Miss... helped the Lions to an 8-3 record and the MACCC title... earned first team all-conference and All-Region 23 honors... recorded 35 tackles with 3.5 tackles for loss and three sacks as a sophomore... ranked as the top JUCO defensive lineman in the country and No. 4 overall in the 247Sports Composite... listed as the top JUCO defensive line prospect and No. 3 overall in On3 Consensus... rated No. 2 nationally on the 2023 ESPN JC50.

#### 2021 (Freshman)

18

First-year player at East Mississippi C.C... led the Lions to a 9-1 record and the MACCC North Division title... collected 25 tackles including 4.5 tackles for loss... coached by Buddy Stephens.

#### <u>HIGH SCHOOL</u>

Graduated from Wagener (S.C.)-Salley High School in 2021... was the 2020 Region 3-A Co-Defensive Player of the Year and a Class A All-State selection as a senior... member of Team South Carolina (Border Bowl VIII) and the 2020 All-Aiken Standard Football Team, and was an Aiken Standard Defensive Player of the Year finalist... ranked by 247Sports as the state's No. 9 prospect coming out of high school.

#### PERSONAL

Elijah J. Davis was born Feb. 19, 2003... pursuing a services management degree.

DAVIS' HIGHS
Tackles3, Tennessee, 2023 QB Hurries1, Jacksonville State, 2023

DAVIS' STATISTICS											
Year	GP/GS	UT	AT	TT	TFL	QBS	INT	PBU	QBH	FF	FR
2023	12/1	3	3	6	0.0-0	0.0-0	0	0	1	0	0

SOUTH CAROLINA 74





### LUKE **DNTY**

ATH / 6-1 / 218 / R-SR / 3L Myrtle Beach, S.C.

- MYRTLE BEACH, S.C. (MYRTLE BEACH)
- 2024 South Carolina Spirit Award Offense
- ◆ 2023 SEC Fall Academic Honor Roll
- 2022 SEC Fall Academic Honor Roll
- ◆ 2021 SEC Fall Academic Honor Roll
- ♦ 2020-21 SEC First-Year Academic Honor Roll

Versatile performer who returns for his fifth year in a Gamecock uniform... listed as an "athlete" as he splits time working at both quarterback and wide receiver and helps on special teams... high character who epitomizes what it is to be a Gamecock... outstanding teammate with an excellent work ethic... has played in 30 career games with eight starts, six at quarterback and two at wide receiver... has completed 60.8 percent of his passes (141-for-232) for 1,543 yards with nine touchdowns and eight interceptions... also has rushed 82 times for 173 yards and two scores... has caught 13 passes for 123 yards and a touchdown... is 2-4 as a starting quarterback... received the South Carolina Spirit Award for the offense in the spring.

#### 2023 (Redshirt Junior)

Saw action in all 12 games... worked primarily at wide receiver, but saw limited duty at quarterback and also appeared on special teams... earned a pair of starts at wide receiver, getting the nod against Georgia and Texas A&M... caught 13 passes for 123 yards, including a 36-yard touchdown reception against Furman... logged a career-high three receptions against both North Carolina and Georgia... logged a career-best 41 receiving yards against the Tar Heels in the season-opener... completed 2-of-4 passes for 17 yards in the win over Furman... was responsible for the lone Gamecock touchdown against Clemson, a one-yard scamper on fourth and goal for his second career rushing touchdown... named to the SEC Fall Academic Honor Roll.

#### 2022 (Junior)

Took a redshirt season after appearing in five games... completed 10-of-14 passes (71.4 pct.) for 146 yards with two touchdowns and two interceptions as the Gamecocks' No. 2 quarterback... rushed five times for 63 yards, a 12.6-yard average with one rushing touchdown... best game came in late duty against Georgia when he completed 5-of-8 passes for 76 yards with a touchdown and an interception... the TD pass was a 13-yarder to Traveon Kenion... tossed a 52-yard touchdown pass to Corey Rucker late in the Charlotte win... ran 13 yards to paydirt for his first career rushing touchdown against South Carolina State... took advantage of the NCAA rule that allowed him to play in the TaxSlayer Gator Bowl against Notre Dame as a fifth game without forfeiting his redshirt for the year... named to the SEC Fall Academic Honor Roll.

#### 2021 (Sophomore)

Came out of the spring as the projected starter at quarterback and did nothing to change that early in fall camp... suffered a mid-foot sprain in his left foot on August 13 and was sidelined for the first two games... made his 2021 debut at Georgia in relief of an injured Zeb Noland and was the starter for the next four weeks, posting a 2-2 record with wins over Troy and Vanderbilt... went 17-for-25 for 158 yards with a touchdown against Kentucky... recorded career highs in completions (20), attempts (34) and passing yards (255) in the win over Troy... went 17-for-27 with a pair of TD passes, including a career-long 82-yard pass to Jaheim Bell against Vanderbilt... re-injured the foot in the win over the Commodores and underwent season-ending surgery on Oct. 21... for the season, went 86-for-143 (60.1 pct.) for 975 yards with five TDs and three interceptions in five games, including four starts... named to the SEC Fall Academic Honor Roll.

#### 2020 (Freshman)

Played in eight games, making a pair of starts at quarterback... completed 43-of-71 passes (60.6 percent) for 405 yards with two touchdowns and three interceptions... also rushed 41 times for 91 yards with a long of 17... split reps early in camp between quarterback and wide receiver... made his debut as a wide receiver at Florida... saw his first action at quarterback in the win at Vanderbilt and had one carry for two yards... also saw brief action at LSU, Texas A&M and Ole Miss... took over the starting role after halftime against

Missouri... completed 14-of-23 passes for 130 yards and rushed 11 times for an additional 59 yards against the Tigers... made his first career start against Georgia... was 18-of-22 for 190 yards... completed his first career touchdown pass, a 7-yarder to Nick Muse... made his second start in the season finale at Kentucky... completed 11-of-25 passes for 85 yards with a touchdown... named to the SEC First-Year Academic Honor Roll.

#### HIGH SCHOOL

Graduated from Myrtle Beach (S.C.) High School in December 2019... the Seahawks were undefeated before falling in the state 4A championship game in 2019... did not play after injuring his throwing hand in the first round of the playoffs... in 10 games, completed 64 percent of his passes for 1,876 yards and 25 TDs... also rushed for 408 yards and four scores... named first team all-state by the South Carolina coaches... garnered the state's Mr. Football award... selected to the Shrine Bowl of the Carolinas, Nike's The Opening Finals and the Elite 11 Finals... as a junior, helped guide Myrtle Beach to a 4A state championship in his first year as a full-time starter... threw for 3,037 yards on 242-of-381 passing with 36 touchdowns... finished with 701 yards and seven TDs on the ground... threw for 244 yards and three scores in the 2018 championship game against Greer... named the 2018 4A Lower State Back of the

Year... threw for 5,614 yards in his career with 66 touchdowns... logged 7,364 all-purpose yards and was responsible for 83 TDs... played wide receiver early in his prep career... coached by Mickey Wilson... Rivals considered him the second-best player in the Palmetto State, the second-best dual-threat quarterback in the country and No. 99 overall... rated second in the state, the No. 4 dual-threat quarterback in the country and No. 85 overall in the 247Sports Composite rankings... considered the No. 83 player in the country in the ESPN300.

#### **PERSONAL**

Lucas Robinson Doty was born Oct. 26, 2001... graduated in December 2023 with a degree in psychology and is working towards a Master's degree in coaching education... father, Bobby (basketball) and mother, Melanie (cross country), were both collegiate athletes at Erskine... is a big fan of the Star Wars series... a past member of SAAC who represented South Carolina as part of the SEC Leadership Council.

DOTY'S STATISTICS												
	-PASSING-											
Year GP/GS C-A-I Pct. Yds TD Lg												
2020	8/2	43-71-3	60.	.6 4	05	2 35						
2021	5/4	86-143-3	60.	.1 9	75	5 82						
2022	5/0	10-14-2	71.	.4 1	46	2 52						
2023	12/2	2-4-0	50.	.0	17	0 11						
Total	30/8	141-232-8	3 60.	8 15	43	9 82						
		-RUSH	ING-	-								
Year	GP/GS	Att '	Yds	Avg	TD	Long						
2020	8/2	41	91	2.2	0	17						
2021	5/4	34	19	0.6	0	23						
2022	5/0	5	63	12.6	1	17						
<u>2023</u>	12/2	2	0	0.0	1	1						
Total	30/8	82 1	173	2.1	2	23						
		-RECEI	VING	i–								
Vanu					TD	1						
Year	GP/GS	Rec '	Yas	Avg	טו	Long						

ı	
	Pass Attempts
	Passing Yards255, Troy, 2021
	Passing TDs2, Vanderbilt, 2021
	Long Pass82, Vanderbilt, 2021
	Rushing Attempts15, Georgia, 2020
	Rushing Yards59, Missouri, 2020
	Long Rush23, Tennessee, 2021
	Rushing TDs1, twice:
	South Carolina State, 2022 & Clemson, 2023
	Receptions3, twice:
	North Carolina, 2023 & Georgia, 2023
	Yards Receiving41, North Carolina, 2023
	Long Reception36, Furman, 2023
	Receiving TDs1, Furman, 2023

**DOTY'S HIGHS** 







# BRADLEY

RB / 5-8 / 210 / R-SR / 1L

COLUMBIA. S.C. (HAMMOND SCHOOL)

- 2023 SEC Fall Academic Honor Roll
- 2023 Spring Special Teams Most Improved Award
- 2022 SEC Fall Academic Honor Roll

Fifth-year walk-on running back... smart player with great leadership skills... adds depth to the room and could factor on special teams... missed the second half of spring drills after suffering an ankle injury... has appeared in seven contests for the Garnet & Black.

#### 2023 (Redshirt Junior)

Earned his first collegiate letter after appearing in six games... played in each of the first two games and in each of the final four contests, primarily on special teams... rushed three times for eight yards, all coming in the win over Vanderbilt... earned the special teams Most Improved Award in the spring... named to the SEC Fall Academic Honor Roll.

#### 2022 (Redshirt Sophomore)

Third-year running back who worked with the scout team... did not see any game action... named to the SEC Fall Academic Honor Roll.

#### 2021 (Redshirt Freshman)

Second-year back who worked with the scout team... appeared in one game, getting action late in the Eastern Illinois contest in the season opener... carried the ball twice for four yards.

#### 2020 (Freshman)

True freshman walk-on fullback... joined the team in July... redshirted.

Graduated from Hammond School in Columbia, S.C. in 2020... recruited as a

fullback after playing primarily on the defensive line in high school... helped the Skyhawks to their third-straight SCISA 3A title in 2019 with a 12-2 record... coached by former Gamecock quarterback Erik Kimrey.

#### **PERSONAL**

Bradley Jackson Lefft Dunn was born June 12, 2002... graduated in the summer of 2024 with a degree in sport and entertainment management.

### DUNN'S STATISTICS

-RUSHING-											
Year	GP/GS	Att	Yds	Avg	TD	Long					
2020	- Re	edshirte	ed - Did	d Not F	Play -						
2021	1/0	2	4	2.0	0	2					
2022	0/0	0	0	-	0	-					
2023	6/0	3	8	2.7	0	9					
Total	7/0	5	12	2.4	0	9					

#### **DUNN'S HIGHS**

Carries	3
Rushing Yards8, Vanderbilt, 202	3
Long Rush9, Vanderbilt, 202	3



# Gilber

EDGE / 6-4 / 255 / R-SR / TR

FORT PIERCE. FLA. (Westwood / Florida State)

#### ◆ 2020-21 SEC First-Year Academic Honor Roll

EDGE rusher who began his career at South Carolina... spent three seasons with the Gamecocks before transferring to Florida State for one year... returned to Columbia in January for his final season of eligibility... has a new maturity about him since his return... has added more power to go along with his length... plays with great energy... has appeared in 35 career contests with 10 starts... owns 11.0 tackles for loss among his 67 stops.

#### 2023 (Redshirt Junior)

Played in all 14 games in his lone season at Florida State as a reserve defensive end... credited with 23 tackles including 1.5 tackles for loss and 1.0 sack... also had a pair of quarterback hurries... collected a season high four tackles at Wake Forest... had a sack and forced a fumble against North Alabama.

#### 2022 (Redshirt Sophomore)

Played in all 12 regular season games making 10 starts... recorded 39 tackles, 9.0 for loss with 2.0 sacks, and nine quarterback hurries... registered careerhigh seven tackles with 1.0 sack in 24-14 victory at Kentucky... made careerhigh and team-best 2.5 tackles for loss in the win versus Charlotte.

#### 2021 (Redshirt Freshman)

Saw action in seven games as a second-year player... credited with three tackles... saw his most extensive action at Texas A&M where he recorded a pair of stops including a half-tackle for loss... also had a tackle against Tennessee.

Appeared in the final two games of the season, getting into both the Georgia and Kentucky contests... logged a pair of tackles, one in each contest... named to the SEC First-Year Academic Honor Roll.

Graduated from Westwood High School in Fort Pierce, Fla., in 2020... played defensive end as a senior after transitioning from wide receiver... helped the Panthers to a 7-3 record and a 6A District title... collected 80 tackles including 22 for loss with 17 sacks and four fumble recoveries and an interception as a senior... scored four defensive touchdowns... was a TCPalm Defensive Player of the Year finalist and all-area selection... coached by Jeff George Jr... also competed in track & field where he was a hurdler and jumper... considered the 186th-best prospect in the state of Florida and the 71st-ranked weakside defensive end in the country, according to 247Sports Composite rankings.

Gilber Edmond was born Aug. 1, 2002... is a services management major.

EDMON	D'S HIGHS
Tackles	7, Kentucky, 2022
Sacks	1.0, Three times
Tackles for Loss	2.5, Charlotte, 2022
Forced Fumbles	1, North Alabama, 2023

EDMOND'S STATISTICS											
Year	GP/GS	UT	AT	TT	TFL	QBS	INT	PBU	QBH	FF	FR
2020	2/0	0	2	2	0.0-0	0.0-0	0	0	0	0	0
2021	7/0	1	2	3	0.5-0	0.0-0	0	0	0	0	0
2022	12/10	15	24	39	9.0-36	2.0-23	0	0	9	0	0
2023*	14/0	8	15	23	1.5-18	1.0-15	0	0	2	1	0
Total	35/10	24	43	67	11.0-54	3.0-38	0	0	11	1	0
*-Florid	a State										



/ 6-6 / 255 / R-JR / 1L

JACKSONVILLE, FLA. (Episcopal/Florida)

- 2023 SEC Fall Academic Honor Roll
- ◆ 2021 SEC Fall Academic Honor Roll

Fourth-year tight end who begins his second season in Columbia following a two-year stint at Florida... traditional all-around tight end who possesses good size and has exhibited solid blocking skills... has appeared in 15 collegiate games, including seven at Carolina... has not recorded any statistics.

#### 2023 (Redshirt Sophomore)

Appeared in seven games as a reserve tight end... played in just two of the first six contests, then appeared in five of the final six... did not record any statistics... named to the SEC Fall Academic Honor Roll.

#### 2022 (Redshirt Freshman)

Saw action primarily on special teams and occasionally at tight end in each of the first five games of the season... nursed multiple shoulder injuries during the season... did not record any statistics.



#### 2021 (Freshman)

Appeared in four games and redshirted... did not record any statistics... made his collegiate debut in the season opener against Florida Atlantic... named to the SEC Fall Academic Honor Roll.

#### HIGH SCHOOL

Graduated from Episcopal School of Jacksonville (Fla.) in 2021... played for former NFL quarterback Mark Brunell... ranked as the No. 14 tight end in the country according to the 247Sports Composite Rankings.

#### **PERSONAL**

Nicholas C. Elksnis was born July 31, 2002... is a services management major.



### Nick Emmanwori

DB / 6-3 / 227 / JR / 2L

IRMO, **S.C.** (IRMO)

- ◆ 2023 SEC Fall Academic Honor Roll
- ♦ 2022-23 co-South Carolina Athletics Male Freshman of the Year
- ◆ 2022-23 SEC First-Year Academic Honor Roll
- ◆ 2022 First-Team Freshman All-American (ESPN, PFF, On3)
- 2022 Second-Team Freshman All-American (CFN, The Athletic)
- ◆ 2022 First-Team Freshman All-SEC (Coaches)
- 2022 Co-Joe Morrison Award MVP Defense
- 2022 Shawn Alexander Freshman of the Year Semifinalist

A Freshman All-American in 2022 and one of the leaders of the Carolina defense returns for his third season with the Garnet & Black... safety who has appeared in 24 games with 23 starts over the past two seasons... credited with 156 career tackles and two interceptions along with nine pass breakups... has excellent size and is willing to hit.

#### 2023 (Sophomore)

Played in and started 11 games at either safety or nickel... ranked fourth on the team with 71 tackles, 15th in the SEC... credited with eight pass breakups, second on the squad, and a pair of interceptions along with one quarterback hurry... ranked seventh in the SEC in passes defended at 0.91 per game... recorded a season high 10 tackles twice, reaching double digits against both Georgia and Jacksonville State... went through a span of four consecutive games where he recorded at least five tackles and one pass breakup... led the defensive effort in the win over Kentucky with a team-high nine tackles and pulled down his first collegiate interception - a leaping catch in the end zone to stall a Wildcat drive... recorded seven tackles along with his second interception in as many games in the season finale against Clemson... named to the SEC Fall Academic Honor Roll.

#### 2022 (Freshman)

True freshman safety who moved into the lineup replacing an injured R.J. Roderick in the first series of the season and remained in that role throughout the remainder of the year, starting the final 12 games... named to the ESPN.com, the PFF and the On3 True Freshman All-America team... named second-team Freshman All-American by CFN and The Athletic... became the first Gamecock to garner Freshman All-America honors since Dylan Wonnum in 2018 and the first defensive player since Jadeveon Clowney in 2011... earned a spot on the SEC Coaches All-Freshman squad... shared the Joe Morrison Defensive Team MVP award with Zacch Pickens... was a semifinalist for the Shaun Alexander Freshman of the Year Award... led the team with 85 tackles... tied for 15th in the SEC with 6.5 tackles per game... credited with 62 solo stops, second in the SEC and the most among freshmen in the FBS... the last freshman to lead the Gamecocks in tackles was Skai Moore in 2013... became the first member of the freshman class of 2022 to earn a starting assignment when he got the call at Arkansas in Game 2... responded with 11 tackles, the first of his two games with double-figures in stops... posted a career-high 14 tackles, all solo stops, in the loss to No. 1 Georgia... It was the most tackles by a Gamecock since Ernest Jones collected 18 tackles at Ole Miss in 2020... had a tackle for loss versus Missouri... recovered the fumble in the waning minutes of the Clemson game, preserving the win... named to the SEC First-Year Academic Honor Roll... recognized as a co-winner of the University of South Carolina Athletics Male Freshman of the Year for 2022-23, along with baseball standout Ethan Petry.

#### **HIGH SCHOOL**

Graduated from Irmo (S.C.) High School in 2022... played all over on defense, but primarily at middle linebacker... earned first-team All-State 4A honors... led the Yellow Jackets to the semifinals as a senior... coached by Aaron Brand... selected for the Shrine Bowl and the Touchstone Energy Cooperatives Bowl... credited with 232 tackles, four sacks and eight forced fumbles as a senior... was an all-state selection as a junior when he collected 100 tackles, eight TFLs, two interceptions, a forced fumble and three sacks in nine games... ranked as the sixth-best player in the Palmetto State, the 58th-best safety in the country and No. 665 overall in the 247Sports Composite... rated the sixth-best player in the state and the 28th-best outside linebacker in the nation by Rivals.

#### PERSONAL

Born Feb. 7, 2004, Nicholas Ovundah Eze Emmanwori is a psychology major.



#### **EMMANWORI'S HIGHS**

2022
2022
vice:
2023
vice:
2022

EMMANWORI'S STATISTICS											
Year	GP/GS	UT	AT	TT	TFL	QBS	INT	PBU	QBH	FF	FR
2022	13/12	62	23	85	1.0-2	0.0-0	0	1	2	0	1
2023	11/11	47	24	71	0.0-0	0.0-0	2	8	1	0	0
Total	24/23	109	47	156	1.0-2	0.0-0	2	9	3	0	1



### EMORY **FLOYD**

DB / 6-1 / 195 / R-SO / 1L

Marietta, **G**a. (Hillgrove)

#### ♦ 2022-23 SEC First-Year Academic Honor Roll

Third-year defensive back who possesses excellent speed... figures to challenge for a starting role at the cornerback position... has played in five contests... previously spent time on the Carolina track team as a short sprinter.

#### 2023 (Redshirt Freshman)

Appeared in three contests... saw action against Furman, Mississippi State and Kentucky... credited with a pair of tackles, one each against both Furman and Kentucky... also had one pass breakup... joined the Carolina track team... posted season-bests of 6.89 in the 60m indoors and 10.86 in the 100m and 21.33 in the 200m outdoors while also going through spring drills.

#### 2022 (Freshman)

Appeared in two contests in his first season... saw action against both Georgia State and Georgia early in the year... did not record any statistics... redshirted... named to the SEC First-Year Academic Honor Roll.

#### <u> IIGH SCHOOL</u>

Graduated from Hillgrove High School in Powder Springs, Ga. in 2022... credited with 24 tackles in nine games... also had four interceptions and five passes defended... the Hawks were coached by Justin DeShon... considered the 44th-best prospect in Georgia, the 35th-best safety in the country and No. 4018 overall in the 247Sports Composite rankings... ranked as the 24th-best player in the state, the 17th-best safety in the country and No. 239 in the Rivals250.

#### **PERSONAL**

Emory Caleb Floyd was born April 19, 2004.... is a sport and entertainment management major.

FLOYD'S STATISTICS											
Year	GP/GS	UT	AT	TT	TFL	QBS	INT	PBU	QBH	FF	FR
2022	2/0	0	0	0	0.0-0	0.0-0	0	0	0	0	0
2023	3/0	2	0	2	0.0-0	0.0-0	0	1	0	0	0_
Total	5/0	2	0	2	0.0-0	0.0-0	0	1	0	0	0





# KING-DEMENIAN

DB / 6-1 / 219 / R-SR / 2L

BLYTHEWOOD. S.C. ( BLYTHEWOOD )

- 2023 SEC Fall Academic Honor Roll
- 2022 SEC Fall Academic Honor Roll
- 2021 Scout Team Award Special Teams
- 2021 SEC Fall Academic Honor Roll

Veteran defensive back who has made an impact on special teams during his Gamecock career... originally joined the squad as a walk-on but has appeared in 20 career contests with a pair of blocked punts.

#### 2023 (Redshirt Junior)

Selected as the 2023 recipient of the Jake Panus Scholarship, presented annually to a walk-on... appeared in all 12 games, primarily on special teams... did not record any statistics... named to the SEC Fall Academic Honor Roll.

#### 2022 (Redshirt Sophomore)

Appeared in seven contests primarily on special teams... credited with a pair of tackles and blocked two punts... both of his tackles came in the TaxSlayer Gator Bowl against Notre Dame... blocked punts against South Carolina State and Kentucky... saw his first action of the season in game 3 against Georgia and played in five-straight contests... named to the SEC Fall Academic Honor

#### 2021 (Redshirt Freshman)

Walk-on defensive back who was added to the roster in February... selected as the Special Teams Scout Team Award winner... earned playing time on special teams in the Duke's Mayo Bowl... named to the SEC Fall Academic Honor Roll.

#### 2020 (Freshman)

Enrolled at South Carolina but was not part of the football program.

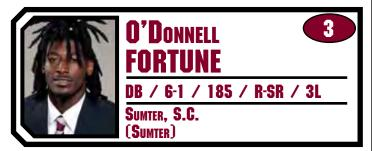
Graduated from Blythewood (S.C.) High School in 2020... primarily played quarterback and wide receiver for the Bengals... coached by Jason Seidel... also competed in track & field... was an Honor Roll student.

#### **PERSONAL**

King-Demenian Ford was born Sept. 12, 2002... graduated in the summer of 2024 with a degree in religious studies.

FORD'S HIGHS
Tackles2, Notre Dame, 2022

FORD'S STATISTICS											
Year	GP/GS	UT	AT	TT	TFL	QBS	INT	PBU	QBH	FF	FR
2021	1/0	0	0	0	0.0-0	0.0-0	0	0	0	0	0
2022	7/0	2	0	2	0.0-0	0.0-0	0	0	0	0	0
2023	12/0	0	0	0	0.0-0	0.0-0	0	0	0	0	0_
Total	20/0	2	0	2	0.0-0	0.0-0	0	0	0	0	0



#### 2023 Spring Defense Most Improved Award

Veteran who figures to hold down one of the starting cornerback positions... considered the top cover corner of the returning players... has appeared in 31 games over his four-year career with 11 starts... has four career interceptions, including a 100-yard pick-six in the 2022 TaxSlayer Gator Bowl vs. Notre Dame.

#### 2023 (Redshirt Junior)

Appeared in 11 games making 10 starts at cornerback... did not play against Kentucky and did not start at Texas A&M... finished seventh on the squad with 39 tackles... credited with six pass breakups and two interceptions... intercepted Drake Maye in the season opener against North Carolina... also had a key interception in the closing minutes of the Jacksonville State game to ice the win... posted a career-high six tackles on three occasions - North Carolina, Mississippi State and Clemson... also had a tackle for loss against Clemson... recognized with the Most Improved Award for the defense in the spring of 2023.

#### 2022 (Redshirt Sophomore)

Appeared in nine games including a start in the season finale against Notre Dame in the TaxSlayer Gator Bowl... credited with 16 tackles including 13 solo stops... logged a pair of pass interceptions and forced one fumble... set a career high in tackles against Georgia with four... notched two tackles, his first career interception and first career forced fumble in the win at Vanderbilt... returned an interception 100 yards for a touchdown in the TaxSlayer Gator Bowl against Notre Dame... the return tied for the second-longest in school history and for the longest since 1997.

#### 2021 (Redshirt Freshman)

Appeared in eight games... recorded three tackles... credited with two of his three stops against Auburn... recovered a fumble at Georgia.

#### 2020 (Freshman)

Enrolled in January and went through the abbreviated spring drills... began the spring working at safety but was moved to cornerback... saw action in each of the final three games of the season... credited with three tackles, all coming in the season finale at Kentucky... redshirted.

#### **HIGH SCHOOL**

Graduated from Sumter (S.C.) High School in December 2019... played cornerback and safety and handled punt and kickoff returns... logged 42 tackles with five tackles for loss and three interceptions as a senior... the Fighting Gamecocks posted a 10-1 record in 2019, falling in the second round of the Class 5A state playoffs... named first team all-state by the South Carolina coaches... selected to the Shrine Bowl of the Carolinas... as a junior in 2018, led Sumter with five picks along with 48 tackles, three tackles for loss and one fumble recovery... collected 84 career tackles with eight TFLs and eight interceptions... coached by Mark Barnes... also played basketball and competed on the track & field team... Rivals considered him the 13th-best player in the Palmetto State... ranked as the 11th-best player in South Carolina, the 57th-best safety

in the country and No. 747 overall in the 247Sports Composite.

#### **PERSONAL**

O'Donnell Omari Fortune was born Sept. 8, 2001... graduated in December 2023 with a degree in services management.

TORTUNE 3 HIGHS
Tackles
Fulfible Recoveries

EOPTIME'S HIGHS

FORTUNE'S STATISTICS											
Year	GP/GS	UT	AT	TT	TFL	QBS	INT	PBU	QBH	FF	FR
2020	3/0	2	1	3	0.0-0	0.0-0	0	0	0	0	0
2021	8/0	2	1	3	0.0-0	0.0-0	0	0	0	0	1
2022	9/1	13	3	16	0.0-0	0.0-0	2	0	0	1	0
2023	11/10	30	9	39	1.0-4	0.0-0	2	6	0	0	0_
Total	31/11	47	14	61	1.0-4	0.0-0	4	6	0	1	1



OB / 5-11 / 195 / FR / HS

Dallas, Texas

(St. Mark's School of Texas)

Walk-on quarterback who joined the squad in the summer.

#### **HIGH SCHOOL**

78

Graduated from St. Mark's School of Texas in Dallas in 2024... played quarterback and free safety... three-year varsity player and team captain in 2023... coached by Harry Flaherty... also played lacrosse for the Lions.



#### **PERSONAL**

Jimmy Francis was born Oct. 31, 2005.



### Jordan Franke

49

LS / 5-10 / 193 / R-FR / SQ

VERONA, WIS. (VERONA)

#### ◆ 2023-24 SEC First-Year Academic Honor Roll

Second-year long snapper who will compete for the backup duties behind Hunter Rogers in 2024... has shown improvement in his speed and accuracy.

#### 2023 (Freshman)

Redshirted as a true freshman long snapper... did not see any game action... named to the SEC First-Year Academic Honor Roll.

#### **HIGH SCHOOL**

Graduated from Verona (Wis.) High School in 2023... played outside line-backer in addition to long snapping... coached by Andrew Riley... helped the Wildcats go undefeated in conference play, 8-2 overall, and win the Big Eight Conference for the first time in 11 years... earned honorable mention all-conference honors... champion of the 2022 Rubio Midwest Long Snapping showcase... also played basketball, baseball and ran track... was an academic all-state selection and a member of the National Honor Society.

#### PERSONAL

Jordan R. Franke was born May 5, 2005... is a tourism management major. who is fluent in Spanish... father, Eric Franke, was a long snapper at Indiana from 1992-93... mother, Kim (Sveum) was a Big Ten champion gymnast at Minnesota.



### BLAKE FRANKS

DL / 6-6 / 337 / FR / HS

GREENVILLE, S.C.

Offensive line prospect who graduated from Greenville (S.C.) High School at the semester and enrolled at South Carolina in January... went through spring drills... developing player who can play all three interior positions.

#### HIGH SCHOOL

Three-year starter at offensive tackle for Greenville (S.C.) High School... graduated in December 2023... named to the Class 4A All-State team by the high school coaches in 2023... was a two-time All-Region selection... selected to play in the Shrine Bowl of the Carolinas... led the Red Raiders to a 10-4 mark in his senior season and a spot in the Upper State Class AAAA Championship... coached by Greg Porter... the Red Raiders also reached the Upper State AAAA Finals in 2022.

#### **PERSONAL**

Blake L. Franks was born Aug. 31, 2005... is a computer sciences major.



MATTHEW FULLER

RB / 5-11 / 225 / FR / HS

JESUP, GA. (WAYNE COUNTY) True freshman running back who joined the squad in the summer... displayed athletic ability with a natural running style and production in high school.

#### HIGH SCHOOL

Graduated from Wayne County in Jesup, Ga. in 2024... played running back and outside linebacker... led the Yellow Jackets to a 7-4 mark in 2023... finished his senior campaign with 256 carries for 2,086 yards (8.1 ypc) and 27 touchdowns on 256 carries... logged 45 tackles on defense... coached by Jaybo Shaw... Wayne County went 10-3 during his junior campaign in 2022... rushed 257 times for 1,757 yards and 22 touchdowns as junior... added 90 tackles with 180 tackles for loss.

#### **PERSONAL**

Matthew K. Fuller was born June 23, 2006... is the youngest player on the roster... is a sport and entertainment management major.



### DEBRON GATLING



WR / 5-11 / 195 / FR / HS

ALPHARETTA, GA. (MILTON)

True freshman wide receiver who graduated at semester from Milton High School in Alpharetta, Ga. and enrolled at South Carolina in January... considered to be more advanced as a freshman receiver.

#### HIGH SCHOOL

Wide receiver from Alpharetta, Ga.'s Milton High School... graduated in December 2023... also played cornerback... led the Eagles to a 13-2 record and a 7A Georgia state title in 2023... caught 77 passes for 892 yards and 11 touchdowns... selected to the Under Armour All-America game following his senior season... coached by Ben Reaves... was a MaxPreps Sophomore Second-Team All-American in 2021 after catching 37 passes for 659 yards and 11 touchdowns, helping Milton to a 13-2 record... also competed in track where he posted an 11.48 100m in 2022.

#### PERSONAL

Debron Gatling was born Dec. 13, 2005... is a sport and entertainment management major.



JATIUS GEER

EDGE / 6-4 / 256 / R-JR / 1L

Anderson, S.C.
(Belton-Honea Path/Syracuse)

#### ◆ 2023-24 SEC First-Year Academic Honor Roll

Fourth-year EDGE rusher who joined the team in the summer of 2023 after spending two seasons at Syracuse... high effort performer who has been hampered by injuries since his arrival in Columbia... has appeared in 23 career games with 12 starts.

#### 2023 (Redshirt Sophomore)

Summer transfer from Syracuse... played in nine contests... credited with 10 tackles and four quarterback hurries... broke up one pass and forced a fumble... missed the first three games of the season due to a foot injury... had his best game as a Gamecock at Missouri, finishing with a season-high three tackles against the Tigers... recorded his first career forced fumble in the win over Jacksonville State... named to the SEC First-Year Academic Honor Roll.

#### 2022 (Redshirt Freshman)

Appeared in all 13 games with 12 starts at defensive end for Syracuse... finished the year with 33 tackles, 6.5 tackles for loss, 3.5 sacks, six quarterback hurries, a forced fumble and a blocked kick... his 3.5 sacks ties for the fifth most by an Orange freshman in program history... his sack and TFL totals

### **2024 GAMECOCKS**

were fourth on the team and second among defensive linemen... finished the season with a tackle for loss in four-straight games... made his first collegiate start against Louisville... recorded his first multi-tackle game with three against Purdue... logged four tackles, a pass deflection and a career-best three QB hurries against Virginia... also blocked a PAT against the Cavaliers... set a career high with five tackles and 1.5 sacks in the win over NC State... collected four tackles and a sack at Wake Forest.

#### 2021 (Freshman)

Appeared in one game with one solo tackle against Albany in his collegiate debut... redshirted in his first season with the Orange.

#### HIGH SCHOOL

Graduated from Belton-Honea Path High School in South Carolina in 2021... was a two-time team captain... recorded 72 tackles including 10 sacks and 40 tackles for loss as a senior... helped the Bears to an 8-4 record and a South

Carolina AAAA second-round playoff appearance as a junior.

#### **PERSONAL**

Jatius Tamija Geer was born June 19, 2003... is a services management major.

Tackles

GEER'S STATISTICS											
Year GP/GS	UT	AT	TT	TFL	QBS	INT	PBU	QBH	FF	FR	
2021* 1/0	1	0	1	0.0-0	0.0-0	0	0	0	0	0	
2022* 13/12	13	20	33	6.5-12	3.5-7	0	0	6	1	0	
2023 9/0	4	6	10	1.0-3	0.0-0	0	1	4	1	0	
Total* 23/12	18	26	44	7.5-15	3.5-7	0	1	10	1	0	
*-Syracuse											



# MONKELL GOODWINE

DT / 6-3 / 311 / R-JR / TR

UPPER MARLBORO, MD. (ROCK CREEK CHRISTIAN/ALABAMA)

January transfer who spent the past three seasons as a reserve defensive lineman at Alabama... can help in all phases... possesses strength at the point of attack and flashes pass rushing ability... saw limited action in five contests for the Crimson Tide... has two years of eligibility remaining.

#### 2023 (Redshirt Sophomore)

A depth piece on the Tide's veteran defensive front... saw game time in two contests... appeared against both Middle Tennessee and Mississippi State.

#### 2022 (Redshirt Freshman)

Provided depth on the defensive line, playing in one game... only action came in the Iron Bowl against Auburn.

#### 2021 (Freshman)

Worked in two games along the Tide front... saw his first minutes against Southern Miss... also appeared against New Mexico State... redshirted.

#### HIGH SCHOOL

Graduated from Rock Creek Christian Academy in Upper Marlboro, Md., where he was coached by Andre Kates... racked up 48 tackles and four sacks in five games as a senior... totaled 68 tackles, including seven sacks, and added 16 quarterback hurries to go with three forced fumbles as a junior in 2019... PrepStar's top-rated recruit from Maryland and the No. 26 player on the magazine's Top 150 Dream Team... the top-rated player from Maryland and the No. 35 prospect nationally according to Rivals... rated as the No. 7 strongside defensive end the No. 89 player overall on the 247Composite... ranked No. 174 on the ESPN300 and the No. 21 recruit from the East Region by ESPN.com.

#### **PERSONA**

Monkell L. Goodwine was born April 1, 2003... is a services management major.



## WENDELL GREGORY

LB / 6-3 / 245 / FR / HS

Marietta, **G**a. (Walton)

True freshman linebacker who graduated from Walton High School in Marietta, Ga. at the semester and enrolled at South Carolina in January... big, long linebacker who can rush... physical and strong for his age... looks to earn a role in the linebacker rotation and possibly on special teams in his first campaign.

#### **HIGH SCHOOL**

Graduated from Walton High School in Marietta, Ga. in December 2023... led the Raiders to a 14-1 record and a runnerup finish in the 7A Georgia state playoffs as a senior... totaled 56 tackles including 18.0 tackles for loss with 7.0 sacks and 14 hurries... coached by Daniel Brunner... made the transition from wide receiver to linebacker during his sophomore season... credited with 38 tackles and four sacks as a junior and 58 stops as a sophomore... also ran track at the high school level.

#### **PERSONAL**

Wendell J. Gregory was born Jan. 27, 2006... is a sport and entertainment management major.



### Nyck Harbor

R / 6-5 / 235 / SO / 1L

Washington, D.C.
(Archbishop Carroll)

#### ▶ 2023-24 SEC First-Year Academic Honor Roll

Highly-touted wide receiver who returns for his second season after undergoing on-the-job training as a true freshman in 2023... has all the measurables to be a standout performer, notably his world-class speed... did not participate in spring drills as he competed with the Carolina track & field team... finished fifth at the SEC indoor track & field championships with a 20.87 clocking in the 200 meters and posted a 6.73-second 60 meter dash to place eighth... recorded best times during the outdoor season of 10.11 in the 100m dash and 20.20 in the 200, earning second-team All-America honors in both events... earned co-SEC Freshman of the Week accolades after posting the third-fastest 100 meters in school history.

#### 2023 (Freshman)

True freshman who joined the team in the summer and saw his playing time increase as the season progressed... played in all 12 games, starting the final five... Caught a dozen passes for 195 yards, an average of 16.3 yards per catch, with one touchdown... also rushed twice for 10 yards... his touchdown came from seven-yards out against Furman on his first career pass reception... best game came at Texas A&M when he set season highs with six receptions for 59 yards... longest reception went for 45 yards against Florida... ranked No. 1 on Bruce Feldman's annual preseason "Freaks List"... named to the SEC First-Year Academic Honor Roll.

#### HIGH SCHOOL

Two-sport athlete at Archbishop Carroll High School in the nation's capital... graduated in 2023... played both tight end and defensive end and doubled as sprinter on the track... was a two-time Gatorade Player of the Year in the District of Columbia, a two-time DSCAA Football Class AA Player of the Year and a two-time all-conference honoree... named the co-Defensive Player of the Year in the Washington Catholic Athletic Conference Metro Division as a senior... offensively, he caught 15 passes for 439 yards and five touchdowns while helping the Lions to a conference championship and an appearance in the state semifinals with a 10-3 mark in 2022... recorded 45 tackles including 16.5 tackles for loss with 5.5 sacks on defense, also forcing five fumbles and block-



ing two punts... as a junior in 2021, he caught 16 passes for 290 yards and five scores and racked up 17 sacks, six forced fumbles, three fumble recoveries and two blocked punts... the Lions went 13-1 and captured the DSCAA state championship at Class AA in 2021... coached by Robert Harris... participated in the Under Armour All-America Game following the season... was a twotime Gatorade Boys Track & Field Player of the Year in the District of Columbia (2021-22)... swept the 100- and 200-meter dashes at the 2021 and 2022 state meet, and is the state record-holder in both events... 247Sports Composite ranks him as the best player in D.C., the top "athlete" in the country and No. 19 in the nation overall... rated the top player in the District of Columbia, the No. 1-rated "athlete" in the country and No. 19 overall in the On3Consensus... Rivals considers him the top player in D.C., the No. 1 tight end in the country and the 26th-best player overall... ranked as the top player in the nation's

capital, the No. 1 "athlete" in the country and No. 39 overall on the ESPN300.

#### **PERSONAL**

Nyckoles N. Harbor was born July 5, 2005... is an exercise sciences major... father, Azuka Jeanard Harbor, played soccer for the United States men's national team.



#### HARBOR'S STATISTICS

TIARDORSSIATISTICS							
-RECEIVING-							
Year	GP/GS	Rec	Yds	Avg	TD	Long	
2023	12/5	12	195	16.3	1	45	
-RUSHING-							
Year	GP/GS	Att	Yds	Avg	TD	Long	
2023	12/5	2	10	5.0	Λ	ā	

#### HARBOR'S HIGHS

Carries	1, twice:
Missouri, 202	23 & Texas A&M, 2023
Yards Rushing	9, Missouri, 2023
Long Rush	9, Missouri, 2023
Receptions	6, Texas A&M, 2023
Yards Receiving	59, Texas A&M, 2023
Long Reception	45, Florida, 2023
Receiving TDs	1, Furman, 2023



### 26 NATHAN HARRIS-WAYNICK

RB / 5-10 / 205 / R-JR / SQ

SUMTER, S.C. (SUMTER)

Walk-on running back who provides veteran depth... has appeared in one game over the past three seasons.

#### 2023 (Redshirt Sophomore)

Appeared in one game, getting late action against Furman... carried the ball once for three yards in his collegiate debut.

#### 2022 (Redshirt Freshman)

Worked with the scout team... did not see any game action.

Walk-on who enrolled at South Carolina in January... worked with the scout team... did not see any game action... redshirted.

#### HIGH SCHOOL

Graduated from Sumter (S.C.) High School in December 2020... rushed for 1,168 yards and 18 touchdowns as a senior... had 175 yards and a score against state champion Dutch Fork in the Class 5A Lower State championship... the Gamecocks finished the season 7-1... rushed for 1,050 yards and 24 touchdowns as a backup running back in 2019... finished his career with 3,237 rushing yards and 49 touchdowns... coached by Mark Barnes.

Nathan Tykell Harris-Waynick was born Oct. 16, 2001... is studying criminology

and criminal justice... lived inand-out of an orphanage called the Crosswell Home for Children for seven years until the age of 12... In 2014, began living with Tripp and Wendy Waynick... the couple officially became his legal guardians in February 2020.

HAR	HARRIS-WAYNICK'S STATISTICS					
	-RUSHING-					
Year	GP/GS	Att	Yds	Avg	TD	Long
2021	- Re	edshirt	ed - Dio	d Not I	Play -	
2022		- Die	d Not P	lay -		
2023	1/0	1	3	3.0	0	3
Total	1/0	1	3	3.0	0	3



### TONKA HEMINGWAY

DT / 6-3 / 288 / S-SR / 4L

CONWAY. S.C. (CONWAY)

- ◆ 2024 Harold White GPA Award Defense
- 2024 Gamecock Toughness Award Defense
- 2023 Second-Team All-SEC (College Football Network)
- 2023 SEC Fall Academic Honor Roll
- 2022 Second-Team All-SEC (Phil Steele)
- 2022 Third-Team All-SEC (ProFootballFocus)
- 2022 Outstanding Student-Athlete Award
- 2022 SEC Fall Academic Honor Roll
- 2022 Harold White GPA Award Defense 2021 SEC Fall Academic Honor Roll
- 2021 Gamecock Toughness Award Defense
- 2020-21 SEC First-Year Academic Honor Roll

Defensive lineman who is taking advantage of a fifth year of eligibility due to COVID-19... figures to be a leader and key performer for the Carolina defense in 2024... tough guy who fights through injuries... can play both inside and on the edge... also an excellent performer on special teams... has appeared in all 48 games over the last four seasons with 17 starts... owns 13.5 career tackles for loss with 5.5 sacks, 10 pass breakups, 13 quarterback hurries and four fumble recoveries... has scored a touchdown and also scored on a two-point conversion... presented with the Harold White GPA Award for the defense and the Gamecock Toughness Award for the defense in the spring.

#### 2023 (Senior)

Veteran defensive lineman who saw action in all 12 games, starting five... earned second team All-SEC honors from College Football Network... recorded 32 tackles with 4.5 tackles for loss and 1.5 sacks... credited with seven pass breakups, six quarterback hurries and a pair of fumble recoveries, tops in the SEC... scored a rushing touchdown from two-yards out against Jacksonville State... also had four tackles including a tackle for loss, one fumble recovery and a pass breakup against the Gamecocks... matched his career-high with five tackles against Tennessee... finished the Vanderbilt game with a careerhigh tying five tackles and also batted down three passes for a new career high in breakups... came up big in the final quarter against Kentucky, scooping up a fumble, then batting down the 4th-down attempt to seal the win... was one of three players to represent South Carolina at the annual SEC Media Days... named to the SEC Fall Academic Honor Roll.

#### 2022 (Junior)

Played in all 13 games starting nine... named second-team All-SEC by Phil Steele and earned a spot on the PFF Third Team All-SEC squad... one of three players presented with the Outstanding Student-Athlete Award at the team banquet... also was the 2022 Harold White GPA Award... logged 33 tackles overall... was second on the squad with 8.0 tackles for loss while leading the team with 4.0 sacks... also credited with six quarterback hurries and a pass breakup... had a nose for the football, recovering fumbles in back-to-back games against Kentucky and Texas A&M... credited with four tackles including 1.5 sacks and the fumble recovery at Kentucky... notched season- and careerhighs with five tackles including 2.0 tackles for loss against Missouri... showed his versatility and skills by running in a two-point conversion against South Carolina State and hauling in a 16-yard pass reception for a first down on a fake field goal against Vanderbilt... named to the SEC Fall Academic Honor Roll.

#### 2021 (Sophomore)

Defensive lineman who transitioned to the interior of the line in the spring... saw action in all 13 games... credited with six tackles including four solo stops... earned the Gamecock Toughness Award for the defense in the spring as selected by the coaches... named to the SEC Fall Academic Honor Roll.

#### 2020 (Freshman)

Saw action in all 10 games, making three starts at defensive end in his first season with the Garnet & Black... made his collegiate debut in the seasonopener against Tennessee and credited with a pass break up... credited with his first tackle and a forced fumble at Florida... made his first career start in the win over Auburn... responded with a pass break up and a quarterback hurry in



that contest... notched his first tackle for loss in a start at LSU... logged a season high with four tackles against Texas A&M... started at Kentucky and matched his high with four tackles... named to the SEC First-Year Academic Honor Roll.

#### **HIGH SCHOOL**

Graduated from Conway (S.C.) High School in 2020... played on both sides of the ball... recorded 92 tackles including 24.0 tackles for loss and 4.0 sacks as a defensive lineman... also served as the team's punter... the Tigers lost in the first round of the South Carolina Class AAAAA state playoffs in 2019... selected to the Shrine Bowl of the Carolinas... named first team all-state by the South Carolina coaches in 2019 and a three-time USA TODAY first-team all-state selection... collected 201 career tackles with 49 tackles for loss and 13 sacks... coached by Carlton Terry... one of just six finalists nationally for the 29th Annual Watkins Award given by The National Alliance of African American Athletes to the top African American male HS scholar-athlete... also played basketball and baseball for the Tigers, earning first-team all-state honors on the hardwood after averaging 20 points per game... was a two-time Region VI-5A Player of the Year...helped the Tigers reach the lower state basketball finals for the first time in history... invited to the North-South All-Star basketball game... Rivals considered him the sixth-best player in the Palmetto State and the 18th-best strongside defensive end in the country... listed as the fifth-best player in South Carolina, the 30th-best defensive tackle in the country and No. 301 overall in the 247Sports Composite rankings... considered the No. 184 player in the country in the ESPN300.

#### PERSONAL

Terrell H. "Tonka" Hemingway was born Oct. 31, 2001... graduated in December 2023 with a degree in public health... represented football on SAAC during

2022-23 and will again in 2023-24... comes from an athletic family... brother, Junior, played football at Michigan and for the NFL Kansas City Chiefs... sister, Shamae, played basketball at Coker College... sister, Janecia, pitched on the Francis Marion softball team.

HEMINGWAY	"S HIGHS
Tackles Tackles for Loss Sacks QB Hurries Pass Breakups Fumbles Recovered	2.0, Missouri, 2022 1.5, Kentucky, 2022 2, Florida, 2023 3, Vanderbilt, 2023

HEMINGWAY'S STATISTICS											
Year	GP/GS	UT	AT	TT	TFL	QBS	INT	PBU	QBH	FF	FR
2020	10/3	11	5	16	1.0-2	0.0-0	0	2	1	1	0
2021	13/0	4	2	6	0.0-0	0.0-0	0	0	0	0	0
2022	13/9	19	14	33	8.0-37	4.0-23	0	1	6	0	2
2023	12/5	19	13	32	4.5-15	1.5-6	0	7	6	0	2
Total	48/17	53	34	87	13.5-54	5.5-29	0	10	13	1	4





Cason HENRY

OL / 6-6 / 310 / R-SO / SQ

Marietta, **G**a. (Walton)

- ◆ 2024 Most Improved Player of the Spring Offense
- ♦ 2023 SEC Fall Academic Honor Roll
- ◆ 2022-23 SEC First-Year Academic Honor Roll
- 2022 Offensive Scout Team Award

Talented third-year offensive lineman who has been hampered by injuries early in his Gamecock career... figures to challenge for a starting role at a tackle position if he can remain healthy in 2024... recognized as the Most Improved Player of the Spring for the offense... has appeared in four games over the past two seasons with one start, the 2023 season opener.

#### 2023 (Redshirt Freshman)

Appeared in just two games as he was hampered by a knee injury... was limited early in fall camp, but still earned his way into a starting assignment at right tackle for the season opener against North Carolina... was injured in that contest and spent much of the season rehabbing... finally returned to the field for the Jacksonville State contest, but was injured again and sat out the remainder of the season... was not available in the spring while rehabbing from off-season surgery... named to the SEC Fall Academic Honor Roll.

#### 2022 (Freshman)

True freshman offensive lineman... worked at right tackle behind Dylan Wonnum and Tyshawn Wannamaker... saw action in two contests... played against Charlotte and South Carolina State... was a regular member of the travel roster... named the Offensive Scout Team Award winner... named to the SEC First-Year Academic Honor Roll.

#### **HIGH SCHOOL**

Graduated from Walton High School in Marietta, Ga. in 2022... played on both sides of the ball in high school... the Raiders went 9-4 in his senior season... coached by Daniel Brunner... played multiple offensive line spots, but primarily at right tackle as a junior in 2020 when he helped his team to the second round of the state 7A playoffs... was a first-team All-Cobb Country performer... considered the 101st-best player in Georgia and the 89th-best offensive tackle in the country in the 247Sports Composite rankings... rated at the 89th-best player in the state by Rivals.

#### **PERSONAL**

Cason Mannino Henry was born Oct. 2, 2003... pursuing a degree in cyber policies and ethics.



ALEX **HERRERA** 

PK / 6-0 / 198 / S-SR / 2L

COLUMBIA, S.C. (Spring Valley)

- ♦ 2024 President's Outstanding Student-Athlete Award
- ◆ 2023 SEC Fall Academic Honor Roll
- 2022 SEC Fall Academic Honor Roll
- 2022 co-Harold White GPA Award Special Teams
- ◆ 2021 SEC Fall Academic Honor Roll
- ◆ 2020 SEC Fall Academic Honor Roll

Veteran kicker who figures to get the first opportunity to handle both the kickoffs and placements in his sixth year with the program... has appeared in eight career games, converting all four of his extra point attempts... has also kicked off a dozen times with a pair of touchbacks... was placed on scholarship in the spring of 2024... recognized with the President's Outstanding Student-Athlete Award at the 2024 Garnet & Black Spring Game.

#### 2023 (Redshirt Senior)

Appeared in just one contest, seeing action against Furman in week 2... converted his only extra point attempt of the season in that contest... named to the SEC Academic Honor Roll.

#### 2022 (Redshirt Junior)

Saw action in three contests... played against Charlotte, South Carolina State and Kentucky... was 3-for-3 in extra point attempts, scoring twice against Charlotte and once against South Carolina State... also kicked off three times, twice against the 49ers and had an onside kick attempt against the Bulldogs... recognized as the co-Harold White GPA Award winner for the special teams at the 2022 Garnet & Black Spring Game... named to the SEC Fall Academic Honor Roll.

#### 2021 (Redshirt Sophomore)

Appeared in four games, earning his first letter... handled kickoff duties against

75

ong



East Carolina, Troy, Vanderbilt and Texas A&M... averaged 59.0 yards on nine kickoffs with two touchbacks... named to the SEC Fall Academic Honor Roll.

#### 2020 (Redshirt Freshman)

Reserve placekicker and punter... did not see any game action... named to the SEC Fall Academic Honor Roll.

#### 2019 (Freshman)

Reserve placekicker and punter as a true freshman... redshirted.

#### HIGH SCHOOL

Graduated from Spring Valley High School in Columbia, S.C. in 2019... averaged 41.3 yards a punt in 2018, was 10-of-13 on field goals and 27-of-29 on extra points... was the 15th-ranked kicker in the country, according to the Kohl's kicking rankings, and finished second at Kohl's Camp in July, 2018... was a dual-sport athlete at Spring Valley, competing in both football and soccer... also played quarterback for the Vikings... selected to play in the Blue Grey All-American Bowl in Tampa, Fla., in January, 2019... also played in the Metro Bowl All-Star Game in Columbia... named the Spring Valley High School Special Team Player of the Year 2017.

#### **PERSONAL**

Alexander J. Herrera was born Dec. 15, 2000... graduated with a degree in sport and entertainment management and working towards a Master's in that same program.

CAROLINA 40

HERRERA STATISTICS						
			-кіскоі	FFS-		
Year	GP	No.	Yards	Avg.	TB	OB
2019	- F	Redsh	irted - D	id Not Pl	ay -	
2020		- [	Did Not F	Play -		
2021	4	9	531	59.0	2	1
2022	3	3	91	30.3	0	0
2023	1	0	0	-	0	0
Total	8	12	622	51.8	2	1
		-PI	ACEKIO	KING-		
Year	GP	FG-	A Pct	Long	PAT-A	Pts.
2019	- [	Redsh	irted - D	id Not Pl	ay -	
2020		- [	Did Not F	Play -		
2021	4	0-0	) -	-	0-0	0
2022	3	0-0	) -	-	3-3	3
2023	1	0-0	) -	-	1-1	1
Total	8	0-0	- (	-	4-4	4



## Jawarn **Howell**

RB / 6-1 / 217 / SO / TR

Mooresville, N.C.

(Mooresville/South Carolina State)

- ♦ 2023 FCS Freshman All-America
- ♦ 2023 HBCU Honorable Mention All-America
- ♦ 2023 MEAC Rookie of the Year

Running back who transferred to South Carolina in January after spending one year at FCS South Carolina State... raw talent with a big upside... big, fast and strong... best football is ahead of him... earned FCS Freshman All-America and MEAC Rookie of the Year honors in 2023... has three years of eligibility remaining.

#### 2023 (Freshman)

Earned FCS Freshman All-America, MEAC Rookie of the Year and First-Team All-MEAC honors after leading the conference in rushing... was an HBCU honorable mention All-American... played and started in nine contests for South Carolina State... missed the last two games of the season due to injury... was the Bulldogs' leading rusher with 102 carries for 809 yards and seven touchdowns... averaged 7.9 yards per carry... added 10 receptions for 149 yards and two scores... posted 93 receiving yards on three receptions against Tennessee Tech, including a 90-yard catch-and-run... had three-consecutive 100-yard rushing games, going for 119 yards on 13 carries against Delaware State, 126 on just nine totes against North Carolina Central, and for a season-best 283 yards on a season-high 27 rushes against Howard... earned MEAC Rookie of the Week honors for four-straight weeks... recognized as the FCS National Of-

fensive Player of the Week for his performance against Howard... scored three rushing touchdowns against both Delaware State and Howard... longest run was an 85-yard scamper against Howard... helped the Bulldogs to a 5-6 record in coach Buddy Pough's final season.

#### **HIGH SCHOOL**

Graduated from Mooresville (N.C.) High School in 2023... rushed 250 times for

1,811 yards and 22 touchdowns as a senior... logged 1,027 rushing yards and 10 touchdowns as a junior.

#### **PERSONAL**

Jawarn D. Howell was born Feb. 20, 2005... is an exercise sciences major.

HOWELLS STATISTICS							
-RUSHING-							
ear	GP/GS	Att	Yds	Avg	TD L		
<b>∩</b> 23*	0.70	102	900	7.0	7		

 -RECEIVING 

 Year
 GP/GS
 Rec
 Yds
 Avg
 TD
 Long

 2023\*
 9/9
 10
 149
 14.9
 2
 90

\*-South Carolina State



## Ahmari HUGGINS-BRUCE

WR / 5-11 / 180 / SR / TR

DILLON, S.C.
(DILLON/LOUISVILLE)

#### ◆ 2021 Academic All-ACC

Transfer wide receiver from Louisville who is originally from Dillon, S.C... joined the squad in January... has the ability to stretch the field... skill set can be electrifying... logged 80 career receptions for 1,121 yards and 10 touchdowns in 38 contests over three seasons for the Cardinals... started nine games... averaged 14.0 yards per catch... owns a pair of 100-yard receiving games... has one year of eligibility remaining.

#### 2023 (Junior)

Played in all 13 games for Louisville... closed the season with 20 receptions for 312 yards and four touchdowns... averaged 15.6 yards per reception... added six carries for 48 yards and a score... caught three passes for 18 yards in the season-opening win over Georgia Tech... scored on a six-yard run in the win over Murray State... best game came against Boston College when he caught three passes for 110 yards including touchdown receptions of 45- and 55-yards... had a 52-yard touchdown catch versus Virginia.

#### 2022 (Sophomore)

Played in 12 games, including seven starts... finished third on the team with 31 catches for 365 yards and two touchdowns... averaged 11.8 yards a reception... recorded 25 yards on two catches with one touchdown in the win against James Madison... caught four passes for 24 yards and rushed one time in the win versus Wake Forest... had 53 receiving yards and a touchdown on four catches in the win against Virginia... had 44 yards on four carries against Boston College... led the team with 56 reception yards on five receptions including a 30-yard pass in the win against USF... had 61 receiving yards on three catches against Florida State... caught six passes for 42 yards in the win at UCF... recorded 57 yards receiving including a 45-yard play against Syracuse.

#### 2021 (Freshman)

Played in 12 games as a true freshman at Louisville... finished third on the team with 29 receptions for 444 yards and four scores... averaged 15.3 yards per catch... named to the Academic All-ACC team... grabbed three passes for 46 yards versus Air Force... caught three passes for 43 yards versus Kentucky... caught four passes for 41 yards and a touchdown versus Duke... recorded a season-high six receptions for 54 yards and two touchdowns against Syracuse... notched four receptions for 70

## HUGGINS-BRUCE'S STATISTICS

		-KEC	FIVINC	<b>,</b> -			
Year	GP/GS	Rec	Yds	Avg	TD	Long	
2021*	12/0	29	444	15.3	4	93	
2022*	12/7	31	365	11.8	2	55	
2023*	14/2	20	312	15.6	4	<u>55</u>	
Total*	38/9	80	1121	14.0	10	93	
		-RU	SHING	-			
Year	GP/GS	Att	Yds	Avg	TD	Long	
2021*	12/0	2	15	7.5	0	12	
2022*	12/7	3	4	1.3	0	5	
2023*	14/2	6	48	8.0	1	19	
Total*	38/9	11	67	6.1	1	19	
	-PUNT RETURNS-						
Year	GP/GS	Att	Yds	Avg	TD	Long	
2023*	14/2	2	6	3.0	0	3	
*-Louisville							



yards against Virginia... grabbed four passes for a career-high 151 yards, including a career-long 93-yard reception versus Eastern Kentucky.

#### HIGH SCHOOL

Graduated from Dillon (S.C.) High in 2021... coached by Jackie Hayes... concluded his prep career with 102 receptions for 1,927 yards and 23 touchdowns... averaged 18.9 yards per reception... invited to the 2021 Epic 84 Senior game... helped Dillon to a 12-2 record and a South Carolina 3AAA state runner-up finish in the state playoffs... recorded 50 receptions for 997 yards and 12 touchdowns in 2019... totaled 52 catches for 930 yards and 11 scores

as a sophomore... scored on a 99-yard touchdown pass in the state title game as a freshman in North Carolina... rated the second-best player in the state by Rivals... considered the No. 6 player in South Carolina the No. 95 wide receiver nationally and No. 596 overall in the 247Sports Composite.

#### **PERSONAL**

Ahmari T. Huggins-Bruce was born Oct. 7, 2002... is a services management major.

### **HUGGINS-BRUCE'S HIGHS**



### Brady HUNT



Muncie, Ind. (Delta/Ball State)

- 2022 Freshman All-America (FWAA)
- 2022 First-Team All-MAC

Fourth-year tight end who transferred to South Carolina in January after spending three seasons at Ball State University in Muncie, Ind... earned All-MAC and Freshman All-America honors in 2022 as a redshirt freshman... coming off a 2023 campaign in which he was sidelined with an ankle injury for the entire season... figures to play a key role at the tight end position in his first year in Columbia... began his career as a quarterback.

#### 2023 (Redshirt Sophomore)

Missed the entire season with an ankle injury... was on the leadership council.

#### 2022 (Redshirt Freshman)

Ranked third on the team with 46 receptions for 498 yards and five touch-down ... his five TDs tied for the 12th-most among all tight ends in college football during the regular season... posted 34 catches for 401 yards and four scores in Mid-American Conference play... hauled in multiple catches in 11 of 12 games, including six games of at least four grabs... posted season highs of nine catches and 90 yards against Ohio... totaled 21 receptions for 229 yards over the final four games... first Cardinals tight end and fifth Cardinal overall to be named Freshman All-America by the FWAA... first Ball State tight end to be named first team All-MAC since 2013.

#### 2021 (Freshman)

Made the transition from quarterback to tight end... appeared in two games... first career action as a Cardinal came vs. Buffalo... also appeared in the bowl game vs. Georgia State... took a redshirt.

#### **HIGH SCHOOL**

Graduated from Delta High School in Muncie, Ind. in 2021, where he was a

four-year letterwinner as a quarterback for head coach Chris Overholt... was a three-time team captain... earned first-team all-conference as a junior and senior... named the team MVP as a junior and senior... finished his career with 3,774 yards and 47 touchdowns through the air

#### **HUNT'S STATISTICS**

	-RECEIVING-					
Year	GP/GS	Rec	Yds	Avg	TD	Long
2021*	2/	0	0	-	0	-
2022*	12/11	46	498	10.8	5	30
2023*	- In	jured -	Did N	ot Play	-	
Total*	14/11	46	498	10.8	5	30
*-Ball St	tate					

plus 958 yards and 17 touchdowns on the ground... logged 27 wins in his career... was a four-time academic all-conference selection and named academic all-state as a senior... National Honor Society member... was a four-year letterwinner, a three-time all-conference pick, three-time sectional champion and all-state honorable mention on the hardwood... also played golf.

#### PERSONAL

Braden J. Hunt was born Aug. 30, 2002... working on a Master's degree in sport and entertainment management after earning a bachelor's degree in finance from Ball State in 2024.

NUH	NT'S HIGHS
Yards Receiving Long Reception	9, Ohio, 2022 90, Ohio, 2022 30, Northern Illinois, 2022 1, Five times



### KELVIN H**unter**

DB / 6-0 / 202 / FR / HS

FLORENCE, S.C. (West Florence)

Defensive back who graduated at semester from West Florence (S.C.) High and enrolled at South Carolina in January... figures to add depth in the secondary and will compete for a spot on special teams during his first season.

#### HIGH SCHOOL

Played safety and running back for West Florence (S.C.) High School, graduating in December 2023... the Knights posted a 5-6 record in his senior season after going 11-2 and advancing to the Class 4A Lower State finals during his junior campaign... logged 86 tackles with 18 tackles for loss, 3 sacks and five forced fumbles on defense... carried the ball 57 times for 332 yards and five touchdowns on offense as a senior... named to the Class 4A All-State team by the high school coaches in 2023... selected to play in the Shrine Bowl of the Carolinas... coached by Jody Jenerette.

#### **PERSONAL**

Kelvin T. Hunter was born Dec. 7, 2005... is a sport and entertainment management major.



## LEX **IUNTLEY**

/ 6-4 / 303 / R-SR / 3L

BLYTHEWOOD, S.C. (HAMMOND SCHOOL)

- 2023 Rex Enright Team Captain
- 2023 SEC Fall Academic Honor Roll
- ◆ 2023 co-South Carolina Spirit Award Defense
- ◆ 2022 SEC Fall Academic Honor Roll
- ◆ 2022 South Carolina Spirit Award Defense
- ◆ 2021 Freshman All-SEC (Coaches)
- ◆ 2021 SEC Fall Academic Honor Roll
- ♦ 2020-21 SEC First-Year Academic Honor Roll

Veteran leader of the defense who returns for his fifth season solidifying the interior of the defensive line... named a permanent team captain for the 2023 team... brings a great attitude and preparation to the game... possesses a strong and flexible lower body... looking to put everything together for a big final season... has appeared in 37 career outings with 14 starts... nicknamed "Boogie".

#### 2023 (Redshirt Junior)

Selected as one of six Rex Enright permanent team captains for the 2023 season... played in all 12 games, starting 11... recorded 33 tackles with 4.0 tackles for loss and 2.0 sacks... earned SEC Defensive Lineman of the Week accolades for his performance against Mississippi State... credited with 2.0 sacks, a pair



of pass breakups, one quarterback hurry, one fumble recovery and a blocked kick in the win over the Bulldogs... turned in a career high six tackles in the win over Jacksonville State... scored a touchdown on a one-yard pass reception in the win over Vanderbilt... also had a pair of tackles including a tackle for loss and a fumble recovery against the Commodores... shared the South Carolina Spirit Award for the defense with T.J. Sanders at the 2023 Garnet & Black Spring Game... named to the SEC Fall Academic Honor Roll.

#### 2022 (Redshirt Sophomore)

Appeared in 11 games including three starts... logged 21 tackles with one sack, a pair of pass breakup and a fumble recovery... started the first two games, collecting four tackles at Arkansas, but suffered a leg injury in that contest that hampered him for some time... did not play against Georgia... saw limited action against Charlotte and South Carolina State and did not play at Kentucky while battling the injury... tied a season and career high in tackles at Clemson with four... started the bowl game against Notre Dame and matched his career high with four tackles, including a 12-yard sack, the first of his career, and one pass breakup... recognized as the Spirit Award winner for the defense at the 2022 spring game... named to the SEC Fall Academic Honor Roll.

#### 2021 (Redshirt Freshman)

Played in all 13 games along the defensive line... named to the Freshman All-SEC team by the league's 14 coaches... credited with 11 tackles, including nine solo stops... had two stops each against East Carolina, Tennessee and North Carolina... logged his first tackle for loss against the Tar Heels in the Duke's Mayo Bowl... named to the SEC Fall Academic Honor Roll.

#### 2020 (Freshman)

True freshman who redshirted in his first season... appeared in one game, seeing action against Texas A&M... recorded one tackle... named to the SEC First-Year Academic Honor Roll.

#### **HIGH SCHOOL**

Graduated from Hammond School in Columbia in 2020... played on both sides of the ball... helped the Skyhawks to their third-straight SCISA 3A title in 2019 with a 12-2 record... named Mr. Richland County Player of the Year following his senior season... selected to play in the Army All-American Bowl... posted 16 tackles including seven sacks as a junior... coached by former South Carolina quarterback Erik Kimrey... also competed in basketball, lacrosse and track & field... was the state's shot put champion in 2019... the Skyhawk lacrosse team was state champions in 2017 and runner-up in both 2018 and 2019... selected as the student body president... Rivals considered him the fourth-best player in the Palmetto State, the 16th-best defensive tackle in the

country and No. 212 overall... 247Sports Composite ranked him as the fourth-best player in South Carolina, the 20th-best defensive tackle in the country and No. 214 overall... considered the No. 225 player in the ESPN300.

#### **PERSONAL**

Alexander J. Huntley was born Oct. 8, 2001... a sport and entertainment management major who graduated in May 2024.

### **HUNTLEY'S HIGHS**

lackles	6, Jacksonville State, 2023
Tackles for Loss	2.0, Mississippi State, 2023
Sacks	2.0, Mississippi State, 2023
QB Hurries	1, Tennessee, 2023
Pass Breakups	2, Mississippi State, 2023
Fumble Recovery	y1, Twice:
Vanderl	bilt, 2022 & Vanderbilt, 2023
Receptions	1, Vanderbilt, 2023
Yards Receiving	1, Vanderbilt, 2023
Long Reception	1, Vanderbilt, 2023
Receiving TDs	1, Vanderbilt, 2023

			Н	IUN <sup>-</sup>	ΓLEY'S !	STATIST	ΓICS					
Year	GP/GS	UT	AT	TT	TFL	QBS	INT	PBU	QBH	FF	FR	
2020	1/0	0	1	1	0.0-0	0.0-0	0	0	0	0	0	
2021	13/0	9	2	11	1.0-2	0.0-0	0	0	0	0	0	
2022	11/3	12	9	21	1.0-12	1.0-12	0	2	0	0	1	
2023	12/11	18	15	33	4.0-14	2.0-10	0	2	1	0	<u>1</u>	
Total	37/14	39	27	66	6.0-28	3.0-22	0	4	1	0	2	





### Vandrevius JACOBS



WR / 6-0 / 195 / R-FR / TR

FORT PIERCE, FLA. (VERO BEACH/FLORIDA STATE)

Wide receiver who transferred from Florida State... joined the squad in the summer... considered a dynamic receiver with excellent speed and a big upside... has four seasons of eligibility remaining.

#### 2023 (Freshman)

Appeared in five games as a true freshman at Florida State... caught three passes for 60 yards and one touchdown... made his collegiate debut and caught 13-yard touchdown on his first collegiate reception in 66-13 win vs. Southern Miss... made a 19-yard catch in the 24-7 win at Pitt... hauled in a season-long 28-yard reception in 58-13 win vs. North Alabama... also saw action in 27-20 victory vs. Miami and in the Orange Bowl vs. No. 6 Georgia...redshirted.

#### **HIGH SCHOOL**

Graduated from Vero Beach (Fla.) High School... caught 149 passes for 2,320 yards and 31 touchdowns in two seasons... averaged 105.5 yards per game his senior year, catching 100 passes for 1,511 yards and 21 touchdowns... helped lead Vero Beach to regional final round of 4S state playoffs and 11-2 record...

played nine games his junior season and caught 49 passes for 809 yards and 10 touchdowns as Vero Beach played into the regional semifinal round of the 8A state playoffs... ranked as nation's No. 26 wide receiver and as No. 36 overall prospect in Florida by On3... rated 41st at his position and 55th in Florida on 247Sports Composite... tabbed No. 175 overall nationally by On3... named the No. 1 player on ESPN West Palm's Top 63.

#### **JACOBS' STATISTICS**

-RECEIVING-									
	<b>GP/GS</b> 5/0	Rec 3		<b>Avg</b> 20.0		_			
	da State	3	00	20.0	-	20			

JACC	DBS' HIGHS
Receptions	1, Three times
Yards Receiving	28, North Alabama, 2023
Long Reception	28, North Alabama, 2023
Receiving TDs	1. Southern Miss. 2023

#### PERSONAL

Vandrevius Jacobs was born Oct. 19, 2004



# Fred "JayR" JOHNSON



B / 6-4 / 240 / FR / HS

Norfolk, Va. (Maury)

True freshman linebacker who graduated at semester and enrolled at South Carolina in January... rangy, smooth, fast and extremely talented... playmaker who can rush and cover... has a bright future... possible contributor early in his career at linebacker and on special teams.

#### **HIGH SCHOOL**

Graduated from Maury High School in Norfolk, Va. in December 2023... helped the Commodores to a perfect 15-0 record and a Virginia 5A state championship as a senior... named the Eastern District Defensive Player of the Year following his senior season... named first team all-state as a tight end and all-purpose on defense...selected to play in the 2024 All-American Bowl... coached by Dyrri McCain... full-time two-way player as a junior with extensive reps at receiver, edge, and linebacker... led Maury to a 10-2 record and a Virginia Class 5 state runner-up finish in 2022.

#### **PERSONAL**

Frederick B. "JayR" Johnson was born Dec. 14, 2005... is a sport and entertainment management major.





## William JOYCE

PK / 6-3 / 217 / R-JR / SQ

SPARTANBURG. S.C. (SPARTANBURG)

- 2024 Harold White GPA Award Special Teams
- 2023 SEC Fall Academic Honor Roll
- 2023 Harold White GPA Award Special Teams
- 2022 SEC Fall Academic Honor Roll
- 2021-22 SEC First-Year Academic Honor Roll

Fourth-year specialist who focused on his placekicking in the spring and took a big step forward... a big spring put him in contention for the starting role as a placekicker and kickoff specialist following the departure of Mitch Jeter... outstanding in the classroom, became a two-time recipient of the Harold White GPA Award for special teams... has appeared as a holder in one contest over the past three seasons.

#### 2023 (Redshirt Sophomore)

Served as a reserve punter and backup holder behind Kai Kroeger... did not see any game action... selected as the Harold White GPA Award winner for special teams in the spring... named to the SEC Fall Academic Honor Roll.

#### 2022 (Redshirt Freshman)

Saw action in one contest, serving as the holder in the season-opener against Georgia State while Kai Kroeger nursed an injury... was the holder on both of Mitch Jeter's 50-plus yard field goals, the longest two of his career... named to the SEC Fall Academic Honor Roll.

#### 2021 (Freshman)

Walk-on kicker/punter who joined the squad in the summer... redshirted... named to the 2021-22 SEC First-Year Academic Honor Roll.

#### **HIGH SCHOOL**

Graduated from Spartanburg (S.C.) High School in 2021... named the Region 2 AAAAA Specialist of the Year in 2020... the Vikings went 4-3 in his senior season... coached by Mark Hodge... was the South Carolina kicker in the Shrine Bowl of the Carolinas... captured the Spartanburg High School Max Robbins Award... played in the Blue-Grey All-American Bowl in Dallas where he averaged nearly 44 yards on four punts while placing three inside the 20... also served as the holder in the game... competed at the Kohl's Kicking Camp Senior Challenge and was a finalist in both field goals and kickoff competitions.

William Keelin Joyce was born Dec. 13, 2002... graduated in May 2024 with a degree in mechanical engineering and beginning work on an MBA.



# DFANDRE

/ 6-4 / 315 / S-SR / TR

GERMANTOWN, MD. (Northwest / Pitt)

Transfer from Pitt who plays in the middle of the defensive line... big, massive player who can move well... very strong and a great run stopper... appeared in 37 games for the Panthers over the past four seasons starting six... credited with 37 tackles including 11.5 tackles for loss and 3.5 sacks... has forced one fumble and blocked one kick... has one year of eligibility remaining.

#### 2023 (Redshirt Senior)

Played in all 12 games starting six for the Pitt Panthers... compiled 24 tackles, 7.5 tackles for loss, two sacks and a forced fumble... notched a career-high four tackles against both Louisville and Syracuse... had a personal best 2.0 TFLs at Virginia Tech... had a seven-yard sack against North Carolina... credited with a nine-yard sack against Boston College.... forced a fumble against Louisville.

#### 2022 (Redshirt Junior)

Played in 12 games as a reserve defensive tackle... totaled five tackles, 2.5 tackles for loss, one sack and one blocked kick... had a season-high two stops with 1.5 TFLs against UCLA in the Sun Bowl... had a seven-yard sack at Miami... blocked an extra point against Virginia Tech.

#### 2021 (Redshirt Sophomore)

Played in seven games as a reserve defensive tackle... totaled two tackles... logged stops against Tennessee and New Hampshire.

#### 2020 (Redshirt Freshman)

Played in six games as a reserve defensive tackle... totaled six tackles, 1.5 tackles for loss and a sack assist... had his most productive game at Miami, collecting three tackles, 1.5 TFLs and a sack assist... had two stops vs. Austin Peay.

#### 2019 (Freshman)

Redshirted as a true freshman... did not see any game action.

#### **HIGH SCHOOL**

Was a four-year varsity contributor at Northwest High School in Germantown, Md... collected 59 tackles, 11 tackles for loss, 10 sacks, two forced fumbles, one fumble recovery and one blocked kick as a senior... helped Northwest to a 9-3 record and the Maryland 4A regional finals... coached by Mike Neubeiser... selected to play in the Big 33 Football Classic following his senior season... considered the top defensive end prospect in Maryland according to Rivals and 247Sports... rated the No. 14 overall prospect in Maryland by Rivals, No. 16 by 247Sports and No. 19 by ESPN.

#### **PERSONAL**

Deandre Patrick Jules was born May 8, 2001... majored in law, criminal justice and society at Pitt... was finishing up his bachelor's degree in 2024.

JULES	HIGHS
Tackles	4, Twice:
Louisville,	2023 & Syracuse, 2023
Sacks	1.0, Three times
Tackles for Loss	.2.0, Virginia Tech, 2023

				JU	LES' ST.	ATISTIC	:S				
<b>Year</b> 2019*	GP/GS	UT	AT		<b>TFL</b> Redshirter	<b>QBS</b> d - Did Not		PBU	QBH	FF	FR
2020*	6/0	2	4	6	1.5-3	0.5-2	0	0	0	0	0
2021*	7/0	1	1	2	0.0-0	0.0-0	0	0	0	0	0
2022*	12/0	3	2	5	2.5-10	1.0-7	0	0	0	0	0
2023*	12/6	13	11	24	7.5-33	2.0-16	0	0	2	1	0
Total*	37/6	19	18	37	11.5-46	3.5-25	0	0	2	1	0
*-Pitt											



# MOHAMED

/ 6-3 / 241 / R-SR / 2L

CLINTON, N.C. (CLINTON)

- 2022 Most Improved Player of the Spring Defense
- 2022 Jim Carlen Special Teams Player of the Spring
- 2020-21 SEC First-Year Academic Honor Roll
- 2020 SEC Coaches' All-Freshman Team

True inside linebacker who returns for his fifth season in 2024... has had his last two seasons end prematurely due to ACL injuries... was hurt in the second game of the 2022 season and in the opener of the 2023 campaign... was a Freshman All-SEC performer in 2020... has appeared in 25 games with five starts over the past four seasons, but in just three games in the last two years.

#### 2023 (Redshirt Junior)

For the second-straight year, had his season end almost before it began... suffered a left knee injury in the season-opener against North Carolina and missed the remainder of the season after undergoing surgery for a torn ACL.

#### 2022 (Junior)

Played in just two contests before suffering a torn ACL at Arkansas... started each of the first two games... recorded eight tackles including a half-tackle for loss... credited with four stops against both Georgia State and Arkansas...



named the Most Improved Defensive Player of the Spring and the Jim Carlen Special Teams Player of the Spring... redshirted.

#### 2021 (Sophomore)

Played in all 13 games in his second season for the Garnet & Black... credited with 32 tackles including a pair of tackles for loss... logged a season-high seven stops at Texas A&M, including a TFL... registered five tackles against both Auburn and Clemson... 25 of his 32 stops came in the season's final six games.

#### 2020 (Freshman)

Linebacker who was named to the SEC Coaches' All-Freshman team... enrolled in January... did not participate in spring drills as he continued to rehab an ACL injury... saw more action as the season progressed... played in nine games, making three starts... recorded 13 tackles including a half tackle for loss... made his debut on special teams at Florida... logged his first two tackles at Vanderbilt... started the final three games against Missouri, Georgia and Kentucky... posted a season-high five tackles versus Georgia and finished with four stops at Kentucky... named to the SEC First-Year Academic Honor Roll.

#### HIGH SCHOOL

Graduated from Clinton (N.C.) High School in December 2019... primarily played inside linebacker, but also used at several positions on offense... helped lead the Dark Horses to a 12-2 record and a spot in the 2-AA state semifinals as a senior... tore his ACL during his senior season, limiting him to just four games... invited to the All-American Bowl... coached by Cory Johnson... also competed in track & field... Rivals considered him the 17th-best player in the Tar Heel State and the 48th-best outside linebacker in the country... ranked as the 11th-best player in North Carolina, the nation's 13th-best inside linebacker and No. 236 overall in the 247Sports Composite... considered the No. 227 player in the country in the ESPN300.

#### **PERSONAL**

Mohamed Kaba was born Nov. 3, 2001... graduated in May 2024 with a degree in interdisciplinary studies... family is originally from Africa... brother, Karfa, played football at North Carolina A&T.

KABA'S HIGHS	
Tackles	

	KABA'S STATISTICS												
Year	GP/GS	UT	AT	TT	TFL	QBS	INT	PBU	QBH	FF	FR		
2020	9/3	4	9	13	0.5-3	0.0-0	0	0	0	0	0		
2021	13/0	17	15	32	2.0-4	0.0-0	0	0	1	0	0		
2022	2/2	5	3	8	0.5-1	0.0-0	0	1	0	0	0		
2023	1/0	0	0	0	0.0-0	0.0-0	0	0	0	0	0_		
Total	25/5	26	27	53	3.0-8	0.0-0	0	1	1	0	0		



### Bangally **KAMARA**

LB / 6-2 / 229 / S-SR / TR

AKRON, OHIO (EAST/PITT)

Veteran linebacker who transferred to South Carolina from Pitt... has shown flashes of being a playmaker... can cover and run... spent the past four seasons with the Panthers... appeared in 48 contests... collected 120 tackles including 11.5 tackles for loss and 5.0 sacks... figures to make an immediate impact in his final season of eligibility.

#### <u> 2023 (Senior)</u>

Played in 10 contests for the Pitt Panthers... credited with 55 tackles, fourth on the squad, including 6.5 tackles for loss and a pair of sacks... registered five quarterback hurries, one pass breakup and one fumble recovery... logged a career-high 11 tackles in his final contest of the season at Duke... notched eight tackles against both Cincinnati and Boston College and had seven at Wake Forest... posted sacks against Wofford and Boston College... notched 1.5 tackles for loss against Notre Dame... fumble recovery came against Florida State.

#### 2022 (Junior)

Played in all 13 games, starting 11 at "Star" linebacker... totaled 49 tackles, three tackles for loss, one sack, one interception and seven pass breakups...

had a season-high nine tackles against West Virginia... had seven stops, all solo, at North Carolina... had an eight-yard sack against Georgia Tech... made a key play in the Sun Bowl victory over UCLA, intercepting a pass and returning it 12 yards to the Bruins' 18, setting up a Pitt touchdown to tie the game early in the fourth quarter... added five tackles and a career-high 1.5 TFLs against UCLA.

#### 2021 (Sophomore)

Played in all 14 games, serving on special teams and as a reserve "Money" linebacker... totaled 11 tackles, two sacks and a forced fumble... had a season-high three stops against Michigan State in the Chick-fil-A Peach Bowl... had a 10-yard sack that forced a fumble at Syracuse... also logged a sack at Duke.

#### 2020 (Freshman)

Played in all 11 games in his initial season at Pitt, largely serving on special teams... recorded five tackles... saw his most extensive action on defense at "Star" linebacker in the season opener against Austin Peay and had a season-high four stops... had one tackle on the kickoff cover unit at Florida State.

#### **HIGH SCHOOL**

Decorated linebacker who also played tight end, wide receiver, kicker and punter for East High School in Akron, Ohio... played under Coach Marques Hayes... named Ohio Prep Sportswriters Association (OPSWA) Division III first team All-State... also earned Northeast Inland first-team all-district honors and named to the Greater Akron Best of Preps All-Star Team... led East to the Akron City Series championship, including five consecutive shutout victories to close the season... rated the No. 7 overall prospect in Ohio and the nation's No. 23 outside linebacker by 247Sports... ranked No. 26 in Ohio by ESPN and No. 38 by Rivals.

#### **PERSONAL**

Bangally U. Kamara was born Oct. 13, 2001... is a services management major.

	KAMARAS	HIGHS
	Tackles	11, Duke, 2023
	Sacks	1.0, Five times
	Tackles for Loss	1.5, Twice:
		& Notre Dame, 2023
ı		

KAMARA'S STATISTICS													
Year G	P/GS	UT	AT	TT	TFL	QBS	INT	PBU	QBH	FF	FR		
2020* 1	11/0	1	4	5	0.0-0	0.0-0	0	0	0	0	0		
2021* 1	14/0	7	4	11	2.0-13	2.0-13	0	0	3	1	0		
2022* 1	3/11	25	24	49	3.0-12	1.0-8	1	8	7	0	0		
2023* 1	0/10	23	32	55	6.5-29	2.0-20	1	1	5	0	1		
Total* 4	8/21	56	64	120	11.5-54	5.0-41	2	9	15	1	1		
*-Pitt													



## Kyle Kennard

EDGE / 6-5 / 254 / S-SR / TR

ATLANTA, GA. (Riverwood/Georgia Tech)

### 2024 South Carolina Spirit Award - Defense

EDGE rusher who transferred to South Carolina from Georgia Tech where he played defensive end... veteran who has played in 42 contests over the past four seasons, making 20 starts... can play both the run and the pass effectively... strong at the point of attack... credited with 115 career tackles with 21.5 tackles for loss and 12.5 sacks... received the South Carolina Spirit Award for the defense in the spring... has one year of eligibility.

#### <u> 2023 (Senior)</u>

Played in all 12 regular season games, starting six... recorded 54 tackles, sixth on the squad... led the Yellow Jackets with 11.0 tackles for loss and with 6.0 sacks... credited with two forced fumbles, two fumble recoveries and an interception... credited with a career-high eight tackles against both Louisville and Wake Forest... logged an interception, forced fumble and fumble recovery against South Carolina State, earning ACC Defensive Lineman of the Week honors... credited with 4.0 sacks at Wake Forest, tied for the most by an FBS player in 2023 and the most by a Yellow Jacket in 10 years... had the gamechanging fumble recovery in the final minute of the win at Miami.

#### 2022 (Junior)

Played in all 12 games and made nine starts at defensive end... tied for eighth on team in total tackles with 36... amassed 19 solo tackles, 4.5 tackles for loss and two sacks... recorded a season-best five tackles including four solo stops against Western Carolina and at Florida State... turned in four tackles in four different games - at UCF, vs. Duke, vs. Virginia and vs. Miami.

#### 2021 (Sophomore)

Saw action in all 12 games... made starts against Boston College and Notre Dame... finished the season with 15 tackles, which included 3.5 tackles for loss (fifth on team) and two sacks (tied for second on team)... turned in his best performance of the season in win over No. 20 North Carolina with two sacks and three tackles for loss among his season-high four total tackles... was in on a tackle for loss in win at Duke... recorded three tackles against Boston College.

#### 2020 (Freshman)

Became a significant contributor at defensive end down the stretch of his true-freshman campaign... saw action in six games, including the final five contests... made three starts, getting the nod at Boston College, at NC State and vs. Pitt... recorded 10 tackles and 2.5 sacks... 2.5 sacks ranked second on the team... seven of his 10 tackles and all 2.5 sacks came in the final two games of the season with three tackles with 1.5 sacks at NC State and four tackles with 1.0 sack versus Pitt.

#### **HIGH SCHOOL**

Earned all-region honors at Riverwood international Charter School in Sandy Springs, Ga... recorded more than 100 tackles and 40 tackles for loss over the final two seasons of his prep career... Helped lead the Raiders to a perfect 10-0 regular season and 11-1 overall record as a senior in 2019... anchored a defense that allowed just 11.4 points per game during his senior campaign... coached by Robert Edwards... tabbed as the No. 38-ranked weakside defensive end in the nation and the No. 77-ranked player in the state of Georgia by Rivals.

#### PERSONAL

Kyle M. Kennard was born Dec. 12, 2001... is a services management major.

### **KENNARD'S HIGHS**

Tackles	8, Twice:
Louisville,	2023 & Wake Forest, 2023
Sacks	4.0, Wake Forest, 2023
Tackles for Loss	4.0, Wake Forest, 2023

	KENNARD'S STATISTICS												
Year GP/GS UT AT TT TFL QBS INT PBU QBH FF FR													
2020* 6/3	8	2	10	2.5-27	2.5-27	0	0	0	0	0			
2021* 12/2	5	10	15	3.5-21	2.0-18	0	0	1	0	0			
2022* 12/9	19	17	36	4.5-12	2.0-5	0	0	2	0	0			
2023* 12/6	32	22	54	11.0-35	6.0-25	1	0	1	2	2			
Total* 42/20	64	51	115	21.5-95	12.5-75	1	0	4	2	2			
*-Georgia Tech													



### CHASE KIBBLE

DT / 6-5 / 285 / FR / HS

LEESBURG, VA.
(LOUDOUN COUNTY)

Walk-on defensive lineman who joined the squad in the summer... expected to add depth in the middle of the line in his first year in Columbia.

#### <u>HIGH SCHOOL</u>

Graduated from Loudoun County High School in Leesburg, Va. in 2024... played offensive tackle and defensive end for the Captains... earned first team All-LoCo honors as an offensive lineman... also served as the team's punter where he earned second team VHSL Class 4 all-state honors... competed in the throwing events in track & field... was a state champion in the discus.

#### PERSONA

Chase Kibble was born May 11, 2006... father, Jimmy Kibble, played football at Virginia Tech where he was a three-time All-Big East punter who played on the Hokies' 1999 team that lost in the national title game and was a teammate of Shane Beamer... sister, Taylor, played soccer at East Carolina... brother, Jimmy, plays football at Georgetown.



## GERALD KILGORE

DB / 6-0 / 216 / R-SO / TR

EATONTON, GA.
(PUTNAM COUNTY/TENNESSEE TECH)

Defensive back who transferred to South Carolina after two years at Tennessee Tech, an FCS program out of the Ohio Valley Conference located in Cookeville, Tenn... joins his brother, Jalon Kilgore, in the Gamecock secondary... figures to work at safety... has three years of eligibility remaining.

#### 2023 (Redshirt Freshman)

Played in 11 contests for the Golden Eagles... recorded 37 tackles including 2.5 tackles for loss... credited with five pass breakups... played his best ball at the end of the season after moving into the starting lineup for the final four games... notched 24 of his 37 tackles and all five of his pass breakups over the season's final four games, including back-to-back contests against UT Martin and Garner-Webb when he logged 7.0 tackles each... had a tackle for loss and a pass breakup against Gardner-Webb... Tennessee Tech posted a 4-7 record under head coach Dewayne Alexander.

#### 2022 (Freshman)

Did not see any action as a true freshman at Tennessee Tech... redshirted.

#### HIGH SCHOOL

A three-sport athlete at Georgia's Putnam County High... completed 96-of-178 passes for 1,870 yards, averaging 19.5 yards per completion and 143.8 yards per game as a senior quarterback in 2021... threw for 20 touchdowns... also ran for 478 yards on 67 carries with 11 rushing touchdowns..

#### **PERSONAL**

Gerald J. Kilgore was born Sept. 11, 2003... is a services management major at South Carolina... younger brother, Jalon, also plays for the Gamecocks.

	G. KILGORE'S STATISTICS												
Year	GP/GS	UT	AT	TT	TFL	QBS	INT	PBU	QBH	FF	FR		
2022*				-	Redshirted -	Did Not	Play -						
2023*	11/4	27	10	37	2.5-7	0.0-0	0	5	0	0	0_		
Total*	11/4	27	10	37	2.5-7	0.0-0	0	5	0	0	0		
*-Tennessee Tech													



## JALON KILGORE

B / 6-2 / 219 / SO / 1L

EATONTON, GA. (PUTNAM COUNTY)

- ▶ 2023 First-Team Freshman All-America (ESPN.com, 247Sports)
- ◆ 2023 Third-Team Freshman All-America (College Football News)
- ◆ 2023 SEC All-Freshman (Coaches)
- ◆ 2023 Shaun Alexander Freshman of the Year Semifinalist
- 2023 SEC Fall Academic Honor Roll

Second-year defensive back who figures to be a fixture in the secondary after an outstanding freshman campaign in 2023... earned Freshman All-America and Freshman All-SEC honors in his first year in Columbia... could be used at either Nickel or safety... also can be used on special teams.

#### 2023 (Freshman)

True freshman who was named a first-team Freshman All-American by ESPN. com and 247Sports and was a third-team selection by College Football News... named to the SEC All-Freshman team by the league's 14 coaches... recognized as one of 14 semifinalists for the Shaun Alexander Freshman of the Year Award... played in all 12 games, starting the final 11 contests... worked at



both nickel and safety... was also the team's top punt returner... second on the team with 76 tackles... tied for 16th overall in the SEC and tied for sixth among all freshmen in the FBS in tackles per game at 6.33... credited with 1.5 tackles for loss, six pass breakups, one interception and a forced fumble... returned nine punts for a 5.4-yard average with a long of 15 yards... posted multiple tackles in all 12 games... forced into duty early in the season opener against North Carolina when Nick Emmanwori left the game with an injury on the first series... responded with a dozen tackles against the Tar Heels... turned in a career high 15-tackle performance against Tennessee while also recording his first career interception against the Volunteers... followed that up with an 11-tackle effort against Florida... two of his six pass breakups came at Missouri... named to the SEC Fall Academic Honor Roll.

#### HIGH SCHOOL

Graduated from Putnam County in Eatonton, Ga. in December, 2022... played on both sides of the ball for the War Eagles, working at wide receiver on offense and safety on defense... coached by Shaun Pope... named the Georgia Region 4-AA Athlete of the Year as a junior in 2021... caught 34 passes for 921 yards and 11 TDs... credited with 88 tackles, eight pass breakups and four forced fumbles... also competed in track & field and on the basketball hardwood... set personal bests of 11.62 in the 100, 51.71 in the 400 and 23-7 in the long jump... was the Georgia 2A long jump state champ as a sophomore... ranked as the 27th-best prospect in Georgia, the 26th-best safety in the country and No. 284 overall according to 247Sports Composite... rated the 25th-best player in the Peach State, the 20th-best safety in the country and No.

271 overall by On3 Composite... ESPN ranked him as the 48th-best player in the state and the No. 43 safety in the nation.

#### **PERSONAL**

Jalon G. Kilgore was born Jan. 27, 2005... is a public health major... older brother, Gerald, is also a member of the Gamecock football squad.

### J. KILGORE'S HIGHS

Tackles	15, Tennessee, 2023
Tackles for Loss	1.0, Missouri, 2023
Interception	
Pass Breakups	2, Missouri, 2023
Forced Fumbles	1, Kentucky, 2023
Punt Returns	. 3, Jacksonville St., 2023
Punt Return Yards	15, twice
Jacksonv	ville St. & Kentucky, 2023
Long Punt Return	15, Kentucky, 2023

## J. KILGORE'S STATISTICS

Year	GP/GS	UT	ΑT	TT	TFL	QBS	INT	PBU	QBH	FF	FR	
2023	12/11	46	30	76	1.5-4	0.0-0	1	6	0	1	0	
-PUNT RETURNS-												
Year	GP/GS		Ret	Yds	Avg	TD	Lo	ng				
2023	12/11		9	49	5.4	0		15				



### DEMETRIUS KNIGHT JR.

LB / 6-2 / 243 / S-SR / TR

LOCUST GROVE, GA.
(Strong Rock Christian/Charlotte)

- ◆ 2023 First-Team All-AAC (Coaches)
- ◆ 2021-22 ACC Academic Honor Roll
- ◆ 2020-21 ACC Academic Honor Roll
- ◆ 2019-20 ACC Academic Honor Roll

Sixth-year linebacker who transferred to South Carolina after one season at Charlotte... earned first-team all-conference honors in his lone season with the 49ers... previously spent four years at Georgia Tech... possesses good size and great speed... can play all three linebacker positions and all three downs... has appeared in 48 games over the past five seasons with 147 career tackles.

#### 2023 (Redshirt Senior)

Had a break out season in his first and only year at Charlotte, earning first-team All-American Athletic Conference honors from the league's 14 head coaches... was just the sixth 49er to earn first-team all-conference honors in program history... appeared in 12 games... led the 49ers with 96 tackles, second in the AAC in total tackles and third in tackles per game... posted 5.5 tackles for loss and 1.5 sacks... intercepted a team-high three passes, including a 16-yard "Pick-Six" at Maryland... also broke up four additional passes...

recorded double-digits in tackles three times with a season-high 13 at South Florida, 11 versus Memphis and 10 at Tulsa... had a pair of tackles for loss at Florida and at East Carolina... also registered a sack against the Gators.

#### 2022 (Senior)

Played in each of the season's first four contests for Georgia Tech... recorded nine tackles... did not play in the remainder of the season following the dismissal of head coach Geoff Collins... redshirted.

#### 2021 (Junior)

Saw action in all 12 games as a reserve linebacker and special teams stalwart for the Yellow Jackets... recorded six tackles, including two against top-ranked Georgia... scooped up a fumble and returned it 37 yards to set up a touchdown in win over North Carolina... completed the first pass attempt of his career when he threw a 4-yard toss for a first down on a fourth-and-two fake punt attempt against Boston College.

#### 2020 (Sophomore)

Collected 18 tackles, including one for loss, and forced a fumble in eight games for the Ramblin' Wreck... matched a season-high with four tackles three times - in the season opener at Florida State, the home opener versus UCF and against Notre Dame... posted a TFL and forced fumble against UCF... also had three stops in primetime win over Louisville.

#### 2019 (Freshman)

Appeared in all 12 games as a reserve linebacker at Georgia Tech... despite limited opportunities, still amassed 18 tackles including 10 solo stops on the season... recorded 2.0 tackles-for-loss for 14 yards, including 1.0 sacks for 11 yards and a forced fumble... also turned in a pair of pass breakups and passes defended... made his first collegiate tackle in the primetime season-opener at then-No. 1 Clemson... turned in his best performance at Duke where he recorded six tackles and a pass breakup... recorded a monumental strip sack in the endzone during the first quarter against Miami (Fla.) that was recovered for a touchdown... totaled three tackles in back-to-back games at Virginia and vs. Virginia Tech.

#### **HIGH SCHOOL**

Four-year starter at quarterback and two-time team captain at Strong Rock Christian School in Locust Grove, Ga... two-time first-team all-region and allarea honoree... threw for 1,025 yards and ran for 682 yards as a junior in 2017 and eclipsed the 1,000-yard marks in both passing and rushing as a senior in 2018... holds the school record with a 99-yard touchdown run... also played wide receiver and running back during his prep career for the Patriots... was named MVP of the USA Football Invitational when playing for the U.S. national team versus Canada at AT&T Stadium in Arlington, Texas... tabbed as the No. 30-ranked dual-threat quarterback in the nation by 247Sports... became the first NCAA Division I football student-athlete to ever come from Strong Rock Christian... coached by Tommy Webb... versatile athlete was a four-year letterwinner in basketball and baseball as well as football... once broke a rim during a slam dunk in a basketball game.

#### PERSONAL

Demetrius T. Knight Jr. was born Jan. 4, 2000... earned his degree in literature, media and communication from Georgia Tech... cousin, DeAngelo Hall, who was an all-America defensive back at Virginia Tech who went on to be selected with the No. 8 overall pick in the 2004 NFL Draft and become a three-time

Pro Bowler during a 14-year pro football career with the Atlanta Falcons, Oakland Raiders and Washington Redskins... Is also a distant cousin of R&B legends Gladys Knight and Aretha Franklin

KNIGHT JR.'S HIGHS
Tackles13, USF, 2023
Sacks, 1.0, Twice
Miami (Fla.), 2019 & Florida, 2023
Tackles for Loss2.0, Twice:
Florida, 2023 & East Carolina, 2023

VAUGUT ID SCHUCK

	KNIGHT JR.'S STATISTICS													
Year	GP/GS	UT	AT	TT	TFL	QBS	INT	PBU	QBH	FF	FR			
2019*	12/0	10	8	18	2.0-14	1.0-11	0	2	0	1	0			
2020*	8/0	11	7	18	1.0-1	0.0-0	0	0	0	1	0			
2021*	12/0	4	2	6	0.0-0	0.0-0	0	0	0	0	1			
2022*	4/0	5	4	9	0.0-0	0.0-0	0	0	0	0	0			
2023**	*12/12	44	52	96	5.5-23	1.5-15	3	4	0	0	0			
Total	48/12	74	73	147	8.5-38	2.5-26	3	6	0	2	1			
*Georgi	*Georgia Tech; **-Charlotte													



### Kai Kroeger

P / 6-4 / 213 / S-SR / 4L

LAKE FOREST, ILL. (LAKE FOREST)

- ◆ 2023-24 H. Boyd McWhorter Award Nominee
- ◆ 2023 SEC Fall Academic Honor Roll
- ♦ 2023 co-The President's Outstanding Student-Athlete Award
- ◆ 2022 First-Team All-America (ESPN.com, The Athletic)
- ◆ 2022 Second-Team All-America (Walter Camp, AFCA)
- 2022 Fourth-Team All-America (Phil Steele)
- ◆ 2022 First-Team All-SEC (AP, Coaches, USA Today, Phil Steele)
- 2022 Second-Team All-SEC (ProFootballFocus)
- 2022 Jim Carlen Award MVP Special Teams
- 2022 Nutrition Award
- 2022 SEC Fall Academic Honor Roll
- 2021 SEC Fall Academic Honor Roll
- ◆ 2020 SEC Coaches' All-Freshman Team
- 2020-21 SEC First-Year Academic Honor Roll

One of the top punters in school history returns for his fifth season with the Gamecocks... has served as the starting punter since his arrival on campus in 2020... earned All-SEC and All-America honors in 2022... averaging 43.9 yards per punt, second in school history, on 218 career punts over 48 games... also considered one of the nation's top holders... has completed 7-of-8 passes for 205 yards with three touchdowns, a 426.5 career quarterback rating... was South Carolina's male nominee for the SEC's H. Boyd McWhorter Award.

#### 2023 (Senior)

Served as the Gamecocks' punter and holder...averaged 43.2 yards on 62 punts... posted a net average of 41.3 yards... placed 22 of the 62 punts inside the 20-yard line (35.5 pct.) with just four touchbacks... logged nine punts of 50 yards or more... opponents returned just 11 punts for 41 yards, a 3.7-yard average... boomed a long punt of 60 yards against North Carolina while averaging 48.4 yards on five punts in the season opener... matched his career high with eight punts against both Kentucky and Clemson... completed 1-of-2 passes during the season for 32 yards... named to the SEC Fall Academic Honor roll... presented with a share of the President's Outstanding Student-Athlete Award along with Tyreek Johnson at the Garnet & Black Spring Game.

#### 2022 (Junior)

Turned in arguably the best seasons by a punter in school history... named a First-Team All-American by ESPN.com and The Athletic... was a second-team All-American according to Walter Camp and AFCA and a fourth-teamer according to Phil Steele... named first-team All-SEC by the AP, the SEC coaches, Phil Steele and USA TODAY... awarded the Jim Carlen Special Teams MVP Award and the Nutrition Award... one of 10 semifinalists for the Ray Guy Award... listed on "Ray's 8" six times during the season and was the Ray Guy National Punter of the Week following the Georgia State game... one of four finalists for the Mortell Award, which recognizes the nation's top holder... named the SEC co-Special Teams Player of the Week following the Vanderbilt game and was the SEC's Special Teams Player of the Week for his performance at Clemson... averaged 46.1 yards per punt, the best mark in the SEC, fifth in the country and the second-best single-season mark in school history... 18 of his 58 punts traveled 50 or more yards, including a season-long 79-yarder, the fourth-longest in FBS... 29 punts (50 pct.) pinned opponents inside their own 20-yard line... completed all four of his pass attempts, two on fake punts (vs. Georgia and at Florida) and two on fake field goals (vs. Vanderbilt and vs Notre Dame)... threw for 107 yards and two TDs, logging a passing efficiency rating of 489.7.. appeared on "Ray's 8" list for his performance against Georgia State, Georgia, Texas A&M, Missouri, Vanderbilt and Florida... averaged 49.1-yards on seven punts with a long of 79 in the season-opener against Georgia State, earning Ray Guy National Punter of the Week accolades... averaged 53.6-yards with a long of 69 yards on five punts at Vanderbilt... threw a 48-yard touchdown pass on a fake punt at Florida... saved his best game for last when he averaged 53.7 yards on seven punts at Clemson, with three inside the five-yard line... threw a 23-yard touchdown pass in the TaxSlayer Gator Bowl against Notre Dame... named to the SEC Fall Academic Honor Roll.

#### 2021 (Sophomore)

Averaged 42.9 yards on 59 punts... ranked 10th in the SEC in punting average... logged 14 punts of 50-plus yards with 23 fair catches, 23 inside the 20 and just two touchbacks... boomed a pair of punts that traveled 70-plus yards including a career-long 73-yarder at Texas A&M... also had a 70-yarder against Vanderbilt... is the only Carolina punter to have two 70-yard punts since 1984... named the SEC Special Teams Player of the Week and Ray Guy National Punter of the Week for his efforts against Vanderbilt when he averaged 56.8 yards on four punts... listed on "Ray's 8" list for his efforts against Kentucky when he placed four of five punts inside the 20... threw a 44-yard touchdown pass on a fake punt at Tennessee... named to the SEC Fall Academic Honor Roll.

#### 2020 (Freshman)

True freshman who enrolled in August and won the starting punting duties in fall camp... also served as the holder on placements... named to the SEC Coaches' All-Freshman team after averaging 43.3-yards per punt... boomed 39 punts for 1,690 yards with a long of 53... totaled seven punts of 50-plus yards and placed eight inside the 20 with just two touchbacks... ranked eighth in the SEC in punting average... got off to a slow start, with his first 10 punts over two games averaging just 37.8 yards... averaged 45.2 yards the rest of the season... averaged a single-game best 48.5 yards on two punts in the rain at Vanderbilt... boomed five punts for 242 yards (48.4 avg.) including a seasonbest 53-yarder, with three balls spotted inside the 20 in the win over Auburn, earning him SEC Special Teams Player of the Week honors... averaged 44.5 yards on two punts against Texas A&M, then averaged 44.7 yards on a seasonhigh seven punts against Missouri... averaged 46.0 yards on four punts, including a 52-yarder, against Georgia... completed his lone pass of the season, a 22-yarder to Dakereon Joyner on a fake punt for a first down at Kentucky... named to the SEC First-Year Academic Honor Roll.

#### HIGH SCHOOL

Graduated from Lake Forest (III.) High School in 2020... helped lead the Scouts to a 7-5 record and a spot in the 2019 state quarterfinals... named to the 2019 IHSFCA honorable mention 6A all-state team... averaged over 40 yards per punt as a junior... selected for all-conference honors and earned a spot on

the News-Sun and Pioneer Press all-area teams in 2018... named the North Suburban Conference Special Teams Player of the Year in 2018... coached by Chuck Spagnoli... considered the 41st-best prospect in Illinois and the third-best punter in the country according to the 247Sports Composite rankings... is the topranked player at his position in the country according to Kohl's Kicking.

#### **PERSONAL**

Kai Martin Kroeger was born June 11, 2002... graduated in May of 2024 with a major in history and a minor in criminal justice... working on his Master's in coaching education... interested in a career with the Secret Service... represented football on SAAC in 2022-23 and in 2023-24, and is South Carolina's representative on the SEC Football Leadership Council.

### 70-Yard Punts\*

Year	Punter	Opponent '	Yards
1979	Jay Feltz	Clemson	80
1983	Chris Norman	Miami (O)	80
1992	Marty Simpson	Vanderbilt	79
2022	Kai Kroeger	Georgia State	e 79
1981	Chris Norman	Virginia	75
2017	Joseph Charlton	Missouri	73
2021	Kai Kroeger	Texas A&M	73
1982	Chris Norman	Navy	70
2001	Tyeler Dean	Ohio State	70
2021	Kai Kroeger	Vanderbilt	70
*-Since	1979		

#### **KROEGER'S HIGHS**

#### **KROEGER'S STATISTICS**

	-PUNTING-														
Year	GP	No.	Yards	Avg.	Long	TB	FC	120	50+						
2020	10	39	1690	43.3	53	2	15	8	7						
2021	13	59	2534	42.9	73	2	23	23	14						
2022	13	58	2675	46.1	79	5	11	29	18						
2023	12	62	2676	43.2	60	4	26	22	9						
Total	48	218	9575	43.9	79	13	75	82	48						
				-PA	SSING-										
Year	GP	C-A-I	Pct.	Yds	TD	Lg									
2020	10	1-1-0	100.0	22	0	22									
2021	13	1-1-0	100.0	44	1	44									
2022	13	4-4-0	100.0	107	2	48									
2023	12	1-2-0	50.0	32	0	32									
Total	48	7-8-0	87.5	205	3	48									





### LANDON KURTZ

DB / 6-1 / 195 / FR / HS

FORT MILL, S.C. (FORT MILL)

Walk-on defensive back who joined the squad in the summer.

#### HIGH SCHOOL

Graduated from Fort Mill (S.C.) High School in 2024... played cornerback and wide receiver for the Jackets... was a three-year varsity starter... was an All-Region pick his junior year and 5A Upper State player of the week during his senior season... had 23 tackles along with two interceptions and nine pass breakups in his final campaign.

#### **PERSONAL**

Landon Kurtz was born Nov. 2, 2005.



## Gage <u>Larvadain</u>

WR / 5-9 / 180 / SR / TR

Donaldsonville, La. (Riverside Academy/Miami (Ohio))

- 2021 Southland Conference Freshman of the Year
- **♦** 2021 First-Team All-Southland Conference (Kick Returner)
- ◆ 2021 Second-Team All-Southland Conference (Wide Receiver)
- ◆ 2021 First-Team All-Louisiana (Return Specialist)
- ♦ 2021 Southland Commissioner's Fall Academic Honor Roll

Wide receiver and return specialist who began his career at Southeastern Louisiana... spent two years with the Lions before transferring to Miami (Ohio) for the 2023 season... smart and tough player who plays bigger than his measurables... has one year of eligibility remaining.

#### 2023 (Junior)

Played in 10 games in his first season with the Redhawks and head coach Chuck Martin in Oxford, Ohio... caught 42 passes for 679 yards and six touchdowns... averaged 16.2-yards per catch... rushed five times for 59 yards... added five punt returns for 55 yards... best game came at UMass when he caught eight passes for 273 yards and three touchdowns... included was a 99-yard touchdown reception... also had eight catches for 80 yards at Miami (Fla.) and seven catches for 85 yards against Toledo... hauled in a pair of TD passes at Western Michigan... had a 46-yard run and a 23-yard punt return versus Delaware State... missed a pair of games due to injury.

#### 2022 (Sophomore)

Played in 13 games for Southeastern Louisiana... recorded 59 catches for 731 yards and two touchdowns... averaged 25.1 yards on 20 kickoff returns... rushed for 74 yards on 15 carries... caught eight passes for 122 yards and a touchdown against Murray State... also caught eight passes for 94 yards at Samford... notched seven receptions for a season-high 137 yards against Northwestern State... had a 75-yard kickoff return at Lamar... the Lions went 9-4 and reached the second round of the FCS playoffs.

#### 2021 (Freshman)

Played in 13 games as a true freshman for the Southeastern Louisiana Lions from Hammond, La... named the Southland Conference Freshman of the Year... named All-Southland Conference at both wide receiver (second team) and kick returner (first team)... also earned first team All-Louisiana accolades at return specialist... caught 37 passes for 521 yards and five touchdowns... led the Southland and ranked 16th in FCS with a 26.6 kickoff return average with 611 yards on 23 kick returns... logged a pair of 100-yard receiving games, going for 104 on just three catches at Northwestern State, including an 88-yard touchdown reception, and for 115 and a score on a career-high 12 receptions

at UIW... named Southland and Louisiana Special Teams Player of the Week after tying a school record with a 100-yard kickoff return for a touchdown at Nicholls... also had a 76-yard touchdown reception in the win at the Colonels... the Lions went 9-4 and reached the second round of the FCS playoffs... coached by Frank Scelfo... earned a spot on the Southland Commissioner's Fall Academic Honor Roll.

#### **HIGH SCHOOL**

Two-sport standout at Riverside Academy... played quarterback, wide receiver and defensive back on the gridiron for the Rebels... accounted for 2.400 total yards and 33 touchdowns... named the Player of the Year in the New Orleans metro area by Friday Night Football, CrescentCitySports.com and NASH 106.1 FM... first-team Class 1A All-State basketball player... averaged 27 points, eight rebounds and seven assists on the way to helping his team to the Division IV state semifinals.

#### **PERSONAL**

Dillan Gage Larvadain was born Jan. 3, 2003... is a services management major.

### LARVADAIN'STATISTICS

	-RUS	SHING	-		
Year GP/GS	Att	Yds	Avg	TD	Long
2021* 13/4	9	30	3.3	0	14
2022* 13/3	15	74	4.9	0	19
2023**10/10	5	59	11.8	0	46
	-REC	EIVINC	j-		
Year GP/GS	Rec	Yds	Avg	TD	Long
2021* 13/4	37	521	14.1	5	88
2022* 13/3	59	731	12.4	2	46
2023**10/10	42	679	16.2	6	99
-KI	CKOF	F RETU	IRNS-		
Year GP/GS	Att	Yds	Avg	TD	Long
2021* 13/4	23	611	26.6	1	100
2022* 13/3	20	502	25.1	0	75
2023**10/10	0	0	-	0	-
-1	PUNT	RETUR	NS-		
Year GP/GS	Att	Yds	Avg	TD	Long
2021* 13/4	5	9	1.8	0	13
2022* 13/3	2	12	6.0	0	12
2023**10/10	г	55	11.0	0	23
2023 10/10	5	55	11.0	U	23

### LARVADAIN'S HIGHS

Carries 4, Cincinnati, 2023
Yards Rushing46, Delaware State, 2023
Long Rush46, Delaware State, 2023
Receptions8, Twice:
Miami (Fla.), 2023 & UMass, 2023
Yards Receiving273, UMass, 2023
Long Reception99, UMass, 2023
Receiving TDs3, UMass, 2023
100-Yard Receiving GamesOne
Punt Return Yards3, UMass, 2023
Longest Punt Return 23, Delaware St., 2023
Note: Miami (O) only



## Parker LAWSON

OL / 6-4 / 300 / SO / HS

LEXINGTON, S.C. (LEXINGTON)

Walk-on offensive lineman who joined the team in February of 2023 after going through a tryout camp.

#### 2023 (Freshman)

Enrolled at South Carolina as a true freshman... played on the University's club football team.

#### **HIGH SCHOOL**

Graduated from Lexington (S.C.) High School in May of 2023... played on the offensive line for the Wildcats' football team.

#### PERSONAL

Parker G. Lawson was born Aug. 4, 2005... is in the nursing program.



### VERSHON I EE

OL / 6-4 / 314 / R-SR / 3L

Woodbridge, Va. (Freedom)

- ◆ 2021 SEC Fall Academic Honor Roll
- ◆ 2020-21 SEC First-Year Academic Honor Roll

Veteran leader on the offensive line who returns for his fifth season... versatile performer who has lined up a tackle, guard and center during his Gamecock career... appeared in 38 career games, including 27 starts - 16 at left guard, six at right tackle and five at center.

#### 2023 (Redshirt Junior)

Started all 10 games in which he appeared... started the first five games at center... transitioned to right tackle to stabilize that position midway through the year. and made his first start at that position against Florida... missed the Missouri and Texas A&M games with an injury... started each of the final four games at right tackle.

#### 2022 (Redshirt Sophomore)

Third-year player who appeared in 12 contests including seven starts... started at left guard in each of the first seven games this season... did not make the trip to Florida due to illness.

#### 2021 (Redshirt Freshman)

Appeared in all 13 games, making nine starts... began the season as a reserve but moved into the starting lineup at left guard against Troy in week five and did not relinquish his starting role for the remainder of the season... named to the SEC Fall Academic Honor Roll.

#### 2020 (Freshman)

True freshman offensive tackle who enrolled in January and went through the abbreviated spring drills... saw action in each of the season's first three games... made his collegiate debut against Tennessee... made his first career start at Vanderbilt, playing the right tackle position... redshirted... named to the SEC First-Year Academic Honor Roll.

#### **HIGH SCHOOL**

Graduated early from Freedom High School in Woodbridge, Va... led the Eagles to an 11-1 record and a spot in the Class 6 playoffs as a senior... earned all-state honors and named first team all-district on both the offensive and defensive lines... earned second-team all-state honors in 2018... coached by Darryl Overton... also plays basketball and was a first-team all-district selection in 2018... also earned all-district honors in basketball... Rivals considered him the 18th-best player in Virginia and the 72nd-best offensive tackle in the class of 2020... ranked as the 18th-best player in Virginia, the 42nd-best offensive guard in the country and No. 707 overall in the 247Sports Composite.

#### <u>PERSONAI</u>

Vershon R. Lee was born Dec. 7, 2001... earned a degree in computer information systems in the summer of 2024... represented football on SAAC for 2022-23 and will again in 2023-24... father, Vernon, was the basketball coach at Freedom High in Virginia.



Daniel LESTER

PK / 6-1 / 220 / R-SO / SQ

LAND O'LAKES, FLA. (SUNLAKE)

Redshirt sophomore walk-on kicker... has an explosive leg... may have the strongest leg on the squad, just needs to become more consistent... is a candidate to handle kickoffs.

#### 2023 (Redshirt Freshman)

Reserve kicker who provided depth in his second season with the program.

#### 2022 (Freshman)

Joined the team in the summer as a walk-on... redshirted in his first season.

#### HIGH SCHOOL

Graduated from Sunlake High School in Land O' Lakes, Fla., in 2022... was 24-for-24 on PATs and 7-of-11 on field goals with a long of 52 yards... also averaged 37.7-yards on 35 punts for the Seahawks... named to the Suncoast News' 2021 All-Pasco Country team... selected to play in the Pasco County All-Star game... ranked No. 6 nationally in Kornblue Kicking rankings... also played soccer where he was coached by former NFL kicker Martin Gramatica.

#### **PERSONAL**

Daniel A. Lester Jr. was born Aug. 25, 2004... is a criminology and criminal justice major.



### EMAZON LITTLEJOHN

WR / 6-0 / 188 / FR / HS

GAFFNEY, S.C. (GAFFNEY)

Walk-on wide receiver who joined the squad in the summer.

#### **HIGH SCHOOL**

Graduated from Gaffney (S.C.) High School in 2024... played wide receiver and cornerback for the Indians... caught 57 passes for 869 yards and 11 touchdowns, earning all-state honors as a senior... selected for the North/South All-Star Game... had 64 grabs for 725 yards and four scores as a junior... totaled 130 catches for 1,751 yards and 16 TDs in 30 career games... also ran track.

#### PERSONAL

Emazon Littlejohn was born Jan. 15, 2006.



Mason L**OVE** 

PK/P / 6-0 / 192 / FR / HS

RIVERSIDE, MO. (PARK HILL SOUTH)

True freshman scholarship kicker/punter who graduated in December 2023 and enrolled at South Carolina in January... has some power in his leg... viewed as the backup punter behind All-American Kai Kroeger and competing for the kickoff spot... also works as a holder on placekicks.

#### HIGH SCHOOL

Kicker/punter from Park Hill South High School in Riverside, Mo., a suburb of Kansas City... graduated in December 2023... averaged 44 yards per punt and connected on 16-of-20 field goals and 17-of-18 extra points as a senior... long field goal was from 57 yards... 93 percent of his kickoffs were touchbacks... earned first-team all-conference as both a punter and placekicker as a senior... earned all-state honors both on the field and in the classroom... selected as an Under Armour All-American... won the punt and field goal competitions at the Texas Showcase in the spring of 2023... ranked by Kohl's as the nation's top punter and 22nd-best kicker.

#### **PERSONAL**

Mason Love was born May 20, 2006... is an exercise science major.



Buddy MACK III

DB / 6-1 / 210 / R-SR / TR

Greer, S.C. (Byrnes/Pitt)

Graduate transfer defensive back from Pitt who is originally from Greer, S.C. and played at Byrnes High School.... joined the squad as a walk-on in the spring... appeared in 39 games over the past four seasons for the Panthers... adds veteran depth at the safety position... could help on special teams.

#### 2023 (Redshirt Junior)

Played in all 12 games for the Pitt Panthers... made the switch back to safety and played primarily on special teams... did not record any statistics.

#### 2022 (Junior)

Played in five games including the bowl game against UCLA... served on special teams and as a reserve linebacker... did not record any statistics... redshirted.



#### 2021 (Sophomore)

Played in 11 games, serving on special teams and as a reserve safety... totaled 11 tackles... had a career-high five stops against New Hampshire.

#### 2020 (Freshman)

Enrolled at the University of Pittsburgh in January 2020 and participated in the Panthers' abbreviated spring drills... played in all 11 games on special teams and also served as a reserve safety... had seven tackles and a forced fumble... had a season-high three tackles against Virginia Tech... had two stops in the Austin Peay opener... forced a fumble while making a tackle on the kick-off cover unit at Georgia Tech.

#### HIGH SCHOOL

Graduated from Byrnes High School in Duncan, S.C. in December of 2019... compiled 40 tackles, nine tackles for loss, two sacks, two interceptions and four additional passes defended as a senior safety... named to the South Carolina Football Coaches Class 5A All-State Team... selected to play in the Shrine Bowl of the Carolinas all-star game... helped Byrnes to an 11-2 mark and the South Carolina High School League (SCHSL) Class 5A playoffs... coached by Reggie Shaw... rated one of the top 30 overall prospects in South Carolina by ESPN.

#### **PERSONAL**

Thomas Earl Mack III was born Feb. 8, 2002... earned his bachelor's degree in law, criminal justice and society and was pursuing graduate studies in Pitt's School of Education... grandfather, Roy Kirksey, was an offensive guard at

Maryland Eastern Shore and played four NFL seasons (1971-74), spending two years with the New York Jets and two with the Philadelphia Eagles.

MACI	C2 HIGH2
Tackles	. 5, New Hampshire, 202
Forced Fumbles	1. Georgia Tech. 2020

	MACK'S STATISTICS														
Year	GP/GS	UT	AT	TT	TFL	QBS	INT	PBU	QBH	FF	FR				
2020*	11/0	6	1	7	0.0-0	0.0-0	0	0	0	1	0				
2021*	11/0	4	7	11	0.0-0	0.0-0	0	0	0	0	0				
2022*	5/0	0	0	0	0.0-0	0.0-0	0	0	0	0	0				
2023*	12/0	0	0	0	0.0-0	0.0-0	0	0	0	0	0				
Total*	39/0	10	8	18	0.0-0	0.0-0	0	0	0	1	0				
*-Pitt															



## PAYTON **Mangrum**

WR / 5-11 / 201 / R-SR / 3L

GREENVILLE, S.C. (EASTSIDE)

- ◆ 2023 SEC Fall Academic Honor Roll
- ♦ 2023 Most Inspirational Walk-on
- 2022 Most Inspirational Walk-on
- ◆ 2022 SEC Fall Academic Honor Roll
- 2021 SEC Fall Academic Honor Roll
- ◆ 2020-21 SEC First-Year Academic Honor Roll

Fifth-year performer who works at wide receiver and on special teams... had developed into a leader and a "glue" guy... has the respect of the coaches and players... originally joined the program as a walk-on... was presented with the Jake Panus scholarship for the 2022 season... valuable special teams performer who has appeared in 39 games over the past four seasons.

#### 2023 (Redshirt Junior)

Selected as the Most Inspirational Walk-On and was the Gamecocks' representative for the Burlsworth Trophy... appeared in all 12 games primarily on special teams... caught two passes for 31 yards... had a 12-yard reception in the season opener against North Carolina and a 19-yard catch against Furman... named to the SEC Fall Academic Honor Roll.

#### 2022 (Redshirt Sophomore)

Awarded the Jake Panus scholarship prior to the start of the fall semester... nominated for the Burlsworth Trophy as a player who began his career as a walk-on... selected as the Most Inspirational Walk-on at the team's post-sea-

son banquet... saw action in all 13 games, primarily on special teams... credited with two tackles... named to the SEC Fall Academic Honor Roll.

#### 2021 (Redshirt Freshman)

Played in all 13 games, primarily on special teams, earning his first varsity letter... caught a 44-yard touchdown pass from Kai Kroeger on a fake punt at Tennessee... named to the SEC Fall Academic Honor Roll.

#### 2020 (Freshman)

True freshman walk-on wide receiver who joined the squad in the summer... made his collegiate debut in the season-finale at Kentucky... did not record any statistics... redshirted... named to the SEC First-Year Academic Honor Roll.

#### **HIGH SCHOOL**

Graduated from Eastside (S.C.) High School in 2020... was a three-year starter... caught 55 passes for 1,015 yards and 16 TDs as a senior... logged 209 catches for 3,247 yards and 43 touchdowns in his career, going over the 1,000-yard mark in two seasons... earned a spot on the 2019 South Carolina football coaches first team 4A all-state squad... helped the Eagles to an 8-3 record as a senior... coached by Andre Woolcock... also competed in track & field.

#### **PERSONAI**

Payton X. Mangrum was born Jan. 26, 2002... is a mass communications ma-

jor who graduated in May 2024... both parents graduated from South Carolina.



IMANURUM 3 31A11311C3													
Year	GP/GS	Rec	Yds	Avg	TD	Long							
2020	1/0	0	0	-	0	-							
2021	13/0	1	44	44.0	1	44							
2022	13/0	0	0	-	0	-							
2023	12/0	2	31	15.5	0	19							
Total	39/0	3	75	25.0	1	44							

MANICHIMA'S STATISTICS

MANGRUM	'S HIGHS
Receptions	1, Three times
Yards Receiving	44, Tennessee, 2021
Long Reception	44, Tennessee, 2021
Receiving Touchdowns	1, Tennessee, 2021



## NI Mansell

. / 6-3 / 300 / R-SR / SQ

Anderson, S.C. (Westside/Mercer)

Walk-on interior offensive lineman who began his career at Mercer... in his second season with the Gamecocks... appeared in 30 games with 12 starts for the Bears and head coach Drew Cronic, playing both left and right guard.

#### 2023 (Redshirt Junior)

Transfer from Mercer who joined the team over the summer as a walk-on... worked with the scout team until suffering an ankle injury in practice on Sept. 24... had season-ending surgery the next day... did not see any game action.

#### 2022 (Junior)

Played and started 10 of 11 games at Mercer, his first season as a regular on the offensive line... the Bears logged a 7-4 record in the SoCon.

#### 2021 (Sophomore)

Came off the bench in nine games for the Mercer Bears primarily at offensive guard... the Bears posted a 7-3 mark including a 6-2 ledger in the SoCon.

#### 2020 (Freshman)

Played in 11 games for Mercer primarily at offensive guard... logged a pair of starts... team played games in both the fall of 2020 and the spring of 2021, going 5-6 overall, including a 5-3 mark in the SoCon.

#### <u>HIGH SCHOOL</u>

Graduated from Westside High School in Anderson, S.C. in 2020... coached by Scott Earley... made the inaugural squad for the South Carolina Coaches All-State team as an honorable mention selection.

#### <u>PERSONAI</u>

Nigajuan J. Mansell was born June 3, 2002... is a services management major.





## Bam Martin-scott

LB / 6-2 / 241 / S-SR / 2L

FORT WAYNE, IND. (SNIDER/DODGE CITY C.C.)

#### ◆ 2024 Most Improved Player of the Spring - Defense

Linebacker who returns for his sixth year and his fourth at South Carolina after starting his career at Dodge City (Kan.) C.C... versatile player who is long and athletic... rangy and instinctive player who can blitz and cover... expected to play more of role this season after making tremendous strides a year ago... has appeared in 27 career games for the Garnet & Black with three starts... recognized as the Most Improved Player of the Spring for the defense at the Garnet & Black Spring Game.

#### 2023 (Redshirt Senior)

Appeared in 10 contests making three starts... played in just one of the first three games... saw his playing time increase as the season progressed and the Gamecocks moved into more of a 3-3-5 defensive set rather than their base 4-2-5... started each of the final three games, his first starts at Carolina... credited with 38 tackles including 32 over the final four games... logged 4.0 tackles for loss with a pair of sacks, two quarterback hurries and a pass breakup... posted a career-best 13 tackles in the win over Vanderbilt, including a sack... had never registered more than four tackles in a game prior to that performance... logged 10 tackles with a tackle for loss versus Clemson.

#### 2022 (Reshirt Junior)

Appeared in all 13 games as a reserve linebacker and on special teams... credited with 16 tackles including 10 solo stops... had an interception and three pass breakups... notched his lone tackle for loss against Georgia... recorded his first interception in the win over South Carolina State... posted a career-high four tackles and forced his first career fumble at Florida.

#### 2021 (Junior)

Joined the team in August after spending two years at Dodge City (Kan.) C.C... appeared in four games on special teams... saw action against Kentucky, Texas A&M, Auburn and Clemson... did not record any statistics... redshirted.

#### 2020 (Sophomore)

Spent his second year at Dodge City (Kan.) C.C... the Conquistadors did not play in the fall of 2020 due to COVID-19.

#### 2019 (Freshman)

Earned honorable mention all-KJCCC honors at Dodge City (Kan.) C.C... coached by Ricky Coon.

#### HIGH SCHOOL

Graduated from Snider High School in Fort Wayne, Ind. in 2019... a late bloomer who did not get much playing time in high school until his senior season.

### **PERSONAL**

Tavareon M. Martin-Scott was born July 4, 2000... earned the nickname "Bam" as a reference to the fireworks customary on his birthday... graduated in May 2023 with a degree in interdisciplinary studies.

### **MARTIN-SCOTT'S HIGHS**

Tackles	S	13, Vanderbilt, 2023
Tackles	for Loss	1.0, Four times
Sacks		1.0, Twice:
	Tenne	ssee & Vanderbilt, 2023
Interce	ption	1, S.C. State, 2022
Forced	Fumbles	1, Florida, 2022
QB Hu	rries	1, Three times
Pass Br	eakups	1, Three times

MARTIN	I-SCO	TT'S	STATI	STI	cs
			917411		$\overline{}$

Year	GP/GS	UT	AT	TT	TFL	QBS	INT	PBU	QBH	FF	FR
2019	2019 -Dodge City (Kan.) C.C										
2020			-Dodge City (Kan.) C.C								
2021	4/0	0	0	0	0.0-0	0.0-0	0	0	0	0	0
2022	13/0	10	6	16	1.0-2	0.0-0	1	3	1	1	0
2023	10/3	27	11	38	4.0-17	2.0-13	0	1	2	0	0_
Total	27/3	37	17	54	5.0-19	2.0-13	1	4	3	1	0



### Isaiah Mc**Clary**

DB / 6-1 / 170 / FR / HS

Irmo, S.C. (Irmo]

True freshman walk-on who graduated from nearby Irmo (S.C.) High School at semester and enrolled at Carolina in January... notched an interception in the Garnet & Black Spring Game... adds depth to the secondary in his first season in the Garnet & Black.

#### **HIGH SCHOOL**

Graduated from nearby Irmo (S.C.) High School in December 2023... played in the secondary for the Yellow Jackets where he earned all-state honors... tallied 100 tackles, 20 pass breakups and five interceptions as a senior... selected to play in the North/South All-Star game following his senior season and was named the Defensive MVP for the South.

#### PERSONAL

Isaiah McClary was born Feb. 11, 2006... is a computer science major.



### CHASE McCRACKEN

B / 5-11 / 210 / R-SO / SQ

HILTON HEAD, S.C. (HILTON HEAD ISLAND)

Walk-on running back who adds depth to the position in his third season with the program... has not seen any game action to date.

#### 2023 (Redshirt Freshman)

Running back who worked with the scout team... did not see any game action.

#### 2022 (Freshman)

Walk-on running back who joined the squad in the summer... worked with the scout team... did not see any game action... redshirted.

#### HIGH SCHOOL

Graduated from Hilton Head Island (S.C.) High School in 2022... coached by B.J. Payne... gained over 1,000 rushing yards in his senior season in 2021... was a first-team All-Region selection for the Seahawks.

#### PERSONAL

Chase D. McCracken was born Jan. 7, 2004... is a computer information systems major.



## **J**uju Mc**DOWELL**

/ 5-9 / 184 / SR / 3L

BAINBRIDGE, GA. (Lee County)

- ◆ 2023 co-Jim Carlen Special Teams Player of the Spring
- ◆ 2023 South Carolina Spirit Award Offense
- ♦ 2021-22 South Carolina Male Freshman of the Year
- ♦ 2021 Freshman All-SEC AP & RS (Coaches)
- ◆ 2021 Fourth-Team All-SEC KR (Phil Steele)



Senior running back who brings a veteran presence to the room... dynamic play-maker with the ball in his hands and when playing in space... has appeared in 35 games over the past three seasons with five starts... has rushed 140 times for 530 yards and six touchdowns, caught 44 passes for 363 yards and two scores and returned 24 kicks for 536 yards during his three-year career... earned two spots on the Coaches' Freshman All-SEC squad in 2021 as an all-purpose back and return specialist... was named the school's Male Freshman of the Year at the 2022 All-Sports Gala.

#### 2023 (Junior

Running back who appeared in 10 games with one start... missed the final two games of the regular season following a season-ending injury against Vanderbilt... rushed 26 times for 63 yards with a pair of touchdowns... also caught 11 passes for 105 yards and a score and returned four kickoffs for 62 yards... top game came in his lone start against Jacksonville State when he carried six times for 23 yards and caught three passes for 41 yards... scored twice in the Florida game, once on the ground and once through the air... turned in an excellent spring of 2023 when he was recognized as a co-winner of the Jim Carlen Special Teams Player of the Spring Award, along with DQ Smith, and garnered the South Carolina Spirit Award for the offense.

#### 2022 (Sophomore)

Second-year running back who played in all 13 games making a pair of starts... third on the team in rushing with 219 yards on 62 carries with two touchdowns... also caught 24 passes for 205 yards and a score... added five kickoff returns for 80 yards with a long of 27 yards... found the endzone against Arkansas, Charlotte and Tennessee... was on the receiving end of a career-high four passes against Charlotte... tallied his season-best performance on the ground in the win over Vanderbilt when he rushed five times for a season-high 48 yards... hauled in a career-long 65 yard pass in the win over Clemson. earned the start against Tennessee and in the TaxSlayer Gator Bowl against Notre Dame.

#### 2021 (Freshman)

Played in 12 games, making two starts as a true freshman... earned Freshman All-SEC honors from the league's 14 coaches as both an all-purpose back and as a return specialist... earned fourth-team All-SEC accolades as a kick returner from Phil Steele... finished third on the squad in rushing with 248 yards on 52 carries... caught nine passes for 53 yards and returned 15 kicks for 394 yards, a 26.3-yard average... ranked third in the SEC in kickoff returns and fourth in kick return yards... ranked third in the SEC and 20th in the country in kick return average... best game came at East Carolina when he rushed for a game-high 71 yards on 11 carries and returned a kickoff a season-best 63 yards, setting up the game-tying score in the fourth quarter... returned three kicks for a sea-

son-high 81 yards at Tennessee... scored his first career touchdown against Florida on a 2-yard run... had a 35-yard touchdown run, his longest rush of the season, in the Duke's Mayo Bowl win over North Carolina... made starts against Tennessee and Texas A&M.

#### **HIGH SCHOOL**

Played running back, receiver, defensive back and returned kicks and punts for the Trojans of Lee County High School in Leesburg, Ga... graduated in 2021... helped his team advance through the Georgia Class AAAAAA playoffs... considered the 67th player in the state of Georgia, the 42nd-best running back in the country and No. 756 overall, according to 247Sports Composite... Rivals ranked him as the 68th-best player in the Peach State and the No. 13 allpurpose back in the country.

### **PERSONAL**

Caleb Bernard "Juju" McDowell was born Aug. 27, 2003... is a psychology major.

### **MCDOWELL'S STATISTICS**

-RUSHING-								
Year	GP/GS	Att	Yds	Avg	TD	Long		
2021	12/2	52	248	4.8	2	35		
2022	13/2	62	219	3.5	2	27		
2023	10/1	26	63	2.4	2	17		
Total	35/5	140	530	3.8	6	35		
		-REC	EIVING	<u> </u>				
Year	GP/GS	Rec	Yds	Avg	TD	Long		
2021	12/2	9	53	5.9	0	13		
2022	13/2	24	205	8.5	1	65		
2023	10/1	11	105	9.5	1	27		
Total	35/5	44	363	8.3	2	65		
	-	KICK I	RETUR	NS-				
Year	GP/GS	Ret	Yds	Avg	TD	Long		
2021	12/2	15	394	26.3	0	63		
2022	13/2	5	80	16.0	0	27		
2023	10/1	4	62	15.5	0	23		
Total	35/5	24	536	22.3	0	63		

### MCDOWELL'S HIGHS

Carries 12, E	astern Illinois, 2021
Yards Rushing71,	East Carolina, 2021
Long Rush35, N	Iorth Carolina, 2021
Rushing TDs	1, Six times
Receptions	4, Charlotte, 2022
Yards Receiving	.65, Clemson, 2022
Long Reception	.65, Clemson, 2022
Receiving TDs	1, Twice:
Tennessee, 2	022 & Florida, 2023
Kickoff Returns	3, Four times
Kickoff Return Yards8	
Long Kickoff Return 63,	East Carolina, 2021



### Reid MIKESKA

TE / 6-5 / 254 / R-FR / SQ

Cypress, Texas (Bridgeland)

#### 2023 SEC Fall Academic Honor Roll

Redshirt freshman tight end who is developmental player with good size... looks to find a role on special teams and add depth at tight end in his second season on campus.

#### 2023 (Freshman)

True freshman tight end who worked with the scout team... did not see any action... redshirted in his first season with the Garnet & Black... named to the SEC Fall Academic Honor Roll.

#### **HIGH SCHOOL**

Tight end prospect who graduated from Bridgeland High School in Cypress, Texas in December, 2022... caught 21 passes for 201 yards and two touchdowns in 2022 as the Bears went 6-5... was a finalist for the Houston Touchdown Club Offensive Player of the Year and was a Texas District 16-6A second-team selection as a senior... coached by David Raffield... played tight end, H-back, and receiver as a junior... caught 24 passes for 229 yards and four touchdowns in 2021... helped the Bears to an 11-3 record and a Texas 6A D-II regional final... considered the 183rd-best player in the state of Texas and the 46th-best tight end in the country in the 247Sports Composite... ranked as the 198th-best player in the Lone Star State, and the 59th-best tight end in the nation according to On3 Consensus... ESPN ranked him as the 86th-best player in Texas and the 19th-best tight end-H in the country.

#### **PERSONAL**

Matthew Reid Mikeska was born Oct. 30, 2004... is a psychology major.



## Jakai Moore

OL / 6-6 / 306 / S-SR / 4L

Nokesville, Va. (Patriot)

- 2021 SEC Fall Academic Honor Roll
- ◆ 2020 SEC Fall Academic Honor Roll
- ◆ 2019-20 SEC First-Year Academic Honor Roll

Sixth-year offensive lineman who is long and athletic... combo guy who has seen action at both guard and tackle... figures to be in mix for a starting role... has appeared in 44 career games with 28 starts... has made 13 career starts at left tackle, seven at left guard, four at right guard and four at right tackle.

#### 2023 (Redshirt Senior)

Played in 11 games making nine starts... got the starting nod four times at right guard, four times at left guard and once at left tackle... started the first four games at right guard... appeared as a reserve in two of the next three games... returned to the starting lineup at left tackle at Texas A&M for an injured Tree Babalade, then moved to left guard for the final four contests.

#### 2022 (Redshirt Junior)

Fourth-year offensive lineman... appeared in all 13 games, working at both left tackle and left guard... earned eight starts, five at left tackle and three at left guard... moved into the starting lineup in week 4 against Charlotte at left tackle... held that starting position for five-consecutive games... started the final three games at left guard, the wins over Tennessee and Clemson and the loss in the TaxSlayer Gator Bowl against Notre Dame.

#### 2021 (Redshirt Sophomore)

Sat out spring ball after undergoing surgery for turf toe on his left foot... appeared in nine games, making three starts... earned starts at left tackle against Georgia, Kentucky and Troy... named to the SEC Fall Academic Honor Roll.

#### 2020 (Redshirt Freshman)

Second-year player who appeared in eight games making six starts... started each of the first two games (Tennessee and Florida) at right tackle... came off the bench to play in two of the next four contests... moved to left tackle where he started the final four games (Ole Miss, Missouri, Georgia and Kentucky)... helped pave the way for Kevin Harris to become Carolina's first 1,000-yard rusher since 2013... named to the SEC Fall Academic Honor Roll.

#### 2019 (Freshman)

True freshman who saw action in three games, making a pair of starts, but retained the year of eligibility... saw his first action in the win over Charleston Southern... got the starting nod at right tackle against Vanderbilt following injuries to Dylan Wonnum and Jaylen Nichols... also made the start at right tackle in the season finale against Clemson... named to the SEC First-Year Academic Honor Roll.

#### HIGH SCHOOL

Was a dual-sport athlete at Patriot High School in Nokesville, Va., graduating in 2019... led the Pioneers to a 7-4 record as a senior... earned 6A all-region honors as a senior while helping his team to the playoffs... coached by Brud Bicknell... also played basketball and was the 2016-17 Manassas Park Basketball Player of the Year after averaging 15 points and 10.5 rebounds... rated as the 13th-best player in Virginia, the 29th-best offensive guard in the country and No. 503 overall, according to 247Sports Composite.

#### PERSONA

Jakai D. Moore was born Dec. 26, 2000... graduated in May of 2023 with a degree in interdisciplinary studies.



## Aaron MORTON



CINCINNATI, OHIO (LOVELAND)

- 2023 SEC Fall Academic Honor Roll
- ◆ 2022 SEC Fall Academic Honor Roll
- ◆ 2021-22 SEC First-Year Academic Honor Roll

Walk-on wide receiver who adds depth to the position... has appeared in one game.

#### 2023 (Redshirt Sophomore)

Reserve wide receiver... made his only appearance as a Gamecock in the win over Furman... did not record any statistics... named to the SEC Fall Academic Honor Roll.

#### 2022 (Redshirt Freshman)

Wide receiver who was in his second season with the squad... worked with the scout team... did not see any game action... named to the SEC Fall Academic Honor Roll.

#### 2021 (Freshman)

Redshirted after joining the squad as a walk-on wideout... did not see any game action... named to the 2021-22 SEC First-Year Academic Honor Roll.

#### **HIGH SCHOOL**

Graduated from Loveland High School in Cincinnati, Ohio in 2021... was a three-year varsity letterwinner for the Tigers in both football and track & field... earned all-league honors in football... coached by Andy Cruse.

#### PERSONAL

Aaron Morton was born June 15, 2002... majoring in criminology and criminal justice... is the son of Gamecock senior associate football strength & conditioning coach Chip Morton.



### AARYN **PARKS**

/ 6-5 / 303 / R-SR / TR

SEAT PLEASANT, Md.
(NATIONAL CHRISTIAN ACADEMY/OKLAHOMA)

Offensive lineman who transferred to South Carolina after spending four years as a backup at Oklahoma... worked at tackle in the spring... appeared in eight games for the Sooners... has two years of eligibility remaining.

#### 2023 (Redshirt Junior)

Played in three games as a reserve offensive lineman... saw action vs. Arkansas State, at Tulsa and vs. West Virginia.

#### 2022 (Redshirt Sophomore)

Played in five games in backup role at tackle... saw action vs. UTEP, Kent State, at lowa State, vs. Baylor and vs. Florida State in Cheez-It Bowl.

#### 2021 (Redshirt Freshman)

Reserve offensive lineman... did not see any game action.

#### 2020 (Freshman)

Reserve offensive lineman... did not see any game action... redshirted in his first season at Oklahoma.

#### **HIGH SCHOOL**

Graduated from National Christian Academy in Fort Washington, Md... ranked the No. 69 recruit in the country by Rivals and No. 362 by 247Sports ... considered the No. 9 offensive tackle in the 2020 class by Rivals and No. 39 by ESPN... regarded as the No. 12 offensive guard by 247Sports... rated the No. 6 prospect in the state of Maryland by Rivals and No. 14 by 247Sports and ESPN.

#### <u>PERSONAL</u>

Aaryn J. Parks was born April 1, 2001... is a services management major.



### Rondarius Porter

T / 6-2 / 280 / R-SO / TR

Columbia, S.C. (Heathwood Hall/Lenoir-Rhyne)

Walk-on defensive lineman who enrolled at South Carolina in January and joined the squad after going through a tryout camp in February... a bit undersized but not deterred... loves football.

#### 2023 (Sophomore)

Was enrolled at Newberry College.

#### 2022 (Freshman)

Was a member of the Lenoir-Rhyne football team... played in eight games for the Bears as a defensive lineman... totaled 15 tackles including three tackles for loss and a sack... had a season best four tackles and a TFL against UVA Wise.

#### <u> HIGH SCHOOL</u>

Graduated from Heathwood Hall Episcopal School in 2022... was a four-time All-SCISA selection... was a two-time recipient of the SCISA Defensive Player of the Year award.

#### **PERSONAL**

Rondarius Porter was born Oct. 22, 2003... is a retailing major... is a younger brother to current Gamecock linebacker Ronnie Porter.





### RONNIE PORTER

LB / 6-1 / 244 / R-JR / 1L

COLUMBIA, S.C. (HEATHWOOD HALL)

Walk-on linebacker who begins his fourth season in the program... has runstopping ability and understands the defense... has been a productive special teams performer.

#### 2023 (Redshirt Sophomore)

Reserve linebacker... saw action in all 12 games primarily as a special teams performer... credited with three tackles and a quarterback hurry... logged stops against Tennessee, Florida and Vanderbilt.

#### 2022 (Redshirt Freshman)

Linebacker who worked with the scout team... did not see any game action.

#### 2021 (Freshman)

Local product who joined the squad in the summer... worked with the scout team as a true freshman... did not see any game action... redshirted.

#### HIGH SCHOOL

Graduated from Columbia's Heathwood Hall Episcopal in 2021... was a running back and linebacker for Danny Lewis... named the 2020 Richland County Player of the Year... rushed for over 1,800 yards and 18 TDs and had 112 tackles with eight sacks as a senior for the Highlanders... also played basketball.

#### **PERSONAL**

Ronnie M. Porter Jr. was born Dec. 13, 2002... is a retailing major... is an older brother to current Gamecock defensive lineman Rondarius Porter.

RONNIE P	ORTER'S HIGHS
ackles	1, Three times
OB Hurries	1. Furman. 2023

RONNIE PORTER'S STATISTICS											
Year	Year GP/GS UT AT TT TFL QBS INT PBU QBH FF FR									FR	
2021	2021 - Redshirted - Did Not Play -										
2022	2 - Did Not Play -										
2023	12/0	2	1	3	0.0-0	0.0-0	0	0	1	0	0
Total	12/0	2	1	3	0.0-0	0.0-0	0	0	1	0	0



### KAM Pringle

DL / 6-8 / 345 / FR / HS

DORCHESTER, S.C. (WOODLAND)

Highly-regarded offensive line prospect who graduated from high school at semester and enrolled at Carolina in January... went through spring drills where he worked at tackle... blessed with excellent size.

#### **HIGH SCHOOL**

Offensive line prospect from Dorchester (S.C.) Woodland High School who graduated in December 2023... coached by Eddie Ford... helped his team to an 8-3 record as a senior... named the Class 2A Lower State Defensive Lineman of the Year by the South Carolina Football Coaches Association... named to the Class 2A All-State team by the high school coaches in 2023... named an Under Armour All-American... selected to play in the Shrine Bowl of the Carolinas following his senior season.

#### <u>PERSONA</u>

 $Kameron\ Ray\ Pringle\ was\ born\ Sept.\ 13,2005...\ is\ a\ physical\ education\ major.$ 



COLE RASMUSSEN

LS / 6-0 / 213 / R-SR / SQ

FORT MILL, S.C. (FORT MILL/CHARLESTON SOUTHERN)

Fifth-year long snapper who will compete for the backup duties behind All-SEC performer Hunter Rogers in 2024... began his collegiate career at Charleston Southern.

#### 2023 (Redshirt Junior)

Reserve long snapper... did not see any game action.

#### 2022 (Redshirt Sophomore)

Reserve long snapper... did not see any game action.

#### 2021 (Redshirt Freshman)

Enrolled at South Carolina in January and joined the team in the spring after a tryout... served as a reserve deep snapper... did not see any game action.

#### 2020 (Freshman)

Spent the fall as a walk-on at Charleston Southern... the Buccaneers had their fall season postponed until the spring of 2021.

#### **HIGH SCHOOL**

Graduated from Fort Mill (S.C.) High School in 2020... played outside linebacker and was the long snapper for the Yellow Jackets... coached by Rob McNeely.

#### PERSONAL

Coston Cole Rasmussen was born June 7, 2002... is a services management major.



## JAKE **RECKER**

OL / 6-5 / 300 / FR / HS

Indian Land, S.C. (Indian Land)

True freshman walk-on offensive lineman... joined the team in the summer... expected to work at guard in his first season with the Garnet & Black.

### <u>HIGH SCHOOL</u>

Graduated from Indian Land (S.C.) High School in 2024... earned all-region honors as an offensive tackle... also handled the long snapping duties... selected to play in the North/South All-Star game following his senior season... three-sport athlete who also played basketball and competed in track & field for the Warriors.

#### <u>PERSONAL</u>

Jacob Recker was born Oct. 17, 2005.



## ANTE ENO

B / 6-2 / 214 / FR / HS

Boston, Mass. (Cheshire Academy)

True freshman signal-caller who graduated from high school at semester and enrolled at South Carolina in January... the lone quarterback in the 2024 signing class.

10

#### **HIGH SCHOOL**

Graduated from Cheshire (Conn.) Academy in December of 2023... led the Cats to a 7-2 record as a senior... completed 159-of-248 passes (64.1 percent) for 2,358 yards with 20 touchdowns and seven interceptions... added 232 yards and eight touchdowns on the ground... selected as an Under Armour All-American and named a team captain for the game... was an Elite 11 Finalist... coached by Bill Mella... previously played at Windsor (Conn.) Loomis Chaffee... also played baseball and basketball during his prep career.

#### PERSONAL

Dante A. Reno was born April 28, 2004... is a sport and entertainment management major... is the son of Yale football coach Tony Reno.



Erio RICE



WR / 6-1 / 202 / R-JR / SQ

COLUMBIA, S.C. (A.C. FLORA)

- 2023 SEC Fall Academic Honor Roll
- ♦ 2022 SEC Fall Academic Honor Roll
- ♦ 2021-22 SEC First-Year Academic Honor Roll

Fourth-year walk-on who adds depth to the wide receiving corps... possesses length, size and ball skills... has appeared in one game.

#### 2023 (Redshirt Sophomore)

Third-year player who spent the season on the scout team... appeared in his first collegiate game, getting into the Furman contest... did not record any statistics... named to the SEC Fall Academic Honor Roll.

#### 2022 (Redshirt Freshman)

Second-year wide receiver... worked with the scout team... did not see any game action... named to the SEC Fall Academic Honor Roll.

#### 2021 (Freshman)

Walk-on wideout who worked with the scout team... did not see any game action... redshirted... named to the 2021-22 SEC First-Year Academic Honor Roll.

#### HIGH SCHOOL

Graduated from Columbia's A.C. Flora High School in 2021... caught 27 passes for 672 yards with nine touchdowns in his senior season for the Falcons... helped A.C. Flora to its first state title in 2020... logged seven receptions for 117 yards and two scores in the title game against North Myrtle Beach... coached by Dustin Curtis... named to the South Carolina Football Coaches Association 4A All-State team and was an all-region pick... also played basketball.

#### PERSONAL

Eriq M. Rice was born March 28, 2003... is a sport and entertainment management major.



Jamian RISHER JR.

LB / 6-1 / 225 / R-SO / 1L

VARNVILLE, S.C. (WADE HAMPTON)

Walk-on linebacker who earned his way onto the roster in 2023 out of a tryout camp and worked his way onto the field as a special teams performer... figures to have a role on special teams again in 2024 and provide depth at linebacker.

#### 2023 (Redshirt Freshman)

Walk-on linebacker who joined the squad in the summer following an oncampus tryout... worked his way into regular duty on special teams, appearing in each of the final six games of the season...did not record any statistics.

#### 2022 (Freshman)

Was a student at South Carolina but not on the football team.

#### HIGH SCHOOL

Graduated from Wade Hampton (Hampton, S.C.) High School in 2022... was a four-year starter for the Red Devils... played several positions in his prep career including a stint at quarterback as a senior... played in the North-South All-Star Game following his senior year where he started at free safety... named first-team All-Region after both his sophomore and junior seasons... earned Defensive Player of the Year honors in 2019... helped the Red Devils to the conference and region titles in both 2018 and 2019... coached by Rob Hanna and Jerry Brown... also played basketball and competed in track & field.

#### **PERSONAL**

Jamian LaNorris Risher Jr. was born Sept. 5, 2003... is a sport and entertainment management major.



HUNTER ROGERS

LS / 6-1 / 206 / R-SR / 3L

COLUMBIA, S.C. (Spring Valley)

- 2023 First-Team All-SEC (Coaches)
- 2023 Second-Team All-SEC (Phil Steele)
- 2022 Second-Team All-SEC (Coaches, Phil Steele)
- ▶ 2022 SEC Fall Academic Honor Roll
- ◆ 2021 SEC Fall Academic Honor Roll

Fifth-year deep snapper who has been an All-SEC performer in each of the past two seasons... handles both the long- and short-snapping duties... very consistent in his performance... local product who has appeared in 30 career games in a Gamecock uniform... has been credited with five rushing yards and a 23-yard touchdown reception along with six tackles.

#### 2023 (Redshirt Junior)

Played in all 12 games... earned first-team All-SEC honors from the league's 14 coaches and was a second-team All-SEC performer according to Phil Steele... handled both the long- and short-snapping duties for the second-straight season.... the Gamecocks did not have any kicks blocked... credited with three tackles on punt coverage despite only 11 punts returned all season.

#### 2022 (Redshirt Sophomore)

Third-year deep snapper who handled both the short- and long-snapping duties... played in all 13 games... named to the Coaches All-SEC Second Team and Second-Team All-SEC by Phil Steele... rushed one time for five yards in a designed fake in the win over Georgia State, picking up a first down that enabled the Gamecocks to score their first touchdown of the season... scored from 23-yards out on a fake field goal pass reception in the TaxSlayer Gator Bowl against Notre Dame... credited with three tackles... named to the SEC Fall Academic Honor Roll... placed on scholarship following the season.

#### 2021 (Redshirt Freshman)

Local product who did not play in the first eight games... took over the long snapping duties on punts midway through the season... made his first appearance against Florida in week nine, snapping to punter Kai Kroeger and held that position over the final five games... did not record any statistics... named to the SEC Fall Academic Honor Roll.

#### 2020 (Freshman)

Reserve long snapper... did not see any game action... redshirted.

#### <u>HIGH SCHOOL</u>

Graduated from Columbia's Spring Valley High in 2020... was the deep snapper for the Vikings, along with playing wide receiver... recorded 41 receptions for 563 yards with seven touchdowns as a senior for head coach Robin Bacon... earned a spot on the 2019 South Carolina football coaches first team 4A all-state squad as a specialist... played in the Blue-Grey All-American Game... competed at the Kohl's Senior Challenge... also played baseball.

#### **PERSONAL**

Hunter Julian Rogers was born Jan. 17, 2002... is a sport and entertainment management major who graduated in the summer of 2024.





### Tyshawn RUSSELL

21

WR / 5-11 / 195 / SO / 1L

HARRISBURG, PA.
(BISHOP McDevitt)

#### ◆ 2023-24 First-Year SEC Academic Honor Roll

Second-year wide receiver who is blessed with excellent speed... learning how to play and use his skill set to adapt to the college game... candidate to be used in the kick return game... gained some valuable experience as a true freshman in 2023, appearing in 10 contests.

#### 2023 (Freshman)

Appeared in 10 games as a true freshman... saw action in just one of the first three contests, then in the final nine games of the season... recorded five catches for 81 yards... best game came against Furman when he logged a par of receptions for 65 yards, including a 50-yard touchdown strike from LaNorris Sellers... also had catches against Mississippi State, Tennessee and Clemson... had one kickoff return for 12 yards against Furman... named to the SEC First-Year Academic Honor Roll.

#### **HIGH SCHOOL**

Graduated from Bishop McDevitt High School in Harrisburg, Pa. in 2023... helped the Crusaders to the 2022 4A PIAA state championship... finished his senior season with 61 catches for 1,334 yards and 22 touchdowns... coached by Jeff Weachter... did not play wide receiver until his senior year of high school... played cornerback and safety as a junior, collecting 29 tackles with

two interceptions... rated as the 24th-best player in the state and the 147th-best wide receiver in the nation by 247Sports Composite... ranked as the 25th-best player in the state and the 53rd-best "athlete" in the nation by On3 Composite... ESPN rated him as the 25th-best player in Pennsylvania and the No. 142 wide receiver in the country.

#### **PERSONAL**

Tyshawn S. Russell was born Dec. 16, 2004... is a sport and entertainment management major.

#### **RUSSELL'S STATISTICS**

-RECEIVING-								
GP/GS	Rec	Yds	Avg	TD	Long			
10/0	5	81	16.2	1	50			
-KICK RETURNS-								
GP/GS	Ret	Yds	Avg	TD	Long			
10/0	1	12	12.0	0	12			
	10/0 - GP/GS	GP/GS Rec 10/0 5 -KICK F GP/GS Ret	GP/GS Rec Yds 10/0 5 81 -KICK RETUR GP/GS Ret Yds	GP/GS         Rec         Yds         Avg           10/0         5         81         16.2           −KICK RETURNS−           GP/GS         Ret         Yds         Avg	<b>GP/GS Rec Yds Avg TD</b> 10/0 5 81 16.2 1			

RUSSEL	ĽS	HI	GHS

2, Furman, 2023
. 65, Furman, 2023
. 50, Furman, 2023
1, Furman, 2023
1, Furman, 2023
. 12, Furman, 2023
. 12, Furman, 2023



## Neil **SALVAGE III**

RB / 5-9 / 195 / FR / HS

WAXHAW, N.C. (CHARLOTTE LATIN)

Walk-on running back who joined the squad in the summer.

#### HIGH SCHOOL

Graduated from Charlotte (N.C.) Latin School in 2024... running back who also saw action at wide receiver and defensive back... gained 1,223 all-purpose yards in 10 games... averaged 4.9 yards per carry with five touchdowns... earned second-team CISAA all-conference accolades... team captain and MVP for the Hawks... coached by Drew Dayton.

### **PERSONAL**

Neil Salvage III was born Jan. 10, 2006.



# RAHEIM "ROCKET" SANDERS



RB / 6-0 / 230 / SR / TR

Rockledge, Fla. (Rockledge/Arkansas)

- ♦ 2023 Arkansas Team Captain
- ◆ 2022 First-Team All-SEC (AP, USA Today)
- 2022 Second-Team All-SEC (Coaches, PFF)
- ◆ 2022 Fall SEC Academic Honor Roll
- 2021 SEC All-Freshman (Coaches)
- ◆ 2021-22 First-Year SEC Academic Honor Roll

Transfer running back from Arkansas who joined the team in January... did not participate in spring drills while rehabbing from shoulder surgery... proven seasoned veteran who was a first-team All-SEC selection in 2022... appeared in 32 games in three seasons for the Razorbacks starting 18 contests... rushed 398 times for 2,230 yards with 17 TDs... added 49 receptions for 455 yards and three scores... owns nine 100-yard rushing games with a career best of 232 yards against Ole Miss in 2022... has one year of eligibility remaining.

#### 2023 (Junior)

A preseason All-American and on every notable preseason watch list... was the only returning player in the nation with 1,400 yards rushing and 250 yards receiving in his career... limited to just six games after injuring his knee in the season opener against Western Carolina... rushed 62 times for 209 yards and a pair of touchdowns... added 10 receptions for 75 yards... best game came at Florida when he rushed 18 times for 103 yards to help Arkansas to its first-ever win in the Swamp... voted a team captain.

#### 2022 (Sophomore)

Started all 13 games as one of the nation's premiere running backs... earned first-team AP All-SEC honors and was a second-team selection by the coaches... logged 1,443 yards rushing and 10 TDs along with 28 receptions for 271 yards and two scores... his 1,443 rushing yards were the fourth-most by a Razorback all time and ranked second in the SEC and 13th nationally... one of just 20 players at the FBS level to average of 100 yards rushing, averaging 111.0 per game... his 6.50 yards per carry ranks fifth in school history... 222 carries ranks 10th all time at Arkansas for a single season... his seven 100-yard games tied for the third-most in a season in school history... caught at least one pass in 11 of 13 games... ran for 117 yards on 20 carries in the seasonopening win over Cincinnati... scored twice and rolled to 156 yards on 24 carries in a victory vs. South Carolina... found the end zone twice in win over Missouri State, taking a shovel pass 73 yards for a score and rushing for 167 yards on 22 carries with another touchdown for a total of 242 yards, making him one of just two SEC players (Florida's Percy Harvin) since 2000 to record 150+ rushing yards with a rushing TD and 70+ receiving yards with a receiving TD... became just the sixth Razorback to rush for 100+ yards against Alabama, gaining 101 yards on 22 carries with a touchdown... posted back-to-back games with 170+ yards rushing, going for 175 yards and two TDs on 15 carries in win at BYU and followed up with 171 yards on 16 carries in win at Auburn... his performance at Auburn garnered him his first SEC Offensive Player of the Week accolade... recorded a career-best 232 yards – fifth-most in Arkansas history – with a career-high three touchdowns on 24 carries in bowl-clinching win over Ole Miss to earn his second SEC Offensive Player of the Week honor of the season... injured early in AutoZone Liberty Bowl victory vs. Kansas.

#### 2021 (Freshman)

Earned SEC All-Freshman honors from the league's coaches after playing in all 13 games... finished with 578 rushing yards (5.2 ypc) and five touchdowns on the ground while also contributing 11 receptions for 109 yards and a score... tallied 706 all-purpose yards... ranked second on the team in rushing yards... registered one 100-yard rushing game... had two games with multiple rushing touchdowns... ran the ball seven times for 44 yards against Rice in his collegiate debut... scored his first collegiate touchdown against Texas... recorded his first collegiate reception for 22 yards at Georgia... went for a career-high 139 yards on 17 rushing attempts (8.2 ypc) with a long of 42 yards and added a career-best three receptions for 26 yards at Ole Miss... his 139 rushing yards were the most by an Arkansas rusher during the season... charted 79 yards on 13 carries in bowl win over Penn State.

#### **HIGH SCHOOL**

Played running back, wide receiver and linebacker for head coach Wayne Younger at Rockledge (Fla.) High School... as a senior, rushed for 317 yards (15.9 ypc) and four touchdowns while making 24 catches for 391 yards (16.3 ypc) with four scores... also totaled 237 kick return yards with a touchdown... appeared in the state playoffs each of his final two seasons, finishing with a 7-2 record as a senior and an 8-2 record as a junior... also played basketball and competed in track and field... averaged 9.5 points and 5.7 rebounds as a junior... rated the No. 19 player in Florida by 247Sports and No. 8 athlete in the country... slotted at No. 160 in the Top247 list... ranked No. 250 in Rivals 250.

#### **PERSONAL**

Raheim G. Sanders was born June 8, 2002... is a services management major.

#### **R. SANDERS' STATISTICS**

-RUSHING-								
Year GP/GS	Att	Yds	Avg	TD	Long			
2021* 13/0	114	578	5.1	5	42			
2022* 13/13	222	1443	6.5	10	76			
2023* 6/5	62	209	3.4	2	19			
Total* 32/18	398	2230	5.6	17	76			
	-REC	EIVINC	j-					
Year GP/GS	Rec	Yds	Avg	TD	Long			
2021* 13/0	11	109	9.9	1	24			
2022* 13/13	28	271	9.7	2	73			
2023* 6/5	10	75	7.5	0	20			
Total* 32/18	49	455	9.3	3	73			
-KICK RETURNS-								
Year GP/GS	Att	Yds	Avg	TD	Long			
2021* 13/0	1	19	19.0	0	19			
* Arkaneae								

#### **SANDERS' HIGHS**

Carries24, Twice South Carolina, 2022 & Ole Miss, 2022
Yards Rushing232, Ole Miss, 2022
Long Rush76, Ole Miss, 2022
Rushing TDs3, Ole Miss, 2022
100-yard Rushing GamesNine
Receptions5, Ole Miss, 2022
Yards Receiving 75, Missouri State, 2022
Long Reception73, Missouri State, 2022
Receiving TDs1, Twice:
Missouri State, 2022 & Missouri, 2022
Kickoff Returns 1, Texas, 2021
Kickoff Return Yards 19, Texas, 2021
Long Kickoff Return 19, Texas, 2021

NULL 30



- ◆ 2023 Third-Team All-SEC (College Football Network)
- ◆ 2023 Fourth-Team All-SEC (Phil Steele)
- ◆ 2023 Nutrition Award
- ◆ 2023 Rex Enright Defensive Player of the Spring
- ◆ 2023 co-South Carolina Spirit Award Defense

Talented defensive tackle who came into his own in 2023... big, athletic player who figures to be a stalwart in the middle of the defensive line in 2024... blessed with tremendous athletic ability and a higher ceiling... has the skill set that can take over a game... has appeared in 25 games over the past three seasons with seven career starts.

#### 2023 (Redshirt Sophomore)

Turned in an impressive spring session when he was recognized as the Rex Enright Defensive Player of the Spring and shared the Spirit Award for the defense with Alex Huntley... earned third-team All-SEC honors from College Football Network and was a fourth-team all-league performer according to Phil Steele... played in all 12 games starting seven contests at defensive tack-le... recorded 43 tackles, most among the defensive linemen, with a team-leading 9.5 tackles for loss and a team-high 4.5 sacks... credited with four pass breakups and four quarterback hurries... posted at least 1.0 tackle for loss in seven of the 12 games... earned SEC Defensive Lineman of the Week accolades for his performance against Georgia despite a losing outcome... credited with a career high nine tackles against Georgia, while also recording 2.0 tackles for loss and 1.0 sack... notched 1.5 sacks against Florida... credited with five tackles and 1.0 tackles for loss against Clemson... presented with the Nutrition Award following the season.

#### 2022 (Redshirt Freshman)

Appeared in 12 games... did not play against Charlotte... credited with 16 tackles including 1.0 sack, a pass breakup and two quarterback hurries... posted his first career tackle against Arkansas, first pass breakup against Georgia and first quarterback hurry of the season in the win over South Carolina State... also had a QB hurry at Vanderbilt... credited with a tackle in each of the final seven games... had three tackles including his first sack and tackle for loss at Florida... put together a solid TaxSlayer Gator Bowl game against Notre Dame with a career-high four stops.

#### 2021 (Freshman)

True freshman defensive lineman who saw action in two contests... appeared in both the season opener against Eastern Illinois and in the season finale against North Carolina in the Duke's Mayo Bowl... credited with a quarterback hurry versus Elu... redshirted in his first season with the Garnet & Black.

#### **HIGH SCHOOL**

Played defensive tackle and tight end at Marion (S.C.) High School, graduating in 2021... helped the Swamp Foxes reach the Class 2A state championship game as a senior in 2020... named the HSSR-SCHSL AA Defensive Player of the Year... posted 26 tackles with five tackles for loss and a pair of sacks as a junior in 2019... coached by Randall State... also played basketball... averaged a double-double on the hardwood as a junior, earning 6-3A Player of the Year accolades... rated as the eighth-best player in South Carolina, the 40th-best defensive tackle in the country and No. 662 overall by 247Sports Composite... Rivals ranked him as the seventh-best player in the state.

#### **PERSONAL**

Tanaeri J. Sanders was born July 30, 2003... is a criminology and criminal justice major.

T.J. SANDERS' STATISTICS											
Year	GP/GS	UT	AT	TT	TFL	QBS	INT	PBU	QBH	FF	FR
2021	2/0	0	0	0	0.0-0	0.0-0	0	0	1	0	0
2022	12/0	6	10	16	1.0-6	1.0-6	0	1	2	0	0
2023	12/7	28	15	43	9.5-35	4.5-23	0	4	4	0	0
Total	26/7	34	25	59	10.5-41	5.5-29	0	5	7	0	0



### T.J. SANDERS' HIGHS

	9, Georgia, 2023
Sacks	1.5, Florida, 2022
Tackles for Lo	ss2.0, Twice:
	Furman, 2023 & Georgia, 2023
QB Hurries	2, Texas A&M, 2023
Pass Breakups	s1, Five times



ZAHBARI SANDY

B / 6-2 / 204 / R-FR / SQ

Washington, D.C. (St. John's College)

#### 2023-24 First-Year SEC Academic Honor Roll

Second-year defensive back... suffered an ACL injury during a scrimmage in the spring and will likely miss all of the 2024 season.

### 2023 (Freshman)

Reserve defensive back... saw limited action in two contests, appearing against both Furman and Georgia... did not record any statistics... named to the SEC First-Year Academic Honor Roll.

#### <u>HIGH SCHOOL</u>

Graduated from St. John's College in Washington, D.C. in 2023... was the first public commit for the class of 2023 for the Gamecocks... helped the Cadets go 8-4 in his senior season including a win over DeMatha in the Washington Catholic Athletic Conference Capital Division championship game... coached by Gary Fasching... rated the fourth-best player in the District of Columbia, the 58th-best safety in the country and No. 624 overall according to 247Sports Composite... ranked as the fourth-best player in D.C., the 57th-best safety in the country and No. 602 overall by On3 Consensus... ESPN considered him the fifth-best player in D.C. and the 69th-best cornerback in the nation.



#### **PERSONAL**

Zahbari E. Sandy was born Jan. 16, 2005... is a sport and entertainment management major.



Larry SCOTT

39

16

RB / 5-11 / 224 / R-JR / HS

Port Wentworth, Ga. (South Effingham)

Walk-on running back who joined the squad after attending a tryout camp in February... smart and detailed... could help on special teams.

#### 2023 (Redshirt Sophomore)

Enrolled as a student South Carolina but was not a member of the football program.

#### 2022 (Redshirt Freshman)

Enrolled as a student at South Carolina but was not a member of the football program.

#### 2021 (Freshman)

Enrolled as a student at South Carolina but was not a member of the football program.

#### **HIGH SCHOOL**

Graduated from South Effingham High School in Guyton, Ga. in 2021... earned second-team all-region honors in 2020 at running back... was also recognized as an All-Savannah team honorable mention and a Heisman Scholar Award winner

#### **PERSONAL**

Larry A. Scott was born March 18, 2003... is a sport and entertainment management major.



## LaNorris SELLERS

OB / 6-3 / 242 / R-FR / SO

FLORENCE, S.C. (South Florence)

- ♦ 2024 Joe Morrison Offensive Player of the Spring
- ♦ 2023 SEC Fall Academic Honor Roll

Talented redshirt freshman quarterback who enters the fall as the favorite to be the starting signal-caller... named the starting quarterback entering the fall after he was named the Joe Morrison Offensive Player of the Spring... was impressive in limited duty as a true freshman last fall... athletic quarterback with excellent speed and size and a strong arm... has a tremendous upside... hard worker with a long attention span and detail oriented.

#### 2023 (Freshman)

Enrolled in January... made three appearances as a true freshman... completed all four of his passes for 86 yards and a touchdown... also rushed five times for 51 yards and a score... made his debut in the win over Furman... was a a perfect 4-for-4 for 86 yards and two touchdowns against the Paladins, including a 50-yard bomb to fellow freshman Tyshawn Russell... appeared in the win against Vanderbilt and recorded his first rushing touchdown, a 36-yard scamper... also saw action in the Kentucky win, carrying the ball twice for nine yards... named to the SEC Fall Academic Honor Roll.

#### HIGH SCHOOL

Graduated from South Florence (S.C.) High School in December, 2022... the lone quarterback signed by the Gamecocks in the 2023 class... threw for 2,948 yards (150-for-258) with 45 touchdowns and only two interceptions while rushing for 1,338 yards and 17 touchdowns as a senior, leading the Bruins to

a 4A state championship... named the Florence Morning News Player of the Year... was a finalist for the state's Mr. Football... coached by Drew Marlowe... named offensive MVP in the Shrine Bowl of the Carolinas after leading the Sandlappers to the win by completing 9-of-13 passes for 121 yards and one touchdown... also rushed for 41 yards on 12 carries... ranked as the No. 4 prospect in the state, the 16th-best quarterback in the country and No. 246 overall in the 247Sports Composite... considered the fourth-best player in South Carolina, the 19th-best quarterback in the land and No. 348 overall in the On3 Consensus... ESPN rated him the No. 4 prospect in the state and the eighth-best dual-threat quarterback in the country and No. 293 on the ESPN300.

#### PERSONAL

LaNorris M. Sellers was born June 23, 2005... is a sport and entertainment management major.

#### **SELLERS' STATISTICS**

 -PASSING 

 Year
 GP/GS
 C-A-I
 Pct.
 Yds TD
 Lg

 2023
 3/0
 4-4-0
 100.0
 86
 2
 50

 -RUSHING

 Year
 GP/GS
 Att
 Yds
 Avg
 TD
 Long

 2023
 3/0
 5
 51
 10.2
 1
 36

#### **SELLERS' HIGHS**

Dass Attampts	4 Eurman 2027
Pass Attempts	
Pass Completions	4, Furman, 2023
Passing Yards	86, Furman, 2023
Passing TDs	2, Furman, 2023
Long Pass	50, Furman, 2023
Rushing Attempts	2, Twice:
Furman, 2	023 & Kentucky, 2023
Rushing Yards	36, Vanderbilt, 2023
Long Rush	36, Vanderbilt, 2023
Rushing TDs	1, Vanderbilt, 2023





### JATAVIUS SHIVERS

L / 6-7 / 320 / R-FR / SQ

Villa Rica, Ga. (Villa Rica)

#### ◆ 2023 SEC Fall Academic Honor Roll

Redshirt freshman offensive lineman who looks to work his way into the two-deep in his second year in the program... can play four positions outside of center... has appeared in one contest.

#### 2023 (Freshman)

True freshman offensive lineman who joined the team in the summer... worked with the scout team... appeared briefly in the Furman contest... red-shirted.... named to the SEC Fall Academic Honor Roll.

#### **HIGH SCHOOL**

Graduated from Villa Rica (Ga.) High School in 2023... coached by Tim Barron... the Wildcats went 4-6 in Class AAAAA in 2022... worked at both right tackle and left tackle in a run-heavy spread offense in 2021... earned Georgia Region 6-AAAAA second-team honors.... considered the 84th-best player in the state of Georgia, the 62nd-best offensive tackle in the country and No. 849 overall according to 247Sports Composite... ranked as the 80th-best player in the state, the 50th-best offensive tackle in the land and No. 819 overall by On3 Consensus... ESPN rated him the 101st-best player in Georgia and the 84th-best offensive tackle in the country.

#### PERSONAL

Jatavius C. Shivers was born Nov. 11, 2004... is a public health major.





## Joshua SIMON

TE / 6-4 / 259 / S-SR / 1L

DALZELL, S.C.
(CRESTWOOD/WESTERN KENTUCKY)

- ♦ 2023 Gamecock Toughness Award Offense
- ◆ 2022 Second-Team Conference USA
- ◆ 2020 Third-Team Conference USA (Phil Steele)
- ◆ 2020 Honorable Mention Conference USA
- ◆ 2019 Honorable Mention Conference USA
- 2019 All-Freshman Conference USA
- ◆ 2019 Second-Team Freshman All-America (The Athletic)

Graduate transfer tight end who is in his sixth year overall and second at South Carolina... experienced player who brings leadership and toughness... began his career at Western Kentucky where he was an All-CUSA performer in three seasons... has played in 52 career games over the two stops with 30 starts... made 26 starts for the Hilltoppers over four seasons... caught 86 passes for 1,146 yards with 16 touchdowns at WKU... his 86 career receptions ranked third in WKU history for a tight end... scored a WKU school-record 16 touchdowns by a tight end.

#### 2023 (Redshirt Senior)

Appeared in all 12 games this season, starting in four contests... earned starts against Furman, Mississippi State, Jacksonville State and Vanderbilt... finished third on the squad in receptions with 28 while ranking fourth with 256 receiving yards and tying for second in touchdowns with two... had at least one reception in each of the final eight games... scored his first touchdown in a Gamecock uniform against Florida, turning a screen pass into a 33-yard touchdown... logged a career-high seven receptions for 64 yards against Jacksonville State... hauled in all six of his targets in the win over Vanderbilt, accumulating a season-best 65 receiving yards... earned the Gamecock Toughness Award for the offense in the spring of 2023.

### 2022 (Redshirt Junior)

Played in all 14 games, making seven starts for WKU... earned second-team All-Conference USA honors... caught 20 passes for 273 yards with seven TDs... caught two passes for 49 yards and a pair of scores at Auburn... had a season-high four catches at Middle Tennessee... caught three passes for a season-high 55 yards against FIU... had a season-long 47-yard TD reception at Hawaii.

#### 2021 (Junior)

Suffered a season-ending injury in the season opener... in that game versus UT Martin, he caught three passes for 73 yards and two touchdowns... redshirted.

#### 2020 (Sophomore)

Started all 12 games in his second campaign, making 33 receptions for 370 yards and three touchdowns... earned 2020 Conference USA Honorable Mention and Phil Steele All-CUSA Third Team honors... had multiple catches in 9-of-12 games, including a season-high six at UAB... reached the 80-yard mark twice, with 81 yards against the Blazers and a season-high 84 in the Lending-Tree Bowl vs. Georgia State... led the Hilltoppers with five "explosive" catches of 20+ yards, including a season-long 40-yard grab against the Panthers.

#### <u> 2019 (Freshman)</u>

True freshman who appeared in all 13 games for the Hilltoppers, including six starts... earned Conference USA Honorable Mention honors and was named to the C-USA All-Freshman team... earned a spot on The Athletic Freshman Second-Team All-America unit... logged 30 receptions for 430 yards and four touchdowns in his debut season on The Hill... had one score in each of his first four games, as four of his first eight collegiate catches went for six points... his 77-yard touchdown catch-and-run vs. Louisville was a season-high... put up season-highs of six receptions for 106 yards in WKU's First Responder Bowl victory... was the only tight end to have 100+ yards in a bowl game.

#### **HIGH SCHOOL**

Graduated from Crestwood High School in Sumter, S.C. in 2019... played for Knights' head coach Roosevelt Nelson... was invited to the Progress Energy Bowl North-South All-Star Game after his senior season... rated as the 44th best prospect in the state.

#### **PERSONAL**

Joshua L. Simon was born Nov. 27, 2000... earned a bachelor's degree in sport management from Western Kentucky.



## SIMON'S STATISTICS Year GP/GS Rec Yds Avg TD Long

2019\* 13/6 30 430 14.3 4 2020\* 12/12 33 370 11.2 2021\* 1/1 73 2 45 24.3 2022\* 14/7 20 273 13.7 47 12/4 256 2023 28 91 33 **77** Total 52/30 114 1402 12.3 18

\_\_\_\_

### SIMON'S HIGHS



### Torricelli SIMPKINS III

\*-Western Kentucky

. / 6-5 / 319 / R-SR / TR

CHARLOTTE, N.C. (Olympic/North Carolina Central)

- ◆ 2024 Gamecock Toughness Award Defense
- 2023 Third-Team All-America (Stats Perform)
- ♦ 2023 First-Team HBCU All-America
- ▶ 2023 First-Team All-MEAC
- ◆ 2023 MEACH Offensive Lineman of the Year
- ♦ 2022 First-Team All-MEAC
- ◆ 2021 Third-Team All-MEAC (Phil Steele)

Highly decorated offensive lineman who transferred to South Carolina in January after an outstanding three-year career at FCS-level North Carolina Central... brings veteran experience to the offensive line... will challenge for playing time and possibly a starting role at an interior position as he makes the adjustment to the FBS level... recruited to North Carolina Central by current South Carolina offensive line coach Lonnie Teasley... started all 35 games over the past three seasons... has one year of eligibility remaining.

#### 2023 (Redshirt Junior)

Named to the Stats Perform FCS All-America Third Team after helping the Eagles post a 9-3 record and advance to the NCAA Division I FCS playoffs under head coach Trei Oliver... recognized as the MEAC Offensive Lineman of the Year and a first-team all-league performer after helping an NCCU offense lead the MEAC in every team statistical category and rank in the top 20 of the FCS in both scoring and total offense... was a 2023 HBCU All-American and tabbed the MEAC Offensive Lineman of the Week three times.

#### 2022 (Redshirt Sophomore)

Garnered first-team All-MEAC honors... started all 12 games at center for the top scoring and total offense leaders in the MEAC... twice named MEAC Offensive Lineman of the Week... topped the squad with 81 pancake blocks, an average of 6.8 per game... graded out at 85.3 percent on the season... the Eagles posted a 10-2 overall record, won the MEAC title and defeated Jackson State in the Cricket Celebration Bowl, earning the title of HBCU National Champions... they secured the program's highest FCS national ranking at No. 17 in the final AFCA Coaches' Poll.

#### 2021 (Redshirt Freshman)

Started all 11 games for NCCU... named the MEAC Offensive Lineman of the Week following his performance in a win at Howard... earned a spot on Phil Steele's All-MEAC third team... the team posted a 6-5 ledger.

#### 2020 (Freshman)

Attended North Carolina Central but the school did not field a football team



for competition... the MEAC suspended the fall sports season due to COV-ID-19 and NCCU opted out of the Spring 2021 competition.

#### HIGH SCHOOL

Graduated from Olympic High School in Charlotte, N.C., in 2020... named to the SoMECK 7 all-conference team... selected to play in the 2019 Queen City Senior Bowl.

#### **PERSONAL**

Torricelli Simpkins III was born June 6, 2002... is a services management major.



## DQ <u>Smith</u>

6-1 / 215 / JR / 2L

COLUMBIA, S.C. (Spring Valley)

- 2024 Rex Enright Defensive Player of the Spring
- 2024 Jim Carlen Special Teams Player of the Spring
- ◆ 2023 co-Jim Carlen Special Teams Player of the Spring
- ◆ 2022 Third-Team Freshman All-America (CollegeFootballNews)

Third-year defensive back... one of the leaders on the defensive side of the ball... local product who has played both nickel and safety... has appeared in 25 career games with 22 starts over the past two seasons, registering 127 tackles with three interceptions and seven pass breakups... coming off an outstanding spring session in which he was selected as the Rex Enright Defensive Player of the Spring and the Jim Carlen Special Teams Player of the Spring.

#### 2023 (Sophomore)

Played in all 12 games starting 11 at safety and nickel... placed third on the squad with 73 tackles, ranking 23rd in the SEC... credited with 1.5 tackles for loss, a half-sack, one interception, two breakups, one forced fumble and one fumble recovery... posted two double-digit tackling performances, recording 11 stops in the season opener against North Carolina and a career-high 12 tackles against Tennessee... also forced a fumble and intercepted a pass against the Volunteers... scooped up his first career fumble recovery in the win over Kentucky... shared the Jim Carlen Special Teams Player of the Spring award with Juju McDowell.

#### 2022 (Freshman)

True freshman defensive back who saw action in all 13 games making 11 starts... started each of the final 11 games, the first eight at Nickel and the final three at safety... earned a spot on the CFN Freshman All-American Third-Team... ranked fourth on the squad with 54 tackles including 40 solo stops... credited with a sack, one tackle for loss, two interceptions, five pass breakups, two quarterback hurries and a forced fumble... scored two touchdowns... accounted for one of the two special teams touchdowns against Georgia State, returning a blocked punt 26 yards for the score... notched his first career interception in the win over Charlotte... picked up his first collegiate sack and recorded his first career forced fumble in the win over Vanderbilt... led the team with a career-high nine tackles in the win over Tennessee... returned an interception 47 yards to paydirt in the TaxSlayer Gator Bowl versus Notre Dame.

#### **HIGH SCHOOL**

Graduated from Spring Valley High School in Columbia, S.C. in 2022... played quarterback for the Vikings... coached by Robin Bacon... played defensive

back before concentrating on quarterback later in his prep career... as a senior in 2021, threw for just over 1,600 yards and 14 touchdowns, and rushed for more than 500 and 14 TDs... also ran track.

#### **PERSONAL**

DeQuandre Jawuan Smith was born Feb. 24, 2004... is a retailing major.

### DQ SMITH'S HIGHS

Tackles12, Tennessee, 2023 Tackles for Loss12, Tennessee, 2023
Vanderbilt, 2022 & Jacksonville State, 2023
Sacks 1.0, Vanderbilt, 2022
Interception1, Three times
Pass Breakups 2, Texas A&M, 2022
Forced Fumbles1, Twice:
Vanderbilt, 2022 & Tennessee, 2023
Fumble Recoveries1, Kentucky, 2023
QB Hurries1, Twice:
Texas A&M, 2022 & Florida, 2022

#### **DQ SMITH'S STATISTICS** GP/GS INT PBU Year TT 2022 13/11 40 14 54 1.0-3 1.0-3 5 2 12/11 2023 39 Total 25/22 53 127 25-9 15-5





MICHAEL SMITH

/ 6-6 / 255 / FR / HS

SAVANNAH, GA. (CALVARY DAY SCHOOL)

True freshman tight end... joined the squad in the summer... has the physical attributes to potentially see early action as he makes the transition to Division I football.

#### **HIGH SCHOOL**

Tight end who graduated from Savannah (Ga.) Calvary Day School in 2024... led the Cavaliers to a 13-1 record and a spot in the Class 3A state semifinals as a senior... caught 28 passes for 638 yards and 11 touchdowns in 2023... as a junior, in 2022 caught 24 passes for 601 yards and 12 TDs... helped the Cavaliers go 11-1 and make the quarterfinals of Georgia's AAA playoffs... was a two-way player as a sophomore in 2021... earned Region 3-A Private first-team honors as a tight end... caught 42 passes for 684 yards and nine touchdowns... helped Calvary Day post a 12-1 record while making the playoffs... also played basketball... was on the Calvary Day squad that won a regional title his sophomore season.

#### **PERSONAL**

Michael A. Smith was born Nov. 7, 2005... is a sport and entertainment management major.







# **J**ALEWIS

DB / 6-1 / 195 / FR / HS

ELLAVILLE. GA. (SCHLEY COUNTY)

Highly sought after freshman defensive back who is slated to work at cornerback in his first season with the Garnet & Black... joined the squad in the summer... looks to learn the defense quickly to be able to contribute in his first year.

#### **HIGH SCHOOL**

Wide receiver and cornerback at Schley County High School in Ellaville, Ga... graduated in 2024... totaled over 3,400 yards and 34 touchdowns during his career... added 96 tackles with 17 interceptions and 20 pass breakups... led the Wildcats to a 13-1 record and a spot in the state semifinals in 2023... caught 70 passes for 1,072 yards and 11 touchdowns... credited with 26 tackles and eight INTs with six pass breakups... selected as an Under Armour All-American... coached by Darren Alford... as a junior, earned all-state honors after catching 86 passes for 1,210 yards and 10 TD for a squad that went 12-3 and played for a Class A Division II title... credited with 29 tackles, 4 PBU and 3 INTs... caught 61 passes for 989 yards and 13 scores as a sophomore, while totaling 22 tackles, 8 PBUs and 5 interceptions... earned all-state recognition and participated in the Georgia Elite Classic.

#### **PERSONAL**

Jalewis Solomon was born Oct. 4, 2005...brother, Zykeivous Walker, plays on the defensive line at Auburn.



- 2023 SEC Fall Academic Honor Roll
- 2022 SEC Fall Academic Honor Roll
- 2021-22 SEC First-Year Academic Honor Roll
- 2021 SEC Fall Academic Honor Roll

Sixth-year defensive back who has been hampered by injuries over the past two seasons... figures to be in the two-deep if healthy... began his career at Georgia Southern... has appeared in 35 career games including 27 games and seven starts as a Gamecock... has four career interceptions.

#### 2023 (Redshirt Senior)

Appeared in 10 games... did not see action early in the season against either Furman or Tennessee as he was battling a foot injury... credited with seven tackles and one interception... had a season-high three stops at Georgia... intercepted a pass in the red zone against Mississippi State... named to the SEC Fall Academic Honor Roll.

#### 2022 (Redshirt Junior)

Fourth-year defensive back... played in just four games, making a pair of starts, due to injury... played in the season-opener, then missed the next four games... made back-to-back starts against Kentucky and Texas A&M and also appeared in the Missouri game midseason... sidelined for the final five games of the season... tied a career high with five tackles at Kentucky... also forced his second career fumble and hauled in his first interception of the season in the win over the Wildcats... named to the SEC Fall Academic Honor Roll.

#### 2021 (Redshirt Sophomore)

Transfer defensive back from Georgia Southern who enrolled at Carolina in January... appeared in all 13 games, making five starts while splitting time at the nickel position with Carlins Platel... earned the starting assignment against

Eastern Illinois, East Carolina, Kentucky, Troy and Tennessee... credited with 21 tackles... logged three pass breakups... returned an interception 74 yards for a touchdown in the win over Troy... also had a career-high five stops against the Trojans... forced a fumble against Kentucky... named to the SEC Fall Academic Honor Roll and 2021-22 SEC First-Year Academic Honor Roll... did not practice in the spring while recovering from off-season surgery.

#### 2020 (Redshirt Freshman)

Played in eight games as a cornerback for Georgia Southern and head coach Chad Lunsford... saw action on 59 total snaps, 45 on defense and 14 on special teams... recorded seven tackles along with a pass break up and an interception... notched a pass breakup at Georgia State... highlight of his season came when he returned an interception 28 yards for the opening score against Appalachian State... finished with four tackles against the Mountaineers.

#### 2019 (Freshman)

True freshman defensive back at Georgia Southern... did not see any game action... redshirted... earned a spot on the Honor Roll in the spring.

Graduated from the Bradwell Institute in Hinesville, Ga., in 2019... played both ways for the Tigers... had 43 tackles and a pair of interceptions as a senior... caught 20 passes for 318 yards and a pair of scores... an All Region 2-6A first-team selection... a first-team selection to the All-Greater Savannah football team as selected by The Savannah Morning News... rated as the No. 86 cornerback in the country and the No. 90 player in the state of Georgia by 247Sports... ranked the No. 104 player in the state by Rivals... a member of

Tack

Inte

Pass

the Big 22 Preseason Football Squad, as selected by WJCL in Savannah.

#### **PERSONAL**

David Devontae Spaulding was born June 5, 2001... earned a bachelor's degree in sociology in May 2023.

SPAULE	DING'S HIGHS
des	5, Twice:
	Troy, 2021; Kentucky, 2022
rceptions	1, Four times:
s Breakups	2, Texas A&M, 2022

Forced Fumbles. Kentucky, 2021: Kentucky, 2022

.1, Twice:

	SPAULDING'S STATISTICS											
Year	GP/GS	UT	AT	П	TFL	QBS		PBU	QBH	FF	FR	
2019*	2019* -Redshirted - Did Not Play-											
2020*	8/0	4	3	7	0.0-0	0.0-0	1	1	0	0	0	
2021	13/5	13	8	21	1.0-7	0.0-0	1	3	0	1	0	
2022	4/2	5	2	7	1.0-8	0.0-0	1	3	0	1	0	
2023	10/0	5	2	7	0.0-0	0.0-0	1	0	0	0	0_	
Total	35/7	27	15	42	2.0-15	0.0-0	4	7	0	2	0	
*-Geo	*-Georgia Southern											



# ΠΑΙΥΙΔΝ

EDGE / 6-6 / 248 / FR / HS

Washington. D.C. (FRIENDSHIP ACADEMY)

Highly-touted EDGE rusher who figures to make an early impact... enrolled at South Carolina in January... went through spring drills where he was as good as advertised... very quick first step... explosive with a strong lower body... has a chance to be special.

#### **HIGH SCHOOL**

EDGE rusher who is the highest-ranked prospect in the' signing class... graduated from Friendship Collegiate Academy in Washington, D.C. in December 2023... lined up all over the front seven on defense... led the Knights to an 11-2 mark as a senior... coached by Michael Hunter... served as a team captain... selected as an Under Armour All-American and named a team captain for the game... logged 16 sacks as a junior in 2022 and helped his team win a DCSAA Class AA state championship... named All-Metro by the Washington Post and received DCSAA Class AA all-state honors after his junior year.

Dylan DeSean Stewart was born Sept. 14, 2005... is a geography major.





## Vicari SWAIN

DB / 6-1 / 190 / R-FR / SQ

CARROLLTON, GA. (CENTRAL)

#### ◆ 2023 SEC Fall Academic Honor Roll

Second-year defensive back... figures to compete for the starting cornerback position opposite O'Donnell Fortune... has excellent ball skills and natural talent... has appeared in three games.

#### 2023 (Freshman)

True freshman defensive back... saw brief action in each of the first three games of the season, then did not appear again... credited with a pair of tackles, both coming in the win over Furman... redshirted... named to the SEC Fall Academic Honor Roll.

#### **HIGH SCHOOL**

Defensive back who played at Central High School in Carrollton, Ga... racked up nearly 2,000 receiving yards and 17 career touchdown receptions with 13 interceptions over his prep career... coached by Darius Smiley... scored 10 total TDs as a senior for the Trojans in 2022 with seven receiving, two interception returns, and one kickoff return... caught 41 passes for 660 yards, credited with 43 tackles, six interceptions, one forced fumble, two fumble recoveries, and two kick blocks... played a major role in Carrollton Central's 8-4 campaign and Georgia 4A second-round playoff appearance... named the 2021 Region 7-AAAA Athlete of the Year... got snaps on both sides of the ball for a Carrollton (Ga.) Central squad that went 5-6... caught 47 passes for 855 yards and eight touchdowns, credited with 28 tackles and six interceptions (three returned for touchdowns)... played in all three phases as a sophomore in 2020... posted 10 catches for 212 yards with two touchdowns and had one interception... also plays baseball... rated the 14th-best prospect in Georgia, the sixth-best "athlete" in the country and No. 180 overall, according to the 247Sports Composite... considered the 17th-best player in the state, the seventh-best "athlete" in the country and No. 214 on the On3 Consensus... listed as the 18thbest player in the Peach State, the 14th best "athlete" in the nation and No. 210 overall on the ESPN300.

#### PERSONAL

Vicari S. Swain was born Sept. 12, 2004... is a public health major.

V AU	N 3	9 I A	<b>TICS</b>

**TFL** INT PBU QBH FR GP/GS UT AT OBS FF Year TT 2023 3/0 2 0 2 0.0-0 0.0 - 00 0 0 0



Chase SWEIGART

OL / 6-6 / 305 / R-SO / SQ

CHAPIN, S.C. (CHAPIN)

Walk-on offensive lineman from nearby Chapin, S.C., who adds depth to the unit... can be used at either guard or tackle... missed the spring due to injury... has appeared in one game.

#### 2023 (Redshirt Freshman)

Second year player who worked with the scout team during the season... saw brief action in the Furman contest, his only collegiate appearance.

#### 2022 (Freshman

True freshman walk-on who worked with the scout team in his first season in the Garnet & Black... did not see any game action... redshirted.

#### **HIGH SCHOOL**

Graduated from Chapin (S.C.) High School in 2022... was the anchor of the Eagles' offensive line while playing tackle for head coach Justin Gentry... was an all-state selection as a senior... played in the Touchstone Energy Cooperatives Bowl... ranked as the No. 33rd prospect in South Carolina by 247Sports Composite and the No. 182-ranked offensive tackle in the class of 2022.

#### PERSONAL

Chase Hansen Sweigart was born Sept. 15, 2003... is a sport and entertainment management major.



### Bryan Thomas Jr.

EDGE / 6-2 / 247 / JR / 2L

WINDERMERE, FLA.
(FOUNDATION ACADEMY)

Third-year EDGE rusher... saw more regular duty during the 2023 season and expected to be heavily in the mix again in 2024... put together a really good spring... improved in the run game as he added some weight while maintaining his speed... consistent and durable performer... very quick and uses his leverage well... has an arsenal of pass rush moves... has appeared in 22 games over the past two seasons with six starts.

#### 2023 (Sophomore)

Second year player who saw action in all 12 games, making six starts at the EDGE position... credited with 22 tackles including a pair of tackles for loss and a sack... logged three quarterback hurries and forced a fumble... earned starts against North Carolina, Furman, Mississippi State, Missouri, Texas A&M and Jacksonville State... credited with a career-high four tackles against North Carolina and Georgia... logged a sack and forced his first career fumble at Texas A&M.

#### 2022 (Freshman)

True freshman EDGE rusher who saw action in 10 contests... did not appear in the first three games of the season, then saw action in each of the final 10 regular season contests... credited with six tackles and two quarterback hurries... notched three tackles each against South Carolina State and Florida.


#### **HIGH SCHOOL**

Graduated from Foundation Academy in Winter Garden, Fla. in 2022... the Lions went 7-4 in his senior season of 2021... logged 70 tackles with 25 tackles for loss and 11.0 sacks as a senior... forced three fumbles and recovered one... also carried the ball 23 times for 188 yards and two TDs... coached by Andre Walker... considered the 128th-best player in Florida, the 57th-best EDGE rusher in the country and No. 964 overall in the 247Sports Composite.

#### **PERSONAL**

Bryan Tyjuan Thomas Jr. was born June 28, 2004... is a public health major... father, Bryan Thomas, was a first-round NFL Draft pick in 2002... spent 10 seasons with the New York Jets totaling 442 tackles and 33.5 sacks and was an assistant coach on the staff at Foundation.

THOMAS' STATISTICS												
Year	GP/GS	UT	AT	TT	TFL	QBS	INT	PBU	QBH	FF	FR	
2022	10/0	3	3	6	0.0-0	0.0-0	0	0	2	0	0	
2023	12/6	12	10	22	2.0-11	1.0-6	0	0	3	1	0_	
Total	22/6	15	13	28	2.0-11	1.0-6	0	0	5	1	0	



### THOMAS JR.'S HIGHS

 Tackles
 ...4, Twice:

 North Carolina, 2023 & Georgia, 2023

 Tackles for Loss
 1.0, twice:

 Mississippi State & Texas A&M, 2023

 Sacks
 1.0, Texas A&M, 2023

 QB Hurries
 2, Charlotte, 2022

 Forced Fumble
 1, Texas A&M, 2023





### Josiah Thompson

OL / 6-7 / 300 / FR / HS

DILLON, S.C. (DILLON)

Highly regarded offensive lineman who graduated at semester and enrolled at South Carolina in January... has excellent size... worked primarily at left tackle in the spring and will push for a starting role as a true freshman.

#### **HIGH SCHOOL**

Left tackle from Dillon (S.C.) High School who graduated in December of 2023... helped the Wildcats to a 10-2 mark as a senior... coached by Kelvin Roller... named South Carolina's Mr. Football, just the second offensive lineman to win the award... awarded the 2024 Bridge Builder Excellence Award by the South Carolina Football Hall of Fame... named the Class 3A Lower State Defensive Lineman of the Year and named to the Class 3A All-State team... selected to play in the Shrine Bowl of the Carolinas and the All-American Bowl... earned MaxPrep All-America honors... also played basketball.

#### **PERSONAL**

Josiah Thompson was born April 22, 2006... is a mass communications major.

### South Carolina Mr. Football Recipients\*

2008	Stephon Gilmore	2016	Gage Moloney
2009	Marcus Lattimore	2017	Dakereon Joyner
2010	Jadeveon Clowney	2018	Zacch Pickens
2011	Shaq Roland	2019	Luke Doty
2012	Tramel Terry	2020	Tyrion Ingram-Dawkins
2013	Jacob Park	2021	Jaylen Sneed
2014	Matthew Colburn	2022	Xzavier McLeod
2015	Tavien Feaster	2023	Josiah Thompson

\*Since 2008; BOLD-Played at South Carolina



## Desmond UMEOZULU

EDGE / 6-6 / 258 / SO / 1L

UPPER MARLBORO, MD. (C.H. FLOWERS)

#### ◆ 2023 SEC Fall Academic Honor Roll

Second-year EDGE rusher... has excellent length and a high ceiling as he continues to add strength... gained valuable experience in a backup role as a true freshman in 2023.

#### 2023 (Freshman)

Reserve EDGE rusher who saw action in all 12 games as a true freshman... credited with nine tackles and a pair of quarterback hurries... logged three stops in the win over Furman... had one stop in six other contests... named to the SEC Fall Academic Honor Roll.

#### **HIGH SCHOOL**

EDGE rusher from C.H. Flowers High School in Springdale, Md... graduated in December 2022... played tight end and defensive end... led the Jaguars to a 13-1 record and a spot in the 4A state championship game as a senior... coached by Dameon Powell... as a junior, helped the Jaguars to an 11-2 record and a spot in the Maryland 4A state semifinals... selected to play in the Under Armour All-America game... ranked as the third-best prospect in Maryland, the 21st-best EDGE rusher and No. 144 overall in the 247Sports Composite... rated as the third-best player in the state, the 18th-best EDGE rusher in the nation and No. 148 overall by On3 Composite... considered the third best player

in Maryland, the 14th-best defensive end in the country and No. 114 on the ESPN300.

#### **PERSONAL**

Desmond C. Umeozulu was born Nov. 11, 2004... is a mass communications major.

#### **UMEOZULU'S STATISTICS**

Year	GP/GS	UT	AT	TT	TFL	QBS	INT	PBU	QBH	FF	FR
2023	12/0	3	6	9	0.0-0	0.0-0	0	0	2	0	0



### CAMPBELL VANDIVER

L / 6-8 / 300 / R-FR / SQ

Brentwood, Tenn.
(Lipscomb Academy)

Walk-on offensive lineman who works at the tackle position... adds depth to the unit in his redshirt freshman campaign.

#### 2023 (Freshman)

True freshman offensive lineman who joined the squad in the summer as a walk-on... worked with the scout team... did not see any game action... red-shirted.

#### **HIGH SCHOOL**

Graduated from Lipscomb Academy in Nashville, Tenn. in 2023... played offensive tackle... coached by Trent Dilfer... the Mustangs posted a perfect 13-0 record and a Division II Class AA state title in 2022... also played baseball for the Mustangs.

#### **PERSONAL**

Mark Campbell Vandiver was born March 1, 2004... is a sport and entertainment management major.



### UKAS **102eh**

TE / 6-3 / 247 / R-FR / SQ

ደበ

Franklin Lakes, N.J. (IMG Academy)

Second-year tight end... walk-on who has gone through two springs with the squad... adds depth to the room.

#### 2023 (Freshman)

True freshman walk-on who joined the squad in January and went through spring drills... worked with the scout team... did not see any game action... redshirted.

#### **HIGH SCHOOL**

Graduated from IMG Academy in Bradenton, Fla. in December 2022... helped the Ascenders to an 8-1 record as a senior in 2022.

#### <u>PERSONAI</u>

Lukas A. Vozeh was born June 2, 2005.... is a hospitality management major.









# Mac **Walters**

66

<u>OL / 6-6 / 307 / R-S0 / 1L</u>

MYRTLE BEACH, S.C. (MYRTLE BEACH)

#### ◆ 2023 co-Offensive Scout Team Award

Third-year offensive lineman... works at both guard positions... walk-on who earned some playing time late in the 2023 season on special teams.

#### 2023 (Redshirt Freshman)

Reserve offensive lineman who saw brief action in each of the final four games of the season on special teams... shared Offensive Scout Team Award accolades with D.J. Twitty.

#### 2022 (Freshman)

True freshman offensive lineman... worked with the scout team... redshirted.

#### 2022 (Freshman)

True freshman offensive lineman... worked with the scout team... redshirted.

#### HIGH SCHOOL

Graduated from Myrtle Beach (S.C.) High School.... earned all-region honors on the gridiron as an offensive guard... coached by Mickey Wilson... participated in wrestling, lacrosse and track & field in addition to football for the Seahawks... served as a captain for both the football and wrestling teams... was a standout on the wrestling mat, reaching the state championship in the Class AAAA 285-pound weight division as a senior... was a member of the National Technical Honor Society.

#### **PERSONAL**

McNamee Scott Walters was born Dec. 11, 2003... is a management major.



JAMAAL WHYCE

DT / 6-4 / 299 / R-SO / 1L

MIAMI, FLA. (FLORIDA CHRISTIAN)

Third-year defensive tackle... has shown flashes at the point of attack... looks to work his way into a more regular role in the rotation in the middle of the defensive line.

#### 2023 (Redshirt Freshman)

Appeared in five games as a redshirt freshman earning his first varsity letter... saw limited action against North Carolina, Furman, Missouri, Texas A&M and Vanderbilt... credited with a pair of tackles, getting one each against Missouri and Vandy... recovered a fumble against the Commodores.

#### 2022 (Freshman)

Graduated at semester and enrolled at Carolina in January... worked with the scout team as a true freshman... did not see any game action... redshirted.

#### **HIGH SCHOOL**

Graduated from Florida Christian School in Miami, Fla. in December 2021... moved from Dayton, Ohio to South Florida prior to his junior season... the Patriots posted an 8-2 record in his senior season under head coach Joe Burmeister... credited with 9.5 sacks in just four games as a junior... ranked as the 108th-best player in the state of Florida, the 109th-best defensive lineman in the country and No. 791 overall in the 247Sports Composite rankings... rated the 50th-best defensive tackle by Rivals... made his commitment to the Gamecocks public on Father's Day in honor of his late father.

#### <u>PERSONA</u>

Jamaal Jaion Whyce was born Feb. 6, 2004... pursuing a degree in criminology and criminal justice.

# WHYCE'S' STATISTICS Year GP/GS UT AT TT TFL QBS INT PBU QBH FF FR 2022 -Redshirted - Did Not Play 2023 5/0 1 1 2 0.0-0 0.0-0 0 0 0 0 1 Total 5/0 1 1 2 0.0-0 0.0-0 0 0 0 0 0 1



DEBO WILLIAMS

LB / 6-1 / 232 / R-SR / 3L

SMYRNA, DEL. (SMYRNA)

- 2023 Honorable Mention All-American (Phil Steele)
- 2023 First-Team All-SEC (AP, Phil Steele, College Football Network)
- 2023 Joe Morrison MVP Defense
- ♦ 2023 Rex Enright Team Captain

Veteran linebacker who earned All-SEC recognition in 2023... downhill linebacker with a nose for the football... aggressive player who loves contact and is an excellent tackler... can diagnose a play and has play-making ability... one of two returning team captains... has played in 38 career games for the Gamecocks with 14 career starts... has logged 162 career tackles including 13.5 tackles for loss with 2.5 sacks, four pass breakups and seven quarterback hurries.

#### 2023 (Redshirt Junior)

selected as one of six Rex Enright permanent team captains for the 2023 season... named the Joe Morrison MVP for the Defense... earned honorable mention All-America honors from Phil Steele... named first team All-SEC by the Associated Press, Phil Steele and College Football Network... played in and started all 12 games... recording 113 tackles with 9.0 tackles for loss and one sack... his 113 tackles led the team, ranked third in the SEC and was the most recorded by a Gamecock since Jonathan Martin recorded 122 in the 2002 season... led the SEC and ranks 12th in the nation with 67 solo tackles... was second on the squad with 9.0 TFLs... credited with three pass breakups, three quarterback hurries and a fumble recovery... logged double-digits in tackles in seven of 12 games... tallied a career-high and a game-high 14 tackles in the season opener against North Carolina...credited with a career-high 3.5 tackles for loss against Florida... matched his career high with 14 stops at Missouri... scooped up a fumble against Jacksonville State... finished with 11 tackles in the season finale against Clemson.

#### 2022 (Redshirt Sophomore)

Linebacker who played in all 13 games, making a pair of starts... racked up 43 tackles, including 4.5 tackles for loss and 1.5 sacks... also credited with four quarterback hurries, a forced fumble and a blocked kick... blocked a punt in the win over South Carolina State... made his first start against Missouri and responded with a career-high nine tackles... finished with four tackles and a forced fumble in the win at Vanderbilt... earned his second start at Florida and finished with seven tackles, including 1.5 sacks, the first of his career.

#### 2021 (Redshirt Freshman)

Joined the team in the spring... played in all 13 games, primarily on special teams... blocked two punts in the season-opener versus Eastern Illinois... became the first SEC player to record two blocked punts in a game since Florida's Chris Rainey in 2010... named the SEC Co-Freshman of the Week for his efforts... prior to that contest, the Gamecocks had not blocked a punt since 2014... credited with six tackles, including five solo stops... logged one pass break up... notched a pair of tackles against both Vanderbilt and Texas A&M.

#### 2020 (Freshman)

Spent the fall at the University of Delaware... the Blue Hens season was postponed until the spring of 2021.

#### **HIGH SCHOOL**

Graduated from Smyrna (Del.) High School in 2020... was a four-year starter and two-time team captain for the Eagles... helped his team to a pair of state titles... named the 2019 DIAA Defensive Player of the Year... set school single-season records with 153 tackles, including 32 tackles for loss and eight sacks... racked up nearly 500 career tackles... was a three-time all-state honoree... coached by Mike Judy.

#### **PERSONAL**

Darryl Lamar Williams was born May 13, 2002... is a mass communications major who graduated in May of 2024.

	D. WILLIAMS' STATISTICS										
Year	GP/GS	UT	AT	TT	TFL	QBS	INT	PBU	QBH	FF	FR
2020					- Delaware	- DNP -					
2021	13/0	5	1	6	0.0-0	0.0-0	0	1	0	0	0
2022	13/2	27	16	43	4.5-16	1.5-9	0	0	4	1	0
2023	12/12	67	46	113	9.0-27	1.0-11	0	3	3	0	1_
Total	38/14	99	63	162	13.5-43	2.5-20	0	4	7	1	1



D. WILLIAM	S' HIGHS
Tackles	14, Twice:
North Carolina, 20	23 & Missouri, 2023
Sacks	1.5, Florida, 2022
Tackles for Loss	3.5, Florida, 2023
QB Hurries	2, Missouri, 2023
Pass Breakups	1, Fourtimes
Forced Fumbles	. 1, Vanderbilt, 2022
Fumble Recoveries 1, Ja	acksonville St., 2023
Blocked Punts2, E	astern Illinois, 2021



# PEYTON WILLIAMS

DB / 6-0 / 200 / R-S0 / SQ

HEATH, TEXAS (ROCKWALL-HEATH)

#### ◆ 2022 Community Service Award

Third-year defensive back... works at the safety position... challenging for a spot in the two-deep and could also factor on special teams.

#### 2023 (Redshirt Freshman)

Second year defensive back who was battling back from an ankle injury that he suffered late during spring drills... worked with the scout team... did not see any game action.

#### 2022 (Freshman)

Graduated at semester and enrolled at South Carolina in January... went through spring drills working at the safety position... saw action in three games, appearing in the South Carolina State, Tennessee and Notre Dame contests... recorded three tackles and a pass breakup... two of his three stops came against the Volunteers, while his other tackle came in the win over the Bulldogs... redshirted... named one of three recipients of the Community Service Award as selected by the coaching staff.

#### **HIGH SCHOOL**

Graduated from Rockwall-Heath (Texas) High School in December 2021... played both corner and safety... coached by Mike Spradlin... helped the Hawks to an 11-2 record and reach the third round of the state playoffs in 2021... credited with 67 tackles including 4.0 tackles for loss... logged 10 passes defended with one interception... also competed in track and field in the high hurdles and triple jump... is ranked the 64th-best player in Texas, the 38th-best safety in the country and No. 449 overall... rated the 70th-best player in the state and the 56th-best cornerback in the country by Rivals... rated No. 234 on the ESPN300 list.

#### **PERSONAL**

Peyton James Williams was born April 10, 2004... is a criminology and criminal justice major.

P. WILLIAMS'	HIGHS
es2,	Tennessee, 2022

	P. WILLIAMS' STATISTICS											
Year	GP/GS	UT	AT	TT	TFL	QBS	INT	PBU	QBH	FF	FR	
2022	3/0	1	2	3	0.0-0	0.0-0	0	1	0	0	0	
2023					- Did Not Pl	ay -						
Total	3/0	1	2	3	0.0-0	0.0-0	0	1	0	0	0	

Tackl



### JARON WILLIS

3 / 6-2 / 235 / R-SO / 1L

ALBANY, GA.
(LEE COUNTY/OLE MISS)

Third-year linebacker who is in his second year with the Gamecocks... began his career at Ole Miss... fluid and athletic performer who can run, plays with aggression and is a solid tackler... showed an ability to get to the quarterback... looking to find a more consistent role.

#### 2023 (Redshirt Freshman)

Played in five contests... did not appear in any of the first seven games while working with the scout team in practice... flashed enough to earn some playing time late in the season... recorded a pair of tackles and three quarterback hurries in limited action... both of his tackles came against Jacksonville State.

#### 2022 (Freshman)

Spent his freshman campaign at Ole Miss... played in one game, appearing in the Central Arkansas contest... was redshirted... did not record any stats after rotating in on defense and special teams.

#### HIGH SCHOOL

Graduated from Lee County High School in Leesburg, Ga... coached by Dean Fabrizio... guided Lee County to an 11-2 record and a trip to the quarterfinals of the Georgia 6A Playoffs as a senior... primarily took snaps as a defensive back... tabbed as an Under Armor All-American... selected to the Region 1-6A First Team defense... helped take Lee County to 6A State Title game with a 10-2 record in 2020... earned first team all-region and first team all-state honors after his junior season... member of the ESPN 300, ranked No. 140... ranked as the No. 15 linebacker prospect in the nation by ESPN... listed as a top-25 player in the state of Georgia by ESPN, 247Sports, Rivals and On3... also played basketball for the Trojans.

#### **PERSONAL**

Jaron Isaiah Willis was born Nov. 8, 2002... is a sociology major... cousin, Mark Robinson, played linebacker for Ole Miss.

P. WILLIAMS' HIGHS
Tackles2, Jacksonville State, 2023

	WILLIS' STATISTICS										
Year	GP/GS	UT	ΑT	TT	TFL	QBS	INT	PBU	QBH	FF	FR
2022*	1/0	0	0	0	0.0-0	0.0-0	0	0	0	0	0
2023	5/0	2	0	2	0.0-0	0.0-0	0	0	3	0	0_
Total	6/0	2	0	2	0.0-0	0.0-0	0	0	3	0	0
*-Ole N	*-Ole Miss										



### GUNNAR YOCUM

/ 6-0 / 200 / FR / HS

HUGER, S.C. (PHILIP SIMMONS)

Walk-on long snapper who joined the squad in the summer... is a cancer survivor

#### **HIGH SCHOOL**

Graduated from Philip Simmons High School in Charleston, S.C. in 2024... was granted a fifth year of eligibility by the SCHSL... was a deep snapper and also played linebacker for the Iron Horses... coached by Eric Bendig... spent three years at Oceanside Collegiate Academy before transferring to Philip Simmons.

#### PERSONAL

Gunnar Yocum was born June 7, 2005... diagnosed with a neuroendocrine tumor in Feb. 2021 and withdrew from school while undergoing treatment.





# **2023 Final SEC Standings**

### **EASTERN DIVISION**

School	SEC	Pct.	PF	PA	Overall	Pct.	PF	PA	Home	Away	Neutral	vs. Div.
Georgia	8-0	1.000	302	135	13-1	.929	562	219	7-0	4-0	2-1	6-0
Missouri	6-2	.750	287	185	11-2	846	423	271	6-1	3-1	2-0	5-1
Tennessee	4-4	.500	195	221	9-4	.692	413	264	6-1	1-3	2-0	3-3
Kentucky	3-5	.375	198	233	7-6	.538	378	336	4-3	3-2	0-1	2-4
South Carolina	3-5	.375	203	220	5-7	.417	312	316	5-2	0-4	0-1	2-4
Florida	3-5	.375	244	269	5-7	.417	341	331	4-2	1-4	0-1	3-3
Vanderbilt	0-8	.000	135	317	2-10	.167	274	434	2-4	0-6	0-0	0-6

### **WESTERN DIVISION**

	SEC	Pct.	PF	PA	Overall	Pct.	PF	PA	Home	Away	Neutral	vs. Div.
Alabama*	8-0	1.000	266	161	12-2	.857	476	266	6-1	5-0	1-1	6-0
Ole Miss	6-2	.750	225	215	11-2	.846	456	293	7-0	3-2	1-0	5-1
LSU	6-2	.750	343	264	10-3	.769	592	364	7-0	2-2	1-1	4-2
Texas A&M	4-4	.500	240	185	7-6	.538	433	287	6-1	0-4	1-1	3-3
Auburn	3-5	.375	199	195	6-7	.462	340	294	3-4	3-2	0-1	2-4
Mississippi State	2 1-7	.125	101	240	5-7	.417	262	319	4-4	1-3	0-0	1-5
Arkansas	1-7	.125	160	258	4-8	.333	319	335	3-4	1-3	0-1	0-6

<sup>\*-</sup>SEC Champion

### 2023 All-SEC Teams

### **Associated Press**

First	Team	Offense

ΝR	Malik Nabers	LSU
ΝR	Luther Burden III	MU
TC	JC Latham	UA
TC	Javon Foster	MU
ЭG	Tyler Booker	UA
ЭG	Tate Ratledge	UGA
C	Sedrick Van Pran.	UGA
ГΕ	Brock Bowers	UGA
QΒ	Jayden Daniels	LSU
RB	Cody Schrader	MU
RB	Ray Davis	UK
AΡ	Ainias Smith	TAM

#### First Team Defense

DE	Darius RobinsonMU
DE	James Pearce JrUT
DT	Marcus HarrisAU
DT	Deone Walker'UK
LB	Edgerrin CooperTAM
LB	Dallas TurnerUA
LB	Nathaniel Watson. MSU
CB	Kris Abrams-Draine .MU
CB	Kool-Aid McKinstryUA
S	Malaki StarksUGA
S	Jaylin SimpsonAU

#### **First Team Special Teams**

PΚ	Will Reichard	UA
P	Matthew Hayball	\/

\*-ties

### **Second Team Offense**

WK	Brian InomasLSU
WR	Xavier LegetteSC
OT	Will CampbellLSU
OT	Gunner BrittonAU
OG	Joshua BraunAR
OG	Cam'Ron JohnsonMU
OC	Cooper MaysUT
ΤE	Caden Prieskorn*OM
ΤE	Rivaldo Fairweather. AU
QB	Jalen MilroeUA
RB	Quinshon JudkinsOM
RB	Jaylen WrightUT
AΡ	Barion Brown*UK
AΡ	Xavier Legette*SC

9	Second Team Defer	ıse
DE	P. Umanmielen	UF
DE	Landon Jackson	AR
DT	Justin Eboigbe	UA
DT	Nazir Stackhouse	UGA
LB	Jett Johnson	.MSU
LB	Chris Braswell	UA
LB	Debo Williams	SC
CB	Maxwell Hairston.	UK
CB	Terrion Arnold	UA
S	Caleb Downs	UA
S	Javon Bullard	UGA

### **Second Team Special Teams**

PK Harrison Mevis.....MU Jeremy Chrawshaw.. UF

#### **First Team Offense**

WR	Malik NabersLSU
WR	Luther Burden IIIMU
OL	JC LathamUA
OL	Javon FosterMU
OL	Will CampbellLSU
OL	Tate RatledgeUGA
OC	Sedrick Van PranUGA
TE	Brock BowersUGA
QB	Jayden DanielsLSU
RB	Cody SchraderMU
RB	Quinshon JudkinsOM
AP	Ainias SmithTAM

	First leam Defense
DL	Darius RobinsonMU
DL	James Pearce JrUT
DL	Justin EboigbeUA
DL	Landon JacksonAR
LB	Edgerrin CooperTAM
LB	Dallas TurnerUA
LB	Nathaniel Watson.MSU
DB	Kool-Aid McKinstryUA
DB	Malaki StarksUGA
DB	Kris Abrams-Draine .MU
DB	Caleb Downs*UA
DB	Terrion Arnold*UA

#### **First Team Special Teams**

PK	Will Reichard	UA
Р	Matthew Hayball	VU
RS	Ainias Smith	.TAM
KOS	Cam Little	AR
LS	Hunter Rogers*	SC
LS	Kneeland Hibbett*	UA

## Coaches

Second Team Offense			
WR	Brian ThomasLSU		
WR	Xavier LegetteSC		
OL	Tyler BookerUA		
OL	Xavier TrussUGA		
OL	Emery JonesLSU		
OL	Layden RobinsonTAM		
OC	Eli CoxUK		
TE	Caden Prieskorn*OM		
ΤE	Trey Knox*SC		
TE	Rivaldo Fairweather. AU		
QB	Carson BeckUGA		
RB	Ray DavisUK		
RB	Jarquez HunterAU		
AP	Barion BrownUK		
_	d T D . f		

9	Second Team Defense
DL	Mykel WilliamsUG/
DL	Nazir StackhouseUG/
DL	P. UmanmielenU
DL	Shemar TurnerTAN
LB	Harold PerkinsLSI
LB	Smael MondonUG/
LB	Ty'Ron HopperMl
DB	Maxwell HairstonUl
DB	Jaylin SimpsonAl
DB	Tykee SmithUG/
DB	Kamari LassiterUG

### **Second Team Special Teams**

PK	Harrison Mevis	ML
Р	James Burnip*	UA
Р	Max Fletcher*	AF
RS	Barion Brown	Uk
KOS	Will Reichard	UA
LS	Wesley Schelling	VL

#### Freshman Offense

WR	Eugene Wilson III UF	-
WR	London Humphreys. VU	J
OL	Earnest GreeneUGA	١
OL	Kadyn ProctorUA	١
OL	Lance HeardLSU	J
OL	Chase Bisontis*TAM	ĺ
OL	Andrew Chamblee*AR	(
OL	Trovon Baugh*SC	
OC OC	Trovon Baugh*SC Connor LewAU	
		J
OC	Connor LewAU	J
OC TE	Connor LewAU Brett NorfleetMU	J
OC TE QB	Connor LewAU Brett NorfleetMU Chris ParsonMSU	) )
OC TE QB RB	Connor LewMU Brett NorfleetMU Chris ParsonMSU Sedrick AlexanderVU	) ) )

#### Freshman Defense

DL	T.J. SearcyUI	F
DL	Keldric FaulkAL	J
DL	Donterry Russell MSU	J
DL	Kelby CollinsUI	F
LB	Suntarine Perkins ON	Λ
LB	Taurean YorkTAN	Λ
LB	Raylen WilsonUGA	4
DB	Caleb DownsU	4
DB	Jalon KilgoreSC	C
DB	Jaylon BraxtonAl	R
DB	Jordan Castell III	F

#### **Freshman Special Teams**

PK	Alex McPherson	ΑU
Р	Jackson Ross	.UT
RS	Isaiah Sategna	.AR
KOS	Alex McPherson	ΑU
LS	Walker Himebauch	UK



### **Team**

- South Carolina finished the 2023 season with a 5-7 record overall and a 3-5 mark in the SEC, good for a fourth-place tie with Kentucky and Florida in the SEC Eastern Division. The top three teams in the SEC East Georgia, Missouri, and Tennessee finished the season ranked fourth, eighth and 17th in the final Associated Press poll.
- South Carolina faced one of the toughest schedules in the nation in 2023, including four ranked opponents in the first seven games. Their opponents combined for a 95-59 record, a .617 winning percentage. Removing games involving FCS teams, South Carolina's opponents were 88-54, a .620 winning percentage, the 13th-best mark in the FBS. Nine of its 12 opponents posted a record of .500 or better. Eight of their opponents were bowl-eligible and one was in the FCS playoffs with only Vanderbilt winning fewer than five games.
- Three of the Gamecocks' seven losses came to teams that were ranked at the time of the game (No. 21 North Carolina, No. 1 Georgia, and No. 20 Missouri), while four of their losses came to teams that finished the season in the A.P. Top-25 (No. 4 Georgia, No. 8 Missouri, No. 17 Tennessee and No. 20 Clemson).
- In a scheduling quirk, South Carolina played its final road game of the regular season in the last week of October at Texas A&M. The Gamecocks' final four games were all scheduled for Williams-Brice Stadium during the month of November. South Carolina was the only school in the FBS to have each of its final four games of the 2023 regular season at home.
- South Carolina went 3-1 in the month of November and are now 8-4 in November under head coach Shane Beamer.
- The Gamecocks best win was a 17-14 decision against Kentucky on Nov. 18. It marked Carolina's second-straight win over their rivals from the Bluegrass State after the Wildcats had won seven of the previous eight contests.
- The Gamecocks defeated Vanderbilt for the 15th-straight time. The Commodores have recorded at least two wins over every SEC Eastern Division team since its last win over South Carolina in 2008. They have topped Kentucky six times (2008, 2011, 2012, 2013, 2015, 2022), Tennessee five times (2012, 2013, 2016, 2017, 2018), Missouri three times (2012, 2015, 2019), Florida twice (2013, 2022) and Georgia twice (2013, 2016) in that span.
- The Gamecocks used 40 different starters, 21 on offense and 19 on defense during the 2023 season.
- Carolina sold out five of its seven home games during the 2023 season and finished the year averaging 77,833 per game, 16th in the NCAA.
- Five Gamecocks were invited to the 2024 NFL Combine, held Feb. 26-March 4 at Lucas Oil Stadium in Indianapolis. The quintet includes quarterback **Spencer Rattler**, wide receiver **Xavier Legette**, tight end **Trey Knox**, offensive lineman **Nick Gargiulo** and cornerback **Marcellas Dial**.

### Offense

• Led by quarterback **Spencer Rattler**, the South Carolina offense ranked fourth in the SEC and 23rd in the country in passing offense, throwing for 278.0 yards per game. That was their best mark since throwing for 281.6 yards per game during the 2014 season.

• Spencer Rattler completed 275-of-389 passes for 3,186 with 19 touchdowns and eight interceptions. He ranked fifth in the SEC and 27th in the NCAA in total passing yards with the third-highest single-season total in school history. Rattler averaged 265.5 yards passing per game, third in the SEC and 22nd in the nation. He set the school's single-season record for completions (275) and completion percentage (68.9) while logging five 300-yard passing games, one shy of the school record.



- Xavier Legette was the most decorated player on the squad. He was a third-team All-American (Phil Steele and College Football Network) and was an All-SEC performer, earning second team honors from both the coaches and the Associated Press as a wide receiver and from the A.P. as an all-purpose back.
- Xavier Legette was named the Blanchard-Rogers Trophy winner, which is the "Heisman" award for the state of South Carolina and was a semifinalist for the Biletnikoff Award.
- Xavier Legette led the team with 71 receptions for 1,255 yards, and seven receiving touchdowns. He tied Bryan Edwards for the fifth-most receptions in a single season. His 71 receptions were more than the next two players on the squad combined (65). Legette's 1,255 receiving yards was the second-highest single-season mark in school history, and he became the fifth player in school history to eclipse the 1,000-yard receiving mark in a single season. He averaged 104.6 receiving yards per game (second in the SEC and eighth in the country), 17.7 yards per reception (fifth in the SEC) and 5.9 receptions per game (fourth in the SEC). He collected six 100-yard receiving games.
- Spencer Rattler and Xavier Legette were invited to the Senior Bowl all-star game following the season. Rattler was voted the best quarterback on the American Team by opposing defenders and capped the week by being selected as the Reese's Senior Bowl Most Valuable Player.
- Trey Knox earned second-team All-SEC accolades from the league's 14 coaches after catching 37 passes for 312 yards and two touchdowns.
- Mario Anderson was the Gamecocks' top rusher. Anderson had just eight carries for 41 yards through the first three games but after a 26-carry, 88-yard effort against Mississippi State, moved into the starting lineup. He finished the season with 143 carries for 707 yards and three touchdowns on the ground.
- Due to a slew of injuries, the Gamecocks used a different combination of starters along the offensive line in each of the first nine games, the only team in the country to accomplish that feat.

The Gamecocks started three left tackles, three left guards, two centers, two right guards and four right tackles in 2023. Right guard **Trovon Baugh** earned a spot on the SEC's All-Freshman team.

### **Defense**

- The South Carolina defense allowed opponents to rush for 149.4 yards per game. That was the best mark posted by a Carolina defense since the 2017 team logged a 141.1 average.
- The Gamecock defense forced 17 turnovers including seven fumble recoveries, second in the SEC. Over the past three years, South Carolina has forced more turnovers (64) than any other SEC school.
- Linebacker **Debo Williams** earned All-SEC honors, was a Phil Steele honorable mention All-American and was named the Joe Morrison MVP for the Defense. He recorded 113 tackles which ranked third in the SEC and was the most recorded by a Gamecock since Jonathan Martin recorded 122 in the 2002 season. Williams led the SEC and ranked 12th in the nation with 67 solo tackles. He was also second on the squad with 9.0 tackles for loss.
- True freshman **Jalon Kilgore** was named a first-team Freshman All-American by ESPN.com and 247Sports and was a third-team selection by College Football News. A member of the SEC All-Freshman team, Kilgore was recognized as one of 14 semifinalists for the Shaun Alexander Freshman of the Year Award. He was second on the team with 76 tackles and tied for 16th overall in the SEC and tied for sixth among all freshmen in the FBS with 6.33 tackles per game.



### **Special Teams**

- The Gamecocks blocked four kicks in 2023 and have blocked 14 kicks over the past three years after logging eight blocks over the previous five years (2016-20) combined.
- Placekicker **Mitch Jeter** converted 12-of-14 field goal attempts with a long of 51 yards. He was a perfect 11-for-11 in field goal attempts inside 50 yards. Dating back to 2021, the Gamecocks have successfully converted 39 of their last 42 field goal attempts (92.9 pct.).
- Punter **Kai Kroeger**'s numbers dipped a bit from his All-America season of 2022, but the Gamecocks still ranked 24th in the country in net punting at 41.2-yards per punt, and 17th in the nation in opponents' punt returns, allowing just 3.7 yards per return.
- Kai Kroeger went 1-for-2 on the season passing for 32 yards. In his career, Kroeger is 7-for-8 passing for 205 yards and three touchdowns and a gaudy 426.5 career quarterback rating.

### 2023 Carolina Rankings

Category Scoring Offense Rushing Offense Passing Offense Passing Efficiency Total Offense	Avg./No. 26.0 85.1 278.0 149.64 363.1	<b>SEC</b> 12 14 4 7	NCAA 75 126 23 26 81
Scoring Defense	26.3	9	63
Rushing Defense	149.4	8	65
Passing Defense	246.2	12	99
Pass Eff. Defense	131.18	5	59
Total Defense	395.7	12	87
Kickoff Returns Opp. Kickoff Returns Punt Returns Opp. Punt Returns Net Punting	17.6	13	109
	18.9	5	52
	7.5	14	80
	3.7	4	17
	41.2	7	24
Fumbles Recovered	7	2	59
Fumbles Lost	5	5	21
Passes Intercepted	10	9	65
Passes Had Intercepted	d 8	8	30
Turnovers Gained	17	7	69
Turnovers Lost	13	7	18
Turnover Margin	0.33	6	35
Sacks Sacks Allowed Tackles for Loss Tackles for Loss Allowe 3rd Down Percentage Opp. 3rd Down Pct. 4th Down Percentage Opp. 4th Down Pct. Penalties/Game	1.8	13	101
	3.4	12	118
	4.5	14	113
	ed 7.7	13	124
	.338	11	110
	.429	11	101
	.375	12	111
	.609	11	108
Penalty Yards/Game Time of Possession	55.5 28:18	11 11	81



Jalon Kilgore earned Freshman All-America honors in 2023

### **2023 Post-Season Award Winners**

20	J25 Post-Sea	son Award Winners
ALL-AMERICA		
Xavier Legette	Wide Receiver	Senior Bowl All-American Team
		Third-Team All-America (Phil Steele)
		Third-Team All-America (College Football Network)
Debo Williams	Linebacker	Honorable Mention All-America (Phil Steele)
FRESHMAN ALL-AMI		
Trovon Baugh	Right Guard	Freshman All-America (PFF)
		First-Team Freshman All-America (ESPN.com)
•	Deterisive back ITIII	d-realiffieshinan All-America (College Football News)
ALL-SEC	Wide Deseiver	First-Team All-SEC (Phil Steele)
		First-learn All-SEC (Pfil)
		First-Team All-SEC (College Football Network)
		Second-Team All-SEC (Associated Press)
		Second-Team All-SEC (Coaches)
		Second-Team All-SEC (Associated Press)
		First-Team All-SEC (Phil Steele)
		First-Team All-SEC (College Football Network)
		Second-Team All-SEC (Associated Press)Second-Team All-SEC (Coaches)
		Third-Team All-SEC (Phil Steele)
		First-Team All-SEC (Coaches)
		Second-Team All-SEC (Phil Steele)
		Second-Team All-SEC (College Football Network)
		Third-Team All-SEC (College Football Network)
		Third-Team All-SEC (College Football Network)
		Fourth-Team All-SEC (Phil Steele)
		Third-Team All-SEC (College Football Network)Fourth-Team All-SEC (Phil Steele)
		Honorable Mention All-SEC (College Football Network)
		Honorable Mention All-SEC (College Football Network)
		SEC Community Service Team
FRESHMAN ALL-SEC		·
	Offensive Line	Freshman All-SEC (Coaches)
		Freshman All-SEC (Coaches)
ACADEMIC ALL-DIST	RICT	
Stone Blanton	Linebacker	CSC Academic All-District
Mitch Jeter	Placekicker	CSC Academic All-District
,		CSC Academic All-District
,	O	CSC Academic All-District
Keenan Nelson Jr	Defensive Back	CSC Academic All-District
COACHES' CHOICE A		
		Outstanding Student-Athlete Award
		Community Service Award
		Strength & Conditioning AwardOvercoming Adversity Award
		Offensive Scout Team Award
		Defensive Scout Team Award
		Special Teams Scout Team Award
Nick Gargiulo, T.J. Sar	nders	Nutrition Award
PLAYERS' CHOICE AV	WARDS	
Xavier Legette		Most Outstanding Senior
		Most Inspirational Walk-On
		Above All Else Award
		Steve Spurrier Award (MVP Offense)
		Joe Morrison Award (MVP Defense)
		Jim Carlen Award (MVP Special Teams)Steve Wadiak Team MVP Award
		rRex Enright Captains' Award
	cer Rattler, Debo William	
MISCELLANEOUS		
		Shaun Alexander Freshman of the Year Semifinalist
		Biletnikoff Award Semifinalist
		Blanchard-Rogers Trophy Winner
Spencer Rattler		Blanchard-Rogers Trophy Finalist

..Blanchard-Rogers Trophy Finalist

SOUTH CAROLINA 112

Spencer Rattler..



		1st	Rushing	Passing	Total Offense	Punts	Fumbles	Penalties	KO Ret.	Punt Ret.	Int. Ret.	3rd	Time of
Team	Score	Downs	No-Yds-TD	C-A-I-Yds-TD	Play-Yds-TD	No-Avg	No-Lost	No-Yds	No-Yds	No-Yds	No-Yds	Dns	Poss
UNC	31	21	39-168-2	24-32-2-269-2	71-437-4	2-42.5	0-0	7-49	1-16	0-0	0-0	8-13	32:37
S. Carolina	17	20	31-(-2)-2	30-39-0-353-0	70-351-2	5-48.4	0-0	6-35	2-43	0-0	2-22	4-14	27:23
Furman	21	16	31-80-1	20-34-1-243-2	65-323-3	7-45.0	0-0	6-53	0-0	1-0	0-0	6-16	28:07
S. Carolina	47	25	39-108-2	32-38-0-463-5	77-571-7	4-44.5	2-1	8-60	2-36	2-9	1-3	9-15	31:53
S. Carolina	14	17	16-53-1	22-42-2-256-1	58-309-2	5-37.8	0-0	11-73	1-15	0-0	0-0	5-13	22:47
Georgia	24	29	44-190-3	27-35-0-269-0	79-459-3	3-37.0	0-0	6-45	1-15	0-0	2-0	5-13	37:13
Miss. State	30	20	23-32-2	30-48-1-487-1	71-519-3	3-44.3	2-1	5-48	1-14	2-19	0-0	5-14	28:18
S. Carolina	37	19	47-144-2	18-20-0-288-3	67-432-5	4-48.0	1-1	4-35	0-0	1-22	1-0	5-13	31:42
S. Carolina	20	11	27-132-2	25-36-1-201-0	63-333-2	5-45.8	0-0	5-35	1-20	0-0	2-16	2-15	30:15
Tennessee	41	24	40-238-3	21-32-2-239-1	72-477-4	3-49.0	2-0	7-58	1-21	3-24	1-28	7-15	29:45
Florida	41	28	33-71-1	30-48-0-423-3	81-494-4	2-37.0	0-0	6-48	1-16	1-5	1-0	4-15	32:44
S. Carolina	39	23	33-152-1	23-30-1-313-4	63-465-5	4-41.5	2-1	9-82	4-27	0-0	0-0	5-10	27:16
S. Carolina	12	20	29-69-0	24-40-1-217-0	69-286-0	4-46.8	2-0	6-35	4-64	1-0	0-0	3-14	31:08
Missouri	34	22	40-213-3	15-25-0-205-1	65-418-4	3-49.3	1-0	6-55	1-25	0-0	1-0	7-13	28:52
S. Carolina	17	12	28-33-1	20-33-0-176-1	61-209-2	5-40.4	3-1	8-46	3-65	0-0	0-0	5-16	23:30
Texas A&M	30	19	40-105-2	20-30-0-249-1	70-354-3	4-33.8	2-0	2-15	1-17	1-0	0-0	7-19	36:30
JSU	28	22	57-225-1	13-27-2-196-3	84-421-4	7-45.4	2-2	7-57	0-0	0-0	11	10-19	27:07
S. Carolina	38	20	38-89-2	27-39-1-399-2	77-488-4	7-40.7	0-0	10-100	1-27	3-15	2-88	4-14	32:53
Vanderbilt	6	17	42-130-0	13-28-0-104-1	70-234-1	8-40.1	4-2	2-10	3-62	0-0	1-0	6-16	32:47
S. Carolina	47	21	24-136-3	28-36-1-351-3	60-487-6	3-39.0	1-0	6-40	1-15	3-42	0-0	5-10	27:13
Kentucky	14	17	27-122-1	17-34-1-171-1	61-293-2	5-45.8	3-2	7-52	1-22	17	0-0	6-13	28:21
S. Carolina	17	17	33-50-0	19-27-0-207-2	60-257-2	8-44.0	1-0	9-95	0-0	1-15	1-0	5-14	31:39
Clemson	16	19	46-219-0	15-27-1-100-0	7-319-0	6-41.2	0-0	6-40	0-0	1-0	1-0	7-16	38:00
S. Carolina	7	12	24-57-1	16-32-1-112-0	56-169-1	8-42.1	2-1	4-30	1-40	3-9	1-0	2-13	22:00

### **2023 South Carolina Game-by-Game Starters**

0	ff	eı	าร	e
$\mathbf{\mathcal{I}}$		·		•

POS	UNC	FURMAN	GEORGIA	MISS ST	TENN	FLORIDA	MIZZOU	TAMU	JAX ST	VANDY	KENTUCKY	CLEMSON
WR	Legette	Legette	Legette	Legette	Legette	Legette	Legette	Legette	Legette	Legette	Legette	Legette
WR	Wells Jr.	Wells Jr.	Wells Jr.	Blake	Blake	Blake	Blake	Harbor	Harbor	Harbor	Harbor	Harbor
WR	A. Brown	Simon (TE)	Doty	Simon (TE)	A. Brown	A. Brown	A. Brown	Doty	McDowell(RB)	) A. Brown	A. Brown	A. Brown
TE	Knox	Knox	Knox	Knox	Knox	Knox	Knox	Knox	Simon	Simon	Knox	Knox
LT	Fugar	Fugar	Babalade	Babalade	Babalade	Babalade	Babalade	Moore	Babalade	Babalade	Babalade	Babalade
LG	Gargiulo	Gargiulo	Gargiulo	Gargiulo	Gargiulo	Jones	Jones	Jones	Moore	Moore	Moore	Moore
C	Lee	Lee	Lee	Lee	Lee	Gargiulo	Gargiulo	Gargiulo	Gargiulo	Gargiulo	Gargiulo	Gargiulo
RG	Moore	Moore	Moore	Moore	Baugh	Baugh	Baugh	Baugh	Baugh	Baugh	Baugh	Baugh
RT	Henry	Wannamake	r Fugar	Wannamake	r Wannamake	r Lee	Fugar	Wannamake	r Lee	Lee	Lee	Lee
QB	Rattler	Rattler	Rattler	Rattler	Rattler	Rattler	Rattler	Rattler	Rattler	Rattler	Rattler	Rattler
RB	Joyner	Joyner	Joyner	Joyner	Anderson	Anderson	Anderson	Anderson	Anderson	Anderson	Anderson	Anderson

### **Defense**

POS	.UNC	FURMAN	GEORGIA	MISS ST	TENN	FLORIDA	MIZZOU	TAMU	JAX ST	VANDY	KENTUCKY	CLEMSON
DE	Strachan	Strachan	Strachan	Strachan	Strachan	Strachan	Strachan	Strachan	Strachan	-	-	-
DT	Huntley	Huntley	Huntley	Huntley	Huntley	Huntley	Huntley	Huntley	Huntley	Barrett	Huntley	Huntley
DT	Hemingway	Hemingway	Hemingway	Sanders	Sanders	Hemingway	Hemingway	Sanders	Sanders	Sanders	Sanders	Sanders
DE	Thomas Jr.	Thomas Jr.	Tuazama	Thomas Jr.	Johnson	Davis	Thomas Jr.	Thomas Jr.	Thomas Jr.	Johnson	Johnson	Johnson
LB	Blanton	Blanton	Blanton	Blanton	Blanton	Blanton	Blanton	Blanton	Blanton	Blanton	Blanton	Blanton
LB	Williams	Williams	Williams	Williams	Williams	Williams	Williams	Williams	Williams	Williams	Williams	Williams
LB	-	-	-	-	-	-	-	-	-	Martin-Scott	Martin-Scott	Martin-Scott
NIK	Nelson Jr.	Nelson Jr.	D. Smith	D. Smith	Emmanwori	Emmanwori	Kilgore	Kilgore	Kilgore	Kilgore	Kilgore	Kilgore
CB	Dial	Dial	Dial	Dial	Dial	Dial	Dial	Dial	Dial	Dial	Dial	Dial
S	D. Smith	D. Smith	Emmanwori	Emmanwori	D. Smith	D. Smith	D. Smith	D. Smith	Nelson Jr.	D. Smith	D. Smith	D. Smith
S	Emmanwor	Kilgore	Kilgore	Kilgore	Kilgore	Kilgore	Emmanwori	Emmanwori	Emmanwori	Emmanwori	Emmanwori	Emmanwori
CB	Fortune	Fortune	Fortune	Fortune	Fortune	Fortune	Fortune	Collier	Fortune	Fortune	Collier	Fortune

### 2023 South Carolina Game-by-Game Captains

UNC	FURMAN	GEORGIA	MISS ST	TENN	FLORIDA	MIZZOU	TAMU	JAX ST	VANDY	KENTUCKY	CLEMSON
Hemingway	Dial	Doty	Gargiulo	Huntley	Fortune	Gargiulo	Doty	Anderson	Jeter	Huntley	Dial
Huntley	Legette	Kroeger	Huntley	Knox	Hemingway	Huntley	Huntley	Blanton	Rattler	Lee	Hemingway
Joyner	Rattler	Rattler	Rattler	Rattler	Joyner	Rattler	Joyner	Emmanwori	Simon	Rattler	Joyner
Rattler	Williams	D. Smith	D. Smith	Williams	Lee	D. Smith	D. Smith	McDowell	Williams	D. Smith	Rattler
						Williams					

113



									~
	SC	OPP	1		Gain Los		Avg	TD Long	
SCORING	312	316	Mario Anderson 12		742 3		4.9	3 75	
Points Per Game	26.0	26.3	Dakereon Joyner 10		127 408 30	7 120 4 104	2.4 1.1	5 16 4 28	
Points Off Turnovers	54	38	Spencer Rattler 12   Juju McDowell 10		74 1		2.4	2 17	
FIRST DOWNS	217	255	LaNorris Sellers 3			0 51	10.2	1 36	
Rushing	62	112	Diay Braswell 5			6 25	2.1	0 9	
Passing	139	126	Nyck Harbor 12			0 10	5.0	0 9	
Penalty	16	17	Bradley Dunn 6			4 8	2.7	0 9	
RUSHING YARDAGE	1021	1793	Tonka Hemingway 12	1	2	0 2	2.0	1 2	
Yards gained rushing	1475	2083	DJ Twitty 3			3 0	0.0	0 2	0.0
Yards lost rushing	454	290	Luke Doty 12			1 0	0.0	1 1	
	369	462	Ahmarean Brown 9			1 0	0.0	0 1	
Rushing Attempts	2.8	3.9	Nathan Harris-Waynick 1			3 -3	-3.0	0 0	
Average Per Rush			Tanner Bailey 1		0 13 2	7 -7 2 -9	-7.0 -1.0	0 0	
Average Per Game	85.1	149.4	Xavier Legette 12 TEAM 12		0 5		-1.0 -4.2	0 0	
TDs Rushing	17	19		369 1		4 <b>1021</b>	2.8	17 75	
PASSING YARDAGE	3336	2955		462 2		0 1793	3.9		149.4
Comp-Att-Int	283-412-8	245-401-10							
Average Per Pass	8.1	7.4	PASSING G		c Cmp-At			TD Lng	Avg/G
Average Per Catch	11.8	12.1	Spencer Rattler 12						
Average Per Game	278.0	246.2	/	85.70					
TDs Passing	21	16	LaNorris Sellers 3						
TOTAL OFFENSE	4357	4748		184.40					
Total Plays	781	863	Colten Gauthier 1						
Average Per Play	5.6	5.5			1 283-41				
Average Per Game	363.1	395.7	Opponents 12						
KICK RETURNS: #-Yards	20-352	11-208	Орроненаями 11					0 00	
PUNT RETURNS: #-Yards	13-98	11-41	RECEIVING G	No.	Yds	Avg	TD	Long	Avg/G
INT RETURNS: #-Yards	10-129	8-27	Xavier Legette 12	71	1255	17.7	7	76	104.6
KICK RETURN AVERAGE	17.6	18.9	Trey Knox 10	37	312	8.4	2	22	31.2
PUNT RETURN AVERAGE	7.5	3.7	Joshua Simon 12	28	256	9.1	2	33	21.3
INT RETURN AVERAGE	12.9	3.4	Ahmarean Brown 9	26	265	10.2	1	44	29.4
FUMBLES-LOST	14-5	17-7	Mario Anderson12	22 21	153 117	7.0 5.6	1	20 27	12.8 11.7
PENALTIES-Yards	86-666	67-530	Dakereon Joyner 10 O'Mega Blake 12	19	250	13.2	2	41	20.8
Average Per Game	55.5	44.2	Luke Doty 12	13	123	9.5	1	36	10.2
PUNTS-Yards	<b>62-2676</b>	53-2263	Nyck Harbor 12	12	195	16.2	1	45	16.2
Average Per Punt	43.2	42.7	Juju McDowell 10	11	105	9.5	1	27	10.5
_	41.2	39.7	Eddie Lewis 8	9	120	13.3	0	46	15.0
Net punt average			Tyshawn Russell 10	5	81	16.2	1	50	8.1
KICKOFFS-Yards	63-3922	67-4219	Antwane Wells 3		37	12.3	1	17	12.3
Average Per Kick	62.3	63.0	Djay Braswell 5		35 71	11.7	0	30	7.0
Net kick average	39.6	40.3	Payton Mangrum 12		31 1	15.5 1.0	0 1	19 1	2.6 0.1
TIME OF POSSESSION/Gam		31:4	Alex Huntley 12   <b>Total 12</b>		3336	1.0 11.8	21	76	278.0
3RD-DOWN Conversions	54/160	78/182	Opponents 12			12.1	16	65	246.2
3rd-Down Pct	34%	43%						•	
4TH-DOWN Conversions	9/23	14/23	PUNT RETURNS	No.	Yds	Avg	TD	Long	
4th-Down Pct	39%	61%	Jalon Kilgore	9	49	5.4	0	15	
SACKS BY-Yards	21-118	41-298	Eddie Lewis	3	28	9.3	0	22	
TOUCHDOWNS SCORED	40	37	Ahmarean Brown	1	3	3.0	0	3	
FIELD GOALS-ATTEMPTS	12-14	19-23	Keenan Nelson	0	18	0.0	1	18	
ON-SIDE KICKS	1-1	0-1	Total	13	98	7.5 3.7	1 0	22	
RED-ZONE SCORES	(35-39) 90%	(37-46) 80%	Opponents	11	41	3.7	U	16	
<b>RED-ZONE TOUCHDOWNS</b>	(26-39) 67%	(28-46) 61%	INTERCEPTIONS	No.	Yds	Avg	TD	Long	
PAT-ATTEMPTS	(34-35) 97%	(35-36) 97%	O'Donnell Fortune	2	5	2.5	0	<b>5</b>	
ATTENDANCE	544829	352579	Nick Emmanwori	2	0	0.0	0	0	
Games/Avg Per Game	7/77833	4/88145	Stone Blanton	1	88	88.0	1	88	
Neutral Site Games		1/68723	Jalon Kilgore	1	0	0.0	0	0	
			David Spaulding	1	0	0.0	0	0	
SCORE BY QUARTERS 1	st 2nd 3rd 4t	h OT Total	Xzavier McCloud	1	3	3.0	0	3	
		35 - 312	Kajuan Banks	1 1	17 16	17.0 16.0	0	17 16	
		53 - 312 53 - 316	DQ Smith Total	1 <b>10</b>	16 <b>129</b>	16.0 <b>12.9</b>	0 <b>1</b>	16 <b>88</b>	
opponents /	2 100 /3 0	,5 510	Opponents	8	27	3.4	1	28	
			- FF	_			_		



,										
KICK RETURNS	No.	Yds	Avg	TD	ı	ong			PUNTING No. Yds Avg Long TB FC 120	50+ Blkd
Xavier Legette	10	213	21.3	0		40			Kai Kroeger 62 2676 43.2 60 4 26 22	9 0
Juju McDowell	4	62	15.5	0		23			Total 62 2676 43.2 60 4 26 22	9 0
Dakereon Joyner	4	64	16.0	0		26			Opponents 53 2263 42.7 64 1 15 23	12 2
Grayson Mains	1	1	1.0	0		1			орренения се 2200 или от 2 20 20	
,				0					VICUOTES No. Vda Ava TD OD Date	Nat Valla
Tyshawn Russell	1	12	12.0	-		12			o de la companya de l	Net YdLn
Total	20	352	17.6	0		40			Mitch Jeter 63 3922 62.3 41 2	
Opponents	11	208	18.9	0		29				9.6 25
									Opponents 67 4219 63.0 40 4 21 4	0.3 24
<b>FUMBLE RETURNS</b>	No.	Yds	Avg	TD		Long				
Tonka Hemingway	2	-3	-1.5	0		Ō			TOTAL OFFENSE G Plays Rush Pass Total	I Avg/G
Judge Collier	1	25	25.0	0		25			Spencer Rattler 12 496 104 3186 329	•
DQ Smith	1	0	0.0	0		0			Mario Anderson 12 143 707 0 70	
	1									
Debo Williams		0	0.0	0		0				
Alex Huntley	1	0	0.0	0		0			Dakereon Joyner 10 50 120 0 12	
Jamaal Whyce	1	0	0.0	0		0			Juju McDowell 10 26 63 0 6	3 6.3
Total	7	22	3.1	0		25			Kai Kroeger 12 2 0 32 3	2 2.7
Opponents	5	42	8.4	1		42			Djay Braswell 5 12 25 0 2	5 5.0
									Luke Doty 12 6 0 17 1	
			PATs						Colten Gauthier 1 2 0 15 1	
SCORING TD	FGs	Viele	Rush I	) o	Pass	DXP S	afD	ointe	Nyck Harbor 12 2 10 0 1	
									,	
	12-14	33-34	0-1	0	0-0	0	0	69	,	3 1.3
Xavier Legette 7	0-0	0-0	0-0	0	0-0	0	0	42	0 /	2 0.2
Dakereon Joyner 5	0-0	0-0	0-0	0	0-0	0	0	30	Nathan Harris-Waynick 1 1 -3 0 -:	3 -3.0
Mario Anderson 4	0-0	0-0	0-0	0	0-0	0	0	24	Tanner Bailey 1 1 -7 0 -	7 -7.0
Spencer Rattler 4	0-0	0-0	0-0	0	0-0	0	0	24	Xavier Legette 12 9 -9 0 -9	-0.8
Juju McDowell 3	0-0	0-0	0-0	0	0-0	0	0	18	TEAM 12 13 -50 0 -50	
	0-0	0-0	0-0	0	0-0	0	0	12	Total 12 781 1021 3336 435	
O										
Joshua Simon 2	0-0	0-0	0-0	0	0-0	0	0	12	Opponents 12 863 1793 2955 4748	395.7
Luke Doty 2	0-0	0-0	0-0	0	0-0	0	0	12		
Trey Knox 2	0-0	0-0	0-0	0	0-0	0	0	12	ALL PURPOSE G Rush Rec PR KOR IR	Γot Avg/G
Nyck Harbor 1	0-0	0-0	0-0	0	0-0	0	0	6	Xavier Legette 12 -9 1255 0 213 0 14	59 121.6
Keenan Nelson 1	0-0	0-0	0-0	0	0-0	0	0	6		60 71.7
Alex Huntley 1	0-0	0-0	0-0	0	0-0	0	0	6		12 31.2
LaNorris Sellers 1	0-0	0-0	0-0	0	0-0	0	0	6		01 30.1
									,	
Antwane Wells 1	0-0	0-0	0-0	0	0-0	0	0	6		68 29.8
Stone Blanton 1	0-0	0-0	0-0	0	0-0	0	0	6		56 21.3
Tonka Hemingway1	0-0	0-0	0-0	0	0-0	0	0	6	O'Mega Blake 12 0 250 0 0 0 2	50 20.8
Ahmarean Brown 1	0-0	0-0	0-0	0	0-0	0	0	6	Juju McDowell 10 63 105 0 62 0 2	30 23.0
Tyshawn Russell 1	0-0	0-0	0-0	0	0-0	0	0	6	Nyck Harbor 12 10 195 0 0 0 2	05 17.1
TEAM 0	0-0	0-0	0-0	0	0-0	0	1	2	,	48 18.5
Alex Herrera 0	0-0	1-1	0-0	0	0-0	0	0	1		23 10.2
					0-4			0		
Kai Kroeger 0	0-0	0-0	0-0			0	0			04 8.7
		34-35	0-1		0-4	0	1	312	,	93 9.3
Opponents 37	19-23	35-36	0-0	1	1-1	0	0	316		88 7.3
									Djay Braswell 5 25 35 0 0 0	60 12.0
FIELD GOALS M-A	A Pct	01-19	20-293	30-39	40-4	9 50+	Lg	Blk	LaNorris Sellers 3 51 0 0 0 0	51 17.0
	14 85.7		5-5	3-3	3-3		_		Jalon Kilgore 12 0 0 49 0 0	49 4.1
		-	-	-	_	-	-	-		37 12.3
FG SEQUENCE	S	outh Ca	rolina		Onno	nents	:			31 2.6
North Carolina	٠,						•		, e	
		(26)	'		(2	37)				
Furman		50								17 1.4
Georgia		-				28,43				16 1.3
Mississippi St.		(35)	)	(	(49),(2	23),(47	')		Bradley Dunn 6 8 0 0 0 0	8 1.3
Tennessee		(36),(4	17)		(24)	,(33)			O'Donnell Fortune 11 0 0 0 5	5 0.5
Florida		(27)		(48)		28),(5	4) 48	8	Xzavier McCloud 2 0 0 0 3	3 1.5
Missouri	51 (4	51),(41),				,(53)	.,, .	_	Tonka Hemingway 12 2 0 0 0 0	2 0.2
Texas A&M	٠,,,						スに		S ,	1 0.1
		(49)		(2	0),(24	1),(52),	J		,	
Jacksonville St.		(26)	'			-			Grayson Mains 9 0 0 0 1 0	1 0.1
Vanderbilt						-			Nathan Harris-Waynick 1 -3 0 0 0 0	-3 -3.0
Kentucky		(23)	)			-			Tanner Bailey 1 -7 0 0 0 0	-7 -7.0
Clemson		-		(	(50),(4	19),(42	2)		TEAM 12 -50 0 0 0 -	50 -4.2
Numbers in (parent	theses	) indicat	te field						Total	36 411.3
ч -				_						24 418.7



			Tackles			-Sacks-	Pas	s Def		Fumb	les	Blkd	
No. PLAYER	GP	Solo	Ast	Total	TFL/Yds	No-Yards	Int-Yds		QBH	Rcv-Yds		Kick	Saf
0 Debo Williams	12	67	46	113	9.0-27	1.0-11		3	3	1-0			
24 Jalon Kilgore	12	46	30	76	1.5-4		1-0	6			1		
1 DQ Smith	12	34	39	73	1.5-6	0.5-2	1-16	2		1-0	1		
21 Nick Emmanwori	11	47	24	71			2-0	8	1				
52 Stone Blanton	12	31	21	52	1.0-6	1.0-6	1-88	3	3		1		
90 TJ Sanders	12	28	15	43	9.5-35	4.5-23		4	4				
3 O'Donnell Fortune	11	30	9	39	1.0-4		2-5	6					
22 Bam Martin-Scott	10	27	11	38	4.0-17	2.0-13		1	2				
6 Marcellas Dial	12	25	11	36	2.0-10	1.0-8		10					
95 Alex Huntley	12	18	15	33	4.0-14	2.0-10		2	1	1-0	•	1	
91 Tonka Hemingway	12	19	13	32	4.5-15	1.5-6	•	7	6	23	•	-	
46 Bryan Thomas Jr	12	12	10	22	2.0-11	1.0-6	•		3		1	•	
7 Jordan Strachan	12	15	5	20	7.0-27	4.0-16	•	1	2	-	2	•	•
5 Grayson Howard	11	10	9	20 19	1.0-27	<del>-1</del> .0-10	•	1	۷	•	1		
·	11	7	9	16	3.5-21	2 E 17	•	•		•	1	1	
•					3.5-21	2.5-17	•		2	•	-	1	•
93 Nick Barrett	12	3	8	11	•	•	•	1	•	1 25	•	•	•
20 Judge Collier	12	9	1	10		•	•			1-25		•	
12 Jatius Geer	9	4	6	10	1.0-3		•	1	4	•	1	•	•
9 Desmond Umeozul		3	6	9		•		•	2	•	•		•
18 Keenan Nelson	11	5	4	9	1.0-2	-		•	•	•	•	1	•
13 Kajuan Banks	12	6	2	8	٠	•	1-17	•	•	•	•	•	•
29 David Spaulding	10	5	2	7			1-0			•		•	
11 Elijah Davis	12	3	3	6		-			1				
43 Joseph Byrnes	3	3	1	4	÷	÷	•		•	ē			
36 Hunter Rogers	12	2	1	3	•					•			
98 Mitch Jeter	12	1	2	3	•					•			
26 Landon Grier	3	3		3									
40 Ronnie Porter	12	2	1	3					1			•	•
36 B.J. Gibson	3	3	•	3	•	•			•	•			
41 Andrew Colasurdo	12	1	2	3	0.5-1								
14 Jaron Willis	5	2		2					3				
8 Emory Floyd	3	2	-	2				1					
54 Jamaal Whyce	5	1	1	2						1-0	•		
16 Vicari Swain	3	2		2									
17 Xavier Legette	12	2		2									
19 Drew Tuazama	5	1		1									
99 D'Andre Martin	3	1		1					1				
44 Maurice Brown	11	1		1						•			
8 Nyck Harbor	12	1	_	1	_	_	_	_	_	_	_	_	_
64 Xzavier McCloud	4		<u>·</u> 1	1	•	•	1-3	<u> </u>	•	<u> </u>	•		•
6 Joshua Simon	12	•	-	-	•	•		•	•	•	•	1	•
TM TEAM	12	•	•	•	•	•	•	•	•	•	•	-	1
Total	12	482	308	790	54-204	21-118	10-129	56	39	7-22	8	4	1
Opponents	12	492	216	708	92-420	41-298	8-27	40	42	5-42	4	-T	-
Орропения	12	472	210	700	3Z-4ZU	41-730	0-27	40	42	J-4Z	4	•	•



TOTAL TACIOLES		TA-				TE				16			ح	
TOTAL TACKLES	UA-A		UNC FUR	UGA	MSU	TENN	FLA		TAMU	JSU	VAN	UK	CU	
Debo Williams	67-46	113	8-6 4-0	7-4	1-1	1-4	7-2	4-10	8-3	9-4	3-8	6-2	9-2	
Jalon Kilgore	46-30	76	5-7 5-1	3-2	3-1	8-7	7-4	5-3	3-0	3-0	0-2	3-2	1-1	
DQ Smith	34-39	73	3-8 1-1	5-4	4-1	3-9	4-2	5-3	2-1	2-0	3-3	1-1	1-6	
Nick Emmanwori	47-24	71	1-0 DNP	4-6	4-1	7-2	5-1	0-5	4-1	7-3	2-2	7-2	6-1	
Stone Blanton	31-21	52	4-6 2-0	3-1	3-1	3-3	2-1	0-3	5-1	2-1	1-1	2-1	4-2	
TJ Sanders	28-15	43	0-3 3-0	8-1	1-0	-	1-2	1-5	5-1	4-1	0-1	1-0	4-1	
O'Donnell Fortune	30-9	39	4-2 3-2	2-1	5-1	1-0	5-0	1-1	-	2-0	3-0	DNP	4-2	
Bam Martin-Scott	27-11	38	DNP 0-1	DNP	1-0	1-0	1-0	1-1	-	3-1	7-6	5-0	8-2	
Marcellas Dial	25-11	36	- 1-1	4-4	1-1	2-1	3-1	3-1	5-0	-	3-1	2-0	1-1	
Alex Huntley	18-15	33	0-1 1-0	3-1	3-0	0-2	2-0	0-3	2-2	4-2	1-1	0-1	2-2	
Tonka Hemingway	19-13	32	0-1 2-0	3-0	4-0	1-4	1-3	-	2-0	1-3	3-2	1-0	1-0	
Bryan Thomas Jr	12-10	22	1-3 -	3-1	2-1	1-2	1-2	0-1	1-0	2-0	1-0	-	-	
Jordan Strachan	15-5	20	0-2 2-0	1-0	3-0	2-0	2-0	0-2	-	2-1	-	2-0	1-0	
Grayson Howard	10-9	19	DNP 3-1	-	1-0	1-2	1-0	1-1	0-3	0-1	1-0	1-0	1-1	
Tyreek Johnson	7-9	16	0-2 0-1	DNP	-	0-1	-	0-1	3-4	2-0	-	-	2-0	
Nick Barrett	3-8	11	0-1 -	-	1-0	0-2	-	0-2	0-2	1-0	0-1	-	1-0	
Jatius Geer	4-6	10	DNP DNP	DNP	-	1-0	0-2	2-1	-	1-1	0-2	-	-	
Judge Collier	9-1	10	- 1-0	1-0	3-0	-	-	1-0	-	1-0	-	2-1	-	
Keenan Nelson	5-4	9	2-2 -	-	-	-	-	DNP	2-0	1-2		-	-	
Desmond Umeozulu	3-6	9	- 1-2	-	-	0-1	0-1		1-0	1-0	0-1		0-1	
Kajuan Banks	6-2	8	2-0 2-0	-	-	-	0-1	-	-	1-0	-	-	1-1	
David Spaulding	5-2	7	1-0 DNP	2-1	1-0	DNP	-	-	1-0	-	0-1	-	-	
Elijah Davis	3-3	6		1-0	1-0	1-2	-	-	-	-	-	-	0-1	
Joseph Byrnes	3-1	4	DNP 2-1	DNP	DNP	DNP	DNP	DNP	DNP	DNP	1-0	-	DNP	
B.J. Gibson	3-0	3	1-0 1-0	DNP	DNP	DNP	DNP	DNP	DNP	DNP	1-0	DNP	DNP	
Hunter Rogers	2-1	3		-	1-0	-	0-1	-	-	-	-	1-0	-	
Ronnie Porter	2-1	3		-	-	1-0	0-1	-	-	-	1-0	-	-	
Landon Grier	3-0	3	- 3-0	DNP	DNP	DNP	DNP	DNP	DNP	DNP	_	DNP	DNP	
Mitch Jeter	1-2	3		-	-	-	-	0-1	-	-	0-1	1-0	-	
Andrew Colasurdo	1-2	3		1-0	-	-	-	0-1	-	-	0-1	-	-	
Jamaal Whyce	1-1	2		DNP	DNP	DNP	DNP	0-1	-	DNP	1-0	DNP	DNP	
Vicari Swain	2-0	2	- 2-0	-	DNP	DNP	DNP	DNP	DNP	DNP	DNP	DNP	DNP	
Emory Floyd	2-0	2	DNP 1-0	DNP	-	DNP	DNP	DNP	DNP	DNP	DNP	1-0	DNP	
Xavier Legette	2-0	2	- 1-0	-	-	-	-	-	-	-	-	-	1-0	
Jaron Willis	2-0	2	DNP DNP	DNP	DNP	DNP	DNP	DNP	-	2-0	-	-	-	
Drew Tuazama	1-0	1		1-0	-	DNP	-	DNP	DNP	DNP	DNP	DNP	DNP	
Nyck Harbor	1-0	1		-	-	-	-	-	-	1-0	-	-	-	
Maurice Brown	1-0	1	DNP -	-	-	-	-	-	1-0	-	-	-	-	
Xzavier McCloud	0-1	1	DNP 0-1	_	DNP	_	-	DNP	DNP	DNP	DNP	DNP	DNP	
D'Andre Martin	1-0	1	DNP DNP	DNP	DNP	DNP	DNP	DNP	DNP	DNP	1-0	-	-	
	-										-			



### **Individual Rushing (Att-Yds/TD)**

						-	10000						
PLAYER	TOTAL	UNC	FUR	UGA	MSU	TENN	FLA	MIZ	TAMU	JSU	VANDY	UK	CLEM
Mario Anderson	143-707/3	-	6-32/0	2-9/0	26-88/1	10-101/1	20-98/0	12-68/0	16-72/0	16-75/0	9-102/1	13-27/0	13-35/0
Dakereon Joyner	50-120/5	12-23/1	11-42/1	5-10/1	10-24/1	2-1/0	3-6/0	1-1/0	2-5/1	3-3/0	DNP	DNP	1-5/0
Spencer Rattler	97-104/4	1322/0	3-8/1	8-35/0	8-43/0	11-19/1	7-46/0	1315/0	640/0	911/1	2-1/1	10-24/0	7-16/0
Juju McDowell	26-63/2	5-1/1	6-15/0	-	-	3-4/0	1-17/1	2-6/0	2-3/0	6-23/0	1-2/0	DNP	DNP
LaNorris Sellers	5-51/1	DNP	2-6/0	DNP	DNP	DNP	DNP	DNP	DNP	DNP	1-36/1	2-9/0	DNP
Djay Braswell	12-25/0	DNP	4-17/0	DNP	DNP	DNP	DNP	DNP	DNP	1-0/0	5-4/0	1-3/0	1-1/0
Nyck Harbor	2-10/0	-	-	-	-	-	-	1-9/0	1-1/0	-	-	-	-
Bradley Dunn	3-8/0	-	-	DNP	DNP	DNP	DNP	DNP	DNP	-	3-8/0	-	-
Tonka Hemingwa	y 1-2/1	-	-	-	-	-	-	-	-	1-2/1	-	-	-
DJ Twitty	3-0/0	DNP	3-0/0	DNP	DNP	DNP	DNP	DNP	-	DNP	-	DNP	DNP
Luke Doty	2-0/1	-	11/0	-	-	-	-	-	-	-	-	-	1-1/1
Ahmarean Brown	2-0/0	-	-	DNP	DNP	_	-	-	DNP	-	-	2-0/0	-
Nathan Harris-Wayn	ick 13/0	DNP	13/0	DNP	DNP	DNP	DNP	DNP	DNP	DNP	DNP	DNP	DNP
Tanner Bailey	17/0	DNP	17/0	DNP	DNP	DNP	DNP	DNP	DNP	DNP	DNP	DNP	DNP
Xavier Legette	99/0	12/0	11/0	1-1/0	-	1-7/0	-	-	-	-	-	411/0	11/0
TEAM	12-50/0	-	-	-	311/0	-	215/0	-	1-2/0	2-3/0	317/0	12/0	-

Individual Passing (Cmp-/	Att-Int-Yds-TD)
---------------------------	-----------------

			<u> </u>			•	
	RATTLER	DOTY	SELLERS	BAILEY	GAUTHIER	KROEGER	
N. CAROLINA	30-39-0-353-0	0-0-0-0	DNP	DNP	DNP	0-0-0-0	
FURMAN	25-27-0-345-3	2-4-0-17-0	4-4-0-86-2	0-0-0-0-0	1-2-0-15-0	0-0-0-0	
GEORGIA	22-42-2-256-1	0-0-0-0	DNP	DNP	DNP	0-0-0-0	
MISS STATE	18-20-0-288-3	0-0-0-0	DNP	DNP	DNP	0-0-0-0	
TENN	24-35-1-169-0	0-0-0-0	DNP	DNP	DNP	1-1-0-32-0	
FLORIDA	23-30-1-313-4	0-0-0-0	DNP	DNP	DNP	0-0-0-0	
MISSOURI	23-40-1-217-0	0-0-0-0	DNP	DNP	DNP	0-0-0-0	
TEXAS A&M	20-30-0-176-1	0-0-0-0	DNP	DNP	DNP	0-0-0-0	
JAX STATE	27-38-1-399-2	0-0-0-0	DNP	DNP	DNP	0-1-0-0-0	
VANDY	28-36-1-351-3	0-0-0-0	0-0-0-0	DNP	DNP	0-0-0-0	
KENTUCKY	19-27-0-207-2	0-0-0-0	0-0-0-0	DNP	DNP	0-0-0-0	
CLEMSON	16-32-1-112-0	0-0-0-0	DNP	DNP	DNP	0-0-0-0	

# Individual Receiving (Rec-Yds/TD)

PLAYER	TOTAL	UNC	FUR	UGA	MSU	TENN	FLA	MIZ	TAMU	JSU	VANDY	UK	CLEM
Xavier Legette	71-1255/7	9-178/0	6-118/1	7-71/0	5-189/2	5-50/0	5-110/0	1-20/0	3-20/0	9-217/2	9-120/0	6-94/2	6-68/0
Trey Knox	37-312/2	2-14/0	1-15/0	3-31/0	4-53/1	7-51/0	8-50/1	5-32/0	2-31/0	DNP	DNP	4-35/0	1-0/0
Ahmarean Brown	26-265/1	3-44/0	6-42/0	DNP	DNP	2-47/0	1-1/0	3-21/0	DNP	3-27/0	3-44/1	4-30/0	1-9/0
Joshua Simon	28-256/2	4-20/0	2-7/0	-	-	2-11/0	1-33/1	1-13/0	2-13/1	7-64/0	6-65/0	1-8/0	2-22/0
O'Mega Blake	19-250/2	-	1-7/1	5-86/0	2-13/0	2-20/0	2-34/0	3-44/0	-	1-10/0	3-36/1	-	-
Nyck Harbor	12-195/1	-	1-7/1	-	-	-	1-45/0	2-50/0	6-59/0	-	1-16/0	1-18/0	-
Mario Anderson	22-153/1	-	-	-	1-10/0	2-8/0	2-23/1	3-6/0	3-33/0	4-40/0	1-9/0	3-22/0	3-2/0
Luke Doty	13-123/1	3-41/0	1-36/1	3-14/0	1-4/0	2-3/0	-	-	1-11/0	-	1-14/0	-	1-0/0
Eddie Lewis	9-120/0	-	6-89/0	1-23/0	2-8/0	-	-	-	DNP	DNP	DNP	DNP	-
Dakereon Joyner	21-117/0	5-13/0	4-53/0	11/0	2-6/0	2-4/0	1-11/0	3-22/0	3-9/0	-	DNP	DNP	-
Juju McDowell	11-105/1	3-31/0	-	-	-	-	2-6/1	2-9/0	-	3-41/0	1-18/0	DNP	DNP
Tyshawn Russell	5-81/1	DNP	2-65/1	DNP	1-5/0	1-7/0	-	-	-	-	-	-	1-4/0
Antwane Wells	3-37/1	-	1-5/0	2-32/1	DNP	DNP	DNP	DNP	DNP	DNP	DNP	DNP	DNP
Djay Braswell	3-35/0	DNP	-	DNP	DNP	DNP	DNP	DNP	DNP	-	2-28/0	-	1-7/0
Payton Mangrum	2-31/0	1-12/0	1-19/0	-	-	-	-	-	-	-	-	-	-
Alex Huntley	1-1/1	-	-	-	-	-	-	-	-	-	1-1/1	-	-

### **Game-by-Game Leaders**

			,		
Opponent	Rushing	Passing	Receiving (No.)	Receiving (Yds.)	Tackles
N. CAROLINA	Joyner 12-23-1	Rattler 30-39-0-353-0	Legette 9-178-0	Legette 9-178-0	D. Williams 8-6-14
FURMAN	Joyner 11-42-1	Rattler 25-27-0-345-3	Three with 6	Legette 6-118-1	Kilgore 5-1-6
GEORGIA	Rattler 8-35-0	Rattler 22-42-2-256-1	Legette 7-71-0	Blake 5-86-0	D. Williams 7-4-11
MISS STATE	Anderson 26-88-1	Rattler 18-20-0-288-3	Legette 5-189-2	Legette 5-189-2	Fortune 5-1-6
TENN	Anderson 10-101-1	Rattler 24-35-1-169-0	Knox 7-51-0	Knox 7-51-0	Kilgore 8-7-15
FLORIDA	Anderson 20-98-0	Rattler 23-30-1-313-4	Knox 8-50-1	Legette 5-110-0	Kilgore 7-4-11
MISSOURI	Anderson 13-68-0	Rattler 23-40-1-217-0	Knox 5-32-0	Harbor 2-50-0	D. Williams 4-10-14
TEXAS A&M	Anderson 16-72-0	Rattler 20-33-0-176-1	Harbor 6-59-0	Harbor 6-59-0	D. Williams 8-3-11
JAX STATE	Anderson 16-75-0	Rattler 27-38-1-399-2	Legette 9-217-2	Legette 9-217-2	D. Williams 9-4-13
VANDY	Anderson 9-102-1	Rattler 28-36-1-351-3	Legette 9-120-0	Legette 9-120-0	Martin-Scott 7-6-13
KENTUCKY	Anderson 13-27-0	Rattler 19-27-0-207-2	Legette 9-94-2	Legette 9-94-2	Emmanwori 7-2-9
CLEMSON	Anderson 13-35-0	Rattler 16-32-1-112-0	Legette 6-68-0	Legette 6-68-0	D. Williams 9-2-11



South Carolina											
North Carolina	Qtr	Plays	Yards	ТОР	Result						
Joyner 4-yard run	1 2	8 5	75 72	3:21 1:42	TD TD						
McDowell 1-yard run Jeter 26-yard field goal	4	12	62	4:55	FG						
Furman	Qtr	Plays	Yards	ТОР	Result						
Joyner 3-yard run	1	7	72	2:21	TD						
Rattler 1-yard run Doty 36-yard pass from Rattler	2 2	10 10	75 74	3:31 3:48	TD TD						
Blake 7-yard from Rattler	2	3	75 75	0:20	TD						
Legette 42-yard pass from Rattler	3	4	90	1:30	TD						
Russell 50-yard pass from Sellers Harbor 7-yard pass from Sellers	3 4	5 6	67 38	2:01 2:24	TD TD						
Georgia	Qtr	Plays	Yards	ТОР	Result						
Wells Jr. 17-yard pass from Rattler	1	10	65	5:04	TD						
Joyner 2-yard run	2	5	80	2:27	TD						
Mississippi State	Qtr	Plays	Yards	<b>TOP</b>	Result						
Legette 76-yard pass from Rattler Knox 17-yard pass from Rattler	1 2	6 16	98 99	2:18 7:15	TD TD						
Joyner 3-yard run	2	13	75	6:24	TD						
Legette 75-yard pass from Rattler	3	1	75	0:10	TD						
Jeter 35-yard field goal Anderson 9-yard run	4 4	10 4	58 22	4:25 1:43	FG TD						
Tennessee	Qtr	Plays	Yards	ТОР	Result						
Jeter 36-yard field goal	1	8	57	3:41	FG						
Rattler 6-yard run	1 3	6 1	29 75	2:52	TD TD						
Anderson 75-yard run Jeter 47-yard field goal	4	9	45	0:13 4:07	FG						
Florida	Qtr	Plays	Yards	ТОР	Result						
Knox 6-yard pass from Rattler	1	7	75	2:58	TD						
McDowell 17-yard run	1	5	75	2:06	TD						
Anderson 20-yard pass from Rattler Jeter 27-yard field goal	2 3	6 10	75 66	3:16 4:34	TD FG						
McDowell 3-yard pass from Rattler	4	10	72	3:42	TD						
Simon 33-yard pass from Rattler	4	5	69	2:21	TD						
Missouri	Qtr	Plays	Yards	TOP	Result						
Jeter 51-yard field goal Jeter 41-yard field goal	2 3	10 10	42 54	1:19 4::16	FG FG						
Jeter 38-yard field goal	3	5	14	410 1:44	FG						
Jeter 21-yard field goal	4	9	72	3:11	FG						
Texas A&M	Qtr		Yards	TOP	Result						
Joyner 1-yard run Jeter 49-yard field goal	1 2	13 10	65 43	6:41 3:58	TD FG						
Simon 2-yard pass from Rattler	4	7	77	2:44	TD						
Jacksonville State Hemingway 2-yard run	Qtr 1	Plays 5	<b>Yards</b> 62	<b>TOP</b> 2:38	<b>Result</b> TD						
Rattler 1-yard run	1	5	70	1:41	TD						
Legette 5-yard pass from Rattler	2	4	49	0:30	TD						
Legette 65-yard pass from Rattler Jeter 26-yard field goal	3 4	1 10	65 48	0:11 3:58	TD FG						
, ,											
Vanderbilt Huntley 1-yard pass from Rattler	Qtr 1	Plays 5	<b>Yards</b> 46	<b>TOP</b> 2:44	<b>Result</b> TD						
Rattler 1-yard run	2	10	95	4:35	TD						
A. Brown 24-yard pass from Rattler	3	9	85	3:39	TD						
Anderson 72-yard run Blake 26-yard pass from Rattler	3 4	2 5	82 39	0:44 2:45	TD TD						
Sellers 36-yard run	4	4	44	2:02	TD						
Kentucky	Qtr	Plays	Yards	TOP	Result						
Legette 13-yard pass from Rattler	1	11	69	5:11	TD						
Jeter 23-yard field goal Legette 17-yard pass from Rattler	1 4	12 9	51 74	6:32 5:32	FG TD						
	4	9	, 4	J.JL	טו						
Clemson Doty 1-yard rush	1	12	81	5:37	TD						

Opponents										
North Carolina Huzzie 1-yard run Coe 37-yard field goal Paysour 34-yard pass from Maye Hampton 1-yard run Copenhaver 18-yard pass from Maye	<b>Qtr</b> 1 2 2 3 3	Plays 9 13 5 6	<b>Yards</b> 70 42 75 53 55	TOP 3:55 6:20 2:26 2:43 3:25	Result TD FG TD TD TD TD					
Furman Roberto 1-yard run Shiflett 4-yard pass from Huff Chappell 16-yard pass from Jones	<b>Qtr</b> 1 2 4	Plays 6 11 1	<b>Yards</b> 68 66 16	TOP 2:49 5:04 0:08	Result TD TD TD					
Georgia Woodring 31-yard field goal Edwards 7-yard run Bell 3-yard run Jones 13-yard run	<b>Qtr</b> 1 3 4	Plays 15 6 9	<b>Yards</b> 62 75 49 61	<b>TOP</b> 6:20 2:40 3:20 3:49	Result FG TD TD TD					
Mississippi State Griffin 65-yard pass from Rogers Marks 7-yard run Ferrie 49-yard field goal Wright 1-yard run Ferrie 23-yard field goal Ferrie 47-yard field goal	Qtr 2 2 2 3 3 4	Plays 2 3 6 9 13	Yards 65 68 44 75 39 68	TOP 0:14 1:05 0:38 4:24 5:12 2:42	Result TD TD FG TD FG FG FG					
Tennessee Wright 42-yard run Small 2-yard run Campbell 24-yard field goal Warren 6-yard pass from Milton Campbell 33-yard field goal Sampson 6-yard rush	<b>Qtr</b> 1 1 2 3 4 4	Plays 9 4 8 12 7 9	Yards 94 75 63 75 23 75	TOP 3:02 1:21 2:14 4:19 4:03 4:26	Result TD TD FG TD FG TD FG TD					
Florida Etienne 3-yard run Smack 48-yard field goal Smack 44-yard field goal Jackson 7-yard pass from Mertz Smack 28-yard field goal Smack 54-yard field goal Boardingham 4-yard pass from Mertz Pearsall 21-yard pass from Mertz	Qtr 1 1 2 2 2 2 3 4 4	Plays 9 8 10 5 6 14 9	Yards 66 45 49 82 45 39 75	TOP 4:07 3:41 3:23 2:23 1:21 3:02 4:31 1:56	Result TD FG FG TD FG TD TD TD					
Missouri Burden 42-yard pass rom Cook Schrader 10-yard run Cook 17-yard run Mevis 21-yard field goal Mevis 53-yard field goal Schrader 11-yard run	<b>Qtr</b> 1 1 2 2 4 4	Plays 5 7 10 9 10 9	Yards 67 59 87 82 26 67	TOP 2:30 3:26 4:02 3:48 4:35 3:34	Result TD TD TD FG FG TD					
Texas A&M Owens 14-yard run Daniels 1-yard run Smith 42-yard pass from Johnson Bond 26-yard field goal Bond 24-yard field goal Bond 52-yard field goal	<b>Qtr</b> 2 2 2 3 4	Plays 6 10 1 13 8 4	Yards 55 48 42 75 49 -2	TOP 3:03 6:19 0:13 6:26 3:56 2:04	Result TD TD TD FG FG FG FG					
Jacksonville State Brown 15-yard pass from Webb Lewis 4-yard run Brown 13-yard pass from Smothers Carter 54-yard pass from Webb	<b>Qtr</b> 1 2 3 3	<b>Plays</b> 8 9 8 3	<b>Yards</b> 62 75 73 62	TOP 2:26 2:47 3:20 1:16	Result TD TD TD TD TD					
<b>Vanderbilt</b> Skinner Jr. 19-yard pass from Seals	Qtr 4	Plays 12	<b>Yards</b> 75	<b>TOP</b> 5:17	<b>Result</b> TD					
<b>Kentucky</b> Brown 7-yard pass from Leary Davis 31-yard run	<b>Qtr</b> 2 3	<b>Plays</b> 12 9	<b>Yards</b> 75 92	<b>TOP</b> 4:15 5:20	Result TD TD					
Clemson Weitz 50-yard field goal Weitz 49-yard field goal Weitz 42-yard field goal	1 2 3	11 7 6	42 13 50	5:56 2:37 1:44	FG FG FG					



### Running Plays (12+ Yards)

No.	Yds	Rusher	Opponent	Qtr	Play Result	Drive Result
1.	15	Rattler	North Carolina	3	First Down	Punt
2.	12	Rattler	North Carolina	3	First Down	FG
3.	16	Joyner	Furman	1	First Down	Missed FG
4.	13	Rattler	Georgia	4	First Down	Downs
5.	25	Rattler	Miss. State	2	First Down	TD
6.	28	Rattler	Miss. State	4	First Down	FG
7.	17	Rattler	Tennessee	1	First Down	Punt
8.	12	Rattler	Tennessee	2	Fourth Down	Punt
9.	75	Anderson	Tennessee	3	TD	TD
10.	30	Anderson	Florida	1	First Down	TD
11.	12	Anderson	Florida	1	First Down	TD
12.	17	McDowell	Florida	1	TD	TD
13.	26	Rattler	Florida	3	First Down	TD
14.	13	Anderson	Florida	3	First Down	TD
15.	14	Anderson	Missouri	3	First Down	FG
16.	14	Anderson	Missouri	3	First Down	FG
17.	17	Anderson	Missouri	4	First Down	INT
18.	16	Rattler	Missouri	4	First Down	INT
19.	29	Anderson	Texas A&M	2	First Down	TD
20.	40	Anderson	Jax State	1	First Down	TD
21.	72	Anderson	Vanderbilt	3	TD	TD
22.	36	Sellers	Vanderbilt	4	TD	TD
23.	12	Rattler	Kentucky	1	First Down	TD
24.	14	Rattler	Kentucky	1	First Down	FG
25.	16	Rattler	Clemson	1	First Down	TD
26.	19	Anderson	Clemson	1	First Down	TD

### Kick Returns (30+ yards)

No.	Yds	Returner	Opponent	Qtr	<b>Drive Result</b>
1.	40	Legette	Clemson	2	Punt

# Punt Returns (20+ yards)

No.	Yds	Returner	Opponent	Qtr	<b>Drive Result</b>
1.	22	Lewis	Miss. State	3	Fumble

### INT/Fumble Returns (20+ yards)

No.	Yds	Returner	Opponent	Qtr	Play	<b>Drive Result</b>
1.	25	Collier	Miss. State	4	Fumble	TD
2.	88	Blanton	Jax State	4	INT	TD

### **Special Teams/Defensive Scores**

No.	Yds	Player	Opponent	Qtr	Play
1.	88	Blanton	Jax State	4	INT Return
2.	18	Nelson	Vanderbilt	4	Blocked Punt

### Passing Plays (18+ Yards)

N-	V-1-	C	0	04	Diana Da sunit	Duite Daniel
NO.	Yds	Connection	Opponent	Qtr	Play Result	Drive Result
	37	Rattler-Legette	N. Carolina	1	First Down	TD
2. 3.	29	Rattler-Legette	N. Carolina	2 2	First Down	TD
3. 4.	20 22	Rattler-Brown Rattler-McDowell	N. Carolina	2	First Down First Down	TD TD
4. 5.	19		N. Carolina	2		
5. 6.	33	Rattler-Brown	N. Carolina	4	First Down First Down	Punt FG
7.	24	Rattler-Legette Rattler-Legette	N. Carolina	4	First Down	Downs
7. 8.	24	Rattler-Doty	N. Carolina	4	First Down	Downs
9.	20	Rattler-A. Brown	Furman	1	First Down	TD
10.	27	Rattler-Joyner	Furman	1	First Down	TD
11.	36	Rattler-Doty	Furman	2	TD	TD
12.	53	Rattler-Legette	Furman	2	First Down	TD
13.	46	Rattler-Lewis	Furman	3	First Down	TD
14.	42	Rattler-Legette	Furman	3	TD	TD
15.	50	Sellers-Russell	Furman		TD	TD
16.	19	Sellers-Mangrum		3 3	First Down	TD
17.	35	Rattler-Legette	Georgia	2	First Down	TD
18.	18	Rattler-Knox	Georgia	2	First Down	TD
19.	23	Rattler-Lewis	Georgia	3	First Down	Punt
20.	41	Rattler-Blake	Georgia	4	First Down	INT
21.	22	Rattler-Simon	Georgia	4	First Down	INT
22.	76	Rattler-Legette	Miss. State	1	TD	TD
23.	75	Rattler-Legette	Miss. State	3	TD	TD
24.	44	Rattler-Brown	Tennessee	1	First Down	FG
25.	32	Kroeger-Legette	Tennessee	2	First Down	Downs
26.	20	Rattler-Knox	Tennessee	4	First Down	FG
27.	45	Rattler-Harbor	Florida	1	First Down	TD
28.	41	Rattler-Legette	Florida	2	First Down	TD
29.	20	Rattler-Anderson	Florida	2	TD	TD
30.	46	Rattler-Legette	Florida	3	First Down	FG
31.	20	Rattler-Knox	Florida	3	First Down	TD
32.	24	Rattler-Blake	Florida	4	First Down	TD
33.	33	Rattler-Simon	Florida	4	TD	TD
34.	20	Rattler-Legette	Missouri	1	First Down	Missed FG
35.	22	Rattler-Harbor	Missouri	3	First Down	FG
36.	28	Rattler-Harbor	Missouri	4	First Down	FG
37.	29	Rattler-Blake	Missouri	4	First Down	FG
38.	18	Rattler-Anderson	Texas A&M	1	First Down	TD
39.	18	Rattler-Knox	Texas A&M	3	First Down	FG
40.	23	Rattler-Harbor	Texas A&M	3	First Down	TD
41.	19	Rattler-Legette	Texas A&M	4	First Down	Downs
42.	18	Rattler-Legette	Jax State	1	First Down	TD
43.	19	Rattler-Brown	Jax State	1	First Down	Punt
44.	52	Rattler-Legette	Jax State	1	First Down	_ TD
45.	27	Rattler-McDowell		2	First Down	Downs
46.	44	Rattler-Legette	Jax State	2	First Down	TD
47.	65	Rattler-Legette	Jax State	3	TD	TD
48.	18	Rattler-Anderson		4	First Down	FG
49.	20	Rattler-Simon	Jax State	4	First Down	End of half
50.	18	Rattler-McDowell		1	First Down	Punt
51.	39	Rattler-Legette	Vanderbilt	1	First Down	TD
52.	24	Rattler-Simon	Vanderbilt	1	First Down	TD
53.	30	Rattler-Braswell	Vanderbilt	1	First Down	TD
54.	18	Rattler-Legette	Vanderbilt	3	First Down	TD
55.	24	Rattler-Brown	Vanderbilt	3	TD	TD
56.	26	Rattler-Blake	Vanderbilt	4	TD	TD
57.	18	Rattler-Harbor	Kentucky	1	First Down	FG
58.	28	Rattler-Legette	Kentucky	4 4	First Down	TD
59. 60.	22 18	Rattler-Knox Rattler-Legette	Kentucky Clemson	1	First Down First Down	TD Fumble
00.	10	nather-regette	CICITISUII	1	וואטטטונויו	TUITIDIE

### 2023 Drive Chart Summary

South	Carolina	1									
Орр.	Drives	TD	FG	MissFG	Punt	Downs	Fum	INT	SAF	Half	3-Out
UNC	12	2	1	0	5	4	0	0	0	0	4
FUR	13	7	0	1	4	0	1	0	0	0	3
UGA	10	2	0	0	5	1	0	2	0	0	2
MSU	12	5	1	0	4	0	1	0	0	1	4
TENN	13	2	2	0	5	3	0	1	0	0	5
FLA	12	5	1	0	4	0	0	1	0	1	1
MIZZ	11	0	4	1	4	1	0	1	0	0	2
TAMU	12	2	1	0	5	2	1	0	0	1	6
JSU	16	4	1	0	7	2	0	1	0	1	3
VANDY	′ 13	6	0	0	3	1	0	1	0	2	2
KENT	12	2	1	0	8	0	0	0	0	1	6
<b>CLEM</b>	12	1	0	0	8	1	1	1	0	0	6
TOT	148	38	12	2	62	15	4	8	0	7	44

Oppon	ents										
Орр.	Drives	TD	FG	MissFG	Punt	Downs	Fum	INT	SAF	Half	3-Out
UNC	12	4	1	0	2	1	0	2	0	2	1
FUR	14	3	0	0	7	1	0	1	0	2	5
UGA	11	3	1	2	3	0	0	0	0	2	1
MSU	12	3	3	0	3	1	1	1	0	0	1
TENN	13	4	2	0	3	0	0	2	0	2	3
FLA	12	4	4	1	2	0	0	0	1	0	0
MIZZ	12	4	2	0	3	1	0	0	0	2	3
TAMU	12	3	3	1	4	0	0	0	0	1	2
JSU	17	4	0	0	7	1	2	2	0	1	8
VANDY	13	1	0	0	8	2	2	0	0	0	4
KENT	12	2	0	0	5	1	2	1	0	1	4
CLEM	12	0	3	0	6	0	0	1	0	2	2
TOT	152	35	19	4	53	8	7	10	1	15	34



### **Carolina Team Game Highs**

	-	
Rushes	47	vs Mississippi St. (Sep 23, 2023)
Yards Rushing	152	vs Florida (Oct 14, 2023)
Yards Per Rush	5.7	vs Vanderbilt (Nov 11, 2023)
TD Rushes	3	vs Vanderbilt (Nov 11, 2023)
Pass attempts	42	at Georgia (Sep 16, 2023)
Pass completions	32	vs Furman (Sep 09, 2023)
Yards Passing	463	vs Furman (Sep 09, 2023)
Yards Per Pass	14.4	vs Mississippi St. (Sep 23, 2023)
TD Passes	5	vs Furman (Sep 09, 2023)
Total Plays	77	vs Furman (Sep 09, 2023)
		vs Jacksonville St. (Nov 04, 2023)
Total Offense	571	vs Furman (Sep 09, 2023)
Yards Per Play	8.1	vs Vanderbilt (Nov 11, 2023)
Points	47	vs Furman (Sep 09, 2023)
		vs Vanderbilt (Nov 11, 2023)
Sacks By	4	vs Florida (Oct 14, 2023)
First Downs	25	vs Furman (Sep 09, 2023)
Penalties	11	at Georgia (Sep 16, 2023)
Penalty Yards	100	vs Jacksonville St. (Nov 04, 2023)
Turnovers	2	at Georgia (Sep 16, 2023)
		vs Florida (Oct 14, 2023)
		vs Clemson (Nov 25, 2023)
Interceptions By	2	vs North Carolina (Sep 02, 2023)
		at Tennessee (Sep 30, 2023)
		vs Jacksonville St. (Nov 04, 2023)
Punts	8	vs Kentucky (Nov 18, 2023)
		vs Clemson (Nov 25, 2023)
Punting Avg	48.4	vs North Carolina (Sep 02, 2023)
Long Punt	60	vs North Carolina (Sep 02, 2023)
Punts inside 20	3	vs Jacksonville St. (Nov 04, 2023)
		vs Kentucky (Nov 18, 2023)
		vs Clemson (Nov 25, 2023)
Long Punt Return	25	vs Furman (Sep 09, 2023)

### **Carolina Individual Game Highs**

Caroni	iu i	Harvidaa Garrie Frigirs
Rushes	26	Mario Anderson vs Mississippi St. (Sep 23, 2023)
Yards Rushing	102	Mario Anderson vs Vanderbilt (Nov 11, 2023)
TD Rushes	1	17 with 1
Long Rush	75	Mario Anderson at Tennessee (Sep 30, 2023)
Pass attempts	42	Spencer Rattler at Georgia (Sep 16, 2023)
Pass completions	30	Spencer Rattler vs North Carolina (Sep 02, 2023)
Yards Passing	399	Spencer Rattler vs Jacksonville St. (Nov 04, 2023)
TD Passes	4	Spencer Rattler vs Florida (Oct 14, 2023)
Long Pass	76	Spencer Rattler vs Mississippi St. (Sep 23, 2023)
Receptions	9	Xavier Legette vs North Carolina (Sep 02, 2023)
		Xavier Legette vs Jacksonville St. (Nov 04, 2023)
		Xavier Legette vs Vanderbilt (Nov 11, 2023)
Yards Receiving	217	Xavier Legette vs Jacksonville St. (Nov 04, 2023)
TD Receptions	2	Xavier Legette vs Mississippi St. (Sep 23, 2023)
		Xavier Legette vs Jacksonville St. (Nov 04, 2023)
		Xavier Legette vs Kentucky (Nov 18, 2023)
Long Reception	76	Xavier Legette vs Mississippi St. (Sep 23, 2023)
Field Goals	4	Mitch Jeter at Missouri (Oct 21, 2023)
Long Field Goal	51	Mitch Jeter at Missouri (Oct 21, 2023)
Punts	8	Kai Kroeger vs Kentucky (Nov 18, 2023)
		Kai Kroeger vs Clemson (Nov 25, 2023)
Punting Avg	48.4	Kai Kroeger vs North Carolina (Sep 02, 2023)
Long Punt	60	Kai Kroeger vs North Carolina (Sep 02, 2023)
Punts inside 20	3	Kai Kroeger vs Jacksonville St. (Nov 04, 2023)
		Kai Kroeger vs Kentucky (Nov 18, 2023)
		Kai Kroeger vs Clemson (Nov 25, 2023)
Long Punt Return	22	Eddie Lewis vs Mississippi St. (Sep 23, 2023)
Long Kickoff Return	40	Xavier Legette vs Clemson (Nov 25, 2023)
Tackles	15	Jalon Kilgore at Tennessee (Sep 30, 2023)
Sacks	2.0	Alex Huntley vs Mississippi St. (Sep 23, 2023)
		Jordan Strachan vs Kentucky (Nov 18, 2023)
Tackles For Loss	3.5	Debo Williams vs Florida (Oct 14, 2023)
Interceptions	1	10 with 1

### **Opponent Team Game Highs**

Rushes	57	vs Jacksonville St. (Nov 04, 2023)
Yards Rushing	238	at Tennessee (Sep 30, 2023)
Yards Per Rush	5.9	at Tennessee (Sep 30, 2023)
TD Rushes	3	at Georgia (Sep 16, 2023)
		at Tennessee (Sep 30, 2023)
		at Missouri (Oct 21, 2023)
Pass attempts	48	vs Mississippi St. (Sep 23, 2023)
		vs Florida (Oct 14, 2023)
Pass completions	30	vs Mississippi St. (Sep 23, 2023)
		vs Florida (Oct 14, 2023)
Yards Passing	487	vs Mississippi St. (Sep 23, 2023)
Yards Per Pass	10.1	vs Mississippi St. (Sep 23, 2023)
TD Passes	3	vs Florida (Oct 14, 2023)
		vs Jacksonville St. (Nov 04, 2023)
Total Plays	84	vs Jacksonville St. (Nov 04, 2023)
Total Offense	519	vs Mississippi St. (Sep 23, 2023)
Yards Per Play	7.3	vs Mississippi St. (Sep 23, 2023)
Points	41	at Tennessee (Sep 30, 2023)
		vs Florida (Oct 14, 2023)
Sacks By	9	vs North Carolina (Sep 02, 2023)
First Downs	29	vs Florida (Oct 14, 2023)
Penalties	7	vs North Carolina (Sep 02, 2023)
		vs Jacksonville St. (Nov 04, 2023)
		vs Kentucky (Nov 18, 2023)
Penalty Yards	56	vs North Carolina (Sep 02, 2023)
Turnovers	4	vs Jacksonville St. (Nov 04, 2023)
Interceptions By	2	at Georgia (Sep 16, 2023)
Punts	8	vs Vanderbilt (Nov 11, 2023)
Punting Avg	49.3	at Missouri (Oct 21, 2023)
Long Punt	64	at Missouri (Oct 21, 2023)
Punts inside 20	5	vs Vanderbilt (Nov 11, 2023)
	4.6	vs Clemson (Nov 25, 2023)
Long Punt Return	16	at Tennessee (Sep 30, 2023)

### **Opponent Individual Game Highs**

OPPOIL		marriadar came mgm
Rushes	26	Cody Schrader, at Missouri (Oct 21, 2023)
Yards Rushing	159	Cody Schrader, at Missouri (Oct 21, 2023)
TD Rushes	2	Omarion Hampton, vs North Carolina (Sep 02, 2023)
		Cody Schrader, at Missouri (Oct 21, 2023)
Long Rush	42	Jaylen Wright, at Tennessee (Sep 30, 2023)
Pass attempts	48	Will Rogers, vs Mississippi St. (Sep 23, 2023)
		Graham Mertz, vs Florida (Oct 14, 2023)
Pass completions	30	Will Rogers, vs Mississippi St. (Sep 23, 2023)
		Graham Mertz, vs Florida (Oct 14, 2023)
Yards Passing	487	Will Rogers, vs Mississippi St. (Sep 23, 2023)
TD Passes	3	Graham Mertz, vs Florida (Oct 14, 2023)
Long Pass	65	Will Rogers, vs Mississippi St. (Sep 23, 2023)
Receptions	10	Ricky Pearsall, vs Florida (Oct 14, 2023)
Yards Receiving	256	Tulu Griffin, vs Mississippi St. (Sep 23, 2023)
TD Receptions	2	Sean Brown, vs Jacksonville St. (Nov 04, 2023)
Long Reception	65	Tulu Griffin, vs Mississippi St. (Sep 23, 2023)
Field Goals	4	Trey Smack, vs Florida (Oct 14, 2023)
Long Field Goal	54	Trey Smack, vs Florida (Oct 14, 2023)
Punts	7	Ryan Leavy, vs Furman (Sep 09, 2023)
		Jack Dawson, vs Jacksonville St. (Nov 04, 2023)
		Matt Hayball, vs Vanderbilt (Nov 11, 2023)
Punting Avg	49.3	Luke Bauer, at Missouri (Oct 21, 2023)
Long Punt	64	Luke Bauer, at Missouri (Oct 21, 2023)
Punts inside 20	5	Matt Hayball, vs Vanderbilt (Nov 11, 2023)
		Aidan Swanson, vs Clemson (Nov 25, 2023)
Long Punt Return	16	Dee Williams, at Tennessee (Sep 30, 2023)
Long Kickoff Return	29	Jayden McGowan, vs Vanderbilt (Nov 11, 2023)
Tackles	14	Jett Johnson, vs Mississippi St. (Sep 23, 2023)
Sacks	2.0	6 players tied
Tackles For Loss	5.5	Kaimon Rucker, vs North Carolina (Sep 02, 2023)
Interceptions	1	8 players tied

### The Last Time South Carolina...

#### SHUT OUT AN OPPONENT:

46-0, vs Eastern Illinois (9/4/21)

#### WAS SHUT OUT:

30-0, vs. Clemson (11/27/21)

#### SCORED ON A SAFETY:

vs. Florida (10/14/23)

#### ALLOWED A SAFETY:

at Clemson (11/26/22)

#### **FORCED 4+ TURNOVERS:**

4, vs. Jacksonville State (11/4/23)

#### FORCED 5+ TURNOVERS:

5, vs. Michigan (1/1/18)

#### **FORCED 6+ TURNOVERS:**

6, vs. Clemson (11/30/13)

#### RETURNED A KICKOFF FOR A TD:

Xavier Legette, 100 yards vs. Texas A&M (10/22/22)

#### ALLOWED KICK RET. FOR A TD:

Trey Palmer, 93 yards vs. LSU (10/24/20)

#### ALLOWED 2 KICK RET. FOR TDs:

Darrius Sims at Vanderbilt, 91 and 100 yards (9/20/14)

#### RETURNED A PUNT FOR A TD:

Ace Sanders, 63 yards vs. Michigan (1/1/13)

#### ALLOWED A PUNT RET. FOR A TD:

Ainias Smith, 95 yards at Texas A&M (10/23/21)

#### RETURNED AN INT FOR A TD:

Stone Blanton, 88 yards vs. Jacksonville State (11/4/23)

#### ALLOWED AN INT FOR A TD:

Kamal Hadden, Tennessee, 28 yards (9/39/23)

#### **RETURNED A FUMBLE FOR A TD:**

Jabari Ellis, Florida, 18 yards (11/6/21)

#### ALLOWED FUMBLE RET. FOR A TD:

Khalil Barnes, Clemson, 42 yards (11/25/23)

#### HAD A DEFENSIVE PLAYER SCORE TWO **TOUCHDOWNS IN A GAME:**

Melvin Ingram at Georgia, 68-yard fake punt & 5-yard fumble recovery (9/10/11)

#### **SCORED THREE DEFENSIVE TOUCHDOWNS IN A GAME:**

vs. Arkansas (10/7/17)

#### HAD A PLAYER RUSH, PASS AND RECEIVE A TD IN A GAME:

Pharoh Cooper, vs. Tennessee (11/1/14)

#### HAD A FAKE PUNT FOR A TD:

Kai Kroeger to Dakereon Joyner, 48 yards, at Florida (11/12/22)

#### HAD A PLAYER PASS FOR 300+ YDS:

351, Spencer Rattler vs. Vanderbilt (11/11/23)

#### HAD A PLAYER PASS FOR 350+ YDS:

351, Spencer Rattler vs. Vanderbilt (11/11/23)

#### HAD A PLAYER PASS FOR 400+ YDS:

438, Spencer Rattler vs. Tennessee (11/19/22)

#### HAD A PLAYER PASS FOR 450+ YDS:

510, Jake Bentley, at Clemson (11/24/18)

#### HAD A PLAYER PASS FOR 500+ YDS:

510, Jake Bentley, at Clemson (11/24/18)

#### HAD A PLAYER COMP. 30+ PASSES:

30, Spencer Rattler vs. North Carolina (9/2/23)

#### HAD A PLAYER ATT. 40+ PASSES:

40, Spencer Rattler vs. Missouri (10/21/23)

HAD A PLAYER ATT. 50+ PASSES: 57, Ryan Hilinski, vs. Appalachian State (11/9/19)

#### HAD A PLAYER RUSH FOR 150+ YDS:

169, MarShawn Lloyd vs. Charlotte (9/24/22)

#### HAD A PLAYER RUSH FOR 200+ YDS:

210, Kevin Harris vs. Kentucky (12/5/20)

#### HAD A PLAYER RUSH FOR 250+ YDS:

278. Brandon Bennett.

### vs. East Tennessee State (10/5/91)

### HAD TWO PLAYERS RUSH FOR 100+

Kevin Harris (128) and ZaQuandre White (111) vs. Florida (11/26/21)

#### HAD A PLAYER WITH 150+ YARDS RECEIVING:

217, Xavier Legette vs. Jacksonville State (11/4/23)

#### HAD A PLAYER WITH 200+ YARDS RECEIVING:

217, Xavier Legette vs. Jacksonville State (11/4/23)

#### HAD TWO PLAYERS WITH 100 YARDS RECEIVING:

Deebo Samuel (210) and Shi Smith (109) at Clemson (11/24/18)

#### HAD TWO PLAYERS WITH 10+ RECEPTIONS:

Bruce Ellington (10) and Mike Davis (10), at Missouri (10/26/13)

#### HAD A PLAYER WITH 500+ YARDS TOTAL OFFENSE:

512, Steve Taneyhill vs. Mississippi State (10/14/95)

#### HAD A PLAYER RUSH AND PASS FOR 100 YARDS FACH:

Lorenzo Nuñez, vs. UCF, 123 rush, 184 pass (09/26/15)

#### HAD A PLAYER SCORE 4+ TDs:

5, Kevin Harris, at Ole Miss (11/14/20)

### HAD A PLAYER PASS FOR 4 TDs:

4, Spencer Rattler, vs. Florida (10/14/23)

#### HAD A PLAYER PASS FOR 5 TDs:

5, Jake Bentley, at Clemson (11/24/18)

#### HAD A PLAYER RUSH FOR 3 TDs:

3, MarShawn Lloyd, vs Charlotte (9/24/22)

#### HAD A PLAYER CATCH 3+ TDs:

3, Deebo Samuel at Clemson (11/24/18)

#### HAD A PLAYER CATCH 4+ TDs:

5, Sidney Rice vs. Fla. Atlantic (9/23/06)

#### HAD A PLAYER CATCH 5+ TDs:

5, Sidney Rice vs. Fla. Atlantic (9/23/06)

### HAD A PLAYER ACCOUNT FOR 4+ TDs:

5, 243, Kevin Harris, at Ole Miss (11/14/20)

#### HAD A PLAYER KICK 4 FGs:

4, Mitch Jeter vs. Missouri (10/21/23)

#### HAD A PLAYER KICK 5+ FGs:

5, Spencer Lanning at Georgia (9/12/09)

#### HAD A PLAYER WITH 2 INTs:

2, Jaylan Foster at Georgia (9/18/21)

#### HAD A PLAYER WITH 3 INTs:

3, Israel Mukuamu at Georgia (10/12/19)

#### **BLOCKED A FIELD GOAL ATT.:**

Alex Huntley vs Texas A&M (10/29/23)

#### RETURNED A BLOCKED FIELD GOAL ATTEMPT FOR A TD:

Captain Munnerlyn at Kentucky, 81 yards, (10/11/08)

#### **BLOCKED A PAT:**

Kingsley Enagbare vs. Chattanooga (11/17/18)

#### RETURNED AN EXTRA POINT FOR A **DEFENSIVE PAT:**

Victor Hampton at Florida (10/20/12)

#### BLOCKED A PUNT:

Keenan Nelson vs Vanderbilt (11/11/23)

### BLOCKED TWO PUNTS IN A GAME:

Debo Williams vs. E. Illinois (9/4/21)

### RETURNED A BLOCKED PUNT FOR A

Keenan Nelson vs Vanderbilt (11/11/23)

#### **BLOCKED A PUNT AND FIELD GOAL IN** THE SAME GAME:

at Texas A&M (10/28/23)

### HAD A PUNT BLOCKED:

at Tennessee (10/26/19)

#### HAD A FIELD GOAL BLOCKED:

vs. Michigan (1/1/13)

#### HAD A PAT BLOCKED:

vs. Texas A&M (10/22/22)

#### ALLOWED PAT TO BE RETURNED FOR 2 POINTS:

Denzil Ware, vs. Kentucky (9/12/15)

#### MISSED A PAT:

vs. Vanderbilt (11/11/23)

#### **FAILED A PAT ATTEMPT:**

vs Vanderbilt (11/11/23)

#### MADE A 2-PT CONVERSION:

Hemingway rush, vs S.C. State (9/29/22)

#### MADE A PAIR OF 2-PT CONVERSIONS:

vs. Georgia State (9/3/22)

#### ATTEMPTED A 2-PT CONVERSION:

vs. Vanderbilt (11/11/23)

#### RECOVERED OWN ONSIDE KICK:

vs. North Carolina (9/2/23)

#### HAD LESS THAN 50 YDS RUSHING:

33, vs. Texas A&M (10/28/23)

#### HAD 300+ YARDS RUSHING:

301. vs. North Carolina (12/30/21)

#### HAD 600+ TOTAL NET YARDS:

606, vs Tennessee (11/19/22)

#### HAD A 50+ YARD RUN:

72, Mario Anderson vs. Vanderbilt (11/11/23)

#### HAD A 50+ YARD RECEPTION:

65, Spencer Rattler to Xavier Legette, vs Jacksonville State (11/4/23)

### The Last an Opponent Had...

LESS THAN 50 YARDS RUSHING: 32, vs. Mississippi State (9/23/23)

300+ YARDS RUSHING: 374, at Florida (11/12/22)

LESS THAN 100 YARDS PASSING:

99. at Clemson (11/26/22)

400+ YARDS PASSING: 423, vs. Florida (10/14/23)

LESS THAN 200 TOTAL NET YARDS:

109, vs. Eastern Illinois (9/4/21) 500+ TOTAL NET YARDS:

519, vs. Mississippi State (9/23/23)

600+ TOTAL NET YARDS: 708, at Ole Miss (11/14/20)

#### INDIVIDUAL...

#### 350+ YARDS PASSING:

423, Graham Mertz, Florida (10/14/23)

### 400+ YARDS PASSING:

423, Graham Mertz, Florida (10/14/23)

#### 150+ YARDS RUSHING: 159, Cody Schrader, Missouri (10/21/23)

200+ YARDS RUSHING: 209, Tyler Badie, at Missouri (11/13/21)

#### 250+ YARDS RUSHING:

321, Darren McFadden, Ark. (11/3/07) 300+ YARDS RUSHING:

#### 321, Darren McFadden, Ark. (11/3/07)

200+ YARDS RECEIVING: 256, Lideatrick Griffin, Miss. State (9/23/23)

#### 50+ YARD RUN: 85, Trevor Etienne, Florida (11/12/22)

50+ YARD RECEPTION: 54, Zion Webb to Perry Carter, Jackson-

### ville State (11/4/23)

MADE 4+ FIELD GOALS: 4, Trey Smack, Florida (10/14/23)

#### **RUSHED FOR 4+ TOUCHDOWNS:**

4, Chad Jasmin, Clemson (11/21/03) PASSED FOR 4+ TOUCHDOWNS: 4. Matt Corral, Ole Miss (11/14/20)

#### TWO PLAYERS WITH... 100+ YARDS RUSHING:

at Florida, Montrell Johnson (161) and Trevor Etienne (100), (11/12/22)

#### 100+ YARDS RECEIVING:

Ole Miss, Elijah Moore (225) & Braylon Sanders (141), (11/14/20)



SCORING OFFENSE  1. LSU 2. Georgia 3. Ole Miss 4. Alabama 5. Texas A&M 6. Missouri 7. Tennessee 8. Kentucky 9. Florida 10. Arkansas 11. Auburn 12. South Carolina 13. Vanderbilt 14. Mississippi St.	G         TD         XP         2XP         DXP         FG         Saf         Pts         Avg           13         79         12         78         1         0         1         592         45.5           14         71         21         71         0         0         1         562         40.1           13         57         19         51         3         0         0         456         35.1           14         58         22         56         2         0         1         476         34.0           13         51         26         49         0         0         0         433         33.3           13         50         24         45         3         0         0         423         32.5           13         51         19         50         0         0         0         413         31.8           13         50         10         48         0         0         0         378         29.1           12         41         18         33         2         0         2         341         28.4           12         37	SCORING DEFENSE         G         TD         XP         2XP         DXP         FG         Saf         Pts         Avg           1. Georgia         14         26         13         22         1         0         0         219         15.6           2. Alabama         14         32         14         30         1         0         0         266         19.0           3. Tennessee         13         30         19         27         0         0         0         264         20.3           4. Missouri         13         31         17         30         1         0         1         271         20.9           5. Texas A&M         13         34         16         31         1         0         1         287         22.1           6. Ole Miss         13         37         11         34         2         0         0         293         22.5           7. Auburn         13         36         14         34         1         0         0         294         22.6           8. Kentucky         13         39         20         34         4         0         0         316         26.3 </td
RUSHING OFFENSE  1. Tennessee 2. LSU 3. Georgia 4. Auburn 5. Ole Miss 6. Alabama 7. Missouri 8. Florida 9. Mississippi St. 10. Arkansas 11. Texas A&M 12. Kentucky 13. Vanderbilt 14. South Carolina	G         Att         Yds         Avg         Long         TD         Yds/G           13         489         2663         5.45         82         23         204.9           13         430         2659         6.18         85         34         204.5           14         501         2677         5.34         62         40         191.2           13         513         2457         4.79         67         22         189.0           13         535         2292         4.28         68         29         176.3           14         561         2417         4.31         78         32         172.6           13         496         2236         4.51         52         25         172.0           12         421         1798         4.27         62         21         149.8           12         401         1761         4.39         59         12         146.8           12         472         1668         3.53         60         9         139.0           13         456         1770         3.88         79         23         136.2           13         3	RUSHING DEFENSE         G         Att         Yds         Avg         Long         TD         Yds/G           1. Texas A&M         13         421         1414         3.36         49         9         108.8           2. Kentucky         13         450         1470         3.27         52         19         113.1           3. Georgia         14         422         1591         3.77         75         13         113.6           4. Tennessee         13         463         1478         3.19         75         13         113.7           5. Missouri         13         421         1597         3.79         41         8         122.9           6. Alabama         14         470         1749         3.72         74         15         124.9           7. Mississisippi St.         12         449         1751         3.90         53         14         145.9           8. South Carolina         12         462         1793         3.88         42         19         149.4           9. Ole Miss         13         496         1986         4.00         75         19         152.8           10. Arkansas         12         <
PASS OFFENSE  1. LSU 2. Georgia 3. Ole Miss 4. South Carolina 5. Texas A&M 6. Missouri 7. Florida 8. Tennessee 9. Vanderbilt 10. Alabama 11. Kentucky 12. Arkansas 13. Mississippi St. 14. Auburn	G         Att         Cmp Int         Pct.         Yds         Avg         TD         Yds/G           13         286         411         5         69.59         4406         10.72         44         338.9           14         328         457         7         71.77         4274         9.35         29         305.3           13         256         394         6         64.97         3713         9.42         26         285.6           12         283         412         8         68.69         3336         8.10         21         278.0           13         274         426         10         64.32         3520         8.26         24         270.8           13         248         378         7         65.61         3410         9.02         23         262.3           12         282         390         5         72.31         3111         7.98         20         259.3           13         262         410         5         63.90         3162         7.71         22         243.2           12         217         390         12         55.64         2684         6.88         2	PASS DEFENSE         G         Att         Cmp Int         Pct.         Yds         Avg         TD         Yds/G           1. Georgia         14         234         426         14         54.93         2456         5.77         13         175.4           2. Alabama         14         245         413         12         59.32         2675         6.48         17         191.1           3. Auburn         13         212         359         12         59.05         2628         7.32         19         202.2           4. Arkansas         12         192         318         12         60.38         2433         7.65         23         202.8           5. Mississippi St.         12         231         340         7         67.94         2456         7.22         21         204.7           6. Texas A&M         13         217         365         9         59.45         2696         7.39         19         207.4           7. Missouri         13         250         406         9         61.58         2772         6.83         22         213.2           8. Tennessee         13         270         414         12         65.22
<ol> <li>Tennessee</li> <li>Missouri</li> <li>Florida</li> <li>Texas A&amp;M</li> <li>Alabama</li> <li>South Carolina</li> <li>Auburn</li> <li>Kentucky</li> <li>Mississippi St.</li> </ol>	G         Rush         Pass         Plays         Yards         Avg/P         TD         Yds/G           13         2659         4406         841         7065         8.40         78         543.5           14         2677         4274         958         6951         7.26         69         496.5           13         2292         3713         929         6005         6.46         55         461.9           13         2663         3162         899         5825         6.48         45         448.1           13         2236         3410         874         5646         6.46         48         434.3           12         1798         3111         811         4909         6.05         41         409.1           13         1770         3520         882         5290         6.00         47         406.9           14         2417         3086         886         5503         6.21         55         393.1           12         1021         3336         781         4357         5.58         38         363.1           13         2457         2109         830         4566         5.5	TOTAL DEFENSE         G         Rush         Pass         Plays         Yards         Avg/P         TD         Yds/G           1. Georgia         14         1591         2456         848         4047         4.77         26         289.1           2. Alabama         14         1749         2675         883         4424         5.01         32         316.0           3. Texas A&M         13         1414         2696         786         4110         5.23         28         316.2           4. Tennessee         13         1478         2879         877         4357         4.97         28         335.2           5. Missouri         13         1597         2772         827         4369         5.28         30         336.1           6. Mississippi St.         12         1751         2456         789         4207         5.33         35         350.6           7. Kentucky         13         1470         3126         880         4596         5.22         39         353.5           8. Auburn         13         2015         2628         822         4643         5.65         34         357.2           9. Arkansas         12 </td
5. Missouri 6. Florida	G         Att         Cmp         Int         Pct.         Yds         TD         Effic           13         286         411         5         69.59         4406         44         192.53           14         328         457         7         71.77         4274         29         168.21           14         208         325         6         64.00         3086         23         163.42           13         256         394         6         64.97         3713         26         162.87           13         248         378         7         65.61         3410         23         157.76           12         282         390         5         72.31         3111         20         153.67           12         283         412         8         68.69         3336         21         149.64           13         274         426         10         64.32         3520         24         147.62           13         262         410         5         63.90         3162         22         143.95           12         207         323         8         64.09         2250         22	DEFENSE PASS EFF.         G         Att         Cmp         Int         Pct.         Vds         TD         Effic           1. Georgia         14         234         426         14         54.93         2456         13         106.86           2. Alabama         14         245         413         12         59.32         2675         17         121.50           3. Ole Miss         13         252         414         13         60.87         2983         17         128.66           4. Tennessee         13         270         414         12         65.22         2879         15         129.79           5. South Carolina         12         245         401         10         61.10         2955         16         131.18           6. Auburn         13         212         359         12         59.05         2628         19         131.32           7. Missouri         13         250         406         9         61.58         2772         22         132.38           8. Texas A&M         13         291         430         11         67.67         3126         20         138.97           10. Arkansas         12



<ol> <li>Georgia</li> <li>Vanderbilt</li> <li>Ole Miss</li> <li>South Carolina</li> <li>Florida</li> </ol>	G 13 13 13 14 14 12 13 12 12 13	No. Yd 90 566 85 533 103 629 93 593 105 666 55 344 89 573 63 392 72 456 82 500	64 62.93 68 62.68 60 61.09 61 63.56 63 62.96 62 64.18 62 62.25 63 63.40	Retn TB 851 43 476 48 723 52 407 53 350 68 544 22 171 73 208 41 226 56 277 59	NetAvg 44.6 44.1 43.9 42.8 40.5 40.5 39.8 39.3 38.9 37.8	KICKOFF RETURNS  1. Kentucky 2. Georgia 3. Mississippi St. 4. Alabama 5. Arkansas 6. Auburn 7. Florida 8. Vanderbilt 9. Tennessee 10. Missouri	G 13 14 12 14 12 13 12 13 12 13 13	No 23 24 23 24 23 33 16 27 15 20	Yards 693 610 550 533 500 708 331 545 293 383	TD Long 3 100 0 47 1 94 0 34 0 36 0 39 0 33 1 97 0 34 0 30	Avg. 30.1 25.4 23.9 22.2 21.7 21.5 20.7 20.2 19.5 19.2
11. Kentucky	13 12 13 12	72 445 54 336 65 403 65 412	62 61.83 68 62.37 64 62.06	562 43 418 33 381 33 209 55	37.3 36.9 36.9 34.6	11. LSU 12. Texas A&M 13. South Carolina 14. Ole Miss	13 13 12 13	21 22 20 20	399 399 352 310	0 60 0 35 0 40 0 34	19.0 18.1 17.6 15.5
<ol> <li>Georgia</li> <li>Vanderbilt</li> <li>Auburn</li> <li>Tennessee</li> <li>South Carolina</li> <li>LSU</li> <li>Arkansas</li> <li>Missouri</li> </ol>	G 12 14 14 12 13 13 12 13 12 13 13 12 13 13	No. Yard 43 2052 63 2977 32 1403 59 2733 61 2722 55 233 62 2676 26 1064 59 2777 50 2053 42 1726 58 2319 49 2033 56 2188	2 47.72 92 47.16 120 5 43.84 0 0 44.59 74 7 42.49 4 6 43.16 41 4 40.92 -1 0 46.95 345 6 41.06 63 6 41.10 68 9 39.98 63 8 41.59 149	9.23 8 9.000 2 10.00 4 5.29 6 0.50 3 3.73 4 -0.50 1 6.30 1 6.30 1 6.18 1 6.700 0 9.93 1	43.26 42.71 42.59 42.24 41.41 41.33 41.21 40.19 40.08 39.40 39.00 38.90 38.14	PUNT RETURNS  1. Tennessee 2. Texas A&M 3. Arkansas 4. Mississippi St. 5. Georgia 6. Florida 7. LSU 8. Auburn 9. Vanderbilt 10. Kentucky 11. Alabama 12. Ole Miss 13. Missouri 14. South Carolina	G 13 12 12 14 12 13 13 12 13 14 13 13 12	No 21 27 15 16 24 14 7 25 15 8 20 14 9 13	Yds 259 324 180 189 260 151 74 250 145 73 174 117 98	TD Long 1 55 1 76 1 88 1 31 1 69 0 40 0 27 1 74 0 39 0 36 1 85 1 70 0 17 1 22	Avg 12.3 12.0 11.8 10.8 10.6 10.0 9.7 9.1 8.7 8.4 7.9
FIRST DOWNS  1. Georgia 2. LSU 3. Ole Miss 4. Texas A&M 5. Tennessee    Missouri 7. Florida 8. Alabama 9. Auburn 10. South Carolina 11. Arkansas 12. Kentucky    Vanderbilt 14. Mississippi St.	G 14 13 13 13 13 12 14 13 12 12 12 13 12 12	Rush 48 128 133 111 140 123 97 138 131 62 95 74 69 79	Pass         Per           193         22           182         26           154         18           150         28           134         10           143         20           124         18           88         22           139         16           97         16           122         25           108         27           106         14	2 363 3 336 3 335 3 305 3 289 0 284 1 284 2 260 3 280 2 241 5 217 5 208 5 221 7 204	Avg/G 25.9 25.9 23.5 22.2 21.9 21.7 20.0 18.5 18.1 17.3 17.0 17.0 16.6	OPP. FIRST DOWNS         G           1. Georgia         14           2. Alabama         14           3. Texas A&M         13           4. Auburn         13           5. Florida         12           6. Missouri         13           7. Mississippi St.         12           8. Tennessee         13           9. Arkansas         12           10. Ole Miss         13           Kentucky         13           12. LSU         13           13. South Carolina         12           14. Vanderbilt         12	Rush 94 95 73 107 84 91 98 87 100 108 116 112	1 113 5 113 6 123 7 109 1 110 1 119 1 103 1 103 1 103 1 103 1 103 1 103 1 103 1 104 1 104	5 17 5 20 5 18 6 11 0 18 0 24 19 1 33 5 23 6 22 8 19 1 14	224 228 214 223 212 234 220 244 226 265 265 274 255	Avg/G 16.0 16.3 16.5 17.2 17.7 18.0 18.3 18.8 20.4 20.4 21.1 21.3 22.4
1. Georgia 2. LSU 3. Alabama 4. Texas A&M 5. Missouri 6. Tennessee 7. Arkansas 8. Kentucky 9. Ole Miss 10. Florida 11. South Carolina 12. Vanderbilt 13. Auburn 14. Mississippi St.	SION	14 9 13 7 14 8 13 7 13 13 13 13 13 13 13 13 12 12 12 12 12 13 13 15 15 15 15 15 15 15 15 15 15 15 15 15	1 165 1 129 2 182 6 175 2 169 3 174 7 175 2 137 5 175 5 149 4 160 2 157 4 164 9 159	Pct 55.2 55.0 45.1 43.4 42.6 42.0 38.3 38.0 37.1 36.9 33.8 33.1 32.9 30.8		OPP 3RD-DOWN CONV.  1. Georgia 2. Auburn 3. Texas A&M 4. Alabama 5. Mississippi St. 6. Florida 7. Tennessee 8. Missouri 9. Arkansas 10. Ole Miss 11. South Carolina 12. Kentucky 13. LSU 14. Vanderbilt	G 14 13 13 14 12 12 13 13 12 13 13 12 13 13 12	45 52 55 63 57 52 72 66 59 73 78 80 78	Att 175 164 171 191 167 146 197 179 158 187 182 185 174	Pct 25.7 31.7 32.2 33.0 34.1 35.6 36.6 36.9 37.3 39.0 42.9 43.2 44.8 47.0	
4TH-DOWN CONVERS  1. Georgia 2. Missouri 3. Alabama 4. Ole Miss 5. Arkansas 6. Texas A&M 7. Auburn 8. Mississippi St. 9. Florida 10. LSU 11. Tennessee 12. South Carolina 13. Vanderbilt 14. Kentucky	SION:	14 13 14 13 12 13 13 13 11 12 11 13 12 11 13 12 11 12 11 13 12 11 12 11 12 11 13 12 12 11 13 14 14 15 16 16 17 17 18 18 18 18 18 18 18 18 18 18 18 18 18	9 12 1 15 5 7 5 36 0 16 1 19 3 26 0 24 9 22 6 15 7 18 9 24 8 27 2 10	Pct 75.0 73.3 71.4 69.4 62.5 57.9 50.0 41.7 40.9 40.0 38.9 37.5 29.6 20.0		OPP 4TH-DOWN CONV.  1. Tennessee 2. Florida 3. Alabama 4. Texas A&M 5. Ole Miss 6. LSU 7. Arkansas 8. Auburn 9. Georgia 10. Mississippi St. 11. South Carolina 12. Kentucky 13. Missouri 14. Vanderbilt	G 13 12 14 13 13 13 12 13 14 12 12 13 13 12	7 4 11 7 12 13 6 15 17 16 14 11 12	Att 26 13 27 17 29 30 12 27 30 28 23 18 18 14	Pct 26.9 30.8 40.7 41.2 41.4 43.3 50.0 55.6 56.7 57.1 60.9 61.1 66.7 71.4	



<ol> <li>Alabama</li> <li>Arkansas</li> <li>Florida</li> <li>Georgia</li> <li>LSU</li> <li>South Carolina</li> <li>Ole Miss</li> <li>Texas A&amp;M</li> <li>Tennessee         <ul> <li>Auburn</li> </ul> </li> <li>Kentucky</li> <li>Mississippi St.</li> </ol>	G Scort 13 56-5 14 48-5 12 34-3 12 44-4 14 74-8 13 59-6 12 35-3 13 52-5 13 53-6 13 35-4 13 34-4 12 31-3 12 26-3	8 96.6 2 92.3 7 91.9 8 91.7 11 91.4 15 90.8 9 89.7 9 88.1 11 86.9 44 83.3 12 83.3 12 81.0 9 79.5	TD R-P 36 22-14 36 26-10 23 6-17 32 17-15 56 37-19 49 30-19 26 14-12 39 25-14 36 22-14 28 17-11 27 17-10 29 11-18 20 10-10 22 9-13	FG-A TO 20-21 0 12-13 3 11-12 1 12-13 3 18-22 1 10-11 3 9-10 2 13-15 5 17-19 5 17-18 6 8-8 5 5-5 5 11-14 4 4-5 6	RED ZONE DEFENSE     G       1. Auburn     13       2. South Carolina     12       3. Missouri     13       4. Alabama     14       5. Texas A&M     13       6. Tennessee     13       Ole Miss     13       8. Florida     12       9. LSU     13       10. Arkansas     12       11. Kentucky     13       12. Mississippi St.     12       Georgia     14       14. Vanderbilt     12	35-44 37-46 32-39 34-41 35-41 35-41 35-40 41-46 42-47 43-47 33-36 33-36 49-53	Pct. 79.6 80.4 82.1 82.9 83.3 85.4 87.5 89.1 89.4 91.5 91.7 92.5	TD 24 28 21 23 20 23 26 23 33 27 29 24 21 30	R-P FG-/ 14-10 11-1 17-11 9-12 6-15 11-1 14-9 11-1 14-9 11-1 11-12 12-1 16-10 9-9 13-10 12-1 17-16 8-10 11-16 15-1 17-12 14-1 13-11 9-9 12-9 12-1 16-14 19-1	5 5 4 4 4 4 4 2 3 5 5 2 3 3 7 3 2 2 2 3
PENALTIES  1. Vanderbilt 2. Georgia 3. Auburn 4. Texas A&M 5. Alabama 6. Florida 7. Kentucky 8. LSU 9. Missouri 10. Arkansas 11. South Carolina 12. Mississippi St. 13. Ole Miss 14. Tennessee	G 12 14 13 13 14 12 13 13 13 12 12 12 13	No 59 62 71 77 78 79 79 93 76 86 75 94	606 4 570 4 591 4 655 4 595 4 661 5 672 5 709 5 665 5 666 5 682 5 768 5	y/G 2.5 3.3 5.5 6.8 9.6 0.9 1.7 4.5 5.4 5.5 6.8	OPPONENTS PENALTIES  1. Texas A&M 2. Vanderbilt 3. Missouri 4. Auburn 5. Kentucky 6. LSU 7. Ole Miss 8. Florida 9. Mississippi St. 10. South Carolina 11. Arkansas 12. Tennessee 13. Alabama 14. Georgia	G 13 12 13 13 13 13 13 12 12 12 12 12 14	No 108 87 97 91 85 92 73 72 67 67 65 72 72	Yds 956 742 786 778 762 744 621 552 546 530 515 523 549	Avg/G 73.5 61.8 60.5 59.9 58.6 57.2 47.8 46.0 45.5 44.2 42.9 40.2 39.2 38.9	
SACKS BY  1. Texas A&M  2. Tennessee  3. Missouri  4. Alabama  5. Ole Miss Kentucky  7. LSU Auburn 9. Arkansas  10. Georgia  11. Mississippi St.  12. Florida  13. South Carolina Vanderbilt	G 13 13 14 13 13 13 13 12 14 12 12 12	Sacks 42 41 39 39 35 35 31 31 29 30 27 22 21 21	269 267 262 224 252 185 184 176 227 185 143	/ <b>G</b> 3.2 3.0 2.8 2.7 2.7 2.4 2.4 2.1 2.3 1.8 1.8	SACKS AGAINST  1. Georgia  2. LSU Kentucky  4. Tennessee 5. Missouri 6. Ole Miss 7. Mississippi St. 8. Vanderbilt 9. Texas A&M  10. Auburn  11. Florida  12. South Carolina  13. Alabama  14. Arkansas	G 14 13 13 13 13 13 12 12 13 13 12 12 14 12	Sacks 13 22 22 24 26 27 26 27 30 34 39 41 49 47	Yards 83 96 156 146 160 177 158 175 193 178 260 298 360 338	Avg./G 0.9 1.7 1.7 1.9 2.0 2.1 2.2 2.3 2.3 2.6 3.3 3.4 3.5 3.9	
FIELD GOALS  1. Auburn  2. Kentucky  3. Alabama  4. South Carolina  5. Georgia  6. Arkansas  7. Missouri LSU  9. Tennessee Ole Miss  11. Florida  12. Texas A&M  13. Mississippi St.  14. Vanderbilt	G 13 13 14 12 14 12 13 13 13 13 12 13 12	22 12 21 20 24 12 19 19 18 26 17 7	13 10 11 9 25 8 14 8 25 8 24 8 30 8 15 8 24 7 24 7 35 7 23 7 10 7	Pct 0.0 0.9 8.0 5.7 4.0 3.3 3.0 0.0 9.2 9.2 9.2 9.2 9.3 4.3 3.9 0.0	PAT KICKING  1. Texas A&M Tennessee Ole Miss Mississippi St. LSU Georgia Auburn Arkansas Alabama  10. Kentucky 11. Missouri 12. South Carolina 13. Florida 14. Vanderbilt	G 13 13 13 12 13 14 13 12 14 13 13 12 14 13 12 14	Made 49 50 51 29 78 71 41 33 56 48 45 34 33 29	Att 49 50 51 29 78 71 41 33 56 49 46 355 34 30	Pct 100.0 100.0 100.0 100.0 100.0 100.0 100.0 100.0 98.0 97.8 97.1 97.1	
TURNOVER MARGIN  1. Ole Miss 2. Missouri 3. Alabama 4. Tennessee LSU 6. South Carolina 7. Georgia 8. Arkansas 9. Texas A&M Kentucky Auburn 12. Mississippi St. 13. Vanderbilt 14. Florida	G Fum  13 1 13 2 14 5 13 7 13 3 12 5 14 7 12 10 13 5 13 8 13 7 12 4 12 7 12 7	Int   Tot   6	Fum Int To 5 13 18 10 9 19 7 12 18 6 12 18 4 10 14 7 10 17 3 14 17 5 12 17 4 9 13 7 11 18 6 12 18 5 7 12 4 3 7	3     11     0.85       4     0.77       8     0.57       8     6     0.46       4     6     0.46       7     4     0.33       8     0.21     -1       9     -2     -0.15       8     -2     -0.15       8     -2     -0.15       8     -2     -0.15       9     -2     -0.17       6     -3     -0.25	TIME OF POSSESSION  1. Georgia 2. Florida 3. Texas A&M 4. Arkansas 5. Alabama 6. Missouri 7. Auburn 8. LSU 9. Vanderbilt 10. Mississippi St. 11. South Carolina 12. Ole Miss 13. Kentucky 14. Tennessee	G 14 12 13 12 14 13 13 13 12 12 12 12 13 13	39 40 36 43 39 37 34 34 33 36	Fime 8:38 7:13 8:11 8:14 0:15 5:30 8:53 5:09 4:46 4:47 9:39 0:32 9:07 9:36	Avg/G 33:28 33:06 31:24 30:44 30:25 29:08 28:52 28:44 28:44 28:18 27:44 27:37 24:35	



RUSHING	Team	G	Att	Yds	۸۷۵	; TD	Long	Yds/G	PUNT RETURNS	Team	G	Ret	Yds	TD	Long	Λνσ
Cody Schrader	MIZ	13	276	1627	<b>Avg</b> 5.89		Long 52	125.2	1. Ainias Smith	TAM	12	20	285	1	76	<b>Avg</b> 14.3
Jayden Daniels	LSU	12	135	1134	8.40		85	94.5	2. Dee Williams	UT	13	20	259	1	55	13.0
Quinshon Judkins		13	271	1158	4.27		40	89.1	3. Keionte Scott	AUB	10	15	222	1	74	14.8
4. Ray Davis	UK	13	199	1129	5.67		75	86.9	4. Mekhi Mews	UGA	13	20	205	1	69	10.3
5. Jaylen Wright	UT	12	137	1013	7.39		82	84.4	5. Isaiah Sategna	ARK	12	15	180	1	88	12.0
6. Jarquez Hunter	AUB	12	159	909	5.72		67	75.8	6. Zavion Thomas	MSU	11	14	163	0	31	11.6
7. Daijun Edwards	UGA	12	165	880	5.33		62	73.3	7. Ricky Pearsall	UF	12	11	126	0	40	11.5
8. Jase McClellan	ALA	13	180	890	4.94		34	68.5	8. Jordan Watkins	OM	13	12	114	1	70	9.5
9. Trevor Etienne	UF	11	131	753	5.75		62	68.5	9. Will Sheppard	VU	12	9	89	0	39	9.9
10. Montrell Johnson	UF	12	152	817	5.38	3 5	52	68.1	10. Caleb Downs	UA	14	4	87	1	85	21.8
	_	_		_	_					_	_					_
PASSING	Team	G		Cmp	Int	Yds	TD	Avg/G	KICK RETURNS	Team	G	Ret	Yds	TD	Long	Avg
1. Jayden Daniels	LSU	12	236	327	4	3812	40	317.7	1. Brian Battie	AUB	13	28	645	0	39	23.0
2. Carson Beck	UGA	14	302	417	6	3941	24	281.5	2. Barion Brown	UK	13	16	576	3	100	36.0
3. Spencer Rattler	SC	12	275	399	8	3186	19	265.5	3. Isaiah Sategna	ARK	12	23	500	0	36	21.7
4. Graham Mertz	UF	11	261	358	3	2903	20	263.9	4. Jayden McGowar		12	19	461	1	97 77	24.3
5. Jaxson Dart	OM	13	233	358	5	3364	23	258.8	5 Kendrick Law	ALA	13	17	405	0	33	23.8
6. Brady Cook	MIZ	13	244	369 z = 1	6 5	3317	21	255.2	6 Mekhi Mews	UGA	13	15	402	0	47	26.8
7. Joe Milton III	UT	12 13	229	354 284	6	2813	20 23	234.4	7. Lideatrick Griffin	MSU	12	14 14	307 272	0	39 34	21.9
8. Jalen Milroe	ALA	13	187 209		12	2834	25 25	218.0 211.2	8. Ulysses Bentley I\	UT	13	12		0	34 34	19.4
<ol><li>Devin Leary</li><li>KJ Jefferson</li></ol>	UK ARK	12	209 190	371 296	8	2746 2107	25 19	175.6	9. Dee Williams 10. Kaleb Jackson	LSU	13 13	10	257 249	0	54 60	21.4 24.9
10. KJ Jellelsoll	ANN	12	190	290	0	2107	19	175.0	10. Naied Jackson	LJU	13	10	243	U	00	24.5
TOTAL OFFENSE	Team	G	Rush	Pas	s P	lays	Total	Yds/G	PUNTING	Team	G N	o. Yo	ds La	g 120	50+ TB	Avg.
1. Jayden Daniels	LSU	12	1134	381	2 4	162	4946	412.2	1. Matt Hayball	VU	12 5	57 271	.3 7	1 24	21 4	47.6
2. Carson Beck	UGA	14	117	394	1 4	176	4058	289.9	2. James Burnip	ALA	14 5	59 280	6 6	7 24	24 7	47.6
3. Jaxson Dart	OM	13	389	336	4 4	177	3753	288.7	3. Max Fletcher	ARK	12 5	59 277	0 7:	1 19	23 3	47.0
4. Brady Cook	MIZ	13	319	331	7 4	182	3636	279.7	4. Oscar Chapman	AUB	13 6	51 272	20 7:	1 21	15 6	44.6
<ol><li>Spencer Rattler</li></ol>	SC	12	104	318	6 4	196	3290	274.2	5. Kai Kroeger	SC	12	52 267	6 60	22	9 4	43.2
6. Joe Milton III	UT	12	299	281	3 4	132	3112	259.3	6. Jackson Ross	UT	13 5	55 233	57 7:	1 22	9 3	42.5
7. Jalen Milroe	ALA	13	531	283	4 4	145	3365	258.9	7. Fraser Masin	OM	13 4	18 203	8 54	4 15	5 1	42.5
8. Graham Mertz	UF	11	-75	290	3 4	120	2828	257.1	8. Keelan Crimmins	MSU	12	19 200	3 5	5 13	6 0	40.9
9. KJ Jefferson	ARK	12	447	210	7 4	157	2554	212.8	9. Wilson Berry	UK	13 5	55 218	35 56	5 13	9 4	39.7
10. Devin Leary	UK	13	-60	274	6 4	113	2686	206.6								
RECEPTIONS	Team	G	No.	Yds	TD	Long	Yds/G	Rec/G	SCORING	Team	G	TD	FG	PAT 2	XP Pts	Pts/G
1. Malik Nabers	LSU	13	89	1569	14	51	120.7	6.9	1. Ray Davis	UK	13	21	0		0 126	9.7
Luther Burden	MIZ	13	86	1212	9	56	93.2	6.6	2. Randy Bond	TAM	13	0	26		0 126	9.7
Eugene Wilson III	UF	10	61	538	6	30	53.8	6.1	3. Peyton Woodring		14	0	21		0 134	9.6
4. Xavier Legette	SC	12	71	1255	7	76	104.6	5.9	4. Harrison Mevis	MIZ	13	0	24		0 117	9.0
5. Ricky Pearsall	UF	12	65	965	4	61	80.4	5.4	5. Damian Ramos	LSU	13	0	12		0 113	8.7
6. Brian Thomas Jr.	LSU	13	68	1177	17	86	90.5	5.2	6. Will Reichard	ALA	14	0	22		0 121	8.6
7. Squirrel White	UT	13	67	803	2	83	61.8	5.2	7. Ouinshon Judkins		13	17	0		1 104	8.0
8. Andrew Armstron		12	56	764	5	48	63.7	4.7	8. Charles Campbell		13	0	18		0 103	7.9
9. Tre Harris	OM	12	54	985	8	56	82.1	4.5	9. Brian Thomas Jr.	LSU	13	17	0	0	0 102	7.9
10. Ainias Smith	TAM	12	53	795	2	42	66.3	4.4	10. Cam Little	ARK	12	0	20	33	0 93	7.8
RECEIVING	Team	G	Rec	Yds	TD		Avg/C	Yds/G	SCORING (KICK)	Team	G	PAT		FGs	Pts	Pts/G
1. Malik Nabers	LSU	13	89	1569	14	51	17.6	120.7	1. Randy Bond	TAM	13	48-4		26-35	126	9.7
2. Xavier Legette	SC	12	71	1255	7	76	17.7	104.6	2. Peyton Woodring		14	71-7		21-25	134	9.6
3. Luther Burden	MIZ	13	86	1212	9	56	14.1	93.2	3. Harrison Mevis	MIZ	13	45-4		24-30	117	9.0
4. Brian Thomas Jr.	LSU	13	68	1177	17	86	17.3	90.5	4. Damian Ramos	LSU	13	77-7		12-15	113	8.7
5. Tre Harris	OM	12 12	54 65	985 965	8 4	56 61	18.2 14.9	82.1 80.4	5. Will Reichard	ALA UT	14 13	55-5		22-25 18-23	121 103	8.6 7.9
<ol><li>Ricky Pearsall</li><li>Ainias Smith</li></ol>	UF TAM	12	53	795	2	42	15.0	66.3	6. Charles Campbell 7. Cam Little	ARK	12	49-4 33-3		20-24	93	7.9 7.8
8. Dayton Wade	OM	13	55 55	830	4	58	15.0	63.9	8. Caden Davis	OM	13	45-4		20-24 18-23	99	7.6 7.6
,		12	56	764	5	58 48	13.6	63.7		UF	12	45-4 29-2		18-23 17-21	99 80	7.6 6.7
<ol><li>9. Andrew Armstron</li><li>10. Squirrel White</li></ol>	UT	13	67	803	2	83	12.0	61.8	9. Trey Smack 10. Kyle Ferrie	MSU	12	27-2		16-22	75	6.3
10. Squirer Write	01	13	07	003	_	03	12.0	01.0	10. Kyle i eme	11130	12	2, 2	.,	10 22	73	0.5
ALL PURPOSE	Team	G	Rush	Rcv	PR	KR	Yds	Avg/G	PAT KICKING	Team			Made	At		Pct.
<ol> <li>Cody Schrader</li> </ol>	MIZ	13	1627	191	0	0	1818	139.9	1. Damian Ramos	LSU		13	77	77		0.00
<ol><li>Malik Nabers</li></ol>	LSU	13	1	1569	0	0	1570	120.8	Will Reichard	ALA		14	55	55		0.00
			-9	1255	0	213	1459	121.6	Charles Campbell			13	49	49		0.00
3. Xavier Legette	SC	12						111.7	Randy Bond	TAM			48			
4. Ray Davis	UK	13	1129	323	0	0	1452		·			13		48		
<ul><li>4. Ray Davis</li><li>5. Barion Brown</li></ul>	UK UK	13 13	1129 147	323 539	51	576	1313	101.0	Caden Davis	OM		13	45	45	100	0.00
<ol> <li>Ray Davis</li> <li>Barion Brown Luther Burden</li> </ol>	UK UK MIZ	13 13 13	1129 147 31	323 539 1212	51 70	576 0	1313 1313	101.0 101.0	Caden Davis Alex McPherson	OM AUB	:	13 13	45 40	45 40	100 100	).00 ).00
<ul><li>4. Ray Davis</li><li>5. Barion Brown Luther Burden</li><li>7. Quinshon Judkins</li></ul>	UK UK MIZ S OM	13 13 13 13	1129 147 31 1158	323 539 1212 149	51 70 0	576 0 0	1313 1313 1307	101.0 101.0 100.5	Caden Davis Alex McPherson Cam Little	OM AUB ARK		13 13 12	45 40 33	45 40 33	100 100 100	).00 ).00 ).00
<ul><li>4. Ray Davis</li><li>5. Barion Brown Luther Burden</li><li>7. Quinshon Judkins</li><li>8. Ainias Smith</li></ul>	UK UK MIZ S OM TAM	13 13 13 13 12	1129 147 31 1158 21	323 539 1212 149 795	51 70 0 285	576 0 0 103	1313 1313 1307 1204	101.0 101.0 100.5 100.3	Caden Davis Alex McPherson	OM AUB		13 13	45 40	45 40	100 100 100	).00 ).00
<ul><li>4. Ray Davis</li><li>5. Barion Brown Luther Burden</li><li>7. Quinshon Judkins</li></ul>	UK UK MIZ S OM	13 13 13 13	1129 147 31 1158 21 753	323 539 1212 149	51 70 0	576 0 0	1313 1313 1307	101.0 101.0 100.5	Caden Davis Alex McPherson Cam Little	OM AUB ARK		13 13 12	45 40 33	45 40 33	100 100 100	).00 ).00 ).00



FIELD GOALS	Team	G	FG	FGA	Long	Pct.	FG/G	SACKS	Team	G	Pos	Solo	Ast	Total	Avg/G
	AM	13	26	35	_	74.3	2.0	Nathaniel Watson			LB	8	4	10.0	0.83
Randy Bond					52										
<ol><li>Harrison Mevis</li></ol>	MIZ	13	24	30	61	80.0	1.9	2. James Pearce Jr.	UT		DL	8	4	10.0	0.77
<ol><li>Cam Little</li></ol>	ARK	12	20	24	56	83.3	1.7	<ol><li>Dallas Turner</li></ol>	ALA	14	LB	8	4	10.0	0.71
<ol><li>Will Reichard</li></ol>	ALA	14	22	25	52	88.0	1.6	4. Darius Robinson	MIZ	12	DL	8	1	8.5	0.71
Peyton Woodring		14	21	25	48	84.0	1.5		TA&M		LB	5	6	8.0	0.67
-															
6. Trey Smack	UF	12	17	21	54	81.0	1.4	6. Marcus Harris	AUB	12	DL	5	4	7.0	0.58
<ol><li>Charles Campbell</li></ol>	UT	13	18	23	49	78.3	1.4	P. Umanmielen	UF	12	DL	6	2	7.0	0.58
Caden Davis	OM	13	18	23	56	78.3	1.4	8. Deone Walker	UK	13	DL	7	1	7.5	0.58
9. Kyle Ferrie	MSU	12	16	22	49	72.7	1.3	9. Chris Braswell	ALA	14	LB	6	4	8.0	0.57
,															
10. Mltch Jeter	SC	12	12	14	51	85.7	1.0	10. Omarr Norman-Lo	ttUI	10	DL	5	1	5.5	0.55
FIELD GOAL PCT.	Team	G	FG	FGA	Long		Pct.	TACKLES FOR LOSS	Team	G	Pos	Solo	Ast	Total	Avg/G
Alex McPherson	AUB	13	13	13	53		0.0		TA&M		LB	3	8	17	1.42
								1. Lugeiiiii Coopei	IACIVI	12	LD	5	O	17	1.42
2. Alex Raynor	UK	13	10	11	50		0.9								
<ol><li>Will Reichard</li></ol>	ALA	14	22	25	52	8	8.0	FUMBLES FORCED		Team	G		Num	Avg/C	i
<ol><li>Mitch Jeter</li></ol>	SC	12	12	14	51	8	5.7	1. Johnny Walker		MIZ	13		3	0.23	
5. Peyton Woodring	UGA	14	21	25	48	8	4.0	Harold Perkins Jr.		LSU	13		3	0.23	
, .			20				3.3				9				
6. Cam Little	ARK	12		24	56			3. CJ Taylor		VU			2	0.22	
7. Trey Smack	UF	12	17	21	54		1.0	4. Chris Braswell		ALA	14		3	0.21	
<ol><li>Harrison Mevis</li></ol>	MIZ	13	24	30	61	8	0.0	<ol><li>De'Rickey Wright</li></ol>		VU	10		2	0.20	
Damian Ramos	LSU	13	12	15	48	8	0.0	6. Tyreak Sapp		UF	11		2	0.18	
Darmarritarios	LJU	13	12	13	70	C	0.0	, ,							
								7. Donovan Kaufman	l	AUB	12		2	0.17	
FIELD GOAL ATT	Team	G	FG	FGA	Long		Pct.	Shawn Preston Jr.		MSU	12		2	0.17	
<ol> <li>Randy Bond</li> </ol>	TAM	13	26	35	52	7	4.3	Nathaniel Watson		MSU	12		2	0.17	
2. Harrison Mevis	MIZ	13	24	30	61		0.0	Edgerrin Cooper		TAM	12		2	0.17	
								Lugeriii Coopei		IAIVI	12		Z	0.17	
<ol><li>Will Reichard</li></ol>	ALA	14	22	25	52		8.0								
Peyton Woodring	UGA	14	21	25	48	8	4.0	FUMBLES RECOVERED	)	Team	G		Num	Avg/C	i
5. Cam Little	ARK	12	20	24	56	8	3.3	1. Nathaniel Watson		MSU	12		2	0.17	
		13	18	23	49		8.3			SC	12		2	0.17	
6 Charles Campbell	UT							Tonka Hemingway							
Caden Davis	OM	13	18	23	56	7	8.3	3. J.J. Weaver		UK	13		2	0.15	
<ol><li>Kyle Ferrie</li></ol>	MSU	12	16	22	49	7	2.7	Triston Newson		MIZ	13		2	0.15	
9. Trey Smack	UF	12	17	21	54		1.0	Jared Ivey		OM	13		2	0.15	
,								,							
10. Damian Ramos	LSU	13	12	15	48	8	0.0	Jihaad Campbell		ALA	13		2	0.15	
								7. Jaylon Braxton		ARK	9		1	0.11	
FIELD GOAL MADE	Team	G	FG	FGA	Long		Pct.	8. Darren Agu		VU	10		1	0.10	
1. Randy Bond	TAM	13	26	35	52		4.3	De'Rickey Wright		VU	10		1	0.10	
•								, , ,							
<ol><li>Harrison Mevis</li></ol>	MIZ	13	24	30	61		0.0	Warren Burrell		UT	10		1	0.10	
<ol><li>Will Reichard</li></ol>	ALA	14	22	25	52	8	8.0								
								INTERCEPTIONS	Team	G	No	Yds	TD	Long	Int/G
4. Peyton Woodring	UGA	14	21	25	48	8	4.0	INTERCEPTIONS	Team	<b>G</b>	No 5	Yds	TD	Long	Int/G
<ol> <li>Peyton Woodring</li> <li>Cam Little</li> </ol>	UGA ARK	14 12	21 20	25 24	48 56	8	4.0 3.3	1. Maxwell Hairston	UK	13	5	131	2	54	0.38
4. Peyton Woodring	UGA ARK UT	14 12 13	21 20 18	25 24 23	48 56 49	8 8 7	34.0 33.3 8.3	Maxwell Hairston     Terrion Arnold	UK ALA	13 14	5 5	131 69	2 0	54 37	0.38 0.36
<ol> <li>Peyton Woodring</li> <li>Cam Little</li> </ol>	UGA ARK	14 12	21 20	25 24	48 56	8 8 7	4.0 3.3	Maxwell Hairston     Terrion Arnold	UK ALA	13	5	131	2	54	0.38
<ol> <li>Peyton Woodring</li> <li>Cam Little</li> <li>Charles Campbell</li> <li>Caden Davis</li> </ol>	UGA ARK UT OM	14 12 13 13	21 20 18 18	25 24 23 23	48 56 49 56	8 8 7 7	44.0 33.3 88.3 88.3	Maxwell Hairston     Terrion Arnold     Dwight McGlother	UK ALA n ARK	13 14 9	5 5 3	131 69 73	2 0 0	54 37 42	0.38 0.36 0.33
<ol> <li>Peyton Woodring</li> <li>Cam Little</li> <li>Charles Campbell</li> <li>Caden Davis</li> <li>Trey Smack</li> </ol>	UGA ARK UT OM UF	14 12 13 13 12	21 20 18 18 17	25 24 23 23 21	48 56 49 56 54	8 7 7 8	44.0 33.3 88.3 81.0	Maxwell Hairston     Terrion Arnold     Dwight McGlother     Kris Abrams-Draine	UK ALA n ARK e MIZ	13 14 9 13	5 5 3 4	131 69 73 9	2 0 0 0	54 37 42 6	0.38 0.36 0.33 0.31
<ol> <li>Peyton Woodring</li> <li>Cam Little</li> <li>Charles Campbell</li> <li>Caden Davis</li> <li>Trey Smack</li> <li>Kyle Ferrie</li> </ol>	UGA ARK UT OM UF MSU	14 12 13 13 12 12	21 20 18 18 17 16	25 24 23 23 21 22	48 56 49 56 54 49	8 7 7 8 7	94.0 93.3 98.3 98.3 91.0 92.7	Maxwell Hairston     Terrion Arnold     Dwight McGlother     Kris Abrams-Draine     Jaylin Simpson	UK ALA n ARK e MIZ AUB	13 14 9 13 13	5 5 3 4 4	131 69 73 9 87	2 0 0 0 1	54 37 42 6 50	0.38 0.36 0.33 0.31 0.31
<ol> <li>Peyton Woodring</li> <li>Cam Little</li> <li>Charles Campbell</li> <li>Caden Davis</li> <li>Trey Smack</li> </ol>	UGA ARK UT OM UF	14 12 13 13 12	21 20 18 18 17	25 24 23 23 21	48 56 49 56 54	8 7 7 8 7	44.0 33.3 88.3 81.0	Maxwell Hairston     Terrion Arnold     Dwight McGlother     Kris Abrams-Draine     Jaylin Simpson     Tykee Smith	UK ALA n ARK e MIZ AUB UGA	13 14 9 13 13	5 5 3 4 4 4	131 69 73 9 87 20	2 0 0 0 1	54 37 42 6 50 12	0.38 0.36 0.33 0.31 0.31 0.29
<ol> <li>Peyton Woodring</li> <li>Cam Little</li> <li>Charles Campbell</li> <li>Caden Davis</li> <li>Trey Smack</li> <li>Kyle Ferrie</li> </ol>	UGA ARK UT OM UF MSU	14 12 13 13 12 12	21 20 18 18 17 16	25 24 23 23 21 22	48 56 49 56 54 49	8 7 7 8 7	34.0 33.3 88.3 11.0 12.7	Maxwell Hairston     Terrion Arnold     Dwight McGlother     Kris Abrams-Draine     Jaylin Simpson	UK ALA n ARK e MIZ AUB	13 14 9 13 13 14	5 5 3 4 4	131 69 73 9 87	2 0 0 0 1	54 37 42 6 50 12 0	0.38 0.36 0.33 0.31 0.31
<ol> <li>Peyton Woodring</li> <li>Cam Little</li> <li>Charles Campbell</li> <li>Caden Davis</li> <li>Trey Smack</li> <li>Kyle Ferrie</li> </ol>	UGA ARK UT OM UF MSU	14 12 13 13 12 12	21 20 18 18 17 16	25 24 23 23 21 22	48 56 49 56 54 49 53	8 7 7 8 7	34.0 33.3 88.3 11.0 12.7	Maxwell Hairston     Terrion Arnold     Dwight McGlother     Kris Abrams-Draine     Jaylin Simpson     Tykee Smith	UK ALA n ARK e MIZ AUB UGA	13 14 9 13 13	5 5 3 4 4 4	131 69 73 9 87 20	2 0 0 0 1	54 37 42 6 50 12	0.38 0.36 0.33 0.31 0.31 0.29
<ol> <li>Peyton Woodring</li> <li>Cam Little</li> <li>Charles Campbell</li> <li>Caden Davis</li> <li>Trey Smack</li> <li>Kyle Ferrie</li> <li>Alex McPherson</li> </ol> TACKLES PER GAME	UGA ARK UT OM UF MSU AUB	14 12 13 13 12 12 12 13	21 20 18 18 17 16 13	25 24 23 23 21 22 13	48 56 49 56 54 49 53	8 7 7 8 7 10	44.0 3.3 8.3 8.3 11.0 2.7 0.0	<ol> <li>Maxwell Hairston</li> <li>Terrion Arnold</li> <li>Dwight McGlother</li> <li>Kris Abrams-Draine Jaylin Simpson</li> <li>Tykee Smith</li> <li>Jordan Lovett</li> <li>Jett Johnson</li> </ol>	UK ALA n ARK e MIZ AUB UGA UK MSU	13 14 9 13 13 14 11	5 5 3 4 4 4 3 3	131 69 73 9 87 20 0 42	2 0 0 0 1 0 0	54 37 42 6 50 12 0 30	0.38 0.36 0.33 0.31 0.31 0.29 0.27 0.25
<ol> <li>Peyton Woodring</li> <li>Cam Little</li> <li>Charles Campbell</li> <li>Caden Davis</li> <li>Trey Smack</li> <li>Kyle Ferrie</li> <li>Alex McPherson</li> </ol> TACKLES PER GAME <ol> <li>Nathaniel Watsor</li> </ol>	UGA ARK UT OM UF MSU AUB	14 12 13 13 12 12 12 13 <b>G</b>	21 20 18 18 17 16 13 <b>Pos</b> LB	25 24 23 23 21 22 13 <b>Solo</b> 35	48 56 49 56 54 49 53 <b>Ast</b> 102	8 8 7 7 8 7 10 <b>Fotal</b> 137	44.0 43.3 88.3 88.3 41.0 22.7 00.0 <b>Avg/G</b> 11.42	<ol> <li>Maxwell Hairston</li> <li>Terrion Arnold</li> <li>Dwight McGlother</li> <li>Kris Abrams-Draine         Jaylin Simpson</li> <li>Tykee Smith</li> <li>Jordan Lovett</li> <li>Jett Johnson         Alfahiym Walcott</li> </ol>	UK ALA n ARK MIZ AUB UGA UK MSU ARK	13 14 9 13 13 14 11 12	5 5 4 4 4 3 3	131 69 73 9 87 20 0 42 32	2 0 0 0 1 0 0 0	54 37 42 6 50 12 0 30 33	0.38 0.36 0.33 0.31 0.31 0.29 0.27 0.25 0.25
<ul> <li>4. Peyton Woodring</li> <li>5. Cam Little</li> <li>6. Charles Campbell</li> <li>Caden Davis</li> <li>8. Trey Smack</li> <li>9. Kyle Ferrie</li> <li>10. Alex McPherson</li> </ul> TACKLES PER GAME <ol> <li>Nathaniel Watson</li> <li>Jett Johnson</li> </ol>	UGA ARK UT OM UF MSU AUB	14 12 13 13 12 12 13 <b>G</b> 12 12	21 20 18 18 17 16 13 <b>Pos</b> LB	25 24 23 23 21 22 13 <b>Solo</b> 35 45	48 56 49 56 54 49 53 <b>Ast</b> 102 85	8 7 7 8 7 10 <b>Fotal</b> 137 130	44.0 43.3 88.3 88.3 41.0 22.7 00.0 <b>Avg/G</b> 11.42 10.83	<ol> <li>Maxwell Hairston</li> <li>Terrion Arnold</li> <li>Dwight McGlother</li> <li>Kris Abrams-Draine Jaylin Simpson</li> <li>Tykee Smith</li> <li>Jordan Lovett</li> <li>Jett Johnson</li> </ol>	UK ALA n ARK e MIZ AUB UGA UK MSU	13 14 9 13 13 14 11	5 5 3 4 4 4 3 3	131 69 73 9 87 20 0 42	2 0 0 0 1 0 0	54 37 42 6 50 12 0 30	0.38 0.36 0.33 0.31 0.31 0.29 0.27 0.25
<ul> <li>4. Peyton Woodring</li> <li>5. Cam Little</li> <li>6. Charles Campbell</li> <li>Caden Davis</li> <li>8. Trey Smack</li> <li>9. Kyle Ferrie</li> <li>10. Alex McPherson</li> <li>TACKLES PER GAME</li> <li>1. Nathaniel Watson</li> <li>2. Jett Johnson</li> <li>3. Debo Williams</li> </ul>	UGA ARK UT OM UF MSU AUB Team MSU MSU SC	14 12 13 13 12 12 12 13 <b>G</b> 12 12 12	21 20 18 18 17 16 13 <b>Pos</b> LB LB	25 24 23 23 21 22 13 <b>Solo</b> 35 45 67	48 56 49 56 54 49 53 <b>Ast</b> 102 85 46	8 7 7 8 7 10 <b>Fotal</b> 137 130 113	44.0 43.3 88.3 88.3 41.0 22.7 00.0 <b>Avg/G</b> 11.42 10.83 9.42	<ol> <li>Maxwell Hairston</li> <li>Terrion Arnold</li> <li>Dwight McGlother</li> <li>Kris Abrams-Draine         Jaylin Simpson</li> <li>Tykee Smith</li> <li>Jordan Lovett</li> <li>Jett Johnson         Alfahiym Walcott         Shawn Preston Jr.</li> </ol>	UK ALA n ARK MIZ AUB UGA UK MSU ARK	13 14 9 13 13 14 11 12 12	5 5 4 4 4 3 3	131 69 73 9 87 20 0 42 32	2 0 0 0 1 0 0 0	54 37 42 6 50 12 0 30 33	0.38 0.36 0.33 0.31 0.31 0.29 0.27 0.25 0.25
<ul> <li>4. Peyton Woodring</li> <li>5. Cam Little</li> <li>6. Charles Campbell</li> <li>Caden Davis</li> <li>8. Trey Smack</li> <li>9. Kyle Ferrie</li> <li>10. Alex McPherson</li> </ul> TACKLES PER GAME <ol> <li>Nathaniel Watson</li> <li>Jett Johnson</li> </ol>	UGA ARK UT OM UF MSU AUB	14 12 13 13 12 12 13 <b>G</b> 12 12	21 20 18 18 17 16 13 <b>Pos</b> LB	25 24 23 23 21 22 13 <b>Solo</b> 35 45	48 56 49 56 54 49 53 <b>Ast</b> 102 85	8 7 7 8 7 10 <b>Fotal</b> 137 130	44.0 43.3 88.3 88.3 41.0 22.7 00.0 <b>Avg/G</b> 11.42 10.83	<ol> <li>Maxwell Hairston</li> <li>Terrion Arnold</li> <li>Dwight McGlother</li> <li>Kris Abrams-Draine         Jaylin Simpson</li> <li>Tykee Smith</li> <li>Jordan Lovett</li> <li>Jett Johnson         Alfahiym Walcott</li> </ol>	UK ALA n ARK MIZ AUB UGA UK MSU ARK	13 14 9 13 13 14 11 12	5 5 4 4 4 3 3	131 69 73 9 87 20 0 42 32 3	2 0 0 0 1 0 0 0	54 37 42 6 50 12 0 30 33	0.38 0.36 0.33 0.31 0.31 0.29 0.27 0.25 0.25
<ul> <li>4. Peyton Woodring</li> <li>5. Cam Little</li> <li>6. Charles Campbell</li> <li>Caden Davis</li> <li>8. Trey Smack</li> <li>9. Kyle Ferrie</li> <li>10. Alex McPherson</li> <li>TACKLES PER GAME</li> <li>1. Nathaniel Watson</li> <li>2. Jett Johnson</li> <li>3. Debo Williams</li> <li>4. Caleb Downs</li> </ul>	UGA ARK UT OM UF MSU AUB Team MSU MSU SC ALA	14 12 13 13 12 12 12 13 <b>G</b> 12 12 12 12	21 20 18 18 17 16 13 <b>Pos</b> LB LB LB	25 24 23 23 21 22 13 <b>Solo</b> 35 45 67 70	48 56 49 56 54 49 53 <b>Ast</b> 1 102 85 46 37	8 8 8 7 7 7 8 7 10 10 10 10 10 10 10 10 10 10 10 10 10	44.0 43.3 88.3 88.3 41.0 22.7 40.0 <b>Avg/G</b> 11.42 10.83 9.42 7.64	<ol> <li>Maxwell Hairston</li> <li>Terrion Arnold</li> <li>Dwight McGlother</li> <li>Kris Abrams-Draine         Jaylin Simpson</li> <li>Tykee Smith</li> <li>Jordan Lovett</li> <li>Jett Johnson         Alfahiym Walcott         Shawn Preston Jr.</li> </ol>	UK ALA n ARK MIZ AUB UGA UK MSU ARK MSU	13 14 9 13 13 14 11 12 12 12	5 5 3 4 4 4 3 3 3 3	131 69 73 9 87 20 0 42 32 3	2 0 0 0 1 0 0 0 1 0	54 37 42 6 50 12 0 30 33 3	0.38 0.36 0.33 0.31 0.31 0.29 0.27 0.25 0.25
<ul> <li>4. Peyton Woodring</li> <li>5. Cam Little</li> <li>6. Charles Campbell</li> <li>Caden Davis</li> <li>8. Trey Smack</li> <li>9. Kyle Ferrie</li> <li>10. Alex McPherson</li> <li>TACKLES PER GAME</li> <li>1. Nathaniel Watson</li> <li>2. Jett Johnson</li> <li>3. Debo Williams</li> <li>4. Caleb Downs</li> <li>5. Jaheim Thomas</li> </ul>	UGA ARK UT OM UF MSU AUB Team MSU MSU SC ALA ARK	14 12 13 13 12 12 13 <b>G</b> 12 12 12 12 14 12	21 20 18 18 17 16 13 <b>Pos</b> LB LB DB LB	25 24 23 23 21 22 13 <b>Solo</b> 35 45 67 70 38	48 56 49 56 54 49 53 <b>Ast</b> 102 85 46 37 52	8 8 8 7 7 7 8 7 10 10 10 10 10 10 10 10 10 10 10 10 10	44.0 33.3 88.3 81.0 2.7 0.0 <b>Avg/G</b> 11.42 10.83 9.42 7.64 7.50	<ol> <li>Maxwell Hairston</li> <li>Terrion Arnold</li> <li>Dwight McGlother</li> <li>Kris Abrams-Draine         Jaylin Simpson</li> <li>Tykee Smith</li> <li>Jordan Lovett</li> <li>Jett Johnson         Alfahiym Walcott         Shawn Preston Jr.</li> </ol> PASSES DEFENDED <ol> <li>Kris Abrams-Draine</li> </ol>	UK ALA n ARK e MIZ AUB UGA UK MSU ARK MSU Team e MIZ	13 14 9 13 13 14 11 12 12 12 12 13	5 5 3 4 4 4 3 3 3 3 8	131 69 73 9 87 20 0 42 32 3	2 0 0 0 1 0 0 0 1 0	54 37 42 6 50 12 0 30 33 3 <b>Total</b>	0.38 0.36 0.33 0.31 0.29 0.27 0.25 0.25 0.25 0.25
<ol> <li>Peyton Woodring</li> <li>Cam Little</li> <li>Charles Campbell         <ul> <li>Caden Davis</li> </ul> </li> <li>Trey Smack</li> <li>Kyle Ferrie</li> <li>Alex McPherson</li>  TACKLES PER GAME <ol> <li>Nathaniel Watson</li> <li>Jett Johnson</li> <li>Debo Williams</li> <li>Caleb Downs</li> <li>Jaheim Thomas</li> <li>Major Burns</li> </ol> </ol>	UGA ARK UT OM UF MSU AUB  Team MSU MSU SC ALA ARK LSU	14 12 13 13 12 12 13 <b>G</b> 12 12 12 12 14 12 13	21 20 18 18 17 16 13 <b>Pos</b> LB LB LB DB LB	25 24 23 23 21 22 13 <b>Solo</b> 35 45 67 70 38 41	48 56 49 56 54 49 53 <b>Ast</b> 1 102 85 46 37 52 52	88 88 77 78 8 710 10 10 10 10 10 10 10 10 10 10 10 10 1	44.0 33.3 88.3 81.0 2.7 0.0 <b>Avg/G</b> 11.42 10.83 9.42 7.64 7.50 7.15	<ol> <li>Maxwell Hairston</li> <li>Terrion Arnold</li> <li>Dwight McGlother</li> <li>Kris Abrams-Draine         Jaylin Simpson</li> <li>Tykee Smith</li> <li>Jordan Lovett</li> <li>Jett Johnson         Alfahiym Walcott         Shawn Preston Jr.</li> </ol> PASSES DEFENDED <ol> <li>Kris Abrams-Draine</li> <li>Terrion Arnold</li> </ol>	UK ALA ARK AND AND UGA UK MSU ARK MSU ARK MSU Team AND ALA	13 14 9 13 13 14 11 12 12 12 12 14	5 5 3 4 4 4 3 3 3 3 8 Bru 13	131 69 73 9 87 20 0 42 32 3	2 0 0 0 1 0 0 0 1 0	54 37 42 6 50 12 0 30 33 3 <b>Total</b> 17	0.38 0.36 0.33 0.31 0.29 0.27 0.25 0.25 0.25 <b>Avg/G</b> 1.31 1.21
<ul> <li>4. Peyton Woodring</li> <li>5. Cam Little</li> <li>6. Charles Campbell</li></ul>	UGA ARK UT OM UF MSU AUB  Team MSU MSU SC ALA ARK LSU LSU	14 12 13 13 12 12 13 <b>G</b> 12 12 12 14 12 13 10	21 20 18 18 17 16 13 Pos LB LB DB LB DB LB	25 24 23 23 21 22 13 <b>Solo</b> 35 45 67 70 38 41 23	48 56 49 56 54 49 53 <b>Ast</b> 102 85 46 37 52 52 47	88 88 77 78 8 710 100 100 100 100 100 100 100 100 100	A4.0 A3.3 B3.3 B3.3 B3.3 B1.0 2.7 0.0 Avg/G 11.42 10.83 9.42 7.64 7.50 7.15 7.00	<ol> <li>Maxwell Hairston</li> <li>Terrion Arnold</li> <li>Dwight McGlother</li> <li>Kris Abrams-Draine         Jaylin Simpson</li> <li>Tykee Smith</li> <li>Jordan Lovett</li> <li>Jett Johnson         Alfahiym Walcott         Shawn Preston Jr.</li> </ol> PASSES DEFENDED <ol> <li>Kris Abrams-Draine</li> <li>Terrion Arnold</li> <li>Dwight McGlother</li> </ol>	UK ALA ARK AND UGA UK MSU ARK MSU  Team AND	13 14 9 13 13 14 11 12 12 12 12 12	5 5 3 4 4 4 3 3 3 3 3 8 8 8 12 6	131 69 73 9 87 20 0 42 32 3	2 0 0 0 1 0 0 0 1 0	54 37 42 6 50 12 0 30 33 3 <b>Total</b> 17 17 9	0.38 0.36 0.33 0.31 0.29 0.27 0.25 0.25 0.25 Avg/G 1.31 1.21 1.00
<ol> <li>Peyton Woodring</li> <li>Cam Little</li> <li>Charles Campbell         <ul> <li>Caden Davis</li> </ul> </li> <li>Trey Smack</li> <li>Kyle Ferrie</li> <li>Alex McPherson</li>  TACKLES PER GAME <ol> <li>Nathaniel Watson</li> <li>Jett Johnson</li> <li>Debo Williams</li> <li>Caleb Downs</li> <li>Jaheim Thomas</li> <li>Major Burns</li> </ol> </ol>	UGA ARK UT OM UF MSU AUB  Team MSU MSU SC ALA ARK LSU	14 12 13 13 12 12 13 <b>G</b> 12 12 12 12 14 12 13	21 20 18 18 17 16 13 <b>Pos</b> LB LB LB DB LB	25 24 23 23 21 22 13 <b>Solo</b> 35 45 67 70 38 41	48 56 49 56 54 49 53 <b>Ast</b> 1 102 85 46 37 52 52	88 88 77 78 8 710 10 10 10 10 10 10 10 10 10 10 10 10 1	44.0 33.3 88.3 81.0 2.7 0.0 <b>Avg/G</b> 11.42 10.83 9.42 7.64 7.50 7.15	<ol> <li>Maxwell Hairston</li> <li>Terrion Arnold</li> <li>Dwight McGlother</li> <li>Kris Abrams-Draine         Jaylin Simpson</li> <li>Tykee Smith</li> <li>Jordan Lovett</li> <li>Jett Johnson         Alfahiym Walcott         Shawn Preston Jr.</li> </ol> PASSES DEFENDED <ol> <li>Kris Abrams-Draine</li> <li>Terrion Arnold</li> </ol>	UK ALA ARK AND AND UGA UK MSU ARK MSU ARK MSU Team AND ALA	13 14 9 13 13 14 11 12 12 12 12 14	5 5 3 4 4 4 3 3 3 3 8 Bru 13	131 69 73 9 87 20 0 42 32 3	2 0 0 0 1 0 0 0 1 0	54 37 42 6 50 12 0 30 33 3 <b>Total</b> 17	0.38 0.36 0.33 0.31 0.29 0.27 0.25 0.25 0.25 0.25
4. Peyton Woodring 5. Cam Little 6. Charles Campbell Caden Davis 8. Trey Smack 9. Kyle Ferrie 10. Alex McPherson  TACKLES PER GAME 1. Nathaniel Watsor 2. Jett Johnson 3. Debo Williams 4. Caleb Downs 5. Jaheim Thomas 6. Major Burns 7. Omar Speights Edgerrin Cooper	UGA ARK UT OM UF MSU AUB  Team MSU MSU SC ALA ARK LSU LSU TAM	14 12 13 13 12 12 13 <b>G</b> 12 12 12 14 12 13 10 12	21 20 18 18 17 16 13 Pos LB LB LB DB LB DB LB	25 24 23 23 21 22 13 <b>Solo</b> 35 45 67 70 38 41 23 39	48 56 49 56 54 49 53 <b>Ast</b> 102 85 46 37 52 52 47 45	88 77 88 77 10 <b>Fotal</b> 137 130 113 107 90 93 70 84	A4.0 A3.3 B3.3 B3.3 B3.3 B1.0 2.7 0.0 Avg/G 11.42 10.83 9.42 7.64 7.50 7.15 7.00 7.00	Maxwell Hairston     Terrion Arnold     Dwight McGlothers     Kris Abrams-Draine Jaylin Simpson     Tykee Smith     Jordan Lovett     Jett Johnson     Alfahiym Walcott Shawn Preston Jr.  PASSES DEFENDED     Kris Abrams-Draine     Terrion Arnold     Dwight McGlothers     DJ James	UK ALA n ARK e MIZ AUB UGA UK MSU ARK MSU  Team e MIZ ALA n ARK AUB	13 14 9 13 13 14 11 12 12 12 12 12 12 12 12	5 5 3 4 4 4 3 3 3 3 3 3 12 6 10	131 69 73 9 87 20 0 42 32 3	2 0 0 0 1 0 0 0 1 0	54 37 42 6 50 12 0 30 33 3 <b>Total</b> 17 17 9 12	0.38 0.36 0.33 0.31 0.29 0.27 0.25 0.25 0.25 <b>Avg/G</b> 1.31 1.21 1.00 1.00
4. Peyton Woodring 5. Cam Little 6. Charles Campbell Caden Davis 8. Trey Smack 9. Kyle Ferrie 10. Alex McPherson  TACKLES PER GAME 1. Nathaniel Watsor 2. Jett Johnson 3. Debo Williams 4. Caleb Downs 5. Jaheim Thomas 6. Major Burns 7. Omar Speights Edgerrin Cooper 9. D'Eryk Jackson	UGA ARK UT OM UF MSU AUB  Team MSU MSU SC ALA ARK LSU LSU TAM UK	14 12 13 13 12 12 13 <b>G</b> 12 12 12 14 12 13 10 12 13	21 20 18 18 17 16 13 Pos LB LB LB DB LB LB DB LB LB	25 24 23 23 21 22 13 <b>Solo</b> 35 45 67 70 38 41 23 39 52	48 56 49 56 54 49 53 <b>Ast</b> 102 85 46 37 52 52 47 45 37	88 77 88 77 10 <b>Fotal</b> 137 130 113 107 90 93 70 84 89	A4.0 A3.3 B3.3 B3.3 B3.3 B1.0 2.7 0.0 Avg/G 11.42 10.83 9.42 7.64 7.50 7.15 7.00 7.00 6.85	1. Maxwell Hairston 2. Terrion Arnold 3. Dwight McGlothers 4. Kris Abrams-Draine Jaylin Simpson 6. Tykee Smith 7. Jordan Lovett 8. Jett Johnson Alfahiym Walcott Shawn Preston Jr.  PASSES DEFENDED 1. Kris Abrams-Draine 2. Terrion Arnold 3. Dwight McGlothers DJ James Jaylon Braxton	UK ALA n ARK MIZ AUB UGA UK MSU ARK MSU  Team ME MIZ ALA n ARK AUB ARK	13 14 9 13 13 14 11 12 12 12 12 12 12 9	5 5 3 4 4 4 3 3 3 3 3 3 12 6 10 8	131 69 73 9 87 20 0 42 32 3	2 0 0 0 1 0 0 0 1 0	54 37 42 6 50 12 0 30 33 3 Total 17 17 9 12 9	0.38 0.36 0.33 0.31 0.29 0.27 0.25 0.25 0.25 <b>Avg/G</b> 1.31 1.21 1.00 1.00
4. Peyton Woodring 5. Cam Little 6. Charles Campbell Caden Davis 8. Trey Smack 9. Kyle Ferrie 10. Alex McPherson  TACKLES PER GAME 1. Nathaniel Watsor 2. Jett Johnson 3. Debo Williams 4. Caleb Downs 5. Jaheim Thomas 6. Major Burns 7. Omar Speights Edgerrin Cooper 9. D'Eryk Jackson Greg Penn III	UGA ARK UT OM UF MSU AUB  Team MSU MSU SC ALA ARK LSU LSU TAM UK LSU	14 12 13 13 12 12 13 <b>G</b> 12 12 12 14 12 13 10 12 13	21 20 18 18 17 16 13 Pos LB LB LB DB LB LB LB LB LB LB LB LB LB LB LB LB LB	25 24 23 23 21 22 13 <b>Solo</b> 35 45 67 70 38 41 23 39 52 34	48 56 49 56 54 49 53 <b>Ast</b> 102 85 46 37 52 52 47 45 37 55	88 88 7 7 7 88 7 10 10 10 10 10 10 10 10 10 10 10 10 10	A4.0 A3.3 B3.3 B3.3 B3.3 B1.0 2.7 0.0 Avg/G 11.42 10.83 9.42 7.64 7.50 7.15 7.00 7.00 6.85 6.85	<ol> <li>Maxwell Hairston</li> <li>Terrion Arnold</li> <li>Dwight McGlothers</li> <li>Kris Abrams-Draine Jaylin Simpson</li> <li>Tykee Smith</li> <li>Jordan Lovett</li> <li>Jett Johnson Alfahiym Walcott Shawn Preston Jr.</li> </ol> PASSES DEFENDED <ol> <li>Kris Abrams-Draine</li> <li>Terrion Arnold</li> <li>Dwight McGlothers DJ James</li> <li>Jaylon Braxton</li> <li>Nick Emmanwori</li> </ol>	UK ALA n ARK e MIZ AUB UGA UK MSU ARK MSU  Team e MIZ ALA n ARK AUB ARK SC	13 14 9 13 13 14 11 12 12 12 12 12 12 12 11	5 5 3 4 4 4 3 3 3 3 3 3 12 6 10 8 8	131 69 73 9 87 20 0 42 32 3	2 0 0 0 1 0 0 0 1 0 0 1 0 0 1 2 1 2 1 2	54 37 42 6 50 12 0 30 33 3 Total 17 17 9 12 9 10	0.38 0.36 0.33 0.31 0.29 0.27 0.25 0.25 0.25 <b>Avg/G</b> 1.31 1.21 1.00 1.00 0.91
4. Peyton Woodring 5. Cam Little 6. Charles Campbell Caden Davis 8. Trey Smack 9. Kyle Ferrie 10. Alex McPherson  TACKLES PER GAME 1. Nathaniel Watsor 2. Jett Johnson 3. Debo Williams 4. Caleb Downs 5. Jaheim Thomas 6. Major Burns 7. Omar Speights Edgerrin Cooper 9. D'Eryk Jackson Greg Penn III 11. Langston Patterso	UGA ARK UT OM UF MSU AUB  Team MSU MSU SC ALA ARK LSU LSU TAM UK LSU TO LSU TO	14 12 13 13 12 12 13 <b>G</b> 12 12 12 14 12 13 10 12 13 13	21 20 18 18 17 16 13 <b>Pos</b> LB LB DB LB DB LB LB LB LB LB LB	25 24 23 23 21 22 13 <b>Solo</b> 35 45 67 70 38 41 23 39 52 34 38	48 56 49 56 54 49 53 <b>Ast</b> 102 85 46 37 52 52 47 45 37 55 36	88 88 7 7 7 88 7 7 100 Fotal 137 130 113 107 90 93 70 84 89 89 74	A4.0 A3.3 B.3 B.3 B.3 B.3 B.3 B.3 B.3	<ol> <li>Maxwell Hairston</li> <li>Terrion Arnold</li> <li>Dwight McGlothers</li> <li>Kris Abrams-Draine Jaylin Simpson</li> <li>Tykee Smith</li> <li>Jordan Lovett</li> <li>Jett Johnson Alfahiym Walcott Shawn Preston Jr.</li> </ol> PASSES DEFENDED <ol> <li>Kris Abrams-Draine</li> <li>Terrion Arnold</li> <li>Dwight McGlothers DJ James Jaylon Braxton</li> <li>Nick Emmanwori</li> <li>Josh DeBerry</li> </ol>	UK ALA n ARK e MIZ AUB UGA UK MSU ARK MSU  Team e MIZ ALA n ARK AUB ARK SC TAM	13 14 9 13 13 14 11 12 12 12 12 12 12 11 10	5 5 3 4 4 4 3 3 3 3 3 3 3 12 6 6 10 8 8 8 7	131 69 73 9 87 20 0 42 32 3	2 0 0 0 1 0 0 0 1 0 0 1 0 0 1 2 1 2 2 2 2	54 37 42 6 50 12 0 30 33 3 Total 17 17 9 12 9 10 9	0.38 0.36 0.33 0.31 0.29 0.27 0.25 0.25 0.25 <b>Avg/G</b> 1.31 1.00 1.00 1.00 0.91 0.90
4. Peyton Woodring 5. Cam Little 6. Charles Campbell Caden Davis 8. Trey Smack 9. Kyle Ferrie 10. Alex McPherson  TACKLES PER GAME 1. Nathaniel Watsor 2. Jett Johnson 3. Debo Williams 4. Caleb Downs 5. Jaheim Thomas 6. Major Burns 7. Omar Speights Edgerrin Cooper 9. D'Eryk Jackson Greg Penn III	UGA ARK UT OM UF MSU AUB  Team MSU MSU SC ALA ARK LSU LSU TAM UK LSU	14 12 13 13 12 12 13 <b>G</b> 12 12 12 14 12 13 10 12 13	21 20 18 18 17 16 13 <b>Pos</b> LB LB DB LB DB LB LB LB LB	25 24 23 23 21 22 13 <b>Solo</b> 35 45 67 70 38 41 23 39 52 34	48 56 49 56 54 49 53 <b>Ast</b> 102 85 46 37 52 52 47 45 37 55	88 88 7 7 7 88 7 10 10 10 10 10 10 10 10 10 10 10 10 10	A4.0 A3.3 B3.3 B3.3 B3.3 B1.0 2.7 0.0 Avg/G 11.42 10.83 9.42 7.64 7.50 7.15 7.00 7.00 6.85 6.85	<ol> <li>Maxwell Hairston</li> <li>Terrion Arnold</li> <li>Dwight McGlothers</li> <li>Kris Abrams-Draine Jaylin Simpson</li> <li>Tykee Smith</li> <li>Jordan Lovett</li> <li>Jett Johnson Alfahiym Walcott Shawn Preston Jr.</li> </ol> PASSES DEFENDED <ol> <li>Kris Abrams-Draine</li> <li>Terrion Arnold</li> <li>Dwight McGlothers DJ James</li> <li>Jaylon Braxton</li> <li>Nick Emmanwori</li> </ol>	UK ALA n ARK e MIZ AUB UGA UK MSU ARK MSU  Team e MIZ ALA n ARK AUB ARK SC	13 14 9 13 13 14 11 12 12 12 12 12 12 12 11	5 5 3 4 4 4 3 3 3 3 3 3 12 6 10 8 8	131 69 73 9 87 20 0 42 32 3	2 0 0 0 1 0 0 0 1 0 0 1 0 0 1 2 1 2 1 2	54 37 42 6 50 12 0 30 33 3 Total 17 17 9 12 9 10	0.38 0.36 0.33 0.31 0.29 0.27 0.25 0.25 0.25 <b>Avg/G</b> 1.31 1.21 1.00 1.00 0.91
4. Peyton Woodring 5. Cam Little 6. Charles Campbell Caden Davis 8. Trey Smack 9. Kyle Ferrie 10. Alex McPherson  TACKLES PER GAME 1. Nathaniel Watsor 2. Jett Johnson 3. Debo Williams 4. Caleb Downs 5. Jaheim Thomas 6. Major Burns 7. Omar Speights Edgerrin Cooper 9. D'Eryk Jackson Greg Penn III 11. Langston Patterso Chris Paul Jr.	UGA ARK UT OM UF MSU AUB  Team MSU MSU SC ALA ARK LSU LSU TAM UK LSU ON ARK	14 12 13 13 12 12 13 <b>G</b> 12 12 12 14 12 13 10 12 13 13 11	21 20 18 18 17 16 13 <b>Pos</b> LB LB DB LB DB LB LB LB LB LB LB LB LB LB LB LB LB	25 24 23 23 21 22 13 <b>Solo</b> 35 45 67 70 38 41 23 39 52 34 38 30	48 56 49 56 54 49 53 <b>Ast</b> 102 85 46 37 52 52 47 45 37 55 36 44	88 88 77 78 88 77 100 Fotal 137 130 113 107 90 93 70 84 89 89 74 74	A4.0 A3.3 B.3 B.3 B.3 B.3 B.3 B.3 B.3	1. Maxwell Hairston 2. Terrion Arnold 3. Dwight McGlothers 4. Kris Abrams-Draine Jaylin Simpson 6. Tykee Smith 7. Jordan Lovett 8. Jett Johnson Alfahiym Walcott Shawn Preston Jr.  PASSES DEFENDED 1. Kris Abrams-Draine 2. Terrion Arnold 3. Dwight McGlothers DJ James Jaylon Braxton 6. Nick Emmanwori 7. Josh DeBerry 8. Maxwell Hairston	UK ALA n ARK e MIZ AUB UGA UK MSU ARK MSU  Team e MIZ ALA n ARK AUB ARK SC TAM UK	13 14 9 13 13 14 11 12 12 12 12 12 11 10 13	5 5 3 4 4 4 3 3 3 3 3 3 12 6 10 8 8 7 6	131 69 73 9 87 20 0 42 32 3	2 0 0 0 1 0 0 0 1 0 0 1 0 0 1 2 1 2 1 2	54 37 42 6 50 12 0 30 33 3 <b>Total</b> 17 17 9 12 9 10 9 11	0.38 0.36 0.33 0.31 0.29 0.27 0.25 0.25 0.25 <b>Avg/G</b> 1.31 1.00 1.00 1.00 0.91 0.90 0.85
4. Peyton Woodring 5. Cam Little 6. Charles Campbell Caden Davis 8. Trey Smack 9. Kyle Ferrie 10. Alex McPherson  TACKLES PER GAME 1. Nathaniel Watsor 2. Jett Johnson 3. Debo Williams 4. Caleb Downs 5. Jaheim Thomas 6. Major Burns 7. Omar Speights Edgerrin Cooper 9. D'Eryk Jackson Greg Penn III 11. Langston Patterso Chris Paul Jr. 13. Trevin Wallace	UGA ARK UT OM UF MSU AUB  Team MSU MSU SC ALA ARK LSU TAM UK LSU TAM UK LSU ARK UK	14 12 13 13 12 12 13 <b>G</b> 12 12 12 14 12 13 10 12 13 13 11 11	21 20 18 18 17 16 13 Pos LB LB LB DB LB LB LB LB LB LB LB LB LB LB LB LB LB	25 24 23 23 21 22 13 <b>Solo</b> 35 45 67 70 38 41 23 39 52 34 38 30 45	48 56 49 56 54 49 53 <b>Ast</b> 102 85 46 37 52 52 47 45 37 55 36 44 35	88 88 77 78 8 77 100 100 100 100 100 100 100 100 100	A4.0 A3.3 B.3 B.3 B.3 B.3 B.3 B.3 B.3	1. Maxwell Hairston 2. Terrion Arnold 3. Dwight McGlothers 4. Kris Abrams-Draine Jaylin Simpson 6. Tykee Smith 7. Jordan Lovett 8. Jett Johnson Alfahiym Walcott Shawn Preston Jr.  PASSES DEFENDED 1. Kris Abrams-Draine 2. Terrion Arnold 3. Dwight McGlothers DJ James Jaylon Braxton 6. Nick Emmanwori 7. Josh DeBerry 8. Maxwell Hairston Daijahn Anthony	UK ALA ARK AUB UGA UK MSU ARK MSU  Team ALA ARK AUB ARK AUB ARK AUB ARK SC TAM UK OM	13 14 9 13 13 14 11 12 12 12 12 12 11 10 13 13 13	5 5 3 4 4 4 3 3 3 3 3 3 12 6 10 8 8 7 6 8	131 69 73 9 87 20 0 42 32 3	2 0 0 0 1 0 0 0 1 0 0 1 0 0 1 2 1 2 2 1 2 2 3 3 3 3 3 3 3 3 3 3 3 3	54 37 42 6 50 12 0 30 33 3 <b>Total</b> 17 17 9 10 9 11 11	0.38 0.36 0.33 0.31 0.29 0.27 0.25 0.25 0.25  Avg/G 1.31 1.21 1.00 1.00 0.91 0.90 0.85 0.85
4. Peyton Woodring 5. Cam Little 6. Charles Campbell Caden Davis 8. Trey Smack 9. Kyle Ferrie 10. Alex McPherson  TACKLES PER GAME 1. Nathaniel Watsor 2. Jett Johnson 3. Debo Williams 4. Caleb Downs 5. Jaheim Thomas 6. Major Burns 7. Omar Speights Edgerrin Cooper 9. D'Eryk Jackson Greg Penn III 11. Langston Patterso Chris Paul Jr. 13. Trevin Wallace 14. Eugene Asante	UGA ARK UT OM UF MSU AUB  Team MSU MSU SC ALA ARK LSU LSU TAM UK LSU ON ARK UK AUB	14 12 13 13 12 12 13 <b>G</b> 12 12 12 14 12 13 10 12 13 13 11 11 12 13	21 20 18 18 17 16 13 Pos LB LB LB DB LB LB LB LB LB LB LB LB LB LB LB LB LB	25 24 23 23 21 22 13 <b>Solo</b> 35 45 67 70 38 41 23 39 52 34 38 30 45 53	48 56 49 56 54 49 53 <b>Ast</b> 102 85 46 37 52 52 47 45 37 55 36 44 35 33	88 88 77 78 8 77 100 100 100 100 100 100 100 100 100	A4.0 A3.3 B3.3 B3.3 B3.3 B1.0 2.7 0.0 Avg/G 11.42 10.83 9.42 7.64 7.50 7.15 7.00 7.00 6.85 6.85 6.73 6.67 6.62	1. Maxwell Hairston 2. Terrion Arnold 3. Dwight McGlothers 4. Kris Abrams-Draine Jaylin Simpson 6. Tykee Smith 7. Jordan Lovett 8. Jett Johnson Alfahiym Walcott Shawn Preston Jr.  PASSES DEFENDED 1. Kris Abrams-Draine 2. Terrion Arnold 3. Dwight McGlothers DJ James Jaylon Braxton 6. Nick Emmanwori 7. Josh DeBerry 8. Maxwell Hairston	UK ALA n ARK e MIZ AUB UGA UK MSU ARK MSU  Team e MIZ ALA n ARK AUB ARK SC TAM UK	13 14 9 13 13 14 11 12 12 12 12 12 11 10 13	5 5 3 4 4 4 3 3 3 3 3 3 12 6 10 8 8 7 6	131 69 73 9 87 20 0 42 32 3	2 0 0 0 1 0 0 0 1 0 0 1 0 0 1 2 1 2 1 2	54 37 42 6 50 12 0 30 33 3 <b>Total</b> 17 17 9 12 9 10 9 11	0.38 0.36 0.33 0.31 0.29 0.27 0.25 0.25 0.25 <b>Avg/G</b> 1.31 1.00 1.00 1.00 0.91 0.90 0.85
4. Peyton Woodring 5. Cam Little 6. Charles Campbell Caden Davis 8. Trey Smack 9. Kyle Ferrie 10. Alex McPherson  TACKLES PER GAME 1. Nathaniel Watsor 2. Jett Johnson 3. Debo Williams 4. Caleb Downs 5. Jaheim Thomas 6. Major Burns 7. Omar Speights Edgerrin Cooper 9. D'Eryk Jackson Greg Penn III 11. Langston Patterso Chris Paul Jr. 13. Trevin Wallace 14. Eugene Asante 15. D. Richardson	UGA ARK UT OM UF MSU AUB  Team MSU MSU SC ALA ARK LSU LSU TAM UK LSU ON ARK UK AUB MSU	14 12 13 13 12 12 13 <b>G</b> 12 12 12 14 12 13 10 12 13 13 11 11 12 13	21 20 18 18 17 16 13 Pos LB LB LB LB LB LB LB LB LB LB LB LB LB	25 24 23 23 21 22 13 <b>Solo</b> 35 45 67 70 38 41 23 39 52 34 38 30 45 53 43	48 56 49 56 54 49 53 <b>Ast</b> 102 85 46 37 52 52 47 45 37 55 36 44 35 33 36	88 88 77 78 8 77 100 100 100 100 100 100 100 100 100	A4.0 A3.3 B3.3 B3.3 B3.3 B1.0 2.7 0.0 Avg/G 11.42 10.83 9.42 7.64 7.50 7.15 7.00 7.00 6.85 6.73 6.67 6.62 6.58	1. Maxwell Hairston 2. Terrion Arnold 3. Dwight McGlothers 4. Kris Abrams-Draine Jaylin Simpson 6. Tykee Smith 7. Jordan Lovett 8. Jett Johnson Alfahiym Walcott Shawn Preston Jr.  PASSES DEFENDED 1. Kris Abrams-Draine 2. Terrion Arnold 3. Dwight McGlothers DJ James Jaylon Braxton 6. Nick Emmanwori 7. Josh DeBerry 8. Maxwell Hairston Daijahn Anthony	UK ALA ARK AUB UGA UK MSU ARK MSU  Team ALA ARK AUB ARK AUB ARK AUB ARK SC TAM UK OM	13 14 9 13 13 14 11 12 12 12 12 12 11 10 13 13 13	5 5 3 4 4 4 3 3 3 3 3 3 12 6 10 8 8 7 6 8	131 69 73 9 87 20 0 42 32 3	2 0 0 0 1 0 0 0 1 0 0 1 0 0 1 2 1 2 2 1 2 2 3 3 3 3 3 3 3 3 3 3 3 3	54 37 42 6 50 12 0 30 33 3 <b>Total</b> 17 17 9 10 9 11 11	0.38 0.36 0.33 0.31 0.29 0.27 0.25 0.25 0.25  Avg/G 1.31 1.21 1.00 1.00 0.91 0.90 0.85 0.85
4. Peyton Woodring 5. Cam Little 6. Charles Campbell Caden Davis 8. Trey Smack 9. Kyle Ferrie 10. Alex McPherson  TACKLES PER GAME 1. Nathaniel Watsor 2. Jett Johnson 3. Debo Williams 4. Caleb Downs 5. Jaheim Thomas 6. Major Burns 7. Omar Speights Edgerrin Cooper 9. D'Eryk Jackson Greg Penn III 11. Langston Patterso Chris Paul Jr. 13. Trevin Wallace 14. Eugene Asante	UGA ARK UT OM UF MSU AUB  Team MSU MSU SC ALA ARK LSU LSU TAM UK LSU ON ARK UK AUB	14 12 13 13 12 12 13 <b>G</b> 12 12 12 14 12 13 10 12 13 13 11 11 12 13	21 20 18 18 17 16 13 Pos LB LB LB DB LB LB LB LB LB LB LB LB LB LB LB LB LB	25 24 23 23 21 22 13 <b>Solo</b> 35 45 67 70 38 41 23 39 52 34 38 30 45 53	48 56 49 56 54 49 53 <b>Ast</b> 102 85 46 37 52 52 47 45 37 55 36 44 35 33	88 88 77 78 8 77 100 100 100 100 100 100 100 100 100	A4.0 A3.3 B3.3 B3.3 B3.3 B1.0 2.7 0.0 Avg/G 11.42 10.83 9.42 7.64 7.50 7.15 7.00 7.00 6.85 6.85 6.73 6.67 6.62	1. Maxwell Hairston 2. Terrion Arnold 3. Dwight McGlothers 4. Kris Abrams-Draine Jaylin Simpson 6. Tykee Smith 7. Jordan Lovett 8. Jett Johnson Alfahiym Walcott Shawn Preston Jr.  PASSES DEFENDED 1. Kris Abrams-Draine 2. Terrion Arnold 3. Dwight McGlothers DJ James Jaylon Braxton 6. Nick Emmanwori 7. Josh DeBerry 8. Maxwell Hairston Daijahn Anthony	UK ALA ARK AUB UGA UK MSU ARK MSU  Team ALA ARK AUB ARK AUB ARK AUB ARK SC TAM UK OM	13 14 9 13 13 14 11 12 12 12 12 12 11 10 13 13 13	5 5 3 4 4 4 3 3 3 3 3 3 12 6 10 8 8 7 6 8	131 69 73 9 87 20 0 42 32 3	2 0 0 0 1 0 0 0 1 0 0 1 0 0 1 2 1 2 2 1 2 2 3 3 3 3 3 3 3 3 3 3 3 3	54 37 42 6 50 12 0 30 33 3 <b>Total</b> 17 17 9 10 9 11 11	0.38 0.36 0.33 0.31 0.29 0.27 0.25 0.25 0.25  Avg/G 1.31 1.21 1.00 1.00 0.91 0.90 0.85 0.85
4. Peyton Woodring 5. Cam Little 6. Charles Campbell Caden Davis 8. Trey Smack 9. Kyle Ferrie 10. Alex McPherson  TACKLES PER GAME 1. Nathaniel Watsor 2. Jett Johnson 3. Debo Williams 4. Caleb Downs 5. Jaheim Thomas 6. Major Burns 7. Omar Speights Edgerrin Cooper 9. D'Eryk Jackson Greg Penn III 11. Langston Patterso Chris Paul Jr. 13. Trevin Wallace 14. Eugene Asante 15. D. Richardson 16. Andre Sam	UGA ARK UT OM UF MSU AUB  Team MSU MSU SC ALA ARK LSU LSU TAM UK LSU ON ARK UK AUB MSU LSU LSU LSU LSU LSU LSU LSU LSU LSU L	14 12 13 13 12 12 13 <b>G</b> 12 12 12 14 12 13 10 12 13 11 11 11 12 13	21 20 18 18 17 16 13 Pos LB LB LB LB LB LB LB LB LB LB LB LB LB	25 24 23 23 21 22 13 <b>Solo</b> 35 45 67 70 38 41 23 39 52 34 38 30 45 53 43	48 56 49 56 54 49 53 <b>Ast</b> 102 85 46 37 52 52 47 45 37 55 36 44 35 33 36 42	88 88 77 78 8 77 100 1137 130 113 107 90 93 70 84 89 89 74 74 80 86 79 85	A4.0 A3.3 B3.3 B3.3 B3.3 B1.0 2.7 0.0 Avg/G 11.42 10.83 9.42 7.64 7.50 7.15 7.00 7.00 6.85 6.73 6.67 6.62 6.58 6.54	1. Maxwell Hairston 2. Terrion Arnold 3. Dwight McGlothers 4. Kris Abrams-Draine Jaylin Simpson 6. Tykee Smith 7. Jordan Lovett 8. Jett Johnson Alfahiym Walcott Shawn Preston Jr.  PASSES DEFENDED 1. Kris Abrams-Draine 2. Terrion Arnold 3. Dwight McGlothers DJ James Jaylon Braxton 6. Nick Emmanwori 7. Josh DeBerry 8. Maxwell Hairston Daijahn Anthony	UK ALA ARK AUB UGA UK MSU ARK MSU  Team ALA ARK AUB ARK AUB ARK AUB ARK SC TAM UK OM	13 14 9 13 13 14 11 12 12 12 12 12 11 10 13 13 13	5 5 3 4 4 4 3 3 3 3 3 3 12 6 10 8 8 7 6 8	131 69 73 9 87 20 0 42 32 3	2 0 0 0 1 0 0 0 1 0 0 1 0 0 1 2 1 2 2 1 2 2 3 3 3 3 3 3 3 3 3 3 3 3	54 37 42 6 50 12 0 30 33 3 <b>Total</b> 17 17 9 10 9 11 11	0.38 0.36 0.33 0.31 0.29 0.27 0.25 0.25 0.25  Avg/G 1.31 1.21 1.00 1.00 0.91 0.90 0.85 0.85
4. Peyton Woodring 5. Cam Little 6. Charles Campbell Caden Davis 8. Trey Smack 9. Kyle Ferrie 10. Alex McPherson  TACKLES PER GAME 1. Nathaniel Watsor 2. Jett Johnson 3. Debo Williams 4. Caleb Downs 5. Jaheim Thomas 6. Major Burns 7. Omar Speights Edgerrin Cooper 9. D'Eryk Jackson Greg Penn III 11. Langston Patterso Chris Paul Jr. 13. Trevin Wallace 14. Eugene Asante 15. D. Richardson 16. Andre Sam 17. Nick Emmanwori	UGA ARK UT OM UF MSU AUB  Team MSU MSU SC ALA ARK LSU TAM UK LSU TAM UK ARK USU ARK USU TAM UK LSU	14 12 13 13 12 12 13 14 12 13 10 12 13 11 11 12 13 12 13	21 20 18 18 17 16 13 Pos LB LB LB LB LB LB LB LB LB LB LB LB LB	25 24 23 23 21 22 13 <b>Solo</b> 35 45 67 70 38 41 23 39 52 34 38 30 45 53 43 43 47	48 56 49 56 54 49 53 <b>Ast</b> 102 85 46 37 52 52 47 45 37 55 36 44 35 33 36 42 24	88 88 77 78 8 77 100 1137 130 113 107 90 84 89 89 74 74 80 86 79 85 71	A4.0 A3.3 B3.3 B3.3 B3.3 B1.0 2.7 0.0 Avg/G 11.42 10.83 9.42 7.64 7.50 7.15 7.00 7.00 6.85 6.73 6.67 6.62 6.58 6.54 6.45	1. Maxwell Hairston 2. Terrion Arnold 3. Dwight McGlothers 4. Kris Abrams-Draine Jaylin Simpson 6. Tykee Smith 7. Jordan Lovett 8. Jett Johnson Alfahiym Walcott Shawn Preston Jr.  PASSES DEFENDED 1. Kris Abrams-Draine 2. Terrion Arnold 3. Dwight McGlothers DJ James Jaylon Braxton 6. Nick Emmanwori 7. Josh DeBerry 8. Maxwell Hairston Daijahn Anthony	UK ALA ARK AUB UGA UK MSU ARK MSU  Team ALA ARK AUB ARK AUB ARK AUB ARK SC TAM UK OM	13 14 9 13 13 14 11 12 12 12 12 12 11 10 13 13 13	5 5 3 4 4 4 3 3 3 3 3 3 12 6 10 8 8 7 6 8	131 69 73 9 87 20 0 42 32 3	2 0 0 0 1 0 0 0 1 0 0 1 0 0 1 2 1 2 2 1 2 2 3 3 3 3 3 3 3 3 3 3 3 3	54 37 42 6 50 12 0 30 33 3 <b>Total</b> 17 17 9 10 9 11 11	0.38 0.36 0.33 0.31 0.29 0.27 0.25 0.25 0.25  Avg/G 1.31 1.21 1.00 1.00 0.91 0.90 0.85 0.85
4. Peyton Woodring 5. Cam Little 6. Charles Campbell Caden Davis 8. Trey Smack 9. Kyle Ferrie 10. Alex McPherson  TACKLES PER GAME 1. Nathaniel Watson 2. Jett Johnson 3. Debo Williams 4. Caleb Downs 5. Jaheim Thomas 6. Major Burns 7. Omar Speights Edgerrin Cooper 9. D'Eryk Jackson Greg Penn III 11. Langston Patterso Chris Paul Jr. 13. Trevin Wallace 14. Eugene Asante 15. D. Richardson 16. Andre Sam 17. Nick Emmanwori 18. Trey Washington	UGA ARK UT OM UF MSU AUB  Team MSU SC ALA ARK LSU LSU TAM UK LSU T	14 12 13 13 12 12 13 12 12 12 14 12 13 10 12 13 11 11 11 12 13 11 11	21 20 18 18 17 16 13 Pos LB LB LB LB LB LB LB LB LB LB LB S DB S	25 24 23 23 21 22 13 <b>Solo</b> 35 45 67 70 38 41 23 39 52 34 38 30 45 53 45 45 47 45	48 56 49 56 54 49 53 <b>Ast</b> 102 85 46 37 52 52 47 45 37 55 36 44 35 33 36 42 24 38	88 77 88 77 10 <b>Fotal</b> 137 130 113 107 90 93 70 84 89 74 74 80 86 79 85 71 83	A4.0 A3.3 B3.3 B3.3 B3.3 B3.3 B3.3 B3.3 B3.4 B4.0 B4.0 B4.0 B4.0 B4.0 B4.0 B4.0 B4.0 B4.0 B4.0 B4.0 B4.0 B4.0 B4.0 B4.0 B4.0 B4.0 B4.0 B4.0 B4.0 B4.0 B4.0 B4.0 B4.0 B4.0 B4.0 B4.0 B4.0 B4.0 B4.0 B4.0 B4.0 B4.0 B4.0 B4.0 B4.0 B4.0 B4.0 B4.0 B4.0 B4.0 B4.0 B4.0 B4.0 B4.0 B4.0 B4.0 B4.0 B4.0 B4.0 B4.0 B4.0 B4.0 B4.0 B4.0 B4.0 B4.0 B4.0 B4.0 B4.0 B4.0 B4.0 B4.0 B4.0 B4.0 B4.0 B4.0 B4.0 B4.0 B4.0 B4.0 B4.0 B4.0 B4.0 B4.0 B4.0 B4.0 B4.0 B4.0 B4.0 B4.0 B4.0 B4.0 B4.0 B4.0 B4.0 B4.0 B4.0 B4.0 B4.0 B4.0 B4.0 B4.0 B4.0 B4.0 B4.0 B4.0 B4.0 B4.0 B4.0 B4.0 B4.0 B4.0 B4.0 B4.0 B4.0 B4.0 B4.0 B4.0 B4.0 B4.0 B4.0 B4.0 B4.0 B4.0 B4.0 B4.0 B4.0 B4.0 B4.0 B4.0 B4.0 B4.0 B4.0 B4.0 B4.0 B4.0 B4.0 B4.0 B4.0 B4.0 B4.0 B4.0 B4.0 B4.0 B4.0 B4.0 B4.0 B4.0 B4.0 B4.0 B4.0 B4.0 B4.0 B4.0 B4.0 B4.0 B4.0 B4.0 B4.0 B4.0 B4.0 B4.0 B4.0 B4.0 B4.0 B4.0 B4.0 B4.0 B4.0 B4.0 B4.0 B4.0 B4.0 B4.0 B4.0 B4.0 B4.0 B4.0 B4.0 B4.0 B4.0 B4.0 B4.0 B4.0 B4.0 B4.0 B4.0 B4.0 B4.0 B4.0 B4.0 B4.0 B4.0 B4.0 B4.0 B4.0 B4.0 B4.0 B4.0 B4.0 B4.0 B4.0 B4.0 B4.0 B4.0 B4.0 B4.0 B4.0 B4.0 B4.0 B4.0 B4.0 B4.0 B4.0 B4.0 B4.0 B4.0 B4.0 B4.0 B4.0 B4.0 B4.0 B4.0 B4.0 B4.0 B4.0 B4.0 B4.0 B4.0 B4.0 B4.0 B4.0 B4.0 B4.0 B4.0 B4.0 B4.0 B4.0 B4.0 B4.0 B4.0 B4.0 B4.0 B4.0 B4.0 B4.0 B4.0 B4.0 B4.0 B4.0 B4.0 B4.0 B4.0 B4.0 B4.0 B4.0 B4.0 B4.0 B4.0 B4.0 B4.0 B4.0 B4.0 B4.0 B4.0 B4.0 B4.0 B4.0 B4.0 B4.0 B4.0 B4.0 B4.0 B4.0 B4.0 B4.0 B4.0 B4.0 B4.0 B4.0 B4.0 B4.0 B4.0 B4.0 B4.0 B4.0 B4.0 B4.0 B4.0 B4.0 B4.0 B4.0 B4.0 B4.0 B4.0 B4.0 B4.0 B4.0 B4.0 B4.0 B4.0 B4.0 B4.0 B4.0 B4.0 B4.0 B4.0 B4.0 B4.0 B4.0 B4.0 B4.0 B4.0 B4.0 B4.0 B4.0 B4.0 B4.0 B4.0 B4.0 B4.0 B4.0 B4.0 B4.0 B4.0 B4.0 B4.0 B4.0 B4.0 B4.0 B4.0 B4.0 B4.0 B4.0 B4.0 B4.0 B4.0 B4.0 B4.0 B4.0 B4.0	1. Maxwell Hairston 2. Terrion Arnold 3. Dwight McGlothers 4. Kris Abrams-Draine Jaylin Simpson 6. Tykee Smith 7. Jordan Lovett 8. Jett Johnson Alfahiym Walcott Shawn Preston Jr.  PASSES DEFENDED 1. Kris Abrams-Draine 2. Terrion Arnold 3. Dwight McGlothers DJ James Jaylon Braxton 6. Nick Emmanwori 7. Josh DeBerry 8. Maxwell Hairston Daijahn Anthony	UK ALA ARK AUB UGA UK MSU ARK MSU  Team ALA ARK AUB ARK AUB ARK AUB ARK SC TAM UK OM	13 14 9 13 13 14 11 12 12 12 12 12 11 10 13 13 13	5 5 3 4 4 4 3 3 3 3 3 3 12 6 10 8 8 7 6 8	131 69 73 9 87 20 0 42 32 3	2 0 0 0 1 0 0 0 1 0 0 1 0 0 1 2 1 2 2 1 2 2 3 3 3 3 3 3 3 3 3 3 3 3	54 37 42 6 50 12 0 30 33 3 <b>Total</b> 17 17 9 10 9 11 11	0.38 0.36 0.33 0.31 0.29 0.27 0.25 0.25 0.25  Avg/G 1.31 1.21 1.00 1.00 0.91 0.90 0.85 0.85
4. Peyton Woodring 5. Cam Little 6. Charles Campbell Caden Davis 8. Trey Smack 9. Kyle Ferrie 10. Alex McPherson  TACKLES PER GAME 1. Nathaniel Watsor 2. Jett Johnson 3. Debo Williams 4. Caleb Downs 5. Jaheim Thomas 6. Major Burns 7. Omar Speights Edgerrin Cooper 9. D'Eryk Jackson Greg Penn III 11. Langston Patterso Chris Paul Jr. 13. Trevin Wallace 14. Eugene Asante 15. D. Richardson 16. Andre Sam 17. Nick Emmanwori	UGA ARK UT OM UF MSU AUB  Team MSU MSU SC ALA ARK LSU TAM UK LSU TAM UK ARK USU ARK USU TAM UK LSU	14 12 13 13 12 12 13 14 12 13 10 12 13 11 11 12 13 12 13	21 20 18 18 17 16 13 Pos LB LB LB LB LB LB LB LB LB LB LB LB LB	25 24 23 23 21 22 13 <b>Solo</b> 35 45 67 70 38 41 23 39 52 34 38 30 45 53 43 43 47	48 56 49 56 54 49 53 <b>Ast</b> 102 85 46 37 52 52 47 45 37 55 36 44 35 33 36 42 24	88 88 77 78 8 77 100 1137 130 113 107 90 84 89 89 74 74 80 86 79 85 71	A4.0 A3.3 B3.3 B3.3 B3.3 B1.0 2.7 0.0 Avg/G 11.42 10.83 9.42 7.64 7.50 7.15 7.00 7.00 6.85 6.73 6.67 6.62 6.58 6.54 6.45	1. Maxwell Hairston 2. Terrion Arnold 3. Dwight McGlothers 4. Kris Abrams-Draine Jaylin Simpson 6. Tykee Smith 7. Jordan Lovett 8. Jett Johnson Alfahiym Walcott Shawn Preston Jr.  PASSES DEFENDED 1. Kris Abrams-Draine 2. Terrion Arnold 3. Dwight McGlothers DJ James Jaylon Braxton 6. Nick Emmanwori 7. Josh DeBerry 8. Maxwell Hairston Daijahn Anthony	UK ALA ARK AUB UGA UK MSU ARK MSU  Team ALA ARK AUB ARK AUB ARK AUB ARK SC TAM UK OM	13 14 9 13 13 14 11 12 12 12 12 12 11 10 13 13 13	5 5 3 4 4 4 3 3 3 3 3 3 12 6 10 8 8 7 6 8	131 69 73 9 87 20 0 42 32 3	2 0 0 0 1 0 0 0 1 0 0 1 0 0 1 2 1 2 2 1 2 2 3 3 3 3 3 3 3 3 3 3 3 3	54 37 42 6 50 12 0 30 33 3 <b>Total</b> 17 17 9 10 9 11 11	0.38 0.36 0.33 0.31 0.29 0.27 0.25 0.25 0.25  Avg/G 1.31 1.21 1.00 1.00 0.91 0.90 0.85 0.85
4. Peyton Woodring 5. Cam Little 6. Charles Campbell Caden Davis 8. Trey Smack 9. Kyle Ferrie 10. Alex McPherson  TACKLES PER GAME 1. Nathaniel Watson 2. Jett Johnson 3. Debo Williams 4. Caleb Downs 5. Jaheim Thomas 6. Major Burns 7. Omar Speights Edgerrin Cooper 9. D'Eryk Jackson Greg Penn III 11. Langston Patterso Chris Paul Jr. 13. Trevin Wallace 14. Eugene Asante 15. D. Richardson 16. Andre Sam 17. Nick Emmanwori 18. Trey Washington 19. Jalon Kilgore	UGA ARK UT OM UF MSU AUB  Team MSU SC ALA ARK LSU LSU TAM UK LSU VU ARK UK AUB MSU SC OM SC	14 12 13 13 12 12 13 14 12 13 10 12 13 13 11 11 12 13 12 13 11 11 12 13 12	21 20 18 18 17 16 13 Pos LB LB LB LB LB LB LB LB LB LB CB S DB S DB	25 24 23 23 21 22 13 <b>Solo</b> 35 45 67 70 38 41 23 39 52 34 38 30 45 53 44 43 44 45 45 45 45	48 56 49 56 54 49 53 <b>Ast</b> 102 85 46 37 52 52 47 45 37 55 36 44 35 33 36 42 24 38 30	88 77 10 Fotal 137 130 113 107 90 93 70 84 89 74 74 80 86 77 85 71 83 76	A4.0 A3.3 B3.3 B3.3 B3.3 B1.0 2.7 0.0 Avg/G 11.42 10.83 9.42 7.64 7.50 7.15 7.00 7.00 6.85 6.73 6.67 6.62 6.58 6.54 6.45 6.38 6.33	1. Maxwell Hairston 2. Terrion Arnold 3. Dwight McGlothers 4. Kris Abrams-Draine Jaylin Simpson 6. Tykee Smith 7. Jordan Lovett 8. Jett Johnson Alfahiym Walcott Shawn Preston Jr.  PASSES DEFENDED 1. Kris Abrams-Draine 2. Terrion Arnold 3. Dwight McGlothers DJ James Jaylon Braxton 6. Nick Emmanwori 7. Josh DeBerry 8. Maxwell Hairston Daijahn Anthony	UK ALA ARK AUB UGA UK MSU ARK MSU  Team ALA ARK AUB ARK AUB ARK AUB ARK SC TAM UK OM	13 14 9 13 13 14 11 12 12 12 12 12 11 10 13 13 13	5 5 3 4 4 4 3 3 3 3 3 3 12 6 10 8 8 7 6 8	131 69 73 9 87 20 0 42 32 3	2 0 0 0 1 0 0 0 1 0 0 1 0 0 1 2 1 2 2 1 2 2 3 3 3 3 3 3 3 3 3 3 3 3	54 37 42 6 50 12 0 30 33 3 <b>Total</b> 17 17 9 10 9 11 11	0.38 0.36 0.33 0.31 0.29 0.27 0.25 0.25 0.25 <b>Avg/G</b> 1.31 1.21 1.00 1.00 0.91 0.90 0.85 0.85
4. Peyton Woodring 5. Cam Little 6. Charles Campbell Caden Davis 8. Trey Smack 9. Kyle Ferrie 10. Alex McPherson  TACKLES PER GAME 1. Nathaniel Watson 2. Jett Johnson 3. Debo Williams 4. Caleb Downs 5. Jaheim Thomas 6. Major Burns 7. Omar Speights Edgerrin Cooper 9. D'Eryk Jackson Greg Penn III 11. Langston Patterso Chris Paul Jr. 13. Trevin Wallace 14. Eugene Asante 15. D. Richardson 16. Andre Sam 17. Nick Emmanwori 18. Trey Washington 19. Jalon Kilgore 20. Elijah Herring	UGA ARK UT OM UF MSU AUB  Team MSU SC ALA ARK LSU LSU TAM UK LSU VU ARK UK AUB MSU SC OM SC UT	14 12 13 13 12 12 13 14 12 13 10 12 13 13 11 11 12 13 11 11 12 13 11 13	21 20 18 18 17 16 13 Pos LB LB LB LB LB LB LB LB LB LB LB LB LB	25 24 23 23 21 22 13 <b>Solo</b> 35 45 67 70 38 41 23 39 52 34 38 30 45 53 44 45 45 45 45 45 45 45 45 45 45 45 45	48 56 49 56 54 49 53 <b>Ast</b> 102 85 46 37 52 52 47 45 37 55 36 44 35 33 36 42 24 38 30 49	88 77 88 77 10 <b>Fotal</b> 137 130 113 107 90 93 70 84 89 74 74 80 86 79 85 71 83 76 80	A4.0 A3.3 B3.3 B3.3 B3.3 B3.3 B3.3 B3.3 B3.3 B3.3 B3.3 B3.3 B3.3 B3.3 B4.0 B4.0 B4.0 B4.0 B4.0 B4.0 B4.0 B4.0 B4.0 B4.0 B4.0 B4.0 B4.0 B4.0 B4.0 B4.0 B4.0 B4.0 B4.0 B4.0 B4.0 B4.0 B4.0 B4.0 B4.0 B4.0 B4.0 B4.0 B4.0 B4.0 B4.0 B4.0 B4.0 B4.0 B4.0 B4.0 B4.0 B4.0 B4.0 B4.0 B4.0 B4.0 B4.0 B4.0 B4.0 B4.0 B4.0 B4.0 B4.0 B4.0 B4.0 B4.0 B4.0 B4.0 B4.0 B4.0 B4.0 B4.0 B4.0 B4.0 B4.0 B4.0 B4.0 B4.0 B4.0 B4.0 B4.0 B4.0 B4.0 B4.0 B4.0 B4.0 B4.0 B4.0 B4.0 B4.0 B4.0 B4.0 B4.0 B4.0 B4.0 B4.0 B4.0 B4.0 B4.0 B4.0 B4.0 B4.0 B4.0 B4.0 B4.0 B4.0 B4.0 B4.0 B4.0 B4.0 B4.0 B4.0 B4.0 B4.0 B4.0 B4.0 B4.0 B4.0 B4.0 B4.0 B4.0 B4.0 B4.0 B4.0 B4.0 B4.0 B4.0 B4.0 B4.0 B4.0 B4.0 B4.0 B4.0 B4.0 B4.0 B4.0 B4.0 B4.0 B4.0 B4.0 B4.0 B4.0 B4.0 B4.0 B4.0 B4.0 B4.0 B4.0 B4.0 B4.0 B4.0 B4.0 B4.0 B4.0 B4.0 B4.0 B4.0 B4.0 B4.0 B4.0 B4.0 B4.0 B4.0 B4.0 B4.0 B4.0 B4.0 B4.0 B4.0 B4.0 B4.0 B4.0 B4.0 B4.0 B4.0 B4.0 B4.0 B4.0 B4.0 B4.0 B4.0 B4.0 B4.0 B4.0 B4.0 B4.0 B4.0 B4.0 B4.0 B4.0 B4.0 B4.0 B4.0 B4.0 B4.0 B4.0 B4.0 B4.0 B4.0 B4.0 B4.0 B4.0 B4.0 B4.0 B4.0 B4.0 B4.0 B4.0 B4.0 B4.0 B4.0 B4.0 B4.0 B4.0 B4.0 B4.0 B4.0 B4.0 B4.0 B4.0 B4.0 B4.0 B4.0 B4.0 B4.0 B4.0 B4.0 B4.0 B4.0 B4.0 B4.0 B4.0 B4.0 B4.0 B4.0 B4.0 B4.0 B4.0 B4.0 B4.0 B4.0 B4.0 B4.0 B4.0 B4.0 B4.0 B4.0 B4.0 B4.0 B4.0 B4.0 B4.0 B4.0 B4.0 B4.0 B4.0 B4.0 B4.0 B4.0 B4.0 B4.0 B4.0 B4.0 B4.0 B4.0 B4.0 B4.0 B4.0 B4.0 B4.0 B4.0 B4.0 B4.0 B4.0 B4.0 B4.0 B4.0 B4.0 B4.0 B4.0 B4.0 B4.0 B4.0 B4.0 B4.0 B4.0 B4.0 B4.0 B4.0 B4.0 B4.0 B4.0 B4.0 B4.0 B4.0 B4.0 B4.0 B4.0 B4.0 B4.0 B4.0 B4.0 B4.0 B4.0 B4.0 B4.0 B4.0 B4.0 B4.0 B4.0 B4.0 B4.0 B4.0 B4.0 B4.0 B4.0 B4.0 B4.0 B4.0 B4.0 B4.0 B4.0 B4.0 B4.0 B4.0 B4.0 B4.0 B4.0 B4.0 B4.0 B4.0 B4.0 B4.0 B4.0 B4.0 B4.0 B4.0 B4.0 B4.0 B4.0 B4.0	1. Maxwell Hairston 2. Terrion Arnold 3. Dwight McGlothers 4. Kris Abrams-Draine Jaylin Simpson 6. Tykee Smith 7. Jordan Lovett 8. Jett Johnson Alfahiym Walcott Shawn Preston Jr.  PASSES DEFENDED 1. Kris Abrams-Draine 2. Terrion Arnold 3. Dwight McGlothers DJ James Jaylon Braxton 6. Nick Emmanwori 7. Josh DeBerry 8. Maxwell Hairston Daijahn Anthony	UK ALA ARK AUB UGA UK MSU ARK MSU  Team ALA ARK AUB ARK AUB ARK AUB ARK SC TAM UK OM	13 14 9 13 13 14 11 12 12 12 12 12 11 10 13 13 13	5 5 3 4 4 4 3 3 3 3 3 3 12 6 10 8 8 7 6 8	131 69 73 9 87 20 0 42 32 3	2 0 0 0 1 0 0 0 1 0 0 1 0 0 1 2 1 2 2 1 2 2 3 3 3 3 3 3 3 3 3 3 3 3	54 37 42 6 50 12 0 30 33 3 <b>Total</b> 17 17 9 10 9 11 11	0.38 0.36 0.33 0.31 0.29 0.27 0.25 0.25 0.25 <b>Avg/G</b> 1.31 1.21 1.00 1.00 0.91 0.90 0.85 0.85
4. Peyton Woodring 5. Cam Little 6. Charles Campbell Caden Davis 8. Trey Smack 9. Kyle Ferrie 10. Alex McPherson  TACKLES PER GAME 1. Nathaniel Watson 2. Jett Johnson 3. Debo Williams 4. Caleb Downs 5. Jaheim Thomas 6. Major Burns 7. Omar Speights Edgerrin Cooper 9. D'Eryk Jackson Greg Penn III 11. Langston Patterso Chris Paul Jr. 13. Trevin Wallace 14. Eugene Asante 15. D. Richardson 16. Andre Sam 17. Nick Emmanwori 18. Trey Washington 19. Jalon Kilgore 20. Elijah Herring 21. CJ Taylor	UGA ARK UT OM UF MSU AUB  Team MSU MSU SC ALA ARK LSU LSU TAM UK LSU ARK UK AUB MSU LSU SC OM SC UT VU	14 12 13 13 12 12 13 14 12 13 10 12 13 13 11 11 12 13 13 11 11 12 13 13	21 20 18 18 17 16 13 Pos LB LB LB LB LB LB LB LB LB LB LB LB LB	25 24 23 23 21 22 13 <b>Solo</b> 35 45 67 70 38 41 23 39 52 34 38 30 45 53 44 43 44 47 45 46 31 29	48 56 49 56 54 49 53 <b>Ast</b> 102 85 46 37 52 52 47 45 37 55 36 44 35 33 36 42 24 38 30 49 26	88 77 88 77 10 <b>Fotal</b> 137 130 113 107 90 93 70 84 89 89 74 74 80 86 79 85 71 83 76 80 55	A4.0 A3.3 B3.3 B3.3 B3.3 B1.0 2.7 0.0 Avg/G 11.42 10.83 9.42 7.64 7.50 7.00 6.85 6.85 6.73 6.67 6.62 6.58 6.54 6.45 6.38 6.33 6.15 6.11	1. Maxwell Hairston 2. Terrion Arnold 3. Dwight McGlothers 4. Kris Abrams-Draine Jaylin Simpson 6. Tykee Smith 7. Jordan Lovett 8. Jett Johnson Alfahiym Walcott Shawn Preston Jr.  PASSES DEFENDED 1. Kris Abrams-Draine 2. Terrion Arnold 3. Dwight McGlothers DJ James Jaylon Braxton 6. Nick Emmanwori 7. Josh DeBerry 8. Maxwell Hairston Daijahn Anthony	UK ALA ARK AUB UGA UK MSU ARK MSU  Team ALA ARK AUB ARK AUB ARK AUB ARK SC TAM UK OM	13 14 9 13 13 14 11 12 12 12 12 12 11 10 13 13 13	5 5 3 4 4 4 3 3 3 3 3 3 12 6 10 8 8 7 6 8	131 69 73 9 87 20 0 42 32 3	2 0 0 0 1 0 0 0 1 0 0 1 0 0 1 2 1 2 2 1 2 2 3 3 3 3 3 3 3 3 3 3 3 3	54 37 42 6 50 12 0 30 33 3 <b>Total</b> 17 17 9 10 9 11 11	0.38 0.36 0.33 0.31 0.29 0.27 0.25 0.25 0.25 <b>Avg/G</b> 1.31 1.21 1.00 1.00 0.91 0.90 0.85 0.85
4. Peyton Woodring 5. Cam Little 6. Charles Campbell Caden Davis 8. Trey Smack 9. Kyle Ferrie 10. Alex McPherson  TACKLES PER GAME 1. Nathaniel Watsor 2. Jett Johnson 3. Debo Williams 4. Caleb Downs 5. Jaheim Thomas 6. Major Burns 7. Omar Speights Edgerrin Cooper 9. D'Eryk Jackson Greg Penn III 11. Langston Patterso Chris Paul Jr. 13. Trevin Wallace 14. Eugene Asante 15. D. Richardson 16. Andre Sam 17. Nick Emmanwori 18. Trey Washington 19. Jalon Kilgore 20. Elijah Herring 21. CJ Taylor 22. Deontae Lawson	UGA ARK UT OM UF MSU AUB  Team MSU MSU SC ALA ARK LSU LSU TAM UK LSU ARK UK AUB MSU SC OM SC UT VU ALA	14 12 13 13 12 12 13 14 12 13 10 12 13 13 11 11 12 13 11 13 11 13 12 13 11	21 20 18 18 17 16 13 Pos LB LB LB LB LB LB LB LB LB LB LB LB LB	25 24 23 23 21 22 13 <b>Solo</b> 35 45 67 70 38 41 23 39 52 34 38 30 45 53 43 43 47 45 46 31 29 32	48 56 49 56 54 49 53 <b>Ast</b> 102 85 46 37 52 52 47 45 37 55 36 44 35 33 36 42 24 38 30 49 26 35	88 88 77 78 88 77 100 100 100 100 100 100 100 100 100	A4.0 A3.3 B3.3 B3.3 B3.3 B1.0 2.7 0.0 Avg/G 11.42 10.83 9.42 7.64 7.50 7.00 6.85 6.85 6.73 6.67 6.62 6.58 6.54 6.45 6.38 6.33 6.15 6.11 6.09	1. Maxwell Hairston 2. Terrion Arnold 3. Dwight McGlothers 4. Kris Abrams-Draine Jaylin Simpson 6. Tykee Smith 7. Jordan Lovett 8. Jett Johnson Alfahiym Walcott Shawn Preston Jr.  PASSES DEFENDED 1. Kris Abrams-Draine 2. Terrion Arnold 3. Dwight McGlothers DJ James Jaylon Braxton 6. Nick Emmanwori 7. Josh DeBerry 8. Maxwell Hairston Daijahn Anthony	UK ALA ARK AUB UGA UK MSU ARK MSU  Team ALA ARK AUB ARK AUB ARK AUB ARK SC TAM UK OM	13 14 9 13 13 14 11 12 12 12 12 12 11 10 13 13 13	5 5 3 4 4 4 3 3 3 3 3 3 12 6 10 8 8 7 6 8	131 69 73 9 87 20 0 42 32 3	2 0 0 0 1 0 0 0 1 0 0 1 0 0 1 2 1 2 2 1 2 2 3 3 3 3 3 3 3 3 3 3 3 3	54 37 42 6 50 12 0 30 33 3 <b>Total</b> 17 17 9 10 9 11 11	0.38 0.36 0.33 0.31 0.29 0.27 0.25 0.25 0.25 <b>Avg/G</b> 1.31 1.21 1.00 1.00 0.91 0.90 0.85 0.85
4. Peyton Woodring 5. Cam Little 6. Charles Campbell Caden Davis 8. Trey Smack 9. Kyle Ferrie 10. Alex McPherson  TACKLES PER GAME 1. Nathaniel Watson 2. Jett Johnson 3. Debo Williams 4. Caleb Downs 5. Jaheim Thomas 6. Major Burns 7. Omar Speights Edgerrin Cooper 9. D'Eryk Jackson Greg Penn III 11. Langston Patterso Chris Paul Jr. 13. Trevin Wallace 14. Eugene Asante 15. D. Richardson 16. Andre Sam 17. Nick Emmanwori 18. Trey Washington 19. Jalon Kilgore 20. Elijah Herring 21. CJ Taylor	UGA ARK UT OM UF MSU AUB  Team MSU MSU SC ALA ARK LSU LSU TAM UK LSU ARK UK AUB MSU LSU SC OM SC UT VU	14 12 13 13 12 12 13 14 12 13 10 12 13 13 11 11 12 13 13 11 11 12 13 13	21 20 18 18 17 16 13 Pos LB LB LB LB LB LB LB LB LB LB LB LB LB	25 24 23 23 21 22 13 <b>Solo</b> 35 45 67 70 38 41 23 39 52 34 38 30 45 53 44 43 44 47 45 46 31 29	48 56 49 56 54 49 53 <b>Ast</b> 102 85 46 37 52 52 47 45 37 55 36 44 35 33 36 42 24 38 30 49 26	88 77 88 77 10 <b>Fotal</b> 137 130 113 107 90 93 70 84 89 89 74 74 80 86 79 85 71 83 76 80 55	A4.0 A3.3 B3.3 B3.3 B3.3 B1.0 2.7 0.0 Avg/G 11.42 10.83 9.42 7.64 7.50 7.00 6.85 6.85 6.73 6.67 6.62 6.58 6.54 6.45 6.38 6.33 6.15 6.11	1. Maxwell Hairston 2. Terrion Arnold 3. Dwight McGlothers 4. Kris Abrams-Draine Jaylin Simpson 6. Tykee Smith 7. Jordan Lovett 8. Jett Johnson Alfahiym Walcott Shawn Preston Jr.  PASSES DEFENDED 1. Kris Abrams-Draine 2. Terrion Arnold 3. Dwight McGlothers DJ James Jaylon Braxton 6. Nick Emmanwori 7. Josh DeBerry 8. Maxwell Hairston Daijahn Anthony	UK ALA ARK AUB UGA UK MSU ARK MSU  Team ALA ARK AUB ARK AUB ARK AUB ARK SC TAM UK OM	13 14 9 13 13 14 11 12 12 12 12 12 11 10 13 13 13	5 5 3 4 4 4 3 3 3 3 3 3 12 6 10 8 8 7 6 8	131 69 73 9 87 20 0 42 32 3	2 0 0 0 1 0 0 0 1 0 0 1 0 0 1 2 1 2 2 1 2 2 3 3 3 3 3 3 3 3 3 3 3 3	54 37 42 6 50 12 0 30 33 3 <b>Total</b> 17 17 9 10 9 11 11	0.38 0.36 0.33 0.31 0.29 0.27 0.25 0.25 0.25 <b>Avg/G</b> 1.31 1.21 1.00 1.00 0.91 0.90 0.85 0.85
4. Peyton Woodring 5. Cam Little 6. Charles Campbell Caden Davis 8. Trey Smack 9. Kyle Ferrie 10. Alex McPherson  TACKLES PER GAME 1. Nathaniel Watsor 2. Jett Johnson 3. Debo Williams 4. Caleb Downs 5. Jaheim Thomas 6. Major Burns 7. Omar Speights Edgerrin Cooper 9. D'Eryk Jackson Greg Penn III 11. Langston Patterso Chris Paul Jr. 13. Trevin Wallace 14. Eugene Asante 15. D. Richardson 16. Andre Sam 17. Nick Emmanwori 18. Trey Washington 19. Jalon Kilgore 20. Elijah Herring 21. CJ Taylor 22. Deontae Lawson 23. DQ Smith	UGA ARK UT OM UF MSU AUB  TEAM MSU SC ALA ARK LSU LSU TAM UK LSU ARK UK AUB MSU SC OM SC UT VU ALA SC	14 12 13 13 12 12 13 14 12 13 10 12 13 13 11 11 12 13 12 13 11 13 11 11 12 13 11 11 12 13 11 11 12 13 11 11 12 13 11 11 12 13 11 11 12 13 11 11 12 13 11 11 12 13 11 11 12 13 11 11 12 13 11 11 12 13 11 11 12 13 11 11 12 13 11 11 12 13 11 11 12 13 11 11 12 13 11 11 12 13 11 11 12 13 11 11 12 13 11 11 12 13 11 11 12 13 11 11 12 13 14 14 15 16 17 17 18 18 18 18 18 18 18 18 18 18 18 18 18	21 20 18 18 17 16 13 Pos LB LB LB LB LB LB LB LB LB LB LB LB LB	25 24 23 23 21 22 13 <b>Solo</b> 35 45 67 70 38 41 23 39 52 34 38 30 45 53 43 447 45 46 31 29 32 34	48 56 49 56 54 49 53 <b>Ast</b> 102 85 46 37 52 52 47 45 37 55 36 44 35 33 36 42 24 38 39 49 26 35 37 37 37 37 37 37 37 37 37 37	88 88 77 78 88 77 100 100 100 100 100 100 100 100 100	A4.0 A3.3 B3.3 B3.3 B3.3 B3.3 B3.3 B3.3 B3.3 B3.3 B3.3 B3.3 B3.3 B3.3 B4.2 B4.2 B4.2 B4.2 B4.3 B4.2 B4.3 B4.3 B4.3 B4.3 B4.3 B4.3 B4.3 B4.3 B4.3 B4.3 B4.3 B4.3 B4.3 B4.3 B4.3 B4.3 B4.3 B4.3 B4.3 B4.3 B4.3 B4.3 B4.3 B4.3 B4.3 B4.3 B4.3 B4.3 B4.3 B4.3 B4.3 B4.3 B4.3 B4.3 B4.3 B4.3 B4.3 B4.3 B4.3 B4.3 B4.3 B4.3 B4.3 B4.3 B4.3 B4.3 B4.3 B4.3 B4.3 B4.3 B4.3 B4.3 B4.3 B4.3 B4.3 B4.3 B4.3 B4.3 B4.3 B4.3 B4.3 B4.3 B4.3 B4.3 B4.3 B4.3 B4.3 B4.3 B4.3 B4.3 B4.3 B4.3 B4.3 B4.3 B4.3 B4.3 B4.3 B4.3 B4.3 B4.3 B4.3 B4.3 B4.3 B4.3 B4.3 B4.3 B4.3 B4.3 B4.3 B4.3 B4.3 B4.3 B4.3 B4.3 B4.3 B4.3 B4.3 B4.3 B4.3 B4.3 B4.3 B4.3 B4.3 B4.3 B4.3 B4.3 B4.3 B4.3 B4.3 B4.3 B4.3 B4.3 B4.3 B4.3 B4.3 B4.3 B4.3 B4.3 B4.3 B4.3 B4.3 B4.3 B4.3 B4.3 B4.3 B4.3 B4.3 B4.3 B4.3 B4.3 B4.3 B4.3 B4.3 B4.3 B4.3 B4.3 B4.3 B4.3 B4.3 B4.3 B4.3 B4.3 B4.3 B4.3 B4.3 B4.3 B4.3 B4.3 B4.3 B4.3 B4.3 B4.3 B4.3 B4.3 B4.3 B4.3 B4.3 B4.3 B4.3 B4.3 B4.3 B4.3 B4.3 B4.3 B4.3 B4.3 B4.3 B4.3 B4.3 B4.3 B4.3 B4.3 B4.3 B4.3 B4.3 B4.3 B4.3 B4.3 B4.3 B4.3 B4.3 B4.3 B4.3 B4.3 B4.3 B4.3 B4.3 B4.3 B4.3 B4.3 B4.3 B4.3 B4.3 B4.3 B4.3 B4.3 B4.3 B4.3 B4.3 B4.3 B4.3 B4.3 B4.3 B4.3 B4.3 B4.3 B4.3 B4.3 B4.3 B4.3 B4.3 B4.3 B4.3 B4.3 B4.3 B4.3 B4.3 B4.3 B4.3 B4.3 B4.3 B4.3 B4.3 B4.3 B4.3 B4.3 B4.3 B4.3 B4.3 B4.3 B4.3 B4.3 B4.3 B4.3 B4.3 B4.3 B4.3 B4.3 B4.3 B4.3 B4.3 B4.3 B4.3 B4.3 B4.3 B4.3 B4.3 B4.3 B4.3 B4.3 B4.3 B4.3 B4.3 B4.3 B4.3 B4.3 B4.3 B4.3 B4.3 B4.3 B4.3 B4.3 B4.3 B4.3 B4.3 B4.3 B4.3 B4.3 B4.3 B4.3 B4.3 B4.3 B4.3 B4.3 B4.3 B4.3 B4.3 B4.3 B4.3 B4.3 B4.3 B4.3 B4.3 B4.3 B4.3 B4.3 B4.3 B4.3 B4.3 B4.3 B4.3 B4.3 B4.3 B4.3 B4.3 B4.3 B4.3 B4.3 B4.3 B4.3 B4.3 B4.3 B4.3 B4.3 B4.3 B4.3 B4.3 B4.3 B4.3 B4.3 B4.3 B4.3 B4.3 B4.3 B4.3 B4.3 B4.3 B4.3 B4.3 B4.3 B4.3	1. Maxwell Hairston 2. Terrion Arnold 3. Dwight McGlothers 4. Kris Abrams-Draine Jaylin Simpson 6. Tykee Smith 7. Jordan Lovett 8. Jett Johnson Alfahiym Walcott Shawn Preston Jr.  PASSES DEFENDED 1. Kris Abrams-Draine 2. Terrion Arnold 3. Dwight McGlothers DJ James Jaylon Braxton 6. Nick Emmanwori 7. Josh DeBerry 8. Maxwell Hairston Daijahn Anthony	UK ALA ARK AUB UGA UK MSU ARK MSU  Team ALA ARK AUB ARK AUB ARK AUB ARK SC TAM UK OM	13 14 9 13 13 14 11 12 12 12 12 12 11 10 13 13 13	5 5 3 4 4 4 3 3 3 3 3 3 12 6 10 8 8 7 6 8	131 69 73 9 87 20 0 42 32 3	2 0 0 0 1 0 0 0 1 0 0 1 0 0 1 2 1 2 2 1 2 2 3 3 3 3 3 3 3 3 3 3 3 3	54 37 42 6 50 12 0 30 33 3 <b>Total</b> 17 17 9 10 9 11 11	0.38 0.36 0.33 0.31 0.29 0.27 0.25 0.25 0.25 <b>Avg/G</b> 1.31 1.21 1.00 1.00 0.91 0.90 0.85 0.85
4. Peyton Woodring 5. Cam Little 6. Charles Campbell Caden Davis 8. Trey Smack 9. Kyle Ferrie 10. Alex McPherson  TACKLES PER GAME 1. Nathaniel Watsor 2. Jett Johnson 3. Debo Williams 4. Caleb Downs 5. Jaheim Thomas 6. Major Burns 7. Omar Speights Edgerrin Cooper 9. D'Eryk Jackson Greg Penn III 11. Langston Patterso Chris Paul Jr. 13. Trevin Wallace 14. Eugene Asante 15. D. Richardson 16. Andre Sam 17. Nick Emmanwori 18. Trey Washington 19. Jalon Kilgore 20. Elijah Herring 21. CJ Taylor 22. Deontae Lawson 23. DQ Smith 24. Harold Perkins Jr.	UGA ARK UT OM UF MSU AUB  TEAM MSU SC ALA ARK LSU LSU TAM UK LSU ARK UK AUB MSU SC OM SC UT VU ALA SC LSU	14 12 13 13 12 12 13 14 12 13 14 12 13 10 12 13 13 11 11 12 13 12 13 11 13 12 13 11 13 12 13 11 13 12 13 13 11 11 13 12 13 13 11 11 13 12 13 13 11 13 14 15 16 17 18 18 18 18 18 18 18 18 18 18 18 18 18	21 20 18 18 17 16 13 Pos LB LB LB LB LB LB LB LB LB LB LB LB LB	25 24 23 23 21 22 13 <b>Solo</b> 35 45 67 70 38 41 23 39 52 34 38 30 45 53 43 47 45 46 31 29 32 34 43	48 56 49 56 54 49 53 <b>Ast</b> 102 85 46 37 52 52 47 45 37 55 36 44 35 33 36 42 24 38 39 39 39 39 39 39 39 39 39 39	88 88 7 7 7 88 7 7 10	A4.0 A3.3 B3.3 B3.3 B3.3 B3.3 B1.0 2.7 0.0 Avg/G 11.42 10.83 9.42 7.64 7.50 7.15 7.00 7.00 6.85 6.73 6.67 6.62 6.58 6.54 6.45 6.38 6.33 6.15 6.11 6.09 6.08 5.77	1. Maxwell Hairston 2. Terrion Arnold 3. Dwight McGlothers 4. Kris Abrams-Draine Jaylin Simpson 6. Tykee Smith 7. Jordan Lovett 8. Jett Johnson Alfahiym Walcott Shawn Preston Jr.  PASSES DEFENDED 1. Kris Abrams-Draine 2. Terrion Arnold 3. Dwight McGlothers DJ James Jaylon Braxton 6. Nick Emmanwori 7. Josh DeBerry 8. Maxwell Hairston Daijahn Anthony	UK ALA ARK AUB UGA UK MSU ARK MSU  Team ALA ARK AUB ARK AUB ARK AUB ARK SC TAM UK OM	13 14 9 13 13 14 11 12 12 12 12 12 11 10 13 13 13	5 5 3 4 4 4 3 3 3 3 3 3 12 6 10 8 8 7 6 8	131 69 73 9 87 20 0 42 32 3	2 0 0 0 1 0 0 0 1 0 0 1 0 0 1 2 1 2 2 1 2 2 3 3 3 3 3 3 3 3 3 3 3 3	54 37 42 6 50 12 0 30 33 3 <b>Total</b> 17 17 9 10 9 11 11	0.38 0.36 0.33 0.31 0.29 0.27 0.25 0.25 0.25 <b>Avg/G</b> 1.31 1.21 1.00 1.00 0.91 0.90 0.85 0.85
4. Peyton Woodring 5. Cam Little 6. Charles Campbell Caden Davis 8. Trey Smack 9. Kyle Ferrie 10. Alex McPherson  TACKLES PER GAME 1. Nathaniel Watsor 2. Jett Johnson 3. Debo Williams 4. Caleb Downs 5. Jaheim Thomas 6. Major Burns 7. Omar Speights Edgerrin Cooper 9. D'Eryk Jackson Greg Penn III 11. Langston Patterso Chris Paul Jr. 13. Trevin Wallace 14. Eugene Asante 15. D. Richardson 16. Andre Sam 17. Nick Emmanwori 18. Trey Washington 19. Jalon Kilgore 20. Elijah Herring 21. CJ Taylor 22. Deontae Lawson 23. DQ Smith	UGA ARK UT OM UF MSU AUB  TEAM MSU SC ALA ARK LSU LSU TAM UK LSU ARK UK AUB MSU SC OM SC UT VU ALA SC	14 12 13 13 12 12 13 14 12 13 10 12 13 13 11 11 12 13 12 13 11 13 11 11 12 13 11 11 12 13 11 11 12 13 11 11 12 13 11 11 12 13 11 11 12 13 11 11 12 13 11 11 12 13 11 11 12 13 11 11 12 13 11 11 12 13 11 11 12 13 11 11 12 13 11 11 12 13 11 11 12 13 11 11 12 13 11 11 12 13 11 11 12 13 11 11 12 13 11 11 12 13 11 11 12 13 11 11 12 13 14 14 15 16 17 17 18 18 18 18 18 18 18 18 18 18 18 18 18	21 20 18 18 17 16 13 Pos LB LB LB LB LB LB LB LB LB LB LB LB LB	25 24 23 23 21 22 13 <b>Solo</b> 35 45 67 70 38 41 23 39 52 34 38 30 45 53 43 44 45 46 31 29 32 34	48 56 49 56 54 49 53 <b>Ast</b> 102 85 46 37 52 52 47 45 37 55 36 44 35 33 36 42 24 38 39 49 26 35 37 37 37 37 37 37 37 37 37 37	88 88 77 78 88 77 100 100 100 100 100 100 100 100 100	A4.0 A3.3 B3.3 B3.3 B3.3 B3.3 B3.3 B3.3 B3.3 B3.3 B3.3 B3.3 B3.3 B3.3 B4.2 B4.2 B4.2 B4.2 B4.3 B4.2 B4.3 B4.3 B4.3 B4.3 B4.3 B4.3 B4.3 B4.3 B4.3 B4.3 B4.3 B4.3 B4.3 B4.3 B4.3 B4.3 B4.3 B4.3 B4.3 B4.3 B4.3 B4.3 B4.3 B4.3 B4.3 B4.3 B4.3 B4.3 B4.3 B4.3 B4.3 B4.3 B4.3 B4.3 B4.3 B4.3 B4.3 B4.3 B4.3 B4.3 B4.3 B4.3 B4.3 B4.3 B4.3 B4.3 B4.3 B4.3 B4.3 B4.3 B4.3 B4.3 B4.3 B4.3 B4.3 B4.3 B4.3 B4.3 B4.3 B4.3 B4.3 B4.3 B4.3 B4.3 B4.3 B4.3 B4.3 B4.3 B4.3 B4.3 B4.3 B4.3 B4.3 B4.3 B4.3 B4.3 B4.3 B4.3 B4.3 B4.3 B4.3 B4.3 B4.3 B4.3 B4.3 B4.3 B4.3 B4.3 B4.3 B4.3 B4.3 B4.3 B4.3 B4.3 B4.3 B4.3 B4.3 B4.3 B4.3 B4.3 B4.3 B4.3 B4.3 B4.3 B4.3 B4.3 B4.3 B4.3 B4.3 B4.3 B4.3 B4.3 B4.3 B4.3 B4.3 B4.3 B4.3 B4.3 B4.3 B4.3 B4.3 B4.3 B4.3 B4.3 B4.3 B4.3 B4.3 B4.3 B4.3 B4.3 B4.3 B4.3 B4.3 B4.3 B4.3 B4.3 B4.3 B4.3 B4.3 B4.3 B4.3 B4.3 B4.3 B4.3 B4.3 B4.3 B4.3 B4.3 B4.3 B4.3 B4.3 B4.3 B4.3 B4.3 B4.3 B4.3 B4.3 B4.3 B4.3 B4.3 B4.3 B4.3 B4.3 B4.3 B4.3 B4.3 B4.3 B4.3 B4.3 B4.3 B4.3 B4.3 B4.3 B4.3 B4.3 B4.3 B4.3 B4.3 B4.3 B4.3 B4.3 B4.3 B4.3 B4.3 B4.3 B4.3 B4.3 B4.3 B4.3 B4.3 B4.3 B4.3 B4.3 B4.3 B4.3 B4.3 B4.3 B4.3 B4.3 B4.3 B4.3 B4.3 B4.3 B4.3 B4.3 B4.3 B4.3 B4.3 B4.3 B4.3 B4.3 B4.3 B4.3 B4.3 B4.3 B4.3 B4.3 B4.3 B4.3 B4.3 B4.3 B4.3 B4.3 B4.3 B4.3 B4.3 B4.3 B4.3 B4.3 B4.3 B4.3 B4.3 B4.3 B4.3 B4.3 B4.3 B4.3 B4.3 B4.3 B4.3 B4.3 B4.3 B4.3 B4.3 B4.3 B4.3 B4.3 B4.3 B4.3 B4.3 B4.3 B4.3 B4.3 B4.3 B4.3 B4.3 B4.3 B4.3 B4.3 B4.3 B4.3 B4.3 B4.3 B4.3 B4.3 B4.3 B4.3 B4.3 B4.3 B4.3 B4.3 B4.3 B4.3 B4.3 B4.3 B4.3 B4.3 B4.3 B4.3 B4.3 B4.3 B4.3 B4.3 B4.3 B4.3 B4.3 B4.3 B4.3 B4.3 B4.3 B4.3 B4.3 B4.3 B4.3 B4.3 B4.3 B4.3 B4.3 B4.3 B4.3 B4.3 B4.3 B4.3 B4.3 B4.3 B4.3 B4.3 B4.3 B4.3 B4.3 B4.3 B4.3 B4.3 B4.3 B4.3 B4.3 B4.3 B4.3 B4.3 B4.3 B4.3	1. Maxwell Hairston 2. Terrion Arnold 3. Dwight McGlothers 4. Kris Abrams-Draine Jaylin Simpson 6. Tykee Smith 7. Jordan Lovett 8. Jett Johnson Alfahiym Walcott Shawn Preston Jr.  PASSES DEFENDED 1. Kris Abrams-Draine 2. Terrion Arnold 3. Dwight McGlothers DJ James Jaylon Braxton 6. Nick Emmanwori 7. Josh DeBerry 8. Maxwell Hairston Daijahn Anthony	UK ALA ARK AUB UGA UK MSU ARK MSU  Team ALA ARK AUB ARK AUB ARK AUB ARK SC TAM UK OM	13 14 9 13 13 14 11 12 12 12 12 12 11 10 13 13 13	5 5 3 4 4 4 3 3 3 3 3 3 12 6 10 8 8 7 6 8	131 69 73 9 87 20 0 42 32 3	2 0 0 0 1 0 0 0 1 0 0 1 0 0 1 2 1 2 2 1 2 2 3 3 3 3 3 3 3 3 3 3 3 3	54 37 42 6 50 12 0 30 33 3 <b>Total</b> 17 17 9 10 9 11 11	0.38 0.36 0.33 0.31 0.29 0.27 0.25 0.25 0.25 <b>Avg/G</b> 1.31 1.21 1.00 1.00 0.91 0.90 0.85 0.85



### #21/20 North Carolina 31 **South Carolina 17**



CHARLOTTE, N.C. (AP) — Heisman Trophy hopeful Drake Maye threw for 269 yards and two touchdowns, North Carolina's upstart defense had nine sacks and the 21st-ranked Tar Heels beat border rival South Carolina 31-17 on Saturday night in a neutral-site game.

British Brooks ran for 103 yards and Omarion Hampton added two short TD runs for the Tar Heels.

Maye, who grew up in the Charlotte suburb of Huntersville, led scoring drives on five of North Carolina's first six possessions, excluding a kneel down at the end of the first half.

The redshirt sophomore made NFL-type throws — back-shoulder fades, deep outs and sidearm tosses under pressure — while repeatedly keeping alive plays with this feet. He wasn't perfect, with two interceptions in the game's final 18 minutes as the Tar Heels were trying to put the game away.

But Maye didn't need to be perfect on this day.

The Tar Heels got an unexpected lift from Gene Chizik's defense, which struggled most of last season. The Tar Heels had just 17 sacks all of 2022 and surrendered 30.8 points and 436.5 yards per game.

North Carolina moved the ball at will in the first half.

Maye hit Kobe Paysour in stride with a 34-yard touchdown strike along the right sideline to give the Tar Heels a 17-14 lead just before at halftime. North Carolina could have scored more had it not been for two drive-killing drops by wide receiver Gavin Blackwell in South Carolina territory, including one on fourth down.

Blackwell was pressed into a bigger role with starting wideouts Devontez Walker (ineligible) and Nate McCollum (lower body injury).

The Gamecocks appeared to gain momentum when they pulled one out of the Sean Payton playbook and recovered an onside kick to start the second half. But UNC smothered the drive before it began, forcing the Gamecocks to turn the ball over on downs.

The Tar Heels capitalized with Blackwell redeeming himself with a sliding 37-yard catch at the South Carolina 1 to set up Hampton's second touchdown. Maye then connected on an 18-yard completion with tight end John Copenhaver, who made a one-handed grab in the end zone to put the Tar Heels up 31-14.

#### THE TAKEAWAY

North Carolina: It was expected that Maye would play well, but UNC's defensive pressure turned some heads with Amari Gainer recording two sacks and Cedric Gray and Beau Atkinson combining for three. The Tar Heels made quality stops at key times, particularly in the second half.

South Carolina: The offensive line is going to need some big time help if the Gamecocks are to make some noise in the SEC. They gave up nine sacks to a defense that wasn't very good season and didn't give QB Spencer Rattler enough of a chance to make plays. Rattler threw for 353 yards on 30-of-39 passing.

North Carolina	7	10	14	0	31
South Carolina	7	7	0	3	17

			SCORING SUMMARY	
1st	9:50	UNC	Huzzie 1-yard run (Coe kick) (9-70-3:55)	0-7
1st	6:29	SC	Joyner 4-yard run (Jeter kick) (8-75-3:21)	7-7
2nd	7:05	UNC	Coe 37-yard field goal (13-42-6:20)	7-10
2nd	5:16	SC	McDowell 1-yard run (Jeter kick) (5-72-1:42)	14-10
2nd	2:50	UNC	Paysour 34-yard pass from Maye (Coe kick) (5-75-2:26)	14-17
3rd	11:35	UNC	Hampton 1-yard run (Coe kick) (6-53-2:43)	14-24
3rd	6:29	UNC	Copenhaver 18-yard pass from Maye (Coe kick) (8-55-3:25)	14-31
4th	12:19	SC	Jeter 26-yard field goal (12-62-4:55)	17-31

TEAM STATISTICS						
	UNC	SC				
First Downs	21	20				
Rushing	9	4				
Passing	12	14				
Penalty	0	2				
Net Yards Rushing	168	-2				
Rushing Attempts	39	31				
Net Yards Passing	269	353				
CmpAttInt.	24-32-2	30-39-0				
<u>Total Offense Yards</u>	437	351				
Total Offense Plays	71	70				
Fumbles: NoLost	0-0	0-0				
Penalties: NoYards	7-49	6-35				
Punts-Yards	2-85	5-242				
Avg. Yards Per Punt	42.5	48.4				
Punt Returns: NoYards	0-0	0-0				
Kickoff Returns: NoYards	1-16	2-43				
Interceptions: NoYards	0-0	2-22				
Possession Time	32:37	27:23				
Third Down Conversions	8-13	4-14				
Fourth Down Conversions	1-2	0-4				
Red Zone Scores-Chances	4-4	3-5				
Sacks By: NoYards	9-65	0-0				
PAT Kicks	4-4	2-2				
<u>Field Goals</u>	1-1	1-1				

#### **INDIVIDUAL STATISTICS**

RUSHING: UNC: Brooks 15-103; Hampton 16-37; Maye 4-25; Chapman 1-7; Team 3-(-4). **SC**: Joyner 12-23; McDowell 5-(-1); Legette 1-(-2); Rattler 13-(-22).

PASSING: UNC: Maye 24-32-2-269. SC: Rattler 39-39-0-353.

**RECEIVING: UNC:** Paysour 7-66; Copenhaver 3-52; Morales 3-46; Nesbit 3-22; Brooks 3-18; Jones 2-24; Blackwell 1-37; Chapman 1-4; Pettaway 1-0. **SC**: Legette 9-178; Joyner 5-13; Simon 4-20; A. Brown 3-44; Doty 3-41; McDowell 3-31; Knox 2-14; Mangrumn 1-12.

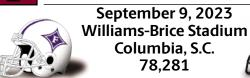
PUNT RETURNS: UNC: None. SC: None.

KICKOFF RETURNS: UNC: Pettaway 1-16. SC: Legette 2-43.

INTERCEPTION RETURNS: UNC: None. SC: Fortune 1-5; Banks 1-17.



### South Carolina 47 Furman 21





**COLUMBIA, S.C. (AP)** — South Carolina quarterback Spencer Ratter completed 25 of 27 passes for 345 yards and three touchdowns and ran for another TD to lead the Gamecocks to a 47-21 win over Furman on Saturday night.

Ratter, who returned to South Carolina (1-1) after an up-and-down 2022, is reminding people why he was a Heisman contender at Oklahoma before imploding, being benched and transferring.

Rattler hit long bombs, short slants and throws where he had to patiently find a third or fourth choice. He's averaging 348 yards passing in his past five games after throwing for just 198 yards a game in his first 10 outings for the Gamecocks.

Rattler said it's all about trust. He trusts his receivers to bail him out when his throws aren't just right and he trusts new offensive coordinator Dowell Loggains to give him the best chance to thrive.

"We put in the work this offseason. So we expected to have success on the field," Ratter said.

Perhaps most important, Ratter was not sacked Saturday a week after North Carolina sacked him nine times.

"He's a special talent. He's an elite talent. You saw that tonight," South Carolina coach Shane Beamer said.

There were still some concerns for South Carolina against the Football Championship Subdivision Paladins (1-1). The Gamecocks ran for just less than 3 yards a play behind an inexperienced and banged up offensive line. Both their two-point attempts failed.

Furman, ranked sixth in FCS, had a couple of long touchdown drives. Tyler Huff was 14-of-24 passing for 129 yards, while Joshua Harris caught six passes for 73 yards.

When South Carolina needed something, Rattler and Xavier Legette delivered. The game turned late in the second quarter when Furman punted with 23 seconds left and the Gamecocks up 20-14 after already scoring a TD once in the final minute.

Rattler only needed 20 seconds to drive the Gamecocks 75 yards for a touchdown, the big play a 53-yard strike to Legette, who caught six passes for 118 yards.

"What a drive by Spencer — awareness of the clock," Beamer said. "That was huge for us."

#### **FABULOUS FRESHMAN**

South Carolina's backups got some work too. Freshman LaNorris Sellers completed all four of his passes for 86 yards and two touchdowns for the Gamecocks, including a 50-yard pin-point TD to fellow freshman Tyshawn Russell.

Getting his highly-touted freshmen making big plays was almost as important to Beamer as Rattler's continued quality play, Beamer said.

Beamer said Norris was giddy with his play and his coach was too. "I thought he looked pretty dang good. He was awesome," Beamer said.

#### **THE TAKEAWAY**

**Furman:** The Paladins take \$500,000 back to Greenville. The Huff-to-Harris passing combination proved it can work even against the likely best team on Furman's schedule.

**South Carolina:** Just getting a win was critical for a South Carolina team who lost its opener to North Carolina and still has No. 1 Georgia and No. 9 Tennessee later in September with Mississippi State in between.

Furman	7	7	0	7	21
South Carolina	7	20	13	7	47

SCORING SUMMARY

1st	7:27	FUR	Roberto 1-yard run (Lepvreau kick) (6-68-2:49)	0-7
1st	4:59	SC	Joyner 3-yard run (Jeter kick) (7-72-2:21)	7-7
2nd	11:57	FUR	Shiflett 4-yard pass from Huff (Williams kick) (11-66-5:04	7-14
2nd	8:26	SC	Rattler 1-yard run (Jeter kick) (10-75-3:31)	14-14
2nd	0:43	SC	Doty 36-yard pass from Rattler (pass failed) (10-74-3:48)	20-14
2nd	0:03	SC	Blake 7-yard pass from Rattler (Jeter kick) (3-75-0:20)	27-14
3rd	8:36	SC	Legette 42-yard pass from Rattler (Jeter kick) (4-90-1:30)	34-14
3rd	0:09	SC	Russell 50-yard pass from Sellers (pass failed) (5-67-2:01)	40-14
4th	10:40	SC	Harbor 7-yard pass from Sellers (Herrera kick) (6-38-2:24)	47-14
4th	4:41	FUR	Chappell 16-yard pass from Jones (Lepvreau kick) (1-16-0:08)	47-21

TEAM STATISTICS						
	FUR	sc				
First Downs	16	25				
Rushing	6	4				
Passing	10	19				
Penalty	0	2				
Net Yards Rushing	80	108				
Rushing Attempts	31	39				
Net Yards Passing	243	463				
CmpAttInt.	20-35-1	32-38-0				
Total Offense Yards	323	571				
Total Offense Plays	66	77				
Fumbles: NoLost	0-0	2-1				
Penalties: NoYards	6-53	8-60				
Punts-Yards	7-315	4-178				
Avg. Yards Per Punt	45.0	44.5				
Punt Returns: NoYards	1-0	2-9				
Kickoff Returns: NoYards	0-0	2-36				
Interceptions: NoYards	0-0	1-3				
Possession Time	28:07	31:53				
Third Down Conversions	6-16	9-15				
Fourth Down Conversions	1-2	1-1				
Red Zone Scores-Chances	3-3	4-4				
Sacks By: NoYards	1-1	3-11				
PAT Kicks	3-3	5-5				
Field Goals	0-0	0-1				

#### **INDIVIDUAL STATISTICS**

**RUSHING: FUR:** Smith 8-30; Roberto 9-20; Huff 8-15; Anderson Jr. 1-11; Robinson 4-5; Team 1-(-1). **SC**: Joyner 11-42; Anderson 6-32; Braswell 4-17; McDowell 6-15; Rattler 3-8; Sellers 2-6; Twitty 3-0; Legette 1-(-1); Doty 1-(-1); Harris-Waynick 1-(-3); Bailey 1-(-7).

**PASSING: FUR:** Huff 14-25-1-129; Jones 5-9-0-63; Harris 1-1-0-51. **SC**: Rattler 25-27-0-345; Sellers 4-4-0-86; Doty 2-4-0-17; Gauthier 1-2-0-15: Team 0-1-0-0.

**RECEIVING: FUR:** Harris 6-73; Hinton 3-53; Shiflett 2-9; Hughes 2-7; Dean 1-51; Ferguson 1-17; Chappell 1-16; Roberto 1-6; Bell 1-5; Pine 1-3; Anderson Jr. 1-3. **SC**: Legette 6-118; Lewis 6-89; A. Brown 6-42; Joyner 4-53; Russell 2-65; Simon 2-7; Doty 1-36; Mangrum 1-19; Knox 1-15; Blake 1-7; Harbor 1-7; Wells Jr. 1-5.

PUNT RETURNS: FUR: Harris 1-0. SC: Lewis 1-6; A. Brown 1-3.

KICKOFF RETURNS: FUR: None. SC: Legette 1-24; Russell 1-12.

INTERCEPTION RETURNS: FUR: None. SC: McLeod 1-3.



### #1/1 Georgia 24

### South Carolina 14



September 16, 2023 Sanford Stadium Athens, Ga. 92,746



**ATHENS, GA. (AP)** — Carson Beck passed for 269 yards, Daijun Edwards, Dillon Bell and Cash Jones ran for second-half touchdowns, and No. 1 Georgia rallied from 11 points down to beat South Carolina 24-14 on Saturday.

The two-time reigning national champion Bulldogs won their 20th consecutive game in uncharacteristic fashion, trotting off to a smattering of boos from their home fans and facing their biggest halftime deficit in nearly three years.

But Georgia (3-0, 1-0 Southeastern Conference) played like a champ after the teams returned to the field on a soggy, gloomy day between the hedges.

The defense totally shut down Spencer Rattler and the Gamecocks (1-2, 0-1), who couldn't build on their 14-3 lead at the break. They managed just 129 yards over the final two quarters, with Rattler held to 6 of 24 passing for 104 yards with two interceptions. The Beck-led offense came out from the break nearly perfect, scoring touchdowns on three of its first four possessions — the only blip being a drive that ended with a missed field goal. Beck finished 27 of 35 passing.

Edwards, who missed the first two games with a lingering knee injury, rushed for 118 yards on 20 carries.

Georgia took the second-half kickoff and quickly drove 75 yards in six plays, scoring its first TD of the day on Edwards' 7-yard touchdown.

After South Carolina went three-and-out, the Bulldogs ripped off a 49-yard drive that ended with Bell, a receiver who has been getting extended time at running back, taking it in from the 3 to give Georgia its first lead of the game before the third quarter was halfway done.

Finally, Georgia finished off the Gamecocks when Cash sauntered in from 13 yards out with just over 9 minutes remaining.

The first half was a stunner, as Rattler carved up the Bulldogs by completing 16 of 18 for 152 yards, including a 17-yard touchdown to Antwane Wells Jr. on a third-and-16 screen.

It was the first time Georgia has trailed since last year's playoff semifinal victory over Ohio State in the Peach Bowl.

The Bulldogs answered with Peyton Woodring's 31-yard field goal, but the Gamecocks tacked on another TD with just a minute left in the half after Woodring missed a chip shot from 28 yards.

Rattler guided South Carolina on a five-play, 80-yard drive that was capped by Dakereon Joyner powering in from the 2 off a direct snap to push the margin to double-digits.

Rattler completed two passes for 53 yards and scrambled twice for 20 yards on the lightning-quick possession, which was helped along by a 15-yard facemask penalty on Georgia's Warren Brinson.

The final play of the half summed it up for the Bulldogs: Beck was sacked near midfield as the clock ran out with Georgia facing its largest halftime deficit since the Bulldogs trailed Florida 38-21 in the Cocktail Party rivalry on Nov. 7, 2020.

#### THE TAKEAWAY

**South Carolina:** The Gamecocks have shown a lot of promise under coach Shane Beamer, and their performance over the first two quarters against the nation's top-ranked team was certainly impressive. But the second-half meltdown demonstrated they're not quite ready for prime time in the SEC.

**Georgia:** The Bulldogs' running game got a big boost from the return of Edwards, who provided the sort of explosiveness they'd been missing. But Georgia appears to have a problem in its kicking game, which has traditionally been one of its strongest areas. Woodring is just 3 of 6 on the year, including two misses from inside of 30 yards. He also was wide right on a 43-yarder against the Gamecocks.

South Carolina	7	7	0	0	14
Georgia	3	0	14	7	24

SCORING SUMMARY					
1st	9:56	SC	Wells Jr. 17-yard pass from Rattler (Jeter kick) (10-65-5:04)	7-0	
1st	2:02	UGA	Woodring 31-yard field goal (15-62-6:20	7-3	
2nd	1:00	SC	Joyner 2-yard run (Jeter kick) (5-80-2:27)	14-3	
3rd	12:20	UGA	Edwards 7-yard run (Woodring kick) (6-75-2:40)	14-10	
3rd	7:40	UGA	Bell 3-yard run (Woodring kick) (9-49-3:20)	14-17	
4th	9:10	UGA	Jones 13-yard run (Woodring kick) (8-61-3:49)	14-24	

TEAM STATISTICS						
	SC	UGA				
First Downs	17	29				
Rushing	4	14				
Passing	12	13				
<u>Penalty</u>	1	2				
Net Yards Rushing	53	190				
Rushing Attempts	16	44				
Net Yards Passing	256	269				
CmpAttInt.	22-42-2	27-35-0				
Total Offense Yards	309	459				
Total Offense Plays	58	79				
Fumbles: NoLost	0-0	0-0				
Penalties: NoYards	11-73	6-45				
<u>Punts-Yards</u>	5-189	3-111				
Avg. Yards Per Punt	37.8	37.0				
Punt Returns: NoYards	0-0	0-0				
Kickoff Returns: NoYards	1-15	1-15				
Interceptions: NoYards	0-0	2-0				
Possession Time	22:47	37:13				
Third Down Conversions	5-13	5-13				
Fourth Down Conversions	1-2	2-2				
Red Zone Scores-Chances	2-2	4-6				
Sacks By: NoYards	2-12	3-15				
PAT Kicks	2-2	3-3				
Field Goals	0-0	1-3				

#### **INDIVIDUAL STATISTICS**

**RUSHING: SC:** Rattler 8-35; Joyner 5-10; Anderson 2-9; Legette 1-(-1). **UGA**: Edwards 20-118; Milton 7-25; Bell 7-23; Jones 2-20; Beck 5-2; Robinson II 1-1: Bowers 1-1: Team 1-0.

**PASSING: SC:** Rattler 22-42-2-256. **UGA**: Beck 27-35-0-269.

**RECEIVING: SC:** Legette 7-71; Blake 5-86; Knox 3-31; Doty 3-14; Wells Jr. 2-32; Lewis 1-23; Joyner 1-(-1). **UGA**: Lovett 7-56; Bowers 7-54; Rosemy-Jacksaint 6-71; Thomas 2-42; Bell 1-16; Jones 1-11; C.J. Smith 1-7; Delp 1-7; A. Smith 1-5.

PUNT RETURNS: SC: None. UGA: None.

KICKOFF RETURNS: SC: Legette 1-15. UGA: Bell 1-15.

INTERCEPTION RETURNS: SC: None. UGA: Jackson 1-0; T. Smith 1-0.





# South Carolina 37 Mississippi State 30



September 23, 2023 Williams-Brice Stadium Columbia, S.C. 78,311

**COLUMBIA, S.C. (AP)** — Spencer Rattler went 18-of-20 passing for 288 yards and three touchdowns to lead South Carolina to a 37-30 win over Mississippi State on Saturday night.

Rattler's favorite target, Xavier Legette, caught five passes for 189 yards, including touchdowns of 76 and 75 yards for the Gamecocks (2-2, 1-1 Southeastern Conference).

South Carolina didn't lean on Rattler entirely. "We knew the plays would be there. But we needed to get the run game going," coach Shane Beamer said.

And they ran they ball 47 times for 144 yards, a modest total, but nearly triple the 53 yards they averaged in the first three games.

But when South Carolina needed something, they turned to Rattler, the Oklahoma transfer who in his past seven games has finally shown why he was once one of the Sooners' most highly touted recruits.

Rattler has thrown just 33 incomplete passes in four games this season, and 20 of them came last week against No. 1 Georgia.

Rattler credits new offensive coordinator Dowell Loggians for his accuracy "The offense, the scheme we have. It's that simple," he said. Rattler also ran eight times for 43 yards. Mario Anderson was the Gamecocks' leading rusher with 88 yards on 26 carries,

After three weeks of pounding the ball on the ground with inconsistent results, Mississippi State (2-2, 0-2) returned to the kind of Air Raid passing attack the Bulldogs used under coach Mike Leach, who died in December.

Will Rogers threw for a career best 487 yards on 30-of-48 passing with a touchdown and an interception. Lideatrick Griffin set a school record with 256 yards receiving on seven catches, including a 65-yard touchdown.

It was an encouraging outing after a 41-14 loss last week to LSU and Rogers said the Bulldogs can build on it.

"It starts with practice. You find out a lot about a person when things don't go right," Rogers said. "I practiced as hard as I ever practiced. Keep working on it."

But Rogers had an interception in the red zone and a fumble in a game where both defenses struggled to get stops. South Carolina had 99- and a 98-yard touchdown drives to open the game.

#### **THE TAKEAWAY**

**Mississippi State:** The loss put the Bulldogs in a hole in the SEC. They will need to find two SEC wins somewhere to continue their streak of 13 straight seasons going to a bowl. Maybe getting back to passing is the answer? Mississippi State gained 519 yards, by far their best against a Football Bowl Subdivision team this season.

**South Carolina:** The Gamecocks needed a win in a tough September and got it. With Clemson left on the non-conference schedule, South Carolina could need four SEC wins to get to a bowl. And if Rattler continues to play at this high of a level, that is well in reach.

Mississippi St.	0	17	10	3	30
South Carolina	7	13	7	10	37

		SCORING SUMMARY	
1st 9:46	SC	Legette 76-yard pass from Rattler (Jeter kick) (6-98-2:18)	7-0
2nd 14:53	SC	Knox 17-yard pass from Rattler (Jeter kick) (16-99-7:15)	14-0
2nd 14:39	MSU	Griffin 65-yard pass from Rogers (Ferrie kick) (2-65-0:14)	14-7
2nd 7:02	MSU	Marks 7-yard run (Ferrie kick) (3-68-1:05)	14-14
2nd 0:38	SC	Joyner 3-yard run (Kroeger pass failed) (13-75-6:24)	20-14
2nd 0:00	MSU	Ferrie 49-yard field goal (6-44-0:38)	20-17
3rd 14:50	SC	Legette 75-yard pass from Rattler (1-75-0:10)	27-17
3rd 10:26	MSU	Wright 1-yard run (Ferrie kick) (9-75-4:24)	27-24
3rd 2:00	MSU	Ferrie 23-yard field goal (9-39-5:12)	27-27
4th 12:35	SC	Jeter 35-yard field goal (10-58-4:25)	30-27
4th 9:36	SC	Anderson 9-yard run (Jeter kick) (4-22-1:03)	37-27
4th 2:13	MSU	Ferrie 47-yard field goal (13-68-2:42)	37-30

TEAM STATISTICS						
	MSU	SC				
First Downs	20	19				
Rushing	1	8				
Passing	18	9				
Penalty	1	2				
Net Yards Rushing	32	144				
Rushing Attempts	23	47				
Net Yards Passing	487	288				
CmpAttInt.	30-48-1	18-20-0				
<u>Total Offense Yards</u>	519	432				
Total Offense Plays	71	67				
Fumbles: NoLost	2-1	1-1				
Penalties: NoYards	5-48	4-35				
Punts-Yards	3-133	4-192				
Avg. Yards Per Punt	44.3	48.0				
Punt Returns: NoYards	2-19	1-22				
Kickoff Returns: NoYards	1-14	0-0				
Interceptions: NoYards	0-0	1-0				
Possession Time	28:18	31:42				
Third Down Conversions	5-14	5-13				
Fourth Down Conversions	2-3	1-1				
Red Zone Scores-Chances	3-4	4-4				
Sacks By: NoYards	4-24	3-16				
PAT Kicks	3-3	4-4				
Field Goals	3-3	1-1				

#### **INDIVIDUAL STATISTICS**

**RUSHING: MSU:** Marks 12-27; Griffin 1-9; Rogers 6-0; Wright 3-(-2); Pittman 1-(-2). **SC**: Anderson 26-88; Rattler 8-43; Joyner 10-24; Team 3-(-11).

PASSING: MSU: Rogers 30-48-1-487. SC: Rattler 18-20-0-288.

**RECEIVING: MSU:** Griffin 7-256; Robinson 6-91; Thomas 5-56; Marks 5-15; Whittemore 2-17; Pittman 2-13; Moseley 1-19; Roberson 1-11; Harmon 1-9. **SC**: Legette 5-189; Knox 4-53; Blake 2-13; Lewis 2-8; Joyner 2-6; Anderson 1-10; Russell 1-5; Doty 1-4.

PUNT RETURNS: MSU: Thomas 2-19. SC: Lewis 1-22.

KICKOFF RETURNS: MSU: Thomas 1-14. SC: None.

INTERCEPTION RETURNS: MSU: None. SC: Spaulding 1-0.



# #21/19 Tennessee 41 South Carolina 20



September 30, 2023 Neyland Stadium Knoxville, Tenn. 101,915



**KNOXVILLE, TENN. (AP)** — The mission for No. 21 Tennessee on Saturday night against South Carolina was to dictate the game from the trenches.

The domination ultimately paved the way, with Joe Milton throwing for 239 yards and Tennessee sacking Spencer Rattler six times in a 41-20 victory.

Jaylen Wright ran for 123 yards and a touchdown for the Volunteers (4-1, 1-1 Southeastern Conference) in their first game against the Gamecocks (2-3, 1-2) since a meltdown last season that cost them a spot in the College Football Playoffs.

"This was a line of scrimmage game," Tennessee coach Josh Heupel said. "We challenged (the players on offense and defense) all week. They had to own it."

Vols defensive lineman James Pearce Jr. had two sacks.

"We had to play together and play relentless," Pearce said. "(Heupel) was preaching all week that we've got to take over the game."

South Carolina struggled on third down (2 of 14) and fourth down (2 of 5).

"When you (struggle on third and fourth down) you make it tough on yourself," Gamecocks coach Shane Beamer said.

Kamal Hadden returned an interception 28 yards for a touchdown to give Tennessee a 24-10 lead at halftime.

"I trust Spencer in that situation," Beamer said.

Rattler threw for 164 yards and Mario Anderson ran for 101 yards, with a 75-yarder for a score.

"We just didn't find a rhythm all night," Rattler said. "We're 2-3, but it doesn't feel like 2-3. It's their Super Bowl. Congrats to them."

Milton targeted slot receiver Squirrel White nine times and he caught all nine for 104 yards, including an amazing 50-yarder that set up a touchdown.

"I didn't even see the ball," White said about the pass that came with a defender draped in front of his face. "I felt the ball hit my hands and just held onto it.

#### **ODDS & ENDS**

Tennessee's Cooper Mays, generally regarded as one of the top centers in the SEC, saw his first action of the seasont. Midway through preseason camp, Mays underwent an unspecified medical procedure. At the time, he was expected to be ready for the start of the season. Five weeks later, he finally made his debut. ... A special guest of the Vols was former quarterback Hendon Hooker. Now a rookie with the Detroit Lions, Hooker was able to visit because the Lions played Thursday night. It was the South Carolina game last year when Hooker suffered a torn ACL, which derailed his Heisman Trophy campaign. ... Vols receiver Bru McCoy, a redshirt senior transfer from Southern California, was taken from the field on a stretcher after a right leg injury midway through the second quarter.

#### **POLL IMPLICATIONS**

Still smarting from a frustrating loss to Florida a couple weeks ago, Tennessee is slowly climbing its way back up the ladder. The victory over the Gamecocks added a bit more credibility than the conquest of UTSA, but the Vols' next couple opponents — Texas A&M and Alabama — would be very impressive.

South Carolina	10	0	7	3	20
Tennessee	14	10	7	10	41

SCORING SUIVIIVIARY					
1st	9:28	UT	Wright 42-yard run (Campbell kick) (9-94-3:02)	0-7	
1st	5:47	SC	Jeter 36-yard field goal (8-57-3:41)	3-7	
1st	2:03	SC	Rattler 6-yard run (Jeter kick) (6-29-2:52)	10-7	
1st	0:42	UT	Small 2-yard run (Campbell kick) (4-75-1:21)	10-14	
2nd	8:50	UT	Campbell 24-yard field goal (8-63-2:14)	10-17	
2nd	0:47	UT	Hadden 28-yard interception return (Campbell kick)	10-24	
3rd	10:41	UT	Warren 6-yard pass from Milton (Campbell kick) (12-75-4:19)	10-31	
3rd	10:28	SC	Anderson 75-yard run (Jeter kick) (1-75-0:13)	17-31	
4th	12:42	UT	Campbell 33-yard field goal (7-23-4:03)	17-34	
4th	8:35	SC	Jeter 47-yard field goal (9-45-4:07)	20-34	
4th	4:09	UT	Sampson 6-yard run (Campbell kick) (9-75-4:26)	20-41	

TEAM STAT	TEAM STATISTICS								
	SC	UT							
First Downs	11	24							
Rushing	5	13							
<u>Passing</u>	5	11							
Penalty	1	0							
Net Yards Rushing	132	238							
Rushing Attempts	27	40							
Net Yards Passing	201	239							
CmpAttInt.	25-36-1	21-32-2							
<u>Total Offense Yards</u>	333	477							
Total Offense Plays	63	72							
Fumbles: NoLost	0-0	2-0							
Penalties: NoYards	5-35	7-58							
<u>Punts-Yards</u>	5-229	3-147							
Avg. Yards Per Punt	45.8	49.0							
Punt Returns: NoYards	0-0	3-24							
Kickoff Returns: NoYards	1-20	1-21							
Interceptions: NoYards	2-16	1-28							
Possession Time	30:15	29:45							
Third Down Conversions	2-15	7-145							
Fourth Down Conversions	2-5	1-1							
Red Zone Scores-Chances	2-2	5-5							
Sacks By: NoYards	1-6	6-27							
PAT Kicks	2-2	5-5							
Field Goals	2-2	2-2							

#### INDIVIDUAL STATISTICS

**RUSHING: SC:** Anderson 10-101; Rattler 11-19; Legette 1-7; McDowell 3-4; Joyner 2-1. **UT**: Wright 16-123; Small 11-59; Sampson 9-49; White 1-5; Milton 2-4, Team 1-(-2).

**PASSING: SC:** Rattler 24-35-1-169; Kroeger 1-1-0-32. **UT**: Milton 21-32-2-239.

**RECEIVING: SC:** Knox 7-51; Legette 5-50; A. Brown 2-47; Blake 2-20; Simon 2-11; Anderson 3-8; Joyner 2-4; Doty 2-3; Russell 1-7. **UT**: White 9-104; Warren 3-26; Sampson 2-42; Keyton 2-25; McCoy 2-21; Castles 2-11; Nimrod 1-10.

PUNT RETURNS: SC: None. UT: Williams 3-24.

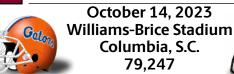
KICKOFF RETURNS: SC: Legette 1-20. UT: Seldon 1-21.

**INTERCEPTION RETURNS: SC:** Smith 1-16; Kilgore 1-0. **UT**: Hadden 1-28.



### Florida 41

### **South Carolina 39**





**COLUMBIA, S.C. (AP)** — Graham Mertz threw for a career-best 423 yards and three touchdowns, the last a 21-yard throw to Ricky Pearsall with 47 seconds left, and Florida rallied from 10 points down in the fourth quarter to beat South Carolina 41-39 on Saturday.

The Gators (5-2, 3-1 Southeastern Conference) looked finished when Spencer Rattler connected for his fourth TD to Joshua Simon for a 37-27 lead with 9:11 to play.

But Mertz followed with a pair of 75-yard touchdown drives to pull off the comeback. He hit tight end Arlis Broadingham on a 4-yard scoring pass to cut the lead to 37-34 with 4:40 left.

The Gators forced a punt on South Carolina's next series and Mertz was off to the races once more. Pearsall caught a 26-yard pass on fourth-and-10, then Eugene Wilson III collected a pass that bounced off a teammate's hand to reach the Gamecocks' 16.

Mertz gave a shoulder fake on the game-winning throw and Pearsall was wide open for the catch.

Safety Miguel Mitchell picked off Rattler on South Carolina's final possession. The Gators took a safety with 4 seconds left for their second straight SEC win.

The comeback ruined a brilliant performance by South Carolina's Rattler, who passed for 313 yards and four touchdowns.

The Gamecocks (2-4, 1-3) have lost two straight and three of their last four.

The Gamecocks trailed 27-24 on the last of four Trey Smack field goals midway through the third quarter. Two series later, Rattler led the go-ahead drive that included his 27-yard run into Florida territory and a 20-yard scoring toss to Trey Knox for a 31-27 lead.

Rattler was at it again the next time he got the ball, finishing a 70-yard drive with a 33-yard scoring toss to tight end Joshua Simon.

The first half was a classic shootout with the teams trading long drives and big plays. The teams combined for 521 yards and 26 first downs in a half where neither defense could make a stop.

Florida scored on four of its five first-half possessions and Smack's fourth field goal, from 28 yards, sent the team into halftime ahead 24-21.

Rattler connected with four different receivers on his touchdowns, including a 20-yard toss to tailback Mario Anderson where the Division II transfer leaped over safety Miguel Mitchell to reach the end zone.

#### **THE TAKEAWAY**

**Florida:** The Gators pulled off the comeback behind Mertz, who came into the game second in the nation in pass completion percentage (80 percent). They shook off a lackluster first 20 minutes of the second half and got hot when it counted most.

**South Carolina:** During their bye week, the Gamecocks had hoped they could fix what went wrong in a 41-20 loss at Tennessee two weeks ago. It looked they had solved some problems before their pass rush got caught flat-footed at the end and let Mertz and the Gators pull off an unexpected rally.

Florida	10	14	3	14	41
South Carolina	14	7	3	15	39

				SCORING SUMMARY	
	1st	10:47	UF	Etienne 3-yard run (Smack kick) (9-66-4:07)	0-7
	1st	7:49	SC	Knox 6-yard pass from Rattler (Jeter kick) (7-75-2:58)	7-7
l	1st	4:08	UF	Smack 48-yard field goal (8-45-3:41)	7-10
	1st	2:02	SC	McDowell 17-yard run (Jeter kick) (5-75-2:06)	14-10
l	2nd	13:39	UF	Smack 44-yard field goal (10-49-3:23)	14-13
	2nd	8:13	UF	Jackson 7-yard pass from Mertz (Hansen pass from Etienne) (5-82-2:23)	14-21
l	2nd	4:57	SC	Anderson 20-yard pass from Rattler (Jeter kick) (6-75-3:15)	21-21
	2nd	0:03	UF	Smack 28-yard field goal (5-45-1:21)	21-24
l	3rd	10:26	SC	Jeter 27-yard field goal (10-66-4:34)	24-24
	3rd	7:24	UF	Smack 54-yard field goal (6-39-3:02)	24-27
	4th	14:55	SC	McDowell 3-yard pass from Rattler (Jeter kick) (10-72-3:42)	31-27
l	4th	9:31	SC	Simon 33 yard pass from Rattler (run failed) (5-69-2:21)	37-27
l	4th	4:40	UF	Boardingham 4-yard pass from Mertz (Smack kick) (14-75-4:31)	37-34
l	4th	0:47	UF	Pearsall 21-yard pass from Mertz (Smack kick) (9-75-1:56)	37-41
	4th	0:04	SC	Team Safety	39-41

TEAM STATISTICS						
	UF	SC				
First Downs	28	23				
Rushing	8	8				
Passing	17	13				
Penalty	3	2				
Net Yards Rushing	71	152				
Rushing Attempts	33	33				
Net Yards Passing	423	313				
CmpAttInt.	30-48-0	23-30-1				
<u>Total Offense Yards</u>	494	465				
Total Offense Plays	81	63				
Fumbles: NoLost	0-0	2-1				
Penalties: NoYards	6-48	9-82				
Punts-Yards	2-74	4-166				
Avg. Yards Per Punt	37.0	41.5				
Punt Returns: NoYards	1-5	0-0				
Kickoff Returns: NoYards	1-16	4-27				
Interceptions: NoYards	1-0	0-0				
Possession Time	32:44	27:16				
Third Down Conversions	4-15	5-10				
Fourth Down Conversions	3-4	0-0				
Red Zone Scores-Chances	5-5	5-5				
Sacks By: NoYards	2-11	4-29				
PAT Kicks	3-3	4-4				
Field Goals	4-5	1-1				

#### INDIVIDUAL STATISTICS

**RUSHING: UF:** Johnson Jr. 11-50; Etienne 9-49; Wilson III 3-10; Mertz 6-(-7); Team 4-(-31). **SC**: Anderson 20-98; Rattler 7-46; McDowell 1-17; Joyner 3-6; Team 2-(-15).

PASSING: UF: Mertz 30-48-0-423. SC: Rattler 23-30-1-313.

**RECEIVING: UF:** Pearsall 10-166; Wilson III 6-83; Boardingham 5-55; Johnson Jr. 3-23; Jackson 2-52; Hansen 2-27; Burke 1-14; Etienne 1-3. **SC**: Knox 8-50; Legette 5-110; Blake 2-34; Anderson 2-23; McDowell 2-6; Harbor 1-45; Simon 1-33; Joyner 1-11; Brown 1-1.

PUNT RETURNS: UF: Pearsall 1-5. SC: None.

**KICKOFF RETURNS: UF:** Sapp 1-16. **SC**: Legette 1-15; Mains 1-1; McDowell 1-9; Joyner 1-2.

INTERCEPTION RETURNS: UF: Mitchell 1-0. SC: None.



# #20/20 Missouri 34

### South Carolina 12



October 21, 2023 Memorial Stadium Columbia, Mo. 62,621



**COLUMBIA, MO. (AP)** — Cody Schrader ran for 159 yards and two touchdowns and No. 20 Missouri sacked Spencer Rattler six times in a 34-12 victory over South Carolina on Saturday.

Missouri (7-1, 3-1 Southeastern Conference) has seven victories in its first eight games for the first time since 2013.

"It really doesn't mean anything other than we're focused on the task at hand," Missouri coach Eli Drinkwitz said. "I think that's really been why our team has been so effective is we haven't looked ahead to anything. Everybody else is, we're not."

Brady Cook completed 14 of 24 passes for 198 yards and a touchdown and ran for another score, and Luther Burden III caught four passes for 90 yards and a TD.

Rattler completed 23 of 40 passes for 217 yards, and South Carolina kicker Mitch Jeter converted four of five field goals.

"We didn't play well enough in the first half, didn't coach well enough in the first half," South Carolina coach Shane Beamer said. "But we had opportunities to make plays and we didn't get that done. I'm proud of the way our guys came out for the second half."

After South Carolina (2-5, 1-4) cut it to 24-12 with 10:31 left on Jeter's field goal, Schrader sealed it with an 11-yard touchdown run with 2:46 to go.

"That's something that we've definitely got to go back and correct and get that fixed." Schrader said about closing out games. "I know this offense will because by our standards that's not good enough. We need to continually just score and put teams away early when we have such a lead and our defensive is playing so well."

Cook capped an 87-yard drive with a 17-yard rushing touchdown, and Harrison Mevis hit a 21-yard field goal in the second quarter to give Missouri a 24-0 lead. Jeter spoiled the shutout with a 51-yard field goal with 31 seconds left in the half.

Schrader had 10-yard touchdown run to give the Tigers a 14-0 lead with 46 seconds remaining in the first quarter.

Missouri took a 7-0 lead when Cook threaded a 42-yard touchdown pass to Burden through double coverage with 6:31 remaining in the first.

"That touchdown today, I was like, man, he really caught that." Cook said. "He continues to impress me."

#### THE TAKEAWAY

**South Carolina**: Needs to win four of its last five games to become bowl eligible, but it is not slated to face any opponents currently in the Top 25 after facing ranked foes in four of its first seven contests.

**Missouri**: The Tigers did not allow a touchdown for the first time since beating Vanderbilt 41-0 on Nov. 28, 2020.

#### **TROPHY STAYING PUT**

Missouri is keeping the Mayor's Cup trophy given to the winner of the matchup between the two schools in cities named Columbia.

#### **POLL IMPLICATIONS**

Missouri is poised to rise at least a spot or two and will likely have its highest ranking since being ranked 14th at the 2014 season.

South Carolina	0	3	6	3	12
Missouri	14	10	0	10	34

			SCORING SUMMARY	
1st	6:31	MU	Burden 42-yard pass from Cook (Mevis kick) (5-67-2:30)	0-7
1st	0:46	MU	Schrader 10-yard run (Mevis kick) (7-59-3:@6)	0-14
2nd	8:21	MU	Cook 17-yard run (Mevis kick) (10-87-4:02)	0-21
2nd	1:50	MU	Mevis 21-yard field goal (9-82-3:48)	0-24
2nd	0:31	SC	Jeter 51-yard field goal (10-42-1:19)	3-24
3rd	10:37	SC	Jeter 41-yard field goal (10-54-4:16)	6-24
3rd	7:07	SC	Jeter 38-yard field goal (5-14-1:44)	9-24
4th	13:42	MU	Mevis 53-yard field goal (10-26-4:35)	9-27
4th	10:31	SC	Jeter 21-yard field goal (9-72-3:11)	12-27
4th	2:46	MU	Schrader 11-yard run (Mevis kick) (9-67-3:34)	12-34

TEAM STATISTICS							
	SC	MU					
First Downs	20	22					
Rushing	6	12					
<u>Passing</u>	11	10					
Penalty	3	0					
Net Yards Rushing	69	213					
Rushing Attempts	29	40					
Net Yards Passing	217	205					
CmpAttInt.	23-40-1	15-25-0					
Total Offense Yards	286	418					
Total Offense Plays	69	65					
Fumbles: NoLost	2-0	1-0					
Penalties: NoYards	6-35	6-55					
<u>Punts-Yards</u>	4-187	3-148					
Avg. Yards Per Punt	46.8	49.3					
Punt Returns: NoYards	1-0	0-0					
Kickoff Returns: NoYards	4-64	1-25					
Interceptions: NoYards	0-0	1-0					
Possession Time	31:08	28:52					
Third Down Conversions	3-14	7-13					
Fourth Down Conversions	0-1	0-1					
Red Zone Scores-Chances	3-4	4-4					
Sacks By: NoYards	0-0	5-44					
PAT Kicks	0-0	4-4					
Field Goals	4-5	2-2					

#### **INDIVIDUAL STATISTICS**

**RUSHING: SC:** Anderson 12-68; Harbor 1-9; McDowell 2-6; Joyner 1-1; Rattler 13-(-15). **MU**: Schrader 26-159; Cook 9-64; Burden 2-3; Team 2-(-2); Bauer 1-(-11).

PASSING: SC: Rattler 23-40-1-217. MU: Cook 15-25-0-205.

**RECEIVING:** SC: Knox 5-32; Blake 3-44; Joyner 3-22; A. Brown 3-21; Anderson 3-6; Harbor 2-50; McDowell 2-9; Legette 1-20; Simon 1-13. **MU**: Cooper 6-57; Burden 5-97; Wease 2-40; Schrader 2-11.

PUNT RETURNS: SC: Lewis 1-0. MU: None.

**KICKOFF RETURNS: SC:** Joyner 2-36; Legette 1-14; McDowell 1-14. **MU**: Johnson 1-25.


INTERCEPTION RETURNS: SC: None. MU: Carlies 1-0.





### Texas A&M 30

### South Carolina 17





**COLLEGE STATION, TEXAS (AP)** — Max Johnson threw for 249 yards and a touchdown and Texas A&M snapped a two-game skid with a 30-17 win over South Carolina Saturday.

The game was tied late in the second quarter before the Aggies (5-3, 3-2 Southeastern Conference) scored two touchdowns in less than a minute to take a 21-7 lead into halftime.

The Gamecocks cut it to 21-10 on a 49-yard field goal early in the third quarter.

Spencer Rattler threw a 23-yard pass to Nyck Harbor on thirdand-9 before a 29-yard run by Mario Anderson got South Carolina to the 2. Rattler then found Joshua Simon in the back of the end zone for a touchdown on the first play of the fourth quarter that cut the lead to 24-17.

But South Carolina (2-6, 1-5) couldn't get anything done on offense after that as the team lost a fourth straight game.

Texas A&M extended the lead to 27-17 on a 24-yard field goal with 11 minutes remaining.

South Carolina went for it on fourth-and-1 on the next drive and Rattler fumbled a low snap. He recovered it but was tackled for a loss of 2 on the play to give the Aggies the ball back.

They added a 52-yard field goal to extend the lead to 30-17 with about  $7 \frac{1}{2}$  minutes to go.

Rattler entered the game averaging 277 yards passing a game but managed just 176 yards and a touchdown Saturday against Texas A&M's tough defense. The Aggies hurried and harassed Rattler all day, and he was called for three intentional grounding on consecutive drives in the second quarter while trying to escape the rush.

Ainias Smith had 118 yards receiving and a 42-yard touchdown reception for his second 100-yard game this season to help the Aggies to the win.

Dakeron Joyner took a direct snap and ran 1-yard for a touchdown that put South Carolina up 7-0 with about two minutes left in the first quarter.

The Aggies tied it when Rueben Owens got great blocking and ran 14 yards for a touchdown with nine minutes remaining in the second

A 1-yard touchdown run by Amari Daniels put Texas A&M up 14-7 less than two minutes before halftime. Johnson kept that drive going with a sneak on fourth-and-1 before a 26-yard reception by Smith on third-and-5 set up the score.

Rattler had his third intentional grounding penalty of the quarter on South Carolina's next drive and was sacked on the next play to force a punt.

Texas A&M needed just one play to extend the lead as Smith evaded multiple defenders on his 42-yard catch-and-run TD that made it 21-7 with 52 seconds to go in the half.

South Carolina	7	0	3	7	17
Texas A&M	0	21	3	6	30

			SCORING SUMMARY	
1st	2:04	SC	Joyner 1-yard run (Jeter kick) (13-65-6:41)	7-0
2nd	9:00	TAMU	Owens 14-yard run (Bond kick) (6-55-3:03)	7-7
2nd	1:44	TAMU	Daniels 1-yard run (Bond kick) (10-48-6:19	7-14
2nd	0:52	TAMU	Smith 42-yard pass from Johnson (Bond kick) (1-42-0:13)	7-21
3rd	10:58	SC	Jeter 49-yard field goal (10-43-3:58)	10-21
3rd	2:46	TAMU	Bond 26-yard field goal (13-75-6:26)	10-24
4th	14:56	SC	Simon 2-yard pass from Rattler (Jeter kick) (7-77-2:44)	17-24
4th	11:05	TAMU	Bond 24-yard field goal (8-69-3:56)	17-27
4th	7:39	TAMU	Bond 52-yard field goal (4-(-2)-2:04)	17-30

TEAM STATISTICS						
	SC	TAMU				
First Downs	12	19				
Rushing	3	8				
Passing	9	9				
Penalty	0	2				
Net Yards Rushing	33	105				
Rushing Attempts	28	40				
Net Yards Passing	176	249				
CmpAttInt.	20-33-0	20-30-0				
Total Offense Yards	209	354				
Total Offense Plays	61	70				
Fumbles: NoLost	3-1	2-0				
Penalties: NoYards	8-46	2-15				
<u>Punts-Yards</u>	5-202	4-135				
Avg. Yards Per Punt	40.4	33.8				
Punt Returns: NoYards	0-0	1-0				
Kickoff Returns: NoYards	3-65	1-17				
Interceptions: NoYards	0-0	0-0				
Possession Time	23:30	36:30				
Third Down Conversions	5-16	7-19				
Fourth Down Conversions	1-3	4-4				
Red Zone Scores-Chances	2-2	4-6				
Sacks By: NoYards	3-18	4-43				
PAT Kicks	2-2	3-3				
Field Goals	1-1	3-4				

#### **INDIVIDUAL STATISTICS**

**RUSHING: SC:** Anderson 16-72; Joyner 2-5; Harbor 1-1; McDowell 2-(-3); Rattler 6-(-40); TEAM 1-(-2). **TAMU**: Daniels 13-68; Owens 18-40; Smith 1-1; Johnson 8-(-4).

**PASSING: SC:** Rattler 20-33-176-0. **TAMU**: Johnson 20-30-0-249.

**RECEIVING: SC:** Harbor 6-59; Anderson 3-33; Legette 3-20; Joyner 3-9; Knox 2-31; Simon 2-13; Doty 1-11. **TAMU**: Smith 6-118; Stewart 6-55; Johnson 2-20; Thomas 2-16; Wright 2-9; Walker 1-26; Owens 1-5.

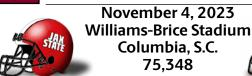
PUNT RETURNS: SC: None. TAMU: McCall 1-0.

**KICKOFF RETURNS: SC:** McDowell 2-39; Joyner 1-26. **TAMU**: Owens 1-17.

INTERCEPTION RETURNS: SC: None. TAMU: None.



# South Carolina 38 Jacksonville State 28





**COLUMBIA, S.C. (AP)** — Xavier Legette caught nine passes for 217 yards and two touchdowns to lead South Carolina to a 38-28 win Saturday over Jacksonville State.

Spencer Rattler was 27-of-38 passing for 399 yards but outside of the two best players on the field, the game didn't increase hopes for fans of South Carolina (3-6, 1-5 Southeastern Conference) that the team can win three more in a row and make a bowl.

Jacksonville State (7-3, 5-1 Conference USA) committed four turnovers and the biggest mistake — a pass that South Carolina's Stone Blanton stepped in front of and ran back 88 yards for a touchdown with 2:02 left — finally did in their hopes for a first win over a SEC school since beating Ole Miss in 2010.

A Ron Wiggins fumble early in the fourth quarter led to South Carolina breaking a 28-all tie and Logan Smothers lost a fumble on a snap with 53 seconds left in the second quarter. Two completions to Leggette later, South Carolina took a 21-14 lead into the locker room.

Jacksonville State's last hope ended with a O'Donnell Fortune interception with 1:42 left in the game.

South Carolina came into the game averaging 86.1 yards a game rushing, fifth-worse in the country. They gained 89 yards on 38 carries Saturday, 40 of that on Mario Anderson's first carry of the game.

The only rushing TD came when 6-foot-3, 285-pound defensive lineman Tonka Hemingway rumbled over right end with his first-ever carry for a 2-yard score.

The offense load fell mostly to Rattler and Legette, who came into Saturday averaging 94.5 yards a game, the 11th-best total in the country.

Jacksonville State is in its final season transitioning from FCS to FBS and can play in a bowl game if not enough teams get the six wins needed to fill 82 spots. They failed to eliminate South Carolina from contention Saturday.

#### **THE TAKEAWAY**

**Jacksonville State:** It had plenty of chances to pick up a program defining win, but the mistakes were killers. Jacksonville State ran for 225 yards, the 27th straight game the team has gained over 100 yards.

**South Carolina:** A win is a win, especially when about to teeter out of bowl eligibility, but the lack of a running game, and the insistence to keep trying even when it fails, raises questions. South Carolina threw the ball 39 times for 399 yards and ran it 38 times for 89 yards on Saturday.

Jacksonville St.	7	7	14	0	28
South Carolina	14	7	7	10	38

			SCORING SUMMARY	
1st	11:07	SC	Hemingway 2-yard run (Jeter kick) (5-62-2:38)	7-0
1st	3:44	JSU	Brown 15-yard pass from Webb (Karajic kick) (8-62-2:26)	7-7
1st	2:03	SC	Rattler 1-yard run (Jeter kick) (5-70-1:41)	14-7
2nd 1	4::16	JSU	Lewis 4-yard run (Karajic kick) (9-75-2:47)	14-14
2nd	0:23	SC	Legette 5-yard pass from Rattler (Jeter kick) (4-4-0:30)	21-14
3rd	11:50	JSU	Brown 13-yard pass from Smothers (Karajic kick) (8-73-3:02)	21-21
3rd	5:30	JSU	Carter 54-yard pass from Webb (Karajic kick) (3-62-1:16)	21-28
3rd	1:29	SC	Legette 65-yard pass from Rattler (Jeter kick) (1-65-0:11)	28-28
4th	5:51	SC	Jeter 26-yard field goal (10-48-3:58)	31-28
4th	2:02	SC	Blanton 88-yard interception return (Jeter kick)	38-28

TEAM STATISTICS						
	JSU	SC				
First Downs	22	20				
Rushing	12	4				
Passing	7	15				
Penalty	3	1				
Net Yards Rushing	225	89				
Rushing Attempts	57	38				
Net Yards Passing	196	399				
CmpAttInt.	13-27-2	27-39-1				
<u>Total Offense Yards</u>	421	488				
Total Offense Plays	84	77				
Fumbles: NoLost	2-2	0-0				
Penalties: NoYards	7-57	10-100				
Punts-Yards	7-318	7-285				
Avg. Yards Per Punt	45.4	40.7				
Punt Returns: NoYards	0-0	3-15				
Kickoff Returns: NoYards	0-0	1-27				
Interceptions: NoYards	1-(-1)	2-88				
Possession Time	27:07	32:53				
Third Down Conversions	10-19	4-14				
Fourth Down Conversions	0-1	0-2				
Red Zone Scores-Chances	3-4	4-5				
Sacks By: NoYards	3-22	1-6				
PAT Kicks	4-4	5-5				
<u>Field Goals</u>	0-0	1-1				

#### **INDIVIDUAL STATISTICS**

**RUSHING: JSU:** Wiggins 17-88; Webb 16-65; Lewis 11-36; Smothers 7-19; Jackson 3-9; Dawson 1-9; Carter 1-1; Team (1-(-2). **SC**: Anderson 16-75; McDowell 6-23; Joyner 1-3; Hemingway 1-2; Braswell 1-0; Team 2-(-3); Rattler 9-(-11).

**PASSING: JSU:** Webb 12-23-1-183; Smothers 1-4-1-13. **SC**: Rattler 27-38-1-399; Kroeger 0-1-0-0.

**RECEIVING: JSU:** Carter 5-106; Brown 2-28; Lane 2-9; Wells 1-29; Wiggins 1-15; Jones 1-6; Lewis 1-3. **SC**: Legette 9-217; Simon 7-64; Anderson 4-40; McDowell 3-41; A. Brown 3-27; Blake 1-10.

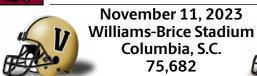
PUNT RETURNS: JSU: None. SC: Kilgore 3-15.

KICKOFF RETURNS: JSU: None. SC: Legette 1-27.

**INTERCEPTION RETURNS: JSU:** Dawson 1-(-1). **SC**: Blanton 1-88; Fortune 1-0.



# South Carolina 47 Vanderbilt 6





**COLUMBIA, S.C. (AP)** — Spencer Rattler threw 351 yards and three touchdowns as South Carolina won its 15th straight over Vanderbilt, 47-6, on Saturday.

The Gamecocks (4-6, 2-5 Southeastern Conference) took control early to open a 27-0 lead and break a four-game SEC losing streak.

Rattler, who also ran for a score, finished 28 of 36 and was looking for the end zone with the game well in hand as he connected with O'Mega Blake on a 26-yard TD with less than six minutes left to put South Carolina up 40-6.

It was another disheartening performance for Vanderbilt (2-9, 0-7), which must go to No. 14 Tennessee — the Vols won that matchup 56-0 a year ago — to avoid a second winless SEC season in coach Clark Lea's three years.

Rattler and the Gamecocks came out firing despite the rainy, cold air and consistently found his favorite target this season in Xavier Legette.

Legette's 39-yard catch to the Vanderbilt 1 bailed out a scrambling Rattler and defensive tackle Alex Huntley caught the TD pass a play later

Rattler hit all seven of his passes on the next drive, which he ended with a 1-yard TD run.

Mario Anderson had a 72-yard touchdown burst after escaping a wall of Vanderbilt defenders to put South Carolina ahead 27-0 in the third quarter. Anderson finished with 102 yards rushing.

Gamecocks freshman Keenan Nelson Jr. blocked a Matthew Hayball punt and ran it back 18 yards for a touchdown.

Legette, who had nine catches for 120 yards, became the fifth South Carolina receiver ever to surpass 1,000 yards in a season with 1,093. It was his fourth game with over 100 yards in pass catches this season.

The biggest drama after halftime was whether South Carolina would post its first shutout over an SEC team since 2006. But Ken Seals' 19-yard scoring pass to Quincy Skinner Jr. to start the fourth quarter took care of that.

#### THE TAKEAWAY

**Vanderbilt:** The Commodores showed early on they wouldn't have enough offensively to make a dent in South Carolina's defense on a soggy, dank afternoon. Vanderbilt's best starting position came at the SC 35 after an interception. But it managed only 2 yards the next four plays to give the ball back to the Gamecocks.

**South Carolina:** It was the second-straight win for South Carolina in the month of November and, with four wins and two games remaining, the Gamecocks still have a chance to get bowl-eligible. They host Kentucky and Clemson in their final two games of the season to send coach Shane Beamer to a bowl game for the third time in as many seasons.

Vanderbilt	0	0	0	6	6
South Carolina	6	7	14	20	47

SCORING SHMMARY

			Sestaine Sommuniti	
1st	6:37	SC	Huntley 1-yard pass from Rattler (Kreoeger pass failed) (5-46-2:	44) 6-0
2nd	14:16	SC	Rattler 1-yard run (Jeter kick) (10-95-4:35)	13-0
3rd	7:09	SC	A. Brown 24-yard pass from Rattler (Jeter kick) (9-85-3:39)	20-0
3rd	5:12	SC	Anderson 72-yard run (Jeter kick) (2-82-0:44)	27-0
4th	14:55	VU	Skinner Jr., 19-yard pass from Seals (Borcila kick failed) (12-75-5)	:17)27-6
4th	11:20	SC	Nelson Jr. 18-yard blocked punt return (Jeter kick)	34-6
4th	5:53	SC	Blake 26-yard pass from Rattler (Jeter kick failed) (5-39-2:45)	40-6
4th	2:20	SC	Sellers 36-yard run (Jeter kick) (4-44-2:02)	47-6

TEAM STATISTICS						
	VU	SC				
First Downs	17	21				
Rushing	9	4				
Passing	6	17				
Penalty	2	0				
Net Yards Rushing	130	136				
Rushing Attempts	42	24				
Net Yards Passing	104	351				
CmpAttInt.	13-28-0	28-36-1				
<u>Total Offense Yards</u>	234	487				
Total Offense Plays	70	60				
Fumbles: NoLost	3-2	1-0				
Penalties: NoYards	2-10	6-40				
Punts-Yards	8-321	3-117				
Avg. Yards Per Punt	40.1	39.0				
Punt Returns: NoYards	0-0	3-42				
Kickoff Returns: NoYards	3-62	1-15				
Interceptions: NoYards	1-0	0-0				
Possession Time	32:47	27:13				
Third Down Conversions	6-16	5-10				
Fourth Down Conversions	0-2	1-2				
Red Zone Scores-Chances	1-2	2-2				
Sacks By: NoYards	0-0	1-7				
PAT Kicks	0-1	5-6				
Field Goals	0-0	0-0				

#### **INDIVIDUAL STATISTICS**

**RUSHING: VU:** Newberry 12-38; Taylor 6-38; Alexander 11-34; Smith 4-23; Seals 5-12; McGowan 1-4; Gillespie 1-(-4); Team 2-(-15). **SC**: Anderson 9-102; Sellers 1-36; Dunn 3-8; Braswell 5-4; McDowell 1-2; Rattler 2-1; Team 3-(-17).

PASSING: VU: Seals 13-28-0-104. SC: Rattler 28-36-1-351.

**RECEIVING: VU:** Humphreys 3-33; Skinner Jr. 2-22; Kyle 2-20; Alexander 2-9; Johnson 1-6; Sheppard 1-6; Sherrill 1-5; McGowan 1-3. **SC**: Legette 9-120; Simon 6-65; A. Brown 3-44; Blake 3-36; Braswell 2-28; McDowell 1-18; Harbor 1-16; Doty 1-14; Anderson 1-9; Huntley 1-1.

PUNT RETURNS: VU: None. SC: Kilgore 2-10; Nelson 1-32.

KICKOFF RETURNS: VU: McGowan 3-62. SC: Legette 1-15.

INTERCEPTION RETURNS: VU: Russell 1-0. SC: None.



### South Carolina 17 Kentucky 14



November 18, 2023 Williams-Brice Stadium Columbia, S.C. 77,788



**COLUMBIA, S.C. (AP)** — Spencer Rattler completed 19 of 27 passes for 207 yards and two touchdowns and Xavier Legette caught nine of those passes for 94 yards as South Carolina beat Kentucky 17-14 on Saturday night.

When the Gamecocks (5-6, 3-5 Southeastern Conference) needed something after six straight drives that went nowhere, the senior quarterback found the senior receiver on 3rd-and-15 deep in their territory early in the fourth quarter to keep alive what turned out to be the winning drive.

"That was huge, just to get us going," South Carolina coach Shane Beamer said. "We hit a big play. Spencer to Xay."

The Gamecocks started November in a big hole, but three straight wins have left them on the cusp of a bowl bid if they can beat bitter rival Clemson next week.

"Right now it's like the playoffs," said South Carolina defensive back Nick Emmanwori who had an end zone interception. "We have to win or stay home."

The Wildcats (6-5, 3-5) have lost five of six since starting the season 5-0.

"It's not a good recipe to win on the road with critical penalties and turnovers," said Kentucky coach Mark Stoops, whose team turned the ball over three times and had seven penalties for 52 yards.

South Carolina took a 10-0 lead, but went stagnant, gaining just 25 yards on its next six drives.

Then came the Rattler-to-Legette completion for their first third-down conversion in over two quarters. Seven plays later, Rattler found Legette again for a 17-yard TD that gave South Carolina a 17-14 lead

Ray Davis, the SEC's second leading rusher, ran 12 times for 61 yards for Kentucky. Devin Leary was 17-of-34 passing for 171 yards with a touchdown.

The turnovers by the Wildcats included Emmanwori's interception and a strip by Jordan Strachan of Leary that Tonka Hemingway grabbed at midfield with 1:59 left.

"That's a very difficult loss for us right there. We didn't do a better job of putting them in position to be successful," Stoops said.

Down to just two running backs, South Carolina rushed for just 50 yards. Rattler was the team's second leading rusher.

"We kept playing the field position game and punting and our defense kept making stops, which was huge," Beamer said.

#### THE TAKEAWAY

**Kentucky**: Remember when the Wildcats were 5-0 and heading for a SEC East leading showdown with No. 1 Georgia? It's been all downhill since that 51-13 loss to the Bulldogs. Kentucky can dash their in-state rival Louisville's slim playoff hopes next weekend.

**South Carolina**: The Gamecocks often maligned defense held Kentucky to 296 yards, but even more importantly forced three turnovers and held Kentucky to its fewest points this season outside of Georgia. It's been a slog at times, but what Beamer has called "a November to remember" and a bowl bid is within reach if they can knock off Clemson. That seemed like a tall task after losing 30-17 to Texas A&M on Oct. 28 to fall to 2-6.

Kentucky	0	7	7	0	14
South Carolina	10	0	0	7	17

SCORING SUMMARY				
1st 7:27	SC	Legette 13-yard pass from Rattler (Jeter kick) (11-69-5:11)	7-0	
1st 0:13	SC	Jeter 23-yard field goal (12-51-6:32)	10-0	
2nd 10:52	UK	Brown 7-yard pass from Leary (Raynor kick) (12-75-4:15)	10-7	
3rd 8:42	UK	Davis 31-yard run (Raynor kick) (9-92-5:20)	10-14	
4th 7:44	SC	Legette 17-yard pass from Rattler (Jeter kick) (9-74-5:32)	17-14	

TEAM STATISTICS						
	UK	SC				
First Downs	17	17				
Rushing	4	7				
Passing	10	9				
Penalty	3	1				
Net Yards Rushing	122	50				
Rushing Attempts	27	33				
Net Yards Passing	171	207	_			
CmpAttInt.	17-34-1	19-27-0	_			
Total Offense Yards	293	257				
Total Offense Plays	61	60				
Fumbles: NoLost	3-2	1-0				
Penalties: NoYards	7-52	9-95				
<u>Punts-Yards</u>	5-229	8-352	_			
Avg. Yards Per Punt	45.8	44.0				
Punt Returns: NoYards	1-(-7)	1-15				
Kickoff Returns: NoYards	1-22	0-0				
Interceptions: NoYards	0-0	1-0				
Possession Time	28:21	31:39				
Third Down Conversions	6-13	5-14	_			
Fourth Down Conversions	0-1	0-0				
Red Zone Scores-Chances	1-2	3-3				
Sacks By: NoYards	2-24	2-4				
PAT Kicks	2-2	2-2				
Field Goals	0-0	1-1	_			

#### **INDIVIDUAL STATISTICS**

**RUSHING: UK:** Davis 12-61; Jefferson 6-50; Leary 4-8; Robinson 1-6; Sumo-Kamgbaye 2-5; Team 1-(-1); Sheron 1-(-7).. **SC**: Anderson 13-27; Rattler 10-24; Sellers 2-9; Braswell 1-3; A. Brown 2-0; Team 1-(-2); Legette 4-(-11).

PASSING: UK: Leary 17-34-1-171. SC: Rattler 19-27-0-207.

**RECEIVING:** UK: Key 4-51; Brown 4-30; Cummings 3-43; Robinson 3-29; Brown-Stephens 1-14; Davis 1-7; Sumo-Kamgbaye 1-3. **SC**: Legette 6-94; Knox 4-35; A. Brown 4-30; Anderson 3-22; Harbor 1-18; Simon 1-8

PUNT RETURNS: UK: Robinson 1-(-7). SC: Kilgore 1-15.

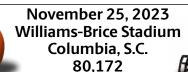
KICKOFF RETURNS: UK: Brown 1-22. SC: None.

INTERCEPTION RETURNS: UK: None. SC: Emmanwori 1-0.



### Clemson 16

### South Carolina 7





**COLUMBIA, S.C. (AP)** — Clemson finished off a four-game November sweep with a satisfying 16-7 win over rival South Carolina on Saturday night, rallying after a 4-4 start that spoiled the preseason ACC favorites plans to add another title this season.

"Really proud of my players," Swinney said. "Great, great response by all these guys."

On Saturday night, it was freshman defensive back Khalil Barnes who scored the team's only touchdown, kicker Jonathan Weitz who made the three longest field goals of his career, and a defense that held Gamecocks quarterback Spencer Rattler to a season-low 112 yards passing.

"Our defense is as good as there is out there," Swinney said.

Especially against the Gamecocks who punted eight straight times after their lone touchdown in the first quarter.

"We knew we had to stay strong," said Barnes, who also had an interception.

Barnes jumped on a backwards pass thrown by Rattler that bounced off Xavier Legette's hands. The freshman scooped it up and went 42 yards for the touchdown 35 seconds into the game.

Weitz, called back to Clemson by Swinney in September, had his best game since the return, hitting from 50, 49 and 42 yards — all longer than his career-best of 41 coming in.

"To do this here, yeah, it's special," said Weitz, a backup behind B.T. Potter the past few years who put a financial career on hold for another opportunity at football.

When the game ended, the team rushed to a corner of the stadium to celebrate in front of the school band, family and supporters.

Following South Carolina's only TD, a 1-yard run by Luke Doty in the first quarter, it punted its next eight drives.

The Gamecocks saw their last chance ended when Rattler's pass to Doty on fourth down came up short with 3:19 to play. Rattler finished 16-of-32 passing.

Weitz has had his up-and-down moments this year, including missing a 30-yarder late in a tie game with No. 5 Florida State that the Tigers eventually lost in overtime.

But he came up huge in this one, connecting on the 50-yard kick to put Clemson up for good, 10-7 before adding the others.

#### **THE TAKEAWAY**

**Clemson**: This wasn't anything to brag about, but winning the rivalry game is always a satisfying way to end a regular season. The preseason favorites to win the ACC closed the year with four straight victories and can use this finish to springboard into next season.

**South Carolina**: The Gamecocks have a long and anxious wait to see if they'll play again. The extra practice time is essential for coach Shane Beamer to keep this team moving forward after going from eight wins in 2022 to just five this season. "The hardest part about not getting that sixth win is not being able to spend the next month with them," Beamer said.

Clemson	10	3	3	0	16
<b>South Carolina</b>	7	0	0	0	7

			JCOMING JOININAM	
1st	14:25	CU	Barnes 42-yard fumble return (Weitz kick)	0-7
1st	6:39	SC	Doty 1-yard run (Jeter kick) (12-81-5:37)	7-7
1st	0:43	CU	Weitz 50-yard field goal (11-42-5:56)	7-10
2nd	5:07	CU	Weitz 49-yard field goal (7-13-2:37)	7-13
3rd	13:16	CU	Weitz 42-yard field goal (6-50-1:44)	7-16

TEAM STATISTICS							
CU SC							
First Downs	19	12					
Rushing	16	5					
Passing	3	6					
Penalty	0	1					
Net Yards Rushing	219	57					
Rushing Attempts	46	24					
Net Yards Passing	100	112					
CmpAttInt.	15-27-1	16-32-1					
Total Offense Yards	319	169					
Total Offense Plays	73	56					
Fumbles: NoLost	0-0	2-1					
Penalties: NoYards	6-40	4-30					
<u>Punts-Yards</u>	6-247	8-337					
Avg. Yards Per Punt	41.2	42.1					
Punt Returns: NoYards	1-0	3-9					
Kickoff Returns: NoYards	0-0	1-40					
Interceptions: NoYards	1-0	1-0					
Possession Time	38:00	22:00					
Third Down Conversions	7-16	2-13					
Fourth Down Conversions	0-0	2-3					
Red Zone Scores-Chances	0-1	1-1					
Sacks By: NoYards	2-22	1-9					
PAT Kicks	1-1	1-1					
Field Goals	3-3	0-0					

#### INDIVIDUAL STATISTICS

**RUSHING: CU:** Mafah 19-89; Shipley 15-80; Klubnik 11-52; Team 1-(-2). **SC**: Anderson 13-35; Rattler 7-16; Joyner 1-5; Doty 1-1; Braswell 1-1; Legette 1-(-1).

**PASSING: CU:** Klubnik 15-27-1-100. **SC**: Rattler 16-32-1-112.

**RECEIVING: CU:** Brown 5-40; Shipley 4-32; Sapp 2-10; Mafah 1-5; Patt-Henry 1-5; Randall 1-5; Briningstool 1-3. **SC**: Legette 6-68; Anderson 3-2; Simon 2-22; A. Brown 1-9; Braswell 1-7; Russell 1-4; Knox 1-0; Doty 1-0.

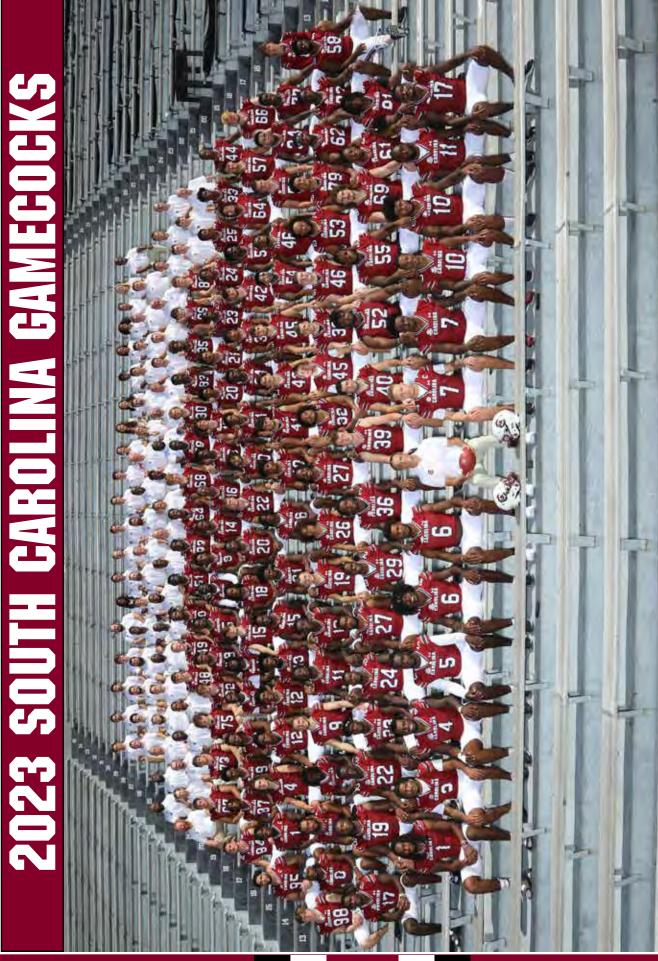
PUNT RETURNS: CU: Greene 1-0. SC: Kilgore 3-9.

KICKOFF RETURNS: CU: None. SC: Legette 1-40.

INTERCEPTION RETURNS: CU: Barnes 1-0. SC: Emmanwori 1-0.



(5-7, 3-5 SEC EAST)







### Wins/Losses

WINS

Season: 11 (2011, 2012, 2013)

LOSSES

Season: 11 (1999)

TIES

Season: 2, 9 times (last: 1991)

CONSECUTIVE WINS

Season: 9 (1984) All-Time: 10 (2011-12)

**CONSECUTIVE LOSSES** 

Season: 11 (1999)

All-Time: 21 (10 in 1998, 11 in 1999)

**SHUTOUTS** 

Season: 7 (1903)

TIMES SHUT OUT

Season: 4 (1911)

**CONSECUTIVE SEC WINS** 

Season: 5 (2005)

All-Time: 6 (5 in 2005, 1 in 2006)

**CONSECUTIVE SEC LOSSES** 

Season: 8 (1998 and 1999)

All-Time: 18 (2 in 1997, 8 in 1998, 8 in 1999)

CONSECUTIVE GAMES WITHOUT BEING SHUT

OUT

All-Time: 165 (9/16/06-12/1/18)

**CONSECUTIVE SHUTOUTS** 

Season: 4 (1910, 1947)

**CONSECUTIVE GAMES SHUTOUT** 

Season: 4 (1911)

HOME WINNING STREAK

Season: 7 (1979, 1980, 1984, 1987, 2012, 2013)

All-Time: 18 (10/08/11-11/30/13)

**ROAD WINNING STREAK** 

Season: 4 (1929)

All-Time: 6 (10/23/10-10/29/11)

**SEC ROAD WINNING STREAK** 

Season: 3 (2001, 2004, 2006, 2011) All-Time: 5 (10/29/05-10/21/06) &

(10/23/10-10/29/11)

HIGHEST-RANKED OPPONENT DEFEATED

Alabama (No. 1 AP), 35-21 (10/9/10)

Scoring

**POINTS** 

Game: 89, vs. Welsh Neck (10/6/1903)

Season: 443 (2013)

**TOUCHDOWNS** 

Game: 11. vs. Kent State (10/7/95)

Season: 57 (2013)

**PAT KICKING** 

Game: 11, vs. Kent State (10/7/95)

Season: 54 (2013)

**FIELD GOALS** 

Game: 5, vs. West Virginia (11/22/90)

5, at Georgia (9/12/09)

Season: 25 (1987)

FIELD GOALS ATTEMPTED

Game: 6, vs. Virginia Tech (10/8/88)

6, vs. Virginia (11/7/59) 6, vs. Vanderbilt (10/17/15)

Season: 32 (1987)

TWO-POINT CONVERSIONS

Game: 4, vs. Virginia (11/7/59)

Season: 13 (1959)

**SAFETIES SCORED** 

Game: 1, many times, Last: vs. Florida (10/14/23)

Season: 2 (2004)

Offense

**PLAYS** 

Game: 101, vs. Clemson (64 rush, 37 pass)

(11/23/68)

**TOTAL OFFENSE** 

Game: 775. vs. Charleston Southern

(493 rush/282 pass) (9/7/19)

Season: 5,880 (2,580 rush, 3,300 pass) (2013)

**FIRST DOWNS** 

Game: 35, vs. Tennessee (11/19/22)

Season: 305 (2014)

**FUMBLES** 

Game: 9, vs. North Carolina (10/10/70)

Season: 48 (1984)

**FUMBLES LOST** 

Game: 5, vs. Virginia (9/7/02)

Season: 25 (1984)

**PENALTIES** 

18, vs. Richmond (9/11/82) Game:

18, vs. Florida State (11/9/85)

Season: 98 (1982 & 1985)

YARDS PENALIZED

Game: 231, vs. Richmond (9/11/82)

Season: 986 (1982)

Rushing

**ATTEMPTS** 

Game: 81, vs. Duke (9/22/79)

Season: 692 (1979)

YARDS RUSHING

Game: 493, vs. Charleston Southern (9/7/19)

Season: 3,397 (1980)

YARDS PER RUSH

Game 12.97, vs. Charleston Southern (9/7/19)

**TOUCHDOWNS** 

Game: 8. twice: vs. Wichita State (9/13/80) &

vs. Charleston Southern (9/7/19)

Season: 35 (1980)

**Passing** 

**ATTEMPTS** 

Game: 61, vs. East Carolina (10/8/94)

Season: 468 (2014)

COMPLETIONS

Game: 40, vs. Mississippi State (10/14/95)

Season: 283 (2024)

**COMPLETION PERCENTAGE** 

Game: .941 (16-17), vs. North Carolina

(10/24/81)

Game (20+ att.): 913 (21-23) vs. Missouri

(9/22/12)

Season: .687 (283-412) (2024)

YARDS GAINED

Game: 510 vs. Clemson (11/24/18)

Season: 3,661 (2014)

**TOUCHDOWNS** 

Game: 6, Twice: vs. Kent State (10/7/95) and

vs. Tennessee (11/19/22)

Season: 32 (1995, 2019)

INTERCEPTIONS

Game: 6, vs. Clemson (11/27/71)

Season: 27 (2008)

Defense

**FEWEST OPPONENT TOTAL YARDS** 

8, Clemson (8 rush, 0 pass), (10/21/43)

36, NC State (-13 rush, 49 pass),

(10/13/87)Season: 2,000 (1956)

FEWEST OPPONENT YARDS RUSHING

Game: -39, Pacific (9/6/80)

Season: 1,158 (1987)

FEWEST OPPONENT YARDS PASSING

Game: 0, many times, Last: Georgia Tech (9/14/76)

Season: 476 (1956)

**TURNOVERS FORCED** 

Season: 39 (23 INT/16 FR) (1987)

**FUMBLES RECOVERED** 

Season: 25 (1977)

INTERCEPTIONS Game: 7, vs. Florida State (11/10/84)

Season: 23 (1981, 1984, 1987)

INTERCEPTION RETURN YARDS Game: 191, vs. Clemson (4 INT), (10/24/29)

Season: 344 (23 INT), (1984)

**QUARTERBACK SACKS (Since 1990)** 

Season: 43 (2012)

QUARTERBACK SACK YARDAGE (Since 1990)

Season: 275 (2012)

SAFETIES SCORED BY OPPONENTS Game: 2, by Clemson (10/24/35) Season: 2 (1935, 2005, 2006, 2022)

**FEWEST POINTS ALLOWED PER GAME** 

Season: 1.3 (1907) 6.7 (1955)

**BLOCKED KICKS** 

Season: 8 (1994)



89 QΛ

### Single Game Scoring

#### MOST POINTS COMBINED

1.	104	at Mississippi State (65-39), Oct. 14, 1995
2.	101	at Ole Miss (42-59), Nov. 14, 2020
	101	vs Tennessee (63-38), Nov. 19, 2022
4.	98	vs East Carolina (42-56), Oct. 8, 1994
5.	93	vs Troy (69-24), Nov. 20, 2010
	93	vs East Carolina (56-37), Sept. 3, 2011
7.	92	at Ole Miss (48-44), Nov. 3, 2018
8.	91	vs NC State (35-56), Nov. 3, 1973
	91	vs Kent State (77-14), Oct. 7, 1995
	91	at Clemson (35-56), Nov. 24, 2018

#### MOST POINTS SCORED vs Welsh Neck (89-0), Oct. 6, 1903

2.	80	vs Charleston M.C. (80-0), Nov. 28, 1902
3.	77	vs Kent State (77-14), Oct. 7, 1995
4.	73	vs Wichita State (73-0), Sept. 13, 1980
5.	72	vs Chas. Southern (72-10), Sept. 7, 2019
6.	70	vs Coastal Carolina (70-10), Nov. 23, 2013
7	69	vs Troy (69-24) Nov 20, 2010

#### 68 vs Charleston (68-0), Oct. 26, 1912 8 vs Cumberland (68-0), Nov. 6, 1915 68 vs Louisiana Tech (68-21), Sept. 16, 1995

#### MOST POINTS ALLOWED

63 at Navy (0-63), Nov. 13, 1920 63 vs Florida (7-63), Nov. 11, 1995

	63	vs Clemson (17-63), Nov. 22, 2003
4.	61	at Georgetown (0-61), Nov. 20, 1915
5.	60	at Duke (0-60), Sept. 22, 1945
6.	59	at Georgia Tech (0-59), Oct. 16, 1909
	59	vs Florida State (0-59), Nov. 5, 1988
	59	at Ole Miss (42-59), Nov. 14, 2020
9.	56	vs NC State (35-56), Nov. 3, 1973
	56	vs Florida State (26-56), Nov. 6, 1982
	56	at Florida State (14-56), Nov. 9, 1985
	56	vs East Carolina (42-56), Oct. 8, 1994
	56	at Tennessee (21-56), Oct. 28, 1995
	56	at Florida (6-56), Nov. 15, 2008

#### LARGEST MARGIN VICTORY 89 vs Welsh Neck (89-0), Oct. 6, 1903

at Clemson (35-56), Nov. 24, 2018

56 vs Auburn (17-56), Dec. 4, 2010

2	80	vs Charleston M.C. (80-0), Nov. 28, 1902
۷.	00	V3 CHaricstoff W.C. (00 0), 140V. 20, 1302
3.	73	vs Wichita State (73-0), Sept. 13, 1980
4.	68	vs Charleston (68-0), Oct. 26, 1912
	68	vs Cumberland (68-0), Nov. 6, 1915
6.	66	vs Porter (66-0), Nov. 16, 1912
7.	64	vs Presbyterian (64-0), Nov. 20, 1937

63 vs Kent State (77-14), Oct. 7, 1995 vs Chas. Southern (72-10), Sept. 7, 2019 9 62 10

60 vs N.C.M.A. (60-0), Oct. 21, 1902 vs Coastal Carolina (70-10), Nov. 23, 2013

#### LARGEST MARGIN DEFEAT

63	at Navy (0-63), Nov. 13, 1920
61	at Georgetown (0-61), Nov. 20, 1915
60	at Duke (0-60), Sept. 22, 1945
59	at Georgia Tech (0-59), Oct. 16, 1909
59	vs Florida State (0-59), Nov. 5, 1988
56	vs Florida (7-63), Nov. 11, 1995
55	at Alabama (0-55), Oct. 13, 1945
54	at Virginia (0-54), Oct. 4, 1914
54	at Tennessee (0-54), Dec. 7, 1929
53	at Davidson (0-53), Nov. 12, 1910
52	at Tennessee (3-55), Oct. 30, 1993
	61 60 59 59 56 55 54 54 53

### Attendance Records

		LARGEST HOME	CROW	DS
No.	Attend.	Opponent	Score	Date
1.	85,199	Georgia	35-7	Oct. 6, 2012
2.	85,000	Clemson	20-15	Nov. 17, 2001
3.	84,900	Florida	17-54	Nov. 10, 2001
4.	84,300	Georgia	16-20	Sept. 11, 2004
5.	84,232	Georgia	38-35	Sept. 13, 2014
6.	84,227	Georgia	7-13	Sept. 14, 2002
7.	84,200	Tennessee	14-17	Oct. 28, 2000
8.	84,174	Clemson	31-17	Nov. 30, 2013
9.	84,100	Alabama	37-36	Sept. 29, 2001
10.	83,987	Clemson	17-63	Nov. 22, 2003
11.	83,918	Tennessee	10-18	Nov. 2, 2002
12.	83,853	Florida	19-14	Nov. 16, 2013
13.	83,717	New Mexico St.	34-24	Aug. 31, 2002
14.	83,704	Georgia	7-14	Sept. 13, 2008
15.	83,700	Clemson	21-47	Nov. 21, 1997
16.	83,605	Georgia	21-10	Sept. 9, 2000
17.	83,523	Clemson	21-31	Nov. 20, 1999
18.	83,493	Missouri	20-21	Sept. 27, 2014
19.	83,422	Clemson	34-13	Nov. 26, 2011
20.	83,421	Florida	30-22	Nov. 12, 2005
21.	83,411	Georgia	3-17	Sept. 12, 1998
22.	83,368	Clemson	9-13	Nov. 19, 2005
23.	83,140	Georgia	17-41	Sept. 8, 2018
24.	83,104	Vanderbilt	46-14	Oct. 20, 2001
25.	83,065	Georgia	21-10	Sept. 9, 2000
26.	83,019	Boise State	32-13	Sept. 1, 2001
27.	82,993	Alabama	35-21	Oct. 9, 2010
28.	82,968	Alabama	14-37	Sept. 17, 2005
29.	82,950	Georgia	23-14	Sept. 14, 1996
30.	82,908	Clemson	10-34	Nov. 25, 2017

#### LARGEST ROAD CROWDS

		-	-	
No.	Attend.	Opponent	Score	Date
1.	,	Tennessee		Sept. 27, 2003
2.	107,716	Tennessee	16-15	Oct. 29, 2005
3.	107,530	Tennessee	10-17	Oct. 27, 2001
4.	106,301	Tennessee	7-22	Nov. 1, 1997
5.	105,962	Tennessee	24-27 ot	Oct. 27, 2007
6.	104,957	Texas A&M	6-30	Nov. 16, 2019
7.	105,941	Tennessee	7-30	Oct. 30, 1999
8.	104,213	Michigan	17-14	Sept. 27, 1980
9.	103,889	Texas A&M	14-44	Oct. 23, 2021
10.	102,154	Texas A&M	28-35	Oct. 31, 2015
11.	101,915	Tennessee	20-41	Sept. 30, 2023
12.	101,253	Tennessee	24-27	Nov. 7, 2015
13.	98,104	Tennessee	15-9	Oct. 14, 2017
14.	96,655	Tennessee	14-3	Oct. 29, 2011
15.	96,430	Texas A&M	17-24	Sept. 30, 2017
16.	96,263	Tennessee	13-31	Oct. 31, 2009
17.	95,736	Tennessee	21-23	Oct. 19, 2013
18.	95,426	Tennessee	21-56	Oct. 28, 1995
19.	95,297	Texas A&M	17-30	Oct. 28, 2023
20.	94,791	Tennessee	3-55	Oct. 30, 1993
21.	92,746	Georgia	16-12	Sept. 8, 2007
	92,746	Georgia	37-41	Sept. 12, 2009
	92,746	Georgia	45-42	Sept. 10, 2011
	92,746	Georgia	30-41	Sept. 7, 2013
	92,746	Georgia	20-52	Sept. 19, 2015
	92,746	Georgia	10-24	Nov. 4, 2017
	92,746	Georgia	20-17 ot	Oct. 12, 2019
	92,746	Georgia	13-40	Sept. 18, 2021
	92,746	Georgia	14-24	Sept. 16, 2023
30.	92,734	LSU	21-23	Oct. 13, 2012

### Milestones

First Game: Dec. 24, 1892 vs. Furman (0-44) at Charleston, S.C. First Win: Nov. 2, 1895 vs. Columbia AA (20-0)

in Columbia

First Perfect Season: 1907, record was 3-0 First Bowl Game: Jan. 1. 1946 (Gator Bowl) vs. Wake Forest (14-26) at Jacksonville, Fla. First Bowl Win: Jan. 2, 1995 (Carquest Bowl) vs. West Virginia (24-21) at Ft. Lauderdale, Fla. First Televised Game: Nov. 5, 1949 vs. Marquette (6-3) at Milwaukee (Milwaukee local TV)

100th Game: Nov. 11, 1911 at North Carolina 200th Game: Nov. 10, 1923 at Furman (3-23) **300th Game:** Oct. 28, 1933 at Virginia Tech (12-0) 400th Game: Oct. 29, 1943 vs. Charleston, C.G. (20-0) at Orangeburg, S.C. **500th Game:** Nov. 13. 1954 vs. Virginia (27-0) **600th Game:** Nov. 17, 1964 vs. The Citadel (17-14) 700th Game: Sept. 28, 1974 at Georgia (14-52) **800th Game:** Nov. 13, 1982 vs. Navy (17-14) 900th Game: Nov. 2, 1991 vs. NC State (21-38) 1000th Game: Oct. 21, 2000 at Vanderbilt (30-14) 1100th Game: Nov. 29, 2008 at Clemson (14-31) 1200th Game: Oct. 29, 2016 vs. Tennessee (24-21)

100th Victory: Oct. 29, 1924 vs. The Citadel (14-3) at Orangeburg, S.C.

**200th Victory:** Oct. 11, 1946 at Furman (14-7) **300th Victory:** Nov. 23, 1968 at Clemson (7-3) **400th Victory:** Oct. 26, 1985 at East Carolina (52-10) **500th Victory:** Nov. 6, 2004 vs. Arkansas (35-32) **600th Victory:** Nov. 18, 2017 vs. Wofford (31-10)

### Records by Decade

**1892-1899**: 6-15-0 **1960-1969**: 37-59-5 **1900-1909**: 37-26-3 1970-1979: 56-55-2 **1910-1919**: 32-41-7 **1980-1989**: 63-49-3 **1920-1929**: 55-37-4 **1990-1999**: 41-67-3 **1930-1939**: 49-49-7 **2000-2009**: 68-54-0 **1940-1949**: 36-43-8 2010-2019: 78-51-0 **1950-1959**: 54-41-2 2020-2023: 22-26-0 TOTAL: 1892-present: 634-613-44

### Season Openers

Through 130 years of intercollegiate football, the Gamecocks have compiled an 86-40-4 record in season openers, a winning percentage of .677.

In the 97 seasons in which the Gamecocks have opened at home, the record is a very impressive 73-20-4. That translates into a .773 winning mark.

In 28 seasons in which the Gamecocks have opened on the road, they are 10-18 for a .357 winning pct.

South Carolina opened the 2011, 2015, 2017, 2019 and 2023 seasons at a neutral site, posting a 3-2 record



	South Carolina								Opponents								
	PTS	PTS/	RUSH	RUSH	PASS	PASS	TOTAL	TOTAL		PTS	PTS/	RUSH	RUSH	PASS	PASS	TOTAL	TOTAL
YEAR	SCORED			YDS/GM		YDS/GM		YDS/GM	5		GAME		YDS/GM		YDS/GM		YDS/GM
1992	160	14.5	1549	140.8	1628	148.0	3177	288.8		240	21.8	2070	188.2	1874	170.4	3944	358.5
1993	188	17.1	1371	124.6	2267	206.1	3638	330.7		214	19.5	2010	182.7	1654	150.4	3664	333.1
1994	300	25.0	1585	132.1	2630	219.2	4215	351.3		276	23.0	1740	145.0	2516	209.7	4256	354.7
1995	401	36.5	1344	122.2	3373	306.6	4717	428.8		393	35.7	2146	195.1	2465	224.1	4611	419.2
1996	245	22.3	1968	178.9	1933	175.7	3901	354.6		238	21.6	1655	150.5	1808	164.4	3463	314.8
1997	258	23.5	1362	123.8	2240	203.6	3602	327.5		279	25.4	1450	131.8	2335	212.3	3785	344.1
1998	207	18.8	1364	124.0	2541	231.0	3905	355.0		330	30.0	1968	178.9	2397	217.9	4365	396.8
1999	87	7.9	987	89.7	1528	138.9	2515	228.6		278	25.3	1608	146.2	1777	161.6	3385	307.7
2000	283	23.6	1945	162.1	2495	207.9	4440	370.0		181	15.1	1352	112.7	2296	191.3	3648	304.0
2001	310	25.8	2378	181.1	2141	178.4	4314	359.5		230	19.2	1900	137.5	2330	194.2	3980	331.7
2002	225	18.8	2004	167.0	1821	151.8	3825	318.8		262	21.8	1974	164.5	2243	186.9	4217	351.4
2003	268	22.3	1937	161.4	2324	193.7	4261	355.1		314	26.2	1987	165.6	2431	202.6	4418	368.2
2004	243	22.1	1856	168.7	2202	200.2	4058	368.9		229	20.8	1517	137.9	1950	177.3	3467	315.2
2005	284	23.7	1142	95.2	2649	220.8	3791	315.9		279	23.2	2091	174.2	2238	186.5	4329	360.8
2006	346	26.6	1876	144.3	3259	250.7	5135	395.0		243	18.7	1909	146.8	2470	190.0	4379	336.8
2007	313	26.1	1364	113.7	3098	258.2	4462	371.8		282	23.5	2511	209.2	2025	168.8	4536	378.0
2008	270	20.8	1223	94.1	2892	222.5	4115	316.5		274	21.1	1725	132.7	2070	159.2	3795	291.9
2009	268	20.6	1576	121.2	2940	226.2	4516	347.4		265	20.4	1790	137.7	2119	163.0	3909	300.7
2010	433	30.9	2161	154.4	3338	238.4	5499	392.8		324	23.1	1574	112.4	3387	241.9	4961	354.4
2011	391	30.1	2497	192.1	2359	181.5	4856	373.5		239	18.4	1768	136.0	1712	131.7	3480	267.7
2012	410	31.5	1800	138.5	3095	238.1	4895	376.5		237	18.2	1569	120.7	2533	194.8	4102	315.5
2013	443	34.1	2580	198.5	3300	253.8	5880	452.3		264	20.3	2000	153.8	2550	196.2	4550	350.0
2014	424	32.6	2093	161.0	3661	281.6	5754	442.6		395	30.4	2759	212.2	2866	220.5	5625	432.7
2015	263	21.9	1856	154.7	2490	207.5	4346	362.2		330	27.5	2609	217.4	2549	212.4	5158	429.8
2016	270	20.8	1747	134.4	2771	213.2	4518	347.5		344	26.5	2642	203.2	2713	208.7	5355	411.9
2017	315	24.2	1588	122.2	2794	214.9	4382	337.1		269	20.7	1834	141.1	2938	226.0	4772	367.1
2018	391	30.1	1986	152.8	3547	272.8	5533	425.6		354	27.2	2539	195.3	2977	229.0	5516	424.3
2019	269	22.4	1796	149.7	2667	222.2	4463	371.9		313	26.1	1896	158.0	2823	235.2	4719	393.2
2020	235	23.5	1679	167.9	1872	187.2	3551	355.1		360	36.0	1954	195.4	2561	256.1	4515	451.5
2021	294	22.6	1763	135.6	2615	201.2	4378	336.8		312	24.0	2275	175.0	2350	180.8	4625	355.8
2022	418	32.2	1545	118.8	3380	260.0	4925	378.8		375	28.8	2574	198.0	2687	206.7	5261	404.7
2023	312	26.0	1021	85.1	3336	278.0	4357	363.1		316	26.3	1793	149.4	2955	246.2	4748	395.7

														_
-			MMITTED			FORCED		OCKED KIC		· ·	ION-OFFENSI			
YEAR	INT	FUM	TOTAL	INT	FUM	TOTAL	PUNTS	FG/XP	TOTAL	KO RET	PUNT RET	FUM RET	INT RET	TOTAL
1992	11	6	17	10	10	20	0	2	2	1	0	0	1	2
1993	14	11	25	3	15	18	2	3	5	0	2	1	0	3
1994	11	5	16	13	13	26	2	6	8	0	0	0	2	2
1995	10	9	19	5	12	17	2	2	4	1	2	1	0	4
1996	6	11	17	11	11	22	1	0	1	0	0	0	1	1
1997	9	10	19	14	11	25	1	1	2	2	0	0	1	3
1998	15	13	28	5	10	15	0	2	2	0	0	0	0	0
1999	16	11	27	8	15	23	1	1	2	0	0	0	0	0
2000	12	12	24	20	9	29	3	0	3	0	2	1	1	4
2001	8	7	15	14	9	23	0	3	3	0	0	1	0	1
2002	15	11	26	9	12	21	0	0	0	1	0	0	1	2
2003	12	5	17	9	15	24	0	0	0	0	1	0	1	2
2004	15	11	26	17	10	27	0	0	0	0	0	0	2	2
2005	12	10	22	12	12	24	0	2	2	0	0	2	1	3
2006	13	10	23	14	7	21	0	0	0	0	0	0	0	0
2007	17	11	28	14	7	21	2	0	2	0	0	2	1	3
2008	27	11	38	14	13	27	1	1	2	0	0	2	1	3
2009	10	11	21	6	11	17	1	4	5	0	0	0	1	1
2010	17	9	26	10	16	26	0	0	0	0	0	1	5	6
2011	15	12	27	19	13	32	0	2	2	0	1	3	2	6
2012	9	11	20	15	9	24	0	1	1	0	2	2	2	6
2013	4	13	17	18	12	30	0	0	0	0	0	0	0	0
2014	11	10	21	11	8	19	1	3	4	0	0	0	2	2
2015	12	3	15	12	8	20	0	0	0	1	0	0	0	1
2016	7	13	20	15	12	27	0	2	2	1	0	0	0	1
2017	12	5	17	14	14	28	0	2	2	2	0	1	2	5
2018	14	7	21	6	10	16	0	2	2	1	0	1	1	3
2019	7	7	14	12	5	17	0	2	2	0	0	0	1	1
2020	9	6	15	8	3	11	0	0	0	0	0	0	0	0
2021	11	13	24	15	9	24	3	1	4	0	0	1	3	4
2022	14	13	27	15	8	23	5	1	6	1	2	Ō	2	5
2023	8	5	13	10	7	17	2	2	4	0	1	0	1	2
2023	U	2	15	10	,	1,	I -	_	7	ı	1	U	1	_

Miscellaneous Statistics



# TEAM SINGLE-SEASON HIGHS\*

	Most Points Scored		Fewest Rushing Yards Allowed			Fewest Passing	g Yards Per Game
1.	2013443	1.	2000		1.		131.7
1. 2.	2010433	2,	1997	,	2.		151.7
3.	2014424	3.	2004		3.		159.2
4.	2022418	4.	2012		4.		161.6
5.	2012410	5.	2010		5.		163.0
6.	1995401	6.	1999		6.		164.4
7.	2011391	7.	1996		7.		168.8
	2018391	8.	2008		8.		170.4
9.	1984371	9.	1994		9.		177.3
10.	1980348	10.	2011		10.	2021	180.8
	Most Points Scored Per Game	F	ewest Rushing Yards Allowed Per C	Game		Most Yards	Total Offense
1.	199536.5	1.	2010	112.4	1.	2013	5,880
2.	201334.1	2.	2000		2.		5,754
3.	201432.6	3.	2012		3.		5,533
4.	202232.2	4.	1997	131.8	4.	2010	5,499
5.	201231.5	5.	2008	132.7	5.		5,135
6.	201030.9	6.	2011		6.		4,925
7.	201130.1	7.	2001	137.5	7.		4,895
	201830.1	8.	2009		8.		4,856
8.	200626.6	9.	2004		9.		4,717
10.	200726.1	10.	2017	141.1	10.	2016	4,518
	Fewest Points Allowed		Most Passing Yards			Most Yards Total	Offense Per Game
1.	2000181	1.	2014	3 661	1.	2013	452.3
2.	1993 214	2.	2018		2.		442.6
3.	2004229	3.	2022		3.		428.8
4.	2001230	4.	1995	- ,	4.		425.6
5.	2012237	5.	2010		5.		395.0
6.	1996238	6.	2023		6.		392.8
7.	2011239	7.	2013	3,300	7.		378.8
8.	1992240	8.	2006	3,259	8.		376.5
9.	2006243	9.	2007	3,098	9.	2011	373.5
10.	2002262	10.	2012	3,095	10.	2019	371.9
	Fewest Points Allowed Per Game		Most Passing Yards Per Game			Fewest Yards Tot	al Offense Allowed
1.		1.		306.6	1.		al Offense Allowed
1. 2.	Fewest Points Allowed Per Game           2000	1. 2.	Most Passing Yards Per Game 1995 2014		1. 2.	1999	
	200015.1		1995 2014 2023	281.6 278.0	I .	1999 1996 2004	3,385 3,463 3,467
2.	2000	2.	1995 2014 2023 2018	281.6 278.0 272.8	2.	1999 1996 2004 2011	3,385 3,463 3,467 3,480
2. 3.	2000       15.1         2012       18.2         2011       18.4	2. 3. 4. 5.	1995	281.6 278.0 272.8 260.0	2. 3. 4. 5.	1999 1996 2004 2011 2000	3,385 3,463 3,467 3,480 3,648
2. 3. 4. 5. 6.	2000       15.1         2012       18.2         2011       18.4         2006       18.7         2001       19.2         1993       19.5	2. 3. 4. 5. 6.	1995	281.6 278.0 272.8 260.0	2. 3. 4. 5. 6.	1999 1996 2004 2011 2000 1993	3,385 3,463 3,467 3,480 3,648 3,664
2. 3. 4. 5. 6. 7.	2000       15.1         2012       18.2         2011       18.4         2006       18.7         2001       19.2         1993       19.5         2013       20.3	2. 3. 4. 5. 6. 7.	1995	281.6 278.0 272.8 260.0 258.2 253.8	2. 3. 4. 5. 6. 7.	1999 1996 2004 2011 2000 1993 1997	3,385 3,463 3,467 3,480 3,648 3,664 3,785
2. 3. 4. 5. 6. 7.	2000       15.1         2012       18.2         2011       18.4         2006       18.7         2001       19.2         1993       19.5         2013       20.3         2009       20.4	2. 3. 4. 5. 6. 7.	1995	281.6 278.0 260.0 258.2 253.8 250.7	2. 3. 4. 5. 6. 7.	1999	3,385 3,463 3,467 3,480 3,648 3,664 3,785 3,795
2. 3. 4. 5. 6. 7. 8. 9.	2000       15.1         2012       18.2         2011       18.4         2006       18.7         2001       19.2         1993       19.5         2013       20.3         2009       20.4         2017       20.7	2. 3. 4. 5. 6. 7. 8.	1995	281.6 278.0 272.8 260.0 258.2 253.8 250.7 238.4	2. 3. 4. 5. 6. 7. 8. 9.	1999	3,385 3,463 3,467 3,480 3,648 3,664 3,785 3,795 3,909
2. 3. 4. 5. 6. 7.	2000       15.1         2012       18.2         2011       18.4         2006       18.7         2001       19.2         1993       19.5         2013       20.3         2009       20.4	2. 3. 4. 5. 6. 7.	1995	281.6 278.0 272.8 260.0 258.2 253.8 250.7 238.4	2. 3. 4. 5. 6. 7. 8. 9.	1999	3,385 3,463 3,467 3,480 3,648 3,664 3,785 3,795 3,909
2. 3. 4. 5. 6. 7. 8. 9.	2000       15.1         2012       18.2         2011       18.4         2006       18.7         2001       19.2         1993       19.5         2013       20.3         2009       20.4         2017       20.7	2. 3. 4. 5. 6. 7. 8.	1995	281.6 278.0 272.8 260.0 258.2 253.8 250.7 238.4 238.1	2. 3. 4. 5. 6. 7. 8. 9.	1999	3,385 3,463 3,467 3,480 3,648 3,664 3,785 3,795 3,909
2. 3. 4. 5. 6. 7. 8. 9.	2000       15.1         2012       18.2         2011       18.4         2006       18.7         2001       19.2         1993       19.5         2013       20.3         2009       20.4         2017       20.7         2004       20.8         Most Rushing Yards         2013       2,580	2. 3. 4. 5. 6. 7. 8. 9. 10.	1995	281.6 278.0 272.8 260.0 258.2 253.8 250.7 238.4 238.1	2. 3. 4. 5. 6. 7. 8. 9. 10.	1999	3,385 3,463 3,467 3,480 3,648 3,664 3,795 3,909 3,944  Fense Allowed Per Game
2. 3. 4. 5. 6. 7. 8. 9. 10.	2000       15.1         2012       18.2         2011       18.4         2006       18.7         2001       19.2         1993       19.5         2013       20.3         2009       20.4         2017       20.7         2004       20.8         Most Rushing Yards         2013       2,580         2011       2,497	2. 3. 4. 5. 6. 7. 8. 9. 10.	1995	281.6 278.0 272.8 260.0 258.2 253.8 250.7 238.4 238.1	2. 3. 4. 5. 6. 7. 8. 9. 10.  Few 1. 2.	1999	3,385 3,463 3,467 3,480 3,648 3,664 3,785 3,999 3,944  Fense Allowed Per Game 267.7 291.9
2. 3. 4. 5. 6. 7. 8. 9. 10.	2000       15.1         2012       18.2         2011       18.4         2006       18.7         2001       19.2         1993       19.5         2013       20.3         2009       20.4         2017       20.7         2004       20.8         Most Rushing Yards         2013       2,580         2011       2,497         2001       2,378	2. 3. 4. 5. 6. 7. 8. 9. 10. 1. 2. 3.	1995	281.6 278.0 272.8 260.0 258.2 253.8 250.7 238.4 238.1	2. 3. 4. 5. 6. 7. 8. 9. 10. Few 1. 2. 3.	1999	3,385 3,463 3,467 3,480 3,648 3,664 3,785 3,795 3,909 3,944  Fense Allowed Per Game 267.7 291.9 300.7
2. 3. 4. 5. 6. 7. 8. 9. 10.	2000       15.1         2012       18.2         2011       18.4         2006       18.7         2001       19.2         1993       19.5         2013       20.3         2009       20.4         2017       20.7         2004       20.8         Most Rushing Yards         2013       2,580         2011       2,497         2001       2,378         2010       2,161	2. 3. 4. 5. 6. 7. 8. 9. 10. 1. 2. 3. 4.	1995	281.6 278.0 272.8 260.0 258.2 250.7 238.4 238.1 1,654 1,777 1,808	2. 3. 4. 5. 6. 7. 8. 9. 10. Few 1. 2. 3. 4.	1999	3,385 3,463 3,467 3,480 3,664 3,785 3,795 3,909 3,944  Fense Allowed Per Game 267.7 291.9 300.7 304.0
2. 3. 4. 5. 6. 7. 8. 9. 10.  1. 2. 3. 4. 5.	2000       15.1         2012       18.2         2011       18.4         2006       18.7         2001       19.2         1993       20.3         2009       20.4         2017       20.7         2004       20.8         Most Rushing Yards         2013       2,580         2011       2,497         2001       2,378         2010       2,161         2014       2,093	2. 3. 4. 5. 6. 7. 8. 9. 10. 1. 2. 3. 4. 5.	1995	281.6 278.0 272.8 260.0 258.2 253.8 250.7 238.1 1,654 1,772 1,777 1,808 1,874	2. 3. 4. 5. 6. 7. 8. 9. 10.  Few 1. 2. 3. 4. 5.	1999	3,385 3,463 3,467 3,480 3,648 3,664 3,785 3,909 3,944  Fense Allowed Per Game 267.7 291.9 300.7 304.0 307.7
2. 3. 4. 5. 6. 7. 8. 9. 10.  1. 2. 3. 4. 5. 6.	2000       15.1         2012       18.2         2011       18.4         2006       18.7         2001       19.2         1993       19.5         2013       20.3         2009       20.4         2017       20.7         2004       20.8         Most Rushing Yards         2013       2,580         2011       2,497         2001       2,378         2010       2,161         2014       2,093         2002       2,004	2. 3. 4. 5. 6. 7. 8. 9. 10. 1. 2. 3. 4. 5. 6.	1995	281.6 278.0 272.8 260.0 258.2 253.8 250.7 238.4 238.1 1,654 1,772 1,777 1,808 1,874 1,950	2. 3. 4. 5. 6. 7. 8. 9. 10.  Few 1. 2. 3. 4. 5. 6.	1999	3,385 3,463 3,467 3,480 3,648 3,664 3,785 3,795 3,909 3,944  Fense Allowed Per Game 267.7 291.9 300.7 304.0 307.7 314.8
2. 3. 4. 5. 6. 7. 8. 9. 10.  1. 2. 3. 4. 5. 6. 7.	2000       15.1         2012       18.2         2011       18.4         2006       18.7         2001       19.2         1993       19.5         2013       20.3         2009       20.4         2017       20.7         2004       20.8         Most Rushing Yards         2013       2,580         2011       2,497         2001       2,378         2010       2,161         2014       2,093         2002       2,004         2018       1,986	2. 3. 4. 5. 6. 7. 8. 9. 10. 1. 2. 3. 4. 5. 6. 7.	1995	281.6 278.0 272.8 260.0 258.2 253.8 250.7 238.4 238.1 1,654 1,772 1,777 1,808 1,874 1,950 2,025	2. 3. 4. 5. 6. 7. 8. 9. 10.  Few 1. 2. 3. 4. 5. 6. 7.	1999	3,385 3,463 3,467 3,480 3,648 3,664 3,785 3,795 3,909 3,944  Fense Allowed Per Game 267.7 291.9 300.7 304.0 307.7 314.8 315.2
2. 3. 4. 5. 6. 7. 8. 9. 10.  1. 2. 3. 4. 5. 6. 7. 8.	2000       15.1         2012       18.2         2011       18.4         2006       18.7         2001       19.2         1993       19.5         2013       20.3         2009       20.4         2017       20.7         2004       20.8         Most Rushing Yards         2013       2,580         2011       2,497         2001       2,378         2010       2,161         2014       2,093         2002       2,004         2018       1,986         1996       1,968	2. 3. 4. 5. 6. 7. 8. 9. 10. 1. 2. 3. 4. 5. 6. 7. 8. 9. 18. 10. 10. 10. 10. 10. 10. 10. 10. 10. 10	1995	281.6 278.0 272.8 260.0 258.2 253.8 250.7 238.1 1,654 1,772 1,808 1,874 1,950 2025 2070	2. 3. 4. 5. 6. 7. 8. 9. 10.  Few 1. 2. 3. 4. 5. 6. 7. 8.	1999	3,385 3,463 3,467 3,480 3,648 3,664 3,785 3,795 3,909 3,944  Fense Allowed Per Game 267.7 291.9 300.7 304.0 307.7 314.8 315.2
2. 3. 4. 5. 6. 7. 8. 9. 10.  1. 2. 3. 4. 5. 6. 7. 8. 9.	2000       15.1         2012       18.2         2011       18.4         2006       18.7         2001       19.2         1993       19.5         2013       20.3         2009       20.4         2017       20.7         2004       20.8         Most Rushing Yards         2013       2,580         2011       2,497         2001       2,378         2010       2,161         2014       2,093         2002       2,004         2018       1,986         1996       1,968         2000       1,945	2. 3. 4. 5. 6. 7. 8. 9. 10. 1. 2. 3. 4. 5. 6. 7. 8. 9. 9.	1995	281.6 278.0 272.8 260.0 258.2 253.8 250.7 238.1 1,654 1,772 1,808 1,874 1,950 2025 2070 2119	2. 3. 4. 5. 6. 7. 8. 9. 10. Few 1. 2. 3. 4. 5. 6. 7. 8. 9.	1999	3,385 3,463 3,467 3,480 3,648 3,664 3,785 3,795 3,909 3,944  Fense Allowed Per Game 267.7 291.9 300.7 304.0 307.7 314.8 315.2 315.5
2. 3. 4. 5. 6. 7. 8. 9. 10.  1. 2. 3. 4. 5. 6. 7. 8.	2000       15.1         2012       18.2         2011       18.4         2006       18.7         2001       19.2         1993       20.3         2009       20.4         2017       20.7         2004       20.8         Most Rushing Yards         2013       2,580         2011       2,497         2001       2,378         2010       2,161         2014       2,093         2002       2,004         2018       1,986         1996       1,968         2000       1,945         2003       1,937	2. 3. 4. 5. 6. 7. 8. 9. 10. 1. 2. 3. 4. 5. 6. 7. 8. 9. 18. 10. 10. 10. 10. 10. 10. 10. 10. 10. 10	1995	281.6 278.0 272.8 260.0 258.2 253.8 250.7 238.1 1,654 1,772 1,808 1,874 1,950 2025 2070 2119	2. 3. 4. 5. 6. 7. 8. 9. 10.  Few 1. 2. 3. 4. 5. 6. 7. 8.	1999	3,385 3,463 3,467 3,480 3,648 3,664 3,785 3,795 3,909 3,944  Fense Allowed Per Game 267.7 291.9 300.7 304.0 307.7 314.8 315.2
2. 3. 4. 5. 6. 7. 8. 9. 10. 1. 2. 3. 4. 5. 6. 7. 8. 9. 10.	2000       15.1         2012       18.2         2011       18.4         2006       18.7         2001       19.2         1993       19.5         2013       20.3         2009       20.4         2017       20.7         2004       20.8         Most Rushing Yards         2013       2,580         2011       2,497         2001       2,378         2010       2,161         2014       2,093         2002       2,004         2018       1,968         2000       1,945         2003       1,937         Most Rushing Yards Per Game	2. 3. 4. 5. 6. 7. 8. 9. 10. 1. 2. 3. 4. 5. 6. 7. 8. 9. 9.	1995	281.6 278.0 272.8 260.0 258.2 253.8 250.7 238.1 1,654 1,772 1,808 1,874 1,950 2025 2070 2119	2. 3. 4. 5. 6. 7. 8. 9. 10. Few 1. 2. 3. 4. 5. 6. 7. 8. 9.	1999	3,385 3,463 3,467 3,480 3,648 3,664 3,785 3,795 3,909 3,944  Fense Allowed Per Game 267.7 291.9 300.7 304.0 307.7 314.8 315.2 315.5
2. 3. 4. 5. 6. 7. 8. 9. 10.   1. 2. 3. 4. 5. 6. 7. 8. 9. 10.   1. 1. 1. 1. 1. 1. 1. 1. 1. 1. 1. 1. 1. 1	2000       15.1         2012       18.2         2011       18.4         2006       18.7         2001       19.2         1993       19.5         2013       20.3         2009       20.4         2017       20.7         2004       20.8         Most Rushing Yards         2013       2,580         2011       2,497         2001       2,378         2010       2,161         2014       2,093         2002       2,004         2018       1,968         2000       1,945         2003       1,937         Most Rushing Yards Per Game         2013       198.5	2. 3. 4. 5. 6. 7. 8. 9. 10. 1. 2. 3. 4. 5. 6. 7. 8. 9. 9.	1995	281.6 278.0 272.8 260.0 258.2 253.8 250.7 238.1 1,654 1,772 1,808 1,874 1,950 2025 2070 2119	2. 3. 4. 5. 6. 7. 8. 9. 10. Few 1. 2. 3. 4. 5. 6. 7. 8. 9.	1999	3,385 3,463 3,467 3,480 3,648 3,664 3,785 3,795 3,909 3,944  Fense Allowed Per Game 267.7 291.9 300.7 304.0 307.7 314.8 315.2 315.5
2. 3. 4. 5. 6. 7. 8. 9. 10.  1. 2. 3. 4. 5. 6. 7. 8. 9. 10.	2000       15.1         2012       18.2         2011       18.4         2006       18.7         2001       19.2         1993       19.5         2013       20.3         2009       20.4         2017       20.7         2004       20.8         Most Rushing Yards         2013       2,580         2011       2,497         2001       2,378         2010       2,161         2014       2,093         2002       2,004         2018       1,986         1996       1,968         2000       1,945         2003       1,937         Most Rushing Yards Per Game         2013       198.5         2011       192.1	2. 3. 4. 5. 6. 7. 8. 9. 10. 1. 2. 3. 4. 5. 6. 7. 8. 9. 9.	1995	281.6 278.0 272.8 260.0 258.2 253.8 250.7 238.1 1,654 1,772 1,808 1,874 1,950 2025 2070 2119	2. 3. 4. 5. 6. 7. 8. 9. 10. Few 1. 2. 3. 4. 5. 6. 7. 8. 9.	1999	3,385 3,463 3,467 3,480 3,648 3,664 3,785 3,795 3,909 3,944  Fense Allowed Per Game 267.7 291.9 300.7 304.0 307.7 314.8 315.2 315.5
2. 3. 4. 5. 6. 7. 8. 9. 10.  1. 2. 3. 4. 5. 6. 7. 8. 9. 10.	2000       15.1         2012       18.2         2011       18.4         2006       18.7         2001       19.2         1993       19.5         2013       20.3         2009       20.4         2017       20.7         2004       20.8         Most Rushing Yards         2013       2,580         2011       2,497         2001       2,378         2010       2,161         2014       2,093         2002       2,004         2018       1,986         1996       1,968         2000       1,945         2003       1,937         Most Rushing Yards Per Game         2013       198.5         2011       192.1         2001       181.1	2. 3. 4. 5. 6. 7. 8. 9. 10. 1. 2. 3. 4. 5. 6. 7. 8. 9. 9.	1995	281.6 278.0 272.8 260.0 258.2 253.8 250.7 238.1 1,654 1,772 1,808 1,874 1,950 2025 2070 2119	2. 3. 4. 5. 6. 7. 8. 9. 10. Few 1. 2. 3. 4. 5. 6. 7. 8. 9.	1999	3,385 3,463 3,467 3,480 3,648 3,664 3,785 3,795 3,909 3,944  Fense Allowed Per Game 267.7 291.9 300.7 304.0 307.7 314.8 315.2 315.5
2. 3. 4. 5. 6. 7. 8. 9. 10.  1. 2. 3. 4. 5. 6. 7. 8. 9. 10.	2000       15.1         2012       18.2         2011       18.4         2006       18.7         2001       19.2         1993       20.3         2009       20.4         2017       20.7         2004       20.8         Most Rushing Yards         2013       2,580         2011       2,497         2001       2,161         2014       2,093         2002       2,004         2018       1,986         1996       1,968         2000       1,945         2003       1,937         Most Rushing Yards Per Game         2013       198.5         2011       192.1         2001       181.1         1996       1,945         2011       192.1         2001       181.1         1996       1,78.9	2. 3. 4. 5. 6. 7. 8. 9. 10. 1. 2. 3. 4. 5. 6. 7. 8. 9. 9.	1995	281.6 278.0 272.8 260.0 258.2 253.8 250.7 238.1 1,654 1,772 1,808 1,874 1,950 2025 2070 2119	2. 3. 4. 5. 6. 7. 8. 9. 10.  Few 1. 2. 3. 4. 5. 6. 7. 8. 9. 10.	1999	3,385 3,463 3,467 3,480 3,648 3,664 3,785 3,795 3,909 3,944  Fense Allowed Per Game 267.7 291.9 300.7 304.0 307.7 314.8 315.2 315.5 331.7
2. 3. 4. 5. 6. 7. 8. 9. 10. 1. 2. 3. 4. 5. 6. 7. 8. 9. 10. 1. 2. 3. 4. 5. 6. 7. 8. 9. 10. 1. 2. 3. 4. 5. 1. 2. 3. 4. 5. 1. 2. 3. 4. 5. 1. 2. 3. 4. 5. 1. 2. 3. 4. 5. 1. 2. 3. 4. 5. 1. 3. 4. 5. 1. 3. 4. 5. 1. 3. 4. 5. 1. 3. 4. 5. 1. 3. 4. 5. 1. 3. 4. 5. 1. 3. 4. 5. 1. 3. 4. 5. 1. 3. 4. 5. 1. 3. 4. 5. 1. 3. 4. 5. 1. 3. 4. 5. 1. 3. 4. 5. 1. 3. 4. 5. 1. 3. 4. 5. 1. 3. 4. 5. 1. 3. 4. 5. 1. 3. 4. 5. 1. 3. 4. 5. 1. 3. 4. 5. 1. 3. 4. 5. 1. 3. 4. 5. 1. 3. 4. 5. 1. 3. 4. 5. 1. 3. 4. 5. 1. 3. 4. 5. 1. 3. 4. 5. 1. 3. 4. 5. 1. 3. 4. 5. 1. 3. 4. 5. 1. 3. 4. 5. 1. 3. 4. 5. 1. 3. 4. 5. 1. 3. 4. 5. 1. 3. 4. 5. 1. 3. 4. 5. 1. 3. 4. 5. 1. 3. 4. 5. 1. 3. 4. 5. 1. 3. 4. 5. 1. 3. 4. 5. 1. 3. 4. 5. 1. 3. 4. 5. 1. 3. 4. 5. 1. 3. 4. 5. 1. 3. 4. 5. 1. 3. 4. 5. 1. 3. 4. 5. 1. 3. 4. 5. 1. 3. 4. 5. 1. 3. 4. 5. 1. 3. 4. 5. 1. 3. 4. 5. 1. 3. 4. 5. 1. 3. 4. 5. 1. 3. 4. 5. 1. 3. 4. 5. 1. 3. 4. 5. 1. 3. 4. 5. 1. 3. 4. 5. 1. 3. 4. 5. 1. 3. 4. 5. 1. 3. 4. 5. 1. 3. 4. 5. 1. 3. 4. 5. 1. 3. 4. 5. 1. 3. 4. 5. 1. 3. 4. 5. 1. 3. 4. 5. 1. 3. 4. 5. 1. 3. 4. 5. 1. 3. 4. 5. 1. 3. 4. 5. 1. 3. 4. 5. 1. 3. 4. 5. 1. 3. 4. 5. 1. 3. 4. 5. 1. 3. 4. 5. 1. 3. 4. 5. 1. 3. 4. 5. 1. 3. 4. 5. 1. 3. 4. 5. 1. 3. 4. 5. 1. 3. 4. 5. 1. 3. 4. 5. 1. 3. 4. 5. 1. 3. 4. 5. 1. 3. 4. 5. 1. 3. 4. 5. 1. 3. 4. 5. 1. 3. 4. 5. 1. 3. 4. 5. 1. 3. 4. 5. 1. 3. 4. 5. 1. 3. 4. 5. 1. 3. 4. 5. 1. 3. 4. 5. 1. 3. 4. 5. 1. 3. 4. 5. 1. 3. 4. 5. 1. 3. 4. 5. 1. 3. 4. 5. 1. 3. 4. 5. 1. 3. 4. 5. 1. 3. 4. 5. 1. 3. 4. 5. 1. 3. 4. 5. 1. 3. 4. 5. 1. 3. 4. 5. 1. 3. 4. 5. 1. 3. 4. 5. 1. 3. 4. 5. 1. 3. 4. 5. 1. 3. 4. 5. 1. 3. 4. 5. 1. 3. 4. 5. 1. 3. 4. 5. 1. 3. 4. 5. 1. 3. 4. 5. 1. 3. 4. 5. 1. 3. 4. 5. 1. 3. 4. 5. 1. 3. 4. 5. 1. 3. 4. 5. 1. 3. 4. 5. 1. 3. 4. 5. 1. 3. 4. 5. 1. 3. 4. 5. 1. 3. 4. 5. 1. 3. 4. 5. 1. 3. 4. 5. 1. 3. 4. 5. 1. 3. 4. 5. 1. 3. 4. 5. 1. 3. 4. 5. 1. 5. 4. 5. 5. 1. 5. 5. 5. 5. 5. 5. 5. 5. 5. 5. 5. 5. 5.	2000       15.1         2012       18.2         2011       18.4         2006       18.7         2001       19.2         1993       20.3         2009       20.4         2017       20.7         2004       20.8         Most Rushing Yards         2013       2,580         2011       2,497         2001       2,161         2014       2,093         2002       2,004         2018       1,986         1996       1,968         2000       1,945         2003       1,937         Most Rushing Yards Per Game         2013       198.5         2011       192.1         2001       181.1         1996       1,78.9         2001       181.1         1996       1,78.9         2004       168.7	2. 3. 4. 5. 6. 7. 8. 9. 10. 1. 2. 3. 4. 5. 6. 7. 8. 9. 9.	1995	281.6 278.0 272.8 260.0 258.2 253.8 250.7 238.1 1,654 1,772 1,808 1,874 1,950 2025 2070 2119	2. 3. 4. 5. 6. 7. 8. 9. 10.  Few 1. 2. 3. 4. 5. 6. 7. 8. 9. 10.	1999	3,385 3,463 3,467 3,480 3,648 3,664 3,785 3,795 3,909 3,944  Fense Allowed Per Game 267.7 291.9 300.7 304.0 307.7 314.8 315.2 315.5 331.7
2. 3. 4. 5. 6. 7. 8. 9. 10.  1. 2. 3. 4. 5. 6. 7. 8. 9. 10.	2000       15.1         2012       18.2         2011       18.4         2006       18.7         2001       19.2         1993       19.5         2013       20.3         2009       20.4         2017       20.7         2004       20.8         Most Rushing Yards         2013       2,580         2011       2,497         2001       2,578         2010       2,161         2014       2,093         2002       2,004         2018       1,986         1996       1,968         2000       1,945         2003       1,937         Most Rushing Yards Per Game         2011       192.1         2001       181.1         1996       1,945         2011       192.1         2001       181.1         1996       1,945         2001       181.1         1996       1,945         2001       181.1         1996       1,945         2001       181.1         1996       1,945<	2. 3. 4. 5. 6. 7. 8. 9. 10. 1. 2. 3. 4. 5. 6. 7. 8. 9. 9.	1995	281.6 278.0 272.8 260.0 258.2 253.8 250.7 238.1 1,654 1,772 1,808 1,874 1,950 2025 2070 2119	2. 3. 4. 5. 6. 7. 8. 9. 10.  Few 1. 2. 3. 4. 5. 6. 7. 8. 9. 10.	1999	3,385 3,463 3,467 3,480 3,648 3,664 3,785 3,795 3,909 3,944  Fense Allowed Per Game 267.7 291.9 300.7 304.0 307.7 314.8 315.2 315.5 331.7
2. 3. 4. 5. 6. 7. 8. 9. 10.  1. 2. 3. 4. 5. 6. 7. 8. 9. 10.	2000       15.1         2012       18.2         2011       18.4         2006       18.7         2001       19.2         1993       20.3         2009       20.4         2017       20.7         2004       20.8         Most Rushing Yards         2013       2,580         2011       2,497         2001       2,161         2014       2,093         2002       2,004         2018       1,986         1996       1,968         2000       1,945         2003       1,937         Most Rushing Yards Per Game         2013       198.5         2011       192.1         2001       181.1         1996       1,78.9         2001       181.1         1996       1,78.9         2004       168.7	2. 3. 4. 5. 6. 7. 8. 9. 10. 1. 2. 3. 4. 5. 6. 7. 8. 9. 9.	1995	281.6 278.0 272.8 260.0 258.2 253.8 250.7 238.1 1,654 1,772 1,808 1,874 1,950 2025 2070 2119	2. 3. 4. 5. 6. 7. 8. 9. 10.  Few 1. 2. 3. 4. 5. 6. 7. 8. 9. 10.	1999	3,385 3,463 3,467 3,480 3,648 3,664 3,785 3,795 3,909 3,944  Fense Allowed Per Game 267.7 291.9 300.7 304.0 307.7 314.8 315.2 315.5 331.7
2. 3. 4. 5. 6. 7. 8. 9. 10.  1. 2. 3. 4. 5. 6. 7. 8. 9. 10.	2000       15.1         2012       18.2         2011       18.4         2006       18.7         2001       19.2         1993       19.5         2013       20.3         2009       20.4         2017       20.7         2004       20.8         Most Rushing Yards         2013       2,580         2011       2,497         2001       2,578         2010       2,161         2014       2,093         2002       2,004         2018       1,986         1996       1,968         2000       1,945         2003       1,937         Most Rushing Yards Per Game         2011       192.1         2001       181.1         1996       1,945         2011       192.1         2001       181.1         1996       1,78.9         2004       168.7         2009       167.0	2. 3. 4. 5. 6. 7. 8. 9. 10. 1. 2. 3. 4. 5. 6. 7. 8. 9. 9.	1995	281.6 278.0 272.8 260.0 258.2 253.8 250.7 238.1 1,654 1,772 1,808 1,874 1,950 2025 2070 2119	2. 3. 4. 5. 6. 7. 8. 9. 10.  Few 1. 2. 3. 4. 5. 6. 7. 8. 9. 10.	1999	3,385 3,463 3,467 3,480 3,648 3,664 3,785 3,795 3,909 3,944  Fense Allowed Per Game 267.7 291.9 300.7 304.0 307.7 314.8 315.2 315.5 331.7

### **TEAM SINGLE-GAME HIGHS\***



		Most First Downs		Fe	west Rushing Yards Alle	owed			Most Passing Yards	
1.	35	vs Tennessee11/19/22	1.	4	at East Carolina	09/20/97	1.	510	at Clemson	11/24/18
2.	34	at Mississippi State 10/14/95		4	vs Vanderbilt		2.	490	at Mississippi State	
	34	vs Vanderbilt 10/20/01	3.	20	vs Kent		3.	463	vs Furman	09/09/23
4.	33	vs Chattanooga11/17/18	4.	26	vs UCF		4.	453	vs Tennessee	11/19/22
5.	32	vs Louisiana Tech09/16/95	5.	27	at Vanderbilt		5.	451	vs East Carolina	
	32	vs Kentucky10/08/11	l _	27	vs UAB		6.	423	at Missouri	
	32	at Arkansas	7.	31	vs UCF		7.	419	at Georgia	
	32	vs Coastal Carolina		31	vs Eastern Illinois		8. 9.	416	at Auburn	
	32 32	at Kentucky10/04/14 vs Coastal Carolina09/01/18	9.	32 33	vs Mississippi State vs LSU		10.	409 399	vs Louisiana Tech vs Jacksonville State	
			10.				10.			
	-	ewest First Downs Allowed			Most Pass Attempts				west Passing Yards All	
1.		vs Vanderbilt	1.	61	vs East Carolina		1.	8	vs The Citadel	
2.	6 6	at NC State	2. 3.	58 57	vs Appalachian State vs Alabama		2. 3.	17 18	vs Kentuckyat NC State	
4.	7	vs Vanderbilt10/23/93	4.	56	at Missouri		4.	26	at Clemson	
٦.	7	at East Carolina	5.	53	at Georgia		5.	29	vs Georgia	
	7	vs Virginia09/06/03	] .	53	at Auburn		6.	30	at Arkansas	
	7	at Arkansas10/12/13	7.	52	at Georgia		7.	37	vs The Citadel	
8.	8	at Kentucky09/24/94	8.	51	at Arkansas		8.	39	at Mississippi State	10/16/93
	8	vs Vanderbilt 10/20/01		51	at Tennessee	10/26/19	9.	44	vs Vanderbilt	10/23/93
	8	vs USF09/18/04	10.	50	at Tennessee		10.	49	vs NC State	08/28/08
		Most Rushing Attempts		50	vs lowa				Most Yards Total Offe	ıse
	67	• .		50	at Tennessee					
1.		vs Vanderbilt	l	50	at Clemson	11/24/18	1.	775	vs Charleston Southe	
2,	59 50	at East Carolina		Fe	west Pass Attempts Allo	owed	2. 3.	679	vs Louisiana Tech	
4.	59 58	vs Mississippi State10/05/02 vs Clemson11/28/09	1.	3	vs The Citadel	11/10/11	3. 4.	656 652	vs Vanderbilt at Mississippi State	
4.	58	vs Mississippi State10/17/92	1.	3	vs Wofford		5.	639	vs Kentucky	
6.	57	vs East Carolina		3	vs The Citadel		] 5.	639	vs Coastal Carolina	
0.	57	at Vanderbilt09/04/04	4.	7	at NC State		7.	631	vs Louisiana Tech	
8.	56	vs Western Carolina 11/19/16	5.	9	vs Navy		8.	625	vs Tennessee	
9.	55	at Vanderbilt10/26/96		9	vs Wofford		9.	606	vs Tennessee	
	55	vs Clemson11/17/01	7.	11	vs Wofford		10.	602	vs Chattanooga	
	Few	est Rushing Attempts Allowed		11	at Arkansas		11.	600	at Clemson	11/24/18
			10	11	at Florida			Fewe	est Yards Total Offense	Allowed
1. 2.	16 19	at Mississippi State 09/27/97 vs Clemson 11/28/09	10.	12 12	vs Clemsonvs Mississippi State		1.	77	vs Vanderbilt	09/24/11
3.	20	vs Georgia		12			2.	82	at Vanderbilt	
Э.	20	at Florida11/13/10			Most Pass Completion	าร	3.	84	vs Vanderbilt	
5.	21	at Tennessee 10/29/11	1.	40	at Mississippi State	10/14/95	4.	96	at NC State	
	21	vs East Carolina09/06/14	2.	39	vs East Carolina			96	vs Kentucky	
7.	22	vs USF09/18/04	3.	36	vs Alabama		6.	109	vs Eastern Illinois	
	22	at Kentucky10/11/08	4.	35	at Georgia	09/02/95	7.	121	vs Vanderbilt	
	22	vs Florida11/11/17		35	at Missouri		8.	133	at NC State	
	22	vs Eastern Illinois09/04/21	6.	34	vs Vanderbilt		9.	138	vs NC State	
		Most Rushing Yards		34	vs Tennessee		10.	143	vs Louisiana Tech	10/17/94
1	407	-	0	34 32	at Tennessee					
1. 2.		vs Charleston Southern 09/07/19 vs Western Carolina 11/19/16	9.	32 32	vs USF (Birmingham) at Clemson					
2. 3.	352	vs Coastal Carolina11/19/10		32	vs Appalachian State					
4.	339	at Vanderbilt10/21/00		32	vs Furman					
5.	322	vs Mississippi State10/17/92								
6.	318	at Ole Miss11/14/20		Few	est Pass Completions A	liowed	*-Sin	ce joini	ng the SEC in 1992.	
7.	301	vs North Carolina12/30/21	1.	1	vs The Citadel	11/19/11		•		
8.	297	at Kentucky12/05/20		1	vs Wofford					
9.	295	vs Charlotte09/24/22	3.	2	vs The Citadel					
10.	289	at Vanderbilt10/10/20	4.	3	at Vanderbilt					
			_	3	at NC State					
			6.	4	at Mississippi State					
				4	vs Kentucky					
				4	at Arkansas					
			9.	5 5	at Clemsonvs Wofford					
				5 5	vs NC State					
				_	v 5 i v C 5 tu t C	00, 20, 00				

5 vs Navy......09/17/11 at Florida......11/15/14 5 vs Georgia......10/09/16 5 vs Wofford......11/18/17

<sup>.....11/19/22</sup> .....10/08/94 .....10/26/13 .....09/02/95 .....10/25/14 h.....09/16/95 tate ..... 11/04/23 ds Allowed .....11/19/11 .....10/08/11 .....11/04/99 .....11/21/92 .....10/09/16 .....10/12/13 .....11/21/15 ate ..... 10/16/93 .....10/23/93 .....08/28/08 Offense outhern ..... 09/07/19 h.....09/16/95 .....10/20/01 ate ..... 10/14/95 .....10/08/11 na.....11/23/13 h.....09/23/93 .....11/01/14 .....11/19/22 .....11/17/18 .....11/24/18 ense Allowed ...09/24/11 .....10/26/96 .....10/23/93 .....09/04/99 .....10/08/11 s.....09/04/21 .....10/25/97 .....09/03/09 .....08/28/08 h.....10/17/94



Game
PASSING YARDS
1. Jake Bentley at Clemson (11/24/18)510
2. Steve Taneyhill vs. Mississippi St. (10/14/95) 473
3. Steve Taneyhill vs. East Carolina (10/8/94) 451
4. Spencer Rattler vs. Tennessee (11/19/22) 438
5. Todd Ellis vs. East Carolina (10/24/87)425
6. Steve Taneyhill vs. Georgia (9/2/95)405
7. Dylan Thompson at Auburn (10/25/14) 402
8. Spencer Rattler vs Jacksonville St. (11/4/23) 399
9. Todd Ellis vs. Virginia Tech (10/11/86)394
10. Jake Bentley vs. South Florida (12/29/16) 390
PASS ATTEMPTS
1. Steve Taneyhill vs. East Carolina (10/8/94)58
2. Ryan Hilinski vs. Alabama (9/14/19)57
Ryan Hilinski vs. Appalachian State (11/9/19) 57
4. Todd Ellis vs. Virginia Tech (10/8/88)53
Stephen Garcia at Georgia (9/12/09)53
6. Todd Ellis vs. Georgia (9/26/87)51
Steve Taneyhill vs. Georgia (9/2/95)51

Blake Mitchell vs. Arkansas (11/13/07) .....51 Ryan Hilinski at Tennessee (10/26/19).... 10. Stephen Garcia at Tennessee (10/31/09).....50 Dylan Thompson at Auburn (10/25/14).....50 Jake Bentley at Clemson (11/24/18).....

### PASS COMPLETIONS

PA	ISS COMPLETIONS	
1	. Steve Taneyhill vs. East Carolina (10/8/94)	. 39
2	. Steve Taneyhill vs. Mississippi St. (10/14/95)	. 38
3	. Ryan Hilinski vs. Alabama (9/14/19)	. 36
4	. Steve Taneyhill vs. Georgia (9/2/95)	. 34
5	. Jake Bentley vs. South Florida (12/29/16)	. 32
	Jake Bentley at Clemson (11/24/18)	. 32
	Ryan Hilinski vs. Appalachian State (11/9/19)	. 32
8	. Steve Taneyhill vs. Vanderbilt (10/21/95)	. 31
	Blake Mitchell vs. Tennessee (10/27/07)	. 31
	Stephen Garcia at Georgia (9/12/09)	. 31
	Stephen Garica at Vanderbilt (10/23/10)	. 31

#### COMPLETION PERCENTAGE

1. C. Shaw vs. Missouri (9/22/12).......952 (20-of-21)

#### CONSECUTIVE PASSES COMPLETED

1. Connor Shaw vs. Missouri (9/22/12) ......20

#### **PASSING TOUCHDOWNS**

1. Spencer Rattler vs. Tennessee (11/19/22)	6
2. Tommy Suggs vs. Virginia (11/2/68)	5
Jeff Grantz vs. Clemson (11/22/75)	5
Steve Taneyhill vs. Louisiana Tech (9/16/95)	5
Steve Taneyhill vs. Vanderbilt (10/21/95)	5
Syvelle Newton vs. Florida Atlantic (9/23/06)	5
Dylan Thompson at Auburn (10/25/14)	5
Jake Bentley at Clemson (11/24/18)	5

#### PASSES INTERCEPTED

1. Glenn Morris vs. Clemson (11/2/71) ....

### Season

PASSING YARDS	
1. Dylan Thompson (2014)	3,564
2. Todd Ellis (1987)	3,206
3. Spencer Rattler (2023)	3,186
4. Jake Bentley (2018)	3,171
5. Steve Taneyhill (1995)	3,094
6. Stephen Garcia (2010)	3,059
7. Spencer Rattler (2022)	3,026
8. Todd Ellis (1986)	3,020
9. Stephen Garcia (2009)	2,862
10. Jake Bentley (2017)	2,794



## **5,000-Yard Career Passers**

No.	PLAYER	YEARS	COM-ATT-INT	PCT.	YARDS	TD
1.	Todd Ellis	1986-89	747-1350-73	55.3	9,953	49
2.	Steve Taneyhill	1992-95	753-1245-37	60.5	8,782	62
3.	Stephen Garcia	2008-11	589-1021-41	57.7	7,597	47
4.	Jake Bentley	2016-19	626-1002-32	62.5	7,527	55
5.	Spencer Rattler	2022-23	539- 798-20	67.5	6,212	37
6.	Connor Shaw	2010-13	480- 733-16	65.5	6,074	56
7.	Blake Mitchell	2004-07	482- 794-30	60.7	5,992	38
8.	Anthony Wright	1995-98	432- 796-22	54.3	5,681	38
9.	Phil Petty	1998-01	454-861-29	52.7	5,652	28
10.	Dylan Thompsor	2011-14	390- 669-16	58.3	5,391	40

#### **Blake Mitchell**

PASS ATTEMPTS	
1. Dylan Thompson (2014)	451
2. Todd Ellis (1987)	432
Stephen Garcia (2009)	
4. Ryan Hilinski (2019)	406
5. Spencer Rattler (2022)	399
Spencer Rattler (2023)	399
7. Jake Bentley (2017)	394
8. Todd Ellis (1988)	391
9. Steve Taneyhill (1995)	389
10. Jakey Bentley (2018)	
PASS COMPLETIONS	
1. Spencer Rattler (2023)	275
2. Dylan Thompson (2014)	270
3. Spencer Rattler (2022)	264
4. Steve Taneyhill (1995)	
5. Steve Taneyhill (1994)	
6. Jake Bentley (2017)	245
7. Todd Ellis (1987)	
8. Jake Bentley (2018)	
9. Stephen Garcia (2009)	
10. Ryan Hilinski (2019)	236
COMPLETION PERCENTAGE	
(Min. 100 attempts)	
1. Spencer Rattler (2023)	
2. Connor Shaw (2012)	
3. Steve Taneyhill (1995)	
4. Blake Mitchell (2006)	
5. Spencer Rattler (2022)	66.2 (264 of 399)
6. Jake Bentley (2016)	
7. Connor Shaw (2011)	
8. Stephen Garcia (2010)	
9. Connor Shaw (2013)	
10. Dondrial Pinkins (2004)	63.0 (68 of 108)

#### PASSING TOUCHDOWNS 1. Steve Taneyhill (1995) .....

2.	Jake Bentley (2018)	27
3.	Dylan Thompson (2014)	26
4.	Connor Shaw (2013)	24
5.	Todd Ellis (1986)	20
	Steve Taneyhill (1994)	20
	Stephen Garcia (2010)	20
8.	Spencer Rattler (2023)	19
9.	Anthony Wright (1997)	18
	Jake Bentley (2017)	18
	Spencer Rattler (2022)	18
	•	
PA:	SSES INTERCEPTED	
1.	Todd Ellis (1987)	24

### CONSECUTIVE PASSES WITHOUT AN INT.

1. Ryan Hilinski (2019)	180
2. Connor Shaw (2012-13)	177
3. Steve Taneyhill (1995)	

Career
PASS ATTEMPTS
1. Todd Ellis (1986-89)
2. Steve Taneyhill (1992-95)
3. Stephen Garcia (2008-11)
4. Jake Bentley (2016-19)
5. Phil Petty (1998-2001)
6. Spencer Rattler (2022-23)798
7. Anthony Wright (1995-98)
8. Blake Mitchell (2004-07)794
9. Connor Shaw (2010-13)733
10. Tommy Suggs (1968-70)
PASS COMPLETIONS
1. Steve Taneyhill (1992-95)753
2. Todd Ellis (1986-89)747
3. Jake Bentley (2016-19)
4. Stephen Garcia (2008-11)
5. Spencer Rattler (2022-23)
6. Blake Mitchell (2004-07)
7. Connor Shaw (2010-13)
8. Phil Petty (1998-01)
9. Anthony Wright (1995-98)
10. Dylan Thompson (2011-14)
COMPLETION PERCENTAGE
(Min. 150 attempts)
1. Spencer Rattler (2022-23)67.5 (539 of 798)
2. Connor Shaw (2010-13)65.5 (480 of 733)
3. Jake Bentley (2016-19)62.5 (626 of 1002)
4. Luke Doty (2020-22)61.0 (139 of 228)
5. Blake Mitchell (2004-07)60.7 (482 of 794)
6. Steve Taneyhill (1992-95)60.5 (753 of 1245)
7. Bobby Fuller (1990-91)58.8 (373 of 634)
8. Dylan Thompson (2011-14)58.3 (390 of 669)
9. Stephen Garcia (2008-11)57.7 (589 of 1021)
10. Perry Orth (2013-16)56.8 (201 of 354)
10. Perry Orun (2013-10)50.8 (201 01 354)
PASSING TOUCHDOWNS
1. Steve Taneyhill (1992-95)
2. Connor Shaw (2010-12)56
4. Jake Bentley (2016-19)55
4. Todd Ellis (1986-89)
5. Stephen Garcia (2008-10)
6. Dylan Thompson (2011-14)
7. Anthony Wright (1995-98)
Blake Mitchell (2004-07)
9. Spencer Rattler (2022-23)
10. Tommy Suggs (1968-70)
PASSES INTERCEPTED
1. Todd Ellis (1986-89)73
STARTING QUARTERBACK WINS
1. Connor Shaw (2010-13)27
2. Todd Ellis (1986-89)24
3 Carry Harner (1978-80) 20

20


Steve Taneyhill (1992-95)..... Stephen Garcia (2008-10) .....


6. Jake Bentley (2016-19).....



300+	-YARD PASSING GA	AMES	
510	Jake Bentley	Clemson	11/24/18
473	Steve Taneyhill	Mississippi State	10/14/95
451	Steve Taneyhill	East Carolina	10/08/94
438	Spencer Rattler	Tennessee	11/19/22
	•		10/24/87
425	Todd Ellis	East Carolina	
405	Steve Taneyhill	Georgia	09/02/95
402	Dylan Thompson		10/25/14
399	Spencer Rattler	Jacksonville State	11/04/23
394	Todd Ellis	Virginia Tech	10/11/86
390	Jake Bentley	South Florida	12/29/16
389	Steve Taneyhill	Louisiana Tech	09/16/95
388	Blake Mitchell	Middle Tennessee	
382	Stephen Garcia	Kentucky	10/16/10
377	Spencer Rattler	Arkansas	09/10/22
367	Perry Orth	The Citadel	11/21/15
366	Dylan Thompson	Texas A&M	08/28/14
364	Blake Mitchell	Arkansas	11/03/07
363	Jake Bentley	Ole Miss	11/03/18
360	Todd Ellis	East Carolina	10/07/89
360	Spencer Rattler	Clemson	11/26/22
	•		
356	Bobby Fuller	NC State	10/27/90
356	Connor Shaw	Tennessee	10/27/12
355	Stephen Garcia	Vanderbilt	10/23/10
354	Steve Taneyhill	Vanderbilt	10/21/95
353	Spencer Rattler	North Carolina	09/02/23
351	Anthony Wright	Mississippi State	09/28/96
351	Spencer Rattler	Vanderbilt	11/11/23
347	Dylan Thompson		11/01/14
	Spencer Rattler		
345	•	Furman	09/09/23
343	Bobby Fuller	East Carolina	09/28/91
342	Todd Ellis	Georgia	09/27/86
339	Jake Bentley	Chattanooga	11/17/18
334	Todd Ellis	Virginia Tech	10/10/87
330	Blake Mitchell	UCF	09/01/05
330	Dylan Thompson		09/08/12
329	Todd Ellis	Appalachian State	
327	Chris Smelley	Mississippi	10/04/08
	,		
327	Stephen Garcia	Arkansas	11/07/09
325	Ryan Hilinski	Appalachian State	
324	Tommy Suggs	Florida State	10/26/68
324	Syvelle Newton	South Florida	09/18/04
324	Ryan Hilinksi	Alabama	09/14/19
323	Blake Mitchell	Houston	12/29/06
321	Todd Ellis	Georgia	09/24/88
319	Ryan Hilinski	Tennessee	10/26/19
	Bill Troup	Virginia	09/09/72
318		U	
318	Todd Ellis	East Carolina	10/25/86
316	Tommy Suggs	Clemson	11/21/70
316	Blake Mitchell	Florida	11/10/07
313	Stephen Garcia	Georgia	09/12/09
313	Spencer Rattler	Florida	10/14/23
312	Tommy Suggs	Virginia	11/02/68
312	Stephen Garcia	Vanderbilt	10/24/09
312	Connor Shaw	Wisconsin	01/01/14
311	Steve Taneyhill	Louisiana Tech	09/18/93
311	Connor Shaw	Kentucky	10/08/11
310	Dylan Thompson		11/24/12
307	Steve Taneyhill	Clemson	11/18/95
307	Anthony Wright	Mississippi	10/03/98
306	Todd Ellis	Georgia	09/26/87
306	Dondrial Pinkins	Tennessee	10/30/04
305			09/23/00
	Phil Petty	Mississippi State	
304	Todd Ellis	Louisiana State	12/31/87
304	Steve Taneyhill	Kentucky	09/23/95
304	Jake Bentley	Kentucky	09/16/17
300	Stephen Garcia	Vanderbilt	10/31/09
	-99.00		

300-Yard Passing Games							
Quarterback	Years	Fr.	R-Fr.	So.	Jr.	Sr.	Total
Todd Ellis	1985-89	-	3	5	1	1	10
Steve Taneyhill	1992-95	0	-	1	1	6	8
Spencer Rattler	2022-23	-	-	-	3	5	8
Stephen Garcia	2007-11	-	0	4	2	0	6
Jake Bentley	2016-19	1	-	1	3	0	5
Blake Mitchell	2003-07	-	0	1	2	2	5
Dylan Thompson	2010-14	-	0	2	0	3	5
Ryan Hilinski	2019-20	3	0	-	-	-	3
Connor Shaw	2010-13	0	-	1	1	1	3
Tommy Suggs	1967-70	-	-	2	0	1	3
Bobby Fuller	1989-91	-	-	-	1	1	2
Anthony Wright	1994-98	-	0	1	0	1	2
Syvelle Newton	2003-06	0	-	1	0	0	1
Perry Orth	2012-16	-	0	0	1	0	1
Phil Petty	1997-01	-	0	0	1	0	1
Dondrial Pinkins	2000-04	0	0	0	0	1	1
Chris Smelley	2006-08	0	0	1	-	-	1
Bill Troup	1971-72	-	-	-	1	-	1
TOTALS		4	3	20	17	22	66









Todd Ellis

**Steve Taneyhill** 

**Spencer Rattler** 

Stephen Garcia











**Jake Bentley** 

**Blake Mitchell** 

**Dylan Thompson** 

Ryan Hilinski









**Connor Shaw** 

**Tommy Suggs** 

**Bobby Fuller** 

**Anthony Wright** 







148







Perry Orth

**Bill Troup** 



98° D. Pinkins/Troy Williamson         Wississippi         11/01/03           98° D. Pinkins/Matthew Thomas         Mississippi         11/01/03           97° Todd Ellis/Robert Brooks         East Carolina         09/15/12           94° D. Thompson/Damiere Byrd         UAB         09/15/12           92° S. Taneyhill/Stanley Pritchett         Kentucky         09/23/95           89 Jake Bentley/Deebo Samuel         Florida         11/10/18           85° Dylan Thompson/Pharoh Cooper         Tennessee         11/01/18           85° Dylan Thompson/Pharoh Cooper         Tennessee         11/07/18           82° Ed Clary/Ben Joe Williams         Catholic         11/28/38           82° Luke Doty/Jahelm Bell         Vanderbilt         10/16/21           81° Jeff Grantz/Philip Logan         Appalachiantit/10/18/11           80° Tommy Suggs/Jim Mitchell         Georgia         10/31/70           80° Tommy Suggs/Jim Mitchell         Georgia         10/03/17           80° Todd Ellis/Sterling Sharpe         Pittsburgh         10/02/18           80° Todd Ellis/Sterling Sharpe         Nebraska         10/00/99           79° Bobby Fuller/Eddie Miller         Florida State         11/00/99           78° Phil Petty/Ryan Brewer         Tennessee         10/22/71           78° Pojlan	LONGEST PASS COMPLETIONS (*-T	D)	
98* D. Pinkins/Matthew Thomas         Hississippi         11/01/78           97* Todd Ellis/Robert Brooks         East Carolina         09/17/88           94* D. Thompson/Damiere Byrd         UAB         09/15/12           93* Steve Taneyhill/Stanley Pritchett         Kentucky         09/23/95           89 Jake Bentley/Deebo Samuel         Florida         11/10/18           85* Dylan Thompson/Pharoh Cooper         Tennessee         11/01/18           85* Ed Clary/Ben Joe Williams         Catholic         11/28/38           82* Luke Doty/Jaheim Bell         Vanderbilt         10/16/21           81* Milke Hold/Eric Poole         Navy         11/17/84           80* Tommy Suggs/Jim Mitchell         Georgia         10/31/70           80* Stephen Garcia/Alshon Jeffery         Arkansas         11/07/09           80* Garry Harper/Horace Smith         Mississippi         10/21/18           80* Todd Ellis/Sterling Sharpe         Nebraska         10/03/87           79* Bobby Fuller/Eddie Miller         Florida State         11/09/91           78* Phil Petty/Ryan Brewer         Tennessee         10/22/11           78* Poylan Thompson/Pharoh Cooper         Mami (Fla.)         12/27/14           78* Prery Orth/Pharoh Cooper         Vanderbilt         10/15/75 <t< td=""><td>99* D. Pinkins/Troy Williamson</td><td>Virginia</td><td>09/06/03</td></t<>	99* D. Pinkins/Troy Williamson	Virginia	09/06/03
94* D. Thompson/Damiere Byrd         UAB         09/15/12           93* Steve Taneyhill/Monty Means         Louisiana Tectro           92* S. Taneyhill/Stanley Pritchett         Kentucky         09/23/95           89 Jake Bentley/Deebo Samuel         Florida         11/10/18           85* Dylan Thompson/Pharoh Cooper         Tennessee         11/07/18           82* Ed Clary/Ben Joe Williams         Catholic         11/28/38           82* Luke Doty/Jaheim Bell         Vanderbilt         10/16/21           81* Jeff Grantz/Philip Logan         Appalachar         11/10/78           80* Tommy Suggs/Jim Mitchell         Georgia         10/31/70           80* Tommy Suggs/Jim Mitchell         Georgia         10/03/87           80* Todd Ellis/Sterling Sharpe         Pittsburgh         10/03/87           80* Todd Ellis/Sterling Sharpe         Robraska         10/03/87           80* Todd Ellis/Sterling Sharpe         Rotrucky         10/09/99           78* Bobby Fuller/Eddie Miller         Floridastate         11/09/91           78* Phil Petty/Ryan Brewer         Floridastate         10/02/10           78* Pylan Thompson/Pharoh Cooper         Miscracka         10/10/10           78* Perry Orth/Pharoh Cooper         Vanderbilt         0/11/21           78* Perry Orth/Pharoh	98* D. Pinkins/Matthew Thomas	Mississippi	11/01/03
92* S. Taneyhill/Stanley Pritchett 92* S. Taneyhill/Stanley Pritchett 89	97* Todd Ellis/Robert Brooks	East Carolina	09/17/88
82* S. Taneyhill/Stanley Pritchett         Kentucky         09/23/95           89 Jake Bentley/Deebo Samuel         Florida         11/10/18           85* Dylan Thompson/Pharoh Cooper         Tennessee         11/01/18           82* Luke Doty/Jaheim Bell         Vanderbilt         10/16/21           81* Jeff Grantz/Philip Logan         Appalachiar St.11/08/75           81* Mike Hold/Eric Poole         Navy         11/17/84           80* Tommy Suggs/Jim Mitchell         Georgia         10/31/70           80* Stephen Garcia/Alshon Jeffery         Arkansas         11/07/09           80* Tommy Suggs/Jim Mitchell         Georgia         10/03/87           80* Tommy Suggs/Jim Mitchell         Georgia         10/05/85           80* Tombike Hold/Raynard Brown         Pittsburgh         10/05/85           80* Todd Ellis/Sterling Sharpe         Nebraska         10/03/87           79* Bobby Fuller/Eddie Miller         Florida State         11/09/91           78* Phil Petty/Ryan Brewer         Tennessee         10/28/00           78* Phil Petty/Ryan Brewer         Tennessee         10/22/11           78* Perry Orth/Pharoh Cooper         Wanderbilt         10/17/15           77* Jeff Grantz/Bob Halminski         Virginia         10/15/75           77* Todd Ellis/Ryan Bethea <td>94* D. Thompson/Damiere Byrd</td> <td>UAB</td> <td>09/15/12</td>	94* D. Thompson/Damiere Byrd	UAB	09/15/12
89 Jake Bentley/Deebo Samuel         Florida         11/10/14           85* Dylan Thompson/Pharoh Cooper Tennessee         11/01/14           83* G. Beckham/Kent Hagood         Pacific         11/07/81           82* Ed Clary/Ben Joe Williams         Catholic         11/28/38           82* Luke Doty/Jaheim Bell         Vanderbilt         10/16/21           81* Mike Hold/Eric Poole         Navy         11/17/84           80* Tommy Suggs/Jim Mitchell         Georgia         10/31/70           80* Stephen Garcia/Alshon Jeffery         Arkansas         11/07/09           80* Garry Harper/Horace Smith         Mississippi         10/21/78           80* Todd Ellis/Sterling Sharpe         Nebraska         10/03/87           79* Bobby Fuller/Eddie Miller         Florida State         11/09/91           78* Phil Petty/Ryan Brewer         Tennessee         10/28/00           78* Phil Petty/Ryan Brewer         Tennessee         10/22/71           78* Perry Orth/Pharoh Cooper         Miami (Fla)         10/15/75           77* Jofd Ellis/Ryan Bethea         Clemson         11/21/87           77* John McKinney/Philip Logan         Mississippi St.         09/28/96           77* D. Pinkins/Mattue Thomas         LSU         10/27/13           76* Spencer Rattler/Xavier Legette	93* Steve Taneyhill/Monty Means	Louisiana Tech	09/16/95
85* Dylan Thompson/Pharoh Cooper         Tennessee         11/01/14           83* G. Beckham/Kent Hagood         Pacific         11/07/81           82* Ed Clary/Ben Joe Williams         Catholic         11/28/38           82* Luke Doty/Jaheim Bell         Vanderbilt         10/16/21           81* Jeff Grantz/Philip Logan         Appalachian St.11/08/75           81* Mike Hold/Eric Poole         Navy         11/17/84           80* Tommy Suggs/Jim Mitchell         Georgia         10/31/70           80* Stephen Garcia/Alshon Jeffery         Arkansas         11/07/09           80* Garry Harper/Horace Smith         Mississippi         10/021/78           80* Mike Hold/Raynard Brown         Pittsburgh         10/05/85           80* Todd Ellis/Sterling Sharpe         Nebraska         10/03/87           79* Bobby Fuller/Eddie Miller         Florida State         11/09/91           78* Phil Petty/Ryan Brewer         Tennessee         10/28/00           78* Phil Petty/Ryan Brewer         Tennessee         10/02/12           78* Perry Orth/Pharoh Cooper         Miami (Fla)         12/27/14           78* Perry Orth/Pharoh Cooper         Miami (Fla)         10/15/75           77* Todd Ellis/Ryan Bethea         Clemson         11/21/87           77* D. Pinkins/Mattubew Thomas </td <td>92* S. Taneyhill/Stanley Pritchett</td> <td>Kentucky</td> <td>09/23/95</td>	92* S. Taneyhill/Stanley Pritchett	Kentucky	09/23/95
83* G. Beckham/Kent Hagood	89 Jake Bentley/Deebo Samuel	Florida	11/10/18
82* Ed Clary/Ben Joe Williams         Catholic         11/28/38           82* Luke Doty/Jaheim Bell         Vanderbilt         10/16/21           81* Jeff Grantz/Philip Logan         Appalachian St-1/08/75           81* Mike Hold/Eric Poole         Navy         11/17/84           80* Tommy Suggs/Jim Mitchell         Georgia         10/31/70           80* Stephen Garcia/Alshon Jeffery         Arkansas         11/07/09           80* Todd Ellis/Sterling Sharpe         Nebraska         10/03/87           79* Bobby Fuller/Eddie Miller         Florida State         11/09/91           78* Mikal Goodman/Kerry Hood         Kentucky         10/09/99           78* Phil Petty/Ryan Brewer         Tennessee         10/22/10           78* Connor Shaw/Alshon Jeffery         Nebraska         01/02/12           78* Perry Orth/Pharoh Cooper         Vanderbilt         10/17/15           78* Todd Ellis/Ryan Bethea         Clemson         11/21/87           77* Anthony Wright/Corey Bridges         Mississippi St         09/28/96           77* Anthony Wright/Corey Bridges         Mississippi St         09/28/96           77* D. Pinkins/Matthew Thomas         LSU         10/18/03           76 Zion McKinney/Philip Logan         Mismi (Ohio)         09/17/77           76* Spencer Rattler/X	85* Dylan Thompson/Pharoh Coope	r Tennessee	11/01/14
82* Luke Doty/Jaheim Bell         Vanderbilt         10/16/21           81* Jeff Grantz/Philip Logan         Appalachian St. 11/08/75           81* Mike Hold/Eric Poole         Navy         11/17/84           80* Tommy Suggs/Jim Mitchell         Georgia         10/31/70           80* Stephen Garcia/Alshon Jeffery         Arkansas         11/07/09           80* Garry Harper/Horace Smith         Mississippi         10/21/78           80* Mike Hold/Raynard Brown         Pittsburgh         10/05/85           80* Todd Ellis/Sterling Sharpe         Nebraska         10/09/99           78* Bobby Fuller/Eddie Miller         Florida State         11/09/91           78* Mikal Goodman/Kerry Hood         Kentucky         10/09/99           78* Phil Petty/Ryan Brewer         Tennessee         10/22/70           78* Polyan Thompson/Pharoh Cooper         Wiami (Fla.)         12/27/14           78* Perry Orth/Pharoh Cooper         Vanderbilt         10/15/75           77* Todd Ellis/Ryan Bethea         Clemson         11/21/87           77* Anthony Wright/Corey Bridges         Mississippi St.         09/28/96           77* D. Pinkins/Matthew Thomas         LSU         10/18/03           76 Zion McKinney/Philip Logan         Miami (Ohio)         09/17/77           76* Spencer Rattl	83* G. Beckham/Kent Hagood	Pacific	11/07/81
81* Jeff Grantz/Philip Logan         Appalachian St.11/08/75           81* Mike Hold/Eric Poole         Navy         11/17/84           80* Tommy Suggs/Jim Mitchell         Georgia         10/31/70           80* Stephen Garcia/Alshon Jeffery         Arkansas         11/07/09           80* Garry Harper/Horace Smith         Mississippi         10/21/78           80* Mike Hold/Raynard Brown         Pittsburgh         10/05/85           80* Todd Ellis/Sterling Sharpe         Nebraska         11/09/91           78* Bobby Fuller/Eddie Miller         Florida State         11/09/91           78* Mikal Goodman/Kerry Hood         Kentucky         10/08/99           78* Phil Petty/Ryan Brewer         Tennessee         10/28/00           78 Connor Shaw/Alshon Jeffery         Nebraska         01/02/12           78* Poylan Thompson/Pharoh Cooper         Vanderbilt         10/17/15           78* Perry Orth/Pharoh Cooper         Vanderbilt         10/17/15           77* Jeff Grantz/Bob Halminski         Virginia         10/15/75           77* Todd Ellis/Ryan Bethea         Clemson         11/21/87           77* Anthony Wright/Corey Bridges         Mississippi St.         09/28/96           77* Dinkins/Matthew Thomas         LSU         10/27/13           76* Zion McKinney/Philip	82* Ed Clary/Ben Joe Williams	Catholic	11/28/38
81* Mike Hold/Eric Poole         Navy         11/17/84           80* Tommy Suggs/Jim Mitchell         Georgia         10/31/70           80* Stephen Garcia/Alshon Jeffery         Arkansas         11/07/09           80* Garry Harper/Horace Smith         Mississippi         10/21/78           80* Mike Hold/Raynard Brown         Pittsburgh         10/05/85           80* Todd Ellis/Sterling Sharpe         Nebraska         10/03/87           79* Bobby Fuller/Eddie Miller         Florida State         11/09/91           78* Mikal Goodman/Kerry Hood         Kentucky         10/09/99           78* Phil Petty/Ryan Brewer         Tennessee         10/28/00           78* Poylan Thompson/Pharoh Cooper         Vanderbilt         10/17/15           78* Perry Orth/Pharoh Cooper         Vanderbilt         10/15/75           77* Jeff Grantz/Bob Halminski         Virginia         10/15/75           77* Todd Ellis/Ryan Bethea         Clemson         11/21/87           77* Anthony Wright/Corey Bridges         Mississippi St.         09/28/96           77* D. Pinkins/Matthew Thomas         LSU         10/18/03           76* Zion McKinney/Philip Logan         Misani (Ohio)         09/17/77           76* Spencer Rattler/Xavier Legette         Mississippi St.         09/23/23	82* Luke Doty/Jaheim Bell	Vanderbilt	10/16/21
80* Tommy Suggs/Jim Mitchell         Georgia         10/31/70           80* Stephen Garcia/Alshon Jeffery         Arkansas         11/07/09           80* Garry Harper/Horace Smith         Mississippi         10/21/78           80* Mike Hold/Raynard Brown         Pittsburgh         10/05/85           80* Todd Ellis/Sterling Sharpe         Nebraska         10/03/87           79* Bobby Fuller/Eddie Miller         Florida State         11/09/91           78* Mikal Goodman/Kerry Hood         Kentucky         10/09/99           78* Phil Petty/Ryan Brewer         Tennessee         10/28/00           78 Connor Shaw/Alshon Jeffery         Nebraska         01/02/12           78* Porly Orth/Pharoh Cooper         Vanderbilt         10/17/15           77* Jeff Grantz/Bob Halminski         Virginia         10/15/75           77* Todd Ellis/Ryan Bethea         Clemson         11/21/87           77* Anthony Wright/Corey Bridges         Mississippi St.         09/28/96           77* D. Pinkins/Matthew Thomas         LSU         10/18/03           76* Zion McKinney/Philip Logan         Miami (Ohio)         09/17/77           76* Connor Shaw/Damiere Byrd         Tennessee         10/27/13           75* Bobby Fuller/Eddie Miller         The Citadel         10/22/90 <td< td=""><td>81* Jeff Grantz/Philip Logan</td><td>Appalachian S</td><td>t.11/08/75</td></td<>	81* Jeff Grantz/Philip Logan	Appalachian S	t.11/08/75
80* Stephen Garcia/Alshon Jeffery         Arkansas         11/07/09           80* Garry Harper/Horace Smith         Mississippi         10/21/78           80* Mike Hold/Raynard Brown         Pittsburgh         10/05/85           80* Todd Ellis/Sterling Sharpe         Nebraska         10/03/87           79* Bobby Fuller/Eddie Miller         Florida State         11/09/91           78* Mikal Goodman/Kerry Hood         Kentucky         10/09/99           78* Phil Petty/Ryan Brewer         Tennessee         10/28/00           78 Connor Shaw/Alshon Jeffery         Nebraska         01/02/12           78* Dylan Thompson/Pharoh Cooper         Miami (Fla.)         12/27/14           78* Perry Orth/Pharoh Cooper         Vanderbilt         10/17/15           77* Jeff Grantz/Bob Halminski         Virginia         10/15/75           77 Todd Ellis/Ryan Bethea         Clemson         11/21/87           77* Anthony Wright/Corey Bridges         Mississippi St.         09/28/96           77* D. Pinkins/Matthew Thomas         LSU         10/18/03           76* Zion McKinney/Philip Logan         Miami (Ohio)         09/17/77           76* Spencer Rattler/Xavier Legette         Missisippi St.         09/23/23           75* Bobby Fuller/Eddie Miller         The Citadel         10/20/90	81* Mike Hold/Eric Poole	Navy	11/17/84
80* Garry Harper/Horace Smith         Mississippi         10/21/78           80* Mike Hold/Raynard Brown         Pittsburgh         10/05/85           80* Todd Ellis/Sterling Sharpe         Nebraska         10/03/87           79* Bobby Fuller/Eddie Miller         Florida State         11/09/91           78* Mikal Goodman/Kerry Hood         Kentucky         10/09/99           78* Phil Petty/Ryan Brewer         Tennessee         10/28/00           78 Connor Shaw/Alshon Jeffery         Nebraska         01/02/12           78* Dylan Thompson/Pharoh Cooper         Wanderbilt         10/17/15           78* Perry Orth/Pharoh Cooper         Vanderbilt         10/15/75           77 I Todd Ellis/Ryan Bethea         Clemson         11/21/87           77* Anthony Wright/Corey Bridges         Mississippi St.         09/28/96           77* D. Pinkins/Matthew Thomas         LSU         10/18/03           76 Zion McKinney/Philip Logan         Miami (Ohio)         09/17/77           76* Connor Shaw/Damiere Byrd         Tennessee         10/27/13           76* Spencer Rattler/Xavier Legette         Missisippi St.         09/23/23           75 Bobby Fuller/Eddie Miller         The Citadel         10/20/90           75* Jake Bentley/Bryan Edwards         Ole Miss         11/03/18 <t< td=""><td>80* Tommy Suggs/Jim Mitchell</td><td>Georgia</td><td>10/31/70</td></t<>	80* Tommy Suggs/Jim Mitchell	Georgia	10/31/70
80* Mike Hold/Raynard Brown         Pittsburgh         10/05/85           80* Todd Ellis/Sterling Sharpe         Nebraska         10/03/87           79* Bobby Fuller/Eddie Miller         Florida State         11/09/91           78* Mikal Goodman/Kerry Hood         Kentucky         10/09/99           78* Phil Petty/Ryan Brewer         Tennessee         10/28/00           78 Connor Shaw/Alshon Jeffery         Nebraska         01/02/12           78* Dylan Thompson/Pharoh Cooper         Wanderbilt         10/17/15           77* Jeff Grantz/Bob Halminski         Virginia         10/15/75           77 Todd Ellis/Ryan Bethea         Clemson         11/21/87           77* Anthony Wright/Corey Bridges         Mississippi St.         09/28/96           77* D. Pinkins/Matthew Thomas         LSU         10/18/03           76 Zion McKinney/Philip Logan         Miami (Ohio)         09/17/77           76* Connor Shaw/Damiere Byrd         Tennessee         10/27/13           76* Spencer Rattler/Xavier Legette         Mississippi St.         09/23/23           75 Bobby Fuller/Eddie Miller         The Citadel         10/20/90           75* Jake Bentley/Bryan Edwards         Ole Miss         11/03/18           75* Jake Bentley/Bryan Edwards         Missouri         09/21/19	80* Stephen Garcia/Alshon Jeffery	Arkansas	11/07/09
80* Todd Ellis/Sterling Sharpe         Nebraska         10/03/87           79* Bobby Fuller/Eddie Miller         Florida State         11/09/91           78* Mikal Goodman/Kerry Hood         Kentucky         10/09/99           78* Phil Petty/Ryan Brewer         Tennessee         10/28/00           78 Connor Shaw/Alshon Jeffery         Nebraska         01/02/12           78* Dylan Thompson/Pharoh Cooper         Miami (Fla.)         12/27/14           78* Perry Orth/Pharoh Cooper         Vanderbilt         10/15/75           77 Todd Ellis/Ryan Bethea         Clemson         11/21/87           77* Anthony Wright/Corey Bridges         Mississippi St.         09/28/96           77* D. Pinkins/Matthew Thomas         LSU         10/18/03           76 Zion McKinney/Philip Logan         Miami (Ohio)         09/17/77           76* Spencer Rattler/Xavier Legette         Missisippi St.         09/23/23           75 Bobby Fuller/Eddie Miller         The Citadel         10/20/90           75 A. Wright/Marcus Robinson         Mississippi St.         09/28/96           75* Jake Bentley/Bryan Edwards         Ole Miss         11/03/18           75* Ryan Hilinski/Shi Smith         Tennessee         10/26/19           75* Spencer Rattler/Xavier Legette         Missouri         09/23/23	80* Garry Harper/Horace Smith	Mississippi	10/21/78
79* Bobby Fuller/Eddie Miller         Florida State         11/09/91           78* Mikal Goodman/Kerry Hood         Kentucky         10/09/99           78* Phil Petty/Ryan Brewer         Tennessee         10/28/00           78* Connor Shaw/Alshon Jeffery         Nebraska         01/02/12           78* Dylan Thompson/Pharoh Cooper         Wanderbilt         10/17/15           78* Perry Orth/Pharoh Cooper         Vanderbilt         10/17/15           77* Jeff Grantz/Bob Halminski         Virginia         10/15/75           77 Todd Ellis/Ryan Bethea         Clemson         11/21/87           77* Anthony Wright/Corey Bridges         Mississippi St.         09/28/96           77* D. Pinkins/Matthew Thomas         LSU         10/18/03           76* Zion McKinney/Philip Logan         Miami (Ohio)         09/17/77           76* Spencer Rattler/Xavier Legette         Missisippi St.         09/23/23           75* Bobby Fuller/Eddie Miller         The Citadel         10/20/90           75* Jake Bentley/Bryan Edwards         Ole Miss         11/03/18           75* Jake Bentley/Deebo Samuel         Clemson         11/24/18           75* Ryan Hillinski/Shi Smith         Tennessee         10/26/19           75* Ryan Hillinski/Shi Smith         Tennessee         10/26/19	80* Mike Hold/Raynard Brown	Pittsburgh	10/05/85
78* Mikal Goodman/Kerry Hood         Kentucky         10/09/99           78* Phil Petty/Ryan Brewer         Tennessee         10/28/00           78 Connor Shaw/Alshon Jeffery         Nebraska         01/02/12           78* Dylan Thompson/Pharoh Cooper         Wanderbilt         10/17/15           78* Perry Orth/Pharoh Cooper         Vanderbilt         10/15/75           77* Jeff Grantz/Bob Halminski         Virginia         10/15/75           77 Todd Ellis/Ryan Bethea         Clemson         11/21/87           77* Anthony Wright/Corey Bridges         Mississippi St.         09/28/96           77* D. Pinkins/Matthew Thomas         LSU         10/18/03           76 Zion McKinney/Philip Logan         Miami (Ohio)         09/17/77           76* Connor Shaw/Damiere Byrd         Tennessee         10/27/13           76* Spencer Rattler/Xavier Legette         Mississippi St.         09/23/23           75 Bobby Fuller/Eddie Miller         The Citadel         10/20/90           75* Jake Bentley/Bryan Edwards         Ole Miss         11/03/18           75* Jake Bentley/Bryan Edwards         Ole Miss         11/24/18           75* Ryan Hillinski/Bryan Edwards         Missouri         09/21/19           75* Ryan Hillinski/Shi Smith         Tennessee         10/26/19	80* Todd Ellis/Sterling Sharpe	Nebraska	10/03/87
78* Phil Petty/Ryan Brewer         Tennessee         10/28/00           78 Connor Shaw/Alshon Jeffery         Nebraska         01/02/12           78* Dylan Thompson/Pharoh Cooper         Wiami (Fla.)         12/27/14           78* Perry Orth/Pharoh Cooper         Vanderbilt         10/17/15           77* Jeff Grantz/Bob Halminski         Virginia         10/15/75           77 Todd Ellis/Ryan Bethea         Clemson         11/21/87           77* Anthony Wright/Corey Bridges         Mississippi St.         09/28/96           77* D. Pinkins/Matthew Thomas         LSU         10/18/03           76 Zion McKinney/Philip Logan         Miami (Ohio)         09/17/77           76* Spencer Rattler/Xavier Legette         Missisippi St.         09/23/23           75* Bobby Fuller/Eddie Miller         The Citadel         10/20/90           75* Jake Bentley/Bryan Edwards         Ole Miss         11/03/18           75* Jake Bentley/Deebo Samuel         Clemson         11/24/18           75* Ryan Hillinski/Shi Smith         Tennessee         10/26/19           75* Ryan Hillinski/Shi Smith         Tennessee         10/26/19           75* Spencer Rattler/Xavier Legette         Missisippi St.         09/23/23           73* Carlisle Bell/Bru Boineau         Furman         11/17/28      <	79* Bobby Fuller/Eddie Miller	Florida State	11/09/91
78 Connor Shaw/Alshon Jeffery Nebraska 01/02/12 78* Dylan Thompson/Pharoh Cooper Miami (Fla.) 12/27/14 78* Perry Orth/Pharoh Cooper Vanderbilt 10/17/15 77* Jeff Grantz/Bob Halminski Virginia 10/15/75 77 Todd Ellis/Ryan Bethea Clemson 11/21/87 77* Anthony Wright/Corey Bridges Mississippi St. 09/28/96 77* D. Pinkins/Matthew Thomas LSU 10/18/03 76 Zion McKinney/Philip Logan Miami (Ohio) 09/17/77 76* Connor Shaw/Damiere Byrd Tennessee 10/27/13 76* Spencer Rattler/Xavier Legette Missisippi St. 09/23/23 75 Bobby Fuller/Eddie Miller The Citadel 10/20/90 75 A. Wright/Marcus Robinson Mississippi St. 09/28/96 75* Jake Bentley/Bryan Edwards Ole Miss 11/03/18 75* Ryan Hilinski/Bryan Edwards Missouri 09/21/19 75* Ryan Hilinski/Shi Smith Tennessee 10/26/19 75* Spencer Rattler/Xavier Legette Missisippi St. 09/23/23 73* Carlisle Bell/Bru Boineau Furman 11/17/28 73* Mackie Prickett/Buddy Frick Virginia 11/13/54 73* S. Newton/Troy Williamson USF 09/18/04 73 Dylan Thompson/Pharoh Cooper 72* Ron Bass/George Rogers Mississippi 10/15/77 72* Todd Ellis/Sterling Sharpe Clemson 11/22/86 72* Stephen Garcia/Alshon Jeffery Vanderbilt 10/23/10 72* Spencer Rattler/Antwane Wells Clemson 11/26/22	78* Mikal Goodman/Kerry Hood	Kentucky	10/09/99
78* Dylan Thompson/Pharoh Cooper 78* Perry Orth/Pharoh Cooper 77* Jeff Grantz/Bob Halminski 77* Jeff Grantz/Bob Halminski 77* Todd Ellis/Ryan Bethea 77* Anthony Wright/Corey Bridges 77* D. Pinkins/Matthew Thomas 76* Zion McKinney/Philip Logan 76* Connor Shaw/Damiere Byrd 76* Spencer Rattler/Xavier Legette 75* Bobby Fuller/Eddie Miller 75* Jake Bentley/Bryan Edwards 75* Jake Bentley/Deebo Samuel 75* Ryan Hillinski/Bryan Edwards 75* Ryan Hillinski/Bryan Edwards 75* Spencer Rattler/Xavier Legette 75* Ryan Hillinski/Shi Smith 75* Ryan Hillinski/Shi Smith 75* Spencer Rattler/Xavier Legette 75* Spencer Rattler/Xavier Legette 75* Ryan Hillinski/Bryan Edwards 75* Ryan Hillinski/Bryan Edwards 75* Ryan Hillinski/Bryan Edwards 75* Spencer Rattler/Xavier Legette 75* Spencer Rattler/Yavier Legette 75* Ryan Hillinski/Shi Smith 75* Increase 75* Op/18/04 75* Spencer Rattler/Yavier Legette 75* Spencer Rattler/Yavier Legette 75* Todd Ellis/Sterling Sharpe 75* Clemson 70/27/18 72* Todd Ellis/Sterling Sharpe 72* Stephen Garcia/Alshon Jeffery 72* Spencer Rattler/Antwane Wells 72* Spencer Rattler/Antwane Wells	78* Phil Petty/Ryan Brewer	Tennessee	10/28/00
78* Perry Orth/Pharoh Cooper 77* Jeff Grantz/Bob Halminski 77* Jeff Grantz/Bob Halminski 77* Todd Ellis/Ryan Bethea 77* Anthony Wright/Corey Bridges 77* Anthony Wright/Corey Bridges 77* D. Pinkins/Matthew Thomas 76 Zion McKinney/Philip Logan 76* Connor Shaw/Damiere Byrd 77* Bobby Fuller/Eddie Miller 75* Bobby Fuller/Eddie Miller 75* A. Wright/Marcus Robinson 75* Jake Bentley/Bryan Edwards 75* Jake Bentley/Deebo Samuel 75* Ryan Hillinski/Bryan Edwards 75* Ryan Hillinski/Shi Smith 75* Ryan Hillinski/Shi Smith 75* Spencer Rattler/Xavier Legette 75* Spencer Rattler/Xavier Legette 75* Newton/Troy Williamson 75* Snewton/Troy Williamson 75* Snew	78 Connor Shaw/Alshon Jeffery	Nebraska	01/02/12
77* Jeff Grantz/Bob HalminskiVirginia10/15/7577 Todd Ellis/Ryan BetheaClemson11/21/8777* Anthony Wright/Corey BridgesMississippi St.09/28/9677* D. Pinkins/Matthew ThomasLSU10/18/0376 Zion McKinney/Philip LoganMiami (Ohio)09/17/7776* Connor Shaw/Damiere ByrdTennessee10/27/1376* Spencer Rattler/Xavier LegetteMissisippi St.09/23/2375 Bobby Fuller/Eddie MillerThe Citadel10/20/9075 A. Wright/Marcus RobinsonMississippi St.09/28/9675* Jake Bentley/Bryan EdwardsOle Miss11/03/1875* Ryan Hilinski/Bryan EdwardsMissouri09/21/1975* Ryan Hilinski/Bryan EdwardsMissouri09/21/1975* Spencer Rattler/Xavier LegetteMissisippi St.09/23/2373* Carlisle Bell/Bru BoineauFurman11/17/2873* Mackie Prickett/Buddy FrickVirginia11/13/5473* S. Newton/Troy WilliamsonUSF09/18/0473 Dylan Thompson/Pharoh CooperSouth Alabam-11/22/1473 Jake Bentley/Bryan EdwardsTennessee10/27/1872* Ron Bass/George RogersMississippi10/15/7772* Todd Ellis/Sterling SharpeClemson11/22/8672* Stephen Garcia/Alshon JefferyVanderbilt10/23/1072* Spencer Rattler/Antwane WellsClemson11/26/22	78* Dylan Thompson/Pharoh Coope	r Miami (Fla.)	12/27/14
77 Todd Ellis/Ryan Bethea Clemson 11/21/87 77* Anthony Wright/Corey Bridges Mississippi St. 09/28/96 77* D. Pinkins/Matthew Thomas LSU 10/18/03 76 Zion McKinney/Philip Logan Miami (Ohio) 09/17/77 76* Connor Shaw/Damiere Byrd Tennessee 10/27/13 76* Spencer Rattler/Xavier Legette Missisippi St. 09/23/23 75 Bobby Fuller/Eddie Miller The Citadel 10/20/90 75 A. Wright/Marcus Robinson Mississippi St. 09/28/96 75* Jake Bentley/Bryan Edwards Ole Miss 11/03/18 75* Jake Bentley/Deebo Samuel Clemson 11/24/18 75* Ryan Hillinski/Bryan Edwards Missouri 09/21/19 75* Ryan Hillinski/Shi Smith Tennessee 10/26/19 75* Spencer Rattler/Xavier Legette Missisippi St. 09/23/23 73* Carlisle Bell/Bru Boineau Furman 11/17/28 73* Mackie Prickett/Buddy Frick Virginia 11/13/54 73* S. Newton/Troy Williamson USF 09/18/04 73 Dylan Thompson/Pharoh Cooper South Alabam=11/22/18 72* Ron Bass/George Rogers Mississippi 10/15/77 72* Todd Ellis/Sterling Sharpe Clemson 11/22/86 72* Stephen Garcia/Alshon Jeffery Vanderbilt 10/23/10 72* Spencer Rattler/Antwane Wells Clemson 11/26/22	78* Perry Orth/Pharoh Cooper	Vanderbilt	10/17/15
77* Anthony Wright/Corey Bridges Mississippi St. 09/28/96 77* D. Pinkins/Matthew Thomas LSU 10/18/03 76 Zion McKinney/Philip Logan Miami (Ohio) 09/17/77 76* Connor Shaw/Damiere Byrd Tennessee 10/27/13 76* Spencer Rattler/Xavier Legette Missisippi St. 09/23/23 75 Bobby Fuller/Eddie Miller The Citadel 10/20/90 75 A. Wright/Marcus Robinson Mississippi St. 09/28/96 75* Jake Bentley/Bryan Edwards Ole Miss 11/03/18 75* Jake Bentley/Deebo Samuel Clemson 11/24/18 75* Ryan Hillinski/Bryan Edwards Missouri 09/21/19 75* Ryan Hillinski/Shi Smith Tennessee 10/26/19 75* Spencer Rattler/Xavier Legette Missisippi St. 09/23/23 73* Carlisle Bell/Bru Boineau Furman 11/17/28 73* Mackie Prickett/Buddy Frick Virginia 11/13/54 73* S. Newton/Troy Williamson USF 09/18/04 73 Dylan Thompson/Pharoh Cooper South Alabami 11/22/14 73 Jake Bentley/Bryan Edwards Tennessee 10/27/18 72* Ron Bass/George Rogers Mississippi 10/15/77 72* Todd Ellis/Sterling Sharpe Clemson 11/22/86 72* Stephen Garcia/Alshon Jeffery Vanderbilt 10/23/10 72* Spencer Rattler/Antwane Wells Clemson 11/26/22	77* Jeff Grantz/Bob Halminski	Virginia	10/15/75
77* D. Pinkins/Matthew Thomas LSU 10/18/03 76 Zion McKinney/Philip Logan Miami (Ohio) 09/17/77 76* Connor Shaw/Damiere Byrd Tennessee 10/27/13 76* Spencer Rattler/Xavier Legette Missisippi St. 09/23/23 75 Bobby Fuller/Eddie Miller The Citadel 10/20/90 75 A. Wright/Marcus Robinson Mississippi St. 09/28/96 75* Jake Bentley/Bryan Edwards Ole Miss 11/03/18 75* Jake Bentley/Deebo Samuel Clemson 11/24/18 75* Ryan Hilinski/Bryan Edwards Missouri 09/21/19 75* Ryan Hilinski/Shi Smith Tennessee 10/26/19 75* Spencer Rattler/Xavier Legette Missisippi St. 09/23/23 73* Carlisle Bell/Bru Boineau Furman 11/17/28 73* Mackie Prickett/Buddy Frick Virginia 11/13/54 73* S. Newton/Troy Williamson USF 09/18/04 73 Dylan Thompson/Pharoh Cooper South Alabam-11/22/14 73 Jake Bentley/Bryan Edwards Tennessee 10/27/18 72* Ron Bass/George Rogers Mississippi 10/15/77 72* Todd Ellis/Sterling Sharpe Clemson 11/22/86 72* Stephen Garcia/Alshon Jeffery Vanderbilt 10/23/10 72* Spencer Rattler/Antwane Wells Clemson 11/26/22	77 Todd Ellis/Ryan Bethea	Clemson	11/21/87
76 Zion McKinney/Philip Logan Miami (Ohio) 09/17/77 76* Connor Shaw/Damiere Byrd Tennessee 10/27/13 76* Spencer Rattler/Xavier Legette Missisippi St. 09/23/23 75 Bobby Fuller/Eddie Miller The Citadel 10/20/90 75 A. Wright/Marcus Robinson Mississippi St. 09/28/96 75* Jake Bentley/Bryan Edwards Ole Miss 11/03/18 75* Jake Bentley/Deebo Samuel Clemson 11/24/18 75* Ryan Hillinski/Bryan Edwards Missouri 09/21/19 75* Ryan Hillinski/Shi Smith Tennessee 10/26/19 75* Spencer Rattler/Xavier Legette Missisippi St. 09/23/23 73* Carlisle Bell/Bru Boineau Furman 11/17/28 73* Mackie Prickett/Buddy Frick Virginia 11/13/54 73* S. Newton/Troy Williamson USF 09/18/04 73 Dylan Thompson/Pharoh Cooper South Alabamati 1/22/14 73 Jake Bentley/Bryan Edwards Tennessee 10/27/18 72* Ron Bass/George Rogers Mississippi 10/15/77 72* Todd Ellis/Sterling Sharpe Clemson 11/22/86 72* Stephen Garcia/Alshon Jeffery Vanderbilt 10/23/10 72* Spencer Rattler/Antwane Wells Clemson 11/26/22	77* Anthony Wright/Corey Bridges	Mississippi St.	09/28/96
76* Connor Shaw/Damiere Byrd Tennessee 10/27/13 76* Spencer Rattler/Xavier Legette Missisippi St. 09/23/23 75 Bobby Fuller/Eddie Miller The Citadel 10/20/90 75 A. Wright/Marcus Robinson Mississippi St. 09/28/96 75* Jake Bentley/Bryan Edwards Ole Miss 11/03/18 75* Jake Bentley/Deebo Samuel Clemson 11/24/18 75* Ryan Hillinski/Bryan Edwards Missouri 09/21/19 75* Ryan Hillinski/Shi Smith Tennessee 10/26/19 75* Spencer Rattler/Xavier Legette Missisippi St. 09/23/23 73* Carlisle Bell/Bru Boineau Furman 11/17/28 73* Mackie Prickett/Buddy Frick Virginia 11/13/54 73* S. Newton/Troy Williamson USF 09/18/04 73 Dylan Thompson/Pharoh Cooper South Alabam-11/22/14 73 Jake Bentley/Bryan Edwards Tennessee 10/27/18 72* Ron Bass/George Rogers Mississippi 10/15/77 72* Todd Ellis/Sterling Sharpe Clemson 11/22/86 72* Stephen Garcia/Alshon Jeffery Vanderbilt 10/23/10 72* Spencer Rattler/Antwane Wells Clemson 11/26/22	77* D. Pinkins/Matthew Thomas	LSU	10/18/03
76* Spencer Rattler/Xavier Legette Missisippi St. 09/23/23 75 Bobby Fuller/Eddie Miller The Citadel 10/20/90 75 A. Wright/Marcus Robinson Mississippi St. 09/28/96 75* Jake Bentley/Bryan Edwards Ole Miss 11/03/18 75* Jake Bentley/Deebo Samuel Clemson 11/24/18 75* Ryan Hilinski/Bryan Edwards Missouri 09/21/19 75* Ryan Hilinski/Shi Smith Tennessee 10/26/19 75* Spencer Rattler/Xavier Legette Missisippi St. 09/23/23 73* Carlisle Bell/Bru Boineau Furman 11/17/28 73* Mackie Prickett/Buddy Frick Virginia 11/13/54 73* S. Newton/Troy Williamson USF 09/18/04 73 Dylan Thompson/Pharoh Cooper South Alabam-11/22/14 73 Jake Bentley/Bryan Edwards Tennessee 10/27/18 72* Ron Bass/George Rogers Mississippi 10/15/77 72* Todd Ellis/Sterling Sharpe Clemson 11/22/86 72* Spencer Rattler/Antwane Wells Clemson 11/26/22	76 Zion McKinney/Philip Logan	Miami (Ohio)	09/17/77
75 Bobby Fuller/Eddie Miller The Citadel 10/20/90 75 A. Wright/Marcus Robinson Mississippi St. 09/28/96 75* Jake Bentley/Bryan Edwards Ole Miss 11/03/18 75* Jake Bentley/Deebo Samuel Clemson 11/24/18 75* Ryan Hilinski/Bryan Edwards Missouri 09/21/19 75* Ryan Hilinski/Shi Smith Tennessee 10/26/19 75* Spencer Rattler/Xavier Legette Missisippi St. 09/23/23 73* Carlisle Bell/Bru Boineau Furman 11/17/28 73* Mackie Prickett/Buddy Frick Virginia 11/13/54 73* S. Newton/Troy Williamson USF 09/18/04 73 Dylan Thompson/Pharoh Cooper South Alabamat 11/22/14 73 Jake Bentley/Bryan Edwards Tennessee 10/27/18 72* Ron Bass/George Rogers Mississippi 10/15/77 72* Todd Ellis/Sterling Sharpe Clemson 11/22/86 72* Spencer Rattler/Antwane Wells Clemson 11/26/22	76* Connor Shaw/Damiere Byrd	Tennessee	10/27/13
75 A. Wright/Marcus Robinson Mississippi St. 09/28/96 75* Jake Bentley/Bryan Edwards Ole Miss 11/03/18 75* Jake Bentley/Deebo Samuel Clemson 11/24/18 75* Ryan Hilinski/Bryan Edwards Missouri 09/21/19 75* Ryan Hilinski/Shi Smith Tennessee 10/26/19 75* Spencer Rattler/Xavier Legette Missisippi St. 09/23/23 73* Carlisle Bell/Bru Boineau Furman 11/17/28 73* Mackie Prickett/Buddy Frick Virginia 11/13/54 73* S. Newton/Troy Williamson USF 09/18/04 73 Dylan Thompson/Pharoh Cooper South Alabam-11/22/14 73 Jake Bentley/Bryan Edwards Tennessee 10/27/18 72* Ron Bass/George Rogers Mississippi 10/15/77 72* Todd Ellis/Sterling Sharpe Clemson 11/22/86 72* Stephen Garcia/Alshon Jeffery Vanderbilt 10/23/10 72* Spencer Rattler/Antwane Wells Clemson 11/26/22	76* Spencer Rattler/Xavier Legette	Missisippi St.	09/23/23
75* Jake Bentley/Bryan Edwards Ole Miss 11/03/18 75* Jake Bentley/Deebo Samuel Clemson 11/24/18 75* Ryan Hilinski/Bryan Edwards Missouri 09/21/19 75* Ryan Hilinski/Shi Smith Tennessee 10/26/19 75* Spencer Rattler/Xavier Legette Missisippi St. 09/23/23 73* Carlisle Bell/Bru Boineau Furman 11/17/28 73* Mackie Prickett/Buddy Frick Virginia 11/13/54 73* S. Newton/Troy Williamson USF 09/18/04 73 Dylan Thompson/Pharoh Cooper South Alabamat 11/22/14 73 Jake Bentley/Bryan Edwards Tennessee 10/27/18 72* Ron Bass/George Rogers Mississippi 10/15/77 72* Todd Ellis/Sterling Sharpe Clemson 11/22/86 72* Stephen Garcia/Alshon Jeffery Vanderbilt 10/23/10 72* Spencer Rattler/Antwane Wells Clemson 11/26/22	75 Bobby Fuller/Eddie Miller	The Citadel	10/20/90
75* Jake Bentley/Deebo Samuel Clemson 11/24/18 75* Ryan Hilinski/Bryan Edwards Missouri 09/21/19 75* Ryan Hilinski/Shi Smith Tennessee 10/26/19 75* Spencer Rattler/Xavier Legette Missisippi St. 09/23/23 73* Carlisle Bell/Bru Boineau Furman 11/17/28 73* Mackie Prickett/Buddy Frick Virginia 11/13/54 73* S. Newton/Troy Williamson USF 09/18/04 73 Dylan Thompson/Pharoh Cooper South Alabam=11/22/14 73 Jake Bentley/Bryan Edwards Tennessee 10/27/18 72* Ron Bass/George Rogers Mississippi 10/15/77 72* Todd Ellis/Sterling Sharpe Clemson 11/22/86 72* Stephen Garcia/Alshon Jeffery Vanderbilt 10/23/10 72* Spencer Rattler/Antwane Wells Clemson 11/26/22	75 A. Wright/Marcus Robinson	Mississippi St.	09/28/96
75* Ryan Hilinski/Bryan Edwards Missouri 09/21/19 75* Ryan Hilinski/Shi Smith Tennessee 10/26/19 75* Spencer Rattler/Xavier Legette Missisippi St. 09/23/23 73* Carlisle Bell/Bru Boineau Furman 11/17/28 73* Mackie Prickett/Buddy Frick Virginia 11/13/54 73* S. Newton/Troy Williamson USF 09/18/04 73 Dylan Thompson/Pharoh Cooper South Alabamativi 1/22/14 73 Jake Bentley/Bryan Edwards Tennessee 10/27/18 72* Ron Bass/George Rogers Mississippi 10/15/77 72* Todd Ellis/Sterling Sharpe Clemson 11/22/86 72* Stephen Garcia/Alshon Jeffery Vanderbilt 10/23/10 72* Spencer Rattler/Antwane Wells Clemson 11/26/22	75* Jake Bentley/Bryan Edwards	Ole Miss	11/03/18
75* Ryan Hilinski/Shi Smith Tennessee 10/26/19 75* Spencer Rattler/Xavier Legette Missisippi St. 09/23/23 73* Carlisle Bell/Bru Boineau Furman 11/17/28 73* Mackie Prickett/Buddy Frick Virginia 11/13/54 73* S. Newton/Troy Williamson USF 09/18/04 73 Dylan Thompson/Pharoh Cooper South Alabam 11/22/14 73 Jake Bentley/Bryan Edwards Tennessee 10/27/18 72* Ron Bass/George Rogers Mississippi 10/15/77 72* Todd Ellis/Sterling Sharpe Clemson 11/22/86 72* Stephen Garcia/Alshon Jeffery Vanderbilt 10/23/10 72* Spencer Rattler/Antwane Wells Clemson 11/26/22	75* Jake Bentley/Deebo Samuel	Clemson	11/24/18
75* Spencer Rattler/Xavier Legette Missisippi St. 09/23/23 73* Carlisle Bell/Bru Boineau Furman 11/17/28 73* Mackie Prickett/Buddy Frick Virginia 11/13/54 73* S. Newton/Troy Williamson USF 09/18/04 73 Dylan Thompson/Pharoh Cooper South Alabamat 11/22/14 73 Jake Bentley/Bryan Edwards Tennessee 10/27/18 72* Ron Bass/George Rogers Mississippi 10/15/77 72* Todd Ellis/Sterling Sharpe Clemson 11/22/86 72* Stephen Garcia/Alshon Jeffery Vanderbilt 10/23/10 72* Spencer Rattler/Antwane Wells Clemson 11/26/22	75* Ryan Hilinski/Bryan Edwards	Missouri	09/21/19
73* Carlisle Bell/Bru Boineau Furman 11/17/28 73* Mackie Prickett/Buddy Frick Virginia 11/13/54 73* S. Newton/Troy Williamson USF 09/18/04 73 Dylan Thompson/Pharoh Cooper South Alabam-11/22/14 73 Jake Bentley/Bryan Edwards Tennessee 10/27/18 72* Ron Bass/George Rogers Mississippi 10/15/77 72* Todd Ellis/Sterling Sharpe Clemson 11/22/86 72* Stephen Garcia/Alshon Jeffery Vanderbilt 10/23/10 72* Spencer Rattler/Antwane Wells Clemson 11/26/22	75* Ryan Hilinski/Shi Smith	Tennessee	10/26/19
73* Mackie Prickett/Buddy Frick Virginia 11/13/54 73* S. Newton/Troy Williamson USF 09/18/04 73 Dylan Thompson/Pharoh Cooper South Alabama11/22/14 73 Jake Bentley/Bryan Edwards Tennessee 10/27/18 72* Ron Bass/George Rogers Mississippi 10/15/77 72* Todd Ellis/Sterling Sharpe Clemson 11/22/86 72* Stephen Garcia/Alshon Jeffery Vanderbilt 10/23/10 72* Spencer Rattler/Antwane Wells Clemson 11/26/22	75* Spencer Rattler/Xavier Legette	Missisippi St.	09/23/23
73* S. Newton/Troy Williamson USF 09/18/04 73 Dylan Thompson/Pharoh Cooper South Alabama11/22/14 73 Jake Bentley/Bryan Edwards Tennessee 10/27/18 72* Ron Bass/George Rogers Mississippi 10/15/77 72* Todd Ellis/Sterling Sharpe Clemson 11/22/86 72* Stephen Garcia/Alshon Jeffery Vanderbilt 10/23/10 72* Spencer Rattler/Antwane Wells Clemson 11/26/22	73* Carlisle Bell/Bru Boineau	Furman	11/17/28
73 Dylan Thompson/Pharoh Cooper South Alabam 11/22/14 73 Jake Bentley/Bryan Edwards Tennessee 10/27/18 72* Ron Bass/George Rogers Mississippi 10/15/77 72* Todd Ellis/Sterling Sharpe Clemson 11/22/86 72* Stephen Garcia/Alshon Jeffery Vanderbilt 10/23/10 72* Spencer Rattler/Antwane Wells Clemson 11/26/22	73* Mackie Prickett/Buddy Frick	Virginia	11/13/54
73Jake Bentley/Bryan EdwardsTennessee10/27/1872* Ron Bass/George RogersMississippi10/15/7772* Todd Ellis/Sterling SharpeClemson11/22/8672* Stephen Garcia/Alshon JefferyVanderbilt10/23/1072* Spencer Rattler/Antwane WellsClemson11/26/22	73* S. Newton/Troy Williamson	USF	09/18/04
72* Ron Bass/George Rogers Mississippi 10/15/77 72* Todd Ellis/Sterling Sharpe Clemson 11/22/86 72* Stephen Garcia/Alshon Jeffery Vanderbilt 10/23/10 72* Spencer Rattler/Antwane Wells Clemson 11/26/22	73 Dylan Thompson/Pharoh Coope	r South Alabam	a11/22/14
72* Todd Ellis/Sterling Sharpe Clemson 11/22/86 72* Stephen Garcia/Alshon Jeffery Vanderbilt 10/23/10 72* Spencer Rattler/Antwane Wells Clemson 11/26/22	73 Jake Bentley/Bryan Edwards	Tennessee	10/27/18
72* Stephen Garcia/Alshon Jeffery Vanderbilt 10/23/10 72* Spencer Rattler/Antwane Wells Clemson 11/26/22	72* Ron Bass/George Rogers	Mississippi	10/15/77
72* Spencer Rattler/Antwane Wells Clemson 11/26/22	72* Todd Ellis/Sterling Sharpe	Clemson	11/22/86
·	72* Stephen Garcia/Alshon Jeffery	Vanderbilt	10/23/10
71+ F Min-f-IJ/FJ7-L-I Vin-in-i- 10/00/27	72* Spencer Rattler/Antwane Wells	Clemson	11/26/22
/1^ Emmen Wingheld/Ed Zobei Virginia 10/08/2/	71* Emmen Wingfield/Ed Zobel	Virginia	10/08/27
71* Mike Hold/Ira Hillary East Carolina 10/27/84	71* Mike Hold/Ira Hillary	East Carolina	10/27/84

70* Jeff Grant/Philip Logan	Wake Forest	11/15/75
70* Mike Hold/Sterling Sharpe	East Carolina	10/26/85
70* D. Pinkins/Troy Williamson	Clemson	11/23/02
70* Stephen Garcia/Alshon Jeffery	Tennessee	10/30/10
70 Dylan Thompson/Nick Jones	Michigan	01/01/13
70 Jake Bentley/Bryan Edwards	Akron	12/01/18
69* Dan Reeves/Bobby Bryant	Wake Forest	11/14/64
69 Blake Williamson/Toby Cates	Tennessee	10/30/93
69 Stephen Garcia/Moe Brown	Mississippi	09/24/09
69 Stephen Garcia/Alshon Jeffery	Auburn	09/25/10
69* Dylan Thompson/Nick Jones	Texas A&M	08/28/14
69* Dakereon Joyner/Jaheim Bell	North Carolina	12/30/21
68* Mackie Prickett/Carl Brazell	North Carolina	11/05/55
68* Jake Bentley/Deebo Samuel	Kentucky	09/16/17
68* Dakereon Joyner/Antwane Wells	Vanderbilt	11/05/22
67 Bill Troup/Eddie Muldrow	Clemson	11/25/72
66* Chris Smelley/Jared Cook	Arkansas	11/08/08
66 Phil Petty/Corey Alexander	Boise State	09/01/01
66* Zeb Noland/Jaheim Bell	North Carolina	12/30/21
65* Harold Mauney/Earl Clary	Wofford	09/23/33
65 Andy LeHeup/Jay Saldi	Florida State	11/17/73
65* Don. Pinkins/Troy Williamson	Georgia	09/11/04
65* Connor Shaw/Shaq Roland	North Carolina	08/29/13
65 Spencer Rattler/Juju McDowell	Clemson	11/26/22
65 Spencer Rattler/Xavier Legette	Jacksonville St	.11/04/23
64* Todd Ellis/Ryan Bethea	East Carolina	10/28/86
64 Blake Mitchell/Mike Davis	UCF	09/01/05
64 Spencer Rattler/Antwane Wells	Arkansas	09/10/22
64 Blake Mitchell/Sidney Rice	Florida	11/12/05
63 Chris Smelley/Jared Cook	Ole Miss	10/04/08
63 Mike Hold/Thomas Dendy	NC State	11/02/85
62 Tommy Suggs/Benny Galloway	Virginia	11/02/68
62 Jay Lynn Hodgin/E. Muldrow	Appalachian St	.11/09/74
62* Garry Harper/Zion McKinney	Notre Dame	10/29/79
62* Garry Harper/Horace Smith	Wake Forest	11/05/80
62 Mike Hold/Ira Hillary	Georgia	09/29/84
62 Anthony Wright/Boo Williams	Kentucky	10/10/98
62 Connor Shaw/D.L. Moore	Georgia	10/06/12
62* Connor Shaw/Damiere Byrd	Kentucky	09/29/13
62* Jake Bentley/Hayden Hurst	Arkansas	10/07/17
62* Spencer Rattler/Antwane Wells	Arkansas	09/10/22

### Passing Leaders by Year

by Year					
Year	Player	Comp-Att	Yards		
1949	Bo Hagan	29-57	356		
1950	John Boyle Ed Pasky	29-84 21-52	383 196		
1951	Dick Balka	26-57	401		
1952	Johnny Gramling	61-144	709		
1953	Johnny Gramling	68-132	1,045		
1954 1955	Mackie Prickett Mackie Prickett	68-116 35-73	682 513		
1955	Mackie Prickett	35-73 15-44	193		
1957	Alex Hawkins	9-12	153		
1958	Bobby Bunch	13-23	177		
1959	Steve Satterfield Dave Sowell	17-44 17-38	180		
1960 1961	Jim Costen	61-146	190 764		
1962	Dan Reeves	66-131	930		
1963	Dan Reeves	62-146	657		
1964 1965	Dan Reeves Mike Fair	83-164 89-175	974 1,049		
1966	Mike Fair	31-82	467		
1967	Mike Fair	79-165	970		
1968	Tommy Suggs	110-207	1,544		
1969 1970	Tommy Suggs Tommy Suggs	109-196 136-269	1,342 2,030		
1971	Glenn Morris	104-229	1,313		
1972	Dobby Grossman	61-117	874		
4077	Bill Troup	56-129	758		
1973 1974	Jeff Grantz Jeff Grantz	62-121 39-95	864 642		
1975	Jeff Grantz	120-216	1,815		
1976	Ron Bass	110-199	1,320		
1977	Ron Bass	82-176	1,140		
1978 1979	Garry Harper Garry Harper	62-135 73-143	776 929		
1980	Garry Harper	90-177	1,266		
1981	Gordon Beckham	92-180	1,221		
1982	Gordon Beckham	63-146	725		
1983 1984	Allen Mitchell Mike Hold	80-172 64-137	1,142 1,385		
1985	Mike Hold	107-208	1,596		
1986	Todd Ellis	205-340	3,020		
1987	Todd Ellis	241-432	3,206		
1988 1989	Todd Ellis Todd Ellis	198-391 103-187	2,353 1,374		
1990	Bobby Fuller	171-294	2,372		
1991	Bobby Fuller	202-340	2,524		
1992	Steve Taneyhill	86-162	1,272		
1993 1994	Steve Taneyhill Steve Taneyhill	149-291 257-403	1,930 2,486		
1995	Steve Taneyhill	261-389	3,094		
1996	Anthony Wright	131-244	1,850		
1997	Anthony Wright Anthony Wright	139-252 145-273	1,685		
1998 1999	Phil Petty	65-146	1,899 803		
2000	Phil Petty	170-315	2,285		
2001	Phil Petty	164-288	1,926		
2002 2003	Corey Jenkins Dondrial Pinkins	100-180 162-322	1,334 2,127		
2003	Syvelle Newton	70-131	1,093		
2005	Blake Mitchell	186-315	2,370		
2006	Blake Mitchell	135-202	1,789		
2007 2008	Blake Mitchell Chris Smelley	152-255 169-302	1,747 1,922		
2009	Stephen Garcia	239-432	2,862		
2010	Stephen Garcia	224-349	3,059		
2011	Connor Shaw	123-188	1,448		
2012 2013	Connor Shaw Connor Shaw	154-228 180-284	1,956 2,447		
2013	Dylan Thompson	270-451	3,564		
2015	Perry Orth	143-261	1,929		
2016	Jake Bentley	125-190	1,420		
2017 2018	Jake Bentley Jake Bentley	245-394 240-388	2,794 3,171		
2018	Ryan Hilinski	236-406	2,357		
2020	Collin Hill	127-215	1,411		
2021	Luke Doty	86-143	975		
2022 2023	Spencer Rattler Spencer Rattler	264-399 275-399	3,026 3,186		
	Special natural		5,100		

### Game

### **RUSHING YARDS**

1.	Brandon Bennett vs. East Tenn. St. (10/5/91)	278
2.	Jeff Grantz vs. Ohio (10/20/73)	260
3.	Steve Wadiak vs. Clemson (10/19/50)	256
4.	Marcus Lattimore vs. Navy (9/17/11)	246
5.	Kevin Harris vs. Ole Miss (11/14/20)	243
6.	George Rogers vs. Wake Forest (11/18/78)	237
7.	Rico Dowdle vs. Western Carolina (11/19/16).	226
8.	George Rogers vs. Duke (10/11/80)	224
9.	George Rogers vs. NC State (11/3/79)	217
10.	Derek Watson vs. E. Michigan (9/16/00)	215

KU.	SHING ALLEWIP IS	
1.	Marcus Lattimore vs. Florida (11/13/10)	.40
2.	Ron Bass vs. North Carolina (10/26/74)	. 39
3.	George Rogers vs. Wake Forest (11/15/80)	. 38
4.	Marcus Lattimore vs. Georgia (9/11/10)	. 37
	Marcus Lattimore vs. Navy (9/17/11)	. 37
6.	George Rogers vs. Michigan (9/27/80)	. 36
	George Rogers vs. Duke (10/11/80)	. 36
8.	George Rogers vs. Oklahoma State (10/6/79)	. 35
	George Rogers vs. Georgia (11/1/80)	. 35
10.	Earl Clary vs. Clemson (10/19/33)	. 33
	Warren Muir vs. North Carolina (9/23/67)	. 33
	Mike Dingle vs. Virginia Tech (9/22/90)	. 33
	Duce Staley vs. Auburn (10/5/96)	. 33

#### **RUSHING TOUCHDOWNS**

1.	Kevin Harris vs. Ole Miss (11/14/20)	5
2.	Many, Last: M. Lloyd vs. Charlotte (9/24/22)	3

### Season

#### **RUSHING YARDS**

1.	George Rogers (1980)	1,894
2.	George Rogers (1979)	1,681
3.	Marcus Lattimore (2010)	1,197
4.	Mike Davis (2013)	1,183
5.	Kevin Harris (2020)	1,138
6.	Kevin Long (1975)	1,133
7.	Duce Staley (1996)	1,116
8.	Clarence Williams (1975)	1,073
9.	Derek Watson (2000)	1,066
10.	Harold Green (1987)	1,022
11.	George Rogers (1978)	1,006

#### **RUSHING ATTEMPTS**

1. George Rogers (1980)	324
2. George Rogers (1979)	313
3. Marcus Lattimore (2010)	249
4. Harold Green (1987)	229
5. Duce Staley (1996)	218
6. Johnnie Wright (1981)	212
7. Mike Davis (2013)	20
8. Harold Green (1989)	201
9. Mike Davis (2014)	199
10. Brandon Bennett (1993)	19

#### **RUSHING TOUCHDOWNS**

Ι.	Marcus Lattimore (2010)	1/
2.	Harold Green (1987)	15
	Kevin Harris (2020)	15
4.	George Rogers (1980)	14
5.	Jeff Grantz (1975)	12
	Andrew Pinnock (2001)	12
7.	Derek Watson (2000)	11
	Marcus Lattimore (2012)	11
	Mike Davis (2013)	11
10.	Marcus Lattimore (2011)	10



Mike Davis



### **Rico Dowdle**

#### **RUSHING AVERAGE (Min. 40 Att.)**

<ol> <li>Steve Wadiak (1948)</li> </ol>	8.2 (51 for 420)
2. Mike Caskey (1954)	6.7 (83 for 556)
3. Carl Brazell (1955)	6.6 (46 for 305)
ZaQuandre White (2021)	6.6 (88 for 583)
5. Gene Wilson (1953)	6.5 (77 for 502)
Troy Hambrick (1996)	6.5 (43 for 281)
7. A.J. Turner (2018)	6.4 (46 for 294)
Lorenzo Nuñez (2015)	6.4 (59 for 375)
9. Thomas Dendy (1984)	6.2 (103 for 634)
Kevin Harris (2020)	.6.2 (185 for 1,138)

RUSHING YARDS BY A QUARTERBACK

1. Corey Jenkins (2002)...... 655

### Career

RUSHING ATTEMPTS	
1. George Rogers (1977-80)	95
2. Harold Green (1986-89)	70
3. Brandon Bennett (1991-94)	68
4. Marcus Lattimore (2010-12)	55
4. Johnnie Wright (1977-81)	55
5. Steve Wadiak (1948-51)	54
6. Warren Muir (1967-69)	52
Mike Davis (2005-08)	52
8. Jay Lynn Hodgin (1972-74)	51
9. Thomas Dendy (1982-85)	49
10. Cory Boyd (2003-07)	46

# 1,000-Yard Career Rushers

No.	PLAYER	YEARS	ATT.	YARDS	AVG.
1.	George Rogers	1977-80	954	5,204	5.5
2.	Brandon Bennett	1991-94	681	3,055	4.5
3.	Harold Green	1986-89	702	3,005	4.3
4.	Steve Wadiak	1948-51	543	2,878	5.3
5.	Thomas Dendy	1982-85	494	2,767	5.6
6.	Marcus Lattimore	2010-12	555	2,677	4.8
7.	Johnnie Wright	1977-81	552	2,589	4.7
8.	Jay Lynn Hodgin	1972-74	515	2,478	4.8
9.	Mike Davis	2012-14	454	2,440	5.4
10.	Kevin Long	1973-76	447	2,372	5.3
11.	Clarence Williams	1974-76	440	2,311	5.3
12.	Cory Boyd	2003-07	464	2,267	4.9
13.	Warren Muir	1967-69	523	2,234	4.3
14.	Mike Davis	2005-08	523	2,231	4.3
15.	Rico Dowdle	2016-19	428	2,251	5.1
16.	Derek Watson	1999-01	437	2,107	4.8
10. 17.	Kent Hagood	1981-85	365	2,078	5.5
18.	Kevin Harris	2019-21	358	1,976	5.5
19.	Bishop Strickland	1947-50	381	1,976	5.2
20.	Duce Staley	1947-30	345	1,852	5.4
20.	Andrew Pinnock	1999-02	422	1,852	4.4
22.	Brandon Wilds	2011-15	422 379	1,832	4.4
			379 386		4.9 4.7
23. 24.	Rob DeBoer	1990-93	386 452	1,810	4.7 3.7
	Connor Shaw	2010-13		1,683	5.7 5.2
25. 26.	Spencer Clark	1976-79	319 389	1,652	5.2 4.2
	Mike Dingle	1988-90		1,634	
27.	Troy Hambrick	1996-98	302	1,586	5.3
28.	Jeff Grantz	1972-75	405	1,577	3.9
29.	Alex Hawkins	1956-58	339	1,490	4.4
30.	Kenny Miles	2009-12	315	1,341	4.3
31.	A.J. Turner	2016-19	264	1,336	5.1
32.	Mike Caskey	1952-55	232	1,276	5.5
33.	Daccus Turman	2002-05	281	1,255	4.5
34.	King Dixon	1956-58	288	1,250	4.3
35.	Steve Dorsey	1976-79	297	1,216	4.1
36.	Stanley Pritchett	1992-95	266	1,178	4.4
37.	Ron Bass	1973-77	446	1,167	2.6
38.	Carl Brazell	1952-55	203	1,163	5.7
39.	Ben Garnto	1965-67	277	1,151	4.2
40.	Gene Wilson	1951-53	268	1,145	4.3
41.	Demetris Summers	2003-04	212	1,125	5.3
42.	Tommy Simmons	1969-71	324	1,109	3.4
43.	Billy Gambrell	1960-62	225	1,066	4.7
44.	Todd Berry	1980-83	211	1,027	4.9
45.	Rudy Holloman	1967-69	255	1,010	4.0
	-				

### **RUSHING TOUCHDOWNS**

1. Marcus Lattimore (2010-12)	38
2. George Rogers (1977-80)	31
Harold Green (1986-89)	31
4. Brandon Bennett (1991-94)	27
Andrew Pinnock (1999-02)	27
6. Jeff Grantz (1973-75)	26
7. Cory Boyd (2003-07)	23
Kevin Harris (2019-21)	23
9. Jay Lynn Hodgin (1972-74)	22
Mike Davis (2012-14)	22

#### **RUSHING AVERAGE (1,000-Yard Minimum)**

1.	Carl Brazell (1952-55)	5.7	(203	for	1,163)
2.	Thomas Dendy (1982-85)	5.6	(494	for	2,767)
3.	Kevin Harris (2019-21)	5.5	(358	for	1,976)
	Kent Hagood (1981-85)	5.5	(365	for	2,014)
	Mike Caskey (1952-55)	5.5	(232	for	1,276)
	Anthony Smith (1983-86)	5.5	(183	for	1,004)
	George Rogers (1977-80)	5.5	(954	for	5,204)
8.	Mike Davis (2012-14)	5.4	(454	for	2,440)
	Duce Staley (1995-96)	5.4	(345	for	1,852)
10.	Demetris Summers (2003-04)	5.3	(212	for	1,125)
	Kevin Long (1973-76)	5.3	(447	for	2,372)
	Steve Wadiak (1948-51)	5.3	(543	for	2,878)
	Clarence Williams (1974-76)	5.3	(440	for	2,311)
	Trov Hambrick (1996-98)	5.3	(302	for	1.586)



ION	IGEST RUNS (*-TD)		
96*	• •	Geo. Washington	10/27/50
89	Ben Garnto	Wake Forest	10/15/65
89*	Brandon Bennett	East Tenn. State	10/05/91
88*	Bobby Wallace	Middle Tennessee	
88*	Kevin Harris	Vanderbilt	10/10/20
87*	Carl Brazell	Wofford	09/17/55
84*	Carl West	Pacific	09/06/80
80*	George Rogers	Florida State	10/10/79
80*	Trevin Smith	Eastern Michigan	9/16/00
78*	Billy Gambrell	Northwestern	09/12/62
77*	Heyward King	Wake Forest	11/30/57
77	Spencer Clark	Clemson	11/09/77
75*	Troy Hambrick	Clemson	11/23/96
75*	Mike Davis	North Carolina	08/29/13
75	Mike Davis	Georgia	09/07/13
75*	A.J. Turner	Texas A&M	10/01/16
75*		Chas. Southern	09/07/19
75*	Mario Anderson	Tennessee	09/30/23
74*	Ben Garnto	NC State	10/02/65
74*	Kent Hagood	East Carolina	10/27/84
73*	Steve Wadiak	Clemson	10/19/50
73*	Steve Satterfield	Virginia	11/07/59
73*	D. Reeves/B. Gambrell		11/10/62
	[Reeves (9 yards) to		
72*	Carl Brazell	Virginia	11/26/55
72*	George Rogers	Wake Forest	11/18/78
72*	0 0	Pacific	09/06/80
72*	Mario Anderson	Vanderbilt	11/11/23
71*	Pharoh Cooper	Coastal Carolina	11/23/13
70*	Phil Cantore	Clemson	10/21/43
70*	Thomas Dendy	Navy	11/13/82
70*	Troy Hambrick	Kentucky	10/10/98
70	Pharoh Cooper	Vanderbilt	09/20/14
70*	Brandon Wilds	Tennessee	11/01/14
69*	Carroll McClain	North Carolina	11/05/55
69*	Billy Gambrell	Wake Forest	09/30/61
69	Clarence Williams	Virginia	10/09/76
69	Mon Denson	Ole Miss	11/03/18
68*		Arkansas	10/14/00
68*	Melvin Ingram	Georgia	09/10/11
67	Carl Huggins	Wake Forest	11/06/63
66*	Bru Boineau	Clemson	10/23/30
66	Steve Wadiak	Clemson	10/19/50
66*	Bobby Drawdy	Geo. Washington	
66*	Alex Hawkins	Furman	11/03/56 10/31/15
66 65*	Perry Orth Derek Watson	Texas A&M Eastern Michigan	
		North Carolina	10/10/70
65*	Billy Ray Rice		
64 64	Johnnie Wright Connor Shaw	Duke	10/11/80
63	Jay Lynn Hodgin	Michigan Wake Forest	01/01/13 11/16/74
63*	ZaQuandre White	Eastern Illinois	09/04/21
62*	Bobby Giles	Clemson	10/04/46
61*	Thomas Dendy	Cincinnati	10/04/40
61	Thomas Dendy	NC State	10/30/82
61*	Anthony Smith	The Citadel	08/31/85
61*	Derek Watson	Clemson	11/18/00
61*	Bruce Ellington	Kentucky	10/08/11
61	Mon Denson	Akron	12/01/18
60*	Rudy Holloman	Duke	09/20/69
60*	Johnnie Wright	Cincinnati	10/18/80
60*	Connor Shaw	The Citadel	11/19/11
59	Kevin Harris	Kentucky	12/05/20
58*	Buddy Bennett	Virginia	12/03/60
58*	Spencer Clark	Wake Forest	11/12/77
58*	Carl West	Cincinnati	10/18/80
58*	Duce Staley	Kentucky	10/12/96
58*	Derek Watson	Kentucky	10/18/00
58	Derek Watson	Kentucky	10/06/01
58	Marcus Lattimore	Troy	11/20/10
58	Shon Carson	Florida	11/16/13
57*	Randy Spinks	Wake Forest	11/04/72
57*	Thomas Dendy	Florida State	11/10/84
57*	Mon Denson	Chas. Southern	09/07/19
56	Steve Mixon	Kentucky	10/12/96
55	George Rogers	NC State	10/04/80
55*	Greg Welch	East Carolina	10/26/85
54	Troy Hambrick	Clemson	11/21/97
54	Demetris Summers		09/20/03

54	ZaQuandre White	Florida	11/06/21
53	Jack Morris	Wake Forest	11/26/60
53*	Randy Chastain	Wake Forest	11/15/75
53	Troy Hambrick	Florida	11/16/96
53	Ace Sanders	Southern Miss	09/02/10
53*	Mike Davis	Central Florida	09/28/13
52	Hugh Stoddard	Clemson	10/24/29
52*	Jay Lynn Hodgin	NC State	11/03/73
52*	Brandon Bennett	Louisiana Tech	09/18/93
52	Jamari Smith	Coastal Carolina	11/23/13
52*	Christian Beal-Smith	Vanderbilt	11/05/22
50	Mike Davis	UAB	09/15/12

# Multiple 100-Yard Rushers in a Game

10/06/50	Furman	Steve Wadiak, 109
		Bishop Strickland, 100
10/27/50	George Washing	gton Steve Wadiak, 182
		Bishop Strickland, 114
11/02/74	NC State	Ron Bass, 121
		Clarence Williams, 105
10/04/75	Baylor	Kevin Long, 133
		Clarence Williams, 111
11/01/75	NC State	Keving Long, 160
		Clarence Williams, 150
11/22/75	Clemson	Clarence Williams, 160
		Jeff Grantz, 122
09/30/78	Georgia	Johnnie Wright, 156
		George Rogers, 128
10/27/79	Notre Dame	Spencer Clark, 116
		George Rogers, 113
11/03/79	NC State	George Rogers, 217
		Spencer Clark, 103
09/06/80	Pacific	George Rogers, 153
		Carl West, 113
11/13/82	Navy	Thomas Dendy, 156
		Todd Berry, 129
11/03/84	NC State	Kent Hagood, 111
		Thomas Dendy, 106
11/16/85	Navy	Thomas Dendy, 156
		Anthony Smith, 123
		Mike Hold, 104
10/07/89	East Carolina	Mike Dingle, 117
		Albert Haynes, 101
10/13/90	East Carolina	Rob DeBoer, 165
		Mike Dingle, 113
10/17/92	Mississippi State	Brandon Bennett, 129
		Rob DeBoer, 107
11/23/96	Clemson	Troy Hambrick, 135
		Duce Staley, 133
10/21/00	Vanderbilt	Andrew Pinnock, 135
		Derek Watson, 128
10/20/01	Vanderbilt	Andrew Pinnock, 106
		Derek Watson, 105
09/15/0/	South Carolina S	
	_	Mike Davis, 102
10/18/14	Furman	Mike Davis, 111
		David Williams, 110
09/0//19	Charleston Sout	
00/20/40	1/	Mon Denson, 118
09/28/19	Kentucky	Tavien Feaster, 107
44 (00 (01	EL 1.1.	Rico Dowdle, 102
11/06/21	Fiorida	Kevin Harris, 128
		ZaQuandre White, 111
1		

## Rushing Leaders by Year

	by Yea	Ш	
Year	Player	Yards	Avg.
1947	Bishop Strickland	510	5.4
1948	Steve Wadiak	420	8.2
1949 1950	Steve Wadiak Steve Wadiak	775 998	5.1 6.1
1951	Steve Wadiak	685	3.9
1952	Gene Wilson	403	3.1
1953	Gene Wilson	502	6.5
1954 1955	Mike Caskey Carl Brazell	556 305	6.7 6.6
1956	King Dixon	655	4.8
1957	Alex Hawkins	450	4.1
1958	John Saunders	653	5.1
1959 1960	Phil Lavoie Buddy Bennett	522 401	4.3 5.1
1960	Dick Day	400	4.0
1962	Billy Gambrell	582	5.5
1963	Marty Rosen	382	4.4
1964	Phil Branson Ben Garnto	276 437	3.2 4.9
1965 1966	Benny Galloway	580	4.5
1967	Warren Muir	805	4.3
1968	Rudy Holloman	530	4.8
1969	Warren Muir	969	4.3
1970 1971	Tommy Simmons Tommy Simmons	572 430	3.5 3.4
1972	Jay Lynn Hodgin	675	3.6
1973	Jay Lynn Hodgin	862	5.0
1974	Jay Lynn Hodgin	941	6.1
1975 1976	Kevin Long Clarence Williams	1,133 873	6.0 5.0
1977	Spencer Clark	777	5.8
1978	George Rogers	1,006	5.7
1979	George Rogers	1,681	5.4
1980 1981	George Rogers Johnnie Wright	1,894 834	5.8 3.9
1981	Thomas Dendy	848	6.1
1983	Thomas Dendy	725	5.5
1984	Thomas Dendy	634	6.2
1985	Thomas Dendy	560	4.7
1986 1987	Anthony Smith Harold Green	469 1,022	4.9 4.5
1988	Harold Green	606	3.7
1989	Harold Green	989	4.9
1990	Mike Dingle Brandon Bennett	746 702	4.0 4.6
1991 1992	Brandon Bennett	646	4.0
1993	Brandon Bennett	853	4.4
1994	Brandon Bennett	854	4.5
1995	Duce Staley Duce Staley	736	5.8
1996 1997	Troy Hambrick	1,116 604	5.1 5.3
1998	Troy Hambrick	701	4.9
1999	Derek Watson	394	3.5
2000	Derek Watson	1,066	5.7
2001 2002	Andrew Pinnock Corey Jenkins	622 655	5.4 4.1
2003	Daccus Turman	657	4.9
2004	Demetris Summers	487	5.5
2005	Mike Davis Cory Boyd	666	4.6 5.0
2006 2007	Cory Boyd	823 903	5.0
2008	Mike Davis	573	3.5
2009	Kenny Miles	626	5.4
2010	Marcus Lattimore	1,197	4.8 5.0
2011 2012	Marcus Lattimore Marcus Lattimore	818 662	4.6
2013	Mike Davis	1,183	5.8
2014	Mike Davis	982	4.9
2015	Brandon Wilds	567 764	4.6 5.7
2016 2017	Rico Dowdle A.J. Turner	764 531	5.7 5.4
2018	Rico Dowdle	654	5.3
2019	Tavien Feaster	672	5.4
2020 2021	Kevin Harris Kevin Harris	1,138	6.2 4.3
2021	MarShawn Lloyd	659 573	5.2
2023	Mario Anderson	707	4.9

Marcus Lattimore



. 4

. 2

100-Yeb   100-Yeb   100-Yeb   120-Yeb   120-								
Chairs   C								10/17/92
256   Seve Wadlak   Clemson   10/19/90   128   Derey Watter   10/19/90   129   Derey Watter								
246   Marcus Lattimore   Navy   09/11/11   128   Miles Device   101/12/01   129   Miles Device								
243   Central Farins   Oil Miss   11/14/20   128   Misle David   Artansas   10712/13   128   Misle David   Artansas   10712/13   128   Misle David   10712/13   127   128   Misle David   10712/13   127   Misle David   10712/13   127   Misle David   10712/13   127   Misle David   1072/13   Misl								
1225   Rico Downfile   Western Carolina   11/19/16   128   Education   12/19/16   129   129   129   129   129   129   129   129   129   129   129   129   129   129   129   129   129   129   129   129   129   129   129   129   129   129   129   129   129   129   129   129   129   129   129   129   129   129   129   129   129   129   129   129   129   129   129   129   129   129   129   129   129   129   129   129   129   129   129   129   129   129   129   129   129   129   129   129   129   129   129   129   129   129   129   129   129   129   129   129   129   129   129   129   129   129   129   129   129   129   129   129   129   129   129   129   129   129   129   129   129   129   129   129   129   129   129   129   129   129   129   129   129   129   129   129   129   129   129   129   129   129   129   129   129   129   129   129   129   129   129   129   129   129   129   129   129   129   129   129   129   129   129   129   129   129   129   129   129   129   129   129   129   129   129   129   129   129   129   129   129   129   129   129   129   129   129   129   129   129   129   129   129   129   129   129   129   129   129   129   129   129   129   129   129   129   129   129   129   129   129   129   129   129   129   129   129   129   129   129   129   129   129   129   129   129   129   129   129   129   129   129   129   129   129   129   129   129   129   129   129   129   129   129   129   129   129   129   129   129   129   129   129   129   129   129   129   129   129   129   129   129   129   129   129   129   129   129   129   129   129   129   129   129   129   129   129   129   129   129   129   129   129   129   129   129   129   129   129   129   129   129   129   129   129   129   129   129   129   129   129   129   129   129   129   129   129   129   129   129   129   129   129   129   129   129   129   129   129   129   129   129   129   129   129   129   129   129   129   129   129   129   129   129   129   129   129   129   129   129   129   129   129   129   129   129   129	243						Arkansas	
2247   George Rogers   Company   C								
215   George Rogers   MC State   11/05/79   128   Keyin Harris   Cermon   11/22/69   11/22/69   11/22/69   11/22/69   11/22/69   11/22/69   11/22/69   11/22/69   11/22/69   11/22/69   11/22/69   11/22/69   11/22/69   11/22/69   11/22/69   11/22/69   11/22/69   11/22/69   11/22/69   11/22/69   11/22/69   11/22/69   11/22/69   11/22/69   11/22/69   11/22/69   11/22/69   11/22/69   11/22/69   11/22/69   11/22/69   11/22/69   11/22/69   11/22/69   11/22/69   11/22/69   11/22/69   11/22/69   11/22/69   11/22/69   11/22/69   11/22/69   11/22/69   11/22/69   11/22/69   11/22/69   11/22/69   11/22/69   11/22/69   11/22/69   11/22/69   11/22/69   11/22/69   11/22/69   11/22/69   11/22/69   11/22/69   11/22/69   11/22/69   11/22/69   11/22/69   11/22/69   11/22/69   11/22/69   11/22/69   11/22/69   11/22/69   11/22/69   11/22/69   11/22/69   11/22/69   11/22/69   11/22/69   11/22/69   11/22/69   11/22/69   11/22/69   11/22/69   11/22/69   11/22/69   11/22/69   11/22/69   11/22/69   11/22/69   11/22/69   11/22/69   11/22/69   11/22/69   11/22/69   11/22/69   11/22/69   11/22/69   11/22/69   11/22/69   11/22/69   11/22/69   11/22/69   11/22/69   11/22/69   11/22/69   11/22/69   11/22/69   11/22/69   11/22/69   11/22/69   11/22/69   11/22/69   11/22/69   11/22/69   11/22/69   11/22/69   11/22/69   11/22/69   11/22/69   11/22/69   11/22/69   11/22/69   11/22/69   11/22/69   11/22/69   11/22/69   11/22/69   11/22/69   11/22/69   11/22/69   11/22/69   11/22/69   11/22/69   11/22/69   11/22/69   11/22/69   11/22/69   11/22/69   11/22/69   11/22/69   11/22/69   11/22/69   11/22/69   11/22/69   11/22/69   11/22/69   11/22/69   11/22/69   11/22/69   11/22/69   11/22/69   11/22/69   11/22/69   11/22/69   11/22/69   11/22/69   11/22/69   11/22/69   11/22/69   11/22/69   11/22/69   11/22/69   11/22/69   11/22/69   11/22/69   11/22/69   11/22/69   11/22/69   11/22/69   11/22/69   11/22/69   11/22/69   11/22/69   11/22/69   11/22/69   11/22/69   11/22/69   11/22/69   11/22/69   11/22/69   11/22/69   11/22/69   11/22/69   11/22/69   1								
215   Derek Watson   Eastern Michigan   99/16/00   127   Warren Muir   1/25/76   1/25/70   1/25/70   1/25/70   1/25/70   1/25/70   1/25/70   1/25/70   1/25/70   1/25/70   1/25/70   1/25/70   1/25/70   1/25/70   1/25/70   1/25/70   1/25/70   1/25/70   1/25/70   1/25/70   1/25/70   1/25/70   1/25/70   1/25/70   1/25/70   1/25/70   1/25/70   1/25/70   1/25/70   1/25/70   1/25/70   1/25/70   1/25/70   1/25/70   1/25/70   1/25/70   1/25/70   1/25/70   1/25/70   1/25/70   1/25/70   1/25/70   1/25/70   1/25/70   1/25/70   1/25/70   1/25/70   1/25/70   1/25/70   1/25/70   1/25/70   1/25/70   1/25/70   1/25/70   1/25/70   1/25/70   1/25/70   1/25/70   1/25/70   1/25/70   1/25/70   1/25/70   1/25/70   1/25/70   1/25/70   1/25/70   1/25/70   1/25/70   1/25/70   1/25/70   1/25/70   1/25/70   1/25/70   1/25/70   1/25/70   1/25/70   1/25/70   1/25/70   1/25/70   1/25/70   1/25/70   1/25/70   1/25/70   1/25/70   1/25/70   1/25/70   1/25/70   1/25/70   1/25/70   1/25/70   1/25/70   1/25/70   1/25/70   1/25/70   1/25/70   1/25/70   1/25/70   1/25/70   1/25/70   1/25/70   1/25/70   1/25/70   1/25/70   1/25/70   1/25/70   1/25/70   1/25/70   1/25/70   1/25/70   1/25/70   1/25/70   1/25/70   1/25/70   1/25/70   1/25/70   1/25/70   1/25/70   1/25/70   1/25/70   1/25/70   1/25/70   1/25/70   1/25/70   1/25/70   1/25/70   1/25/70   1/25/70   1/25/70   1/25/70   1/25/70   1/25/70   1/25/70   1/25/70   1/25/70   1/25/70   1/25/70   1/25/70   1/25/70   1/25/70   1/25/70   1/25/70   1/25/70   1/25/70   1/25/70   1/25/70   1/25/70   1/25/70   1/25/70   1/25/70   1/25/70   1/25/70   1/25/70   1/25/70   1/25/70   1/25/70   1/25/70   1/25/70   1/25/70   1/25/70   1/25/70   1/25/70   1/25/70   1/25/70   1/25/70   1/25/70   1/25/70   1/25/70   1/25/70   1/25/70   1/25/70   1/25/70   1/25/70   1/25/70   1/25/70   1/25/70   1/25/70   1/25/70   1/25/70   1/25/70   1/25/70   1/25/70   1/25/70   1/25/70   1/25/70   1/25/70   1/25/70   1/25/70   1/25/70   1/25/70   1/25/70   1/25/70   1/25/70   1/25/70   1/25/70   1/25/70   1/25/70   1/25/70   1/2								
212   Marcus Lattimore   Florida   11/15/10   12/25/74   12/25   12/25/76   12/25/76   12/25/76   12/25/76   12/25/76   12/25/76   12/25/76   12/25/76   12/25/76   12/25/76   12/25/76   12/25/76   12/25/76   12/25/76   12/25/76   12/25/76   12/25/76   12/25/76   12/25/76   12/25/76   12/25/76   12/25/76   12/25/76   12/25/76   12/25/76   12/25/76   12/25/76   12/25/76   12/25/76   12/25/76   12/25/76   12/25/76   12/25/76   12/25/76   12/25/76   12/25/76   12/25/76   12/25/76   12/25/76   12/25/76   12/25/76   12/25/76   12/25/76   12/25/76   12/25/76   12/25/76   12/25/76   12/25/76   12/25/76   12/25/76   12/25/76   12/25/76   12/25/76   12/25/76   12/25/76   12/25/76   12/25/76   12/25/76   12/25/76   12/25/76   12/25/76   12/25/76   12/25/76   12/25/76   12/25/76   12/25/76   12/25/76   12/25/76   12/25/76   12/25/76   12/25/76   12/25/76   12/25/76   12/25/76   12/25/76   12/25/76   12/25/76   12/25/76   12/25/76   12/25/76   12/25/76   12/25/76   12/25/76   12/25/76   12/25/76   12/25/76   12/25/76   12/25/76   12/25/76   12/25/76   12/25/76   12/25/76   12/25/76   12/25/76   12/25/76   12/25/76   12/25/76   12/25/76   12/25/76   12/25/76   12/25/76   12/25/76   12/25/76   12/25/76   12/25/76   12/25/76   12/25/76   12/25/76   12/25/76   12/25/76   12/25/76   12/25/76   12/25/76   12/25/76   12/25/76   12/25/76   12/25/76   12/25/76   12/25/76   12/25/76   12/25/76   12/25/76   12/25/76   12/25/76   12/25/76   12/25/76   12/25/76   12/25/76   12/25/76   12/25/76   12/25/76   12/25/76   12/25/76   12/25/76   12/25/76   12/25/76   12/25/76   12/25/76   12/25/76   12/25/76   12/25/76   12/25/76   12/25/76   12/25/76   12/25/76   12/25/76   12/25/76   12/25/76   12/25/76   12/25/76   12/25/76   12/25/76   12/25/76   12/25/76   12/25/76   12/25/76   12/25/76   12/25/76   12/25/76   12/25/76   12/25/76   12/25/76   12/25/76   12/25/76   12/25/76   12/25/76   12/25/76   12/25/76   12/25/76   12/25/76   12/25/76   12/25/76   12/25/76   12/25/76   12/25/76   12/25/76   12/25/76   12/25/76   12/25/76   12/25/76								
211								
1935   Duce Staley   Centucky   10/04/80   127   Rico Dowdle   Remessee   10/29/16   10/29/18   10/29/18   10/29/18   10/29/18   10/29/18   10/29/18   10/29/18   10/29/18   10/29/18   10/29/18   10/29/18   10/29/18   10/29/18   10/29/18   10/29/18   10/29/18   10/29/18   10/29/18   10/29/18   10/29/18   10/29/18   10/29/18   10/29/18   10/29/18   10/29/18   10/29/18   10/29/18   10/29/18   10/29/18   10/29/18   10/29/18   10/29/18   10/29/18   10/29/18   10/29/18   10/29/18   10/29/18   10/29/18   10/29/18   10/29/18   10/29/18   10/29/18   10/29/18   10/29/18   10/29/18   10/29/18   10/29/18   10/29/18   10/29/18   10/29/18   10/29/18   10/29/18   10/29/18   10/29/18   10/29/18   10/29/18   10/29/18   10/29/18   10/29/18   10/29/18   10/29/18   10/29/18   10/29/18   10/29/18   10/29/18   10/29/18   10/29/18   10/29/18   10/29/18   10/29/18   10/29/18   10/29/18   10/29/18   10/29/18   10/29/18   10/29/18   10/29/18   10/29/18   10/29/18   10/29/18   10/29/18   10/29/18   10/29/18   10/29/18   10/29/18   10/29/18   10/29/18   10/29/18   10/29/18   10/29/18   10/29/18   10/29/18   10/29/18   10/29/18   10/29/18   10/29/18   10/29/18   10/29/18   10/29/18   10/29/18   10/29/18   10/29/18   10/29/18   10/29/18   10/29/18   10/29/18   10/29/18   10/29/18   10/29/18   10/29/18   10/29/18   10/29/18   10/29/18   10/29/18   10/29/18   10/29/18   10/29/18   10/29/18   10/29/18   10/29/18   10/29/18   10/29/18   10/29/18   10/29/18   10/29/18   10/29/18   10/29/18   10/29/18   10/29/18   10/29/18   10/29/18   10/29/18   10/29/18   10/29/18   10/29/18   10/29/18   10/29/18   10/29/18   10/29/18   10/29/18   10/29/18   10/29/18   10/29/18   10/29/18   10/29/18   10/29/18   10/29/18   10/29/18   10/29/18   10/29/18   10/29/18   10/29/18   10/29/18   10/29/18   10/29/18   10/29/18   10/29/18   10/29/18   10/29/18   10/29/18   10/29/18   10/29/18   10/29/18   10/29/18   10/29/18   10/29/18   10/29/18   10/29/18   10/29/18   10/29/18   10/29/18   10/29/18   10/29/18   10/29/18   10/29/18   10/29/18   10/29/18   10/29/18   1	211	Ron Bass			127		Louisiana Tech	
1975   Duce Staley   Centrucky   10/12/96   126   Rein Bass   Appalachian State   11/10/75   126   Rein Farris   11/10/75   127   Rein Farris   11/10/75   128   Rein Farris   11/10/75								
187   Duce Staley   Central Florida   Garden   171/1479   125   Mike Caskey   Miscaskey								
186   Seve Wadiak   Main   111/49   125   Mike Caskey   Army   09/25/54   Missouri   12/30/75   126   Missouri   12/30/75   127   127   127   127   127   127   127   127   127   127   127   127   127   127   127   127   127   127   127   127   127   127   127   127   127   127   127   127   127   127   127   127   127   127   127   127   127   127   127   127   127   127   127   127   127   127   127   127   127   127   127   127   127   127   127   127   127   127   127   127   127   127   127   127   127   127   127   127   127   127   127   127   127   127   127   127   127   127   127   127   127   127   127   127   127   127   127   127   127   127   127   127   127   127   127   127   127   127   127   127   127   127   127   127   127   127   127   127   127   127   127   127   127   127   127   127   127   127   127   127   127   127   127   127   127   127   127   127   127   127   127   127   127   127   127   127   127   127   127   127   127   127   127   127   127   127   127   127   127   127   127   127   127   127   127   127   127   127   127   127   127   127   127   127   127   127   127   127   127   127   127   127   127   127   127   127   127   127   127   127   127   127   127   127   127   127   127   127   127   127   127   127   127   127   127   127   127   127   127   127   127   127   127   127   127   127   127   127   127   127   127   127   127   127   127   127   127   127   127   127   127   127   127   127   127   127   127   127   127   127   127   127   127   127   127   127   127   127   127   127   127   127   127   127   127   127   127   127   127   127   127   127   127   127   127   127   127   127   127   127   127   127   127   127   127   127   127   127   127   127   127   127   127   127   127   127   127   127   127   127   127   127   127   127   127   127   127   127   127   127   127   127   127   127   127   127   127   127   127   127   127   127   127   127   127   127   127   127   127   127   127   127   127   127   127   127   127   127   127   127								
1885         Steve/Wadials         Millar         11/11/49         125         Milke Davis         Missouri         12/30/05           1886         Jeff Crandition         Clemsons         11/47/70         124         John Rose         11/07/79           1887         Marcus Lattimore         10/07/19         124         John Rose         Coroge Rogers         Clemson         11/07/79           189         Marcus Lattimore         Ceorge Rogers         Ceorgia         09/11/10         125         Anthony Smith         Navy         11/16/85           177         Ceorge Rogers         Georgia         09/10/11         122         Anthony Smith         Navy         11/16/85           178         Marcia Lattimore         Georga         Op/10/11         122         Marcia Marcia         Marcia         Marcia         Marcia         Marcia         Marcia         Marcia         Marcia         Marcia         Marcia         Marcia         Marcia         Marcia         Marcia         Marcia         Marcia         Marcia         Marcia         Marcia         Marcia <t< td=""><td></td><td></td><td></td><td></td><td></td><td></td><td></td><td></td></t<>								
Marcus Lattimore   Tennessee   10/30/10   124   Dan Reeves   NCState   11/10/62		Steve Wadiak						
1825   Steve Wadals   Congress   100-04/14   124   Thomas Dendy   Cincinant   100/2/82   102-1475   125   Congres Rogers   Cernsjan   11/25/78   127   Congres Rogers   Cernsjan   11/25/78   127   Ceorge Rogers   Cernsjan   11/25/78   128   Anthony Smith   Nay III   11/26/78   127   Ceorge Rogers   Ceorgia   10/19/19   122   Jay Lynn Hodgin   Cernsjan   10/20/38   Wake Forest   11/16/80   122   Jay Lynn Hodgin   Cernsjan   10/20/38   Wake Forest   11/26/70   122   Jay Lynn Hodgin   Cernsjan   10/20/38   Ceorge Rogers   Cernsjan   11/20/20   122   Brandon Bennett   Cernsjan   11/26/74   122   Darcus Lurman   Darcus Lurma			Clemson					
Seve Wadiak   Geo Wäshington   10/27/50   123   George Rogers   Clemson   11/25/78   Navy   11/16/85   128   Marcus Lattimore   Georgia   12/30/21   123   Daccus Iurman   Wignia   09/06/03   11/26/87   126   127   127   127   127   127   127   127   127   127   127   127   127   127   127   127   127   127   127   127   127   127   127   127   127   127   127   127   127   127   127   127   127   127   127   127   127   127   127   127   127   127   127   127   127   127   127   127   127   127   127   127   127   127   127   127   127   127   127   127   127   127   127   127   127   127   127   127   127   127   127   127   127   127   127   127   127   127   127   127   127   127   127   127   127   127   127   127   127   127   127   127   127   127   127   127   127   127   127   127   127   127   127   127   127   127   127   127   127   127   127   127   127   127   127   127   127   127   127   127   127   127   127   127   127   127   127   127   127   127   127   127   127   127   127   127   127   127   127   127   127   127   127   127   127   127   127   127   127   127   127   127   127   127   127   127   127   127   127   127   127   127   127   127   127   127   127   127   127   127   127   127   127   127   127   127   127   127   127   127   127   127   127   127   127   127   127   127   127   127   127   127   127   127   127   127   127   127   127   127   127   127   127   127   127   127   127   127   127   127   127   127   127   127   127   127   127   127   127   127   127   127   127   127   127   127   127   127   127   127   127   127   127   127   127   127   127   127   127   127   127   127   127   127   127   127   127   127   127   127   127   127   127   127   127   127   127   127   127   127   127   127   127   127   127   127   127   127   127   127   127   127   127   127   127   127   127   127   127   127   127   127   127   127   127   127   127   127   127   127   127   127   127   127   127   127   127   127   127   127   127   127   127   127   127   127   127								
Marcus Lattimore   Georgia   09/11/10   123   Anthöny Srinth   Navy   11/16/85   Navy   Navy   11/16/85   Navy   Navy								
Revin Harris   North Carolina   12/30/21   12.5   Dacus Turman   Virginia   09/06/05   177   George Rogers   Wake Forest   11/16/88   17.5   Virginia   UCF   09/26/15   17.5   Virginia   UC								
179   George Rogers   The Citadel   11/08/80   125   Lorenzo Nuñez   UĈF   09/26/15   177   George Rogers   Georgia   09/10/11   122   Warren Muir   Walke Forest   11/04/67   171   171   Naven Forest   1704/67   171   171   171   171   171   171   171   171   171   171   171   171   171   171   171   171   171   171   171   171   171   171   171   171   171   171   171   171   171   171   171   171   171   171   171   171   171   171   171   171   171   171   171   171   171   171   171   171   171   171   171   171   171   171   171   171   171   171   171   171   171   171   171   171   171   171   171   171   171   171   171   171   171   171   171   171   171   171   171   171   171   171   171   171   171   171   171   171   171   171   171   171   171   171   171   171   171   171   171   171   171   171   171   171   171   171   171   171   171   171   171   171   171   171   171   171   171   171   171   171   171   171   171   171   171   171   171   171   171   171   171   171   171   171   171   171   171   171   171   171   171   171   171   171   171   171   171   171   171   171   171   171   171   171   171   171   171   171   171   171   171   171   171   171   171   171   171   171   171   171   171   171   171   171   171   171   171   171   171   171   171   171   171   171   171   171   171   171   171   171   171   171   171   171   171   171   171   171   171   171   171   171   171   171   171   171   171   171   171   171   171   171   171   171   171   171   171   171   171   171   171   171   171   171   171   171   171   171   171   171   171   171   171   171   171   171   171   171   171   171   171   171   171   171   171   171   171   171   171   171   171   171   171   171   171   171   171   171   171   171   171   171   171   171   171   171   171   171   171   171   171   171   171   171   171   171   171   171   171   171   171   171   171   171   171   171   171   171   171   171   171   171   171   171   171   171   171   171   171   171   171   171   171   171   171   17								
Marcis Laftimore   Georgia   09/10/11   122   Walren Muir   Valke Forest   11/04/67   17/21   Favin Hodgin   NC State   11/05/75   17/21   Newin Harris   Valke Forest   11/14/87   122   Jeff Grantz   German   1/22/75   17/21   17/21   17/21   17/21   17/21   17/21   17/21   17/21   17/21   17/21   17/21   17/21   17/21   17/21   17/21   17/21   17/21   17/21   17/21   17/21   17/21   17/21   17/21   17/21   17/21   17/21   17/21   17/21   17/21   17/21   17/21   17/21   17/21   17/21   17/21   17/21   17/21   17/21   17/21   17/21   17/21   17/21   17/21   17/21   17/21   17/21   17/21   17/21   17/21   17/21   17/21   17/21   17/21   17/21   17/21   17/21   17/21   17/21   17/21   17/21   17/21   17/21   17/21   17/21   17/21   17/21   17/21   17/21   17/21   17/21   17/21   17/21   17/21   17/21   17/21   17/21   17/21   17/21   17/21   17/21   17/21   17/21   17/21   17/21   17/21   17/21   17/21   17/21   17/21   17/21   17/21   17/21   17/21   17/21   17/21   17/21   17/21   17/21   17/21   17/21   17/21   17/21   17/21   17/21   17/21   17/21   17/21   17/21   17/21   17/21   17/21   17/21   17/21   17/21   17/21   17/21   17/21   17/21   17/21   17/21   17/21   17/21   17/21   17/21   17/21   17/21   17/21   17/21   17/21   17/21   17/21   17/21   17/21   17/21   17/21   17/21   17/21   17/21   17/21   17/21   17/21   17/21   17/21   17/21   17/21   17/21   17/21   17/21   17/21   17/21   17/21   17/21   17/21   17/21   17/21   17/21   17/21   17/21   17/21   17/21   17/21   17/21   17/21   17/21   17/21   17/21   17/21   17/21   17/21   17/21   17/21   17/21   17/21   17/21   17/21   17/21   17/21   17/21   17/21   17/21   17/21   17/21   17/21   17/21   17/21   17/21   17/21   17/21   17/21   17/21   17/21   17/21   17/21   17/21   17/21   17/21   17/21   17/21   17/21   17/21   17/21   17/21   17/21   17/21   17/21   17/21   17/21   17/21   17/21   17/21   17/21   17/21   17/21   17/21   17/21   17/21   17/21   17/21   17/21   17/21   17/21   17/21   17/21   17/21   17/21   17/21   17/21   17/21   1								
Taylor   Faster   Florida   10/19/19   122   Jay Lynn Hodgin   10/23/75   17/24/75   17/24/75   17/24/75   17/24/75   17/24/75   17/24/75   17/24/75   17/24/75   17/24/75   17/24/75   17/24/75   17/24/75   17/24/75   17/24/75   17/24/75   17/24/75   17/24/75   17/24/75   17/24/75   17/24/75   17/24/75   17/24/75   17/24/75   17/24/75   17/24/75   17/24/75   17/24/75   17/24/75   17/24/75   17/24/75   17/24/75   17/24/75   17/24/75   17/24/75   17/24/75   17/24/75   17/24/75   17/24/75   17/24/75   17/24/75   17/24/75   17/24/75   17/24/75   17/24/75   17/24/75   17/24/75   17/24/75   17/24/75   17/24/75   17/24/75   17/24/75   17/24/75   17/24/75   17/24/75   17/24/75   17/24/75   17/24/75   17/24/75   17/24/75   17/24/75   17/24/75   17/24/75   17/24/75   17/24/75   17/24/75   17/24/75   17/24/75   17/24/75   17/24/75   17/24/75   17/24/75   17/24/75   17/24/75   17/24/75   17/24/75   17/24/75   17/24/75   17/24/75   17/24/75   17/24/75   17/24/75   17/24/75   17/24/75   17/24/75   17/24/75   17/24/75   17/24/75   17/24/75   17/24/75   17/24/75   17/24/75   17/24/75   17/24/75   17/24/75   17/24/75   17/24/75   17/24/75   17/24/75   17/24/75   17/24/75   17/24/75   17/24/75   17/24/75   17/24/75   17/24/75   17/24/75   17/24/75   17/24/75   17/24/75   17/24/75   17/24/75   17/24/75   17/24/75   17/24/75   17/24/75   17/24/75   17/24/75   17/24/75   17/24/75   17/24/75   17/24/75   17/24/75   17/24/75   17/24/75   17/24/75   17/24/75   17/24/75   17/24/75   17/24/75   17/24/75   17/24/75   17/24/75   17/24/75   17/24/75   17/24/75   17/24/75   17/24/75   17/24/75   17/24/75   17/24/75   17/24/75   17/24/75   17/24/75   17/24/75   17/24/75   17/24/75   17/24/75   17/24/75   17/24/75   17/24/75   17/24/75   17/24/75   17/24/75   17/24/75   17/24/75   17/24/75   17/24/75   17/24/75   17/24/75   17/24/75   17/24/75   17/24/75   17/24/75   17/24/75   17/24/75   17/24/75   17/24/75   17/24/75   17/24/75   17/24/75   17/24/75   17/24/75   17/24/75   17/24/75   17/24/75   17/24/75   17/24/75   17/24/75   17/24/75   1								
Harold Green   Wake Forest   11/14/87   122   Jeff Grantz   Gemson   11/22/73   170   Duce Staley   Georgia   09/14/96   122   Spencer Clark   Hawaii   11/26/77   170   Duce Staley   Georgia   09/14/96   122   Brandon Bennett   Gemtucky   09/24/92   180   Mashangers   180   George Rogers   Gemson   11/22/80   121   Dan Reeves   10/31/94   180   180   180   180   180   180   180   180   180   180   180   180   180   180   180   180   180   180   180   180   180   180   180   180   180   180   180   180   180   180   180   180   180   180   180   180   180   180   180   180   180   180   180   180   180   180   180   180   180   180   180   180   180   180   180   180   180   180   180   180   180   180   180   180   180   180   180   180   180   180   180   180   180   180   180   180   180   180   180   180   180   180   180   180   180   180   180   180   180   180   180   180   180   180   180   180   180   180   180   180   180   180   180   180   180   180   180   180   180   180   180   180   180   180   180   180   180   180   180   180   180   180   180   180   180   180   180   180   180   180   180   180   180   180   180   180   180   180   180   180   180   180   180   180   180   180   180   180   180   180   180   180   180   180   180   180   180   180   180   180   180   180   180   180   180   180   180   180   180   180   180   180   180   180   180   180   180   180   180   180   180   180   180   180   180   180   180   180   180   180   180   180   180   180   180   180   180   180   180   180   180   180   180   180   180   180   180   180   180   180   180   180   180   180   180   180   180   180   180   180   180   180   180   180   180   180   180   180   180   180   180   180   180   180   180   180   180   180   180   180   180   180   180   180   180   180   180   180   180   180   180   180   180   180   180   180   180   180   180   180   180   180   180   180   180   180   180   180   180   180   180   180   180   180   180   180   180   180   180   180   180   180   180   180								
171   Nouse State   Nouse								
Duce Staley   Georgia   09/14/96   122   Brandon Bennett   Tennessee   10/31/97   168   George Rogers   Georgia   11/01/80   11/22/80   122   Brandon Bennett   Tennessee   10/31/97   168   George Rogers   Georgia   11/01/80   122   Dan Reves   NC State   11/15/05   169   169   169   169   169   169   169   169   169   169   169   169   169   169   169   169   169   169   169   169   169   169   169   169   169   169   169   169   169   169   169   169   169   169   169   169   169   169   169   169   169   169   169   169   169   169   169   169   169   169   169   169   169   169   169   169   169   169   169   169   169   169   169   169   169   169   169   169   169   169   169   169   169   169   169   169   169   169   169   169   169   169   169   169   169   169   169   169   169   169   169   169   169   169   169   169   169   169   169   169   169   169   169   169   169   169   169   169   169   169   169   169   169   169   169   169   169   169   169   169   169   169   169   169   169   169   169   169   169   169   169   169   169   169   169   169   169   169   169   169   169   169   169   169   169   169   169   169   169   169   169   169   169   169   169   169   169   169   169   169   169   169   169   169   169   169   169   169   169   169   169   169   169   169   169   169   169   169   169   169   169   169   169   169   169   169   169   169   169   169   169   169   169   169   169   169   169   169   169   169   169   169   169   169   169   169   169   169   169   169   169   169   169   169   169   169   169   169   169   169   169   169   169   169   169   169   169   169   169   169   169   169   169   169   169   169   169   169   169   169   169   169   169   169   169   169   169   169   169   169   169   169   169   169   169   169   169   169   169   169   169   169   169   169   169   169   169   169   169   169   169   169   169   169   169   169   169   169   169   169   169   169   169   169   169   169   169   169   169   169   169   169   169   169   169   169   16								
MarShawn Lloyd   Charlotte								
166   Mike Davis   Cerris Florida   11/22/18   121   Ron Bass   N.C. State   10/31/64   10/36/79   121   A.J. Turner   Vanderbilt   10/28/17   126   Rober   Vanderbilt   10/28/17   127   Ron Bass   N.C. State   10/27/84   10/28/17   127   Ron Bass   N.C. State   10/28/17   Ron Bass   N.C. State   10/28/18   Ron Bass   N.C.			Charlotte					
Mike Davis   Central Florida   09/28/13   121   Ron Bass   RC State   11/02/74								
165								
165   Rob DeBoer   Dew   1071/90   120   Buddy Bennett   Wake Forest   11/26/60   11/24/72   120   Buddy Bennett   11/24/72   120   Buddy Bennett   11/24/72   120   Buddy Bennett   11/24/73   120   Brandon Bennett   11/24/73   120   Brandon Bennett   11/24/73   120   Brandon Bennett   11/26/60   120   120   120   120   120   120   120   120   120   120   120   120   120   120   120   120   120   120   120   120   120   120   120   120   120   120   120   120   120   120   120   120   120   120   120   120   120   120   120   120   120   120   120   120   120   120   120   120   120   120   120   120   120   120   120   120   120   120   120   120   120   120   120   120   120   120   120   120   120   120   120   120   120   120   120   120   120   120   120   120   120   120   120   120   120   120   120   120   120   120   120   120   120   120   120   120   120   120   120   120   120   120   120   120   120   120   120   120   120   120   120   120   120   120   120   120   120   120   120   120   120   120   120   120   120   120   120   120   120   120   120   120   120   120   120   120   120   120   120   120   120   120   120   120   120   120   120   120   120   120   120   120   120   120   120   120   120   120   120   120   120   120   120   120   120   120   120   120   120   120   120   120   120   120   120   120   120   120   120   120   120   120   120   120   120   120   120   120   120   120   120   120   120   120   120   120   120   120   120   120   120   120   120   120   120   120   120   120   120   120   120   120   120   120   120   120   120   120   120   120   120   120   120   120   120   120   120   120   120   120   120   120   120   120   120   120   120   120   120   120   120   120   120   120   120   120   120   120   120   120   120   120   120   120   120   120   120   120   120   120   120   120   120   120   120   120   120   120   120   120   120   120   120   120   120   120   120   120   120   120   120   120   120   120   120   120   120   120   120   120   120   1								
164   Warren Muir   North Carolina   09/33/67   120   Jay Lynn Hodgin   Georgia   09/03/94   120   Brandon Bennett   Georgia   09/03/94   120   Brandon Wilds   11/14/75   120   Marcus Lattimore   Marcu								
161   George Rogers   Duke   09/20/03   120   Brandon Wilds   Florida   11/16/15   120   Brandon Wilds   Marcus Lattimore   M		Warren Muir	North Carolina					11/04/72
160   Demětris Summers   JAB   09/20/03   120   Braindon Wilds   Florida   11/12/11   11/16   11/16   11/16   11/16   11/16   11/16   11/16   11/16   11/16   11/16   11/16   11/16   11/16   11/16   11/16   11/16   11/16   11/16   11/16   11/16   11/16   11/16   11/16   11/16   11/16   11/16   11/16   11/16   11/16   11/16   11/16   11/16   11/16   11/16   11/16   11/16   11/16   11/16   11/16   11/16   11/16   11/16   11/16   11/16   11/16   11/16   11/16   11/16   11/16   11/16   11/16   11/16   11/16   11/16   11/16   11/16   11/16   11/16   11/16   11/16   11/16   11/16   11/16   11/16   11/16   11/16   11/16   11/16   11/16   11/16   11/16   11/16   11/16   11/16   11/16   11/16   11/16   11/16   11/16   11/16   11/16   11/16   11/16   11/16   11/16   11/16   11/16   11/16   11/16   11/16   11/16   11/16   11/16   11/16   11/16   11/16   11/16   11/16   11/16   11/16   11/16   11/16   11/16   11/16   11/16   11/16   11/16   11/16   11/16   11/16   11/16   11/16   11/16   11/16   11/16   11/16   11/16   11/16   11/16   11/16   11/16   11/16   11/16   11/16   11/16   11/16   11/16   11/16   11/16   11/16   11/16   11/16   11/16   11/16   11/16   11/16   11/16   11/16   11/16   11/16   11/16   11/16   11/16   11/16   11/16   11/16   11/16   11/16   11/16   11/16   11/16   11/16   11/16   11/16   11/16   11/16   11/16   11/16   11/16   11/16   11/16   11/16   11/16   11/16   11/16   11/16   11/16   11/16   11/16   11/16   11/16   11/16   11/16   11/16   11/16   11/16   11/16   11/16   11/16   11/16   11/16   11/16   11/16   11/16   11/16   11/16   11/16   11/16   11/16   11/16   11/16   11/16   11/16   11/16   11/16   11/16   11/16   11/16   11/16   11/16   11/16   11/16   11/16   11/16   11/16   11/16   11/16   11/16   11/16   11/16   11/16   11/16   11/16   11/16   11/16   11/16   11/16   11/16   11/16   11/16   11/16   11/16   11/16   11/16   11/16   11/16   11/16   11/16   11/16   11/16   11/16   11/16   11/16   11/16   11/16   11/16   11/16   11/16   11/16   11/16   11/16   11/16   11/16   11/16   11/16								
160   Clarence Williams   NC State   11/01/75   119   Marcus Lattimore   Name   Name		George Rogers						
Clarence Willialms   Clemson   11/22/75   119   BrandonWilds   Last Carolina   10/27/84   118   BrandonWilds   Last Carolina   10/27/89   116   Johnnie Wright   Last Carolina   10/27/89   117   Johnnie Wright								
Harold Green   Duke   09/02/89   118   Kent Hagood   East Carollina   09/02/78   118   Kent Hagood   Farcollina   10/02/78   119   119   118   Kent Hagood   Kr. State   09/04/19   119   119   119   119   119   119   119   119   119   119   119   119   119   119   119   119   119   119   119   119   119   119   119   119   119   119   119   119   119   119   119   119   119   119   119   119   119   119   119   119   119   119   119   119   119   119   119   119   119   119   119   119   119   119   119   119   119   119   119   119   119   119   119   119   119   119   119   119   119   119   119   119   119   119   119   119   119   119   119   119   119   119   119   119   119   119   119   119   119   119   119   119   119   119   119   119   119   119   119   119   119   119   119   119   119   119   119   119   119   119   119   119   119   119   119   119   119   119   119   119   119   119   119   119   119   119   119   119   119   119   119   119   119   119   119   119   119   119   119   119   119   119   119   119   119   119   119   119   119   119   119   119   119   119   119   119   119   119   119   119   119   119   119   119   119   119   119   119   119   119   119   119   119   119   119   119   119   119   119   119   119   119   119   119   119   119   119   119   119   119   119   119   119   119   119   119   119   119   119   119   119   119   119   119   119   119   119   119   119   119   119   119   119   119   119   119   119   119   119   119   119   119   119   119   119   119   119   119   119   119   119   119   119   119   119   119   119   119   119   119   119   119   119   119   119   119   119   119   119   119   119   119   119   119   119   119   119   119   119   119   119   119   119   119   119   119   119   119   119   119   119   119   119   119   119   119   119   119   119   119   119   119   119   119   119   119   119   119   119   119   119   119   119   119   119   119   119   119   119   119   119   119   119   119   119   119   119   119   119   119   119								
159         Warren Muir         Tennessee         11/11/69         118         Mon Denson         Chas Southern         90/70/19           158         George Rogers         Ionnessee         09/27/03         116         Junionid Wiight         10/07/89         117         Mike Dingle         East Carolina         10/07/89           155         Spencer Clark         Johnnie Wright         Georgia         09/30/78         116         Spencer Clark         Wake Forest         10/27/79           155         Thomas Dendy         Navy         11/13/82         115         Poncer Clark         North Carolina         10/28/67           155         George Rogers         Pacific         09/06/80         115         Johnnie Wright         North Carolina         10/28/67           150         Glarence Williams         Korge Rogers         Pacific         1/09/24/78         114         Elshop Strickland         North Carolina         10/28/89           150         Derek Watson         Cemson         11/20/00         114         Cerence Watson         North Carolina         10/27/50           149         Derek Watson         Cemson         11/20/00         11         Cerence Watson         North Carolina         10/27/50           149         Derek Wat								
158   George Rogers   Mississippi   10/13/79   116   175   175   175   175   175   175   175   175   175   175   175   175   175   175   175   175   175   175   175   175   175   175   175   175   175   175   175   175   175   175   175   175   175   175   175   175   175   175   175   175   175   175   175   175   175   175   175   175   175   175   175   175   175   175   175   175   175   175   175   175   175   175   175   175   175   175   175   175   175   175   175   175   175   175   175   175   175   175   175   175   175   175   175   175   175   175   175   175   175   175   175   175   175   175   175   175   175   175   175   175   175   175   175   175   175   175   175   175   175   175   175   175   175   175   175   175   175   175   175   175   175   175   175   175   175   175   175   175   175   175   175   175   175   175   175   175   175   175   175   175   175   175   175   175   175   175   175   175   175   175   175   175   175   175   175   175   175   175   175   175   175   175   175   175   175   175   175   175   175   175   175   175   175   175   175   175   175   175   175   175   175   175   175   175   175   175   175   175   175   175   175   175   175   175   175   175   175   175   175   175   175   175   175   175   175   175   175   175   175   175   175   175   175   175   175   175   175   175   175   175   175   175   175   175   175   175   175   175   175   175   175   175   175   175   175   175   175   175   175   175   175   175   175   175   175   175   175   175   175   175   175   175   175   175   175   175   175   175   175   175   175   175   175   175   175   175   175   175   175   175   175   175   175   175   175   175   175   175   175   175   175   175   175   175   175   175   175   175   175   175   175   175   175   175   175   175   175   175   175   175   175   175   175   175   175   175   175   175   175   175   175   175   175   175   175   175   175   175   175   175   175   175   175   175   175   175   175   175   175   175   175   175		Cory Boyd	Tennessee	10/27/07		Derek Watson		09/04/99
158   Demetris Summers   Tennessée   09/27/05   116   John Sau'nders   Virginia   11/15/58   115   John Nay   11/16/85   115   Motre Dame   10/27/79   116   John Nay   11/16/85   115   Motre Dame   10/27/79   116   Motre Dame   10/27/79   115   Motre Dame   10/27/79   115   Motre Dame   10/27/81   115   Motre Dame   10/27/81   115   Motre Dame   10/27/81   115   Motre Dame   10/27/81   115   Motre Dame   10/28/89   115								
156								
156								
Thomas Dendy   Navy								
152   George Rogers   Georgia   09/06/80   115   Johnnie Wright   North Carolina   10/24/81			Navy	11/16/85		Warren Muir	Maryland	
150								
150   Clarence Williams   Clare   Company   Clarence Williams   Duke								
150								
Harold Green   Western Carolina   10/21/89   114   Bishop Strickland   Geo. Washington   10/27/50   10/27/50   149   Kevin Long   Appalachian State   11/08/75   114   Barandon Bennett   Louisiana Tech   09/30/75   149   Mike Davis   Georgia   09/07/13   114   Derek Watson   New Mexico State   09/02/09   149   Rico Dowdle   Missouri   11/05/16   113   Rudy Holloman   Duke   09/02/09   148   George Rogers   Georgia Tech   10/07/78   113   George Rogers   Notre Dame   10/27/79   147   Steve Wadiak   Furman   10/06/51   113   George Rogers   Notre Dame   10/27/79   147   Steve Wadiak   Steve Wadiak   The Citadel   12/03/49   113   Johnnie Wright   Duke   09/19/81   143   Brandon Wilds   Tennessee   10/11/14   113   Duce Staley   Ceorge Rogers   Michigan   09/27/80   113   Cory Boyd   Santour   O9/19/96   114   Duce Staley   Tennessee   10/27/78   115   Cory Boyd   Vanderbilt   10/21/06   116   Vanderbilt   10/21/06   117   Vanderbilt   10/21/06   117   117   117   117   117   117   117   117   117   117   117   117   117   117   117   117   117   117   117   117   117   117   117   117   117   117   117   117   117   117   117   117   117   117   117   117   117   117   117   117   117   117   117   117   117   117   117   117   117   117   117   117   117   117   117   117   117   117   117   117   117   117   117   117   117   117   117   117   117   117   117   117   117   117   117   117   117   117   117   117   117   117   117   117   117   117   117   117   117   117   117   117   117   117   117   117   117   117   117   117   117   117   117   117   117   117   117   117   117   117   117   117   117   117   117   117   117   117   117   117   117   117   117   117   117   117   117   117   117   117   117   117   117   117   117   117   117   117   117   117   117   117   117   117   117   117   117   117   117   117   117   117   117   117   117   117   117   117   117   117   117   117   117   117   117   117   117   117   117   117   117   117   117   117   117   117   117   117   117   117   117   1								
149   Derek Watson   Appalachian State   11/08/75   114   Brandon Bennett   Louisiana Tech   09/17/94   149   Derek Watson   New Mexico State   09/02/00   149   Rico Dowdle   Rico Dowdle   New Watson   New Mexico State   09/02/00   140   Rentucky   11/08/16   113   Rentucky   11/08/16   11/08/16   11/08/16   11/08/16   11/08/16   11/08/16   11/08/16   11/08/16   11/08/16   11/08/16   11/08/16   11/08/16   11/08/16   11/08/16   11/08/16   11/08/16   11/08/16   11/08/16   11/08/16   11/08/16   11/08/16   11/08/16   11/08/16   11/08/16   11/08/16   11/08/16   11/08/16   11/08/16   11/08/16   11/08/16   11/08/16   11/08/16   11/08/16   11/08/16   11/08/16   11/08/16   11/08/16   11/08/16   11/08/16   11/08/16   11/08/16   11/08/16   11/08/16   11/08/16   11/08/16   11/08/16   11/08/16   11/08/16   11/08/16   11/08/16   11/08/16   11/08/16   11/08/16   11/08/16   11/08/16   11/08/16   11/08/16   11/08/16   11/08/16   11/08/16   11/08/16   11/0								
149								
Mike Davis   Georgia   09/07/13   114   Kenny Miles   Clemson   11/28/09								
149   Rico Dowdle   Missouri   11/05/16   113   Rudy Holloman   Duke   09/20/69     147   Harold Mauney   Clemson   10/19/33   113   Carl West   Pacific   09/16/80     147   Kevin Harris   Chas. Southern   09/07/19   113   Johnnie Wright   Tennessee   10/13/73   113   Carl West   Pacific   09/16/80     147   Kevin Harris   Chas. Southern   09/07/19   113   Johnnie Wright   12/29/80     148   Brian Maddox   Vanderbilt   10/23/10   113   Thomas Dendy   Duke   09/01/90     149   Jay Lynn Hodgin   Waste Forest   10/13/73   113   Mike Dingle   East Carolina   10/15/90     140   Steve Wadiak   The Citadel   12/03/49   113   Corey Jenkins   Corey Jenkins   New Mexico State   08/31/02     141   George Rogers   Southern Cal   09/27/80   113   Corey Jenkins   New Mexico State   08/31/02     141   Tory Hambrick   Marshall   09/19/98   113   Jarvis Giles   Florida Atlantic   09/19/99     141   Tory Hambrick   Marshall   09/19/98   113   Jarvis Giles   Florida Atlantic   09/19/99     142   Tory Hambrick   Marshall   09/19/18   112   Johnnie Wright   Tennessee   10/28/78   113   Jarvis Giles   Florida Atlantic   09/19/99     143   Tory Hambrick   Marshall   09/19/19   113   Johnnie Wright   Tennessee   10/28/78   114   Johnnie Wright   North Carolina   10/28/78   115   Jarvis Giles   Florida Atlantic   09/19/99   115   Jarvis Giles   Florida Atlantic   09/19/99   116   Jarvis Giles   Tennessee   10/28/78   117   Johnnie Wright   North Carolina   10/28/78   117   Johnnie Wr								
148   George Rogers   Georgia Tech   10/07/78   113   George Rogers   Notre Dame   10/27/79   147   Steve Wadiak   Furman   10/06/51   113   George Rogers   Pittsburgh   12/29/80   147   Kevin Harris   Chas. Southern   09/07/19   113   Johnnie Wright   146   Brian Maddox   Vanderbilt   10/23/10   113   Johnnie Wright   110/84   145   Anthony Smith   Western Carolina   09/13/86   113   Mike Dingle   Duke   09/01/90   143   Jay Lynn Hodgin   Tennessee   11/01/14   113   Duce Staley   East Carolina   09/13/80   113   Mike Dingle   East Carolina   09/13/80   113   Duce Staley   East Carolina   09/13/90   114   George Rogers   Michigan   09/27/80   113   Corey Jenkins   New Mexico State   08/31/02   114   Duce Staley   Tennessee   10/28/95   113   Jayris Giles   Florida Atlantic   09/19/99   114   Troy Hambrick   Appalachian State   11/09/74   112   Johnnie Wright   10/21/06   110   Jay Lynn Hodgin   Appalachian State   10/27/18   112   Mircu Lattimore   Tennessee   10/27/18   112   Marcus Lattimore   Tenaessee   10/27/18   112   Marcus Lattimore   Tenaessee   10/27/18   112   Mike Davis   Tennessee   10/28/95   113   AJ. Turner   Texas A&M   10/01/16   10/28/78   113   Tennessee   10/27/18   112   Mike Davis   Tennessee   10/27/18   112   Marcus Lattimore   Texas A&M   10/01/16   10/28/78   113   Tennessee   10/29/11   111   Mike Davis   Tennessee   10/29/11   111   Mike Davis   Tennessee   10/29/11   111   Mike Davis   Clemson   11/19/05   Turnan   10/28/78   117   Mike Davis   Clemson   11/21/97   117   Marcus Lattimore   10/04/75   109   Steve Wadiak   Tennessee   10/29/11   111   Mike Davis   Clemson   11/21/97   111   Mike Davis   Clemson   11/23/96   111   Marcus Lattimore   Marcus Lattimore								
147         Steve Wadiak Kevin Harris         Furman         10/06/51         113         George Rogers         Pittsburgh         12/29/80           146         Brian Maddox         Vanderbilt         10/23/10         113         Johnnie Wright         Duke         09/19/81           145         Anthony Smith         Western Carolina         09/13/86         113         Mike Dingle         Duke         09/01/90           143         Jay Lynn Hodgin         Wake Forest         113         Mike Dingle         East Carolina         09/11/90           143         Brandon Wilds         The Citadel         12/03/49         113         Duce Staley         East Carolina         09/21/96           142         Steve Wadiak         The Citadel         12/03/49         113         Cory Boyd         Vanderbilt         10/07/06           141         George Rogers         Michigan         09/27/80         113         Cory Boyd         Vanderbilt         10/07/06           141         Tove Staley         Panalachian State         10/28/95         113         Jarvis Giles         Florida Atlantic         09/11/16           140         Jay Lynn Hodgin         Appalachian State         10/027/18         112         Johnnie Wright         North Gardatlantic			Georgia Tech	10/07/78		George Rogers	Notre Dame	
Lange   Lang								
146         Brian Maddox Anthony Smith         Vanderbilt Western Carolina 09/13/86         113 113 113 Mike Dingle         Florida State Duke         11/10/84 09/01/90           143         Jay Lynn Hodgin 143         Waske Forest 17/01/14         113 113 Mike Dingle         Duke         09/01/90           143         Brandon Wilds Tennessee         11/01/14         113 113 Mike Dingle         East Carolina East Carolina 10/13/90         10/13/90           142         Steve Wadiak George Rogers         Michigan Michigan         09/27/80 113 Oyr20/80         113 Ocry Boyd         Kentucky Vanderbilt         10/07/06 10/21/06           141         George Rogers Southern Cal Jay Lynn Hodgin         Southern Cal Appalachian State         11/09/19/98 113 AJ Turner         113 Johnnie Wright         AJ Turner Hord Carolina North Carolina 10/21/78         Texas A&M 10/01/16 10/11/16 10/11/16 10/11/16 10/11/16 10/11/16 10/11/16 10/11/16 10/11/16 10/11/16 10/11/16 10/11/16 10/11/16 10/11/16 10/11/16 10/11/16 10/11/16 10/11/16 10/11/16 10/11/16 10/11/16 10/11/16 10/11/16 10/11/16 10/11/16 10/11/16 10/11/16 10/11/16 10/11/16 10/11/16 10/11/16 10/11/16 10/11/16 10/11/16 10/11/16 10/11/16 10/11/16 10/11/16 10/11/16 10/11/16 10/11/16 10/11/16 10/11/16 10/11/16 10/11/16 10/11/16 10/11/16 10/11/16 10/11/16 10/11/16 10/11/16 10/11/16 10/11/16 10/11/16 10/11/16 10/11/16 10/11/16 10/11/16 10/11/16 10/11/16 10/11/16 10/11/16 10/11/16 10/11/16 10/11/16 10/11/16 10/11/16 10/11/16 10/11/16 10/11/16 10/11/16 10/11/16 10/11/16 10/11/16 10/11/16 10/11/16 10/11/16 10/11/16 10/11/16 10/11/16 10/11/16 10/11/16 10/11/16 10/11/16 10/11/16 10/11/16 10/11/16 10/11/16 10/11/16 10/								
145         Anthony Smith         Western Carolina         09/13/86         113         Mike Dingle         Duke         09/01/90           143         Jay Lynn Hodgin         Wake Forest         10/13/73         113         Mike Dingle         East Carolina         10/13/90           142         Steve Wadiak         The Citadel         12/03/49         113         Core Jenkins         New Mexico State         08/31/02           142         George Rogers         Michigan         09/27/80         113         Cory Boyd         Kentucky         10/07/06           141         George Rogers         Southern Cal         09/20/80         113         Cory Boyd         Vanderbilt         10/21/06           141         Tory Hambrick         Marshall         09/19/98         113         AJ. Turner         Texas A&M         10/11/16           140         Jay Lynn Hodgin         Appalachian State         11/09/74         112         Johnnie Wright         North Carolina         10/28/78           139         Harold Green         Georgia Tech         09/23/89         112         Marcus Lattimore         East Carolina         09/30/11/16           139         Duce Staley         Louisiana State         11/04/70         112         Rico Dowdle         V								
143         Brandon Wilds         Tennessee         11/01/14         113         Duce Staley         East Carolina         09/21/96           142         Steve Wadiak         The Citadel         12/03/49         113         Corey Jenkins         New Mexico State         08/31/02           141         George Rogers         Michigan         09/20/80         113         Cory Boyd         Kentucky         10/07/06           141         Duce Staley         Tennessee         10/28/95         113         Jarvis Giles         Florida Atlantic         09/19/09           141         Troy Hambrick         Marshall         09/19/98         113         AJ. Turner         Texas A&M         10/01/16           140         Jay Lynn Hodgin         Appalachian State         11/09/74         112         Johnnie Wright         North Carolina         10/28/78           139         Harold Green         Georgia Tech         09/23/89         112         Deshaun Fenwick         Chattanooga         11/17/18           139         Duce Staley         Louisana State         09/30/95         111         Clare Williams         Baylor         10/04/75           137         Mike Dingle         Virginia Tech         09/22/90         111         Mike Davis         Clemson<								
142         Steve Wadiak         The Citadel         12/03/49         113         Corey Jenkins         New Mexico State         08/31/02           142         George Rogers         Michigan         09/27/80         113         Cory Boyd         Kentucky         10/07/06           141         Duce Staley         Tennessee         10/28/95         113         Jarvis Giles         Florida Atlantic         09/19/09           141         Troy Hambrick         Marshall         09/19/98         113         AJ. Turner         Texas A&M         10/01/16           140         Jay Lynn Hodgin         Appalachian State         11/09/74         112         Johnnie Wright         North Carolina         10/28/78           140         Rico Dowdle         Tennessee         10/27/18         112         Marcus Lattimore         East Carolina         09/03/11           139         Tommy Simmons         Duke         11/04/70         112         Rico Dowdle         Vanderbilt         Vanderbilt         Oy22/78           139         Harold Green         Georgia Tech         09/23/89         112         Deshaun Fenwick         Chattanooga         11/17/18           139         Brandon Wilds         Tennessee         10/29/11         111         Mike Davis			Wake Forest			Mike Dingle	East Carolina	
142         George Rogers         Michigan         09/27/80         113         Cory Boyd         Kentucky         10/07/06           141         George Rogers         Southern Cal         09/20/80         113         Cory Boyd         Vanderbilt         10/21/06           141         Duce Staley         Tennessee         10/28/95         113         Jarvis Giles         Florida Atlantic         09/19/19           140         Jay Lynn Hodgin         Appalachian State         11/09/74         112         Johnnie Wright         North Carolina         10/28/78           140         Rico Dowdle         Tennessee         10/27/18         112         Marcus Lattimore         East Carolina         10/28/78           139         Tommy Simmons         Duke         11/04/70         112         Rico Dowdle         Vanderbilt         09/22/18           139         Duce Staley         Louisiana State         09/30/95         111         Clarace Williams         Baylor         10/04/75           137         Mike Dingle         Virginia Tech         09/22/90         111         Kent Hagood         NC State         11/11/18           136         Earl Clary         Clemson         10/29/11         111         Mike Davis         Furman         10								
141         George Rogers         Southern Cal         09/20/80         113         Cory Boyd         Vanderbilt         10/21/06           141         Duce Staley         Tennessee         10/28/95         113         Jarvis Giles         Florida Atlantic         09/19/09           141         Troy Hambrick         Marshall         09/19/98         113         AJ. Turner         Texas A&M         10/01/16           140         Jay Lynn Hodgin         Appalachian State         11/09/74         112         Johnnie Wright         North Carolina         10/28/78           140         Rico Dowdle         Tennessee         10/27/18         112         Johnnie Wright         North Carolina         10/28/78           139         Tommy Simmons         Duke         11/04/70         112         Rico Dowdle         Vanderbilt         09/23/78           139         Duce Staley         Louisiana State         09/23/89         112         Deshaun Fenwick         Chattanooga         11/17/18           139         Duce Staley         Louisiana State         09/22/90         111         Kent Hagood         NC State         11/04/04/11/17/18           137         Mike Davis         Tennessee         10/29/11         111         Mike Davis         Florida<								
141         Duce Staleÿ         Tennessee         10/28/95         113         Jarvis Giles         Florida Atlantic         09/19/09           141         Troy Hambrick         Marshall         09/19/98         113         A.J. Turner         Texas A&M         10/01/16           140         Rico Dowdle         Rico Dowdle         Tennessee         10/27/18         112         Johnnie Wright         North Carolina         10/28/78           140         Rico Dowdle         Tennessee         10/27/18         112         Marcus Lattimore         East Carolina         09/03/11           139         Tommy Simmons         Duke         11/04/70         112         Rico Dowdle         Vanderbilt         09/22/18           139         Duce Staley         Louisiana State         09/30/95         111         Clarence Williams         Baylor         11/03/84           137         Mike Dingle         Virginia Tech         09/22/90         111         Kent Hagood         NC State         11/03/84           137         Mike Davis         Tennessee         10/19/13         111         Mike Davis         Clemson         11/19/05           137         Mike Davis         Tennessee         10/19/13         111         Mike Davis         Furman								
141         Troy Hambrick         Marshall         09/19/98         113         A.J. Turner         Texas A&M         10/01/16           140         Jay Lynn Hodgin         Appalachian State         11/09/74         112         Johnnie Wright         North Carolina         10/28/78           140         Rico Dowdle         Tennessee         10/27/18         112         Marcus Lattimore         East Carolina         09/03/11           139         Tommy Simmons         Duke         11/04/70         112         Rico Dowdle         Vanderbilt         09/22/18           139         Harold Green         Georgia Tech         09/23/89         112         Deshaun Fenwick         Chattanooga         11/17/18           137         Mike Dingle         Virginia Tech         09/22/90         111         Kent Hagood         NC State         11/03/84           137         Brandon Wilds         Tennessee         10/29/11         111         Mike Davis         Clemson         11/19/05           137         Mike Davis         Tennessee         10/29/11         111         Mike Davis         Clemson         11/19/05           136         Warren Muir         Georgia         10/04/69         110         Boo Williams         Vanderbilt         10/26/9	141	Duce Staley	Tennessee	10/28/95	113	Jarvis Giles	Florida Atlantic	09/19/09
140         Rićo Ďowdle         Tennessee         10/27/18         112         Marcus Lattimore         East Carolina         09/03/11           139         Tommy Simmons         Duke         11/04/70         112         Rico Dowdle         Vanderbilt         09/22/18           139         Harold Green         Georgia Tech         09/23/89         112         Deshaun Fenwick         Chattanooga         11/17/18           139         Duce Staley         Louisiana State         09/30/95         111         Clarence Williams         Baylor         10/04/75           137         Mike Dingle         Virginia Tech         09/22/90         111         Kent Hagood         NC State         11/03/84           137         Mike Davis         Tennessee         10/19/13         111         Mike Davis         Clemson         11/19/05           137         Mike Davis         Tennessee         10/19/13         111         Mike Davis         Furman         10/18/14           136         Earl Clary         Clemson         10/22/31         111         ZaQuandre White         Florida         11/10/17         110         Marcus Lattimore         Vanderbilt         10/66/96           136         Derek Watson         Arkansas         10/14/00								
139         Tommy Simmons         Duke         11/04/70         112         Rico Dowdle         Vanderbilt         09/22/18           139         Harold Green         Georgia Tech         09/23/89         112         Deshaun Fenwick         Chattanooga         11/17/18           137         Mike Dingle         Virginia Tech         09/22/90         111         Kent Hagood         NC State         11/03/84           137         Brandon Wilds         Tennessee         10/29/11         111         Mike Davis         Clemson         11/19/05           137         Mike Davis         Tennessee         10/29/11         111         Mike Davis         Clemson         11/19/05           136         Baylor         10/04/69         110         Boo Williams         Furman         10/18/14           136         Warren Muir         Georgia         10/04/69         110         Boo Williams         Vanderbilt         10/26/96           136         Derek Watson         Arkansas         10/14/00         110         Marcus Lattimore         Vanderbilt         10/26/96           136         Dary Hambrick         Clemson         11/23/96         110         MarShawn Lloyd         Kentucky         10/08/01           135         <								
139         Harold Green         Georgia Tech         09/23/89         112         Deshaun Fenwick         Chattanooga         11/17/18           139         Duce Staley         Louisiana State         09/30/95         111         Clarence Williams         Baylor         10/04/75           137         Mike Dinigle         Virginia Tech         09/22/90         111         Kent Hagood         NC State         11/03/84           137         Brandon Wilds         Tennessee         10/29/11         111         Mike Davis         Clemson         11/19/05           137         Mike Davis         Tennessee         10/19/13         111         Mike Davis         Florida         11/19/05           136         Barl Clary         Clemson         10/22/31         111         ZaQuandre White         Florida         11/06/21           136         Warren Muir         Georgia         10/04/69         110         Boo Williams         Vanderbilt         10/26/96           136         Derek Watson         Arkansas         10/14/00         110         Marcus Lattimore         Vanderbilt         10/26/96           136         A.J. Turner         Florida         11/21/17         110         David Williams         Furman         10/18/14 <td></td> <td></td> <td></td> <td></td> <td></td> <td></td> <td></td> <td></td>								
139         Duce Staley         Louisiana State         09/30/95         111         Clarence Williams         Baylor         10/04/75           137         Mike Dingle         Virginia Tech         09/22/90         111         Kent Hagood         NC State         11/03/84           137         Brandon Wilds         Tennessee         10/29/11         111         Mike Davis         Clemson         11/19/13           136         Earl Clary         Clemson         10/22/31         111         ZaQuandre White         Florida         11/06/21           136         Warren Muir         Georgia         10/04/69         110         Boo Williams         Vanderbilt         10/62/96           136         Derek Watson         Arkansas         10/14/00         110         Marcus Lattimore         Vanderbilt         10/26/96           136         Derek Watson         Arkansas         10/14/00         110         Marcus Lattimore         Vanderbilt         08/30/12           136         A.J. Turner         Florida         11/11/17         110         David Williams         Furman         10/18/14           135         Troy Hambrick         Clemson         11/23/96         110         MarShawn Lloyd         Kentucky         10/06/50 <td></td> <td></td> <td></td> <td></td> <td></td> <td></td> <td></td> <td></td>								
137         Brandon Wilds         Tennessee         10/29/11         111         Mike Davis         Clemson         11/19/05           137         Mike Davis         Tennessee         10/19/13         111         Mike Davis         Florida         11/01/8/14           136         Earl Clary         Clemson         10/22/31         111         ZaQuandre White         Florida         11/06/21           136         Warren Muir         Georgia         10/04/69         110         Boo Williams         Vanderbilt         10/26/96           136         Derek Watson         Arkansas         10/14/00         110         Marcus Lattimore         Vanderbilt         08/30/12           135         Troy Hambrick         Clemson         11/23/96         110         MarShawn Lloyd         Kentucky         10/08/22           135         Troy Hambrick         Clemson         11/21/97         109         Steve Wadiak         Furman         10/06/50           135         Andrew Pinnock         Vanderbilt         10/21/00         109         Steve Wadiak         Geo. Washington         11/03/51           135         Derek Watson         Kentucky         10/06/01         109         Kevin Long         Mississispipi         10/19/74						Clarence Williams		
137         Mike Davis         Tennessee         10/19/13         111         Mike Davis         Furman         10/18/14           136         Earl Clary         Clemson         10/22/31         111         ZaQuandre White         Florida         11/06/21           136         Warren Muir         Georgia         10/04/69         110         Boo Williams         Vanderbilt         10/26/96           136         Derek Watson         Arkansas         10/14/00         110         Marcus Lattimore         Vanderbilt         08/30/12           135         Troy Hambrick         Clemson         11/23/96         110         MarShawn Lloyd         Kentucky         10/06/50           135         Andrew Pinnock         Clemson         11/21/97         109         Steve Wadiak         Geo. Washington         11/03/51           135         Derek Watson         Rentucky         10/06/01         109         Steve Wadiak         Geo. Washington         11/03/51           135         Derek Watson         Baylor         10/04/75         109         Ryan Brewer         Ohio State         01/01/01           133         George Rogers         Missouri         12/29/79         109         Brandon Wilds         The Citadel         11/19/11 <td></td> <td></td> <td></td> <td></td> <td></td> <td></td> <td></td> <td></td>								
136         Earl Clary         Clemson         10/22/31         111         ZaQuandre White         Florida         11/06/21           136         Warren Muir         Georgia         10/04/69         110         Boo Williams         Vanderbilt         10/26/96           136         Derek Watson         Arkansas         10/14/00         110         Marcus Lattimore         Vanderbilt         10/26/96           136         A.J. Turner         Florida         11/11/17         110         David Williams         Furman         10/18/14           135         Troy Hambrick         Clemson         11/23/96         110         MarShawn Lloyd         Kentucky         10/08/22           135         Troy Hambrick         Clemson         11/21/97         109         Steve Wadiak         Furman         10/08/22           135         Andrew Pinnock         Vanderbilt         10/21/00         109         Steve Wadiak         Furman         11/03/51           135         Derek Watson         Kentucky         10/06/01         109         Steve Wadiak         Geo. Washington         11/09/74           133         George Rogers         Missouri         12/29/79         109         Brandon Wilds         The Citadel         11/19/11								
136         Warren Muir         Georgia         10/04/69         110         Boo Williams         Vanderbilt         10/26/96           136         Derek Watson         Arkansas         10/14/00         110         Marcus Lattimore         Vanderbilt         08/30/12           136         A.J. Turner         Florida         11/11/17         110         David Williams         Furman         10/18/14           135         Troy Hambrick         Clemson         11/23/96         110         MarShawn Lloyd         Kentucky         10/08/22           135         Troy Hambrick         Clemson         11/21/97         109         Steve Wadiak         Furman         10/06/05           135         Andrew Pinnock         Vanderbilt         10/21/00         109         Steve Wadiak         Geo. Washington         11/03/51           135         Derek Watson         Kentucky         10/06/01         109         Steve Wadiak         Geo. Washington         11/03/51           135         Derek Watson         Kentucky         10/06/01         109         Revin Long         Mississispipi         10/19/74           133         George Rogers         Missouri         12/29/79         109         Brandon Wilds         The Citadel         11/19/11								
136         Derek Watson         Arkañsas         10/14/00         110         Marcus Lattimore         Vanderbilt         08/30/12           136         A.J. Turner         Florida         11/11/17         110         David Williams         Furman         10/18/14           135         Troy Hambrick         Clemson         11/23/96         110         Marshawn Lloyd         Kentucky         10/06/50           135         Andrew Pinnock         Vanderbilt         10/21/00         109         Steve Wadiak         Geo. Washington         11/03/51           135         Derek Watson         Kentucky         10/06/01         109         Steve Wadiak         Geo. Washington         11/03/51           135         Derek Watson         Kentucky         10/06/601         109         Ryan Brewer         Ohio State         01/01/01           133         George Rogers         Missouri         11/23/96         109         Brandon Wilds         The Citadel         11/19/11           133         Duce Staley         Clemson         11/23/96         109         Marcus Lattimore         Georgia         10/06/12           132         Harold Green         Virginia         10/17/87         108         Steve Wadiak         Marquette         11/03/50 </td <td></td> <td></td> <td></td> <td></td> <td></td> <td></td> <td></td> <td></td>								
136         A.J. Turner         Florida         11/11/17         110         David Williams         Furman         10/18/14           135         Troy Hambrick         Clemson         11/23/96         110         MarShawn Lloyd         Kentucky         10/08/22           135         Troy Hambrick         Clemson         11/21/97         109         Steve Wadiak         Furman         10/06/50           135         Andrew Pinnock         Vanderbilt         10/21/00         109         Steve Wadiak         Geo. Washington         11/03/51           135         Derek Watson         Kentucky         10/06/01         109         Kevin Long         Mississippi         10/19/74           133         Kevin Long         Baylor         10/04/75         109         Ryan Brewer         Ohio State         01/01/01           133         George Rogers         Missouri         12/29/79         109         Brandon Wilds         The Citadel         11/19/11           133         Duce Staley         Clemson         11/23/96         109         Marcus Lattimore         Georgia         10/06/12           132         Harold Green         Virginia         10/17/87         108         Steve Wadiak         Marquette         11/03/50      <								
135         Troý Hambrick         Clemson         11/21/97         109         Steve Wadiak         Furman         10/06/50           135         Andrew Pinnock         Vanderbilt         10/21/00         109         Steve Wadiak         Geo. Washington         11/03/51           135         Derek Watson         Kentucky         10/06/01         109         Kevin Long         Mississippi         10/19/74           133         Kevin Long         Baylor         10/04/75         109         Ryan Brewer         Ohio State         01/01/01           133         George Rogers         Missouri         12/23/79         109         Brandon Wilds         The Citadel         11/19/11           133         Duce Staley         Clemsoon         11/23/96         109         Marcus Lattimore         Georgia         10/06/12           132         Harold Green         Virginia         10/17/87         108         Steve Wadiak         Marquette         11/03/50           132         Cory Boyd         South Carolina St.         09/15/07         108         George Rogers         Wichita State         09/13/80           131         Clarence Williams         Virginia         10/09/76         108         Harold Green         Miami (Fla.)         12/05/	136	A.J. Turner	Florida	11/11/17	110	David Williams	Furman	10/18/14
135         Andrew Pinnock         Vanderbilt         10/21/00         109         Steve Wadiak         Geo. Washington         11/03/51           135         Derek Watson         Kentucky         10/06/01         109         Kevin Long         Mississippi         10/19/74           133         Kevin Long         Baylor         10/04/75         109         Ryan Brewer         Ohio State         01/01/01           133         George Rogers         Missouri         12/29/79         109         Brandon Wilds         The Citadel         11/19/11           133         Duce Staley         Clemson         11/23/96         109         Marcus Lattimore         Georgia         10/06/12           132         Harold Green         Virginia         10/17/87         108         Steve Wadiak         Marquette         11/03/50           131         Clarence Williams         South Carolina St.         09/15/07         108         George Rogers         Wichita State         09/13/80           131         Johnnie Wright         Mississippi         10/09/76         108         Harold Green         Miami (Fla.)         12/05/87           131         Johnnie Wright         Mississippi         10/21/78         108         Gerald Williams         Western Carolin								
135         Derek Watson         Kentucky         10/06/01         109         Kevin Long         Mississippi         10/19/74           133         Kevin Long         Baylor         10/04/75         109         Ryan Brewer         Ohio State         01/01/01           133         George Rogers         Missouri         12/29/79         109         Brandon Wilds         The Citadel         11/19/11           133         Duce Staley         Clemson         11/23/96         109         Marcus Lattimore         Georgia         10/06/12           132         Harold Green         Virginia         10/17/87         108         Steve Wadiak         Marquette         11/03/50           132         Brandon Bennett         Kentucky         09/23/93         108         Dick Harris         Wake Forest         11/20/71           132         Cory Boyd         South Carolina St.         09/15/07         108         George Rogers         Wichita State         09/13/80           131         Clarence Williams         Virginia         10/09/76         108         Harold Green         Miami (Fla.)         12/05/87           131         Johnnie Wright         Mississippi         10/21/78         108         Gerald Williams         Western Carolina								
133         Kevin Long         Baylor         10/04/75         109         Ryan Brewer         Ohio State         01/01/01           133         George Rogers         Missouri         12/29/79         109         Brandon Wilds         The Citadel         11/19/11           133         Duce Staley         Clemson         11/23/96         109         Marcus Lattimore         Georgia         10/06/12           132         Harold Green         Virginia         10/17/87         108         Steve Wadiak         Marquette         11/03/50           132         Cory Boyd         South Carolina St.         09/23/93         108         Dick Harris         Wake Forest         11/20/71           131         Clarence Williams         Virginia         10/09/76         108         Harold Green         Miami (Fla.)         12/05/87           131         Johnnie Wright         Mississippi         10/21/78         108         Gerald Williams         Western Carolina         09/10/88           129         Alex Hawkins         Furman         11/03/56         108         Brandon Bennett         Georgia         09/04/93           129         Todd Berry         Navy         11/13/82         107         David Sowell         North Carolina         10/02								
133         George Rogers         Missouri         12/29/79         109         Brandon Wilds         The Citadel         11/19/11           133         Duce Staley         Clemson         11/23/96         109         Marcus Lattimore         Georgia         10/06/12           132         Harold Green         Virginia         10/17/87         108         Steve Wadiak         Marquette         11/03/50           132         Brandon Bennett         Kentucky         09/23/93         108         Dick Harris         Wake Forest         11/20/71           132         Cory Boyd         South Carolina St.         09/15/07         108         George Rogers         Wichita State         09/13/80           131         Clarence Williams         Virginia         10/09/76         108         Harold Green         Miami (Fla.)         12/05/87           131         Johnnie Wright         Mississispi         10/21/78         108         Gerald Williams         Western Carolina         09/10/88           129         Alex Hawkins         Furman         11/03/56         108         Brandon Bennett         Georgia         09/04/93           129         Todd Berry         Navy         11/13/82         107         David Sowell         North Carolina								
132         Harold Green         Virginia         10/17/87         108         Steve Wadiak         Marquette         11/03/50           132         Brandon Bennett         Kentucky         09/23/93         108         Dick Harris         Wake Forest         11/20/71           132         Cory Boyd         South Carolina St.         09/15/07         108         George Rogers         Wichita State         09/13/80           131         Clarence Williams         Virginia         10/09/76         108         Harold Green         Miami (Fla.)         12/05/87           131         Johnnie Wright         Mississippi         10/21/78         108         Gerald Williams         Western Carolina         09/10/88           129         Alex Hawkins         Furman         11/03/56         108         Brandon Bennett         Georgia         09/04/93           129         Todd Berry         Navy         11/13/82         107         David Sowell         North Carolina         10/22/60	133	George Rogers	Missouri	12/29/79	109	Brandon Wilds	The Citadel	11/19/11
132         Brandon Bennett         Kentucky         09/23/93         108         Dick Harris         Wake Forest         11/20/71           132         Cory Boyd         South Carolina St.         09/15/07         108         George Rogers         Wichita State         09/13/80           131         Clarence Williams         Virginia         10/09/76         108         Harold Green         Miami (Fla.)         12/05/87           131         Johnnie Wright         Mississippi         10/21/78         108         Gerald Williams         Western Carolina         09/10/88           129         Alex Hawkins         Furman         11/03/56         108         Brandon Bennett         Georgia         09/04/93           129         Todd Berry         Navy         11/13/82         107         David Sowell         North Carolina         10/22/60								
132         Cory Boyd         South Carolina St.         09/15/07         108         George Rogers         Wichita State         09/13/80           151         Clarence Williams         Virginia         10/09/76         108         Harold Green         Miami (Fla.)         12/05/87           131         Johnnie Wright         Mississippi         10/21/78         108         Gerald Williams         Western Carolina         09/10/88           129         Alex Hawkins         Furman         11/03/56         108         Brandon Bennett         Georgia         09/04/93           129         Todd Berry         Navy         11/13/82         107         David Sowell         North Carolina         10/22/60								
131         Claréncé Williams         Virginia         10/09/76         108         Harold Gréen         Miami (Fla.)         12/05/87           131         Johnnie Wright         Mississippi         10/21/78         108         Gerald Williams         Western Carolina         09/10/88           129         Alex Hawkins         Furman         11/03/56         108         Brandon Bennett         Georgia         09/04/93           129         Todd Berry         Navy         11/13/82         107         David Sowell         North Carolina         10/22/60								
131         Johnnie Wright         Mississippi         10/21/78         108         Gerald Williams         Western Carolina         09/10/88           129         Alex Hawkins         Furman         11/03/56         108         Brandon Bennett         Georgia         09/04/93           129         Todd Berry         Navy         11/13/82         107         David Sowell         North Carolina         10/22/60								
129 Todd Berry Navy 11/13/82 107 David Sowell North Carolina 10/22/60	131	Johnnie Wright	Mississippi	10/21/78	108	Gerald Williams	Western Carolina	09/10/88
123 Fidiologica Green Vilginia (cert 03/03/03   107 Danneeves Deutote 11/17/02								
		a. o.a Green		. 5. 55, 55	107		_ = = = = = = = = = = = = = = = = = = =	

# Multiple 100-Yard Rushing Games

Coorgo Dogovo 27	Miles Dingle
George Rogers 27 Brandon Bennett 11	Mike Dingle Jeff Grantz
Ліке Davis ('12-14) 11	Kenny Miles
larold Green11	Rob DeBoer
Marcus Lattimore 11	Mon Denson
teve Wadiak10	Dan Reeves
Duce Staley 9	A.J. Turner
Derek Watson9	Mario Anderson
homas Dendy8	Buddy Bennett
Rico Dowdle8	Todd Berry
(evin Harris8	Mike Caskey
ay Lynn Hodgin8	Tavien Feaster
larence Williams8	Deshaun Fenwick
Brandon Wilds7	Kent Hagood
(evin Long6	Corey Jenkins
Varren Muir6	MarShawn Lloyd
ohnnie Wright6	Andrew Pinnock
Cory Boyd5	Anthony Smith
roy Hambrick5	Bishop Strickland
on Bass4	Demetris Summers
pencer Clark4	Daccus Turman
arl Clary4	ZaQuandre White
ліке Davis ('05-08) 4	

Mike	Davis ('05-08) 4		
107	Harold Green	Clemson	11/21/87
107	Rob DeBoer	Mississippi State	10/17/92
107	Connor Shaw	Clemson	11/26/11
107	Connor Shaw Tavien Feaster	Kentucky	09/28/19
106	Steve Wadiak	Tulsa	11/13/48
106	Thomas Dendy	Clemson	11/20/82
106	Thomas Dendy	NC State	11/03/84
106	Troy Hambrick	Arkansas	10/18/97
106	Andrew Pinnock	Vanderbilt	10/20/01
106	Cory Boyd	Clemson	11/25/06
106	Mike Davis	Kentucky	10/05/13
106	Brandon Wilds	Kentucky	09/12/15
105	Benny Galloway	Clemson	11/26/66
105	Clarence Williams	NC State	11/02/74
105	Clarence Williams	NC State NC State	10/03/76
105	Clarence Williams	Wake Forest	11/13/76
105	Thomas Dendy	Furman	11/13/76 10/16/82
105	Duce Staley	Arkansas	10/19/96
105	Derek Watson	Vanderbilt	10/20/01
105	Rico Dowdle	Coastal Carolina	09/01/18
104	Steve Wadiak	Maryland	11/06/48
104	Carl Brazell	Wofford	09/17/55
104	Heyward King	Wake Forest	09/17/55 11/30/57
104	Ben Garnto	Wake Forest	10/16/65
104	Jay Lynn Hodgin	Duke	09/21/74
L04	Jay Lynn Hodgin	Wake Forest	11/16/74
L04	George Rogers	Wake Forest	11/17/79
104	Thomas Dendy	NC State	10/30/82
104	Mike Hold	Navy	11/16/85
104	Harold Green	Western Carolina	09/12/87
104	Rob DeBoer	The Citadel	10/20/90
104	Brandon Bennett	Clemson	11/19/94
104	Mike Davis	Missouri	09/27/14
103 103	Earl Clary Phil Cantore	Duke Clemson	09/26/31 10/21/43
103	Mike Caskey	Virginia	11/13/54
103	Buddy Bennett	Virginia	12/03/60
103	Kevin Long	Virginia	12/03/60 10/11/75
103	Spencer Clark	NC State	11/03/79
103	Jamari Smith	Coastal Carolina	11/23/13
102	Dick Day	Vanderbilt	11/25/61
102	Jeff Grantz	Georgia Tech	09/15/73
102	Jay Lynn Hodgin	Georgia	09/28/74
102	George Rogers	Clemson	11/24/79
102	Brandon Bennett	East Carolina	10/09/93
102	Mike Davis	South Carolina St.	09/15/07
102	Kenny Miles	Vanderbilt	10/24/09
102	Marcus Lattimore	Troy	11/20/10
l02 l02	Marcus Lattimore Shon Carson	Kentucky Florida	10/08/11 11/16/13
102	Mon Denson	Ole Miss	11/03/18
102	Rico Dowdle	Alabama	09/14/19
102	Rico Dowdle	Kentucky	09/28/19
102	Deshaun Fenwick	Vanderbilt	11/02/19
102	Mario Anderson	Vanderbilt	11/11/23
101	Todd Berry	Georgia	09/25/82
l01	Albert Haynes	East Carolina	10/07/89
l01	Corey Jenkins Taylor Rank	Georgia	09/14/02
l01		Florida Atlantic	09/23/06
l01	Mike Davis	NC State	08/28/09
101	Mike Davis	East Carolina	09/06/14
101	Mario Anderson	Tennessee	09/30/23
100	Earl Clary	Georgia Tech	10/03/31
100	Harold Green	North Carolina	09/03/88
100 100	Duce Staley	Mississippi State	09/28/96 10/10/09
100	Kenny Miles Kevin Harris	Kentucky Florida	10/10/09
LUU	IZEVIII I IdilliS	i ioriua	10/03/20



### Game

#### RECEIVING YARDS

1.	Pharoh Cooper vs Tennessee (11/1/14)	233
2.	Xavier Legette vs. Jacksonville St (11/4/23)	217
3.	Troy Williamson vs. USF (9/18/04)	210
	Deebo Samuel at Clemson (11/24/18)	210
5.	Zola Davis vs. Vanderbilt (10/24/98)	206
6.	Fred Zeigler vs. Virginia (11/2/68)	199
7.	Alshon Jeffery vs. Auburn (9/25/10)	192
8.	Sidney Rice vs. Missouri (12/30/05)	191
	Pharoh Cooper vs. The Citadel (11/21/15)	191
10.	Deebo Samuel vs. South Florida (12/29/16)	190

#### RECEPTIONS

1.	Zola Davis vs. Vanderbilt (10/24/98)	. 14
	Kenny McKinley vs. Tennessee (10/27/07)	14
	Tori Gurley vs. Vanderbilt (10/23/10)	14
	Deebo Samuel vs. South Florida (12/29/16).	14
	Bryan Edwards vs. Vanderbilt (11/2/19)	14
6.	Fred Zeigler vs. Virginia (11/2/68)	. 12
	Stanley Pritchett vs. Georgia (9/2/95)	. 12
	Stanley Pritchett vs. Miss. State (10/14/95)	. 12
	Sidney Rice vs. Missouri (12/30/05)	. 12
	Shi Smith vs. Florida (10/3/20)	. 12

#### **RECEIVING TOUCHDOWNS**

1.	Sidney Rice vs. Florida Atlantic (9/23/06)	. 5
2.	11 players tied	. 3

#### AVERAGE PER RECEPTION (min. 4 receptions)

	• • • • • • • • • • • • • • • • • • • •	
1.	Alshon Jeffery vs. Nebraska (1/2/12)	. 37.0
	. (4-for-	-148)
2.	Troy Williamson vs. Clemson (11/23/02)	. 35.0
	(4-for-	-140)

### Season

#### **RECEIVING YARDS**

1.	Alshon Jeffery (2010)	1,517
2,	Xavier Legette (2023)	1,255
3.	Sidney Rice (2005)	
4.	Pharoh Cooper (2014)	1,136
5.	Sterling Sharpe (1986)	
6.	Sidney Rice (2006)	1,090
7.	Pharoh Cooper (2015)	973
8.	Kenny McKinley (2007)	968
9.	Antwane Wells Jr. (2022)	928
l 0.	Sterling Sharpe (1987)	915

#### RECEPTIONS

ECI	EPTIONS	
1.	Alshon Jeffery (2010)	88
2.	Kenny McKinley (2007)	77
3.	Sterling Sharpe (1986)	74
4.	Sidney Rice (2006)	72
5.	Bryan Edwards (2019)	72
	Xavier Legette (2023)	72
7.	Sidney Rice (2005)	70
8.	Pharoh Cooper (2014)	69
9.	Antwane Wells Jr. (2022)	68
10.	Pharoh Cooper (2015)	66



**Pharoh Cooper** 



#### RECEIVING TOUCHDOWNS

1.	Sidney Rice (2005)	13
2.	Deebo Samuel (2018)	11
3.	Sterling Sharpe (1986)	10
	Monty Means (1995)	10
	Jermale Kelly (1997)	10
	Sidney Rice (2006)	10
7.	Zola Davis (1995)	g
	Kenny McKinley (2007)	g
	Alshon Jeffery (2010)	c

### 100-YARD RECEIVING GAMES

Ace Sanders (2012)..... Pharoh Cooper (2014)....

1.	Alshon Jeffery (2010)	8
2.	Sidney Rice (2005)	6
	Xavier Legette (2023)	
4.	Sterling Sharpe (1987)	5
	Troy Williamson (2004)	5
	Sidney Rice (2006)	5
	Pharoh Cooper (2015)	5
	, ,	

#### **CONSECUTIVE 100-YARD GAMES**

	1.	Sterling Sharpe (1987)	3
		Troy Williamson (2004)	
	Sidney Rice (2005)	3	
	Pharoh Cooper (2015)	3	
		Deebo Samuel (2018)	3

# YARDS PER RECEPTION (Min. 25 Receptions)

1.	Ryan Bethea (1986)	21.2	(27 for 572)
2.	Ira Hillary (1984)	20.9	(27 for 564)
3.	Jim Mitchell (1970)	20.5	(41 for 842)
4.	Toby Cates (1993)	20.0	(27 for 541)
5.	Troy Williamson (2004)	19.4	(43 for 835)
6.	Eddie Miller (1991)	19.1	(31 for 592)
7.	Philip Logan (1975)	18.4	(39 for 716)
8.	Shaq Roland (2013)	18.2	(25 for 455)
9.	Xavier Legette (2023)	17.7 (	71 for 1255)
10.	Horace Smith (1980)	17.5	(26 for 455)

### Career

### RECEIVING YARDS

KLCI	LIVING IARDS	
1.	Bryan Edwards (2016-19)	3,045
2.	Alshon Jeffery (2009-11)	3,042
3.	Kenny McKinley (2005-08)	2,781
4.	Sterling Sharpe (1983-87)	2,497
5.	Zola Davis (1995-98)	2,354
6.	Sidney Rice (2005-06)	2,233
7.	Robert Brooks (1988-91)	2,211
8.	Shi Smith (2017-20)	2,204
9.	Jermale Kelly (1997-00)	2,181
10.	Pharoh Cooper (2013-15)	2,163
11.	Deebo Samuel (2014-18)	2,076
12.	Philip Logan (1974-77)	2,063

# Career Receiving Leaders (by Receptions)

	• /			-	
No.	PLAYER	YEARS	REC.	YARDS	AVG.
1.	Bryan Edwards	2016-19	234	3,045	13.0
2.	Kenny McKinley	2005-08	207	2,781	13.4
3.	Alshon Jeffery	2009-11	183	3,042	16.6
4.	Shi Smith	2017-20	174	2,204	12.7
5.	Sterling Sharpe	1983-87	169	2,497	14.8
6.	Zola Davis	1995-98	164	2,354	14.4
7.	Robert Brooks	1988-91	156	2,211	14.2
8.	Jermale Kelly	1997-00	153	2,181	14.3
9.	Deebo Samuel	2014-18	148	2,076	14.0
10.	Fred Zeigler	1967-69	146	1,876	12.8
11.	Sidney Rice	2005-06	142	2,233	15.7
12.	Pharoh Cooper	2013-15	138	2,163	15.7
13.	Cory Boyd	2003-07	117	1,303	11.1
14.	Stanley Pritchett	1992-95	116	1,097	9.5
15.	Xavier Legette	2019-23	113	1,678	14.8
16.	Brandon Bennett	1991-94	111	984	8.9
17.	Josh Vann	2018-22	108	1,352	12.5
18.	Ryan Brewer	1999-02	107	1,136	10.6
19.	Bruce Ellington	2011-13	106	1,586	15.0
20.	Philip Logan	1974-77	105	2,063	19.6
21.	Hayden Hurst	2015-17	100	1,281	12.8
22.	Ace Sanders	2010-12	99	1,230	12.4
23.	Harold Green	1986-89	94	859	9.1
24.	Brian Scott	1998-01	93	1,506	16.2
	Nick Jones	2011-14	93	1,125	12.1
26.	Troy Williamson	2002-04	91	1,754	19.3
27.	Jim Mitchell	1969-71	90	1,474	16.4
	Ira Hillary	1981-84	90	1,566	17.4

#### **RECEIVING TOUCHDOWNS**

Ι.	Sidney Rice (2005-06)	. ∠
	Alshon Jeffery (2009-11)	. 2
3.	Bryan Edwards (2016-19)	. 2
4.	Robert Brooks (1988-91)	. 1
	Jermale Kelly (1997-00)	. 1
	Kenny McKinley (2005-08)	. 1
7.	Pharoh Cooper (2013-15)	. 1
8.	Sterling Sharpe (1983-87)	. 1
	Zola Davis (1995-98)	. 1
10.	Bruce Ellington (2011-13)	. 1
	Deebo Samuel (2014-18)	. 1

#### YARDS PER RECEPTION

#### (Min. 75 receptions)

1.	Philip Logan (19/4-//)	19.
2.	Eddie Miller (1988-91)	19.
	Troy Williamson (2002-04)	19.
4.	Ira Hillary (1981-84)	17.
5.	Danny Smith (1984-87)	17.
6.	Alshon Jeffery (2009-11)	16.
7.	Jim Mitchell (1969-71)	16.
8.	Brian Scott (1998-01)	16.
9.	Toby Cates (1991-94)	16.
10.	Sidney Rice (2005-06)	15.
	Pharoh Cooper (2013-15)	15.

#### **100-YARD RECEIVING GAMES**

1.	Alshon Jeffery (2009-11)	12
2.	Sidney Rice (2005-06)	11
3.	Sterling Sharpe (1983-87)	10
4.	Pharoh Cooper (2013-15)	<u>c</u>

#### **CONSECUTIVE GAMES WITH A RECEPTION**

1.	Bryan Edwards (2016-19)	. 4
2.	Kenny McKinley (2005-08)	.4
3.	Alshon Jeffery (2009-11)	. 3
4.	Sterling Sharpe (1985-87)	. 3
	Jermale Kelly (1997-00)	.3



HIE.	OLIVINO IILO	Oliba	
	YARD RECEIVING GAN		44 (04 (4 4
233 217	Pharoh Cooper Xavier Legette	Tennessee Jacksonville State	11/01/14 11/04/23
210	Troy Williamson	USF	09/18/04
210 206	Deebo Samuel Zola Davis	Clemson Vanderbilt	11/24/18 10/24/98
199	Fred Zeigler	Virginia	11/02/68
192 191	Alshon Jeffery Sidney Rice	Auburn Missouri	09/25/10 12/30/05
191	Pharoh Cooper	The Citadel	11/21/15
190	Deebo Samuel	South Florida	12/29/16
189 189	Marcus Robinson Antwane Wells Jr.	Mississippi State Arkansas	09/28/96 09/10/22
189	Xavier Legette	Mississippi State	09/23/23
185 184	Zola Davis Monty Means	Mississippi State Louisiana Tech	10/14/95 09/16/95
178	Xavier Legette	North Carolina	09/02/23
177 175	Antwane Wells Jr. Philip Logan	Tennessee Georgia Tech	11/19/22 09/11/76
170	Pharoh Cooper	Miami (Fla.)	12/27/14
167 167	Sterling Sharpe Boo Williams	Clemson Kentucky	11/22/86 10/10/98
162	Horace Smith	Wake Forest	11/15/80
161 161	Fred Zeigler Sidney Rice	Maryland Florida Atlantic	10/19/68 09/23/06
161	Alshon Jeffery	Vanderbilt	10/24/09
160	Pharoh Cooper	Vanderbilt	10/17/15
159 158	Jaheim Bell Alshon Jeffery	North Carolina Vanderbilt	12/30/21 10/23/10
157 157	Sterling Sharpe	East Carolina	10/25/86
156	Brian Scott Shi Smith	Kentucky Tennessee	10/07/00 10/26/19
155 151	Jim Mitchell	Georgia	10/03/70
151	Sidney Rice Kenny McKinley	Wofford Tennessee	09/16/06 10/27/07
148	Alshon Jeffery	Nebraska	01/02/12
146 146	Mike Farrell Ira Hillary	Clemson The Citadel	11/24/73 09/08/84
146	Ira Hillary Sterling Sharpe	Virginia Tech	10/11/86
144 143	Sterling Sharpe Brian Scott	Georgia Vanderbilt	09/26/87 10/20/01
141	Alshon Jeffery	Clemson	11/27/10
140 140	Jackie Brown Troy Williamson	Virginia Clemson	09/09/72 11/23/02
140	Bruce Ellington	Wisconsin	01/01/14
140 139	Shi Smith Sidney Rice	Tennessee Houston	09/26/20 12/29/06
139	Bryan Edwards	Vanderbilt	11/02/19
138 136	Alshon Jeffery Robert Brooks	Kentucky	10/10/09 09/28/91
136	Bruce Ellington	East Carolina Missouri	10/26/13
136	Jaheim Bell	Vanderbilt	10/16/21
135 135	Philip Logan Toby Cates	Clemson East Carolina	11/20/76 10/08/94
134	Danny Smith	Appalachian State	09/07/85
134 133	Stanley Pritchett Marcus Lattimore	Georgia Kentucky	09/02/95 10/16/10
132	Jim Mitchell	Clemson	11/21/70
132 131	Sidney Rice Stanley Pritchett	Vanderbilt Kentucky	10/22/05 09/23/95
131	Troy Williamson	Georgia <sup>*</sup>	09/11/04
131 131	Nick Muse Antwane Wells Jr.	Georgia Clemson	11/28/20 11/26/22
130	Moe Brown	Georgia	09/13/08
130 130	Kenny McKinley Alshon Jeffery	Arkansas Florida State	11/08/08 12/31/10
	Philip Logan	Appalachian State	11/08/75
129	Brandon Bennett	Louisiana Tech	09/18/93
128 128	Mike Farrell Josh Vann	Virginia Tech Georgia	10/06/73 09/18/21
127	Alshon Jeffery	Alabama	10/09/10
127 127	Pharoh Cooper Josh Vann	Auburn East Carolina	10/25/14 09/11/21
126	Sidney Rice	Arkansas	11/04/06
125 125	Sidney Rice Kenny McKinley	Kentucky Clemson	10/08/05 11/24/07
125	Deebo Samuel	Missouri	11/05/16 10/27/73
124 124	Marty Woolbright Sterling Sharpe	Louisiana State Florida State	10/2///3
123	iviike Haggard	Miami (Ohio)	10/21/72
123	Jermale Kelly Alshon Jeffery	Mississippi State Troy	09/23/00
123 122	Fred Zeigler	Clemson	11/20/10 11/22/69
122 122	Sidney Rice Deebo Samuel	Clemson Kentucky	11/19/05 09/16/17
122	Bryan Edwards	Louisiana Tech	09/23/17
121	Damiere Byrd	Tennessee UCF	10/19/13
120 120	Zola Davis Deebo Samuel	Florida	09/06/97 11/10/18
120	Xavier Legette	Vanderbilt	11/11/23
119 119	Sterling Sharpe Eddie Miller	Georgia West Virginia	09/27/86 09/14/91
119	Jermale Kelly	Mississippi State	09/27/97
119 119	Ace Sanders Shi Smith	Clemson Vanderbilt	11/24/12 09/22/18
118	Sterling Sharpe Robert Brooks	NC State_	10/31/87 09/22/90
118 118	Xavier Legette	Virginia Tech Furman	09/22/90
117	David Pitchko	The Citadel	10/20/90
117 116	Shi Smith Alshon Jeffery	Ole Miss Arkansas	11/14/20 11/09/09
115	Philip Logan	Miami (Ohio)	09/17/77
115 114	Zola Davis Kent Hagood	Clemson Pacific	11/18/95 11/07/81
114	Jermaie Kelly	Clemson	11/21/98
114	Pharoh Cooper	Vanderbilt	09/20/14
	ITU CADALINA		

113	Stanley Pritchett	Mississippi State	10/14/95
117			11/01/03
113 113	Matthew Thomas	Mississippi	
112	Nick Jones	Texas A&M	08/28/14
113	Bryan Edwards	Missouri	09/21/19
112	Eddie Muldrow	Clemson	11/25/72
112	Robert Brooks	NC State	11/25/72 10/27/90
112	Brian Scott	Arkansas	10/13/01
112	Sidney Rice	Tennessee	10/29/05
112	Sidney Rice Kenny McKinley	Florida	11/12/05
112	Kenny McKinley	Houston	11/29/06
112	Tori Gurley	Vanderbilt	10/23/10
112	Shaq Roland	Wisconsin	01/01/14
112	Deebo Samuel	Chattanooga	11/17/18
		Chattanooga	11/1//10
112	Bryan Edwards	Chas. Southern	09/07/19
111	Jared Cook	Vanderbilt	09/04/08
111	Jim Mitchell	Florida State	10/23/71
111	Scott Thomas	Mississippi	10/19/74
111	Bruce Ellington	Vanderbilt	09/14/13
111	Bryan Edwards	Georgia	09/08/18
111	Josh Vann	Florida	11/06/21
110	Mike Haggard	Virginia	09/09/72
110	Zola Davis	Marshall	09/19/98
110	Kenny McKinley	Auburn	09/28/06
110	Antwane Wells Jr.	Vanderbilt	11/05/22
110	Xavier Legette	Florida	10/14/23
109	Jim Mitchell	Maryland	10/17/70
109	Willie Scott	Pittsburgh	12/29/80
109	Toby Cates	Clemson	11/21/92
109	Mike Reddick	Florida	11/13/93
109	Zola Davis	Kent	10/07/95
109	Dion LeCorn	Arkansas	11/03/07
109	Bryan Edwards	Ole Miss	11/03/18
109	Shi Smith	Clemson	11/24/18
109	Bryan Edwards	Akron	12/01/18
108	Justice Cunningham	Tennessee	10/27/12
107		Virginia Toch	11/16/68
	Fred Zeigler	Virginia Tech	
107	Fred Zeigler	Maryland	10/25/69
107	Mike Haggard	Clemson	11/02/70
107	Sterling Sharpe	East Carolina	10/24/87
107	Zola Davis	Ole Miss	10/03/98
107	Jermale Kelly	Alabama	09/29/00
			09/29/07
107	Kenny McKinley	Mississippi State	
106	Benny Galloway	Florida State	10/26/68
106	Philip Logan	Georgia	09/27/75
106	Sterling Sharpe	Virginia	10/17/87
106	Ryan Brewer	Georgia	09/14/02
106	Alshon Jeffery	Southern Miss	09/02/10
106	Deebo Samuel	UMass	10/22/16
105	J.R. Wilburn	Wake Forest	10/16/65
105	Philip Logan	Miami (Ohio)	12/20/75
105	Troy Williamson	Troy	09/25/04
105	Pharoh Cooper	LSU	10/10/15
105	Jerell Adams	The Citadel	11/21/15
105	Ty'Son Williams	Ole Miss	11/03/18
104	Chris Wade		09/26/82
		Georgia	
104	Sterling Sharpe	East Carolina	10/26/85
104	Zola Davis	Louisiana State	09/30/95
104	Bruce Ellington	Arkansas	11/10/12
104	Deebo Samuel	Clemson	11/28/15
103	Jackie Brown	Duke	09/18/71
103	George Rogers	Mississippi	10/15/77
103	Robert Brooks	East Carolina	09/17/89
			11/25/06
103	Sidney Rice	Clemson	11/25/06
103	Alshon Jeffery	Georgia	09/11/10
102	Eugene Wilson Kevin White	Duke	10/08/77
102	Kevin White	Virginia Tech	10/10/87
102	Troy Williamson	Virginia	09/06/03
102	Matthew Thomas	LSÜ	10/18/03
102		Georgia	09/08/07
	Kenny McKinley		10/02/15
102	Pharoh Cooper	Missouri	10/03/15
101	Eric Poole	The Citadel	08/31/85
101	Danny Smith	Virginia Tech	10/10/87
101	Troy Williamson	Kentucky	10/12/02
101	Bryan Edwards	Vanderbilt	09/01/16
101	Keveon Mullins	LSU	10/24/20
	James Adkisson		
100		Eastern Michigan	09/16/00
100	Tori Gurley	Florida Atlantic South Carolina St.	09/19/09
100	Moe Brown		10/03/09
100	Pharoh Cooper	Kentucky	09/12/15

# Multiple 100-Yard Receiving Games

Alshon Jeffery12	Jim Mitchell4
Sidney Rice11	Antwane Wells Jr4
Sterling Sharpe10	Mike Haggard3
Pharoh Cooper9	Stanley Pritchett3
Zola Davis8	Brian Scott3
Bryan Edwards8	Josh Vann3
Deebo Samuel8	Jaheim Bell2
Kenny McKinley7	Jackie Brown2
Xavier Legette6	Moe Brown2
Philip Logan6	Toby Cates2
Troy Williamson6	Bruce Ellington2
Bruce Ellington5	Mike Farrell2
Shi Smith5	Tori Gurley2
Fred Zeigler5	Danny Smith2
Robert Brooks4	Matthew Thomas2
Jermale Kelly4	Marty Woolbright 2

# Receiving Leaders by Year (Receptions)

V	Discourse	D	V	Δ
Year	Player	Rec.	Yards	Avg.
1949	Jim Pinkerton Steve Wadiak	18	333	18.5
1950	W. A. Skelton	12 13	83 204	6.9 15.7
1951 1952		34		
1952	Clyde Bennett	23	502 413	14.8 18.0
1953	Clyde Bennett Carl Brazell	29	241	8.3
1954	Carl Brazell	11	162	14.7
1956	Alex Hawkins	10	91	9.1
1957	Julius Derrick	6	126	21
1958	King Dixon	10	189	18.9
1550	Alex Hawkins	10	141	14.1
1959	Jimmy Hunter	9	60	6.7
1960	Billy Gambrell	12	106	8.8
1961	Billy Gambrell	24	241	10.1
1962	Billy Gambrell	21	226	10.8
1963	Larry Gill	14	188	13.4
1964	J. R. Wilburn	21	236	11.2
1965	J. R. Wilburn	38	562	14.8
1966	Ben Garnto	19	243	12.8
1967	Fred Zeigler	35	370	10.6
1968	Fred Zeigler	59	848	14.4
1969	Fred Zeigler	52	658	12.7
1970	Jim Mitchell	41	842	20.5
1971	Jim Mitchell	47	618	13.1
1972	Mike Haggard	46	639	13.9
1973	Marty Woolbright	23	347	15.1
1974	Mike Farrell	18	258	14.3
1975	Philip Logan	39	716	18.4
1976	Philip Logan	41	678	16.5
1977	Philip Logan	21	415	19.8
1978	Zion McKinney	19	281	14.8
1979	Zion McKinney	23	387	16.8
1980	Willie Scott	34	469	13.8
1981	Horace Smith	27	451	16.7
1982	Chris Corley	24	163	6.8
1983	Ira Hillary	30	422	14.1
1984	Ira Hillary	27	564	20.9
1985	Sterling Sharpe	32 74	471	14.7
1986 1987	Sterling Sharpe	62	1,106 915	14.9 14.8
1988	Sterling Sharpe Harold Green	36	315	8.8
1989	Robert Brooks	34	471	13.9
1990	Robert Brooks	33	548	16.6
1991	Robert Brooks	55	684	12.4
1992	Brandon Bennett	22	194	8.8
1993	Toby Cates	27	541	20.0
1994	Brandon Bennett	47	340	7.2
1995	Stanley Pritchett	62	664	10.7
1996	Corey Bridges	28	399	14.2
	Marcus Robinson	28	253	9.0
1997	Jermale Kelly	43	618	14.4
1998	Zola Davis	48	733	15.3
1999	Jermale Kelly	24	366	15.3
2000	Jermale Kelly	42	640	15.2
2001	Brian Scott	47	730	15.5
2002	Ryan Brewer	28	299	10.7
2003	Troy Williamson	31	428	13.8
2004	Troy Williamson	43	835	19.4
2005	Sidney Rice	70	1,143	16.3
2006	Sidney Rice	72	1,090	15.1
2007	Kenny McKinley	77	968	12.6
2008	Kenny McKinley	54	642	11.9
2009	Alshon Jeffery	46	763	16.6
2010	Alshon Jeffery	88	1,517	17.2
2011	Alshon Jeffery	49	762	15.6
2012	Ace Sanders	45	531	11.8
2013	Bruce Ellington	49	775	15.8
2014	Pharoh Cooper	69	1,136	16.5
2015	Pharoh Cooper	66	973	14.7
2016	Deebo Samuel	59	783	13.3
2017	Bryan Edwards	64	793	12.4
2018	Deebo Samuel	62	882	14.2
2019	Bryan Edwards	71	816	11.5
2020	Shi Smith	57	633	11.1
2021	Josh Vann	43	679	15.8
2022	Antwane Wells Jr.	68 71	928 1255	13.6 17.7
2023	Xavier Legette	71	1255	17.7



C-		_
Ud	m	е

#### POINTS SCORED/TOUCHDOWNS SCORED

Ι.	Sidney Rice vs. Florida Atlantic (9/25/06)	50/:
	Kevin Harris vs. Ole Miss (11/14/20)	.30/
3.	Mike Dingle vs. Virginia Tech (9/22/90)	.24/4
	Stanley Pritchett vs. Miss. St. (10/14/95)	.24/4

### Season

#### POINTS SCORED 1. Marcus Lattimore (2010)......114 2. Collin Mackie (1987).....113 3. Elliott Fry (2014)...... 4. Spencer Lanning (2010)......102 5. Elliott Fry (2013)......99 6. Harold Green (1987)......96 Kevin Harris (2020) ......96 8. Ryan Succop (2008)......90

#### **TOUCHDOWNS SCORED**

9. Ryan Succop (2006)..... Elliott Fry (2015)....

1.	Marcus Lattimore (2010)	19
2.	Harold Green (1987)	16
	Kevin Harris (2020)	16
4.	George Rogers (1980)	14
5.	Sidney Rice (2005)	13
	Deebo Samuel (2018)	13
7.	Jeff Grantz (1975)	12
	Stanley Pritchett (1995)	12
	Sterling Sharpe (1986)	12
	Derek Watson (2000)	
	Andrew Pinnock (2001)	12

#### TOUCHDOWNS RESPONSIBLE FOR

1.	Connor Shaw (2013)	31
	Dylan Thompson (2014)	
3.	Steve Taneyhill (1995)	30
4.	Jake Bentley (2018)	29

### **Freshman Records**

#### GAME

Passing Yards		
Todd Ellis vs. Virginia Tech (10/11/86)394		
Rushing Yards		
Brandon Bennett vs E. Tenn. St. (10/5/91) 278		
Pass Receptions		
Sidney Rice vs. Missouri (12/30/05)12		
Pass Receiving Yards		
Sidney Rice vs. Missouri (12/30/05)191		
Longest Pass Reception		
Robert Brooks vs. East Carolina (9/17/88) 97		
Touchdowns Scored		
8 times, last: M. Lattimore vs. Troy (11/20/10)3		
Points Scored		
8 times, last: M. Lattimore vs. Troy (11/20/10) 18		
SEASON		
Passing Yards		
Todd Ellis (1986)		
Rushing Yards		
Marcus Lattimore (2010)1,197		
Pass Receptions		
Sidney Rice (2005)70		
Sidney Rice (2005)70 Receiving Yards		
Sidney Rice (2005)       70         Receiving Yards       30         Sidney Rice (2005)       1,143		
Sidney Rice (2005)		
Sidney Rice (2005)       70         Receiving Yards       1,143         Sidney Rice (2005)       1,143         Total Offense       2,975         Todd Ellis (1986)       2,975		
Sidney Rice (2005)       70         Receiving Yards       30         Sidney Rice (2005)       1,143         Total Offense       10         Todd Ellis (1986)       2,975         Touchdowns Scored		
Sidney Rice (2005)       70         Receiving Yards       1,143         Sidney Rice (2005)       1,143         Total Offense       2,975         Touchdowns Scored       Marcus Lattimore (2010)       15		
Sidney Rice (2005)       70         Receiving Yards       30         Sidney Rice (2005)       1,143         Total Offense       10         Todd Ellis (1986)       2,975         Touchdowns Scored		

### Career

POII	NTS SCORED	
1.	Parker White (2017-21)	368
2.	Elliott Fry (2013-16)	359
3.	Collin Mackie (1987-90)	330
4.	Ryan Succop (2005-08)	25
5.	Marcus Lattimore (2010-12)	246
6.	George Rogers (1977-80)	
7.	Reed Morton (1993-96)	20
8.	Harold Green (1986-89)	198
9.	Scott Hagler (1983-86)	
10.	Mark Fleetwood (1981-83)	186
	Dan Weaver (2001-03)	
TOU	CHDOWNS SCORED	
1.	Marcus Lattimore (2010-12)	4
2.	George Rogers (1977-80)	3
	Harold Green (1986-89)	
4.	Brandon Bennett (1991-94)	
	Cory Boyd (2003-07)	28
	Deebo Samuel (2014-18)	
7.	Andrew Pinnock (1999-2002)	2
8.	Jeff Grantz (1972-75)	
9.	Thomas Dendy (1982-85)	

# TOUCHDOWNS RESPONSIBLE FOR

Mike Davis (2012-14) ...

1.	Connor Shaw (2010-13)	74
2.	Steve Taneyhill (1992-95)	64
3.	Stephen Garcia (2008-11)	63
	Jake Bentley (2016-19)	63
	•	

10. Sterling Sharpe (1983, 85-87).....

### **Opponent Records**

### TEAM

Rushing Yards	Arkansas (11/3/07)	542
Passing Yards	Ole Miss (11/14/20)	513
<b>Total Offense</b>	Clemson (11/24/18)	744

Passing Yards Total Offense	Ole Miss (11/14/20) Clemson (11/24/18)	
	INDIVIDUAL	
Passing Yards	INDIVIDUAL	
	e Miss (11/14/20)	513
Rushing Yards		
	en, Arkansas (11/3/07)	321
Pass Receptions		
Zay Jones, East	Carolina (9/17/16)	22
Pass Receiving Y		
Lideatrick Griffi	n, Mississippi St. (09/23/	23) 256
Longest Run		
Kirby Moore, G	eorgia (10/7/67)	87
Leonard Fourne	ette, LSU (10/10/15)	87
Points Scored		
Madre Hill, Arka	nsas (9/9/95)	36
Touchdowns Sco		
Madre Hill, Arka	nsas (9/9/95)	6
Touchdown Pass		
	da (11/13/04)	
	on, Clemson (11/26/16).	6
Touchdown Rec		
	Zaccheaus, Virginia (12/2	9/18) 3
Longest Field Go		
	Georgia (11/1/80)	
	, Missouri (10/06/18)	57
Longest Kickoff		
	n, Troy (9/24/05)	
	n, Georgia (9/12/09)	
	anderbilt (9/20/14)	
	nessee (10/29/16)	100
Longest Punt Re	turn	

Randy Rhino, Georgia Tech (9/16/72) ......99

Ronnell Perkins, Missouri (9/21/19)......100

155

**Longest Interception Return** 

# Scoring Leaders by Year

Year	Player(s)	Pts.
1941	Stan Stasica, HB	36
1942 1943	Earl Dunham, HB; Ken Roskie, HB Gene Wagnon, HB	12 24
1944	Jim Hunnicut, HB	30
1945	Dutch Brembs, HB	45
1946 1947	Earl Dunham, HB Bobby Giles, FB	24 18
1948	Steve Wadiak, HB	30
1949	Steve Wadiak, HB	36
1950 1951	Steve Wadiak, HB Steve Wadiak, HB	36 48
1952	Clyde Bennett, E	36
1953	Gene Wilson, HB	36
1954 1955	Mackie Prickett, QB Carl Brazell, HB	43 30
1956	Alex Hawkins, HB	41
1957 1958	Alex Hawkins, HB Alex Hawkins, HB	35 42
1959	Phil Lavoie, FB	60
1960	Buddy Bennett, QB; Dick Day, FB	18
1961 1962	Billy Gambrell, HB Billy Gambrell, HB, Dan Reeves, QB	32 50
1963	Marty Rosen, HB	24
1964	Marty Rosen, HB	30
1965 1966	Jimmy Poole, PK Jimmy Poole, PK	32 19
1967	Mike Fair, QB	42
1968	Fred Zeigler. FL; Warren Muir, FB	36
1969 1970	Billy DuPre, PK Billy DuPre, PK	51 58
1971	Tommy Simmons, FB	42
1972 1973	Mike Haggard, FL; Jay Lynn Hodgin, TB	48 65
1974	Bobby Marino, PK Jay Lynn Hodgin, TB	40
1975	Jeff Grantz, QB	72
1976 1977	Britt Parrish, PK Britt Parrish, PK	53 53
1978	Johnnie Wright, HB	42
1979	George Rogers, TB	54
1980 1981	George Rogers, TB Mark Fleetwood, PK	84 57
1982	Mark Fleetwood, PK	70
1983 1984	Mark Fleetwood, PK Scott Hagler, PK	59 69
1985	Scott Hagler, PK	59
1986 1987	Sterling Sharpe. WR Collin Mackie, PK	72 113
1988	Collin Mackie, PK	82
1989	Collin Mackie, PK	59
1990 1991	Collin Mackie, PK Brandon Bennett, TB	76 54
1992	Marty Simpson, PK	50
1993 1994	Reed Morton, PK	57 68
1995	Stanley Pritchett, FB Stanley Pritchett, FB	76
1996	Duce Staley, TB	54
1997 1998	Jermale Kelly, WR Courtney Leavitt, PK	60 37
1999	Steve Florio, PK	32
2000 2001	Derek Watson, TB Andrew Pinnock, RB	72 72
2001	Daniel Weaver, PK	72
2002	Daniel Weaver, PK	54
2003 2004	Daniel Weaver, PK Josh Brown, PK	49 57
2005	Sidney Rice, WR	78
2006 2007	Ryan Succop, PK	85 76
2007	Ryan Succop, PK Ryan Succop, PK	90
2009	Spencer Lanning, PK	79
2010 2011	Marcus Lattimore, TB Jay Wooten, PK	114 71
2012	Adam Yates, PK	82
2013 2014	Elliott Fry, PK	99 105
2014	Elliott Fry, PK Elliott Fry, PK	85
2016	Elliott Fry, PK	70
2017 2018	Parker White, PK Parker White, PK	68 84
2019	Parker White, PK	79
2020	Kevin Harris, RB	96
2021 2022	Parker White, PK Mitch Jeter, PK	78 75
2023	Mitch Jeter, PK	69

# **TOTAL OFFENSE**

	Game
TOT	AL OFFENSE
1. 2. 3. 4. 5. 6. 7. 8. 9.	Steve Taneyhill vs. Mississippi St. (10/14/95). 512 Jake Bentley at Clemson (11/24/18)
1.	ST PLAYS Steve Taneyhill vs. East Carolina (10/8/94)63 Ryan Hilinski vs. Alabama (9/14/19)62 Ryan Hilinski vs. Appalachian State (11/9/19)62
	Season
TOT	AL OFFENSE
1. 2. 3. 4. 5. 6. 7. 8. 9.	Spencer Rattler (2023)       3,290         Stephen Garcia (2010)       3,281         Jake Bentley (2018)       3,249         Spencer Rattler (2022)       3,072         Steve Taneyhill (1995)       3,056         Stephen Garcia (2009)       3,048         Todd Ellis (1987)       3,016
1.	ST PLAYS         Stephen Garcia (2009)
	ST YARDS PER GAME
	Steve Taneyhill (1995)       277.8         Spencer Rattler (2023)       274.2
	Career
	AL OFFENSE
2. 3. 4. 5. 6. 7. 8. 9.	Todd Ellis (1986-89)       9,351         Stephen Garcia (2008-11)       8,374         Steve Taneyhill (1992-95)       8,164         Connor Shaw (2010-13)       7,757         Jake Bentley (2016-19)       7,670         Spencer Rattler (2022-23)       6,362         Blake Mitchell (2004-07)       5,873         Anthony Wright (1995-98)       5,850         Phil Petty (1998-01)       5,797         Dylan Thompson (2011-14)       5,385
	ST DI AVC
1. 2.	ST PLAYS         Todd Ellis (1986-89)       1,621         Steve Taneyhill (1992-95)       1,423         Stephen Garcia (2008-11)       1,350
	ST YARDS PER GAME
	Spencer Rattler (2022-23)       254.5         Jake Bentley (2016-19)       232.4         Todd Ellis (1986-89)       217.5         Stephen Garcia (2008-11)       209.4
мо	ST YARDS PER PLAY
1. 2. 3. 4. 5.	Dylan Thompson (2011-14)       6.81         Spencer Rattler (2022-23)       6.57         Connor Shaw (2010-13)       6.55         Blake Mitchell (2004-07)       6.53         Spencer Rattler (2022)       6.51         Perry Orth (2013-16)       6.31         Jake Bentley (2016-19)       6.29         Stephen Garcia (2008-11)       6.20

## **ALL-PURPOSE**

	Season	
ALL-	PURPOSE YARDAGE	
1.	George Rogers (1980)	1,917
2.	Derek Watson (2000)	1,834
3.	George Rogers (1979)	1,821
4.	Sterling Sharpe (1986)	1,745
5.	Marcus Lattimore (2010)	1,609
6.	Mike Davis (2013)	1,535
7.	Alshon Jeffery (2010)	1,517
	Duce Staley (1996)	
9.	Deebo Samuel (2018)	1,478
	Brandon Bennett (1994)	
ALL-	PURPOSE YARDS PER GAME	
1.	George Rogers (1980)	159.8

# Career

ALL-PURPOSE YARDAGE	
1. George Rogers (1977-80)	5,932
2. Brandon Bennett (1991-94)	4,720
3. Robert Brooks (1988-91)	4,301
4. Sterling Sharpe (1983, 1985-87)	3,947
5. Harold Green (1986-89)	3,864
6. Cory Boyd (2003-07)	3,643
7. Derek Watson (1999-01)	3,578
8. Deebo Samuel (2014-18)	3,457
9. Marcus Lattimore (2010-12)	3,444
10. Thomas Dendy (1982-85)	3,317

### **PARTICIPATION**

	PARTICIPATION	
GAN	MES PLAYED	
1.	Parker White (2017-21)	60
	Brad Johnson (2017-22)	
3.	Rodney Paulk (2006-11)	
	Eric Douglas (2017-22)	
	Josh Vann (2018-22)	57
	Travian Robertson (2007-11)	
8.	Justice Cunningham (2009-12)	
	T.J. Johnson (2009-12)	
	Shaq Wilson (2008-12)	
	Jordan Diggs (2012-16)	
	Xavier Legette (2019-23)	D 3
STA	RTS	
1.	T.J. Johnson (2009-12)	53
	A.J. Cann (2011-14)	
	Brandon Shell (2011-15)	
	Cliff Matthews (2007-10)	
	Bryan Edwards (2016-19)	47
	Jovaughn Gwyn (2018-22)	47
7.	Travelle Wharton (2000-03)	45
	Ladi Ajiboye (2007-10)	45
	Devin Taylor (2009-12)	
10.	Todd Ellis (1986-89)	43
CON	NSECUTIVE STARTS	
	T.J. Johnson (2009-12)	57
	Brandon Shell (2011-15)	
۷.	Jovaughn Gwyn (2018-22)	
4	Todd Ellis (1986-89)	
	Steve Taneyhill (1992-95)	
٦.	Stephon Gilmore (2009-11)	
	Devin Taylor (2009-12)	
	DCVIII Idy101 (2003 12)	+€

### 100-Yard Rusher/ 100-Yard Receiver

	ou-yai	ra kecel	iver
10/16/65	Wake Forest	Ben Gar	nto (104-Rush)
11/22/69	Clemson	Warren N	burn (105-Rec) Nuir (127-Rush)
11/24/73	Clemson	<u>Fred Zi</u> Jeff Gra	egler (122-Rec) antz (185-Rush)
	Mississippi	IVIIKE F	arrell (146-Rec) ong (109-Rush)
		Scott The	omas (111-Rec) ong (149-Rush)
	Appalachian :	Philip L	ogan (129-Rec)
11/15/80	Wake Forest	George Rog Horce S	gers (177-Rush) mith (162-Rec)
09/26/82	Georgia	Todd Be Chris V	erry (101-Rush) Vade (104-Rec)
10/17/87	Virginia	Harold Gr	een (132-Rush)
09/22/90	Virginia Tech	Mike Dir	narpe (106-Rec) ngle (137-Rush) ooks (118-Rec)
10/20/90	The Citadel	Rob DeB	oer (104-Rush)
09/18/93	La. Tech	Brandon Benr	<u>chko (117-Rec)</u> nett (127-Rush)
09/30/95	LSU	Brandon Ber Duce Sta	nnett (129-Rec) aley (139-Rush)
09/28/96	Mississippi St	Zola I Duce Sta	Davis (104-Rec) aley (100-Rush)
09/19/98		Marcus Robi	nson (189-Rec) rick (141-Rush)
00/16/00	Eastorn Mich	Zola I igan Derek Wat	Davis (110-Rec)
		James Adki	sson (100-Rec)
	Kentucky	Brian	son (149-Rush) Scott (157-Rec)
10/20/01	Vanderbilt		ock (106-Rush) Scott (143-Rec)
09/14/02	Georgia	Derek Wat	son (105-Rush) kins (101-Rush)
09/06/03		Rvan Br	ewer (106-Rec) nan (123-Rush)
		Troy Williar	<u>nson (102-Rec)</u>
11/19/05		Sidney	avis (111-Rush) Rice (122-Rec) avis (125-Rush)
12/30/05		Sidney	avis (125-Rush) Rice (191-Rec)
09/23/06	Florida Atlant	ic Taylor R	ank (101-Rush)
11/25/06	Clemson		Rice (161-Rec) oyd (106-Rush) Rice (103-Rec)
10/27/07	Tennessee	Cory B	oyd (160-Rush)
09/19/09	Florida Atlant	ic Jarvis G	(iney (151-Rec) iles (113-Rush)
10/10/09	Kentucky	Kenny M	urley (100-Rec) iles (100-Rush)
10/24/09	Vanderbilt	Kenny M	ffery (138-Rec) iles (102-Rush)
09/11/10	Georgia	Alshon Je Marcus Lattim	ffery (161-Rec) ore (182-Rush)
	Vanderbilt	Alshon Je	ffery (103-Rec) dox (146-Rush)
10/23/10	Variacibiit	Alshon Je	fferv (158-Rec) l
11/20/10	Troy	Marcus Lattim	urley (112-Rec) ore (102-Rush)
10/19/13	Tennessee		ffery (123-Rec) avis (137-Rush)
11/01/14	Tennessee	<u>Damiere</u> Brandon W	Byrd (121-Rec) ilds (143-Rush)
09/12/15	Kentucky		oper (233-Rec) ilds (106-Rush)
	Vanderbilt	Pharoh Co	oper (100-Rec) ilds (119-Rush)
11/05/16		Pharoh Co	oper (160-Rec) vdle (149-Rush)
		Deebo Sai	muel (125-Rec)
	Vanderbilt	Shi S	/dle (112-Rush) mith (119-Rec)
11/03/18	Ole Miss	Mon Den: Bryan Edw	son (102-Rush) vards (109-Rec)
11/17/18	Chattanooga		iams (105-Rec) vick (112-Rush)
12/01/18		Deebo Sai	muel (112-Rec) son (110-Rush)
	Chas. Southe	Bryan Edw	/ards (109-Rec)
09/0//19	Clias. Southe	Mon Den:	erris (147-Rush) son (118-Rush)
11/02/19	Vanderbilt	Deshaun Fenv	vards (112-Rec) vick (102-Rush)
10/24/20	LSU	Bryan Edw	<u>rards (139-Rec)</u> Irris (126-Rush)
11/14/20		Keveon Mı	ullins (101-Rec) arris (243-Rush)
11/14/20		Shi S	mith (117-Rec) arris (128-Rush)
11/00/21	i ioriud	ZaQuandre Wl	nite (111-Rush)
12/30/21	North Carolin	a Kevin Ha	Vann (111-Rec) Irris (182-Rush)
11/11/23	Vanderbilt	Jaheim Mario Ander	n Bell (159-Rec) son (102-Rush)
			gette (120-Rec)



### **PLACEKICKING**

7	~	-	•	^
	~	n		_

FIEL	D (	GO.	ALS	MA	DE
------	-----	-----	-----	----	----

1. Collin Mackie vs. West Virginia (11/22/90)...... Spencer Lanning at Georgia (9/12/09)......

#### FIELD GOALS ATEMPTED

Collin Mackie vs. Virginia Tech (10/8/88).....6 Elliott Fry vs. Vanderbilt (10/17/15).....

#### PATs MADE

1. Reed Morton vs. Kent (10/7/95).....11

### Season

FIEL	D GOALS MADE	
1.	Collin Mackie (1987)	25
2.	Ryan Succop (2008)	20
	Elliott Fry (2015)	20
4.	Collin Mackie (1988)	19
5.	Elliott Fry (2014)	18
	Parker White (2019)	18

	LD GOALS ATTEMITTED	
1.	Collin Mackie (1987)	. 32
2.	Ryan Succop (2008)	. 30
3.	Elliott Fry (2015)	. 28
4.	Collin Mackie (1988)	. 25
	Elliott Fry (2014)	. 25
	Parker White (2017)	. 25

#### FIELD GOAL PERCENTAGE (Min. 10 Attempts)

1.	Eddie Leopard (1980)	1.000	(12	of 12
	Mitch Jeter (2022)	1.000	(11	of 11

#### FIELD GOAL PERCENTAGE (Min. 15 Attempts)

1.	Mark Fleetwo	od (1982)	944	(17	of	18
2.	Parker White (	(2021)	941	(16	of	17

#### PATs MADE

1.	Elliott Fry (2013)	.54
2.	Spencer Lanning (2010)	5:
	Elliott Fry (2014)	5:
4.	Jay Wooten (2011)	
5.	Adam Yates (2012)	49
	, ,	

### PATs ATTEMPTED

1.	Elliott Fry (2013)	55
	Spencer Lanning (2010)	
	Jay Wooten (2011)	
4.	Elliott Fry (2014)	51
	Adam Yates (2012)	

#### PAT PERCENTAGE

1. Many Players Tied, Last: Parker White (2021)..1.000



**Elliott Fry** 

### Career

### **PUNTING**

ΕL	.D GOALS MADE	
1.	Collin Mackie (1987-90)	72
	Parker White (2017-21)	72
3.	Elliott Fry (2013-16)	66
4.	Ryan Succop (2005-08)	49
5.	Mark Fleetwood (1981-83)	39
	Reed Morton (1993-96)	39

EL	ELD GOALS ATTEMPTED			
1.	Parker White (2017-21)	99		
2.	Collin Mackie (1987-90)	98		
3.	Elliott Fry (2013-16)	88		
4.	Ryan Succop (2005-08)	69		
5.	Reed Morton (1993-96)	54		

#### FIELD GOAL PERCENTAGE

1.	Mitch Jeter (2020-23)	
2.	Spencer Lanning (2007-10)	
3.	Elliott Fry (2013-16)	750 (66 of 88)
4.	Josh Brown (2003-05)	741 (20 of 27)
5	Mark Fleetwood (1981-83)	736 (39 of 53)

#### **CONSECUTIVE FIELD GOALS**

1.	Collin Mackie (1987-88)	15
2.	Parker White (2019-20)	14

#### PATs MADE

MIS	NIADE	
1.	Elliott Fry (2013-16)	161
2.	Parker White (2017-21)	152
3.	Scott Hagler (1983-86)	117
4.	Collin Mackie (1987-90)	114
5.	Ryan Succop (2005-08)	104

#### PATs ATTEMPTED

1.	Elliott Fry (2013-16)	162
2.	Parker White (2017-21)	154
3.	Scott Hagler (1983-86)	118
4.	Collin Mackie (1987-90)	115
5.	Ryan Succop (2005-08)	106

#### PAT PERCENTAGE (Min. 40 Made)

1.	Adam Yates (2008-12)	1.000 (49 of 49)
2.	Elliott Fry (2013-16)	994 (161 of 162)
3.	Scott Hagler (1983-86)	992 (117 of 118)
4.	Collin Mackie (1987-90)	991 (114 of 115)
5.	Parker White (2017-21)	987 (152 of 154)

#### **CONSECUTIVE PATS**

1. Elliott Fry (2013-16)	
2. Scott Hagler (1984-86)	

### 50+-YARD FIELD GOALS MADE

1.	58	Mark Fleetwood	Georgia	09/25/82
2.	55	Ryan Succop	Vanderbilt	10/21/06
	55	Elliott Fry	Vanderbilt	09/01/16
4.	54	Scott Hagler	Clemson	11/23/85
	54	Ryan Succop	Arkansas	11/08/08
	54	Parker White	Kentucky	09/25/21
7.	53	Mark Fleetwood	NC State	10/29/83
	53	Mitch Jeter	Georgia State	09/03/22
9.	52	Tommy Bell	NC State	09/25/71
	52	Scott Hagler	NC State	11/02/85
	52	Collin Mackie	East Carolina	09/17/88
	52	Elliott Fry	UCF	09/26/15
13.	51	Mark Fleetwood	Cincinnati	10/02/82
	51	Spencer Lanning	Furman	09/18/10
	51	Adam Yates	Florida	10/20/12
	51	Elliott Fry	Georgia	09/19/15
	51	Mitch Jeter	Georgia State	09/03/22
	51	Mitch Jeter	Missouri	10/21/23
19.	50	Scott Hagler	Wake Forest	11/15/86
	50	Collin Mackie	Virginia Tech	10/08/88
	50	Marty Simpson	East Carolina	09/19/92
	50	Ryan Succop	Tennessee	10/28/06
	50	Parker White	Appalachian St.	11/09/19

### Game

#### MOST PUNTS

1. Ed Clary vs. Florida (10/10/36) .........

#### **PUNTING AVERAGE (Min. 5 Punts)**

1. Chris Norman vs. Miami (Ohio) (9/1/83)...... 58.3

#### PUNTING AVERAGE (Min. 10 Punts)

1. Max Runager vs. Mississippi (10/21/78) ....... 47.0

#### LONGEST PUNT

1. Bill Jeffords vs. North Carolina (11/4/24)......90

### Season

#### MOST PUNTS

1. Robby Reynolds (1971) ......89

#### MOST YARDS PUNTING

1. Chris Norman (1981)......3,367

#### PUNTING AVERAGE

0.	IIIIVOAVENAGE	
1.	Joseph Charlton (2019)	47.7 (68 for 3,244)
2.	Kai Kroeger (2022)	46.1 (58 for 2,675)
3.	Joseph Charlton (2018)	44.8 (48 for 2,152)
4.	Daren Parker (1989)	44.3 (49 for 2,170)
	Sean Kelly (2015)	44.3 (55 for 2,434)

### Career

#### **MOST PUNTS**

#### MOST YARDS PUNTING

1. Chris Norman (1980-83) ........ .....10,677

### **PUNTING AVERAGE (Min. 75 Punts)**

1.	Joseph Charlton (2015-19) 45.5 (171 for 7,786)
2.	Kai Kroeger (2020-23)43.9 (218 for 9,575)
3.	Sean Kelly (2015-16) 43.3 (127 for 5,496)
4.	Spencer Lanning (2007-10) 42.6 (171 for 7,292)
5.	Ryan Succop (2005-08)42.3 (85 for 3,597)

### 70-Yard Punts\*

Year	Punter	Opponent	Yards
1979	Jay Feltz	Clemson	80
1983	Chris Norman	Miami (O)	80
1992	Marty Simpson	Vanderbilt	79
2022	Kai Kroeger	Georgia State	79
1981	Chris Norman	Virginia	75
2017	Joseph Charlton	Missouri	73
2021	Kai Kroeger	Texas A&M	73
1982	Chris Norman	Navy	70
2001	Tyeler Dean	Ohio State	70
2021	Kai Kroeger	Vanderbilt	70
4. 61	1070		

\*-Since 1979





Game
MOST KICKOFFS RETURNED  1. Chris Culliver vs. Arkansas (11/3/07)8
MOST KICKOFF RETURN YARDS  1. Chris Culliver vs. Arkansas (11/3/07)222
MOST PUNTS RETURNED  1. Dick Harris vs. Maryland (10/17/70)
MOST PUNT RETURN YARDS  1. Dick Harris vs. Georgia Tech (9/11/71)143
Season
MOST KICKOFFS RETURNED  1. Boo Williams (1998)
MOST KICKOFF RETURN YARDS  1. Dick Harris (1970)880
MOST KICKOFFS RETURNED FOR A TD
1. King Dixon (1957)
Deebo Samuel (2017)2
BEST KICKOFF RETURN AVERAGE (Min. 10)  1. Raynard Brown (1984)
BEST KICKOFF RETURN AVERAGE (Min. 15)  1. Xavier Legette (2022)
2. Boo Williams (1997)
MOST PUNTS RETURNED  1. Dick Harris (1971)
MOST PUNT RETURN YARDS 1. Ace Sanders (2012)
MOST PUNTS RETURNED FOR A TD  1. Dick Harris (1971)3
BEST PUNT RETURN AVERAGE (Min. 10)  1. Bobby Bryant (1966)
Career
MOST KICKOFFS RETURNED
1. Chris Culliver (2007-10)106 2. Robert Brooks (1988-91)76
MOST KICKOFF RETURN YARDS  1. Chris Culliver (2007-10)2,476
MOST KICKOFFS RETURNED FOR A TD
1. Deebo Samuel (2014-18)4 2. King Dixon (1956-58)2
Boo Williams (1996-99)2
BEST KICKOFF RETURN AVG. (Min. 20 Ret.)  1. Deebo Samuel (2014-18)29.0 (42 for 1219)  2. Xavier Legette (2019-23)26.4 (29 for 767)
MOST PUNTS RETURNED 1. Dick Harris (1969-71)77
MOST PUNT RETURN YARDS 1. Dick Harris (1969-71)825
MOST PUNTS RETURNED FOR TD  1. Dick Harris (1969-71)
BEST PUNT RETURN AVG. (Min. 15 Returns)  1. Billy Stephens (1949-51)17.1 (18 for 309)

# Kick Return Leaders by Year

	<u> </u>	.GI		
Year	Player	Ret.	Yards	Avg.
1956	King Dixon	7	199	28.4
1957	King Dixon	7	293	41.9
1958	King Dixon	11	263	23.9
1959	Joe Gomes	8	189	23.6
		6	208	
1960	Jack Morris			34.7
1961	Jack Morris	13	375	28.9
1962	Billy Gambrell	17	421	24.7
1963	Ronnie Lamb	11	254	23.1
1964	Bobby Bryant	9	181	20.1
1965	Benny Galloway	19	463	24.4
1966	Bobby Bryant	16	334	20.9
1967	Toy McCord	11	296	26.9
1968	Don Bailey	18	425	23.6
1969	Dick Harris	21	534	25.4
1970	Dick Harris	30	880	29.3
1971	Dick Harris	22	532	24.2
1972	Tom Zipperly	12	339	28.3
1973	Jay Lynn Hodgin	15	344	22.9
1974	Jay Lynn Hodgin	10	160	16.0
1975	Bobby Halminski	21	421	20.0
1976	Casper Carter	13	338	26.0
1977	Casper Carter	11	225	20.5
1978	Horace Smith	15	311	20.7
1979	Horace Smith	17	333	19.6
1980	Horace Smith	18	368	20.4
1981	Kent Hagood	21	519	24.7
1982	Ira Hillary	11	230	20.9
1983	Anthony Smith	18	374	20.8
1984	Raynard Brown	11	344	31.2
1985	Raynard Brown	17	366	21.5
1986	Raynard Brown	27	571	21.1
1987	Sterling Sharpe	12	269	22.4
1988	Robert Brooks	28	627	22.4
1989	Robert Brooks	24	564	23.5
1990	Robert Brooks	10	246	24.6
		14		
1991	Robert Brooks		317	22.6
1992	Frank Adams	15	379	25.3
1993	Frank Adams	14	291	20.8
1994	Brandon Bennett	17	360	21.2
1995	Terry Cousin	26	617	23.7
1996	Terry Cousin	14	285	20.4
1997	Boo Williams	18	527	29.3
1998	Boo Williams	35	760	21.7
1999	Ryan Brewer	7	175	25.0
2000	Derek Watson	25	537	21.5
2001	Ryan Brewer	18	365	20.3
2002	Matthew Thomas	8	212	26.5
2003	Matthew Thomas	22	422	19.2
2004	Troy Williamson	7	150	21.4
2005	Carlos Thomas	21	502	23.9
2006	Carlos Thomas	15	284	18.9
2007	Chris Culliver	34	809	23.8
2007	Chris Culliver	34	821	24.1
2009	Chris Culliver	26	585	22.5
2010	Bryce Sherman	35	713	20.4
2011	Bruce Ellington	20	463	23.1
2012	Bruce Ellington	18	406	22.6
2013	Pharoh Cooper	16	359	22.4
2014	Shon Carson	31	633	20.4
2015	Rashad Fenton	14	365	26.1
2016	Deebo Samuel	16	431	26.9
2017	A.J. Tuner	11	188	17.1
2018	Deebo Samuel	23	570	24.8
2019	Shi Smith	12	263	21.9
2020	Dakereon Joyner	7	165	23.6
2021	Juju McDowell	15	394	26.3
2022	Xavier Legette	15	441	29.4
2023	Xavier Legette	10	213	21.3
	Logotto		-15	_1.5

# Punt Return Leaders by Year

	by re	aı		
Year	Player	Ret.	Yards	Avg.
1956	King Dixon	5	67	13.4
1957	Alex Hawkins	5	43	8.6
1958	Alex Hawkins	11	133	12.1
1959	Ken Norton	6	57	9.5
1960	Tommy Pilcher	9	85	9.4
1961	Billy Gambrell	5	13	2.6
1962	Sammy Anderson	4	45	11.3
1963	Marty Rosen	9	101	11.2
1964	Bobby Bryant	10	128	12.8
1965	Bobby Bryant	11	161	14.6
1966	Bobby Bryant	13	242	18.6
1967	Toy McCord	15	159	10.6
1968	Tyler Hellams	24	214	8.9
1969	Jim Mitchell	15	186	12.4
1970	Dick Harris	30	319	10.6
1971	Dick Harris	37	362	9.8
1972	C. A. Wilson	13	172	13.2
1973	Randy Chastain	26	122	4.7
1974	Henry Laws	10	44	4.4
1975	Lance Garrett	12	47	3.9
1976	Lance Garrett	22	119	5.4
1977	Rick Sanford	14	44	3.1
1978	Horace Smith	17	61	3.6
1979	Horace Smith	15	83	5.5
1980	Troy Thomas	14	55	3.9
1981	Troy Thomas	27	304	11.3
1982	Ira Hillary	14	134	9.6
1983	Jerry Dunlap	27	354	13.1
1984	Jerry Dunlap	29	183	6.3
1985	Jerry Dunlap	17	62	3.6
1986	Sterling Sharpe	21	190	9.0
1987	Sterling Sharpe	21	179	8.5
1988	Carl Platt Carl Platt	22	266	12.1
1989 1990	Robert Brooks	27 8	166 55	6.1 6.9
1990	Eddie Miller	13	81	6.2
1992	Terrell Harris	13	77	5.9
1993	Toby Cates	17	100	5.9
1994	Toby Cates	12	77	6.4
1995	Darrel Nicklow	22	153	7.0
1996	Corey Bridges	17	48	2.8
1997	Kevin Brooks	20	142	7.1
1998	Boo Williams	10	72	7.2
1999	Ryan Brewer	14	143	10.2
2000	Ryan Brewer	28	202	7.2
2001	Ryan Brewer	18	99	5.5
2002	Ryan Brewer	9	67	7.4
2003	Demetris Summers	9	111	12.3
2004	Noah Whiteside	18	144	8.0
2005	Kenny McKinley	18	83	4.6
2006	Kenny McKinley	17	151	8.9
2007	Captain Munnerlyn	18	165	9.2
2008	Captain Munnerlyn	18	118	6.6
2009	Stephon Gilmore	15	152	10.1
2010	Stephon Gilmore	9	47	5.2
2011	Ace Sanders	16	149	9.3
2012	Ace Sanders	28	429	15.3
2013	Pharoh Cooper	9	40	4.4
2014	Pharoh Cooper	15	75	5.0
2015	Pharoh Cooper	12	55	4.6
2016	Chris Lammons	9	71	7.9
2017	Chris Lammons	19	141	7.4
2018	Bryan Edwards	12	95	5.3
2019	Bryan Edwards	7	125	17.9
2020	Jammie Robinson	7	30	4.3
2021	Josh Vann	7	64 151	9.1
2022	Josh Vann Jalon Kilgore	10 9	151 49	15.1
2023	Jaion Migure	9	43	5.4

\*\*-Minimum of 4 returns





LONGEST KICKOFF RETURNS (*-TD)			
104	* Sterling Sharpe #	Duke	10/12/85
	* Boo Williams	Vanderbilt	10/25/97
	* Deebo Samuel	W. Carolina	11/19/16
	* Xavier Legette	Texas A&M	10/22/22
99* 98*	Raynard Brown King Dixon	Florida State Texas	11/10/84 10/05/57
98*	Tom Zipperly	NC State	10/03/3/
98*	Robert Brooks	Virginia Tech	10/08/88
97*	Deebo Samuel	NC State	09/02/17
97*	Deebo Samuel	Missouri	09/09/17
96*	Dick Harris	Georgia	10/31/70
96*	Rashad Fenton	LSU	10/10/15
95*	Gene Robinson	The Citadel	10/29/37
95* 94*	Matthew Thomas Al Grygo	Virginia Davidson	09/07/02 10/11/40
94*	Kent Hagood	Hawaii	12/05/81
94	Bennett/Richardson (85)		11/19/94
93*	Jay Lynn Hodgin	Houston	09/21/73
91*	Frank Adams	Louisiana Tech	11/07/92
90	Don Bailey	North Carolina	
90	Chastain/Grantz (85)	Ohio	10/20/73
90*	Boo Williams	Florida	11/15/97
90* 89*	Deebo Samuel King Dixon	Ole Miss Furman	11/03/18 10/12/57
89	Hardin Brown	The Citadel	08/31/85
87	Duce Staley	Arkansas	09/09/95
85*	Bru Boineau	Maryland	10/12/29
85*	Todd Berry	NC State	10/29/83
84	Captain Munnerlyn	Kentucky	10/11/08
82*	Crip Rhame	Presbyterian	10/18/29
82*	Heyward King	Furman	10/12/57
80 79	A.J. Turner	East Carolina	09/17/16
79 74	Carlos Thomas Matthew Thomas	Troy UAB	09/24/05 09/20/03
73	Toy McCord	Georgia	10/07/67
73*	Terry Cousin	Louisiana Tech	09/16/95
68	Dick Harris	Tennessee	11/07/70
67	Chris Culliver	Tennessee	11/01/08
66	Derek Watson	Georgia	09/08/01
63	Duce Staley	Tennessee	10/28/95
63 62	Juju McDowell Troy Williamson	East Carolina Mississippi	09/11/21 11/01/03
61	Ryan Brewer	Wofford	10/03/01
61	Chris Culliver	Kentucky	10/10/09
60	Philip Logan	Wake Forest	11/16/74
60	Shi Smith	North Carolina	08/31/19
59	Don Bailey	NC State	10/31/67
58	Horace Smith	Mississippi	10/21/78
57 57	Sterling Sharpe	NC State	10/31/87
57 57	Robert Brooks Frank Adams	Clemson Kentucky	11/17/90 09/23/93
57	Terry Cousin	Mississippi St.	10/14/95
56	Casper Carter	NC State	10/30/76
56	Brandon Bennett	East Carolina	10/08/94
55	Dick Harris	North Carolina	10/10/70
55	Victor Hampton	Arkansas	11/05/11
55 54	Pharoh Cooper	Clemson	11/30/13
54 54	Dick Harris Kent Hagood	Virginia Tech Virginia	10/03/70 10/17/81
53	Derek Watson	Georgia	09/09/00
52	Ben Garnto	Duke	09/30/67
52	Dakereon Joyner	Kentucky	12/05/20
51	Joe Gomes	Miami (Fla.)	11/13/59
51	Henry Laws	Wake Forest	10/13/73
51	Shon Carson	Georgia	09/19/15
50 50	Toy McCord	Florida State	11/05/66
50 50	Dick Harris Chris Culliver	Virginia Tech Vanderbilt	10/03/70 09/04/08
50	Bruce Ellington	Missouri	09/04/08
50	Rashad Fenton	UMass	10/22/16
50	Xavier Legette	Texas A&M	11/16/19
	GEST PUNT RETURNS		10/00/00
98* 97*	Bobby Bryant Dick Harris	NC State North Carolina	10/08/66 10/10/70
95*	Carl Brazell	Virginia	11/26/55
85*	Stan Stasica	Furman	11/15/41

85\* Stan Stasica

80\* Bill Jeffords

84 Carroll McClain

77*	Bobby Bryant	LSU	09/17/66
77*	Dick Harris	Georgia Tech	09/11/71
76*	Billy Stephens	Clemson	10/25/51
75*	Ed Zobel	Virginia	10/06/28
75*	Al Grygo	Clemson	10/24/40
73*	Tyler Hellams	Clemson	11/23/68
73*	Chavez Donnings	Florida	11/15/03
72*	Jim Mitchell	NC State	10/11/69
70*	Bru Boineau	The Citadel	10/31/29
70*	Ace Sanders	Georgia	10/06/12
68*	Ace Sanders	East Carolina	09/03/11
67*	Pat Watson	Virginia	10/21/67
65*	Ed Zobel	Maryland	10/12/29
65*	Darrel Nicklow	Arkansas	09/09/95
63	Jerry Dunlap	Southern Cal	10/01/83
63*	Ace Sanders	Michigan	01/01/13
62	Brandon Bennett	Alabama	10/03/92
60	Bob Wimperly	Wofford	10/15/26

# Tackle Leaders by Year

Tackles

Player

Year

Year	Player	Tackles
1967	Tim Bice	90
1968	Al Usher	86
1969	Mack Lee Tharpe	52
1970	John LeHeup/Dick Harris	
1971	Rick Brown	
1972	Dana Carpenter	
1973	Garry Mott	
1973		
	Russ Manzari	
1975	Bubba Shugart	
1976	David Prezioso	
1977	Tim Singleton	
1978	Scott Wade	
1979	Robert Perlotte	
1980	Walt Kater	
1981	Andrew Provence	161
1982	Andrew Provence	133
1983	Mike Durrah	179
1984	Paul Vogel	164
1985	Ken Robinson	131
1986	Ken Robinson	109
1987	Brad Edwards	
1988	Rick Rabune	
1989	Patrick Hinton	
1990	Patrick Hinton	
1991	Eric Brown	
1992	Tony Watkins	
1992	•	
	Tony Watkins	
1994	Tony Watkins	
1995	Ben Washington	
1996	Arturo Freeman	
1997	Arturo Freeman	
1998	Ray Green	
1999	Corey Atkins	
2000	Rashad Faison	
2001	Rashad Faison	
2002	Jonathan Martin	
2003	Jeremiah Garrison	101
2004	Rodriques Wilson	68
2005	Ko Simpson	103
2006	Jasper Brinkley	107
2007	Emanuel Cook	
2008	Emanuel Cook	
2009	Shaq Wilson	
2010	Stephon Gilmore	
2011	Antonio Allen	
2012	Shaq Wilson	
2012	Skai Moore	
2013	Skai Moore	
2015	Skai Moore	
2016	D.J. Smith	
2017	Skai Moore	
2018	T.J. Brunson	
2019	Ernest Jones	
2020	Ernest Jones	
2021	Jaylan Foster	
2022	Nick Emmanwori	
2023	Debo Williams	113

59*	Sterling Sharpe	Virginia	10/17/87
59*	Dick Harris	Maryland	10/16/71
56*	Troy Thomas	Virginia	10/17/71
56*	Greg Philpot	Navy	11/12/83
55*	Crip Rhame	Maryland	10/12/29
54	Troy Thomas	Georgia	09/26/81
50*	Bob Wimberly	Erskine	10/26/25
50	Thad Rowe	Wake Forest	11/20/71
50	Carl Platt	Navy	11/12/88

# — NCAA recognizes 100 yards

# Interception Leaders by Year

Year	Player INT
1961	Ed Holler3
1962	Billy Gambrell2
1963	Lide Huggins3
1964	Sonny Dickinson5
1965	Bobby Bryant3
1966	Wally Orrel/Stan Juk3
1967	Wally Orrel3
1968	Pat Watson7
1969	Pat Watson/Dick Harris3
1970	Bo Davies8
1971	Dick Harris5
1972	Neville Files4
1973	C. A. Wilson5
1974	Henry Laws3
1975	Henry Laws4
1976	Lance Garrett4
1977	Lance Garrett2
1978	Rick Sanford4
1979	Robert Perlotte/Pat Bowen3
1980	Pat Bowen/Harry Skipper3
1981	Harry Skipper5
1982	Chuck Finney/J.D. Fuller3
1983	Earl Johnson3
1984	Bryant Gilliard9
1985	Greg Philpot6
1986	Robert Robinson4
1987	Brad Edwards8
1988	Patrick Hinton5
1989	Leon Harris3
1990	C. Surratt/M. Landry/L. Harris2
1991	Eric Brown3
1992	Frank Adams4
1993	J. Inman/M. Landry/E. Brown1
1994	Reggie Richardson/Chris Abrams4
1995	Five players1
1996	Ray Green/Arturo Freeman3
1997	Arturo Freeman6
1998	Ray Green/Homer Torrance2
1999	S. Brown/K. Harney/R. Green2
2000	Sheldon Brown/Deandre' Eiland4
2001	Sheldon Brown/Andre Goodman3
2002	Dunta Robinson4
2003	Jeremiah Garrison/Deandre' Eiland2
2004	Ko Simpson6
2005	Johnathan Joseph4
2006	Stoney Woodson
2007	Emanuel Cook/Captain Munnerlyn3
2008	Stoney Woodson4 Eric Norwood 2
2009	a: 1 au
2010	Stephon Gilmore
2011	Stephon Gilmore
2012	DeVonte Holloman/Jimmy Legree3 Skai Moore4
2013	
2014	Brison Williams4
2015 2016	Skai Moore4 TJ Holloman/C. Lammons/J. King3
2016	
2017	Skai Moore/Steven Montac3 Rashad Fenton3
2018	Israel Mukuamu4
2019	J. Horn/I. Mukuamu/C. Smith2
2020	Jaylan Foster5
2021	Marcellas Dial3
2022	Nick Emmanwori/O'Donnell Fortune2
2023	INICK EITHINGHWOH/O DONNEH FORUMEZ

11/15/41

10/20/55

09/29/23

Furman

Erskine

Clemson

Game



	AL TACKLES James Seawright vs. NC State (11/3/84)29
<b>SAC</b> 1.	KS Jadeveon Clowney vs. Clemson (11/24/12) 4.5
<b>INT</b> I	ERCEPTIONS  Bayard Pickett vs. The Citadel (12/31/49)
	ERCEPTION RETURN YARDS Patrick Hinton vs. NC State (10/29/88)114
	Season
TOT	AL TACKLES
1.	Mike Durrah (1983)179
2.	
3.	
4.	Bill Cregar (1973)
	Paul Vogel (1984)
	ASSISTED TACKLES
1.	
2.	305pc: 2:11111c) (2000)
3.	
4.	Dana Carpenter (1972)77
	Emanuel Cook (2007)77
TAC	KLES FOR LOSS
1.	, (,
2.	Eric Norwood (2007)19.5
3.	Rickey Hagood (1983)16.0
4.	Andrew Provence (1982)15.0
	Melvin Ingram (2011)15.0
SAC	KS
1.	
2.	Andrew Provence (1982)10.0
۷.	Melvin Ingram (2011)
4.	Kelcy Quarles (2013)9.5
5.	
٥.	Karey Johnson (1981)9.0
	Andrew Provence (1981)9.0
	Eric Norwood (2008)9.0
	Melvin Ingram (2010)
	Darius English (2016)
. • .	RCED FUMBLES
1.	Bill Currier (1976)6
-	Emanuel Weaver (1981)6
3.	Dante Sawyer (2017)5
	ERCEPTIONS
1.	Bryant Gilliard (1984)9
INIT	ERCEPTION RETURN YARDS
1.	Ed Pasky (1949)159
	• • •
	SES BROKEN UP (Since 1981)
1.	Chris Major (1985)
2.	Sheldon Brown (2000)
3.	
4.	
	Dunta Robinson (2003)
	JaMarcus King (2017)
	Marcellas Dial (2022)12

	Career
тот	AL TACKLES
1.	J.D. Fuller (1979, 81-83)405
2.	Andrew Provence (1980-82)401
3.	Mike Durrah (1980-82)
4. 5	James Seawright (1981-84)384
5. 6	Tony Watkins (1991-94)
6. 7.	Skai Moore (2013-17)353 Rashad Faison (1999-02)349
7. 8.	Kenneth Robinson (1982-83, 85-86)340
o. 9.	Patrick Hinton (1987-90)328
10.	Ben Washington (1994-97)326
	ASSISTED TACKLES (Since 1982)
1.	Rashad Faison (1999-02)
2.	Skai Moore (2013-17)
3. 4.	Tony Watkins (1991-94)204 Patrick Hinton (1987-90)191
4. 5.	Eric Brown (1990-93)191
6.	Emanuel Cook (2006-08)
7.	Jonathan Martin (2000-02)
8.	Eric Norwood (2006-09)175
9.	Kenny Harney (1998-01)165
10.	Marty Dye (1988-91)164
	T.J. Brunson (2016-19)164
TAC	IN TE FOR LOSS
1AC	<b>KLES FOR LOSS</b> Eric Norwood (2006-09)54.5
1. 2.	Jadeveon Clowney (2011-13)47.0
z. 3.	Devin Taylor (2009-12)35.5
4.	Andrew Provence (1980-82)35.0
5.	Frank Wright (1981-84)
6.	Cecil Caldwell (1997-2000)31.0
7.	Melvin Ingram (2007-11)30.5
8.	Rickey Hagood (1980-82)
9.	D.J. Wonnum (2016-19)29.5
10.	Roy Hart (1983-84, 85-86)29.0
SAC	KS
1.	Eric Norwood (2006-09)29.0
2.	Andrew Provence (1980-82)
3.	Jadeveon Clowney (2011-13)24.0
4.	John Abraham (1996-99)23.5
5.	Melvin Ingram (2007-11)21.5
6.	Devin Taylor (2009-12)
7.	Cecil Caldwell (1997-00)
9.	Cliff Matthews (2007-10)
9.	Kalimba Edwards (1998-01)
	George Gause (2001-04)
	Darius English (2012-16)
	Kingsley Enagbare (2018-21)
	-
	RCED FUMBLES
1.	Jadeveon Clowney (2011-13)9
PΔS	SES BROKEN UP (Since 1981)
1.	Chris Major (1983-86)43
2.	Sheldon Brown (1998-01)36
3.	Robert Robinson (1985-88)33
4.	Marcellas Dial (2021-23)28
5.	Rashad Faison (1999-02)25
6.	Jaycee Horn (2018-20)23
7.	Dunta Robinson (2000-03)22
8.	Brad Edwards (1984-87)21 Tony Watkins (1991-94)21
	JaMarcus King (2016-17)21
INT	ERCEPTIONS
1.	Bo Davies (1969-71)14
	Skai Moore (2013-17)14
3.	Dick Harris (1969-71)
4.	Henry Laws (1973-75)
	Robert Perlotte (1979-81)11 Pat Bowen (1979-82)11
	Bryant Gilliard (1982-84)
	Robert Robinson (1985-88)11

# Sack Leaders by Year

Year	Player	Sacks
1972	Jim Beard	7.0
1976	Scott Blackman/Russ Manzari	7.0
1977	John Dantonio	
1978	Bill Janus	
1979	Arthur Broussard	6.0
1980	Phil Ellis/Andrew Provence	
1981	Andrew Provence/Karey Johnson	
1982	Andrew Provence	
1983	Ken Robinson	
1984	Carl Hill	
1985	Tony Guyton	
1986	Roy Hart/Kevin Hendrix	
1987	Roy Hart/Brendan McCormack	
1988	David Taylor	
1989	Corey Miller	
1990	Troy Duke	
1991	Marty Dye/Gerald Dixon/Troy Duk	
1992	Ernest Dixon/Troy Duke	
1993	Stacy Evans	
1994	Stacy Evans	
1995	Eric Sullivan	
1996	John Abraham	
1997	John Abraham	
1998	John Abraham	
1999	John Abraham	
2000	Kalimba Edwards/Cecil Caldwell	
2000	John Stamper	
2001	George Gause	
2002	Moe Thompson/George Gause	
2003	George Gause	
2004	Stanley Doughty/Dakota Walker	
2005	Casper Brinkley/Eric Norwood	
2000	Eric Norwood	
2007	Eric Norwood	
2008	Eric Norwood/Cliff Matthews	
2009		
2010	Melvin Ingram	100
	Melvin Ingram	10.0
2012	Jadeveon Clowney	
2013	Kelcy Quarles	
2014	Gerald Dixon/Jordan Diggs	2.0
2015	Darius English	
2016	Darius English	
2017	D.J. Wonnum	
2018	Javon Kinlaw	
2019	Javon Kinlaw/Aaron Sterling	
2020	Kingsley Enagbare	
2021	Kingsley Enagbare	4.5

#### INTERCEPTION RETURN YARDS

1. Patrick Hinton (1987-90)..... .240

#### LONGEST INTERCEPTION/FUMBLE RETURNS

LOIV	GEST HATEKCET HOT	WI OWIDEL KEIG	11113
102*	Mel Baxley	Georgia Tech	\$09/15/73
101*	Harry Skipper	Pacific	\$#09/04/82
101*	Ed Pasky	Wake Forest	\$11/23/49
100*	O'Donnell Fortune	Notre Dame	12/30/22
98*	Jamacia Jackson	Vanderbilt	09/04/04
94*	Dick Harris	Georgia	10/31/70
90*	Dutch Brembs	Wake Forest	01/01/46
90*	Dewitt Arrowsmith	Davidson	10/14/38
88*	Stone Blanton	Jacksonville Sta	te 11/04/23
83*	Patrick Hinton	NC State	10/29/88
81*	Kalimba Edwards	Tennessee	10/28/00
80*	Crip Rhame	Clemson	10/24/29
80*	Stephon Gilmore	Furman	09/18/10
78*	Buddy Frick	North Carolina	+11/06/54
75*	Bru Boineau	Clemson	10/24/29
75*	Colie Seaborn	Clemson	10/25/17

\*For Touchdown \$ — NCAA recognizes 100 yards + — Fumble return # — Intercepted pitchout





No.	OVERALL O	CONE	110145	2012			OVER ALL	CONE	110145	2012		~
1982   1		CONF.	HOME	ROAD	Орр.		OVERALL	CONF.	HOME	ROAD	Opp.	
1895   3   0   0   0   0   0   0   0   0   0		LI					-					
1846   2   2   0   0   0   0   0   0   0   0	-	_	0 0 0	0 0 0	0 44	No Coach	-					
1845 2 1 0 0 2 2 1 0 0 0 0 0 0 14 20 M Potenty Services S	-	leam-										
1846 1 3 0 0 1 0 0 2 0 0 0 0 10 0 6 10 0 0 10 0 1							-					
1899   1 2 0												
1898   1 2 0												
1899   2   3   0							-					
1900   3   0						•						
1902   S   1	-						-					
1905   R												
1905   1906   1907   1908   1908   1909   1909   1909   1909   1909   1909   1909   1909   1909   1909   1909   1909   1909   1909   1909   1909   1909   1909   1909   1909   1909   1909   1909   1909   1909   1909   1909   1909   1909   1909   1909   1909   1909   1909   1909   1909   1909   1909   1909   1909   1909   1909   1909   1909   1909   1909   1909   1909   1909   1909   1909   1909   1909   1909   1909   1909   1909   1909   1909   1909   1909   1909   1909   1909   1909   1909   1909   1909   1909   1909   1909   1909   1909   1909   1909   1909   1909   1909   1909   1909   1909   1909   1909   1909   1909   1909   1909   1909   1909   1909   1909   1909   1909   1909   1909   1909   1909   1909   1909   1909   1909   1909   1909   1909   1909   1909   1909   1909   1909   1909   1909   1909   1909   1909   1909   1909   1909   1909   1909   1909   1909   1909   1909   1909   1909   1909   1909   1909   1909   1909   1909   1909   1909   1909   1909   1909   1909   1909   1909   1909   1909   1909   1909   1909   1909   1909   1909   1909   1909   1909   1909   1909   1909   1909   1909   1909   1909   1909   1909   1909   1909   1909   1909   1909   1909   1909   1909   1909   1909   1909   1909   1909   1909   1909   1909   1909   1909   1909   1909   1909   1909   1909   1909   1909   1909   1909   1909   1909   1909   1909   1909   1909   1909   1909   1909   1909   1909   1909   1909   1909   1909   1909   1909   1909   1909   1909   1909   1909   1909   1909   1909   1909   1909   1909   1909   1909   1909   1909   1909   1909   1909   1909   1909   1909   1909   1909   1909   1909   1909   1909   1909   1909   1909   1909   1909   1909   1909   1909   1909   1909   1909   1909   1909   1909   1909   1909   1909   1909   1909   1909   1909   1909   1909   1909   1909   1909   1909   1909   1909   1909   1909   1909   1909   1909   1909   1909   1909   1909   1909   1909   1909   1909   1909   1909   1909   1909   1909   1909   1909   1909   1909   1909   1909   1909   1909   1909   1909	-						·					
1905   4   2   1   2   2   1   0   0   2   1   8   8   45   Christie Benet   1972   4   7   8   Christie Benet   1972   4   8   8   8   Christie Benet   1972   4   8   8   8   Christie Benet   1972   4   8   8   8   Christie Benet   1973   4   8   8   Christie Benet   1974   4   8   8   8   Christie Benet   1974   4   8   8   8   Christie Benet   1975   7   9   9   9   9   9   9   9   9   9												
1905   1905   1905   1905   1905   1905   1905   1905   1905   1905   1905   1905   1905   1905   1905   1905   1905   1905   1905   1905   1905   1905   1905   1905   1905   1905   1905   1905   1905   1905   1905   1905   1905   1905   1905   1905   1905   1905   1905   1905   1905   1905   1905   1905   1905   1905   1905   1905   1905   1905   1905   1905   1905   1905   1905   1905   1905   1905   1905   1905   1905   1905   1905   1905   1905   1905   1905   1905   1905   1905   1905   1905   1905   1905   1905   1905   1905   1905   1905   1905   1905   1905   1905   1905   1905   1905   1905   1905   1905   1905   1905   1905   1905   1905   1905   1905   1905   1905   1905   1905   1905   1905   1905   1905   1905   1905   1905   1905   1905   1905   1905   1905   1905   1905   1905   1905   1905   1905   1905   1905   1905   1905   1905   1905   1905   1905   1905   1905   1905   1905   1905   1905   1905   1905   1905   1905   1905   1905   1905   1905   1905   1905   1905   1905   1905   1905   1905   1905   1905   1905   1905   1905   1905   1905   1905   1905   1905   1905   1905   1905   1905   1905   1905   1905   1905   1905   1905   1905   1905   1905   1905   1905   1905   1905   1905   1905   1905   1905   1905   1905   1905   1905   1905   1905   1905   1905   1905   1905   1905   1905   1905   1905   1905   1905   1905   1905   1905   1905   1905   1905   1905   1905   1905   1905   1905   1905   1905   1905   1905   1905   1905   1905   1905   1905   1905   1905   1905   1905   1905   1905   1905   1905   1905   1905   1905   1905   1905   1905   1905   1905   1905   1905   1905   1905   1905   1905   1905   1905   1905   1905   1905   1905   1905   1905   1905   1905   1905   1905   1905   1905   1905   1905   1905   1905   1905   1905   1905   1905   1905   1905   1905   1905   1905   1905   1905   1905   1905   1905   1905   1905   1905   1905   1905   1905   1905   1905   1905   1905   1905   1905   1905   1905   1905   1905   1905   1905   1905   1905   1905   1905   1905   1905								3 2 1				
1906     1907     1908     1908     1908     1908     1908     1908     1908     1908     1908     1908     1908     1908     1908     1908     1908     1908     1908     1908     1908     1908     1908     1908     1908     1908     1908     1908     1908     1908     1908     1908     1908     1908     1908     1908     1908     1908     1908     1908     1908     1908     1908     1908     1908     1908     1908     1908     1908     1908     1908     1908     1908     1908     1908     1908     1908     1908     1908     1908     1908     1908     1908     1908     1908     1908     1908     1908     1908     1908     1908     1908     1908     1908     1908     1908     1908     1908     1908     1908     1908     1908     1908     1908     1908     1908     1908     1908     1908     1908     1908     1908     1908     1908     1908     1908     1908     1908     1908     1908     1908     1908     1908     1908     1908     1908     1908     1908     1908     1908     1908     1908     1908     1908     1908     1908     1908     1908     1908     1908     1908     1908     1908     1908     1908     1908     1908     1908     1908     1908     1908     1908     1908     1908     1908     1908     1908     1908     1908     1908     1908     1908     1908     1908     1908     1908     1908     1908     1908   1908     1908     1908     1908     1908     1908     1908     1908     1908     1908     1908     1908     1908     1908     1908     1908     1908     1908     1908     1908     1908     1908     1908     1908     1908     1908     1908     1908     1908     1908     1908     1908     1908     1908     1908     1908     1908     1908     1908     1908     1908     1908     1908     1908     1908     1908     1908     1908     1908     1908   1908     1908     1908     1908     1908     1908     1908     1908     1908     1908     1908     1908     1908     1908     1908     1908     1908     1908     1908     1908     1908     1908     1908     1908     1908     1908     1908     1908     1908												
1909 3 5 0 0					91 78	Christie Benet	<u> </u>					
1908 2 6 0		l Banned					·					
1909   2					30 4	Douglas McKay	-					Paul Dietzel
1910 1 4 4 0				2 2 0		•	<u>1975 7 5 0</u>		5 2 0		328 274	Jim Carlen
1911   1   2	1909 2 6 0		1 3 0	1 3 0	36 128	Christie Benet	<u>1976 6 5 0</u>		5 2 0	1 3 0	195 143	Jim Carlen
1912   1	1910 4 4 0		3 1 0	1 3 0		John H. Neff	<u>1977 5 7 0</u>		4 3 0	1 4 0	215 202	Jim Carlen
1915   4   5   5	1911 1 4 2				22 102	John H. Neff	<u>1978 5 5 1</u>				238 181	Jim Carlen
1914   5   5   1     3   2   1   2   3   0   168   191   N. B. Edgerton   1915   5   3   1   3   2   2   2   2   2   2   2   2   2	1912 5 2 1		4 0 0	1 2 1	204 47	N. B. Edgerton	1979 8 4 0		7 0 0	1 3 0	246 205	Jim Carlen
1915   5   5   5   5   5   5   5   5   5	1913 4 3 0		3 2 0	1 1 0	95 122	N. B. Edgerton	1980 8 4 0		7 0 0	1 3 0	348 200	Jim Carlen
1915   2	1914 5 5 1		3 2 1	2 3 0	168 191	N. B. Edgerton	<u>1981 6 6 0</u>		3 4 0	3 2 0	225 222	Jim Carlen
1918   2   1   1	1915 5 3 1		3 2 1	2 1 0	190 93	N. B. Edgerton	1982 4 7 0		4 4 0	0 3 0	224 259	Richard Bell
1915   2   1	1916 2 7 0		2 4 0	0 3 0	85 168	Rice Warren	<u>1983 5 6 0</u>		4 3 0	1 3 0	231 237	Joe Morrison
1921   1 7 1	1917 3 5 0		2 3 0	0 2 0	137 96	Dixon Foster	1984 10 2 0		7 0 0	3 1 0	371 258	Joe Morrison
1921   5   4   0	1918 2 1 1		1 1 0	1 0 0	33 51	Frank Dobson	<u>1985 5 6 0</u>		4 3 0	1 3 0	269 290	Joe Morrison
1921   5   1   2	1919 1 7 1		1 5 1	0 2 0	25 105	Dixon Foster	1986 3 6 2		3 4 0	0 2 2	313 286	Joe Morrison
1925   5   4   0   0   0   2   0   0   2   0   0   2   0   104   77   Sol Metzger   1930   6   5   0   0   2   0   104   77   Sol Metzger   1930   6   5   0   0   2   0   104   77   Sol Metzger   1930   6   5   0   0   2   0   104   77   Sol Metzger   1930   6   5   0   0   2   0   104   77   Sol Metzger   1930   6   5   0   0   2   0   104   77   Sol Metzger   1930   6   5   0   0   2   0   104   77   Sol Metzger   1930   6   5   0   0   3   2   0   0   0   2   2   2   2   2   0   0	1920 5 4 0		3 1 0	1 3 0	82 140	Sol Metzger	1987 8 4 0		7 0 0	1 3 0	341 141	Joe Morrison
1924   7   3   0   0   2   0   10   10   10   10   1	1921 5 1 2		5 0 1	0 1 0	116 28	Sol Metzger	1988 8 4 0		6 1 0	2 2 0	232 223	Joe Morrison
1925   7   3   0	1922 5 4 0		4 2 0	0 2 0	93 69	Sol Metzger	<u>1989 6 4 1</u>		4 2 1	2 2 0	228 250	Sparky Woods
1925   7   8   0   1   1   1   0   1   1   0   1   1	1923 4 6 0		3 4 0	0 2 0	104 77	Sol Metzger	1990 6 5 0		5 2 0	1 3 0	282 237	Sparky Woods
1926   6   4   0   0   1   2   2   0   0   1   0   159   62   Branch Bocock   1927   4   5   0   0   2   2   0   0   1   0   0   159   62   Branch Bocock   1927   4   5   0   0   2   2   0   0   1   2   0   4   6   17   2   0   4   6   17   2   0   4   6   17   2   0   6   180   2   0   180   2   0   180   2   0   180   2   0   180   2   0   180   2   0   180   2   0   180   2   0   180   2   0   180   2   0   180   2   0   180   2   0   180   2   0   180   2   0   180   2   0   180   2   0   180   2   0   180   2   0   180   2   0   180   2   0   180   2   0   180   2   0   180   2   0   180   2   0   180   2   0   180   2   0   180   2   0   180   2   0   180   2   0   180   2   0   180   2   0   180   2   0   180   2   0   180   2   0   180   2   0   180   2   0   180   2   0   180   2   0   180   2   0   180   2   0   180   2   0   180   2   0   180   2   0   180   2   0   180   2   0   180   2   0   180   2   0   180   2   0   180   2   0   180   2   0   180   2   0   180   2   0   180   2   0   180   2   0   180   2   0   180   2   0   180   2   0   180   2   0   180   2   0   180   2   0   180   2   0   180   2   0   180   2   0   180   2   0   180   2   0   180   2   0   180   2   0   180   2   0   180   2   0   180   2   0   180   2   0   180   2   0   2   0   2   0   2   0   2   0   2   0   2   0   2   0   2   0   2   0   2   0   2   0   2   0   2   0   2   0   2   0   2   0   2   0   2   0   2   0   2   0   2   0   2   0   2   0   2   0   2   0   2   0   2   0   2   0   2   0   2   0   2   0   2   0   2   0   2   0   2   0   2   0   2   0   2   0   2   0   2   0   2   0   2   0   2   0   2   0   2   0   2   0   2   0   2   0   2   0   2   0   2   0   2   0   2   0   2   0   2   0   2   0   2   0   2   0   2   0   2   0   2   0   2   0   2   0   2   0   2   0   2   0   2   0   2   0   2   0   2   0   2   0   2   0   2   0   2   0   2   0   2   0   2   0   2   0   2   0   2   0   2   0   2   0   2   0   2   0   2   0   2   0   2   0   2   0   2   0   2   0   2   0   2   0   2   0   2   0   2   0   2	1924 7 3 0		5 2 0	1 1 0	120 48	Sol Metzger	1991 3 6 2		3 2 2	0 4 0	250 268	Sparky Woods
1927	1925 7 3 0		5 1 0	1 1 0	150 27	Branch Bocock	1992 5 6 0	3 5 0	3 3 0	2 3 0	160 240	Sparky Woods
1928   6   2   2	1926 6 4 0		5 2 0	0 1 0	159 62	Branch Bocock	1993 4 7 0	2 6 0	3 4 0	1 3 0	188 214	Sparky Woods
1929   6   5   0   0   1   3   3   0   3   1   0   163   174   Billy Laval   1930   6   5   0   4   4   0   0   3   3   0   0   245   238   Brad Scott   1930   5   4   1   0   1   2   0   108   123   Billy Laval   1937   5   6   0   3   5   0   0   3   0   2   3   0   245   238   Brad Scott   1931   5   4   1   0   1   2   2   93   68   Billy Laval   1937   5   6   0   3   5   0   0   5   0   0   5   0   0   25   0   275   Brad Scott   1932   5   4   2   0   0   3   1   2   2   93   68   Billy Laval   1939   110   0   0   8   0   0   6   0   0   5   0   0   25   0   0   270   278   Brad Scott   1934   5   4   2   2   3   0   0   3   2   0   111   91   Billy Laval   1939   110   0   0   8   0   0   6   0   0   5   0   0   25   0   287   278   Brad Scott   1934   5   4   2   2   3   0   0   3   2   0   111   91   Billy Laval   1939   110   0   0   8   0   0   6   0   0   5   0   0   25   0   287   278   Brad Scott   1934   5   4   2   2   2   3   3   3   2   0   245   238   Brad Scott   1934   5   4   2   2   2   2   3   3   3   2   2   2	1927 4 5 0		2 2 0	1 2 0	46 172	Harry Lightsey	1994 7 5 0	4 4 0	2 4 0	4 1 0	300 276	Brad Scott
1930   6   4   0   0   0   1   2   0   0   10   1   2   0   10   1	1928 6 2 2		4 1 0	2 1 1	96 70	Billy Laval	1995 4 6 1	2 5 1	3 3 1	1 3 0	401 393	Brad Scott
1931   5   4   1   1   2   2   3   0   3   0   146   79   Billy Laval   1932   5   4   2   2   93   68   Billy Laval   1939   110   0   0   8   0   1   5   0   0   5   0   207   330   Brad Scott   1933   6   3   1   3   0   0   3   1   1   2   2   93   68   Billy Laval   1939   110   0   0   8   0   0   6   0   5   0   0   5   0   0   27   300   Brad Scott   1934   5   4   0   1   2   2   0   1   1   1   Billy Laval   1935   1   0   0   8   0   0   6   0   5   0   0   5   0   0   27   300   Brad Scott   1939   1   0   0   8   0   0   6   0   5   0   0   0   0   0   0   0   0	1929 6 5 0		3 3 0	3 1 0	163 174	Billy Laval	1996 6 5 0	4 4 0	3 3 0	3 2 0	245 238	Brad Scott
1932   5   4   2   2   3   6   8   Billy Laval   1934   5   6   7   1   1   2   2   93   68   Billy Laval   1935   6   3   1   3   2   2   0   111   91   Billy Laval   1935   6   3   1   3   0   2   3   0   3   2   0   1   2   2   0   111   91   Billy Laval   1935   5   4   0   2   3   0   3   2   0   1   2   2   0   111   91   Billy Laval   1935   5   4   0   2   3   0   3   2   0   1   2   0   1   Billy Laval   1935   5   4   0   2   3   0   3   2   0   1   2   0   1   Billy Laval   1935   5   4   0   2   3   0   3   2   0   1   3   0   100   139   Don McCallister   1937   5   6   1   2   2   1   3   3   0   1   3   0   100   139   Don McCallister   1937   5   6   1   2   2   1   3   3   0   1   3   0   100   139   Don McCallister   1938   6   4   1   2   2   1   3   3   0   1   3   0   100   139   Don McCallister   1938   6   4   1   2   2   2   1   3   3   0   1   3   0   100   139   Don McCallister   1938   6   4   2   2   2   1   3   3   0   1   2   1   1   1   1   1   1   1   1	1930 6 4 0		4 1 0	1 2 0	108 123	Billy Laval	1997 5 6 0	3 5 0	3 3 0	2 3 0	258 279	Brad Scott
1935   6   3   1   3   0   0   3   1   1   2   2   0   111   91   Billy Laval   1934   5   4   0   2   3   0   0   3   2   0   1   2   0   96   71   Billy Laval   1935   3   7   0   1   4   0   0   2   3   0   0   3   0   73   187   Don McCallister   1936   5   7   0   2   5   0   0   3   4   0   1   3   0   100   139   Don McCallister   1936   5   7   0   2   5   0   3   4   0   1   3   0   100   139   Don McCallister   1938   6   4   1   2   2   0   2   3   0   3   1   1   1   1   1   1   1   1   1	1931 5 4 1		4 1 0	0 3 0	146 79	Billy Laval	1998 1 10 0	0 8 0	1 5 0	0 5 0	207 330	Brad Scott
1936   5   4   0   2   3   0   0   3   2   0   1   2   0   96   71   Billy Laval   2001   9   3   0   5   3   0   5   3   0   3   2   0   310   229   Lou Holtz   2004   5   7   0   2   5   0   3   2   0   3   0   2   2   2   2   2   2   2   2   2	1932 5 4 2		4 1 0	1 2 2	93 68	Billy Laval	1999 0 11 0	0 8 0	0 6 0	0 5 0	87 278	Lou Holtz
1935   3   7   0   1   4   0   2   3   0   0   3   0   73   187   Don McCallister   1936   5   7   0   2   5   0   0   3   4   0   1   3   0   100   139   Don McCallister   1936   5   7   0   2   5   0   0   4   0   0   268   314   Lou Holtz   1938   6   4   1   2   2   0   2   3   0   0   3   0   100   139   Don McCallister   1938   6   4   1   2   2   0   2   3   0   0   3   1   0   168   86   Rex Enright   1940   3   6   0   1   3   0   1   2   0   2   3   0   0   100   168   86   Rex Enright   1940   3   6   0   1   3   0   1   2   0   2   3   0   100   103   Rex Enright   1941   4   4   1   4   0   1   2   1   1   1   3   0   100   103   Rex Enright   1942   1   1   1   1   1   1   1   3   0   0   0   0   118   56   J.P. Moran   1944   3   4   2   1   3   0   0   2   2   0   1   1   1   1   1   1   1   1   1	1933 6 3 1 3	0 0	3 1 1	2 2 0	111 91	Billy Laval	2000 8 4 0	5 3 0	5 1 0	2 3 0	283 181	Lou Holtz
1936   5   7   0   2   5   0   3   4   0   1   3   0   100   139   Don McCallister   1937   5   6   1   2   2   1   3   3   0   1   3   1   192   166   Don McCallister   1938   6   4   1   2   2   0   2   3   0   0   3   1   0   168   86   Rex Enright   1939   3   6   1   1   3   0   2   3   0   0   3   0   4   0   168   86   Rex Enright   1940   3   6   0   1   3   0   1   2   0   2   3   0   0   107   146   Rex Enright   1941   4   4   1   4   0   1   2   1   1   1   3   0   100   103   Rex Enright   1942   1   7   1   1   4   0   0   2   1   0   1   2   0   1   1   1   3   0   100   103   Rex Enright   1944   3   4   2   1   3   0   2   2   0   0   118   56   J.P. Moran   1944   3   4   2   1   3   0   2   2   1   1   1   3   10   100   100   100   100   100   100   100   100   100   100   100   100   100   100   100   100   100   100   100   100   100   100   100   100   100   100   100   100   100   100   100   100   100   100   100   100   100   100   100   100   100   100   100   100   100   100   100   100   100   100   100   100   100   100   100   100   100   100   100   100   100   100   100   100   100   100   100   100   100   100   100   100   100   100   100   100   100   100   100   100   100   100   100   100   100   100   100   100   100   100   100   100   100   100   100   100   100   100   100   100   100   100   100   100   100   100   100   100   100   100   100   100   100   100   100   100   100   100   100   100   100   100   100   100   100   100   100   100   100   100   100   100   100   100   100   100   100   100   100   100   100   100   100   100   100   100   100   100   100   100   100   100   100   100   100   100   100   100   100   100   100   100   100   100   100   100   100   100   100   100   100   100   100   100   100   100   100   100   100   100   100   100   100   100   100   100   100   100   100   100   100   100   100   100   100   100   100   100   100   100   100   100   100   100   100   100   100   100   100   100   100   100   100   100   100   100   100	1934 5 4 0 2	3 0	3 2 0	1 2 0	96 71	Billy Laval	2001 9 3 0	5 3 0	5 1 0	3 2 0	310 229	Lou Holtz
1937   5   6   1   2   2   1   3   3   0   1   3   1   192   166   Don McCallister   1938   6   4   1   2   2   2   0   2   3   0   3   1   0   168   86   Rex Enright   1939   3   6   1   1   3   0   0   2   3   0   3   0   1   3   1   192   166   Don McCallister   1939   3   6   1   1   3   0   1   2   3   0   3   1   0   168   86   Rex Enright   1939   3   6   1   1   3   0   0   1   2   3   0   10   168   86   Rex Enright   1940   3   6   0   1   3   0   1   2   1   1   3   0   100   103   Rex Enright   1941   4   4   1   4   0   1   2   1   1   3   0   100   103   Rex Enright   1942   1   7   1   1   4   0   0   0   2   1   0   1   4   0   46   130   Rex Enright   1943   5   2   0   2   1   0   3   2   0   0   0   0   118   56   J.P. Moran   1944   3   4   2   1   3   0   0   2   2   1   1   1   3   5   106   William Newton   1944   3   4   2   1   3   3   0   1   2   1   1   1   1   1   1   1   1	1935 3 7 0 1	4 0	2 3 0	0 3 0	73 187	Don McCallister	2002 5 7 0	3 5 0	3 3 0	2 4 0	225 262	Lou Holtz
1938   6   4   1   2   2   0   0   2   3   0   0   3   1   0   168   86   Rex Enright   1940   3   6   1   1   3   0   1   2   0   2   3   0   0   3   0   40   163   Rex Enright   1941   4   4   1   1   3   0   1   2   0   2   3   0   107   146   Rex Enright   1941   4   4   1   1   4   0   1   2   1   1   1   3   0   10   103   Rex Enright   1942   1   7   1   1   4   0   0   1   2   1   1   1   3   0   0   0   0   118   56   J.P.Moran   1944   3   4   2   1   3   0   2   2   2   1   1   1   3   1   0   0   118   56   J.P.Moran   1944   3   4   2   1   3   0   2   2   2   1   1   1   1   1   1   1	1936 5 7 0 2	5 0	3 4 0	1 3 0	100 139	Don McCallister	2003 5 7 0	2 6 0	5 3 0	0 4 0	268 314	Lou Holtz
1939   3   6   1   1   3   0   2   3   0   0   3   0   40   163   Rex Enright   1940   3   6   0   1   3   0   1   2   0   2   3   0   107   146   Rex Enright   1941   4   4   1   4   0   1   2   1   1   1   3   0   100   103   Rex Enright   1942   1   7   1   1   4   0   0   2   1   0   4   0   0   2   1   0   4   0   0   0   118   56   J.P. Moran   1944   3   4   2   1   3   0   2   3   0   0   1   135   106   William Newton   1945   2   4   3   0   2   2   2   0   1   1   1   1   1   1   1   1   1	1937 5 6 1 2	2 1	3 3 0	1 3 1	192 166	Don McCallister	2004 6 5 0	4 4 0	3 3 0	3 2 0	243 229	Lou Holtz
1940   3   6   0   1   3   0   1   2   0   2   3   0   107   146   Rex Enright   1941   4   4   1   4   0   0   1   2   1   1   1   3   0   100   103   Rex Enright   1942   1   7   1   1   4   0   0   0   2   1   0   0   4   0   46   130   Rex Enright   1943   5   2   0   2   1   0   0   0   0   0   18   56   J.P. Moran   1944   3   4   2   1   3   0   0   0   0   1   135   106   William Newton   1945   2   4   3   0   2   2   2   1   1   1   1   1   1   1	1938 6 4 1 2	2 0	2 3 0	3 1 0	168 86	Rex Enright	2005 7 5 0	5 3 0	5 2 0	2 2 0	284 279	Steve Spurrier
1941   4   4   1   4   0   1   2   1   1   1   3   0   100   103   Rex Enright   1942   1   7   1   1   4   0   0   0   2   1   0   4   0   0   4   10   130   Rex Enright   1943   5   2   0   2   1   0   3   2   0   0   0   0   118   56   J.P. Moran   1944   3   4   2   1   3   0   2   2   2   1   1   1   3   10   1   1   1   1   1   1   1   1	1939 3 6 1 1	. 3 0	2 3 0	0 3 0	40 163	Rex Enright	2006 8 5 0	3 5 0	3 4 0	4 1 0	346 243	Steve Spurrier
1942   1	1940 3 6 0 1	. 3 0	1 2 0	2 3 0	107 146	Rex Enright	2007 6 6 0	3 5 0	4 3 0	2 3 0	313 282	Steve Spurrier
1943   5   2   0   2   1   0   3   2   0   0   0   0   118   56   J.P.Moran   1944   3   4   2   1   3   3   0   2   3   0   1   0   1   135   106   William Newton   1945   2   4   3   0   2   2   2   1   1   0   0   2   1   113   192   Johnnie McMillan   1946   5   3   0   4   2   0   2   2   0   2   1   0   107   133   Rex Enright   1947   6   2   1   4   1   1   3   1   0   1   1   1   113   85   Rex Enright   1948   3   5   0   1   3   0   1   3   0   2   2   0   106   126   Rex Enright   1949   4   6   0   3   3   0   3   2   0   1   4   0   145   168   Rex Enright   1950   3   4   2   2   4   1   0   3   2   0   1   1   1   114   Rex Enright   1951   5   4   0   5   3   0   3   2   0   3   2   0   1   3   0   1   3   0   1   3   0   1   1   1   1   114   Rex Enright   1954   6   4   0   3   3   0   3   2   0   1   3   0   1   3   0   1   3   0   1   1   1   1   1   1   1   1   1	1941 4 4 1 4	0 1	2 1 1	1 3 0	100 103	Rex Enright	2008 7 6 0	4 4 0	5 2 0	2 3 0	270 274	Steve Spurrier
1944   3	1942 1 7 1 1	. 4 0	0 2 1	0 4 0	46 130	Rex Enright	2009 7 6 0	3 5 0	6 1 0	1 4 0	268 265	Steve Spurrier
1945	1943 5 2 0 2	1 0	3 2 0	0 0 0	118 56	J. P. Moran	2010 9 5 0	5 3 0	6 1 0	3 2 0	433 324	Steve Spurrier
1946   5   3   0   4   2   0   2   2   0   2   1   0   107   133   Rex Enright   1947   6   2   1   4   1   1   3   1   0   1   1   1   113   85   Rex Enright   1948   3   5   0   1   3   0   1   3   0   2   2   0   106   126   Rex Enright   1949   4   6   0   3   3   0   3   2   0   1   4   0   145   168   Rex Enright   1950   3   4   2   2   4   1   0   3   2   2   0   175   135   Rex Enright   1951   5   4   0   5   5   0   2   2   0   1   3   0   2   2   0   175   161   Rex Enright   1953   7   3   0   2   2   0   1   3   0   2   2   0   175   161   Rex Enright   1954   6   4   0   3   3   0   3   2   0   3   2   0   1   3   0   120   198   97   Rex Enright   1955   3   6   0   1   5   0   2   2   0   1   3   0   120   209   Rex Enright   1956   7   3   0   4   2   0   4   3   0   1   3   0   1   4   0   1   4   0   1   4   0   1   4   0   1   4   0   1   4   0   1   4   0   1   4   0   1   4   0   1   4   0   1   4   0   1   4   0   1   4   0   1   4   0   1   4   0   1   4   0   1   4   0   1   4   0   1   4   0   1   4   0   1   4   0   1   4   0   1   4   0   1   4   0   1   4   0   1   4   0   1   4   0   1   4   0   1   4   0   1   4   0   1   4   0   1   4   0   1   4   0   1   4   0   1   4   0   1   4   0   1   4   0   1   4   0   1   4   0   1   4   0   1   4   0   1   4   0   1   4   0   1   4   0   1   4   0   1   4   0   1   4   0   1   4   0   1   4   0   1   4   0   1   4   0   1   4   0   1   4   0   1   4   0   1   4   0   1   4   0   1   4   0   1   4   0   1   4   0   1   4   0   1   4   0   1   4   0   1   4   0   1   4   0   1   4   0   1   4   0   1   4   0   1   4   0   1   4   0   1   4   0   1   4   0   1   4   0   1   4   0   1   4   0   1   4   0   1   4   0   1   4   0   1   4   0   1   4   0   1   4   0   1   4   0   1   4   0   1   4   0   1   4   0   1   4   0   1   4   0   1   4   0   1   4   0   1   4   0   1   4   0   1   4   0   1   4   0   1   4   0   1   4   0   1   4   0   1   4   0   1   4   0   1   4   0   1   4   0   1   4   0   1   4   0   1   4   0   1   4   0	1944 3 4 2 1	. 3 0	2 3 0	1 0 1	135 106	William Newton	2011 11 2 0	6 2 0	6 1 0	3 1 0	391 239	Steve Spurrier
1947   6   2   1   4   1   1   3   1   0   1   1   1   113   85   Rex Enright   1948   3   5   0   1   3   0   1   3   0   2   2   0   106   126   Rex Enright   1949   4   6   0   3   3   0   3   2   0   1   4   0   145   168   Rex Enright   1950   3   4   2   2   4   1   0   0   3   2   3   1   0   110   114   Rex Enright   1951   5   4   0   5   5   0   2   4   0   0   5   0   2   3   0   3   2   0   3   5   0   4   3   0   2   3   0   424   395   Steve Spurrier   1951   3   4   0   1   3   0   1   3   1   0   1   1   1   1   1   1   1   1	1945 2 4 3 0	2 2	2 1 1	0 2 1	113 192	Johnnie McMillan	2012 11 2 0	6 2 0	7 0 0	3 2 0	410 237	Steve Spurrier
1948	1946 5 3 0 4	2 0	2 2 0	2 1 0	107 133	Rex Enright	2013 11 2 0	6 2 0	7 0 0	3 2 0	443 284	Steve Spurrier
1949   4   6   0   3   3   0   0   3   2   0   1   4   0   145   168   Rex Enright   1950   3   4   2   2   4   1   0   3   2   3   1   0   110   114   Rex Enright   1951   5   4   0   5   3   0   3   2   0   2   2   0   175   135   Rex Enright   1952   5   5   0   2   2   0   5   1   0   2   2   0   175   151   Rex Enright   1953   7   3   0   2   2   0   5   1   0   2   1   0   198   97   Rex Enright   1954   6   4   0   3   3   0   3   2   0   3   2   0   175   153   Rex Enright   1955   3   6   0   1   5   0   2   2   0   1   3   0   120   209   Rex Enright   1956   7   3   0   4   2   0   4   1   0   1   2   0   126   67   Warren Giese   1957   5   5   0   2   5   0   2   5   0   2   4   0   3   1   0   202   147   Warren Giese   1958   10   140   140   140   140   140   140   140   140   140   140   140   140   140   140   140   140   140   140   140   140   140   140   140   140   140   140   140   140   140   140   140   140   140   140   140   140   140   140   140   140   140   140   140   140   140   140   140   140   140   140   140   140   140   140   140   140   140   140   140   140   140   140   140   140   140   140   140   140   140   140   140   140   140   140   140   140   140   140   140   140   140   140   140   140   140   140   140   140   140   140   140   140   140   140   140   140   140   140   140   140   140   140   140   140   140   140   140   140   140   140   140   140   140   140   140   140   140   140   140   140   140   140   140   140   140   140   140   140   140   140   140   140   140   140   140   140   140   140   140   140   140   140   140   140   140   140   140   140   140   140   140   140   140   140   140   140   140   140   140   140   140   140   140   140   140   140   140   140   140   140   140   140   140   140   140   140   140   140   140   140   140   140   140   140   140   140   140   140   140   140   140   140   140   140   140   140   140   140   140   140   140   140   140   140   140   140   140   140   140   140   140   140   140   140   140	1947 6 2 1 4	1 1	3 1 0	1 1 1	113 85	Rex Enright	2014 7 6 0	3 5 0	4 3 0	2 3 0	424 395	Steve Spurrier
1950 3 4 2 2 4 1 0 3 2 3 1 0 110 114 Rex Enright 1951 5 4 0 5 3 0 3 2 0 2 2 0 175 135 Rex Enright 1952 5 5 0 2 4 0 2 3 0 2 2 0 175 161 Rex Enright 1953 7 3 0 2 2 0 5 1 0 2 1 0 198 97 Rex Enright 1955 3 6 0 1 5 0 2 2 0 1 5 0 1 2 0 1 3 0 120 209 Rex Enright 1956 7 3 0 4 2 0 4 1 0 1 2 0 126 67 Warren Giese 1957 5 5 0 2 5 0 2 5 0 2 1 0 0 3 1 0 202 147 Warren Giese	1948 3 5 0 1	. 3 0	1 3 0	2 2 0	106 126	Rex Enright	2015 3 9 0	1 7 0	2 4 0	0 5 0	263 330	Spurrier/Elliott
1951 5 4 0 5 3 0 3 2 0 2 2 0 175 135 Rex Enright 1952 5 5 0 2 4 0 2 3 0 2 2 0 175 161 Rex Enright 1953 7 3 0 2 2 2 0 5 1 0 2 1 0 198 97 Rex Enright 1954 6 4 0 3 3 3 0 3 2 0 3 2 0 172 153 Rex Enright 1955 3 6 0 1 5 0 2 2 0 1 5 0 1 2 0 1 3 0 120 209 Rex Enright 1956 7 3 0 4 2 0 4 1 0 1 2 0 126 67 Warren Giese 1957 5 5 0 2 5 0 2 4 0 3 1 0 202 147 Warren Giese 1958 8 4 0 5 3 0 4 2 0 6 4 0 3 1 0 391 354 Will Muschamp 1908 9 7 Rex Enright 1958 9 7 Rex Enright 1959 8 5 0 0 1 0 1 0 1 0 1 0 1 0 1 0 1 0 1 0 1	1949 4 6 0 3	3 0	3 2 0	1 4 0	145 168	Rex Enright	2016 6 7 0	3 5 0	5 2 0	1 4 0	270 344	Will Muschamp
1951 5 4 0 5 3 0 3 2 0 2 2 0 175 135 Rex Enright 1952 5 5 0 2 4 0 2 3 0 2 2 0 175 161 Rex Enright 1953 7 3 0 2 2 2 0 5 1 0 2 1 0 198 97 Rex Enright 1954 6 4 0 3 3 3 0 3 2 0 3 2 0 172 153 Rex Enright 1955 3 6 0 1 5 0 2 2 0 1 3 0 120 209 Rex Enright 1956 7 3 0 4 2 0 4 1 0 1 2 0 126 67 Warren Giese 1957 5 5 0 2 5 0 2 4 0 3 1 0 202 147 Warren Giese 1958 Rex Enright 1959 Rex Enright 1950 Rex Enright 1951 1 1 1 1 1 1 1 1 1 1 1 1 1 1 1 1 1 1	1950 3 4 2 2	4 1		3 1 0	110 114		2017 9 4 0	5 3 0		2 2 0	315 269	
1952 5 5 0 2 4 0 2 3 0 2 2 0 175 161 Rex Enright 1953 7 3 0 2 2 0 5 1 0 2 1 0 198 97 Rex Enright 1954 6 4 0 3 3 3 0 3 2 0 3 2 0 172 153 Rex Enright 1955 3 6 0 1 5 0 2 2 0 1 3 0 120 209 Rex Enright 1956 7 3 0 4 2 0 4 1 0 1 2 0 126 67 Warren Giese 1957 5 5 0 2 5 0 2 4 0 3 1 0 202 147 Warren Giese 1958 8 0 2 4 8 0 3 5 0 3 4 0 1 3 0 269 313 Will Muschamp/Bobo 2021 7 6 0 3 5 0 5 2 0 1 4 0 294 312 Shane Beamer 2022 8 5 0 4 4 0 5 2 0 3 2 0 418 375 Shane Beamer 2023 5 7 0 3 5 0 5 2 0 0 4 0 312 316 Shane Beamer 2023 5 7 0 3 5 0 5 2 0 0 4 0 312 316 Shane Beamer 2024 8 6 3 4 0 1 4 0 1 4 0 294 312 Shane Beamer 2025 8 7 0 3 5 0 5 2 0 0 4 0 312 316 Shane Beamer 2026 8 7 0 3 5 0 5 2 0 0 4 0 312 316 Shane Beamer												
1953 7 3 0 2 2 0 5 1 0 2 1 0 198 97 Rex Enright 1954 6 4 0 3 3 0 3 2 0 3 2 0 172 153 Rex Enright 1955 3 6 0 1 5 0 2 2 0 1 3 0 120 209 Rex Enright 1956 7 3 0 4 2 0 4 1 0 1 2 0 126 67 Warren Giese 1957 5 5 0 2 5 0 2 4 0 3 1 0 202 147 Warren Giese 1958 97 Rex Enright 2020 2 8 0 2 8 0 1 4 0 1 4 0 235 360 Muschamp/Bobo 2021 7 6 0 3 5 0 5 2 0 1 4 0 294 312 Shane Beamer 2022 8 5 0 4 4 0 5 2 0 3 2 0 418 375 Shane Beamer 2023 5 7 0 3 5 0 5 2 0 0 4 0 312 316 Shane Beamer 2023 5 7 0 3 5 0 5 2 0 0 4 0 312 316 Shane Beamer 2024 8 6 3 4 207 253 11 422 268 21 169 308 15 23428 22506												
1954 6 4 0 3 3 0 3 2 0 3 2 0 172 153 Rex Enright 1955 3 6 0 1 5 0 2 2 0 1 3 0 120 209 Rex Enright 1956 7 3 0 4 2 0 4 1 0 1 2 0 126 67 Warren Giese 1957 5 5 0 2 5 0 2 4 0 3 1 0 202 147 Warren Giese 1958 8 4 0 3 1 0 202 147 Warren Giese 1959 8 5 0 2 5 0 2 6 0 2 6 0 2 7 0 3 1 0 202 147 Warren Giese 1959 8 5 0 2 7 0 3 5 0 5 2 0 1 4 0 294 312 Shane Beamer 2022 8 5 0 4 4 0 0 5 2 0 0 4 0 312 316 Shane Beamer 2023 5 7 0 3 5 0 5 2 0 0 4 0 312 316 Shane Beamer 2023 5 7 0 3 5 0 5 2 0 0 4 0 312 316 Shane Beamer 2023 5 7 0 3 5 0 5 2 0 0 4 0 312 316 Shane Beamer												
1955 3 6 0 1 5 0 2 2 0 1 3 0 120 209 Rex Enright 1956 7 3 0 4 2 0 4 1 0 1 2 0 126 67 Warren Giese 1957 5 5 0 2 5 0 2 4 0 3 1 0 202 147 Warren Giese  All 634 613 44 207 253 11 422 268 21 169 308 15 23428 22506												•
1956 7 3 0 4 2 0 4 1 0 1 2 0 126 67 Warren Giese 1957 5 5 0 2 5 0 2 4 0 3 1 0 202 147 Warren Giese  All 634 613 44 207 253 11 422 268 21 169 308 15 23428 22506												
1957 5 5 0 2 5 0 2 4 0 3 1 0 202 147 Warren Giese All 634 613 44 207 253 11 422 268 21 169 308 15 23428 22506												

2017



### Head Coaching Records

	ricau Coa	iciiii į	g IV	CC	UI	u.	•
No.	Name	Tenure	Yrs	W	L	Т	PCT
	No Coach	1892-95	4	2	4	0	.333
1.	W. A. Whaley	1896	1	1	3	0	.250
2.	W.P. Murphy	1897	1	0	3	0	.000
3.	W. Wertenbaker	1898	1	1	2	0	.333
4.	I. O. Hunt	1899-190	00 2	6	6	0	.500
5.	B. W. Dickson	1901	1	3	4	0	.429
6.	C. R. Williams	1902-03	2	14	3	0	.824
7.	Christie Benet	1904-05;	4	13	16	3	.453
		1908-09					
8.	Douglas McKay	1907	1	3	0	0 :	1.000
9.	John H. Neff	1910-11	2	5	8	2	.400
10.	N. B. Edgerton	1912-15	4	19	13	3	.586
11.	Rice Warren	1916	1	2	7	0	.222
12.	Dixon Foster	1917; 193	19 2	4	12	1	.265
13.	Frank Dobson	1918	1	2	1	1	.625
14.	Sol Metzger	1920-24	5	26	18	2	.587
15.	Branch Bocock	1925-26	2	13	7	0	.650
16.	1 0 1	1927	1	4	5	0	.444
17.	Billy Laval	1928-34	7	39	26	6	.592
18.	Don McCallister	1935-37	3	13	20	1	.397
19.	Rex Enright	1938-42;	15	64	69	7	.482
		1946-55					
20.	J. P. Moran	1943	1	5	2	0	.714
21.	William Newton	1944	1	3	4	2	.444
22.	Johnnie McMillan		1	2	4	3	.389
23.	Warren Giese	1956-60	5	28	21	1	.570
24.	Marvin Bass	1961-65	5	17	29	4	.380
25.	Paul Dietzel	1966-74	9	42	53	1	.443
26.	Jim Carlen	1975-81	7	45	36	1	.555
27.	Richard Bell	1982	1	4	7	0	.364
28.	Joe Morrison	1983-88	6	39	28	2	.580
29.	Sparky Woods	1989-93	5	24	28	3	.464
30.	Brad Scott	1994-98	5	23	32	1	.427
31.	Lou Holtz	1999-200		33	37	0	.471
32.	Steve Spurrier	2005-15	11	86	49	0	.637
33.	Shawn Elliott (Int.)		1	1	5	0	.167
34.	Will Muschamp	2016-20	5	28	30	0	.483
35.	Mike Bobo (Int.)	2020	1	0	3	0	.000
36.	Shane Beamer	2021-23	3	20	18	0	.526
l	Totals		130	634	613	44	.508

South Carolina fielded its first football team in 1892 and for the first three seasons no head coach was designated. The all-time won-lost-tie record includes those three seasons. No football was played in 1893 and in 1906 the trustees abolished the sport for one season.

### Most Games

No.	Coach Gar	mes
1.	Rex Enright	140
2.	Steve Spurrier	135
3.	Paul Dietzel	96
4.	Jim Carlen	82
5.	Billy Laval	71
6.	Lou Holtz	70
7.	Joe Morrison	69
8.	Will Muschamp	58
9.	Brad Scott	56
10.	Sparky Woods	55





Paul Dietzel

### Assistant Coaches Since 1972

1972 Jerry Sullivan 1981 Richard Bell John Bridgers Johnny Menger Keith Colson Dale Evans Pride Ratterree Jack Fligg

Jesse Berry

Tim Bice

Bill Rowe

Bob Ryan

Bill Shalosky

Jerry Stovall

Pat Watson

Oree Banks

Roy Frazier

Bob Gatling

Oval Javnes

Pete Jenkins

Bob Mauro

Jerry Stovall

Oree Banks

Bob Gatling

Oval Jaynes

Pete Jenkins Bob Mauro

Sam Mitchell

Johnny Parker Pride Ratterree

Richard Bell

Bob Brown

Marc Dove

Dale Evans

Jack Fligg Dennis Ford

**Rob Gatling** 

Larry New

Dick Rader

Jerry Sullivan Harold White

Richard Bell

**Bob Brown** 

Mark Dove

Dave Evans

Dennis Ford

Jerry Sullivan

Harold White

Richard Bell

Bob Brown

Marc Dove

Dale Evans

Dennis Ford

Jack Fligg

Larry New

Dick Rader

Jerry Sullivan

Harold White

Richard Bell

Bob Brown

Dale Evans

Jack Fligg

Larry New

Jerry Sullivan

Harold White

Richard Bell

Bob Brown

Dale Evans

Jack Fligg

Larry New

Jerry Sullivan

1980

Ray Goff

Bob<sup>'</sup>Roe

1979

Rav Goff

Bob Roe

1978

1977

Larry New Dick Rader

Jack Fligg

1976

1975

Bill Clay

Pride Ratterree

Lamar Leachman

1974

Harold White

1973

Larry New Rob Roe Ken Shipp Jerry Sullivar 1982

> Keith Colson Dave Fagg Jack Fligg Sam Goodwin Bill Michael Larry New Bob Roe Jerry Sullivan 1983

Mike Bender Tank Black Ricky Diggs Tom Gadd Tom Kurucz Tom McMahon Bill Michael Frank Sadlei Iim Washburn 1984

Mike Bender Tank Black Ricky Diggs Tom Gadd Tom Kurucz Tom McMahon Bill Michael Frank Sadler Jim Washburn

1985 Mike Bender Tank Black Ricky Diggs Tom Gadd Tom Kurucz Tom McMahon Bill Michael Frank Sadlei Jim Washburn

Mike Bender Tank Black Ricky Diggs Tom Gadd Tom Kurucz Tom McMahon Frank Orgel Frank Sadler 1987

1986

Mike Bender Tank Black Ricky Diggs Joe Lee Dunn Buddy King Tom McMahon Frank Orgel Frank Sadler Jim Washburn

1988 Mike Bender Ricky Diggs Joe Lee Dunn Al Groh Fred Jackson Buddy King Tom McMahon Frank Orgel lim Washburn

1989 David Bibee Roy Gregory Stan Hixon Don Kirkpatrick Brad Lawing Carroll McCray Rick Whitt Art Wilkins Eddie Williamson 1990

David Ribee Roy Gregory Don Kirknatrick Brad Lawing Carroll McCray Rick Whitt Eddie Williamson Art Wilkins

David Bibee Stan Hixon Don Kirkpatrick Brad Lawing Carroll McCray

Miles Aldridge David Bibee Rich Bisaccia Nick Gasparato Stan Hixon **Brad Lawing** Carroll McCray Tommy West

Miles Aldridge David Ribee Rich Bisaccia John Gutekunst Tim Harkness Brad Lawing Carroll McCray Mark McHale

Wally Burnham Bob Stinchcomb

Wally Burnham John Eason Frank Hickson Bobby Johns Chuck Kelly **Brad Lawing** John Reaves Mark Salva

1996 Wally Burnham John<sup>'</sup> Eason Bruce Johnson Chuck Kelly Brad Lawing Rick Petri John Reaves Mark Salva John Zernhelt

Wally Burnham John Fason Bruce Johnson **Brad Lawing** Rick Petri **Buddy Pough** John Reaves Mark Salva lohn Zernhelt

1997

Woody McCorvey Chuck Reedy John Zernhelt

1999

Chris Cosh Jon Fabris Todd Fitch John Gutekunst Skip Holtz Buddy Pough Dave Roberts Charlie Strong Chris Cosh 2000

Dave DeGuglielmo Todd Fitch John Gutekunst Skip Holtz Paul Lounsberry **Buddy Pough** Dave Roberts Charlie Stron

2001

Chris Cosh Dave DeGuglielmo Todd Fitch John Gutekunst Skip Holtz Paul Lounsberry **Buddy Pough** Dave Roberts Charlie Stron

Chris Cosh Dave DeGuglielmo Todd Fitch John Gutekunst Skin Holtz Paul Lounsberry Joker Phillips Dave Roberts Charlie Stron

2002

2003 Chris Cosh Dave DeGuglielmo Todd Fitch John Gutekunst Skip Holtz Paul Lounsberry Jappy Oliver Dave Roberts Charlie Williams

2004 Ron Cooper Skip Holtz Paul Lounsberry Rick Minter Jappy Oliver David Reaves Dave Roberts Steve Shankweiler Rick Stockstill

2005 Ron Cooper Madre Hill John Hunt Tyrone Nix David Reaves Steve Spurrier Jr. Rick Stockstill John Thompson Dave Wommack Fred Chatham

Ron Cooper Robert Gillespie John Hunt Brad Lawing Tyrone Nix David Reaves Steve Spurrier Jr. 2007

2006

Shane Beamer Fred Chatham Ron Cooper Robert Gillespie John Hunt **Brad Lawing** Tyrone Nix David Reaves Steve Spurrier Jr. 2008

Shane Beamer

Shawn Elliott

Jay Graham

Jeep Hunter

Ellis Johnson

**Brad Lawing** 

G.A. Mangus

John Butler

Shawn Elliott

Jav Graham

Jeep Hunter

Fllis Johnson

**Brad Lawing** 

G.A. Mangus

Kirk Botkin

Grady Brown

Shawn Elliott

**Brad Lawing** 

G.A. Mangus

Joe Robinson

**Everette Sands** 

orenzo Ward

Deke Adams

Grady Brown

Shawn Elliott

G.A. Mangus

Joe Robinson

**Everette Sands** 

Lorenzo Ward

Deke Adams

Grady Brown

Shawn Elliott

G.A. Mangus

Joe Robinson

**Everette Sands** 

Lorenzo Ward

Deke Adams

Shawn Elliott

G.A. Mangus

Joe Robinson

**Everette Sands** 

orenzo Ward

**Bobby Bentley** 

Coleman Hutzler

Brvan McClendon

Travaris Robinson

Lance Thompson

Pat Washington

Shawn Elliott

Mike Peterson

Kurt Roper

Steve Spurrier Jr.

2016

Kirk Botkin

Jon Hoke

Steve Spurrier Jr.

2015

Kirk Botkin

Steve Spurrier Jr.

2014

Kirk Botkin

Steve Spurrier Jr.

2013

Steve Spurrier Jr.

2012

Lorenzo Ward

Steve Spurrier Jr. Lorenzo Ward

2011

**Bobby Bentley** Ron Cooper Robert Gillespie Coleman Hutzler Bryan McClendon John Hunt Mike Peterson Ellis Johnson Travaris Robinson **Brad Lawing** Kurt Roper David Reaves Lance Thompson Ray Rychleski Pat Washington Eric Wolford 2009

2018

Bobby Bentley Coleman Hutzler Shane Beamer Jay Graham Jeep Hunter Kyle Krantz Fllis Johnson Brvan McClendon Mike Peterson Brad Lawing G.A. Mangus Travaris Robinson Steve Spurrier Ir. Lance Thompson Lorenzo Ward Pat Washington Fric Wolford Dan Werne 2010 Eric Wolford

2019

Bobby Bentley Thomas Brown Coleman Hutzler Bryan McClendon Mike Peterson Travaris Robinson John Scott Jr Dan Werner Fric Wolford

2020

Bobby Bentley Mike Bobo loe Cox Des Kitchings Kyle Krantz Mike Peterson Travaris Robinson Tracy Rocker Rod Wilson Eric Wolford

2021

Greg Adkins Torrian Grav Montario Hardesty Erik Kimrey Pete Lembo Jimmy Lindsey Mike Peterson Marcus Satterfield Justin Stepp Clayton White

2022

Greg Adkins Torrian Gray Montario Hardesty Pete Lembo Jimmy Lindsey Sterling Lucas Marcus Satterfield Justin Stepp Clayton White Jody Wright

2023

Torrian Grav Montario Hardesty Pete Lembo Dowell Loggains Sterling Lucas Travian Robertson Justin Stepp Lonnie Teasley Clayton White Jody Wright

2024

Marquel Blackwell Joe DeCamillis Shawn Elliott Mike Furrey Torrian Grav Dowell Loggains Sterling Lucas Travian Robertson Lonnie Teasley Clayton White

## **Most Wins**

No.	Coach V	Vins
1.	Steve Spurrier	86
2.	Rex Enright	64
3.	Jim Carlen	45
4.	Paul Dietzel	42
5.	Billy Laval	39
	Joe Morrison	39
7.	Lou Holtz	33
8.	Warren Giese	28
	Will Muschamp	28
10.	Sol Metzger	26



Jim Carlen

#### Richard Rell Bob Brown Dale Evans lack Fligg Ray Goff Larry New

Dave DeGuglielmo

1991

Miles Aldridge Clyde Christensen Tommy West Art Wilkins

1992

Art Wilkins

1993

Art Wilkins

1994

Ricky Bustle Frank Hickson **Bobby Johns** Chuck Kelly **Brad Lawing** Mark Salva

1995

Bob Stinchcomb

1998 Wally Burnham Bruce Johnson Brad Lawing Rick Petri Buddy Pough

### 163

YEAR-BY-YEAR RESULTS			
1892	1902	1909	1915
Record: 0-1 Coach: No Coach Captain: Melton Clark Date Opponent Site Score D 24 Furman Charleston L 0-44  1893  No Team  1894  Record: 0-2	Record: 6-1           Coach: C.R. Williams           Captain: Thomas E. McCutchen           0 15 Guilford         Columbia         W 10-0           0 21 N.C.M.A.         Columbia         W 60-0           0 25 Bingham         Columbia         W 28-0           0 30 Clemson         Columbia         W 12-6           N 06 St. Albans         Columbia         W 5-0           N 14 Furman         Greenville         L 0-10           N 28 Charleston MC         Columbia         W 80-0	Record: 2-6           Coach: Christie Benet           Captain: J.H. Hammond           0 09 N.C.M.C.         Columbia L 0-5           0 16 Georgia Tech         Atlanta L 0-59           0 23 Wake Forest         Columbia L 0-8           0 28 Charleston         Columbia L 0-6           N 13 Clemson         Columbia L 0-6           N 13 Davidson         Davidson L 5-29           N 20 Mercer         Macon L 3-5           N 25 The Citadel         Charleston         W 11-5	Record: 5-3-1 Coach: N.B. Edgerton Captain: O.E. Going O 02 Newberry Columbia W 29-0 O 09 Presbyterian Columbia W 41-0 O 21 N.C.A.M. Raleigh W 19-10 O 28 Clemson Columbia T 0-0 N 04 Wofford Spartanburg W 33-6 N 06 Cumberland Columbia W 68-0 N 13 Virginia Columbia L 0-13 N 20 Georgetown Wash, D.C. L 0-61
Coach: No Coach Captain: D.H. Wallace	Record: 8-2	1910	N 25 The Citadel Columbia L 0-3
N 03 Georgia   Columbia   L 0-40     N 11 Augusta Y   Columbia   L 4-16	Coach: C.R. Williams         Captain: Guy Gunter           O 02 Columbia Y         Columbia W         24-0           O 06 Welsh Neck         Columbia W         89-0           O 10 North Carolina         Columbia L         0-17           O 17 Georgia         Athens         W         17-0           O 23 Guilford         Columbia W         29-0           O 29 Tennessee         Columbia W         24-0           N 08 Davidson         Charlotte W         29-12           N 14 N.C.A.M.         Raleigh         L         5-6           N 26 Georgia Tech         Atlanta         W         16-0	Record: 4-4 Coach: John H. Neff Captain: U.G. Desportes  O 08 Charleston Columbia W 8-0 O 15 Georgia M.S. Augusta W 14-0 O 22 Lenoir Columbia W 33-0 O 27 Wake Forest Columbia W 6-0 N 03 Clemson Columbia L 0-24 N 12 Davidson Davidson L 0-53 N 19 North Carolina Durham L 6-23 N 24 The Citadel Charleston L 0-5	Record: 2-7   Coach: Rice Warren   Captain: M.K. McMillan   O 07 Newberry   Columbia   L 0-10   O 14 Wofford   Columbia   W 23-3   O 21 Tennessee   Knoxville   L 0-26   O 26 Clemson   Columbia   L 0-27   N 04 Wake Forest   Columbia   L 7-33   N 11 Virginia   Char'ville   L 6-35   N 18 Mercer   Columbia   W 47-0   N 23 Furman   Greenville   L 0-14
Record: 1-3	1904	1911	N 30 The Citadel Columbia L 2-20
Coach: W.H. Whaley Captain: C.H. McLaurin	Record: 4-3-1	Record: 1-4-2 Coach: John H. Neff	1917
O 31 Charleston Y Charleston L V 4-6 N 12 Clemson Columbia W 12-6 N 19 Wofford Columbia L 0-12 N 26 Furman W 7-12 N 26 Furman W 7-12 N 27 Coach: W.P. Murphy Captain: Lee Hagood O 23 Charleston Y Charleston L 0-4 N 11 Clemson Columbia L 0-6 N 26 Charleston Y Columbia L 0-6	Coach: Christie Benet           Captain: E.S. Oliver         O 07 Welsh Neck         Columbia         W 40-0           O 15 North Carolina         Chapel Hill         L 0-27           O 20 Guilford         Columbia         W 21-4           O 26 Georgia         Columbia         W 2-0           N 05 N.C.A.M.         Raleigh         T 0-0           N 12 Davidson         Columbia         L 0-6           N 19 Charleston AC         Charleston         L 0-6           N 24 Wash. & Lee         Sumter         W 25-0	Captain: W.C. Whitner, Jr.         0 07 Georgia       Athens       L       0-38         0 14 Charleston       Charleston       W       16-0         0 21 Florida       Columbia       T       6-6         N 02 Clemson       Columbia       L       0-27         N 11 North Carolina       Chapel Hill       L       0-21         N 18 Davidson       Columbia       L       0-10         N 30 The Citadel       Charleston       T       0-0         1912         Record: 5-2-1         Coach: N.B. Edgerton	Record: 3-5 Coach: Dixon Foster Captain: Sumpter Clarke  0 06 Newberry Columbia W 38-0 0 13 Florida Gainesville L 13-21 0 25 Clemson Columbia L 13-21 N 03 Erskine Columbia L 13-14 N 08 Furman Florence W 26-0 N 17 Wofford Spartanburg L 0-20 N 24 Presbyterian Columbia L 14-20 N 29 The Citadel Columbia W 20-0
1898	Record: 4-2-1	Captain: Alfred Von Kolnitz	1918
Record: 1-2         Coach: W. Wertenbaker         Captain: J.C. Foster       Columbia       W       16-5         N 17 Clemson       Columbia       L       0-24         N 24 Davidson       Charlotte       L       0-6	Coach: Christie Benet           Captain: Douglas McKay           O 13         Welsh Neck         Columbia         W         14-0           O 20         Bingham         Columbia         W         19-6           O 26         N.C.A.M.         Columbia         L         0-29           N 04         Davidson         Charlotte         W         6-4           N 11         Bingham         Asheville         T         5-5           N 18         Virginia Tech         Roanoke         L         0-34           N 30         The Citadel         Charleston         W         47-0	O 05 Wake Forest         Columbia         W 10-3           O 14 Virginia         Char'ville         L 0-19           O 19 Florida         Gainesville         L 6-10           O 26 Charleston         Charleston         W 68-0           O 31 Clemson         Columbia         W 22-7           N 09 North Carolina         Chapel Hill         T 6-6           N 16 Porter         Columbia         W 66-0           N 28 The Citadel         Columbia         W 26-2	Record: 2-1-1 Coach: Frank Dobson Captain: J.H. Moore N 02 Clemson Columbia L 0-39 N 16 Furman Greenville W 20-12 N 23 Wofford Columbia W 13-0 N 28 The Citadel Orangeburg T 0-0
Record: 2-3 Coach: I.O. Hunt	1906	Record: 4-3	Record: 1-7-1 Coach: Dixon Foster
Captain: W.M. Shand         O 15 Columbia Y       Columbia       W       5-0         N 09 Clemson       Columbia       L       0-34         N 15 Bingham       Columbia       W       11-5         N 22 Bingham       Asheville       L       6-18         N 30 Davidson       Charlotte       L       0-5     Record: 4-3  Coach: I.O. Hunt	Record: 3-0 Coach: Douglas McKay Captain: L.W. Perrin N 16 Charleston Columbia W 14-4 N 21 Georgia College Columbia W 4-0 N 28 The Citadel Charleston W 12-0	Coach: N.B. Edgerton Captain: John Mills O 04 Virginia Char'sville L 0-54 O 11 Wake Forest Columbia W 27-10 O 18 North Carolina Columbia L 3-13 O 30 Clemson Columbia L 0-32 N 08 Florida Columbia W 13-0 N 15 Davidson Davidson W 10-0 N 26 The Citadel Columbia W 42-13	Captain: Hayward Brockington S 27 Presbyterian Columbia L 0-6 O 04 Erskine Columbia W 6-0 O 11 Georgia Athens L 0-14 O 18 Davidson Columbia L 6-19 N 08 Tennessee Columbia L 6-6-19 N 15 Wash. & Lee Lexington Va. L 0-26 N 22 Florida Columbia L 0-13 N 27 The Citadel Columbia L 7-14
Captain: T.J. Bell O 20 Georgia Athens L 0-5	Record: 3-5-1	Record: 5-5-1	1920
O 25 Guilford         Columbia         W 10-0           N 01 Clemson         Columbia         L 0-51           N 10 NC A&M         Columbia         W 12-0           N 17 Furman         Greenville         W 27-0           N 22 Davidson         Charlotte         L 0-5           N 29 NC A&M         Raleigh         W 17-5	Coach: Christie Benet           Captain: R.E. Gonzales         O 03 Ridgewood         Columbia         T 0-0           O 10 Charleston         Columbia         W 17-0           O 17 Georgia         Athens         L 6-29           O 22 Charleston AA         Columbia         L 4-15	Coach: N.B. Edgerton	Record: 5-4   Coach: Sol Metzger   Captain: Edward Smith   O 02 Wofford   Columbia   W 10-0   O 09 Georgia   Columbia   L 0-37   O 16 North Carolina   Chapel Hill   L 0-7

#### O 21 Presbyterian Augusta, Ga. W 14-0 O 28 Clemson Columbia W 3-0 L 0-27 N 06 Davidson Davidson L 0-63 N 13 Navy Annapolis N 20 Newberry Columbia W 48-0 N 25 The Citadel Charleston W 7-6



Record: 3-4

O 12 Georgia

O 22 Furman

O 24 Bingham

O 30 Davidson

N 12 N.C.M.A.

N 18 Wofford

N 09 Georgia Tech

Coach: B.W. Dickson

Captain: R.L. Freeman

1901

Augusta

Columbia Asheville

Columbia

Columbia W 47-0 Spartanburg L 5-11

Atlanta

O 24 Newberry

O 29 Clemson

N 04 Wofford

N 07 Wake Forest

N 14 Davidson

N 19 Newberry

N 26 The Citadel

Columbia

Columbia L 6-29

Spartanburg W 25-0

Columbia W 26-0

Columbia L 7-13

Newberry W 47-6

Columbia W 7-6

T 13-13

O 29 Davidson

N 07 Bingham

N 26 The Citadel

L 5-10

W 12-0

W 11-6

L 5-12

L 0-13

N 04 Georgia M.S.

Columbia

Augusta

N 14 North Carolina Chapel Hill L 0-22

Columbia L 6-10

Charleston W 12-0

L 0-22

W 19-5



19	921				19	92
Record: 5-1-2				Reco	ord: 4-5	
Coach: Sol Metzger				Coad	h: Harry Lightse	У
Captain: T.W. Gresset	te				ain: Emmett Wir	
0 01 Erskine	Columbia	W	13-7	S 24	Erskine	Co
08 Newberry	Columbia	W	7-0	0 01	Maryland	Co
15 North Carolina	Columbia	T	7-7		Virginia	Cł
22 Presbyterian	Columbia	W	48-0		North Carolina	Co
27 Clemson 05 Florida	Columbia	W	21-0 7-7		Clemson	Cc
12 Furman	Tampa Greenville	L	0-7	1	The Citadel	0
24 The Citadel	Columbia	W	13-0		Virginia Tech Furman	Ri Gi
			15 0		NC State	Co
19 cord: 5-4	922					928
oach: Sol Metzger				Reco	ord: 6-2-2	
aptain: Alex Waite				Coad	:h: Billy Laval	
29 Erskine	Columbia	W	13-0	Capt	ain: Bill Cooper	
0 07 Presbyterian	Columbia	W	7-0	S 22	Erskine	Co
) 14 North Carolina	Chapel Hill	L	7-10	S 29	U	Ch
0 20 Wofford 0 26 Clemson	Columbia Columbia	W	20-0 0-3		Virginia	Ch
104 Sewanee	Columbia	L	0-3 6-7		Maryland	Co
104 Sewanee 111 Furman	Columbia		27-7		Presbyterian	Cc
116 The Citadel	Orangeburg		13-0		Clemson	Cc
130 Centre	Danville, Ky.	L	0-42		The Citadel North Carolina	OI
	· · ·				Furman	Ch Co
19	923				NC State	Ra
ecord: 4-6				1 723		
oach: Sol Metzger aptain: W.J. Wheele	r					929
29 Erskine	Columbia	W	35-0		ord: 6-5	
06 Presbyterian	Columbia	L	3-7		:h: Billy Laval ain: Julian Beall	
13 NC State	Raleigh	L	0-7		Erskine	Co
19 Newberry	Columbia	W	24-0		Virginia	Co
25 Clemson	Columbia	L	6-7		Maryland	Co
03 North Carolina	Columbia	L	0-13		Presbyterian	Co
10 Furman	Greenville	L	3-23		Clemson	Co
15 The Citadel	Orangeburg		12-0	0 31	The Citadel	O
17 Wash. & Lee 29 Wake Forest	Columbia Columbia	L W	7-13 14-7	N 09	North Carolina	Co
		vv	14-7		Furman	Gr
19	924				Florida	Cc
ecord: 7-3				1	NC State	Ra
oach: Sol Metzger				007	Tennessee	Kr
aptain: Frankie Mey		W	47.0		19	930
27 Erskine 004 Georgia	Columbia Athens	VV L	47-0 0-18	Reco	rd: 6-4	
) 11 NC State	Columbia	W	10-0	Coac	:h: Billy Laval	
) 17 Presbyterian	Columbia	W	29-0		ain: R.E. Gressett	
23 Clemson	Columbia	W	3-0	1	Erskine	Co
29 The Citadel	Orangeburg		14-3	S 27		Dι
101 North Carolina	Chapel Hill	W	10-7		Georgia Tech	At
108 Furman	Columbia	L	0-10	1	LSU	Cc
115 Sewanee	Columbia	L	0-10		Clemson	Cc
I 27 Wake Forest	Columbia	W	7-0		The Citadel	Oi
10	225				Furman	Gr
	925				Sewanee	Co
lecord: 7-3					NC State	Cc
oach: Branch Bococ	k			IN Z/	Auburn	Cc
aptain: J.C. Long 26 Erskine	Columbia	W	33-0		19	9 <b>3</b> :
003 North Carolina	Columbia	L	0-7		ord: 5-4-1	
11 NC State	Raleigh	W	7-6		h: Billy Laval	
0 16 Wofford	Columbia	W	6-0		ain: Miles Bloun	
22 Clemson	Columbia	W	33-0		Duke	Cc
28 The Citadel	Orangeburg	W	30-6		Georgia Tech	At
31 Virginia Tech	Richmond	L	0-6		LSU	Ba
114 Furman	Greenville	L	0-2	1	Clemson	Cc
120 Presbyterian	Columbia	W	21-0		The Citadel	Oı
128 Centre	Columbia	W	20-0		Furman Florida	Co Ta
19	926			1	NC State	Co
ecord: 6-4					Auburn	M
ECUIU. 0-4				D 05		7.41

Coach: Branch Bocock Captain: W.M. Boyd S 25 Erskine

O 09 North Carolina

O 02 Maryland

O 15 Wofford

O 21 Clemson

O 30 Virginia

N 13 Furman

N 20 NC State

O 28 The Citadel

N 06 Virginia Tech

Columbia

Columbia

Chapel Hill

Columbia

Columbia

Columbia

Richmond

Columbia

Columbia

Orangeburg L

W 41-0

W 12-0

W 27-13

W 24-0

W 19-0

L 7-10

W 20-14

9-12

0-6

L 0-7

#### eld olumbia W 13-6 ollege Park L 0-26 W 13-12 har'ville olumbia W 14-6 olumbia 1 0-20 rangeburg W 6-0 L ichmond 0-35 ireenville L 0-33 olumbia 0 - 341 W 19-0 olumbia ۱۸/ hicago 6-0 har'ville W 24-13 olumbia W 21-7 W 13-0 olumbia 0-32 olumbia 1 rangeburg T 0-0 hapel Hill Т 0-0 olumbia W 6-0 aleigh L 7-18 olumbia W 26-7 olumbia 1 0-6 ollege Park W 26-6 olumbia W 41-0 olumbia L 14-21 rangeburg W 27-14 L 0-40 olumbia ireenville W 2-0 olumbia 1 7-20 aleigh W 20-6 noxville L 0-54 0 olumbia urham tlanta olumbia olumbia rangeburg ireenville olumbia olumbia olumbus

		Coach: Doi
		Captain: C
W	19-0	S 21 Erskii
W	22-0	S 28 Duke
L	0-45	O 05 NC S1
W	7-6	O 12 David
L	7-20	O 17 The 0
W	13-0	O 24 Clem
L	0-14	N 02 Virgir
W:	14-13	N 16 Furm
W	19-0	N 23 Wash
L	7-25	D 07 Florid

Coach	n: Billy Laval			
Capta	in: Miles Blount			
5 26	Duke	Columbia	W	7-0
O 03	Georgia Tech	Atlanta	L	13-25
O 10	LSU	Baton Rouge	L	12-19
O 22	Clemson	Columbia	W	21-0
O 29	The Citadel	Orangeburg	W	26-7
V 07	Furman	Columbia	W	27-0
V 14	Florida	Tampa	Τ	6-6
V 21	NC State	Columbia	W	21-0
V 26	Auburn	Montgomery	/L	6-13
O 05	Centre	Columbia	L	7-9

#### 1932

Record: 5-4-2

Coach: Billy Laval Captain: Harry Freeman, Bill Gilmore 7-3 S 24 Sewanee Columbia O 01 Villanova Philadelphia W 7-6 O 08 Wake Forest Charlotte 0-6 O 14 Wofford Columbia W 19-0 O 20 Clemson Columbia W 14-0 O 29 Tulane New Orleans L 0-6 N 05 LSU Columbia 0-6 L N 12 Furman Greenville -1 0-14 N 19 The Citadel Columbia W 19-0 N 24 NC State Raleigh 7-7 D 03 Auburn Birmingham T 20-20

Record: 6-3-1, 3-0 Southern Conference
Coach: Billy Laval

1933

Captains: Earl Clary, Buddy Morehead S 23 Wofford Columbia W 31-0 Philadelphia L 6-26 S 29 Temple O 07 Villanova Columbia 6-15 O 19 Clemson\* Columbia \٨/ 7-0 O 26 The Citadel Orangeburg W 12-6 O 28 Virginia Tech\* Blacksburg W 12-0 N 04 LSU Baton Rouge L 7-30 N 11 NC State Columbia W 14-0 N 19 Furman Columbia Т 0-0 D 02 Auburn Birmingham W 16-14

1934

#### Record: 5-4, 2-3 Southern Conference Coach: Billy Laval Captain: Tom Craig

S 29 Erskine Columbia W 25-0 O 06 VMI\* W 22-6 Columbia O 13 NC State\* 0-6 Raleigh O 18 The Citadel Orangeburg W 20-6 O 25 Clemson\* Columbia L 0-19 N 03 Virginia Tech\* Columbia W 20-0 N 10 Villanova Philadelphia L 0-20 N 17 Furman\* Greenville W 2-0 N 29 Wash. & Lee L 7-14 Columbia

1935

#### Record: 3-7, 1-4 Southern Conference n McCallister lay Alexander

S 21	Erskine	Columbia	W	33-0
S 28	Duke*	Durham	L	0-47
O 05	NC State*	Columbia	L	0-14
O 12	Davidson	Davidson	L	6-13
O 17	The Citadel	Orangeburg	W	25-0
O 24	Clemson*	Columbia	L	0-44
N 02	Virginia Tech*	Blacksburg	L	0-27
N 16	Furman	Columbia	L	7-20
N 23	Wash. & Lee*	Columbia	W	2-0
D 07	Florida	Tampa	L	0-22

1936

#### Record: 5-7. 2-5 Southern Conference Coach: Don McCallister Captain: Bob Johnson

S 19	Erskine	Columbia	W	38-0
S 26	VMI*	Lexington	L	7-24
O 03	Duke*	Columbia	L	0-21
O 10	Florida	Columbia	W	7-0
O 17	Virginia Tech*	Columbia	W	14-0
O 22	Clemson*	Columbia	L	0-19
O 30	The Citadel*	Orangeburg	W	9-0
N 07	Villanova	Columbia	L	0-14
N 14	Furman*	Greenville	L	6-23
N 21	North Carolina*	Columbia	L	0-14
N 26	Xavier	Cincinnati	L	13-21
D 11	Miami (Fla.)	Miami	W	6-3

### 1937

#### Record: 5-6-1, 2-2-1 Southern Conference Coach: Don McCallister Captain: Jack Lyons

S 18 Emory & Henry Columbia S 25 North Carolina\* Chapel Hill T 13-13 O 02 Georgia Columbia I 7-13 O 09 Alabama Tuscaloosa 1 0-20 O 16 Davidson\* Columbia W 12-7 O 21 Clemson\* Columbia 1 6-34 Orangeburg W 21-6 O 29 The Citadel<sup>3</sup> N 06 Kentucky Lexington 1 7-27 N 13 Furman\* Columbia 1 0-12 N 20 Presbyterian Columbia W 64-0 L 14-27 N 25 Catholic Wash., D.C. D 03 Miami (Fla.) Miami, Fla. W 3-0

#### 1938

#### Record: 6-4-1, 2-2 Southern Conference Coach: Rex Enright

Captains: W.R. Howell, Larry Craig W 53-0 S 19 Erskine Columbia Cincinnati S 24 Xavier (Ohio) W 6-0 O 01 Georgia Columbia T. 6-7 O 08 Wake Forest\* Columbia L 19-20 O 14 Davidson\* Sumter W 25-0 O 20 Clemson\* Columbia L 12-34 O 28 Villanova (-/15) Orangeburg Т 6-6 N 05 Duquesne Columbia W 7-0 N 12 Furman\* Greenville W 27-6 N 19 Fordham (-/18) New York L 0-13 N 28 Catholic Wash., D.C. 7-0

#### 1939

#### Record: 3-6-1, 1-3 Southern Conference Coach: Rex Enright

#### Captains: J.B. Henson, Heber Stroud S 23 Wake Forest\* Win.-Salem L Columbia 0-12 S 29 Catholic 1 Philadelphia I O 06 Villanova 0-40O 13 Davidson\* Sumter W 7-0 O 19 Clemson\* Columbia L 0-27 O 27 West Virginia Orangeburg T 6-6 N 04 Florida W Columbia 6-0 N 11 Furman<sup>3</sup> Columbia 1 0-20

#### 1940

Athens

Columbia

1 7-33

W 7-6

#### Record: 3-6, 1-3 Southern Conference Coach: Rex Enright Captain: Kirt Norton

N 18 Georgia

N 25 Miami (Fla.)

O 05 Georgia Columbia L 2-33 O 11 Duquesne Pittsburgh L 21-27 O 24 Clemson\* (-/13) Columbia L 13-21 N 02 Penn St. (-/18) Univ Park I 0-12 N 09 Kansas State Columbia W 20-13 N 16 Furman\* Greenville L 7-25 N 22 Miami (Fla.) Miami W 7-2 N 28 Wake Forest' Charlotte 1 6-7 D 08 The Citadel\* Charleston W 31-6

#### 1941

#### Record: 4-4-1, 4-0-1 Southern Conference Coach: Rex Enright

### Captains: Harvey Blouin, Dutch Elston

52/	North Carolina*	Chapei Hill	٧V	15-7
O 04	Georgia	Athens	L	6-34
O 11	Wake Forest*	Columbia	Τ	6-6
O 23	Clemson* (-/14)	Columbia	W	18-14
O 31	The Citadel*	Orangeburg	W	13-6
80 N	Kansas State	Manhattan	L	0-3
N 15	Furman*	Columbia	W	26-7
N 21	Miami (Fla.)	Miami	L	6-7
N 29	Penn State	Columbia	ı	12-19

Record: 1-7-1, 1-4 Southern Conference
Conch. Day Enviolet

Captains: Louis Sossamon, John Leitner

S 26	Tennessee	Columbia	Τ	0-0
O 03	North Carolina*	Chapel Hill	L	6-18
O 10	West Virginia	Morgantown	L	0-13
O 22	Clemson*	Columbia	L	6-18
O 30	The Citadel*	Orangeburg	W	14-0
N 07	Alabama (-/8)	Tuscaloosa	L	0-29
N 14	Furman*	Columbia	L	0-6
N 21	Miami (Fla.)	Miami	L	6-13
N 27	Wake Forest*	Charlotte	L	14-33

#### 1943

#### Record: 5-2, 2-1 Southern Conference Coach: J.P. Moran Captains: Bill McMillan, Neil Allen

S 25	Newberry	Columbia	W	19-7
O 02	176th Infantry	Columbia	L	7-13
O 09	Presbyterian	Columbia	W	20-7
O 21	Clemson*	Columbia	W	33-6
O 29	Charleston C.G.	Orangeburg	W	20-0
N 06	North Carolina*	Columbia	L	6-21
N 25	Wake Forest*	Charlotte	W	13-2

#### 1944

#### Record: 3-4-2, 1-3 Southern Conference Coach: William Newton

### Coach: William Newton Captains: Jim Hunnicut, Jack Bradford

S 23	Newberry	Columbia	W	48-0
S 30	GA. Pre-Flight	Columbia	L	14-20
O 07	Miami (Fla.)	Miami	T	0-0
O 19	Clemson*	Columbia	L	13-20
O 27	Charleston C.G.	Orangeburg	T	6-6
N 04	North Carolina*	Chapel Hill	W	6-0
N 11	Presbyterian	Columbia	W	28-7
N 18	Duke* (-/10)	Columbia	L	7-34
N 23	Wake Forest*	Charlotte	L	13-19

1945

#### Record: 2-4-3, 0-2-2 Southern Conference Coach: Johnnie McMillan

#### Captain: Bryant Meeks

S 22	Duke*	Durham	L	0-60
S 29	Presbyterian	Columbia	W	40-0
O 06	Camp Blanding	Columbia	W	20-6
O 13	Alabama (-/7)	Montgomery	ιL	0-55
O 25	Clemson*	Columbia	T	0-0
N 09	Miami (Fla.)	Miami	Τ	13-13
N 22	Wake Forest*	Charlotte	Τ	13-13
D 01	Maryland*	Columbia	L	13-19
J 01	Wake Forest (-/19)	Jacksonville	L	14-26
	Gator Bowl			

#### 1946

#### Record: 5-3, 4-2 Southern Conference Coach: Rex Enright Captain: Earl Dunham

	= =			
S 29	Newberry	Columbia	W	21-0
O 05	Alabama	Columbia	L	6-14
O 11	Furman*	Greenville	W	14-7
O 24	Clemson*	Columbia	W	26-14
N 01	The Citadel*	Orangeburg	W	19-7
N 09	Maryland*	College Park	W	21-17
N 16	Duke* (-/20)	Columbia	L	0-39
N 28	Wake Forest*	Charlotte	L	0-35

#### 1947

#### Record: 6-2-1, 4-1-1 Southern Conference Coach: Rex Enright Captain: Neil Allen

S 20	Newberry	Columbia	W	27-6
S 27	Maryland*	Columbia	L	13-19
O 04	Mississippi	Memphis	L	0-33
O 11	Furman*	Columbia	W	26-8
O 23	Clemson*	Columbia	W	21-19
O 31	Miami (Fla.)	Miami	W	8-0
N 07	The Citadel*	Orangeburg	W	12-0
N 15	Duke*	Durham	Τ	0-0
N 27	Wake Forest*	Charlotte	W	6-0

#### 1948

#### Record: 3-5, 1-3 Southern Conference Coach: Rex Enright

#### Captain: Al Faress, Jack Crouch

S 24	Newberry	Columbia	W	46-0
O 01	Furman*	Greenville	W	7-0
O 09	Tulane	New Orleans	L	0-14
O 21	Clemson* (-/14)	Columbia	L	7-13
O 30	West Virginia	Morgantown	L	12-35
N 06	Maryland*	Columbia	L	7-19
N 13	Tulsa	Tulsa	W	27-7
N 25	Wake Forest*	Columbia	L	0-38

#### 1949

#### Record: 4-6, 3-3 Southern Conference Coach: Rex Enright

Captain. Cecii Woolbright					
S 24	Baylor	Waco	L	6-20	
S 30	Furman*	Columbia	L	7-14	
O 08	N. Carolina* (-/6)	Columbia	L	13-28	
O 20	Clemson*	Columbia	W	27-13	
O 29	Maryland*	College Park	L	7-44	
N 05	Marquette	Milwaukee	W	6-3	
N 11	Miami (Fla.)	Miami	L	7-13	
N 19	Georgia Tech	Atlanta	L	3-13	
N 23	Wake Forest*	Columbia	W	27-20	
D 03	The Citadel*	Columbia	W	42-0	

#### 1950

# Record: 3-4-2, 2-4-1 Southern Conference Coach: Rex Enright

#### aptain: Davie Sparks

Captain: Davie Sparks					
S 23	Duke* (-/16)	Columbia	L	0-14	
S 30	Georgia Tech	Atlanta	W	7-0	
O 06	Furman*	Greenville	W	21-6	
O 19	Clemson* (-/12)	Columbia	Т	14-14	
O 27	G. Washington*	Washington	W	34-20	
N 03	Marquette	Columbia	Т	13-13	
N 11	The Citadel*	Charleston	L	7-19	
N 18	North Carolina*	Columbia	L	7-14	
N 25	Wake Forest*	Columbia	L	7-14	

#### 1951

#### Record: 5-4, 5-3 Southern Conference Coach: Rex Enright Captain: Steve Wadiak

S 22	Duke*	Columbia	L	6-34
O 01	The Citadel*	Columbia	W	26-7
O 06	Furman*	Greenville	W	21-6
O 13	North Carolina*	Chapel Hill	L	6-21
O 25	Clemson*	Columbia	W	20-0
N 03	G. Washington*	Columbia	L:	14-20
N 10	West Virginia*	Morgantow	nW:	34-13
N 17	Virginia	Char'ville	L 2	27-28
N 24	Wake Forest*	Columbia	W	21-6

#### 1952

#### Record: 5-5, 2-4 Southern Conference Coach: Rex Enright

#### Captains: John Latorre. Walt She

Captains: John Latorre, Walt Shea					
S 20	Wofford	Columbia	W	33-0	
S 27	Army	West Point	L	7-28	
O 04	Furman*	Greenville	W	27-7	
011	Duke* (-/6)	Columbia	L	7-33	
O 23	Clemson	Columbia	W	6-0	
N 01	Virginia (-/16)	Norfolk	W	21-14	
N 08	The Citadel*	Charleston	W	35-0	
N 15	North Carolina*	Columbia	L	19-27	
N 22	West Virginia*	Columbia	L	6-13	
N 29	Wake Forest*	WinSalem	L	14-39	

#### 1953

# Record: 7-3, 2-2 ACC Coach: Rex Enright Captain: Gene Wilson S 19 Duke\* (-/10) Columbia

S 19	Duke* (-/10)	Columbia	L	7-20
S 26	The Citadel	Columbia	W	25-0
O 03	Virginia	Char'ville	W	19-0
O 10	Furman	Columbia	W	27-13
O 22	Clemson*	Columbia	W	14-7
O 31	Maryland (-/2)	College Park	L	6-24
N 07	North Carolina*	Columbia	W	18-0
N 14	W. Virginia (-/8)	Morgantown	١W	20-14
N 21	Wofford (18/-)	Columbia	W	49-0
N 26	Wake Forest* (15/-)	Charlotte	L	13-19

### 1954

### Record: 6-4, 3-3 ACC

#### Captains: Bill Wohrman, Harry Lovell

S 25	Army (-/18)	West Point	W 34-20
O 02	West Va. (15/-)	Columbia	L 6-26
O 09	Furman	Greenville	W 27-7
O 21	Clemson*	Columbia	W 13-8
O 30	Maryland*	Columbia	L 0-20
N 06	North Carolina*	Chapel Hill	L 19-21
N 13	Virginia*	Columbia	W 27-0
N 20	Duke*	Durham	L 7-26
N 27	Wake Forest*	Columbia	W 20-19
D 04	The Citadel	Charleston	W 19-6
	O 02 O 09 O 21 O 30 N 06 N 13 N 20 N 27	S 25 Army (-/18) O 02 West Va. (15/-) O 09 Furman O 21 Clemson* O 30 Maryland* N 06 North Carolina* N 13 Virginia* N 20 Duke* N 27 Wake Forest* D 04 The Citadel	O 02       West Va. (15/-)       Columbia         O 09       Furman       Greenville         O 21       Clemson*       Columbia         O 30       Maryland*       Columbia         N 06       North Carolina*       Chapel Hill         N 13       Virginia*       Columbia         N 20       Duke*       Durham         N 27       Wake Forest*       Columbia

### 1955

#### Record: 3-6, 1-5 ACC Coach: Rex Enright

#### Captains: Carl Brazell, Hugh Bell

-up-				
S 17	Wofford	Columbia	W	26-7
S 24	Wake Forest*	WinSalem	L	19-34
O 01	Navy (-/15)	Columbia	L	0-26
O 08	Furman	Columbia	W	19-0
O 20	Clemson*	Columbia	L	14-28
O 29	Maryland* (-/1)	College Park	L	0-27
N 05	North Carolina*	Norfolk	L	14-32
N 12	Duke* (-/18)	Durham	L	7-41
N 26	Virginia*	Char'ville	W	21-14

#### 1956

#### Record: 7-3, 4-2 ACC Coach: Warren Giese

Captains: Mackie Prickett, Buddy Frick					
S 15 Wofford	Columbia	W 2	26-13		
S 22 Duke* (-/16)	Columbia	W	7-0		

5 22	Danc (710)	Coldilloid		, ,
S 28	Miami (17/-)	Miami	L	6-14
O 06	North Carolina*	Columbia	W	14-0
0 13	Virginia* (20/-)	Richmond	W	27-13
O 25	Clemson* (-/20)	Columbia	L	0-7
N 03	Furman	Greenville	W	13-6
N 10	NC State*	Raleigh	L	7-14
N 17	Maryland*	Columbia	W	13-0
N 22	Wake Forest*	Charlotte	W	13-0

#### 1957

#### Record: 5-5, 2-5 ACC Coach: Warren Giese

#### Captains: Nelson Weston, Julius Derric

Capta	Captains: Nelson Weston, Julius Derrick				
S 21	Duke* (-/10)	Columbia	L 14-26		
S 28	Wofford	Columbia	W 26-0		
O 05	Texas (-/20)	Austin	W 27-21		
O 12	Furman	Columbia	W 58-13		
O 24	Clemson*	Columbia	L 0-13		
N 02	Maryland*	Columbia	L 6-10		
N 09	North Carolina*	Chapel Hill	L 6-28		
N 16	Virginia*	Char'ville	W 13-0		
N 23	NC State* (-/20)	Columbia	L 26-29		
N 30	Wake Forest*	WinSalem	W 26-7		

#### 1958

### Record: 7-3, 5-2 ACC

#### Final AP Ranking: 15 Coach: Warren Giese

#### Captains: King Dixon, Alex Hawkins,

### Dwight Keith

6				
S 20	Duke*	Columbia	W	8-0
S 27	Army (18/8)	West Point	L	8-45
O 04	Georgia	Athens	W	24-14
O 11	North Carolina*	Chapel Hill	L	0-6
O 23	Clemson* (-/10)	Columbia	W	26-6
N 01	Maryland*	College Park	L	6-10
80 N	Furman	Greenville	W	32-7
N 15	Virginia*	Columbia	W	28-14
N 22	NC State*	Columbia	W	12-7
N 27	Wake Forest* (16/-)	Columbia	W	24-7

#### 1959

#### Record: 6-4, 4-3 ACC Coach: Warren Giese

#### Coach: Warren Giese

#### Captains: John Saunders, Ed Pitts

S 19	Duke* (14/-)	Columbia	W	12-7
S 26	Furman (20/-)	Columbia	W	30-0
O 03	Georgia (16/13)	Columbia	W	30-14
O 10	N Carolina* (11/-)	Chapel Hill	L	6-19
O 22	Clemson*	Columbia	L	0-27
O 31	Maryland*	Columbia	W	22-6
N 07	Virginia*	Char'ville	W	32-20
N 13	Miami (Fla.)	Miami	L	6-26
N 21	NC State*	Columbia	W	12-7
N 28	Wake Forest*	Charlotte	L	20-43

#### 1960

#### Record: 3-6-1, 3-3-1 ACC Coach: Warren Giese

#### Captains: Jerry Frye, Jake Bodkin

S 24	Duke*	Columbia	L	0-31
O 01	Georgia	Athens	L	6-38
O 14	Miami (Fla.)	Miami	L	6-21
O 22	North Carolina*	Columbia	W	22-6
O 29	Maryland*	College Park	L	0-15
N 05	Louisiana State	Baton Rouge	L	6-35
N 12	Clemson*	Clemson	L	2-12
N 19	NC State*	Columbia	Τ	8-8
N 26	Wake Forest*	Columbia	W	41-20

#### 1961

Columbia

W 26-0

#### Record: 4-6, 3-4 ACC

D 03 Virginia\*

#### Coach: Marvin Bass Captains: Dave Adam, Dave Sowell

Capte	iiiis. Dave Adaiii,	Dave Sowen		
S 23	Duke*	Columbia	L	6-7
S 30	Wake Forest*	WinSalem	W	10-7
O 07	Georgia	Athens	L	14-17
O 14	Louisiana State	Columbia	L	0-42
021	North Carolina*	Columbia	L	0-17
O 28	Maryland*	Columbia	W	20-10
N 04	Virginia*	Char'ville	L	20-28
N 11	Clemson*	Columbia	W	21-14
N 18	NC State*	Raleigh	L	14-38
N 25	Vanderbilt	Nashville	W	23-7



1962	Record	1: 4-	5-1, 3-	4 ACC		Coa	ich:	Marvi	n Ba	ss		Ca	otains: Jo	ohn C	aske	ey, Dio	k Day	y, Rich	ard l	Loma	as					
Data Onna	nant	\A//I	Seara	Λ++	TV	TAAD		nkings			Rush	_		Passi			Total			p Rus	_	-Opp.				
S 22 at No			<b>Score</b> 20-37	Att -	TV -	TMP -	- SC	Opp -	<b>FD</b>		<b>Yds</b> 277	3	4-1-1	10	0	Plays 49	<b>Yds</b> 287	<b>FD</b> 31	<b>Att</b> 64	<b>Yds</b> 244	<b>ل</b> اا 3	25-20-1		2	Plays 89	<b>Yds</b> 519
S 29 at Du		L	8-21	24,500	-	-	-	-	15		140	1	26-15-0	143	0	67	283	20	57	258	3	15-9-2		0		359
O 06 GEOR O 13 WAKE		T W	7-7 27-6	28,000 18,942	-	-	-	-	15 18		167 249	1 3	13-6-0 14-4-0	55 63	0 1	74 66	222 312	5 11	30 47	98 168	0 1	16-8-0 10-4-0	110 39	1	41 57	
O 20 at No			14-19		_	-	_	-	-	-	243	1	14-4-0	-	1	-	-	-	-	-	1	10-4-0	-	1	-	-
O 27 at Ma		L	11-13	-	-	-	-	-	10		139	0	12-5-0	62	1	51	201	23		174	0	28-17-3		1	83	
N 03 VIRGI N 10 NC ST		W	40-6 17-6	17,033 19,938	-	-	-	-	19 16	61 55	266 286	5 2	14-9-1 15-4-2	130 84	1	75 70	396 370	19 16	28 41	56 173	1	44-26-5 20-9-0	247 104	0 1	72 61	
N 17 at De		W	26-13	-	-	-	-	-	23		235	2	12-10-1		2	78	381	14			0	29-11-0	108	2		231
N 24 at Cle	mson*	L	17-20	45,000	-	-	-	-	14	43	100	1	14-6-0	121	1	57	221	22	65	306	2	5-1-0	10	0	70	316
1963	Record	<b>i: 1</b> ∹	8-1, 1-	5-1 ACC		Coa		Marvi					otains: Ti													
Date Oppo	nent	\ <b>\</b> //I	Score	Att	TV	тмр		nkings Opp			Rush Yds	_		Passi Vds	_	SC Plays	Total Yds	Opp FD		p Rus Yds	_	–Opp. ∆-C-I		_	Opp. Plays	
S 21 at Du		L	14-22	-	-	-	-	-	11	35	153	2	19-9-1		0	54	269	17		126	2	26-13-0	147	1	79	273
S 28 MARY		W		13,550	-	-	-	-	12		142	2	15-7-0	47	0	61	189	10	42	139	1	15-7-0	49	1	57	196
O 05 at Ge	•	L L	7-27 6-18	33,500 16,672	-	75 -	-	-	8	43	107	1	7-3-1	67 -	0	50	171	21	44	195	2	22-13-1	183	1	66	378
O 19 at Virg		T		16,000	-	-	-	-	-	-	-	-	-	-	-	-	-	-	-	-	-	-	-	-	-	-
O 26 N. CA		L	0-7	23,170	-	-	-	-	- 12	-	-	-	-	100	-	-	-	-	-	105	-	-	-	-	-	-
N 02 TULAI N 09 at Me		L P I	7-20 0-9	18,372 17,006	_	-	-	-	12 10	28 33	54 53	0	27-13-0 15-7-1	166 82	1	55 48	220 135	15 17		195 218	1	9-5-0 8-4-2	92 47	1	68 66	287 265
N 16 at Wa		L	19-20		-	60	-	-	-	-	-	-	-	-	-	-	-	-	-	-	-	-	-	-	-	-
N 28 CLEM	SON*	L	20-24	37,414	-	-	-	-	14	47	123	0	19-10-1	109	3	66	232	15	53	188	4	11-7-1	88	0	64	276
1964	Record	1: 3-	5-2, 2-	3-1 ACC		Coa	ich:	Marvi	n Ba				otains: St			Jim J	ohnsc	on, Pe								
Date Oppo	nent	W/L	Score	Att	TV	TMP		nkings Opp	SC FD		Rush Yds			Passi Yds		SC Plays	Total Yds	Opp FD		p Rus Yds					Opp. Plays	
S 19 DUKE		T	9-9	-	-	-	-	-	-			-			-	-	-	-	-	-	-			-	· -	
S 26 at Ma O 03 GEOR	•	L T	6-24 7-7	- 17,994	-	-	-	-	16 14	39 38	124 47	1	20-12-0 28-14-0	135 154	0 1	59 66	259 201	21 12	62 42	253 109	2 1	19-6-1 17-8-2	70 145	1	81 59	298 254
O 10 at Ne		Ĺ	6-28	47,800	-	_	_	8	13	26	3	1		240	0	54	243	19	51	236	2	20-7-3	138	2	71	401
O 17 at Flo		L	0-37	43,000	-	-	-	-	9	28	68	0	19-6-0	43	0	47	133	21	48	266	4	17-10-3	138	1	65	404
O 24 at No O 31 at NC		n* L L	6-24 14-17	36,000 21,000	-	-	-	-	6 15	34 47	78 227	0 1	19-8-1 14-5-3	135 43	1	53 61	213 270	25 20	53 44	240 229	2 1	13-17-1 19-11-0	206 151	1	87 63	446 380
N 07 THE C		W		19,090	-	-	-	-	10	55	246	2	7-4-1	32	0		278	9	38	112	2	26-13-2	97	0	64	209
N 14 WAKE		W		21,963	-	-	-	-	17		215	1		151	2	66	366	14		119	1	26-11-2	164	1	61	383
N 21 at Cle	ITISOTI"	W	7-3	40,000	-	-		-	11	45	133	1	6-2-1	55	0	21	188	17	28	227	U	8-4-0	36	0	00	263
1065	Dagawa	4. E	E 4 2	N.C.C		<i>C</i>	- do -	NA	- D-			<i>C</i>	atalma: I	D 14/	16	- Da										
1965	Record	d: 5-	5, 4-2	ACC		Coa		Marvi			Rush		otains: J.			•			-On	n Rus	hing-	-Onn	Passi	ng-	Opp.	Total
Date Oppo	onent		5, 4-2 s	ACC Att	TV	Coa	Rar	Marvi nkings Opp		-SC	Rush Yds	ing-	–SC A-C-I	Passi	ng–	•	ug Se Total Yds	nter Opp FD		p Rus Yds	_	–Opp. A-C-I			Opp. Plays	Total Yds
Date Oppo	onent e Citadel	W/L W	<b>Score</b> 13-3	Att -	TV -	TMP	Rar SC	nkings Opp	<b>SC</b> <b>FD</b> 16	- <b>SC</b> <b>Att</b> 60	<b>Yds</b> 248	ing- TD	<b>-SC</b> <b>A-C-I</b> 6-0-0	Passi Yds 0	<b>ng</b> – <b>TD</b> 0	SC Plays 66	Total Yds 248	<b>Opp FD</b> 10	<b>Att</b> 37	<b>Yds</b> 76	<b>TD</b> 0	<b>A-C-I</b> 12-5-2	<b>Yds</b> 46	<b>TD</b>	Plays 49	<b>Yds</b> 122
Date Oppo	onent e Citadel *	W/L	<b>Score</b> 13-3		TV - -		Rar	nkings	SC FD	-SC Att	Yds	ing- TD	–SC A-C-I	Passi Yds 0	ng– TD	SC Plays	Total Yds	Opp FD	Att	Yds	TĎ	A-C-I	Yds	TD	Plays 49	<b>Yds</b> 122
Date Oppo S 18 at The S 25 DUKE O 02 NC ST O 09 at Ter	onent e Citadel e* ATE* nnessee	W/L W L W L	Score 13-3 15-20 13-7 3-24	Att - 39,000 20,314 38,519	TV - - -	TMP	Rar SC	nkings Opp	SC FD 16 12 14 17	-SC Att 60 40 54 46	Yds 248 86 235 111	ing- TD 2 1 1	-SC A-C-I 6-0-0 30-12-1 11-6-0 26-13-1	Passi Yds 0 116 70 139	ng- TD 0 0 0	SC Plays 66 70 65 72	Total Yds 248 202 305 250	Opp FD 10 14 18 14	Att 37 55 47 47	Yds 76 276 107 222	TD 0 3 1 2	A-C-I 12-5-2 10-3-1 26-15-0 10-4-0	<b>Yds</b> 46 53 171 63	0 0 0 0	Plays 49 65 73 57	Yds 122 329 278 285
Date Oppo S 18 at The S 25 DUKE O 02 NC ST O 09 at Ter O 16 WAKE	onent e Citadel e* ATE* nnessee E FOREST*	W/L W L W L	Score 13-3 15-20 13-7 3-24 38-7	Att - 39,000 20,314	TV	TMP	Rar SC	nkings Opp	SC FD 16 12 14 17 19	-SC Att 60 40 54 46 44	Yds 248 86 235 111 209	ing- TD 2 1 1 0 4	-SC A-C-I 6-0-0 30-12-1 11-6-0 26-13-1 25-15-0	Passi Yds 0 116 70 139 146	ng- TD 0 0 0 0	SC Plays 66 70 65 72 69	Total Yds 248 202 305 250 355	Opp FD 10 14 18 14 8	Att 37 55 47 47 35	Yds 76 276 107 222 109	TD 0 3 1 2 0	A-C-I 12-5-2 10-3-1 26-15-0 10-4-0 21-8-1	Yds 46 53 171 63 102	TD 0 0 0 1 1 1	Plays 49 65 73 57 56	Yds 122 329 278 285 211
Date Oppo S 18 at The S 25 DUKE O 02 NC ST O 09 at Ter	onent e Citadel ** ATE* inessee E FOREST* J	W/L W L W L	Score 13-3 15-20 13-7 3-24 38-7 7-21	Att - 39,000 20,314 38,519	TV	TMP	Rar SC	nkings Opp	SC FD 16 12 14 17	-SC Att 60 40 54 46	Yds 248 86 235 111	ing- TD 2 1 1	-SC A-C-I 6-0-0 30-12-1 11-6-0 26-13-1	Passi Yds 0 116 70 139 146 124	ng- TD 0 0 0	SC Plays 66 70 65 72	Total Yds 248 202 305 250	Opp FD 10 14 18 14	Att 37 55 47 47 35 51	Yds 76 276 107 222	TD 0 3 1 2	A-C-I 12-5-2 10-3-1 26-15-0 10-4-0	Yds 46 53 171 63 102 121	0 0 0 0	Plays 49 65 73 57	Yds 122 329 278 285 211 344
Date Oppos S 18 at The S 25 DUKE O 02 NC ST O 09 at Ter O 16 WAKE O 23 at LSU O 30 MARY N 06 at Virg	onent e Citadel * ATE* Innessee E FOREST* J (LAND* ginia*	W/L W L W L W L	Score 13-3 15-20 13-7 3-24 38-7 7-21 14-27 17-7	Att - 39,000 20,314 38,519 28,000 - 30,000 15,000	TV	TMP - 66	Rar	nkings Opp - - - - - - -	SC FD 16 12 14 17 19 18 20 13	-SC Att 60 40 54 46 44 36 40 56	Yds 248 86 235 111 209 89 74 150	ing- TD 2 1 1 0 4 0 2	-SC A-C-I 6-0-0 30-12-1 11-6-0 26-13-1 25-15-0 23-12-0 30-12-4 9-3-1	Passi Yds 0 116 70 139 146 124 264 62	ng- TD 0 0 0 0 0 0 0	SC Plays 66 70 65 72 69 59 70 65	Total Yds 248 202 305 250 355 213 338 212	Opp FD 10 14 18 14 8 13 12 14	Att 37 55 47 47 35 51 53 41	Yds 76 276 107 222 109 233 196 108	TD 0 3 1 2 0 2 2 0 0	A-C-I 12-5-2 10-3-1 26-15-0 10-4-0 21-8-1 14-8-1 7-3-0 26-11-3	Yds 46 53 171 63 102 121 202 121	TD 0 0 0 1 1 1 0 1	Plays 49 65 73 57 56 65 60 67	Yds 122 329 278 285 211 344 398 229
Date Oppos S 18 at The S 25 DUKE O 02 NC ST O 09 at Ter O 16 WAKE O 23 at LSL O 30 MARY N 06 at Vir N 13 at Ala	onent e Citadel * ATE* Inessee FOREST* J //LAND* ginia* bama	<b>W/L</b> W L W L W L W L	Score 13-3 15-20 13-7 3-24 38-7 7-21 14-27 17-7 14-35	39,000 20,314 38,519 28,000 - 30,000 15,000 40,500	TV	TMP	Rar SC	nkings Opp	SC FD 16 12 14 17 19 18 20 13 21	-SC Att 60 40 54 46 44 36 40 56 41	Yds 248 86 235 111 209 89 74 150 147	ing- TD 2 1 1 0 4 0 2 0 1	-SC A-C-I 6-0-0 30-12-1 11-6-0 26-13-1 25-15-0 23-12-0 30-12-4 9-3-1 29-17-1	Passi Yds 0 116 70 139 146 124 264 62 193	ng- TD 0 0 0 0 0 0 0	SC Plays 66 70 65 72 69 59 70 65 70	Total Yds 248 202 305 250 355 213 338 212 340	Opp FD 10 14 18 14 8 13 12 14 15	Att 37 55 47 47 35 51 53 41 47	Yds 76 276 107 222 109 233 196 108 256	TD 0 3 1 2 0 2 2 0 3	A-C-I 12-5-2 10-3-1 26-15-0 10-4-0 21-8-1 14-8-1 7-3-0 26-11-3 13-9-0	Yds 46 53 171 63 102 121 202 121 171	TD 0 0 0 1 1 1 0 1 2	Plays 49 65 73 57 56 65 60 67 60	Yds 122 329 278 285 211 344 398 229 427
Date Oppo S 18 at The S 25 DUKE O 02 NC ST O 09 at Ter O 16 WAKE O 23 at LSL O 30 MARY N 06 at Virg N 13 at Ala N 20 CLEM	onent e Citadel * ATE* nnessee E FOREST* J 'LAND* ginia* bama SON*	W/L W L W L U W	3-24 38-7 7-21 14-27 17-7 14-35 17-16	39,000 20,314 38,519 28,000 - 30,000 15,000 40,500 44,500	TV	TMP - 66 68 -	Rar	nkings Opp - - - - - - - 5	SC FD 16 12 14 17 19 18 20 13 21 10	-SC Att 60 40 54 46 44 36 40 56 41 46	Yds 248 86 235 111 209 89 74 150	ing- TD 2 1 1 0 4 0 2 0 1 2	-SC A-C-I 6-0-0 30-12-1 11-6-0 26-13-1 25-15-0 23-12-0 30-12-4 9-3-1 29-17-1	Passi Yds 0 116 70 139 146 124 264 62 193 94	ng- TD 0 0 0 0 0 0 0 1 1	SC Plays 66 70 65 72 69 59 70 65 70 56	Total Yds 248 202 305 250 355 213 338 212	Opp FD 10 14 18 14 8 13 12 14	Att 37 55 47 47 35 51 53 41 47	Yds 76 276 107 222 109 233 196 108	TD 0 3 1 2 0 2 2 0 0	A-C-I 12-5-2 10-3-1 26-15-0 10-4-0 21-8-1 14-8-1 7-3-0 26-11-3	Yds 46 53 171 63 102 121 202 121 171	TD 0 0 0 1 1 1 0 1	Plays 49 65 73 57 56 65 60 67 60	Yds 122 329 278 285 211 344 398 229
Date Oppos S 18 at The S 25 DUKE O 02 NC ST O 09 at Ter O 16 WAKE O 23 at LSL O 30 MARY N 06 at Vir N 13 at Ala	onent e Citadel * ATE* Inessee FOREST* J //LAND* ginia* bama	W/L W L W L U W	3-24 38-7 7-21 14-27 17-7 14-35 17-16	39,000 20,314 38,519 28,000 - 30,000 15,000 40,500 44,500	TV	TMP - 66 68 -	Rar SC - - - - - - - -	nkings Opp - - - - - - -	SC FD 16 12 14 17 19 18 20 13 21 10	-SC Att 60 40 54 46 44 36 40 56 41 46	Yds 248 86 235 111 209 89 74 150 147	1 1 0 4 0 2 0 1 2 Cap	-SC A-C-I 6-0-0 30-12-1 11-6-0 26-13-1 25-15-0 23-12-0 30-12-4 9-3-1 10-4-0 ptain: Bo	Passi Yds 0 116 70 139 146 124 264 62 193 94	ng- TD 0 0 0 0 0 0 1 1 0	SC Plays 66 70 65 72 69 59 70 65 70 56	Total Yds 248 202 305 250 355 213 338 212 340	Opp FD 10 14 18 14 8 13 12 14 15	Att 37 55 47 47 35 51 53 41 47 53	Yds 76 276 107 222 109 233 196 108 256 200	TD 0 3 1 2 0 2 2 0 3 1	A-C-I 12-5-2 10-3-1 26-15-0 10-4-0 21-8-1 14-8-1 7-3-0 26-11-3 13-9-0 21-10-1	Yds 46 53 171 63 102 121 202 121 171 114	TD 0 0 0 1 1 1 1 0 1 2 1	Plays 49 65 73 57 56 65 60 67 60	Yds 122 329 278 285 211 344 398 229 427 314
Date Oppos \$ 18 at The \$ 25 DUKE O 02 NC \$T O 09 at Ter O 16 WAKE O 23 at LSL O 30 MARY N 06 at Virg N 13 at Ala N 20 CLEM  1966  Date Oppos	onent e Citadel * ATE* nnessee E FOREST* J //LAND* ginia* bama SON*  Record	W/L W L W L W L W	Score 13-3 15-20 13-7 3-24 38-7 7-21 14-27 17-7 14-35 17-16 9, 1-3	Att - 39,000 20,314 38,519 28,000 - 30,000 15,000 40,500 44,500 ACC	- - - - - - -	TMP - 66 68 -	Rar SC - - - - - - - - - - - - - - - - - -	nkings Opp - - - - - - - - 5 -	SC FD 16 12 14 17 19 18 20 13 21 10 Dietz FD	-SC Att 60 40 54 46 44 36 41 46 el -SC Att	Yds 248 86 235 111 209 89 74 150 147 60	ing- TD 2 1 1 1 0 4 0 2 0 1 2 Cal	-SC A-C-I 6-0-0 30-12-1 11-6-0 26-13-1 25-15-0 30-12-4 9-3-1 29-17-1 10-4-0  -SC A-C-I	Passin Yds 0 116 70 139 146 124 264 62 193 94 bby I	ng- TD 0 0 0 0 0 0 1 1 0 0 Brya	SC Plays 66 70 65 72 69 59 70 65 70 56 nt SC Plays	Total Yds 248 202 305 250 355 213 338 212 340 154	Opp FD 10 14 18 14 8 13 12 14 15 19	Att 37 55 47 47 35 51 53 41 47 53	Yds 76 276 107 222 109 233 196 108 256 200 P Rus Yds	TD 0 3 1 2 0 2 2 0 3 1 1 hing-TD	A-C-I 12-5-2 10-3-1 26-15-0 10-4-0 21-8-1 14-8-1 7-3-0 26-11-3 13-9-0 21-10-1	Yds 46 53 171 63 102 121 202 121 171 114  Passii Yds	TD 0 0 0 1 1 1 1 0 1 2 1 TD	Plays 49 65 73 57 56 65 60 67 60 74 Opp. Plays	Yds 122 329 278 285 211 344 398 229 427 314 Total Yds
Date Oppos \$ 18 at The \$ 25 DUKE O 02 NC ST O 09 at Ter O 16 WAKE O 23 at LSU O 30 MARY N 06 at Virg N 13 at Ala N 20 CLEM  1966  Date Oppos \$ 17 at LSU	onent e Citadel * ATE* nnessee E FOREST* J /LAND* ginia* bama SON*  Record	W/L W L W L W L W <b>M/L</b> W	Score 13-3 15-20 13-7 3-24 38-7 7-21 14-27 17-7 14-35 17-16 9, 1-3	Att - 39,000 20,314 38,519 28,000 - 30,000 40,500 44,500 ACC	- - - - - - -	TMP - 66 68 - Coa	Rar SC - - - - - - - - - - - - - - - - - -	nkings Opp	SC FD 16 12 14 17 19 18 20 13 21 10 Dietz SC FD 10	-SC Att 60 40 54 46 44 36 41 46 el -SC Att 38	Yds 248 86 235 111 209 89 74 150 147 60 • Rush Yds 101	ing- TD 2 1 1 0 4 0 2 0 1 2 Cal	-SC A-C-I 6-0-0 30-12-1 11-6-0 26-13-1 25-15-0 30-12-4 9-3-1 29-17-1 10-4-0  ctain: Bo  -SC A-C-I 17-6-0	Passi Yds 0 116 70 139 146 124 264 62 193 94 bby I Passi Yds 71	ng- TD 0 0 0 0 0 0 0 1 1 0 0 Bryan	SC Plays 66 70 65 72 69 59 70 65 70 56 nt SC Plays	Total Yds 248 202 305 250 355 213 338 212 340 154 Total Yds 172	Opp FD 10 14 18 14 8 13 12 14 15 19 Opp FD	Att 37 55 47 47 35 51 53 41 47 53 - <b>Op</b> Att 65	Yds 76 276 107 222 109 233 196 108 256 200 P Rus 298	TD 0 3 1 2 0 2 2 0 3 1 1 1 1 1 1 1 1 1 1 1 1 1 1 1 1 1 1	A-C-I 12-5-2 10-3-1 26-15-0 10-4-0 21-8-1 14-8-1 7-3-0 26-11-3 13-9-0 21-10-1 -Opp. A-C-I 7-1-0	Yds 46 53 171 63 102 121 202 121 171 114 Passi Yds	TD 0 0 0 1 1 1 0 1 2 1 TD 0	Plays 49 65 73 57 56 65 60 67 60 74 Opp. Plays	Yds 122 329 278 285 211 344 398 229 427 314 Total Yds 292
Date Oppos \$ 18 at The \$ 25 DUKE O 02 NC \$T O 09 at Ter O 16 WAKE O 23 at LSL O 30 MARY N 06 at Virg N 13 at Ala N 20 CLEM  1966  Date Oppos	onent e Citadel * 'ATE* nnessee E FOREST* J 'LAND* ginia* bama SON*  Record  PHIS STATE	W/L W L W L W L W	Score 13-3 15-20 13-7 3-24 38-7 7-21 14-27 17-7 14-35 17-16 9, 1-3	Att - 39,000 20,314 38,519 28,000 - 30,000 15,000 40,500 44,500 ACC	- - - - - - -	TMP - 66 68 - Coa	Rar SC - - - - - - - - - - - - - - - - - -	nkings Opp	SC FD 16 12 14 17 19 18 20 13 21 10 Dietz FD	-SC Att 60 40 54 46 44 36 41 46 el -SC Att 38 31	Yds 248 86 235 111 209 89 74 150 147 60	ing- TD 2 1 1 1 0 4 0 2 0 1 2 Cal	-SC A-C-I 6-0-0 30-12-1 11-6-0 26-13-1 25-15-0 30-12-4 9-3-1 29-17-1 10-4-0  -SC A-C-I	Passi Yds 0 116 70 139 146 124 264 62 193 94 bby I Passi Yds 71	ng- TD 0 0 0 0 0 0 1 1 0 0 Brya	SC Plays 66 70 65 72 69 59 70 65 70 56 nt SC Plays	Total Yds 248 202 305 250 355 213 338 212 340 154	Opp FD 10 14 18 14 8 13 12 14 15 19 Opp FD	Att 37 55 47 47 35 51 53 41 47 53 - <b>Op</b> Att 65 58	Yds 76 276 107 222 109 233 196 108 256 200 P Rus Yds	TD 0 3 1 2 0 2 2 0 3 1 1 hing-TD	A-C-I 12-5-2 10-3-1 26-15-0 10-4-0 21-8-1 14-8-1 7-3-0 26-11-3 13-9-0 21-10-1	Yds 46 53 171 63 102 121 202 121 171 114  Passii Yds	TD 0 0 0 1 1 1 1 0 1 2 1 TD	Plays 49 65 73 57 56 65 60 67 60 74 Opp. Plays 72 68	Yds 122 329 278 285 211 344 398 229 427 314 Total Yds 292
Date Oppos \$ 18 at The \$ 25 DUKE O 02 NC ST O 09 at Ter O 16 WAKE O 23 at LSL O 30 MARY N 06 at Virg N 13 at Ala N 20 CLEM  Date Oppos \$ 17 at LSL \$ 24 MEMI O 01 GEOR O 08 at NC	onent e Citadel * ATE* nnessee E FOREST* J //LAND* ginia* bama SON*  Record  PHIS STATE GIA State*	W/L W L W L W L W W L W	\$core 13-3 15-20 13-7 3-24 38-7 7-21 14-27 17-7 14-35 17-16 9, 1-3 \$core 12-28 7-16 0-7 31-21	39,000 20,314 38,519 28,000 15,000 40,500 44,500 <b>ACC</b> Att 67,512 24,404	- - - - - - -	TMP	Rar SC - - - - - - - - - - - - - - - - - -	nkings Opp	SC FD 16 12 14 17 19 18 20 13 21 10 Dietz SC FD 10 13 14 15	-SC Att 60 40 54 46 44 36 40 56 41 46 <b>el</b> -SC Att 38 31 49 42	Yds 248 86 235 111 209 89 74 150 147 60 FRush 101 61 113 201	ing- TD 2 1 1 0 4 0 2 0 1 2 Calling- TD 1 0 0 1 1 0 0 1 1	-SC A-C-I 17-6-0 23-12-0 17-6-0 23-12-0 23-12-0 23-12-0 23-12-10-4-0 25-11-3 15-6-0 13-7-1	Passii Vds 0 116 70 139 146 62 193 94 bbby l Passii Vds 71 150 80 102	ng- TD 0 0 0 0 0 0 0 0 1 1 0 0 Bryal	SC Plays 66 70 65 72 69 59 70 65 70 56 mt SC Plays 55 66 44 55	Total Yds 248 202 305 250 355 213 338 212 340 154 Total Yds 172 211 193 303	Opp FD 10 14 18 14 8 13 12 14 15 19 Opp FD 19 16 14 25	Att 37 55 47 47 35 51 53 41 47 53Opp Att 65 58 51 60	7ds 76 276 107 222 109 233 196 108 256 200 28 298 261 247 212	TD 0 3 1 2 0 2 2 0 3 1 1 TD 3 2 1 1	A-C-I 12-5-2 10-3-1 26-15-0 10-4-0 21-8-1 14-8-1 7-3-0 26-11-3 13-9-0 21-10-1  -Opp. A-C-I 7-1-0 10-3-1 12-4-2 29-11-2	Yds 46 53 171 63 102 121 202 121 171 114 Passi Yds 9 49 47 141	1D 0 0 0 1 1 1 1 1 0 1 2 1 1 1 1 1 0 0 0 0	Plays 49 65 73 57 56 65 60 67 60 74 Opp. Plays 72 68 63 55	Yds 122 329 278 285 211 344 398 229 427 314  Total Yds 292 310 294 353
Date Oppos \$ 18 at The \$ 25 DUKE O 02 NC ST O 09 at Ter O 16 WAKE O 23 at LSL O 30 MARY N 06 at Virg N 13 at Ala N 20 CLEM  Date Oppos \$ 17 at LSL \$ 24 MEMI O 01 GEOR O 08 at NC O 15 WAKE	onent e Citadel * ATE* nnessee E FOREST* J //LAND* ginia* bama SON*  Record  PHIS STATE GIA State* E FOREST*	W/L W L W L W L W W L W L W L W L W L W	\$core 13-3 15-20 13-7 3-24 38-7 7-21 14-27 17-7 14-35 17-16 9, 1-3 \$core 12-28 7-16 0-7 31-21 6-10	Att - 39,000 20,314 38,519 28,000 15,000 40,500 44,500 ACC Att 67,512 24,404 - 35,200 26,593	- - - - - - -	TMP - 66 68 - Coa TMP 70	Rar SC - - - - - - - - - - - - - - - - - -	nkings Opp	SC FD 16 12 14 17 19 18 20 13 21 10 Dietz SC FD 10 13 14 15 12	-SC Att 60 40 54 46 44 36 41 46 el -SC Att 38 31 49 42 36	Yds 248 86 235 111 209 89 74 150 147 60 Rush Yds 101 61 113 201 68	ing- TD 2 1 1 0 4 0 2 0 1 1 2 Cal ing- TD 1 0 0 1 1 0 0 1 1 0 0	-SC A-C-I 17-6-0 25-11-3 15-6-0 13-7-1 22-8-1	Passii Yds 0 116 70 139 146 124 264 62 193 94  bby I Passii Yds 71 150 80 102 166	ng- TD 0 0 0 0 0 0 0 1 1 0 0 Bryal 1 0 0 2 1	SC Plays 66 70 65 72 69 59 70 56 75 70 56 70 56 70 56 70 56 56 64 55 58	Total Yds 248 202 305 250 355 213 340 154 Total Yds 271 193 303 234	Opp FD 10 14 18 14 8 13 12 14 15 19 Opp FD 19 16 14 25 13	Att 37 55 47 47 35 51 53 41 47 53Opp Att 65 58 51 60 52	7ds 76 276 107 222 109 233 196 108 256 200 28 298 261 247 212 184	TD 0 3 1 2 0 2 2 0 3 1 1 TD 3 2 1 1 1 1	A-C-I 12-5-2 10-3-1 26-15-0 10-4-0 21-8-1 14-8-1 7-3-0 26-11-3 13-9-0 21-10-1  -Opp. A-C-I 7-1-0 10-3-1 12-4-2 29-11-2 12-7-1	Yds 46 53 171 63 102 121 202 121 171 114 Passi Yds 9 49 47 141 69	0 0 0 1 1 1 1 0 1 2 1 TD 0 0 0 0 1 1 1 0 0 0 0 0 0 0 0 0 0 0 0	Plays 49 65 73 56 65 60 67 60 74 Opp. Plays 72 68 63 55 64	Yds 122 329 278 285 211 344 398 229 427 314 Yds 292 310 294 353 253
Date Oppos \$ 18 at The \$ 25 DUKE O 02 NC ST O 09 at Ter O 16 WAKE O 23 at LSL O 30 MARY N 06 at Virg N 13 at Ala N 20 CLEM  Date Oppos \$ 17 at LSL \$ 24 MEMI O 01 GEOR O 08 at NC	onent e Citadel * ATE* nnessee E FOREST* J //LAND* ginia* bama SON*  Record  PHIS STATE GGIA State* E FOREST* nnessee	W/L W L W L W L W W L W	\$core 13-3 15-20 13-7 3-24 38-7 7-21 14-27 17-7 14-35 17-16 9, 1-3 \$core 12-28 7-16 0-7 31-21 6-10	39,000 20,314 38,519 28,000 15,000 40,500 44,500 <b>ACC</b> Att 67,512 24,404	- - - - - - -	TMP - 68 - Coa	Rar SC - - - - - - - - - - - - - - - - - -	nkings Opp	SC FD 16 12 14 17 19 18 20 13 21 10 Dietz SC FD 10 13 14 15	-SC Att 60 40 54 46 44 36 41 46 el -SC Att 38 31 49 42 36	Yds 248 86 235 111 209 89 74 150 147 60 FRush 101 61 113 201	ing- TD 2 1 1 0 4 0 2 0 1 2 Calling- TD 1 0 0 1 1 0 0 1 1	-SC A-C-I 17-6-0 23-12-0 17-6-0 23-12-0 23-12-0 23-12-0 23-12-10-4-0 25-11-3 15-6-0 13-7-1	Passii Yds 0 116 70 139 146 124 264 62 193 94  bby I Passii Yds 71 150 80 102 166	ng- TD 0 0 0 0 0 0 0 0 1 1 0 0 Bryal	SC Plays 66 70 65 72 69 59 70 65 70 56 mt SC Plays 55 66 44 55	Total Yds 248 202 305 250 355 213 338 212 340 154 Total Yds 172 211 193 303	Opp FD 10 14 18 14 8 13 12 14 15 19 Opp FD 19 16 14 25	Att 37 55 47 47 35 51 53 41 47 53Opp Att 65 58 51 60 52 43	7ds 76 276 107 222 109 233 196 108 256 200 28 298 261 247 212	TD 0 3 1 2 0 2 2 0 3 1 1 TD 3 2 1 1	A-C-I 12-5-2 10-3-1 26-15-0 10-4-0 21-8-1 14-8-1 7-3-0 26-11-3 13-9-0 21-10-1 -Opp. A-C-I 7-1-0 10-3-1 12-4-2 29-11-2 14-8-2	Yds 46 53 171 63 102 121 171 114 Passi Yds 9 49 47 141 69 119	1D 0 0 0 1 1 1 1 1 0 1 2 1 1 1 1 1 0 0 0 0	Plays 49 65 73 57 56 65 60 67 60 74  Opp. Plays 72 68 63 55 64 57	Yds 122 329 278 285 211 344 398 229 427 314  Total Yds 292 310 294 353
Date Oppos \$ 18 at The \$ 25 DUKE O 02 NC \$T O 09 at Ter O 16 WAKE O 23 at LSL O 30 MARY N 06 at Virg N 13 at Ala N 20 CLEM  1966  Date Oppos \$ 17 at LSL \$ 24 MEMI O 01 GEOR O 08 at NC O 15 WAKE O 22 at Ter O 29 at Ma N 05 FLORI	onent e Citadel * ATE* nnessee E FOREST* J * * * * * * * * * * * * * * * * * *	W/L W L W L W L W L W/L L L L L L	Score 13-3 15-20 13-7 3-24 38-7 7-21 14-27 17-7 14-35 17-16 9, 1-3  Score 12-28 7-16 0-7 31-21 6-10 17-29 2-14 10-32	Att - 39,000 20,314 38,519 28,000 - 30,000 15,000 40,500 44,500 ACC Att 67,512 24,404 - 35,200 26,593 38,944 - 29,286	- - - - - - -	TMP - 66 68 Coa TMP 70 - 70	Ran SC - - - - - - - - - - - - - - - - - -	nkings Opp	SC 14 17 19 18 20 13 10 Dietz SC FD 10 13 14 15 12 17 5 17	-SC Att 60 40 46 44 46 40 56 41 46 48 31 49 42 36 54 41 43	Yds 248 86 235 111 209 89 74 150 147 60 Rush Yds 101 61 113 201 68 173 73 171	TD 2 1 1 0 4 0 0 2 0 1 2 2 Ca 1 1 0 0 0 1 1 0 0 1 1 0 0 1 1 0 0 1 1 0 0 1 1 0 0 1 1 0 0 1 1 0 0 1 1 0 0 1 1 0 0 1 1 0 0 1 1 0 0 1 1 0 0 1 1 0 0 1 1 0 0 1 1 0 0 1 1 0 0 1 1 0 0 1 1 0 0 1 1 0 0 1 1 0 0 1 1 0 0 1 1 0 0 1 1 0 0 1 1 0 0 1 1 0 0 1 1 0 0 1 1 0 0 1 1 0 0 1 1 0 0 1 1 0 0 1 1 0 0 1 1 0 0 1 1 0 0 1 1 0 0 1 1 0 0 1 1 0 0 1 1 0 0 1 1 0 0 1 1 0 0 1 1 0 0 1 1 0 0 1 1 0 0 1 1 0 0 1 1 0 0 1 1 0 0 1 1 0 0 1 1 0 0 1 1 0 0 1 1 0 0 1 1 0 0 1 1 0 0 1 1 0 0 1 1 0 0 1 1 0 0 1 1 0 0 1 1 0 0 1 1 0 0 1 1 0 0 1 1 0 0 1 1 0 0 1 1 0 0 1 1 0 0 1 1 0 0 1 1 0 0 1 1 0 0 1 1 0 0 1 1 0 0 1 1 0 0 1 1 0 0 1 1 0 0 1 1 0 0 1 1 0 0 1 1 0 0 1 1 0 0 1 1 0 0 1 1 0 0 1 1 0 0 1 1 0 0 1 1 0 0 1 1 0 0 1 1 0 0 1 1 0 0 1 1 0 0 1 1 0 0 1 1 0 0 1 1 0 0 1 1 0 0 1 1 0 0 1 1 0 0 1 1 0 0 1 1 0 0 1 1 0 0 1 1 0 0 1 1 0 0 1 1 0 0 1 1 0 0 1 1 0 0 1 1 0 0 1 1 0 0 1 1 0 0 1 1 0 0 1 1 0 0 1 1 0 0 1 1 0 0 1 1 0 0 1 1 0 0 1 1 0 0 1 1 0 0 1 1 0 0 1 1 0 0 1 1 0 0 1 1 0 0 1 1 0 0 1 1 0 0 1 1 0 0 1 1 0 0 1 1 0 0 1 1 0 0 1 1 0 0 1 1 0 0 1 1 0 0 1 1 0 0 1 1 0 0 1 1 0 0 1 1 0 0 1 1 0 0 1 1 0 0 1 1 0 0 1 1 0 0 1 1 0 0 1 1 0 0 1 1 0 0 1 1 0 0 1 1 0 0 1 1 0 0 1 1 0 0 1 1 0 0 1 1 0 0 1 1 0 0 1 1 0 0 1 1 0 0 1 1 0 0 1 1 0 0 1 1 0 0 1 1 0 0 1 1 0 0 1 1 0 0 1 1 0 0 1 1 0 0 1 1 0 0 1 1 0 0 1 1 0 0 1 1 0 0 1 1 0 0 1 1 0 0 1 1 0 0 1 1 0 0 1 1 0 0 1 1 0 0 1 1 0 0 1 1 0 0 1 1 0 0 1 1 0 0 1 1 0 0 1 1 0 0 1 1 0 0 1 1 0 0 1 1 0 0 1 1 0 0 1 1 0 0 1 1 0 0 1 1 0 0 1 1 0 0 1 1 0 0 1 1 0 0 1 1 0 0 1 1 0 0 1 1 0 0 1 1 0 0 1 1 0 0 1 1 0 0 1 1 0 0 1 1 0 0 1 1 0 0 1 1 0 0 1 1 0 0 1 1 0 0 1 1 0 0 1 1 0 0 1 1 0 0 1 1 0 0 1 1 0 0 1 1 0 0 1 1 0 0 1 1 0 0 1 1 0 0 1 1 0 0 1 1 0 0 1 1 0 0 1 1 0 0 1 1 0 0 1 1 0 0 1 1 0 0 1 1 0 0 1 1 0 0 1 1 0 0 1 1 0 0 1 1 0 0 1 1 0 0 1 1 0 0 1 1 0 0 1 1 0 0 1 1 0 0 1 1 0 0 1 1 0 0 1 1 0 0 1 1 0 0 1 1 0 0 1 1 0 0 1 1 0 0 1 1 0 0 1 1 0 0 1 1 0 0 1 1 0 0 1 1 0 0 1 1 0 0 1 1 0 0 1 1 0 0 1 1 0 0 1 1 0 0 1 1 0 0 1 1 0 0 1 1 0 0 1 1 0 0 1 1 0 0 1 1 0 0 1 1 0 0 1 1 0 0 1 1 0 0 1 1 0 0 1 1 0 0 1 1 0 0 0 1 1 0 0 1 1 0 0 0 1 1 0 0 0 1 1 0 0 0 1 1 0 0 0 1 1 0 0 0 1 1 0 0 0	-SC A-C-I 6-0-0 30-12-1 11-6-0 26-13-1 25-15-0 30-12-4 9-3-1 29-17-1 10-4-0 ptain: Bo -SC A-C-I 17-6-0 25-11-3 15-6-0 13-7-1 22-8-1 16-7-3 8-2-2 23-11-5	Passii Yds 0 116 70 139 146 124 264 62 193 94 <b>bby l</b> Passii Yds 80 80 102 166 101 24 117	TD 0 0 0 0 0 0 0 1 1 0 0 0 1 0 0 1 0 0 1 0 0 1 0 0 0 1 1 0 0 0 1 0 0 0 0 1 1 0 0 0 0 0 0 0 0 0 0 0 0 0 0 0 0 0 0 0 0	SC Plays 66 70 65 70 65 70 65 70 70 65 70 70 65 70 70 65 75 66 64 55 56 64 55 58 70 49 66	Total Yds 248 202 305 213 338 212 340 154 211 193 303 234 171 288	Opp FD 10 14 8 8 13 12 14 15 15 19 16 14 25 13 12 18 18	Att 37 55 47 47 35 51 53 41 47 53 55 58 51 60 52 43 47 46	7ds 76 276 107 222 109 233 196 256 200 PRus Yds 298 261 247 2184 208 147 200	TD 0 3 1 2 0 2 2 0 0 3 1 1 1 1 1 2 0 5	A-C-I 12-5-2 10-3-1 26-15-0 10-4-0 21-8-1 14-8-1 7-3-0 26-11-3 13-9-0 21-10-1  -Opp. A-C-I 7-1-0 10-3-1 12-4-2 29-11-2 12-7-1 14-8-2 17-9-0 25-13-1	Yds 46 53 171 63 102 121 202 121 171 114 Passi Yds 9 49 47 141 69 119 168 173	0 0 0 1 1 1 1 0 1 2 1 TD 0 0 0 0 1 1 1 0 0 0 1 0 0 0 0 0 0 0 0	Plays 49 65 73 57 56 65 60 67 60 74  Opp. Plays 72 68 63 55 64 71	Yds 122 329 278 285 211 344 398 229 427 314 Yds 292 310 294 353 327 241 373
Date Oppos \$ 18 at The \$ 25 DUKE O 02 NC \$T O 09 at Ter O 16 WAKE O 23 at LSL O 30 MARY N 06 at Virg N 13 at Ala N 20 CLEM  1966  Date Oppos \$ 17 at LSL \$ 24 MEMI O 01 GEOR O 08 at NC O 15 WAKE O 22 at Ter O 29 at Ma	onent e Citadel * ATE* nnessee E FOREST* J * /LAND* ginia* bama SON*  Recorc  Onent J PHIS STATE EGIA State* E FOREST* nnessee nnessee nnessee invland* iDA STATE bama	W/L W L W L W L W L W L W L W L L U L L L L	\$core 13-3 15-20 13-7 3-24 38-7 7-21 14-27 17-7 14-35 17-16 9, 1-3 \$core 12-28 7-16 0-7 31-21 6-10 17-29 2-14 10-32 0-24	Att - 39,000 20,314 38,519 28,000 - 30,000 15,000 40,500 Att 67,512 24,404 - 35,200 26,593 38,944 - 29,286	- - - - - - -	TMP - 68 70 68	Ran SC - - - - - - - - - - - - - - - - - -	nkings Opp	SC FD 16 12 14 17 19 18 20 13 21 10 Dietz SC FD 10 13 14 15 12 17 5	-SC Att 46 44 45 46 41 45 49 42 36 54 41 43 35	Yds 248 86 235 111 209 89 74 150 147 60    Rush Yds 101 113 123 68 173 73	ing- TD 2 1 1 0 4 0 2 0 1 2 2 Ca ing- TD 1 0 0 1 1 0 0 1 1 0 0 1 0 0 1 0 0 1 0 0 1 0 0 1 0 0 1 0 0 1 0 0 1 0 0 1 0 0 1 0 0 1 0 0 1 0 0 1 0 0 1 0 0 1 0 0 1 0 0 1 0 0 1 0 0 1 0 0 1 0 0 1 0 0 1 0 0 1 0 0 1 0 0 1 0 0 1 0 0 1 0 0 1 0 0 1 0 0 1 0 0 1 0 0 1 0 0 1 0 0 1 0 0 1 0 0 1 0 0 1 0 0 1 0 0 1 0 0 1 0 0 1 0 0 1 0 0 1 0 0 1 0 0 1 0 0 1 0 0 1 0 0 1 0 0 1 0 0 1 0 0 1 0 0 1 0 0 1 0 0 1 0 0 0 1 0 0 0 1 0 0 0 1 0 0 0 1 0 0 0 1 0 0 0 1 0 0 0 1 0 0 0 1 0 0 0 0 1 0 0 0 0 1 0 0 0 0 0 0 0 0 0 0 0 0 0 0 0 0 0 0 0 0	-SC A-C-I 17-6-0 25-11-3 15-6-0 13-7-1 22-8-1 16-7-3 8-2-2	Passii Yds 0 116 70 139 146 62 193 94 bby I Passis 71 150 80 102 166 101 24 117 63	ng- TD 0 0 0 0 0 0 0 1 1 0 0 Bryal 0 1 0 0 2 1 1 0	SC Plays 66 70 65 70 65 70 65 70 65 70 65 70 65 70 65 70 65 70 56 84 70 49 96 66 47	Total Yds 248 202 305 250 250 355 213 338 212 340 154 Total Yds 172 211 193 3 234 274 171	Opp FD 10 14 18 8 13 12 14 15 19 16 14 25 13 21 9	Att 37 55 47 47 35 51 53 41 47 53 55 58 51 60 52 43 47 46 55	7ds 76 76 76 76 76 76 76 76 76 76 76 76 76	TD 0 3 1 2 0 0 2 2 2 0 0 3 1 1 1 1 1 2 0 0	A-C-I 12-5-2 10-3-1 26-15-0 10-4-0 21-8-1 14-8-1 7-3-0 26-11-3 13-9-0 21-10-1 -Opp. A-C-I 7-1-0 10-3-1 12-4-2 29-11-2 12-7-1 14-8-2 17-9-0	Yds 46 53 171 63 102 121 171 171 114 Passi Yds 9 47 141 69 119 168 173 82	0 0 0 1 1 1 1 0 1 2 1 TD 0 0 0 1 1 1 0 0 1 0 0 1 0 0 0 0 0 0 0	Plays 49 65 73 57 56 65 60 67 60 74  Opp. Plays 72 68 63 55 64 57 64 71 71	Yds 122 329 278 285 211 344 398 229 427 314 Yds 292 310 294 353 327 241 373
Date Oppos \$ 18 at The \$ 25 DUKE O 02 NC \$T O 09 at Ter O 16 WAKE O 23 at LSL O 30 MARY N 06 at Virg N 13 at Ala N 20 CLEM  Date Oppos \$ 17 At LSL \$ 24 MEM O 01 GEOR O 08 at NC O 15 WAKE O 22 at Ter O 29 at Ma N 05 FLORI N 12 at Ala	onent e Citadel * ATE* nnessee E FOREST* J * /LAND* ginia* bama SON*  Recorc  Onent J PHIS STATE EGIA State* E FOREST* nnessee nnessee nnessee invland* iDA STATE bama	W/L W L W L W L W/L L L L L L L	Score 13-3 15-20 13-7 3-24 38-7 7-21 14-27 17-7 14-35 17-16 9, 1-3  Score 12-28 7-16 0-7 31-21 6-10 17-29 2-14 10-32 0-24 10-35	Att - 39,000 20,314 38,519 28,000 - 30,000 15,000 40,500 AtCC  Att 67,512 24,404 - 35,200 26,593 38,944 - 29,286 59,500 46,000	TV	TMP - 666 688 700 688 71	Rain SC	nkings Opp	SC FD 16 12 14 17 19 18 20 13 21 10 Dietz SC FD 10 13 14 15 12 17 5 17 9 16	-SC Att 60 40 54 46 44 36 40 56 41 46 el -SC Att 38 31 49 42 36 54 41 43 35 54	Yds 248 86 235 111 209 89 74 150 147 60 Rush Yds 101 68 173 73 171 102	TD 2 1 1 0 0 4 4 0 2 2 0 1 1 2 2 Cal ing-TD 1 0 0 1 1 0 0 1 1 0 0 1 1 0 0 1 1 0 0 1 1 0 0 1 1 0 0 1 1 0 0 1 1 0 0 1 1 0 0 1 1 0 0 1 1 0 0 1 1 0 0 1 1 0 0 1 1 0 0 1 1 0 0 1 1 0 0 1 1 0 0 1 1 0 0 1 1 0 0 1 1 0 0 1 1 0 0 1 1 0 0 1 1 0 0 1 1 0 0 1 1 0 0 1 1 0 0 1 1 0 0 1 1 0 0 1 1 0 0 1 1 0 0 1 1 0 0 1 1 0 0 1 1 0 0 1 1 0 0 1 1 0 0 1 1 0 0 1 1 0 0 1 1 0 0 1 1 0 0 1 1 0 0 1 1 0 0 1 1 0 0 1 1 0 0 1 1 0 0 1 1 0 0 1 1 0 0 1 1 0 0 1 1 0 0 1 1 0 0 1 1 0 0 1 1 0 0 1 1 0 0 1 1 0 0 1 1 0 0 1 1 0 0 1 1 0 0 1 1 0 0 1 1 0 0 1 1 0 0 1 1 0 0 1 1 0 0 1 1 0 0 1 1 0 0 1 1 0 0 1 1 0 0 1 1 0 0 1 1 0 0 1 1 0 0 1 1 0 0 1 1 0 0 1 1 0 0 1 1 0 0 1 1 0 0 1 1 0 0 1 1 0 0 1 1 0 0 1 1 0 0 1 1 0 0 1 1 0 0 1 1 0 0 1 1 0 0 1 1 0 0 1 1 0 0 1 1 0 0 1 1 0 0 1 1 0 0 1 1 0 0 1 1 0 0 1 1 0 0 1 1 0 0 1 1 0 0 1 1 0 0 1 1 0 0 1 1 0 0 1 1 0 0 1 1 0 0 1 1 0 0 1 1 0 0 1 1 0 0 1 1 0 0 1 1 0 0 1 1 0 0 1 1 0 0 1 1 0 0 1 1 0 0 1 1 0 0 1 1 0 0 1 1 0 0 1 1 0 0 1 1 0 0 1 1 0 0 1 1 0 0 1 1 0 0 1 1 0 0 1 1 0 0 1 1 0 0 1 1 0 0 1 1 0 0 1 1 0 0 1 1 0 0 1 1 0 0 1 1 0 0 1 1 0 0 1 1 0 0 1 1 0 0 1 1 0 0 1 1 0 0 1 1 0 0 1 1 0 0 1 1 0 0 1 1 0 0 1 1 0 0 1 1 0 0 1 1 0 0 1 1 0 0 1 1 0 0 1 1 0 0 1 1 0 0 1 1 0 0 1 1 0 0 1 1 0 0 1 1 0 0 1 1 0 0 1 1 0 0 1 1 0 0 1 1 0 0 1 1 0 0 1 1 0 0 1 1 0 0 1 1 0 0 1 1 0 0 1 1 0 0 1 1 0 0 1 1 0 0 1 1 0 0 1 1 0 0 1 1 0 0 1 1 0 0 1 1 0 0 1 1 0 0 1 1 0 0 1 1 0 0 1 1 0 0 1 1 0 0 1 1 0 0 1 1 0 0 1 1 0 0 1 1 0 0 1 1 0 0 1 1 0 0 1 1 0 0 1 1 0 0 1 1 0 0 1 1 0 0 1 1 0 0 1 1 0 0 1 1 0 0 1 1 0 0 1 1 0 0 1 1 0 0 1 1 0 0 1 1 0 0 1 1 0 0 1 1 0 0 1 1 0 0 1 1 0 0 1 1 0 0 1 1 0 0 1 1 0 0 1 1 0 0 1 1 0 0 1 1 0 0 1 1 0 0 1 1 0 0 1 1 0 0 1 1 0 0 1 1 0 0 1 1 0 0 1 1 0 0 1 1 0 0 1 1 0 0 1 1 0 0 1 1 0 0 1 1 0 0 1 1 0 0 1 1 0 0 1 1 0 0 1 1 0 0 1 1 0 0 1 1 0 0 1 1 0 0 1 1 0 0 1 1 0 0 1 1 0 0 1 1 0 0 1 1 0 0 1 1 0 0 1 1 0 0 1 1 0 0 1 1 0 0 1 1 0 0 1 1 0 0 1 1 0 0 1 1 0 0 1 1 0 0 1 1 0 0 1 1 0 0 1 1 0 0 1 1 0 0 1 1 0 0 1 1 0 0 1 1 0 0 1 1 0 0 1 1 0 0 1 1 0 0 1 1 0 0 1 1 0 0 1 1 0 0 1 1 0 0 1 1 0 0 1 1 0 0 1 1 0 0 1 1 0 0 1 1 0 0 1 1 0 0 1 1 0 0 1 1 0 0 1 1 0 0 1 1 0 0 1 1	-SC A-C-I 17-6-0 23-12-0 23-12-0 23-12-0 23-12-0 23-12-0 23-12-0 25-12-3 15-6-0 13-7-1 22-8-1 16-7-3 8-2-2 23-11-5-3	Passii Yds 0 116 70 139 146 62 193 94 <b>bby I</b> Passii Yds 71 150 80 102 166 101 24 117 63 73	TD 0 0 0 0 0 0 0 0 0 0 0 0 0 0 0 0 0 0 0	SC Plays 66 70 65 72 72 97 70 65 70 70 70 70 70 70 70 70 70 70 70 70 70	Total Yds 211 193 303 234 171 288 163 287	Opp FD 10 14 18 8 13 12 14 15 19 16 14 25 13 21 19 18 20 19	Att 37 55 47 47 35 51 47 53 41 47 53 55 58 51 60 52 43 47 46 55 47	7ds 76 76 76 76 76 76 76 76 76 76 76 76 76	TD 0 3 1 2 0 0 2 2 2 0 0 3 1 1 1 1 1 2 0 0 5 2	A-C-I 12-5-2 10-3-1 26-15-0 10-4-0 21-8-1 14-8-1 7-3-0 26-11-3 13-9-0 21-10-1  -Opp. A-C-I 7-1-0 10-3-1 12-4-2 29-11-2 12-7-1 14-8-2 17-9-0 25-13-1 16-9-2	Yds 46 53 171 63 102 121 171 171 114 Passi Yds 9 47 141 69 119 168 173 82	0 0 0 1 1 1 1 0 1 2 1 1 1 1 0 0 0 0 1 1 0 0 2 2 0 1 1	Plays 49 65 73 57 56 65 60 67 60 74  Opp. Plays 72 68 63 55 64 57 64 71 71	7ds 122 278 285 211 344 398 229 427 314 292 292 310 294 353 327 241 373 348
Date Oppos \$ 18 at The \$ 25 DUKE O 02 NC \$T O 09 at Ter O 16 WAKE O 23 at LSL O 30 MARY N 06 at Vira N 13 at Ala N 20 CLEM  Date Oppos \$ 17 at LSL \$ 24 MEMI O 01 GEOR O 08 at NC O 15 WAKE O 22 at Ter O 29 at Ma N 05 FLORI N 12 at Ala N 26 CLEM	onent e Citadel * ATE* nnessee E FOREST* J * * * * * * * * * * * * * * * * * *	W/L W L W L W L W/L L L U U L L L L L L L L L L L L L L L	Score 13-3 15-20 13-7 3-24 38-7 7-21 14-27 17-7 14-35 17-16 9, 1-3  Score 12-28 7-16 0-7 31-21 6-10 17-29 2-14 10-32 0-24 10-35 5, 4-2	Att - 39,000 20,314 38,519 28,000 15,000 40,500 44,500 ACC	TV	TMP - 666 688 700 688 71 Coa	Rair SC - - - - - - - - - - - - - - - - - - -	nkings Opp	SC FD 16 12 14 17 19 18 20 13 21 10 Dietz SC FD 10 13 14 15 12 17 9 16 Dietz SC	-SC Att 43 6 44 44 45 36 49 42 36 54 41 43 35 54 -SC	Yds 248 86 6235 1111 209 89 74 1500 1477 60 <b>Rushh Yds</b> 101 61 113 201 68 173 73 171 102 214 <b>Rush Rush</b>	TD 2 1 1 1 0 4 4 0 2 2 0 1 1 2 2 Cal ing-TD 1 0 0 1 1 0 0 1 1 Cal ing-ing-ing-ing-ing-ing-ing-ing-ing-ing-	-SC A-C-I 6-0-0 30-12-1 11-6-0 26-13-1 25-15-0 23-12-0 30-12-4 9-3-1 29-17-1 10-4-0 Datain: Bo  -SC A-C-I 17-6-0 25-11-3 15-6-0 13-7-1 22-8-1 16-7-3 8-2-2 23-11-5 12-5-3 21-7-0 Datains: D	Passis 73 102 117 63 73 On Set 105 124 124 125 125 125 125 125 125 125 125 125 125	TD 0 0 0 0 0 0 0 0 0 0 0 0 0 0 0 0 0 0 0	SC Plays 66 70 65 72 69 70 65 70 70 65 70 70 65 70 70 65 70 70 65 70 70 65 70 70 65 70 70 65 70 70 75 75 75 75 75 75 75 75 75 75 75 75 75	Total Yds 248 202 305 250 355 213 338 212 340 355 215 40 221 193 303 234 274 171 288 163 287 E Konton Total Total	Opp FD 10 14 18 8 13 12 14 15 19 16 14 25 13 18 20 19 19 Noross	Att 377 555 477 477 355 51 533 411 477 533Opp Att 655 58 51 554 47 466 555 47 kkiOpp	Yds 76 276 6107 222 109 233 196 108 256 200 PRus 247 212 1848 247 200 266 255 PRus 255 PRus 255 PRus 255 PRus 255 PRus 256 PRus 255 PRus 256 PRus 255 PRus 256 PRus 256 PRus 255 PRus 256 PRUS 2	TD 0 3 1 1 2 0 0 2 2 0 0 3 1 1 1 1 1 2 0 0 5 5 2 2 2 1 1 1 1 1 1 2 0 0 5 5 2 2 2 1 1 1 1 1 1 2 1 1 1 1 1 1 1 1	A-C-I 12-5-2 10-3-1 26-15-0 10-4-0 21-8-1 14-8-1 7-3-0 26-11-3 13-9-0 21-10-1  -Opp. A-C-I 7-1-0 10-3-1 12-4-2 29-11-2 12-7-1 14-8-2 17-9-0 25-13-1 16-9-2 11-7-0	Yds 46 53 171 63 102 121 202 121 171 114 Passi 47 49 47 141 69 168 173 82 111 Passi 46 Passi 173 82 111	10 0 0 0 1 1 1 1 0 1 2 1 1 1 0 0 0 0 1 1 0 0 2 2 0 0 1 1 1 1	Plays 49 65 73 57 56 65 60 67 60 74  Opp. Plays 72 68 63 55 64 71 71 58  Opp.	Yds 122 329 278 285 211 344 398 229 310 Vds 292 310 294 353 253 348 366  Total
Date Oppos \$ 18 at The \$ 25 DUKE O 02 NC \$T O 09 at Ter O 16 WAKE O 23 at LSU O 30 MARY N 06 at Vir N 13 at Ala N 20 CLEM  1966  Date Oppos \$ 17 at LSU \$ 24 MEMI O 01 GEOR O 08 at NC O 15 WAKE O 22 at Ter O 29 at Ma N 05 FLORI N 12 at Ala N 26 CLEM  1967	onent e Citadel * *ATE* nnessee E FOREST* J * */LAND* ginia* bama SON*  Record * * ** ** ** ** ** ** ** ** ** ** ** *	W/L W L W L W/L W/L L L L L L L W/L W/	Score 13-3 15-20 13-7 3-24 38-7 7-21 14-27 17-7 14-35 17-16 9, 1-3 Score 12-28 7-16 0-7 31-21 6-10 17-29 2-14 10-32 0-24 10-35 5, 4-2	Att - 39,000 20,314 38,519 28,000 - 30,000 15,000 40,500 44,500 ACC Att 67,512 24,404 - 35,200 26,593 38,944 - 29,286 59,500 46,000 ACC Att	TV	TMP - 68 68 71 Coa	Ran SC - - - - - - - - - - - - - - - - - -	nkings Opp	SC FD 16 12 14 17 19 18 20 13 21 10 Dietz SC FD 10 15 17 9 16 Dietz SC FD SC FD SC FD SC FD	-SC Att 60 40 54 46 41 46 el -SC Att 43 35 54 el -SC Att	Yds 248 86 6235 1111 209 89 74 150 60 147 60 113 201 68 173 171 102 214 Rush Yds	TD 2 1 1 0 4 0 2 0 1 1 2 Ca ing- TD 1 0 0 1 0 1 0 1 0 1 0 1 0 1 0 1 0 1 0	-SC A-C-I 15-3 21-7-0 tains: D -SC A-C-I 15-3 21-7-0 tains: D -SC A-C-I 15-3 21-7-0 tains: D -SC A-C-I 15-6-0 13-7-1 22-8-1 16-7-3 21-7-0 tains: D -SC A-C-I -SC A-C-I -SC A-C-I -SC A-C-I -SC A-C-I 15-5-3 21-7-0 tains: D -SC A-C-I 15-5-3 21-7-0 tains: D -SC A-C-I 15-6-0 -SC A-C-I 15-5-3 21-7-0 tains: D -SC A-C-I 15-6-0 -SC A-C-I	Passis Yds  0 116 70 139 146 62 193 94  bby I Passis 71 150 80 102 166 101 24 117 63 73 on Se Passis Yds	ng- TD 0 0 0 0 0 0 0 1 1 0 0 8ryan 0 0 1 1 0 0 0 0 0 0 0 0 0 0 0 0 0 0 0	SC Plays 555 566 64 555 588 70 49 666 47 75 CP lays SC Plays SC Plays SC Plays	Total Yds 248 202 305 250 355 213 338 212 340 454 274 171 288 163 287 e Kon Total Yds	Opp FD 19 18 20 19 Moross Opp FD Opp FD Copp F	Att 377 555 477 47 355 51 533 411 477 553 551 600 52 433 47 466 555 47 kiOpp AttOpp Att	Yds 76 276 107 222 109 233 196 108 256 200 27 28 298 261 247 212 1848 200 2666 255 27 27 28 28 28 28 28 28 28 28 28 28 28 28 28	TD 0 3 1 2 0 0 2 2 2 0 3 1 1 1 1 1 2 2 0 5 2 2 1 1 1 1 1 2 2 0 1 5 2 2 2 1 1 1 1 1 1 1 1 1 1 1 1 1 1 1	A-C-I 12-5-2 10-3-1 26-15-0 10-4-0 21-8-1 14-8-1 7-3-0 26-11-3 13-9-0 21-10-1  -Opp. A-C-I 7-1-0 10-3-1 12-4-2 29-11-2 12-7-1 14-8-2 17-9-0 25-13-1 16-9-2 11-7-0	Yds 46 53 171 63 102 121 171 114 Passi 47 82 111 Passi Yds	0 0 0 1 1 1 0 0 1 2 2 1 1 1 0 0 0 1 1 1 1	Plays 49 65 73 57 56 65 60 67 74  Opp. Plays 72 68 63 55 64 71 71 58  Opp. Plays	Yds 122 329 278 285 211 344 398 229 427 Total Yds 353 253 327 348 366 Total Yds
Date Oppos \$ 18 at The \$ 25 DUKE O 02 NC \$T O 09 at Ter O 16 WAKE O 23 at LSL O 30 MARY N 06 at Vira N 13 at Ala N 20 CLEM  Date Oppos \$ 17 at LSL \$ 24 MEMI O 01 GEOR O 08 at NC O 15 WAKE O 22 at Ter O 29 at Ma N 05 FLORI N 12 at Ala N 26 CLEM	onent e Citadel * ATE* nnessee E FOREST* J /LAND* ginia* bama SON*  Recorc  Onent J PHIS STATE EGIA State* E FOREST* inessee inyland* iDA STATE bama SON*  Recorc  Recorc  Onent A STATE CONEST* CONES	W/L W L W L W L W/L L L U U L L L L L L L L L L L L L L L	Score 13-3 15-20 13-7 3-24 38-7 7-21 14-27 17-7 14-35 17-16 9, 1-3 Score 12-28 7-16 0-7 31-21 6-10 17-29 2-14 10-35 5, 4-2	Att - 39,000 20,314 38,519 28,000 15,000 40,500 44,500 ACC	TV	TMP - 666 688 700 688 71 Coa	Rair SC - - - - - - - - - - - - - - - - - - -	nkings Opp	SC FD 16 12 14 17 19 18 20 13 21 10 Dietz SC FD 10 13 14 15 12 17 9 16 Dietz SC	-SC Att 60 40 54 46 41 46 81 49 42 36 54 41 43 35 54 el -SC Att 55	Yds 248 86 6235 1111 209 89 74 1500 1477 60 <b>Rushh Yds</b> 101 61 113 201 68 173 73 171 102 214 <b>Rush Rush</b>	TD 2 1 1 1 0 4 4 0 2 2 0 1 1 2 2 Cal ing-TD 1 0 0 1 1 0 0 1 1 Cal ing-ing-ing-ing-ing-ing-ing-ing-ing-ing-	-SC A-C-I 6-0-0 30-12-1 11-6-0 26-13-1 25-15-0 23-12-0 30-12-4 9-3-1 29-17-1 10-4-0 Datain: Bo  -SC A-C-I 17-6-0 25-11-3 15-6-0 13-7-1 22-8-1 16-7-3 8-2-2 23-11-5 12-5-3 21-7-0 Datains: D	Passi Yds 0 1166 124 2644 622 193 94 bbby l Passi Yds 102 1666 101 24 217 63 73 con Sc Passi Yds 187	TD 0 0 0 0 0 0 0 0 0 0 0 0 0 0 0 0 0 0 0	SC Plays 66 70 65 72 69 70 65 70 70 65 70 70 65 70 70 65 70 70 65 70 70 65 70 70 65 70 70 65 70 70 75 75 75 75 75 75 75 75 75 75 75 75 75	Total Yds 248 202 305 250 355 213 338 212 340 355 215 40 221 193 303 234 274 171 288 163 287 E Konton Total Total	Opp FD 10 14 18 8 13 12 14 15 19 16 14 25 13 18 20 19 19 Noross	Att 377 555 477 47 355 51 533 411 477 553 551 600 52 433 47 466 555 47 kiOpp AttOpp Att	Yds 76 276 107 222 109 233 196 108 256 260 200 200 200 200 200 200 200 200 20	TD 0 3 1 1 2 0 0 2 2 0 0 3 1 1 1 1 1 2 0 0 5 5 2 2 2 1 1 1 1 1 1 2 0 0 5 5 2 2 2 1 1 1 1 1 1 2 1 1 1 1 1 1 1 1	A-C-I 12-5-2 10-3-1 26-15-0 10-4-0 21-8-1 14-8-1 7-3-0 26-11-3 13-9-0 21-10-1  -Opp. A-C-I 7-1-0 10-3-1 12-4-2 29-11-2 12-7-1 14-8-2 17-9-0 25-13-1 16-9-2 11-7-0	Yds 46 53 171 63 102 121 202 121 171 114 Passi 47 49 47 141 69 168 173 82 111 Passi 46 Passi 173 82 111	10 0 0 0 1 1 1 1 0 1 2 1 1 1 0 0 0 0 1 1 0 0 2 2 0 0 1 1 1 1	Plays	Yds 122 329 278 285 211 344 398 229 427 Total Yds 353 253 327 348 366 Total Yds
Date Oppos \$ 18 at The \$ 25 DUKE O 02 NC \$T O 09 at Ter O 16 WAKE O 23 at LSL O 30 MARY N 06 at Virg N 13 at Ala N 20 CLEM  1966  Date Oppos \$ 17 at LSL \$ 24 MEMI O 01 GEOR O 08 at NO O 15 WAKE O 22 at Ter O 29 at Ma N 05 FLORI N 12 at Ala N 26 CLEM  1967  Date Oppos \$ 16 IOWA \$ 23 N. CAI \$ 30 at Du	onent e Citadel * 'ATE* Innessee E FOREST* J 'LAND* ginia* bama SON*  Recorc  onent J PHIS STATE IGIA State* E FOREST* IDA STATE bama SON*  Recorc  onent IDA STATE bama SON*  Recorc	W/L W L W L W/L W/L L L L L L L W/L W/	Score 13-3 15-20 13-7 3-24 38-7 7-21 14-27 17-7 14-35 17-16 9, 1-3  Score 12-28 7-16 0-7 31-21 6-10 17-29 2-14 10-32 0-24 10-35 5, 4-2  Score 34-3 16-10 21-17	Att - 39,000 20,314 38,519 28,000 - 30,000 15,000 44,500 ACC Att 67,512 24,404 - 35,200 26,593 38,944 - 29,286 59,500 46,000 ACC Att 26,443 39,135 25,000	TV	TMP - 666	Rar SC	nkings Opp	SC FD 16 12 14 17 19 18 20 13 21 10 Dietz SC FD 16 15 23 23 11	-SC Att 43 6 44 45 6 41 45 6 6 6 6 6 6 6 6 6 6 6 6 6 6 6 6 6 6	Yds 248 86 6235 1111 209 89 74 150 61 147 60 FRush 101 61 113 73 171 102 214 FRush 183 205 115	ing- TD 2 1 1 1 0 4 0 2 2 0 1 1 2 2 1 1 1 0 0 1 1 0 1 1 0 1 1 0 1 1 Ca ing- TD 5 2 2 2	-SC A-C-1 1-6-0 25-11-5 22-5-15-0 25-12-0 25-11-5 25-11-5 25-11-5 25-11-5 25-11-5 25-11-5 25-11-5 25-11-5 25-11-5 25-11-5 25-11-5 25-11-5 25-11-5 25-11-5 25-11-5 25-11-5 25-11-5 25-11-5 25-11-5 25-11-5 25-11-5 25-11-5 25-11-5 25-11-5 25-11-5 25-11-5 25-11-5 25-11-5 25-11-5 25-11-5 25-11-5 25-11-5 25-11-5 25-11-5 25-11-5 25-11-5 25-11-5 25-11-5 25-11-5 25-11-5 25-11-5 25-11-5 25-11-5 25-11-5 25-11-5 25-11-5 25-11-5 25-11-5 25-11-5 25-11-5 25-11-5 25-11-5 25-11-5 25-11-5 25-11-5 25-11-5 25-11-5 25-11-5 25-11-5 25-11-5 25-11-5 25-11-5 25-11-5 25-11-5 25-11-5 25-11-5 25-11-5 25-11-5 25-11-5 25-11-5 25-11-5 25-11-5 25-11-5 25-11-5 25-11-5 25-11-5 25-11-5 25-11-5 25-11-5 25-11-5 25-11-5 25-11-5 25-11-5 25-11-5 25-11-5 25-11-5 25-11-5 25-11-5 25-11-5 25-11-5 25-11-5 25-11-5 25-11-5 25-11-5 25-11-5 25-11-5 25-11-5 25-11-5 25-11-5 25-11-5 25-11-5 25-11-5 25-11-5 25-11-5 25-11-5 25-11-5 25-11-5 25-11-5 25-11-5 25-11-5 25-11-5 25-11-5 25-11-5 25-11-5 25-11-5 25-11-5 25-11-5 25-11-5 25-11-5 25-11-5 25-11-5 25-11-5 25-11-5 25-11-5 25-11-5 25-11-5 25-11-5 25-11-5 25-11-5 25-11-5 25-11-5 25-11-5 25-11-5 25-11-5 25-11-5 25-11-5 25-11-5 25-11-5 25-11-5 25-11-5 25-11-5 25-11-5 25-11-5 25-11-5 25-11-5 25-11-5 25-11-5 25-11-5 25-11-5 25-11-5 25-11-5 25-11-5 25-11-5 25-11-5 25-11-5 25-11-5 25-11-5 25-11-5 25-11-5 25-11-5 25-11-5 25-11-5 25-11-5 25-11-5 25-11-5 25-11-5 25-11-5 25-11-5 25-11-5 25-11-5 25-11-5 25-11-5 25-11-5 25-11-5 25-11-5 25-11-5 25-11-5 25-11-5 25-11-5 25-11-5 25-11-5 25-11-5 25-11-5 25-11-5 25-11-5 25-11-5 25-11-5 25-11-5 25-11-5 25-11-5 25-11-5 25-11-5 25-11-5 25-11-5 25-11-5 25-11-5 25-11-5 25-11-5 25-11-5 25-11-5 25-11-5 25-11-5 25-11-5 25-11-5 25-11-5 25-11-5 25-11-5 25-11-5 25-11-5 25-11-5 25-11-5 25-11-5 25-11-5 25-11-5 25-11-5 25-11-5 25-11-5 25-11-5 25-11-5 25-11-5 25-11-5 25-11-5 25-11-5 25-11-5 25-11-5 25-11-5 25-11-5 25-11-5 25-11-5 25-11-5 25-11-5 25-11-5 25-11-5 25-11-5 25-11-5 25-11-5 25-11-5 25-11-5 25-11-5 25-11-5 25-11-5 25-11-5 25-11-5 25-11-5 25-11-5 25-11-5 25-11-5 25-11-5 25-11-5 25-11-5 25-1	Passis Yds  0 116 70 139 146 124 264 62 193 94  bby I  Passis 1150 80 102 24 117 63 73  on So  Passis Yds 187 187	Ne	SC Plays 66 70 65 70 65 70 70 65 66 70 70 70 70 70 70 70 70 70 70 70 70 70	Total Yds 211 193 303 4274 171 288 163 287 4 Kon Total Yds 370 370 206	Opp FD 10 14 18 8 13 12 14 15 19 16 14 25 13 21 19 18 20 19 16 14 25 15 13 19 16 17 19 18 20 19 19 16 17 19 18 20 19 19 18 20 19 19 19 10 19 10 10 10 10 10 10 10 10 10 10 10 10 10	Att 377 555 477 477 355 551 533 411 477 533Opp Att 655 58 51 600 52 43 477 466 555 477 466 555 477 466 555 477 466 555 477 466 555 477 466 555 477 466 555 477 466 555 477 466 555 477 466 555 477 477 477 477 477 477 477 477 477	Yds 76 276 107 222 109 233 196 256 200 25 298 261 247 212 200 265 295 P Russ Yds 255 255 25 27 242 242 242 242 242 242 242 242 242	TD 0 3 1 2 0 0 2 2 2 0 3 1 1 1 1 2 0 5 5 2 2 1 1 1 1 2 2 0 5 2 2 2 1 1 1 1 2 2 0 1 1 2 1 1 1 1 1 1 1	A-C-I 12-5-2 10-3-1 26-15-0 10-4-0 21-8-1 14-8-1 7-3-0 26-11-3 13-9-0 21-10-1 7-1-0 10-3-1 12-4-2 29-11-2 12-7-1 14-8-2 17-9-0 25-13-1 16-9-2 11-7-0  -Opp. A-C-I 15-7-1 13-8-0 14-10-2	Yds 46 53 171 171 63 102 121 121 114	0 0 0 1 1 1 1 0 1 2 1 1 1 1 0 0 0 0 1 1 1 1	Plays	Yds 122 329 278 285 211 344 398 229 314 Yds 292 310 294 353 327 241 373 348 366 Total Yds 281 274 333
Date Oppos \$ 18 at The \$ 25 DUKE O 02 NC \$T O 09 at Ter O 16 WAKE O 23 at LSL O 30 MARY N 06 at Vira N 13 at Ala N 20 CLEM  1966  Date Oppos \$ 17 at LSL \$ 24 MEMI O 01 GEOR O 08 at NC O 15 WAKE O 22 at Ter O 29 at Ma N 05 FLORI N 12 at Ala N 26 CLEM  1967  Date Oppos \$ 16 IOWA \$ 23 N CA \$ 33 at Du O 07 at Geor	onent e Citadel * *ATE* nnessee E FOREST* J * *ILAND* ginia* bama SON*  Record  PHIS STATE GIA State* E FOREST* nnessee rryland* IDA STATE bama SON*  Record  Onent  STATE CONENT  RECORD  ONENT  STATE CONENT  RECORD  ONENT  ONE	W/L W L W L W L W/L L L L L L L L L W/L W/L	Score 13-3 15-20 13-7 3-24 38-7 7-21 14-27 17-7 14-35 17-16 9, 1-3  Score 12-28 7-16 0-7 31-21 6-10 17-29 2-14 10-32 0-24 10-35 5, 4-2  Score 34-3 16-10 21-17 0-21	Att - 39,000 20,314 38,519 28,000 15,000 40,500 44,500 ACC Att 67,512 24,404 - 35,200 26,593 38,944 - 29,286 59,500 46,000 ACC Att 26,443 39,135 25,000 58,182	TV	TMP - 666 688 700 688 71	Rar SC - - - - - - - - - - - - - - - - - -	Nkings	SC FD 16 12 14 17 19 18 20 13 21 10 Dietz SC FD 16 17 9 16 SC FD 23 23 11 9	-SC Att 43 6 44 45 64 45 64 64 64 64 64 64 64 64 64 64 64 64 64	Yds 248 86 6235 1111 209 89 74 1500 147 60	Ing-   TD   2	-SC A-C-I 22-11-2 24-15-0 21-11-2 28-8-2 28-8-2 28-8-2 28-8-2 28-8-2 28-8-2 28-8-2 28-8-2 28-8-2 28-8-2 28-8-2 28-8-2 28-8-2 28-8-2 28-8-2 28-8-2 28-8-2 28-8-2 28-8-2 28-8-2 28-8-2 28-8-2 28-8-2 28-8-2 28-8-2 28-8-2 28-8-2 28-8-2 28-8-2 28-8-2 28-8-2 28-8-2 28-8-2 28-8-2 28-8-2 28-8-2 28-8-2 28-8-2 28-8-2 28-8-2 28-8-2 28-8-2 28-8-2 28-8-2 28-8-2 28-8-2 28-8-2 28-8-2 28-8-2 28-8-2 28-8-2 28-8-2 28-8-2 28-8-2 28-8-2 28-8-2 28-8-2 28-8-2 28-8-2 28-8-2 28-8-2 28-8-2 28-8-2 28-8-2 28-8-2 28-8-2 28-8-2 28-8-2 28-8-2 28-8-2 28-8-2 28-8-2 28-8-2 28-8-2 28-8-2 28-8-2 28-8-2 28-8-2 28-8-2 28-8-2 28-8-2 28-8-2 28-8-2 28-8-2 28-8-2 28-8-2 28-8-2 28-8-2 28-8-2 28-8-2 28-8-2 28-8-2 28-8-2 28-8-2 28-8-2 28-8-2 28-8-2 28-8-2 28-8-2 28-8-2 28-8-2 28-8-2 28-8-2 28-8-2 28-8-2 28-8-2 28-8-2 28-8-2 28-8-2 28-8-2 28-8-2 28-8-2 28-8-2 28-8-2 28-8-2 28-8-2 28-8-2 28-8-2 28-8-2 28-8-2 28-8-2 28-8-2 28-8-2 28-8-2 28-8-2 28-8-2 28-8-2 28-8-2 28-8-2 28-8-2 28-8-2 28-8-2 28-8-2 28-8-2 28-8-2 28-8-2 28-8-2 28-8-2 28-8-2 28-8-2 28-8-2 28-8-2 28-8-2 28-8-2 28-8-2 28-8-2 28-8-2 28-8-2 28-8-2 28-8-2 28-8-2 28-8-2 28-8-2 28-8-2 28-8-2 28-8-2 28-8-2 28-8-2 28-8-2 28-8-2 28-8-2 28-8-2 28-8-2 28-8-2 28-8-2 28-8-2 28-8-2 28-8-2 28-8-2 28-8-2 28-8-2 28-8-2 28-8-2 28-8-2 28-8-2 28-8-2 28-8-2 28-8-2 28-8-2 28-8-2 28-8-2 28-8-2 28-8-2 28-8-2 28-8-2 28-8-2 28-8-2 28-8-2 28-8-2 28-8-2 28-8-2 28-8-2 28-8-2 28-8-2 28-8-2 28-8-2 28-8-2 28-8-2 28-8-2 28-8-2 28-8-2 28-8-2 28-8-2 28-8-2 28-8-2 28-8-2 28-8-2 28-8-2 28-8-2 28-8-2 28-8-2 28-8-2 28-8-2 28-8-2 28-8-2 28-8-2 28-8-2 28-8-2 28-8-2 28-8-2 28-8-2 28-8-2 28-8-2 28-8-2 28-8-2 28-8-2 28-8-2 28-8-2 28-8-2 28-8-2 28-8-2 28-8-2 28-8-2 28-8-2 28-8-2 28-8-2 28-8-2 28-8-2 28-8-2 28-8-2 28-8-2 28-8-2 28-8-2 28-8-2 28-8-2 28-8-2 28-8-2 28-8-2 28-8-2 28-8-2 28-8-2 28-8-2 28-8-2 28-8-2 28-8-2 28-8-2 28-8-2 28-8-2 28-8-2 28-8-2 28-8-2 28-8-2 28-8-2 28-8-2 28-8-2 28-8-2 28-8-2 28-8-2 28-8-2 28-8-2 28-8-2 28-8-2 28-8-2 28-8-2 28-8-2 28-8-2 28-8-2 28-8-2 28-8-2 28-8-2 28-8-2 28-8-2 28-8-2 28-8-2 28-8-2 28-8-2 28-8-2 28-	Passis 146 bby I  Passis 74  bby I  Passis 74  150  80  102  166  101  24  117  63  73  on Se  Passis 187  155  81  60	TD   O   O   O   O   O   O   O   O   O	SC Plays 56 64 47 75 18 A Jo SC Plays 79 75 66 71	Total Yds 248 202 305 250 355 213 338 212 340 340 355 217 428 363 287 264 274 471 288 163 287 264 274 370 206 136	Opp FD 16 14 25 13 21 19 19 10 15 14 20 9 9	Att 377 555 477 477 355 551 533 411 477 533 558 551 600 522 43 47 466 555 47 466 555 555 55	Yds 76 276 107 222 109 233 196 108 256 200 PRus 261 247 212 1848 255 PRus 266 255 PRus 262 201 242 295	TD 0 3 1 2 2 0 3 1 1 1 1 1 2 0 5 2 2 2 1 1 1 1 2 2 3 3	A-C-I 12-5-2 10-3-1 26-15-0 10-4-0 21-8-1 14-8-1 7-3-0 26-11-3 13-9-0 21-10-1  -Opp. A-C-I 12-4-2 29-11-2 12-7-1 14-8-2 17-9-0 25-13-1 16-9-2 11-7-0  -Opp. A-C-I 15-7-1 13-8-0 9-4-1	Yds 46 53 171 63 102 121 171 114 Passi 47 47 141 69 168 173 82 111 Passi Yds 99 46 47 44 14 16 16 16 17 18 16 18 17 18 16 18 17 18 18 17 18 18 18 18 18 18 18 18 18 18 18 18 18	0 0 0 1 1 1 1 0 0 1 2 1 1 1 0 0 0 0 1 1 1 1	Plays	Yds 122 2329 278 285 211 344 398 229 310 294 353 253 348 366 Total Yds 281 274 333 341
Date Oppos \$ 18 at The \$ 25 DUKE O 02 NC \$T O 09 at Ter O 16 WAKE O 23 at LSL O 30 MARY N 06 at Virg N 13 at Ala N 20 CLEM  1966  Date Oppos \$ 17 at LSL \$ 24 MEMI O 01 GEOR O 08 at NO O 15 WAKE O 22 at Ter O 29 at Ma N 05 FLORI N 12 at Ala N 26 CLEM  1967  Date Oppos \$ 16 IOWA \$ 23 N. CAI \$ 30 at Du	onent e Citadel * ATE* nnessee E FOREST* J * * * * * * * * * * * * * * * * * *	W/L W L W L W/L W/L L L L L L L W/L W/	Score 13-3 15-20 13-7 3-24 38-7 7-21 14-27 17-7 14-35 17-16 9, 1-3 Score 12-28 7-16 0-7 31-21 6-10 17-29 2-14 10-32 0-24 10-35 5, 4-2 Score 34-3 16-10 21-17 0-21 0-17	Att - 39,000 20,314 38,519 28,000 - 30,000 15,000 44,500 ACC Att 67,512 24,404 - 35,200 26,593 38,944 - 29,286 59,500 46,000 ACC Att 26,443 39,135 25,000	TV	TMP - 666	Rar SC	nkings Opp	SC FD 16 12 14 17 19 18 20 13 21 10 Dietz SC FD 16 15 23 23 11	-SC Att 36 40 56 41 46 46 41 43 35 54 41 43 35 54 41 55 56 43 30	Yds 248 86 6235 1111 209 89 74 150 61 147 60 FRush 101 61 113 73 171 102 214 FRush 183 205 115	ing- TD 2 1 1 1 0 4 0 2 2 0 1 1 2 2 1 1 1 0 0 1 1 0 1 1 0 1 1 0 1 1 Ca ing- TD 5 2 2 2	-SC A-C-1 1-6-0 25-11-5 22-5-15-0 25-12-0 25-11-5 25-11-5 25-11-5 25-11-5 25-11-5 25-11-5 25-11-5 25-11-5 25-11-5 25-11-5 25-11-5 25-11-5 25-11-5 25-11-5 25-11-5 25-11-5 25-11-5 25-11-5 25-11-5 25-11-5 25-11-5 25-11-5 25-11-5 25-11-5 25-11-5 25-11-5 25-11-5 25-11-5 25-11-5 25-11-5 25-11-5 25-11-5 25-11-5 25-11-5 25-11-5 25-11-5 25-11-5 25-11-5 25-11-5 25-11-5 25-11-5 25-11-5 25-11-5 25-11-5 25-11-5 25-11-5 25-11-5 25-11-5 25-11-5 25-11-5 25-11-5 25-11-5 25-11-5 25-11-5 25-11-5 25-11-5 25-11-5 25-11-5 25-11-5 25-11-5 25-11-5 25-11-5 25-11-5 25-11-5 25-11-5 25-11-5 25-11-5 25-11-5 25-11-5 25-11-5 25-11-5 25-11-5 25-11-5 25-11-5 25-11-5 25-11-5 25-11-5 25-11-5 25-11-5 25-11-5 25-11-5 25-11-5 25-11-5 25-11-5 25-11-5 25-11-5 25-11-5 25-11-5 25-11-5 25-11-5 25-11-5 25-11-5 25-11-5 25-11-5 25-11-5 25-11-5 25-11-5 25-11-5 25-11-5 25-11-5 25-11-5 25-11-5 25-11-5 25-11-5 25-11-5 25-11-5 25-11-5 25-11-5 25-11-5 25-11-5 25-11-5 25-11-5 25-11-5 25-11-5 25-11-5 25-11-5 25-11-5 25-11-5 25-11-5 25-11-5 25-11-5 25-11-5 25-11-5 25-11-5 25-11-5 25-11-5 25-11-5 25-11-5 25-11-5 25-11-5 25-11-5 25-11-5 25-11-5 25-11-5 25-11-5 25-11-5 25-11-5 25-11-5 25-11-5 25-11-5 25-11-5 25-11-5 25-11-5 25-11-5 25-11-5 25-11-5 25-11-5 25-11-5 25-11-5 25-11-5 25-11-5 25-11-5 25-11-5 25-11-5 25-11-5 25-11-5 25-11-5 25-11-5 25-11-5 25-11-5 25-11-5 25-11-5 25-11-5 25-11-5 25-11-5 25-11-5 25-11-5 25-11-5 25-11-5 25-11-5 25-11-5 25-11-5 25-11-5 25-11-5 25-11-5 25-11-5 25-11-5 25-11-5 25-11-5 25-11-5 25-11-5 25-11-5 25-11-5 25-11-5 25-11-5 25-11-5 25-11-5 25-11-5 25-11-5 25-11-5 25-11-5 25-11-5 25-11-5 25-11-5 25-11-5 25-11-5 25-11-5 25-11-5 25-11-5 25-11-5 25-11-5 25-11-5 25-11-5 25-11-5 25-11-5 25-11-5 25-11-5 25-11-5 25-11-5 25-11-5 25-11-5 25-11-5 25-11-5 25-11-5 25-11-5 25-11-5 25-11-5 25-11-5 25-11-5 25-11-5 25-11-5 25-11-5 25-11-5 25-11-5 25-11-5 25-11-5 25-11-5 25-11-5 25-11-5 25-11-5 25-11-5 25-11-5 25-11-5 25-11-5 25-11-5 25-11-5 25-11-5 25-11-5 25-11-5 25-11-5 25-11-5 25-11-5 25-11-5 25-11-5 25-11-5 25-11-5 25-11-5 25-11-5 25-11-5 25-11-5 25-1	Passis Yds  0 116 70 139 146 124 264 62 193 94  bby I  Passis 1150 80 102 24 117 63 73  on So  Passis Yds 187 187	Ne	SC Plays 66 70 65 70 65 70 70 65 66 70 70 70 70 70 70 70 70 70 70 70 70 70	Total Yds 211 193 303 4274 171 288 163 287 4 Kon Total Yds 370 370 206	Opp FD 10 14 18 8 13 12 14 15 19 16 14 25 13 21 19 18 20 19 16 14 25 15 13 19 16 17 19 18 20 19 19 16 17 19 18 20 19 19 18 20 19 19 19 10 19 10 10 10 10 10 10 10 10 10 10 10 10 10	Att 377 555 477 477 355 551 533 411 477 533Opp Att 655 58 51 600 52 43 477 466 555 477 466 555 477 466 555 477 466 555 477 466 555 477 466 555 477 466 555 477 466 555 477 466 555 477 466 555 477 477 477 477 477 477 477 477 477	Yds 76 276 107 222 109 233 196 256 200 25 298 261 247 212 200 265 255 25 26 27 27 28 28 28 28 28 28 28 28 28 28 28 28 28	TD 0 3 1 2 0 0 2 2 2 0 3 1 1 1 1 2 0 5 5 2 2 1 1 1 1 2 2 0 5 2 2 2 1 1 1 1 2 2 0 1 1 2 1 1 1 1 1 1 1	A-C-I 12-5-2 10-3-1 26-15-0 10-4-0 21-8-1 14-8-1 7-3-0 26-11-3 13-9-0 21-10-1 7-1-0 10-3-1 12-4-2 29-11-2 12-7-1 14-8-2 17-9-0 25-13-1 16-9-2 11-7-0  -Opp. A-C-I 15-7-1 13-8-0 14-10-2	Yds 46 53 171 171 63 102 121 121 114	0 0 0 1 1 1 1 0 1 2 1 1 1 1 0 0 0 0 1 1 1 1	Plays 49 65 73 57 56 65 60 67 60 74  Opp. Plays 68 63 55 64 71 71 58  Opp. Plays 65 67 76 64 77	Yds 122 2329 278 285 211 344 398 229 310 294 353 253 348 366 Total Yds 281 274 333 341
Date Oppos \$ 18 at The \$ 25 DUKE O 02 NC \$T O 09 at Ter O 16 WAKE O 23 at LSL O 30 MARY N 06 at Virg N 13 at Ala N 20 CLEM  1966  Date Oppos \$ 17 at LSL \$ 24 MEMI O 01 GEOR O 08 at NC O 15 WAKE O 22 at Ter O 29 at Max N 05 FLORI N 12 at Ala N 26 CLEM  1967  Date Oppos \$ 16 IOWA \$ 23 N. CAI \$ 30 at Du O 07 at Geo O 14 at Flo O 21 VIRGI O 28 MARY	onent e Citadel * ATE* innessee E FOREST* J //LAND* ginia* bama SON*  Record  PHIS STATE GIA State* E FOREST* inessee inyland* iDA STATE bama SON*  Record  Record  Onent state A STATE COLINA* ke* CORGINA* ke* CIAND*	\( \forall \) \( \text{W/L} \) \( \text{V} \) \( \text{L} \) \( \text{W/L} \) \( \text{L} \) \( \text{M/L} \) \( \t	Score 13-3 15-20 13-7 3-24 38-7 7-21 14-27 17-7 14-35 17-16 9, 1-3  Score 12-28 7-16 0-7 31-21 6-10 17-29 2-14 10-35 5, 4-2  Score 34-3 16-10 21-17 0-21 0-17 24-23 31-0	Att - 39,000 20,314 38,519 28,000 15,000 40,500 44,500 ACC  Att 67,512 24,404 - 35,200 26,593 38,944 - 29,286 59,500 46,000 ACC  Att 26,443 39,135 25,000 58,182 33,022 34,159 33,427	TV	TMP - 66 68 70 68 71 Coa TMP 75 69 60 79 81 66 51	Rar SC	nkings Opp	SC FD 18 20 13 21 10 10 12 17 5 17 9 16 16 17 5 17 9 16 16 17 5 17 9 16 17 17 16 17 17 16 17 17 16 17 17 17 17 17 17 17 18 17 17 18 17 17 18 18 18 18 18 18 18 18 18 18 18 18 18	-SC Att 38 31 49 42 36 54 41 43 35 54 el -SC Att 55 56 43 43 30 55 70	Yds 248 86 6235 1111 209 89 74 150 61 147 60	Ing-   TD   2	-SC A-C-I 12-8-1 12-8-1 12-8-1 12-8-1 12-8-1 12-8-1 12-8-1 12-8-1 12-8-1 12-8-1 12-8-1 12-8-1 12-8-1 12-8-1 12-8-1 12-8-1 12-8-1 12-8-1 12-8-1 12-8-1 12-8-1 12-8-1 12-8-1 12-8-1 12-8-1 12-8-1 12-8-1 12-8-1 12-8-1 12-8-1 12-8-1 12-8-1 12-8-1 12-8-1 12-8-1 12-8-1 12-8-1 12-8-1 12-8-1 12-8-1 12-8-1 12-8-1 12-8-1 12-8-1 12-8-1 12-8-1 12-8-1 12-8-1 12-8-1 12-8-1 12-8-1 12-8-1 12-8-1 12-8-1 12-8-1 12-8-1 12-8-1 12-8-1 12-8-1 12-8-1 12-8-1 12-8-1 12-8-1 12-8-1 12-8-1 12-8-1 12-8-1 12-8-1 12-8-1 12-8-1 12-8-1 12-8-1 12-8-1 12-8-1 12-8-1 12-8-1 12-8-1 12-8-1 12-8-1 12-8-1 12-8-1 12-8-1 12-8-1 12-8-1 12-8-1 12-8-1 12-8-1 12-8-1 12-8-1 12-8-1 12-8-1 12-8-1 12-8-1 12-8-1 12-8-1 12-8-1 12-8-1 12-8-1 12-8-1 12-8-1 12-8-1 12-8-1 12-8-1 12-8-1 12-8-1 12-8-1 12-8-1 12-8-1 12-8-1 12-8-1 12-8-1 12-8-1 12-8-1 12-8-1 12-8-1 12-8-1 12-8-1 12-8-1 12-8-1 12-8-1 12-8-1 12-8-1 12-8-1 12-8-1 12-8-1 12-8-1 12-8-1 12-8-1 12-8-1 12-8-1 12-8-1 12-8-1 12-8-1 12-8-1 12-8-1 12-8-1 12-8-1 12-8-1 12-8-1 12-8-1 12-8-1 12-8-1 12-8-1 12-8-1 12-8-1 12-8-1 12-8-1 12-8-1 12-8-1 12-8-1 12-8-1 12-8-1 12-8-1 12-8-1 12-8-1 12-8-1 12-8-1 12-8-1 12-8-1 12-8-1 12-8-1 12-8-1 12-8-1 12-8-1 12-8-1 12-8-1 12-8-1 12-8-1 12-8-1 12-8-1 12-8-1 12-8-1 12-8-1 12-8-1 12-8-1 12-8-1 12-8-1 12-8-1 12-8-1 12-8-1 12-8-1 12-8-1 12-8-1 12-8-1 12-8-1 12-8-1 12-8-1 12-8-1 12-8-1 12-8-1 12-8-1 12-8-1 12-8-1 12-8-1 12-8-1 12-8-1 12-8-1 12-8-1 12-8-1 12-8-1 12-8-1 12-8-1 12-8-1 12-8-1 12-8-1 12-8-1 12-8-1 12-8-1 12-8-1 12-8-1 12-8-1 12-8-1 12-8-1 12-8-1 12-8-1 12-8-1 12-8-1 12-8-1 12-8-1 12-8-1 12-8-1 12-8-1 12-8-1 12-8-1 12-8-1 12-8-1 12-8-1 12-8-1 12-8-1 12-8-1 12-8-1 12-8-1 12-8-1 12-8-1 12-8-1 12-8-1 12-8-1 12-8-1 12-8-1 12-8-1 12-8-1 12-8-1 12-8-1 12-8-1 12-8-1 12-8-1 12-8-1 12-8-1 12-8-1 12-8-1 12-8-1 12-8-1 12-8-1 12-8-1 12-8-1 12-8-1 12-8-1 12-8-1 12-8-1 12-8-1 12-8-1 12-8-1 12-8-1 12-8-1 12-8-1 12-8-1 12-8-1 12-8-1 12-8-1 12-8-1 12-8-1 12-8-1 12-8-1 12-8-1 12-8-1 12-8-1 12-8-1 12-8-1 12-8-1 12-8-1 12-8-1 12-8-1 12-8-1 12-8-1 12-8-1 12-8-1 12-8-1 12-8-1 12-8-1 12-8-1 12-8-1	Passis 146 62 193 94 bby I Passis Yds 701 150 80 102 166 101 247 63 73 con Sc Passis 187 155 81 60 128 44 68	Ne	SC Plays 556 664 555 566 644 775 756 775 777 566 711 555 600 80	Total Yds 211 211 193 303 234 471 194 274 175 288 163 370 370 206 136 270 355	Opp FD 14 25 13 21 9 8 18 20 19 15 14 20 9 2 23 21 6	Att 377 555 477 477 355 551 533 411 477 533 455 588 551 600 52 43 477 466 555 477 466 555 533 466 355 533 66 355	Yds 76 276 107 222 109 233 196 200 25 298 261 247 212 184 208 147 200 265 25 25 27 212 181 196 53	TD 0 3 1 2 0 0 2 2 2 0 3 1 1 1 1 2 2 0 0 5 2 2 2 1 1 1 1 2 2 0 0 5 2 2 2 1 1 1 2 2 0 0 1 2 2 3 3 2 2 2 0 0 1 1 2 2 3 3 2 2 2 0 0 1 1 2 2 3 3 2 2 2 0 0 1 1 2 2 3 3 2 2 2 0 0 1 1 2 2 3 3 2 2 2 0 0 1 1 2 2 3 3 2 2 2 0 0 1 1 2 2 3 3 2 2 2 0 0 1 1 2 2 3 3 2 2 2 0 0 1 1 2 2 3 3 2 2 2 0 0 1 1 2 2 3 3 2 2 2 0 0 1 1 2 2 3 3 2 2 2 0 0 1 1 2 2 3 3 2 2 2 0 0 1 1 2 2 3 3 2 2 2 0 0 1 1 2 2 3 3 2 2 2 0 0 1 1 2 2 3 3 2 2 2 0 0 1 1 2 2 3 3 2 2 2 0 0 1 1 2 2 3 3 2 2 2 0 0 1 1 2 2 3 3 2 2 2 0 0 1 1 2 2 3 3 2 2 2 0 0 1 1 2 2 3 3 2 2 2 0 0 1 1 2 2 3 3 2 2 2 0 0 1 1 2 2 3 3 2 2 2 0 0 1 1 2 2 3 3 2 2 2 0 0 1 1 2 2 3 3 2 2 2 0 0 1 1 2 2 3 3 2 2 2 0 0 1 1 2 2 3 3 2 2 2 0 0 1 1 2 2 3 3 2 2 2 0 0 1 1 2 2 3 3 2 2 2 0 0 1 1 2 2 3 3 2 2 2 0 0 1 1 2 2 3 3 2 2 2 0 0 1 1 2 2 3 3 2 2 2 0 0 1 1 2 2 3 3 2 2 2 0 0 1 1 2 2 3 3 2 2 2 0 0 1 1 2 2 3 3 2 2 2 0 0 1 1 2 2 3 3 2 2 2 0 0 1 1 2 2 3 3 2 2 2 0 0 1 1 2 2 3 3 2 2 2 0 0 1 1 2 2 3 3 2 2 2 0 0 1 1 2 2 3 3 2 2 2 0 0 1 1 2 2 3 3 2 2 2 0 0 1 1 2 2 3 3 2 2 2 0 0 1 1 2 2 3 3 2 2 2 0 0 1 1 2 2 3 3 3 2 2 2 0 0 1 1 2 2 3 3 3 2 2 2 0 0 1 1 2 2 3 3 3 2 2 2 0 0 1 1 2 2 3 3 3 2 2 2 0 0 1 1 2 2 3 3 3 2 2 2 0 0 1 1 2 2 3 3 3 2 2 2 0 0 1 1 2 2 3 3 3 2 2 2 0 0 1 1 2 2 3 3 3 2 2 2 0 0 1 1 2 2 3 3 3 2 2 2 0 0 1 1 2 2 3 3 3 2 2 2 0 0 1 1 2 2 3 3 3 2 2 2 0 0 1 1 2 2 3 3 3 2 2 2 0 0 1 1 2 2 3 3 3 2 2 2 0 0 1 1 2 2 3 3 3 2 2 2 0 0 1 1 2 2 3 3 3 2 2 2 0 0 1 1 2 2 3 3 3 2 2 2 0 0 1 1 2 2 3 3 3 3 3 2 2 2 2 0 0 1 1 2 2 3 3 3 3 3 3 3 3 3 3 3 3 3 3 3 3	A-C-I 12-5-2 10-3-1 26-15-0 10-4-0 21-8-1 14-8-1 7-3-0 26-11-3 13-9-0 21-10-1  -Opp. A-C-I 7-1-0 10-3-1 12-4-2 29-11-2 17-9-0 25-13-1 16-9-2 11-7-0  -Opp. A-C-I 15-7-1 13-8-0 14-10-2 9-4-1 24-13-0 19-6-1	Yds 46 53 171 171 63 102 121 121 114 Passi 173 168 173 82 111 Passi 99 73 91 46 171 222 115	1D 0 0 0 1 1 1 1 1 0 0 0 0 1 1 1 1 1 1 0 0 0 0 0 0 0 0 0 0 0 0 0 0 0 0 0 0 0 0	Plays 49 65 73 56 65 60 74  Opp. Plays 72 68 63 55 64 71 71 71 58  Opp. Plays 65 67 76 64 77 54	Yds 122 2329 278 285 211 344 398 229 310 294 353 327 241 373 348 366 70 10 10 10 10 10 10 10 10 10 10 10 10 10
Date Oppos \$ 18 at The \$ 25 DUKE O 02 NC \$T O 09 at Ter O 16 WAKE O 23 at LSL O 30 MARY N 10 at Virg N 13 at Ala N 20 CLEM  1966  Date Oppos \$ 17 at LSL \$ 24 MEMI O 01 GEOR O 08 at NC O 15 WAKE O 22 at Ter O 29 at Ma N 05 FLORI N 12 at Ala N 26 CLEM  1967  Date Oppos \$ 16 IOWA \$ 23 N. CAI \$ 30 at Du O 07 at Geo O 14 at Flo O 21 VIRGII O 28 MARY N 04 at Wa	onent e Citadel * 'ATE* Innessee E FOREST* J 'LAND* ginia* bama SON*  Recorc  Onent J PHIS STATE IGIA State* E FOREST* IDA STATE bama SON*  Recorc  Onent I STATE COLINA* ke* Orgia rida State NIA* LAND* lke Forest*	W/L W L W L W L W L W L L L L L L L L L	Score 13-3 15-20 13-7 3-24 38-7 7-21 14-27 17-7 14-35 17-16 9, 1-3  Score 12-28 7-16 0-7 31-21 6-10 17-29 2-14 10-32 0-24 10-35 5, 4-2  Score 34-3 16-10 21-17 0-21 0-17 0-21 0-17 0-21 0-17 0-21 31-0 21-35	Att - 39,000 20,314 38,519 28,000 15,000 44,500 44,500 ACC Att 67,512 24,404 - 29,286 59,500 46,000 ACC Att 26,443 39,135 25,000 58,182 33,022 33,427 13,000	TV	TMP - 666	Rar SC	nkings Opp	SC FD 16 12 14 19 18 20 13 10 Dietz SC FD 16 15 23 23 11 1 9 14 14 14 14 19 19	-SC Att 46 44 45 46 41 45 35 441 43 35 441 45 55 643 43 30 55 70 61	Yds 248 86 6235 1111 209 89 74 150 61 147 60 FRush 73 171 102 214 FRush 76 102 215 76 102 226 287 206	ing- TD 2 1 1 1 0 4 0 2 2 0 1 1 2 2 1 1 1 0 0 1 1 0 1 1 0 1 1 0 1 1 0 1 1 0 1 1 0 1 1 0 1 1 0 1 1 0 1 1 0 1 1 0 1 1 0 1 1 0 1 1 0 1 1 0 1 1 0 1 1 0 1 1 0 1 1 0 1 1 0 1 1 0 1 1 0 1 1 0 1 1 0 1 1 1 0 1 1 1 0 1 1 1 1 1 1 1 1 1 1 1 1 1 1 1 1 1 1 1 1	-SC A-C-I 16-0-0 25-11-5 22-3-12-5 21-1-5 22-11-1 10-7-0 25-11-3 8-2-2 23-11-5 12-5-3 21-7-0 25-11-2 28-8-2 25-11-5 5-3-1 10-5-0 13-7-1 20-8-1 10-7-0 25-11-2 28-8-2 25-11-5 5-3-1 10-5-0 13-7-1	Passii Yds  0 116 70 139 146 124 264 62 193 94  bby I  Passii 71 150 80 102 146 101 24 117 63 73  On So  Passii Yds 81 60 128 44 68 87	Ne	SC Plays 55 56 64 47 75 56 66 77 75 66 77 75 66 77 75 66 77 75 66 77 15 56 66 88 74	Total Yds 213 303 328 212 211 193 303 4274 171 288 163 287 Total Yds 274 370 206 136 230 270 355 293	Opp FD 10 14 18 8 13 12 14 15 19 16 14 25 13 21 19 18 20 19 18 20 19 19 16 14 20 19 23 21 16 18 18	Att 377 555 477 477 355 551 533 411 477 533 455 58 51 605 52 43 477 466 555 477 466 555 533 466 555 535 865 58	Yds 76 276 107 212 109 233 196 200 256 200 257 278 298 261 247 212 200 265 255 278 298 261 247 200 265 255 278 201 242 295 181 196 53 323	TD 0 3 1 2 0 0 2 2 2 0 3 1 1 1 1 2 2 0 5 2 2 2 1 1 1 1 2 2 0 5 2 2 2 2 2 2 5 5	A-C-I 12-5-2 10-3-1 26-15-0 10-4-0 21-8-1 14-8-1 7-3-0 26-11-3 13-9-0 21-10-1 7-1-0 10-3-1 12-4-2 29-11-2 12-7-1 14-8-2 17-9-0 25-13-1 16-9-2 11-7-0  -Opp. A-C-I 15-7-1 13-8-0 14-10-2 9-4-1 24-13-0 21-15-0 19-6-1 10-6-0	Yds 46 53 171 171 114 171 114 174 175 175 175 175 175 175 175 175 175 175	7D 0 0 1 1 1 1 1 0 1 2 1 1 7 1 1 0 0 0 0 1 1 1 1 1 1 0 1 1 1 1	Plays 49 65 73 57 56 65 60 74  Opp. Plays 72 68 63 55 64 71 71 58  Opp. Plays 64 71 71 64 71 71 68 65 67 76 64 77 64 68	Yds 122 2329 278 285 211 344 427 314 Yds 292 310 294 353 347 241 373 348 66 271 373 341 352 281 274 333 341 352 377
Date Oppos \$ 18 at The \$ 25 DUKE O 02 NC \$T O 09 at Ter O 16 WAKE O 23 at LSL O 30 MARY N 06 at Virg N 13 at Ala N 20 CLEM  1966  Date Oppos \$ 17 at LSL \$ 24 MEMI O 01 GEOR O 08 at NC O 15 WAKE O 22 at Ter O 29 at Max N 05 FLORI N 12 at Ala N 26 CLEM  1967  Date Oppos \$ 16 IOWA \$ 23 N. CAI \$ 30 at Du O 07 at Geo O 14 at Flo O 21 VIRGI O 28 MARY	onent e Citadel * 'ATE* Innessee E FOREST* J 'LAND* ginia* bama SON*  Recorc  PHIS STATE IGIA State* E FOREST* IDA STATE bama SON*  Recorc  Onent IDA STATE bama SON*  Recorc  Onent ICIAND* I	\( \forall \) \( \text{W/L} \) \( \text{V} \) \( \text{L} \) \( \text{W/L} \) \( \text{L} \) \( \text{M/L} \) \( \t	Score 13-3 15-20 13-7 3-24 38-7 7-21 14-27 14-35 17-16 9, 1-3  Score 12-28 7-16 0-7 31-21 6-10 17-29 2-14 10-32 0-24 10-35 5, 4-2  Score 34-3 16-10 21-17 0-21 0-17 24-23 31-0 21-35 0-17	Att - 39,000 20,314 38,519 28,000 15,000 40,500 44,500 ACC  Att 67,512 24,404 - 35,200 26,593 38,944 - 29,286 59,500 46,000 ACC  Att 26,443 39,135 25,000 58,182 33,022 34,159 33,427	TV	TMP - 66 68 70 68 71 Coa TMP 75 69 60 79 81 66 51	Rar SC	nkings Opp	SC FD 18 20 13 21 10 10 12 17 5 17 9 16 16 17 5 17 9 16 16 17 5 17 9 16 17 17 16 17 17 16 17 17 16 17 17 17 17 17 17 17 18 17 17 18 17 17 18 18 18 18 18 18 18 18 18 18 18 18 18	-SC Att 38 31 49 42 36 54 41 43 35 54 el -SC Att 55 56 43 43 30 55 70	Yds 248 86 6235 1111 209 89 74 150 61 147 60	Ing-   TD   2	-SC A-C-I 12-8-1 12-8-1 12-8-1 12-8-1 12-8-1 12-8-1 12-8-1 12-8-1 12-8-1 12-8-1 12-8-1 12-8-1 12-8-1 12-8-1 12-8-1 12-8-1 12-8-1 12-8-1 12-8-1 12-8-1 12-8-1 12-8-1 12-8-1 12-8-1 12-8-1 12-8-1 12-8-1 12-8-1 12-8-1 12-8-1 12-8-1 12-8-1 12-8-1 12-8-1 12-8-1 12-8-1 12-8-1 12-8-1 12-8-1 12-8-1 12-8-1 12-8-1 12-8-1 12-8-1 12-8-1 12-8-1 12-8-1 12-8-1 12-8-1 12-8-1 12-8-1 12-8-1 12-8-1 12-8-1 12-8-1 12-8-1 12-8-1 12-8-1 12-8-1 12-8-1 12-8-1 12-8-1 12-8-1 12-8-1 12-8-1 12-8-1 12-8-1 12-8-1 12-8-1 12-8-1 12-8-1 12-8-1 12-8-1 12-8-1 12-8-1 12-8-1 12-8-1 12-8-1 12-8-1 12-8-1 12-8-1 12-8-1 12-8-1 12-8-1 12-8-1 12-8-1 12-8-1 12-8-1 12-8-1 12-8-1 12-8-1 12-8-1 12-8-1 12-8-1 12-8-1 12-8-1 12-8-1 12-8-1 12-8-1 12-8-1 12-8-1 12-8-1 12-8-1 12-8-1 12-8-1 12-8-1 12-8-1 12-8-1 12-8-1 12-8-1 12-8-1 12-8-1 12-8-1 12-8-1 12-8-1 12-8-1 12-8-1 12-8-1 12-8-1 12-8-1 12-8-1 12-8-1 12-8-1 12-8-1 12-8-1 12-8-1 12-8-1 12-8-1 12-8-1 12-8-1 12-8-1 12-8-1 12-8-1 12-8-1 12-8-1 12-8-1 12-8-1 12-8-1 12-8-1 12-8-1 12-8-1 12-8-1 12-8-1 12-8-1 12-8-1 12-8-1 12-8-1 12-8-1 12-8-1 12-8-1 12-8-1 12-8-1 12-8-1 12-8-1 12-8-1 12-8-1 12-8-1 12-8-1 12-8-1 12-8-1 12-8-1 12-8-1 12-8-1 12-8-1 12-8-1 12-8-1 12-8-1 12-8-1 12-8-1 12-8-1 12-8-1 12-8-1 12-8-1 12-8-1 12-8-1 12-8-1 12-8-1 12-8-1 12-8-1 12-8-1 12-8-1 12-8-1 12-8-1 12-8-1 12-8-1 12-8-1 12-8-1 12-8-1 12-8-1 12-8-1 12-8-1 12-8-1 12-8-1 12-8-1 12-8-1 12-8-1 12-8-1 12-8-1 12-8-1 12-8-1 12-8-1 12-8-1 12-8-1 12-8-1 12-8-1 12-8-1 12-8-1 12-8-1 12-8-1 12-8-1 12-8-1 12-8-1 12-8-1 12-8-1 12-8-1 12-8-1 12-8-1 12-8-1 12-8-1 12-8-1 12-8-1 12-8-1 12-8-1 12-8-1 12-8-1 12-8-1 12-8-1 12-8-1 12-8-1 12-8-1 12-8-1 12-8-1 12-8-1 12-8-1 12-8-1 12-8-1 12-8-1 12-8-1 12-8-1 12-8-1 12-8-1 12-8-1 12-8-1 12-8-1 12-8-1 12-8-1 12-8-1 12-8-1 12-8-1 12-8-1 12-8-1 12-8-1 12-8-1 12-8-1 12-8-1 12-8-1 12-8-1 12-8-1 12-8-1 12-8-1 12-8-1 12-8-1 12-8-1 12-8-1 12-8-1 12-8-1 12-8-1 12-8-1 12-8-1 12-8-1 12-8-1 12-8-1 12-8-1 12-8-1 12-8-1 12-8-1 12-8-1 12-8-1 12-8-1 12-8-1 12-8-1 12-8-1 12-8-1 12-8-1 12-8-1 12-8-1 12-8-1 12-8-1 12-8-1 12-8-1 12-8-1	Passis Yds	Ne	SC Plays 556 664 555 566 644 775 756 775 777 566 711 555 600 80	Total Yds 211 211 193 303 234 471 194 274 175 288 163 370 370 206 136 270 355	Opp FD 14 25 13 21 9 8 18 20 19 15 14 20 9 2 23 21 6	Att 377 555 477 477 355 551 533 411 477 558 551 600 522 43 477 466 555 477 466 555 533 466 355 58 71	Yds 76 276 107 222 109 233 196 200 25 298 261 247 212 184 208 147 200 265 25 25 27 212 181 196 53	TD 0 3 1 2 0 0 2 2 2 0 3 1 1 1 1 2 2 0 0 5 2 2 2 1 1 1 1 2 2 0 0 5 2 2 2 1 1 1 2 2 0 0 1 2 2 3 3 2 2 2 0 0 1 1 2 2 3 3 2 2 2 0 0 1 1 2 2 3 3 2 2 2 0 0 1 1 2 2 3 3 2 2 2 0 0 1 1 2 2 3 3 2 2 2 0 0 1 1 2 2 3 3 2 2 2 0 0 1 1 2 2 3 3 2 2 2 0 0 1 1 2 2 3 3 2 2 2 0 0 1 1 2 2 3 3 2 2 2 0 0 1 1 2 2 3 3 2 2 2 0 0 1 1 2 2 3 3 2 2 2 0 0 1 1 2 2 3 3 2 2 2 0 0 1 1 2 2 3 3 2 2 2 0 0 1 1 2 2 3 3 2 2 2 0 0 1 1 2 2 3 3 2 2 2 0 0 1 1 2 2 3 3 2 2 2 0 0 1 1 2 2 3 3 2 2 2 0 0 1 1 2 2 3 3 2 2 2 0 0 1 1 2 2 3 3 2 2 2 0 0 1 1 2 2 3 3 2 2 2 0 0 1 1 2 2 3 3 2 2 2 0 0 1 1 2 2 3 3 2 2 2 0 0 1 1 2 2 3 3 2 2 2 0 0 1 1 2 2 3 3 2 2 2 0 0 1 1 2 2 3 3 2 2 2 0 0 1 1 2 2 3 3 2 2 2 0 0 1 1 2 2 3 3 2 2 2 0 0 1 1 2 2 3 3 2 2 2 0 0 1 1 2 2 3 3 2 2 2 0 0 1 1 2 2 3 3 2 2 2 0 0 1 1 2 2 3 3 2 2 2 0 0 1 1 2 2 3 3 2 2 2 0 0 1 1 2 2 3 3 2 2 2 0 0 1 1 2 2 3 3 2 2 2 0 0 1 1 2 2 3 3 2 2 2 0 0 1 1 2 2 3 3 2 2 2 0 0 1 1 2 2 3 3 2 2 2 0 0 1 1 2 2 3 3 2 2 2 0 0 1 1 2 2 3 3 2 2 2 0 0 1 1 2 2 3 3 2 2 2 0 0 1 1 2 2 3 3 2 2 2 0 0 1 1 2 2 3 3 2 2 2 0 0 1 1 2 2 3 3 3 2 2 2 0 0 1 1 2 2 3 3 3 2 2 2 0 0 1 1 2 2 3 3 3 2 2 2 0 0 1 1 2 2 3 3 3 2 2 2 0 0 1 1 2 2 3 3 3 2 2 2 0 0 1 1 2 2 3 3 3 2 2 2 0 0 1 1 2 2 3 3 3 2 2 2 0 0 1 1 2 2 3 3 3 2 2 2 0 0 1 1 2 2 3 3 3 2 2 2 0 0 1 1 2 2 3 3 3 2 2 2 0 0 1 1 2 2 3 3 3 2 2 2 0 0 1 1 2 2 3 3 3 2 2 2 0 0 1 1 2 2 3 3 3 2 2 2 0 0 1 1 2 2 3 3 3 2 2 2 0 0 1 1 2 2 3 3 3 2 2 2 0 0 1 1 2 2 3 3 3 2 2 2 0 0 1 1 2 2 3 3 3 3 3 2 2 2 2 0 0 1 1 2 2 3 3 3 3 3 3 3 3 3 3 3 3 3 3 3 3	A-C-I 12-5-2 10-3-1 26-15-0 10-4-0 21-8-1 14-8-1 7-3-0 26-11-3 13-9-0 21-10-1  -Opp. A-C-I 7-1-0 10-3-1 12-4-2 29-11-2 17-9-0 25-13-1 16-9-2 11-7-0  -Opp. A-C-I 15-7-1 13-8-0 14-10-2 9-4-1 24-13-0 19-6-1	Yds 46 53 171 171 63 102 121 121 114 Passi 173 168 173 82 111 Passi 99 73 91 46 171 222 115	1D 0 0 0 1 1 1 1 1 0 0 0 0 1 1 1 1 1 1 0 0 0 0 0 0 0 0 0 0 0 0 0 0 0 0 0 0 0 0	Plays	Yds 122 2329 278 285 211 344 427 314 Yds 292 310 294 353 347 241 373 348 66 271 373 341 352 281 274 333 341 352 377



AFAK-RA-AFAK KI	SULIS					
1968 Record: 4-6,	4-3 ACC	Coach: Paul Di	ietzel Ca	ptain: Johnny Gregory, Benny	Galloway	
S 28       at North Carolina*W       3         O 05       GEORGIA       L       2         O 12       at NC State*       L       1         O 19       at Maryland*       L       1         O 26       FLORIDA STATE       L       2         N 02       at Virginia*       W       4         N 09       at Wake Forest*       W       3         N 16       VIRGINIA TECH       L       6	core         Att         TV           7-14         42,234         -           2-27         28,000         -           0-21         42,808         -           2-36         33,400         -           9-21         28,200         -           8-35         42,038         -           9-28         25,600         -           4-21         16,000         -           5-17         40,137         -           7-3         53,000         -	80		SC   SC   SC   Total	20 65 206 2 20-10-0 146 24 71 292 2 18-10-5 142 27 79 354 3 10-3-0 36 12 9 241 1 15-5-1 69 28 37 131 1 43-25-1 437 23 60 67 1 38-17-4 240 12 43 77 2 27-12-5 128 21 69 331 2 4-2-1 11	
1969 Record: 7-4,	6-0 ACC	Coach: Paul Di	ietzel Ca	ptains: Don Buckner, Pat Wat	son	
S 27       N. CAROLINA*       W       1         O 04       at Georgia       L       1         O 11       NC STATE*       W       2         O 18       at Virginia Tech       W       1         O 25       MARYLAND*       W       1         N 01       at Florida State       L       9         N 08       at Tennessee       L       1         N 15       at Wake Forest*       W       2         N 22       CLEMSON*       W       2	Att         TV           7-20         42,791           14-6         42,559           6-41         59,452           1-16         42,786           7-16         28,000           1-7-0         42,756           3-34         34,519           4-29         62,868           24-6         25,000           7-13         42,941           3-14         48,425	80 80 - 7 74 54 61 59 - 3 34 62		-SC Passing-         SC Potal           A-C-I         Yds         TD Plays         Yds           16-10-0         107         0         71         446           16-7-0         105         1         60         235           22-7-3         103         1         66         228           21-14-0         181         0         65         338           21-13-1         127         1         77         74           19-13-0         198         1         57         288           31-17-3         203         1         67         287           34-16-3         142         1         86         346           18-9-1         103         3         59         272           24-16-1         230         1         96         517           23-11-2         126         0         61         190	18     61     251     0     16-8-3     85       27     81     377     5     14-4-2     111       18     53     147     1     14-10-0     131       14     59     196     1     12-3-1     42       17     64     205     0     21-7-1     62     62       25     53     258     2     31-18-1     219       14     43     101     0     23-10-0     214       26     76     240     1     14-7-3     103       13     34     118     0     28-15-1     184	
85% (B9 : 78	75 7 75 7 7 84	14, 59 29 4 1	9 1 <b>5</b> 7 3 <b>5 6</b> 7	TP 0 7 6 68 TP 0 7 68 TO 660 775 62.4 24.4 54	878 1-8 7- 1 80 1-8 7-	41 73 / 1

d: 4-	6-1, 3-	2-1 ACC		Coa	ch:	Paul [	ietz	el		Ca	ptains: Ji	mmy	Pos	ston, [	ave [	DeCan	nilla							
						_				ing-						Орр			ning-					
			TV			Opp								•								TD	•	Yds
			-		17	-				2			_						2			1		396
W		,	-		-	-				3									1					158
Τ		. ,	-		-	-				0			1						1		_	0		219
W		,	-	81	-	-				3			0						1			0		180
a*W		,	-	-	-	18				3			1						3			0		306
L	15-21	15,400	-	49	-	-	16	32	26	0	44-21-2	299	2	76	325	15	67	206	1	14-5-1		1	81	281
L		,	-	67	-	-	13	34	58	0	33-15-1	148	2	67	206	18	51	105	2	33-17-0		0	84	274
L	34-52	57,391	ABC-R	70	-	-	14	27	14	0	28-13-2	276	2	55	290	30	68	218	5	28-17-3	305	1	96	523
L	18-20	42,788	-	70	-	8	17	41	133	1	30-16-4	241	1	71	374	22	39	122	0	48-18-2	262	2	87	384
L	38-42	42,454	-	62	-	-	20	48	179	3	25-10-2	149	2	73	328	27	61	156	3	32-23-0	304	3	93	460
W	38-32	56,000	-	63	-	-	23	44	143	2	29-19-3	316	3	73	459	18	46	175	3	27-14-0	137	1	73	312
d: 6-	5 Inde	pendent	t	Coa	ch:	Paul [	ietz	el		Ca	ptain: Di	ck Ha	rris											
							SC	-SC	Rush	ing-	–SC	Passir	ıg–	SC	Total	Орр	-Opp	Rush	ning-	-Opp.	Passi	ng-	Орр.	Total
W/L	Score	Att	TV	TMP	SC	Opp	FD	Att	Yds	TD	A-C-I	Yds	TD	Plays	Yds	FD	Att	Yds	TD	A-C-I	Yds	TD	Plays	Yds
W	24-7	54,842	-	80	-	17	16	51	76	1	22-10-2	113	0	73	189	13	40	94	0	31-13-3	118	0	71	212
L	12-28	35,113	-		19	-	14	37	107	0		187	1	67		9	54		_			0	65	180
W	24-6	48,315	-	70	-	-	24	68	239	3	19-12-1	141	0	87	380	13	39	57	3	28-13-1	178	1	67	185
e W	7-3	20,666	-	80	-	-	13	57	158	1	19-8-3	96	0	76	254	10	41	103	0	20-6-1	99	0	61	202
																						0	67	217
W	34-14	43,861	-	71	-	-	10	57	147	4	19-5-1	44	1	76	191	9	39	154	2	28-5-3	63	U		
W	34-14 35-6	43,861 45,653	-	71 76	-	-	10 12	40	147 87	4 2	19-5-1 19-9-1	44 148	1	76 59	191 235	9 17	39 37	154 68	0	28-5-3 48-23-4	210	1	85	278
		- ,	-		-	-				-			_						_			1 5	85 90	278 531
	35-6	45,653	-	76	-	- - - 7	12	40	87	-	19-9-1	148 187	1	59 67 66	235	17 27 13	37	68	_	48-23-4	210	1		531 371
	35-6 18-49	45,653 30,764	-	76 73	-	- - 7 11	12 10	40 33	87 46	2	19-9-1 34-16-2	148 187	1	59 67	235 233	17 27	37 49	68 165	0 1	48-23-4 41-26-1	210 366	1 5	90	531
	35-6 18-49 0-24	45,653 30,764 54,613	-	76 73 73	-	- - 7	12 10 11	40 33 31	87 46 -23	2	19-9-1 34-16-2 35-18-1	148 187 175 161	1 0 0	59 67 66	235 233 152	17 27 13	37 49 61	68 165 345	0 1 3	48-23-4 41-26-1 4-3-0	210 366 25	1 5 0	90 65	531 371
	\(\frac{\psi / \psi / \psi \text{W}}{\psi \text{W}}\) \(\psi / \psi / \ps	W/L Score  * L 20-23 W 43-7 T 7-7 W 24-7 a*W 35-21 L 15-21 L 13-21 L 34-52 L 18-20 L 38-42 W 38-32 d: 6-5 Inde  W/L Score W 24-7 L 12-28 W 24-6	** L 20-23 51,206 W 43-7 42,219 T 7-7 25,200 W 24-7 41,563 a** W 35-21 47,500 L 15-21 15,400 L 13-21 42,537 L 34-52 57,391 L 18-20 42,788 L 38-42 42,454 W 38-32 56,000 ** C-5 Independent**  **W**L Score** Att**  W 24-7 54,842 L 12-28 35,113 W 24-6 48,315	W/L Score Att TV  * L 20-23 51,206 * W 43-7 42,219 * T 7-7 25,200 * W 24-7 41,563 * a*W 35-21 47,500 * L 15-21 15,400 * L 13-21 42,537 * L 34-52 57,391 ABC-R * L 18-20 42,788 * L 38-42 42,454 * W 38-32 56,000 * d: 6-5 Independent   W/L Score Att TV  * W 24-7 54,842 * W 24-6 48,315	W/L Score	W/L   Score   Att   TV   TMP   SCORE   Att   TV   TMP   SCORE   Att   TV   TMP   SCORE   TO   TO   TMP   TMP   SCORE   TO   TMP   TMP   SCORE   TO   TMP   TMP   TMP   SCORE   TMP   TMP   TMP   SCORE   TMP   TMP   TMP   SCORE   TMP   TMP   TMP   TMP   SCORE   TMP   TMP   TMP   TMP   SCORE   TMP   TMP	Note	Note	Note	Note	Name	Note	Note	No.   Score	No.   Score	No.   Score	Note   Score   Att   TV   TMP   SC   Opp   FD   Att   Yds   TD   A-C-I   Yds   TD   Plays   Yds   FD   FD   Att   Yds   TD   A-C-I   Yds   TD   Plays   Yds   FD   Yds   Yds	Note   Note	Note   Note	Name	No   No   No   No   No   No   No   No	Note   Note	Name	Name

1969 ACC Champions




1972 Reco	rd: 4-	7 Inde	penden	t	Coa	ch: Paul	Dietz	zel		Ca	ptain: Ric	k Bro	wn										
1072			<u> </u>	_		Ranking			Rush			Passii		sc	Total	Орр	-Opp	Rushin	gOı	p. Pass	ing-	Орр.	Total
Date Opponent		Score	Att	TV	TMP	SC Opp	FD	Att	Yds	TD	A-C-I	Yds	ŤD	Plays	Yds	FD	Att \	ds TI	) A-C	i Yds	TD	Plays	Yds
S 09 VIRGINIA S 16 at Georgia Tech	L	16-24 6-34	43,695 48,224	_	82		20 16	40 41	10 65	0	48-24-2 26-11-2		2	88 67	328 219	10 16			) 42-11- 2 17-9-			78 63	265 272
S 23 OLE MISS	Ĺ	0-34	48,405	_	78	- 20	1	28		0	20-11-2	24	0	48	51	20			l 16-8-			88	353
S 30 MEMPHIS ST.	W	34-7	37,893	-	70		20	55	217	1	15-7-1		4	70	394	13	39	66	1 26-15-		0	65	198
O 14 APP. STATE	W	41-7 8-21	36,836 40,351	-	75 52		22 14	60 24	227 50	4 0	15-7-0 36-17-2	139	2	75 60	366 276	10 17			) 15-6- 3 10-3-			56 80	159 334
O 21 MIAMI (OHIO) O 28 at NC State	L		32,200	_	52 59		20	33		1	39-20-2	226 228	1	72	306	25			5 10-5- 5 17-5-			92	415
N 04 WAKE FOREST	W	35-3	38,689	-	62		22	64		4	9-3-1	28	1	73	386	10			13-4			58	154
N 11 at Virginia Tech	L		30,000	-	52		19	30		1	47-20-3	222	2	77	239	28			3 49-31			95	538
N 18 FLORIDA STATE N 25 at Clemson	W L	24-21 6-7	35,585 45,000	-	51 39		19 14	62 45		0 1	16-12-2 19-9-2	156	3 0	78 64	357 322	14 9			) 28-13- l 6-3-			56 65	303 238
			penden			ch: Paul			100		ptains: D							03	1 03	0 33		0.5	230
2373 11000	u. ,	· mac	penden	•		Ranking			Rush			Passii		SC.	Total	Орр	-Opp	Rushin	gOI	n Pass	inσ_	Орр.	Total
Date Opponent		Score	Att	TV		SC Opp	FD	Att	Yds	ΤĎ	A-C-I	Yds	ŤD	Plays	Yds	FD	Att \	ds TI	) A-C	i Yds	TD	Plays	Yds
S 15 GEORGIA TECH	W		51,584	-	84	 16	20 13	52		3	10-7-0	79 136	2	62	335	27 21				4 210		72 85	428
S 21 at Houston S 29 MIAMI (OHIO)	L		24,019 41,606	_	72 86	- 16 	15	36 41	124 91	1	24-11-0 19-8-3	78	0 1	60 60	260 169	13			18-6- l 15-6-	1 118 2 59		72	430 256
O 06 at Virginia Tech	w		38,000	-	-		27	68		2	25-15-0	259	1	92	495	16				3 219		57	453
O 13 at Wake Forest	W		21,200	-	68		15	13		1	13-7-1	96	3	56	311	23			16-9-			85	335
O 20 OHIO O 27 LSU	W L		39,021 51.039	-	72 75	9	26 24	67 53		5 2	5-1-0 21-12-0	25 216	0 2	72 74	456 432	16 26			2 17-12- 3 9-5-			59 75	294 463
N 03 NC STATE	L		52,320	_	71		19	46		5	15-7-0	109	0	61	389	27			5 21-12-			85	556
N 10 APP. STATE	W		33,705	-	43		25	57		4	14-11-0	169	1	71	480	15			2 12-3-			64	311
N 17 at Florida State	W		17,788	-	75		24		382	5	13-8-1		2	80	565	13			33-14-			61	316
N 24 CLEMSON	W		55,615	-	-		26		359	4	20-9-1		0	88	516	14		51	3 15-3-	1 45	0	63	296
1974 Reco	ra: 4-	/ Inae	penden	τ	Coa	ch: Paul			- Durah		ptains: Ja							De calada	- 0	n Dan		0==	Tatal
Date Opponent	W/L	Score	Att	TV	ТМР	Rankings SC Opp			Rush Yds			Passii Yds			Total Yds	Opp FD	-Opp			-		Opp. Plays	Yds
S 14 at Georgia Tech	L	20-35	47,171	-	-		18	45	231	2	12-8-0	129	1	57	360	29			5 8-5-		0	79	518
S 21 DUKE	L		45,620	-	85		22	51		2	13-3-4	32	0	64	304	22			3 6-3-			71	389
S 28 at Georgia O 05 HOUSTON	L		50,200 38,147	-	76 69		12 13	44 45		2 1	7-1-1 22-11-0	21	0 1	51 67	237 271	30 21			7 6-4- 3 11-6-			80 73	568 427
O 12 VIRGINIA TECH	L		35,897	_	70		18		201	2	17-8-1	166 103	0	64	304	27	87 4		11-0- 4 6-0-			93	442
O 19 at Ole Miss	W		32,800	_	63		24	66		1		124	0	77	435	12			. 3 - 3 l 13-2-			59	223
												4 -	_	0.4	407								400
O 26 N. CAROLINA	W	31-23	41,512	-	74		25	80	468	4	4-1-0	15	0	84	483	24	54 2	96	3 20-14-	0 151	0	74	420
O 26 N. CAROLINA N 02 at NC State	L	27-42	41,500	-	82		26	58	310	3	20-11-1	155	0	78	465	25	57 3	28	5 9-4-	2 42	0	66	370
O 26 N. CAROLINA N 02 at NC State N 09 APP. STATE	L W	27-42 21-18	41,500 32,285	-	82 59	 	26 20	58 58	310 286	3 3	20-11-1 4-3-0	155 90	0	78 62	465 376	25 24	57 3 65 2	28 64	9-4- 2 14-6-	2 42 2 77	0	66 79	370 341
O 26 N. CAROLINA N 02 at NC State N 09 APP. STATE N 16 WAKE FOREST	L W W	27-42 21-18 34-21	41,500 32,285 27,677	-	82 59 59		26 20 23	58 58 53	310 286 344	3 3 2	20-11-1 4-3-0 18-8-1	155 90 134	0 0 2	78 62 71	465 376 478	25 24 19	57 3 65 2 57 2	28 64 21	5 9-4- 2 14-6- 2 17-7-	2 42 2 77 0 132	0 0 1	66 79 74	370 341 353
O 26 N. CAROLINA N 02 at NC State N 09 APP. STATE N 16 WAKE FOREST N 23 at Clemson	L W L	27-42 21-18 34-21 21-39	41,500 32,285 27,677 52,575	- - - -	82 59 59 66	ch: lim (	26 20 23 21	58 58 53 52	310 286	3 3 2 3	20-11-1 4-3-0 18-8-1 23-7-3	155 90 134 108	0 0 2 0	78 62 71 75	465 376 478 372	25 24 19 26	57 3 65 2	28 64 21	9-4- 2 14-6-	2 42 2 77 0 132	0 0 1	66 79	370 341
O 26 N. CAROLINA N 02 at NC State N 09 APP. STATE N 16 WAKE FOREST N 23 at Clemson	L W L	27-42 21-18 34-21 21-39	41,500 32,285 27,677		82 59 59 66	ch: Jim (	26 20 23 21 Carler	58 58 53 52	310 286 344 264	3 2 3 <b>Ca</b>	20-11-1 4-3-0 18-8-1 23-7-3 ptains: Je	155 90 134 108	0 0 2 0	78 62 71 75 <b>2, Garr</b>	465 376 478 372 <b>y Mo</b> t	25 24 19 26	57 3 65 2 57 2 62 4	28 64 21 33	5 9-4- 2 14-6- 2 17-7- 5 8-6-	2 42 2 77 0 132 1 123	0 0 1 0	66 79 74 70	370 341 353 566
O 26 N. CAROLINA N 02 at NC State N 09 APP. STATE N 16 WAKE FOREST N 23 at Clemson	L W L L	27-42 21-18 34-21 21-39	41,500 32,285 27,677 52,575	t	82 59 59 66	Ranking	26 20 23 21 Carler	58 58 53 52 1	310 286 344	3 2 3 <b>Ca</b>	20-11-1 4-3-0 18-8-1 23-7-3 ptains: Je	155 90 134 108 eff Gra	0 0 2 0 <b>antz</b>	78 62 71 75 <b>2, Garr</b>	465 376 478 372	25 24 19 26	57 3 65 2 57 2	28 64 21 33 Rushin	9-4-6-2 17-7-5 8-6-	2 42 2 77 0 132 1 123 pp. Pass	0 0 1 0	66 79 74	370 341 353 566
O 26 N. CAROLINA N 02 at NC State N 09 APP. STATE N 16 WAKE FOREST N 23 at Clemson  1975 Reco  Date Opponent S 13 GEORGIA TECH	L W W L rd: 7- W/L W	27-42 21-18 34-21 21-39 <b>5 Inde</b> <b>Score</b> 23-17	41,500 32,285 27,677 52,575 penden Att 51,428	t	82 59 59 66 <b>Coa</b>	Ranking	26 20 23 21 Carler S SC FD 19	58 58 53 52 <b>1</b> -SC Att 49	310 286 344 264 <b>Rush</b> <b>Yds</b> 179	3 2 3 <b>Ca</b> ing- TD	20-11-1 4-3-0 18-8-1 23-7-3 ptains: Jo -SC A-C-I 19-14-1	155 90 134 108 eff Gra Passii Yds 223	0 2 0 antz ng- TD 2	78 62 71 75 <b>c, Garr</b> <b>SC</b> <b>Plays</b> 68	465 376 478 372 <b>y Mo</b> t <b>Total</b> <b>Yds</b> 402	25 24 19 26 tt Opp FD 16	57 3 65 2 57 2 62 4 -Opp I Att 1	28 64 21 33 Rushin 'ds TI	9-4-6-2 14-6-2 17-7-5 8-6-6-6-6-6-6-6-6-6-6-6-6-6-6-6-6-6-6-6	2 42 2 77 0 132 1 123 <b>op. Pass</b> 0 80	0 0 1 0 sing- TD	66 79 74 70 <b>Opp.</b> <b>Plays</b> 64	370 341 353 566 <b>Total</b> <b>Yds</b> 361
O 26 N. CAROLINA N 02 at NC State N 09 APP. STATE N 16 WAKE FOREST N 23 at Clemson  1975 Reco  Date Opponent S 13 GEORGIA TECH S 20 at Duke	L W W L rd: 7- W/L W W	27-42 21-18 34-21 21-39 <b>5 Inde</b> Score 23-17 24-16	41,500 32,285 27,677 52,575 penden Att 51,428 21,500	t	82 59 59 66 <b>Coa</b> <b>TMP</b> 70	Ranking	26 20 23 21 Carler 5 SC FD 19 20	58 58 53 52 <b>1</b> -SC Att 49 64	310 286 344 264 <b>Rush</b> <b>Yds</b> 179 260	3 2 3 <b>Ca</b> ing- TD 1 3	20-11-1 4-3-0 18-8-1 23-7-3 <b>ptains: Je</b> -SC A-C-I 19-14-1 14-7-2	155 90 134 108 <b>eff Gra</b> <b>Passir</b> <b>Yds</b> 223 95	0 2 0 <b>antz</b> <b>ng–</b> <b>TD</b> 2 0	78 62 71 75 <b>x, Garr</b> <b>SC</b> <b>Plays</b> 68 78	465 376 478 372 <b>y Mo</b> t <b>Total</b> <b>Yds</b> 402 355	25 24 19 26 <b>tt</b> <b>Opp</b> <b>FD</b> 16 18	57 3 65 2 57 2 62 4 -Opp I Att 1 59 2 41 1	28 64 21 33 <b>Rushin</b> 6s TI 81	9-4-6-2 14-6-2 17-7-6-5 8-6-0 A-C 1 5-4-3 20-9-	2 42 2 77 0 132 1 123 <b>op. Pass</b> -I Yds 0 80 1 121	0 0 1 0 5ing- TD 1	66 79 74 70 <b>Opp. Plays</b> 64 61	370 341 353 566 <b>Total Yds</b> 361 291
O 26 N. CAROLINA N 02 at NC State N 09 APP. STATE N 16 WAKE FOREST N 23 at Clemson  1975 Reco  Date Opponent S 13 GEORGIA TECH S 20 at Duke S 27 GEORGIA	L W L rd: 7- W/L W W L	27-42 21-18 34-21 21-39 <b>5 Inde</b> <b>Score</b> 23-17 24-16 20-28	41,500 32,285 27,677 52,575 penden Att 51,428 21,500 56,944	t	82 59 59 66 <b>Coa</b> <b>TMP</b> 70 - 65	Rankings SC Opp  	26 20 23 21 <b>Carler</b> <b>S SC</b> <b>FD</b> 19 20 23	58 58 53 52 <b>1</b> -SC Att 49 64 49	310 286 344 264 <b>Rush</b> <b>Yds</b> 179 260 177	3 2 3 <b>Ca</b> ing- TD 1 3	20-11-1 4-3-0 18-8-1 23-7-3 <b>ptains: Je</b> -SC  A-C-I  19-14-1  14-7-2  24-14-1	155 90 134 108 <b>eff Gra</b> <b>Passii</b> <b>Yds</b> 223 95 180	0 2 0 <b>antz</b> <b>TD</b> 2 0	78 62 71 75 <b>x, Garr</b> <b>SC</b> <b>Plays</b> 68 78 73	465 376 478 372 <b>y Mo</b> t <b>Total</b> <b>Yds</b> 402 355 357	25 24 19 26 <b>tt Opp FD</b> 16 18 25	57 3 65 2 57 2 62 4 -Opp I Att N 59 2 41 1 73 4	28 64 21 33 <b>Rushin</b> <b>/ds TI</b> 81 70	9-4-6-2 14-6-2 17-7-6-5 8-6-0 <b>9-4-0 A-C</b> 1 5-4-3 20-9-4 3-2-	2 42 2 77 0 132 1 123 <b>op. Pass</b> <b>-I Yds</b> 0 80 1 121 0 19	0 0 1 0 sing- TD 1 0	66 79 74 70 <b>Opp. Plays</b> 64 61 76	370 341 353 566 <b>Total Yds</b> 361 291 422
O 26 N. CAROLINA N 02 at NC State N 09 APP. STATE N 16 WAKE FOREST N 23 at Clemson  1975 Reco  Date Opponent S 13 GEORGIA TECH S 20 at Duke S 27 GEORGIA O 04 BAYLOR	L W L rd: 7- W/L W W L W	27-42 21-18 34-21 21-39 <b>5 Inde</b> Score 23-17 24-16 20-28 24-13	41,500 32,285 27,677 52,575 penden Att 51,428 21,500 56,944 44,192	t	82 59 59 66 <b>Coa</b> <b>TMP</b> 70 - 65 65	Ranking	26 20 23 21 Carler 5 SC FD 19 20 23 21	58 58 53 52 <b>1</b> -SC Att 49 64 49 56	310 286 344 264 <b>Rush</b> <b>Yds</b> 179 260 177 302	3 2 3 <b>Ca</b> ing- TD 1 3	20-11-1 4-3-0 18-8-1 23-7-3 ptains: Je -SC A-C-I 19-14-1 14-7-2 24-14-1 15-7-0	155 90 134 108 <b>eff Gra</b> <b>Passir</b> <b>Yds</b> 223 95 180 79	0 2 0 <b>antz</b> <b>ng–</b> <b>TD</b> 2 0	78 62 71 75 <b>x, Garr</b> <b>SC</b> <b>Plays</b> 68 78	465 376 478 372 <b>y Mo</b> t <b>Total</b> <b>Yds</b> 402 355 357 381	25 24 19 26 tt Opp FD 16 18 25 24	-Opp I Att 1 1 7 3 4 4 5 7 3 3	28 64 21 33 <b>Rushin</b> <b>'ds TI</b> 81 70 03 30	gO <sub>1</sub> 5 5-4- 3 20-9- 1 8-9-	2 42 2 77 0 132 1 123 <b>op. Pass</b> <b>o</b> 80 1 121 0 19 2 87	0 0 1 0 <b>Sing</b> — <b>TD</b> 1 0 0	66 79 74 70 <b>Opp. Plays</b> 64 61	370 341 353 566 <b>Total Yds</b> 361 291 422 417
O 26 N. CAROLINA N 02 at NC State N 09 APP. STATE N 16 WAKE FOREST N 23 at Clemson  1975 Reco  Date Opponent S 13 GEORGIA TECH S 20 at Duke S 27 GEORGIA	L W L rd: 7- W/L W W L	27-42 21-18 34-21 21-39 <b>5 Inde</b> Score 23-17 24-16 20-28 24-13 41-14	41,500 32,285 27,677 52,575 penden Att 51,428 21,500 56,944	TV	82 59 59 66 <b>Coa</b> <b>TMP</b> 70 - 65	Rankings SC Opp  	26 20 23 21 <b>Carler</b> <b>S SC</b> <b>FD</b> 19 20 23	58 58 53 52 <b>1</b> -SC Att 49 64 49	310 286 344 264 <b>Rush</b> <b>Yds</b> 179 260 177 302 371	3 2 3 <b>Ca</b> ing- TD 1 3 1	20-11-1 4-3-0 18-8-1 23-7-3 <b>ptains: Je</b> -SC  A-C-I  19-14-1  14-7-2  24-14-1	155 90 134 108 <b>eff Gra</b> <b>Passii</b> <b>Yds</b> 223 95 180 79 186	0 2 0 <b>antz</b> <b>ng</b> – <b>TD</b> 2 0 1	78 62 71 75 <b>x, Garr</b> <b>SC</b> <b>Plays</b> 68 78 73 71	465 376 478 372 <b>y Mo</b> t <b>Total</b> <b>Yds</b> 402 355 357	25 24 19 26 <b>tt Opp FD</b> 16 18 25	-Opp I Att 1 1 7 3 4 4 5 7 3 3	28 64 21 33 <b>Rushin</b> <b>/ds TI</b> 81 70 03 30 61	9-4-6-2 14-6-2 17-7-6-5 8-6-0 <b>9-4-0 A-C</b> 1 5-4-3 20-9-4 3-2-	2 42 2 77 0 132 1 123 <b>op. Pass</b> <b>-I Yds</b> 0 80 1 121 0 19 2 87 1 208	0 0 1 0 <b>Sing</b> — <b>TD</b> 1 0 0	66 79 74 70 <b>Opp. Plays</b> 64 61 76 75	370 341 353 566 <b>Total Yds</b> 361 291 422
O 26 N. CAROLINA N 02 at NC State N 09 APP. STATE N 16 WAKE FOREST N 23 at Clemson  1975 Reco  Date Opponent S 13 GEORGIA TECH S 20 at Duke S 27 GEORGIA O 04 BAYLOR O 11 VIRGINA O 18 at Ole Miss O 25 at LSU	L W L rd: 7- W/L W W L W	27-42 21-18 34-21 21-39 <b>5 Inde</b> <b>Score</b> 23-17 24-16 20-28 24-13 41-14 35-29 6-24	41,500 32,285 27,677 52,575 penden Att 51,428 21,500 56,944 44,192 51,574 30,107 61,445	TV	82 59 59 66 <b>Coa</b> <b>TMP</b> 70 - 65 65 82 61 75	Rankings SC Opp  	26 20 23 21 <b>Carler</b> <b>S SC</b> <b>FD</b> 19 20 23 21 27 22 21	58 53 52 -SC Att 49 64 49 56 51 40 44	310 286 344 264 <b>Rush</b> Yds 179 260 177 302 371 157 186	3 2 3 ing- TD 1 3 1 3 4 2 0	20-11-1 4-3-0 18-8-1 23-7-3 ptains: Je -SC A-C-I 19-14-1 14-7-2 24-14-1 15-7-0 13-10-0 22-15-1 38-14-3	155 90 134 108 <b>eff Gra</b> <b>Passii</b> <b>Yds</b> 223 95 180 79 186 164 196	0 0 2 0 antz ng- TD 2 0 1 0 1 3 1	78 62 71 75 <b>SC</b> <b>Plays</b> 68 78 73 71 64 62 82	465 376 478 372 <b>y Mo</b> t <b>Total</b> <b>Yds</b> 402 355 357 381 557 321 382	25 24 19 26 tt Opp FD 16 18 25 24 27	-Opp I Att 1 1 73 4 57 3 62 2 55 1 1	28 64 21 33 <b>Rushin</b> <b>(ds TI</b> 81 70 03 30 61 35 90	gO <sub>1</sub> A-C <sub>1</sub> 5-4 3 20-9 4 3 15-12-2 13-7-	2 42 2 77 0 132 1 123 <b>op. Pass</b> <b>-I Yds</b> 0 80 1 121 0 19 2 87 1 208 1 145 0 143	0 0 1 0 <b>Sing</b> — <b>TD</b> 1 0 0 1 1 0	666 79 74 70 <b>Opp. Plays</b> 64 61 76 75 84 72 68	370 341 353 566 Total Yds 361 291 422 417 469 380 333
O 26 N. CAROLINA N 02 at NC State N 09 APP. STATE N 16 WAKE FOREST N 23 at Clemson  1975 Reco  Date Opponent S 13 GEORGIA TECH S 20 at Duke S 27 GEORGIA O 04 BAYLOR O 11 VIRGINA O 18 at Ole Miss O 25 at LSU N 01 at NC State	W U U U U U U U U U U U U U U U U U U U	27-42 21-18 34-21 21-39 <b>5 Inde</b> <b>Score</b> 23-17 24-16 20-28 24-13 41-14 35-29 6-24 21-28	41,500 32,285 27,677 52,575 pendem Att 51,428 21,500 56,944 44,192 51,574 30,107 61,445 48,500	TV ABC-R	82 59 59 66 <b>Coa</b> <b>TMP</b> 70 - 65 65 82 61 75 65	Rankings SC Opp    - 18 	26 20 23 21 <b>Earler</b> <b>S SC</b> <b>FD</b> 19 20 23 21 27 22 21 20	58 53 52 11 -SG Att 49 64 49 56 51 40 44 58	310 286 344 264 <b>Rush</b> Yds 179 260 177 302 371 157 186 378	3 2 3 Ca ing- TD 1 3 1 3 4 2 0 2	20-11-1 4-3-0 18-8-1 23-7-3 ptains: Je A-C-I 19-14-1 14-7-2 24-14-1 15-7-0 13-10-0 22-15-1 38-14-3 6-2-1	155 90 134 108 <b>eff Gra</b> <b>Passii</b> <b>Yds</b> 223 95 180 79 186 164 196 28	0 0 2 0 antz ng- TD 2 0 1 0 1 3 1 0	78 62 71 75 <b>SC</b> <b>Plays</b> 68 78 73 71 64 62 82 64	465 376 478 372 <b>y Mo</b> t <b>Total</b> <b>Yds</b> 402 355 357 381 557 321 382 378	25 24 19 26 <b>tt</b> <b>Opp</b> <b>FD</b> 16 18 25 24 27 22 16 26	-Opp I Att 1 1 73 4 57 3 62 2 57 2 55 1 53 2	28 64 21 33 <b>Rushin</b> <b>('ds TI</b> 81 70 03 30 61 35 90 52	gO <sub>1</sub> 5-4-6-6-6-6-6-6-6-6-6-6-6-6-6-6-6-6-6-6-	2 42 2 77 0 132 1 123 <b>op. Pass</b> <b>-I Yds</b> 0 80 1 121 0 19 2 87 1 208 1 145 0 143 1 274	0 0 1 1 0 0 1 1 1 1 1	0pp. Plays 64 61 76 75 84 72 68 78	370 341 353 566 Total Yds 361 291 422 417 469 380 333 526
O 26 N. CAROLINA N 02 at NC State N 09 APP. STATE N 16 WAKE FOREST N 23 at Clemson  1975 Reco  Date Opponent S 13 GEORGIA TECH S 20 at Duke S 27 GEORGIA O 04 BAYLOR O 11 VIRGINA O 18 at Ole Miss O 25 at LSU N 01 at NC State N 08 APP. STATE	L W L rd: 7- W/L W W L W W U L L L	27-42 21-18 34-21 21-39 <b>5 Inde</b> <b>Score</b> 23-17 24-16 20-28 24-13 41-14 35-29 6-24 21-28 34-39	41,500 32,285 27,677 52,575 penden Att 51,428 21,500 56,944 44,192 51,574 30,107 61,445 48,500 37,489	TV	82 59 59 66 <b>Coa</b> <b>TMP</b> 70 - 65 65 82 61 75 65 77	Rankings SC Opp   - 18   20 -	26 20 23 21 <b>Earler</b> <b>S SC</b> <b>FD</b> 19 20 23 21 27 22 21 20 26	58 58 53 52 <b>11</b> -SGAtt 49 64 49 56 51 40 44 58 49	310 286 344 264 264 2 Rush Yds 179 260 177 302 371 157 186 378 320	3 2 3 <b>Ca</b> iing- TD 1 3 1 3 4 2 0 2 3	20-11-1 4-3-0 18-8-1 23-7-3 <b>ptains: Ju</b> -SC A-C-I 19-14-1 14-7-2 24-14-1 15-7-0 13-10-0 22-15-1 38-14-3 6-2-1 16-8-1	155 90 134 108 <b>Passin</b> <b>Yds</b> 223 95 180 79 186 164 196 28 178	0 0 2 0 antz TD 2 0 1 0 1 3 1 0 2	78 62 71 75 <b>SC</b> <b>Plays</b> 68 78 73 71 64 62 82 64 65	465 376 478 372 <b>y Mo</b> t <b>Total</b> <b>Yds</b> 402 355 357 381 557 321 382 378 498	25 24 19 26 <b>tt</b> <b>Opp</b> <b>FD</b> 16 18 25 24 27 22 16 26 30	-Opp I Att Y 57 3 62 4 1 1 73 4 57 3 62 2 57 2 57 2 57 2 74 3	28 64 21 33 <b>Rushin</b> <b>(ds TI</b> 81 70 03 30 61 35 90 52 60	g- Opt A-Ct 3 20-9 4 3-22 22-14-3 22-14-3 22-14-3 22-14-3 22-14-3 22-14-3 22-14-3 22-14-3 22-14-3 22-14-3 22-14-3 22-14-3 22-14-3 22-14-3 22-14-3 22-14-3 22-14-3 22-14-3 22-14-3 22-14-3 22-14-3 22-14-3 22-14-3 22-14-3 22-14-3 22-14-3 22-14-3 22-14-3 22-14-3 22-14-3 22-14-3 22-14-3 22-14-3 22-14-3 22-14-3 22-14-3 22-14-3 22-14-3 22-14-3 22-14-3 22-14-3 22-14-3 22-14-3 22-14-3 22-14-3 22-14-3 22-14-3 22-14-3 22-14-3 22-14-3 22-14-3 22-14-3 22-14-3 22-14-3 22-14-3 22-14-3 22-14-3 22-14-3 22-14-3 22-14-3 22-14-3 22-14-3 22-14-3 22-14-3 22-14-3 22-14-3 22-14-3 22-14-3 22-14-3 22-14-3 22-14-3 22-14-3 22-14-3 22-14-3 22-14-3 22-14-3 22-14-3 22-14-3 22-14-3 22-14-3 22-14-3 22-14-3 22-14-3 22-14-3 22-14-3 22-14-3 22-14-3 22-14-3 22-14-3 22-14-3 22-14-3 22-14-3 22-14-3 22-14-3 22-14-3 22-14-3 22-14-3 22-14-3 22-14-3 22-14-3 22-14-3 22-14-3 22-14-3 22-14-3 22-14-3 22-14-3 22-14-3 22-14-3 22-14-3 22-14-3 22-14-3 22-14-3 22-14-3 22-14-3 22-14-3 22-14-3 22-14-3 22-14-3 22-14-3 22-14-3 22-14-3 22-14-3 22-14-3 22-14-3 22-14-3 22-14-3 22-14-3 22-14-3 22-14-3 22-14-3 22-14-3 22-14-3 22-14-3 22-14-3 22-14-3 22-14-3 22-14-3 22-14-3 22-14-3 22-14-3 22-14-3 22-14-3 22-14-3 22-14-3 22-14-3 22-14-3 22-14-3 22-14-3 22-14-3 22-14-3 22-14-3 22-14-3 22-14-3 22-14-3 22-14-3 22-14-3 22-14-3 22-14-3 22-14-3 22-14-3 22-14-3 22-14-3 22-14-3 22-14-3 22-14-3 22-14-3 22-14-3 22-14-3 22-14-3 22-14-3 22-14-3 22-14-3 22-14-3 22-14-3 22-14-3 22-14-3 22-14-3 22-14-3 22-14-3 22-14-3 22-14-3 22-14-3 22-14-3 22-14-3 22-14-3 22-14-3 22-14-3 22-14-3 22-14-3 22-14-3 22-14-3 22-14-3 22-14-3 22-14-3 22-14-3 22-14-3 22-14-3 22-14-3 22-14-3 22-14-3 22-14-3 22-14-3 22-14-3 22-14-3 22-14-3 22-14-3 22-14-3 22-14-3 22-14-3 22-14-3 22-14-3 22-14-3 22-14-3 22-14-3 22-14-3 22-14-3 22-14-3 22-14-3 22-14-3 22-14-3 22-14-3 22-14-3 22-14-3 22-14-3 22-14-3 22-14-3 22-14-3 22-14-3 22-14-3 22-14-3 22-14-3 22-14-3 22-14-3 22-14-3 22-14-3 22-14-3 22-14-3 22-14-3 22-14-3 22-14-3 22-14-3 22-14-3 22-14-3 22-14-3 22-14-3 22-14-3 22-14-3 22-14-3 22-14-3 22-14-3 22-14-3 22-14-3 22-1	2 42 2 77 0 132 1 123 <b>op. Pass</b> -I Yds 0 80 0 121 0 192 2 87 1 208 1 145 0 143 1 274 1 146	0 0 1 1 0 0 1 1 1 1 2 2	Opp. Plays 64 61 75 84 72 68 78 88	370 341 353 566 Total Yds 361 291 422 417 469 380 333 526 506
O 26 N. CAROLINA N 02 at NC State N 09 APP. STATE N 16 WAKE FOREST N 23 at Clemson  1975 Reco  Date Opponent S 13 GEORGIA TECH S 20 at Duke S 27 GEORGIA O 04 BAYLOR O 11 VIRGINA O 18 at Ole Miss O 25 at LSU N 01 at NC State N 08 APP. STATE N 15 WAKE FOREST	W   W   L   W   W   W   W   W   W   W	27-42 21-18 34-21 21-39 <b>5 Inde</b> 23-17 24-16 20-28 24-13 41-14 35-29 6-24 421-28 34-39 37-26	41,500 32,285 27,677 52,575 penden 4tt 51,428 21,500 56,944 44,192 51,574 30,107 61,445 48,500 37,489 37,656	TV ABC-R	82 59 59 66 <b>Coa</b> <b>TMP</b> 70 - 65 65 82 61 75 65 77 58	Rankings SC Opp   - 18   20 -	26 20 23 21 Carler 5 SC FD 19 20 23 21 27 22 21 20 26 23	58 53 52 11 -SG Att 49 64 49 56 51 40 44 58 49 62	310 286 344 264 264 260 177 302 371 157 186 378 320 354	3 2 3 <b>Ca</b> <b>ing-</b> <b>TD</b> 1 3 1 3 4 2 0 2 3 4	20-11-1 4-3-0 18-8-1 23-7-3 <b>ptains: Je</b> -SC A-C-I 19-14-1 14-7-2 24-14-1 15-7-0 13-10-0 22-15-1 38-14-3 6-2-1 16-8-1 14-5-1	155 90 134 108 <b>Passin</b> <b>Yds</b> 223 95 180 79 186 164 196 28 178 129	0 0 2 0 antz TD 2 0 1 0 1 3 1 0 2 1	78 62 71 75 <b>SC</b> Plays 68 78 71 64 62 82 64 65 76	465 376 478 372 <b>y Mo</b> t <b>Total</b> <b>Yds</b> 402 355 357 381 557 321 382 378 498 471	25 24 19 26 <b>tt</b> <b>Opp</b> <b>FD</b> 16 18 25 24 27 22 16 26 30 25	-Opp I Att 1 1 57 3 4 57 3 62 2 55 1 53 2 74 3 50 1	28 64 21 33 <b>Rushin</b> <b>/ds TI</b> 81 70 03 30 61 35 90 52 60 81	gOlo A-Ct 5 2 22-14-6 3 20-9-4 3 15-12-2 22-14-6 3 14-10-1 25-17-1	2 42 2 77 0 132 1 123 <b>op. Pass</b> -I Yds 0 80 1 121 0 19 2 87 1 208 1 145 0 143 1 274 1 146 3 277	0 0 1 1 0 1 1 0 0 1 1 1 1 2 3	Opp. Plays 64 61 76 75 84 72 68 78 88 75	370 341 353 566 Total Yds 361 422 417 469 380 333 526 506 458
O 26 N. CAROLINA N 02 at NC State N 09 APP. STATE N 16 WAKE FOREST N 23 at Clemson  1975 Reco  Date Opponent S 13 GEORGIA TECH S 20 at Duke S 27 GEORGIA O 04 BAYLOR O 11 VIRGINA O 18 at Ole Miss O 25 at LSU N 01 at NC State N 08 APP. STATE	L W L rd: 7- W/L W W L W W U L L L	27-42 21-18 34-21 21-39 <b>5 Inde</b> 23-17 24-16 20-28 24-13 41-14 35-29 6-24 21-28 34-39 37-26 56-20	41,500 32,285 27,677 52,575 penden Att 51,428 21,500 56,944 44,192 51,574 30,107 61,445 48,500 37,489	TV ABC-R	82 59 59 66 <b>Coa</b> <b>TMP</b> 70 - 65 65 82 61 75 65 77	Rankings SC Opp   - 18   20 -	26 20 23 21 <b>Earler</b> <b>S SC</b> <b>FD</b> 19 20 23 21 27 22 21 20 26	58 58 53 52 <b>11</b> -SGAtt 49 64 49 56 51 40 44 58 49	310 286 344 264 264 268 179 260 177 302 371 157 186 378 320 354 458	3 2 3 <b>Ca</b> iing- TD 1 3 1 3 4 2 0 2 3	20-11-1 4-3-0 18-8-1 23-7-3 <b>ptains: Ju</b> -SC A-C-I 19-14-1 14-7-2 24-14-1 15-7-0 13-10-0 22-15-1 38-14-3 6-2-1 16-8-1	155 90 134 108 Passii Yds 223 95 180 79 186 164 196 28 178 129 158	0 0 2 0 antz TD 2 0 1 0 1 3 1 0 2	78 62 71 75 <b>SC</b> <b>Plays</b> 68 78 73 71 64 62 82 64 65	465 376 478 372 <b>y Mo</b> t <b>Total</b> <b>Yds</b> 402 355 357 381 557 321 382 378 498	25 24 19 26 <b>tt</b> <b>Opp</b> <b>FD</b> 16 18 25 24 27 22 16 26 30	-Opp I Att Y 57 3 62 4 1 1 73 4 57 3 62 2 57 2 57 2 57 2 74 3	28 64 21 33 <b>Rushin</b> 70 03 30 61 35 90 52 60 81 32	g- Opin A-Ct   3 20-9-9-1   4 3-2-14-3   5 18-9-2   2 22-14-3   5 15-12-2   2 25-19-3   14-10-1   25-17-1	2 42 2 77 0 132 1 123 2 P. P. Pass P. Pass 1 121 0 19 2 87 1 208 1 145 0 143 1 274 1 146 3 277 1 161	0 0 1 1 0 1 1 0 0 1 1 1 1 2 3 3 1	666 79 74 70 <b>Opp. Plays</b> 64 61 76 75 84 72 68 78 78 75	370 341 353 566 Total Yds 361 291 422 417 469 380 333 526 506 458
O 26 N. CAROLINA N 02 at NC State N 09 APP. STATE N 16 WAKE FOREST N 23 at Clemson  1975 Reco  Date Opponent S 13 GEORGIA TECH S 20 at Duke S 27 GEORGIA O 04 BAYLOR O 11 VIRGINA O 18 at Ole Miss O 25 at LSU N 01 at NC State N 08 APP. STATE N 15 WAKE FOREST N 22 CLEMSON	W/L W W L W W W L L L W W W L L L W W L L L W W W L L L W W W L L L W W W L L L W W W L L L W W W L L L W W W L L L W W W L L W W W L L L W W W L L L W W W L L W W W L L W W W L L W W W L L W W W L L W W W L L W W W L L W W W L W W W L W W L W W W L W W W W L W W W W W W W W W W W W W W W W W W W W	27-42 21-18 34-21 21-39 <b>5 Inde</b> 23-17 24-16 20-28 24-13 41-14 35-29 6-24 21-28 34-39 37-26 56-20	41,500 32,285 27,677 52,575 penden 51,428 21,500 56,944 44,192 51,574 30,107 61,445 48,500 37,489 37,656 57,197	TV ABC-R	82 59 59 66 <b>Coa</b> <b>TMP</b> 70 - 65 65 82 61 75 65 77 58 50	Rankings SC Opp   - 18   20 -	26 20 23 21 27 22 21 20 26 23 30	58 53 52 <b>1</b> -SCC <b>Att</b> 49 64 49 56 51 40 44 58 49 62 66	310 286 344 264 264 268 179 260 177 302 371 157 186 378 320 354 458	3 2 3 <b>Ca</b> <b>ing-</b> <b>TD</b> 1 3 4 2 0 2 3 4 3	20-11-1 4-3-0 18-8-1 23-7-3 ptains: Je -SC A-C-I 19-14-1 14-7-2 24-14-1 15-7-0 13-10-0 22-15-1 38-14-3 6-2-1 16-8-1 14-5-1 12-9-0	155 90 134 108 Passii Yds 223 95 180 79 186 164 196 28 178 129 158	0 0 2 0 <b>antz</b> <b>ng-</b> <b>TD</b> 2 0 1 0 1 3 1 0 2 1 5	78 62 71 75 <b>SC Plays</b> 68 78 73 71 64 62 82 64 65 76 78	465 376 478 372 <b>y Mo</b> <b>Total</b> <b>Yds</b> 402 355 357 381 557 321 382 378 498 471 616	25 24 19 26 tt Opp FD 16 18 25 24 27 22 16 26 30 25 23	-Opp I Att	28 64 21 33 <b>Rushin</b> 70 03 30 61 35 90 52 60 81 32	g- Op A-C 1 5-4-3 15-12-2 25-19-3 14-10-1 25-17-2 21-11-2 21-11-2 21-11-2 21-11-2 21-11-2 21-11-2 21-11-2 21-11-2 21-11-2 21-11-2 21-11-2 21-11-2 21-11-2 21-11-2 21-11-2 21-11-2 21-11-2 21-11-2 21-11-2 21-11-2 21-11-2 21-11-2 21-11-2 21-11-2 21-11-2 21-11-2 21-11-2 21-11-2 21-11-2 21-11-2 21-11-2 21-11-2 21-11-2 21-11-2 21-11-2 21-11-2 21-11-2 21-11-2 21-11-2 21-11-2 21-11-2 21-11-2 21-11-2 21-11-2 21-11-2 21-11-2 21-11-2 21-11-2 21-11-2 21-11-2 21-11-2 21-11-2 21-11-2 21-11-2 21-11-2 21-11-2 21-11-2 21-11-2 21-11-2 21-11-2 21-11-2 21-11-2 21-11-2 21-11-2 21-11-2 21-11-2 21-11-2 21-11-2 21-11-2 21-11-2 21-11-2 21-11-2 21-11-2 21-11-2 21-11-2 21-11-2 21-11-2 21-11-2 21-11-2 21-11-2 21-11-2 21-11-2 21-11-2 21-11-2 21-11-2 21-11-2 21-11-2 21-11-2 21-11-2 21-11-2 21-11-2 21-11-2 21-11-2 21-11-2 21-11-2 21-11-2 21-11-2 21-11-2 21-11-2 21-11-2 21-11-2 21-11-2 21-11-2 21-11-2 21-11-2 21-11-2 21-11-2 21-11-2 21-11-2 21-11-2 21-11-2 21-11-2 21-11-2 21-11-2 21-11-2 21-11-2 21-11-2 21-11-2 21-11-2 21-11-2 21-11-2 21-11-2 21-11-2 21-11-2 21-11-2 21-11-2 21-11-2 21-11-2 21-11-2 21-11-2 21-11-2 21-11-2 21-11-2 21-11-2 21-11-2 21-11-2 21-11-2 21-11-2 21-11-2 21-11-2 21-11-2 21-11-2 21-11-2 21-11-2 21-11-2 21-11-2 21-11-2 21-11-2 21-11-2 21-11-2 21-11-2 21-11-2 21-11-2 21-11-2 21-11-2 21-11-2 21-11-2 21-11-2 21-11-2 21-11-2 21-11-2 21-11-2 21-11-2 21-11-2 21-11-2 21-11-2 21-11-2 21-11-2 21-11-2 21-11-2 21-11-2 21-11-2 21-11-2 21-11-2 21-11-2 21-11-2 21-11-2 21-11-2 21-11-2 21-11-2 21-11-2 21-11-2 21-11-2 21-11-2 21-11-2 21-11-2 21-11-2 21-11-2 21-11-2 21-11-2 21-11-2 21-11-2 21-11-2 21-11-2 21-11-2 21-11-2 21-11-2 21-11-2 21-11-2 21-11-2 21-11-2 21-11-2 21-11-2 21-11-2 21-11-2 21-11-2 21-11-2 21-11-2 21-11-2 21-11-2 21-11-2 21-11-2 21-11-2 21-11-2 21-11-2 21-11-2 21-11-2 21-11-2 21-11-2 21-11-2 21-11-2 21-11-2 21-11-2 21-11-2 21-11-2 21-11-2 21-11-2 21-11-2 21-11-2 21-11-2 21-11-2 21-11-2 21-11-2 21-11-2 21-11-2 21-11-2 21-11-2 21-11-2 21-11-2 21-11-2 21-11-2 21-11-2 21-11-2 21-11-2 21-11-2 21-11-2 21-11-2 21-11-2 21-11-2 21-1	2 42 2 77 0 132 1 123 2 P.P. Pass P.P. Pass 0 80 1 121 0 19 2 87 1 208 1 145 0 143 1 274 1 146 3 277 1 161	0 0 1 1 0 1 1 0 0 1 1 1 1 2 3 3 1	666 79 74 70 <b>Opp. Plays</b> 64 61 76 75 84 72 68 78 78 75	370 341 353 566 Total Yds 361 291 422 417 469 380 333 526 506 458 393
O 26 N. CAROLINA N 02 at NC State N 09 APP. STATE N 16 WAKE FOREST N 23 at Clemson  1975 Reco  Date Opponent S 13 GEORGIA TECH S 20 at Duke S 27 GEORGIA O 04 BAYLOR O 11 VIRGINA O 18 at Ole Miss O 25 at LSU N 01 at NC State N 08 APP. STATE N 15 WAKE FOREST N 22 CLEMSON D 20 Miami (Ohio) Tangerine Bow	W   W   L   W   W   W   W   L   L   W   W	27-42 21-18 34-21 21-39 <b>5 Inde</b> Score 23-17 24-16 20-28 24-13 41-14 35-29 6-24 21-28 34-39 37-26 56-20 7-20	41,500 32,285 27,677 52,575 penden 51,428 21,500 56,944 44,192 51,574 30,107 61,445 48,500 37,489 37,656 57,197	TV	82 59 59 66 <b>Coa</b> <b>TMP</b> 70 - 65 65 82 61 75 58 50 68	Rankings SC Opp   - 18   20 -	26 20 23 21	58 58 53 52 <b>1</b> <b>-SC</b> <b>Att</b> 49 64 49 56 51 40 44 58 49 62 66 30	310 286 344 264 264 268 179 260 177 302 371 157 186 378 320 354 458	3 2 3 Ca iing- TD 1 3 4 2 0 2 3 4 3 1 3 1	20-11-1 4-3-0 18-8-1 23-7-3 ptains: Je -SC A-C-I 19-14-1 14-7-2 24-14-1 15-7-0 13-10-0 22-15-1 38-14-3 6-2-1 16-8-1 14-5-1 12-9-0	155 90 134 108 <b>eff Gr.</b> <b>Passii</b> <b>Yds</b> 223 95 180 79 186 164 196 28 178 129 158 228	0 0 2 0 <b>antz</b> <b>TD</b> 2 0 1 0 1 3 1 0 2 1 5 0	78 62 71 75 75 75 76 78 78 78 78 78 78 78 78 78 78 78 78 78	465 376 478 372 <b>y Mot</b> <b>Total</b> <b>Yds</b> 402 355 357 381 557 321 382 378 498 471 616 284	25 24 19 26 tt Opp FD 16 18 25 24 27 22 16 26 30 25 23 19	-Opp I Att Y 59 2 41 1 1 73 4 57 3 62 2 57 2 55 1 46 2 60 2	28 64 21 33 <b>Rushini</b> 81 70 03 30 61 52 60 81 32 38	g- Op A-C 1 5-4-3 15-12-2 13-10-1 25-17-2 13-10-1	2 42 2 77 0 132 1 123 2 P.P. Pass P.P. Pass 0 80 1 121 0 19 2 87 1 208 1 145 0 143 1 274 1 146 3 277 1 161	0 0 1 1 0 1 1 0 0 1 1 1 1 2 3 3 1	666 79 74 70 <b>Opp. Plays</b> 64 61 76 75 84 72 68 78 78 75	370 341 353 566 Total Yds 361 291 422 417 469 380 333 526 506 458 393
O 26 N. CAROLINA N 02 at NC State N 09 APP. STATE N 16 WAKE FOREST N 23 at Clemson  1975 Reco  Date Opponent S 13 GEORGIA TECH S 20 at Duke S 27 GEORGIA O 04 BAYLOR O 11 VIRGINA O 18 at Ole Miss O 25 at LSU N 01 at NC State N 08 APP. STATE N 15 WAKE FOREST N 22 CLEMSON D 20 Miami (Ohio) Tangerine Bow	W   W   L   W   W   W   W   W   W   W	27-42 21-18 34-21 21-39 <b>5 Inde</b> Score 23-17 24-16 20-28 24-13 41-14 35-29 6-24 21-28 34-39 37-26 56-20 7-20	41,500 32,285 27,677 52,575 penden 4tt 51,428 21,500 56,944 44,192 51,574 30,107 61,445 48,500 37,489 37,656 57,197 20,247	TV	82 59 59 66 <b>Coa</b> <b>TMP</b> 70 - 65 65 82 61 77 58 50 68	Rankings SC Opp	26 20 23 21	58 58 53 52 1 -SG Attt 49 64 49 56 51 40 44 49 62 66 30	310 286 344 264 2 E Rush Yds 179 260 371 157 186 378 378 458 56	3 3 2 3 <b>Ca</b> ing- TD 1 3 4 2 0 2 3 4 3 1	20-11-1 4-3-0 18-8-1 23-7-3 ptains: Je -SC A-C-I 19-14-1 14-7-2 24-14-1 15-7-0 13-10-0 22-15-1 38-14-3 6-2-1 14-5-1 12-9-0 29-18-1	155 90 134 108 eff Gri Vds 223 95 180 79 186 164 196 28 27 158 228	0 0 2 0 antz ng- TD 2 0 1 0 1 3 1 0 2 1 5 0	78 62 71 75 75 75 75 75 75 75 75 75 75 75 75 75	465 376 478 372 <b>y Moo</b> <b>Total</b> 402 355 357 381 557 321 382 471 616 284 <b>Total</b>	25 24 19 26 tt Opp FD 16 18 25 24 27 22 16 26 26 30 25 23 19 Opp Opp Opp Opp Opp Opp Opp Opp Opp Op	57 3 65 2 57 2 62 4 4 1 1 7 3 4 4 5 7 3 4 6 6 0 2 4 4 1 1 1 6 6 0 2 4 4 1 1 7 5 7 3 4 6 6 0 2 4 4 1 1 7 6 6 7 6 7 6 7 6 7 6 7 7 7 7 7 7 7	28 64 21 33 33 33 30 61 35 90 61 35 60 81 32 38	gO <sub>1</sub> Second	P. Passes 1 208	0 0 1 0 1 1 0 0 0 1 1 1 1 2 2 3 1 0	666 79 74 70 <b>Opp. Plays</b> 64 61 75 84 72 68 78 88 75 67 73	370 341 353 566 Total Yds 361 291 442 417 469 380 333 526 458 393 375
O 26 N. CAROLINA N 02 at NC State N 09 APP. STATE N 16 WAKE FOREST N 23 at Clemson  1975 Reco  Date Opponent S 13 GEORGIA TECH S 20 at Duke S 27 GEORGIA O 04 BAYLOR O 11 VIRGINA O 18 at Ole Miss O 25 at LSU N 01 at NC State N 15 WAKE FOREST N 22 CLEMSON D 20 Miami (Ohio) Tangerine Bow  1976 Reco	W/L W/V	27-42 21-18 34-21 21-39 <b>5 Inde</b> Score 23-17 24-16 20-28 24-13 41-14 35-29 6-24 21-28 34-39 37-26 56-20 7-20	41,500 32,285 27,677 52,575 penden 4tt 51,428 21,500 56,944 44,192 51,574 30,107 61,445 48,500 37,489 37,656 57,197 20,247 penden	TV	82 59 59 66 <b>Coa</b> <b>TMP</b> 70 - 65 65 82 61 75 58 50 68	Ranking: SC Opp 18 20	26 20 23 21	58 58 53 52 1 -SC Att 49 56 51 40 44 58 49 62 66 30	310 286 344 264 264 260 179 260 371 157 186 378 378 458 56	3 3 2 3 7 Ca ing-TD 1 3 4 2 0 2 3 4 3 1 Ca ing-TD	20-11-1 4-3-0 18-8-1 23-7-3 ptains: Je -SC A-C-I 19-14-1 14-7-2 24-14-1 15-7-0 13-10-0 22-15-1 38-14-3 6-2-1 14-5-1 12-9-0 29-18-1	155 90 134 108 Passin Yds 223 95 180 79 186 164 1996 28 178 179 158 228	0 0 2 0 mg- TD 2 0 1 0 1 3 1 0 2 1 5 0	78 62 71 75 75 75 75 75 75 75 75 75 75 75 75 75	465 376 478 372 <b>y Mot</b> Total Yds 402 355 357 321 382 378 471 616 284 Total Yds	25 24 19 26 tt Opp FD 16 18 25 24 27 22 16 30 25 23 19	57 3 65 2 57 2 62 4 4 1 1 1 5 5 9 2 4 1 1 1 5 5 7 3 6 2 2 5 5 7 2 5 5 5 1 2 7 4 3 5 0 1 1 1 1 1 1 1 1 1 1 1 1 1 1 1 1 1 1	28 64 21 33 33 <b>Rushin</b> 81 77 00 33 60 61 35 90 81 32 38 <b>Bill C</b> <b>Rushin</b>	gO <sub>1</sub> 5	2 422 777 0 135231 1 123 2 Pp. Passis 1 100 80 0 80 0 80 0 121 0 121 0 121 0 143 1 145 1 1	0 0 1 0 1 1 0 0 0 1 1 1 1 1 2 3 3 1 0	666 79 74 70 <b>Opp. Plays</b> 64 61 75 84 72 68 78 88 75 67 73	370 341 353 566 Total Yds 361 291 442 417 469 380 333 526 458 393 375 Total Yds
O 26 N. CAROLINA N 02 at NC State N 09 APP. STATE N 16 WAKE FOREST N 23 at Clemson  1975 Reco  Date Opponent S 13 GEORGIA TECH S 20 at Duke S 27 GEORGIA O 04 BAYLOR O 11 VIRGINA O 18 at Ole Miss O 25 at LSU N 01 at NC State N 08 APP. STATE N 15 WAKE FOREST N 22 CLEMSON D 20 Miami (Ohio) Tangerine Bow	W   W   L   W   W   W   W   W   W   W	27-42 21-18 34-21 21-39 <b>5 Inde</b> Score 23-17 24-16 20-28 24-13 41-14 35-29 6-24 21-28 34-39 37-26 56-20 7-20	41,500 32,285 27,677 52,575 penden 4tt 51,428 21,500 56,944 44,192 51,574 30,107 61,445 48,500 37,489 37,656 57,197 20,247	TV	82 59 59 66 <b>Coa</b> <b>TMP</b> 70 - 65 65 82 61 75 65 65 82 61 75 68 <b>Coa</b>	Ranking: SC Opp	26 20 23 21	58 58 53 52 1 -SC Att 49 56 51 40 44 58 49 62 66 30	310 286 344 264 2 E Rush Yds 179 260 371 157 186 378 378 458 56	3 3 2 3 <b>Ca</b> ing- TD 1 3 4 2 0 2 3 4 3 1	20-11-1 4-3-0 18-8-1 23-7-3 ptains: Je -SC A-C-I 19-14-1 14-7-2 24-14-1 15-7-0 13-10-0 22-15-1 38-14-3 6-2-1 16-8-1 14-5-1 12-9-0 29-18-1 ptains: St	155 90 134 108 Passin Yds 223 95 180 79 186 164 196 28 178 228 228 teve (	0 0 2 0 antz ng- TD 2 0 1 0 1 3 1 0 2 1 5 0	78 62 71 75 75 75 75 75 75 75 75 75 75 75 75 75	465 376 478 372 <b>y Moo</b> <b>Total</b> 402 355 357 381 557 321 382 471 616 284 <b>Total</b>	25 24 19 26 tt Opp FD 16 18 25 24 27 22 16 26 30 25 23 19 Occ Will Opp FD	57 3 65 2 65 62 4 4 1 1 7 59 2 4 1 1 1 5 57 3 6 6 2 2 5 5 5 1 2 6 6 0 2 2 1 1 1 1 1 1 1 1 1 1 1 1 1 1 1 1 1	28 64 21 33 33 Rushin 70 03 33 61 35 90 62 81 32 38 , Bill C Rushin 70 81 70 81 81 70 81 81 81 81 81 81 81 81 81 81 81 81 81	gO <sub>1</sub> 5	2 422 777 0 13331 123 	0 0 1 0 1 1 0 0 1 1 1 2 2 3 1 0	666 79 74 70 Opp. Plays 64 61 75 84 72 68 78 88 87 75 67 73	370 341 353 566 Total Yds 361 291 442 417 469 380 333 526 458 393 375 Total Yds
O 26 N. CAROLINA N 02 at NC State N 09 APP. STATE N 16 WAKE FOREST N 23 at Clemson  1975 Reco  Date Opponent S 13 GEORGIA TECH S 20 at Duke S 27 GEORGIA O 04 BAYLOR O 11 VIRGINA O 18 at Ole Miss O 25 at LSU N 01 at NC State N 08 APP. STATE N 15 WAKE FOREST N 22 CLEMSON D 20 Miami (Ohio) Tangerine Bow  1976 Reco  Date Opponent S 04 APP. STATE S 11 at Georgia Tech S 18 DUKE	W   W   L   W   W   W   W   W   W   W	27-42 21-18 34-21 21-39 <b>5 Inde</b> Score 23-17 24-16 20-28 24-13 41-14 35-29 6-24 21-28 34-39 37-26 56-20 7-20 <b>5 Inde</b> Score 21-10 27-17 24-6	41,500 32,285 27,677 52,575 penden Att 51,428 21,500 56,944 44,192 51,574 30,107 61,445 61,445 67,197 20,247 penden Att 44,536 38,923 52,237	TV	82 59 59 66 <b>Coa</b> <b>TMP</b> 70 - 65 65 82 61 77 58 50 68 <b>Coa</b>	Ranking:	26 20 23 21	58 58 53 52 <b>1</b> -SC Att 49 64 49 56 51 40 44 58 49 62 66 30 <b>1</b> -SC Att 49 62 66 63 60 64 64 64 64 64 64 64 64 64 64 64 64 64	310 286 344 264 E Rush Yds 179 260 177 302 371 157 186 378 320 354 458 56 E Rush Yds 378 379 371 157 186 378 379 379 379 379 379 379 379 379 379 379	3 3 2 3 To Ca ing-TD 1 3 4 2 0 2 3 4 3 1 To Ca ing-TD 2 1 2	20-11-1 4-3-0 18-8-1 23-7-3 ptains: Ju -SC A-C-I 19-14-1 14-7-2 24-14-1 15-7-0 13-10-0 22-15-1 38-14-3 6-2-1 16-8-1 14-5-1 12-9-0 29-18-1 ptains: Sr A-C-I 16-9-0 33-20-1 13-7-1	155 90 134 108 eff Gr. Passin Yds 223 395 180 79 186 164 4196 28 178 129 158 228 teve C Passin Yds 1111 286 101	0 0 2 0 mrg- TD 2 0 1 0 1 3 1 0 2 1 5 0 0 1 5 0 1	78 62 71 75 <b>SC Plays</b> 68 78 73 71 64 65 76 65 76 <b>SC Plays</b> 82 <b>SC Plays</b> 84 97 77	465 376 478 372 <b>y Moi</b> Total Yds 402 355 357 381 557 321 382 378 498 471 616 284 Total Yds 498 471 402 404 405 407 408 407 408 408 409 409 409 409 409 409 409 409 409 409	25 24 19 26 tt Opp FD 16 18 25 24 27 22 16 30 25 23 19 Opp FD 0 4 9 19 19 19 19 19 19 19 19 19 19 19 19 1	57 3 65 2 62 4 4 5 7 3 4 6 5 7 2 5 7 2 6 2 2 5 7 4 3 5 5 7 4 3 5 6 2 2 7 4 3 5 6 0 2 2 6 6 0 2 6 6 0 2 6 6 0 2 6 6 0 2 6 6 0 2 6 6 0 2 6 6 0 2 6 6 0 2 6 6 0 2 6 6 0 2 6 6 0 2 6 6 0 2 6 6 0 2 6 6 0 2 6 6 0 2 6 6 0 2 6 6 0 2 6 6 0 2 6 6 0 2 6 6 0 2 6 6 0 2 6 6 0 2 6 6 0 2 6 6 0 2 6 6 0 2 6 6 0 2 6 6 0 2 6 6 0 2 6 6 0 2 6 6 0 2 6 6 0 2 6 6 0 2 6 6 0 2 6 6 0 2 6 6 0 2 6 6 0 2 6 6 0 2 6 6 0 2 6 6 0 2 6 6 0 2 6 6 0 2 6 6 0 2 6 6 0 2 6 6 0 2 6 6 0 2 6 6 0 2 6 6 0 2 6 6 0 2 6 6 0 2 6 6 0 2 6 6 0 2 6 6 0 2 6 6 0 2 6 6 0 2 6 6 0 2 6 6 0 2 6 6 0 2 6 6 0 2 6 6 0 2 6 6 0 2 6 6 0 2 6 6 0 2 6 6 0 2 6 6 0 2 6 6 0 2 6 6 0 2 6 6 0 2 6 6 0 2 6 6 0 2 6 6 0 2 6 6 0 2 6 6 0 2 6 6 0 2 6 6 0 2 6 6 0 2 6 6 0 2 6 6 0 2 6 6 0 2 6 6 0 2 6 6 0 2 6 6 0 2 6 6 0 2 6 6 0 2 6 6 0 2 6 6 0 2 6 6 0 2 6 6 0 2 6 6 0 2 6 6 0 2 6 6 0 2 6 6 0 2 6 6 0 2 6 6 0 2 6 6 0 2 6 6 0 2 6 6 0 2 6 6 0 2 6 6 0 2 6 6 0 2 6 6 0 2 6 6 0 2 6 6 0 2 6 6 0 2 6 6 0 2 6 6 0 2 6 6 0 2 6 6 0 2 6 6 0 2 6 6 0 2 6 6 0 2 6 6 0 2 6 6 0 2 6 6 0 2 6 6 0 2 6 6 0 2 6 6 0 2 6 6 0 2 6 6 0 2 6 6 0 2 6 6 0 2 6 6 0 2 6 6 0 2 6 6 0 2 6 6 0 2 6 6 0 2 6 6 0 2 6 6 0 2 6 6 0 2 6 6 0 2 6 6 0 2 6 6 0 2 6 6 0 2 6 6 0 2 6 6 0 2 6 6 0 2 6 6 0 2 6 6 0 2 6 6 0 2 6 6 0 2 6 6 0 2 6 6 0 2 6 6 0 2 6 6 0 2 6 6 0 2 6 6 0 2 6 6 0 2 6 6 0 2 6 6 0 2 6 6 0 2 6 6 0 2 6 6 0 2 6 6 0 2 6 6 0 2 6 6 0 2 6 6 0 2 6 6 0 2 6 6 0 2 6 6 0 2 6 6 0 2 6 6 0 2 6 6 0 2 6 6 0 2 6 6 0 2 6 6 0 2 6 6 0 2 6 6 0 2 6 6 0 2 6 6 0 2 6 6 0 2 6 6 0 2 6 6 0 2 6 6 0 2 6 6 0 2 6 6 0 2 6 6 0 2 6 6 0 2 6 6 0 2 6 6 0 2 6 6 0 2 6 6 0 2 6 6 0 2 6 6 0 2 6 6 0 2 6 6 0 2 6 6 0 2 6 6 0 2 6 6 0 2 6 6 0 2 6 6 0 2 6 6 0 2 6 6 0 2 6 6 0 2 6 6 0 2 6 6 0 2 6 6 0 2 6 6 0 2 6 6 0 2 6 6 0 2 6 6 0 2 6 6 0 2 6 6 0 2 6 6 0 2 6 6 0 2 6 6 0 2 6 6 0 2 6 6 0 2 6 6 0 2 6 6 0 2 6 6 0 2 6 6 0 2 6 6 0 2 6 6 0 2 6 6 0 2 6 6 0 2 6 6 0 2 6 6 0 2 6 6 0 2 6 6 0 2 6 6 0 2 6 6 0 2 6 6 0 2 6 6 0 2 6 6 0 2 6 6 0 2 6 6 0 2 6 0 0 2 6 6 0 0 2 6 6 0 0 2 6 6 0 0 2 6 6 0 0 2 6 0 0 2 6 0 0 2 6 0 0 2 6 0 0 2 6 0 0 2 6 0 0 2 6 0 0 2 6 0 0 2 6 0 0 2 6 0 0 2 6 0 0 2 6 0 0 2 6 0 0 2 6 0 0 2	28 64 21 33 33 33 30 61 35 90 55 60 81 32 33 88 17 70 70 70 70 81 70 81 70 81 70 81 70 81 70 81 81 81 81 81 81 81 81 81 81 81 81 81	g- Opt A-Ct 3 20-94 3-22 22-14-3 22-13-7-2 21-11-2 13-10-10-10-10-10-10-10-10-10-10-10-10-10-	2 422 777 0 1323 1 123	0 0 1 1 0 1 1 0 0 1 1 1 1 2 3 3 1 0 0	0pp. Plays 64 61 75 84 72 68 78 88 75 67 73  Opp. Plays 66 67 67 67 67 67 67 67 67 67 67 67 67	370 341 353 566 Total Yds 361 422 417 469 380 506 458 393 375 Total Yds 479 182
O 26 N. CAROLINA N 02 at NC State N 09 APP. STATE N 16 WAKE FOREST N 23 at Clemson  1975 Reco  Date Opponent S 13 GEORGIA TECH S 20 at Duke S 27 GEORGIA O 04 BAYLOR O 11 VIRGINA O 18 at Ole Miss O 25 at LSU N 01 at NC State N 08 APP. STATE N 15 WAKE FOREST N 22 CLEMSON D 20 Miami (Ohio) Tangerine Bow  1976 Reco  Date Opponent S 04 APP. STATE S 11 at Georgia Tech S 18 DUKE S 25 at Georgia	W   W   L   W   W   W   W   W   W   W	27-42 21-18 34-21 21-39 <b>5 Inde</b> Score 23-17 24-16 20-28 24-13 41-14 35-29 6-24 21-28 37-26 56-20 7-20 <b>5 Inde</b> Score 21-10 27-17 24-6 12-20	41,500 32,285 27,677 52,575 penden 51,428 21,500 56,944 44,192 51,574 30,107 61,445 48,500 37,489 37,656 57,197 20,247 penden 44,536 38,923 52,237 59,925	TV	82 59 59 66 <b>Coa</b> <b>TMP</b> 70 - 65 65 82 61 75 58 50 68 <b>Coa</b> <b>TMP</b> 78 74	Ranking: SC Opp	26 20 23 21	58 58 53 52 1 -SG Att 49 64 49 56 51 40 44 58 49 62 66 30 1 -SG Att 49 64 49 64 49 64 49 64 49 64 49 64 49 64 49 64 49 64 64 64 64 64 64 64 64 64 64 64 64 64	310 286 344 264 2 E Rush Yds 179 260 371 157 186 378 378 458 56 E Rush Yds 320 171 299 156	3 3 2 3 Ca iing- TD 1 3 4 2 0 2 3 4 3 1 Ca iing- TD 2 1 2 2 2	20-11-1 4-3-0 18-8-1 23-7-3 ptains: Je -SC A-C-I 19-14-1 14-7-2 24-14-1 15-7-0 13-10-0 22-15-1 38-14-3 6-2-1 16-8-1 14-5-1 12-9-0 29-18-1 ptains: Si -SC A-C-I 16-9-0 33-20-1 13-7-1 21-12-2	155 90 134 108 eff Gri Yds 223 95 180 79 186 164 196 28 178 129 158 228 <b>Veteve C</b> Passii Yds 111 286 1123	0 0 2 0 mg- TD 2 0 1 3 1 0 2 1 5 0 0 1 5 0 1 5 0 1 5 0 1 5 0 1 1 5 0 0 1 1 1 1	78 62 71 75 <b>SC</b> Plays 68 73 71 64 65 76 78 59 <b>SC</b> Plays 84 97 77 71	465 376 478 372 <b>y Moo</b> Total Yds 402 355 381 557 321 382 471 616 284 Total Yds 471 471 471 472 473 474 474 474 475 477 479	25 24 19 26 tt Opp FD 16 18 25 24 27 22 16 26 26 30 25 23 19 Opp FD 14 9 9 15 17	57 3 65 2 62 4 4 5 60 2 60 2 60 2 60 2 60 60 2 60 60 60 60 60 60 60 60 60 60 60 60 60	28 64 21 33 33 Rushin 77 003 33 61 35 55 60 81 32 38 , Bill C	gO <sub>1</sub> 0 A-C <sub>1</sub> 3 12-14-6 5 8-6	22 422 77 70 1323 P.P. Passa 1 123 P.P. Passa 1 123 P.P. Passa 1 145 1 146 1 137 P.P. Passa 1 145 1 145 1 145 1 1 137 P.P. Passa 1 1 1 137 P.P. Passa 1 1 1 1 1 1 1 1 1 1 1 1 1 1 1 1 1 1 1	0 0 1 1 1 1 1 1 1 2 3 3 1 0 0 0 0 1 1 1 1 1 1 1 1 1 1 1 1 1	0pp. Plays 64 61 75 84 72 68 78 88 75 67 73  Opp. Plays 58 66 63 55	370 341 353 566 Total Yds 361 291 442 417 469 380 333 526 458 393 375 Total Yds 249 179 182 392
O 26 N. CAROLINA N 02 at NC State N 09 APP. STATE N 16 WAKE FOREST N 23 at Clemson  1975 Reco  Date Opponent S 13 GEORGIA TECH S 20 at Duke S 27 GEORGIA O 04 BAYLOR O 11 VIRGINA O 18 at Ole Miss O 25 at LSU N 01 at NC State N 08 APP. STATE N 15 WAKE FOREST N 22 CLEMSON D 20 Miami (Ohio) Tangerine Bow 1976 Reco  Date Opponent S 04 APP. STATE S 11 at Georgia Tech S 18 DUKE S 25 at Georgia O 02 at Baylor	W   W   L   W   W   W   W   W   W   L   L	27-42 21-18 34-21 21-39 5 Inde Score 23-17 24-16 20-28 24-13 41-14 35-29 6-24 21-28 34-39 37-26 56-20 7-20 5 Inde Score 21-10 27-17 24-6 12-20 17-18	41,500 32,285 27,677 52,575 penden 51,428 21,500 56,944 44,192 51,574 30,107 61,445 48,500 37,489 37,656 57,197 20,247 penden 44,536 38,923 52,237 59,925 34,500	TV	82 59 59 66 <b>Coa</b> <b>TMP</b> 70 - 65 65 82 61 75 58 50 68 <b>Coa</b> <b>TMP</b> 78 74 74 75	Rankings	26 20 23 21 27 29 20 23 30 19 26 FD 24 26 16 20 15	58 58 53 52 <b>Att</b> 49 64 49 56 51 40 44 49 62 66 30 <b>Att</b> 68 64 64 65 65 66 66 66 66 66 66 66 66 66 66 66	310 286 344 264 264 260 179 260 371 157 186 378 378 354 458 56 2 C Rush Yds 320 171 299 156 182	3 3 2 3 3 2 3 3 1 1 2 2 1 2 2 2 2 2 3 4 3 1 1 2 2 2 2 2 2 2 3 3 1 1 2 2 2 2 2 2	20-11-1 4-3-0 18-8-1 23-7-3 ptains: Je -SC A-C-I 19-14-1 14-7-2 24-14-1 15-7-0 13-10-0 22-15-1 38-14-3 6-2-1 16-8-1 14-5-1 12-9-0 29-18-1 ptains: St -SC A-C-I 16-9-0 33-20-1 13-7-1 21-12-2 12-5-0	155 90 134 108 eff Gri Vds 223 95 180 79 186 164 196 28 129 158 228 <b>Exercise</b> Vds 129 158 228 111 286 111 286 111 286 111 287 287 287 287 287 287 287 287 287 287	0 0 2 0 mg- TD 2 0 1 0 1 3 1 0 2 1 5 0 0 1 2 1 5 0 0 1 1 2 1 1 1 1 1 1 1 1 1 1 1 1 1 1 1	78 62 71 75 75 76 78 78 78 79 71 71 74	465 376 478 372 <b>y Mot</b> Total Yds 402 355 381 557 321 382 471 616 284 Total Yds 451 457 400 279 231	25 24 19 26 tt Opp FD 16 18 25 24 27 22 16 26 30 25 23 19 Opp FD 14 9 15 17 21	57 3 65 2 57 2 62 4 4 1 1 7 59 2 4 1 1 1 7 55 5 1 2 7 5 5 5 1 4 6 0 2 1 1 1 4 4 2 1 4 4 8 1 4 4 8 1 4 6 6 1 1 4 6 6 1 1 1 1 1 1 1 1 1 1 1	28 64 21 33 33 Rushin 81 77 003 30 61 35 90 81 32 38 <b>Bill C</b> Rushin 79 95 99 91 61	gO <sub>1</sub> gO <sub>1</sub> 3	22 422 77 0 1323 2 77 0 1323 2 77 1 123 2 87 1 123 2 87 1 208 8 0 143 1 145 1 146 1 1 137 2 1 161 1 1 137 2 1 161 1 1 1 137 2 1 1 161 1 1 1 1 1 1 1 1 1 1 1 1 1 1 1 1 1 1 1	0 0 1 0 1 1 0 0 1 1 1 1 2 3 3 1 0 0 0 0 0 1 1 1 0 0 0 0 0 0 0 0 0	0pp. Plays 64 61 75 84 72 68 78 88 87 76 73  Opp. Plays 58 66 63 55 64	370 341 353 566 Total Yds 361 291 442 417 469 380 333 526 458 393 375 Total Yds 249 179 182 392 308
O 26 N. CAROLINA N 02 at NC State N 09 APP. STATE N 16 WAKE FOREST N 23 at Clemson  1975 Reco  Date Opponent S 13 GEORGIA TECH S 20 at Duke S 27 GEORGIA O 04 BAYLOR O 11 VIRGINA O 18 at Ole Miss O 25 at LSU N 01 at NC State N 08 APP. STATE N 15 WAKE FOREST N 22 CLEMSON D 20 Miami (Ohio) Tangerine Bow  1976 Reco  Date Opponent S 04 APP. STATE S 11 at Georgia Tech S 15 B DUKE S 25 at Georgia O 02 at Baylor O 09 VIRGINIA	W   W   U   W   W   W   W   W   U   U	27-42 21-18 34-21 21-39 5 Inde Score 23-17 24-16 20-28 24-13 41-14 35-29 6-24 21-28 34-39 37-26 56-20 7-20 5 Inde Score 21-10 27-17 24-6 12-20 17-18 35-7	41,500 32,285 27,677 52,575 penden 51,428 21,500 56,944 44,192 51,574 30,107 61,445 48,500 37,489 37,656 57,197 20,247 penden 44,536 38,923 52,237 59,925 59,925 59,925 59,925 59,925 59,925	TV - ABC-R - ABC-R - ABC-R ABC-R -	82 59 59 66 <b>Coa</b> <b>TMP</b> 70 - 65 82 61 75 65 65 82 61 77 77 78 78 74 78 74 75 61	Rankings	26 20 23 21 27 29 20 26 23 30 19 24 26 16 20 23 23 23 24 26 25 25 25 25 26 25 25 25 25 25 25 25 25 25 25 25 25 25	58 58 53 52 <b>Att</b> 49 64 49 56 51 40 44 49 62 66 30 <b>Att</b> 68 64 64 65 65 65 66 66 66 66 66 66 66 66 66 66	310 286 344 264 268 179 260 371 157 186 378 378 458 56 2 Rush Yds 320 354 458 320 171 299 171 299 156 182 269	3 3 2 3 3 East See See See See See See See See See Se	20-11-1 4-3-0 18-8-1 23-7-3 ptains: Je -SC A-C-I 19-14-1 14-7-2 24-14-1 15-7-0 13-10-0 22-15-1 38-14-3 6-2-1 16-8-1 14-5-1 12-9-0 29-18-1 ptains: Si A-C-I 16-9-0 33-20-1 13-7-1 21-12-2 12-5-0 16-13-1	155 90 134 108 213 95 180 79 186 164 196 28 228 228 228 228 228 228 228 228 228	0 0 2 0 mg- TD 2 0 1 0 1 3 1 0 2 1 5 0 0 1 1 2 1 1 0 2 1 1 1 1 1 1 1 1 1 1 1	78 62 71 75 75 76 78 78 78 79 71 71 74 72	465 376 478 372 <b>y Mot</b> Total Yds 402 355 357 321 382 378 471 616 284 Total Yds 431 457 400 231 457 400 279 231 422	25 24 19 26 tt Opp FD 16 18 25 24 27 22 16 26 30 25 23 19 Opp FD 14 9 15 17 21 17 21 17 17 17 17 17 17 17 17 17 17 17 17 17	57 3 65 2 65 62 4 4 1 1 7 59 2 4 1 1 1 7 55 1 2 5 5 1 4 6 2 2 2 1 1 1 4 4 2 1 4 4 8 1 4 4 4 1 1 4 4 1 1 4 4 1 1 4 4 1 1 4 4 1 1 4 4 1 1 4 4 1 1 4 4 1 1 4 4 1 1 4 4 1 1 4 4 1 1 4 4 1 1 4 4 1 1 4 4 1 1 4 4 1 1 4 4 1 1 1 4 4 1 1 1 1 1 1 1 1 1 1 1 1 1 1 1 1 1 1 1 1	28 64 21 33 <b>Rushin</b> 70 03 30 61 35 90 81 32 38 <b>Bill C</b> <b>Rushin</b> 65 79 95 99 91 61	gO <sub>I</sub> 1 5-4-6 2 12-6 1 5-4-6 3 15-12 2 13-7 2 13-7 2 13-10	2 422 777 0 1352 1 123   2	0 0 1 1 0 1 0 0 1 1 1 1 2 2 3 1 0 0 0 0 0 0 0 0 0 0 0 0 0 0 0 0 0 0	Opp. Plays 64 61 75 84 72 68 78 88 75 67 73 Opp. Plays 58 66 67 67 67 67 67 67 67 67 67 67 67 67	370 341 353 566 Total Yds 361 291 469 380 333 526 458 393 375 Total Yds 249 179 182 249 179 182 392 308 196
O 26 N. CAROLINA N 02 at NC State N 09 APP. STATE N 16 WAKE FOREST N 23 at Clemson  1975 Reco  Date Opponent S 13 GEORGIA TECH S 20 at Duke S 27 GEORGIA O 04 BAYLOR O 11 VIRGINA O 18 at Ole Miss O 25 at LSU N 01 at NC State N 08 APP. STATE N 15 WAKE FOREST N 22 CLEMSON D 20 Miami (Ohio) Tangerine Bow 1976 Reco  Date Opponent S 04 APP. STATE S 11 at Georgia Tech S 18 DUKE S 25 at Georgia O 02 at Baylor	W   W   L   W   W   W   W   W   W   L   L	27-42 21-18 34-21 21-39 <b>5 Inde</b> 23-17 24-16 20-28 24-13 41-14 35-29 6-24 21-28 34-39 37-26 56-20 7-20 <b>5 Inde</b> <b>Score</b> 21-10 27-17 24-6 12-20 17-18 35-7 10-7	41,500 32,285 27,677 52,575 penden 51,428 21,500 56,944 44,192 51,574 30,107 61,445 48,500 37,489 37,656 57,197 20,247 penden 44,536 38,923 52,237 59,925 34,500	TV	82 59 59 66 <b>Coa</b> <b>TMP</b> 70 - 65 65 82 61 75 58 50 68 <b>Coa</b> <b>TMP</b> 78 74 74 75	Rankings	26 20 23 21 27 29 20 23 30 19 26 FD 24 26 16 20 15	58 58 53 52 1 -SC Attt 49 64 49 56 51 40 44 49 62 66 30 1 -SC Att 49 62 66 30 64 64 64 64 64 64 64 64 64 64 64 64 64	310 286 344 264 264 260 179 260 371 157 186 378 378 354 458 56 2 C Rush Yds 320 171 299 156 182	3 3 2 3 3 2 3 3 1 1 2 2 1 2 2 2 2 2 3 4 3 1 1 2 2 2 2 2 2 2 3 3 1 1 2 2 2 2 2 2	20-11-1 4-3-0 18-8-1 23-7-3 ptains: Je -SC A-C-I 19-14-1 14-7-2 24-14-1 15-7-0 13-10-0 22-15-1 38-14-3 6-2-1 16-8-1 14-5-1 12-9-0 29-18-1 ptains: St -SC A-C-I 16-9-0 33-20-1 13-7-1 21-12-2 12-5-0	155 90 134 108 eff Gri Vds 223 95 180 79 186 164 196 28 129 158 228 <b>Exercise</b> Vds 129 158 228 111 286 111 286 111 286 111 287 287 287 287 287 287 287 287 287 287	0 0 2 0 mg- TD 2 0 1 0 1 3 1 0 2 1 5 0 0 1 2 1 5 0 0 1 1 2 1 1 1 1 1 1 1 1 1 1 1 1 1 1 1	78 62 71 75 75 76 78 78 78 79 71 71 74	465 376 478 372 <b>y Mot</b> Total Yds 402 355 381 557 321 382 471 616 284 Total Yds 451 457 400 279 231	25 24 19 26 tt Opp FD 16 18 25 24 27 22 16 26 30 25 23 19 Opp FD 14 9 15 17 21	57 3 65 2 6 4 4 5 9 2 4 1 1 7 5 7 3 6 6 2 2 5 7 2 6 6 2 4 4 1 1 7 5 7 3 6 6 2 2 5 7 2 6 6 0 2 6 6 6 6 6 6 6 6 6 6 6 6 6 6 6	28 64 21 33 3	gO <sub>1</sub> 0 A-C <sub>1</sub> 3 20-9-1 4 3-2-2 5 18-9-2 2 25-19-3 3 14-10-1 1 25-17-2 2 13-10-1    urrier     O A-C <sub>1</sub> 2 8-0-1 1 16-7-2 2 8-0-1 1 16-7-2 2 16-10-1 1 18-12-2 1 18-12-2 1 18-12-2 1 18-12-2 1 18-12-3 1 18-12-3 1 18-12-3 1 18-12-3 1 18-12-3 1 18-12-3 1 18-12-3 1 18-12-3 1 18-12-3 1 18-12-3 1 18-12-3 1 18-12-3 1 18-12-3 1 18-12-3 1 18-12-3 1 18-12-3 1 18-12-3 1 18-12-3 1 18-12-3 1 18-12-3 1 18-12-3 1 18-12-3 1 18-12-3 1 18-12-3 1 18-12-3 1 18-12-3 1 18-12-3 1 18-12-3 1 18-12-3 1 18-12-3 1 18-12-3 1 18-12-3 1 18-12-3 1 18-12-3 1 18-12-3 1 18-12-3 1 18-12-3 1 18-12-3 1 18-12-3 1 18-12-3 1 18-12-3 1 18-12-3 1 18-12-3 1 18-12-3 1 18-12-3 1 18-12-3 1 18-12-3 1 18-12-3 1 18-12-3 1 18-12-3 1 18-12-3 1 18-12-3 1 18-12-3 1 18-12-3 1 18-12-3 1 18-12-3 1 18-12-3 1 18-12-3 1 18-12-3 1 18-12-3 1 18-12-3 1 18-12-3 1 18-12-3 1 18-12-3 1 18-12-3 1 18-12-3 1 18-12-3 1 18-12-3 1 18-12-3 1 18-12-3 1 18-12-3 1 18-12-3 1 18-12-3 1 18-12-3 1 18-12-3 1 18-12-3 1 18-12-3 1 18-12-3 1 18-12-3 1 18-12-3 1 18-12-3 1 18-12-3 1 18-12-3 1 18-12-3 1 18-12-3 1 18-12-3 1 18-12-3 1 18-12-3 1 18-12-3 1 18-12-3 1 18-12-3 1 18-12-3 1 18-12-3 1 18-12-3 1 18-12-3 1 18-12-3 1 18-12-3 1 18-12-3 1 18-12-3 1 18-12-3 1 18-12-3 1 18-12-3 1 18-12-3 1 18-12-3 1 18-12-3 1 18-12-3 1 18-12-3 1 18-12-3 1 18-12-3 1 18-12-3 1 18-12-3 1 18-12-3 1 18-12-3 1 18-12-3 1 18-12-3 1 18-12-3 1 18-12-3 1 18-12-3 1 18-12-3 1 18-12-3 1 18-12-3 1 18-12-3 1 18-12-3 1 18-12-3 1 18-12-3 1 18-12-3 1 18-12-3 1 18-12-3 1 18-12-3 1 18-12-3 1 18-12-3 1 18-12-3 1 18-12-3 1 18-12-3 1 18-12-3 1 18-12-3 1 18-12-3 1 18-12-3 1 18-12-3 1 18-12-3 1 18-12-3 1 18-12-3 1 18-12-3 1 18-12-3 1 18-12-3 1 18-12-3 1 18-12-3 1 18-12-3 1 18-12-3 1 18-12-3 1 18-12-3 1 18-12-3 1 18-12-3 1 18-12-3 1 18-12-3 1 18-12-3 1 18-12-3 1 18-12-3 1 18-12-3 1 18-12-3 1 18-12-3 1 18-12-3 1 18-12-3 1 18-12-3 1 18-12-3 1 18-12-3 1 18-12-3 1 18-12-3 1 18-12-3 1 18-12-3 1 18-12-3 1 18-12-3 1 18-12-3 1 18-12-3 1 18-12-3 1 18-12-3 1 18-12-3 1 18-12-3 1 18-12-3 1 18-12-3 1 18-12-3 1 18-12-3 1 18-12-3 1 18-12-3 1 18-12-3 1 18-1	22 422 77 0 1323 2 77 0 1323 2 77 1 123 2 87 1 123 2 87 1 208 8 0 143 1 145 1 146 1 1 137 2 1 161 1 1 137 2 1 161 1 1 1 137 2 1 1 161 1 1 1 1 1 1 1 1 1 1 1 1 1 1 1 1 1 1 1	0 0 1 0 1 1 1 0 0 1 1 1 1 2 2 3 1 0 0 0 0 0 0 0 0 0 0 0 0 0 0 0 0 0 0	0pp. Plays 64 61 75 84 72 68 78 88 75 67 73  Opp. Plays 58 66 63 55 64 65 69	370 341 353 566 Total Yds 361 291 442 417 469 380 333 526 458 393 375 Total Yds 249 179 182 392 308
O 26 N. CAROLINA N 02 at NC State N 09 APP. STATE N 16 WAKE FOREST N 23 at Clemson  1975 Reco  Date Opponent S 13 GEORGIA TECH S 20 at Duke S 27 GEORGIA O 04 BAYLOR O 11 VIRGINA O 18 at Ole Miss O 25 at LSU N 01 at NC State N 08 APP. STATE N 15 WAKE FOREST N 22 CLEMSON D 20 Miami (Ohio) Tangerine Bow  1976 Reco  Date Opponent S 04 APP. STATE S 11 at Georgia O 22 at Baylor O 30 VIRGINIA O 16 OLE MISS O 23 NOTRE DAME O 30 NC STATE	L   W   W   L   W   W   W   L   L   W   W	27-42 21-18 34-21 21-39 <b>5 Inde</b> Score 23-17 24-16 20-28 24-13 41-14 35-29 6-24 21-20 7-20 <b>5 Inde</b> Score 21-10 27-17 24-6 12-20 17-18 35-7 10-7 6-13 27-7	41,500 32,285 27,677 52,575 penden 51,428 21,500 56,944 44,192 51,574 30,107 61,445 48,500 37,489 37,656 57,197 20,247 penden 44,536 38,923 52,237 59,925 34,500 47,237 55,079 56,721 50,703	TV	82 59 59 66 <b>Coa</b> <b>TMP</b> 70 - 65 65 82 61 75 58 50 68 <b>Coa</b> <b>TMP</b> 78 74 78 74 75 61 73 - 43	Rankings - 18 - 18 - 18 18	26 20 23 21 27 29 20 23 30 19 26 26 26 20 26 26 26 26 27 29 26 26 27 29 26 27 29 26 27 29 20 26 27 20 26 27 20 26 27 20 26 27 20 26 27 20 26 27 20 26 27 20 26 27 20 26 27 20 26 27 20 26 27 20 26 27 20 26 27 20 26 27 20 26 27 20 26 27 20 26 27 20 26 27 20 26 27 20 26 27 20 26 27 20 26 27 20 26 27 20 26 27 20 26 27 20 26 27 20 26 27 20 26 27 20 26 27 20 26 27 20 26 27 20 26 27 20 26 27 20 26 27 20 26 27 20 26 27 20 26 27 20 26 27 20 26 27 20 26 27 20 26 27 20 26 27 20 26 27 20 26 27 20 26 27 20 26 27 20 26 27 20 26 27 20 26 27 20 26 27 20 26 27 20 26 27 20 26 27 20 26 27 20 26 27 20 26 27 20 26 27 20 26 27 20 26 27 20 26 27 20 26 27 20 26 27 20 26 27 20 26 27 20 26 27 20 26 27 20 26 27 20 26 27 20 26 27 20 26 27 20 26 27 20 26 27 20 26 27 20 26 27 20 26 27 20 26 27 20 26 27 20 26 27 20 26 27 20 26 27 20 26 27 20 26 27 20 26 27 20 26 27 20 26 27 20 26 27 20 26 27 20 26 27 20 26 27 20 26 27 20 26 27 20 26 27 20 26 27 20 26 27 20 26 27 20 26 27 20 26 27 20 26 27 20 26 27 20 26 27 20 26 27 20 26 27 20 26 27 20 26 27 20 26 27 20 26 27 20 26 27 20 26 27 20 26 27 20 26 27 20 26 27 20 26 27 20 26 27 20 26 27 20 26 27 20 26 27 20 26 27 20 26 27 20 26 27 20 26 27 20 26 27 20 26 27 20 26 27 20 26 27 20 26 27 20 26 27 20 26 27 20 26 27 20 26 27 20 26 27 20 26 27 20 26 27 20 26 27 20 26 27 20 26 27 20 26 27 20 26 27 20 26 27 20 26 27 20 26 27 20 26 27 20 26 27 20 26 27 20 26 27 20 26 27 20 26 27 20 26 27 20 26 27 20 26 27 20 26 27 20 26 27 20 26 27 20 26 27 20 26 27 20 26 27 20 26 27 20 26 27 20 20 20 20 20 20 20 20 20 20 20 20 20	58 58 53 52 1 -SC Attt 49 56 51 40 44 49 62 66 30 -SC Att 68 64 64 50 62 56 64 75 52 64 64 75 64 64 75 64 75 75 75 75 75 75 75 75 75 75 75 75 75	310 286 344 264 264 260 177 302 371 157 186 378 378 354 458 56 269 171 171 299 156 182 269 174 320 354 458 320 354 458 320 354 458 320 354 458 320 354 458 320 354 458 320 354 320 354 366 366 376 376 376 376 376 376 376 376	3 3 2 3 3 4 3 1 Ca ing-TD 2 1 2 2 2 2 3 0 0 0 2 2	20-11-1 4-3-0 18-8-1 23-7-3 ptains: Ju -SC A-C-I 19-14-1 14-7-2 24-14-1 15-7-0 13-10-0 22-15-1 38-14-3 6-2-1 16-8-1 14-5-1 12-9-0 29-18-1 ptains: Si -SC A-C-I 16-9-0 33-20-1 13-7-1 21-12-2 12-5-0 16-13-1 17-9-0 22-7-1 13-8-0	155 90 134 108 eff Gri Yds 223 95 180 79 186 164 196 28 178 129 158 228 28 28 28 28 49 153 86 90 72	0 0 2 0 2 0 1 1 0 1 3 1 0 2 1 1 5 0 0 1 1 2 1 1 2 1 1 1 2 1 1 1 1 1 1 1 1	78 62 71 75 <b>SC Plays</b> 68 78 73 71 64 65 76 78 59 <b>SC Plays</b> 84 97 77 71 74 72 64 80	465 376 478 372 <b>y Moi</b> Total Yds 402 355 357 381 557 321 498 471 616 284 471 616 284 431 4457 400 279 231 422 273 381	25 24 19 26 tt Opp FD 16 18 25 24 27 22 16 26 26 30 25 23 19 Opp FD 14 9 15 17 21 11 12 11 12 11 12 11 12 11 12 11 12 11 12 11 12 11 12 11 12 11 12 11 12 11 12 11 12 11 12 11 12 11 12 11 12 11 12 12	57 3 65 2 62 4 4 1 1 1 1 1 1 1 1 1 1 1 1 1 1 1 1 1	28 64 21 33 33 33 30 61 35 50 50 81 32 60 81 32 81 81 70 81 81 70 81 81 81 81 81 81 81 81 81 81 81 81 81	g- Op - Op	2 422 777 0 1323 1 123	0 0 1 1 1 1 1 1 1 1 1 1 1 1 1 1 1 1 1 1	Opp. Plays 64 61 75 84 72 68 78 88 75 67 73 Opp. Plays 58 66 63 55 64 65 69 71 57	370 341 353 566 Total Yds 361 422 417 469 380 506 458 393 375 Total Yds 249 179 182 392 308 196 197 182 308 199 199 199 199 199 199 199 19
O 26 N. CAROLINA N 02 at NC State N 09 APP. STATE N 16 WAKE FOREST N 23 at Clemson  1975 Reco  Date Opponent S 13 GEORGIA TECH S 20 at Duke S 27 GEORGIA O 04 BAYLOR O 11 VIRGINA O 18 at Ole Miss O 25 at LSU N 01 at NC State N 08 APP. STATE N 15 WAKE FOREST N 22 CLEMSON D 20 Miami (Ohio) Tangerine Bow 1976 Reco  Date Opponent S 04 APP. STATE S 11 at Georgia Tech S 18 DUKE S 25 at Georgia O 02 at Baylor O 09 VIRGINIA O 16 OLE MISS O 23 NOTRE DAME O 30 NC STATE N 13 WAKE FOREST	W   W   L   W   W   W   L   W   W   L   L	27-42 21-18 34-21 21-39 5 Inde 23-17 24-16 20-28 24-13 41-14 35-29 6-24 21-28 34-39 37-26 56-20 7-20 5 Inde 27-17 24-6 12-20 17-18 35-7 10-7 6-13 27-7 7-10	41,500 32,285 27,677 52,575 penden 51,428 21,500 56,944 44,192 51,574 30,107 61,445 48,500 37,489 37,656 57,197 20,247 penden 44,536 38,923 38,923 38,923 52,237 59,925 34,500 47,237 53,079 56,721 50,703 49,779	TV	82 59 59 66 <b>Coa</b> <b>TMP</b> 70 - 65 65 82 61 75 58 50 68 <b>Coa</b> <b>TMP</b> 78 74 75 61 73 - 43 46	Rankings	26 20 23 21	58 58 58 53 52 1 -SC Attt 49 64 49 566 51 40 444 58 62 666 30 -SC Attt 68 64 64 50 62 566 47 52 67 61	310 286 344 264 264 27 260 371 157 302 371 157 386 378 378 458 56 20 171 171 299 156 182 269 187 149 309 214	Ca ing- TD 1 3 1 3 4 2 0 0 2 3 4 3 1 1 Ca ing- TD 2 1 2 2 2 3 0 0 0 2 0 0 0 2 0	20-11-1 4-3-0 18-8-1 23-7-3 ptains: Je  -SC A-C-I 19-14-1 14-7-2 24-14-1 15-7-0 13-10-0 22-15-1 38-14-3 6-2-1 14-5-1 12-9-0 29-18-1  ptains: Si  -SC A-C-I 16-9-0 33-20-1 13-7-1 21-12-2 12-5-0 16-13-1 17-9-0 22-7-1 13-8-0 16-9-2	155 90 134 108 eff Gri Yds 223 95 180 79 186 164 196 28 178 129 158 228 129 153 86 90 72 95	0 0 2 0 0 0 1 0 1 1 3 1 0 0 0 1 1 1 0 0 1 1 1 0 0 1 1 1 0 0 1 1 1 0 0 1 1 1 1 0 0 1 1 1 1 0 0 1 1 1 1 1 1 1 1 1 1 1 1 1 1 1 1 1 1 1 1	78 62 71 75 <b>SC Plays</b> 68 73 71 64 65 76 78 59 <b>SC Plays</b> 84 97 77 71 74 72 64 72 64 74 80 76	465 376 478 372 <b>y Moi</b> Total Yds 402 355 381 557 321 382 471 616 284 471 616 284 431 457 400 279 231 422 273 381 392 393 393 393 493 493 493 493 493 493 493	25 24 19 26 tt Opp FD 16 18 25 24 27 22 16 26 26 30 25 23 19 Opp FD 14 9 9 15 17 21 12 11 16 17 17 18 19 19 19 19 19 19 19 19 19 19 19 19 19	57 3 65 2 62 4 4 1 1 4 5 5 7 3 6 6 2 2 5 5 7 2 6 6 2 4 4 1 1 4 4 1 4 4 4 1 4 4 3 3 8 8 1 4 1 1 1	28 64 21 33 3	gO <sub>1</sub> 5 8-6  gO <sub>1</sub> 6 8-6  gO <sub>1</sub> 6 8-6  1 5-4 6 15-4 6 15-12 7 13-7 7 12 21-11 7 15-12 7 13-10  1 16-7 7 1 16-7 7 1 18-12 7 16-10 7 17-7 7 1 19-6 7 19-6 7 19-6 7 19-6 7 19-6 7 19-6 7 19-6 7 19-6 7 19-6 7 19-6 7 19-6 7 19-6 7 19-6 7 19-6 7 19-6 7 19-6 7 19-6 7 19-6 7 19-6 7 19-6 7 19-6 7 19-6 7 19-6 7 19-6 7 19-6 7 19-6 7 19-6 7 19-6	22 422 77 0 1323 1 123  P.P. Passa 1 123  P.P. Passa 1 123  P.P. Passa 1 123  P.P. Passa 1 120  P.P. P	0 0 1 1 1 1 1 1 1 1 1 1 1 0 0 0	Opp. Plays 64 61 75 84 72 68 78 88 75 67 73 Opp. Plays 58 66 63 55 64 65 69 71 57 61	370 341 353 566 Total Yds 361 291 442 417 469 380 333 526 458 393 375 Total Yds 249 179 182 392 308 196 219 219 219 219 219 219 219 219
O 26 N. CAROLINA N 02 at NC State N 09 APP. STATE N 16 WAKE FOREST N 23 at Clemson  1975 Reco  Date Opponent S 13 GEORGIA TECH S 20 at Duke S 27 GEORGIA O 04 BAYLOR O 11 VIRGINA O 18 at Ole Miss O 25 at LSU N 01 at NC State N 08 APP. STATE N 15 WAKE FOREST N 22 CLEMSON D 20 Miami (Ohio) Tangerine Bow  1976 Reco  Date Opponent S 04 APP. STATE S 11 at Georgia O 22 at Baylor O 30 VIRGINIA O 16 OLE MISS O 23 NOTRE DAME O 30 NC STATE	W   W   L   W   W   W   L   L   W   W	27-42 21-18 34-21 21-39 5 Inde 23-17 24-16 20-28 24-13 41-14 35-29 6-24 21-28 34-39 37-26 56-20 7-20 5 Inde 27-17 24-6 12-20 17-18 35-7 10-7 6-13 27-7 7-10	41,500 32,285 27,677 52,575 penden 51,428 21,500 56,944 44,192 51,574 30,107 61,445 48,500 37,489 37,656 57,197 20,247 penden 44,536 38,923 52,237 59,925 34,500 47,237 55,079 56,721 50,703	TV	82 59 59 66 <b>Coa</b> <b>TMP</b> 70 - 65 65 82 61 75 58 50 68 <b>Coa</b> <b>TMP</b> 78 74 78 74 75 61 73 - 43	Rankings - 18 - 18 - 18 18	26 20 23 21 27 29 20 23 30 19 26 26 26 20 26 26 26 26 27 29 26 26 27 29 26 27 29 26 27 29 20 26 27 20 26 27 20 26 27 20 26 27 20 26 27 20 26 27 20 26 27 20 26 27 20 26 27 20 26 27 20 26 27 20 26 27 20 26 27 20 26 27 20 26 27 20 26 27 20 26 27 20 26 27 20 26 27 20 26 27 20 26 27 20 26 27 20 26 27 20 26 27 20 26 27 20 26 27 20 26 27 20 26 27 20 26 27 20 26 27 20 26 27 20 26 27 20 26 27 20 26 27 20 26 27 20 26 27 20 26 27 20 26 27 20 26 27 20 26 27 20 26 27 20 26 27 20 26 27 20 26 27 20 26 27 20 26 27 20 26 27 20 26 27 20 26 27 20 26 27 20 26 27 20 26 27 20 26 27 20 26 27 20 26 27 20 26 27 20 26 27 20 26 27 20 26 27 20 26 27 20 26 27 20 26 27 20 26 27 20 26 27 20 26 27 20 26 27 20 26 27 20 26 27 20 26 27 20 26 27 20 26 27 20 26 27 20 26 27 20 26 27 20 26 27 20 26 27 20 26 27 20 26 27 20 26 27 20 26 27 20 26 27 20 26 27 20 26 27 20 26 27 20 26 27 20 26 27 20 26 27 20 26 27 20 26 27 20 26 27 20 26 27 20 26 27 20 26 27 20 26 27 20 26 27 20 26 27 20 26 27 20 26 27 20 26 27 20 26 27 20 26 27 20 26 27 20 26 27 20 26 27 20 26 27 20 26 27 20 26 27 20 26 27 20 26 27 20 26 27 20 26 27 20 26 27 20 26 27 20 26 27 20 26 27 20 26 27 20 26 27 20 26 27 20 26 27 20 26 27 20 26 27 20 26 27 20 26 27 20 26 27 20 26 27 20 26 27 20 26 27 20 26 27 20 26 27 20 26 27 20 26 27 20 26 27 20 26 27 20 26 27 20 26 27 20 26 27 20 26 27 20 26 27 20 26 27 20 26 27 20 26 27 20 26 27 20 26 27 20 26 27 20 26 27 20 26 27 20 26 27 20 26 27 20 26 27 20 26 27 20 26 27 20 26 27 20 26 27 20 26 27 20 26 27 20 26 27 20 26 27 20 20 20 20 20 20 20 20 20 20 20 20 20	58 58 58 53 52 1 -SC Attt 49 64 49 566 51 40 444 58 62 666 30 -SC Attt 68 64 64 50 62 566 47 52 67 61	310 286 344 264 264 260 177 302 371 157 186 378 378 354 458 56 269 171 171 299 156 182 269 174 320 354 458 320 354 458 320 354 458 320 354 458 320 354 458 320 354 458 320 354 320 354 366 366 376 376 376 376 376 376 376 376	3 3 2 3 3 4 3 1 Ca ing-TD 2 1 2 2 2 2 3 0 0 0 2 2	20-11-1 4-3-0 18-8-1 23-7-3 ptains: Ju -SC A-C-I 19-14-1 14-7-2 24-14-1 15-7-0 13-10-0 22-15-1 38-14-3 6-2-1 16-8-1 14-5-1 12-9-0 29-18-1 ptains: Si -SC A-C-I 16-9-0 33-20-1 13-7-1 21-12-2 12-5-0 16-13-1 17-9-0 22-7-1 13-8-0	155 90 134 108 eff Gri Yds 223 95 180 79 186 164 196 28 178 129 158 228 129 153 86 90 72 95	0 0 2 0 2 0 1 1 0 1 3 1 0 2 1 1 5 0 0 1 1 2 1 1 2 1 1 1 2 1 1 1 1 1 1 1 1	78 62 71 75 <b>SC Plays</b> 68 78 73 71 64 65 76 78 59 <b>SC Plays</b> 84 97 77 71 74 72 64 80	465 376 478 372 <b>y Moi</b> Total Yds 402 355 357 381 557 321 498 471 616 284 471 616 284 431 4457 400 279 231 422 273 381	25 24 19 26 tt Opp FD 16 18 25 24 27 22 16 26 26 30 25 23 19 Opp FD 14 9 15 17 21 11 12 11 12 11 12 11 14 15 17 17 17 18 18 18 18 18 18 18 18 18 18 18 18 18	57 3 65 2 62 4 4 1 1 1 1 1 1 1 1 1 1 1 1 1 1 1 1 1	28 64 21 33 3	g- Op - Op	22 422 77 0 1323 1 123  P.P. Passa 1 123  P.P. Passa 1 123  P.P. Passa 1 123  P.P. Passa 1 120  P.P. P	0 0 1 1 1 1 1 1 1 1 1 1 1 0 0 0	Opp. Plays 64 61 75 84 72 68 78 88 75 67 73 Opp. Plays 58 66 63 55 64 65 69 71 57 61	370 341 353 566 Total Yds 361 422 417 469 380 506 458 393 375 Total Yds 249 179 182 392 308 196 197 182 308 199 199 199 199 199 199 199 19



1977 Recor	d: 5-	7 Inde	penden	it	Coa	ıch: .	Jim Ca	arlen			Ca	ptains: Je	erom	e Pr	ovenc	e, Dav	vid Pre	zioso						
						Ran	kings	sc	-sc	Rush	ing-	-sc	Passii	ng–	sc	Total	Орр	-Opp R	ushing	- –Opp	. Passir	ng–	Орр.	Total
Date Opponent		Score	Att	TV	TMP	SC	Opp			Yds					Plays	Yds	FD	Att Y			Yds		Plays	Yds
S 03 APP. STATE	W		50,114	-	79 73	-	-	23	57 61	301	4	15-9-0	183	1	72 70	487 306	16	51 30 55 23		10-4-1 15-3-1	51 26	0	51	359
S 10 GEORGIA TECH S 17 MIAMI (OHIO)	W	17-0 42-19	55,934 46,234	-	73 81	-	_	19 30	61 56	257 248	6	17-6-2 22-14-1	49 249	0	78 78	497	14 20	55 23 48 13				0 1	70 78	259 338
S 24 GEORGIA	L		56,784	_	78	_	_	15	48	98	0	34-17-1	177	1	82	275	16	63 20		12-5-0	75	0	75	336
O 01 EAST CAROLINA			52,813	ABC-R	83	-	-	19	59	225	1	19-9-1	92	0	78	317	13	52 1			82	0	66	241
O 08 DUKE	L		49,385	-	67	-	-	19		237	3	14-7-1		0	79	376	17	54 2			74	0	64	331
O 15 at Ole Miss	_ L		30,100	-	71	-	-	12	49	155	0	10-6-0	117	1	59	272	16	60 28			41	0	66	329
O 22 at North Carolin O 29 at NC State	аL	0-17 3-7	48,250 40,800	_	62	_	_	10 19	45 60	127 289	0	14-5-1 10-1-3	50 11	0	59 70	177 300	15 15	57 20 55 20			76 46	1	67 66	282 247
N 12 at Wake Forest	W		13,150	_	47	_	_	19	75	343	3	2-1-1	11	0		354	21	31 10				1	69	357
N 19 CLEMSON	L	27-31	56,410	ABC-R	64	-	15	17	52	250	3	20-8-2	149	1	72	399	18	51 2	24 3	20-14-0	178	1	71	402
N 26 at Hawaii	L	7-24	30,146		78	-	-	20	52	279	1	20-4-0	40	0	72	319	15	49 18	30 2	17-9-1	123	1	66	303
1978 Recor	d: 5-	5-1 Inc	depend	ent	Coa	ich: .	Jim Ca	arlen			Ca	ptains: B	ill Jar	ıus,	Tony	Penny	, Max	Runag	er					
D-4- 0	14//	<b>.</b>		T1/	TAAD		kings			Rush	_		Passi			Total	Opp	-Opp R			. Passir	_	Opp.	
<b>Date Opponent</b> S 09 FURMAN	W	. Score 45-10	<b>Att</b> 50,239	1 V	<b>TMP</b> 92	- SC	Opp	17	55	<b>Yds</b> 284	טו 5	<b>A-C-I</b> 11-6-0	68	1	Plays 76	<b>Yds</b> 352	<b>FD</b> 20	<b>Att Y</b> 47 13			<b>Yds</b> 127	טו 1	Plays 68	<b>Yds</b> 265
S 16 KENTUCKY	T		56,385	_	88	_	17	17		187	0	16-9-2	89	1	69	276	14	33 1:				1	55	295
S 23 at Duke	L	12-16	33,895	-	73	-	-	21	58	276	1	11-5-0	65	0	69	341	15	54 20	)1 2	11-3-1	52	0	64	288
S 30 GEORGIA	W		56,514	-	64	-	19	27	70	323	3	12-9-0	103	1	82	426	13	33 20				0	50	309
O 07 at Georgia Tech		3-6	36,128	-	-	-	-	14		213	0	7-2-1	9	0	62	222	13	50 20			75 50	0	59	282
O 14 OHIO O 21 OLE MISS	W	24-7 18-17	50,188 50,226	_	77 75	-	_	21 11	56 35	254 119	3 0	15-8-0 27-9-1	94 150	0	71 62	348 278	13 21	46 12 63 2		19-8-2 20-9-0	58 89	0	65 83	186 364
O 28 N. CAROLINA	L		55,104	_	70	_	_	14		165	0	19-9-3		3	58	320	22	64 2				3	82	394
N 04 at NC State	Ĺ		34,400	-	53	-	-	10		102	2	23-6-2		0	64	202	15	67 2		8-2-1	18	0	75	269
N 18 WAKE FOREST	W		42,762	-	78	-	-	22		455	4	7-4-0	54	1	66	509	19	43 13				1	74	322
N 25 at Clemson	L	23-41	63,050		58	-	10	19	53	310	2	12-4-1	70	1	65	380	24	70 39	97 5	5-4-0	42	0	75	439
1979 Recor	d: 8-	4 Inde	penden	ıt	Coa	ich: .	Jim Ca	arlen			Ca	ptains: B	II Lar	1e, F	red D	avid, S	Scott \	Nade						
Data Opponent	\A//I	Score	Att	TV	ТМР		kings			Rush	_		Passii			Total	Opp	-Opp R			. Passir Yds		Opp.	
Date Opponent S 08 at North Carolin		0-28	49,500	ESPN	77	- -	Opp	<b>FD</b> 14	49	<b>Yds</b> 149	0	26-9-2	99	0	<b>Plays</b> 75	<b>Yds</b> 248	<b>FD</b> 17	<b>Att Y</b> 53 23		<b>A-C-I</b> 14-9-0	94	1	Plays 67	<b>Yds</b> 332
S 15 W. MICHIGAN	W	24-7	50,137	-	79	_	_	21	60	221	2	13-6-1	86	1	73	307	9		57 1	11-5-1	72	0	50	139
S 22 DUKE	W	35-0	53,743	-	83	-	-	26	81	397	5	9-4-1	43	0	90	440	7		39 0	18-5-1	53	0	50	142
S 29 at Georgia	W		60,100	-	82	-	-	25	69	283	3	13-10-0	118	1	82	401	8		37 1	15-6-1		1	51	201
O 06 OKLAHOMA ST.	W		56,405	-	58	-	-	17		248	2	16-8-0	65	0	81	313	12	38 10				0	72	292
O 13 OLE MISS O 27 at Notre Dame	W L		56,407 59,075	-	80 58	-	- 14	15 15	50 62	251 270	3 1	4-3-0 9-2-0	53 68	0	54 71	304 338	26 24	49 20 36 1				0 1	74 80	422 530
N 03 NC STATE	W		56,409	_	56	_	-	19	63	362	4	7-2-0	37	0	70	399	22	50 19				0	74	322
N 10 at Florida State	Ĺ		49,490	-	70	19	7	9	40	214	1	12-3-0	51	0	52	265	23	45 17				1	83	381
N 17 WAKE FOREST	W	35-14	56,407	-	67	-	17	22		315	3	9-6-0	76	2	67	391	17	33 18	39 0	27-15-3		2	60	354
N 24 CLEMSON	W		56,887	ESPN	74	19	13	13	48	135	0	11-7-0	112	1	59	247	20	47 14			199	0	41	345
D 29 Missouri  Hall of Fame Bo	wl wl	14-24	62,785	IVIIZIOU	52	16	-	20	47	142	1	20-13-1	121	1	67	263	17	52 20	)9 2	11-7-0	72	1	63	281
1980 Recor	d: 8-	4 Inde	penden	t	Coa	ıch:	Jim Ca	arlen			Ca	ptains: C	huck	Alle	n. Geo	orge R	ogers							
				-			kings			Rush			Passii					-Opp R	ushing	Opp	. Passir	ng-	Орр.	Total
Date Opponent		Score	Att	TV	TMP	SC	Opp			Yds					Plays		FD	Att Y		A-C-I	Yds	TD	Plays	Yds
S 06 PACIFIC S 13 WICHITA STATE	W		56,211	-	- 06	-	-	18		354	5	14-5-0 9-7-0	64 97	0		418	11	25 -				0	65	281
S 20 at Southern Cal	W L		55,761 58,385	WOLO	86 69	20	4	24 16	64 42	430 130	8 1	13-5-0	62	2 1	73 67	527 267	6 14	30 1 54 18		22-7-3 13-5-0	60 65	1	52 67	136 254
S 27 at Michigan	W		104,213	-	-	-	17	22		176	2	15-9-1		0	70	294	24	50 17				2	80	378
O 04 NC STATE	W	30-10	56,581	-	70	18	-	27	62	322	4	18-12-0	150	0	80	472	17	35 17	73 1	22-10-2	130	0	57	267
O 11 DUKE	W		56,451	-	80	17	-	19		425	2	11-6-1	51	0	76	476	14		95 0			1	65	252
O 18 CINCINNATI	W		56,599	- ΛRC	77 68	15 14	-	20 15		424 263	6 1	6-4-0 13-2-1	45 25	0	59 63	469 288	18	48 1:				0	73 74	254 385
N 01 at Georgia N 08 CITADEL	L W		62,200 55,937	ABC -	68 -	14 15	4	15 32	55	263 344	1 4	13-2-1 21-10-0	25 181	0 2	63 80	288 525	18 19	56 20 50 2			179 78	0 1	63	385 335
N 15 WAKE FOREST	W		55,583	_	68	14	_	26		202	2	29-15-2		3	88	468	25		27 1			4		474
N 22 at Clemson	L		64,200	-	-	14	-	23		221	0	23-12-3		0	72	363	14	43 14				0	63	301
D 29 Pittsburgh <b>Gator Bowl</b>	L	9-37	72,287	ABC	-	18	3	17	40	116	0	27-11-3	168	1	67	284	22	40 10	55 2	35-17-3	233	2	75	398
	d. 6	6 Inda	nandan	.4	Con	chi	lim C	a rlan			Ca	ntaine: E	manı	ıal V	Manua	r Chu	el Cla	uahtai						
TOT KECOL	u. U-	Jiliue	penden		CUa		Jim Ca kings			Rush		ptains: Eı -sc	Passii					-Opp R		Onn	. Passir	1σ-	Onn	Total
Date Opponent		Score	Att	TV	ТМР	SC	Opp	FD	Att	Yds	ΤĎ	A-C-I	Yds	ΤD	Plays	Yds	FD	Att Y	ds TD	A-C-I	Yds	ΤD	Plays	Yds
S 05 at Wake Forest	W		29,300	-	70	-	-	19		271	1	18-9-0		1	79	426	12		17 1			0	53	267
S 12 OLE MISS	L ۱۸/		56,424	-	79 73	-	-	18		230	1	16-10-1		0	68 61	353	20 15	49 10				1	78 50	378
S 19 DUKE S 26 at Georgia	W L		56,321 82,100	-	73 85	-	- 17	13 10	33	186 65	2	10-4-0 24-13-2	54 110	0		240 175	15 22	31 1: 62 2:			89 100	0 1	59 74	207 354
O 03 PITTSBURGH	Ĺ		56,495	ABC-R	70	_	4	12	33	-52	1	34-17-2		3		183	20		18 0			6	79	394
O 10 at Kentucky	W	28-14	57,553	-	64	-	-	20		217	3	21-10-3		1	79	353	11		6 2		91	0		147
O 17 VIRGINIA	W		56,101	-	69	-	-	10		175	2	12-2-1	41	0	61	216	16		70 0			0	79	216
O 24 at North Carolin			50,500	- ADC D	50	-	3	20		166	3	17-16-0		1	69	361	22	43 2:				1	81	381
O 31 NC STATE N 07 PACIFIC	W L		56,517 51,679	ABC-R	70 68	-	-	13 15	48 37	85 12	1 1	14-6-4 24-10-2	39 223	0	62 61	124 235	14 26	45 15 30	59 1 76 0		84 335	0 3	65 88	243 411
N 21 CLEMSON	L		56,971	ESPN	52	-	2	17		105	1	28-9-2		1	69	205	23	64 2!			80	0		334
D 05 at Hawaii	Ĺ		43,958	-	76	-	-	13	39	78	1	20-7-2	78	0	59	222	19	50 14				3		335



1982 Reco	rd: 4-	7 Inde	penden	t	Coa	ıch:	Richa	rd Be	ell		Ca	ptains: T	im D	yche	s, An	drew	Prove	nce							
						Ran	kings	sc	-SC	Rush	ing-	-sc	Passi	ng-	SC	Total	Орр	-Op	p Rusi	hing-	-Opp	. Passi	ng-	Орр.	Total
Date Opponent	W/L	Score	Att	TV	TMP		Орр			Yds	_			_	Plays	Yds	FD		Yds	_		Yds	_	Plays	Yds
S 04 PACIFIC	W	41-6	61,254	-	85	-		19	53	278	1	27-15-1	134	3	80	362	20	26	75	0	49-20-1	204	0	<b>7</b> 5	279
S 11 RICHMOND	W	30-10	52,288	_	78	-	_	21	53	276	3	23-9-1	107	0	76	383	15	39	12	0	32-16-2	172	1	71	184
S 18 DUKE	L	17-30	66,928	-	75	-	-	17	47	170	2	36-15-3	165	0	83	335	15	40	103	0	25-16-0	188	3	65	291
S 25 GEORGIA	L	18-34	74,200	USA	75	_	7	18	49	166	0	27-15-2	187	2	76	353	26	62	292	3	13-8-0	128	2	75	420
O 02 CINCINNATI	W	37-10	59.148	_	_	_	_	14	48	252	1	8-2-0	117	2	56	369	21	36	94	1	50-28-2	237	0	86	331
O 16 FURMAN	L	23-28	56,244	_	71	_	_	20	52	231	1	28-16-0	161	2	80	392	18	46	194	1	23-10-2	133	2	69	327
O 23 at LSU	L	6-14	78.944	WOLO	59	_	14	16	49	145	1	27-10-3	118	0	76	263	12	47	129	0	22-12-0	127	2	69	256
O 30 at NC State	Ĺ		42,300	-	68	_	-	12	40	133	0		130	0	75	263	25	60	345	4	16-6-1	85	0	76	430
N 06 FLORIDA STATE	Ĺ		62,821	_	52	_	12	20	62	209	1	28-10-3	81	1	90	290	21	33	99	4	39-21-2	437	3	72	536
N 13 NAVY	w		51,662	_	50	_	-	12	65	318	2	9-3-0	8	0	74	326	17	49	158	1	25-13-2		1	74	275
N 20 at Clemson	Ĺ		64,700	USA	52	_	10	14		145	0	22-12-1	83	0	65	228	19	62	209	3	15-9-1		0	77	370
		0-24	04,700	UJA						143	0	22-12-1	0.5	0	03	220	13	02	203		15-5-1	101	-		370
1983 Reco	rd: 5-	6 Inde	penden	t	Coa	ich:	Joe M	orri	on		Ca	ptains: N			ah, Do	omini	que Bl	asin	game	e					
							kings		-SC	Rush	ing-	-SC	Passi			Total	Орр	-Op	p Rusl	hing-	-Opp	. Passi	ng-	Орр.	
Date Opponent	W/L	. Score	Att	TV	TMP	SC	Opp	FD	Att		TD		Yds		Plays	Yds	FD	Att	Yds		A-C-I			Plays	Yds
S 03 N. CAROLINA	L	8-24	72,400	-	82	-	11	12	35	115	0	17-10-2	86	1	52	201	21	59	210	2	18-13-0	166	1	77	376
S 10 MIAMI (OHIO)	W	24-3	63,475	-	81	-	-	17	51	169	2	13-10-1	179	1	64	348	19	42	47	0	40-24-1	221	0	82	268
S 17 at Duke	W	31-24	20,500	-	85	-	-	26	45	220	2	25-18-0	265	2	70	485	24	36	121	2	47-31-1	226	1	83	447
S 24 at Georgia	L	13-31	82,122	-	74	-	14	16	40	139	1	21-8-1	151	0	61	290	25	56	344	3	22-15-0	161	1	78	505
O 01 SOUTHERN CAL	. W	38-14	74,200	-	72	-	-	21	60	292	5	13-2-1	26	0	73	318	14	41	49	2	24-10-2	145	0	65	194
O 08 NOTRE DAME	L	6-30	74,500	ESPN	68	-	-	16	48	157	1	25-10-2	82	0	73	239	17	48	199	1	14-9-0	163	2	62	362
O 22 at LSU	L	6-20	71,951	WOLO	69	-	-	11	44	119	0	18-7-4	84	0	62	203	13	42	154	1	25-13-1	194	1	67	348
O 29 NC STATE	W	31-17	69,400	WTBS	67	-	-	17	50	156	2	26-13-4	194	0	76	350	13	40	107	2	35-21-5	262	0	75	369
N 05 at Florida State	L	30-45	55,542	-	55	-	-	23	37	256	2	29-17-1	207	2	66	463	27	65	298	3	15-9-1	198	2	80	496
N 12 NAVY	W	31-7	64,800	-	50	-	-	18	55	289	3	20-9-3	75	0	75	364	9	39	108	1	19-9-1	75	0	58	183
N 19 CLEMSON	L	13-22	74,550	ESPN	-	-	13	19	43	138	1	23-12-2	179	0	66	317	18	56	222	2	12-6-2	82	0	68	304
1984 Reco	rd: 10	)-2 Ind	epende	nt	Coa	ıch:	Joe M	orri	son		Ca	ptains: B	rvant	t Gill	iard. I	Del W	ilkes.	Harr	v Soı	ıth					
Final AP Ranking: 11							kings			Rush			Passi		•	Total			p Rusi		-Opp	. Passi	ng-	Орр.	Total
Date Opponent	W/I	Score	Att	TV	TMP		Орр			Yds	_				Plays	Yds	FD		Yds					Plays	Yds
S 08 CITADEL	W		71.200	-	76	-		21	44	203	2	21-13-1		2	65	481	17	34	93	0	38-20-1		3	72	274
S 22 DUKE	W	21-0	68.300	_	83	_	_	19	52	265	2	12-9-0		1	64	365	17	37	50	0	32-19-2		0	69	262
S 29 GEORGIA	W		74.325	_	72	_	12	18	55	165	2	17-11-1		0	72	360	12	39	147	0	20-10-1		1	59	272
O 06 KANSAS STATE	W		67.200	_	81	_	-	24	63	350	5	11-6-0	126	2	74	476	14	54	164	1	16-9-0	82	0	70	246
O 13 PITTSBURGH	W		73.100	KATZ	79	17	_	22	52	245	2	26-13-2	198	4	78	443	16	45	108	2	32-11-2	177	1	77	285
O 20 at Notre Dame	W		59.075	TCS-M	56	11	-	20	62	256	5	15-5-2	81	0	77	337	20	44	149	2	30-16-2	266	2	74	415
O 27 EAST CAROLINA			73.800	103 101	80	9	_	20	43	273	4	24-13-1	286	2	67	559	21	59	196	0	28-10-4	183	2	87	379
N 03 at NC State	W		46.200	_	49	5	_	27	55	295	3	22-12-0	239	1	77	534	27	52	244	2	24-14-0	192	1	77	436
			.,	ABC	74	5	11	15	50	235	2	18-9-0	239	2	68	474	25	38			49-22-7	348	1	87	493
N 10 FLORIDA STATE	W		75,000				11												145	1					
N 17 at Navy	L		27,234	TCS-M	46	2	-	21		102	2	32-18-4	286	1	79 72	388	19	47	196	3	22-11-2	156	2	69 71	352
N 24 at Clemson	W		80,500	ESPN	- 70	9		17	48	268	2	25-6-0	112	0	73	380	20	50	220	3	21-8-1	220	0	71	318
D 28 Oklahoma State	e L	14-21	82,138	ABC	70	7	9	15	42	104	0	21-8-1	194	1	63	298	21	43	165	1	42-25-1	211	2	85	376
Gator Bowl																									



#### BYU 13-0 1160 1. 2. Washington 11-1 1140 3. Florida 9-1-1 1092 4. Nebraska 10-2 1017 Boston College 10-2 932 Oklahoma 9-2-1 6. 883 7. Oklahoma State 10-2 864 8. SMU 10-2 761 UCLA 9-3 9. 613 10. Southern California 9-3 596 South Carolina 10-2 557 12. Maryland 9-3 552 13. Ohio State 9-3 497 14. Auburn 9-4 432 15. LSU 8-3-1 314 16. Iowa 8-4-1 228 7-3-2 Florida State 17. 207 18. Miami (Fla.) 8-5 166

19.

20.

Kentucky

Virginia

1984 Final A.P. Poll

9-3


8-2-2

152

119



1985 Reco	ord: 5-	6 Inde	penden	t	Coa	ch: J	loe M	orris	on		Ca	ptains: Tl	homa	as D	endy,	Jim D	esmo	nd,	Tony	Guy	ton				
						Ran	kings	sc	-sc	Rush	ing-		Passii			Total	Орр	-Op	p Rus	hing-	-Орр	. Passi	ng–	Орр.	Total
Date Opponent		Score	Att	TV	TMP		Opp		Att						Plays	Yds	FD	Att	Yds		A-C-I			Plays	Yds
A 31 CITADEL	W	56-17	. ,	-	80	-	-	27	62	440	5	21-10-0	196	2	83	636	16	25	54	1	41-23-2		1	66	331
S 07 APP STATE	W	20-13		ABC	86 85	18 15	- 19	24 13	52 39	171	1	25-17-1	307 35	1	77 63	478 202	16 22	42 61	262 324	1	16-5-3	62 183	0	58 85	324 507
S 21 MICHIGAN S 28 at Georgia	L .	21-35	74,200 82.122	ABC -	70	-	-	25	48	167 205	2	24-9-2 26-17-1	238	1	63 74	443	23	51	335	4	24-13-1 13-8-0	131	1	64	466
O 05 at Pittsburgh	Ĺ	7-42	32,277	ESPN	55	_	_	9	32	37	0	32-9-3		1	55	156	27	59	224	5	31-18-0	198	1	90	422
O 12 DUKE	W	28-7	71.150	-	73	_	_	17	52	227	2	15-8-2	103	1	67	330	18	44	63	1	31-18-3	143	0	75	206
O 26 at East Carolin			35.047	_	69	_	_	28	61	317	5	18-11-0	223	2	79	540	16	45	122	0	24-10-1		1	69	263
N 02 NC STATE	L		69,100	_	65	-	-	17	49	91	2	29-15-0	228	0	78	319	16	38	53	0	32-19-3	289	3	70	342
N 09 at Florida State	e L	14-56	54,121	ESPN	64	-	16	15	35	102	0	41-17-2	234	2	76	336	25	56	409	4	15-10-0	133	3	76	336
N 16 NAVY	W	34-31	69,542	-	65	-	-	24	73	398	4	9-4-1	63	0	82	461	28	41	146	3	44-26-1	307	1	85	453
N 23 CLEMSON	L	17-24	75,026	-	60	-	-	21	49	207	2	26-16-1	178	0	75	385	21	63	291	2	13-5-0	58	0	76	349
1986 Reco	ord: 3-	6-2 Inc	depende	ent	Coa	ch: J	loe M	orris	son		Ca	ptains: S	cott F	lagi	er, Ke	nneth	Robin	ıson	, Ant	hony	/ Smith				
						Ran	kings	SC	-SC	Rush	ing-	–SC	Passii	ng–	SC	Total	Орр	-Op	p Rus	hing-	-Орр	. Passi	ng-	Орр.	Total
Date Opponent	W/L	Score		TV	TMP		Орр	FD	Att	Yds					Plays	Yds	FD	Att	Yds		A-C-I	Yds		Plays	Yds
A 30 MIAMI (FLA.)	L		73,500	ESPN	65	-	3	15	32	39	0	38-18-4		2	70	266	21	40	169	3	32-17-1		1	72	400
S 06 at Virginia	L		34,700	JP-R	-	-	-	17	41	187	3	27-12-2		0	68	342	23	55	268	1	26-10-1	271	2	81	539
S 13 W. CAROLINA	W		65,731	-	85	-	-	29	60	213	3	25-17-1		3	85	473	20	16	5	0	49-23-2	317	3	65	322
S 27 GEORGIA O 04 NEBRASKA	L		74,200	ESPN	84 91	-	3	24 24	33 39	104 91	1 2	31-21-4		3 1	64 77	446 377	20 20	56 52	245 242	1 2	21-10-2 19-9-0	198	2	77 71	443 438
O 11 at Virginia Tech	L 1 T	24-27	73,109 40,700	_	54	-	-	24	44	149	1	38-26-1 37-20-1	286 394	2	81	543	15	40	130	1	23-12-2		1	63	305
O 25 EAST CAROLIN		38-3	68.327	_	64	_	_	23	33	111	0	28-21-1	390	5	61	501	16	46	177	0	22-9-1	53	0	68	230
N 01 at NC State	L		50,230	_	61	_	16	19	37	107	1	37-22-3		1	74	404	18	47	124	2	28-10-2		1	75	277
N 08 FLORIDA STATE		28-45		_	85	_	-	16	27	40	2	34-21-3	287	2	61	327	26	52	267	4	29-19-3	279	1	81	546
N 15 WAKE FOREST	W		64,186	_	47	-	-	28	52	228	2	29-21-2		3	81	502	19	25	50	1	37-18-2	148	2	62	198
N 22 at Clemson	Т	21-21	82,500	-	55	-	19	15	24	43	1	32-17-1	275	1	56	318	19	67	237	1	20-6-1	99	1	87	336
1987 Reco	ord: 8-	4 Inde	penden	t	Coa	ch: J	loe M	orris	on		Ca	ptains: B	rad E	dwa	ards, S	terlin	g Shar	ре							
Final AP Ranking: 15	5					Ran	kings	SC	-SC	Rush	ing-	-sc	Passii	ng–	SC	Total	Орр	-Op	p Rus	hing-	-Орр	. Passi	ng–	Орр.	Total
Date Opponent		Score	Att	TV	TMP		Орр	FD		Yds					Plays	Yds	FD		Yds		A-C-I			Plays	Yds
S 05 APP STATE	W	24-3	68,830	-	72	-	-	31	43	135	3	44-30-2		0	87	464	8	32	95	0	23-10-2	96	0	55	191
S 12 W. CAROLINA	W	31-6	66,573	-	73	-	-	22	33	168	1	37-18-4		3	73	425	15	33	38	0	42-18-1		0	75	231
S 26 at Georgia	L	6-13	82,122	-	82	-	20	21	25	68	0	51-29-2		0	76	374	18	56	131	1	13-8-1	110	0	69	241
O 03 at Nebraska	L	21-30		ESPN	62	-	2	18	22	14	1	36-17-3		2	58	242	24	68	268	-		138	1	85	406
O 10 VIRGINIA TECH O 17 VIRGINIA	W		73,150 67,638	-	73 73	-	-	29 25	32 51	151 286	3	47-29-0 33-19-4	351 286	1	79 84	502 572	10 18	30 37	86 96	1	31-16-2 36-18-1	210	0	61 73	187 306
O 24 EAST CAROLIN			69.131	-	73 74	-	-	25	43	116	4 3	34-21-1		1	77	541	15	38	196	0	34-21-3	104	0	64	300
O 31 NC STATE	A W	48-0	74,200	-	74 82	19	_	22	43 58	215	<i>5</i>	27-14-1		0	77 85	398	3	30	-13	0	21-7-3	49	0	51	36
N 14 at Wake Fores		30-0	34,720	_	68	14	_	24	50		2	37-20-2		0	87	451	4	18	-13	0	25-9-3	63	0	46	66
N 21 CLEMSON	W	20-7	75.043	ESPN	44	12	8	15	43	117	1	20-11-0	185	0	63	302	8	44	75	1	21-7-3	91	0	63	166
D 05 at Miami	Ĺ		63,317	ESPN	58	8	2	14	38	103	0	28-10-2		1	66	244	20	33	98	1	40-22-2	310	2	73	371
D 31 LSU	L		82,119	CBS	68	9	7	21	33	25	1	47-28-4	304	0	80	329	17	39	122	0	32-20-0	224	3	71	346
Gator Bowl			-																						



# 1987 Final A.P. Poll

	07 i iiidi 71		<b>0</b> 11
1.	Miami (Fla.)	12-0	1140
2.	Florida State	11-1	1071
3.	Oklahoma	11-1	1008
4.	Syracuse	11-0-1	966
5.	LSU	10-1-1	864
6.	Nebraska	10-2	825
7.	Auburn	9-1-2	795
8.	Michigan State	9-2-1	768
9.	UCLA	10-2	641
10.	Texas A&M	10-2	629
11.	Oklahoma State	10-2	542
12.	Clemson	10-2	537
13.	Georgia	9-3	423
14.	Tennessee	10-2-1	379
15.	South Carolina	8-4	306
16.	lowa	10-3	296
17.	Notre Dame	8-4	219
18.	Southern California	8-4	158
19.	Michigan	8-4	137
20.	Arizona State	7-4-1	48



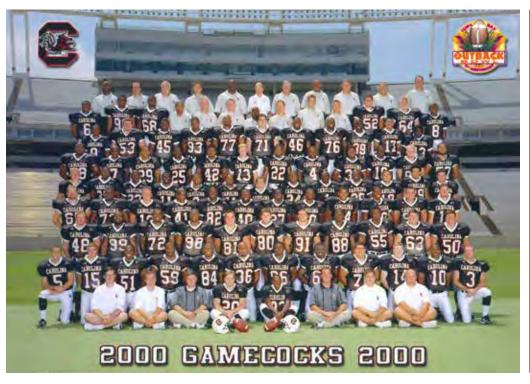
1988 Reco	rd: 8-4	4 Inde	penden	ıt	Coa	ıch: Jo	oe Me	orris	on		Cap	otains: R	andy	Har	well,	Kevin	Hend	rix, I	Robe	rt Ro	binson				
						Rank	ings	sc		Rushi		-SC	Passir	ng-	sc	Total	Орр	-Ор	p Rus	hing-	-Орр	. Passi		Орр.	
Date Opponent		Score	Att	TV	TMP		Орр			Yds					Plays	Yds	FD 15		<b>Yds</b>			Yds		Plays	
S 03 N. CAROLINA S 10 W. CAROLINA	W	31-10 38-0		-	80 77	19 16	-	23 25	41 59	166 256	2 4	38-23-0 22-15-0	290 196	2 1	79 81	456 452	15 6	31 26	139 34	1	39-14-0 28-11-1	126 89	0	70 54	265 123
S 17 E. CAROLINA	W	17-0	66,000	-	72	14	-	14	25	49	0	24-14-0	235	2	49	284	24	51	232	Ö	22-10-2		Ö	73	336
S 24 GEORGIA	W	23-10		-	80	14	6	24	28	76	1	43-28-1	321	1	71	397	14	41	102	1	26-16-1	139	0	67	241
O 01 APP. STATE	W		71,380	-	82	8	-	16	34	99	5	35-20-3		0	69	310	17	35	33	0	40-19-3	207	1	75	240
O 08 at Virginia Tech O 15 at Georgia Tech	W L	0-34	42,845 45,103	WTBS	50 70	8 8	-	18 15	27 28	0 91	1 0	55-23-5 35-15-4	263 151	1	82 63	263 242	14 21	37 52	74 192	2	43-17-3 22-14-0	143	1	80 74	217 362
O 29 at NC State	W	23-7	54,800	ESPN	50	17	-	20		184	1	23-13-1	172	1	85	356	12	24	27	1	40-17-3	252	0	64	279
N 05 FLORIDA STATE	L	0-59	75,000	ESPN	50	15	5	13	42	126	0	23-9-3	79	0	65	205	30	41	257	4	28-22-1	381	4	69	638
N 12 NAVY	W	19-8	66,000	-	60	-	-	13		108	1	33-16-1		0	66	278	10	47	96	1	20-6-1	65	0	67	
N 19 at Clemson D 28 Indiana	L L		84,867	JP-R	55 38	-	15	16 12	32 27	116 23	0 1	30-11-1 37-15-3		1	62 64	257 153	23 23	55 46	225 185	3 2	26-13-0 32-17-1	192	0 2	81	417 575
Liberty Bowl	L	10-34	39,210	RayCOIII	36	-	-	12	21	23	1	37-13-3	130	U	04	155	23	40	100	2	32-17-1	390	2	70	5/5
1989 Reco	rd: 6-4	4-1 Inc	depend	ent	Coa	ıch: S	parky	/ Wc	ods		Cap	otains: To	odd E	llis,	Scott	Wind	sor								
						Rank	ings	SC	-sc	Rushi	ng-	-sc	Passir	ng-	SC	Total	Орр	-Ор	p Rus	hing-	-Орр	. Passi	ng-	Орр.	Total
Date Opponent		Score	Att	TV	TMP	SC (	Орр			Yds					Plays	Yds	FD		Yds			Yds		Plays	
S 02 DUKE	W		74,232	-	86 85	-	-	21		183	3		192	0	75	375	26 17	26 49	104 143	1	43-29-3	350	2	69	454
S 09 VIRGINIA TECH S 16 at West Virginia	T L		71,842 66,015	-	69	_	12	16 19	30	111 82	1	23-10-1 40-21-2		1 3	58 70	247 338	29	58		2	33-16-1 24-18-0	212 258	0 2	82 82	355 589
S 23 GEORGIA TECH	W		70,018	_	79	_	-	21		171	1	33-21-0	185	1	82	356	16	24	145	0	32-17-2		1	56	320
S 30 at Georgia	W	24-20	80,961	-	66	-	23	17	43	107	1	16-11-0	126	2	59	233	22	52	158	1	25-13-2	134	2	77	292
O 07 E. CAROLINA	W		65,600	-	84	-	-	30		183	3	36-19-1	399	3	85	582	12	32	72	1	32-14-2		1	64	303
O 21 W. CAROLINA	W L		62,000 74.248	-	66 70	24 25	- 20	27 10	56 44	316 93	3 1	21-10-1	127	0	77 57	443 158	9 20	32 43	65 152	0 1	18-8-1 31-22-0	114 294	0	50 74	169 446
O 28 NC STATE N 04 at Florida State	L		61.852	-	78 79	-	6	12		132	0	13-4-1 26-12-1	65 105	1	69	237	28	31	134	2	49-26-2		1 3	74 75	501
N 11 at North Carolir			44,200	-	69	-	-	18		230	3	18-5-1	54	0	70	284	16	34	85	1	36-16-1		2	70	
N 18 CLEMSON	L	0-45	74,509	ESPN	45	-	15	11	35	119	0	15-7-3	36	0	50	155	24	63	355	5	9-8-1	111	1	72	466
1990 Reco	rd: 6-5	5 Inde	penden	ıt	Coa	ıch: S	parky	/ Wc	ods		Cap	otains: Ik	e Hai	rris,	Corey	Mille	er, Kur	t Wi	lson						
							ings	SC		Rushii	_		Passir	_		Total	Орр		p Rus	_	-Орр	. Passi	_	Орр.	Total
Date Opponent		Score	Att		TMP	SC (	Орр	FD		Yds					Plays	Yds	FD		Yds		A-C-I			Plays	
S 01 DUKE	W		71,606 73,500	GCN-R GCN-R	80 86	-	-	16 22	45	85	1	23-16-1		2	68	262 372	10 13	28 37	56 91	1	25-11-2		0	53	
S 08 N. CAROLINA S 22 at Virginia Tech	W		41,462	GCN-R	69	_	-	25		104 131	1 3	40-24-0 25-15-0	268 251	2	81 75	382	16	36		0	26-11-2 29-13-1		0 3	63 65	206 318
S 29 at Georgia Tech		6-27	46,011	ESPN	78	25	-	13	28	40	0	32-15-3	156	0	60	196	17	53	210	3	20-11-2		0	73	346
O 13 E. CAROLINA	W	37_7	62,000		74	_		33	75	11E	4	22 12 1	211	1	97	626	6	28	87	1	1771	ാറ	0	45	115
	vv			_			-			415	4	22-12-1									17-3-1	28			
O 20 CITADEL	L	35-38	63,000	-	60	-	-	20	40	193	3	23-16-1	287	2	63	480	20	63	271	5	10-7-0	125	0	73	396
O 20 CITADEL O 27 at NC State	L L	35-38 29-38	63,000 45,800	- - CCNLP	60 53	-	- - 12	20 22	40 29	193 105	3 1	23-16-1 46-27-1	287 356	2	63 75	461	22	63 51	271 244	5 3	10-7-0 24-14-0	125 215	0	73 75	396 459
O 20 CITADEL O 27 at NC State N 03 FLORIDA STATE	L L L	35-38 29-38 10-41	63,000 45,800 71,438	- GCN-R	60 53 78	-	- - 12	20 22 13	40 29 28	193 105 62	3 1 0	23-16-1 46-27-1 21-13-2	287 356 186	2 3 1	63 75 49	461 248	22 25	63 51 58	271 244 344	5 3 5	10-7-0 24-14-0 24-15-0	125 215 148	0 2 0	73 75 82	396 459 492
O 20 CITADEL O 27 at NC State	L L	35-38 29-38 10-41 38-13	63,000 45,800	GCN-R GCN-R	60 53	- - -		20 22	40 29	193 105	3 1	23-16-1 46-27-1	287 356 186 247	2	63 75	461	22	63 51	271 244 344	5 3	10-7-0 24-14-0	125 215 148	0	73 75	396 459
O 20 CITADEL O 27 at NC State N 03 FLORIDA STATE N 10 S. ILLINOIS	L L W	35-38 29-38 10-41 38-13 15-24	63,000 45,800 71,438 52,812	-	60 53 78 48	- - -	-	20 22 13 29	40 29 28 57 35	193 105 62 280	3 1 0 2	23-16-1 46-27-1 21-13-2 26-16-1	287 356 186 247 163	2 3 1 3	63 75 49 84	461 248 527	22 25 12	63 51 58 32 58	271 244 344 102	5 3 5 0	10-7-0 24-14-0 24-15-0 27-10-1	125 215 148 139	0 2 0 2	73 75 82 59 65	396 459 492 241
O 20 CITADEL O 27 at NC State N 03 FLORIDA STATE N 10 S. ILLINOIS N 17 at Clemson N 22 WEST VIRGINIA	L L W L	35-38 29-38 10-41 38-13 15-24 29-10	63,000 45,800 71,438 52,812 84,000	GCN-R ESPN	60 53 78 48 57 55	- - -	- 17 -	20 22 13 29 16 26	40 29 28 57 35 55	193 105 62 280 85 225	3 1 0 2 1 2	23-16-1 46-27-1 21-13-2 26-16-1 30-11-1	287 356 186 247 163 229	2 3 1 3 0 0	63 75 49 84 65 83	461 248 527 248 454	22 25 12 14 15	63 51 58 32 58	271 244 344 102 242	5 3 5 0 3	10-7-0 24-14-0 24-15-0 27-10-1 7-3-1	125 215 148 139 59	0 2 0 2 1	73 75 82 59 65	396 459 492 241 301
O 20 CITADEL O 27 at NC State N 03 FLORIDA STATE N 10 S. ILLINOIS N 17 at Clemson N 22 WEST VIRGINIA 1991 Reco	L L W L W	35-38 29-38 10-41 38-13 15-24 29-10	63,000 45,800 71,438 52,812 84,000 64,251 <b>depend</b>	GCN-R ESPN ent	60 53 78 48 57 55	- - - - - nch: S <sub> </sub>	- 17 - parky kings	20 22 13 29 16 26 <b>V</b> WC	40 29 28 57 35 55 <b>oods</b>	193 105 62 280 85 225	3 1 0 2 1 2 <b>Cap</b>	23-16-1 46-27-1 21-13-2 26-16-1 30-11-1 28-18-0 otains: Ja	287 356 186 247 163 229 <b>ay Kil</b> l	2 3 1 3 0 0	63 75 49 84 65 83 <b>Eddie</b>	461 248 527 248 454 Mille	22 25 12 14 15 er	63 51 58 32 58 34	271 244 344 102 242 167	5 3 5 0 3 1	10-7-0 24-14-0 24-15-0 27-10-1 7-3-1 22-10-2	125 215 148 139 59 136	0 2 0 2 1 0	73 75 82 59 65 55 <b>Opp.</b>	396 459 492 241 301 303 <b>Total</b>
O 20 CITADEL O 27 at NC State N 03 FLORIDA STATE N 10 S. ILLINOIS N 17 at Clemson N 22 WEST VIRGINIA 1991 Recol Date Opponent	L L W L W	35-38 29-38 10-41 38-13 15-24 29-10 <b>Score</b>	63,000 45,800 71,438 52,812 84,000 64,251 <b>lepend</b>	GCN-R ESPN ent	60 53 78 48 57 55 <b>Coa</b>	- - - - - nch: S <sub> </sub>	- 17 - <b>parky</b>	20 22 13 29 16 26 / Wo	40 29 28 57 35 55 <b>oods</b> -SC Att	193 105 62 280 85 225 <b>Rushii</b>	3 1 0 2 1 2 <b>Caj</b> <b>ng-</b> <b>TD</b>	23-16-1 46-27-1 21-13-2 26-16-1 30-11-1 28-18-0 otains: Ja -SC A-C-I	287 356 186 247 163 229 <b>Passir</b> <b>Yds</b>	2 3 1 3 0 0 <b>len,</b>	63 75 49 84 65 83 <b>Eddie</b> SC Plays	461 248 527 248 454 * Mille Total Yds	22 25 12 14 15 er Opp FD	63 51 58 32 58 34 - <b>Op</b>	271 244 344 102 242 167 p Rus	5 3 5 0 3 1 hing-	10-7-0 24-14-0 24-15-0 27-10-1 7-3-1 22-10-2 -Opp A-C-I	125 215 148 139 59 136	0 2 0 2 1 0	73 75 82 59 65 55 <b>Opp.</b> <b>Plays</b>	396 459 492 241 301 303 Total Yds
O 20 CITADEL O 27 at NC State N 03 FLORIDA STATE N 10 S. ILLINOIS N 17 at Clemson N 22 WEST VIRGINIA  1991 Recol  Date Opponent S 07 DUKE	L L W L W rd: 3-6	35-38 29-38 10-41 38-13 15-24 29-10 <b>Score</b> 24-24	63,000 45,800 71,438 52,812 84,000 64,251 <b>depend</b> Att 71,200	GCN-R ESPN ent	60 53 78 48 57 55 <b>Coa</b>	- - - - - nch: S <sub> </sub>	- 17 - parky kings	20 22 13 29 16 26 <b>VWC</b> <b>SC</b> <b>FD</b> 19	40 29 28 57 35 55 <b>oods</b> - <b>SC</b> Att	193 105 62 280 85 225 <b>Rushin</b> <b>Yds</b> 129	3 1 0 2 1 2 <b>Cap</b> <b>ng-</b> <b>TD</b> 0	23-16-1 46-27-1 21-13-2 26-16-1 30-11-1 28-18-0 <b>Dtains: Ja</b> -SC A-C-I 25-15-1	287 356 186 247 163 229 <b>ay Kil</b> <b>Passir</b> <b>Yds</b> 177	2 3 1 3 0 0 <b>len,</b> <b>rg–</b> <b>TD</b> 2	63 75 49 84 65 83 <b>Eddie</b> <b>SC</b> <b>Plays</b> 63	461 248 527 248 454 • Mille Total Yds 306	22 25 12 14 15 <b>Opp</b> <b>FD</b> 21	63 51 58 32 58 34 - <b>Op</b> <b>Att</b> 30	271 244 344 102 242 167 <b>P Rus</b> l <b>Yds</b> 45	5 3 5 0 3 1 <b>hing-</b> <b>TD</b>	10-7-0 24-14-0 24-15-0 27-10-1 7-3-1 22-10-2 	125 215 148 139 59 136 • Passi Yds 323	0 2 0 2 1 0 <b>ng</b> – <b>TD</b> 2	73 75 82 59 65 55 <b>Opp.</b> <b>Plays</b> 80	396 459 492 241 301 303 <b>Total</b> <b>Yds</b> 368
O 20 CITADEL O 27 at NC State N 03 FLORIDA STATE N 10 S. ILLINOIS N 17 at Clemson N 22 WEST VIRGINIA 1991 Recol Date Opponent	L L W L W rd: 3-6	35-38 29-38 10-41 38-13 15-24 29-10 <b>Score</b> 24-24 16-21	63,000 45,800 71,438 52,812 84,000 64,251 <b>lepend</b>	GCN-R ESPN ent	60 53 78 48 57 55 <b>Coa</b>	- - - - - nch: S <sub> </sub>	- 17 - parky kings	20 22 13 29 16 26 / Wo	40 29 28 57 35 55 <b>oods</b> -SC Att	193 105 62 280 85 225 <b>Rushii</b>	3 1 0 2 1 2 <b>Caj</b> <b>ng-</b> <b>TD</b>	23-16-1 46-27-1 21-13-2 26-16-1 30-11-1 28-18-0 <b>Dtains: Ja</b> -SC A-C-I 25-15-1	287 356 186 247 163 229 <b>ay Kili</b> <b>Passir</b> <b>Yds</b> 177 237	2 3 1 3 0 0 <b>len,</b>	63 75 49 84 65 83 <b>Eddie</b> SC Plays	461 248 527 248 454 * Mille Total Yds	22 25 12 14 15 er Opp FD	63 51 58 32 58 34 - <b>Op</b> Att 30 52	271 244 344 102 242 167 p Rus	5 3 5 0 3 1 hing-	10-7-0 24-14-0 24-15-0 27-10-1 7-3-1 22-10-2 -Opp A-C-I	125 215 148 139 59 136 . Passi Yds 323 176	0 2 0 2 1 0	73 75 82 59 65 55 <b>Opp.</b> <b>Plays</b>	396 459 492 241 301 303 <b>Total</b> <b>Yds</b> 368 372
O 20 CITADEL O 27 at NC State N 03 FLORIDA STATE N 10 S. ILLINOIS N 17 at Clemson N 22 WEST VIRGINIA  1991 Recoi  Date Opponent S 07 DUKE S 14 at West Virginia	L L W L W rd: 3-6	35-38 29-38 10-41 38-13 15-24 29-10 <b>6-2 Inc</b> <b>Score</b> 24-24 16-21 28-21	63,000 45,800 71,438 52,812 84,000 64,251 depend Att 71,200 51,989	GCN-R ESPN ent	60 53 78 48 57 55 <b>Coa</b> <b>TMP</b> 82 78	- - - - - nch: S <sub> </sub>	- 17 - parky kings	20 22 13 29 16 26 / Wc SC FD 19	40 29 28 57 35 55 <b>oods</b> -SC Att 38 27 41	193 105 62 280 85 225 <b>Rushii</b> <b>Yds</b> 129 76	3 1 0 2 1 2 <b>Cap</b> <b>ng-</b> <b>TD</b> 0 2	23-16-1 46-27-1 21-13-2 26-16-1 30-11-1 28-18-0 <b>Dtains: Ja</b> -SC A-C-I 25-15-1 34-18-0	287 356 186 247 163 229 <b>Passir</b> <b>Yds</b> 177 237 238	2 3 1 3 0 0 1 en, TD 2 0	63 75 49 84 65 83 <b>Eddie</b> <b>SC</b> <b>Plays</b> 63 61	461 248 527 248 454 * Mille Total Yds 306 313	22 25 12 14 15 <b>Opp</b> <b>FD</b> 21 23	63 51 58 32 58 34 - <b>Op</b> Att 30 52	271 244 344 102 242 167 <b>P Rus</b> <b>Yds</b> 45 196 200	5 3 5 0 3 1 <b>hing-</b> <b>TD</b> 1 2	10-7-0 24-14-0 24-15-0 27-10-1 7-3-1 22-10-2  -Opp A-C-I 50-32-0 24-15-3	125 215 148 139 59 136 . Passi Yds 323 176	0 2 0 2 1 0 <b>ng</b> - <b>TD</b> 2	73 75 82 59 65 55 <b>Opp.</b> <b>Plays</b> 80 76	396 459 492 241 301 303 <b>Total</b> <b>Yds</b> 368 372
O 20 CITADEL O 27 at NC State N 03 FLORIDA STATE N 10 S. ILLINOIS N 17 at Clemson N 22 WEST VIRGINIA  1991 Reco  Date Opponent S 07 DUKE S 14 at West Virginia S 21 VIRGINIA TECH S 28 at East Carolina O 05 EAST TENN. ST.	L L W L W rd: 3-6 W/L T L W L	35-38 29-38 10-41 38-13 15-24 29-10 <b>Score</b> 24-24 16-21 28-21 20-31 55-7	63,000 45,800 71,438 52,812 84,000 64,251 <b>depend</b> Att 71,200 51,989 68,200 33,100 55,832	GCN-R ESPN ent	60 53 78 48 57 55 <b>Coa</b> <b>TMP</b> 82 78 68 71 85	- - - - - nch: S <sub> </sub>	- 17 - parky kings	20 22 13 29 16 26 / Wc SC FD 19 18 18 28 26	40 29 28 57 35 55 <b>oods</b> <b>-SC</b> <b>Att</b> 38 27 41 40 52	193 105 62 280 85 225 <b>Rushii</b> <b>Yds</b> 129 76 90 130 362	3 1 0 2 1 2 <b>Cap</b> <b>TD</b> 0 2 2 2 7	23-16-1 46-27-1 21-13-2 26-16-1 30-11-1 28-18-0 >tains: Ja -SC A-C-I 25-15-1 34-18-0 24-17-0 47-30-2 17-12-0	287 356 186 247 163 229 <b>Passir</b> <b>Yds</b> 177 237 238 343 167	2 3 1 3 0 0 <b>len,</b> <b>TD</b> 2 0 2 1 1	63 75 49 84 65 83 <b>Eddie</b> <b>SC</b> <b>Plays</b> 63 61 65 87 69	461 248 527 248 454 * Mille Total Yds 306 313 328 473 529	22 25 12 14 15 <b>Opp</b> <b>FD</b> 21 23 24 19	63 51 58 32 58 34 - <b>Op</b> <b>Att</b> 30 52 41 32 27	271 244 344 102 242 167 P Rusi 45 196 200 154 51	5 3 5 0 3 1 <b>hing-</b> <b>TD</b> 1 2 1 0	10-7-0 24-14-0 24-15-0 27-10-1 7-3-1 22-10-2 	125 215 148 139 59 136 Passi Yds 323 176 203 347 179	0 2 0 2 1 0 <b>ng-</b> <b>TD</b> 2 1 2 4 1	73 75 82 59 65 55 <b>Opp.</b> <b>Plays</b> 80 76 75 63 65	396 459 492 241 301 303 <b>Total Yds</b> 368 372 403 501 230
O 20 CITADEL O 27 at NC State N 03 FLORIDA STATE N 10 S. ILLINOIS N 17 at Clemson N 22 WEST VIRGINIA  1991 Reco  Date Opponent S 07 DUKE S 14 at West Virginia S 21 VIRGINIA TECH S 28 at East Carolina O 05 EAST TENN. ST. O 12 LA. TECH	L L W L W rd: 3-6 W/L T L W L W T	35-38 29-38 10-41 38-13 15-24 29-10 <b>Score</b> 24-24 16-21 28-21 20-31 55-7 12-12	63,000 45,800 71,438 52,812 84,000 64,251 <b>lepend</b> Att 71,200 51,989 68,200 33,100 55,832 52,400	GCN-R ESPN ent	60 53 78 48 57 55 <b>Coa</b> <b>TMP</b> 82 78 68 71 85 82	- - - - - Rank SC (	- 17 - parky kings	20 22 13 29 16 26 <b>SC</b> <b>FD</b> 19 18 18 28 26 16	40 29 28 57 35 55 <b>oods</b> <b>-SC</b> Att 38 27 41 40 52 28	193 105 62 280 85 225 <b>Rushii</b> <b>Yds</b> 129 76 90 130 362 49	3 1 0 2 1 2 <b>Cap</b> <b>TD</b> 0 2 2 2 7 0	23-16-1 46-27-1 21-13-2 26-16-1 30-11-1 28-18-0 <b>&gt;tains: J</b> i <b>-SC</b> <b>A-C-I</b> 25-15-1 34-18-0 24-17-0 47-30-2 28-17-1	287 356 186 247 163 229 <b>Passir</b> <b>Yds</b> 177 237 238 343 167 260	2 3 1 3 0 0 0 <b>Ilen,</b> <b>TD</b> 2 0 2 1 1 2	63 75 49 84 65 83 <b>Eddie</b> <b>SC</b> <b>Plays</b> 63 61 65 87 69 56	461 248 527 248 454 * Mille Total Yds 306 313 328 473 529 309	22 25 12 14 15 <b>Opp</b> <b>FD</b> 21 23 24 19 11	63 51 58 32 58 34 Opl Att 30 52 41 32 27 42	271 244 344 102 242 167 P Rus Yds 45 196 200 154 51 166	5 3 5 0 3 1 hing- TD 1 2 1 0 0	10-7-0 24-14-0 24-15-0 27-10-1 7-3-1 22-10-2 -Opp A-C-I 50-32-0 24-15-3 34-21-2 39-18-4 30-19-2	125 215 148 139 59 136 Passi Yds 323 176 203 347 179 214	0 2 0 2 1 0 <b>ng-</b> <b>TD</b> 2 1 2 4 1	73 75 82 59 65 55 <b>Opp.</b> <b>Plays</b> 80 76 75 63 65 72	396 459 492 241 301 303 <b>Total Yds</b> 368 372 403 501 230 380
O 20 CITADEL O 27 at NC State N 03 FLORIDA STATE N 10 S. ILLINOIS N 17 at Clemson N 22 WEST VIRGINIA  1991 Recoi  Date Opponent S 07 DUKE S 14 at West Virginia S 21 VIRGINIA TECH S 28 at East Carolina O 05 EAST TENN. ST. O 12 LA. TECH O 19 GEORGIA TECH	L L W L W rd: 3-6 W/L T L W L W T W	35-38 29-38 10-41 38-13 15-24 29-10 <b>5-2 Inc</b> <b>Score</b> 24-24 16-21 28-21 20-31 55-7 12-12 23-14	63,000 45,800 71,438 52,812 84,000 64,251 <b>lepend</b> 71,200 51,989 68,200 33,100 55,832 52,400 67,220	GCN-R ESPN ent TV - - - - -	60 53 78 48 57 55 <b>Coa</b> <b>TMP</b> 82 78 68 71 85 82 83	- - - - - Rank SC (	- 17 - parky sings Opp - - - - - - -	20 22 13 29 16 26 <b>SC</b> <b>FD</b> 19 18 28 26 16 19	40 29 28 57 35 55 <b>oods</b> <b>-SC</b> Att 38 27 41 40 52 28 36	193 105 62 280 85 225 <b>Rushii</b> <b>Yds</b> 129 76 90 130 362 49 81	3 1 0 2 1 2 <b>Cap</b> <b>TD</b> 0 2 2 2 2 7 0 2	23-16-1 46-27-1 21-13-2 26-16-1 30-11-1 28-18-0 <b>&gt;tains: Ja</b> -SC A-C-1 25-15-1 34-18-0 24-17-0 47-30-2 17-12-0 28-17-1 32-18-0	287 356 186 247 163 229 <b>Passir</b> <b>Yds</b> 177 237 238 343 167 260 254	2 3 1 3 0 0 0 <b>len,</b> <b>TD</b> 2 0 2 1 1 2 1	63 75 49 84 65 83 <b>Eddie</b> <b>SC</b> <b>Plays</b> 63 61 65 87 69 56 68	461 248 527 248 454 * Mille Total Yds 306 313 328 473 529 309 335	22 25 12 14 15 <b>Opp</b> <b>FD</b> 21 23 24 19 11 19 23	-Opp Att 30 52 41 32 27 42 37	271 244 344 102 242 167 P Rus Yds 45 196 200 154 51 166 113	5 3 5 0 3 1 hing- TD 1 2 1 0 0 0 0	10-7-0 24-14-0 24-15-0 27-10-1 7-3-1 22-10-2 -Opp A-C-I 50-32-0 24-15-3 34-21-2 31-18-0 39-18-4 30-19-2 41-23-1	125 215 148 139 59 136 • Passi Yds 323 176 203 347 179 214 276	0 2 0 2 1 0 <b>ng–</b> <b>TD</b> 2 1 2 4 1 1	73 75 82 59 65 55 <b>Opp.</b> <b>Plays</b> 80 76 75 63 65 72 78	396 459 492 241 301 303 <b>Total</b> <b>Yds</b> 368 372 403 501 230 380 389
O 20 CITADEL O 27 at NC State N 03 FLORIDA STATE N 10 S. ILLINOIS N 17 at Clemson N 22 WEST VIRGINIA  1991 Reco  Date Opponent S 07 DUKE S 14 at West Virginia S 21 VIRGINIA TECH S 28 at East Carolina O 05 EAST TENN. ST. O 12 LA. TECH	L L W L W rd: 3-6 W/L T L W L W T	35-38 29-38 10-41 38-13 15-24 29-10 <b>5-2 Inc</b> <b>Score</b> 24-24 16-21 28-21 20-31 55-7 12-12 23-14 21-38	63,000 45,800 71,438 52,812 84,000 64,251 <b>lepend</b> Att 71,200 51,989 68,200 33,100 55,832 52,400	GCN-R ESPN ent	60 53 78 48 57 55 <b>Coa</b> <b>TMP</b> 82 78 68 71 85 82	- - - - - Rank SC (	- 17 - parky kings	20 22 13 29 16 26 <b>SC</b> <b>FD</b> 19 18 18 28 26 16	40 29 28 57 35 55 <b>oods</b> <b>-SC</b> Att 38 27 41 40 52 28	193 105 62 280 85 225 <b>Rushii</b> <b>Yds</b> 129 76 90 130 362 49	3 1 0 2 1 2 <b>Cap</b> <b>TD</b> 0 2 2 2 7 0	23-16-1 46-27-1 21-13-2 26-16-1 30-11-1 28-18-0 <b>&gt;tains: J</b> i <b>-SC</b> <b>A-C-I</b> 25-15-1 34-18-0 24-17-0 47-30-2 28-17-1	287 356 186 247 163 229 <b>Passir</b> <b>Yds</b> 177 237 238 343 167 260 254 254	2 3 1 3 0 0 0 <b>Ilen,</b> <b>TD</b> 2 0 2 1 1 2	63 75 49 84 65 83 <b>Eddie</b> <b>SC</b> <b>Plays</b> 63 61 65 87 69 56	461 248 527 248 454 * Mille Total Yds 306 313 328 473 529 309	22 25 12 14 15 <b>Opp</b> <b>FD</b> 21 23 24 19 11	-Opp Att 30 52 41 32 27 42 37 66	271 244 344 102 242 167 P Rus Yds 45 196 200 154 51 166	5 3 5 0 3 1 hing- TD 1 2 1 0 0	10-7-0 24-14-0 24-15-0 27-10-1 7-3-1 22-10-2 -Opp A-C-I 50-32-0 24-15-3 34-21-2 39-18-4 30-19-2	125 215 148 139 59 136 • Passi Yds 323 176 203 347 179 214 276 132	0 2 0 2 1 0 <b>ng-</b> <b>TD</b> 2 1 2 4 1	73 75 82 59 65 55 <b>Opp.</b> <b>Plays</b> 80 76 75 63 65 72	396 459 492 241 301 303 <b>Total</b> <b>Yds</b> 368 372 403 501 230 380 389 436
O 20 CITADEL O 27 at NC State N 03 FLORIDA STATE N 10 S. ILLINOIS N 17 at Clemson N 22 WEST VIRGINIA  1991 Recol  Date Opponent S 07 DUKE S 14 at West Virginia S 21 VIRGINIA TECH S 28 at East Carolina O 05 EAST TENN. ST. O 12 LA. TECH O 19 GEORGIA TECH N 02 NC STATE	L L W L W rd: 3-6 W/L T L W L W T W L	35-38 29-38 10-41 38-13 15-24 29-10 <b>Score</b> 24-24 16-21 28-21 20-31 55-7 12-12 23-14 21-38 10-38 17-21	63,000 45,800 71,438 52,812 84,000 64,251 depend *** *** *** *** *** *** *** *** *** *	GCN-R ESPN ent TV - - - - - - - - - - - -	60 53 78 48 57 55 <b>Coa</b> <b>TMP</b> 82 78 86 88 71 85 82 83 64 52 75		- 17 - parky kings Opp - - - - - - - 19 1	20 22 13 29 16 26 <b>SC</b> <b>FD</b> 19 18 28 26 16 19 11 15 21	40 29 28 57 35 55 oods -SC Att 38 27 41 40 52 28 36 12 30 36	193 105 62 280 85 225 <b>Rushii</b> <b>Yds</b> 129 76 90 130 362 49 81 40 92 89	3 1 0 2 1 2 2 <b>Cap</b> <b>TD</b> 0 2 2 2 7 0 2 1 0 0	23-16-1 46-27-1 21-13-2 26-16-1 30-11-1 28-18-0 >>tains: Ja -SC AC-I 25-15-1 34-18-0 24-17-0 47-30-2 17-12-0 28-17-1 32-18-0 37-24-0 36-15-1 41-24-1	287 356 186 247 163 229 <b>Passir</b> <b>Yds</b> 177 237 238 343 167 260 254 254 216 243	2 3 1 3 0 0 0 1 1 2 1 2 1 2 1 2 1 2	63 75 49 84 65 83 <b>Eddie</b> SC Plays 63 61 65 87 69 56 68 49 66 77	461 248 527 248 454 <b>* Mille</b> <b>Total</b> <b>Yds</b> 306 313 328 473 529 335 294 308 332	22 25 12 14 15 <b>Opp FD</b> 21 23 24 19 11 19 23 23 23 23 16	-Opp Att 30 52 41 32 27 42 37 66 36 42	271 244 344 102 242 167 <b>P Rusi</b> <b>Yds</b> 45 196 200 154 51 166 113 304 210 192	5 3 5 0 3 1 hing- TD 1 2 1 0 0 0 0 3 3	10-7-0 24-14-0 24-15-0 27-10-1 7-3-1 22-10-2 -Opp A-C-1 50-32-0 24-15-3 34-21-2 31-18-0 39-18-4 30-19-2 41-23-1 18-8-0	125 215 148 139 59 136 • Passi Yds 323 176 203 347 179 214 276 132 187	0 2 0 2 1 0 <b>ng-</b> <b>TD</b> 2 1 2 4 1 1 2 2	73 75 82 59 65 55 <b>Opp.</b> <b>Plays</b> 80 76 75 63 65 72 78 84 73 66	396 459 492 241 303 <b>Total Yds</b> 368 372 403 501 230 380 389 436 397 311
O 20 CITADEL O 27 at NC State N 03 FLORIDA STATE N 10 S. ILLINOIS N 17 at Clemson N 22 WEST VIRGINIA  1991 Recol  Date Opponent S 07 DUKE S 14 at West Virginia S 21 VIRGINIA TECH S 28 at East Carolina O 05 EAST TENN. ST. O 12 LA. TECH O 19 GEORGIA TECH N 02 NC STATE N 09 at Florida State N 16 at North Carolin N 23 CLEMSON	L L W L W rd: 3-6 W/L T L W L W T W L	35-38 29-38 10-41 38-13 15-24 29-10 <b>Score</b> 24-24 16-21 28-21 20-31 55-7 12-12 23-14 21-38 10-38 17-21	63,000 45,800 71,438 52,812 84,000 64,251 <b>depend</b> 71,200 51,989 68,200 33,100 55,832 52,400 67,220 67,900 60,244	GCN-R ESPN ent TV - - - - - - - - - - - -	60 53 78 48 57 55 <b>Coa</b> <b>TMP</b> 82 78 68 71 85 82 83 64 52		- 17 - parky kings Opp - - - - - - - 19 1	20 22 13 29 16 26 <b>SC</b> <b>FD</b> 19 18 28 26 16 19 11	40 29 28 57 35 55 <b>oods</b> <b>-SC</b> Att 38 27 41 40 52 28 36 12 30	193 105 62 280 85 225 <b>Rushii</b> <b>Yds</b> 129 76 90 130 362 49 81 40 92	3 1 0 2 1 2 <b>Cap</b> <b>ng-</b> <b>TD</b> 0 2 2 2 7 0 2 1 0	23-16-1 46-27-1 21-13-2 26-16-1 30-11-1 28-18-0 <b>&gt;&gt;tains: Ja</b> -SC A-C-1 25-15-1 34-18-0 24-17-0 47-30-2 17-12-0 28-17-1 32-18-0 37-24-0 36-15-1	287 356 186 247 163 229 <b>Passir</b> <b>Yds</b> 177 237 238 343 167 260 254 254 216 243	2 3 1 3 0 0 1 1 1 2 1 2 1 2 1	63 75 49 84 65 83 <b>Eddie</b> SC Plays 63 61 65 87 69 56 68 49 66 77	461 248 527 248 454 * Mille Total Yds 306 313 328 473 529 309 335 294 308	22 25 12 14 15 <b>Opp</b> <b>FD</b> 21 23 24 19 11 19 23 23 23 23 23	-Opp Att 30 52 41 32 27 42 37 66 36 42	271 244 344 102 242 167 <b>P Rusi</b> 45 196 200 154 51 166 113 304 210	5 3 5 0 3 1 hing- TD 1 2 1 0 0 0 0 3 1	10-7-0 24-14-0 24-15-0 27-10-1 7-3-1 22-10-2 	125 215 148 139 59 136 <b>Passi</b> 7 <b>ds</b> 323 176 203 347 179 214 276 132 187	0 2 0 2 1 0 <b>ng-</b> <b>TD</b> 2 1 2 4 1 1 2 2 3	73 75 82 59 65 55 <b>Opp.</b> <b>Plays</b> 80 76 75 63 65 72 78 84 73 66	396 459 492 241 301 303 <b>Total</b> <b>Yds</b> 368 372 403 501 230 380 389 436 397
O 20 CITADEL O 27 at NC State N 03 FLORIDA STATE N 10 S. ILLINOIS N 17 at Clemson N 22 WEST VIRGINIA  1991 Recol  Date Opponent S 07 DUKE S 14 at West Virginia S 21 VIRGINIA TECH S 28 at East Carolina O 05 EAST TENN. ST. O 12 LA. TECH O 19 GEORGIA TECH N 02 NC STATE N 09 at Florida State N 16 at North Carolin N 23 CLEMSON	L L W L W/L T L W L W T W L L L	35-38 29-38 10-41 38-13 15-24 29-10 <b>Score</b> 24-24 16-21 28-21 20-31 55-7 12-12 23-14 21-38 10-38 17-21	63,000 45,800 71,438 52,812 84,000 64,251 <b>depend</b> 71,200 51,989 68,200 33,100 55,832 52,400 67,220 67,900 60,244 47,500 74,200	GCN-R ESPN ent TV - - - - - - - - - - - -	60 53 78 48 57 55 <b>Coa</b> <b>TMP</b> 82 78 68 71 85 82 83 64 52 75		- 17 - parky cings Opp - - - - - - 19 1	20 22 13 29 16 26 <b>SC</b> <b>FD</b> 18 18 28 26 16 19 11 15 21	40 29 28 57 35 55 <b>-scc</b> <b>Att</b> 38 27 41 40 52 28 36 12 30 36 19	193 105 62 280 85 225 <b>Rushii</b> <b>Yds</b> 129 76 90 130 362 49 81 40 92 89 15	3 1 0 2 1 2 2 7 0 2 2 2 7 0 0 2 1 1 0 0 2 2 2 7	23-16-1 46-27-1 21-13-2 26-16-1 30-11-1 28-18-0 >>tains: Ja -SC AC-I 25-15-1 34-18-0 24-17-0 47-30-2 17-12-0 28-17-1 32-18-0 37-24-0 36-15-1 41-24-1	287 356 186 247 163 229 <b>ay Kill</b> <b>Passir</b> Yds 177 238 343 167 260 254 254 216 243 303	2 3 1 3 0 0 0 1 1 2 1 2 1 2 1 2 1 2 1	63 75 49 84 65 83 <b>Eddiee</b> <b>SC</b> Plays 63 61 65 87 69 56 68 49 66 77 65 <b>SO</b> 000, Ar	461 248 527 248 454 * Mille Total Yds 306 313 328 473 529 309 335 294 308 332 332 343 354 364 373 373 374 375 376 377 377 377 377 377 377 377 377 377	22 25 12 14 15 <b>Opp FD</b> 21 23 24 19 23 23 23 23 26 16 8	63 51 58 32 58 34 Opp Att 30 52 41 32 27 42 37 66 36 42 62	271 244 344 102 242 167 P Rusi 45 196 200 154 51 166 113 304 210 272	5 3 5 0 3 1 1 hing- TD 1 2 1 0 0 0 0 0 3 1 1 4 4 4 4 4 4 4 4 4 4 4 4 4 4 4 4 4	10-7-0 24-14-0 24-15-0 27-10-1 7-3-1 22-10-2  -Opp A-C-1 50-32-0 24-15-3 34-21-2 31-18-0 39-18-4 30-19-2 41-23-1 18-8-0 37-21-1 24-14-0 15-13-1	125 215 148 139 59 136 <b>Passis</b> 7 <b>ds</b> 323 176 203 347 179 214 276 132 187 119 231	0 2 0 2 1 0 7 7D 2 1 2 4 1 1 2 2 3 2 1	73 75 82 59 65 55 <b>Opp. Plays</b> 80 76 75 63 65 72 72 78 84 73 66 77	396 459 492 241 301 303 <b>Total</b> <b>Yds</b> 368 372 403 380 389 436 397 311 503
O 20 CITADEL O 27 at NC State N 03 FLORIDA STATE N 10 S. ILLINOIS N 17 at Clemson N 22 WEST VIRGINIA  1991 Recol  Date Opponent S 07 DUKE S 14 at West Virginia S 21 VIRGINIA TECH S 28 at East Carolina O 05 EAST TENN. ST. O 12 LA. TECH O 19 GEORGIA TECH N 02 NC STATE N 09 at Florida State N 16 at North Carolin N 23 CLEMSON  1992 Recol	L L U W/d: 3-6	35-38 29-38 10-41 38-13 15-24 29-10 <b>5-2 Inc</b> <b>Score</b> 24-24 16-21 28-21 20-31 55-7 12-12 23-14 21-38 10-38 17-21 24-41	63,000 45,800 71,438 52,812 84,000 64,251 <b>depend</b> 71,200 51,989 68,200 33,100 55,832 52,400 67,220 67,900 60,244 47,500 74,200 <b>SEC</b>	GCN-R ESPN ent TV - - - - - - ESPN JP-R - -	60 53 78 48 57 55 <b>Coa</b> <b>TMP</b> 82 78 68 71 85 82 83 64 52 75 72	ch: S	- 17 - parky kings Opp 19 1 1 - 14 parky kings	20 22 13 29 16 26 <b>SC FD</b> 19 18 8 28 26 16 19 11 15 21 16	40 29 28 57 35 55 <b>oods</b> <b>-sC</b> Att 38 27 41 40 52 28 36 12 30 36 19 <b>oods</b>	193 105 62 280 85 225 <b>Rushii</b> <b>Yds</b> 129 76 90 130 362 49 81 40 92 89 15	3 1 0 2 1 2 TD 0 2 2 2 7 0 0 2 1 0 0 2 2	23-16-1 46-27-1 21-13-2 26-16-1 30-11-1 28-18-0 otains: Ja -SC A-C-1 25-15-1 34-18-0 24-17-0 47-30-2 17-12-0 28-17-1 32-18-0 37-24-0 36-15-1 41-24-1 46-26-2 otains: E	287 356 186 247 163 229 <b>Passir</b> <b>Yds</b> 177 237 238 343 167 260 254 216 243 303 <b>Trnest</b>	2 3 1 3 0 0 1 1 2 0 2 1 1 2 1 2 1 2 1 2 1	63 75 49 84 655 83 <b>Eddiee</b> <b>SC</b> <b>Plays</b> 63 61 65 87 69 56 68 49 66 77 65 <b>Onn, Ar</b>	461 248 527 248 454 * Mille Total Yds 306 313 328 473 529 309 335 294 308 332 318	22 25 12 14 15 <b>Opp FD</b> 21 23 24 19 21 11 19 23 23 23 24 28 <b>ERIVE</b>	-Opp Att 30 52 41 32 7 42 27 66 36 42 62 -Op	271 244 344 102 242 167 <b>Yds</b> 45 196 200 154 51 166 113 304 210 192 272	5 3 5 0 3 1 1 1 2 1 0 0 0 0 0 3 1 1 4	10-7-0 24-14-0 24-15-0 27-10-1 7-3-1 22-10-2  -Opp A-C-1 50-32-0 24-15-3 34-21-2 31-18-0 39-18-4 30-19-2 41-23-1 18-8-0 37-21-1 24-14-0 15-13-1	125 215 148 139 59 136 Passi 176 203 347 179 214 276 132 187 119 231	0 2 0 2 1 0 7 7 7 7 7 7 1 2 4 1 1 2 2 4 1 1 2 2 1 1 1 1 2 1 1 1 2 1 1 1 2 1 1 1 1 2 1 1 1 1 1 1 1 1 1 1 1 1 1 1 1 1 1 1 1 1	73 75 82 59 65 55 <b>Opp. Plays</b> 80 76 75 63 65 72 78 84 73 666 77 <b>Opp. Opp.</b>	396 459 492 241 301 303 <b>Total Yds</b> 368 372 403 501 230 380 380 436 397 311 503
O 20 CITADEL O 27 at NC State N 03 FLORIDA STATE N 10 S. ILLINOIS N 17 at Clemson N 22 WEST VIRGINIA  1991 Recol  Date Opponent S 07 DUKE S 14 at West Virginia S 21 VIRGINIA TECH S 28 at East Carolina O 05 EAST TENN. ST. O 12 LA. TECH O 19 GEORGIA TECH N 02 NC STATE N 09 at Florida State N 16 at North Carolin N 23 CLEMSON  1992 Recol	L L U W Cd: 3-6 W/L T U U U U U U U U U U U U U U U U U U	35-38 29-38 10-41 38-13 15-24 29-10 <b>Score</b> 24-24 16-21 28-21 20-31 55-7 12-12 23-14 21-38 10-38 17-21 24-41 <b>Score</b>	63,000 45,800 71,438 52,812 84,000 64,251 <b>Att</b> 71,200 51,989 68,200 33,100 55,832 52,400 67,220 67,200 60,244 47,500 74,200 <b>SEC</b>	GCN-R ESPN ent TV - - - - - - ESPN JP-R - -	60 53 78 48 57 55 <b>Coa</b> <b>TMP</b> 82 78 68 71 85 82 75 72 <b>Coa</b>	ch: S	parky kings Opp 19 1 - 14  parky kings Opp	20 22 13 29 16 26 / WC SC FD 18 18 28 26 16 19 11 15 21 16 SC SC FD FD SC FD SC FD SC FD SC FD SC FD SC FD SC FD SC FD SC FD FD FD FD FD FD FD FD FD FD FD FD FD	40 29 28 57 35 55 <b>oods</b> <b>-sc</b> Att 38 27 41 40 52 28 36 12 30 36 19 <b>oods</b>	193 105 62 280 85 225 Rushii Yds 129 76 90 130 362 49 40 92 89 15	3 1 0 2 1 2 TD 0 2 2 2 7 0 0 2 1 0 0 2 2 TD 0 7	23-16-1 46-27-1 21-13-2 26-16-1 30-11-1 28-18-0 <b>&gt; ptains: Ja</b> -SC A-C-I 25-15-1 34-18-0 24-17-0 47-30-2 17-12-0 28-17-1 32-18-0 37-24-0 36-15-1 41-24-1 46-26-2 <b>&gt; ptains: E</b>	287 356 186 247 163 229 <b>Passir</b> Yds 343 167 260 254 216 243 303 <b>rnest</b>	2 3 1 3 0 0 1 1 2 0 2 1 1 2 1 2 1 2 1 2 1 2 1 1 2 1 1 2 1 1 1 1 2 1 1 1 1 1 1 1 1 1 1 1 1 1 1 1 1 1 1 1 1	63 75 49 84 655 83 <b>Eddiee</b> <b>SC</b> <b>Plays</b> 63 63 61 65 87 69 56 68 49 66 77 65 <b>on, Ar</b> <b>SC</b> <b>On, Ar</b>	461 248 527 248 454 * Mille Total Yds 306 313 328 473 529 309 308 335 294 308 318 * Total Yds	22 25 12 14 15 <b>Opp</b> FD 21 23 24 19 11 19 23 23 24 28 <b>River</b> <b>Opp</b> FD 21 23 24 24 25 26 27 27 28 28 29 29 20 20 20 20 20 20 20 20 20 20 20 20 20	-Opp -Cop -Cop -Cop -Cop -Cop -Cop -Cop -C	271 244 344 102 242 167 <b>P Rusi</b> 196 200 154 51 166 113 304 210 192 272	5 3 5 0 3 1 1 hing- TD 1 2 1 0 0 0 0 0 3 1 1 4 Hing- TD	10-7-0 24-14-0 24-15-0 27-10-1 7-3-1 22-10-2  -Opp A-C-I 50-32-0 24-15-3 34-21-2 31-18-0 39-18-4 30-19-2 41-23-1 18-8-0 37-21-1 24-14-0 15-13-1	125 215 148 139 59 136 Passi 7ds 323 176 203 347 179 214 276 132 187 119 231	0 2 0 2 1 0 7 7 7 7 7 7 1 2 4 1 1 2 2 3 2 1 1 1 1 1 1 1 1 1 1 1 1 1 1	73 75 82 59 65 55 55 <b>Opp. Plays</b> 80 76 75 63 665 72 78 84 73 666 77 <b>Opp. Plays</b>	396 459 492 241 301 303 <b>Total Yds</b> 368 372 403 501 230 380 436 397 311 503 <b>Total Yds</b>
O 20 CITADEL O 27 at NC State N 03 FLORIDA STATE N 10 S. ILLINOIS N 17 at Clemson N 22 WEST VIRGINIA  1991 Recol  Date Opponent S 07 DUKE S 14 at West Virginia S 21 VIRGINIA TECH S 28 at East Carolina O 05 EAST TENN. ST. O 12 LA. TECH O 19 GEORGIA TECH N 02 NC STATE N 09 at Florida State N 16 at North Carolin N 23 CLEMSON  1992 Recol	L L U W L W/L T L W L U U C C C C C C C C C C C C C C C C C	35-38 29-38 10-41 38-13 15-24 29-10 <b>Score</b> 24-24 16-21 28-21 20-31 55-7 12-12 23-14 21-38 10-38 17-21 24-41 <b>Score</b> 6-28	63,000 45,800 71,438 52,812 84,000 64,251 depend Att 71,200 51,989 68,200 33,100 55,832 52,400 67,220 67,220 67,900 60,244 47,500 74,200 SEC	GCN-R ESPN ent TV - - - - - - ESPN JP-R - -	60 53 78 48 57 55 <b>Coa</b> <b>TMP</b> 82 78 68 71 85 82 83 64 52 75 72	ch: S	- 17 - parky kings Opp 19 1 1 - 14 parky kings	20 22 13 29 16 26 / Wc SC FD 18 18 28 26 16 19 11 15 21 16 SC FD 11 15 21 16 21 16 21 21 21 21 21 21 21 21 21 21 21 21 21	40 29 28 57 35 55 <b>oods</b> <b>-sc</b> Att 38 27 41 40 52 28 36 12 30 36 19 <b>oods</b>	193 105 62 280 85 225 <b>Rushii</b> <b>Yds</b> 129 76 90 130 362 49 81 40 92 89 15	3 1 0 2 1 2 TD 0 2 2 2 7 0 0 2 1 0 0 2 2	23-16-1 46-27-1 21-13-2 26-16-1 30-11-1 28-18-0 otains: Ja -SC AC-I 25-15-1 34-18-0 24-17-0 47-30-2 17-12-0 28-17-1 32-18-0 37-24-0 36-15-1 41-24-1 46-26-2 otains: E -SC A-C-I 28-13-0	287 356 186 247 163 229 <b>Passir</b> <b>Yds</b> 177 237 238 343 167 260 254 216 243 303 <b>Trnest</b>	2 3 1 3 0 0 1 1 2 1 2 1 2 1 2 1 2 1 2 1 2 1 2 1	63 75 49 84 655 83 <b>Eddiee</b> <b>SC</b> <b>Plays</b> 63 61 65 87 69 56 68 49 66 77 65 <b>Onn, Ar</b>	461 248 527 248 454 * Mille Total Yds 306 313 328 473 529 309 335 294 308 332 318	22 25 12 14 15 <b>Opp FD</b> 21 23 24 19 21 11 19 23 23 23 24 28 <b>ERIVE</b>	-Opp -Opp -Op -Op -Op -Op -Op -Op -Op -O	271 244 344 102 242 167 <b>Yds</b> 45 196 200 154 51 166 113 304 210 192 272	5 3 5 0 3 1 1 1 2 1 0 0 0 0 0 3 1 1 4	10-7-0 24-14-0 24-15-0 27-10-1 7-3-1 22-10-2  -Opp A-C-I 30-18-0 39-18-4 30-19-2 41-23-1 18-8-0 37-21-1 24-14-0 15-13-1  -Opp A-C-I 21-10-1	125 215 148 139 59 136 Passi 7ds 203 347 179 214 276 231 187 119 231 Passi 147	0 2 0 2 1 0 0 P 1 1 1 2 2 3 2 1 1 P 1 1 2 2 3 2 1 1 P 1 1 2 1 2 2 3 2 1 1 P 1 1 2 2 3 3 2 1 P 1 1 2 2 3 3 2 1 P 1 1 2 2 3 3 2 1 1 P 1 1 2 2 3 3 2 1 1 P 1 1 2 2 3 3 2 1 1 P 1 1 2 2 3 3 2 1 1 P 1 1 2 2 3 3 2 1 1 P 1 1 2 2 3 3 2 2 1 1 P 1 1 2 2 3 3 2 2 1 1 P 1 1 2 2 3 3 2 2 1 1 P 1 1 2 2 3 3 2 2 1 1 P 1 1 2 2 3 3 2 2 1 1 P 1 1 2 2 3 3 2 2 1 1 P 1 1 2 2 3 3 2 2 1 1 P 1 1 2 2 3 3 2 2 1 1 P 1 1 2 2 3 3 2 2 1 1 P 1 1 2 2 3 3 2 2 1 1 P 1 1 2 2 3 3 2 2 1 1 P 1 1 2 2 3 3 2 2 1 1 P 1 1 2 2 3 3 2 2 1 1 P 1 1 2 2 3 3 3 2 2 1 1 P 1 1 2 2 3 3 3 2 3 3 3 3 3 3 3 3 3 3 3 3	73 75 82 59 65 55 <b>OPp.</b> Plays 80 76 75 63 65 72 78 84 473 66 77 <b>Opp.</b> Plays 65	396 459 492 241 301 303 <b>Total Yds</b> 368 372 403 501 230 380 436 397 311 503 <b>Total Yds</b>
O 20 CITADEL O 27 at NC State N 03 FLORIDA STATE N 10 S. ILLINOIS N 17 at Clemson N 22 WEST VIRGINIA  1991 Recoi  Date Opponent S 07 DUKE S 14 at West Virginia S 21 VIRGINIA TECH S 28 at East Carolina O 05 EAST TENN. ST. O 12 LA. TECH O 19 GEORGIA TECH N 02 NC STATE N 09 at Florida State N 16 at North Carolin N 23 CLEMSON  1992 Recoi	L L L W L W M/L T L W L L W T W L L L L L L L L L L L	35-38 29-38 10-41 38-13 15-24 29-10 <b>Score</b> 24-24 16-21 28-21 20-31 55-7 12-12 23-14 21-38 10-38 17-21 24-41 <b>Score</b> 6-28 7-45	63,000 45,800 71,438 52,812 84,000 64,251 <b>Att</b> 71,200 51,989 68,200 33,100 55,832 52,400 67,220 67,200 60,244 47,500 74,200 <b>SEC</b>	GCN-R ESPN ent TV - - - - - - ESPN JP-R - -	60 53 78 48 57 55 <b>Coa</b> <b>TMP</b> 82 78 68 71 85 82 83 64 52 75 72 <b>Coa</b>	ch: S	parky kings Opp 19 1 - 14  parky kings Opp	20 22 13 29 16 26 / WC SC FD 18 18 28 26 16 19 11 15 21 16 SC SC FD FD SC FD SC FD SC FD SC FD SC FD SC FD SC FD SC FD SC FD FD FD FD FD FD FD FD FD FD FD FD FD	40 29 28 57 35 55 ods -SC Att 40 52 28 36 12 30 36 19 ods -SC Att 43 37	193 105 62 280 85 225 <b>Rushii</b> <b>Yds</b> 129 76 90 130 362 49 81 40 92 89 15 <b>Rushii</b> <b>Yds</b>	3 1 0 2 1 2 2 <b>Cap</b> <b>ng-</b> <b>TD</b> 0 2 2 2 7 0 0 2 2 1 0 0 2 2 7 0 0 2 2 7	23-16-1 46-27-1 21-13-2 26-16-1 30-11-1 28-18-0 <b>&gt; ptains: Ja</b> -SC A-C-I 25-15-1 34-18-0 24-17-0 47-30-2 17-12-0 28-17-1 32-18-0 37-24-0 36-15-1 41-24-1 46-26-2 <b>&gt; ptains: E</b>	287 356 186 247 163 229 <b>ay Kill</b> 177 237 238 343 360 254 254 254 27 28 29 29 20 20 20 20 20 20 20 20 20 20 20 20 20	2 3 1 3 0 0 1 1 2 0 2 1 1 2 1 2 1 2 1 2 1 2 1 1 2 1 1 2 1 1 1 1 2 1 1 1 1 1 1 1 1 1 1 1 1 1 1 1 1 1 1 1 1	63 75 49 84 65 83 <b>Eddie</b> <b>S</b> <b>C</b> Plays 63 61 65 87 69 66 68 49 66 67 76 55 <b>On, Ar</b> <b>S</b> <b>S</b> <b>On, Ar</b> <b>S</b> <b>On, Ar</b> <b>On, Arr</b> <b>On, Arr</b>	461 248 527 248 454 * Mille Total Yds 306 313 328 473 529 309 335 332 318 * Total Yds 308 332 318 * Total Yds 308 318 473 318 473 473 473 473 474 474 474 474 475 475 477 477 477 477	22 25 12 14 15 <b>Opp FD</b> 21 23 24 19 11 19 23 23 28 <b>River</b> <b>Opp FD</b> 17	63 51 58 32 58 34 Opp Att 30 52 41 32 27 66 36 42 62 Opp 64 42 62 Opp 44 44 47	271 244 344 102 242 167 P Rusi Yds 196 200 154 51 166 61 113 304 210 192 272 P Rusi Yds 209 209 209 209 209 209 209 209 209 209	5 3 5 0 3 1 1 2 1 0 0 0 0 0 3 1 1 4 hing- TD 0 0 0 0 1 1 4 1 4 4 1 1 4 4 1 1 4 4 1 1 4 4 1 1 4 4 1 1 4 4 1 4 4 1 4 4 1 4 4 1 4 4 1 4 4 1 4 4 4 4 4 4 4 4 4 4 4 4 4 4 4 4 4 4 4 4	10-7-0 24-14-0 24-15-0 27-10-1 7-3-1 22-10-2  -Opp A-C-I 50-32-0 24-15-3 34-21-2 31-18-0 39-18-4 30-19-2 41-23-1 18-8-0 37-21-1 24-14-0 15-13-1	125 215 148 139 59 136 Passis 74s 323 176 203 347 179 214 276 132 187 119 231	0 2 0 2 1 0 7 7 7 7 7 7 1 2 4 1 1 2 2 3 2 1 1 1 1 1 1 1 1 1 1 1 1 1 1	73 75 82 59 66 55    Opp. Plays 80 76 75 63 65 72 78 84 73 66 77    Opp. Plays 80 76 77    Opp. Plays 84 73 66 77    Opp. 78 84 73 66 73	396 459 492 241 301 303 <b>Total</b> <b>Yds</b> 368 372 403 501 230 380 389 397 311 503 <b>Total</b> <b>Yds</b>
O 20 CITADEL O 27 at NC State N 03 FLORIDA STATE N 10 S. ILLINOIS N 17 at Clemson N 22 WEST VIRGINIA  1991 Recol  Date Opponent S 07 DUKE S 14 at West Virginia S 21 VIRGINIA TECH S 28 at East Carolina O 05 EAST TENN. ST. O 12 LA. TECH O 19 GEORGIA TECH N 02 NC STATE N 09 at Florida State N 16 at North Carolin N 23 CLEMSON  1992 Recol  Date Opponent S 05 GEORGIA* S 12 ARKANSAS* S 19 EAST CAROLINA S 26 at Kentucky*	L L L W L W Cd: 3-6  W/L T L W L W T W L L L L L L L L L L L	35-38 29-38 10-41 38-13 15-24 29-10 <b>5-2 Inc</b> <b>Score</b> 24-24 16-21 28-21 20-31 55-7 12-12 23-14 21-38 10-38 17-21 24-41 <b>Score</b> 6-28 7-45 18-20 9-13	63,000 45,800 71,438 52,812 84,000 64,251 1epend Att 71,200 51,989 68,200 33,100 55,832 52,400 67,220 67,900 60,244 47,500 74,200 SEC Att 75,060 63,100 60,030 55,700	GCN-R ESPN ent TV - - - - - - ESPN JP-R - -	60 53 78 48 57 55 <b>Coa</b> <b>TMP</b> 82 78 68 71 85 82 82 75 72 <b>Coa</b>	ch: S	- 17 14	20 22 13 29 16 26 <b>SC</b> <b>FD</b> 19 18 18 28 26 16 19 11 15 21 16 <b>V</b> Wc	40 29 28 57 35 55 <b>-sods</b> - <b>sc</b> Att 40 52 28 36 12 30 36 19 <b>-sc</b> - <b>sc</b> 41 40 40 52 37 37 37 37 37 37 37 37 37 37 37 37 37	193 105 62 280 85 225 Rushii Yds 130 362 49 49 15 Rushii Yds 139 60 229 166	3 1 0 2 1 2 2 7 0 2 2 2 7 0 0 2 2 1 0 0 2 2 1 0 0 0 0 1 0 0 0 0 0	23-16-1 46-27-1 21-13-2 26-16-1 30-11-1 28-18-0 <b>tains: Ji</b> -SC A-C-I 25-15-1 34-18-0 24-17-0 47-30-2 17-12-0 28-17-1 32-18-0 37-24-0 36-15-1 41-24-1 46-26-2 <b>tains: E</b> -SC A-C-I 28-13-0 23-8-5 21-12-0 20-7-2	287 356 186 247 163 229 <b>Passir</b> Yds 177 237 238 343 167 254 216 243 303 <b>rnest</b> <b>Passir</b> Yds 49	2 3 1 3 0 0 0 len, ng-TD 2 1 1 2 1 2 1 1 2 1 1 2 1 1 2 1 1 2 1 1 2 1 1 2 1 1 2 1 1 2 1 1 2 1 1 2 1 1 2 1 1 2 1 1 2 1 1 2 1 1 2 1 1 2 1 1 2 1 1 2 1 1 2 1 1 2 1 1 2 1 1 2 1 1 2 1 1 2 1 1 2 1 1 1 2 1 1 1 2 1 1 1 2 1 1 1 1 1 1 1 1 1 1 1 1 1 1 1 1 1 1 1 1	63 75 49 84 65 83 <b>Eddiee</b> <b>SC</b> <b>Plays</b> 66 67 69 66 77 <b>SC</b> <b>Plays</b> 71 60 78 71 60 78 71 60 78 71 60 78 78 78 78 78 78 78 78 78 78 78 78 78	461 248 527 248 454 * Mille Total Yds 306 313 328 473 529 309 335 294 308 332 318 Total Yds 473 108 108 109 109 109 109 109 109 109 109 109 109	22 25 12 14 15 <b>Opp FD</b> 21 23 24 19 21 11 19 23 23 23 26 28 <b>PROPION OPP FD</b> 17 16 18 17	63 51 58 32 58 34 Opp Att 30 52 27 42 37 66 36 42 62 Opp Att 44 47 28 55	271 244 344 102 242 167 P Rusil 745 196 200 154 51 166 113 304 210 192 272 P Rusil 745 292 292 292 293 130 245 133	5 3 5 0 3 1 1 2 1 0 0 0 0 3 1 1 4 4 4 4 0 1	10-7-0 24-14-0 24-15-0 27-10-1 7-3-1 22-10-2  -Opp A-C-I 50-32-0 24-15-3 34-21-2 31-18-0 37-21-1 24-14-0 15-13-1  -Opp A-C-I 21-10-1 26-15-0 41-20-0 17-7-1	125 215 148 139 59 136 Passi 176 203 347 179 214 276 132 187 119 231 Passi Yds 347 179 231 70 70 70 70 70 70 70 70 70 70 70 70 70	0 2 0 2 1 0	73 75 82 59 65 55    Opp. Plays 80 76 75 63 65 72 78 84 73 66 77    Opp. Plays 65 73 66 75 63 77    Opp. Plays 65 73 69 72	396 459 492 241 301 303 <b>Total</b> <b>Yds</b> 368 372 403 380 436 397 311 503 <b>Total</b> <b>Yds</b> 439 439 439 439 430 303
O 20 CITADEL O 27 at NC State N 03 FLORIDA STATE N 10 S. ILLINOIS N 17 at Clemson N 22 WEST VIRGINIA  1991 Recol  Date Opponent S 07 DUKE S 14 at West Virginia S 21 VIRGINIA TECH S 28 at East Carolina O 05 EAST TENN. ST. O 12 LA. TECH O 19 GEORGIA TECH N 02 NC STATE N 09 at Florida State N 16 at North Carolin N 23 CLEMSON  1992 Recol  Date Opponent S 05 GEORGIA* S 12 ARKANSAS* S 19 EAST CAROLINA S 26 at Kentucky* O 03 at Alabama*	L L L W L W Cd: 3-6  W/L T U W L W T W L L L L L L L L L L L L L L L	35-38 29-38 10-41 38-13 15-24 29-10 <b>5-2 Inc</b> <b>Score</b> 24-24 16-21 28-21 20-31 55-7 12-12 23-14 21-38 10-38 17-21 24-41 <b>6, 3-5</b> ; <b>Score</b> 6-28 7-45 18-20 9-13 7-48	63,000 45,800 71,438 52,812 84,000 64,251 10,000 64,251 11,200 51,989 68,200 33,100 55,832 52,400 67,200 67,200 67,200 67,200 60,244 47,500 74,200 55,700 60,030 55,700 70,123	GCN-R ESPN  ent  TV	60 53 78 48 57 55 <b>Coa</b> <b>TMP</b> 82 78 68 71 85 82 83 64 52 75 72 <b>Coa</b>	ch: S	- 17 - 17 - 17 - 17 - 17 - 17 - 17 - 17	20 22 13 29 16 26 <b>SC FD</b> 19 18 28 26 16 19 11 51 16 <b>SC FD</b> 17 18 28 29 19 11 10 10 10 10 10 10 10 10 10 10 10 10	40 29 28 57 35 55 <b>-sods</b> - <b>sc</b> Att 40 52 28 36 12 30 36 19 - <b>ods</b> - <b>sc</b> Att 43 37 37	193 105 62 280 85 225 Rushir Yds 129 76 90 130 362 49 81 40 92 89 15 Rushir Yds 139 60 60 60 60 60 60 60 60 60 60 60 60 60	3 1 0 2 1 2 1 2 2 7 0 2 2 2 7 0 0 2 2 1 0 0 2 2 1 0 0 0 0 0 0 0 0 0 0	23-16-1 46-27-1 21-13-2 26-16-1 30-11-1 28-18-0 otains: Ja -SC A-C-I 25-15-1 34-18-0 24-17-0 47-30-2 17-12-0 28-17-1 32-18-0 37-24-0 36-15-1 41-24-1 46-26-2 otains: E -SC A-C-I 28-13-0 23-8-5 21-12-0 20-7-2 24-11-0	287 356 186 247 163 229 Passir Yds 343 343 167 254 254 216 243 303 Passir Yds 76 86 86 132 49 148	2 3 1 3 0 0 0 len, 11g-TD 2 0 2 1 1 2 2 1 2 1 2 1 1 2 1 1 2 1 1 2 1 1 2 1 1 2 1 1 2 1 1 0 0 0 0	63 75 49 84 655 83 <b>Eddiee</b> SC Plays 63 66 77 65 <b>On, Ar</b> SC Plays 71 60 78 60 78 61	461 248 527 248 454 * Mille Total Yds 309 309 335 294 308 335 294 308 335 215 146 215 146 215 191	22 25 12 14 15 <b>Opp FD</b> 21 23 24 19 11 19 23 23 23 23 26 28 <b>PROPI</b> PD 11 19 23 24 19 11 19 23 24 19 11 19 25 26 27 27 27 27 27 27 27 27 27 27 27 27 27	-Opp Att 44 47 28 55 54	271 244 344 102 242 167 P Rusi 74s 196 200 154 51 166 210 212 272 P Rusi 74s 210 272 272 272	5 3 5 0 3 1 1 2 1 0 0 0 0 3 1 1 4 4 4 4 0 1 5 1 5	10-7-0 24-14-0 24-15-0 27-10-1 7-3-1 22-10-2  -Opp A-C-I 50-32-0 24-15-3 34-21-2 31-18-0 37-21-1 24-14-0 15-13-1  -Opp A-C-I 21-10-1 26-15-0 41-20-1 21-17-1 22-11-1	125 215 148 139 59 136 Passi 176 203 347 179 214 4276 132 187 119 231 Passi Yds 147 175 70 129	0 2 0 0 2 1 0 0	73 75 82 59 65 55 <b>Opp. Plays</b> 80 75 63 665 77 <b>Opp. Plays</b> 65 73 69 72 76	396 459 492 241 301 303 <b>Total Yds</b> 368 372 403 501 230 389 436 397 311 503 <b>Total Yds</b> 439 305 305 439 436 439 436 439 436 439 436 439 436 439 436 439 436 439 436 439 436 439 436 436 436 436 436 436 436 436 436 436
O 20 CITADEL O 27 at NC State N 03 FLORIDA STATE N 10 S. ILLINOIS N 17 at Clemson N 22 WEST VIRGINIA  1991 Recol  Date Opponent S 07 DUKE S 14 at West Virginia S 21 VIRGINIA TECH S 28 at East Carolina O 05 EAST TENN. ST. O 12 LA. TECH N 09 DESTATE N 09 at Florida State N 16 at North Carolin N 23 CLEMSON  1992 Recol  Date Opponent S 05 GEORGIA* S 12 ARKANSAS* S 19 EAST CAROLINA S 26 at Kentucky* O 03 at Alabama* O 17 MISSISSIPPI ST.*	L L L W L W Cd: 3-6  W/L T W L W T W L L L L L L L W	35-38 29-38 10-41 38-13 15-24 29-10 <b>Score</b> 24-24 16-21 28-21 20-31 55-7 12-12 23-14 21-38 10-38 17-21 24-41 <b>Score</b> 6-28 7-45 18-20 9-13 7-48 21-6	63,000 45,800 71,438 52,812 84,000 64,251 Att 71,200 51,989 68,200 33,100 55,832 52,400 67,220 67,220 67,200 60,244 47,500 74,200 SEC Att 75,060 63,100 60,030 55,5700 70,123 55,102	GCN-R ESPN  ent  TV	60 53 78 48 57 55 <b>Coa</b> <b>TMP</b> 82 78 68 71 85 82 75 72 <b>Coa</b> <b>TMP</b> 78 75 72 <b>Coa</b>	ch: S	- 17 - 17 - 17 - 17 - 17 - 17 - 17 - 17	20 22 13 29 16 26 <b>FD</b> 18 18 28 26 16 19 11 15 21 16 <b>SC</b> <b>FD</b> 12 9 23 13 9 26	40 29 28 57 55 <b>-scc</b> Att 40 52 28 36 12 30 36 19 <b>-scc</b> Att 43 37 55 55	193 105 62 280 85 225 <b>Rushii</b> Yds 129 76 90 130 362 49 92 89 15 <b>Rushii</b> Yds 139 60 60 229 166 43 322	3 1 0 2 1 2 2 7 0 0 2 2 2 7 0 0 2 2 2 7 0 0 2 1 1 0 0 0 1 0 0 0 0 0 0 0 0 0 0 0	23-16-1 46-27-1 21-13-2 26-16-1 30-11-1 28-18-0 <b>A-C-1</b> 25-15-1 34-18-0 24-17-0 47-30-2 17-12-0 28-17-1 36-15-1 41-24-1 46-26-2 <b>Data See</b> <b>A-C-1</b> 28-13-0 23-8-5 21-12-0 20-7-2 24-11-0 14-7-1	287 356 186 247 163 229 <b>ay Kill</b> <b>Passir</b> 177 238 343 343 167 260 254 216 243 303 <b>rnest</b> <b>Passir</b> Yds 132 49 49 49 41 48 48 48 48 48 48 48 48 48 48 48 48 48	2 3 1 3 0 0 0 len, ng- TD 2 1 2 1 2 1 2 1 2 1 2 1 0 0 0 0 0 0 0 0	63 75 49 84 655 83 <b>Eddie</b> SC Plays 63 66 67 69 66 77 65 <b>SC</b> 87 69 66 77 65 <b>SC</b> 87 69 66 77 65 <b>SC</b> 87 63 63 63 64 64 65 65 65 65 66 67 67 67 67 67 67 67 67 67 67 67 67	461 248 527 248 454 Mille Total Yds 306 313 328 473 309 335 294 308 332 318 Mtoine Total Yds 215 146 361 361 215 191 505	22 25 12 14 15 <b>Opp FD</b> 21 23 24 19 11 19 23 23 23 23 24 19 11 19 25 27 28 <b>ERIVE</b> <b>Opp FD</b> 11 19 21 10 10 10 10 10 10 10 10 10 10 10 10 10	-Opp Att 32 27 42 37 42 62 11S -Opp Att 44 47 28 39	271 244 344 102 242 167 P Rusi 74s 196 200 154 51 166 61 133 304 210 192 272 P Rusi 74s 292 130 245 292 133 356 96	5 3 5 0 3 1 1 2 1 0 0 0 0 3 1 1 4 4 4 0 0 1 1 4 4 0 1 1 1 1 1 1 1 1	10-7-0 24-14-0 24-15-0 27-10-1 7-3-1 22-10-2  -Opp A-C-I 50-32-0 24-15-3 34-21-2 31-18-0 39-18-4 30-19-2 41-23-1 18-8-0 37-21-1 24-14-0 15-13-1  -Opp A-C-I 21-10-1 26-15-0 41-20-0 17-7-1 22-11-1 30-16-1	125 215 148 139 59 136 Passi 76s 203 347 179 214 276 132 187 119 231 Passi Yds 147 175 245 70 129 220	0 2 0 0 2 1 0 0	73 75 82 59 65 55 55 63 66 75 63 66 77 Plays 65 73 69 72 76 69	396 459 492 2411 301 303 303 <b>Total Yds</b> 403 501 230 380 436 397 311 503 <b>Total Yds</b> 439 305 398 436 439 305 398 436 439 436 439 439 439 439 439 439 439 439 439 439
O 20 CITADEL O 27 at NC State N 03 FLORIDA STATE N 10 S. ILLINOIS N 17 at Clemson N 22 WEST VIRGINIA  1991 Reco  Date Opponent S 07 DUKE S 14 at West Virginia S 21 VIRGINIA TECH S 28 at East Carolina C 05 EAST TENN. ST. O 12 LA. TECH O 19 GEORGIA TECH N 02 NC STATE N 09 at Florida State N 16 at North Carolin N 23 CLEMSON  1992 Reco  Date Opponent S 05 GEORGIA* S 12 ARKANSAS* S 19 EAST CAROLINA S 26 at Kentucky* O 03 at Alabama* O 17 MISSISSIPPI ST.* O 24 at Vanderbilt*	L L L W L W Cd: 3-6  W/L T U W L W T W L L L L L L L L L L L L L L L	35-38 29-38 10-41 38-13 15-24 29-10 <b>6-2 Inc</b> <b>Score</b> 24-24 16-21 28-21 20-31 55-7 12-12 23-14 21-38 10-38 17-21 24-41 <b>5, 3-5</b> 18-20 9-13 7-45 18-20 9-13 7-46 21-17	63,000 45,800 71,438 52,812 84,000 64,251 <b>lepend</b> Att 71,200 51,989 68,200 33,100 55,832 52,400 67,220 67,900 60,244 47,500 74,200  SEC  Att 75,060 63,100 60,030 55,700 70,123 55,102 40,900	GCN-R ESPN ent TV - - - - - ESPN JP-R - - - - - - - - - - - - - - - - - -	60 53 78 48 48 57 55 <b>Coa</b> 82 83 64 52 83 64 52 75 75 72 <b>Coa</b>	ch: SC (	- 17 - 17 - 17 - 19 - 19 - 19 - 14 - 19 - 15 - 15 - 15 - 15 - 15 - 15 - 15	20 22 13 29 16 26 <b>SC FD</b> 19 18 28 26 16 19 11 51 16 <b>SC FD</b> 17 18 28 29 19 11 10 10 10 10 10 10 10 10 10 10 10 10	40 29 28 57 35 55 <b>-scc</b> Att 40 52 28 36 19 <b>-scc</b> 41 40 52 28 36 19 <b>-scc</b> 37 36 19 <b>-scc</b> 38 36 36 37 37 55 37 37 37 37 37 37 37 37 37 37 37 37 37	193 105 62 280 85 225 Rushin Yds 129 76 90 130 362 49 81 40 92 89 15 Rushin 40 92 81 40 92 81 40 40 40 40 40 40 40 40 40 40 40 40 40	3 1 0 2 1 2 1 2 2 7 0 2 2 2 7 0 0 2 2 1 0 0 2 2 1 0 0 0 0 0 0 0 0 0 0	23-16-1 46-27-1 21-13-2 26-16-1 30-11-1 28-18-0 otains: Ja -SC A-C-1 25-15-1 34-18-0 24-17-0 47-30-2 17-12-0 28-17-1 32-18-0 36-15-1 41-24-1 46-26-2 otains: E -SC A-C-1 28-13-0 23-8-5 21-12-0 20-7-2 24-11-0 14-7-1 17-11-0	287 356 186 247 163 229 <b>ay Kill</b> 177 237 238 343 360 254 254 216 243 303 <b>rrnest</b> <b>Yds</b> 132 49 148 183 218	2 3 1 3 0 0 0 len, rg- TD 2 1 2 1 2 1 2 1 2 1 2 1 0 0 0 0 0 1 0 0 0 0	63 75 49 84 65 83 <b>Eddie</b> <b>ESC</b> Plays 63 61 65 87 69 66 68 49 66 77 65 <b>SON, Ar</b> SC Plays 96 61 77 65 63 63 63 64 65 65 68 68 68 69 68 69 69 69 69 69 69 69 69 69 69 69 69 69	461 248 527 248 454 <b>* Mille</b> <b>Total</b> <b>Yds</b> 306 313 529 309 335 294 338 332 318 <b>* Total</b> <b>Yds</b> 361 215 146 361 215 331	22 25 12 14 15 <b>Opp FD</b> 21 23 24 19 11 19 23 23 23 23 26 28 <b>PROPI</b> PD 11 19 23 24 19 11 19 23 24 19 11 19 25 26 27 27 27 27 27 27 27 27 27 27 27 27 27	-Opp Att 32 27 42 37 666 366 42 62 -Opp Att 44 47 28 55 439 59	271 2444 102 242 167 <b>Yds</b> 45 196 200 154 51 166 113 304 210 292 272 <b>P Rusis</b> 75 113 304 210 213 292 130 245 133 35 66 301	5 3 5 0 3 1 1 1 2 1 1 0 0 0 0 3 3 1 1 1 4 4 4 0 0 1 1 5 0 0 2	10-7-0 24-14-0 24-15-0 27-10-1 7-3-1 22-10-2  -Opp A-C-1 50-32-0 24-15-3 34-21-2 31-18-0 37-21-1 24-14-0 15-13-1  -Opp A-C-1 21-10-1 26-15-0 41-20-0 17-7-1 22-11-1 15-3-1	125 215 148 139 59 136 Passis 745 203 347 179 214 276 132 187 147 175 245 70 129 220 50	0 2 0 0 2 1 0 0	73 75 82 59 65 55    Opp. Plays 80 76 75 63 65 72 78 84 473 66 77    Opp. Plays 65 73 69 72 76 69 74	396 459 492 241 301 303 <b>Total Yds</b> 368 372 403 501 230 389 436 397 311 503 <b>Total Yds</b> 439 305 305 439 436 439 436 439 436 439 436 439 436 439 436 439 436 439 436 439 436 439 436 436 436 436 436 436 436 436 436 436
O 20 CITADEL O 27 at NC State N 03 FLORIDA STATE N 10 S. ILLINOIS N 17 at Clemson N 22 WEST VIRGINIA  1991 Recol  Date Opponent S 07 DUKE S 14 at West Virginia S 21 VIRGINIA TECH S 28 at East Carolina O 05 EAST TENN. ST. O 12 LA. TECH N 09 DESTATE N 09 at Florida State N 16 at North Carolin N 23 CLEMSON  1992 Recol  Date Opponent S 05 GEORGIA* S 12 ARKANSAS* S 19 EAST CAROLINA S 26 at Kentucky* O 03 at Alabama* O 17 MISSISSIPPI ST.*	L   L   W   L   W   T   W   L   W   T   W   L   L   L   L   L   L   L   L   L	35-38 29-38 10-41 38-13 15-24 29-10 <b>Score</b> 24-24 16-21 28-21 20-31 55-7 12-12 23-14 21-38 10-38 17-21 24-41 <b>Score</b> 6-28 7-45 18-20 9-13 7-48 21-6 21-17 24-23	63,000 45,800 71,438 52,812 84,000 64,251 Att 71,200 51,989 68,200 33,100 55,832 52,400 67,220 67,220 67,200 60,244 47,500 74,200 SEC Att 75,060 63,100 60,030 55,5700 70,123 55,102	GCN-R ESPN  ent  TV	60 53 78 48 57 55 <b>Coa</b> <b>TMP</b> 82 78 68 71 85 82 75 72 <b>Coa</b> <b>TMP</b> 78 75 72 <b>Coa</b>	ch: SC (	- 17 - 17 - 17 - 17 - 17 - 17 - 17 - 17	20 22 13 29 16 26 / Wc SC FD 18 18 28 26 19 11 15 21 16 / Wc SC FD 19 11 15 21 16 21 16 21 17 21 21 21 21 21 21 21 21 21 21 21 21 21	40 29 28 57 35 55 <b>-scc</b> Att 40 52 28 36 19 <b>-scc</b> 41 40 52 28 36 19 <b>-scc</b> 37 36 19 <b>-scc</b> 38 36 36 37 37 55 37 37 37 37 37 37 37 37 37 37 37 37 37	193 105 62 280 85 225 <b>Rushii</b> Yds 129 76 90 130 362 49 92 89 15 <b>Rushii</b> Yds 139 60 60 229 166 43 322	3 1 0 2 1 2 2 7 0 0 2 2 2 7 0 0 2 2 1 0 0 2 2 7 0 0 1 0 0 1 0 0 1 0 0 1 0 0 1 0 0 1 0 0 1 0 0 1 0 1 0 0 1 0 1 0 1 0 1 0 1 0 1 0 1 0 1 0 1 0 1 0 1 0 1 0 1 0 1 0 1 0 1 0 1 0 1 0 1 0 1 0 1 0 1 0 1 0 1 0 1 0 1 0 1 0 1 0 1 0 1 0 1 0 1 0 1 0 1 0 1 0 1 0 1 0 1 0 1 0 1 0 1 0 1 0 1 0 1 0 1 0 1 0 1 0 1 0 1 0 1 0 1 0 1 0 1 0 1 0 1 0 1 0 1 0 1 0 1 0 1 0 1 0 1 0 1 0 1 0 1 0 1 0 1 0 1 0 1 0 1 0 1 0 1 0 1 0 1 0 1 0 1 0 1 0 1 0 1 0 1 0 1 0 1 0 1 0 1 0 1 0 1 0 1 0 1 0 1 0 1 0 1 0 1 0 1 0 1 0 1 0 1 0 1 0 1 0 1 0 1 0 1 0 1 0 1 0 1 0 1 0 1 0 1 0 1 0 1 0 1 0 1 0 1 0 1 0 1 0 1 0 1 0 1 0 1 0 1 0 1 0 1 0 1 0 1 0 1 0 1 0 1 0 1 0 1 0 1 0 1 0 1 0 1 0 1 0 1 0 1 0 1 0 1 0 1 0 1 0 1 0 1 0 1 0 1 0 1 0 1 0 1 0 1 0 1 0 1 0 1 0 1 0 1 0 1 2 1 2	23-16-1 46-27-1 21-13-2 26-16-1 30-11-1 28-18-0 <b>A-C-1</b> 25-15-1 34-18-0 24-17-0 47-30-2 17-12-0 28-17-1 36-15-1 41-24-1 46-26-2 <b>Data See</b> <b>A-C-1</b> 28-13-0 23-8-5 21-12-0 20-7-2 24-11-0 14-7-1	287 356 186 247 163 229 <b>ay Kill</b> 177 237 238 343 360 254 254 216 243 303 <b>rrnest</b> <b>Yds</b> 132 49 148 183 218	2 3 1 3 0 0 0 len, ng- TD 2 1 2 1 2 1 2 1 2 1 2 1 0 0 0 0 0 0 0 0	63 75 49 84 65 83 <b>Eddie</b> <b>ESC</b> Plays 63 61 65 87 69 66 68 49 66 77 65 <b>SON, Ar</b> SC Plays 96 61 77 65 63 63 63 64 65 65 68 68 68 69 68 69 69 69 69 69 69 69 69 69 69 69 69 69	461 248 527 248 454 Mille Total Yds 306 313 328 473 309 335 294 308 332 318 Mtoine Total Yds 215 146 361 361 215 191 505	22 25 12 14 15 <b>Opp FD</b> 21 23 24 19 11 19 23 23 23 26 28 <b>P River</b> <b>Opp FD</b> 17 16 18 17 19 19 19 10 10 10 10 10 10 10 10 10 10 10 10 10	-Opp Att 32 27 66 36 42 27 66 36 42 47 28 55 54 39 38	271 244 344 102 242 167 P Rusil 745 196 200 154 113 304 210 192 272 P Rusil 745 133 356 96 301 186	5 3 5 0 3 1 1 2 1 0 0 0 0 3 1 1 4 4 4 0 0 1 1 4 4 0 1 1 1 1 1 1 1 1	10-7-0 24-14-0 24-15-0 27-10-1 7-3-1 22-10-2  -Opp A-C-I 50-32-0 24-15-3 34-21-2 31-18-0 39-18-4 30-19-2 41-23-1 18-8-0 37-21-1 24-14-0 15-13-1  -Opp A-C-I 21-10-1 26-15-0 41-20-0 17-7-1 22-11-1 30-16-1	125 215 148 139 59 136 Passis 745 203 347 179 214 276 132 187 147 175 245 70 129 220 50	0 2 0 0 2 1 0 0 0 0 0 0 0 0 0 0 0 0 0 0	73 75 82 59 65 55    Opp. Plays 80 76 75 63 65 72 78 84 473 66 77    Opp. Plays 65 73 69 72 76 69 74	396 459 492 241 303  Total Yds 368 372 403 501 230 389 436 397 311 503  Total Yds 398 439 439 439 439 439 439 439 439 439 439
O 20 CITADEL O 27 at NC State N 03 FLORIDA STATE N 10 S. ILLINOIS N 17 at Clemson N 22 WEST VIRGINIA  1991 Recol  Date Opponent S 07 DUKE S 14 at West Virginia S 21 VIRGINIA TECH S 28 at East Carolina O 05 EAST TENN. ST. O 12 LA. TECH O 19 GEORGIA TECH N 02 NC STATE N 09 at Florida State N 16 at North Carolin N 23 CLEMSON  1992 Recol  Date Opponent S 05 GEORGIA* S 12 ARKANSAS* S 19 EAST CAROLINA S 26 at Kentucky* O 03 at Alabama* O 17 MISSISSIPPI ST.* O 24 at Vanderbilt* O 31 TENNESSEE* N 07 LA. TECH N 14 at Florida*	L   L   W   L   W   T   W   L   L   L   L   L   L   L   L   L	35-38 29-38 10-41 38-13 15-24 29-10 <b>5-2 Inc</b> <b>Score</b> 24-24 16-21 28-21 20-31 55-7 12-12 23-14 21-38 10-38 17-21 24-41 <b>Score</b> 6-28 7-45 18-20 9-13 7-48 21-6 21-17 24-23 14-13 9-14	63,000 45,800 71,438 52,812 84,000 64,251 1epend Att 71,200 51,989 68,200 33,100 55,832 52,400 67,220 67,220 67,200 60,244 47,500 74,200 SEC Att 75,060 63,100 60,030 55,700 70,123 55,102 40,900 71,529 57,547 84,777	GCN-R ESPN  TV	53 78 48 57 55 <b>Coa</b> <b>TMP</b> 82 78 68 71 85 82 75 72 <b>Coa</b> <b>TMP</b> 78 75 75 72 64 67 75 75 64 67 75 64		- 17 - 17 - 17 - 17 - 17 - 17 - 17 - 17	20 22 13 29 16 26 <b>FD</b> 18 18 28 26 16 19 11 15 21 16 <b>SC</b> <b>FD</b> 12 9 23 13 9 26 13 20 5 5 20 5 5 5 7	40 29 28 57 55 55 <b>-SC</b> Att 40 52 8 36 12 30 36 19 <b>-Ods</b> -SC 41 40 52 8 8 7 41 40 52 8 8 6 12 36 4 12 4 4 4 5 5 5 5 6 6 7 7 8 8 8 7 8 8 8 8 8 9 8 9 8 8 8 8 8 8	193 105 62 280 85 225 Rushii Yds 129 76 90 130 362 49 81 40 92 89 15 Rushii Yds 139 60 229 166 43 322 113 193 63 93	3 1 0 2 1 2 2 7 0 0 2 2 2 1 0 0 0 2 2 1 1 0 0 0 1 1 1 1	23-16-1 46-27-1 21-13-2 26-16-1 30-11-1 28-18-0 <b>National Series</b> Jackson Stains: Jackson Sta	287 356 186 247 163 229 <b>Passir</b> Yds 343 167 254 260 254 216 243 303 <b>rnest</b> <b>Passir</b> Yds 86 86 132 49 148 183 218 145 55 240	2 3 1 3 0 0 0 len, ng- TD 2 0 2 1 1 2 2 1 2 1 2 1 2 1 2 1 2 1 2 1	63 75 49 84 655 83 <b>Eddie</b> 56 63 69 56 66 77 65 <b>SC</b> <b>Plays</b> 71 60 77 65 <b>On, Ar</b> 67 77 65 71 67 72 56 74 47 83	461 248 527 248 454 * Mille Total Yds 309 309 335 294 308 332 318 Total Yds 315 215 146 215 191 505 331 181 333	22 25 12 14 15 <b>Opp FD</b> 21 23 24 19 11 19 23 23 23 23 26 28 <b>PROP</b> <b>PD</b> 17 16 18 17 29 16 19 15 15 16 17 17 18 18 18 18 18 18 18 18 18 18 18 18 18	63 51 58 32 58 34 30 52 41 32 27 66 36 42 62 15 -Opp Att 44 44 47 28 55 54 39 59 59 38 66 39 60 60 60 60 60 60 60 60 60 60 60 60 60	271 244 344 102 242 167 P Rusi 196 200 154 51 166 613 304 210 192 272 P Rusi 130 292 130 356 96 301 186 96 301 186 96	5 3 5 0 3 1 1 1 2 1 1 0 0 0 0 0 3 1 1 4 4 4 0 0 1 1 5 0 0 1 1 1 5 0 0 1 1 1 1 1 1 1	10-7-0 24-14-0 24-15-0 27-10-1 7-3-1 22-10-2  -Opp A-C-1 50-32-0 24-15-3 34-21-2 31-18-0 37-21-1 24-14-0 15-13-1  -Opp A-C-1 21-10-1 26-15-0 41-20-0 17-7-1 22-11-1 30-16-1 15-3-1 28-20-0 39-22-4 33-19-1	125 215 148 139 59 136 Passi 176 203 347 179 231 Passi Yds 132 187 119 231 147 175 245 70 129 220 50 50 59 296 257 259	0 2 0 0 2 1 0 0 1 1 0 0 1 1 0 0 1 1	73 75 82 59 65 55 63 65 72 78 84 73 66 77 Plays 65 73 66 72 76 69 74 66 85 65 65	396 459 492 241 301 303 <b>Total Yds</b> 368 372 403 380 436 397 311 503 <b>Total Yds</b> 439 305 305 305 316 439 436 439 305 305 305 439 430 430 430 430 430 430 430 430 430 430
O 20 CITADEL O 27 at NC State N 03 FLORIDA STATE N 10 S. ILLINOIS N 17 at Clemson N 22 WEST VIRGINIA  1991 Reco  Date Opponent S 07 DUKE S 14 at West Virginia S 21 VIRGINIA TECH S 28 at East Carolina O 05 EAST TENN. ST. O 12 LA. TECH O 19 GEORGIA TECH N 02 NC STATE N 09 at Florida State N 16 at North Carolir N 23 CLEMSON  1992 Reco  Date Opponent S 05 GEORGIA* S 12 ARKANSAS* S 19 EAST CAROLINA S 26 at Kentucky* O 03 at Alabama* O 17 MISSISSIPPI ST.* O 24 at Vanderbilt* O 31 TENNESSEE* N 07 LA. TECH	L L L W L W L W L W L W L L L L L L L L	35-38 29-38 10-41 38-13 15-24 29-10 <b>5-2 Inc</b> <b>Score</b> 24-24 16-21 28-21 20-31 55-7 12-12 23-14 21-38 10-38 17-21 24-41 <b>Score</b> 6-28 7-45 18-20 9-13 7-48 21-6 21-17 24-23 14-13 9-14	63,000 45,800 71,438 52,812 84,000 64,251 1epend Att 71,200 51,989 68,200 33,100 55,832 52,400 67,220 67,220 67,200 60,244 47,500 74,200 SEC Att 75,060 63,100 60,030 55,700 70,123 55,102 40,900 71,529 57,547	GCN-R ESPN ent TV - - - - ESPN JP-R - - - - - - - - - - - - - - - - - - -	53 78 48 57 55 <b>Coa</b> <b>TMP</b> 82 78 68 71 85 82 75 72 <b>Coa</b> <b>TMP</b> 78 75 75 72 64 67 75 75 64 67 75 64		- 17 - 17 - 19 - 19 1 - 14 - 15 - 16 - 16 - 17 - 17 - 18 - 16 - 16 - 17 - 17 - 17 - 17 - 17 - 17	20 22 13 29 16 26 / Wc SC FD 18 18 28 26 16 19 11 15 21 16 27 27 28 28 28 29 11 15 21 16 20 20 20 20 20 20 20 20 20 20 20 20 20	40 29 28 57 55 55 <b>-SC</b> Att 40 52 8 36 12 30 36 19 <b>-Ods</b> -SC Att 43 37 57 49 26 48	193 105 62 280 85 225 Rushin Yds 130 362 49 81 40 92 89 15 Rushin Vds 139 60 229 166 43 322 113 193 63	3 1 0 2 1 2 2 7 0 0 2 2 2 1 0 0 0 2 2 1 0 0 0 1 1 0 0 0 1 1 0 0 0 0	23-16-1 46-27-1 21-13-2 26-16-1 30-11-1 28-18-0 <b>tains: Ji</b> -SC A-C-I 25-15-1 34-18-0 24-17-0 47-30-2 17-12-0 28-17-1 32-18-0 37-24-0 36-15-1 41-24-1 46-26-2 <b>tains: E</b> -SC A-C-I 28-13-0 23-8-5 21-12-0 20-7-2 24-11-0 25-13-0 25-13-0 21-7-1	287 356 186 247 163 229 <b>Passir</b> Yds 343 167 254 260 254 216 243 303 <b>rnest</b> <b>Passir</b> Yds 86 86 132 49 148 183 218 145 55 240	2 3 1 3 0 0 0 len, ng- TD 2 0 2 1 1 2 2 1 Dix ng- TD 0 1 0 0 0 2 1 2 0 0 0 2 1 2 0 0	63 75 49 84 655 83 <b>Eddie</b> 56 63 69 56 66 77 65 <b>SC</b> <b>Plays</b> 71 60 77 65 <b>On, Ar</b> 67 77 65 71 67 72 56 74 47 83	461 248 527 248 454 Mille Total Yds 306 313 328 473 529 308 335 294 308 332 318 Total Yds 215 191 191 505 331 338 118	22 25 12 14 15 <b>Opp FD</b> 21 23 24 19 23 23 23 16 28 <b>PROPI</b> 17 16 18 17 29 16 19 19 29 20 20 21 21 21 22 23 24 25 26 27 27 28 29 20 20 20 20 20 20 20 20 20 20 20 20 20	63 51 58 32 58 34 30 52 41 32 27 66 36 42 62 15 -Opp Att 44 44 47 28 55 54 39 59 59 38 66 39 60 60 60 60 60 60 60 60 60 60 60 60 60	271 244 344 102 242 167 P Rusil 745 196 200 154 51 166 113 304 210 272 P Rusil 745 292 272 292 293 356 96 96 301 186 123	5 3 5 0 3 1 1 1 2 1 0 0 0 0 3 1 1 4 4 4 0 0 1 1 5 5 0 0 2 2 1 1	10-7-0 24-14-0 24-15-0 27-10-1 7-3-1 22-10-2  -Opp A-C-I 50-32-0 24-15-3 34-21-2 31-18-0 37-21-1 24-14-0 15-13-1  -Opp A-C-I 21-10-1 26-15-0 41-20-0 17-7-1 22-11-1 30-16-1 15-3-1 28-20-0 39-22-4	125 215 148 139 59 136 Passi 176 203 347 179 214 276 132 187 119 231 Passi 147 70 129 220 220 250 257	0 2 0 0 2 1 0 0	73 75 82 59 65 55 63 65 72 78 84 73 66 77 Plays 65 73 66 72 76 69 74 66 85 65 65	396 459 492 241 301 303 <b>Total</b> <b>Yds</b> 368 372 403 501 230 389 436 397 311 503 <b>Total</b> <b>Yds</b> 439 439 439 439 439 439 439 439 439 439



199	93 Recoi	d: 4-	7, 2-6	SEC		Coa	ach: S	Spark	y Wo	oods		Cap	otains: R	ob De	Во	er, Ern	est D	ixon								
							Ran	kings	sc	-sc	Rushi	ng-	-sc	Passir	ng–	sc	Total	Орр	-Op	p Rus	hing-	-Орр	. Passi	ng–	Орр.	Total
	Opponent		Score	Att		TMP	SC	Opp	FD	Att	Yds	ΤĎ	A-C-I	Yds	ŤD	Plays	Yds	FD	Att	Yds	ΤĎ	A-C-I	Yds	ŤD	Plays	Yds
	at Georgia*	W		84,912	JP-R	74	-	14	12	38	72	2	26-12-2		1	64	262	17	35	142	2	27-21-0	242	1	62	384
S 11 S 18		L W	17-18 34-3	47,321 69,208	PPV	76 82	19	-	15 23	38 42	88 281	1 2	25-13-1 34-17-1		1 2	63 76	295 631	23 13	51 33	208 54	1	22-15-0 31-16-1	172 114	1 0	73 64	380 168
	KENTUCKY*	L		65,326	ESPN	81	_	_	17	40	176	2	29-17-2		0	69	401	18	56	303	3	19-10-0	97	0	75	400
	ALABAMA*	Ĺ		74,718	ESPN	76	_	2	7	22	37	1	29-12-2		0	51	165	20	55	216	2	20-12-1		0	75	393
O 09	E. CAROLINA	W	27-3	62,307	-	81	-	-	16	45	162	1	23-13-0	159	2	68	321	16	36	123	0	32-14-1	113	0	68	236
	at Mississippi St		0-23	33,915	PPV	75	-	-	15	29	28	0	28-17-0		0	57	222	18	63	269	2	17-4-0	39	0	80	308
	VANDERBILT*	W	22-0	58,128	-	62	-	-	19	29	99	2	47-23-0		0	76	368	7	36	40	0	23-6-0	44	0	59	84
	at Tennessee* FLORIDA*	L	3-55 26-37	94,791 70.188	JP-R JP-R	45 72	-	8 8	11 24	43 41	117 119	0 1	21-8-1 39-20-2		0	64 80	284 394	22 17	41 34	335 123	4	25-16-0 37-25-0	237 333	3 2	66 71	572 456
	CLEMSON	Ĺ		72,928	JP-R	60	-	24	17		192	1	24-11-3		0	65	295	15	54		1	12-6-0	89	0	66	286
199	94 Recoi	d: 7-	5, 4-4 9	SEC		Coa	ach: E	Brad S	cott			Cap	otains: B	rando	on B	ennet	tt, Tob	y Cate	es, To	ony V	Vatk	ins				
							Ran	kings	sc	-sc	Rushi	ng-	-sc	Passir	ng–	sc	Total	Орр	-Op	p Rus	hing-	-Орр	. Passi	ng–	Орр.	Total
	Opponent		Score	Att		TMP		Opp	FD		Yds			Yds		•	Yds	FD		Yds	TD	A-C-I			Plays	Yds
S 03		L	21-24	.,	WIS	65	-	-	26	43	213	1	47-29-2		2	90	413	21	20	90	0	51-31-0	485	3	71	575
	ARKANSAS* La. Tech	W	14-0 31-6	71,542 68,498	PPV -	76 78	-	-	8 26	27 46	20 225	1 2	28-15-0 28-16-1		1 2	55 74	185 365	17 12	46 42	110 81	0	27-14-1 21-6-1	166 62	0	73 63	276 143
S 24		W	23-9	56,900	PPV	72	_	_	27	46	206	1	40-26-0		1	86	475	8	24	123	0	24-12-3	170	1	48	293
	at LSU*	W		63,281	PPV	73	-	-	15	35	73	1	32-25-1		2	67	262	11	41	156	1	16-7-2	53	1	57	209
	E. CAROLINA	L		70,075	-	76	-	-	26	23	26	3	61-39-1		3	84	477	26	43	253	2	30-21-3	385	5	73	621
	MISSISSIPPI ST.*	L		64,902	- ID D	62	-	-	25	28	95	0	45-21-2		5	73		22	49	217	4	17-9-0		2	66	380
	at Vanderbilt* TENNESSEE*	W		30,419	JP-R -	70 72	_	-	20 21	38 38	124	0	32-22-0		1	70 78	329 339	16 10	39 39	184 170	2	24-8-1 28-22-0	85 232	0 3	63 67	269 402
	at Florida*	L		74,200 85,028	JP-R	72 65	_	4	14		132 137	2 1	40-26-1 20-11-1		1	78 57	224	19 24	33	101	1 1	42-26-0	420	<i>5</i>	67 75	402 521
	at Clemson	W	33-7		JP-R	72	_	-	24	50	186	3	26-14-2		1	76	412	10	34	122	1	20-5-2	55	0	54	177
J 02	West Virginia	W	24-21	50,833	CBS	82	-	-	21	41	148	2	36-26-0	227	1	77	375	16	32	150	1	32-19-1	240	2	64	390
_	Carquest Bowl																									
199	95 Recoi	'd: 4-	6-1, 2-	5-1 SEC		Coa	ich: E	Brad S	cott			Ca	otains: H	ank C	am	pbell,	Steve	Tane	yhill							
Data	Onnonent	14//	Ccoro	۸44	T\/	TAAD		kings			Rushi	_		Passir	_		Total		_	p Rus	_			_	Opp.	
	Opponent at Georgia*	VV/L	23_42	<b>Att</b> 86,117	JP-R	<b>TMP</b> 81	2C	Opp	<b>FD</b> 28	<b>Att</b> 33	<b>Yds</b> 29	0	52-35-1		3	Plays 85	<b>Yds</b> 448	<b>FD</b> 20	<b>Att</b> 36	<b>Yds</b> 204	TD 4	<b>A-C-I</b> 28-15-0	<b>Yds</b> 250	2	Plays 64	<b>Yds</b> 454
S 09	. •	L		46,821	- IC	66	_	_	15	27	87	2	21-13-2		1	48	253	28	65	368	7	18-13-0	179	0	83	547
	LA. TECH	W		70,411	_	73	-	-	32	37	270	4	44-26-1		5	81	679	20	27	210	3	44-21-0	224	0	71	434
S 23	KENTUCKY*	L	30-35	65,325	JP-R	67	-	-	20	33	90	1	44-26-2	304	3	77	394	20	54	310	5	17-8-1	137	0	71	447
S 30	1 511*	Т	20 20	67,902	ID D	70	_	1 /	27	11							777	10		77					68	304
~ ~ -					JP-R		-	14	23		110	1	34-21-0		1	75	377	18	32	33	1	36-18-0	271	1		
	KENT STATE	W	77-14	66,807	-	84	-	-	27	38	193	5	31-26-0	351	6	69	544	12	30	-20	1	29-21-1	187	1	59	167
O 14	KENT STATE at Mississippi St	.* W	77-14 65-39	66,807 30,035	-	84 60	-		27 34	38 27	193 162	5 5	31-26-0 46-40-0	351 490	6 4	69 73	544 652	12 26	30 40	-20 233	1 4	29-21-1 31-20-1	187 264	1 1	59 71	167 497
O 14 O 21	KENT STATE	W	77-14 65-39 52-14	66,807	-	84	-	-	27	38 27	193	5	31-26-0	351 490 392	6	69	544	12	30	-20	1	29-21-1	187 264	1	59	167
O 14 O 21 O 28	KENT STATE at Mississippi St VANDERBILT*	.* W W	77-14 65-39 52-14 21-56	66,807 30,035 68,915	-	84 60 66	- - -	- - -	27 34 29	38 27 27	193 162 116	5 5 2	31-26-0 46-40-0 44-34-0	351 490 392	6 4 5	69 73 71	544 652 508	12 26 13	30 40 31	-20 233 67	1 4 2	29-21-1 31-20-1 31-14-2	187 264 151	1 1 0	59 71 62	167 497 218
O 14 O 21 O 28 N 11	KENT STATE at Mississippi St VANDERBILT* at Tennessee*	.* W .* W L	77-14 65-39 52-14 21-56 7-63	66,807 30,035 68,915 95,426	- - - JP-R	84 60 66 59	- - -	- - - 5	27 34 29 19	38 27 27 42	193 162 116 162	5 5 2 1	31-26-0 46-40-0 44-34-0 37-19-3	351 490 392 129 93	6 4 5 2	69 73 71 79	544 652 508 291	12 26 13 20	30 40 31 37	-20 233 67 208 210	1 4 2 4	29-21-1 31-20-1 31-14-2 21-17-0	187 264 151 229	1 1 0 4	59 71 62 58	167 497 218 437
O 14 O 21 O 28 N 11	KENT STATE at Mississippi St VANDERBILT* at Tennessee* FLORIDA* CLEMSON	.* W W L L	77-14 65-39 52-14 21-56 7-63	66,807 30,035 68,915 95,426 71,638 74,990	- - - JP-R ESPN	84 60 66 59 45 62	- - - - -	- - - 5 3	27 34 29 19 11 20	38 27 27 42 33 25	193 162 116 162 35	5 5 2 1 1 0	31-26-0 46-40-0 44-34-0 37-19-3 22-12-0	351 490 392 129 93 353	6 4 5 2 0 2	69 73 71 79 55 70	544 652 508 291 128 443	12 26 13 20 31 24	30 40 31 37 36 60	-20 233 67 208 210	1 4 2 4 3	29-21-1 31-20-1 31-14-2 21-17-0 37-28-0	187 264 151 229 402	1 1 0 4 6	59 71 62 58 73	167 497 218 437 612
O 14 O 21 O 28 N 11 N 18	KENT STATE at Mississippi St VANDERBILT* at Tennessee* FLORIDA* CLEMSON  Recor	W * W L L L	77-14 65-39 52-14 21-56 7-63 17-38	66,807 30,035 68,915 95,426 71,638 74,990	- - JP-R ESPN JP-R	84 60 66 59 45 62	- - - - - - - Ran	- - 5 3 24 Brad S	27 34 29 19 11 20 Scott	38 27 27 42 33 25	193 162 116 162 35 90	5 2 1 1 0 <b>Ca</b> j	31-26-0 46-40-0 44-34-0 37-19-3 22-12-0 45-30-1 otains: R	351 490 392 129 93 353 andy	6 4 5 2 0 2 <b>Wh</b>	69 73 71 79 55 70 <b>eeler,</b>	544 652 508 291 128 443 <b>Benji</b>	12 26 13 20 31 24 <b>Youn</b>	30 40 31 37 36 60 <b>g</b>	-20 233 67 208 210 323 p Rus	1 4 2 4 3 4	29-21-1 31-20-1 31-14-2 21-17-0 37-28-0 13-9-0	187 264 151 229 402 171	1 1 0 4 6 1	59 71 62 58 73 73 Opp.	167 497 218 437 612 494
O 14 O 21 O 28 N 11 N 18	A KENT STATE  at Mississippi St VANDERBILT* at Tennessee* FLORIDA* CLEMSON  G Recor  Opponent	.* W W L L L	77-14 65-39 52-14 21-56 7-63 17-38 <b>5, 4-4</b>	66,807 30,035 68,915 95,426 71,638 74,990 SEC	- - JP-R ESPN JP-R	84 60 66 59 45 62 <b>Coa</b>	- - - - - - - Ran	- - 5 3 24	27 34 29 19 11 20 <b>Scott</b> <b>SC</b> <b>FD</b>	38 27 27 42 33 25 -SC Att	193 162 116 162 35 90 Rushi Yds	5 2 1 1 0 <b>Ca</b> j	31-26-0 46-40-0 44-34-0 37-19-3 22-12-0 45-30-1 otains: R –SC A-C-I	351 490 392 129 93 353 <b>andy</b> Passir Yds	6 4 5 2 0 2 <b>Wh</b> <b>rg</b> - <b>TD</b>	69 73 71 79 55 70 <b>eeler,</b> SC Plays	544 652 508 291 128 443 <b>Benji</b> Total Yds	12 26 13 20 31 24 <b>Youn</b> <b>Opp</b>	30 40 31 37 36 60 <b>g</b> - <b>Op</b>	-20 233 67 208 210 323 p Rus	1 4 2 4 3 4 hing-	29-21-1 31-20-1 31-14-2 21-17-0 37-28-0 13-9-0 —Opp.	187 264 151 229 402 171 • Passi Yds	1 1 0 4 6 1 ng- TD	59 71 62 58 73 73 <b>Opp.</b> <b>Plays</b>	167 497 218 437 612 494 Total Yds
O 14 O 21 O 28 N 11 N 18 <b>199</b> Date S 07	A CAPPONENT STATE  at Mississippi St VANDERBILT* at Tennessee* FLORIDA* CLEMSON  6 Recoil Opponent UCF	.* W W L L L <b>'d: 6-</b> W/L	77-14 65-39 52-14 21-56 7-63 17-38 <b>5, 4-4</b> 9 <b>Score</b> 33-14	66,807 30,035 68,915 95,426 71,638 74,990 SEC Att 76,411	- JP-R ESPN JP-R	84 60 66 59 45 62 <b>Coa</b>	- - - - - - - Ran	- 5 3 24 <b>Brad S</b> kings Opp	27 34 29 19 11 20 <b>SC</b> <b>FD</b> 20	38 27 27 42 33 25 -SC Att 47	193 162 116 162 35 90 <b>Rushi</b> <b>Yds</b> 86	5 2 1 1 0 <b>Ca</b> p <b>ng-</b> <b>TD</b> 3	31-26-0 46-40-0 44-34-0 37-19-3 22-12-0 45-30-1 <b>otains: R</b> -SC A-C-I 38-19-1	351 490 392 129 93 353 <b>andy</b> <b>Passir</b> <b>Yds</b> 231	6 4 5 2 0 2 <b>Wh</b> <b>rg</b> - <b>TD</b>	69 73 71 79 55 70 <b>eeler,</b> <b>SC</b> <b>Plays</b> 85	544 652 508 291 128 443 <b>Benji</b> <b>Total</b> <b>Yds</b> 317	12 26 13 20 31 24 <b>Youn</b> <b>Opp</b> <b>FD</b> 24	30 40 31 37 36 60 <b>g</b> - <b>Op</b> <b>Att</b> 29	-20 233 67 208 210 323 <b>p Rus</b> <b>yds</b> 256	1 4 2 4 3 4 hing- TD 0	29-21-1 31-20-1 31-14-2 21-17-0 37-28-0 13-9-0 -Opp. A-C-I 19-12-0	187 264 151 229 402 171 . Passi Yds 256	1 1 0 4 6 1 <b>ng</b> - <b>TD</b> 2	59 71 62 58 73 73 <b>Opp.</b> <b>Plays</b> 48	167 497 218 437 612 494 Total Yds 492
O 14 O 21 O 28 N 11 N 18 <b>199</b> Date S 07 S 14	A KENT STATE  at Mississippi St VANDERBILT* at Tennessee* FLORIDA* CLEMSON  G Recor  Opponent	.* W W L L L	77-14 65-39 52-14 21-56 7-63 17-38 <b>5, 4-4</b> 9 <b>Score</b> 33-14 23-14	66,807 30,035 68,915 95,426 71,638 74,990 SEC	- - JP-R ESPN JP-R	84 60 66 59 45 62 <b>Coa</b>	- - - - - - - Ran	- - 5 3 24 Brad S	27 34 29 19 11 20 <b>Scott</b> <b>SC</b> <b>FD</b>	38 27 27 42 33 25 -SC Att 47 41	193 162 116 162 35 90 Rushi Yds	5 2 1 1 0 <b>Ca</b> j	31-26-0 46-40-0 44-34-0 37-19-3 22-12-0 45-30-1 otains: R –SC A-C-I	351 490 392 129 93 353 <b>andy</b> <b>Passir</b> <b>Yds</b> 231 224	6 4 5 2 0 2 <b>Wh</b> <b>rg</b> - <b>TD</b>	69 73 71 79 55 70 <b>eeler,</b> SC Plays	544 652 508 291 128 443 <b>Benji</b> Total Yds	12 26 13 20 31 24 <b>Youn</b> <b>Opp</b>	30 40 31 37 36 60 <b>g</b> - <b>Op</b>	-20 233 67 208 210 323 p Rus	1 4 2 4 3 4 hing-	29-21-1 31-20-1 31-14-2 21-17-0 37-28-0 13-9-0 —Opp.	187 264 151 229 402 171 . Passi Yds 256	1 1 0 4 6 1 ng- TD	59 71 62 58 73 73 <b>Opp.</b> <b>Plays</b>	167 497 218 437 612 494 <b>Total</b> <b>Yds</b> 492 392
O 14 O 21 O 28 N 11 N 18 <b>199</b> <b>Date</b> S 07 S 14 S 21	KENT STATE at Mississippi St VANDERBILT* at Tennessee* FLORIDA* CLEMSON  Opponent UCF GEORGIA*	.* W W L L L W/L W/L W	77-14 65-39 52-14 21-56 7-63 17-38 <b>5, 4-4</b> 9 <b>Score</b> 33-14 23-14 7-23	66,807 30,035 68,915 95,426 71,638 74,990 SEC Att 76,411 82,950	- JP-R ESPN JP-R	84 60 66 59 45 62 <b>Coa</b> <b>TMP</b> 77 72	- - - - - - - Ran	- 5 3 24 <b>Brad S</b> kings Opp	27 34 29 19 11 20 <b>SCOTT</b> <b>SC</b> <b>FD</b> 20 22	38 27 27 42 33 25 -SC Att 47 41	193 162 116 162 35 90 <b>Rushi</b> <b>Yds</b> 86 172	5 2 1 1 0 <b>Caj</b> <b>mg-</b> <b>TD</b> 3 2	31-26-0 46-40-0 44-34-0 37-19-3 22-12-0 45-30-1 <b>otains: R</b> -SC A-C-I 38-19-1 29-18-0	351 490 392 129 93 353 andy Passir Yds 231 224 127	6 4 5 2 0 2 <b>Wh</b> 1g- 1D 1	69 73 71 79 55 70 <b>eeler,</b> <b>SC</b> <b>Plays</b> 85 70	544 652 508 291 128 443 <b>Benji</b> <b>Total</b> <b>Yds</b> 317 396	12 26 13 20 31 24 <b>Youn</b> <b>Opp</b> <b>FD</b> 24 20	30 40 31 37 36 60 <b>g</b> - <b>Op</b> <b>Att</b> 29 40	-20 233 67 208 210 323 <b>P Rus</b> l <b>Yds</b> 256 202	1 4 2 4 3 4 hing- TD 0 1	29-21-1 31-20-1 31-14-2 21-17-0 37-28-0 13-9-0  -Opp A-C-I 19-12-0 35-15-2	187 264 151 229 402 171 . Passi Yds 256 190	1 0 4 6 1 <b>ng</b> - <b>TD</b> 2	59 71 62 58 73 73 <b>Opp.</b> <b>Plays</b> 48 75	167 497 218 437 612 494 <b>Total</b> <b>Yds</b> 492 392
O 14 O 21 O 28 N 11 N 18 <b>199</b> <b>Date</b> S 07 S 14 S 21 S 28 O 05	KENT STATE at Mississippi St VANDERBILT* at Tennessee* FLORIDA* CLEMSON  Opponent UCF GEORGIA* EAST CAROLINA MISSISSIPPI ST.* at Auburn*	* W W L L L W/L W W L L L	77-14 65-39 52-14 21-56 7-63 17-38 <b>5, 4-4</b> 9 <b>Score</b> 33-14 23-14 7-23 10-14 24-28	66,807 30,035 68,915 95,426 71,638 74,990 SEC Att 76,411 82,950 79,806 75,814 84,107	JP-R ESPN JP-R TV - ESPN - JP-R CBS	84 60 66 59 45 62 <b>Coa</b> <b>TMP</b> 77 72 73 80 61	- - - - - - - Ran	- 5 3 24 Brad S kings Opp - - - 20	27 34 29 19 11 20 <b>SC</b> <b>FD</b> 20 22 13 16 21	38 27 27 42 33 25 -SC Att 47 41 43 31 50	193 162 116 162 35 90 <b>Rushi</b> <b>Yds</b> 86 172 124 59 122	5 5 2 1 0 <b>Ca</b> l <b>ng-</b> <b>TD</b> 3 2 1 0	31-26-0 46-40-0 44-34-0 37-19-3 22-12-0 45-30-1 <b>otains: R</b> -SC A-C-I 38-19-1 29-18-0 22-13-1 39-17-2 28-21-0	351 490 392 129 93 353 andy Passir Yds 231 224 127 367 265	6 4 5 2 0 2 <b>Wh</b> 1 1 1 0 1 2	69 73 71 79 55 70 <b>eeler,</b> <b>SC</b> <b>Plays</b> 85 70 65 70 78	544 652 508 291 128 443 <b>Benji</b> Total Yds 317 396 251 426 387	12 26 13 20 31 24 <b>Youn</b> <b>Opp</b> <b>FD</b> 24 20 20 13 10	30 40 31 37 36 60 <b>S</b> - <b>Op</b> <b>Att</b> 29 40 49 43 28	-20 233 67 208 210 323 <b>P Rusi</b> <b>Yds</b> 256 202 308 160 71	1 4 2 4 3 4 hing- TD 0 1 1 1 3	29-21-1 31-20-1 31-14-2 21-17-0 37-28-0 13-9-0 <b>-Opp</b> <b>A-C-I</b> 19-12-0 35-15-2 20-5-0 22-8-1 18-11-1	187 264 151 229 402 171 • Passi Yds 256 190 75 91 157	1 0 4 6 1 <b>ng-</b> <b>TD</b> 2 1 2 1	59 71 62 58 73 73 <b>Opp.</b> <b>Plays</b> 48 75 69 65 46	167 497 218 437 612 494 Total Yds 492 392 383 251 228
O 14 O 21 O 28 N 11 N 18 <b>199</b> <b>Date</b> S 07 S 14 S 21 S 28 O 05 O 12	AKENT STATE  at Mississippi St VANDERBILT*  at Tennessee* FLORIDA* CLEMSON  OPE OPPONENT UCF GEORGIA* EAST CAROLINA MISSISSIPPI ST.*  at Auburn* at Kentucky*	* W L L L W/L W W L L W	77-14 65-39 52-14 21-56 7-63 17-38 <b>5, 4-4</b> <b>Score</b> 33-14 23-14 7-23 10-14 24-28 25-14	66,807 30,035 68,915 95,426 71,638 74,990 SEC Att 76,411 82,950 79,806 75,814 84,107 50,500	JP-R ESPN JP-R TV - ESPN JP-R CBS	84 60 66 59 45 62 <b>Coa</b> <b>TMP</b> 77 72 73 80 61 65	- - - - - - - - - - - - -	- 5 3 24 Brad S kings Opp - - - - 20	27 34 29 19 11 20 <b>SC</b> <b>FD</b> 20 22 13 16 21 22	38 27 27 42 33 25 -SC Att 47 41 43 31 50 52	193 162 116 162 35 90 <b>Rushi</b> <b>Yds</b> 86 172 124 59 122 319	5 5 2 1 1 0 <b>Caj</b> <b>rg</b> - <b>TD</b> 3 2 1 0 1 2	31-26-0 46-40-0 44-34-0 37-19-3 22-12-0 45-30-1 <b>otains: R</b> -SC A-C-I 38-19-1 29-18-0 22-13-1 39-17-2 28-21-0 24-15-0	351 490 392 129 93 353 andy Passir Yds 231 224 127 367 265 129	6 4 5 2 0 2 <b>Wh</b> <b>ng-</b> <b>TD</b> 1 1 0 1 2	69 73 71 79 55 70 <b>eeler,</b> <b>SC</b> <b>Plays</b> 85 70 65 70 78 76	544 652 508 291 128 443 <b>Benji</b> <b>Total</b> <b>Yds</b> 317 396 251 426 387 448	12 26 13 20 31 24 <b>Youn</b> <b>Opp</b> <b>FD</b> 24 20 20 13 10 11	30 40 31 37 36 60 <b>9</b> <b>Opp</b> <b>Att</b> 29 40 49 43 28 28	-20 233 67 208 210 323 <b>P Rus</b> <b>Yds</b> 256 202 308 160 71 41	1 4 2 4 3 4 hing- TD 0 1 1 1 3 2	29-21-1 31-20-1 31-14-2 21-17-0 37-28-0 13-9-0 -Opp. A-C-I 19-12-0 35-15-2 20-5-0 22-8-1 18-11-1 29-13-0	187 264 151 229 402 171 • Passi Yds 256 190 75 91 157 115	1 1 0 4 6 1 <b>ng-</b> <b>TD</b> 2 1 2 1 1 0	59 71 62 58 73 73 <b>Opp.</b> <b>Plays</b> 48 75 69 65 46 57	167 497 218 437 612 494 Total Yds 492 392 383 251 228 157
O 14 O 21 O 28 N 11 N 18 <b>199</b> <b>Date</b> S 07 S 14 S 21 S 28 O 05 O 12 O 19	KENT STATE at Mississippi St VANDERBILT* at Tennessee* FLORIDA* CLEMSON  Opponent UCF GEORGIA* EAST CAROLINA MISSISSIPPI ST.* at Auburn* at Kentucky* ARKANSAS*	* W	77-14 65-39 52-14 21-56 7-63 17-38 <b>5, 4-4</b> 9 <b>Score</b> 33-14 7-23 10-14 24-28 25-14 23-17	66,807 30,035 68,915 95,426 71,638 74,990 SEC Att 76,411 82,950 79,806 75,814 84,107 50,500 79,419	JP-R ESPN JP-R TV - ESPN - JP-R CBS	84 60 66 59 45 62 <b>Coa</b> <b>TMP</b> 77 72 73 80 61 65 64	- - - - - - Ran SC - - - - -	- - 5 3 24 Brad S kings Opp - - - - 20 -	27 34 29 19 11 20 <b>Scott</b> <b>SC</b> <b>FD</b> 20 22 13 16 21 22 16	38 27 27 42 33 25 -SC Att 47 41 43 31 50 52 30	193 162 116 162 35 90 <b>Rushi</b> <b>Yds</b> 86 172 124 59 122 319 121	5 5 2 1 1 0 <b>Caj</b> <b>rp</b> <b>TD</b> 3 2 1 0 1 2 2	31-26-0 46-40-0 44-34-0 37-19-3 22-12-0 45-30-1 <b>otains: R</b> -SC A-C-1 38-19-1 29-18-0 22-13-1 39-17-2 28-21-0 24-15-0 17-9-1	351 490 392 129 93 353 andy Passir Yds 231 224 127 367 265 129 124	6 4 5 2 0 2 <b>Wh</b> <b>1g</b> - <b>1</b> 1 0 1 2 1 1	69 73 71 79 55 70 <b>eeler,</b> <b>SC</b> <b>Plays</b> 85 70 65 70 78 76 54	544 652 508 291 128 443 <b>Benji</b> <b>Total</b> <b>Yds</b> 317 396 251 426 387 448 245	12 26 13 20 31 24 <b>Youn</b> <b>Opp</b> <b>FD</b> 24 20 20 13 10 11	30 40 31 37 36 60 <b>g</b> - <b>Op</b> <b>Att</b> 29 40 49 43 28 28 45	-20 233 67 208 210 323 <b>P Rus</b> <b>Yds</b> 256 202 308 160 71 41 188	1 4 2 4 3 4 hing- TD 0 1 1 1 1 3 2 2	29-21-1 31-20-1 31-14-2 21-17-0 37-28-0 13-9-0 -Opp. A-C-1 19-12-0 35-15-2 20-5-0 22-8-1 18-11-1 19-6-2	187 264 151 229 402 171 • Passi Yds 256 190 75 91 157 115 70	1 1 0 4 6 1 1 7 7 7 7 7 1 2 1 2 1 1 0 0 0 0 0 0 0 0 0 0 0 0 0 0	59 71 62 58 73 73 <b>Opp.</b> <b>Plays</b> 48 75 69 65 46 57 64	167 497 218 437 612 494 Total Yds 492 392 383 251 228 157 258
O 14 O 21 O 28 N 11 N 18 199 Date S 07 S 14 S 21 S 28 O 05 O 12 O 19 O 26	RENT STATE at Mississippi St VANDERBILT* at Tennessee* FLORIDA* CLEMSON  Opponent UCF GEORGIA* EAST CAROLINA MISSISSIPPI ST.* at Auburn* at Kentucky* ARKANSAS* at Vanderbilt*	* W W L L L W W W W W W	77-14 65-39 52-14 21-56 7-63 17-38 <b>5, 4-4</b> <b>Score</b> 33-14 23-14 7-23 10-14 24-28 25-14 23-17 27-0	66,807 30,035 68,915 95,426 71,638 74,990 SEC Att 76,411 82,950 79,806 75,814 84,107 50,500 79,419 36,583	JP-R ESPN JP-R TV - ESPN - JP-R CBS -	84 60 66 59 45 62 <b>Coa</b> <b>TMP</b> 77 72 73 80 61 65 64 70		- - 5 3 24 Brad S kings Opp - - - - 20 - -	27 34 29 19 11 20 Scott SC FD 20 22 13 16 21 22 16 17	38 27 27 42 33 25 -SC Att 47 41 43 31 50 52 30 55	193 162 116 162 35 90 <b>Rushi</b> <b>Yds</b> 86 172 124 59 122 319 121 191	5 5 2 1 1 0 <b>Caj</b> <b>rg- TD</b> 3 2 1 0 1 2 2 3	31-26-0 46-40-0 44-34-0 37-19-3 22-12-0 45-30-1 <b>Dtains: R</b> -SC A-C-I 38-19-1 29-18-0 22-13-1 39-17-2 28-21-0 24-15-0 17-9-1 9-2-1	351 490 392 129 93 353 <b>andy</b> <b>Passir</b> <b>Yds</b> 231 224 127 367 265 129 124 28	6 4 5 2 0 2 Wh 1g- TD 1 1 0 1 2 1 1 0	69 73 71 79 55 70 <b>eeler,</b> <b>SC</b> <b>Plays</b> 85 70 65 70 78 76 54 64	544 652 508 291 128 443 <b>Benji</b> <b>Total</b> <b>Yds</b> 317 396 251 426 387 448 245 219	12 26 13 20 31 24 <b>Youn</b> <b>Opp</b> <b>FD</b> 24 20 20 13 10 11 18 9	30 40 31 37 36 60 <b>g</b> <b>-Op</b> <b>Att</b> 29 40 49 43 28 28 45 27	-20 233 67 208 210 323 <b>P Rus</b> l <b>Yds</b> 256 202 308 160 71 41 188 27	1 4 2 4 3 4 4 5 1 1 1 1 1 1 1 1 3 2 2 0 0	29-21-1 31-20-1 31-14-2 21-17-0 37-28-0 13-9-0 -Opp. A-C-I 19-12-0 35-15-2 20-5-0 22-8-1 18-11-1 29-13-0 19-6-2 27-9-1	187 264 151 229 402 171 • Passi Yds 256 190 75 91 157 115 70 55	1 1 0 4 6 1 1 7 7 7 7 7 7 1 2 1 2 1 1 0 0 0 0 0 0 0 0 0 0 0 0 0 0	59 71 62 58 73 73 <b>Opp.</b> <b>Plays</b> 48 75 69 65 46 57 64 54	167 497 218 437 612 494 Total Yds 492 392 383 251 228 157 258 82
O 14 O 21 O 28 N 11 N 18 199 Date S 07 S 14 S 24 S 28 O 05 O 12 O 19 O 26 N 02	RENT STATE at Mississippi St VANDERBILT* at Tennessee* FLORIDA* CLEMSON  Of Recor  Opponent UCF GEORGIA* EAST CAROLINA MISSISSIPPI ST.* at Auburn* at Kentucky* ARKANSAS* at Vanderbilt* TENNESSEE*	W * W U L L W W U L L W W W L L L W W W L L L W W W L L L W W W L L L W W W L L L W W W L L W W W L L W W W L L W W W L L W W W L L W W W L L W W W W L L W W W W L L W W W W L L W W W W L L W W W W L L W W W W L L W W W W L W W W W L W W W L W W W W L W W W W L W W W W W W L W W W W W W W W W W W W W W W W W W W W	77-14 65-39 52-14 21-56 7-63 17-38 <b>5, 4-4</b> <b>Score</b> 33-14 7-23 10-14 24-28 25-14 23-17 27-0 14-31	66,807 30,035 68,915 95,426 71,638 74,990 <b>SEC</b> Att 76,411 82,950 79,806 75,814 84,107 50,500 79,419 36,583 82,808	JP-R ESPN JP-R TV ESPN - JP-R CBS - JP-R	84 60 66 59 45 62 <b>Coa</b> <b>TMP</b> 77 72 73 80 61 65 64 70 61	- - - - - - Ran SC - - - - -	- - 5 3 24 Brad S kings Opp - - - - 20 - - - 6	27 34 29 19 11 20 Scott SC FD 20 22 13 16 21 22 16 17 17	38 27 27 42 33 25 -SC Att 47 41 43 31 50 52 30 55 38	193 162 116 162 35 90 Rushi Yds 86 172 124 59 122 319 121 191 122	5 5 2 1 1 0 <b>Cap</b> <b>rp</b> <b>TD</b> 3 2 1 0 1 2 2 3 1	31-26-0 46-40-0 44-34-0 37-19-3 22-12-0 45-30-1 Datains: R -SC A-C-1 38-19-1 29-18-0 22-13-1 39-17-2 28-21-0 24-15-0 17-9-1 24-16-0	351 490 392 129 93 353 andy Passir Yds 231 224 127 367 265 129 124 28 162	6 4 5 2 0 2 Wh 1g- TD 1 1 0 1 2 1 1 0 1	69 73 71 79 55 70 <b>eeler,</b> <b>SC</b> <b>Plays</b> 85 70 65 70 65 70 65 464 64	544 652 508 291 128 443 <b>Benji</b> <b>Total</b> <b>Yds</b> 317 396 251 426 387 448 245 219 284	12 26 13 20 31 24 <b>Youn</b> <b>Opp</b> <b>FD</b> 24 20 20 13 10 11 18 9 24	30 40 31 37 36 60 <b>9</b> <b>-Op</b> <b>Att</b> 29 40 49 43 28 28 45 27 30	-20 233 67 208 210 323 <b>P Rusi</b> <b>Yds</b> 256 202 308 160 71 41 188 27 129	1 4 2 4 3 4 4 5 1 1 1 1 1 1 1 1 1 1 1 2 2 0 0 2	29-21-1 31-20-1 31-14-2 21-17-0 37-28-0 13-9-0 	187 264 151 229 402 171 • Passi Yds 256 190 75 91 157 115 70 55 362	1 1 0 4 6 1 1 7 7 7 7 7 7 1 2 1 2 1 1 0 0 0 0 0 0 0 0 0 0 0 0 0 0	59 71 62 58 73 73 <b>Opp.</b> <b>Plays</b> 48 75 69 65 46 57 64 54 66	167 497 218 437 612 494 Total Yds 492 383 251 228 157 258 82 491
O 14 O 21 O 28 N 11 N 18 195 Date S 07 S 14 S 21 S 28 O 05 O 12 O 19 O 26 N 02 N 16	RENT STATE at Mississippi St VANDERBILT* at Tennessee* FLORIDA* CLEMSON  Opponent UCF GEORGIA* EAST CAROLINA MISSISSIPPI ST.* at Auburn* at Kentucky* ARKANSAS* at Vanderbilt*	* W W L L L W W W W W W	77-14 65-39 52-14 21-56 7-63 17-38 <b>5, 4-4</b> : <b>Score</b> 33-14 7-23 10-14 24-28 25-14 23-17 27-0 14-31 25-52	66,807 30,035 68,915 95,426 71,638 74,990 SEC Att 76,411 82,950 79,806 75,814 84,107 50,500 79,419 36,583	JP-R ESPN JP-R TV - ESPN - JP-R CBS -	84 60 66 59 45 62 <b>Coa</b> <b>TMP</b> 77 72 73 80 61 65 64 70		- - 5 3 24 Brad S kings Opp - - - - 20 - -	27 34 29 19 11 20 Scott SC FD 20 22 13 16 21 22 16 17	38 27 27 42 33 25 -SC Att 47 41 43 31 50 52 30 55 38 46	193 162 116 162 35 90 <b>Rushi</b> <b>Yds</b> 86 172 124 59 122 319 121 191	5 5 2 1 1 0 <b>Caj</b> <b>rg- TD</b> 3 2 1 0 1 2 2 3	31-26-0 46-40-0 44-34-0 37-19-3 22-12-0 45-30-1 <b>Dtains: R</b> -SC A-C-I 38-19-1 29-18-0 22-13-1 39-17-2 28-21-0 24-15-0 17-9-1 9-2-1	351 490 392 129 93 353 <b>andy</b> <b>Passir</b> <b>Yds</b> 231 127 265 129 124 28 162 152	6 4 5 2 0 2 Wh 1g- TD 1 1 0 1 2 1 1 0	69 73 71 79 55 70 <b>eeler,</b> <b>SC</b> <b>Plays</b> 85 70 65 70 78 76 54 64 62 72	544 652 508 291 128 443 <b>Benji</b> <b>Total</b> <b>Yds</b> 317 396 251 426 387 448 245 219	12 26 13 20 31 24 <b>Youn</b> <b>Opp</b> <b>FD</b> 24 20 20 13 10 11 18 9	30 40 31 37 36 60 <b>9</b> <b>-Op</b> <b>Att</b> 29 40 49 43 28 28 45 27 30 35	-20 233 67 208 210 323 <b>P Rus</b> l <b>Yds</b> 256 202 308 160 71 41 188 27	1 4 2 4 3 4 4 5 1 1 1 1 1 1 1 1 3 2 2 0 0	29-21-1 31-20-1 31-14-2 21-17-0 37-28-0 13-9-0 -Opp. A-C-I 19-12-0 35-15-2 20-5-0 22-8-1 18-11-1 29-13-0 19-6-2 27-9-1	187 264 151 229 402 171 <b>Passis</b> 75 91 157 70 55 362 290	1 1 0 4 6 1 1 7 7 7 7 7 7 1 2 1 2 1 1 0 0 0 0 0 0 0 0 0 0 0 0 0 0	59 71 62 58 73 73 <b>Opp.</b> Plays 48 75 69 65 46 57 64 54 66 69	167 497 218 437 612 494 Total Yds 492 392 383 251 228 157 258 82
O 14 O 21 O 28 N 11 N 18 199 Date S 21 S 28 O 05 O 12 O 19 O 26 N 02 N 16 N 02	RENT STATE at Mississippi St VANDERBILT* at Tennessee* FLORIDA* CLEMSON  OF RECOI  OPPONENT UCF GEORGIA* EAST CAROLINA MISSISSIPPI ST.* at Auburn* at Kentucky* ARKANSAS* at Vanderbilt* TENNESSEE* at Florida* at Clemson	* W	77-14 65-39 52-14 21-56 7-63 17-38 <b>5, 4-4</b> <b>5, 4-4</b> 23-14 7-23 10-14 24-28 25-14 23-17 27-0 14-31 25-52 34-31	66,807 30,035 68,915 95,426 71,638 74,990 SEC Att 76,411 82,950 79,806 75,814 84,107 50,500 79,419 36,583 82,808 85,701 83,000	JP-R ESPN JP-R TV ESPN - JP-R CBS - JP-R JP-R JP-R	84 60 66 59 45 62 <b>Coa</b> <b>TMP</b> 77 72 73 80 61 65 64 70 61 60 50		5 3 24 kings Opp - - - 20 - - 6 1 22	27 34 29 19 11 20 <b>SC FD</b> 20 22 13 16 21 22 16 17 17	38 27 27 42 33 25 -SC Att 47 41 43 31 50 52 30 55 53 84 64 9	193 162 116 162 35 90 Rushi Yds 86 172 124 59 122 319 121 191 122 167	5 5 2 1 1 0 <b>Cap</b> <b>TD</b> 3 2 1 1 0 1 2 2 3 1 1 3 4	31-26-0 46-40-0 44-34-0 37-19-3 22-12-0 45-30-1 <b>Dtains: R</b> -SC A-C-I 38-19-1 29-18-0 22-13-1 39-17-2 28-21-0 24-15-0 17-9-1 9-2-1 24-16-0 26-9-0 25-7-1	351 490 392 129 93 353 <b>andy</b> <b>Passir</b> Yds 231 224 127 265 129 124 28 162 152	6 4 5 2 0 2 Wh ng- TD 1 1 0 1 2 1 1 0 0 0 0	69 73 71 79 55 70 <b>eeler,</b> <b>SC</b> <b>Plays</b> 85 70 65 70 78 86 64 64 64 62 72 72	544 652 508 291 128 443 <b>Benji</b> <b>Total</b> <b>Yds</b> 317 396 251 426 387 448 245 219 284 319	12 26 13 20 31 24 <b>Youn</b> , <b>Opp</b> <b>FD</b> 24 20 20 13 10 11 18 9 24 22 24	30 40 31 37 36 60 <b>9</b> <b>-Op</b> <b>Att</b> 29 40 49 43 28 28 45 27 30 35	-20 233 67 208 210 323 <b>P Rusi</b> <b>Yds</b> 256 202 308 160 71 41 188 27 129 204	1 4 2 4 3 4 4 5 1 1 1 1 1 3 2 2 0 0 2 5 5	29-21-1 31-20-1 31-14-2 21-17-0 37-28-0 13-9-0 -Opp A-C-I 19-12-0 20-5-0 22-8-1 18-11-1 29-13-0 19-6-2 27-9-1 36-27-0 34-11-2	187 264 151 229 402 171 <b>Passis</b> 75 91 157 70 55 362 290	1 1 0 4 6 1 <b>ng-</b> <b>TD</b> 2 1 2 1 1 0 0 0 0 2 2	59 71 62 58 73 73 <b>Opp.</b> Plays 48 75 69 65 46 57 64 54 66 69	167 497 218 437 612 494 Total Yds 492 392 383 251 228 157 258 82 491 494
O 14 O 21 O 28 N 11 N 18 195 Date S 07 S 14 S 21 S 28 O 05 O 12 O 19 O 26 N 02 N 16	RENT STATE at Mississippi St VANDERBILT* at Tennessee* FLORIDA* CLEMSON  OF RECOI  OPPONENT UCF GEORGIA* EAST CAROLINA MISSISSIPPI ST.* at Auburn* at Kentucky* ARKANSAS* at Vanderbilt* TENNESSEE* at Florida* at Clemson	* W	77-14 65-39 52-14 21-56 7-63 17-38 <b>5, 4-4</b> : <b>Score</b> 33-14 7-23 10-14 24-28 25-14 23-17 27-0 14-31 25-52	66,807 30,035 68,915 95,426 71,638 74,990 SEC Att 76,411 82,950 79,806 75,814 84,107 50,500 79,419 36,583 82,808 85,701 83,000	JP-R ESPN JP-R TV ESPN - JP-R CBS - JP-R JP-R JP-R	84 60 66 59 45 62 <b>Coa</b> <b>TMP</b> 77 72 73 80 61 65 64 70 61 60 50		5 3 24 8kings Opp - - - 20 - - 6 6 1 22	27 34 29 19 11 20 <b>SC FD</b> 20 22 13 16 21 22 16 17 17 21 19	38 27 27 42 33 25 -SC Att 47 41 43 31 50 52 30 55 38 46 49	193 162 116 162 35 90 <b>Rushii</b> <b>Yds</b> 86 172 124 59 122 319 121 191 122 239	5 5 2 1 1 0 <b>Caj</b> <b>TD</b> 3 2 1 0 1 2 2 3 1 3 4	31-26-0 46-40-0 44-34-0 37-19-3 22-12-0 45-30-1  otains: R  -SC A-C-I 38-19-1 29-18-0 22-13-1 39-17-2 28-21-0 17-9-1 9-2-1 24-15-0 25-7-1  otains: E	351 490 392 129 93 353 <b>andy</b> <b>Passir</b> Yds 231 224 127 265 129 124 28 162 172 4 Hru	6 4 5 2 0 2 <b>Wh</b> 1g- TD 1 1 0 0 1 0 0 0 <b>biec</b>	69 73 71 79 55 70 <b>eeler,</b> SC Plays 85 70 65 70 65 70 65 46 64 62 72 72 72 72 72	544 652 508 291 128 443 <b>Benji</b> Total 317 396 251 426 245 219 284 319 284 319 Wiggi	12 26 13 20 31 24 <b>Youn</b> , <b>Opp</b> <b>FD</b> 24 20 20 13 10 11 18 9 24 22 24	30 40 31 37 36 60 <b>9</b> <b>-Op</b> <b>Att</b> 29 40 49 43 28 45 27 30 35 42	-20 233 67 208 210 323 <b>P Rusi</b> 256 202 308 160 71 41 188 27 129 204 314	1 4 2 4 3 4 4 TD 0 1 1 1 3 2 2 0 0 2 5 2	29-21-1 31-20-1 31-14-2 21-17-0 37-28-0 13-9-0  -Opp, A-C-1 19-12-0 35-15-2 20-5-0 22-8-1 18-11-1 29-13-0 19-6-2 27-9-1 36-27-0 34-11-2 28-13-1	187 264 151 229 402 171 <b>Passis</b> 75 91 157 70 55 362 290 120	1 1 0 4 6 1 1 7 7 7 7 1 2 1 2 1 1 0 0 0 0 0 0 0 0 0 0 0 0 0 0	59 71 62 58 73 73 <b>Opp. Plays</b> 48 75 69 65 46 57 64 54 66 69 70	167 497 218 437 612 494 Total Yds 492 392 383 251 1228 82 491 494 434
O 14 O 21 O 28 N 11 N 18 199 Date S 07 S 14 S 21 S 21 S 21 O 26 N 02 N 16 N 02 N 12 N 199 O 199 O 26 N 199 O 190 O	RENT STATE at Mississippi St VANDERBILT* at Tennessee* FLORIDA* CLEMSON  OF RECOI  OPPONENT UCF GEORGIA* EAST CAROLINA MISSISSIPPI ST.* at Auburn* at Kentucky* ARKANSAS* at Vanderbilt* TENNESSEE* at Florida* at Clemson	* W	77-14 65-39 52-14 21-56 7-63 17-38 <b>5, 4-4</b> <b>5, 4-4</b> 23-14 7-23 10-14 24-28 25-14 23-17 27-0 14-31 25-52 34-31	66,807 30,035 68,915 95,426 71,638 74,990 SEC Att 76,411 82,950 79,806 75,814 84,107 50,500 79,419 36,583 82,808 85,701 83,000	JP-R ESPN JP-R TV - ESPN - JP-R CBS - - - JP-R JP-R ESPN2	84 60 66 59 45 62 <b>Coa</b> <b>TMP</b> 77 72 73 80 61 65 64 70 61 60 50		5 3 24 kings Opp - - - 20 - - 6 1 22	27 34 29 19 11 20 Scott SC FD 20 22 13 16 21 22 16 17 17 21 19 5cott SC SC SC SC SC SC SC SC SC SC SC SC SC	38 27 27 42 33 25 -SC Att 47 41 43 31 50 52 30 55 38 46 49	193 162 116 162 35 90 Rushi Yds 86 172 124 59 122 319 121 191 122 167	5 5 2 1 1 0 <b>Caj</b> <b>TD</b> 3 2 1 0 1 2 2 3 1 3 4 <b>Caj</b>	31-26-0 46-40-0 44-34-0 37-19-3 22-12-0 45-30-1  otains: R  -SC A-C-1 38-19-1 29-18-0 22-13-1 39-17-2 28-21-0 24-15-0 17-9-1 24-16-0 25-7-1  otains: E	351 490 392 129 93 353 <b>andy</b> <b>Passir</b> Yds 231 224 127 367 265 129 124 28 162 172 4 <b>d Hru</b>	6 4 5 2 0 2 Wh ng- TD 1 1 0 1 2 1 1 0 0 0 biec ng-	69 73 71 79 55 70 <b>eeler,</b> SC Plays 85 70 65 70 65 70 65 46 64 62 72 72 72 72 72	544 652 508 291 128 443 <b>Benji</b> Total Yds 317 396 251 426 387 448 245 219 284 319 411 <b>Wiggi</b>	12 26 13 20 31 24 <b>Youn</b> , <b>Opp</b> <b>FD</b> 24 20 20 13 10 11 18 9 24 22 24	30 40 31 37 36 60 <b>g</b> <b>-Op</b> <b>Att</b> 29 40 49 43 28 45 27 30 35 42 <b>-Op</b>	-20 233 67 208 210 323 <b>P Rusi</b> 256 202 308 160 71 41 188 27 129 204 314	1 4 2 4 3 3 4 4	29-21-1 31-20-1 31-14-2 21-17-0 37-28-0 13-9-0  -Opp, A-C-I 19-12-0 35-15-2 20-5-0 22-8-1 18-11-1 29-13-0 19-6-2 27-9-1 36-27-0 34-11-2 28-13-1	187 264 151 229 402 171 Passi 190 75 91 157 70 55 362 290 120	1 1 0 4 6 1 1 7 7 7 7 1 2 1 2 1 1 0 0 0 0 2 2 2 2 2 2 2 2 2 2	59 71 62 58 73 73 <b>Opp.</b> Plays 48 75 69 65 46 57 64 54 66 69	167 497 218 437 612 494 Total Yds 392 383 251 228 157 258 82 491 494 434
O 14 O 21 O 28 N 11 N 18 199 Date S 07 S 14 S 21 S 28 O 05 O 12 O 26 N 02 N 16 N 23 199 Date S 07 D 26 D 26 D 26 D 26 D 26 D 27 D 27 D 27 D 28 D 28 D 28 D 28 D 28 D 28 D 28 D 28	ARKANSAS* at Kentucky* ARKANSAS* at Clemson  7 Record Opponent UCF Opponent	* W W L L L W W W L L L W W W L L L W W W M L L W W W M L L W W W M M M M	77-14 65-39 52-14 21-56 7-63 17-38 5, 4-4 9 Score 33-14 7-23 10-14 24-28 25-14 23-17 27-0 14-31 25-52 34-31 Score 33-31	66,807 30,035 68,915 95,426 71,638 74,990 SEC Att 76,411 82,950 79,806 75,814 84,107 50,500 79,419 36,583 82,808 85,701 83,000 SEC	JP-R ESPN JP-R  TV ESPN JP-R CBS - JP-R CBS - JP-R JP-R ESPN2	84 60 66 59 45 62 <b>Coa</b> <b>TMP</b> 77 72 73 80 61 65 64 60 50 <b>Coa</b>		5 3 24  Brad S kings Opp	27 34 29 19 11 20 Scott \$C FD 20 22 13 16 21 22 16 17 17 21 19 Scott \$C \$C \$C \$C \$C \$C \$C \$C \$C \$C \$C \$C \$C	38 27 27 42 33 25 -SC Att 43 31 50 52 30 55 38 46 49 -SC Att 47	193 162 116 162 35 90 <b>Rushii</b> Yds 86 172 124 59 122 319 121 122 167 239 <b>Rushii</b> Yds	5 5 2 1 1 0 <b>Caj</b> <b>ng-</b> <b>TD</b> 3 2 1 0 1 2 2 3 1 3 4 <b>Caj</b>	31-26-0 46-40-0 44-34-0 37-19-3 22-12-0 45-30-1 <b>otains: R</b> -SC A-C-I 38-19-1 29-18-0 22-13-1 39-17-2 28-21-0 17-9-1 24-16-0 26-9-0 25-7-1 <b>otains: E</b> -SC A-C-I 41-23-0	351 490 392 129 93 353 <b>andy</b> <b>Passir</b> Yds 231 224 127 367 265 129 124 28 162 172 <b>d Hru</b> <b>Passir</b> Yds 265	6 4 5 2 0 2 Whh 18 - TD 1 1 0 0 1 0 0 biec 15 TD 3	69 73 71 79 55 70 eeler, SC Plays 76 65 70 78 76 64 62 72 74  c, Lee SC Plays 73	544 652 508 291 128 443 <b>Benji</b> Total Yds 251 426 387 448 245 229 284 319 411 <b>Wiggi</b> Total Yds	12 26 13 20 31 24 <b>Youn</b> <b>Opp</b> FD 24 20 20 13 10 11 18 9 24 22 24 <b>ms</b>	30 40 31 37 36 60 <b>8</b> <b>-Op</b> <b>Att</b> 29 40 49 43 28 28 45 27 30 35 42 <b>-Op</b> <b>Att</b>	-20 233 67 208 210 323 <b>P Rusi</b> <b>Yds</b> 256 202 308 160 71 41 188 27 129 204 314 <b>P Rusi</b>	1 4 2 4 3 4 4 5 5 5 2 5 5 2 5 5 1 1 1 1 1 1 1 1 1 1 1	29-21-1 31-20-1 31-14-2 21-17-0 37-28-0 13-9-0  -Opp A-C-I 19-12-0 22-8-1 18-11-1 29-13-0 19-6-2 27-9-1 36-27-0 34-11-2 28-13-1  -Opp A-C-I 27-13-0	187 264 151 229 402 171 Passi 75 91 157 70 55 362 290 120 Passi Yds	1 1 0 4 6 1 1 7 7 7 7 7 1 2 1 1 2 1 1 0 0 0 0 2 2 2 2 2 2 2 2 2	59 71 62 58 73 73  Opp. Plays 65 46 69 70  Opp. Opp. Plays 57	167 497 218 437 612 494 <b>Total</b> <b>Yds</b> 492 383 251 228 157 258 82 491 494 434 <b>Total</b> <b>Yds</b>
O 14 O 21 O 28 N 11 N 18 199 Date S 07 S 14 S 21 S 28 O 05 O 12 O 26 N 12 O 26 N 12 S 07 S 14 S 21 S 28 S 28 S 28 S 28 S 29 S 29 S 29 S 29 S 29 S 29 S 29 S 29	ARKANSAS* at Vanderbilt* at Tennessee* FLORIDA* CLEMSON  Opponent UCF GEORGIA* EAST CAROLINA MISSISSIPPI ST. at Auburn* at Kentucky* ARKANSAS* at Vanderbilt* TENNESSEE* at Florida* at Clemson  Opponent UCF at Georgia*	* W W L L U W W W L L W W W L L W W W L L W W W L L W W W L L W W W L L W W W L L W W W L L W W W L L W W W L L W W W L L W W L L W W L L W W L L W W L L W W L L W W L L W W L L W W L L W W L L W W L L W W L L W W L L W W L L W W L L W W L L W W L L W W L L W W L L W W L L W W L L W W L L W W L L W W L L W W L W L W L W W L W W L W W L W W L W W L W W L W W L W W L W W L W W W L W W W L W W W L W W W L W W W W L W W W W W W W W W W W W W W W W W W W W	77-14 65-39 52-14 21-56 7-63 17-38 <b>5, 4-4</b> <b>Score</b> 33-14 23-14 7-23 10-14 24-28 25-14 23-17 27-0 14-31 25-52 34-31 <b>6, 3-5</b> <b>Score</b> 33-31 15-31	66,807 30,035 68,915 95,426 71,638 74,990 SEC Att 76,411 82,950 79,806 75,814 84,107 50,500 79,419 36,583 82,808 85,701 85,000 SEC Att 81,908 86,117	TV	84 60 66 59 45 62 <b>TMP</b> 77 72 73 80 61 65 64 70 61 60 50 <b>Coa</b>		5 3 24 kings Opp	27 34 29 19 11 20 <b>Scott</b> <b>SC</b> <b>FD</b> 20 22 13 16 21 22 16 17 17 21 19 <b>Scott</b> 19	38 27 27 42 33 25 -SC Att 47 41 43 31 50 52 30 55 38 46 49 -SC Att 47 47 41 43 43 46 49 49 49 49 49 49 49 49 49 49 49 49 49	193 162 116 162 35 90 <b>Rushii</b> 74s 86 172 124 59 121 191 122 127 2319 <b>Rushii</b> 74s <b>Rushii</b> 74s 140 56	5 5 2 1 1 0 <b>Cal</b> <b>ng-TD</b> 3 2 1 0 1 2 2 3 1 3 4 <b>Cal</b> <b>ng-TD</b>	31-26-0 46-40-0 44-34-0 37-19-3 22-12-0 45-30-1  otains: R  -SC A-C-1 38-19-1 29-18-0 22-13-1 39-17-2 28-21-0 24-15-0 17-9-1 9-2-1 24-16-0 25-7-1  otains: E  -SC A-C-1 41-23-0 42-21-3	351 490 392 129 93 353 <b>andy</b> <b>Passir</b> 7 <b>ds</b> 231 224 127 367 129 124 28 162 152 172 <b>d Hru</b> <b>Yds</b> 265 172 27 27 28 27 27 28 27 27 28 27 27 28 27 27 28 27 27 28 27 28 27 28 28 28 29 29 29 29 29 29 29 29 29 29 29 29 29	6 4 5 2 0 2 <b>Whh</b> 18 - 1 1 0 0 1 1 0 0 0 <b>biec</b> TD 3 2	69 73 71 79 55 70 <b>eeler,</b> 85 70 65 70 78 76 54 64 62 72 74 <b>55</b> 54 64 62 77 74 <b>55</b> 55 70 70 78 78 76 76 77 78 78 78 78 78 79 78 78 78 78 78 78 78 78 78 78 78 78 78	544 652 508 291 128 443 <b>Benji</b> Tyds 317 396 251 426 229 425 219 284 431 <b>Wiggi</b> Total Wiggi	12 26 13 20 31 24 Youn, Oppp FD 24 20 20 13 10 11 18 9 24 22 24 Opp FD DD 24 22 24 Opp FD DD 24 22 24 DD 25 22 24 DD 25 22 22 24 DD 25 25 25 25 25 25 25 25 25 25 25 25 25	30 40 31 37 36 60 <b>8</b> <b>-Op</b> <b>Att</b> 29 40 49 43 28 28 27 30 35 42 <b>-Op</b> <b>Att</b> 30 35 42	-20 2333 67 208 210 323 <b>PP Rusis</b> 256 202 308 160 71 41 188 27 71 29 204 314 <b>PP Rusis</b> 129 314	1 4 2 4 3 4 4 5 5 5 2 5 2 5 2 5 2 5 2 5 2 5 2 7 TD	29-21-1 31-20-1 31-14-2 21-17-0 37-28-0 13-9-0  -Opp. A-C-1 19-12-0 35-15-2 20-5-0 22-8-1 18-11-1 29-13-0 19-6-2 27-9-1 36-27-0 34-11-2 28-13-1  -Opp. A-C-1 27-13-0 37-20-0	187 264 151 229 402 171 Passis 256 190 75 91 157 70 555 362 290 120 Passis Yds 299 299	1 1 0 4 6 1 1 2 1 1 2 1 1 0 0 0 0 2 2 2 2 2 1 1 1 0 0 0 0	59 71 62 58 73 73 <b>Opp. Plays</b> 48 75 69 65 46 65 76 64 54 66 69 70 <b>Opp. Plays</b>	167 497 218 437 612 494 <b>Total</b> <b>Yds</b> 492 392 383 251 157 258 82 491 494 494 <b>Total</b> <b>Yds</b> 83 30 491 494 494
O 14 O 21 O 28 N 111 N 18 199 Date S 28 O 05 O 12 O 19 O 26 N 02 N 16 N 23 T 199 Date S 5 06 S 5 06 S 5 06 S 5 06 S 5 06 S 5 06 S 7 06	RENT STATE at Mississippi St VANDERBILT* at Tennessee* FLORIDA* CLEMSON  Opponent UCF GEORGIA* EAST CAROLINA MISSISSIPPI ST.* at Auburn* at Kentucky* ARKANSAS* at Vanderbilt* TENNESSEE* at Florida* at Clemson  Opponent UCF at Georgia* at Georgia* at Georgia* at Georgia* at East Carolina	* W	77-14 65-39 52-14 21-56 7-63 17-38 <b>5, 4-4</b> : <b>Score</b> 33-14 23-14 7-23 10-14 24-28 25-14 23-17 27-0 14-31 25-52 34-31 <b>6, 3-5</b> : <b>Score</b> 33-31 15-31 26-0	66,807 30,035 68,915 95,426 71,638 74,990 <b>SEC</b> Att 76,411 82,950 79,806 75,814 84,107 79,419 36,583 82,808 85,701 83,000 <b>SEC</b> Att 81,908	JP-R ESPN JP-R ESPN SP-R CBS JP-R JP-R JP-R TV FSS-R CBS FSS-R	84 60 66 59 45 62 <b>TMP</b> 77 72 73 80 61 65 64 70 61 60 50 <b>Coa</b>	ach: I	5 3 24 kings Opp 6 1 22 Brad Skings Opp	27 34 29 19 11 20 <b>Scott</b> <b>SC</b> <b>FD</b> 20 22 21 31 16 21 22 16 7 17 21 19 <b>Scott</b> <b>SC</b> <b>FD</b> 17 17 19 19 19 19 19 19 19 19 19 19 19 19 19	38 27 27 42 33 25 -SC Att 47 41 43 31 50 55 38 46 49 -SC 32 34 59	193 162 116 162 35 90 <b>Rushii</b> <b>Yds</b> 86 172 124 59 122 121 191 122 167 239 <b>Rushii</b> Yds	5 5 2 1 1 0 Cal ng- TD 3 2 1 1 2 2 3 1 3 4 Cal ng- TD 2 2 3 4 4 Cal ng- ng- ng- ng- ng- ng- ng- ng- ng- ng-	31-26-0 46-40-0 44-34-0 37-19-3 22-12-0 45-30-1  otains: R  -SC A-C-I 38-19-1 29-18-0 22-13-1 39-17-2 28-21-0 17-9-1 9-2-1 24-15-0 25-7-1  otains: E  -SC A-C-I 41-23-0 42-21-3 21-10-1	351 490 392 129 93 353 353 <b>aandy</b> <b>Passir</b> Yds 231 224 127 367 129 124 28 162 152 172 4 <b>Hru</b> <b>Passir</b> Yds 265 152 172 172 173 174 175 175 175 175 175 175 175 175 175 175	6 4 5 2 0 2 2 Wh 1g- 1 1 0 0 1 2 1 1 0 0 0 bied 1g- TD 3 2 2	69 73 71 79 55 70  eeler, SC Plays 85 70 65 70 65 74 64 62 72 72 72 72 74 78 80	544 652 508 291 128 443 <b>Benji</b> Total Yds 317 396 251 426 219 284 319 284 319 411 <b>Wiggi</b> Total Yds 3331 3331	12 26 13 20 31 24 Youn, FD 24 20 20 13 10 11 18 9 24 22 24 Youn, FD 12 22 7	30 40 31 37 36 60 <b>8</b> <b>-Op</b> <b>Att</b> 29 40 49 43 28 28 27 30 35 42 <b>-Op</b> <b>Att</b> 30 35 42	-20 2333 67 208 210 323 <b>P Rusi</b> <b>Yds</b> 256 202 308 160 71 41 188 27 129 204 314 <b>P Rusi</b> <b>Yds</b>	1 4 2 4 4 3 4 4 5 1 1 1 1 1 1 1 1 1 1 1 1 1 1 1 1 1	29-21-1 31-20-1 31-14-2 21-17-0 37-28-0 13-9-0  -Opp, A-C-1 19-12-0 35-15-2 20-5-0 22-8-1 18-11-1 29-13-0 19-6-2 27-9-1 36-27-0 34-11-2 28-13-1  -Opp, A-C-1 27-13-0 37-20-0 31-14-3	187 264 151 229 402 171 Passi 190 75 91 157 70 55 362 290 120 Passi Yds 89	1 1 0 4 6 1 1 7 7 7 7 7 7 7 7 7 7 7 7 7 7 7 7 7	59 71 62 58 73 73 <b>Opp. Plays</b> 48 75 69 65 46 65 76 44 54 66 69 70 <b>Opp. Plays</b> 57 76 47	167 497 218 437 612 494 <b>Total</b> <b>Yds</b> 492 392 383 251 157 258 82 491 494 494 444 <b>Total</b> <b>Yds</b> 392 383 303 447 93
O 14 O 21 O 28 N 111 N 18 199 Date S 21 S 28 O 05 O 12 O 19 O 26 N 02 N 16 N 23 T 199 Date S 506 S 51 S 51 S 51 S 51 S 51 S 51 S 51 S 51	RENT STATE at Mississippi St VANDERBILT* at Tennessee* FLORIDA* CLEMSON  Opponent UCF GEORGIA* EAST CAROLINA MISSISSIPPI ST.* at Auburn* at Kentucky* ARKANSAS* at Vanderbilt* TENNESSEE* at Florida* at Clemson  Opponent UCF GEORGIA* EAST CAROLINA MISSISSIPPI ST.* at Auburn* at Kentucky* ARKANSAS* at Vanderbilt* TENNESSEE* at Florida* at Clemson  Opponent UCF at Georgia* at East Carolina at Mississippi St	* W W L L L W W L L W W W L L L W W W L L L W W W L L W W W L L W W W L L W W W L L W W W L L W W W L L W W W L L W W W L W W L W W L W W L W W L W W L W W L W W L W W L W W L W W L W W L W W L W W L W W L W W L W W L W W L W W L W W L W W L W W L W W L W W L W W L W W L W W L W W L W W L W W L W W L W W L W W L W W L W W L W W L W W L W W L W W L W W L W W W L W W W L W W W L W W W L W W W L W W W W L W W W W L W W W W W W W W W W W W W W W W W W W W	77-14 65-39 52-14 21-56 7-63 17-38 5, 4-4 9 5, 4-4 9 23-14 7-23 10-14 24-28 25-14 23-17 27-0 14-31 25-52 34-31 6, 3-5 9 Score 33-31 15-31 26-0 17-37	66,807 30,035 68,915 95,426 71,638 74,990 <b>SEC</b> Att 76,411 82,950 79,806 75,814 84,107 50,500 79,419 36,583 82,808 85,701 83,000 <b>SEC</b> Att 81,908 86,117 38,902 30,120	JP-R ESPN JP-R ESPN SP-R CBS JP-R JP-R ESPN2  TV FSS-R CBS	84 60 66 59 45 62 <b>TMP</b> 77 72 73 80 61 65 64 70 61 60 50 <b>Coa</b>	ach: I	5 3 24  Brad 5 kings Opp 6 1 22  Skings Opp 6 1 22  kings Opp 6 1 22  6 1 22  6 1 22  6 1 22  6 1 22  6 1 22  6 1 22  6 1 22  6 1 22  6 1 22  6 1 22  6 1 22  6 1 22  6 1 22  6 1 22  6 1 22  6 1 22  6 1 22  6 1 22  6 1 22  6 1 22  6 1 22  6 1 22  6 1 22  6 1 22  6 1 22  6 1 22  6 1 22  6 1 22  6 1 22  6 1 22  6 1 22  6 1 22  6 1 22  6 1 22  6 1 22  6 1 22  6 1 22  6 1 22  6 1 22  6 1 22  6 1 22  6 1 22  6 1 22  6 1 22  6 1 22  6 1 22  6 1 22  6 1 22  6 1 22  6 1 22  6 1 22  6 1 22  6 1 22  6 1 22  6 1 22  6 1 22  6 1 22  6 1 22  6 1 22  6 1 22  6 1 22  6 1 22  6 1 22  6 1 22  6 1 22  6 1 22  6 1 22  6 1 22  6 1 22  6 1 22  6 1 22  6 1 22  6 1 22  6 1 22  6 1 22  6 1 22  6 1 22  6 1 22  6 1 22  6 1 22  6 1 22  6 1 22  6 1 22  6 1 22  6 1 22  6 1 22  6 1 22  6 1 22  6 1 22  6 1 22  6 1 22  6 1 22  6 1 22  6 1 22  6 1 22  6 1 22  6 1 22  6 1 22  6 1 22  6 1 22  6 1 22  6 1 22  6 1 22  6 1 22  6 1 22  6 1 22  6 1 22  6 1 22  6 1 22  6 1 22  6 1 22  6 1 22  6 1 22  6 1 22  6 1 22  6 1 22  6 1 22  6 1 22  6 1 22  6 1 22  6 1 22  6 1 22  6 1 22	27 34 29 19 11 20 SC FD 20 22 13 16 21 17 17 21 19 SCC FD 19 18 15 22	38 27 27 42 33 25 -SC Att 47 41 43 31 50 52 30 55 38 46 49 -SC Att 49	193 162 116 162 35 90 <b>Rushi</b> <b>Yds</b> 86 172 124 59 122 127 129 122 167 239 <b>Rushi</b> <b>Yds</b> 140 25 21 24 10 23 25 21 21 21 21 21 21 21 21 21 21 21 21 21	5 5 2 1 1 0 0 Caj ng-TD 3 2 1 0 1 2 2 3 1 3 4 Caj ng-TD 2 0 0 0 0 0	31-26-0 46-40-0 44-34-0 37-19-3 22-12-0 45-30-1   otains: R  -SC A-C-I 38-19-1 29-18-0 22-13-1 39-17-2 28-21-0 24-15-0 17-9-1 9-2-1 24-16-0 25-7-1  otains: E  -SC A-C-I 41-23-0 42-21-3 32-1-10-1 39-24-1	351 490 392 129 93 353 <b>aandy</b> <b>Passir</b> Yds 231 224 127 367 265 129 124 28 162 172 172 <b>d Hru</b> <b>Passir</b> Yds 266 275 2137 266	6 4 5 2 0 2 2 Wh 1g- TD 1 1 0 0 1 2 1 1 0 0 0 biec 1g- TD 3 2 2 2 2	69 73 71 79 55 70  eeler, SC Plays 85 70 65 70 65 74 64 62 72 74 c, Lee SC Plays 73 76 80 75	544 652 508 291 128 443 <b>Benji</b> Total Yds 251 426 387 448 245 219 284 319 411 Wiggi Total Yds 406 406 331 331 331 369	12 26 13 20 31 24 Yound 24 20 20 13 10 11 18 9 24 22 24 ms Opp FD 12 22 7 16	30 40 31 37 36 60 <b>8</b> <b>Op</b> <b>Att</b> 29 40 49 43 28 28 45 27 30 35 42 <b>Op</b> <b>Att</b> 30 35 42 35 42 35 42 36 42 36 42 36 42 42 42 42 42 42 42 42 42 42 42 42 42	-20 233 67 208 210 323 <b>P Rusi</b> 256 202 308 160 71 441 188 27 129 204 314 <b>Yds</b> 314 <b>Yds</b>	1 4 2 4 4 3 4 4 4 4 4 4 4 4 4 4 4 4 4 4 4	29-21-1 31-20-1 31-14-2 21-17-0 37-28-0 13-9-0  -Opp, A-C-I 19-12-0 35-15-2 20-5-0 22-8-1 18-11-1 29-13-0 19-6-2 27-9-1 36-27-0 34-11-2 28-13-1  -Opp, A-C-I 27-13-0 37-20-0 31-14-3 22-12-2	187 264 151 229 402 171 Passi 190 75 91 157 70 55 362 290 120 Passi Yds 299 89 254	1 1 0 4 6 1 1 2 1 2 1 2 1 1 0 0 0 0 2 2 2 2 1 1 1 0 0 2 2 2 2	59 71 62 58 73 73  Opp. Plays 48 75 69 65 46 57 64 54 66 69 70  Opp. Plays 57 76 47 60	167 497 218 437 612 494 Total 492 392 383 251 157 228 82 491 494 434 Total Yds 330 Total Yds 497 494 434
O 14 O 21 O 28 N 11 199 Date S 07 S 07 S 14 S 21 S 28 O 05 O 12 O 26 N 02 N 16 N 23 T 99 Date S 07 O 26 O 26 O 26 O 26 O 26 O 26 O 26 O 26	RENT STATE at Mississippi St VANDERBILT* at Tennessee* FLORIDA* CLEMSON  Opponent UCF GEORGIA* EAST CAROLINA MISSISSIPPI ST.* at Auburn* at Kentucky* ARKANSAS* at Vanderbilt* TENNESSEE* at Florida* at Clemson  Opponent UCF at Georgia* at Georgia* at Georgia* at Georgia* at East Carolina	* W	77-14 65-39 52-14 21-56 7-63 17-38 5, 4-4 9 5, 4-4 9 23-14 7-23 10-14 24-28 25-14 23-17 27-0 14-31 25-52 34-31 6, 3-5 9 Score 33-31 15-31 26-0 17-37 6-23	66,807 30,035 68,915 95,426 71,638 74,990 <b>SEC</b> Att 76,411 82,950 79,806 75,814 84,107 79,419 36,583 82,808 85,701 83,000 <b>SEC</b> Att 81,908	JP-R ESPN JP-R ESPN SP-R CBS JP-R JP-R JP-R TV FSS-R CBS FSS-R	84 60 66 59 45 62 <b>TMP</b> 77 72 73 80 61 65 64 70 61 60 50 <b>Coa</b>	ach: I	5 3 24 kings Opp 6 1 22 Brad Skings Opp	27 34 29 19 11 20 <b>Scott</b> <b>SC</b> <b>FD</b> 20 22 21 31 16 21 22 16 7 17 21 19 <b>Scott</b> <b>SC</b> <b>FD</b> 17 17 19 19 19 19 19 19 19 19 19 19 19 19 19	38 27 27 42 33 25 -SC Att 47 41 43 31 50 55 38 46 49 -SC 32 34 59	193 162 116 162 35 90 Rushi Yds 124 59 122 129 121 191 122 167 239 Rushi Yds 140 56 56 121 131 140 57 140 58 58 58 58 58 58 58 58 58 58 58 58 58	5 5 2 1 1 0 Cal ng- TD 3 2 1 1 2 2 3 1 3 4 Cal ng- TD 2 2 3 4 4 Cal ng- ng- ng- ng- ng- ng- ng- ng- ng- ng-	31-26-0 46-40-0 44-34-0 37-19-3 22-12-0 45-30-1  otains: R  -SC A-C-I 38-19-1 29-18-0 22-13-1 39-17-2 28-21-0 17-9-1 9-2-1 24-15-0 25-7-1  otains: E  -SC A-C-I 41-23-0 42-21-3 21-10-1	351 490 392 129 93 353 <b>andy</b> <b>Passir</b> Yds 265 129 124 28 162 152 172 <b>d Hru</b> <b>Passir</b> Yds 265 275 265 275 266 275	6 4 5 2 0 2 2 Wh 1g- 1 1 0 0 1 2 1 1 0 0 0 bied 1g- TD 3 2 2	69 73 71 79 55 70  eeler, SC Plays 85 70 65 70 65 74 64 62 72 74 c, Lee SC Plays 73 76 80 75	544 652 508 291 128 443 <b>Benji</b> Total Yds 317 396 251 426 219 284 319 284 319 411 <b>Wiggi</b> Total Yds 3331 3331	12 26 13 20 31 24 Youn, FD 24 20 20 13 10 11 18 9 24 22 24 Youn, FD 12 22 7	30 40 31 37 36 60 <b>8</b> <b>-Op</b> <b>Att</b> 29 40 49 43 28 28 27 30 35 42 <b>-Op</b> <b>Att</b> 30 35 42	-20 2333 67 208 210 323 <b>P Rusi</b> <b>Yds</b> 256 202 308 160 71 41 188 27 129 204 314 <b>P Rusi</b> <b>Yds</b>	1 4 2 4 4 3 4 4 5 1 1 1 1 1 1 1 1 1 1 1 1 1 1 1 1 1	29-21-1 31-20-1 31-14-2 21-17-0 37-28-0 13-9-0  -Opp, A-C-1 19-12-0 35-15-2 20-5-0 22-8-1 18-11-1 29-13-0 19-6-2 27-9-1 36-27-0 34-11-2 28-13-1  -Opp, A-C-1 27-13-0 37-20-0 31-14-3	187 264 151 229 402 171 Passi 75 91 157 70 55 362 290 120 Passi Yds 299 296 89 254 321	1 1 0 4 6 1 1 7 7 7 7 7 7 7 7 7 7 7 7 7 7 7 7 7	59 71 62 58 73 73 <b>Opp. Plays</b> 48 75 69 65 46 65 76 44 54 66 69 70 <b>Opp. Plays</b> 57 76 47	167 497 218 437 612 494 Total 492 392 383 251 1228 82 491 494 434 Total Yds 330 Total Yds 494 434
O 14 O 21 O 28 N 11 N 118 199 Date S 07 O 12 O 19 O 26 N 02 N 16 N 23 199 Date S 07 O 26 O 26 O 26 O 26 O 26 O 26 O 26 O 26	ARKANT STATE  at Mississippi St VANDERBILT*  at Tennessee* FLORIDA* CLEMSON  OF RECOI  Opponent UCF GEORGIA* EAST CAROLINA MISSISSIPPI ST.* at Auburn* at Kentucky* ARKANSAS* at Vanderbilt* TENNESSEE* at Florida* at Clemson  Opponent UCF at Georgia* at East Carolina at Mississippi St AUBURN*	* W W L L L W W L L L W W W L L L W W W L L L W W W L L L W W W L L W W W L L W W W L L W W W L L W W L W W L L W W L L W W L L W W L L W W L L W W L L W W L L W W L L W W L L W W L L W W L L W W L L W W L L W W L L W W L L W W L L W W L L L W W L L L W W L L L W W L L L W W L L L W W L L L W W W L L L W W W L L L W W W L L L W W W L L L W W W L L L W W W L L L W W W L L L W W W L L L W W W L L L W W W L L L W W W L L L W W W L L L W W W L L L W W W L L L W W W L L L W W W L L L W W W L L L W W W L L L W W W L L L W W W L L L W W W L L L W W W L L L W W W L L L W W W L L L W W W L L L W W W L L L W W W L L L W W W L L L W W W L L L W W W L L L W W W L L L W W W L L L W W W L L L W W W W L L L W W W W L L L W W W W L L L W W W W L L L W W W W L L L W W W W L L L W W W W L L L W W W W L L L W W W W L L L W W W W L L L W W W W L L L W W W W L L L W W W W L L L W W W W L L L W W W W W L L L W W W W W W W W W W W W W W W W W W W W	77-14 65-39 52-14 21-56 7-63 17-38 <b>5, 4-4</b> <b>Score</b> 33-14 23-14 7-23 10-14 24-28 25-14 23-17 27-0 14-31 25-52 34-31 <b>Score</b> 33-31 15-31 26-0 17-37 6-23 38-24	66,807 30,035 68,915 95,426 71,638 74,990 SEC Att 76,411 82,950 79,806 75,814 84,107 50,500 79,419 36,583 82,808 85,701 83,000 SEC Att 81,908 86,117 38,902 30,120 79,411	JP-R ESPN JP-R  TV - ESPN JP-R CBS - JP-R JP-R SPN2  TV FSS-R CBS FSS-R CBS FSS-R JP-R JP-R	84 60 66 59 45 62 <b>Coa</b> <b>TMP</b> 77 72 73 80 61 65 64 70 61 60 50 <b>Coa</b> <b>TMP</b> 78 88 88 89 76 80		5 3 24 Srad S kings Opp 6 1 22 Srad S kings Opp 8 8	27 34 29 19 11 20 <b>SC FD</b> 20 22 13 16 21 17 17 21 19 <b>SCOTT</b> 19 <b>SCOTT</b> 19 19	38 27 27 42 33 25 -SC Att 43 31 50 52 30 55 38 46 49 -SC Att 43 31 55 55 38 46 49 55 55 36 49 55 55 56 56 57 57 57 57 57 57 57 57 57 57 57 57 57	193 162 116 162 35 90 Rushi Yds 124 59 122 129 121 191 122 167 239 Rushi Yds 140 56 56 121 131 140 57 140 58 58 58 58 58 58 58 58 58 58 58 58 58	5 5 2 1 1 0 0	31-26-0 46-40-0 44-34-0 37-19-3 22-12-0 45-30-1 <b>otains: R</b> -SC A-C-I 38-19-1 29-18-0 22-13-1 39-17-2 28-21-0 24-15-0 17-9-1 24-16-0 25-7-1 <b>otains: E</b> -SC A-C-I 41-23-0 42-21-3 39-24-1 39-22-0	351 490 392 129 93 353 <b>andy</b> <b>Passir</b> Yds 231 224 127 265 129 124 28 162 152 172 <b>d Hru</b> <b>Passir</b> 725 266 275 137 266 275 266 275 266 275 266 275 266 275 266 275 266 275 266 275 275 275 275 275 275 275 275 275 275	6 4 5 2 0 2 2	69 73 71 79 55 70  eeler, SC Plays 85 70 65 70 78 64 64 62 72 74  c, Lee SC Plays 76 80 75 70	544 652 508 291 128 443 <b>Benji</b> Total Yds 251 426 387 448 245 219 284 319 411 <b>Wiggi</b> Total Yds 406 331 331 369 406 331 369 406	12 26 13 20 31 24 Youn, Opp FD 24 20 20 13 10 11 18 9 24 22 24 ms Opp FD 12 22 7 7 16 18	30 40 31 37 36 60 <b>8</b> <b>-Op</b> <b>Att</b> 29 40 49 43 28 28 45 27 30 35 42 <b>-Op</b> <b>Att</b> 30 35 42 42 49 49 40 49 40 49 40 49 40 49 40 40 40 40 40 40 40 40 40 40 40 40 40	-20 233 67 208 210 323 <b>P Rusi</b> 745 256 202 308 160 71 41 188 27 129 204 314 <b>Yds</b> 31 151 41 162 64	1 4 2 4 3 4 4 5 4 5 5 2 5 2 5 2 1 1 2 0 2 1 1	29-21-1 31-20-1 31-14-2 21-17-0 37-28-0 13-9-0  -Opp A-C-I 19-12-0 35-15-2 20-5-0 22-8-1 18-11-1 29-13-0 19-6-2 27-9-1 36-27-0 34-11-2 28-13-1  -Opp A-C-I 27-13-0 37-20-0 31-14-3 22-12-2 39-24-1	187 264 151 229 402 171 Passi 75 91 157 70 55 362 290 120 Passi Yds 299 296 89 254 321	1 1 0 4 6 1 1 2 1 2 1 2 1 1 0 0 0 0 2 2 2 2 2 2 2	59 71 62 58 73 73 73  Opp. Plays 65 46 69 70  Opp. Plays 57 76 47 60 65 69	167 497 218 437 612 494 <b>Total Yds</b> 392 383 251 228 81 157 258 82 491 494 434 <b>Total Yds</b> 330 447 93 416 385
O 14 O 21 O 28 N 111 S 199 Date S 21 S 28 O 05 O 12 O 19 O 26 N 02 N 16 N 23 I 199 Date S 27 O 04 O 05 O 05 O 05 O 05 O 05 O 05 O 05 O 05	RENT STATE at Mississippi St VANDERBILT* at Tennessee* FLORIDA* CLEMSON  OPPONENT UCF GEORGIA* EAST CAROLINA MISSISSIPPI ST.* at Auburn* at Kentucky* ARKANSAS* at Vanderbilt* TENNESSEE* at Florida* at Clemson  OPPONENT UCF at Georgia* at Hassissippi St AUBURN* KENTUCKY* at Arkansas* VANDERBILT*	* W	77-14 65-39 52-14 21-56 7-63 17-38 <b>5, 4-4</b> : <b>Score</b> 33-14 23-14 7-23 10-14 24-28 25-14 23-17 27-0 14-31 25-52 34-31 15-51 26-0 17-37 6-23 38-24 39-13 35-3	66,807 30,035 68,915 95,426 71,638 74,990 <b>SEC</b> Att 76,411 82,950 79,806 75,814 84,107 50,500 79,419 36,583 82,808 85,701 83,000 <b>SEC</b> Att 81,908 86,117 38,902 30,120 79,411 75,936 49,178 79,014	JP-R ESPN JP-R ESPN SP-R JP-R CBS JP-R JP-R JP-R ESPN2  TV FSS-R JP-R JP-R JP-R JP-R JP-R JP-R JP-R JP	84 60 66 59 45 62 <b>TMP</b> 77 72 73 80 61 65 64 70 61 60 50 <b>Coa</b> <b>TMP</b> 78 88 88 89 76 80 60 75	ach: I	5 3 24 Skings Opp 6 1 22 Strad Skings Opp 8 8	27 34 29 19 11 20 <b>Scott</b> <b>SC</b> <b>FD</b> 22 13 16 17 17 21 19 18 15 22 13 24 22 14	38 27 27 42 33 25 -SCC 41 43 31 50 55 38 46 49 -SC Att 59 36 31 50 51 38	193 162 116 162 35 90 Rushii Yds 86 172 124 59 122 3319 121 191 122 239 24 59 239 24 59 22 319 121 122 167 239 24 59 239 24 59 24 59 25 26 27 27 27 27 27 27 27 27 27 27 27 27 27	5 5 2 1 1 0 0	31-26-0 46-40-0 44-34-0 37-19-3 22-12-0 45-30-1  otains: R  -SC A-C-I 38-19-1 29-18-0 22-13-1 39-17-2 28-21-0 24-15-0 17-9-1 9-2-1 24-16-0 25-7-1 otains: E  -SC A-C-I 41-23-0 42-21-3 21-10-1 39-24-1 39-22-0 27-15-0 22-15-1 27-12-0	351 490 392 129 93 353 <b>Passir</b> Yds 231 224 127 367 265 129 124 28 162 152 152 25 152 266 275 137 266 275 137 266 275	6 4 5 2 0 2 2	eeler, 73 71 79 55 70 85 70 65 70 78 87 76 64 64 62 72 74 79 75 76 80 75 70 77 73 65	544 652 508 291 128 443 <b>Benji</b> Tyds 317 396 251 426 249 249 244 319 411 <b>Wiggi</b> Total yds 331 331 369 198 427 424 273	12 26 13 20 31 24 Youn,   PFD 24 20 20 13 10 11 18 9 24 22 24   PFD 12 22 7 7 16 18 23 9 16	30 40 31 37 36 60 <b>8</b> <b>9</b> 40 49 43 28 8 45 27 30 35 42 <b>-Op</b> <b>Att</b> 30 35 42 <b>-Op</b> 60 60 60 60 60 60 60 60 60 60 60 60 60	-20 2333 67 208 210 323 <b>P Rusis</b> Yds 256 202 308 160 71 41 188 27 129 204 314 <b>P Rusis</b> 41 162 64 41 32 64 132 36 51 51 51 51 51 51 51 51 51 51 51 51 51	1 4 2 4 3 4 4	29-21-1 31-20-1 31-14-2 21-17-0 37-28-0 13-9-0  -Opp. A-C-I 19-12-0 35-15-2 20-5-0 22-8-1 18-11-1 29-13-0 19-6-2 27-9-1 36-27-0 34-11-2 28-13-1  -Opp. A-C-I 27-13-0 37-20-0 31-14-3 22-12-2 39-24-1 46-31-1 29-10-2 30-13-2	187 264 151 229 402 171 <b>Passis</b> 190 75 91 157 70 555 362 290 296 89 254 321 294 85 175	1 1 0 4 6 1 1 2 1 2 1 1 2 1 0 0 0 0 2 2 2 2 2 1 3 0 0 2 2 2 2 1 0 0 2 2 2 2 1 0 0 2 2 2 2	59 71 62 58 73 73  Opp. Plays 48 75 69 65 46 66 97 70  Opp. Plays 57 76 47 60 65 69 65 69 65 69 65 64 67	167 497 218 437 612 494 Total Yds 492 392 383 251 258 82 491 494 494 443 416 385 447 93 416 385 121 330
O 14 O 21 O 28 N 111 S 28 O 05 O 19 O 26 N 02 N 16 N 23 Date S 06 S 06 S 07 O 19 O 26 N 02 N 10 N 10 N 10 N 10 N 10 N 10 N 10 N 10	KENT STATE at Mississippi St VANDERBILT* at Tennessee* FLORIDA* CLEMSON  Opponent UCF GEORGIA* EAST CAROLINA MISSISSIPPI ST.* at Auburn* at Kentucky* ARKANSAS* at Vanderbilt* TENNESSEE* at Florida* at Clemson  Opponent UCF at Georgia* at Clemson  AUBURN* KENTUCKY* at Arkansas* VANDERBILT* at Tennessee*	* W	77-14 65-39 52-14 21-56 7-63 17-38 5, 4-4: 5, 4-4: 23-14 7-23 10-14 24-28 25-14 23-17 27-0 14-31 25-52 34-31 6, 3-5: Score 33-31 15-31 26-0 17-37 6-23 38-24 39-13 35-3 7-22	66,807 30,035 68,915 95,426 71,638 74,990 <b>SEC</b> 76,411 82,950 79,806 75,814 84,107 50,500 79,419 36,583 82,808 85,701 83,000 <b>SEC</b> Att 81,908 86,117 75,936 49,178 49,178 79,014	TV FSS-R CBS PSP-R JP-R JP-R JP-R JP-R JP-R JP-R JP-R J	84 60 66 59 45 62 <b>TMP</b> 77 72 73 80 61 65 64 70 61 60 50 <b>Coa</b> <b>TMP</b> 78 88 88 89 76 80 60 60 75 59		5 3 24 Skings Opp 6 1 22 Skings Opp 8 8 8 8	27 34 29 19 11 20 <b>SC FD</b> 20 22 13 16 21 17 17 21 19 <b>SCott</b> <b>SC FD</b> 19 18 15 22 13 24 14 13	38 27 27 42 33 35 25 47 41 43 31 50 52 30 55 38 46 49 31 59 36 31 50 51 38 43	193 162 116 162 35 90 Rushi Yds 86 172 124 59 122 121 191 122 167 239 Rushi Yds 140 56 218 103 -3 204 236 40 113 40	5 5 2 1 1 0 0	31-26-0 46-40-0 44-34-0 37-19-3 22-12-0 45-30-1   otains: R  -SC A-C-I 38-19-1 29-18-0 22-13-1 39-17-2 28-21-0 17-9-1 9-2-1 24-15-0 25-7-1  otains: E  -SC A-C-I 41-23-0 42-21-3 21-10-1 39-22-0 27-15-0 27-15-0 20-10-0	351 490 392 129 93 353 353 <b>aandy</b> <b>Passir</b> Yds 231 224 127 265 129 124 28 162 172 172 4 Hru Passir Yds 266 201 227 137 266 201 223 137 266 201 223 266 275 275 266 275 275 275 275 275 275 275 275 275 275	6 4 5 2 0 2 2	eeler, 73 71 79 55 70  eeler, 85 85 70 65 70 65 74 64 64 62 74 74  5c, Lee SC Plays 73 76 80 75 70 77 73 73 65 63	544 652 508 291 128 443 <b>Benji</b> <b>Total</b> 426 251 426 219 284 319 284 411 <b>Wiggi</b> <b>Total</b> <b>Yds</b> 406 406 331 331 369 198 427 424 424 427 424 427 424 427 428	12 26 13 20 31 24 Youn, FD 24 20 20 13 10 11 18 9 24 22 24 Solument Solumen	30 40 31 37 36 60 <b>8</b> <b>9</b> 40 49 43 28 28 27 30 35 42 <b>Op</b> <b>Att</b> 30 35 42 <b>Op</b> <b>Op</b> <b>Op</b> <b>Op</b> <b>Op</b> <b>Op</b> <b>Op</b> <b>Op</b>	-20 233 67 208 210 323 <b>P Rusi</b> 256 202 308 160 71 188 27 129 204 314 151 4 162 64 132 64 132 36 155 239	1 4 2 4 3 4 4	29-21-1 31-20-1 31-14-2 21-17-0 37-28-0 13-9-0  -Opp, A-C-I 19-12-0 35-15-2 20-5-0 22-8-1 18-11-1 29-13-0 19-6-2 27-9-1 36-27-0 34-11-2 28-13-1  -Opp, A-C-I 27-13-0 37-20-0 31-14-3 22-12-2 39-24-1 46-31-1 29-10-2 26-9-1	187 264 151 229 402 171   Passi 256 190 75 91 157 70 55 362 290 120   Passi 299 254 321 294 85 175 169	1 1 0 4 6 1 1 2 1 2 1 1 0 0 0 0 2 2 2 2 1 1 0 0 2 2 2 2	59 71 62 58 73 73  Opp. Plays 48 75 69 65 46 57 64 54 66 69 70  Opp. Plays 57 76 47 60 65 69 54 67 62	167 497 218 437 612 494 7 Total 492 392 383 251 157 228 491 494 434 434 7 Total 7 Yds 330 416 385 426 121 330 408
O 14 O 21 O 28 N 111 N 18 N 18 N 18 S 21 S 28 O 05 O 12 O 05 N 02 N 16 N 23 Date S 06 S 13 S 20 S 27 O 04 O 01 O 04 O 04 O 04 O 04 O 04 O 04 O 04 O 04	RENT STATE at Mississippi St VANDERBILT* at Tennessee* FLORIDA* CLEMSON  Opponent UCF GEORGIA* EAST CAROLINA MISSISSIPPI ST.* at Auburn* at Kentucky* ARKANSAS* at Vanderbilt* TENNESSEE* at Florida* at Clemson  Opponent UCF at Georgia* at Clemson  Opponent UCF at Georgia* at Georgia* at East Carolina at Mississippi St. AUBURN* KENTUCKY* at Arkansas* VANDERBILT* at Tennessee* FLORIDA*	* W W L L L W W L L L W W W L L L W W W L L W W L L W W W L L W W W L L W W W L L W W W L L L W W W W L L L W W W W L L L W W W W L L L W W W W L L L W W W W L L L W W W W L L L W W W W W L L L W W W W W L L L W W W W W L L L W W W W W L L L W W W W W L L L W W W W W L L L W W W W W W L L L W W W W W W L L L W W W W W W W W W W W W W W W W W W W W	77-14 65-39 52-14 21-56 7-63 17-38 5, 4-4 9 5, 4-4 9 23-14 7-23 10-14 24-28 25-14 23-17 27-0 14-31 25-52 34-31 6, 3-5 9 Score 33-31 15-31 26-0 17-37 6-23 38-24 39-13 35-3 7-22 21-48	66,807 30,035 68,915 95,426 71,638 74,990 SEC 76,411 82,950 79,806 75,814 84,107 50,500 79,419 36,583 82,808 85,701 83,000 SEC Att 81,908 86,117 36,120 30,120 79,411 75,936 49,178 79,014 106,301 80,072	TV FSS-R CBS FSS-R JP-R JP-R JP-R JP-R JP-R JP-R JP-R JP	84 60 66 59 45 62 <b>TMP</b> 77 72 73 80 61 65 64 70 61 60 50 <b>Coa</b> <b>TMP</b> 78 88 89 76 80 60 60 50 50 50 50 50 50 50 50 50 50 50 50 50	ach: I	5 3 24 Skings Opp 6 1 22 Skings Opp 8 8 8 8 12	27 34 29 19 11 20 <b>SC FD</b> 20 22 13 16 21 17 17 21 19 18 15 22 13 24 22 14 13 15	38 27 27 42 33 32 55 41 43 31 50 55 38 46 49 -SC Att 32 34 59 36 31 50 51 50 51 51 51 51 51 51 51 51 51 51 51 51 51	193 162 116 162 35 90 Rushi Yds 86 172 124 59 122 167 239 Rushi Yds 140 56 218 103 -3 204 236 113 40 73	5 5 2 1 1 0 0	31-26-0 46-40-0 44-34-0 37-19-3 22-12-0 45-30-1   otains: R  -SC A-C-I 38-19-1 29-18-0 22-13-1 39-17-2 28-21-0 24-15-0 25-7-1  otains: E  -SC A-C-I 41-23-0 42-21-3 21-10-1 39-24-1 39-22-0 27-15-0 22-15-1 27-12-0 20-10-0 34-12-1	351 490 392 129 93 353 <b>andy</b> <b>Passir</b> 7 <b>ds</b> 224 127 367 265 129 124 28 162 172 172 <b>d Hru</b> <b>Passir</b> 7 <b>ds</b> 266 275 266 201 223 188 160 218 218 219 229 231 249 259 269 279 279 279 279 279 279 279 279 279 27	6 4 5 2 0 2	69 73 71 79 55 70  eeler, SC Plays 85 70 65 70 78 86 64 64 62 72 74  c, Lee SC Plays 73 76 80 75 70 77 73 65 70 77 73 65 73 73 76 73 76 77 73 73 76 73 77 73 73 76 77 73 73 73 75 76 77 73 73 73 76 73 73 75 76 77 73 73 73 75 73 76 77 73 73 73 75 73 76 77 73 73 73 75 73 76 77 73 73 73 73 75 73 76 77 73 73 73 75 73 76 73 73 77 73 73 73 73 75 75 77 73 73 75 77 73 73 73 75 75 77 73 73 75 75 77 73 73 75 75 77 73 73 75 75 77 73 73 75 75 77 73 73 75 77 73 73 75 75 77 77 73 73 75 75 77 73 73 75 75 77 77 73 73 75 75 77 77 73 77 73 77 73 73 75 75 77 77 77 77 77 77 77 77 77 77 77	544 652 508 291 128 443 <b>Benji</b> Total Yds 251 426 387 448 245 219 284 319 411 Wiggi Total Yds 406 331 331 369 198 427 424 424 425 406 331 406 331 406 331 406 331 406 406 331 406 406 331 406 406 406 331 406 406 406 406 406 406 406 406 406 406	12 26 13 20 31 24 Yound 24 20 20 13 10 11 18 9 24 22 24 ms Opp FD 12 22 27 7 16 18 23 9 16 16 16 16 16	30 40 31 37 36 60 <b>g</b> - <b>Op</b> Att 29 43 28 28 27 30 35 42 - <b>Op</b> Att 30 39 16 38 26 23 25 37	-20 233 67 208 210 323 <b>P Rusi</b> 74s 256 202 308 160 71 41 188 27 129 204 314 <b>Yds</b> 31 151 4 162 64 132 36 155 239 199	1 4 2 4 3 4 4 5 4 6 1 1 1 1 1 1 1 2 2 2 0 2 2 5 2 6 1 1 1 1 1 0 2 2 1 1 1 1 0 2 2 5 5 5 5 5 6 6 6 6 6 6 6 6 6 6 6 6 6	29-21-1 31-20-1 31-14-2 21-17-0 37-28-0 13-9-0  -Opp, A-C-I 19-12-0 35-15-2 20-5-0 22-8-1 18-11-1 29-13-0 19-6-2 27-9-1 36-27-0 34-11-2 28-13-1  -Opp, A-C-I 27-13-0 37-20-0 31-14-3 32-12-2 39-24-1 46-31-1 29-10-2 30-13-2 26-9-1 22-11-2	187 264 151 229 402 171 Passi 190 75 91 157 70 55 362 290 120 Passi Yds 299 294 88 254 321 294 85 175 179 179 179 179 179 179 179 179 179 179	1 1 0 4 6 1 1 2 1 2 1 1 0 0 0 0 2 2 2 2 1 1 0 0 0 2 2 2 1 0 0 0 2 2 2 1 0 0 0 2 2 2 2	59 71 62 58 73 73  Opp. Plays 48 75 69 65 46 57 70  Opp. Plays 57 76 47 60 65 69 54 66 67 62 59	167 497 218 437 612 494 7 Vds 392 383 251 1228 82 491 434 7 Vds 330 447 433 416 385 426 121 330 408 395
O 14 O 21 O 28 N 111 N 18 N 18 N 18 S 21 S 28 O 05 O 12 O 05 N 02 N 16 N 23 Date S 06 S 13 S 20 S 27 O 04 O 01 O 04 O 04 O 04 O 04 O 04 O 04 O 04 O 04	KENT STATE at Mississippi St VANDERBILT* at Tennessee* FLORIDA* CLEMSON  Opponent UCF GEORGIA* EAST CAROLINA MISSISSIPPI ST.* at Auburn* at Kentucky* ARKANSAS* at Vanderbilt* TENNESSEE* at Florida* at Clemson  Opponent UCF at Georgia* at Clemson  AUBURN* KENTUCKY* at Arkansas* VANDERBILT* at Tennessee*	* W	77-14 65-39 52-14 21-56 7-63 17-38 5, 4-4 9 5, 4-4 9 23-14 7-23 10-14 24-28 25-14 23-17 27-0 14-31 25-52 34-31 6, 3-5 9 Score 33-31 15-31 26-0 17-37 6-23 38-24 39-13 35-3 7-22 21-48	66,807 30,035 68,915 95,426 71,638 74,990 <b>SEC</b> 76,411 82,950 79,806 75,814 84,107 50,500 79,419 36,583 82,808 85,701 83,000 <b>SEC</b> Att 81,908 86,117 75,936 49,178 49,178 79,014	TV FSS-R CBS PSP-R JP-R JP-R JP-R JP-R JP-R JP-R JP-R J	84 60 66 59 45 62 <b>TMP</b> 77 72 73 80 61 65 64 70 61 60 50 <b>Coa</b> <b>TMP</b> 78 88 88 89 76 80 60 60 75 59		5 3 24 Skings Opp 6 1 22 Skings Opp 8 8 8 8	27 34 29 19 11 20 <b>SC FD</b> 20 22 13 16 21 17 17 21 19 <b>SCott</b> <b>SC FD</b> 19 18 15 22 13 24 14 13	38 27 27 42 33 32 55 41 43 31 50 55 38 46 49 -SC Att 32 34 59 36 31 50 51 50 51 51 51 51 51 51 51 51 51 51 51 51 51	193 162 116 162 35 90 Rushi Yds 86 172 124 59 122 121 191 122 167 239 Rushi Yds 140 56 218 103 -3 204 236 40 113 40	5 5 2 1 1 0 0	31-26-0 46-40-0 44-34-0 37-19-3 22-12-0 45-30-1   otains: R  -SC A-C-I 38-19-1 29-18-0 22-13-1 39-17-2 28-21-0 17-9-1 9-2-1 24-15-0 25-7-1  otains: E  -SC A-C-I 41-23-0 42-21-3 21-10-1 39-22-0 27-15-0 27-15-0 20-10-0	351 490 392 129 93 353 <b>andy</b> <b>Passir</b> 7 <b>ds</b> 224 127 367 265 129 124 28 162 172 172 <b>d Hru</b> <b>Passir</b> 7 <b>ds</b> 266 275 266 201 223 188 160 218 218 219 229 231 249 259 269 279 279 279 279 279 279 279 279 279 27	6 4 5 2 0 2 2	69 73 71 79 55 70  eeler, SC Plays 85 70 65 70 78 86 64 64 62 72 74  c, Lee SC Plays 73 76 80 75 70 77 73 65 70 77 73 65 73 73 76 73 76 77 73 73 76 73 77 73 73 76 77 73 73 73 75 76 77 73 73 73 76 73 73 75 76 77 73 73 73 75 73 76 77 73 73 73 75 73 76 77 73 73 73 75 73 76 77 73 73 73 73 75 73 76 77 73 73 73 75 73 76 73 73 77 73 73 73 73 75 75 77 73 73 75 77 73 73 73 75 75 77 73 73 75 75 77 73 73 75 75 77 73 73 75 75 77 73 73 75 75 77 73 73 75 77 73 73 75 75 77 77 73 73 75 75 77 73 73 75 75 77 77 73 73 75 75 77 77 73 77 73 77 73 73 75 75 77 77 77 77 77 77 77 77 77 77 77	544 652 508 291 128 443 <b>Benji</b> <b>Total</b> 426 251 426 219 284 319 284 411 <b>Wiggi</b> <b>Total</b> <b>Yds</b> 406 406 331 331 369 198 427 424 424 427 424 427 424 427 428	12 26 13 20 31 24 Youn, FD 24 20 20 13 10 11 18 9 24 22 24 Solument Solumen	30 40 31 37 36 60 <b>g</b> - <b>Op</b> Att 29 43 28 28 27 30 35 42 - <b>Op</b> Att 30 39 16 38 26 23 25 37	-20 233 67 208 210 323 <b>P Rusi</b> 256 202 308 160 71 188 27 129 204 314 151 4 162 64 132 64 132 36 155 239	1 4 2 4 3 4 4 5 4 6 1 1 1 1 1 1 1 2 2 2 0 2 2 5 2 6 1 1 1 1 1 0 2 2 1 1 1 1 0 2 2 5 5 5 5 5 6 6 6 6 6 6 6 6 6 6 6 6 6	29-21-1 31-20-1 31-14-2 21-17-0 37-28-0 13-9-0  -Opp, A-C-I 19-12-0 35-15-2 20-5-0 22-8-1 18-11-1 29-13-0 19-6-2 27-9-1 36-27-0 34-11-2 28-13-1  -Opp, A-C-I 27-13-0 37-20-0 31-14-3 22-12-2 39-24-1 46-31-1 29-10-2 26-9-1	187 264 151 229 402 171 Passi 190 75 91 157 70 55 362 290 120 Passi Yds 299 294 88 254 321 294 85 175 179 179 179 179 179 179 179 179 179 179	1 1 0 4 6 1 1 2 1 2 1 1 0 0 0 0 2 2 2 2 1 1 0 0 2 2 2 2	59 71 62 58 73 73  Opp. Plays 48 75 69 65 46 57 70  Opp. Plays 57 76 47 60 65 69 54 66 67 62 59	167 497 218 437 612 494 7 Total 492 392 383 251 157 228 491 494 434 434 7 Total 7 Yds 330 416 385 426 121 330 408



			TEATI DI TEATI HEGGETO
1998 Record: 1-10, 0-8 SEC	Coach: Brad Scott Ca	ptains: Zola Davis, Ryan Koop, Home	er Torrance
	Rankings SC -SC Rushing-	-SC Passing- SC Total Opp -	Opp Rushing- Opp. Passing- Opp. Total
Date Opponent W/L Score Att TV			Att Yds TD A-C-I Yds TD Plays Yds
S 05 BALL STATE W 38-20 78,830 -	- 83 24 43 222 2		51 201 3 20-9-1 94 0 71 273
S 12 GEORGIA* L 3-17 83,411 ESPN2			43 194 2 18-9-1 133 0 61 325
S 19 MARSHALL L 21-24 78,717 -	- 82 22 38 178 1		39 133 1 32-21-0 177 2 71 310
S 26 MISSISSIPPI ST.* L 0-38 70,052 JP-R			41 251 6 12-6-0 71 0 53 322
O 03 at Ole Miss* L 28-30 42,884 -	- 77 24 28 95 2		43 212 3 20-13-0 242 1 63 454
O 10 at Kentucky* L 28-33 57,739 -	- 66 20 26 85 2		40 211 1 42-29-0 315 3 82 526
O 17 ARKANSAS* L 28-41 67,930 -	00 17 20 12 151 0		41 178 2 22-10-0 159 3 63 337
O 24 at Vanderbilt* L 14-17 29,721 -	70 25 15 117 1		35 86 2 30-15-1 279 0 65 365
O 31 TENNESSEE* L 14-49 69,523 JP-R			38 221 3 25-24-0 340 5 63 561
N 14 at Florida* L 14-33 80,072 JP-R			23 136 0 46-25-1 414 3 69 550
N 21 at Clemson L 19-28 83,500 ESPN2	2 51 20 40 100 2	33-15-3 223 1 73 323 20	40 169 2 31-16-1 173 2 71 342
1999 Record: 0-11, 0-8 SEC	Coach: Lou Holtz Ca	ptains: John Abraham, Corey Atkins,	, Trey Pennington
	Rankings SC -SC Rushing-	-SC Passing- SC Total Opp -	Opp Rushing- Opp. Passing- Opp. Total
Date Opponent W/L Score Att TV	TMP SC Opp FD Att Yds TD	A-C-I Yds TD Plays Yds FD A	Att Yds TD A-C-I Yds TD Plays Yds
S 04 at NC State L 0-10 51,500 ESPN	I 71 - 24 11 53 153 0	18-5-1 79 0 71 232 6	38 78 1 7-3-0 18 0 45 96
S 11 at Georgia* L 9-24 86,117 ESPN2		28-12-2 172 1 58 218 21	43 180 2 38-21-0 251 1 81 431
S 18 EAST CAROLINA L 3-21 82,605 -	- 75 20 41 129 0	35-14-3 173 0 76 302 15	40 192 2 21-10-0 82 1 61 274
S 25 at Mississippi St.* L 0-17 37,693 -	- 84 - 23 20 50 116 0	28-13-2 180 0 78 296 9	31 88 1 16-9-0 93 1 47 181
O 02 OLE MISS* L 10-36 81,600 -	75 10 50 10 1		43 248 3 16-13-0 145 1 59 393
O 09 KENTUCKY* L 10-30 73,150 -	, 0 5 50 55 0		39 74 2 35-23-1 263 1 74 337
O 16 at Arkansas* L 14-48 55,123 -	00 11 11 102 1		37 171 2 19-14-2 171 3 56 345
O 23 VANDERBILT* L 10-11 74,806 -	33 10 30 33 0		33 86 0 19-9-2 103 1 52 189
O 30 at Tennessee* L 7-30 105,941 JP-R			36 176 2 24-12-1 237 1 60 413
N 13 FLORIDA* L 3-20 73,951 JP-R	R 72 - 4 11 35 87 0	32-15-0 164 0 67 251 18	34 139 1 33-15-1 161 1 67 300
N 20 CLEMSON L 21-31 83,523 JP-R	R 72 18 40 85 2	32-15-0 167 0 72 252 20	38 176 2 27-14-1 249 2 65 425
2000 Record: 8-4, 5-3 SEC	Coach: Lou Holtz Ca	ptains: Cecil Caldwell, Jermale Kelly,	Andre Offing, Cleveland Pinkney
Final AP Ranking: 19	Rankings SC -SC Rushing-	-SC Passing- SC Total Opp -	Opp Rushing- Opp. Passing- Opp. Total
Date Opponent W/L Score Att TV		A-C-I Yds TD Plays Yds FD A	Att Yds TD A-C-I Yds TD Plays Yds
S 02 N. MEXICO ST. W 31-0 80,814 -	- 75 21 39 204 4	26-14-1 149 0 65 353 15	46 121 0 19-8-2 76 0 65 197
S 09 GEORGIA* W 21-10 83,605 ESPN2	84 - 9 16 43 133 3	28-18-1 154 0 71 287 9	28 95 1 24-10-5 108 0 52 202
S 16 E. MICHIGAN W 41-6 80,922 -	- 71 16 44 336 5	33-19-0 240 0 77 576 12	27 43 0 33-20-0 149 0 60 192
S 23 MISSISSIPPI ST.* W 23-19 79,949 JP-R	R 80 - 25 17 32 30 0	41-20-0 330 2 73 360 16	37 94 2 36-17-1 224 0 73 318
S 30 at Alabama* L 17-27 83,818 PPV	/ 82 23 - 20 32 85 0	44-20-3 264 2 76 349 18	33 146 3 32-19-2 204 0 65 350
O 07 at Kentucky* W 20-17 69,334 ESPN2	2 45 21 30 159 1	31-17-0 228 1 61 387 23	28 93 1 52-34-2 304 1 80 397
O 14 ARKANSAS* W 27-7 81,935 JP-R	R 77 24 - 16 31 174 2	21-12-1 170 2 52 344 19	41 100 1 37-19-2 151 0 78 251
O 21 at Vanderbilt* W 30-14 33,369 PPV	/ 68 18 - 26 52 339 4	26-12-1 151 0 78 490 17	27 148 1 27-14-2 214 1 54 362
O 28 TENNESSEE* L 14-17 84,200 JP-R	R 78 17 - 16 29 24 1	31-16-1 268 1 60 292 16	39 101 2 31-19-1 152 0 70 253
N 11 at Florida* L 21-41 85,718 CBS	5 73 21 5 13 35 81 3	28-19-0 166 0 63 247 22	31 152 2 46-27-0 356 3 77 508
N 18 at Clemson L 14-16 85,500 ABC	2 43 25 16 22 42 162 2	26-13-3 200 0 68 362 19	49 174 1 30-14-1 185 0 79 359
J 01 Ohio State W 24-7 65,229 ESPN	I 19 18 51 218 2	19-9-1 175 1 70 393 16	33 85 1 28-16-2 173 0 61 258
Outback Bowl			



#### 1. Oklahoma 13-0 1775 2. Miami (Fla.) 11-1 1690 3. Washington 11-1 1634 Oregon State 11-1 1539 Florida State 5. 11-2 1488 6. Virginia Tech 11-1 1432 7. Oregon 10-2 1299 8. Nebraska 10-2 1282 9. Kansas State 11-3 1258 10. Florida 10-3 1128 Michigan 9-3 1061 11. 12. Texas 9-3 894 Purdue 13. 8-4 765 14. Colorado State 10-2 640 15. Notre Dame 9-3 611 9-3 16. Clemson 563 17. Georgia Tech 9-3 545 18. Auburn 9-4 498 19. **South Carolina** 8-4 486 20. Georgia 8-4 430 21. TCU 10-2 406 22. LSU 8-4 340 23. Wisconsin 208 24. Mississippi State 8-4 197

25.

Iowa State

2000 Final A.P. Poll


9-3

188

<sup>\*\*\*</sup>Game played in Charlotte / NOTE: All rankings reflect Associated Press rankings



2001 Recor	d: 9-	3, 5-3 9	SEC		Coa	ch: l	₋ou H	oltz			Ca	ptains: Ka	limba	a Edv	wards	, Larre	ll Johi	nson	, Phil	Pett	y, Brian S	cott, J	ohn	Stam	per
Final AP Ranking: 13						Ran	kings	SC	-SC	Rush	ing-	-sc	Passir	ıg–	SC	Total	Орр	-Op	p Rush	ning-	-Орр	Passi	ng-	Орр.	Total
Date Opponent	W/L	Score	Att	TV	TMP	SC	Opp	FD	Att	Yds	TD	A-C-I	Yds	TD	Plays	Yds	FD	Att	Yds	TD	A-C-I	Yds	TD	Plays	Yds
S 01 BOISE STATE	W	32-12	83,019	-	83	21	-	20	41	172	3	26-18-0	220	1	67	392	13	26	91	1	32-18-1	162	1	58	253
S 08 at Georgia*	W	14-9	86,520	ESPN	81	21	25	13	36	43	1	29-19-0	193	1	65	236	19	39	113	0	35-21-2	169	0	74	282
S 20 at Mississippi St	.* W	16-14	43,579	ESPN	76	18	17	15	46	238	1	16-7-0	60	0	62	298	23	34	119	1	46-27-1	261	1	80	380
S 29 ALABAMA*	W	37-36	84,100	JP-R	73	15	-	17	23	68	2	34-19-0	291	3	57	359	30	58	285	3	25-20-1	231	1	83	516
O 06 KENTUCKY*	W	42-6	80,250	-	73	13	-	21	43	237	3	19-12-0	165	2	62	402	16	30	138	0	36-20-2	188	1	66	326
O 13 at Arkansas*	L	7-10	53,514	CBS	65	9	-	12	28	113	1	32-12-2	159	0	60	272	14	48	162	0	20-8-0	62	1	68	224
O 20 VANDERBILT*	W	46-14	83,104	-	73	16	-	34	63	356	3	27-17-0	300	3	90	656	8	28	68	1	20-7-2	126	1	48	194
O 27 at Tennessee*	L	10-17	107,530	ESPN2	46	12	9	14	33	157	0	28-14-0	108	1	61	265	15	39	87	2	23-14-1	211	0	62	298
N 03 WOFFORD	W	38-14	77,922	-	81	17	-	26	40	247	5	30-20-1	209	0	70	456	17	54	207	2	14-8-1	80	0	68	287
N 10 FLORIDA*	L	17-54	84,900	ESPN	58	14	4	14	43	207	1	17-7-2	57	1	60	264	26	31	170	1	34-22-0	312	3	65	482
N 17 CLEMSON	W	20-15	85,000	JP-R	73	22	-	19	55	215	2	24-14-1	152	0	74	367	16	31	146	0	20-15-2	201	2	51	350
J 01 Ohio State	W	31-28	66,249	ESPN	52	14	22	17	-	120	2	37-19-1	227	2	-	347	21	-	64	2	37-22-1	324	2	-	388
Outback Bowl																									



#### 2001 Final A.P. Poll Miami (Fla.) 12-0 1800 1. 11-1 1726 2. Oregon 3. Florida 10-2 1611 Tennessee 11-2 1581 5. Texas 11-2 1374 6. Oklahoma 11-2 1373 7. LSU 10-3 1350 Nebraska 11-2 1348 8. 9. Colorado 10-3 1335 10. Washington State 10-2 1074 11. Maryland 10-2 1065 12. Illinois 10-2 1045 13. **South Carolina** 9-3 975 14. Syracuse 10-3 856 Florida State 15. 8-4 686 Stanford 16. 9-3 673 17. Louisville 11-2 621 18. Virginia Tech 8-4 437 19. Washington 8-4 414 20. Michigan 8-4 325 Boston College 21. 318 22. Georgia 8-4 277 23. Toledo 10-2 237 24. Georgia Tech 8-5 178

12-2

144

25.

BYU

2002 Reco	rd: 5-3	7, 3-5 9	SFC		Coa	ch. I	Lou H	oltz			Ca	ptains: R	van R	rew	er lo	natha	n Mar	tin l	ang	ston	Moore (	Cedrio	r Wil	liams	
LOOL NEED	.u.5	,,,,,,,,,	, <u></u>				kings	-	-SC	Rush			Passi		SC	Total								Орр.	
Date Opponent	W/L	Score	Att	TV	TMP		Opp	FD		Yds	_				Plays	Yds	FD		Yds		A-C-I			Plays	
A 31 N. MEXICO ST.	W	34-24	83,717	_	81	22		22	46	229	3	19-10-0	172	1	65	401	20	40	212	2	28-17-0	207	1	68	419
S 07 at Virginia	L	21-34	60,171	ESPN	77	22	-	17	38	143	2	21-12-1	119	1	59	262	20	40	143	1	32-22-2	196	4	62	339
S 14 GEORGIA*	L	7-13	84,227	CBS	79	-	9	18	42	158	0	27-16-1	213	1	69	371	13	38	128	0	22-11-0	169	1	60	297
S 21 TEMPLE	W	42-21	81,409	-	82	-	-	18	28	99	4	24-19-1	199	2	52	298	22	47	196	1	34-15-2	145	2	81	341
S 28 at Vanderbilt*	W	20-14	34,406	-	79	-	-	24	45	185	1	25-17-1	213	1	70	398	13	36	136	0	19-10-1	105	2	55	241
O 05 MISSISSIPPI ST.*	· W	34-10	80,250	-	88	-	-	20	59	230	2	21-11-1	178	2	80	408	12	25	69	1	40-21-3	205	0	65	274
O 12 at Kentucky*	W	16-12	70,547	ESPN2	70	-	-	14	41	138	2	18-10-1	212	0	59	350	17	34	138	0	39-23-1	209	1	73	327
O 19 at LSU*	L	14-38	91,340	ESPN2	71	-	14	13	30	148	1	22-10-2	127	1	52	275	24	45	231	4	23-12-0	183	0	68	414
N 02 TENNESSEE*	L	10-18	83,918	CBS	59	-	25	13	35	184	1	19-5-3	45	0	54	229	21	54	241	1	24-17-0	175	1	78	416
N 09 ARKANSAS*	L	0-23	79,307	JP-R	70	-	-	14	32	144	0	31-13-3	89	0	63	233	17	50	200	0	18-10-0	113	2	68	313
N 16 at Florida*	L	7-28	85,222	ESPN	63	-	20	15	47	197	1	17-8-0	74	0	64	271	23	32	155	0	37-25-0	249	4	69	404
N 23 at Clemson	L	20-27	84,000	ESPN	48	-	-	12	34	150	1	17-9-1	180	1	51	330	27	40	145	3	39-27-0	287	0	79	432
2003 Reco	rd: 5-1	7, 2-6	SEC		Coa	ıch: I	Lou H	oltz			Ca	ptains: Jo	eremi	iah (	Garris	on, Di	unta R	obir	ıson,	Har	t Turner,	Trave	lle V	Vharte	on
						Ran	kings	sc	-SC	Rush	ing-		Passii	ng-	sc	Total	Орр	-Op	p Rus	hing-	-Орр	Passi	ng–	Орр.	Total
Date Opponent	W/L	Score	Att	TV	TMP		Opp	FD	Att		_	A-C-I		_	Plays	Yds	FD	Att	Yds	_	A-C-I		_	Plays	
A 30 UL-LAFAYETTE	W	14-7	82,227	-	92	-	-	19	36	141	1	34-16-0	185	1	70	326	11	35	134	1	27-12-1	134	0	62	268
S 06 VIRGINIA	W	31-7	80,150	JP-R	-	-	15	18	49	264	4	24-9-1	162	0	73	423	7	38	116	1	20-10-2	54	0	58	170
\$ 13 at Georgia*	1	7-31	92.058	CRS	81	25	Q	19	37	111	Λ	36-16-3	230	1	73	350	19	34	165	1	29-17-0	213	3	63	378


						Rar	ıkings	SC	-SC	Rush	ing-	–SC	Passii	ng–	SC	Total	Орр	-Op	p Rusi	ning-	–Opp.	Passi	ng–	Орр.	Total
Date Opponent	W/L	Score	Att	TV	TMP	SC	Opp	FD	Att	Yds	TD	A-C-I	Yds	TD	Plays	Yds	FD	Att	Yds	TD	A-C-I	Yds	TD	Plays	Yds
A 30 UL-LAFAYETTE	W	14-7	82,227	-	92	-	-	19	36	141	1	34-16-0	185	1	70	326	11	35	134	1	27-12-1	134	0	62	268
S 06 VIRGINIA	W	31-7	80,150	JP-R	-	-	15	18	49	264	4	24-9-1	162	0	73	423	7	38	116	1	20-10-2	54	0	58	170
S 13 at Georgia*	L	7-31	92,058	CBS	81	25	8	19	37	111	0	36-16-3	239	1	73	350	19	34	165	1	29-17-0	213	3	63	378
S 20 UAB	W	42-10	80,523	-	-	-	-	18	43	214	6	21-14-0	208	0	64	422	11	25	60	0	40-18-2	171	1	65	231
S 27 at Tennessee* (	OT)L	20-23	107,881	ESPN2	60	-	8	21	44	217	1	30-12-1	154	0	74	371	13	36	117	1	22-13-0	149	2	58	266
O 09 KENTUCKY*	W	27-21	78,592	ESPN	-	-	-	20	47	182	3	29-17-0	184	0	76	366	18	30	117	1	32-17-0	210	2	62	327
O 18 LSU*	L	7-33	82,525	ESPN2	62	-	10	11	17	0	0	32-15-0	254	1	49	254	27	52	263	3	32-26-1	219	3	84	482
O 25 VANDERBILT*	W	35-24	77,227	-	-	-	-	22	45	218	4	21-13-0	161	1	66	379	25	36	137	0	36-27-1	319	3	72	456
N 01 at Ole Miss*	L	40-43	56,878	JP-R	76	-	-	22	28	118	2	32-14-0	298	4	60	416	29	43	147	3	42-30-1	391	3	85	538
N 06 at Arkansas*	L	6-28	55,617	ESPN	50	-	-	17	29	123	0	36-21-2	181	0	65	304	21	48	248	1	15-11-0	148	3	63	396
N 15 FLORIDA*	L	22-24	81,523	JP-R	60	-	15	18	49	199	3	27-14-1	132	0	76	331	18	40	243	3	20-12-0	121	0	60	364
N 22 CLEMSON	L	17-63	83,987	ESPN2	-	-	-	20	39	153	0	34-16-3	166	2	73	319	23	41	240	4	26-18-1	302	5	67	542



Company   Comp	2004 Reco	rd: 6-5	5, 4-4 9	SEC		Coa	ich:	Lou H	oltz			Ca <sub>l</sub>	otains: Jo	nath	an /	Alston	, Don	drial P	inkiı	ıs, Pr	esto	n Thorne	, Rod	riqu	es Wil	son
Second Color	D		_		<b>-</b> 1.	<b>T14</b> D		_				_			_					• .	_			_		
11   1   1   2   2   2   2   2   3   3   3   3   3	• • •						-SC	Opp -								•										
1.25   1.25   1.25   1.25   1.25   1.25   1.25   1.25   1.25   1.25   1.25   1.25   1.25   1.25   1.25   1.25   1.25   1.25   1.25   1.25   1.25   1.25   1.25   1.25   1.25   1.25   1.25   1.25   1.25   1.25   1.25   1.25   1.25   1.25   1.25   1.25   1.25   1.25   1.25   1.25   1.25   1.25   1.25   1.25   1.25   1.25   1.25   1.25   1.25   1.25   1.25   1.25   1.25   1.25   1.25   1.25   1.25   1.25   1.25   1.25   1.25   1.25   1.25   1.25   1.25   1.25   1.25   1.25   1.25   1.25   1.25   1.25   1.25   1.25   1.25   1.25   1.25   1.25   1.25   1.25   1.25   1.25   1.25   1.25   1.25   1.25   1.25   1.25   1.25   1.25   1.25   1.25   1.25   1.25   1.25   1.25   1.25   1.25   1.25   1.25   1.25   1.25   1.25   1.25   1.25   1.25   1.25   1.25   1.25   1.25   1.25   1.25   1.25   1.25   1.25   1.25   1.25   1.25   1.25   1.25   1.25   1.25   1.25   1.25   1.25   1.25   1.25   1.25   1.25   1.25   1.25   1.25   1.25   1.25   1.25   1.25   1.25   1.25   1.25   1.25   1.25   1.25   1.25   1.25   1.25   1.25   1.25   1.25   1.25   1.25   1.25   1.25   1.25   1.25   1.25   1.25   1.25   1.25   1.25   1.25   1.25   1.25   1.25   1.25   1.25   1.25   1.25   1.25   1.25   1.25   1.25   1.25   1.25   1.25   1.25   1.25   1.25   1.25   1.25   1.25   1.25   1.25   1.25   1.25   1.25   1.25   1.25   1.25   1.25   1.25   1.25   1.25   1.25   1.25   1.25   1.25   1.25   1.25   1.25   1.25   1.25   1.25   1.25   1.25   1.25   1.25   1.25   1.25   1.25   1.25   1.25   1.25   1.25   1.25   1.25   1.25   1.25   1.25   1.25   1.25   1.25   1.25   1.25   1.25   1.25   1.25   1.25   1.25   1.25   1.25   1.25   1.25   1.25   1.25   1.25   1.25   1.25   1.25   1.25   1.25   1.25   1.25   1.25   1.25   1.25   1.25   1.25   1.25   1.25   1.25   1.25   1.25   1.25   1.25   1.25   1.25   1.25   1.25   1.25   1.25   1.25   1.25   1.25   1.25   1.25   1.25   1.25   1.25   1.25   1.25   1.25   1.25   1.25   1.25   1.25   1.25   1.25   1.25   1.25   1.25   1.25   1.25   1.25   1.25   1.25   1.25   1.25   1.25   1.25   1.25   1.25   1.25							-	3																		
Color   Colo					-		-	-																		
Color   Colo								_										-								
A								-																		
March   Marc	•						-	-																		
No.   Part Color							-																			
Mathematics																										
Date Opponent   WIL Sove   Att   Tr   Mile Section   Tr   Mile S		L					-	-	8	28	66	0	27-9-1				197	19	48	162	3			0	76	313
Section   Continue	2005 Reco	rd: 7-5	5, 5-3 9	SEC		Coa	ch:	Steve	Spui	rier		Ca	ptains: Jo	osh B	row	/n, Na'	Shan	Godd	ard,	Orus	Lan	bert, Da	ccus 7	Turm	nan	
10   1   1   1   1   1   1   1   1   1	Data Opponent	<b>VA</b> //I	Seara	Λ++	TV	TAAD						_									_			_		
10   15   15   15   15   17   15   17   15   15	• • •						- -	-								•									•	
1	0	L					-	9																		
Color   Colo								-																		
Company   Comp								_																		
Composition							-	-																		
No Start Name							-	-																		
No   CLEMENTON   M.   So   28   84/1							-	25																		
Page				,			-	12																		
Color   Part							19	-																		
Part			31-38	41,332	ESPN	73	-	-	21	32	142	2	38-20-3	266	2	70	408	21	40	203	4	23-24-3	301	1	83	504
Pate Opponent   W.   Sore   At			5, 3-5 9	SEC		Coa	rch:	Steve	Spui	rier		Ca	ptains: F	red B	enn	ett, Ik	e Crof	oot, C	hris	Whit	te					
A31 at Mississipplist   Month   Declaration   Declaratio												_			_					•	_			_		
COUNTRY	• • •						SC	Opp								•									•	
237 AUBENNP				-			_	12																		
Albern   Continuity   Continu		W					-	-				3												1		
O 7 at Kentucky*   W   24-17 61.449   ESPN2   63   - 21   39   190   2   23-15-1   195   1   62   583   17   27   62   1   32-18-1   289   1   59   551   O 28 ETRINESSEE*   L   24-31   82.011   ESPN   59   - 8   8   23   35   165   1   30-16-0   230   2   35   395   17   23   71   2   29-21-0   254   2   2   2   2   O 28 ETRINESSEE*   L   24-31   82.011   ESPN   59   - 8   8   23   35   165   1   30-16-0   230   2   35   395   39   2   2   35   395   39   N 14 ARKANASS*   L   26-26   74.996   ESPN   12   20   15   2   0   0   2   2   39   2   2   3   N 14 ARKANASS*   L   26-26   74.996   ESPN   25   28   135   2   34-24-0   275   0   62   410   28   2   47   1   29-19-1   284   1   1   1   1   1   1   1   1   1							-	-																		
221 at Vanderbilt*   W   31-13 S7280   PPV   63   - 18   39   194   2   18-11-1   133   2   57   327   16   36   133   1   25-11-2   120   0   61   253   28 TENNESSEF*   L   20-26   74926   ESPN   59   - 12   20   15   51   0   40-22-1   289   2   55   30   23   50   57   2   29-12-0   24   2   2   32   NO4 ARKANSAS*   L   20-26   74926   ESPN   57   - 12   20   15   51   0   40-22-1   289   2   55   30   23   50   567   2   20-11-2   288   1   70   495   N11 at Tilonida*   L   16-17   90,703   GES   78   - 0   - 25   28   154   2   29-22-0   391   5   57   545   12   32   81   0   19-60   19   1   51   200   N25 at Clemen   W   21-28   83.428   ESPN   65   - 0   - 25   28   154   2   29-22-0   391   5   57   545   12   32   81   0   19-60   19   1   51   200   N25 at Clemen   W   44-36   56,103   ESPN   65   - 0   - 25   54   189   2   29-19-1   323   4   70   512   27   33   135   2   40-27-1   392   3   73   527      209							-	-																		
N 14 ARKANSAS* L 20-26 749/26 ESPN 12 20 15 51 0 40-22-1 288 2 55 340 23 50 267 2 20-11-2 228 1 70 495 N 11 aRKANSAS* N 25-27 70-442 PPV 57 25 28 154 2 29-22-0 391 5 5 75 454 10 28 28 147 1 29-19-1 254 1 61 401 N 18 MIDDLE TENN N W 52-7 70-442 PPV 57 24 28 5 25 20 34 7 70 29-19-1 254 1 10 19-60 119 1 5 1 200 N 25 at 12 20 14 1 1 20 14 14 15 200 N 25 at 12 20 14 1 1 20 14 14 15 200 N 25 at 12 20 14 1 1 20 14 14 15 200 N 25 at 12 20 14 1 1 20 14 14 15 200 N 25 at 12 20 14 1 1 20 14 14 15 20 N 25 at 12 20 14 1 1 20 14 14 15 20 N 25 at 12 20 14 1 1 20 14 14 15 20 N 25 at 12 20 14 1 1 20 14 14 14 14 14 14 14 14 14 14 14 14 14	,						-	-																		
N18 MIDDLETRIN W 52-7 70,442 F.SPN 61 - 25 8 15 16 2 92-78 6 6 2 10 1 1 1 1 1 1 1 1 1 1 1 1 1 1 1 1 1				02 011	ECDNI	50	_	8	23	35	165	1	30-16-0	230	2	35	395	17	23	71	2	20 21 0	251	2	52	325
N 1 MIDDLE TENNS N W 52-7 70.442 PPV 57 - 2 - 25 82 15-4 2 29-22-0 391 5 57 5-45 12 32 81 0 19-13-1 19 1 15 2 207 D 29 Houston															_		7 40									40.5
Part	N 04 ARKANSAS*	L	20-26	74,926	ESPN	-	-	12	20	15		0	40-22-1	289				23	50	267	2	20-11-2	228	1	70	
Capta   Part	N 04 ARKANSAS* N 11 at Florida*	L L	20-26 16-17	74,926 90,703	ESPN CBS	- 78	-	12	20 23	15 28	135	0 2	40-22-1 34-24-0	289 275	0	62	410	23 28	50 32	267 147	2 1	20-11-2 29-19-1	228 254	1 1	70 61	401
Carbin   C	N 04 ARKANSAS* N 11 at Florida* N 18 MIDDLE TENN. N 25 at Clemson	L W W	20-26 16-17 52-7 31-28	74,926 90,703 70,442 83,428	ESPN CBS PPV ESPN	- 78 57 61	-	12 6 - 24	20 23 25 28	15 28 28 35	135 154 208	0 2 2 4	40-22-1 34-24-0 29-22-0 37-24-3	289 275 391 284	0 5 0	62 57 72	410 545 492	23 28 12 15	50 32 32 33	267 147 81 181	2 1 0 3	20-11-2 29-19-1 19-6-0 19-13-1	228 254 119 191	1 1 1	70 61 51 52	401 200 372
Date Opponent   W/L   Score   Att   TV   TMP   SC   Copp   FD   Att   Yds   TD   Ac-C   Yds   TD   Plays   Yds   FD   Att   Yds   TD   Ac-C   Yds   TD   Plays   Yds   FD   Att   Yds   TD   Ac-C   Yds   TD   Plays   Yds   FD   Att   Yds   TD   Ac-C   Yds   TD   Plays   Yds   TD	N 04 ARKANSAS* N 11 at Florida* N 18 MIDDLE TENN. N 25 at Clemson D 29 Houston	L W W	20-26 16-17 52-7 31-28	74,926 90,703 70,442 83,428	ESPN CBS PPV ESPN	- 78 57 61	-	12 6 - 24	20 23 25 28	15 28 28 35	135 154 208	0 2 2 4	40-22-1 34-24-0 29-22-0 37-24-3	289 275 391 284	0 5 0	62 57 72	410 545 492	23 28 12 15	50 32 32 33	267 147 81 181	2 1 0 3	20-11-2 29-19-1 19-6-0 19-13-1	228 254 119 191	1 1 1	70 61 51 52	401 200 372
Sol Al-LAFAKETIE   W   28-14   78.234   PPV   85   S   S   2   41   195   2   29-21-1   238   2   70   43.3   17   47   252   2   19-12-0   63   0   66   315	N 04 ARKANSAS* N 11 at Florida* N 18 MIDDLE TENN. N 25 at Clemson D 29 Houston Liberty Bowl	L W W	20-26 16-17 52-7 31-28 44-36	74,926 90,703 70,442 83,428 56,103	ESPN CBS PPV ESPN	78 57 61 65		12 6 - 24 -	20 23 25 28 25	15 28 28 35 41	135 154 208	0 2 2 4 2	40-22-1 34-24-0 29-22-0 37-24-3 29-19-1	289 275 391 284 323	0 5 0 4	62 57 72 70	410 545 492 512	23 28 12 15 27	50 32 32 33 33	267 147 81 181 135	2 1 0 3 2	20-11-2 29-19-1 19-6-0 19-13-1 40-27-1	228 254 119 191 392	1 1 1 1 3	70 61 51 52	401 200 372
SAS SCSTATE W 38-3 73.095 PPV 84 17 - 24 36 426 SENN2 91 - 11 21 34 440 12 31-20-0 174 0 65 314 20 31 128 0 45-19-1 213 0 76 341 SCSTATE W 38-3 73.095 PPV 84 17 - 24 37 223 2 29-17-4 185 3 66 408 12 47 196 0 21-10-3 68 0 68 264 S22 attSU* L 16-28 92-550 CBS 83 12 2 16 27 17 1 42-19-2 244 1 1 85 0 92-0 3 20-8-1 70 16 256 SCSTATE W 38-23 76-20 ESPN 75 11 8 18 36 68 3 37-19-1 279 1 72 402 18 42 140 2 27-12-1 118 1 69 258 OWA MINISTRIPSIT* W 38-23 76-20 ESPN 75 11 8 18 36 86 3 37-19-1 279 1 72 402 18 42 140 2 27-12-1 118 1 69 258 OWA MINISTRIPSIT* W 38-23 76-20 ESPN 75 11 8 18 36 86 3 37-19-1 279 1 72 402 18 42 140 2 27-12-1 118 1 69 258 OWA MINISTRIPSIT* W 38-23 76-20 ESPN 75 11 8 18 36 86 3 37-19-1 279 1 72 402 18 42 140 2 27-12-1 118 1 69 258 OWA MINISTRIPSIT* W 38-23 76-20 ESPN 75 11 8 18 36 86 3 37-19-1 279 1 72 402 18 42 140 2 27-12-1 118 1 69 258 OWA MINISTRIPSIT* W 28-23 28-1 279 398 OWA MINISTRIPSIT* W 28-23 28-1 279 28-1 279 28-1 279 28-1 279 28-1 279 28-1 279 28-1 279 28-1 279 28-1 279 28-1 279 28-1 279 28-1 279 28-1 279 28-1 279 28-1 279 28-1 279 28-1 279 28-1 279 28-1 279 28-1 279 28-1 279 28-1 279 28-1 279 28-1 279 28-1 279 28-1 279 28-1 279 28-1 279 28-1 279 28-1 279 28-1 279 28-1 279 28-1 279 28-1 279 28-1 279 28-1 279 28-1 279 28-1 279 28-1 279 28-1 279 28-1 279 28-1 279 28-1 279 28-1 279 28-1 279 28-1 279 28-1 279 28-1 279 28-1 279 28-1 279 28-1 279 28-1 279 28-1 279 28-1 279 28-1 279 28-1 279 28-1 279 28-1 279 28-1 279 28-1 279 28-1 279 28-1 279 28-1 279 28-1 279 28-1 279 28-1 279 28-1 279 28-1 279 28-1 279 28-1 279 28-1 279 28-1 279 28-1 279 28-1 279 28-1 279 28-1 279 28-1 279 28-1 279 28-1 279 28-1 279 28-1 279 28-1 279 28-1 279 28-1 279 28-1 279 28-1 279 28-1 279 28-1 279 28-1 279 28-1 279 28-1 279 28-1 279 28-1 279 28-1 279 28-1 279 28-1 279 28-1 279 28-1 279 28-1 279 28-1 279 28-1 279 28-1 279 28-1 279 28-1 279 28-1 279 28-1 279 28-1 279 28-1 279 28-1 279 28-1 279 28-1 279 28-1 279 28-1 279 28-1 279 28-1 279 28-1 279 28-1 279 28-1 279 28-1 279 28-1 279 28-1 279 28-1 279 28-1 279 28-1 279 28-	N 04 ARKANSAS* N 11 at Florida* N 18 MIDDLE TENN. N 25 at Clemson D 29 Houston Liberty Bowl	L W W W	20-26 16-17 52-7 31-28 44-36	74,926 90,703 70,442 83,428 56,103	ESPN CBS PPV ESPN ESPN	78 57 61 65	- - - - nch:	12 6 - 24 - <b>Steve</b>	20 23 25 28 25 <b>Spui</b>	15 28 28 35 41	135 154 208 189	0 2 2 4 2 <b>Ca</b> <sub> </sub>	40-22-1 34-24-0 29-22-0 37-24-3 29-19-1 ptains: A	289 275 391 284 323 ndy I	0 5 0 4 <b>Boyo</b>	62 57 72 70 <b>d, Cory</b>	410 545 492 512 / Boyo	23 28 12 15 27 <b>d, Cas</b>	50 32 32 33 33 35 Der B	267 147 81 181 135 Brinkl	2 1 0 3 2	20-11-2 29-19-1 19-6-0 19-13-1 40-27-1 Villiam E	228 254 119 191 392 Frown	1 1 1 3	70 61 51 52 73 <b>Opp.</b>	401 200 372 527
S S S S S S S S S S S S S S S S S S S	N 04 ARKANSAS* N 11 at Florida* N 18 MIDDLE TENN. N 25 at Clemson D 29 Houston Liberty Bowl  2007 Reco	L W W W Td: 6-6	20-26 16-17 52-7 31-28 44-36 <b>Score</b>	74,926 90,703 70,442 83,428 56,103	ESPN CBS PPV ESPN ESPN	78 57 61 65 <b>Coa</b>	- - - - nch:	12 6 - 24 - <b>Steve</b>	20 23 25 28 25 <b>Spui</b> <b>SC</b> <b>FD</b>	15 28 28 35 41 <b>rrier</b> -SC Att	135 154 208 189	0 2 2 4 2 <b>Ca</b> p	40-22-1 34-24-0 29-22-0 37-24-3 29-19-1 ptains: A —SC A-C-I	289 275 391 284 323 ndy I Passi Yds	0 5 0 4 <b>Boyo</b> ng- TD	62 57 72 70 <b>d, Cory</b> <b>SC</b> <b>Plays</b>	410 545 492 512 <b>Boyo</b> Total Yds	23 28 12 15 27 <b>d, Casp</b> <b>Opp</b>	50 32 32 33 33 -Oper B	267 147 81 181 135 Brinkl P Rus Yds	2 1 0 3 2 ley, V	20-11-2 29-19-1 19-6-0 19-13-1 40-27-1 Villiam E -Opp. A-C-I	228 254 119 191 392 Frown	1 1 1 3 mg–	70 61 51 52 73 Opp.	401 200 372 527 Total Yds
S	N 04 ARKANSAS* N 11 at Florida* N 18 MIDDLE TENN. N 25 at Clemson D 29 Houston Liberty Bowl  2007 Reco  Date Opponent S 01 LA-LAFAYETTE	L W W W <b>rd: 6-6</b>	20-26 16-17 52-7 31-28 44-36 <b>Score</b> 28-14	74,926 90,703 70,442 83,428 56,103 SEC Att 78,234	ESPN CBS PPV ESPN ESPN	78 57 61 65 <b>Coa</b>	- - - - nch:	12 6 - 24 - Steve	20 23 25 28 25 <b>Spui</b> <b>SC</b> <b>FD</b> 27	15 28 28 35 41 <b>rrier</b> -SC Att 41	135 154 208 189 <b>Rush</b> <b>Yds</b> 195	0 2 4 2 <b>Ca</b> p <b>ing-</b> <b>TD</b> 2	40-22-1 34-24-0 29-22-0 37-24-3 29-19-1 ptains: A —SC A-C-I 29-21-1	289 275 391 284 323 <b>ndy l</b> <b>Passi</b> <b>Yds</b> 238	0 5 0 4 <b>Boyo</b> <b>ng</b> – <b>TD</b> 2	62 57 72 70 <b>d, Cory</b> <b>SC</b> <b>Plays</b> 70	410 545 492 512 <b>Boyo</b> <b>Total</b> <b>Yds</b> 433	23 28 12 15 27 <b>d, Casp</b> <b>Opp</b> <b>FD</b> 17	50 32 32 33 33 -Oer B -Op Att 47	267 147 81 181 135 <b>Srinkl</b> <b>P Rus</b> <b>Yds</b> 252	2 1 0 3 2 ley, V hing- TD 2	20-11-2 29-19-1 19-6-0 19-13-1 40-27-1 Villiam E -Opp. A-C-I 19-12-0	228 254 119 191 392 Frown Passin Yds 63	1 1 1 1 3 mg- TD	70 61 51 52 73 <b>Opp.</b> <b>Plays</b> 66	401 200 372 527 Total Yds 315
O	N 04 ARKANSAS* N 11 at Florida* N 18 MIDDLE TENN. N 25 at Clemson D 29 Houston Liberty Bowl  2007 Reco  Date Opponent S 01 LA-LAFAYETTE S 08 at Georgia* S 15 SC STATE	L W W W rd: 6-6	20-26 16-17 52-7 31-28 44-36 <b>Score</b> 28-14 16-12 38-3	74,926 90,703 70,442 83,428 56,103 <b>SEC Att</b> 78,234 92,746 73,095	ESPN CBS PPV ESPN ESPN TV PPV ESPN2 PPV	78 57 61 65 <b>Coa</b> <b>TMP</b> 85 91 84	- - - - Rar SC - - -	12 6 - 24 - Steve nkings Opp - 11	20 23 25 28 25 <b>Spui</b> <b>SC</b> <b>FD</b> 27 21 24	15 28 28 35 41 <b>rrier</b> -SC Att 41 34 37	135 154 208 189 <b>Rush</b> <b>Yds</b> 195 140 223	0 2 4 2 <b>Ca</b>   <b>ing-</b> <b>TD</b> 2 1 2	40-22-1 34-24-0 29-22-0 37-24-3 29-19-1 ptains: A —SC A-C-I 29-21-1 31-20-0 29-17-4	289 275 391 284 323 <b>ndy l</b> <b>Passi</b> <b>Yds</b> 238 174 185	0 5 0 4 <b>Boyo</b> <b>ng-</b> <b>TD</b> 2 0 3	62 57 72 70 <b>d, Cory</b> <b>SC</b> <b>Plays</b> 70 65 66	410 545 492 512 <b>Boyc</b> <b>Total</b> <b>Yds</b> 433 314 408	23 28 12 15 27 <b>d, Casp</b> <b>Opp</b> <b>FD</b> 17 20 12	50 32 33 33 33 <b>Der B</b> - <b>Op</b> Att 47 31 47	267 147 81 181 135 <b>Brinkl</b> <b>p Rus</b> <b>Yds</b> 252 128 196	2 1 0 3 2 <b>ley, V</b> <b>hing-</b> <b>TD</b> 2 0	20-11-2 29-19-1 19-6-0 19-13-1 40-27-1 Villiam B -Opp A-C-I 19-12-0 45-19-1 21-10-3	228 254 119 191 392 Frown Passis 63 213 68	1 1 1 1 3 <b>ng–</b> <b>TD</b> 0 0	70 61 51 52 73 <b>Opp.</b> <b>Plays</b> 66 76 68	401 200 372 527 Total Yds 315 341 264
Color   Colo	N 04 ARKANSAS* N 11 at Florida* N 18 MIDDLE TENN. N 25 at Clemson D 29 Houston Liberty Bowl  2007 Reco  Date Opponent S 01 LA-LAFAYETTE S 08 at Georgia* S 15 SC STATE S 22 at LSU*	L W W W rd: 6-6	20-26 16-17 52-7 31-28 44-36 <b>Score</b> 28-14 16-12 38-3 16-28	74,926 90,703 70,442 83,428 56,103 SEC Att 78,234 92,746 73,095 92,530	ESPN CBS PPV ESPN ESPN TV PPV ESPN2 PPV CBS	78 57 61 65 <b>Coa</b> <b>TMP</b> 85 91 84 83	- - - - Rar SC - - 17	12 6 - 24 - Steve nkings Opp - 11 - 2	20 23 25 28 25 <b>Spui</b> <b>SC</b> <b>FD</b> 27 21 24 16	15 28 28 35 41 <b>rrier</b> -SC Att 41 34 37 27	135 154 208 189 <b>Rush</b> <b>Yds</b> 195 140 223 17	0 2 4 2 <b>Ca</b> l <b>ing-</b> <b>TD</b> 2 1 2	40-22-1 34-24-0 29-22-0 37-24-3 29-19-1 ptains: A —SC A-C-I 29-21-1 31-20-0 29-17-4 42-19-2	289 275 391 284 323 <b>ndy l</b> <b>Passi</b> <b>Yds</b> 238 174 185 244	0 5 0 4 <b>Boyo</b> <b>TD</b> 2 0 3 1	62 57 72 70 <b>SC</b> <b>Plays</b> 70 65 66 69	410 545 492 512 <b>Boyc Total Yds</b> 433 314 408 261	23 28 12 15 27 <b>1, Casp</b> <b>Opp</b> <b>FD</b> 17 20 12 19	50 32 33 33 33 - <b>Op</b> Att 47 31 47 50	267 147 81 181 135 <b>Brinkl</b> <b>P Rus</b> <b>Yds</b> 252 128 196 290	2 1 0 3 2 <b>ley, V</b> <b>hing-</b> <b>TD</b> 2 0 0 3	20-11-2 29-19-1 19-6-0 19-13-1 40-27-1 Villiam B —Opp. A-C-1 19-12-0 45-19-1 21-10-3 20-8-1	228 254 119 191 392 Frown Passin Yds 63 213 68 70	1 1 1 1 3 <b>ng–</b> <b>TD</b> 0 0 0 1	70 61 51 52 73 <b>Opp. Plays</b> 66 76 68 70	401 200 372 527 Total Yds 315 341 264 360
Color   Colo	N 04 ARKANSAS* N 11 at Florida* N 18 MIDDLE TENN. N 25 at Clemson D 29 Houston Liberty Bowl  2007 Reco  Date Opponent S 01 LA-LAFAYETTE S 08 at Georgia* S 15 SC STATE S 22 at LSU* S 29 MISSISSIPPI ST.*	L W W W rd: 6-6	20-26 16-17 52-7 31-28 44-36 <b>Score</b> 28-14 16-12 38-3 16-28 38-21	74,926 90,703 70,442 83,428 56,103 SEC Att 78,234 92,746 73,095 92,530 78,883	ESPN CBS PPV ESPN ESPN TV PPV ESPN2 PPV CBS LFS	78 57 61 65 <b>Coa</b> <b>TMP</b> 85 91 84 83 78		12 6 - 24 - Steve nkings Opp - 11 - 2 -	20 23 25 28 25 <b>Spui</b> <b>SC</b> <b>FD</b> 27 21 24 16 21	15 28 28 35 41 -SC Att 41 34 37 27 35	135 154 208 189 <b>Rush</b> <b>Yds</b> 195 140 223 17 123	0 2 4 2 <b>Ca</b> l <b>ing-</b> <b>TD</b> 2 1 2 1 3	40-22-1 34-24-0 29-22-0 37-24-3 29-19-1 ptains: A -SC A-C-I 29-21-1 31-20-0 29-17-4 42-19-2 37-19-1	289 275 391 284 323 <b>ndy l</b> <b>Passi</b> <b>Yds</b> 238 174 185 244 279	0 5 0 4 <b>33oye</b> <b>TD</b> 2 0 3 1 1	62 57 72 70 <b>d, Cory</b> <b>SC</b> <b>Plays</b> 70 65 66 69 72	410 545 492 512 <b>Boyo</b> <b>Total</b> <b>Yds</b> 433 314 408 261 402	23 28 12 15 27 <b>1, Casp</b> <b>Opp</b> <b>FD</b> 17 20 12 19 18	50 32 32 33 33 <b>Oer B</b> - <b>Op</b> Att 47 31 47 50 42	267 147 81 181 135 <b>Brinkl</b> <b>P Rus</b> 252 128 196 290 140	2 1 0 3 2 <b>ley, V</b> <b>hing-</b> <b>TD</b> 2 0 0 3 2	20-11-2 29-19-1 19-6-0 19-13-1 40-27-1 Villiam E -Opp. A-C-I 19-12-0 45-19-1 21-10-3 20-8-1 27-12-1	228 254 119 191 392 Passi Yds 63 213 68 70 118	1 1 1 3 3 <b>ng–</b> <b>TD</b> 0 0 0 1 1	70 61 51 52 73 <b>Opp. Plays</b> 66 76 68 70 69	401 200 372 527 Total Yds 315 341 264 360 258
N 03 at Arkansas* L 36-48 70,742 ESPN2 58 23 - 29 32 125 2 51-27-0 364 2 83 489 26 58 542 4 11-9-0 109 3 69 551 N 10 FLORIDA* L 31-51 81,215 ESPN 53 - 17 22 26 68 3 44-26-1 316 1 70 384 28 48 233 5 32-22-1 304 2 80 537 N 24 CLEMSON L 21-23 82,410 ESPN2 50 - 15 17 21 80 0 31-18-2 284 3 5 6 36 46 214 1 3 39-28-1 229 1 85 443	N 04 ARKANSAS* N 11 at Florida* N 18 MIDDLE TENN. N 25 at Clemson D 29 Houston Liberty Bowl  2007 Reco  Date Opponent S 01 LA-LAFAYETTE S 08 at Georgia* S 15 SC STATE S 22 at LSU* S 29 MISSISSIPPI ST.* O 04 KENTUCKY*	L W W W V rd: 6-6	20-26 16-17 52-7 31-28 44-36 <b>Score</b> 28-14 16-12 38-3 16-28 38-21 38-23 21-15	74,926 90,703 70,442 83,428 56,103 <b>SEC</b> Att 78,234 92,746 73,095 92,530 78,883 76,220 61,000	ESPN CBS PPV ESPN ESPN PPV ESPN2 PPV CBS LFS ESPN ABC-R	78 57 61 65 <b>Coa TMP</b> 85 91 84 83 78 73 71		12 6 - 24 - Steve nkings Opp - 11 - 2 -	20 23 25 28 25 <b>Spur</b> <b>SC</b> <b>FD</b> 27 21 24 16 21 18	15 28 28 35 41 	135 154 208 189 <b>Rush</b> <b>Yds</b> 195 140 223 17 123 86 110	0 2 4 2 1 1 2 1 3 3	40-22-1 34-24-0 29-22-0 37-24-3 29-19-1 ptains: A —SC A-C-1 29-21-1 31-20-0 29-17-4 42-19-2 37-19-1 30-17-0 26-17-1	289 275 391 284 323 <b>ndy l</b> <b>Passi</b> <b>Yds</b> 238 174 185 244 279 256 172	0 5 0 4 <b>33oye</b> <b>TD</b> 2 0 3 1 1	62 57 72 70 <b>d, Cory</b> <b>SC</b> <b>Plays</b> 70 65 66 69 72 66	410 545 492 512 <b>Total</b> <b>Yds</b> 433 314 408 261 402 342 282	23 28 12 15 27 <b>d, Casp</b> <b>Opp</b> <b>FD</b> 17 20 12 19 18 26 22	50 32 33 33 33 <b>over E</b> <b>-Op</b> <b>Att</b> 47 50 42 38 36	267 147 81 181 135 P Rus Yds 252 128 196 290 140 157 113	2 1 0 3 2 <b>ley, V</b> <b>hing-</b> <b>TD</b> 2 0 0 3 2	20-11-2 29-19-1 19-6-0 19-13-1 40-27-1 Villiam E —Opp. A-C-I 19-12-0 45-19-1 21-10-3 20-8-1 27-12-1 40-23-1 43-22-3	228 254 119 191 392 Passin Yds 63 213 68 70 118 227 285	1 1 1 1 3 1 1 3 0 0 0 0 1 1 2 1 1	70 61 51 52 73 <b>Opp. Plays</b> 66 76 68 70 69 78	401 200 372 527 Total Yds 315 341 264 360 258 384
N 10 FLORIDA* N 24 CLEMSON N 2 1-23 82,410 ESPN N 2 50 S N 2 1 1 21 22 82,410 ESPN N 2 1 21-23 82,410	N 04 ARKANSAS* N 11 at Florida* N 18 MIDDLE TENN. N 25 at Clemson D 29 Houston Liberty Bowl  2007 Reco  Date Opponent S 01 LA-LAFAYETTE S 08 at Georgia* S 15 SC STATE S 22 at LSU* S 29 MISSISSIPPI ST.* O 04 KENTUCKY* O 13 at North Carolii O 20 VANDERBILT*	L W W W rd: 6-6	20-26 16-17 52-7 31-28 44-36 <b>Score</b> 28-14 16-12 38-3 16-28 38-21 38-23 21-15 6-17	74,926 90,703 70,442 83,428 56,103 SEC Att 78,234 92,746 73,095 92,530 78,883 76,220 61,000 79,212	ESPN CBS PPV ESPN ESPN  TV PPV ESPN2 PPV CBS LFS ESPN ABC-R PPV	78 57 61 65 <b>Coa TMP</b> 85 91 84 83 78 73 71 75		12 6 - 24 - Steve nkings Opp - 11 - 2 - 8 -	20 23 25 28 25 <b>Spui</b> <b>SC</b> <b>FD</b> 27 21 24 16 21 18 15	15 28 28 35 41 	135 154 208 189 <b>Rush</b> <b>Yds</b> 195 140 223 17 123 86 110 26	0 2 4 2 <b>Ca</b> l <b>ing-</b> <b>TD</b> 2 1 2 1 3 3 0 0	40-22-1 34-24-0 29-22-0 37-24-3 29-19-1 ptains: A -SC A-C-1 29-21-1 31-20-0 29-17-4 42-19-2 37-19-1 30-17-0 26-17-1 43-23-3	289 275 391 284 323 <b>Passi</b> <b>Yds</b> 238 174 185 244 279 256 172 256	0 5 0 4 <b>Boyo</b> <b>TD</b> 2 0 3 1 1 1 1 3 0	62 57 72 70 <b>d, Cory</b> <b>SC</b> <b>Plays</b> 70 65 66 69 72 66 58 65	410 545 492 512 <b>Total</b> <b>Yds</b> 433 314 408 261 402 342 282 282	23 28 12 15 27 <b>d, Casp</b> <b>Opp</b> <b>FD</b> 17 20 12 19 18 26 22 12	50 32 33 33 33 <b>oper B</b> <b>-Op</b> Att 47 50 42 38 36 47	267 147 81 181 135 Prinkl P Rus Yds 252 128 196 290 140 157 113 146	2 1 0 3 2 <b>ley, V</b> <b>hing-</b> <b>TD</b> 2 0 0 3 2 0 1 0	20-11-2 29-19-1 19-6-0 19-13-1 40-27-1 Villiam E —Opp A-C-I 19-12-0 45-19-1 21-10-3 20-8-1 27-12-1 40-23-1 43-22-3 16-8-1	228 254 119 191 392 Passin Yds 63 213 68 70 118 227 285 123	1 1 1 1 1 3 3 <b>nng-</b> <b>TD</b> 0 0 0 0 1 1 1 2 1 2 1 2 2 1 2 2 2 2 1 2 2 2 2	70 61 51 52 73 <b>Opp. Plays</b> 66 76 68 70 69 78 79 63	401 200 372 527 Total Yds 315 341 264 360 258 384 398 269
Part	N 04 ARKANSAS* N 11 at Florida* N 18 MIDDLE TENN. N 25 at Clemson D 29 Houston Liberty Bowl  2007 Reco  Date Opponent S 01 LA-LAFAYETTE S 08 at Georgia* S 15 SC STATE S 22 at LSU* S 29 MISSISSIPPI ST.* O 04 KENTUCKY* O 13 at North Carolii O 20 VANDERBILT* O 27 at Tennessee*	L L W W W W W W W W W W N N OT)L	20-26 16-17 52-7 31-28 44-36 <b>Score</b> 28-14 16-12 38-3 16-28 38-21 38-21 38-21 5-17 24-27	74,926 90,703 70,442 83,428 56,103 SEC Att 78,234 92,746 73,095 92,530 78,883 76,220 61,000 79,212	ESPN CBS PPV ESPN ESPN  TV PPV ESPN2 PPV CBS LFS ESPN ABC-R PPV ESPN	78 57 61 65 <b>Coa TMP</b> 85 91 84 83 78 73 71 75 53		12 6 - 24 - <b>Steve</b> nkings Opp - 11 - 2 - 8 -	20 23 25 28 25 <b>Spui</b> <b>SC</b> <b>FD</b> 27 21 24 16 21 18 15 14 31	15 28 28 35 41 	135 154 208 189 <b>Rush</b> Yds 195 140 223 17 123 86 110 26 171	0 2 4 2 4 2 iing- TD 2 1 2 1 3 3 0 0 0 2	40-22-1 34-24-0 29-22-0 37-24-3 29-19-1 ptains: A -SC 29-21-1 31-20-0 29-17-4 42-19-2 37-19-1 30-17-0 43-23-3 50-34-2	289 275 391 284 323 <b>Passi</b> <b>Yds</b> 238 174 185 244 279 256 172 256 330	0 5 0 4 4 8 8 9 9 9 9 9 9 9 9 9 9 9 9 9 9 9 9	62 57 72 70 <b>SC</b> <b>Plays</b> 70 65 66 69 72 65 58 65	410 545 492 512 <b>Total</b> <b>Yds</b> 433 314 408 261 402 342 282 282 501	23 28 12 15 27 <b>Opp</b> <b>FD</b> 17 20 12 19 18 26 22 12 16	50 32 32 33 33 - <b>Oper B</b> 47 47 50 42 38 36 47 28	267 147 81 181 135 <b>Prinkl</b> <b>p Rus</b> 252 128 196 290 140 157 113 146 101	2 1 0 3 2 <b>ley, V</b> hing- TD 2 0 0 3 2 0 1 0 0 2	20-11-2 29-19-1 19-6-0 19-13-1 40-27-1 Villiam E -Opp, 45-19-1 21-10-3 20-8-1 27-12-1 40-23-1 43-22-3 16-8-1 45-26-1	228 254 119 191 392 Passir Yds 63 213 68 70 118 227 285 123 216	1 1 1 1 1 3 3 1 1 0 0 0 0 1 1 1 2 1 1 2 1 1 1 1 2 1 1 1 1	70 61 51 52 73 <b>Opp.</b> Plays 66 76 68 70 69 78 79 63 73	401 200 372 527 Total Yds 315 341 264 360 258 384 398 269 317
Part	N 04 ARKANSAS* N 11 at Florida* N 18 MIDDLE TENN. N 25 at Clemson D 29 Houston Liberty Bowl  2007 Reco  Date Opponent S 01 LA-LAFAYETTE S 08 at Georgia* S 15 SC STATE S 22 at LSU* S 29 MISSISSIPPI ST.* O 04 KENTUCKY* O 13 at North Carolin O 20 VANDERBILT* O 27 at Tennessee* N 03 at Arkansas*	L W W W W/L W W W U W W OT)L L	20-26 16-17 52-7 31-28 44-36 <b>Score</b> 28-14 16-12 38-3 16-28 38-21 38-23 21-15 6-17 24-27 36-48	74,926 90,703 70,442 83,428 56,103 <b>SEC</b> Att 78,234 92,746 73,095 92,530 78,883 76,220 61,000 79,212 105,962 70,742	ESPN CBS PPV ESPN ESPN  TV PPV ESPN2 PPV CBS LFS ESPN ABC-R PPV ESPN2 ESPN2	78 57 61 65 <b>Coa</b> <b>TMP</b> 85 91 84 83 73 71 75 53 58		12 6 - 24 - <b>Steve</b> hkings Opp - 11 - 2 - 8 - -	20 23 25 28 25 <b>SC</b> <b>FD</b> 27 21 24 16 21 18 15 14 31 29	15 28 28 35 41 	135 154 208 189 <b>Rush</b> Yds 195 140 223 17 123 86 110 26 171 125	Cal ing- TD 2 1 2 1 3 3 0 0 2 2	40-22-1 34-24-0 29-22-0 37-24-3 29-19-1 ptains: A -SC 42-21-1 31-20-0 29-17-4 42-19-2 37-19-1 30-17-0 26-17-1 43-23-3 50-34-2 51-27-0	289 275 391 284 323 <b>Passi</b> <b>Yds</b> 238 174 244 279 256 172 256 330 364	0 5 0 4 4 8 8 9 9 9 9 9 9 9 9 9 9 9 9 9 9 9 9	62 57 72 70 <b>SC</b> <b>Plays</b> 70 65 66 69 72 66 58 65 89 83	410 545 492 512 <b>Total</b> Yds 433 314 408 261 402 342 282 282 501 489	23 28 12 15 27 <b>Opp FD</b> 17 20 12 19 18 26 22 12 16 26	50 32 32 33 33 - <b>Oper E</b> 47 47 50 42 38 36 47 28 58	267 147 81 181 135 <b>Prinkl</b> <b>p Rus</b> 252 128 196 290 140 157 113 146 101 542	2 1 0 3 2 <b>leey, V</b> <b>hing-</b> <b>TD</b> 2 0 0 3 2 0 1 0 2 4	20-11-2 29-19-1 19-6-0 19-13-1 40-27-1 Villiam B -Opp A-C-I 121-10-3 20-8-1 27-12-1 40-22-3 16-8-1 45-26-1 11-9-0	228 254 119 191 392 Passin Yds 63 213 68 70 118 227 285 123 216 109	1 1 1 1 1 3 <b>ng-</b> <b>TD</b> 0 0 0 1 1 1 2 1 2 1 3	70 61 51 52 73 <b>Opp.</b> Plays 66 76 68 70 69 78 79 63 73 69	401 200 372 527 <b>Total Yds</b> 315 341 264 360 258 384 398 269 317 651
Date Opponent         W/L         Score         Att         TW         TMP         SC         Opp         FD         Att         Yds         TD         Plays         Yds         TD         Att         Yds         TD         Act         Yds         TD         Act         Yds         TD         Plays         Yds           A 28 NC STATE         W         34-0         80,616         ESPN         81         -         -         20         42         171         2         27-17-4         198         2         69         369         10         37         89         0         20-5-2         49         0         57         138           S 04 at Vanderbilt*         L         17-24         36,850         ESPN         79         24         -         18         29         92         0         39-23-2         23         2         68         325         15         41         135         2         1-5         14         425         2         14         43         18         1         35-22-1         27         1         54         225         57         1         13-8-0         10         55-25-1         1         27-1         14         43 </th <th>N 04 ARKANSAS* N 11 at Florida* N 18 MIDDLE TENN. N 25 at Clemson D 29 Houston Liberty Bowl  2007 Reco  Date Opponent S 01 LALAFAYETTE S 08 at Georgia* S 15 SC STATE S 22 at LSU* S 29 MISSISSIPPI ST.* O 04 KENTUCKY* O 13 at North Carolin O 20 VANDERBILT* O 27 at Tennessee* N 03 at Arkansas* N 10 FLORIDA* N 24 CLEMSON</th> <th>L L W W W W/L W W L W W L OT)L L L</th> <th>20-26 16-17 52-7 31-28 44-36 <b>5, 3-5 5</b> <b>Score</b> 28-14 16-12 38-3 16-28 38-21 38-23 21-15 6-17 24-27 36-48 31-51 21-23</th> <th>74,926 90,703 70,442 83,428 56,103 SEC  Att 78,234 92,746 73,095 92,530 78,883 76,220 61,000 79,212 105,962 70,742 81,215 82,410</th> <th>ESPN CBS PPV ESPN ESPN TV PPV ESPN2 PPV CBS LFS ESPN ABC-R PPV ESPN2 ESPN2</th> <th>78 57 61 65 <b>Coa</b> <b>TMP</b> 85 91 84 83 73 71 75 53 58 53</th> <th></th> <th>12 6 - 24 - Steve nkings Opp - 11 - 2 - 8 - - - 17</th> <th>20 23 25 28 25 <b>SC</b> <b>FD</b> 27 21 24 16 21 18 15 14 31 29 22</th> <th>15 28 28 35 41 </th> <th>135 154 208 189 <b>Rush</b> <b>Yds</b> 195 140 223 17 123 86 110 26 171 125 68</th> <th>Cal ing- TD 2 1 2 1 3 3 0 0 2 2 3</th> <th>40-22-1 34-24-0 29-22-0 37-24-3 29-19-1 ptains: A -SC A-C-I 29-21-1 31-20-0 29-17-4 42-19-2 37-19-1 30-17-0 26-17-1 43-23-3 50-34-2 51-27-0 44-26-1</th> <th>289 275 391 284 323 <b>ndy l</b> <b>Passi</b> Yds 238 174 185 244 249 256 172 256 330 364 316</th> <th>0 5 0 4 4 3 3 0 0 1 2 1</th> <th>62 57 72 70 <b>SC Plays</b> 70 65 66 69 72 66 58 65 89 83 70</th> <th>410 545 492 512 <b>Total</b> <b>Yds</b> 433 314 408 261 402 282 282 501 489 384</th> <th>23 28 12 15 27 27 29 17 20 12 19 18 26 22 12 16 26 28</th> <th>50 32 32 33 33 33 -Oper E 47 47 50 42 38 36 47 28 58 48</th> <th>267 147 81 181 135 <b>Prinkl</b> <b>P Rus</b> <b>Yds</b> 252 128 196 290 157 113 146 101 542 233</th> <th>2 1 0 3 2 <b>hing-</b> <b>TD</b> 2 0 0 3 2 0 1 0 2 4 5</th> <th>20-11-2 29-19-1 19-6-0 19-13-1 40-27-1 Villiam E -Opp. A-C-I 19-12-0 45-19-1 20-8-1 27-12-1 40-23-1 40-23-1 45-26-1 16-8-1 45-26-1 5-20-0 32-22-1</th> <th>228 254 119 191 392 Frown Passis 70 118 227 285 123 216 109 304</th> <th>1 1 1 1 1 3 3 <b>ng</b>- <b>TD</b> 0 0 0 1 1 1 2 1 2 1 2 1 2 2 1 2 2 2 2 2</th> <th>70 61 51 52 73 <b>Opp. Plays</b> 66 76 68 70 69 78 79 63 73 69 80</th> <th>401 200 372 527 <b>Total Yds</b> 315 341 264 360 258 384 398 269 317 651 537</th>	N 04 ARKANSAS* N 11 at Florida* N 18 MIDDLE TENN. N 25 at Clemson D 29 Houston Liberty Bowl  2007 Reco  Date Opponent S 01 LALAFAYETTE S 08 at Georgia* S 15 SC STATE S 22 at LSU* S 29 MISSISSIPPI ST.* O 04 KENTUCKY* O 13 at North Carolin O 20 VANDERBILT* O 27 at Tennessee* N 03 at Arkansas* N 10 FLORIDA* N 24 CLEMSON	L L W W W W/L W W L W W L OT)L L L	20-26 16-17 52-7 31-28 44-36 <b>5, 3-5 5</b> <b>Score</b> 28-14 16-12 38-3 16-28 38-21 38-23 21-15 6-17 24-27 36-48 31-51 21-23	74,926 90,703 70,442 83,428 56,103 SEC  Att 78,234 92,746 73,095 92,530 78,883 76,220 61,000 79,212 105,962 70,742 81,215 82,410	ESPN CBS PPV ESPN ESPN TV PPV ESPN2 PPV CBS LFS ESPN ABC-R PPV ESPN2 ESPN2	78 57 61 65 <b>Coa</b> <b>TMP</b> 85 91 84 83 73 71 75 53 58 53		12 6 - 24 - Steve nkings Opp - 11 - 2 - 8 - - - 17	20 23 25 28 25 <b>SC</b> <b>FD</b> 27 21 24 16 21 18 15 14 31 29 22	15 28 28 35 41 	135 154 208 189 <b>Rush</b> <b>Yds</b> 195 140 223 17 123 86 110 26 171 125 68	Cal ing- TD 2 1 2 1 3 3 0 0 2 2 3	40-22-1 34-24-0 29-22-0 37-24-3 29-19-1 ptains: A -SC A-C-I 29-21-1 31-20-0 29-17-4 42-19-2 37-19-1 30-17-0 26-17-1 43-23-3 50-34-2 51-27-0 44-26-1	289 275 391 284 323 <b>ndy l</b> <b>Passi</b> Yds 238 174 185 244 249 256 172 256 330 364 316	0 5 0 4 4 3 3 0 0 1 2 1	62 57 72 70 <b>SC Plays</b> 70 65 66 69 72 66 58 65 89 83 70	410 545 492 512 <b>Total</b> <b>Yds</b> 433 314 408 261 402 282 282 501 489 384	23 28 12 15 27 27 29 17 20 12 19 18 26 22 12 16 26 28	50 32 32 33 33 33 -Oper E 47 47 50 42 38 36 47 28 58 48	267 147 81 181 135 <b>Prinkl</b> <b>P Rus</b> <b>Yds</b> 252 128 196 290 157 113 146 101 542 233	2 1 0 3 2 <b>hing-</b> <b>TD</b> 2 0 0 3 2 0 1 0 2 4 5	20-11-2 29-19-1 19-6-0 19-13-1 40-27-1 Villiam E -Opp. A-C-I 19-12-0 45-19-1 20-8-1 27-12-1 40-23-1 40-23-1 45-26-1 16-8-1 45-26-1 5-20-0 32-22-1	228 254 119 191 392 Frown Passis 70 118 227 285 123 216 109 304	1 1 1 1 1 3 3 <b>ng</b> - <b>TD</b> 0 0 0 1 1 1 2 1 2 1 2 1 2 2 1 2 2 2 2 2	70 61 51 52 73 <b>Opp. Plays</b> 66 76 68 70 69 78 79 63 73 69 80	401 200 372 527 <b>Total Yds</b> 315 341 264 360 258 384 398 269 317 651 537
S04 at Vanderbilt* L 17-24 36,850 ESPN 79 24 - 18 29 92 0 39-23-2 233 2 68 325 15 41 135 2 13-8-0 90 1 54 225 S13 GEORGIA* L 7-14 83,704 CBS 92 - 2 20 16 18 0 40-23-1 271 1 56 289 17 35 106 1 25-15-0 146 0 60 252 S20 WOFFORD W 23-13 76,599 PPV 75 30 42 172 1 34-23-2 204 1 76 376 14 43 185 1 13-8-0 100 0 56 285 S27 UAB W 26-13 78,268 PPV 76 24 45 158 1 33-18-2 195 1 78 353 12 25 57 1 28-17-2 140 1 53 207 O04 at Ole Miss* W 31-24 54,628 PPV 73 20 35 78 1 32-22-1 327 3 67 405 21 33 118 2 32-21-1 243 1 65 361 O11 at Kentucky* W 24-17 70,822 JPS 73 16 34 74 1 37-19-2 274 2 71 348 13 22 62 2 44-24-2 156 0 66 218 O18 LSU* L 17-24 82,477 ESPN 58 - 13 16 31 39 1 26-14-1 215 1 57 254 22 46 164 2 29-18-1 199 1 75 363 NO1 TENNESSEE* W 27-6 81,731 ESPN2 66 11 44 101 1 20-10-1 154 2 64 255 11 28 34 1 32-15-1 173 0 60 207 NO8 ARKANSAS* W 34-21 80,290 PPV 68 18 34 132 2 30-13-1 219 2 64 351 18 31 54 1 34-20-3 255 2 65 309 N15 at Florida* L 6-56 90,646 CBS 67 24 3 11 25 53 0 37-19-3 120 0 62 173 20 41 346 6 22-13-0 173 2 63 519 N29 at Clemson L 14-31 81,500 ESPN2 50 2 0 20 26 92 0 47-22-4 212 2 73 304 19 47 184 3 19-13-2 147 1 66 328	N 04 ARKANSAS* N 11 at Florida* N 18 MIDDLE TENN. N 25 at Clemson D 29 Houston Liberty Bowl  2007 Reco  Date Opponent S 01 LALAFAYETTE S 08 at Georgia* S 15 SC STATE S 22 at LSU* S 29 MISSISSIPPI ST.* O 04 KENTUCKY* O 13 at North Carolin O 20 VANDERBILT* O 27 at Tennessee* N 03 at Arkansas* N 10 FLORIDA* N 24 CLEMSON	L L W W W W/L W W L W W L OT)L L L	20-26 16-17 52-7 31-28 44-36 <b>5, 3-5 5</b> <b>Score</b> 28-14 16-12 38-3 16-28 38-21 38-23 21-15 6-17 24-27 36-48 31-51 21-23	74,926 90,703 70,442 83,428 56,103 SEC  Att 78,234 92,746 73,095 92,530 78,883 76,220 61,000 79,212 105,962 70,742 81,215 82,410	ESPN CBS PPV ESPN ESPN TV PPV ESPN2 PPV CBS LFS ESPN ABC-R PPV ESPN2 ESPN2	78 57 61 65 <b>Coa</b> <b>TMP</b> 85 91 84 83 73 71 75 53 58 53		12 6 - 24 - skings Opp - 11 - 2 - 8 - - - 17 15 Steve	20 23 25 28 25 <b>Spui</b> <b>SC</b> <b>FFD</b> 27 21 24 16 21 18 15 14 31 29 22 17	15 28 28 35 41 	135 154 208 189 <b>Rush</b> Yds 195 140 223 17 123 86 110 26 68 80	Cap	40-22-1 34-24-0 29-22-0 37-24-3 29-19-1 ptains: A -SC A-C-1 29-21-1 31-20-0 29-17-4 42-19-2 37-19-1 30-17-0 26-17-1 43-23-3 50-34-2 51-27-0 44-26-1 31-18-2 otains: Ja:	289 275 391 284 323 <b>Passi</b> Yds 238 174 185 244 279 256 172 256 330 364 361 284 <b>Sper E</b>	0 5 0 4 4 8 8 1 1 1 1 3 0 1 1 2 1 3 3 8 8 8 8 1 1 8 1 8 1 1 1 3 1 1 1 1	62 57 72 70 <b>sc</b> <b>Plays</b> 70 65 66 69 72 66 58 65 89 83 70 52 <b>sley, Ke</b>	410 545 492 512 Total Yds 433 314 408 282 282 282 501 489 4364	23 28 12 15 27 <b>Opp FD</b> 17 20 12 19 18 26 22 12 16 26 28 26	50 32 32 33 33 33 <b>Oper B</b> <b>-Op</b> Att 47 50 42 38 36 47 28 58 48 46	267 147 81 181 135 P Rus Yds 252 128 196 140 157 113 146 101 542 233 214	2 1 0 3 2 2 <b>hing-</b> 7 0 0 3 2 0 0 1 0 2 4 5 1	20-11-2 29-19-1 19-6-0 19-13-1 40-27-1 Villiam E -Opp, 45-19-1 21-10-3 20-8-1 27-12-1 40-23-1 43-22-3 16-8-1 45-26-1 11-9-0 32-22-1 39-28-1 od, Justin	228 254 119 191 392 Forem Passis 70 118 70 227 2285 123 216 109 304 229 Sorem	1 1 1 1 3 1 1 3 0 0 0 0 1 1 1 2 1 2 1 3 2 1 1 3 2 1 1 1 2 1 1 3 2 1 1 1 2 1 1 2 1 1 1 1	70 61 51 52 73 <b>Opp.</b> Plays 66 76 68 70 69 78 80 80 85	401 200 372 527 Total Yds 360 258 341 264 360 258 384 398 269 317 651 443
S13 GEORGIA* L 7-14 83,704 CBS 92 - 2 20 16 18 0 40-23-1 271 1 56 289 17 35 106 1 25-15-0 146 0 60 252 1 1 1 1 1 1 1 1 1 1 1 1 1 1 1 1 1 1	N 04 ARKANSAS* N 11 at Florida* N 18 MIDDLE TENN. N 25 at Clemson D 29 Houston Liberty Bowl  2007 Reco  Date Opponent S 01 LA-LAFAYETTE S 08 at Georgia* S 15 SC STATE S 22 at LSU* S 29 MISSISSIPPI ST.* O 04 KENTUCKY* O 13 at North Carolii O 20 VANDERBILT* O 27 at Tennessee* N 03 at Arkansas* N 10 FLORIDA* N 24 CLEMSON  2008 Reco	L L W W W W L W W U L OT)L L L L	20-26 16-17 52-7 31-28 44-36 <b>5, 3-5 5</b> <b>Score</b> 28-14 16-12 38-3 16-28 38-21 38-23 321-15 6-17 24-27 36-48 31-51 21-23 <b>5, 4-4 5</b>	74,926 90,703 70,442 83,428 56,103 SEC Att 78,234 92,746 73,095 92,530 78,883 76,220 61,000 79,212 105,962 70,742 81,215 82,410	ESPN CBS PPV ESPN ESPN TV PPV ESPN2 PPV CBS LFS ESPN ABC-R PPV ESPN2 ESPN2 ESPN2	78 57 61 65 <b>Coa</b> <b>TMP</b> 85 91 84 83 78 71 75 53 58 53 50	Rarr SC 177 12 166 111 7 6 15 23	12 6 - 24 - Steve Ikings Opp - 11 - 2 - 8 8 - - - 17 15 Steve	20 23 25 28 25 <b>Spui</b> <b>SC</b> <b>FD</b> 27 21 24 16 21 18 15 14 31 29 22 17 <b>SC</b> <b>SC</b> <b>SC</b> <b>SC</b> <b>SC</b> <b>SC</b> <b>SC</b> <b>SC</b>	15 28 28 35 41	135 154 208 189 <b>Rush</b> <b>Yds</b> 195 140 223 17 123 86 110 26 171 125 68 80	Cap	40-22-1 34-24-0 29-22-0 37-24-3 29-19-1 ptains: A -SC 29-21-1 31-20-0 29-17-4 42-19-2 37-19-1 30-17-0 26-17-1 43-23-3 50-34-2 51-27-0 44-26-1 31-18-2	289 275 391 284 323 <b>Passi</b> 174 185 244 279 256 330 364 316 284 <b>Passi</b>	0 5 0 4 <b>Boye</b> <b>TD</b> 2 0 3 1 1 1 2 1 3 8 <b>Brink</b>	62 57 72 70 <b>SC Plays</b> 70 65 66 69 72 66 58 83 70 52 <b>kley, Ke</b>	410 545 492 512 <b>Total</b> <b>Yds</b> 433 314 408 261 402 342 282 282 282 501 489 384 364 <b>Total</b>	23 28 12 15 27 Opp FD 17 20 12 19 18 26 22 12 16 26 28 26 Vickinle	50 32 32 33 33 33 33 <b>Oper B</b> Op Att 47 47 50 42 38 36 47 28 58 48 46 Op Op	267 147 81 181 135 P Rus Yds 252 128 196 290 140 157 113 146 101 542 233 214	2 1 0 3 2 2 hing- TD 0 0 3 2 0 0 1 0 2 4 5 1 1	20-11-2 29-19-1 19-6-0 19-13-1 40-27-1 Villiam E -Opp, 45-19-1 21-10-3 20-8-1 27-12-1 40-23-1 45-22-3 16-8-1 45-26-1 11-9-0 32-22-1 39-28-1 od, Justin	228 254 119 191 392 Frown Passis 70 118 227 285 123 216 109 304 229 Soren Passis	1 1 1 1 3 1 1 3 7 1 0 0 0 0 1 1 1 2 2 1 2 1 3 2 1 1 3 2 1 1 1 3 2 1 1 1 1	70 61 51 52 73 <b>Opp.</b> Plays 66 67 68 70 69 78 79 80 85 <b>Opp.</b> S	401 200 372 527 Total Yds 351 341 264 360 258 384 398 269 317 651 537 443
S 20 WOFFORD W 23-13 76,599 PPV 75 30 42 172 1 34-23-2 204 1 76 376 14 43 185 1 13-8-0 100 0 56 285 1 1 1 1 1 1 1 1 1 1 1 1 1 1 1 1 1 1 1	N 04 ARKANSAS* N 11 at Florida* N 18 MIDDLE TENN. N 25 at Clemson D 29 Houston Liberty Bowl  2007 Reco  Date Opponent S 01 LA-LAFAYETTE S 08 at Georgia* S 15 SC STATE S 22 at LSU* S 29 MISSISSIPPI ST.* O 04 KENTUCKY* O 13 at North Carolin O 20 VANDERBILT* O 27 at Tennessee* N 03 at Arkansas* N 10 FLORIDA* N 24 CLEMSON  2008 Reco  Date Opponent A 28 NC STATE	L L W W W W/L W W W U L U W W W W T C T C T C T C T C T C T C T C	20-26 16-17 52-7 31-28 44-36 <b>5, 3-5</b> : <b>Score</b> 28-14 16-12 38-3 16-28 38-21 38-23 21-15 6-17 24-27 36-48 31-51 21-23 <b>5, 4-4</b> :	74,926 90,703 70,442 83,428 56,103 SEC  Att 78,234 92,746 73,095 92,530 78,883 76,220 61,000 79,212 105,962 70,742 82,410  SEC  Att 80,616	ESPN CBS PPV ESPN ESPN TV PPV ESPN2 PPV CBS ESPN ABC-R PPV ESPN2 ESPN2 ESPN2	78 57 61 65 Coa 85 78 87 73 71 75 53 58 53 50 Coa 81		12 6 - 24 - Steve Ikings Opp - 11 - 2 - 8 8 - - - 17 15 Steve	20 23 25 28 25 <b>SPUI</b> <b>SC</b> <b>FD</b> 27 21 18 15 14 31 29 22 17 <b>SC</b> <b>SPUI</b> 50 50 50 50 50 50 50 50 50 50 50 50 50	15 28 28 35 41    **Tier* -SC Att 41 34 37 27 35 6 32 22 26 21   **Tier* -SC Att 42	135 154 208 189 <b>Rush</b> Yds 195 140 223 17 123 86 110 26 80 <b>Rush</b> Yds 80	Caping-TD 2 1 3 3 0 0 2 2 3 0 Caping-TD 2	40-22-1 34-24-0 29-22-0 37-24-3 29-19-1 ptains: A -SC A-C-1 29-21-1 31-20-0 29-17-4 42-19-2 37-19-1 30-17-0 26-17-1 43-23-3 50-34-2 51-27-0 44-26-1 31-18-2 ptains: Jar -SC A-C-1 27-17-4	289 275 391 284 323 <b>ndy I</b> Passi 244 185 244 279 256 172 256 330 364 346 284 <b>sper E</b> Passi Yds 198	0 5 0 4 4 8 8 8 8 8 8 8 8 8 8 8 8 8 8 8 8 8	62 57 72 70 <b>SC Plays</b> 70 65 66 69 72 66 58 65 89 83 70 52 <b>kley, Ke</b> <b>SC Plays</b>	410 545 492 512 <b>Total</b> <b>Yds</b> 433 314 408 261 402 342 282 282 282 384 364 <b>Total</b> <b>Yds</b> 408 364 409 364 409 364 409 364 364 409 364 364 364 364 364 364 364 364 364 364	23 28 12 15 27 <b>I, Casp</b> <b>FD</b> 17 20 12 19 18 26 22 12 16 6 28 26 <b>Opp</b> <b>FD</b> 18 18 26 27 19 18 18 26 27 19 18 18 26 18 27 18 27 18 27 18 27 18 27 18 27 18 27 18 27 18 27 18 27 18 27 18 27 18 27 18 27 18 27 18 27 18 27 18 27 18 27 18 27 18 27 18 27 18 27 18 27 18 27 18 27 18 27 18 27 18 27 18 27 18 27 18 27 18 27 18 27 18 18 27 18 27 18 27 18 27 18 27 18 27 18 27 18 27 18 27 18 27 18 27 18 27 18 27 18 27 18 27 18 18 18 18 18 18 18 18 18 18 18 18 18	50 32 32 33 33 33 Op Att 47 50 42 48 48 46 Op Exp. Er Op Att 47 50 42 47 47 50 42 47 47 47 50 47 47 47 47 47 47 47 47 47 47 47 47 47	267 147 81 181 135 <b>Prinkl</b> <b>p Rus</b> Yds 252 128 196 290 140 157 113 146 101 542 233 214 <b>cic No</b> <b>p Rus</b>	2 1 0 3 2 2 hing- TD 2 0 0 3 2 0 0 1 0 2 4 5 1 1 rwoothing- TD 1 1 1 1 1 1 1 1 1 1 1 1 1 1 1 1 1 1	20-11-2 29-19-1 19-6-0 19-13-1 40-27-1  Villiam E  Opp. A-C-1 19-12-0 45-19-1 21-10-3 20-8-1 27-12-1 40-23-1 43-22-3 16-8-1 45-26-1 11-9-0 32-22-1 39-28-1  od, Justin  Opp. A-C-1 20-5-2	228 254 119 191 392 Forem Passii 70 118 227 285 123 216 109 304 229 Soren Passii 49	1 1 1 1 1 3 1 1 0 0 0 0 0 1 1 1 2 2 1 3 2 1 1 3 2 1 1 0 0 0 0 0 0 0 0 0 0 0 0 0 0 0 0 0	70 61 51 52 73 <b>Opp.</b> <b>Plays</b> 66 76 68 70 69 78 79 63 73 69 80 85 <b>Opp.</b>	401 200 372 527 Total Yds 315 341 264 360 258 384 398 269 317 651 537 443 Total Yds 318
S 27 UAB W 26-13 78,268 PPV 76 - 24 45 158 1 33-18-2 195 1 78 353 12 25 57 1 28-17-2 140 1 53 207 O 4 at Ole Miss* W 31-24 54,628 PPV 73 - 20 25 78 1 32-22-1 327 3 67 405 21 33 118 2 32-21-1 243 1 65 361 O 11 at Kentucky* W 24-17 70,822 JPS 73 - 16 34 74 1 37-19-2 274 2 71 348 13 22 62 2 44-24-2 156 0 66 218 O 18 LSU* L 17-24 82,477 ESPN 58 - 13 16 31 39 1 26-14-1 215 1 57 254 22 46 164 2 29-18-1 199 1 75 363 N 01 TENNESSEE* W 27-6 81,731 ESPN2 66 - 11 44 101 1 20-10-1 154 2 64 255 11 28 34 1 32-15-1 173 0 60 207 N 15 at Florida* L 6-56 90,646 CBS 67 24 3 11 25 53 0 37-19-3 120 0 62 173 20 41 346 6 22-13-0 173 2 63 519 N 29 at Clemson L 14-31 81,500 ESPN2 50 - 2 20 26 92 0 47-22-4 212 2 73 304 19 47 184 3 17-12-0 199 1 64 383 J 01 lowa L 10-31 55,117 ESPN 65 - 17 17 14 73 0 50-26-3 270 1 64 313 22 47 181 3 19-13-2 147 1 66 328	N 04 ARKANSAS* N 11 at Florida* N 18 MIDDLE TENN. N 25 at Clemson D 29 Houston Liberty Bowl  2007 Reco  Date Opponent S 01 LA-LAFAYETTE S 08 at Georgia* S 15 SC STATE S 22 at LSU* S 29 MISSISSIPPI ST.* O 04 KENTUCKY* O 13 at North Carolii O 20 VANDERBILT* O 27 at Tennessee* ( N 03 at Arkansas* N 10 FLORIDA* N 24 CLEMSON  2008 Reco  Date Opponent A 28 NC STATE S 04 at Vanderbilt*	L L W W W W/L W W W U U U U U U U W W W W U L L L L	20-26 16-17 52-7 31-28 44-36 <b>Score</b> 28-14 16-12 38-3 16-28 38-21 38-23 21-15 6-17 24-27 36-48 31-51 21-23 <b>Score</b> 34-0 17-24	74,926 90,703 70,442 83,428 56,103 SEC  Att 78,234 92,746 73,095 92,530 78,883 76,220 61,000 79,212 105,962 70,742 81,215 82,410  SEC  Att 80,616 36,850	ESPN CBS PPV ESPN ESPN  TV PPV ESPN2 PPV CBS LFS ESPN ABC-R PPV ESPN2	78 57 61 65 Coa 85 91 84 83 77 175 53 58 50 Coa 81 79		12 6 - 24 - skings Opp - 11 - 2 - 8 - - 17 15 Steve	20 23 25 28 25 <b>SC</b> <b>FD</b> 27 21 24 16 21 18 15 14 31 29 22 17 <b>Spui</b>	15 28 28 35 41    **Tier* -SC Att 41 34 37 27 35 6 32 22 26 21   **Tier* -SC Att 42 29	135 154 208 189 <b>Rush</b> <b>Yds</b> 195 140 223 17 123 86 110 26 171 125 68 80 <b>Rush</b> <b>Yds</b>	Caping- TD 2 1 2 1 3 3 0 0 2 2 3 0 0 Caping- TD 2 1 0 2 0 0 0 0 0 0 0 0 0 0 0 0 0 0 0 0	40-22-1 34-24-0 29-22-0 37-24-3 29-19-1 ptains: A — SC A-C-1 29-21-1 31-20-0 29-17-4 42-19-2 37-19-1 30-17-0 26-17-1 43-23-3 50-34-2 51-27-0 44-26-1 31-18-2 ptains: Ja: A-C-1 27-17-4 39-23-2	289 275 391 284 323 <b>ndy I</b> Passi Yds 238 174 185 244 279 256 330 361 361 361 284 <b>sper E</b> Passi Yds 288	0 5 0 4 4 8 8 9 9 9 9 9 9 9 9 9 9 9 9 9 9 9 9	62 57 72 70 <b>sc</b> <b>Plays</b> 70 65 66 69 72 66 58 65 89 83 70 52 <b>dey, Ke</b> <b>SC</b> <b>Plays</b>	410 545 492 512 <b>Total</b> <b>Yds</b> 433 314 408 261 402 282 282 501 489 384 364 <b>Total</b> <b>Yds</b> 364 <b>Total</b> 384 364 364 369 325	23 28 12 15 27 <b>I, Casp</b> <b>FD</b> 17 20 12 19 18 26 22 12 16 26 28 26 <b>Opp</b> <b>FD</b> TO 17 18 19 19 19 19 10 10 10 10 10 10 10 10 10 10 10 10 10	50 32 32 33 33 33 Op Att 47 50 42 38 48 46 Op Exp. Er Op Att 47 28 36 47 28 48 46 47 47 47 47 48 48 48 48 48 48 48 48 48 48 48 48 48	267 147 81 181 135 P Russ Yds 252 128 196 290 140 157 113 146 101 542 23 214 ic No P Russ Yds 89 135	2 1 0 3 2 2 hing- TD 2 0 0 3 2 0 0 1 0 2 4 5 1 1 rwoot hing- troot troot troot troot hing- troot hing- troot hing- hing- hing- hing- hing- hing- hing- hing- hing- hing- hing- hing- hing- hing- hing- hing- hing- hing- hing- hing- hing- hing- hing- hing- hing- hing- hing- hing- hing- hing- hing- hing- hing- hing- hing- hing- hing- hing- hing- hing- hing- hing- hing- hing- hing- hing- hing- hing- hing- hing- hing- hing- hing- hing- hing- hing- hing- hing- hing- hing- hing- hing- hing- hing- hing- hing- hing- hing- hing- hing- hing- hing- hing- hing- hing- hing- hing- hing- hing- hing- hing- hing- hing- hing- hing- hing- hing- hing- hing- hing- hing- hing- hing- hing- hing- hing- hing- hing- hing- hing- hing- hing- hing- hing- hing- hing- hing- hing- hing- hing- hing- hing- hing- hing- hing- hing- hing- hing- hing- hing- hing- hing- hing- hing- hing- hing- hing- hing- hing- hing- hing- hing- hing- hing- hing- hing- hing- hing- hing- hing- hing- hing- hing- hing- hing- hing- hing- hing- hing- hing- hing- hing- hing- hing- hing- hing- hing- hing- hing- hing- hing- hing- hing- hing- hing- hing- hing- hing- hing- hing- hing- hing- hing- hing- hing- hing- hing- hing- hing- hing- hing- hing- hing- hing- hing- hing- hing- hing- hing- hing- hing- hing- hing- hing- hing- hing- hing- hing- hing- hing- hing- hing- hing- hing- hing- hing- hing- hing- hing- hing- hing- hing- hing- hing- hing- hing- hing- hing- hing- hing- hing- hing- hing- hing- hing- hing- hing- hing- hing- hing- hing- hing- hing- hing- hing- hing- hing- hing- hing- hing- hing- hing- hing- hing- hing- hing- hing- hing- hing- hing- hing- hing- hing- hing- hing- hing- hing- hing- hing- hing- hing- hing- hing- hing- hing- hing- hing- hing- hing- hing- hing- hing- hing- hing- hing- hing- hing- hing- hing- hing- hing- hing- hing- hing- hing- hing- hing- hing- hing- hing- hing- hing- hing- hing- hing- hing- hing- hing- hing- hing- hing- hing- hing- hing- hing- hing- hing- hing- hing- hing- hing- hing- hing- hing- hing- hing- hing- hing- hing- hing- hing- hing- hing-	20-11-2 29-19-1 19-6-0 19-13-1 40-27-1  Villiam E  -Opp, A-C-I 19-12-0 45-19-1 21-10-3 20-8-1 27-12-1 40-23-1 43-22-3 16-8-1 11-9-0 32-22-1 39-28-1  od, Justin -Opp, A-C-I 20-5-2 13-8-0	228 254 119 191 392 Fossii 70 118 227 285 123 216 109 304 229 Soren 49 90	1 1 1 1 1 3 1 1 0 0 0 0 0 1 1 1 2 2 1 1 2 1 1 3 2 1 1 1 1 1 1 1 1	70 61 51 52 73 <b>Opp.</b> <b>Plays</b> 66 76 68 70 69 83 85 <b>Opp.</b> <b>Opp.</b> Plays Farance States	401 200 372 527 Total Yds 315 341 264 360 258 384 398 269 317 651 443 Total Yds 325
O 11 at Kentucky* W 24-17 70,822 JPS 73 - 16 34 74 1 37-19-2 274 2 71 348 13 22 62 2 44-24-2 156 0 66 218 O 18 LSU* L 17-24 82,477 ESPN 58 - 13 16 31 39 1 26-14-1 215 1 57 254 22 46 164 2 29-18-1 199 1 75 363 N 01 TENNESSEE* W 27-6 81,731 ESPN 266 - 11 44 101 1 20-10-1 154 2 64 255 11 28 34 1 32-15-1 173 0 60 207 N 08 ARKANSAS* W 34-21 80,290 PPV 68 - 18 34 132 2 30-13-1 219 2 64 351 18 31 54 1 34-20-3 255 2 65 309 N 15 at Florida* L 6-56 90,646 CBS 67 24 3 11 25 53 0 37-19-3 120 0 62 173 20 41 346 6 22-13-0 173 2 63 519 N 29 at Clemson L 14-31 81,500 ESPN 250 - 20 20 20 47-22-4 212 2 73 304 19 47 184 3 17-12-0 199 1 64 383 J 01 lowa L 10-31 55,117 ESPN 65 - 17 17 14 73 0 50-26-3 270 1 64 313 22 47 181 3 19-13-2 147 1 66 328	N 04 ARKANSAS* N 11 at Florida* N 18 MIDDLE TENN. N 25 at Clemson D 29 Houston Liberty Bowl  2007 Reco  Date Opponent S 01 LA-LAFAYETTE S 08 at Georgia* S 15 SC STATE S 22 at LSU* S 29 MISSISSIPPI ST.* O 04 KENTUCKY* O 13 at North Carolii O 20 VANDERBILT* O 27 at Tennessee* N 03 at Arkansas* N 10 FLORIDA* N 24 CLEMSON  2008 Reco  Date Opponent A 28 NC STATE S 04 at Vanderbilt* S 13 GEORGIA*	L L W W W W/L W W U OT)L L L L U W/L W/L	20-26 16-17 52-7 31-28 44-36 <b>Score</b> 28-14 16-12 38-3 16-28 38-21 38-23 21-15 6-17 24-27 36-48 31-51 21-23 <b>5, 4-4 9</b> <b>Score</b> 34-0 17-24 7-14	74,926 90,703 70,442 83,428 56,103 SEC  Att 78,234 92,746 73,095 92,530 78,883 76,220 61,000 79,212 105,962 70,742 81,215 82,410 SEC  Att 80,616 36,850 83,704	ESPN CBS PPV ESPN ESPN  TV PPV ESPN2 PPV CBS LFS ESPN ABC-R PPV ESPN2 ESPN2 ESPN2 TV ESPN2 CBS	78 57 61 65 <b>Coa</b> <b>TMP</b> 85 91 84 83 73 71 75 53 58 50 <b>Coa</b>		12 6 - 24 - skings Opp - 11 - 2 - 8 - - 17 15 Steve	20 23 25 28 25 <b>SC</b> <b>FD</b> 27 21 24 16 21 18 15 14 31 29 22 17 <b>SC</b> <b>FD</b> 0 18 20 18 20 19 20 20 20 20 20 20 20 20 20 20 20 20 20	15 28 35 41 	135 154 208 189 <b>Rushh</b> Yds 195 140 223 17 123 86 110 26 171 125 68 80 <b>Rushh</b> Yds 171 92 18	Caping-TD 2 2 3 0 0 2 2 2 3 0 Caping-TD 2 0 0 0	40-22-1 34-24-0 29-22-0 37-24-3 29-19-1 ptains: A -SC A-C-I 29-21-1 31-20-0 29-17-4 42-19-2 37-19-1 30-17-0 26-17-1 43-23-3 50-34-2 51-27-0 44-26-1 31-18-2 otains: Ja: -SC A-C-I 27-17-4 39-23-2 40-23-1	289 275 391 284 323 <b>ndy I</b> Passis 174 185 244 279 256 330 364 316 284 <b>Passis</b> 172 256 330 316 316 284 <b>Sper E</b> Passis 198 233 271	0 5 0 4	62 57 72 70 <b>sc</b> <b>Plays</b> 70 65 66 69 72 66 58 89 83 70 52 <b>sc</b> <b>Plays</b> 83 70 52 <b>sc</b> <b>Plays</b> 83 70 52 85 89 83 70 52 85 85 85 85 85 86 86 86 86 87 87 87 87 87 87 87 87 87 87 87 87 87	410 545 492 512 <b>Total</b> <b>Yds</b> 433 314 408 261 402 282 282 501 489 384 364 <b>Total</b> <b>Yds</b> 369 325 289	23 28 12 15 27 <b>Opp FD</b> 17 20 12 19 18 26 22 12 16 26 28 26 <b>Opp FD</b> 0 10 11 12 12 19 18 18 19 10 10 10 10 10 10 10 10 10 10 10 10 10	50 32 32 33 33 33 50 60 61 47 47 47 50 42 38 36 47 28 48 46 6 7 9 9 9 9 9 9 9 9 9 9 9 9 9 9 9 9 9	267 147 81 181 135 <b>P Rus</b> <b>Yds</b> 290 140 290 140 157 113 146 101 542 233 214 <b>ic No</b> <b>p Rus</b> <b>yds</b> 89 135	2 1 0 3 2 <b>ley, V</b> <b>hing-</b> <b>TD</b> 0 0 3 2 0 0 1 0 2 2 4 5 1 1 <b>rwoo</b> <b>ing-</b>	20-11-2 29-19-1 19-6-0 19-13-1 40-27-1  Villiam E  -Opp 45-19-1 21-10-3 20-8-1 27-12-1 40-23-1 45-26-1 11-9-0 32-22-1 39-28-1  od, Justin  -Opp A-C-I 20-5-2 13-8-0 25-15-0	228 254 119 191 392 Forem Passis 213 68 70 118 227 225 123 216 109 304 229 Soren Passis 49 90 146	1 1 1 1 1 3 1 1 0 0 0 0 0 1 1 1 2 1 1 2 1 1 3 2 1 1 1 1 3 1 1 1 1	70 61 51 52 73 <b>Opp.</b> Plays 66 67 68 70 63 73 69 80 85 <b>Opp.</b> Plays 57 54 60	401 200 372 527 Total Yds 360 258 341 264 360 258 384 398 269 317 651 443 Total Yds 258 259 317 651 341 252 252
O 18 LSU* L 17-24 82,477 ESPN 58 - 13 16 31 39 1 26-14-1 215 1 57 254 22 46 164 2 29-18-1 199 1 75 363 N 01 TENNESSEE* W 27-6 81,731 ESPN2 66 - 11 4 4 101 1 20-10-1 154 2 64 255 11 28 34 1 32-15-1 173 0 60 207 N 08 ARKANSAS* W 34-21 80,290 PPV 68 - 18 34 132 2 30-13-1 219 2 64 351 18 31 54 1 34-20-3 255 2 65 309 N 15 at Florida* L 6-56 90,646 CBS 67 24 3 11 25 53 0 37-19-3 120 0 62 173 20 41 346 6 22-13-0 173 2 63 519 N 29 at Clemson L 14-31 81,500 ESPN2 50 - 2 20 26 92 0 47-22-4 212 2 73 304 19 47 184 3 17-12-0 199 1 64 383 J 01 lowa L 10-31 55,117 ESPN 65 - 17 14 73 0 50-26-3 270 1 64 313 22 47 181 3 19-13-2 147 1 66 328	N 04 ARKANSAS* N 11 at Florida* N 18 MIDDLE TENN. N 25 at Clemson D 29 Houston Liberty Bowl  2007 Reco  Date Opponent S 01 LA-LAFAYETTE S 08 at Georgia* S 15 SC STATE S 22 at LSU* S 29 MISSISSIPPI ST.* O 04 KENTUCKY* O 13 at North Carolin O 20 VANDERBILT* O 27 at Tennessee* N 03 at Arkansas* N 10 FLORIDA* N 24 CLEMSON  2008 Reco  Date Opponent A 28 NC STATE S 04 at Vanderbilt* S 13 GEORGIA* S 20 WOFFORD S 27 UAB	L   W   W   W   W   W   W   L   W   W	20-26 16-17 52-7 31-28 44-36 <b>Score</b> 28-14 16-12 38-3 16-28 38-21 38-23 21-15 6-17 24-27 36-48 31-51 21-23 <b>Score</b> 34-0 17-24 7-14 23-13 26-13	74,926 90,703 70,442 83,428 56,103 SEC  Att 78,234 92,746 73,095 92,530 78,883 76,220 61,000 79,212 105,962 70,742 81,215 82,410  SEC  Att 80,616 36,850 83,704 76,599 78,268	ESPN CBS PPV ESPN ESPN  TV PPV ESPN2	78 57 61 65 <b>Coa</b> <b>TMP</b> 85 91 84 83 78 71 75 53 58 53 50 <b>Coa</b>		12 6 - 24 - skings Opp - 11 - 2 - 8 - - 17 15 Steve	20 23 25 28 25 <b>SC</b> <b>FD</b> 27 21 24 16 21 18 31 29 22 17 <b>SC</b> <b>SPUI</b> 8 5 15 14 31 29 22 17 <b>SC</b> 8 10 10 10 10 10 10 10 10 10 10 10 10 10	15 28 35 41 	135 154 208 189 <b>Rush</b> Yds 195 140 223 17 123 86 110 26 171 125 68 80 <b>Rush</b> Yds 171 125 181 172 181 172 181 172 181 181 181 181 181 181 181 181 181 18	Caping-TD 2 1 2 2 3 0 0 2 2 3 0 Caping-TD 2 1 1 3 1 1 1 1 1 1 1 1 1 1 1 1 1 1 1 1	40-22-1 34-24-0 29-22-0 37-24-3 29-19-1 ptains: A -SC 4-C-1 29-21-1 31-20-0 29-17-4 42-19-2 37-19-1 30-17-0 26-17-1 43-23-3 50-34-2 51-27-0 44-26-1 31-18-2 ptains: Jav -SC A-C-I 27-17-4 39-23-2 40-23-1 34-23-2 33-18-2	289 275 391 284 323 <b>Passi</b> 174 185 244 279 256 330 364 316 284 <b>Passi</b> 198 233 198 233 271 204 195	0 5 0 4	62 57 72 70 <b>SC Plays</b> 70 65 66 69 72 66 58 83 70 52 <b>seley, Ke</b> <b>SC Plays</b> 69 68 56 67 67	410 545 492 512 <b>Total</b> <b>Yds</b> 433 314 408 261 402 382 501 489 384 364 <b>Total</b> <b>Yds</b> 369 325 328 328 329 325 335 353	23 28 12 15 27 <b>Opp FD</b> 17 20 12 19 18 26 22 21 16 26 28 26 <b>Opp FD</b> 17 10 11 11 12 12 14 14 15 17 17 17 18 18 18 18 18 18 18 18 18 18 18 18 18	50 32 32 33 33 33 33 36 -Oper E 47 50 42 38 36 47 28 58 48 46 -Oper E 47 28 58 48 46 -Oper E 47 47 47 47 47 47 48 48 48 49 49 49 49 49 49 49 49 49 49 49 49 49	267 147 81 181 135 P Rus Yds 290 140 157 113 146 101 542 233 214 ic No P Rus Yds 89 135 57	2 1 0 3 2 <b>ley, V</b> <b>hing-</b> TD 0 0 3 2 0 0 1 0 2 4 5 5 1 1 rwoot hing- TD 0 0 2 1 1 1 1 1 1 1 1 1 1 1 1 1 1 1 1 1	20-11-2 29-19-1 19-6-0 19-13-1 40-27-1 Villiam E -Opp, 45-19-1 21-10-3 20-8-1 27-12-1 40-23-1 45-22-3 316-8-1 45-26-1 11-9-0 32-22-1 39-28-1 od, Justin -Opp, A-C-I 20-5-2 13-8-0 28-17-2	228 254 119 191 392 Frown Passis 70 118 227 285 123 216 109 304 229 Soren Passis Yds 49 90 146 100 140	1 1 1 1 3 1 1 3 0 0 0 0 1 1 1 2 1 2 1 3 2 2 1 1 0 0 0 1 0 1 0 0 1 0 0 1 0 0 0 1 0 0 0 1 0 0 0 0 1 0 0 0 0 0 0 0 0 0 0 0 0 0 0 0 0 0 0 0 0	70 61 51 52 73 <b>Opp. Plays</b> 66 67 68 70 69 78 80 85 <b>Opp. Plays</b> 57 54 60 60 56 53	401 200 372 527 Total Yds 3341 264 360 258 384 398 269 317 651 537 443 Total Yds 138 225 225 2252 285 207
N 01 TENNESSEE* W 27-6 81,731 ESPN2 66 11 44 101 1 20-10-1 154 2 64 255 11 28 34 1 32-15-1 173 0 60 207 N 08 ARKANSAS* W 34-21 80,290 PPV 68 18 34 132 2 30-13-1 219 2 64 351 18 31 54 1 34-20-3 255 2 65 309 N 15 at Florida* L 6-56 90,646 CBS 67 24 3 11 25 53 0 37-19-3 120 0 62 173 20 41 346 6 22-13-0 173 2 63 519 N 29 at Clemson L 14-31 81,500 ESPN2 50 20 26 92 0 47-22-4 212 2 73 304 19 47 184 3 17-12-0 199 1 64 383 J 01 lowa L 10-31 55,117 ESPN 65 17 14 73 0 50-26-3 270 1 64 313 22 47 181 3 19-13-2 147 1 66 328	N 04 ARKANSAS* N 11 at Florida* N 18 MIDDLE TENN. N 25 at Clemson D 29 Houston Liberty Bowl  2007 Reco  Date Opponent S 01 LA-LAFAYETTE S 08 at Georgia* S 15 SC STATE S 22 at LSU* S 29 MISSISSIPPI ST.* O 04 KENTUCKY* O 13 at North Carolii O 20 VANDERBILT* O 27 at Tennessee* N 10 FLORIDA* N 24 CLEMSON  2008 Reco  Date Opponent A 28 NC STATE S 04 at Vanderbilt* S 13 GEORGIA* S 20 WOFFORD S 27 UAB O 04 at Ole Miss*	L L W W W W W W W L L L L L L L W W W W	20-26 16-17 52-7 31-28 44-36 <b>Score</b> 28-14 16-12 38-3 16-28 38-21 38-23 21-15 6-17 24-27 36-48 31-51 21-23 <b>Score</b> 34-0 17-24 7-14 23-13 26-13 31-24	74,926 90,703 70,442 83,428 56,103 SEC  Att 78,234 92,746 73,095 92,530 78,883 76,220 61,000 79,212 105,962 70,742 81,215 82,410  SEC  Att 80,616 36,850 83,704 76,599 78,268 54,628	ESPN CBS PPV ESPN2 PPV ESPN2 ESPN3 ESPN4 ESPN4 ESPN5 E	78 57 61 65 Coa TMP 85 91 84 83 73 71 75 53 58 53 50 Coa TMP 81 79 92 75 76 73		12 6 - 24 - skings Opp - 11 - 2 - 8 - - 17 15 Steve	20 23 25 28 25 <b>SC</b> FD 27 21 24 16 21 18 15 14 31 29 22 17 <b>SC</b> FD 20 18 20 20 20 20 20 20 20 20 20 20 20 20 20	15 28 28 35 41 41 41 34 37 27 36 32 22 29 32 26 21 rrier -SC Att 42 29 16 42 45 35	135 154 208 189 <b>Rush</b> Yds 195 140 223 17 123 86 110 26 271 125 68 80 <b>Rush</b> Yds 171 125 18 172 18 172 173 174 175 175 176 177 177 178 178 178 179 179 179 179 179 179 179 179 179 179	0 2 2 4 2 2 1 1 3 3 0 0 0 2 2 3 0 0 Capting-TD 2 0 0 0 1 1 1 1	40-22-1 34-24-0 29-22-0 37-24-3 29-19-1  ptains: A  -SC A-C-1 29-21-1 31-20-0 29-17-4 42-19-2 37-19-1 30-17-0 44-26-1 31-18-2  ptains: Jav  -SC A-C-I 27-17-4 39-23-2 40-23-1 34-23-2 33-18-2 32-22-1	289 275 391 284 323 <b>ndy l</b> Passi 244 185 244 279 256 330 364 336 284 <b>sper E</b> Passi Yds 233 271 205 233 271 233 271 233 271	0 5 0 4 4 Boye ng - TD 2 0 3 1 1 1 3 0 1 2 1 3 Brink ng - TD 2 2 1 1 1 1 3 3	62 57 72 70 <b>SC Plays</b> 70 65 66 69 72 66 58 65 89 83 70 52 <b>dey, Ke</b> <b>SC Plays</b> 69 68 56 76 77 70 70 70 70 70 70 70 70 70 70 70 70	410 545 492 512 <b>Total</b> <b>Yds</b> 433 314 408 261 402 342 282 282 282 282 501 489 384 364 <b>Total</b> <b>Yds</b> 369 325 289 325 376 353 405	23 28 12 15 27 <b>I, Casp</b> <b>FD</b> 17 20 12 19 18 26 22 12 16 6 28 26 <b>Opp</b> <b>FD</b> 17 18 26 27 19 18 18 26 27 19 19 19 19 19 19 19 19 19 19 19 19 19	50 32 32 33 33 33 33 30 <b>Deer E</b> 47 47 50 42 42 38 36 47 28 84 46 <b>Eey, Er</b> 41 35 43 43 43 43 43 43 43 44 47 47 48 48 48 48 48 48 48 48 48 48 48 48 48	267 147 81 181 135 <b>Frinkl</b> <b>P Russ</b> 252 128 196 290 140 157 113 146 101 542 233 214 <b>ic No</b> <b>p Russ</b> 89 135 57 106 185 57	2 1 0 3 2 <b>ley, V</b> <b>hing-</b> TD 0 0 3 2 0 0 1 0 2 4 5 1 1 <b>rwoo</b> <b>hing-</b> TD 0 2 1 1 1 1 1 1 1 1 1 1 1 1 1 1 1 1 1 1	20-11-2 29-19-1 19-6-0 19-13-1 40-27-1  Villiam E  Opp. A-C-1 19-12-0 45-19-1 21-10-3 20-8-1 27-12-1 40-23-1 43-22-3 16-8-1 45-26-1 11-9-0 32-22-1 39-28-1  od, Justin  Opp. A-C-1 20-5-2 13-8-0 25-15-0 13-8-0 28-17-2 32-21-1	228 254 119 191 392 Frown 243 213 68 70 118 227 285 123 216 109 304 229 Frown 249 90 146 100 140 243	1 1 1 1 3 3 1 1 1 1 1 3 3 1 1 1 1 1 1 1	70 61 51 52 73 <b>Opp.</b> <b>Plays</b> 66 76 68 70 69 78 79 63 73 69 80 85 <b>Opp.</b> Flays 65 65 65 65 65 65 65 65 65 65 65 65 65	401 200 372 527 Total Yds 315 315 264 360 258 384 398 269 317 651 537 443 Total Yds 138 225 252 2285 207 361
N 15 at Florida* L 6-56 90,646 CBS 67 24 3 11 25 53 0 37-19-3 120 0 62 173 20 41 346 6 22-13-0 173 2 63 519 N 29 at Clemson L 14-31 81,500 ESPN2 50 20 26 92 0 47-22-4 212 2 73 304 19 47 184 3 17-12-0 199 1 64 383 J 01 lowa L 10-31 55,117 ESPN 65 17 14 73 0 50-26-3 270 1 64 313 22 47 181 3 19-13-2 147 1 66 328	N 04 ARKANSAS* N 11 at Florida* N 18 MIDDLE TENN. N 25 at Clemson D 29 Houston Liberty Bowl  2007 Reco  Date Opponent S 01 LA-LAFAYETTE S 08 at Georgia* S 15 SC STATE S 22 at LSU* S 29 MISSISSIPPI ST.* O 04 KENTUCKY* O 13 at North Carolii O 20 VANDERBILT* O 27 at Tennessee* ( N 03 at Arkansas* N 10 FLORIDA* N 24 CLEMSON  2008 Reco  Date Opponent A 28 NC STATE S 04 at Vanderbilt* S 13 GEORGIA* S 20 WOFFORD S 27 UAB O 04 at Ole Miss* O 11 at Kentucky*	L L W W W W W W W L L L L L L L L W W W W W L L L L L W W W W W W W W W W W W W W W W W W W W	20-26 16-17 52-7 31-28 44-36 <b>Score</b> 28-14 16-12 38-3 16-28 38-21 38-23 21-15 6-17 24-27 36-48 31-51 21-23 <b>Score</b> 34-0 17-24 7-14 23-13 26-13 31-24 24-17	74,926 90,703 70,442 83,428 56,103 SEC  Att 78,234 92,746 73,095 92,530 78,883 76,220 61,000 79,212 105,962 70,742 81,215 82,410  SEC  Att 80,616 36,850 83,704 76,599 78,268 854,628 70,822	ESPN CBS PPV ESPN ESPN  TV PPV ESPN2 PPV CBS ESPN ABC-R PPV ESPN2 ESPN3	78 57 61 65 Coa 85 91 84 83 78 73 71 75 53 85 90 Coa 81 79 92 75 76 73 73	177 122 166 111 7 6 155 23 244	12 6 - 24 - skings Opp - 11 - 2 - 17 15 Steve hkings Opp - 2 - - - - - - - - - - - - - - - - -	20 23 25 28 25 <b>Scpu</b> 27 21 24 16 21 11 8 15 14 31 29 22 17 <b>Scpu</b> <b>Scpu</b> 18 20 30 30 30 40 40 40 40 40 40 40 40 40 40 40 40 40	15 28 28 35 41 41 37 -SC Att 41 37 35 36 32 22 26 21 -Frier -SC 42 29 16 42 45 35 34	135 154 208 189 <b>Rush</b> <b>Yds</b> 195 140 223 17 123 86 110 26 171 125 68 80 <b>Rush</b> <b>Yds</b> 171 92 18 172 158 87 74	Caping- TD 2 1 3 0 0 2 2 1 3 0 0 2 2 3 0 Caping- TD 2 0 1 1 1 1	40-22-1 34-24-0 29-22-0 37-24-3 29-19-1  ptains: A  -SC A-C-I 29-21-1 31-20-0 29-17-4 42-19-2 37-19-1 30-17-0 26-17-1 43-23-3 50-34-2 51-27-0 44-26-1 31-18-2  ptains: Jai 27-17-4 39-23-2 40-23-1 34-23-2 33-18-2 32-22-1 37-19-2	289 275 391 284 323 <b>ndy I</b> Passi 174 185 244 279 256 330 364 364 284 <b>sper E</b> 198 233 271 204 198 233 271 204	0 5 0 4 4 8 8 1 1 1 1 1 2 1 1 1 1 1 1 1 1 1 1 1 1	62 57 72 70 SC Plays 70 65 66 69 72 66 58 89 83 70 52 dey, Ke SC Plays 69 68 56 76 76 76 77	410 545 492 512 Total Yds 433 314 408 261 402 282 282 501 489 384 364 Total 489 325 289 376 376 373 405 348	23 28 12 15 27 <b>I, Casp</b> <b>FD</b> 17 20 12 19 18 26 22 12 16 26 28 26 <b>Opp</b> <b>FD</b> 10 15 17 17 18 21 21 21 21 21 21 21 21 21 21 21 21 21	50 32 32 33 33 33 33 30 eer E 47 47 50 42 43 83 84 46 47 -Opp Att 47 28 58 48 46 47 47 47 47 47 47 47 47 47 47 47 47 47	267 147 81 181 135 <b>P Russ</b> Yds 252 128 196 290 140 157 113 146 101 523 214 <b>ic No</b> 89 135 106 185 57 118 62	2 1 0 3 2 <b>ley, V</b> <b>hing-</b> TD 2 0 0 3 2 0 1 0 2 4 5 1 1 <b>rwoo</b> 0 2 1 1 1 1 1 1 1 1 1 1 1 1 1 1 1 1 1 1	20-11-2 29-19-1 19-6-0 19-13-1 40-27-1  Villiam E  -Opp A-C-I 19-12-0 45-19-1 21-10-3 20-8-1 27-12-1 40-23-1 45-26-1 11-9-0 32-22-1 39-28-1  od, Justin -Opp A-C-I 20-5-2 13-8-0 25-15-0 13-8-0 25-15-0 13-8-0 28-17-2 32-21-1 44-24-2	228 254 119 191 392 FOWN 191 191 392 FOWN 191 191 191 191 191 191 191 191 191 19	1 1 1 1 3 3 Ing- TD 0 0 0 0 1 1 1 2 2 1 1 3 2 2 1 Ing- TD TD 0 0 0 1 1 1 0 0 0 0 1 1 0 0 0 1 1 0 0 0 1 1 0 0 0 0 1 1 0 0 0 0 1 1 0 0 0 0 1 1 0 0 0 0 1 1 0 0 0 0 1 1 0 0 0 0 1 1 0 0 0 0 1 1 0 0 0 0 1 1 0 0 0 0 0 1 1 0 0 0 0 0 1 1 0 0 0 0 0 1 1 0 0 0 0 0 1 1 0 0 0 0 0 0 1 1 0 0 0 0 0 0 0 0 0 0 0 0 0 0 0 0 0 0 0 0	70 61 51 52 73    Opp. Plays 66 76 68 70 69 98 85    Opp. Plays 63 73 69 80 85    Opp. Plays 57 54 60 56 65 53 65 66 66	401 200 372 527 Total Yds 315 341 264 360 258 384 398 269 317 651 537 443 Total 138 225 225 225 225 221 218
N 29 at Clemson L 14-31 81,500 ESPN2 50 20 26 92 0 47-22-4 212 2 73 304 19 47 184 3 17-12-0 199 1 64 383 J 01 lowa L 10-31 55,117 ESPN 65 17 14 73 0 50-26-3 270 1 64 313 22 47 181 3 19-13-2 147 1 66 328	N 04 ARKANSAS* N 11 at Florida* N 18 MIDDLE TENN. N 25 at Clemson D 29 Houston Liberty Bowl  2007 Reco  Date Opponent S 01 LA-LAFAYETTE S 08 at Georgia* S 15 SC STATE S 22 at LSU* S 29 MISSISSIPPI ST.* O 04 KENTUCKY* O 13 at North Carolin O 20 VANDERBILT* O 27 at Tennessee* ( N 03 at Arkansas* N 10 FLORIDA* N 24 CLEMSON  2008 Reco  Date Opponent A 28 NC STATE S 04 at Vanderbilt* S 13 GEORGIA* S 20 WOFFORD S 27 UAB O 04 at Ole Miss* O 11 at Kentucky* O 18 LSU*	L   W   W   W   W   W   W   L   W   W	20-26 16-17 52-7 31-28 44-36 <b>Score</b> 28-14 16-12 38-3 16-28 38-21 38-23 21-15 6-17 24-27 36-48 31-51 21-23 <b>Score</b> 34-0 17-24 7-14 23-13 26-13 31-24 24-17 17-24	74,926 90,703 70,442 83,428 56,103 SEC  Att 78,234 92,746 73,095 92,530 78,883 76,220 61,000 79,212 105,962 70,742 81,215 82,410  SEC  Att 80,616 36,850 83,704 76,599 78,268 54,628 70,822 82,477	ESPN CBS PPV ESPN ESPN ESPN2 PPV CBS LFS ESPN ABC-R PPV ESPN2 ESPN3 ESPN3 ESPN4 ESPN4 ESPN4 ESPN5 ESPN4 ESPN5 ESPN6 ESPN6 ESPN6 ESPN6 ESPN6 ESPN7 ESPN7 ESPN8 ESPN8 ESPN8 ESPN8 ESPN8 ESPN8 ESPN8 ESPN8 ESPN8	78 57 61 65 <b>Coa</b> <b>TMP</b> 85 91 84 83 73 71 75 53 58 55 50 <b>Coa</b>		12 6 - 24 - skings Opp - 11 - 2 - 17 15 Steve hkings Opp - 2 - - - - - - - - - - - - - - - - -	20 23 25 28 25 <b>SC</b> <b>FD</b> 27 21 24 16 21 18 15 14 31 29 21 7 <b>SC</b> <b>FD</b> 18 20 30 20 30 24 16 16 16 16 17 18 18 18 18 18 18 18 18 18 18 18 18 18	15 28 28 35 41 41 37 27 35 36 32 22 29 21 <b>Prier</b> -SC 4tt 42 29 16 42 45 35 34 31	135 154 208 189 <b>Rushh</b> Yds 195 140 223 17 123 86 171 125 68 80 <b>Rushh</b> Yds 171 92 18 172 158 78 74 39	Cap ing- TD 2 1 3 3 0 0 2 2 3 0 0 Cap ing- TD 2 1 1 1 1 1 1 1	40-22-1 34-24-0 29-22-0 37-24-3 29-19-1  ptains: A  -SC A-C-I 29-21-1 31-20-0 29-17-4 42-19-2 37-19-1 30-17-0 26-17-1 43-23-3 50-34-2 51-27-0 44-26-1 31-18-2  ptains: Jai -SC A-C-I 27-17-4 39-23-2 40-23-1 34-23-2 33-18-2 33-18-2 33-18-2 26-14-1	289 275 391 284 323 <b>ndy I</b> Passis 174 185 244 279 256 330 364 361 284 <b>Passis</b> 172 256 330 361 284 <b>Sper E</b> 284 195 297 204 195 204 205 207 207 207 207 207 207 207 207 207 207	0 5 0 4 4 8 8 1 1 1 1 3 0 1 1 2 1 1 1 1 3 2 1 1 2 1 2 1 2	62 57 72 70 <b>SC</b> Plays 70 65 66 69 72 66 58 89 83 70 52 <b>sc</b> Plays 69 68 69 68 67 76 76 69 69 72 66 67 70 65 66 67 70 67 70 67 68 69 69 69 69 69 69 69 69 69 69 69 69 69	410 545 492 512 Total Yds 403 314 408 261 402 282 282 282 501 489 384 364 Total Yds 369 325 289 376 353 369 378 369 378 378 378 378 378 378 378 378	23 28 12 15 27 Opp FD 17 20 12 19 18 26 22 12 16 28 28 26 Opp FD 10 15 17 17 14 12 21 13 22	50 32 32 33 33 33 33 30 ever E 47 47 50 42 48 48 48 46 47 -Op Att 37 47 -Op Att 47 47 28 48 46 47 47 47 47 47 47 47 47 47 47 47 47 47	267 147 81 181 135 <b>P Rus</b> Yds 252 128 196 290 140 157 113 146 101 523 214 <b>ic No</b> <b>p Rus</b> Yds 185 57 118 62 164 165 175 185 185 185 185 185 185 185 185 185 18	2 1 0 3 2 <b>ley, V</b> <b>hing-</b> <b>TD</b> 2 0 0 3 2 0 1 0 2 4 5 1 1 <b>rwoot</b> <b>hing-</b> <b>Twoot</b> 1 1 1 1 1 1 1 1 1 1 1 1 1 1 1 1 1 1 1	20-11-2 29-19-1 19-6-0 19-13-1 40-27-1  Villiam E  -Opp, A-C-I 19-12-0 45-19-1 21-10-3 20-8-1 27-12-1 40-23-1 43-22-3 16-8-1 45-26-1 11-9-0 32-22-1 39-28-1 od, Justin -Opp, A-C-I 20-5-2 13-8-0 25-15-0 13-8-0 28-17-2 32-21-1 44-24-2 29-18-1	228 254 119 191 392 Frown 245 213 68 70 118 227 285 123 216 109 49 90 146 100 140 140 243 156 199	1 1 1 1 1 3 3 1 1 1 1 1 3 3 1 1 1 1 1 1	70 61 51 52 73    Opp. Plays 66 76 68 70 69 80 85    Opp. Plays 57 54 60 56 53 65 66 75	401 200 372 527 Total Yds 315 341 264 360 258 384 398 269 317 651 443 Total Yds 138 225 225 225 225 225 227 361 218 363
J 01 lowa L 10-31 55,117 ESPN 65 17 14 73 0 50-26-3 270 1 64 313 22 47 181 3 19-13-2 147 1 66 328	N 04 ARKANSAS* N 11 at Florida* N 18 MIDDLE TENN. N 25 at Clemson D 29 Houston Liberty Bowl  2007 Reco  Date Opponent S 01 LA-LAFAYETTE S 08 at Georgia* S 15 SC STATE S 22 at LSU* S 29 MISSISSIPPI ST.* O 04 KENTUCKY* O 13 at North Carolin O 20 VANDERBILT* O 27 at Tennessee* N 03 at Arkansas* N 10 FLORIDA* N 24 CLEMSON  2008 Reco  Date Opponent A 28 NC STATE S 04 at Vanderbilt* S 13 GEORGIA* S 20 WOFFORD S 27 UAB O 04 at Ole Miss* O 11 at Kentucky* O 18 LSU* N 01 TENNESSEE* N 08 ARKANSAS*	L   W   W   W   W   W   L   W   W   L   L	20-26 16-17 52-7 31-28 44-36 <b>Score</b> 28-14 16-12 38-3 16-28 38-21 38-23 321-15 6-17 24-27 36-48 31-51 21-23 <b>Score</b> 34-24 7-14 23-13 26-13 31-24 24-17 17-24 27-6 34-21	74,926 90,703 70,442 83,428 56,103 SEC  Att 78,234 92,746 73,095 92,530 78,883 76,220 61,000 79,212 105,962 70,742 81,215 82,410  SEC  Att 80,616 83,704 76,599 78,268 54,628 70,822 82,477 81,731 80,290	ESPN CBS PPV ESPN2 ESPN2 ESPN2 ESPN2 ESPN2 ESPN CBS PPV PPV PPV PPV PPV PPV PPV PPV PPV PP	78 57 61 65 <b>Coa TMP</b> 85 91 84 83 73 58 53 50 <b>Coa TMP</b> 81 79 92 75 76 73 73 73 58 66 68		12 6 - 24 - Steve likings Opp - 11 - 2 - 8 8 - - - 17 15 Steve likings Opp - - 17 15 - - - - - - - - - - - - - - - - - -	20 23 25 28 25 <b>SC</b> <b>FD</b> 27 27 24 16 21 18 31 29 22 17 <b>SC</b> <b>FD</b> 20 30 24 20 30 24 21 18 31 31 31 31 31 31 31 31 31 31 31 31 31	15 28 28 35 41 41 41 37 27 35 36 22 26 21 Trier -SC Att 42 29 9 16 42 45 35 34 31 44 34	135 154 208 189 <b>Rush</b> Yds 195 123 17 123 86 110 26 171 125 68 80 <b>Rush</b> Yds 171 125 18 172 158 78 74 74 158 78 74 158 78 74 158 78 78 78 78 78 78 78 78 78 78 78 78 78	Cap iing- TD 2 1 2 2 1 3 3 0 0 0 2 2 2 3 0 0 Cap iing- TD 2 1 1 1 1 1 1 1 1 2 2 0 0 0 0 1 1 1 1 1	40-22-1 34-24-0 29-22-0 37-24-3 29-19-1  ptains: A	289 275 391 284 323 <b>Passii</b> Yds 238 174 185 244 279 256 330 364 316 284 <b>Passii</b> Yds 284 192 256 330 364 316 284 192 256 284 193 274 284 195 284 195 284 195 284 195 284 195 284 195 284 195 286 287 287 287 287 287 287 287 287 287 287	0 5 0 4 4	62 57 72 70 <b>SC Plays</b> 70 65 66 69 72 66 58 83 70 52 <b>sc Plays</b> 69 68 65 89 83 70 52 <b>sc plays</b> 70 52 <b>sc plays</b> 70 50 61 62 63 64 65 65 65 89 83 70 52 66 67 67 68 69 69 69 69 69 60 60 60 60 60 60 60 60 60 60 60 60 60	410 545 492 512 Total Yds 433 408 261 402 282 282 282 501 489 384 364 Total Yds 369 376 353 405 348 405 348 405 349 349 359 369 376 376 376 376 377 377 378 378 378 378 378 378	23 28 12 15 27 Opp FD 17 20 12 19 18 26 22 12 16 28 26 28 26 10 10 10 11 11 12 12 11 13 14 12 11 13 14 14 15 16 16 17 17 17 17 17 18 18 18 18 18 18 18 18 18 18 18 18 18	50 32 32 33 33 33 30 <b>Oper E</b> - <b>Op</b> Att 47 50 42 38 48 46 47 - <b>Op</b> Att 47 50 42 47 47 47 47 47 47 48 48 48 48 48 48 48 48 48 48 48 48 48	267 147 81 181 135 <b>P Rus</b> <b>Yds</b> 290 140 157 113 146 101 542 233 214 <b>ic No</b> <b>P Rus</b> Yds 89 135 57 118 62 164 34 454 454	2 1 0 3 2 <b>ley, V</b> <b>hing-</b> <b>TD</b> 0 3 2 0 0 1 0 2 4 5 1 1 <b>revoc</b> 1 1 1 2 2 2 1 1 1 1 2 2 1 1 1 1 1 2 2 2 1 1 1 1 1 1 2 2 2 2 1 1 1 1 1 1 1 2 2 2 2 2 2 2 1 1 1 1 1 2 2 2 2 2 2 2 2 2 2 2 2 2 2 2 2 2 2 2 2	20-11-2 29-19-1 19-6-0 19-13-1 40-27-1  Villiam E  -Opp, 45-19-1 21-10-3 20-8-1 27-12-1 40-23-1 43-22-3 16-8-1 45-26-1 11-9-0 32-22-1 39-28-1  od, Justin  -Opp, A-C-I 20-5-2 13-8-0 25-15-0 13-8-0 28-17-2 32-21-1 44-24-2 29-18-1 32-15-1 34-20-3	228 254 119 191 392 Frown Passis 70 118 227 285 123 216 109 304 229 Soren Passis Yds 49 90 146 100 140 243 156 199 173 255	1 1 1 1 1 3 3 1 1 1 1 1 3 3 1 1 1 1 1 1	70 61 51 52 73 66 68 70 69 78 80 85 66 65 66 65 66 65 66 65 66 66 65 66 66	401 200 372 527 Total Yds 360 258 384 369 317 651 537 443 Total Yds 138 225 225 225 225 225 225 227 361 363 207 309
	N 04 ARKANSAS* N 11 at Florida* N 18 MIDDLE TENN. N 25 at Clemson D 29 Houston Liberty Bowl  2007 Reco  Date Opponent S 01 LA-LAFAYETTE S 08 at Georgia* S 15 SC STATE S 22 at LSU* S 29 MISSISSIPPI ST.* O 04 KENTUCKY* O 13 at North Carolin O 20 VANDERBILT* O 20 VANDERBILT* O 27 at Tennessee* N 10 FLORIDA* N 24 CLEMSON  2008 Reco  Date Opponent A 28 NC STATE S 04 at Vanderbilt* S 13 GEORGIA* S 20 WOFFORD S 27 UAB O 04 at Ole Miss* O 11 at Kentucky* O 18 LSU* N 01 TENNESSEE* N 08 ARKANSAS* N 15 at Florida*	L   W   W   W   W   W   W   L   W   W	20-26 16-17 52-7 31-28 44-36 <b>Score</b> 28-14 16-12 38-3 16-28 38-21 38-23 21-15 6-17 24-27 36-48 31-51 21-23 <b>Score</b> 34-0 17-24 7-14 23-13 26-13 31-24 24-17 17-24 27-6 34-21 6-56	74,926 90,703 70,442 83,428 56,103  SEC  Att 78,234 92,746 73,095 92,530 78,883 76,220 61,000 79,212 105,962 70,742 81,215 82,410  SEC  Att 80,616 36,850 83,704 76,599 78,268 54,628 70,822 82,477 81,731 80,290 90,646	ESPN CBS PPV ESPN2 PPV ESPN2 ESPN2 ESPN2 ESPN2 ESPN2 ESPN2 ESPN ESPN2 ESPN2 ESPN2 ESPN2 CBS PPV PPV PPV PPV PPV CBS ESPN2 ESPN2 ESPN3 ESPN	78 57 61 65 Coa TMP 85 91 84 83 73 71 75 53 58 53 50 Coa TMP 81 79 92 75 76 73 73 58 66 68 67		12 6 - 24 - Steve likings Opp - 11 - 2 - 8 8 - - - 17 15 Steve likings Opp - - 17 15 - - - - - - - - - - - - - - - - - -	20 23 25 28 25 27 27 21 24 16 21 18 15 14 31 29 22 17 <b>Scr</b> <b>FD</b> 20 18 20 16 16 11 18 11 18 11 18 11 18 18 19 19 19 19 19 19 19 19 19 19 19 19 19	15 28 28 35 41 41 34 37 27 36 32 22 29 32 26 21 17 rrier -SC Att 42 29 16 42 45 35 34 31 44 45 25	135 154 208 189 <b>Rush</b> Yds 195 140 223 37 123 86 110 26 171 125 68 80 <b>Rush</b> Yds 171 92 18 74 39 101 132 53	Caping-TD 2 1 1 3 3 0 0 2 2 3 0 0 Caping-TD 1 1 1 1 1 1 2 0 0	40-22-1 34-24-0 29-22-0 37-24-3 29-19-1  ptains: A  -SC A-C-1 29-21-1 31-20-0 29-17-4 42-19-2 37-19-1 30-17-0 44-26-1 31-18-2  ptains: Jav  -SC A-C-I 27-17-4 39-23-2 40-23-1 34-23-2 33-18-2 32-22-1 37-19-2 26-14-1 20-10-1 30-13-1 37-19-3	289 275 391 284 323 <b>ndy l</b> Passi 244 185 244 279 256 172 256 330 364 364 284 <b>Sper E</b> Sassi 198 233 271 219 256 198 247 256 327 247 256 248 249 256 256 364 364 279 279 279 279 279 279 279 279 279 279	0 5 0 4 4 8 8 9 9 9 9 9 9 9 9 9 9 9 9 9 9 9 9	62 57 72 70 <b>SC Plays</b> 70 65 66 69 72 66 58 83 70 52 <b>dey, Ke</b> <b>SC Plays</b> 69 68 56 76 77 71 57 64 64 64	410 545 492 512 <b>Total</b> <b>Yds</b> 433 314 408 261 402 342 282 282 282 501 489 384 364 <b>Total</b> <b>Yds</b> 369 325 325 325 340 325 348 251 348 353 405 348 353 405 369 376 376 376 377 377 377 377 377 377 377	23 28 12 15 27 <b>Opp</b> FD 17 20 12 19 18 26 22 12 16 6 28 26 <b>Opp</b> FD 17 18 26 27 19 19 18 26 27 19 19 19 19 19 19 19 19 19 19 19 19 19	50 32 32 33 33 33 33 30 <b>Deer B</b> 47 47 50 42 48 46 47 28 48 46 47 41 35 43 41 41 47 41 47 47 47 48 48 49 49 49 49 49 49 49 49 49 49 49 49 49	267 147 81 181 135 <b>Frinkl</b> <b>P Russ</b> 252 128 196 290 0157 113 146 101 542 233 214 <b>ic No</b> <b>P Rus</b> 89 135 57 118 62 164 345 345 346 347 347 348 348 348 348 348 348 348 348 348 348	2 1 0 3 2 <b>ley, V</b> <b>hing-</b> <b>TD</b> 0 0 3 2 0 1 0 0 2 4 5 1 1 <b>rwoo</b> <b>hing-</b> <b>TD</b> 0 2 2 4 5 1 1 1 1 1 1 1 2 2 2 1 1 1 1 1 1 1 1 1	20-11-2 29-19-1 19-6-0 19-13-1 40-27-1  Villiam E  Opp. A-C-1 19-12-0 45-19-1 21-10-3 20-8-1 27-12-1 40-23-1 43-22-3 16-8-1 45-26-1 11-9-0 32-22-1 39-28-1  od, Justin  Opp. A-C-1 20-5-2 13-8-0 25-15-0 13-8-0 25-15-0 13-8-0 25-15-1 32-21-1 44-24-2 29-18-1 32-15-1 34-20-3 22-13-0	228 254 119 191 392 Frown 243 213 68 70 128 227 285 123 216 109 304 229 Foren 243 156 199 173 255 173	1 1 1 1 3 3 Ing-TD 0 0 0 1 1 1 2 2 1 1 3 2 2 1 1 Ing-TD 0 0 1 1 0 0 1 1 1 0 0 2 2 2	70 61 51 52 73 <b>Opp.</b> <b>Plays</b> 66 76 68 79 63 73 69 80 85 <b>Opp.</b> FPlays 63 75 66 67 69 75 66 67 69 75 66 67 69 69 69 69 69 69 69 69 69 69 69 69 69	401 200 372 527 Total Yds 315 341 264 360 258 384 398 269 317 651 537 443 Total Yds 138 225 225 2285 207 361 218 363 207 309 519
	N 04 ARKANSAS* N 11 at Florida* N 18 MIDDLE TENN. N 25 at Clemson D 29 Houston Liberty Bowl  2007 Reco  Date Opponent S 01 LA-LAFAYETTE S 08 at Georgia* S 15 SC STATE S 22 at LSU* S 29 MISSISSIPPI ST.* O 04 KENTUCKY* O 13 at North Carolin O 20 VANDERBILT* O 27 at Tennessee* N 10 FLORIDA* N 24 CLEMSON  2008 Reco  Date Opponent A 28 NC STATE S 04 at Vanderbilt* S 13 GEORGIA* S 20 WOFFORD S 27 UAB O 04 at Ole Miss* O 11 at Kentucky* O 18 LSU* N 01 TENNESSEE* N 08 ARKANSAS* N 15 at Florida* N 29 at Clemson	L   W   W   W   W   W   W   L   L   W   W	20-26 16-17 52-7 31-28 44-36 <b>Score</b> 28-14 16-12 38-3 16-28 38-21 38-23 21-15 6-17 24-27 36-48 31-51 21-23 <b>Score</b> 34-0 17-24 7-14 23-13 31-24 24-17 17-24 27-6 34-21 6-56 14-31	74,926 90,703 70,442 83,428 56,103  SEC  Att 78,234 92,746 73,095 92,530 61,000 79,212 105,962 70,742 83,410  SEC  Att 80,616 36,850 83,704 76,599 78,268 54,628 70,822 82,477 81,731 80,290 90,646 81,500	ESPN CBS PPV ESPN ESPN  TV PPV ESPN2 PPV CBS ESPN ABC-R PPV ESPN2 PPV PPV JPS ESPN2	78 57 61 65 Coa 85 91 84 83 73 71 75 53 58 59 50 Coa 81 79 92 75 76 73 73 58 66 68 67 50		12 6 - 24 - Steve likings Opp - 11 - 2 - 8 8 - - - 17 15 Steve likings Opp - - 17 15 - - - - - - - - - - - - - - - - - -	20 23 25 28 25 <b>Scp</b> 27 21 24 16 21 18 15 14 31 29 22 17 <b>Spui</b> <b>Scp</b> 16 16 11 18 20 30 42 40 40 40 40 40 40 40 40 40 40 40 40 40	15 28 28 35 41 41 42 5 26	135 154 208 189 <b>Rush</b> <b>Yds</b> 195 140 223 17 123 86 110 26 171 125 68 80 <b>Rush</b> <b>Yds</b> 171 92 158 74 39 101 132 53 92	Caping-TD 2 1 3 3 0 0 2 2 3 0 0 1 1 1 1 1 1 1 1 1 2 0 0 0	40-22-1 34-24-0 29-22-0 37-24-3 29-19-1  ptains: A  -SC A-C-1 29-21-1 31-20-0 29-17-4 42-19-2 37-19-1 30-17-0 26-17-1 43-23-3 50-34-2 51-27-0 44-26-1 31-18-2  ptains: Jai 27-17-4 39-23-2 40-23-1 34-23-2 33-18-2 26-14-1 20-10-1 30-13-1 37-19-3 47-22-4	289 275 391 284 323 <b>ndy I</b> Passi 244 185 244 279 256 330 364 364 284 <b>Sper E</b> Sasi 198 233 271 204 419 256 242 256 330 271 272 274 274 275 274 275 274 275 274 275 274 275 277 277 277 277 277 277 277 277 277	0 5 0 4 4 3 3 0 1 1 1 1 3 3 0 1 1 1 1 1 3 2 1 1 1 1 3 2 2 2 2 2 0 2	62 57 72 70 <b>SC Plays</b> 70 65 66 69 72 66 58 65 89 83 70 52 <b>dey, Ke</b> <b>SC Plays</b> 69 68 56 76 71 57 64 64 62 73	410 545 492 512 Total Yds 408 261 402 282 282 501 489 364 369 325 289 376 369 325 289 376 348 251 353 405 348 354 354 354 354 369 375 375 375 375 375 375 375 375	23 28 12 15 27 <b>I, Cass</b> <b>Opp</b> <b>FD</b> 17 20 12 19 18 26 22 12 16 26 28 26 <b>Opp</b> <b>FD</b> 10 15 17 17 14 12 21 13 22 11 15 17 17 18 18 18 19 19 19 19 19 19 19 19 19 19 19 19 19	50 32 32 33 33 33 33 30 <b>Der E</b> 47 47 50 42 38 36 47 28 58 46 47 - <b>Opp Att</b> 47 47 50 42 42 47 47 47 47 47 47 47 47 47 47 47 47 47	267 147 81 181 135 <b>P Russ</b> Yds 252 128 196 290 140 157 113 146 101 523 223 214 <b>ic No</b> P <b>Russ</b> 135 106 185 57 118 62 118 119 119 119 119 119 119 119 119 119	2 1 0 3 2 hing- TD 2 0 0 3 2 0 1 0 2 4 5 1 1 0 2 2 1 1 1 1 1 2 2 1 1 1 1 1 1 2 2 1 1 1 1 1 1 2 2 2 1 1 1 1 2 2 2 1 1 1 1 2 2 2 2 2 1 1 1 1 2 2 2 2 2 2 2 1 1 1 1 2 2 2 2 2 2 2 2 2 2 2 2 2 2 2 2 2 2 2 2	20-11-2 29-19-1 19-6-0 19-13-1 40-27-1  Villiam E  Opp AC-I 19-12-0 45-19-1 21-10-3 20-8-1 27-12-1 40-23-1 45-26-1 11-9-0 32-22-1 39-28-1 20-5-2 13-8-0 25-15-0 13-8-0 25-15-0 13-8-0 25-15-1 44-24-2 29-18-1 32-15-1 34-20-3 22-13-0 17-12-0	228 254 119 191 392 Forem 191 191 392 Forem 191 191 191 191 191 191 191 191 191 19	1 1 1 1 3 3 Ing- TD 0 0 0 0 1 1 1 2 2 1 1 3 2 2 1 1 Ing- TD 0 0 0 1 1 1 0 0 1 1 0 0 1 1 0 0 1 1 0 0 1 1 0 0 1 1 0 0 1 1 1 0 0 1 1 1 0 0 1 1 1 0 0 1 1 1 0 0 1 1 1 0 0 1 1 1 0 0 1 1 1 0 0 1 1 1 0 0 1 1 1 0 0 1 1 1 0 0 1 1 1 0 0 1 1 1 0 0 1 1 1 0 0 1 1 1 0 0 1 1 1 0 0 1 1 1 0 0 1 1 1 0 0 1 1 1 0 0 1 1 1 0 0 1 1 1 0 0 1 1 1 0 0 1 1 1 0 0 1 1 1 0 0 1 1 1 0 0 1 1 1 0 0 1 1 1 0 0 1 1 1 0 0 1 1 1 0 0 1 1 1 0 0 1 1 1 0 0 1 1 1 0 0 1 1 1 0 0 1 1 1 0 0 1 1 1 0 0 1 1 1 0 0 1 1 1 0 0 1 1 1 0 0 1 1 1 0 0 1 1 1 0 0 1 1 1 0 0 1 1 1 0 0 1 1 1 0 0 1 1 1 0 0 1 1 1 0 0 1 1 1 0 0 1 1 1 0 0 1 1 1 0 0 1 1 1 0 0 1 1 1 0 0 1 1 1 0 0 1 1 1 0 0 1 1 1 0 0 1 1 1 0 0 1 1 1 0 0 1 1 1 0 0 1 1 1 0 0 1 1 1 0 0 1 1 1 0 0 1 1 1 0 0 1 1 1 0 0 1 1 1 0 0 1 1 1 0 0 1 1 1 0 0 1 1 1 0 0 1 1 1 0 0 1 1 1 0 0 1 1 1 0 0 1 1 1 0 0 1 1 1 0 0 1 1 1 0 0 1 1 1 0 0 1 1 1 0 0 1 1 1 0 0 1 1 1 0 0 1 1 1 0 0 1 1 1 0 0 1 1 1 0 0 1 1 1 0 0 1 1 1 0 0 1 1 1 0 0 1 1 1 0 0 1 1 1 0 0 1 1 1 0 0 1 1 1 0 0 1 1 1 0 0 1 1 1 0 0 1 1 1 0 0 1 1 1 0 0 1 1 1 0 0 1 1 1 0 0 1 1 1 0 0 1 1 1 0 0 1 1 1 0 0 1 1 1 0 0 1 1 1 0 0 1 1 1 0 0 1 1 1 0 0 1 1 1 0 0 1 1 1 0 0 1 1 1 0 0 1 1 1 0 0 1 1 1 0 0 1 1 1 0 0 1 1 1 0 0 1 1 1 0 0 1 1 1 0 0 1 1 1 1 0 0 1 1 1 1 1 1 1 1 1 1 1 1 1 1 1 1 1 1 1 1	70 61 51 52 73    Opp. Plays 66 76 68 79 63 73 69 98 85    Opp. Plays 57 54 60 56 66 75 66 66 75 66 63 64 64	401 200 372 527 Total Yds 315 341 264 360 258 384 398 269 317 443 Total Yds 138 225 225 225 225 225 235 361 218 363 207 361 218 363 207 361 218 363 207 361 218 363 207 361 361 361 361 361 361 361 361 361 361




2009	Record	d: 7-0	5, 3-5	SEC		Coa	ch: S	Steve	Spur	rier		Ca	ptains: N	loe Br	wo	n, Pat	rick D	iMarc	o, Cl	iff Ma	atth	ews, Eric	Norv	v000	1	
							Ran	kings	SC	-SC	Rush	ing-	–sc	Passin	ıg-	SC	Total	Орр	-Ор	p Rusl	ning-	-Орр	Passi	ng-	Орр.	Total
Date Op	ponent	W/L	Score	Att	TV	TMP	SC	Opp	FD	Att	Yds	ΤĎ	A-C-I	Yds	ŤD	Plays	Yds	FD	Att	Yds	ΤĎ	A-C-I	Yds	TD	Plays	Yds
S 03 at N	NC State	W	7-3	57,583	ESPN	77	-	-	16	42	108	1	22-13-1	148	0	64	256	11	31	59	0	25-13-0	74	0	56	133
S 12 at C	Georgia*	L	37-41	92,746	ESPN2	79	_	21	26	30	114	0	53-31-1	313	2	83	427	16	29	107	2	24-17-1	201	2	53	308
S 19 FAL	U	W	38-16	72,017	PPV	84	_	-	21	35	287	4	28-22-0	229	1	63	516	21	35	96	0	38-22-1	211	2	73	307
S 24 OLE	E MISS*	W	16-10	74,724	ESPN	87	-	4	15	34	65	0	34-16-0	220	1	68	285	14	40	139	0	22-8-0	109	1	62	248
O 03 SC 9	STATE	W	38-14	77,066	Classic	77	_	-	19	35	213	2	24-16-0	164	3	59	377	14	41	170	2	25-15-1	156	0	66	326
O 10 KEN	NTUCKY*	W	28-26	68,278	FSN	84	25	-	18	33	128	1	23-16-1	233	3	56	361	17	47	205	2	22-11-0	155	1	69	360
O 17 at A	Alabama*	L	6-20	92,012	ESPN	48	22	2	19	27	64	0	46-20-1	214	0	73	278	17	38	264	1	20-10-2	92	0	58	356
O 24 VAN	NDERBILT*	W	14-10	75,264	<b>ESPNU</b>	74	23	-	18	37	119	0	33-22-0	312	2	70	431	15	37	141	0	34-17-0	132	0	69	273
O 31 at T	Tennessee*	L	13-31	96,623	ESPN	53	21	-	19	20	65	0	50-25-1	300	1	79	365	15	40	199	2	24-12-0	142	2	64	341
N 07 at A	Arkansas*	L	16-33	68,865	SECNet	70	-	-	17	25	53	1	34-20-1	327	1	59	380	17	36	76	4	27-23-0	329	0	63	405
N 14 FLC	ORIDA*	L	14-24	79,297	CBS	73	-	1	18	33	61	1	33-17-2	186	1	66	247	17	39	140	2	25-14-0	199	1	64	339
N 28 CLE	EMSON	W	34-17	80,574	ESPN	53	-	15	21	58	223	1	22-11-1	165	3	80	388	14	19	48	0	42-22-1	212	1	61	260
J 02 Cor	nnecticut	L	7-20	45,354	ESPN	27	-	-	12	26	76	1	38-16-1	129	0	64	205	17	48	146	1	22-9-0	107	1	70	253
Pap	pajohns.com	Bowl																								
2010	Record	d: 9-	5, 5-3 9	SEC		Coa	ch: S	Steve	Spur	rier		Ca	ptains: La	adi Aji	iboy	e, Pa	trick [	DiMar	co, S	penc	er La	nning, C	liff M	atth	ews	
Final AP F	Ranking: 22						Ran	kings	SC	-SC	Rushi	ing-	–SC	Passin	ıg–	SC	Total	Орр	-Op	p Rusi	ning-	-Opp.	Passi	ng–	Орр.	Total
Date Op	ponent	W/L	Score	Att	TV	TMP		Opp	FD	Att		ΤĎ	A-C-I			Plays	Yds	FD	Att	Yds	ΤĎ	A-C-I			Plays	Yds
S 02 SOL	UTHERN MISS	W	41-13	70,438	ESPN	91	-		25	35	224	4	30-20-1	225	1	65	449	23	27	67	0	57-38-1	337	1	84	404
S 11 GEC	ORGIA*	W	17-6	80,792	ESPN2	83	24	22	23	52	189	2	17-12-0	165	0	69	354	11	26	61	0	21-14-0	192	0	47	253
S 18 FUF	RMAN	W	38-19	73,681	PPV	89	13	-	20	40	182	2	25-17-2	192	2	65	374	13	27	51	0	32-19-2	274	1	59	325
S 25 at A	Auburn*	L	27-35	87,237	ESPN	86	12	17	20	28	79	1	29-19-2	305	3	57	384	29	57	334	3	21-16-0	158	2	78	492
O 09 ALA	ABAMA*	W	35-21	82,993	CBS	84	19	1	20	37	110	2	20-17-1	201	3	57	311	21	29	36	0	35-27-0	315	2	64	351
O 16 at K	Kentucky*	L	28-31	67,955	ESPN2	68	10	-	17	23	90	2	32-20-2	382	2	55	472	21	33	52	0	42-32-0	349	4	75	401
O 23 at V	Vanderbilt*	W	21-7	33,425	FSN	77	19	-	25	45	129	1	39-31-1	355	2	84	484	11	30	108	1	31-13-0	142	0	61	250
O 30 TEN	NNESSEE*	W	38-24	79,336	SECNet	61	17	-	20	43	212	3	22-13-1	223	1	65	435	21	37	92	0	28-19-1	312	3	65	404
N 06 ARK	KANSAS*	L	20-41	75,136	ESPN	52	18	17	18	27	105	0	33-18-2	190	1	60	295	23	38	140	4	30-21-1	303	1	68	443
N 13 at F	Florida*	W	36-14	90,885	ESPN	57	22	24	24	54	239	4	22-15-0	156	0	76	395	11	20	35	0	39-20-1	191	1	59	226
N 20 TRC	OY	W	69-24	74,117	SECNet	63	17	-	20	40	212	4	21-15-0	249	3	61	461	17	29	81	1	39-23-2	183	2	68	264
N 27 at C	Clemson	W	29-7	81,355	ESPN2	50	18	-	14	36	95	0	30-14-0	227	2	66	322	13	27	61	0	35-17-1	190	1	62	251
D 04 Aub	burn	L	17-56	81,500	CBSI	ndoor	s 18	2	20	30	156	0	33-20-2	193	2	63	349	28	42	238	3	29-18-0	351	4	71	589
SEC	C Championsl	hip G	ame																							
D 31 Flor	rida State	L	17-26	72,217	ESPNI	ndoor	s 19	23	22	32	139	1	36-21-3	275	1	68	414	18	45	218	1	21-12-1	90	1	66	308
Chi	ick-fil-A Bowl																									



#### 2010 Final A.P. Poll 1. Auburn 14-0 1472 2. TCU 13-0 1392 3. Oregon 12-1 1379 Stanford Ohio State 4. 12-1 1300 5. 12-1 1220 12-2 1108 6. Oklahoma 7. Wisconsin 11-2 1055 8. LSU 11-2 1051 9. Boise State 12-1 1031 10. Alabama 10-3 961 11. Nevada 13-1 866 Arkansas 12. 10-3 863 13. Oklahoma State 833 Michigan State 14. 11-2 696 15. Mississippi State 9-4 578 16. Virginia Tech 11-3 577 17. Florida State 10-4 502 18. Missouri 10-3 477 19. Texas AM 9-4 359 20. Nebraska 10-4 334 21. UCF 11-3 225 22. **South Carolina** 9-5 169 23. Maryland 9-4 144 10-3 24. Tulsa 128 25. NC State 9-4 119

2011 Recor	d: 11	L-2, 6-2	SEC		Coa	ch: S	Steve	Spui	rrier		Ca	ptains: Te	errenc	ce Ca	ampb	ell, M	elvin I	Ingra	ım, A	lsho	n Jeffery,	Travi	ian R	obert	son
Final AP Ranking: 9						Ran	kings	SC	-SC	Rush	ing-	–sc	Passir	ng-	SC	Total	Орр	-Op	p Rusl	hing-	-Орр.	Passi	ng–	Орр.	Total
Date Opponent	W/L	Score	Att	TV	TMP	SC	Opp	FD	Att	Yds	ΤĎ	A-C-I	Yds	ŤD	Plays	Yds	FD	Att	Yds	ΤĎ	A-C-Ì	Yds	ŤD	Plays	Yds
S 03 East Carolina***	W	56-37	58,272	FSN	83	12	-	16	40	220	5	25-10-0	131	1	65	351	21	28	85	1	56-37-1	260	4	84	345
S 10 at Georgia*	W	45-42	92,746	ESPN	85	12	-	15	41	253	3	26-11-2	142	1	67	395	23	38	188	1	29-19-1	248	4	67	436
S 17 NAVY	W	24-21	78,807	ESPN2	N/A	10	-	27	44	254	3	25-18-1	204	0	69	458	15	47	274	3	9-5-1	61	0	56	335
S 24 VANDERBILT*	W	21-3	77,015	ESPN2	79	12	-	17	40	131	1	32-17-4	236	1	72	367	5	25	4	0	23-16-1	73	0	48	77
O 01 AUBURN*	L	13-16	81,767	CBS	68	10	-	13	29	129	1	23-9-2	160	1	52	289	22	67	246	1	25-12-4	112	1	92	358
O 08 KENTUCKY*	W	54-3	75,838	SECNet	74	18	-	32	48	288	2	43-30-0	351	4	91	639	6	27	79	0	26-4-4	17	0	53	96
O 15 at Mississippi St	.* W	14-12	55,418	SECNet	72	15	-	18	43	110	1	32-22-2	179	1	75	289	18	37	131	0	30-11-2	165	1	67	296
O 29 at Tennessee*	W	14-3	96,655	ESPN2	50	14	-	20	53	231	0	18-10-1	87	1	71	318	10	21	35	0	38-15-2	151	0	59	186
N 05 at Arkansas*	L	28-44	73,804	ESPN	54	10	8	17	33	79	3	25-16-1	128	0	58	207	20	35	136	1	38-30-1	299	2	73	435
N 12 FLORIDA*	W	17-12	80,250	CBS	60	15	-	16	52	215	2	13-7-1	84	0	65	299	17	34	142	1	23-13-0	119	0	57	261
N 19 THE CITADEL	W	41-20	76,816	PPV	56	14	-	22	37	256	3	18-16-1	217	3	55	473	19	54	241	1	3-1-0	8	0	57	249
N 26 CLEMSON	W	34-13	83,422	ESPN	64	14	18	19	53	210	1	20-14-0	210	3	73	420	12	30	70	0	30-11-1	83	1	60	153
J 02 Nebraska	W	30-13	61,351	ESPN	64	10	21	16	40	121	2	17-11-0	230	2	57	351	17	46	137	1	16-10-1	116	1	62	253
Capital One Bo	wl																								






# 2011 Final A.P. Poll

1.	Alabama	12-1	1495
2.	LSU	13-1	1425
3.	Oklahoma State	12-1	1399
4.	Oregon	12-2	1250
5.	Arkansas	11-2	1198
6.	Southern California	10-2	1181
7.	Stanford	11-2	1167
8.	Boise State	12-1	1127
9.	South Carolina	11-2	1013
10.	Wisconsin	11-3	905
11.	Michigan State	11-3	873
12.	Michigan	11-2	839
13.	Baylor	10-3	780
14.	TCU	11-2	653
15.	Kansas State	10-3	621
16.	Oklahoma	10-3	572
17.	West Virginia	10-3	547
18.	Houston	13-1	518
19.	Georgia	10-4	439
20.	Southern Miss	12-2	411
21.	Virginia Tech	11-3	329
22.	Clemson	10-4	188
23.	Florida State	9-4	154
24.	Nebraska	9-4	143
25.	Cincinnati	10-3	103

2012 Reco	rd: 11	-2, 6-2	SEC		Coa	ch: S	Steve	Spu	rrier		Ca <sub>l</sub>	ptains: Ju	stice C	unni	ingham	ı, T.J. Jo	hnson	, Mar	cus La	ttimo	ore, D.J. Sw	earing	er, Sl	naq Wil	son
Final AP Ranking: 8						Ran	kings	SC	-SC	Rush	ing-	-sc	Passii	ng–	SC	Total	Орр	-Op	p Rus	hing-	–Орр.	Passi	ng–	Орр.	Total
Date Opponent	W/L	Score	Att	TV	TMP	SC	Opp	FD	Att	Yds	TD	A-C-I	Yds	TD	Plays	Yds	FD	Att	Yds	TD	A-C-I	Yds	TD	Plays	Yds
A 30 at Vanderbilt*	W	17-13	38,393	ESPN	86	9	-	17	47	205	2	15-7-1	67	0	62	272	11	36	62	0	23-13-1	214	1	59	276
S 08 E. CAROLINA	W	48-10	77,006	SECNet	88	9	-	25	34	131	1	40-23-0	397	5	74	528	18	24	70	0	47-30-4	333	1	71	403
S 15 UAB*	W	49-6	77,963	FSN	84	8	-	20	31	179	3	27-15-1	322	3	58	501	20	42	27	0	37-20-0	240	0	79	267
S 22 MISSOURI*	W	31-10	80,836	CBS	88	7	-	19	39	144	2	23-21-0	252	2	62	396	12	32	109	0	26-18-0	146	1	58	255
S 29 at Kentucky*	W	38-17	49,810	ESPN2	70	6	-	20	48	200	3	19-15-0	148	2	67	348	16	39	120	2	24-13-2	123	0	63	243
O 06 GEORGIA*	W	35-7	85,199	ESPN	78	6	5	20	51	230	2	10-6-0	162	2	61	392	15	36	115	1	31-11-1	109	0	67	224
O 13 at LSU*	L	21-23	92,734	ESPN	79	3	9	14	25	34	1	35-19-2	177	2	60	211	22	53	258	2	25-12-1	148	0	78	406
O 20 at Florida*	L	11-44	90,833	CBS	79	9	3	17	26	36	0	40-17-1	155	0	66	191	14	48	89	2	17-12-0	94	4	65	183
O 27 TENNESSEE*	W	38-35	80,250	ESPN	70	17	-	25	46	147	2	33-23-1	363	3	79	510	23	27	91	0	44-28-1	381	5	71	472
N 10 ARKANSAS*	W	38-20	78,772	CBS	76	12	-	20	41	104	2	25-15-1	279	2	66	383	22	27	83	0	41-26-2	277	2	68	360
N 17 WOFFORD	W	24-7	79,982	PPV	55	12	-	18	41	171	1	21-16-1	122	1	62	293	16	60	259	1	3-1-0	71	0	63	330
N 24 at Clemson	W	27-17	84,513	ESPN	48	13	12	26	45	134	0	41-23-1	310	3	86	444	18	35	145	1	24-11-2	183	1	59	328
J 01 Michigan	W	33-28	54,527	ESPN	75	11	19	17	17	85	0	36-25-0	341	4	53	426	24	45	141	0	37-18-1	214	3	82	355
Outback Powl																									



# 2012 Final A.P. Poll

1.	Alabama	13-1	
2.	Oregon	12-1	1358
3.	Ohio State	12-0	1302
4.	Notre Dame	12-1	1288
5.	Georgia	12-2	1230
	Texas A&M	12-2	1230
7.	Stanford	12-2	1169
8.	South Carolina	11-2	1038
9.	Florida	11-2	933
10.	Florida State	12-2	922
11.	Clemson	11-2	889
12.	Kansas State	11-2	871
13.	Louisville	11-2	781
14.	LSU	10-3	756
15.	Oklahoma	10-3	615
16.	Utah State	11-2	456
17.	Northwestern	10-3	443
18.	Boise State	11-2	419
19.	Texas	9-4	358
20.	Oregon State	9-4	303
21.	San Jose State	11-2	243
22.	Northern Illinois	12-2	227
23.	Vanderbilt	9-4	180
24.	Michigan	8-5	147
25.	Nebraska	10-4	119



2013 Recor	rd: 11	2, 6-2	SEC		Coa	ch:	Steve	Spu	rier		Ca	ptains: A	J. Ca	nn, I	Kelcy	Quarl	es, Co	nno	r Sha	w, C	haz Sutto	on			
Final AP Ranking: 4						Rar	kings	SC	-SC	Rush	ing-	-sc	Passii	ng–	SC	Total	Орр	-Ор	p Rusi	hing-	-Орр.	Passi	ng-	Орр.	Total
Date Opponent	W/L	Score	Att	TV	TMP	SC	Opp	FD	Att	Yds	TD	A-C-I	Yds	TD	Plays	Yds	FD	Att	Yds	TD	A-C-I	Yds	TD	Plays	Yds
A 29 N. CAROLINA	W	27-10	81,572	ESPN	93	6	-	17	38	178	1	21-12-0	178	2	59	406	18	36	99	0	43-26-0	194	1	79	293
S 07 at Georgia*	L	30-41	92,746	ESPN	86	6	11	21	36	226	2	25-16-0	228	2	61	454	25	53	227	1	23-17-0	309	4	76	536
S 14 VANDERBILT*	W	35-25	81,371	ESPN	81	13	-	31	49	220	2	38-28-1	359	3	87	579	14	33	121	2	22-12-1	147	1	55	268
S 28 at UCF	W	28-25	47,605	ABC	81	12	-	23	46	225	4	34-16-1	265	0	80	490	20	25	69	1	37-25-3	358	2	62	427
O 05 KENTUCKY*	W	35-28	82,313	FSN	81	13	-	22	39	178	3	23-18-0	275	1	62	453	19	36	123	2	24-17-0	178	2	60	301
O 12 at Arkansas*	W	52-7	66,302	SECTV	68	14	-	32	54	277	3	35-24-0	260	4	89	537	7	24	218	1	13-4-1	30	0	37	248
O 19 at Tennessee*	L	21-23	95,736	ESPN	61	11	-	17	42	218	2	22-8-1	166	1	64	384	18	41	146	1	36-19-0	179	1	77	325
O 26 at Missouri* (20	W(TC	27-24	67,124	ESPN2	57	20	5	28	35	75	0	56-35-1	423	3	91	498	17	41	155	2	25-10-1	249	1	66	404
N 02 MISSISSIPPI ST.*	W	34-16	82,111	SECTV	68	14	-	12	34	160	0	20-10-0	147	4	54	307	23	35	150	2	43-28-3	235	0	78	385
N 16 FLORIDA*	W	19-14	83,853	ESPN2	65	11	-	15	35	164	0	28-14-0	213	1	63	377	15	41	200	2	14-10-1	107	0	55	307
N 23 COASTAL CAR.	W	70-10	81,411	PPV	63	12	-	32	45	352	7	27-20-0	287	3	72	639	13	27	72	0	35-18-2	222	1	62	294
N 30 CLEMSON	W	31-17	84,174	ESPN2	49	10	6	21	50	140	2	28-15-0	178	2	78	318	18	29	127	2	28-19-3	225	0	57	352
J 01 Wisconsin	W	34-24	56,629	ABC	68	8	19	20	34	117	1	26-23-0	321	4	60	438	21	43	293	0	26-16-3	117	2	69	410
Capital One Bo	wl																								



# 2013 Final A.P. Poll

20	15 i ilidi A.		OII
1.	Florida State	14-0	1500
2.	Auburn	12-2	1428
3.	Michigan State	13-1	1385
4.	South Carolina	11-2	1247
5.	Missouri	12-2	1236
6.	Oklahoma	11-2	1205
7.	Alabama	11-2	1114
8.	Clemson	11-2	1078
9.	Oregon	11-2	974
10.	UCF	12-1	959
11.	Stanford	11-3	936
12.	Ohio State	12-2	816
13.	Baylor	11-2	778
14.	LSU	10-3	717
15.	Louisville	12-1	693
16.	UCLA	10-3	632
17.	Oklahoma State	10-3	598
18.	Texas A&M	9-4	459
19.	Southern California	10-4	299
20.	Notre Dame	9-4	256
21.	Arizona State	10-4	255
22.	Wisconsin	9-4	245
23.	Duke	10-4	190
24.	Vanderbilt	9-4	117
25.	Washington	9-4	109

2014 Recor	'd: 7-	6, 3-5 9	SEC		Coa	ch:	Steve	Spui	rier		Ca	ptains: A	J. Ca	nn,	Sharro	od Go	lightly	, J.T.	Surr	att, [	Oylan Th	omps	on		
						Rar	kings	SC	-SC	Rush	ing-	–sc	Passii	ng–	SC	Total	Орр	-Ор	p Rus	hing-	-Орр.	Passi	ng-	Орр.	Total
Date Opponent	W/L	Score	Att	TV	TMP	SC	Opp	FD	Att	Yds	TD	A-C-I	Yds	TD	Plays	Yds	FD	Att	Yds	TD	A-C-I	Yds	TD	Plays	Yds
A 28 TEXAS A&M*	L	28-52	82,847	SECN	94	9	21	23	22	67	0	40-20-1	366	4	62	433	39	39	169	4	60-44-0	511	3	99	680
S 06 EAST CAROLINA	W	33-23	80,899	<b>ESPNU</b>	84	21	-	26	38	175	2	38-25-1	266	1	76	441	27	21	132	1	46-32-2	321	1	67	453
S 13 GEORGIA*	W	38-35	84,232	CBS	84	24	6	27	42	176	2	30-21-1	271	3	72	447	18	38	217	2	22-16-0	191	2	60	408
S 20 at Vanderbilt*	W	48-34	34,441	SECN	84	14	-	24	34	212	2	34-22-0	237	3	68	449	18	30	156	0	25-15-1	223	2	55	379
S 27 MISSOURI*	L	20-21	83,493	ESPN	74	13	-	18	42	119	1	37-21-0	219	1	79	338	16	36	148	3	34-12-0	132	0	70	280
O 04 at Kentucky*	L	38-45	62,135	SECN	52	-	-	32	48	282	4	37-23-3	218	1	85	500	22	36	239	4	30-20-0	208	1	66	447
O 18 FURMAN	W	41-10	78,101	SECN	74	-	-	26	43	267	3	28-16-0	281	2	71	548	16	39	211	1	19-11-1	91	0	58	302
O 25 at Auburn*	L	35-42	87,451	SECN	69	-	5	30	33	119	0	53-30-3	416	5	86	535	25	47	395	5	15-13-0	156	1	62	551
N 01 TENNESSEE* (OT	) L	42-45	81,891	SECN	51	-	-	26	39	248	3	34-21-1	377	3	73	625	35	55	344	4	40-23-1	301	2	95	645
N 15 at Florida* (OT)	W	23-20	85,088	SECN	68	-	-	19	38	95	3	42-22-0	206	0	80	301	15	49	218	1	11-5-0	60	1	60	278
N 22 SO. ALABAMA	W	37-12	78,201	FSN	52	-	-	20	37	210	1	20-11-1	244	2	57	454	20	44	119	0	34-17-4	170	0	78	289
N 29 at Clemson	L	17-35	85,024	ESPN	56	-	23	18	33	63	1	41-23-0	276	1	74	339	20	40	225	3	21-15-1	266	2	61	491
D 27 Miami (Fla.)	W	24-21	38,242	ABC	53	-	-	16	30	60	1	34-22-0	284	2	64	344	21	40	186	1	33-19-1	236	1	73	422
Independence	Bowl																								

2015 Reco	rd: 3-	9, 1-7	SEC	Coach	Steve	Spur	rier/Sh	awn E	lliott	· C	aptai	ns: Pharoh	Coope	er, T.J	. Hollo	man, Is	aiah Jo	hnso	n, Mik	e Ma	tulis, Skai <i>l</i>	Moore	, Brar	ndon Sl	nell
						Rar	nkings	SC	-SC	Rush	ing-	-SC	Passii	ng–	SC	Total	Орр	-Ор	p Rusi	hing-	-Орр.	Passi	ng-	Орр.	Total
Date Opponent	W/L	Score	Att	TV	TMP	SC	Opp	FD	Att	Yds	TD	A-C-I	Yds	TD	Plays	Yds	FD	Att	Yds	TD	A-C-I	Yds	TD	Plays	Yds
S 03 North Carolina*	** W	17-13	51,664	ESPN	91	-	-	22	47	254	1	27-12-0	140	1	74	394	20	33	208	0	33-19-3	232	1	64	440
S 12 KENTUCKY*	L	22-26	82,178	SECN	75	-	-	22	34	195	1	27-17-1	222	1	61	417	19	38	207	3	29-21-1	192	0	67	399
S 19 at Georgia*	L	20-52	92,746	ESPN	84	-	7	16	39	174	2	22-10-1	84	0	61	258	32	38	246	4	25-24-0	330	3	63	576
S 26 UCF	W	31-14	78,411	<b>ESPNU</b>	72	-	-	20	43	216	1	25-12-0	184	2	68	400	15	23	26	1	38-23-2	204	1	61	230
O 03 at Missouri*	L	10-24	66,751	SECN	55	-	-	17	34	112	0	30-17-3	186	1	64	298	18	43	163	1	28-21-0	136	2	70	299
O 10 at LSU*	L	24-45	42,058	ESPN	76	-	7	12	20	74	0	30-15-1	209	2	50	283	29	54	396	4	29-18-0	228	2	83	624
O 17 VANDERBILT*	W	19-10	75,159	SECN	70	-	-	17	37	152	0	29-17-1	272	1	66	424	20	35	155	0	42-21-3	177	1	77	332
O 31 at Texas A&M*	L	28-35	102,154	SECN	68	-	-	19	43	253	4	24-15-2	192	0	67	445	29	54	321	3	28-20-0	223	1	82	544
N 07 at Tennessee*	L	24-27	101,253	SECN	56	-	-	23	40	152	0	39-20-0	233	3	79	385	19	41	153	1	34-20-1	255	2	75	408
N 14 FLORIDA*	L	14-24	78,536	ESPN	53	-	11	13	23	21	0	25-14-2	180	2	48	201	20	43	148	2	33-19-2	256	1	76	404
N 21 THE CITADEL	L	22-23	77,241	SECN	59	-	-	18	25	72	1	43-28-0	367	1	68	439	17	61	350	3	3-2-0	37	0	64	387
N 28 CLEMSON	L	32-37	81,409	ESPN	68	-	1	17	38	181	1	30-14-1	221	3	68	402	25	47	236	4	27-20-0	279	1	74	515

SOUTH CAROLINA 180



2016 Record: 6-7, 3-5 SEC	Coach: Will	Musch	namp Ca	otains: T.J. Holl	loman, H	layden l	Hurst, N	/larquavii	ıs Lewis, P	erry Ort	h
D. D	Ranking		-SC Rushing-	-SC Passing				p Rushing		Passing-	
Date Opponent W/L Score Att TV S 01 at Vanderbilt* W 13-10 30,304 ESPN	TMP SC Opp	<b>FD</b> 14	<b>Att Yds TD</b> 32 121 1	<b>A-C-I Yds</b> 30-16-0 62	<b>TD Plays</b> 0 62	<b>Yds</b> 308	<b>FD</b> Att	: <b>Yds TD</b> : 169 1	<b>A-C-I</b> 23-8-0	<b>Yds TD</b> 73 0	Plays Yds 65 242
S 10 at Mississippi St.* L 14-27 57,763 ESPN2	93	18	31 34 0	39-20-1 209	2 70	243	24 45				75 485
\$ 17 EAST CAROLINA W 20-15 80,384 SECN	85	13	25 117 2	28-16-0 195	0 53	312	34 33		58-44-2	400 1	91 519
S 24 at Kentucky* L 10-17 51,702 SECN O 01 TEXAS A&M* L 13-24 78,245 SECN	83 84 - 9	16 21	35 91 1 35 161 1	30-15-0 177 35-22-1 217	0 65 0 70	268 378	23 50 22 39			135 0 206 0	69 351 79 422
O 09 GEORGIA* L 14-28 77,221 SECN	75	13	26 30 2	36-26-1 288	0 62	318	19 50			29 1	67 355
O 22 UMASS W 34-28 73,428 SECN	61	21	44 194 3	26-17-0 247	2 70	395	23 37		42-20-2	247 3	79 389
O 29 TENNESSEE* W 24-21 78,696 ESPN2 N 05 MISSOURI* W 31-21 73,817 SECN	71 - 18 69	19 22	49 158 1 49 174 2	21-15-0 167 28-22-0 254	2 70 2 77	325 428	16 37 24 36	136 1 163 2		161 1 302 1	64 297 76 465
N 12 at Florida* L 7-20 89,614 CBS	72 - 22	15	30 43 1	33-18-1 213	0 63	256	18 37			201 2	58 372
N 19 W. CAROLINA W 44-31 76,650 SECNA	70	28	56 422 4	24-15-0 166	0 80	588	17 43	236 3	18-7-0	131 0	61 367
N 26 at Clemson L 7-56 81,542 ESPN	55 - 4	14	29 111 0	29-14-1 107	1 58	218	40 53				89 622
D 29 USF (OT) L 39-46 31,229 ESPN Birmingham Bowl	56 - 25	27	34 91 2	43-32-2 390	3 77	481	24 48	208 3	32-23-1	261 2	80 469
2017 Record: 9-4, 5-3 SEC	Coach: Will	Musch	namp Ca	otains: Jake Be	ntley, Ha	ıyden H	lurst, Sk	ai Moore	, D.J. Won	num	
Date Opponent W/L Score Att TV	Ranking TMP SC Opp		-SC Rushing- Att Yds TD	–SC Passing A-C-I Yds		Total (		op Rushing Yds TD		Passing- Yds TD	Opp. Total Plays Yds
\$ 02 vs NC State*** W 35-28 50,367 ESPN	81	12	21 31 1	29-17-1 215	3 50	246	29 35			415 2	99 504
S 09 at Missouri* W 31-13 55,023 ESPN2	81	20	40 172 2	28-18-0 187	1 68	359	21 37			245 1	69 423
\$ 16 KENTUCKY* L 13-23 82,493 SECN	85	14	20 54 0	37-24-2 304	2 57	358	20 47				73 353
\$ 23 LA TECH W 17-16 71,821 SECN \$ 30 at Texas A&M* L 17-24 96,430 SECN	89 83	23 14	32 143 1 23 26 0	35-22-1 295 30-17-0 256	1 67 2 56	438 279	17 28 20 49			281 1 159 0	61 361 76 396
O 07 ARKANSAS* W 48-22 79,416 SECN	81	19	36 159 0	31-16-0 199	3 67	358	19 32		37-20-2		69 330
O 14 at Tennessee* W 15-9 98,104 ESPN	77	19	40 194 1	24-15-0 129	0 64	323	16 39		19-11-0	133 0	58 253
O 28 VANDERBILT* W 34-27 78,992 SECN	77	26	37 212 3	29-19-0 174	1 66	386	27 23				72 440
N 04 at Georgia* L 10-24 92,746 CBS N 11 FLORIDA* W 28-20 79,727 CBS	77 - 2 49	14 24	17 43 0 47 220 4	36-21-2 227 29-19-3 249	1 53 0 76	270 469	26 53 12 22			196 2 223 0	75 438 61 301
N 18 WOFFORD W 31-10 74,742 SECNA	72	23	38 195 3	28-22-0 194	1 66	389	14 41		9-5-2	72 0	50 227
N 25 CLEMSON L 10-34 82,908 ESPN	57 - 4	10	25 81 0	29-16-2 126	1 54	207	27 45			285 2	83 469
J 01 vs Michigan W 26-19 45,687 ESPN2	56	13	26 61 1	32-19-1 239	2 58	300	17 33	74 1	45-21-2	203 0	78 277
Outback Bowl  2018 Record: 7-6, 4-4 SEC	Coach: Will	Musch	namn Ca	otains: Bryson	Allen-Wi	lliams	7ack Ba	ilev lake	Rentley 1	I Bruns	ion
	Ranking		-SC Rushing-	-SC Passing				p Rushing		Passing-	
• •	TMP SC Opp		Att Yds TD	A-C-I Yds	•			Yds TD		Yds TD	Plays Yds
\$ 01 COASTAL CAR. W 49-15 75,126 SECN	88	32	38 263 2	35-25-0 294	5 73	557	20 39			112 1	57 238
\$ 08 GEORGIA* L 17-41 83,140 CBS \$ 22 at Vanderbilt* W 37-14 26,078 SECN	92 24 3 72	19 28	20 54 0 48 273 3	48-31-2 282 28-19-1 261	2 68 1 76	336 534	30 52 22 33		19-16-1 40-19-1		71 473 73 284
						321					
S 29 at Kentucky* L 10-24 63,081 SECN	70 - 17	20	35 128 0	34-17-3 193	1 69	JZI	19 46	195 3	20-13-1	132 0	66 327
O 06 MISSOURI* W 37-35 73,393 SECN	86	20 18	47 128 0	34-17-3 193 35-20-0 249	3 82	377	23 46	286 3	36-17-2	204 0	82 490
O 06 MISSOURI* W 37-35 73,393 SECN O 13 TEXAS A&M* L 23-26 76,871 SECN	86 76 - 22	18 19	47 128 0 18 76 0	35-20-0 249 35-17-1 223	3 82 3 53	377 299	23 46 25 40	286 3 105 1	36-17-2 37-25-0	204 0 353 1	82 490 77 458
O 06 MISSOURI* W 37-35 73,393 SECN O 13 TEXAS A&M* L 23-26 76,871 SECN O 27 TENNESSEE* W 27-24 80,614 SECN	86 76 - 22 60	18 19 19	47 128 0 18 76 0 40 224 2	35-20-0 249 35-17-1 223 16-11-1 152	3 82 3 53 1 56	377 299 376	23 46 25 40 23 34	286 3 105 1 144 1	36-17-2 37-25-0 39-27-0	204 0 353 1 207 2	82 490 77 458 73 351
O 06 MISSOURI* W 37-35 73,393 SECN O 13 TEXAS A&M* L 23-26 76,871 SECN	86 76 - 22	18 19	47 128 0 18 76 0	35-20-0 249 35-17-1 223	3 82 3 53	377 299	23 46 25 40	286 3 105 1 144 1 237 5	36-17-2 37-25-0 39-27-0 48-31-0	204 0 353 1 207 2	82 490 77 458
O 06 MISSOURI* W 37-35 73,393 SECN O 13 TEXAS A&M* L 23-26 76,871 SECN O 27 TENNESSEE* W 27-24 80,614 SECN N 03 at Ole Miss* W 48-44 56,798 SECN	86 76 - 22 60 66	18 19 19 18	47 128 0 18 76 0 40 224 2 37 147 3	35-20-0 249 35-17-1 223 16-11-1 152 32-22-0 363	3 82 3 53 1 56 2 69	377 299 376 510	23 46 25 40 23 34 34 50	286 3 105 1 144 1 237 5 367 4	36-17-2 37-25-0 39-27-0 48-31-0 21-15-0	204 0 353 1 207 2 379 0	82 490 77 458 73 351 98 616
O 06 MISSOURI* W 37-35 73,393 SECN O 13 TEXAS A&M* L 23-26 76,871 SECN O 27 TENNESSEE* W 27-24 80,614 SECN N 03 at Ole Miss* W 48-44 56,798 SECN N 10 at Florida* L 31-35 82,696 ESPN N 17 CHATTANOOGA W 49-9 72,832 SECNA N 24 at Clemson L 35-56 81,436 ESPN	86 76 - 22 60 66 68 - 19 50 49 - 2	18 19 19 18 18 33 29	47     128     0       18     76     0       40     224     2       37     147     3       36     147     2       42     238     3       25     90     0	35-20-0 249 35-17-1 223 16-11-1 152 32-22-0 363 28-18-1 239 36-29-0 364 50-32-1 510	3 82 3 53 1 56 2 69 2 64 4 78 5 75	377 299 376 510 386 602 600	23 46 25 40 23 34 34 50 33 62 17 24 38 55	286 3 105 1 144 1 237 5 367 4 78 0 351 7	36-17-2 37-25-0 39-27-0 48-31-0 21-15-0 37-18-1 37-27-0	204 0 353 1 207 2 379 0 161 1 256 1 393 1	82 490 77 458 73 351 98 616 83 528 61 334 92 744
O 06 MISSOURI* W 37-35 73,393 SECN O 13 TEXAS A&M* L 23-26 76,871 SECN O 27 TENNESSEE* W 27-24 80,614 SECN N 03 at Ole Miss* W 48-44 56,798 SECN N 10 at Florida* L 31-35 82,696 ESPN N 17 CHATTANOOGA W 49-9 72,832 SECNA N 24 at Clemson L 35-56 81,436 ESPN D 01 AKRON W 28-3 53,420 SECNA	86 76 - 22 60 66 68 - 19 50 49 - 2 56	18 19 19 18 18 33 29 16	47     128     0       18     76     0       40     224     2       37     147     3       36     147     2       42     238     3       25     90     0       38     185     0	35-20-0 249 35-17-1 223 16-11-1 152 32-22-0 363 28-18-1 239 36-29-0 364 50-32-1 510 27-14-2 199	3 82 3 53 1 56 2 69 2 64 4 78 5 75 3 65	377 299 376 510 386 602 600 384	23 46 25 40 23 34 34 50 33 62 17 24 38 55 18 40	286 3 105 1 144 1 237 5 367 4 78 0 351 7 82 0	36-17-2 37-25-0 39-27-0 48-31-0 21-15-0 37-18-1 37-27-0 39-19-0	204 0 353 1 207 2 379 0 161 1 256 1 393 1 178 0	82 490 77 458 73 351 98 616 83 528 61 334 92 744 79 260
O 06 MISSOURI* W 37-35 73,393 SECN O 13 TEXAS A&M* L 23-26 76,871 SECN O 27 TENNESSEE* W 27-24 80,614 SECN N 03 at Ole Miss* W 48-44 56,798 SECN N 10 at Florida* L 31-35 82,696 ESPN N 17 CHATTANOOGA W 49-9 72,832 SECNA N 24 at Clemson L 35-56 81,436 ESPN	86 76 - 22 60 66 68 - 19 50 49 - 2	18 19 19 18 18 33 29	47     128     0       18     76     0       40     224     2       37     147     3       36     147     2       42     238     3       25     90     0	35-20-0 249 35-17-1 223 16-11-1 152 32-22-0 363 28-18-1 239 36-29-0 364 50-32-1 510	3 82 3 53 1 56 2 69 2 64 4 78 5 75	377 299 376 510 386 602 600	23 46 25 40 23 34 34 50 33 62 17 24 38 55 18 40	286 3 105 1 144 1 237 5 367 4 78 0 351 7	36-17-2 37-25-0 39-27-0 48-31-0 21-15-0 37-18-1 37-27-0 39-19-0	204 0 353 1 207 2 379 0 161 1 256 1 393 1 178 0	82 490 77 458 73 351 98 616 83 528 61 334 92 744
O 06 MISSOURI* W 37-35 73,393 SECN O 13 TEXAS A&M* L 23-26 76,871 SECN O 27 TENNESSEE* W 27-24 80,614 SECN N 03 at Ole Miss* W 48-44 56,798 SECN N 10 at Florida* L 35-56 82,696 ESPN N 17 CHATTANOOGA W 49-9 72,832 SECNA N 24 at Clemson L 35-56 81,436 ESPN D 01 AKRON W 28-3 53,420 SECNA D 29 Virginia L 0-28 48,263 ABC	86 76 - 22 60 66 68 - 19 50 49 - 2 56	18 19 19 18 18 33 29 16 12	47 128 0 18 76 0 40 224 2 37 147 3 36 147 2 42 238 3 25 90 0 38 185 0 20 33 0	35-20-0 249 35-17-1 223 16-11-1 152 32-22-0 363 28-18-1 239 36-29-0 364 50-32-1 510 27-14-2 199	3 82 3 53 1 56 2 69 2 64 4 78 5 75 3 65 0 59	377 299 376 510 386 602 600 384 251	23 46 25 40 23 34 34 50 33 62 17 24 38 55 18 40 28 48	286 3 105 1 144 1 237 5 367 4 78 0 351 7 82 0 205 1	36-17-2 37-25-0 39-27-0 48-31-0 21-15-0 37-18-1 37-27-0 39-19-0 31-22-0	204 0 353 1 207 2 379 0 161 1 256 1 393 1 178 0 208 3	82 490 77 458 73 351 98 616 83 528 61 334 92 744 79 260 79 413
O 06 MISSOURI* W 37-35 73,393 SECN O 13 TEXAS A&M* L 23-26 76,871 SECN O 27 TENNESSEE* W 27-24 80,614 SECN N 03 at Ole Miss* W 48-44 56,798 SECN N 10 at Florida* L 31-35 82,696 ESPN N 17 CHATTANOOGA W 49-9 72,832 SECNA N 24 at Clemson L 35-56 81,436 ESPN D 01 AKRON W 28-3 53,420 SECNA D 29 Virginia L 0-28 48,263 ABC Belk Bowl  2019 Record: 4-8, 3-5 SEC	86	18 19 19 18 18 33 29 16 12 <b>Musch</b>	47 128 0 18 76 0 40 224 2 37 147 3 36 147 2 42 238 3 25 90 0 38 185 0 20 33 0	35-20-0 249 35-17-1 223 16-11-1 152 32-22-0 363 28-18-1 239 36-29-0 364 50-32-1 510 27-14-2 199 39-17-2 218  -SC Passing	3 82 3 53 1 56 2 69 2 64 4 78 5 75 3 65 0 59 son, Brya	377 299 376 510 386 602 600 384 251	23 46 25 40 23 34 34 50 33 62 17 24 38 55 18 40 28 48 28 48	286 3 105 1 144 1 237 5 367 4 78 0 351 7 82 0 205 1	36-17-2 37-25-0 39-27-0 48-31-0 21-15-0 37-18-1 37-27-0 39-19-0 31-22-0 Donell Sta	204 0 353 1 207 2 379 0 161 1 256 1 393 1 178 0 208 3 Passing-	82 490 77 458 73 351 98 616 83 528 61 334 92 744 79 260 79 413 . Wonnum
O 06 MISSOURI* W 37-35 73,393 SECN O 13 TEXAS A&M* L 23-26 76,871 SECN O 27 TENNESSEE* W 27-24 80,614 SECN N 03 at Ole Miss* W 48-44 56,798 SECN N 10 at Florida* L 31-35 82,696 ESPN N 17 CHATTANOOGA W 49-9 72,832 SECNA N 24 at Clemson L 35-56 81,436 ESPN D 01 AKRON W 28-3 53,420 SECNA D 29 Virginia L 0-28 48,263 ABC Belk Bowl  2019 Record: 4-8, 3-5 SEC  Date Opponent W/L Score Att TV	86	18 19 19 18 18 33 29 16 12 <b>Musch</b>	47 128 0 18 76 0 40 224 2 37 147 3 36 147 2 42 238 3 25 90 0 38 185 0 20 33 0	35-20-0 249 35-17-1 223 16-11-1 152 32-22-0 363 28-18-1 239 36-29-0 364 50-32-1 510 27-14-2 199 39-17-2 218  -SC Passing A-C-I Yds	3 82 3 53 1 56 2 69 2 64 4 78 5 75 3 65 0 59 son, Brya g- SC TD Plays	377 299 376 510 386 602 600 384 251 Total ( Yds	23 46 25 40 23 34 34 50 33 62 17 24 38 55 18 40 28 48 <b>rds, Javo</b>	286 3 105 1 144 1 237 5 367 4 78 0 351 7 82 0 205 1 on Kinlaw, op Rushing	36-17-2 37-25-0 39-27-0 48-31-0 21-15-0 37-18-1 37-27-0 39-19-0 31-22-0 Donell Sta	204 0 353 1 207 2 379 0 161 1 256 1 393 1 178 0 208 3 nley, DJ Passing- Yds TD	82 490 77 458 73 351 98 616 83 528 61 334 92 744 79 260 79 413
O 06 MISSOURI* W 37-35 73,393 SECN O 13 TEXAS A&M* L 23-26 76,871 SECN O 27 TENNESSEE* W 27-24 80,614 SECN N 03 at Ole Miss* W 48-44 56,798 SECN N 10 at Florida* L 31-35 82,696 ESPN N 17 CHATTANOOGA W 49-9 72,832 SECNA N 24 at Clemson L 35-56 81,436 ESPN D 01 AKRON W 28-3 53,420 SECNA D 29 Virginia L 0-28 48,263 ABC Belk Bowl  2019 Record: 4-8, 3-5 SEC	86	18 19 19 18 18 33 29 16 12 Musches s SC p FD	47 128 0 18 76 0 40 224 2 37 147 3 36 147 2 42 238 3 25 90 0 38 185 0 20 33 0	35-20-0 249 35-17-1 223 16-11-1 152 32-22-0 363 28-18-1 239 36-29-0 364 50-32-1 510 27-14-2 199 39-17-2 218  -SC Passing	3 82 3 53 1 56 2 69 2 64 4 78 5 75 3 65 0 59 son, Brya	377 299 376 510 386 602 600 384 251	23 46 25 40 23 34 34 50 33 62 17 24 38 55 18 40 28 48 rds, Javo	286 3 105 1 144 1 237 5 367 4 78 0 351 7 82 0 205 1 on Kinlaw, pp Rushing Yds TD	36-17-2 37-25-0 39-27-0 48-31-0 21-15-0 37-18-1 37-27-0 39-19-0 31-22-0 Donell Sta Opp. A-C-I 24-15-0	204 0 353 1 207 2 379 0 161 1 256 1 393 1 178 0 208 3  nley, D.J  Passing- Yds TD 245 2	82 490 77 458 73 351 98 616 83 528 61 334 92 744 79 260 79 413  . Wonnum  Opp. Total Plays Yds
O 06 MISSOURI* W 37-35 73,393 SECN O 13 TEXAS A&M* L 23-26 76,871 SECN O 27 TENNESSEE* W 27-24 80,614 SECN N 03 at Ole Miss* W 48-44 56,798 SECN N 10 at Florida* L 31-35 82,696 ESPN N 17 CHATTANOGA W 49-9 72,832 SECNA N 24 at Clemson L 35-56 81,436 ESPN D 01 AKRON W 28-3 53,420 SECNA D 29 Virginia L 0-28 48,263 ABC  Belk Bowl  2019 Record: 4-8, 3-5 SEC  Date Opponent W/L Score Att TV A 31 vs N. Carollina*** L 20-24 52,183 ESPN S 07 CHARLESTON SO. W 72-10 70,698 SECN S 14 ALABAMA* L 23-47 81,954 CBS	86	18 19 19 18 18 33 29 16 12 <b>Musch</b> <b>5 SC</b> <b>P FD</b> 15 29 31	47 128 0 18 76 0 40 224 2 37 147 3 61 47 2 42 238 3 25 90 0 38 185 0 20 33 0	35-20-0 249 35-17-1 223 16-11-1 152 32-22-0 363 28-18-1 239 36-29-0 364 50-32-1 510 27-14-2 199 39-17-2 218   otains: T.J. Bruns  -SC Passing A-C-I Yds 30-16-2 142 31-25-1 282 57-36-1 324	3 82 3 53 1 56 2 69 4 78 5 75 3 65 0 59 son, Brya g- SC TD Plays 1 61 2 69 2 86	377 299 376 510 386 602 600 384 251 Total ( Yds 270 775 459	23 46 25 40 23 34 34 50 33 62 17 24 38 55 18 40 28 48 48 48 49 49 49 49 49 49 49 49 49 49 49 49 49	286 3 105 1 144 1 237 4 367 4 78 0 351 7 82 0 205 1 Prinkinlaw, pp Rushing Yds TD 238 0 72 0 76 1	36-17-2 37-25-0 39-27-0 48-31-0 21-15-0 37-18-1 37-27-0 39-19-0 31-22-0 Donell Sta Opp. A-C-I 24-15-0 46-26-3 39-31-0	204 0 353 1 207 2 379 0 161 1 256 1 178 0 208 3  Passing- Yds TD 245 2 195 1 495 5	82 490 77 458 73 351 98 616 83 528 61 334 92 744 79 260 79 413  Wonnum  Opp. Total Plays Yds 76 483 70 267 64 571
O 06 MISSOURI* W 37-35 73,393 SECN O 13 TEXAS A&M* L 23-26 76,871 SECN O 27 TENNESSEE* W 27-24 80,614 SECN N 03 at Ole Miss* W 48-44 56,798 SECN N 10 at Florida* L 31-35 82,696 ESPN N 17 CHATTANOOGA W 49-9 72,832 SECNA N 24 at Clemson L 35-56 81,436 ESPN D 01 AKRON W 28-3 53,420 SECNA D 29 Virginia L 0-28 48,263 ABC Belk Bowl    2019   Record: 4-8, 3-5 SEC	86	18 19 19 18 18 33 29 16 12 <b>Musch</b> (s SC FD 15 29 31 11	47 128 0 18 76 0 40 224 2 37 147 3 36 147 2 42 238 3 25 90 0 38 185 0 20 33 0	35-20-0 249 35-17-1 223 16-11-1 152 32-22-0 363 28-18-1 239 36-29-0 364 50-32-1 510 27-14-2 199 39-17-2 218  -SC Passing A-C-I Yds 30-16-2 142 31-25-1 282 57-36-1 324 41-19-1 255	3 82 3 53 1 56 2 69 2 64 4 78 5 75 3 65 0 59 son, Brya g- SC TD Plays 1 61 2 69 2 86 1 65	377 299 376 510 386 602 600 384 251 Total Yds 270 775 459 271	23 46 25 40 23 34 34 50 33 65 17 24 38 55 18 40 28 48 <b>rrds, Javo</b> <b>Opp -Op</b> <b>FD Att</b> 24 52 24 52 25 25 26 54	286 3 105 1 144 1 237 5 367 4 78 0 351 7 82 0 205 1 205 1 207 1 207 1 208 1 209 1 20	36-17-2 37-25-0 39-27-0 48-31-0 21-15-0 37-18-1 37-27-0 39-19-0 31-22-0 Donell Sta - — Opp. A-C-I 24-15-0 46-26-3 39-31-0 33-19-1	204 0 353 1 207 2 379 0 161 1 393 1 178 0 208 3  Passing- Yds TD 245 2 195 1 495 5 227 2	82 490 77 458 73 351 98 616 83 528 61 334 92 744 79 260 79 413
O 06 MISSOURI* W 37-35 73,393 SECN O 13 TEXAS A&M* L 23-26 76,871 SECN O 27 TENNESSE* W 27-24 80,614 SECN N 03 at Ole Miss* W 48-44 56,798 SECN N 10 at Florida* L 31-35 82,696 ESPN N 17 CHATTANOOGA W 49-9 72,832 SECNA N 24 at Clemson L 35-56 81,436 ESPN D 01 AKRON W 28-3 53,420 SECNA D 29 Virginia L 0-28 48,263 ABC  Belk Bowl    2019   Record: 4-8, 3-5 SEC	86	18 19 19 18 18 33 29 16 12 <b>Muscl</b> (s SC FD 15 29 31 11 21	47 128 0 18 76 0 40 224 2 37 147 3 36 147 2 42 238 3 25 90 0 38 185 0 20 33 0	35-20-0 249 35-17-1 223 16-11-1 152 32-22-0 363 28-18-1 239 36-29-0 364 50-32-1 510 27-14-2 199 39-17-2 218  -SC Passing A-C-I Yds 30-16-2 142 31-25-1 282 57-36-1 324 41-19-1 255 27-15-0 140	3 82 3 53 1 56 2 69 4 78 5 75 3 65 0 59 son, Brya g- SC TD Plays 1 61 2 69 2 69 1 65 0 73	377 299 376 510 386 602 600 384 251  Total ( Yds 270 775 459 271 387	23 46 25 40 23 34 34 50 33 62 17 24 38 55 18 40 28 48 28 48 27 24 52 4 52 14 24 24 52 25 25 25 26 54 9 28	286 3 105 1 144 1 237 5 367 4 78 0 351 7 82 0 205 1 PRISHING 276 1 238 0 72 0 1 194 0	36-17-2 37-25-0 39-27-0 48-31-0 21-15-0 37-18-1 37-27-0 39-19-0 31-22-0 Donell Sta 2Opp. A-C-1 24-15-0 46-26-3 39-31-0 33-19-1 34-13-1	204 0 353 1 207 2 379 0 161 1 256 1 393 1 178 0 208 3  Passing- Yds TD 245 2 195 1 495 5 227 2 97 0	82 490 77 458 73 351 98 616 83 528 61 334 92 744 79 260 79 413  Wonnum  Opp. Total Plays Yds 76 483 70 267 64 571 87 421 62 212
O 06 MISSOURI* W 37-35 73,393 SECN O 13 TEXAS A&M* L 23-26 76,871 SECN O 27 TENNESSEE* W 27-24 80,614 SECN N 03 at Ole Miss* W 48-44 56,798 SECN N 10 at Florida* L 31-35 82,696 ESPN N 17 CHATTANOOGA W 49-9 72,832 SECNA N 24 at Clemson L 35-56 81,436 ESPN D 01 AKRON W 28-3 53,420 SECNA D 29 Virginia L 0-28 48,263 ABC Belk Bowl    2019   Record: 4-8, 3-5 SEC	86	18 19 19 18 18 33 29 16 12 <b>Musch</b> (s SC FD 15 29 31 11	47 128 0 18 76 0 40 224 2 37 147 3 36 147 2 42 238 3 25 90 0 38 185 0 20 33 0	35-20-0 249 35-17-1 223 16-11-1 152 32-22-0 363 28-18-1 239 36-29-0 364 50-32-1 510 27-14-2 199 39-17-2 218  -SC Passing A-C-I Yds 30-16-2 142 31-25-1 282 57-36-1 324 41-19-1 255	3 82 3 53 1 56 2 69 2 64 4 78 5 75 3 65 0 59 son, Brya g- SC TD Plays 1 61 2 69 2 86 1 65	377 299 376 510 386 602 600 384 251 Total Yds 270 775 459 271	23 46 25 40 23 34 34 50 33 62 17 24 38 55 18 40 28 48 28 48 27 24 52 14 24 25 25 26 54 9 28 30 43	286 3 105 1 144 1 237 5 367 4 78 0 351 7 82 0 205 1 205 1 207 1 207 1 208 1 209 1 20	36-17-2 37-25-0 39-27-0 48-31-0 21-15-0 37-18-1 37-27-0 39-19-0 31-22-0 Donell Sta Opp. A-C-1 24-15-0 46-26-3 39-31-0 33-19-1 34-13-1 52-28-3	204 0 353 1 207 2 379 0 161 1 256 1 393 1 178 0 208 3  Passing- Yds TD 245 2 195 1 495 5 227 2 97 0 295 1	82 490 77 458 73 351 98 616 83 528 61 334 92 744 79 260 79 413
O 06 MISSOURI* W 37-35 73,393 SECN O 13 TEXAS A&M* L 23-26 76,871 SECN O 27 TENNESSEE* W 27-24 80,614 SECN N 03 at Ole Miss* W 48-44 56,798 SECN N 10 at Florida* L 31-35 82,696 ESPN N 17 CHATTANOOGA W 49-9 72,832 SECNA N 24 at Clemson L 35-56 81,436 ESPN D 01 AKRON W 28-3 53,420 SECNA D 29 Virginia L 0-28 48,263 ABC    Date Opponent W/L Score Att TV A 31 vs N. Carolina*** L 20-24 52,183 ESPN S 07 CHARLESTON SO. W 72-10 70,698 SECN S 14 ALABAMA* L 23-47 81,954 CBS S 21 at Missouri* L 14-34 52,102 SECNA S 28 KENTUCKY* W 24-7 80,828 SECN O 12 at Georgia* (2OT) W 20-17 92,746 ESPN O 26 at Tennessee* L 21-41 87,397 SECN	86	18 19 19 18 18 33 29 16 12 <b>Musch</b> <b>5 SC</b> <b>PD</b> 15 29 31 11 21 16 16 12	47 128 0 18 76 0 40 224 2 37 147 3 61 47 2 42 238 3 25 90 0 38 185 0 20 33 0  hamp Ca  -SC Rushing- Att Yds TD 31 128 1 38 493 8 29 135 0 24 16 1 46 247 3 36 142 0 43 217 2 30 78 2	35-20-0 249 35-17-1 223 16-11-1 152 32-22-0 363 28-18-1 239 36-29-0 364 50-32-1 510 27-14-2 199 39-17-2 218   otains: T.J. Bruns  -SC Passing A-C-I Yds 30-16-2 142 31-25-1 282 57-36-1 324 41-19-1 255 27-15-0 140 319-21-0 155 35-17-0 170 51-28-0 319	3 82 3 53 1 56 2 69 4 78 5 75 3 65 0 59 son, Brya g- SC TD Plays 1 69 2 86 1 65 0 73 1 68 1 68 1 68 1 68 1 68	377 299 376 510 386 602 600 384 251  Total ( Yds 270 775 459 271 387 297	23 46 25 40 23 34 34 50 33 62 17 24 38 55 18 40 28 48 7 45 25 25 24 52 26 54 9 28 31 30 43 31 30 43 20 38	286 3 105 1 144 1 237 4 78 0 351 7 82 0 205 1 PRISHING 278 1 10 1 1 1 1 1 1 1 1 1 1 1 1 1 1 1 1 1	36-17-2 37-25-0 39-27-0 48-31-0 21-15-0 37-18-1 37-27-0 39-19-0 31-22-0 Donell Sta Opp. A-C-I 24-15-0 46-26-3 39-31-0 33-19-1 34-13-1 52-28-3 33-21-1 30-18-0	204 0 353 1 207 2 379 0 161 1 256 1 393 1 178 0 208 3  Passing- Yds TD 245 2 195 1 495 5 227 2 97 0 295 1	82 490 77 458 73 351 98 616 83 528 61 334 92 744 79 260 79 413  **Monnum  Opp. Total Plays Yds 76 483 70 267 64 571 87 421 62 212 95 468
O 06 MISSOURI* W 37-35 73,393 SECN O 13 TEXAS A&M* L 23-26 76,871 SECN O 27 TENNESSEF* W 27-24 80,614 SECN N 03 at Ole Miss* W 48-44 56,798 SECN N 10 at Florida* L 31-35 82,696 ESPN N 17 CHATTANOOGA W 49-9 72,832 SECNA N 24 at Clemson L 35-56 81,436 ESPN D 01 AKRON W 28-3 53,420 SECNA D 29 Virginia L 0-28 48,263 ABC Belk Bowl    2019   Record: 4-8, 3-5 SEC	86	18 19 19 18 33 29 16 12 <b>Musch</b> <b>5 SC</b> <b>7 FD</b> 15 29 31 11 21 16 16 22 25	47 128 0 18 76 0 40 224 2 37 147 3 61 47 2 42 238 3 25 90 0 38 185 0 20 33 0	35-20-0 249 35-17-1 223 16-11-1 152 32-22-0 363 28-18-1 239 36-29-0 364 50-32-1 510 27-14-2 199 39-17-2 218    Otalins: T.J. Bruns   SC Passing   A-C-I Yds   30-16-2 142 31-25-1 282 57-36-1 324 41-19-1 255 27-15-0 140 32-21-0 155 35-17-0 170 51-28-0 319 31-24-0 235	3 82 3 53 1 56 2 69 4 78 5 75 3 65 0 59 son, Brya g- SC TD Plays 1 61 2 69 2 86 1 65 0 73 1 68 1 68 1 78 8 1 81 2 80	377 299 376 510 386 602 600 384 251  Total Yds 270 775 459 271 387 297 387 397 440	23 46 25 40 23 34 34 50 33 65 17 24 38 55 18 40 28 48 7 24 52 24 52 26 54 29 28 30 43 30 43 31 8 30 20 38 12 29	286 3 105 1 144 1 237 5 367 4 78 0 351 7 82 0 205 1  PARTICLE STATE OF TABLE OF TABL	36-17-2 37-25-0 39-27-0 48-31-0 21-15-0 37-18-1 37-27-0 39-19-0 31-22-0 Donell Sta 	204 0 353 1 207 2 379 0 161 1 256 1 393 1 178 0 208 3  mley , D.J  Passing- Yds TD 245 2 195 1 495 5 227 2 97 0 295 1 200 4 351 3 76 1	82 490 77 458 73 351 98 616 83 528 61 334 92 744 79 260 79 413
O 06 MISSOURI* W 37-35 73,393 SECN O 13 TEXAS A&M* L 23-26 76,871 SECN O 27 TENNESSE* W 27-24 80,614 SECN N 03 at Ole Miss* W 48-44 56,798 SECN N 10 at Florida* L 31-35 82,696 ESPN N 17 CHATTANOOGA W 49-9 72,832 SECNA N 24 at Clemson L 35-56 81,436 ESPN D 01 AKRON W 28-3 53,420 SECNA D 29 Virginia L 0-28 48,263 ABC Belk Bowl  2019 Record: 4-8, 3-5 SEC   Date Opponent W/L Score Att TV A 31 vs N. Carolina*** L 20-24 52,183 ESPN S 07 CHARLESTON SO. W 72-10 70,698 SECN S 14 ALABAMA* L 23-47 81,954 CBS S 21 at Missouri* L 14-34 52,102 SECNA S 28 KENTUCKY* W 24-7 80,828 SECN O 12 at Georgia* (20T) W 20-17 92,746 ESPN O 19 FLORIDA* L 27-38 78,883 ESPN O 26 at Tennessee* L 21-41 87,397 SECN N 02 VANDERBILT* W 24-7 71,945 SECN N 09 APPALACHIAN ST. L 15-20 80,849 ESPN2	86	18 19 19 18 18 33 29 16 12 <b>Musch</b> (s SC FD 15 29 31 11 21 16 16 16 22 25 22	47 128 0 18 76 0 40 224 2 37 147 3 36 147 2 42 238 3 25 90 0 38 185 0 20 33 0	35-20-0 249 35-17-1 223 16-11-1 152 32-22-0 363 28-18-1 239 36-29-0 364 50-32-1 510 27-14-2 199 39-17-2 218  -SC Passing A-C-I Yds 30-16-2 142 31-25-1 282 57-36-1 324 41-19-1 255 27-15-0 140 32-21-0 155 35-17-0 170 51-28-0 319 31-24-0 235 58-32-1 325	3 82 3 53 1 56 2 69 4 78 5 75 3 65 0 59 	377 299 376 510 386 602 600 384 251  Total ( Yds 270 775 459 271 387 297 387 297 387 397 440 346	23 46 25 40 23 34 34 50 33 65 17 24 38 55 18 40 28 48 48 40 40 40 40 40 40 40 40 40 40 40 40 40	286 3 105 1 144 1 237 5 367 4 78 0 351 7 82 0 205 1	36-17-2 37-25-0 39-27-0 48-31-0 21-15-0 37-18-1 37-27-0 39-19-0 31-22-0 Donell Sta F -Opp. A-C-I 24-15-0 46-26-3 39-31-0 33-19-1 34-13-1 52-28-3 33-21-1 30-18-0 21-11-2 16-9-1	204 0 353 1 207 2 379 0 161 1 256 1 393 1 178 0 208 3  Passing- Yds TD 245 2 97 0 295 1 495 5 227 2 97 0 295 1 200 4 376 1 105 0	82 490 77 458 73 351 98 616 83 528 61 334 92 744 79 260 79 413
O 06 MISSOURI*	86	18 19 19 18 33 29 16 12 <b>Musch</b> <b>5 SC</b> <b>7 FD</b> 15 29 31 11 21 16 16 22 25	47 128 0 18 76 0 40 224 2 37 147 3 36 147 2 42 238 3 25 90 0 38 185 0 20 33 0	35-20-0 249 35-17-1 223 16-11-1 152 32-22-0 363 28-18-1 239 36-29-0 364 50-32-1 510 27-14-2 199 39-17-2 218  -SC Passing A-C-I Yds 30-16-2 142 31-25-1 282 57-36-1 324 41-19-1 255 27-15-0 140 32-21-0 155 35-17-0 170 51-28-0 319 31-24-0 235 58-32-1 325 46-19-0 215	3 82 3 53 1 56 2 69 4 78 5 75 3 65 0 59 son, Brya g- SC TD Plays 1 61 2 69 1 65 0 73 1 68 1 78 1 81 2 80 1 81 2 88 0 63	377 299 376 510 386 602 600 384 251  Total ( Yds 270 775 459 271 387 297 387 397 440 346 260	23 46 25 40 23 34 34 50 33 62 17 24 38 55 18 40 28 48 28 48 27 45 20 38 30 43 18 30 20 38 30 43 12 29 21 29 21 21 21 41 27 46	286 3 105 1 144 1 237 5 367 4 82 0 205 1	36-17-2 37-25-0 39-27-0 48-31-0 21-15-0 37-18-1 37-27-0 39-19-0 31-22-0 Donell Sta 7Opp. A-C-1 24-15-0 46-26-3 39-31-0 33-19-1 34-13-1 52-28-3 33-21-1 30-18-0 21-11-2 16-9-1 33-20-0	204 0 353 1 207 2 379 0 161 1 256 1 393 1 178 0 208 3  Passing- Yds TD 245 2 195 1 495 5 227 2 97 0 295 1 200 4 351 3 76 1 105 0 221 1	82 490 77 458 73 351 98 616 83 528 61 334 92 744 79 260 79 413
O 06 MISSOURI* W 37-35 73,393 SECN O 13 TEXAS A&M* L 23-26 76,871 SECN O 27 TENNESSE* W 27-24 80,614 SECN N 03 at Ole Miss* W 48-44 56,798 SECN N 10 at Florida* L 31-35 82,696 ESPN N 17 CHATTANOOGA W 49-9 72,832 SECNA N 24 at Clemson L 35-56 81,436 ESPN D 01 AKRON W 28-3 53,420 SECNA D 29 Virginia L 0-28 48,263 ABC Belk Bowl    Date Opponent W/L Score Att TV A 31 vs N. Carolina*** L 20-24 52,183 ESPN S 07 CHARLESTON SO. W 72-10 70,698 SECN S 14 ALABAMA* L 23-47 81,954 CBS S 21 at Missouri* L 14-34 52,102 SECNA S 28 KENTUCKY* W 24-7 80,828 SECN O 12 at Georgia* (2OT) W 20-17 92,746 ESPN O 26 at Tennessee* L 21-41 87,397 SECN N 02 VANDERBILT* W 24-7 71,945 SECN N 09 APPALACHIAN ST. L 15-20 80,849 ESPN N 16 at Texas A&M* L 6-30 104,957 SECN N 30 CLEMSON L 3-38 80,580 ESPN	86	18 19 19 18 33 29 16 12 <b>Musch</b> 25 <b>SC</b> <b>FD</b> 15 29 31 11 21 16 16 16 22 25 22 15 9	47 128 0 18 76 0 40 224 2 37 147 3 36 147 2 42 238 3 25 90 0 38 185 0 20 33 0	35-20-0 249 35-17-1 223 16-11-1 152 32-22-0 363 28-18-1 239 36-29-0 364 50-32-1 510 27-14-2 199 39-17-2 218  -SC Passing A-C-I Yds 30-16-2 142 31-25-1 282 57-36-1 324 41-19-1 255 27-15-0 140 32-21-0 155 35-17-0 170 51-28-0 319 31-24-0 235 58-32-1 325	3 82 3 53 1 56 2 69 4 78 5 75 3 65 0 59 son, Brya g- SC TD Plays 1 61 2 69 2 86 1 65 0 73 1 68 1 78 1 78 1 85 0 63 0 63	377 299 376 510 386 602 600 384 251  Total Yds 270 775 459 271 387 297 387 387 397 440 346 260 174	23 46 25 40 23 34 34 50 33 65 17 24 38 55 18 40 28 48 48 46 47 47 47 48 48 48 48 48 48 48 48 48 48 48 48 48	286 3 105 1 144 1 237 5 367 4 78 0 351 7 82 0 205 1 205 1 207 1 207 1 208 1 209 1 20	36-17-2 37-25-0 39-27-0 48-31-0 21-15-0 37-18-1 37-27-0 39-19-0 31-22-0 Donell Sta F -Opp. A-C-1 24-15-0 46-26-3 39-31-0 33-19-1 34-13-1 52-28-3 33-21-1 30-18-0 21-11-2 16-9-1 33-20-0 43-28-0	204 0 353 1 207 2 379 0 161 1 393 1 178 0 208 3  Toley, DJ  Passing- Yds TD 245 2 97 0 295 1 495 5 227 2 97 0 295 1 305 4 351 3 76 1 105 0 221 1 316 3	82 490 77 458 73 351 98 616 83 528 61 334 92 744 79 260 79 413  **Monnum  **Opp. Total Plays Yds 76 483 70 267 64 571 87 421 62 212 95 468 63 354 68 485 50 189 57 202 79 540
O 06 MISSOURI* W 37-35 73,393 SECN O 13 TEXAS A&M* L 23-26 76,871 SECN O 27 TENNESSEF* W 27-24 80,614 SECN N 03 at Ole Miss* W 48-44 56,798 SECN N 10 at Florida* L 31-35 82,696 ESPN N 17 CHAITANOOGA W 49-9 72,832 SECNA N 24 at Clemson L 35-56 81,436 ESPN D 01 AKRON W 28-3 53,420 SECNA D 29 Virginia L 0-28 48,263 ABC  Belk Bowl  2019 Record: 4-8, 3-5 SEC   Date Opponent W/L Score Att TV A 31 vs N. Carolina*** L 20-24 52,183 ESPN S 07 CHARLESTON SO. W 72-10 70,698 SECN S 14 ALABAMA* L 23-47 81,954 CBS S 21 at Missouri* L 14-34 52,102 SECNA S 28 KENTUCKY* W 24-7 80,828 SECN O 12 at Georgia* (2OT) W 20-17 92,746 ESPN O 19 FLORIDA* L 21-41 87,397 SECN N 02 VANDERBILT* W 24-7 71,945 SECN N 09 APPALACHIAN ST. L 15-20 80,849 ESPN2 N 16 at Texas A&M* L 6-30 104,957 SECN N 30 CLEMSON L 3-38 80,580 ESPN  2020 Record: 2-8, 2-8 SEC Coach:	86 - 22 60 - 22 60 - 2 66 - 1 68 - 1 50 - 2 50 - 2 50 - 5 50 - 6   Coach: Will  Ranking TMP SC Opp 90 - 6 91 - 6 88 - 2 81 - 6 88 - 3 59 - 9 75 - 6 55 - 6 43 - 6 60 - 3  Will Muschang	18 19 19 18 33 29 16 12 <b>Musch</b> 25 <b>SC</b> <b>FD</b> 15 29 31 11 21 16 16 22 25 22 15 9	47 128 0 18 76 0 40 224 2 37 147 3 36 147 2 42 238 3 25 90 0 38 185 0 20 33 0	35-20-0 249 35-17-1 223 16-11-1 152 32-22-0 363 28-18-1 239 36-29-0 364 50-32-1 510 27-14-2 199 39-17-2 218  -SC Passing A-C-I Yds 30-16-2 142 31-25-1 282 57-36-1 324 41-19-1 255 27-15-0 140 32-21-0 155 35-17-0 170 51-28-0 319 31-24-0 235 58-32-1 325 46-19-0 215 27-16-1 105  ins: Sadarius H	3 82 3 53 1 56 2 69 4 78 5 75 3 65 0 59 son, Brya g- SC TD Plays 1 61 2 69 2 86 1 65 0 73 1 68 1 78 1 78 1 85 0 63 0 53 substitution of the state of the	377 299 376 510 386 602 600 384 251  Total 775 459 271 387 297 387 297 387 397 440 346 260 174  Total	23 46 25 40 23 34 34 50 33 65 17 24 38 55 18 40 28 48  rds, Javo Opp -O <sub>I</sub> FD Att 24 52 24 52 26 54 9 28 30 43 18 30 20 38 12 29 11 41 27 46 30 40 Opp -O <sub>I</sub>	286 3 105 1 144 1 237 5 148 0 351 7 82 0 205 1  Proposition of the state of the sta	36-17-2 37-25-0 39-27-0 48-31-0 21-15-0 37-18-1 37-27-0 39-19-0 31-22-0 Donell Sta F	204 0 353 1 207 2 379 0 161 1 393 1 178 0 208 3  Passing- Yds TD 245 2 195 1 495 5 227 2 97 0 295 1 200 4 351 3 76 1 105 0 221 1 316 3  ii Smith Passing-	82 490 77 458 73 351 98 616 83 528 61 334 92 744 79 260 79 413  . Wonnum  Opp. Total Plays Yds 76 483 70 267 64 571 87 421 62 212 95 468 63 354 68 485 50 189 57 202 79 540 83 527  Opp. Total
O 06 MISSOURI* W 37-35 73,393 SECN O 13 TEXAS A&M* L 23-26 76,871 SECN O 27 TENNESSE* W 27-24 80,614 SECN N 03 at Ole Miss* W 48-44 56,798 SECN N 10 at Florida* L 31-35 82,696 ESPN N 17 CHATTANOOGA W 49-9 72,832 SECNA N 24 at Clemson L 35-56 81,436 ESPN D 01 AKRON W 28-3 53,420 SECNA D 29 Virginia L 0-28 48,263 ABC  Belk Bowl  2019 Record: 4-8, 3-5 SEC   Date Opponent W/L Score Att TV A 31 vs N. Carolina*** L 20-24 52,183 ESPN S 07 CHARLESTON SO. W 72-10 70,698 SECN S 14 ALABAMA* L 23-47 81,954 CBS S 21 at Missouri* L 14-34 52,102 SECNA S 28 KENTUCKY* W 24-7 80,828 SECN O 12 at Georgia* (20T) W 20-17 92,746 ESPN O 19 FLORIDA* L 27-38 78,883 ESPN O 26 at Tennessee* L 21-41 87,397 SECN N 02 VANDERBILT* W 24-7 71,945 SECN N 09 APPALACHIAN ST. L 15-20 80,849 ESPN2 N 16 at Texas A&M* L 6-30 104,957 SECN N 30 CLEMSON L 3-38 80,580 ESPN  2020 Record: 2-8, 2-8 SEC Coach:	86	18 19 19 18 18 33 29 16 12 <b>Musch</b> (s SC <b>PD</b> 15 29 31 11 21 16 16 22 25 22 15 9 <b>pp/Mike</b>	47 128 0 18 76 0 40 224 2 37 147 3 36 147 2 42 238 3 25 90 0 38 185 0 20 33 0	35-20-0 249 35-17-1 223 16-11-1 152 32-22-0 363 28-18-1 239 36-29-0 364 50-32-1 510 27-14-2 199 39-17-2 218  -SC Passing A-C-I Yds 30-16-2 142 31-25-1 282 57-36-1 324 41-19-1 255 27-15-0 140 32-21-0 155 35-17-0 170 51-28-0 319 31-24-0 235 58-32-1 325 46-19-0 215 27-16-1 105  ins: Sadarius H  -SC Passing A-C-I Yds	3 82 3 53 1 56 2 69 4 78 5 75 3 65 0 59 son, Brya g- SC TD Plays 1 61 2 69 2 89 1 65 0 73 1 68 1 65 0 73 1 68 1 85 0 53 1 85 0 63 0 53 successed a second of the second of th	377 299 376 510 386 602 600 384 251  Total ( Yds 270 459 271 387 297 387 397 440 346 260 174  Total ( Yds 270 387 387 397 440 346 260 174	23 46 25 40 23 34 34 50 33 65 17 24 38 55 18 40 28 48  rds, Javo Opp -Op FD Att 24 52 14 24 25 25 26 54 9 28 30 43 18 30 20 38 12 29 11 41 27 46 30 40  Opp -Opp -Op FD Att 24 52 14 52 14 52 15 54 16 54 17 54 18 30 18 30 18 30 18 30 18 30 18 30 18 30 18 30 19 54 10 54 10 54 10 54 10 54 10 54 10 54 10 54 10 54 10 54 10 54 10 54 10 54 10 54 10 54 10 54 10 54 10 54 10 54 10 54 10 54 10 54 10 54 10 54 10 54 10 54 10 54 10 54 10 54 10 54 10 54 10 54 10 54 10 54 10 54 10 54 10 54 10 54 10 54 10 54 10 54 10 54 10 54 10 54 10 54 10 54 10 54 10 54 10 54 10 54 10 54 10 54 10 54 10 54 10 54 10 54 10 54 10 54 10 54 10 54 10 54 10 54 10 54 10 54 10 54 10 54 10 54 10 54 10 54 10 54 10 54 10 54 10 54 10 54 10 54 10 54 10 54 10 54 10 54 10 54 10 54 10 54 10 54 10 54 10 54 10 54 10 54 10 54 10 54 10 54 10 54 10 54 10 54 10 54 10 54 10 54 10 54 10 54 10 54 10 54 10 54 10 54 10 54 10 54 10 54 10 54 10 54 10 54 10 54 10 54 10 54 10 54 10 54 10 54 10 54 10 54 10 54 10 54 10 54 10 54 10 54 10 54 10 54 10 54 10 54 10 54 10 54 10 54 10 54 10 54 10 54 10 54 10 54 10 54 10 54 10 54 10 54 10 54 10 54 10 54 10 54 10 54 10 54 10 54 10 54 10 54 10 54 10 54 10 54 10 54 10 54 10 54 10 54 10 54 10 54 10 54 10 54 10 54 10 54 10 54 10 54 10 54 10 54 10 54 10 54 10 54 10 54 10 54 10 54 10 54 10 54 10 54 10 54 10 54 10 54 10 54 10 54 10 54 10 54 10 54 10 54 10 54 10 54 10 54 10 54 10 54 10 54 10 54 10 54 10 54 10 54 10 54 10 54 10 54 10 54 10 54 10 54 10 54 10 54 10 54 10 54 10 54 10 54 10 54 10 54 10 54 10 54 10 54 10 54 10 54 10 54 10 54 10 54 10 54 10 54 10 54 10 54 10 54 10 54 10 54 10 54 10 54 10 54 10 54 10 54 10 54 10 54 10 54 10 54 10 54 10 54 10 54 10 54 10 54 10 54 10 54 10 54 10 54 10 54 10 54 10 54 10 54 10 54 10 54 10 54 10 54 10 54 10 54 10 54 10 54 10 54 10 54 10 54 10 54 10 54 10 54 10 54 10 54 10 54 10 54 10 54 10 54 10 54 10 54 10 54 10 54 10 54 10 54 10 54 10 54 10 54 10 54 10 54 10 54 10 54 10 54 10 54 10 54 10 54 10 54 10 54 10 54 10 54 10 54 10 54 10 54 10 54 10 54 10 54 10 54 10 54 10 54 10 54 10 54 10 54 10 54 10 54 10 54 10	286 3 105 1 144 1 237 5 367 4 78 0 351 7 82 0 205 1  Ton Kinlaw,  Per Rushing Yds TD 238 0 76 1 194 0 115 1 173 1 154 1 154 1 154 1 154 1 154 1 154 1 154 1 154 1 154 1 154 1 154 1 154 1 154 1 154 1 154 1 154 1 154 1 154 1 154 1 154 1 154 1 154 1 154 1 154 1 154 1 154 1 155 1 156 1 177 1 178 1 178 1 178 1 178 1 178 1 178 1 179 2 179 1 179 1 179 1 179 1 179 1 179 1 179 1 179 1 179 1 179 1 179 1 179 1 179 1 179 1 179 1 179 1 179 1 179 1 179 1 179 1 179 1 179 1 179 1 179 1 179 1 179 1 179 1 179 1 179 1 179 1 179 1 179 1 179 1 179 1 179 1 179 1 179 1 179 1 179 1 179 1 179 1 179 1 179 1 179 1 179 1 179 1 179 1 179 1 179 1 179 1 179 1 179 1 179 1 179 1 179 1 179 1 179 1 179 1 179 1 179 1 179 1 179 1 179 1 179 1 179 1 179 1 179 1 179 1 179 1 179 1 179 1 179 1 179 1 179 1 179 1 179 1 179 1 179 1 179 1 179 1 179 1 179 1 179 1 179 1 179 1 179 1 179 1 179 1 179 1 179 1 179 1 179 1 179 1 179 1 179 1 179 1 179 1 179 1 179 1 179 1 179 1 179 1 179 1 179 1 179 1 179 1 179 1 179 1 179 1 179 1 179 1 179 1 179 1 179 1 179 1 179 1 179 1 179 1 179 1 179 1 179 1 179 1 179 1 179 1 179 1 179 1 179 1 179 1 179 1 179 1 179 1 179 1 179 1 179 1 179 1 179 1 179 1 179 1 179 1 179 1 179 1 179 1 179 1 179 1 179 1 179 1 179 1 179 1 179 1 179 1 179 1 179 1 179 1 179 1 179 1 179 1 179 1 179 1 179 1 179 1 179 1 179 1 179 1 179 1 179 1 179 1 179 1 179 1 179 1 179 1 179 1 179 1 179 1 179 1 179 1 179 1 179 1 179 1 179 1 179 1 179 1 179 1 179 1 179 1 179 1 179 1 179 1 179 1 179 1 179 1 179 1 179 1 179 1 179 1 179 1 179 1 179 1 179 1 179 1 179 1 179 1 179 1 179 1 179 1 179 1 179 1 179 1 179 1 179 1 179 1 179 1 179 1 179 1 179 1 179 1 179 1 179 1 179 1 179 1 179 1 179 1 179 1 179 1 179 1 179 1 179 1 179 1 179 1 179 1 179 1 179 1 179 1 179 1 179 1 179 1 179 1 179 1 179 1 179 1 179 1 179 1 179 1 179 1 179 1 179 1 179 1 179 1 179 1 179 1 179 1 179 1 179 1 179 1 179 1 179 1 179 1 179 1 179 1 179 1 179 1 179 1 179 1 179 1 179 1 179 1 179 1 179 1 179 1 179 1 179 1 179 1 179 1 179 1 179 1 179 1 179 1 179 1 179 1 179 1 179 1 179 1 179 1 179 1 179 1 179 1 179 1	36-17-2 37-25-0 39-27-0 48-31-0 21-15-0 37-18-1 37-27-0 39-19-0 31-22-0 Donell Sta 7-Opp. A-C-I 24-15-0 46-26-3 39-31-0 33-19-1 34-13-1 52-28-3 33-21-1 30-18-0 21-11-2 16-9-1 33-20-0 43-28-0 t Jones, SP	204 0 353 1 207 2 379 0 161 1 256 1 393 1 178 0 208 3  Passing- Yds TD 245 2 1495 5 227 2 97 0 295 1 200 4 351 3 76 1 105 0 221 1 105 0 221 1 316 3  ii Smith  Passing- Yds TD	82 490 77 458 73 351 98 616 83 528 61 334 92 744 79 260 79 413
O 06 MISSOURI* W 37-35 73,393 SECN O 13 TEXAS A&M* L 23-26 76,871 SECN O 27 TENNESSE* W 27-24 80,614 SECN N 03 at Ole Miss* W 48-44 56,798 SECN N 10 at Florida* L 31-35 82,696 ESPN N 17 CHATTANOOGA W 49-9 72,832 SECNA N 24 at Clemson L 35-56 81,436 ESPN D 01 AKRON W 28-3 53,420 SECNA D 29 Virginia L 0-28 48,263 ABC  Belk Bowl  2019 Record: 4-8, 3-5 SEC   Date Opponent W/L Score Att TV A 31 vs N. Carolina*** L 20-24 52,183 ESPN S 07 CHARLESTON SO. W 72-10 70,698 SECN S 14 ALABAMA* L 23-47 81,954 CBS S 21 at Missouri* L 14-34 52,102 SECNA S 28 KENTUCKY* W 24-7 80,828 SECN O 12 at Georgia* (20T) W 20-17 92,746 ESPN O 19 FLORIDA* L 27-38 78,883 ESPN O 26 at Tennessee* L 21-41 87,397 SECN N 02 VANDERBILT* W 24-7 71,945 SECN N 09 APPALACHIAN ST. L 15-20 80,849 ESPN2 N 16 at Texas A&M* L 6-30 104,957 SECN N 30 CLEMSON L 3-38 80,580 ESPN  2020 Record: 2-8, 2-8 SEC Coach:  Date Opponent W/L Score Att TV S 26 TENNESSEE* L 27-31 15,009 SECN	86	18 19 19 18 18 33 29 16 12 <b>Musch</b> (s SC PD 15 29 31 11 21 16 16 22 25 22 15 9 pp/Mike	47 128 0 18 76 0 40 224 2 37 147 3 36 147 2 42 238 3 25 90 0 38 185 0 20 33 0	35-20-0 249 35-17-1 223 16-11-1 152 32-22-0 363 28-18-1 239 36-29-0 364 50-32-1 510 27-14-2 199 39-17-2 218  -SC Passing A-C-I Yds 30-16-2 142 31-25-1 282 57-36-1 324 41-19-1 255 27-15-0 140 32-21-0 155 35-17-0 170 51-28-0 319 31-24-0 235 58-32-1 325 46-19-0 215 27-16-1 105  ins: Sadarius H  -SC Passing A-C-I Yds 39-25-1 290	3 82 3 53 1 56 2 69 4 78 5 75 3 65 0 59 son, Brya g- SC TD Plays 1 81 2 80 1 65 0 73 1 81 2 80 1 65 0 63 0 53 substitution of the state of th	377 299 376 510 386 602 600 384 251  Total (Yds 270 775 459 271 387 297 387 397 440 346 260 174  Total (Yds 379	23 46 25 40 23 34 34 50 33 62 17 24 38 55 18 40 28 48  28 48  29 20 38 30 43 18 30 20 38 12 29 21 41 27 46 30 40  1 Johns  Opp -Opp -Opp FD Att 21 33	286 3 105 1 144 1 237 5 367 4 78 0 351 7 82 0 205 1  To Kinlaw, 107 Rushing 108 109 115 1 113 1 113 1 113 1 113 1 113 1 113 1 113 1 113 1 113 1 113 1 113 1 113 1 113 1 113 1 113 1 113 1 113 1 113 1 113 1 113 1 113 1 113 1 113 1 113 1 113 1 113 1 113 1 113 1 113 1 113 1 113 1 113 1 113 1 113 1 113 1 113 1 113 1 113 1 113 1 113 1 113 1 113 1 113 1 113 1 113 1 113 1 113 1 113 1 113 1 113 1 113 1 113 1 113 1 113 1 113 1 113 1 113 1 113 1 113 1 113 1 113 1 113 1 113 1 113 1 113 1 113 1 113 1 113 1 113 1 113 1 113 1 113 1 113 1 113 1 113 1 113 1 113 1 113 1 113 1 113 1 113 1 113 1 113 1 113 1 113 1 113 1 113 1 113 1 113 1 113 1 113 1 113 1 113 1 113 1 113 1 113 1 113 1 113 1 113 1 113 1 113 1 113 1 113 1 113 1 113 1 113 1 113 1 113 1 113 1 113 1 113 1 113 1 113 1 113 1 113 1 113 1 113 1 113 1 113 1 113 1 113 1 113 1 113 1 113 1 113 1 113 1 113 1 113 1 113 1 113 1 113 1 113 1 113 1 113 1 113 1 113 1 113 1 113 1 113 1 113 1 113 1 113 1 113 1 113 1 113 1 113 1 113 1 113 1 113 1 113 1 113 1 113 1 113 1 113 1 113 1 113 1 113 1 113 1 113 1 113 1 113 1 113 1 113 1 113 1 113 1 113 1 113 1 113 1 113 1 113 1 113 1 113 1 113 1 113 1 113 1 113 1 113 1 113 1 113 1 113 1 113 1 113 1 113 1 113 1 113 1 113 1 113 1 113 1 113 1 113 1 113 1 113 1 113 1 113 1 113 1 113 1 113 1 113 1 113 1 113 1 113 1 113 1 113 1 113 1 113 1 113 1 113 1 113 1 113 1 113 1 113 1 113 1 113 1 113 1 113 1 113 1 113 1 113 1 113 1 113 1 113 1 113 1 113 1 113 1 113 1 113 1 113 1 113 1 113 1 113 1 113 1 113 1 113 1 113 1 113 1 113 1 113 1 113 1 113 1 113 1 113 1 113 1 113 1 113 1 113 1 113 1 113 1 113 1 113 1 113 1 113 1 113 1 113 1 113 1 113 1 113 1 113 1 113 1 113 1 113 1 113 1 113 1 113 1 113 1 113 1 113 1 113 1 113 1 113 1 113 1 113 1 113 1 113 1 113 1 113 1 113 1 113 1 113 1 113 1 113 1 113 1 113 1 113 1 113 1 113 1 113 1 113 1 113 1 113 1 113 1 113 1 113 1 113 1 113 1 113 1 113 1 113 1 113 1 113 1 113 1 113 1 113 1 113 1 113 1 113 1 113 1 113 1 113 1 113 1 113 1 113 1 113 1 113 1 113 1 113 1 113 1 113 1 113 1 113 1 113 1 113 1 113 1 113 1 113 1 113 1 113 1	36-17-2 37-25-0 39-27-0 48-31-0 21-15-0 37-18-1 37-27-0 39-19-0 31-22-0  Donell Sta  - Opp. A-C-I 24-15-0 46-26-3 39-31-0 33-19-1 34-13-1 52-28-3 33-21-1 30-18-0 21-11-2 16-9-1 33-20-0 43-28-0  t Jones, SI Opp. A-C-I 32-20-0	204 0 353 1 207 2 379 0 161 1 256 1 393 1 178 0 208 3  ***  ***  ***  ***  ***  ***  ***	82 490 77 458 73 351 98 616 83 528 61 334 92 744 79 260 79 413  ■ Wonnum  Opp. Total Plays Yds 76 483 70 267 64 571 87 421 62 212 95 468 63 354 68 485 50 189 57 202 79 540 83 527  Opp. Total Plays Yds
O 06 MISSOURI* W 37-35 73,393 SECN O 13 TEXAS A&M* L 23-26 76,871 SECN O 27 TENNESSE* W 27-24 80,614 SECN N 03 at Ole Miss* W 48-44 56,798 SECN N 10 at Florida* L 31-35 82,696 ESPN N 17 CHATTANOOGA W 49-9 72,832 SECNA N 24 at Clemson L 35-56 81,436 ESPN D 01 AKRON W 28-3 53,420 SECNA D 29 Virginia L 0-28 48,263 ABC  Belk Bowl  2019 Record: 4-8, 3-5 SEC   Date Opponent W/L Score Att TV A 31 vs N. Carolina*** L 20-24 52,183 ESPN S 07 CHARLESTON SO. W 72-10 70,698 SECN S 14 ALABAMA* L 23-47 81,954 CBS S 21 at Missouri* L 14-34 52,102 SECNA S 28 KENTUCKY* W 24-7 80,828 SECN O 12 at Georgia* (20T) W 20-17 92,746 ESPN O 19 FLORIDA* L 27-38 78,883 ESPN O 26 at Tennessee* L 21-41 87,397 SECN N 02 VANDERBILT* W 24-7 71,945 SECN N 09 APPALACHIAN ST. L 15-20 80,849 ESPN2 N 16 at Texas A&M* L 6-30 104,957 SECN N 30 CLEMSON L 3-38 80,580 ESPN  2020 Record: 2-8, 2-8 SEC Coach:	86	18 19 19 18 18 33 29 16 12 <b>Musch</b> (s SC <b>PD</b> 15 29 31 11 21 16 16 22 25 22 15 9 <b>pp/Mike</b>	47 128 0 18 76 0 40 224 2 37 147 3 36 147 2 42 238 3 25 90 0 38 185 0 20 33 0	35-20-0 249 35-17-1 223 16-11-1 152 32-22-0 363 28-18-1 239 36-29-0 364 50-32-1 510 27-14-2 199 39-17-2 218  -SC Passing A-C-I Yds 30-16-2 142 31-25-1 282 57-36-1 324 41-19-1 255 27-15-0 140 32-21-0 155 35-17-0 170 51-28-0 319 31-24-0 235 58-32-1 325 46-19-0 215 27-16-1 105  ins: Sadarius H  -SC Passing A-C-I Yds	3 82 3 53 1 56 2 69 4 78 5 75 3 65 0 59 son, Brya g- SC TD Plays 1 61 2 69 2 89 1 65 0 73 1 68 1 65 0 73 1 68 1 85 0 53 1 85 0 63 0 53 successed a second of the second of th	377 299 376 510 386 602 600 384 251  Total ( Yds 270 459 271 387 297 387 397 440 346 260 174  Total ( Yds 270 387 387 397 440 346 260 174	23 46 25 40 23 34 34 50 33 65 17 24 38 55 18 40 28 48  rds, Javo Opp -Op FD Att 24 52 14 24 25 25 26 54 9 28 30 43 18 30 20 38 12 29 11 41 27 46 30 40  Opp -Opp -Op FD Att 24 52 14 52 14 52 15 54 16 54 17 54 18 30 18 30 18 30 18 30 18 30 18 30 18 30 18 30 19 54 10 54 10 54 10 54 10 54 10 54 10 54 10 54 10 54 10 54 10 54 10 54 10 54 10 54 10 54 10 54 10 54 10 54 10 54 10 54 10 54 10 54 10 54 10 54 10 54 10 54 10 54 10 54 10 54 10 54 10 54 10 54 10 54 10 54 10 54 10 54 10 54 10 54 10 54 10 54 10 54 10 54 10 54 10 54 10 54 10 54 10 54 10 54 10 54 10 54 10 54 10 54 10 54 10 54 10 54 10 54 10 54 10 54 10 54 10 54 10 54 10 54 10 54 10 54 10 54 10 54 10 54 10 54 10 54 10 54 10 54 10 54 10 54 10 54 10 54 10 54 10 54 10 54 10 54 10 54 10 54 10 54 10 54 10 54 10 54 10 54 10 54 10 54 10 54 10 54 10 54 10 54 10 54 10 54 10 54 10 54 10 54 10 54 10 54 10 54 10 54 10 54 10 54 10 54 10 54 10 54 10 54 10 54 10 54 10 54 10 54 10 54 10 54 10 54 10 54 10 54 10 54 10 54 10 54 10 54 10 54 10 54 10 54 10 54 10 54 10 54 10 54 10 54 10 54 10 54 10 54 10 54 10 54 10 54 10 54 10 54 10 54 10 54 10 54 10 54 10 54 10 54 10 54 10 54 10 54 10 54 10 54 10 54 10 54 10 54 10 54 10 54 10 54 10 54 10 54 10 54 10 54 10 54 10 54 10 54 10 54 10 54 10 54 10 54 10 54 10 54 10 54 10 54 10 54 10 54 10 54 10 54 10 54 10 54 10 54 10 54 10 54 10 54 10 54 10 54 10 54 10 54 10 54 10 54 10 54 10 54 10 54 10 54 10 54 10 54 10 54 10 54 10 54 10 54 10 54 10 54 10 54 10 54 10 54 10 54 10 54 10 54 10 54 10 54 10 54 10 54 10 54 10 54 10 54 10 54 10 54 10 54 10 54 10 54 10 54 10 54 10 54 10 54 10 54 10 54 10 54 10 54 10 54 10 54 10 54 10 54 10 54 10 54 10 54 10 54 10 54 10 54 10 54 10 54 10 54 10 54 10 54 10 54 10 54 10 54 10 54 10 54 10 54 10 54 10 54 10 54 10 54 10 54 10 54 10 54 10 54 10 54 10 54 10 54 10 54 10 54 10 54 10 54 10 54 10 54 10 54 10 54 10 54 10 54 10 54 10 54 10 54 10 54 10 54 10 54 10 54 10 54 10 54 10 54 10 54 10 54 10 54 10 54 10 54 10 54 10 54 10 54 10 54 10 54 10 54 10 54 10 54 10 54 10 54 10 54 10 54 10 54 10 54 10 54 10 54 10 54 10 54 10 54 10	286 3 105 1 144 1 237 4 367 4 78 0 351 7 82 0 205 1  Print Kinlaw, Print	36-17-2 37-25-0 39-27-0 48-31-0 21-15-0 37-18-1 37-27-0 39-19-0 31-22-0 Donell Sta Opp. A-C-I 24-15-0 46-26-3 39-31-0 33-19-1 34-13-1 52-28-3 33-21-1 30-18-0 21-11-2 16-9-1 33-20-0 43-28-0 t Jones, SP Opp. A-C-I 32-20-0 29-21-1	204 0 353 1 207 2 379 0 161 1 256 1 393 1 178 0 208 3  Passing- Yds TD 245 2 97 0 295 1 295 1 200 4 351 3 76 1 105 0 221 1 316 3 31 Smith  Passing- Tyds TD 261 1 268 4	82 490 77 458 73 351 98 616 83 528 61 334 92 744 79 260 79 413
O 06 MISSOURI* W 37-35 73,393 SECN O 13 TEXAS A&M* L 23-26 76,871 SECN O 27 TENNESSEE* W 27-24 80,614 SECN N 03 at Ole Miss* W 48-44 56,798 SECN N 10 at Florida* L 31-35 82,696 ESPN N 17 CHATTANOOGA W 49-9 72,832 SECNA N 24 at Clemson L 35-56 81,436 ESPN D 01 AKRON W 28-3 53,420 SECNA D 29 Virginia L 0-28 48,263 ABC  Belk Bowl  2019 Record: 4-8, 3-5 SEC   Date Opponent W/L Score Att TV A 31 vs N. Carolina*** L 20-24 52,183 ESPN S 07 CHARLESTON SO. W 72-10 70,698 SECN S 14 ALABAMA* L 23-47 81,954 CBS S 21 at Missouri* L 14-34 52,102 SECNA S 28 KENTUCKY* W 24-7 80,828 SECN O 12 at Georgia* (2OT) W 20-17 92,746 ESPN O 19 FLORIDA* L 27-38 78,883 ESPN O 26 at Tennessee* L 21-41 87,397 SECN N 02 VANDERBILT* W 24-7 71,945 SECN N 09 APPALACHIAN ST. L 15-20 80,849 ESPN2 N 16 at Texas A&M* L 6-30 104,957 SECN N 30 CLEMSON L 3-38 80,580 ESPN  2020 Record: 2-8, 2-8 SEC Coach:  Date Opponent W/L Score Att TV S 26 TENNESSEE* L 27-31 15,009 SECN O 13 at Florida* L 24-38 15,120 ESPN O 10 at Vanderbilt* W 41-7 1,288 SECN O 17 AUBURN* W 30-22 15,766 ESPN	86	18   19   19   18   33   29   16   12	47 128 0 18 76 0 40 224 2 37 147 3 36 147 2 25 90 0 38 185 0 20 33 0	35-20-0 249 35-17-1 223 16-11-1 152 32-22-0 363 28-18-1 239 36-29-0 364 50-32-1 510 27-14-2 199 39-17-2 218     Ottains: T.J. Bruns:   A-C-I Yds:   A-C-I Yds:   30-16-2 142 31-25-1 282 57-36-1 324 41-19-1 255 27-15-0 140 32-21-0 155 35-17-0 170 51-28-0 319 31-24-0 235 58-32-1 325 46-19-0 215 27-16-1 105   Ins: Sadarius H   A-C-I Yds:   A-C-I Yds:   A-C-I Yds:   39-25-1 290   47-28-0 212	3 82 3 53 1 56 2 69 4 78 5 75 3 65 0 59  son, Brya g SC TD Plays 1 61 2 69 2 86 1 65 0 73 1 68 1 85 0 73 1 88 1 88 1 88 1 88 1 88 1 88 1 88 1 8	377 299 376 510 386 602 600 384 251  Total (795 459 271 387 297 387 397 440 346 260 174  Total (795 479 387 397 497 387 397 497 387 397 497 387 397 497 387 397 490 397 490 397 397 490 397 397 490 397 397 490 397 397 490 397 397 397	23 46 25 40 23 34 34 50 33 65 17 24 38 55 18 40 28 48  rds, Javo Opp -Ol FD Att 24 52 26 54 25 26 26 54 27 46 30 43 12 29 11 41 27 46 30 40  d Johns Opp -Ol FD Att 21 33 27 36	286 3 105 1 144 1 237 5 144 1 237 7 82 0 351 7 82 0 205 1  Properties 1 115 1 115 1 115 1 115 1 115 1 115 1 115 1 115 1 115 1 115 1 115 1 115 1 115 1 115 1 115 1 115 1 115 1 115 1 115 1 115 1 115 1 115 1 115 1 115 1 115 1 115 1 115 1 115 1 115 1 115 1 115 1 115 1 115 1 115 1 115 1 115 1 115 1 115 1 115 1 115 1 115 1 115 1 115 1 115 1 115 1 115 1 115 1 115 1 115 1 115 1 115 1 115 1 115 1 115 1 115 1 115 1 115 1 115 1 115 1 115 1 115 1 115 1 115 1 115 1 115 1 115 1 115 1 115 1 115 1 115 1 115 1 115 1 115 1 115 1 115 1 115 1 115 1 115 1 115 1 115 1 115 1 115 1 115 1 115 1 115 1 115 1 115 1 115 1 115 1 115 1 115 1 115 1 115 1 115 1 115 1 115 1 115 1 115 1 115 1 115 1 115 1 115 1 115 1 115 1 115 1 115 1 115 1 115 1 115 1 115 1 115 1 115 1 115 1 115 1 115 1 115 1 115 1 115 1 115 1 115 1 115 1 115 1 115 1 115 1 115 1 115 1 115 1 115 1 115 1 115 1 115 1 115 1 115 1 115 1 115 1 115 1 115 1 115 1 115 1 115 1 115 1 115 1 115 1 115 1 115 1 115 1 115 1 115 1 115 1 115 1 115 1 115 1 115 1 115 1 115 1 115 1 115 1 115 1 115 1 115 1 115 1 115 1 115 1 115 1 115 1 115 1 115 1 115 1 115 1 115 1 115 1 115 1 115 1 115 1 115 1 115 1 115 1 115 1 115 1 115 1 115 1 115 1 115 1 115 1 115 1 115 1 115 1 115 1 115 1 115 1 1 1 1	36-17-2 37-25-0 39-27-0 48-31-0 21-15-0 37-18-1 37-27-0 39-19-0 31-22-0 Donell Sta F	204 0 353 1 207 2 379 0 161 1 393 1 178 0 208 3  Toley, DJ  Passing- Yds TD 245 2 195 1 495 5 227 2 97 0 295 1 200 4 351 3 76 1 105 0 221 1 316 3  ii Smith  Passing- Yds TD 261 1 261 1 261 4 173 1 272 1	82 490 77 458 73 351 98 616 83 528 61 334 92 744 79 260 79 413
O 06 MISSOURI* W 37-35 73,393 SECN O 13 TEXAS A&M* L 23-26 76,871 SECN O 27 TENNESSEE* W 27-24 80,614 SECN N 03 at Ole Miss* W 48-44 56,798 SECN N 10 at Florida* L 31-35 82,696 ESPN N 17 CHATTANOOGA W 49-9 72,832 SECNA N 24 at Clemson L 35-56 81,436 ESPN D 01 AKRON W 28-3 53,420 SECNA D 29 Virginia L 0-28 48,263 ABC  Belk Bowl    2019 Record: 4-8, 3-5 SEC	86	18 19 19 18 33 29 16 12 <b>Musch</b> (s SC FD 15 29 31 11 21 16 16 22 25 22 15 9 pp/Mike (s SC P FD 22 25 22 15 9	47 128 0 18 76 0 40 224 2 37 147 3 36 147 2 42 238 3 25 90 0 38 185 0 20 33 0	35-20-0 249 35-17-1 223 16-11-1 152 32-22-0 363 28-18-1 239 36-29-0 364 50-32-1 510 27-14-2 199 39-17-2 218  -SC Passing A-C-I Yds 30-16-2 142 31-25-1 282 57-36-1 324 41-19-1 255 27-15-0 140 32-21-0 155 35-17-0 170 51-28-0 319 31-24-0 235 58-32-1 325 46-19-0 215 27-16-1 105 ins: Sadarius H  -SC Passing A-C-I Yds 39-25-1 290 47-28-0 212 24-16-0 196 24-15-1 144 22-12-1 234	3 82 3 53 1 56 2 69 4 78 5 75 3 65 0 59  son, Brya g- SC TD Plays 1 61 2 89 1 65 0 73 1 68 1 78 1 85 0 63 0 53  sutcherse g- SC TD Plays 1 78 2 80 1 65 0 73 1 78 2 80 1 78 1 78 1 78 1 78 1 85 0 63 0 53	377 299 376 510 386 602 600 384 251  Total 775 459 271 387 297 387 397 440 346 260 174  Total 74s 379 329 485 297 403	23 46 25 40 23 34 34 50 33 65 17 24 38 55 18 40 28 48  rds, Javo Opp -Op FD Att 24 52 26 54 9 28 30 43 18 30 20 38 12 29 11 41 27 46 30 40  d Johnso Opp -Op FD Att 21 33 18 24 15 33 18 24 27 36 29 54	286 3 105 1 144 1 237 5 367 4 78 0 351 7 82 0 205 1  Ton Kinlaw,  PP Rushing Yds TD 238 0 72 0 76 1 194 0 115 1 175 1 154 1 154 1 154 1 154 1 154 1 154 1 154 1 154 1 154 1 154 1 154 1 154 1 154 1 155 1 154 1 155 1 154 1 155 1 155 1 155 T 156 T 157 T 158 T 15	36-17-2 37-25-0 39-27-0 48-31-0 21-15-0 37-18-1 37-27-0 39-19-0 31-22-0  Donell Sta  - Opp. A-C-I 24-15-0 46-26-3 39-31-0 33-19-1 34-13-1 52-28-3 33-21-1 30-18-0 21-11-2 16-9-1 33-20-0 43-28-0  t Jones, SF - Opp. A-C-I 32-20-0 29-21-1 27-18-1 47-24-3 21-17-1	204 0 353 1 207 2 379 0 161 1 256 1 393 1 178 0 208 3  Passing- Yds TD 245 2 97 0 295 1 297 0 295 1 200 4 351 3 76 1 105 0 221 1 316 3  ii Smith  Passing- Yds TD 261 1 268 4 1173 1 272 1 265 2	82 490 77 458 73 351 98 616 83 528 61 334 92 744 79 260 79 413
O 06 MISSOURI* W 37-35 73,393 SECN O 13 TEXAS A&M* L 23-26 76,871 SECN O 27 TENNESSE* W 27-24 80,614 SECN N 03 at Ole Miss* W 48-44 56,798 SECN N 10 at Florida* L 31-35 82,696 ESPN N 17 CHATTANOOGA W 49-9 72,832 SECNA N 24 at Clemson L 35-56 81,436 ESPN D 01 AKRON W 28-3 53,420 SECNA D 29 Virginia L 0-28 48,263 ABC Belk Bowl  2019 Record: 4-8, 3-5 SEC   Date Opponent W/L Score Att TV A 31 vs N. Carolina*** L 20-24 52,183 ESPN S 07 CHARLESTON SO. W 72-10 70,698 SECN S 14 ALABAMA* L 23-47 81,954 CBS S 21 at Missouri* L 14-34 52,102 SECNA S 28 KENTUCKY* W 24-7 80,828 SECN O 12 at Georgia* (20T) W 20-17 92,746 ESPN O 19 FLORIDA* L 27-38 78,883 ESPN O 26 at Tennessee* L 21-41 87,397 SECN N 02 VANDERBILT* W 24-7 71,945 SECN N 09 APPALACHIAN ST. L 15-20 80,849 ESPN2 N 16 at Texas A&M* L 6-30 104,957 SECN N 30 CLEMSON L 3-38 80,580 ESPN  2020 Record: 2-8, 2-8 SEC Coach:  Date Opponent W/L Score Att TV S 26 TENNESSEE* L 27-31 15,009 SECN O 10 at Vanderbilt* W 41-7 1,288 SECN O 17 AUBURN* W 30-22 15,766 ESPN O 24 at LSU* L 24-52 21,855 ESPN O 77 AUBURN* W 30-22 15,766 ESPN O 24 at LSU* L 24-52 21,855 ESPN N 07 TEXAS A&M* L 3-48 16,253 ESPN	86	18 19 19 18 18 33 29 16 12  Musch s SC FD 15 29 31 11 16 16 22 25 22 15 9  p/Mike s SC FD 22 25 18 20 17 9	47 128 0 18 76 0 40 224 2 37 147 3 36 147 2 42 238 3 25 90 0 38 185 0 20 33 0	35-20-0 249 35-17-1 223 16-11-1 152 32-22-0 363 28-18-1 239 36-29-0 364 50-32-1 510 27-14-2 199 39-17-2 218  -SC Passing A-C-I Yds 30-16-2 142 31-25-1 282 57-36-1 324 41-19-1 255 27-15-0 140 32-21-0 155 35-17-0 170 51-28-0 319 31-24-0 235 58-32-1 325 46-19-0 215 27-16-1 105 ins: Sadarius H  -SC Passing A-C-I Yds 39-25-1 290 47-28-0 212 24-16-0 196 24-15-1 144 22-12-1 234 28-12-2 100	3 82 3 53 1 56 2 69 4 78 5 75 3 65 0 59  son, Brya g- SC TD Plays 1 61 2 69 6 1 65 0 73 1 68 1 78 1 81 2 88 0 63 0 53  lutchersc g- SC TD Plays 1 78 1 81 2 88 0 63 0 53	377 299 376 510 386 602 600 384 251  Total ( Yds 270 775 459 271 387 297 387 397 440 346 260 174  Total ( Yds 379 379 485 379 329 485 297 403 150	23 46 25 40 23 34 34 50 33 62 17 24 38 55 18 40 28 48  28 48  29 52 6 54 9 28 30 43 18 30 20 38 12 29 11 41 27 46 30 40  1 Johnso  Opp -Op FD Att 21 33 18 24 15 33 27 36 29 54 26 45	286 3 105 1 144 1 237 5 367 4 78 0 351 7 82 0 205 1	36-17-2 37-25-0 39-27-0 48-31-0 21-15-0 37-18-1 37-27-0 39-19-0 31-22-0  Donell Sta 2-Opp. A-C-I 24-15-0 46-26-3 39-31-0 33-19-1 34-13-1 52-28-3 33-21-1 30-18-0 21-11-2 16-9-1 33-20-0 43-28-0 t Jones, SPOpp. A-C-I 32-20-0 29-21-1 27-18-1 47-24-3 21-17-1 27-17-0	204 0 353 1 207 2 379 0 161 1 256 1 393 1 178 0 208 3	82 490 77 458 73 351 98 616 83 528 61 334 92 744 79 260 79 413
O 06 MISSOURI* W 37-35 73,393 SECN O 13 TEXAS A&M* L 23-26 76,871 SECN O 27 TENNESSEE* W 27-24 80,614 SECN N 03 at Ole Miss* W 48-44 56,798 SECN N 10 at Florida* L 31-35 82,696 ESPN N 17 CHATTANOOGA W 49-9 72,832 SECNA N 24 at Clemson L 35-56 81,436 ESPN D 01 AKRON W 28-3 53,420 SECNA D 29 Virginia L 0-28 48,263 ABC    Date Opponent W/L Score Att TV A 31 vs N. Carolina*** L 20-24 52,183 ESPN S 07 CHARLESTON SO. W 72-10 70,698 SECN S 14 ALABAMA* L 23-47 81,954 CBS S 21 at Missouri* L 14-34 52,102 SECNA S 28 KENTUCKY* W 24-7 80,828 SECN O 12 at Georgia* (2OT) W 20-17 92,746 ESPN O 19 FLORIDA* L 27-38 78,883 ESPN O 26 at Tennessee* L 21-41 87,397 SECN N 02 VANDERBILT* W 24-7 71,945 SECN N 02 VANDERBILT* W 24-7 71,945 SECN N 16 at Texas A&M* L 6-30 104,957 SECN N 30 CLEMSON L 3-38 80,580 ESPN    Date Opponent W/L Score Att TV   S 26 TENNESSEE* L 27-31 15,009 SECN   O 30 at Florida* L 24-38 15,120 ESPN   O 10 at Vanderbilt* W 41-7 1,288 SECN   O 17 AUBURN* W 30-22 15,766 ESPN   O 14 at Usu* L 24-52 21,855 ESPN   N 14 at Ole Miss* L 42-59 13,596 SECN   N 15 SECN   N 16 at Texas A&M* L 3-48 16,253 ESPN   N 17 TEXAS A&M* L 3-48 16,253 ESPN   N 14 at Ole Miss* L 42-59 13,596 SECN	86	18 19 19 18 18 33 29 16 12 <b>Musch</b> <b>SSC</b> <b>FD</b> 15 29 31 11 21 6 16 22 25 22 15 9 <b>PP/Mike</b> <b>SSC</b> <b>PP/Mike</b> <b>SSC</b> <b>PP/Mike</b> <b>SSC</b> <b>PP/Mike</b> <b>SSC</b> <b>PP/Mike</b> <b>SSC</b> <b>PP/Mike</b> <b>SSC</b> <b>PP/Mike</b> <b>SSC</b> <b>PP/Mike</b> <b>SSC</b> <b>PP/Mike</b> <b>SSC</b> <b>PP/Mike</b> <b>SSC</b> <b>PP/Mike</b> <b>SSC</b> <b>PP/Mike</b> <b>SSC</b> <b>PP/Mike</b> <b>SSC</b> <b>PP/Mike</b> <b>SSC</b> <b>PP/Mike</b> <b>SSC</b> <b>PP/Mike</b> <b>SSC</b> <b>PP/Mike</b> <b>SSC</b> <b>PP/Mike</b> <b>SSC</b> <b>PP/Mike</b> <b>SSC</b> <b>PP/Mike</b> <b>SSC</b> <b>PP/Mike</b> <b>SSC</b> <b>PP/Mike</b> <b>SSC</b> <b>PP/Mike</b> <b>SSC</b> <b>PP/Mike</b> <b>SSC</b> <b>PP/Mike</b> <b>SSC</b> <b>PP/Mike</b> <b>SSC</b> <b>PP/Mike</b> <b>SSC</b> <b>PP/Mike</b> <b>SSC</b> <b>PP/Mike</b> <b>SSC</b> <b>PP/Mike</b> <b>SSC</b> <b>PP/Mike</b> <b>SSC</b> <b>PP/Mike</b> <b>SSC</b> <b>PP/Mike</b> <b>SSC</b> <b>PP/Mike</b> <b>SSC</b> <b>PP/Mike</b> <b>SSC</b> <b>PP/Mike</b> <b>SSC</b> <b>PP/Mike</b> <b>SSC</b> <b>PP/Mike</b> <b>SSC</b> <b>PP/Mike</b> <b>SSC</b> <b>PP/Mike</b> <b>SSC</b> <b>PP/Mike</b> <b>SSC</b> <b>PP/Mike</b> <b>SSC</b> <b>PP/Mike</b> <b>SSC</b> <b>PP/Mike</b> <b>SSC</b> <b>PP/Mike</b> <b>SSC</b> <b>PP/Mike</b> <b>SSC</b> <b>PP/Mike</b> <b>SSC</b> <b>PP/Mike</b> <b>SSC</b> <b>PP/Mike</b> <b>SSC</b> <b>PP/Mike</b> <b>SSC</b> <b>PP/Mike</b> <b>SSC</b> <b>PP/Mike</b> <b>SSC</b> <b>PP/Mike</b> <b>SSC</b> <b>PP/Mike</b> <b>SSC</b> <b>PP/Mike</b> <b>SSC</b> <b>PP/Mike</b> <b>SSC</b> <b>PP/Mike</b> <b>SSC</b> <b>PP/Mike</b> <b>SSC</b> <b>PP/Mike</b> <b>SSC</b> <b>PP/Mike</b> <b>SSC</b> <b>PP/Mike</b> <b>SSC</b> <b>PP/Mike</b> <b>SSC</b> <b>PP/Mike</b> <b>SSC</b> <b>PP/Mike</b> <b>SSC</b> <b>PP/Mike</b> <b>SSC</b> <b>PP/Mike</b> <b>SSC</b> <b>PP/Mike</b> <b>SSC</b> <b>PP/Mike</b> <b>SSC</b> <b>PP/Mike</b> <b>SSC</b> <b>PP/Mike</b> <b>SSC</b> <b>PP/Mike</b> <b>SSC</b> <b>PP/Mike</b> <b>SSC</b> <b>PP/Mike</b> <b>SSC</b> <b>PP/Mike</b> <b>SSC</b> <b>PP/Mike</b> <b>SSC</b> <b>PP/Mike</b> <b>SSC</b> <b>PP/Mike</b> <b>SSC</b> <b>PP/Mike</b> <b>SSC</b> <b>PP/Mike</b> <b>SSC</b> <b>PP/Mike</b> <b>SSC</b> <b>PP/Mike</b> <b>SSC</b> <b>PP/Mike</b> <b>SSC</b> <b>PP/Mike</b> <b>SSC</b> <b>PP/Mike</b> <b>SSC</b> <b>PP/Mike</b> <b>SSC</b> <b>PP/Mike</b> <b>SSC</b> <b>PP/Mike</b> <b>SSC</b> <b>PP/Mike</b> <b>SSC</b> <b>SSC</b> <b>SSC</b> <b>SSC</b> <b>SSC</b> <b>SSC</b> <b>SSC</b> <b>SSC</b> <b>SSC</b> <b>SSC</b> <b>SSC</b> <b>SSC</b> <b>SSC</b> <b>SSC</b> <b>SSC</b> <b>SSC</b> <b>SSC</b> <b>SSC</b> <b>SSC</b> <b>SSC</b> <b>SSC</b> <b>SSC</b> <b>SSC</b> <b>SSC</b> <b>SSC</b> <b>SSC</b> <b>SSC</b> <b>SSC</b> <b>SSC</b> <b>SSC</b> <b>SSC</b> <b>SSC</b> <b>SSC</b> <b>SSC</b> <b>SSC</b> <b>SSC</b> <b>SSC</b> <b>SSC</b> <b>SSC</b> <b>SSC</b> <b>SSC</b> <b>SSC</b> <b>SSC</b> <b>SSC</b> <b>SSC</b> <b>SSC</b> <b>SSC</b> <b>SSC</b> <b>SSC</b> <b>SSC</b> <b>SSC</b> <b>SSC</b> <b>SSC</b> <b>SSC</b> <b>SSC</b> <b>SSC</b> <b>SSC</b> <b>SSC</b> <b>SSC</b> <b>SSC</b> <b>SSC</b> <b>SSC</b> <b>SSC</b> <b>SSC</b> <b>SSC</b> <b>SSC</b> <b>SSC</b> <b>SSC</b> <b>SSC</b> <b>SSC</b> <b>SSC</b> <b>SSC</b> <b>SSC</b> <b>SSC</b> <b>SSC</b> <b>SSC</b> <b>SSC</b> <b>SSC</b> <b>SSC</b> <b>SSC</b> <b>SSC</b> <b>SSC</b> <b>SSC</b> <b>SSC</b> <b>SSC</b> <b>SSC</b> <b>SSC</b> <b>SSC</b> <b>SSC</b> <b>SSC</b> <b>SSC</b> <b>SSC</b> <b>SSC</b> <b>SSC</b>	47 128 0 18 76 0 40 224 2 37 147 3 36 147 2 42 238 3 25 90 0 38 185 0 20 33 0	35-20-0 249 35-17-1 223 16-11-1 152 32-22-0 363 28-18-1 239 36-29-0 364 50-32-1 510 27-14-2 199 39-17-2 218     Otalins: T.J. Bruns:   A-C-I Yds:   30-16-2 142 31-25-1 282 57-36-1 324 41-19-1 255 27-15-0 140 32-21-0 155 35-17-0 170 51-28-0 319 31-24-0 235 58-32-1 325 46-19-0 215 27-16-1 105   Ins: Sadarius H   A-CI Yds:   39-25-1 290 47-28-0 212 24-16-0 196 24-15-1 144 22-12-1 234 28-12-2 100 29-17-1 230	3 82 3 53 1 56 2 69 4 78 5 75 3 65 0 59 son, Brya g- SC TD Plays 1 65 0 73 1 65 0 73 1 81 2 80 1 85 0 63 1 85 3 0 63 3 1 67 1 74 2 83 0 63 1 77 1 74 2 83 0 63 1 67 1 67 1 67 1 67 1 67 1 67	377 299 376 510 386 602 600 384 251  Total (795 459 271 387 297 387 397 440 346 260 174  Total (795 459 271 387 397 440 346 260 174  Total (795 459 271 387 397 440 346 260 174  Total (795 459 329 485 297 403 3150 548	23 46 25 40 23 34 34 50 33 62 17 24 38 55 18 40 28 48  rds, Javo  Opp -O <sub>I</sub> FD Att 24 52 24 52 14 24 25 25 26 54 9 28 31 8 30 20 38 11 41 27 46 30 40  d Johnso  Opp -O <sub>I</sub> FD Att 27 36 46 31 8 32 27 36 20 54 21 33 31 8 24 31 33 31 48	286 3 105 1 144 1 237 4 367 4 78 0 351 7 82 0 205 1 205 1 218 0 218 0 238 0 72 0 76 1 194 0 113 1 113 0 97 1 1134 0 113 0 97 1 131 2 211 2 201 Enres 211 2 201 Enres 211 2 201 Enres 211 2 201 Enres 211 2 211 2 211 2 211 2 211 2 211 2 211 2 211 2 211 2 211 2 211 2 211 2 211 2 211 2 211 2 211 2 211 2 211 2 211 2 211 2 211 2 211 2 211 2 211 2 211 2 211 2 211 2 211 2 211 2 211 2 211 2 211 3 3 2 4 3 3 2 4 3 3 2 4 3 3 2 4 3 3 2 4 3 3 2 4 3 3 2 4 3 3 2 4 3 3 2 4 3 2 4 3 3 2 4 3 2 4 3 2 4 3 2 4 3 2 4 3 2 4 3 2 4 3 3 2 4 3 2 4 3 2 4 3 2 4 3 2 4 3 2 4 3 2 4 3 2 4 3 2 4 3 2 4 3 2 4 3 2 4 3 2 4 3 2 4 3 2 4 3 2 4 3 2 4 3 2 4 3 2 4 3 2 4 3 2 4 3 2 4 3 2 4 3 2 4 3 2 4 3 2 4 3 2 4 3 2 4 3 2 4 3 2 4 3 2 4 3 2 4 3 2 4 3 2 4 3 2 4 3 2 4 3 2 4 3 2 4 3 2 4 3 2 4 3 2 4 3 2 4 3 2 4 3 2 4 3 2 4 3 2 4 3 2 4 3 2 4 3 2 4 3 2 4 3 2 4 3 2 4 3 2 4 3 2 4 3 2 4 3 2 4 3 2 4 3 2 4 3 2 4 3 2 4 3 2 4 3 2 4 3 2 4 3 2 4 3 2 4 3 2 4 3 2 4 3 2 4 3 2 4 3 2 4 3 2 4 3 2 4 3 2 4 3 2 4 3 2 4 3 2 4 3 2 4 3 2 4 3 2 4 3 2 4 3 2 4 3 2 4 3 2 4 3 2 4 3 2 4 3 2 4 3 2 4 3 2 4 3 2 4 3 2 4 3 2 4 3 2 4 3 2 4 3 2 4 3 2 4 3 2 4 3 2 4 3 2 4 3 2 4 3 2 4 3 2 4 3 2 4 3 2 4 3 2 4 3 2 4 3 2 4 3 2 4 3 2 4 3 2 4 3 2 4 3 2 4 3 2 4 3 2 4 3 2 4 3 2 4 3 2 4 3 2 4 3 2 4 3 2 4 3 2 4 3 2 4 3 2 4 3 2 4 3 2 4 3 2 4 3 2 4 3 2 4 3 2 4 3 2 4 3 2 4 3 2 4 3 2 4 3 2 4 3 2 4 3 2 4 3 2 4 3 2 4 3 2 4 3 2 4 3 2 4 3 2 4 3 2 4 3 2 4 3 2 4 3 2 4 3 2 4 3 2 4 3 2 4 3 2 4 3 2 4 3 2 4 3 2 4 3 2 4 3 2 4 3 2 4 3 2 4 3 2 4 3 2 4 3 2 4 3 2 4 3 2 4 3 2 4 3 2 4 3 2 4 3 2 4 3 2 4 3 2 4 3 2 4 3 2 4 3 2 4 3 2 4 3 2 4 3 2 4 3 2 4 3 2 4 3 2 4 3 2 4 3 2 4 3 2 4 3 2 4 3 2 4 3 2 4 3 2 4 3 2 4 3 2 4 3 2 4 3 2 4 3 2 4 3 2 4 3 2 4 3 2 4 3 2 4 3 2 4 3 2 4 3 2 4 3 2 4 3 2 4 3 2 4 3 2 4 3 2 4 3 2 4 3 2 4 3 2 4 3 2 4 3 2 4 3 2 4 3 2 4 3 2 4 3 2 4 3 2 4 3 2 4 3 2 4 3 2 4 3 2 4 3 2 4 3 2 4 3 2 4 3 2 4 3 2 4 3 2 4 3 2 4 3 2 4 3 2 4 3 2 4 3 2 4 3 2 4 3 2 4 3 2 4 3 2 4 3 2 4 3 2 4 3 2 4 3 2 4 3 2 4 3 2 4 3 2 4 3 2 4 3 2 4 3 2 4 3 2 4 3 2 4 3 2 4 3 2 4 3 2 4 3 2 4 3 2 4 3 2 4 3 2 4 3 2 4 3 2 4 3 2 4 3 2 4 3 2 4 3 2 4 3 2 4 3 2 4	36-17-2 37-25-0 39-27-0 48-31-0 21-15-0 37-18-1 37-27-0 39-19-0 31-22-0 Donell Sta Opp. A-C-I 24-15-0 46-26-3 39-31-0 33-19-1 52-28-3 33-21-1 30-18-0 21-11-2 16-9-1 33-20-0 43-28-0 t Jones, SP Opp. A-C-I 32-20-0 29-21-1 27-18-1 47-24-3 21-17-1 27-17-0 32-28-0	204 0 353 1 207 2 379 0 161 1 256 1 393 1 178 0 208 3  Passing- Yds TD 245 2 195 1 495 5 227 2 97 0 295 1 105 0 221 1 105 0 221 1 316 3 376 1 105 0 221 1 316 3 316 3 31 Smith  Passing- Yds TD 261 1 268 4 173 1 272 1 265 2 266 5 513 4	82 490 77 458 73 351 98 616 83 528 61 334 92 744 79 260 79 413
O 06 MISSOURI* W 37-35 73,393 SECN O 13 TEXAS A&M* L 23-26 76,871 SECN O 27 TENNESSE* W 27-24 80,614 SECN N 03 at Ole Miss* W 48-44 56,798 SECN N 10 at Florida* L 31-35 82,696 ESPN N 17 CHATTANOOGA W 49-9 72,832 SECNA N 24 at Clemson L 35-56 81,436 ESPN D 01 AKRON W 28-3 53,420 SECNA D 29 Virginia L 0-28 48,263 ABC  Belk Bowl  2019 Record: 4-8, 3-5 SEC   Date Opponent W/L Score Att TV A 31 vs N. Carolina*** L 20-24 52,183 ESPN S 07 CHARLESTON SO. W 72-10 70,698 SECN S 14 ALABAMA* L 23-47 81,954 CBS S 21 at Missouri* L 14-34 52,102 SECNA S 28 KENTUCKY* W 24-7 80,828 SECN O 12 at Georgia* (20T) W 20-17 92,746 ESPN O 19 FLORIDA* L 27-38 78,883 ESPN O 26 at Tennessee* L 21-41 87,397 SECN N 02 VANDERBILT* W 24-7 71,945 SECN N 09 APPALACHIAN ST. L 15-20 80,849 ESPN2 N 16 at Texas A&M* L 6-30 104,957 SECN N 30 CLEMSON L 3-38 80,580 ESPN  2020 Record: 2-8, 2-8 SEC Coach:  Date Opponent W/L Score Att TV S 26 TENNESSEE* L 27-31 15,009 SECN O 10 at Vanderbilt* W 41-7 1,288 SECN O 17 AUBURN* W 30-22 15,766 ESPN O 24 at LSU* L 24-52 21,855 ESPN O 77 TEXAS A&M* L 3-48 16,253 ESPN	86	18 19 19 18 18 33 29 16 12  Musch s SC FD 15 29 31 11 16 16 22 25 22 15 9  p/Mike s SC FD 22 25 18 20 17 9	47 128 0 18 76 0 40 224 2 37 147 3 36 147 2 42 238 3 25 90 0 38 185 0 20 33 0	35-20-0 249 35-17-1 223 16-11-1 152 32-22-0 363 28-18-1 239 36-29-0 364 50-32-1 510 27-14-2 199 39-17-2 218  -SC Passing A-C-I Yds 30-16-2 142 31-25-1 282 57-36-1 324 41-19-1 255 27-15-0 140 32-21-0 155 35-17-0 170 51-28-0 319 31-24-0 235 58-32-1 325 46-19-0 215 27-16-1 105 ins: Sadarius H  -SC Passing A-C-I Yds 39-25-1 290 47-28-0 212 24-16-0 196 24-15-1 144 22-12-1 234 28-12-2 100	3 82 3 53 1 56 2 69 4 78 5 75 3 65 0 59  son, Brya g- SC TD Plays 1 61 2 69 6 1 65 0 73 1 68 1 78 1 81 2 88 0 63 0 53  lutchersc g- SC TD Plays 1 78 1 81 2 88 0 63 0 53	377 299 376 510 386 602 600 384 251  Total ( Yds 270 775 459 271 387 297 387 397 440 346 260 174  Total ( Yds 379 379 485 379 329 485 297 403 150	23 46 25 40 25 40 26 47 38 55 18 40 28 48  28 48  29 45 24 52 24 52 24 52 24 52 24 52 24 52 26 54 27 46 30 40  1 Johnso  Opp -Op FD Att 27 46 30 40  1 Johnso 20 38 12 29 11 41 27 46 31 8 32 27 36 48 15 33 27 36 29 54 29 54 21 33 48 19 34	286 3 105 1 144 1 237 4 367 4 78 0 351 7 82 0 205 1  Properties 1 238 0 76 1 194 0 113 0 76 1 113 0 97 1 113 1 113 1 113 1 113 1 113 1 113 1 113 1 113 1 113 1 113 1 113 1 113 1 113 1 113 1 113 1 113 1 113 1 113 1 113 1 113 1 113 1 113 1 113 1 113 1 113 1 113 1 113 1 113 1 113 1 113 1 113 1 113 1 113 1 113 1 113 1 113 1 113 1 113 1 113 1 113 1 113 1 113 1 113 1 113 1 113 1 113 1 113 1 113 1 113 1 113 1 113 1 113 1 113 1 113 1 113 1 113 1 113 1 113 1 113 1 113 1 113 1 113 1 113 1 113 1 113 1 113 1 113 1 113 1 113 1 113 1 113 1 113 1 113 1 113 1 113 1 113 1 113 1 113 1 113 1 113 1 113 1 113 1 113 1 113 1 113 1 113 1 113 1 113 1 113 1 113 1 113 1 113 1 113 1 113 1 113 1 113 1 113 1 113 1 113 1 113 1 113 1 113 1 113 1 113 1 113 1 113 1 113 1 113 1 113 1 113 1 114 1 115 1 115 1 115 1 115 1 115 1 115 1 115 1 115 1 115 1 115 1 115 1 115 1 115 1 115 1 115 1 115 1 115 1 115 1 115 1 115 1 115 1 115 1 115 1 115 1 115 1 115 1 115 1 115 1 115 1 115 1 115 1 115 1 115 1 115 1 115 1 115 1 115 1 115 1 115 1 115 1 115 1 115 1 115 1 115 1 115 1 115 1 115 1 115 1 115 1 115 1 115 1 115 1 115 1 115 1 115 1 115 1 115 1 115 1 115 1 115 1 115 1 115 1 115 1 115 1 115 1 115 1 115 1 115 1 115 1 115 1 115 1 115 1 115 1 115 1 115 1 115 1 115 1 115 1 115 1 115 1 115 1 115 1 115 1 115 1 115 1 115 1 115 1 115 1 115 1 115 1 115 1 115 1 115 1 115 1 115 1 115 1 115 1 115 1 115 1 115 1 115 1 115 1 115 1 115 1 115 1 115 1 115 1 115 1 115 1 115 1 115 1 115 1 115 1 115 1 115 1 115 1 115 1 115 1 115 1 115 1 115 1 115 1 115 1 115 1 115 1 115 1 115 1 115 1 115 1 115 1 115 1 115 1 115 1 115 1 115 1 115 1 115 1 115 1 115 1 115 1 115 1 115 1 115 1 115 1 115 1 115 1 115 1 115 1 115 1 115 1 115 1 115 1 115 1 115 1 115 1 115 1 115 1 115 1 115 1 115 1 115 1 115 1 115 1 115 1 115 1 115 1 115 1 115 1 115 1 115 1 115 1 115 1 115 1 115 1 115 1 115 1 115 1 115 1 115 1 115 1 115 1 115 1 115 1 115 1 115 1 115 1 115 1 115 1 115 1 115 1 115 1 115 1 115 1 115 1 115 1 115 1 115 1 115 1 115 1 115 1 115 1 115 1 115 1 115 1 115 1 115 1 115 1 115 1 115 1 115 1 115 1 115 1 115	36-17-2 37-25-0 39-27-0 48-31-0 21-15-0 37-18-1 37-27-0 39-19-0 31-22-0 Donell Sta - Opp. A-C-I 24-15-0 46-26-3 39-31-0 33-19-1 34-13-1 52-28-3 33-21-1 30-18-0 21-11-2 16-9-1 33-20-0 43-28-0 t Jones, SP - Opp. A-C-I 32-20-0 29-21-1 27-18-1 47-24-3 21-17-0 32-28-0 33-21-1	204 0 353 1 207 2 379 0 161 1 256 1 393 1 178 0 208 3	82 490 77 458 73 351 98 616 83 528 61 334 92 744 79 260 79 413
O 06 MISSOURI* W 37-35 73,393 SECN O 13 TEXAS A&M* L 23-26 76,871 SECN O 27 TENNESSEE* W 27-24 80,614 SECN N 03 at Ole Miss* W 48-44 56,798 SECN N 10 at Florida* L 31-35 82,696 ESPN N 17 CHATTANOOGA W 49-9 72,832 SECNA N 24 at Clemson L 35-56 81,436 ESPN D 01 AKRON W 28-3 53,420 SECNA D 29 Virginia L 0-28 48,263 ABC  Belk Bowl     2019   Record: 4-8, 3-5 SEC	86	18 19 19 18 18 33 29 16 12 <b>Musch</b> (s SC FD 15 29 31 11 21 16 16 22 25 22 15 9 <b>P/Mike</b> (s SC P D 22 25 22 15 9 9 16 17 18 18 18 18 18 18 18 18 18 18 18 18 18	47 128 0 18 76 0 40 224 2 37 147 3 61 147 2 42 238 3 25 90 0 38 185 0 20 33 0  Tamp	35-20-0 249 35-17-1 223 16-11-1 152 32-22-0 363 28-18-1 239 36-29-0 364 50-32-1 510 27-14-2 199 39-17-2 218  -SC Passing A-C-I Yds 30-16-2 142 31-25-1 324 41-19-1 255 27-15-0 140 32-21-0 155 35-17-0 170 51-28-0 319 31-24-0 235 58-32-1 325 46-19-0 215 27-16-1 105 ins: Sadarius H  -SC Passing A-C-I Yds 39-25-1 290 47-28-0 212 24-16-0 196 24-15-1 144 22-12-1 234 28-12-2 100 29-17-1 230 33-20-1 169 22-18-1 190 27-12-1 107	3 82 3 53 1 56 2 69 4 78 5 75 3 65 0 59  son, Brya g SC TD Plays 1 61 2 69 2 86 1 65 0 73 1 68 1 78 1 85 0 63 0 53  hutcherse g SC TD Plays 1 74 2 83 1 74 2 83 1 74 2 83 1 67 1 51 0 53 1 66 1 67 1 51 0 63 1 66 1 71	377 299 376 510 386 602 600 384 251  Total 775 459 271 387 297 387 297 387 440 346 260 174  Total 70t, Brace 7485 297 403 150 5485 297 403 150 548 283 273 404	23 46 25 40 23 34 34 50 33 65 17 24 38 55 18 40 28 48  rds, Javo Opp -Op FD Att 24 52 26 54 9 28 30 43 12 29 11 41 27 46 30 40  1 Johns Opp -Op FD Att 24 52 25 26 54 9 28 30 43 12 29 11 41 27 46 30 40  21 33 27 36 29 54 24 45 24 45 24 45	286 3 105 1 144 1 237 5 1367 4 78 0 351 7 82 0 205 1  Print Kinlaw, Prin	36-17-2 37-25-0 39-27-0 48-31-0 21-15-0 37-18-1 37-27-0 39-19-0 31-22-0  Donell Sta - Opp. A-C-I 24-15-0 46-26-3 39-31-0 33-19-1 34-13-1 52-28-3 33-21-1 30-18-0 21-11-2 16-9-1 33-20-0 43-28-0  t Jones, Sh - Opp. A-C-I 32-20-0 29-21-1 27-18-1 47-24-3 21-17-1 27-17-0 32-28-0 33-21-1 16-10-1	204 0 353 1 207 2 379 0 161 1 256 1 178 0 208 3  Toley, DJ  Passing- Yds TD 245 2 195 1 245 2 195 1 256 1 257 2 27 2 97 0 295 1 200 4 351 3 76 1 105 0 221 1 316 3  ISBNITH  Passing- Yds TD 261 1 265 2 27 2 286 5 513 4 203 1 139 2	82 490 77 458 73 351 98 616 83 528 61 334 92 744 79 260 79 413
O 06 MISSOURI* W 37-35 73,393 SECN O 13 TEXAS A&M* L 23-26 76,871 SECN O 27 TENNESSEE* W 27-24 80,614 SECN N 03 at Ole Miss* W 48-44 56,798 SECN N 10 at Florida* L 31-35 82,696 ESPN N 17 CHATTANOOGA W 49-9 72,832 SECNA N 24 at Clemson L 35-56 81,436 ESPN D 01 AKRON W 28-3 53,420 SECNA D 29 Virginia L 0-28 48,263 ABC  Belk Bowl    2019 Record: 4-8, 3-5 SEC	86	18   19   19   18   33   29   16   12	47 128 0 18 76 0 40 224 2 37 147 3 36 147 2 42 238 3 25 90 0 38 185 0 20 33 0	35-20-0 249 35-17-1 223 16-11-1 152 32-22-0 363 28-18-1 239 36-29-0 364 50-32-1 510 27-14-2 199 39-17-2 218  -SC Passing A-C-I Yds 30-16-2 142 31-25-1 324 41-19-1 255 27-15-0 140 32-21-0 155 35-17-0 170 51-28-0 319 31-24-0 235 58-32-1 325 46-19-0 215 27-16-1 105 ins: Sadarius H  -SC Passing A-C-I Yds 39-25-1 290 47-28-0 212 24-16-0 196 24-15-1 144 22-12-1 234 28-12-2 100 29-17-1 230 33-20-1 169 22-18-1 190 27-12-1 107	3 82 3 53 1 56 2 69 4 78 5 75 3 65 0 59  son, Brya g SC TD Plays 1 61 2 69 2 86 1 65 0 73 1 68 1 81 2 80 1 85 0 63 0 53  sutchess g SC TD Plays 1 74 2 68 1 74 2 68 1 74 3 66 1 67 1 51 0 63 1 67 1 51 0 63 1 66 1 66 1 66	377 299 376 510 386 602 600 384 251  Total 775 459 271 387 297 387 297 387 440 346 260 174  Total 70t, Brace 7485 297 403 150 5485 297 403 150 548 283 273 404	23 46 25 40 23 34 34 50 33 65 17 24 38 55 18 40 28 48  rds, Javo Opp -Op FD Att 24 52 26 54 9 28 30 43 12 29 11 41 27 46 30 40  1 Johns Opp -Op FD Att 24 52 25 26 54 9 28 30 43 12 29 11 41 27 46 30 40  21 33 27 36 29 54 24 45 24 45 24 45	286 3 105 1 144 1 237 5 1367 4 78 0 351 7 82 0 205 1  Print Kinlaw, Prin	36-17-2 37-25-0 39-27-0 48-31-0 21-15-0 37-18-1 37-27-0 39-19-0 31-22-0  Donell Sta - Opp. A-C-I 24-15-0 46-26-3 39-31-0 33-19-1 34-13-1 52-28-3 33-21-1 30-18-0 21-11-2 16-9-1 33-20-0 43-28-0  t Jones, Sh - Opp. A-C-I 32-20-0 29-21-1 27-18-1 47-24-3 21-17-1 27-17-0 32-28-0 33-21-1 16-10-1	204 0 353 1 207 2 379 0 161 1 256 1 178 0 208 3  Toley, DJ  Passing- Yds TD 245 2 195 1 245 2 195 1 256 1 257 2 27 2 97 0 295 1 200 4 351 3 76 1 105 0 221 1 316 3  ISBNITH  Passing- Yds TD 261 1 265 2 27 2 286 5 513 4 203 1 139 2	82 490 77 458 73 351 98 616 83 528 61 334 92 744 79 260 79 413



2021 Record	d: 7-	6, 3-5 9	SEC		Coa	ch: S	Shane	Bea	mer		Cap	otains: Jal	bari El	lis, K	ingsle	y Enag	bare,	Jayla	n Fos	ter, J	ovaughn	Gwyr	n, Par	ker W	hite
						Ran	kings	sc	-sc	Rush	ing-	-sc	Passir	ng–	sc	Total	Орр	-Op	p Rusl	ning-	–Орр.	Passi	ing-	Орр.	Total
Date Opponent	W/L	Score	Att	TV	TMP	SC	Opp	FD	Att	Yds	TD	A-C-I	Yds	TD I	Plays	Yds	FD	Att	Yds	TD	A-C-I	Yds	TD	Plays	Yds
S 04 EASTERN ILLINOI	SW	46-0	64,868	ESPN+	81	-	-	23	47	254	1	27-18-0	185	4	74	439	9	22	31	0	22-13-2	78	0	44	109
S 11 at East Carolina	W	20-17	40,816	ESPN2	78	-	-	16	39	99	0	24-13-1	225	1	63	324	12	38	116	1	2512-2	152	1	63	268
S 18 at Georgia*	L	13-40	92,746	ESPN	86	-	2	13	34	90	0	29-14-1	214	1	63	304	26	31	184	2	35-24-2	307	3	66	491
S 25 KENTUCKY*	L	10-16	77,559	ESPN2	74	-	-	12	26	58	0	25-17-0	158	1	51	216	22	44	230	1	22-15-1	102	0	66	332
O 02 TROY	W	23-14	60,686	SECN	84	-	-	19	28	101	0	34-20-0	255	1	62	356	21	31	145	2	38-22-2	163	0	69	308
O 09 at Tennessee*	L	20-45	89,437	ESPN2	70	-	-	22	41	153	2	34-21-1	217	1	75	370	24	49	247	3	23-17-0	225	3	72	472
O 16 VANDERBILT*	W	21-20	64,695	SECN	83	-	-	17	32	112	0	35-22-2	317	3	67	429	15	39	106	1	21-11-1	206	1	60	312
O 23 at Texas A&M*	L	14-44	103,889	SECN	81	-	17	13	31	71	1	26-15-2	114	1	57	185	26	53	290	2	26-12-1	187	2	79	477
N 06 FLORIDA*	W	40-17	70,131	SECN	55	-	_	21	42	284	1	24-14-0	175	2	66	459	13	26	82	0	30-17-1	258	2	56	340
N 13 at Missouri*	L	28-31	44,092	SECN	44	-	-	20	35	57	3	30-16-1	193	2	65	250	20	46	258	1	23-15-2	180	2	69	438
N 20 AUBURN*	W	21-17	70,299	SECN	48	-	-	15	41	149	0	15-10-1	157	3	56	306	22	33	191	1	32-17-0	188	1	65	379
N 27 CLEMSON	L	0-30	79,897	SECN	47	-	_	12	20	43	0	42-19-2	163	0	62	206	17	43	265	3	19-9-1	99	0	62	364
D 30 vs North Carolina	a W	38-21	45,520	ESPN	68	-	_	27	51	301	2	15-12-0	242	2	66	543	14	29	128	1	21-12-0	205	1	50	333
Duke's Mayo Bo	wl																								
2022 Record	d: 8-	5, 4-4 9	SEC		Coa	ch: S	Shane	Bea	mer	•	Ca	otains: Eri	c Dou	glas,	Jovau	ıghn C	iwyn, I	Brad	John:	son, i	Zacch Pic	kens,	Sper	icer Ra	ittler
2022 Record	d: 8-	5, 4-4 9	SEC		Coa					Rush				<u> </u>		ıghn C Total	Opp		John: D Rush				•	ocer Ra	
		5, 4-4 9 Score	SEC Att	TV	Coa TMP	Ran	Shane kings Opp			Rush			Passir	1g-					p Rusl		Zacch Pic -Opp. A-C-I	Passi	ng–		
Final AP Ranking: 23		Score	-	TV ESPN+		Ran	kings	sc	-sc	Rush	ing-	-SC	Passir Yds	1g-	sc	Total	Орр	-Op	p Rusl	ning-	-Opp.	Passi	ng–	Орр.	Total
Final AP Ranking: 23 Date Opponent	W/L	<b>Score</b> 35-14	Att		TMP	Ran	kings	SC FD	-SC Att	Rush Yds	ing- TD	-SC A-C-I	Passir Yds 227	ng- TD I	SC Plays	Total Yds	Opp FD	-Op <sub>l</sub> Att	p Rusl Yds	ning-	–Opp. A-C-I	Passi Yds	ng–	Opp. Plays	Total Yds
Final AP Ranking: 23 Date Opponent S 03 GEORGIA STATE	W/L	<b>Score</b> 35-14	<b>Att</b> 78,297	ESPN+	<b>TMP</b> 81	Ran	kings Opp	<b>SC</b> <b>FD</b> 19	<b>-SC</b> <b>Att</b> 32	Rush Yds 79	ing- TD	<b>-SC</b> <b>A-C-I</b> 37-23-2	Passir Yds 227 377	ng- TD I	SC Plays 69	Total Yds 306	Opp FD 14	- <b>Op</b>   <b>Att</b> 40	P Rush Yds 200	ning- TD	- <b>Opp.</b> <b>A-C-I</b> 29-7-1	Passi Yds 111	ng–	Opp. Plays	Total Yds 311
Final AP Ranking: 23 Date Opponent S 03 GEORGIA STATE S 10 at Arkansas*	W/L	Score 35-14 30-44 7-48	Att 78,297 72,437	ESPN+ ESPN	<b>TMP</b> 81 75	Ran	kings Opp - 16	SC FD 19 23	-SC Att 32 29	<b>Rush</b> <b>Yds</b> 79 40	ing- TD 1 3	-SC A-C-I 37-23-2 39-24-1	Passir Yds 227 377 214	ng- TD   1	<b>SC</b> <b>Plays</b> 69 68	<b>Total Yds</b> 306 417	Opp FD 14 28	- <b>Op</b>   <b>Att</b> 40 65	p Rush Yds 200 295	ning- TD 1 5	- <b>Opp. A-C-I</b> 29-7-1 21-18-0	Passi Yds 111 162	ing- TD 1	Opp. Plays 69 86	<b>Total Yds</b> 311 457
Final AP Ranking: 23 Date Opponent S 03 GEORGIA STATE S 10 at Arkansas* S 17 GEORGIA*	W/L W L L	Score 35-14 30-44 7-48 56-20	Att 78,297 72,437 78,212	ESPN+ ESPN ESPN	<b>TMP</b> 81 75 81	Ran	kings Opp - 16	SC FD 19 23 17	-SC Att 32 29 30	Rush Yds 79 40 92	ing- TD 1 3 0	-SC A-C-I 37-23-2 39-24-1 34-19-3	Passir Yds 227 377 214 250	ng- TD   1 1 1	SC Plays 69 68 64	Total Yds 306 417 306	Opp FD 14 28 30	- <b>Op</b> <sub>1</sub> <b>Att</b> 40 65 35	P Rush Yds 200 295 208	1 1 5 3	-Opp. A-C-I 29-7-1 21-18-0 30-21-0	Passi Yds 111 162 339	ing- TD 1 1	Opp. Plays 69 86 65	Total Yds 311 457 547
Final AP Ranking: 23 Date Opponent \$ 03 GEORGIA STATE \$ 10 at Arkansas* \$ 17 GEORGIA* \$ 24 CHARLOTTE \$ 29 S. CAROLINA ST.	W/L W L L	Score 35-14 30-44 7-48 56-20 50-10	Att 78,297 72,437 78,212 77,982	ESPN+ ESPN ESPNU	TMP 81 75 81 75	Ran	kings Opp - 16	SC FD 19 23 17 28	-SC Att 32 29 30 40	Rush Yds 79 40 92 295	ing- TD 1 3 0	-SC A-C-I 37-23-2 39-24-1 34-19-3 26-19-1	Passir Yds 227 377 214 250 219	ng- TD   1 1 1 1	SC Plays 69 68 64 66	Total Yds 306 417 306 545	Opp FD 14 28 30 21	- <b>Op</b>   <b>Att</b> 40 65 35 29	P Rush Yds 200 295 208 79	1 1 5 3	-Opp. A-C-I 29-7-1 21-18-0 30-21-0 35-20-3	Passi Yds 111 162 339 213	ing- TD 1 1 3	Opp. Plays 69 86 65 64	Total Yds 311 457 547 292
Final AP Ranking: 23 Date Opponent S 03 GEORGIA STATE S 10 at Arkansas* S 17 GEORGIA* S 24 CHARLOTTE	W/L W L L W	Score 35-14 30-44 7-48 56-20 50-10 24-14	78,297 72,437 78,212 77,982 61,551 61,612	ESPN+ ESPN ESPN ESPNU SECN	TMP 81 75 81 75 67	Ran	kings Opp - 16 1 -	SC FD 19 23 17 28 21	-SC Att 32 29 30 40 31	Rush 79 40 92 295 185	ing- TD 1 3 0	-SC A-C-I 37-23-2 39-24-1 34-19-3 26-19-1 30-24-2	Passir Yds 227 377 214 250 219 177	ng- TD   1 1 1 1 2	SC Plays 69 68 64 66 61	Total Yds 306 417 306 545 404	Opp FD 14 28 30 21 13	- <b>Op</b>   <b>Att</b> 40 65 35 29 40	P Rush Yds 200 295 208 79 145	ning- TD 1 5 3 0 1	-Opp. A-C-I 29-7-1 21-18-0 30-21-0 35-20-3 18-7-3	Passi Yds 111 162 339 213 75	ing- TD 1 1 3 3	Opp. Plays 69 86 65 64 58	Total Yds 311 457 547 292 220
Final AP Ranking: 23 Date Opponent S 03 GEORGIA STATE S 10 at Arkansas* S 17 GEORGIA* S 24 CHARLOTTE S 29 S. CAROLINA ST. O 08 at Kentucky*	W/L W L L W	Score 35-14 30-44 7-48 56-20 50-10 24-14 30-24	Att 78,297 72,437 78,212 77,982 61,551	ESPN+ ESPN ESPNU ESPNU SECN SECN	TMP 81 75 81 75 67 50	Ran	kings Opp - 16 1 - - 13	SC FD 19 23 17 28 21 15	-SC Att 32 29 30 40 31 42	Rush Yds 79 40 92 295 185 179	ing- TD 1 3 0	-SC A-C-I 37-23-2 39-24-1 34-19-3 26-19-1 30-24-2 19-14-1	Passir Yds 227 377 214 250 219 177 168	ng- TD   1 1 1 1 2	SC Plays 69 68 64 66 61	Total Yds 306 417 306 545 404 356	Opp FD 14 28 30 21 13	- <b>Op</b>   <b>Att</b> 40 65 35 29 40 36	P Rush Yds 200 295 208 79 145 121	ning- TD 1 5 3 0 1	-Opp. A-C-I 29-7-1 21-18-0 30-21-0 35-20-3 18-7-3 27-15-1	Passi Yds 111 162 339 213 75 178	ing- TD 1 1 3 3 0 2	Opp. Plays 69 86 65 64 58 63	Total Yds 311 457 547 292 220 299
Final AP Ranking: 23 Date Opponent S 03 GEORGIA STATE S 10 at Arkansas* S 17 GEORGIA* S 24 CHARLOTTE S 29 S. CAROLINA ST. O 08 at Kentucky* O 22 TEXAS A&M*	W/L W L L W	Score 35-14 30-44 7-48 56-20 50-10 24-14 30-24 10-23	78,297 72,437 78,212 77,982 61,551 61,612 77,837	ESPN+ ESPN ESPNU ESPNU SECN SECN SECN	TMP 81 75 81 75 67 50 63	Ran	kings Opp - 16 1 - - 13	SC FD 19 23 17 28 21 15	-SC Att 32 29 30 40 31 42 35	Rush Yds 79 40 92 295 185 179 118	ing- TD 1 3 0	-SC A-C-I 37-23-2 39-24-1 34-19-3 26-19-1 30-24-2 19-14-1 25-12-0	Passir Yds 227 377 214 250 219 177 168 171	1 1 1 1 1 2 1	SC Plays 69 68 64 66 61 61 60	Total Yds 306 417 306 545 404 356 286	Opp FD 14 28 30 21 13 18 23	- <b>Op</b>   <b>Att</b> 40 65 35 29 40 36 28	P Rush Yds 200 295 208 79 145 121 129	ning- TD 1 5 3 0 1	-Opp. A-C-I 29-7-1 21-18-0 30-21-0 35-20-3 18-7-3 27-15-1 47-25-1	Passi Yds 111 162 339 213 75 178 269	1 1 3 3 0 2 1	Opp. Plays 69 86 65 64 58 63 75	Total Yds 311 457 547 292 220 299 398
Final AP Ranking: 23 Date Opponent S 03 GEORGIA STATE S 10 at Arkansas* S 17 GEORGIA* S 24 CHARLOTTE S 29 S. CAROLINA ST. O 08 at Kentucky* O 22 TEXAS A&M* O 29 MISSOURI* N 05 at Vanderbilt*	W/L W L L W W W	Score 35-14 30-44 7-48 56-20 50-10 24-14 30-24 10-23	78,297 72,437 78,212 77,982 61,551 61,612 77,837 77,578	ESPN+ ESPN ESPNU SECN SECN SECN SECN	TMP 81 75 81 75 67 50 63 64	Ran	kings Opp - 16 1 - - 13	SC FD 19 23 17 28 21 15 13	-SC Att 32 29 30 40 31 42 35 23	Rush Yds 79 40 92 295 185 179 118 32	ing- TD 1 3 0	-SC A-C-I 37-23-2 39-24-1 34-19-3 26-19-1 30-24-2 19-14-1 25-12-0 30-20-1	Passir Yds 227 377 214 250 219 177 168 171 284	ng- TD   1 1 1 1 2 1 0	SC Plays 69 68 64 66 61 61 60 53	Total Yds 306 417 306 545 404 356 286 203	Opp FD 14 28 30 21 13 18 23 20	-Opp Att 40 65 35 29 40 36 28 43	P Rush Yds 200 295 208 79 145 121 129 143	ning- TD 1 5 3 0 1	-Opp. A-C-I 29-7-1 21-18-0 30-21-0 35-20-3 18-7-3 27-15-1 47-25-1 26-17-0	Passi Yds 111 162 339 213 75 178 269 224	1 1 3 3 0 2 1 0	Opp. Plays 69 86 65 64 58 63 75 69	Total Yds 311 457 547 292 220 299 398 367
Final AP Ranking: 23 Date Opponent S 03 GEORGIA STATE S 10 at Arkansas* S 17 GEORGIA* S 24 CHARLOTTE S 29 S. CAROLINA ST. O 08 at Kentucky* O 22 TEXAS A&M* O 29 MISSOURI* N 05 at Vanderbilt* N 12 at Florida*	W/L W L L W W W	Score 35-14 30-44 7-48 56-20 50-10 24-14 30-24 10-23 38-27 6-38	Att 78,297 72,437 78,212 77,982 61,551 61,612 77,837 77,578 28,553 89,454	ESPN+ ESPN ESPNU SECN SECN SECN SECN SECN SECN SECN SECN	TMP 81 75 81 75 67 50 63 64 65 80	Ran	kings Opp - 16 1 - - 13	SC FD 19 23 17 28 21 15 13 14	-SC Att 32 29 30 40 31 42 35 23 35 23	Rush Yds 79 40 92 295 185 179 118 32 208 44	ing- TD 1 3 0 6 5 2 3 1	-SC A-C-I 37-23-2 39-24-1 34-19-3 26-19-1 30-24-2 19-14-1 25-12-0 30-20-1 28-20-0 27-19-0	Passir Yds 227 377 214 250 219 177 168 171 284 193	ng- TD   1 1 1 1 2 1 0 0	SC Plays 69 68 64 66 61 61 60 53 63 50	Total Yds 306 417 306 545 404 356 286 203 492 237	Opp FD 14 28 30 21 13 18 23 20 24	-Opp Att 40 65 35 29 40 36 28 43 41 54	P Rush Yds 200 295 208 79 145 121 129 143 226 374	ning- TD 1 5 3 0 1 0 1 2	-Opp. A-C-I 29-7-1 21-18-0 30-21-0 35-20-3 18-7-3 27-15-1 47-25-1 26-17-0 33-18-2 25-15-0	Passi Yds 111 162 339 213 75 178 269 224 228 141	1 1 3 3 0 2 1 0 3	Opp. Plays 69 86 65 64 58 63 75 69 74 79	Total Yds 311 457 547 292 220 299 398 367 454 515
Final AP Ranking: 23 Date Opponent S 03 GEORGIA STATE S 10 at Arkansas* S 17 GEORGIA* S 24 CHARLOTTE S 29 S. CAROLINA ST. O 08 at Kentucky* O 22 TEXAS A&M* O 29 MISSOURI* N 05 at Vanderbilt* N 12 at Florida* N 19 TENNESSEE*	W/L W L L W W W L	Score 35-14 30-44 7-48 56-20 50-10 24-14 30-24 10-23 38-27 6-38 63-38	Att 78,297 72,437 78,212 77,982 61,551 61,612 77,837 77,578 28,553 89,454 79,041	ESPN+ ESPN ESPNU SECN SECN SECN SECN SECN SECN SECN SECN	TMP 81 75 81 75 67 50 63 64 65 80 53	Ran	kings Opp - 16 1 - - 13 - -	SC FD 19 23 17 28 21 15 13 14 17 11 35	-SC Att 32 29 30 40 31 42 35 23 35	Rush Yds 79 40 92 295 185 179 118 32 208 44 153	ing- TD 1 3 0 6 5 2 3 1 1 0	-SC A-C-I 37-23-2 39-24-1 34-19-3 26-19-1 30-24-2 19-14-1 25-12-0 30-20-1 28-20-0 27-19-0 38-31-0	Passir Yds 227 377 214 250 219 177 168 171 284 193 453	1 1 1 1 1 2 1 0 0 4 1 6	SC Plays 69 68 64 66 61 61 60 53 63 50 76	Total Yds 306 417 306 545 404 356 286 203 492 237 606	Opp FD 14 28 30 21 13 18 23 20 24 26	-Opi Att 40 65 35 29 40 36 28 43 41	P Rush Yds 200 295 208 79 145 121 129 143 226 374 152	ning- TD 1 5 3 0 1 0 1 2 1 3	-Opp. A-C-I 29-7-1 21-18-0 30-21-0 35-20-3 18-7-3 27-15-1 47-25-1 47-25-1 26-17-0 33-18-2 25-15-0 50-29-0	Passi Yds 111 162 339 213 75 178 269 224 228 141 355	1 1 3 3 0 2 1 0 3 2	Opp. Plays 69 86 65 64 58 63 75 69 74 79 78	Total Yds 311 457 547 292 220 299 398 367 454 515 507
Final AP Ranking: 23 Date Opponent S 03 GEORGIA STATE S 10 at Arkansas* S 17 GEORGIA* S 24 CHARLOTTE S 29 S. CAROLINA ST. O 08 at Kentucky* O 22 TEXAS A&M* O 29 MISSOURI* N 05 at Vanderbilt* N 12 at Florida*	W/L W L W W W L W	Score 35-14 30-44 7-48 56-20 50-10 24-14 30-24 10-23 38-27 6-38 63-38 31-30	Att 78,297 72,437 78,212 77,982 61,551 61,612 77,837 77,578 28,553 89,454	ESPN+ ESPN ESPNU SECN SECN SECN SECN SECN SECN SECN SECN	TMP 81 75 81 75 67 50 63 64 65 80	Ran	kings Opp - 16 1 - - 13 - -	SC FD 19 23 17 28 21 15 13 14 17	-SC Att 32 29 30 40 31 42 35 23 35 23 38	Rush Yds 79 40 92 295 185 179 118 32 208 44	1 3 0 6 5 2 3 1 1 0 3	-SC A-C-I 37-23-2 39-24-1 34-19-3 26-19-1 30-24-2 19-14-1 25-12-0 30-20-1 28-20-0 27-19-0	Passir Yds 227 377 214 250 219 177 168 171 284 193 453	ng- TD   1	SC Plays 69 68 64 66 61 61 60 53 63 50	Total Yds 306 417 306 545 404 356 286 203 492 237	Opp FD 14 28 30 21 13 18 23 20 24 26 31	-Op Att 40 65 35 29 40 36 28 43 41 54 28	P Rush Yds 200 295 208 79 145 121 129 143 226 374	ning- TD 1 5 3 0 1 0 1 2 1 3 1	-Opp. A-C-I 29-7-1 21-18-0 30-21-0 35-20-3 18-7-3 27-15-1 47-25-1 26-17-0 33-18-2 25-15-0	Passi Yds 111 162 339 213 75 178 269 224 228 141	1 1 3 3 0 2 1 0 3 2 4	Opp. Plays 69 86 65 64 58 63 75 69 74 79	Total Yds 311 457 547 292 220 299 398 367 454 515



# 2022 Final A.P. Poll

1.       Georgia       15-0       1575         2.       TCU       13-2       1484         3.       Michigan       13-1       1438         4.       Ohio State       11-2       1394         5.       Alabama       11-2       1303         6.       Tennessee       11-2       1294         7.       Penn State       11-2       1200         8.       Washington       11-2       1097         9.       Tulane       12-2       1025         10.       Utah       10-4       876         11.       Florida State       10-3       814         12.       Southern California       11-3       795         13.       Clemson       11-3       791         14.       Kansas State       10-4       784         15.       Oregon       10-3       758         16.       LSU       10-4       757         17.       Oregon State       10-3       742         18.       Notre Dame       9-4       535         19.       Troy       12-2       322         20.       Mississispipi State       9-4       243 <th>20</th> <th>ZZ i iliqi A.</th> <th></th> <th>Oii</th>	20	ZZ i iliqi A.		Oii
3.       Michigan       13-1       1438         4.       Ohio State       11-2       1394         5.       Alabama       11-2       1303         6.       Tennessee       11-2       1294         7.       Penn State       11-2       1200         8.       Washington       11-2       1097         9.       Tulane       12-2       1025         10.       Utah       10-4       876         11.       Florida State       10-3       814         12.       Southern California       11-3       795         13.       Clemson       11-3       791         14.       Kansas State       10-4       784         15.       Oregon       10-3       758         16.       LSU       10-4       757         17.       Oregon State       10-3       742         18.       Notre Dame       9-4       535         19.       Troy       12-2       322         20.       Mississispipi State       9-4       243         21.       UCLA       9-4       243         22.       Pittsburgh       9-4       233     <	1.	Georgia	15-0	1575
4.       Ohio State       11-2       1394         5.       Alabama       11-2       1303         6.       Tennessee       11-2       1294         7.       Penn State       11-2       1007         8.       Washington       11-2       1097         9.       Tulane       12-2       1025         10.       Utah       10-4       876         11.       Florida State       10-3       814         12.       Southern California       11-3       795         13.       Clemson       11-3       791         14.       Kansas State       10-4       784         15.       Oregon       10-3       758         16.       LSU       10-4       757         17.       Oregon State       10-3       742         18.       Notre Dame       9-4       535         19.       Troy       12-2       322         20.       Mississispipi State       9-4       243         21.       UCLA       9-4       243         22.       Pittsburgh       9-4       233         23.       South Carolina       8-5       180	2.	TCU	13-2	1484
4.       Ohio State       11-2       1394         5.       Alabama       11-2       1303         6.       Tennessee       11-2       1294         7.       Penn State       11-2       1007         8.       Washington       11-2       1097         9.       Tulane       12-2       1025         10.       Utah       10-4       876         11.       Florida State       10-3       814         12.       Southern California       11-3       795         13.       Clemson       11-3       791         14.       Kansas State       10-4       784         15.       Oregon       10-3       758         16.       LSU       10-4       757         17.       Oregon State       10-3       742         18.       Notre Dame       9-4       535         19.       Troy       12-2       322         20.       Mississispipi State       9-4       243         21.       UCLA       9-4       243         22.       Pittsburgh       9-4       233         23.       South Carolina       8-5       180	3.	Michigan	13-1	1438
6.       Tennessee       11-2       1294         7.       Penn State       11-2       1200         8.       Washington       11-2       1097         9.       Tulane       12-2       1025         10.       Utah       10-4       876         11.       Florida State       10-3       814         12.       Southern California       11-3       795         13.       Clemson       11-3       791         14.       Kansas State       10-4       784         15.       Oregon       10-3       758         16.       LSU       10-4       757         17.       Oregon State       10-3       742         18.       Notre Dame       9-4       535         19.       Troy       12-2       322         20.       Mississispipi State       9-4       243         21.       UCLA       9-4       243         22.       Pittsburgh       9-4       233         23.       South Carolina       8-5       180         24.       Fresno State       10-4       164	4.	Ohio State	11-2	1394
7.       Penn State       11-2       1200         8.       Washington       11-2       1097         9.       Tulane       12-2       1025         10.       Utah       10-4       876         11.       Florida State       10-3       814         12.       Southern California       11-3       795         13.       Clemson       11-3       791         14.       Kansas State       10-4       784         15.       Oregon       10-3       758         16.       LSU       10-4       757         17.       Oregon State       10-3       742         18.       Notre Dame       9-4       535         19.       Troy       12-2       322         20.       Mississispipi State       9-4       243         21.       UCLA       9-4       243         22.       Pittsburgh       9-4       233         23.       South Carolina       8-5       180         24.       Fresno State       10-4       164	5.	Alabama	11-2	1303
8.       Washington       11-2       1097         9.       Tulane       12-2       1025         10.       Utah       10-4       876         11.       Florida State       10-3       814         12.       Southern California       11-3       795         13.       Clemson       11-3       791         14.       Kansas State       10-4       784         15.       Oregon       10-3       758         16.       LSU       10-4       757         17.       Oregon State       10-3       742         18.       Notre Dame       9-4       535         19.       Troy       12-2       322         20.       Mississispipi State       9-4       320         21.       UCLA       9-4       243         22.       Pittsburgh       9-4       233         23.       South Carolina       8-5       180         24.       Fresno State       10-4       164	6.	Tennessee	11-2	1294
9. Tulane 12-2 1025 10. Utah 10-4 876 11. Florida State 10-3 814 12. Southern California 11-3 795 13. Clemson 11-3 791 14. Kansas State 10-4 784 15. Oregon 10-3 758 16. LSU 10-4 757 17. Oregon State 10-3 742 18. Notre Dame 9-4 535 19. Troy 12-2 322 20. Mississippi State 9-4 320 21. UCLA 9-4 243 22. Pittsburgh 9-4 233 23. South Carolina 8-5 180 24. Fresno State 10-4 164	7.	Penn State	11-2	1200
10.     Utah     10-4     876       11.     Florida State     10-3     814       12.     Southern California     11-3     795       13.     Clemson     11-3     791       14.     Kansas State     10-4     784       15.     Oregon     10-3     758       16.     LSU     10-4     757       17.     Oregon State     10-3     742       18.     Notre Dame     9-4     535       19.     Troy     12-2     322       20.     Mississispipi State     9-4     320       21.     UCLA     9-4     243       22.     Pittsburgh     9-4     233       23.     South Carolina     8-5     180       24.     Fresno State     10-4     164	8.	Washington	11-2	1097
11.       Florida State       10-3       814         12.       Southern California       11-3       795         13.       Clemson       11-3       791         14.       Kansas State       10-4       784         15.       Oregon       10-3       758         16.       LSU       10-4       757         17.       Oregon State       10-3       742         18.       Notre Dame       9-4       535         19.       Troy       12-2       322         20.       Mississispipi State       9-4       243         21.       UCLA       9-4       243         22.       Pittsburgh       9-4       233         23.       South Carolina       8-5       180         24.       Fresno State       10-4       164	9.	Tulane	12-2	1025
12.       Southern California       11-3       795         13.       Clemson       11-3       791         14.       Kansas State       10-4       784         15.       Oregon       10-3       758         16.       LSU       10-4       757         17.       Oregon State       10-3       742         18.       Notre Dame       9-4       535         19.       Troy       12-2       322         20.       Mississispipi State       9-4       243         21.       UCLA       9-4       243         22.       Pittsburgh       9-4       233         23.       South Carolina       8-5       180         24.       Fresno State       10-4       164	10.	Utah	10-4	876
13.       Clemson       11-3       791         14.       Kansas State       10-4       784         15.       Oregon       10-3       758         16.       LSU       10-4       757         17.       Oregon State       10-3       742         18.       Notre Dame       9-4       535         19.       Troy       12-2       322         20.       Mississispipi State       9-4       320         21.       UCLA       9-4       243         22.       Pittsburgh       9-4       233         23.       South Carolina       8-5       180         24.       Fresno State       10-4       164	11.	Florida State	10-3	814
14.     Kansas State     10-4     784       15.     Oregon     10-3     758       16.     LSU     10-4     757       17.     Oregon State     10-3     742       18.     Notre Dame     9-4     535       19.     Troy     12-2     322       20.     Mississispipi State     9-4     320       21.     UCLA     9-4     243       22.     Pittsburgh     9-4     233       23.     South Carolina     8-5     180       24.     Fresno State     10-4     164	12.	Southern California	11-3	795
15.       Oregon       10-3       758         16.       LSU       10-4       757         17.       Oregon State       10-3       742         18.       Notre Dame       9-4       535         19.       Troy       12-2       322         20.       Mississispipi State       9-4       320         21.       UCLA       9-4       243         22.       Pittsburgh       9-4       233         23.       South Carolina       8-5       180         24.       Fresno State       10-4       164	13.	Clemson	11-3	791
16.     LSU     10-4     757       17.     Oregon State     10-3     742       18.     Notre Dame     9-4     535       19.     Troy     12-2     322       20.     Mississispipi State     9-4     320       21.     UCLA     9-4     243       22.     Pittsburgh     9-4     233       23.     South Carolina     8-5     180       24.     Fresno State     10-4     164	14.	Kansas State	10-4	784
17.     Oregon State     10-3     742       18.     Notre Dame     9-4     535       19.     Troy     12-2     322       20.     Mississispipi State     9-4     320       21.     UCLA     9-4     243       22.     Pittsburgh     9-4     233       23.     South Carolina     8-5     180       24.     Fresno State     10-4     164	15.		10-3	758
18.       Notre Dame       9-4       535         19.       Troy       12-2       322         20.       Mississisppi State       9-4       320         21.       UCLA       9-4       243         22.       Pittsburgh       9-4       233         23.       South Carolina       8-5       180         24.       Fresno State       10-4       164	16.		10-4	757
19.     Troy     12-2     322       20.     Mississispipi State     9-4     320       21.     UCLA     9-4     243       22.     Pittsburgh     9-4     233       23.     South Carolina     8-5     180       24.     Fresno State     10-4     164	17.		10-3	742
20.       Mississippi State       9-4       320         21.       UCLA       9-4       243         22.       Pittsburgh       9-4       233         23.       South Carolina       8-5       180         24.       Fresno State       10-4       164	18.	Notre Dame	9-4	535
21.       UCLA       9-4       243         22.       Pittsburgh       9-4       233         23.       South Carolina       8-5       180         24.       Fresno State       10-4       164	19.	Troy	12-2	322
22.       Pittsburgh       9-4       233         23.       South Carolina       8-5       180         24.       Fresno State       10-4       164	20.	Mississippi State	9-4	320
23.         South Carolina         8-5         180           24.         Fresno State         10-4         164	21.	UCLA	9-4	243
24. Fresno State 10-4 164	22.		9-4	233
	23.		8-5	180
25. Texas 8-5 95		Fresno State		
	25.	Texas	8-5	95

202	3 Record	1: 5-	7, 3-5	SEC		Coa	ch:	Shane	Bea	ımeı	r	Ca	ptains: Nic	k Garg	iulo, <i>l</i>	Alex Hu	ntley, D	akereor	ı Joyn	er, Xav	rier Le	gette, Spen	cer Rat	tler, D	ebo Wil	lliams
							Rar	ıkings	SC	-SC	Rush	ing-	-sc	Passir	ng–	SC	Total	Орр	-Opj	Rush	ning-	-Орр.	Passi	ng–	Орр.	Total
Date	Opponent	W/L	Score	Att	TV	TMP	SC	Opp	FD	Att	Yds	TD	A-C-I	Yds	TD	Plays	Yds	FD	Att	Yds	TD	A-C-I	Yds	TD	Plays	Yds
S 02	vs N. Carolina***	L	17-31	68,723	ABC	85	-	21	20	31	-2	2	39-30-0	353	0	70	351	21	39	168	2	32-24-2	269	2	71	437
S 09	FURMAN	W	47-21	78,281	SECN+	75	-	-	25	39	108	2	38-32-0	463	5	77	571	16	31	80	1	34-20-1	243	2	65	323
S 16	at Georgia*	L	14-24	92,746	CBS	79	-	1	17	16	53	1	42-22-2	256	1	58	309	29	44	190	3	35-27-0	269	0	79	459
S 23	MISSISSIPPI ST.*	W	37-30	78,311	SECN	75	-	-	19	47	144	2	20-18-0	288	3	67	432	20	23	32	2	48-30-1	487	1	71	519
S 30	at Tennessee*	L	20-41	101,915	SECN	73	-	21	11	27	132	2	36-25-1	201	0	63	333	24	40	238	3	32-21-2	239	1	72	477
014	FLORIDA*	L	39-41	79,247	SECN	77	-	-	23	33	152	1	30-23-1	313	4	63	465	28	33	71	1	48-30-0	423	3	81	494
O21	at Missouri*	L	12-34	62,621	SECN	77	-	20	20	29	69	0	40-24-1	217	0	69	288	22	40	213	3	25-15-0	205	1	65	418
O28	at Texas A&M*	L	17-30	95,297	ESPN	81	-	-	12	28	33	1	33-20-0	176	1	61	209	19	40	105	2	30-20-0	249	1	70	354
N 04	JACKSONVILLE ST	W	38-28	75,348	<b>ESPNU</b>	62	-	-	20	38	89	2	39-27-1	399	2	77	488	22	57	225	1	27-13-2	196	3	84	421
N 11	VANDERBILT*	W	47-6	75,682	SECN	48	-	-	21	24	136	3	36-28-1	351	3	60	487	17	42	130	0	28-13-0	104	1	70	234
N 18	KENTUCKY*	W	17-14	77,788	SECN	64	-	-	17	33	50	0	27-19-0	207	2	60	257	17	27	122	1	34-17-1	171	1	61	293
N 25	CLEMSON	L	7-16	80,172	SECN	48	-	-	12	24	57	1	32-16-1	112	0	56	169	19	46	219	0	27-15-1	100	0	73	319
***-Ch	arlotte																									

SOUTH CAROLINA 182



#### 1992

WR Toby Cates WR Stacy Robinson TE Matthew Campbell

LT **Ernest Dve** Vincent Dinkins LG  $\Omega$ C Kenny Farrell

RG Antoine Rivens RT Kevin Rosenkrans

QB Steve Taneyhill RB **Brandon Bennett** 

RB Rob DeBoer Marty Simpson PK

**OLB Ernest Dixon** DE David Turnipseed

Cedric Bemberry Eric Sullivan DF OLB Keith Franklin

ILB Eric Brown ILB Hank Campbell Frank Adams CB

Tony Watkins SS FS Norman Greene

CB Rocky Clay Ρ Marty Simpson

#### 1993

WR **Toby Cates** Chris Alford WR

TE Matthew Campbell LT Luther Dixon

LG James Dexter OC Vincent Dinkins

RG John Harrison RT Corey Louchiey QB Steve Taneyhill

**Brandon Bennett** RR RB Rob DeBoer

PK Reed Morton

OLB. **Ernest Dixon** DT Stacy Evans NG Eric Sullivan DT

Jahmal Pettiford **OLB James Flowers** 

ILB Eric Brown

II B Mike Landry CB Frank Adams

SS Tony Watkins FS Norman Greene

Ron Nealy CB Ρ Marty Simpson

1994

**Toby Cates** WR WR Monty Means

TE **Boomer Foster** TT Randy Wheeler

TG Delvin Herring  $\Omega$ C Vincent Dinkins

SG Luther Dixon ST James Dexter

OB Steve Tanevhill TB **Brandon Bennett** 

RB Stanley Pritchett

PK Reed Morton

DE Stacy Evans DT Eric Sullivan

DT **David Turnipseed** DF Chris Rumph

**Aubrey Brooks** LB

LB Hank Campbell ΙB Ronnie Smith

CB Corey Bell

FS C. Abrams/B. Washington SS

**Tony Watkins** CB Terry Cousin Ρ Derwin Jeffcoat 1995

WR Zola Davis **Darrel Nicklow** W/R Monty Means TT Randy Wheeler TG Travis Whitfield

 $\Omega$ C **Luther Dixon** SG Jamar Nesbit ST James Dexter

Steve Taneyhill OB Stanley Pritchett RB RB **Duce Staley** 

PK Reed Morton DE Selvesta Miller

DT Eric Sullivan DT Henry Taylor Maynard Caldwell DE

LB **Aubrey Brooks** Hank Campbell LB LB Ronnie Smith

CB Ron Nealy SS Ben Washington FS Arturo Freeman

CB Terry Cousin Ρ Derwin Jeffcoat

1996

WR Zola Davis WR Corey Bridges Jason Lawson

ΤE IT Jamar Nesbit LG Travis Whitfield

OC Paul Beckwith RG Ed Hrubiec RT Randy Wheeler

OB Anthony Wright TB **Duce Staley** FΒ Steve Mixon

PK

C. Leavitt/R. Morton Maynard Caldwell DE

DT Henry Taylor DT Michael Maddox Selvesta Miller DE

OLB Benji Young MLB Shane Burnham

OLB Darren Hambrick CB Terry Cousin

Ben Washington SS FS

Arturo Freeman CB Lee Wiggins

P Courtney Leavitt

# 1997

WR Zola Davis WR Kerry Hood TE

Trevon Matthews Jamar Nesbit LT

Travis Whitfield LG OC Paul Beckwith

RG Ed Hrubiec A. Spearman/R. Baker RT

QB Anthony Wright TB **Boo Williams** 

FB Jacob Bush PΚ Steve Florio

DE John Abraham Henry Taylor DT

Cecil Caldwell DT DE Selvesta Miller

LB Corev Atkins ΙB Shane Burnham

DB Homer Torrance CB Lee Wiggins

SS Ben Washington FS Arturo Freeman

CB **Kevin Brooks** Ρ Courtney Leavitt 1998

Jermale Kelly

Philip Jones

Jamar Nesbit

Kevin Rivers

Melvin Paige

Anthony Wright

Antoine Nesmith

Courtney Leavitt

E. Rochester/L. Johnson

John Abraham

Cecil Caldwell

Matt Marsters

Corey Atkins

Andre Offing

Willie Offord

Keris Sullivan

**Kevin Brooks** 

Jermale Kelly

Trey Pennington

Cedric Williams

Langston Moore

S. Hall/K. Johnson/K. Rivers

Kerry Hood

Philip Jones

Melvin Paige

Derek Watson

Steve Florio

Matt Marsters

Cecil Caldwell

Cleveland Pinkney

Kalimba Edwards

John Abraham

Kenny Harney

Corey Atkins

Kevin House

Sheldon Brown

Courtney Leavitt

2000

Rashad Faison

Jermale Kelly

Ryan Brewer

Thomas Hill

Travelle Wharton

Cedric Williams

Scott Browne

Melvin Paige

Derek Watson

Dennis Quinn

Cecil Caldwell

Andre Offing

Willie Offord

Cleveland Pinkney

Kalimba Edwards

Shannon Wadley

Andre Goodman

A. Nesmith/D. Eiland

Rashad Faison

Sheldon Brown

Tyeler Dean

Reid Bethea

C.J. Frye

Phil Petty

**Brian Scott** 

Ray Green

Antoine Nesmith

Phil Petty

Ray Green

Homer Torrance

Courtney Leavitt

1999

Troy Hambrick

Jim Levandusky

Andray Spearman

WR Zola Davis

TF

LT

IG

 $\Omega$ C

RG

RT

TΒ

FB

PΚ

DF

DT

DT

DE

LB

LB

LB

CB

SS

FS

CB

WR

WR

ΤE

IT

LG

OC

RG

RT

OB

TB

FΒ

PK

DE

DT

DT

DE

LB

LB

LB

SS

FS

CB

W/R

W/R

TE

LT

LG

OC

RG

RT

 $\bigcirc R$ 

TB

PΚ

DE

DT

DT

DF

ΙB

ΙB

LB

CB

SS

FS

CB

Р

P

Ρ

2001

WR **Brian Scott** Matthew Thomas Rvan Brewer

ΤE **Rod Trafford** IT Travelle Wharton

IGCedric Williams  $\Omega$ Larrell Johnson RG Shane Hall

Melvin Paige RT OB Phil Petty

TB Derek Watson **Daniel Weaver** 

DE John Stamper NG Langston Moore Dennis Ouinn

Kalimba Edwards LB LB Kenny Harney

LB Jermaine Lemon **SPR** Rashad Faison **SPR** Willie Offord

CB Andre Goodman FS Antione Nesmith

CB Sheldon Brown Ρ Tyeler Dean

2002

WR Ryan Brewer Michael Ages WR Troy Williamson

TE Hart Turner LT Travelle Wharton

LG Cedric Williams

OC C.J. Frye RG Shane Hall RT

PK

Watts Sanderson QB Corey Jenkins RB Andrew Pinnock

George Gause NG Langston Moore DE Moe Thompson

Daniel Weaver

LB Jermaine Lemon LB Jeremiah Garrison

IR Lance Laury SPR Rashad Faison SPR Jonathan Martin

CB **Dunta Robinson** FS Deandre Eiland

CB Tagiy Muhammad P Tyeler Dean

2003

Troy Williamson W/R Matthew Thomas

TE Hart Turner LT Travelle Wharton

LG Jabari Levey OC John Strickland

RG Jonathan Alston Na'Shan Goddard RT OB **Dondrial Pinkins** 

**Demetris Summers** TB

FB Daccus Turman PΚ **Daniel Weaver** 

DE George Gause Freddy Saint-Preux DT Darrell Shropshire

DF Moe Thompson Marcus Lawrence

ΙB Lance Laury LB Jeremiah Garrison CB Dunta Robinson

Rodrigues Wilson S Jamacia Jackson

CB Deandre Eiland Josh Brown

2004

WR Troy Williamson Matthew Thomas

ΤE Brian Brownlee LT Jabari Levev IG

Chris White  $\Omega$ C John Strickland RG Jonathan Alston RT

Na'Shan Goddard OB **Dondrial Pinkins** RB **Demetris Summers** 

Cory Boyd RB PΚ Josh Brown

DE Moe Thompson DT Darrell Shropshire

Preston Thorne DF George Gause

LB Ricardo Hurley LB Marcus Lawrence

LB Rodriques Wilson Tremaine Tyler CB

Jamacia Jackson SS FS Ko Simpson

CB Fred Bennett Ρ Josh Brown

2005

WR Sidney Rice Syvelle Newton WR

TE Carson Askins LT Jabari Levey

Freddy Saint-Preux LG

Chris White RG Na'Shan Goddard RT Jamon Meredith

QB Blake Mitchell TB Mike Davis

FB Daccus Turman PΚ Josh Brown

DE Jordin Lindsey Stanley Doughty DT

NT Chris Tucker DE Orus Lambert

LB Mike West LB Lance Laury

Ricardo Hurley CR Fred Bennett

**ROV** Ko Simpson T. Tyler/C. Hampton FS Johnathan Joseph CB

Ρ Josh Brown

2006

WR Sidney Rice WR Kenny McKinley

Andv Bovd ΤE Jamon Meredith LT

IG Thomas Coleman  $\Omega$ C Chris White

RG Seth Edwards RT Justin Sorensen OB Syvelle Newton

C. Boyd/M. Davis FB Lanard Stafford

PΚ Ryan Succop DE Casper Brinkley

Nathan Pepper DT NT Joel Reaves

DF Rvan Brown Cody Wells

LB Jasper Brinkley IB Rodney Paulk

CB Fred Bennett SS Chris Hampton

FS Stoney Woodson CB Carlos Thomas Ρ Ryan Succop

	2007
WR WR TE LT LG OC RG RT QB RB FB PK	Kenny McKinley Dion LeCorn Andy Boyd Jamon Meredith Seaver Brown William Brown Lemuel Jeanpierre Justin Sorensen Blake Mitchell Cory Boyd Lanard Stafford Ryan Succop
DE DT DE LB LB CB ROV FS CB	Eric Norwood Marque Hall Ladi Ajiboye Casper Brinkley Cliff Matthews Marvin Sapp Rodney Paulk Captain Munnerlyn Emanuel Cook Darian Stewart Carlos Thomas Ryan Succop

FS	Darian Stewart	FS
CB	Carlos Thomas	CB
P	Ryan Succop	P
	2008	
WR WR TE LT LG OC RG RT QB TB FB PK	Kenny McKinley Jason Barnes Jared Cook Jarriel King Jamon Meredith Garrett Anderson Terrence Campbell Justin Sorensen Chris Smelley Mike Davis Patrick DiMarco Ryan Succop	WF WF TE LT LG OC RG RT QB TB FB
DE	Jordin Lindsey	DE
DT	Nathan Pepper	DT
DT	Ladi Ajiboye	DT
DE	Cliff Matthews	DE
LB	Eric Norwood	LB
LB	Jasper Brinkley	LB
SPR	Darian Stewart	SPF
CB	Captain Munnerlyn	CB

P	Spencer Lanning
	2009
WR	Alshon Jeffery
WR	Moe Brown
TE	Weslye Saunders
LT	Kyle Nunn
LG	J. King/G. Anderson
OC	Lemuel Jeanpierre
RG	T.J. Johnson
RT	Hutch Eckerson
QB	Stephen Garcia

**Emanuel Cook** 

Stoney Woodson

Chris Culliver

SS

FS

CB

SS

CB

LG	J. King/G. Anderson
OC	Lemuel Jeanpierre
RG	T.J. Johnson
RT	Hutch Eckerson
QB	Stephen Garcia
TB	Kenny Miles
FB	Patrick DiMarco
PK	Spencer Lanning
DE	Clifton Geathers
DT	Nathan Pepper
DT	Ladi Ajiboye
DE	Cliff Matthews
LB	Eric Norwood
LB	Shaq Wilson
SPR	Antonio Allen

Stephon Gilmore

Darian Stewart Chris Culliver

Akeem Auguste

Spencer Lanning

	2010
WR	Alshon Jeffery
WR	Tori Gurley '
WR	D.L. Moore
TE	Patrick DiMarco
LT	Kyle Nunn
LG	Garrett Chisolm
OC	T.J. Johnson
RG	Rokevious Watkins
RT	Hutch Eckerson
QB	Stephen Garcia
TB	Marcus Lattimore
PK	Spencer Lanning
DE	Devin Taylor
DT	Travian Robertson
DT	Ladi Ajiboye
DE	Cliff Matthews
LB	Josh Dickerson
LB	Tony Straughter
SPR	Antonio Allen
CB	Stephon Gilmore
SS	DeVonte Holloman
FS	Akeem Auguste

#### Р Spencer Lanning 2011 Alshon Jeffery WR Ace Sanders Justice Cunningham LT **Rokevious Watkins** LG A.J. Cann T.J. Johnson RG Terrence Campbell RT M. Matulis/C. Gibson QB Connor Shaw Marcus Lattimore TB FΒ Dalton Wilson PΚ Jay Wooten DE **Devin Taylor** DT Travian Robertson

Chris Culliver

Melvin Ingram LB Reginald Bowens LB Shaq Wilson SPR Antonio Allen CB Stephon Gilmore SS DeVonte Holloman FS D.J. Swearinger CB C.C. Whitlock Joey Scribner-Howard 2012

K. Quarles/A. Fordham

# WR Ace Sanders WR Bruce Ellington WR D.L. Moore TE Justice Cunningham LT Corey Robinson LG A.J. Cann OC T.J. Johnson RG Ronald Patrick RT Brandon Shell QB Connor Shaw TB Marcus Lattimore PK Adam Yates

LG	A.J. Cann
OC	T.J. Johnson
RG	Ronald Patrick
RT	Brandon Shell
QB	Connor Shaw
TB	Marcus Lattimore
PK	Adam Yates
DE	Devin Taylor
DT	Byron Jerideau
DT	Kelcy Quarles
DE	Jadeveon Clowne
LB	Reginald Bowens
LB	Shaq Wilson
SPR	DeVonte Holloma
CB	Victor Hampton
SS	Brison Williams
FS	D.J. Swearinger
CB	Jimmy Legree
Р	Tyler Hull

	2013
WR WR TE LT LG OC RG RT QB TB PK	
DE DT DE LB LB SPR CB SS FS CB	Chaz Sutton J.T. Surratt Kelcy Quarles Jadeveon Clowney Kaiwan Lewis Marcquis Roberts Sharrod Golightly Jimmy Legree Brison Williams K. Marcus/C. Elder Victor Hampton

P	Tyler Hull		
	2014		
WR WR TE LT LG OC RG RT QB TB PK	Pharoh Cooper Nick Jones Damiere Byrd Rory Anderson Corey Robinson A.J. Cann Alan Knott Will Sport Brandon Shell Dylan Thompson Mike Davis Elliott Fry		
DE DT DT	Gerald Dixon J.T. Surratt Gerald Dixon Jr.		

Darius English

Jonathan Walton

Sharrod Golightly

Brison Williams

Chris Lammons

Skai Moore

T.J. Gurley

Tyler Hull

Chris Moody

LB

SS

FS

CB

SPR

	2015				
WR	Pharoh Cooper				
WR	Matrick Belton				
WR	Carlton Heard				
TE	Jerrell Adams				
LT	Brandon Shell				
LG	Mike Matulis				
OC	Alan Knott				
RG	Will Sport				
RT	Mason Zandi				
QB	Perry Orth				
TR	Brandon Wilds				

RT QB TB PK	Mason Zandi Perry Orth Brandon Wilds Elliott Fry
DE	Cooper/Johnson/Whitlow/Dixon
DT	Taylor Stallworth
DT	Gerald Dixon Jr.
DE	Marquavius Lewis
LB	T.J. Holloman
LB	Skai Moore
SPR	T.J. Gurley
CB	Al Harris Jr.
SS	Jordan Diggs
FS	Isaiah Johnson

Rico McWilliams

Sean Kelly

	2016
WR WR TE TE LT LG OC RG RT QB RB PK	Deebo Samuel Bryan Edwards K.C. Crosby Hayden Hurst Mason Zandi Zack Bailey Alan Knott Cory Helms Malik Young Jake Bentley Rico Dowdle Elliott Fry
DE DT DE LB LB CB S CB P	Marquavius Lewis Taylor Stallworth Ulric Jones Darius English T.J. Holloman Jonathan Walton Bryson Allen-Williams JaMarcus King D.J. Smith Chris Moody Chris Lammons Sean Kelly

#### 2017 WR Bryan Edwards WR OrTre Smith Shi Smith Hayden Hurst ΤE LT **Dennis Daley** LG Donell Stanley OC Alan Knott RG Cory Helms RT Zack Bailey QB Jake Bentley RB A.J. Turner PΚ Parker White **Keir Thomas** DT Taylor Stallworth DT Javon Kinlaw D.J. Wonnum DE LB T.J. Brunson LB Skai Moore CB JaMarcus King Chris Lammons D.J. Smith Rashad Fenton

N	Jamyest Williams
P	Joseph Charlton
	2018
WR	Deebo Samuel
WR	Bryan Edwards
WR	Shi Smith
TE	K.C. Crosby
LT	Dennis Daley
LG	Zack Bailey
OC	Donell Stanley
RG	Sadarius Hutcherson
RT	Dylan Wonnum
QB	Jake Bentley
RB	Rico Dowdle
PK	Parker White
DL DT DE LB LB CB S	Keir Thomas Javon Kinlaw Kobe Smith Bryson Allen-Williams T.J. Brunson Sherrod Greene Keisean Nixon R.J. Roderick

Rashad Fenton

Joseph Charlton

Jaycee Horn

CB

	2019	
	WR WR TE LT LG OC RG RT QB RB PK	Shi Smith Chavis Dawkins Kyle Markway Sadarius Hutcherson Jordan Rhodes Donell Stanley Jovaughn Gwyn Dylan Wonnum Ryan Hilinski Rico Dowdle
ams	DE DT DT DE LB LB CB S CB P	Javon Kinlaw Kobe Smith D.J. Wonnum Sherrod Greene Ernest Jones T.J. Brunson Jaycee Horn R.J. Roderick J.T. Ibe
		2020

	2020
WR WR TE LT LG OC RG RT QB RB FB PK	
DL DT DE LB CB DB S CB N P	Keir Thomas Jabari Ellis Zacch Pickens Kingsley Enagbare Ernest Jones Damani Staley Jaycee Horn I. Mukuamu/J. Foster R.J. Roderick John Dixon Jammie Robinson Kai Kroeger

S CB N P	R.J. Roderick John Dixon Jammie Robinson Kai Kroeger
	2021
TE LT LG OC RG RT QB	Josh Vann Dakereon Joyner Nick Muse Jazston Turnetine Vershon Lee
DT DT DE LB	

L

L

12-8

0-6

0-24

0 - 27

Н

Н

Н

Н

Н

Н

Н

Н

Н

Н

Н

Н

Н

Н

Н

Н

Н

Н

Α

Α

Н

Н

Α

Н

Н

Α

Α

Н

Α

Н

Α

Н

Α

Н

Н

Α

Н

Α

Н

Α

6-24

13-22

22-21 Α

17-24 Н

13-16

1902

1909

1910

1911

12/06 W

11/03 L

11/03

11/02



# 2022

WR Jalen Brooks WR Xavier Legette ΤE Nate Adkins TE **Austin Stogner** 

LT Jaylen Nichols 1G Jakai Moore OC Eric Douglas

RG Jovaughn Gwyn RT Dylan Wonnum QB Spencer Rattler

RB MarShawn Llovd PK Mitch Jeter

**EDGE Jordan Burch** 

DT Tonka Hemingway DT Zacch Pickens

DF Gilber Edmond LB **Brad Johnson** LB Sherrod Greene

CB Marcellas Dial S Nick Emmanwori S DO Smith

CB Darius Rush Ν Cam Smith P Kai Kroeger

# 2023

WR Xavier Legette WR Nyck Harbor WR

Ahmarean Brown TE Trev Knox

LT Tree Babalade LG Jakai Moore OC Nick Gargiulo

RG Trovon Baugh RT Vershon Lee QB Spencer Rattler

RB Mario Anderson PK Mitch Jeter

EDGE Jordan Strachan

DT Alex Huntley DT T I Sanders DE Brvan Thomas Jr.

LB Debo Williams ΙB Stone Blanton

CB Marcellas Dial ς Nick Emmanwori S DO Smith

CB O'Donnell Fortune Ν Jalon Kilgore Ρ Kai Kroeger

#### Akron (1-0)

H: 1-0 A: 0-0 12/01 W 28-3 2018 Н

# Alabama (3-13)

H: 2-4 A: 1-8 N: 0-1 1937 10/09 0-20 L Α 1942 11/07 0-29 L Α 1945 10/13 1 0-55 N 1946 10/05 6-14 Н 11/01 14-35 1965 Α 1966 11/12 0-24 Α 0-17 1967 11/18 Α 10/03 7-48 1992 L Α 1993 10/02 6-17 Н 2000 09/30 L 17-27 Α 2001 09/29 W 37-36 2004 10/02 W 20-3 Α 09/17 14-37 2005 L Н 2009 10/17 1 6-20 2010 10/09 W 35-21 Н 2019 09/14 ī 23-47

# Appalachian State (8-2)

H: 8-2 A: 0-0 1972 10/14 \٨/ 41-7 Н 1973 11/10 W 35-14 Н 11/04 1974 W 21-18 Н 1975 11/08 L 34-39 Н 1976 09/04 W 21-10 Н 09/03 1977 W 32 - 17Н 1985 09/07 W 20-13 Н 09/04 W 1987 24-3 Н 10/01 35-9 Н 15-20 2019 11/09 L Н

# Arkansas (10-14)

H: 7-5 A: 3-9 1992 09/12 L 7-45 1993 09/11 17-18 L Α 09/10 W 14-0 1994 Н 1995 09/09 1 21-51 Α 1996 10/19 ۱۸/ 23-17 Н 1997 10/18 39-13 W 1998 10/17 L 28-41 Н 10/16 14-48 1999 L Α 10/14 27-7 2000 W Н 2001 10/13 1 7-10 Α 2002 11/09 0-23 Н 2003 11/08 6-28 2004 11/06 W 35-32 Н 2005 11/05 W 14-10 Α 2006 11/04 1 20-26 Н 2007 11/03 ī 36-48 Α 2008 11/08 W 34-21 Н 2009 11/07 16-33 L 20-41 2010 11/06 Н L 11/05 28-44 2011 1 Α 2012 11/10 W 38-20 Н 2013 10/12 ۱۸/ 52-7 2017 10/07 W 48-22 2022 09/10 ī 30-44 Α

# Army (1-2)

A: 1-2 H: 0-0 1952 7-28 09/27 1954 09/25 W 34-20 Α 1958 09/27 1 8-45 Α

# Auburn (3-10-1)

H: 2-3-0 A: 0-4-0 N: 1-3-1 1930 11/27 7-25 Ν 11/26 1931 6-13 Ν 20-20 1932 12/03 Т Ν 1933 12/02 ۱۸/ 16-14 N 1996 10/05 24-28 L Α 10/04 6-23 1997 Н 2005 10/01 7-48 Α 2006 09/28 17-24 Н Ĺ 09/25 27-35 2010 L Α 2010 12/04 17-56 N 2011 10/01 13-16 Н 2014 10/25 35-42 2020 10/17 W 30-22 Н 2021 11/20 W 21-17

Н

# Augusta (0-1)

H: 0-1 A: 0-0 1894 10/11 4-16 Ball State (1-0)

H: 1-0 A: 0-0 1998 09/05 W 38-20

# Baylor (1-2)

H: 1-0 1949 09/24 6-20 L 1975 10/04 W 24-13 Н 1976 10/02 1 17-18 Α

# Bingham (5-2-1)

H: 4-1-0 A: 1-1-1 1898 10/18 W 16-5 1899 11/15 W 11-5 Н 1899 11/22 6-18 L Α 10/24 W 1901 11-6 1902 10/25 W 28-0 Н 1905 10/20 19-6 W Н 1905 11/11 Τ 5-5 Α 1908 11/07 6-10 Н

# Boise State (1-0)

A: 0-0 11/01 W 32-12 2001

# Camp Blanding (1-0)

H: 1-0 A: 0-0 1945 10/06 W 20-6

# Catholic (1-2)

H: 0-1 A: 1-1 1937 11/25 L 14-27 11/28 7-0 1938 W 1939 09/29 0-12

# Central Florida (5-0)

H: 4-0 A: 1-0 1996 09/07 33-14 W 33-31 1997 09/06 W 09/01 24-15 2005 W Н 09/28 2013 W 28-25 Α 2015 09/26 W 31-14 Н

#### Centre (1-2)

H: 1-1 A: 0-1 1922 11/30 0-42 L 20-0 1925 11/28 W Н 1931 12/05 ī 7-9 Н

# Charleston (7-0)

H: 4-0 A: 3-0 1903 11/21 6-0 W 1907 11/16 W 14-4 Н 1908 10/10 W 17-0 Н 1909 10/28 W 17-11 1910 10/08 W 8-0 Н 10/14 16-0 1911 W Α 1912 10/26 W 68-0 Α

#### Charleston A.A. (0-1)

4-15 1908 10/22 - 1

#### Charleston A.C. (0-1)

H: 0-0 1904 11/19

#### Charleston C.G. (1-0-1)

H: 0-0 A: 1-0-1 1943 10/29 W 20-0 1944 10/27 6-6

# Charleston M.C. (1-0)

A: 0-0 H: 1-0 1902 11/28 W 80-0

H: 1-0 A: 0-0 2019 09/07 W 72-10 H

# Charleston Y (0-3)

H: 0-1 A: 0-2 1896 10/31 4-6 1897 10/23 0-4 1897 11/26 0-6 Н

# Charlotte (1-0)

H: 1-0 A: 0-0 2022 09/24 W 56-20

# Chattanooga (1-0)

H: 1-0 A: 0-0 49-9 2018 11/17 W Н

# Chicago (1-0)

H: 0-0 A: 1-0 1928 09/29 W 6-0

#### Cincinnati (2-0)

H: 2-0 1980 10/18 49-7 1982 10/02 W 37-10 Н

#### The Citadel (40-8-3)

H: 14-5-0 A: 9-2-1 N: 17-1-2 1905 11/30 W 47-0 1907 11/28 12-0 1908 11/26 W 12-0 Α 1909 11/25 W 11-5 Α 1910 11/24 0-5L 1911 11/30 Т 0-0 Α 1912 11/28 26-2 1913 11/26 W 42-13 Н 7-6 1914 11/26 W Н 1915 11/25 0-3 Н 1916 11/30 2-20 Н L 20-0 1917 11/29 W 1918 11/28 Τ 0-0 Ν 1919 7-14 11/27 Н 1920 11/25 W 7-6 1921 11/24 W 13-0 Н 11/16 13-0 1922 W Ν 1923 11/15 W 12-0 Ν 1924 10/29 W 14-3 Ν 1925 10/28 W 30-6 Ν 1926 10/28 1 9-12 Ν 1927 10/27 W 6-0 Ν 1928 11/01 Τ 0-0 Ν 1929 10/31 W 27-14 Ν 1930 10/30 W 13-0 Ν 1931 10/29 W 26-7 N 1932 11/19 W 19-0 Н 1933 10/26 W 12-6 Ν 1934 10/18 20-6 1935 10/17 W 25-0 Ν 10/30 1936 9-0 W N 1937 10/29 W 21-6 N 1940 12/08 W 31-6 Α 1941 10/31 13-6 1942 10/30 W 14-0 Ν

#### 11/08 1952 W 1953 09/26 W 1954 12/04 W

1946

1947

1949

1950

1951

1964

1965

1980

1984

1985

1990

2011

2015

11/01

11/07

12/03 W

11/11

10/01

11/07 ۱۸/

09/18 W

11/08 W

09/08 W

09/31

10/20 L

W

W

W

W

19-7

12-0 N

42-0 Н

7-19

26-7 Н

35-0

25-0 Н

19-6 Α

17-14

13-3

45-24 Н

31-24 Н

56-17

35-38 Н

Α

Н

Н

Charleston Southern (1-0)

#### 10/31 1912 W 22-7 Н 1913 10/30 L 0 - 32Н 1914 10/29 L 6-29 Н 1915 10/28 0-0 10/26 0-27 1916 Н L 1917 10/25 L 13-21 Н 1918 11/02 L 0 - 39Н 1919 10/30 L 6-19 Н 1920 10/28 W 3-0 1921 10/27 W 21-0 10/26 0-3 1922 L Н 10/25 1923 1 6-7 Н 1924 10/23 W 3-0 Н 1925 10/22 33-0 W 1926 10/21 W 24-0 10/20 0-20 1927 L Н 1928 10/25 0 - 321 Н 1929 10/24 L 14-21 Н 1930 10/23 7-20 W 1931 10/22 21-0 Н 1932 10/20 W 14-0 1933 10/19 W 7-0 Н 10/25 1 0 - 19Н 1935 10/24 0 - 44Н 1936 10/22 0-19 L Н 1937 10/21 6-34 Н

1934 1938 10/20 12-34 L 1939 10/19 0-27 L 1940 10/19 13-21 1941 10/23 W 18-14 1942 10/22 6-18 1943 10/21 W 33-6 10/19 13-20 1944 L 1945 10/25 0-01946 10/24 ۱۸/ 26-14 1947 10/23 W 21-19 1948 10/21 7-13 1949 10/20 W 27-13 1950 10/19 Т 14-14 1951 10/25 ۱۸/ 20-0 1952 10/23 W 6-0 10/22 W 1953 14-7 1954 10/21 W 13-8 1955 10/20 14-28 L

1956 10/25 L 0-71957 10/24 0-13 1 1958 10/23 W 26-6 1959 10/22 0-27 1960 11/12 2-12 L 1961 W 11/11 21-14 1962 11/24 Τ 17-20 1963 11/28 1 20-24 1964 11/21 W 7-3 1965 11/02 W 17-16 1966 11/26 10-35 L 1967 11/25 1 12-23 1968 11/23 W 7-3 11/22 1969 W 27-13 Ν

1970 11/21 W 38-32 7-17 1971 11/27 L 1972 11/25 6-7 1973 11/24 W 32-20 11/23 1974 21-39 1 1975 11/22 W 56-20 1976 11/20 L 9-28 1977 11/19 27-31 L 1978 23-41 11/25 1 1979 11/24 W 13-9 1980 11/22 L 6-27 1981 11/21 13-29

1983 11/19 11/19 W 41-20 Н 1 1984 11/24 W 11/21 22-23 1985 11/23 L Clemson (43-73-4)

1982

1993

11/20

11/20

L

1986 11/22 21-21 1987 11/21 20-7 H: 32-54-3 A: 11-19-1 1988 11/19 10-29 11/12 W L 1896 12-6 1989 0 - 4511/18 1 1897 11/11 6-18 11/17 1990 11/17 15-24 1898 0-24 Н L L 1991 11/23 24-41 1899 11/09 L 0-34 Н 1992 11/21 W 24-13 1900 11/01 0 - 51Н

# **SERIES HISTORY**

A value

SERIES MISIURY				
1994 11/19 W 33-7 A	1946 11/16 L 0-39 H	1919 10/04 W 6-0 H	1990 11/03 L 10-41 H	1937 10/02 L 7-13 H
1995 11/18 L 17-38 H	1947 11/15 T 0-0 A	1921 10/01 W 13-7 H	1991 11/09 L 10-38 A	1938 10/01 L 6-7 H
1996 11/23 W 34-31 A	1950 09/23 L 0-14 H	1922 09/29 W 13-0 H	2010 12/31 L 17-26 N	1939 11/18 L 7-33 A
1997 11/21 L 21-48 H	1951 09/22 L 6-34 H	1923 09/23 W 35-0 H	Fordham (0-1)	1940 10/05 L 2-33 H
1998 11/21 L 19-28 A	1952 10/11 L 7-33 H	1924 09/27 W 47-0 H		1941 10/04 L 6-34 A
1999 11/20 L 21-31 H 2000 11/20 L 14-16 A	1953 09/19 L 7-20 H 1954 11/20 L 7-26 A	1925 09/26 W 33-0 H 1926 09/25 W 41-0 H	<b>H: 0-0 A: 0-1</b> 1939 11/19 L 0-13 A	1958 10/04 W 24-14 A 1959 10/03 W 30-14 H
2001 11/17 W 20-15 H	1955 11/12 L 7-41 A	1927 09/24 W 13-6 H		1960 10/01 L 6-38 A
2002 11/23 L 20-27 A	1956 09/22 W 7-0 H	1928 09/22 W 19-0 H	Fort Benning - 176th (0-1)	1961 10/07 L 14-17 A
2003 11/22 L 17-63 H	1957 09/21 L 14-26 H	1929 09/28 W 26-7 H	H: 0-1 A: 0-0	1962 10/06 T 7-7 H
2004 11/20 L 7-29 A	1958 09/20 W 8-0 H	1930 09/20 W 30-0 H	1943 10/02 L 7-13 H	1963 10/05 L 7-27 A
2005 11/19 L 9-13 H 2006 11/25 W 31-28 A	1959 09/19 W 12-7 H 1960 09/24 L 0-31 H	1934 09/29 W 25-0 H 1935 09/21 W 33-0 H	Furman (29-20-1)	1964 10/03 T 7-7 H 1966 10/01 L 0-7 H
2006 11/25 W 31-28 A 2007 11/24 L 21-23 H	1960 09/24 L 0-31 H	1935 09/21 W 33-0 H 1936 09/19 W 38-0 H	H: 16-8-1 A: 12-11 N: 1-1	1966 10/01 L 0-7 H
2008 11/29 L 14-31 A	1962 09/29 L 8-21 A	1938 09/19 W 53-0 H	1892 12/24 L 0-44 N	1968 10/05 L 20-21 H
2009 11/28 W 34-17 H	1963 09/21 L 14-22 A		1895 11/08 W 14-10 H	1969 10/04 L 16-41 A
2010 11/27 W 29-7 A	1964 09/19 T 9-9 H	Florida (10-31-3)	1896 11/26 L 0-12 A	1970 10/31 L 34-52 A
2011 11/26 W 34-13 H	1965 09/25 L 15-20 H	H: 8-13-1 A: 2-17-0 N: 0-1-2	1900 11/17 W 27-0 A	1971 10/30 L 0-24 H
2012 11/24 W 27-17 A 2013 11/30 W 31-17 H	1967 09/30 W 21-17 A 1968 09/21 L 7-14 H	1911 10/21 T 6-6 H 1912 10/19 L 6-10 A	1901 11/22 W 12-0 H 1902 11/14 L 0-10 A	1974 09/28 L 14-52 A 1975 09/27 L 20-28 H
2013 11/30 W 31-1/ 11 2014 11/29 L 17-35 A	1969 09/20 W 27-20 H	1913 11/08 W 13-0 H	1916 11/23 L 0-14 A	1976 09/25 L 12-20 A
2015 11/28 L 32-37 H	1970 11/14 L 38-42 H	1917 10/25 L 13-21 A	1917 11/08 W 26-0 N	1977 09/24 L 13-15 H
2016 11/26 L 7-56 A	1971 09/18 L 12-28 A	1919 11/11 L 0-13 H	1918 11/16 W 20-12 A	1978 09/30 W 27-10 H
2017 11/25 L 10-34 H	1974 09/21 L 14-20 H	1921 11/05 T 7-7 N	1921 11/12 L 0-7 A	1979 09/29 W 27-20 A
2018 11/24 L 35-56 A	1975 09/20 W 24-16 A	1929 11/23 L 7-20 H	1922 11/11 W 27-7 H	1980 11/01 L 10-13 A
2019 11/30 L 3-38 H 2021 11/27 L 0-30 H	1976 09/18 W 24-6 H 1977 10/08 L 21-25 H	1931 11/14 T 6-6 N 1935 12/07 L 0-22 N	1923 11/10 L 3-23 A 1924 11/08 L 0-10 H	1981 09/26 L 0-24 A 1982 09/25 L 18-34 H
2022 11/26 W 31-30 A	1977 10708 E 21-25 H	1936 10/10 W 7-0 H	1925 11/14 L 0-2 A	1983 09/24 L 13-31 A
2023 11/25 L 7-16 H	1979 09/22 W 35-0 H	1939 11/04 W 6-0 H	1926 11/13 L 7-10 H	1984 09/29 W 17-10 H
Coastal Carolina (2-0)	1980 10/11 W 20-7 H	1964 10/17 L 0-37 A	1927 11/12 L 0-33 A	1985 09/28 L 21-35 A
. ,	1981 09/19 W 17-3 H	1992 11/14 L 9-14 A	1928 11/17 W 6-0 H	1986 09/27 L 26-31 H
<b>H: 1-0 A: 0-0</b> 2013 11/23 W 70-10 H	1982 09/18 L 17-30 H 1983 09/17 W 31-24 A	1993 11/13 L 26-37 H 1994 11/12 L 17-48 A	1929 11/16 W 2-0 A 1930 11/08 L 0-14 A	1987 09/26 L 6-13 A 1988 09/24 W 23-10 H
2013 11/23 W /0-10 H 2018 09/01 W 49-15 H	1984 09/22 W 21-0 H	1995 11/11 L 7-63 H	1930 11/08 L 0-14 A	1989 09/30 W 24-20 A
	1985 10/12 W 28-7 H	1996 11/16 L 25-52 A	1932 11/12 L 0-14 A	1992 09/05 L 6-28 H
Columbia (2-0)	1989 09/02 W 27-21 H	1997 11/15 L 21-48 H	1933 11/19 T 0-0 H	1993 09/04 W 23-21 A
H: 2-0 A: 0-0	1990 09/01 W 21-10 H	1998 11/14 L 14-33 A	1934 11/17 W 2-0 A	1994 09/03 L 21-24 H
1899 10/15 W 5-0 H 1903 10/02 W 24-0 H	1991 09/07 T 24-24 H	1999 11/13 L 3-20 H 2000 11/11 L 21-41 A	1935 11/16 L 7-20 H 1936 11/14 L 6-23 A	1995 09/02 L 23-42 A 1996 09/14 W 23-14 H
	Duquesne (1-1)	2001 11/10 L 17-54 H	1937 11/13 L 0-12 H	1997 09/13 L 15-31 A
Columbia A.A. (1-0)	H: 1-0 A: 0-1	2002 11/16 L 7-28 A	1938 11/12 W 27-6 A	1998 09/12 L 3-17 H
H: 1-0 A: 0-0	1938 11/05 W 7-0 H	2003 11/15 L 22-24 H	1939 11/11 L 0-20 H	1999 09/11 L 9-24 A
1895 11/02 W 20-0 H	1940 10/11 L 21-27 A	2004 11/13 L 14-48 A 2005 11/12 W 30-22 H	1940 11/16 L 7-25 A 1941 11/15 W 26-7 H	2000 09/09 W 21-10 H 2001 09/08 W 14-9 A
Connecticut (0-1)	East Carolina (15-5)	2006 11/11 L 16-17 A	1942 11/14 L 0-6 H	2002 09/14 L 7-13 H
H: 0-0 A: 0-0 N: 0-1	H: 11-4 A: 3-1 N: 1-0	2007 11/10 L 31-51 H	1946 10/11 W 14-7 A	2003 09/13 L 7-31 A
2010 01/02 L 7-20 N	1977 10/01 W 19-16 H	2008 11/15 L 6-56 A	1947 10/11 W 26-8 H	2004 09/11 L 16-20 H
Cumberland (1-0)	1984 10/27 W 42-20 H 1985 10/26 W 52-10 A	2009 11/14 L 14-24 H 2010 11/13 W 36-14 A	1948 10/01 W 7-0 A 1949 09/30 L 7-14 H	2005 09/10 L 15-17 A 2006 09/09 L 0-18 H
H: 1-0 A: 0-0	1986 10/25 W 38-3 H	2011 11/12 W 17-12 H	1950 10/06 W 21-6 A	2007 09/08 W 16-12 A
1915 11/06 W 68-0 H	1987 10/24 W 34-12 H	2012 10/20 L 11-44 A	1951 10/06 W 21-6 H	2008 09/13 L 7-14 H
Davidson (6-13)	1988 09/27 W 17-0 H	2013 11/16 W 19-14 H	1952 10/04 W 27-7 A	2009 09/12 L 37-41 A
H: 1-6 A: 1-4 N: 4-3	1989 10/07 W 47-14 H 1990 10/13 W 37-7 H	2014 11/15 W(OT)23-20 A 2015 11/14 L 14-24 H	1953 10/10 W 27-13 H 1954 10/09 W 27-7 A	2010 09/11 W 17-6 H 2011 09/10 W 45-42 A
1898 11/24 L 0-6 N	1991 09/28 L 20-31 A	2016 11/12 L 7-20 A	1955 10/08 W 19-0 H	2012 10/06 W 35-7 H
1899 11/30 L 0-5 N	1992 09/19 L 18-20 H	2017 11/11 W 28-20 H	1956 11/03 W 13-6 A	2013 09/07 L 30-41 A
1900 11/22 L 0-5 N	1993 10/09 W 27-3 H	2018 11/10 L 31-35 A	1957 10/12 W 58-13 H	2014 09/13 W 38-35 H
1901 11/30 L 5-12 H	1994 10/08 L 42-56 H 1996 09/21 L 7-23 H	2019 10/19 L 27-38 H 2020 10/03 L 24-38 A	1958 11/08 W 32-7 A 1959 09/26 W 30-0 H	2015 09/19 L 20-52 A 2016 10/09 L 14-28 H
1903 11/08 W 29-12 N 1904 11/12 L 0-6 H	1996 09/21 L 7-23 H 1997 09/20 W 26-0 A	2020 10/03 L 24-38 A 2021 11/06 W 40-17 H	1959 09/26 W 30-0 H 1978 09/09 W 45-10 H	2016 10/09 L 14-28 H 2017 11/04 L 10-24 A
1905 11/04 W 6-4 N	1999 09/18 L 3-21 H	2022 11/12 L 6-38 L	1982 10/16 L 23-28 H	2018 09/08 L 17-41 H
1908 10/29 L 0-22 H	2011 09/03 W 56-37 N	2023 10/14 L 39-41 H	2010 09/18 W 38-19 H	2019 10/12 W(2OT)20-17 A
1909 11/13 L 5-29 A	2012 09/08 W 48-10 H	Florida Atlantic (2-0)	2014 10/18 W 41-10 H	2020 11/28 L 16-45 H
1910 11/12 L 0-53 A 1911 11/18 L 0-10 H	2014 09/06 W 33-23 H		2023 09/09 W 47-21 H	2021 09/18 L 13-40 A
1911 11/18 L 0-10 H 1913 11/15 W 10-0 A	2016 09/17 W 20-15 H 2021 09/11 W 20-17 A	<b>H: 2-0 A: 0-0</b> 2006 09/23 W 45-6 H	George Washington (1-1)	2022 09/17 L 7-48 H 2023 09/16 L 14-24 A
1914 11/14 L 7-13 H	East Tennessee State (1-0)	2009 09/19 W 38-16 H	H: 0-1 A: 1-0	
1919 10/18 L 0-7 H		Florida State (3-16)	1950 10/27 W 34-20 A	Georgia College (1-0)
1920 11/06 L 0-27 A	H: 1-0 A: 0-0	Horida State (5 10)	1951 11/03 L 14-20 H	H: 1-0 A: 0-0
	l .			1 4007 44/46 14/ 40 11
1935 10/12 L 6-13 A	1991 10/05 W 55-7 H	H: 2-7 A: 1-8 N: 0-1	Georgetown (0-1)	1907 11/16 W 4-0 H
1935 10/12 L 6-13 A 1937 10/16 W 12-7 H 1938 10/14 W 25-0 N	l .	<b>H: 2-7 A: 1-8 N: 0-1</b> 1966 11/05 L 10-32 H 1967 10/14 L 0-17 A		1907 11/16 W 4-0 H  Georgia M.S. (2-0)
1937 10/16 W 12-7 H	1991 10/05 W 55-7 H  Eastern Illinois (1-0)  H: 1-0 A: 0-0	1966 11/05 L 10-32 H 1967 10/14 L 0-17 A 1968 10/26 L 28-35 H	Georgetown (0-1)	Georgia M.S. (2-0) H: 0-0 A: 2-0
1937 10/16 W 12-7 H 1938 10/14 W 25-0 N	1991 10/05 W 55-7 H  Eastern Illinois (1-0)  H: 1-0 A: 0-0 2021 09/04 W 46-0 H	1966     11/05     L     10-32     H       1967     10/14     L     0-17     A       1968     10/26     L     28-35     H       1969     11/01     L     9-34     A	<b>Georgetown (0-1) H: 0-0 A: 0-1</b> 1915 11/20 L 0-61 A	<b>Georgia M.S. (2-0) H: 0-0 A: 2-0</b> 1908 11/04 W 19-5 A
1937 10/16 W 12-7 H 1938 10/14 W 25-0 N 1939 10/13 W 7-0 N  Detroit (1-0)	1991 10/05 W 55-7 H  Eastern Illinois (1-0)  H: 1-0 A: 0-0	1966     11/05     L     10-32     H       1967     10/14     L     0-17     A       1968     10/26     L     28-35     H       1969     11/01     L     9-34     A       1970     10/24     L     13-21     H	Georgetown (0-1)  H: 0-0 A: 0-1 1915 11/20 L 0-61 A  Georgia (19-55-2)	<b>Georgia M.S. (2-0) H: 0-0</b> A: <b>2-0</b> 1908 11/04 W 19-5 A 1910 10/15 W 14-0 A
1937 10/16 W 12-7 H 1938 10/14 W 25-0 N 1939 10/13 W 7-0 N	1991 10/05 W 55-7 H  Eastern Illinois (1-0)  H: 1-0 A: 0-0 2021 09/04 W 46-0 H	1966     11/05     L     10-32     H       1967     10/14     L     0-17     A       1968     10/26     L     28-35     H       1969     11/01     L     9-34     A	<b>Georgetown (0-1) H: 0-0 A: 0-1</b> 1915 11/20 L 0-61 A	<b>Georgia M.S. (2-0) H: 0-0 A: 2-0</b> 1908 11/04 W 19-5 A
1937 10/16 W 12-7 H 1938 10/14 W 25-0 N 1939 10/13 W 7-0 N    Detroit (1-0)  H: 0-0 A: 1-0 1962 11/17 W 26-13 A	1991 10/05 W 55-7 H  Eastern Illinois (1-0)  H: 1-0 A: 0-0 2021 09/04 W 46-0 H  Eastern Michigan (1-0)	1966 11/05 L 10-32 H 1967 10/14 L 0-17 A 1968 10/26 L 28-35 H 1969 11/01 L 9-34 A 1970 10/24 L 13-21 H 1971 09/23 L 18-49 A 1972 11/18 W 24-21 H 1973 11/17 W 52-12 A	Georgetown (0-1)  H: 0-0 A: 0-1  1915 11/20 L 0-61 A  Georgia (19-55-2)  H: 10-23-2 A: 9-31-0 N: 0-1-0  1894 11/03 L 0-40 H  1900 10/20 L 0-5 A	Georgia M.S. (2-0)  H: 0-0 A: 2-0  1908 11/04 W 19-5 A  1910 10/15 W 14-0 A  Georgia Pre-Flight (0-1)  H: 0-1 A: 0-0
1937 10/16 W 12-7 H 1938 10/14 W 25-0 N 1939 10/13 W 7-0 N  Detroit (1-0)  H: 0-0 A: 1-0 1962 11/17 W 26-13 A  Duke (17-24-3)	H: 1-0 A: 0-0  H: 1-0 A: 0-0  Eastern Michigan (1-0)  H: 1-0 A: 0-0	1966 11/05 L 10-32 H 1967 10/14 L 0-17 A 1968 10/26 L 28-35 H 1969 11/01 L 9-34 A 1970 10/24 L 13-21 H 1971 09/23 L 18-49 A 1972 11/18 W 24-21 H 1973 11/17 W 52-12 A 1979 11/10 L 7-27 A	Georgetown (0-1)  H: 0-0 A: 0-1  1915 11/20 L 0-61 A  Georgia (19-55-2)  H: 10-23-2 A: 9-31-0 N: 0-1-0  1894 11/03 L 0-40 H  1900 10/20 L 0-5 A  1901 10/12 L 5-10 N	Georgia M.S. (2-0)  H: 0-0 A: 2-0  1908 11/04 W 19-5 A  1910 10/15 W 14-0 A  Georgia Pre-Flight (0-1)  H: 0-1 A: 0-0  1944 09/30 L 14-20 H
1937 10/16 W 12-7 H 1938 10/14 W 25-0 N 1939 10/13 W 7-0 N    Detroit (1-0)  H: 0-0 A: 1-0 1962 11/17 W 26-13 A    Duke (17-24-3)  H: 13-16-2 A: 4-8-1	1991 10/05 W 55-7 H  Eastern Illinois (1-0)  H: 1-0 A: 0-0 2021 09/04 W 46-0 H  Eastern Michigan (1-0)  H: 1-0 A: 0-0 2000 09/16 W 41-6 H  Emory & Henry (1-0)	1966 11/05 L 10-32 H 1967 10/14 L 0-17 A 1968 10/26 L 28-35 H 1969 11/01 L 9-34 A 1970 10/24 L 13-21 H 1971 09/23 L 18-49 A 1972 11/18 W 24-21 H 1973 11/17 W 52-12 A 1979 11/10 L 7-27 A 1982 11/06 L 26-56 H	Georgetown (0-1)  H: 0-0 A: 0-1  1915 11/20 L 0-61 A  Georgia (19-55-2)  H: 10-23-2 A: 9-31-0 N: 0-1-0  1894 11/03 L 0-40 H  1900 10/20 L 0-5 A  1901 10/12 L 5-10 N  1903 10/17 W 17-0 A	Georgia M.S. (2-0)  H: 0-0 A: 2-0  1908 11/04 W 19-5 A  1910 10/15 W 14-0 A  Georgia Pre-Flight (0-1)  H: 0-1 A: 0-0
1937 10/16 W 12-7 H 1938 10/14 W 25-0 N 1939 10/13 W 7-0 N  Detroit (1-0)  H: 0-0 A: 1-0 1962 11/17 W 26-13 A  Duke (17-24-3)	H: 1-0 A: 0-0 2000 09/16 W 41-6 H  Eastern Michigan (1-0)  H: 1-0 A: 0-0 2000 09/16 W 41-6 H	1966 11/05 L 10-32 H 1967 10/14 L 0-17 A 1968 10/26 L 28-35 H 1969 11/01 L 9-34 A 1970 10/24 L 13-21 H 1971 09/23 L 18-49 A 1972 11/18 W 24-21 H 1973 11/17 W 52-12 A 1979 11/10 L 7-27 A	Georgetown (0-1)  H: 0-0 A: 0-1  1915 11/20 L 0-61 A  Georgia (19-55-2)  H: 10-23-2 A: 9-31-0 N: 0-1-0  1894 11/03 L 0-40 H  1900 10/20 L 0-5 A  1901 10/12 L 5-10 N	Georgia M.S. (2-0)  H: 0-0 A: 2-0  1908 11/04 W 19-5 A  1910 10/15 W 14-0 A  Georgia Pre-Flight (0-1)  H: 0-1 A: 0-0  1944 09/30 L 14-20 H
1937 10/16 W 12-7 H 1938 10/14 W 25-0 N 1939 10/13 W 7-0 N    Detroit (1-0)  H: 0-0 A: 1-0 1962 11/17 W 26-13 A    Duke (17-24-3)  H: 13-16-2 A: 4-8-1 1930 09/27 W 22-0 A 1931 09/26 W 7-0 H 1935 09/28 L 0-47 A	1991 10/05 W 55-7 H  Eastern Illinois (1-0)  H: 1-0 A: 0-0 2021 09/04 W 46-0 H  Eastern Michigan (1-0)  H: 1-0 A: 0-0 2000 09/16 W 41-6 H  Emory & Henry (1-0)  H: 1-0 A: 0-0 1937 09/18 W 45-7 H	1966 11/05 L 10-32 H 1967 10/14 L 0-17 A 1968 10/26 L 28-35 H 1969 11/01 L 9-34 A 1970 10/24 L 13-21 H 1971 09/23 L 18-49 A 1972 11/18 W 24-21 H 1973 11/17 W 52-12 A 1979 11/10 L 7-27 A 1982 11/06 L 26-56 H 1983 11/05 L 30-45 A 1984 11/10 W 38-26 H 1985 11/09 L 14-56 A	Georgetown (0-1)  H: 0-0 A: 0-1  1915 11/20 L 0-61 A  Georgia (19-55-2)  H: 10-23-2 A: 9-31-0 N: 0-1-0  1894 11/03 L 0-40 H  1900 10/20 L 0-5 A  1901 10/12 L 5-10 N  1903 10/17 W 17-0 A  1904 10/26 W 2-0 H  1908 10/17 L 6-29 A  1911 10/07 L 0-38 A	Georgia M.S. (2-0)  H: 0-0 A: 2-0  1908 11/04 W 19-5 A 1910 10/15 W 14-0 A  Georgia Pre-Flight (0-1)  H: 0-1 A: 0-0  1944 09/30 L 14-20 H  Georgia State (1-0)
1937 10/16 W 12-7 H 1938 10/14 W 25-0 N 1939 10/13 W 7-0 N  Detroit (1-0)  H: 0-0 A: 1-0 1962 11/17 W 26-13 A  Duke (17-24-3)  H: 13-16-2 A: 4-8-1 1930 09/27 W 22-0 A 1931 09/26 W 7-0 H	1991 10/05 W 55-7 H  Eastern Illinois (1-0)  H: 1-0 A: 0-0 2021 09/04 W 46-0 H  Eastern Michigan (1-0)  H: 1-0 A: 0-0 2000 09/16 W 41-6 H  Emory & Henry (1-0)  H: 1-0 A: 0-0	1966 11/05 L 10-32 H 1967 10/14 L 0-17 A 1968 10/26 L 28-35 H 1969 11/01 L 9-34 A 1970 10/24 L 13-21 H 1971 09/23 L 18-49 A 1972 11/18 W 24-21 H 1973 11/17 W 52-12 A 1979 11/10 L 7-27 A 1982 11/06 L 26-56 H 1983 11/05 L 30-45 A 1984 11/10 W 38-26 H	Georgetown (0-1)  H: 0-0 A: 0-1  1915 11/20 L 0-61 A  Georgia (19-55-2)  H: 10-23-2 A: 9-31-0 N: 0-1-0  1894 11/03 L 0-40 H  1900 10/20 L 0-5 A  1901 10/12 L 5-10 N  1903 10/17 W 17-0 A  1904 10/26 W 2-0 H  1908 10/17 L 6-29 A	Georgia M.S. (2-0)  H: 0-0 A: 2-0  1908 11/04 W 19-5 A  1910 10/15 W 14-0 A  Georgia Pre-Flight (0-1)  H: 0-1 A: 0-0  1944 09/30 L 14-20 H  Georgia State (1-0)  H: 1-0 A: 0-0

H **H: 15-1 A: 0-0** A 1917 10/03 L

0-60

1944 11/18 L 1945 09/22 L

10-35 Α

1989 11/04

13-14 H

1924 10/04

0-18 Α



1976

1977

1978

1988

1989

1990

1991

09/11 W

09/10 \//

10/07

10/29

09/23 W

09/29 1

10/19

			-	
H: 6-0	) A	: 3-12		
1901	11/09	L	0-13	Α
1903	11/26	W	16-0	Α
1909	10/16	L	0-59	Α
1914	10/03	L	0-20	Α
1930	10/04	L	0-45	Α
1931	10/03	L	13-25	Α
1949	11/19	L	3-13	Α
1950	09/30	W	7-0	Α
1970	09/12	L	20-23	Α
1971	09/11	W	24-7	Н
1972	09/16	L	6-34	Α
1973	09/15	W	41-28	Н
1974	09/14	L	20-35	Α
1975	09/13	W	23-17	Н

Georgia Tech (9-12)

# W Guilford (4-0)

L

27-17

17-0 Н

3-6

0-34

21-10 Н

6-27

23-14 H

H: 4-0 A: 0-0 1900 10/25 W 10-0 10-0 1902 10/15 W Н 1903 10/23 W 29-0 Н 1904 10/20 W 21-4 Н

# Hawaii (0-2)

H: 0-0 A: 0-2 7-24 1977 11/26 L 1981 12/05 - 1 10-33 Δ

# Houston (1-2)

H: 0-1 A: 0-1 N: 1-0 1973 09/21 19-27 1974 10/05 14-24 2006 12/29 W 44-36 Ν

# Indiana (0-1)

H: 0-0 A: 0-0 N: 0-1 1988 12/28 L 10-34 N

#### Iowa (0-1)

A: 0-0 N: 0-1 2009 01/01 L 10-31 N

#### Iowa State (1-0)

H: 1-0 A: 0-0 1967 09/16 W

# Jacksonville St. (1-0-0)

H: 1-0 A: 0-0 2023 11/04 W 38-28 Н

# Kansas State (2-1)

H: 2-0 A: 0-1 1940 10/09 W 20-13 1941 11/08 - 1 0-3 1984 11/06 W 49-17 Н

# Kent State (1-0)

H: 1-0 A: 0-0 1995 10/07 W 77-14 H

# Kentucky (20-14-1)

H: 10-6-1 A: 10-8-0 1937 11/06 L 09/16 1978 Т 14-14 Н 1981 10/10 ۱۸/ 28-14 Δ 1992 09/26 9-13 1993 09/23 17-21 Н 1994 09/24 W 23-9 1995 30-35 09/23 Н 1 1996 10/12 W 25-14 1997 10/11 ۱۸/ 38-24 Н 1998 10/10 28-33 L 10/09 10-30 2000 10/07 W 20-17 Α 10/06 W 42-6 2001 Н

> 16-12 Α

2002

10/12 W

	l am	.i /1	٥)	
2023	11/18	W	17-14	Н
2022	10/08	W	24-14	Α
2021	09/25	L	10-16	Н
2020	12/05	L	18-41	Α
2019	09/28	W	24-7	Н
2018	09/29	L	10-24	Α
2017	09/16	L	13-23	Н
2016	09/24	L	10-17	Α
2015	09/12	L	22-26	Н
2014	10/04	L	38-45	Α
2013	10/05	W	35-28	Н
2012	09/29	W	38-17	Α
2011	10/08	W	54-3	Н
2010	10/16	L	28-31	Α
2009	10/10	W	28-26	Н
2008	10/11	W	24-17	Α
2007	10/04	W	38-23	Н
2006	10/07	W	24-17	Α
2005	10/08	W	44-16	Н
2004	10/16	W	12-7	Α
2003	10/09	W	27-21	Н

#### Lenoir (1-0)

H: 1-0 A: 0-0 1910 10/22 W 33-0

# Louisiana-Lafayette (2-0)

H: 2-0 A: 0-0 2003 08/30 W 14-7 2007 09/01 W 28-14

# Louisiana State (2-19-1)

A: 1-13-0 H: 1-5-1 N: 0-1-0 1930 10/11 W 7-6 10/10 12-19 1932 11/05 0-6 7-30 1933 11/04 L Α 1960 11/05 6-35 1961 10/14 0-42Н 1965 10/23 7-21 1966 09/17 12-28 1973 10/27 29-33 Н 1975 10/25 6-24 1982 10/23 6-14 1983 10/22 6-20 1987 12/31 13-30 10/01 18-17 1994 1995 09/30 20-20 Н Т 14-38 2002 10/19 2003 10/18 7-33 09/22 16-28 2007 2008 10/18 17-24 2012 10/13 21-23 10/10 24-45 2015 L 2020 10/24 1 24-52 Α

# Louisiana Tech (5-0-1)

H: 5-0-1 A: 0-0-0 1991 10/12 12-12 Т 1992 11/07 W 14-13 Н 1993 09/18 W 34-3 Н 1994 09/17 W 31-6 1995 09/16 W 68-21 17-16 2017 09/23 W

# Machinist Mates (1-0)

H: 1-0 A: 0-0 1914 09/30 W 30-7

# Marquette (1-0-1)

H: 1-0-1 A: 0-0-0 1949 11/05 W 6-3 1950 11/03 T 13-13

# Marshall (0-1)

H: 0-1 A: 0-0 1998 09/19 L 21-24 H

# Maryland (11-17)

H: 9-6 A: 2-11 1926 10/02 W 12-0 10/01 1927 0 - 261928 10/13 \٨/ 21-7 Н 10/12 W 26-6 1929 1945 12/01 13-19 1946 11/09 W 21-17 Α

```
1948
      11/06
                     7-19
1949
      10/29
1953
      10/31
                     6-24
1954
      10/20
               1
                     0 - 20
                            Н
1955
      10/27
                     0 - 27
1956
      11/17
              W
                     13-0
1957
      11/02
                     6-10
1958
      11/01
                     6-10
1959
      10/31
              W
                     22-6
1960
      10/29
                     0 - 15
1961
      10/28
                     20-10
              W
1962
      10/27
                     11-13
1963
      09/28
                     21-13
      09/26
1964
              L
                     6-24
      10/30
                     14-27
1965
                            Н
1966
      10/29
                     2-14
      10/28
1967
              W
                     31-0
1968
      10/19
                     19-21
                     17-0
      10/25
1969
              W
1970 10/17
                    15-17
1971
      10/16
              W
                     35-6
                            Н
```

1947

09/27

L

13-19

Н

# Massachusetts (1-0)

H: 1-0 A: 0-0 2016 10/22 W 34-28

# Memphis (2-2)

H: 1-1 A: 1-1 1963 11/09 L 1966 09/24 7-16 Н 1971 10/02 W 7-3 1972 09/30 \٨/ 34-7 Н

# Mercer (1-1)

H: 1-0 A: 0-1 1909 11/20 L 3-5 1916 11/18 W 47-0

# Miami (Fla.) (6-8-2)

A: 4-7-2 N: 1-0-0 H: 1-1-0 1936 12/11 W 6-3 1937 12/03 W 3-0 1939 11/25 \٨/ 7-6 1940 11/22 W 7-2 6-7 1941 11/21 1942 11/21 6-13 1944 10/07 0-01945 11/09 Т 13-13 1947 10/31 W 8-0 11/11 7-13 1949 1956 09/28 6-14 1959 11/13 6-26 1960 10/14 6-21 L 1986 08/30 14-34 -1 1987 12/05 L 16-20 2014 12/27 W 24-21

# Miami (Ohio) (2-3)

H: 2-2 A: 0-0 N: 0-1 1972 10/21 L 8-21 Н 09/29 1973 11-13 1975 12/20 7-20 1977 09/17 W 42-19 Н 1983 09/10 W 24-3 Н

# Michigan (3-1)

H: 0-1 A: 1-0 N: 2-0 1980 09/27 W 17-14 1985 09/21 3-34 - 1 33-28 2013 01/01 W Ν 2018 01/01 W 26-19

# Middle Tennessee St. (1-0)

H: 1-0 A: 0-0 2006 11/18 W 52-7

# Mississippi (8-9)

H: 4-4 A: 4-5 1947 10/04 0-33 1 1972 09/23 0-21 - 1 Н 1974 10/19 \٨/ 10-7 1975 10/18 \٨/ 35-29 Α 1976 10/16 10-7 W 1977 10/15 10-17 Α 1978 10/21 W 18-17 Н

```
1979
      10/20
             W
                   21-14
1981
      09/12
                   13-20
      10/03
                   28-30
1998
1999
      10/02
                   10-36
                          Н
2003
      11/01
                   40-43
                          Α
2004
      10/09
                   28-31
                          Н
2008
      10/04
             W
                   31-24
2009
      09/24
                   16-10
                   48-44
2018
      11/03
             W
                          Α
2020
     11/14
             1
                   42-59
```

# Mississippi State (10-7)

H: 6-3 A: 4-4 1992 10/17 W 21-6 10/16 0-23 1993 L Α 1994 10/16 1 36-41 Н 1995 10/14 W 65-39 Α 1996 09/28 10-14 1997 09/27 17 - 370-38 1998 09/26 Н 1999 09/25 0-17 2000 09/23 W 23-19 Н 2001 09/20 ۱۸/ 16-14 2002 10/05 W 34-10 08/31 15-0 2006 2007 09/29 38-21 W Н 2011 10/15 ۱۸/ 14-12 2013 11/02 W 34-16 Н 09/10 2016 L 14-27 2023 09/23 37-30

#### Missouri (5-9)

H: 3-3 A: 2-4 N: 0-2 1979 12/29 14-24 L N 2005 12/30 31-38 2012 09/22 W 31-10 Н 2013 10/26 W(2OT)27-24 A 2014 09/27 20-21 Н 2015 10/03 10-24 Α 2016 11/05 W 31-21 2017 09/09 31-13 2018 10/06 37-35 W Н 2019 09/21 14-34 2020 11/21 10-17 Н 2021 11/13 28-31 2022 10/29 10-23 12-34 2023 10/21 L

# Navy (5-3)

H: 5-1 A: 0-2 1920 11/13 0-63 L 1955 10/01 0-26 Н 1982 11/13 W 17-14 Н 1983 11/12 31-7 W Н 1984 11/17 21-38 1985 11/16 W 34-31 Н 1988 11/12 19-8 2011 09/17 W 24-21

# Nebraska (1-3)

H: 0-1 A: 0-2 N: 1-0 1964 10/10 6-28 1986 10/04 24-27 10/03 21-30 1987 Α 2012 01/02 W 30-13 N

# Newberry (11-1-1)

H: 10-1-1 A: 1-0-0 1914 10/24 T 11/19 47-6 1914 W Α 1915 10/02 W 20-9 Н 1916 10/07 0 - 10Н 1917 10/06 W 38-0 Н 1920 11/20 48-0 10/08 7-0 1921 W Н 1923 10/19 24-0 W Н 1943 09/25 \٨/ 19-7 Н 1944 09/23 \٨/ 48-0 Н 1946 09/29 W 21-0

# W New Mexico State (2-0)

27-6

46-0

Н

Н

09/20 W

09/24

1947

1948

H: 2-0 2000 09/02 W 31-0 Н 2002 08/31 W 34-24 H

# North Carolina (20-35-4)

H: 10-14-1 A: 8-18-3 N: 2-4-0 1903 10/10 I 0 - 171904 10/15 0 - 271908 11/14 0-22 1910 11/19 6-23 11/11 1911 0 - 2111/09 1912 6-6 1913 10/18 3-13 Н 1914 10/12 0 - 481920 10/16 0 - 71921 10/15 7-7 1922 7-10 10/14 Α 1923 11/03 0 - 13Н 1924 11/01 W 10-7 1925 10/03 L 0 - 710/09 1927 10/15 W 14-6 1928 11/10 0-0Т 0-40 1929 11/09 Н 1936 11/21 0-14 Н 1937 09/25 13-13 1941 09/27 13-7 1942 10/03 6-18 L 1943 11/06 6 - 21Н 1944 11/04 ۱۸/ 6-0 1949 10/08 13-28 1950 11/18 7-14 10/13 1951 6-21 1952 11/15 19-27 Н 18-0 1953 11/07 W Н 1954 11/06 19-21 1955 11/05 L 14-32 1956 10/06 W 14-0 1957 11/09 6-28 Α 1958 10/11 0-6Α 1959 10/10 6-19 1960 10/22 W 22-6 1961 10/21 0-17 1962 10/20 14-19 10/26 0-7 1963 L 1964 10/24 6-24 1967 09/23 W 16-10 Н 1968 09/28 32-27 1969 09/27 14-6 1970 10/10 W 35-21 1974 10/26 W 31-23 Н 1977 10/22 L 0-17 10/28 1978 22-24 1979 09/08 0-28 1981 10/24 W 31 - 131983 09/03 8-24 L 1988 09/03 W 31-10 Н 1989 11/11 27-20 1990 09/08 W 27-5 1991 11/16 17-21 L 2007 10/13 W 21-15 08/29 27-10 2013 W 2015 09/03 W 17-13 08/31 20-24 2019 L N 2021 12/30 W 38-21 2023 09/02 17-31 Ν 1

# North Carolina M.A. (2-0)

H: 2-0 A: 0-0 1901 11/12 W 47-0 1902 10/21 W 60-0

# North Carolina M.C. (0-1)

H: 0-1 A: 0-0 1909 10/09 L 0-5

# NC State/A&M (28-26-4)

H: 19-9-1 A: 8-17-3 N: 1-0-0 1900 11/10 W 12-0 1900 11/29 W 17-5 1903 11/14 1 5-6 1904 11/05 1905 10/26 0 - 29Н 1915 10/21 W 19-10 1923 10/13 0-7 10/11 10-0 1924 W 1925 10/11 W 7-6 1926 11/20 W 20-14 1927 11/24 0 - 34



0 - 27

14-0

6-17

17-16 Α

24-7 Н

20-45

27-24

17-31

27-27

40-10 Н

26-24

17-17

35-24

28-21

9EU	ilE9	1119	IURI					
1928	11/29	L	7-18	Α				
1929	11/30	W	20-6	Α				
1930	11/22	W	19-0	Н				
1931	11/21	W	21-0	Н				
1932	11/24	T	7-7	Α				
1933	11/11	W	14-0	Н				
1934	10/13	L	0-6	Α				
1935	10/05	L	0-14	Н				
1956	11/10	L	7-14	Α				
1957	11/23	L	26-29	Н				
1958	11/22	W	12-7	Н				
1959	11/21	W	12-7	Н				
1960	11/19	T	8-8	Н				
1961	11/18	L	14-38	Α				
1962	11/10	W	17-6	Н				
1963	10/12	L	6-18	Н				
1964	10/31	L	14-17	Α				
1965	10/02	W	13-7	Н				
1966	10/08	W	31-21	A				
1968	10/12 10/11	L W	12-36 21-16	A H				
1969 1970	09/26	T	7-7	А				
1970	09/25	W	7-7 24-6	Н				
1971	10/28	L	24-0	А				
1973	11/03	L	35-56	Н				
1974	11/03	L	27-42	Α				
1975	11/02	Ĺ	21-28	A				
1976	10/30	W	27-7	Н				
1977	10/29	Ĺ	3-7	Α				
1978	11/04	Ĺ	13-22	Α				
1979	11/03	W	30-28	Н				
1980	10/04	W	30-10	Н				
1981	10/31	W	20-12	Н				
1982	10/30	L	3-33	Α				
1983	10/29	W	31-17	Н				
1984	11/03	W	35-28	Α				
1985	11/02	L	17-21	Н				
1986	11/01	L	22-23	Α				
1987	10/31	W	48-0	Н				
1988	10/29	W	23-7	Α				
1989	10/28	L	10-20	Н				
1990	10/27	L	29-38	Α				
1991	11/02	L	21-38	Н				
1999	09/04	L	0-10	Α				
2008	08/28	W	34-0	Н				
2009	09/03	W	7-3	Α				
2017	09/02	W	35-28	Ν				
N	lorthw	Northwestern (0-1)						

H: 0-0 A: 0-1 1962 09/22 L 20-37

# Notre Dame (1-4)

H: 0-2	. A	: 1-1	N: 0-1		
1976	10/23	L	6-13	Н	
1979	10/27	L	17-18	Α	
1983	10/08	L	6-30	Н	
1984	10/20	W	36-32	Α	
2022	12/30	L	38-45	Ν	

# Ohio (2-0)

H: 2-0 A: 0-0 1973 10/20 W 38-22 24-7 1978 10/14 W

# Ohio State (2-0)

H: 0-0 A: 0-0 N: 2-0 2000 01/01 W 24-7 01/01 W 31-28

#### Oklahoma State (1-1)

A: 0-0 N: 0-1 H: 1-0 1979 10/06 W 23-16 H 1984 12/28 14-21

# Pacific (2-1)

H: 2-1 A: 0-0 1980 09/06 W 37-0 21-23 1981 11/07 1982 09/04 W 41-6

# Penn State (0-2)

A: 0-1 H: 0-1 1940 11/02 L 0-12 1941 11/29 L 12-19 H

# Pittsburgh (1-3)

1919

11/08

6-6

Н

H: 1-1 A: 0-1 N: 0-1 1980 12/29 I 9-37 28-42 1981 10/03 - 1 1984 10/13 W 45-21 7-42 1985 10/05

# Porter (1-0)

H: 1-0 A: 0-0 1912 11/16 66-0 W Н

# Presbyterian (12-3)

H: 11-3 A: 1-0 1915 10/09 W 41-0 1917 11/24 14-20 1919 09/27 0-6 1920 10/21 14-0 1921 10/22 W 48-0 10/07 1922 7-0 W 10/06 1923 3-7 1924 10/17 W 29-0 1925 11/20 21-0 1928 10/19 13-0 10/18 41-0 1929 W 1937 11/20 W 64-0 1943 10/09 \٨/ 20-7 11/11 28-7 1944 W 1945 09/29 W 40-0

# Richmond (1-0)

H: 1-0 A: 0-0 1982 09/11 W 30-10

# Ridgewood (0-0-1)

H: 0-0-1 A: 0-0-0 1908 10/03 T

# St. Albans (1-0)

H: 1-0 A: 0-0 1902 11/06 W 5-0

# Sewanee (2-2)

H: 2-2 A: 0-0 1922 11/04 L 6-7 1924 11/15 0-10 14-13 1930 11/15 W 1932 09/24 W 7-3

#### South Alabama (1-0)

A: 0-0 2014 11/22 W 37-12

# South Carolina State (3-0)

H: 3-0 A: 0-0 2007 09/15 W 38-3 2009 10/03 W 38-14 2022 09/29 W 50-10

#### South Florida (1-1)

H: 1-0 A: 0-0 N: 0-1 2004 09/18 W 34-3 2016 12/29 L (OT)39-46

#### Southern California (1-1)

H: 1-0 A: 0-1 1980 09/20 L 13-23 1983 10/01 W 38-14

# Southern Illinois (1-0)

H: 1-0 A: 0-0 1990 11/10 W 38-13

# Southern Miss (1-0)

H: 1-0 A: 0-0 2010 09/02 W 41-13 H

# Temple (1-1)

H: 1-0 A: 0-1 1933 09/29 L 6-26 2002 09/21 W 42-21

# Tennessee (11-29-2)

H: 8-10-2 A: 3-19-0 1903 10/29 W 24-0 1916 10/21 L 0-26 Α

1929 12/07 0-54 1995 11/21 W 52-14 Н 1942 09/26 0-0 1996 10/26 27-0 1965 10/09 3-24 1997 10/25 W 35-3 17-29 1966 10/22 1998 10/24 1 14-17 1969 10/08 14-29 1999 10/23 10-11 1970 11/07 18-20 2000 10/21 30-14 W 11/06 6-35 2001 10/20 46-14 1992 10/31 24-23 2002 09/28 W 20-14 W 10/30 3-55 35-24 1993 2003 10/25 W 22-31 1994 10/29 2004 09/04 W 31-6 1995 10/28 21-56 2005 10/22 W 35-28 1996 11/02 14-31 2006 10/21 31-13 1997 11/01 7-22 2007 10/20 6-17 10/31 14-49 2008 09/04 17-24 1998 10/30 7-30 1999 2009 10/24 14-10 W Н 2000 10/28 14-17 2010 10/23 21-7 10/27 10-17 09/24 2001 2011 W 21-3 2002 11/02 10-18 2012 08/30 W 17 - 1309/27 L (OT) 20-23 09/14 35-25 2003 2013 W 2004 10/30 29-43 2014 09/20 48-34 W 2005 10/29 W 16-15 2015 10/17 19-10 2006 10/28 24-31 2016 09/01 W 13-10 10/27 10/28 34-27 2007 L (OT)24-27 2017 W 2008 11/01 W 27-6 2018 09/22 37-14 2009 10/31 24-7 13-31 2019 11/02 W 10/30 2010 W 38-24 2020 10/10 41-7 2011 10/29 \٨/ 14-3 2021 10/16 W 21-20 10/27 W 38-35 2022 11/05 W 38-27 2012 10/19 21-23 2023 11/11 2014 11/01 L (OT)42-45

1994

10/22 W 19-16

1935

1936

1968

1969

1970

1972

1973

1974

1986

1987

1988

1989

1991

11/02

10/17 W

11/16

10/18 W

10/03 W

11/11

10/06 W

10/12

11/11

10/10 W

10/08 W

09/09

09/21

1990 09/22

#### 24-27 ۱۸/ 24-21

H: 0-2-0 A: 1-2-0 N: 0-0-1 1932 10/01 W 7-6 1933 10/07 6-15 1934 11/10 0-20 1936 11/07 0-14 1938 10/28 6-6 Ν 1939 10/06 0 - 40Α

# Texas (1-0)

15-9

27-24

21-41

27-31

20-45

63-38

20-41

H: 0-0 A: 1-0 1957 10/05 W 27-21

#### Texas A&M (1-9) H: 1-4 A: 0-5

2015

2016

2017

2019

2020

2021

2022

11/07

10/29

10/14 W

10/27

10/26

09/26

10/09

11/19 W

2023 09/30

2014 08/28 28-52 28-35 2015 10/31 L 2016 10/01 13-24 09/30 17-24 2017 L 10/13 23-26 11/16 6-30 2019 3-48 2020 11/07 2021 10/23 14-44 2022 10/22 W 30-24 2023 10/28 17-30

# Troy (4-0)

A: 0-0 H: 4-0 2004 09/25 W 17-7 2005 09/24 W 45-20 2010 11/20 W 69-24 10/02 W 23-14 2021

# Tulane (0-3)

H: 0-1 A: 0-2 1932 10/29 0-6 1948 10/09 L 0-14 1963 11/02 7-20 L

# Tulsa (1-0)

H: 0-0 A: 1-0 1948 11/13 W

# **UAB (3-0)**

H: 3-0 A: 0-0 2003 09/20 W 42-10 2008 09/27 W 26-13 2012 09/15 W 49-6

# Vanderbilt (29-4)

A: 15-2 H: 14-2 1961 11/25 W 23-7 1992 10/24 W 21-7 Α 1993 10/23 W 22-0 Н

# Villanova (1-4-1)

# Virginia (21-13-1)

H: 11-4-0 A: 8-8-1 1912 10/14 0 - 191913 10/04 0-54 1914 10/17 7-49 1915 11/13 0-13 1916 11/11 6-35 1926 10/30 0-6 1927 10/08 W 13-12 1928 10/06 W 24-13 1929 10/05 0-6 27-28 1951 11/17 1952 11/01 21-14 W N 1953 10/03 W 19-0 1954 11/13 W 27-0 1955 11/26 W 21-14 1956 10/13 W 27-13 1957 11/16 13-0 1958 11/15 28-14 W 1959 11/07 W 32-20 1960 12/03 W 26-0 11/04 20-28 1961 1962 11/03 40-6 10/19 10-10 1963 1965 11/06 17-7 W 1967 10/21 W 24-23 1968 11/02 49-28 ۱۸/ 1971 10/09 W 34-14 1972 09/09 16-24 1975 11/11 41-14 W Н 35-7 1976 10/09 1981 10/17 W 21-3

# W Virginia Tech (11-7-2) A: 5-2-1

20-30

58-10

21-34

31-7

0 - 28

N: 1-3-0

1987

11/14

1986

1987

2002

2003

09/06

10/17

09/07

09/06

2018 12/29

H: 5-2-1

1905 11/18 0-34 1925 10/31 0-6 N 1926 11/06 W 19-0 Ν 1927 11/05 0-35 Ν 1933 10/28 W 12-0 Α 1934 11/03 W 20-0 Н

# W VMI (1-1)

H: 1-0 A: 0-1 1934 10/06 W 22-6 1936 09/26 7-24

# Wake Forest (34-20-2)

H: 23-7-1 A: 8-5-0 N: 3-8-1 1909 10/23 L 0-81910 10/27 W 6-0 1912 10/05 10-3 10/11 27-10 1913 W Н 1914 11/07 W 26-0 Н 1916 11/04 7-33 1923 11/29 W 14-7 Н 1924 11/27 7-0 1932 10/08 0-6 1938 10/08 19-20 Н 1939 09/23 7-19 1940 11/28 6-7 Ν 1941 10/11 6-6 1942 11/27 14-33 Ν 11/25 1943 13-2 1944 11/23 13-19 Ν 1945 11/22 13-13 Ν 1946 01/01 14-26 1946 11/28 0-35 11/27 6-0 1948 0-38 11/25 Н 1949 11/23 ۱۸۸ 27-20 Н

#### 1950 11/25 7-14 1951 11/24 W 21-6 11/29 14-39 1953 11/26 13-19 1954 11/27 W 20-19 1955 09/24 19-34 1956 11/22 13-0 W 1957 11/30 26-7 1958 11/27 W 24-7 1959 11/28 20-43

N

Ν

Ν

Н

Н

Н

Н

Н

1960 11/26 W 41-20 1961 09/30 W 10-7 1962 10/13 W 27-6 1963 11/16 19-20 1964 11/14 W 23-13 1965 10/16 W 38-7 1966 10/15 1 6-10 1967 11/04 21-35 1968 11/09 W 34-21 1969 11/15 24-6 1970 09/19 W 43-7

#### 1971 11/20 W 24-7 1972 11/04 W 35-3 10/13 1973 W 28-12 1974 11/16 34-21 1975 11/15 37-26 W 1976 7-10 11/13 1977 11/12 W 24-14

1978 11/18 W 37-14 1979 11/17 35-14 1980 11/15 39-38 W Н 1981 09/05 23-6 W 1986 11/15 W 48-21 Н

# W Washington and Lee (2-3)

30-0

H: 1-2 A: 0-1 N: 1-0 1904 11/24 W 25-0 N 1919 11/15 L 0-26 Α 1923 11/17 7-13 Н 1934 11/29 L 7-14 1935 11/23 W 2-0



# Welsh Neck (3-0)

H: 3-0	A:	0-0		
1903	10/06	W	89-0	Н
1904	10/07	W	40-0	Н
1905	10/13	W	14-0	Н

# West Virginia (4-7-1)

H:	1-2	-0	A:	2-4-	-0	N: 1	-1-1
19	39	10/27	7	Τ		6-6	Ν
19	42	10/10	С	L	C	)-13	Α
19	48	10/30	С	L	1	2-35	Α
19	51	10/10	С	W	3	4-13	Α
19	52	11/22	2	L	6	5-13	Н
19	53	11/14	4	W	2	0-14	Α
19	54	10/02	2	L	6	5-26	Н
19	69	12/30	С	L	3	5-14	Ν
19	89	09/16	5	L	2	1-45	Α
19	90	11/22	2	W	2	9-10	Н
19	91	09/14	4	L	1	6-21	Α
19	94	01/02	2	W	2	4-21	Ν

# Western Carolina (5-0)

H: 5-U	, A	: 0-0		
1986	09/13	W	45-24	Н
1987	09/12	W	31-6	Н
1988	09/10	W	38-0	Н
1989	10/21	W	24-3	Н
2016	11/19	W	44-31	Н

# Western Michigan (1-0)

**H: 1-0 A: 0-0** 1979 09/15 W 24-7 H

#### Wichita State (1-0)

**H: 1-0 A: 0-0** 1980 09/13 W 73-0

# Wisconsin (1-0)

**H: 0-0 A: 0-0 N: 1-0** 2014 01/01 W 34-24 N

# Wofford (20-4)

	Wollofa (20-4)					
H: 18	-2 A	: 2-2				
1895	11/14	L	0-10	Н		
1896	11/26	L	4-6	Н		
1901	11/18	L	5-11	Α		
1914	11/04	W	25-0	Α		
1915	11/04	W	33-6	Α		
1916	10/14	W	23-3	Н		
1917	11/17	L	0-20	Α		
1918	11/13	W	13-0	Н		
1920	10/02	W	10-0	Н		
1922	10/20	W	20-0	Н		
1925	10/16	W	6-0	Н		
1926	10/15	W	27-13	Н		
1932	10/14	W	19-0	Н		
1933	09/23	W	31-0	Н		
1952	09/20	W	33-0	Н		
1953	11/21	W	49-0	Н		
1955	09/17	W	26-7	Н		
1956	09/15	W	26-13	Н		
1957	09/28	W	26-0	Н		
2001	11/03	W	38-14	Н		
2006	09/16	W	27-20	Н		
2008	09/20	W	23-13	Н		
2012	11/17	W	24-7	Н		
2017	11/18	W	31-10	Н		
		/ 4	4\			

# Xavier (1-1)

1936 11/26 L 13-21 A 1938 09/24 W 6-0 A Since 1962, South Carolina has recorded 21 victories when trailing by 12 or more points, including a school-record 24-point, fourth quarter comeback against North Carolina on Sept. 28, 1968. The 2021 Gamecocks, under the direction of head coach Shane Beamer, was the first squad to have multiple wins after trailing by 13 or more points, as that team rallied from 14 points deficits against both East Carolina and Auburn to pull out victories. The 1984 Gamecocks posted three wins when trailing by a dozen or more points. Here is a list of the top come-from-behind wins in Carolina history since 1962:

Rank	Date	Deficit	Game Details	Final Score
1	Sept. 28, 1968	24 points	Trailed North Carolina 27-3 in the 4th quarter	SC 32, North Carolina 27
2.	Nov. 24, 1984	18 points	Trailed Clemson 21-3 in the 2nd quarter	SC 22, Clemson 21
3.	Oct. 21, 1967	17 points	Trailed Virginia 17-0 in the 3rd quarter	SC 24, Virginia 23
	Sept. 3, 2011	17 points	Trailed East Carolina 17-0 in the 2nd quarter	SC 56, East Carolina 37
	Oct. 26, 2013	17 points	Trailed Missouri 17-0 in the 4th quarter	SC 27, Missouri 24 (2OT)
6.	Jan. 1, 2018	16 points	Trailed Michigan 19-3 in the 3rd quarter	SC 26, Michigan 19
7	Nov. 18, 1972	14 points	Trailed Florida State 14-0 in the 2nd quarter	SC 24, Florida State 21
	Sept. 17, 1983	14 points	Trailed Duke 14-0 in the 3rd quarter	SC 31, Duke 24
	Sept. 22, 1990	14 points	Trailed Virginia Tech 14-0 in the 2nd quarter	SC 35, Viriginia Tech 24
	Oct. 24, 1992	14 points	Trailed Vanderbilt 14-0 in the 2nd quarter	SC 21, Vanderbilt 17
	Oct. 11, 1997	14 points	Trailed Kentucky 14-0 in the 2nd quarter	SC 38, Kentucky 24
	Nov. 25, 2006	14 points	Trailed Clemson 28-14 in the 3rd quarter	SC 31, Clemson 28
	Sept. 20, 2014	14 points	Trailed Vanderbilt 14-0 in the 2nd quarter	SC 48, Vanderbilt 34
	Sept. 11, 2021	14 points	Trailed East Carolina 14-0 in the 2nd quarter	SC 20, East Carolina 17
	Nov. 20, 2021	14 points	Trailed Auburn 14-0 in the 1st quarter	SC 21, Auburn 17
	Nov. 26, 2022	14 points	Trailed Clemson 14-0 in the 1st quarter	SC 31, Clemson 30
_17.	Sept. 29, 2001	13 points	Trailed Alabama 23-10 in the 3rd quarter	SC 37, Alabama 36
	Sept. 23, 2017	13 points	Trailed Louisiana Tech 13-0 in the 4th quarter	SC 17, LA Tech 16
_19.	Oct. 20, 1984	12 points	Trailed Notre Dame 26-14 in the 4th quarter	SC 36, Notre Dame 32
	Nov. 3, 1984	12 points	Trailed NC State 15-3 in the 3rd quarter	SC 35, NC State 28
	Oct. 27, 2018	12 points	Trailed Tennessee 21-9 in the 3rd quarter	SC 27, Tennessee 24
_22.	Sept. 27, 1980	11 points	Trailed Michigan 14-3 in the 3rd quarter	SC 17, Michigan 14
	Oct. 8, 1988	11 points	Trailed Virginia Tech 21-10 in the 3rd quarter	SC 26, Virginia Tech 24
	Oct. 7, 1989	11 points	Trailed East Carolina 14-3 in the 1st quarter	SC 47, East Carolina 14
	Oct. 12, 1996	11 points	Trailed Kentucky 14-3 in the 3rd quarter	SC 25, Kentucky 14
	Oct. 4, 2008	11 points	Trailed Ole Miss 14-3 in the 2nd quarter	SC 31, Ole Miss 24

#### 

.58

NC State..

Wake Forest..

# Most Wins Against . Clemson.....

2.	The Citadel	40
3.	Wake Forest	34
4.	Furman	28
	NC State	28

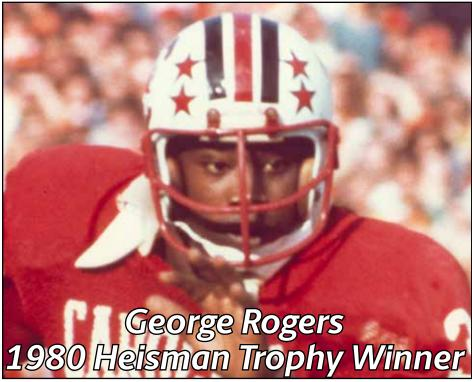
# Best Wins by A.P. Ranking

Year	Орр.	Rk	Score
1. 2010	vs Alabama	1	35-21
2. 1981	at UNC	3	31-13
2019	at Georgia	3	20-17
4. 2009	vs Ole Miss	4	16-10
5. 2012	vs Georgia	5	35-7
2013	at Missouri	5	27-24
2022	vs Tennessee	5	63-38



Connor Shaw was carried off the field after coming off the bench to stage a remarkable 17-point fourth quarter comeback, lifting the Gamecocks to a 27-24 double overtime win at Missouri on Oct. 26, 2013. The victory cemented Shaw's legendary status as one of, if not THE, greatest quarterback in South Carolina Football history.







All-America running back George Rogers won the 1980 Heisman Trophy following his senior season at South Carolina, as he was recognized as the nation's top collegiate football player. The Duluth, Ga., native was a consensus first-team All-America selection that year after leading the nation in rushing with 1,894 yards. Rogers went on to become the first player chosen in the 1981 NFL draft and starred for the New Orleans Saints before moving on to the Washington Redskins, where he helped lead his team to a Super Bowl Championship in 1988. Rogers was inducted into the National Football Foundation Hall of Fame in 1997.

- 1980 Heisman Trophy winner and consensus first-team All-American
- 1980 NCAA Back of the Year and the ABC-TV 1980 Player of the Year
- No. 1 overall pick in the 1981 NFL Draft by the New Orleans Saints
- 1981 NFL Rookie of the Year and Pro Bowl selection
- 1981 leading rusher in the NFL
- 1988 Super Bowl Champion with the Washington Redskins
- 1997 National Football Foundation Hall of Fame inductee
- No. 38 jersey retired by South Carolina following his final home game in 1980
- Member of USC Athletic Hall of Fame, South Carolina Athletic Hall of Fame,
   Georgia Athletic Hall of Fame, New Orleans Saints Hall of Fame, Atlanta Hall of Fame

# **Career Statistics**

Rushing							
Year	GP	Att.	Yds.	Avg.	TD		
1977	12	143	623	4.4	3		
1978	10	176	1,006	5.7	6		
1979	12	311	1,681	5.4	8		
1980	12	324	1,894	5.9	14		
Totals	46	954	5,204	5.5	31		
		Rec	eiving				
Year	GP			_			
	GP_	No.	Yds.	Avg.	<u>TD</u>		
1977	12	<u>No.</u> 14	<b>Yds.</b> 185	<b>Avg.</b> 13.2	<b>TD</b>		
1977	12	14	185	13.2	1		
1977 1978	12 10	14	185 41	13.2 5.1	1 0		

Other Career Numbers: 113.1 rushing yards per game; 129.0 all-purpose yards per game; 202 points scored (31 touchdowns and two 2-point conversions); 12 kickoff returns for 339 yards (28.3 avg.)



# Rogers' Career Game-by-Game

1977				1978				1979				1980			
Date Opponent	Att.	Yds	TD	Date Opponent	Att.	Yds	TD	Date Opponent	Att.	Yds	TD	Date Opponent	Att.	Yds	TD
09/03 Appalachian St	. 9	40	0	09/09 Furman	12	51	2	09/08 at N. Carolina	23	97	0	09/06 Pacific	13	153	2
09/10 Georgia Tech	12	36	0	09/16 Kentucky	19	63	0	09/15 W. Michigan	19	93	0	09/13 Wichita State	10	108	2
09/17 Miami (O)	6	46	0	09/23 at Duke	23	150	1	09/22 Duke	28	161	2	09/20 at Southern Cal	26	141	1
09/24 Georgia	9	30	0	09/30 Georgia	29	128	1	09/29 at Georgia	28	152	0	09/27 at Michigan	36	142	1
10/01 East Carolina	17	78	1	10/07 at Georgia Tech	21	158	0	10/06 Oklahoma St.	35	165	2	10/04 NC State	26	193	3
10/08 Duke	15	68	1	10/14 Ohio	9	35	0	10/20 Ole Miss	27	158	1	10/11 Duke	36	224	1
10/15 at Ole Miss	7	50	1	10/21 Ole Miss	-	-DNP-		10/27 at Notre Dame	30	113	0	10/18 Cincinnati	22	128	0
10/22 at N. Carolina	21	87	0	10/28 North Carolina	2	3	0	11/03 NC State	30	217	1	11/01 at Georgia	35	168	0
10/29 at NC State	10	53	0	11/04 at NC State	14	68	0	11/10 at Florida State	21	186	1	11/08 The Citadel	27	179	2
11/12 at Wake Forest	22	97	0	11/18 Wake Forest	27	237	2	11/17 Wake Forest	18	104	1	11/15 Wake Forest	38	177	2
11/19 Clemson	5	15	0	11/25 at Clemson	21	123	0	11/24 Clemson	27	102	0	11/22 at Clemson	28	168	0
11/26 at Hawaii	10	23	0	TOTALS	176	1006	6	12/29 Missouri	25	133	0	12/29 Pittsburgh	27	113	0
TOTALS	143	623	3					(Hall of Fame Bowl)				(Gator Bowl)			
								TOTALS 311 1681 8		8	TOTALS	324	1894	14	

SOUTH CAROLINA 190



# Sterling SHARPE

Sterling Sharpe concluded his career as the school's all-time leading receiver with 169 catches for 2,497 yards and 17 touchdowns. Sharpe had his jersey retired following the 1987 regular season. He became only the second Gamecock to have his jersey retired while he was still active at the school. Sharpe was a first-round draft pick by the Green Bay Packers in 1988. He was inducted into the National Football Foundation Hall of Fame in 2014.

# Steve 37

Running back Steve Wadiak, who wore No. 37 for Carolina from 1948-51, was the first to have his number retired, after a tragic automobile accident claimed his life. Wadiak, who still appears throughout the Carolina record book, was the school's all-time rushing leader for 28 years after his senior season. Wadiak rushed for 2,878 yards in his career. He led the team in scoring and rushing all four years he played. His number was retired in 1951.


# George ROGERS 38

Considered the greatest player in school history, 1980 Heisman Trophy winner George Rogers had his No. 38 jersey retired during halftime ceremonies at Carolina's final 1980 home game. Rogers was the first South Carolina player to have his jersey retired while still active at the school. Rogers was the first player chosen in the 1981 NFL Draft by the New Orleans Saints. He was inducted into the National Football Foundation Hall of Fame in 1997.


# Mike JOHNSON 56

Mike Johnson, a 6-4, 226-pound offensive center from Church Hill, Tenn., became gravely ill around Christmas time prior to the start of his junior season and the illness cut short a potentially great football career. While just a sophomore, Johnson served as the Gamecocks' starting center over the final half of the 1964 campaign. His number 56 was retired following his death in 1965.











# Jadeveon CLOWNEY 7

Jadeveon Clowney, a two-time first-team All-American and All-SEC selection and the 2012 SEC Defensive Player of the Year, had his jersey retired in ceremonies at halftime of the Georgia State game on Sept. 3, 2022.

The Rock Hill, SC, native came to South Carolina as the nation's top high school recruit in 2011 from South Pointe (S.C.) High School and immediately made an impact for the Gamecocks.

As a true freshman in 2011, he was named SEC Freshman of the Year and second-team All-SEC. He was named to multiple Freshman All-America teams after being credited with 36 total tackles, 12 for losses, including eight sacks and five forced fumbles.

His sophomore season in 2012 was his greatest year as a Gamecock. He tallied 54 total tackles, a school single-season record 23.5 for losses, including a school-record 13 sacks and three forced fumbles. Clowney became South Carolina's second unanimous All-American in school history and first since George Rogers in 1980. He was the recipient of the Ted Hendricks Award as the nation's top defensive end. Additionally, he was a finalist for the Chuck Bednarik Award, the Bronko Nagurski Trophy, the Lombardi Award, and finished sixth overall in the 2012 Heisman Trophy voting. In addition, he was voted by the fans as the 2012 AT&T All-America Player of the Year.

Clowney's tackle, forced fumble and fumble recovery against Michigan in the 2013 Outback Bowl is regarded as one of the most iconic moments in college football history.

In his junior and final campaign as a Gamecock, Clowney registered 39 total tackles, 11.5 for losses, including three sacks and a forced fumble on his way to a second-straight first-team All-American season.

The Gamecocks were a combined 33-6 overall and 18-6 in SEC play during his three seasons wearing the Garnet and Black. Carolina finished each of the three seasons with bowl victories – 2011 vs. Nebraska in the Capital One Bowl, 2012 vs. Michigan in the Outback Bowl and 2013 vs. Wisconsin in the Capital One Bowl. Carolina finished in the Top 10 in each of his three seasons and was ranked in the AP Top 25 every week of Clowney's career.

He was the first selection of the 2014 NFL Draft by the Houston Texans.



# Alshon **JEFFERY**

1

All-America and All-SEC wide receiver Alshon Jeffery had his jersey retired at halftime of South Carolina's Sept. 23, 2023 game against Mississippi State.

The St. Matthews, S.C. native finished his three-year career with 183 catches for 3,042 yards and 23 touchdowns. In the Gamecock career record books he ranks third in receptions, second in receiving yards, tied for first in receiving touchdowns, first in 100-yard receiving games (12), sixth in yards per reception (16.6) and third in consecutive games with a reception (36).

In 2009, he was named consensus Freshman All-SEC and a first-team Freshman All-American. He had a team-high 46 catches for 763 yards and six touchdowns during his first year at Carolina. Against Kentucky in his freshman season, he had seven catches for 138 yards and three touchdowns and was named SEC Freshman of the Week. He followed that up later in the sea-son with eight catches for a season-best 161 yards and a score against Vanderbilt, and five catches for 116 yards and a touchdown against Arkansas.

Jeffery's best statistical season for the Gamecocks was his sophomore campaign in 2010. He led the SEC with 88 catches for 1,517 yards and nine touchdowns enroute to earning All-America and unanimous All-SEC honors and helping the Gamecocks to their first SEC Eastern Division title. He was a finalist for the Biletnikoff Award, given to the nation's top wide receiver. Against Auburn, during the regular season, Jeffery had eight catches for career-high 192 yards and two touchdowns. At the time, it was the fourth-highest receiving yardage game in school history and remains sixth on the all-time list. He earned the Ernest Brooks Offensive MVP Award with five catches for 141 yards in a win over Clemson and had nine catches for 130 yards against Florida State in the Chick-fil-A Bowl.

Prior to his junior season, ESPN ranked Jeffery as the best player in the SEC. He had 49 catches for 762 yards and eight touchdowns in his junior campaign. He was the Capital One Bowl MVP, catching four passes for 148 yards and had a 51-yard TD catch at the end of the first half to give Carolina a halftime lead that helped propel the Gamecocks to a win over Nebraska.

Jeffery was selected in the second round of the 2012 NFL Draft by the Chicago Bears.





National Coach of the Year





Frank Mincevich 1954




Sam DeLuca 1956



**Ed Pitts** 1959



**Billy Gambrell** 1962



Head coach at South Carolina from 1983-88... died of a heart attack Feb. 5, 1989... compiled a 39-28-2 record during his six seasons in Columbia... led Carolina to three bowl games... his 1984 squad posted a then school-best 10-2 record

and was ranked as high as No. 2 in the nation after winning its first nine games, earning him National Coach of the Year honors by the Walter Camp Foundation... also named All-South Independent Coach of the Year in 1987 by the Associated Press... was head coach at UT-Chattanooga and New Mexico before coming to Columbia prior to the 1983 season... his 16-year head coaching mark was 101-72-7... enjoyed an outstanding 14-year career (1959-72) with the NFL's New York Giants... nickname in the pros was "Old Dependable" and his all-purpose play enabled him to play eight positions during his career... a seven-time team captain, the Giants retired his #40 jersey in 1972... outstanding collegiate player at Cincinnati, where he received his degree in 1959... a native of Lima, Ohio.

Lou Holtz - 2000

2001

named SEC Coach of the Year... named Region Coach of the Year by the AFCA... led Gamecocks to the biggest regular-season turnaround in SEC history and the fourth-best regular season

turnaround in NCAA history... became the first

coach ever to lead six different programs to bowl games... became the only coach to guide four programs to final top-20 rankings... led South Carolina to back-to-back bowl victories and consecutive top-20 national rankings, both firsts in school history... led Notre Dame to the 1988 national title... also was head coach at Minnesota, Arkansas, NC State and William & Mary... a native

South Carolina head coach

from 1999-2004... named

National Coach of the Year in 2000 by Football News and American Football Coaches Quarterly... led Carolina to its second bowl victory, defeating Ohio State 24-7 at the

Outback Bowl...



**Bobby Bryant** 1966



Warren Muir 1967 & 1969



**Dick Harris** 1970



John LeHeup 1972



**Rick Sanford** 1978



**George Rogers** 1979; '80 (Unanimous)



**Andrew Provence** 1982



James Seawright 1984



**Del Wilkes** 1984 (Consensus)



**Sterling Sharpe** 1987



**Sheldon Brown** 2000



Kalimba Edwards 2001



**Ko Simpson** 2005



**Eric Norwood** 2009



**Alshon Jeffery** 2010



Melvin Ingram 2011 (Consensus)



of East Liverpool, Ohio.

**Javon Kinlaw** 2019



Kai Kroeger 2022



**Jadeveon Clowney** 2012 (Unanimous); '13



**Kelcy Quarles** 2013



A.J. Cann 2014



**Deebo Samuel** 2018



# **National Award Winners**

# **Heisman Trophy**

1980: George Rogers, RB

# **Ted Hendricks Award**

2012: Jadeveon Clowney, DE

# Freshman of the Year

2011: Jadeveon Clowney, DE (FoxSportsNext.com-Defense)

**2010:** Marcus Lattimore, TB (Sporting News, CBSSportsline, Rivals, Phil Steele, CFN.com)

1992: Steve Taneyhill, QB (Sports Illustrated)

# Coach of the Year

2000: Lou Holtz (Football News, American Football Coaches Quarterly)

1984: Joe Morrison (Walter Camp)

# First-Year Coach of the Year

2021: Shane Beamer (Steve Spurrier/FWAA)

# **Assistant Coach of the Year**

2001: Skip Holtz (All-American Football Foundation)

2000: John Gutekunst (AFCA)

# **All-America**

(First, Second, Third Team)

2023: Xavier Legette, WR, Third Team: Phil Steele, CollegeFootballNetwork

**2022: Kai Kroeger**, P, First Team: ESPN.com, The Athletic; Second Team: Walter Camp, AFCA

**2021: Kingsley Enagbare**, EDGE, Third Team: ProFootballFocus

Jaylan Foster, DB, Second Team: Walter Camp; Third Team: Phil Steele

**2019:** Javon Kinlaw, DT, First Team: AP; Second Team: USA TODAY; Third Team: Pro Football Focus

2018: Deebo Samuel, AP, First Team: AFCA; Second Team: KR, FWAA, Phil Steele

**2014: A.J. Cann**, OG, First Team: Sporting News, ESPN.com, CBSSportsline. com; Second Team: Walter Camp, AP, Sports Illustrated

2013: Jadeveon Clowney, DE, First Team: AFCA; Second Team: Walter Camp Kelcy Quarles, DT, First Team: Sporting News; Second Team: AP, Athlon, CBSSports.com, Lindy's; Third Team: Phil Steele

2012: Jadeveon Clowney, DE, First Team: Unanimous Ace Sanders, PR, Second Team: Phil Steele; Third Team: CBSSports.com Brandon Shell, OT, Freshman: FoxSportsNext.com, Phil Steele

2011: Melvin Ingram, DE, First Team: AP, AFCA, Walter Camp, Sporting News, SportsIllustrated.com, ESPN.com, Rivals, com, CBSSports.com, Pro Football Weekly; Second Team: Phil Steele Antonio Allen, DB, Second Team: AP, Rivals.com

2010 Alshon Jeffery, WR, First Team: FWAA, AFCA, ESPN.com, Phil Steele; Second Team: Walter Camp, AP, Sports Illustrated, CFN.com Marcus Lattimore, TB, First Team: CFN.com; Second Team: Walter

Camp; Third Team: Phil Steele **Stephon Gilmore**, CB, Third Team: AP

**2009: Eric Norwood**, LB, First Team: AP, Walter Camp; Second Team: Sportslllustrated.com; Third Team: Sporting News

2005: Ko Simpson, SS, First Team: FWAA, CBSSportsline.com; Third Team: AP

2004: Ko Simpson, SS, Second Team: Sporting News

2002: Langston Moore, NG, Third Team: Sporting News

2001: Sheldon Brown, CB, Third Team: Sporting News Kalimba Edwards, OLB, First Team: Sporting News; Third Team: Football News, AP

**2000**: **Sheldon Brown**, DB, First Team: AFCA; Third Team: AP **Kalimba Edwards**, OLB, Third Team: AP

1987: Sterling Sharpe, WB, First Team: FWAA, Sporting News; Second Team: UPI, Football News; Third Team: AP Brad Edwards, FS, Second Team: UPI; Third Team: AP Roy Hart, NG, Second Team: AP **1986**: **Sterling Sharpe**, WB, Second Team: Sporting News, Football News; Third Team: AP

Todd Ellis, QB, Second Team: Sporting News

1984: Del Wilkes, OG, First Team: AP, Walter Camp, Kodak Coaches All-America; Second Team: UPI

James Seawright, LB, First Team: AP, FWAA; Second Team: UPI, Football News

Bryant Gilliard, DB, Second Team: Football News

1982: Andrew Provence, DT, First Team: Sporting News; Third Team: AP

1980: George Rogers, RB, First Team: Unanimous

1979: George Rogers, RB, First Team: AP; Second Team: National Editorial Alliance, UPI, American Football Coaches, Football News

1978: Rick Sanford, DB, Sporting News

1975: Jeff Grantz, QB, Second Team: AP

1972: John LeHeup, DT, First Team: American Football Coaches

1971: Dick Harris, DB, Second Team: UPI

1970: Dick Harris, DB, First Team: American Football Coaches, National Editorial Alliance; Football News

**1969**: Warren Muir, FB, First Team: American Football Coaches; Detroit Sports Extra (33-man squad)

1967: Warren Muir, FB, First Team: Detroit Sports Extra (33-man squad)

**1966**: **Bobby Bryant**, DB, First Team: New York Daily News, Detroit Sports Extra

1962: Billy Gambrell, HB, First Team: Paul Williamson; Second Team: Coach and Athlete Magazine; Third Team: American Football Coaches, Central Press, Detroit Sports Extra

1959: Ed Pitts, T, First Team: Paul Williamson

1958: Alex Hawkins, RB, Third Team: AP

1956: Sam DeLuca, T, First Team: Paul Williamson; Third Team: AP

1954: Frank Mincevich, G, First Team: FWAA Leon Cunningham, C, Third Team: AP, National Editorial Alliance

1953: Clyde Bennett, E, Third Team: AP

1952: Norris Mullis, DB, Second Team: AP

1951: Steve Wadiak, RB, Second Team: Helms Foundation, Paul Williamson

**1946**: **Bryant Meeks**, C, Second Team: AP

1942: Louis Sossamon, C, Second Team: AP

1930: Bob Gressette, E, All-American Board of Football

# Freshman All-America

(First Team only)

**2023: Jalon Kilgore,** DB, ESPN.com, 247Sports

Trovon Baugh, OG, PFF

**2022: Nick Emmanwori,** S, ESPN.com, PFF, On3

2018: Dylan Wonnum, OT, 247Sports

**2011: Jadeveon Clowney**, DE, Unanimous

**A.J. Cann**, OG, CFN.com, CBSSports.com, FoxSportsNext,com, Phil Steele, Rivals.com

Mike Matulis, OT, Sporting News

2010: Marcus Lattimore, RB, Unanimous

2009: Stephon Gilmore, CB, Phil Steele, Scout.com, CFN.com Alshon Jeffery, WR, FWAA, Phil Steele, Scout.com, CFN.com

2006: Eric Norwood, DE, Sporting News

2005: Sidney Rice, WR, Sporting News, Rivals.com

2004: Ko Simpson, SS, FWAA, Rivals.com

**2002: Moe Thompson**, DE, Freshman: Sporting News **Lance Laury**, LB, Sporting News **Na'Shan Goddard**, OL, Sporting News

2000: Travelle Wharton, OL, Sporting News

**Deandré Eiland**, DB, Sporting News **1999**: **Rashad Faison**, DB, Sporting News

1998: Kevin Rivers, OL, Sporting News

**1997**: **Jermale Kelly**, WR, Sporting News

1992: Steve Taneyhill, QB, Football News

1988: Robert Brooks, WR, Sporting News

1984: Carl Hill. LB. Football News

# **Academic All-Americans**

2011: Dalton Wilson, FB (Second Team)

1991: Joe Reaves, LB (First Team)

1989: Mark Fryer, OL (Second Team)

1988: Mark Fryer, OL (First Team)

1987: Mark Fryer, OT (First Team)

1970: Don Brant, DE (Third Team)



# Southeastern Conference (1992–)

# Coach of the Year

2010: Steve Spurrier, (Coaches) Steve Spurrier (AP, CFN.com) 2000: Lou Holtz (AP, Football News)

# **Defensive Player of the Year**

2012: Jadeveon Clowney, DE (Coaches)

# **Special Teams Player of the Year**

2012: Ace Sanders, RS (Coaches)

# Freshman of the Year

2011: Jadeveon Clowney, DE (Coaches, Rivals.com-Defense)
2010: Marcus Lattimore, TB (AP, Coaches, Sporting News, Rivals.com)

2005: Sidney Rice, WR (Sporting News) 2004: Ko Simpson, SS (AP) 1992: Steve Taneyhill, QB (Offense)

# All-SEC

2023: Hunter Rogers, LS (Coaches first team)
 Xavier Legette, WR (AP, Coaches second team); AP (AP second team)
 Debo Williams, LB (AP second team)
 Trey Knox, TE (Coaches second team)
2022: Kai Kroeger, P (Coaches, AP first team)
 Antwane Wells Jr. WR (Coaches first team, AP second team)

Antwane Wells Jr. WR (Coaches first team, AP second team)
Jovaughn Gwyn, OL (Coaches second team)
Hunter Rogers, LS (Coaches second team)
Jaylan Foster, DB (Coaches, AP first team)
Cam Smith, DB (AP second team)
Kevin Harris, RB (AP first team, Coaches second team)
Kingsley Enagbare, DL (Coaches first team, AP second team)
Jayon Kinlaw, DL (Coaches first team, AP second team)
Bryon Edwards, WR (Coaches first team, AP second team)
Bryon Edwards, WR (Coaches food team)
Bryon Edwards, WR (Coaches first team)

Israel Mukuamu, DB (AP second team)
Israel Mukuamu, DB (AP second team)
D.J. Wonnum, DL (AP second team)

2018: Deebo Samuel, AP (Coaches, AP first team)
Deebo Samuel, RS (Coaches first team)
Deebo Samuel, WR (Coaches, AP second team)
Zack Bailey, OG (Coaches, AP second team)
Joseph Charlton, P (Coaches second team)

2017: Hayden Hurst, TE (Coaches, AP first team)
Skai Moore, LB (Coaches first team, AP second team)

Dante Sawyer, DL (AP second team) Darius English, DE (AP second team)

2015: Pharoh Cooper, WR (Coaches, AP first team), Pharoh Cooper, AP (Coaches first team, AP second team) Skai Moore, LB (Coaches, AP second team)
2014: A.J. Cann, OG (Coaches first team; AP second team)

2014: A.J. Cann, OG (Coaches first team; AP second team) Pharoh Cooper, WR (Coaches, AP first team); Pharoh Cooper, AP (Coaches, AP second team) Elliott Fry, PK (Coaches second team)
2013: Jadeveon Clowney, DE (Coaches, AP first team) Kelcy Quarles, DT (Coaches, AP first team) Mike Davis, RB (Coaches, AP second team) Victor Hampton, CB (AP second team) Sharrod Golightly, LB (AP second team)
2012: Jadeveon Clowney, DE (Coaches, AP first team) Ace Sanders, RS (Coaches first team) Ace Sanders, AP (Coaches, AP second team) T.J. Johnson, OC (Coaches second team)
D.J. Swearinger, S (AP, Coaches second team)

D.J. Swearinger, S (AP, Coaches second tearn)
D.J. Swearinger, S (AP, Coaches second tearn)
Marcus Lattimore, RB (AP honorable mention)

2011: Melvin Ingram, DE (Coaches, AP first tearn)
Rokevious Watkins, OL (AP first tearn, Coaches second tearn)
Alshon Jeffery, WR (AP second tearn)
Marcus Lattimore, RB, (Coaches, AP second tearn)
Antonio Allen, DB (AP second tearn)

Antonio Alien, DB (AP second tearn)
Jadeveon Clowney, DE (Coaches second team)
Devin Taylor, DE (AP honorable mention)

2010: Alshon Jeffery, WR (Coaches, AP first team)
Marcus Lattimore, TB (Coaches, AP first team)
Stephon Gilmore, CB (Coaches first team, AP second team)
Devin Taylor, DE (AP first team, Coaches second team)
Cliff Matthews, DE (Coaches second team)

Garrett Chisolm, OL (Coaches second team) 2009: Eric Norwood, LB (Coaches, AP first team)

Chris Culliver, S (AP second team) Cliff Matthews, DE (Coaches second team)

2008:

Jasper Brinkley, LB (Coaches second team)
Emanuel Cook, SS (Coaches, AP second team)
Jared Cook, TE (Coaches first team, AP second team)
Kenny McKinley, WR (AP honorable mention)
Eric Norwood, LB (Coaches AP first team)
Ryan Succop, PK (AP honorable mention)

2007: Emanuel Cook, SS (Coaches, AP second team)

Ryan Succop, PK (AP honorable mention)

Emanuel Cook, SS (Coaches, AP second team)
Kenny McKinley, WR (Coaches, AP first team)
Captain Munnerlyn, CB (Coaches first team; AP second team)
Eric Norwood, DE (Coaches first team, AP second team)
Ryan Succop, P/PK (AP honorable mention)

Jasper Brinkley, LB (AP first team)
Fred Bennett, CB (Coaches second team, AP honorable mention)
Andy Boyd, TE (Coaches second team)
Sidney Rice, WR (Coaches second team)
Ryan Succop, PK (Coaches second team)
Sidney Rice, WR (Coaches second team)
Jamon Meredith, OT (AP honorable mention)

KO Simpson, SS (Coaches, AP first team)
Sidney Rice, WR (Coaches, AP first team)
Johnathan Joseph, CB (AP second team)
Fred Bennett, CB (AP honorable mention)

Troy Williamson, WR (AP first team, Coaches second team)
KO Simpson, SS (Coaches, AP second team)

Travelle Wharton, OL (Coaches, AP second team)

Langston Moore, NG (Sporting News first team, Coaches second team)
Travelle Wharton (Sporting News first team, AP, Sporting News, second team)
Shale Hall OL (Coaches second team)
Nane Hall OL (Coaches second team)

Andre Goodman, DB (Coaches second team) Shane Hall, OL (Coaches second team)

Shane Hall, OL (Coaches second team)
Melvin Paige, OL (Coaches, AP second team)

2000: Sheldon Brown, DB (Sporting News first team, Coaches second team, AP HM)
Kalimba Edwards, OLB (Coaches, AP, Sporting News first team)
Jermale Kelly, WR (Coaches second team)
Melvin Paige, OL (Coaches second team)
Cleveland Pinkney, DL (Sporting News first team)
Derek Watson, RB (AP, Sporting News second team) AP (AP second team)
Cedric Williams, OL (AP first team)
Phil Petty, QB (AP honorable mention)

1999: John Abraham, OLB (Coaches, AP second team)

1998: Jamar Nesbit, OT (Coaches first team)
Jamar Nesbit, OT (AP second team)
Henry Taylor, DT (AP second team)

1996: Duce Staley, RB (Coaches, AP first team)
Jamar Nesbit, OT (First team)
Randy Wheeler, OT (Coaches, AP second team)

Jamar Nesbit, OI (AP first team)
Randy Wheeler, OT (Coaches, AP second team)
Arturo Freeman, FS (AP second team)
Darren Hambrick, OLB (Coaches second team)
1995: James Dexter, OT (AP second team)
Eric Sullivan, DT (AP second team)
Ben Washington (Coaches second team)
1994: Stacy Evans, DE (AP second team)

Tony Watkins, DB (AP second team) Ernest Dixon, OLB (Coaches first team) Brandon Bennett, RB (Coaches second team) Stacy Evans, DE (Coaches second team) **1992:** Ernest Dye, OT (Coaches first team)

# Coaches' All-SEC Freshman

2023:

2022:

Trovon Baugh, OL, Jalon Kilgore. DB Nick Emmanwori, DB Alex Huntley, DL; Juju McDowell, AP & RS; Tyshawn Wannamaker, OL

Mohamed Kaba, LB; Kai Kroeger, P 2019: Zacch Pickens, DL; Jammie Robinson, DB 2018: Dylan Wonnum, OL; Jaycee Horn, DB 2017: Jamyest Williams, DB 2015: Zack Bailey, OC 2014: Al Harris Jr., CB

Pharoh Cooper, AP & RS; Skai Moore, LB; Elliott Fry, PK Jerell Adams, TE; T.J. Gurley, S; Brandon Shell, OT

Jerell Adams, 1E; I.J. Gurley, S; Brandon Snell, OI
A.J. Cann, OG; Jadeveon Clowney, DE, Bruce Ellington, AP
Marcus Lattimore, TB; Ace Sanders WR
Stephon Gilmore, CB; Alshon Jeffery, WR; T.J. Johnson, OL; Devin Taylor, DE
Ladi Ajiboye, DT; Cliff Matthews, LB
Rodney Paulk, LB; Emanuel Cook, DB
Sidney Rice, WR; Dakota Walker, DE 2011:

2010: 2009:

2007: 2006: 2005:

2004: Ko Simpson, DB

2003: 2002:

Demetris Summers, RB Moe Thompson, DE; Troy Williamson, WR; Lance Laury, LB; Na'Shan Goddard, OL

George Gause, DE 2001

Travelle Wharton, OL; Deandre' Eiland, DB Rashad Faison, DB

1999:

Philip Jones, OL ; Melvin Paige OL; Kevin Rivers, OL Jermale Kelly, WR; Victor Penn, QB Courtney Leavitt, P 1998: 1997:

1996:

Jamar Nesbit, OL; Arturo Freeman, DB; Zola Davis, WR 1995

John Harrison, OL; Terry Cousin, DB; Reed Morton, PK Steve Taneyhill, QB; Eric Sullivan, DL 1993

1992:



# **Academic All-SEC**

- 2023: Markee Anderson, Tanner Bailey, Nick Barrett, Stone Blanton, Ryan Brubaker, Joseph Byrnes, Lovasea Carroll, Connor Cox, Terrell Dawkins, Luke Doty, Bradley Dunn, Nick Elksnis, Nick Emmanwori, King-Demenian Ford, Nick Gargiulo, Colten Gauthier, B.J. Gibson, Landon Grier, Tonka Hemingway, Cason Henry, Alex Herrera, Grayson Howard, Alex Huntley, Mitch Jeter, Tyreek Johnson, William Joyce, Jalon Kilgore, Trey Knox, Kai Kroeger, Grayson Mains, Payton Mangrum, Xavier McLeod, Reid Mikeska, JonDarius Morgan, Aaron Morton, Keenan Nelson, Spencer Rattler, Eriq Rice, Hunter Rogers, Landon Samson, LaNorris Sellers, Jatavius Shivers, ZavierShort, David Spaulding, Vicari Swain, Demond Umeozulu, Tyshawn Wannamaker
- 2022: Dave Adams, Nick Barrett, Christian Beal-Smith, Jaheim Bell, Ahmarean Brown, Joseph Byrnes, Wyatt Campbell, Lovasea Carroll, Andrew Colasurdo, Luke Doty, Eric Douglas, Bradley Dunn, Hot Rod Fitten, King-Demenian Ford, Colten Gauthier, B.J. Gibson, Landon Grier, Jovaughn Gwyn, Tonka Hemingway, Alex Herrera, Alex Huntley, Mitch Jeter, Tyreek Johnson, Trai Jones, William Joyce, Kai Kroeger, Marshawn Lloyd, Payton Mangrum, Hank Manos, Aaron Morton, Jaylen Nichols, Zacch Pickens, Spencer Rattler, Eriq Rice, Hunter Rogers, Ben Rollins, Jesse Sanders, David Spaulding, Tyshawn Wannamaker, Darryle Ware, M.J. Webb, Donovan Westmoreland, Dylan Wonnum
- 2021: Trey Adkins, Matthew Bailey, Nick Barrett, Jaheim Bell, Ahmarean Brown, Jordan Davis, Luke Doty, Eric Douglas, Spencer Eason-Riddle, Kingsley Enagbare, Hot Rod Fitten, King-Demenian Ford, Colten Gauthier, Keem Green, Sherrod Greene, Landon Grier, Jovaughn Gwyn, Cole Hanna, Tonka Hemingway, Alex Herrera, Alex Huntley, E.J. Jenkins, Mitch Jeter, Tyreek Johnson, Trai Jones, Connor Jordan, Kai Kroeger, Vershon Lee, MarShawn Lloyd, Payton Mangrum, Hank Manos, Sean McGonigal, Jakai Moore, Vincent Murphy, Nick Muse, Zacch Pickens, Patrick Reedy, Sam Reynolds, Hunter Rogers, Will Rogers, Darius Rush, Jesse Sanders, David Spaulding, Josh Vann, Tyshawn Wannamaker, Parker White, Dylan Wonnum
- 2020: Trey Adkins, Gavin Bennett, Davonne Bowen, Jahmar Brown, Wyatt Campbell, Slade Carroll, Eric Douglas, Spencer Eason-Riddle, Chandler Farrell, Rodricus Fitten, Sherrod Greene, Jovaughn Gwyn, Cole Hanna, Alex Herrera, Ryan Hilinski, Jaycee Horn, Tyreek Johnson, Connor Jordan, Traevon Kenion, Christian Kinsley, Xavier Legette, Hank Manos, Sean McGonigal, Jakai Moore, Israel Mukuamu, Keveon Mullins, Vincent Murphy, Nick Muse, Jaylen Nichols, Zacch Pickens, Patrick Reedy, Will Register, Jordan Rhodes, Will Rogers, Shilo Sanders, Jay Urich, Josh Vann, Noah Vincent, Parker White, Dylan Wonnum
- 2019: Trey Adkins, Jake Bentley, Davonne Bowen, TJ Brunson, Eddie Buckhouse, Summie Carlay, Slade Carroll, Joseph Charlton, Devontae Davis, Chavis Dawkins, Mon Denson, Eric Douglas, Spencer Eason-Riddle, Chandler Farrell, Daniel Fennell, Corbett Glick, Sherrod Greene, Jovaughn Gwyn, Cole Hanna, Dawson Hoffman, Jaycee Horn, Sadarius Hutcherson, J.T. Ibe, Max Iyama, Tyreek Johnson, John Kanaan, Christian Kinsley, Rosendo Louis Jr., Hank Manos, Sean McGonigal, Israel Mukuamu, Jazuun Outlaw, Kiel Pollard, Patrick Reedy, Will Register, Jordan Rhodes, Darius Rush, Rick Sandidge, Kobe Smith, Will Tommie, Jay Urich, Jordan Villafane, Noah Vincent, M.J. Webb, Parker White, Dylan Wonnum, D.J. Wonnum
- 2018: Ben Asbury, Jacob August, Zack Bailey, Jake Bentley, Davonne Bowen, Summie Carlay, Slade Carroll, Joseph Charlton, Dennis Daley, Chavis Dawkins, Mon Denson, Eric Douglas, Javion Duncan, Spencer Eason-Riddle, Chandler Farrell, Daniel Fennell, Danny Gordon, Sherrod Greene, Bailey Hart, Caleb Jenerette, Kyle Markway, Sean McGonigal, Jazuun Outlaw, Kiel Pollard, Will Register, Jordan Rhodes, Michael Scarnecchia, Jason Senn, Kobe Smith, Matthew Smith, Donell Stanley, Jay Urich, M.J. Webb, Parker White, Jamyest Williams, D.J. Wonnum
- 2017: Ben Asbury, Jacob August, Zack Bailey, Jake Bentley, Summie Carlay, Joseph Charlton, Dennis Daley, Chavis Dawkins, Mon Denson, Trey Derouen, Javion Duncan, Spencer Eason-Riddle, Chandler Farrell, Daniel Fennell, Harrison Freeman, Danny Gordon, Bailey Hart, Cory Helms, Hayden Hurst, Kyle Markway, Kiel Pollard, Michael Scarnecchia, Jason Senn, Demetrius Smalls, Kobe Smith, M.J. Webb, D.J. Wonnum
- 2016: Jacob August, Rivers Bedenbaugh, Matrick Belton, Javon Charleston, Logan Crane, Mon Denson, Devin Dingle, Jalen Dread, Bryan Edwards, Daniel Fennell, Elliott Fry, Scott Grant, Cory Helms, Hayden Hurst, Shannon James, Chris Lammons, Kyle Markway, Brandon McIlwain, Perry Orth, Darius Paulk, Jasper Sasser, Dante Sawyer, Michael Scarnecchia, Jason Senn, Demetrius Smalls, Jamari Smith, Rod Talley, Antoine Wilder, David Williams, Drew Williams

- 2015: Landon Ard, Rivers Bedenbaugh, Shon Carson, Pharoh Cooper, Jordan Diggs, Jalen Dread, Elliott Fry, Garrison Gist, Terry Googer, Kelsey Griffin, Ali Groves, T.J. Gurley, Shannon James, Chris Lammons, Cedrick Malone, Nick McGriff, Chris Moody, Sean Odom, Perry Orth, Devin Potter, Jasper Sasser, Michael Scarnecchia, Demetrius Smalls, D.J. Smith, Will Sport, Donell Stanley, Rod Talley, Cody Waldrop
- 2014: Jerell Adams, Landon Ard, K.J. Brent, Damiere Byrd, A.J. Cann, Pharoh Cooper, Ryland Culbertson, Jordan Diaz, Jordan Diggs, Gerald Dixon Jr., Elliott Fry, Garrison Gist, Deon Green, Kelsey Griffin, Ali Groves, T.J. Gurley, Austin Hails, Coleman Harley, Mason Harris, T.J. Holloman, Tyler Hull, Rico McWilliams, Kyle Morini, Brendan Nosovitch, Devin Potter, Sidney Rhodes, Corey Robinson, Jasper Sasser, Brandon Shell, Will Sport, Dylan Thompson, Cody Waldrop, Devin Washington, Kane Whitehurst, Drew Williams
- 2013: Jerell Adams, Landon Ard, K.J. Brent, Damiere Byrd, A.J. Cann, Shon Carson, Ryland Culbertson, Jordan Diaz, Jordan Diggs, Bruce Ellington, Kyle Fleetwood, Deon Green, T.J. Gurley, Austin Hails, T.J. Holloman, Kaiwan Lewis, Rico McWilliams, Brendan Nosovitch, Ronald Patrick, Corey Robinson, Garrett Shank, Will Sport, Dylan Thompson, Cody Waldrop, David Wilkins
- 2012: Landon Ard, Jacob Baker, K.J. Brent, Damiere Byrd, A.J. Cann, Shon Carson, Andrew Clifford, Gerald Dixon Jr., Phillip Dukes, Bruce Ellington, Travis Ford, Deon Green, Mason Harris, Tyler Hull, Damario Jeffery, T.J. Johnson, Kadetrix Marcus, Davis Moore, Drew Owens, Ronald Patrick, Kelvin Rainey, Corey Robinson, Jared Shaw, Brandon Shell, DeAngelo Smith, Brock Stadnik, Clayton Stadnik, Dylan Thompson, Adam Yates
- 2011: Jacob Baker, Payton Brady, Billy Byrne, A.J. Cann, Ryland Culbertson, Bruce Ellington, Travis Ford, Stephon Gilmore, Walker Inabinet, T.J. Johnson, Nick Jones, Marcus Lattimore, D.L. Moore, Davis Moore, Ronald Patrick, Connor Shaw, Seth Strickland, Dylan Thompson, Dalton Wilson, Jay Wooten, Adam Yates
- 2010: Jacob Baker, Jason Barnes, Blake Baxley, Payton Brady, Ryan Broadhead, Billy Byrne, Garrett Chisolm, Andrew Clifford, Chris Culliver, Brandon Davis, Eric Davis, Patrick DiMarco, Stephon Gilmore, Matthew Grooms, C.J. Heinz, Walker Inabinet, Damario Jeffery, T.J. Johnson, Spencer Lanning, Rodney Paulk, Nick Prochak, Travian Robertson, Bryce Sherman, Cedrick Snead, Seth Strickland, Kevin White, Addison Williams, Dalton Wilson, Alonzo Winfield, Jay Wooten, Adam Yates
- 2009: Garrett Anderson, Pierre Andrews, Blake Baxley, Reginald Bowens, Zac Brindise, Ryan Broadhead, Moe Brown, Chris Culliver, Brandan Davis, Stephen Flint, Foxy Foxworth, Stephen Garcia, Stephen Gilmore, Matt Grooms, Aramis Hillary, DeVonte Holloman, Walker Inabinet, Lemuel Jeanpierre, T.J. Johnson, Spencer Lanning, Rodney Paulk, Cedrick Snead, Chaz Sutton, Devin Taylor, Kevin White, Addison Williams, Dalton Wilson, Adam Yates, Kevin Young
- 2008: Pierre Andrews, Yvan Banag, Tommy Beecher, Ryan Broadhead, Patrick DiMarco, Stephen Flint, Foxy Foxworth, Marque Hall, Lemuel Jeanpierre, Alex McGrath, Jamon Meredith, Travian Robertson, Hardee Sanders, Chris Smelley, Cedrick Snead, Justin Sorensen, Nate Spurrier, Scott Spurrier, Ryan Succop, Charles Turner, Chris Vaughn, Addison Williams, Stoney Woodson, Greg Wright
- 2007: Tommy Beecher, Andy Boyd, Ryan Broadhead, Moe Brown, Marcus Davis, Clark Gaston, John Guerry, Paul Haile, Lemuel Jeanpierre, Jamon Meredith, Eric Norwood, Calvin Parks, Rodney Paulk, Robert Pavlovic, Doug Peterson, Nick Prochak, Hardee Sanders, Chris Smelley, Justin Sorensen, Nate Spurrier, Scott Spurrier, Lanard Stafford, Ryan Succop, Ranzino Valentine, Damien Wright
- 2006: Tommy Beecher, Andy Boyd, Ike Crofoot, Seth Edwards, John Paul Gillis, Jerod June, Alex McGrath, Jamon Meredith, Scott Morgan, Brett Nichols, Hardee Sanders, Marvin Sapp, Justin Sorensen, Nate Spurrier, Lanard Stafford, Ryan Succop, Ranzino Valentine, Cody Wells
- 2005: Brook Antonio, Carson Askins, Kyle Bishop, Josh Brown, Charlie Carpenter, Kris Clark, Ike Crofoot, Seth Edwards, Josh Epps, Tim Frisby, Michael Glass, Jamon Meredith, Scott Morgan, Fran Person, Justin Sorensen, Lanard Stafford, Cody Wells
- 2004: Brook Antonio, Brian Arnold, Carson Askins, Joey Bowers, Josh Brown, Charlie Carpenter, Kris Clark, Seth Edwards, Michael Glass, Austin LeSane, Josh Malloy, Scott Morgan, Brett Nichols, Fran Person, Mike Rathe, Bobby Scott, Chad Walker, Cody Wells, Marc Williams, Rodriques Wilson
- 2003: Brian Árnold; Carson Askins; Joey Bowers; Kevin Caldwell; Charlie Carpenter; James Cooke; Kip Covington; Seth Edwards; Andre Hemphill; Christopher Homes; Jerod June; Joshua Malloy; Scott Morgan; Brett Nichols; Fran Person; Michael Rathe; Isaac Robinson; Darrell Shropshire; Preston Thorne



- 2002: Ryan Brewer, William Bryan, Joey Bowers, Tyeler Dean, Shane Hall, Brandon Jeffcoat, Nick Johnson, Erik Kimrey, Matthew Richard, Preston Thorne, Chad Walker, Daniel Weaver, Lenny Williams
- 2001: Ryan Brewer, William Bryan, C.J. Frye, Mikal Goodman, Adam Holmes, Erik Kimrey, Kenneth Layel, Justin McGuire, Michael Nivens, Jonathan Ragans, John Stamper, Rod Trafford
- 2000: Tim Bell, Ryan Brewer, Scott Browne, Jason Corse, Jason Cox, Kyle Crabb, C.J. Frye, Tommy Hill, Philip Jones, Erik Kimrey, Heath Nivens, Jonathan Ragans, Kevin Sides, John Stamper
- **1999**: Scott Browne, Andre Goodman, Willis Ham, Jim Levandusky, Trevon Matthews, Jonathan Ragans, Kevin Sides, John Stamper
- 1998: Thomas Hill, Ryan Koop, Courtney Leavitt, Trevon Matthews, Trey Pennington, Andray Spearman
- 1997 Scott Beebe, Shane Burnham, Ryan Koop, Jason Lawson, Courtney Leavitt, Shah Mays, Donovan Norman, Jim Pietrzak, Gerrick Taylor, Ben Washington
- **1996** Chad Barnhardt, Scott Beebe, Shane Burnham, Ed Hrubiec, Ryan Koop, Jason Lawson, Reed Morton, Gerrick Taylor
- 1995 Shane Burnham, Ryan Koop, Jason Lawson Reed Morton, Ron Nealy, Tom Pritchard, Stanley Pritchett, Henry Taylor
- **1994:** James Dexter, Boomer Foster, Reed Morton, Ron Nealy, Stanley Pritchett, Marty Simpson, Elliot Smith, David Turnipseed, Blake Williamson
- **1993**: Boomer Foster, Corey Louchiey, Bru Pender, Marty Simpson, Blake Williamson
- 1992: Luther Dixon, Chuck Driggers, Troy Duke, Boomer Foster, Ben Hogan, Corey Louchiey, Mike Muse, Antoine Rivens, Marty Simpson


# Independent (1971-91)

# Coach of the Year

- 1987: Joe Morrison (AP)
- 1984: Joe Morrison (Walter Camp, Football News, Playboy, Athlon)

# All-South Independent

- **1991**: Robert Brooks, WR; Marty Dye, DE; Jay Killen, C
- 1990: Ike Harris, OT; Collin Mackie, PK; Corey Miller, DE
- 1989: Harold Green, RB; Ike Harris, OT; Corey Miller, DE; Daren Parker, P
- **1988**: Randy Harwell, C; Kevin Hendrix, DE; Patrick Hinton, LB; Collin Mackie, PK; Ron Rabune, FS; Robert Robinson, CB
- 1987: Brad Edwards, FS; Todd Ellis, QB; Harold Green, RB; Roy Hart, NG; Woody Myers, C; Brendan McCormack, DT; Greg Philpot, SS; Rodney Price, P; Sterling Sharpe, WB
- 1986: Greg Philpot, FS; Sterling Sharpe, WB
- 1985: Tony Guyton, DE; Tom O'Connor, P; Greg Philpot, FS
- 1984: Joe Brooks, DB; Bryant Gilliard, DB; James Seawright, LB; Del Wilkes, OG
- 1983: Mike Durrah, LB; Chris Norman, P
- 1982: Mark Fleetwood, PK
- 1981: Andrew Provence, DT; Emanuel Weaver, DT; Chuck Slaughter, OT
- 1976: Philip Logan, WR
- 1975: Philip Logan, WR



Bill Wohrman was the Atlantic Coast Conference's Jacobs Blocking Trophy winner in 1953 and 1954.

# **Atlantic Coast Conference (1953-70)**

# Coach of the Year

1969: Paul Dietzel

# Player of the Year

**1962**: Billy Gambrell, HB **1958**: Alex Hawkins, HB

# **Jacobs Blocking Trophy**

- 1958: John Saunders
- 1954: Bill Wohrman
- 1953: Bill Wohrman

# **AII-ACC**

- 1970: Dave DeCamilla, OT; Dick Harris, DB; Jim Mitchell, FL
- **1969**: Dave DeCamilla, OT; Billy DuPre, K, Warren Muir; FB Jimmy Poston, DT; Pat Watson, DB; Fred Zeigler, FL
- 1968: Wally Orrell, DB; Fred Zeigler, FL
- 1967: Tim Bice, LB; Warren Muir, FB; Don Somma, DT
- 1966: Bobby Bryant, DB
- 1965: Benny Galloway, DB; J.R. Wilburn, OE
- 1963: Tom Gibson, T
- 1962: John Caskey, E; Billy Gambrell, HB; Jim Moss, T
- 1961: Billy Gambrell, HB; Jim Moss, T
- 1960: Jake Bodkin, G
- 1959: Phil Lavoie, FB; Ed Pitts, T
- 1958: Alex Hawkins, HB; Ed Pitts, T; John Saunders, FB
- 1956: Buddy Frick, E
- 1954: Leon Cunningham, C; Frank Mincevich, G
- **1953**: Clyde Bennett, E; Leon Cunningham, C; Johnny Gramling, QB Frank Mincevich. G

# **Academic All-ACC**

- **1970**: Don Brant. DE
- 1969: Tony Fusaro, G; Bo Davies, B
- 1968: Tyler Hellams, B
- 1967: Gene Schwarting, E
- **1966**: Bob Cole, LB; Stan Juk, B
- 1965: Stan Juk, B
- **1962**: Ken Lester. E
- **1961**: Dave Adam, G
- **1960**: Don Miles, G
- 1959: Steve Satterfield, B
- 1958: King Dixon, B
- 1957: Nelson Weston, G; Bob Long, C; King Dixon, B
- 1956: King Dixon, B
- 1955: Bill Weston, G; Hugh Bell, C; Carl Brazell, B
- 1954: Dick Covington, T; Mackie Prickett, B

# **Southern Conference (1922-52)**

# **All-Southern Conference**

- 1952: Leon Cunningham, LB; Don Earley, DT; Johnny Gramling, QB; John Latorre, DE; Norris Mullis, DB
- 1951: Steve Wadiak, B; Harry Jabbusch, LB; Larry Smith, C
- 1950: Steve Wadiak, B
- 1946: Bryant Meeks, C
- 1944: Skim Harrison, E; Pat Thrash, E
- 1943: Ernie Bauer, G; Dom Fusci, T
- 1942: Louis Sossamon, C
- 1941: Louis Sossamon, C; Stan Stasica, B
- 1938: Larry Craig, E
- 1933: Earl Clary, B
- 1929: Julian Beall, L



- South Carolina has produced 16 first-round draft picks all-time, with 10 coming since 2000.
- South Carolina running back George Rogers was selected with the No. 1 overall pick of the 1981 NFL Draft after winning the Heisman Trophy in 1980. Rogers earned NFL Rookie of the Year honors after leading the league in rushing in 1981.
- Jadeveon Clowney became the second Gamecock taken with the first pick in the draft when the Houston Texans selected him to open the 2014 NFL Draft.
- 46 Gamecocks have been selected in the last 13 drafts, an average of 3.5 per year.
- 78 South Carolina players have been drafted since 2000, an average of over three draftees per year.
- A Gamecock has been selected in 22 of the last 23 NFL Drafts.
- 34 Carolina defensive backs have been picked in the NFL Draft, with 19 selected since 2002.
- South Carolina has had 220 players drafted.

Year	Player	Pos.	Team	Rd	Pick
	Xavier Legette	WR	Panthers	1	32
202.	Spencer Rattler	OB	Saints	5	150
	Marcellas Dial	CB	Patriots	6	180
	Nick Gargiulo	OL	Broncos	7	256
2023	Cam Smith	CB	Dolphins	2	51
	Zacch Pickens	DT	Bears	3	64
	Darius Rush	CB	Colts	5	138
	Jovaughn Gwyn	OG	Falcons	7	225
	Jalen Brooks	WR	Cowboys	7	244
2022		EDGE	Packers	5	179
	Kevin Harris	RB	Patriots	6	183
	Nick Muse	TE	Vikings	7	227
2021	Jaycee Horn	CB	Panthers	1	8
	Ernest Jones	LB	Rams	3	103
	Shi Smith	WR	Panthers	6	204
	Israel Mukuamu	DB	Cowboys	6	227
2020	Javon Kinlaw	DT	49ers	1	14
	Bryan Edwards	WR	Raiders	3	81
	D.J. Wonnum	DE	Vikings	4	117
	T.J. Brunson	LB	Giants	7	238
2019	Deebo Samuel	WR	49ers	2	36
	Rashad Fenton	CB	Chiefs	6	201
	Dennis Daley	OT	Panthers	6	212
	Hayden Hurst	TE	Ravens	1	25
2016	Pharoh Cooper	WR	Rams	4	117
	Brandon Shell	OT	Jets	5	158
	Jerell Adams	TE	Giants	6	<u> 184</u>
2015	A.J. Cann	OG	Jaguars	3	67
	Mike Davis	RB	49ers	4	126
	Corey Robinson	OT	Lions	7	240
	Rory Anderson	TE	49ers	7_	254
2014	Jadeveon Clowney	DE	Texans	1	1
2017	Bruce Ellington	WR	49ers	4_	106
2015	D.J. Swearinger	S	Texans	2	57
	Ace Sanders	WR	Jaguars	4	101
	Marcus Lattimore	RB	49ers	4 4	131 132
	Devin Taylor DeVonte Holloman	DE LB	Lions	6	185
		С	Cowboys	7	251
	T.J. Johnson		Bengals Colts	7	251
2012	Justice Cunningham Stephon Gilmore	CB	Bills	1	10
2012	Melvin Ingram	DE	Chargers	1	18
	Alshon Jeffery	WR	Bears	2	45
	Rokevious Watkins	OL	Rams	5	150
	Antonio Allen	S	Jets	7	242
	Travian Robertson	DT	Falcons	7	249
2011	Chris Culliver	CB	49ers	3	80
2011	Cliff Matthews	DE	Falcons	7	230
2010	Eric Norwood	LB	Panthers	4	124
2010	Clifton Geathers	DE	Browns	6	186
2009	Jared Cook	TE	Titans	3	89
	Kenny McKinley	WR	Broncos	5	141
	Jasper Brinkley	LB	Vikings	5	150
	Jamon Meredith	OT	Packers	5	162
	Captain Munnerlyn	CB	Panthers	7	216
	Stoney Woodson	DB	Giants	7	238
	Ryan Succop	PK	Chiefs	7	256
	,				

Year Player	Pos.	Team Rd	Pick
2008 Cory Boyd	RB	Buccaneers 7	238
2007 Sidney Rice	WR	Vikings 2	44
Fred Bennett 2006 Johnathan Joseph	<u>DB</u> CB	Texans 4 Bengals 1	123 24
Ko Simpson	S	Bills 4	105
2005 Troy Williamson	WR	Vikings 1	<del></del> 7
Rodrigues Wilson	LB	Bears 7	220
Darrell Shropshire	DT	Falcons 7	241
2004 Dunta Robinson	DB	Texans 1	10
Travelle Wharton	OT	Panthers 3	94
<u>Deandré Eiland</u>	DB	Vikings 6	184
2003 Langston Moore	DT	Bengals 6	174
Corey Jenkins	DB	Dolphins 6	181
Andrew Pinnock	RB	Chargers 7	229
2002 Kalimba Edwards	DE	Lions 2	35
Sheldon Brown Andre Goodman	DB DB	Eagles 2 Lions 3	59 68
Willie Offord	DB	Vikings 3	70
John Stamper	DE	Buccaneers 6	193
2000 John Abraham	LB	Jets 1	13
Arturo Freeman	DB	Dolphins 5	152
1998 Darren Hambrick	LB	Cowboys 5	130
Lee Wiggins	DB	Oilers 6	168
1997 Duce Staley	RB	Eagles 3	71
Marcus Robinson	WR	Bears 4	108
1996 Stanley Pritchett	RB	Dolphins 4	118
James Dexter	OT	Cardinals 5	<u>137</u>
1994 Corey Louchiey	OT	Bills 3	98
1993 Ernest Dye	OT	Cardinals 1	18
1992 Robert Brooks	WR	Packers 3	62
Gerald Dixon	LB	Browns 3	78
Eddie Miller 1991 Calvin Stephens	WR OG	Colts 9 Patriots 3	225 56
Corey Miller	LB	Giants 6	167
Mike Dingle	RB	Bengals 8	211
Ike Harris	OG	Seahawks 12	324
1990 Harold Green	RB	Bengals 2	38
Todd Ellis	QB	Broncos 9	247
1989 Derrick Little	LB	Buccaneers 6	154
<u>Kevin Hendrix</u>	LB	Redskins 7	179
1988 Sterling Sharpe	WR	Packers 1	7
Brad Edwards	DB	Vikings 2	54
Roy Hart	DT	Seahawks 6	158
Norman Floyd	DB	Vikings 11	296
Brendan McCorma		Giants 12	323
Ryan Bethea 1987 Raynard Brown	WR WR	Vikings 5(s) Lions 10	<u>0</u> 259
1986 Leonard Burton	C	Bills 3	<u>233</u> 77
Kent Hagood	RB	Chiefs 6	141
Thomas Dendy	RB	Broncos 11	301
1985 Ira Hillary	WR	Chiefs 8	210
Earl Johnson	DB	Saints 9	236
Frank Wright	DT	Giants 9	240
James Seawright	LB	Bills 11	282
1984 Rusty Russell	OT	Eagles 3	60
Rickey Hagood	DT	Seahawks 4	86
1983 Andrew Provence	DT	Falcons 3	<u>75</u>
1982 Emanuel Weaver	DT	Bengals 2	54
DeWayne Chivers	TE	Bills 6 Saints 8	160
Chuck SlaughterJohnnie Wright	OT RB	Saints 8 Colts 12	198 307
1981 George Rogers	RB	Saints 1	<u>507</u> 1
Willie Scott	TE	Chiefs 1	14
1980 Steve Bernish	DE	Giants 11	285
1979 Rick Sanford	DB	Patriots 1	25
Max Runager	P	Eagles 8	211
1977 Clarence Williams	RB	Chargers 5	124
Steve Courson	OG	Steelers 5	125
Kevin Long	RB	Jets 7	195
Bill Currier	DB	Oilers 9	232
1976 Henry Laws	DB	Cowboys 8	236
Brian Nemeth	TE	Rams 11	317
Mike McCabe	C	Lions 12	335
Jeff Grantz	QB	Dolphins 17	480
1975 Jay Hodgin	<u>RB</u>	Packers 9	217
1974 Marty Woolbright	TE	Giants 7 Broncos 16	159
<u>Darrell Austin</u> 1973 Mike Haggard	OT WR	Broncos 16 Jets 7	404 169
Rick Brown	LB	Packers 9	230
John LeHeup	LB	Bills 10	259
Jackie Brown	DB	Colts 15	<u>374</u>
1			


Year	Player	Pos.	Team	Rd	Pick
1972	Dickie Harris	DB	Jets	5	114
	Bo Davies	DB	Saints	5	126
	Tyler Hellams	DB	Chiefs	13	335
1971	Jim Poston	DT	Raiders	11	279
	Dan Dyches	C	Jets	15	370
1970	Warren Muir	RB	Giants	15	377
	Roy Reeves	DB	Oilers	14	352
	Bob Cole	LB	Steelers	17	444
	Bobby Bryant	DB	Vikings	7	167
1907	Stan Juk	LB	Dolphins	12	294
	Paul Phillips	OT		16	407
1066		<u></u>	Chargers		
1900	Bob Collins		Falcons	13	186
1005	Ron Lamb	RB	Cowboys	13	190
1965		OT	Bears	12	157
	J.R. Wilburn	В	Steelers	13	171
4064	Len Sears	<u>T</u>	Packers	19	262
	Tom Gibson	<u>G</u>	Steelers	6	<u>79</u>
1963	Jim Moss	T	Cardinals	7	86
	James Holler	LB	Packers	14	<u> 196</u>
1962	Jim Costen	RB	Redskins	14	183
	Jim Moss	T	Giants	20	<u> 278</u>
	Sam Fewell	OT	Bears	11	145
1960	Kirk Phares	G	Packers	7	77
	Ed Pitts	T	49ers	11	126
	Jim Nemeth	C	Colts	13	154
	Joe Gomes	В	Packers	17	197
1959	Alex Hawkins	В	Packers	2	13
	Don Rogers	Т	49ers	7	74
	Buddy Mayfield	Ε	Packers	8	85
	John Kompara	Т	Giants	13	155
	Bill Jerry	Τ	Lions	27	317
1958	Tommy Addison	Ğ	Colts	12	141
1330	Buddy Nidiffer	Ē	Lions	22	265
	Jack Ashton	Ğ	Packers	23	267
	Frank Destino	В	Lions	23	277
	Jack Pitt	Ē	Lions	28	337
1057	Sam DeLuca	T	Giants	2	23
1937	Julius Derrick	Ë	Giants	15	181
		E			
	Buddy Frick		Redskins	20	237
	Alex Lazzarino	T	Lions	20	239
1056	Corky Gaines	G	Giants	28	337
	Joe Silas	DE	Lions	10	110
1955	Leon Cunningham	G	Lions	8	90
	Ed Adams	В	Packers	13	149
	Harry Lovell	<u>G</u>	Lions	<u>28</u>	<u>336</u>
1954	Clyde Bennett	E	Giants	3	28
	Jim Kincaid	В	Rams	3	29
	Frank Mincevich	G	49ers	5	59
	Gene Wilson	В	Redskins	11	128
	Hugh Merck	T	Redskins	15	176
	Bill Wohrman	В	Browns	18	216
	Bob King	G	Giants	19	220
	Johnny Gramling	В	Browns	24	288
	Tommy Woodlee	В	Eagles	30	357
<u>1953</u>		G	Steelers	21	245
1952	Steve Wadiak	В	Steelers	3	30
	Harry Jabbusch	C	Cardinals	7	75
	John Schuetzner	E	Packers	24	279
1951	Bishop Strickland	В	49ers	6	64
	Dave Sparks	G	49ers	15	173
	Ed Pasky	В	Browns	16	195
	Larry Smith	C	Bears	20	240
1950	Roger Wilson	Е	Packers	9	108
	Phil Alexander	Т	Lions	26	237
	Bryant Meeks	C	Steelers	7	49
	Kale Alexander	T	Lions	9	66
	Jim Hunnicutt	В	Rams	28	263
	Claude Harrison	В	Giants	29	274
	James Atwell	В	Rams	31	291
19/16	Pat Thrash	E	Lions	15	138
	George McDonlad	T	Dodgers	13	123
1540	Skimp Harrison	E	Dodgers	16	156
		T	-	16	
	Dom Fusci		Redskins		160
1044	Stan Nowak	<u>E</u>	Rams	24	246
1944	Stan Stasica	В	Rams	8 1 E	75
	Dom Fusci	T	Eagles	15	146
10.17	Ed Bauer	G	Redskins	24	248
	Lou Sossamon	<u>C</u>	Steelers	6	47
1942	Joe Krivonak	G	Packers	6	49
4070	Bill Applegate	<u>G</u>	Packers	14_	129
1939	Larry Craig	E	Packers	6	49
	Ed Clary	В	Steelers	14	121

SOUTH CAROLINA 198






Rick Sanford, Patriots 1979 (25th pick)



George Rogers, Saints 1981 (1st pick)



Willie Scott, Chiefs 1981 (14th pick)



Sterling Sharpe, Packers 1988 (7th pick)



Ernest Dye, Cardinals 1993 (18th pick)



John Abraham, Jets 2000 (13th pick)



Dunta Robinson, Texans 2004 (10th pick)



Troy Williamson, Vikings 2005 (7th pick)



Johnathan Joseph, Bengals 2006 (24th pick)



Stephon Gilmore, Bills 2012 (10th pick)



Melvin Ingram, Chargers 2012 (18th pick)



Jadeveon Clowney, Texans 2014 (1st pick)



Hayden Hurst, Ravens 2018 (25th pick)



Javon Kinlaw, 49ers 2020 (14th pick)



Jaycee Horn, Panthers 2021 (8th pick)



Xavier Legette, Panthers 2024 (32nd pick)

#### **Arizona Cardinals**

John Abraham, DE (2013-14) Harold Blackwell, B (1945) Jasper Brinkley, LB (2013) Damiere Byrd, WR (2019) Pharoh Cooper, WR (2018-19, 2022) Dennis Daley, OT (2023) James Dexter, OT (1996-99) Ernest Dye, OL (1993-96, 1998-99) Tavien Feaster, RB (2021) Rashad Fenton, CB (2023) Billy Gambrell, B (1963-68) Johnathan Joseph, CB (2020) Jimmy Legree, DB (2014) Langston Moore, DT (2005-06) Dennis Quinn, DE (2003) Watts Sanderson, OL (2003) D.J. Swearinger DB (2015-16, 2018-19)

# **Atlanta Falcons**

John Abraham, DE (2006-12) Corey Atkins, LB (2001) Damiere Byrd, WR (2022) Terry Cousin, DB (2000) Mike Davis, RB (2021) Patrick DiMarco, FB (2013-16) Brad Edwards, DB (1994-96) Bryan Edwards, WR (2022) Rashad Fenton, CB (2022) Elliott Fry, PK (2020-21) Harold Green, RB (1997-98) Jovaughn Gwyn, OG (2023) Alex Hawkins, B, E (1966) Hayden Hurst, TE (2020-21) Ronnie Lamb, B (1972) Corey Louchiey, OT (1998) Cliff Matthews, DE (2011-14, 2016) Jim Nemeth, LB (1961-62) Cleveland Pinkney, DT (2004) Stanley Pritchett, RB (2004-05) Andrew Provence, DL (1983-87) Travian Robertson, DL (2012-13) Dunta Robinson, DB (2010-12) Darrell Shropshire, DT (2005-08) Emanuel Weaver, DL (1987)

# **Baltimore Ravens**

Jerrell Adams, TE (2020) Ryan Brewer, RB (2003) Jadeveon Clowney, DE (2023) Emanuel Cook, DB (2011-12) Mike Davis, RB (2022) Hayden Hurst, TE (2018-19) Marcus Robinson, RB (2003) Darian Stewart, S (2014) Ty'Son Williams, RB (2021) Anthony Wright, QB (2002-05)

# **Buffalo Bills**

Leonard Burton, C (1986-90)
Patrick DiMarco, FB (2017-19)
Stephon Gilmore, CB (2012-16)
Danny Dyches, C (1972)
Corey Louchiey, OT (1994-97)
Jamon Meredith, OT (2009-10)
Roy Don "Butch" Reeves, DB (1969)
James Seawright, LB (1985-87)
Ko Simpson, S (2006-08)
Rod Trafford, TE (2004-05)

#### **Carolina Panthers**

Brandon Bennett, RB (2004) Casper Brinkley, DE (2008-09) Damiere Byrd, WR (2016-18) Matthew Campbell, OL (1995-2000) Joseph Charlton, P (2020-21) Pharoh Cooper, WR (2020) Terry Cousin, DB (2002-03) Dennis Daley, OT (2019-21) Mike Davis, RB (2019-20) James Dexter, OT (1999-2000) Ernest Dixon, OLB (1998) Stephon Gilmore, CB (2021) Ray Green, DB (2000) Darren Hambrick, LB (2002) Kerry Hood, WR (2000) Jaycee Horn, CB (2021-23) Hayden Hurst, TE (2023) Corey Jenkins, LB (2006) Jermale Kelly, WR (2001) Marcus Lawrence, LB (2005) Captain Munnerlyn, CB ('09-13, '17-18) Jamar Nesbit, OL (1999-2002) Eric Norwood, DE (2010-11) Cleveland Pinkney, DT (2004) Corev Robinson, OT (2018) Shi Smith, WR (2021-22) Travelle Wharton, OT (2004-11, '13)

# **Chicago Bears**

Corey Bridges, WR (2000-01)
Damiere Byrd, WR (2021)
Terry Cousin, DB (1997-99)
Mike Davis, RB (2019)
Al Grygo, B (1944-45)
Alshon Jeffery, WR (2012-16)
Spencer Lanning, P (2015)
Bill Millner, G (1947-49)
Zacch Pickens, DL (2023)
Stanley Pritchett, RB (2001-03)
Marcus Robinson, WR (1997-02)
Jay Saldi, TE (1984)
John Stamper, DE (2002)
Rod Wilson, LB (2005-08, 2010)

# **Cincinnati Bengals**

James Adkisson, WR (2003) Brandon Bennett, RB (1998-2003) Fred Bennett, DB (2010) Pharoh Cooper, WR (2019) Mike Dingle, RB (1991-93) Gerald Dixon, OLB (1995-97) Elliott Fry, PK (2021) Harold Green, RB (1990-95) Ira Hillary, WR (1987-89) T.J. Johnson, OC (2013-17) Johnathan Joseph, CB (2006-10) Ronnie Lamb, B (1968-71) Jamon Meredith, OL (2014) Langston Moore, DT (2003-04, '09) Shaun Smith, DT (2004-06, 2009) Travelle Wharton, OT (2012) Emanuel Weaver, DL (1982-83) Anthony Wright, QB (2006)

# Cleveland Browns

Corey Bridges, WR (1999)
Kevin Brooks, DB (1999)
Sheldon Brown, DB (2010-12)
Leonard Burton, C (1991-93)
Cecil Caldwell, DT (2001)
Jadeveon Clowney, DE (2021-22)
Zola Davis, WR (2000)
Gerald Dixon, OLB (1992-95)
Clifton Geathers, DE (2010)
Tori Gurley, WR (2013)
Darren Hambrick, OLB (2002)
Ricardo Hurley, OLB (2006)
Hayden Hurst, TE (2022)

Spencer Lanning, P (2013-14) Kyle Markway, TE (2020) Trevon Matthews, TE (2000) Max Runager, P (1988) Connor Shaw, QB (2014-15) Shaun Smith, DT (2007-08)

# **Dallas Cowboys**

Corey Atkins, LB (2000)
Jasper Brinkley, LB (2015)
Jalen Brooks, WR (2023)
Rico Dowdle, RB (2020-23)
Clifton Geathers, DE (2010-11)
Stephon Gilmore, DB (2023)
Darren Hambrick, LB (1998-2001)
DeVonte Holloman, LB (2013)
Jonathan Martin, S (2003)
Israel Mukuamu, S (2021-23)
Dan Reeves, RB (1965-72)
Jay Saldi, TE (1976-82)
Shaun Smith, DL (2003)
Anthony Wright, QB (2000-01)

#### **Denver Broncos**

Nate Adkins, TE (2023)
Darrell Austin, OG (1974)
Robert Brooks, WR (2000)
Cory Boyd, RB (2008)
George Gause, DE (2005)
André Goodman, DB (2009-11)
Ronnie Lamb, B (1968)
Kenny McKinley, WR (2009-10)
Chris Norman, P (1984-87)
Andrew Provence, DL (1988)
Darian Stewart, S (2015-18)

# **Detroit Lions**

Raynard Brown, WR (1987) Leonard Burton, C (1994-96) Leon Cunningham, C (1955) Kalimba Edwards, OLB (2002-07) Bruce Ellington, WR (2018) Billy Gambrell, E (1968-69) Andre Goodman, DB (2002-05) Jamon Meredith, OT (2010) Langston Moore, DT (2006-08) Andre Offing, LB (2001) Cleveland Pinkney, DT (2006-08) Corey Robinson, OT (2015-17) Marcus Robinson, WR (2007) Ken Roskie, B (1948) Ko Simpson, DB (2009-10) Devin Taylor, DE (2013-16) Henry Taylor, DT (1998-2000)

# **Green Bay Packers**

Robert Brooks, WR (1992-99) Jared Cook, TE (2016) Larry Craig, QB (1939-49) Zola Davis, WR (1999) Brad Edwards, DB (1997) Kingsley Enagbare, DE (2022-23) Jeremiah Garrison, LB (2005) Tori Gurley, WR (2011) Kenny Harney, LB (2002) Ed Holler, LB (1963-64) Kerry Hood, WR (2003) Jamon Meredith, OT (2009, 2014) Keisean Nixon, CB (2022-23) Ken Roskie, B (1948) Sterling Sharpe, WR (1988-94) Alexander Urban, E (1941, 1944-45)

#### **Houston Texans**

Jerell Adams, TE (2019)
Fred Bennett, DB (2007-10)
Matthew Campbell, OL (2002)
A.J. Cann, OG (2022)
Jadeveon Clowney, LB (2014-18)
Bruce Ellington, WR (2017-18)
Johnathan Joseph, CB (2011-19)
Dunta Robinson, DB (2004-09)
Taylor Stallworth, DT (2022)
D.J. Swearinger, S (2013-14)

# Indianapolis Colts

Justice Cunningham, TE (2013) Rusty Ganas, DT (1971) George Gause, DE (2006) Clifton Geathers, DE (2012) Stephon Gilmore, CB (2022) Alex Hawkins, B, E (1959-65, 1967) Chris Lammons, CB (2023) Eddie Miller, WR (1992-93) Jamon Meredith, OL (2014) Skai Moore, LB (2018-21) Cleveland Pinkney, DT (2001) Kelcy Quarles, DT (2014-16) Weslye Saunders, TE (2012) Taylor Stallworth, DT (2020-21) Bill Troup, QB (1974-78) Johnnie Wright, RB (1981-82)

#### **Jacksonville Jaguars**

A.J. Cann, OG (2015-21) Joseph Charlton, P (2021) Terry Cousin, DB (2005-08) Kerry Hood, WR (2002) Jason Lawson, HB (1998) Jamar Nesbit, OL (2003) Corey Robinson, OT (2018) Ace Sanders, WR (2013-14) Troy Williamson, WR (2009-10)

# Kansas City Chiefs

Patrick DiMarco, FB (2012) Ernest Dixon, OLB (1999) Rashad Fenton, CB (2019-22) Elliott Fry, PK (2021) Melvin Ingram, LB (2021) Lemuel Jeanpierre, OL (2010) Chris Lammons, DB (2019-22) Dunta Robinson, DB (2013) Max Runager, P (1989) Darius Rush, CB (2023) Willie Scott, TE (1981-86) Shaun Smith, DT (2010, 2012) Taylor Stallworth, DT (2022) Ryan Succop, PK (2009-13) Rokevious Watkins, OL (2013)

#### Las Vegas Raiders

James Adkisson, TE (2004-08) Jared Cook, TE (2017-18) Bryan Edwards, WR (2020-21) Kalimba Edwards, LB (2008) Keith Franklin, LB (1995) Rickey Hagood, DL (1985) Jabari Levey, OL (2006) Keisean Nixon, DB (2019-21) D.J. Swearinger, S (2019)

# Los Angeles Chargers

Zack Bailey, OL (2022-23) Jared Cook, TE (2021) Sam DeLuca, OL (1960-63) Gerald Dixon, OLB (1998-2002)





Mike Fair, QB (1968) Jeremiah Garrison, LB (2004) Rickey Hagood, DL (1984) Kevin House, DB (2002-04) Melvin Ingram, DE (2012-20) Byron Jerideau, DL (2013) John Kompara, T (1960) Andrew Pinnock, RB (2003-08) Don Rogers, C (1960-64) Clarence Williams, RB (1977-81)

# Los Angeles Rams

Jared Cook, TE (2013-15) Pharoh Cooper, WR (2016-18) Justice Cunningham, TE (2014-15) Ernest Dye, OL (1997-98) Arthur "Dutch" Elston, QB (1942) Harold Green, RB (1996) Ernest Jones, LB (2021-23) Darian Stewart, DB (2010-13) Dylan Thompson, QB (2016) Rod Trafford, TE (2006) Rokevious Watkins, OL (2012)

# Miami Dolphins

Brandon Bennett, RB (1997) Terry Cousin, DB (2001) Ray Green, DB (2001-02) Deandré Eiland, DB (2004-05) Arturo Freeman, S (2000-04) Clifton Geathers, DE (2010) André Goodman, DB (2006-08) Melvin Ingram, LB (2022-23) Corey Jenkins, LB (2003-05) Chris Lammons, CB (2018-19) Selvesta Miller, LB (1998-2000) Stanley Pritchett, RB (1996-99) Teddy Salters, RB (2000) Brandon Shell, OT (2022) Cam Smith, CB (2023) Henry Taylor, DL (2002) Hart Turner, TE (2004) Randy Wheeler, OL (1997-98)

# Minnesota Vikings

Ryan Bethea, WR (1988) Corey Bridges, WR (1998) Jasper Brinkley, LB (2009-12, 2014) Bobby Bryant, DB (1968-81) Brad Edwards, DB (1988-89) Ira Hillary, WR (1990) Corey Miller, LB (1999-2000) Nick Muse, TE (2022-23) Captain Munnerlyn, CB (2014-16) Willie Offord, S (2002-06) Sidney Rice, WR (2007-10) Marcus Robinson, WR (2004-06) Troy Williamson, WR (2005-08) D.J. Wonnum, DE (2020-23)

# **New England Patriots**

Tommy Addison, CB (1960-67) Damiere Byrd, WR (2020) Bill Currier, DB (1980) Arturo Freeman, DB (2005) Stephon Gilmore, CB (2017-20) Kevin Harris, RB (2022-23) Rick Sanford, DB (1979-84) Willie Scott, TE (1986-89) Calvin Stephens, OL (1991-93) Rod Trafford, TE (2002)

# **New Orleans Saints**

Jared Cook, TE (2019-20) Ernest Dixon, OLB (1994-97) Na'Shan Goddard, OL (2009-10) Jamar Nesbit, OL (2004-10) Melvin Paige, OL (2003-04) Adam Prentice, FB (2021-23) George Rogers, RB (1981-84) Chuck Slaughter, OL (1982) Shaun Smith, DL (2004) Taylor Stallworth, DL (2018-19) D.J. Swearinger, S (2019-20)

# **New York Giants**

Jerell Adams, TE (2016-17) Jasper Brinkley, LB (2015) T.J. Brunson, LB (2020-21) Pharoh Cooper, WR (2021) Terry Cousin, DB (2004) Bill Currier, DB (1981-85) Na'Shan Goddard, OL (2006-08) Ray Green, DB (2003) Jamon Meredith, OT (2010) Corey Miller, LB (1991-98) Bill Milner, G (1950) Kelcy Quarles, DT (2014) Anthony Wright, QB (2007)

# **New York Jets**

John Abraham, DE (2000-05) Antonio Allen, DB (2012-16) Darrell Austin, OG, C (1975-78) Emanuel Cook, S (2010) Sam DeLuca, G, T (1964-66) Danny Dyches, C (1971) Na'Shan Goddard, OL (2006) Roy Hart, NG (1992) Lance Laury, LB (2010) Kevin Long, RB (1977-81) Brian Scott, WR (2002) Brandon Shell, OT (2016-19) Brandon Wilds, RB (2016)

# Philadelphia Eagles

Sheldon Brown, DB (2002-09) Clifton Geathers, DE (2013) Alshon Jeffery, WR (2017-20) Corey Peoples, DB (2005-06) Stanley Pritchett, RB (2000) Max Runager, P (1980-83) Rusty Russell, OT (1984-85) Weslye Saunders, TE (2011) Duce Staley, RB (1997-2003)

# **Pittsburgh Steelers**

Steve Courson, OG (1977-83) Rashad Faison, DB (2003) Clifton Geathers, DE (2014-15) Ed Holler, LB (1964) Melvin Ingram, LB (2021) Bryant Meeks, C (1947-48) Jamon Meredith, OT (2011) Darius Rush, CB (2023) Weslye Saunders, TE (2011-12) Duce Staley, RB (2004-06) Homer Torrance, CB (1999) J.R. Wilburn, E (1966-70) Anthony Wright, QB (1999-2000)

# San Francisco 49ers

Rory Anderson, TE (2015-16) Chris Culliver, CB (2011-14) Mike Davis, RB (2015-16) Bruce Ellington, WR (2014-16) Dutch Elston, DB (1946-48) Javon Kinlaw, DT (2020-23) Marcus Lattimore, RB (2013) Trey Pennington, TE (2000)

Ken Roskie, B (1946) Max Runager, P (1984-88) Deebo Samuel, WR (2019-23) Dave Sparks, G (1951) Bishop Strickland, B (1951) Dylan Thompson, QB (2015) Ben Washington, DB (1999)

# **Seattle Seahawks**

Jadeveon Clowney, DE (2019) Chris Corley, TE (1987) Mike Davis, RB (2017-18) Clifton Geathers, DE (2010) Na'Shan Goddard, OL (2008-09) Rickey Hagood, DL (1984) Shane Hall, OL (2003) Roy Hart, NG (1988-90) Kevin House, DB (2005) Lemuel Jeanpierre, OL (2011-15) Jarriel King, OT (2011) Lance Laury, LB (2006-09) Cleveland Pinknev. DT (2005) Sidney Rice, WR (2011-13) Travian Robertson, DT (2014) Rick Sanford, DB (1985) Brandon Shell, OT (2020-21)

# Tampa Bay Buccaneers

Darrell Austin, OL (1979-80) Zack Bailey, OG (2019-20) Emanuel Cook, DB (2010) Steve Courson, OG (1984-85) Patrick Garth, DL (1997) Isaiah Johnson, S (2016-18) Jermale Kelly, WR (2002) Jamon Meredith, OT (2012-13) Andre Offing, LB (2005) Cleveland Pinkney, DL (2003) John Stamper, DL (2002) Darian Stewart, S (2019) Ryan Succop, PK (2020-22) D.J. Swearinger, S (2015) Derek Watson, RB (2005) Rod Wilson, LB (2008-10)

# **Tennessee Titans**

Jadeveon Clowney. DE (2020) Jared Cook, TE (2009-12) Bill Currier, DB (1977-79) Dennis Daley, OT (2022) Johnathan Joseph, CB (2020) Jamon Meredith, OL (2014-15) Phil Petty, QB (2002) Shaun Smith, DT (2011) Taylor Stallworth, DT (2023) Ryan Succop, K (2014-19) Chaz Sutton, LB (2014) Lee Wiggins, DB (1998)

# **Washington Commanders**

Jon Alston, OL (2005) Mathew Campbell, OL (2001-02) Chris Culliver, CB (2015) Brad Edwards, DB (1990-93) Clifton Geathers, DE (2014) Elzaphan "Zip" Hanna, G (1945) John Keenan, G (1944-45) James "Blackie" Kincaid, B (1954) Zion McKinney, FL (1980) Melvin Paige, OL (2002) Travian Robertson, DT (2014) George Rogers, RB (1985-87) Dave Sparks, G (1954) D.J. Swearinger, S (2017-18) Clarence Williams, RB (1982-83)











































# **GAMECOCKS IN THE NFL**



Name	Team	Position
Nate Adkins	Denver Broncos	Tight End
Zack Bailey	Atlanta Falcons	Offensive Guard
Jalen Brooks	Dallas Cowboys	Wide Receiver
Ahmarean Brown	Cleveland Browns	Wide Receiver
Damiere Byrd	Washington Commanders	Wide Receiver
Jadeveon Clowney	Carolina Panthers	Defensive End
Dennis Daley	Arizona Cardinals	Offensive Tackle
Marcellas Dial	New England Patriots	Cornerback
Rico Dowdle	Dallas Cowboys	Running Back
Bryan Edwards	Free Agent	Wide Receiver
Kingsley Enagbare	Green Bay Packers	Edge
Rashad Fenton	Free Agent	Cornerback
Nick Gargiulo	Denver Broncos	Offensive Line
Stephon Gilmore	Free Agent	Cornerback
Jovaughn Gwyn	Atlanta Falcons	Offensive Guard
Kevin Harris	New England Patriots	Running Back
Jaycee Horn	Carolina Panthers	Cornerback
Hayden Hurst	Los Angeles Chargers	Tight End
Melvin Ingram	Free Agent	Linebacker
Ernest Jones	Los Angeles Rams	Linebacker
Javon Kinlaw	New York Jets	Defensive Tackle
Trey Knox	Minnesota Vikings	Tight End
Chris Lammons	Indianapolis Colts	Cornerback
Xavier Legette	Carolina Panthers	Wide Receiver
Dante Miller	New York Giants	Running Back
Israel Mukuamu	Dallas Cowboys	Defensive Back
Nick Muse	Minnesota Vikings	Tight End
Keisean Nixon	Green Bay Packers	Cornerback
Zacch Pickens	Chicago Bears	Defensive Tackle
Adam Prentice	New Orleans Saints	Fullback
Spencer Rattler	New Orleans Saints	Quarterback
Darius Rush	Pittsburgh Steelers	Cornerback
Deebo Samuel	San Francisco 49ers	Wide Receiver
Cam Smith	Miami Dolphins	Cornerback
Shi Smith	Free Agent	Wide Receiver
Taylor Stallworth	Free Agent	Defensive Tackle
D.J. Wonnum	Carolina Panthers	Defensive End



Note: The Free Agents listed were on NFL rosters during the 2023 season but were unsigned as of July 1, 2024.

Super Bow	l Gamecoc	ks
Players:		
Robert Brooks	Green Bay	1997
	Green Bay	1998
Sheldon Brown	Philadelphia	2005
Bobby Bryant	Minnesota	1970
, ,	Minnesota	1974
	Minnesota	1975
	Minnesota	1977
Emanuel Cook	Baltimore	2013
Steve Courson	Pittsburgh	1979
	Pittsburgh	1980
Terry Cousin	Carolina	2004
Chris Culliver	San Francisco	2013
Patrick DiMarco	Atlanta	2017
Brad Edwards	Washington	1992
Rashad Fenton	Kansas City	2020
	Kansas City	2021
Stephon Gilmore	New England	2018
	New England	2019
Harold Green	Atlanta	1999
Ira Hillary	Cincinnati	1989
Alshon Jeffery	Philadelphia	2018
Lemuel Jeanpierre	Seattle	2014
	Seattle	2015
Ernest Jones	L.A. Rams	2022
Javon Kinlaw	San Francisco	2024
Jamar Nesbit	New Orleans	2010
Chris Norman	Denver	1987
Dan Reeves	Dallas	1971
C: 1 D:	Dallas	1972
Sidney Rice	Seattle	2014
George Rogers	Washington	1988
Max Runager	Philadelphia	1981
	San Francisco	1985
Jay Saldi	Dallas	1978
Daaba Camuul	Dallas	1979
Deebo Samuel	San Francisco	2020
Duca Stalov	San Francisco	2024 <b>2006</b>
Duce Staley Darian Stewart	Pittsburgh	2016
	Denver	
Ryan Succop Rod Wilson	<b>Tampa Bay</b> Chicago	<b>2021</b> 2007
	N.Y. Giants	2007 2008
Anthony Wright	N.T. Glailts	2008
Head Coach:		
Dan Reeves	Denver	1987
	Denver	1988
	Denver	1990
	Atlanta	1999

roster or on injured reserve during the season (practice squads were not taken into account).

**Bold**-Denotes winning team

Note: List includes players who were on the active







Abel. Trevor: 1925-26 Abraczinskas, Don: 1973-74 Abraham, John: 1996-97-98-99 Abrams, Chris: 1993-94-95-96 Adair, Bryant: 1929-30-31 Adam. Dave: 1959-60-61 Adams, Ed: 1955 Adams, Frank: 1990-91-92-93 Adams, Jerell: 2012-13-14-15 Adamski, Jacyn: 1973-74-75-76 Addison, Corey: 2010 Addison, Dennis: 1987 Addison, Joe: 1985-86-87-88 Addison, Tommy: 1955-56-57 Adkins, Nate: 2022 Adkins, Trey: 2019-20-21 Adkisson, James: 2000-01-02 Ages, Michael: 1999-2000-01-02 Ajiboye, Ladi: 2007-08-09-10 Alexander, Clay (Bud): 1933-34-35 Alexander, Corey: 2000-01 Alexander, Kale: 1946-47-48 Alexander Phil: 1946-47-48 Alexander, Reggie: 1993-94-95-96 Alford, Chris: 1992-93-94 Allen, Antonio: 2009-10-11 Allen, Chuck: 1977-78-79-80 Allen, Gus: 1919-20 Allen, Gus: 1949-50 Allen, Neil: 1942-43, 1946-47 Allen-Williams, Bryson: 14-15-16-18 Almond, Michael: 2016-17 Alston, Jonathan: 2001-02-03-04 Ambs A G : 1923 Amick, Jamie: 1989 Amos, Rashad: 2022 Amrein, Tom: 1972, 1974-75 Amsler, Buddy: 1950 Ancrum Calhoun: 1902 Anderson, Erik: 1989-90-91-92 Anderson, Mario: 2023 Anderson, Rory: 2011-12-13-14 Anderson, Garrett: 2006-07-08-09 Anderson, Joe: 2020 Anderson, Sammy: 1961-62-63 Andrews, Jones: 1985-86-87 Andrews, Lee: 1971 Anthony, Rick: 1971-72-73 Antley, Gene: 1975 Applegate, Bill: 1939-40-41 Ard, Landon: 2013-14-15 Armstrong, Mike: 1987-88 Arnold, Brian: 2004 Arnold, Danny: 1985 Arrowsmith, Dewitt: 1938, '40-41 Ary, T.S.: 1943 Asbury, Ben: 2017-18 Ashton, Jack: 1957-58-59 Askins, Carson: 2005 Asmer, Michael: 1993 Atkins, Corey: 1996-97-98-99 Attaway, Tommy: 1940-41 Atwell, James (Droopy): 1946-47 Aubin, Jerry: 1981 Aubrey, W.B.: 1919 August, Jacob: 2015-16-17-18 Auguste, Akeem: 2008-09-10-12 Austin, Darrell: 1971-72-73 Austin. Mark: 1979-80-81-82 Auten, Frank: 1951

-B-

Babalade, Tree: 2023

Bacon, Emory: 1982-83-84 Baggott, Bob: 1943 Bailey, Anthony: 1983 Bailey, Don: 1968-69-70 Bailey, John: 1977-78, 1980 Bailey, Leroy: 1965-66 Bailey, Matthew: 2020-21-22 Bailey, Zack: 2015-16-17-18 Baker, Eric: 2008-09-11 Baker Jacob: 2010 Baker, Marty: 1988-89-90-91 Baker, Red: 1933 Baker, Reggie: 1996 Balka, Dick: 1950-51-52 Ball Phil: 1944-45 Bame, Scott: 1986 Banag, Yvan: 2005-06-07-08 Bank Chris: 1968-69-70 Banks, Korey: 2016 Banks, Kajuan: 2022-23 Barber, Charlie: 1974, 1976 Barfield, Woody: 1960-61-62 Bargiacchi, Fred: 1947 Barnes, Dabney: 1918 Barnes, Jason: 2008-09-10-11 Barnes, Jeff: 2001-02-03 Barnhardt, Chad: 1996 Barnhill, Bill: 1982-83-84 Barrett Bob: 1955-56-57 Barrett, Nick: 2021-22-23 Bartell, Henry: 1921-22-23 Baskin, Weems III: 1956-57-58 Bass, Ron: 1973-74, 1976-77 Batchelor, Heath: 2007-08 Bauer, Ernest: 1942-43 Baugh, Trovon: 2023 Baughn, James: 1943 Bauknight, Hank: 1933 Baxley, Blake: 2008-09-10 Baxlev. Ed: 1979-80 Baxley, Mel: 1972-73 Beach, Jake: 1943 Beake, Chip: 1990-91 Beal-Smith, Christian: 2022 Beall, Carlve: 1928 Beall, Eddie: 1956-57-58 Beall, Julian: 1927-28-29 Reall Ted: 1918 Beard, Jim: 1971-72-73 Beasley, Chan: 1971-72 Beasley, Luke: 1956 Beaver, Rhett: 1992 Beckham, Gordon: 1980-81-82 Beckwith, Paul: 1994-95-96-97 Bedenbaugh, Rivers: 2015 Beebe, Scott: 1996-97 Beecher, Tommy: 2007-08 Behrens, Bill: 1954-55 Belk, George: 1921 Belk, Josh: 2018 Bell, Corey: 1994 Bell, Hugh: 1952-53-54-55 Bell, Hugh Jr.: 1974, 1976 Bell, Jaheim: 2020-21-22 Bell Ted: 1899-1900 Bell, Tim: 1999-2000 Bell, Tommy: 1970-71-72 Bell, Wayne: 1989 Belser, Irvine: 1909 Belser, Ritchie Hugh: 1907-08-09 Belton, Matrick: 2015-16 Bembery, Cedric: 1990-91-92

Renet Christie: 1897-98

Bennett, Bralyn: 1990-91

Bennett, Brandon: 1991-92-93-94

Bennett, Buddy: 1958-59-60 Bennett, Clyde: 1951-52-53 Bennett, Fred: 2003-04-05-06 Bentley, Jake: 2016-17-18 Berkeley, Fred: 1981 Bernish, Steve: 1977-78-79 Berry, David: 1964-65-66 Berry, Jess: 1951-52 Berry, Todd: 1981-82 Bethea. Rvan: 1985-86-87 Bethune: 1910 Bethune, J.: 1937 Beverly, Benjamin: 1908-09 Bice, Tim: 1966-67-68 Biggs, J.T.: 1937, 1939 Bing, Keith: 1986-87-88-89 Bingham, Ray: 1984 Biondi Lou: 1977-78-79 Bishop, Kyle: 2005 Bishop, Terry: 1981-82 Black, Greg: 1971-72 Blackburn, John: 1909 Blackman, Scott: 1975-76-77 Blackmon, Steve: 1973-74 Blackshear, Shameik: 2016-17-18 Blackwell, Patrick: 1988-89-90 Blackwell, Robert: 1900 Blake, O'Mega: 2023 Blanton, Stone: 2022-23 Blasingame, Dominique: 81-82-83 Blouin, Harvey: 1939-40-41 Blount, Gerard: 1930 Blount, Miles: 1929-30-31 Boatwright, W.H.: 1923 Bobo, Don: 1975-76 Bodkin, Jake: 1958-59-60 Boineau. Ed ("Bru"): 1928-29-30 Bolton, Eddie: 1968 Bolton, Ray: 1986-88 Bond. Brett: 1977-78-79 Bonner, Courtney: 1993 Bostwick, Frank: 1929-30-31 Botkins, Henry A.: 1945 Boulware, J.H.: 1916 Boulware, M.B.: 1912-13 Bowen, Pat: 1979-80-81-82 Bowens, Reginald: 2009-11-12 Bowers, Joev: 2002-03-04 Bowman, Jim: 1958-59 Boyd, Andy: 2004-05-06-07 Boyd, Candler: 1967, 1969-70 Boyd, Cory: 2003-04-06-07 Boyd, Curtis: 1977 Bovd. W.M.: 1924-25-26 Boyle, John: 1977 Boyle, William: 1903 Boyte, Billy: 1969-70-71 Bradberry, Jason: 1992-93 Bradford, Jack (Brick): 43-44, 46-47 Bradshaw, Bill: 1982-83-84 Bramlet, Osgood: 1935-36 Branch, Dany: 1988-89-90-91 Branson, Phil: 1964-65 Brant, Don: 1970 Brantley Tom: 1931 Braswell, Charlie: 1944 Braswell, Djay: 2023 Brazell, Carl: 1952-53-54-55 Breeden, John: 1963-64-65 Brembs Dutch: 1944-45

Brigham, William: 1929-30 Brinker, Jack: 1975 Brinkley, Casper: 2006-07 Brinkley, Jasper: 2006, 2008 Brockington, Heyward: 17-18-19-20 Brodie, Ouinn: 1994-95-96 Brooker, A.H.: 1898-99 Brooker, Daron: 1997-98 Brooker NW: 1896 Brooks, Aubrey: 1992-93-94-95 Brooks, Jalen: 2020-21-22 Brooks, Joe: 1983-84-85 Brooks, Kevin: 1997-98 Brooks, Robert: 1988-89-90-91 Broome, Kaleb: 2012 Broussard, Arthur: 1978-79 Brown: 1909 Brown, Ahmarean: 2021-22-23 Brown, Allen: 1932-33-34 Brown, Allen: 1968 Brown, Aubrey Jr.: 1935 Brown, Bobby: 1988-89-90-91 Brown, Chick: 1933 Brown, Eldridge (Buster): 1953 Brown, Fric: 1990-91-92-93 Brown, Freddie: 2006-07-08 Brown, George: 1917-18 Brown Hardin: 1985-86-87-88 Brown, Jackie: 1970-71-72 Brown, Jahmar: 2019, 2021 Brown, Jason: 2021 Brown, J.J.: 1996 Brown, John: 1986 Brown, Josh: 2003-04-05 Brown, Mark: 1982 Brown II, Maurice: 2023 Brown, Moe: 2006-07-08-09 Brown, Ned: 1951-52-53 Brown, Raynard: 1983-84-85-86 Brown, Rick: 1970-71-72 Brown, Rodney: 1995 Brown, Rvan: 2005-06-07 Brown, Seaver: 2007 Brown, Sheldon: 1998-99-2000-01 Brown, W.: 1917 Brown, William: 2004-05-06-07 Browne, Scott: 1997-98-99-2000 Brownlee, Brian: 2001-02-03-04 Brune, Doug: 1992 Brunson, Mason: 1897 Brunson, Robert: 1951-52 Brunson, T.J.: 2016-17-18-19 Brvan, William: 2002 Bryant, Bobby: 1964-65-66 Bryant, Colin: 2023 Bryant, Larenz: 2013-14-15-16 Bryson, Harry: 1948-49 Buckner, Don: 1967-68-69 Buie, Lewis: 1911 Bullard, Bill: 1955-56-57 Bunch, Bobby: 1955, 1957-58 Bunch, Randy: 1990-91 Bunch, Ron: 1967-68 Burch Jordan: 2020-21-22 Burger, Gary: 1979-80 Burgess, Jeremy: 2007 Burgess, Nat: 1940-41 Burke, S.F.: 1925-26 Burnham, Shane: 1994-95-96-97 Burns, Jarrett: 2009 Burns, John: 1936-37-38 Burton, Leonard: 1984-85

Bush, Jacob: 1996-97-99

Byers, Tony: 1955-56

Bridges, Mark: 1978, 1980

Byrd, Damiere: 2011-12-13-14 Byrd, Sonny: 1944 Byrne, Billy: 2011 -C-Cain. Francis: 1909 Caldwell, Cecil: 1997-98-99-2000

Caldwell, Ger-Cari: 2020 Caldwell, Jody: 1996-97 Caldwell Kevin: 2003 Caldwell, Maynard: 1993-94-96 Camp, Charlie: 1951-52-53 Campbell, Dale: 1988 Campbell, Hank: 1991-92-94-95 Campbell, Mathew: 1990-91-92-93 Campbell, Terrence: 2008, 2010-11 Campbell, Wyatt: 2022 Camper, Blake: 2015-16-17-18 Candler, Stan: 1976 Cann. A.J.: 2011-12-13-14 Cantore, Phil: 1943

Capers, Jason: 2001-02-03-04 Carlay, Summie: 2019 Carpenter, Al: 1973-74 Carpenter, Dana: 1971-72-73

Carpenter, Ray: 1982,1984-85-86 Carr, Bill: 1945 Carroll, Lovasea: 2022 Carson, Shon: 2013-14-15

Carter, Berte: 1908-09 Carter, Casper: 1973, 1975-76-77 Carter, Darvl: 1991-92

Carter, Elmore (Bobo): 1940-41, '46

Carter. Freddie: 1993 Cartwright, George: 1907 Cash, Dave (Junior): 1971-72-73 Caskey, John: 1960-61-62 Caskey, Mike: 1952-53-54-55 Cates, Toby: 1991-92-93-94 Catoe. Marcus: 1986 Chaikin, Tommy: 1984-85-86-87

Chalmers, Fred: 1979, 1981-82 Chambliss, James: 1983 Chaney, Don: 1992 Chappelle, Chap: 1921-22 Charleston, Javon: 2016-17-18

Charlton, Joseph: 2017-18-19 Chastain, Randy: 1973-74-75 Chatman, Roy: 1961-62-63 Chavous, Andy: 1967,1969

Chisolm, Garrett: 2009-10 Chivers, DeWayne: 1980-81 Christian, Ahmad: 2012-13

Clancy, Danny: 1976-77-78 Clark, J.R. (Red): 1943 Clark, Kris: 2002-03-04-05 Clark, Spencer: 1977-78-79

Clarke, Babe: 1916-17 Clarke, Sumpter: 1915-16-17 Clarke, Warren: 1951-52-53

Clarkson, William: 1904-05-06-07 Clary, Buford: 1940-41 Clary, Earl: 1931-32-33

Clarv. Ed: 1936-37-38 Clary, Wilburn: 1933-34-35 Clay, Rocky: 1991-92 Clemons, Todd: 1996

Cline. Mike: 1972-73 Clowney, Jadeveon: 2011-12-13

Coffee, Matt: 2010 Cogburn, Horace: 1904 Cogburn, W.S.: 1900 Colasurdo, Andrew: 2023 Cole. Bob: 1965-66-67 Cole, Gordon: 1959-60

Brewer, Ryan: 1999-2000-01-02

Bridges, Corey: 1993-94-95-96

Brent, K.J.: 2012-13-14

Bretz, A.: 1937

Brice, T.H.: 1922-23

# **ALL-TIME LETTERWINNERS**



Coleman, John: 1968 Coleman, Thomas: 2005-06 Coley, De'Adrian: 2004-05 Collie, Larmar: 1948-49-50 Collier, Judge: 2023 Collins, Bob: 1963-64-65 Colson, Keith: 1973-74, 1976 Coman, Herbert: 1940-41-42 Conway, Mike: 1988-89 Cook, Emanuel: 2006-07-08 Cook, Jared: 2006-07-08 Cooley, Scott: 1990-91 Cooper, Cedrick: 2012-13-14-15 Cooper, J.F.: 1925-26, 1928 Cooper, Jimmy: 1950, 1952 Cooper, John: 1989 Cooper, Pharoh: 2013-14-15 Cooper, Robert: 1907 Cooper, W.A.: 1899 Corley, Chris: 1981-82-83-84 Cornett, Ben: 1976, 1978-79-80 Correll, Allen: 1930-31 Correll, Ernest: 1930-31 Costen, Jim: 1959-60-61 Couch, Henry: 1944-45 Couch, Jack: 1946-47-48 Courson, Steve: 1973-74-75-76 Cousin, Terry: 1993-94-95-96 Covington, Dick: 1953-54-55 Cox, Cary: 1943 Cox, Connor: 2023 Cox. Jason: 1998 Cox, O'Rondai: 1998 Cox. Steve: 1962-63.1965 Crabb, Greg: 1969-70-71 Crabb, Kyle: 1999-2000 Craft, Fred: 1933-34-35 Crafts, Everett: 1960-61-62 Craig, Larry: 1935-36-37-38 Craig, Tom: 1932-33-34 Craig, Wallace: 1938 Crawford: 1911 Crawford, George: 1941 Crawford, L.C.: 1898 Crawford, Ted: 2000-02-03 Crawford, W.P.: 1919 Cregar, Bill: 1972-73-74 Crews, John: 1937-38-39 Crockett, Matt: 2003 Crofoot, Ike: 2003-04-05-06 Croft, Edward: 1903 Croft, Theodore: 1907 Crosby, Henry: 1959-60-61 Crosbv. K.C.: 2015-16-17-18 Crouch, J.E.: 1907 Crouch, James T.: 1916, 1920 Crowley, Harry: 1955 Crumpler, Rich: 1976 Culberton, Ryland: 2013-14 Culliver, Chris: 2007-08-09-10 Culp, Heyward: 1929-30 Cummings, James: 1992-93-94 Cunningham, Justice: 09-10-11-12 Cunningham, Leon: 1951-52-53-54 Currier, Bill: 1974-75-76 Curtis, Ray: 1964

# -D-

Curtis, Scott: 1976

Daley, Dennis: 2017-18 Danielowski, Cas: 1981-82-83 Daniels, Ricky: 1984-85,1987 Dantonio, John: 1975-76-77-78 Dantonio, Mark: 1976-77-78 Dargan, Alex: 1907

Darling, Dennis: 1963-64-65 David, Fred: 1977-78-79 Davies, Bo: 1969-70-71 Davis Brandan: 2009-10 Davis, Bundy: 1902 Davis, Devonte: 2021 Davis, Elijah: 2023 Davis, Fitzgerald: 1983-84-85-86 Davis, Kenny: 2010 Davis, Mike: 2005-06-07-08 Davis, Mike: 2012-13-14 Davis, Randrecous: 2017-18 Davis, Robbie: 1971 Davis, Terrell: 2004-05 Davis Todd: 1997 Davis, Zola: 1995-96-97-98 Dawkins, Chavis: 2016-17-18-19 Dawkins Terrell: 2023 Dav. Dick: 1960-61-62 Deal, A.M.: 1899-1900 Deal. C.F.: 1901 Dean, Tyeler: 1999-2000-01-02 Dearth, Ralph: 1936-37-38 DeBoer, Rob: 1990-91-92-93 DeCamilla, Dave: 1968-69-70 DeFore, Joe: 1952-53 Delaney, Shannon: 1977 DeLoache, Harry: 1947-48-49 DeLuca, Sam: 1954-55-56 DeMasi, Dickie: 1989-90 Dendy, Thomas: 1982-83-84-85 Denson, Mon: 2017-18-19 DePasquale, Kerry: 1974-75-76 Derouen, Trey: 2016 Derrenbacker, Jim: 1935 Derrick, D.C. ("Casey"): 1928-29 Derrick, Jack: 1928-29-30 Derrick, Julius: 1955-56-57 Derriso, Ken: 1958-59-60 Desmond, Jim: 1983-84-85 DesPortes, U.G.: 1911 Destino, Frank: 1956-57 DeVaughn, Redding: 1929-30-31 Dew. Ed: 1946-47-48 Dexter. James: 1992-93-94-95 Dial, Dan: 1897 Dial, Marcellas: 2021-22-23 Diaz Jordan: 2013-14 Dick H M · 1911 Dickens, Bill: 1964-65-66 Dickerson, Jaylin: 2018, 2020-21 Dickerson, Josh: 2009-10 Dickinson, Sonny: 1963-64 Dietz. Emmett: 1951 Diggs, Jordan: 2013-14-15-16 Diggs, Shed: 1984-85-86-87 DiMarco, Patrick: 2007-08-09-10 Dingle, Mike: 1988-89-90 Dinkins, Vincent: 1991-92-93-94 DiVenere, Pete: 1962-63-64 Dixon, Ernest: 1990-91-92-93 Dixon, Gerald: 1990-91 Dixon, Gerald: 2013-14-15 Dixon, Gerald Jr.: 2012-13-14-15 Dixon John: 2019-20

Dixon, King: 1956-57-58

Dockery, Bob: 1947,1949

Donnings, Chavez: 2003

Dorflinger, Jack: 1936-37-38

Dorsett, John: 1956, 1958

Dorsey, Steve: 1976-77-78-79

Dobson, Alex: 1972

Dodgen, San: 1980

Dorr Jack: 1951

Dixon, Luther: 1992-93-94-95

Doughty, Stanley: 2004-05-06 Douglas, Eric: 2018-19-20-21-22 Dowdle, Rico: 2016-17-18-19 Dowling, Geddes: 1904 Doyle, Joe: 1978, 1980-81 Drawdy, Bobby: 1951-52-53 Dread, Jalen: 2015 Driggers, Chuck: 1992-93 Drost Bob: 1959-60-61 Dubac, John: 1971-72 Duckett, Fred: 1950-51-52 Duke, Troy: 1989-90-91-92 Dukes, Arthur: 1923 Dukes John: 1923 Dukes, Phillip: 2013-14-15 Duncan, Dale: 1972-73 Duncan, Hayden: 1974 Duncan, Javion: 2018 Duncan, Jimmy: 1957-58-59 Dunham, Farl: 1941-42, 1946 Dunlap, Jerry: 1983-84-85 Dunn, Bradley: 2023 DuPre, Billy: 1968-69-70 Durham, Burl: 1936 Durham, Earl (Big): 1936-37-38 Durrah, Mike: 1980-81-82-83 Dyches, Danny: 1968-69-70 Dvches, Tim: 1980-81-82 Dye, Ernest, 1991-92 Dye, Marty: 1988-89-90-91 Dver. John: 1965

Doty, Luke: 2020-21-23

-E-

Eades, Bud: 1945 Earley, Don: 1950-51-52 Eason-Riddle, Spencer: 2018-19-20-21 Eckerson, Hutch: 2006, 08-09-10 Edens, H.H. (Hap): 1928-29-30 Edmond, Gilber: 2021-22 Edmunds, Blake: 1922-23 Edwards, Brad: 1984-85-86-87 Edwards, Brvan: 2016-17-18-19 Edwards, Buck: 1921 Edwards, Kalimba: 1998-99-00-01 Edwards, Marion (Buddy): 1947-48 Edwards, Seth: 2005-06 Edwards Van: 1937 Edwards, W.G.: 1911 Efird, Dwight: 1973-74-75 Fhrich, Lou: 1902 Eiland, Deandré: 2000-01-02-03 Ekimoff, Len: 1946-47-48-49 Elam, Brian: 1999-2000-01-02 Elder, Chaz: 2013-14-15-16 Elksnis, Nick: 2023 Ellington, Bruce: 2011-12-13 Elliott, Ricky: 1980-81 Fllis Jabari: 2019-20-21 Ellis, Kenrick: 2007 Ellis, Phil: 1979-80-81-82 Fllis, Todd: 1986-87-88-89 Elston, Arthur (Dutch): 1939, 1941 Emmanwori, Nick: 2022-23 Emmons, Keith: 1991 Enagbare, Kingsley: 2018-19-20-21 English, Darius: 2013-14-15-16 Epps. Carl: 1902 Epps, H.V.: 1919 Epps, John: 1932-33 Ericsson, Rich: 1954-55-56 Erving, Ty: 2005-07 Frwin Mac: 1944 Estes, Bill: 1947

Evans, Stacy: 1993-94 Evans, Tracy: 1982-83-84 Evans, W.B.: 1898 Evat, Spec: 1940-41 Ewing, John: 1963-64-65 Ewing, Kent: 1930-31

-F-

Fagan, Dick: 1947-48-49 Fair, Mike: 1965-66-67 Faison, Rashad: 1999-2000-01-02 Faress, Al: 1943, 1946-47-48 Farina, Deron: 1985-86 Farmer, Bob: 1958-59-60 Farnam, Thomas Curry: 1936-37 Farr, Ed: 1930 Farr, J.S. Jr.: 1927 Farr, Quay: 1978-79 Farrell, Chandler: 2018-19-20 Farrell, Kenny: 1990-91-92 Farrell, Mike: 1972-73-74 Farris, George (Chesty): 1944-45 Favors, Kenny: 1991-92 Feaster, Tavien: 2019 Felder, William: 1901 Feltz, Jav: 1979 Fendley, William: 1902-03-04-05 Fennell, Daniel: 2016-17-18-19 Fennell I B: 1935 Fennell, W. W.: 1924-25 Fenton, Rashad: 2015-16-17-18 Fenwick, Deshaun: 2019-20 Ferguson, Ricky: 1989-90 Fewell, Sam: 1958-59-60 Field, Ed: 1955 Files, Neville: 1970-71-72 Findley, Dean: 1960-61-62 Finklea, G. W.: 1911 Finney, Chuck: 1979-80-81-82 Fish. Patrick: 2013-14 Fitch, Francis Burt Jr.: 1927 Fitten, Rodricus "Hot Rod": 2020-21 Fleetwood, Mark: 1981-82-83 Fleming, Astor: 1931 Fleming, Ben: 1996-97-98-99 Fleming, Pat: 1999 Fletcher, Ladd: 1983, 1985 Flint Michael: 2004-05 Flint, Stephen: 2008-09 Florio, Steve: 1995-96-97-99 Flowers, James: 1992-93-94-95 Floyd, Bill: 1954-55-56 Floyd, Emory: 2023 Flovd. Norman: 1986-87 Ford, Dennis: 1970-71 Ford, Gavin: 2003 Ford, King-Demenian: 2022-23 Ford, Morris: 1935 Ford Travis: 2011-12 Fordham, Aldrick: 2009-10-11-12 Fortson, Nelson: 1931-32-33 Fortune, O'Donnell: 2021-22-23 Fosnacht, Rick: 1976 Foster, Boomer: 1991-92-93-94 Foster CA: 1899 Foster, Cansen: 1896-97-98 Foster, Jaylen: 2020-21 Foster, Ralph: 1902-03 Fowble, Dean: 1931-32-33-34 Fowble, Dean Jr.: 1960 Fowler, Larry: 1977 Fralic, Mike: 1976-77 Franklin Keith: 1991-92

Frantz. Dick: 1946-47-48

Frazier, Derrick: 1986-87-88

Freeman, Billy: 1969-70-71 Freeman, Bob: 1933 Freeman, Harry: 1930-31-32 Freeman, Larry: 2007-08 Freeman, R.L. (Bob): 1899-00, '02 Frick, Buddy: 1954-55-56 Frierson, Larry: 1977 Frishy Tim: 2005 Fry, Elliott: 2013-14-15-16 Frye, C.J.: 1999-2000-01-02 Frye, Jay: 1983-84 Frye, Jerry: 1958-59-60 Frver. Mark: 1986-87-88-89 Fugar, Sidney: 2023 Fuller, Bobby: 1990-91 Fuller ID: 1979 1981-82-83 Fulmer, Red: 1927-28 Fulton, Hewitt: 1922 Fusaro, Tony: 1967-68-69 Fusci, Dominic: 1942-43, 1946

Frederick, Kurt: 1993-94

Freeman, Arturo: 1995-96-97-99

-G-Gabryelski, Marcellus: 1965 Gadsden, Jake: 1980-81-82 Gaffney, Paul: 1935-36 Gaines, Corky: 1953, 1956-57-58 Gallman, Rory: 1996 Gallo, Lenny: 1977-78 Galloway, Benny: 1965-66, 1968 Gambrell, Billy: 1960-61-62 Ganas, Rusty: 1968-69-70 Garcia. Stephen: 2008-09-10 Gargano, Vince: 1949-50-51 Gargiulo, Nick: 2023 Garner, Tom: 1981-82-83-84 Garnto, Ben: 1965-66-67 Garrett, Lance: 1975-76-77 Garrison, Jeremiah: 2000-01-02-03 Garth, Patrick: 1995-96 Gary, Nate: 1999-2000 Gaskin, Nelson: 1930 Gaston, W. H.: 1896 Gatling, Jimmy: 1983-84-85 Gause, Andrea: 2001-02-03-04 Gause, George: 2001-02-03-04 Gause O'Neill: 1950 Geathers, Clifton: 2007-08-09 Geer, A. Eugene: 1914 Geer, Jatius: 2023 Genoble, Richard: 1968 George, Robert: 1940-41 Gettel, Steve: 1978, 1980 Gibbes, J. Heyward: 1907 Gibson, B.J.: 2022 Gibson, Cody: 2011-12-13-14 Gibson, Gordon: 1967 Gibson, Robert: 1987-88-89. 1991 Gibson, Tommy: 1961-62-63 Gil, Kenny: 1981-82 Gilchrist, Qua: 2012 Giles, Bobby: 1945-46-47 Giles, Jarvis: 2009 Gill Larry: 1962-63-64 Gillespie, Tim: 1978, 1980 Gilliam, Marcus: 1983 Gilliard, Bryant: 1982-83-84 Gilmore, Bill: 1930-31-32 Gilmore, Stephon: 2009-10-11 Giovanis, George: 1951 Girardeau, Ted: 1911-12-13-14 Girardeau Ted: 1959

Gist. Garrison: 2015

Glass, Johnny: 1965

Evans, Pete: 1933





Gobble, Jimmy: 1965-66-67 Goddard, Na'Shan: 2002-03-04-05 Godfrey, Dwaine: 1960-61-62 Godwin, Curtis: 1988-89-90-91 Going, H.R.: 1915 Going, Otis: 1913-1415 Golightly, Sharrod: 2011-12-13-14 Gomes, Joe: 1958-59 Goodman, Andre: 1998-99-00-01 Goodman, Martin: 1919 Goodman, Mikal: 1999, 2002-03 Goodrich, Joel: 1960-61-62 Googer, Terry: 2015-16-17 Gordon, Danny: 2017-18 Gordon, John: 1958-59-60 Gosnell, Larry: 1953-54-55 Gowan, Charles: 1985-86-87-88 Graham RF 1928 Graham, Shaun: 2002 Gramling, John: 1951-52-53 Granger, Spec: 1950, 1953-54 Granoff, Irving: 1937-38-39 Grant, Bernard: 1976-77 Grant, Dave: 1966-67-68 Grantz, Jeff: 1973-74-75 Graves, Jerry: 1964 Gray, Gonzie: 2004 Graydon, Clinton: 1907-09-11 Green, Corev: 1997 Green, Deon: 2014 Green, Harold: 1986-87-88-89 Green, John: 1975-76-77 Green, Ray: 1996-97-98-99 Greene. Norman: 1991-92-93 Greene, Sherrod: 2017-18-19, 2022 Gregory, Derek: 1992-93-94-95 Gregory, Johnny: 1966-67-68 Gresham, Chaun: 2010 Gresham, Gregg: 1979 Gressette, Bob: 1928-29-30 Gressette, Tatum: 1920-21 Grey, Gonzie: 2003 Gribble, Steve: 1972-73 Grier, Landon: 2023 Griffin, Buddy: 1953 Griffin, Drufus: 1928 Griffin, Kelsey: 2013-14-15-16 Grooms Matt: 2010 Grossman, Dobby: 1972 Grotheer, Bill: 1974 Grygo, Al: 1940-41 Grugan, Joe: 1939-40 Guarino, Ralph: 1926-27-28-29 Guerry, John: 2009 Gunnels, Bob: 1963-64-65 Gunn, Anton: 1994 Gunter, Guy: 1902-03-04 Gunter, Kim: 1976 Gunter, Robert Neal: 1923, 1925 Gurley, T.J.: 2012-13-14-15 Gurley, Tori: 2009-10 Guyton, Tony: 1983-84-85 Gwyn, Jovaughn: 2019-20-21-22

-H-

Habnicht: 1907
Hagan, Harold (Bo): 1946-47-48-49
Haggard, Mike: 1970-71-72
Hagler, Scott: 1983-84-85-86
Hagood, Kent: 1981,1983-84-85
Hagood, Rickey: 1980-81-82-83
Hail, Chris: 2006-07-08
Hajek, Chuck: 1931
Hall, Deane: 1970-71

Hall, Jack: 1955-56 Hall; Margue: 2004-05-07-08 Hall. N.C.: 1926 Hall Shane: 1999-2000-01-02 Halminski, Bob: 1975 Halsall, Walter (Mouse): 1942 Ham. Willis: 1999-2000 Hambrick, Darren: 1996-97 Hambrick, Troy: 1996-97-98 Hambright, Fred: 1931-32-33 Hamilton, Harry: 1932 Hammett, Lamar G.: 1958 Hammond, James: 1909 Hampton, Chris: 2004-05-06-07 Hampton, Frank: 1916 Hampton, Victor: 2011-12-13 Hamrick, Doug: 1968-69-70 Hamrick Hal: 1989-90 Hanna, Mac: 1961, 1963 Hanna, Zip: 1939 Hannah, Tom: 1959-60 Harbor, Nyck: 2023 Harbour, Randy: 1964-65-66 Harkleroad, Jon: 1996 Harman, Paul: 1965 Harmon, Terry: 1965 Harney, Kenny: 1998-99-2000-01 Harper, Garry: 1978-80 Harper, Steve: 1976 Harralson, Dan: 1944-45, 1948 Harrelson, Louis: 1951 Harris Jr., Al: 2014-15 Harris, Bob: 1965-66 Harris Dick: 1969-70-71 Harris, Ike: 1987-88-89-90 Harris, J.B.: 1898 Harris. J.B.: 1915 Harris, Jermaine: 2003-04 Harris. Kevin: 2019-20-21 Harris, Leon: 1989-90 Harris, Mason: 2012-13-14 Harris, Melvin: 1960 Harris, Terrell: 1992-93-94 Harrison, Claude (Red): 1947-48 Harrison, James (Skimp): 42-43-44 Harrison, Jefferson: 1992 Harrison, John: 1992-93 Harrison Travis: 1993 Hart, Bailey: 2018-19 Hart, H.: 1911 Hart. Oliver: 1935 Hart, Roy: 1983-84, 1986-87 Hartel, Harold: 1937-38 Harvin, Will: 1947-48 Harwell, Randy: 1986-87-88 Haskell, C.T.: 1897-98 Haskell, F.H.: 1898 Hassen, Gary: 1977-78-79 Hastings, Andv: 1978-79 Hatcher, Doug: 1958-59-60 Hatkevitch, Joe: 1938-39-40 Hawkins, Alex: 1956-57-58 Hawkins, Brian: 1989-90 Hawkins, Ernest; 2015 Havnes Albert: 1988-89-90-91 Haynes, Kenny: 1986-87-88-89 Haywood, Carlton: 1971 Heard, Carlton: 2014-15 Heffner, Antonio: 2005 Hellams, Tyler: 1968, 1970-71

Helmly, Hook: 1945

Helms, Cory: 2016-17

Hempley, Gus: 1939

Henderson, Hal: 1980-81

Hemingway, Tonka: 2020-21-22-23

Henderson, Maurice: 1996-97 Hendricks, Wes: 1987 Hendrickson, Vic: 1946 Hendrix, Kevin: 1985-86-87-88

Henry, Gay: 1993 Henry, Mario: 1990 Henson, Doug: 1946

Henson, J.B.: 1936, 1938-39 Henson, Lucius: 1938-39

Herbert, R. Beverly: 1897-98, 1900 Herdegen, Charles: 1944

Hering, Lance: 1988-89 Herman, Dave: 1997

Herrera, Alex: 2021-22

Herring, Delvin: 1992-93-94-95 Hertwig, Ed: 1962-63-64

Heterick, Gene: 1950 Heyward, Dan: 1912-13-14

Heyward, N.B.: 1904-05 Hicks, N.B.: 1931 High, Curt: 1988-89

High, Tim: 1987-88-89 Hilinski, Ryan: 2019

Hill, Carl: 1984-85-86 Hill, Collin: 2020

Hill, Curtis: 1983, 1985-86 Hill, Dominick: 2020-21 Hill. D'von: 2004

Hill, Luke: 1911-12-13-14-15 Hill, Thomas: 1999-2000

Hill, Tommy: 1976 Hill, Willie: 1983, 1985 Hillary, Ira: 1981-82-83-84

Hills, Joe: 2008 Hinch, Josh: 2011 Hinson, Evan: 2017-18

Hinton, Patrick: 1987-88-89-90 Hipkins, Rick: 1969-70

Hodge, David: 1985, 1987-89 Hodge, Lynn: 1966, 1968-69 Hodge, Wilbur: 1964-65

Hodges, Ralph: 1943-44 Hodgin, Jay Lynn: 1972-73-74 Hoffman. Bruce: 1976

Hogan, Ben: 1990-91-92

Holcombe, J.R. (Buster): 1925-26-27

Hold, Mike: 1984-85 Holland, W.T.: 1923 Holler, Ed: 1960-61-62

Holloman, DeVonte: 2009-10-11-12 Holloman, Rudy: 1967-68-69

Holloman, T.J.: 2013-14-15-16 Holmes. Adam: 1998-99-01

Holmes, Homer: 1904

Hood, Kerry: 1995-1997-98-99 Hopkins, James Porcher: 1933-34

Horn, Jaycee: 2018-19-20 Horton, Tate: 1933-34-35

House, Kevin: 1998-99-2000-01 Howard, Grayson: 2023

Howell, Roderick: 1991-92-93 Howell, W.R. (Pop): 1936-37-38

Hrubiec, Ed: 1993, 1995-96-97 Hudson, Ricky: 2002 Huffman, Ken: 1945

Huggins, Carl: 1960-61, 1963 Huggins, Lide: 1962-63-64

Hughes, Jerry: 1936, 1938 Hughes, J.G.: 1898

Hughey, Curran: 1929-30-31 Hull, Tyler: 2012-13-14 Humphreys, Sam: 1960-61-62

Hunnicut, Jim: 1943 Hunter, Ford: 1934 Hunter, Jimmy: 1959-60 Hunter, William: 1899 Huntley, Alex: 2021-22-23 Hurley, Ricardo: 2002-03-04-05 Hursey, John: 1901

Hurst, Hayden: 2015-16-17 Huskey, Freeman: 1931-32-33-34

Huskey, Freeman: 1931-32-33-Hutcherson, Darion: 1998

Hutcherson, Sadarius: 2017-18-19-20 Hutchinson, Marco: 1997-98-99-00

Hyde, Tristram: 1905 Hyder, George: 1984-85

-l-

Ibe, J.T.: 2019 Inabinet, Walker: 2010-11-12 Ingram, Melvin: 2007, 2009-10-11

Injaychock, Tom: 1977 Inman, Jerry: 1990-91-92-93

Irons, Kenny: 2002 Isaac, Brandon: 2005-07 Isom, Buck: 1945

-J-

Jabbusch, Harry: 1948-49-50-51 Jackson, Antwan: 1991-92 Jackson, Jamacia: 2001-02-03-04 Jackson, Randy: 2002-03 Jackson. Ed: 1948

James, DeAndre: 1993-94

James, Jack: 1967 James, Jimmy: 1913 Janus, Bill: 1977-78

Jarrett, Jim: 1952-53-54-55 Jascewicz. Alexander: 1923-24-25

Jeanpierre, Lemuel: 2006-07-08-09 Jeffcoat, Derwin: 1992-93-94-95

Jeffery, Alshon: 2009-10-11 Jeffery, Damario: 2009-10-11-12 Jeffery, Shamier: 2013-14-15

Jeffords, W.R.: 1923, 1925 Jenkins, Corey: 2001-02 Jenkins, F.J.: 2021

Jenkins, R.W.: 1933 Jennings, Charles: 1899-1900

Jerideau, Byron: 2010-11-12 Jerry, Bill: 1957-58-59

Jeter, Leroy: 1989-90-91-92 Jeter, Mitch: 2020-21-22-23

Jeter, Mitch: 2020-21-22-23 Jetton, Charlie: 1971

Johnson, A.W.: 1952 Johnson, Bob: 1935-36 Johnson, Brad: 2017-18, 2020-21-22

Johnson, Charlie: 1955-56-57 Johnson, David: 1985-86

Johnson, David: 2014-15 Johnson, Don: 1955-56-57

Johnson, Earl: 1982-83-84

Johnson, Isaiah: 2015 Johnson, Jim: 1962-63

Johnson, Joe: 1931-32-33 Johnson, Karey: 1980-81-82

Johnson, Kevin: 1998-99 Johnson, Larrell: 1998-99-2000-01

Johnson, Larrell: 1998-99-2000-Johnson, Mike: 1964 Johnson, Roy: 1935-36

Johnson, Thad: 1984 Johnson, T.J.: 2009-10-11-12 Johnson, Torry: 1998

Johnson, Tyreek: 2021-22-23 Johnson, W.W. (Hootie): 1950-51-52

Jones, Allen: 1905 Jones, Carroll: 1970-71 Jones, Cleon: 1993 Jones, Clyde (Tubby): 1955

Jones, Clyde (Tubby): 1955 Jones, Ernest: 2018-19-20 Jones, Harold: 1959-60-61 Jones, Howard (Butch): 1971 Jones, Jack: 1943 Jones John: 1960-61-62 Jones, Kevin: 1986-87-89 Jones, Michael: 1998 Jones, Nick: 2011-12-13-14 Jones, Philip: 1998-99-01 Jones, Phillip: 2000-02 Jones, Trai: 2021-22-23 Jones, Ulric: 2016-17 Joseph, Johnathan: 2005 Jowers, Jeff: 1963, 1966 Joye, Walter: 1927-28 Jovner, Buster: 1927-28 Joyner, Dakereon: 2019-20-21-22-23 Juk, Stan: 1964-65-66

-K-

Kaba, Mohamed: 2020-21 Kahle, Bob (Moose): 1950-51 Kalmbach, Lyn: 1937

Kaney, Bob: 1976 Kanian, Leonard: 1939-40

June, Jerod: 2005-06

Kater, Walt: 1980 Kavounis, Alex: 1949-50-51

Keels, George: 1926-27 Keely, Pete: 1943

Keenan, Jack: 1942 Keith, Dwight Jr.: 1956-57-58

Kelly, Fant: 1921-22

Kelly, Jermale: 1997-98-99-2000 Kelly, Sean: 2015-16

Kelly, Vincent: 1936

Kendziorski, Jeff: 1977, 1979-80 Kenion, Traevon: 2021-22

Kennedy, Steven: 2003 Kerr, Dick: 1914-15-16 Kerr. Gavle: 1952

Kerr, Gayle: 1952 Kight, Duke, 1961

Kilgore, Benjamin: 1916 Kilgore, Curtis: 1985-86-87

Kilgore, Jalon: 2023

Killen, Jay: 1990-91 Killen, Jimmy: 1965-66

Killoy, Bill: 1947-48-49-50 Kilzer, Paul: 1962

Kimrey, Erik: 2000-01-02 Kincaid, Billy: 1947

Kincaid, James (Blackie): 1949-50,53

King, Bob: 1950, 1952-53 King, Heyward: 1957

King, JaMarcus: 2016-17 King, Jarriel: 2008-09-10

Kingrey, Bryan: 2006-07-08 Kinlaw, Caleb: 2017, 2019

Kinlaw, Javon: 2017-18-19 Kinney, George: 1943

Kirkland, Chris: 1985 Kirkpatrick, Mike: 1961 Kiss, Frank: 1936

Kittredge, Bill: 1976 Kline, Brad: 1973-74-75

Kneece, J.P. (Jake): 1944 Knight, J. Arthur: 1910-11

Knott, Alan: 2014-15-16-17 Knox, Trey: 2023 Kohout, Pat: 1969-70-71

Komoroski, Joe: 1964,1966-67 Kompara, John: 1956-57-58 Koop, Ryan: 1996-97-98

Koop, Ryan: 1996-97-98 Kopec, Gene: 1951-52-53-54 Kopian, Steve: 1958-59 Korn, Bob: 1950,1952-53

# **ALL-TIME LETTERWINNERS**



-L-Laggis, David: 2004-05-06 Lamb. Ronnie: 1963-64-65 Lambert, Orus: 2003-04-05 Lamin, Abu: 2014-15-16 Lammons, Chris: 2014-15-16-17 Land, Jake: 1947-48 Landry, Mike: 1990-91-92-93 Lane. Bill: 1976-77-78-79 Lane. Pete: 1945-46-47 Langston, Felix: 1912-13-14 Lanning, Spencer: 2008-09-10 Lasse, Bill: 1984 Latimer, James: 1986-88-89 LaTorre, John (Lip): 1950-51-52 Lattimore, Marcus: 2010-11-12 Laury, Lance: 2002-03-04-05 Laval, W. L. Jr.: 1929-30-31 Lavoie. Phil: 1957-58-59 Lawhorne, Ernie: 1943, 1946-47 Lawrence, Marcus: 2003-04 Laws, Henry: 1973-74-75 Lawson, Jason: 1994-95-96-97 Leardo, Pat: 1929-30 Leavitt, Courtney: 1996-97-98-99 LeCorn, Dion: 2007-08-09-10 Lee, Augustus W.: 1902-03-04 Lee, Dozier: 1905-06 Lee. Gus: 1902-03 Lee. Marion: 1951-52 Lee Stevie: 1978 Lee, Travis: 2004-05 Lee, Vershon: 2020-21-22-23 Legat, Dan: 1963-64-65 Legette, Xavier: 2019-20-21-22-23 LeGrande, Glenn: 1982 Legree, Jimmy: 2010-11-12-13 LeHeup, Andy: 1973-74 LeHeup, John: 1970-71-72 Leitner. John: 1940-41-42 Lemon, Jermaine: 2001-02 Leopard, Eddie: 1977, 1980 Leslie, Tommy: 1972 Lester, Ken: 1960-61-62 Levandusky. Jim: 1998-99 Leventis, Andv: 1972-73 Levey, Jabari: 2003-04-05 Lewis, Alex: 1913 Lewis, Crosby: 1953-54-55 Lewis, Eddie: 2023 Lewis, Harold: 1953-54-55 Lewis, Joey: 1986 Lewis, Kaiwan: 2012-13-14 Lewis, Marquavius: 2015-16 Lewis, Ouinton: 1982-83-84 Lewis, Travis: 2000 Lightsey, H. M.: 1919-20-21-22 Lillard, J.F.: 1923, 1925 Linder, Jon: 1963-64-65 Lindsey, Dustin: 2004-05-08 Lindsey, Gene: 1965 Lindsey, J.E.: 1943 Lindsey, Jordin: 2004-05-06-08 Little. Derrick: 1985-86-87-88 Little. Dick: 1937-38 Lloyd, MarShawn: 2021-22 Logan, Philip: 1974-75-76-77 Logan, Reggie: 1960

Loggins, Mark: 1980 Lomas Richard: 1960-61-62 Lonchar, Tommy: 1937 Long, Bobby: 1958 Long, J.C.: 1923-24-25 Long, Julian: 1942-43 Long, Kevin: 1974-75-76 Long. Leonard: 1937-38-39 Louchiey, Corey: 1992-93 Louis Jr., Rosendo: 2018, 2021 Love, Byron: 1985-86 Love, Mark: 1996-97 Lovell, Harry: 1951-52-53-54 Lowrey, Lance: 2002-03 Lowry, Billy: 1939-40 Lucas, Dave: 1967-68-69 Lumpkin, Hope: 1903 Lvons, Jack: 1935-36-37 Lytle, Frederick: 1940

# -M-

Mace, James: 1910-11 Mackie, Collin: 1987-88-89-90 Mackovik, George: 1937 Maddox, Brian: 2007-08-09-10 Maddox, Michael: 1996-97 Magill, Tom: 1927 Maginn, (Maggie): 1945 Magourik, Kevin: 2000 Mains, Grayson: 2023 Major, Chris: 1983-84-85-86 Mangrum, Payton: 2021-22-23 Mann, J.H.: 1899 Manos, Hank: 2021-22 Manzari, Russ: 1974-75-76 Marcus, Kadetrix: 2012-13-14 Marino, Bobby: 1973-74-75 Marion WF: 1919-20 Marion William: 1905 Markett, Lamar (Marty): 2010-11 Markle Eric: 1987-88 Markway, Kyle: 2015, 2018-19 Marshall. Donald: 1998 Marsters, Matt: 1996-97-98-99 Martin, Frank: 1936 Martin George: 1952-53-54 Martin, Jim: 1963 Martin, Jonathan: 2000-01-02 Martin, Paul: 1982 Martin-Scott, Bam: 2022-23 Massey, Ben: 1946 Matheny, R.P. (Bull): 1928 Matthews, Cliff: 2007-08-09-10 Matthews, Monty: 1971, 1973 Matthews, Trevon: 1996-97-98-99 Matulis, Mike: 2011-12, 2015 Maunev. Harold: 1932-33-34-35 Mauro, Bob: 1967-68 Mayfield, Buddy: 1957-58 Mays. Shah: 1997-98 McBeth, Marcus: 1999 McBride, Bobby: 1960 McCabe, Mike: 1973-74-75 McCallum, C.J.: 1898-99,1901 McCarthy, George: 1969 McCathern, Jack: 1962-63-64 McClain, Carroll: 1955, 1957 McClain, Johnny: 1955 McCollum, Marcus: 1999 McConnell, Vic: 1986-87-88 McCord, Toy: 1966-67 McCormack, Brendan: 84-85-86-87 McCrady, Shack: 1933 McCullough, Charles: 1940-41

McCutcheon, Kevin: 1982 McDaniel, Donnie: 1980-81 McDonald, George: 1943-44-45 McDonald, Keith: 1988-89-90 McDougall, Allie: 1932-33-34 McDowell, Eric: 1991 McDowell, Juju: 2021-22-23 McFadden, Sam: 1935 McGee, A.H. (Buddy): 1921-22-23 McGhee, John: 1902 McGonigal, Sean: 2021 McGovern, Jim: 1959-60 McGowen W B: 1911-12 McGrath, Alex: 2006 McGregor, Joe: 1975-76-77 McGriff, Nick: 2015 McGuire, Justin: 2002 McIlwain, Brandon: 2016 McIntee, Willie: 1983-84-85-86 McIntosh, Jim: 1897-98 McKay, Aubrey: 2006 McKay, Douglas: 1903 McKee, A.H.: 1923 McKernan, Matt: 1985-86-87-88 McKie, James: 1980 McKinley, Kenny: 2005-06-07-08 McKinney. Zion: 1976-77-78-79 McKissick, C.L.: 1910 McKnight, Byron: 2008-09-10-11 McI aughlin, Chann: 1988 McLauren, Gary: 1972-73-74 McLaurin CH: 1894-95-96 McLaurin, Connor: 2012-13-14 McLaurin, Roy: 1957 McLendon, Lockhart: 1950-51 McLeod, Yancy: 1933 McManus, Henry: 1931-32-33 McMillan John: 1920-21-22-23 McMillan, Mack: 1914-15-16 McMillan Van: 1972 McMillan William: 1940, 1942-43 McMillen, John: 1938 McNair. P.R.: 1910-11 McTeer, G.M.: 1913 McWhirter, E.F.: 1899 McWilliams, Rico: 2013-14-15 Meadow, Dave: 1966 Means, Monty: 1993-94-95 Medlin, Wally: 1967-68 Meeks, Bryant (Junior): 1945-46 Meers, Dave: 1931-32 Melton, W.H.: 1898 Merck, Hugh: 1950, 1953, 1955 Merck, Jimmy: 1956-57-58 Meredith, Jamon: 2005-06-07-08 Metts, A.W.: 1910-11 Meyer FO: 1923 Meyer, Frankie: 1921-22-23 Middlebrook, Tommy: 1971 Middlebrooks, Harold: 1940-41-42 Miles, Don: 1959-60 Miles, Kenny: 2009-10-11-12 Miller, Corey: 1988-89-90 Miller, Danny: 1983-84 Miller, Eddie: 1988-89-90-91 Miller, Othel: 1897-98 Miller, Selvesta: 1995-96-97

Milner Bill: 1941-42

Mills, James H.: 1899

Mills. John: 1911-12-13

Mimms, Chuck: 1970-71

Mincevich, Frank: 1952-53-54

206

Mims, Dru: 1984-85

Mills, J.D.: 1909-11

Mills, I.L.: 1925-26

Miranda Bob: 1970 Mitchell, Allen: 1983-84-85 Mitchell, Blake: 2004-05-06-07 Mitchell, Jack: 1949 Mitchell. Jim: 1969-70-71 Mitchell, Lawrence: 1992 Mitchell, Wright: 1990-91 Mixon, Steve: 1996-97-98-99 Mobley, Marion: 1909 Monaco, Ron: 1984-85 Monroe, Rachiem: 2000 Montac, Steven: 2016-17-18 Moody, Chris: 2013-14-15-16 Mooney, Kevin: 1970 Moore, D.L.: 2009-10-11-12 Moore, J.H. (Dummy): 1917-18 Moore, Jack: 1929-30 Moore, Jakai: 2020-21-22-23 Moore, Langston: 1999-00-01-02 Moore, Paul: 1903-04-05 Moore, Skai: 2013-14-15, 2017 Moore, Spratt: 1918 Moree, Bobby: 1955 Morehead, Arthur (Buddy): 31-32-33 Morgan, JonDarius: 2023 Morgan, Scott: 2003-04-05-06 Moritz, Scott: 1994-95-96-97 Morrell, Buddy: 1952 Morrell, John: 1986-87 Morris Rob. 1967-68 Morris, Bob: 1971 Morris, Glenn: 1971 Morris, Jack: 1959-60-61 Morris, Otis: 1982, 1984-85-86 Mortimer, Jim: 1944-45 Morton Reed: 1993-94-95-96 Moss, Jim: 1960-61-62 Mote, Kelly: 1942 Mott, Garry: 1973-74-75 Moye, Richie: 1969-70-71 Muhammad, Taqiy: 2002-03-04 Muir. Warren: 1967-68-69 Mukuamu, Israel: 2018-19-20 Muldrow. Eddie: 1972-73-74 Mullins, Keveon: 2020 Mullis, Jeff: 2003 Mullis Norris: 1951-52 Mulvihill, Jim: 1965-66-67 Munn, John, 1932-33 Munnerlyn, Captain: 2006-07-08 Murdaugh, Alex: 1923 Murdaugh, Randolph: 1907-09 Murdaugh, Randolph: 1935 Murphy, Vincent: 2021

Minton, Skip: 1982-83-84

Minus RW: 1898

# -N-

Murray, Hazel: 1935-36-37

Muse, Nick: 2019-20-21

Myers, Glen: 1936-37-38

Myers, Woody: 1985-86-87

Nash, Jimmy: 1969-70-71 Neal, D.J.: 2015 Nealy, Ron: 1992-93-94-95 Neely, Jimbo: 1976 Neeley, William: 1942 Neil, W.A.: 1900 Nelson, Andy: 1973-74-75 Nelson, Billy: 1964-65-66 Nelson Jr., Keenan: 2023 Nemeth, Brian: 1975 Nemeth, Jim: 1959-60 Nesbit, Jamar: 1995-96-97-98 Nesmith, Antione: 1998-99-00-01 New, Scott: 1992 Newman Wilbur 1949-50 Newton, Mike: 2007-08 Newton, Syvelle: 2003-04-05-06 Nichols, Brett: 2006 Nichols, Jaylen: 2019-20-21-22 Nicholson, W.H.: 1902 Nicklow, Darrel: 1994-95 Nidiffer, David (Buddy): 55-56-57 Nies, Billy: 1962-63 Nivens, Heath: 2000 Nixon, Keisean: 2017-18 Noland 7eb: 2021 Norman, Chris: 1980-81-82-83 Norman, Dave: 1996 Norman, Donovan: 1998 Norman, Doyle: 1941,1946 Norman, Mike: 1988 Norton, Ken: 1959 Norton, Kirt: 1938-39-40 Norwood, Eric: 2006-07-08-09 Nott, T.E.: 1911 Novak, Steve: 1940-41, 1946 Nowak, Stan: 1939-40 Nuñez, Lorenzo: 2015 Nunn, Kyle: 2008-09-10-11

#### -0-

O'Connor, Tom: 1984-85 O'Dell, Firpo: 1932 Odomirok, Paul: 1975 Offing, Andre: 1997-98-99-2000 Offord, Willie: 1998-99-2000-01 Oglesby, Marvin: 1987 Oglesby, R.C.: 1911 O'Hagan, Larry: 1976 O'Harra, Bobby: 1942,1946-47 Oliveira Matt. 2019 Oliver, Gene: 1900-01-02-03 Oliver, Len: 1979 Ollic, Walter: 1954-55 Orkis, Bob: 1976-77-78 Orrel, Wally: 1966-67-68 Orth. Perry: 2015-16 Osborne, Rut L.: 1915,1917 Overstreet, Anthony: 1998-99-00 Overstreet, Charlie: 1961 Owens, Calvin: 1994-95-96-97 Owens Drew: 2013 Owens, Edgar E. (Mgr.): 1956-57 Ozburn, John (Red): 1946-47-48

# -P-

Padgett, Benny: 1968-69-70

Paige, Melvin: 1998-99-2000-01 Park, D.J.: 2014-15-16-17 Parker Bill: 1968-69-70 Parker, Daren: 1987-89-90-91 Parler, J.D.: 1922-23 Parlor, Anthony: 1988 Parrish, Britt: 1976-77-78 Parrish, R.L.: 1899 Parrott, V. A.: 1907 Parson, Ron: 1972 Patrone, Joe: 1939-40 Patrone, Tony: 1944 Pasky, Ed: 1947-48-49-50 Passailaigue, Edward: 1911-12 Patrick, Neal: 1959 Patrick, Ronald: 2011-12-13 Paul. A.M.: 1911 Paulk, Darius: 2015-16 Paulk, Rodney: 2006-07, 2010-11 Paylovic Robert: 2005-06-07 Payne, Johnny: 1972

McCutchen, Thomas: 1900-01-02





Smelley, Chris: 2007-08

Smith, Anthony: 1983-84-85-86



Payne, Ricky: 1974-75, 1977 Peacock, Gleen: 1984-85 Pellage, Christian: 2015 Pender, Bru: 1990-91-92-93 Penn, Victor: 1997 Pennington, Trey: 1996-97-98-99 Penny, Asim: 1991-92 Penny, Tony: 1977-78 Peoples, Corey: 2003-04 Pene. Jim: 1986-87 Pepper, Nathan: 2005-06, 2008-09 Pepper, Tony: 1972-73-74 Perkins, Andrew: 1916 Perkins, Less: 1911 Perlotte, Robert: 197879-80-81 Perrin, L.W.: 1907 Perry, Gerald: 1984 Perry, Mac: 1965 Person, Fran: 2004-05 Peters, Jamie: 2004 Pettiford, Jahmal: 1990-91-92-93 Petty, Phil: 1998-99-2000-01 Phares, Kirk: 1957-58-59 Phiel, Dick: 1950 Phillips, Ashley: 1948-49-50 Phillips, Grahl: 1973-74 Phillips, Paul: 1964-65-66 Philpot, Greg: 1983-85-86-87 Pickens, Zacch: 2019-20-21-22 Pickett, Bayard: 1948-49-50 Pierce, Hyrum: 1966-67 Pietrzak, Jim: 1998 Pilcher, Tommy: 1960-61-62 Pinkerton, Jim: 1947-48-49-50 Pinkins, Dondrial: 2002-03-04 Pinkney, Cleveland: 1999-2000 Pinnock, Andrew: 1999-00-01-02 Pitchko, David: 1989-90-91 Pitt, Jack: 1958-59-60 Pitts, Fd: 1957-58-59 Platel, Carlins: 2021 Platt. Carl: 1987-88-89 Poinsett, David: 1984-85-86-87 Pollard, Kiel: 2016-17-18 Pomar, Jason: 1996 Ponder, Aaron: 1994 Poole, Eric: 1982-83-84-85 Poole, Jimmy: 1965-66-67 Pope, David: 1961-62-63 Pope, Jimmy: 1968-69 Porter, Jerry: 1911-12-13-14 Porter, Ronnie: 2023 Poston, Jimmy: 1968-69-70 Powers, Rico: 2020 Prater, Gary: 1985 Prehodka, Joe: 1961-62-63 Prentice, Adam: 2020 Prezioso, Chuck: 1949-50-51 Prezioso, David: 1975-76-77 Price, Jamie: 1999-2000 Price, Rodney: 1986-87-88-89 Price, W.R. (Monkey): 1925-26-27 Prickett, Dalton: 1981 Prickett, Mackie: 1954-55-56 Pringle, Wes: 1988 Pritchard, Thomas: 1994-95 Pritchett, Stanley: 1992-93-94-95 Privette, Jimmy: 1971-72-73

Prochak, Nick: 2007

Proctor, Rubin: 1980

Pruitt, Bobby: 1953

Proctor, Phillip: 1980-81

Provence, Andrew: 1980-81-82

Provence, Jerome: 1974-75-76-77

-Q-

Quarles, Buddy: 1984-85, 1987 Quarles, Kelcy: 2011-12-13 Quinn, Dennis: 1999-2000-01-02

#### -R-

Rabune Rick: 1983-84 Rabune, Ron: 1985-86-87-88 Raby, Nolan: 1931-32 Rader, M. Kirby: 1948-49-50 Ragans, Jonathan: 1999 Ragin, Mike: 1964-65-66 Rainey, Kelvin: 2013 Rambo, Tony: 1981 Ramsey, Skip: 1978 Randle, Cat: 1918 Rank, Taylor: 2006-07-08 Rathe Mike: 2004 Rattler, Spencer: 2022-23 Rawl, A.F.: 1909-10 Rawl, Jacob: 1911 Raysor, Matt: 2005 Reaves, Joe: 1988-89-90-91 Reaves, Joel: 2006-07 Reddick, Mike: 1992-93-94-95 Reed, Aubry: 1955 Reed, Devonni: 2022 Reed Richard: 1903 Reese, Kenneth: 1977 Reeves, Dan: 1962-63-64 Reeves, J.B.: 1907 Reeves, Percy: 1979, 1981 Reeves, Roy Don (Butch): 65, 67-68 Regalis, Joe: 1969-70-71 Register, Will: 2019-20 Reid, Konata: 1991-92-93 Renfrow, Billy: 1950-51 Reuhr, Fred: 1900 Reynolds, James: 1938 Reynolds, Robby: 1971-72-73 Reynolds, Tommy: 1933 Rhame, Crip: 1929 Rhame, H.B.: 1922-23 Rhame, Lee: 1960 Rhino, Tim: 1979, 1981 Rhodes, Jordan: 2019-20 Rhodes, Sidney: 2012-13-14 Rhodes, Tommv: 1971 Rice, Billy Ray: 1969-70-71 Rice, Curtis: 2004-05-06 Rice, Glen: 1940, 1942 Rice, Sidney: 2005-06 Richards, James P.: 1920 Richardson, Quintin: 2008-09 Richardson, Reggie: 1993-94, 1996 Rietkovich, Ty: 1982-83 Riggs, Buddy: 1944-45 Risher Jr., Jamian: 2023 Rivens, Antoine: 1989-90-91-92 Rivera, Lennie: 1984 Rivers, Billy: 1954-55-56 Rivers Kevin: 1998-99 2001 Robbins, Andy: 1986 Robbins, Bob: 1931-32-33 Robbins, Roddy: 1951-52 Robelot, Paul: 1935-36 Roberts, Marcquis; 2013-14 Robertson, Arthur N.B.: 1935 Robertson, Travian: 2007-08, '10-11 Robinson, Corey: 2012-13-14 Robinson, Dave: 1920 Robinson, Dunta: 2001-02-03

Robinson Gene: 1935-1937-38

Robinson, Jammie: 2019-20

Robinson, Kenneth: 1982-83, 85-86 Robinson, Marcus: 1993-94, 1996 Robinson, Ric: 1993-94 Robinson, Robert: 1985-86-87-88 Robinson, Stacy: 1989-90-92 Robinson, Thez: 2002 Rochester, Errol: 1996-97-98 Roderick, R.J.: 2018-19-20-21 Roe Bob: 1971-72-73 Rogers, Bill: 1924-25-26 Rogers, Bobby: 1950 Rogers, Don: 1956-57-58 Rogers, E. Power: 1926 Rogers, George: 1977-78-79-80 Rogers, Hunter: 2021-22-23 Rogers, Jim: 1957 Rogers, Jim: 1963-64-65 Rogers, Lawton: 1956-57-58 Rogers, W.M. (Power): 1925-26-27 Roland, Shaq: 2012-13-14 Rose, Donnie: 1966 Rosen, Marty: 1962-63-64 Rosenkrans, Kevin: 1991-92 Roskie, Ken: 1940-41-42 Ross, Ken: 1968 Ross, Tyrese: 2021-22 Rossomano, Jimmy: 1924-25 Rowe, Thad: 1971-72-73 Rowland John: 1934 Rucker, Larry: 1961-62-63 Ruehr, Fred: 1900 Rumph, Chris: 1991-92-93-94 Runager, Max: 1974,1976-77-78 Rush, Darius: 2019-20-21-22 Rush, George: 1988-89-90 Rushing, Lyn: 1971 Russell, Rusty: 1981-82 Russell, Tyshawn: 2023 Rutledge, Bill: 1946, 1949 Rvan, Garv: 1983 Rytienburg, Charles: 1901

-S-

Sadler, Shaun: 1984 Saint-Preux, Freddy: 2003-04-05 Saldi, Jav: 1973, 1975 Salley, John: 1902 Sallv. Ken: 1985-86-87 Salters, Teddy: 1998-99 Sams, Willie: 2000 Samuel, Deebo: 2015-16, 2018 Sanders, Ace: 2010-11-12 Sanders, Cadarious: 2011 Sanders, E.D.: 1923 Sanders, Shilo: 2020 Sanders, T.J.: 2022-23 Sanderson, Watts: 1999-2001-02 Sandidge, Rick: 2018-19-20 Sanford, Rick: 1975-76-77-78 Sapp, Marvin: 2005-06-07-08 Sarrocco, Bill: 1979 Sasser, Jasper: 2014-15-16 Satterfield, Steve: 1957-58-59 Saunders, John: 1957-58-59 Saunders Weslve: 2007-08-09 Sawyer, Dante: 2015-16-17 Save, J.H.: 1915 Saylor, Kevin: 2002 Saylor, Marc: 1992 Scarnecchia, Michael: 2018 Schechterly, George: 1978, 1980 Scheutzner, Jack: 1949 Schmidt, Ira: 1945

Schweitzer, Brandon: 2003 Scott. Brian: 1998-99-2000-01 Scott. James: 2003-04 Scott Jamie: 2000 Scott, Mitchell: 1947-48 Scott, Natron: 2003 Scott, Willie: 1977-78-79-80 Scribner-Howard, Joey: 2011 Scruby, Frank: 1945 Scruggs, Lamar: 2010 Seaborn, Colie: 1916-17 Searingen: 1898-99 Sears, Len: 1963-64-65 Seawright, James: 1981-82-83-84 Sehulster. Don: 1954 Seideman, S.S. (Si): 1924-25-26 Senn, Jason: 2018 Senter, Doug: 1963-64-65 Shackleford, Vandaral: 2006 Shand, Monroe: 1899 Shand, W.M.: 1928-29-30-31 Sharpe, Sterling: 1983, 1985-86-87 Sharpton, B.T.: 1909 Shaw, Connor: 2010-11-12-13 Shaw, Eric: 2020 Shaw, Jared: 2012 Shaw, Joe: 1943 Shea, Walt: 1950-51-52 Shealy, Bobby: 1954 Shealy, John: 1976 Shell, Brandon: 2012-13-14-15 Shelton, Kardell: 1996 Sherman, Bryce: 2009-10 Shiflet, Harvey: 1958-59-60 Shifiet, Wayne: 1958-59 Shinn, Dick: 1931-33 Shinn, Joe: 1931-32-33 Shively, David: 1984 Shivers, Paul: 1985-86-87-88 Shope, Greg: 1976 Shropshire, Darrell: 2003-04 Shue. 7eb: 1973-74-75 Shugart, Bubba: 1974-75-76 Sides, Kevin: 1998-99 Sielaff, John: 1992 Silas, Charles: 2004-05 Silas, Joe: 1952-53-54 Simmons, Tommy: 1969-70-71 Simmons, T.R.: 1923 Simon, Josh: 2023

Simpkins, J.E.: 1909

Simpson, Bill: 1937

Simpson, Ko: 2004-05

Simpson, Vincent: 1993

Sinclair, Fred: 1977-78-79

Singleton, Steven: 2010

Sistare, Byron: 1969-70

Skelton WA: 1950-51-52

Skinner, Benny: 1949-50

Skinner, Rube: 1919

Slay, Darel: 2002-03

Sligh, Thomas: 1905

Sligh, C.E.: 1909

Skinner, Roy: 1947-48-49-50

Skipper, Harry: 1979-80-81-82

Slaughter, Chuck: 1978-79-80-81

Sinclair, Gerrod: 2006-07-08-09

Singleton, Tim: 1976-77-78-79

Sizemore, W.C.: 1920-21, 1923

Simrill, Frank: 1916

Sims, Lana: 1916

Simpson, Marty: 1991-92-93-94

Simpson, Trent: 1988-89-90

Smith, Barney: 1928 Smith, Burney: 1919 Smith, Cam: 2020-21-22 Smith, Danny: 1984-85-86-87 Smith: DeAngelo: 2011-12 Smith: D.J.: 2014-15-16-17 Smith. DO: 2022-23 Smith. E.Z.: 1973-74-75 Smith, Ed: 1918-19-20 Smith, Elliot: 1994-95 Smith, George: 1982 Smith, Horace: 1978-79-80-81 Smith, Jamari: 2013, 2015-16 Smith, Joe: 1975 Smith, Jule: 1964-65 Smith. Kobe: 2016-17-18-19 Smith, Kwinton: 2013 Smith, Larry: 1949-50-51 Smith, OrTre: 2017, 2019, 2021 Smith. Ouin: 2009-10-11-12 Smith, Robert: 1993, 1995 Smith, Ronnie: 1992-93-94-95 Smith, Shaun: 2001 Smith, Shi: 2017-18-19-20 Smith, Sydney: 1902 Smoake, Tommy: 1980 Snead, Cedrick: 2009-10 Snell Fred: 1939 Snider, Robert: 1937 Snipes, W.F.: 1921-22-23 Snoddy, Fred: 1942 Snvder, Tom: 1959-60 Sohm, Howard: 1959-60 Soles, Jerry: 1963-64, 1966 Somma, Don: 1965-66-67 Sorensen, Justin: 2006-07-08 Sossamon, Lou: 1940-41-42 South Dan: 1958 South, Harry: 1981-82-83-84 Sowell, Dave: 1959-60-61 Sparks, Dave: 1948-49-50 Spaulding, David: 2021-22-23 Spearman, Andrey: 1996-97-98 Spears, Stan: 1957-58 Spikes, Carlos: 1998-99-2000-01 Spinks, Randy: 1973 Sport, Will: 2012-13-14-15 Spurrier, Scott: 2008-09 Stackhouse, Isaac: 2003 Stadnik, Brock: 2013-14-15 Stadnik, Clayton: 2013-14-15 Stafford, Lanard: 2005-06-07 Staley, Damani: 2017-18-19-20-21 Staley, Duce: 1995-96 Staley, Frank: 1959-60-61 Stallworth, Taylor: 2014-15-16-17 Stamper, John: 1998-99-2000-01 Stanley, Donell: 2015, 17-18-19 Stasica, Stan: 1941 Stephens, Billy: 1949-50-51 Stephens, Calvin: 1987-88-89-90 Stephens, David: 1992 Stephens Paul: 1949-50-51 Stephens, Stevie: 1975-76 Sterling, Aaron: 2017-18-19-20-21 Sterling, Shawn: 1992 Stevens, Al: 1978-79 Stevenson, Scott: 1983 Stevenson, Tom: 1942-43 Steward, Charles: 1989-90 Stewart, Darian: 2006-07-08-09 Stewart, Don: 1974, 1976-77 Stewart, Harry: I949-50-51

Schwarting, Gene: 1966-67-68 Sligh, Waldeck: 1911-12-13 Schwartz, Bob: 1953-54 Smalls, Demetrius: 2017

207

# **ALL-TIME LETTERWINNERS**

Stillwell. Ed: 1935, 1937 Stillwell, Robert: 1935, 1937 Stirline, Mike: 1971 Stoddard, Bob: 1927-28 Stoddard, Hugh S.: 1928-29 Stogner, Austin: 2022 Stokes, Earnest Weston: 1935 Stone, Mack: 1970-71 Stoney, A. Burnet: 1912-13-14 Stowers, Romel: 1996 Strachan Jordan: 2021 2023 Straughter, Tony: 2009-10 Strickland, Bishop: 1947-48-49-50 Strickland, Joe: 1997-98-99 Strickland, John: 2001-02-03-04 Strickland, W.L.: 1957-58-59 Strickland, Seth: 2010-11-12 Strobel, Jim: 1944-45 Stroud. Heber (Rock): 1937-38-39 Stroud, Roy: 1931-32-33 Strowder, Steve: 1986-87-88 Succop. Rvan: 2005-06-07-08 Suggs, Tommy: 1968-69-70 Sullivan, Eric: 1992-93-94-95 Sullivan, Keris: 1996-97-98 Summers, Demetris: 2003-04 Sumpter, James: 1981-82-83-84 Surratt, Cedric: 1989-90-91-92 Surratt, J.T.: 2012-13-14 Suttle Ben: 1944 Sutton, Chaz: 2010-11-12-13 Swearingen, G. T.: 1898-99 Swearinger, D.J.: 2009-10-11-12 Sweet, Richard: 1989-90-91 Swinehart, Steve: 1979 Swink, Marion: 1923-24-25 Swink, W.W. (Red): 1925-26-27

-T-

Talley, Andrew: 1917

Tallev. Rod: 2015-16 Tandy, Al: 1976-77 Taneyhill, Steve: 1992-93-94-95 Tanner, John: 1980-81-82 Tarbush, Tami: 1975-76-77 Tarrer, Bill: 1954-55 Tate, Bruce: 1941-42 Tayloe, Hinton: 1982-83-84 Taylor, Benjamin: 1935 Taylor, Conley: 1959-60-61 Taylor, David: 1988-89 Taylor: Devin: 2009-10-11-12 Taylor, Gerrick: 1994-95-96-97 Taylor, Henry: 1994-95-96-97 Taylor, Lorenzo: 1935 Taylor, Sam: 1984-85, 1987 Taylor, Zack: 1950-51 Teague, Jeff: 1983-84 Telfort, Woodly: 2003-04 Tentvon, Deron: 2003 Terrell, Chad: 2017, 2019 Teston, Randy: 1979, 1980 Tharpe, Mack Lee: 1968-69-70 Theusen, Dick: 1955 Thind: Gurminder: 2006-07 Thomas Brad: 1976 Thomas, Bryan: 2022-23 Thomas, Carlos: 2005-06-07-08 Thomas, Dennis: 1998-99-2000 Thomas, Floyd: 1925-26-27 Thomas lim: 1982 Thomas, Keir: 2016-17-18, 2020 Thomas, Matthew: 2001-02-03-04 Thomas, Rod: 1999-2000-01-03 Thomas, Scott: 1973-74-75

Thomas, Skeets: 1987,1989 Thomas, Troy: 1980-81-82 Thomas, W. Harris: 1919-20 Thompson, Buck: 1972-73-74 Thompson, Dylan: 2011-12-13-14 Thompson, Eldridge: 2017, 2019 Thompson, James: 2004-05-07 Thompson, Moe: 2002-03-04 Thorman, Phil: 1965 Thomsen, Byran: 1991-92 Thorne Preston: 2001-02-03-04 Thornton, Fleming: 1943 Thrash, Pat: 1943-44-45-46 Timmerman, John: 1959 Timmons, Neal: 1978-79 Timmons, Herbert: 1919 Tisdale, Mike: 1976-77 Tobias, Ashley (Pat): 1935-36-37 Todd. Joe: 1985-86-87 Tolbert, Mike: 1987-88, 1990 Tominack, John: 1944 Tomlin, Donald: 1935 Tommie, Will: 2018-19 Toney, Keshawn: 2020 Tope, Jeff: 1970 Torrance, Homer: 1997-98 Townsend, Scott: 1965, 1967 Toy, Roger: 1971-72-73 Trafford, Rod: 1999-2000-01 Trevillian, Tom: 1969-70 Triglia, Mike: 2009-10 Troup, Bill: 1972 Troupe, Joe: 1993-94-95-96 Truby, Dave: 1963, 1965 Tucker, Chris: 2004-05 Tucker Wavne: 1964-65 Turman, Daccus: 2002-03-04-05 Turner, A.J.: 2016-17-18-19 Turner, Charles: 2007-08-09-10 Turner Fritz: 1935-36 Turner Hart: 2000-01-02-03 Turner, Jim: 1980 Turner, Park: 1960 Turner, Pat: 1986-88-89 Turner, Roy (Rabbit): 1931-32 Turnetine, Jazston: 2020-21 Turnipseed, David: 1991-92-93-94

# Tyler, Tremaine: 2002-03-04-05

Umeozulu, Desmond: 2023 Unitas, Joey: 1997 Urban, Alex (Jeep): 1938, 1940 Urban, Frank: 1936-37-38 Urbanyi, Arthur: 1936 Urich, Jay: 2019 Urquhart Jim: 1933 Usher, Al: 1968, 1970-71

# -V-

Valentine, Ranzino: 2007
Vann, Josh: 2018-19-20-21-22
Vargo, Mike: 1980-81
Vaughn, Chris: 2010
Vaughn, Timmy: 1981
Veal, Dylan: 1990
Veal, Nat: 1977-78
Vella, Pat: 1949
Verner, Jim: 1897-98
Verner, J.S.: 1926
Vickers, Sammy: 1956-57
Vinson, Preston: 1997
Vogel, Paul: 1981-82-83-84
Von Kolnitz, Alfred (Fritz): 1911-12

# -W-

Wade, Chris: 1982-83-84 Wade, Scott: 1978-79 Wade, Steve: 1971-72 Wadiak, Steve: 1948-49-50-51 Wadley, Shannon: 1998-99-2000 Wagnon, Gene: 1943 Waite, Alex: 1919-20-21 Waldrop, Cody: 2013-14-15 Walker, Antonio: 1988-89-90-91 Walker, Bucky: 1957-58 Walker, Chad: 2003 Walker, Dakota: 2005-06 Walker, Joe: 1943 Walker, Max: 1946-47 Walker, Rodney: 1985-86 Walker, Tony: 1982 Walkup, Ken: 1968-69-70 Wallace, Bobby: 2005-06, 2008 Wallace, I.W.: 1923 Wallace, Phil: 1971-72-73 Walsh, Jim: 1980, 1982-83-84 Walters, Mac: 2023 Walton, Jonathan: 2013-14-15-16 Wannamaker, Tyshawn: 2021-22-23 Ware, Darryle: 2021-22 Waring, Clark: 1959-60-61 Waring, Clark D.: 1916-17-18 Waring, Robert: 1916 Waring, Wingate: 1909 Warren, Phil: 1943 Warren, Tom: 1943 Washington, Ben: 1994-95-96-97 Washington, Jesse: 1997 Washington, Mike: 1992-93-94-95 Watkins Rokevious: 2010-11 Watkins, Tony: 1991-92-93-94 Watson, Derek: 1999-2000-01 Watson, George: 1926 Watson, Gillis: 1929-30 Watson, Hovt: 1911 Watson, Ken: 1988-89-90 Watson, Pat: 1967-68-69 Watson, Roscoe: 1976-77, 1979 Watts, Jeff: 1976 Weaver, Daniel: 2001-02-03 Weaver Emanuel: 1980-81 Webb, Kenneth: 1939 Webb, M.J.: 2018, 2020-21-22 Webb, Roy: 1961 Webb. Tannv: 1912-13 Wehman, E.E.: 1913 Wehmever, Bob: 1966 Weir, Jim: 1939 Welch, Greg: 1985 Welch, Tony: 1946 Wells, Antwane: 2022 Wells, Cody: 2004-05-06-07 Wessinger, Chalmers: 1907 West, Carl: 1980,1982 West. Mike: 2005-06-07 Westmoreland, Donovan; 2022 Weston, Bill: 1953-54-55 Weston, Bully: 1917-18 Weston, Nelson: 1955-56-57 Wharton Travelle: 2000-01-02-03 Wheat, Ken: 1969-70-71 Wheeler, Joe: 1920-21-22-23 Wheeler, Randy: 1993-94-95-96 White, Chris: 2003-04-05-06

White, ZaQuandre: 2020-21 Whitecavage, Leon: 1975 Whitehurst, Kane: 2013-14 Whitfield, Travis: 1994-95-96-97 Whiteside, Noah; 2003-04-05-06 Whitlock, C.C.: 2008-09-10-11 Whitlow, Boosie: 2015 Whitman, Mike: 1990-91-92 Whitner, W.C. (Crip): 1909-10-11 Whyce, Jamaal: 2023 Wiggins Lee: 1994-95-96-97 Wilburn, J.R.: 1963-64-65 Wilburn, Terry: 1991-92 Wilder, Antoine, 2016-17 Wilds, Brandon: 2011, 2013-14-15 Wilds John: 1902-03 Wilds, S.H.: 1903-04-05 Wilkes, Del: 1980-81, 1983-84 Wilkins, David: 2013 Willard, Henry: 1931-32-33 Williams, Addison: 2007-08 Williams Boo: 1996-97-98-99 Williams, Brison: 2011-12-13-14 Williams, Cedric: 1999-2000-01-02 Williams, Charley: 1961-62-63 Williams, Clarence: 1974-75-76 Williams CR: 1903 Williams, Curtis (Cooter): 65-66-67 Williams, David: 2014-15-16 Williams Debo: 2021-22-23 Williams, Drew: 2013-14-15-16 Williams, Gerald: 1988 Williams, Irving (Buck): 1943 Williams, Jamyest: 2017-18 Williams, J.B.: 1935-36-37-38 Williams, Jimmv: 1959 Wiliams, Jonathan: 2007-08 Williams, Lenny: 1999-2000-01-02 Williams, Marc: 2004 Williams, Mike: 1978 Williams, Paul: 1980 Williams, Randy: 1970 Williams, Rex: 1937 Williams, Stephane: 1987-88-89 Williams, Ty'Son: 2017-18 Williams, Vernon: 1965 Williams, W. T.: 1978-79 Williams, Y.S. Yates: 1928-29-30 Williamson, Blake: 1992-93-94 Williamson, Troy: 2002-03-04 Willis, Jaron: 2023 Wilson, Brice: 1976 Wilson, C.A.: 1972-73-74 Wilson, Dalton: 2009-10-11 Wilson, Ed: 1952-53 Wilson, Eugene: 1977 Wilson, Gene: 1951-52-53 Wilson, Kurt: 1986-87-88, 1990 Wilson, Rachad: 1997-98 Wilson, Rodrigues: 2001-02-03-04 Wilson, Roger (Red): 1946-47-48-49 Wilson, Shaq: 2008-09-11-12 Wimberly, Bob: 1925-26-27-28 Windsor, Scott: 1986-87-88-89 Windus, Mike: 1927, 1929 Winfield Alonzo: 2008-09-10 Wingfield Jr., Emmett: 1925-26-27 Wingard, Carl: 1929 Wingard, Joe: 1968-69-70 Wingard, Ted: 1965-66 Wingard, Tom: 1966-67 Withers, H.N.: 1899-1900 Withers, John: 1902 Witherspoon, James H.: 1899 Witherspoon, Jerry: 1972-73-74

Witt, Gene: 1951-52 Witt, Gerald: 1972, 1974 Wohrman, Bill: 1952-53-54 Wolf, Grayson: 1931-32 Wolf, Harry Jr.: 1927-28 Womble, Carl: 1983-84 Wonnum, D.J.: 2016-17-18-19 Wonnum, Dylan: 2018-19-20-21-22 Wood, Robert: 1972 Woodard, Theartis: 1987-88 Woodlee Tommy: 1950 1954 Woodson, Albert: 1922 Woodson, Stoney: 2005-06-07-08 Woodley, Glenn: 1983-84 Woodrow, McMaster: 1911 Woolbright, Cecil: 1947-48 Woolbright, Marty: 1971-72-73 Woolbright, Roger: 1974, 1977-78 Wooten, Jay: 2010-11 Woznick, Alexander: 2017 Wright, Anthony: 1995-96-97-98 Wright Frank: 1981-82-83-84 Wright, George: 1948-49 Wright, Greg: 2006-07 Wright, Jack: 1923, 1925 Wright, Jake: 1969 Wright, Johnnie: 1977-78, 1980-81 Wright, Larry: 1992-93 Wunder, John: 1990-91 Wyman, Benjamin: 1903 Wyman, James: 1903 Wylie, J.A.: 1930

#### \_Y\_

Yancey, Hogan L.: 1900 Yates, Adam: 2009-12 Yoakum, Randy: 1968-69 Yonce, Walker: 1932-33 Yongue, Damian: 1994 Young, Benji: 1992-94-95-96 Young, Jackie: 1970-71 Young, Malik: 2016-17-18 Young, Steve: 1973-74-75

# -Z-

Zanders, Zip: 1986 Zandi, Mason: 2013-14-15-16 Zeigler, Fred: 1967-68-69 Zimmerman, D.M.: 1899 Zipperly, Tom: 1972-73-74 Zobel, Edwin: 1927-28-29

White. Homer: 1904

White, Roger: 1955

White Kevin: 1984-85-86-87

White: Parker: 2017-18-19-20-21



# Since the University of South Carolina Athletic Hall of Fame was created in 1967, 213 members have been selected by the University of South Carolina Association of Lettermen.

**1967:** Earl Clary, Sam Daniel, Freddie Tompkins, Alfred H. Von Kolnitz, Steve Wadiak

**1968:** Rex Enright, Luther Hill, Lou Sossamon, Grady Wallace

**1969:** Fred Hambright, Bill Rogers, Norman Rucks

**1970:** Ed Boineau, Alex Hawkins, Dick Little

1971: Harold Mauney

1972: Bryant Meeks, McIver Riley

**1974:** Solomon Blatt, Rutledge L. Osborne

**1975:** Frank Mincevich, Jim Slaughter, Bishop Strickland

1976: Larry Craig, Frank Jenkins

**1977:** Dan Reeves

**1979:** Bobby Bryant, John Roche, Larry Smith

**1980:** Leon Cunningham, Frank McGuire

1985: Jeff Grantz

1987: George Rogers

1988: Alex English

**1989:** Earl Bass, T. Allen Legare, Tommy Suggs

**1991:** King Dixon, Billy Gambrell, Hank Small

**1993:** Sheila Foster, Bob Fulton, Dominic Fusci, Tatum Gressette

**1995:** Martha Parker, Mackie Prickett, Fred Zeigler

**1997:** Skip Harlicka, Jim Moss, Earl Dunham

1998: Dickie Harris, Kevin Joyce

**1999:** Roger Wilson, Bill Wohrman, Jack Thompson

**2000:** Johnny Gramling, June Raines, Sterling Sharpe

**2001:** Bobby Heald, Allen Powers, Tom Price, Art Whisnant

**2002:** Ronnie Collins, Zam Fredrick, Harold Green, Kevin Long, Ed Pitts, Rick Sanford

**2003:** Clyde "Mule" Bennett, Robert Brooks, Brad Edwards, Weldon B. "Sarge" Frye, Gary Gregor, Warren Muir, Katrina Anderson Sacoco, James Seawright

**2004:** Ray Avant, Brandon Bennett, Shannon Johnson, Trinity Johnson, Tom Owens, Bobby Richardson, Mac White, J.R. Wilburn

**2005:** Sam DeLuca, Dawn Ellerbe, Todd Ellis, Bob Gressette, Mike McCabe, Jim Price **2006:** Bob Crombie, Tim Lewis, B.J. McKie, Willie Scott, Steve Taneyhill, Tiffany Tootle, Terrence Trammell

**2007:** Kip Bouknight, Charlotte Hamilton (Giese), Wade King, Clint Mathis, Lisa Misipeka

**2008:** Collin Mackie, Henry Martin, Carl Paulson, Brad Snyder, Emily White, Clarence Williams, Brian Winters, Josh Wolff

**2009:** Marty Baltzegar, Tom Riker, Art Swarts, Kyle Thompson, Harold White, Tonique Williams-Darling

**2010:** Doug Allison, Aleen Bailey, Weems Baskin, Ashley Edlund (Heidtke), Kristy McPherson, Andrew Provence, John Saunders, Fred Wadsworth

**2011:** Mike Cook, Kent DeMars, J.D. Fuller, Otis Harris, Jeff Kefalos, Siew Ai Lim. Melvin Watson

**2012:** Thomas Dendy, Paul Dietzel, Jay Lynn Hodgin, Heather Larkin, John LeHeup, Steve Liebler, Warren Lipka

**2013:** Jake Bodkin, Chris Boyle, Dave DeCamilla, Arlo Elkins, Charmaine Howell, Megan Matthews, Drew Meyer, Max Runager

**2014:** Charles Arndt, Zola Davis, Mike Dunleavy, Darlene Lowery, Jennie Ondo Lloyd, Landon Powell, Seth Rose

**2015:** Miki Barber, Mark Berson, Sheldon Brown, Devan Downey, David Marchbanks, Kenny McKinley, Karen Sanchelli, Greg Ward

**2016**: Ryan Bordenick, Shonda Cole, Bo Davies, Jimmy Mitchell, Sidney Rice, David Seawell, Justin Smoak, Jim Carlen, Billy Laval

**2017:** Chuck Allen, Bill Currier, Larry Davis, Randy Martz, Jamar Nesbit, Eric Norwood, Tricia Popowski, Jennifer Van Assen (Brunelli)

**2019:** Gary Binfield, Kristi Coggins, Rashad Faison, Joe Grugan, Marcus Lattimore, Cally Plummer, Jim Schaper, Derick Urquhart, Harry Wolf

**2021:** John Abraham, Mike Durrah, Dr. Mike McGee, Michael Roth, Connor Shaw, Brantley Southers, Scotti Ward, Kim Hudson Williams, Ron Willis, Nancy Wilson

**2022:** Laura Bernstein (Kassirer), Joyce Compton, LaShinda Demus, Otukile Lekote, Blakely Mattern, Corey Miller, Matt Price, Del Wilkes

**2023:** Allison Brennan, Ernest Dye, Eric Ecker, Shaunzinski Gortman, Wallie Jones, Chris Mayotte, Kim Pietro, Demetria Washington

NOTE: Below are bios of those University of South Carolina Hall of Famers who are recognized because of their achievements in football. Bios of all of the Hall of Famers can be found on the official website of South Carolina Athletics, GamecocksOnline.com.

# JOHN ABRAHAM (2021) Football • 1996-99

After playing just one year of high school football, became a disruptive force on defense... logged 23.5 sacks during his Gamecock career, while leading the team in sacks in all four seasons... earned second-team all-SEC honors in 1999... a first-round selection in the 2000 NFL Draft, went on to play 15 seasons in the NFL, earning first-team All-Pro three times and appearing in five Pro Bowls.

# CHUCK ALLEN (2017) Football • 1977-80 Board of Trustees • 2008-Current

Outstanding defensive tackle who helped lead Carolina to the 1979 Hall of Fame Bowl and the 1980 Gator Bowl... served as a team captain in 1980... has been a tireless supporter of Gamecock Athletics and the University since that time, most notably as a member of the Board of Trustees since 2008.

# BRANDON BENNETT (2004) Football • 1991-94

USC's second-leading career rusher with 3,005 yards... holds the single game rushing mark of 278 yards in 1991... finished his career with the most pass receptions (111) for a USC running back.

#### CLYDE "MULE" BENNETT (2003) Football • 1951-53

Played both offense and defense as a two-way end at USC ... earned All-Atlantic Coast Conference honors and third-team A.P. All-America honors in 1953 as a top pass receiver ... played one season for the Ottawa Rough Riders of the Canadian Football League before beginning a career in the U.S. Air Force ... was a retired USAF colonel before passing away in 2021 at the age of 89.

# JAKE BODKIN (2013) Football • 1958-60

Offensive lineman who was voted firstteam All-ACC in 1960 after earning second-team honors in 1959... won the Jacobs Blocking Trophy for the Palmetto state in 1960... drafted by Buffalo.

# ED BOINEAU (1970) Football • 1928-30

Three-year football letterman... nickname was "Bru"... helped the Gamecocks to three consecutive winning campaigns and a three-year total 18-11-2 mark.

# ROBERT BROOKS (2003) Football • 1988-91

Logged 156 career catches for 2,211 yards... was a Freshman All-America selection by *The Sporting News* in 1988... finished his career with a school record 19 touchdown receptions... played seven seasons for the Green Bay Packers (1992-98) and was part of Super Bowl XXXI championship team... credited with start of the "Lambeau Leap."

# SHELDON BROWN (2015) Football • 1998-2001

Earned first-team All-America honors in 2000 and was a third-team All-America honoree in 2001... was an All-SEC selection in 2000 and 2001 and was a member of the back-to-back Outback Bowl teams... a second round selection in the 2002 NFL Draft who had an 11-year pro career with the Eagles and Browns.

# BOBBY BRYANT (1979) Football • 1964-66 Baseball • 1965-67

Named a first-team All-America as a defensive back in 1966 by the *New York Daily News* and by the *Detroit Sports Extra...* All-Atlantic Coast Conference in 1966... won the Anthony J. McKelvin Award in 1967 as the outstanding athlete in the ACC... holds the school

record for the longest punt return (98 yards vs. N.C. State, 1966)... lettered in football in 1964-66 and in baseball in 1965-67... played in the 1967 Hula Bowl... played for the NFL Minnesota Vikings from 1968-81... drafted by the New York Yankees and the Boston Red Sox in baseball... the first pitcher at USC to strike out 100 batters in a season.

# JIM CARLEN (2016) Football Coach/AD • 1975-81

Carolina's second-winningest coach with a 45-36-1 record at the end of his tenure... led team to three bowl games... Gamecocks had played in two bowl games prior to his arrival... teams pulled off some of its most impressive victories... 1980 team won at Michigan, 17-14, over a team that would go 10-2 and win the Rose Bowl... In 1981, went to Chapel Hill and whipped previously undefeated and third-ranked North Carolina, 31-13... recruited George Rogers, the only Heisman Trophy winner in school history... also recruited three players who would become first round NFL draft picks (Rogers, Rick Sanford and Willie Scott)... no University of South Carolina player had been drafted in the first round prior to his arrival.

# EARL CLARY (1967) Football • 1931-33

The "Gaffney Ghost" lettered three times and was named All-Southern in



1933 as a running back... Gamecocks compiled a 16-11-4 mark during his career, including a 3-0 mark vs. Clemson.

# LARRY CRAIG (1976) Football • 1935-38

Named All-Southern Conference as an end... lettered all four years... played professionally for the NFL Green Bay Packers (1939-49).

# LEON CUNNINGHAM (1980) Football • 1951-54

Selected as an All-America center in 1953 by *True* magazine... also named a third-team All-America by the Associated Press and by the National Editorial Alliance in 1954... tabbed an All-Southern Conference linebacker in 1952... named All-ACC in 1953 and 1954 as a center... lettered all four seasons... played professionally with Detroit in 1955.

# BILL CURRIER (2017) Football • 1974-76

Defensive back who was named the defensive captain and garnered Steve Wadiak MVP honors in 1976... earned All-South Independent honors, and represented Carolina in the 1976 Blue-Gray post-season All-Star Game... drafted by Houston in 1977 and spent nine seasons in the NFL with the Oilers, Patriots, and New York Giants... was the Giants' defensive captain for the final five years of his NFL career... has been inducted into the state of South Carolina Hall of Fame and the state of Maryland Hall of Fame.

# BO DAVIES (2016) Football • 1969-71

Held the school record with 14 career interceptions upon his induction in 2016... helped Paul Dietzel's team to the 1969 ACC championship... played for Paul "Bear" Bryant in the Coaches All-America game... selected by the Saints in the fifth round of the 1972 NFL Draft.

# ZOLA DAVIS (2014) Football • 1995-98

Caught 164 passes for 2,354 yards... scored 17 touchdowns... best game was a 14-catch, 206-yard effort vs. Vanderbilt... ranks fourth in the Gamecock record book for career receptions and yards gained... had over 100 yards receiving in a game eight times.

# DAVE DECAMILLA (2013) Football • 1968-70

Anchored the offensive line from 1968-70... named first-team All-ACC in both 1969 and 1970 and was a member of the 1969 ACC Championship squad.

# SAM DELUCA (2005) Football • 1954-56

A third-team AP All-American and on the 33-man Paul Williamson All-America team as a senior tackle... won the Jacobs Blocking Trophy... played for San Diego in the AFL and the New York Jets... a member of the South Carolina Athletic Hall of Fame.

# THOMAS DENDY (2012) Football • 1982-85

Rushed for 2,767 yards, the fifth-best mark in school history... averaged 5.6 yards per carry, second on the all-time list, on 494 rushing attempts... scored 18 rushing touchdowns and had four runs of 57 yards or longer during his career.

# PAUL DIETZEL (2012) Football/AD • 1966-74

Credited with changing the culture of South Carolina Athletics in the late 1960s and early '70s... initiated an upgrade plan for all athletic facilities, including "The Roost" athletic dorm and enlarging the football stadium... wrote the Carolina Fight Song which is still used today... mandated the recruitment of black athletes in all sports at Carolina and signed the first black athlete to a football scholarship in 1970... coached the football team to its only conference championship in 1969 by going undefeated in the ACC... posted a 5-0 record against the rival Tar Heels in the "Battle of the Carolinas"... hired Bobby Richardson, vaulting Carolina into national baseball prominence.

# KING DIXON (1991) Football • 1956-58 Athletics Director • 1988-92

Outstanding halfback who was a tricaptain in 1958... co-captain of the South team in the North-South Shrine Game... graduated cum laude in 1959 with a B.A. in political science... Phi Beta Kappa honor society member... after graduation he built a distinguished 22-year career in the Marines, retiring with rank of lieutenant colonel... earned many military decorations, including the Bronze Star, the Navy Commendation Medal with Combat V for Heroic Services and the Vietnamese Cross of Gallantry with Silver Star... Carolina's athletics director from 1988-92.

# EARL DUNHAM (1997) Football • 1941-42, 1946 Basketball • 1941-43, 1947 Baseball • 1941-43, 1947

Letterman in three different sports... is the only player in school history to be named captain of the football, basketball and baseball teams in a single year... collegiate career was interrupted by World War II... had a 42-month stint as a paratrooper... earned honorable mention All-America honors on the gridiron upon his return.

# MIKE DURRAH (2021) Football • 1980-83

Lettered at linebacker for the Gamecocks from 1980-83, recording 396 tackles, which still ranks third on the school's all-time list... was recognized on the All-South Independent team following his senior season after recording a school record 179 tackles.

# ERNEST DYE (2023) Football • 1991-92

Played two years at South Carolina after transferring from JUCO... an offensive lineman, he earned first-team

All-SEC recognition in his senior season, becoming the first Gamecock to garner first-team All-SEC honors... drafted by the Phoenix Cardinals with the 18th pick in the first round of the 1993 NFL Draft... played from 1993 to 1998 for the Cardinals before his career came to an end in 1999 after he was seriously injured in an automobile accident.

# BRAD EDWARDS (2003) Football • 1984-87

Named second-team All-America by UPI and a third-team selection by the AP in 1987... returned interceptions for touchdown against Clemson in both 1986 and 1987... went on to a 10-year NFL career, playing for the Vikings, Redskins, Falcons and Packers... was part of Redskins Super Bowl XXVI championship team.

# TODD ELLIS (2005) Football • 1986-89

Finished his career as the all-time leading passer and winningest quarterback in Gamecock history... re-wrote the school's passing records during his career where he set more than 20 school passing marks while throwing for 9,953 yards... led USC to the 1987 Gator and 1988 Liberty Bowls... the 1987 squad finished No. 15 in the final national polls... team MVP three times... a graduate of USC Law School.

# REX ENRIGHT (1968) Football/AD • 1938-60

Head football coach from 1938-42 (record: 17-27-4) and from 1946-55 (record: 47-42-3)... career mark was 64-69-7... was athletic director from 1938-60... the South Carolina athletic department office building was named in his honor.

# RASHAD FAISON (2019) Football • 1991-02

Named a Freshman All-American in 1999, Faison is the Carolina school record holder with 247 unassisted career tackles... a defensive back who is seventh in total tackles with 349, 10th in tackles for loss with 27.5, and ranks fourth in school history with 25 career passes broken up.

# J.D. FULLER (2011) Football • 1979-83

Standout linebacker who finished his career and remains the school's all-time leader in career tackles with 405... one of only two players in South Carolina history to record more than 400 tackles in his career ... credited with over 100 tackles in three consecutive seasons (143 in 1981, 131 in 1982 and 121 in 1983).

# DOMINIC FUSCI (1993) Football • 1942-43, 46

Three-year letterman... two-way line-man... led USC to two winning campaigns... also a member of the State of South Carolina Hall of Fame... chosen to the first half-century all-time team during the centennial celebration of Gamecock football in 1992... nickname was "Dynamite."

# BILLY GAMBRELL (1991) Football • 1960-62 Track & Field • 1961

Won the ACC indoor long jump championship in 1961 where he jumped better than 23 feet... racked up over 2,300 yards on the gridiron during his carear... played seven seasons of pro football in the NFL with the St. Louis Cardinals and Detroit Lions... also played briefly in the Canadian Football League.

# JOHNNY GRAMLING (2000) Football • 1951-53 Baseball • 1952-53

South Carolina's first passer to surpass 2,000 career yards... passed for 2,007 yards and 18 touchdowns, both career records at the time... career high single game was 227 yards against Wake Forest in 1953... threw four touchdown passes in first half against Furman in 1952... played professionally with Ottawa Roughriders of Canadian Football League in 1954... professional career was cut short by military service in Korean War... lettered two seasons as a pitcher on the baseball team.

# JEFF GRANTZ (1985) Football 1973-75 Baseball 1973-76

Second-team All-America quarterback in 1975... amassed more than 5,000 vards of total offense in his career... ranks among the career leaders in virtually every passing category at South Carolina... led 1975 squad to 7-5 record and Tangerine Bowl berth... co-captain of the 1975 squad... one of the more popular players to ever wear the Garnet and Black... outstanding shortstop and second baseman on the diamond holds school fielding record for shortstops and second basemen... played on three NCAA playoff clubs, including the 1975 team that advanced to the finals of the College World Series... drafted by the Miami Dolphins.

# HAROLD GREEN (2002) Football • 1986-89

Led the team in rushing for three consecutive years (1987-89)... ranks third all-time at USC in rushing yards with 3,005... rushed for 172 yards vs. Wake Forest on Nov. 11, 1987... played for the NFL's Cincinnati Bengals (1990-96), St. Louis Rams (1996-97) and Atlanta Falcons (1997-98)... a member of the All-South Independent team in 1987 and 1989... his 33 career TDs ties him with George Rogers for second in school history.

# BOB GRESSETTE (2005) Football • 1928-30

Named to an All-American team by an organization board that was headed by Notre Dame Coach Knute Rockne and Pop Warner... coached high school and junior college football.

# TATUM GRESSETTE (1993) Football • 1920-21 Baseball • 1922

Two-year letterman... his drop-kick field goal gave the Gamecocks a 3-0 win over Clemson in 1920... USC also shut



out the Tigers in 1921 while he served as captain... teams compiled a 10-5-2 mark during his career... lettered one season in baseball at first base and his brother Marion played centerfield.

# JOE GRUGAN (2019) Multi-Sport • 1937-41

Spent five different decades either playing, coaching or serving the University in an administrative role... was a star running back in football from 1937-41 for Rex Enright and was a star pitcher and outfielder in baseball for coach "Catfish" Smith... following his military service during the war years, he returned to South Carolina to coach PE, which he did for 25 years... also resurrected the USC intramural program, working as its director... served as the head baseball coach, tennis coach and golf coach, as well as assisting on the football and basketball staffs.

# FRED HAMBRIGHT (1969) Football • 1931-33

Won the South Carolina Blocking Trophy in 1931... lettered in football from 1931-33... Gamecocks notched a combined 16-11-4 mark on the gridiron... played pro football with the AAFC New York Yankees in 1937.

# DICKIE HARRIS (1998) Football • 1969-71

Named first-team All-America by the American Football Coaches Association... All-ACC... ranks as one of the top return specialists in school history... accumulated 162 returns (kickoff/punt/interception) for 2,767 yards and six touchdowns (17.1-yard average)... returned a punt 97 yards for a touchdown versus North Carolina in 1970 and had a pair of touchdown returns, one a kickoff return for 96 yards and the other an interception for 94 yards, against Georgia in 1970.

# ALEX HAWKINS (1970) Football • 1956-58

Named the Atlantic Coast Conference Player of the Year in 1958... played halfback... Associated Press Third-Team All-America (1958)... played in the 1959 Senior Bowl... Gamecocks notched a 19-11 mark in his career... rushed for a career-high 129 yards vs. Furman... played pro ball with the NFL Baltimore Colts (1959-65, 1967) and Atlanta Falcons (1966).

#### LUTHER HILL (1968) Football • 1911-15

First one sport, five-year letterman in South Carolina history... nickname was "Luke"... coached by John H. Neff and N.B. Edgerton... helped the Gamecocks to three winning campaigns and an overall record of 20-17-5.

# JAY LYNN HODGIN (2012) Football • 1972-74

Rushed for 2,478 yards, averaging 4.8 yards per carry during his three-year varsity career... scored 22 rushing touchdowns... returned a kickoff for a touchdown in the Houston Astrodome in 1973... scored three TDs against Clemson during his career.

# MARCUS LATTIMORE (2019) Football • 2010-12

Despite an abbreviated career due to injury, ranks sixth on the school's all-time rushing list with 2,677 yards, and owns the school record for both rushing touchdowns (38) and touchdowns scored (41)... best season came as a freshman in 2010 when he rushed for 1,197 yards while being a unanimous selection as a Freshman All-American... was a fourth-round pick by the San Francisco 49ers in the 2013 NFL Draft.

# BILLY LAVAL (2016) Football Coach • 1928-34 Baseball Coach • 1928-34 Basketball Coach • 1932-33

First football coach in Carolina history to produce seven-consecutive winning seasons, a feat only matched by Steve Spurrier... asked to coach the basketball team for the 1932-33 season and won the Southern Conference championship that season... title was Carolina's only basketball championship until Frank McGuire won the ACC in 1971... of the head baseball coaches at Carolina who have coached over 50 games, Laval holds the all-time top winning percentage, as his teams from 1928-1934 went 89-33-1 for a .728 mark.

# JOHN LEHEUP (2012) Football • 1970-72

Named to the first team Coaches All-American squad in 1972... head coach Paul Dietzel said, "John LeHeup is the best defensive tackle I have ever coached. If I have ever seen an All-American, John LeHeup is one."

# KEVIN LONG (2002) Football • 1974-76

Led the team in rushing in 1975 with 1,133 yards, the fifth best mark in USC history, averaging six yards per carry... registered six games with 100+ yards... posted a career-high 160 yards against N.C. State on Nov. 1, 1975... ranks in the top-10 in yards per carry with 5.3... played for the New York Jets from 1977 to 1981... also played in the USFL in 1983 (Chicago) and 1984-85 (Arizona).

# COLLIN MACKIE (2009) Football • 1987-90

A local product from Irmo... accumulated 330 points... has the most productive seasons ever for field goals, booting 25 in 1987... is the school leader in career field goals made with 72... kicked a school record five field goals in a 29-10 win over West Virginia in 1990.

# HAROLD MAUNEY (1971) Football • 1932-34

Gridiron letterman from 1932-34... played for Coach Billy Laval... the Gamecocks posted winning marks all three seasons for a career record total of 16-11-3.

# MIKE MCCABE (2005) Football • 1973-75

Won the Jacobs Blocking Trophy... fans picked him on the Post World War II USC team... a 6-5, 250-pound center who was from Knoxville, Tenn... one

of 10 children... all nine other siblings went to the Tennessee... father was originally from South Carolina.

#### KENNY MCKINLEY (2015) Football • 2005-08

Finished his career as South Carolina's all-time leader in pass receptions with 207 in a four-year career and second only to Alshon Jeffery in yards receiving with 2,781... caught 19 career touchdown passes and holds the Carolina record with 43 consecutive games with a reception.

# BRYANT MEEKS JR. (1972) Football • 1945-46

Tabbed All-Southern Conference as a center in 1946... nickname was "Meatball"... Associated Press second-team All-America in 1946... lettered in 1945 and 1946... played for Johnnie McMillan in 1945 and Rex Enright in 1946... played pro football with the NFL Pittsburgh Steelers in 1947 and 1948.

# COREY MILLER (2022) Football • 1987-90

Standout defensive end for the Game-cocks from Pageland, S.C., who went on to a successful NFL career... earned All-South Independent honors as a defensive end in both 1989 and 1990... totaled 187 tackles with 15.0 tackles for loss and 10.0 sacks... selected as Carolina's Outstanding Defensive Player in 1989 and a team captain in 1990... played in the Blue-Gray All-Star game... selected by the New York Giants in the sixth round of the 1991 NFL Draft... logged seven seasons with the Giants before wrapping up his playing days with the Minnesota Vikings.

# FRANK MINCEVICH (1975) Football • 1952-54

Selected first-team All-America in 1954 by the FWAA... was an All-Atlantic Coast Conference guard during the 1953 and 1954 seasons... South Carolina compiled an 18-12 mark in his career... played in the 1954 North-South Shrine Bowl and the 1955 Senior Bowl.

# JIMMY MITCHELL (2016) Football • 1969-71

A first-team All-ACC receiver... keyed many Gamecock victories with touchdown catches or punt returns... in October 1969, Mitchell's 72-yard punt return for a touchdown beat N.C. State and kept Carolina perfect in the ACC... earned honorable mention All-America honors in both 1970 and 1971... ended his career as the Gamecocks' second all-time receiver in catches, yards and touchdowns... averaged 16.4 yards per reception on 90 catches for his career.

# JIM MOSS (1997) Football • 1960-62

Three-year letterman at tackle on the gridiron... two-time All-ACC selection (1961 and 1962)... two-time winner of the Jacobs Blocking Trophy (1961, 1962) as the best blocker in the state of South Carolina, as voted by sports-writers... played in the Blue-Gray All-Star game after his senior season (1962).

# WARREN MUIR (2003) Football • 1967-69

First-team Coaches All-American in 1969... rushed for 969 yards in 1969... amassed 2,234 career rushing yards... led USC to the 1969 ACC Championship and Peach Bowl berth... Coach Paul Dietzel called him "the toughest inside runner in college football."

# JAMAR NESBIT (2017) Football • 1995-98

Offensive tackle who was a three-time All-SEC performer, earning recognition in 1996, 97 and '98 after being named to the SEC All-Freshman squad in 1995... recognized by the SEC for his community service work and was named to the 11-member Chick-fil-A "Good Works Team" in 1996... spent 11 years in the NFL with the Carolina Panthers and New Orleans Saints.

# ERIC NORWOOD (2017) Football • 2006-09

Named first-team All-America in 2009 by both the Associated Press and the Walter Camp Foundation as an outside linebacker... was a three-time All-SEC first-team selection by the coaches, twice by the Associated Press, and named a Freshman All American by the Sporting News in 2006... served as a team captain in both 2008 and 2009... is the school record holder in tackles for loss in a career with 54.5, and for sacks in a career with 29.0... earned numerous national and conference Defensive Player-of-the-Week awards, as well as tying a national record by returning two fumbles for touchdowns against Kentucky in 2007... played in the NFL for the Carolina Panthers and in the Canadian Football League

# ED PITTS (2002) Football • 1957-59

Team captain in 1959... outstanding tackle... member of the Paul Williamson All-America Team in 1959... selected to the All-Atlantic Coast Conference first team in 1958 and 1959... former executive director of the Gamerock Club

# MACKIE PRICKETT (1995) Football • 1954-56

Compiled a 16-13 record as a starting quarterback... entered his first varsity game against nationally-ranked Army and engineered a 95-yard scoring drive to propel USC to a 34-20 come-frombehind win... was a full-time starter his junior and senior seasons and shared the starting role as a sophomore... led USC to a 7-3 record as a senior and the school's first win over Duke in over 25 years... led the '56 team in scoring and played in the Blue-Gray All-Star game.

#### ANDREW PROVENCE (2010) Football • 1980-82

One of only two players to record 400 or more tackles during his career, finishing with 401... also ranked second in tackles for loss (35.0) and in sacks (26.0)... set the single-season sacks record with 10.0 in 1982... led the team in tackles in both 1981 and '82... named to the Modern Era All-Time Team... named



to *The Sporting News* All-America team in 1982... named third-team Associated Press All-American in 1982... selected to play in the Senior Bowl... drafted by Atlanta in the third round of the 1983 NFL Draft.

#### DAN REEVES (1977) Football • 1962-64

Lettered in 1962-63-64... played quarterback for Coach Marvin Bass... has been an NFL head coach for the Denver Broncos, New York Giants and Atlanta Falcons... also was an assistant coach with the NFL Dallas Cowboys... was a running back for the Cowboys from 1965-72.

#### SIDNEY RICE (2016) Football • 2005-06

A first-team All-SEC receiver and earned Freshman All-America honors... caught 142 passes in just a two-year career before becoming a star in the NFL... hauled in 23 touchdown passes in his career, which includes a school-record 5 in one game... career receiving totaled 2,233 yards with an impressive 15.7 yards per catch.

BILL ROGERS (1969) Football • 1924-26 Baseball • 1925-27 Basketball • 1925-27

Earned nine letters while playing three varsity sports at USC from 1924-27... played football under Coach Branch Bocock from 1924-26... the football squad compiled a 20-10 record had three-straight winning campaigns... in basketball, scored 345 points in 47 career games... led USC to a 33-16 combined record on the hardwood... scored a career-high 23 points in a win at Clemson... lettered three years in baseball.

# GEORGE ROGERS (1987) Football • 1977-80

1980 Heisman Trophy winner... was inducted into the NFL Foundation Hall of Fame in 1997... led the nation in rushing as a senior with 1,894 yards and was second in 1979 with 1,681 yards... still holds numerous Gamecock rushing records including most career rushing yards (5,204) and most yards rushing in a single season (1,894)... rushed for 100 or more yards in 27 of his 46 games played as a collegian, including his last 22 games in a Gamecock uniform... topped the 200-yard rushing mark three times during his college career, with a single-game high of 237 yards in 27 attempts against Wake Forest... selected as the first player overall by the New Orleans Saints in the 1981 NFL draft... named The Sporting News NFL Rookie of the Year in 1981 after leading the league in rushing with 1,674 yards... rushed for over 1,000 yards in four of his seven NFL seasons... played for the 1988 Super Bowl champion Redskins.

# MAX RUNAGER (2013) Football • 1974, 1976-78

Was an outstanding punter in the late 1970s and was voted to Carolina's all-time team in 1992... punted in the NFL from 1979-89 for the Eagles, 49ers and

Browns... punted for two Super Bowl teams, the 1980 Eagles and the 1984 49ers.

# RICK SANFORD (2002) Football • 1975-78

The school's first first-round NFL draft pick... played for the New England Patriots from 1979-84... also played with the Seattle Seahawks in 1985... named to *The Sporting News* All-America Team in 1978 after leading the squad with four interceptions.

# JOHN SAUNDERS (2010) Football • 1957-59

Considered one of the top fullbacks in school history... earned All-ACC honors... awarded the Jacobs Blocking Trophy for the ACC as a junior... led the ACC in rushing in 1958... selected to play in the 1959 North-South Shrine Game.

# WILLIE SCOTT (2006) Football • 1977-80

Tight end who is a member of the modern era all-time team... lettered four years under Coach Jim Carlen... played professionally for the Kansas City Chiefs from 1981-86.

# JAMES SEAWRIGHT (2003) Football • 1981-84

Earned Associated Press and Football Writers All-America first-team honors and was a second-team selection by United Press International and Football News in 1984... played linebacker and recorded 369 career tackles, including 133 as a senior... was leading defensive player on 10-2 "Fire Ants and Black Magic" team of 1984.

# STERLING SHARPE (2000) Football • 1983, 1985-87

Finished his standout career with 169 career catches for 2,497 yards and 17 touchdowns... had his best season with 74 catches for 1,106 yards and10 TDs in 1986... caught a pass in 34 consecutive games... had school-record 104-yard kickoff return against Duke in 1985, the longest play of any kind in Carolina history... two-time All-American (1986 & '87)... all-Pro with Green Bay Packers in NFL (1988-94) until injury ended his playing career.

# CONNOR SHAW (2021) Football • 2010-13

Led the Gamecocks to three-consecutive 11-win seasons from 2011-13, the greatest run in school history... the Gamecock signal-caller posted a perfect 17-0 record at Williams-Brice Stadium during his career and owns the most wins by a quarterback in school history with 27... is also the school's all-time record holder in career completion percentage and is second in passing touchdowns.

# LARRY SMITH (1979) Football • 1949-51

Tabbed All-Southern Conference in 1951 as a center... played in the 1951 Blue-Gray Classic... lettered in 1949-50-51... played pro ball with the NFL Chicago Bears (1952) and Green Bay Packers (1953) and the Canadian Football League Montreal Alouettes (1954) and the Hamilton Tiger-Cats (1955).

# LOU SOSSAMON (1968) Football • 1940-42

Named second-team All-America (1942) by the Associated Press... played center for Coach Rex Enright... was All-Southern Conference in 1941 and 1942... played in the 1942 Blue-Gray Classic... played pro ball with the New York Yankees of the AAFC (1946-48)... is a former member of the USC Board of Trustees and publisher of *The Gaffney Ledger* newspaper.

# BISHOP STRICKLAND (1975) Football • 1947-50

Played in the 1951 Senior Bowl and the 1950 North-South Shrine Bowl... lettered from 1947-50... played for the 1951 San Francisco 49ers.

# TOMMY SUGGS (1989) Football • 1968-70

Standout quarterback... established numerous passing and total offense records during his career... led the Gamecocks to the 1969 ACC championship and Peach Bowl berth... shares the school record for most touchdown passes in one game (5)... completed 355-of-672 passes for 4,916 yards and 34 touchdowns... all of those marks were once records... named USC's Most Valuable Player in 1970... was named the Outstanding Player in the 1970 Blue-Gray All-Star game... threw for 200 or more yards eight times during his career... as a quarterback, he never lost to Clemson during his career.

# STEVE TANEYHILL (2006) Football • 1992-95

Flamboyant quarterback who passed for almost 9,000 career yards and 62 touchdowns while completing 60 percent of his passes as a Gamecock... named to the Freshman All-America squad by *Football News* in 1992... also was the SEC Offensive Freshman of the Year... led USC to its first bowl win in school history – the 1995 Carquest Bowl over West Virginia – and was named MVP of the game... his trademark long hair and swagger gave him a unique presence on the field.

# ALFRED H. VON KOLNITZ (1967) Baseball/Football • 1911-13

Earned four letters, two each in football (1911-12) and baseball (1912-13)... nick-name was "Fritz"... played pro baseball for the Cincinnati Reds from 1914-16.

# STEVE WADIAK (1967) Football • 1948-51

Second-team All-America as a running back in 1951, as named by the Helms Foundation and Paul Williamson... was All-Southern Conference in 1950 and 1951... played in the 1952 Senior Bowl and the 1951 Blue-Gray Classic... holds the school record for the longest run from scrimmage (96 yards vs. George Washington, 1950)... ranks fourth on the South Carolina career rushing list with 2,878 yards... his number 37 was retired.

# J.R. WILBURN (2004) Football • 1963-65

All-ACC performer in track and football in the mid-1960s... lettered in football 1963-65... went on to play pro football with the Pittsburgh Steelers.

# DEL WILKES (2022) Football • 1980--84

Offensive lineman who was named to four All-America teams in 1984 (Kodak Coaches, Walter Camp, AP and UPI (2nd team) while also being named All-South Independent and winning the Jacobs Blocking Trophy as the top blocker in the state... a co-captain of the squad, he was named MVP as a senior and selected to the modern era all-time USC team in 1993... went on to a career in professional wresting as "The Patriot".

# CLARENCE WILLIAMS (2008) Football • 1975-76

Rushed for 2,311 career yards, including eight 100-yard games, during his two years at USC... was a member of the Gamecocks' "Hall of Fame" backfield of 1975, joining Kevin Long and Jeff Grantz... played professionally for the San Diego Chargers and Washington Redskins from 1977-83.

# ROGER "RED" WILSON (1998) Football • 1946-49

Played offense and defense... all-state team four years straight, one of two to achieve this feat in the state's history... named honorary captain 1947 and 1948... honorable mention AP All-American twice... drafted by the Green Bay Packers in 1949... lettered in base-ball and made all-conference team in 1948... also lettered in track, throwing the javelin and shot and was a part of the state championship track team.

# BILL WOHRMAN (1998) Football • 1952-54


Only player in Carolina history to win four Jacobs Blocking trophies... football co-captain in 1954 and was also named Most Valuable Player... named All-ACC in 1954... played pro football with the Cleveland Browns and the New York Titans... lettered in baseball from 1953-55 at centerfield and third base.

# HARRY WOLF (2019) Multi-Sport • 1925-28

One of the more incredible athletes to ever attend the university, Wolf was a starred in the late 1920s... won the conference heavyweight boxing championship, was a member of the football and basketball teams and competed in the weight throws in track & field where he was the Southern Conference shot put champion.

# FRED ZEIGLER (1995) Football • 1967-69

Finished his career as the all-time leader in receptions (146) and yards (1,876)... caught a pass in 29-straight games, a record that lasted until 1987... was a two-time All-ACC pick... in his last home game, caught nine passes for 122 yards in a 27-13 win over Clemson.






	1 /	4045
<b>South Carolina Bowl Scoreboa</b>	rd (°	10-15)
South Carollia Bowl ScoreBoa	ıu (	TO TO!

	South Calonna bowl Scoleboard (10-13)									
Date	Bowl	Site	Opponent	Result	Score	Attend.	Head Coach	Record	Notes	
Jan. 01, 1946	Gator	Jacksonville	Wake Forest	Lost	14-26	7,362	Johnnie McMillan	2-4-3	First bowl appearance	
Dec. 30, 1969	Peach	Atlanta	West Virginia	Lost	3-14	48,452	Paul Dietzel	7-4	ACC Champion	
Dec. 20, 1975	Tangerine	Orlando	Miami (Ohio)	Lost	7-20	20,247	Jim Carlen	7-5	Carlen's first team	
Dec. 28, 1979	Hall of Fame	Birmingham	Missouri	Lost	14-24	62,785	Jim Carlen	8-4	First eight-win season	
Dec. 29, 1980	Gator	Jacksonville	Pittsburgh	Lost	9-37	72,287	Jim Carlen	8-4	Rogers wins Heisman	
Dec. 28, 1984	Gator	Jacksonville	Oklahoma State	Lost	14-21	82,138	Joe Morrison	10-2	Fire Ants & Black Magic	
Dec. 31, 1987	Gator	Jacksonville	LSU	Lost	13-30	82,119	Joe Morrison	8-4	Black Magic returns	
Dec. 28, 1988	Liberty	Memphis	Indiana	Lost	10-34	39,210	Joe Morrison	8-4	Started season 6-0	
Jan. 02, 1995	Carquest	Miami	West Virginia	Won	24-21	50,833	Brad Scott	7-5	First bowl win	
Jan. 01, 2001	Outback	Tampa	Ohio State	Won	24-7	65,229	Lou Holtz	8-4	SEC's biggest turnaround	
Jan. 01, 2002	Outback	Tampa	Ohio State	Won	31-28	66,249	Lou Holtz	9-3	Back-to-back Outback Bowl wins	
Dec. 30, 2005	Independence	Shreveport	Missouri	Lost	31-38	41,332	Steve Spurrier	7-5	Spurrier's first team	
Dec. 29, 2006	Liberty	Memphis	Houston	Won	44-36	56,103	Steve Spurrier	8-5	Highest scoring bowl game to date	
Jan. 01, 2009	Outback	Tampa	lowa	Lost	10-31	55,117	Steve Spurrier	7-6	Return to New Year's Day bowl	
Jan. 02, 2010	Papajohns.com	Birmingham	Connecticut	Lost	7-20	45,254	Steve Spurrier	7-6	First coach to four bowl games	
Dec. 31, 2010	Chick-fil-A	Atlanta	Florida State	Lost	17-26	72,217	Steve Spurrier	9-5	SEC Eastern Division Champs	
Jan. 02, 2012	Capital One	Orlando	Nebraska	Won	30-13	61,351	Steve Spurrier	11-2	Most wins in school history	
Jan. 01, 2013	Outback	Tampa	Michigan	Won	33-28	54,527	Steve Spurrier	11-2	Back-to-back 11-win seasons	
Jan. 01, 2014	Capital One	Orlando	Wisconsin	Won	34-24	56,629	Steve Spurrier	11-2	Highest final ranking in history	
Dec. 27, 2014	Independence	Shreveport	Miami (Fla.)	Won	24-21	38,242	Steve Spurrier	7-6	Seventh-straight winning season	
Dec. 29, 2016	Birmingham	Birmingham	USF	Lost	39-46 OT	31,229	Will Muschamp	6-7	First overtime bowl game	
Jan. 01, 2018	Outback	Tampa	Michigan	Won	26-19	45,687	Will Muschamp	9-4	Overcame 16-point deficit	
Dec. 29, 2018	Belk	Charlotte	Virginia	Lost	0-28	48,263	Will Muschamp	7-6	Blanked for 1st time since 2006	
Dec. 26, 2020	Gasparilla	Tampa	UAB	DNP	-	-	Mike Bobo (Interim	) 2-8	Cancelled due to COVID-19	
Dec. 30, 2021	Duke's Mayo	Charlotte	North Carolina	Won	38-21	45,520	Shane Beamer	7-6	Joyner makes 1st start at QB	
Dec. 30, 2022	Gator	Jacksonville	Notre Dame	Lost	38-45	67,383	Shane Beamer	8-5	SC returns two INTs for TDs	

# **South Carolina Bowl MVPs**

1995 Carquest- Steve Taneyhill 2001 Outback - Ryan Brewer 2002 Outback - Phil Petty 2006 Liberty - Blake Mitchell 2012 Capital One - Alshon Jeffery 2013 Outback - Ace Sanders 2014 Capital One - Connor Shaw 2014 Independence -Pharoh Cooper/Skai Moore

Pharoh Cooper/Skai Moore 2018 Outback - Jake Bentley 2021 Duke's Mayo - Dakereon Joyner



**Ryan Brewer** 



**Ace Sanders** 



**Connor Shaw** 



**Pharoh Cooper** 



**Jake Bentley** 



**Dakereon Joyner** 



#### South Carolina Team Bowl Records

		Most Points Scored
1. 2. 3.	44 39 38 38	vs Houston (2006 Liberty) vs USF (2016 Birmingham) vs North Carolina (2021 Duke's Mayo) vs Notre Dame (2022 Gator)
		Most First Downs
1.	27 27	vs USF (2016 Birmingham) vs North Carolina (2021 Duke's Mayo)
3	25	vs Houston (2006 Liberty)

	Most Rushing Attempts
51	vs Ohio State (2001 Outback)
51	vs North Carolina (2021 Duke's Mayo)
47	vs Missouri (1979 Hall of Fame)
	Most Yards Rushing

1.	301	vs North Carolina (2021 Duke's N
2.	218	vs Ohio State (2001 Outback)
3.	189	vs Houston (2006 Liberty)

#### **Most Pass Attempts**

1.	50	vs Iowa (2009 Outback)
2.	49	vs Notre Dame (2022 Gator)

#### 3. 47 vs LSU (1987 Gator)

		MOST Pass Completions
1.	32	vs USF (2016 Birmingham)
2.	31	vs Notre Dame (2022 Gator)
3	28	vs I SII (1987 Gator)

#### Most Interceptions Thrown

1. vs LSU (1987 Gator) 2. 3 Five times

1.

3.

#### **Most Yards Passing**

1.	390	vs USF (2016 Birmingham)
2.	323	vs Houston (2006 Liberty)
3.	321	vs Wisconsin (2014 Capital One)

#### **Most Touchdown Passes**

4	vs Houston (2006 Liberty)
4	vs Michigan (2013 Outback)
4	vs Wisconsin (2014 Capital Or

#### Most Plays

- 84 vs LSU (1987 Gator) 1.
- vs LSU (1987 Gator) 2.
- 3. 77 vs USF (2016 Birmingham) vs. West Virginia (1995 Carquest) 77

#### **Most Yards Total Offense**

- 1. 543 vs North Carolina (2021 Duke's Mayo)
- 2. 512 vs Houston (2006 Liberty)
- 3. 481 vs USF (2016 Birmingham)

#### **Most Penalties**

- 1. 10 vs. Iowa (2009 Outback)
- vs Houston (2006 Liberty) 2.
- 3. 8 vs Ohio State (2002 Outback)
  - 8 vs Notre Dame (2022 Gator)

#### **Most Yards Penalized**

- 100 vs Iowa (2009 Outback) 1
- 2. 93 vs Houston (2006 Liberty)
- 3. 73 vs Notre Dame (2022 Gator)

#### Opponent Team Bowl Records

#### **Most Points Scored**

USF (2016 Birmingham) 46 2 45 Notre Dame (2022 Gator) 3. 38 Missouri (2005 Independence)

#### **Most First Downs**

- 1. 28 Virginia (2018 Belk)
- Houston (2006 Liberty) 2. 27 3. Notre Dame (2022 Gator) 27

#### **Most Rushing Attempts**

- 1. 79 West Virginia (1969 Peach) 2. Miami (Ohio) (1975 Tangerine) 60
- 3. 52 Missouri (1979 Hall of Fame)

#### **Most Yards Rushing**

- 378 Wake Forest (1946 Gator) 1.
- 2. 356 West Virginia (1969 Peach)
- 3. 293 Wisconsin (2014 Capital One)

#### **Most Pass Attempts**

- 1. 45 Michigan (2018 Outback)
- 2. 43 Missouri (2005 Independence)
  - Oklahoma State (1984 Gator) 42

#### **Most Pass Completions**

- 1. 27 Houston (2006 Liberty)
- 2. 25 Michigan (2013 Outback)
  - 25 Oklahoma State (1984 Gator)

#### Most Interceptions Thrown

- Wisconsin (2014 Capital One) 1. 3
  - Pittsburgh (1980 Gator)
  - 3 Notre Dame (2022 Gator)

#### **Most Yards Passing**

- 392 1. Houston (2006 Liberty)
- 2. 341 Michigan (2013 Outback) 3.
- 324 Ohio State 2002 Outback)

#### **Most Touchdown Passes**

1. 3 Five times, Last: Notre Dame (2022 Gator)

#### **Most Plays**

- 1. Oklahoma State (1984 Gator) 85
- 2 83 Missouri (2005 Independence)
- 3. 80 USF (2016 Birmingham)
  - 80 Notre Dame (2022 Gator)

#### **Most Yards Total Offense**

- 575 1. Indiana (1988 Liberty)
- 2. 558 Notre Dame (2022 Gator)
- 3. 527 Houston (2006 Liberty)

#### **Most Penalties**

- 1. 11 Pittsburgh (1980 Gator)
- 2. 10 LSU (1987 Gator)
  - 10 Nebraska (2012 Capital One)

#### **Most Yards Penalized**

- 1. 107 LSU (1987 Gator)
- 2. 87 Missouri (2005 Independence)
- 3. 73 Pittsburgh (1980 Gator)

#### **South Carolina Individual Bowl Records**

Rushes: 31, Kevin Harris vs North Carolina (2021 Duke's Mayo) Yards Rushing: 182, Kevin Harris vs North Carolina (2021 Duke's Mayo) Longest Run: 64, Connor Shaw vs Michigan (2013 Outback) Passes Attempted: 47, Todd Ellis vs LSU (1987 Gator)

Passes Completed: 32, Jake Bentley vs USF (2016 Birmingham) Yards Passing: 390, Jake Bentley vs USF (2016 Birmingham)

Touchdowns: 3, Ryan Brewer vs Ohio State (2001 Outback)

Points: 18, Ryan Brewer vs Ohio State (2001 Outback) Touchdowns Passing: 4, Blake Mitchell vs Houston (2006 Liberty) **TDs Accounted For:** 5, Connor Shaw vs Wisconsin (2014 Capital One)

**Longest Pass Completion**: 78, twice: Connor Shaw to Alshon Jeffery vs Nebraska (2012 Capital One); Dylan Thompson to Pharoh Cooper vs Miami (2014 Independence)

Pass Receptions: 14, Deebo Samuel vs USF (2016 Birmingham) Yards Receiving: 191, Sidney Rice vs Missouri (2005 Independence) Yards Total Offense: 381, Jake Bentley vs USF (2016 Birmingham) Punts: 9, Rodney Price vs Indiana (1988 Liberty)

Punting Yards: 338, Rodney Price vs Indiana (1988 Liberty)

**Punting Average**: 47.7, Tyeler Dean vs Ohio State (2002 Outback) Longest Punt: 70, Tyeler Dean vs Ohio State (2002 Outback)

Interceptions: 2, twice: Deandre' Eiland vs Ohio State (2001 Outback); Skai Moore vs Wisconsin (2014 Capital One)

Longest INT Return: 100, O'Donnell Fortune vs Notre Dame (2022 Gator) Punt Returns: 3, 4 times, last: Chris Lammons vs Michigan (2018 Outback)

Punt Return Yards: 66, Ace Sanders vs Michigan (2013 Outback)

Longest Punt Return: 63, Ace Sanders vs Michigan (2013 Outback)

Longest Kickoff Return: 62, Shi Smith vs Virginia (2018 Belk) Field Goals: 3, Parker White vs North Carolina (2021 Duke's Mayo)

Longest Field Goal: 49, Collin Mackie vs LSU (1987 Gator)

Longest Scoring Run: 35, Juju McDowell vs North Carolina (2021 Duke's Mayo) Longest Scoring Pass: 78, Dylan Thompson to Pharoh Cooper vs Miami (2014 Independence)

Longest Scoring Play: 100-yard interception return, O'Donnell Fortune vs Notre Dame (2022 Gator)



#### **2022 TAXSLAYER GATOR BOWL**

#### Notre Dame 45, Carolina 38



December 30, 2022 TIAA Bank Field Jacksonville, Fla. 67,383



JACKSONVILLE, FLA. (AP) — Tyler Buchner accounted for five touchdowns to help offset two interceptions returned for TDs, and No. 19 Notre Dame beat 20th-ranked South Carolina 45-38 in a wild TaxSlayer Gator Bowl.

The highest-scoring game in Gator Bowl history was filled with big plays and memorable moments. But Buchner delivered the knockout blow when he found tight end Mitchell Evans wide open for a 16-yard touchdown on a third-and-7 play with 1:38 remaining.

Buchner, who regained the starting job after Drew Pyne entered the transfer portal following the regular-season finale, threw for 274 yards

and three touchdowns. He also ran for 61 yards and two scores.

But his three interceptions nearly proved too much to overcome.

O'Donnell Fortune returned one of them 100 yards for a touchdown in the fourth quarter, and DQ Smith returned another 47 yards for a score in the first. But Buchner bounced back from both miscues to earn his first victory in three career starts.

Notre Dame (9-4, No. 21 CFP) overcame a 14-point deficit and won despite South Carolina's scoring on the two pick-6s and on special teams. Punter Kai Kroger connected with long-snapper Hunter Rogers for one of the oddest TDs in bowl lore.

Spencer Rattler completed 29 of 44 passes for 246 yards for the Gamecocks (8-5, No. 19 CFP), with an interception and two touchdowns to Xavier Legette.

South Carolina was missing a number of key starters, including running back MarShawn Lloyd, versatile tight end Jaheim Bell, tight end Austin Stogner, defensive lineman Zacch Pickens, safety Devonni Reed, cornerbacks Cam Smith and Darius Rush, and receivers Josh Vann and Jalen Brooks.

Notre Dame played without All-American tight end Michael Mayer, standout edge rusher Isaiah Foskey, cornerback Cam Hart and defensive lineman Jayson Ademilola.

Notre Dame	7	10	14	14	45
South Carolina	21	3	7	7	38

	SCORING SUMMARY	
1st 11:48 SC	Legette 13-yard pass from Rattler (Jeter kick) (10-75-3:12)	7-0
1st 5:54 ND	Buchner 15-yard run (Grupe kick) (10-50-3:37)	7-7
1st 2:27 SC	Rogers 23-yard pass from Kroeger (Jeter kick) (9-75-3:27)	14-7
1st 0:44 SC	Smith 47-yard interception return (Jeter kick)	21-7
2nd 8:36 ND	Grupe 37-yard field goal (12-56-7:08)	21-10
2nd 5:18 SC	Jeter 45-yard field goal (10-48-3:18)	24-10
2nd 5:06 ND	Diggs 75-yard pass from Buchner (Grupe kick) (1-75-0:12)	24-17
3rd 10:28 ND	Buchner 11-yard run (Grupe kick) (5-68-2:21)	24-24
3rd 8:31 SC	Legette 42-yard pass from Rattler (Jeter kick) (5-67-1:48)	31-24
3rd 0:31 ND	Lenzy 44-yard pass from Buchner (Grupe kick) (1-44-0:08)	31-31
4th 12:41 ND	Diggs 39-yard run (Grupe kick) (7-73-2:13)	31-38
4th 7:42 SC	Fortune 100-yard interception return (Jeter kick)	38-38
4th 1:38 ND	Evans 16-yard pass from Buchner (Grupe kick) (12-80-6:01)	38-45

TEAM STATISTICS							
ND SC							
<u>First Downs</u>	27	20					
Rushing	14	5					
Passing	13	13					
Penalty	0	2					
Net Yards Rushing	264	75					
Rushing Attempts	46	22					
Net Yards Passing	294	287					
CmpAttInt.	19-34-3	31-49-1					
Total Offense Yards	558	362					
Total Offense Plays	80	71					
Fumbles: NoLost	0-0	1-1					
Penalties: NoYards	4-40	8-73					
Punts-Yards	4-200	6-240					
Avg. Yards Per Punt	50.0	40.0					
Punt Returns: NoYards	1-7	2-7					
Kickoff Returns: NoYards	1-18	2-52					
Interceptions: NoYards	1-0	3-142					
Possession Time	36:39	23:21					
Third Down Conversions	11-19	5-15					
Fourth Down Conversions	1-1	1-2					
Red Zone Scores-Chances	4-5	1-1					
Sacks By: NoYards	3-6	2-21					
PAT Kicks	6-6	5-5					
<u>Field Goals</u>	1-1	1-1					

#### INDIVIDUAL STATISTICS

**RUSHING: ND:** Estime 14-95; Diggs 13-89; Buchner 12-61; Tyree 5-21; Team 2-(-2). **SC**: Rattler 7-37; McDowell 6-28; Beal-Smith 3-8; Joyner 1-8; Brown 1-2; Amos 1-(-2); Wells Jr. 1-(-2); Legette 2-(-4).

**PASSING: ND:** Buchner 18-33-3-274; Sherwood 1-1-0-20. **SC**: Rattler 29-46-1-246; Joyner 1-1-0-18; Kroeger 1-1-0-23; Team 0-1-0-0.

**RECEIVING: ND:** Thomas 5-67; Lenzy 4-89; Tyree 4-10; Evans 3-39; Diggs 2-81; Estime 1-8. **SC**: Legette 7-78; Adkins 5-78; Wells Jr. 5-30; Brown 4-22; Joyner 3-35; McDowell 3-13; Beal-Smith 2-7; Rogers 1-23; Blake 1-1.

PUNT RETURNS: ND: Salerno 1-7. SC: Brown 2-7.

KICKOFF RETURNS: ND: Tyree 1-18. SC: Legette 2-52.


**INTERCEPTION RETURNS: ND:** Morrison 1-0. **SC**: Fortune 1-100; Smith 1-47; Barrett 1-(-5).

**TACKLE LEADERS: ND:** Bertrand 8; Bracy 8; Kiser 6; Henderson 6. **SC**: Greene 12; Webb 8, Johnson 8, Emmanwori 7.



#### **2021 DUKE'S MAYO BOWL**

#### Carolina 38, North Carolina 21



CHARLOTTE, N.C. (AP) — South Carolina coach Shane Beamer had a bucket of mayonnaise dumped over his head Thursday, putting a memorable and messy finish on the Gamecocks' 38-21 victory over North Carolina in the Duke's Mayo Bowl.

Jaheim Bell had five catches for 159 yards and two touchdowns for South Carolina (7-6), which rebounded nicely after it lost 30-0 to Clemson in its regular-season finale on Nov. 27. Kevin Harris added 169 yards rushing and a score, helping secure the mayo bath for Beamer.

Bell came into the game with 338

yards receiving and three TDs during the regular season, but figured prominently into the game plan early on.

The sophomore tight end got free for a 69-yard touchdown reception from wide receiver-turned-quarterback Dakereon Joyner and hauled in a 66-yard TD catch from former graduate assistant coach Zeb Noland on South Carolina's first two possessions.

Juju McDowell added a 35-yard TD run in the second quarter as South Carolina averaged 11.6 yards per play while opening a 25-13 lead in the first half.

Sam Howell threw for 205 yards and a touchdown for the Tar Heels (6-7), and reserve running back British Brooks had a bowl record 63-yard touchdown run for the Tar Heels.

South Carolina rotated Joyner and Noland under center, and both were effective.

Joyner came into the game having attempted only one pass this season and 31 in his college career.

But the element of surprise proved effective on the Gamecocks' first possession, when Joyner hit the 6-foot-3, 232-pound Bell in stride down the middle of the field.

Joyner finished 9-of-9 passing for 160 yards and also ran for 64 yards. Noland was 3-of-6 passing for 82 yards as the Gamecocks went nearly three quarters before their first incomplete pass.

Howell, a projected first-round pick in the NFL draft, made several impressive throws with his strong, accurate arm. But the junior quarterback spent most of the game under heavy duress playing behind an offensive line that struggled most of the season.

The Tar Heels cut the lead to 11 midway through the third quarter on a double-reverse flea flicker, with Howell finding a wide-open Garrett Walston for a 37-yard touchdown.

But South's Carolina's offense proved too much for a porous North Carolina defense as the Gamecocks racked up 543 yards on offense.

#### **GAME CHANGER**

Dakereon Joyner found Jaheim Bell on Carolina's first possession for a 69-yard touchdown pass with 10:15 left in the first quarter, giving the Gamecocks a lead it would not relinquish. Joyner was a perfect 9-for-9 passing and earned MVP honors while Bell had a career high 159 yards on five receptions.

#### KEY STAT

543 – Carolina had a season and bowl game high 543 yards of total offense in the win, 301 on the ground and 242 in the air. The previous Gamecock high in a bowl game was 512 vs. Houston in the 2006 Liberty Bowl.

North Carolina	0	13	8	0	21
South Carolina	18	7	7	6	38

**SCORING SUMMARY** 

1st	10:15	SC	Bell 69-yard pass from Joyner (P. White kick) (3-93-1:46)	7-0
1st	7:45	SC	Bell 66-yard pass from Noland (Muse pass from Kroeger) (3-78-1:2	24) 15-0
1st	0:27	SC	P. White 30-yard field goal (9-54-5:14)	18-0
2nd	13:11	UNC	Brooks 63-yard run (Atkins kick) (6-75-2:16)	18-7
2nd	5:44	UNC	Atkins 40-yard field goal (8-50-3:30)	18-10
2nd	2:27	SC	McDowell 35-yard run (P. White kick) (6-75-3:17)	25-10
2nd	0:44	UNC	Atkins 36-yard field goal (8-56-1:43)	25-13
3rd	9:53	SC	Harris 1-yard run (P. White kick) (9-75-5:07)	32-13
3rd	7:24	UNC	Walston 37-yard pass from Howell (Chandler run) (6-75-2:29)	32-21
4th	7:44	SC	P. White 22-yard field goal (11-77-6:20)	35-21
4th	0:50	SC	P. White 33-yard field goal (10-61-5:02)	38-21

TEAM STATISTICS							
UNC	SC						
14	27						
5	17						
9	9						
0	1						
128	301						
29	51						
205	242						
12-21-0	12-15-0						
333	543						
50	66						
1-0	1-0						
4-37	4-20						
5-233	2-83						
46.6	41.5						
0-0	1-(-7)						
1-16	0-0						
0-0	0-0						
20:58	39:02						
1-10	6-11						
1-1	0-0						
2-2	4-4						
2-18	4-34						
1-1	3-3						
2-2	3-3						
	UNC  14  5  9  0  128  29  205  12-21-0  333  50  1-0  4-37  5-233  46.6  0-0  1-16  0-0  20:58  1-10  1-1  2-2  2-18  1-1						

#### **INDIVIDUAL STATISTICS**

**RUSHING: UNC:** Brooks 5-72; Chandler 9-29; Maye 2-24; Howell 13-3. **SC**: Harris 31-182; Joyner 10-64; McDowell 5-52; Bell 3-21; Noland 1-(-9); Blake 1-(-9).

**PASSING: UNC:** Howell 12-20-0-205; Maye 0-1-0-0. **SC**: Joyner 9-9-0, 160; Noland 3-6-0-82.

**RECEIVING: UNC:** Green 4-73; Downs 3-62; Nesbit 2-29; Walston 1-37; Gosnell 1-3; Chandler 1-1. **SC**: Bell 5-159; A. Brown 4-61; McDowell 1-8; Legette 1-7; Jenkins 1-7.

PUNT RETURNS: UNC: None. SC: Vann 1-(-7).

KICKOFF RETURNS: UNC: Hood 1-16. SC: None.

INTERCEPTION RETURNS: UNC: None. SC: None.



#### **2018 BELK BOWL**

#### Virginia 28, Carolina 0



December 29, 2018 Bank of America Stadium Charlotte, N.C. 48.263

n 35

CHARLOTTE, N.C. (AP) — Bryce Perkins threw three touchdown passes to Olamide Zaccheaus, Virginia's defense dominated and the Cavaliers beat South Carolina 28-0 in the Belk Bowl on Saturday for their first bowl win since 2005.

Perkins completed 22 of 31 passes for 208 yards and ran for 81 yards as the Cavaliers (8-5) ended the ACC's longest bowl drought. Zaccheaus, named the game's Most Outstanding Player, had 12 catches for 100 yards. Jordan Ellis ran for 106 yards and a touch-



down, helping Virginia hold the ball for more than 42 minutes.

The Gamecocks were shut out for the first time since 2006, when they lost 18-0 to Georgia.

The Cavaliers' 14th-ranked pass defense put the clamps on a hot South Carolina offense that had averaged 38.2 points per game over the past five games. Jake Bentley had thrown for 16 touchdowns during that span, including a 510-yard, five-TD performance against No. 2 Clemson, but struggled without wide receiver Deebo Samuel, who elected to bypass the bowl game to begin preparing for the NFL draft.

Bentley was limited to 218 yards on 17-of-39 passing and was intercepted twice. South Carolina was 2 of 13 on third down conversions and 2 of 5 on fourth downs.

The Cavaliers controlled the ball for more than 20 minutes of the first half and built a 14-0 lead at halftime. Perkins found Zaccheaus on a fourth-and-2 in the back of the end zone for a 6-yard score, and Jordan Ellis added a 9-yard touchdown run to make it 14-0.

Perkins found Zaccheaus twice in the second half for TDs of 10 and 12 yards.

#### **GAME CHANGER**

South Carolina had 261 yards of total offense, including 218 passing yards, but only had 12 first downs and were a combined 4-for-18 on third and fourth downs. Shi Smith had six catches for 76 yards to lead the Carolina receivers.

#### **KEY STAT**

42:35 — Virginia held the ball for 42:35 as the Cavaliers had 413 yards of total offense and four scores. Virginia had four drives of five-minutes plus in the contest.

South Carolina	0	0	0	0	0
Virginia	7	7	7	7	28

1st	3:30	UVA	Zaccheaus 6-yard pass from Perkins (Delaney kick) (13-77-6:31)	0-7
2nd	0:42	UVA	Ellis 9-yard run (Delaney kick) (14-90-8:10)	0-14
3rd	7:14	UVA	Zaccheaus 10-yard pass from Perkins (Delaney kick) (8-39-4:25)	0-21
4th	6.54	Ι Ι\/Δ	7accheaus 12-vard pass from Perkins (Delaney kick) (8-64-5:00)	0-28

SCORING SUMMARY

TEAM STATISTICS					
	SC	UVA			
<u>First Downs</u>	12	28			
Rushing	2	14			
Passing	10	13			
Penalty	0	1			
Net Yards Rushing	33	205			
Rushing Attempts	20	48			
Net Yards Passing	218	208			
CmpAttInt.	17-39-2	22-31-0			
<u>Total Offense Yards</u>	251	413			
Total Offense Plays	59	79			
Fumbles: NoLost	1-0	1-1			
Penalties: NoYards	5-35	3-30			
<u>Punts-Yards</u>	5-226	4-153			
Avg. Yards Per Punt	45.2	38.2			
Punt Returns: NoYards	0-0	3-31			
Kickoff Returns: NoYards	1-62	0-0			
Interceptions: NoYards	0-0	2-60			
Possession Time	17:25	42:35			
Third Down Conversions	3-13	11-17			
Fourth Down Conversions	1-4	1-1			
Red Zone Scores-Chances	0-1	4-5			
Sacks By: NoYards	2-5	3-27			
PAT Kicks	0-0	4-4			
Field Goals	0-1	0-1			

#### INDIVIDUAL STATISTICS

**RUSHING: SC:** Dowdle 6-21; Denson 3-15; T. Williams 4-9; Bentley 7-(-12). **UVA:** Ellis 26-106; Perkins 15-81; Kier 5-12; Zaccheaus 1-10; Kelly 1-(-4).

**PASSING: SC:** Bentley 17-39-2-218. **UVA:** Perkins 22-31-0-208.

**RECEIVING: SC:** S. Smith 6-76; Crosby 3-48; Edwards 3-37; Denson 2-35; Dawkins 1-13; Dowdle 1-6; August 1-3. **UVA:** Zaccheaus 12-100; Dubois 5-57; Hogg 1-18; Butts 1-12; Sharp 1-10; Reed 1-10; Ellis 1-1.

PUNT RETURNS: SC: None. UVA: Kemp 3-31.

KICKOFF RETURNS: SC: S. Smith 1-62. UVA: None.

INTERCEPTION RETURNS: SC: None. UVA: Thornhill 1-54; Harris 1-6.

**TACKLES LEADERS: SC:** Brunson 12; Horn 6; Staley 6; Gipson 6; Greeene 6. **UVA:** Mack 8, Thornhill 6, Snyder 5.



#### **2018 OUTBACK BOWL**

#### Carolina 26, Michigan 19


January 1, 2018 Raymond James Stadium Tampa, Fla. 45.687

TAMPA, FLA. — Will Muschamp envisions championships in South Carolina's future.

Lots of them.

"We don't have all the trophies and the tradition and history but we have some grit," the coach said after the Gamecocks rallied from a 16-point second-half deficit to beat Michigan 26-19 in Monday's Outback Bowl.

Jake Bentley threw for 239 yards and two touchdowns Monday to pace the win, which gave the Gamecocks (9-4) at least nine wins in a season for just the seventh time.



Bentley shrugged off a slow start to toss scoring passes of 21 yards to Bryan Edwards and 53 yards to Shi Smith, the latter giving his team a 23-19 lead early in the fourth quarter.

The sophomore said once the Gamecocks began to have some success, the offense's confidence grew.

"It's just we started to execute well. The excitement, I think, is contagious to the whole team," Bentley, voted the game's most valuable player, said. "You see where we went from there."

Michigan (8-5) finished with its first three-game losing streak under coach Jim Harbaugh. The Wolverines turned the ball over five times after halftime, including an end zone interception that denied them an opportunity to regain the lead with just under eight minutes to go.

Bentley was 19 of 32 passing with one interception. Rico Dowdle, playing for first time since breaking his leg against Tennessee on Oct. 14, began South Carolina's comeback from a 19-3 deficit with a 17yard TD run.

Brandon Peters had a tough day for Michigan, completing 20 of 44 passes for 186 yards and two interceptions. His second pick, with 1:05 remaining, sealed South Carolina's second Outback Bowl victory over the Wolverines in five years.

Quinn Nordin accounted for most of Michigan's scoring, kicking field goals of 35, 26, 45 and 48 yards. Fullback Ben Mason scored on a 1-yard run in helping Michigan build its 16-point lead.

#### **GAME CHANGER**

South Carolina recovered one of its five forced turnovers with 57 seconds left in third quarter and struck on the next play with a 21yard pass from Jake Bentley to Bryan Edwards, cutting Michigan's lead to 19-16. After the Gamecock defense forced Michigan to punt, Bentley found Shi Smith for a 53-yard touchdown pass to give South Carolina the lead for good.

#### **KEY STAT**

23 — South Carolina scored 23 straight points in the second half to give the Gamecocks the 26-19 win. Carolina was down 19-3 with 5:42 left in the third quarter but went on a six-play 77-yard drive that ended with a 17-yard run from Rico Dowdle with 2:25 left in the quarter. South Carolina took the lead for good on a 53-yard touchdown pass from Jake Bentley to Shi Smith with 11:33 left in the game.

Michigan	6	3	10	0	19
South Carolina	0	3	13	10	26

			SCORING SUMMARY	
1st	3:42	UM	Nordin 35-yard field goal (8-29-3:37)	0-3
1st	0:09	UM	Nordin 26-yard field goal (6-23-2:!6)	0-6
2nd	8:45	SC	White 44-yard field goal (5-45-1:36)	3-6
2nd	0:00	UM	Nordin 45-yard field goal (8-33-1:18)	3-9
3rd	9:56	UM	Mason 1-yard run (Nordin kick) (7-72-3:34)	3-16
3rd	5:42	UM	Nordin 48-yard field goal (4-2-1:10)	3-19
3rd	2:25	SC	Dowdle 17-yard run (Bentley pass failed) (6-77-3:17)	9-19
3rd	0:51	SC	Edwards 21-yard pass from Bentley (White kick) (1-21-0:06)	16-19
4th	11:33	SC	S. Smith 53-yard pass from Bentley (White kick) (6-81-2:12)	23-19
4th	3:47	SC	White 22-yard field goal (4-9-1:56)	26-19

TEAM STATISTICS						
	MICH	SC				
First Downs	17	13				
Rushing	3	2				
Passing	11	10				
Penalty	3	1				
Net Yards Rushing	74	61				
Rushing Attempts	33	26				
Net Yards Passing	203	239				
CmpAttInt.	21-45-2	19-32-1				
<u>Total Offense Yards</u>	277	300				
Total Offense Plays	78	58				
Fumbles: NoLost	3-3	2-2				
Penalties: NoYards	6-40	7-68				
<u>Punts-Yards</u>	7-244	8-307				
Avg. Yards Per Punt	34.9	38.4				
Punt Returns: NoYards	4-13	3-3				
Kickoff Returns: NoYards	2-34	4-45				
Interceptions: NoYards	1-27	2-2				
Possession Time	34:17	25:43				
Third Down Conversions	2-17	2-14				
Fourth Down Conversions	1-3	0-0				
Red Zone Scores-Chances	3-5	2-2				
Sacks By: NoYards	3-21	2-16				
PAT Kicks	1-1	2-2				
<u>Field Goals</u>	4-4	2-3				

#### **INDIVIDUAL STATISTICS**

RUSHING: MICH: Higdon 17-65; Evans 9-24; Mason 1-1; Peoples-Jones 1-(-5); Peters 5-(-11). **SC:** Dowdle 6-45; Turner 6-14; T. Williams 3-11; Denson 1-4; Bentley 6-(-1); Hurst 2-(-6); Team 2-(-6).

PASSING: MICH: Peters 20-44-2-186; O'Korn 1-1-0-17. SC: Bentley 19-32-1-239.

**RECEIVING: MICH:** Peoples-Jones 6-58; Crawford 5-61; Gentry 2-27; McKeon 2-16; Collins 2-15; Evans 2-11; Higdon 1-11; Schoenle 1-4. SC: Edwards 5-88; Davis 4-23; S. Smith 3-59; Hurst 3-41; Dowdle 3-32; T. Williams 1-(-4).

PUNT RETURNS: MICH: Peoples-Jones 4-13. SC: Lsmmons 3-3.

KICKOFF RETURNS: MICH: Thomas 2-34. SC: S. Smith 3-33; Davis 1-12.

INTERCEPTION RETURNS: MICH: Furbush 1-27. SC: Montac 1-2; King

TACKLE LEADERS: MICH: Hudson 11; McCray 9; Bush 9; Winovich 5. SC: Bruson 13; Lammons 9; Fennell 7; Moore 5; Wonnum 5.



#### **2016 BIRMINGHAM BOWL**

#### USF 46, Carolina 39



December 29, 2016 Legion Field Birmingham, Ala. 31,229



BIRMINGHAM, ALA. — South Carolina (6-7) stormed back from an 18-point deficit to force overtime, but USF (11-2) came through in the end to claim a 46-39 victory in the 2016 Birmingham Bowl from Legion Field.

The Bulls wasted no time in taking the advantage in overtime, as quarterback Quinton Flowers scrambled before finding Elkanah Dillon in the end zone for the decisive score. The Gamecocks benefited from a face mask penalty to keep their OT possession alive, but Mike Love, on 4th-and-6, produced a sack to end the chance and the game in the Bulls' favor.



In the fourth quarter, South Carolina got a critical score with 9:41 to go. On 4th-and-2 from the USF 9, A Bull defender tipped the Jake Bentley pass, but freshman wide receiver Bryan Edwards, diving right behind the tip, brought in the catch at the back of the end zone for a touchdown. That brought the Gamecocks within a score at 39-31.

The Gamecocks drove inside the Bulls' 10 with a chance to tie the game, but cornerback Tajee Fullwood forced a fumble at the two, and Khalid McGee recovered it to end that chance.

The Gamecock defense stepped up and held the Bulls to only a yard and forced their third punt in four possessions. Chris Lammons returned the punt to the USF 2, setting up A.J. Turner's one-yard score. Needing two to tie the game, Bentley hit Hayden Hurst in the back of the end zone to convert and tie things at 39-39. The Gamecock defense held again to force overtime.

In the first quarter, USF got a pair of four-yard runs from its starting quarterback Flowers, the first on a designed draw and the second on a scramble, to take the advantage. The Bulls converted a two-point conversion after the first score, making it 15-0 after the traditional PAT kick after the second run.

The Gamecocks struck fast with a four-play, 81-yard drive that saw freshman quarterback Bentley run for the first 10 yards before throwing the final 71 yards. A completion to sophomore wide receiver Deebo Samuel came before two receptions by Hurst, the final a 25-yard scoring catch.

A fourth-down conversion helped USF send the lead back to 15. Flowers hit D'Ernest Johnson, who rumbled 22 yards to keep the drive going. Three plays later, Flowers completed a one-yard run for his third score of the game.

On the Gamecocks' final drive of the first half, Bentley went 5-for-6, including capping it with a three-yard score to Samuel. But USF answered, as Flowers hit Johnson for a 37-yard TD pass to make it 29-14 at the end of the first half.

South Carolina scored on the first drive of the second half, with Samuel capping the drive with a four-yard run. Freshman running back Rico Dowdle had the biggest gain on the drive, running for 26 yards to get the ball into Bull territory.

The Gamecock defense held the Bulls to a field goal after USF drove inside the Gamecock 5. But on the ensuing South Carolina possession, Fullwood intercepted a pass and returned it 47 yards for a touchdown, putting the Bulls' lead to 39-21.

With 22 seconds left in the third, Gamecock senior Elliott Fry hit a 43-yard field goal to make it 39-24, starting the comeback bid by Carolina.

USF	15	14	10	0	7	46
<b>South Carolina</b>	0	14	10	15	0	39

			SCORING SUMMARY	
1st	10:25	USF	Flowers 4-yard run (Wilcox pass from Kean (7-46-2:26)	0-8
1st	4:26	USF	Flowers 4-yard run (Behr kick) (11-80-4:09)	0-15
2nd :	14:02	SC	Hurst 25-yard pass from Bentley (Fry kick) (4-81-1:14)	7-15
2nd :	10:40	USF	Flowers 1-yard run (Behr kick) (10-77-4:26)	7-22
2nd	1:12	SC	Samuel 3-yard pass from Bentley (Fry kick) (10-73-4:26)	14-22
2nd	0:07	USF	Johnson 37-yard pass from Flowers (Behr kick) (8-68-1:05)	14-29
3rd :	11:55	SC	Samuel 4-yard run (Fry kick) (8-65-3:05)	21-29
3rd	8:07	USF	Behr 21-yard field goal (11-60-3:48)	21-32
3rd	7:06	USF	Fullwood 47-yard interception return (Behr kick)	21-39
3rd	0:22	SC	Fry 43-yard field goal (4-2-1:32)	24-39
4th	9:41	SC	Edwards 9-yard pass from Bentley (Fry kick) (9-77-4:14)	31-39
4th	1:11	SC	Turner 1-yard run (Hurst pass from Bentley) (3-2-1:34)	39-39
OT		USF	Dillon 25-yard pass from Flowers (Behr kick) (1-25)	39-46

TEAM STATISTICS					
	USF	SC			
<u>First Downs</u>	24	27			
Rushing	10	4			
Passing	13	20			
Penalty	1	3			
Net Yards Rushing	208	91			
Rushing Attempts	48	34			
Net Yards Passing	261	390			
CmpAttInt.	23-32-1	32-43-2			
<u>Total Offense Yards</u>	469	481			
Total Offense Plays	80	77			
Fumbles: NoLost	3-1	4-3			
Penalties: NoYards	5-50	3-35			
<u>Punts-Yards</u>	4-166	2-88			
Avg. Yards Per Punt	41.5	44.0			
Punt Returns: NoYards	1-2	3-48			
Kickoff Returns: NoYards	4-102	4-97			
Interceptions: NoYards	2-68	1-0			
Possession Time	28:03	31:57			
Third Down Conversions	7-17	4-13			
Fourth Down Conversions	2-3	2-4			
Red Zone Scores-Chances	4-4	4-8			
Sacks By: NoYards	5-35	0-0			
PAT Kicks	5-5	4-4			
Field Goals	1-1	1-1			

#### **INDIVIDUAL STATISTICS**

**RUSHING: USF:** Flowers 21-105; Mack 13-50; Johnson 11-27; Adams 3-26. **SC:** Dowdle 12-50; Turner 10-49; Samuel 1-4; Team 1-(-3); Bentley 10-(-9).

**PASSING: USF:** Flowers 23-32-1-261. **SC:** Bentley 32-43-2-390.

**RECEIVING: USF:** Adams 7-67; Johnson 6-95; McCants 4-25; Dillon 2-35; Mack 2-12; Scantling 1-14; Wilcox 1-13. **SC:** Samuel 14-190; Hurst 6-86; Edwards 6-71; Turner 3-23; Dowdle 1-8; Crosby 1-7; Banks 1-5.

PUNT RETURNS: USF: Johnson 1-2. SC: Lammons 3-48.

**KICKOFF RETURNS: USF:** Johnson 3-96; Fullwood 1-6. **SC:** Samuel 4-97.

**INTERCEPTION RETURNS: USF:** Fullwood 1-47; Abraham 1-21. **SC:** Allen-Williams 1-0.

**TACKLE LEADERS: USF:** Sanchez 9; McGee 9; Godwin 6; Fulwood 6. **SC:** Holloman 7; Smith 7; Lammons 7; Montac 6.



#### 2014 INDEPENDENCE BOWL

#### Carolina 24, Miami (Fla.) 21



December 27, 2014 Independence Stadium Shreveport, La. 38.242



SHREVEPORT, LA.— It would come down to the very last minute of the game, but the South Carolina Gamecocks (7-6) secured their 11th-straight season with a record of .500 or better thanks to a 24-21 win over Miami (6-7) in the Duck Commander Independence Bowl.

A bend-but-don't-break defense helped carry the Gamecocks through the early portion of the game while the offense was still finding its footing. Despite a pair of Miami drives that went deep into Carolina territory, the Hurricanes could only muster a pair of field goals after being stopped inside the ten yard line both times.



It took a big play halfway through the second quarter to shake the offense from its slow start. On second down at its own 22, Dylan Thompson hit a wide-open Pharoh Cooper on a post route down the middle for the 78-yard touchdown to move the Gamecocks ahead 7-6 with just under eight minutes to play in the first half. The yardage in just that one play matched the offense's total gains for the entire game up until that point, and tied for the longest pass play in the bowl's history.

The score broke the seal on the offense, which scored on the very next drive after the defense forced a three-and-out from Miami. Starting near midfield, Thompson spearheaded the scoring drive with a trio of difficult throws. After hooking up with Cooper for a 13-yard first down, he followed it up with a 35-yard strike to Damiere Byrd to get to the Hurricane five-yard line.

A penalty pushed the Gamecocks back to the 15-yard line before Thompson rolled to his left and threw across his body to Mike Davis in the back of the end zone for a 14-6 lead.

On the very next drive, a pass from Miami's Brad Kaaya was tipped up in the air and intercepted by Jonathan Walton. The turnover would set up a 32-yard field goal from Elliott Fry and cap the team's scoring for the half, a 17-6 lead.

After struggling to stop Miami's nationally renowned rushing offense in the first quarter, the Gamecocks defense learned quickly and held the opposition to just 44 yards in the second quarter after allowing 160 in just the first two drives of the game.

The third quarter was largely controlled by Miami, who drew within a field goal of tying the game after an 11-play, 93-yard drive for a touchdown and a two-point conversion. The offensive momentum for Carolina would not carry over the break, as its first four drives of the second half would go for just 71 yards on 25 plays.

Carolina punted the ball with seven minutes left in the game, still ahead 17-14. On the drive's second play, Miami's Duke Johnson rushed to the right and was swarmed immediately. Gerald Dixon would emerge from the pile with the ball to give the Gamecocks possession.

On the ensuing drive, Thompson and Cooper would combine yet again for a big play, as the sophomore wide receiver went over the back of his defender on the under-thrown ball and hauled in the 25-yard strike to set up first-and-goal at the two yard line. On the very next play, Thompson would sell the read option fake and keep it for the touchdown, strikingly similar to his game-winner against Florida.

Miami drove 72 yards in under two minutes for a touchdown to make it 24-21.

With 2:16 still to play and needing to run out the clock, the Gamecocks turned to Davis to seal the win. He converted a third-and-one that would be the clincher, as it forced the Hurricanes to use their final two timeouts.

In his final game in the Garnet and Black, Thompson would finish with 284 yards through the air and a pair of touchdowns to go with his rushing score.

Cooper would bring in nine catches for 170 yards and earned offensive MVP honors for his efforts. Skai Moore earned defensive MVP honors.

Miami (Fla.)	3	3	8	7	21
<b>South Carolina</b>	0	17	0	7	24

			SCORING SUMMARY	
1st	7:56	UM	Badgley 27-yard field goal (11-65-5:06)	0-3
2nd	13:27	UM	Badgley 26-yard field goal (12-69-5:32)	0-6
2nd	7:50	SC	P. Cooper 78-yard pass from Thompson (Fry kick) (2-78-0:20)	7-6
2nd	5:25	SC	Davis 15-yard pass from Thompson (Fry kick) (6-53-1:33)	14-6
2nd	1:39	SC	Fry 32-yard field goal (9-31-3:25)	17-6
3rd	1:43	UM	Edwards 3-yard run (Lewis pass from Kaaya) (10-93-5:23)	17-14
4th	4:13	SC	Thompson 2-yard run (Fry kick) (3-29-1:11)	24-14
4th	2:16	UM	Dorsett 11-yard pass from Kaaya (Badgley kick)	24-21

TEAM STATISTICS					
	UM	SC			
First Downs	21	16			
Rushing	10	5			
<u>Passing</u>	10	10			
Penalty	1	11			
Net Yards Rushing	186	60			
Rushing Attempts	40	30			
Net Yards Passing	236	284			
CmpAttInt.	19-33-1	22-34-0			
<u>Total Offense Yards</u>	422	344			
Total Offense Plays	73	64			
Fumbles: NoLost	1-1	2-0			
Penalties: NoYards	5-40	5-51			
Punts-Yards	3-85	4-179			
Avg. Yards Per Punt	28.3	44.8			
Punt Returns: NoYards	0-0	1-(-3)			
Kickoff Returns: NoYards	2-31	2-51			
Interceptions: NoYards	0-0	1-2			
Possession Time	31:10	28:50			
Third Down Conversions	6-14	7-15			
Fourth Down Conversions	1-2	0-1			
Red Zone Scores-Chances	4-4	3-4			
Sacks By: NoYards	2-24	2-9			
PAT Kicks	1-1	3-3			
Field Goals	2-3	1-3			

#### **INDIVIDUAL STATISTICS**

**RUSHING: UM:** Johnson 24-132; Edwards 6-25; Yearby 6-20; Coley 1-16; Kaaya 3-(-7). **SC:** Davis 13-55; Byrd 2-19; Wilds 5-3; P. Cooper 3-2; Thompson 7-(-19).

**PASSING: UM:** Kaaya 19-33-1-236. SC: Thompson 22-34-0-284.

**RECEIVING: UM:** Johnson 5-51; Dorsett 5-45; Coley 4-31; Lewis 2-56; Dobard 1-32; Berrios 1-14; Yearby 1-7. **SC:** P. Cooper 9-170; Byrd 3-51; Jones 3-14; Brent 3-21; Davis 2-19; Wilds 2-4; Adams 1-5.

PUNT RETURNS: UM: None. SC: P. Cooper 1-(-3).

KICKOFF RETURNS: UM: Dorsett 2-31. SC: Carson 1-27; Wilds 1-24.

INTERCEPTION RETURNS: UM: None. SC: Walton 1-2.

**TACKLE LEADERS: UM:** Perryman 8; McCord 5; Bush 5. **SC:** Moore 11; Golightly 8; Marcus 7; McWilliams 6.




# 2014 CAPITAL ONE BOWL Carolina 34, Wisconsin 24

January 1, 2014
Florida Citrus Bowl Stadium
Orlando, Fla.
56,629



**ORLANDO, FLA.** — Behind five touchdowns from quarterback Connor Shaw, No. 8/8 South Carolina (11-2) claimed a 34-24 victory over No. 19/19 Wisconsin (9-4) in the 2014 Capital One Bowl.

The Capital One Bowl MVP, Shaw accounted for 369 yards of offense, going 22-for-25 in the air for 312 yards and 3 TDs while also running for 48 yards on 16 carries and a score. Shaw also caught a TD pass for 9 yards. Junior Bruce Ellington caught six passes for a career-best 139 yards and two touchdowns and threw for another, while sophomore Shaq Roland pulled in six passes for 112 yards, both career bests.



The Gamecocks took the lead late in the third quarter behind the senior quarterback in his final game. Shaw found Ellington from 22 yards away to hand South Carolina a 20-17 advantage, but the duo had a much more pivotal play to keep the drive going. On 4th and 7, Ellington tipped the Shaw pass to himself before pulling it down and going out of bounds for a 22-yard gain and conversion. Shaw's arm accounted for all but three yards of the series, completing six of seven pass attempts on the drive.

South Carolina's defense stepped up to start the fourth quarter to snuff out a Wisconsin drive. With 1 yard to gain, the Gamecocks twice stopped Melvin Gordon, who rushed for 143 yards in the contest, for no gain to turn the ball over on downs. The Gamecocks proceeded to drive 74 yards in six plays to take a 10-point lead. Shaw twice found Roland on the drive, the second time a 49-yard catch that saw Roland's concentration as he brought in the catch among two defenders. It was tight end Jerell Adams who scored from 3 yards out for the Gamecocks, pulling down Shaw's third TD pass.

Wisconsin made it a one-score game again when Kenzel Doe found a seam and dashed 91 yards on the kickoff return, making it 27-24 in favor of the Gamecocks.

On the next possession, however, Shaw drove South Carolina 88 yards for another score, wrapping the drive with Shaw's 1-yard sneak. Another big pass from Shaw to Roland, a 33-yard reception, helped keep the drive alive.

The Badgers, behind backup quarterback Curt Phillips, tried to answer on the next drive, but on 4th and 1 in the Gamecocks' territory, the pass hit Jadeveon Clowney's helmet and sophomore linebacker Kaiwan Lewis corralled it to end that drive. South Carolina gave the Badgers back the ball two plays later when Ethan Armstrong recovered the Gamecocks' fumble.

After the fumble recovery, Wisconsin drove inside the 20, but Gamecock freshman linebacker Skai Moore came up with his second interception of the day in the end zone to stop the Badger threat. After the Gamecocks punted the ball back to Wisconsin, the Badgers drove again deep into South Carolina territory, but Lewis picked up the fumble on the catch-and-pitch attempt.

South Carolina took the initial lead after a Wisconsin turnover toward the end of the first quarter, when Moore picked off the pass from Badger starting quarterback Joel Stave. On the next play, Shaw hit Ellington for a 39-yard score. Wisconsin answered when Sam Arneson brought in the 1-yard pass from Stave on the tight end out, leveling the score at 7-7.

The offensive duo of Shaw and Ellington handed South Carolina the lead again but in reverse from their normal. To cap the 12-play, 86-yard drive, Carolina called up a double-reverse, halfback pass, as Ellington took the second handoff before firing a strike to Shaw from 9 yards out to hand the Gamecocks a 13-7 lead after the PAT attempt failed.

Wisconsin claimed the halftime lead when Stave found Jeff Duckworth for a 3-yard score and its PAT kick went through the uprights. The Badgers made it a 17-13 lead when Jack Russell hit a 35-yard field goal to end the Badgers' first second-half drive.

Shaw finished with 27 wins as a starting quarterback. The 312 passing yards ranks as the most during a single game in his senior season.

Wisconsin	0	14	3	7	24
<b>South Carolina</b>	7	6	7	14	34

	SCORING SUMMARY	
1st 0:41 SC	Ellington 39-yard pass from Shaw (Fry kick) (1-39-0:11)	7-0
2nd 12:45 WIS	Arneson 1-yard pass from Stave (Russell kick) (6-71-2:49)	7-7
2nd 6:48 SC	Shaw 9-yard pass from Ellington (run failed) (12-86-5:57)	13-7
2nd 0:13 WIS	Duckworth 3-yard pass from Stave (Russell kick) (16-75-6:35)	13-14
3rd 11:19 WIS	Russell 35-yard field goal (7-47-3:41)	13-17
3rd 3:29 SC	Ellington 22-yard pass from Shaw (Fry kick) (9-75-4:55)	20-17
4th 11:05 SC	Adams 4-yard pass from Shaw (Fry kick) (6-74-3:09)	27-17
4th 10:54 WIS	Doe 91-yard kickoff return (Russell kick)	27-24
4th 6:27 SC	Shaw 1-yard run (Fry kick) (9-88-5:06)	34-24

TEAM STATISTICS				
	WIS	SC		
First Downs	21	20		
Rushing	16	8		
Passing	4	12		
Penalty	1	0		
Net Yards Rushing	293	112		
Rushing Attempts	43	34		
Net Yards Passing	117	321		
CmpAttInt.	16-26-3	23-26-0		
Total Offense Yards	410	438		
Total Offense Plays	69	60		
Fumbles: NoLost	1-1	2-2		
Penalties: NoYards	2-15	4-23		
Punts-Yards	0-0	3-101		
Avg. Yards Per Punt		33.7		
Punt Returns: NoYards	0-0	0-0		
Kickoff Returns: NoYards	5-160	4-54		
Interceptions: NoYards	0-0	3-4		
Possession Time	29:26	30:34		
Third Down Conversions	6-14	4-9		
Fourth Down Conversions	1-4	2-2		
Red Zone Scores-Chances	3-5	3-3		
Sacks By: NoYards	1-8	1-7		
PAT Kicks	3-3	4-4		
Field Goals	1-2	0-0		

#### INDIVIDUAL STATISTICS

**RUSHING: WIS:** Gordon 25-143; White 12-107; Clement 1-32; Watt 1-8; Phillips 1-7; Stave 3-(-4). **SC:** Davis 9-49; Shaw 16-47; Wilds 3-16; P. Cooper 2-9; Carson 1-0; Team 3-(-4).

**PASSING: WIS:** Stave 9-13-1-80; Phillips 7-12-2-37; Meyer 0-1-0-0. **SC:** Shaw 22-25-0-312; Ellington 1-1-0-9.

**RECEIVING: WIS:** Abbrederis 5-30; Pedersen 3-50; White 2-8; Duckworth 2-7; Wozniak 1-7; Erickson 1-6; Doe 1-3; Arneson 1-1; Gordon 0-5. **SC:** Ellington 6-140; Roland 6-112; Jones 3-25; Adams 3-17; Davis 2-10; Shaw 1-9; Wilds 1-8; Jeffery 1-0.

PUNT RETURNS: WIS: None. SC: None.

**KICKOFF RETURNS: WIS:** Doe 4-142; Wozniak 1-18. **SC:** P. Cooper 3-43; Rhodes 1-11.

INTERCEPTION RETURNS: WIS: None. SC: Moore 2-4; Lewis 1-0.

**TACKLE LEADERS: WIS:** Borland 10; Shelton 5. **SC:** Lewis 9; Legree 8; Hampton 6; Diggs 6.



#### **2013 OUTBACK BOWL**

#### Carolina 33, Michigan 28



January 1, 2013 Raymond James Stadium Tampa, Fla. 54,527

n 🍎

TAMPA, FLA. - Dylan Thompson's 32-yard TD pass to Bruce Ellington with 11 seconds remaining lifted South Carolina (11-2) to a 33-28 victory over Michigan (8-5) to win the 2013 Outback Bowl.

Trailing 28-27 with 3:29 remaining, Carolina made one final drive. Connor Shaw converted a 4th & 3 with a 6-yard slant pass to Ace Sanders and followed that up with completions of 6, 8 and 6, all to Sanders to earn two more first downs. Shaw left the game as he was nicked up, bring-



ing Thompson in the game. Thompson moved the Gamecocks down to the Michigan 32-yardline with 20 seconds left where he unleashed a perfect strike to Ellington near the goal line. The Gamecock wide receiver made his way into the end zone to give the Gamecocks the win.

The back and forth affair saw Shaw and Thompson deliver for Carolina. Shaw finished 18-for-26 for 224 yards in the air and a pair of TDs and added 96 yards rushing. Thompson was 7-for-10 for 117 yards and two scores.

Sanders caught 9 passes for 92 yards with two touchdown receptions as well as a 63-yard punt return for a touchdown en route to MVP honors.

The Gamecocks needed just three plays to find the end zone. Damiere Byrd got behind the Wolverine secondary and Shaw connected with him for a 56-yard scoring strike to give the Gamecocks a 7-0 lead. Michigan trimmed the lead to 7-3 with a 39-yard field goal.

After the Carolina defense pushed the Wolverines back to their own 9-yard line with a sack by Aldrick Fordham, Michigan punted to Sanders, who weaved his way 63 yards to the end zone, giving the Gamecocks a 14-3 advantage.

The Wolverines answered with an 11-play, 75-yard scoring drive capped by a 5-yard pass from Devin Gardner to Drew Dileo.

The Gamecocks responded quickly with a four-play, 75-yard drive. Thompson found Nick Jones across the middle for a 70-yard pass to set Carolina up at the Michigan 4. Thompson then rolled right and found Sanders in the end zone to give the Gamecocks a 21-10 lead. A 40-yard field goal by Gibbons closed the gap at the intermission.

Michigan got a 52-yard field goal from Matt Wile, then went on a 10-play, 65-yard scoring drive capped by a 10-yard touchdown pass from Gardner to Jeremy Gallon to take a 22-21 heading into the final stanza.

After a very questionable first down was awarded to the Wolverines, Jadeveon Clowney made a big defensive play. Clowney forced and recovered a fumble by tailback Vincent Smith giving the Gamecocks the ball on the Michigan 31-yardline. South Carolina quickly struck then as Shaw completed a 31-yard touchdown pass to Sanders as the Gamecocks reclaimed a 27-22 lead.

Michigan answered on its ensuing drive to take a 28-27 lead before Carolina's late-game heroics.

South Carolina	14	7	0	12	33
Michigan	3	10	9	6	28

			SCORING SUMMARY	
1st	13:26	SC	Byrd 56-yard pass from C. Shaw (Yates kick) (3-67-1:34)	7-0
1st	7:28	UM	Gibbons 39-yard field goal (8-51-3:14)	7-3
1st	3:29	SC	Sanders 63-yard punt return (Yates kick)	14-3
2nd	12:41	UM	Dileo 5-yard pass from Gardner (Gibbons kick) (11-75-5:48)	14-10
2nd	10:54	SC	Sanders 4-yard pass from Thompson (Yates kick) (4-75-1:47)	21-10
2nd	2:47	UM	Gibbons 40-yard field goal (8-8-4:34)	21-13
3rd	6:54	UM	Wile 52-yard field goal (11-45-4:29)	21-16
3rd	0:02	UM	Gallon 10-yard pass from Gardner (Gardner pass int) (9-65-4:28)	21-22
4th	8:06	SC	Sanders 31-yard pass from C. Shaw (Shaw pass failed) (1-31-0:09)	27-22
4th	3:29	UM	Gallon 17-yard pass from Gardner (Smith rush failed) (10-64-4:37)	27-28
4th	0:11	SC	Ellington 32-yard pass from Thompson (Thompson pass failed	l)
			(11-70-3:18)	33-28

TEAM STATISTICS					
	sc	UM			
First Downs	17	24			
Rushing	4	12			
Passing	11	10			
Penalty	2	2			
Net Yards Rushing	85	186			
Rushing Attempts	17	45			
Net Yards Passing	341	214			
CmpAttInt.	25-36-0	18-37-1			
Total Offense Yards	426	355			
Total Offense Plays	53	82			
Fumbles: NoLost	1-1	3-1			
Penalties: NoYards	5-44	4-55			
<u>Punts-Yards</u>	3-123	3-144			
Avg. Yards Per Punt	41.0	48.0			
Punt Returns: NoYards	3-66	1-12			
Kickoff Returns: NoYards	6-145	3-63			
Interceptions: NoYards	1-(-3)	0-0			
Possession Time	22:01	37:59			
Third Down Conversions	3-10	8-19			
Fourth Down Conversions	1-2	3-4			
Red Zone Scores-Chances	1-2	5-5			
Sacks By: NoYards	3-22	3-18			
PAT Kicks	3-3	1-1			
Field Goals	0-2	3-3			

#### **INDIVIDUAL STATISTICS**

**RUSHING: SC:** C. Shaw 10-96; Miles 5-1; Thompson 2-(-12). **UM:** Robinson 23-100; Gardner 12-24; Dileo 1-7; Smith 6-6; Simmons 1-4; Hayes 2-0.

**PASSING: SC:** C. Shaw 18-26-0-224; Thompson 7-10-0-117. **UM:** Gardner 18-36-1-214; Robinson 0-1-0-0.

**RECEIVING:** SC: Sanders 9-92; Miles 4-22; Jones 3-78; Byrd 2-63; Ellington 2-36; Carson 2-1; Cunningham 1-37; Anderson 1-7; Davis 1-5. **UM:** Gallon 9-145; Roundtree 3-27; Dileo 3-22; Smith 1-9; Robinson 1-7; Funchess 1-4.

PUNT RETURNS: SC: A. Sanders 3-66. UM: Dileo 1-12.

**KICKOFF RETURNS: SC:** Auguste 2-56; Ellington 2-51; Rhodes 1-22; Sanders 1-16. **UM:** Norfleet 1-32; Dileo 1-20; Gallon 1-11.

INTERCEPTION RETURNS: SC: Legree 1-(-3). UM: None.

**TACKLE LEADERS: SC:** Swearinger 9; Wilson 9; Hampton 6; Taylor 5. **UM:** Gordon 6, Ryan 4, 5 players tied with 3.



#### **2012 CAPITAL ONE BOWL**

#### Carolina 30, Nebraska 13



January 2, 2012 Florida Citrus Bowl Stadium Orlando, Fla. 61,351

um

**ORLANDO, FLA.** – No. 10/9 South Carolina wrapped up one of the most successful seasons in school history with a 30-13 victory over No. 21/20 Nebraska in the Capital One Bowl.

With the win, Carolina became the first team in school history to reach 11 wins.

Junior receiver Alshon Jeffery played a key role in leading Carolina to it's record-setting win and made a little history of his own. Jeffery finished the day with four receptions for



148 yards and a touchdown on his way to earning bowl MVP honors. Gamecock quarterback Connor Shaw had a stellar end to his sophomore campaign, completing 11-of-17 passes for 230 yards and two touchdowns. He added 42 yards and one touchdown on the ground.

touchdowns. He added 42 yards and one touchdown on the ground. Junior running back Kenny Miles finished with 67 yards and a touchdown on 15 carries and had two receptions for 13 yards and a score.

The Gamecock defense delivered another solid performance, holding Nebraska to 253 yards of total offense with just 64 yards allowed in the second half. Carolina tied a season-high with six sacks on the day, including two from freshman Jadeveon Clowney and 1.5 from senior Melvin Ingram. Junior D.J. Swearinger and senior Antonio Allen led the way with seven tackles apiece.

The Cornhuskers (9-4) struck first. On Nebraska's third play from scrimmage, quarterback Taylor Martinez found Kenny Bell for a 30-yard touchdown strike. However, Travian Robertson blocked the extra point and Stephon Gilmore returned it for two points to make it 6-2.

Bruce Ellington gave Carolina excellent field position on the ensuing possession with a 45-yard kickoff return. A 24-yard run by Miles set up the Gamecocks deep in Nebraska territory. Shaw capped the drive on fourth and goal by punching it in from a yard out, giving Carolina a 9-6 advantage.

Nebraska answered with an eight-play, 60-yard scoring drive, aided by a Carolina drive-extending penalty, to regain the lead. Ameer Abdullah finished off the drive with a 1-yard touchdown run to give the Cornhuskers a 13-9 lead.

Stephon Gilmore gave the Gamecocks one more chance to score before halftime by intercepting a Martinez pass at the Gamecock 26. With seven seconds until intermission from the Carolina 49, Shaw rolled right and heaved it downfield where Jeffery leaped over a defender, came down with the ball and dove into the end zone for a 16-13 lead heading into the locker room.

The Gamecocks pushed their lead to 23-13 early in the fourth quarter with a five-play, 41-yard scoring drive. Shaw hooked up with Ace Sanders for a 23-yard pass play on third and 18 to move the ball to the Nebraska 11. Two plays later, Shaw found a wide-open Miles for a 9-yard touchdown pass.

Miles added a 3-yard touchdown run with 3:05 left in the game.

Nebraska	13	0	0	0	13
South Carolina	9	7	0	14	30

			SCORING SUMMARY	
1st 1:	1:58	NU	Bell 30-yard pass from Martinez (Maher kick blocked) (3-46	5-0:56) 0-6
13	1:58	SC	Gilmore PAT return	2-6
6	5:04	SC	Shaw 1-yard run (Wooten kick) (11-55-5:46)	9-6
3	3:33	NU	Ameer 1-yard run (Maher kick) (8-60-2:31)	9-13
2nd (	00:0	SC	Jeffery 51-yard pass from Shaw (Wooten kick) (3-71-0:38)	16-13
4th 12	2:25	SC	Miles 9-yard pass from Shaw (Wooten kick) (5-41-2:26)	23-13
3	3:05	SC	Miles 3-yard run (Wooten kick) (13-71-6:20)	30-13

TEAM STATISTICS				
	NU	SC		
<u>First Downs</u>	17	16		
Rushing	8	7		
Passing	7	8		
Penalty	2	1		
Net Yards Rushing	137	121		
Rushing Attempts	46	40		
Net Yards Passing	116	230		
CmpAttInt.	10-16-1	11-17-0		
Total Offense Yards	253	351		
Total Offense Plays	62	57		
Fumbles: NoLost	1-1	1-0		
Penalties: NoYards	10-58	6-66		
Punts-Yards	5-197	5-197		
Avg. Yards Per Punt	39.4	39.4		
Punt Returns: NoYards	1-(-1)	2-19		
Kickoff Returns: NoYards	3-58	2-73		
Interceptions: NoYards	0-0	1-3		
Possession Time	30:49	29:11		
Third Down Conversions	3-13	4-13		
Fourth Down Conversions	1-1	3-3		
Red Zone Scores-Chances	1-3	3-4		
Sacks By: NoYards	4-31	6-41		
PAT Kicks	1-2	4-4		
Field Goals	0-1	0-1		

#### INDIVIDUAL STATISTICS

**RUSHING: NU:** Burkhead 23-89; Martinez 16-37; Bell 1-14; Marlowe 1-6; Abdullah 4-(-1); Reed 1-(-8). **SC:** Miles 15-67; C. Shaw 19-42; A. Sanders 3-15; Byrd 1-3; Team 2-(-6).

**PASSING: NU:** Martinez 10-16-1-116. **SC:** C. Shaw 11-17-0-230.

**RECEIVING:** NU: Burkhead 5-35; Bell 3-53; Cotton 1-22; Legate 1-6. **SC:** A. Jeffery 4-148; A. Sanders 3-45; Miles 2-13; Anderson 1-21; Cunningham 1-3.

PUNT RETURNS: NU: Abdullah 1-(-1). SC: A. Sanders 2-13.

**KICKOFF RETURNS: NU:** Abdullah 2-44; Whaley 1-14. **SC:** Ellington 2-73.

INTERCEPTION RETURNS: NU: None. SC: Gilmore 1-3.

**TACKLE LEADERS: NU:** David 11; Stafford 5; Meredith 5; Compton 5. **SC:** Swearinger 7; Allen 7; Paulk 5; Gilmore 5; Taylor 5.



# 2010 CHICK-FIL-A BOWL

### Florida State 26, Carolina 17




December 31, 2010 Georgia Dome Atlanta, Ga. 72,217



ATLANTA, GA.—EJ Manuel threw a fourth-quarter touchdown pass to stop a South Carolina rally and lead Florida State to a 26-17 victory in the Chick-fil-A Bowl.

Manuel took over after senior quarterback Christian Ponder left early in the second quarter with a concussion. The sophomore appears ready to assume the starting role next season.

Manuel completed 11of-15 passes for 84 yards and a touchdown and had seven carries for 46 yards.



He was 7-for-7 passing on the fourth-quarter touchdown drive.

Dustin Hopkins kicked four field goals for the No. 23 Seminoles (10-4), who reached 10 victories for the first time since 2003. Hopkins tied his own school record for a bowl, and the four field goals also matched the Chick-fil-A Bowl record.

No. 19 South Carolina (9-5), which was seeking its first 10-win season since 1984, lost star running back Marcus Lattimore when he was hit hard on the Gamecocks' first drive. Coach Steve Spurrier's team also committed five turnovers.

"We had (414) yards," Spurrier said. "It wasn't a terrible offensive performance. It was just the turnovers that hurt us."

"Stephen struggled early and then he made some pretty decent throws in the second half," Spurrier said. "It looked like we had a chance to get back in the game."

Garcia recovered to lead two long touchdown drives that trimmed Florida State's lead to 19-17 before Manuel answered with the seven-yard scoring pass to Taiwan Easterling.

"Man, I was so happy," Manuel said. "We weren't moving the ball like we wanted to. We weren't getting touchdowns. We were getting field goals instead."

Florida State cornerback Greg Reid, whose hits caused the fumbles by Lattimore and Jeffery, deflected a fourth-down pass by Garcia with 3:23 remaining to end the Gamecocks' last hope.

Garcia completed 19 of 34 passes for 243 yards and also scored on a nifty play in the third. On a third-down play from the Florida State three, Garcia threw a screen pass to Ace Sanders, who threw back across the field to Garcia alone in the right side of the end zone.

The Seminoles answered with Hopkins' fourth field goal, from 45 yards, to push the lead to nine. Hopkins also kicked four field goals in the Seminoles' Gator Bowl win over West Virginia.

Garcia responded by leading a 79-yard drive, capped by Brian Maddox's seven-yard TD run. Garcia helped set up the score with a 29-yard pass to Jeffery.

Reid's hit on Lattimore knocked the freshman out of the game with an injury announced as a cut to his mouth. Spurrier said after the game that Lattimore also had "a little bit of a concussion" and was taken to a hospital for stitches.

South Carolina	0	3	7	7	17
Florida State	6	7	6	7	26

			SCORING SUMMARY	
1st	8:08	FSU	Hopkins 29-yard field goal (9-18-4:03)	0-3
	2:42	FSU	Hopkins 48-yard field goal (4-(-3)-1:37	0-6
2nd	1:02	FSU	Thompson 27-yard run (Hopkins kick) (4-59-1:16)	0-13
	0:00	SC	Lanning 40-yard field goal (9-57-1:02)	3-13
3rd	10:38	FSU	Hopkins 35-yard field goal (9-61-4:18)	3-16
	3:49	SC	Garcia 3-yard pass from Sanders (Lanning kick) (10-92-3:34)	10-16
	0:09	FSU	Hopkins 45-yard field goal (4-3-1:30)	10-19
4th	11:56	SC	Maddox 7-yard run (Lanning kick) (7-79-3:07)	17-19
	5:27	FSU	Easterling 7-yard pass from Manuel (Hopkins kick) (13-63-6:22)	17-26

TEAM STATISTICS						
	SC	FSU				
First Downs	22	18				
Rushing	9	12				
Passing	11	5				
Penalty	2	1				
Net Yards Rushing	139	218				
Rushing Attempts	32	45				
Net Yards Passing	275	90				
CmpAttInt.	21-36-3	12-21-1				
<u>Total Offense Yards</u>	414	308				
Total Offense Plays	68	66				
Fumbles: NoLost	2-2	3-0				
Penalties: NoYards	5-58	6-50				
<u>Punts-Yards</u>	2-87	3-153				
Avg. Yards Per Punt	43.5	51.0				
Punt Returns: NoYards	2-3	2-53				
Kickoff Returns: NoYards	2-38	3-62				
Interceptions: NoYards	1-8	3-4				
Possession Time	26:32	33:28				
Third Down Conversions	7-14	6-14				
Fourth Down Conversions	1-3	0-1				
Red Zone Scores-Chances	2-3	3-5				
Sacks By: NoYards	2-9	2-11				
PAT Kicks	2-2	2-2				
Field Goals	1-1	4-4				

#### INDIVIDUAL STATISTICS

**RUSHING: SC:** Miles 10-70; Maddox 12-53; Garcia 8-14; Gilmore 1-3; Lattimore 1-(-1). **FSU:** Thompson 25-147; Manuel 7-46; Pryor 2-10; Jones 4-7; Thomas 1-6; Ponder 5-3; TEAM 1-(-1).

**PASSING: SC:** Garcia 19-34-3-243; Sanders 1-1-0-3; Gilmore 1-1-0-29. **FSU:** Manuel 11-15-0-84; Ponder 1-5-0-6; Reed 0-1-1-0.

**RECEIVING: SC:** Jeffery 9-130; Lattimore 3-48; Gurley 2-49; Maddox 2-16; Moore 2-4; Sanders 1-16; Barnes 1-9; Garcia 1-3. **FSU:** Reed 2-25; Thompson 2-17; Haulstead 2-14; Easterling 2-10; Pryor 2-7; Smith 1-12; Little 1-5.

PUNT RETURNS: SC: Sanders 2-3. FSU: Reid 2-53.

KICKOFF RETURNS: SC: Sherman 2-38. FSU: Joyner 2-44; Reid 1-18.

**INTERCEPTION RETURNS: SC:** Gilmore 1-8. **FSU:** Smith 1-4; Harris 1-0; Rhodes 1-0.

**TACKLE LEADERS: SC:** Gilmore 8; Q. Smith 8; Holloman 8; Taylor 7; Auguste 7. **FSU:** Jenkins 8; Moody 7; White 6; K. Smith 6; McLeod 6.



# 2010 PAPAJOHNS.COM BOWL Connecticut 20, Carolina 7



January 2, 2010 Legion Field Birmingham, Alabama 45,254



#### BIRMINGHAM,

ALA. —Andre Dixon rushed for 126 yards and a touchdown en route to MVP honors and resilient Connecticut (8-5) ended a trying season with a 20-7 victory over the South Carolina Gamecocks (7-6) in the Papajohns. com Bowl.

Carolina quarterback Stephen Garcia completed just 16 of 38 passes for 129 yards while gaining 56 yards on 15 carries. He lost a fumble, was intercepted once and didn't get much help. An emotional Garcia



called the Gamecocks' performance "very disappointing."

UConn had a pristine performance, with zero penalties. Linebacker Lawrence Wilson called it "the most complete game we've played all year."

The Gamecocks avoided their first shutout in three seasons on Brian Maddox's 2-yard touchdown run with 3:24 left. Their only other possession ending in UConn territory resulted in a botched field goal attempt.

The Gamecocks' effort was marred by dropped passes, a missed interception and costly penalties that kept a mostly garnet-and-black clad crowd subdued — and steadily shrinking by the fourth quarter.

Leading receiver Alshon Jeffery was held to three catches for 28 yards, all in the first half. Tailback Kenny Miles had just six carries for 24 yards.

Dixon's 10-yard touchdown with 13:12 left effectively put the game away. Jesse Simpson had set the Huskies up at the Gamecocks' 29-yard line by forcing Garcia to fumble, knocking it away from behind at the end of a run.

A South Carolina team that pounded Clemson with 58 runs in a win to finish the regular season finished with 26 rushes for 76 yards.

UConn jumped ahead 13-0. Kashif Moore snagged the ball one-handed down the right sideline for a 37-yard touchdown catch from Zach Frazer in the first quarter. Dave Teggard then hit field goals of 33 and 44 yards. The first kick was set up when Garcia was stopped on a sneak on fourth-and-1 from South Carolina's 32.

South Carolina didn't even manage its initial first down until midway through the second quarter, and that took Garcia converting a third-and-16.

South Carolina's sloppy play continued into the second half. Running into the kicker and roughing the passer calls helped UConn keep its first drive alive for more than seven minutes, though it ended with a fumble.

Then, cornerback Akeem Auguste dropped an easy interception with nothing between him and the end zone.

<b>South Carolina</b>	0	0	0	7	7
Connecticut	10	3	0	7	20

			SCORING SUMMARY	
1st	6:37 l	UC	K. Moore 37-yard pass from Frazer (Teggart kick) (9-66-4:14)	0-7
	3:35 l	UC	Teggart 33-yard field goal (5-16-1:21)	0-10
2nd	8:56 l	UC	Teggart 44-yard field goal (10-40-4:10)	0-13
4th	13:12 l	UC	Dixon 10-yard run (Teggart kick) (9-35-3:53)	0-20
	3:24	SC	Maddox 2-yard run (Lanning kick) (2-40-0:37)	7-20

TEAM STATISTICS					
	SC	UC			
First Downs	12	17			
Rushing	6	10			
Passing	6	5			
Penalty	0	2			
Net Yards Rushing	76	146			
Rushing Attempts	26	48			
Net Yards Passing	129	107			
CmpAttInt.	16-38-1	9-22-0			
Total Offense Yards	205	253			
Total Offense Plays	64	70			
Fumbles: NoLost	1-1	1-1			
Penalties: NoYards	4-41	0-0			
Punts-Yards	7-296	6-223			
Avg. Yards Per Punt	42.3	37.2			
Punt Returns: NoYards	2-4	6-43			
Kickoff Returns: NoYards	5-93	2-39			
Interceptions: NoYards	0-0	1-0			
Possession Time	24:32	35:28			
Third Down Conversions	3-15	9-19			
Fourth Down Conversions	2-5	0-0			
Red Zone Scores-Chances	1-1	2-3			
Sacks By: NoYards	1-8	3-25			
PAT Kicks	1-1	2-2			
Field Goals	0-0	2-2			

#### **INDIVIDUAL STATISTICS**

**RUSHING:** SC: Garcia 15-56; Miles 6-24; Sherman 2-3; Maddox 2-2; Flint 1-(-9). **UC:** Dixon 33-126; Todman 9-36; K. Moore 1-1; Team 3-(-4); Frazer 2-(-13).

**PASSING: SC:** Garcia 16-38-1-129. **UC:** Frazer 9-21-0-107; Todman 0-1-0-0.

**RECEIVING: SC:** Miles 4-23; Jeffery 3-28; Gurley 3-14; Barnes 2-21; Saunders 2(-7); Moore 1-38; Brown 1-12. **UC:** Easley 4-40; K. Moore 2-40; I. Moore 2-26; Todman 1-1.

PUNT RETURNS: SC: Gilmore 2-4. UC: McClain 6-43.

KICKOFF RETURNS: SC: Sherman 5-93. UC: Todman 1-30; Molina 1-9.

INTERCEPTION RETURNS: SC: None. UC: Vaughn 1-0.

**TACKLE LEADERS: SC:** Norwood 10; Ajiboye 10; Wilson 7; Allen 6. **UC:** Lutrus 9; Martin 6; Joseph 5.



#### **2009 OUTBACK BOWL**

#### Iowa 31, Carolina 10



January 1, 2009 aymond James Stadiui Tampa, Florida 55,117



TAMPA, FLA. – Shonn Greene, the Big Ten's most valuable player, rushed for 121 yards and three touchdowns Thursday, helping the Hawkeyes trounce South Carolina 31-10 in the Outback Bowl.

Greene ran for more than 100 yards in all 13 of lowa's games and scored in all but one. He finished with school single-season records of 1,850 yards and 20 TDs.

lowa (9-4) won for the sixth time in seven games since losing three straight to fall to

3-3. South Carolina (7-6) lost three straight down the stretch while being outscored 118-30.

Greene scored on a pair of 1-yard runs to help lowa build a 21-0 halftime lead, then added an 11-yarder to make it 31-0 late in the third quarter. South Carolina scored on Chris Smelley's 10-yard TD pass to Jared Cook and Ryan Succop's 48-yard field goal in the fourth quarter.

After struggling offensively in lopsided losses to Florida and Clemson, Gamecocks coach Steve Spurrier decided to start quarterback Stephen Garcia, a highly regarded redshirt freshman from Tampa who was the centerpiece of his recruiting class in 2007.

But Garcia turned the ball over four times in the first half and was replaced by Smelley after going 9-for-18 for 79 yards and three interceptions.

The 20-year-old's homecoming turned sour in a hurry. His first pass was intercepted and returned 29 yards set up an lowa touchdown, then the dual-threat quarterback fumbled on his first run to give the Gamecocks turnovers on two of their first four offensive plays.

The next two South Carolina possessions ended with interceptions. After Bradley Fletcher picked off Garcia in the end zone, lowa drove 80 yards to take a 21-0 lead on Greene's second touchdown.

Ricky Stanzi was intercepted twice before halftime, but neither mistake really hurt the Hawkeyes. Iowa was trying to turn's Garcia's third interception into a quick TD when South Carolina's Chris Culliver made a leaping pick in the end zone.

Smelley, who started nine games for South Carolina this season, replaced Garcia at the start of the second half. Moe Brown fumbled on the quarterback's first completion to set up an lowa field goal, but the Gamecocks did have some success moving the ball the rest of the game.

Stanzi was 13-for-19 for 148 yards, including a 6-yard TD throw to Trey Stross on the first drive of the game. Smelley finished 16-of-31 for 174 yards and no interceptions.

South Carolina	0	0	0	10	10
lowa	14	7	10	0	31

		SCORING SUMMARY	
1st	7:39 UI	Stross 6-yard pass from Stanzi (Murray kick) (13-64-7:21)	0-7
	4:41 UI	Greene 1-yard run (Murray kick) (5-18-1:58)	0-14
2nd	8:09 UI	Greene 1-yard run (Murray kick) (9-80-4:59)	0-21
3rd	9:09 UI	Murray 18-yard field goal (10-42-5:28)	0-24
	0:04 UI	Greene 11-yard run (Murray kick) (9-66-4:56)	0-31
4th	13:35 SC	J. Cook 10-yard pass from Smelley (Succop kick) (6-68-1:29)	7-31
	2:02 SC	Succop 48-yard field goal (10-54-2:37)	10-31

TEAM STATISTICS					
	sc	UI			
First Downs	17	22			
Net Yards Rushing	43	181			
Rushing Attempts	14	47			
Net Yards Passing	270	147			
CmpAttInt.	26-50-3	13-19-2			
<u>Total Offense Yards</u>	313	328			
Total Offense Plays	64	66			
Fumbles: NoLost	2-2	2-1			
Penalties: NoYards	10-100	6-50			
Punts-Yards	2-85	2-88			
Avg. Yards Per Punt	42.5	44.0			
Punt Returns: NoYards	1-5	0-0			
Kickoff Returns: NoYards	6-125	3-44			
Interceptions: NoYards	2-0	3-74			
Possession Time	24:06	35:54			
Third Down Conversions	5-11	8-12			
Fourth Down Conversions	1-2	0-0			
Red Zone Scores-Chances	1-1	5-5			
Sacks By: NoYards	1-11	1-3			
Field Goals	1-2	1-2			

#### INDIVIDUAL STATISTICS

**RUSHING: SC:** Garcia 5-25; Maddox 3-17; M. Davis 3-2; Baker 3-(-1). **UI:** Greene 29-121; Hampton 12-54; Stanzi 4-6; Oberland 1-5; Brodell 1-(-5).

**PASSING: SC:** Smelley 16-31-0-179; Garcia 9-18-3-79; McKinley 1-1-0-12. **UI:** Stanzi 13-19-2-147.

**RECEIVING:** SC: McKinley 6-86; J. Barnes 5-40; M. Davis 3-26; M. Brown 3-23; J. Cook 2-23; Wallace 2-10; Baker 1-42; Kingrey 1-9; Maddox 1-6; Saunders 1-6; DiMarco 1-(-1). UI: Myers 4-49; Moeaki 3-43; Brodell 3-27; Johnson-Koulianos 1-18; Stross 1-6; Morse 1-4.

PUNT RETURNS: SC: Culliver 1-5. UI: None.

**KICKOFF RETURNS: SC:** Culliver 5-112; Freeman 1-13. **UI:** Hampton 1-31; Johnson-Koulianos 1-13.

**INTERCEPTION RETURNS: SC:** Brinkley 1-0. **UI:** Sash 2-74; Fletcher 1-0.

**TACKLE LEADERS: SC:** J. Brinkley 11; Norwood 9; Culliver 7; Munnerlyn 4; Stewart 4. **UI:** Angerer 6; Sash 4; Kroul 4; Hunter 4; Fletcher 4; Tarpinian 4.



#### **2006 LIBERTY BOWL**

#### Carolina 44, Houston 36



December 29, 2006 Liberty Bowl Stadium Memphis, Tennessee 56,103




#### MEMPHIS, TENN.

- Steve Spurrier's offense was humming along in the first half, but the Carolina defense was doing nothing to stop Houston.

In the final 30 minutes, Spurrier's Gamecocks got a little D to go with their O.

Defensive end Jordin Lindsey came up with two turnovers for a defense that made the stops that mattered most, and South Carolina beat Houston 44-36 in the Liberty Bowl on Friday for its first bowl victory under Spurrier.



Blake Mitchell tied a bowl record by throwing four touchdown passes, Cory Boyd ran for two more TDs as the Gamecocks (8-5) finished Spurrier's second season with their best record since 2001.

Kevin Kolb, making his 50th start at quarterback for Houston (10-4) finished 26-of-39 for 386 yards and three touchdowns.

Houston led 28-27 at the half - a Liberty Bowl record for points in a half - but South Carolina held the Cougars to 63 yards in the third quarter when the Gamecocks took control. They sacked Kolb three times, forced two turnovers and stopped the Cougars twice on fourth down in the fourth quarter.

The teams combined for 588 yards in the first half, much of it just before halftime. The second quarter took 61 minutes, and a game that was tied at 7 went haywire. In the final three minutes of the half, four TDs were scored in a span 12 plays - the last a 77-yard TD catch by Houston's Vincent Marshall with 11 seconds left.

The Cougars didn't score in the second half until Jackie Battle ran in from 3 yards out with 5:42 left. The 2-point conversion cut South Carolina's lead to 44-36.

Houston outgained South Carolina 527-512, but the Cougars managed only 200 in the second half.

With a pair of coaches known for their offensive ingenuity, this had a little of everything: four TDs in a span of 12 plays, a flea flicker for an interception, a punt on fourth-and-goal, a halfback pass and an option by Houston when backed up against its own goal line.

Ryan Succop kicked a 45-yard field goal into winds gusting up to 20 mph on the Gamecocks' opening drive of the second half to put Carolina ahead to stay at 30-28. Mitchell padded the lead with a pair of 43-yard TD passes to Kenny McKinley, the last with 7:39 to go for a 44-28 lead. Mitchell, the game's MVP, was 19-of-29 for 323 yards.

Houston ruined its best scoring chance on the drive after Succop's kick. In the shotgun on third-and-goal at the 8, a bad snap went wide right of Kolb, who tried to chase down the ball and kicked it out of bounds for a penalty. That forced Houston to punt from midfield after having first-and-goal.

<b>South Carolina</b>	7	20	3	14	44
Houston	7	21	0	8	36

			SCORING SUMMARY	
1st	12:59	UH	Marshall 32-yard pass from Kolb (Bell kick) (6-80-2:01)	0-7
	2:09	SC	C. Boyd 2-yard run (Succop kick) (9-51-3:45)	7-7
2nd	10:47	SC	Pavlovic 1-yard pass from Mitchell (kick failed) (6-64-2:24)	13-7
	6:12	UH	Hafner 4-yard pass from Kolb (Bell kick) (12-80-4:35)	13-14
	2:53	SC	Rice 19-yard pass from Mitchell (Succop kick) (1-19-0:13)	20-14
	2:09	UH	Battle 42-yard run (Bell kick) (3-50-0:44); 2:09	20-21
	0:42	SC	C. Boyd 9-yard run (Succop kick) (7-65-1:27)	27-21
	0:11	UH	Marshall 77-yard pass from Kolb (Bell kick) (1-77-0:31)	27-28
3rd	9:55	SC	Succop 45-yard field goal (12-52-5:05)	30-28
4th	12:15	SC	McKinley 43-yard pass from Mitchell (Succop kick) (6-78-2:22)	37-28
	7:39	SC	McKinley 43-yard pass from Mitchell (Succop kick) (3-50-1:52)	44-28
	5:42	UH	Battle 3-yard run (Alridge run) (6-55-1:57)	44-36

TEAM STATISTICS					
	SC	UH			
First Downs	25	27			
Net Yards Rushing	189	135			
Rushing Attempts	41	33			
Net Yards Passing	323	392			
CmpAttInt.	19-29-1	27-40-1			
Total Offense Yards	512	527			
Total Offense Plays	70	73			
Fumbles: NoLost	1-0	2-1			
Penalties: NoYards	9-93	4-40			
Punts-Yards	2-90	3-127			
Punt Average	45.0	42.3			
Punt Returns: NoYards	1-11	1-11			
Kickoff Returns: NoYards	4-67	3-86			
Interceptions: NoYards	1-6	1-0			
Possession Time	33:19	26:41			
Third Down Conversions	6-12	7-13			
Fourth Down Conversions	1-2	2-4			
Sacks By: NoYards	3-18	3-12			
Field Goals	1-2	0-0			

#### INDIVIDUAL STATISTICS

**RUSHING: SC:** C. Boyd 18-94; Davis 14-72; Mitchell 8-22; Whiteside 1-1. **UH:** Battle 11-85; Alridge 10-55; Pope 3-27; Otis 1-0; Kolb 7-(-5); Team 1-(-27).

**PASSING: SC:** Mitchell 19-29-1-323. **UH:** Kolb 26-39-1-386; Alridge 1-1-0-6.

**RECEIVING:** SC: Rice 8-139; C. Boyd 4-45; McKinley 3-112; Stafford 2-19; Newton 1-7; Pavlovic 1-1. **UH:** Marshall 9-201; Avery 7-72; Ealy 3-48; McDaniel 3-0; Harvey 2-33; Hafner 2-14; Alridge 1-24.

PUNT RETURNS: SC: McKinley 1-11. UH: Marshall 1-11.

**KICKOFF RETURNS: SC:** Munnerlyn 2-53; Boyd 1-14; Shackleford 1-0. **UH:** Marshall 2-67; Alridge 1-19.

INTERCEPTION RETURNS: SC: J. Lindsey 1-6. UH: Gaston 1-0.

**TACKLE LEADERS: SC:** J. Brinkley 11; Bennett 6; Four players tied with 5. **UH:** Gulley 12; Miller 9; Fontenette 8; Hunt 7; Pree 6.



#### 2005 INDEPENDENCE BOWL

#### Missouri 38, Carolina 31



December 30, 2005 Independence Stadium Shreveport, Louisiana 41,332




#### SHREVEPORT, LA.

 South Carolina's game plan of keeping Brad Smith in check worked great - for a half, anyway.

Then, the Missouri quarterback broke loose, rushing for three touchdowns - including a 1-yarder in the final minutes - and passing for another to rally the Tigers for a 38-31 victory in the Independence Bowl.

Smith accounted for 431 yards of Missouri's 504 yards as the Tigers staged their biggest comeback of the year.



Missouri (6-6) trailed 21-0 after the first quarter as Steve Spurrier's Gamecocks dominated the first half. South Carolina (7-5) outgained Missouri 312 yards to 174 in the first half and held the football almost 11 minutes longer (20:02-9:58)

Mizzou didn't convert a third down until the final 58 seconds of the half.

Smith completed 21 of 37 passes for 282 yards, with one touchdown and an interception. He passed for 200 or more yards for the 18th time. He also ran for 150 yards and three TDs on 21 carries.

The Gamecocks needed less than 3 minutes to go 80 yards for their first score. Blake Mitchell's 23-yard pass to Sidney Rice put Carolina up 7-0. Rice finished with 12 receptions for 191 yards.

Tony Temple fumbled on Missouri's first play and South Carolina's Ricardo Hurley scooped up the ball. Four plays later Mike Davis, who ran for 125 yards on 18 carries, scored on a 5-yard run for a 14-0 lead.

The Gamecocks' third scoring drive covered 69 yards in 1:59. This time Mitchell, who completed 20 of 38 passes for 266 yards, hit Carson Askins with a 20-yard scoring pass to make it 21-0. Mitchell passed for two touchdowns, and was intercepted three times.

Marcus King gave Missouri its first points, grabbing Mitchell's pass at the goal line and returning it 99 yards to make it 21-7.

After Davis' 2-yard TD run gave the Gamecocks a 28-7 lead, Missouri staged its first long drive of the game. The Tigers went 77 yards and Smith hit Chase Coffman with a 5-yard touchdown pass to make it 28-14 at halftime. Coffman finished with eight catches for 99 yards.

Smith pulled Mizzou to 28-21 with a 31-yard run with 2:41 left in the third.

Another apparent Missouri TD was nullified by a 15-yard penalty. Smith finally got the score on a 4-yard run that tied the score at 28 early in the fourth quarter.

Crossett kicked a 50-yard field goal to put the Tigers up 31-28, but Josh Brown countered with a 30 yarder that tied it at 31-all.

Then, with 2:13 remaining, Smith sealed the Missouri win with a 1-yard TD run.  $\,$ 

<b>South Carolina</b>	21	7	0	3	31
Missouri	0	14	7	17	38

		SCORING SUMMARY	
12:07	SC	Rice 23-yard pass from Mitchell (Brown kick) (7-80- 2:53)	7-0
			14-0
7:11	SC	Askins 20-yard pass from Mitchell (Brown kick) (5-69-1:59)	21-0
6:49	MU	King 99-yard interception return (Crossett kick)	21-7
4:28	SC	Davis 2-yard run (Brown kick) (7-64-2:21)	28-7
0:20	MU	Coffman 5-yard pass from Smith (Crossett kick) (8-77-1:33)	28-14
2:41	MU	Smith 31-yard run (Crossett kick) (7-85-2:15)	28-21
14:22	MU	Smith 4-yard run (Crossett kick) (8-39-2:12)	28-28
10:14	MU	Crossett 50-yard field goal (8-7-2:44)	28-31
4:16	SC	Brown 30-yard field goal (13-57-5:58)	31-31
2:13	MU	Smith 1-yard run (Crossett kick) (5-77-2:03)	31-38
	9:37 7:11 6:49 4:28 0:20 2:41 14:22 10:14 4:16	12:07 SC 9:37 SC 7:11 SC 6:49 MU 4:28 SC 0:20 MU 2:41 MU 14:22 MU 10:14 MU 4:16 SC 2:13 MU	12:07 SC Rice 23-yard pass from Mitchell (Brown kick) (7-80-2:53) 9:37 SC Davis 5-yard run (Brown kick) (4-20-2:20) 7:11 SC Askins 20-yard pass from Mitchell (Brown kick) (5-69-1:59) 6:49 MU King 99-yard interception return (Crossett kick) 4:28 SC Davis 2-yard run (Brown kick) (7-64-2:21) 0:20 MU Coffman 5-yard pass from Smith (Crossett kick) (8-77-1:33) 2:41 MU Smith 31-yard run (Crossett kick) (7-85-2:15) 14:22 MU Smith 4-yard run (Crossett kick) (8-39-2:12) 10:14 MU Crossett 50-yard field goal (8-7-2:44) 4:16 SC Brown 30-yard field goal (13-57-5:58)

TEAM STATISTICS				
	SC	MU		
<u>First Downs</u>	21	21		
Net Yards Rushing	142	203		
Rushing Attempts	32	40		
Net Yards Passing	266	301		
CmpAttInt.	20-38-3	23-43-1		
Total Offense Yards	408	504		
Total Offense Plays	70	83		
Fumbles: NoLost	1-0	1-1		
Penalties: NoYards	5-52	8-87		
Punts-Yards	6-240	5-229		
Punt Average	40.0	45.8		
Punt Returns: NoYards	3-29	1-0		
Kickoff Returns: NoYards	6-177	2-38		
Interceptions: NoYards	1-0	3-103		
Possession Time	31:19	28:41		
Third Down Conversions	5-13	6-19		
Fourth Down Conversions	1-1	4-5		
Sacks By: NoYards	0-0	1-8		
PAT Kick	4-4	5-5		
Field Goals	1-1	1-2		

#### INDIVIDUAL STATISTICS

**RUSHING: SC:** Davis 18-125; Wallace 7-14; Heffner 2-8; Team 1-0; Mitchell 3-(-1); Clark 1-(-4). **MU:** Smith 21-150; Temple 11-29; Kincade 2-12; Jackson 4-7; Daniel 2-5.

**PASSING: SC:** Mitchell 20-38-3-266. **MU:** Smith 21-37-1-282; Daniel 1-4-0-6; Ekwerekwu 2-1-0-13.

**RECEIVING:** SC: Rice 12-191; Davis 3-11; Wallace 2-12; Askins 1-20; Clark 1-20; McKinley 1-12. MU: Coffman 8-99; Rucker 5-83; Franklin 3-56; Ekwerekwu 3-29; Temple 2-16; Saunders 1-10; Jackson 1-8.

PUNT RETURNS: SC: McKinley 3-29. MU: Saunders 1-0.

**KICKOFF RETURNS: SC:** Thomas 4-127; Joseph 2-50. **MU:** Temple 2-38.

**INTERCEPTION RETURNS: SC:** J. Lindsey 1-0. **MU:** King 1-99; Terrell 1-4; Ming 1-0.

**TACKLE LEADERS: SC:** Laury 12; Simpson 9; Joseph 5; T. Davis 5; Lambert 5. **MU:** Bacon 11; Ming 8; Overstreet 7; Moore 6; Christopher 6.



#### 2002 OUTBACK BOWL

#### Carolina 31, Ohio State 28




January 1, 2002 Raymond James Stadium Tampa, Florida 66,249



TAMPA, FLA — With the score tied and no time left, South Carolina kicker Daniel Weaver knew his 42-yard field goal attempt wasn't his best effort. So he put his faith in the wind.

The kick barely cleared the crossbar, as No. 14 South Carolina survived with a 31-28 win over No. 22 Ohio State in the Outback Bowl.

Steve Bellisari led Ohio State from a 28-0 deficit to tie the score. But he was intercepted by Sheldon Brown, whose return to Ohio



State's 29 with 23 seconds left set up Weaver's game-winning kick.

Phil Petty, the game's MVP, threw for 227 yards and two touchdowns, and Andrew Pinnock scored twice for South Carolina. But none of that mattered when Bellisari finally got the Buckeyes (7-5) going.

He ran for a 2-yard score to close the third quarter, then hit Darrell Sanders with a 16-yard TD pass with 10:18 to go that cut the lead in half

Bellisari, who was 21-of-35 for 320 yards, then drove Ohio State to the South Carolina 18 but lost the snap. South Carolina linebacker Jeremiah Garrison recovered.

On the next play, Derek Watson fumbled right back to Ohio State's Mike Doss. Three plays later, Jonathan Wells' 1-yard run made it 28-21.

Ohio State got the ball back on its 11 with 3:56 to play. Bellisari went 6-of-6 for 86 yards, tying the game on Sanders' 9-yard catch.

Cie Grant gave the Buckeyes a chance for victory at the end, intercepting Petty with 1:12 left. A celebration penalty backed them up to their 18, but no one at Raymond James Stadium was doubting Bellisari.

However, the long pass was picked off by Brown, whose twisting, cutback 37-yard return gave the Gamecocks hope.

Petty had throws of 9 yards to Watson and 13 to Brian Scott that set up Carolina's first score, a 1-yarder by the 250-pound Pinnock.

On the Gamecocks' next drive, Petty passed to Scott for 30 yards and Pinnock for 9, ending things with Scott's 7-yard grab over freshman safety Dustin Fox to lead 14-0 at the half.

Petty started the third quarter with a 50-yard TD throw to Andrea Gause. Pinnock's 10-yard run made it 28-0 before the fun began.

Ohio State started strongly, forcing three first-quarter punts, including a bowl record 70-yarder by Tyeler Dean.

But after Bellisari hit Sanders on a 17-yard pass that was Ohio State's longest play at the time, defensive end George Gause stripped the ball to start the Gamecocks' first touchdown drive.

South Carolina	0	14	14	3	31
Ohio State	0	0	7	21	28

			SCORING SUMMARY	
2nd	12:37	SC	Pinnock 1-yard run (Weaver kick) (8-36-3:49)	7-0
	6:54	SC	Scott 7-yard pass from Petty (Weaver kick) (9-63-4:07)	14-0
3rd	12:56	SC	Gause 50-yard pass from Petty (kick failed) (6-78-2:04)	21-0
	5:38	SC	Pinnock 10-yard run (Watson pass) (12-93-5:41)	28-0
	0:00	OSU	Bellisari 2-yard run (Nugent kick) (12-77-5:38)	28-7
4th	10:18	OSU	Sanders 16-yard pass from Bellisari (Nugent kick) (7-59-1:54)	28-14
	5:02	OSU	Wells 1-yard run (Nugent kick) (3-23-0:39)	28-21
	1:54	OSU	Sanders 9-yard pass from Bellisari (Nugent kick) (7-89-2:02)	28-28
	0:00	SC	Weaver 42-yard field goal (4-4-0:23)	31-28

TEAM STATISTICS				
	SC	OSU		
First Downs	17	21		
Net Yards Rushing	120	64		
Rushing Attempts	36	35		
Net Yards Passing	227	324		
CmpAttInt.	19-37-1	22-37-1		
Total Offense Yards	347	388		
Total Offense Plays	73	72		
Fumbles: No-Lost	0-0	0-0		
Penalties: NoYards	8-43	6-40		
Punts: No.–Yards	6-286	5-233		
Punt Average	47.7	44.6		
Possession Time	31:23	28:37		
Sacks By: No.–Yards	3-24	3-21		

#### **INDIVIDUAL STATISTICS**

**RUSHING: SC:** Brewer 5-61; Pinnock 12-49; Watson 11-27; Jenkins 1-2; Pinkins 1-0; Petty 6-(-19). **OSU:** Wells 19-37; Ross 1-13; Bellisari 11-10; Krenzel 4-4.

**PASSING: SC:** Petty 19-37-1-227. **OSU:** Bellisari 21-35-1-320; Krenzel 1-2-0-4.

**RECEIVING:** SC: Scott 7-83; Watson 4-37; Gause 3-72; Brewer 2-17; Pinnock 2-10; Thomas 1-8. **OSU:** Jenkins 8-152; Vance 5-61; Sanders 5-56; Gamble 2-32; Martin 1-19; Hartsock 1-4.

**TACKLE LEADERS: SC:** Gause 10; Moore 7; Offord 7; Brown 6; Nesmith 6.



# 2001 OUTBACK BOWL

#### Carolina 24, Ohio State 7




January 1, 2001 Raymond James Stadium Tampa, Florida 65,229



TAMPA, FLA. — South Carolina capped off its amazing turnaround season with an impressive 24-7 win over Ohio State in the 2001 Outback Bowl

Claiming only the second bowl victory in the program's history, the Gamecocks ended the season 8-4 and ranked No. 19 in the AP rankings and No. 21 in the USA Today/ESPN poll.

S o p h o m o r e running back Ryan Brewer had a day to remember. The Troy, Ohio, native,



who chose Carolina over his home-state university, dismantled the Buckeyes both on the ground and in the air. Brewer carried the ball 19 times, gaining 109 yards, and caught three passes for another 92 yards. The eventual game MVP was responsible for all of USC's touchdowns, scoring on runs of seven and two yards and a 28-yard TD reception early in the fourth quarter that put the game out of reach.

Also contributing on the offense for USC was quarterback Phil Petty. The junior was 9-of-19 for 175 yards and a touchdown. Jermale Kelly and Brian Scott each caught three passes.

Defensively, the Gamecocks were led by linebacker Kenny Harney who had a total of eight tackles (six unassisted), with two of those going for a loss. True freshman Deandre' Eiland contributed from his free safety position with two interceptions and tackles with three of them adding up to 17 yards of lost yardage for the Buckeyes.

<b>South Carolina</b>	0	3	7	14	24
Ohio State	0	0	0	7	7

			SCORING SUMMARY	
2nd	12:42	SC	Corse 23-yard field goal (10-47-4:15)	3-0
3rd	10:53	SC	Brewer 7-yard run (Corse kick) (7-28-3:10)	10-0
	3:51	OSU	Gurr 0-yard fumble recovery (Stultz kick) (3-66-1:15)	10-7
4th	14:17	SC	Brewer 28-yard pass from Petty (Corse kick) (4-43-0:54)	17-7
	6:11	SC	Brewer 2-yard run (Corse kick) (12-45-7:10)	24-7

TEAM STATISTICS					
	SC	OSU			
First Downs	18	16			
Rushing	11	8			
Passing	7	8			
Penalty	0	0			
Net Yards Rushing	218	85			
Rushing Attempts	51	33			
Net Yards Passing	175	173			
CmpAttInt.	9-19-1	16-28-1			
Total Offense Yards	393	258			
Total Offense Plays	70	61			
Fumbles: NoLost	1-0	3-1			
Penalties: No.–Yards	7-50	9-65			
Punts: No.–Yards	4-187	6-225			
Punt Average	46.8	37.5			
Punt Returns: No.–Yards	2-18	3-43			
Kickoff Returns: No.–Yards	2-33	5-100			
Interceptions: NoYards	2-0	1-0			
Possession Time	33:33	26:27			
Third Down Conversions	7-14	3-12			
Fourth Down Conversions	0-1	1-2			
Sacks By: No.–Yards	4-23	1-9			

#### INDIVIDUAL STATISTICS

**RUSHING: SC:** Brewer 19-109; Pinnock 11-33; Smith 7-33; Petty 7-23; Alexander 5-11; Scott 1-7; Spikes 1-2. **OSU:** Wells 14-52; Combs 8-25; Rambo 1-7; Bellisari 10-1; Gurr 0-0.

**PASSING: SC:** Petty 9-19-1-175; Brewer 0-0-0-0. **OSU:** Bellisari 14-25-1-157; Krenzel 2-3-1-16

**RECEIVING: SC:** Brewer 3-92; Kelly 3-43; Scott 3-40. **OSU:** Sanders 5-47; Rambo 2-65; Westbrooks 2-22; Combs 2-6; Wells 2-4; Provitt 1-17; Cheatwood 1-7; Bryant 1-5.

PUNT RETURNS: SC: Brewer 2-18. OSU: Clements 3-43.

**KICKOFF RETURNS: SC:** Alexander 2-33. **OSU:** Clements 3-67; Wells 2-33.

INTERCEPTION RETURNS: SC: Eiland 2-0. OSU: Bullard 1-0.

**TACKLE LEADERS:** *SC*: Harney 8, Eiland 7; Wadley 6; Edwards 5; Offord 5. **OSU**: Clements 6; Nickey 6; Cooper 6; Pickett 6; Bullard 5; Mitchell 5; Doss 5; Collins 5.



#### **1995 CARQUEST BOWL**

#### Carolina 24, West Virginia 21




January 2, 1995 Joe Robbie Stadium Miami, Florida 50,833



**MIAMI, FLA.**— The Gamecocks defeated West Virginia 24-21 in the 1995 Carquest Bowl.

South Carolina quarterback Steve Taneyhill threw for one touchdown, ran for another and was named the game's MVP. Brandon Bennett rushed for 100 yards and fullback Stanley Pritchett scored the Gamecocks' final TD with a 1-yard power run.

The win was the first in nine bowl tries for South Carolina (7-5) and the fifth con-



secutive postseason loss for the Mountaineers (7-6).

Mountaineers tailback Jimmy Gray fumbled on their opening play and six plays later Taneyhill hit Boomer Foster for a 2-yard TD.

Quarterback Chad Johnston was driving West Virginia for a goahead score in the third quarter when the ball glanced off Lovett Purnell and was caught by cornerback Ben Washington. His twisting, juking, 42-yard return led to Pritchett's score, and West Virginia couldn't recover.

Still, the Mountaineers trailed by three throughout the final period, twice giving the ball up on downs in the final six minutes.

The Gamecocks had chances to extend the lead, but failed.

They went on a 12-play drive that got to West Virginia's 4, but Taneyhill was sacked and a field goal try was blocked.

Pritchett went on a 28-yard run with 1:14 left and was headed for a score, but fumbled the ball and West Virginia took over on its 3. Johnston, though, was sacked for the sixth time and Carolina's lead was safe.

Up 10-7, Taneyhill ended a 14-play drive just before halftime with his second touchdown run of the season. The junior ducked between two defenders, faked a throw at the line of scrimmage and dived over the top for a 4-yard score.

Reed Morton set a Carquest Bowl record with a 47-yard field goal, giving the Gamecocks a 10-0 lead in the second quarter.

West Virginia tripped itself up several times in the first half. Brooks stopped Kantroy Barber for no gain on fourth-and-2 at the Gamecocks 23. After the Mountaineers recovered Monty Means' fumble on South Carolina's next drive, Vanterpool lost the ball at the end of a 25-yard completion on the next play.

Another West Virginia sequence - this time an eight-play series - ended at South Carolina's 29 when Brooks knocked away a fourth-down pass to Robert Walker in the end zone.

Robert Walker gained 132 yards, including 62 during West Virginia's only scoring drive of the first half. He bounced through the left side for a 24-yard touchdown run to make it 10-7.

<b>South Carolina</b>	7	10	7	0	24
West Virginia	0	7	14	0	21

		SCORING SUMMARY	
1st 12:34	SC	Foster 2-yard pass from Taneyhill (Morton kick); (6-35-2:16)	7-0
2nd 12:34	SC	Morton 47-yard field goal (7-40-2:07)	10-0
9:50	WV	Walker 24-yard run (Baumann kick) (5-67-2:44)	10-7
2:36	SC	Taneyhill 4-yard run (Morton kick) (13-66-7:14)	17-7
3rd 11:09	WV	Purnell 6-yard pass from Johnston (Baumann kick) (4-45-2:08)	17-14
2:40	SC	Pritchett 1-yard run (Morton kick) (7-49-3:15)	24-14
0:34	WV	Purnell 7-yard pass from Johnston (Baumann kick) (7-70-1:56)	24-21

TEAM STATISTICS				
SC	wv			
21	16			
11	7			
8	9			
2	0			
148	150			
41	32			
227	240			
26-36-0	19-32-1			
375	390			
77	64			
6-2	3-2			
4-141	2-108			
35.2	54.0			
6-38	7-55			
1-4	3-51			
2-64	4-98			
35:26	24:34			
9-17	3-10			
1-2	1-4			
6-23	4-50			
3-3	3-3			
1-2	0-0			
	\$C 21 11 8 2 148 41 227 26-36-0 375 77 6-2 4-141 35.2 6-38 1-4 2-64 35:26 9-17 1-2 6-23 3-3	SC         WV           21         16           11         7           8         9           2         0           148         150           41         32           227         240           26-36-0         19-32-1           375         390           77         64           6-2         3-2           4-141         2-108           35.2         54.0           6-38         7-55           1-4         3-51           2-64         4-98           35:26         24:34           9-17         3-10           1-2         1-4           6-23         4-50           3-3         3-3		

#### INDIVIDUAL STATISTICS

**RUSHING: SC:** Bennett 14-100; Pritchett 13-53; Bridges 2-13; Reddick 1-4; Troop 1-1; Taneyhill 9-(-11); Robinson 1-(-12). **WV:** Walker 16-132; Barber 6-14; Gary 3-5; Johnston 7-(-1).

**PASSING: SC:** Taneyhill 26-36-0-227. **WV:** Johnston 19-32-1-240.

**RECEIVING: SC:** Nicklow 7-51; Pritchett 5-56; Bennett 4-16; Harris 2-20; Owens 2-19; Reddick 2-10; Robinson 1-44; Means 1-8; Foster 1-2; Cates 1-1. **WV:** Abraham 7-107; Purnell 5-66; Vanterpool 4-62; Barber 2-5; Gary 1-0.

PUNT RETURNS: SC: Cates 1-4. WV: Logan 3-51.

**KICKOFF RETURNS: SC:** Bennett 2-64. **WV:** Vanterpool 3-72; Logan 1-26.

INTERCEPTION RETURNS: SC: Washington 1-42. WV: None.

**TACKLE LEADERS: SC:** Bell 6; Nealy 5; Washington 5; Smith 5; Sullivan 5. **WV:** Thomas 11; Washington 10; Emanuel 10.



#### 1988 LIBERTY BOWL

#### Indiana 34, Carolina 10



December 28, 1988 Liberty Bowl Stadium Memphis, Tennessee 39,210



#### MEMPHIS, TENN.—

Dave Schnell passed for 378 yards and two touchdowns, including an 88-yard game-breaking toss to Rob Turner, leading Indiana to a 34-10 Liberty Bowl victory over South Carolina.

The victory capped an 8-3-1 season for Indiana. Carolina ended the year 8-4. The Gamecocks never have won a bowl game, dropping to 0-8 with the loss.

Collin Mackie had kicked a 43-yard field goal for South Carolina, making it 20-10. SOUTH CAROLINA VS. INDIANA

SOUTH CAROLINA VS. INDIANA

WEDNESDAY, DEC. 28TH

7:00 PR. CALL DERRY F. GOVE. STARBUM

OF PROCEST CONTROLLED TO S

But Schnell then put the game away on the first play of the fourth

He spotted Turner behind the secondary and Turner pulled in the pass at the Gamecocks' 40. He never was touched on the longest scoring pass in Liberty Bowl history.

Indiana established its dominance on its first play from scrimmage as Anthony Thompson ignited an eight-play, 88-yard scoring drive with a 48-yard run to the Gamecocks' 40-yard line. Seven plays later, Thompson, who gained 63 yards on five carries during the drive and 140 yards in the game, scored from the 7.

Cornerback Erick Coleman set up the Hoosiers' next drive when he intercepted Todd Ellis at the Indiana 31 and brought the ball back to the Gamecocks' 40.

Schnell, who completed 16 of 31 passes and was named the game's most valuable player, took Indiana to the 10-yard line in four plays before connecting with Cal Miller for the Hoosiers' second touchdown.

Miller, who was slashing across the middle of the defense, took Schnell's pass at the 4 and sliced his way through two South Carolina defenders at the 1 for a 14-0 lead with 5:54 left in the half.

The Hooisers turned another turnover into three points late in the half. Andre Hall halted a South Caroina drive at the Hoosiers' 16 with an interception with 2:23 left in the half.

Schnell and Tony Buford combined for a 46-yard pass play to the Gamecocks' 38 on first down. Thompson broke free along the left sideline on the next play, but stepped out of bounds at the 12.

The South Carolina defense then stiffened, and Peter Stoyanovich kicked a 28-yard field goal for a 17-0 lead at the half.

South Carolina's defense put the Gamecocks back in contention in the third quarter. Antonio Walker blocked a punt by Mackey Smith and Mike Tolbert picked it up and ran 34 yards for a score.

Indiana drove 55 yards to the South Carolina 1 later in the quarter, but a mishandled snap by Schnell and an incomplete pass forced another field goal by Stoyanovich, from 19 yards, and a 20-7 lead.

Indiana	7	10	3	14	34
South Carolina	0	0	10	0	10

	SCORING SUMMARY	
1st 9:23 IU	Thompson 7-yard run (Stoyanovich kick)	0-7
2nd 5:54 IU	Miller 10-yard pass from Schnell (Stoyanovich kick)	0-14
0:30 IU	Stoyanovich 28-yard field goal	0-17
3rd 12:19 SC	Tolbert 34-yard return of blocked punt (Mackie kick)	7-17
8:31 IU	Stoyanovich 19-yard field goal	7-20
3:36 SC	Mackie 43-yard field goal	10-20
4th 14:45 IU	Turner 88-yard pass from Schnell (Stoyanovich kick)	10-27
8:31 IU	Thompson 8-yard run (Stoyanovich kick)	10-34

TEAM STATISTICS						
	IU	SC				
<u>First Downs</u>	23	12				
Rushing	9	3				
Passing	14	9				
Penalty	0	0				
Net Yards Rushing	185	23				
Rushing Attempts	46	27				
Net Yards Passing	290	130				
CmpAttInt.	17-32-1	15-37-3				
Total Offense Yards	575	153				
Total Offense Plays	78	64				
Fumbles: No.–Lost	1-0	1-1				
Penalties: No.–Yards	6-40	2-15				
Punts: No.–Yards	6-157	9-339				
Punt Average	26.2	37.6				
Punt Returns: NoYards	4-12	1-44				
Kickoff Returns: NoYards	3-58	6-146				
Interceptions: NoYards	3-35	1-0				
Possession Time	33:04	26:56				
Third Down Conversions	6-18	2-14				
Sacks By: NoYards	6-46	0-0				
PAT Kicks	4-4	1-1				
Field Goals	2-4	1-1				

#### INDIVIDUAL STATISTICS

**RUSHING: IU:** Thompson 26-140; Way 5-32; Boyd 4-12; Matejko 2-7; Thornton 1-3; Miller 3-2; Schnell 5-(-11). **SC:** Green 11-41; Dingle 2-17; Haynes 3-5; Bing 1-2; Williams 1-2; Ellis 9-(-44).

**PASSING: IU:** Schnell 16-31-1-378; Thornton 1-1-0-12; **SC:** Ellis 15-37-3-130.

**RECEIVING:** IU: Turner 5-182; Buford 3-100; Jorden 2-33; Eddings 2-22; Miller 2-16; Thompson 2-14; Marte 1-23. **SC:** Haynes 3-15; Brooks 2-35; Parlor 2-22; Green 2-18; Platt 2-8; Rush 1-11; Watson 1-11; Bing 1-5; Miller 1-5.

**PUNT RETURNS: IU:** Buford 4-12. **SC:** Walker 1-10; Platt 1-0; Tolbert 0-34.

**KICKOFF RETURNS: IU:** Turner 2-39; Granderson 1-19. **SC:** Brooks 6-146.

**INTERCEPTION RETURNS: IU:** Coleman 1-29; Dewitz 1-6; Hall 1-0. **SC:** Robinson 1-0.

**TACKLE LEADERS: IU:** Huff 10; Sams 8; Ferry 7; Dumas 7, Schlereth 6. **SC:** Frazier 9; Taylor 9; Hinton 8; Windsor 7; Hendrix 7; McDonald 7.



#### 1987 MAZDA GATOR BOWL

#### LSU 30, Carolina 13



December 31, 1987 Gator Bowl Stadium Jacksonville, Florida 82,119



#### JACKSONVILLE,

FLA.—South Carolina's blitzing defense backfired against seventh-ranked Louisiana State, which beat the Gamecocks 30-13 in the Gator Bowl.

LSU quarterback Tom Hodson eluded the South Carolina rush and threw three touchdown passes to wide receiver Wendell Davis, who was able to get open against the Gamecocks' one-onone coverage. Hodson completed 20 of 32 passes for 224 yards.

Davis, LSU's alltime leading receiver,

caught nine passes for 132 yards. The touchdown receptions covered 39, 12 and 26 yards.

LOUISIANA STATE UNIVERSIT

Hodson's first two scoring passes to Davis came in the first five minutes of the game as the Tigers, who finished 10-1-1, jumped to an early 14-0 lead.

Louisiana State opened a 27-6 lead before ninth-ranked Carolina, 8-4, scored its only touchdown on a 10-yard run by Harold Green at the start of the fourth quarter.

South Carolina quarterback Todd Ellis, who broke a finger on his left hand in the second quarter, threw four interceptions and was sacked seven times for losses totaling 62 yards. Ellis completed 28 of 47 passes for 304 yards.

The Tigers took a 7-0 lead when Davis caught a sideline pass and eluded three tacklers on the 39-yard scoring play. That scoring drive was set up when Clapp sacked Ellis for a 20-yard loss, forcing the Gamecocks to punt from their own 16.

On South Carolina's next offensive series, LSU's Greg Jackson picked off an Ellis pass and returned it 48 yards to set up Hodson's second scoring pass.

Davis slipped behind South Carolina's secondary to catch a perfectly thrown ball by Hodson into the corner of the end zone as the Tigers took a 14-0 lead with 9:59 left in the opening quarter.

South Carolina took advantage of LSU's first turnover, a fumble by Davis at his own 32, to set up a 44-yard field goal by Collin Mackie.

David Browndyke sandwiched field goals of 27 and 18 yards around a 39-yard field goal by Mackie in the second period as LSU took a 20-6 halftime lead

The Tigers took a 27-6 lead when Davis pulled in Hodson's 26-yard scoring pass to climax their opening drive of the second half.

LSU's defense not only forced five South Carolina turnovers, but limited the Gamecocks' to 25 yards net rushing. Jackson picked off two Ellis passes, returning the interceptions for total of 92 yards.

Although he wasn't sacked, Hodson fumbled twice. Both fumbles were recovered by South Carolina noseguard Roy Hart.

South Carolina	3	3	0	7	13
LSU	14	6	7	3	30

	SCORING SUMMARY					
1st	13:31	LSU	Davis 39-yard pass from Hodson (Browndyke kick)	0-7		
	9:59	LSU	Davis 12-yard pass from Hodson (Browndyke kick)	0-14		
	3:04	SC	Mackie 49-yard field goal	3-14		
2nd	14:03	LSU	Browndyke 29-yard field goal	3-17		
	7:59	SC	Mackie 39-yard field goal	6-17		
	0:01	LSU	Browndyke 18-yard field goal	6-20		
3rd	12:34	LSU	Davis 25-yard pass from Hodson (Browndyke kick)	6-27		
4th	14:47	SC	Green 10-yard run (Mackie kick)	13-27		
	8:17	LSU	Browndyke 23-yard field goal	13-30		

TEAM STATISTICS						
	SC	LSU				
First Downs	21	17				
Rushing	9	6				
Passing	9	10				
Penalty	3	1				
Net Yards Rushing	25	122				
Rushing Attempts	33	39				
Net Yards Passing	304	224				
CmpAttInt.	28-47-4	20-32-0				
Total Offense Yards	329	346				
Total Offense Plays	80	71				
Fumbles: No.–Lost	2-1	5-3				
Penalties: No.–Yards	6-49	10-107				
Interceptions: No.–Yards	0-0	4-132				
Punts: No.–Yards	2-81	3-113				
Punt Average	40.5	37.6				
Punt Returns: NoYards	1-9	2-17				
Kickoff Returns: NoYards	4-71	4-105				
Possession Time	30:58	29:02				
Third Down Conversions	6-19	6-18				
Sacks By: No.–Yards	0-0	7-63				
PAT Kicks	1-1	3-3				
<u>Field Goals</u>	2-2	3-3				

#### **INDIVIDUAL STATISTICS**

**RUSHING: SC:** Green 15-72; Bing 4-7; Bethea 1-9; Ellis 11-(-61); Sharpe 2-(-2). **LSU:** Fuller 14-48; Martin 8-38; Harris 5-19; V. Jones 5-12; Valentine 2-3; Egloff 2-2; C. Jones 1-0.

PASSING: SC: Ellis 28-47-4-304. LSU: Hodson 20-32-0-224.

**RECEIVING:** SC: Green 7-45; Sharpe 6-53; Smith 4-79; Bethea 4-69. **LSU:** Davis 9-132; Martin 3-43; Moss 2-22; Kinchen 2-10; Magee 2-9; V. Jones 2-8.

PUNT RETURNS: SC: Sharpe 1-9. LSU: Young 1-11; Jackson 1-6.

**KICKOFF RETURNS: SC:** Sharpe 2-38; Jones 2-33. **LSU:** Martin 2-88; Bryant 2-17.

**INTERCEPTION RETURNS: SC:** None. **LSU:** Jackson 2-91; Hazard 1-21; Pierson 1-20.

**TACKLE LEADERS: SC:** Philpot 11; Edwards 10; Hart 10; Windsor 9; Robinson 8. **LSU:** Malbrough 10; Dunbar 8; Jackson 8; Hill 7.



#### 1984 GATOR BOWL

#### Oklahoma St. 21, Carolina 14



December 28, 1984 Gator Bowl Stadium Jacksonville, Florida 82,138



#### JACKSONVILLE,

FLA.—Tight end Barry Hanna, who had not scored all season, turned Rusty Hilger's short pass into a dramatic 25-yard touchdown with 1:04 left, lifting ninth-ranked Oklahoma State (10-2) to a 21-14 Gator Bowl victory over No. 7 South Carolina.

The bitter setback prevented South Carolina from winning for the first time in six bowl trips, although the Gamecocks, also 10-2, are the first team in the school's history to win more

BOWL 84

An Annel Control II Bit Annel Control Tree Gales

Scottli Carolina vs.
Oli laborna State

than eight games in a season.

Hanna caught Hilger's pass at the Carolina 21, evaded a would-be tackler and was hit at the 8-yard-line, but dragged three defenders into the end zone.

The winning touchdown capped an 88-yard drive in 11 plays, with Hilger completing six of eight passes for 75 yards, including a 13-yarder to Hanna on fourth-and-six from the South Carolina 49.

Oklahoma State thoroughly dominated the first half and took a 13-0 lead on Thomas' 1-yard run in the first period and his 6-yard pass to Hilger in the second quarter. But the Cowboys had to come from behind after South Carolina scored twice in the third period.

The Gamecocks, whose offense was the nation's ninth best during the regular season, were held to just 71 yards in the first two periods by State's 8th-ranked defense and were shut out for the first time in any half this year.

And even though they had the football for just 1:42 in the third quarter, they managed to take a 14-13 lead on halfback Quinton Lewis' 24-yard pass to Chris Wade and a 57-yard bomb from quarterback Mike Hold to Ira Hillary. The first strike covered 71 yards in four plays and 56 seconds, while the latter was a two-play, 77-yard thrust that took only 40 seconds.

The Gamecocks' only other possession in the third period ended with a fumble on the first play, one of four South Carolina turnovers.

Oklahoma State's first-half touchdowns capped methodical, time-consuming drives of 69 and 74 yards.

Thomas and Hilger produced all the yards as Oklahoma State took a 7-0 lead on its first possession. Thomas carried eight times for 40 yards, while Hilger completed all four pass attempts for 29 yards.

The Cowboys made it 13-0 at 5:21 of the second period after line-backer Ricky Adams recovered a fumble by Hold at the OSU 26.

The 15-play drive included a 20-yard back-hand shovel pass from Hilger to Thomas. On third-and-goal from the six, Hilger pitched right to Thomas, and the tailback lobbed the ball back to the left to Hilger, who scored easily.

Oklahoma St.	7	6	0	8	21
<b>South Carolina</b>	0	0	14	0	14

SCORING SUMMARY						
1st	8:16	OSU	Thomas 1-yard run (Roach kick) (12-69-5:19)	0-7		
2nd	9:39	OSU	Hilger 6-yard pass from Thomas (kick failed) (15-74-5:16)	0-13		
3rd	7:36	SC	Wade 24-yard pass from Q. Lewis (Hagler kick) (4-71-0:56)	7-13		
	2:44	USC	Hillary 57-yard pass from Hold (Hagler kick) (2-77-0:40)	14-13		
4th	1:04	OSU	Hanna 25-yard pass from Hilger (Harris pass from Hilger) (1	1-88-2:37)		
				14-21		

TEAM STATISTICS						
	OSU	SC				
First Downs	22	14				
Rushing	10	8				
<u>Passing</u>	11	6				
Penalty	1	0				
Net Yards Rushing	165	104				
Rushing Attempts	43	42				
Net Yards Passing	211	194				
CmpAttInt.	25-42-1	8-21-1				
Total Offense Yards	376	298				
Total Offense Plays	85	63				
Fumbles: No.–Lost	2-0	6-3				
Penalties: No.–Yards	3-21	5-38				
Punts: No.–Yards	5-177	7-292				
Punt Average	35.4	41.7				
Punt Returns: NoYards	0-0	2-3				
Kickoff Returns: NoYards	0-0	3-52				
Interceptions: NoYards	1-34	1-0				
Possession Time	34:28	25:32				
Third Down Conversions	9-18	7-17				
Sacks By: NoYards	0	3				
PAT Kicks	1-2	2-2				
Field Goals	0-2	0-0				

#### **INDIVIDUAL STATISTICS**

**RUSHING: OSU:** Thomas 32-155; Hilger 7-4, Crawford 2-2; Zachary 1-2; Timmons 1-2. **SC:** Lewis 6-36; Hold 18-33; Dewey 13-20; Smith 2-12; Brown 3-3.

**PASSING: OSU:** Hilger 24-41-1-205; Thomas 1-1-0-6. **SC:** Hold 7-20-1-170; Lewis 1-1-0-24.

**RECEIVING: OSU:** Hanna 8-92; Lewis 3-33; Wemer 3-24; Thomas 3-3; Harris 2-18; Zachary 2-16; Riley 2-9; Crawford 1-10; Hilger 1-6. **SC:** Hillary 2-75; Poole 1-45; Wade 1-24; Corley 1-14; Dendy 1-14; Bacon 1-12.

PUNT RETURNS: OSU: None. SC: Dunlap 2-3.

KICKOFF RETURNS: OSU: None. SC: Brown 2-45; White 1-7.

INTERCEPTION RETURNS: OSU: D. Williams 1-34. SC: Gilliard 1-0.

**TACKLE LEADERS: OSU:** Monger 14; O'Neal 12; Ham 12; Thompson 10; Harding 10. **SC:** Seawright 15; Vogel 12; Hill 11, McIntee 7.



#### 1980 GATOR BOWL

#### Pittsburgh 37, Carolina 9




December 29, 1980 Gator Bowl Stadium Jacksonville, Florida 72,287



#### JACKSONVILLE,

**FLA.**—South Carolina's second trip to the prestigious Gator Bowl was not much better than the first trip — 34 years before. The Pitt Panthers, gunning for a national championship, poured it on the Gamecocks, 37-9.

The game matched two nationally-ranked teams. Pitt came in with the #4 national ranking and South Carolina was ranked 17th. In addition, two of the nation's best athletes, South Carolina's George



Rogers and Pitt's Hugh Green, were showcased. Rogers, who rushed for 113 yards, had won the Heisman Trophy while Green, who recorded five tackles, was honored as the nation's finest lineman with the Lombardi Trophy.

An unusually cold evening with temperatures in the 40s and 15 mph winds greeted the teams and South Carolina didn't react to the adverse conditions from the word go. Rogers broke open for a nice seven-yard gain on the first play, but fumbled with the Panthers recovering on the South Carolina 29 yard line. Seven plays and four minutes later Pitt scored to take a 7-0 lead, a lead they would not relinquish.

South Carolina finally got on the scoreboard before the half on a 39-yard Eddie Leopard field goal. At the half Pittsburgh led 17-3 and led 34-3 by the end of the third quarter as turnovers and an inability to move the ball plagued the Gamecocks.

Pat Bowen picked off a pass and returned it 31 yards to the 14-yard line with 3:34 left to play in the game. Quarterback Gordon Beckham then connected with Tim Gillespie for South Carolina's lone touchdown.

Pittsburgh	10	7	17	3	37
South Carolina	0	3	0	6	9

	SCORING SUMMARY						
1st	10:57	PITT	Trocan 1-yard run (Trout kick)	0-7			
	1:11	PITT	Trout 35-yard field goal	0-10			
2nd	7:05	SC	Leopard 39-yard field goal	3-10			
	2:05	PITT	Collier 3-yard pass from Marino (Trout kick)	3-17			
3rd	8:00	PITT	Trout 25-yard field goal	3-20			
	4:34	PITT	McMillan 3-yard run (Trout kick)	3-27			
	0:39	PITT	McMillan 42-yard pass from Trocan (Trout kick)	3-34			
4th	5:32	PITT	Trout 29-yard field goal	3-37			
	3:26	SC	Gillespie 14-yard pass from Beckham (kick failed)	9-37			

TEAM STATISTICS					
	PITT	SC			
First Downs	22	17			
Net Yards Rushing	165	116			
Rushing Attempts	40	40			
Net Yards Passing	233	168			
CmpAttInt.	17-35-3	11-27-3			
Total Offense Yards	398	284			
Total Offense Plays	75	67			
Fumbles: NoLost	1-1	3-2			
Penalties: NoYards	11-73	3-12			
Punts: No.–Yards	3-91	7-210			
Punt Average	30.3	30.0			
Possession Time	32:33	27:27			
Third Down Conversions	7-14	5-15			

**RUSHING:** PITT: McMillan 13-59; Hawkins 9-50; Trocano 8-41; DiBartola 3-12; Thomas 2-5; Jones 1-3; Marino 1-2; Daniels 3-(-7). **SC:** Rogers 27-113; Wright 4-23; Harper 4-7; Reeves 3-(-2); Beckham 2-(-11).

**INDIVIDUAL STATISTICS** 

**PASSING: PITT:** Trocano 10-21-2-155; Marino 7-13-0-78; Daniels 0-1-1-0. **SC:** Harper 7-16-1-116; Beckham 4-10-1-52; Reeves 0-1-1-0.

**RECEIVING:** PITT: Collier 5-57; Pryor 4-36; Collins 3-50; McMillan 2-46; Dombrowski 2-30; Hawkins 1-14. **SC:** Scott 7-109; Gillespie 2-32; Cornett 1-14; Gettel 1-13.

TACKLE LEADERS: SC: Baxley 16; Kater 14; Ellis 10; Allen 9.



#### 1979 HALL OF FAME BOWL

#### Missouri 24, Carolina 14



December 28, 1979 Legion Field Birmingham, Ala. 62,785



**BIRMINGHAM**, **ALA**. —The South Carolina Gamecocks fell short in a 24-14 loss to Missouri in the third annual Hall of Fame Bowl.

South Carolina took the opening kickoff and behind the running of George Rogers and the passing and catching of Garry Harper and Zion McKinney, scored a 20-yard touchdown pass.

Led by All-Big Eight quarterback Phil Bradley, the Tigers' responded with a 22-yard field goal.

Percey Reeves was hit and fumbled on the ensuing kickoff with the Tigers recovering on the 28. Bradley hit Newman with a scoring strike eight seconds later and USC was never to lead again.

Missouri took over again and moved the ball 30 yards to go up 17-6 before halftime. The Gamecocks cut the deficit to 17-14, but MU answered for the final points.

Bradley was named the game's MVP while Rogers was tabbed as the Offensive Player of the Game after rushing for 133 yards.

Missouri	0	17	7	0	24
South Carolina	6	0	8	0	14

		SCORING SUMMARY	
1st	SC	McKinney 20-yard pass from Harper (run failed)	6-0
2nd	MU	Verrilli 22-yard field goal	6-3
	MU	Newman 28-yard pass from Bradley (Verrilli kick)	6-10
	MU	Bradley 1-yard run (Verilli kick)	6-17
3rd	SC	Harper 11-yard run (McKinney pass from Harper)	14-17
	MU	Ellis 12-yard run (Verrilli kick)	14-24

TEAM	STATISTICS		
	MU	SC	
First Downs	17	20	
Rushing	12	13	
Passing	4	7	
Net Yards Rushing	209	142	
Rushing Attempts	52	47	
Net Yards Passing	72	121	
CmpAttInt.	7-11-0	13-20-1	
Total Offense Yards	281	263	
Fumbles: NoLost	2-1	1-1	
Punts: No.–Yards	6-266	6-210	
Punt Average	44.3	35.0	
Penalties: NoYards	5-50	2-16	

#### INDIVIDUAL STATISTICS

**RUSHING:** MU: Wilder 24-95; Ellis 12-81; Bradley 11-25; Hill 4-18; Meyer 1-3. **SC:** Rogers 25-133; Clark 10-48; Dorsey 2-5; Reeves 1-4; Harper 9-(-48).

**PASSING: MU:** Bradley 7-11-0-72. **SC:** Harper 13-19-1-121; Reeves 0-1-0-0.

**RECEIVING: MU:** Blair 2-22; Gibler 2-21; Wilder 2-1; Newman 1-28. **SC:** McKinney 5-87; Rogers 3-18; Clark 2-7; Scott 1-6; Smith 1-3.

PUNT RETURNS: MU: Whitaker 1-1; Newman 1-(-3). SC: Smith 1-(-1).

**KICKOFF RETURNS: MU:** Richards 1-22; Fellows 1-19. **SC:** Smith 2-42; Powell 1-27; Reeves 1-10.

# 1975 TANGERINE BOWL Miami (Ohio) 20, Carolina 7



December 20, 1975 Tangerine Bowl Orlando, Florida 20,247



**ORLANDO, FLA.**—Despite a brilliant individual effort by Jeff Grantz, South Carolina lost to Miami (Ohio), 20-7. Grantz passed for 228 yards, hitting on 18-of-29 passes.

South Carolina took the opening kickoff and marched down the field on a well directed attack by Grantz only to miss a 26-yard field goal.

A short punt set Miami up for its initial score, coming on a five-yard run by Carpenter after a 42-yard, seven-play drive.



Carpenter scored on another run just prior to the half to give Miami a 14-0 lead and they ran that to 17-0 early in the third quarter.

Grantz's passing enabled Carolina to finally get on the scoreboard late in the third quarter. He passed for 60 yards during the 13-play, 73-yard drive. The score came on a three-yard Tom Amrein dive.

Miami (Ohio)	7	7	3	3	20
South Carolina	0	0	7	0	7

		SCORING SUMMARY	
1st	MU	Carpenter 5-yard run (Johnson kick)	0-7
2nd	MU	Carpenter 1-yard run (Johnson kick)	0-14
3rd	MU	Johnson 47-yard field goal	0-17
	SC	Amrein 3-yard run (Marino kick)	7-17
4th	MU	Johnson 33-yard field goal	7-20

TEAM STATISTICS				
	MU	SC		
First Downs	19	17		
Net Yards Rushing	238	56		
Rushing Attempts	60	30		
Net Yards Passing	137	228		
CmpAttInt.	10-13-1	18-29-1		
Total Offense Yards	375	284		
Fumbles: NoLost	0-0	1-0		
Punts: No.–Yards	4-143	6-269		
Punt Average	35.8	44.8		
Punt Returns: No.–Yards	1-8	1-3		
Kickoff Returns: No.–Yards	2-66	5-89		
Penalties: No.–Yards	5-35	3-24		

#### INDIVIDUAL STATISTICS

**RUSHING: MU:** Carpenter 29-120; Smith 17-64; Walker 10-44; Zwayer 3-8; Green 1-2. **SC:** Williams 9-57; Long 11-19; Amrein 2-9; Grantz 7-(-12); Chastain 1-(-17).

PASSING: MU: Smith 10-13-1-137. SC: Grantz 18-29-1-228.

**RECEIVING:** MU: Walker 4-44; Joecken 3-68; Zwayer 1-14; Green 1-6; Rhodes 1-5. **SC:** Logan 9-109; Stephens, 4-51; Thomas 1-25; Amrein 1-10; Long 1-13; Nemeth 1-12; Williams 1-3.

PUNT RETURNS: MU: Feight 1-8. SC: Garrett 1-3.

**KICKOFF RETURNS: MU:** Walker 2-66. **SC:** Halminski 4-77; Chastain 1-12.



#### 1969 PEACH BOWL

#### West Virginia 14, Carolina 3



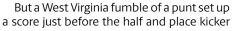
December 30, 1969 Grant Field Atlanta, Georgia 48,452



**ATLANTA, GA.**—South Carolina's first bowl game in 24 years was a defensive battle with West Virginia posting a 14-3 win in the Peach Bowl

West Virginia scored on its first possession of the game. The Mountaineers marched 66 yards in 10 plays capped by Gresham's 10-yard run to go up 7-0.

Late in the first half, Tommy Suggs led Carolina down the field and had a first-and-goal at the West Virginia 10 before a fumble thwarted the drive.



Bill DuPre booted through a 37-yard kick to get on the board.

After a scoreless third quarter, Carolina mounted one serious drive that was stalled by a pass interception. West Virginia scored with 23 seconds left in the game, thanks to another pass interception.



		SCORING SUMMARY	
1st	9:24 W\	Gresham 10-yard run (Braxton kick) (10-66-4:09)	0-7
2nd	3:49 SC	DuPre 37-yard field goal (10-21)	3-7
4th	0.23 \//\	Braxton 1-vard run (Braxton kick) (11-61-3:47)	3-14

TEAM STATISTICS			
	wv	SC	
First Downs	21	11	
Rushing	19	3	
Passing	0	8	
Net Yards Rushing	356	64	
Rushing Attempts	79	38	
Net Yards Passing	3	126	
CmpAttInt.	1-2-0	11-23-2	
Total Offense Yards	359	190	
Fumbles: NoLost	6-3	1-1	
Punts: No.–Yards	4-104	6-236	
Punt Average	26.0	39.3	
Penalties: No.–Yards	2-30	5-65	

#### **INDIVIDUAL STATISTICS**

**RUSHING: WV:** Williams 35-208; Gresham 16-98; Braxton 20-60; Sherwood 8-(-10). **SC:** Muir 18-52; Holloman 7-18; Yoakum 2-10; Suggs 11-(-16).

**PASSING: WV:** Sherwood 1-2-0-3. **SC:** Suggs 9-17-1-98; Yoakum 2-6-1-28

**RECEIVING: WV:** Braxton 1-3. **SC:** Holloman 5-33; Hamrick 4-64; Muir 2-29.

PUNT RETURNS: WV: Pobolich 4-25; Jenkins 1-18. SC: None.

KICKOFF RETURNS: WV: Gresham 1-25; Ward 1-14. SC: Harris 3-67.

INTERCEPTION RETURNS: WV: Snively 2-0. SC: None.

#### **1946 GATOR BOWL**

#### Wake Forest 26, Carolina 14

January 1, 1946 Gator Bowl Stadium Jacksonville, Florida 7,362

**JACKSONVILLE, FLA.**—Despite a record-breaking 90-yard pass interception return for a touchdown, the South Carolina Gamecocks fell to old nemesis Wake Forest, 26-14 in the inaugural Gator Bowl.

This was the first bowl outing for the Gamecocks and the first and last season for coach Johnnie McMillan. He was filling in for coach Rex Enright who was completing his military obligation. Enright had a lot to do with the Game-cocks receiving the bid as he was stationed in the Jacksonville area.

The game was a rematch of sorts since weeks before Carolina and Wake Forest had played to a 13-13 deadlock. But playing in 55 degree weather before a near capacity crowd did not serve well.

Wake Forest jumped off to an early 6-0 first-quarter lead on a three-yard run by Nick Sacrinty. But the Gamecocks used the one-yard burst by Bobby Giles and a Dutch Brembs extra point to grab a 7-6 half time lead.

Wake Forest regained the lead with a Dick Brinkley run and the kick was blocked to lead, 12-7. Brinkley scored another touchdown early in the fourth quarter and added a 25-yard Bob Smathers run to blow to a 26-7 lead.

The only joy left for South Carolina in its first bowl appearance was the record-setting return by Brembs.

Wake Forest	6	0	6	14	26
South Carolina	0	7	0	7	14

		SCORING SUMMARY	
1st	WF	Sacrinty 3-yard run (kick failed)	0-6
2nd	SC	Giles 1-yard run (Brembs kick)	7-6
3rd	WF	Brinkley 3-yard run (kick blocked)	7-12
4th	WF	Brinkley 1-yard run (Sacrinty kick)	7-19
	WF	Smathers 25-yard run (Sacrinty kick)	7-26
	SC	Brembs 90-yard interception return (Brembs kick)	14-26

7
88
69
4-11-1
157
37.0
1-5

#### INDIVIDUAL STATISTICS

**RUSHING: WF:** N. Sacrinty 27-188; Brinkley 97; B. Sacrinty 76; Smathers 41; Bullard 28; Gary 21; Grandy 6; Ognovich 2. **SC:** Brembs 44; Giles 11; Harrison 10; Carr 10; Hanson 6; Maginn 4; Sideman 3.







HENRY D. MCMASTER GOVERNOR OF SOUTH CAROLINA EX OFFICIO CHAIR OF THE BOARD



THAD H. WESTBROOK
CHAIR
11TH JUDICIAL CIRCUIT



ROSE BUYCK NEWTON VICE CHAIR 14TH JUDICIAL CIRCUIT



C. DORN SMITH III, M.D. CHAIR EMERITUS 3RD JUDICIAL CIRCUIT



C. DAN ADAMS GOVERNOR'S DESIGNEE



W. MICHAEL BOND ALUMNI ASSOCIATION PRESIDENT



ALEX ENGLISH
5TH JUDICIAL CIRCUIT



C. EDWARD FLOYD, M.D. 12TH JUDICIAL CIRCUIT



Brian C. Harlan 8th Judicial Circuit



HENRY L. JOLLY JR., D.M.D.
7TH JUDICIAL CIRCUIT



RICHARD A. JONES JR. GOVERNOR'S APPOINTEE



HUBERT F. "HUGH" MOBLEY 6TH JUDICIAL CIRCUIT



LEAH B. MOODY 16TH JUDICIAL CIRCUIT



EMMA W. MORRIS 10TH JUDICIAL CIRCUIT



REID T. SHERARD

13TH JUDICIAL CIRCUIT



JOHN C. VON LEHE JR. 9TH JUDICIAL CIRCUIT




ELLEN WEAVER STATE SUPERINTENDENT OF EDUCATION




CHARLES H. WILLIAMS II


1ST JUDICIAL CIRCUIT



VACANT 2ND JUDICIAL CIRCUIT



VACANT 4TH JUDICIAL CIRCUIT



VACANT 15TH JUDICIAL CIRCUIT



L. CAMERON HOWELL IV SECRETARY OF THE BOARD







# MICHAEL D.

#### UNIVERSITY PRESIDENT

KAVALA, GREECE Third Year at South Carolina

#### The Amiridis File

Wife:	Ero Aggelopoulou-Amiridis
Children:	Aspasia and Dimitri
College:	Aristotelian University of Thessaloniki in Greece (1985)
	Wisconsin (1991)

Michael Amiridis, the University of South Carolina's 30th president, is committed to using two of the university's greatest strengths — education and research — to improve prospects for all South Carolinians.

The challenges facing higher education are many, but President Amiridis is confident in the university's ability to address them with a commitment to excellence, transparency and accessibility. As the university's 30th president, he is drawing on his experience as a faculty member, academic administrator and higher education leader to guide South Carolina into its next era of

President Amiridis began his term at South Carolina on July 1, 2022. Prior to coming to USC, he had served as chancellor of the University of Illinois-Chicago since 2015.

Amiridis earned his Ph.D. in chemical engineering from the University of Wisconsin-Madison in 1991. As a researcher, he earned the National Science Foundation's award for early-career scientists and engineers in 1999. He was elected a fellow of the American Association for the Advancement of Science in 2012 and a fellow of the American Institute of Chemical Engineers in 2015.

During his tenure at UIC, the school completed a successful capital campaign that raised more \$750 million and saw six years of record campus enrollment, while winning national accolades for attracting an increasingly diverse student population. He served on the Chicagoland Chamber of Commerce Board of Directors for seven years.

Prior to his leadership at UIC, Amiridis spent more than two decades at the University of South Carolina in Columbia. He held positions as a chemical engineering professor, department chair, dean of the College of Engineering and Computing and, from 2009 to 2015, the university's executive vice president for academic affairs and provost. He received numerous awards as a professor, including the University of South Carolina's Michael J. Mungo Undergraduate and Graduate Teaching Awards and the Samuel Litman Distinguished Professor Award.

Amiridis was born in Greece and was recognized by Carnegie Corporation of New York as a Great Immigrant in 2022. He and his wife, Ero, have two children, both graduates of the University of South Carolina.

#### **Presidents of South Carolina**

1.	Jonathan Maxcy	1804-1820	
2.	Thomas Cooper		
	Robert Henry		President pro tempore
_	Henry Junius Nott		Chairman of the Faculty
3.	Robert Woodward Barnwell		chairman of the ractity
J. 4.	Robert Henry		
5.	William C. Preston		
J. -	Francis Lieber		President pro tempore
6.	James H. Thornwell		r resident pro tempore
7.	Charles F. McCay		
8.	Augustus B. Longstreet		
- -	Maximilian LaBorde		Chairman of the Faculty
_	Robert Woodward Barnwell		Chairman of the Faculty
_	Beniamin B. Babbitt		Chairman of the Faculty
_	Anson W. Cummings		Chairman of the Faculty
9.	William Porcher Miles		Chairman of the ractity
10.	John McLaren McBryde		
11.	James Woodrow		
12.	Frank C. Woodward		
13.	Benjamin Sloan		Acting President '02-'03
13.	Andrew C. Moore		Acting President
14.	Samuel Chiles Mitchell		Acting President
17.	Andrew C. Moore		Acting President
15.	William Spenser Currell		ricting i resident
16.	William Davis Melton		
-	Leonard T. Baker		Acting President
17.	Davison McDowell Douglas		ricting rresident
18.	Leonard T. Baker		
19.	James Rion McKissick		
-	Leonard T. Baker		Acting President
20.	Norman Murray Smith		
	Francis Wright Bradley		Acting President
21.	Donald S. Russell		
22.	Robert Llewellyn Sumwalt		Acting President '57-'59
23.	Thomas F. Jones		8 3 3 3 3 3 3 3 3 3 3 3 3 3 3 3 3 3 3 3
24.	William H. Patterson	1974-1977	
25.	James B. Holderman	1977-1990	
-	Arthur K. Smith	1990-1991	Interim President
26.	John M. Palms		
27.	Andrew Sorensen		
28.	Harris Pastides		
29.	Robert L. Caslen		
_	Harris Pastides		Interim President
30.	Michael D. Amiridis		







# TANNER ATHLETICS DIRECTOR (North Carolina State, 1980) 28th Year at South Carolina

University of South Carolina Athletics Director Ray Tanner begins his 13th year guiding the Gamecocks' athletics programs. After a long and highly successful career as Carolina's baseball coach, Tanner officially began his new duties on Aug. 2, 2012.

As of June 1, 2024, the 12-year tenure of Tanner as Carolina's athletics director is currently the third-longest of an AD at the current school in the Southeastern Conference and the third-longest in USC history.

On March 17, 2023, Tanner was awarded a contract extension, keeping him in the AD's chair until 2026.

As reforms start to take place in intercollegiate athletics, Tanner has maintained the importance of the student-athlete experience at South Carolina. The athletics department has committed to giving each student-athlete the maximum amount of financial awards as allowed by the Alston vs. NCAA Supreme Court decision.

South Carolina has also put resources in place for its student-athletes to take advantage of the Name, Image, Likeness opportunities. Whether it is NIL compensation-generating opportunities or learning about promotion, branding and business, Gamecock student-athletes can succeed in this new landscape of intercollegiate athletics

Under Tanner's watch, Gamecock student-athletes have achieved tremendous success in intercollegiate athletic competition, in the classroom and in the community.

Gamecock student-athletes have posted a cumulative 3.0 grade point average or better in 35-consecutive semesters. Since 2015, Gamecock student-athletes have earned more SEC Academic Honor Roll honors than any other school. In the Spring 2024 semester, 86 student-athletes earned President's List honors (4.0 GPA), while 188 made the Dean's List (3.5 GPA) and 411 made the Athletics Director's Honor Roll (3.0 GPA)

Under Tanner's watch, the Gamecocks have won four national championships (2014 equestrian, 2017, 2022 and 2024 women's basketball), 19 SEC regular season and tournament championships and have posted three of the top six finishes in the Learfield IMG College Directors' Cup All-Sports Standings in school history.

During Tanner's tenure as AD, the Gamecocks have had 42 teams finish in the Top 10 and 95 finish in the Top 25.

In September 2014, Tanner spearheaded the development of "The Gamecock Student-Athlete Promise," a document that showcases the depth and breadth of the commitments the South Carolina Athletics Department has made to its student-athletes. As part of the document, USC became the first school in the SEC to guarantee four-year scholarships for all qualifying sports. It also offers former student-athletes the opportunity to return to campus to complete their undergraduate degree as part of the "Gamecock Degree Completion Program."

In fulfilling The Promise, the Gamecock athletics department launched "Beyond Sports," a professional development and internship summer program for student-athletes, who wish to get "real world" experience in their field of study.

As part of giving Gamecock student-athletes a "championship experience", the commitment to develop the finest facilities in the nation continues.

Since taking on the athletics director role, every athletics program at USC has been

#### The Tanner File

Born:	March 25, 1958
Hometown:	Benson, N.C.
Wife:	Karen
Children:	Gracie, Maggie and Luke

the beneficiary of either a new or significantly upgraded practice or competition facility. These include the Cyndi and Kenneth Long Family Football Operations Center, Springs-Brooks Plaza and the Bignon Game Day Center, Jerri and Steve Spurier Football Indoor Practice Facility, USC Soccer Complex, Wheeler Beach Volleyball facility, Carolina Softball Stadium, practice courts, training rooms and weight rooms for basketball and volleyball, and locker rooms in Carolina Natatorium.

For the 2022 football season, Williams-Brice Stadium had new LED lighting, ribbon boards and audio upgrades to enhance the fan experience.

Prior to the 2020 football season, renovations to Williams-Brice Stadium included upgrades in premium seating for the East Side, West Side and South Lower, as well as a new "2001 Club" located near the team entrance.

Tanner has negotiated contracts for Gamecock Athletics that have created additional exposure and revenue for the department. As part of a 10-year agreement with IMG, a new center-hung scoreboard and 360-degree LED ribbon board was added to Colonial Life Arena in 2018. South Carolina's IMG marketing arrangement, finalized in 2016, was ranked as the seventh-largest in college athletics by the Portland Business Journal.

The Gamecocks have a 10-year contract with Under Armour as its official outfitter, which was signed in 2016. At that time, the contract was one of the 10 largest in college athletics, ranked by Forbes magazine.

During Tanner's tenure, revenues for Gamecock athletics have increased more than 45 percent. While the costs of sustaining a major college athletics department is increasing, Tanner is committed to giving Gamecock student-athletes a "champion-ship experience."

Tanner ensured Gamecock student-athletes had the latest in safety and health precautions during the COVID-19 pandemic, working closely with campus and local health officials and represented their interests on the SEC and national collegiate level.

Tanner served on the NCAA Division I Baseball Committee for four years and was its chair for two seasons.

A dedicated community leader whose charitable organization, The Ray Tanner Foundation, has made a difference in many South Carolina families, a three-time National Coach of the Year and Southeastern Conference Coach of the Year, Tanner completed 16 years as head coach at the University of South Carolina, establishing one of the premier programs in college baseball prior to being named AD. He led the Garnet & Black to two NCAA Division I Baseball Championships, a pair of national runner-up finishes, six College World Series appearances, three SEC championships, six SEC Eastern division titles, a SEC tournament crown and 13 consecutive NCAA Tournament appearances.

Tanner gained valuable experience at an international level in his association with USA Baseball. He served five stints with Red, White and Blue, including in 2003 as head coach for the USA National Baseball Team. He was named the U.S. National Coach of the Year for his work that season.

Tanner was named the South Carolina head coach June 14, 1996, after nine successful seasons as head coach at his alma mater, North Carolina State.

His 16 years as Gamecock baseball coach is the 12th longest tenure of any coach in school history, and when adding his AD tenure, his 28 years would be the third longest in school history, only behind Mark Berson (43 years) and Arlo Elkins (28+ years). Born March 25, 1958 in Smithfield, N.C., Tanner owns two degrees from NC State.

He and his wife, Karen, have three children, Gracie, Maggie and Luke.





A recipient of the 2021 and 2022 Super 11 Award as presented by the Football Writers Association of America, the University of South Carolina Athletics Communications and Public Relations department's mission is to strategically provide communication between the athletics department and its internal and external constituents, increase awareness of and interest in Gamecock Athletics and to publicize the activities and achievements of the student-athletes, coaches, teams and the athletics department.

We understand the importance of assisting the media in providing coverage of the University, its athletics programs, administrators, coaches and studentathletes. Our goal is to disseminate information as widely, uniformly and fairly as possible using accepted media standards. To this end, the best attempt will be made to fill reasonable requests by recognized media outlets. Members of the media are encouraged to work with our staff to assist in that endeavor.



STEVE FINK ASSOCIATE A.D. FOOTBALL.



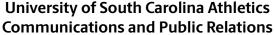
DIANA KOVAL ASSISTANT A.D. WOMEN'S BASKETBALL



PATRICK OSBORNE DIRECTOR SOCIAL MEDIA



KENT REICHERT ASSOCIATE DIRECTOR BASEBALL



Rice Athletics Center 1304 Heyward Street Columbia, SC 29208 **Phone:** 803-777-5204

www.GamecocksOnline.com



MICHAEL DEBATES ASSOCIATE DIRECTOR MEN'S BASKETBALL, GOLF



BRIAN ALDEN ASSISTANT DIRECTOR MEN'S SOCCER, SOFTBALL



IOE KELPLER

ASSOCIATE DIRECTOR

CHASE BERLEY ASSISTANT DIRECTOR SWIMMING/DIVING, TENNIS



David Fox ASSISTANT DIRECTOR TRACK & FIELD, CROSS COUNTRY



MADISON KYLER ASSISTANT DIRECTOR WOMEN'S SOCCER, EQUESTRIAN



SOUTH CAROLINA STEVE FINK KENT REICHERT

DAVID FOX







MICHAEL AMIRIDIS PRESIDENT



EVA MONSMA FACULTY REPRESENTATIVE



RAY TANNER ATHLETICS DIRECTOR



JEFF CRANE SENIOR DEPUTY ATHLETICS DIRECTOR



JUDY VAN HORN DEPUTY A.D. INTERNAL OPS & RISK MGMT.



JEFF TALLANT CHIEF FINANCIAL OFFICER



CHARLES BLOOM
EXECUTIVE ASSOCIATE A.D.
CHIEF OF STAFF/CCO



HILLARY COX
EXECUTIVE ASSOCIATE A.D.
STRATEGIC INITIATIVES



MARIA HICKMAN EXECUTIVE ASSOCIATE A.D. SWA/CHIEF DIVERSITY OFFICER



CHRIS ROGERS
EXECUTIVE ASSOCAITE A.D.
ADMINISTRATION



JEFF DAVIS SENIOR ASSOCIATE A.D. FACILITIES & CAPITAL PROJECTS



LANCE GRANTHAM SENIOR ASSOCIATE A.D. TICKETING & PARKING



ANDY HUMES SENIOR ASSOCIATE A.D. COMPLIANCE SERVICES



JOHN KASIK SENIOR ASSOCIATE A.D. SPORTS MEDICINE



JUSTIN KING SENIOR ASSOCIATE A.D. FB CREATIVE & BRANDING





ERIN ABBEY ASSOCIATE A.D. COMPLIANCE SERVICES



CHARLIE BALL-BURRELL
ASSOCIATE A.D.
ACADEMICS



CLARK COX ASSOCIATE A.D. FACILITIES SERVICES



EICHEL DAVIS ASSOCIATE A.D. CREATIVE MEDIA



STEVE FINK ASSOCIATE A.D. COMMUNICATIONS & P.R.



MEGAN KENNINGTON ASSOCIATE A.D. EVENT OPERATIONS



KYLE LIPSEY ASSOCIATE A.D. APPAREL OPERATIONS



JOE LISLE ASSOCIATE A.D. VIDEO OPERATIONS



TIM FLANAGAN
ASSISTANT A.D
SPORTS TURF OPERATIONS



DIANA KOVAL ASSISTANT A.D. COMMUNICAITONS & P.R.



ANGIE LUDWIG
ASSISTANT A.D.
ELIGIBILITY & ENROLLMENT




JOE O'CLAIR ASSISTANT A.D. MARKETING & FAN EXPERIENCE



MICHAEL STOVALL
ASSISTANT A.D.
S-A DEVELOPMENT & BRAND



CLAY WILSON ASSISTANT A.D. TICKET OPERATIONS



JOHNNY GREGORY SPECIAL ASSISTANT TO THE ATHLETICS DIRECTOR



CHARLES WADDELL SPECIAL ASSISTANT TO THE ATHLETICS DIRECTOR



The University of South Carolina understands the importance of assisting the media in providing coverage of the institution, its athletics programs, administrators, coaches and student-athletes. Our goal is to disseminate information as widely, uniformly and fairly as possible using normally accepted media standards. To this end, the best attempt will be made to fill reasonable requests by recognized media outlets. Members of the media are encouraged to work with the South Carolina Athletics Communications and Public Relations staff to assist in that endeavor. It is not permissible for media members to schedule interviews directly with any athletics department administrator, associate, coach or student-athlete without first working through the communications department.

#### **Press Credentials**

Working press credentials for the 2024 South Carolina home football games must be requested online through www.sportssystems.com/clients/seccredentials. Credential requests must come from the sports editor or the sports director only. It is not possible to accommodate all requests. No one under 18 years of age will be issued a credential without prior approval.

The credentialing system will begin operation approximately August 1. All credentials will be approved and issued on a game-by-game basis only. Requests should be made no later than seven (7) days prior to game day and will be approved the week of the game. Once approved, **ALL** credentials must be picked up on game day at Media Will Call, located on the west side of the stadium by the press box elevators. Media Will Call will open three (3) hours prior to kick-off. A photo ID must be presented to receive the press credential. Photographers must have appropriate equipment on hand to receive a sideline photo vest.

Any questions or concerns can be directed to Associate Director of Athletics Communications and Public Relations Kent Reichert at 803-777-5257 or by email at kentr2@mailbox.sc.edu.

**Note:** Credentials will be considered only for those media members on specific assignment for a specific media outlet that meets the criteria below. Credentials are non-transferable and may be revoked at any time.

The granting and number of credentials for daily **NEWSPAPERS** will be based on the newspaper's circulation on a space-available basis.

Those newspapers publishing more than twice a week, but less than six, will have priority after those in the daily newspaper category.

**WEBSITES** that meet one of the following criteria will be issued a maximum of three (3) approved press box credentials, which includes the videographer, and one (1) field pass to be used for still photography.

- 1. Is the official website of the home or visiting school or its conference:
- 2. Is the official online service of a national overthe-air or cable television network;
- 3. Has a "national affiliate agreement" with or is an officially licensed site of a national or local news gathering organization and has at least one full-time employee dedicated to writing for the site; or
- 4. Is a local news gathering organization that has at least two full-time employees and is owned by a media company with multiple assets.

Websites that are an extension of a non-digital local media outlet (newspaper, radio, television) will not be issued credentials independent of their originating organization.

Sport-specific websites with more than two fulltime writers will be considered on a case-by-case, space available basis.

No credentials will be issued to any website that is not deemed by the Athletics Communications department to have adequate editorial oversight. Credentials will not be approved to anyone who writes or posts under an alias.

**TELEVISION** stations will be issued a maximum of two (2) approved press box credentials. However, press box seating is not guaranteed for both credentials. Television stations will receive a maximum of one (1) field pass.

Local **RADIO** stations will be granted one (1) approved press box credential for a full-time host of a daily (Monday-Friday) sports show that is a minimum of 60 minutes in length. In addition, one (1) press box credential will be distributed per station for the sports director. Field passes will not be issued to radio stations. Non-daily local radio sports shows and out-of-market radio stations that have a daily sports show will be granted a maximum one (1) credential on a game-by-game, space available basis to the show's host or the station's sports director only.

**STUDENT MEDIA** outlets for the home and visiting schools will be issued credentials in accordance with the policy for their format (newspaper, website, radio, television). To be considered student media, the outlet must be sanctioned as such by the university, have full-time university staff overseeing the training of staff or be governed by a university-appointed board, and receive some portion of its funding from student fees.

PHOTO WIRE SERVICES that distribute nationally and retain all rights for sale and usage of any image taken at the event will be issued one (1) field pass with an option for a second on a game-by-game, space-available basis. Any wire service that sells/shares its images for non-editorial uses must provide the University of South Carolina Athletics Communications and Public Relations department with a statement indicating how it ensures that non-editorial clients use its images within NCAA

regulations to protect the name, image, likeness rights of the student-athletes.

All other credential requests, including weekly newspapers, magazines, specialty publications, etc. will be considered on a game-by-game and case-by-case basis at the discretion of Steve Fink, Associate AD/Communications. All credential policies are subject to change, and final approval of all credentials is at the discretion of the Associate AD/Communications

Non-affiliated bloggers, podcast staff and freelance photographers and websites that are primarily focused on gambling will not be credentialed.

Media outlets that cover the visiting school will be considered using the credential criteria established and in consultation with that school's communications staff.

Media with Press Box only credentials are not allowed on the sidelines at any time until the teams have cleared the field following the game.

#### Sideline Policy

The University of South Carolina adheres to the NCAA and SEC guidelines regarding media representatives on the sidelines:

- 1. Accredited photographers must check in at Media Will Call and present photo ID. Those photographers working on the sidelines will be issued a vest. The vest must be worn at all times on the sidelines. No other type of photo or media credential will allow an individual access to the sidelines during the game.
- 2. Only working photographers/videographers with professional-grade cameras will be allowed on the field. A cell phone is not considered appropriate equipment. Those without proper equipment or not shooting the game will be escorted from the sidelines regardless of credential. "Runners" will not be issued a sideline pass.
- 3. Working photographers/videographers are permitted to shoot in the designated area (between the two marked dotted lines outside the team bench area). Media will not be allowed to shoot from either end zone.
- 4. A limited number of photographers will be assigned space to work in the photo work room, located on the field level of Williams-Brice Stadium. Wired and wireless internet are available. While security in this area is provided, the University of South Carolina is not responsible for the loss of any items.
- 5. According to NCAA policies, the presence of any type of photographer/videographer in the bench area is strictly prohibited with the exception of one (1) institutional videographer in the football bench area. According to the NCAA Football Rules and Interpretations Manual (Rule 1, Section 2, Article 4b): "the team area shall be limited to squad members in full uniform and





a maximum of 60 other individuals directly involved in the game. The 60 individuals not in full uniform shall wear special team area credentials." (Rule 1, Section 2, Article 4e): "No media personnel, including journalists, radio and television personnel, or their equipment, shall be in the team area or coaching box, and no media personnel shall communicate in any way with persons in the team area or coaching box."

The SEC also prohibits photographers/videographers from stopping and shooting from behind the bench area or into the bench area. The bench area at Williams-Brice Stadium is covered with a white tarp.

- 6. Photographers and videographers are considered working members of the media and they are to refrain from cheering or talking to players, coaches or officials.
- 7. Any individual regularly violating the sideline policy is subject to having their credential revoked. Revocation of the credential would be to the individual, not the outlet.

#### **SEC Internet Real Time Policy**

By acceptance and use of an SEC media credential, the holder agrees to the following conditions for any and all athletic events hosted by the SEC and its member institutions:

- 1. The SEC and its member institutions grant a media organization a limited license to use certain gathered information on the media organization's own Internet or online site beginning at the start of an athletic event and up to the conclusion of such event, all subject to the following limitations and conditions:
- (A) No more than 10 still photographs may be used for news coverage of the game and other editorial purposes during the event.
- (B) Videotape may only be shown as part of a single, non-archived, online "simulcast" of a television station's regularly scheduled news program.
- (C) While a game is in progress, the use of statistical information is time-delayed and limited in amount so that an organization's Internet or online game coverage does not undercut the authorized and rights-paying fee organization's rights to play-by-play accounts of the game and/ or exclusivity as to such rights.
- 2. Any proposed media use on an Internet or online site of the game information that is more detailed and/or more than described above will require separate written authorization by the SEC and/or its member institutions. However, such written authorization will not permit the use of game information in entertainment contexts and will not authorize game coverage that, due to immediacy of detail, constitutes or approaches a play-by-play account of a game.
- 3. Should any of these conditions be breached, the SEC and/or its member institutions will issue a written warning for the first violation. If this violation occurs during the last game of the institutions' regularly scheduled season, the media organization may not be credentialed for the SEC Championship. A second violation of this policy will result in revocation of credentials to cover future football games hosted by the SEC and/or its member institutions.

#### **Press Box**

South Carolina's press box (P-2 level) opens three hours prior to kick. It has 144 seats in the main area, along with radio booths, coaches' booths, scoreboard, replay, public address and

stadium operations/security booths. Located just above the press level is the photo deck. All members of the media covering the game are invited to a meal, which is served beginning two hours prior to kickoff. The broadcast television booth is located on the P-1 level.

Wireless internet is available for use. Wired outlets for photographers and videographers are available in the back of the press box.

The South Carolina press box is for the working media only. In accordance with the Football Writers Association of America, no cheering will be allowed.

#### **In-Game Statistics**

Media should utilize StatBroadcast for all the latest live statistical information during games. Visit gamecocks.statbroadcast.com for live scoring of all home football games. The password will be provided on game day. The Athletics Communications and Public Relations department supplies final team and individual statistics along with head coach and players' quotes.

#### **Postgame Interviews**

Both teams' postgame press conferences will take place in their respective media rooms. Coach Beamer will be available approximately 10 minutes after he leaves the playing field. Selected student-athletes will also be available in person following the cool-down period. No interviews, other than those conducted by the rightsholders, should be conducted on the field following the game.

#### **Media Parking**

Media parking is available in the Key Road parking lot, located southeast of Williams-Brice Stadium. Please contact Associate Director of Athletics Communications and Public Relations Kent Reichert at 803-777-5257 or by email at kentr2@mailbox.sc.edu for any parking needs. Digital parking passes will be distributed in advance via mobile device.

#### **Visiting Radio**

The visitor's radio network must be designated by the opponent's athletics director. The visiting radio booth is located at the far north end of the P-2 level. Any non-designated stations will be admitted on a space-available basis. The Gamecock Sports Network will be handled by Learfield. Stations requesting information regarding the network should contact: Liz McMillan at (803) 777-8254.

#### **Football Video Services**

For information on receiving mid-week or post-game press conference videos, please contact Post Production Editor Mark Mixon at 843-858-1121 or at MIXONH@mailbox.sc.edu. Login information to the department's media FTP site will be provided. Please credit GamecocksOnline when using footage from the FTP site.

#### **Live Broadcasts**

It is not permissible for any non-rightsholder to broadcast over the air, stream over the internet (audio or video), or transmit in any other way, including social media apps, any live event without the consent of the University of South Carolina Athletics Department. Live events include varsity contests, press conferences (including but not limited to weekly scheduled and postgame press conferences) and any other group media

availability. Exceptions may be made for any major news-breaking event and will be communicated prior to the event. No television live shots, with the exception of the rightsholder, may take place inside the stadium beginning 30 minutes prior to kickoff until the broadcast is concluded.

#### Non-Rightsholder Radio Appearances

South Carolina coaches will be limited to one appearance from one member of a sport's coaching staff per week on any radio station or any radio show that is aired as part of a state-wide, regional or national network in the Columbia market. The length of the interview should be no more than one segment, defined as "commercial-break to commercial-break." In addition, the same member of a sport's coaching staff or administrator cannot make appearances in consecutive weeks on the same radio station. Media outlets in which the institution or the SEC is contractually affiliated is exempt from this language. Exceptions can be made in the occurrence of a major "breaking news" event. Please work through the team's communications and public relations contact to help coordinate any request.

#### Game Day Media Availability

No University of South Carolina Athletics staff member may appear live on a non-rightsholder radio show during any Gamecock Radio Networkowned programming, including pre-game and post-game shows, live game action or coaches' call-in shows, without prior consent of Athletics Communications

#### **SEC Weekly Teleconference**

The SEC hosts a weekly press teleconference featuring the head coach from every team each Wednesday from Aug. 28 to Nov. 20. To participate, please contact the SEC Media Relations office at (205) 458-3010. Here is the tentative schedule:

Brian Kelly, LSU 11:00 am ET 11:10 am ET Kirby Smart, Georgia 11:20 am ET Billy Napier, Florida 11:30 am ET Brent Venables, Oklahoma 11:40 pm ET Sam Pittman, Arkansas 11:50 am ET Josh Heupel, Tennessee 12:00 pm ET Kalen DeBoer, Alabama 12:10 pm ET Shane Beamer, South Carolina 12:20 pm ET Eliah Drinkwitz, Missouri 12:30 pm ET Mike Elko, Texas A&M 12:40 pm ET Mark Stoops, Kentucky Jeff Lebby, Mississippi State 12:50 pm ET 1:00 pm FT Lane Kiffin. Ole Miss 1:10 pm ET Hugh Freeze, Auburn 1:20 pm ET Clark Lea, Vanderbilt 1:30 pm ET Steve Sarkisian, Texas

#### Student-Athlete Interview Policy

It is not permissible for media members to schedule interviews directly with any student-athlete without first working through the communications department. This allows the communications staff to arrange the interview when it best suits the student-athlete's and the reporter's schedules. Please contact the communications department well in advance to make your interview requests. Cell phone numbers for student-athletes will not be provided to the media. Should you need to conduct a telephone interview with a student-athlete, a call will be placed to you from the student-athlete at a mutually agreeable time.



Gamecock Sports Properties, a partnership between the University of South Carolina Athletics Department and the country's leaders in the collegiate sports marketing industry, Learfield, is the originating medium for radio coverage of the South Carolina Gamecocks.

2024 marks the eighth year of a 10-year extension between the University and Learfield that runs through 2026. The extension adds to an agreement between the University of South Carolina and Learfield that dates to 2003. 2024 is also the third year of a five-year extension with Cumulus Media for WNKT-FM (107.5 The Game) to continue as the official flagship station of Gamecock Athletics.

Gamecock Sports Properties is responsible for the overall management of the athletics program's corporate partnership effort, which includes producing, selling and distributing the Gamecock Radio Network (live play-by-play and call-in shows) and coaches television shows, print advertising in various athletics department publications, and selected signage in university athletic facilities.

The Gamecock Sports Network from Learfield counts two dozen affiliate stations for the 2024-25 season. For Sirius/XM subscribers, follow the Gamecock Radio Twitter page for weekly updates on channel information for Gamecock broadcasts.

**Todd Ellis**, the all-time leading passer in Gamecock history, is in his 33rd season with the network and his 22nd as the play-by-play voice of Carolina football. Ellis previously served as sideline reporter for the radio network and as a color analyst and play-by-play announcer for Comcast Sports Southeast for Gamecock telecasts. Ellis has also hosted the coaches television show and served on CBS's bowl game radio coverage. He hosts the Shane Beamer Television Show and Carolina Calls with Shane Beamer, the Coach's weekly radio call-in show. Ellis set more than 20 school passing marks during his career (1986-89) while throwing for 9,953 yards.

**Tommy Suggs**, a former standout Gamecock quarterback, is back for his 52nd year as color analyst for the radio network. Suggs played for Carolina from 1968-70 and is regarded as one of the school's all-time premier signal-callers. He led the Gamecocks to the 1969 ACC championship and Peach Bowl berth and was named MVP of the 1970 Blue-Gray All-Star Classic. Suggs was inducted into the University's Athletic Hall of Fame in 1989 and is also a member of the state of South Carolina Athletic Hall of Fame. In 2012, friends and colleagues of Tommy and Jane Suggs established the Tommy Suggs Endowed Quarterback Scholarship to honor his long-time commitment to the University and Gamecock Athletics. The scholarship is awarded to a quarterback each year and was the first endowed scholarship for the football program.

**Chet Tucker** returns for his second season as the sideline reporter for the Network. Tucker is not new to Carolina Football, having previously served as a co-host for the network's pregame and postgame shows. Tucker was a placekicker/punter on the Carolina football squad in the late 1990s, including a stint as the starting placekicker at the end of the 1998 season while playing for head coach Brad Scott.

**Liz McMillan** serves as the Executive Director of Gamecock Sports Properties in Columbia, while **Nick Kistler** is the General Manager. **David Spence** is the spotter and **Doug Adams** is the statisician. **Chris Miller** returns for his sixth season hosting for the Network, participating throughout the six-hour gameday broadcast.

The weekly **Carolina Calls** show airs Thursdays from 6-7 p.m. on the flagship station of the Gamecocks, WNKT-FM, across the Palmetto State on the Gamecock Radio Network and over the Internet at GamecocksOnline.com. It is conducted live each week at Backstreets Grill, 2400 Devine Street.



#### Carolina Football Radio Affiliates

ı				I		
	Aiken/Augusta	WYBO-FM	92.9	Myrtle Beach	WSEA-FM	100.3
	Allendale	WDOG-FM	93.5	Newberry	WKDK-AM	1240
	Camden	WCAM-AM	1590	Rock Hill/		
	Charleston	WTMZ-FM	98.9	Lancaster	WRHM-FM	107.1
	Chesterfield	WVSZ-FM	107.3	Seneca	WSNW-AM	1150
	Columbia	WNKT-FM	107.5	Seneca	WSNW-FM	94.1
	Florence	WFRK-FM	95.3	Spartanburg	WSPG-AM	1400
	Gaffney	WZZQ-AM	1500	Spartanburg	WSPG-FM	98.3
	Gaffney	WZZQ-FM	104.3	Sumter	WIBZ-FM	95.5
	Greenville	WROO-FM	104.9	Union	WBCU-AM	1460
	Greenwood	WCZZ-AM	1090	Union	WBCU-FM	103.5
	Lake City	WHYM-AM	1260			







Todd Ellis and Tommy Suggs will call all the Gamecock Football action again in 2024

#### **Gamecock Radio Network Contacts**

Liz McMillan Nick Kistler Todd Ellis Tommy Suggs 803-777-8254 803-777-5329 803-732-0123 803-799-5533 Liz.McMillan@gamecocksportsproperties.com Nick.Kistler@gamecocksportsproperties.com todd@toddellislaw.com tommy.suggs@hubinternational.com





**Southeastern Conference** 2201 Richard Arrington Jr. Blvd. North Birmingham, AL 35203 (205) 458-3000 www.secsports.com

#### **Southeastern Conference Mission Statement**

The purpose of the SEC is to assist its member institutions in the maintenance of programs of intercollegiate athletics which are compatible with the highest standards of education and competitive sports.

#### The SEC

Since its formation in 1933, the SEC has directed and organized interscholastic athletic competitions, conducted tournaments and prescribed eligibility rules for student-athletes. The Conference also facilitates and assists its member institutions in maintaining intercollegiate athletic programs compatible with the highest standards of education and competitive sports. The Southeastern Conference crowns champions in 21 sports - 12 women's sports and nine men's sports.

#### **National Champions since 1992**

Since it expanded in 1992, the SEC has the most football national championships (AP, USA Today) with 17, including 13 titles in the last 18 seasons. During that time, the SEC has had more teams (6) with national titles than any other conference.

SEC: Florida (1996, 2006, 2008), LSU (2003, 2007, 2019), Tennessee (1998), Alabama (1992, 2009, 2011, 2012, 2015, 2017, 2020), Auburn (2010), Georgia (2021, 2022)

Big 12: Texas (2005), Oklahoma (2000), Nebraska (1994, 1995, 1997)

Big Ten: Ohio State (2002, 2014), Michigan (1997, 2023)

Pac-12: Southern California (2003, 2004)

ACC: Florida State (1993, 1999, 2013), Clemson (2016, 2018)

Big East: Miami, Fla. (2001)

#### **SEC Tops in Fan Support**

The SEC has led the nation in total attendance in football every year since 1981 and since 1988, the SEC has led the nation in average attendance. An average attendance of 76,667 witnessed first-hand, the excitement of SEC football in 2022. The average capacity of the 14 SEC stadiums during the last 10 years, excluding the COVID year of 2020, has been over 97 percent. Every year since 1988, the SEC has had at least four teams ranked in the top 10 in average attendance, with six in the top-10 in 2022.

#### **SEC Shines in NFL Draft**

- The SEC led the nation's conferences in NFL Draft picks for the 18th-consecutive year in 2024 with 59 selections.
- For the 13th time in the last 14 years, the SEC tied or led the nation in First Round NFL Draft selections, as the league produced 11 opening-round draft picks.
- During the last 20 NFL Drafts, the SEC has a nation-leading 179 players taken in the opening round, an average of nearly nine per season.
- 2024 marked the 10th-straight year for the SEC to see 50 or more players taken in the NFL Draft. Only three times in the last 29 years has another conference other than the SEC seen 50 or more players drafted.
- 2024 was the eighth-consecutive year the SEC has seen 25 or more players selected through the first three rounds of the NFL Draft.
- The SEC has averaged over 50 selections per draft since 2006.

#### **SEC Staff Directory**

Greg Sankey	Commissioner
Mark Womack	Executive Associate Commissioner/CFO
Tiffany Daniels	Associate Commissioner/SWA
	Associate Commissioner/Men's Basketball
	ate Commissioner/Legal Affairs and Compliance
	Associate Commissioner/Academic Relations
	Associate Commissioner/Academic Relations
	Associate Commissioner/Finance
	Commissioner/Competition & S-A Engagement
	Assistant Commissioner/Network Relations
Jeremy Hammond	Assistant Commissioner/Championships
Kathryn Poe Switzer	Executive Associate to Commissioner Sankey
	Director of Financial Operations
Taylor Brasher	Director of Digital & Social Media
	Director of Championships
•	Director of Communications
	Director of Championships
Randall Malone	Director of Video Operations
Craig Pinkerton	Director of Communications
B.C. Romano	Director of Video and Creative Services
Hallett Ruzic	Director of Legal Affairs and Compliance
	Director of Officiating Administration
Meaghan Seiver	Director of Marketing
Jim Sullivan	Director of Championship Ticket Operations
	Director of Communications
Ryan Tjon Ajong	Associate Director of Video Operations
	Assistant Director of Communications
	Assistant Director of Communications
	ociate Dir. of Academic Digital and Social Media
	Assistant Director of Competition
•	Assistant Director of Competition
	Assistant Director of Digital & Social Media
Michael Emert Assista	ant Director of Championship Ticket Operations
Garrett Layton	Assistant Director of Video Operations
	Assistant Director of Video Operations
	Assistant Director of Competition
	Coordinator for Officiating Administration
Rolla Aloccio	Administrative Assistant for Academic Relations
	Administrative Assistant for Office Operations
	Coordinator of First Impressions
	Coordinator of First impressions
	Coordinator of Women's Basketball Officials
CHISUE COMWEIL	Coordinator of Softball Umpires
Carlos Kodriguez	
Peter Vaas	Assistant Coordinator for Football Replay

## It Just Means More

#### Total 2024 NFL **Draft Picks**

(Selections Per School in Parenthesis)

SEC: 59

Pac-12: 43

Big Ten: 42

ACC: 41

Big 12: 31



#### First-Round NFL Draft **Selections Since 2010**

SEC: 155

Big Ten: 77

ACC: 72

Pac-12: 64

Big 12: 51



# OLD DOMINION MONARCHS

ODU	MONARCHS Aug. 31 & Columbia, S.C.
Gen	eral Information
Founded	Norfolk, Va
Coad	ching Information
Alma Mater Record at School Overall Record Assistant Coaches:	Ricky Rahne

ASSISTALL COUCLES.
Offensive Coord./Quarterbacks Kevin Decker
Defensive Coord./ILBBlake Seiler
Special Teams Coord./OLBKevin Smith
Offensive LineAlex Huettel
Defensive LineVictor Irokansi
Running Backs/Asst. Head CoachTony Lucas
Asst. DC/SafetiesRemington Rebstock
Wide ReceiversKody Cook
CornerbacksTarron Williams
Tight Ends David Weeks
Football Office Phone757-683-6966

leam information	
2023 Overall Record	6-7
2023 Conference Record5-3	3 (T3rd East)
2023 Bowl AppearanceFamous To	astery Bowl
Western Kentucky 38, Old Domi	nion 35 (OT)
Lettermen Returning (O/D/S)	11 (5/4/2)
Lettermen Lost (O/D/S)	14 (6/7/1)
Starters Returning (O/D/S)2	26 (11/14/1)
Starters Lost (O/D/S)2	22 (10/11/1)

Football Contact	Eric Bohannon
Office Phone	757-683-3374
Cell Phone	757-375-0244
Email Address	ebohanno@odu.edu
Official Website	ODUSports.com

2024 Schedule		
August 31	at South Carolina	
September 7	vs East Carolina	
September 14	vs Virginia Tech	
September 21	OPEN	
September 28	at Bowling Green	
October 5	at Coastal Carolina*	
October 12	at Georgia State*	
October 19	vs Texas State*	
October 24	vs Georgia Southern*	
November 2	at Appalachian State*	
November 9	OPEN	
November 16	vs James Madison*	
November 23	vs Marshall*	
November 30	at Arkansas State*	



# **KENTUCKY WILDCATS**

Sept. 7 ❖ Lexington, Ky.

General Information		
Lexington, Ky.		
1865		
34,000		
Blue & White		
Southeastern		
Mitch Barnhart		
Kroger Field		
61,000		
UBU Speed Series Synthetic Turf		

Coaching Information		
Head Coach	Mark Stoops	
Alma Mater	Iowa (1989)	
Record at School	73-65 (11 years)	
Overall Record	73-65 (11 years)	
Assistant Coaches:		
Assoc. HC/TE/Recruiting Coord	Vince Marrow	
Defensive Coord./OLB	Brad White	
Offensive Coard /Quarterhacks	Ruch Hamdan	

	Assoc. HC/TE/Recruiting Coord	Vince Marrow
	Defensive Coord./OLB	Brad White
	Offensive Coord./Quarterbacks	sBush Hamdan
	RB/Special Teams Coordinator.	Jay Boulware
	Safeties	Frank Buffano
	Co-Defensive Coordinator/DB	Chris Collins
	Defensive Line	Anwar Stewart
	Inside Linebackers	Mike Stoops
	Wide Receivers	Daikiel Shorts Jr.
	Offensive Line	Eric Wolford
Fc	otball Office Phone	859-257-3611

icalii ililoi	mation
2023 Overall Record	7-6
2023 Conference Record	3-5 (T4th East)
2023 Bowl Appearance	TaxSlayer Gator Bow
CI	emson 38, Kentucky 35
Lettermen Returning (O/D	/S)38 (14/21/3)
Lettermen Lost (O/D/S)	19 (11/8/0)
Starters Returning (O/D/S)	21 (8/10/3)
Starters Lost (O/D/S)	7 (5/2/0)

Football Contact	Susan Lax
Office Phone	859-257-3838
Cell Phone	859-608-5019
Email Address	slax0@uky.edu
Official Website	UKAthletics.com

**Media Information** 

2024 Schedule	
August 31	vs Southern Miss
September 7	vs South Carolina*
September 14	vs Georgia*
September 21	vs Ohio
September 28	at Ole Miss*
October 5	OPEN
October 12	vs Vanderbilt*
October 19	at Florida*
October 26	vs Auburn*
November 2	at Tennessee*
November 9	OPEN
November 16	vs Murray State
November 23	at Texas*
November 30	vs Louisville



#### LSU TIGERS

Sept. 14 \* Columbia, S.C.

General Information	
Location	Baton Rouge, La.
Founded	1860
Enrollment	37,354
Colors	Purple & Gold
Conference	Southeastern
Athletics Director	Scott Woodward
Stadium	Tiger Stadium
Capacity	102,321
Surface	Natural Grass

Coaching Info	rmation
Head Coach	Brian Kelly
Alma Mater	Assumption (1983)
Record at School	20-7 (2 Years)
Overall Record	304-104-2 (34 Years)
Assistant Coaches:	
Associate HC/Running Bac	cksFrank Wilson
Defensive Coordinator	Blake Baker
Offensive Coord./Quarter	backsJoe Sloan
Co-OC/Wide Receivers	Cortez Hankton
Offensive Line	Brad Davis
Defensive Line	
EDGE Rushers	Kevin Peoples
Secondary	Corey Raymond
Safeties	Jake Olsen
Special Teams Coord./TE	Slade Nagle
Football Office Phone	225-578-1151

leam information	
2023 Overall Record	10-3
2023 Conference Record	6-2 (T2nd West)
2023 Bowl Appearance	ReliaQuest Bowl
LSI	J 35, Wisconsin 31
Lettermen Returning (O/D/S)	37 (17/17/3)
Lettermen Lost (O/D/S)	23 (10/12/1)
Starters Returning (O/D/S)	16 (7/6/3)
Starters Lost (O/D/S)	10 (4/5/1)

Wicala IIIIO	IIIIatioii
Football Contact	Michael Bonnette
Office Phone	225-578-1868
Cell Phone	225-241-4845
Email Address	mbonnet@lsu.edu
Official Website	LSUSports.net

2024 Schedule	
September 1	vs Southern Cal (Las Vegas)
September 7	vs Nicholls
September 14	at South Carolina*
September 21	vs UCLA
September 28	vs South Alabama
October 5	OPEN
October 12	vs Ole Miss*
October 19	at Arkansas*
October 26	at Texas A&M*
November 2	OPEN
November 9	vs Alabama*
November 16	at Florida*
November 23	vs Vanderbilt*
November 30	vs Oklahoma*





#### AKRON ZIPS

Sept. 21 ❖	ZIPS Columbia, S.C.
General Informa	tion
LocationFounded	,
Enrollment	- /
Colors Conference	
Athletics Director	Charles Guthrie
StadiumInfoCision Stad	
Surface	AstroTurf
Coaching Informa	ation
Head Coach	Joe Moorhead
Alma Mater	Fordham (1996)
	Fordham (1996)
Alma Mater	Fordham (1996) 4-20 (2 Years)
Alma Mater Record at School	Fordham (1996) 4-20 (2 Years)
Alma MaterRecord at SchoolOverall Record	Fordham (1996) 4-20 (2 Years) 56-45 (8 years)
Alma Mater Record at School Overall Record Assistant Coaches:	Fordham (1996) 4-20 (2 Years) 56-45 (8 years) Reno Ferri
Alma Mater	Fordham (1996) 4-20 (2 Years)56-45 (8 years)Reno Ferri Terry RichardsonNeal Renna
Alma Mater	Fordham (1996) 4-20 (2 Years)56-45 (8 years)Reno Ferri Terry RichardsonNeal Renna
Alma Mater	Fordham (1996)
Alma Mater	Fordham (1996)
Alma Mater	Fordham (1996)
Alma Mater	Fordham (1996)4-20 (2 Years)56-45 (8 years)Reno FerriTerry RichardsonNeal RennaJoel Rodriguez rsTim Tibesar m Wartman-WhiteJD Brookhart

Team Information	
2023 Overall Record	2-10
2023 Conference Record	1-7 (5th East)
2023 Bowl Appearance	N/A
Lettermen Returning	56
Lettermen Lost	52
Starters Returning	12
Starters Lost	13

Head Strength & Conditioning ......Orie Sahlfeld

Media Information	
Football Contact	Brian Dennison
Office Phone	330-972-6292
Cell Phone	330-962-0366
Email Address	bld2@uakron.edu
Official Website	gozips.com

2024 Schedule	
August 31	at Ohio State
September 7	at Rutgers
September 14	vs Colgate
September 21	at South Carolina
September 28	at Ohio*
October 5	vs Bowling Green*
October 12	at Western Michigan*
October 19	OPEN
October 26	vs Eastern Michigan*
	vs Buffalo*
November 9	OPEN
November 13	at Northern Illinois*
November 19	at Kent State*
November 26	vs Toledo*



#### OLE MISS REBELS

Oct. 5 & Columbia, S.C.

General Information	
Location	Oxford, Miss.
Founded	1848
Enrollment	21,596
Colors	Cardinal Red & Navy Blue
Conference	Southeastern
Athletics Director	Keith Carter
Stadium	Vaught-Hemingway
Capacity	64,038
Surface	Natural Grass

Coaching Information	
Head Coach	Lane Kiffin
Alma Mater	Fresno State (1998)
Record at School	34-15 (4 years)
Overall Record	95-49 (13 years)
Assistant Coaches:	
Co-Defensive Coord./See	condaryBryan Brown
Tight Ends	Joe Cox
Offensive Line	John Garrison

C	o-Defensive Coord./Second	daryBryan Brown
Т	ight Ends	Joe Cox
C	Offensive Line	John Garrison
D	efensive Coord./Linebacke	rsPete Golding
D	efensive Line	Randall Joyner
Ρ	assing Game Coord./WR	George McDonald
S	afeties	Wes Neighbors III
S	pecial Teams Coordinator	Jake Schoonover
R	unning Backs	Kevin Smith
C	Offensive Coord./QB	Charlie Weis Jr.
Foo	tball Office Phone	662-915-7890

icam morman	OII
2023 Overall Record	11-2
2023 Conference Record	6-2 (T2nd West)
2023 Bowl Appearance	Chick-fil-A Peach
Ole Miss	s 38, Penn State 25
Lettermen Returning (O/D/S)	56 (27/25/4)
Lettermen Lost (O/D/S)	41 (18/20/3)
Starters Returning (O/D/S)	15 (7/6/2)
Starters Lost (O/D/S)	9 (4/5/0)

Football Contact	Brad Sheffield
Office Phone	662-816-9931
Cell Phone	662-816-9931
Email Address	brads@olemiss.edu
Official Website	olemisssports.com

**Media Information** 

202	24 Scriedule
	vs Furmar
September 7	vs Middle Tennessee
September 14	at Wake Fores
September 21	vs Georgia Southerr
September 28	vs Kentucky
October 5	at South Carolina
October 12	at LSU <sup>*</sup>
October 19	OPEN
October 26	vs Oklahoma <sup>3</sup>
November 2	at Arkansas <sup>*</sup>
November 9	vs Georgia <sup>3</sup>
November 16	OPEN
November 23	at Florida <sup>3</sup>
November 30	vs Mississippi State



# ALABAMA CRIMSON TIDE

Oct. 12 \* Tuscaloosa, Ala.

General Information	
Location	Tuscaloosa, Ala.
Founded	38,320
Enrollment	1831
Colors	Crimson & White
Conference	Southeastern
Athletics Director	Greg Byrne
Stadium	Bryant-Denny Stadium
Capacity	100,077
Surface	Natural Grass

**Coaching Information** 

Head Coach	Kalen DeBoei
Alma MaterSic	ux Falls (1996)
Record at School	0-0 (1st year)
Overall Record1	04-12 (9 years)
Assistant Coaches:	
Offensive Coord./Quarterbacks	Nick Sheridar
Defensive Coord./LBKa	ane Wommack
Associate HC/Defensive Line	.Freddie Roach
Assistant HC/Co-OC/WRJaMa	arcus Shepharc
Assistant HC/Running BacksR	obert Gillespie
Co-Defensive Coord./DB	Colin Hitschler
Co-Defensive Coord./DBN	laurice Linguist
Tight Ends	Bryan Ellis

Offensive Line.....Chris Kapilovic

Outside Linebackers ...... Christian Robinson

Football Office Phone......205-348-3600

leam informat	ion
2023 Overall Record	12-2
2023 Conference Record8	-0 (SEC Champion)
2023 Bowl Appearance	Rose Bowl
Michigan 2	7, Alabama 20 (OT)
Lettermen Returning (O/D/S)	
Lettermen Lost (O/D/S)	31 (14/16/1)
Starters Returning (O/D/S)	12 (5/5/2)
Starters Lost (O/D/S)	10 (5/4/1)

Media IIII	Offication
Football Contact	Alex Thompson
Office Phone	205-348-6084
Cell Phone	440-666-7615
Email Address	athompson@ia.ua.edu
Official Website	rolltide.com

2024 Schedule		
August 31v	s Western Kentucky	
September 7	vs USF	
September 14	at Wisconsin	
September 21	OPEN	
September 28		
October 5	at Vanderbilt*	
October 12	. vs South Carolina*	
October 19	at Tennessee*	
October 26	vs Missouri*	
November 2	OPEN	
November 9	at LSU*	
November 16	vs Mercer	
November 23	at Oklahoma*	
November 30	vs Auburn*	



# OKLAHOMA SOONERS

V	Oct. 19 * Norman, Okla.	
General Information		
Founded	Norman, Okla	
Coad	ching Information	
Alma MaterRecord at School	Brent Venables	

2 veraii Necord 10-10 (2 years)
Assistant Coaches:
Co-Defensive Coord./LBZac Alley
Assoc. HC/Co-DC/Run Defense/DTTodd Bates
Offensive LineBill Bedenbaugh
Defensive EndsMiguel Chavis
Co-Offensive Coord./Tight EndsJoe Jon Finley
Safeties Brandon Hall
Passing Game Coord./WREmmett Jones
Offensive Coord./QuarterbacksSeth Littrell
Running BacksDeMarco Murray
AHC-Defense/Co-DC/Pass Def/CB/NBJay Valai
Football Office Phone405-325-2345

Team Information		
2023 Overall Record	10-3	
2023 Conference Record	7-2 (T2nd)	
2023 Bowl Appearance	Alamo Bowl	
Arizona	38, Oklahoma 24	
Lettermen Returning (O/D/S)	42 (15/23/4)	
Lettermen Lost (O/D/S)	27 (14/13/0)	
Starters Returning (O/D/S)	14 (4/6/4)	
Starters Lost (O/D/S)	12 (7/5/0)	

Wicala IIII	ormation
Football Contact	Mike Houck
Office Phone	405-325-8227
Cell Phone	405-249-5892
Email Address	mhouck@ou.edu
Official Website	soonersports.com

2024 Schedule	
vs Temple	
vs Houston	
vs Tulane	
vs Tennessee*	
at Auburn*	
OPEN	
vs Texas* (Dallas)	
vs South Carolina*	
at Ole Miss*	
vs Maine	
at Missouri*	
OPEN	
vs Alabama*	
at LSU*	



#### TEXAS A&M AGGIES

Nov. 2 & Columbia, S.C.

Gene	ral Information
Location	Bryan-College Station, Texas
Founded	1876
Enrollment	77,495
Colors	Maroon & White
Conference	Southeastern
Athletics Director	Trev Alberts
Stadium	Kyle Field
Capacity	102,733
Surface	Natural Grass

Coaching Information	on
Head Coach	Mike Elko
Alma Mater	Penn (1999)
Record at School	0-0 (1st year)
Overall Record	16-9 (2 years)
Assistant Coaches:	
Associate HC-Offense/RB	Trooper Taylor
Defensive Coord./Linebackers	Jay Bateman
Offensive Coord./Quarterbacks	Collin Klein

Associate HC-Offense/RI	3Trooper Taylor
Defensive Coord./Lineba	ickersJay Bateman
Offensive Coord./Quarte	erbacksCollin Klein
Co-Defensive Coord./DB	Jordan Peterson
Co-Offensive Coord./WR	Holmon Wiggins
Defensive Backs	Ishmael Aristide
Run Game Coord./OL	Adam Cushing
Special Teams Coordinat	orPatrick Dougherty
Defensive Line	Tony Jerod-Eddie
Defensive Line	Sean Spencer
Football Office Phone	979-845-1241

Team Information	
2023 Overall Record	7-6
2023 Conference Record	4-4 (4th West)
2023 Bowl Appearance	TaxAct Texas
Oklahoma State 31	, Texas A&M 23
Lettermen Returning (O/D/S)	48 (24/22/2)
Lettermen Lost (O/D/S)	30 (13/15/2)
Starters Returning (O/D/S)	13 (6/4/3)
Starters Lost (O/D/S)	13 (5/7/2)

ı	Media IIIIO	IIIIatioii
	Football Contact	Alan Cannon
	Office Phone	N/A
	Cell Phone	979-777-4200
	E-mail Address acann	on@athletics.tamu.edu
	Official Website	12thMan.com

2024 Schedule

August 31	vs Notre Dame
September 7	vs McNeese
September 14	at Florida*
September 21	vs Bowling Green
September 28	vs Arkansas* (Arlington)
October 5	vs Missouri*
October 12	OPEN
October 19	at Mississippi State*
October 26	vs LSU*
November 2	at South Carolina*
November 9	OPEN
November 16	vs New Mexico State
November 23	at Auburn*

...vs Texas\*



# VANDERBILT COMMODORES

Nov. 9 ❖ Nashville, Tenn.

General Information	
Location	Nashville, Tenn.
Founded	1873
Enrollment	7,057
Colors	Black & Gold
Conference	Southeastern
Athletics Director	Candice Storey Lee
Stadium	First Bank Stadium
Capacity	TBD
Surface Artificial -	Shaw Sports Powerblade

Coaching Information		
Head CoachClark Lea		
Alma MaterVanderbilt (2004)		
Record at School9-27 (3 years)		
Overall Record9-27 (3 years)		
Assistant Coaches:		
Offensive Coord./QuarterbacksTim Beck		
Def. Run Game Coord./LBNick Lezynski		
Special Teams Coord./TEJeff LePak		
Run Game CoordGhaali Muhammad-Lankford		
Defensive EndsJovan Haye		
Defensive LineLarry Black		
Wide ReceiversAlex Bailey		
SafetiesMelvin Rice		
CornerbacksJamaal Richardson		
Offensive LineChris Klenakis		
Football Office Phone615-322-3565		

Team Information	
2023 Overall Record	2-10
2023 Conference Record	0-8 (7th East)
2023 Bowl Appearance	N/A
Lettermen Returning (O/D/S)	42 (15/26/1)
Lettermen Lost (O/D/S)	30 (15/12/3)
Starters Returning (O/D/S)	11 (5/6/1)
Starters Lost (O/D/S)	14 (6/5/3)
Media Information	า

Football Contact	Michael Scholl
Office Phone	N/A
Cell Phone	574-876-6248
Email Address	mike.scholl@vanderbilt.edu
Official Website	VUCommodores.com

2024	Scriedule
August 31	vs Virginia Tech
September 7	vs Alcorn State
September 14	at Georgia State
September 21	at Missouri*
September 28	OPEN
October 5	vs Alabama*
October 12	at Kentucky*
October 19	vs Ball State
October 26	vs Texas*
November 2	at Auburn*
November 9	vs South Carolina*
November 16	OPEN
November 23	at LSU*
November 30	vs Tennessee*

SOUTH CAROLINA 252

November 30.....





#### MISSOURI TIGERS

Nov. 16 **<-** Columbia, S.C.

General InformationLocationColumbia, Mo.Founded1839Enrollment31,412

Colors	Mizzou Cold 9 Plack
Conference	
Athletics Director	
StadiumMemoria	
Capacity Surface	
Coaching Info	ormation
Head Coach	
Alma Mater	
Record at School	•
Overall Record	40-22 (5 years)
Assistant Coaches:	
Asst. HC/Cornerbacks	_
Defensive Coordinator/S	afetiesCorey Batoon
Offensive Coordinator/C	
Co-Def. Coord./LB/Recru	
Special Teams Coord./Tig	ght EndsErik Link
Defensive Line/Interior	Al Davis
Offensive Line	Brandon Jones
Running Backs	Curtis Luper
Wide Receivers	
Defensive Line/Edge	Brian Early
Football Office Phone	573-882-2213
Team Infor	mation
2023 Overall Record	11-2
2023 Overall Record 2023 Conference Record	
2023 Conference Record	6-2 (2nd East)
2023 Conference Record 2023 Bowl Appearance	6-2 (2nd East)
2023 Conference Record 2023 Bowl Appearance M	G-2 (2nd East)Goodyear Cotton lissouri 14, Ohio State 3
2023 Conference Record 2023 Bowl Appearance	
2023 Conference Record 2023 Bowl Appearance M Lettermen Returning (O/D/ Lettermen Lost (O/D/S)	
2023 Conference Record 2023 Bowl Appearance M Lettermen Returning (O/D/ Lettermen Lost (O/D/S) Starters Returning (O/D/S).	
2023 Conference Record 2023 Bowl Appearance M Lettermen Returning (O/D/ Lettermen Lost (O/D/S) Starters Returning (O/D/S). Starters Lost (O/D/S)	
2023 Conference Record 2023 Bowl Appearance M Lettermen Returning (O/D/ Lettermen Lost (O/D/S) Starters Returning (O/D/S) . Starters Lost (O/D/S)	
2023 Conference Record 2023 Bowl Appearance	
2023 Conference Record  2023 Bowl Appearance  M Lettermen Returning (O/D/S) Starters Returning (O/D/S)  Media Information of the Control of the C	
2023 Conference Record  2023 Bowl Appearance  M Lettermen Returning (O/D/S) Starters Returning (O/D/S)  Media Information of the Control of the C	
2023 Conference Record  2023 Bowl Appearance  M Lettermen Returning (O/D/S) Starters Returning (O/D/S)  Media Information of the Control of the C	
2023 Conference Record  2023 Bowl Appearance  M Lettermen Returning (O/D/Lettermen Lost (O/D/S) Starters Returning (O/D/S).  Media Information Contact  Office Phone  Cell Phone  F-mail Address.  Official Website	
2023 Conference Record  2023 Bowl Appearance  M Lettermen Returning (O/D/S) Starters Returning (O/D/S)  Media Information of the Phone  Cell Phone  E-mail Address Official Website	
2023 Conference Record  2023 Bowl Appearance  M Lettermen Returning (O/D/S) Starters Returning (O/D/S)  Media Information of the Phone Cell Phone E-mail Address Official Website  2024 Sch August 29	
2023 Conference Record 2023 Bowl Appearance	
2023 Conference Record 2023 Bowl Appearance	
2023 Conference Record 2023 Bowl Appearance	
2023 Conference Record 2023 Bowl Appearance M Lettermen Returning (O/D/S) Starters Returning (O/D/S) Starters Lost (O/D/S) Media Info Football Contact Office Phone Cell Phone E-mail Address. Official Website  2024 Sch August 29. September 7 September 14	

October 12 vs UMass
October 19 vs Auburn\*
October 26 at Alabama\*
November 2 OPEN
November 9 vs Oklahoma\*
November 16 at South Carolina\*
November 23 at Mississippi State\*
November 30 vs Arkansas\*



#### WOFFORD TERRIERS

Nov. 23 . Columbia, S.C.

140	. 23 <b>↔</b> Columbia, 3.C.
General	Information
Location	Spartanburg, S.C.
Founded	1854
Enrollment	1,800
Colors	Old Gold & Black
Conference	Southern
Athletics Director	Scott Kull
Stadium	Gibbs Stadium
Capacity	13,000
	Natural Grass
Coaching	Information
Head Coach	Shawn Watson
Alma Mater	Southern Illinois (1982)
Record at School	5-12 (2 years)
Overall Record	16-34 (5 years)
Assistant Coaches:	
	/// A 1 14/ 1.1

#### 

2023 Overall Record	2-9
2023 Conference Record	2-6 (T7th)
2023 Bowl Appearance	N/A
1 - 11 (O /D /C)	10 (01 (01 (1)
Lettermen Returning (O/D/S)	49 (21/24/4)
Lettermen Lost (O/D/S)	
9	18 (9/8/1)

**Team Information** 

Football Contact	Brent Williamson
Office Phone	864-597-4093
Cell Phone	864-809-8900
Email Address	williamsondb@wofford.edu
Official Website	woffordterriers.com

**Media Information** 

202	4 Schedule
August 29	at Gardner-Webb
September 7	at Richmond
September 14	vs William & Mary
September 21	OPEN
September 28	vs Mercer
October 5	at Western Carolina
October 12	vs VMI
October 19	at Chattanooga
October 26	vs East Tennessee State
November 2	at Samford
November 9	at Furman
November 16	vs The Citadel
November 23	at South Carolina



#### CLEMSON TIGERS

Nov. 30 & Clemson, S.C.

General	Information
Location	Clemson, S.C.
Founded	1889
Enrollment	28,466
Colors	Tiger Orange & Regalia
Conference	Atlantic Coast
Athletics Director	Graham Neff
Stadium	Memorial Stadium
Capacity	81,500
Surface	Natural Grass

**Coaching Information** 

bo Swinney
ama (1993)
3 (16 years)
3 (16 years)
Garrett Riley
es Goodwin
.Nick Eason
Mike Reed
lickey Conn
Richardson
Matt Luke
hris Rumph
ler Grisham
C.J. Spiller
4-656-2796

ion
9-4
4-4 (T6th)
xSlayer Gator Bowl
on 38, Kentucky 35
57 (27/26/4)
25 (13/11/1)
13 (8/4/1)
11 (3/7/1)

Wicdia IIIIOI	mation
Football Contact	Ross Taylor
Office phone	864-656-9767
Cell Phone	972-741-7778
Email address	rt5@clemson.edu
Official website	ClemsonTigers.com

2024 Sc	hedule
August 31	vs Georgia (Atlanta)
September 7	vs Appalachian State
September 14	OPEN
September 21	vs NC State*
September 28	vs Stanford*
October 5	at Florida State*
October 12	at Wake Forest*
October 19	vs Virginia*
October 26	OPEN
November 2	vs Louisville*
November 9	at Virginia Tech*
November 16	at Pittsburgh*
November 23	vs The Citadel
November 30	vs South Carolina







#### August 29

Ark.-Pine Bluff at Arkansas (Little Rock) Murray State at Missouri

#### August 30

Temple at Oklahoma

#### August 31

Western Kentucky at Alabama Alabama A&M at Auburn Miami (Fla.) at Florida Georgia vs. Clemson (Atlanta) Southern Miss at Kentucky Furman at Ole Miss Eastern Kentucky at Mississippi State Old Dominion at South Carolina UT Chattanooga at Tennessee Colorado State at Texas Notre Dame at Texas A&M Virginia Tech at Vanderbilt

#### September 1

LSU vs. Southern Cal (Las Vegas)

#### September 7

South Florida at Alabama
Arkansas at Oklahoma State
California at Auburn
Samford at Florida
Tennessee Tech at Georgia
South Carolina at Kentucky
Nicholls State at LSU
Middle Tennessee State at Ole Miss
Mississippi State at Arizona State
Buffalo at Missouri
Houston at Oklahoma
Tennessee vs. NC State (Charlotte)
Texas at Michigan
McNeese State at Texas A&M
Alcorn State at Vanderbilt

#### September 14

Alabama at Wisconsin UAB at Arkansas New Mexico at Auburn Texas A&M at Florida Georgia at Kentucky Ole Miss at Wake Forest Toledo at Mississippi State Boston College at Missouri Tulane at Oklahoma LSU at South Carolina Kent State at Tennessee UTSA at Texas Vanderbilt at Georgia State

#### September 21

Arkansas at Auburn
Ohio at Kentucky
UCLA at LSU
Georgia Southern at Ole Miss
Florida at Mississippi State
Vanderbilt at Missouri
Tennessee at Oklahoma
Akron at South Carolina
UL-Monroe at Texas
Bowling Green at Texas A&M

#### September 28

Arkansas vs. Texas A&M (Arlington) Georgia at Alabama Oklahoma at Auburn South Alabama at LSU Kentucky at Ole Miss Mississippi State at Texas

#### October 5

Tennessee at Arkansas Central Florida at Florida Auburn at Georgia Ole Miss at South Carolina Missouri at Texas A&M Alabama at Vanderbilt

#### October 12

South Carolina at Alabama Mississippi State at Georgia Vanderbilt at Kentucky Ole Miss at LSU Missouri at UMass Texas vs. Oklahoma (Dallas) Florida at Tennessee

#### October 19

LSU at Arkansas Kentucky at Florida Texas A&M at Mississippi State Auburn at Missouri South Carolina at Oklahoma Alabama at Tennessee Georgia at Texas Ball State at Vanderbilt

#### October 26

Missouri at Alabama Auburn at Kentucky Oklahoma at Ole Miss Arkansas at Mississippi State LSU at Texas A&M Texas at Vanderbilt



#### lovember 2

Ole Miss at Arkansas Vanderbilt at Auburn Florida vs. Georgia (Jacksonville) UMass at Mississippi State Maine at Oklahoma Texas A&M at South Carolina Kentucky at Tennessee

#### November 9

Alabama at LSU Georgia at Ole Miss Oklahoma at Missouri Mississippi State at Tennessee Florida at Texas South Carolina at Vanderbilt

#### November 16

Texas at Arkansas LSU at Florida Tennessee at Georgia Murray State at Kentucky Missouri at South Carolina New Mexico State at Texas A&M Mercer at Alabama UL-Monroe at Auburn

#### November 23

Louisiana Tech at Arkansas Texas A&M at Auburn Ole Miss at Florida UMass at Georgia Vanderbilt at LSU Missouri at Mississippi State Alabama at Oklahoma Wofford at South Carolina UTEP at Tennessee Kentucky at Texas

#### November 30

Auburn at Alabama Florida at Florida State Georgia Tech at Georgia Louisville at Kentucky Oklahoma at LSU Mississippi State at Ole Miss Arkansas at Missouri South Carolina at Clemson Texas at Texas A&M Tennessee at Vanderbilt

#### December 7

SEC Football Championship (Atlanta)





# 2024 SEC FOOTBALL SCHEDULE

Tentative and Subject to Change

														J	
		Aug. 31	Sept. 7	Sept. 14	Sept. 21	Sept. 28	Oct. 5	0ct. 12	0ct. 19	0ct. 26	Nov. 2	Nov. 9	Nov. 16	Nov. 23	Nov. 30
ALAI	ALABAMA	WESTERN KENTUCKY Tuscaloosa	SOUTH FLORIDA Tuscaloosa	<b>WISCONSIN</b> Madison		<b>GEORGIA</b> Tuscaloosa	<b>VANDERBILT</b> Nashville	SOUTH CAROLINA Tuscaloosa	<b>TENNESSEE</b> Knoxville	MISSOURI Tuscaloosa		<b>LSU</b> Baton Rouge	<b>MERCER</b> Tuscaloosa	<b>OKLAHOMA</b> Norman	<b>AUBURN</b> Tuscaloosa
ARK	ARKANSAS	<b>UAPB</b> Little Rock	OKLAHOMA STATE Stillwater	<b>UAB</b> Fayetteville	<b>AUBURN</b> Auburn	TEXAS A&M Arlington	<b>TENNESSEE</b> Fayetteville		<b>LSU</b> Fayetteville	MISSISSIPPI STATE Starkville	<b>OLE MISS</b> Fayetteville		<b>TEXAS</b> Fayetteville	LOUISIANA TECH Fayetteville	<b>MISSOURI</b> Columbia
AUB	AUBURN	ALABAMA A&M Auburn	<b>CALIFORNIA</b> Auburn	NEW MEXICO Auburn	<b>ARKANSAS</b> Auburn	<b>OKLAHOMA</b> Auburn	<b>GEORGIA</b> Athens		MISSOURI Columbia	<b>KENTUCKY</b> Lexington	VANDERBILT Auburn		<b>UL-MONROE</b> Auburn	TEXAS A&M Auburn	<b>ALABAMA</b> Tuscaloosa
FLO	FLORIDA	<b>MIAMI</b> Gainesville	<b>SAMFORD</b> Gainesville	TEXAS A&M Gainesville	MISSISSIPPI STATE Starkville		CENTRAL FLORIDA Gainesville	<b>TENNESSEE</b> Knoxville	<b>KENTUCKY</b> Gainesville		<b>GEORGIA</b> Jacksonville	<b>TEXAS</b> Austin	<b>LSU</b> Gainesville	<b>OLE MISS</b> Gainesville	FLORIDA STATE Tallahassee
GEO	GEORGIA	<b>CLEMSON</b> Atlanta	TENNESSEE TECH Athens	<b>KENTUCKY</b> Lexington		<b>AL ABAMA</b> Tuscaloosa	<b>AUBURN</b> Athens	MISSISSIPPI STATE Athens	<b>TEXAS</b> Austin		<b>FLORIDA</b> Jacksonville	<b>OLE MISS</b> Oxford	<b>TENNESSEE</b> Athens	<b>UMASS</b> Athens	GEORGIA TECH Athens
KENJ	KENTUCKY	SOUTHERN MISS Lexington	SOUTH CAROLINA Lexington	<b>GEORGIA</b> Lexington	<b>OHIO</b> Lexington	<b>OLE MISS</b> Oxford		VANDERBILT Lexington	<b>FLORIDA</b> Gainesville	<b>AUBURN</b> Lexington	<b>TENNESSEE</b> Knoxville		MURRAY STATE Lexington	<b>TEXAS</b> Austin	<b>LOUISVILLE</b> Lexington
	rsn	SOUTHERN CAL Las Vegas (9/1)	NICHOLLS STATE Baton Rouge	SOUTH CAROLINA Columbia	<b>UCLA</b> Baton Rouge	SOUTH ALABAMA Baton Rouge		<b>OLE MISS</b> Baton Rouge	<b>ARKANSAS</b> Fayetteville	TEXAS A&M College Station		<b>ALABAMA</b> Baton Rouge	<b>FLORIDA</b> Gainesville	VANDERBILT Baton Rouge	<b>OKLAHOMA</b> Baton Rouge
OLE	OLE MISS	<b>FURMAN</b> Oxford	MIDDLE TENNESSEE Oxford	WAKE FOREST Winston-Salem	GEORGIA SOUTHERN Oxford	KENTUCKY Oxford	SOUTH CAROLINA Columbia	<b>LSU</b> Baton Rouge		<b>OKLAHOMA</b> Oxford	<b>ARKANSAS</b> Fayetteville	<b>GEORGIA</b> Oxford		<b>FLORIDA</b> Gainesville	MISSISSIPPI STATE Oxford
MISSI TS	MISSISSIPPI STATE	EASTERN KENTUCKY Starkville	ARIZONA STATE Tempe	<b>TOLEDO</b> Starkville	<b>FLORIDA</b> Starkville	<b>TEXAS</b> Austin		<b>GEORGIA</b> Athens	TEXAS A&M Starkville	<b>ARKANSAS</b> Starkville	<b>UMASS</b> Starkville	<b>TENNESSEE</b> Knoxville		MISSOURI Starkville	<b>OLE MISS</b> Oxford
MISS	MISSOURI	MURRAY STATE Columbia	<b>BUFFALO</b> Columbia	BOSTON COLLEGE Columbia	VANDERBILT Columbia		TEXAS A&M College Station	<b>UMASS</b> Amherst	<b>AUBURN</b> Columbia	<b>ALABAMA</b> Tuscaloosa		<b>OKLAHOMA</b> Columbia	SOUTH CAROLINA Columbia, S.C.	MISSISSIPPI STATE Starkville	<b>ARKANSAS</b> Columbia
OKLA	ОКГАНОМА	<b>TEMPLE</b> Norman	<b>HOUSTON</b> Norman	<b>TULANE</b> Norman	<b>TENNESSEE</b> Norman	<b>AUBURN</b> Auburn		<b>TEXAS</b> Dallas	SOUTH CAROLINA Norman	<b>OLE MISS</b> Oxford	<b>MAINE</b> Norman	MISSOURI Columbia		<b>ALABAMA</b> Norman	<b>LSU</b> Baton Rouge
SO	SOUTH CAROLINA	OLD DOMINION Columbia	<b>KENTUCKY</b> Lexington	<b>LSU</b> Columbia	<b>AKRON</b> Columbia		<b>OLE MISS</b> Columbia	<b>AL ABAMA</b> Tuscaloosa	<b>OKLAHOMA</b> Norman		TEXAS A&M Columbia	<b>VANDERBILT</b> Nashville	MISSOURI Columbia, S. C.	<b>WOFFORD</b> Columbia	<b>CLEMSON</b> Clemson
TENN	TENNESSEE	<b>CHATTANOOGA</b> Knoxville	<b>NC STATE</b> Charlotte	KENT STATE Knoxville	<b>OKLAHOMA</b> Norman		ARKANSAS Fayetteville	<b>FLORIDA</b> Knoxville	<b>ALABAMA</b> Knoxville		<b>KENTUCKY</b> Knoxville	MISSISSIPPI STATE Knoxville	<b>GEORGIA</b> Athens	<b>UTEP</b> Knoxville	<b>VANDERBILT</b> Nashville
TE	TEXAS	COLORADO STATE Austin	<b>MICHIGAN</b> Ann Arbor	<b>UTSA</b> Austin	<b>UL-MONROE</b> Austin	MISSISSIPPI STATE Austin		<b>OKLAHOMA</b> Dallas	<b>GEORGIA</b> Austin	<b>VANDERBILT</b> Nashville		<b>FLORIDA</b> Austin	<b>ARKANSAS</b> Fayetteville	<b>KENTUCKY</b> Austin	TEXAS A&M College Station
TEXA	TEXAS A&M	NOTRE DAME College Station	MCNEESE STATE College Station	<b>FLORIDA</b> Gainesville	BOWLING GREEN College Station	<b>ARKANSAS</b> Arlington	MISSOURI College Station		MISSISSIPPI STATE Starkville	<b>LSU</b> College Station	SOUTH CAROLINA Columbia		NEW MEXICO STATE College Station	<b>AUBURN</b> Auburn	<b>TEXAS</b> College Station
VAND	VANDERBILT	VIRGINIA TECH Nashville	ALCORN STATE Nashville	GEORGIA STATE Atlanta	MISSOURI Columbia		<b>ALABAMA</b> Nashville	KENTUCKY Lexington	BALL STATE Nashville	<b>TEXAS</b> Nashville	<b>AUBURN</b> Auburn	SOUTH CAROLINA Nashville		<b>LSU</b> Baton Rouge	<b>TENNESSEE</b> Nashville



2024 SEC CHAMPIONSHIP GAME • DECEMBER 7 • MERCEDES-BENZ STADIUM • ATLANTA, GA.



AUG. 31



OLD DOMINION

SEP. 28



OCT. 26



SEP. 7



KENTUCKY

OCT. 5



OLE MISS



TEXAS A&M

NOV. 2

**NOV. 23** 



WOFFORD

SEP. 14



LSU

OCT. 12



ALABAMA

NOV. 9



VANDERBILT

**NOV. 30** 



CLEMSON

SEP. 21



AKRON

**OCT. 19** 



OKLAHOMA

**NOV. 16** 



MISSOURI