# SOUTH CAROLINA GAMECOCKS



TELEVISION

Satellite Radio

# FOOTBALL GAME NOTES



### ON THE AIR

ILLLVISION	
Network	ESPN+/SECN+
Play-by-Play	Jay Alter
Analyst	Rocky Boiman
Sidelines	Ashley Stroehlein
RADIO	
Gamecock Sports Network	
Play-by-Play	Todd Ellis
Analyst	Tommy Suggs
Sideline	Chet Tucker

# South Carolina Broadcast......Sirius/XM 111 or 192 **QUICK FACTS**

Location	Columbia, S.C.
Founded	1801
Enrollment	38.300

### **COACHING STAFF**

Head Coach Alma Mater Overall Record	Virginia Tech (1999) 27-21 (4th year)
Record at South Carolina	
OC/Quarterbacks	
DC/Inside Linebackers	Clayton White
Assoc. HC/Special Teams	Joe DeCamillis
Run Game Coord./Tight Ends	SShawn Elliott
Running Backs	Marquel Blackwell
Wide Receivers	Mike Furrey
Defensive Backs	Torrian Gray*
OLB/Defensive Ends	Sterling Lucas
Defensive Line	Travian Robertson
Offensive Line	Lonnie Teasley
Director of Strength & Condit	
Head Football Athletic Traine	erClint Haggard
Associate AD/Football Opera	ationsGeorge Wynn
*In the Press Box on Game Day	

# COMMUNICATIONS

Associate AD/Communica Fink Email	
Fink Office	-
Fink Cell	
Fink Twitter	@SteveFink_SID
Associate Communication	s DirKent Reichert
Assistant Communication	s DirDavid Fox
Official Website www	0
Twitter	@GamecockFB

**Wofford Terriers** (5-6, 3-5 SoCon)



Saturday, November 23, 2024 ♦ 4 pm ET Williams-Brice Stadium (77,559) ♦ Columbia, S.C.

QUICKLY: The No. 19/19 South Carolina Gamecocks (7-3, 5-3 SEC) wrap up their 2024 home schedule when they host the FCS Wofford Terriers (5-6, 3-5 SoCon) out of the Southern Conference on Saturday, Nov. 23. The game is slated for a 4 pm kick from Williams-Brice Stadium (77,559) in Columbia. The South Carolina seniors will be recognized on the field prior to their final game at Williams-Brice Stadium. The halftime show will be the annual "Salute the Troops" extravaganza.

OVER THE AIRWAVES: This week's contest will be streamed on ESPN+/SECN+. Jay Alter will handle the play-by-play with Rocky Boiman providing the color commentary. Ashley Stroehlein will be the sideline reporter. The Gamecock Sports Radio Network features a pair of Gamecock Great quarterbacks in playby-play voice Todd Ellis (33rd season) and analyst Tommy Suggs (52nd season). Chet Tucker is back for his second year as the sideline reporter.

SENIOR SALUTE: The Gamecocks will be recognizing their seniors prior to the start of the game. South Carolina boasts 36 fourth-, fifth-, or sixth-year seniors on its roster. Not all 36 players are expected to participate in the pregame ceremony, as several have eligibility remaining. Among FBS teams, only Eastern Michigan (39) had more seniors on its roster when the season began.

SEASON SNAPSHOT: The Gamecocks are 7-3 overall and 5-3 in SEC play. All three of South Carolina's losses have come to ranked opponents with two of setbacks not decided until the game's final play. They opened the campaign with a hard-fought 23-19 win over Old Dominion, then dominated Kentucky in the SEC opener, winning by a 31-6 count in Lexington. The Gamecocks were unable to hold onto a 17-0 first half lead in a heartbreaking 36-33 setback to No. 16/17 LSU, then bounced back with a convincing 50-7 rout of Akron to improve to 3-1. The Gamecocks dropped their next two contests to highly-ranked opponents, coming up on the short end of a 27-3 decision to No. 12/11 Ole Miss in Columbia, then suffering another gut wrenching defeat in a 27-25 loss at No. 7/7 Alabama in Tuscaloosa. They have responded with four-straight conference wins, first a convincing 35-9 dismantling of Oklahoma in Norman then, after an off week, scoring the game's final 27 points in a 44-20 win over No. 10/11 Texas A&M. They pounded No. 24/25 Vanderbilt 28-7 in Nashville to become bowl eligible for the third time in four years under head coach Shane Beamer, then recorded their third-straight win over a ranked opponent in as many weeks with a heart-stopping 34-30 win over No. 24/21 Missouri last Saturday.

ANOTHER ONE BITES THE DUST: South Carolina has knocked off three ranked opponents in the consecutive weeks for the first time in school history, defeating No. 10 Texas A&M 44-20, No. 24 Vanderbilt 28-7 and No. 24 Missouri 34-30 to improve to 3-3 against ranked opponents this season. The Gamecocks are 6-12 against A.P. ranked opponents in the Shane Beamer Era, also logging wins against No. 13 Kentucky, No. 5 Tennessee and No. 7 Clemson, all in the 2022 season. The Gamecocks had lost eight-straight games to ranked opponents before going on the current three-game winning streak. South Carolina and Arkansas are the only teams in the nation that have faced six opponents ranked in the AP Top 25 at the time of game this season. The recent surge has propelled South Carolina to a No. 19 ranking in both the AP and Coaches' polls this week, its highest ranking since 2014.

### South Carolina's 2024 Football Schedule



























Old Dominion at RV/RV Kentucky Aug. 31 4:15 pm ET SECN W, 23-19

Sept. 7 3:30 pm ET ABC W. 31-6

16/17 LSU Sept. 14 Noon ET I 33-36

Akron Sept. 21 ESPNU W. 50-7

Oct. 5 3:30 pm ESPN

Oct. 12 Noon ABC L, 25-27 12:45 pm SECN W. 35-9

7:30 pm ABC W. 44-20

12/11 Ole Miss at 7/7 Alabama at RV/RV Oldahoma 10/11 Texas A&M at 24/25 Vanderbilt 24/21 Missouri 4:15 pm SECN

4:15 pm SECN W, 34-30

Wofford ESPN+/SECN+

at 17/16 Clemson **ESPN** 





# **WOFFORD**

#### Record: 5-6; 3-5 SoCon

Head Coach	Shawn Watson
Alma Mater	Southern Illinois (1982)
Wofford Record	5-12 (3rd year)
	16-34 (6th year)
Football Contact	Brent Williamson
Email	williamsonb@wofford.edu
Office	864-597-4093
Cell	864-809-8900
Official Website	WoffordTerriers.com

### **Terriers Schedule**

Aug. 29	at Gardner-Webb	W, 21-20
Sept. 7	at Richmond	W, 26-19
Sept. 14	vs William & Mary	L, 21-28
Sept. 28	vs Mercer*	L, 3-22
Oct. 5	at Western Carolina*	L, 17-21
Oct. 12	vs VMI*	W, 31-16
Oct. 19	at Chattanooga*	L, 5-37
Oct. 26	vs East Tennessee State*.	L, 7-24
Nov. 2	at Samford*	W, 17-13
Nov. 9	at Furman*	W, 19-13
Nov. 16	vs The Citadel*	L, 17-30
Nov. 23	at South Carolina	4:15 pm

\*SoCon game All Times ET

# **Series Capsule**

Series History	SC leads 20-4
In Columbia	SC leads 18-2
In Spartanburg	Series tied 2-2
First Meeting	WC 10, SC 0
	(Nov. 14, 1895 in Columbia)
Last Meeting	SC 31, WC 10
	(Nov. 18, 2017 in Columbia)
Last WC Win	WC 20, SC 0
	(Nov. 17, 1917 in Spartanburg)
Last WC Win in Colu	umbiaWC 6, SC 4
	(November 26, 1896)
Beamer vs. Wofford	d0-0
Watson vs. South C	arolina0-0

# **Series Superlatives**

Most Points - SC	49 (1953)
Most Points - WC	. 20, twice (1917, 2006)
Most Points - Combined	52 (2001)
	SC 38, WC 14
Biggest Margin Victory - SC.	49 (49-0, 1953)
Biggest Margin Victory - WC	20 (20-0, 1917)
Longest Winning Streak - SC	17 (1918-current)
Longest Winning Streak - W	/C3 (1895-1901)

GAMECOCKS VS. TERRIERS: This is the 25th meeting between these two Palmetto-state schools. Carolina has won the last 17 contests to take a 20-4 lead in the all-time series. The teams have met just five times, all in Columbia, since the 1957 season, with the Gamecocks winning by a 38-14 count in 2001, 27-20 in 2006, 23-13 in 2008, 24-7 in 2012 and most recently by a 31-10 score in 2017. Wofford's last win over South Carolina came over 100 years ago, on Nov. 17, 1917, by a 20-0 score, which also marks Carolina's last trip to Spartanburg. The Terriers other three wins came either before or at the turn of the 20th century - 1895, 1896 and 1901, with their last win in Columbia coming by a 6-4 count in 1896.

THE LAST TIME THEY MET: The Gamecocks' defense held Wofford to just 227 total yards and forced three turnovers which led to 14 points in a 31-10 victory on Nov. 18, 2017, in Columbia. Jake Bentley led the Gamecock offense by completing 22-of-28 passes for 194 yards and a score and tallied a pair of rushing touchdowns. A.J. Turner rushed 11 times for 69 yards and a TD and went over the 1,000-yard mark for his career. Bryan Edwards logged eight receptions. Skai Moore tied the school record with his 14th career interception. Dante Sawyer logged his fifth forced fumble of the season, tops in the SEC and one shy of the school record. The victory marked the 600th win in South Carolina Football history.

**DON'T BLAME THE DEFENSE:** The losing team in this series generally can't blame its defense on the setback, because its offensive performance was abysmal. In the 24 previous contests, the losing team has scored as many as 20 points just once (a 27-20 South Carolina win in the 2006 game), while being blanked a dozen times. The losing team has been held to a touchdown or less in 18 of the previous 24 games.

IN-STATE FCS FOES: Since the regular season was expanded to 12 games in 2006, Carolina has hosted an in-state FCS opponent 14 times. They are 13-1 in those games, with wins coming against Wofford (2006, 2008, 2012, 2017), South Carolina State (2007, 2009, 2022), Furman (2010, 2014, 2023), The Citadel (2011), Coastal Carolina (2013) and Charleston Southern (2019). The only loss during that stretch came against The Citadel in 2015.

YOU'RE NOT WORTHY: The Gamecocks are 44-15 in their last 59 non-conference games, a .746 winning clip, with eight of the 15 losses in that stretch coming against Clemson. The Gamecocks are 2-0 in non-conference play this season following a season-opening win over Old Dominion and a win over Akron. They'll finish the regular season next week with a non-conference game at Clemson.

**PROTECT THIS HOUSE:** South Carolina has won 40 of its last 47 home games (.851) against non-conference foes. The Gamecocks have won seven of their last eight non-conference home games.

THE POWER OF FOUR: Since the turn of the century, the Gamecocks have a 56-4 mark (.933) against teams not currently in a Power-4 conference. The only four losses in that stretch came to UConn in the 2010 Papajohns.com Bowl, to The Citadel in 2015, to USF in the 2016 Birmingham Bowl and to Appalachian State in 2019. It should be noted that UConn was in the Big East, which was a BCS automatic qualifier during the 2009 season.

# By the Numbers

	WC	SC
Record	5-6	7-3
Points/Game	16.7	30.6
Opp. Points/Game	22.1	18.8
Rushing Attempts	334	430
Yards Rushing/Game	105.7	173.5
Yards Per Rush	3.5	4.0
Opp. Rushing Attempts	445	360
Opp. Yards Rush/Game	153.1	110.9
Opp. Yards/Rush	3.8	3.1
Passes Attempted	322	254
Passes Completed	171	160
Yards Pass/Game	191.8	213.7
Opp. Passes Attempted	319	307
Opp. Passes Completed	201	175
Opp. Yards Pass/Game	184.7	198.4
Total Plays	656	684
Total Offense	3273	3872
Avg. Yards/Game	297.5	387.2
Avg. Yards/Play	5.0	5.7
Opp. Total Plays	764	667
Opp. Total Offense	3716	3093
Opp. Total Yards/Game	337.8	309.3
Opp. Total Yards/Play	4.9	4.6
, ,		
3rd Down Conv.	28%	37%
Opp. 3rd Down Conv.	47%	33%
4th Down Conv.	10-24	11-22
Opp. 4th Down Conv.	7-15	6-20
	_	
Avg. Poss. Time/Game	28:20	31:06
5e		

# Carolina vs. Wofford

Year	Date	W/L	Score	Site
1895	11/14	L	0-10	Н
1896	11/26	L	4-6	Н
1901	11/18	L	5-11	Α
1914	11/04	W	25-0	Α
1915	11/04	W	33-6	Α
1916	10/14	W	23-3	Н
1917	11/17	L	0-20	Α
1918	11/13	W	13-0	Н
1920	10/02	W	10-0	Н
1922	10/20	W	20-0	Н
1925	10/16	W	6-0	Н
1926	10/15	W	27-13	Н
1932	10/14	W	19-0	Н
1933	09/23	W	31-0	Н
1952	09/20	W	33-0	Н
1953	11/21	W	49-0	Н
1955	09/17	W	26-7	Н
1956	09/15	W	26-13	Н
1957	09/28	W	26-0	Н
2001	11/03	W	38-14	Η
2006	09/16	W	27-20	Н
2008	09/20	W	23-13	Н
2012	11/17	W	24-7	Н
2017	11/18	W	31-10	Н





# 2024 SEC Standings

	SEC	PCT	PF	PA	ALL	PCT	PF PA
Texas	5-1	.833	180	97	9-1	.900	370 119
Texas A&M	5-1	.833	187	138	8-2	.800	316 194
Georgia	6-2	.750	224	177	8-2	.800	306 183
Tennessee	5-2	.714	164	131	8-2	.800	355 144
Alabama	4-2	.667	196	136	8-2	.800	395 169
Ole Miss	4-2	.667	187	107	8-2	.800	407 129
S. Carolina	5-3	.625	233	162	7-3	.700	306188
Missouri	3-3	.500	121	176	7-3	.700	282 200
LSU	3-3	.500	151	176	6-4	.600	291 251
Vanderbilt	3-3	.500	135	140	6-4	.600	280 217
Arkansas	3-4	.429	169	191	5-5	.500	307 257
Florida	3-4	.429	194	203	5-5	.500	280 264
Oklahoma	1-5	.167	91	171	5-5	.500	251 219
Auburn	1-5	.167	96	130	4-6	.400	276 187
Kentucky	1-6	.143	99	181	4-6	.400	219 193
Miss State	0-6	.000	135	246	2-8	.200	276 344

#### Last Week in the SEC

#### South Carolina 34, Missouri 30

Texas 20, Arkansas 10 Auburn 48, UL-Monroe 14 Kentucky 48, Murray State 6 Alabama 52, Mercer 7 Florida 27, LSU 16 Georgia 31, Tennessee 17 Texas A&M 38, New Mexico State 3

# This Week in the SEC Wofford at South Carolina, 4 pm

Ole Miss at Florida, Noon UMass at Georgia, 12:45 pm UTEP at Tennessee, 1 pm Kentucky at Texas, 3:30 pm Louisiana Tech at Arkansas, 4 pm Missouri at Mississippi State, 4:15 pm Alabama at Oklahoma, 7:30 pm Texas A&M at Auburn, 7:30 pm Vanderbilt at LSU, 7:45 pm

# Next Week in the SEC Friday, November 29

Mississippi State at Ole Miss, 3:30 pm Georgia Tech at Georgia, 7:30 pm

#### Saturday, November 30 South Carolina at Clemson, Noon

Louisville at Kentucky, Noon Tennessee at Vanderbilt, Noon Auburn at Alabama, 3:30 pm Arkansas at Missouri, 3:30 pm Oklahoma at LSU, 7 pm Florida at Florida State, 7 or 7:30 pm Texas at Texas A&M, 7:30 pm

All times Eastern



### A South Carolina win over Wofford would...

- ♦ Give the Gamecocks their eighth win of the season, matching the 2022 season for the most wins in a season since they won nine games in 2017.
- ◆ Extend their winning streak to five games, last accomplished in 2013.
- ◆ Be the Gamecocks' 18th-straight win over the Terriers.
- ♦ Improve the Gamecocks to 14-1 over in-state FCS opponents since the regular season was expanded 12 games in 2006.
- ◆ Improve the Gamecocks to 45-15 in their last 60 non-conference games.
- ◆ Give the Gamecocks a 41-7 mark in their last 48 home games against non-conference foes.
- ◆ Give the Gamecocks a 57-4 mark since the turn over the century against teams not currently in a Power-4 conference.

**THEY CALL IT A STREAK:** The Gamecocks have won four-straight games, all against SEC opponents. They own the longest current winning streak in the SEC. They are looking to notch their fifth-straight win, something that was last done in 2013 when they won their final six games of the season.

RARE AIR: The Gamecocks have tied the school record for wins over a ranked opponent in a season with three, knocking off the A.P.'s No. 10 Texas A&M, No. 24 Vanderbilt and No. 24 Missouri over the last three weeks. It's the seventh time they've won three games over ranked opponents in a season, most recently in 2022, but the first time it has happened in consecutive weeks. Here are the years, opponents and rankings of those wins:

#### Year Opponents (Rank)

2000 Georgia (9), Miss. State (25), Ohio St. (19) 2001 Georgia (25), Miss. State (17), Ohio St. (22) 2010 Georgia (22), Alabama (1), Florida (24) 2012 Georgia (5), Clemson (12), Michigan (19) 2013 Missouri (5), Clemson (6), Wisconsin (19) 2022 Kentucky (13), Tennessee (5), Clemson (7) 2024 Texas A&M (10), Vanderbilt (24), Missouri (24)

IN SEARCH OF NUMBER EIGHT: The Gamecocks are in search of their eighth win of the season. They have won eight games 15 times in school history, nine of which have come in this century, most recently in 2022. Carolina posted a school-record 11 wins in three-straight seasons from 2011-13.

11 wins - 3 times (2011, 2012, 2013)

10 wins - 1 time (1984)

9 wins - 3 times (2001, 2010, 2017)

8 wins - 8 times (1903, 1979, 1980, 1987, 1988, 2000, 2006, 2022)

#### TO BE THE BEST YOU HAVE TO PLAY THE BEST:

With the win over Missouri, the Gamecocks recorded five conference wins for the first time since 2017 and for just the ninth time since joining the SEC in 1992.

**THEY REMEMBER NOVEMBER:** The Gamecocks are playing game four of a five-game stretch in November that wraps up the regular season. They started the month off with an impressive 44-20 win over No. 10/11 Texas A&M and followed that up with a convincing 28-7 win over No. 24/25 Vanderbilt in Nashville before rallying past No. 24/21 Missouri by a 34-30 count last Saturday. The Gamecocks have played their best ball in November under Shane Beamer, posting a 12-4 mark in the month over the past four years including wins over five ranked opponents.

ALLL ABOARD THE SHANE TRAIN: Shane Beamer owns a 27-21 with three games remaining in his fourth season at the helm. Steve Spurrier, Carolina's all-time winningest coach, holds the best re-

cord in his first four years with a 28-22 mark. A win this week would give Coach Beamer 28 wins, tying him with Waren Giese and Will Muschamp for eighth on the all-time wins list at South Carolina.

**THE LAST TIME OUT:** The Gamecocks opened up a 21-6 halftime advantage, then squandered that lead, as Missouri took a 30-27 lead with just 1:10 left in the contest. However, **LaNorris Sellers** led a six-play, 70-yard drive, culminating with a 15-yard touchdown pass, his fifth of the game, to **Raheim Sanders** with just 15 seconds remaining, lifting South Carolina to a wild 34-30 win over No. 24/21 Missouri last Saturday in Columbia.

**SELLERS SHINES:** Redshirt freshman **LaNorris Sellers** had the best game of his young career, completing 21-of-30 passes for a career-high 353 yards and a career-best five touchdowns in the win over Missouri. He added 45 yards on the ground for 398 yards of total offense. Sellers led the offense to touchdowns on two-minute drives at the end of each half in the victory. For his efforts, he was named the SEC Offensive Player of the Week, one of the Davey O'Brien Award's Great 8, and to the Manning Award "Stars of the Week."

**ELITE COMPANY:** With five touchdown passes against Missouri, **LaNorris Sellers** joined an elite group of Carolina quarterbacks who have accomplished that feat. Spencer Rattler owns the school record with six TD passes in a game, while Tommy Suggs, Jeff Grantz, Steve Taneyhill (twice), Syvelle Newton, Dylan Thompson and Jake Bentley each have thrown five in a game.

**TROPHY HUNTING:** With its win over Missouri, South Carolina took possession of the Mayor's Cup for the first time in six years, a trophy that goes to the winner of the two schools that call Columbia home. That came two weeks after capturing the Bonham Trophy for its win over Texas A&M. The Gamecocks have a third trophy game this season as they'll wrap up the regular season with the Palmetto Bowl trophy on the line when they travel to Clemson next Saturday. South Carolina has never captured all three trophies in the same season.

HOT AND READY: Carolina linebacker **Debo Williams** talks about getting "doughnuts" or shutting out an opponent. The Gamecocks have been close on four occasions, holding Kentucky (6), Akron (7), Oklahoma (9) and Vanderbilt (7) to under 10 points. The last time Carolina accomplished that feat that was in 2004. They held just five opponents to single digits from 2019-23 combined.

**AMONG THE NATION'S BEST:** The Gamecocks are 20th in the country in scoring defense, allowing just 18.8 points per game, more than a touchdown less per game from last season (26.3) and



# **National Polls**

### Associated Press

	Associated	1 1633	
1.	Oregon (62)	11-0	1550
2.	Ohio State	9-1	1485
3.	Texas	9-1	1413
4.	Penn State	9-1	1319
5.	Indiana	10-0	1310
6.	Notre Dame	9-1	1191
7.	Alabama	8-2	1130
8.	Georgia	8-2	1113
9.	Ole Miss	8-2	1083
10.	Tennessee	8-2	953
11.	Miami (Fla.)	9-1	945
12.	Boise State	9-1	880
13.	SMU	9-1	810
14.	BYU	9-1	785
15.	Texas A&M	8-2	687
16.	Colorado	8-2	583
17.	Clemson	8-2	559
18.	Army	9-0	555
19.	South Carolina	7-3	444
20.	Tulane	9-2	323
21.	Arizona State	8-2	322
22.	Iowa State	8-2	256
23.	UNLV	8-2	125
24.	Illinois	7-3	74
25.	Washington State	8-2	61
I			

### AFCA Coaches

AFCA Coaches					
Oregon (55)	11-0	1375			
Ohio State	9-1	1316			
Texas	9-1	1263			
Penn State	9-1	1158			
Indiana	10-0	1109			
Notre Dame	9-1	1096			
Alabama	8-2	996			
Georgia	8-2	993			
Ole Miss	8-2	984			
Miami (Fla.)	9-1	847			
Tennessee	8-2	823			
SMU	9-1	744			
Boise State	9-1	714			
Texas A&M	8-2	646			
BYU	9-1	633			
Clemson	8-2	569			
Army	9-0	509			
Colorado	8-2	464			
South Carolina	7-3	379			
Tulane	9-2	280			
Iowa State	8-2	268			
Arizona State	8-2	268			
UNLV	8-2	93			
Memphis	9-2	77			
Kansas State	7-3	67			
	Oregon (55) Ohio State Texas Penn State Indiana Notre Dame Alabama Georgia Ole Miss Miami (Fla.) Tennessee SMU Boise State Texas A&M BYU Clemson Army Colorado South Carolina Tulane Iowa State Arizona State UNLV Memphis	Oregon (55)       11-0         Ohio State       9-1         Texas       9-1         Penn State       9-1         Indiana       10-0         Notre Dame       9-1         Alabama       8-2         Georgia       8-2         Ole Miss       8-2         Miami (Fla.)       9-1         Tennessee       8-2         SMU       9-1         Boise State       9-1         Texas A&M       8-2         BYU       9-1         Clemson       8-2         Army       9-0         Colorado       8-2         South Carolina       7-3         Tulane       9-2         Iowa State       8-2         Arizona State       8-2         UNLV       8-2         Memphis       9-2			

their best mark since 2012 (18.2). They are also in the top-20 in the country in total defense (17th), sacks (3rd), tackles for loss (11th) and turnovers gained (10th).

**COMING TO A BACKFIELD NEAR YOU:** Buoyed by a school-record nine sacks against Oklahoma, the Gamecocks have 35 sacks, tying Pitt for third in the country behind only Ole Miss (46) and Boise State (41). The Gamecocks recorded just 21 sacks in 12 games in 2023, ranking 101st in the country. The school record for sacks in a season is 43, set in 2012, and they have been over 40 just twice in school history (also 41 in 2010). The Gamecocks have already set a school record with 283 yards in sacks. The Gamecocks are also tied for 11th in the country with 7.3 tackles for loss per game.

**THAT'S OUR BALL:** The Gamecocks have forced 20 turnovers this season, tied for 10th in the country. They have forced multiple turnovers in six games this season and have forced a turnover in 14-straight games overall. They have forced 84 turnovers since the start of the 2021 season, tops in the SEC during that span.

**PUNCHIT OUT:** The Gamecocks forced six fumbles at Oklahoma, recovering two. For the season, they have forced 17 fumbles, recovering eight. **Kyle Kennard** has forced three and four other players have a pair each. The 17 forced fumbles is one shy of the high-water mark since at least 1990, one fewer than the total set in both 2018 and 2000. The Gamecocks forced just eight fumbles during the entire 2023 season.

THE STARS ARE SHINING: Edge rusher Kyle Kennard is a semifinalist for the Lombardi Award, the Bednarik Award and the Walter Camp Player of the Year. Edge rusher Dylan Stewart is a semifinalist for the Shaun Alexander Freshman of the Year Award. Safety Nick Emmanwori is a semifinalist for the Jim Thorpe Award and a quarterfinalist for the Lott IMPACT Award. Long snapper Hunter Rogers is a semifinalist for the Mannelly Award and punter Kai Kroeger is a semifinalist for the Ray Guy Award.

### Offense

OFFENSE LOGS IN: Second-year offensive coordinator Dowell Loggains has a much different offense to direct than he had a year ago. Gone are quarterback Spencer Rattler and wide receiver Xavier Legette, both of whom are now in the NFL, with Legette being a first-round pick by the Carolina Panthers and Rattler starting for the New Orleans Saints. Loggains handed the quarterback reins over to redshirt freshman LaNorris Sellers. Sellers has an All-SEC running back behind him in Arkansas transfer Raheim "Rocket" Sanders. With a mostly new receiving corps, the Gamecocks have found their identity with a more balanced attack, featuring Sellers and Sanders on the ground and an improving passing game that features tight end Josh Simon.

**GROUND CONTROL:** South Carolina is averaging 173.5 rushing yards per game this season, nearly 90 yards more per game than their 85.1-yard average from 2023. They have not averaged 170 yards per game on the ground since 2013 (198.5).

**POUND THE ROCK:** The Gamecocks have had some prolific games running the ball this season.

Carolina rolled up 243 yards on 41 carries against LSU, an average of 5.9 yards per rush, and followed that up with a 273-yard, four-touchdown effort on 53 carries against Akron, averaging 5.2-yards per tote. Carolina rushed 43 times for a seasonbest 286 yards against Texas A&M, averaging 6.7 yards per carry It was the third-highest total under Shane Beamer and the most against an SEC opponent in his regime. Both Raheim Sanders (144) and LaNorris Sellers (106) eclipsed the 100-yard plateau, the first time the Gamecocks had two players go over the 100-yard mark in a game since 2021. Caroilna went for 214 at Vanderbilt with Sanders eclipsing the 100-yard mark for the second-straight game. Torricelli Simpkins III was selected as the SEC's Offensive Lineman of the Week against both A&M and Vandy and was the Outland Trophy National Player of the Week following his performance against A&M. The Gamecocks are 20-6 when they rush for 100 or more yards since

**QB1:** Redshirt freshman **LaNorris Sellers** is QB1. The 6-3, 242-pounder saw limited action in three games in 2023 playing behind Spencer Rattler. Sellers, who is blessed with excellent size, speed and arm strength, is 136-for-217 passing (62.7 pct.) for 1,803 yards with 14 touchdowns in 2024. He has also rushed 126 times for 436 yards and four scores. He sat out the second half of the LSU game and all of the Akron contest with an ankle injury.

**GROWING UP BEFORE OUR EYES:** LaNorris Sellers has turned it up a notch as the game's slowed down for him. Here's a look at his numbers from games 1-5 and 6-10 this season:

GAMES	C-A-I	PCT	YDS	TD
1-5	49-85-3	57.6	555	2
6-10	87-132-2	65.9	1248	12
TOTALS	136-217-5	62.7	1803	14

YOUNG GUN: LaNorris Sellers became the first freshman (true or redshirt) quarterback to start for the Gamecocks since Luke Doty started the final two games of the 2020 season as a true freshman. The last freshman (true or redshirt) QB to start a season opener for Carolina was Chris Smelley, who was a redshirt freshman when he got the nod versus La.-Lafayette to open the 2007 season. Sellers completed 10-of-23 passes for 114 yards and rushed 22 times (the most for a Carolina QB since Connor Shaw had 22 in 2013) for 68 yards and a TD in his starting debut against Old Dominion.

SELLERS STOCK RISING: LaNorris Sellers had an excellent game in the upset win over No. 10 Texas A&M, throwing for 244 yards and rushing for a career-high 106 yards while being responsible for three TDs. He was rewarded by being selected as the SEC Freshman of the Week, one of eight quarterbacks named to the Manning Award's "Stars of the Week" and to the Davey O'Brien Award's co-National Quarterback of the Week for Week 10. He threw for 238 yards on 14-of-20 passing with two touchdowns at Vanderbilt earning SEC Freshman of the Week honors for the second week in a row. He was 21-for-30 for a career high 353 yards with a career-best five touchdowns in the win over Missouri last week and swept all the awards again.

**SELL HIGH:** LaNorris Sellers established career bests with 22 carries against ODU, with 106 yards rushing versus Texas A&M, with 23 completions at Alabama, with 353 yards passing and five TD passes against Missouri. He became the first Game-



### **Career Start Chart**

Player	'19	'20	'21	'22	'23	'24	All
Vershon Lee	-	1	9	7	10	10	37
Nick Emmanwori	-	-	-	12	11	10	33
DQ Smith	-	-	-	11	11	9	31
Jakai Moore	2	6	3	8	9	0	28
Tonka Hemingway	-	3	0	9	5	8	25
Debo Williams	-	DE	0	2	12	10	24
O'Donnell Fortune	-	RS	0	2	10	10	22
Jalon Kilgore	-	-	-	-	11	9	20
Alex Huntley	-	RS	0	3	11	4	18
T.J. Sanders	-	-	RS	0	7	7	14
Joshua Simon	WK	WK	WK	WK	4	9	13
Judge Collier	-	-	-	-	2	10	12
Cason Henry	-	-	-	RS	1	10	11
Tree Babalade	-	-	-	-	9	1	10
Kamaar Bell	AU	AU	FAU	FAU	FAU	10	10
Gilber Edmond	-	0	0	10	-	0	10
Nyck Harbor	-	-	-	-	5	5	10
Kyle Kennard	-	GT	GT	GT	GT	10	10
Torricelli Simpkins	-	NCC	NCC	NCC	NCC	10	10
Raheim Sanders	-	-	AR	AR	AR	9	9
LaNorris Sellers	-	-	-	-	RS	9	9
Josiah Thompson	-	-	-	-	-	9	9
Trovon Baugh	-	-	-	-	8	0	8
Luke Doty	-	2	4	0	2	0	8
Bam Martin-Scott	JC	JC	RS	0	3	5	8
Dylan Stewart	-	-	-	-	-	8	8
Demetrius Knight J	r.GT	GT	GT	GT	C	7	7
Gage Larvadain	-	-	SEL	SEL	Μ	7	7
David Spaulding	RS	GSC	5	2	0	0	7
Michael Smith	-	-	-	-	-	6	6
Bryan Thomas Jr.	-	-	-	0	6	0	6
Mohamed Kaba	RS	3	0	2	0	0	5
Juju McDowell	-	-	2	2	1	0	5
Vandrevius Jacobs	-	-	-	-	FS	4	4
Mazeo Bennett Jr.	-	-	-	-	-	3	3
Jared Brown	-	-	CC	CC	CC	3	3
Dalevon Campbell	1	1	1	Ν	Ν	2	2
Oscar Adaway III	NT	NT	NT	NT	NT	1	1
Robby Ashford	-	Ο	Ο	AU	AU	1	1
Nick Barrett	-	-	0	0	1	0	1
Elijah Davis	-	-	JC	JC	1	0	1
Jatius Geer	-	-	S	S	0	1	1
Brady Hunt	-	-	BS	BS	BS	1	1
DeAndre Jules	Р	Р	Р	Р	Р	1	1
Peyton Williams	-	-	-	RS	0	1	1
Note: South Carolina S	Starts	Onl	У				

Note: South Carolina Starts Only

RS-Redshirt JC-Junior College AR-Arkansas AU-Auburn **BS-Ball State** C -Charlotte CC-Coastal Carolina DE-Delaware

FAU-Florida Atlantic FS-Florida State GSO-Georgia Southern

GT-Georgia Tech I-Illinois M-Miami (Ohio) N-Nevada NCC-North Carolina Central

NT-North Texas O-Oregon P-Pittsburgh S-Syracuse

SEL-Southeastern Louisiana WK-Western Kentucky

cock QB to rush for 100 yards against an SEC opponent since Corey Jenkins went for 101 against Georgia in 2002. His 75-yard TD run against LSU was the longest by a South Carolina quarterback in school history.

QB2: When LaNorris Sellers was sidelined with an ankle injury, redshirt senior Robby Ashford was inserted into the lineup for the second half of the LSU contest and as a starter versus Akron. In his first start for the Gamecocks against the Zips. the former Oregon and Auburn signal-caller responded with 376 yards of total offense and three touchdowns, rushing 16 times for 133 yards and a score and completing 15-of-21 passes for 243 yards and two TDs. The 133 rushing yards was the fifth-highest single-game total by a South Carolina quarterback in school history.

THE QB CAN RUN: Robby Ashford rushed for a career-high 133 yards in the win over Akron. It was the most rushing yards for a Gamecock quarterback since Ronnie "Sunshine" Bass of "Remember the Titans" fame rambled for 211 against North Carolina in 1974. Here are the top single-game rushing marks by a Gamecock quarterback:

Quarterback	Opponent	Date	Yards
Jeff Grantz	Ohio	10/20/73	260
Ronnie Bass	North Carolina	10/26/74	211
Jeff Grantz	Clemson	11/24/73	185
Harold Mauney	Clemson	10/19/33	147
Robby Ashford	Akron	09/21/24	133

ROCKET LAUNCH: Raheim "Rocket" Sanders, a 6-0, 230-pound senior transfer from Arkansas, was a first-team All-SEC selection in 2022 after rushing for 1,443 yards and 10 touchdowns as a Razorback. To put that in perspective, the Gamecocks rushed for 1,021 yards as a team in 2023. Sanders logged 142 yards and two scores through the first two games, but broke loose against LSU, rushing 19 times for 143 yards and two scores, including a 66-yard TD run. He suffered an ankle injury after just one carry against Akron and was limited to just eight carries against Ole Miss. Over the past three weeks he looks like the Rocket of old, rushing 20 times for a season-best 144 yards and two scores. including a 52-yard scamper against Texas A&M, then going for 126 yards and two touchdowns on just 15 carries at Vanderbilt, earning SEC co-Offensive Player of the Week honors. Last week against Missouri, he carried 19 times for just 53 yards, but added three receptions for 21 yards, including the game-winning 15-yard catch and run in the final seconds. For the season, he leads the team with 150 carries for 749 yards, averaging 5.0 yards per carry, with a team-high 10 rushing touchdowns.

TO THE MOON: Raheim "Rocket" Sanders used the second bye week to get healthy and has turned in impressive performances in the last three games against ranked opponents Texas A&M and Vanderbilt. Over the three games, Sanders has rushed 54 times for 323 yards (6.0 yards per carry) and four touchdowns and has caught 10 passes for 165 yards and two more scores.

FINDING PAYDIRT: Raheim Sanders has found the end zone six times in the last three games and now has 12 touchdowns on the year. With 10 rushing TDs, Sanders has tied Marcus Lattimore's 2011 total for 10th in school history. Lattimore holds the school record with 17 rushing touchdowns in 2010. His 12 TDs overall are tied for seventh in school history.

LEADERS OF THE PACK: South Carolina boasts a pair of wide receivers who led their team in receiving yards a year ago. Dalevon Campbell caught 31 passes for 594 yards for Nevada, while Gage Larvadain was Miami (Ohio)'s top receiver with 42 receptions for 679 yards and six scores. In addition, Jared Brown, who had better numbers than both Campbell and Larvadain, was Coastal Carolina's second-leading receiver with 58 catches for 740 yards and four TDs.

AND THE YOUNGEST SHALL LEAD THEM: True freshman Mazeo Bennett Jr. has been the top wideout for the Gamecocks this season. Bennett Jr. has 26 catches for 312 yards with three touchdowns, all top marks among the wide receivers.

NOT PLAYING FAVORITES: Sixteen Gamecocks have at least one catch with eight players having at least eight receptions. Eight of the top 10 receivers were not on the squad a year ago.

TWO-SPORT STAR: Gamecocks wide receiver Nyck Harbor is one of the fastest players in college football. The two-sport star posted a 20.87 clocking in the 200 meters and 6.73 in the 60 meters during the indoor season. He earned All-America honors during the outdoor season after logging personal bests of 10.11 in the 100m and 20.30 in the 200. Harbor, who caught his second TD of the year and added a season-best 43-yard reception against Missouri, is up to 16 catches for 216 yards and two scores on the season.

**SIMON SEZ:** Sixth-year tight end **Joshua Simon** is the Gamecocks' top receiver with 31 receptions. 433 receiving yards and six receiving touchdowns. He has become an integral part of the offense recently, hauling in 25 passes for 330 yards and five TDs over the last six games, including a four-catch, 132-yard, 2-TD effort against Texas A&M. He has scored a touchdown in four straight contests.

THE FEW. THE PROUD. THE TIGHT ENDS: Josh Simon is just one of four tight ends in the country that leads his team in receptions, receiving yards and touchdown catches. The others are Tyler Warren (Penn State), Harold Fannin Jr. (Bowling Green), and Tanner Koziol (Ball State).

**EXPERIENCED O-LINE:** South Carolina's offensive line entered the 2024 season with a combined 149 career collegiate starts, the sixth-highest total in Division I. The Gamecocks' offensive line's 220 combined games played ranked 11th in the country heading into the 2024 campaign.

**SAME LINE. DIFFERENT DAY:** The Gamecocks started the same offensive line in each of the first nine games this season, with Josiah Thompson, Kamaar Bell, Vershon Lee, Torricelli Simpkins III and Cason Henry working from left to right. That is a complete 180 from last year when Carolina started nine different front fives in the first nine games. Thompson was injured and did not play against Missouri, so Tree Babalade stepped in a left tackle, a position he manned for the final nine games of the 2023 season.

CAN'T TOUCH THIS: After allowing 32 sacks through the season's first seven games and ranking 132nd in the country in sacks allowed, the Gamecocks have allowed just one sack over the last three games, all against ranked opponents.



**SIMPKINS STEPS UP:** Torricelli Simpkins III was recognized as the SEC Offensive Lineman of the Week and the Outland Trophy National Player of the Week versus Texas A&M. He graded out at 88 percent with six pancakes and three knockdowns. He followed that up at Vanderbilt with a 93 percent grade highlighted by 11 knockdowns and eight pancakes, earning SEC co-Offensive Lineman of the Week accolades.

### **Defense**

FLEX-NICKEL: Fourth-year defensive coordinator Clayton White uses a "Flex-Nickel" defense, which allows the Gamecocks to mix a four-man and a three-man front, with five defensive backs on the field. White brought back eight returning starters, led by all-SEC linebacker Debo Williams, a trio of defensive tackles in Alex Huntley, Tonka Hemingway and T.J. Sanders, and safety Nick Emmanwori. He added a pair of Edge rushers in Kyle Kennard, who is having an All-America season, and Dylan Stewart, who is a candidate for National Freshman of the Year. With depth at all three levels, White has built this defense into the best in Columbia in years.

**HEY TURN ME OVER:** The Carolina defense has been opportunistic under the Beamer/White regime. The Gamecocks have forced 20 turnovers this season, including a single-game high of four against both ODU and Oklahoma. The 20 turnovers gained is third in the SEC and tied for 10th in

### **2024 Carolina Rankings**

Category	Avg./No.	SEC	NCAA
Scoring Offense	30.6	7	46
Rushing Offense Passing Offense	173.5 213.7	6 12	52 80
Passing Efficiency	151.81	5	20
Total Offense	387.2	10	66
Scoring Defense	18.8	7	20
Rushing Defense	110.9	5	21
Passing Defense Pass Eff. Defense	198.4 112.07	7 3	40 20
Total Defense	309.3	6	17
Kickoff Returns	18.27	12	98
Opp. Kickoff Returns	17.14	7	25
Punt Returns	7.87	7	67
Opp. Punt Returns Net Punting	4.00 42.80	4 7	19 11
Fumbles Recovered	8	4	15
Fumbles Lost	10	15	124
Passes Intercepted	12	3	19
Passes Had Intercepte Turnovers Gained	ed 5 20	3 3	16 10
Turnovers Lost	20 15	9	82
Turnover Margin	0.50	5	29
Sacks	3.50	2	3
Sacks Allowed	3.30	14	122
Tackles for Loss Tackles for Loss Allow	7.3 red 8.00	3 15	11 129
3rd Down Percentage		14	97
Opp. 3rd Down Pct.	.333	8	27
4th Down Percentage	.500	9	79
Opp. 4th Down Pct.	.300	2	6
Penalties/Game	6.60	9	88
Penalty Yards/Game	56.60	9	87
Time of Possession	31:06	5	38

the country. The Gamecocks have forced 84 turnovers over the past four seasons, tops in the SEC during that span.

#### SEC TURNOVERS FORCED SINCE 2021 2021 2022 2023 2024 TOTAL South Carolina Alabama Ole Miss Tennessee Georgia Missouri Arkansas Mississippi State Vanderbilt Kentucky LSU Texas A&M Florida Auburn

AN ALL-AMERICAN SEASON: Kyle Kennard leads the the SEC with 10.5 sacks and with 14.5 tackles for loss. He ranks fifth in the country in sacks and is tied for fourth in tackles for loss. He ranks second on Carolina's single-season top-10 sacks list, 2.5 sacks shy of Jadeveon Clowney's school record of 13.0, and sixth in single-season tackles for loss.

#### SOUTH CAROLINA SINGLE-SEASON SACKS

Jadeveon Clowney (2012).....

2.	Kyle Kennard (2024)	10.5
3.	Andrew Provence (1982)	10.0
	Melvin Ingram (2011)	10.0
	SOUTH CAROLINA SINGLE-SEASON TFLS	
1.	Jadeveon Clowney (2012)	23.5
2.	Eric Norwood (2007)	19.5
3.	Rickey Hagood (1983)	16.0
4.	Andrew Provence (1982)	15.0
	Melvin Ingram (2011)	15.0
6.	Kyle Kennard (2024)	14.5

THE ACCOLADES KEEP COMING: Kyle Kennard was named to the Sporting News midseason All-America team and was named the nation's 14th-best player by ESPN. He was a midseason third-team All-American according to College Football Network. He is a Lombardi semifinalist, a Bednarik semifinalist and a Walter Camp Player of the Year semifinalist.

**SACK ATTACK:** With **Kyle Kennard** leading the way, the Gamecocks have recorded 35 sacks which ranks second in the SEC and third in the country. Kennard is tied for ninth among active FBS players with 23.0 career sacks.

SACKS	2024	CAREER
Kyle Kennard	10.5	23.0
Tonka Hemingway	4.0	9.5
T.J. Sanders	4.0	9.5
Dylan Stewart	5.5	5.5
Jatius Geer	1.0	4.5
Demetrius Knight Jr.	2.0	4.5
Gilber Edmond	1.0	4.0
DeAndre Jules	0.0	3.5
Bryan Thomas Jr.	2.5	3.5
Bam Martin-Scott	1.5	3.5
Alex Huntley	0.0	3.0
Debo Williams	0.5	3.0
DQ Smith	0.0	1.5
Rondarius Porter	1.0	1.0
Vicari Swain	1.0	1.0
Desmond Umeozulu	0.5	0.5

HE'S JUST A FRESHMAN: Dylan Stewart has made an immediate impact. The true freshman is a twotime Shaun Alexander Freshman of the Year Player of the Week recipient (ODU and Texas A&M) and was the SEC co-Defensive Lineman of the Week for his efforts versus Old Dominion. He has 8.5 tackles for loss including 5.5 sacks and four QB hurries. He has added a pair of forced fumbles and a fumble recovery. His 5.5 sacks ranks second among all FBS freshmen. As a comparison, Jadeveon Clowney logged 8.0 sacks and 12.0 tackles for loss as a true freshman at Carolina.

**THEY'RE PRETTY GOOD, TOO:** The trio of defensive tackles in **T.J. Sanders, Alex Huntley** and **Tonka Hemingway** have put together excellent seasons. The threesome has combined for 11.0 tackles for loss and 8.0 sacks and are a big reason why Carolina is allowing just 110.9 rushing yards per game, 21st in the nation, and 3.1 yards per rush, ninth in the country.

**THE GRASS ISN'T ALWAYS GREENER:** EDGE rusher **Gilber Edmond** is one of 13 players who returned to the school in which he began his career before transferring to another four-year institution. He spent the 2023 season at Florida State.

**THE NEIGHBORHOOD BULLY**: Linebacker **Debo Williams** earned first-team All-SEC honors and was tabbed the Joe Morrison MVP for the defense in 2023 after he tallied a team-leading 113 tackles, the third-highest total in the SEC and the most by a Gamecock since Jonathan Martin in 2002. He is third on the squad with 54 tackles, including 33 solo stops and 4.5 tackles for loss this season.

**ONE-TWO PUNCH:** Bam Martin-Scott and Demetrius Knight Jr. have been splitting time at the MIKE linebacker position. Knight Jr. is second on the team with 63 tackles, while Martin-Scott is fourth with 53 stops. They have combined for 13.0 tackles for loss, 3.5 sacks, four forced fumbles, three pass breakups and a fumble recovery.

NICK AT NIGHT: Nick Emmanwori is the leader in the secondary. The junior safety is tied for first in the SEC and tied for seventh in the country with four interceptions and is one of three players in the country with a pair of pick-sixes - at Kentucky and at Oklahoma. He is the Gamecocks' leading tackler with 71 stops including 44 solo tackles. Emmanwori was named one of 16 quarterfinalists for the prestigious Lott IMPACT Award and one of 15 semifinalists for the Jim Thorpe Award. He was the SEC co-Defensive Player of the Week and the Reese's Senior Bowl co-Defensive Player of the Week for his efforts at Oklahoma when he logged 11 tackles and a pair of interceptions. He added 11 more stops against Missouri last week.

**MORE FROM KILGORE:** Sophomore Nickel **Jalon Kilgore** is also tied for first in the SEC and tied for seventh in the country with four interceptions. A Freshman All-American a season ago, Kilgore has also been credited with four pass breakups.

**PICK THIS:** The Gamecocks have 12 interceptions this season, third in the SEC and tied for 19th in the country. Here are the interception numbers for the 2024 Gamecocks:

INTERCEPTIONS	2024	CAREER
O'Donnell Fortune	3	7
Nick Emmanwori	4	6
Jalon Kilgore	3	4
DQ Smith	1	4
David Spaulding	0	4
Demetrius Knight Jr.	0	3
Nick Barrett	0	1
Kyle Kennard	0	1
Bam Martin-Scott	0	1



### Preseason Accolades

#### Dalevon Campbell

Earl Campbell Tyler Rose Watch List

#### Nick Emmanwori

2nd team All-SEC (Phil Steele) 2nd team All-SEC (Athlon) 2nd team All-SEC (College Football Network) 3rd team All-SEC (SEC Media) 3rd team All-SEC (Coaches) Lott IMPACT Award Watch List

Tonka Hemingway
2nd team All-SEC (Athlon)
2nd team All-SEC (College Football Network)
3rd team All-SEC (SEC Media)
3rd team All-SEC (Coaches) 4th team All-SEC (Phil Steele) Bednarik Award Watch List William V. Campbell Trophy Semifinalist

#### Brady Hunt

Comeback Player of the Year Watch List

Alex Huntley

AFCA Good Works Team Nominee Wuerffel Trophy Watch List Witten Collegiate Man of the Year Watch List

#### Kyle Kennard

, Bednarik Award Watch List Lombardi Award Watch List

#### Demetrius Knight Jr.

Butkus Award Watch List

Kai Kroeger

2nd team All-SEC (Phil Steele) 4th team All-SEC (Athlon) Ray Guy Award Watch List

#### Vershon Lee

4th team All-SEC (Athlon) Rimington Trophy Watch List

**Hunter Rogers** 

2nd team All-America (Phil Steele) 1st team All-SEC (Coaches) 1st team All-SEC (Phil Steele) 2nd team All-SEC (SEC Media) Patrick Mannelly Award Watch List Burlsworth Trophy Nominee

#### Raheim Sanders

2nd team All-SEC (SEC Media)
2nd team All-SEC (Coaches)
2nd team All-SEC (Phil Steele)
2nd team All-SEC (College Football Network) 3rd team All-SEC (Athlon) Maxwell Award Watch List Comeback Player of the Year Watch List Doak Walker Award Watch List

#### T.J. Sanders

H.M. All-SEC (College Football Network)

#### LaNorris Sellers

Shaun Alexander Freshman Watch List

#### Dvlan Stewart

Freshman All-America (On3.com) Shaun Alexander Freshman Watch List

#### Josiah Thompson

Freshman All-America (ESPN.com) Freshman All-America (247Sports.com)
Freshman All-America (247Sports.com)

#### **Debo Williams**

Debo Williams

2nd team All-SEC (SEC Media)

2nd team All-SEC (Coaches)

2nd team All-SEC (Phil Steele)

2nd team All-SEC (Athlon)

2nd team All-SEC (College Football Network)

Bronko Nagurski Trophy Watch List Butkus Award Watch List

# **Special Teams**

BEAMER BALL 2.0: "Beamer Ball" is alive and well. The Gamecocks became known for their outstanding special teams over the past three seasons under Pete Lembo. Veteran NFL special teams savant Joe DeCamillis took over this season. The son-inlaw of former Gamecock Great Dan Reeves, Joe-D is blessed to have two All-Americans - punter Kai Kroeger and long snapper Hunter Rogers.

BLOCK THAT KICK: The Gamecocks have been among the leaders in blocked kicks since 2021, topping the Southeastern Conference with 16 during that time, including a pair this season. With two blocks in 2024, the Gamecocks are tied for first in the SEC and tied for 20th in the country.

HIP, HIP HERRERA: Alex Herrera has converted 13of-18 field goal attempts, including five of his last six, with a long of 46 yards and all 33 extra point tries. He was recognized as the SEC co-Special Teams Player of the Week for his 3-for-3 field goal performance against Texas A&M.

ALMOST AUTOMATIC: Dating back to 2021, the South Carolina kickers have converted 52-of-60 field goal attempts (86.7 pct.).

#### FIELD GOAL PERCENTAGE

2021 2022 2023 2024 TOTAL PCT. S. Carolina 16-17 11-11 12-14 13-18 52-60 .867

SPECIAL SPECIAL TEAMER: Walk-on linebacker Colin Bryant is making a name for himself on special teams. He was named a Midseason Second-Team All-American by College Football Network. Bryant has six tackles including four solo stops on special teams and recovered the onside kick at Alabama.

HE'S MADE A CAREER OF IT: Kai Kroeger has been USC's punter for five seasons. The Ray Guy semifinalist has 257 punts for 11,434 yards (both tops among current D-I punters), an average of 44.5-yards per punt, second in school history and seventh among active D-1 punters. 64 have traveled 50+ yards, 97 have been marked inside the 20 with just 19 touchbacks.

#### **CAREER PUNTING AVERAGE (Min. 75 Punts)**

- 1. Joseph Charlton (2015-19)......45.5 (171 for 7,786)
- 2. Kai Kroeger (2020-24)....... 44.5 (257 for 11,434) **CAREER PUNTS**

1. Chris Norman (1980-83)	261			
2. Kai Kroeger (2020-24)	257			
CAREER PUNTING YARDS				
1. Kai Kroeger (2020-24)	11,434			
2. Chris Norman (1980-83)				

11K AND COUNTING: Kai Kroeger ranks fourth on the SEC's list for career punt yards. His career 44.5-yard average ranks in a tie for 14th in the SEC record books.

4	Kai Kroeger South Carolina (2020-24)	11 434
3.	Jim Miller, Ole Miss (1976-79)	11,549
2.	Blake McAdams, Miss. State (2005-08)	11,562
1.	Jim Arnold, Vanderbilt (1979-82)	12,171

KAI IS SKY HIGH: Kai Kroeger leads the SEC and ranks second in the nation, posting a 47.7-yard average. He earned SEC Special Teams Player of the Week for the fifth time in his career against Kentucky and has been selected to "Ray's 8" twice this season. He boomed a season-best 75-yard punt against Akron, tying for the fourth-longest punt in FBS in 2024. He owns four 70-plus yard punts.

KAI CAN PASS: Kai Kroeger is 7-for-9 passing for 205 yards and three touchdowns during his career with a gaudy 379.1 career QB rating.

AND KAI CAN HOLD: Kai Kroeger is elite when it comes to holding on placements. In 2022, he was one of four finalists for the Mortell Award as the nation's top holder.

OH SNAP: Hunter Rogers handles all long snapping duties. He was a second-team All-SEC performer in 2022 and a first-teamer in 2023. He was a preseason first-team All-SEC pick by the coaches in 2024 and is a candidate for All-America honors. He was named a semifinalist for the Patrick Mannelly Award which goes to the nation's top long snapper.

### Miscellaneous

A LITTLE HISTORY: 2024 marks year four of the Shane Beamer Era and the 131st season of intercollegiate football at the University of South Carolina, dating back to 1892. It is the 118th-consecutive year in which South Carolina has competed on the gridiron. The University did not field a team in either 1893 or 1906. They have played 1,301 games in school history. Carolina owns an all-time record of 641-616-44, a .510 winning percentage. Since the start of the 21st century, the Gamecocks are 175-134, a .566 winning clip. In four seasons under Coach Beamer, the Gamecocks are 27-21, a .563 winning percentage.

IT JUST MEANS MORE: The 2024 season is South Carolina's 33rd year in the Southeastern Conference. South Carolina and Arkansas joined the SEC prior to the 1992 campaign. The Gamecocks earned the SEC Eastern Division title in the 2010

# **Tracking the 2024 Opponents**

	J		
Opponent (Date vs. SC)	2024	Last Week (11/16)	This Week (11/23)
Old Dominion (8/31)	4-6	L, 35-32 vs James Madison	vs Marshall
Kentucky (9/7)	4-6	W, 48-6 vs Murray State	at Texas
LSU (9/14)	6-4	L, 27-16 at Florida	vs Vanderbilt
Akron (9/21)	2-8	L, 29-16 at Northern Illinois	at Kent State (11/19)
Ole Miss (10/5)	8-2	OPEN	at Florida
Alabama (10/12)	8-2	W, 52-7 vs Mercer	at Oklahoma
Oklahoma (10/19)	5-5	OPEN	vs Alabama
Texas A&M (11/2)	7-2	vs New Mexico State	at Auburn
Vanderbilt (11/9)	6-4	OPEN	at LSU
Missouri (11/16)	7-2	at South Carolina	at Mississippi State
Wofford (11/23)	5-6	L, 30-17 vs The Citadel	at South Carolina
Clemson (11/30)	7-2	W 24-20 at Pittsburgh	vs The Citadel



season. The Gamecocks are 114-151-1 (.430) all-time in SEC regular season play but posted a 42-38 (.525) record in conference action from 2010-19. Under Coach Beamer, the Gamecocks are 15-17 in SEC play, a .469 winning clip.

**ROAD WARRIORS:** The Gamecocks have logged a trio of impressive SEC road wins this season, posting a 31-6 victory at Kentucky, winning in a 35-9 rout at Oklahoma and knocking off 24th-ranked Vanderbilt 28-7, holding all three of those opponents to under 10 points. They recorded three conference road wins for the first time since 2011 when they won at Georgia, Mississippi State and Tennessee en route to an 11-2 mark overall and a 6-2 SEC record. They have one more road test this season, next week at Clemson.

THE DANDY DOZEN: Twelve players have been on the Gamecocks' roster since head coach Shane Beamer's arrival in Columbia in December of 2020. The dozen includes Luke Doty, Bradley Dunn, O'Donnell Fortune, Tonka Hemingway, Alex Herrera, Alex Huntley, Mohamed Kaba, Kai Kroeger, Vershon Lee, Payton Mangrum, Jakai Moore and Hunter Rogers.

JUST CAN'T GET ENOUGH: Eleven Gamecocks began their collegiate careers in 2019. Oscar Adaway III, Kamaar Bell, Davis Beville, Dalevon Campbell, Alex Herrera, DeAndre Jules, Demetrius Knight Jr., Bam Martin-Scott, Jakai Moore, Joshua Simon and David Spaulding all were 2019 high school graduates. Herrera and Moore are the only ones who began their college careers in Columbia.

**UTILIZING THE PORTAL:** The Gamecocks' roster features 20 players who were on other team's rosters last fall. Of the 20 transfers, 10 are coming from Power-5 conferences, including five from the ACC, three from the SEC and two from the Big 12.

**NEXT LEVEL COACHING EXPERIENCE:** Six of the Gamecocks 10 assistant coaches have coaching experience in the NFL. Those who have earned their stripes with NFL teams include **Joe DeCamillis, Mike Furrey, Torrian Gray, Dowell Loggains, Sterling Lucas** and **Lonnie Teasley**.

FREAKING OUT: In 20 years of Bruce Feldman's annual Freaks List, sophomore wide receiver Nyck Harbor is the first back-to-back No. 1 player. According to Feldman, Harbor, who is listed at 6-5 and 235 pounds and has posted times of 10.11 in the 100m and 20.20 in the 200m, "looks like a video game creation, which was backed up by EA Sports giving him the rare 99 speed and 99 acceleration rating." Harbor wasn't the only Gamecock to make Feldman's 2024 list. Junior safety Nick Emmanwori checks in at No. 11. At 6-3 and 227 pounds, Emmanwori broad-jumped 11-4, vertical-jumped 42 inches, did 24 reps of 225 pounds on the bench press and squatted 565 pounds.

BROTHERLY LOVE: The Gamecocks have two sets of brothers on their roster, all four of whom play on defense. Jalon Kilgore was a Freshman All-American in 2023, while his older brother, Gerald Kilgore, joined the team in the spring after two seasons at Tennessee Tech. Both play in the secondary. Linebacker Ronnie Porter, who was placed on scholarship during fall camp, begins his fourth season in the program. This year he is joined by his younger brother, walk-on Rondarius Porter, who plays defensive tackle.

**YOUR MONEY'S NO GOOD HERE:** Running back **Bradley Dunn** and linebacker **Ronnie Porter** were placed on scholarship during fall camp. A third walk-on, **Maurice Brown II**, was rewarded with a scholarship after the Kentucky game.

**THE PITT STOP:** The 2024 transfer portal had a distinct Pitt Panther vibe to it as defensive tackle **DeAndre Jules** and defensive back **Buddy Mack III** made their way down to Columbia from the confluence of the Allegheny, Monongahela and Ohio rivers. In addition, quarterback **Davis Beville** spent his first three seasons at Pitt before transferring to Oklahoma for the last two campaigns.

TOTING THE SHEEPSKIN: The Gamecocks have 28 players who have earned their degrees, the most in the SEC. Eighteen of the 28 own degrees from the University of South Carolina. The list of graduates includes Oscar Adaway III, Kamaar Bell, Davis Beville, Dalevon Campbell, Luke Doty, Bradley Dunn, Nick Elksnis, King-Demenian Ford, O'Donnell Fortune, Tonka Hemingway, Alex Herrera, Brady Hunt, Alex Huntley, William Joyce, DeAndre Jules, Mohamed Kaba, Demetrius Knight Jr., Kai Kroeger, Vershon Lee, Buddy Mack III, Payton Mangrum, Bam Martin-Scott, Jakai Moore, Hunter Rogers, Raheim Sanders, Joshua Simon, David Spaulding and Debo Williams.

CAPTAIN, MY CAPTAIN: The Gamecocks select game captains each week and will select "permanent" team captains at the end of the season. Defensive tackle Alex Huntley and linebacker Debo Williams were two of six permanent team captains from the 2023 squad. The other permanent captains named for the 2023 season were QB Spencer Rattler OL Nick Gargiulo, WR Xavier Legette and RB Dakereon Joyner.

**WORKING OVERTIME:** The Gamecocks are 3-4 in games decided in overtime since the rule was added in 1996, the most recent being a double-overtime win at Georgia in 2019, a victory that earned them National Team of the Week honors.

Date	Opponent	Score	OTs
09/27/03	at #8 Tennessee	L, 20-23	1OT
10/27/07	at Tennessee	L, 24-27	1OT
10/26/13	at #5 Missouri	W, 27-24	2OT
11/02/14	vs Tennessee	L, 42-45	1OT
11/15/14	at Florida	W, 23-20	1OT
12/29/16	#25 USF (Birmingham)	L, 39-46	1OT
10/12/19	at #3 Georgia	W, 20-17	2OT

*UP NEXT:* The Gamecocks wrap up the 2024 regular season next week when they travel to Clemson for the annual Palmetto Bowl. Clemson leads the all-time series by a 73-43-4 margin, but the Gamecocks posted a 31-30 victory in their last trip to Memorial Stadium in 2022. The Tigers won last year in Columbia by a 16-7 score.

### 2024 Award Winners

Kyle Kennard	SEC co-Defensive Lineman of the Week	vs Old Dominion (Aug. 31)
Dylan Stewart	SEC co-Defensive Lineman of the Week	vs Old Dominion (Aug. 31)
Dylan Stewart	Shaun Alexander National Freshman of the Week	vs Old Dominion (Aug. 31)
Dylan Stewart	247Sports True Freshman of the Week	vs Old Dominion (Aug. 31)
Nick Emmanwori	SEC Defensive Player of the Week	at Kentucky (Sept. 7)
Kai Kroeger	SEC Special Teams Player of hte Week	at Kentucky (Sept. 7)
Kai Kroeger	Ray Guy Award's "Ray's 8"	vs Akron (Sept. 21)
Kyle Kennard	College Football Network Defensive Player of the V	Veek at Alabama (Oct. 12)
Colin Bryant	College Football Network Midseason Second-Team A	All-American (Special Teams)
Kyle Kennard	College Football Network Midseason Third-Team Al	l-American (EDGE)
Kyle Kennard	ESPN Midseason Report - Nation's 14th-Best Player	
Kyle Kennard	Sporting News Midseason All-American	
Nick Emmanwori	Lott IMPACT Award Quarterfinalist	
Nick Emmanwori	SEC co-Defensive Player of the Week	at Oklahoma (Oct. 19)
Tonka Hemingway	SEC co-Defensive Lineman of the Week	at Oklahoma (Oct. 19)
Kai Kroeger	Ray Guy Award's "Ray's 8"	at Oklahoma (Oct. 19)
Nick Emmanwori	Reese's Senior Bowl co-Defensive Player of the Wee	ek at Oklahoma (Oct. 19)
Nick Emmanwori	Paycom Jim Thorpe Award Semifinalist	
LaNorris Sellers	Davey O'Brien Award's Great 8	vs Texas A&M (Nov. 2)
LaNorris Sellers	Manning Award "Star of Stars"	vs Texas A&M (Nov. 2)
Torricelli Simpkins III	SEC Offensive Lineman of the Week	vs Texas A&M (Nov. 2)
LaNorris Sellers	SEC Freshman of the Week	vs Texas A&M (Nov. 2)
Alex Herrera	SEC co-Special Teams Player of the Week	vs Texas A&M (Nov. 2)
Dylan Stewart	Shaun Alexander National Freshman of the Week	vs Texas A&M (Nov. 2)
LaNorris Sellers	Davey O'Brien co-National Quarterback of the Wee	k vs Texas A&M (Nov. 2)
Torricelli Simpkins III	Outland Trophy National Player of the Week	vs Texas A&M (Nov. 2)
Shane Beamer	Bobby Dodd National Coach of the Week	vs Texas A&M (Nov. 2)
Dylan Stewart	Shaun Alexander Freshman of the Year Award Semi	finalist
Kyle Kennard	Lombardi Award Semifinalist	
Raheim Sanders	SEC co-Offensive Player of the Week	at Vanderbilt (Nov. 9)
Torricelli Simpkins III	SEC co-Offensive Lineman of the Week	at Vanderbilt (Nov. 9)
LaNorris Sellers	SEC Freshman of the Week	at Vanderbilt (Nov. 9)
Kyle Kennard	Chuck Bednarik Award Semifinalist	
Kyle Kennard	Walter Camp Player of the Year Semifinalist	
Hunter Rogers	Patrick Mannelly Award Semifinalist	
Kai Kroeger	Ray Guy Award Semifinalist	
LaNorris Sellers	SEC Offensive Player of the Week	vs Missouri (Nov. 16)
LaNorris Sellers	Davey O'Brien Award's Great 8	vs Missouri (Nov. 16)
LaNorris Sellers	Manning Award "Star of Stars"	vs Missouri (Nov. 16)

SOUTH CAROLINA



### **Media Services**

### **Weekly Press Conference:**

Head Coach Shane Beamer conducts a weekly press conference at 1 pm ET on Tuesdays. The University of South Carolina communications office will make Coach Beamer's weekly press conference available for the media via an FTP site.

#### Weekly Teleconference:

Head Coach Shane Beamer conducts a weekly teleconference at 5 pm ET on Sundays. Please contact Steve Fink at finksc@mailbox.sc.edu for the Teams meeting information to participate.

#### **SEC Teleconference:**

The Southeastern Conference will host a weekly press teleconference each Wednesday from Aug. 28 through Nov. 27. The teleconference, open to the media, will feature the head coach from each team every week. Coach Beamer's scheduled time is 12:10 pm ET. Contact the SEC Media Relations office for the number and passcode.

### **Carolina Calls:**

Carolina Calls with Head Coach Shane Beamer is on the airwaves on most Thursdays throughout the season. Hosted by the voice of Carolina Football and Gamecock Hall of Famer, Todd Ellis, the show will originate from Backstreets Grill, located at 2400 Devine Street in Columbia. The show airs from 6-7 pm ET and is carried on the flagship station of the Gamecocks, WNKT-FM, across the Palmetto State on the Gamecock Radio Network and over the internet at GamecocksOnline.com.

#### **Television Show:**

The Gamecock Football with Shane Beamer show airs at 11:30 am and 6:30 pm on Sundays on Bally Sports. In Columbia you can catch the show on WACH-FOX at 10:30 pm on Sundays and on the CW every Tuesday at 7 pm.

GAMECOCKS+ is a subscription streaming platform featuring content that brings you even closer to the teams, student-athletes and coaches you love.

GAMECOCKS+ features original storytelling content – above and beyond the already high-level video that fans have come to expect and enjoy – including never-beforeseen, behind-the-scenes access, exclusive interviews, archival footage showcasing iconic moments, and more!

All Gamecock Club Members have free access to this subscription, and all other subscribers will also receive Gamecock Club membership.

G	amecocks in the NFL	
Name	Team	Position
Nate Adkins	Denver Broncos	Tight End
Zack Bailey#	New York Jets	Offensive Line
Jalen Brooks	Dallas Cowboys	Wide Receiver
Jadeveon Clowney	Carolina Panthers	Defensive Line
Dennis Daley#	Jacksonville Jaguars	Offensive Line
Marcellas Dial	New England Patriots	Defensive Back
Rico Dowdle	Dallas Cowboys	Running Back
Kingsley Enagbare	Green Bay Packers	Defensive Line
Nick Gargiulo#	Denver Broncos	Offensive Line
Stephon Gilmore	Minnesota Vikings	Defensive Back
Jovaughn Gwyn	Atlanta Falcons	Offensive Line
Kevin Harris#	New England Patriots	Running Back
Jaycee Horn	Carolina Panthers	Defensive Back
Hayden Hurst	Los Angeles Chargers	Tight End
Ernest Jones	Tennessee Titans	Linebacker
Javon Kinlaw	New York Jets	Defensive Line
Chris Lammons	Indianapolis Colts	Defensive Back
Xavier Legette	Carolina Panthers	Wide Receiver
Dante Miller#	New York Giants	Running Back
<u>Israel Mukuamu</u>	Dallas Cowboys	Defensive Back
Nick Muse#	Minnesota Vikings	Tight End
Keisean Nixon	Green Bay Packers	Defensive Back
Zacch Pickens	Chicago Bears	Defensive Line
Adam Prentice	New Orleans Saints	Fullback
Spencer Rattler	New Orleans Saints	Quarterback
Darius Rush#	Pittsburgh Steelers	Defensive Back
Deebo Samuel	San Francisco 49ers	Wide Receiver
Cam Smith	Miami Dolphins	Defensive Back
D.J. Wonnum**	Carolina Panthers	Defensive Line
that DUDIES II Donnelles Co		

\*\*-PUP List #-Practice Squad

C	Carolina Football Radio Affiliates											
Aiken/Augusta	WYBO-FM	92.9	Myrtle Beach	WSEA-FM	100.3							
Allendale	WDOG-FM	93.5	Newberry	WKDK-AM	1240							
Camden	WCAM-AM	1590	Rock Hill/									
Charleston	WTMZ-FM	98.9	Lancaster	WRHM-FM	107.1							
Chesterfield	WVSZ-FM	107.3	Seneca	WSNW-AM	1150							
Columbia	WNKT-FM	107.5	Seneca	WSNW-FM	94.1							
Florence	WFRK-FM	95.3	Spartanburg	WSPG-AM	1400							
Gaffney	WZZQ-AM	1500	Spartanburg	WSPG-FM	98.3							
Gaffney	WZZQ-FM	104.3	Sumter	WIBZ-FM	95.5							
Greenville	WROO-FM	104.9	Union	WBCU-AM	1460							
Greenwood	WCZZ-AM	1090	Union	WBCU-FM	103.5							
Lake City	WHYM-AM	1260										

# Weekly South Carolina Football Media Availability

SUNDAY	MONDAY	TUESDAY	WEDNESDAY	THURSDAY	FRIDAY	SATURDAY
Practice is sched- uled for 6:30 pm. Head coach Shane Beamer holds a Teams conference call at 5 p.m. ET. No player avail- ability. Deadline for Tuesday's player interview requests is 4 pm.	The team is scheduled for its NCAA-mandated off day. No media availability for coaches or players.	Practice is sched- uled for 9:30 am. A limited number of requested and approved players will be available following practice. Coach Beamer holds a weekly 1 pm press confer- ence.	Practice is scheduled for 9:30 am. Coach Beamer is on the SEC conference call at 12:10 p.m. ET. OC Dowell Loggains and DC Clayton White hold a weekly press conference beginning at 12:20 pm.	Practice is sched- uled for 9:30 am. There is no post- practice availabil- ity. Coach Shane Beamer's weekly radio show is from 6-7 p.m. ET from Backstreets Grill on Devine Street.	Head coach Shane Beamer, OC Dow- ell Loggains, DC Clayton White and selected players are avail- able for network television only.	Head coach Shane Beamer and se- lected players will be available in person follow- ing the game. The Gamecocks' lock- er room is closed.

# **ALPHABETICAL ROSTER**



ALITIADLIN	-AL	17,	<i>J</i> 3	ı	`								
No.Name	POS	НТ	WT	CL	EXP	Hometown (High/Last School)	No.Name	POS.	НТ	WT	CL	EXP	Hometown (High/Last School)
85 CJ Adams						Mableton, Ga. (Pebblebrook)	23 Gerald Kilgore						Eatonton, Ga. (Putnam County/
27 Oscar Adaway III	RB					North Little Rock, Ark. (North Little	25 Gerara rangore		0 0				Tennessee Tech)
27 Oscal Adaway III	ΝD	0-0	223	3-31	IIX		24 1-1 1/:1	D.D.	<i>c</i> 2	240		41	
						Rock/North Texas)	24 Jalon Kilgore	DB					Eatonton, Ga. (Putnam County)
58 Markee Anderson						Roebuck, S.C. (Dorman)	17 Demetrius Knight Jr.	LB	6-2	243	S-SR	IR	Locust Grove, Ga. (Strong Rock
48 Peyton Argent	PK	6-0	218	R-FR	SQ	Hoover, Ala. (Hoover)							Christian/Charlotte)
1 Robby Ashford	QB	6-2	229	R-SR	TR	Hoover, Ala., (Hoover/Auburn)	39 Kai Kroeger	Р	6-4	213	S-SR	4L	Lake Forest, III. (Lake Forest)
51 Tree Babalade	OL	6-6	338	SO	1L	Hyattsville, Md. (DeMatha Catholic)	36 Landon Kurtz	DB	6-1	195	FR	HS	Fort Mill, S.C. (Fort Mill)
93 Nick Barrett						Goldsboro, N.C. (Eastern Wayne)	7 Gage Larvadain	WR	5-9	180	SR	TR	Donaldsonville, La. (Riverside
78 Trovon Baugh						Atlanta, Ga. (Pace Academy)	8						Academy/Miami (OH))
•							C7 Daylor Lawren	OI	c 1	700		LIC	, , , , , , , , , , , , , , , , , , , ,
52 Kamaar Bell						Moultrie, Ga. (Colquitt County/FAU)	63 Parker Lawson						Lexington, S.C. (Lexington)
3 Mazeo Bennett Jr.	WR					Greenville, S.C. (Greenville)	53 Vershon Lee						Woodbridge, Va. (Freedom)
11 Davis Beville	QB	6-6	232	S-SR	TR	Greenville, S.C. (Greenville/	42 Daniel Lester	PK	6-1	220	R-SO	SQ	Land O' Lakes, Fla. (Sunlake)
						Oklahoma)	83 Emazon Littlejohn	WR	6-0	188	FR	HS	Gaffney, S.C. (Gaffney)
30 Jace Blackshear	DB	5-9	180	R-SO	SO	Hilton Head, S.C.	24 Mason Love						Riverside, Mo. (Park Hill South)
						(Hilton Head Christian Academy)	33 Buddy Mack III						Greer, S.C. (Byrnes/Pitt)
27 Diay Pracycell	DD	6.0	210	۲0	11	**	•						· · · · · · · · · · · · · · · · · · ·
23 Djay Braswell						Sandersville, Ga. (Washington County)	13 Payton Mangrum						Greenville, S.C. (Eastside)
14 Jared Brown						Lilburn, Ga. (Parkview/Coastal Carolina)	61 Ni Mansell						Anderson, S.C. (Westside/Mercer)
44 Maurice Brown II						Upper Marlboro, Md. (C.H. Flowers)	22 Bam Martin-Scott	LB	6-2	241	S-SR	2L	Fort Wayne, Ind. (Snider/
73 Ryan Brubaker	OL	6-6	309	R-SO	SQ	Stevens, Pa. (Cocalico)							Dodge City C.C.)
45 Colin Bryant	LB	6-3	231	R-JR	1L	Mt. Pleasant, S.C. (Wando/Alabama)	26 Isaiah McClary	DB	6-1	170	FR	HS	Irmo, S.C. (Irmo)
13 David Bucey	DB	6-1	204	FR	HS	Savannah, Ga. (Savannah Christian)	35 Chase McCracken	RB	5-11	210	R-SO	SO	Hilton Head, S.C. (Hilton Head Island)
35 Jackson Burger	DB					Fort Mill, S.C. (Catawba Ridge)	Juju McDowell	RB					Bainbridge, Ga. (Lee County)
ŭ						• • • • • • • • • • • • • • • • • • • •	•						
43 Joseph Byrnes						Camden, S.C. (Camden)	86 Reid Mikeska						Cypress, Texas (Bridgeland)
82 Elijah Caldwell						Rock Hill, S.C. (Northwestern)	55 Jakai Moore	OL					Nokesville, Va. (Patriot)
15 Dalevon Campbell	WR	6-4	220	S-SR	TR	Missouri City, Texas (Fort Bend	81 Aaron Morton	WR	5-8	180	R-JR	SQ	Cincinnati, Ohio (Loveland)
						Marshall/Nevada)	60 Aaryn Parks	OL	6-5	303	R-SR	TR	Seat Pleasant, Md. (National
28 Andrew Colasurdo	LB	6-1	235	R-JR	1L	Inman, S.C. (Chapman)							Christian Academy/Oklahoma)
20 Judge Collier						York County, S.C. (Legion Collegiate	49 Rondarius Porter	DT	6-2	280	R-SO	TR	Columbia, S.C. (Heathwood Hall/
20 Judge comer	DD	0 1	201	30	1.		49 Noridanus i Ortei	Di	0-2	200	11-30	111	
						Academy)							Lenoir-Rhyne)
18 Connor Cox						Jacksonville, Fla. (The Bolles School)	41 Ronnie Porter	LB					Columbia, S.C. (Heathwood Hall)
11 Elijah Davis	EDGE	6-3	256	SR	1L	Wagener, S.C. (Wagener-Salley/	54 Kam Pringle	OL	6-8	345	FR	HS	Dorchester, S.C. (Woodland)
						East Mississippi C.C.)	46 Cole Rasmussen	LS	6-0	213	R-SR	SQ	Fort Mill, S.C. (Fort Mill/Charleston So.)
9 Luke Doty	ATH	6-1	218	R-SR	3L	Myrtle Beach, S.C. (Myrtle Beach)	70 Jake Recker	OL	6-5	300	FR	HS	Indian Land, S.C. (Indian Land)
32 Bradley Dunn	RB					Columbia, S.C. (Hammond School)	10 Dante Reno	QB		214			Boston, Mass. (Cheshire Academy)
55 Gilber Edmond						Fort Pierce, Fla. (Westwood/	12 Eriq Rice	-					Columbia, S.C. (A.C. Flora)
55 Gilber Editiona	EDGE	0-4	255	лс-л	IK		•						
						Florida State)	34 Jamian Risher Jr.						Varnville, S.C. (Wade Hampton)
84 Nick Elksnis	TE					Jacksonville, Fla. (Episcopal/Florida)	36 Hunter Rogers	LS					Columbia, S.C. (Spring Valley)
7 Nick Emmanwori	DB	6-3	227	JR	2L	Irmo, S.C. (Irmo)	21 Tyshawn Russell	WR	5-11	195	SO	1L	Harrisburg, Pa. (Bishop McDevitt)
8 Emory Floyd	DB	6-1	195	R-SO	1L	Marietta, Ga. (Hillgrove)	31 Neil Salvage III	RB	5-9	195	FR	HS	Waxhaw, N.C. (Charlotte Latin)
27 King-Demenian Ford						Blythewood, S.C. (Blythewood)	5 Raheim Sanders	RB	6-0	230	SR	TR	Rockledge, Fla. (Rockledge/Arkansas)
3 O'Donnell Fortune						Sumter, S.C. (Sumter)	90 T.J. Sanders	DT					Marion, S.C. (Marion)
25 Jimmy Francis	QB	5-1.	1 195	FK	ПЭ	Dallas, Texas (St. Mark's School	25 Zahbari Sandy						Washington, D.C. (St. John's College)
						of Texas )	39 Larry Scott						Port Wentworth, Ga. (South Effingham)
49 Jordan Franke	LS	5-10	193	R-FR	SQ	Verona, Wis. (Verona)	16 LaNorris Sellers	QB	6-3	242	R-FR	SQ	Florence, S.C. (South Florence)
71 Blake Franks	OL	6-6	337	FR	HS	Greenville, S.C. (Greenville)	50 Jatavius Shivers	OL	6-7	320	R-FR	SQ	Villa Rica, Ga. (Villa Rica)
28 Matthew Fuller	RB	5-11	1 225	FR	HS	Jesup, Ga. (Wayne County)	6 Joshua Simon	TE	6-4	259	S-SR	1L	Dalzell, S.C. (Crestwood/
17 Debron Gatling						Alpharetta, Ga. (Milton)							Western Kentucky)
12 Jatius Geer						Anderson, S.C. (Belton-Honea Path/	76 Torricelli Simpkins III	$\cap$	6.5	310	D CD	TD	Charlotte, N.C. (Olympic/
12 Janus Geer	LDGL	- 0-4	230	אוכיאו	TL		70 Torrice III SIMPRIMS III	OL	0-3	313	11-211	111	· · ·
						Syracuse)							North Carolina Central)
44 Monkell Goodwine	DT	6-3	311	R-JR	TR	Upper Marlboro, Md. (Rock Creek	1 DQ Smith	DB	6-1	215	JR	2L	Columbia, S.C. (Spring Valley)
						Christian/Alabama)	20 Michael Smith	TE	6-6	255	FR	HS	Savannah, Ga. (Calvary Day School)
10 Wendell Gregory	LB	6-3	245	FR	HS	Marietta, Ga. (Walton)	16 Jalewis Solomon	DB	6-1	195	FR	HS	Ellaville, Ga. (Schley County)
8 Nyck Harbor	WR	6-5	235	SO	1L	Washington, D.C. (Archbishop Carroll)	29 David Spaulding	DB	6-1	197	S-SR	3L	Riceboro, Ga. (Bradwell Institute/
26 Nathan Harris-Wayni						- · · · · · · · · · · · · · · · · · · ·	8						Georgia Southern)
•							C. Dudan Standard	FDCF		240		LIC	
91 Tonka Hemingway						Conway, S.C. (Conway)	6 Dylan Stewart						Washington, D.C. (Friendship Academy)
75 Cason Henry	OL	6-6	310	R-SO	SQ	Marietta, Ga. (Walton)	4 Vicari Swain	DB	6-1	190	R-FR	SQ	Carrollton, Ga. (Central)
40 Alex Herrera	PK	6-0	198	S-SR	2L	Columbia, S.C. (Spring Valley)	67 Chase Sweigart	OL	6-6	305	R-SO	SQ	Chapin, S.C. (Chapin)
22 Jawarn Howell	RB	6-1	217	SO	TR	Mooresville, N.C. (Mooresville/	46 Bryan Thomas Jr.	EDGE	6-2	247	JR	2L	Windermere, Fla. (Foundation
						South Carolina State)	•						Academy)
87 Brady Hunt	TE	6-5	253	D_ID	TD	Muncie, Ind. (Delta/Ball State)	74 Josiah Thompson	ΟI	6.7	300	ED	шc	Dillon, S.C. (Dillon)
· · · · · · · · · · · · · · · · · · ·													
21 Kelvin Hunter	DB					Florence, S.C. (West Florence)	9 Desmond Umeozulu						Upper Marlboro, Md. (C.H. Flowers)
95 Alex Huntley	DT					Blythewood, S.C. (Hammond School)	68 Campbell Vandiver	OL	6-8	300	R-FR	SQ	Brentwood, Tenn. (Lipscomb
19 Vandrevius Jacobs	WR	6-0	195	R-FR	TR	Fort Pierce, Fla. (Vero Beach/FSU)							Academy)
15 Fred "JayR" Johnson	LB	6-4	240	FR	HS	Norfolk, Va. (Maury)	80 Lukas Vozeh	TE	6-3	247	R-FR	SQ	Franklin Lakes, N.J. (IMG Academy)
45 William Joyce						Spartanburg, S.C. (Spartanburg)	66 Mac Walters						Myrtle Beach, S.C. (Myrtle Beach)
99 DeAndre Jules	DT					Germantown, Md. (Northwest/Pitt)	54 Jamaal Whyce	DT					Miami, Fla. (Florida Christian)
32 Mohamed Kaba						Clinton, N.C. (Clinton)	0 Debo Williams	LB					Smyrna, Del. (Smyrna/Delaware)
5 Kyle Kennard						Atlanta, Ga. (Riverwood/Georgia Tech)	31 Peyton Williams	DB					Heath, Texas (Rockwall-Heath)
59 Chase Kibble	DT	6-5	285	FR	HS	Leesburg, Va. (Loudoun County)	14 Jaron Willis	LB	6-2	235	R-SO	1L	Albany, Ga. (Lee County/Ole Miss)
							29 Gunnar Yocum	LS	6-0	200	FR	HS	Huger, S.C. (Phillip Simmons)

SOUTH CAROLINA 10



				_								
No.Name	POS	. HT	WT	CL	EXP	Hometown (High/Last School)	No.Name	POS.	HT	WT	CL EXP	Hometown (High/Last School)
<ol><li>Debo Williams</li></ol>	LB	6-1	232	R-SR	3L	Smyrna, Del. (Smyrna/Delaware)	30 Jace Blackshear	DB	5-9	180	R-SO SQ	Hilton Head, S.C.
0 Juju McDowell	RB	5-9	184	SR	3L	Bainbridge, Ga. (Lee County)						(Hilton Head Christian Academy)
1 Robby Ashford						Hoover, Ala., (Hoover/Auburn)	31 Peyton Williams	DB	6-0	200	P-SO SO	Heath, Texas (Rockwall-Heath)
· ·							•					
1 DQ Smith						Columbia, S.C. (Spring Valley)	31 Neil Salvage III	RB				Waxhaw, N.C. (Charlotte Latin)
3 O'Donnell Fortune	DB	6-1	185	R-SR	3L	Sumter, S.C. (Sumter)	32 Mohamed Kaba	LB	6-3	241	R-SR 2L	Clinton, N.C. (Clinton)
3 Mazeo Bennett Jr.	WR	5-11	185	FR	HS	Greenville, S.C. (Greenville)	32 Bradley Dunn	RB	5-8	210	R-SR 1L	Columbia, S.C. (Hammond School)
4 Vicari Swain	DB	6-1	190	R-FR	SQ	Carrollton, Ga. (Central)	33 Buddy Mack III	DB	6-1	210	R-SR TR	Greer, S.C. (Byrnes/Pitt)
5 Raheim Sanders	RB	6-0	230	SR	TR	Rockledge, Fla. (Rockledge/Arkansas)	34 Jamian Risher Jr.	LB	6-1	225	R-SO 1L	Varnville, S.C. (Wade Hampton)
5 Kyle Kennard						Atlanta, Ga. (Riverwood/Georgia Tech)	35 Chase McCracken					Hilton Head, S.C. (Hilton Head Island)
,						, ,						
6 Joshua Simon	IE	0-4	259	2-2K	1L	Dalzell, S.C. (Crestwood/	35 Jackson Burger					Fort Mill, S.C. (Catawba Ridge)
						Western Kentucky)	36 Hunter Rogers	LS	6-1	206	R-SR 3L	Columbia, S.C. (Spring Valley)
6 Dylan Stewart	EDGI	6-6	248	FR	HS	Washington, D.C. (Friendship Academy)	36 Landon Kurtz	DB	6-1	195	FR HS	Fort Mill, S.C. (Fort Mill)
7 Gage Larvadain	WR	5-9	180	SR	TR	Donaldsonville, La. (Riverside	39 Kai Kroeger	Р	6-4	213	S-SR 4L	Lake Forest, III. (Lake Forest)
						Academy/Miami (OH))	39 Larry Scott	RB	5-11	224	R-JR HS	Port Wentworth, Ga. (South Effingham)
7 Nick Emmanwori	DR	6-3	227	IR	21	Irmo, S.C. (Irmo)	40 Alex Herrera					Columbia, S.C. (Spring Valley)
							41 Ronnie Porter					_ · · · · · · · · · · · · · · · · · · ·
8 Emory Floyd						Marietta, Ga. (Hillgrove)		LB				Columbia, S.C. (Heathwood Hall)
8 Nyck Harbor						Washington, D.C. (Archbishop Carroll)	42 Daniel Lester	PK	6-1	220	R-SO SQ	Land O' Lakes, Fla. (Sunlake)
9 Luke Doty	ATH	6-1	218	R-SR	3L	Myrtle Beach, S.C. (Myrtle Beach)	43 Joseph Byrnes	DB	5-11	195	R-JR SQ	Camden, S.C. (Camden)
<ol><li>Desmond Umeozuli</li></ol>	ı EDGI	6-6	258	SO	1L	Upper Marlboro, Md. (C.H. Flowers)	44 Monkell Goodwine	DT	6-3	311	R-JR TR	Upper Marlboro, Md. (Rock Creek
10 Dante Reno	ОВ	6-2	214	FR	HS	Boston, Mass. (Cheshire Academy)						Christian/Alabama)
10 Wendell Gregory						Marietta, Ga. (Walton)	44 Maurice Brown II	TE	6-3	252	SO 11	Upper Marlboro, Md. (C.H. Flowers)
• ,												
11 Elijah Davis	EDGI	- 0-3	250	ж	1L	Wagener, S.C. (Wagener-Salley/	45 Colin Bryant					Mt. Pleasant, S.C. (Wando/Alabama)
						East Mississippi C.C.)	45 William Joyce					Spartanburg, S.C. (Spartanburg)
11 Davis Beville	QB	6-6	232	S-SR	TR	Greenville, S.C. (Greenville/	46 Cole Rasmussen	LS	6-0	213	R-SR SQ	Fort Mill, S.C. (Fort Mill/Charleston So.)
						Oklahoma)	46 Bryan Thomas Jr.	EDGE	6-2	247	JR 2L	Windermere, Fla. (Foundation
12 Jatius Geer	EDGI	6-4	256	R-JR	1L	Anderson, S.C. (Belton-Honea Path/	-					Academy)
						Syracuse)	48 Peyton Argent	DΚ	6-0	218	P-EB S○	Hoover, Ala. (Hoover)
12 Eria Dica	WD	<i>C</i> 1	202	ם ום	50	•						
12 Eriq Rice						Columbia, S.C. (A.C. Flora)	49 Jordan Franke					Verona, Wis. (Verona)
13 Payton Mangrum	WR	5-11	201	R-SR	3L	Greenville, S.C. (Eastside)	49 Rondarius Porter	DT	6-2	280	R-SO TR	Columbia, S.C. (Heathwood Hall/
13 David Bucey	DB	6-1	204	FR	HS	Savannah, Ga. (Savannah Christian)						Lenoir-Rhyne)
14 Jared Brown	WR	5-11	195	R-JR	TR	Lilburn, Ga. (Parkview/Coastal Carolina)	50 Jatavius Shivers	OL	6-7	320	R-FR SQ	Villa Rica, Ga. (Villa Rica)
14 Jaron Willis	LB	6-2	235	R-SO	1L	Albany, Ga. (Lee County/Ole Miss)	51 Tree Babalade	OL	6-6	338	SO 1L	Hyattsville, Md. (DeMatha Catholic)
15 Dalevon Campbell						Missouri City, Texas (Fort Bend	52 Kamaar Bell					Moultrie, Ga. (Colquitt County/FAU)
13 Dalevon Campbell	VVIX	0-4	220	3-310	111	•						
						Marshall/Nevada)	53 Vershon Lee					Woodbridge, Va. (Freedom)
15 Fred "JayR" Johnson	LB					Norfolk, Va. (Maury)	54 Jamaal Whyce	DT				Miami, Fla. (Florida Christian)
16 LaNorris Sellers	QB	6-3	242	R-FR	SQ	Florence, S.C. (South Florence)	54 Kam Pringle	OL	6-8	345	FR HS	Dorchester, S.C. (Woodland)
16 Jalewis Solomon	DB	6-1	195	FR	HS	Ellaville, Ga. (Schley County)	55 Jakai Moore	OL	6-6	306	S-SR 4L	Nokesville, Va. (Patriot)
17 Demetrius Knight Jr.	LB	6-2	243	S-SR	TR	Locust Grove, Ga. (Strong Rock	55 Gilber Edmond	EDGE	6-4	255	R-SR TR	Fort Pierce, Fla. (Westwood/
8 11						Christian/Charlotte)						Florida State)
17 Dahran Catling	WD	г 11	105	ΓD	LIC	•	CO Markos Anderson	$\circ$	c 1	727	D ED CO	,
17 Debron Gatling						Alpharetta, Ga. (Milton)	58 Markee Anderson					Roebuck, S.C. (Dorman)
18 Connor Cox						Jacksonville, Fla. (The Bolles School)	59 Chase Kibble	DT				Leesburg, Va. (Loudoun County)
19 Vandrevius Jacobs	WR	6-0	195	R-FR	TR	Fort Pierce, Fla. (Vero Beach/FSU)	60 Aaryn Parks	OL	6-5	303	R-SR TR	Seat Pleasant, Md. (National
20 Judge Collier	DB	6-1	201	SO	1L	York County, S.C. (Legion Collegiate						Christian Academy/Oklahoma)
						Academy)	61 Ni Mansell	OL	6-3	300	R-SR SO	Anderson, S.C. (Westside/Mercer)
20 Michael Smith	TF	6-6	255	FR	HS	Savannah, Ga. (Calvary Day School)	63 Parker Lawson					Lexington, S.C. (Lexington)
						Harrisburg, Pa. (Bishop McDevitt)						
21 Tyshawn Russell						•	66 Mac Walters					Myrtle Beach, S.C. (Myrtle Beach)
21 Kelvin Hunter	DB	6-0	202	FR	HS	Florence, S.C. (West Florence)	67 Chase Sweigart	OL	6-6	305	R-SO SQ	Chapin, S.C. (Chapin)
22 Bam Martin-Scott	LB	6-2	241	S-SR	2L	Fort Wayne, Ind. (Snider/	68 Campbell Vandiver	OL	6-8	300	R-FR SQ	Brentwood, Tenn. (Lipscomb
						Dodge City C.C.)						Academy)
22 Jawarn Howell	RB	6-1	217	SO	TR	Mooresville, N.C. (Mooresville/	70 Jake Recker	OL	6-5	300	FR HS	Indian Land, S.C. (Indian Land)
						South Carolina State)	71 Blake Franks	OL	6-6	337	FR HS	Greenville, S.C. (Greenville)
23 Gerald Kilgore	DB	6.0	216	R-c∪	TD	Eatonton, Ga. (Putnam County/	73 Ryan Brubaker					Stevens, Pa. (Cocalico)
25 defaid kligore	טט	0-0	210	11-30	111	·						
	_					Tennessee Tech)	74 Josiah Thompson					Dillon, S.C. (Dillon)
23 Djay Braswell	RB	6-0	210	SO	1L	Sandersville, Ga. (Washington County)	75 Cason Henry	OL	6-6	310	R-SO SQ	Marietta, Ga. (Walton)
24 Jalon Kilgore	DB	6-2	219	SO	1L	Eatonton, Ga. (Putnam County)	76 Torricelli Simpkins III	OL	6-5	319	R-SR TR	Charlotte, N.C. (Olympic/
24 Mason Love	PK/P	6-0	192	FR	HS	Riverside, Mo. (Park Hill South)						North Carolina Central)
25 Zahbari Sandy	DB					Washington, D.C. (St. John's College)	78 Trovon Baugh	OL	6-4	337	SO 11	Atlanta, Ga. (Pace Academy)
•							80 Lukas Vozeh					•
25 Jimmy Francis	QB	J-11	190	ΓK	CFI	Dallas, Texas (St. Mark's School						Franklin Lakes, N.J. (IMG Academy)
		_		_	_	of Texas)	81 Aaron Morton					Cincinnati, Ohio (Loveland)
26 Nathan Harris-Wayn	ick RB	5-10	205	R-JR	SQ	Sumter, S.C. (Sumter)	82 Elijah Caldwell	WR	6-0	199	R-FR SQ	Rock Hill, S.C. (Northwestern)
26 Isaiah McClary	DB	6-1	170	FR	HS	Irmo, S.C. (Irmo)	83 Emazon Littlejohn	WR	6-0	188	FR HS	Gaffney, S.C. (Gaffney)
27 Oscar Adaway III	RB	6-0	223	S-SR	TR	North Little Rock, Ark. (North Little	84 Nick Elksnis					Jacksonville, Fla. (Episcopal/Florida)
,						Rock/North Texas)	85 CJ Adams					Mableton, Ga. (Pebblebrook)
27 King-Demenian Ford	DB	6.1	210	₽_C D	21	Blythewood, S.C. (Blythewood)	86 Reid Mikeska	TE				Cypress, Texas (Bridgeland)
												· · ·
28 Matthew Fuller						Jesup, Ga. (Wayne County)	87 Brady Hunt					Muncie, Ind. (Delta/Ball State)
28 Andrew Colasurdo	LB	6-1	235	R-JR	1L	Inman, S.C. (Chapman)	90 T.J. Sanders	DT	6-4	290	R-JR 2L	Marion, S.C. (Marion)
29 David Spaulding	DB	6-1	197	S-SR	3L	Riceboro, Ga. (Bradwell Institute/	91 Tonka Hemingway	DT	6-3	288	S-SR 4L	Conway, S.C. (Conway)
						Georgia Southern)	93 Nick Barrett	DT	6-2	309	SR 3L	Goldsboro, N.C. (Eastern Wayne)
29 Gunnar Yocum	LS	6-0	200	FR	H٩	Huger, S.C. (Phillip Simmons)	95 Alex Huntley	DT				Blythewood, S.C. (Hammond School)
25 Garmar rocuiti	LJ	5.0	200	1.17	. 13	aBci, s.c. (i mink similations)	:					
							99 DeAndre Jules	וט	0-4	212	או אנ-כ	Germantown, Md. (Northwest/Pitt)
							·					



		Of	fen	se		
WR	<b>OR</b> 14	Nyck Harbor Jared Brown Dalevon Campbell	6-5 5-11 6-4		SO-1L RJR-TR SSR-TR	Washington, D.C. Lilburn, Ga. Missouri City, Tex.
WR	<b>OR</b> 13	Mazeo Bennett Jr. Payton Mangrum Luke Doty	5-11 5-11 6-1	201	FR-HS RSR-3L RSR-3L	Greenville, S.C. Greenville, S.C. Myrtle Beach, S.C.
WR		Gage Larvadain Vandrevius Jacobs	5-9 6-0	180 195	SR-TR RFR-TR	Donaldsonville, La. Fort Pierce, Fla.
LT		Josiah Thompson Tree Babalade	6-7 6-6	300 338	FR-HS SO-1L	Dillon, S.C. Hyattsville, Md.
LG		Kamaar Bell Markee Anderson	6-2 6-4	319 327	SSR-TR RFR-SQ	Moultrie, Ga. Roebuck, SC.
<i>OC</i>		Vershon Lee Ryan Brubaker	6-4 6-6			Woodbridge, Va. Stevens, Pa.
RG		Torricelli Simpkins III Trovon Baugh	6-5 6-4	319 337	RSR-TR SO-1L	Charlotte, N.C. Atlanta, Ga.
RT		Cason Henry Jatavius Shivers	6-6 6-7	310 320	-	Marietta, Ga. Villa Rica, Ga.
TE		Joshua Simon Nick Elksnis	6-4 6-6	259 255	SSR-1L RJR-1L	Dalzell, S.C. Jacksonville, Fla.
TE		Michael Smith Maurice Brown II	6-6 6-3	255 252	FR-HS SO-1L	Savannah, Ga. Upper Marlboro, Md.
QB		LaNorris Sellers Robby Ashford	6-3 6-2	242 229	RFR-SQ RSR-TR	Florence, S.C. Hoover, Ala.
RB		Raheim Sanders Juju McDowell Oscar Adaway III	6-0 5-9 6-0	230 184 223	SR-TR SR-3L SSR-TR	Rockledge, Fla. Leesburg, Ga. N. Little Rock, Ark.

1 -	5 255 FR-HS Savannah, Ga. 3 252 SO-1L Upper Marlboro, Md.
QD	3 242 RFR-SQ Florence, S.C. 2 229 RSR-TR Hoover, Ala.
0 Juju McDowell 5-	0 230 SR-TR Rockledge, Fla. 9 184 SR-3L Leesburg, Ga. 0 223 SSR-TR N. Little Rock, Ark.
Pronunciat	ion Guide
Tree Babalade bab-uh-LAH-day Mazeo Bennett Jr	Kai Kroegerrhymes with sky Gage LarvadainLAR-vuh-dan Emazon Littlejohnuh-MAZE-un Dowell LoggainsLOG-uns Ni MansellNIGH man-SELL Reid Mikeskamuh-KESS-kuh Jakai Moorejuh-KIGH Jatavius Shiversjuh-KIGH Jatavius Shiversjuh-CELL-ee Jalewis Solomonjuh-LOO-us Desmond Umeozulu you-MUH-zoo-loo Lukas Vozehvo-ZAY
Mohamed KabaKAH-buh	Jamaal WhyceWHYSS

			Det	fer	ise		
EDGE		55	Kyle Kennard Gilber Edmond Desmond Umeozulu	6-4	254 255 258		Atlanta, Ga. Fort Pierce, Fla. Upper Marlboro, Md.
DT	OR	90	Tonka Hemingway T.J. Sanders Monkell Goodwine	6-4	290	SSR-4L RJR-2L RJR-TR	Conway, S.C. Marion, S.C. Upper Marlboro, Md
DT	OR	93	Alex Huntley Nick Barrett DeAndre Jules	6-2	303 309 315	RSR-3L SR-3L SSR-TR	Blythewood, S.C. Goldsboro, N.C. Germantown, Md.
EDGE	OR	46	Dylan Stewart Bryan Thomas Jr. Jatius Geer	6-6 6-2 6-4	248 247 256	FR-HS JR-2L RJR-1L	Washington, D.C. Windemere, Fla. Anderson, S.C.
MLB			Demetrius Knight Jr. Fred "JayR" Johnson		243 240	SSR-TR FR-HS	Locust Grove, Ga. Norfolk, Va.
WLB		-	Debo Williams Bam Martin-Scott	6-1 6-2	232 241		Smyrna, Del. Fort Wayne, Ind.
NICK		21	Jalon Kilgore Kelvin Hunter Jalewis Solomon		219 202 195	SO-1L FR-HS FR-HS	Eatonton, Ga. Florence, S.C. Ellaville, Ga.
СВ	OR	8	O'Donnell Fortune Emory Floyd David Spaulding	6-1 6-1 6-1		RSO-1L	Sumter, S.C. Marietta, Ga. Riceboro, Ga.
FS	OR	13	Nick Emmanwori David Bucey Gerald Kilgore	6-3 6-1 6-0	227 204 216	JR-2L FR-HS RSO-TR	Irmo, S.C. Savannah, Ga. Eatonton, Ga.
SS			DQ Smith Peyton Williams	6-1 6-0	215 200	JR-2L RSO-SQ	Columbia, S.C. Heath, Texas
СВ			Judge Collier Vicari Swain	6-1 6-1	201 190		Rock Hill, S.C. Carrollton, Ga.

Specialists											
PK	40 Alex Herrera 24 Mason Love 45 William Joyce	6-0 198 SSR-2L Columbia, S.C 6-0 192 FR-HS Riverside, Mo 6-3 217 RJR-SQ Spartanburg,									
KOS	40 Alex Herrera 24 Mason Love	6-0 198 SSR-2L Columbia, S.C 6-0 192 FR-HS Riverside, Mo									
P	39 Kai Kroeger 24 Mason Love	6-4 215 SSR-4L Lake Forest, II 6-0 192 FR-HS Riverside, Mo									
LS	36 Hunter Rogers 46 Cole Rasmussen	6-1 206 RSR-3L Columbia, S.C 6-0 213 RSR-SQ Fort Mill, S.C.									
Н	39 Kai Kroeger 24 Mason Love	6-4 215 SSR-4L Lake Forest, II 6-0 192 FR-HS Riverside, Mo									
KOR	0 Juju McDowell 8 Nyck Harbor	5-9 184 SR-3L Leesburg, Ga. 6-5 235 SO-1L Washington,									
PR	Juju McDowell     Gage Larvadain	5-9 184 SR-3L Leesburg, Ga. 5-9 180 SR-TR Donaldsonvil									

SOUTH CAROLINA 12

Kyle Kennard.......ken-ARD Jaron Willis.....JARE-un

Jalon Kilgore .....JAY-lun







# SHANE BEAMER HEAD COACH

(Virginia Tech, 1999)
FOURTH YEAR AT SOUTH CAROLINA

### The Beamer File

Born:	March 31, 1977
Hometown:	Blacksburg, Va.
Wife:	Emily
Children:	Sutton, Olivia and Hunter

Shane Beamer is in his fourth season leading the South Carolina program in 2024. He was named the Gamecocks' 36th head football coach on Dec. 6, 2020. Coach Beamer logged a 20-18 mark through his first three seasons in Columbia. During his tenure he has posted victories over three coaches who have won national championships – Jimbo Fisher, Dabo Swinney and Mack Brown.

Beamer had a successful first season in Columbia, improving the Gamecocks by 3.5 games, from a 2-8 mark in 2020 to a 7-6 campaign in 2021, including a convincing win over North Carolina in the Duke's Mayo Bowl. He tied the school record for wins by a first-year head coach, doubled the preseason's expected win total and surpassed the win total of the two previous seasons combined, earning him a share of the Steve Spurrier First-Year Coach of the Year Award, presented by the Football Writers Association of America (FWAA). Safety Jaylan Foster earned All-America honors and three players were selected in the NFL Draft following his inaugural season.

In 2022, the team again exceeded expectations by recording eight wins, including three wins over ranked opponents. The Gamecocks won eight games for just the 15th time in 129 seasons and for the first time since 2017. The Gamecocks were ranked 23rd in the country in the final AP and USA Today Coaches' polls. It marked the first time since 2013 that the Gamecocks finished the season ranked in the top-25 and the 10th time Carolina has finished the season ranked in the final AP poll. The Gamecocks defeated No. 5 Tennessee and No. 7 Clemson in the final two games of the regular season, the first time Carolina has posted back-to-back wins over top-10 teams and just the seventh time in history that a school has defeated AP Top-10 opponents in consecutive weeks as an unranked team, the first since 2003. Punter Kai Kroeger earned All-America honors, leading a special teams unit ranked No. 1 in the country. Five players were selected in the NFL Draft off that squad, the most since 2013.

Challenged by one of the toughest schedules in the FBS, the 2023 Gamecocks finished the campaign with a 5-7 mark, including a 3-5 ledger in the SEC. The squad was led all season by senior quarterback Spencer Rattler and senior wide receiver Xavier Legette. Rattler set the school's single-season record for completions (275) and completion percentage (68.9), while his 3,186 passing yards was the third-highest total in school history. Legette, a semifinalist for the Biletnikoff Award, led the team with 71 receptions for 1,255 yards and seven receiving touchdowns. His 1,255 receiving yards was the second-highest single-season mark in school history.

Prior to his first head coaching stint, Beamer had been an assistant coach at seven Football Bowl Subdivision schools for 21 seasons. During his career as an assistant, he coached in 17 bowl games, including a College Football Playoff National Championship Game, posted 18 non-losing seasons, six of those with double-digit victories, and his teams won 63 percent of its games. He has coached all three phases of the game – offense, defense and special teams.

Beamer is not new to Carolina. The Charleston, S.C. native, served as an assistant coach with the Gamecocks for four seasons from 2007-10 under head coach Steve Spurrier. In 2007, he served as the outside linebackers coach and co-special teams coordinator. He mentored the cornerbacks in 2008, then coached the Spurs and strong safeties and was the special teams coordinator and recruiting coordinator in 2009 and 2010, setting the foundation for the most successful run in school history.

In 2009 at South Carolina, Beamer was nominated for the Frank Broyles Award. His special teams' units recorded five blocked kicks, tying for the SEC lead and for the eighth-highest total in the nation. He also helped coach a defensive unit that ranked third in the SEC and 15th in the country in total defense, and second in the league and eighth in the country in passing defense.

As the Gamecocks' recruiting coordinator, his 2009 class was ranked 12th-best in the country, and the 2010 and 2011 classes were ranked in the Top 25.

During his tenure as recruiting coordinator, nine Gamecocks were selected in the NFL Draft, including first round selection Stephen Gilmore (Buffalo) and second round picks Alshon Jeffery (Chicago) and D.J. Swearinger (Houston).

The Gamecocks all-time winningest quarterback, Connor Shaw, and rushing touchdown leader, Marcus Lattimore, were also in the 2010 class.

Beamer has been a part of building programs throughout his career. He has been on three coaching staffs where the head coach was in his first or second season at the school. He joined Sylvester Croom's staff at Mississippi State in his first season, Kirby Smart's program at Georgia in his first season, and Lincoln Riley's unit at Oklahoma in his second season.

Beamer came to Carolina from Oklahoma, where he served as the assistant head coach for offense and mentored the tight ends and H-backs for three highly-successful seasons. In 2020, Oklahoma ranked sixth in the country in scoring (43.0), 11th in total offense (494.7) and 14th in passing offense (315.0). In 2019, the Sooners led the nation in yards per play (8.0) and ranked third in total offense (537.6) and fourth in passing efficiency rating (187.0). Oklahoma led the nation in total offense (570.3), scoring offense (48.4) and yards per play (FBS-record 8.6), and ranked second in passing efficiency rating (194.9) in 2018.

Prior to his arrival in Norman, Beamer spent two seasons on the staff at Georgia as tight ends coach and special teams coordinator under Kirby Smart. The Bulldogs posted a 21-7 combined record with Beamer on staff. In 2017, the Bulldogs won the SEC Championship and finished second in the nation, falling in the CFP title game to Alabama in overtime. His special teams ranked eighth nationally in net punting (41.7), and 20th in kickoff returns (23.5) while blocking four kicks.

The son of Hall of Fame coach, Frank Beamer, he worked with his father as the associate head coach and running backs coach at Virginia Tech from 2011-15. In his first year, he coached David Wilson, who broke the Tech single-season rushing record and was named All-American and ACC Player of the Year and went on to become a firstround NFL draft selection by the New York Giants. Shane served as the Hokies' acting head coach in the 2014 Military Bowl win while his father watched from the press box following throat surgery.

Beamer's first full-time coaching position was at Mississippi State, joining the Bulldogs in 2004 as cornerbacks coach and recruiting coordinator. In his first two seasons at State, he guided three defensive backs to SEC All-Freshman Team accolades. He maintained the recruiting coordinator title but made the move to running backs coach in the spring of 2006 where he tutored running back Anthony Dixon to SEC All-Freshman honors.

Beamer spent three seasons (2001-03) as a graduate assistant at Tennessee, helping with the cornerbacks and assisting in all special teams areas. He also oversaw game opponent scouting while earning a master's degree in sport management in December 2003.

Before joining the staff at UT, he worked one season (2000) as a graduate assistant at Georgia Tech, helping with the Yellow Jacket quarterbacks and wide receivers.

A December 1999 graduate of Virginia Tech, Beamer was a member of five bowl teams (1995-99 seasons) and three Big East Conference championship squads on the Hokie football team as a long snapper and wide receiver. He was a long snapper on the 1999 Virginia Tech team that played for the BCS National Championship.

Beamer and his wife, Emily, are the parents of three children – two daughters, Sutton and Olivia, both born in Columbia, and a son, Hunter, born in Blacksburg, Va.

2004-06 Mississippi State

Virginia Tech

South Carolina

2007-10 South Carolina

TOTAL

**OVERALL** 

2011-15 Virginia I 2016-17 Georgia

1995-99 TOTAL

2000-03 TOTAL

2004-20 TOTAL

2021-24

2021-24

2018-20 Oklahoma



# **Beamer Through the Years**

Year	School	Position	Record	Conf.	Head Coach	Bowl Game
1995	Virginia Tech	WR/Long Snapper	10-2	6-1	Frank Beamer	Sugar
1996	Virginia Tech	WR/Long Snapper	10-2	6-1	Frank Beamer	Orange
1997	Virginia Tech	WR/Long Snapper	7-5	5-2	Frank Beamer	Gator
1998	Virginia Tech	WR/Long Snapper	9-3	5-2	Frank Beamer	Music City
1999	Virginia Tech	WR/Long Snapper	11-1	7-0	Frank Beamer	Sugar
2000	Georgia Tech	Graduate Assistant	9-3	6-2	George O'Leary	Peach
2001	Tennessee	Graduate Assistant	11-2	7-1	Phillip Fulmer	Citrus
2002	Tennessee	Graduate Assistant	8-5	5-3	Phillip Fulmer	Peach
2003	Tennessee	Graduate Assistant	10-3	6-2	Phillip Fulmer	Peach
2004	Mississippi State	Cornerbacks/RC	3-8	2-6	Sylvester Croom	_
2005	Mississippi State	Cornerbacks/RC	3-8	1-7	Sylvester Croom	
2006	Mississippi State	Running Backs/RC	3-9	1-7	Sylvester Croom	
2007	South Carolina	OLB/Co-ST Coord.	6-6	3-5	Steve Spurrier	
2008	South Carolina	Cornerbacks	7-6	4-4	Steve Spurrier	Outback
2009	South Carolina	Spurs/SS/STC/RC	7-6	3-5	Steve Spurrier	Papajohns.com
2010	South Carolina	Spurs/SS/STC/RC	9-5	5-3	Steve Spurrier	Chick-fil-A
2011	Virginia Tech	AHC/Running Backs	11-3	7-1	Frank Beamer	Sugar
2012	Virginia Tech	AHC/Running Backs	7-6	4-4	Frank Beamer	Russell Athletic
2013	Virginia Tech	AHC/Running Backs	8-5	5-3	Frank Beamer	Sun
2014	Virginia Tech	AHC/Running Backs	7-6	3-5	Frank Beamer	Military
2015	Virginia Tech	AHC/Running Backs	7-6	4-4	Frank Beamer	Independence
2016	Georgia	Tight Ends/STC	8-5	4-4	Kirby Smart	Liberty
2017	Georgia	Tight Ends/STC	13-2	7-1	Kirby Smart	Rose (CFP)/
					,	CFP Championship
2018	Oklahoma	AHC/TE/H-Backs	12-2	8-1	Lincoln Riley	Orange (CFP)
2019	Oklahoma	AHC/TE/H-Backs	12-2	8-1	Lincoln Riley	Peach (CFP)
2020	Oklahoma	AHC/TE/H-Backs	9-2	6-2	Lincoln Riley	Cotton
2021	South Carolina	Head Coach	7-6	3-5	Shane Beamer	Duke's Mayo
2022	South Carolina	Head Coach	8-5	4-4	Shane Beamer	TaxSlayer Gator
2023	South Carolina	Head Coach	5-7	3-5	Shane Beamer	,
2024	South Carolina	Head Coach	7-3	56-3	Shane Beamer	_
TOTALS						
1995-99	Virginia Tech	Player	47-13	29-6	4	
2000	Georgia Tech	Graduate Assistant	9-3	6-2	-	
2001-03	Tennessee	Graduate Assistant	29-10	18-6	And I want	MC TO THE PARTY OF



# **Beamer in Bowl Games**

9-25

29-23

40-26

21-7

33-6

27-21

47-13

38-13

132-87

27-21

244-134 143-94

Assistant Coach

Assistant Coach

Assistant Coach

Assistant Coach

**Assistant Coach** 

**Graduate Assistant** 

**Assistant Coach** 

Head Coach

**Head Coach** 

Player

4-20

15-17

23-17

11-5

22-4

15-17

29-6

24-8

75-63

15-17

Year	School	Opponent	Bowl Game	Result
1995	Virginia Tech	Texas	Sugar	W, 28-10
<u> 1996</u>	Virginia Tech	Nebraska	Orange	L, 21-41
1997	Virginia Tech	North Carolina	Gator	L, 3-42
1998	Virginia Tech	Alabama	Music City	W, 38-7
<u> 1999</u>	Virginia Tech	Florida State	Sugar	L, 29-46
2000	Georgia Tech	LSU	Peach	L, 14-28
2001	Tennessee	Michigan	Citrus	W, 45-17
2002	Tennessee	Maryland	Peach	L, 3-30
2003	Tennessee	Clemson	Peach	L, 14-27
2008	South Carolina	lowa	Outback	L, 10-31
2009	South Carolina	UConn	Papajohns.com	L, 7-20
2010	South Carolina	Florida State	Chick-fil-A	L, 17-26
2011	Virginia Tech	Michigan	Sugar	L, 20-23
2012	Virginia Tech	Rutgers	Russell Athletic	W, 13-10
2013	Virginia Tech	UCLA	Sun	L, 12-42
2014	Virginia Tech	Cincinnati	Military	W, 33-17
2015	Virginia Tech	Tulsa	Independence	W, 55-52
2016	Georgia	TCU	Liberty	W, 31-23
2017	Georgia	Oklahoma	Rose (CFP)	W, 54-48
		Alabama	CFP Championship	L, 23-26
2018	Oklahoma	Alabama	Orange (CFP)	L, 34-45
2019	Oklahoma	LSU	Peach (CFP)	L, 28-63
2021	South Carolina	North Carolina	Duke's Mayo	W, 38-21
<u> 2022</u>	South Carolina	Notre Dame	TaxSlayer Gator	L, 38-45

# **Under Beamer**

	2024	Al
Overall	7-3	27-21
Home Road	4-2 3-1	19-8 7-11
Neutral	0-0	1-2
August	1-0	1-0
September	2-1	9-8
October November	1-2 3-0	5-8 11-4
December	0-0	1-1
January	0-0	0-0
Leading after 1st Quarter	7-1	21-6
Tied after 1st Quarter	0-0	2-1
Trailing after 1st Quarter	0-2	4-14
Leading at Halftime Tied at Halftime	6-1 1-0	22-3 3-0
Trailing at Halftime	0-2	2-18
Leading after 3rd Quarter	6-2	20-2
Tied after 3rd Quarter	1-0	4-1
Trailing after 3rd Quarter	0-1	3-18
When Scoring First When Opp. Scores First	6-1 1-2	22-5 5-16
Largest Halftime Lead	29	29
Largest Halftime Deficit	21	31
> Come From Behind Win	3	14
Score 20-plus Points	7-2	26-8
Score 30-plus Points	4-1 s 6-0	18-4 18-2
Opponents Score 20 or less Decided by 3 or less	0-2	4-4
Decided by 7 or less	2-2	9-6
Decided by 8 or less	2-2	9-6
Decided by 10 or less	2-2	12-8
Rush for 100-plus Yards Rush for 150-plus Yards	5-3 4-2	20-6 12-4
Pass for 200-plus Yards	4-2 4-1	19-11
Pass for 300-plus Yards	1-0	7-3
Total 400-plus Yards	4-0	17-2
Opp. Rush 100 yards or less		7-1
Opp. Pass 200 yards or less Opp. Total 300 yards or less		15-7 10-0
Commit More Turnovers	0-3	3-15
Commit Fewer Turnovers	4-0	15-5
Commit Equal Turnovers	3-0	9-1
Lead in Time of Possession		17-6
Trail in Time of Possession	3-1	10-15
Games with a Def. Score	2-1	7-2
Games with a Blocked Kick	0-1	6-5





# **Beamer vs. All Opponents**

Akron1-0	LSU	0-
Alabama0-1	Mississippi	0-
Arkansas0-1	Mississippi State	
Auburn1-0	Missouri	1-
Charlotte1-0	North Carolina	1-
Clemson1-2	Notre Dame	0-
East Carolina1-0	Oklahoma	
Eastern Illinois1-0	Old Dominion	1-
Florida1-2	South Carolina State	1-
Furman1-0	Tennessee	1-
Georgia0-3	Texas A&M	2-
Georgia State1-0	Troy	1-
Jacksonville State1-0	Vanderbilt	4-
Kentucky3-1		

# Beamer vs. the SEC

Alabama0-1	Mississippi State1-0
	Missouri1-3
Auburn1-0	Oklahoma1-0
Florida1-2	Tennessee1-2
	Texas0-0
Kentucky3-1	Texas A&M2-2
LSU0-1	Vanderbilt4-0
Mississippi0-1	TOTALS15-17



# **Gamecock Single-Game Superlatives Under Beamer**

		Gam	есоск
		Most Points Scored	
1.	63	Tennessee	11/19/22
2.	56	vs Charlotte	09/24/22
3.	50	vs South Carolina State	09/29/22
	50	vs Akron	07/21/24
5.	47	vs Furman	09/09/23
	47	vs Vanderbilt	11/11/23
		Fewest Points Allowed	
1.	0	vs Eastern Illinois	
2.	6	at Kentucky	
3.	7	vs Akron	
4.	7	at Vanderbilt	
5.	9	at Oklahoma	10/19/24
		Most First Downs	
1.	35	vs Tennessee	
2.	28	vs Charlotte	
3.	27	vs North Carolina	
	27	vs Akron	
5.	26	vs Texas A&M	11/02/24
	F	ewest First Downs Allow	
1.	9	vs Eastern Illinois	
	9	vs Akron	
3.	12	at East Carolina	
4.	13	vs Florida	
	13	vs South Carolina State	
	13	at Kentucky	09/0//24
		Most Rushing Attempts	
1.	56	vs Old Dominion	
2.	53	vs Akron	
3.	51	vs North Carolina	
4.	47	vs Eastern Illinois	
	47	vs Mississippi State	
	Op	p. Fewest Rushing Attem	ıpts
1.	21	vs Akron	
2.	22	vs Eastern Illinois	
3.	23	vs Mississippi State	09/23/23
4.	26	vs Florida	
5.	27	vs Kentucky	11/18/23
		Most Rushing Yards	
1.	301	vs North Carolina	12/30/21
2.	295	vs Charlotte	09/24/22
3.	286	vs Texas A&M	11/02/24
4.	284	vs Florida	
5.	273	vs Akron	07/21/24

0			
	Fe	west Rushing Yards Allov	ved
1.	31	vs Eastern Illinois	09/04/21
2.	32	vs Mississippi State	
3.	37	vs Akron	
4.	53	at Oklahoma	10/19/24
5.	71	vs Florida	10/14/23
		Most Passes Attempted	
1.	49	vs Notre Dame	12/30/22
2.	42	vs Clemson	11/27/21
	42	at Georgia	09/16/23
4.	40	at Missouri	10/21/23
5.	39	at Arkansas	09/10/22
	39	at Clemson	11/26/22
	39	vs North Carolina	09/02/23
	39	vs Jacksonville State	11/04/23
	Орр	onents Fewest Pass Atte	mpts
1.	17	at Kentucky	09/07/24
2.	18	vs South Carolina State	09/29/22
3.	19	vs Clemson	
4.	21	vs Vanderbilt	10/16/21
	21	vs North Carolina	
	21	at Arkansas	
	21	at Vanderbilt	11/09/24
		Most Passes Completed	
1.	32	vs Furman	09/09/23
2.	31	vs Tennessee	
	31	vs Notre Dame	12/30/22
4.	30	vs North Carolina	09/02/23
5.	28	vs Vanderbilt	11/11/23
	Орро	nents Fewest Passes Com	pleted
1.	6	at Kentucky	09/07/24
2.	7	vs Georgia State	09/03/22
	7	vs South Carolina State	
4.	8	at Clemson	
5.	9	vs Clemson	11/27/21
		Most Passing Yards	
1.	463	vs Furman	09/09/23
2.	453	vs Tennessee	
3.	399	vs Jacksonville State	11/04/23
4.	377	at Arkansas	
5.	360	at Clemson	11/26/22
	Орј	onents Fewest Passing \	/ards

de	r Be	amer	
		Most Yards Total Offense	
1.	606	vs Tennessee	
2.	571	vs Furman	
3. 4.	549 545	vs Akronvs Charlotte	
5.	543	vs North Carolina	
	Oppor	nents Fewest Yards Total (	Offense
1.	109	vs Eastern Illinois	09/04/21
2.	154	vs Akron	07/21/24
3.	183	at Kentucky	09/07/24
4.	220	vs South Carolina State	
5.	234	vs Vanderbilt	11/11/23
	Best	Punting Average (Min. 3 P	unts)
1.	56.8	vs Vanderbilt	
2.	53.7	at Clemson	
3.	53.6	at Vanderbilt	
4.	53.2	vs Akron	
5.	51.8	vs Ole Miss	
		Most Time of Possession	
1.	39:02	vs North Carolina	
2.	38:58	vs Tennessee	
3.	36:18	vs Florida	
4.	36:03	vs Akron	
5.	35:46	vs Old Dominion	
	Lo	ngest Scoring Drive: By Ya	rds
1.	99	vs Mississippi State	09/23/23
2.	98	vs Mississippi State	09/23/23
3.	95	vs South Carolina State	
	95	vs Vanderbilt	
5.	93	vs North Carolina	
	Lo	ngest Scoring Drive: By Ti	me
1.	8:35	at Alabama	10/12/24
2.	7:50	at Missouri	11/13/21
3.	7:47	vs Old Dominion	08/31/24
4.	7:15	vs Mississippi State	09/23/23
5.	7:03	at Tennessee	10/09/21
	Lo	ngest Scoring Drive: By Pl	ays
1.	16	vs Mississippi State	09/23/23
	16	vs Old Dominion	08/31/24
	16	at Alabama	10/12/24
4.	15	vs Troy	10/02/21
	15	at Tennessee	

at Clemson.....

vs South Carolina State ...... 09/29/22

vs Eastern Illinois ...... 09/04/21

vs Clemson......11/27/21

.09/07/24

at Kentucky...

44

75

78

99

2.





### DOWELL LOGGAINS Offensive Coordinator/ Quarterback Coach

- Second year at South Carolina.
- Spent the previous two years as the tight ends coach at Arkansas.
- Spent 16 years in the NFL (2005-2020) with six different organiza tions, primarily as a quarterbacks coach, including seven seasons as an offensive coordinator.
- Walked-on at Arkansas where he became a four-year letterwinner.



### CLAYTON WHITE Defensive Coordinator/ Inside Linebackers Coach

- ◆ Fourth year at South Carolina.
- A four-time nominee for the Broyles Award including 2021.
- Gamecocks have forced the most turnovers in the SEC over the past three seasons.
- Prior to his arrival in Columbia, most recently served as the DC at Western Kentucky.
- ◆ Played three seasons in the NFL.



### SHAWN ELLIOTT Running Game Coordinator/ Tight Ends Coach

- First year at Carolina, but in his second stint with the program.
- Spent the past seven seasons as the head coach at Georgia State, posting a 41-44 record with four bowl wins.
- Was on the Gamecocks' staff from 2010-16 under Steve Spurrier and Will Muschamp.



# JOE DECAMILLIS Special Teams Coordinator

- First year at South Carolina.
- Spent the 2023 season as a special assistant to Steve Sarkisian at Texas.
- Previously spent 34 years in the NFL, primarily coaching special teams
- Won a pair of Super Bowls.
- Son-in-law of the late great Gamecock and NFL star player and head coach, Dan Reeves.



### MARQUEL BLACKWELL Running Backs Coach

- First year at South Carolina.
- Experienced in the SEC after spending the 2022 season at Ole Miss and 2023 at Texas A&M.
- Previously had stints at Western Kentucky, USF, Toledo, West Virginia and Houston.
- Was a four-year starter and three-year captain as a quarterback at USF and played professionally with the NY Jets.



# TORRIAN GRAY Defensive Backs Coach

- ◆ Fourth year at South Carolina.
- Has mentored Nick Emmanwori and Jalon Kilgore to Freshman All-America honors.
- Most recently worked as the cornerbacks coach at Florida.
- Boasts NFL coaching experience with Washington and Chicago.
- Coached at Virginia Tech, his alma mater, for 10 years following his NFL career.



### MIKE FURREY Wide Receivers Coach

- First year at South Carolina.
- Most recently served for two years as the head coach at Limestone University.
- Spent four years as the wide receivers coach for the Chicago Bears.
- Spent seven seasons in the NFL as a player for St. Louis, Detroit, and Cleveland.
- ◆ Graduated from Northern Iowa.



# STERLING LUCAS Outside Linebackers/ Defensive Ends Coach

- ◆ Third year at South Carolina.
- Orangeburg, S.C. native who joined the staff in January of '22.
- Spent 2021 as an assistant defensive line coach for the Jacksonville Jaguars.
- Spent five seasons (2016-20) with the Baltimore Ravens.
- Began his coaching career at his alma mater, NC State.



# LONNIE TEASLEY Offensive Line Coach

- Fourth year at South Carolina.
- Second year as the full-time offensive line coach
- Served as the O-line coach in 2022 on an interim basis.
- Was an analyst on Shane Beamer's first staff at Carolina.
- Served as the offensive line coach at Tennessee Tech (2017), Arkansas-Pine Bluff (2018) and North Carolina Central (2019-20).



# TRAVIAN ROBERTSON Defensive Line Coach

- Second year at South Carolina.
- Spent the 2022 season at Tulane, helping the Geen Wave to a 12-2 record.
- Prior to that, logged a three-year stint at Georgia State under Shawn Elliott.
- Lettered four years at South Carolina, serving as the team captain in 2011.
- Played four seasons in the NFL.



y			
	SC	OPP	RUSHING G Att Gain Loss Net Avg TD Long Avg/G
SCORING	306	188	Raheim Sanders 10 150 783 34 749 5.0 10 66 74.9
Points Per Game	30.6	18.8	LaNorris Sellers 9 126 629 193 436 3.5 4 75 48.4
Points Off Turnovers	72	22	Robby Ashford 7 37 241 51 190 5.1 1 38 27.1
FIRST DOWNS	206	177	Oscar Adaway 10 54 187 13 174 3.2 2 27 17.4
			Juju McDowell 10 21 92 5 87 4.1 0 13 8.7
Rushing	96	71	Jawarn Howell 3 12 58 1 57 4.8 1 23 19.0
Passing	91	91	Jared Brown 7 4 38 1 37 9.2 0 16 5.3
Penalty	19	15	Matthew Fuller 2 8 25 0 25 3.1 0 8 12.5
RUSHING YARDAGE	1735	1109	Gage Larvadain 10 1 10 0 10 10.0 0 10 1.0
Yards gained rushing	2074	1480	Bradley Dunn 2 2 10 0 10 5.0 0 8 5.0
Yards lost rushing	339	371	Nyck Harbor 10 1 1 0 1 1.0 0 1 0.1
Rushing Attempts	430	360	Maurice Brown 10 1 0 0 0 0.0 0 0.0
Average Per Rush	4.0	3.1	Davis Beville 2 1 0 13 -13 -13.0 0 0 -6.5
_			TEAM 10 12 0 28 -28 -2.3 0 0 -2.8
Average Per Game	173.5	110.9	Total 10 430 2074 339 1735 4.0 18 75 173.5
TDs Rushing	18	14	Opponents 10360 1480 371 1109 3.1 14 56 110.9
PASSING YARDAGE	2137	1984	
Comp-Att-Int	160-254-5	175-307-12	PASSING G Effic Cmp-Att-Int Pct Yds TD Lng Avg/G
Average Per Pass	8.4	6.5	LaNorris Sellers 9 149.15 136-217-5 62.7 1803 14 57 200.3
Average Per Catch	13.4	11.3	Robby Ashford 7 185.30 20-28-0 71.4 301 2 44 43.0
Average Per Game	213.7	198.4	Davis Beville 2 167.87 4-6-0 66.7 33 1 14 16.5
TDs Passing	17	8	TEAM 10 0.00 0-2-0 0.0 0 0 0.0
TOTAL OFFENSE	3872	3093	Kai Kroeger 10 0.00 0-1-0 0.0 0 0 0.0
Total Plays	684	667	Total 10 151.81 160-254-5 63.0 2137 17 57 213.7
Average Per Play	5.7	4.6	Opponents 10 111.99 175-307-12 57.0 1984 8 72 198.4
Average Per Game	387.2	309.3	RECEIVING G No. Yds Avg TD Long Avg/G
KICK RETURNS: #-Yards	11-201	22-377	Joshua Simon 10 31 433 14.0 6 57 43.3
PUNT RETURNS: #-Yards	15-118	14-56	Mazeo Bennett 10 26 312 12.0 3 36 31.2
INT RETURNS: #-Yards	12-159	5-73	Raheim Sanders 10 19 229 12.1 2 43 22.9
KICK RETURN AVERAGE	18.3	17.1	Nyck Harbor 10 16 216 13.5 2 43 21.6
PUNT RETURN AVERAGE	7.9	4.0	Gage Larvadain 10 15 193 12.9 0 44 19.3
INT RETURN AVERAGE	13.3	14.6	Jared Brown 7 12 203 16.9 1 51 29.0
FUMBLES-LOST	19-10	25-8	Vandrevius Jacobs 8 11 176 16.0 0 41 22.0
PENALTIES-Yards	66-566	66-560	Michael Smith 10 9 96 10.7 1 36 9.6
Average Per Game	56.6	56.0	Dalevon Campbell 10 6 132 22.0 0 47 13.2
PUNTS-Yards	40-1888	<b>50-2200</b>	Oscar Adaway 10 6 71 11.8 0 27 7.1
			Brady Hunt 10 2 22 11.0 0 11 2.2
Average Per Punt	47.2	44.0	Eriq Rice 2 2 20 10.0 0 14 10.0
Net punt average	42.5	41.0	Payton Mangrum 3 2 11 5.5 0 7 3.7
KICKOFFS-Yards	59-3640	46-2927	Juju McDowell     10     1     12     12.0     1     12     1.2       Connor Cox     3     1     9     9.0     1     9     3.0
Average Per Kick	61.7	63.6	
Net kick average	40.4	40.3	
TIME OF POSSESSION/Gam	e 31:06	28:54	
<b>3RD-DOWN Conversions</b>	51/137	46/138	Opponents 10 175 1984 11.3 8 72 198.4
3rd-Down Pct	37%	33%	PUNT RETURNS No. Yds Avg TD Long
4TH-DOWN Conversions	11/22	6/20	Juju McDowell 12 53 4.4 0 13
4th-Down Pct	50%	30%	Jalen Kilgore
SACKS BY-Yards	35-283	<b>33-237</b>	Maurice Brown 1 15 15.0 0 0
MISC YARDS	0	0	Gage Larvadain 1 6 6.0 0 6
			Buddy Mack 0 16 0.0 0 16
TOUCHDOWNS SCORED	38	22	Total 15 118 7.9 0 28
FIELD GOALS-ATTEMPTS	13-18	13-14	Opponents 14 56 4.0 0 13
ON-SIDE KICKS	1-1	0-0	
RED-ZONE SCORES	(27-33) 82%	(23-28) 82%	INTERCEPTIONS No. Yds Avg TD Long
RED-ZONE TOUCHDOWNS	(19-33) 58%	(14-28) 50%	Jalon Kilgore 4 54 13.5 0 31
PAT-ATTEMPTS (	33-33) 100%	(15-16) 94%	Nick Emmanwori 4 107 26.8 2 65
ATTENDANCE	476227	273691	O'Donnell Fortune 3 2 0.7 0 2
Games/Avg Per Game	6/79371	4/68423	DQ Smith 1 -4 -4.0 0 0
Neutral Site Games		0/0	Total 12 159 13.4 2 65
			Opponents 5 73 14.6 0 38
SCORE BY QUARTERS 1s	t 2nd 3rd 4	th OT Total	
South Carolina 8		37 - 306	
Opponents 3		i8 - 188	
орронена 3	, 00 3/ 2	100	<u> </u>



KICK RETURNS	No.	Yds	Avg	TD	)	Long			ī	TOTAL OFFENSE	G	Plays		Rush	Pass	T	otal	Avg/G
Juju McDowell	10	188	18.8	(		28				LaNorris Sellers	9			436	1803		239	248.8
Gage Larvadain	1	6	6.0	C		6				Raheim Sanders	10			749	0		749	74.9
Total	11	201	18.3	C		28				Robby Ashford	7			190	301		491	70.1
	22					30				•				174				
Opponents	22	377	17.1	C	,	30				Oscar Adaway	10				0		174	17.4
			_							Juju McDowell	10			87	0		87	8.7
FUMBLE RETURNS		Yds	Avg	TD		Long				Jawarn Howell	3			57	0		57	19.0
Tonka Hemingway	1	36	36.0	1		36				Jared Brown	7			37	0		37	5.3
Michael Smith	0	10	0.0	C		10				Matthew Fuller	2			25	0		25	12.5
Kyle Kennard	2	0	0.0	C		0				Davis Beville	2			-13	33		20	10.0
DeAndre Jules	1	0	0.0	C	)	0				Bradley Dunn	2	2		10	0		10	5.0
Debo Williams	1	0	0.0	C	)	0				Gage Larvadain	10	1		10	0		10	1.0
Bam Martin-Scott	1	0	0.0	C	)	0				Nyck Harbor	10	1		1	0		1	0.1
Dylan Stewart	1	0	0.0	C	)	0				TEAM	10	14		-28	0		-28	-2.8
Total	8	46	5.8	1		36				Total	10	684		1735	2137	38	372	387.2
Opponents	10	38	3.8	C	)	37				Opponents	10	667	•	1109	1981	30	090	309.0
			PATs							ALL PURPOSE	G	Rush	Rec	PR	KOR	IR	Tot	Avg/G
SCORING TD	) FGs	Kick	Rush I	Rcv	Pass	DXP :	SafP	oints	;	Raheim Sanders	10	749	229	0	0	0	978	97.8
Raheim Sanders 12	2 0-0	0-0	0-0	0	0-0	0	0	72	.	LaNorris Sellers	9	436	0	0	0	0	436	48.4
Alex Herrera C	13-18	33-33	0-0	0	0-0	0	0	72	<u>.</u>	Joshua Simon	10	0	433	0	0	0	433	43.3
Joshua Simon 6		0-0	0-0	0	0-0	0	0	36		Juju McDowell	10	87	12	53	175	0	327	32.7
LaNorris Sellers 4		0-0	0-0	0	0-1	0	0	24		Mazeo Bennett	10	0	312	0	0	0	312	31.2
Mazeo Bennett 3		0-0	0-0	0	0-0	0	0	18		Oscar Adaway	10	174	71	0	0	0	245	24.5
Nyck Harbor 2		0-0	0-0	0	0-0	0	0	12		Jared Brown	7	37	203	0	0	0	240	34.3
Nick Emmanwori 2		0-0	0-0	0	0-0	0	0	12		Nyck Harbor	10	57 1	203	0	20	0	237	34.3 23.7
						-												
Oscar Adaway 2		0-0	0-0	0	0-0	0	0	12		Gage Larvadain	10	10	193	6	6	0	215	21.5
Juju McDowell 1		0-0	0-0	0	0-0	0	0	6		Robby Ashford	7	190	0	0	0	0	190	27.1
Jawarn Howell 1		0-0	0-0	0	0-0	0	0	6		Vandrevius Jacob		0	176	0	0	0	176	22.0
Connor Cox 1		0-0	0-0	0	0-0	0	0	6		Dalevon Campbel		0	132	0	0	0	132	13.2
Robby Ashford 1		0-0	0-0	0	0-1	0	0	6		Nick Emmanwori		0	0	0		107	107	10.7
Michael Smith 1	1 0-0	0-0	0-0	0	0-0	0	0	6		Michael Smith	10	0	96	0	0	0	96	9.6
Jared Brown 1	1 0-0	0-0	0-0	0	0-0	0	0	6		Jalon Kilgore	10	0	0	28	0	54	82	8.2
Tonka Hemingway 1	l 0-0	0-0	0-0	0	0-0	0	0	6	;	Jawarn Howell	3	57	0	0	0	0	57	19.0
Maurice Brown C	0-0	0-0	1-1	0	0-0	0	0	2	.	Matthew Fuller	2	25	0	0	0	0	25	12.5
Kai Kroeger C	0-0	0-0	1-1	0	0-0	0	0	2		Brady Hunt	10	0	22	0	0	0	22	2.2
TEAM C	0-0	0-0	0-0	0	0-0	0	1	2		Eriq Rice	2	0	20	0	0	0	20	10.0
	3 13-18		2-2	Ö	0-2	Ö	1	306		Buddy Mack	9	0	0	16	Ö	0	16	1.8
	2 13-14		1-2	0	0-4	0	0	188		Maurice Brown	10	0	0	15	0	0	15	1.5
Opponents 22	- 13 17	13 10		·	•	·	·	100		Payton Mangrum		0	11	0	0	0	11	3.7
FIELD GOALS M	-A Pct	01-19	20-293	30-39	40-4	9 50+	Ισ	RIk		Bradley Dunn	2	10	0	0	0	0	10	5.0
	-18 72.2		3-3	4-5	6-9		_			Connor Cox	3	0	9	0	0	0	9	3.0
Alex Hericia 13	10 / 2.2	0 0	55	4 3	0 3	0 1	40	U		O'Donnell Fortune		0	0	0	0	2	2	0.2
FG SEQUENCE	S,	outh Ca	rolina		Onne	onent	-			Jatavius Shivers	5	0	2	0	0	0	2	0.2
						),(33)	•			DQ Smith	9	0	0	0	0	-4	-4	-0.4
Old Dominion	(4)	0),(46),(			•													
Kentucky		(29)				),(39)				Davis Beville	2	-13	0	0	0	0	-13	-6.5
LSU		(28),(42	(),49		(,	28)				TEAM	10	-28	0	0	0	0	-28	-2.8
Akron		- ( > -			(	-				Total		1735 2						435.0
Ole Miss		(40),3			(24	),(44)				Opponents	10	1109 1	984	56	377	73	3599	355.9
Alabama		(37),5				-												
Oklahoma		(39),(3				14)												
Texas A&M	(	25),(44)	,(43)		(52)	),(55)												
Vanderbilt		42				-												
Missouri		-		(3	8),(37	7),49,(2	25)											
Numbers in (parer	ntheses)	) indica	te field	goal	was r	nade.												
PUNTING No.	Yds	Avg L	ong T	В	FC I	20 50	<b>)</b> +	Blkd										
Kai Kroeger 39	1859	47.7			11	15	16	0										
TEAM 1	29	29.0	29	0	0	0	0	1										
	1888	47.2					16	1										
Opponents 50		44.0	61				14	1										
орронония от								_										
KICKOFFS No.	Yds	Avg	ТВ	OF	Ret	n Ne	et \	/dLn										
Alex Herrera 58		61.9		1			-											
Kai Kroeger 1		49.0		1														
Total 59		<b>61.7</b>		2		1 40.	1	24										
Opponents 46		63.6		0		1 40. 1 40.		24										
орроненся 40	<b>LJL</b> /	05.0	34		, I	. 4U.	<u>,                                     </u>	24	- 1									

SOUTH CAROLINA 18



,			-Tackles			-Sacks-	Pas	s Def		Fumb	les	Blkd	
No. PLAYER	GP	Solo	Ast	Total	TFL/Yds	No-Yards	Int-Yds		QBH	Rcv-Yds	FF.	Kick	Saf
7 Nick Emmanwori	10	44	27	71	2.0-5		4-107	2					
17 Demetrius Knight	10	46	17	63	6.0-32	2.0-23		1	·		2		·
0 Debo Williams	10	33	21	54	4.5-7	0.5-2		_	1	1-0	_		
22 Bam Martin-Scott	10	29	24	53	7.0-22	1.5-11		2	_	1-0	2		
90 T.J. Sanders	10	25	15	40	6.0-33	4.0-31			6				<u> </u>
24 Jalon Kilgore	10	24	14	38	3.0-9		4-54	4	_				
3 O'Donnell Fortune	10	31	5	36	2.0-11	·	3-2	3	·	·	1		·
1 DQ Smith	9	18	13	31		•	14	3			1	•	•
5 Kyle Kennard	10	18	7	25	14.5-101	10.5-86		1	9	2-0	3	•	•
20 Judge Collier	10	17	5	22	3.0-4	10.5 00	•	8	3	2 0	3	•	•
91 Tonka Hemingway	10	13	6	19	4.0-34	4.0-34	•	1	5	1-36	1	•	•
6 Dylan Stewart	10	14	4	18	8.5-53	5.5-46	•		4	1-0	2	•	•
31 Peyton Williams	10	6	8	14		5.5-40	•	2				•	•
•					•	•	•	Z		1-0	•		•
99 DeAndre Jules	6	10	4	14	Z E 16	2 E 1 E	•		1	1-0		1	•
46 Bryan Thomas	9	6	8	14	3.5-16	2.5-15	•	•	1	÷	1		•
55 Gilber Edmond	8	7	3	10	2.0-10	1.0-9	•	•	3	•	•	•	•
44 Monkel Goodwine	10	7	3	10		•	•		2	•			•
95 Alex Huntley	10	3	7	10	1.0-1		•	2		٠		•	•
4 Vicari Swain	10	8	1	9	1.0-12	1.0-12	•	•	1	•	1	•	•
18 Bangally Kamara	4	7	2	9	1.0-1	•	•	•					
12 Jatius Geer	7	5	3	8	1.0-5	1.0-5							
49 Rondarius Porter	6	5	2	7	1.0-7	1.0-7			•		1		•
45 Colin Bryant	10	4	2	6	•	•	•	•	•	•			
23 Gerald Kilgore	10	4	1	5	•	-	•					-	
15 Fred Johnson	10	3	2	5			•		1				
93 Nick Barrett	4	1	3	4					•				•
40 Ronnie Porter	10	3	1	4	·		•			·			
13 David Bucey	10	4	-	4	•		•	1			2		
27 King-Demenian Ford	10	2	1	3			•						
21 Kelvin Hunter	2	3	•	3	1.0-4		•						
33 Buddy Mack	9	1	2	3									
29 David Spaulding	4	1	2	3	0.5-1		•			•			
40 Alex Herrera	10	2		2			•						
8 Nyck Harbor	10	2	_	2			•						
9 Desmond Umeozulu	9	1	1	2	0.5-2	0.5-2	•		1				
54 Jamaal Whyce	1	1	1	2			•			·			
36 Hunter Rogers	10	1		1					•				
16 LaNorris Sellers	9	1	-	1							-		
27 Oscar Adaway	10	1		1				•	•	-	•	•	
0 Juju McDowell	10	1		1	•	•	•	•	•	•	•	•	•
10 Wendell Gregory	1	1	•	1	•	•	· ·	•	•	•	•		•
59 Chase Kibble	1	1		1	•	•	•	•	•	•	•	•	•
6 Joshua Simon	10	1		1	•	•	•		•	•	•	•	•
44 Maurice Brown	10		1	1	•	•	•	•	•	•	•	1	•
20 Michael Smith	10	•	1		•	•		•	•	0-10	•	1	•
		•	-	•	•	•	•		•	0-10 1-0	•	•	1
TM TEAM	10		216	671	77 770	ZE 207	12 150	70	7.5		17	2	1
Total	10	415	216	631	73-370	35-283	12-159	30	35 26	8-46	17		1
Opponents	10	440	234	674	80.0-339	55-25/	5-73	23	26	10-38	15	1	•

# **2024 DEFENSIVE STATISTICS**



TOTAL TACKLES	UA-A	TOT	ODU	UK	LSU	AKRON	ОМ	ALA	OKLA	TAMU	VANDY	MIZZ	WOFF CU
Nick Emmanwori	44-27	71	5-0	3-4	8-1	2-1	2-3	6-3	7-4	1-2	2-6	8-3	
Demetrius Knight	46-17	63	5-0	1-2	4-0	3-2	3-1	2-2	7-4	10-1	3-4	8-1	
Debo Williams	33-21	54	5-2	5-1	5-1	2-2	4-1	2-1	1-8	3-0	1-3	5-2	
Bam Martin-Scott	29-24	53	4-0	2-4	3-1	1-3	2-2	1-2	7-4	3-3	2-5	4-0	
T.J. Sanders	25-15	40	2-0	2-2	3-0	1-2	7-2	2-2	1-2	1-1	2-1	4-3	
Jalon Kilgore	24-14	38	3-0	1-1	3-2	1-2	3-2	1-1	1-2	4-0	5-1	2-3	
O'Donnell Fortune	31-5	36	3-1	2-0	4-1	2-0	3-0	8-1	-	4-0	2-1	3-1	
DQ Smith	18-13	31	1-0	1-0	4-1	0-1	3-3	4-6	2-2	2-0	DNP	1-0	
Kyle Kennard	18-7	25	3-1	1-0	2-1	1-1	-	6-1	1-1	2-1	1-0	1-1	
Judge Collier	17-5	22	2-0	1-0	1-0	-	2-1	1-0	3-1	3-2	3-1	1-0	
Tonka Hemingway	13-6	19	2-0	0-3	1-0	-	2-0	1-2	2-0	3-1	2-0	-	
Dylan Stewart	14-4	18	3-1	1-1	-	1-1	4-0	-	2-0	2-0	1-1	-	
Bryan Thomas	6-8	14	DNP	0-1	1-1	1-0	1-2	0-2	1-0	1-0	1-2	-	
Peyton Williams	6-8	14	1-0	1-1	-	1-0	0-1	-	1-1	-	2-5	-	
DeAndre Jules	10-4	14	5-0	2-2	0-1	1-0	1-1	DNP	DNP	DNP	DNP	1-0	
Alex Huntley	3-7	10	2-0	0-2	-	-	1-1	-	0-2	-	0-1	0-1	
Monkel Goodwine	7-3	10	1-1	1-0	-	0-1	1-0	0-1	1-0	1-0	-	2-0	
Gilber Edmond	7-3	10	2-0	1-2	3-0	-	-	-	1-1	-	DNP	DNP	
Bangally Kamara	7-2	9	-	3-2	2-0	DNP	2-0	DNP	DNP	DNP	DNP	DNP	
Vicari Swain	8-1	9	-	3-0	-	-	-	1-1	1-0	1-0	-	2-0	
Jatius Geer	5-3	8	-	DNP	-	DNP	DNP	1-0	2-1	1-1	0-1	1-0	
Rondarius Porter	5-2	7	DNP	DNP	DNP	2-1	DNP	-	2-0	0-1	-	1-0	
Colin Bryant	4-2	6	-	2-1	2-0	-	-	-	0-1	-	-	-	
Gerald Kilgore	4-1	5	1-0	-	1-0	1-0	1-0	-	0-1	-	-	-	
Fred Johnson	3-2	5	-	2-0	-	1-0	-	-	0-2	-	-	-	
David Bucey	4-0	4	-	1-0	1-0	-	-	1-0	1-0	-	-	-	
Nick Barrett	1-3	4	DNP	DNP	-	DNP	DNP	0-1	0-1	1-1	DNP	DNP	
Ronnie Porter	3-1	4	1-0	-	-	-	1-0	-	0-1	-	1-0	-	
Kelvin Hunter	3-0	3	DNP	2-0	DNP	1-0	DNP	DNP	DNP	DNP	DNP	DNP	
King-Demenian Ford	2-1	3	-	1-1	-	-	-	-	1-0	-	-	-	
Buddy Mack	1-2	3	-	0-2	-	-	-	-	-	1-0	DNP	-	
David Spaulding	1-2	3	DNP	DNP	DNP	-	DNP	DNP	1-1	DNP	-	0-1	
Jamaal Whyce	1-1	2	DNP	DNP	DNP	1-1	DNP	DNP	DNP	DNP	DNP	DNP	
Nyck Harbor	2-0	2	1-0	1-0	-	-	-	-	-	-	-	-	
Desmond Umeozulu	1-1	2	-	0-1	-	1-0	-	DNP	-	-	-	-	
Alex Herrera	2-0	2	-	-	-	-	-	-	-	-	1-0	1-0	
Juju McDowell	1-0	1	-	-	-	-	-	-		1-0	-	-	
Chase Kibble	1-0	1	DNP	DNP	DNP	1-0	DNP	DNP	DNP	DNP	DNP	DNP	
Maurice Brown	0-1	1	-	0-1	-	-	-	-	-	-	_	-	
Joshua Simon	1-0	1	_	_	_	_	_	1-0	_	_	_	_	
LaNorris Sellers	1-0	1	_	_	1-0	DNP	_	_	_	-	_	-	
Wendell Gregory	1-0	1	DNP	DNP	DNP	1-0	DNP	DNP	DNP	DNP	DNP	DNP	
Hunter Rogers	1-0	1	_	_	_	_	-	1-0	_	-	_	_	
Oscar Adaway	1-0	1	_	_	_	_	_		_	_	_	1-0	
1	-	_										-	

SOUTH CAROLINA 20



		1st	Rushing	Passing	Total Offense	Punts	Fumbles	Penalties	KO Ret.	Punt Ret.	Int. Ret.	3rd	Time of
Team	Score	Downs	No-Yds-TD	C-A-I-Yds-TD	Play-Yds-TD	No-Avg	No-Lost	No-Yds	No-Yds	No-Yds	No-Yds	Dns	Poss
ODU	19	17	34-108-1	22-38-2-197-1	72-305-2	6-40.2	4-2	5-33	2-24	0-0	0-0	9-18	24:14
S. Carolina	23	18	56-174-2	10-23-0-114-0	79-288-2	6-34.3	1-1	5-33	3-53	2-10	2-9	5-18	35:46
S. Carolina	31	13	35-79-1	11-15-1-173-2	50-252-3	5-51.6	4-0	8-70	1-17	2-4	2-38	3-10	27:39
Kentucky	6	13	46-139-0	6-17-2-44-0	63-183-0	6-43.3	4-0	11-63	6-107	3-20	1-16	3-14	32:21
LSU	36	26	32-132-3	24-40-1-285-2	72-417-5	4-30.5	1-1	9-75	3-50	2-4	1-0	6-14	32:57
S. Carolina	33	18	41-243-4	11-20-1-155-0	61-398-4	3-43.3	4-2	13-123	0-0	2-43	0-0	3-12	27:03
Akron	7	9	21-37-0	16-30-1-117-1	51-154-1	10-47.8	0-0	6-55	1-2	0-0	0-0	3-13	23:57
S. Carolina	50	27	53-273-4	19-27-0-276-3	80-549-7	4-53.2	1-1	7-70	1-17	3-35	14	5-14	<b>36:03</b> Ole
Ole Miss	27	17	41-140-3	14-27-0-285-0	68-425-3	4-49.5	2-1	8-65	0-0	2-10	1-0	3-13	27:22
S. Carolina	3	19	43-151-0	20-33-1-162-0	76-313-0	4-51.8	1-1	8-80	0-0	1-4	0-0	5-16	32:38
S. Carolina	25	23	39-132-1	24-32-1-242-2	71-374-3	3-45.0	3-3	6-49	2-21	2-5	2-31	7-15	31:40
Alabama	27	20	38-104-3	16-23-2-209-1	61-313-4	3-47.7	1-0	7-66	1-20	1-1	1-38	5-11	28:20
S. Carolina	35	15	41-74-1	17-27-0-180-1	68-254-2	8-51.6	0-0	6-42	1-20	2-10	2-63	6-18	31:47
Oklahoma	9	19	41-53-0	22-42-2-238-1	83-291-1	5-46.6	6-2	3-27	2-34	4-23	0-0	6-19	28:13
Texas A&M	20	19	42-144-1	18-28-1-206-1	70-350-2	5-40.2	4-1	7-68	3-39	1-2	0-0	4-15	30:48
S. Carolina	44	26	43-286-3	13-27-0-244-2	70-530-5	4-40.0	1-1	3-25	1-28	0-0	1-2	4-13	29:!2
S. Carolina	28	25	43-214-2	14-20-0-238-2	63-452-4	2-48.0	2-1	6-50	0-0	1-7	0-0	9-12	30:59
Vanderbilt	7	17	28-108-1	16-31-0-166-0	59-274-1	4-49.6	2-1	5-57	2-53	14	0-0	6-13	29:01
Missouri	30	20	37-144-2	21-31-1-237-1	68-381-3	2-38.0	1-0	5-50	2-48	0-0	1-19	1-9	31:44
S. Carolina	34	22	36-109-0	21-30-1-353-5	66-462-5	1-41.0	2-0	4-24	2-45	0-0	1-0	4-10	28:16

Wofford

S. Carolina

S. Carolina

Clemson

# 2024 South Carolina Game-by-Game Starters

O:	ffe	n	2
_			"

POS	ODU	KENTUCKY	LSU	AKRON	OLE MISS	ALABAMA	OKLA	TAMU	VANDY	MIZZOU
WR	J. Brown	Harbor	J. Brown	Larvadain						
WR	Jacobs	Campbell	Jacobs	Campbell	Harbor	Jacobs	Jacobs	Harbor	Harbor	Harbor
WR	-	-	Bennett Jr.	-	Bennett Jr.	-	-	-	J. Brown	Bennett Jr.
TE	Simon	Hunt	Simon							
TE	M. Smith	M. Smith	-	M. Smith	-	M. Smith	M. Smith	M. Smith	-	-
LT	Thompson	Babalade								
LG	Bell									
C	Lee									
RG	Simpkins III									
RT	Henry									
QB	Sellers	Sellers	Sellers	Ashford	Sellers	Sellers	Sellers	Sellers	Sellers	Sellers
RB	R. Sanders	R. Sanders	R. Sanders	R. Sanders	Adaway III	R. Sanders				

#### Defense

	Deletise											
POS	ODU	KENTUCKY	LSU	AKRON	OLE MISS	ALABAMA	OKLA	TAMU	VANDY	MIZZOU	WOFFORD	CLEMSON
ED	Kennard	Kennard	Kennard	Kennard	Kennard	Kennard	Kennard	Kennard	Kennard	Kennard		
DT	Hemingway	Hemingway	Hemingway	Huntley	Hemingway	Hemingway	Hemingway	Hemingway	Hemingway	Huntley		
DT	Huntley	Jules	T. Sanders	T. Sanders	Huntley	T. Sanders	T. Sanders	T. Sanders	T. Sanders	T. Sanders		
ED	Geer	-	Stewart	Stewart	Stewart	Stewart	Stewart	Stewart	Stewart	Stewart		
LB	Knight Jr.	Knight Jr.	Knight Jr.	Martin-Scott	Knight Jr.	Martin-Scott	: Knight Jr.	Knight Jr.	Martin-Scott	-		
LB	D. Williams	D. Williams	D. Williams	D. Williams	D. Williams	D. Williams	D. Williams	D. Williams	D. Williams	D. Williams		
LB	-	Martin-Scott	-	-	-	-	-	Martin-Scott	-			
NIK	J. Kilgore	J. Kilgore	J. Kilgore	J. Kilgore	J. Kilgore	J. Kilgore	J. Kilgore	-	J. Kilgore	J. Kilgore		
CB	Fortune	Fortune	Fortune	Fortune	Fortune	Fortune	Fortune	Fortune	Fortune	Fortune		
S	D. Smith	D. Smith	D. Smith	D. Smith	D. Smith	D. Smith	D. Smith	D. Smith	P. Williams	D. Smith		
S	Emmanwor	i Emmanwori	Emmanwori	Emmanwori	Emmanwori	Emmanwori	Emmanwori	i Emmanwori	Emmanwori	Emmanwori		
CB	Collier	Collier	Collier	Collier	Collier	Collier	Collier	Collier	Collier	Collier		

# 2024 South Carolina Game-by-Game Captains

ODU	KENTUCKY	LSU	AKRON	OLE MISS	ALABAMA	OKLA	TAMU	VANDY	MIZZOU	WOFFORD	CLEMSON	
Doty	Hemingway	Emmanwori	M. Brown II	Huntley	Emmanwori	Beville	Emmanwori	Kennard	Huntley			
Huntley	Kennard	Hunt	Martin-Scott	Kroeger	Hemingway	Fortune	Hemingway	Knight Jr.	Rogers			
Lee	Simon	Knight Jr.	McDowell	Lee	Knight Jr.	J. Kilgore	R. Sanders	Simon	R. Sanders			
D. Williams	Simpkins III	R. Sanders	D. Smith	D. Williams	Simpkins III	Sellers	Sellers	Simpkins III	Sellers			
									D. Williams			

WOFFORD CLEMSON

**CLEMSON** 

TAMU



# Individual Rushing (Att-Yds/TD)

				,							,		
PLAYER	TOTAL	ODU	KENTUCKY	' LSU	AKRON	OLE MISS	ALABAMA	OKLA	TAMU	VANDY	MIZZOU	WOFF	CLEM
Raheim Sanders	150-749/10	)24-88/1	13-54/1	19-143/2	1-1/0	8-29/0	16-78/1	15-33/1	20-144/2	15-126/2	19-53/0		
LaNorris Sellers	126-436/4	22-68/1	8-11/0	10-88/2	DNP	15-55/0	16-19/0	13-28/0	15-106/1	13-38/0	14-45/0		
Robby Ashford	37-190/1	DNP	6-26/0	11-11/0	16-133/1	1-2/0	2-11/0	-	DNP	1-7/0	DNP		
Oscar Adaway	54-174/2	4-5/0	11/0	1-1/0	14-42/2	9-34/0	4-14/0	4-8/0	8-36/0	8-34/0	1-1/0		
Juju McDowell	21-87/0	2-16/0	3-3/0	-	5-29/0	5-12/0	-	3-15/0	-	3-12/0	-		
Jawarn Howell	12-57/1	DNP	DNP	DNP	5-33/1	4-19/0	DNP	3-5/0	DNP	DNP	DNP		
Jared Brown	4-37/0	1-16/0	1-11/0	-	DNP	-	DNP	DNP	-	11/0	1-11/0		
Matthew Fuller	8-25/0	DNP	DNP	DNP	8-25/0	-	DNP	DNP	DNP	DNP	DNP		
Gage Larvadain	1-10/0	-	-	-	-	-	1-10/0	-		-	-		
Bradley Dunn	2-10/0	DNP	DNP	DNP	2-10/0	DNP	DNP	-	DNP	DNP	DNP		
Nyck Harbor	1-1/0	-	-	-	1-1/0	-	-	-	-	-	-		
Maurice Brown	1-0/0	-		-	-	1-0/0	-	-	-	-	-		
Davis Beville	113/0	DNP	DNP	DNP	-	DNP	DNP	113/0	DNP	DNP	DNP		
TFAM	1228/0	319/0	33/0	_	11/0	_	_	22/0	_	22/0	11/0		

Individual Passing (Cmp-Att-Int-Yds-TD)							
	SELLERS	ASHFORD	BEVILLE	RENO	KROEGER		
OLD DOMINION	10-23-0-114-0	DNP	DNP	DNP	0-0-0-0-0		
KENTUCKY	10-14-1-166-2	1-1-0-7-0	DNP	DNP	0-0-0-0		
LSU	9-16-1-113-0	1-2-0-42-0	DNP	DNP	0-0-0-0		
AKRON	DNP	15-21-0-243-2	4-6-0-33-1	0-0-0-0	0-0-0-0		
OLE MISS	20-32-1-162-0	0-0-0-0	DNP	DNP	0-0-0-0-0		
ALABAMA	23-31-1-238-2	1-1-0-4-0	DNP	DNP	0-0-0-0-0		
OKLAHOMA	16-24-0-175-1	1-1-0-5-0	0-0-0-0	DNP	0-1-0-0-0		
TEXAS A&M	13-27-0-244-2	DNP	DNP	DNP	0-0-0-0-0		
VANDERBILT	14-20-0-238-2	0-0-0-0	DNP	DNP	0-0-0-0-0		
MISSOURI	21-30-1-353-5	DNP	DNP	DNP	0-0-0-0		
WOFFORD							

# Individual Receiving (Rec-Yds/TD)

PLAYER	TOTAL	ODU	KENTUCKY	LSU	AKRON	OLE MISS	ALABAMA	OKLA	TAMU	VANDY	MIZZOU	WOFF	CLEM
Joshua Simon	31-433/6	1-10/0	1-16/1	3-40/0	1-17/0	5-37/0	5-22/0	4-43/1	4-132/2	3-40/1	4-76/1		
Mazeo Bennett	26-312/3	2-18/0	3-63/1	1-7/0	5-71/1	3-41/0	3-57/1	2-13/0	2-19/0	-	5-23/0		
Raheim Sanders	19-229/2	1-10/0	-	1-11/0	1-6/0	1-5/0	4-25/0	1-7/0	5-92/0	2-52/1	3-21/1		
Nyck Harbor	16-216/2	-	-	2-18/0	2-17/0	3-16/0	2-40/1	2-13/0	-	3-43/0	2-69/1		
Jared Brown	12-203/1	-	4-50/0	3-48/0	DNP	1-5/0	DNP	DNP	1-1/0	1-51/0	2-48/1		
Gage Larvadain	15-193/0	-	-	-	2-79/0	5-39/0	2-20/0	1-7/0	1-0/0	3-34/0	1-14/0		
Vandrevius Jacob	s 11-176/0	2-59/0	-	1-31/0	-	1-17/0	2-23/0	4-40/0	DNP	1-6/0	DNP		
Dalevon Campbe	II 6-132/0	1-6/0	-	-	1-27/0	-	1-8/0	1-5/0	-	-	2-86/0		
Michael Smith	9-96/1	2-4/0	3-44/0	-	1-3/0	-	1-15/0	1-25/0	-	-	1-5/1		
Oscar Adaway	6-71/0	-	-	-	-	1-2/0	3-30/0	1-27/0	-	1-12/0	-		
Brady Hunt	2-22/0	-	-	-	1-11/0	-	-	-	-	-	1-11/0		
Eriq Rice	2-20/0	DNP	DNP	DNP	2-20/0	DNP	DNP	DNP	DNP	-	DNP		
Juju McDowell	1-12/1	-	-	-	1-12/1	-	-	-	-	-	-		
Payton Mangrum	2-11/0	1-7/0	-	DNP	1-4/0	DNP	DNP	DNP	DNP	DNP	DNP		
Connor Cox	1-9/1	DNP	-	DNP	1-9/1	-	DNP	DNP	DNP	DNP	DNP		
Jatavius Shivers	1-2/0	DNP	-	DNP	-	-	1-2/0	-	DNP	DNP	DNP		

Opponent	Rushing	Passing	Receiving (No.)	Receiving (Yds.)	Tackles
ODU	R. Sanders 24-88/1	Sellers 10-23-0-114-0	Jacobs 4-59-0	Jacobs 4-59-0	D. Williams 5-2-7
KENTUCKY	R. Sanders 13-57/1	Sellers 10-14-1-166-2	Brown 4-50-0	Bennett 3-63-1	Emmanwori 3-4-7
LSU	R. Sanders 19-143/2	Sellers 9-16-1-113-0	Brown 3-48-0/Simon 3-40-0	J. Brown 3-48-0	Emmanwori 8-1-9
AKRON	Ashford 16-133/1	Ashford 15-21-0-243-2	Bennett Jr. 5-71-1	Larvadain 2-79-0	Knight Jr. 3-2-5
OLE MISS	Sellers 15-55/0	Sellers 20-32-1-162-0	Larvadain 5-39-0/Simon 5-37-0	Larvadain 5-39-0	T. Sanders 7-2-9
ALABAMA	R. Sanders 16-78/1	Sellers 23-31-1-238-2	Simon 5-2-0	Bennett Jr. 3-57-1	D. Smith 4-6-10
OKLAHOMA	R. Sanders 15-33/1	Sellers 16-24-0-175-1	Simon 4-34-1/Jacobs 4-40-0	Simon 4-34-1	Three with 11

R. Sanders 5-92-0

Simon 4-132-2

Knight Jr. 10-1-11

**Game-by-Game Leaders** 

 VANDY
 R. Sanders 15-126/2
 Sellers 14-20-0-238-2
 Three with 3
 R. Sanders 2-52-1
 Emmanwori 2-6-8

 MISSOURI
 R. Sanders 19-53/0
 Sellers 21-30-1-353-5
 Bennett Jr. 5-23-0
 Campbell 2-86-0
 Emmanwori 8-3-11

 WOFFORD CLEMSON
 CLEMSON
 Company of the property of the propert

SOUTH CAROLINA 22

Sellers 13-27-0-244-2

R. Sanders 20-144/2



South (	arc	olina			
Old Dominion R. Sanders 1-yard run Herrera 40-yard field goal Herrera 46-yard field goal Herrera 33-yard field goal Sellers 3-yard run	<b>Qtr</b> 1 1 2 3 4	Plays 3 13 5 16 2	Yards 3 53 13 60 6	TOP 0:50 6:42 4:02 7:47 0:37	Result TD FG FG FG TD
Kentucky Bennett 24-yard pass from Sellers Herrera 29-yard field goal Simon 26-yard pass from Sellers R. Sanders 6-yard run	<b>Qtr</b> 1 1 3 3	<b>Plays</b> 4 6 7 9	<b>Yards</b> 61 20 58 43	TOP 1:21 3:05 3:53 4:05	Result TD FG TD TD
LSU Sellers 4-yard run Herrera 28-yard field goal R. Sanders 10-yard run Sellers 75-yard run R. Sanders 66-yard run Herrera 42-yard field goal	<b>Qtr</b> 1 2 2 2 4 4	Plays 7 13 1 1 4	Yards 75 65 10 75 75 0	TOP 2:46 6:24 0:07 0;13 1:05 1:23	Result TD FG TD TD TD TD FG
Akron Adaway III 2-yard run Bennett Jr. 30-yard pass from Ashford McDowell 12-yard pass from Ashford Adaway III 2-yard run Ashford 36-yard run Cox 9-yard pass from Beville Howell 23-yard run	Qtr 1 1 2 3 4 4 4	Plays 13 7 11 7 5 12 4	Yards 89 85 80 84 71 46 37	TOP 5:38 3:02 4:57 3:43 1:59 4:44 1:49	Result TD TD TD TD TD TD TD TD TD
<b>Ole Miss</b> Herrera 40-yard field goal	Qtr 2	Plays 5	Yards 25	<b>TOP</b> 1:49	<b>Result</b> FG
Alabama Bennett Jr. 36-yard pass from Sellers Herrera 37-yard field goal R. Sanders 1-yard run Harbor 31-yard pass from Sellers	<b>Qtr</b> 2 2 3 4	Plays 10 1 16 6	<b>Yards</b> 75 0 85 75	TOP 3:01 0:01 8:35 1:11	Result TD FG TD TD
Oklahoma R. Sanders 3-yard run Herrera 39-yard field goal Simon 33-yard pass from Sellers Herrera 33-yard field goal	<b>Qtr</b> 1 2 2 4	<b>Plays</b> 5 4 8 4	<b>Yards</b> 41 4 75 6	TOP 2:13 1:52 3:23 1:37	Result TD FG TD TD
Texas A&M Sellers 23-yard run Simon 15-yard pass from Sellers Herrera 25-yard field goal Herrera 44-yard field goal R. Sanders 52-yard run Herrera 43-yard field goal Simon 57-yard pass from Sellers R. Sanders 7-yard run	Qtr 1 1 2 2 3 3 4 4	Plays 11 2 10 6 5 4 5 2	Yards 75 34 68 49 83 6 85	TOP 4:14 0:47 4:27 1:06 2:16 0:50 1:48 0:53	Result TD TD FG FG TD FG TD FG TD
Vandebilt Simon 17-yard pass from Sellers R. Sanders 33-yard run R. Sanders 1-yard run R. Sanders 43-yard pass from Sellers	<b>Qtr</b> 2 3 4	Plays 12 3 8 2	<b>Yards</b> 81 75 75 61	TOP 4:45 1:38 4:01 1:20	Result TD TD TD TD TD
Missouri Harbor 26-yard pass from Sellers Simon 6-yard pass from Sellers J. Brown 38-yard pass from Sellers M. Smith 5-yard pass from Sellers R. Sanders 15-yard pass from Sellers	<b>Qtr</b> 1 2 2 4 4	<b>Plays</b> 6 6 5 8 6	<b>Yards</b> 75 68 77 75 70	TOP 2:33 2:34 0:54 4:08 0:47	Result TD TD TD TD TD TD TD

Opponents									
Old Dominion	Qtr	Plays	Yards	ТОР	Result				
Paige 72-yard pass from Wilson	1	2	75	0:31	TD				
Wilson 36-yard run	3	9	75	2:16	TD				
Sanchez 40-yard field goal	3	8	47	1:49	FG				
Sanchez 33-yard field goal	4	13	42	4:19	FG				
Kentucky	Qtr	Plays	Yards	TOP	Result				
Raynor 32-yard field goal	2	12	57	6:03	FG				
Raynor 39-yard field goal	2	4	7	1:20	FG				
LSU	Qtr	Plays	Yards	TOP	Result				
Durham 26-yard run	2	8	75	4:11	TD				
Ramos 28-yard field goal	2	4	7	1:32	FG				
Lacy 12-yard pass from Nussmeier	2	6	75	2:55	TD				
Durham 9-yard run Taylor 2-yard pass from Nussmeier	3 4	5 10	45 80	1:38 5:03	TD TD				
Williams 2-yard run	4	8	55	2:34	TD				
Akron	Qtr	Plays	Yards	ТОР	Result				
Norton 42-yard pass from Finley	2	6	70	2:31	TD				
Ole Miss	Qtr	Plays	Yards	ТОР	Result				
Parrish Jr. 3-yard run	1	5 - 5	36	1:36	TD				
Pegues 1-yard run	1	8	59	3:07	TD				
Davis 24-yard field goal	2	8	68	2:52	FG				
Pegues 1-yard run	2	6	59	1:15	TD				
Davis 44-yard field goal	3	9	53	2:21	FG				
Alabama	Qtr	Plays	Yards	TOP	Result				
Milroe 1-yard run	1	9	75	4:00	TD				
Haynes 2-yard run	2	7	67	3:32	TD				
Milroe 7-yard run	4	3	31	1:23	TD				
Bernard 34-yard pass from Milroe	4	10	67	4:34	TD				
Oklahoma	Qtr	Plays	Yards	TOP	Result				
Schmit 44-yard field goal	2 3	11	53	4:01 3:31	FG				
Thompson 54-yard pass fron Arnold	3	8	90	3.31	TD				
Texas A&M	Qtr 1	Plays 7	Yards 41	<b>TOP</b> 3:09	<b>Result</b> FG				
Bond 52-yard field goal Bond 55-yard field goal	2	8	41	2:46	FG				
Daniels 56-yard run	2	3	65	1:16	TD				
Barber 2-yard pass from Reed	2	10	60	4:20	TD				
Vandebilt	Qtr	Plays	Yards	TOP	Result				
Pavia 17-yard run	3	10	75	5:13	TD				
Missouri	Qtr	Plays	Yards	ТОР	Result				
Craig 38-yard field goal	1	10	57	4:55	FG				
Craig 37-yard field goal	1	10	57	4:46	FG				
Carroll 2-yard run	3	10	66	6:12	TD				
Craig 25-yard field goal	4	9	30	4:12	FG				
Noel 1-yard run	4	4	66	1:41	TD				
Burden 37-yard pass from Cook	4	8	66	3:45	TD				



# **Running Plays (12+ Yards)**

		Railli	ing i lays	1 - 2	. · raras	·/
	Yds	Rusher	Opponent	Qtr	Play Result	<b>Drive Result</b>
1.	23	Sellers	Old Dominion	1	First Down	FG
2.	12	McDowell	Old Dominion	2	First Down	Punt
3.	16	J. Brown	Old Dominion	2	First Down	FG
4.	12	R. Sanders	Old Dominion	3	First Down	FG
5.	21	R. Sanders	Old Dominion	3	First Down	Missed FG
6.	18	Ashford	Kentucky	2	First Down	FG
7.	21	R. Sanders	Kentucky	3	First Down	TD
8.	26	R. Sanders	LSU	1	First Down	TD
9.	13	Sellers	LSU	2	Third Down	Fumble
10.	75	Sellers	LSU	2	TD	TD
11.	66	R. Sanders	LSU	4	TD	TD
12.	15	Ashford	LSU	4	First Down	Missed FG
13.	38	Ashford	Akron	1	First Down	TD
14.	15	Ashford	Akron	1	First Down	TD
15.	12	Ashford	Akron	1	First Down	TD
16.	15	Ashford	Akron	1	First Down	TD
17.	12	Ashford	Akron	3	First Down	TD
18.	36	Ashford	Akron	4	TD	TD
19.	23	Howell	Akron	4	TD	TD
20.	30	Sellers	Ole Miss	2	First Down	FG
21.	12	R. Sanders	Ole Miss	3	First Down	Punt
22.	16	Sellers	Ole Miss	3	First Down	INT
23.	15	Sellers	Ole Miss	4	First Down	INT
24.	14	Sellers	Alabama	3	First Down	FG
25.	23	R. Sanders	Alabama	4	First Down	Missed FG
26.	25	Sellers	Oklahoma	1	First Down	TD
27.	13	McDowell	Oklahoma	4	First Down	Punt
28.	23	Sellers	Texas A&M	1	TD	TD
29.	12	Sellers	Texas A&M	1	First Down	Punt
30.	28	Sanders	Texas A&M	2	First Down	FG
31.	15	Sellers	Texas A&M	2	First Down	FG
32.	27	Adaway	Texas A&M	2	First Down	Downs
33.	52	R. Sanders	Texas A&M	3	TD	TD
34.	33	R. Sanders	Vanderbilt	3	TD	TD
35.	39	R. Sanders	Vanderbilt	3	First Down	TD
36.	12	R. Sanders	Vanderbilt	4	First Down	TD
37.	14	R. Sanders	Missouri	3	First Down	Downs

# **Kick Returns (30+ yards)**

No. Yds Returner Opponent Qtr Drive Result

# Punt Returns (20+ yards)

No.	Yds	Returner	Opponent	Qtr	<b>Drive Result</b>
1.	28	Kilgore	Akron	3	Punt

# Passing Plays (18+ Yards)

No	Yds	Connection	Opponent	Qtr	Play Result	Drive Result
1.	18	Sellers-Jacobs	Old Dominion	-	First Down	FG
2.	41	Sellers-Jacobs	Old Dominion		First Down	Missed FG
3.	21	Sellers-J. Brown	Kentucky	1	First Down	TD
4.	24	Sellers-Bennett Jr.	Kentucky	1	TD	TD
5.	32	Sellers-Bennett Jr.	Kentucky	3	First Down	TD
6.	36	Sellers-M. Smith	Kentucky	4	First Down	Punt
7.	39	Sellers-J. Brown	LSU	2	First Down	Fumble
8.	31	Ashford-Jacobs	LSU	4	First Down	Missed FG
9.	30	Ashford-Bennett Jr.		1	TD	TD
10.	35	Ashford-Larvadain	Akron	2	First Down	TD
11.	44	Ashford-Larvadain	Akron	3	First Down	TD
12.	28	Ashford-Bennett Jr.		3	First Down	TD
13.	27	Ashford-Campbell	Akron	4	First Down	TD
14.	36	Sellers-Bennett Jr.	Alabama	2	TD	TD
15.	22	Sellers-Bennett Jr.	Alabama	3	First Down	FG
16.	31	Sellers-Harbor	Alabama	4	TD	TD
17.	20	Sellers-Jacobs	Oklahoma	2	First Down	TD
18.	33	Sellers-Simon	Oklahoma	2	TD	TD
19.	27	Sellers-Adaway	Oklahoma	2	First Down	Downs
20.	25	Sellers-M. Smith	Oklahoma	3	First Down	Punt
21.	20	Sellers-Sanders	Texas A&M	1	First Down	TD
22.	40	Sellers-Simon	Texas A&M	4	First Down	Punt
23.	36	Sellers-Sanders	Texas A&M	4	First Down	Punt
24.	20	Sellers-Simon	Texas A&M	4	First Down	TD
25.	57	Sellers-Simon	Texas A&M	4	TD	TD
26.	23	Sellers-Harbor	Vanderbilt	2	First Down	TD
27.	51	Sellers-J. Brown	Vanderbilt	3	First Down	TD
28.	43	Sellers-R. Sanders	Vanderbilt	4	TD	TD
29.	20	Sellers-Larvadain	Vanderbilt	4	First Down	Half
30.	30	Sellers-Simon	Missouri	1	First Down	TD
31.	36	Sellers-Harbor	Missouri	1	TD	TD
32.	43	Sellers-Harbor	Missouri	2	First Down	TD
33.	29	Sellers-Simon	Missouri	2	First Down	TD
34.	38	Sellers-Brown	Missouri	2	TD	TD
35.	47	Sellers-Campbell	Missouri	4	First Down	TD
36.	39	Sellers-Campbell	Missouri	4	First Down	TD

# INT/Fumble Returns (20+ yards)

No.	Yds	Returner	Opponent	Qtr	Play	<b>Drive Result</b>
1.	24	Emmanwori	Kentucky	4	INT	TD
2.	20	Emmanwori	LSU	4	INT	Punt
3.	31	J. Kilgore	Alabama	2	INT	FG
4.	36	Hemingway	Oklahoma	1	Fumble	TD
5.	65	Emmanwori	Oklahoma	1	INT	TD

# **Special Teams/Defensive Scores**

No.	Yds	Player	Opponent	Qtr	Play
1.	24	Emmanwori	Kentucky	4	INT Return
2.	36	Hemingway	Oklahoma	1	Fumble Return
3.	65	Emmanwori	Oklahoma	1	INT Return

# 2024 Drive Chart Summary

South Carolina											
Орр.	Drives	TD	FG	MissFG	Punt	Downs	Fum	INT	SAF	Half	3-Out
ODU	15	2	3	1	6	0	1	0	0	2	4
KENT	12	3	1	0	5	0	0	1	0	2	4
LSU	14	4	2	1	3	1	2	1	0	0	4
AKRON	I 13	7	0	0	4	0	1	0	0	1	4
MISS	13	0	1	1	4	3	1	1	0	2	4
BAMA	12	3	1	1	3	0	3	1	0	0	3
OKLA	14	2	2	0	8	1	0	0	0	1	4
TAMU	14	5	3	0	4	1	1	0	0	0	0
VANDY	10	4	0	1	2	0	1	0	0	2	2
MIZZO	U 11	5	0	0	1	3	0	1	0	1	2
WOFF											
<u>CLEM</u>											
TOT	128	35	13	5	40	9	10	5	0	11	31

Oppon						_	_				
Opp.	Drives	ΙD	FG	MisseG	Punt	Downs	Fum	INI	SAF	Half	3-Out
ODU	14	2	2	0	6	0	2	2	0	0	6
KENT	12	0	2	0	6	2	0	2	0	0	5
LSU	13	5	1	0	4	1	1	1	0	0	3
AKRON	13	1	0	0	10	0	0	1	0	1	6
MISS	12	3	2	0	4	2	1	0	0	0	4
BAMA	10	4	0	0	3	0	0	2	1	0	2
OKLA	15	1	1	0	5	4	2	2	0	0	6
TAMU	15	2	2	0	5	2	1	1	0	2	6
VANDY	9	1	0	0	5	2	1	0	0	0	2
MIZZOL	J 11	3	3	1	2	0	0	1	0	1	3
WOFF											
CLEM											
TOT	124	22	13	1	50	13	8	12	1	4	43

SOUTH CAROLINA 24



# **Carolina Team Game Highs**

Rushes	56	vs Old Dominion (Aug 31, 202
Yards Rushing	286	vs Texas A&M (Nov 02, 2024)
Yards Per Rush	6.7	vs Texas A&M (Nov 02, 2024)
TD Rushes	4	vs LSU (Sep 14, 2024)
		vs Akron (Sep 21, 2024)
Pass attempts	33	vs Ole Miss (Oct 05, 2024)
Pass completions	24	at Alabama (Oct 12, 2024)
Yards Passing	353	vs Missouri (Nov 16, 2024)
Yards Per Pass	11.9	at Vanderbilt (Nov 09, 2024)
TD Passes	5	vs Missouri (Nov 16, 2024)
Total Plays	80	vs Akron (Sep 21, 2024)
Total Offense	549	vs Akron (Sep 21, 2024)
Yards Per Play	7.6	vs Texas A&M (Nov 02, 2024)
Points	50	vs Akron (Sep 21, 2024)
Sacks By	9	at Oklahoma (Oct 19, 2024)
First Downs	27	vs Akron (Sep 21, 2024)
Penalties	13	vs LSU (Sep 14, 2024)
Penalty Yards	123	vs LSU (Sep 14, 2024)
Turnovers	4	at Alabama (Oct 12, 2024)
Interceptions By	2	4 teams tied
Punts	8	at Oklahoma (Oct 19, 2024)
Punting Avg	53.3	vs Akron (Sep 21, 2024)
Long Punt	75	vs Akron (Sep 21, 2024)
Punts inside 20	4	at Oklahoma (Oct 19, 2024)
Long Punt Return	28	vs Akron (Sep 21, 2024)

# **Carolina Individual Game Highs**

Caroni	ia i	nuividuai daine mgns
Rushes	24	Raheim Sanders, vs Old Dominion (Aug 31, 2024)
Yards Rushing	144	Raheim Sanders, vs Texas A&M (Nov 02, 2024)
TD Rushes	2	5 players tied
Long Rush	75	LaNorris Sellers, vs LSU (Sep 14, 2024)
Pass attempts	32	LaNorris Sellers, vs Ole Miss (Oct 05, 2024)
Pass completions	23	LaNorris Sellers, at Alabama (Oct 12, 2024)
Yards Passing	353	LaNorris Sellers, vs Missouri (Nov 16, 2024)
TD Passes	5	LaNorris Sellers, vs Missouri (Nov 16, 2024)
Long Pass	57	LaNorris Sellers, vs Texas A&M (Nov 02, 2024)
Receptions	5	5 players tied
Yards Receiving	79	Gage Larvadain, vs Akron (Sep 21, 2024)
TD Receptions	1	5 players tied
Long Reception	44	Gage Larvadain, vs Akron (Sep 21, 2024)
Field Goals	3	Alex Herrera, vs Old Dominion (Aug 31, 2024)
		Alex Herrera, vs Texas A&M (Nov 02, 2024)
Long Field Goal	46	Alex Herrera, vs Old Dominion (Aug 31, 2024)
Punts	8	Kai Kroeger, at Oklahoma (Oct 19, 2024)
Punting Avg	53.3	Kai Kroeger, vs Akron (Sep 21, 2024)
Long Punt	75	Kai Kroeger, vs Akron (Sep 21, 2024)
Punts inside 20	2	Kai Kroeger, vs Kentucky (Sep 07, 2024)
		Kai Kroeger, vs Akron (Sep 21, 2024)
Long Punt Return	28	Jalon Kilgore, vs Akron (Sep 21, 2024)
Long Kickoff Return	28	Juju McDowell, vs Texas A&M (Nov 02, 2024)
Tackles	11	Nick Emmanwori, at Oklahoma (Oct 19, 2024)
		Demetrius Knight, at Oklahoma (Oct 19, 2024)
		Bam Martin-Scott, at Oklahoma (Oct 19, 2024)
		Demetrius Knight, vs Texas A&M (Nov 02, 2024)
		Nick Emmanwori, vs Missouri (Nov 16, 2024)
Sacks	2.5	Kyle Kennard, vs Old Dominion (Aug 31, 2024)
Tackles For Loss	3.5	Kyle Kennard, vs Old Dominion (Aug 31, 2024)
Interceptions	2	Nick Emmanwori, at Oklahoma (Oct 19, 2024)

# **Opponent Team Game Highs**

		<u> </u>
Rushes	46	at Kentucky (Sep 07, 2024)
Yards Rushing	144	vs Texas A&M (Nov 02, 2024)
Rushes	46	at Kentucky (Sep 07, 2024)
Yards Rushing	144	vs Texas A&M (Nov 02, 2024)
· ·		vs Missouri (Nov 16, 2024)
Yards Per Rush	4.1	vs LSU (Sep 14, 2024)
TD Rushes	3	3 teams tied
		at Alabama (Oct 12, 2024)
Pass attempts	42	at Oklahoma (Oct 19, 2024)
Pass completions	24	vs LSU (Sep 14, 2024)
Yards Passing	285	vs LSU (Sep 14, 2024)
		vs Ole Miss (Oct 05, 2024)
Yards Per Pass	10.6	vs Ole Miss (Oct 05, 2024)
TD Passes	2	vs LSU (Sep 14, 2024)
Total Plays	83	at Oklahoma (Oct 19, 2024)
Total Offense	425	vs Ole Miss (Oct 05, 2024)
Yards Per Play	6.3	vs Ole Miss (Oct 05, 2024)
Points	36	vs LSU (Sep 14, 2024)
Sacks By	6	vs Ole Miss (Oct 05, 2024)
		at Oklahoma (Oct 19, 2024)
First Downs	26	vs LSU (Sep 14, 2024)
Penalties	11	at Kentucky (Sep 07, 2024)
Penalty Yards	75	vs LSU (Sep 14, 2024)
Turnovers	4	vs Old Dominion (Aug 31, 2024)
		at Oklahoma (Oct 19, 2024)
Interceptions By	1	5 teams tied
Punts	10	vs Akron (Sep 21, 2024)
Punting Avg	49.6	at Vanderbilt (Nov 09, 2024)
Long Punt	61	vs Akron (Sep 21, 2024)
		at Vanderbilt (Nov 09, 2024)
Punts inside 20	3	vs Akron (Sep 21, 2024)
		at Alabama (Oct 12, 2024)
Long Punt Return	13	at Kentucky (Sep 07, 2024)

# **Opponent Individual Game Highs**

Oppo	••••	marriadar same mgm
Rushes	27	Nate Noel, vs Missouri (Nov 16, 2024)
Yards Rushing	150	Nate Noel, vs Missouri (Nov 16, 2024)
TD Rushes	2	3 players tied
Long Rush	56	Amari Daniels, vs Texas A&M (Nov 02, 2024)
Pass attempts	40	Garrett Nussmeier, vs LSU (Sep 14, 2024)
Pass completions	24	Garrett Nussmeier, vs LSU (Sep 14, 2024)
Yards Passing	285	Jaxson Dart, vs Ole Miss (Oct 05, 2024)
		Garrett Nussmeier, vs LSU (Sep 14, 2024)
TD Passes	2	Garrett Nussmeier, vs LSU (Sep 14, 2024)
Long Pass	72	Grant Wilson, vs Old Dominion (Aug 31, 2024)
Receptions	8	Isiah Paige, vs Old Dominion (Aug 31, 2024)
		Luther Burden, vs Missouri (Nov 16, 2024)
Yards Receiving	115	Isiah Paige, vs Old Dominion (Aug 31, 2024)
TD Receptions	1	7 players tied
Long Reception	72	Isiah Paige, vs Old Dominion (Aug 31, 2024)
Field Goals	3	Blake Craig, vs Missouri (Nov 16, 2024)
Long Field Goal	55	Randy Bond, vs Texas A&M (Nov 02, 2024)
Punts	10	Avery Book, vs Akron (Sep 21, 2024)
Punting Avg	49.6	Jesse Mirco, at Vanderbilt (Nov 09, 2024)
Long Punt	61	Avery Book, vs Akron (Sep 21, 2024)
		Jesse Mirco, at Vanderbilt (Nov 09, 2024)
Punts inside 20	3	Avery Book, vs Akron (Sep 21, 2024)
		James Burnip, at Alabama (Oct 12, 2024)
Long Punt Return	13	Ja'Mori Maclin, at Kentucky (Sep 07, 2024)
Long Kickoff Return	30	Marquis Johnson, vs Missouri (Nov 16, 2024)
Tackles	16	Danny Stutsman, at Oklahoma (Oct 19, 2024)
Sacks	3.0	Bradyn Swinson, vs LSU (Sep 14, 2024)
Tackles For Loss	3.0	Zion Childress, at Kentucky (Sep 07, 2024)
		Bradyn Swinson, vs LSU (Sep 14, 2024)
		Walter Nolen, vs Ole Miss (Oct 05, 2024)
Interceptions	1	5 players tied

# The Last Time South Carolina...

#### SHUT OUT AN OPPONENT:

46-0, vs Eastern Illinois (9/4/21)

#### WAS SHUT OUT:

30-0, vs. Clemson (11/27/21)

#### SCORED ON A SAFETY:

vs. Alabama (10/12/24)

#### ALLOWED A SAFETY:

at Clemson (11/26/22)

#### **FORCED 4+ TURNOVERS:**

4, at Oklahoma (10/19/24)

#### FORCED 5+ TURNOVERS:

5, vs. Michigan (1/1/18)

#### **FORCED 6+ TURNOVERS:**

6, vs. Clemson (11/30/13)

#### RETURNED A KICKOFF FOR A TD:

Xavier Legette, 100 yards vs. Texas A&M (10/22/22)

#### ALLOWED KICK RET. FOR A TD:

Trey Palmer, 93 yards vs. LSU (10/24/20)

#### ALLOWED 2 KICK RET. FOR TDs:

Darrius Sims at Vanderbilt, 91 and 100 yards (9/20/14)

#### RETURNED A PUNT FOR A TD:

Ace Sanders, 63 yards vs. Michigan (1/1/13)

#### ALLOWED A PUNT RET. FOR A TD:

Ainias Smith, 95 yards at Texas A&M (10/23/21)

#### RETURNED AN INT FOR A TD:

Nick Emmanwori, 65 yards vs. Oklahoma (10/19/24)

#### ALLOWED AN INT FOR A TD:

Kamal Hadden, Tennessee, 28 yards (9/39/23)

#### RETURNED A FUMBLE FOR A TD:

Tonka Hemingway, Oklahoma, 36 yards (10/19/24)

#### ALLOWED FUMBLE RET. FOR A TD:

Khalil Barnes, Clemson, 42 yards (11/25/23)

#### HAD A DEFENSIVE PLAYER SCORE TWO **TOUCHDOWNS IN A GAME:**

Melvin Ingram at Georgia, 68-yard fake punt & 5-yard fumble recovery (9/10/11)

#### SCORED THREE DEFENSIVE **TOUCHDOWNS IN A GAME:**

vs. Arkansas (10/7/17)

#### HAD A PLAYER RUSH, PASS AND RECEIVE A TD IN A GAME:

Pharoh Cooper, vs. Tennessee (11/1/14)

#### HAD A FAKE PUNT FOR A TD:

Kai Kroeger to Dakereon Joyner, 48 yards, at Florida (11/12/22)

#### HAD A PLAYER PASS FOR 350+ YDS:

353, LaNorris Sellers vs. Missouri (11/16/24)

#### HAD A PLAYER PASS FOR 350+ YDS:

353, LaNorris Sellers vs. Missouri (11/16/24)

#### HAD A PLAYER PASS FOR 400+ YDS:

438, Spencer Rattler vs. Tennessee (11/19/22)

#### HAD A PLAYER PASS FOR 450+ YDS:

510, Jake Bentley, at Clemson (11/24/18)

#### HAD A PLAYER PASS FOR 500+ YDS:

510, Jake Bentley, at Clemson (11/24/18)

#### HAD A PLAYER COMP. 30+ PASSES:

30, Spencer Rattler vs. North Carolina (9/2/23)

#### HAD A PLAYER ATT. 40+ PASSES:

40, Spencer Rattler vs. Missouri (10/21/23)

HAD A PLAYER ATT. 50+ PASSES: 57, Ryan Hilinski, vs. Appalachian State (11/9/19)

#### HAD A PLAYER RUSH FOR 150+ YDS:

169, MarShawn Lloyd vs. Charlotte (9/24/22)

#### HAD A PLAYER RUSH FOR 200+ YDS:

210, Kevin Harris vs. Kentucky (12/5/20)

#### HAD A PLAYER RUSH FOR 250+ YDS:

278. Brandon Bennett.

# vs. East Tennessee State (10/5/91)

HAD TWO PLAYERS RUSH FOR 100+

Raheim Sanders (144) and LaNorris Sellers (106) vs. Texas A&M (11/2/24)

#### HAD A PLAYER WITH 150+ YARDS RECEIVING:

217, Xavier Legette vs. Jacksonville State (11/4/23)

# HAD A PLAYER WITH 200+ YARDS

217, Xavier Legette vs. Jacksonville State (11/4/23)

#### HAD TWO PLAYERS WITH 100 YARDS RECEIVING:

Deebo Samuel (210) and Shi Smith (109) at Clemson (11/24/18)

#### HAD TWO PLAYERS WITH 10+ RECEPTIONS:

Bruce Ellington (10) and Mike Davis (10), at Missouri (10/26/13)

#### HAD A PLAYER WITH 500+ YARDS TOTAL OFFENSE:

512, Steve Taneyhill vs. Mississippi State (10/14/95)

#### HAD A PLAYER RUSH AND PASS FOR 100 YARDS FACH:

LaNorris Sellers vs. Texas A&M, 106 rush, 244 pass (11/2/24)

#### HAD A PLAYER SCORE 4+ TDs:

5, Kevin Harris, at Ole Miss (11/14/20)

#### HAD A PLAYER PASS FOR 4 TDs:

5, LaNorris Sellers, vs. Missouri (11/16/24)

#### HAD A PLAYER PASS FOR 5 TDs:

5, LaNorris Sellers, vs. Missouri (11/16/24)

#### HAD A PLAYER RUSH FOR 3 TDs:

3. MarShawn Lloyd, vs Charlotte (9/24/22)

#### HAD A PLAYER CATCH 3+ TDs:

3, Deebo Samuel at Clemson (11/24/18)

#### HAD A PLAYER CATCH 4+ TDs:

5, Sidney Rice vs. Fla. Atlantic (9/23/06)

#### HAD A PLAYER CATCH 5+ TDs:

5, Sidney Rice vs. Fla. Atlantic (9/23/06)

### HAD A PLAYER ACCOUNT FOR 4+ TDs:

5, 243, Kevin Harris, at Ole Miss (11/14/20)

#### HAD A PLAYER KICK 4 FGs:

4, Mitch Jeter vs. Missouri (10/21/23)

#### HAD A PLAYER KICK 5+ FGs:

5, Spencer Lanning at Georgia (9/12/09)

#### HAD A PLAYER WITH 2 INTs:

2, Nick Emmanwori at Oklahoma (10/19/24)

#### HAD A PLAYER WITH 3 INTs:

3, Israel Mukuamu at Georgia (10/12/19)

#### **BLOCKED A FIELD GOAL ATT.:**

Alex Huntley vs Texas A&M (10/29/23)

#### RETURNED A BLOCKED FIELD GOAL ATTEMPT FOR A TD:

Captain Munnerlyn at Kentucky, 81 yards, (10/11/08)

#### BLOCKED A PAT:

Deandre Jules vs. Old Dominion (8/31/24)

#### RETURNED AN EXTRA POINT FOR A **DEFENSIVE PAT:**

Victor Hampton at Florida (10/20/12)

#### BLOCKED A PUNT:

Maurice Brown vs LSU (9/14/24)

#### **BLOCKED TWO PUNTS IN A GAME:**

Debo Williams vs. E. Illinois (9/4/21)

#### RETURNED A BLOCKED PUNT FOR A

TD: Keenan Nelson vs Vanderbilt (11/11/23)

#### **BLOCKED A PUNT AND FIELD GOAL IN** THE SAME GAME:

at Texas A&M (10/28/23)

#### HAD A PUNT BLOCKED:

vs. Old Dominion (8/31/24)

#### HAD A FIELD GOAL BLOCKED:

vs. Michigan (1/1/13)

#### HAD A PAT BLOCKED:

vs. Texas A&M (10/22/22)

#### ALLOWED PAT TO BE RETURNED FOR 2 POINTS:

Denzil Ware, vs. Kentucky (9/12/15)

#### MISSED A PAT:

vs. Vanderbilt (11/11/23)

# **FAILED A PAT ATTEMPT:**

vs LSU (9/14/24)

26

### MADE A 2-PT CONVERSION:

Brown rush, vs Oklahoma (10/19/24)

MADE A PAIR OF 2-PT CONVERSIONS:

vs. Georgia State (9/3/22)

#### ATTEMPTED A 2-PT CONVERSION:

vs. Missouri (11/16/24)

### RECOVERED OWN ONSIDE KICK:

vs. Alabama (10/12/23)

#### HAD LESS THAN 50 YDS RUSHING:

33, vs. Texas A&M (10/28/23)

#### HAD 300+ YARDS RUSHING:

301, vs. North Carolina (12/30/21)

#### HAD 600+ TOTAL NET YARDS:

606, vs Tennessee (11/19/22)

#### HAD A 50+ YARD RUN:

52, Raheim Sanders vs. Texas A&M (11/2/24)

#### HAD A 50+ YARD RECEPTION:

51, LaNorris Sellers to Jared Brown, vs Vanderbilt (11/9/24)

# The Last an Opponent Had...

#### TFAM...

#### LESS THAN 50 YARDS RUSHING:

37. vs. Akron (9/21/24)

300+ YARDS RUSHING:

374, at Florida (11/12/22) LESS THAN 100 YARDS PASSING:

44, at Kentucky (9/7/24)

400+ YARDS PASSING:

#### 423, vs. Florida (10/14/23) LESS THAN 200 TOTAL NET YARDS:

154, vs. Akron (9/21/24) 500+ TOTAL NET YARDS:

519, vs. Mississippi State (9/23/23)

600+ TOTAL NET YARDS: 708, at Ole Miss (11/14/20)

#### INDIVIDUAL...

#### 350+ YARDS PASSING:

423, Graham Mertz, Florida (10/14/23)

400+ YARDS PASSING:

423, Graham Mertz, Florida (10/14/23)

### 150+ YARDS RUSHING:

150, Nate Noel, Missouri (11/16/24)

#### 200+ YARDS RUSHING:

209. Tyler Badie, at Missouri (11/13/21) 250+ YARDS RUSHING:

#### 321, Darren McFadden, Ark. (11/3/07)

300+ YARDS RUSHING: 321, Darren McFadden, Ark. (11/3/07)

#### 200+ YARDS RECEIVING:

256, Lideatrick Griffin, Miss. State (9/23/23) 50+ YARD RUN:

#### 85, Trevor Etienne, Florida (11/12/22) 50+ YARD RECEPTION:

54. Jackson Arnold to Brenen

#### Thompson, Oklahoma (10/19/24) MADE 4+ FIELD GOALS:

4 Trey Smack Florida (10/14/23) **RUSHED FOR 4+ TOUCHDOWNS:** 

#### 4, Chad Jasmin, Clemson (11/21/03)

PASSED FOR 4+ TOUCHDOWNS: 4, Matt Corral, Ole Miss (11/14/20)

#### TWO PLAYERS WITH...

100+ YARDS RUSHING:

at Florida, Montrell Johnson (161) and

#### Trevor Etienne (100), (11/12/22) 100+ YARDS RECEIVING:

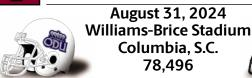
Ole Miss, Elijah Moore (225) &

Braylon Sanders (141), (11/14/20)



GM 1

# South Carolina 23 Old Dominion 19





**COLUMBIA, S.C. (AP)** — South Carolina recovered two fumbles inside the 10 leading to its only two touchdowns and the Gamecocks used the Old Dominion miscues to beat the Monarchs 23-19 on Saturday night.

South Carolina freshman quarterback LaNorris Sellers ran for a 3-yard touchdown with 6:11 to go to finally push the Gamecocks (1-0) past the Monarchs (0-1), picked to finish sixth in the seven-team Sun Belt Conference East Division.

Sellers did not have a stellar debut. He completed just 10 of 23 passes for 114 yards and carried the ball 22 times for 68 yards.

"The biggest thing is just let's not beat ourselves and I thought we had too much of that tonight," South Carolina coach Shane Beamer said, ticking off poor perimeter blocking, dropped passes, costly penalties and players not being in the right places.

Old Dominion quarterback Grant Wilson struggled too. He had both fumbles deep in his own territory, threw a second quarter interception in the end zone and ended the Monarchs last chance with another interception with 1:29 left in the game.

"I didn't have the ball secured like I should have," Grant said about his last fumble that led to South Carolina's winning touchdown. "I'm going to work extremely hard so it doesn't happen again."

Beamer called South Carolina's play unacceptable, starting with his coaching, but said he will never keep his team from celebrating a win.

#### **SOUTH CAROLINA DEBUTS**

The Gamecocks had a couple of highly anticipated debuts on offense. One went well and the other is a work in progress.

Raheim Sanders, the all-SEC running back at Arkansas, ran 24 times for 88 yards and a touchdown in his first game.

The Gamecocks didn't appear to open the playbook much for Sellers, a raw talent who won a state title in high school two years ago, He overthrew several passes and took four sacks. Sellers ran the ball 22 times, and they weren't all designed or wanted.

"It's not as easy as you might think it is," Sellers said. "I need to get better. I'd say just being more patient and being myself."

Old Dominion coach Ricky Rhane said he was impressed with the beating Norris took and his ability to not make bad decisions. Beamer said his receivers have to help the freshman.

"We don't want him to run 22 times a game like we did tonight. We got to continue to be better around him. We got to be able to throw the ball," Beamer said.

Old Dominion	7	0	9	3	19
South Carolina	10	3	3	7	23

			SCORING SUMMART	
1st	13:22	SC	R. Sanders 1-yard run (Herrrera kick) (3-3-0:50)	7-0
1st	12:51	ODU	Paige 72-yard pass from Wilson (Sanchez kick) (2-75-0:31)	7-7
1st	6:09	SC	Herrera 40-yard field goal (13-53-6:42)	10-7
2nd	4:02	SC	Herrera 46-yard field goal (5-13-2:04)	13-7
3rd	7:13	SC	Herrera 33-yard field goal (16-60-7:47)	16-7
3rd	4:57	ODU	Wilson 36-yard run (kick blocked) (9-75-2:16)	16-13
3rd	0:14	ODU	Sanchez 40-yard field goal (8-47-1:49)	16-16
4th	9:54	ODU	Sanchez 33-yard field goal (13-42-4:19)	16-19
4th	6:51	SC	Sellers 3-yard run (Herrera kick) (2-6-0:37)	23-19

TEAM STATISTICS

TEAM STATISTICS								
	ODU	sc						
First Downs	17	18						
Rushing	4	14						
Passing	12	4						
Penalty	1	0						
Net Yards Rushing	108	174						
Rushing Attempts	34	56						
Net Yards Passing	197	114						
CmpAttInt.	22-38-2	10-23-0						
Total Offense Yards	305	288						
Total Offense Plays	72	79						
Fumbles: NoLost	4-2	1-1						
Penalties: NoYards	5-33	5-33						
Punts-Yards	6-241	6-206						
Avg. Yards Per Punt	40.2	34.3						
Punt Returns: NoYards	0-0	2-10						
Kickoff Returns: NoYards	2-24	3-53						
Interceptions: NoYards	0-0	2-9						
Possession Time	24:34	35:46						
Third Down Conversions	9-18	5-18						
Fourth Down Conversions	1-1	2-2						
Red Zone Scores-Chances	1-2	4-4						
Sacks By: NoYards	4-32	5-18						
PAT Kicks	1-2	2-2						
Field Goals	2-2	3-4						

#### **INDIVIDUAL STATISTICS**

**RUSHING: ODU:** Young 16-56; Duke 7-36; Wilson 11-16. **SC**: R. Sanders 24-88; Sellers 22-68; McDowell 2-16; J. Brown 1-16; Adaway III 4-5; Team 3-(-19).

PASSING: ODU: Wilson 22-38-2-197. SC: Sellers 10-23-0-114.

**RECEIVING: ODU:** Paige 8-115; Alston 5-40; Vines 4-7; Conroy 2-22; Young 2-9; Duke 1-4. **SC**: Jacobs 2-59; Bennett Jr. 2-18; M. Smith 2-4; Simon 1-10; R. Sanders 1-10; Mangrum 1-7; Campbell 1-6.

PUNT RETURNS: ODU: None. SC: McDowell 2-10.

**KICKOFF RETURNS: ODU:** Roche 1-17; McKithen 1-7. **SC**: McDowell 3-53.

INTERCEPTION RETURNS: ODU: None. SC: Fortune 1-0; J. Kilgore 1-9.



# GM 2

# South Carolina 31 Kentucky 6



September 7, 2024 Kroger Stadium Lexington, Ky. 61.349



**LEXINGTON, KY. (AP)** — LaNorris Sellers threw two touchdown passes, Nick Emmanwori returned one of South Carolina's two interceptions for another score and the Gamecocks held Kentucky to just 183 yards for a 31-6 victory to open Southeastern Conference play on Saturday.

Raheim Sanders rushed for a 6-yard touchdown late in the third quarter to help break the game open for South Carolina (2-0) in the SEC's lone head-to-head matchup. For one week, the Gamecocks sit atop the expanded 16-team league and can thank their opportunistic defense for helping make it possible in the nationally televised game.

"The way we practiced this week, I felt like a lot of guys did pretty good and the pass rush, one-on-ones and a lot of that stuff you see translates to the game really well," defensive tackle T.J. Sanders said. "It's nothing special. It's just about preparing for that moment."

Emmanwori's 24-yard pick-6 to start the fourth quarter effectively sealed their third consecutive win over the Wildcats (1-1). Jalon Kilgore followed with an interception of backup Gavin Wimsatt, giving the Gamecocks four through two games.

Alex Raynor kicked field goals of 32 and 39 just before halftime for Kentucky. A week after jumping on Southern Miss quickly for a lightning-shortened 31-0 rout, the Wildcats showed none of that intensity and failed to score a touchdown for the first time since being shut out 21-0 by lowa in the 2022 Music City Bowl.

"We've been beaten pretty badly by some really good football teams, but I felt like our team always fought back," coach Mark Stoops said. "Today, it didn't look like we were a very well-coached team and it didn't look like a team that, that really, wanted to respond."

South Carolina also rang up five sacks, capping a defensive performance that held Kentucky to just 44 yards passing. The overall yardage allowed was the Gamecocks' lowest since holding Eastern Illinois to 109 in 2021.

"What a team win for our football program," Gamecocks coach Shane Beamer said. "The offense, defense, special teams. You talk about gritty. You talk about tough. You talk about competitive. We showed it all today."

South Carolina led throughout thanks to Sellers, who threw TD passes of 24 yards to wide-open Mazeo Bennett Jr. in the first quarter and 16 to Joshua Simon in the third to make 17-6. Sellers completed 11 of 15 for 159 yards with an interception to lead an offense that gained just 252 yards but did what it had to.

#### **KEY TAKEAWAYS**

South Carolina continued its fierce defensive play with a backfield presence that harassed Brock Vandagriff early and often and blew up other plays before they could develop. That helped Sellers' early touchdown stand long enough for the Gamecocks to add another TD coming out of the break.

Kentucky struggled in most every phase and has a lot to correct before facing Georgia. Even before losing left guard Jager Burton and right tackle Gerald Mincey to injuries, the offensive line struggled to protect Vandagriff and never got the passing game going. Demie Sumo-Karngbaye rushed 17 times for 70 of the Wildcats' 139 yards, but the Wildcats couldn't reach the end zone. The Wildcats were 3 of 14 on third down and failed on both fourth-down chances.

South Carolina	7	3	14	7	31
Kentucky	0	6	0	0	6

SCORING SUMMARY

1st	7:39 SC	Bennett 24-yard pass from Sellers (Herrera kick) (4-61-1:21)	7-0
2nd	8:06 SC	Herrera 29-yard field goal (6-20-3:05)	10-0
2nd	1:55 UK	Raynor 32-yard field goal (12-57-6:03)	10-3
2nd	0:19 UK	Raynor 39-yard field goal (4-7-1:20)	10-6
3rd	6:49 SC	Simon 16-yard pass from Sellers (Herrera kick) (7-58-3:53)	17-6
3rd	0:28 SC	R. Sanders 6-yard run (Herrera kick) (9-43-4:05)	24-6
4th	14:49 SC	Emmanwori 24-vard interception return (Herrera kick)	31-6

TEAM STATISTICS					
	sc	UK			
First Downs	13	13			
Rushing	4	11			
<u>Passing</u>	6	2			
Penalty	3	0			
Net Yards Rushing	79	139			
Rushing Attempts	35	46			
Net Yards Passing	173	44			
CmpAttInt.	11-15-1	6-17-2			
Total Offense Yards	252	183			
Total Offense Plays	50	63			
Fumbles: NoLost	4-0	4-0			
Penalties: NoYards	8-70	11-63			
<u>Punts-Yards</u>	5-258	6-260			
Avg. Yards Per Punt	51.6	43.3			
Punt Returns: NoYards	2-4	3-20			
Kickoff Returns: NoYards	1-17	6-107			
Interceptions: NoYards	2-38	1-16			
Possession Time	27:39	32:21			
Third Down Conversions	3-10	3-14			
Fourth Down Conversions	0-0	0-2			
Red Zone Scores-Chances	3-4	2-2			
Sacks By: NoYards	5-41	4-29			
PAT Kicks	4-4	0-0			
Field Goals	1-1	2-2			

#### **INDIVIDUAL STATISTICS**

**RUSHING: SC:** R. Sanders 13-54; Ashford 6-26: J. Brown 1-11; McDowell 3-3; Adaway III 1-(-1); Team 3-(-3); Sellers 8-(-11). **UK**: Sumo-Kamgbaye 17-70; Patterson 10-45; Wimsatt 6-44; Maclin 1-12; Brown-Stephens 1-8; Brown 2-(-11); Vandagriff 9-(-29).

**PASSING: SC**: Sellers 10-14-1-166; Ashford 1-1-0-7. **UK**: Vandagriff 3-10-1-30; Wimsatt 3-7-1-14.

**RECEIVING: SC:** J. Brown 4-50; Bennett Jr. 3-63; M. Smith 3-44; Simon 1-16. **UK**: Key 2-36; Farrier II 2-3; Suno-Kamgbaye 1-3; Maclin 1-2.

PUNT RETURNS: SC: McDowell 2-4. UK: Maclin 3-20.

**KICKOFF RETURNS: SC:** McDowell 1-17. **UK**: Brown 4-74; Sumo-Kamgbaye 2-33.

**INTERCEPTION RETURNS: SC:** Emmanwori 1-24; J. Kilgore 1-14. **UK**: Bryant 1-16.

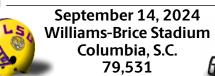
28





# #16/17 LSU 36

### **South Carolina 33**





**COLUMBIA, S.C.** — LSU's Josh Williams scored on a 2-yard run with 1:12 left and No.16 LSU rallied to beat South Carolina 36-33 to open Southeastern Conference play on Saturday in Columbia.

Taking advantage of an uncharacteristic start from the ranked Tigers, South Carolina set the standard early, scoring the game's first 17 points behind rushing touchdowns from quarterback LaNorris Sellers and running back Raheim Sanders.

In the second quarter, Quarterback Garrett Nussmeier and his Tiger offense strung together two consecutive drives to make the score a more competitive 17-10.

Before the half was over, Sellers punched in his second rushing touchdown of the day in a 75-yard burst that was the longest by a quarterback in South Carolina history.

The Tigers grabbed six more points before heading into the locker room trailing 24-16.

South Carolina's half ended with Sellers, who ran for 88 yards and threw for 113, coming out of the final drive with an ankle injury. He would return for one three-and-out series in the third quarter before spending the rest of the game on the sidelines.

South Carolina returned to the second half with backup quarterback Robby Ashford in its opening drive and going three and out setting up good field position for the Tigers. LSU capped the following drive with Caden Durham's second score of the game.

LSU found its first lead of the game less than a minute into the fourth quarter on a 2-yard touchdown from Mason Taylor.

Quickly after, Sanders, the Arkansas transfer, had a 66-yard touchdown that put the Gamecocks back on top. Sanders completed the day with 143 yards and two scores.

Nussmeier threw an interception on fourth down on the goal line that looked like it might end his team's chances. But, the Tigers got a final chance with less than four minutes left. Nussmeier found Kyren Lacy for a 29-yard catch that took it to the South Carolina 4. Two plays later, Williams sped in for the touchdown.

South Carolina had one final chance to tie things, driving to the LSU 31 with :05 to play. Kicker Alex Herrera, however, missed his long field goal attempt and LSU players ran to the sideline to celebrate.

Head coach Shane Beamer, unable to pull off a ranked win to mark themselves as SEC contenders, said the third quarter had a big effect on the defense as the team tried to close out the game with a win.

We led going into the fourth quarter, we led at halftime, and we scored first," said Beamer. "We just couldn't finish. That third quarter was big. Field position-wise and taking momentum back a little bit there."

#### THE TAKEAWAY

LSU: It was an inconsistent performance by the Tigers, but it was a much needed victory after the grumbling from losing to Southern Cal 27-20 in the opener two weeks ago.

South Carolina: The Gamecocks, picked 13th in the 16-team SEC, missed a golden opportunity to mark themselves as SEC contenders.

LSU	0	16	6	14	36
South Carolina	7	17	0	9	33

			SCORING SUMMART	
1st	12:14	SC	Sellers 4-yard run (Herrera kick) (7-75-2:46)	7-0
2nd	13:49	SC	Herrera 28-yard field goal (13-65-6:24)	10-0
2nd	12:19	SC	R. Sanders 10-yard run (Herrera kick) (1-10-0:07)	17-0
2nd	8:08	LSU	Durham 26-yard run (Ramos kick) (8-75-4:11)	17-7
2nd	4:28	LSU	Ramos 28-yard field goal (4-7-1:32)	17-10
2nd	4:15	SC	Sellers 75-yard run (Herrera kick) (1-75-0:13)	24-10
2nd	1:20	LSU	Lacy 12-yard pass from Nussmeier (pass failed) (6-75-2:55)	24-16
3rd	6:47	LSU	Durham 9-yard run (pass failed) (5-45-1:38)	24-22
4th	14:56	LSU	Taylor 2-yard pass from Nussmeier (Ramos kick) (10-80-5:03)	24-29
4th	13:51	SC	R. Sanders 66-yard run (pass failed) (3-75-1:03)	30-29
4th	10:34	SC	Herrera 42-yard field goal (4-0-1:23)	33-29
4th	1:12	LSU	Williams 2-yard run (Ramos kick) (8-55-2:34)	33-36

TEAM STATISTICS					
	LSU	SC			
First Downs	26	18			
Rushing	7	8			
Passing	14	7			
Penalty	5	3	_		
Net Yards Rushing	132	243			
Rushing Attempts	32	41			
Net Yards Passing	285	155			
CmpAttInt.	24-40-1	11-20-1			
Total Offense Yards	417	398	_		
Total Offense Plays	72	61			
Fumbles: NoLost	1-1	4-2			
Penalties: NoYards	9-75	13-123			
<u>Punts-Yards</u>	4-122	3-130			
Avg. Yards Per Punt	30.5	43.3	_		
Punt Returns: NoYards	2-4	2-43			
Kickoff Returns: NoYards	3-50	0-0			
Interceptions: NoYards	1-0	1-20			
Possession Time	32:57	27:03			
Third Down Conversions	6-14	3-12			
Fourth Down Conversions	0-1	0-1			
Red Zone Scores-Chances	5-7	3-3			
Sacks By: NoYards	5-42	2-24			
PAT Kicks	3-3	3-3			
Field Goals	1-1	2-3	_		

#### INDIVIDUAL STATISTICS

**RUSHING: LSU:** Durham 11-98; Jackson 7-27; Williams 10-20; Thomas 1-12; Nussmeier 3-(-25). **SC**: R. Sanders 19-143; Sellers 10-88; Ashford 11-11; Adaway III 1-1.

**PASSING: LSU:** Nussmeier 24-40-1-285. **SC**: Sellers 9-16-1-113; Ashford 2-4-0-42.

**RECEIVING: LSU:** Taylor 6-58; Anderson 5-96; Lacy 5-63; Daniels 4-53; Williams 2-15; Durham 1-1; Thomas 1-(-1). **SC**: J. Brown 3-48; Simon 3-40; Harbor 2-18; Jacobs 1-31; R. Sanders 1-11; Bennett Jr. 1-7.

**PUNT RETURNS: LSU:** Thomas 2-4. **SC**: McDowell 1-12; M. Brown 1-15; Mack III 0-16.

KICKOFF RETURNS: LSU: Thomas 3-50. SC: None.

INTERCEPTION RETURNS: LSU: Alexander 1-0. SC: Emmanwori 1-20.



# GM 4

# South Carolina 50

# Akron 7



September 21, 2024 Williams-Brice Stadium Columbia, S.C. 78,704



**COLUMBIA, S.C. (AP)** — Backup Robby Ashford, starting when LaNorris Sellers injured his right ankle in a loss to LSU last week, threw for two touchdowns and ran for a third as South Carolina topped Akron 50-7 on Saturday night.

The Gamecocks opened 3-1 for the first time since 2017 as they bounced back from squandering a 17-0 lead over No. 16 LSU last week to lose 36-33 in the final two minutes.

"Obviously, this was a tough week, coming off last week," South Carolina coach Shane Beamer said. "We certainly had a bitter disappointment last week, but our guys responded the right way."

Particularly Ashford, who started 10 games over two seasons at Auburn before transferring, making good on Beamer's vow that multiple Gamecock quarterbacks could win games if given the chance.

"Been through a lot of ups and downs in my career and it's taught me a lot," Ashford said. "None of this would have been possible without my teammates. They let me know from the jump, 'Hey, we got confidence in you."

Ashford finished with 243 yards passing, including scoring throws of 30 yards to Mazeo Bennett and 12 yards to JuJu McDowell. Ashford also ran for a game-high 133 yards with a scoring run of 36 yards.

Oscar Adaway, playing when starting tailback Raheim Sanders left the game early with an injury, had a pair of two-yard scoring runs.

Ashford was 15-of-21 passing. With many in the stadium and watching from home expecting the Gamecocks (3-1) to make their living on the ground, Ashford instead was able to unsheathe the Gamecocks' previously anonymous receiving game.

"I'm beyond proud of him. His number was called and he went out there and did what he was supposed to do," Bennett said of Ashford. Bennett, a freshman receiver, had five catches for 71 yards.

Akron (1-3) was led by 110 passing yards from Ben Finley, who threw for one TD but also had an interception. The Gamecocks' defense held the Zips to 154 yards.

"These are the games where dominant teams be dominant," South Carolina defensive end Kyle Kennard said. "If you claim to be the kind of defense we claim to be, these are the games where there's no question."

The Gamecocks also finished with zero turnovers, which was a concern over their first three games.

Akron posted its lone score just before halftime, running six plays for 70 yards and Adrian Norton finishing with a 42-yard pass for a touchdown. Ashford couldn't handle a snap on fourth-and-short on the ensuing drive to squelch an opportunity, and with the Zips getting the ball first in the second half, a 22-7 lead could have been further whittled.

But the Gamecocks forced a punt, then forced another before Adaway collected his second touchdown. Third-string QB Davis Beville threw his first South Carolina touchdown to backup tight end Connor Cox while S.C. State transfer Jawarn Howell had a 23-yard rushing TD.

#### THE TAKEAWAY

Akron: It was a game needed for the ledger. The Zips pocketed \$1.5 million from South Carolina to come to Columbia. The Mid-American Conference schedule will decide the season.

South Carolina: The Gamecocks were able to find another dimension with their offense, even with a top part of it mostly sidelined. The next two weeks of recovery will be key to how they prepare for their next opponent, Top-10 Ole Miss.

Akron	0	7	0	0	7
South Carolina	15	7	7	21	50

SCORING SUMMARY

1st	5:19	SC	Adaway III 2-yard run (Herrera kick) (13-89-5:38)	7-0
1st	0:53	SC	Bennett Jr. 30-yard pass from Ashford (Kroeger rush) (7-85-3:	02) 15-0
2nd	4:28	SC	McDowell 12-yard pass from Ashford (Herrera kick) (11-80-4:	57)22-0
2nd	1:53	AKR	Norton 42-yard pass from Finley (Smith kick) (6-70-2:31)	22-7
3rd	5:02	SC	Adaway III 2-yard run (Herrera kick) (7-84-3:43)	29-7
4th	13:14	SC	Ashford 36-yard run (Herrera kick) (5-71-1:59)	36-7
4th	8:14	SC	Cox 9-yard pass from Beville (Herrera kick) (12-46-4:44)	43-7
4th	4.03	SC	Howell 23-yard run (Herrera kick) (4-37-1:49)	50-7

TEAM STATISTICS					
	AKR	SC			
First Downs	9	27			
Rushing	3	15			
Passing	5	11			
Penalty	1	1			
Net Yards Rushing	37	273			
Rushing Attempts	21	53			
Net Yards Passing	117	276			
CmpAttInt.	16-30-1	19-27-0			
Total Offense Yards	154	549			
Total Offense Plays	51	80			
Fumbles: NoLost	0-0	1-1			
Penalties: NoYards	6-55	7-70			
Punts-Yards	10-478	4-213			
Avg. Yards Per Punt	47.8	53.2			
Punt Returns: NoYards	0-0	3-35			
Kickoff Returns: NoYards	1-2	1-17			
Interceptions: NoYards	0-0	1-(-4)			
Possession Time	23:57	36:03			
Third Down Conversions	3-13	5-14			
Fourth Down Conversions	0-0	4-5			
Red Zone Scores-Chances	0-0	4-4			
Sacks By: NoYards	3-24	2-12			
PAT Kicks	1-1	6-6			
Field Goals	0-0	0-0			

#### **INDIVIDUAL STATISTICS**

**RUSHING: AKR:** Simmons 6-19; Kellom 5-18; Bullock 3-1; Finley 5-0; Williams 1-0; Team 1-(-1). **SC**: Ashford 16-133; Adaway III 14-42; Howell 5-33; McDowell 5-29; Fuller 8-25; Dunn 2-10; R. Sanders 1-1; Harbor 1-1; Team 1-(-1).

**PASSING: AKR:** Finley 14-27-1-110; Bullock 2-3-0-7. **SC**: Ashford 15-21-0-243; Beville 4-6-0-33.

**RECEIVING:** AKR: Norton 4-56; Kellom 4-16; Newell 3-24; Simmons 2-8; Cravaack 2-7; Polk 1-6. **SC**: Bennett Jr. 5-71; Larvadain 2-79; Rice 2-20; Harbor 2-17; Campbell 1-27; Simon 1-17; McDowell 1-12; Hunt 1-11; Cox 1-9; R. Sanders 1-6; Mangrum 1-4; M. Smith 1-3.

**PUNT RETURNS: AKR:** None. **SC**: J. Kilgore 1-28; Larvadain 1-6; McDowell 1-1.

KICKOFF RETURNS: AKR: Spriggs 1-2. SC: McDowell 1-17.

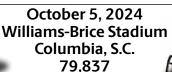
INTERCEPTION RETURNS: AKR: None. SC: D. Smith 1-(-4).





# #12/11 Ole Miss 27

# **South Carolina 3**





**COLUMBIA, S.C.** — The South Carolina Gamecocks fell to 3-2 (1-2 Southeastern Conference) after suffering a 27-3 loss against No. 12 Ole Miss (5-1, 1-1) on Saturday afternoon. The Gamecocks took on the challenge of hosting the highly ranked Rebels after their upset loss at home against Kentucky the week prior.

Able to gain a quick lead off early gambles from the Gamecocks, the Rebels took advantage of a fake punt on fourth-and-1 at South Carolina's 36 as Maurice Brown II was stuffed short. Just five plays later, Ole Miss punched in a Henry Parrish Jr. rushing touchdown to take the early lead.

Mistakes continued to plague the next series when South Carolina lined up with both quarterbacks Robby Ashford and LaNorris Sellers on the field. Ashford took the snap and fumbled allowing Ole Miss to recover and march down the field on the subsequent drive for the first of two JJ Pegues touchdowns.

When asked about the risky play calling, Beamer said he thought they had good plays, something they had repped a lot, Ole Miss just did a good job defending them.

"We certainly wanted to be aggressive," said Beamer. "When you go into a game that you know the other team's offense is explosive. You got to be smart."

In the second quarter, South Carolina scrapped its only points of the day after a drive starting on the Rebel's 47-yard line resulted in a field goal. The drive began after Jalon Kilgore stopped an Ole Miss run on a 4th-and-2 on the Rebel side of the field.

Right before halftime, Pegues was at it again. This time, he found an open lane into the end zone as Ole Miss went up 24-3. It was his fifth career offensive score, four of those coming on the ground this season. He also had a TD catch in 2022.

The South Carolina defense was able to slow the Rebels' momentum in the second half of the game. However, the Gamecocks were not able to come up with a key turnover to avenge their early mistakes, something Beamer said was disappointing. Beamer reiterated that "[they] knew "the turnover margin was going to be critical in this game."

TJ Sanders led the defense with a team-best nine tackles while Judge Collier had three pass breakups.

As for the offense, they were unable to get anything going again as the Ole Miss defense held South Carolina without a touchdown for the first time since losing 34-12 with four field goals at Missouri last October.

In the end, Carolina ran for 151 yards and threw for 162 yards as Sellers had 20 completions, five each to Gage Larvadian and Joshua Simon. Sellers led Carolina with 55 rushing yards on 15 attempts.

Jaxson Dart completed 14 of 27 passes for 285 yards for Ole Miss, while Henry Parrish Jr. carried 21 times for a game-high 81 yards.

Ole Miss	14	10	3	0	27
South Carolina	0	3	0	0	3

			SCORING SUMMARY	
1st	10:36	MISS	Parrish Jr. 3-yard run (Davis kick) (5-36-1:36)	0-7
1st	5:57	MISS	Pegues 1-yard run (Davis kick) (8-59-3:07)	0-14
2nd	10:08	SC	Herrera 40-yard field goal (5-25-1:49)	3-14
2nd	7:16	MISS	Davis 24-yard field goal (8-68-2:52)	3-17
2nd	0:31	MISS	Pegues 1-yard run (Davis kick) 6-59-1:15)	3-24
3rd	1:56	MISS	Davis 44-yard field goal (9-53-2:21)	3-27

TEAM STATISTICS						
•	MISS	SC				
First Downs	17	19				
Rushing	7	10				
Passing	8	8				
Penalty	2	1				
Net Yards Rushing	140	151				
Rushing Attempts	41	43				
Net Yards Passing	285	162				
CmpAttInt.	14-27-0	20-33-1				
<u>Total Offense Yards</u>	425	313				
Total Offense Plays	68	76				
Fumbles: NoLost	2-1	1-1				
Penalties: NoYards	8-65	8-80				
<u>Punts-Yards</u>	4-198	4-207				
Avg. Yards Per Punt	49.5	51.8				
Punt Returns: NoYards	2-10	1-4				
Kickoff Returns: NoYards	0-0	0-0				
Interceptions: NoYards	1-0	0-0				
Possession Time	27:22	32:38				
Third Down Conversions	3-13	5-16				
Fourth Down Conversions	1-3	1-4				
Red Zone Scores-Chances	4-4	1-3				
Sacks By: NoYards	6-21	1-8				
PAT Kicks	3-3	0-0				
Field Goals	2-2	1-2				

#### **INDIVIDUAL STATISTICS**

**RUSHING: MISS:** Parrish Jr. 21-81; Dart 8-44; Jones 10-13; Pegues 2-2. **SC**: Sellers 15-55; Adaway III 9-34; R. Sanders 8-29; Howell 4-19; McDowell 5-12; Ashford 1-2; M. Brown 1-0.

**PASSING: MISS:** Dart 14-27-0-285. **SC**: Sellers 20-32-1-162; Team 0-1-0-0.

**RECEIVING: MISS:** Watkins 5-72; Wells Jr. 3-97; Harris 3-81; Lee 2-22; Prieskorn 1-13.. **SC**: Larvadain 5-39; Simon 5-37; Bennett Jr. 3-41; Harbor 3-16; Jacobs 1-17; J. Brown 1-5; R. Sanders 1-5; Adaway III 1-2.

PUNT RETURNS: MISS: Davis 2-10. SC: McDowell 1-4.

KICKOFF RETURNS: MISS: None. SC: None.

INTERCEPTION RETURNS: MISS: Amos 1-0. SC: None.



# GM 6

# #7/7 Alabama 27

# South Carolina 25



October 12, 2024 Bryant-Denny Stadium Tuscaloosa, Ala. 100,077



**TUSCALOOSA, ALA. (AP)** — Alabama was pushed to the brink of a second straight Southeastern Conference upset loss.

This time the Crimson Tide survived, if only barely.

No. 7 Alabama (5-1, 2-1) botched the recovery of an onside kick to give South Carolina one last chance, but Domani Jackson intercepted LaNorris Sellers as time expired and the Tide escaped with a 27-25 win

It was Alabama's third straight game that went down to the very end, having beaten then-No. 2 Georgia 41-34 a week before losing 40-35 to Vanderbilt.

"Another game down to the wire," Tide coach Kalen DeBoer said. "We're kind of getting accustomed to those. There's some things that we can do to make sure it doesn't get to that point. But we always talk about finding a way to win. As many times as it looked like we weren't, we did."

With 43 seconds remaining, Sellers hit Nyck Harbor for a 31-yard touchdown, but the Gamecocks (3-2, 1-3) failed to convert on their two-point attempt. They recovered the ensuing onside kick, but Sellers' desperation heave toward the end zone with 13 seconds remaining was intercepted at the goal line by Jackson.

"We expected to win this game," South Carolina coach Shane Beamer said. "Nobody was coming in here at halftime doing cartwheels because we were in a tight game with Alabama. We expected that, because we have a good football team. Life in this conference is really hard."

Jalen Milroe rushed for a 7-yard touchdown in the fourth quarter and then hit Germie Bernard for a late 34-yard score to help Alabama survive the scare. It wasn't quite the emphatic rebound win they were hoping to produce.

Milroe delivered when he had to in a game where he was intercepted twice and flagged for intentional grounding on a sack in the end zone for a safety. Facing third-and-10, he found Bernard downfield without a defender anywhere in the vicinity with 1:54 left to cap a 10-play drive

Milroe was 16-of-23 passing for 209 yards with a touchdown and two rushing scores. Sellers was 23 of 31 for 238 yards with two TDs and the final pick.

The Gamecocks entered the fourth quarter with a lead and had a chance to retake it. But Alex Herrera's 51-yard field goal attempt, which would have been a career long, was short.

Milroe had taken advantage of a Sellers fumble with his 7-yard touchdown run with 10:42 left but the two-point pass failed, leaving it 20-19.

He was relegated to cheerleader at the end with the defense on the field, just like against Vandy and Georgia.

"When we talk about team, that's a great example of just finding a way as a group to just cheer on whoever's on the field and everyone just buying in." Milroe said.

Alabama's 14-0 lead was whittled down to two over the final 1:37 before halftime amid a series of South Carolina's big plays and Tide snafus. It included the safety, turnovers from each team and Sellers' fourth-and-9 pass to a wide-open Mazeo Bennett Jr. for a 36-yard score.

"There was some crazy stuff but our guys just kept hanging in there," Beamer said.

South Carolina	0	12	7	6	25
Alabama	7	7	0	13	27

SCORING SUMMARY

			Scottiff Scittiff at	
1st	11:00	ALA	Milroe 1-yard run (Nicholson kick) (9-75-4:00)	0-7
2nd	4:38	ALA	Haynes 2-yard run (Nicholson kick) (7-67-3:32)	0-14
2nd	1:37	SC	Bennett Jr. 36-yard pass from Sellers (Herrera kick) (10-75-3:0	1) 7-14
2nd	1:28	SC	Safety - Milroe intentional grounding in the end zone	9-14
2nd	0:00	SC	Herrera 37-yard field goal (1-0-0:01)	12-14
3rd	6:20	SC	R. Sanders 1-yard run (Herrera kick) (16-85-8:35)	19-14
4th	10:42	ALA	Milroe 7-yard run (pass failed) (3-31-1:23)	19-20
4th	1:54	ALA	Bernard 34-yard pass from Milroe (Nicholson kick) (10-67-4:1	4)19-27
4th	0:43	SC	Harbor 31-yard pass from Sellers (pass failed) (6-75-1:11)	25-27

TEAM STATISTICS						
	SC	ALA				
First Downs	23	20				
Rushing	9	9				
Passing	11	10				
Penalty	3	1				
Net Yards Rushing	132	104				
Rushing Attempts	39	38				
Net Yards Passing	242	209				
CmpAttInt.	24-32-1	16-23-2				
Total Offense Yards	374	313				
Total Offense Plays	71	61				
Fumbles: NoLost	3-3	1-0				
Penalties: NoYards	6-49	7-66				
Punts-Yards	3-135	3-143				
Avg. Yards Per Punt	45.0	47.7				
Punt Returns: NoYards	2-5	1-1				
Kickoff Returns: NoYards	2-21	1-20				
Interceptions: NoYards	2-31	1-38				
Possession Time	31:40	28:20				
Third Down Conversions	7-15	5-11				
Fourth Down Conversions	1-2	1-1				
Red Zone Scores-Chances	2-2	3-4				
Sacks By: NoYards	4-36	4-26				
PAT Kicks	2-2	3-3				
Field Goals	1-2	0-0				

#### **INDIVIDUAL STATISTICS**

**RUSHING: SC:** R. Sanders 16-78; Sellers 16-19; Adaway III 4-14; Ashford 2-11; Larvadain 1-10. **ALA**: Miller 12-42; Milroe 18-36; Haynes 8-26.

**PASSING: SC**: Sellers 23-31-1-238; Ashford 1-1-0-4. **ALA**: Milroe 16-23-2-209.

**RECEIVING: SC:** Simon 5-22; R. Sanders 4-25; Bennett Jr. 3-37; Adaway III 3-30; Harbor 2-40; Jacobs 2-23; Larvadain 2-20; M. Smith 1-15; Campbell 1-8; Shivers 1-2. **ALA**: Bernard 4-89; Williams 4-32; Adams 2-57; Haynes 2-16; Dippre 2-(-3); Miller 1-13; Cuevas 1-5.

PUNT RETURNS: SC: McDowell 2-5. ALA: Adams 1-1.

KICKOFF RETURNS: SC: McDowell 1-15. ALA: Henderson 1-20.

**INTERCEPTION RETURNS: SC:** J. Kilgore 1-31; Fortune 1-0. **ALA**: Jackson 1-38.

32

35-9





# South Carolina 35 Oklahoma 9

October 19, 2024 Oklahoma Memorial Stadium Norman, Okla. 83,331

**NORMAN, OKLA. (AP)** — LaNorris Sellers passed for 175 yards and South Carolina scored two defensive touchdowns in the first quarter to set the tone in a 35-9 rout of Oklahoma on Saturday.

South Carolina had nine sacks and 13 tackles for loss and held the Sooners to 291 total yards.

The Gamecocks (4-3, 2-3 Southeastern Conference) got a win for their coach, former Oklahoma assistant Shane Beamer. He said returning was important, but the recovery after a 27-25 loss at then-No. 7 Alabama a week earlier was even more satisfying.

"Just so happy for our players," Beamer said. "To come off the heart-break of last week and respond like we did today was really freaking awesome to watch. I think there was very much a mentality with our players after last week of enough's enough, and we know what kind of team we can be. We've been banging on the door. It's time to kick the door down. And we certainly kicked the door down today."

The Gamecocks scored 22 points off four Oklahoma turnovers without committing a turnover.

"We said going into the game that one of our keys to victory was – every week, it's to win the turnover battle, but this week we actually used the word dominate the turnover battle, and they absolutely did." Beamer said. "What a start."

Jackson Arnold passed for 225 yards and a touchdown for Oklahoma after replacing Michael Hawkins Jr. in the first quarter. Jacob Jordan added six catches for 86 yards for the Sooners (4-3, 1-3). This marks the second time since 1999 that Oklahoma has lost consecutive home games.

"What we put out there today as a football team is nothing remotely close to the standard here at the University of Oklahoma, certainly not what we planned for today," Oklahoma coach Brent Venables said. "My job as a head coach is to evaluate everything and figure it out and find a way to put us in a better position to be successful."

Oklahoma got behind early after three quick turnovers that got Hawkins benched. He threw an interception on Oklahoma's first offensive play, and the Gamecocks scored a touchdown on the possession. On Oklahoma's next possession, Hawkins fumbled while being sacked by Demetrius Knight Jr, and Tonka Hemingway returned it 64 yards for a touchdown.

On Oklahoma's third possession, Hawkins was hit as he threw, and Nick Emmanwori intercepted the errant throw and returned it 65 yards for a score to make it 21-0 just over five minutes into the game. Hawkins turned the ball over on three of his nine plays before he was replaced.

South Carolina led 32-3 at halftime after holding the Sooners to 109 yards.

The defense closed it out in the second half, giving the Gamecocks a confidence boost.

"We can go toe-to-toe with anybody in this country," Beamer said. "I mean, if you're one of the better teams in the SEC, you're one of the better teams in the entire nation. And our record may not say it. And we know that every week is a grind in this league. But we've shown that we can go toe-to-toe with the best in this league."

South Carolina	21	11	0	3	35
Oklahoma	0	3	6	0	9

**SCORING SUMMARY** 

1st	12:33	SC	R. Sanders 3-yard run (Herrera kick) (5-41-2:13)	7-0
1st	11:21	SC	Hemingway 36-yard rumble recovery (Herrera kick)	14-0
1st	9:40	SC	Emmanwori 65-yard intercdption return (Herrera kick)	21-0
2nd	12:05	SC	Herrera 39-yard field goal (4-4-1:52)	24-0
2nd	5:17	OU	Schmit 44-yard field goal (11-53-4:01)	24-3
2nd	1:54	SC	Simon 33-yard pass from Sellers (M. Brown II rush) (8-75-3:23)	32-3
3rd	7:33	OU	Thompson 54-yard pass from Arnold (pass failed) (8-90-3:31)	32-9

Herrera 33-vard field goal (4-6-1:37)

7:48 SC

4th

TEAM STATISTICS							
	sc	OU					
First Downs	15	19					
Rushing	4	8					
Passing	10	9					
Penalty	1	2					
Net Yards Rushing	74	53					
Rushing Attempts	41	41					
Net Yards Passing	180	238					
CmpAttInt.	17-27-0	22-42-2					
Total Offense Yards	254	291					
Total Offense Plays	68	83					
Fumbles: NoLost	0-0	6-2					
Penalties: NoYards	6-42	3-27					
Punts-Yards	8-413	5-233					
Avg. Yards Per Punt	51.6	46.6					
Punt Returns: NoYards	2-10	4-23					
Kickoff Returns: NoYards	1-20	2-34					
Interceptions: NoYards	2-63	0-0					
Possession Time	31:47	28:13					
Third Down Conversions	6-18	6-19					
Fourth Down Conversions	0-1	1-5					
Red Zone Scores-Chances	2-3	1-1					
Sacks By: NoYards	9-77	6-48					
PAT Kicks	3-3	0-0					
Field Goals	2-2	1-1					

#### **INDIVIDUAL STATISTICS**

**RUSHING: SC:** R. Sanders 15-33; Sellers 13-28; McDowell 3-15; Adaway III 4-8; Howell 3-5; Team 2- (-2); Beville 1-(-13). **OU**: Barnes 17-70; Tatum 4-16; Hicks 2-11; Hawkins Jr. 1-(-15); Arnold 17-(-29).

**PASSING: SC**: Sellers 16-24-0-175; Team 0-1-0-0; Kroeger 0-1-0-0; Ashford 1-1-0-5. **OU**: Arnold 18-36-0-225; Hawkins Jr. 3-5-2-18; Elzinga 1-1-0-(-5).

**RECEIVING: SC:** Simon 4-43; Jacobs 4-40; Bennett Jr. 2-14; Harbor 2-13; Adaway III 1-27; M. Smith 1-25; Larvadain 1-7; R. Sanders 1-7; Campbell 1-5. **OU**: Jordan 6-86; Hester 4-44; Barnes 4-21; Sharp 3-9; Thompson 2-59; Tatum 1-18; Roberts 1-5; Ragins 1-(-4).

**PUNT RETURNS: SC:** McDowell 2-10. **OU**: Bowen 2-7; Jordan 2-16.

KICKOFF RETURNS: SC: McDowell 1-20. OU: Tatum 2-34.

INTERCEPTION RETURNS: SC: Emmanwori 2-63. OU: None.





# South Carolina 44 #10/11 Texas A&M 20



November 2, 2024 Williams-Brice Stadium Columbia, S.C. 80,298



**COLUMBIA, S.C. (AP)** — LaNorris Sellers ran for 106 yards and threw for 244 more and South Carolina finally knocked off one of the Southeastern Conference's playoff contenders, beating No. 10 Texas A&M 44-20 on Saturday night.

The Gamecocks (5-3, 3-3) took LSU and Alabama to the wire this season before losing. But this time their freshman quarterback and senior transfer Raheim Sanders ran all over Aggies (7-2, 5-1), who came into Saturday allowing just 104.5 yards a game.

Sanders, the all-SEC transfer from Arkansas, rushed for 144 yards and two touchdowns.

Sellers threw for two touchdowns and ran for another score.

"He's special. He's just going to get better," Gamecocks coach Shane Beamer said about the quarterback who played only his fourth full game in college. "When he had those two losses against LSU and Alabama he was inexperienced."

Beamer said he felt like all he heard before the game was how powerful Texas A&M was on both lines. He was proud they gained 286 yards on the ground and shut out the Aggies in the second half.

"We're a pretty freaking physical team around here too," Beamer said is a raspy voice with a thick black chain with a Gamecock logo around his neck that was given to him by a student storming the field

The Aggies ground their way through the SEC to be the last undefeated team in the league and worked their way back to a lead before halftime after falling behind 14-0 less than six minutes into the game.

But South Carolina's chaotic defense came through when needed. It stopped the Aggies twice on fourth-and-1, picked off Marcel Reed's pass as the freshman threw off his back foot as Texas A&M drove early in the fourth quarter, then scooped up Reed's fumble to squash their last hope.

Reed was 18 of 28 for 206 yards and ran for 46 yards as the Aggies starter Conner Weigman didn't play. Texas A&M coach Mike Elko said Reed is the starter right now but that could always change,

Texas A&M rushing leader Le'Veon Moss left the game early and didn't come back. Elko said his injury didn't look as serious as first thought, but he was waiting for more information.

Over and over again, the Texas A&M defense appeared to have Sellers sacked or Sanders stopped for a short gain and they bounced away. Elko said his team needs to realize it takes good form to bring down big men.

"Obviously I did a poor job getting our defense to understand how you tackle a 240-pound kid. We kept trying to get up high," Aggies coach Mike Elko said at his postgame news conference, his comments barely heard over fans still in the stands and on the field yelling "Game" and "Cocks."

#### THE TAKEAWAY

Texas A&M: The loss is a blow to the Aggies' SEC title hopes, but not a fatal one. They join four other teams — LSU, Georgia, Tennessee and Texas — with one conference loss. Texas A&M is at lowly Auburn then ends the regular season hosting the Longhorns. They have never made it to Atlanta to play in the championship game in 13 years in the SEC.

South Carolina: The Gamecocks are one of the SEC's most volatile teams. Saturday they showed they can beat about anyone in the league and are just a win away from a bowl with lower division Wofford still on the schedule.

Texas A&M	3	17	0	0	20
South Carolina	14	6	10	14	44

			SCORING SUMMARY	
1st 10	0:46	SC	Sellers 23-yard run (Herrera kick) (11-75-4:14)	7-0
1st 8	8:24	SC	Simon 15-yard pass from Sellers (Herrera kick) (2-34-0:47)	14-0
1st	5:15	TAMU	Bond 52-yard field goal (7-41-3:09)	14-3
2nd 13	3:12	TAMU	Bond 55-yard field goal (8-42-2:46)	14-6
2nd 8	8:45	SC	Herrera 25-yard field goal (10-68-4:27)	17-6
2nd	7:29	TAMU	Daniels 56-yard run (Bond kick) (3-65-1:16)	17-13
2nd 1	1:08	TAMU	Barber 2-yard pass from Reed (Bond kick) (10-60-4:20)1	17-20
2nd (	0:02	SC	Herrera 44-yard field goal (6-49-1:06)	20-20
3rd 9	9:19	SC	R. Sanders 52-yard run (Herrera kick) (5-83-2:16)	27-20
3rd (	6:50	SC	Herrera 43-yard field goal (4-6-0:50)	30-20
4th	3:24	SC	Simon 57-yard pass from Sellers (Herrera kick) (5-85-1:48)	37-20
4th 2	2:22	SC	R. Sanders 7-yard run (Herrera kick) (2-13-0:53)	44-20

TEAM STATISTICS						
	TAMU	SC				
First Downs	19	26				
Rushing	7	13				
Passing	11	9				
Penalty	1	4				
Net Yards Rushing	144	286				
Rushing Attempts	42	43				
Net Yards Passing	206	244				
CmpAttInt.	18-28-1	13-27-0				
Total Offense Yards	350	530				
Total Offense Plays	70	70				
Fumbles: NoLost	4-1	1-1				
Penalties: NoYards	7-68	3-25				
Punts-Yards	5-201	4-160				
Avg. Yards Per Punt	40.2	40.0				
Punt Returns: NoYards	1-2	0-0				
Kickoff Returns: NoYards	3-39	1-28				
Interceptions: NoYards	0-0	1-2				
Possession Time	30:48	29:12				
Third Down Conversions	4-15	4-13				
Fourth Down Conversions	1-3	1-2				
Red Zone Scores-Chances	1-1	3-3				
Sacks By: NoYards	0-0	3-24				
PAT Kicks	2-2	5-5				
Field Goals	2-2	3-3				

#### **INDIVIDUAL STATISTICS**

**RUSHING: TAMU:** Daniels 13-83; Reed 16-46; Smith 8-15; Moss 2-8; Team 1-(-1); Thomas 1-(-2); Bussey 1-(-5). **SC**: R. Sanders 20-144; Sellers 15-106; Adaway III 8-36.

PASSING: TAMU: Reed 18-28-1-206. SC: Sellers 13-27-0-244.

**RECEIVING: TAMU:** Barber 7-80; Allen 3-40; Thomas 2-24; Walker 2-13; Moss 1-20; Watson 1-14; Daniels 1-8; Bussey 1-7. **SC**: R. Sanders 5-92; Simon 4-132; Bennett Jr. 2-19; J. Brown 1-1; Larvadain 1-0.

PUNT RETURNS: TAMU: Barber 1-2. SC: None.

**KICKOFF RETURNS: TAMU:** Smith 2-21; Bussey 1-18. **SC**: McDowell 1-28.

INTERCEPTION RETURNS: TAMU: None. SC: Fortune 1-2.

34





# South Carolina 28

# #24/25 Vanderbilt 7



November 9, 2024 FirstBank Stadium Nashville, Tenn. 28.934



**NASHVILLE, TENN. (AP)** — Shane Beamer wondered how his South Carolina Gamecocks would handle playing a ranked Southeastern Conference opponent on the road after upsetting then-No. 10 Texas A&M 44-20 at home last week.

He didn't need to worry.

Raheim Sanders ran for 126 yards and two touchdowns and scored a 43-yard TD catch as South Carolina thumped No. 24 Vanderbilt 28-7 Saturday for the Gamecocks' second straight win over a Top 25 team.

South Carolina (6-3, 4-3 SEC) is bowl eligible with the win, and Beamer said he was really proud of his team.

"This ain't an easy place to play for a lot of reasons," Beamer said.

"Everyone thought there'd be a letdown coming off last week and for our guys to come in here and know it's going to be a tough gritty hard game just because of the way Vanderbilt plays football is really satisfying for us as a football team."

The Commodores (6-4, 3-3) now have lost 16 straight to their former SEC Eastern Division rival. Worse, this was their biggest loss this season after losing their first three games by a combined 10 points — two of those to teams ranked inside the Top 10.

Vanderbilt coach Clark Lea called the loss a "three-phase (expletive) kicking" by a more physical team.

"Obviously I'm frustrated ... coming up short in the game, frustrated also with the feeling that we didn't represent ourselves the way that we wanted to ... and playing to an identity," Lea said. "And that's probably the part of it that hurts the most for me."

LaNorris Sellers helped South Carolina control possession against a Vanderbilt offense leads the SEC in time of possession. Sellers threw for 238 yards and two TDs. He gave the Gamecocks a 7-0 halftime with a 17-yard touchdown pass to Joshua Simon.

South Carolina went up 14-0 to start the third after Sellers escaped a would-be sack and found Jared Brown for a 51-yard completion. Sanders ran 33 yards for the TD and the double-digit lead.

Diego Pavia, the AP's top first-year transfer in the SEC halfway through the season, tried to rally Vanderbilt after a 17-yard TD run in the third to pull within 14-7.

Sanders' 1-yard TD late in the third and 43-yard TD catch with 7:55 left put the game on ice.

Pavia threw for 166 yards and added 65 yards and a touchdown on the ground. He was hurt with about 6:40 left on a 28-yard completion wiped out by offensive pass interference.

Lea said Pavia still was being evaluated after the game and he would have an update in the coming days.

#### **POLL IMPLICATIONS**

This will end Vanderbilt's second week inside the Top 25, but South Carolina made its case to move into the rankings. Beamer said voters don't think the Gamecocks are worth being ranked.

"Keep crapping on us," Beamer said. "That's the way we like it as well. Don't rank us this week. We're good where we are."

#### The TAKEAWAY

South Carolina: The Gamecocks won their third SEC road game for the first time since 2011, adding to wins at Kentucky and Oklahoma.

Vanderbilt: Pavia's ability to slip and slide past defenders has been a key to the Commodores' success this season, but the Gamecocks kept him contained for most of the game.

South Carolina	0	7	14	7	28
Vanderbilt	0	0	7	0	7

SCORING SUMMARY

2nd 1	3:11	SC	Simon 17-yard pass from Sellers (Herrera kick) (12-81-4:45)	7-0
3rd 1	3:21	SC	R. Sanders 33-yard run (Herrera kick) (3-75-1:38)	14-0
3rd	8:08	VU	Pavia 17-yard run (Taylor kick) (10-75-5:13)	14-7
3rd	4:07	SC	R. Sanders 1-yard run (Herrera kick) (8-75-4:01)	21-7
4th	7:55	SC	R. Sanders 43-yard pass from Sellers (Herrera kick) (2-61-1:20	28-7

TEAM STATISTICS						
·	SC	VU				
First Downs	25	17				
Rushing	13	6				
<u>Passing</u>	11	10				
Penalty	1	1				
Net Yards Rushing	215	108				
Rushing Attempts	43	28				
Net Yards Passing	238	166				
CmpAttInt.	14-20-1	16-21-0				
<u>Total Offense Yards</u>	452	274				
Total Offense Plays	63	59				
Fumbles: NoLost	2-1	2-1				
Penalties: NoYards	6-50	5-57				
<u>Punts-Yards</u>	2-96	5-248				
Avg. Yards Per Punt	48.0	49.6				
Punt Returns: NoYards	1-7	1-(-4)				
Kickoff Returns: NoYards	0-0	2-53				
Interceptions: NoYards	0-0	0-0				
Possession Time	30:59	29:01				
Third Down Conversions	9-12	6-13				
Fourth Down Conversions	0-0	0-2				
Red Zone Scores-Chances	2-3	1-2				
Sacks By: NoYards	2-10	0-0				
PAT Kicks	4-4	1-1				
Field Goals	0-1	0-0				

#### **INDIVIDUAL STATISTICS**

**RUSHING: SC:** R. Sanders 15-126; Sellers 13-38; Adaway III 8-34; McDowell 3-12; Ashford 1-7; J. Brown 1-(-1) Team 2-(-2). **VU**: Pavia 13-65; Alexander 10-30; Johnson 1-7; Newberry 3-4; Jones 1-2.

PASSING: SC: Sellers 14-20-0-238. VU: Pavia 16-31-0-166.

**RECEIVING: SC:** Harbor 3-43; Simon 3-40; Larvadain 3-34; R. Sanders 2-52; J. Brown 1-51; Adaway III 1-12; Jacobs 1-6. **VU**: Stowers 4-41; Skinner Jr. 3-26; Fouonji 3-23; Sherrill 3-23; Hoskins 2-20; Alexander 1-33.

**PUNT RETURNS: SC:** McDowell 1-7. **VU**: Hight 1-(-4).

KICKOFF RETURNS: SC: None. VU: Sherrill 2-53.

INTERCEPTION RETURNS: SC: None. VU: None.



# GM 10

# #23/23 South Carolina 34 #24/21 Missouri 30



November 16, 2024 Williams-Brice Stadium Columbia, S.C. 79.361



**COLUMBIA, S.C. (AP)** — South Carolina coach Shane Beamer got a text recently from an SEC rival coach impressed with freshman quarterback LaNorris Sellers.

"You've got 'Superman' back there," the message read, Beamer said.

Sellers may not be the "Man of Steel," but he's certainly making a major impact for No. 23 South Carolina. And he showed that again on Saturday night with his career-best showing in a 34-30 victory over No. 24 Missouri.

Sellers, a redshirt freshman who took over the starting job from NFL rookie Spencer Rattler, threw for 353 yards and five touchdown passes, the last an inside throw that Raheim Sanders took 15 yards to the end zone with 15 seconds to go as they twice rallied from behind in the fourth quarter.

One play in particular floored Gamecocks defensive tackle Alex Huntley where Sellers twisted out of a sack on the next-to-last scoring drive before hitting tight end Brady Hunt for 11 yards on thridand-10. "Did he get sacked?" Huntley recalled saying.

"The second he got out of it, I knew something good was going to happen," he said.

Sellers has done that more and more the past month after the Gamecocks stood 3-3 after a loss at Alabama on Oct. 12. He's led the way as South Carolina collected wins against Oklahoma (35-9) and ranked teams in Texas A&M (44-20) and Vanderbilt (28-7).

"It's about staying calm, not budging, not flinching," said Sellers. "Taking one play at a not and not worrying about the outcome."

That steady approach pulled out a game South Carolina would typically lose.

Twice Missouri took a lead in the final period and twice the Sellers and the Gamecocks answered back with success.

The Gamecocks (7-3, 5-3) have won four straight Southeastern Conference games for the first time since Steve Spurrier was coach in 2012. But it's now one of Spurrier's hires with the Gamecocks in Beamer who has South Carolina as the hottest team in the powerhouse conference.

The Tigers (7-3, 3-3) final lead came after Brady Cook's 37-yard TD pass to Luther Burden III with 1:10 to go for a 30-27 lead.

Sellers, though, was far from done. He hit on passes of 10 and 39 yards to bring the Gamecocks to the Missouri 21. After Sellers' 7 yard run, he flipped the ball to Sanders who bulled his way across the goal line to send the crowd at Williams-Brice Stadium into a frenzy.

"We were scoring," said Sanders, nicknamed "Rocket," an Arkansas transfer who's had six of his 11 rushing TDs in the four-game win streak.

Missouri's last chance ended with Cook was picked off by Jalon Kilgore with 5 seconds left as the Gamecocks beat three consecutive ranked teams for the first time in program history.

Missouri's Nate Noel ran for 150 yards and a go-ahead touchdown in the fourth quarter, but it didn't hold up.

The Tigers had defeated Oklahoma 30-23 last week on an scoopand-score fumble with 22 seconds left. They nearly pulled out their second straight dramatic victory.

"I just think there's a relentlessness that our team plays with, believes in," Missouri coach Eli Drinkwitz said. "Just didn't have enough tonight."

Missouri	6	0	6	18	30
South Carolina	7	14	0	13	34

			SCORING SUMMART	
1st	10:00	MIZ	Craig 38-yard field goal (10-57-4:55)	0-3
1st	7:27	SC	Harbor 26-yard pass from Sellers (Herrera kick) (6-75-2:33)	7-3
1st	2:41	MIZ	Craig 37-yard field goal (10-57-4:46)	7-6
2nd	1:57	SC	Simon 6-yard pass from Sellers (Herrera kick) (6-68-2:34)	14-6
2nd	0:39	SC	J. Brown 38-yard pass from Sellers (Herrera kick) (5-77-0:54)	21-6
3rd	4:54	MIZ	Carroll 2-yard run (rush failed) (10-66-6:12)	21-12
4th	12:49	MIZ	Craig 25-yard field goal (9-30-4:12)	21-15
4th	9:12	MIZ	Noel 1-yard run (Craig kick) (4-66-1:41)	21-22
4th	5:04	SC	M. Smith 5-yard pass from Sellers (pass failed) (8-75-4:08)	27-22
4th	1:10	MIZ	Burden 37-yard pass from Cook (Roberts rush) (8-66-3:45)	27-30
4th	0:15	SC	R. Sanders 15-yard pass from Sellers (Herrera kick) (6-70-0:47)	34-30

TEAM STATISTICS				
·	MIZ	SC		
First Downs	20	22		
Rushing	9	6		
Passing	10	14		
Penalty	1	2		
Net Yards Rushing	144	109		
Rushing Attempts	37	36		
Net Yards Passing	237	353		
CmpAttInt.	21-31-1	21-30-1		
Total Offense Yards	381	462		
Total Offense Plays	68	66		
Fumbles: NoLost	1-0	2-0		
Penalties: NoYards	5-50	4-24		
Punts-Yards	2-76	1-41		
Avg. Yards Per Punt	38.0	41.0		
Punt Returns: NoYards	0-0	0-0		
Kickoff Returns: NoYards	2-48	2-45		
Interceptions: NoYards	1-19	1-0		
Possession Time	31:44	28:16		
Third Down Conversions	1-9	4-10		
Fourth Down Conversions	1-2	2-5		
Red Zone Scores-Chances	5-5	3-4		
Sacks By: NoYards	1-5	2-14		
PAT Kicks	1-1	4-4		
Field Goals	3-4	0-0		

#### INDIVIDUAL STATISTICS

**RUSHING: MIZ:** Noel 27-150; Lacy 3-12; Carroll 2-1; Cook 5-(-19). **SC**: R. Sanders 19-53; Sellers 14-45; J. Brown 1-11; Adaway III 1-1; Team 1-(-1).

PASSING: MIZ: Cook 21-31-1-237. SC: Sellers 21-30-1-353.

**RECEIVING: MIZ:** Burden 8-69; Wease 6-85; Norfleet 2-13; Johnson 1-49; Lacy 1-12; Manning 1-9; Robers 1-1; Noel 1-(-1). **SC**: Bennett Jr. 5-23; Simon 4-76; R. Sanders 3-21; Campbell 2-86; Harbor 2-69; J. Brown 2-48; Larvadain 1-14; Hunt 1-11; M. Smith 1-5.

PUNT RETURNS: MIZ: None. SC: None.

**KICKOFF RETURNS: MIZ:** Johnson 2-48. **SC**: McDowell 2-25; Harbor 0-20.

INTERCEPTION RETURNS: MIZ: Norwood 1-19. SC: J. Kilgore 1-0.



#### 0 - Juju McDowell (RB)

#### 5-9, 184, Sr., 3L (Bainbridge, Ga.)

- ◆ Was credited with two kick returns for 25 yards in Saturday's win over Missouri.
- ♦ Has carried the ball 21 times this season, including a season-high five carries against Akron and Ole Miss in back-to-back games.
- ◆ Has one touchdown on the season, a 12-yard reception in the lopsided home win over Akron.
- ◆ Has totaled 327 all-purpose yards this season, including 228 yards in the return game.
- ◆ Has logged 161 career carries for 617 yards and six scores, while also recording 44 receptions for 375 yards and three touchdowns.
- ◆ Has played in 45 career games with five starts.

Rushing	Rush	YDS	TD	LG
OLD DOMINION	2	16	0	12
KENTUCKY	3	3	0	4
LSU	0	0	0	0
AKRON	5	29	0	9
OLE MISS	5	12	0	4
Alabama	0	0	0	0
Oklahoma	3	15	0	13
TEXAS A&M	0	0	0	0
VANDERBILT	3	12	0	5
Missouri	0	0	0	0
2024 TOTALS	21	87	0	13
CAREER TOTALS	161	617	6	35
RECEIVING	Rec	YDS	TD	LG
2024 Totals	1	12	1	12
CAREER TOTALS	44	375	3	65
KICK RETURNS	KR	YDS	TD	LG
OLD DOMINION	3	53	0	21
KENTUCKY	1	17	0	17
LSU	0	0	0	0
AKRON	1	17	0	17
OLE MISS	0	0	0	0
<u>Alabama</u>	1	15	0	15
Oklahoma	1	20	0	20
TEXAS A&M	1	28	0	28
VANDERBILT	0	0	0	0
Missouri	2	25	0	18
2024 TOTALS	10	175	0	28
CAREER TOTALS	34	711	0	63
PUNT RETURNS	PR	YDS	TD	LG
OLD DOMINION	2	10	0	13
KENTUCKY	2	4	0	2
LSU	1	12	0	12
AKRON	1	1	0	1
OLE MISS	1	4	0	4
Alabama	2	5	0	3
Oklahoma	2	10	0	12
TEXAS A&M	0	0	0	0
VANDERBILT	1	7	0	7
Missouri	0	0	0	0
2024 TOTALS	12	53	0	13
CAREER TOTALS	12	53	0	13

#### **MCDOWELL'S HIGHS**

Carries	. 12, Eastern Illinois, 2021
Yards Rushing	71, East Carolina, 2021
Long Rush	35, North Carolina, 2021
Rushing TDs	1, six times:
	last: Florida, 2023
Receptions	4, Charlotte, 2022
	65, Clemson, 2022
Long Reception	65, Clemson, 2022
Receiving TDs	1, three times:
	last: Akron, 2024
Kickoff Returns	3, 5 times
	last, Old Dominion, 2024
Kickoff Return Yards	s81, Tennessee, 2021
Long Kickoff Return	63, East Carolina, 2021
Punt Returns	2, three times:
	last, Oklahoma, 2024
Punt Return Yards	81, Tennessee, 2021
Long Punt Return	63, East Carolina, 2021

# **1 - ROBBY ASHFORD (QB)** 6-2, 229, R-Sr., TR (Hoover, Ala.)

- ◆ Last appeared in the fourth quarter against Vanderbilt and ran the ball one time for seven yards as he ran the clock out for a Carolina win.
- ◆ Made a brief appearance in the win over Oklahoma, finishing 1-for-1 in passing for five yards.
- ◆ Started for the first time in a Carolina uniform against Akron, completed 15-of-21 passes for 243 yards and tied a career high in touchdown passes with two, while rushing for a career best 133 yards and one score.
- ◆ His 133 yards on the ground against the Zips represent the fifth most rushing yards by a quarterback in program history.
- ◆ First player since Lorenzo Nunez (2015) to pass and throw for 100 yards in a game.
- ◆ Has appeared in seven games for the Gamecocks and has been steady in the passing game, completing 20-of-28 passes for 301 yards and two scores.
- ♦ Has completed 157-of-305 passes for 2,059 yards with 11 touchdowns and has also rushed 246 times for 1,117 yards and 13 touchdowns.

Passing	C-A-I	YDS	TD	LG
KENTUCKY	1-1-0	7	0	7
LSU	2-4-0	42	0	31
AKRON	15-21-0	243	2	44
OLE MISS	0-0-0	0	0	0
Alabama	1-1-0	4	0	4
Окганома	1-1-0	5	0	5
VANDERBILT	0-0-0	0	0	0
2024 TOTALS	20-28-0	301	2	44
SC TOTALS	20-28-0	301	2	44
AUB TOTALS	137-277-9	1758	9	62
CAREER TOTALS	157-305-9	2059	11	62

Rushing	Rush	YDS	TD	LG
KENTUCKY	6	26	0	18
LSU	11	11	0	15
AKRON	16	133	1	38
OLE MISS	1	2	0	2
Alabama	2	11	0	9
Окганома	0	0	0	0
VANDERBILT	1	7	0	
2024 TOTALS	37	190	1	38
SC TOTALS	37	190	1	38
AUB TOTALS	199	927	12	49
CAREER TOTALS	246	1117	13	49

#### **ASHFORD'S HIGHS** Pass Attempts..... .38, twice: ....LSU & Georgia, 2022 Pass Completions..... .....24. Arkansas. 2022 Passing Yards...... .....337, LSU, 2022 Passing TDs .... ..Akron, 2024 & LSU, 2022 ..62, Georgia, 2022 Long Pass.... Carries 19 Arkansas 2022 Yards Rushing... .... 133, Akron, 2024 Long Rush..... ..... 49, Mercer, 2022 .....3, UMass, 2023 Rushing TDs .... 100-yard Rushing Games.....

# 3 - MAZEO BENNETT, JR. (WR) 5-11, 185, Fr., HS (Greenville, S.C.)

- ◆ Tied a career high in receptions in Saturday's win over Missouri, finishing the game with five catches for 23 yards, hauling in each of his five targets
- ◆ Hauled in two of his four targets for 19 yards against the Aggies missed the second half due to an injury
- ◆ Caught all three of his targets against Alabama, finishing the game with three receptions for 57 yards and one touchdown a 36-yard strike in the second quarter to get Carolina on the board.
- ◆ Second on the team in receiving yards (312), receiving touchdowns (3) and total receptions (26).
- ◆ Has appeared in all 10 games as a true freshman with starts against LSU, Ole Miss and most recently Missouri.
- Has multiple receptions in eight of the 10 outings.

RECEIVING	REC	YDS	TD	LG
OLD DOMINION	2	18	0	10
KENTUCKY	3	63	1	32
LSU	1	7	0	7
AKRON	5	71	1	30
OLE MISS	3	41	0	16
Alabama	3	57	1	36
Oklahoma	2	13	0	11
TEXAS A&M	2	19	0	10
VANDERBILT	0	0	0	0
Missouri	5	23	0	14
2024 TOTALS	26	312	3	36
CAREER TOTALS	26	312	3	36

#### 

# 5 - RAHEIM "ROCKET" SANDERS (RB) 6-0, 230, Sr., TR (Rockledge, Fla.)

- ◆ Saw his four-game rushing touchdown streak come to an end in the win over Missouri but was able to record a receiving touchdown, having now scored in five consecutive games.
- ◆ Finished the game against the Tigers with 53 yards rushing and 21 receiving yards but none bigger than a 15-yard touchdown reception with 15 seconds remaining in the game to lift Carolina to the win
- ◆ Recorded his third 100+ yard rushing game of the season following the win over Vanderbilt, finishing with 126 yards on the ground and two scores.
- ◆ Recorded his first receiving touchdown in a Gamecock uniform against the Commodores, a screen pass from Sellers that turned into a 43-yard touchdown reception.

- ◆ Earned SEC Offensive Player of the Week for his efforts in the win over Vanderbilt.
- ◆ Has found the end zone in eight of the 10 games this season.
- ◆ Rushed 20 times for a season-best 144 yards and two scores against Texas A&M, while tying a career high in receptions with five and posting a career high in receiving yards with 92.
- ◆ Both of his rushing touchdowns against the Aggies came in the second half a 52-yard scamper to put the Gamecocks on top for good in the third quarter and then a 7-yard score with just over two minutes left to ice the game.
- ◆ Has 12 collegiate 100-yard rushing performances, including three in a Gamecock uniform against LSU (143), Texas A&M (144) and Vanderbilt (126).
- ◆ Has carried the ball 150 times for 749 yards and 10 touchdowns, while adding 20 receptions for 229 yards and two scores.
- ◆ Is currently tied with Marcus Lattimore's 2011 mark of 10 touchdowns, ranking 10th most in a single season in program history.
- ◆ He needs just one more rushing touchdown to tie a trio of Gamecocks for seventh most rushing touchdowns in a single season with 11.
- ♦ Has appeared in 42 career games in four seasons, starting in 27 contests...having rushed 548 times for 2,979 yards and 27 touchdowns.
- ◆ Has added 69 career receptions for 684 yards and five additional touchdowns.

Yns

Rush

RUSHING

TD

LG

KUSHING	KUSH	נעז	עו	LU
OLD DOMINION	24	88	1	21
KENTUCKY	13	54	1	21
LSU	19	143	2	66
AKRON	1	1	0	1
OLE MISS	8	29	0	12
Alabama	16	78	1	23
<u>Oklahoma</u>	15	33	1	
TEXAS A&M	20	144	2	52
VANDERBILT	15	126	2	39
Missouri	19	53	0	14
2024 TOTALS	150	749	10	66
SC TOTALS	150	749	10	66
ARK TOTALS	398	2230	17	76
CAREER TOTALS	548	2979	27	76
RECEIVING	REC	YDS	TD	LG
RECEIVING OLD DOMINION	REC 1	<b>YDS</b>	<b>TD</b>	<u>LG</u>
OLD DOMINION	1	10	0	10
OLD DOMINION KENTUCKY	1	10 0	0	10 0
OLD DOMINION KENTUCKY LSU	1 1 1	10 0 11	0 0 0	10 0 11
OLD DOMINION KENTUCKY LSU AKRON	1 1 1	10 0 11 6	0 0 0 0	10 0 11 6
OLD DOMINION KENTUCKY LSU AKRON OLE MISS	1 1 1 1	10 0 11 6 5	0 0 0 0	10 0 11 6 5
OLD DOMINION KENTUCKY LSU AKRON OLE MISS ALABAMA	1 1 1 1 1 4	10 0 11 6 5	0 0 0 0 0	10 0 11 6 5
OLD DOMINION KENTUCKY LSU AKRON OLE MISS ALABAMA OKLAHOMA	1 1 1 1 1 4	10 0 11 6 5 25	0 0 0 0 0 0	10 0 11 6 5 14
OLD DOMINION KENTUCKY LSU AKRON OLE MISS ALABAMA OKLAHOMA TEXAS A&M	1 1 1 1 1 4 1 5	10 0 11 6 5 25 7 92	0 0 0 0 0 0 0	10 0 11 6 5 14 7 36
OLD DOMINION KENTUCKY LSU AKRON OLE MISS ALABAMA OKLAHOMA TEXAS A&M VANDERBILT	1 1 1 1 1 4 1 5	10 0 11 6 5 25 7 92 52	0 0 0 0 0 0 0 0	10 0 11 6 5 14 7 36 43
OLD DOMINION KENTUCKY LSU AKRON OLE MISS ALABAMA OKLAHOMA TEXAS A&M VANDERBILT MISSOURI 2024 TOTALS	1 1 1 1 1 4 1 5 2	10 0 11 6 5 25 7 92 52 21	0 0 0 0 0 0 0 0 0	10 0 11 6 5 14 7 36 43 15
OLD DOMINION KENTUCKY LSU AKRON OLE MISS ALABAMA OKLAHOMA TEXAS A&M VANDERBILT MISSOURI 2024 TOTALS	1 1 1 1 4 1 5 2 3	10 0 11 6 5 25 7 92 52 21 229	0 0 0 0 0 0 0 0 0	10 0 11 6 5 14 7 36 43 15 43

#### **SANDERS' HIGHS**

Carries24, three times:
last, Old Dominion, 2024
Yards Rushing232, Ole Miss, 2022
Long Rush76, Ole Miss, 2022
Rushing TDs
100-Yard Rushing Games12
Receptions5, twice:
Texas A&M, 2024 & Ole Miss, 2022
Yards Receiving92, Texas A&M, 2024
Long Reception73, Missouri State, 2022
Receiving TDs1, five times:
last, Missouri, 2024

#### 6 - Joshua Simon (TE) 6-4, 259, S-Sr., 1L (Dalzell, S.C.)

- ◆ Recorded his fourth consecutive game with a receiving touchdown, finishing with four receptions for 76 yards and one score in Saturday's win over Missouri a 6-yard touchdown reception.
- ◆ Has five touchdown receptions in the last four games after starting the season with one touchdown through the first six games.
- ◆ Turned in a career game in the win over Texas A&M, hauling in four receptions for a career best 132 yards and tying a career high with two receiving touchdowns.
- ◆ Scored the game's second touchdown on a 15-yard pass in the opening quarter and was also responsible for icing the game with a 57-yard touchdown in the fourth quarter the longest in his South Carolina tenure.
- ◆ Has 25 receptions in the last six games for 350 yards and five touchdowns, emerging as the lead back for the Gamecocks.
- ◆ Leads Carolina in receptions with 31, receiving yards with 433 and receiving touchdowns with six -ranks sixth in the SEC with his six receiving touchdowns
- ♦ Runs his streak of at least one reception to 18 consecutive games now for South Carolina following his seventh multi-reception outing of the sea-
- ◆ Has played in 62 career games with 39 career starts under his belt, including 22 games at South Carolina with 13 starts starting nine of the 10 games this season.

RECEIVING	REC	YDS	TD	LG
OLD DOMINION	1	10	0	10
KENTUCKY	1	16	1	16
LSU	3	40	0	17
AKRON	1	17	0	17
OLE MISS	5	37	0	17
Alabama	5	22	0	8
Oklahoma	4	43	1	33
TEXAS A&M	4	132	2	57
Vanderbilt	3	40	1	17
Missouri	4	76	1	30
2024 TOTALS	31	433	6	57
SC TOTALS	59	689	8	<i>57</i>
WKU Totals	86	1146	16	77
CAREER TOTALS	145	1835	24	. 77

Receptions	7, Jacksonville State, 2023
	77, Louisville, 2019
Receiving TDs	2, three times:
	Iast, Texas A&M, 2024
Blocked Punts	1. Texas A&M. 2023

Fumble Recoveries ......

SIMON'S HIGHS

#### 7 - Gage Larvadain (WR)

#### 5-9. 180. Sr., TR (Donaldsonville, La.)

- ◆ Coming off a seventh consecutive start in a Gamecock uniform, recording one reception for 14 yards against Missouri.
- ◆ Is fifth on the team in receptions (15), while ranking sixth on the team in receiving yards (193).
- ◆ Has at least one reception in each of the last seven games since moving into the starting role.
- ◆ Has appeared in all 10 games with seven consecutive starts this season.
- ◆ Hauled in 153 receptions for 2,124 yards and 13 touchdowns in his collegiate career.

RECEIVING	REC	YDS	TD	LG
OLD DOMINION	0	0	0	0
KENTUCKY	0	0	0	0
LSU	0	0	0	0
AKRON	2	79	0	44
OLE MISS	5	39	0	11
Alabama	2	20	0	17
Окланома	1	7	0	7
TEXAS A&M	1	0	0	0
VANDERBILT	3	34	0	20
Missouri	1	14	0	14
2024 TOTALS	15	193	0	44
SC TOTALS	15	193	o	44
<b>ИМ (Оніо) Тот</b> а	LS 42	679	6	99
SLU TOTALS	96	1252	7	88
CAREER TOTALS	153	2124	13	99
LADVADAINIC LUCLIC				

#### LARVADAIN'S HIGHS

Receptions	
Kickoff Return Yards168, Nicholls, 2021 Long Kickoff Return100, Nicholls, 2021 Kickoff Return TDs1, Nicholls, 2021 Punt Returns	

#### 8 - NYCK HARBOR (WR) 6-5, 235, So., 1L (Washington, D.C.)

- ◆ Earned his third consecutive start and turned in a career game with two receptions for a career-best 69 yards, including a 26 yard touchdown strike on the Gamecocks' first possession of the game.
- ◆ Also added one kickoff return for 20 yards to set up Carolina's game-winning drive.
- ◆ Now has two touchdown receptions on the season, tied for third on the team.
- ♦ Is fourth on the team in receptions this season with 16, while ranking fourth in receiving yards at
- ◆ Has appeared in 22 games in his career with 10 starts, having started five times this season.

RECEIVING	REC	YDS	TD	LG
OLD DOMINION	0	0	0	0
KENTUCKY	0	0	0	0
LSU	2	18	0	17
AKRON	2	17	0	9
OLE MISS	3	16	0	13
Alabama	2	40	1	31
Oklahoma	2	13	0	14
TEXAS A&M	0	0	0	0
VANDERBILT	3	43	0	23
Missouri	2	69	1	43
2024 TOTALS	16	216	2	43
CAREER TOTALS	28	411	3	45

.....1, Kentucky, 2024



RECEIVING

2024 TOTALS

#### HARBOR'S HIGHS Receptions.... ..... 6, Texas A&M, 2023 Yards Receiving.......69, Missouri, 2024 Long Reception......45, Florida, 2023 Receiving Touchdowns..... .... 1. three times: ...... last, Missouri, 2024 Rushing Attempts......1, three times: ... last: Akron, 2024 9 Missouri 2023 Rushing Yards..... . 1. Missouri. 2024 Kick Returns ... Kick Return Yards......20. Missouri, 2024 Long Kickoff Return ............ 20, Missouri, 2024

### 9 - LUKE DOTY (ATH)

#### 6-1, 218, R-Sr., 3L (Myrtle Beach, S.C.)

- ◆ Has appeared in a reserve role and on the special teams unit in each of the 10 games this season, most recently against Missouri has yet to record a stat.
- ◆ Has appeared in 39 career games with eight starts, six at quarterback and two at wide out.
- ♦ Has completed 141 of 232 passes for 1,543 yards with nine touchdowns...has rushed for 82 times for 173 yards and two touchdowns, while hauling in 13 receptions for 123 yards and one score.

Yps

CAREER TOTALS	13	123	1	36
DO.	TY'S I	HIGHS		
Pass Attempts		34, Tro	оу, 2021	
Pass Completion	S	20, Tro	oy, 2021	
Passing Yards		255, Tro	oy, 2021	
Passing TDs		2, Vanderb	ilt, 2021	
Long Pass		82, Vanderb	ilt, 2021	
Rushing Attempt	S	15. Georg	ia. 2020	

REC

0

Pass Completions20, Iroy, 2021
Passing Yards255, Troy, 2021
Passing TDs2, Vanderbilt, 2021
Long Pass82, Vanderbilt, 2021
Rushing Attempts15, Georgia, 2020
Rushing Yards59, Missouri, 2020
Long Rush23, Tennessee, 2021
Rushing TDs1, twice
S.C. State, 2022 & Clemson, 2023
Receptions3, twice
North Carolina & Georgia, 2023
Yards Receiving41, North Carolina, 2023
Long Reception36, Furman, 2023
Receiving TDs1, Furman, 2023

### 14 - JARED BROWN (WR) 5-11, 195, R-Jr., TR (Lilburn, Ga.)

- ◆ Turned in arguably his best game in a Game-cock uniform on Saturday against Missouri, finishing with two receptions for 48 yards, including a 38-yard touchdown reception for his first touchdown in a Carolina uniform.
- ♦ Also added one carry for 11 yards against the Tigers.
- ◆ Now has at least one reception in each of his last six appearances for Carolina.
- ◆ Has appeared in 34 collegiate contests over the past four seasons with 23 starts to his credit has played in seven games for Carolina with three starts.

RECEIVING	REC	YDS	TD	LG
OLD DOMINION	0	0	0	0
KENTUCKY	4	50	0	21
LSU	3	48	0	39
OLE MISS	1	5	0	5
TEXAS A&M	1	1	0	1
VANDERBILT	1	51	0	51
Missouri	2	48	1	38
2024 TOTALS	12	203	1	51
SC TOTALS	12	203	1	51
CCU TOTALS	108	1534	11	<i>75</i>
CAREER TOTALS	120	1737	12	75

#### J. BROWN'S HIGHS

Receptions8, Georgia Southern, 2023
Yards Receiving139, Ga. Southern, 2022
Long Reception75, Old Dominion, 2022
Receiving Touchdowns2, twice:
100-Yard Receiving Games5
Carries 5, Marshall, 2022
Rushing Yards84, Appalachian State, 2022
Long Rush77, Jacksonville State, 2023
Rushing TDs1, twice:
App. State, 2022 & Jacksonville State, 2023

#### 15 - DALEVON CAMPBELL (WR) 6-4, 220, S-Sr., TR (Missouri City, Texas)

- ◆ Turned in his best game in a Gamecock jersey on Saturday in the win over Missouri, finishing with two receptions for a team-high 86 yards, thanks in large part to 62 yards after the catch.
- ◆ Has six receptions on the year for 132 yards.
- ◆ Has appeared in all 10 games this season for Carolina, including a pair of starts.
- ◆ Has appeared in 57 career games with 19 starts to his credit.
- ◆ Credited with 82 receptions for 1,291 yards and three scores over his collegiate career.

RECEIVING	REC	YDS	TD	LG
OLD DOMINION	1	6	0	6
KENTUCKY	0	0	0	0
LSU	0	0	0	0
AKRON	1	27	0	27
OLE MISS	0	0	0	0
<u>Alabama</u>	1	8	0	8
Окганома	1	5	0	5
TEXAS A&M	0	0	0	0
Missouri	2	86	0	47
2024 TOTALS	6	132	0	47
SC TOTALS	2	132	0	47
NEV TOTALS	70	1061	3	73
ILL TOTALS	6	98	0	31
CAREER TOTALS	82	1291	3	73

### CAMPBELL'S HIGHS

Receptions9, UNLV, 2022
Yards Receiving 120, Fresno State, 2022
Long Reception73, Fresno State, 2022
Receiving Touchdowns1, three times:
last: Utah State, 2023
100-Yard Receiving Games1

# 16 - LaNorris Sellers (QB) 6-3, 242, R-Fr., SQ (Florence, S.C.)

- ◆ Is now 6-3 as a starting quarterback for the Gamecocks following the win in the Mayor's Cup.
- ◆ Elevated his game to a whole new level in Saturday's triumph over Missouri, turning in a career game after completing 21-of-30 passes for 353 yards and five touchdowns setting a new career high in passing yards and touchdowns.
- ◆ Threw five touchdowns to five different receivers, tying for the second most touchdown passes in a game in program history.
- ◆ His 353 passing yards also ties Spencer Rattler (vs. North Carolina 2023) for the 25th most passing yards in a single game in program history.
- ♦ Added 45 yards on the ground with his legs in the win over the Tigers.
- ◆ Was named SEC Offensive Player of the Week for his efforts in the win over Missouri.
- ◆ Threw for just two touchdowns in his first four games of the season but has rebounded with 12 touchdown passes and just two interceptions in the last five games.
- ◆ Was efficient in the win over Vanderbilt in Nashville, completing 14-of-20 passes for 238

- yards and two touchdowns earning SEC Freshman of the Week
- ◆ Led the Gamecocks to a dominant 44-20 win over 10th-ranked Texas A&M, completing 13-of-27 passes against the Aggies for 244 yards and two touchdowns, including a career-long 57 yard connection to Josh Simon.
- ◆ Also added a career best 106 yards on the ground and scored a 23-yard touchdown run on the first drive of the game against Texas A&M.
- ◆ Earned SEC Freshman of the Week for his performance against the Aggies as well as the Davey O'Brien National Quarterback of the Week.
- ◆ Outplayed Heisman hopeful Jalen Milroe, completing a career-best 23 completions on 31 attempts for 238 yards and two scores his first 200-yard passing game of his collegiate career.
- ◆ Recorded the longest touchdown run by a Gamecock quarterback against the LSU, bursting through for a 75 yard scamper in the opening half.
- ◆ Has eclipsed 200 passing yards in four of the last five games following his first collegiate 300-yard passing game in the win over Missouri.
- ♦ Has completed 136-of-217 passes this season for 1,803 yards and 14 touchdowns, while adding 436 yards on the ground and four scores.
- ♦ Has now made 12 career appearances with nine starts, accounting for 1,889 passing yards on 140-of-221 completions and 16 scores has also accumulated 487 yards and five touchdowns with his legs.

Passing	C-A-I	YDS	TD	LG
OLD DOMINION	10-23-0	114	0	41
KENTUCKY	10-14-1	166	2	36
LSU	9-16-1	113	0	39
OLE MISS	20-32-1	162	0	17
<u>Alabama</u>	23-31-1	238	2	36
Окганома	16-24-0	175	1	33
TEXAS A&M	13-27-0	244	2	57
VANDERBILT	14-20-0	238	2	51
Missouri	21-30-1	353	5	47
2024 TOTALS	136-217-5	1803	14	57
CAREER TOTALS	140-221-5	1889	16	57

RUSHING	KUSH	TDS	וו	
OLD DOMINION	22	68	1	23
KENTUCKY	8	-11	0	5
LSU	10	88	2	75
OLE MISS	15	55	0	30
Alabama	16	19	0	14
Окганома	13	28	0	25
TEXAS A&M	15	106	1	23
VANDERBILT	13	38	0	9
Missouri	14	45	0	10
2024 Totals	126	436	4	<i>7</i> 5
CAREER TOTALS	131	487	5	75

SELLE	RS' HIGHS
Pass Attempts	32, Ole Miss, 2024
Pass Completions	23, Alabama, 2024
Passing Yards	353, Missouri, 2024
Passing TDs	5, Missouri, 2024
Long Pass	57, Texas A&M, 2024
Carries	22, Old Dominion, 2024
Rushing Yards	106, Texas A&M, 2024
Long Rush	75, LSU, 2024
Rushing TDs	2, LSU, 2024

#### 18 - Connor Cox (TE)

#### 6-6, 251, So., 1L (Jacksonville, Fla.)

- ◆ Has been sidelined in each of the last five games.
- ◆ Has made three appearances this season, most recently against Ole Miss.
- ◆ Caught his first collegiate reception in the win

### **PLAYER NOTES - OFFENSE**

over Akron, resulting in a nine-yard touchdown for his first collegiate touchdown.

◆ Has now made eight collegiate appearances in his first two seasons with the Gamecocks.

RECEIVING	Rec	YDS	TD	LG
KENTUCKY	0	0	0	0
AKRON	1	9	1	9
OLE MISS	0	0	0	0
2024 TOTALS	1	9	1	9
CAREER TOTALS	1	9	1	9

COX'S HIGHS			
Receptions	9, Akron, 2024 9, Akron, 2024		

# 19 - VANDREVIUS JACOBS (WR) 6-0, 195, R-Fr., TR (Fort Pierce, Fla.)

- ◆ Did not see any game action in Saturday's win over Missouri.
- Recorded one reception for six yards in the win over the Commodores in his most recent appearance
- ◆ Has at least one reception in each of the last four games he has played in.
- ◆ Made his fourth start of the season in the win over Oklahoma and turned in a career performance with four receptions for 40 yards.
- ◆ Led the Gamecocks in receiving in the win over Old Dominion in his Gamecock debut, hauling in two of his four targets for a career-best 59 yards.
- ◆ Has appeared in 13 career games, including eight with the Gamecocks this season and has started in four of his eight appearances this year.

RECEIVING	REC	YDS	TD	LG
OLD DOMINION	2	59	0	41
KENTUCKY	0	0	0	0
LSU	1	31	0	31
AKRON	0	0	0	0
OLE MISS	1	17	0	17
Alabama	2	23	0	12
Окганома	4	40	0	20
VANDERBILT	1	6	0	6
2024 TOTALS	11	176	o	41
SC TOTALS	11	176	o	41
FSU TOTALS	3	60	1	28
CAREER TOTALS	14	236	1	41
IACORS' LICHS				

JACODS HIGHS			
Receptions	4, Oklahoma, 2024		
Yards Receiving	59, Old Dominion, 2024		
Long Reception	41, Old Dominion, 2024		
Receiving Touchdo	wns1, So. Miss, 2023		

#### 20 - MICHAEL SMITH (TE) 6-6, 255, Fr., HS (Savannah, Ga.)

- ◆ Made his 10th appearance of the season following Saturday's win and was able to haul in his first collegiate touchdown.
- ◆ Finished the game with one reception for a 5-yard touchdown against the Tigers, coming up big in the fourth quarter.
- $\ \, \begin{picture}(100,0) \put(0,0){\line(0,0){10}} \put(0,0){\line(0,0){10}}$
- ◆ Has nine total catches on the season for 96 yards and one score.

RECEIVING	REC	YDS	TD	LG
OLD DOMINION	2	4	0	7
KENTUCKY	3	44	0	36
LSU	0	0	0	0
AKRON	1	3	0	3
OLE MISS	0	0	0	0
Alabama	1	15	0	15
Окланома	1	25	0	25
TEXAS A&M	0	0	0	0
VANDERBILT	0	0	0	0
Missouri	1	5	1	5
2024 TOTALS	9	96	1	36
CAREER TOTALS	9	96	1	36
M. SMITH'S HIGHS				

### 22 - Jawarn Howell (RB)

#### 6-1, 217, So., TR (Mooresville, N.C.)

- ◆ Has not seen any game action in each of the last three outings for the Gamecocks.
- ◆ Logged three carries for five yards in the most recent appearance in the win over Oklahoma.
- ◆ Made back-to-back appearances for South Carolina against Akron and Ole Miss.
- ◆ Made his first appearance of the season in the win over Akron, logging five carries for 33 yards and his first South Carolina touchdown, a 23-yard run to the endzone.
- ◆ Has now rushed 114 career times for 866 yards and eight scores.

Rushing	Rush	YDS	<u>TD</u>	LG
AKRON	5	33	1	23
OLE MISS	4	19	0	8
Oklahoma	3	5	0	3
2024 TOTALS	12	57	1	23
SC TOTALS	12	57	1	23
SCSU TOTALS	102	809	7	85
CAREER TOTALS	114	866	8	85
HOWELLS HIGHS				

HOWELL'S HIGHS			
Carries	2023 twice: 2023 3 2023 2023 2023 twice:		

### 27 - OSCAR ADAWAY III (RB) 6-0, 223, S-Sr., TR (North Little Rock, Ark.)

- ◆ Finished with just one carry for one yard in Saturday's win over Missouri.
- Prior to the Missouri outing, he had 70 of his 174 rushing yards against Texas A&M and Vanderbilt.
- ◆ Logged 44 all-purpose yards against Alabama, finishing the game with 14 yards on four carries and then tied a career high in receptions with three for 30 yards just one yard shy of tying a career high in receiving yards.
- ◆ Earned his first start in a Gamecock uniform against Ole Miss, finishing the game with nine carries for 34 yards.
- ◆ Saw a heavy load of carries in the win over Akron with 14 rushes for 42 yards and tied a career high in touchdowns with two his only two scores this season in a Gamecock uniform.
- ◆ Has appeared in 41 collegiate games, rushing

398 times for 2,156 yards and 16 touchdowns

Rushing	Rush	YDS	TD	LG
OLD DOMINION	4	5	0	5
KENTUCKY	1	-1	0	0
LSU	1	1	0	1
AKRON	14	42	2	8
OLE MISS	9	34	0	7
Alabama	4	14	0	6
Окганома	4	8	0	4
TEXAS A&M	8	36	0	27
VANDERBILT	8	34	0	11
Missouri	1	1	0	1
2024 TOTALS	54	174	2	27
SC TOTALS	54	174	2	27
NT TOTALS	344	1935	14	77
CAREER TOTALS	398	2156	16	77
A D AVA/AV/IC LUI CLIC				

ADAW#	AY 2 HIGHS
Carries26,	Appalachian State, 2020
Yards Rushing	126, Tulsa, 2023
Long Rush	77, Tulsa, 2023
Rushing TDs	2, three times:
	last, Akron, 2024
100-Yard Rushing G	ames7
Receptions	3, three times:
	last: Alabama, 2024
Yards Receiving	31, Memphis, 2023
Long Reception	27, Oklahoma, 2024
Receiving TDs	1, UNLV, 2022

#### 44 - Maurice Brown II (TE) 6-3, 252, So., 1L (Upper Marlboro, Md.)

- ◆ Made his 10th consecutive appearance of the season in the win over Missouri on Saturday, doing so in a reserve role
- ♦ Was credited with one carry against Ole Miss on a fake punt and later in the season scored on a two-point conversion at Oklahoma.
- ◆ Earned a scholarship in the middle of the week prior to the LSU game and then proceeded to block his first collegiate punt in the contest against the Tigers.
- ◆ Has made 21 career appearances, doing so in 21 consecutive games dating back to last season.

BROWN'S HIGHS		
Carries Blocked Punts		

#### 50 - JATAVIUS SHIVERS (OL) 6-7, 320, R-Fr., SQ (Villa Rica, Ga.)

- ◆ Has missed three consecutive games now for the Gamecocks.
- ♦ Had appeared in four consecutive games prior to his absence against Texas A&M.
- ◆ Made his fifth overall appearance on the season in the win over the Sooners, coming off the bench to play right tackle.
- ◆ Saw significant playing time at right tackle in the contests against Alabama and Oklahoma, replacing Cason Henry in both games.
- ◆ Made his season debut at Kentucky in a dominating win in Lexington.
- Has appeared in six games during his collegiate career.

# 51 - Tree Babalade (OL)

#### 6-6, 338, So., 1L (Hyattsville, Md.)

- ◆ Made his first start of the season at the left tackle spot, replacing an injured Josiah Thompson for his fourth appearance of the season.
- ◆ Replaced an injured Josiah Thompson at left tackle for the second half against Vanderbilt for his first appearance since week 2 at Kentucky.
- ◆ Appeared in the first two games of the season,



doing so in a reserve role against Old Dominion and Kentucky.

◆ Saw significant playing time as a true freshman, appearing in 11 games with nine starts to his credit - has now played in 15 career games with 10 starts in his collegiate career.

### 52 - KAMAAR BELL (OL)

#### 6-2, 319, S-Sr., TR (Moultrie, Ga.)

- ◆ Has been the starting left guard for the Gamecocks all season long, starting each of the 10 games this season.
- ◆ Has appeared in 43 collegiate games with 39 career starts to his credit.
- ◆ Started all 12 games for Florida Atlantic in 2023 at the guard position and has now carried that over to the starting role at Carolina with 10 consecutive starts.

### 53 - Vershon Lee (OL)

#### 6-4, 314, R-Sr., 3L (Woodbridge, Va.)

- ◆ Earned the starting nod at center for the Gamecocks in each of the 10 games this season.
- ◆ Veteran leader on the offensive line who returns for his fifth season, can line up at tackle, guard and center.
- Has appeared in 48 career games, including 37 starts to his credit - 16 at left guard, 15 at center and six at right tackle.

#### 58 - Markee Anderson (OL) 6-4. 327. R-Fr., SQ (Roebuck, S.C.)

- ◆ Made his ninth appearance of his career following the win over Missouri on Saturday, doing so in a reserve role.
- Has now seen action in nine straight games, missing the season opener against Old Dominion.
- ◆ Redshirt freshman who made his much-anticipated collegiate appearance in the win over Kentucky.

# 73 - RYAN BRUBAKER (OL)

#### 6-6, 309, R-So., SQ (Stevens, Pa.)

- ◆ Has been sidelined each of the last six games for South Carolina.
- ◆ Made three consecutive appearances prior to the loss in Tuscaloosa.
- ◆ Saw action against Kentucky and LSU on the special teams unit and has now competed in three career games after missing the 2023 season with an injury.

#### 74 - Josiah Thompson (OL) 6-7, 300, Fr., HS (Dillon, S.C.)

- ◆ Missed his first game of the season against Missouri on Saturday, nursing an injury sustained in the win over Vanderbilt.
- ◆ Highly talented freshman who has made the left tackle spot his home, starting each of the first nine football games in his career.
- ◆ Named South Carolina's Mr. Football, just the second offensive lineman to win the award.

# 75 - Cason Henry (OL)

# 6-6, 310, R-So., SQ (Marietta, Ga.)

- ◆ Missed the majority of the 2023 season last year but has come back in a big way to start at right tackle in each of the first 10 games through the 2024 campaign.
- ◆ Was named Most Improved Player of the

Spring for the offense.

♦ Had appeared in 14 games over the past three seasons and has 11 starts to his name.

### 76 - TORRICELLI SIMPKINS III (OL) 6-5, 319, R-Sr., TR (Charlotte, N.C.)

- ◆ Has proven to be a physical lineman for the Gamecocks, having started each of the 10 games at right guard.
- ◆ Earned SEC Offensive Lineman of the Week in back-to-back weeks, doing so against Texas A&M and Vanderbilt.
- Was also the Outland Trophy National Player of the Week following the win against the Aggies.
- ◆ Talented offensive lineman who spent the previous three seasons at North Carolina Central - was recruited to North Carolina Central by Gamecock offensive line coach Lonnie Teasley.
- ◆ Has now started 45 consecutive collegiate games, earning the starting spot in 35 games for the Eagles prior to starting 10 consecutive games for the Gamecocks.

#### 78 - Trovon Baugh (OL)

#### 6-4, 337, So., 1L (Atlanta, Ga.)

- ♦ Has played in nine of the 10 games this season in a reserve role, missing only the LSU game.
- ◆ Dressed against LSU but was unable to get onto the field, nursing an injury sustained against Kentucky.
- ◆ Has now appeared in 21 games in his collegiate

### 84 - NICK ELKSNIS (TE)

#### 6-6, 255, R-Jr., 1L (Jacksonville, Fla.)

- ◆ Fourth-year tight end who made his first appearance of the season in the win over Akron before missing consecutive games.
- ◆ Has seen action in three games this season, most recently against Vanderbilt.
- ◆ Has appeared in 18 collegiate games, including 10 at Carolina
- ◆ Traditional tight end with good size and strong blocking skills - has not recorded any statistics.

#### 87 - Brady Hunt (TE)

#### 6-5, 253, R-Jr., TR (Muncie, Ind.)

- ◆ Made his 10th appearance of the season on Saturday and hauled in one reception for 11 on a crucial third-down play late in the fourth quarter.
- ◆ Has two receptions for 22 yards on the season.
- ◆ Has registered 48 career receptions for 520 yards and five touchdowns.
- ◆ Has appeared in 24 career games with 12 career starts to his credit.

RECEIVING	REC	YDS	TD	LG
OLD DOMINION	0	0	0	0
KENTUCKY	0	0	0	0
LSU	0	0	0	0
AKRON	1	11	0	11
OLE MISS	0	0	0	0
Alabama	0	0	0	0
Окганома	0	0	0	0
TEXAS A&M	0	0	0	0
VANDERBILT	0	0	0	0
Missouri	1	11	0	11
2024 TOTALS	2	22	0	11
SC TOTALS	2	22	О	11
BSU TOTALS	46	498	5	30
CAREER TOTALS	48	520	5	30

#### **HUNT'S HIGHS**

Receptions	9, Ohio, 2022
Yards Receiving	90, Ohio, 2022
Long Reception	. 30, Northern Illinois, 2022
Receiving Touchd	owns1, five:
	last, Ohio, 2022
	1831, 01110, 2022

### 0 - DEBO WILLIAMS (LB)

#### 6-1, 232, R-Sr., 3L (Smyrna, Del.)

- ◆ Posted a seven-tackle performance in the win over Missouri on Saturday, including a half tackle for loss
- ◆ Came up big in the win over Texas A&M with two 4th-and-1 stops late in the game.
- ◆ Collected a season high in tackles in the win over Oklahoma, finishing with nine tackles, including eight assisted.
- ◆ Has recorded multiple tackles in each game this season and has six games with five or more tackles following the win over the Tigers.
- Ranks third on the team in tackles with 54.
- ◆ Recovered a fumble in the season-opening win against Old Dominion, his second career fumble recovery.
- ◆ Has played in 48 career games for the Gamecocks with 24 career starts - recording 216 career tackles and 18.0 tackles for loss.

Defense	TKL	TFL	Sacks	QBH
OLD DOMINION	7	0.0	0.0	0
KENTUCKY	6	2.0	0.0	0
LSU	6	0.0	0.0	0
AKRON	4	0.5	0.5	0
OLE MISS	5	0.0	0.0	0
Alabama	3	0.0	0.0	0
Окланома	9	0.5	0.0	0
TEXAS A&M	3	0.0	0.0	0
VANDERBILT	4	1.0	0.0	1
Missouri	7	0.5	0.0	0
2024 TOTALS	54	4.5	0.5	1
CAPEED TOTALS	216	18.0	3.0	Q

#### D. WILLIAMS' HIGHS

Tackles	14, twice:
North Card	olina & Missouri, 2023
Sacks	1.5, Florida, 2022
Tackles for Loss	3.5, Florida, 2023
QB Hurries	2, Missouri, 2023
Pass Breakups	1, four times:
	last: Kentucky, 2023
Forced Fumbles	1, Vanderbilt, 2022
Fumble Recoveries	1, twice:
ODU, 2024 &	Jacksonville St., 2023
Blocked Punts2	, Eastern Illinois, 2021

#### 1 - DQ SMITH (DB)

#### 6-1, 215, Jr., 2L (Columbia, S.C.)

- ◆ Returned to the starting lineup against Missouri and came away with one tackle in the win over the Tigers.
- ◆ Posted a season-best 10 tackles in the narrow loss at Alabama.
- ◆ Finished with six tackles against Ole Miss and was able to force a fumble against Juice Wells at the goal line, resulting in a touchback for Carolina.
- ◆ Has now forced one fumble in each of his three seasons with South Carolina.
- ◆ Hauled in his first interception of the season in the win over Akron, his fourth career interception.
- ♦ Has eclipsed five tackles on three occasions during the 2024 campaign.
- ♦ Has now appeared in 34 career games with 31 starts to his credit.
- ◆ Registered 158 career tackles with four interceptions and 10 breakups.

Defense	TKL	TFL	INT	PBU
OLD DOMINION	1	0.0	0	0
KENTUCKY	1	0.0	0	0
LSU	5	0.0	0	2
AKRON	1	0.0	1	0
OLE MISS	6	0.0	0	0
Alabama	10	0.0	0	0
Окланома	4	0.0	0	0
TEXAS A&M	2	0.0	0	1
Missouri	1	0.0	0	0
2024 TOTALS	31	0.0	1	3
CAREER TOTALS	158	2.5	4	10
CMITH'S HIGHS				

# 3 - O'DONNELL FORTUNE (DB) 6-1, 185, R-Sr., 3L (Sumter, S.C.)

- ◆ Posted four tackles in his most recent start in the win over Missouri on Saturday.
- ◆ Recorded four tackles and his third interception of the season in the win over 10th-ranked Texas A&M originally housed the interception for a pick six but was ruled out of bounds.
- ♦ Had interceptions in two games of a threegame span for Carolina - ranks third on the team with three interceptions and fourth in the SEC.
- ◆ Turned in a career game in Tuscaloosa, finishing with a career high nine tackles and tied a career best 1.0 tackles for loss, while also recording an interception in the back of the end zone.
- ◆ Has at least three tackles in seven of the 10 games played this season, including a pair of games with five or more tackles.
- ◆ Veteran cornerback who got off to a strong start to the season with four tackles and one interception in the win over Old Dominion.
- ◆ Carries with him 97 career tackles, seven interceptions and nine pass breakups.
- ◆ Has played in 41 career games with 21 career starts for the Gamecocks.

DEFENSE	TKL	TFL	INT	PBU
OLD DOMINION	4	0.0	1	0
KENTUCKY	2	1.0	0	0
LSU	5	0.0	0	1
AKRON	2	0.0	0	1
OLE MISS	3	0.0	0	0
Alabama	9	1.0	1	0
Oklahoma	0	0.0	0	0
TEXAS A&M	4	0.0	1	0
VANDERBILT	3	0.0	0	1
Missouri	4	0.0	0	0
2024 Totals	36	2.0	3	3
CAREER TOTALS	97	3.0	7	9

FORTUNE'S HIGHS				
Tackles				
Interceptions last, Texas A&M, 2024				
Pass Breakups 2, Vanderbilt, 2023 Forced Fumbles 1, twice: Vanderbilt, 2022 & Ole Miss, 2024 Fumble Recoveries 1, Georgia, 2021				

### 4 - Vicari Swain (DB)

#### 6-1, 190, R-Fr., SQ (Carrollton, Ga.)

- ◆ Made his 10th consecutive appearance for the Gamecocks this season following the win over Missouri and was credited with two tackles just one shy of tying his career high.
- ◆ Second-year defensive back that turned in a career game at Kentucky with three tackles, including his first career sack and tackle for loss.
- Also recorded his first career forced fumble in the win over the Wildcats.
- ◆ Has nine tackles on the season and 11 in his career.
- ♦ Has now appeared in 13 collegiate games.

DEFENSE	TKL	TFL	INT	PBU
OLD DOMINION	0	0.0	0	0
KENTUCKY	3	1.0	0	0
LSU	0	0.0	0	0
AKRON	0	0.0	0	0
Alabama	2	0.0	0	0
Oklahoma	1	0.0	0	0
TEXAS A&M	1	0.0	0	0
Vanderbilt	0	0.0	0	0
Missouri	2	0.0	0	0
2024 TOTALS	9	1.0	o	0
CAREER TOTALS	11	1.0	o	o
SWAIN'S HIGHS				

### SWAIN S HIGHS

Tackles	3, Kentucky, 2024
Sacks	1.0, Kentucky, 2024
Tackles for Loss	1.0, Kentucky, 2024
Forced Fumbles	1, Kentucky, 2024
QB Hurries	1, Oklahoma, 2024

#### 5 - KYLE KENNARD (EDGE) 6-5, 254, S-Sr., TR (Atlanta, Ga.)

- ◆ Prior to the Missouri game he was named a Chuck Bednarik Award semifinalist as well a Walter Camp Player of the Year semifinalist.
- ◆ Has officially been named a Lombardi Award Semifinalist.
- ◆ Was also named a Sporting News Midseason All-American.
- ◆ Credited with two tackles in the win over Missouri, including 1.0 sack/TFL for his eighth game with a sack or tackle for loss.
- ◆ Was credited with just one tackle against Vanderbilt but it was a big one, a strip sack of Diego Pavia and then recovered the fumble himself.
- ◆ Was also credited with a career high four quarterback hurries against Vanderbilt.
- ◆ Had back-to-back games with a fumble recovery against Texas A&M and Vanderbilt.
- ◆ Turned in a season-best performance in Tuscaloosa with a season-high seven tackles that included 3.0 tackles for loss and 2.0 sackes.
- ♦ Has recorded at least 1.0 tackle for loss in eight of the 10 games and has at least 1.0 sack in seven of the 10 games played.
- ◆ Leads the SEC in tackles for loss per game (1.5), second in sacks per game (1.05), while ranking fourth in the NCAA in TFLs (14.5) and sixth in sacks (10.5).



- ◆ Also ranks second in the SEC in forced fumbles (3) and fumble recoveries (2).
- ◆ Is currently second all-time in a single season for sacks (10.5), needing 0.5 sack for solo second and 2.5 sacks to tie Jadeveon Clowney's school record of 13 sacks
- ◆ Has 14.5 tackles for loss and needs just 0.5 tackles for loss to tie Andrew Provence and Melvin Ingram for fourth in a single season.
- ◆ Forced one fumble in each of the first two games of the season and now has three forced fumbles after his third against the Commodores.
- ◆ Greeted the Gamecocks with a strong opening performance against Old Dominion, finishing the game with four tackles, while racking up 3.5 tackles for loss, 2.5 sacks and one forced fumble earning SEC Defensive Lineman of the Week in the process.
- ◆ Veteran presence who has played in 52 career games over the last five years with 30 starts.
- ◆ Has been credited with 140 career tackles and has posted 36.0 tackles for loss and 23.0 career sacks.

DEFENSE	TKL	TFL	Sacks	QBH
OLD DOMINION	4	3.5	2.5	0
KENTUCKY	1	1.0	1.0	1
LSU	3	2.5	1.5	1
AKRON	2	1.5	0.5	0
OLE MISS	0	0.0	0.0	1
Alabama	7	3.0	2.0	1
Окланома	2	1.0	1.0	0
TEXAS A&M	3	0.0	0.0	0
Vanderbilt	1	1.0	1.0	4
Missouri	2	1.0	1.0	1
2024 TOTALS	25	14.5	10.5	9
SC TOTALS	25	14.5	10.5	9
GT TOTALS	115	21.5	12.5	4
CAREER TOTALS	140	36.0	23.0	13

#### **KENNARD'S HIGHS**

Tackles	8, twice:
Louisvil	le & Wake Forest, 2023
Sacks	.4.0, Wake Forest, 2023
Tackles for Loss	.4.0, Wake Forest, 2023
QB Hurries	4, Vanderbilt, 2024
Pass Breakups	1, Akron, 2024
Forced Fumbles	1, five times
	last, Vanderbilt, 2024
Fumble Recoveries	1, four times
	last, Vanderbilt, 2024

### 6 - DYLAN STEWART (EDGE) 6-6, 248, Fr., HS (Washington, D.C.)

- ◆ Is among the 14 semifinalists for Shaun Alexander Freshman of the Year Award.
- ◆ Started for the eighth consecutive game, this time against Missouri was not credited with any stats.
- ◆ Posted three consecutive games with 1.0 tackle for loss and has recorded at least 1.0 tackle for loss in six of the 10 games this season.
- ◆ Earned the Shaun Alexander Freshman Player of the Week for his performance against Texas A&M where he finished with two tackles, including 1.0 TFL/sack.
- ◆ Is second on the team in sacks with 5.5, ranking 11th in the SEC.
- ◆ Was very disruptive in the game against Ole Miss, finishing with a career high four tackles, including a career best 3.0 tackles for loss and adding 1.0 sack
- ◆ Was able to record four tackles, 1.5 tackles for loss and 1.5 sacks in his first collegiate game in the Garnet & Black earning SEC Defensive Lineman of the Week as well as the Shaun Alexander Fresh-

man Player of the Week.

◆ Has played all 10 games as a true freshman, garnering eight starts in the process.

DEFENSE	TKL	TFL	Sacks	QBH
OLD DOMINION	4	1.5	1.5	1
KENTUCKY	2	1.0	1.0	1
LSU	0	0.0	0.0	1
AKRON	2	0.0	0.0	0
OLE MISS	4	3.0	1.0	0
Alabama	0	0.0	0.0	0
Окганома	2	1.0	1.0	1
TEXAS A&M	2	1.0	1.0	0
VANDERBILT	2	1.0	0.0	0
Missouri	0	0.0	0.0	0
2024 TOTALS	16	8.5	5.5	4
CAREER TOTALS	16	8.5	5.5	4
STEWADT'S LICHS				

#### STEWART'S HIGHS

Tackles4, twice:	
Old Dominion & Ole Miss, 2024	
Sacks1.5, Old Dominion, 2024	
Tackles for Loss 3.0, Ole Miss, 2024	
Forced Fumbles 2, Old Dominion, 2024	
Fumble Recoveries 1, LSU, 2024	
QB Hurries1, four times:	
last, Oklahoma, 2024	

# 7 - NICK EMMANWORI (DB) 6-3, 227, Jr., 2L (Irmo, S.C.)

- ◆ Named a quarterfinalist for the 2024 Lott IM-PACT Trophy and was recently named a Jim Thorpe Award Semifinalist.
- Paced the Gamecock defense in total tackles for the second consecutive game with 11 in the win over Missouri on Saturday, tying a season high in tackles.
- ◆ Led the Gamecocks in total tackles in the road win at Vanderbilt, finishing with eight tackles.
- ◆ Recorded three tackles in the win over Texas A&M, including tying a career high in tackles for loss with 1.0 for the second consecutive game.
- ◆ Turned in a dominating performance in Oklahoma with 11 tackles, two interceptions and one tackle for loss.
- ◆ Picked off Sooners' QB Michael Hawkins Jr. twice, once on the first play of the game and then later on Oklahoma's third offensive drive where he housed the interception 65 yards for his second pick-six of the season.
- ◆ Earned SEC co-Defensive Player of the Week for his performance against the Sooners.
- ◆ Has accounted for 107 interception return yards and needs 52 more to tie Ed Pasky (1949) for the school record of return yards in a single season.
- ◆ Has finished with at least three tackles in all 10 games and has accounted for five or more tackles in seven contests this season.
- ◆ Has led the Gamecocks in tackles five times this season against: Kentucky (7), LSU (9), Oklahoma (11), Vanderbilt (8) and Missouri (11).
- ◆ Recorded an interception in back-to-back weeks against the Tigers and Wildcats, housing the interception against Kentucky for his first collegiate pick-six.
- ◆ Earned SEC Defensive Player of the Week for his performance at Kentucky.
- ◆ Leads the team in total tackles with 71, ranking 10th in the SEC in tackles per game (7.1).
- ◆ His four interceptions this season leads the SEC and ranks seventh in the NCAA.
- ◆ Has appeared in 33 games for the Gamecocks and has started in 32 outings having been credited with 227 career tackles, six interceptions and 11 breakups.

Defense	TKL	TFL	INT	PBU
OLD DOMINION	5	0.0	0	1
KENTUCKY	7	0.0	1	0
LSU	9	0.0	1	0
AKRON	3	0.0	0	0
OLE MISS	5	0.0	0	1
Alabama	9	0.0	0	0
Окганома	11	1.0	2	0
TEXAS A&M	3	1.0	0	0
VANDERBILT	8	0.0	0	0
Missouri	11	0.0	0	0
2024 TOTALS	71	2.0	4	2
CAREER TOTALS	227	3.0	6	11
EMMANWODI'S HIGHS				

#### EMMANWORI'S HIGHS

Tackles	14, Georgia, 2022
Tackles for Loss	1.0, three times:
	last, Texas A&M, 2024
Interceptions	2, Oklahoma, 2024
Fumble Recovery	1, Clemson, 2022
QB Hurries	1, three times:
	last: Florida, 2023
Pass Breakups	2, twice:
F	lorida & Vanderbilt, 2023
Touchdowns	1, twice:
Ken	tucky & Oklahoma, 2024

#### 9 - DESMOND UMEOZULU (EDGE) 6-6, 258, So., 1L (Upper Marlboro, Md.)

- ◆ Saw playing time against Missouri but did not record any stats.
- ◆ Made five consecutive appearances to start the season prior to missing the contest at Alabama recorded tackles against Kentucky and Akron.
- ◆ Tallied his first career sack in the win at Kentucky.
- ◆ Has now appeared in 21 games in his collegiate career, playing all 12 contests as a true freshman in 2023

DEFENSE	TKL	TFL	Sacks	QBH
OLD DOMINION	0	0.0	0.0	0
KENTUCKY	1	0.5	0.5	0
LSU	0	0.0	0.0	0
AKRON	1	0.0	0.0	0
OLE MISS	0	0.0	0.0	0
Окганома	0	0.0	0.0	0
TEXAS A&M	0	0.0	0.0	0
VANDERBILT	0	0.0	0.0	0
Missouri	0	0.0	0.0	0
2024 Totals	2	0.5	0.5	0
CAREER TOTALS	11	0.5	0.5	_ 2

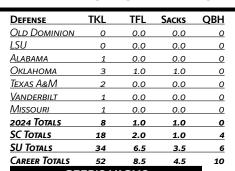
#### **UMEOZULU'S HIGHS**

Tackles3, Furman, 2023	
Sacks0.5, Kentucky, 2024	
Tackles for Loss0.5, Kentucky, 2024	
QB Hurries1, twice:	
Florida & Jacksonville State, 2023	

#### 12 - JATIUS GEER (EDGE) 6-4, 256, R-Jr., 1L (Anderson, S.C.)

- ◆ Appeared in the win over Missouri on Saturday and was credited with one tackle.
- ◆ Was credited with two tackles in the upset win over 10th-ranked Texas A&M.
- ◆ Finished with a season-high three tackles in the win at Oklahoma, including his first sack in a Gamecock uniform.
- ◆ Has appeared in seven games this year and has been credited with eight tackles and 1.0 sack/TFL.
- ◆ Earned the starting nod for the Gamecocks in the opening win against Old Dominion.
- ◆ Has appeared in 30 career games with 13 starts.

#### **PLAYER NOTES - DEFENSE**



	G	EE	K.2	lil	U	IHS	
cklas					5	NC	C+

Tackles	5, N.C. State, 2022
Sacks	1.5, N.C. State, 2022
Tackles for Loss	1.5, N.C. State, 2022
Forced Fumbles1, J	lacksonville State, 2023
QB Hurries	3, Virginia, 2022

### 13 - DAVID BUCEY (DB)

#### 6-1, 204, Fr., HS (Savannah, Ga.)

- Saw playing time on the special teams unit against Missouri on Saturday, but was not credited with any stats.
- ◆ Was all over the field against Oklahoma, finishing the game with one tackle, one forced fumble and one pass breakup.
- ◆ Forced a fumble in back-to-back games for Carolina.
- ◆ Has appeared in all 10 games for South Carolina as a true freshman.
- ◆ Has recorded four tackles, including back-toback games with a tackle against Kentucky and LSU and then later against Alabama and Oklahoma.

DEFENSE	TKL	TFL	INT	PBU
OLD DOMINION	0	0.0	0	0
KENTUCKY	1	0.0	0	0
LSU	1	0.0	0	0
AKRON	0	0.0	0	0
OLE MISS	0	0.0	0	0
Alabama	1	0.0	0	0
Oklahoma	1	0.0	0	1
TEXAS A&M	0	0.0	0	0
Vanderbilt	0	0.0	0	0
Missouri	0	0.0	0	0
2024 Totals	4	0.0	0	1
CAREER TOTALS	4	0.0	0	_ 1

BUCEY'S HIGHS				
Tackles	1, four times:			
last: Oklahoma, 2024				
Pass Breakups1, Oklahoma, 2024				
Forced Fumbles1, twice:				
Alab	ama & Oklahoma, 2024			

# 15 - Fred "JayR" JOHNSON (LB) 6-4, 240, Fr., HS (Norfolk, Va.)

- ◆ Made his 10th consecutive appearance following the win over Missouri, was not credited with any stats.
- ◆ Tied his collegiate best with two tackles in the win over the Sooners.
- ◆ Appeared in a reserve role in the win over Kentucky and recorded his first two tackles of his collegiate career.

DEFENSE	TKL	TFL	Sacks	QBH
OLD DOMINION	0	0.0	0.0	0
KENTUCKY	2	0.0	0.0	0
LSU	0	0.0	0.0	0
AKRON	1	0.0	0.0	1
OLE MISS	0	0.0	0.0	0
Alabama	0	0.0	0.0	0
Oklahoma	2	0.0	0.0	0
TEXAS A&M	0	0.0	0.0	0
VANDERBILT	0	0.0	0.0	0
Missouri	0	0.0	0.0	0
2024 TOTALS	5	0.0	0.0	1
CAREER TOTALS	5	0.0	0.0	1

#### F. JOHNSON'S HIGHS

Tackles2, tw	vice:
Kentucky & Oklahoma, 2	024
QB Hurries1, Akron, 2	024

# 17 - DEMETRIUS KNIGHT JR. (LB) 6-2, 243, S-Sr., TR (Locust Grove, Ga.)

- ◆ Battled through an injury against Missouri and finished second on the team in total tackles in the win over the tigers with nine.
- ◆ Has been very disruptive as of late with 38 of his 63 tackles coming in the last four games combined.
- ◆ His total tackles (63) ranks second on the team, while sitting 15th in the SEC at 6.3 tackles per game.
- ◆ Earned the start against Oklahoma and turned in his best game in a Carolina uniform with a season-high 11 tackles, as well as tying career highs in tackles for loss (2.0) and sacks (1.0).
- ◆ Also forced a pair of fumbles in the win over the Sooners.
- ◆ Has appeared in all 10 games for Carolina with seven starts to his name.
- ◆ Has at least three tackles in each of his first 10 games in his Gamecock era and has now posted eight consecutive games with at least four tackles.
- ◆ Has appeared in 58 career games over six seasons with 210 career tackles to his credit.

DEFENSE	TKL	TFL	Sacks	QBH
OLD DOMINION	5	1.0	0.0	0
KENTUCKY	3	0.0	0.0	0
LSU	4	0.0	0.0	0
AKRON	5	0.0	0.0	0
OLE MISS	4	0.5	0.0	0
Alabama	4	2.0	1.0	0
Окганома	11	2.0	1.0	0
TEXAS A&M	11	0.5	0.0	0
VANDERBILT	7	0.0	0.0	0
Missouri	9	0.0	0.0	0
2024 TOTALS	63	6.0	2.0	0
SC TOTALS	63	6.0	2.0	o
UNCC TOTALS	96	5.5	1.5	0
GT TOTALS	51	3.0	1.0	0
CAREER TOTALS	210	14.5	4.5	• 0

#### KNIGHT'S HIGHS

Tackles         13, US           Sacks         1.0, fou           last: Oklahom         2.0, fou           Tackles for Loss         2.0, fou	r times: la, 2024 r times:
Forced Fumbles2, Oklahom	ia, 2024

#### 20 - Judge Collier (DB) 6-1, 201, So., 1L (York County, S.C.)

- ◆ Made his 10th consecutive start at the cornerback spot and was credited with one tackle and two pass breakups in the first half before having to exit with an injury.
- ◆ Recorded four tackles and one pass breakup in

the win over the Commodores.

- ◆ Turned in a career performance against Texas A&M, finishing with a career high five tackles and 1.0 tackle for loss in the win over the Aggies.
- ◆ Leads the Gamecock secondary in pass breakups with eight.
- ◆ Has played in 22 career games with 12 starts at corner with 32 tackles and eight pass breakups.

DEFENSE	TKL	TFL	INT	PBU
OLD DOMINION	2	0.0	0	1
KENTUCKY	1	0.0	0	0
LSU	1	1.0	0	0
AKRON	0	0.0	0	0
OLE MISS	3	0.0	0	3
Alabama	1	1.0	0	0
Oklahoma	4	0.0	0	1
TEXAS A&M	5	1.0	0	0
VANDERBILT	4	0.0	0	1
Missouri	1	0.0	0	2
2024 TOTALS	22	3.0	0	8
CAREER TOTALS	32	3.0	0	8

#### **COLLIER'S HIGHS**

Tackles	5, Texas A&M, 2024
Tackles for Loss	1.0, three times:
	last, Texas A&M, 2024
Pass Breakups	3, Ole Miss, 2024
Fumble Recovery1,	Mississippi State, 2023

### 22 - BAM MARTIN-SCOTT (LB)

#### 6-2, 241, S-Sr., 2L (Fort Wayne, Ind.)

- ◆ Came off the bench in the win over Missouri and was credited with four tackles and 1.0 tackle for loss.
- ◆ Now has at least a half tackle for loss in each of the last four contests.
- ◆ Posted seven tackles with 0.5 tackle for loss and one pass breakup in the road win at Vanderbilt in his most recent start.
- ◆ Earned the start against Texas A&M and came away with six tackles, including a half tackle for loss in the win over the Aggies.
- ◆ Came off the bench in the win against Oklahoma and turned in a season-best performance with 11 tackles, 1.5 tackles for loss, 1.0 sack, one forced fumble and one fumble recovery.
- ◆ His 11-tackle performance is his lone double-digit tackling performance of the 2024 campaign.
- ◆ Now has at least three tackles in each of the 10 games and now sits at four games with five or more tackles.
- ◆ Came up with a forced fumble in the seasonopening win over Old Dominion.
- ♦ Has appeared in all 10 games this season with five starts to his credit.
- ♦ Has appeared in 37 career games for South Carolina with eight starts to his name.

DEFENSE	TKL	TFL	Sacks	QBH
OLD DOMINION	4	1.0	0.0	0
KENTUCKY	6	1.0	0.0	0
LSU	4	1.5	0.5	0
Akron	4	0.0	0.0	0
OLE MISS	4	0.0	0.0	0
Alabama	3	0.0	0.0	0
Окганома	11	1.5	1.0	0
TEXAS A&M	6	0.5	0.0	0
VANDERBILT	7	0.5	0.0	0
Missouri	4	1.0	0.0	0
2024 TOTALS	42	5.5	0.5	0
CAREER TOTALS	96	10.5	2.5	3



#### **MARTIN-SCOTT'S HIGHS** Tackles..... .....13, Vanderbilt, 2023 Tackles for Loss...... ... 1.5. twice: .....LSU & Oklahoma, 2024 ...... 1.0, three times: ....last, Oklahoma, 2024 Interception......1, S.C. State, 2022 Forced Fumbles...... ... 1. three times: .....last, Oklahoma, 2024 Fumble Recoveries ......1, Oklahoma, 2024 QB Hurries..... .. 1, three times: last: Kentucky, 2023 Pass Breakups ..... 1 five times: .....last. Vanderbilt. 2024

#### 23 - GERALD KILGORE (DB) 6-0, 216, R-So., TR (Eatonton, Ga.)

- ♦ Has seen playing time on the special teams unit in all 10 games this season and has been credited with five tackles, his most recent tackle coming against Oklahoma.
- ◆ Appeared in the win over Missouri on Saturday but did not factor in the stat sheet.
- ◆ Has appeared in 21 career games with 42 tackles to his credit.

DEFENSE	TKL	TFL	INT	PBU
OLD DOMINION	1	0.0	0	0
KENTUCKY	0	0.0	0	0
LSU	1	0.0	0	0
AKRON	1	0.0	0	0
OLE MISS	1	0.0	0	0
Alabama	0	0.0	0	0
Окганома	1	0.0	0	0
TEXAS A&M	0	0.0	0	0
VANDERBILT	0	0.0	0	0
Missouri	0	0.0	0	0
2024 TOTALS	5	0.0	o	0
SC TOTALS	5	0.0	o	0
TTU TOTALS	37	2.5	o	5
CAREER TOTALS	42	2.5	o	5

### G. KILGORE'S HIGHS

Tackles7, twice:
UT Martin & Gardner-Webb, 2023
Tackles for Loss1.0, twice
New Mexico & Gardner-Webb, 2023
Pass Breakups2, Gardner-Webb, 2023

### 24 - JALON KILGORE (DB) 6-2, 219, So., 1L (Eatonton, Ga.)

- ◆ Recorded five tackles and came up with the game-sealing interception in Saturday's Top-25 showdown against Missouri.
- ◆ Now has at least one interception in each of the four months that the Gamecocks have played this season.
- Returned to the starting lineup at Vanderbilt and finished with a season-high six tackles and also recorded one pass breakup.
- Recorded two tackles at Alabama but tied his career high with 1.0 tackle for loss and also came away with his third interception of the season.
- ◆ Is tied with teammate Nick Emmanwori for the SEC lead in interceptions with four, ranking seventh in the NCAA.
- ◆ Has four games with at least five tackles on the season.
- ◆ Has posted multiple tackles each game this season, including eight contests with three or more tackles.
- ◆ Opened the season with back-to-back games with an interception.
- ◆ Finished the season opener against ODU with three tackles, two pass breakups and the gamewinning interception to kick start the season.

◆ Has competed in 22 games with 20 starts and has recorded at least two tackles in each of his first 22 collegiate games.

DEFENSE	TKL	TFL	INT	PBU
OLD DOMINION	3	0.0	1	2
KENTUCKY	2	1.0	1	0
LSU	5	0.0	0	0
AKRON	3	0.0	0	0
OLE MISS	5	1.0	0	1
Alabama	2	1.0	1	0
Oklahoma	3	0.0	0	0
TEXAS A&M	4	0.0	0	0
Vanderbilt	6	0.0	0	1
Missouri	5	0.0	1	0
2024 TOTALS	38	3.0	4	4
CAREER TOTALS	114	4.5	5	10

#### KILGORE'S HIGHS

Tackles	15, Tennessee, 2023
Tackles for Loss	1.0, four times:
	last: Alabama, 2024
Interception	1, five times:
	last, Missouri, 2024
Pass Breakups	2, twice:
Old Dominion, 2	2024 & Missouri, 2023
Forced Fumbles	1, Kentucky, 2023
Punt Returns	3, twice:
Jacksonville S	tate & Clemson, 2023
Punt Return Yards	28, Akron, 2024
Long Punt Return	28, Akron, 2024

# **31 - PEYTON WILLIAMS (DB)** 6-0, 200, R-So., SQ (Heath, Texas)

- ◆ Made his 10th appearance of the season in the win over Missouri but did not factor in the stat sheet.
- ◆ Earned his first collegiate start in the win over Vanderbilt, replacing the injured DQ Smith.
- ◆ Turned in a career game in the win over the Commodores with seven tackles and two pass breakups.
- ◆ Has appeared in all 10 games this season, primarily in a reserve role has at least one tackle in six of the 10 games.
- ◆ Has appeared in 13 career games, including one start, with 16 tackles and two pass breakups to his credit.

DEFENSE	TKL	TFL	INT	PBU
OLD DOMINION	1	0.0	0	0
KENTUCKY	2	0.0	0	0
LSU	0	0.0	0	0
AKRON	1	0.0	0	0
OLE MISS	1	0.0	0	0
Alabama	0	0.0	0	0
Окганома	2	0.0	0	0
TEXAS A&M	0	0.0	0	0
VANDERBILT	7	0.0	0	2
Missouri	0	0.0	0	0
2024 TOTALS	13	0.0	o	2
CAREER TOTALS	16	0.0	0	2

### P. WILLIAMS' HIGHS

Tackles7, Vanderbilt, 2024
Pass Breakups2, Vanderbilt, 2024

#### 44 - MONKELL GOODWINE (DL) 6-3, 311, R-Jr., TR (Upper Marlboro, Md.)

- ◆ Tied a career in tackles with two in Saturday's win over Missouri.
- ◆ Saw his string of five consecutive games with a tackle come to an end following the win in Nashvilla
- ◆ Appeared in a reserve role for Carolina against ODU and recorded his first two collegiate tackles.

◆ Has now appeared in 15 career games, including five with Alabama prior to his time in Columbia - did not record any stats as a member of the Tide.

DEFENSE	TKL	TFL	SACKS	QBH
OLD DOMINION	2	0.0	0.0	0
KENTUCKY	1	0.0	0.0	1
LSU	0	0.0	0.0	0
AKRON	1	0.0	0.0	1
OLE MISS	1	0.0	0.0	0
Alabama	1	0.0	0.0	0
Oklahoma	1	0.0	0.0	0
TEXAS A&M	1	0.0	0.0	0
Vanderbilt	0	0.0	0.0	0
Missouri	2	0.0	0.0	0
2024 TOTALS	10	0.0	0.0	2
CAREER TOTALS	10	0.0	0.0	2
COODMINELLICIE				

#### **GOODWINE' HIGHS**

Tackles2, twice	2:
Old Dominion & Missouri, 2024	4
QB Hurries1, twice	2:
Akron & Kentucky, 2024	4

# 46 - BRYAN THOMAS, JR. (EDGE) 6-2, 247, Jr., 2L (Windermere, Fla.)

- ◆ Did not log any game action in Saturday's win over Missouri.
- ◆ Turned in a season-best game at Vanderbilt with three tackles, including a career high 1.5 tackles for loss in addition to 1.0 sack and one quarterback hurry.
- ◆ Forced one fumble in the win over the Sooners, tying a career high in forced fumbles.
- ◆ Finished one tackle shy of his career high following the showing against Ole Miss with three tackles added 0.5 tackle for loss as well.
- ◆ Has at least one tackle in each of his eight appearances this season, including four games with multiple tackles.
- ◆ Has competed in 30 games for Carolina with six starts.

DEFENSE	TKL	TFL	Sacks	QBH
KENTUCKY	1	0.5	0.5	0
LSU	2	0.0	0.0	0
Akron	1	0.0	0.0	0
OLE MISS	3	0.5	0.0	0
Alabama	2	0.0	0.0	0
Окганома	1	1.0	1.0	0
TEXAS A&M	1	0.0	0.0	0
VANDERBILT	3	1.5	1.0	1
2024 Totals	14	3.5	2.5	1
CAREER TOTALS	42	5.5	3.5	6

#### THOMAS, JR'S HIGHS

Tackles	4, twice:
North Ca	rolina & Georgia, 2023
Tackles for Loss	1.5, Vanderbilt, 2024
Sacks	1.0, three times:
	last, Vanderbilt, 2024
QB Hurries	2, Charlotte, 2022
Forced Fumble	1, twice:
Texas A&M, 2	023 & Oklahoma, 2024

#### 55 - GILBER EDMOND (EDGE) 6-4, 255, R-Sr., TR (Fort Pierce, Fla.)

- ◆ Has now missed consecutive games with an injury sustained in warmups at Vanderbilt.
- ◆ Finished with two tackles in the win over Oklahoma, including his first sack of the season.
- ◆ Tied a career high in the win over the Sooners with 1.0 tackle for loss and 1.0 sack.
- ◆ Posted a season-high three tackles against both Kentucky and LSU.
- Recorded multiple tackles in each of his first

three games back in Columbia prior to Akron.

- Owns 77 career tackles with 13.0 tackles for loss and 4.0 sacks in his career.
- ◆ Has appeared in 43 games with 10 career starts, making all 10 starts with the Gamecocks in 2022.

DEFENSE	TKL	TFL	Sacks	QBH
OLD DOMINION	2	0.0	0.0	1
KENTUCKY	3	0.0	0.0	0
LSU	3	1.0	0.0	2
AKRON	0	0.0	0.0	0
OLE MISS	0	0.0	0.0	0
Alabama	0	0.0	0.0	0
Окланома	2	1.0	1.0	0
TEXAS A&M	0	0.0	0.0	0
2024 TOTALS	10	2.0	1.0	3
SC TOTALS	54	11.5	3.0	12
FSU TOTALS	23	1.5	1.0	2
CAREER TOTALS	77	13.0	4.0	14
EDMOND'S HIGHS				

#### 

#### 

#### 90 - T.J. SANDERS (DL) 6-4, 290, R-Jr., 2L (Marion, S.C.)

- ◆ Coming off another start in the middle of the line for the Gamecocks, recording seven tackles including 1.0 sack/TFL in Saturday's thrilling win over Missouri.
- ◆ Finished with three tackles, 1.0 tackles for loss and tied a career high in QB hurries with two in the win at Vanderbilt.
- ◆ Extended his streak of 1.0 tackle for loss to four consecutive games as well as five times in the last six outings.
- ◆ Tied a career high in tackles with nine against Ole Miss, doing so in a reserve appearance for the Gamecocks.
- ◆ Finished with 6.0 tackles for loss and 4.0 sacks in SEC play this season.
- ♦ Has multiple tackles each game this season, including eight games with at least three tackles.
- ◆ Tallied four tackles in just one half against LSU prior to missing the second half with an injury.
- ◆ Appeared in 36 career games over three seasons in a Gamecock uniform with 14 career starts, including seven starts this season.

DEFENSE	TKL	TFL	Sacks	QBH
OLD DOMINION	2	0.0	0.0	2
KENTUCKY	4	1.0	1.0	0
LSU	4	0.0	0.0	0
AKRON	3	0.0	0.0	0
OLE MISS	9	1.0	0.0	0
<u>Alabama</u>	4	0.0	0.0	0
Oklahoma	3	1.0	1.0	0
TEXAS A&M	2	1.0	1.0	1
<u>Vanderbilt</u>	3	1.0	0.0	2
Missouri	7	1.0	1.0	1
2024 TOTALS	41	6.0	4.0	6
CAREER TOTALS	100	16.5	9.5	13

#### **SANDERS' HIGHS**

Tacklos	9, twice:
	, 2023 & Ole Miss, 2024
0	2.0. twice:
F	urman & Georgia, 2023
Sacks	1.5, Florida, 2023
QB Hurries	2, three times:
	last, Vanderbilt, 2024
Pass Breakups	1, five times:
	last: Kentucky, 2023

# 91 - TONKA HEMINGWAY (DL) 6-3, 288, S-Sr., 4L (Conway, S.C.)

- ◆ Came off the bench in Saturday's win against Missouri and was credited with one quarterback hurry.
- ◆ Earned his eighth start of the season following the win at Vanderbilt and finished with two tackles and one pass breakup.
- ◆ Finished with a season-best four tackles in the win over Texas A&M.
- ◆ Added 1.0 sack/TFL against the Aggies as well as forcing his second career fumble, doing so late in the fourth quarter to ice the game for Carolina.
- ◆ Returned a fumble 36 yards to the house in the win over Oklahoma, his first fumble recovery of the season and fifth of his career.
- ◆ Earned SEC co-Defensive Lineman of the Week following his efforts against Oklahoma.
- ◆ Earned the starting nod against Ole Miss and finished the game with two tackles and a career best three quarterback hurries.
- ◆ Is responsible for 19 tackles and five quarterback hurries in 10 games played this season - has started eight of those 10 contests.
- ◆ Has appeared in all 58 games over the last five seasons with 25 starts.

DEFENSE	TKL	TFL	Sacks	QBH
OLD DOMINION	2	1.0	1.0	0
KENTUCKY	3	0.0	0.0	1
LSU	1	0.0	0.0	0
AKRON	0	0.0	0.0	0
OLE MISS	2	0.0	0.0	3
Alabama	3	1.0	1.0	0
Oklahoma	2	1.0	1.0	0
TEXAS A&M	4	1.0	1.0	0
Vanderbilt	2	0.0	0.0	0
Missouri	0	0.0	0.0	1
2024 TOTALS	19	4.0	4.0	5
CAREER TOTALS	106	17.5	9.5	18

#### **HEMINGWAY'S HIGHS**

Tackles	5, three times:
	last: Vanderbilt, 2023
	2.0, Missouri, 2022
Sacks	1.5, Kentucky, 2022
QB Hurries	3, Ole Miss, 2024
Pass Breakups	3, Vanderbilt, 2023
Forced Fumbles	1, twice:
	last, Texas A&M, 2024
Fumbles Recovered	1, five times:
	last, Oklahoma, 2024

# 95 - ALEX HUNTLEY (DL)

#### 6-4, 303, R-Sr., 3L (Blythewood, S.C.)

- ◆ Earned the starting nod in the win over Missouri and finished with one tackle, a half tackle for loss late in the fourth quarter.
- ◆ Has started four of the 10 games this season, most recently on Saturday against the Tigers.
- ◆ Has 10 tackles on the season, posting two tackles in four appearances on the year.
- ◆ Has appeared in 47 career outings with 18 starts to his credit, accumulating 76 career tackles

with 7.0 tackles for loss and 3.0 sacks.

DEFENSE	TKL	TFL	Sacks	QBH
OLD DOMINION	2	0.0	0.0	0
KENTUCKY	2	0.0	0.0	0
LSU	0	0.0	0.0	0
AKRON	0	0.0	0.0	0
OLE MISS	2	0.0	0.0	0
Alabama	0	0.0	0.0	0
Oklahoma	2	0.5	0.0	0
TEXAS A&M	0	0.0	0.0	0
VANDERBILT	1	0.0	0.0	0
Missouri	1	0.5	0.0	0
2024 TOTALS	10	1.0	0.0	0
CAREER TOTALS	76	7.0	3.0	1
LULATE EVAC LUCUS				

#### **HUNTLEY'S HIGHS**

Tackles		_
Fumble Recovery	Fackles for Loss2.0, Mississippi State, 2023 Backs2.0, Mississippi State, 2023 QB Hurries1, Tennessee, 2023	
Vanderbilt, 2022 & Vanderbilt, 2023 Receptions	ass breakupsz, iviississippi state, 2023	
Receptions		
Yards Receiving		,
Long Reception1, Vanderbilt, 2023		
Long Reception1, Vanderbilt, 2023	ards Receiving 1. Vanderbilt. 2023	,
Receiving TDs1, Vanderbilt, 2023	ong Reception1, Vanderbilt, 2023	,
	Receiving TDs1, Vanderbilt, 2023	

### 99 - DeAndre Jules (DL)

#### 6-4, 315, S-Sr., TR (Germantown, Md.)

- ◆ Returned to action in Saturday's win against Missouri following a four-game absence with an injury.
- ◆ Was credited with one tackle in his return to the gridiron.
- ◆ Made his first start in a Carolina uniform against Kentucky, finishing with four tackles in the win in Lexington.
- ◆ Turned in a career game in just his first gamewith the Gamecocks against Old Dominion, recording five tackles as well as his first collegiate fumble recovery and first career blocked PAT.
- ◆ Has appeared in 43 collegiate games now and has accounted for 50 tackles, 11.5 tackles for loss and 3.5 sacks.

DEFENSE	TKL	TFL	Sacks	QBH
OLD DOMINION	5	0.0	0.0	0
Kentucky	4	0.0	0.0	0
LSU	0	0.0	0.0	1
AKRON	1	0.0	0.0	0
OLE MISS	2	0.0	0.0	0
Missouri	1	0.0	0.0	0
2024 TOTALS	13	0.0	0.0	1
SC TOTALS	13	0.0	0.0	1
PITT TOTALS	37	11.5	3.5	2
CAREER TOTALS	50	11.5	3.5	3

#### JULES' HIGHS

Tackles	5, Old Dominion, 2024
	2.0, Virginia Tech, 2023
	1.0, three times
Quarterback Hurries .	1, three times:
	last, LSU, 2024
Fumbles Recovered	1, Old Dominion, 2024
Blocked Kicks	1, Old Dominion, 2024



### 36 - Hunter Rogers (LS)

#### 6-1, 206, R-Sr., 3L (Columbia, S.C.)

- ◆ Prior to the Missouri game, he was named a semifinalst for the Patrick Mannelly Award.
- ◆ Was recently nominated for the Burlsworth Trophy.
- ◆ Fifth-year long snapper who has been an All-SEC honoree each of the last two seasons.
- ◆ Has been responsible for the long snapping duties in each game this season
- ◆ Local product who has appeared in 40 career games in a Gamecock uniform.
- ◆ Has been credited with five rushing yards and a 23-yard touchdown reception along with seven tackles, with his lone tackle of the 2024 season coming at Alabama.

ROGER	S' HIGHS
Carries	1, Georgia State, 2022
Yards Rushing	5, Georgia State, 2022
Longest Rush	5, Georgia State, 2022

### 39 - Kai Kroeger (P)

#### 6-4, 213, S-Sr., 4L (Lake Forest, III.)

- ◆ Prior to Saturday's outing against Missouri, he was named a Ray Guy Award semifinalist.
- ◆ Was called upon just once in the win over Missouri, punting the ball 41 yards in his lone attempt.
- Turned in a career performance in Norman, tying a career high in punts with eight while recording a new career high in punt yards with 413 - averaged 51.6 per punt.
- ◆ Pinned the Sooners inside their own 20 yard line four times in the game and was named one of Ray's 8 for Week 8.
- Became South Carolina's all-time punt yardage leader following the game in Tuscaloosa, accumulating 10,724 career yards punting at the time - finished the game with three punts for 135 yards (45.0) average.
- Now has 11,434 career punting yards to further etch his name in the Gamecock record book.
- ◆ Needs four more punts to pass Chris Norman (1980-1983) for the most career punts in Gamecock history.
- ◆ Pulled off a drop-kick onside kick at Alabama, allowing the Gamecocks to recover the ball with 40 seconds left and down two.
- ◆ Boomed a season long 75 yard punt in the win over the Zips and was able to pin Akron inside its own 20-vard line twice.
- ◆ Successfully scored on a muddle huddle for a 2-point conversion when he scampered for two points following Carolina's second touchdown of the game against Akron.
- ◆ Has put the opponents inside their own 20yard line 15 times this season.
- ◆ Has averaged 44.5 yards per punt in his career, ranking second in school history on 257 career punts over 58 career games played.
- ◆ Is now 7-for-9 in career passes with three touchdowns to his credit - most recently threw an incomplete pass at Oklahoma.

PUNTING	No.	YDS	AVG	LG	
OLD DOMINION	5	206	41.2	46	
KENTUCKY	5	258	51.6	58	
LSU	3	130	43.3	47	
AKRON	4	213	53.2	75	
OLE MISS	4	207	51.8	61	
Alabama	3	135	45.0	54	
Oklahoma	8	413	51.6	57	
TEXAS A&M	4	160	40.0	45	
VANDERBILT	2	96	48.0	57	
Missouri	1	41	41.0	41	
2024 TOTALS	39	1859	47.7	75	
CAREER TOTALS	257	11434	44.5	79	
L/D O E C E DIG LU CLIC					

KROEGER'S HIGHS		
Punts		
Pass Attempts. 1, nine times: last, Oklahoma, 2024 Passing TDs 1, three times: last, Oklahoma, 2022 Longest Pass 48, Florida, 2021		

#### 40 - ALEX HERRERA (PK) 6-0, 198, S-Sr., 2L (Columbia, S.C.)

- ◆ Veteran kicker who has handled both placekicking and kickoff duties through 10 games this
- ◆ Buried all four PAT attempts in Saturday's win over Missouri - did not attempt a field goal in the
- ◆ Took six kickoffs and tallied 381 yards (averaging 63.5) and tied a career high in touchbacks with
- ◆ Handled five kickoffs for 318 yards against the Commodores, averaging a career best 63.6 yards per kick with three touchbacks.
- ◆ Turned in a career game against Texas A&M where he buried all three field goals to tie a career high and successfully knocked in all five PAT attempts - connected from 44, 43 and 25 yards.
- ◆ Was named SEC Special Teams Place Kicker of the Week for his performance against the Aggies.
- ◆ Also tied a career high in kickoffs with eight against Texas A&M, recording 465 kickoff yards (58.1 average) with three touchbacks.
- ◆ Tied a career high in touchbacks in the win over Oklahoma with four, while setting a then-career high in kickoff average at 63.3.
- ◆ Is now a perfect 33-for-33 this season and 37for-37 in PAT attempts in his career.
- ◆ Did not attempt a field goal against the Zips but buried a career high six PAT tries and booted a career high eight kickoffs for 476 yards and a career best four touchbacks.
- ◆ Opened the season with a career-best three field goals made against Old Dominion.
- ◆ Is now 13-for-18 on the season in field goals.
- ◆ Has appeared in 18 career games for South Carolina and is averaging 60.0 yards per kickoff on 70 attempts.

FGM	FGA	PAT	LG
3	4	2-2	46
1	1	4-4	29
2	3	3-3	42
0	0	6-6	
1	2	0-0	40
1	2	2-2	37
2	2	3-3	39
3	3	5-5	44
0	1	4-4	
0	0	4-4	
13	18	33-33	46
13	18	37-37	46
No.	YDS	AVG	TB
6	378	63.0	3
	3 1 2 0 1 1 2 3 0 0 13 13	3 4 1 1 2 3 0 0 1 2 1 2 2 2 3 3 3 0 1 0 0 13 18 13 18 No. YDS	3 4 2-2 1 1 4-4 2 3 3-3 0 0 6-6 1 2 0-0 1 2 2-2 2 2 3-3 3 3 5-5 0 1 4-4 0 0 4-4 13 18 33-33 13 18 37-37 No. YDS AVG

HEDDEDA'S HICHS					
CAREER TOTALS	70	4203	60.0	_ 30	
2024 TOTALS	58	3581	61.7	28	
Missouri	6	381	63.5	4	
Vanderbilt	5	318	63.6	3	
TEXAS A&M	8	465	58.1	3	
Oklahoma	7	433	63.3		
<u>Alabama</u>	3	195	65.0	2	
OLE MISS	2	130	65.0	2	
AKRON	8	476	59.5		
LSU	7	433	61.9	3	
KENTUCKY	6	372	62.0		
OLD DOMINION	6	378	63.0	3	

#### HERRERA'S HIGHS

Field Goals	3, twice:
Texas A8	M & Old Dominion, 2024
FGA	4, Old Dominion, 2024
Long Field Goal	46, Old Dominion, 2024
PAT	6, Akron, 2024
PAT Attempts	6, Akron, 2024
Kickoffs	8, twice:
	Texas A&M & Akron, 2024
Kickoff Yards	476, Akron, 2024
Kickoff Average	63.6, Vanderbilt, 2024
Touchbacks	4, three times:
	last, Missouri, 2024