#### TOWSON MEN'S BASKETBALL 2024-25



#### 2024-25 Schedule/Results

DATE	OPPONENT	TIME (ET)
NOVE	MBER (1-1)	
4	at Saint Mary's (CA)	L, 69-76
8	PENN STATE WILKES-BA	RRE W, 89-34
12	at South Carolina	7 p.m.
16	JAMES MADISON	8 p.m.
20	at Nicholls State	7:30 p.m.
24	at Morgan State	4 p.m.
28	vs. Kent State <sup>^</sup>	9:30 p.m.
29	vs. Kennesaw State^	7:30 p.m.
30	vs. UC Irvine^	9:30 p.m.
DECEI	MRED (O.A)	

#### DECEMBER (0-0)

7	UMBC	1 p.m.
14	vs. Duquesne%	TBA
17	at Robert Morris	7 p.m.
22	BRYANT	1 p.m.

#### JANUARY (0-0)

2	at UNCW*	7 p.m.
4	at Charleston*	2 p.m.
9	NORTHEASTERN*	7 p.m.
11	at Drexel*	2 p.m.
16	HOFSTRA*	7 p.m.
18	STONY BROOK*	2 p.m.
23	NORTH CAROLINA A&T*	7 p.m.
27	at Northeastern*	9 p.m.
30	at Delaware*	6:30 p.m.

#### FEBRUARY (0-0)

	, ,	
1	DREXEL*	6 p.m.
6	at Stony Brook*	6:31 p.m.
8	at Monmouth*	4 p.m.
13	<b>DELAWARE*</b>	7 p.m.
<b>15</b>	<b>MONMOUTH*</b>	2 p.m.
20	at Elon*	7 p.m.
22	at Campbell*	2 p.m.
27	<b>WILLIAM &amp; MARY*</b>	7 p.m.

#### MARCH (0-0)

	(/		
1	HAMPTON*	4 p.m.	
5-8	CAA Tournament#	TBA	
Home	games in <b>BOLD CAPS</b> (TU A	Arena)	
* Coas	stal Athletic Association (CA	A) Game	
^ - We	stern Slam (Lethbridge, Albe	erta)	
% - at LeBron James Arena (Akron, Ohio)			

# - at DC Events Center (Washington, D.C.)



#### Towson (1-1) at South Carolina (1-1)

Tuesday, November 12, 2024 - 7 p.m. Colonial Life Arena - Columbia, S.C. TV: SECN+/ESPN+ -

Audio Broadcaster: Spiro Morekas

Live Stats: towsontigers.com



TALE OF THE TAPE				
TOWSON	TOTALS	SOUTH CAROLINA		
79.0	Scoring Offense	78.5		
55.0	Scoring Defense	67.5		
+24.0	Scoring Margin	+11.0		
46.8%	Field goal percentage	46.7%		
38.3%	3 pt. Field goal percentage	30.2%		
62.9%	Free throw percentage	64.0%		
35.0	Rebounds per game	44.0		
15.5	Assists per game	16.0		
8.5	Steals per game	5.0		
4.5	Blocks per game	7.0		

#### PROJECTED TOWSON STARTERS - based on previous starting lineup



#1 TOMIWA SULAIMAN- F 6-6 | Sr. | London, England 10.0 ppg, 70.0 FG%, 85.7 3FG%, 1.0 bpg



#15 TYLER TEJADA - G/F 6-9 | So. | Teaneck, N.J. 16.5 ppg, 44.4 FG%, 3.0 rpg



#4 DYLAN WILLIAMSON- G 6-1 | R-So. | Upper Marlboro, Md. 12.5 ppg, 50.0 FG%, 50 3FG%,2 .0 apg



#23 CALEB EMBEYA - F 6-9 | Fr. | Kinshasa, Democratic Republic of Congo 5.5 ppg, 71.4 FG%, 5.5 rpg



#24 NENDAH TARKE- G 6-4 | R-Sr. | Gaithersburg, Md. 8.0 ppg, 5.5 rpg, 1,5 spg

#### **FOLLOW THE TIGERS**

Social Media: Towson Men's Basketball --Facebook: TowsonMBB | TowsonTigers --Twitter: @Towson\_MBB | @TowsonTigers --Instagram: Towson\_mbb | tutigers **--YouTube:** YouTube.com/TheTowsonTigers

### **ROSTER/TEAM INFORMATION**

#### NUMERICAL ROSTER

No.	Name	Pos.	Ht.	Wt.	Cl. Hometown/Previous School
1	Tomiwa Sulaiman	F	6-6	215	Sr. London, England / Nottingham Academy (Md.) / IUP
2	Jaiden Cole	G	6-4	180	So. Toronto, Ontario / NBA Academy Latin America
3	Tyler Coleman	F	6-7	220	Sr. Woodbridge, Va. / Paul VI
4	Dylan Williamson	G	6-1	180	R-So. Upper Marlboro, Md. / Our Lady of Good Counsel
5	Christian May	G/F	6-5	210	Jr. Edinburg, Va. / Bishop O'Connell
10	Rahdir Hicks	G	6-0	180	Sr. Coatesville, Pa. / Malvern Prep
11	Mekhi Lowery	G/F	6-7	205	So. Bellwood, III. / Oswego East
12	Abdou Samb	F	6-8	220	Jr. Upper Marlboro, Md. / Frederick Douglass / IUPUI
13	Chike Ndefo	G/F	6-7	210	Fr. Elmont, N.Y. / Vermont Academy
15	Tyler Tejada	G/F	6-9	220	So. Teaneck, N.J. / Teaneck
20	Amir Shaheed	G	5-11	170	Fr. Columbia Md. / Atholton
21	Mandela Tarke	G	5-11	180	Fr. Silver Spring, Md. / Gaithersburg
22	Ryan Skerry	G	6-4	195	So. Timonium, Md. / Dulaney
23	Caleb Embeya	F	6-9	220	Fr. Kinshasa, Democratic Republic of Congo / St. Maria Goretti (Md.)
24	Nendah Tarke	G	6-4	210	R-Sr. Gaithersburg, Md. / Bullis School / Coppin State
25	Messiah Jones	F	6-6	225	Gr. Chicago, III. / Simeon / Wofford

Head Coach: Pat Skerry (Tufts '92), 14th season

Associate Head Coach: Pat O'Connell (Johns Hopkins '10), 9th season

Assistant Coach: Parfait Bitee (Rhode Island '07), 9th season Assistant Coach: Chris Conway (York '16), 4th season Assistant Coach: John Auslander (Maryland '14), 2nd season

Assistant Coach/ Director of Basketball Operations: Beruk Asfaw (Washington '13), 1st season

Athletic Trainer: Hunter Friedman, 1st season Strenth Coach: Amit Vohra, 4th season

#### **Pronunciation Guide:**

Tomiwa Sulaiman	Toe-mee-wah Soo-la-mahn
Rahdir Hicks	Rah-deer
Mekhi Lowery	Meh-kai
Tyler Tejada	Tay-ha-dah
Caleb Embeya	Em-bay-ah
Chike Ndefo	Chee-kay N-de-foe
Abdou Samb	Ab-doo Sam (like the name)
AC Parfait Bitee	Par-fav By-tee

#### **ROSTER BREAKDOWN**

By Height:	
Caleb Embeya	6-9
Tyler Tejada	6-9
Abdou Samb	6-8
Tyler Coleman	6-7
Mekhi Lowery	6-7
Chike Ndefo	6-7
Tomiwa Sulaiman	6-6
Messiah Jones	6-6
Christian May	6-5
Ryan Skerry	6-4
Jaiden Cole	6-4
Nendah Tarke	6-4
Dylan Williamson	6-1
Rahdir Hicks	6-0
Amir Shaheed	5-11
Mandela Tarke	5-11
Returners:	
Tomiwa Sulaiman Jaiden Cole	<u>F</u>
	<u>G</u>
Tyler Coleman	F
Dylan Williamson Christian Mav	G/F
Rahdir Hicks	G /5
Mekhi Lowery	G,/F
Tyler Tejada	G/F
Nendah Tarke	<u>G</u>
Messiah Jones	F
Newcomers:	
Abdou Samb	F
Chike Ndefo	G/F
Amir Shaheed	G
Mandela Tarke	G
Ryan Skerry	G
Caleb Embeya	F
By Position:	
Guard	7
Forward	5
Guard/Forward	4
By Class:	
Freshman	4
Redshirt Freshman	
Sophomore	<del></del> 4
Redshirt Sophomore	
Junior	
Redshirt Junior	<u>2</u> 0
Senior	3
Redshirt Senior	
Graduate	
Graduate	
By State/Country:	
Canada	1
Democratic Republic of Congo	1
England	1
Illinois	2
Maryland	6
New York	1
New Jersey	1
Pennsylvania	1
Virginia	2

2/1991

3 (East Coast, 1990-92)

The Towson University men's basketball team continues non-conference play against the South Carolina Gamecocks on Tuesday night.

Preseason Awards

Sophomore guard/forward Tyler Tejada was named to the All-CAA Preseason First Team while junior guard/forward Christian May was selected to the All-CAA Preseason Second Team. Redshirt sophomore guard Dylan Williamson was named All-CAA Honorable Mention

Tejada was named CAA Rookie of the Year last year after averaging 10.1 ppg with 3.3 rpg. The sophomore guard shot 42 percent from the floor and 35 percent from three last season. He scored 30 points against Monmouth and hit the game-winning three pointer against UNCW.

May led the Tigers in scoring with 10.8 ppg while shooting 39 percent from the floor and 34 percent from three. He was tied for third on the team in the rebounds, averaging 4.1 per

Williamson ranked second on the team in scoring with 10.2 ppg. He shot 40 percent from the floor and 34 percent behind the arc while leading the Tigers in assists with 98.

Mr. Do It All Graduate student guard Nendah Tarke did it all for the Tigers last season, averaging 9.8 points, the fourth highest total on the team. He averaged 5.1 rebounds to rank second on the Black & Gold. He also added 1.5 spg, which ranked sixth in the CAA last year. He also had 13 blocks which was third on the team. Tarke finished in double figures in 13 of his 24 games.

Home Court Advantage
Towson has had a major home court
advantage over the last nine years at TU
Arena. Since moving into the arena from the
Towson Center in 2013, the Tigers have gone
105-43. Towson has had a winning record in
home games in seven of the nine seasons.

The Tigers broke the school record for consecutive home wins at TU Arena against Stony Brook on January 11 when Towson won their 15th straight home game dating back to the 2022-23 season.

Receiving Votes
Towson was voted No. 16 in the
Collegelnsider.com Mid-Major Top 25
Preseason Poll. The Tigers are the only
ranked CAA team in the poll with College of
Charleston and UNCW receiving votes.

Towson will play 12 games on national and linear television this season with ten happening at TU Arena.

The Tigers will play four games on CBS Sports Network, which include Hofstra (Jan. 16), at Northeastern (Jan. 27), Drexel (Feb. 1) and at Monmouth (Feb. 8).

Towson will have eight games on Monumental Sports Network: James Madison (Nov. 16), UMBC (Dec. 7), Bryant (Dec. 22), Northeastern (Jan. 9), Stony Brook (Jan. 18), Delaware (Feb. 13), William & Mary (Feb. 27) and Hampton (Mar. 1).

Winning Ways
The Tigers have won 18 or more games in nine of the last 11 seasons, winning a share of the CAA Regular Season title in 2022. Towson was 20 or more games in its last three seasons for the first time in program history.

Skerry is the winningest head coach in Towson University Men's Basketball Division 1 history. He has the highest win percentage in Division 1 program history.

Defense!

The Tigers led the CAA in scoring defense, holding opponents to 63.6 ppg, while ranking second in the conference in rebounding, grabbing 39.3 per game. Towson held opponents to under 60 points, 12 times last

The Best in Maryland In the last three years, the Tigers have a 67-36 (65.0%) record, the best in the DC-Maryland-Virginia area.

Starting off Strong
Towson has a tough start to its nonconference schedule this season. The Tigers
play three teams in the first four games that
made the NCAA Tournament last season.
Towson starts pff the season against Saint
Mary's, currently ranked fifth in College
Insider.com Mid-Major Preseason Poll.
Towson hosts Penn State Wilkes-Barre in its
home opener, before traveling down south to
take on South Carolina. The Tigers return to
TU Arena to welcome former CAA foe James
Madison. Madison.

The Tigers head to Canada to take part in the Western Slam in Lethbridge, Alberta. Towson tip-offs the tournament against Kent State then take on Kennesaw State before wrapping up the three-day tournament versus UC Irvine.

Atop the Chart
The CAA announced its annual Preseason
Poll to start the season. The Tigers were
picked to finish in first place after receiving
ten first-place votes. The Tigers were
picked ahead of defending CAA Champions
Charleston, who were picked second and
recievied three first-place votes.

Running It Back
The Tigers return four of their five starters
from last year. Towson brings back 80%
of the last year's scoring, including the top
three scorers. The Tigers return 71% of the
rebounds, including two of the top seven
rebounders last year in the CAA. Towson
returns reigning CAA Rookie of the Year Tyler
Tejada and CAA All- Rookie guard Dylan
Williamson who ranked second on the team in
scoring last season (10.2) and led the Tigers
in assists (2.9).

Fresh Faces

Towson welcomes six newcomers this season: Abdou Samb (IUPUI), Chike Ndefo, Caleb Embeya, Amir Shaheed, Mandela Tarke and Ryan Skerry.

Last Season Recap
The Tigers won 20 games last season for the ninth time in the last 11 seasons. Towson the hinth time in the last 11 seasons. Towson picked up non-conference wins against UMass, Nicholls State, UMBC and Morgan State. In CAA play, the Black & Gold defeated UNCW and Charleston while also picking up wins over Stony Brook and Delaware. Towson earned the five seed in the CAA Tournament and defeated Willliam & Mary then Towson defeated UNCW for the second time, before falling against Charleston in the semi-finals.

Scouting South Carolina
The Gamecocks have started the season 1-1, falling to North Florida in its season opener then defeating South Carolina State in its second game of the season. Collin Murray-Boyles leads the team in scoring (18.0 ppg) and rebounding (11.5 rpg) and was selected to the Preseason Third Team All-SEC. The Gamecocks were picked to finish in 11th in the SEC.

Next Up
The Tigers will return home to host former
CAA foe James Madison on Saturday,
November 16th at 8 p.m. The game will be
televised on Monumental Sports Network and
FloCollege.

2024-25 QUICK FACTS				
Location	Towson, Md. 21252			
Founded	1866			
Enrollment	20,000			
Affiliation	NCAA Division I			
Conference Coasta	Athletic Association (CAA)			
Nickname	Tigers			
Colors	Black, Gold & White			
Arena	TU Arena			
Capacity	5,200			
President	Dr. Mark Ginsberg			
Athletics Director	Steve Eigenbrot			
HISTORY				
First Year of Basketbal	l 1921-22			
All-time Record	803-998 (.446)/1,801 games			

#### 2023-24 TEAM INFORMATION

League Titles`

NCAA Tournament appearances/last

Overall Record	20-14
CAA Record/Finish	11-7/ 5th
Leading Scorer	Christian May (10.8 ppg)
Leading Rebounder	Charles Thompson (8.2 rpg)
Leading Assists	Dylan Williamson (2.9 apg)

#### 2024-25 TEAM INFORMATION

Starters Returning/Lost	4/1
Letterwinners Returning/Lost	10/6
Percent of scoring returning	80%
Percent of rebounding returning	71%

#### **COACHING STAFF**

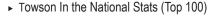
Head Coach		Pat Skerry
Record at Towson/Ye	ars 2	14-200 (14th Season)
Career Record/Years	2	38-225 (16th Season)
Associate Head Coach	Pat	O'Connell (9th Season)
<b>Assistant Coach</b>	Parfa	ait Bitee (9th Season)
<b>Assistant Coach</b>	Chris	Conway (4th Season)
<b>Assistant Caoch</b>	John Aus	slander (2nd Season)
<b>Assistant Coach</b>	Beru	k Asfaw (1st Season)
Athletic Trainer		Hunter Friedman
Strength Coach		Amit Vohra
Administrative Assis	tant	Carolyn Carter
Sports Information D	irector	Matt Luchetski

#### SERIES VS. SOUTH CAROLINA

Total	Towson Trails 0-2
In Towson	N/A
In Columbia	0-2
At Neutral Sites	N/A
Current Tiger Streak	L2
Most Towson Points	68, 12/1/84
Most South Carolina Points	79, 12/1/84
Biggest Towson Win	N/A
Biggest South Carolina Win	
Most Combined Points	

#### **SERIES HISTORY**

Date	Site	Result
12/30/97	A	L, 55-65
12/1/84	A	L. 68-79



#### As of Nov. 10th

	7 10 01	1401. 10	, (11		
•	Category	National	Rank	CAA	Stat
	Assist/Turnover Ratio		27	1	2.07
	Blocks Per Game		96	5	4.5
	Fastbreak Points		71	3	17.5
	Field Goal Percentage D	efense	77	3	36.9%
	Scoring Defense		23	2	55.0
	Scoring Margin		67	3	+24
	Three Point Percentage		89	3	38.3%
	Three Point Percentage	Defense	13	2	20%
	Turnover Margin		25	2	+8
	Turnovers Per Game		11	1	7.5

#### ► Tigers In the National Stats (Top 100)

#### As of Nov. 9th

► Category	National Rank	C	AA   Stat
Mekhi Lowery Assist/Turnover Ratio	27	2	+8
Tomiwa Sulaiman Three Point Percentage	3	1	85.7%






# **CAA STANDINGS**

	Overall	Conf	Pct
Charleston	2-0	0-0	1.000
Hofstra	2-0	0-0	1.000
UNCW	2-0	0-0	1.000
Drexel	1-0	0-0	1.000
Northeastern	1-0	0-0	1.000
Towson	1-1	0-0	.500
Campbell	1-1	0-0	.500
Delaware	1-1	0-0	.500
Hampton	1-1	0-0	.500
N.C. A&T	1-1	0-0	.500
Stony Brook	1-1	0-0	.500
William & Mary	1-1	0-0	.500
Elon	0-1	0-0	.000
Monmouth	0-2	0-0	.000

2024-25 Towson CAA Weekly Awards

Date	Player	Award
	-	



When Pat Skerry was announced as the 13th men's basketball head coach at Towson University on April 5, 2011, he took over a program that had endured 15-straight losing seasons.

The gritty Medford, Massachusetts native has revitalized the Towson men's basketball program, leading the Tigers to consistent success in the Coastal Athletic Association (CAA). In addition, under Skerry's leadership, Towson has the highest Graduation Success Rate (GSR) in the CAA.

Towson enters the 2024-25 season having won at least 18 games in nine seasons in the last 11 years.

Towson finished the 2023-24 season winning 20plus games for a school record third straight season and reached the CAA Championship semifinals for the third straight year. The Tigers will return 81 percent of the scoring and 80 percent of minutes played for 2024-25, including CAA Rookie of the Year Tyler Tejada.

Towson earned its second consecutive 20+ win season during the 2022-23 campaign, going 21-12 overall, including the best start in program history at 5-0, with a 12-6 CAA record, finishing third place in the league and reaching the league semifinal round. Skerry earned the 2022-23 Skip Prosser Man of the Year award, honoring success on the court and displaying moral integrity away from the game. Two Tigers, Cam Holden and Nicolas Timberlake, earned All-NABC District I honors with the two being joined by Charles Thompson on the CAA All-Conference teams. On Nov. 17, 2022, Towson's 56-53 road victory at UNC Greensboro earned Skerry his 200th career head coaching victory and 175th career victory at Towson.

#### **HEAD COACH PAT SKERRY**

Skerry led Towson to the program's first-ever CAA regular season title and berth into the National Invitation Tournament during the 2021-22 season. The Tigers finished 25-9 and 15-3 in the CAA, with three players earned all-league honors including Cam Holden and Nicolas Timberlake on the First Team. It was the winningest Division I and CAA season in



program history. Skerry was named a finalist for the 2022 Skip Prosser Man of the Year and 2022 Hugh Durham awards.

The Tigers enjoyed a strong 2019-20 campaign that resulted in 19 victories and a third-place finish in the CAA for the third time in five years. The Tigers won a program record seven CAA road games and had a seven-game winning streak during the month of January.

The Tigers have participated in two postseason tournaments since the 2013-14 campaign. In 2015-16 and 2016-17, Towson finished with at least 20 wins, the second time in school history that Towson has won 20 games in consecutive seasons. Towson's 25-win year in the 2013-14 campaign was the highest amount of victories in a season in Division I and most since 1977-78

The 2012-13 Towson Men's Basketball posted the biggest basketball turnaround in NCAA history improving from 1-31 in 2011-12 to 18 wins. After starting the season 4-8, the Tigers knocked off Oregon State in Corvallis 67-66 in overtime on a Marcus Damas jumper. After that win, Towson – who was not eligible for post season play – won 13 of the final 18 games of the regular season clinching the record with a 67-64 win over Hofstra in the final men's basketball game ever played inside the Towson Center. Skerry was named CAA Coach of the Year, while Jerrelle Benimon earned the first of his two consecutive CAA Player of the Year awards.

Skerry took over at Towson after spending one season as an assistant coach at Pittsburgh. In his lone season, he helped the Panthers capture the BIG EAST regular season championship with a 28-6 record. During his tenure at Pitt, he once again helped refill the talent pool for the Panthers as they added one of the Top 15 recruiting classes in the country according to ESPN.com, including two of the Top 60 incoming players. He has also been a head coach at Curry as well as an assistant coach at Providence, Rhode Island, Charleston, William & Mary, Northeastern, Stonehill and Tuffs.

Skerry has used his platform as a head coach and teamed up with Tom Herrion to start Autism Awareness in college basketball. What started as two guys with an idea has turned into a national event where hundreds of coaches wear the prominent blue puzzle piece pin. The effort put forth by both Skerry and Herrion were recognized as the duo was honored with the National Association of Basketball Coaches (NABC) Guardians of the Game Service Award.

Skerry earned both of his collegiate degrees from Tufts, earning his bachelor's degree in psychology in 1992 and his Master's Degree in education in 1995. Pat and his wife, Kristen, have two sons, Ryan and Owen.

#### THE SKERRY COACHING FILE

Season	School (Conf.)	Position	Record/Conf.	Comments
2024-25	Towson (CAA)	Head Coach	1-1	
2023-24	Towson (CAA)	Head Coach	20-14/ 11-7	
2022-23	Towson (CAA)	Head Coach	21-12/12-6	
2021-22	Towson (CAA)	Head Coach	25-8/15-3	NIT Appearance
	, ,			Regular Season Co-Champs
2020-21	Towson (CAA)	Head Coach	4-14/3-9	COVID Year
2019-20	Towson (CAA)	Head Coach	19-13/12-6	
2018-19	Towson (CAA)	Head Coach	10-22/6-12	
2017-18	Towson (CAA)	Head Coach	18-14/8-10	
2016-17	Towson (CAA)	Head Coach	20-13/11-7	
2015-16	Towson (CAA)	Head Coach	20-13/11-7	
2014-15	Towson (CAA)	Head Coach	12-20/5-13	
2013-14	Towson (CAA)	Head Coach	25-11/13-3	First 20-win Season
2012-13	Towson (CAA)	Head Coach	18-13/13-5	
2011-12	Towson (CAA)	Head Coach	1-31/1-17	First Season at Towson
Towson	Totals		214-200/121-94	4
1997-98	Curry	Head Coach	13-12	=
1996-97	Curry	Head Coach	11-13	
Career Tota	als		238-225	

#### **SKERRY VS. 2024-25 OPPONENTS**

School	W-L	Last Meeting
Bryant	0-2	L,93-101 (2OT) (2024)
Campbell	1-0	W. 77-43 (2024)
Charleston	10-16	L. 56-61 (2024)
Delaware	16-11	W. 70-57 (2024)
Drexel	16-7	W, 70-67 (2024)
Duguesne	0-0	N/A
Elon	12-6	W, 80-55 (2024)
<u>Hampton</u>	2-1	L, 61-67 (2024)
<u>Hofstra</u>	11-13	L, 56-59 (2024)
James Madison	11-14	W, 95-59 (2022)
Kennesaw State	0-0	N/A
Kent State	1-1	W, 73-58 (2021)
<u>Monmouth</u>	3-2	W, 80-61 (2024)
Morgan State	7-1	W, 67-58 (2023)
Nicholls State	1-0	W, 65-55 (2023)
North Carolina A&T	3-0	W, 84-58 (2024)
<u>Northeastern</u>	11-17	W, 83-76 (2024)
Penn State Wilkes-Ba		W,89-34 (2024)
Robert Morris	1-1	W, 66-62 (2023)
Saint Mary's (CA)	0-1	L, 69-76 (2024)
South Carolina	0-0	N/A
Stony Brook	3-0	W, 73-68 (OT) (2024)
UC Irvine	0-0	N/A
UMBC	8-2	W, 89-73 (2023)
UNCW	15-10	W, 66-56 (2024)
William & Mary	14-13	W, 67-56 (2024)

# TV- RADIO CHART



Tomiwa

SULAIMAN

F | 6'6 | Sr.



Jaiden COLE G|6'4|So.



Tyler
COLEMAN
F | 6'7 | Sr.



WILLIAMSON G | 6'1 | R-So.



Christian
MAY
G/F | 6'5 | Jr.



Rahdir
HICKS
G|6'0|Sr.



Mekhi 11 LOWERY G/F | 6'7 | So.



Abdou SAMB F | 6'8 | Jr.



13

Chike NDEFO G/F | 6'7 | Fr.



Tyler **15** TEJADA
<sub>G/F | 6'9 | So.</sub>



Amir **20<sup>SHAHEED</sup>** G | 5'11 | Fr.



21 TARKE G | 5'11 | Fr.



Ryan
22 SKERRY
6 | 6 | 4 | 50.



23 EMBEYA F | 6'9 | Fr.



Nendah **24** TARKE

G | 6'4 | Gr.



Messiah
25 JONES
F|6'6|Gr.



SKERRY HEAD COACH



O'CONNELL
ASSOCIATE HEAD
COACH



Parfait BITEE ASSISTANT COACH



Chris CONWAY ASSISTANT COACH



John AUSLANDER ASSISTANT COACH



ASFAW
ASSITANT COACH/
DIRECTOR OF
BASKETBALL
OPERATIONS

# **2024-25 STARTING LINEUPS**

Opponent	W/L	Starters	Lineup	Record
@ Saint Mary's	0-0	Williamson, May, Samb, Tejada, Tarke	1	0-1
PENN STATE WILKES-BARF	RE 0-1	Sulaiman, Williamson, Tejada, Embeya, Tarke	2	1-0
@ South Carolina	1-1			
JAMES MADISON	l			
@ Nicholls State				
@ Morgan State				
vs Kent State				
vs Kennesaw State	е			
vs UC Irvine				
UMBC				
vs Duquesne				
@ Robert Morris				
BRYANT				
@ UNCW				
@ Charleston				
NORTHEASTERN	<u> </u>			
@ Drexel				
HOFSTRA				
STONY BROOK				
N.C. A&T				
@ Northeastern				
@ Delaware				
DREXEL				
@ Stony Brook				
@ Monmouth				
DELAWARE				
MONMOUTH				
@ Elon				
@ Campbell				
WILLIAM & MARY	, 			
HAMPTON				



# **2024-25 STATISTICS**

Po	in	ts
----	----	----

##	Player	G	Pts	Pts/G
15	Tejada, Tyler	2	33	16.5
4	Williamson, Dylan	2	25	12.5
1	Sulaiman, Tomiwa	2	20	10.0
24	Tarke, Nendah	2	16	8.0
23	Embeya, Caleb	2	11	5.5
5	May, Christian	1	10	10.0
25	Jones, Messiah	2	10	5.0
10	Hicks, Rahdir	2	10	5.0
11	Lowery, Mekhi	2	10	5.0
21	Tarke, Mandela	1	6	6.0
12	Samb, Abdou	2	4	2.0
20	Shaheed, Amir	1	3	3.0

Field Goal Percentage

	rielu doai reicelltage					
##	Player	FG	Att	Pct		
21	Tarke, Mandela	3	4	.750		
23	Embeya, Caleb	5	7	.714		
1	Sulaiman, Tomiwa	7	10	.700		
25	Jones, Messiah	4	6	.667		
10	Hicks, Rahdir	4	6	.667		
4	Williamson, Dylan	9	18	.500		
15	Tejada, Tyler	12	27	.444		
11	Lowery, Mekhi	4	9	.444		
24	Tarke, Nendah	5	15	.333		
5	May, Christian	4	13	.308		
12	Samb, Abdou	1	4	.250		
20	Shaheed, Amir	1	5	.200		

**3-Point FG Percentage** 

##	Player	3FG	Att	Pct
1	Sulaiman, Tomiwa	6	7	.857
4	Williamson, Dylan	4	8	.500
10	Hicks, Rahdir	2	4	.500
24	Tarke, Nendah	2	6	.333
25	Jones, Messiah	1	3	.333
15	Tejada, Tyler	2	8	.250
20	Shaheed, Amir	1	5	.200

**Scoring Average** 

##	Player	G	Pts	Pts/G
15	Tejada, Tyler	2	33	16.5
4	Williamson, Dylan	2	25	12.5
1	Sulaiman, Tomiwa	2	20	10.0
5	May, Christian	1	10	10.0
24	Tarke, Nendah	2	16	8.0
21	Tarke, Mandela	1	6	6.0
23	Embeya, Caleb	2	11	5.5
25	Jones, Messiah	2	10	5.0
10	Hicks, Rahdir	2	10	5.0
11	Lowery, Mekhi	2	10	5.0
20	Shaheed, Amir	1	3	3.0
12	Samb, Abdou	2	4	2.0

**Field Goal Attempts** 

##	Player	G	Att	Att/G
15	Tejada, Tyler	2	27	13.5
4	Williamson, Dylan	2	18	9.0
24	Tarke, Nendah	2	15	7.5
5	May, Christian	1	13	13.0
1	Sulaiman, Tomiwa	2	10	5.0

#### **Field Goals Made**

##	Player	G	Made	Made/G
15	Tejada, Tyler	2	12	6.0
4	Williamson, Dylan	2	9	4.5
1	Sulaiman, Tomiwa	2	7	3.5
24	Tarke, Nendah	2	5	2.5
23	Embeya, Caleb	2	5	2.5

**3-Point FG Attempts** 

##	Player	G	Att	Att/G
15	Tejada, Tyler	2	8	4.0
4	Williamson, Dylan	2	8	4.0
1	Sulaiman, Tomiwa	2	7	3.5
24	Tarke, Nendah	2	6	3.0
20	Shaheed, Amir	1	5	5.0

#### 3-Point FG Made

##	Player	G	Made	Made/G
1	Sulaiman, Tomiwa	2	6	3.0
4	Williamson, Dylan	2	4	2.0
15	Tejada, Tyler	2	2	1.0
24	Tarke, Nendah	2	2	1.0
10	Hicks, Rahdir	2	2	1.0

**Free Throw Percentage** 

##	Player	Made	Att	Pct
12	Samb, Abdou	2	2	1.000
15	Tejada, Tyler	7	8	.875
4	Williamson, Dylan	3	4	.750
24	Tarke, Nendah	4	6	.667
11	Lowery, Mekhi	2	3	.667
23	Embeya, Caleb	1	2	.500
5	May, Christian	2	5	.400
25	Jones, Messiah	1	4	.250

**Free Throw Attempts** 

##	Player	G	Att	Att/G
15	Tejada, Tyler	2	8	4.0
24	Tarke, Nendah	2	6	3.0
5	May, Christian	1	5	5.0
4	Williamson, Dylan	2	4	2.0
25	Jones, Messiah	2	4	2.0

#### **Free Throws Made**

	- 1 0 0 1 1 1 0 1 0 1 1 1 1 1 1 1 1 1 1					
##	Player	G	Made	Made/G		
15	Tejada, Tyler	2	7	3.5		
24	Tarke, Nendah	2	4	2.0		
4	Williamson, Dylan	2	3	1.5		
5	May, Christian	1	2	2.0		
11	Lowery, Mekhi	2	2	1.0		

#### Rebounds

##	Player	G	Reb	Reb/G
24	Tarke, Nendah	2	11	5.5
23	Embeya, Caleb	2	11	5.5
25	Jones, Messiah	2	8	4.0
12	Samb, Abdou	2	8	4.0
5	May, Christian	1	7	7.0

**Assists** 

##	Player	G	Ast	Ast/G
11	Lowery, Mekhi	2	8	4.0
4	Williamson, Dylan	2	4	2.0
25	Jones, Messiah	2	4	2.0
10	Hicks, Rahdir	2	4	2.0
24	Tarke, Nendah	2	3	1.5

**Rebounds Average** 

##	Player	G	Reb	Reb/G
5	May, Christian	1	7	7.0
24	Tarke, Nendah	2	11	5.5
23	Embeya, Caleb	2	11	5.5
25	Jones, Messiah	2	8	4.0
12	Samb, Abdou	2	8	4.0

Steals

##	Player	G	Stl	StI/G
10	Hicks, Rahdir	2	4	2.0
24	Tarke, Nendah	2	3	1.5
11	Lowery, Mekhi	2	3	1.5
23	Embeya, Caleb	2	2	1.0
25	Jones, Messiah	2	2	1.0

#### **Offensive Rebounds**

##	Player	G	OReb	OReb/G
25	Jones, Messiah	2	6	3.0
23	Embeya, Caleb	2	5	2.5
5	May, Christian	1	3	3.0
24	Tarke, Nendah	2	3	1.5
12	Samb, Abdou	2	2	1.0

#### **Blocked Shots**

##	Player	G	Blk	Blk/G
11	Lowery, Mekhi	2	3	1.5
1	Sulaiman, Tomiwa	2	2	1.0
12	Samb, Abdou	2	2	1.0
15	Tejada, Tyler	2	1	0.5
23	Embeya, Caleb	2	1	0.5

#### **Defensive Rebounds**

##	Player	G	DReb	DReb/G
24	Tarke, Nendah	2	8	4.0
23	Embeya, Caleb	2	6	3.0
12	Samb, Abdou	2	6	3.0
15	Tejada, Tyler	2	5	2.5
1	Sulaiman, Tomiwa	2	4	2.0

#### **Minutes**

	ates			
##	Player	G	Min	Min/G
15	Tejada, Tyler	2	48	24:07
4	Williamson, Dylan	2	47	23:41
24	Tarke, Nendah	2	46	23:03
11	Lowery, Mekhi	2	42	20:54
1	Sulaiman, Tomiwa	2	40	20:06

#### **Fouls**

##	Player	G	PF	PF/G
23	Embeya, Caleb	2	7	3.5
1	Sulaiman, Tomiwa	2	5	2.5
5	May, Christian	1	5	5.0
15	Tejada, Tyler	2	4	2.0
24	Tarke, Nendah	2	4	2.0

#### **Turnovers**

##	Player	G	то	TO/G
25	Jones, Messiah	2	5	2.5
4	Williamson, Dylan	2	2	1.0
23	Embeya, Caleb	2	2	1.0
15	Tejada, Tyler	2	1	0.5
5	May, Christian	1	1	1.0

#### **Foul Outs**

##	Player	G	FO
5	May, Christian	1	1



#### 2024-25 Towson Men's Basketball Team Game-by-Game All games

Page 1/1 as of Nov 09, 2024

			Tota	ıl	3-Pointe	ers	Free th	rows		Rebo	ound	s								
Opponent	Date	Score		FG-FGA	PCT	3FG-3FGA	PCT	FT-FTA	PCT	OFF	DEF	тот	AVG	PF	Α	то	BLK	STL	PTS	AVG
at Saint Mary's (CA)	11/04/2024	69-76	L	27-64	.422	4-13	.308	11-19	.579	13	17	30	30.0	25	13	7	3	2	69	69.0
Penn St-Wilkes Barre	11/08/2024	89-34 \	N	32-62	.516	14-34	.412	11-16	.688	12	28	40	35.0	12	18	8	6	15	89	79.0
Total		158		59-126	.468	18-47	.383	22-35	.629	25	45	70	35.0	37	31	15	9	17	158	79.0
Opponents		110		38-103	.369	6-30	.200	28-41	.683	24	47	71	35.5	32	20	31	2	6	110	55.0

#### **Towson Averages**

Games Played	Points/ game	FG Pct	3FG Pct	FT Pct	Rebounds/ game	Assists/ game	Turnovers/ game	Assist/Turnover ratio	Steals/ game	Blocks/ game
2	79.0	46.8	38.3	62.9	35.0	15.5	7.5	2.1	8.5	4.5



#### 2024-25 Towson Men's Basketball Combined Team Statistics All games

Page 1/1 as of Nov 09, 2024

**Game Records** 

Record	Overall	Home	Away	Neutral
ALL GAMES	1-1	1-0	0-1	0-0
CONFERENCE	0-0	0-0	0-0	0-0
NON-CONFERENCE	1-1	1-0	0-1	0-0

Score	by	Pe	rio	ds

Team	1st	2nd	ОТ	тот
Towson	77	81	0	158
Opponents	59	51	0	110

#### **Team Box Score**

NI.	Diaman				Tota	al	3-Poi	nt	F-Th	row		Rebo	ound	S								
NO.	Player	GP-GS	MIN	AVG	FG-FGA	FG%	3FG-3FGA	3FG%	FT-FTA	FT%	OFF	DEF	тот	AVG	PF	DQ	Α	то	BLK	STL	PTS	AVG
15	TEJADA, Tyler	2-2	48:14	24.1	12-27	.444	2-8	.250	7-8	.875	1	5	6	3.0	4	0	1	1	1	1	33	16.5
4	WILLIAMSON, Dylan	2-2	47:21	23.7	9-18	.500	4-8	.500	3-4	.750	0	3	3	1.5	1	0	4	2	0	0	25	12.5
1	SULAIMAN, Tomiwa	2-1	40:12	20.1	7-10	.700	6-7	.857	0-1	.000	1	4	5	2.5	5	0	1	0	2	1	20	10.0
5	MAY, Christian	1-1	32:14	32.2	4-13	.308	0-3	.000	2-5	.400	3	4	7	7.0	5	1	1	1	0	0	10	10.0
24	TARKE, Nendah	2-2	46:05	23.0	5-15	.333	2-6	.333	4-6	.667	3	8	11	5.5	4	0	3	1	0	3	16	8.0
21	TARKE, Mandela	1-0	06:23	6.4	3-4	.750	0-0	.000	0-0	.000	0	0	0	0.0	1	0	0	0	0	0	6	6.0
23	EMBEYA, Caleb	2-1	32:35	16.3	5-7	.714	0-0	.000	1-2	.500	5	6	11	5.5	7	0	1	2	1	2	11	5.5
25	JONES, Messiah	2-0	33:02	16.5	4-6	.667	1-3	.333	1-4	.250	6	2	8	4.0	4	0	4	5	0	2	10	5.0
10	HICKS, Rahdir	2-0	25:43	12.9	4-6	.667	2-4	.500	0-0	.000	0	2	2	1.0	1	0	4	1	0	4	10	5.0
11	LOWERY, Mekhi	2-0	41:49	20.9	4-9	.444	0-1	.000	2-3	.667	1	3	4	2.0	3	0	8	1	3	3	10	5.0
20	SHAHEED, Amir	1-0	08:00	8.0	1-5	.200	1-5	.200	0-0	.000	0	0	0	0.0	0	0	0	0	0	1	3	3.0
12	SAMB, Abdou	2-1	28:29	14.2	1-4	.250	0-0	.000	2-2	1.000	2	6	8	4.0	2	0	2	1	2	0	4	2.0
22	SKERRY, Ryan	1-0	09:54	9.9	0-2	.000	0-2	.000	0-0	.000	0	0	0	0.0	0	0	2	0	0	0	0	0.0
Tea	m										3	2	5									
Tot	al	2	400		59-126	.468	18-47	.383	22-35	.629	25	45	70	35.0	37	1	31	15	9	17	158	79.0
Ор	ponents	2	400		38-103	.369	6-30	.200	28-41	.683	24	47	71	35.5	32	2	20	31	2	6	110	55.0

#### **Team Statistics**

	TOWSON	OPI
Scoring	158	110
Points per game	79.0	55.0
Scoring margin	+24.0	
Field goals-att	59-126	38-103
Field goal pct	.468	.369
3 point fg-att	18-47	6-30
3-point FG pct	.383	.200
3-pt FG made per game	9.0	3.0
Free throws-att	22-35	28-41
Free throw pct	.629	.683
F-Throws made per game	11.0	14.0
Rebounds	70	71
Rebounds per game	35.0	35.5
Rebounding margin	-0.5	
Assists	31	20
Assists per game	15.5	10.0
Turnovers	15	31
Turnovers per game	7.5	15.5
Turnover margin	+8.0	
Assist/turnover ratio	2.1	0.6
Steals	17	6
Steals per game	8.5	3.0
Blocks	9	2
Blocks per game	4.5	1.0
Winning streak	1	
Home win streak	1	
Attendance	1350	3326
Home games-Avg/Game	1-1350	1-3326
Neutral site-Avg/Game	-	0-0

#### **Team Results**

Date	Opponent	Score	Att.	
11/04/2024	at Saint Mary's (CA)	L	69-76	3326
11/08/2024	Penn St-Wilkes Barre	W	89-34	1350

2024-25 SPEC	CIALTY	STATISTIC	CS			
Opponent	Result	In Paint	Off TO	2nd Chance	Fast Break	Bench
@ Saint Mary's (CA)	L, 69-76	36	8	12	9	18
vs PSU WB	W, 89-34	34	28	9	26	30
@ South Carolina						
vs James Madison						
@ Nicholls State						
@ Morgan State						
vs Kent State						
vs Kennesaw State						
vs UC Irvine						
vs UMBC						
vs Duquesne						
@ Robert Morris						
vs Bryant						
@ UNCW						
@ Charleston						
vs Northeastern						
@ Drexel						
vs Hofstra						
vs Stony Brook						
vs N.C. A&T						
@ Northeastern						
@ Delaware						
vs Drexel						
@ Stony Brook						
@ Monmouth						
vs Delaware						
vs Monmouth						
@ Elon						
@ Campbell						
vs W&M						
vs Hampton						
Towson Totals	158	70	36	21	35	48
Average	79.0	35.0	18.0	10.5	17.5	24.0
Opponents Totals	110	48	8	13	17	24
Average	55.0	24.0	4.0	6.5	8.5	12.0

#### **MISCELLANEOUS STATS**

MISCELLANCO	JULIO
	2024-25 Career
<b>Double-Figure Scoring Games</b>	
Nendah Tarke	0 56*
Messiah Jones	
Tomiwa Sulaiman	
Christian May	
Dylan Williamson	
Tyler Tejada	16
Abdou Samb	9*
Mekhi Lowery	
Rahdir Hicks	
Nation Files	۱ ۱
Davida Firma Bahamadia a Ca	
Double-Figure Rebounding Ga	
Tomiwa Sulaiman	
Nendah Tarke	
Messiah Jones	6*
Christian May	1
Mekhi Lowery	
Abdou Samb	
710000 301110	
Double-Doubles	
Tomiwa Sulaiman	0 10*
Nendah Tarke	
Messiah Jones	6*
Christian May	
Mekhi Lowery	1
20+ Point Games	
Nendah Tarke	07*
Christian May	0 4
Tomiwa Sulaiman	
Messiah Jones	
Tyler Tejada	
Tyler rejada	1
Dylan Williamson	1
5-Assists Games	_
Nendah Tarke	8*
Dylan Williamson	3
Mekhi Lowery	
Tomiwa Sulaiman	1*
Rahdir Hicks	1

#### \* - includes stats from appearances prior to Towson



# TOMIWA SULAIMAN

6'6 - Sr. - Forward London, England | Nottingham Academy (Md.)/IUP

Personal Highs											
	Season	Career									
Points	20	24*									
Field Goals Made	7	10*									
<b>3-Point Field Goals</b>	6	6									
Free Throws Made	-	10*									
Rebounds	4	15*									
Assists	1	5*									
Blocked Shots	1	4*									
Steals	1	7*									
Minutes	24	40*									
* = previo	us school										

#### **#1 SULAIMAN, Tomiwa**

	Total		3-Pointers		Free throws													
Opponent	Date	GS	MIN	FG-FGA	PCT	3FG-3FGA	PCT	FT-FTA	PCT	OFF D	EF 1	TOT AVG	PF /	A TO	BLK	STL P	TS	AVG
at Saint Mary's (CA)	11/04/2024		15:18	0-1	.000	0-0	.000	0-0	.000	1	0	1 1.0	3 (	0 0	1	0	0	0.0
Penn St-Wilkes Barre	11/08/2024	*	24:54	7-9	.778	6-7	.857	0-1	.000	0	4	4 2.5	2	1 0	1	1	20	10.0
Totals		1	40:12	7-10	.700	6-7	.857	0-1	.000	1	4	5 2.5	5 :	L O	2	1	20	10.0

<b>,</b>	<b>3</b>										
Games Played	Minutes/ game	Points/ game	FG Pct	3FG Pct	FT Pct	Rebounds/ game	Assists/ game	Turnovers/ game	Assist/Turnover ratio	Steals/ game	Blocks/ game
2	20.1	10.0	70.0	85.7	0.0	2.5	0.5	0.0	1.0	0.5	1.0



2 JAIDI 6'

# **JAIDEN COLE**

6'4 - So. - Guard Toronto, Ontario | NBA Academy Latin America

Personal Highs											
	Season	Career									
Points	-	9									
Field Goals Made	-	4									
<b>3-Point Field Goals</b>	-	1									
Free Throws Made	-	-									
Rebounds	-	2									
Assists	-	1									
Blocked Shots	-	-									
Steals	-	-									
Minutes	-	21									



# TYLER COLEMAN

6'7 - Sr. - Forward Woodbridge, Va. | Paul VI

#### **Personal Highs** Season Career **Points Field Goals Made** 3 **3-Point Field Goals** Free Throws Made 2 7 Rebounds **Assists** 2 **Blocked Shots** 1 Steals 1 **Minutes** 17



# DYLAN WILLIAMSON 6'1 - R-So. - Guard Upper Marlboro, Md. | Our Lady of Good Counsel

Personal Highs											
	Season	Career									
Points	15	26									
Field Goals Made	6	8									
<b>3-Point Field Goals</b>	2	5									
Free Throws Made	2	11									
Rebounds	2	7									
Assists	3	8									
Blocked Shots	-	0									
Steals	-	4									
Minutes	28	37									

#### #4 WILLIAMSON, Dylan

				Tota	al	3-Point	ers	Free th	nrows	F	Rebo	unds							
Opponent	Date	GS	MIN	FG-FGA	PCT	3FG-3FGA	PCT	FT-FTA	PCT	OFF	DEF	TOT A	٩VG	PF /	\ TO	BLK	STL P	TS	AVG
at Saint Mary's (CA)	11/04/2024	*	28:26	6-11	.545	2-2	1.000	1-2	.500	0	2	2	2.0	0 3	3 1	0	0	15	15.0
Penn St-Wilkes Barre	11/08/2024	*	18:55	3-7	.429	2-6	.333	2-2	1.000	0	1	1	1.5	1 :	l 1	0	0	10	12.5
Totals		2	47:21	9-18	.500	4-8	.500	3-4	.750	0	3	3	1.5	1 4	۱ 2	0	0	25	12.5

Games Played	Minutes/ game	Points/ game	FG Pct	3FG Pct	FT Pct	Rebounds/ game	Assists/ game	Turnovers/ game	Assist/Turnover ratio	Steals/ game	Blocks/ game
2	23.7	12.5	50.0	50.0	75.0	1.5	2.0	1.0	2.0	0.0	0.0



5

# **CHRISTIAN MAY**

6'5 - Jr. - Guard/Forward Edinburg, Va. | Bishop O'Connell

Persor	nal Hig	jhs
	Season	Career
Points	10	27
Field Goals Made	4	8
<b>3-Point Field Goals</b>	-	6
Free Throws Made	2	8
Rebounds	7	10
Assists	1	3
<b>Blocked Shots</b>	-	1
Steals	-	3
Minutes	32	41

#### #5 MAY, Christian

				Tota	al	3-Point	ers	Free th	rows	Re	bounds					
Opponent	Date	GS	MIN	FG-FGA	PCT	3FG-3FGA	PCT	FT-FTA	PCT	OFF D	EF TOT AVG	PF A	TO BLI	(STL	PTS	AVG
at Saint Mary's (CA)	11/04/2024	*	32:14	4-13	.308	0-3	.000	2-5	.400	3	4 7 7.0	5 1	1 (	) 0	10	10.0
Totals		1	32:14	4-13	.308	0-3	.000	2-5	.400	3	4 7 7.0	5 1	1 (	0	10	10.0

Games Played	Minutes/ game	Points/ game	FG Pct	3FG Pct	FT Pct	Rebounds/ game	Assists/ game	Turnovers/ game	Assist/Turnover ratio	Steals/ game	Blocks/ game
1	32.2	10.0	30.8	0.0	40.0	7.0	1.0	1.0	1.0	0.0	0.0



RHADIR HICKS
6'0 - Sr. - Guard
Coatesville, Pa. | Malvern Prep

Persor	nal Hig	jhs
	Season	Career
Points	10	10
Field Goals Made	4	4
<b>3-Point Field Goals</b>	2	2
Free Throws Made	-	2
Rebounds	-	8
Assists	3	7
Blocked Shots	-	1
Steals	4	4
Minutes	22	34

#### #10 HICKS, Rahdir

				Tota	al	3-Pointe	ers	Free th	rows	ı	Rebo	unds						
Opponent	Date	GS	MIN	FG-FGA	PCT	3FG-3FGA	PCT	FT-FTA	PCT	OFF	DEF	TOT AV	GPF	Α	то	BLK S	TL	PTS AVG
at Saint Mary's (CA)	11/04/2024		03:15	0-0	.000	0-0	.000	0-0	.000	0	0	0 0.	0 1	1	0	0	0	0.0
Penn St-Wilkes Barre	11/08/2024		22:28	4-6	.667	2-4	.500	0-0	.000	0	2	2 1.	0 0	3	1	0	4	10 5.0
Totals		0	25:43	4-6	.667	2-4	.500	0-0	.000	0	2	2 1.	0 1	4	1	0	4	10 5.0

Games Played	Minutes/ game	Points/ game	FG Pct	3FG Pct	FT Pct	Rebounds/ game	Assists/ game	Turnovers/ game	Assist/Turnover ratio	Steals/ game	Blocks/ game
2	12.9	5.0	66.7	50.0	0.0	1.0	2.0	0.5	4.0	2.0	0.0



11

# **MEKHI LOWERY**

6'7 - So. - Guard/Forward Bellwood, III. | Oswego East

Persor	nal Hig	jhs
	Season	Career
Points	9	12
Field Goals Made	4	5
<b>3-Point Field Goals</b>	-	-
Free Throws Made	1	4
Rebounds	3	11
Assists	4	5
Blocked Shots	2	4
Steals	2	2
Minutes	25	32

#### #11 LOWERY, Mekhi

				Tota		3-Point		Free th				unds						
Opponent	Date	GS	MIN	FG-FGA	PCT	3FG-3FGA	PCT	FT-FTA	PCT	OFF [	DEF	TOT	AVG	PF /	A TO	O BLK	STL	PTS AVG
at Saint Mary's (CA)	11/04/2024		25:57	4-7	.571	0-0	.000	1-1	1.000	0	3	3	3.0	1 4	1 (	) 2	2	9 9.0
Penn St-Wilkes Barre	11/08/2024		15:52	0-2	.000	0-1	.000	1-2	.500	1	0	1	2.0	2 4	1 1	1 1	1	1 5.0
Totals		0	41:49	4-9	.444	0-1	.000	2-3	.667	1	3	4	2.0	3 8	3 1	L 3	3	10 5.0

Games Played	Minutes/ game	Points/ game	FG Pct	3FG Pct	FT Pct	Rebounds/ game	Assists/ game	Turnovers/ game	Assist/Turnover ratio	Steals/ game	Blocks/ game
2	20.9	5.0	44.4	0.0	66.7	2.0	4.0	0.5	8.0	1.5	1.5



ABDOU SAMB
6'8 - Jr. - Forward
Upper Marlboro, Md. | Frederick Douglass/ IUPUI

Persor	nal Hig	jhs
	Season	Career
Points	4	14*
Field Goals Made	1	6*
<b>3-Point Field Goals</b>	-	-
Free Throws Made	2	6*
Rebounds	7	10*
Assists	2	2
Blocked Shots	2	2
Steals	-	2*
Minutes	16	35*
*- Previou	ıs School	

#### #12 SAMB, Abdou

				Tota	al	3-Point	ers	Free t	hrows	ı	Rebo	unds							
Opponent	Date	GS	MIN	FG-FGA	PCT	3FG-3FGA	PCT	FT-FTA	PCT	OFF	DEF	TOT	AVG	PF	A٦	го в	LK S	TL F	TS AVG
at Saint Mary's (CA)	11/04/2024	*	11:46	0-1	.000	0-0	.000	0-0	.000	0	1	1	1.0	2	0	1	0	0	0.0
Penn St-Wilkes Barre	11/08/2024		16:43	1-3	.333	0-0	.000	2-2	1.000	2	5	7	4.0	0	2	0	2	0	4 2.0
Totals		1	28:29	1-4	.250	0-0	.000	2-2	1.000	2	6	8	4.0	2	2	1	2	0	4 2.0

1 101 7 01 1											
Games Played	Minutes/ game	Points/ game	FG Pct	3FG Pct	FT Pct	Rebounds/ game	Assists/ game	Turnovers/ game	Assist/Turnover ratio	Steals/ game	Blocks/ game
2	14.2	2.0	25.0	0.0	100.0	4.0	1.0	0.5	2.0	0.0	1.0



CHIKE NDEFO
6'7 - Fr. - Guard/Forward
Elmont, N.Y. | Vermont Academy

Persor	nal Hig	jhs
	Season	Career
Points	-	-
Field Goals Made	-	-
<b>3-Point Field Goals</b>	-	-
Free Throws Made	-	-
Rebounds	-	-
Assists	-	-
Blocked Shots	-	-
Steals	-	-
Minutes	-	-



TYLER TEJADA
6'9 - So. - Guard/Forward
Teaneck, N.J. | Teaneck

Persor	nal Hig	jhs
	Season	Career
Points	18	30
Field Goals Made	8	10
<b>3-Point Field Goals</b>	1	4
Free Throws Made	6	6
Rebounds	3	7
Assists	1	3
Blocked Shots	1	2
Steals	1	2
Minutes	30	34

#### #15 TEJADA, Tyler

		Tota	al	3-Pointers		Free throws		F	Rebo	unds	;									
Opponent	Date	GS	MIN	FG-FGA	PCT	3FG-3FGA	PCT	FT-FTA	PCT	OFF	DEF	TOT	AVG	PF	Α	то	BLK	STL	PTS	AVG
at Saint Mary's (CA)	11/04/2024	*	30:05	8-20	.400	1-5	.200	1-2	.500	1	2	3	3.0	3	1	1	0	0	18	18.0
Penn St-Wilkes Barre	11/08/2024	*	18:09	4-7	.571	1-3	.333	6-6	1.000	0	3	3	3.0	1	0	0	1	1	15	16.5
Totals		2	48:14	12-27	.444	2-8	.250	7-8	.875	1	5	6	3.0	4	1	1	1	1	33	16.5

Games Played	Minutes/ game	Points/ game	FG Pct	3FG Pct	FT Pct	Rebounds/ game	Assists/ game	Turnovers/ game	Assist/Turnover ratio	Steals/ game	Blocks/ game
2	24.1	16.5	44.4	25.0	87.5	3.0	0.5	0.5	1.0	0.5	0.5



# 20 AMIR SHAHEED 5'11 - Fr. - Guard Columbia, Md. | Atholton

r

#### #20 SHAHEED, Amir

				Tot	al	3-Point	ers	Free th	irows	Reb	ounds					
Opponent	Date	GS	MIN	FG-FGA	PCT	3FG-3FGA	PCT	FT-FTA	PCT	OFF DE	F TOT AVG	PF A	TO	BLK	STL	PTS AVG
Penn St-Wilkes Barre	11/08/2024		08:00	1-5	.200	1-5	.200	0-0	.000	0 0	0.0	0 0	0	0	1	3 3.0
Totals		0	08:00	1-5	.200	1-5	.200	0-0	.000	0 0	0.0	0 0	0	0	1	3 3.0

Games Played	Minutes/ game	Points/ game	FG Pct	3FG Pct	FT Pct	Rebounds/ game	Assists/ game	Turnovers/ game	Assist/Turnover ratio	Steals/ game	Blocks/ game
1	8.0	3.0	20.0	20.0	0.0	0.0	0.0	0.0	0.0	1.0	0.0



21

# **MANDELA TARKE**

5'11 - Fr. - Guard Silver Spring, Md. | Gaithersburg

Persor	nal Hig	jhs
	Season	Career
Points	6	6
Field Goals Made	3	3
<b>3-Point Field Goals</b>	-	-
Free Throws Made	-	-
Rebounds	-	-
Assists	-	-
Blocked Shots	-	-
Steals	-	-
Minutes	6	6

#### #21 TARKE, Mandela

				То	tal	3-Point	ers	Free t	hrows	F	Rebo	unds				
Opponent	Date	GS	MIN	FG-FG	A PCT	3FG-3FGA	PCT	FT-FTA	PCT	OFF	DEF	TOT AVG	PF A	то	BLK S1	L PTS AVO
Penn St-Wilkes Barre	11/08/2024		06:23	3-4	.750	0-0	.000	0-0	.000	0	0	0.0	1 0	0	0	0 6 6.0
Totals		0	06:23	3-4	.750	0-0	.000	0-0	.000	0	0	0.0	1 0	0	0	0 6 6.0

Games Played	Minutes/ game	Points/ game	FG Pct	3FG Pct	FT Pct	Rebounds/ game	Assists/ game	Turnovers/ game	Assist/Turnover ratio	Steals/ game	Blocks/ game
1	6.4	6.0	75.0	0.0	0.0	0.0	0.0	0.0	0.0	0.0	0.0



RYAN SKERF 6'4 - So. - Guard Timonium, Md. | Dulaney

# **RYAN SKERRY**

Persor	nal Hig	jhs
	Season	Career
Points	-	-
Field Goals Made	-	-
<b>3-Point Field Goals</b>	-	-
Free Throws Made	-	-
Rebounds	-	-
Assists	2	2
Blocked Shots	-	-
Steals	-	-
Minutes	9	9

#### #22 SKERRY, Ryan

				Tota	al	3-Point	ers	Free ti	nrows	Reb	ounds					
Opponent	Date	GS	MIN	FG-FGA	PCT	3FG-3FGA	PCT	FT-FTA	PCT	OFF DE	TOT AVG	PF	A T	O BLK	STL	PTS AVG
Penn St-Wilkes Barre	11/08/2024		09:54	0-2	.000	0-2	.000	0-0	.000	0 0	0.0	0	2 (	0 0	0	0 0.0
Totals		0	09:54	0-2	.000	0-2	.000	0-0	.000	0 0	0.0	0	2 (	0 0	0	0.0

Games Played	Minutes/ game	Points/ game	FG Pct	3FG Pct	FT Pct	Rebounds/ game	Assists/ game	Turnovers/ game	Assist/Turnover ratio	Steals/ game	Blocks/ game
1	9.9	0.0	0.0	0.0	0.0	0.0	2.0	0.0	2.0	0.0	0.0



23

# **CALEB EMBEYA**

6'9 - Fr. - Forward Kinshasa, Democratic Republic of Congo | Saint Maria Goretti (Md.)

Persor	nal Hig	jhs
	Season	Career
Points	6	6
Field Goals Made	3	3
<b>3-Point Field Goals</b>	-	-
Free Throws Made	1	1
Rebounds	8	8
Assists	1	1
Blocked Shots	1	1
Steals	2	2
Minutes	19	19
Field Goals Made 3-Point Field Goals Free Throws Made Rebounds Assists Blocked Shots Steals	6 3 - 1 8 1 1 2	6 3 - 1 8 1 1 2

#### #23 EMBEYA, Caleb

						3-Pointers		Free throws											
Opponent	Date	GS	MIN	FG-FGA	PCT	3FG-3FGA	PCT	FT-FTA	PCT	OFF	DEF	тот	AVG	PF	A	го ві	_K ST	L PT	S AVG
at Saint Mary's (CA)	11/04/2024		13:32	2-3	.667	0-0	.000	1-2	.500	2	1	3	3.0	4	0	0	0	) !	5 5.0
Penn St-Wilkes Barre	11/08/2024	*	19:03	3-4	.750	0-0	.000	0-0	.000	3	5	8	5.5	3	1	2	1	2 (	5.5
Totals		1	32:35	5-7	.714	0-0	.000	1-2	.500	5	6	11	5.5	7	1	2	1 :	2 1:	L 5.5

· iayoi /	ive. ages										
Games Played	Minutes/ game	Points/ game	FG Pct	3FG Pct	FT Pct	Rebounds/ game	Assists/ game	Turnovers/ game	Assist/Turnover ratio	Steals/ game	Blocks/ game
2	16.3	5.5	71.4	0.0	50.0	5.5	0.5	1.0	0.5	1.0	0.5



# **NENDAH TARKE**

6'4 - R-Sr. - Guard Gaithersburg, Md. | Bullis School/ Coppin State

Persor	nal Hig	jhs
	Season	Career
Points	8	27*
Field Goals Made	2	10*
<b>3-Point Field Goals</b>	2	4*
Free Throws Made	4	10*
Rebounds	6	14*
Assists	3	8*
Blocked Shots	-	3
Steals	3	6
Minutes	24	42*

#### #24 TARKE, Nendah

						3-Pointers		Free throws					;						
Opponent	Date	GS	MIN	FG-FGA	PCT	3FG-3FGA	PCT	FT-FTA	PCT	OFF D	EF	тот	AVG	PF A	A TO	<b>BLK</b>	STL	PTS	AVG
at Saint Mary's (CA)	11/04/2024	*	24:46	2-7	.286	0-2	.000	4-5	.800	3	3	6	6.0	2	) (	0	0	8	8.0
Penn St-Wilkes Barre	11/08/2024	*	21:19	3-8	.375	2-4	.500	0-1	.000	0	5	5	5.5	2	3 1	0	3	8	8.0
Totals		2	46:05	5-15	.333	2-6	.333	4-6	.667	3	8	11	5.5	4	3 1	L 0	3	16	8.0

Games Played	Minutes/ game	Points/ game	FG Pct	3FG Pct	FT Pct	Rebounds/ game	Assists/ game	Turnovers/ game	Assist/Turnover ratio	Steals/ game	Blocks/ game
2	23.0	8.0	33.3	33.3	66.7	5.5	1.5	0.5	3.0	1.5	0.0



# 25 MESSIAH JONES 6'6 - Gr. - Foward Chicago in

Persor	nal Hig	jhs
	Season	Career
Points	6	21*
Field Goals Made	3	10*
<b>3-Point Field Goals</b>	1	2
Free Throws Made	1	7*
Rebounds	7	12*
Assists	3	4*
Blocked Shots	-	4*
Steals	2	4*
Minutes	18	42*

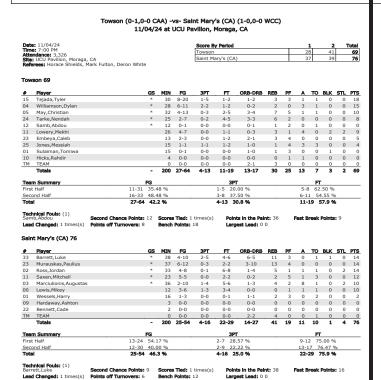
#### #25 JONES, Messiah

			Tot	al	3-Pointers		Free throws		Rebounds									
Opponent	Date	GS	MIN	FG-FGA	PCT	3FG-3FGA	PCT	FT-FTA	PCT	OFF	DEF	TOT AV	GΡ	FΑ	то	BLK	STL	PTS AVG
at Saint Mary's (CA)	11/04/2024		14:42	1-1	1.000	1-1	1.000	1-2	.500	1	0	1 1.	0 4	1 3	3	0	0	4 4.0
Penn St-Wilkes Barre	11/08/2024		18:20	3-5	.600	0-2	.000	0-2	.000	5	2	7 4.	0 0	) 1	2	0	2	6 5.0
Totals		0	33:02	4-6	.667	1-3	.333	1-4	.250	6	2	8 4.	0 4	1 4	5	0	2	10 5.0

Games Played	Minutes/ game	Points/ game	FG Pct	3FG Pct	FT Pct	Rebounds/ game	Assists/ game	Turnovers/ game	Assist/Turnover ratio	Steals/ game	Blocks/ game
2	16.5	5.0	66.7	33.3	25.0	4.0	2.0	2.5	0.8	1.0	0.0

## Game 1:- Towson @ Saint Mary's

#### Game 2- Penn State Wilkes-Barre vs. Towson



NC	744						n S	al Bask t-Will 11/08/2 2024-2	kes I	Barr Irena,	e at	Tov		•		Offi	cials:	Scott E	Bennett,	, John Ba	Atten	uration: dance: 1,
enn	St-Wilkes Barre	- 34	Re	cord: 0											_				_			
				FG	3P	FT		boun		Fou		РΙΑ	AS T	ols	т	Blo		+/-			ng By P	
	Name		Min	M-A	M-A	M-A	•			PF F		_	-	1	_	BS	ВА		н.	FG%	8-20	40.0
3	Christopher Ki			0-5	0-3	0-0	0	2			0 0		2 4		0	0	1	-36		3PT%	1-5	20.0
	Jedidiah Ashto			6-13	0-0	1-2	4	3			1 1:		1 3		0	0	1	-47		FT%	5-9	55.6
15	Jeremiah Mille		19:18	0-2	0-0	2-5	1	3			4 2		0 (		0	0	1	-21	-	FG%	5-29	17.2
20	Anton Berga	G	24:23	1-5	1-3	0-0	0	3			0 3		3		0	0	1	-31		3PT%	1-9	11.1
	Nymier Brooks	s G	15:33	2-4	0-0	0-0	1	1			2 4		0 .		0	0	0	-22		FT%	1-3	33.3
2	Elijah Perez		15:16	1-5	1-5	0-0	0	1			0 3		1 3		0	0	0	-14		FG%	13-49	26.5
21	Tahiyr Vines		19:01	2-3	0-0	2-2	1	3			1 €				1	0	0	-14		3PT%	2-14	14.3
23	Willie Anderso		10:49	1-3	0-0	1-3	0	0			2 3				0	0	0	-17		FT%	6-12	50.0
14	Savion Pressle		10:51	0-0	0-0	0-0	0	0			0 0		0 (		0	0	0	-15		Dead	Ball Reb	ounds: 4
5	Dashon Lewis		06:38	0-1	0-0	0-0	0	1			0 0		0 2		0	0	0	-20				
0	Jo-Nathan Kel		10:43	0-7	0-2	0-0	0				2 0		0 (		0	1	2	-18				
11	Leshawn Ham	nmett Jr	04:48	0-1	0-1	0-0	0	2			0 0		1 '		0	0	0	-7				
	Jake Foley		04:48	0-0	0-0	0-0	0	0			0 0		0 (		0	0	0	-7				
4	John Hardy		03:07	0-0	0-0	0-0	0			0	0 0		0 .		1	0	0	-6				
Tear	n						3	1	4		0	)		3								
Tota	on - 89		Re	13-49 cord: 1-		6-12 FT	10 F	20 Rebou		13 1 Fo	Te	chr	9 2 nical	Fou			6 1 1 <sup>st</sup>			Shootii	ng By P	eriod
Tota Tows	on - 89 Name		Min	cord: 1- FG M-A	3P M-A	FT M-A	F	Rebou	inds тот	Fo	uls FD	TP	AS	Fou	ls:	Blo	ocks	20:00		FG%	18-34	52.9
Tota  Tows  NO.	Name Tomiwa Sulain		Min 24:54	FG M-A 7-9	3P M-A 6-7	FT M-A 0-1	F	Rebou	inds TOT	Fo PF	uls .	TP 20	AS 1	Fou TO	Is:	Blo BS	ocks BA	20:00 +/- 38	1 <sup>st</sup>	FG% 3PT%	18-34 7-18	52.9°
NO.	Name Tomiwa Sulain Caleb Embeya	a F	Min 24:54 19:03	cord: 1- FG M-A 7-9 3-4	3P M-A 6-7 0-0	FT M-A 0-1 0-0	F	Rebou R DR 0 4 3 5	Inds TOT 4 8	Fo PF 2 3	uls .	TP 20 6	AS 1	TO 0 2	ST	Blc BS 1	ocks BA 0	+/- 38 20	1 <sup>st</sup>	FG% 3PT% FT%	18-34 7-18 6-10	52.9° 38.9° 60°
NO.	Name Tomiwa Sulain Caleb Embeya Dylan Williams	a F	Min 24:54 19:03 18:55	FG M-A 7-9 3-4 3-7	3P M-A 6-7 0-0 2-6	FT M-A 0-1 0-0 2-2	F 0	Rebou 0 4 3 5 0 1	100 to 1	Fo PF 2 3	Uls . FD 0 2 1	TP 20 6 10	AS 1 1 1 1	TO 0 2 1	1 2 0	Blo BS 1 1 0	ocks BA 0 0	20:00 +/- 38 20 24	1 <sup>st</sup> 2 <sup>nd</sup>	FG% 3PT% FT% FG%	18-34 7-18 6-10 14-28	52.9° 38.9° 60° 50.0°
NO. 1 23 4 15	Name Tomiwa Sulain Caleb Embeya Dylan Williams Tyler Tejada	a F son G	Min 24:54 19:03 18:55 18:09	FG M-A 7-9 3-4 3-7 4-7	3P M-A 6-7 0-0 2-6 1-3	FT M-A 0-1 0-0 2-2 6-6	F 0	Rebou R DR 0 4 3 5 0 1 0 3	10T 4 8 1 3	Fo PF 2 3 1	UIS 0 2 1 4	TP 20 6 10	AS 1 1 1 0	TO 0 2 1 0	1 2 0 1	Bic BS 1 1 0	0 0 0 0	+/- 38 20 24 32	1 <sup>st</sup> 2 <sup>nd</sup>	FG% 3PT% FT% FG% 3PT%	18-34 7-18 6-10 14-28 7-16	52.9° 38.9° 60° 50.0° 43.8°
NO. 1 23 4 15 24	Name Tomiwa Sulain Caleb Embeye Dylan Williams Tyler Tejada Nendah Tarke	a F son G G	Min 24:54 19:03 18:55 18:09 21:19	7-9 3-4 3-7 4-7 3-8	3P M-A 6-7 0-0 2-6 1-3 2-4	FT M-A 0-1 0-0 2-2 6-6 0-1	(C)	Rebou R DR 0 4 3 5 0 1 0 3	1 3 5	Fo PF 2 3 1 1 2	0 2 1 4 2	TP 20 6 10 15 8	AS 1 1 1 0 3	TO 0 2 1 0 1	1 2 0 1 3	Bic BS 1 1 0 1 0	0 0 0 0 0	+/- 38 20 24 32 33	1 <sup>st</sup> 2 <sup>nd</sup>	FG% 3PT% FT% FG% 3PT% FT%	18-34 7-18 6-10 14-28 7-16 5-6	52.9° 38.9° 60° 50.0° 43.8° 83.3°
NO. 1 23 4 15 24 25	Name Tomiwa Sulain Caleb Embeya Dylan Williams Tyler Tejlada Nendah Tarke Messiah Jones	a F son G G	Min 24:54 19:03 18:55 18:09 21:19 18:20	7-9 3-4 3-7 4-7 3-8 3-5	3P M-A 6-7 0-0 2-6 1-3 2-4 0-2	FT M-A 0-1 0-0 2-2 6-6 0-1 0-2	F 0	Rebot R DR 0 4 3 5 0 1 0 3 0 5 5 2	101 4 8 1 3 5 7	Fo PF 2 3 1 1 2 0	0 2 1 4 2 1	TP 20 6 10 15 8 6	AS 1 1 1 0 3 1	TO 0 2 1 0 1 2	ST 1 2 0 1 3 2	Bic BS 1 1 0 1 0	0 0 0 0 0 0 0 0 0 0 0 0 0 0 0 0 0 0 0	+/- 38 20 24 32 33 23	1 <sup>st</sup> 2 <sup>nd</sup> GM	FG% 3PT% FT% FG% 3PT% FT%	18-34 7-18 6-10 14-28 7-16 5-6 32-62	52.9' 38.9' 60' 50.0' 43.8' 83.3' 51.6'
NO. 1 23 4 15 24 25 10	Name Tomiwa Sulain Caleb Embeya Dylan Williams Tyler Tejada Nendah Tarke Messiah Jones Rahdir Hicks	a F son G G	Min 24:54 19:03 18:55 18:09 21:19 18:20 22:28	7-9 3-4 3-7 4-7 3-8 3-5 4-6	3P M-A 6-7 0-0 2-6 1-3 2-4 0-2 2-4	FT M-A 0-1 0-0 2-2 6-6 0-1 0-2 0-0	() () () ()	Rebot 8 DR 0 4 3 5 0 1 0 3 0 5 5 2 0 2	101 4 8 1 3 5 7	Fo PF 2 3 1 1 2 0	Te uls	TP 20 6 10 15 8 6 10	AS 1 1 1 0 3 1 3	TO 0 2 1 0 1 2	ST 1 2 0 1 3 2 4	Bic BS 1 1 0 1 0 0 0	0 0 0 0 0 0 0 0 0 0 0 0 0 0 0 0 0 0 0	+/- 38 20 24 32 33 23 30	1 <sup>st</sup> 2 <sup>nd</sup> GM	FG% 3PT% FT% FG% 3PT% FT% FG% 3PT%	18-34 7-18 6-10 14-28 7-16 5-6 32-62 14-34	52.9' 38.9' 60' 50.0' 43.8' 83.3' 51.6' 41.2'
NO. 1 23 4 15 24 25 10	Name Tomiwa Sulain Caleb Embeya Dylan Williams Tyler Tejada Nendah Tarke Messiah Jones Mehi Lowery	a F son G G	Min 24:54 19:03 18:55 18:09 21:19 18:20 22:28 15:52	record: 1- FG M-A 7-9 3-4 3-7 4-7 3-8 3-5 4-6 0-2	3P M-A 6-7 0-0 2-6 1-3 2-4 0-2 2-4 0-1	FT M-A 0-1 0-0 2-2 6-6 0-1 0-2 0-0 1-2	() () () () ()	Rebot 8 DR 0 4 3 5 0 1 0 3 0 5 5 2 0 2 1 0	1 1 3 5 7 2 1	Fo PF 2 3 1 1 2 0 0 2	Te uls   0   2   1   4   2   1   1   1   1	TP 20 6 10 15 8 6 10 1	AS 1 1 1 0 3 1 3 4	TO 0 2 1 0 1 2 1 1 1	ST 1 2 0 1 3 2 4 1	Bic BS 1 1 0 1 0 0 0	0 0 0 0 0 0 0 0 0 0 0 0 0 0 0 0 0 0 0	+/- 38 20 24 32 33 23 30 22	1 <sup>st</sup> 2 <sup>nd</sup> GM	FG% 3PT% FG% 3PT% FT% FG% 3PT% FG% 3PT% FT%	18-34 7-18 6-10 14-28 7-16 5-6 32-62 14-34 11-16	52.9° 38.9° 60° 50.0° 43.8° 83.3° 51.6° 41.2° 68.8°
NO. 1 23 4 15 24 25 10 11 12	Name Tomiwa Sulain Caleb Embeya Dylan Williams Tyler Tejada Nendah Tarke Messiah Jones Rahdir Hicks Mekhi Lowery Abdou Samb	a F son G G	Min 24:54 19:03 18:55 18:09 21:19 18:20 22:28 15:52 16:43	record: 1- FG M-A 7-9 3-4 3-7 4-7 3-8 3-5 4-6 0-2 1-3	1 3P M-A 6-7 0-0 2-6 1-3 2-4 0-2 2-4 0-1 0-0	FT M-A 0-1 0-0 2-2 6-6 0-1 0-2 0-0 1-2 2-2	F O O O O O O O O O O O O O O O O O O O	Rebot 0 4 3 5 0 1 0 3 0 5 5 2 0 2 1 0 2 5	1 3 5 7 2 1 7	Fo PF 2 3 1 1 2 0 0 2	Te uls   0   2   1   4   2   1   1   1   1   1   1	20 6 10 15 8 6 10 1 4	AS 1 1 1 0 3 1 3 4 2	TO 0 2 1 0 1 2 1 1 0 0	ST 1 2 0 1 3 2 4 1 0	Bic BS 1 1 0 1 0 0 0 1 2	0 0 0 0 0 0 0 1	+/- 38 20 24 32 33 23 30 22 26	1 <sup>st</sup> 2 <sup>nd</sup> GM	FG% 3PT% FT% FG% 3PT% FT% 3PT% FF% FF%	18-34 7-18 6-10 14-28 7-16 5-6 32-62 14-34 11-16	52.9' 38.9' 60' 50.0' 43.8' 83.3' 51.6' 41.2' 68.8'
NO. 1 23 4 15 24 25 10 11 12 22	Name Tomiwa Sulain Caleb Embeye Dylan Williams Tyler Tejada Nendah Tarke Messiah Jones Rahdir Hicks Mekhi Lowery Abdou Samb Ryan Skerry	a F son G G G S	Min 24:54 19:03 18:55 18:09 21:19 18:20 22:28 15:52 16:43 09:54	7-9 3-4 3-7 4-7 3-8 3-5 4-6 0-2 1-3 0-2	3P M-A 6-7 0-0 2-6 1-3 2-4 0-2 2-4 0-1 0-0 0-2	FT M-A 0-1 0-0 2-2 6-6 0-1 0-2 0-0 1-2 2-2 0-0	F 00 (( ( ( ( ( ( ( ( ( ( ( ( ( ( ( ( (	Rebot	1 3 5 7 2 1 7 0	F0 PF 2 3 1 1 2 0 0 0 2 0 0	Te uls	TP 20 6 10 15 8 6 10 1 4 0	AS 1 1 1 0 3 1 3 4 2 2	TO 0 2 1 0 1 2 1 1 0 0 0	ST 1 2 0 1 3 2 4 1 0 0	Bic 88 1 1 0 0 0 0 0 1 2 0 0	0 0 0 0 0 0 0 0 0 0 0 0 0 0 0 0 0 0 0	+/- 38 20 24 32 33 23 30 22 26 8	1 <sup>st</sup> 2 <sup>nd</sup> GM	FG% 3PT% FT% FG% 3PT% FT% 3PT% FF% FF%	18-34 7-18 6-10 14-28 7-16 5-6 32-62 14-34 11-16	52.9' 38.9' 60' 50.0' 43.8' 83.3' 51.6' 41.2' 68.8'
NO. 1 23 4 15 24 25 10 11 12 22 21	Name Tomiwa Sulain Caleb Embeya Dylan Williams Tyler Tejada Nendah Tarke Messiah Jones Rahdir Hicks Mekhi Lowery Abdou Samb Ryan Skerry Mandela Tarke	a F son G G S	Min 24:54 19:03 18:55 18:09 21:19 18:20 22:28 15:52 16:43 09:54 06:23	7-9 3-4 3-7 4-7 3-8 3-5 4-6 0-2 1-3 0-2 3-4	3P M-A 6-7 0-0 2-6 1-3 2-4 0-2 2-4 0-1 0-0 0-2	FT M-A 0-1 0-0 2-2 6-6 0-1 0-2 0-0 1-2 2-2 0-0 0-0	() () () () () () () () () ()	Rebou R DR 0 4 3 5 0 1 0 3 0 5 5 2 0 2 1 0 2 5 0 0 0 0	101 4 8 1 3 5 7 2 1 7 0	FO PF 2 3 1 1 2 0 0 2 0 0 1 1	Te ulls	TP 20 6 10 15 8 6 10 1 4 0 6	1 1 1 0 3 1 3 4 2 2 0	TO 0 2 1 0 1 2 1 1 0 0 0 0	ST 1 2 0 1 3 2 4 1 0 0 0 0	Bic BS 1 1 0 1 0 0 0 1 2 0 0	0 0 0 0 0 0 0 0 0 0 0 0 0 0 0 0 0 0 0	+/- 38 20 24 32 33 23 30 22 26 8	1 <sup>st</sup> 2 <sup>nd</sup> GM	FG% 3PT% FT% FG% 3PT% FT% 3PT% FF% FF%	18-34 7-18 6-10 14-28 7-16 5-6 32-62 14-34 11-16	52.9' 38.9' 60' 50.0' 43.8' 83.3' 51.6' 41.2' 68.8'
NO. 1 23 4 15 24 25 10 11 12 22 21 20	Name Tomiwa Sulain Caleb Embeya Dylan Williams Tyler Tejada Nendah Tarke Messiah Jones Rahdir Hicks Mekhi Lowery Abdou Samb Ryan Skerry Mandela Tarke Amir Shaheed	a F son G G S	Min 24:54 19:03 18:55 18:09 21:19 18:20 22:28 15:52 16:43 09:54	7-9 3-4 3-7 4-7 3-8 3-5 4-6 0-2 1-3 0-2	3P M-A 6-7 0-0 2-6 1-3 2-4 0-2 2-4 0-1 0-0 0-2	FT M-A 0-1 0-0 2-2 6-6 0-1 0-2 0-0 1-2 2-2 0-0	F 00 00 00 00 00 00 00 00 00 00 00 00 00	Rebou 8 DR 0 4 3 5 0 1 0 3 5 2 0 2 1 0 2 5 0 0 0 0	101 4 8 1 3 5 7 2 1 7 0 0	F0 PF 2 3 1 1 2 0 0 0 2 0 0	Te uls	TP 20 6 10 15 8 6 10 1 4 0 6 3	AS 1 1 1 0 3 1 3 4 2 2	TO 0 2 1 0 1 2 1 1 0 0 0 0 0 0	ST 1 2 0 1 3 2 4 1 0 0	Bic 88 1 1 0 0 0 0 0 1 2 0 0	0 0 0 0 0 0 0 0 0 0 0 0 0 0 0 0 0 0 0	+/- 38 20 24 32 33 23 30 22 26 8	1 <sup>st</sup> 2 <sup>nd</sup> GM	FG% 3PT% FT% FG% 3PT% FT% 3PT% FF% FF%	18-34 7-18 6-10 14-28 7-16 5-6 32-62 14-34 11-16	52.9° 38.9° 60° 50.0° 43.8° 83.3° 51.6° 41.2° 68.8°
NO. 1 23 4 15 24 25 10 11 12 22 21 20 Tear	Name Tomiwa Sulain Caleb Embeys Dylan Williams Tyler Tejada Nendah Tark Messiah Jones Rahdir Hicks Mekhi Lowery Abdou Samb Byan Skerry Mandela Tarka Amir Shaheed	a F son G G S	Min 24:54 19:03 18:55 18:09 21:19 18:20 22:28 15:52 16:43 09:54 06:23	record: 1- FG M-A 7-9 3-4 3-7 4-7 3-8 3-5 4-6 0-2 1-3 0-2 3-4 1-5	3P M-A 6-7 0-0 2-6 1-3 2-4 0-2 2-4 0-1 0-0 0-2 0-0 1-5	FT M-A 0-1 0-0 2-2 6-6 0-1 0-2 0-0 1-2 2-2 0-0 0-0 0-0	6 C C C C C C C C C C C C C C C C C C C	Rebot 0 4 3 5 0 1 0 3 0 5 5 2 0 2 1 0 0 2 5 0 0 0 0 0 1 1	100 minds 100 mi	Fo PF 2 3 1 1 2 0 0 2 0 0 1 0 0 1 0 0	Te uls	TP 20 6 10 15 8 6 10 1 4 0 6 3 0	AS : 1 1 1 1 0 3 1 1 3 4 2 2 0 0 0 0	TO 0 2 1 0 1 2 1 1 0 0 0 0 0 0 0	ST 1 2 0 1 3 2 4 1 0 0 0 1	Blc   BS   1   1   0   1   0   0   1   2   0   0   0   0   0   0   0   0   0	0 0 0 0 0 0 0 0 0 0 0 0 0 0 0 0 0 0 0	+/- 38 20 24 32 33 30 22 26 8 12 7	1 <sup>st</sup> 2 <sup>nd</sup> GM	FG% 3PT% FT% FG% 3PT% FT% 3PT% FF% FF%	18-34 7-18 6-10 14-28 7-16 5-6 32-62 14-34 11-16	52.9' 38.9' 60' 50.0' 43.8' 83.3' 51.6' 41.2' 68.8'
NO. 1 23 4 15 24 25 10 11 12 22 21 20	Name Tomiwa Sulain Caleb Embeys Dylan Williams Tyler Tejada Nendah Tark Messiah Jones Rahdir Hicks Mekhi Lowery Abdou Samb Byan Skerry Mandela Tarka Amir Shaheed	a F son G G S	Min 24:54 19:03 18:55 18:09 21:19 18:20 22:28 15:52 16:43 09:54 06:23	7-9 3-4 3-7 4-7 3-8 3-5 4-6 0-2 1-3 0-2 3-4	3P M-A 6-7 0-0 2-6 1-3 2-4 0-2 2-4 0-1 0-0 0-2	FT M-A 0-1 0-0 2-2 6-6 0-1 0-2 0-0 1-2 2-2 0-0 0-0 0-0	6 C C C C C C C C C C C C C C C C C C C	Rebou 8 DR 0 4 3 5 0 1 0 3 5 2 0 2 1 0 2 5 0 0 0 0	101 4 8 1 3 5 7 2 1 7 0 0	FO PF 2 3 1 1 2 0 0 2 0 0 1 1	Te uls	TP 20 6 10 15 8 6 10 1 4 0 6 3	AS : 1 1 1 1 0 3 1 3 4 2 2 0 0 0 18	TO 0 2 1 0 1 2 1 1 0 0 0 0 0 8	ST 1 2 0 1 3 2 4 1 0 0 0 1 15	Bic BS 1 1 0 0 0 0 1 2 0 0 0 0 0 6	0 1 1 1 1 1 1 1 1 1 1 1 1 1 1 1 1 1 1 1	+/- 38 20 24 32 33 23 30 22 26 8	1 <sup>st</sup> 2 <sup>nd</sup> GM	FG% 3PT% FT% FG% 3PT% FT% 3PT% FF% FF%	18-34 7-18 6-10 14-28 7-16 5-6 32-62 14-34 11-16	52.9° 38.9° 60° 50.0° 43.8° 83.3° 51.6° 41.2° 68.8°
NO. 1 23 4 15 24 25 10 11 12 22 21 20 Tear	Name Tomiwa Sulain Caleb Embeys Dylan Williams Tyler Tejada Nendah Tark Messiah Jones Rahdir Hicks Mekhi Lowery Abdou Samb Byan Skerry Mandela Tarka Amir Shaheed	a F son G G S	Min 24:54 19:03 18:55 18:09 21:19 18:20 22:28 15:52 16:43 09:54 06:23	cord: 1- FG M-A 7-9 3-4 3-7 4-7 3-8 3-5 4-6 0-2 1-3 0-2 3-4 1-5	3P M-A 6-7 0-0 2-6 1-3 2-4 0-1 0-0 0-2 0-0 1-5	FT M-A 0-11 0-2 2-2 6-6 0-1 0-2 0-0 1-2 2-2 0-0 0-0 0-0	F OO ( ( ( ( ( ( ( ( ( ( ( ( ( ( ( ( ( (	Rebou R DR DR 0 4 3 5 0 1 3 5 0 1 0 0 5 5 2 1 0 0 0 0 0 0 0 0 1 1 2 28	4 8 1 3 5 7 2 1 7 0 0 0 2 40	Fo PF 2 3 1 1 2 0 0 0 2 0 0 1 0 0	Te uls	TP 20 6 10 15 8 6 10 1 4 0 6 3 0 89	AS : 1 1 1 0 3 1 3 4 2 2 0 0 0 18 Tec	TO 0 2 1 0 1 2 1 1 0 0 0 0 0 8 hnie	ST 1 2 0 1 3 2 4 1 0 0 0 1 1 15 cal	Bic Bs 1 1 0 0 0 1 2 0 0 0 0 Foul	0 1 1 1 1 1 1 1 1 1 1 1 1 1 1 1 1 1 1 1	+/- 38 20 24 32 33 30 22 26 8 12 7	1 <sup>st</sup> 2 <sup>nd</sup> GM	FG% 3PT% FT% FG% 3PT% FT% 3PT% FF% FF%	18-34 7-18 6-10 14-28 7-16 5-6 32-62 14-34 11-16	eriod 52.9° 38.9° 60° 50.0° 43.8° 83.3° 51.6° 41.2° 68.8° ounds: 2
NO. 1 23 4 15 24 25 10 11 12 22 21 20 Tear	Name Tomiwa Sulain Caleb Embeya Dylan Williams Tyler Tejada Nendah Tarke Messiah Jorden Rahdir Hicks Mekhi Lowery Abdou Samb Byan Skerry Mandela Tarke Amir Shaheed	e PSW	Min 24:54 19:03 18:55 18:09 21:19 18:20 22:28 15:52 16:43 09:54 06:23 08:00	record: 1- FG M-A 7-9 3-4 3-7 4-7 3-8 3-5 4-6 0-2 1-3 0-2 3-4 1-5 32-62	3P M-A 6-7 0-0 2-6 1-3 2-4 0-1 0-0 0-2 0-0 1-5 14-34	FT M-A 0-11 0-10 0-0 0-0 0-0 1-2 0-0 0-0 0-0 11-1	F OO ( ( ( ( ( ( ( ( ( ( ( ( ( ( ( ( ( (	Rebouler DR	1 3 5 7 2 1 7 0 0 0 2 40	Fo PF 2 3 1 1 2 0 0 0 2 0 0 1 0 0	Te uls	TP 20 6 10 15 8 6 10 1 4 0 6 3 0 89	AS	TO 0 2 1 0 1 2 1 1 0 0 0 0 0 8 hnie	ST 1 2 0 1 3 2 4 1 0 0 0 1 15 cal	Bic   BS   1   1   0   0   0   0   0   0     6     Foul   Coriii	0 1 1 1 1 1 1 1 1 1 1 1 1 1 1 1 1 1 1 1	+/- 38 20 24 32 33 30 22 26 8 12 7	1 <sup>st</sup> 2 <sup>nd</sup> GM	FG% 3PT% FT% FG% 3PT% FT% 3PT% FF% FF%	18-34 7-18 6-10 14-28 7-16 5-6 32-62 14-34 11-16	52.9° 38.9° 60° 50.0° 43.8° 83.3° 51.6° 41.2° 68.8°
NO. 1 23 4 15 24 25 10 11 12 22 21 20 Tear	non - 89  Name  Tomiwa Sulain  Tomiwa Sulain  Dylan Williams  Tyler Tejada  Nendah Tarke  Messiah Jonen  Rahdir Hicks  Ryan Skerry  Abdou Samb  Ryan Skerry  Amir Shaheed  Island	PSW 2 (1 <sup>st</sup> 19:13) 5	Min 24:54 19:03 18:55 18:09 21:19 18:20 22:28 15:52 16:43 09:54 06:23 08:00	Cord: 1: FG M-A 7-9 3-4 4-7 4-7 4-7 4-7 3-8 3-5 4-6 0-2 1-3 3-2 1-3 3-2 4-1-5	1 3P M-A 6-7 0-0 2-6 1-3 2-4 0-1 0-0 2-2 1-5 14-34 Points Turno	FT M-A 0-11 0-10 0-0 0-0 0-0 1-2 0-0 0-0 0-0 11-1	F OO ( ( ( ( ( ( ( ( ( ( ( ( ( ( ( ( ( (	Reboul R DR	101 4 8 1 3 5 7 2 1 7 0 0 0 2 40 V TO	Fo PF 2 3 1 1 2 0 0 0 2 0 0 1 1 0 12 12 12	Te uls	TP 20 6 10 15 8 6 10 1 4 0 6 3 0 89	AS : 1 1 1 0 3 1 3 4 2 2 0 0 0 18 Tec	TO 0 2 1 0 1 2 1 1 0 0 0 0 0 8 hnie	ST 1 2 0 1 3 2 4 1 0 0 0 1 15 cal	Bic Bs 1 1 0 0 0 1 2 0 0 0 0 Foul	0 1 1 1 1 1 1 1 1 1 1 1 1 1 1 1 1 1 1 1	+/- 38 20 24 32 33 30 22 26 8 12 7	1 <sup>st</sup> 2 <sup>nd</sup> GM	FG% 3PT% FT% FG% 3PT% FT% FG% 3PT% FT%	18-34 7-18 6-10 14-28 7-16 5-6 32-62 14-34 11-16	52.9' 38.9' 60' 50.0' 43.8' 83.3' 51.6' 41.2' 68.8'
NO. 1 23 4 15 24 25 10 11 12 22 21 20 Tear Tota	Name Tomiwa Sutaina Caleb Embeya Dylan Williams Tyler Tejada Nendah Tarke Messiah Joner Rahdir Hicks Mekhi Lowery Abdou Samb Ryan Skerry Mandela Tarka Amir Shaheed m jest lead Scoring Run	PSW 2 (1 <sup>st</sup> 19:13)	Min 24:54 19:03 18:55 18:09 21:19 18:20 22:28 15:52 16:43 09:54 06:23 08:00	Cord: 1: FG M-A 7-9 3-4 4-7 4-7 4-7 4-7 3-8 3-5 4-6 0-2 1-3 3-2 1-3 3-2 4-1-5	1 3P M-A 6-7 0-0 0-0 2-6 1-3 2-4 0-1 0-0 0-2 0-0 1-5 14-34 Point:	FT M-A 0-1 0-0 2-2-2 6-6-6 0-1 0-2 2-2 0-0 0-0 1-2 11-1 s from	F   O   O   O   O   O   O   O   O   O	Rebout R DR DR R DR D	10ds 101 4 8 1 3 5 7 2 1 7 0 0 0 2 40	Fo PF 2 3 1 1 2 0 0 0 2 0 0 1 0 0 12 12 DW 18 14	Te uls	TP 20 6 10 15 8 6 10 1 4 0 6 3 0 89 od I	AS	TO 0 2 1 0 1 2 1 1 0 0 0 0 0 8 hnie	ST 1 2 0 1 3 2 4 1 0 0 0 1 15 cal	Bic   BS   1   1   0   0   0   0   0   0     6     Foul   Coriii	0 1 1 st. N	+/- 38 20 24 32 33 30 22 26 8 12 7	1 <sup>st</sup> 2 <sup>nd</sup> GM	FG% 3PT% FT% FG% 3PT% FT% FG% 3PT% FT%	18-34 7-18 6-10 14-28 7-16 5-6 32-62 14-34 11-16	52.9' 38.9' 60' 50.0' 43.8' 83.3' 51.6' 41.2' 68.8'
NO. 1 23 4 15 24 25 10 11 12 22 1 20 Tear Tota  Bigg Best Lead	non - 89  Name  Tomiwa Sulain  Tomiwa Sulain  Dylan Williams  Tyler Tejada  Nendah Tarke  Messiah Jonen  Rahdir Hicks  Ryan Skerry  Abdou Samb  Ryan Skerry  Amir Shaheed  Island	PSW 2 (1st 19:13) 4 (1st 12:11) 1	Min 24:54 19:03 18:55 18:09 21:19 18:20 22:28 16:43 09:54 06:23 08:00 TOV 55 (2 <sup>nd</sup> 7(2 <sup>nd</sup> 1	Cord: 1: FG M-A 7-9 3-4 4-7 4-7 4-7 4-7 3-8 3-5 4-6 0-2 1-3 3-2 1-3 3-2 4-1-5	1 3P M-A 6-7 0-0 0-0 2-6 1-3 2-4 0-1 0-0 0-2 0-0 1-5 14-34 Point:	FT M-A 0-1 0-0 0-0 2-2 6-6 0-1 0-2 0-0 1-2 2-2 0-0 0-0 0-0 11-1 11-1	F   O   O   O   O   O   O   O   O   O	Rebout R DR DR R DR D	101 4 8 1 3 5 7 2 1 7 0 0 0 2 40 V TO	Fo PF 2 3 1 1 2 0 0 0 2 0 0 0 1 0 0 12 12 12 12 12 12 12 12 12 12 12 12 12	Te uls	TP 20 6 10 15 8 6 10 1 4 0 6 3 0 89 od I	AS 1 1 1 1 0 3 1 3 4 2 2 0 0 0 18 Tec	TO 0 2 1 0 1 2 1 1 1 0 0 0 0 8 hnie	1 2 0 1 3 2 4 1 0 0 0 1 1 15 cal	Bic   Bs   1	0 1 1 st. N 1 0 0 0 0 0 0 0 0 0 0 0 0 0 0 0 0 0 0	+/- 38 20 24 32 33 30 22 26 8 12 7	1 <sup>st</sup> 2 <sup>nd</sup> GM	FG% 3PT% FT% FG% 3PT% FT% FG% 3PT% FT%	18-34 7-18 6-10 14-28 7-16 5-6 32-62 14-34 11-16	52.9' 38.9' 60' 50.0' 43.8' 83.3' 51.6' 41.2' 68.8'

EVESTATS

#### Game 3- Towson @ South Carolina

Game 4- James Madison vs. Towson