BANDHARU HUT LH. NAIFARU

PROPOSED SINGLE STOREY BUILDING (SERVICES DRAWINGS)

CLIENT : FANSAVANNA DATE : NOVEMBER 2023

SERVICES ENGINEER : ALI MOHAMED SERVICES CHECKER : AHMED NAFIU



GENERAL		
NO.	DRAWING TITLE	DRAWING NO.
01	DRAWING LIST	G - 1.01

ELECTRICAL SERIES		
NO.	DRAWING TITLE	DRAWING NO.
02	GROUND FLOOR LIGHTING PLAN	E - 2.01
03	GROUND FLOOR POWER, TELECOM & IT PLAN	E - 2.02
04	GROUND FLOOR ACMV	E - 2.03

PLUMBING SERIES		
NO.	DRAWING TITLE	DRAWING NO.
05	GROUND FLOOR WATER SUPPLY LAYOUT	P - 2.01
06	GROUND FLOOR SANITARY PIPING LAYOUT	P - 2.02

NOTE:

G = GENERAL 1 = GENERAL
A = ARCHITECTURAL 2 = PLANS
S = STRUCTURAL 3 = ELEVATIONS
E = ELECTRICAL 4 = SECTIONS
P = PLUMBING 5 = DETAILS
F = FIRE PROTECTION 6 = SCHEDULES

DRAWING LIST

GENERAL NOTES

- Do not scale the drawings.
- All dimensions are in millimeters unless noted otherwise.
- All dimensions are indicative, and must be confirmed at the site by the contractor.



M. HONEY SEASON, 2ND FLOOR, FULOONIYA GOALHI, MALE', REPUBLIC OF MALDIVES anova.mv@gmail.com 757 0070

© anova 2023

CLIENT FANSAVANNA

PROJECT NAME

SINGLE STOREY BANDHARU HUT

LOCATION

LH. NAIFARU

DRAWING TITLE

DRAWING LIST

- O CONCEPTUAL DESIGN
- O BUILDING APPROVAL
- CONSTRUCTION DRAWINGS
- O AS-BUILT DOCUMENTATION

DRAWN BY	DESIG	N BY	CHE	CKED BY
NIHAD	ALI		NAI	FIU
DISCIPLINE		SHEET	SIZE	SCALE
GENERAL		A4		NA

REV	DESCRIPTION	DATE
		·

FIRST EMISSION DRAWING NUMBER NOVEMBER 01, 2023

UPDATE

G-1.01

LIGHTING AND FAN LEGEND

SYMBOL	DESCRIPTION
-	1X26W COMPACT FLUORESCENT LIGHT IN CEILING MOUNT LUMINAIRE
	1X26W COMPACT FLUORESCENT LAMPS IN WALL MOUNT LUMINAIRE
	1X26W COMPACT FLUORESCENT LAMPS IN CEILING MOUNT WATER PROOF LUMINAIRE
-	1X26W COMPACT FLUORESCENT LAMPS IN WALL MOUNT WATER PROOF LUMINAIRE
\$	1X35W DIMMABLE HALOGEN LIGHT IN WALL MOUNT DECORATIVE LUMINAIRE
Ŷ	1X26W COMPACT WARM DOWN LIGHT IN WALL MOUNT LUMINAIRE
\$	EMERGENCY LIGHT WITH 2 HOURS POWER PACK
	DIA. 1200 CEILING FAN

SWITCH AND POWER DISTRIBUTION LEGEND

*	2 WAY SWITCH
•	1 WAY SWITCH
Ø	FAN / LIGHT DIMMER 2 WAY SWITCH
Ø	FAN / LIGHT DIMMER 1 WAY SWITCH
	DISTRIBUTION BOARD

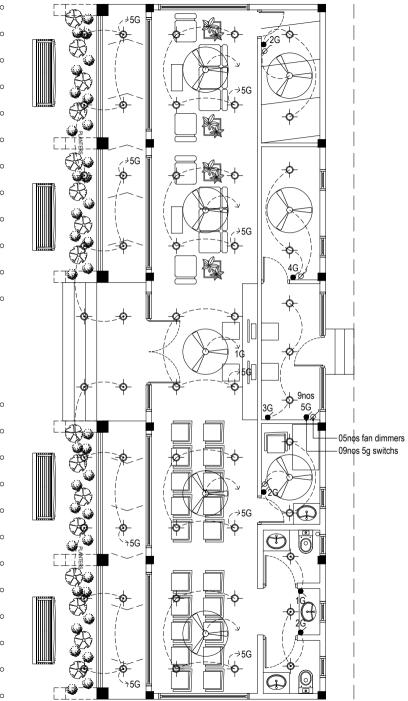
NOTE:

1G = ONE GANG SWITCH = ELECTRICAL DUCT = TWO GANG SWITCH = PLUMBING DUCT 2G

3G = THREE GANG SWITCH 4G = TWO GANG SWITCH 5G = FIVE GANG SWITCH

GROUND FLOOR LIGHTING PLAN

SCALE - 1:100



GENERAL NOTES

- Do not scale the drawings.
- All dimensions are in millimeters unless noted otherwise.
- All dimensions are indicative, and must be confirmed at the site by the contractor.



M. HONEY SEASON, 2ND FLOOR. FULOONIYA GOALHI, MALE', REPUBLIC OF MALDIVES anova.mv@gmail.com 757 0070

© anova 2023

CLIENT **FANSAVANNA**

PROJECT NAME

SINGLE STOREY BANDHARU HUT

LOCATION

LH. NAIFARU

DRAWING TITLE

GROUND FLOOR LIGHTING PLAN

DESIGN STAGE

- O CONCEPTUAL DESIGN
- O BUILDING APPROVAL
- CONSTRUCTION DRAWINGS
- O AS-BUILT DOCUMENTATION

DRAWN BY DESIGN BY CHECKED BY NIHAD NAFIU ALI DISCIPLINE SHEET SIZE | SCALE ELECTRICAL A4 1:100

REV	DESCRIPTION	DATE

FIRST EMISSION DRAWING NUMBER NOVEMBER 01, 2023

UPDATE

E-2.01

SOCKETS & POWER DISTRIBUTION LEGEND

SYMBOL	DESCRIPTION
DH-	1 GANG 13A SOCKET OUTLET AT 300mm ABOVE FINISHED FLOOR LEVEL
D#-	2 GANG 13A SOCKET OUTLET AT 300mm ABOVE FINISHED FLOOR LEVEL
D #-	2 GANG 13A SOCKET OUTLET AT 2400mm FROM FFL OR AT CEILING
DI-	1 GANG 13A SOCKET OUTLET AT 1600mm ABOVE FINISHED FLOOR LEVEL (W/P)
D #	2 GANG 13A SOCKET OUTLET AT 1000mm ABOVE FINISHED FLOOR LEVEL
N1 ^{15A}	1 GANG 15A SOCKET OUTLET AT 2500mm FROM FINISHED FLOOR LEVEL
	DISTRIBUTION BOARD

TELECOMMUNICATION AND IT

H-(-	PLAIN TELEPHONE OUTLET (RJ11, CONNECTOR)
= (-	COMPUTER NETWORK OUTLET (RJ 45 CONNECTORS) AT 2400mm FOR ROUTER
⊢@ ^{TV}	T.V POINT WITH 13A SOCKET AT TV LEVEL
CR	BUILDING ACCESS CARD READER
	CCTV POINT. ALL CCTV TO BE PROVIDED WITH 13A SOCKET AND NETWORK OUTLET CONNECTION AT CEILING LEVEL

NOTE:

 W/P
 = WATER PROOF
 A/C
 = AIR CONDITIONER

 E/L
 = EMERGENCY LIGHT
 R/F
 = REFRIGERATOR

 S/V
 = STOVE
 W/M
 = WASHING MACHINE

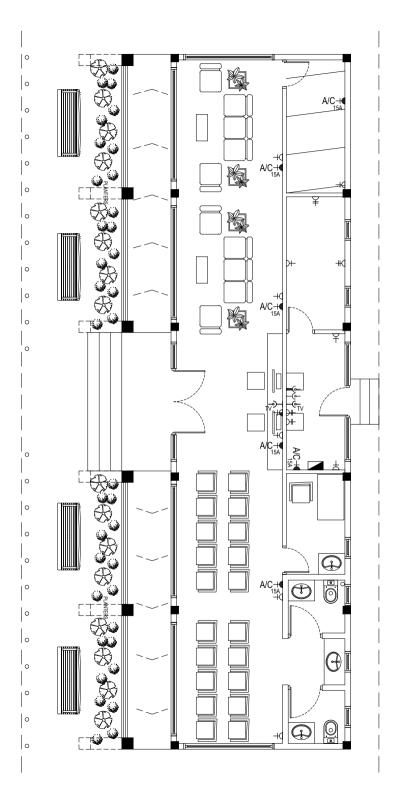
 H/T
 = HEATER
 ED
 = ELECTRICAL DUCT

 H/D
 = HOOD
 PD
 = PLUMBING DUCT

 B/P
 = BOOSTER PUMP

GROUND FLOORPOWER, TELECOM & IT PLAN

SCALE - 1:100



GENERAL NOTES

- Do not scale the drawings.
- All dimensions are in millimeters unless noted otherwise.
- All dimensions are indicative, and must be confirmed at the site by the contractor.



M. HONEY SEASON, 2ND FLOOR, FULOONIYA GOALHI, MALE', REPUBLIC OF MALDIVES anova.mv@gmail.com 757 0070

© anova 2023

@ di10va 2023
CLIENT FANSAVANNA
PROJECT NAME SINGLE STOREY BANDHARU HU
LOCATION LH. NAIFARU
DRAWING TITLE

DESIGN S

O CONCEPTUAL DESIGN

GROUND FLOOR POWER, TELECOM AND IT PLAN

- O BUILDING APPROVAL
- CONSTRUCTION DRAWINGS
- AS-BUILT DOCUMENTATION

DRAWN BY	DESIGN BY		CHECKED BY	
NIHAD	ALI		NA	FIU
DISCIPLINE		SHEET	SIZE	SCALE
ELECTRICAL		A4		1:100

REV	DESCRIPTION	DATE

FIRST EMISSION	DRAWING NUMBER	
NOVEMBER 01, 2023		
UPDATE	E-2.02	

ACMV LEGEND

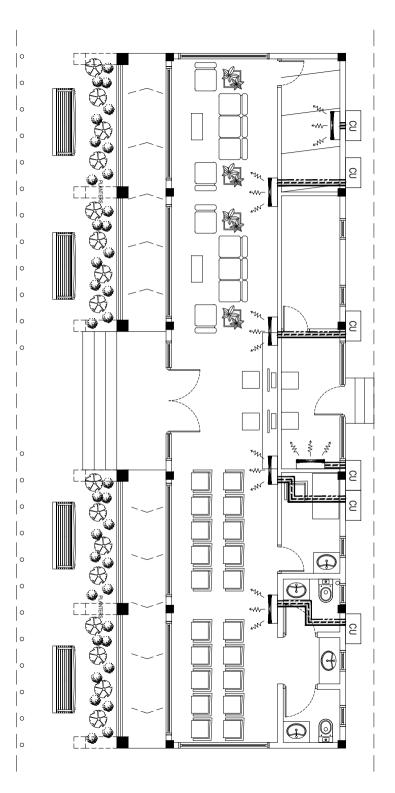
SYMBOL	DESCRIPTION
-w>	AIR-CONDITIONING INDOOR UNIT WALL MOUNTED
	AIR-CONDITIONING INDOOR UNIT CEILING MOUNTED FAN COIL UNIT
CU	AIR-CONDITIONING OUTDOOR UNIT WALL MOUNTED
	PRE-INSULATED FLEXIBLE DUCT
	500 x 500 AIR EXHAUST GRILL
R	WIRED REMOTE CONTROL
HRV	HEAT RECLAIM VENTILATION UNIT
L	INSULATED LIQUID PIPE
G	INSULATED GAS PIPE
D	INSULATED DRAIN PIPE
А ТО В	ABOVE TO BELOW
В ТО А	BELOW TO ABOVE

NOTE:

FCU = FAN COIL UNIT
CU = COMPRESSOR UNIT
ED = ELECTRICAL DUCT
PD = PLUMBING DUCT

GROUND FLOOR ACMV PLAN

SCALE - 1:100



GENERAL NOTES

- Do not scale the drawings.
- All dimensions are in millimeters unless noted otherwise.
- All dimensions are indicative, and must be confirmed at the site by the contractor.



M. HONEY SEASON, 2ND FLOOR, FULOONIYA GOALHI, MALE', REPUBLIC OF MALDIVES anova.mv@gmail.com 757 0070

© anova 2023

CLIENT FANSAVANNA
PROJECT NAME SINGLE STOREY BANDHARU HUT
LOCATION LH. NAIFARU
DRAWING TITLE GROUND FLOOR ACMV PLAN

DESIGN STAGE

- O CONCEPTUAL DESIGN
- O BUILDING APPROVAL
- CONSTRUCTION DRAWINGS
- AS-BUILT DOCUMENTATION

DRAWN BY	DESIG	N BY	CHE	CKED BY
NIHAD	ALI		NAI	FIU
DISCIPLINE			SIZE	SCALE
ELECTRIC	AL	A4		1:100

REV	DESCRIPTION	DATE

FIRST EMISSION	DRAWING NUMBER
NOVEMBER 01, 2023	
UPDATE	E-2.03

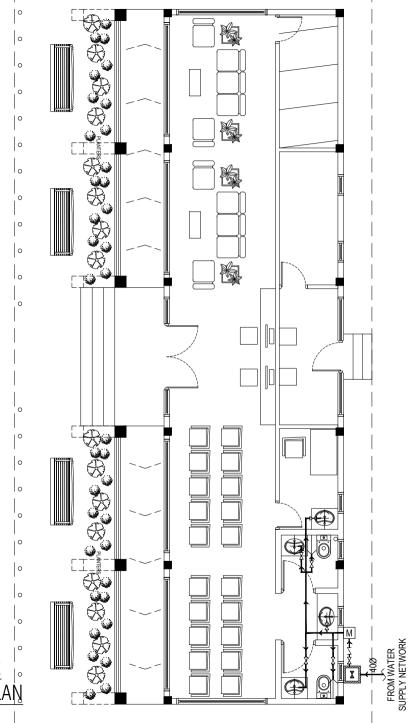
WATER SUPPLY LEGEND

SYMBOL	DESCRIPTION
	FRESHWATER SUPPLY PIPE
at palant palant palant palant palant	GROUND WATER SUPPLY PIPE
	RAIN WATER SUPPLY PIPE
	HOT WATER SUPPLY PIPE
+	SHOWER HEAD
+	WATER MIXER TAP
\longrightarrow	MUSLIM SHOWER
\rightarrow	WATER TAP
BV_	BALL VALVE
NRV ————	NON-RETURN VALVE (CHECK VALVE)
AV —>>>	ANGLE VALVE
GV	GATE VALVE
	VALVE CHAMBER
M	WATER METER
	PUMP
WH	13L ELECTRIC WATER HEATER
А ТО В	ABOVE TO BELOW
В ТО А	BELOW TO ABOVE

NOTE:

ED = ELECTRICAL DUCT PD = PLUMBING DUCT

ALL FLASH TANKS SHALL BE PROVIDED WITH AV16 AND NRV16
ALL SUPPLY TO SINK SHALL BE PROVIDED WITH AV16
ALL MUSLIM SHOWERS SHALL BE PROVIDED WITH AV16
EACH BATHROOM ENTRY SHALL BE PROVIDED WITH BV16



GENERAL NOTES

- Do not scale the drawings.
- All dimensions are in millimeters unless noted otherwise.
- All dimensions are indicative, and must be confirmed at the site by the contractor.



M. HONEY SEASON, 2ND FLOOR, FULOONIYA GOALHI, MALE', REPUBLIC OF MALDIVES anova.mv@gmail.com 757 0070

© anova 2023

CLIENT
FANSAVANNA
PROJECT NAME
SINGLE STOREY BANDHARU HUT

LOCATION
LH. NAIFARU

DRAWING TITLE

GROUND FLOOR WATER SUPPLY

DESIGN STAGE

LAYOUT

- O CONCEPTUAL DESIGN
- O BUILDING APPROVAL
- CONSTRUCTION DRAWINGS
- O AS-BUILT DOCUMENTATION

DRAWN BY	DESIGN BY		CHECKED BY	
NIHAD	ALI		NA	AFIU
DISCIPLINE	_	SHEET	SIZE	SCALE
PLUMBIN	G	A4		1:100

REV	DESCRIPTION	DATE

FIRST EMISSION	DRAWING NUMBER
SEPTEMBER 11, 2023	
UPDATE	P-2.01

GROUND FLOOR | WATER SUPPLY PLAN

SCALE - 1:100

SANITARY LEGEND

SYMBOL	DESCRIPTION	
	Ø75 SEWER LINE	
>	Ø100 SEWER LINE	
>	VENT LINE	
,,,,,,,,,,,,,,,,,,,,,,,,,,,,,,,,,,,,,,	RAIN WATER LINE	
FT	FLOOR TRAP	
GT	GREASE TRAP	
Θ	CLEANING EYE	
IC	INSPECTION CHAMBER	
A TO B	ABOVE TO BELOW	
В ТО А	BELOW TO ABOVE	

NOTE:

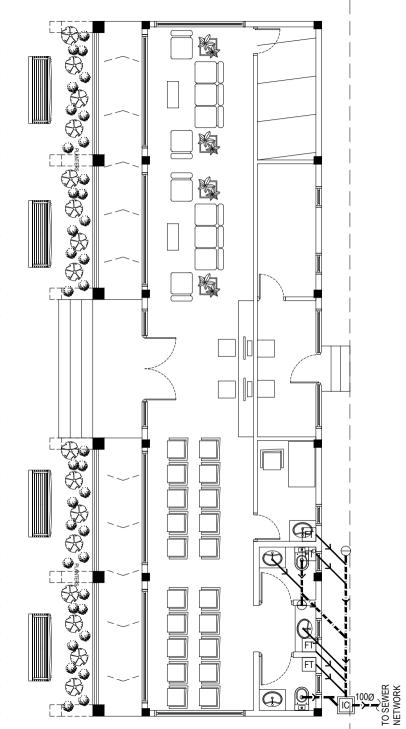
ED = ELECTRICAL DUCT PD = PLUMBING DUCT

ALL DRAINAGE PIPES SHALL HAVE 1/150 SLOPE ALL FLOOR DRAINS SHALL HAVE 'P' TRAPS

FROM ALL DUCTS 75mm AND 100mm MAIN WASTE PIPES CONNECT TO A 100mm PIPE LINE AT HEIGHT OF 600mm FROM NATURAL GROUND LEVEL. (REFER P-5.01 FOR DETAIL)



SCALE - 1:100



GENERAL NOTES

- Do not scale the drawings.
- All dimensions are in millimeters unless noted otherwise.
- All dimensions are indicative, and must be confirmed at the site by the contractor.



M. HONEY SEASON, 2ND FLOOR, FULOONIYA GOALHI, MALE', REPUBLIC OF MALDIVES anova.mv@gmail.com 757 0070

© anova 2023

CLIENT FANSAVANNA

PROJECT NAME

SINGLE STOREY BANDHARU HUT

LOCATION

LH. NAIFARU

DRAWING TITLE

GROUND FLOOR SANITARY
PIPING LAYOUT

DESIGN STAGE

- O CONCEPTUAL DESIGN
- O BUILDING APPROVAL
- CONSTRUCTION DRAWINGS
- AS-BUILT DOCUMENTATION

DRAWN BY DESIGN BY CHECKED BY NIHAD ALI NAAFIU

DISCIPLINE SHEET SIZE SCALE PLUMBING A4 1:100

REV	DESCRIPTION	DATE

FIRST EMISSION SEPTEMBER 11, 2023

UPDATE P-2.02

DRAWING NUMBER