Annex 1 : (IUL)459-PL/459/2021/80

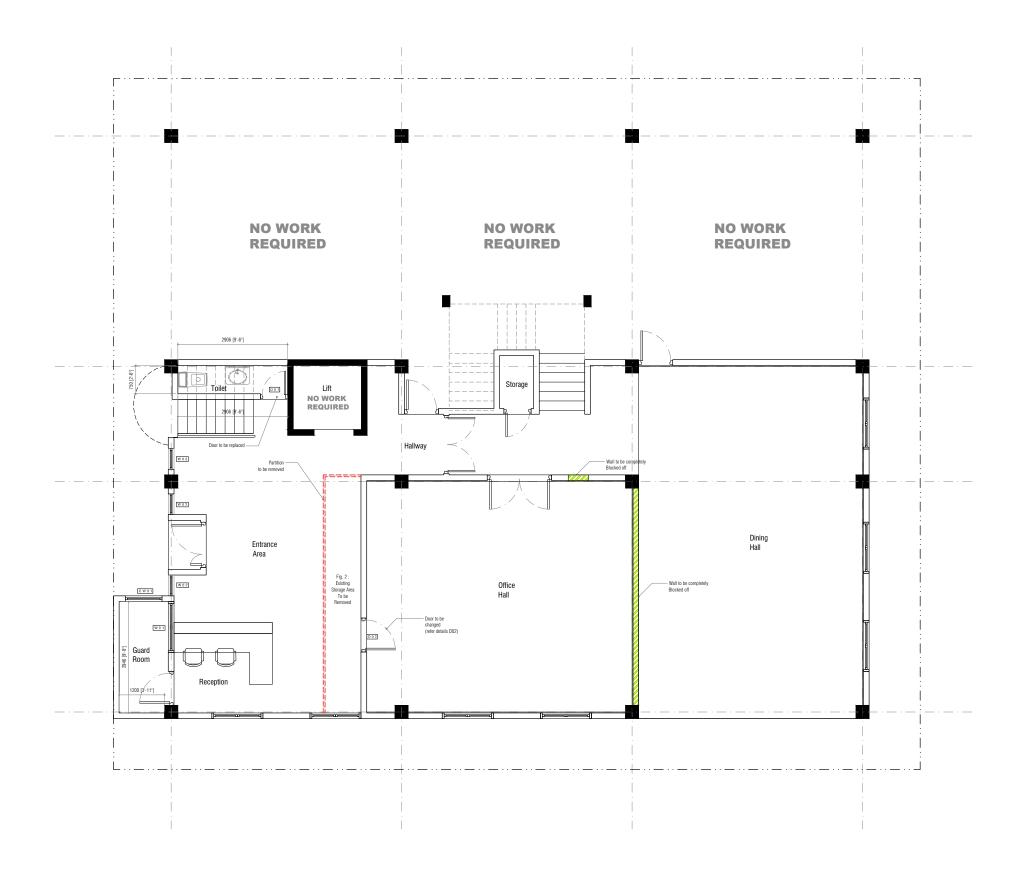
Kudakudhinge Hiyaa

Renovation drawings

Ministry of Gender and Family

November 2021

HAIKU PVT LTD



Reception

- 1) Renovate all floors and walls 2) Renew paint and finishes for all walls
- 3) Renovate and paint all ceilings 4) New reception desk to be built :



- Entrance Area 1) Renovate all floors and walls
 - 2) Remove Partition as shown on Fig.2 3) Renew paint and finishes for all walls
 - 4) Renovate and paint all ceilings

Dining Hall

- 1) Renovate all floors and walls
- 2) Renew paint and finishes for all walls
- 3) Renovate and paint all ceilings 4) Completely block off the partition as
- shown on drawing

Office Hall

- 1) Renovate all floors and walls
- 2) Remove all internal Partitions
- 3) Renew paint and finishes for all walls
- 4) Renovate and paint all ceilings

Hallway

- Renovate all floors and walls
 Remove Passageway Door
- 3) Block off passageway
- 4) Renew paint and finishes for all walls

Scale

Date

page no

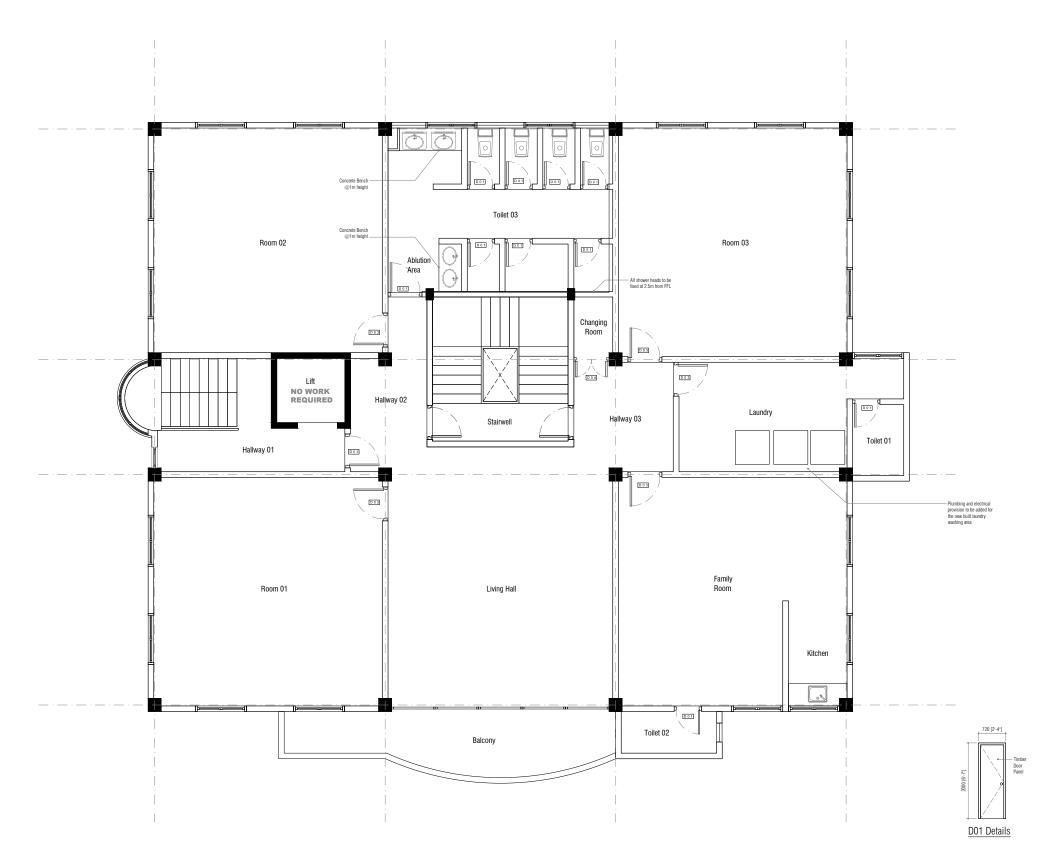
1 : 100 (A3)

Nov 2021

A01

5) Renovate and paint all ceilings

Ground Floor



Room 01

- 1) Renovate all floors and walls
- 2) Renew paint and finishes for all walls
- 3) Renovate and paint all ceilings
- 4) Renew all electrical wiring and appliances

Hallway 01

- 1) Renovate all floors and walls
- 2) Renew paint and finishes for all walls
- 3) Renovate and paint all ceilings

Hallway 02

- 1) Renovate all floors and walls
- 2) Renew paint and finishes for all walls
- 3) Renovate and paint all ceilings

Room 02

Balcony

- 1) Clean-up all floors and walls
- 2) Renew paint and finishes for all walls
- 3) Clean and paint all ceilings 4) Fix lighting and electrical wiring

Living Hall

- 1) Renovate all floors and walls
- 2) Renew paint and finishes for all walls
- 3) Renovate and paint all ceilings
- 4) Fix all electrical wiring and lighting
- 5) Replace all electrical fixtures and wiring 6) Replace DB and rewire from main connection panel

Stairwell

- 1) Renovate all floors and walls
- 2) Renew paint and finishes for all walls
- 3) Renovate and paint all ceilings
- 4) Fix all electrical wiring and lighting

Room 03

- 1) Renovate all floors and walls
- 2) Renew plastering, paint and finishes for all walls 3) Renovate and paint all ceilings
- 4) Fix all window handles
- 5) Fix all windows and window grills

Laundry

- 1) Renovate all floors and walls
- 2) Renew paint and finishes for all walls
- 3) Renovate and paint all ceilings
- 4) Accommodate washing machines
- 5) Add electrical wiring and sockets for washing machines 6) Add water supply for washing machines
- 7) Fix washing machine run-off to be connected to toilet 01 plumbing

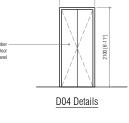
Family Room

- 1) Renovate all floors and walls
- 2) Renew paint and finishes for all walls
- 3) Renovate and paint all ceilings



900 [2'-11"]

Timber Door Panel



1) Renovate all floors and walls Renew plastering, paint and finishes for all walls
 Renovate and paint all ceilings

Toilet 03

1) Renovate all floors and walls

2) Renew paint and finishes for all walls

3) Change all doors to D1

4) Extend all cubicle partitions to ceiling finish level

5) Change all cubicle doors to D1

6) Replace all Doors - D1 and door frame

7) Replace and fix all electrical wiring,

lighting and fixtures

First Floor

1:100

8) Replace all fittings and fixtures

Changing Room

1) Remove existing bench, sink and plumbing connections

2) Renovate all floors and walls

- 3) Renew paint and finishes for all walls
- 4) Renovate and paint all ceilings
- 5) Fix full-length mirror on back wall

Hallway 03

1) Renovate all floors and walls

- 2) Renew paint and finishes for all walls
- 3) Renovate and paint all ceilings
- 4) Fix all electrical wiring and lighting

Remove partition as shown on drawing

Kitchen


- 1) Renovate all floors and walls 2) Renew paint and finishes for all walls 3) Renovate and paint all ceilings
- 4) Renovate Kitchen bench

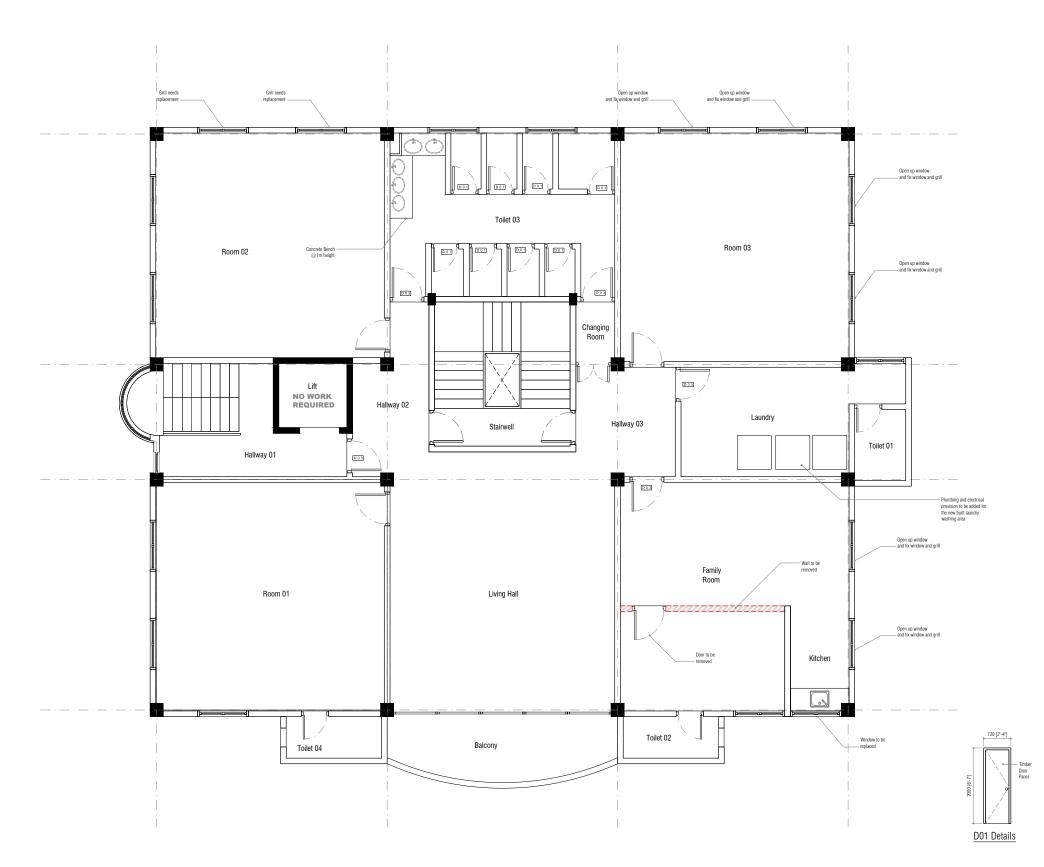
Toilet 02

1) Renovate all floors and walls 2) Renew paint and finishes for all walls 3) Renovate and paint all ceilings 4) Repair all electrical and lighting 5) Replace all Fittings and fixtures



- * All wiring and electrical circuits to be renewed, inclusive of switches, sockets, wiring and distribution boxes
- * All windows / handles and grills to be checked and replaced accordingly





Room 01

- 1) Renovate all floors and walls
- 2) Renew paint and finishes for all walls
- 3) Renovate and paint all ceilings
- 4) Renew all electrical wiring and appliances 5) Renew all Floor Tiling

Hallway 01

- 1) Renovate all floors and walls
- 2) Renew paint and finishes for all walls
- 3) Renovate and paint all ceilings

Hallway 02

- 1) Renovate all floors and walls
- 2) Renew paint and finishes for all walls
- 3) Renovate and paint all ceilings

Room 02

- Balcony
- 1) Clean-up all floors and walls
- 2) Renew paint and finishes for all walls
- 3) Clean and paint all ceilings 4) Fix lighting and electrical wiring

Living Hall

- 1) Renovate all floors and walls
- 2) Renew paint and finishes for all walls
- 3) Renovate and paint all ceilings
- 4) Fix all electrical wiring and lighting
- 5) Replace all electrical fixtures and wiring

Stairwell

- 1) Renovate all floors and walls
- 2) Renew paint and finishes for all walls
- 3) Renovate and paint all ceilings 4) Fix all electrical wiring and lighting

- Room 03
- 1) Renovate all floors and walls 2) Renew plastering, paint and finishes for all walls
- 3) Renovate and paint all ceilings
- 4) Fix all window handles
- 5) Fix all windows and window grills

Laundry

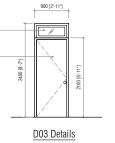
- 1) Renovate all floors and walls
- 2) Renew paint and finishes for all walls
- 3) Renovate and paint all ceilings 4) Accommodate washing machines
 - 5) Add electrical wiring and sockets for washing machines
 - 6) Add water supply for washing machines
 - 7) Fix washing machine run-off to be connected to toilet 01 plumbing

Family Room

- 1) Renovate all floors and walls
- 2) Renew paint and finishes for all walls

- 3) Renovate and paint all ceilings

900 [2'-11"]



Timber Door Pane

1) Renovate all floors and walls Renew plastering, paint and finishes for all walls
 Renovate and paint all ceilings

Toilet 03

1) Renovate all floors and walls

2) Renew paint and finishes for all walls

3) Change all doors to D1

4) Extend all cubicle partitions to ceiling finish level

5) Change all cubicle doors to D1

6) Replace all Entrance Doors - D3 and door frame

7) Replace and fix all electrical wiring,

lighting and fixtures

8) Replace all fittings and fixtures

Changing Room

1) Remove existing bench, sink and plumbing connections

2) Renovate all floors and walls

- 3) Renew paint and finishes for all walls
- 4) Renovate and paint all ceilings
- 5) Fix full-length mirror on back wall

Hallway 03

1) Renovate all floors and walls

- 2) Renew paint and finishes for all walls
- 3) Renovate and paint all ceilings
- 4) Fix all electrical wiring and lighting

Remove partition as shown on drawing

Kitchen

1) Renovate all floors and walls 2) Renew paint and finishes for all walls 3) Renovate and paint all ceilings

4) Renovate Kitchen bench

Toilet 02

1) Renovate all floors and walls 2) Renew paint and finishes for all walls 3) Renovate and paint all ceilings 4) Repair all electrical and lighting 5) Replace all Fittings and fixtures

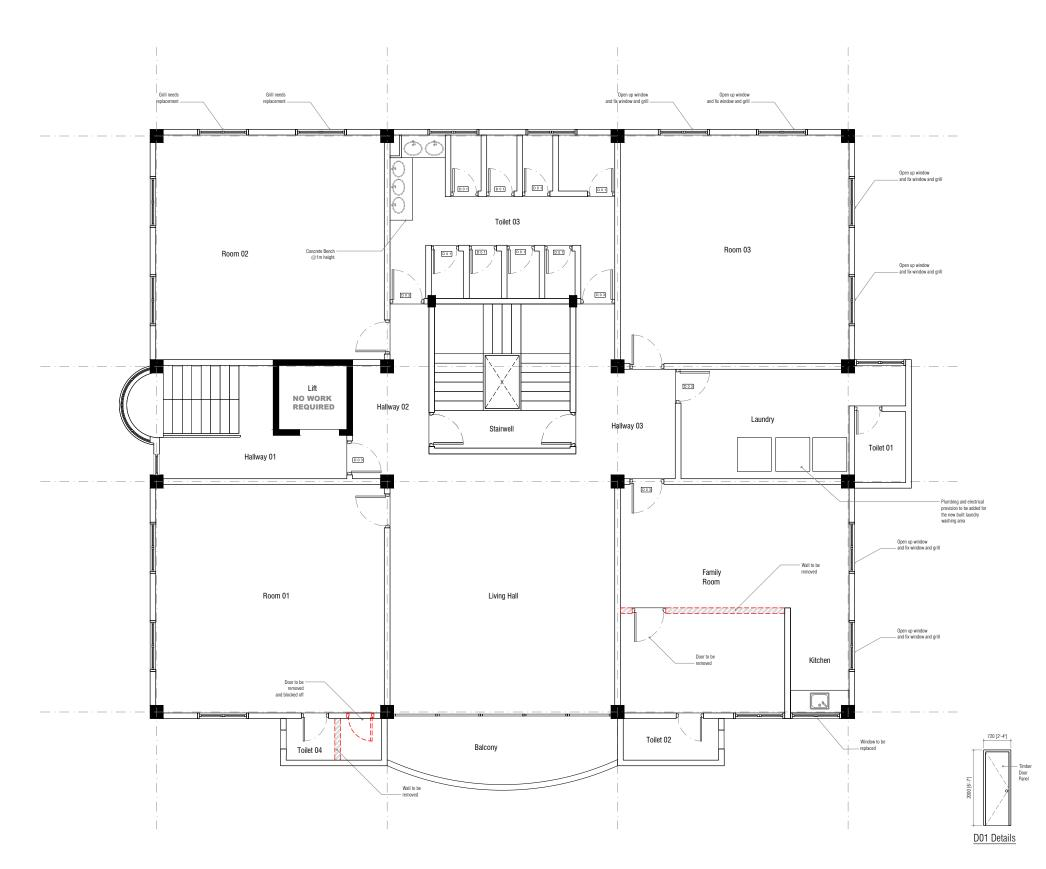


* All windows / handles and grills to be checked and replaced accordingly





Second Floor



Room 01

- 1) Renovate all floors and walls
- 2) Renew paint and finishes for all walls
- 3) Renovate and paint all ceilings
- 4) Renew all electrical wiring and appliances 5) Renew all Floor Tiling

Hallway 01

- 1) Renovate all floors and walls 2) Renew paint and finishes for all walls
- 3) Renovate and paint all ceilings

Hallway 02

- 1) Renovate all floors and walls
- 2) Renew paint and finishes for all walls
- 3) Renovate and paint all ceilings

Room 02

Balcony

- 1) Clean-up all floors and walls
- 2) Renew paint and finishes for all walls
- 3) Clean and paint all ceilings
- 4) Fix lighting and electrical wiring

Living Hall

- 1) Renovate all floors and walls
- 2) Renew paint and finishes for all walls
- 3) Renovate and paint all ceilings
- 4) Fix all electrical wiring and lighting
- 5) Replace all electrical fixtures and wiring

Stairwell

- 1) Renovate all floors and walls
- 2) Renew paint and finishes for all walls
- 3) Renovate and paint all ceilings 4) Fix all electrical wiring and lighting

Room 03

- 1) Renovate all floors and walls
- 2) Renew plastering, paint and finishes for all walls 3) Renovate and paint all ceilings
- 4) Fix all window handles
- 5) Fix all windows and window grills

Laundry

- 1) Renovate all floors and walls
- 2) Renew paint and finishes for all walls
- 3) Renovate and paint all ceilings
- 4) Accommodate washing machines
- 5) Add electrical wiring and sockets for washing machines 6) Add water supply for washing machines
- 7) Fix washing machine run-off to be connected to toilet 01 plumbing

Family Room

- 1) Renovate all floors and walls
- 2) Renew paint and finishes for all walls

- 3) Renovate and paint all ceilings



900 [2'-11"]

D03 Details

Timber Door Pane

1) Renovate all floors and walls Renew plastering, paint and finishes for all walls
 Renovate and paint all ceilings

Toilet 03

1) Renovate all floors and walls

2) Renew paint and finishes for all walls

3) Change all doors to D1

4) Extend all cubicle partitions to ceiling finish level

5) Change all cubicle doors to D1

6) Replace all Entrance Doors - D3 and door frame

7) Replace and fix all electrical wiring,

lighting and fixtures

8) Replace all fittings and fixtures

Changing Room

1) Remove existing bench, sink and plumbing connections

2) Renovate all floors and walls

- 3) Renew paint and finishes for all walls
- 4) Renovate and paint all ceilings
- 5) Fix full-length mirror on back wall

Hallway 03

1) Renovate all floors and walls

2) Renew paint and finishes for all walls

3) Renovate and paint all ceilings

4) Fix all electrical wiring and lighting

Remove partition as shown on drawing

Kitchen

1) Renovate all floors and walls 2) Renew paint and finishes for all walls 3) Renovate and paint all ceilings

4) Renovate Kitchen bench

Toilet 02

1) Renovate all floors and walls 2) Renew paint and finishes for all walls 3) Renovate and paint all ceilings 4) Repair all electrical and lighting 5) Replace all Fittings and fixtures

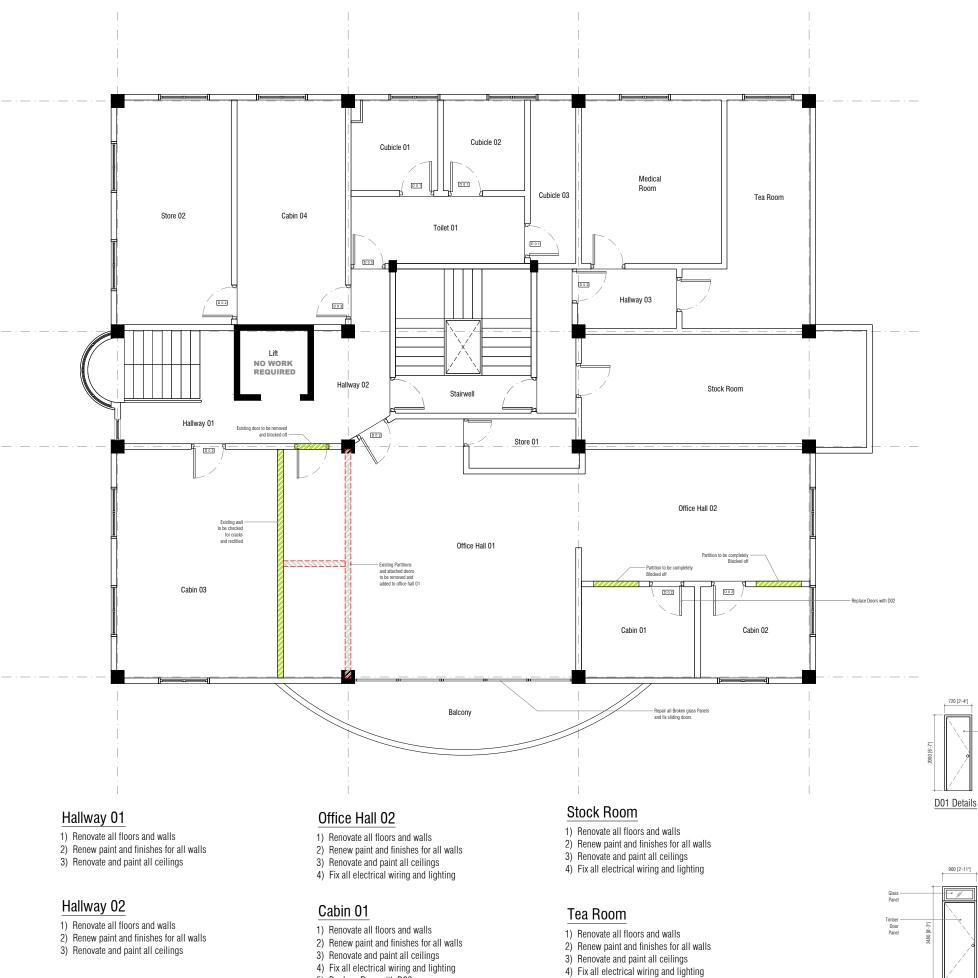


* All windows / handles and grills to be checked and replaced accordingly





Third Floor



Hallway 03

- 1) Renovate all floors and walls
- 2) Renew paint and finishes for all walls 3) Renovate and paint all ceilings
- 4) Fix all electrical wiring and lighting
- Cabin 03
- 1) Renovate all floors and walls
- 2) Renew paint and finishes for all walls

- 5) Replace Door with D02
- 6) Remove Fixed glass and block off partition

Cabin 02

- 1) Renovate all floors and walls
- 2) Renew paint and finishes for all walls
- 3) Renovate and paint all ceilings
- 4) Fix all electrical wiring and lighting 5) Replace Door with D02
- 6) Remove Fixed glass and block off partition

Medical Room

- 1) Renovate all floors and walls 2) Renew paint and finishes for all walls
- 3) Renovate and paint all ceilings
- 4) Fix all electrical wiring and lighting

Office Hall 01



Door Panel



D02 Details

Renovate and paint all ceilings 4) Fix all electrical wiring and lighting 5) Replace Door with D02

Toilet 01

- 1) Renovate all floors and walls
- 2) Renew paint and finishes for all walls
- 3) Change all doors to D1
- 4) Extend all cubicle partitions to ceiling finish level
- 5) Change all cubicle doors to D1
- 6) Replace all Entrance Doors D3 and door frame
- 7) Replace and fix all electrical wiring.
- lighting and fixtures
- 8) Replace all fittings and fixtures

Store 01

1) Renovate all floors and walls 2) Renew paint and finishes for all walls 3) Renovate and paint all ceilings 4) Fix all electrical wiring and lighting

Cabin 03

- 1) Renovate all floors and walls 2) Renew paint and finishes for all walls Renovate and paint all ceilings
 Fix all electrical wiring and lighting 5) Replace Door with D02
- 1) Renovate all floors and walls 2) Renew paint and finishes for all walls 3) Renovate and paint all ceilings 4) Fix all electrical wiring and lighting 5) Replace Door with D02 6) Repair Broken Floor Tiles 7) Fix Sliding Door and all Panels

Store 02

1) Renovate all floors and walls 2) Renew paint and finishes for all walls 3) Renovate and paint all ceilings 4) Fix all electrical wiring and lighting



1 : 100 (A3)

Nov 2021

A05

Kudakudhinge Hiyaa

Enginee Checker

Scale

Date

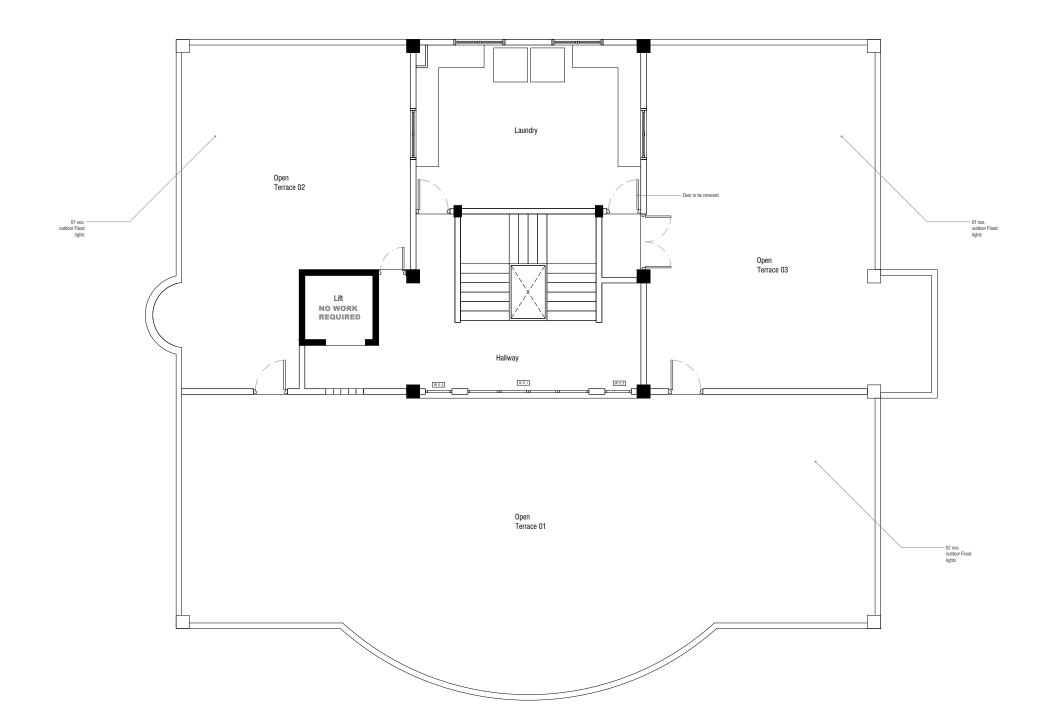
page no

Fourth Floor

1:100

Notes:

- * All wiring and electrical circuits to be renewed, inclusive of switches, sockets, wiring and distribution boxes
- * All windows / handles and grills to be checked and replaced accordingly



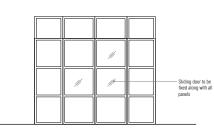
Laundry

- 1) Renovate all floors and walls
- 2) Renew paint and finishes for all walls

- Prenew paint and ministres for an wans
 Renovate and paint all ceilings
 Accommodate washing machines
 Add electrical wiring and sockets for washing machines
 Add water supply for washing machines
 Fix washing machine run-off to be connected to toilet 01 plumbing
 Fix elicitic and horaches
- 8) Fix all sinks and benches

Hallway 01

- Renovate all floors and walls
 Renew paint and finishes for all walls
 Renovate and paint all ceilings



500 [1'-8"] -9-460 [1' Window to be fixed along with all panels 18.40 [6]

SD1 Details


W02 Details

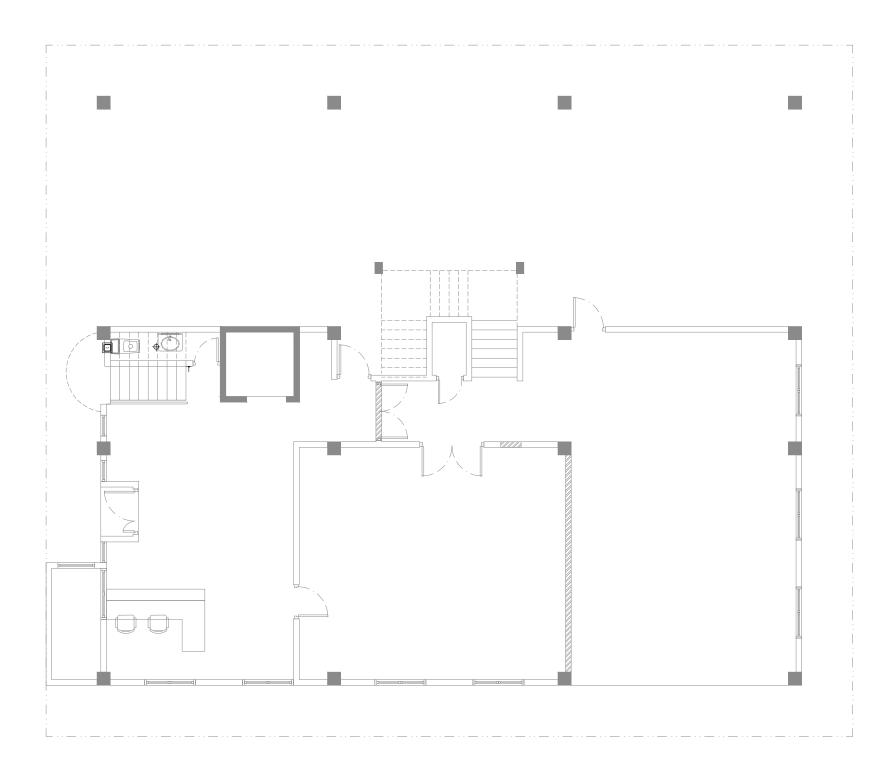
Outdoor Areas

1) Renovate all floors and walls

2) Renew paint and finishes for all walls3) Fix all lighting

Fifth Floor



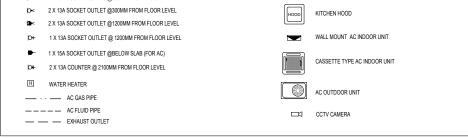


LEGEND

- CEILING MOUNT PENDANT LIGHT
- ↔ CEILING MOUNT LIGHT BULB (40W)
- \oplus WEATHERPROOF CEILING MOUNT LIGHT BULB (40W)
- HΦ
 WEATHERPROOF WALL MOUNT LIGHT (40W) @ 900MM FROM FLOOR LEVEL

 HΦ
 WEATHERPROOF GARDEN LIGHT
- CEILING FAN ⊢
- SWITCH (GANG DENOTED ON DIAGRAM) ►+ FAN CONTROL
- P- 1 X 13A SOCKET OUTLET @300MM FROM FLOOR LEVEL
- **⊦**€− NETWORK SOCKET @300MM FROM FLOOR FINISH LEVEL C CABLE TV SOCKET @300MM FROM FLOOR FINISH LEVEL DB ELECTRICAL D-BOARD (M)HOUSE METER TV ANTENNA @ 300 MM FROM FFL ð MIRROR LIGHT VENTILATOR FAN

2 X 13A COUNTER TOP SOCKET OUTLET WITH WATER PROOF COVER



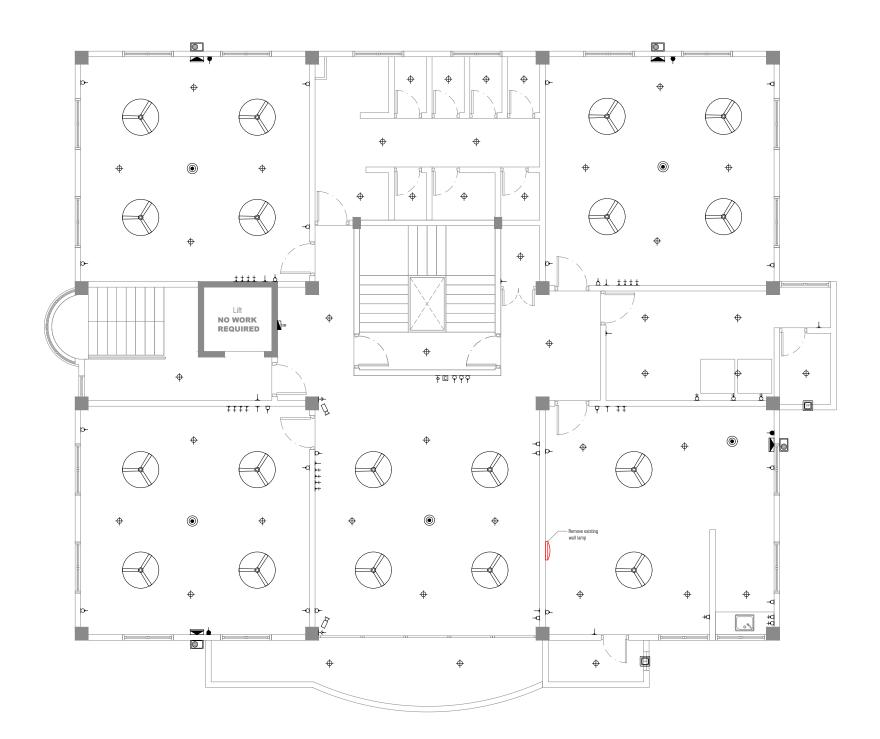
Renovation Plan Kudakudhinge Hiyaa Ainistry of Gender and Family 句 ΗΛΙΚυ Architect Checker Irfan Waheed Engineer Checker Scale 1 : 100 (A3) Date Nov 2021 page no. E01

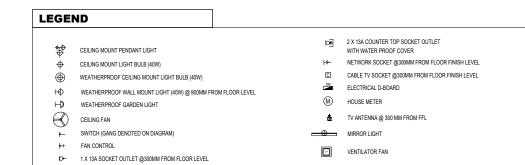
Ground Floor

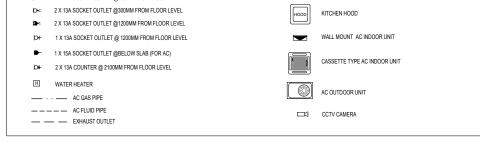
1:100


Notes:

* All wiring and electrical circuits to be renewed, inclusive of switches, sockets, wiring and distribution boxes





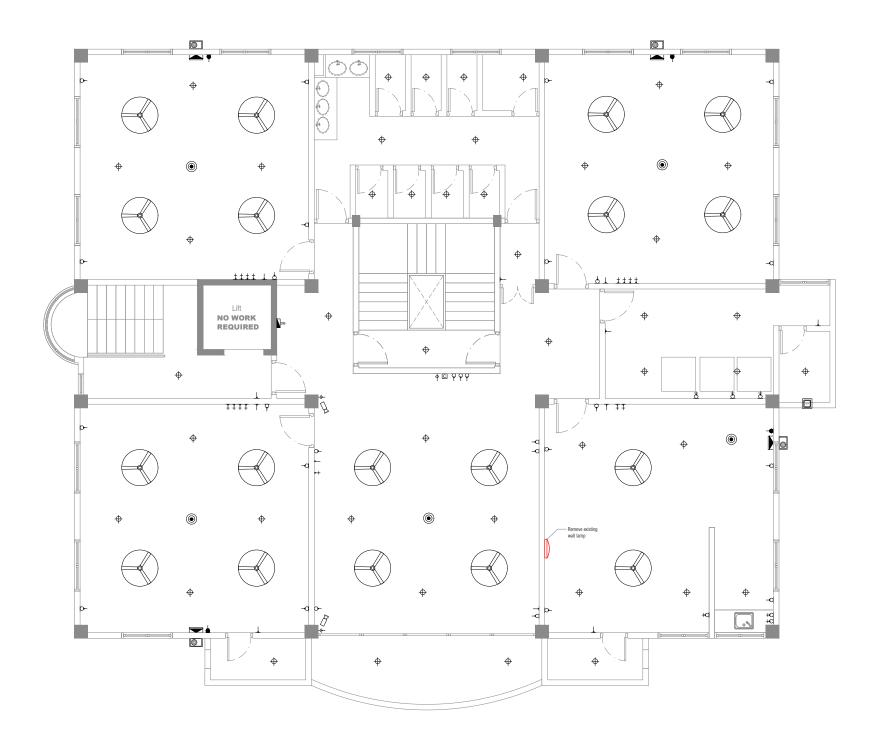





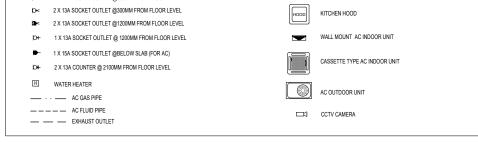
Notes:


* All wiring and electrical circuits to be renewed, inclusive of switches, sockets, wiring and distribution boxes

First Floor





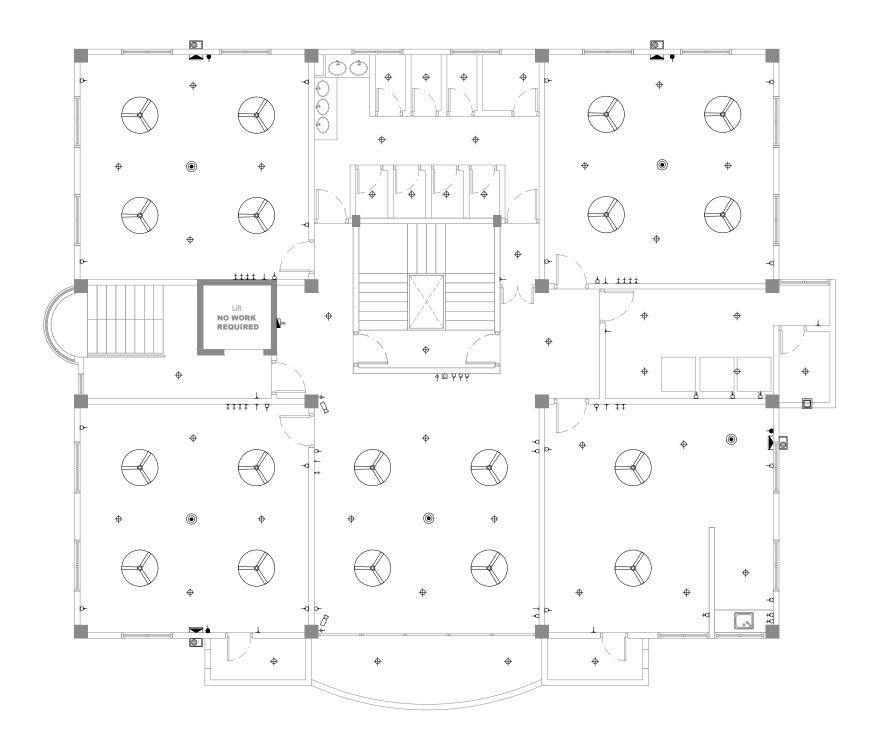




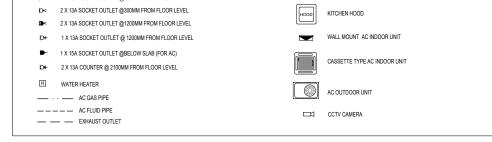
Notes:


* All wiring and electrical circuits to be renewed, inclusive of switches, sockets, wiring and distribution boxes

Second Floor



LEGEND 2 X 13A COUNTER TOP SOCKET OUTLET WITH WATER PROOF COVER Þ * CEILING MOUNT PENDANT LIGHT ┝ NETWORK SOCKET @300MM FROM FLOOR FINISH LEVEL CEILING MOUNT LIGHT BULB (40W) φ C CABLE TV SOCKET @300MM FROM FLOOR FINISH LEVEL \oplus WEATHERPROOF CEILING MOUNT LIGHT BULB (40W) DB ELECTRICAL D-BOARD ₽ ₽ WEATHERPROOF WALL MOUNT LIGHT (40W) @ 900MM FROM FLOOR LEVEL (M)HOUSE METER WEATHERPROOF GARDEN LIGHT TV ANTENNA @ 300 MM FROM FFL \bigcirc CEILING FAN â ⊢ SWITCH (GANG DENOTED ON DIAGRAM) MIRROR LIGHT ⊧+ FAN CONTROL VENTILATOR FAN p-1 X 13A SOCKET OUTLET @300MM FROM FLOOR LEVEL

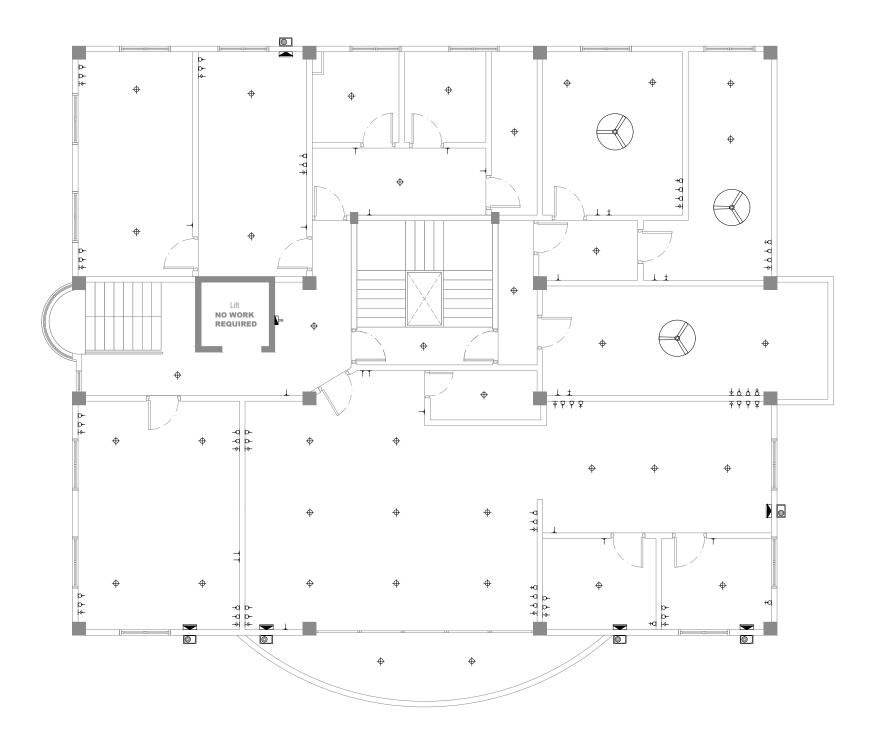





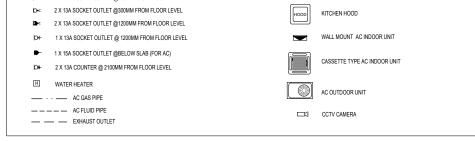
Notes:

* All wiring and electrical circuits to be renewed, inclusive of switches, sockets, wiring and distribution boxes

Third Floor







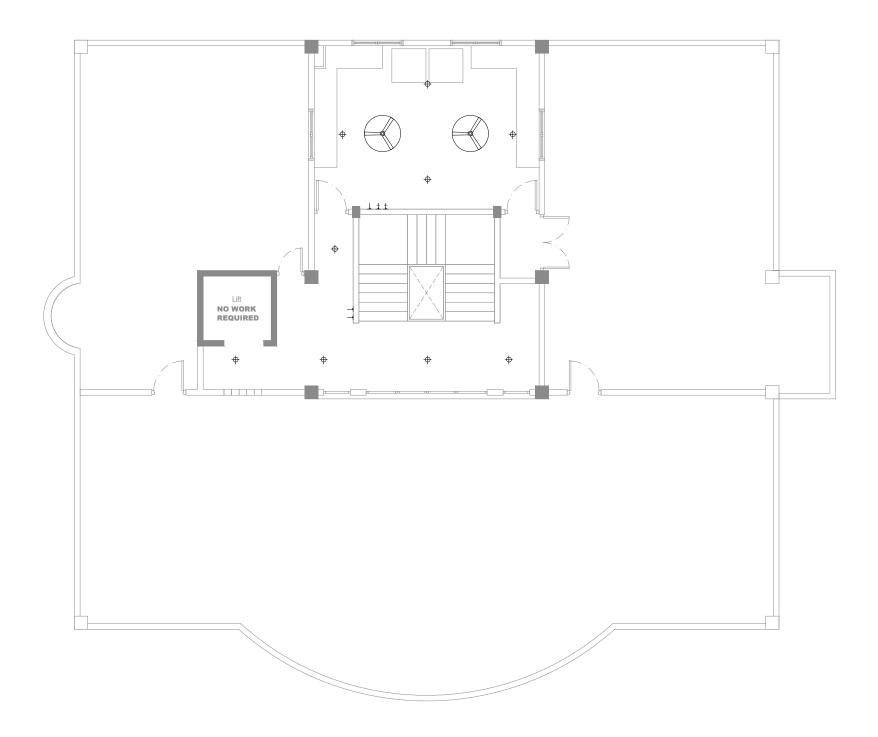
Kudakudhinge Hiyaa Ministry of Gender and Family Image: State of Checker Architect Irfan Waheed Checker - Checker - Scale 1: 100 (A3) Date Nov 2021 page no. E05

Renovation Plan

Notes:

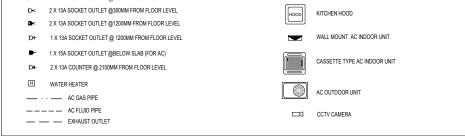
- * All wiring and electrical circuits to be renewed, inclusive of switches, sockets, wiring and distribution boxes
- * Socket and switches location may differ from locations shown on drawings. Please consult for queries

Third Floor



LEGEND

- CEILING MOUNT PENDANT LIGHT
- ¢ CEILING MOUNT LIGHT BULB (40W)
- \oplus WEATHERPROOF CEILING MOUNT LIGHT BULB (40W)
- Ю WEATHERPROOF WALL MOUNT LIGHT (40W) @ 900MM FROM FLOOR LEVEL
- H WEATHERPROOF GARDEN LIGHT
- CEILING FAN ⊢ SWITCH (GANG DENOTED ON DIAGRAM)
- ┝+ FAN CONTROL p-1 X 13A SOCKET OUTLET @300MM FROM FLOOR LEVEL
- p< 2 X 13A SOCKET OUTLET @300MM FROM FLOOR LEVEL
- 2 X 13A COUNTER TOP SOCKET OUTLET WITH WATER PROOF COVER ┝ NETWORK SOCKET @300MM FROM FLOOR FINISH LEVEL C CABLE TV SOCKET @300MM FROM FLOOR FINISH LEVEL DB ELECTRICAL D-BOARD (M)HOUSE METER ð TV ANTENNA @ 300 MM FROM FFL MIRROR LIGHT **—** VENTILATOR FAN



Kudakudhinge Hiyaa Ministry of Gender and Family 句 ΗΛΙΚυ Architect Checker Irfan Waheed Engineer Checker Scale 1 : 100 (A3) Date Nov 2021 page no. E06

Renovation Plan

Notes:

- * All wiring and electrical circuits to be renewed, inclusive of switches, sockets, wiring and distribution boxes
- * Socket and switches location may differ from locations shown on drawings. Please consult for queries

Third Floor



Re-plaster and fix all burnt walls




Re-plaster and fix all burnt walls -



All cubicle partitions to be filled up to ceiling level...

Re-plaster and fix all burnt walls



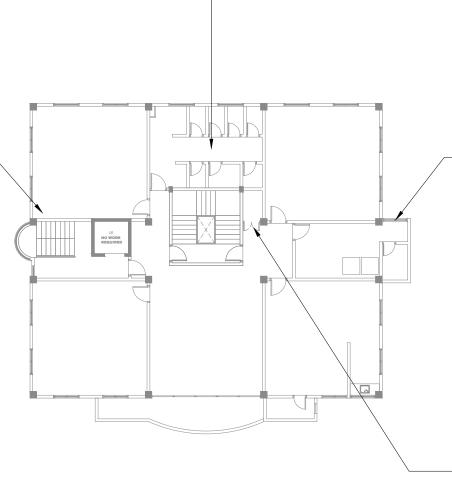
Replace all broken window handles



Replace all rusted grills



Existing Closet to be changed to a dressing room

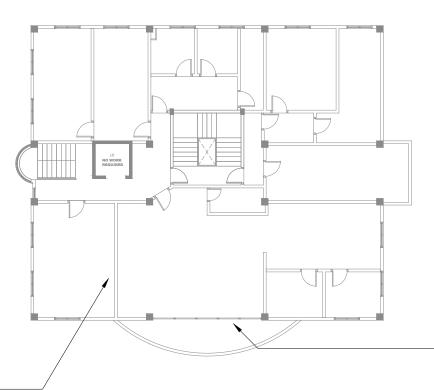




First Floor





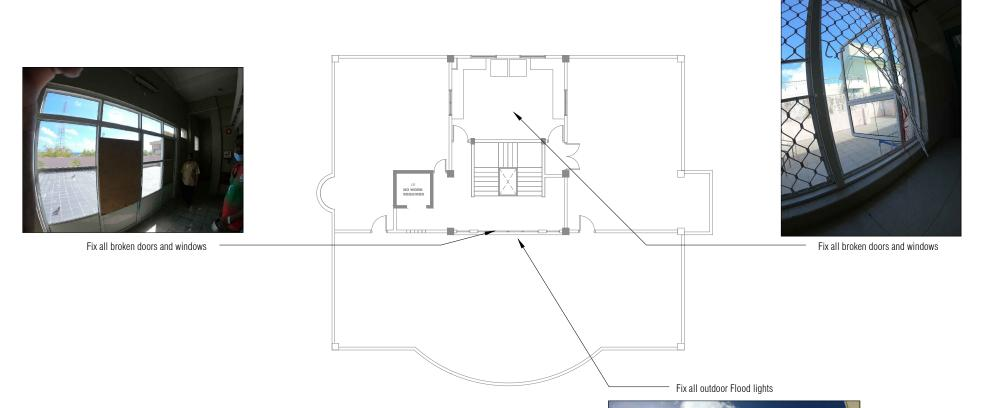




- Fix Existing Sliding Door

Re-plaster and fix all burnt walls

Fourth Floor



$\frac{\text{Fifth Floor}}{_{\text{N/A}}}$



Renovation Pla	n
Kudakudhi	inge Hiyaa
Ministry of Gender and Family	
句 нліки	
Architect Checker	Irfan Waheed
Engineer Checker	
	1:100 (A3)
Scale	1.100 (A5)
Scale Date	Nov 2021