

2018 NCAA Championships



65rd Annual Championship

UNIVERSITY OF COLORADO, Host

March 7-10, 2018

Steamboat Springs, Colo.

Steamboat Springs Ski Resort • Howelsen Hill

TEAM SCORES

Rk.	Team	ALPINE				NORDIC				TOTAL
		Giant Slalom		Slalom		Classical		Freestyle		
		Wed Mar 7	M	W	Fri Mar 9	M	W	Thu Mar 8	M	
1	Denver	46	83	79	91	73	65	90	77	604
2	Colorado	82	48	69	66	62	84	80	72	563
3	Dartmouth	92	4.5	74	39	49	72	39	79	448.5
4	Utah	57	46	23.5	32	69	63	42	53	385.5
5	Vermont	63	71	39	78	12	16	42	9	330
6	Montana State	29	48	34	42	16	50	14	60	293
7	New Mexico	19	74	58	41	47	0	19	19	277
8	Middlebury	20	55	37	6	35	33	37	25	248
9	Alaska Anchorage	11	29	16	16	10	49	11	52	194
10	Northern Michigan	-	-	-	-	53	33	71	22	179
11	New Hampshire	8	19.5	11	50	20	-	0	-	108.5
12	St. Michael's	21	15	18	19	-	-	-	-	73
13	Williams	17	-	9.5	-	16	-	20	-	62.5
14	Alaska Fairbanks	-	-	-	-	10	22	7	19	58
15	Colby	-	2	-	4	17	-	27	-	50
16	Plymouth State	19	3	10	5	-	-	-	-	37
17	St. Lawrence	12	-	16	-	-	-	-	-	28
18	Bates	-	1	-	9	1	5	-	8	23
19	Michigan Tech	-	-	-	-	10	-	0	1	11
20	Boston College	2	-	5	-	-	-	-	-	7
21	Bowdoin	-	-	-	-	0	3	0	3	6
22	St. Scholastica	-	-	-	-	-	4	-	0	4
23	Harvard	-	-	-	-	-	0	-	0	0



Top 10 Category Leaders

ALPINE—DU 299, CU 265, UVM 251, DAR 209.5, UNM 192, UU 158.5, MSU 153, MID 118, UNH 88.5, SMC 73
Alpine Men—DAR 166, CU 151, DU 125, UVM 102, UU 80.5, UNM 77, MSU 63, MID 57, SMC 39, PSU 29
Alpine Women—DU 174, UVM 149, UNM 115, CU 114, MSU 90, UU 78, UNH 69.5, MID 61, UAA 45, DAR 43.5
Giant Slalom—UVM 134, CU 130, DU 129, UU 103, DAR 96.5, UNM 93, MSU 77, MID 75, UAA 40, SMC 36
Slalom—DU 170, CU 135, UVM 117, DAR 113, UNM 99, MSU 76, UNH 61, UU 55.5, MID 43, SMC 37
NORDIC—DU 305, CU 298, DAR 239, UU 227, NMU 179, MSU 140, MID 130, UAA 122, UNM 85, UVM 79
Nordic Men—DU 163, CU 142, NMU 124, UU 111, DAR 88, MID 72, UNM 66, UVM 54, CBC 44, WIL 36
Nordic Women—CU 156, DAR 151, DU 142, UU 116, MSU 110, UAA 101, MID 58, NMU 55, UAF 41, UVM 25
Classical—CU 146, DU 138, UU 132, DAR 121, NMU 86, MID 68, MSU 66, UAA 59, UNM 47, UAA 32
Freestyle—DU 167, CU 152, DAR 118, UU 95, NMU 93, MSU 74, UAA 63, MID 62, UVM 51, UNM 38
MEN—CU 293, DU 288, DAR 254, UU 191.5, UVM 156, UNM 143, MID 129, NMU 124, MSU 93, WIL 62.5
WOMEN—DU 316, CU 270, MSU 200, DAR 194.5, UU 194, UVM 174, UAA 146, UNM 134, MID 119, UNH 69.5

2018 Skiing All-Americans



65th Annual Championship

UNIVERSITY OF COLORADO, Host

March 7-10, 2018

Steamboat Springs, Colo.

Steamboat Springs Ski Resort • Howelsen Hill

The All-American's listed below are awarded by the United States Collegiate Ski Coaches Association. The first-team All-Americans are finishers 1-5 in each race and second-team All-American's are finishers 5-10. Any ties at either fifth place or 10th place are included in the awards.

Wednesday, March 7

Men's Giant Slalom

First-Team

- 1 Brian McLaughlin, DAR
- 2 Tanguy Nef, DAR
- 3 Ola Johansen, CU
- 4 Max Roeisland, UVM
- 5 Morten Bakke, MSU

Second-Team

- 6 Jett Seymour, DU
- 7 Max Luukko, CU
- 7 David Ketterer, CU
- 9 Huston Philp, UU
- 10 Sandy Vietze, UVM

Women's Giant Slalom

First-Team

- 1 Amelia Smart, DU
- 2 Katharine Irwin, UNM
- 3 Paula Moltzan, UVM
- 4 Ann-Kathrin Breuning, UU
- 4 Caroline Bartlett, MID

Second-Team

- 6 Stephanie Gartner, MSU
- 7 Tonje Trulsrud, CU
- 8 Tuva Norbye, DU
- 9 Francesca English, UVM
- 10 Kari Hole, MSU

Thursday, March 8

Women's 5K Classical

First-Team

- 1 Katharine Ogden, DAR
- 2 Anne Siri Lervik, CU
- 3 Hailey Swirbul, UAA
- 4 Guro Jordheim, UU
- 5 Jasmi Joensuu, DU

Second-Team

- 6 Petra Hyncicova, CU
- 7 Mariah Bredal, UU
- 8 Anna Fake, MSU
- 9 Lydia Blanchet, DAR
- 10 Vivian Hett, NMU

Men's 10K Classical

First-Team

- 1 Martin Bergstrom, UU
- 2 Petter Reistad, CU
- 3 Dag Frode Trolleboe, DU
- 4 Eivind Kvaale, DU
- 5 Ian Torchia, NMU

Second-Team

- 6 Callan DeLine, DAR
- 7 Sondre Bollum, CU
- 8 Sindre Tungesvik, UNM
- 9 Luke Brown, DAR
- 10 Kjetil Baanerud, NMU

Friday, March 9

Women's Slalom

First-Team

- 1 Amelia Smart, DU
- 2 Paula Moltzan, UVM
- 3 Francesca English, UVM
- 4 Andrea Komsic, DU
- 5 Stephanie Gartner, MSU

Second-Team

- 6 Genevieve Frigon, UNH
- 7 Tonje Trulsrud, CU
- 8 Rebecca Fiegl, UNM
- 9 Nora Christensen, CU
- 10 Alexa Dlouhy, DAR

Men's Slalom

First-Team

- 1 Tanguy Nef, DAR
- 2 Sandy Vietze, UVM
- 3 Tobias Kogler, DU
- 4 Erik Arvidsson, MID
- 5 Vegard Busengdal, UNM

Second-Team

- 6 David Ketterer, CU
- 7 Ola Johansen, CU
- 8 Alex Leeveer, DU
- 9 Jeff Seymour, DU
- 10 Rob Greig, UNM

Saturday, March 10

Men's 20K Freestyle

First-Team

- 1 Ian Torchia, NMU
- 2 Alvar Alev, CU
- 3 Eivind Kvaale, DU
- 4 Dag Frode Trolleboe, DU
- 5 Callan DeLine, DAR

Second-Team

- 6 Zane Fields, CBC
- 7 Lars Hannah, DU
- 8 Martin Bergstrom, UU
- 9 Petter Reistad, CU
- 10 Sondre Bollum, CU

Women's 15K Freestyle

First-Team

- 1 Katharine Ogden, DAR
- 2 Hailey Swirbul, UAA
- 3 Linn Eriksen, DU
- 4 Guro Jordheim, UU
- 5 Emma Tarbath, MSU

Second-Team

- 6 Petra Hyncicova, CU
- 7 Christina Rolandsen, CU
- 8 Lauren Jortberg, DAR
- 9 Jasmi Joensuu, DU
- 10 Taeler McCreary, DU

All-American Breakdown

Overall: Colorado 17, Denver 17, Dartmouth 11, Utah 7, Vermont 7, Montana State 6, New Mexico 5, Northern Michigan 4, Alaska Anchorage 2, Middlebury 2, Colby 1, New Hampshire 1

First-Team: Denver 10, Dartmouth 6, Vermont 5, Colorado 4, Utah 4, Montana State 3, Alaska Anchorage 2, Middlebury 2, New Mexico 2, Northern Michigan 2

Nordic: Colorado 9, Denver 9, Dartmouth 7, Utah 5, Northern Michigan 4, Alaska Anchorage 2, Montana State 2, Colby 1, New Mexico 1

Alpine: Colorado 8, Denver 8, Vermont 7, Dartmouth 4, Montana State 4, New Mexico 4, Middlebury 2, Utah 2, New Hampshire 1

Men: Colorado 10, Denver 9, Dartmouth 6, New Mexico 3, Northern Michigan 3, Utah 3, Vermont 3, Colby 1, Middlebury 1, Montana State 1

Women: Denver 8, Colorado 7, Dartmouth 5, Montana State 5, Utah 4, Vermont 4, Alaska Anchorage 2, Middlebury 1, New Hampshire 1, New Mexico 2, Northern Michigan 1

Region: West 54, East 22, Central 4

Region First-Team: West 26, East 12, Central 2

Men's Giant Slalom



Course: All Out/Sitz/See Me

Start Elevation: 2,444M • End Elevation: 2,156M • Drop: 288M

65th Annual Championship

March 7, 2018






















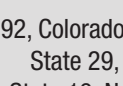








Steamboat Ski Resort • Steamboat Springs, Colo.

First Run: 9 a.m. • Second Run: 10:45 a.m.

TD: Brad Ghent • Chief of Course: Dan Brsitol • Chief of Race: Jon Nolting

Course Setters First Run: Richard Rokos; Second Run: Peter Dodgde

Forerunners: Joey Young, Bobby Moyer, Hig Roberts, SSWSC

	Rk.	Bib	Name	Team	Run 1	Run 2	Time	Points
	1	6	Brian McLaughlin	Dartmouth	54.37	54.85	1:49.22	40.0
	2	8	Tanguy Nef	Dartmouth	54.73	54.68	1:49.41	37.0
	3	2	Ola Johansen	Colorado	54.23	55.52	1:49.75	34.0
	4	4	Max Roeisland	Vermont	54.89	55.04	1:49.93	31.0
	5	3	Morten Bakke	Montana State	54.82	55.40	1:50.22	29.0
	6	15	Jett Seymour	Denver	54.98	55.38	1:50.36	27.0
	7	24	Max Luukko	Colorado	54.92	55.45	1:50.37	24.0
	7	28	David Ketterer	Colorado	54.69	55.68	1:50.37	24.0
	9	26	Huston Philp	Utah	54.97	55.41	1:50.38	22.0
	10	9	Sandy Vietze	Vermont	55.67	54.74	1:50.41	21.0
	11	18	Erik Arvidsson	Middlebury	55.07	55.41	1:50.48	20.0
	12	19	Linus Walch	Utah	55.18	55.47	1:50.65	19.0
	13	14	Guillaume Grand	St. Michael's	55.26	55.69	1:50.95	18.0
	14	23	Marc Talbott	Williams	55.61	55.65	1:51.26	17.0
	15	10	Sam Dupratt	Utah	55.40	55.96	1:51.36	16.0
	16	5	Thomas Woolson	Dartmouth	55.61	55.77	1:51.38	15.0
	17	29	Karl Kuus	Plymouth State	55.51	55.89	1:51.40	14.0
	18	11	Tobias Kogler	Denver	55.46	56.02	1:51.48	13.0
	19	31	Carter Armstrong	St. Lawrence	56.32	55.30	1:51.62	12.0
	20	25	Patrick McConville	Vermont	55.60	56.09	1:51.69	11.0
	21	17	Tyler Theis	New Mexico	56.27	55.46	1:51.73	10.0
	22	13	Vegard Busengdal	New Mexico	55.91	55.97	1:51.88	9.0
	23	12	Patrick Kenney	New Hampshire	56.53	55.61	1:52.14	8.0
	24	34	Erik Cruz	Alaska Anchorage	56.17	56.18	1:52.35	7.0
	25	20	Alex Leever	Denver	55.17	57.38	1:52.55	6.0
	26	27	Cooper Yates	Plymouth State	55.76	56.90	1:52.66	5.0
	27	32	Anthony Naciuk	Alaska Anchorage	56.39	56.65	1:53.04	4.0
	28	33	Danny Duffy	St. Michael's	57.01	56.84	1:53.85	3.0
	29	21	Carter Robertson	Boston College	57.61	57.48	1:55.09	2.0
Did Not Finish (Second Run)								
	1		Addison Dvoracek	Montana State	53.93		DNF	
	7		Garret Driller	Montana State	55.07		DNF	
	16		Riley Plant	Middlebury	55.15		DNF	
	22		Rob Greig	New Mexico	54.11		DNF	
	30		Dominic Unterberger	Alaska Anchorage	55.64		DNF	

Team Scoring

Dartmouth 92, Colorado 82, Vermont 63, Utah 57, Denver 46, Montana State 29, St. Michael's 21, Middlebury 20, Plymouth State 19, New Mexico 19, Williams 17, St. Lawrence 12, Alaska Anchorage 11, New Hampshire 8, Boston College 2

Fastest Runs

First Run	Second Run
Dvoracek, MSU	Nef, DAR
Greig, UNM	Vietze, UVM
Johansen, CU	McLaughlin, DAR
McLaughlin, DAR	Roeisland, UVM

Women's Giant Slalom



Course: All Out/Sitz/See Me GS
Start Elevation: 2,444M • End Elevation: 2,156M • Drop: 288M

65th Annual Championship

March 7, 2018

Steamboat Ski Resort • Steamboat Springs, Colo.

First Run: 12:40 p.m. • Second Run: 2:30 p.m.

TD: Brad Ghent • Chief of Course: Dan Brsitol • Chief of Race: Jon Nolting

Course Setters First Run: B. Blank Second Run: A. Leroy

Forerunners: Joey Young, Bobby Moyer, Hig Roberts, SSWSC



Rk.	Bib	Name	Team	Run 1	Run 2	Total	Points
1	27	Amelia Smart	Denver	54.70	58.51	1:53.21	40.0
2	9	Katharine Irwin	New Mexico	54.57	58.68	1:53.25	37.0
3	2	Paula Moltzan	Vermont	54.62	58.65	1:53.27	34.0
4	7	Ann-Kathrin Breuning	Utah	54.53	58.84	1:53.37	30.0
4	8	Carolina Bartlett	Middlebury	53.85	59.52	1:53.37	30.0
6	13	Stephanie Gartner	Montana State	54.86	58.65	1:53.51	27.0
7	5	Tonje Trulsrud	Colorado	54.19	59.37	1:53.56	25.0
8	10	Tuva Norbye	Denver	55.01	58.61	1:53.62	23.0
9	14	Francesca English	Vermont	54.51	59.12	1:53.63	22.0
10	4	Kari Hole	Montana State	54.55	59.23	1:53.78	21.0
11	15	Andrea Komsic	Denver	54.88	58.95	1:53.83	20.0
12	17	Rebecca Fiegl	New Mexico	55.41	59.36	1:54.77	19.0
13	23	Haley Cutler	New Mexico	55.38	59.42	1:54.80	18.0
14	11	Charley Field	Alaska Anchorage	55.22	59.77	1:54.99	17.0
15	25	Julie Mohagen	Utah	55.22	59.98	1:55.20	16.0
16	1	Josefine Selvaag	Vermont	54.95	1:00.27	1:55.22	15.0
17	16	Lexi Calcagni	Middlebury	54.97	1:00.26	1:55.23	14.0
18	29	Nora Christensen	Colorado	55.69	59.76	1:55.45	13.0
19	31	Alix Wells	Alaska Anchorage	56.25	59.55	1:55.80	12.0
20	28	Lucia Bailey	Middlebury	56.44	59.55	1:55.99	11.0
21	33	Isabella Fidjeland	Colorado	56.35	59.69	1:56.04	10.0
22	20	Anna Willassen	St. Michael's	55.91	1:00.31	1:56.22	9.0
23	18	Sohvi Virkkula	New Hampshire	55.78	1:00.47	1:56.25	8.0
24	12	Lisa Wedsjo	New Hampshire	55.84	1:00.53	1:56.37	7.0
25	24	Meggane Grand	St. Michael's	56.23	1:00.76	1:56.99	6.0
26	30	Genevieve Frigon	New Hampshire	56.46	1:00.69	1:57.15	4.5
26	22	Alex Dlouhy	Dartmouth	55.99	1:01.16	1:57.15	4.5
28	26	Freydis Einarsdottir	Plymouth State	57.04	1:01.67	1:58.71	3.0
29	32	Rosie Hust	Colby	57.97	1:02.58	2:00.55	2.0
30	34	Griffin Mueller	Bates	58.02	1:07.48	2:05.50	1.0

Did Not Finish (First Run)

21	Georgia Burgess	Alaska Anchorage	DNF
----	-----------------	------------------	-----

Did Not Finish (Second Run)

19	Benedicte Lyche	Montana State	54.19	DNF
3	Stephanie Currie	Dartmouth	54.54	DNF
6	Foreste Peterson	Dartmouth	54.72	DNF

Team Scoring

Denver 83, New Mexico 74, Vermont 71, Middlebury 55, Colorado 48, Montana State 48, Utah 46, Alaska Anchorage 29, New Hampshire 19.5, St. Michael's 15, Dartmouth 4.5, Plymouth State 3, Colby 2, Bates 1

Fastest Runs

First Run	Second Run
Bartlett, MID 53.85	Smart, DU 58.51
Lyche, MSU 54.19	Norbye, DU 58.61
Trulsrud, CU 54.19	Moltzan, UVM 58.65
English, UVM 54.51	Gartner, MSU 58.65

Women's 5K Classical




65th Annual Championship

March 8, 2018

Start Time: 9 a.m.

Howelsen Hill • Steamboat Springs, Colo.

TD: J. Rodriguez • Chief of Race: N. Rose, D. Zink

Rk.	Bib	Name	Team	Time	Points
					
1	32	Katharine Ogden	Dartmouth	14:47.2	40.0
2	31	Anne Siri Lervik	Colorado	15:34.1	37.0
3	25	Hailey Swirlbul	Alaska Anchorage	15:38.2	34.0
4	34	Guro Jordheim	Utah	15:40.4	31.0
5	28	Jasmi Joensuu	Denver	15:41.6	29.0
6	29	Petra Hyncicova	Colorado	15:52.5	27.0
7	19	Mariah Bredal	Utah	15:54.6	25.0
8	22	Anna Fake	Montana State	15:57.5	23.0
9	27	Lydia Blanchet	Dartmouth	15:57.8	22.0
10	33	Vivian Hett	Northern Michigan	16:00.5	21.0
11	39	Christina Rolandsen	Colorado	16:01.5	20.0
12	35	Linn Eriksen	Denver	16:08.8	19.0
13	15	Johanna Tali harm	Montana State	16:15.0	18.0
14	13	Taeler McCreary	Denver	16:18.2	17.0
15	30	Alayna Sonnesyn	Vermont	16:20.1	16.0
16	18	Natalie Hynes	Alaska Anchorage	16:24.5	15.0
17	11	Ann-Cathrin Uhl	Alaska Fairbanks	16:26.2	14.0
18	5	Alexandra Lawson	Middlebury	16:26.5	13.0
19	21	Katie Feldman	Middlebury	16:27.1	12.0
20	26	Nicole Schneider	Northern Michigan	16:27.9	11.0
21	38	Lauren Jortberg	Dartmouth	16:29.0	10.0
22	20	Emma Tarbath	Montana State	16:32.5	9.0
23	40	Cate Brams	Middlebury	16:34.7	8.0
24	36	Leah Lange	Utah	16:37.3	7.0
25	9	Kati Roivas	Alaska Fairbanks	16:39.0	6.0
26	17	Kaelyn Woods	Bates	16:45.9	5.0
27	7	Kelsey Dickenson	St. Scholastica	16:47.9	4.0
28	14	Gabrielle Vandendries	Bowdoin	16:48.7	3.0
29	6	Anna Darnell	Alaska Fairbanks	16:57.8	2.0
30	37	Kristen Bourne	Northern Michigan	17:03.2	1.0
31	23	Sarah Goble	Michigan Tech	17:05.7	0.0
32	24	Evelina Sutro	Vermont	17:09.2	0.0
33	12	Margie Freed	Vermont	17:09.7	0.0
34	8	Ranae Anderson	Bowdoin	17:17.2	0.0
35	10	Andrea Klementova	New Mexico	17:17.4	0.0
36	2	Brenna Egan	New Mexico	17:24.8	0.0
37	4	Sadie Fox	Alaska Anchorage	17:33.8	0.0
38	1	Carolyn Lucca	New Mexico	17:34.4	0.0
39	16	Amanda Kautzer	Michigan Tech	17:55.0	0.0
40	3	Nina Armstrong	Harvard	18:59.0	0.0

Team Scoring

Colorado 84, Dartmouth 72, Denver 65, Utah 63, Montana State 50, Alaska Anchorage 49, Middlebury 33, Northern Michigan 33, Alaska Fairbanks 22, Vermont 16, Bates 5, St. Scholastica 4, Bowdoin 3

Men's 10K Classical



65th Annual Championship

March 8, 2018

Start Time: 9 a.m.

Howelsen Hill • Steamboat Springs, Colo.

TD: J. Rodriguez • Chief of Race: N. Rose, D. Zink



Rk.	Bib	Name	Team	Time	Points
1	38	Martin Bergstrom	Utah	27:37.1	40.0
2	29	Petter Reistad	Colorado	27:45.6	37.0
3	32	Dag Frode Trolleboe	Denver	27:51.8	34.0
4	30	Eivind Kvaale	Denver	28:16.0	31.0
5	36	Ian Torchia	Northern Michigan	28:23.3	29.0
6	27	Callan DeLine	Dartmouth	28:33.6	27.0
7	28	Sondre Bollum	Colorado	28:35.2	25.0
8	18	Sindre Tunesvik	New Mexico	28:36.9	23.0
9	33	Luke Brown	Dartmouth	28:38.6	22.0
10	40	Kjetil Baanerud	Northern Michigan	28:48.8	21.0
11	31	Peter Holmes	New Hampshire	28:54.5	20.0
12	6	Ricardo Izquierdo-Bernier	New Mexico	28:57.6	19.0
13	39	Bjorn Riksaasen	Utah	28:57.9	18.0
14	37	Zane Fields	Colby	28:59.8	17.0
15	3	Braden Becker	Williams	29:04.8	16.0
16	35	Sam Wood	Middlebury	29:05.9	15.0
17	19	Karsten Hokanson	Montana State	29:07.5	14.0
18	12	Adam Luban	Middlebury	29:15.1	13.0
19	14	Cully Brown	Vermont	29:23.9	12.0
20	25	Hakon Hjelstuen	Utah	29:25.5	11.0
21	23	Gaspard Cuenot	Michigan Tech	29:27.0	10.0
22	10	Toomas Kollo	Alaska Anchorage	29:34.3	9.0
23	1	Lars Hannah	Denver	29:36.2	8.0
24	24	Peter Wolter	Middlebury	29:37.2	7.0
25	2	Nick Lovett	Alaska Fairbanks	29:40.0	6.0
26	22	Erlend Nydal	New Mexico	29:40.4	5.0
27	11	Max Donaldson	Alaska Fairbanks	29:52.3	4.0
28	26	Lars Soensterud	Northern Michigan	29:53.9	3.0
29	20	Erik Axelsson	Montana State	29:55.3	2.0
30	9	Marcus Deuling	Alaska Anchorage	29:59.0	1.0
31	34	Alvar Alev	Colorado	29:59.5	0.0
32	8	Gavin McEwen	Dartmouth	30:01.3	0.0
33	13	Seiji Takagi	Alaska Fairbanks	30:03.4	0.0
34	17	Juri Miosga	Vermont	30:05.3	0.0
35	15	Eli Jensen	Montana State	30:08.3	0.0
36	4	Zackarias Toresson	Alaska Anchorage	30:20.2	0.0
37	16	Tom Bye	Michigan Tech	30:23.2	0.0
38	5	Finn O'Connell	Vermont	30:27.4	0.0
39	21	Elliot Ketchel	Bowdoin	30:35.9	0.0
40	7	Reid Goble	Michigan Tech	30:49.6	0.0

Team Scoring

Denver 73, Utah 69, Colorado 62, Northern Michigan 53, Dartmouth 49, New Mexico 47, Middlebury 35, New Hampshire 20, Colby 17, Montana State 16, Williams 16, Vermont 12, Michigan Tech 10, Alaska Anchorage 10, Alaska Fairbanks 10

Women's Slalom



Course: Howelsen Hill Face
Start Elevation: 2189m • End Elevation: 2048m • Drop: 141m

65th Annual Championship

March 9, 2018

Howelsen Hill • Steamboat Springs, Colo.

TD: J. Rodriguez • Chief of Race: N. Rose, D. Zink

First Run: 6:45 p.m. • Second Run: 9 p.m.

TD: R. Powell • Referee: P. Lange • Chief of Race: J. Nolting

Course Setters First Run: J. Downing • Second Run: B. Reichelt

Forerunners: E. Lupori, C. Wise, S. Glaisher, K. Krone



Rk.	Bib	Name	Team	Run 1	Run 2	Total	Points
1	9	Amelia Smart	Denver	37.90	41.31	1:19.21	40
2	1	Paula Moltzan	Vermont	38.17	41.58	1:19.75	37
3	4	Francesca English	Vermont	37.95	42.46	1:20.41	34
4	5	Andrea Komsic	Denver	37.87	42.83	1:20.70	31
5	17	Stephanie Gartner	Montana State	38.57	42.36	1:20.93	29
6	2	Genevieve Frigon	New Hampshire	38.92	42.02	1:20.94	27
7	7	Tonje Trulsrud	Colorado	39.59	41.61	1:21.20	25
8	13	Rebecca Fiegl	New Mexico	39.83	42.19	1:22.02	23
9	10	Nora Christensen	Colorado	39.01	43.03	1:22.04	22
10	3	Alexa Dlouhy	Dartmouth	39.53	42.56	1:22.09	21
11	6	Tuva Norbye	Denver	39.45	42.87	1:22.32	20
12	25	Isabella Fidjeland	Colorado	40.34	42.06	1:22.40	19
13	14	Stephanie Currie	Dartmouth	40.01	42.50	1:22.51	18
14	11	Ann-Kathrin Breuning	Utah	40.62	41.92	1:22.54	17
15	26	Meggane Grand	St. Michael's	40.21	42.87	1:23.08	16
16	21	Julie Mohagen	Utah	39.73	43.51	1:23.24	15
17	23	Georgia Burgess	Alaska Anchorage	40.86	42.48	1:23.34	14
18	19	Kari Hole	Montana State	40.23	43.13	1:23.36	13
19	24	Lisa Wedsjo	New Hampshire	41.14	43.62	1:24.76	12
20	30	Sohvi Virkkula	New Hampshire	41.86	43.02	1:24.88	11
21	33	Haley Cutler	New Mexico	41.35	43.59	1:24.94	10
22	20	Griffin Mueller	Bates	42.18	42.90	1:25.08	9
23	29	Katharine Irwin	New Mexico	41.85	43.28	1:25.13	8
24	28	Josefine Selvaag	Vermont	41.86	43.32	1:25.18	7
25	32	Lexi Calcagni	Middlebury	41.18	44.59	1:25.77	6
26	22	Freydis Einarsdottir	Plymouth State	42.39	43.50	1:25.89	5
27	12	Rosie Hust	Colby	39.36	48.31	1:27.67	4
28	34	Anna Willassen	St. Michael's	42.93	45.85	1:28.78	3
29	31	Charley Field	Alaska Anchorage	45.61	45.73	1:31.34	2

Did Not Finish (First Run)

16	Lucia Bailey	Middlebury	DNF
27	Alix Wells	Alaska Anchorage	DNF

Did Not Finish (Second Run)

8	Foreste Peterson	Dartmouth	39.40	DNF
18	Caroline Bartlett	Middlebury	39.76	DNF
15	Benedicte Lyche	Montana State	40.95	DNF

Team Scoring

Denver 91, Vermont 78, Colorado 66, New Hampshire 50,
Montana State 42, New Mexico 41, Dartmouth 39, Utah 32,
St. Michael's 19, Alaska Anchorage 16, Bates 9, Middlebury 6,
Plymouth State 5, Colby 4

Fastest Runs

First Run	Second Run
Komsic, DU	Smart, DU 41.31
Smart, DU	Moltzan, UVM 41.58
English, UVM	Trulsrud, CU 41.61
Moltzan, UVM	Breuning, UU 41.92

Men's Slalom



Course: Howelsen Hill Face

Start Elevation: 2189m • End Elevation: 2048m • Drop: 141m

65th Annual Championship

March 9, 2018

Howelsen Hill • Steamboat Springs, Colo.

TD: J. Rodriguez • Chief of Race: N. Rose, D. Zink

First Run: 7:20 p.m. • Second Run: 9:30 p.m.

TD: R. Powell • Referee: P. Lange • Chief of Race: J. Nolting

Course Setters First Run: J. Downing • Second Run: B. Reichelt

Forerunners: E. Lupori, C. Wise, S. Glaisher, K. Krone



Rk.	Bib	Name	Team	Run 1	Run 2	Time	Points
1	6	Tanguy Nef	Dartmouth	38.56	41.93	1:20.49	40
2	2	Sandy Vietze	Vermont	38.45	42.81	1:21.26	37
3	5	Tobias Kogler	Denver	39.16	42.31	1:21.47	34
4	10	Erik Arvidsson	Middlebury	39.46	42.29	1:21.75	31
5	7	Vegard Busengdal	New Mexico	38.55	43.32	1:21.87	29
6	13	David Ketterer	Colorado	40.11	41.96	1:22.07	27
7	3	Ola Johansen	Colorado	38.80	43.30	1:22.10	25
8	1	Alex Leever	Denver	39.39	42.90	1:22.29	23
9	19	Jett Seymour	Denver	40.17	42.15	1:22.32	22
10	15	Rob Greig	New Mexico	39.90	42.66	1:22.56	21
11	4	Garret Driller	Montana State	39.64	42.94	1:22.58	20
12	12	Thomas Woolson	Dartmouth	40.26	42.42	1:22.68	19
13	16	Guillaume Grand	St. Michael's	40.13	42.59	1:22.72	18
14	17	Max Luukko	Colorado	40.79	42.08	1:22.87	17
15	23	Carter Armstrong	St. Lawrence	40.19	42.75	1:22.94	16
16	8	Brian McLaughlin	Dartmouth	39.88	43.23	1:23.11	15
17	11	Morten Bakke	Montana State	39.47	44.21	1:23.68	14
18	32	Sam Dupratt	Utah	41.61	42.44	1:24.05	13
19	30	Anthony Naciuk	Alaska Anchorage	40.32	43.87	1:24.19	12
20	33	Patrick Kenney	New Hampshire	41.20	43.01	1:24.21	11
21	24	Huston Philp	Utah	40.60	43.74	1:24.34	9.5
	21	Marc Talbott	Williams	40.60	43.74	1:24.34	9.5
23	26	Tyler Theis	New Mexico	41.50	43.30	1:24.80	8
24	31	Cooper Yates	Plymouth State	41.96	43.90	1:25.86	7
25	29	Riley Plant	Middlebury	41.99	44.59	1:26.58	6
26	27	Carter Robertson	Boston College	45.43	44.85	1:30.28	5
27	28	Dominic Unterberger	Alaska Anchorage	46.11	44.48	1:30.59	4
28	14	Karl Kuus	Plymouth State	39.74	53.27	1:33.01	3
29	18	Patrick McConville	Vermont	40.49	52.89	1:33.38	2
30	22	Linus Walch	Utah	40.67	59.07	1:39.74	1
31	9	Max Roeisland	Vermont	1:00.64	45.08	1:45.72	
32	34	Erik Cruz	Alaska Anchorage	43.85	1:03.75	1:47.60	

Did Not Finish (First Run)

25	Danny Duffy	St. Michael's	DNF
----	-------------	---------------	-----

Disqualified (Second Run)

20	Addison Dvoracek	Montana State	39.51	DQ
----	------------------	---------------	-------	----

Team Scoring

Denver 79, Dartmouth 74, Colorado 69, New Mexico 58, Vermont 39, Middlebury 37, Montana State 34, Utah 23.5, St. Michael's 18, St. Lawrence 16, Alaska Anchorage 16, New Hampshire 11, Plymouth State 10, Williams 9.5, Boston College 5

Fastest Runs

First Run	Second Run
Vietze, UVM	Nef, DAR
Busengdal, UNM	Ketterer, CU
Nef, DAR	Luukko, CU
Johansen, CU	Seymour, DU

Men's 20K Freestyle



65th Annual Championship

March 10, 2018

Start Time: 9 a.m.

Howelsen Hill • Steamboat Springs, Colo.

TD: J. Rodriguez • Chief of Race: N. Rose, D. Zink



Rk.	Bib	Name	Team	Time	Points
1	1	Ian Torchia	Northern Michigan	54:21.0	40
2	11	Alvar Alev	Colorado	54:23.0	37
3	9	Eivind Kvaale	Denver	54:25.0	34
4	7	Dag Frode Trolleboe	Denver	54:30.2	31
5	8	Callan DeLine	Dartmouth	54:32.2	29
6	2	Zane Fields	Colby	54:33.0	27
7	23	Lars Hannah	Denver	54:33.1	25
8	3	Martin Bergstrom	Utah	54:35.3	23
9	12	Petter Reistad	Colorado	54:36.4	22
10	22	Sondre Bollum	Colorado	54:41.6	21
11	24	Braden Becker	Williams	54:57.4	20
12	16	Sindre Tungesvik	New Mexico	54:57.4	19
13	18	Lars Soensterud	Northern Michigan	54:58.4	18
14	5	Finn O'Connell	Vermont	55:14.0	17
15	10	Adam Luban	Middlebury	55:28.1	16
16	33	Sam Wood	Middlebury	55:29.4	15
17	29	Juri Miosga	Vermont	55:36.7	14
18	15	Kjetil Baanerud	Northern Michigan	55:43.0	13
19	4	Hakon Hjelstuen	Utah	55:48.8	12
20	14	Cully Brown	Vermont	55:50.4	11
21	13	Karsten Hokanson	Montana State	55:51.9	10
22	27	Gavin McEwen	Dartmouth	55:53.1	9
23	30	Toomas Kollo	Alaska Anchorage	56:00.5	8
24	21	Bjorn Riksaasen	Utah	56:16.0	7
25	20	Peter Wolter	Middlebury	56:47.6	6
26	26	Seiji Takagi	Alaska Fairbanks	56:54.0	5
27	19	Erik Axelsson	Montana State	57:01.1	4
28	39	Marcus Deuling	Alaska Anchorage	57:01.2	3
29	28	Max Donaldson	Alaska Fairbanks	57:05.7	2
30	17	Luke Brown	Dartmouth	57:06.3	1
31	38	Peter Holmes	New Hampshire	57:19.4	
32	35	Nick Lovett	Alaska Fairbanks	57:22.9	
33	6	Gaspard Cuenot	Michigan Tech	57:23.1	
34	31	Eli Jensen	Montana State	57:29.2	
35	25	Tom Bye	Michigan Tech	57:59.5	
36	37	Ricardo Izquierdo-Bernier	New Mexico	58:25.3	
37	36	Elliot Ketchel	Bowdoin	58:26.8	
38	32	Erlend Nydal	New Mexico	58:27.1	
39	34	Reid Goble	Michigan Tech	58:57.6	
40	40	Zackarias Toresson	Alaska Anchorage	1:01:53.0	

Team Scoring

Denver 90, Colorado 80, Northern Michigan 71, Utah 42, Vermont 42, Dartmouth 39, Middlebury 37, Colby 27, Williams 20, New Mexico 19, Montana State 14, Alaska Anchorage 11, Alaska Fairbanks 7

Women's 15K Freestyle



65th Annual Championship

March 10, 2018

Start Time: 10:30 a.m.

Howelsen Hill • Steamboat Springs, Colo.

TD: J. Rodriguez • Chief of Race: N. Rose, D. Zink



Rk.	Bib	Name	Team	Time	Points
1	5	Katharine Ogden	Dartmouth	43:22.0	40
2	12	Hailey Swirlbul	Alaska Anchorage	44:00.4	37
3	4	Linn Eriksen	Denver	44:08.3	34
4	3	Guro Jordheim	Utah	44:15.7	31
5	16	Emma Tarbath	Montana State	44:31.5	29
6	7	Petra Hyncicova	Colorado	44:54.6	27
7	9	Christina Rolandsen	Colorado	44:58.2	25
8	8	Lauren Jortberg	Dartmouth	45:01.8	23
9	11	Jasmi Joensuu	Denver	45:12.8	22
10	13	Taeler McCreery	Denver	45:25.3	21
11	19	Anne Siri Lervik	Colorado	45:29.4	20
12	26	Andrea Klementova	New Mexico	45:56.5	19
13	20	Katie Feldman	Middlebury	45:58.2	18
14	21	Johanna Tali harm	Montana State	46:06.9	17
15	10	Lydia Blanchet	Dartmouth	46:19.1	16
16	40	Natalie Hynes	Alaska Anchorage	46:21.0	15
17	28	Anna Fake	Montana State	46:24.7	14
18	31	Anna Darnell	Alaska Fairbanks	46:32.0	13
19	22	Mariah Bredal	Utah	46:32.4	12
20	15	Vivian Hett	Northern Michigan	46:34.3	11
21	23	Leah Lange	Utah	46:38.4	10
22	24	Margie Freed	Vermont	46:39.6	9
23	27	Kaelyn Woods	Bates	47:22.3	8
24	1	Nicole Schneider	Northern Michigan	47:22.8	7
25	37	Kati Roivas	Alaska Fairbanks	47:28.7	6
26	17	Cate Brams	Middlebury	47:40.3	5
27	6	Kristen Bourne	Northern Michigan	47:42.8	4
28	33	Ranae Anderson	Bowdoin	48:01.1	3
29	36	Alexandra Lawson	Middlebury	48:08.6	2
30	18	Sarah Goble	Michigan Tech	48:13.4	1
31	14	Evelina Sutro	Vermont	48:21.3	
32	32	Ann-Cathrin Uhl	Alaska Fairbanks	48:29.5	
33	38	Gabrielle Vandendries	Bowdoin	48:30.5	
34	2	Alayna Sonnesyn	Vermont	48:32.8	
35	35	Carolyn Lucca	New Mexico	48:46.9	
36	30	Brenna Egan	New Mexico	49:20.8	
37	34	Kelsey Dickenson	St. Scholastica	50:01.6	
38	39	Sadie Fox	Alaska Anchorage	50:02.2	
39	25	Amanda Kautzer	Michigan Tech	50:09.3	
40	29	Nina Armstrong	Harvard	52:13.0	

Team Scoring

Dartmouth 79, Denver 77, Colorado 72, Montana State 60, Utah 53, Alaska Anchorage 52, Middlebury 25, Northern Michigan 22, Alaska Fairbanks 19, New Mexico 19, Vermont 9, Bates 8, Bowdoin 3, Michigan Tech 1