## 2019-20 NEW MEXICO WOMEN'S BASKETBALL GAME NOTES

#### DANIEL GALLEGOS | ASSISTANT DIRECTOR OF ATHLETIC COMMUNICATIONS | DMGALLEGOS@UNM.EDU | CELL: 501-442-2930

» Eight NCAA Tournament Appearances | 1998, 2002, 2003, 2004, 2005, 2006, 2007, 2008 « » Five Mountain West Tournament Championships | 2003, 2004, 2005, 2007, 2008 «

#### <u>2019-20 | SCHEDULE AND RESULTS</u>

Overall Record:	<b>7</b> . <b>3</b>
MW Record:	0·2
Home Record:	
ROAD RECORD:	
NEUTRAL RECORD:	
Streak:	

Date	Opponent	Time
11/5	UC Riverside	W, 80-70
11/8	Northern Arizona	W, 83-76
11/12	Houston	W, 81-71
11/17	New Mexico State	W, 86-67
11/19	UTEP	W, 93-78
11/28	%Missouri	W, 71-68
11/29	% (#23/RV) West Virginia	L, 60-73
12/4	*Boise State	L, 82-83 (OT)
12/7	*Wyoming	L, 66-73
12/10	Northern New Mexico	W, 92-44
12/14	(RV/RV) Arizona State	2 p.m.
12/16	New Mexico State	7 p.m.
12/18	+Providence	7 p.m.
12/19	+Loyola Marymount	7 p.m.
12/20	+Ball State	7 p.m.
1/1	*San José State	7 p.m.
1/8	*Fresno State	7 p.m.
1/11	*Air Force	2 p.m.
1/15	*Colorado State	7 p.m.
1/18	*UNLV	2 p.m.
1/22	*San José State	Noon
1/25	*Nevada	2 p.m.
1/29	*San Diego State	Noon
2/1	*Fresno State	2 p.m.
2/8	*Wyoming	2 p.m.
2/12	*San Diego State	7 p.m.
2/15	*UNLV	4 p.m.
2/19	*Nevada	7:30 p.m.
2/22	*Boise State	2 p.m.
2/24	*Air Force	7 p.m.
2/27	*Utah State	7 p.m.

#### Mountain West Tournament

3/1	First Round	3/5:30/8 pm
3/2	Quarterfinals	1/3:30/7/9:30 pm
3/3	Semifinals	7/9:30 pm
3/4	Championship	8 pm

\* - Mountain West game % - Cancun Challenge

+ - Lobo Invitational

Bold - home game at Dreamstyle Arena (15,411)

Game dates & times are Mountain time and subject to change

	Game Information Game Number: Dates: Location: Tem Venue: Desert Financia	Game 11 12/14/19 pe, Ariz
	Series History Overall: On the Road: Current Streak: First Meeting: Last Meeting:	
<b>NEW MEXICU</b> LOBOS	Broadcast Information Radio:610 KNML The Sports Play-By-Play:Josh Analyst:Live Stream:Pac 12 h Live Stream:	Suchon Arizona State
Record (MW) 7-3 (0-2 MW)	n <b>i</b> lu	Record 7-2 (0-0 Pac 12)
Head CoachM Alma Mater, YrChatta Record at UNM71- Career Record249-15	nooga, 1993 6 (4th year)	Head Coach Charlie Turner Thorne Alma Mater, YrStanford, 1988 Record at ASU 450-259 (23rd year) Career Record 491-299 (26th year)

### TIPPING OFF

One final road trip for the calendar year of 2019 awaits the University of New Mexico women's basketball team as they are set to travel to Tempe, Ariz. to take on Arizona State University this coming Saturday afternoon.

The game with the Sun Devils will be the Lobos' third game against a school from a Power 5 conference and the first being played as a true road game. The first two games against Power 5 opponents took place at a neutral venue in Cancun over Thanksgiving week.

The Lobos will enter the game 7-3 overall after snapping a threegame skid earlier this week against Northern New Mexico. The Sun Devils, who are receiving votes in both the AP and WBCA Top-25 polls, will enter the game at 7-2 overall and are riding a three-game winning streak as well.

The Sun Devils' three-game winning streak has been by a margin of just 14 points total. The streak began in the final game of the Gulf Coast Showcase against Middle Tennessee in which the Sun Devils won by a point, 61-60, and carried over to their last two home games, a 60-52 win over BYU and a 74-69 overtime win against Idaho State.

As a team, ASU is averaging 67.3 ppg and is allowing 55.4 ppg on defense. Their scoring defense is currently ranked 32nd in DI. The Sun Devils' leading scorer and only player in double figures is Ja'Tavia Tapley at 12.9 ppg.





### UNIVERSITY OF NEW MEXICO

### FACILITY INFORMATION

Facility	Dreamstyle Arena - The Pit
AgeBui	It in 1966 (Renovated in 2009-10)
All-Time Home Record	425-208 (.670)

### PROGRAM HISTORY

First Season
Overall Record
Overall MW Record 188-132 (.580) in 20 seasons
Postseason Tournament Appearances
NCAA Tournament Appearances8
Last NCAA Postseason Appearance 2018-19 (WNIT)
Last NCAA Postseason OpponentDenver
Last NCAA Postseason ResultL, 75-83
MW Regular Season Championships2
MW Tournament Championships

### **TEAM INFORMATION**

2018-19 Overall Record	
2018-19 Mountain West Record	
2018-19 Mountain West Season Finish	2nd
2018-19 MW Tournament Finish	Quarterfinals
Letterwinners Returning   Lost	
Starters Returning   Lost	



### COACHING STAFF

Head Coach Mike Bradbury (Chattanooga, 1993) Record at UNM (Years)
Assistant Coach
Director of Operations

### **MISCELLANEOUS INFORMATION**

2018-19 Total Attendance	
2018-19 Average Attendance	
2018-19 NCAA Attendance Rank	
2018-19 Mountain West Attendance Rank.	1st

### **MULTIMEDIA INFORMATION**

Athletics Website	www.GoLobos.com
Main University Web Site	www.unm.edu
Conference Web Site	www.TheMW.com
Facebook www.faceboo	k.com/NewMexicoLobos
Twitter	@UNMLobos

### **MEDIA RELATIONS**

Women's Basketball Contact Cell Phone (Preferred) Email Address:	501-442-2930 dmgallegos@unm.edu
Department of Colleen J. Maloof Admin MSCO4 26 1 University of Ne Albuquerque, NM	istration Building 680 ew Mexico

» Two Mountain West Regular-Season Championships
 » Five Mountain West Tournament Championships
 » Seven NCAA Tournament Appearances Since 2001-02
 » Mountain West Attendance Leader 20 Seasons in a Row
 » WBCA Academic Top 25 Eight Times Since 2004-05

WWW.GOLOBOS.COM | @UNMLOBOWBB



### THE WEEK AHEAD



## mw standings

2018-19 Standings (as of 12-11-19)						
Team	MW	Pct.	Overall	Pct.	Streak	
Fresno State	2-0	1.000	7-3	.700	W3	
San José State	2-0	1.000	7-3	.700	W2	
Wyoming	2-0	1.000	5-3	.625	W3	
Boise State	2-0	1.000	6-4	.600	W2	
San Diego State	1-1	.500	4-6	.400	L1	
Air Force	1-1	.500	2-8	.200	W1	
Nevada	0-1	.000	5-3	.625	W1	
UNLV	0-1	.000	3-5	.375	W1	
NEW MEXICO	0·2	.000	<b>7</b> .3	.700	W1	
Colorado State	0-2	.000	5-5	.500	L2	
Utah State	0-2	.000	3-6	.333	L2	

#### The Conference Slate

Tuesday, December 10

Stanislaus State at Nevada | 11 a.m. (PT) NORTHERN NEW MEXICO AT NEW MEXICO | 7 P.M. (MT)

#### Wednesday, December 11

San Diego at San Diego State | 6:30 p.m. (PT) Colorado State at Tennessee | 7 p.m. (ET) BYU at Boise State | 7 p.m. (MT)

#### Thursday, December 12

La Verne at Fresno State | 11 a.m. (PT) Mississippi Valley State at Wyoming | 6:30 p.m. (MT)

Saturday, December 14 Nevada at Utah | 11:30 a.m. (MT)

#### NEW MEXICO AT ARIZONA STATE | 2 P.M. (MT)

La Verne at San José State | 1 p.m. (PT) Mississippi Valley State at Colorado State | 2 p.m. (MT) Utah State at Oregon State | 7:30 p.m. (MT) UNLV at USC | 2 p.m. (PT)

#### Sunday, December 15

Northern Colorado at Wyoming | 1 p.m. (MT) Boise State at Eastern Washington | 1:05 p.m. (PT)



### HOW NM STACKS UP IN THE MW

Team R	ankings (as of 12-11-1	9)
	Stat	
Scoring Offense		
	+9.1	
Free Throw %		2nd
Field Goal %	407 (293-of-720)	7th
Field Goal % Def	427 (255-of-597)	7th
3PT Field Goal %		7th
3PT Field Goal % Def		11th
Rebounding (Team)		2nd
Rebounding (Opp.)		9th
Rebounding Margin	1.9	6th
Blocked Shots		1st
Assists	150 (15.0/gm)	3rd
Steals		2nd
Turnover Margin	+9.4	1st
Assist/Turnover Ratio		5th
Offensive Rebounds		2nd
Defensive Rebounding		8th
3PT Field Goals Made		3rd

#### Individual Rankings (as of 12-11-19)

· · ·	-		
Category	Player	Stat	Rank
Scoring	Ahlise Hurst	135 (13.5/gm)	13th
Rebounding	Jordan Hosey	60 (7.5/gm)	4th
Field Goal %	,		
Assists	Jayla Everett	37 (3.7/gm)	T-5th
Free Throw	% Jordan Hosey	778 (21-of-27)	4th
Steals	Shaiquel McGruder	<sup>.</sup> 22 (2.2/gm)	3rd
3PT FG %	Ahlise Hurst	461 (35-of-76)	2nd
3PT FG Mac	le Ahlise Hurst	35 (3.5/gm)	2nd
Blocked Sho	ots Antonia Anderson.	12 (1.2/gm)	T-3rd
AST/TO Rat	tio Jayla Everett	1.28 (37/29)	11th
Off. Reboun	ids Jordan Hosey		2nd
Def. Rebour	nds		
Minutes Play	yed Ahlise Hurst	350 (35.0/gm)	4th

2019·2	20 ml	U PLAYERS O	F THE WEEK
Week 1 Essence Booker	11-11-19 NEV	Week 7	Week 13
Week 2 Ayzhiana Basallo	11-18-19 SJSU	Week 8	Week 14
Week 3	11-25-19	Week 9	Week 15
Ayzhiana Basallo <u>Week 4</u> Tereza Vitulova	SJSU 12-2-19 WYO	Week 10	
Week 5 Mallory McGwire	12-9-19 BSU	Week 11	
Week 6		Week 12	





## LAST TIME IT HAPPENED (UNM)

As A Team	
	48 (W, 92-44) - vs. Northern NM (12-10-19)
	+38 (W, 110-72) - vs. San Jose St. (2-27-19)
	38 (L, 59-97) - at No. 18 DePaul (11-16-14)
	42 (L, 63-105) - at Oklahoma (12-16-17) 
	.17.9 (5-28) - vs. Northern Arizona (11-8-19)
Shot Less Than 40% On FTs:	
	at New Mexico St. (11-17-19)
	yn De La Cerda (26) and Ahlise Hurst (22)
	vs. San Jose St. (2-27-19)
	, Jaisa Nunn (22) and Cherise Beynon (22)
Had 6 Double-Digit Scorers:	Never
	at UTEP (11-19-19)
	Northern Arizona (12-31-14)
	vs. San Diego St. (3-11-19)
	Jaisa Nunn (19) and Nike McClure (11)
	f:19 - at Marquette (12-21-16)
Lowest Pts Scored in Quarter:	
	at UNLV (1-11-17)
	W, 88-87 vs. No. 16 Marquette (11-13-17)
	L, 60-73 vs. No. 23 West Virginia (11-29-19)
	W, 80-77 vs. UNLV (1-23-19) L, 82-83 at Boise State (12-4-19)
	W, 89-85 at Houston (11-24-18)
	L, 69-65 vs. Fresno St. (1-2-16)
As An Individual	
	Aisia Robertson (28 pts, 11 rebs, 11 assists) at Houston (11-24-18)
	Jordan Hosey (19 pts, 13 reb)
	at UTEP (11-19-19)
	Aisia Robertson (18 pts & 10 asts)
	vs. Nevada (2-9-19)
	vs. Fairleigh Dickinson (11-12-16) Cherise Beynon (13 reb, 10 asts)
	Jaisa Nunn (26 pts, 12 reb)
	vs. Denver (3-21-19)
	De La Cerda (31) vs. San Jose St. (2-27-19)
	Cherise Beynon (41) at SDSU (1-20-18)
	Jaedyn De La Cerda (31)
Scored 40 points (MW Only):	vs. San Jose St. (2-27-19) Cherise Beynon (41)
	Cherise Beynon (41) at San Diego St. (1-20-18)
	van der Keijl (20) vs. New Mexico St. (1-20-18)
	Jaisa Nunn (19) vs. San Diego St. (3-11-19)
	isia Robertson (16) vs. Oklahoma (11-28-18)
Had 5+ Steals: `Shaiquel McGr	uder (8) vs. No. 23 West Virginia (11-29-19)
Had 5+ Blocks: Anto	nia Anderson (6) vs. UC Riverside (11-5-19)

### LOBOS HIT RESET BUTTON US. NNMC

After hitting a rough patch over their last three games, the UNM women's basketball team got a reset opportunity in their most-recent game against Northern New Mexico. The Lobos were clearly the better team from the outset and the outcome was never in doubt. That allowed for the Lobos to create balance and opportunities for their roster. Eleven players logged minutes in the game with the most being 26 and the lowest being 12. Additionally, all 11 players scored in the game.

### <u>ALL WE WANT FOR CHRISTMAS IS: BASKETBALL</u>

In the week or so leading up to Christmas, the Lobos will be in the midst of a grueling upcoming slate of games that will see them play five games over a seven-day stretch. That gauntlet will begin this coming Saturday on the road as the Lobos will travel to Tempe, Ariz. and take on Arizona State of the Pac 12.

Two days later, the Lobos will host New Mexico State inside Dreamstyle Arena – The Pit for the final edition of this year's Rio Grande Rivalry, presented by Nusenda Credit Union. After just a day off from the NM State game, the Lobos will play three games in three days as they host their annual Lobo Invitational. This year's opponents will be Providence (Wednesday, Dec. 18), Loyola Marymount (Thursday, Dec. 19) and Ball State (Friday, Dec. 20).

### LOBOS ANSWER THE CALL IN CANCUN CHALLENGE

Under the leadership of head coach *MIKE BRADBURY*, the UNM women's basketball team have been returning to national prominence and with their performance against a pair of Power 5 teams in Cancun, the Lobos are proving that they are poised to compete with some of the top flight programs in the country. Overall, the Lobos went 1-1 in the Cancun Challenge as they grinded out a 71-68 win over Missouri and showed resiliency and competitiveness against then-ranked No. 23 West Virginia in a 73-60 defeat.

### <u>not shai in cancun</u>

Early into her sophomore season with the Lobos, **SHAIQUEL INCGRUDER** is quickly developing into a reliable and versatile post player on both ends of the court. That emergence was on full display in Cancun as the McGruder earned All-Tournament Team honors for her play in the Lobos' two games. Against Missouri, McGruder hauled in 10 rebounds and came away with three steals. Against then nationally-ranked West Virginia, McGruder notched a remarkable eight steals and scored a career-best 16 points.



#### <u>CLEARED FOR TAKEOFF</u>

After having her redshirt junior season come to a premature end with an ACL injury in the Lobos' regular season finale a year ago, reining Mountain West Newcomer of the Year **AISIA ROBERTSON** has been fully medically cleared to play. Robertson made her return as the first sub off the bench mid-way through the first quarter in the Lobos' game against Missouri in Cancun. In 16 minutes of action in her season debut, Robertson scored five points and had four assists.

#### DOWNTOWN FROM DOWN UNDER

In her freshman year, **AHLISE HURST** showed flashes of being a weapon behind the arc, but lacked consistency as she shot 27% (49-of-183) from deep. This year, however, Hurst has got off to an incredibly efficient start as she has made 35 three-pointers and is knocking them down at a 46% clip (35-of-76). In three games this season, Hurst has made six three-pointers and has scored at least 20 points in those games as well. She is currently leading the team in scoring at 13.5 ppg and is third in the NCAA in three-pointers made

#### DE LA CERDA IS NEW MEXICO TRUE

There is something about when the Lobos play in-state rival New Mexico State in Las Cruces that brings the best out of **JAEDYN DE LA CERDA**. The Roswell, N.M. had another sensational scoring game against the Aggies in the Lobos' 86-67 win on November 17. In the game, De La Cerda led all scorers with 26 points. In last year's meeting at NMSU, De La Cerda scored what was a career-high 21 points. In her last two games on the road against the Aggies, De La Cerda is averaging 23.5 ppg.

#### CAREER EFFORT FOR EVERETT

A year ago in her true freshman campaign, *JAYLA EVERETT* established herself as one of the top scorers in the Mountain West and that led to MW Freshman of the Year honors. Just two games into her sophomore season, Everett posted a new career-high in scoring as she went for 29 points against Northern Arizona. Everett's previous career-high was 25 points, done against Auburn in the Lobos' second game of the season a year ago.

#### DOUBLE-DOUBLE TRACKER

1.	Antonia Anderson	14 pts/11 rebs	vs. NAU (11-8-19)
2	lordan Hosev	19 nts/13 rehs	at LITEP (11-19-19)

## LAST TIME IT HAPPENED (OPP)

As A Team	
Shot 50% Or Better:	7% (29-55) - vs. No. 23 West Virginia (11-29-19)
Shot Less Than 30%:	
Shot 50% 3FG Or Better:	
Shot Less Than 20% 3FG:	
Shot 90% On FTs (10 or more):	
Had 50 Rebounds:	
Had 25 Assists:	
Had 30 Turnovers:	
	vs. Denver (3-21-19) Madison Nelson (27), Lauren Loven (21)
	at Fresno State (2-16-19)
· · · · · · <b>y</b> · · · · ·	
	Mallory Adams (16), Baylee Vanderdoes (14)
Scored 50+ Points In 2nd Half:	
Scored 20 Or Less Points In 1st Ha	lf:
Failed To Make a 3FG:	
Ac An Individual	
As An Individual Had a Double-Double (Pts/Peb):	
	at Boise State (12-4-19)
Had a Double-Double (Pts/Asst):	Mindy Bonham (17 pts & 10 assts) BYU (3-1-11)
Had a Double-Double (Pts/Steals)	Lasmyne Harris (28 pts & 10 steals)
	at Houston (11-28-18) 
	at Boise State (12-4-19)
	Erica Ogwumike (31) - vs. Rice (3-20-18)
	Candice White (32) - at Fresno State (3-2-18)
	Kaylee Johnson (22) - No. 1 Stanford (11-24-14)
	Mallory McGwire (17) - at Boise State (12-4-19)
	Jade Christopher (5) - at Boise St. (3-4-19)
Had 5+ Blocks:Zayn	Dornstauder (5) - vs. San Diego State (1-16-19)





## LOBOS RECORD WHEN...

Overall	Overall	
At home		
On the road		
At neutral sites		
After a win		
After a loss		
In overtime vs. ranked opponents		
vs. ranked opponents	0-0	0-0
Games decided by 1-4 points	1-1	0-1
Games decided by 5-9 points		
Games decided by 10-19 points		
Games decided by 20+ points	1-0	0-0
Leading after Q1	3-1	0-0
Trailing after Q1		
Tied after Q1	0-1	0-1
Leading at half		
Trailing at half		
Tied at half Leading after Q3		
Trailing after Q3		
Tied after Q3		
Shooting 50% or better		
Shooting between 40-49.9%		
Shooting less than 40% Opponent shoots 50% or better		
Opponent shoots b/w 40-49.9%		
Opponent shoots b/w 30-39.9%		
Opponent shoots less than 30%		
UNM higher FG%		
Opponent higher FG% FG% Tied		
UNM outrebounds		
Opponent outrebounds		
Rebounds tied		
UNM more made free throws		
Opponent more made free throws Made free throws tied		
UNM 3FG% higher		
Opponent 3FG% higher		
3FG% tied	0-0	0-0
UNM has more fouls		
Opponent has more fouls		
Fouls are tied UNM more turnovers		
Opponent more turnovers		
Turnovers tied		
Scoring less than 50 points		
Scoring 50-59 points Scoring 60-69 points		
Scoring 70-79 points		
Scoring 80-89 points		
Scoring 90-99 points		
Scoring 100+ points		
Allowing 40 points or less		
Allowing 41-49 points Allowing 50-59 points		
Allowing 60-69 points		
Allowing 70-79 points		
Allowing 80-89 points	0-1	0-1
Allowing 90+ points	0-0	0-0
In November	6 1	
In November In December		
In January		
In February		
In March	0-0	0-0

### <u>20·20 VISION FOR WINNING</u>

After posting a 24-7 record last season, the Lobos have won over 20 games in consecutive seasons for the first time since the 2007-08 – 2008-09 campaigns. The 24 wins this past season were tied for the fifth-most in season in program history. Additionally, the 49 wins the past two seasons are the most since the 2003-04 and 2004-05 seasons.

### <u>BY THE NUMBERS</u>

Here is what is returning and missing for the 2019-20 Lobos.

	Returning	Lost	% Returning
Points	1,542		
Rebounds	610		
Assists	404		
Blocks			
Steals			
3-Pointers			
Free Throws			

### <u>FRESHMAN F(PH)ENOM</u>

JAYLA EVERETT burst onto the scene last season for the Lobos in her true freshman campaign. A native of St. Louis, Mo., Everett's rookie year at UNM was one for the record books as she set a new program freshman single-season scoring record with her 417 points scored. Her instant success on the court was also recognized by the Mountain West as she was named the league's Freshman of the Year. That plaudit was historic for Everett and the Lobos as she became the first player in program history to be named league Freshman of the Year.

### FAMILIAR FACES

Lobo fans will be treated to several familiar faces returning to the court that they can cheer for this coming season. The Lobos return six letterwinners from a year ago and all six played at least 26 games last year. Among those returners are: **ANTONIA ANDERSON, JAEDYN DE LA CERDA, JAYLA EVERETT, AHLISE HURST, SHAIQUEL INCGRUDER**, and **AISIA ROBERTSON**.

### <u>NOTHING NEW WHEN IT COMES TO NEWCOMERS</u>

Transfer newcomers under head coach **IIIKE BRADBURY** have been on a run of remarkable success in his time at UNM. In all three seasons thus far at UNM, Bradbury and the Lobos have possessed the Mountain West Newcomer of the Year. The trend started in 2016-17 when **RICHELLE UAN DER KEIJL** won the award following her transfer from Wright State. The following season, **LATESHA BUCK** garnered the award after transferring from UW-Green Bay. This past season, Kansas transfer **AISIA ROBERTSON** took home the honor. Looking ahead, the trend very well may extend to a fourth-straight year with transfers **INAJALA HOWELL, BRIDE KEINEDY-HOPOATE** and **JORDAN HOSEY** all set to play significant minutes in 2019-20.





#### <u> newcomers to the fold</u>

In addition to the six returning letterwinners from a year ago, the Lobos have bolstered their 2019-20 roster with the addition of eight newcomers. Five of the newcomers hail from the prep ranks and three via transfer. Of the transfers, two were in the program last year, but sat out due to NCAA transfer rules. Among the newcomers fresh to the program are: **ANDRIANA AVENT, CORINA CARTER, CELINE DUPONT, JORDAN HOSEY, AZARIA ROBINSON, AUTUMN WATTS**.

#### Lobos from near and far

The Lobo women's basketball roster has a mixture of athletes from near and far on its 2019-20 roster. The Lobos have players from seven different states and three by way of the international route. The Lobos feature players from Alaska, California, Colorado, Missouri, New Mexico, Ohio, and Texas. Additionally, the Lobos have a pair of players from "Down Under" in Australia and one hailing from The Netherlands.

#### THERE'S NO PLACE LIKE HOME

Dreamstyle Arena - The Pit is nationally recognized as one of the top basketball venues for college basketball. Need proof?! How about Sports Illustrated ranking it as one of the Top-20 sporting venues, of any sport, in the world for the 20th century!

Yes, The Pit is truly a special place, and it has created an unparalleled environment for the New Mexico women's basketball program over the years. The Lobos have led the Mountain West in attendance every year of the conference's existence since the 1999-00 season. Additionally, during that same span, the program has ranked in the Top-20 nationally in attendance in each of those years.

Wanna talk records?! The UNM women's basketball team is an impressive 421-207 at home all-time, a winning percentage of .670 heading into the 2019-20 season.

## UNM STARTING LINEUPS (GAME)

Game	G	G	G	F	F
11/5 - UC Riverside	Howell	Hurst	Anderson	McGruder	K-Hopoate
11/8 - Northern Arizona	Howell	Hurst	De La Cerda	K-Hopoate	McGruder
11/12 - Houston	Everett	Hurst	Howell	Anderson	Hosey
11/17 - New Mexico St.	Everett	Hurst	Howell	Anderson	Hosey
11/19 - UTEP	Everett	Hurst	Howell	Anderson	Hosey
11/28 - Missouri	Everett	Hurst	Howell	Anderson	McGruder
11/29 - #23 West Virginia	Everett	Hurst	Howell	Anderson	McGruder
12/4 - Boise State	Everett	Hurst	Howell	Anderson	McGruder
12/7 - Wyoming	Robertson	Hurst	Everett	Anderson	McGruder
12/10 - Northern N.M.	Robertson	Hurst	Everett	Anderson	McGruder
12/14 - Arizona State					
12/16 - New Mexico St.					
12/18 - Providence					
12/19 - LMU					
12/20 - Ball State					
1/1 - San José State					
1/8 - Fresno State					
1/11 - Air Force					
1/15 - Colorado State					
1/18 - UNLV					
1/22 - San José State					
1/25 - Nevada					
1/29 - San Diego State					
2/1 - Fresno State					
2/8 - Wyoming					
2/12 - San Diego State					
2/15 - UNLV					
2/19 - Nevada					
2/22 - Boise State					
2/24 - Air Force 2/27 - Utah State					

## UNM STARTING LINEUPS (RECORD)





## *WBCA TOP-25 (AS OF 12/10/19)*

#	School (1st-place votes)	Rec.	LW
1	Stanford (28)	8-0	1
2	Connecticut (3)	8-0	4
3	Oregon	7-1	3
4	Oregon State	8-0	5
5	Baylor	8-1	6
6	South Carolina	9-1	7
7	Louisville (1)	9-1	2
8	Florida State	9-0	10
9	North Carolina State	9-0	12
10	UCLA	8-0	11
11	Kentucky	9-0	14
12	Maryland	8-2	9
13	Texas A&M	7-1	13
14	Mississippi State	8-2	8
15	Indiana	8-1	16
16	DePaul	7-1	15
17	Gonzaga	8-1	17
18	Missouri State	8-1	18
19	Arizona	9-0	19
20	Arkansas	8-1	23
21	South Dakota	9-1	24
22	Michigan	8-1	25
23	Michigan State	6-2	21
24	Tennessee	7-1	19
25	West Virginia	6-1	RV

Others receiving votes: Florida Gulf Coast (10-1) 46; Miami (Fla.) (5-3) 23; Princeton (7-1) 14; Minnesota (7-1) 13; Arizona State (7-2) 12; Creighton (7-2) 6; Northwestern (8-1) 5; Rutgers (8-1) 3; LSU (8-2) 3; Drake (7-2) 3; South Florida (6-4) 1; Ohio State (6-3) 1; Iowa State (6-1) 1.

## AP TOP-25 (AS OF 12/9/19)

#	School (1st-place votes)	Rec.	LW
1	Stanford (27)	8-0	1
2	UConn (1)	8-0	4
3	Oregon (1)	7-1	3
4	Oregon St. (1)	8-0	5
5	South Carolina	9-1	6
6	Baylor	8-1	7
7	Louisville	9-1	2
8	Florida St.	9-0	8
9	NC State	9-0	13
10	UCLA	8-0	11
11	Texas A&M	7-1	12
12	Indiana	8-1	14
13	Maryland	8-2	9
14	Kentucky	9-0	15
15	Mississippi St.	8-2	10
16	DePaul	7-1	16
17	Gonzaga	8-1	18
18	Arizona	9-0	20
19	Michigan St.	6-2	19
20	Missouri St.	8-1	22
21	Arkansas	8-1	23
22	West Virginia	6-1	NR
23	Tennessee	7-1	17
24	Michigan	8-1	24
25	Miami	5-3	21

**Others receiving votes:** South Dakota 46, Florida Gulf Coast 39, Minnesota 19, North Carolina 10, Ohio St. 6, Rutgers 5, Colorado 3, **Arizona St. 1**, Texas 1, TCU 1



WWW.GOLOBOS.COM | @UNMLOBOWBB





#### **PRONOUNCIATION GUIDE**

0	ANDRIANA AVENT	On-Dre-On-Ah (A-Vont)
3	AHLISE Hurst	AH-lease
5	Jordan HOSEY	Hose - EE
10	Celine DUPONT	Dew - pont
12	BRIDE Kennedy-HOPOATE	Bride-EE (Ho-po-Ah-Tay)
13	SHAIQUEL McGruder	Shy-kwell
14	NAJALA Howell	Na-Juh-La
23	JAEDYN De La Cerda	JAY-den
25	AZARIA Robinson	Ah-Zar-Ree-Ah

#### **BY ELIGIBILITY**

Se	niors (4)
5	Jordan HoseyF
12	Bride Kennedy-HopoateF
14	Najala HowellG
15	Aisia Robertson G

#### Juniors (2)

23	Jaedyn De La Cerda
32	Antonia AndersonG/F

#### Sophomores (3)

3	Ahlise HurstG/F
4	Jayla EverettG
13	Shaiquel McGruderF

#### Freshmen (5)

0	Andriana AventG
1	Corina CarterPG
10	Celine DupontF/C
24	Autumn WattsF
25	Azaria RobinsonF

#### Home State

Alaska (1) 25 Azaria RobinsonF
California (2)15Aisia RobertsonG0Andriana AventG
Colorado (1) 24 Autumn WattsF
Missouri (1) 4 Jayla EverettG
New Mexico (1) 23 Jaedyn De La CerdaG
<b>Ohio (1)</b> 13 Shaiquel McGruderF
Texas (4)5Jordan Hosey6Jordan Hosey1Corina Carter14Najala Howell32Antonia Anderson6/F
INTERNATIONAL

3	Ahlise Hurst (Australia)	G/F
12	Bride Kennedy-Hopoate (Australia)	F

10 Celine Dupont (The Netherlands)......F/C

#### **NUMERICAL ROSTER**

name	POS	HT	YR	HOMETOWN / PREVIOUS SCHOOL
Andriana Avent	G	5-10	Fr.	Sacramento, Calif. /Sacramento HS
Corina Carter	PG	5-6	Fr.	San Antonio, Texas /Judson HS
Ahlise Hurst	G/F	5-9	So.	Bendigo, Australia /Bendigo Senior-Secondary
Jayla Everett	G	5-10	So.	St. Louis, Mo. /Kirkwood HS
Jordan Hosey	F	6-1	Sr.	Houston, Texas / Texas
Celine Dupont	F/C	6-4	Fr.	Almelo, The Netherlands / Parkendaal Lyceum
Bride Kennedy-Hopoate	F	6-4	R-Sr.	Brisbane, Australia /Iowa State
Shaiquel McGruder	F	6-0	So.	Trotwood, Ohio / Trotwood-Madison HS
Najala Howell	G	5-10	R-Sr.	DeSoto, Texas / UTEP
Aisia Robertson	G	5-8	R-Sr.	San Francisco, Calif. / Kansas
Jaedyn De La Cerda	G	5-6	Jr.	Roswell, N.M. / Roswell HS
Autumn Watts	F	6-1	Fr.	Centennial, Colo. / Highlands Ranch HS
Azaria Robinson	F	6-2	Fr.	Anchorage, Alaska / West HS
Antonia Anderson	G/F	6-2	Jr.	Cibolo, Texas / Byron P. Steele II HS
	Andriana Avent Corina Carter Ahlise Hurst Jayla Everett Jordan Hosey Celine Dupont Bride Kennedy-Hopoate Shaiquel McGruder Najala Howell Aisia Robertson Jaedyn De La Cerda Autumn Watts Azaria Robinson	Andriana AventGCorina CarterPGAhlise HurstG/FJayla EverettGJordan HoseyFCeline DupontF/CBride Kennedy-HopoateFShaiquel McGruderFNajala HowellGAisia RobertsonGJaedyn De La CerdaGAutumn WattsFAzaria RobinsonF	Andriana AventG5-10Corina CarterPG5-6Ahlise HurstG/F5-9Jayla EverettG5-10Jordan HoseyF6-1Celine DupontF/C6-4Bride Kennedy-HopoateF6-0Najala HowellG5-10Aisia RobertsonG5-8Jaedyn De La CerdaG5-6Autumn WattsF6-1	Andriana AventG5-10Fr.Corina CarterPG5-6Fr.Ahlise HurstG/F5-9So.Jayla EverettG5-10So.Jordan HoseyF6-1Sr.Celine DupontF/C6-4Fr.Bride Kennedy-HopoateF6-0So.Najala HowellG5-10R-Sr.Aisia RobertsonG5-8R-Sr.Jaedyn De La CerdaG5-6Jr.Autumn WattsF6-1Fr.

#### ALPHABETICAL ROSTER

#	name	PO5	HT	YR	EXP.	HOMETOWN / PREVIOUS SCHOOL
32	Anderson, Antonia	G/F	6-2	Jr.		Cibolo, Texas / Byron P. Steele II HS
0	Avent, Andriana	G	5-10	Fr.		Sacramento, Calif. / Sacramento HS
1	Carter, Corina	PG	5-6	Fr.		San Antonio, Texas / Judson HS
23	De La Cerda, Jaedyn	G	5-6	Jr.		Roswell, N.M. / Roswell HS
10	Dupont, Celine	F/C	6-4	Fr.		Almelo, The Netherlands / Parkendaal Lyceum
4	Everett, Jayla	G	5-10	So.		St. Louis, Mo. / Kirkwood HS
5	Hosey, Jordan	F	6-1	Sr.		Houston, Texas / Texas
14	Howell, Najala	G	5-10	R-Sr.		DeSoto, Texas / UTEP
3	Hurst, Ahlise	G/F	5-9	So.		Bendigo, Australia / Bendigo Senior-Secondary
12	Kennedy-Hopoate, Bride	F	6-4	R-Sr.		Brisbane, Australia / Iowa State
13	McGruder, Shaiquel	F	6-0	So.		Trotwood, Ohio / Trotwood-Madison HS
15	Robertson, Aisia	G	5-8	R-Sr.		San Francisco, Calif. / Kansas
25	Robinson, Azaria	F	6-2	Fr.		Anchorage, Alaska / West HS
24	Watts, Autumn	F	6-1	Fr.		Centennial, Colo. / Highlands Ranch HS

#### COACHING STAFF

- Head Coach Assistant Coach Assistant Coach Assistant Coach Director of Operations Video Coordinator Athletic Trainer Strength & Conditioning
- Mike Bradbury Val King Bill Ferrara Symone Denham TBD Ryan Freeman Andrea Quintana Brett Nakashima

No.	Name	Pos.	Cls.		Pts.	Reb.	Ast.	FG	i%	FT%
15	Aisia Robertson	G	RsSr.		14.3	5.1	192	.38	36	.580
4	Jayla Everett	G	So.		13.5	3.5	114	.37	78	.802
3	Ahlise Hurst	G/F	So.		7.6	2.5	32	.32	29	.593
OTH	IER LETTERWINNE	RS RE	TURNING	(3)						
No.	Name	Pos.	Cls.		Pts.	Reb.	Ast.	FG	i%	FT%
23	Jaedyn De La Cerda	G	Jr.		7.6	2.9	44	.3	71	.781
32	Antonia Anderson	F	Jr.		5.6	3.8	19	.4	61	.739
13	Shaiquel McGruder	F	So.		2.8	2.7	3	.50	59	.389
STA	RTERS LOST (2)									
No.	Name	Pos.	Cls.		Pts	Reb.	Ast.	FG	i%	FT%
44	Jaisa Nunn	С	Sr.		17.5	9.6	22	.58	34	.778
21	Nike McClure	F	Sr.		3.2	6.8	35	.44	43	.316
	IER LETTERWINNE	RS LOS	5T (5)	neu	UCOMER:	5 (7)				
OTH								_		Exp.)
	Name	Pos.	Cls.	No.	Name			Pos.		
No.		Pos. G	Cls. So.	<u>No.</u> 0	Name Andriana	Avent		G G		HS)
No.	Name									HS)
<mark>No.</mark> 35 1	Name Madi Washington	G	So.		Andriana	arter		G	Fr. ( Fr. (	HS)
<mark>No.</mark> 35 1 2	Name Madi Washington Quincy Noble	G G	So. Fr.	0 1	Andriana Corina Ca Jordan H	arter	ate	G PG	Fr. ( Fr. ( Sr. (	HS) HS)
<mark>No.</mark> 35 1 2 11	Name Madi Washington Quincy Noble Bre'Asiajah Mathews	G G G	So. Fr. Fr.	0 1 5	Andriana Corina Ca Jordan H	arter osey nnedy-Hopo	ate	G PG F	Fr. ( Fr. ( Sr. (	HS) HS) TR) (TR)
<b>DTK</b> No. 35 1 2 11 24	Name Madi Washington Quincy Noble Bre'Asiajah Mathews Emily Lines	G G G	So. Fr. Fr. Sr.	0 1 5 12	Andriana Corina Ca Jordan H Bride Ker	arter osey nnedy-Hopo owell	ate	G PG F F	Fr. ( Fr. ( Sr. ( RsSr. RsSr.	HS) HS) (TR) (TR)







## MIKE BRADBURY / @COACHBRADBURY Record at UNM: 71-36 (4th Season) Career Record: 249-153 (13th Season)

### **NOTEWORTHY** :

- Named the sixth head coach in program history on March 31, 2016
- Led UNM to 25 wins in 2017-18; tied for second-most wins in program history
- Spent six years at Wright State (2010-16) and went 128-73 for the Raiders
  - Most single-season wins in Wright State history (26)
  - Five 20-win seasons at Wright State with five postseason appearances

Mike Bradbury enters his fourth season as head coach for The University of New Mexico women's basketball team. In his previous three seasons at the helm, Bradbury has guided the Lobos to a 64-33 overall record. In each of the last two seasons, the Lobos have eclipsed the 20-win mark and totaled 49 victories over that time. The consecutive 20-plus win seasons under Bradbury are the first for the program since the 2007-08 – 2008-09 seasons.

In his third year at the helm, Bradbury continued to put his mark on the program while also continuing to bring Lobo women's basketball back to national prominence. Overall, Bradbury's 2018-19 team went 24-7 and earned a bid to the WNIT for a second-straight season. It marked the first time since the 2008-09 – 2009-10 seasons that the program made consecutive trips to the postseason.

After dropping a one-possession game to Auburn in the preseason WNIT, the 2018-19 Lobos ripped off 11-straight wins to tie the program record and were on the cusp of cracking the national top-25 rankings as well by receiving votes from the WBCA during that stretch.

Bradbury would also receive an individual plaudit from the WBCA last season as he was named as one of 13 finalists for the 2019 United States Marine Corps/WBCA National Coach of the Year Award. Impressively, Bradbury was the only coach from a non-Power 5 conference to be a finalist.

In his time at UNM, Bradbury has coached eight All-Mountain West performers with Cherise Beynon, Jayla Everett, Jaisa Nunn, Aisia Robertson and Richelle van der Keijl making the All-Mountain West Team. Tesha Buck, Mykiel Burleson and Nike McClure have also earned MW recognition with Buck being the 2017-18 Newcomer of the Year, Burleson being named to the All-Freshman team in 2016-17 and



McClure landing on the All-Defensive team in 2018-19.

In terms of major individual awards, Bradbury has coached the league's Newcomer of the Year each season in charge of the Lobos with van der Keijl earning the award in 2016-17, Buck in 2017-18 and Robertson in 2018-19. Additionally, Bradbury has coached the MW Player of the Year in Nunn (2018-19) and the Freshman of the Year in Everett (2018-19).

In year two under Bradbury the Lobos had a breakout season, especially offensively as they ended the 2017-18 season averaging 80.4 points per game while also posting an impressive +9.7 scoring margin. Both marks led the Mountain West and the point-per-game total was 16th-best in NCAA DI last season.

A significant reason for the jump in offensive production was the fact that the Lobos were one of the most potent three-point shooting threats in the country. For the season, the Lobos attempted the eighth-most overall trifectas in DI hoisting 932 long distance shots. Successful 34% of the time, the Lobos made the 11th most 3's burying 319.

> Prior to coming to Albuquerque, Bradbury built a successful nine year run as a Division-I head coach with stops at Morehead State (Morehead, Ky.) and Wright State (Dayton, Ohio). Most recently with the Raiders, Bradbury led his squad to five 20-win seasons, including each of his final three seasons. During that time, Wright State has amassed a 75-28 record, the best amongst the 13 Division I programs in the state of Ohio.

> Overall at Wright State, Bradbury had five winning seasons, all of which were 20-plus win seasons, in six years - a feat made all the more remarkable as Wright State had just one winning season in the previous 22 before his arrival. In the previous 37 seasons of women's basketball at Wright State, the Raider program had tallied 20 wins just





once before Bradbury led the team to 20 wins in five of his six seasons.

His most prominent three-year run at Wright State started in 2013-14, when the Raiders won a school-record 26 games on the way to a 26-9 season and the program's first-ever appearance in the NCAA Tournament. That season saw the Raiders finish second in the Horizon League and win its first Horizon League Tournament. It also featured the program's first road win at perennial league power Wisconsin-Green Bay. Kim Demmings was named the Horizon League Player of the Year and Tournament MVP, and it marked the first time in school history the program had a pair of first team All-Conference selections.

He followed up that by earning Horizon League Coach of the Year in 2014-15 after a 25-9 season that saw his squad lose its Horizon League Preseason Player of the Year less than two minutes into the season opener. The Raiders just missed a second straight NCAA Tournament appearance, falling in overtime in the conference championship game. The team did make its first appearance in the Women's NIT as the league's automatic qualifier, and in 2015-16, the team made it back-to-back WNIT appearances after a 24-11 season, earning the program's first at-large bid. Those three seasons are the three winningest seasons in the history of Wright State women's basketball.

In his first two seasons at Wright State, he led the team to a 20-13 campaign and a 21-13 mark and berths in the Women's Basketball Invitational, the first NCAA Division I postseason berths for the program. Overall, Bradbury has coached three Horizon League Players of the Year (all in his last three seasons), six first-team All-Horizon League players, three second-team members and four All-Freshman team members.

Prior to his time at Wright State, Bradbury was the head coach at Morehead State where he led the Division I program to a 50-44 mark in three seasons, including a watershed 22-11 season, which was the second-most wins in Morehead State history and the most wins by the Eagles in the previous 38 years.

At Morehead State he coached one Ohio Valley Conference Player of the Year, along with one first-team All-OVC pick (two seasons) and three second-team All-OVC picks.

Bradbury also spent time as an assistant coach at Xavier (2002-06), Cincinnati (1996-02), VCU (1995-96), East Tennessee State (1994-95) and Chattanooga (1991-94). In his 28 seasons as an assistant and as a head coach, Bradbury has had 26 winning seasons.

# THE BRADBURY FILE

### EDUCATION

UT-Chattanooga - B.S. Recreation (1993)

#### **COACHING EXPERIENCE**

1991-93	Student Assistant	Chattanooga
1993-94	Assistant Coach	Chattanooga
1994-95	Assistant Coach	East Tennesse
1995-96	Assistant Coach	VCU
1996-02	Assistant Coach	Cincinnati
2002-07	Assistant Coach	Xavier
2007-10	Head Coach	Morehead State
2010-16	Head Coach	Wright State
2016-pres.	Head Coach	New Mexico
1995-96 1996-02 2002-07 2007-10 2010-16	Assistant Coach Assistant Coach Assistant Coach Head Coach Head Coach	VCU Cincinnati Xavier Morehead State Wright State

### HFON CNOCHING RECORN

Morehead State	50-44 (.532)
Wright State	128-73 (.637)
New Mexico	71-36 (.664)
	249-153 (.619)
	Wright State

### CAREER HEAD COACHING YEAR-BY-YEAR

	2007-08	11-19 (9-11)	Morehead State
	2008-09	17-14 (11-7)	Morehead State
	2009-10	22-11 (14-4)	Morehead State
	2010-11	20-13 (11-7)	Wright State
Ð	2011-12	21-13 (12-6)	Wright State
Ð	2012-13	12-18 (6-10)	Wright State
È	2013-14	26-9 (12-4)	Wright State
J	2014-15	25-9 (12-4)	Wright State
i	2015-16	24-11 (12-6)	Wright State
r	2016-17	15-15 (10-8)	New Mexico
È	2017-18	25-11 (10-8)	New Mexico
È	2018-19	24-7 (14-4)	New Mexico
)	2019-20	7-3 (0-2)	New Mexico
	Total	249-153 (151-81)	







**Andriana Avent** G | 5-10 | Fr. McKinney, Texas



**Corina Carter** PG| 5-6 | Fr. San Antonio, Texas



**Ahlise Hurst** G/F | 5-9 | So. Bendigo, Australia



Jayla Everett G | 5-10 | So. Saint Louis, Mo.



Jordan Hosey F | 6-1 | Sr. Houston, Texas



**Celine Dupont** F/C | 6-4 | Fr. Almelo, The Netherlands



**Bride Kennedy-Hopoate** F | 6-4 | RsSr. Brisbane, Australia



**Shaiquel McGruder** F | 6-0 | So. Trotwood, Ohio



Najala Howell G | 5-10 | RsSr. DeSoto, Texas



**Aisia Robertson** G | 5-8 | Sr. San Francisco, Calif.



Jaedyn De La Cerda G | 5-6 | Jr. Roswell, N.M.



Autumn Watts F | 6-1 | Fr. Centennial, Colo.



**Azaria Robinson** F | 6-2 | Fr. Anchorage, Alaska



Antonia Anderson G/F | 6-2 | Jr. Cibolo, Texas



Mike Bradbury Head Coach Fourth Season



Valerie King Assistant Coach Fourth Season



**Bill Ferrara** Assistant Coach Third Season



Symone Denham Assistant Coach Second Season



**Ryan Freeman** Video Coordinator First Season

WWW.GOLOBOS.COM / @UNMLOBOWBB



APG

*0.0* 

SPG

0.5

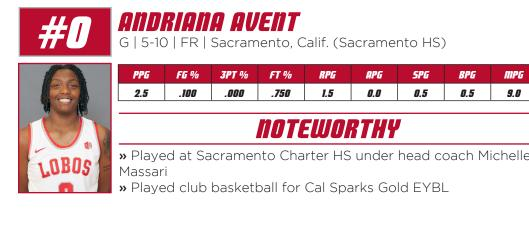
BPG

*0.5* 

*mpg* 

**9.0** 





Ave	nt's To	p Performances
Points	Season	5 vs. Northern NM (12/10/19)
	Career	Same
FGM	Season	1 vs. Northern NM (12/10/19)
	Career	Same
FGA	Season	9 vs. Northern NM (12/10/19)
	Career	Same
3PT FGM	<u>Season</u>	
	Career	
3PT FGA		7 vs. Northern NM (12/10/19)
	Career	Same
FTM		3 vs. Northern NM (12/10/19)
	Career	Same
FTA	Season	4 vs. Northern NM (12/10/19)
	Career	Same
Rebounds	Season	3 vs. Northern NM (12/10/19)
	Career	Same
Assists	Season	
	Career	
Blocks	Season	1 vs. Northern NM (12/10/19)
	Career	Same
Steals	Season	1 vs. Northern NM (12/10/19)
	Career	Same
Turnovers		1 vs. Northern NM (12/10/19)
	Career	Same
Min. Played	Season	17 vs. Northern NM (12/10/19
	Career	Same

## GAME-BY-GAME STATISTICS

			Total		3-Point	ters	Free th	rows		Rebou	nds								
Opponent	Date gs	min	fg-fga	pct	3fg-fga	pct	ft-fta	pct	off	def	tot	avg	pf	а	t/o	blk	stl	pts	avg
at UTEP	11/19/19	1	0-1	.000	0-1	.000	0-0	.000	0	0	0	0.0	0	0	0	0	0	0	0.0
NORTHERN N.M.	12/10/19	17	1-9	.111	0-7	.000	3-4	.750	1	2	3	1.5	1	0	1	1	1	5	2.5
Totals	0	18	1-10	.100	0-8	.000	3-4	.750	1	2	3	1.5	1	0	1	1	1	5	2.5

## AVENT'S CAREER STATS AT UNM

			Total		3-Point		F-Throw	s		Rebo	unds								Scori	ng
Season	gp-gs	min/avg	fg-fga	pct	fg-fga	pct	ft-fta	pct	off	def	tot	avg	pf	fo	ast	to	blk	stl	pts	avg
2019-20	2-0	18/9.0	1-10	.100	0-8	.000	3-4	.750	1	2	3	1.5	1	0	0	1	1	1	5	2.5
TOTAL	2-0	18/9.0	1-10	.100	0-8	.000	3-4	.750	1	2	3	1.5	1	0	0	1	1	1	5	2.5





Turnovers

Min. Played

Career

<u>Season</u> Career 3 - done twice

24 vs. NM State (11/17/19 Same

Same



<b>COR</b>	ino i	ART	FR						Car	ter's To	op Performances
									Points	Season	10 vs. NM State (11/17/19)
F   5-6	FR   S	San Ante	onio, Te	exas (Ju	udson H	IS)				Career	Same
									FGM	Season	5 vs. NM State (11/17/19)
DDC	CC 0/	707 0/	CT 0/	DDC	ODC	CDC	DDC	mpc		Career	Same
PPG	FG %	<b>3PT</b> %	FT %	RPG	APG	SPG	BPG	<i>MPG</i>	FGA	Season	10. vs. NM State (11/17/19)
3.1	.308	.143	.500	1.8	2.4	0.7		12.1		Career	Same
		1					I		3PT FGM	Season	1 - done twice
									-	Career	Same
			ППТЬ		RTHY				3PT FGA	Season	4 vs. Northern NM (12/10/19)
									-	Career	Same
» Plave	ed at Ju	idson H	S for he	ad coa	ach Triv	ia Corr	ales		FTM	Season	2 - done twice
5								1		Career	Same
		it and ra			•	0	ana #64	4	FTA	Season	2 - done five times
overall	prospe	ect in th	e 2019	class b	y ESPN	W				Career	Same
» Texa	s Girls (	Coache	s Assoc	iation /	All-Star	and Te	xas		Rebounds	Season	5 vs. NM State (11/17/19)
	0 01110	00000000				0				Career	Same
		f Basket			0		·		Assists	Season	8 at UTEP (11/19/19)
» Help	ed lead	HS tea	m to Te	exas 6A	\State (	Champ	ionship	as a		Career	Same
senior <sup>.</sup>	was na	med M	VP of a	ame					Blocks	Season	
		ensive M	0			district		nior		Career	
								enior	Steals	Season	2 - done twice
» Also	played	club ba	asketba	ll for SA	A Finest	t and A	D Elite			Career	Same

## GAME-BY-GAME STATISTICS

			Tota	l	3-Point	ers	Free th	rows		Rebou	nds								
Opponent	Date	gs min	fg-fga	pct	3fg-fga	pct	ft-fta	pct	off	def	tot	avg	pf	а	t/o	blk	stl	pts	avg
UC RIVERSIDE	11/05/19	7	0-1	.000	0-0	.000	0-0	.000	0	1	1	1.0	1	0	0	0	0	0	0.0
NORTHERN ARIZ.	11/08/19	12	1-6	.167	0-3	.000	0-2	.000	2	1	3	2.0	3	2	1	0	2	2	1.0
HOUSTON	11/12/19	16	1-6	.167	0-1	.000	0-0	.000	0	2	2	2.0	0	2	3	0	1	2	1.3
at New Mexico St.	11/17/19	24	5-10	.500	0-2	.000	0-2	.000	1	4	5	2.8	2	1	2	0	2	10	3.5
at UTEP	11/19/19	19	2-6	.333	1-3	.333	0-0	.000	0	2	2	2.6	3	8	3	0	0	5	3.8
vs Missouri	11/28/19	3	0-0	.000	0-0	.000	0-0	.000	0	1	1	2.3	1	0	0	0	0	0	3.2
vs West Virginia	11/29/19	3	0-0	.000	0-0	.000	1-2	.500	0	0	0	2.0	0	0	1	0	0	1	2.9
at Boise St.	12/04/19	8	0-2	.000	0-0	.000	0-0	.000	0	2	2	2.0	1	4	0	0	1	0	2.5
WYOMING	12/07/19	10	1-2	.500	0-1	.000	2-2	1.000	0	1	1	1.9	0	1	2	0	0	4	2.7
NORTHERN N.M.	12/10/19	19	2-6	.333	1-4	.250	2-2	1.000	1	0	1	1.8	4	6	1	0	1	7	3.1
Totals		0 121	12-39	.308	2-14	.143	5-10	.500	4	14	18	1.8	15	24	13	0	7	31	3.1

## CARTER'S CAREER STATS AT UNM

			Total		3-Point		F-Throw	s		Rebo	unds								Scorii	ng
Season	gp-gs	min/avg	fg-fga	pct	fg-fga	pct	ft-fta	pct	off	def	tot	avg	pf	fo	ast	to	blk	stl	pts	avg
2019-20 TOTAL	10-0 10-0	121/12.1 121/12.1	12-39 12-39	.308 .308	2-14 2-14	.143 .143	5-10 5-10	.500 .500		14 14			15 15							







## AHLISE HURST

**Bendigo Braves** 

G | 5-9 | SO | Bendigo, Australia (Bendigo Senior-Secondary)

PPG	FG %	<b>3PT</b> %	FT %	RPG	APG	SPG	BPG	mpg
13.5	.419	.461	.857	2.4	1.8	2.1	0.3	35.1
			note	WO	RTHY	,		
-		games .6 ppg t						n the
		he tean: n scorir						a with
see in 39 poir		11 30011	ig icco		i i ugo			
» Interi	nationa	l plavin		ioncov	vith Vic	Count	nuand	the

» Played as a development player for the Bendigo Spirit of the

Australian Women's National Basketball League (WNBL)

 
 Season
 15 vs. Northern Ariz. (11/8/19)

 Career
 24 vs. Oklahoma (11/28/18)
 3PT FGM Season 7 vs. NM State (11/17/19) Career 9 vs. Oklahoma (11/28/18) **3PT FGA** Season 11 - done twice Career 17 vs. Oklahoma (11/28/18) FTM Season 4 vs. Wyoming (12/7/19) Career Same FTA Season 4 vs. Wyoming (12/7/19) Career 4 - done three times Season 5 at UTEP (11/19/19) Career 7 - done twice Rebounds 3 - done twice 4 - done three times Assists Season Caree Blocks Season 1 - done three times Career 1 - done nine times Steals Season 5 vs. Houston (11/12/19 Career Same Turnovers Season 2 - done six times Career 5 at UNLV (1/9/19) Min. Played Season 41 at Boise State (12/4/19) Career 43 at Houston (11/24/18)

**Hurst's Top Performances** 

Career

Season 22 vs. NM State (11/17/19)

<u>Season</u> 7 - done twice Career 14 vs. Oklahoma (11/28/18)

39 vs. Oklahoma (11/28/18)

Points

### GAME-BY-GAME STATISTICS

				Tota		3-Point	ters	Free th	rows		Rebou	nds								
Opponent	Date	gs	min	fg-fga	pct	3fg-fga	pct	ft-fta	pct	off	def	tot	avg	pf	а	t/o	blk	stl	pts	avg
UC RIVERSIDE	11/05/19	*	32	7-9	.778	6-7	.857	1-2	.500	0	2	2	2.0	4	2	2	0	1	21	21.0
NORTHERN ARIZ.	11/08/19	*	37	3-15	.200	2-11	.182	0-0	.000	1	0	1	1.5	2	1	1	0	2	8	14.5
HOUSTON	11/12/19	*	34	6-11	.545	6-7	.857	2-2	1.000	0	2	2	1.7	2	2	2	1	5	20	16.3
at New Mexico St.	11/17/19	*	34	7-11	.636	7-11	.636	1-2	.500	0	2	2	1.8	3	3	2	0	2	22	17.8
at UTEP	11/19/19	*	38	5-11	.455	4-8	.500	2-2	1.000	0	5	5	2.4	3	1	2	0	2	16	17.4
vs Missouri	11/28/19	*	37	6-12	.500	3-7	.429	0-0	.000	0	1	1	2.2	3	1	0	0	1	15	17.0
vs West Virginia	11/29/19	*	38	3-10	.300	1-7	.143	0-0	.000	0	2	2	2.1	0	2	2	0	1	7	15.6
at Boise St.	12/04/19	*	41	2-10	.200	2-9	.222	0-0	.000	0	3	3	2.3	0	3	1	1	3	6	14.4
WYOMING	12/07/19	*	37	2-5	.400	1-2	.500	4-4	1.000	0	3	3	2.3	1	2	0	1	2	9	13.8
NORTHERN N.M.	12/10/19	*	23	3-11	.273	3-7	.429	2-2	1.000	0	3	3	2.4	0	1	1	0	2	11	13.5
Totals		10	351	44-105	.419	35-76	.461	12-14	.857	1	23	24	2.4	18	18	13	3	21	135	13.5

## HURST'S CAREER STATS AT UNM

			Total		3-Point		F-Throw	s		Rebo	unds								Scorii	ng
Season	gp-gs	min/avg	fg-fga	pct	fg-fga	pct	ft-fta	pct	off	def	tot	avg	pf	fo	ast	to	blk	stl	pts	avg
2018-19	31-28	915/29.5	85-258	.329	49-183	.268	16-27	.593	13	64	77	2.5	47	0	32	46	6	34	235	7.6
2019-20	10-10	351/35.1	44-105	.419	35-76	.461	12-14	.857	1	23	24	2.4	18	0	18	13	3	21	135	13.5
TOTAL		1266/30.9	129-363	.355	84-259	.324	28-41	.683	14	87	101	2.5	65	0	50	59	9	55	370	9.0







INU		VERE	TT						Evei	rett's T	op Performances
		St. Lou		Kirkwo	od HS)	)			Points	<u>Season</u> Career	29 vs. Northern Ariz. (11/8/19) Same
		1			-	1			FGM	<u>Season</u> Career	<u>10 vs. Northern Ariz. (11/8/19)</u> Same
PPG	FG %	<b>3PT</b> %	FT %	RPG	APG	SPG	BPG	<i>MPG</i>	FGA	<u>Season</u> Career	24 vs. Northern Ariz. (11/8/19) Same
11.2	.305	.241	.700	2.3	3.7	1.6	0.9	26.6	3PT FGM	<u>Season</u> Career	4 vs. Wyoming (12/7/19) 7 - done twice
			note	WO	RTHY				3PT FGA	Season Career	11 vs. Wyoming (12/7/19) 13 vs. UNLV (1/23/19)
		reshma							FTM	<u>Season</u> Career	<u>8 vs. Northern Ariz. (11/8/19)</u> Same
		Honorabl arted in		,					FTA	<u>Season</u> Career	<u>9 vs. Northern Ariz. (11/8/19)</u> Same
	-	scorer o	on the te	am and	11th in t	he MW	with an	average	Rebounds	<u>Season</u> Career	<u>6 vs. Missouri (11/28/19)</u> 8 at Houston (11/24/18)
of 13.5 p » Total		oints ov	erall to s	set a nev	w UNM F	- reshma	an Scorii	ng	Assists	<u>Season</u> Career	9 vs. Houston (11/12/19) Same
record	ha taam	and ran	ked nint	h in tha	MW/ in t	-hroo-nc	nintars n	nada	Blocks	<u>Season</u> Career	2 - done three times 3 - done twice
with 58								ndde	Steals	<u>Season</u> Career	<u>6 vs. Northern Ariz. (11/8/19)</u> Same
		wood H ranked a						r in the	Turnovers	<u>Season</u> Career	6 vs. West Virginia (11/29/19) 7 - done twice
2018 cla	ass by F			-							

## GAME-BY-GAME STATISTICS

				Tota		3-Point	ers	Free th	rows		Rebou	nds								
Opponent	Date	gs	min	fg-fga	pct	3fg-fga	pct	ft-fta	pct	off	def	tot	avg	pf	а	t/o	blk	stl	pts	avg
UC RIVERSIDE	11/05/19		26	5-20	.250	3-8	.375	1-3	.333	1	0	1	1.0	2	3	2	0	0	14	14.0
NORTHERN ARIZ.	11/08/19		31	10-24	.417	1-8	.125	8-9	.889	1	1	2	1.5	1	3	4	2	6	29	21.5
HOUSTON	11/12/19	*	30	1-11	.091	1-4	.250	3-4	.750	0	0	0	1.0	2	9	3	1	3	6	16.3
at New Mexico St.	11/17/19	*	21	1-5	.200	0-2	.000	3-4	.750	1	2	3	1.5	4	1	3	0	1	5	13.5
at UTEP	11/19/19	*	22	1-6	.167	0-2	.000	0-0	.000	0	0	0	1.2	2	4	5	1	2	2	11.2
vs Missouri	11/28/19	*	34	6-19	.316	2-10	.200	3-4	.750	3	3	6	2.0	1	5	1	1	0	17	12.2
vs West Virginia	11/29/19	*	33	2-10	.200	0-3	.000	3-6	.500	1	1	2	2.0	1	2	6	0	1	7	11.4
at Boise St.	12/04/19	*	22	7-16	.438	2-4	.500	0-0	.000	0	1	1	1.9	2	1	2	0	0	16	12.0
WYOMING	12/07/19	*	28	5-14	.357	4-11	.364	0-0	.000	1	2	3	2.0	0	6	1	2	1	14	12.2
NORTHERN N.M.	12/10/19	*	19	1-3	.333	0-2	.000	0-0	.000	2	3	5	2.3	2	3	2	2	2	2	11.2
Totals		8	266	39-128	.305	13-54	.241	21-30	.700	10	13	23	2.3	17	37	29	9	16	112	11.2

## EVERETT'S CAREER STATS AT UNM

			Total		3-Point		F-Throw	s		Rebo	unds								Scoring	
Season	gp-gs	min/avg	fg-fga	pct	fg-fga	pct	ft-fta	pct	off	def	tot	avg	pf	fo	ast	to	blk	stl	pts av	vg
2018-19	31-31	953/30.7	131-347	.378	58-173	.335	97-121	.802	28	82	110	3.5	55	0	114	95	31	37	417 13	3.5
2019-20	10-8	266/26.6	39-128	.305	13-54	.241	21-30	.700	10	13	23	2.3	17	0	37	29	9	16	112 11	.2
TOTAL	41-39	1219/29.7	170-475	.358	71-227	.313	118-151	.781	38	95	133	3.2	72	0	151	124	40	53	529 12	2.9







**ABOS** 

com.

	INRI	non	HOSE	<b>.</b> .						Hos	ey's To	op Performances
					<u> </u>	<i>с</i> т	- )			Points	Season	19 at UTEP (11/19/19)
	F   6-I	SRIH	ouston,	Texas	(Univ. c	or rexa	S)				Career	Same
										FGM	<u>Season</u> Career	<u>6 - done twice</u> Same
	PPG	FG %	<b>3PT</b> %	FT %	RPG	APG	SPG	BPG	<i>MPG</i>	FGA	Season	14 at UTEP (11/19/19)
	11.4	.530	.000	.778	7.5	0.4	0.8	1.0	22.5	FGA	Career	Same
	11.4	.000	.000	.770	7.0	0.7	0.0	1.0	22.0	3PT FGM	Season	
							-			•	Career	
				ППТІ		8TH4				3PT FGA	<u>Season</u>	1 - done three times
											Career	Same
	» Trans	ferring	to UNN	1 from	the Uni	versity	of Texa	as; will l	be	FTM	<u>Season</u> Career	7 at UTEP (11/19/19) Same
	eliaible	to play	y this se	eason								
100 C	-		e seasor		vas an	18	FTA	<u>Season</u> Career	<u>8 at UTEP (11/19/19)</u> Same			
										Rebounds	Season	13 at UTEP (11/19/19)
			ayed in '		0			•		Rebounds	Career	Same
	· -		rebour		game a	and was	s a 46%	shoote	er	Assists	Season	1 - done three times
	overall	from th	he floor								Career	Same
	» Highl	y-toute	ed recru	it out c	of Manv	el High	Schoo	l; playe	d in the	Blocks	Season	2 vs. Northern Ariz. (11/8/19)
	0		ll Ameri			0					Career	Same
	a senio			cu oun					5510 05	Steals	<u>Season</u> Career	<u>1 - done six times</u> Same
							I <i>щ</i> 1С			Turnovers	Concor	3 vs. Northern Ariz. (11/8/19)
			he #5 w							rumovers	<u>Season</u> Career	Same
	prospe	ct in th	ie recru	iting cla	ass of 2	015 acc	cording	to ESP	PNW.	Min. Played	Season	28 vs. Houston (11/12/19)
	com.										Career	Same

## GAME-BY-GAME STATISTICS

				Tota		3-Point	ers	Free th	rows		Reboui	nds								
Opponent	Date	gs	min	fg-fga	pct	3fg-fga	pct	ft-fta	pct	off	def	tot	avg	pf	а	t/o	blk	stl	pts	avg
UC RIVERSIDE	11/05/19		19	5-6	.833	0-1	.000	2-2	1.000	2	3	5	5.0	2	0	1	0	1	12	12.0
NORTHERN ARIZ.	11/08/19		24	2-5	.400	0-0	.000	4-6	.667	3	5	8	6.5	5	1	3	2	0	8	10.0
HOUSTON	11/12/19	*	28	4-9	.444	0-0	.000	0-0	.000	2	3	5	6.0	3	0	0	1	1	8	9.3
at New Mexico St.	11/17/19	*	24	4-5	.800	0-1	.000	1-2	.500	4	3	7	6.3	1	1	1	0	0	9	9.3
at UTEP	11/19/19	*	22	6-14	.429	0-1	.000	7-8	.875	9	4	13	7.6	2	0	0	0	1	19	11.2
at Boise St.	12/04/19		23	5-10	.500	0-0	.000	2-4	.500	6	2	8	7.7	1	0	0	1	1	12	11.3
WYOMING	12/07/19		26	3-8	.375	0-0	.000	0-0	.000	5	4	9	7.9	1	1	2	3	1	6	10.6
NORTHERN N.M.	12/10/19		14	6-9	.667	0-0	.000	5-5	1.000	3	2	5	7.5	2	0	0	1	1	17	11.4
Totals		3	180	35-66	.530	0-3	.000	21-27	.778	34	26	60	7.5	17	3	7	8	6	91	11.4

## HOSEY'S CAREER STATS AT UNM

			Total		3-Point		F-Throw	s		Rebo	unds								Scoring
Season	gp-gs	min/avg	fg-fga	pct	fg-fga	pct	ft-fta	pct	off	def	tot	avg	pf	fo	ast	to	blk	stl	pts avg
2019-20 TOTAL	8-3 8-3	180/22.5 180/22.5	35-66 35-66	.530 .530	0-3 0-3	.000 .000	21-27 21-27	.778 .778		26 26	60 60	7.5 7.5			3 3			6 6	91 11.4 91 11.4







2019.

#### **Dupont's Top Performances** Celine Dupont Points Season Career F | 6-4 | FR | Almelo, The Netherlands (Parkendaal Lyceum) FGM <u>Season</u> Career **3PT** % PPG FG % FT % RPG **APG** SPG BPG *mpg* FGA <u>Seasor</u> Career .... .... .... .... .... .... .... .... .... **3PT FGM** Season Career noteworthy 3PT FGA Season Career » Extensive club and international playing experience FTM Season Caree » Played in Dutch National Women's U20 Basketball League FTA Season Career where she averaged 14.6 points per game and 10.0 rebounds per game in 2019 Rebounds <u>Seasor</u> Career » Played in two FIBA European women's championships (U16 & Assists Seasor Career U18) » Helped team win the U20 national cup in 2017 as a member Blocks Season of the Royal Eagles Steals Season Career » Helped team win the national women's super-cup with her club team Binnenland in 2018 Turnover Seasor Caree » Helped Binnenland reach the national women's final four in Min. Plaved Seasor Career

## GAME-BY-GAME STATISTICS

## DUPONT'S CAREER STATS AT UNM

WWW.GOLOBOS.COM / @UNMLOBOWBB





Same

Same

Same

Same

Same

Season 4 vs. NM State (11/17/19

Season 26 vs. UC Riverside (11/5/19 Career Same

Career

Career

Turnover

Min. Played

2 - done twic



#### **K-H's Top Performances** BRIDE KENNEDY-HOPOATE Points Season 17 at UTEP (11/19/19) F | 6-4 | RsSR | Brisbane, Australia (Iowa State) Career FGM Season 4 at UTEP (11/19/19) Career BPG PPG FG % **3PT** % FT % RPG **APG** SPG mpg FGA Season 6 at UTEP (11/19/19) 4.4 .407 .385 1.000 3.1 0.6 0.4 0.3 16.6 **3PT FGM** Season 3 at UTEP (11/19/19) Career noteworthy **3PT FGA** Season 5 at UTEP (11/19/19) » Transfer from Iowa State - eligible to play in 2019-20 after FTM Season 6 at UTEP (11/19/19) Career sitting out the 2018-19 season due to NCAA transfer rules FTA Geason 6 at UTEP (11/19/19) » Played at two JUCOs prior to Iowa State and was ranked as Career the #1 JUCO prospect by All-Star Girls Report Rebounds Season 6 vs. Houston (11/12/19 Career Same » Named a NJCAA All-America Third Team player in 2016-17 Season Assists » Appeared in 21 games at Iowa State and started 10 » Averaged 6.7 ppg and 4.2 rpg at Iowa State - scored in Blocks Season 1 - done twice double figures in five games Steals Season 1 - done three time:

## GAME-BY-GAME STATISTICS

			Tota		3-Point	ters	Free th	rows		Rebou	nds								
Opponent	Date gs	min	fg-fga	pct	3fg-fga	pct	ft-fta	pct	off	def	tot	avg	pf	а	t/o	blk	stl	pts	avg
UC RIVERSIDE	11/05/19 *	26	2-4	.500	1-2	.500	0-0	.000	1	4	5	5.0	2	2	2	0	1	5	5.0
NORTHERN ARIZ.	11/08/19 *	7	0-1	.000	0-0	.000	0-0	.000	0	1	1	3.0	4	0	1	0	0	0	2.5
HOUSTON	11/12/19	16	2-5	.400	0-1	.000	0-0	.000	3	3	6	4.0	3	1	2	1	0	4	3.0
at New Mexico St.	11/17/19	7	0-1	.000	0-0	.000	0-0	.000	3	0	3	3.8	0	0	4	0	0	0	2.3
at UTEP	11/19/19	25	4-6	.667	3-5	.600	6-6	1.000	0	2	2	3.4	3	2	0	0	1	17	5.2
vs Missouri	11/28/19	18	1-5	.200	1-4	.250	0-0	.000	0	2	2	3.2	5	0	2	1	0	3	4.8
vs West Virginia	11/29/19	18	1-3	.333	0-1	.000	0-0	.000	0	3	3	3.1	4	0	2	0	1	2	4.4
at Boise St.	12/04/19	16	1-2	.500	0-0	.000	2-2	1.000	1	2	3	3.1	2	0	1	0	0	4	4.4
Totals	2	133	11-27	.407	5-13	.385	8-8	1.000	8	17	25	3.1	23	5	14	2	3	35	4.4

## Kennedy-Hopoate's career stats at unm

			Total		3-Point		F-Throv	VS		Rebo	unds								Scorii	ng
Season	gp-gs	min/avg	fg-fga	pct	fg-fga	pct	ft-fta	pct	off	def	tot	avg	pf	fo	ast	to	blk	stl	pts	avg
2019-20 TOTAL	8-2 8-2	133/16.6 133/16.6	11-27 11-27	.407 .407	5-13 5-13	.385 .385	8-8 8-8		-	17 17	25 25	3.1 3.1			5 5			-	35 35	4.4 4.4







# **SHAIQUEL McGRUDER** F | 6-0 | SO | Trotwood, Ohio (Trotwood-Madison HS)

by ESPNW

PPG	FG %	<b>3PT</b> %	FT %	RPG	APG	SPG	BPG	mpg
8.9	.609	.000	.500	6.6	0.2	2.2	0.8	20.3
			note		RTHY	,		
true fre » Shot	eshman 57% ov	n 26 gar campa verall fro	ign					
	per gar ed in 71	ne total re	bounds	s and a	verage	d 2.7 re	bounds	s per
		<sup>.</sup> HS car ying at				dison H	S after	

» 3-star recruit and ranked as the #19 forward in the 2018 class

McGru	ider's	Top Performances
Points	Season	18 vs. Northern NM (12/10/19)
	Career	Same
FGM	Season	9 vs. Northern NM (12/10/19)
	Career	Same
FGA		11 vs. Northern NM (12/10/19)
	Career	Same
3PT FGM	Season	
	Career	
3PT FGA		1 - done three times
	Career	Same
FTM	Season	2 vs. West Virginia (11/29/19)
	Career	Same
FTA		4 vs. West Virginia (11/29/19)
	Career	Same
Rebounds		10 vs. Missouri (11/28/19)
	Career	13 vs. Texas State (11/9/18)
Assists		1 - done twice
	Career	1 - done five times
Blocks	Season	
	Career	3 - done twice
Steals	<u>Season</u>	8 vs. West Virginia (11/29/19)
	Career	Same
Turnovers		2 - done twice
	Career	2 - done three times
Min. Played	Season	33 vs. Missouri (11/28/19)
	Career	Same

McGrudor's Top Dorforn

## GAME-BY-GAME STATISTICS

				Tota	l	3-Point	ers	Free th	rows		Rebou	nds								
Opponent	Date	gs	min	fg-fga	pct	3fg-fga	pct	ft-fta	pct	off	def	tot	avg	pf	а	t/o	blk	stl	pts	avg
UC RIVERSIDE	11/05/19	*	17	1-5	.200	0-0	.000	0-0	.000	6	2	8	8.0	4	0	2	0	2	2	2.0
NORTHERN ARIZ.	11/08/19	*	21	4-6	.667	0-0	.000	1-2	.500	2	3	5	6.5	3	0	1	0	1	9	5.5
HOUSTON	11/12/19		4	1-3	.333	0-0	.000	0-0	.000	2	1	3	5.3	0	0	0	1	0	2	4.3
at New Mexico St.	11/17/19		16	2-3	.667	0-1	.000	0-0	.000	0	8	8	6.0	2	0	0	3	0	4	4.3
at UTEP	11/19/19		16	6-7	.857	0-0	.000	1-1	1.000	5	3	8	6.4	0	0	1	1	2	13	6.0
vs Missouri	11/28/19	*	33	2-5	.400	0-0	.000	1-2	.500	5	5	10	7.0	3	1	0	1	3	5	5.8
vs West Virginia	11/29/19	*	31	7-10	.700	0-1	.000	2-4	.500	3	2	5	6.7	4	1	2	0	8	16	7.3
at Boise St.	12/04/19	*	24	6-9	.667	0-0	.000	0-0	.000	2	5	7	6.8	1	0	0	1	3	12	7.9
WYOMING	12/07/19	*	27	4-10	.400	0-1	.000	0-0	.000	1	5	6	6.7	1	0	0	0	0	8	7.9
NORTHERN N.M.	12/10/19	*	14	9-11	.818	0-0	.000	0-1	.000	4	2	6	6.6	1	0	0	1	3	18	8.9
Totals		7	203	42-69	.609	0-3	.000	5-10	.500	30	36	66	6.6	19	2	6	8	22	89	8.9

## **McGRUDER'S CAREER STATS AT UNM**

			Total		3-Point		F-Throw	s		Rebo	unds								Scorii	ng
Season	gp-gs	min/avg	fg-fga	pct	fg-fga	pct	ft-fta	pct	off	def	tot	avg	pf	fo	ast	to	blk	stl	pts	avg
2018-19	26-0	213/8.2	33-58	.569	0-0	.000	7-18	.389	32	39	71	2.7	17	0	3	7	14	24	73	2.8
2019-20	10-7	203/20.3	42-69	.609	0-3	.000	5-10	.500	30	36	66	6.6	19	0	2	6	8	22	89	8.9
TOTAL	36-7	416/11.6	75-127	.591	0-3	.000	12-28	.429	62	75	137	3.8	36	0	5	13	22	46	162	4.5





Career

Min. Played

Same

Season 33 vs. Houston (11/12/19) Career Same



#### **Howell's Top Performances** najala howell Points Season 26 vs. Houston (11/12/19) G | 5-10 | RsSR | DeSoto, Texas (UTEP) Career Same FGM Season 8 vs. Houston (11/12/19) Career Same FT % PPG FG % **3PT** % RPG **APG** SPG BPG *mpg* FGA Season 14 vs. UC Riverside (11/5/19) Career Same 8.6 .344 .077 .765 4.4 1.5 *0.9* .... 20.6 **3PT FGM** Season 1 vs. Houston (11/12/19) Career NOTEWORTHY **3PT FGA** Season 4 vs. Missouri (11/28/19) » Transferring from UTEP - eligible to play in 2019-20 after FTM Season 9 vs. Houston (11/12/19) Career sitting out the 2018-19 season due to NCAA transfer rules FTA eason 11 vs. Houston (11/12/19) » Started all 31 games in 2017-18 for UTEP and led the team in Career Same Season 8 vs. Houston (11/12/19 Career Same 3PT% (.359) Rebounds » Ranked second on team in scoring (11.9) and rebounding Assists Season 4 vs. Houston (11/12/19 (6.3 rpg) » In HS was named the MVP of the Texas Girls Coaches Blocks Season Association All-Star Game in summer of 2015 Steals Season <u>4 vs. Houston (11/12/19)</u> Career Same » Two-time Texas Association of Basketball Coaches All-State First Team Turnover Season 2 - done four times

## GAME-BY-GAME STATISTICS

				Tota	I	3-Point	ers	Free th	rows		Rebou	nds								
Opponent	Date	gs	min	fg-fga	pct	3fg-fga	pct	ft-fta	pct	off	def	tot	avg	pf	а	t/o	blk	stl	pts	avg
UC RIVERSIDE	11/05/19	*	25	3-14	.214	0-2	.000	3-4	.750	3	2	5	5.0	0	3	2	0	1	9	9.0
NORTHERN ARIZ.	11/08/19	*	26	3-9	.333	0-1	.000	2-3	.667	3	2	5	5.0	0	2	2	0	1	8	8.5
HOUSTON	11/12/19	*	33	8-12	.667	1-2	.500	9-11	.818	4	4	8	6.0	1	4	2	0	4	26	14.3
at New Mexico St.	11/17/19	*	9	0-2	.000	0-1	.000	2-2	1.000	1	1	2	5.0	1	0	0	0	0	2	11.3
at UTEP	11/19/19	*	17	2-7	.286	0-2	.000	0-0	.000	2	4	6	5.2	4	2	2	0	0	4	9.8
vs Missouri	11/28/19	*	28	4-11	.364	0-4	.000	3-5	.600	1	3	4	5.0	4	1	1	0	1	11	10.0
vs West Virginia	11/29/19	*	19	1-6	.167	0-1	.000	7-9	.778	1	3	4	4.9	0	0	2	0	0	9	9.9
at Boise St.	12/04/19	*	8	0-0	.000	0-0	.000	0-0	.000	0	1	1	4.4	0	0	1	0	0	0	8.6
Totals		8	165	21-61	.344	1-13	.077	26-34	.765	15	20	35	4.4	10	12	12	0	7	69	8.6

## HOWELL'S CAREER STATS AT UNM

			Total		3-Point		F-Throw	s		Rebo	unds								Scori	ng
Season	gp-gs	min/avg	fg-fga	pct	fg-fga	pct	ft-fta	pct	off	def	tot	avg	pf	fo	ast	to	blk	stl	pts	avg
2019-20	8-8	165/20.6	21-61	.344	1-13	.077	26-34	.765	15	20	35	4.4	10	0	12	12	0	7	69	8.6
TOTAL	8-8	165/20.6	21-61	.344	1-13	.077	26-34	.765	15	20	35	4.4	10	0	12	12	0	7	69	8.6







BOS

AISI	n RN	RFR1	<b>rsnn</b>						Rober	rtson's	Top Performances
		San F			(Kansa	as)			Points	<u>Season</u> Career	14 vs. Wyoming (12/7/19) 28 at Houston (11/24/18)
						,	Í	1	FGM	<u>Season</u> Career	6 vs. Wyoming (12/7/19) 11 - done twice
PPG	FG %	<b>3PT</b> %	FT %	RPG	APG	SPG	BPG	<i>MPG</i>	FGA	<u>Season</u> Career	11 vs. Wyoming (12/7/19) 25 at Houston (11/24/18)
5.4	.297	.444	.333	1.2	3.2	1.4	0.2	17.4	3PT FGM	Season	25 at Houston (1/24/18) 2 vs. Wyoming (12/7/19)
			пот	-1110					·	Career	4 at Boise St. (3/4/19)
			note		1 N Y				3PT FGA	<u>Season</u> Career	3 - done twice 9 at Fresno St. (2/16/19)
		lewcom							FTM	<u>Season</u> Career	<u>1 vs. Northern NM (12/10/19)</u> 7 - done twice
		W /All-D ple-doul			stop: 7th	triplo c	loublo ir		FTA	Season	2 vs. Northern NM (12/10/19)
history	erea tri	pie-uoui	Jie agaii	151 11003	51011, 711	r triple-t			Rebounds	Career Season	10 - done twice 3 vs. Wvoming (12/7/19)
» Played	d in the	first 29 g	games b	efore su	uffering a	a seasor	n-ending	g knee		Career	11 at Houston (11/24/18)
, ,	0	ular sea							Assists	<u>Season</u> Career	6 at Boise State (12/4/19) 16 vs. Oklahoma (11/28/18)
	0	3 ppg, 6. ose majo	1 0,	10		0	Гор-15 ir	٦	Blocks	<u>Season</u> Career	<u>1 at Boise State (12/4/19)</u> 3 vs. San Diego State (1/16/19)
	-	assists	and stea	ls, eight	h in sco	ring, an	d 14th ir	١	Steals	Season	4 vs. Northern NM (12/10/19)
	ed #18 g	uard and	d #85 ov	erall pla	У		Turnovers	Career <u>Season</u> Career	5 - done four times <u>3 vs. Northern NM (12/10/19)</u> 13 at Houston (11/24/18)		
Prospec » Receiv		cDonald	's All-An	nerica N	lominati	on in 20	)15		Min. Played	<u>Season</u> Career	23 at Boise State (12/4/19) 43 at Houston (11/24/18)

## GAME-BY-GAME STATISTICS

			Tota		3-Poin	ters	Free th	rows		Rebou	nds								
Opponent	Date gs	min	fg-fga	pct	3fg-fga	pct	ft-fta	pct	off	def	tot	avg	pf	а	t/o	blk	stl	pts	avg
vs Missouri	11/28/19	16	2-6	.333	1-3	.333	0-1	.000	0	0	0	0.0	1	4	2	0	1	5	5.0
vs West Virginia	11/29/19	12	1-5	.200	1-1	1.000	0-0	.000	0	0	0	0.0	2	1	2	0	1	3	4.0
at Boise St.	12/04/19	23	2-10	.200	0-1	.000	0-0	.000	0	2	2	0.7	0	6	2	1	1	4	4.0
WYOMING	12/07/19 *	20	6-11	.545	2-3	.667	0-0	.000	0	3	3	1.3	1	2	1	0	0	14	6.5
NORTHERN N.M.	12/10/19 *	16	0-5	.000	0-1	.000	1-2	.500	0	1	1	1.2	0	3	3	0	4	1	5.4
Totals	2	87	11-37	.297	4-9	.444	1-3	.333	0	6	6	1.2	4	16	10	1	7	27	5.4

## ROBERTSON'S CAREER STATS AT UNM

			Total		3-Point		F-Throw	S		Rebo	unds								Scoring
Season	gp-gs	min/avg	fg-fga	pct	fg-fga	pct	ft-fta	pct	off	def	tot	avg	pf	fo	ast	to	blk	stl	pts avg
2018-19 2019-20	29-29 5-2	861/29.7 87/17.4	159-412 11-37	.386 .297	27-95 4-9	.284 .444	69-119 1-3	.580 .333		124 6	148 6	5.1 1.2	81 4	2 0	192 16	158 10	13 1	68 7	414 14.3 27 5.4







	JAEL	nyn	ΠεΙσ	<b>CFR</b>	ΠΟ					De La (	Cerda's	s Top Performances
1			Roswell,			HS)				Points	<u>Season</u> Career	26 vs. NM State (11/17/19) 31 vs. San Jose State (2/27/19)
										FGM	<u>Season</u> Career	8 vs. NM State (11/17/19) 12 vs. San Jose State (2/27/19)
	PPG	FG %	<b>3PT</b> %	FT %	RPG	APG	SPG	BPG	<i>MPG</i>	FGA	Season	22 vs. NM State (11/17/19)
	<b>9.9</b>	.395	.375	.826	3.1	1.9	1.0		22.2		Career	Same
		•	•					·	·	3PT FGM	<u>Season</u> Career	4 vs. NM State (11/17/19) 7 vs. San Jose State (2/27/19)
				nnti								
				note	.WUI	1				3PT FGA	<u>Season</u> Career	9 vs. NM State (11/17/19) 13 - done twice
	, Dlave	d in 30	) games	and m	ado fiv	a starts	- 25 2 5	nhome	oro	FTM	Season	6 vs. NM State (11/17/19)
	-		-								Career	6 - Done twice
		-	atalyst c				-			FTA	Season	6 vs. NM State (11/17/19)
			bench a	as she s	scored	31 poin	ts vs. Sa	an Jose	State		Career	8 at New Mexico St. (12/15/18)
	(2/27/1	9)								Rebounds	<u>Season</u> Career	6 vs. Northern NM (12/10/19) 7 - done twice
	» Tied a	as the t	team's f	ourth-l	eading	scorer	on the	season				
	averag				0					Assists	<u>Season</u> Career	8 vs. NM State (11/17/19) Same
	-	-	amed th	00.2016	-17 Nov	, Movic	o Gato	rado DI	avor of	Blocks	Season	
						V MEXIC	U Ualu	I aue Fia	ayer or		Career	1 - done twice
			omen's l							Steals	<u>Season</u>	3 vs. UC Riverside (11/5/19)
	» Led F	Roswell	HS to t	the 2010	6 New I	Mexico	5A Sta	te			Career	4 vs. Air Force (1/2/19)
	Champ	ionship	)							Turnovers	<u>Season</u> Career	3 at Boise State (12/4/19) 3 - done six times
	» Name	ed as a	2016 A	ll-State	honore	e as w	ell as ar	n Adida	as All-			
	Americ	an								Min. Played	<u>Season</u> Career	<u>33 at Boise State (12/4/19)</u> 44 vs. San Diego St. (3/11/19)

## GAME-BY-GAME STATISTICS

				Tota		3-Point	ers	Free th	rows		Rebou	nds								
Opponent	Date	gs	min	fg-fga	pct	3fg-fga	pct	ft-fta	pct	off	def	tot	avg	pf	а	t/o	blk	stl	pts	avg
UC RIVERSIDE	11/05/19		24	5-12	.417	0-4	.000	3-4	.750	2	1	3	3.0	0	0	1	0	3	13	13.0
NORTHERN ARIZ.	11/08/19	*	15	2-4	.500	0-1	.000	1-1	1.000	1	4	5	4.0	2	1	0	0	1	5	9.0
HOUSTON	11/12/19		8	1-5	.200	0-0	.000	0-0	.000	2	1	3	3.7	1	0	1	0	1	2	6.7
at New Mexico St.	11/17/19		32	8-22	.364	4-9	.444	6-6	1.000	4	0	4	3.8	2	8	2	0	1	26	11.5
at UTEP	11/19/19		24	4-8	.500	3-5	.600	1-2	.500	0	1	1	3.2	4	1	2	0	0	12	11.6
vs Missouri	11/28/19		17	0-4	.000	0-1	.000	0-0	.000	1	0	1	2.8	1	0	0	0	1	0	9.7
vs West Virginia	11/29/19		15	2-6	.333	2-3	.667	3-4	.750	0	1	1	2.6	1	0	1	0	1	9	9.6
at Boise St.	12/04/19		33	7-13	.538	3-6	.500	2-2	1.000	0	2	2	2.5	0	3	3	0	1	19	10.8
WYOMING	12/07/19		28	2-5	.400	0-1	.000	1-2	.500	0	5	5	2.8	2	1	2	0	0	5	10.1
NORTHERN N.M.	12/10/19		26	3-7	.429	0-2	.000	2-2	1.000	4	2	6	3.1	0	5	1	0	1	8	9.9
Totals		1	222	34-86	.395	12-32	.375	19-23	.826	14	17	31	3.1	13	19	13	0	10	99	9.9

## De la Cerda's career stats at unm

			Total		3-Point		F-Throw	s		Rebo	unds								Scorii	ng
Season	gp-gs	min/avg	fg-fga	pct	fg-fga	pct	ft-fta	pct	off	def	tot	avg	pf	fo	ast	to	blk	stl	pts	avg
2017-18	13-0	35/2.7	8-20	.400	2-10	.200	5-6	.833	2	5	7	0.5	3	0	2	4	1	5	23	1.8
2018-19	30-5	558/18.6	82-221	.371	40-135	.296	25-32	.781	12	75	87	2.9	25	0	44	30		30	229	7.6
2019-20	10-1	222/22.2	34-86	.395	12-32	.375	19-23	.826	14	17	31	3.1	13	0	19	13	0	10	99	9.9
TOTAL	53-6	815/15.4	124-327	.379	54-177	.305	49-61	.803	28	97	125	2.4	41		65	47	2	45	351	6.6

www.golobos.com | @unmlobowbb







1		Imn	<b>UA</b> 1	TTC						W	atts' To	p Performances
			entenni		). (High	lands R	anch H	S)		Points	<u>Season</u> Career	17 vs. Northern NM (12/10/19) Same
				<i>.</i>	ίς ο			·	1	FGM	<u>Season</u> Career	7 vs. Northern NM (12/10/19) Same
	PPG	FG %	<b>3PT</b> %	FT %	RPG	APG	SPG	BPG	<i>MPG</i>	FGA	Season	12 vs. Northern NM (12/10/19)
	<b>3.8</b>	.571	.600		1.8	0.0	0.0	0.2	7.0		Career	Same
_						,				3PT FGM	<u>Season</u> Career	<u>3 vs. Northern NM (12/10/19)</u> Same
				note	-WO	RTHY				3PT FGA	<u>Season</u> Career	5 vs. Northern NM (12/10/19) Same
»	Plave	ed at Hi	ghlands	s Ranch	HS for	head c	oach C	Carvn Ja	arocki	FTM	Season	
»	-	r recrui	it and ra					-		FTA	Career <u>Season</u> Career	
»	Three	e-time i	recipien	nt of Co	ntinent	al Leag	ue Firs	t Team	honors	Rebounds	Season	8 vs. Northern NM (12/10/19)
			Co-MV			0					Career	Same
			6.4 ppg		0					Assists	<u>Season</u> Career	
		0	club ba		10	olorado	Baske	tball Clu	ub	Blocks	<u>Season</u> Career	<u>1 vs. Northern NM (12/10/19)</u> Same

## GAME-BY-GAME STATISTICS

Turnovers

Min. Played

Season Career

Season 25 vs. Northern NM (12/10/19) Career Same

			Tota	al	3-Point	ers	Free th	rows		Rebou	nds	1							
Opponent	Date gs	min	fg-fga	pct	3fg-fga	pct	ft-fta	pct	off	def	tot	avg	pf	а	t/o	blk	stl	pts	avg
UC RIVERSIDE	11/05/19	3	0-1	.000	0-0	.000	0-0	.000	1	0	1	1.0	0	0	0	0	0	0	0.0
at New Mexico St.	11/17/19	0	0-0	.000	0-0	.000	0-0	.000	0	0	0	0.5	0	0	0	0	0	0	0.0
at UTEP	11/19/19	1	0-0	.000	0-0	.000	0-0	.000	0	0	0	0.3	1	0	0	0	0	0	0.0
WYOMING	12/07/19	6	1-1	1.000	0-0	.000	0-0	.000	0	0	0	0.3	0	0	0	0	0	2	0.5
NORTHERN N.M.	12/10/19	25	7-12	.583	3-5	.600	0-0	.000	3	5	8	1.8	3	0	0	1	1	17	3.8
Totals	0	35	8-14	.571	3-5	.600	0-0	.000	4	5	9	1.8	4	0	0	1	1	19	3.8

## WATTS' CAREER STATS AT UNM

			Total		3-Point		F-Throw	s		Rebo	unds								Scorii	ng
Season	gp-gs	min/avg	fg-fga	pct	fg-fga	pct	ft-fta	pct	off	def	tot	avg	pf	fo	ast	to	blk	stl	pts	avg
2019-20	5-0	35/7.0	8-14	.571	3-5	.600	0-0	.000	4	5	9	1.8	4	0	0	0	1	1	19	3.8
TOTAL	5-0	35/7.0	8-14	.571	3-5	.600	0-0	.000	4	5	9	1.8	4	0	0	0	1	1	19	3.8





Career

Season Caree

Turnover

Min. Played

Same

Season 12 vs. Northern NM (12/10/19) Career Same



	070	RIO F	ROBII	15 <b>N</b> N	1					Robi	nson's <sup>-</sup>	Top Performances
7			Anchora			est HS)	)			Points	<u>Season</u> Career	4 vs. Northern NM (12/10/19) Same
										FGM	<u>Season</u> Career	2 vs. Northern NM (12/10/19) Same
	PPG	FG %	<b>3PT</b> %	FT %	RPG	APG	SPG	BPG	<i>MPG</i>	FGA	Season	4 vs. Northern NM (12/10/19)
	2.0	.500			2.5	1.0	1.0	0.0	6.5		Career	Same
	-	·								3PT FGM	<u>Season</u> Career	
			1	note	-11101	RTHU	J			3PT FGA	Season	
										-	Career	
	» Playe	d at W	′est Anc	:horage	HS for	<sup>,</sup> head c	coach C	Charlie I	ngle	FTM	Season	
	» 4-sta	r recrui	it and ra	ated as	the #15	5 post a	ind #90	) overa			Career	
1	prospe	ct in th	ne 2019 d	class by	ESPN	Ŵ				FTA	<u>Season</u> Career	
			tate thre	5			am hong	ors con	nina in	Rebounds	Season	5 vs. Northern NM (12/10/19)
	2018										Career	Same
	20.0	aged 17	points,	18 reho	ounds a	and 3 h	locks p	er dam	ρ	Assists	<u>Season</u> Career	2 vs. Northern NM (12/10/19) Same
		-	club ba				•	-	0	Blocks	Season	
	# AISU	playea		ISACIDA		C AIUSK	u stars				Career	
										Steals	<u>Season</u>	2 vs. Northern NM (12/10/19)

## GAME-BY-GAME STATISTICS

				Tota		3-Point	ters	Free th	rows		Reboui	nds								
Opponent	Date	gs	min	fg-fga	pct	3fg-fga	pct	ft-fta	pct	off	def	tot	avg	pf	а	t/o	blk	stl	pts	avg
at UTEP	11/19/19	)	1	0-0	.000	0-0	.000	0-0	.000	0	0	0	0.0	0	0	0	0	0	0	0.0
NORTHERN N.M.	12/10/19	9	12	2-4	.500	0-0	.000	0-0	.000	2	3	5	2.5	3	2	0	0	2	4	2.0
Totals		0	13	2-4	.500	0-0	.000	0-0	.000	2	3	5	2.5	3	2	0	0	2	4	2.0

## Robinson's career stats at unm

			Total		3-Point		F-Throw	s		Rebo	unds								Scorir	ng
Season	gp-gs	min/avg	fg-fga	pct	fg-fga	pct	ft-fta	pct	off	def	tot	avg	pf	fo	ast	to	blk	stl	pts	avg
2019-20	2-0	13/6.5	2-4	.500	0-0	.000	0-0	.000	2	3	5	2.5	3	0	2	0	0	2	4	2.0
TOTAL	2-0	13/6.5	2-4	.500	0-0	.000	0-0	.000	2	3	5	2.5		0	2	0	0	2	4	2.0





6 vs. NM State (11/17/19)

<u>33 vs. NM State (11/17/19)</u> Same

Same

Turnovers

Min. Played

Season Career

<u>Season</u> Career



OBOS

	ONT	nnia	AND	FRSI	n					Ande	erson's	Top Performances
			Cibolc			n P. Ste	ele HS)	)		Points	<u>Season</u> Career	<u>15 vs. Missouri (11/28/19)</u> Same
_										FGM	<u>Season</u> Career	6 vs. Northern Ariz. (11/8/19) Same
	PPG	FG %	<b>3PT</b> %	FT %	<b>RPG</b>	<b>APG</b>	SPG	BPG	<i>MPG</i>	FGA	Season	14 vs. Houston (11/12/19)
	7.8	.446	.226	.625	4.3	1.2	0.8	1.2	23.1	FGA	Career	Same
		1								3PT FGM	Season	<u>3 vs. Missouri (11/28/19)</u>
				HOT						-	Career	Same
				note		K I H 4				3PT FGA	Season	5 vs. Wyoming (12/7/19)
										-	Career	Same
	» Plave	ed in all	31 gam	es for t	he Lob	os as a	sophor	more		FTM	Season	2 - done twice
									tor		Career	5 at Air Force (12/28/17)
1		0	'.9 minu	•	<b>.</b> .					FTA	Season	4 at Boise State (12/4/19)
1	overall	from th	he floor	(65-of-	-141) ar	nd a 749	% shoot	er fror	n the		Career	6 vs. Saint Mary's (3/15/18)
			e (34-of	•	/ -					Rebounds	Season	11 vs. Northern Ariz. (11/8/19)
		-		- /							Career	Same
	<b>»</b> Also	averag	ed 5.6 p	points p	er gam	ne and 3	3.8 reba	ounds p	ber	Assists	Season	3 - done twice
	game									A331313	Career	3 - done four times
	0		c		1					Blocks	C	6 vs. UC Riverside (11/5/19)
	» In HS	was a	four-ye	ar start	er and	named	back-t	o-back	C	BIOCKS	<u>Season</u> Career	Same
	Defens	sive Play	yer of th	he Year								
		-						Distria	+ \	Steals	<u>Season</u> Career	2 vs. Missouri (11/28/19) 3 - done three times
	» Addi	uonal F	IS acco	iaues in	ciudea	. AII-Sta	ale, All-	DISTRIC	l, All-		Cureer	5 Gone three times

Area, and All-Region

## GAME-BY-GAME STATISTICS

				Tota	l	3-Point	ters	Free th	rows		Rebou	nds								
Opponent	Date	gs	min	fg-fga	pct	3fg-fga	pct	ft-fta	pct	off	def	tot	avg	pf	а	t/o	blk	stl	pts	avg
UC RIVERSIDE	11/05/19	*	21	2-7	.286	0-4	.000	0-0	.000	1	2	3	3.0	1	1	0	6	1	4	4.0
NORTHERN ARIZ.	11/08/19		27	6-9	.667	2-4	.500	0-0	.000	3	8	11	7.0	3	2	2	1	1	14	9.0
HOUSTON	11/12/19	*	31	5-14	.357	0-3	.000	1-2	.500	1	4	5	6.3	3	1	3	1	1	11	9.7
at New Mexico St.	11/17/19	*	33	4-9	.444	0-2	.000	0-0	.000	2	6	8	6.8	1	3	6	1	0	8	9.3
at UTEP	11/19/19	*	14	2-3	.667	1-2	.500	0-0	.000	1	2	3	6.0	4	1	1	0	1	5	8.4
vs Missouri	11/28/19	*	14	5-8	.625	3-4	.750	2-2	1.000	1	1	2	5.3	5	0	0	0	2	15	9.5
vs West Virginia	11/29/19	*	31	3-5	.600	0-2	.000	0-0	.000	0	2	2	4.9	5	0	0	0	1	6	9.0
at Boise St.	12/04/19	*	27	3-7	.429	1-2	.500	2-4	.500	1	6	7	5.1	2	1	0	2	0	9	9.0
WYOMING	12/07/19	*	18	2-8	.250	0-5	.000	0-0	.000	0	0	0	4.6	1	0	1	0	0	4	8.4
NORTHERN N.M.	12/10/19	*	15	1-4	.250	0-3	.000	0-0	.000	1	1	2	4.3	2	3	0	1	1	2	7.8
Totals		9	231	33-74	.446	7-31	.226	5-8	.625	11	32	43	4.3	27	12	13	12	8	78	7.8

## ANDERSON'S CAREER STATS AT UNM

			Total		3-Point		F-Throw	s		Rebo	ounds								Scorii	ng
Season	gp-gs	min/avg	fg-fga	pct	fg-fga	pct	ft-fta	pct	off	def	tot	avg	pf	fo	ast	to	blk	stl	pts	avg
2017-18	32-1	417/13.0	52-91	.571	2-10	.200	24-40	.600	31	65	96	3.0	50	0	5	17	34	13	130	4.1
2018-19	31-0	556/17.9	65-141	.461	10-33	.303	34-46	.739	45	72	117	3.8	64	2	19	36	27	24	174	5.6
2019-20	10-9	231/23.1	33-74	.446	7-31	.226	5-8	.625	11	32	43	4.3	27	2	12	13	12	8	78	7.8
TOTAL	73-10	1204/16.5	150-306	.490	19-74	.257	63-94	.670	87	169	256	3.5	141	4	36	66	73	45	382	5.2







#### New Mexico Women's Basketball New Mexico Combined Team Statistics (as of Dec 10, 2019) All games

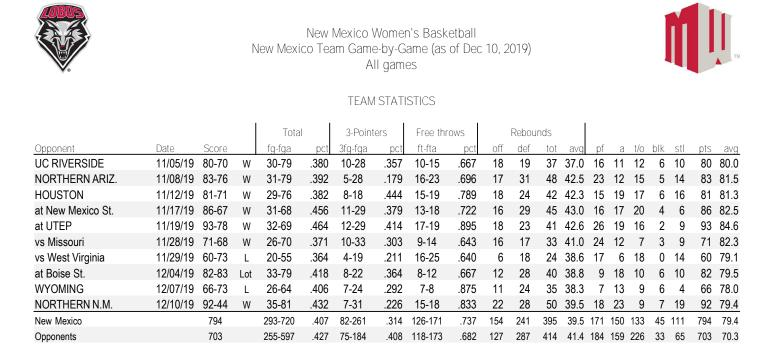


	RECORD: ALL GAMES			0\	'ERAL	<u>.</u> L					AWAY				ΓRA	L	_					
			_			7-3			4-1			2-1			1.							
	CONFE			-		0-2			0-1			0-1			0.							
	NON-C	ONFEI	RENC	E		7-1			4-0			2-0			1.	-1						
					Total		3-Poi	nt	F-Thro	W		Rebou	unds									
##	Player	gp-gs	min	avg	fg-fga	fg%	3fg-fga	3fg%	ft-fta	ft%	off	def	tot	avg		dq	а	to	blk	stl	pts	avg
03	HURST, Ahlise	10-10	351	35.1	44-105	.419	35-76	.461	12-14	.857	1	23	24	2.4	18	0	18	13	3	21	135	13.5
05	HOSEY, Jordan	8-3	180	22.5	35-66	.530	0-3	.000	21-27	.778	34	26	60	7.5	17	1	3	7	8	6	91	11.4
04	EVERETT, Jayla	10-8	266	26.6	39-128	.305	13-54	.241	21-30	.700	10	13	23	2.3	17	0	37	29	9	16	112	11.2
23	DE LA CERDA, Jaedy	10-1	222	22.2	34-86	.395	12-32	.375	19-23	.826	14	17	31	3.1	13	0	19	13	0	10	99	9.9
13	MCGRUDER, Shaiquel	10-7	203	20.3	42-69	.609	0-3	.000	5-10	.500	30	36	66	6.6	19	0	2	6	8	22	89	8.9
14	HOWELL, Najala	8-8	165	20.6	21-61	.344	1-13	.077	26-34	.765	15	20	35	4.4	10	0	12	12	0	7	69	8.6
32	ANDERSON, Antonia	10-9	231	23.1	33-74	.446	7-31	.226	5-8	.625	11	32	43	4.3	27	2	12	13	12	8	78	7.8
15	ROBERTSON, Aisia	5-2	87	17.4	11-37	.297	4-9	.444	1-3	.333	0	6	6	1.2	4	0	16	10	1	7	27	5.4
12	KENNEDY-HOPOATE	8-2	133	16.6	11-27	.407	5-13	.385	8-8	1.000	8	17	25	3.1	23	1	5	14	2	3	35	4.4
24	WATTS, Autumn	5-0	35	7.0	8-14	.571	3-5	.600	0-0	.000	4	5	9	1.8	4	0	0	0	1	1	19	3.8
01	CARTER, Corina	10-0	121	12.1	12-39	.308	2-14	.143	5-10	.500	4	14	18	1.8	15	0	24	13	0	7	31	3.1
00	AVENT, Andriana	2-0	18	9.0	1-10	.100	0-8	.000	3-4	.750	1	2	3	1.5	1	0	0	1	1	1	5	2.5
25	ROBINSON, Azaria	2-0	13	6.5	2-4	.500	0-0	.000	0-0	.000	2	3	5	2.5	3	0	2	0	0	2	4	2.0
	Team										20	27	47					2				
	Total	10	2025		293-720	.407	82-261	.314	126-171	.737	154	241	395	39.5	171	4	150	133	45	111	794	79.4
	Opponents	10	2025		255-597	.427	75-184	.408	118-173	.682	127	287	414	41.4	184	-	159	226	33	65	703	70.3
	AM STATISTICS			NM	OF				Date		ppone								Scor			<u>Att.</u>
	ORING			794 ′9.4	7( 70				11/05/19								W		80-7			349
-	oints per game coring margin			9.4 -9.1	70	.5			11/08/19 11/12/19		ORTH		ARIZ.				W		83-7 81-7			856 825
	ELD GOALS-ATT		293-		255-59	97			11/17/19		OUST New		n St				W W		86-6			944
	ield goal pct			407	.42				11/19/19		UTEF		0 01.				Ŵ		93-7			352
3 F	POINT FG-ATT		82-2		75-18				11/28/19		Miss						W		71-6			302
	-point FG pct			314	.4(				11/29/19	VS	West	t Virgi	nia				L		60-7			107
	-pt FG made per game			8.2	7				12/04/19		Boise						Lo		82-8			829
	EE THROWS-ATT		126-	737	118-17 68.			*	12/07/19		YOM						L		66-7			495
_	-Throws made per game			2.6	.00				12/10/19	IN	ORTH	ERN	IN.IVI.				W		92-4	4	3	996
	BOUNDS			395	4			* =	Conferen	ce dan	ne											
R	ebounds per game			9.5	41	.4				ee gan												
	ebounding margin			-1.9		-																
	SISTS			150	15																	
	ssists per game RNOVERS			5.0 133	15 22																	
-	urnovers per game			3.3	22																	
	urnover margin			9.3		-																
A	ssist/turnover ratio			1.1		.7																
	EALS			111		65																
	teals per game		1	1.1		.5																
	OCKS			45 4.5		33 .3																
	locks per game TENDANCE			4.5 521	353																	
	ome games-Avg/Game		5-4		3-104																	
	eutral site-Avg/Game			-	2-20																	
Sco	pre by Periods 1:	st 2n	d <u>3r</u> a	d 4t	h OT	Totals	<u>S</u>															

Score by Perious	151	ZHU	SIU	401	01	TOLAIS
New Mexico	191	197	225	176	5	794
Opponents	201	143	189	164	6	703



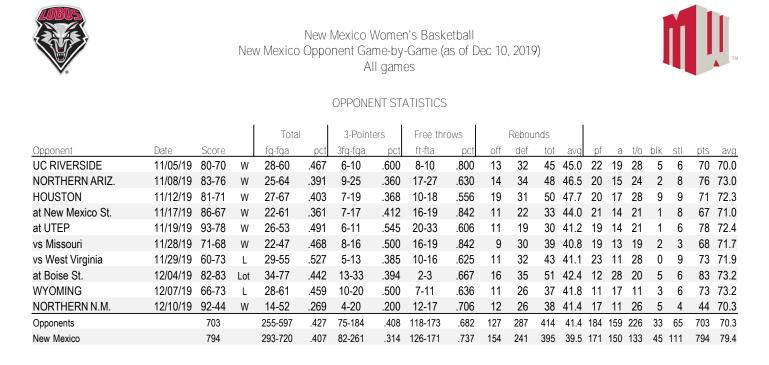




Games played: 10 Points/game: 79.4 FG Pct: 40.7 3FG Pct: 31.4 FT Pct: 73.7 Rebounds/game: 39.5 Assists/game: 15.0 Turnovers/game: 13.3 Assist/turnover ratio: 1.1 Steals/game: 11.1 Blocks/game: 4.5







Games played: 10 Points/game: 70.3 FG Pct: 42.7 3FG Pct: 40.8 FT Pct: 68.2 Rebounds/game: 41.4 Assists/game: 15.9 Turnovers/game: 22.6 Assist/turnover ratio: 0.7 Steals/game: 6.5 Blocks/game: 3.3







New Mexico Women's Basketball New Mexico Team High/Low Analysis (as of Dec 10, 2019) All games

New Mexico - TEAM GAME HIGHS

POINTS	93		at UTEP (11/19/19)
	92		NORTHERN N.M. (12/10/19)
	86		at New Mexico St. (11/17/19)
	83		NORTHERN ARIZ. (11/08/19)
	82		at Boise St. (12/04/19)
FIELD GOALS MADE	35		NORTHERN N.M. (12/10/19)
	33		at Boise St. (12/04/19)
FIELD GOAL ATTEMPTS	81		NORTHERN N.M. (12/10/19)
	79		at Boise St. (12/04/19)
	79		NORTHERN ARIZ. (11/08/19)
	79		UC RIVERSIDE (11/05/19)
FIELD GOAL PERCENTAGE	.464	(32-69)	at UTEP (11/19/19)
	.456	(31-68)	at New Mexico St. (11/17/19)
3 PT FIELD GOALS MADE	12		at UTEP (11/19/19)
	11		at New Mexico St. (11/17/19)
3 PT FG ATTEMPTS	33		vs Missouri (11/28/19)
	31		NORTHERN N.M. (12/10/19)
3 PT FG PERCENTAGE	.444	(8-18)	HOUSTON (11/12/19)
	.414	(12-29)	at UTEP (11/19/19)
FREE THROWS MADE	17		at UTEP (11/19/19)
	16		vs West Virginia (11/29/19)
	16		NORTHERN ARIZ. (11/08/19)
FREE THROW ATTEMPTS	25		vs West Virginia (11/29/19)
	23		NORTHERN ARIZ. (11/08/19)
FREE THROW PERCENTAGE	.895	(17-19)	at UTEP (11/19/19)
	.875	(7-8)	WYOMING (12/07/19)
REBOUNDS	50		NORTHERN N.M. (12/10/19)
	48		NORTHERN ARIZ. (11/08/19)
ASSISTS	23		NORTHERN N.M. (12/10/19)
	19		at UTEP (11/19/19)
	19		HOUSTON (11/12/19)
STEALS	19		NORTHERN N.M. (12/10/19)
	16		HOUSTON (11/12/19)
BLOCKED SHOTS	7		NORTHERN N.M. (12/10/19)
	6		WYOMING (12/07/19)
	6		at Boise St. (12/04/19)
	6		HOUSTON (11/12/19)
	6		UC RIVERSIDE (11/05/19)
TURNOVERS	20		at New Mexico St. (11/17/19)
	18		vs West Virginia (11/29/19)
FOULS	26		at UTEP (11/19/19)
	24		vs Missouri (11/28/19)







New Mexico Women's Basketball New Mexico High/Low Analysis (as of Dec 10, 2019) All games



#### Opponent - GAME HIGHS

POINTS	83		at Boise St. (12/04/19)
	78		at UTEP (11/19/19)
	76		NORTHERN ARIZ. (11/08/19)
	73		WYOMING (12/07/19)
	73		vs West Virginia (11/29/19)
FIELD GOALS MADE	34		at Boise St. (12/04/19)
	29		vs West Virginia (11/29/19)
FIELD GOAL ATTEMPTS	77		at Boise St. (12/04/19)
	67		HOUSTON (11/12/19)
FIELD GOAL PERCENTAGE	.527	(29-55)	vs West Virginia (11/29/19)
	.491	(26-53)	at UTEP (11/19/19)
3 PT FIELD GOALS MADE	13		at Boise St. (12/04/19)
	10		WYOMING (12/07/19)
3 PT FG ATTEMPTS	33		at Boise St. (12/04/19)
	25		NORTHERN ARIZ. (11/08/19)
3 PT FG PERCENTAGE	.600	(6-10)	UC RIVERSIDE (11/05/19)
	.545	(6-11)	at UTEP (11/19/19)
FREE THROWS MADE	20		at UTEP (11/19/19)
	17		NORTHERN ARIZ. (11/08/19)
FREE THROW ATTEMPTS	33		at UTEP (11/19/19)
	27		NORTHERN ARIZ. (11/08/19)
FREE THROW PERCENTAGE	.842	(16-19)	vs Missouri (11/28/19)
	.842	(16-19)	at New Mexico St. (11/17/19)
REBOUNDS	51		at Boise St. (12/04/19)
	50		HOUSTON (11/12/19)
ASSISTS	28		at Boise St. (12/04/19)
	19		UC RIVERSIDE (11/05/19)
STEALS	9		vs West Virginia (11/29/19)
	9		HOUSTON (11/12/19)
BLOCKED SHOTS	9		HOUSTON (11/12/19)
	5		NORTHERN N.M. (12/10/19)
	5		at Boise St. (12/04/19)
	5		UC RIVERSIDE (11/05/19)
TURNOVERS	28		vs West Virginia (11/29/19)
	28		HOUSTON (11/12/19)
	28		UC RIVERSIDE (11/05/19)
FOULS	23		vs West Virginia (11/29/19)
	22		UC RIVERSIDE (11/05/19)







New Mexico Women's Basketball New Mexico High/Low Analysis (as of Dec 10, 2019) All games



New Mexico - GAME LOWS

DONITO			
POINTS	60		vs West Virginia (11/29/19)
	66		WYOMING (12/07/19)
	71		vs Missouri (11/28/19)
	80		UC RIVERSIDE (11/05/19)
	81		HOUSTON (11/12/19)
FIELD GOALS MADE	20		vs West Virginia (11/29/19)
	26		vs Missouri (11/28/19)
	26		WYOMING (12/07/19)
FIELD GOAL ATTEMPTS	55		vs West Virginia (11/29/19)
	64		WYOMING (12/07/19)
FIELD GOAL PERCENTAGE	.364	(20-55)	vs West Virginia (11/29/19)
	.371	(26-70)	vs Missouri (11/28/19)
3 PT FIELD GOALS MADE	4		vs West Virginia (11/29/19)
	5		NORTHERN ARIZ. (11/08/19)
3 PT FG ATTEMPTS	18		HOUSTON (11/12/19)
	19		vs West Virginia (11/29/19)
3 PT FG PERCENTAGE	.179	(5-28)	NORTHERN ARIZ. (11/08/19)
	.211	(4-19)	vs West Virginia (11/29/19)
FREE THROWS MADE	7	. ,	WYOMING (12/07/19)
	8		at Boise St. (12/04/19)
FREE THROW ATTEMPTS	8		WYOMING (12/07/19)
	12		at Boise St. (12/04/19)
FREE THROW PERCENTAGE	.640	(16-25)	vs West Virginia (11/29/19)
	.643	(9-14)	vs Missouri (11/28/19)
REBOUNDS	24	( )	vs West Virginia (11/29/19)
	33		vs Missouri (11/28/19)
ASSISTS	6		vs West Virginia (11/29/19)
	11		UC RIVERSIDE (11/05/19)
STEALS	4		WYOMING (12/07/19)
	6		at New Mexico St. (11/17/19)
BLOCKED SHOTS	0		vs West Virginia (11/29/19)
	2		at UTEP (11/19/19)
TURNOVERS	7		vs Missouri (11/28/19)
	9		WYOMING (12/07/19)
	9		NORTHERN N.M. (12/10/19)
FOULS	7		WYOMING (12/07/19)
	9		at Boise St. (12/04/19)
	0		







New Mexico Women's Basketball New Mexico High/Low Analysis (as of Dec 10, 2019) All games



#### Opponent - GAME LOWS

POINTS	44		NORTHERN N.M. (12/10/19)
	67		at New Mexico St. (11/17/19)
	68		vs Missouri (11/28/19)
	70		UC RIVERSIDE (11/05/19)
	71		HOUSTON (11/12/19)
FIELD GOALS MADE	14		NORTHERN N.M. (12/10/19)
	22		at New Mexico St. (11/17/19)
	22		vs Missouri (11/28/19)
FIELD GOAL ATTEMPTS	47		vs Missouri (11/28/19)
	52		NORTHERN N.M. (12/10/19)
FIELD GOAL PERCENTAGE	.269	(14-52)	NORTHERN N.M. (12/10/19)
	.361	(22-61)	at New Mexico St. (11/17/19)
3 PT FIELD GOALS MADE	4		NORTHERN N.M. (12/10/19)
	5		vs West Virginia (11/29/19)
3 PT FG ATTEMPTS	10		UC RIVERSIDE (11/05/19)
	11		at UTEP (11/19/19)
3 PT FG PERCENTAGE	.200	(4-20)	NORTHERN N.M. (12/10/19)
	.360	(9-25)	NORTHERN ARIZ. (11/08/19)
FREE THROWS MADE	2	( )	at Boise St. (12/04/19)
	7		WYOMING (12/07/19)
FREE THROW ATTEMPTS	3		at Boise St. (12/04/19)
	10		UC RIVERSIDE (11/05/19)
FREE THROW PERCENTAGE	.556	(10-18)	HOUSTON (11/12/19)
	.606	(20-33)	at UTEP (11/19/19)
REBOUNDS	30	( )	at UTEP (11/19/19)
	33		at New Mexico St. (11/17/19)
ASSISTS	11		vs West Virginia (11/29/19)
	11		NORTHERN N.M. (12/10/19)
STEALS	3		vs Missouri (11/28/19)
	4		NORTHERN N.M. (12/10/19)
BLOCKED SHOTS	0		vs West Virginia (11/29/19)
	1		at New Mexico St. (11/17/19)
	1		at UTEP (11/19/19)
TURNOVERS	11		WYOMING (12/07/19)
	19		vs Missouri (11/28/19)
FOULS	11		WYOMING (12/07/19)
	12		at Boise St. (12/04/19)
	14		







New Mexico Women's Basketball New Mexico Player High/Low Analysis (as of Dec 10, 2019) All games

#### New Mexico - INDIVIDUAL GAME HIGHS

Points	29		EVERETT, Jayla vs Northern Ariz. (11/08/19)
1 Onits	26		DE LA CERDA, Jaedyn at New Mexico St. (11/17/19)
	26		HOWELL, Najala vs Houston (11/12/19)
	22		HURST, Ahlise at New Mexico St. (11/17/19)
	21		HURST, Ahlise vs UC Riverside (11/05/19)
Field Goals Made	10		EVERETT, Jayla vs Northern Ariz. (11/08/19)
	9		MCGRUDER, Shaiquel vs Northern N.M. (12/10/19)
Field Goal Att.	24		EVERETT, Jayla vs Northern Ariz. (11/08/19)
	22		DE LA CERDA, Jaedyn at New Mexico St. (11/17/19)
FG Pct (min 5 made)	.857	(6-7)	MCGRUDER, Shaiquel at UTEP (11/19/19)
	.833	(5-6)	HOSEY, Jordan vs UC Riverside (11/05/19)
3-Point FG Made	7		HURST, Ahlise at New Mexico St. (11/17/19)
	6		HURST, Ahlise vs Houston (11/12/19)
	6		HURST, Ahlise vs UC Riverside (11/05/19)
3-Point FG Att.	11		EVERETT, Jayla vs Wyoming (12/07/19)
	11		HURST, Ahlise at New Mexico St. (11/17/19)
	11		HURST, Ahlise vs Northern Ariz. (11/08/19)
3-Pt FG Pct (min 2 made)	.857	(6-7)	HURST, Ahlise vs Houston (11/12/19)
	.857	(6-7)	HURST, Ahlise vs UC Riverside (11/05/19)
Free Throws Made	9		HOWELL, Najala vs Houston (11/12/19)
	8		EVERETT, Jayla vs Northern Ariz. (11/08/19)
Free Throw Att.	11		HOWELL, Najala vs Houston (11/12/19)
	9		HOWELL, Najala vs West Virginia (11/29/19)
	9	(0.0)	EVERETT, Jayla vs Northern Ariz. (11/08/19)
FT Pct (min 3 made)	1.000	(6-6)	KENNEDY-HOPOATE, Bri at UTEP (11/19/19)
	1.000	(6-6)	DE LA CERDA, Jaedyn at New Mexico St. (11/17/19)
	1.000	(5-5)	HOSEY, Jordan vs Northern N.M. (12/10/19)
Baharan da	1.000	(4-4)	HURST, Ahlise vs Wyoming (12/07/19)
Rebounds	13 11		HOSEY, Jordan at UTEP (11/19/19)
Assists	9		ANDERSON, Antonia vs Northern Ariz. (11/08/19) EVERETT, Jayla vs Houston (11/12/19)
A351515	8		CARTER, Corina at UTEP (11/19/19)
	8		DE LA CERDA, Jaedyn at New Mexico St. (11/17/19)
Steals	8		MCGRUDER, Shaiquel vs West Virginia (11/29/19)
010010	6		EVERETT, Jayla vs Northern Ariz. (11/08/19)
Blocked Shots	6		ANDERSON, Antonia vs UC Riverside (11/05/19)
	3		HOSEY, Jordan vs Wyoming (12/07/19)
	3		MCGRUDER, Shaiquel at New Mexico St. (11/17/19)
Turnovers	6		EVERETT, Jayla vs West Virginia (11/29/19)
	6		ANDERSON, Antonia at New Mexico St. (11/17/19)
Fouls	5		ANDERSON, Antonia vs West Virginia (11/29/19)
	5		ANDERSON, Antonia vs Missouri (11/28/19)
	5		KENNEDY-HOPOATE, Bri vs Missouri (11/28/19)
	5		HOSEY, Jordan vs Northern Ariz. (11/08/19)
Minutes	41		HURST, Ahlise at Boise St. (12/04/19)
	38		HURST, Ahlise vs West Virginia (11/29/19)
	38		HURST, Ahlise at UTEP (11/19/19)
	37		HURST, Ahlise vs Wyoming (12/07/19)
	37		HURST, Ahlise vs Missouri (11/28/19)
	37		HURST, Ahlise vs Northern Ariz. (11/08/19)



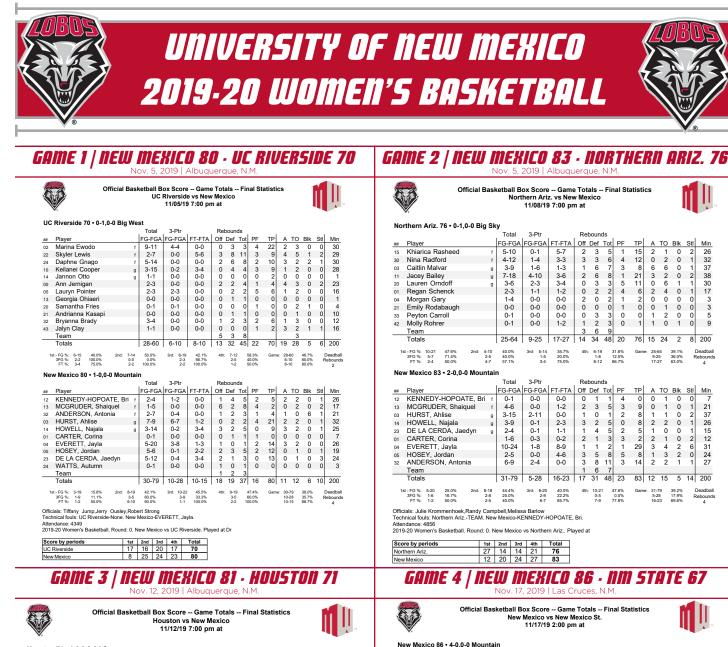




New Mexico Women's Basketball New Mexico Opponent High/Low Analysis (as of Dec 10, 2019) All games

#### OPPONENT INDIVIDUAL GAME HIGHS

Deinte	20		Lleviev Frenk ve Misseuri (11/20/10)
Points	29 24		Hayley Frank vs Missouri (11/28/19)
	24		Dorian Branch vs Houston (11/12/19) Tereza Vitulova vs Wyoming (12/07/19)
	23		Marina Ewodo vs UC Riverside (11/05/19)
	21		Mallory McGwire at Boise St. (12/04/19)
	21		Jacey Bailey vs Northern Ariz. (11/08/19)
Field Goals Made	10		Tereza Vitulova vs Wyoming (12/07/19)
	9		Mallory McGwire at Boise St. (12/04/19)
	9		Hayley Frank vs Missouri (11/28/19)
	9		Marina Ewodo vs UC Riverside (11/05/19)
Field Goal Att.	18		Riley Lupfer at Boise St. (12/04/19)
	18		Jacey Bailey vs Northern Ariz. (11/08/19)
FG Pct (min 5 made)	.833	(5-6)	Rochelle Norris vs West Virginia (11/29/19)
(	.818	(9-11)	Marina Ewodo vs UC Riverside (11/05/19)
3-Point FG Made	6	(- )	Riley Lupfer at Boise St. (12/04/19)
	4		Hayley Frank vs Missouri (11/28/19)
	4		Amanda Soderqvist at New Mexico St. (11/17/19)
	4		Jacey Bailey vs Northern Ariz. (11/08/19)
	4		Marina Ewodo vs UC Riverside (11/05/19)
3-Point FG Att.	15		Riley Lupfer at Boise St. (12/04/19)
	14		Haley Eaves vs Northern N.M. (12/10/19)
3-Pt FG Pct (min 2 made)	1.000	(4-4)	Marina Ewodo vs UC Riverside (11/05/19)
	1.000	(2-2)	Destiny Wilkerson vs Northern N.M. (12/10/19)
Free Throws Made	8	( )	Gia Pack at New Mexico St. (11/17/19)
	8		Dorian Branch vs Houston (11/12/19)
Free Throw Att.	10		Destiny Wilkerson vs Northern N.M. (12/10/19)
	9		Dorian Branch vs Houston (11/12/19)
FT Pct (min 3 made)	1.000	(8-8)	Gia Pack at New Mexico St. (11/17/19)
, , , , , , , , , , , , , , , , , , ,	1.000	(7-7)	Hayley Frank vs Missouri (11/28/19)
	1.000	(5-5)	Aaliyah Prince at New Mexico St. (11/17/19)
	1.000	(4-4)	Tatyana Modawar at UTEP (11/19/19)
	1.000	(3-3)	Nina Radford vs Northern Ariz. (11/08/19)
Rebounds	17	· /	Mallory McGwire at Boise St. (12/04/19)
	11		Maya Jones vs Houston (11/12/19)
	11		Skyler Lewis vs UC Riverside (11/05/19)
Assists	10		Jayde Christopher at Boise St. (12/04/19)
	8		Braydey Hodgins at Boise St. (12/04/19)
Steals	4		Quinn Weidemann vs Wyoming (12/07/19)
	3		Destiny Wilkerson vs Northern N.M. (12/10/19)
	3		Esmery Martinez vs West Virginia (11/29/19)
	3		Katia Gallegos at UTEP (11/19/19)
	3		Aaliyah Prince at New Mexico St. (11/17/19)
Blocked Shots	3		Maya Jones vs Houston (11/12/19)
	2		Telyssa Samuel vs Northern N.M. (12/10/19)
	2		Mallory McGwire at Boise St. (12/04/19)
	2		A'Shanti Coleman at Boise St. (12/04/19)
	2		Keasja Peace vs Houston (11/12/19)
	2		Daphne Gnago vs UC Riverside (11/05/19)
Turnovers	8		Madisen Smith vs West Virginia (11/29/19)
	8		Jasmyne Harris vs Houston (11/12/19)
Fouls	5		Kari Niblack vs West Virginia (11/29/19)
	5		Lauren Orndoff vs Northern Ariz. (11/08/19)
	5		Lauryn Pointer vs UC Riverside (11/05/19)



#### Houston 71 • 1-2,0-0 AAC

##			Total	3-Ptr		Rel	ooun	ds							
	Player		FG-FGA	FG-FGA	FT-FTA	Off	Def	Tot	PF	TP	Α	то	Blk	Stl	Min
03	Dorian Branch	f	7-15	2-6	8-9	1	8	9	1	24	6	3	1	2	34
24	Maya Jones	f	2-8	1-2	0-0	5	6	11	3	5	2	3	3	0	28
30	Tatyana Hill	f	5-9	0-0	1-6	4	3	7	4	11	0	2	1	1	22
04	Jasmyne Harris	g	6-13	3-5	1-3	0	5	5	3	16	2	8	1	2	37
23	Julia Blackshell-Fai	g	3-9	0-0	0-0	3	3	6	1	6	5	4	1	1	33
01	Bria Patterson		1-6	1-4	0-0	1	1	2	2	3	0	2	0	0	15
05	Dymond Gladney		3-4	0-1	0-0	1	1	2	2	6	2	2	0	2	16
22	Keasja Peace		0-3	0-1	0-0	0	2	2	4	0	0	4	2	1	15
	Team					4	2	6							
	Totals		27-67	7-19	10-18	19	31	50	20	71	17	28	9	9	200
18	it - FG %: 5-15 33.3% 2nd: 4-	14	28.6%	3rd: 8-19	42 1%	4th	10-1		2.6%	Gam	e 27-	67	40.3%		Deadbal
	3FG %: 1-3 33.3% 1	-4	25.0%	2-4	50.0%		3-8		7.5%		7-1		36.8%	F	lebound
	FT %: 2-2 100.0% 4	-6	66.7%	1-4	25.0%		3-6	5	i0.0%		10-	18	55.6%		5
Nev	w Mexico 81 • 3-0,0-0 Moun	taiı	n												
			Total	3-Ptr		Rel	ooun	ds							
##	Player		FG-FGA	FG-FGA	FT-FTA	Off	Def	Tot	PF	TP	Α	то	Blk	Stl	Min
05	HOSEY, Jordan	f	4-9	0-0	0-0	2	3	5	3	8	0	0	1	1	28
32	ANDERSON, Antonia	f	5-14	0-3	1-2	1	4	5	3	11	1	3	1	1	31
03	HURST, Ahlise	g	6-11	6-7	2-2	0	2	2	2	20	2	2	1	5	34
04	EVERETT, Jayla	g	1-11	1-4	3-4	0	0	0	2	6	9	3	1	3	30
14	HOWELL, Najala	g	8-12	1-2	9-11	4	4	8	1	26	4	2	0	4	33
	CARTER, Corina		1-6	0-1	0-0	0	2	2	0	2	2	3	0	1	16
01	CARTER, COIIIa			0-1							2		0	- 1	
	KENNEDY-HOPOATE, Bri		2-5	0-1	0-0	3	3	6	3	4	1	2	1	0	16
12	KENNEDY-HOPOATE, Bri MCGRUDER, Shaiquel							6 3	3 0	4 2	1 0				4
12 13	KENNEDY-HOPOATE, Bri		2-5	0-1	0-0	3	3	6	3	4	1	2	1	0	
12 13	KENNEDY-HOPOATE, Bri MCGRUDER, Shaiquel		2-5 1-3 1-5	0-1 0-0	0-0 0-0 0-0	3 2 2 4	3 1 1 4	6 3 3 8	3 0	4 2	1 0	2 0 1	1	0	4
12 13	KENNEDY-HOPOATE, Bri MCGRUDER, Shaiquel DE LA CERDA, Jaedyn		2-5 1-3	0-1 0-0	0-0 0-0	3 2 2	3 1 1	6 3 3	3 0	4 2	1 0	2 0 1	1	0	4
12 13 23	KENNEDY-HOPOATE, Bri MCGRUDER, Shaiquel DE LA CERDA, Jaedyn Team Totals	20	2-5 1-3 1-5 29-76	0-1 0-0 0-0 8-18	0-0 0-0 0-0 15-19	3 2 2 4 18	3 1 1 4 24	6 3 3 8 42	3 0 1 15	4 2 2 81	1 0 0 19	2 0 1 1 17	1 1 0 6	0 0 1 16	4 8 200
12 13 23	KENNEDY-HOPOATE, Bri           MCGRUDER, Shaiquel           DE LA CERDA, Jaedyn           Team           Totals           4: F6 %: 9-27         33.3%         2nd: 5: 3: 5: 6: 16: 7: 5: 3: 3: 5: 6: 16: 7: 5: 3: 3: 5: 6: 16: 7: 5: 3: 3: 5: 6: 16: 7: 5: 3: 3: 5: 6: 16: 7: 5: 3: 3: 5: 6: 16: 7: 5: 3: 3: 5: 6: 16: 7: 5: 3: 3: 5: 6: 16: 7: 5: 3: 3: 5: 6: 16: 7: 7: 5: 3: 3: 7: 6: 16: 7: 7: 5: 3: 3: 7: 6: 16: 7: 7: 5: 3: 3: 7: 6: 16: 7: 7: 6: 16: 7: 7: 5: 3: 3: 7: 6: 16: 7: 7: 5: 3: 3: 7: 6: 16: 7: 7: 5: 3: 3: 7: 6: 16: 7: 7: 5: 3: 3: 7: 6: 16: 7: 7: 5: 3: 3: 7: 6: 16: 7: 7: 5: 3: 3: 7: 6: 16: 7: 7: 5: 3: 3: 7: 6: 16: 7: 7: 5: 3: 3: 7: 6: 16: 7: 7: 5: 3: 3: 7: 6: 16: 7: 7: 5: 3: 3: 7: 6: 16: 7: 7: 5: 3: 3: 7: 6: 16: 7: 7: 5: 3: 3: 7: 6: 10: 7: 7: 5: 3: 3: 7: 7: 7: 7: 7: 7: 7: 7: 7: 7: 7: 7: 7:	-20	2-5 1-3 1-5 29-76	0-1 0-0 0-0 8-18 3rd: 11-18 3-3	0-0 0-0 0-0 15-19	3 2 2 4	3 1 1 4 24 4-11 1-2	6 3 3 8 42	3 0 1 15 6.4%	4 2 2 81	1 0 0 19 e: 29- 8-1	2 0 1 17 17	1 1 0 6 38.2%	0 0 1 16	4 8 200 Deadbal Rebound
12 13 23	KENNEDY-HOPOATE, Bri           MCGRUDER, Shaiquel           DE LA CERDA, Jaedyn           Team           Totals           4: F6 %: 9-27         33.3%         2nd: 5: 3: 5: 6: 16: 7: 5: 3: 3: 5: 6: 16: 7: 5: 3: 3: 5: 6: 16: 7: 5: 3: 3: 5: 6: 16: 7: 5: 3: 3: 5: 6: 16: 7: 5: 3: 3: 5: 6: 16: 7: 5: 3: 3: 5: 6: 16: 7: 5: 3: 3: 5: 6: 16: 7: 5: 3: 3: 5: 6: 16: 7: 7: 5: 3: 3: 7: 6: 16: 7: 7: 5: 3: 3: 7: 6: 16: 7: 7: 5: 3: 3: 7: 6: 16: 7: 7: 6: 16: 7: 7: 5: 3: 3: 7: 6: 16: 7: 7: 5: 3: 3: 7: 6: 16: 7: 7: 5: 3: 3: 7: 6: 16: 7: 7: 5: 3: 3: 7: 6: 16: 7: 7: 5: 3: 3: 7: 6: 16: 7: 7: 5: 3: 3: 7: 6: 16: 7: 7: 5: 3: 3: 7: 6: 16: 7: 7: 5: 3: 3: 7: 6: 16: 7: 7: 5: 3: 3: 7: 6: 16: 7: 7: 5: 3: 3: 7: 6: 16: 7: 7: 5: 3: 3: 7: 6: 16: 7: 7: 5: 3: 3: 7: 6: 10: 7: 7: 5: 3: 3: 7: 7: 7: 7: 7: 7: 7: 7: 7: 7: 7: 7: 7:		2-5 1-3 1-5 29-76	0-1 0-0 0-0 8-18 3rd: 11-18	0-0 0-0 0-0 15-19 61.1%	3 2 2 4 18	3 1 1 4 24 4-11	6 3 3 8 42	3 0 1 15	4 2 2 81	1 0 0 19 e: 29-	2 0 1 17 17	1 1 0 6 38.2%	0 0 1 16	4
12 13 23 1s Offici	KENNEDY-HOPOATE, Bri           MCGRUDER, Shaiquel           DE LA CERDA, Jaedyn           Team           Totals           4: F6 %: 9-27         33.3%         2nd: 5: 3: 5: 6: 16: 7: 5: 3: 3: 5: 6: 16: 7: 5: 3: 3: 5: 6: 16: 7: 5: 3: 3: 5: 6: 16: 7: 5: 3: 3: 5: 6: 16: 7: 5: 3: 3: 5: 6: 16: 7: 5: 3: 3: 5: 6: 16: 7: 5: 3: 3: 5: 6: 16: 7: 5: 3: 3: 5: 6: 16: 7: 7: 5: 3: 3: 7: 6: 16: 7: 7: 5: 3: 3: 7: 6: 16: 7: 7: 5: 3: 3: 7: 6: 16: 7: 7: 6: 16: 7: 7: 5: 3: 3: 7: 6: 16: 7: 7: 5: 3: 3: 7: 6: 16: 7: 7: 5: 3: 3: 7: 6: 16: 7: 7: 5: 3: 3: 7: 6: 16: 7: 7: 5: 3: 3: 7: 6: 16: 7: 7: 5: 3: 3: 7: 6: 16: 7: 7: 5: 3: 3: 7: 6: 16: 7: 7: 5: 3: 3: 7: 6: 16: 7: 7: 5: 3: 3: 7: 6: 16: 7: 7: 5: 3: 3: 7: 6: 16: 7: 7: 5: 3: 3: 7: 6: 16: 7: 7: 5: 3: 3: 7: 6: 10: 7: 7: 5: 3: 3: 7: 7: 7: 7: 7: 7: 7: 7: 7: 7: 7: 7: 7:	-7 -8 ,Chi	2-5 1-3 1-5 29-76 25.0% 42.9% 87.5% uck Gonzal	0-1 0-0 0-0 8-18 3rd: 11-18 3-3 2-3 ez	0-0 0-0 0-0 15-19 61.1% 100.0% 66.7%	3 2 2 4 18	3 1 1 4 24 4-11 1-2	6 3 3 8 42	3 0 1 15 6.4%	4 2 2 81	1 0 0 19 e: 29- 8-1	2 0 1 17 17	1 1 0 6 38.2%	0 0 1 16	4 8 200 Deadbal Rebound
13 23	KENNEDY-HOPOATE, Bri           MCGRUDER, Shaiquel           DE LA CERDA, Jaedyn           Team           Totals           4: F6 %: 9-27         33.3%         2nd: 5: 3: 5: 6: 16: 7: 5: 3: 3: 5: 6: 16: 7: 5: 3: 3: 5: 6: 16: 7: 5: 3: 3: 5: 6: 16: 7: 5: 3: 3: 5: 6: 16: 7: 5: 3: 3: 5: 6: 16: 7: 5: 3: 3: 5: 6: 16: 7: 5: 3: 3: 5: 6: 16: 7: 5: 3: 3: 5: 6: 16: 7: 7: 5: 3: 3: 7: 6: 16: 7: 7: 5: 3: 3: 7: 6: 16: 7: 7: 5: 3: 3: 7: 6: 16: 7: 7: 6: 16: 7: 7: 5: 3: 3: 7: 6: 16: 7: 7: 5: 3: 3: 7: 6: 16: 7: 7: 5: 3: 3: 7: 6: 16: 7: 7: 5: 3: 3: 7: 6: 16: 7: 7: 5: 3: 3: 7: 6: 16: 7: 7: 5: 3: 3: 7: 6: 16: 7: 7: 5: 3: 3: 7: 6: 16: 7: 7: 5: 3: 3: 7: 6: 16: 7: 7: 5: 3: 3: 7: 6: 16: 7: 7: 5: 3: 3: 7: 6: 16: 7: 7: 5: 3: 3: 7: 6: 16: 7: 7: 5: 3: 3: 7: 6: 10: 7: 7: 5: 3: 3: 7: 7: 7: 7: 7: 7: 7: 7: 7: 7: 7: 7: 7:	-7	2-5 1-3 1-5 29-76	0-1 0-0 0-0 8-18 3rd: 11-18 3-3	0-0 0-0 0-0 15-19	3 2 2 4 18	3 1 1 4 24 4-11 1-2	6 3 3 8 42	3 0 1 15 6.4%	4 2 2 81	1 0 0 19 e: 29- 8-1	2 0 1 17 17	1 1 0 6 38.2%	0 0 1 16	De

. .

n's Basketball. Round: 0. Houston vs New Mexico. Played at Dreamst 2019-20 W

Score by periods	1st	2nd	3rd	4th	Total
Houston	13	13	19	26	71
New Mexico	23	20	27	11	81

Offic	ial Bask		ox Score Mexico v 11/17/19		lexic			nal Si	atistio	:5				ļ	
w Mexico 86 • 4-0,0-0 I	Mountai	n													
		Total	3-Ptr		Re	boun	ds								
Player		FG-FGA	FG-FGA	FT-FTA	Off	Def	Tot	PF	TP	А	то	Blk	Stl	Min	
HOSEY, Jordan	f	4-5	0-1	1-2	4	3	7	1	9	1	1	0	0	24	
ANDERCON Astasia		4.0	0.0	0.0	0	0	0	4	0	0	0	4	0	00	

Stl Min

2 1

26 32 37

38 30 17

8 200

Deadball Rebounds

26

15 12

31 24 27

14 200

Deadball Rebounds

32	ANDERSON, Antonia	f	4-9	0-2	0-0	2	6	8	1	8	3	6	1	0	33
03	HURST, Ahlise	g	7-11	7-11	1-2	0	2	2	3	22	3	2	0	2	34
04	EVERETT, Jayla	g	1-5	0-2	3-4	1	2	3	4	5	1	3	0	1	21
14	HOWELL, Najala	g	0-2	0-1	2-2	1	1	2	1	2	0	0	0	0	9
01	CARTER, Corina		5-10	0-2	0-2	1	4	5	2	10	1	2	0	2	24
12	KENNEDY-HOPOATE, Br	i	0-1	0-0	0-0	3	0	3	0	0	0	4	0	0	7
13	MCGRUDER, Shaiquel		2-3	0-1	0-0	0	8	8	2	4	0	0	3	0	16
23	DE LA CERDA, Jaedyn		8-22	4-9	6-6	4	0	4	2	26	8	2	0	1	32
24	WATTS, Autumn		0-0	0-0	0-0	0	0	0	0	0	0	0	0	0	0+
	Team					0	3	3							
	Totals		31-68	11-29	13-18	16	29	45	16	86	17	20	4	6	200
	3FG %: 0-7 0.0%	8-15 4-8 3-6 /AC		3rd: 9-14 1-4 3-4	64.3% 25.0% 75.0%	4th:	9-20 6-10 0-0	e	5.0% 0.0% 0.0%	Gam	e: 31- 11- 13-	-29	45.6% 37.9% 72.2%		Deadball tebounds 4
			Total	3-Ptr		Reb	ouno	ds .							
##	Player		EC ECA												
14			FG-FGA	FG-FGA	FT-FTA	Off		Tot	PF	TP	Α	то	Blk	Stl	Min
	Nana Sule	f	0-3	0-0	0-0	1	Def 3	Tot 4	PF 1	0	A 1	то 1	Blk 0	0	<u>Min</u> 17
24	Nana Sule Adenike Aderinto	f f				1 3		4	1 1	0 7	1 0	1			
24 11	Adenike Aderinto Soufia Inoussa		0-3 3-8 3-6	0-0 0-0 1-1	0-0 1-2 1-2	1 3 2	3 1 1	4 4 3	1 1 2	0 7 8	1 0 3	1 1 2	0 0 0	0 2 0	17 25 38
	Adenike Aderinto Soufia Inoussa Aaliyah Prince	f	0-3 3-8 3-6 6-10	0-0 0-0	0-0 1-2 1-2 5-5	1 3 2 1	3 1 1 5	4 4 3 6	1 1 2 3	0 7 8 17	1 0 3 3	1 1 2 5	0 0 0	0 2	17 25 38 22
11	Adenike Aderinto Soufia Inoussa Aaliyah Prince Gia Pack	f	0-3 3-8 3-6 6-10 4-15	0-0 0-0 1-1 0-0 2-7	0-0 1-2 1-2 5-5 8-8	1 3 2 1	3 1 1 5 5	4 4 3 6 6	1 1 2 3 4	0 7 8 17 18	1 0 3 3 6	1 1 2 5 3	0 0 0 0	0 2 0 3 1	17 25 38 22 30
11 23	Adenike Aderinto Soufia Inoussa Aaliyah Prince Gia Pack Shania Harper	f g g	0-3 3-8 3-6 6-10 4-15 0-3	0-0 0-0 1-1 0-0 2-7 0-0	0-0 1-2 1-2 5-5 8-8 1-2	1 3 2 1 1 3	3 1 1 5	4 4 3 6	1 1 2 3	0 7 8 17 18 1	1 0 3 3	1 1 2 5 3 4	0 0 0 0 0	0 2 0 3 1 2	17 25 38 22 30 15
11 23 30	Adenike Aderinto Soufia Inoussa Aaliyah Prince Gia Pack Shania Harper Adrianna Henderson	f g g	0-3 3-8 3-6 6-10 4-15 0-3 1-3	0-0 0-0 1-1 0-0 2-7 0-0 0-0	0-0 1-2 1-2 5-5 8-8 1-2 0-0	1 3 2 1 1 3 0	3 1 5 5 2 1	4 4 3 6 5 1	1 1 2 3 4	0 7 8 17 18 1 2	1 0 3 3 6 0	1 1 2 5 3 4 3	0 0 0 0 1	0 2 0 3 1 2 0	17 25 38 22 30 15 10
11 23 30 01	Adenike Aderinto Soufia Inoussa Aaliyah Prince Gia Pack Shania Harper	f g g	0-3 3-8 3-6 6-10 4-15 0-3	0-0 0-0 1-1 0-0 2-7 0-0	0-0 1-2 1-2 5-5 8-8 1-2	1 3 2 1 1 3	3 1 1 5 5	4 4 3 6 6	1 1 2 3 4	0 7 8 17 18 1	1 0 3 3 6	1 1 2 5 3 4	0 0 0 0 0	0 2 0 3 1 2	17 25 38 22 30 15

15	Rodre	a Ec	hols			0-3	0-	1	0-0	0	2	2	3	0	0	0	0	0	15
32	Micay	la Bu	ickner			0-0	0-	0	0-0	0	0	0	2	0	0	2	0	0	1
	Team									0	2	2							
	Totals					22-61	7-	17	16-19	11	22	33	21	67	14	21	1	8	200
1	st - FG %: 3FG %: FT %:		33.3% 50.0% 60.0%	2nd:	2-14 1-3 1-2	14.3% 33.3% 50.0%	3rd:	6-13 2-3 12-12	46.2% 66.7% 100.0%	4th:	7-13 2-7 0-0		53.8% 28.6% 0.0%	Gam	e: 22- 7- 16-	17	36.1% 41.2% 84.2%		Deadball Rebounds 2

Officials: Rochelle Bennett, Brian Woods, Michael Price Technical fouls: New Mexico-None. New Mexico St.-Micayla Buckner.

2019-20 Women's Basketball. Round: 0. New Mexico vs New Mexico St.. Played at

Score by periods	1st	2nd	3rd	4th	Total
New Mexico	17	23	22	24	86
New Mexico St.	19	6	26	16	67

## 05



GAME 5 / NEW MEXICO 93 - UTEP 78 Nov. 19, 2019   El Paso, Texas	GAME 6   NEW MEXICO 71 · MISSOURI 68 Nov. 28, 2019   Cancun, Mexico
Official Basketball Box Score Game Totals Final Statistics New Mexico vs UTEP 11/19/19 11 a.m. at El Paso, Texas (Don Haskins Center)	Official Basketball Box Score Game Totals Final Statistics Missouri vs New Mexico 11/28/19 3:00 pm at
v. New Mexico 93 • 5-0 Total 3-Ptr Rebounds	W. Missouri 68 • 2-5,0-0 SEC
##         Player         FO-F4         FT-F1         Off Def         Tot         PF         TP         A         TO         Bik         Sti         Min           06         HOSEY, Jordan         t         6-14         0-1         7-8         9         4         13         2         19         0         0         1         22           03         HURST, Ahlise         9         1-14         4-8         2-2         0         5         3         16         1         2         0         0         0         1         2         2         2         4         5         1         2         2         2         4         5         1         2         2         2         1         2         2         0         0         1         1         2         2         2         1         1         1         0         1	#*         Player         FG-FGA         FG-FGA         FG-FGA         FT-FA         Off         Def         Tot         No         Nin           13         Hannah Schuchts         f         1-4         1-3         2-2         1         7         8         3         5         4         2         1         0         35           10         Nadia Green         g         2-5         0-0         1-1         1         1         2         3         5         4         2         1         0         35           20         Jordan Roundtree         g         2-4         0-0         0-0         2         4         0         2         0         1         4         2         1         0         0         3         2         1         1         0         2         0
#         Player         FG-FGA         FT-FA         Off Def         Tol         PF         TP         A         TO         Bik         Stil         Min           33         Michelle Pruitt         f         1-3         0-0         2-4         0         1         1         3         4         0         5         0         2         13           38         Michelle Pruitt         f         1-3         0-0         2-4         0         1         1         3         4         0         5         0         2         13           38         dia Gallegos         g         3-6         1         1         3         7         10         3         8         2         2         0         0         24           44         Katarina Zec         g         6-10         2-3         2-3         2         2         4         0         16         1         2         0         0         6           10         Tia Bradshaw         1-3         0-0         1-2         0         0         1         1         0         0         0         0         0         0         1         1         0	#*         Player         FG-FGA         FG-FGA
Score by periods         tat         2nd         1and         th         Total           New Mexico         25         28         23         17         93           UTEP         19         20         20         19         78           GAME 7 / #23 WEST VIRGINIA 73 - UNM 60           Nov. 29, 2019   Cancun, Mexico	Missouri         19         17         25         7         68           New Mexico         18         13         24         16         71           GAME 8 / BOISE STATE 83 - NEW MEXICO 82 (OT Dec. 4, 2019   Boise, Idaho
Official Basketball Box Score Game Totals Final Statistics New Mexico vs West Virginia 11/29/19 2:00 pm at	Official Basketball Box Score Game Totals Final Statistics New Mexico vs Boise St. 12/04/19 7:00 pm at
New Mexico 60 • 6-1,0-0 Mountain Total 3-Ptr Rebounds	New Mexico 82 • 6-2,0-1 Mountain Total 3-Ptr Rebounds
##         Player         FG-FGA         FG-FGA         FF-TA         Off Dut PF         TP         A         TO         Bik         Stil         Min           13         MCGRUDER, Shaiquel         f         7-10         0-1         2-4         3         2         5         4         16         1         2         8         31           2         ANDERSON, Antonia         f         3-5         0-2         0-0         0         2         2         6         0         0         0         1         31           03         HURST, Ahlise         g         3-10         1-7         0-0         0         2         2         0         7         2         2         0         1         33           04         EVERETT, Jayla         g         2-16         0-1         7-9         1         3         4         0         9         0         2         0         1         33           14         HOWELL, Najala         g         1-6         0-1         7-9         1         3         4         0         9         2         0         1         31           12         KENNEDHOPOATE, Bri         1-3	##         Player         FG-FGA         FG-FGA         FT-FA         Off         Def         Tot         PF         TP         A         TO         Bik         Stil         Min           13         MCGRUDER, Shaiquel         f         6-9         0-0         0-0         2         5         7         1         12         0         0         1         3         24           32         ANDERSON, Antonia         f         3-7         1.2         2.44         1         6         7         2         9         1         0         0         1         3         41           04         EVERETT, Jayla         g         2-16         7         1         12         0         0         1         3         1         1         3         41           04         EVERETT, Jayla         g         7-16         2.4         0-0         0         1         1         0         0         1         0         0         1         8         0         0         1         8         0         0         1         8         0         0         1         2         0         0         1         2         0
Total 3-Ptr Rebounds # Player   FG-FGA FT-FTA  Off Def Tot  PF TP  A TO Bik Sti  Min	Boise St. 83 • 5-4,1-0 Mountain Total 3-Ptr Rebounds # Player   FG-FGA   FG-FGA   FT-FTA   Off Def Tot   PF TP   A TO Bik Sti   Min
A Kari Niblack         f         4.4         0.0         0.1 <t< td=""><td>m         Player         FG-FGA FG-FGA FG-FGA FI-FTA         Off Def         Tot         FF         TO         Bik         Still         Min           42         A'Shanti Coleman         f         6-10         0-1         1         5         6         1         12         1         4         2         0         34           44         Mallory McGwire         c         9-14         2-5         1-2         4         13         17         3         21         0         3         2         1         39           21         Ridey Lupfer         g         6-18         6-15         0-0         2         2         4         2         16         4         1         3         39           23         Jayde Christopher         g         6-15         0-0         0         0         0         0         1         4         0         1         34           03         Maggie Freeman         0-0         0-0         0         0         0         0         0         0         1         4         0         1         4           24         Ellie Woemer         3-5         2-3         0-0         0         0</td></t<>	m         Player         FG-FGA FG-FGA FG-FGA FI-FTA         Off Def         Tot         FF         TO         Bik         Still         Min           42         A'Shanti Coleman         f         6-10         0-1         1         5         6         1         12         1         4         2         0         34           44         Mallory McGwire         c         9-14         2-5         1-2         4         13         17         3         21         0         3         2         1         39           21         Ridey Lupfer         g         6-18         6-15         0-0         2         2         4         2         16         4         1         3         39           23         Jayde Christopher         g         6-15         0-0         0         0         0         0         1         4         0         1         34           03         Maggie Freeman         0-0         0-0         0         0         0         0         0         0         1         4         0         1         4           24         Ellie Woemer         3-5         2-3         0-0         0         0

 1st-FG %:
 10-16
 62.5%
 2nd:
 7-15
 46.7%
 3rd:
 7-12
 58.3%
 4th:
 5-12
 41.7%
 Game:
 29-55
 52.7%
 Deadball

 3FG %:
 2-5
 40.0%
 1-3
 33.3%
 2-4
 50.0%
 0-1
 0.0%
 5-13
 38.5%
 Rebounds

 FT %:
 3-4
 75.0%
 1-4
 25.0%
 1-2
 50.0%
 5-6
 83.3%
 10-16
 62.2%
 3

Officials: Kalei Enterline, Chris Sauceda, Brian Garland Technical fouls: New Mexico-None. West Virginia-None.

Attendance: 107 2019-20 Women's Basketball. Round: 0. New Mexico vs West Virginia. Played at

Score by periods	1st	2nd	3rd	4th	Total
New Mexico	18	9	17	16	60
West Virginia	25	16	17	15	73

Officials: Cheryl Flores, Brenda Pantoja, Lisa Jones Technical fouls: New Mexico-None. Boise St.-None.

Attendance: 829 2019-20 Women's Basketball. Round: 0. Boise St. vs New Mexico. Played at Extra 
 Score by periods
 1st
 2nd
 3rd
 4th
 OT
 Total

 New Mexico
 21
 21
 22
 13
 5
 82

 Boise St.
 27
 17
 15
 18
 6
 83

 1st-FG%:
 11-21
 52.4%
 2nd:
 7-15
 46.7%
 3rd:
 6-14
 42.9%
 4th:
 8-16
 50.0%
 Game:
 34-77
 44.2%
 Deadball

 3FG%:
 51.2
 41.7%
 1-2
 50.0%
 3-7
 42.9%
 2-8
 33.3%
 13-33
 39.4%
 Rebounds

 FT%:
 0-0
 0.0%
 2-3
 66.7%
 0-4
 0.0%
 0-0
 66.7%
 0-4



#### GAME 9 | WYOMING 73 · NEW MEXICO 66 7, 2019 | Albuquerque, N.M

	oming 73 • 5-3,2-0 Moun	tain													
			Total	3-Ptr			oun			-				اسم	• •
ţ	Player			FG-FGA		4	Def			TP 23	<u>A</u>	TO 0	Blk	Stl 2	Min
2	Tereza Vitulova	f	10-14	1-1 0-2	2-3		3	7	0	23		-	0	0	31
4	Taylor Rusk Karla Erjavec	f	7-15	3-6	0-0	1	2	3	2	17	4	1	0	0	30 37
1 1	Alba Sanchez Ramos	g	3-7	3-0	0-0	0	9	9	0	9	2	1	1	0	31
4	Quinn Weidemann	9	6-8	2-4	1-2	0	9	0	3	15	2	5	1	4	34
4 5	Jaye Johnson	g	0-0	0-0	0-0	0	1	1	2	0	0	0	0	0	6
5	Selale Kepenc		1-2	1-1	0-0	0	0	0	1	3	0	0	0	0	3
2	McKinley Bradshaw		0-7	0-2	2-4	0	0	0	1	2	2	0	0	0	19
3	Jaeden Vaifanua		0-1	0-0	2-2	1	1	2	0	2	0	0	Ő	ő	5
4	Tommi Olson		0-0	0-0	0-0	1	0	1	2	0	0	0	0	0	4
	Team					2	4	6				2			
	Totals at - FG %: 8-16 50.0% 2nd: 3FG %: 4-7 57.1% FT %: 1-2 50.0% w Mexico 66 • 6-3,0-2 Mo	3-4 0-0		10-20 3rd: 9-17 3-6 1-2	7-11 52.9% 50.0% 50.0%	11 4th:	26 5-15 0-3 5-7	37	11 3.3% 0.0% 1.4%	73 Game	17 28- 10- 7-1	11 61 20	3 45.9% 50.0% 63.6%		200 Deadball Rebounds 2,1
lev	at -FG %: 8-16 50.0% 2nd: 3FG %: 4-7 57.1% FT %: 1-2 50.0% w Mexico 66 • 6-3,0-2 Mo	3-4 0-0	46.2% 75.0% 0.0% <b>n</b> Total	3rd: 9-17 3-6 1-2 3-Ptr	52.9% 50.0% 50.0%		26 5-15 0-3 5-7	37 37	13.3% 0.0% 1.4%	Game	e: 28- 10- 7-1	11 61 20 11	45.9% 50.0% 63.6%	I F	Deadball tebounds 2,1
le\ #	at -FG %: 8-16 50.0% 2nd: 3FG %: 4-7 57.1% FT %: 1-2 50.0% w Mexico 66 • 6-3,0-2 Mo Player	3-4 0-0 untai	46.2% 75.0% 0.0% n Total FG-FGA	3rd: 9-17 3-6 1-2 3-Ptr FG-FGA	52.9% 50.0% 50.0%	11 4th: Rel Off	26 5-15 0-3 5-7 5-7	37 7 ds Tot	13.3% 0.0% 1.4%	Game	e: 28- 10- 7-1 A	11 <sup>61</sup> <sup>20</sup> <sup>11</sup>	45.9% 50.0% 63.6% Blk	Stl	Deadball Rebounds 2,1 Min
<b>lev</b>	4 - FG %: 8-16 50.0% 2nd: 3FG %: 4-7 57.1% FT %: 1-2 50.0% W Mexico 66 • 6-3,0-2 Mo Player MCGRUDER, Shaiquel	3-4 0-0 untai	46.2% 75.0% 0.0% n Total FG-FGA 4-10	3rd: 9-17 3-6 1-2 3-Ptr FG-FGA 0-1	52.9% 50.0% 50.0% FT-FTA 0-0	11 4th: Ref	26 5-15 0-3 5-7 Dound Def 5	37 ds Tot 6	13.3% 0.0% 11.4% PF 1	Game TP 8	a: 28- 10- 7-1 A	11 <sup>61</sup> <sup>20</sup> <sup>11</sup> TO	45.9% 50.0% 63.6% Blk 0	Stl	Deadball bebounds 2,1 Min 27
<b>lev</b> # 3	4 -FG%: 8-16 50.0% 2nd: 3FG%: 4-7 57.1% w Mexico 66 • 6-3,0-2 Mo Player MCGRUDER, Shaiquel ANDERSON, Antonia	3-4 0-0 untai	46.2% 75.0% 0.0% n Total FG-FGA 4-10 2-8	3rd: 9-17 3-6 1-2 3-Ptr FG-FGA 0-1 0-5	52.9% 50.0% 50.0% FT-FTA 0-0 0-0	11 4th: Rel Off 1 0	26 5-15 0-3 5-7 Doum Def 5 0	37 37 37 37 37 37 37 37 37 37 37 37 37 3	0.0% 1.4% PF 1	Game TP 8 4	e: 28- 10- 7-1 A 0 0	11 <sup>61</sup> <sup>20</sup> <sup>11</sup> TO 1	45.9% 50.0% 63.6% Blk 0	Stl 0	Deadball 2,1 Min 27 18
# 3 3	4 - FG %: 8-16 50.0% 2nd: 3FG %: 4-7 57.1% FT %: 1-2 50.0% w Mexico 66 • 6-3,0-2 Mo Player MCGRUDER, Shaiquel ANDERSON, Antonia HURST, Ahlise	3-4 0-0 untai	46.2% 75.0% 0.0% n Total FG-FGA 4-10 2-8 2-5	3rd: 9-17 3-6 1-2 3-Ptr FG-FGA 0-1 0-5 1-2	52.9% 50.0% 50.0% FT-FTA 0-0 0-0 4-4	11 4th: Rel Off 1 0 0	26 5-15 0-3 5-7 Dound Def 5 0 3	37 ds Tot 6 0 3	PF 1 1 1	Game TP 8 4 9	e: 28- 10- 7-1 A 0 0 2	11 <sup>61</sup> <sup>20</sup> <sup>11</sup> TO 0 1 0	45.9% 50.0% 63.6% Blk 0 0	5tl 0 2	Deadball Bebounds 2,1 Min 27 18 37
<b>lev</b> 3 2 3 4	H-FG %: 8-16 50.0% 2nd: 3FG %: 4-7 57.1% W Mexico 66 • 6-3,0-2 Mo Player MCGRUDER, Shaiquel ANDERSON, Antonia HURST, Ahlise EVERETT, Jayla	3-4 0-0 untai	46.2% 75.0% 75.0% n Total FG-FGA 4-10 2-8 2-5 5-14	3rd: 9-17 3-6 1-2 3-Ptr FG-FGA 0-1 0-5 1-2 4-11	52.9% 50.0% 50.0% FT-FTA 0-0 0-0 4-4 0-0	Ret Off 1 0 1	26 5-15 0-3 5-7 Def 5 0 3 2	37 ds Tot 6 0 3 3	PF 1 1 0 0 0 0 0 0	Game TP 8 4 9 14	a: 284 103 7-1 A 0 0 2 6	11 <sup>61</sup> <sup>20</sup> <sup>11</sup> TO 0 1 0 1	45.9% 50.0% 63.6% Blk 0 0 1 2	Stl 0 2 1	Min 27 18 37 28
<b>lev</b> 3 2 3 4 5	4 - FG %: 8-16 50.0% 2nd: 3FG %: 4-7 57.1% W Mexico 66 • 6-3,0-2 Mo Player MCGRUDER, Shaiquel ANDERSON, Antonia HURST, Ahlise EVERETT, Jayla ROBERTSON, Aisto	3-4 0-0 untai	46.2% 75.0% 75.0% n Total FG-FGA 4-10 2-8 2-5 5-14 6-11	3rd: 9-17 3-6 1-2 3-Ptr FG-FGA 0-1 0-5 1-2 4-11 2-3	52.9% 50.0% 50.0% FT-FTA 0-0 0-0 4-4 0-0 0-0	Rel Off 1 0 1 0	26 5-15 0-3 5-7 Def 5 0 3 2 3	37 ds Tot 6 0 3 3 3	PF 1 1 1 1 0 1	Game TP 8 4 9 14 14	a: 28- 10- 7-1 A 0 0 2 6 2	11 <sup>61</sup> <sup>20</sup> 11 TO 0 1 0 1 1 1 1	45.9% 50.0% 63.6% Blk 0 0 1 2 0	Stl 0 0 2 1 0	Deadball tebounds 2,1 Min 27 18 37 28 20
<b>lev</b> 3 2 3 4 5 1	4 - FG %: 8-16 50.0% 2nd: 3FG %: 4-7 57.1% w Mexico 66 • 6-3,0-2 Mo Player MCGRUDER, Shaiquel ANDERSON, Antonia HURST, Ahlise EVERETT, Jayla ROBERTSON, Aisia CARTER, Corina	3-4 0-0 untai	46.2% 75.0% 0.0% Total FG-FGA 4-10 2-8 2-5 5-14 6-11 1-2	3rd: 9-17 3-6 1-2 3-Ptr FG-FGA 0-1 0-5 1-2 4-11 2-3 0-1	52.9% 50.0% 50.0% FT-FTA 0-0 0-0 4-4 0-0 0-0 2-2	Ret Off 1 0 1 0 1 0 0	26 5-15 0-3 5-7 Def 5 0 3 2 3 1	37 37 77 77 77 77 77 7 7 7 7 7 7 7 7 7	PF 1 1 1 0 0 1 0 1 0	Game TP 8 4 9 14 14 14 4	a: 284 104 7-1 A 0 2 6 2 1	11 <sup>61</sup> <sup>20</sup> <sup>11</sup> TO 0 1 0 1 1 2	45.9% 50.0% 63.6% Blk 0 0 1 2 0 0	Stl 0 0 2 1 0 0	Deadball lebounds 2,1 Min 27 18 37 28 20 10
# 3 2 3 4 5 1 5	at -FG %:         8-16         50.0%         2nd:           3FG %:         4.7         57.1%         2nd:           TF %:         1-2         50.1%         2nd:           W Mexico 66 • 6-3,0-2 Mo         Player         MCGRUDER, Shaiquel         ANDERSON, Antonia           HURST, Ahlise         EVERETT, Jayla         ROBERTSON, Alsia         CARTER, Corina           HOSEY, Jordan         MOSEY, Jordan         MOSEN         Sordan	3-4 0-0 untai	46.2% 75.0% 0.0% Total FG-FGA 4-10 2-8 2-5 5-14 6-11 1-2 3-8	3rd: 9-17 3-Ptr FG-FGA 0-1 0-5 1-2 4-11 2-3 0-1 0-0	52.9% 50.0% 50.0% FT-FTA 0-0 0-0 4-4 0-0 0-0 2-2 0-0	Ret Off 1 0 0 1 0 5	26 5-15 0-3 5-7 Def 5 0 3 2 3 1 4	37 37 77 33 77 77 45 50 6 0 3 3 3 3 3 3 1 9	PF 1 1 1 1 0 1 0 1 0 1	Game TP 8 4 9 14 14 14 4 6	<ul> <li>284</li> <li>10-3</li> <li>7-1</li> <li>A</li> <li>0</li> <li>0</li> <li>2</li> <li>6</li> <li>2</li> <li>1</li> <li>1</li> </ul>	11 <sup>61</sup> <sup>20</sup> <sup>11</sup> TO 0 1 0 1 1 2 2	45.9% 50.0% 63.6% 83.6% 0 0 1 2 0 0 3	Stl 0 0 2 1 0 0 1	Min           27           18           37           28           20           10           26
<b>Nev</b> 3 2 3 4 5 1 5 3	4 - FG %: 8-16 50.0% 2nd: 3FG %: 4-7 57.1% FT %: 1-2 50.3% w Mexico 66 • 6-3,0-2 Mo Player MCGRUDER, Shaiquel ANDERSON, Antonia HURST, Ahlise EVERETT, Jayla ROBERTSON, Aistai CARTER, Corina HOSEY, Jordan DE LA CERDA, Jaedyn	3-4 0-0 untai	46.2% 75.0% 0.0% Total FG-FGA 4-10 2-8 2-5 5-14 6-11 1-2 3-8 2-5	3rd: 9-17 3-6 1-2 3-Ptr FG-FGA 0-1 0-5 1-2 4-11 2-3 0-1 0-0 0-1	52.9% 50.0% 50.0% FT-FTA 0-0 0-0 4-4 0-0 0-0 2-2 0-0 1-2	Ret Off 1 0 0 1 0 0 5 0	26 5-15 0-3 5-7 000000 Def 5 0 3 2 3 1 4 5	37 ds Tot 6 0 3 3 3 3 1 9 5	PF 1 1 1 1 1 1 1 0 1 0 1 2	Game TP 8 4 9 14 14 14 4 6 5	<ul> <li>28-10-10-10-10-10-10-10-10-10-10-10-10-10-</li></ul>	11 <sup>61</sup> <sup>20</sup> <sup>11</sup> 1 0 1 0 1 1 2 2 2 2	45.9% 50.0% 63.6% 63.6% 0 0 1 2 0 0 3 0 0 3 0	Stl 0 0 2 1 0 0 1 0	Min           27           18           37           28           20           10           26           28
# 3 2 3 4 5 1 5	at -FG %:         8-16         50.0%         2nd:           3FG %:         4.7         51.1%         2nd:           TT %:         1:2         50.0%         2nd:           W Mexico 66 • 6-3,0-2 Mo         Player         MCGRUDER, Shaiquel         ANDERSON, Antonia           HURST, Ahlise         EVERETT, Jayla         ROBERTSON, Akiai         CARTER, Corina           HOSEY, Jordan         DE LA CERDA, Jaedyn         WATTS, Autumn         Xaedyn	3-4 0-0 untai	46.2% 75.0% 0.0% Total FG-FGA 4-10 2-8 2-5 5-14 6-11 1-2 3-8	3rd: 9-17 3-Ptr FG-FGA 0-1 0-5 1-2 4-11 2-3 0-1 0-0	52.9% 50.0% 50.0% FT-FTA 0-0 0-0 4-4 0-0 0-0 2-2 0-0	Ret Off 1 0 0 1 0 5	26 5-15 0-3 5-7 Def 5 0 3 2 3 1 4	37 37 37 77 4ds Tot 6 0 3 3 3 3 3 3 1 9 5 0	PF 1 1 1 1 0 1 0 1 0 1	Game TP 8 4 9 14 14 14 4 6	<ul> <li>284</li> <li>10-3</li> <li>7-1</li> <li>A</li> <li>0</li> <li>0</li> <li>2</li> <li>6</li> <li>2</li> <li>1</li> <li>1</li> </ul>	11 <sup>61</sup> <sup>20</sup> <sup>11</sup> TO 0 1 0 1 1 2 2	45.9% 50.0% 63.6% 83.6% 0 0 1 2 0 0 3	Stl 0 0 2 1 0 0 1	Min           27           18           37           28           20           10           26
<b>Jev</b> 3 2 3 4 5 1 5 3	4 - FG %: 8-16 50.0% 2nd: 3FG %: 4-7 57.1% FT %: 1-2 50.3% w Mexico 66 • 6-3,0-2 Mo Player MCGRUDER, Shaiquel ANDERSON, Antonia HURST, Ahlise EVERETT, Jayla ROBERTSON, Aistai CARTER, Corina HOSEY, Jordan DE LA CERDA, Jaedyn	3-4 0-0 untai	46.2% 75.0% 0.0% Total FG-FGA 4-10 2-8 2-5 5-14 6-11 1-2 3-8 2-5	3rd: 9-17 3-6 1-2 3-Ptr FG-FGA 0-1 0-5 1-2 4-11 2-3 0-1 0-0 0-1	52.9% 50.0% 50.0% FT-FTA 0-0 0-0 4-4 0-0 0-0 2-2 0-0 1-2	Ret Off 1 0 1 0 0 1 0 5 0 0 0 0	26 5-15 0-3 5-7 0-0 0-3 5 0 3 2 3 1 4 5 0	37 ds Tot 6 0 3 3 3 3 1 9 5	PF 1 1 1 1 1 1 1 0 1 0 1 2	Game TP 8 4 9 14 14 14 4 6 5	<ul> <li>28-10-10-10-10-10-10-10-10-10-10-10-10-10-</li></ul>	11 <sup>61</sup> <sup>20</sup> <sup>11</sup> 1 0 1 0 1 1 2 2 2 2	45.9% 50.0% 63.6% 63.6% 0 0 1 2 0 0 3 0 0 3 0	Stl 0 0 2 1 0 0 1 0	Min           27           18           37           28           20           10           26           28           6
# 3 2 3 4 5 5 3 4	4 - FG %: 8-16 50.0% 2nd: 3FG %: 4-7 57.1% W Mexico 66 • 6-3,0-2 Mo Player MCGRUDER, Shaiquel ANDERSON, Antonia HURST, Ahlise EVERETT, Jayla ROBERTSON, Aista CARTER, Corina HOSEY, Jordan DE LA CERDA, Jaedyn WATTS, Autumn Team	3-4 0-0 f f f g g g g	46.2% 75.0% 0.0% Total FG-FGA 4-10 2-8 2-5 5-14 6-11 1-2 3-8 2-5 1-1	3rd: 9-17 3-6 1-2 3-Ptr FG-FGA 0-1 0-5 1-2 4-11 2-3 0-1 0-0 0-1 0-0	52.9% 50.0% 50.0% FT-FTA 0-0 0-0 4-4 0-0 0-0 2-2 0-0 1-2 0-0	Ret Off 1 0 0 1 0 0 5 0 0 0 4	26 5-15 0-3 5-7 00000 Def 5 0 3 2 3 1 4 5 0 1 24	37 ds Tot 6 0 3 3 3 1 9 5 0 5 35	PF 1 1 1 1 1 1 1 0 1 1 0 1 2 0	Game TP 8 4 9 14 14 4 6 5 2 66	E 28-1 10-3 7-1 A 0 0 2 6 2 1 1 1 0	11 <sup>61</sup> <sup>20</sup> 11 10 0 1 1 2 2 2 0 9	45.9% 50.0% 63.6% 0 0 1 2 0 0 0 3 0 0 0	Stl 0 0 2 1 0 0 0 1 0 0 0 1 0 0 0 4	Min           27           18           37           28           20           10           26           28           6

 21
 15
 22
 15
 73

 21
 13
 18
 14
 66

#### GAME 10 | NEW MEXICO 92 · NORTHERN NM 44 Dec. 10, 2019 | Albuquerque, N.M.

No	orthern N.M. 44 • 0-9		Total	3-Ptr		Ret	oun	ds							
##	Player			FG-FGA	FT-FTA			Tot	PF	TP	А	то	Blk	Stl	Min
01	Destiny Wilkerson	•	5-10	2-2	7-10	1	3	4	3	19	3	5	0	3	37
04	Kristen Davis	•	1-1	0-0	0-0	0	3	3	4	2	1	3	0	0	23
11	Haley Eaves	•	2-15	2-14	0-0	1	3	4	4	6	3	6	0	1	38
22	Chris'Alee Patterson	٠	0-12	0-4	0-0	1	3	4	0	0	3	6	1	0	36
23	Telyssa Samuel	•	1-5	0-0	2-2	2	2	4	1	4	0	0	2	0	15
25	Zhane Lewis		2-4	0-0	0-1	0	1	1	2	4	0	3	0	0	19
33	See'Airrah Evans-Col		1-1	0-0	3-4	1	4	5	3	5	1	1	1	0	18
35	Mackenzie King		2-4	0-0	0-0	2	2	4	0	4	0	0	1	0	14
	Team					4	5	9				2			
	FT %: 2-3 66.7% 4	-5	14-52 15.4% 20.0% 66.7%	4-20 3rd: 3-12 1-5 4-6	25.0% 20.0% 66.7%	12 4th:	26	38	17 0.0% 0.0%	44 Gam	11 e: 14- 4-2 12-	10	5 26.9% 20.0% 70.6%		Deadb
	ist - FG %: 5-11 45.5% 2nd: 2- 3FG %: 2-7 28.6% 1	-5	15.4% 20.0% 66.7%	3rd: 3-12 1-5	25.0% 20.0%	12 4th:	26 4-16 0-3	38	15.0% 0.0%	1	e: 14- 4-2	52 10	26.9% 20.0%	. [	Deadb tebour
Ne	Ist - FG %: 5-11 45.5% 2nd: 2- 3FG %: 2-7 28.6% 1 FT %: 2-3 66.7% 4	-5	15.4% 20.0% 66.7% n Total	3rd: 3-12 1-5 4-6	25.0% 20.0% 66.7%	12 4th: Ret	26 4-16 0-3 2-2	38	15.0% 0.0% 10.0%	1	e: 14- 4-2	52 10	26.9% 20.0% 70.6%	. [	Deadb tebour 3
Ne	Ist - FG %: 5-11 45.5% 2nd: 2- 3FG %: 2-7 28.6% 1 FT %: 2-3 66.7% 4	-5	15.4% 20.0% 66.7% n Total	3rd: 3-12 1-5 4-6 3-Ptr	25.0% 20.0% 66.7%	12 4th: Ret	26 4-16 0-3 2-2	38 10 ds	15.0% 0.0% 10.0%	Gam	e: 14- 4-2 12-	52 10 17	26.9% 20.0% 70.6%	R	Deadb tebour 3 Mir
Ne	st >FG %:         5-11         45.5%         2nd:         2.           st >FG %:         2.7         28.6%         1         1           FT %:         2.3         66.7%         4           w Mexico 92 • 7-3,0-2 Moun         Player	-5 -6 tai	15.4% 20.0% 66.7% n Total FG-FGA	3rd: 3-12 1-5 4-6 3-Ptr FG-FGA	25.0% 20.0% 66.7%	12 4th: Ret Off	26 4-16 0-3 2-2 00un Def	38 10 ds Tot	0.0% 0.0% 0.0%	Gam	e: 14- 4-2 12-	52 17 TO	26.9% 20.0% 70.6% Blk	St	Deadb tebour 3 <u>Mir</u> 14
Ne ## 13 32	Ist -FG %:         5-11         45.5%         2nd:         2.7           FG %:         2.7         28.6%         1           FT %:         2.3         66.7%         4           w Mexico 92 • 7-3,0-2 Moun           Player           MCGRUDER, Shaiquel	-5 -6 tai	15.4% 20.0% 66.7% n Total FG-FGA 9-11	3rd: 3-12 1-5 4-6 3-Ptr FG-FGA 0-0	25.0% 20.0% 66.7% FT-FTA 0-1	12 4th: Ret Off 4	26 4-16 0-3 2-2 00un Def 2	38 10 ds Tot 6 2 3	.5.0% 0.0% 0.0% PF 1	Gam TP 18	e: 14- 4-2 12- A	52 10 17 TO 0	26.9% 20.0% 70.6% Blk 1	Stl 2	Deadbo tebour 3 Mir 14
Ne 13 32 03	PF 0%:         511         45.5%         2md:         2           3F0 %:         27         28.6%         1           PF 7%:         2.3         68.7%         4           w Mexico 92 • 7-3,0-2 Moun           Player           MCGRUDER, Shaiquel           ANDERSON, Antonia	-5 -6 tai	15.4% 20.0% 66.7% n Total FG-FGA 9-11 1-4	3rd: 3-12 1-5 4-6 3-Ptr FG-FGA 0-0 0-3	25.0% 20.0% 66.7% FT-FTA 0-1 0-0	12 4th: Ret Off 4	26 4-16 0-3 2-2 00un Def 2 1	38 10 ds Tot 6 2	15.0% 0.0% 10.0% PF 1 2	Gam TP 18 2	e: 14- 4-2 12- A 0 3	52 10 17 TO 0	26.9% 20.0% 70.6% Blk 1	Stl 3	Deadboor 3 Mir 14 15 23
Ne 113 32 03 04	H: FG %: 5-11         45.5%         2nd: 2-3         28.6%         1           JFT %: 2-3         28.6%         1         1           JFT %: 2-3         68.7%         4         1           W Mexico 92 • 7-3,0-2 Moun         92         7-3,0-2 Moun           Player         MCGRUDER, Shaiquel         ANDERSON, Antonia           HURST, Ahlise         HURST, Ahlise         1	-5 -6 tai	15.4% 20.0% 66.7% Total FG-FGA 9-11 1-4 3-11	3rd: 3-12 1-5 4-6 3-Ptr FG-FGA 0-0 0-3 3-7	25.0% 20.0% 66.7% FT-FTA 0-1 0-0 2-2 0-0 1-2	12 4th: Ret Off 4 1 0	26 4-16 0-3 2-2 Dound Def 2 1 3 3 1	38 10 ds Tot 6 2 3 5 1	PF 1 2 0	Gam TP 18 2 11 2 1	e: 14-4-2 12- A 0 3 1 3 3 3	52 17 TO 0 1	26.9% 20.0% 70.6% Blk 1 1 0	Stl 2	Deadb tebour 3 <u>Mir</u> 14 15 23
Ne 113 32 03 04 15	H:F0 %: 5-11         45.9%         20d: 2-7           3F0 %: 2-7         28.6%         1           FT %: 2-3         66.7%         4           w Mexico 92 • 7-3,0-2 Moun         1           Player         MCGRUDER, Shaiquel           ANDERSON, Antonia         HURST, Ahlise           EVERETT, Jayla         EVERETT, Jayla	f f g	15.4% 20.0% 86.7% <b>n</b> Total <u>FG-FGA</u> 9-11 1-4 3-11 1-3	3rd: 3-12 1-5 4-6 3-Ptr FG-FGA 0-0 0-3 3-7 0-2	25.0% 20.0% 66.7% FT-FTA 0-1 0-0 2-2 0-0	12 4th: Ret Off 4 1 0 2	26 4-16 0-3 2-2 Dound Def 2 1 3 3	38 10 ds Tot 6 2 3 5	PF 1 2 0 2	Gam TP 18 2 11 2 1 5	e: 14- 4-2 12- A 0 3 1 3	<sup>52</sup> <sup>10</sup> <sup>17</sup> 0 0 1 2	26.9% 20.0% 70.6% Blk 1 1 0 2	Stl 2 2	Mir 14 15 23 16
Ne 113 32 03 04 15 00	Player           Player           MCGRUDER, Shaiquel           ANDERSON, Antonia           HURST, Ahlise           EVERTSON, Aitonia           HURST, Ahlise           CORTSON, Aitonia           AVDERSON, Antonia           HURST, Ahlise           CORTSON, Aitonia           AVERTSON, Aitonia           AVERT, Corina           CARTER, Corina	f f g	15.4% 20.0% 66.7% Total FG-FGA 9-11 1-4 3-11 1-3 0-5 1-9 2-6	3rdt 3-12 4-6 3-Ptr FG-FGA 0-0 0-3 3-7 0-2 0-1 0-7 1-4	25.0% 20.0% 66.7% FT-FTA 0-1 0-0 2-2 0-0 1-2 3-4 2-2	12 4th: Off 4 1 0 2 0 1 1	26 4-16 0-3 2-2 000000 Def 2 1 3 3 3 1 2 0	38 ds Tot 6 2 3 5 1 3 1 3 1	PF 1 2 0 2 0 1 4	Gam TP 18 2 11 2 1 5 7	e: 14- 4-2 12- A 0 3 1 3 3 0 6	TO 0 1 2 3 1 1	26.9% 20.0% 70.6% Blk 1 1 0 2 0 1 0	Stil 3 1 2 2 4 1 1	Mir 14 15 23 19 16
Ne 113 13 13 03 04 15 00 01	Player MCRUDER, Shaiquel ANDERSON, Antonia HURST, Ahlise EVERETT, Jayla ROBERTSON, Asia AVENT, Andriana CARTER, Corina HOSEY, Jordan	f f g	15.4% 20.0% 66.7% <b>n</b> Total <u>FG-FGA</u> 9-11 1-4 3-11 1-3 0-5 1-9 2-6 6-9	3rdt: 3-12 1-5 4-6 3-Ptr FG-FGA 0-0 0-3 3-7 0-2 0-1 0-7 1-4 0-0	25.0% 20.0% 66.7% FT-FTA 0-1 0-0 2-2 0-0 1-2 3-4 2-2 5-5	12 4th: Off 4 1 0 2 0 1 1 3	26 4-16 0-3 2-2 000000 Def 2 1 3 3 1 2 0 2	38 10 ds Tot 6 2 3 5 1 3 1 3 1 5	PF 1 2 0 2 0 1 4 2	Gam TP 18 2 11 2 1 5 7 7 17	e: 14- 4-2 12- 0 3 1 3 0 6 0	TO 0 0 1 2 3 1 1 0	26.9% 20.0% 70.6% 1 1 0 2 0 1 0 1 0	Stl 3 1 2 2 4 1 1 1	2000 Mir 14 15 23 19 16 17 19 14
	Player MCGRUDER, Shaiquel ANDERSON, Antonia HURST, Ahlise EVERETT, Jayla ROBERTSON, Aitonia HURST, Ahlise AVENT, Andirana CARTER, Corina HOSEY, Jordan DE LA CERDA, Jaedyn	f f g	15.4% 20.0% 66.7% <b>n</b> Total FG-FGA 9-11 1-4 3-11 1-3 0-5 1-9 2-6 6-9 3-7	3rd: 3-12 1-5 4-6 3-Ptr FG-FGA 0-0 0-3 3-7 0-2 0-1 0-7 1-4 0-0 0-2	25.0% 20.0% 66.7% FT-FTA 0-1 0-0 2-2 0-0 1-2 3-4 2-2 5-5 2-2	12 4th: Off 4 1 0 2 0 1 1 3 4	26 4-16 0-3 2-2 000000 Def 2 1 3 3 1 2 0 2 2 2	38 10 ds Tot 6 2 3 5 1 3 1 5 6	PF 1 2 0 2 0 1 4 2 0	Gam TP 18 2 11 2 1 5 7 17 8	e: 14- 4-2 12- 12- 12- 12- 12- 12- 12- 12- 12- 1	TO 0 1 2 3 1 1 0 1 1 0 1	28.9% 20.0% 70.8% 1 1 0 2 0 1 0 1 0 1 0	Stl 3 1 2 2 4 1 1 1 1	Mir 14 15 23 19 16 17 19 14 26
Ne 113 32 03 04 15 00 01 05	HING WEIGHT AND	f f g	15.4% 20.0% 66.7% <b>n</b> Total FG-FGA 9-11 1-4 3-11 1-3 0-5 1-9 2-6 6-9 3-7 7-12	3rd: 3-12 1-5 4-6 3-Ptr FG-FGA 0-0 0-3 3-7 0-2 0-1 0-7 1-4 0-0 0-2 3-5	25.0% 20.0% 66.7% FT-FTA 0-1 0-0 2-2 0-0 1-2 3-4 2-2 5-5 2-2 0-0	12 4th: 0ff 4 1 0 2 0 1 1 1 3 4 3	26 4-16 0-3 2-2 5 00000 Def 2 1 3 3 1 2 0 2 2 5	38 10 ds Tot 6 2 3 5 1 3 1 5 6 8	PF 1 2 0 2 0 1 4 2 0 3	Gam TP 18 2 11 2 1 5 7 17 8 17	e: 14- 4-2 12- 12- 12- 12- 12- 12- 12- 12- 12- 1	TO 0 0 1 2 3 1 1 0 1 0 1 0	26.9% 20.0% 70.6% Blk 1 1 0 2 0 1 0 1 0 1 0 1 0	Stl 3 1 2 2 4 1 1 1 1 1	Deadb. tebourn 3 Mir 14 15 23 19 16 17 19 14 26 25
Ne 113 13 13 03 04 15 00 01 05 23	Player MCGRUDER, Shaiquel ANDERSON, Antonia HURST, Anlise EVERETT, Jayla ROBERTSON, Asia AVENT, Andriana CARTER, Corina HOSEY, Jordan DE LA CERDA, Jaedyn WATTS, Autumn ROBINSON, Azaria	f f g	15.4% 20.0% 66.7% <b>n</b> Total FG-FGA 9-11 1-4 3-11 1-3 0-5 1-9 2-6 6-9 3-7	3rd: 3-12 1-5 4-6 3-Ptr FG-FGA 0-0 0-3 3-7 0-2 0-1 0-7 1-4 0-0 0-2	25.0% 20.0% 66.7% FT-FTA 0-1 0-0 2-2 0-0 1-2 3-4 2-2 5-5 2-2	12 4th: 0ff 4 1 0 2 0 1 1 3 4 3 2	26 4-16 0-3 2-2 0000n Def 2 1 3 3 1 2 0 2 2 5 3	38 10 ds Tot 6 2 3 5 1 3 1 5 6 8 5 5	PF 1 2 0 2 0 1 4 2 0	Gam TP 18 2 11 2 1 5 7 17 8	e: 14- 4-2 12- 12- 12- 12- 12- 12- 12- 12- 12- 1	TO 0 1 2 3 1 1 0 1 1 0 1	28.9% 20.0% 70.8% 1 1 0 2 0 1 0 1 0 1 0	Stl 3 1 2 2 4 1 1 1 1	Deadb. Rebour 3 Mir 14 15 23 19 16 17 19 17 19 14 20
Ne 113 132 03 04 15 00 01 05 23 24	HING WEIGHT AND	f f g	15.4% 20.0% 66.7% <b>n</b> Total FG-FGA 9-11 1-4 3-11 1-3 0-5 1-9 2-6 6-9 3-7 7-12	3rd: 3-12 1-5 4-6 3-Ptr FG-FGA 0-0 0-3 3-7 0-2 0-1 0-7 1-4 0-0 0-2 3-5	25.0% 20.0% 66.7% FT-FTA 0-1 0-0 2-2 0-0 1-2 3-4 2-2 5-5 2-2 0-0	12 4th: 0ff 4 1 0 2 0 1 1 1 3 4 3	26 4-16 0-3 2-2 5 00000 Def 2 1 3 3 1 2 0 2 2 5	38 10 ds Tot 6 2 3 5 1 3 1 5 6 8	PF 1 2 0 2 0 1 4 2 0 3	Gam TP 18 2 11 2 1 5 7 17 8 17	e: 14- 4-2 12- 12- 12- 12- 12- 12- 12- 12- 12- 1	TO 0 0 1 2 3 1 1 0 1 0 1 0	26.9% 20.0% 70.6% Blk 1 1 0 2 0 1 0 1 0 1 0 1 0	Stl 3 1 2 2 4 1 1 1 1 1	Deadb Rebour 3 Mit 14 15 23 16 17 19 16 17 19 14 26 25 25 25 25 25 25 25 25 25 25

Officials: Katrina Lyles,Scott Osborne.Ify Seales Technical fouls: Northern N.M.-None. New Mexico-CARTER, Corina. Attendance: 3996 2019-20 Women's Basketball. Round: 0. New Mexico vs Northern N.M.. Played at D

Score by periods	1st	2nd	3rd	4th	Total
Northern N.M.	14	9	11	10	44
New Mexico	28	25	24	15	92

Wyoming New Mexico