

ANDY GROSSMAN • ASSOCIATE ATHLETICS DIRECTOR/STRATEGIC COMMUNICATIONS • 4505 MARYLAND PARKWAY • LAS VEGAS • NV • 89154-0004 OFFICE: 702-895-3995 · CELL: 702-630-3949 · EMAIL: ANDY.GROSSMAN@UNLV.EDU · TWITTER: @UNLVSID MONDAY, JANUARY 21, 2019

2018-19 SCHEDULE/RESULTS

MW	cord:	Home: 7-3 Away: 2-2 Neutral: 1-2					
<u>Date</u> 11/2 11/10 11/13 11/16 11/20	Opponent MSU Billings (Exhibition) LOYOLA MARYMOUNT UC RIVERSIDE OAKLAND PACIFIC	Time/Res. W, 83-81 L, 61-50 W, 72-51 W, 74-61 W, 96-70	TV MWN/UNLVRebels.com AT&T SportsNet MWN/UNLVRebels.com MWN/UNLVRebels.com AT&T SportsNet				
11/23	SOUTHERN UTAH VALPARAISO ~	W, 76-71	MWN/UNLVRebels.com				
11/28 12/1	CINCINNATI	L, 72-64 L. 65-61	AT&T SportsNet CBS Sports Network				
12/8 12/15 12/22 12/23 12/25 1/2 1/5 1/8	at Illinois vs. BYU @ at Hawaii # vs. Indiana State # vs. Bucknell # COLORADO STATE * WYOMING * at New Mexico * at Air Force *	L, 77-74 W, 92-90 (OT) W, 73-59 L, 84-79 L, 97-72 W, 78-76 W, 68-56 W, 80-69 L, 106-88	Big Ten Network ESPN3 ESPNU ESPN2 ESPNU CBS Sports Network ESPNU ESPN2 ESPNU				
1/19	SAN JOSÉ STATE *	W, 94-56	AT&T SportsNet				
1/22 1/26 1/29 2/2 2/6 2/9 2/12 2/16 2/19	NEW MEXICO * at San Diego State * UNR * at Utah State * at Boise State * FRESNO STATE * AIR FORCE * at San José State * at Wyoming *	7:00 PM 5:00 PM 8:00 PM 1:30 PM 8:00 PM 2:00 PM 7:30 PM 2:00 PM	CBS Sports Network CBS Sports Network ESPN2 AT&T SportsNet ESPNU ESPN3 CBS Sports Network AT&T SportsNet CBS Sports Network				
2/23 2/27	SAN DIEGO STATE * at UNR *	7:00 PM 8:00 PM	ESPNU CBS Sports Network				

3/13-16 MW TOURNAMENT % Home games in BOLD CAPS

BOISE STATE '

at Colorado State

~ - Mountain West/Missouri Valley Challenge @ - at T-Mobile Arena, Las Vegas (precedes Saint Mary's vs. LSU)

7:30 PM

1:00 PM

CBS Sports Network

ESPN3

- Hawaiian Airlines Diamond Head Classic, Honolulu, Hawaii

* - Mountain West game

3/2

3/9

% - Mountain West Tournament, Thomas & Mack Center, Las Vegas All times Pacific

OUICK FACTS

Location:	Las Vegas, NV 89154
Founded:	1957
Enrollment:	
Nickname:	Runnin' Rebels
Colors:	Scarlet & Gray
Acting President:	Marta Meana
Director of Athletics:	Desiree Reed-Francois
Conference:	Mountain West
Arena:	Thomas & Mack Center
Capacity:	18,000
Record in Arena:	
All-Time Record:	281-560 (.696)/61st season
All-Time vs. Current MW:	
Head Coach:	
UNLV Record:	41-41 (.500)/3rd season
Career Record:	239-152 (.611)/12th season
UNLV's 2017-18 Record:	20-13/8-10 MW (T-7th)
2018 Postseason:	None

UNLVREBELS.COM

RUNNIN' REBELS HOST NEW MEXICO TUESDAY AT 7 PM

UNLY looking for fourth straight home win, game to be televised on CBS Sports Network



NEW MEXICO (9-9, 3-3 MOUNTAIN WEST)

at



UNLV (10-7, 4-1 MOUNTAIN WEST)

DATE: Tuesday, January 22

TIME: 7 p.m.

SITE: Thomas & Mack Center (18,000), Las Vegas CBS Sports Network (Carter Blackburn, Pete Gillen)

ESPN Radio 1100 AM (Jon Sandler, Robert Smith, sideline reporter: Steve Cofield) RADIO: **AUDIO:** UNLV Gameday App/TuneIn & UNLVRebels.com

((1100_{cm}))

STATS: Live Stats at Gameday App & UNLVRebels.com

After its 38-point victory over San José State on Saturday (94-56), the UNLV men's basketball team will be looking for its fourth straight home win as it hosts New Mexico on Tuesday, Jan. 22 at 7 p.m. at the Thomas & Mack Center.

Tickets to Tuesday's game start at just \$16 when purchased in advance - at UNLVtickets.com, by calling 702-739-FANS (3267) or by visiting the Thomas & Mack Center Box Office. This game is also part of the Eat-All-You-Can 4-Game Package.

UNLV (10-7, 4-1) is off to its first 4-1 start in Mountain West play in seven years and will be looking for a season-series sweep of the Lobos as it won 80-69 at The Pit earlier this month on Jan. 8.

It is Coaches vs. Cancer Week and the coaching staffs will be wearing suits and sneakers during the game in an effort to raise awareness and help save lives by raising funds for the American Cancer Society. Fans are encouraged to wear black and free UNLV tuxedo T-shirts will be given away to the first 500 season ticket holders in attendance and the first 250 general fans.

New Mexico (9-9, 3-3) is coming off an 83-53 home win over Wyoming on Saturday, which snapped a three-game losing skid. The Lobos are 4-3 in their last seven games and are led in scoring by Anthony Mathis' 15.9 ppg.

Tuesday's game will be televised on CBS Sports Network with Carter Blackburn and Pete Gillen calling the action. Jon Sandler, former Runnin' Rebel Robert Smith, and Steve Cofield (sideline reporter) will handle the UNLV radio call, which may be heard live on ESPN Radio 1100 AM and online via the UNLV Gameday App and TuneIn (link at UNLVRebels.com).



/UNLVRunninRebelBasketball /UNLVAthletics



/RunninRebels /UNLVAthletics

T RKANIAN





/UNLVAthletics



/UNLVAthletics



ASSOCIATED PRESS POLL

Week 12 - Monday, January 21

RANK 1	TEAM Tennessee (48)	RECORD 16-1 15-2	<u>VOTES</u> 1575 1520
2 3	Duke (11) Virginia (3)	16-1	1451
4	Gonzaga	18-2	1374
5	Michigan	17-1	1363
6	Michigan State (2)	16-2	1355
7	UNR	18-1	1143
8	Kentucky	14-3	1087
9	Kansas	15-3	1060
10	Virginia Tech	15-2	1007
11	North Carolina	14-4	895
12	Marquette	16-3	861
13	Maryland	16-3	751
14	Texas Tech	15-3	743
	Buffalo	17-1	743
16	Auburn	13-4	627
17	Houston	18-1	544
18	Villanova	14-4	450
19	lowa	16-3	332
20	Ole Miss	14-3	291
21	NC State	15-3	282
22	Mississippi State	14-3	266
23	Louisville	13-5	230
24	Iowa State	14-4	156
25	LSU	14-3	154

OTHERS RECEIVING VOTES: Florida State 139, Purdue 111, Kansas State 91, Nebraska 66, Wisconsin 64, Oklahoma 16, Syracuse 13, Washington 11, Murray State 9, Cincinnati 6, Wofford 5, Saint Louis 3, Florida 2, San Francisco 2

DROPPED FROM RANKINGS: Florida State 11, Oklahoma 20, Indiana 25

USA TODAY COACHES' POLL

Week 12 - Monday, January 21

RANK	TEAM	RECORD	VOTES
1	Tennessee (30)	16-1	798
2	Duke (2)	15-2	746
3	Virginia	16-1	720
4	Gonzaga	18-2	693
5	Michigan State	16-2	682
6	Michigan	17-1	666
7	UNR	18-1	561
8	Virginia Tech	15-2	520
9	Kentucky	14-3	502
10	Kansas	15-3	489
11	Marquette	16-3	441
12	North Carolina	14-4	403
13	Texas Tech	15-3	384
14	Buffalo	17-1	335
15	Auburn	13-4	331
16	Maryland	16-3	317
17	Houston	18-1	314
18	Villanova	14-4	231
19	NC State	15-3	194
20	Ole Miss	14-3	189
21	lowa	16-3	180
22	Mississippi State	14-3	147
23	Florida State	13-5	90
24	Louisville	13-5	85
25	Iowa State	14-4	75

OTHERS RECEIVING VOTES: LSU 54, Kansas State 50, Nebraska 40, Oklahoma 38, Purdue 30, Wisconsin 27, TCU 12, Furman 9, Washington 9, Indiana 9, North Texas 8, Ohio State 5, Arizona State 4, Cincinnati 4, UCF 3, Texas State 2, Murray State 2, Wolford 1

DROPPED FROM RANKINGS: Oklahoma 19, Indiana 25

THE UNLV RUNNIN' REBELS (10-7, 4-1 MOUNTAIN WEST)

- The 2018-19 season marks the third at UNLV for head coach Marvin Menzies. Prior to coming to UNLV, he spent the previous nine years as head coach at New Mexico State where he compiled a 198-111 (.641) record. His current career record is 239-152 (.611) and he is 41-41 (.500) at UNLV.
- Coming to UNLV was actually a return to Las Vegas for Coach Menzies. He spent a year with the Runnin' Rebels on Lon Kruger's staff in 2004-05 as an assistant coach.
- The Runnin' Rebels opened the season with seven straight games at the Thomas & Mack Center before traveling to Illinois on Dec. 1. UNLV played eight of its first nine games of the season in Las Vegas (BYU was at T-Mobile Arena on the Las Vegas Strip).
- Senior forward Shakur Juiston is UNLV's leading returning scorer from last year's team, but after playing in this season's first eight games, he will miss the rest of the year because of a knee injury. He averaged a double-double with 14.6 points and 10.0 rebounds per game in 2017-18 and shot 63.9 percent from the field, which ranked seventh in the country and No. 5 on the all-time UNLV seasonal chart. He also tallied 15 double-doubles last year, which ranked 20th in the nation. Juiston was named second-team All-Mountain West and second-team All-District 17 (NABC) last year.
- UNLV has two other seniors this season: point guard Noah Robotham, a transfer from Akron, who is from Las Vegas, and guard Kris Clyburn, who is in his third season at UNLV.
- Last year's team won 20 games, which was its highest win total in four years. It also marked a ninegame improvement in the win column from the previous season. Key losses from last year include Mountain West Freshman of the Year Brandon McCoy and seniors Jovan Mooring and Jordan Johnson. All three averaged double figures in scoring.
- This year's team returned seven student-athletes who played last season, which is the most for the program from the previous season in seven years.
- This year's roster has a total of 11 freshmen and sophomores. Junior forward Cheickna Dembele will
 also miss the rest of this season because of a finger injury. With Juiston and Dembele out, nine of the
 team's available 12 players are freshmen and sophomores.
- UNLV was picked to finish sixth in this year's Mountain West race by the media in October.
- The Runnin' Rebels are led this season in scoring by Clyburn, who is averaging 13.4 ppg. Freshman forward Joel Ntambwe is close behind at 12.9 ppg, while sophomore guard Amauri Hardy is third at 12.2 ppg. Juiston averaged 10.8 ppg and 8.8 rpg over eight games played. The team's current rebounding leader, sophomore forward Mbacke Diong (6.3 rpg), has missed the last two games with an ankle injury. He also leads the team in blocks (third in the MW) with 1.7 bpg. Robotham is the Runnin' Rebel assist leader (4.3 apg), ranking fifth in the MW.
- UNLV leads the MW in offensive rebounding (15.3 orpg, 2nd in the country) and blocks (4.4 per game). The Runnin' Rebels rank second in the league in rebound margin (+8.2, 11th in the country) and rebounds per game (40.9, 18th in the country).
- UNLV had won four straight games from Nov. 13-23, then lost three straight before the overtime win
 vs. BYU on Dec. 15. With the National Finals Rodeo occupying the Thomas & Mack Center and then
 the holiday tournament in Hawaii, UNLV went 31 days between home games (Dec. 1 Jan. 2).
- UNLV was looking for its second four-game win streak of the season last week, but lost at Air Force.
- UNLV was off to its best start to conference play (3-0) in 20 years (1998-99), when it was in its final season in the Western Athletic Conference. Its current 4-1 MW record is its best start to conference play in seven years.

THE NEW MEXICO LOBOS (9-9, 3-3 MOUNTAIN WEST)

- New Mexico is coming off an 83-53 win over Wyoming at home on Saturday, which snapped a threegame losing skid.
- The Lobos are 4-3 in their last seven games.
- Anthony Mathis leads the team in scoring (15.9 ppg), while Vance Jackson (7.3 rpg) is the team's leading rebounder. Drue Drinnon leads the squad in assists (2.7 apg).
- New Mexico is 5-5 at home this year, 4-3 on the road and 0-1 on a neutral court.
- The team is scoring 78.3 ppg, while limiting its opponents to 76.9 ppg. New Mexico ranks 27th in the
 country in 3-pointers per game with 9.8 (2nd in the MW). Mathis is 10th in the nation (1st in the MW)
 with 3.7 made per contest and 23rd in the country in 3-point percentage at 44.1 (3rd in the MW).
- In Saturday's game, six Lobos racked up double digits, led by Carlton Bragg who tied his career-high 16 points, while Jackson posted his fourth double-double of the season, his second in three games.
- UNM was 19-15 overall last season, finishing third in the Mountain West with a 12-6 league mark.
- The Lobos lost in the Mountain West Tournament's championship game to San Diego State to end their season last year.
- Head coach Paul Weir, who was an assistant coach under current UNLV head coach Marvin Menzies
 at New Mexico State, is in his second season leading the Lobos and has a record of 28-24 (.539) at
 the school. He is in his third year overall as a head coach with a career mark of 56-30 (.651).
- New Mexico returned just four letterwinners, including one starter from last year's team.
- The Lobos were picked to finish third in this year's MW preseason poll.





2018-19 MOUNTAIN WEST STANDINGS

Through Mon., Jan. 21	M۷	V G	<u>ames</u>	All	Gar	nes
(AP/USA Rank)	W	L	Pct.	W	L	Pct.
UNR (7/7)	5	1	.833	18	1	.947
Fresno State	4	1	.800	13	4	.765
UNLV	4	1	.800	10	7	.588
Utah State	4	2	.667	14	5	.737
Boise State	3	2	.600	8	10	.444
San Diego State	2	2	.500	10	7	.588
New Mexico	3	3	.500	9	9	.500
Colorado State	2	3	.400	7	11	.389
Air Force	2	4	.333	7	11	.389
Wyoming	0	5	.000	4	14	.222
San José State	0	5	.000	3	14	.176

UNLV'S 2018-19 RECORD WHEN IT...

plays at home	
plays on the road	2-2
plays at a neutral site	1-2
plays a conference game	4-1
plays a home conference game	
plays a road conference game	
plays during the morning	
plays at night	
plays at hight plays vs. a non-conference opponent	6
leads at halftime	۰۰۰۰۰۰۰۰۰۰۰۰۰۰۰۰۰۰۰۰۰۰۰۰۰۰۰۰۰۰۰۰۰۰۰۰۰۰
trails at halftime	
is tied at halftime.	0-0
is in an overtime game	
shoots a higher FG% than opponent	6-2
shoots a lower FG% than opponent	4-5
shoots the same FG% as opponent	0-0
takes more shots than opponent	6-4
takes less shots than opponenttakes the same number of shots as opponent	4-3
takes the same number of shots as opponent	0-0
shoots 50% or better from field	4-0
shoots less than 50% from field	6-7
shoots a higher 3pt% than opponent	5-1
shoots a lower 3pt% than opponent	5-6
shoots the same 3pt% as opponent	
takes more 3pters than opponent	6-5
takes less 3pters than opponent	
takes the same number of 3pters as opponent	0-1
shoots a higher FT% than opponent	
shoots a lower FT% than opponent	3-5
shoots the same FT% as opponent	0-0
takes more FTs than opponent	
takes less FTs than opponent	
takes the same number of FTs as opponent	2-0
has more rebounds than opponent	
has less rebounds than opponent	0-1
has the same number of rebounds as opponent	
has more assists than opponent	
has less assists than opponent	
has the same number of assists as opponent	
has more turnovers than opponent	
has less turnovers than opponent	4-3
has the same number of turnovers as opponent	2-0
has more fouls than opponent	2-2
has less fouls than opponent	/-4
has the same number of fouls as opponent	1-1
has more blocks than opponent.	
has less blocks than opponent.	
has the same number of blocks as opponent	
has more steals than opponent	
has the same number of steals as opponent.	
scores 100 or more points	
scores 90-99 points	
scores 80-89 points	
scores 70-79 points	
scores 60-69 points	
scores 59 or fewer points.	0-1
allows 100 or more points	0-1
allows 90-99 points.	
allows 80-89 points.	
allows 70-79 points.	
allows 60-69 points.	
allows 59 or fewer points	
has a game decided by 1 point	0-0
has a game decided by 2 or 3 points.	2-1
has a game decided by 4-9 points.	1-3
has a game decided by 10-19 points	4-2
has a game decided by 20-29 points	
has a game decided by 30 or more points.	

SERIES HISTORY

- This will mark the 60th meeting between UNLV and New Mexico in men's basketball.
- UNLV leads the all-time series 34-25, including on Jan. 8 at The Pit an 80-69 Runnin' Rebel win.
- New Mexico swept the season series last year with an 85-81 win in Las Vegas and a 91-90 victory
- in Albuquerque.
 - New Mexico won the last game at the Thomas & Mack Center 85-81 on Jan. 17, 2018.
- New Mexico has won five of its last six games against UNLV at the TMC.
- UNLV is 19-11 all-time at home vs. New Mexico.
- UNLV is 353-169 all-time against teams that currently make up the Mountain West.

UP NEXT

After hosting New Mexico, the Runnin' Rebels will head back out on the road and play at San Diego State on Saturday, Jan. 26. The 5 p.m. game will be televised by CBS Sports Network.

FIRST 3-0 START IN CONFERENCE PLAY IN 20 YEARS

UNLV was 3-0 in Mountain West play this season, which marked the first time in its history. The last time the Runnin' Rebels started conference play 3-0 was during the 1998-99 season, their last in the Western Athletic Conference. UNLV failed to get to 4-0 in MW play this year with the loss at Air Force. It would have been UNLV's best start to a conference season since going 18-0 in the Big West in Coach Tarkanian's last year at UNLV in 1991-92.

4-1 MOUNTAIN WEST RECORD IS BEST IN SEVEN YEARS

UNLV is 4-1 in Mountain West play for the first time in seven years. The last time UNLV started the conference season 4-1 was in 2011-12 when it got to 5-1 before suffering its second loss of the league slate.

OUT-REBOUNDERS

Prior to the game at Air Force, UNLV had recorded more rebounds than its opponent in every game this season (15). With UNLV out-rebounding San José State on Saturday, the Runnin' Rebels have now out-rebounded 16 of its 17 opponents this year. The Runnin' Rebels rank second in the country in offensive rebounds per game (15.3), 11th in rebound margin (+8.2) and 18th in total rebounds per game (40.88).

TRAILING AT THE HALF...

UNLV trailed at the half in each of its first four Mountain West games. The Runnin' Rebels came back to win the first three, but couldn't make the comeback at Air Force on Jan. 16. UNLV led San José State at the half on Saturday, 46-25.

NTAMBWE COMING ON STRONG

After not scoring in double figures in each of the season's first seven games, freshman forward Joel Ntambwe has caught fire. He has scored in double figures in each of his last 10 games, including a career-high 31 points on Jan. 5 vs. Wyoming. Over the last 10 games, he has averaged 18.5 points and 8.3 rebounds per game. With 10 rebounds vs. the Cowboys, he registered his fourth double-double of the season.

HARDY STARTING

Sophomore guard Amauri Hardy was moved into the starting lineup for the first time in his career in UNLV's MW opener vs. Colorado State on Jan. 2. In five starts, he has tallied 30 assists with just five turnovers, while averaging 12.8 ppg. He recorded a career-high nine assists vs. the Rams.

SENIORS DURING CONFERENCE PLAY

Senior guards Kris Clyburn and Noah Robotham have also had strong starts to MW play. Clyburn has averaged 15.6 ppg over the five games with a career-high 25 points at New Mexico. He is also has averaged 6.2 rpg in league play. Robotham has recorded 33 assists with just six turnovers, while averaging 10.2 ppg over the five contests.

FROM THE FREE-THROW LINE

Prior to the game at Illinois, senior guard Kris Clyburn had made 20 of his 21 free-throw attempts (95.2 percent). He is currently 60 of 64 on free throws for the season for 78.1 percent, which ranks eighth in the MW. UNLV freshman forward Joel Ntambwe is currently the team leader in free throws at 81.3 percent (52 of 64), which ranks fourth in the league. UNLV made 20 of 24 free throws (83.3 percent) in its MW opener vs. CSU, 76.2 percent (16 of 21) vs. Wyoming and 85.7 percent (18 of 21) at New Mexico.

THE MARVIN MENZIES ERA AT UNLV

The 2018-19 season marks the third for UNLV under head coach Marvin Menzies. He officially became the 13th full-time head coach in the history of Runnin' Rebel basketball in April of 2016 after returning to Las Vegas after nine years as the head coach at New Mexico State, going 198-111 (.641) with the Aggies. Now in his 12th year overall as a head coach, his career record is 239-152 (.611) and he is 41-41 (.500) leading the Rebels. He led his team to the postseason in each of his last five seasons at NMSU and six of the last seven. He was an assistant coach on Lon Kruger's staff at UNLV in 2004-05.



UNLV IN THE 2018-19 MOUNTAIN WEST STATISTICS

Through Monday, January 21

Team	All Game	s	MW Game	es
Category	Rank	Stat.	Rank	Stat.
Scoring Offense	.7	.75.9	. 1	81.6
Scoring Defense	.7	.71.8	. 7	72.6
Scoring Margin	.6	.+4.1	. 3	+9.0
FT Percentage				
FG Percentage	.9	430	. 8	.443
FG Pct. Defense	.6	446	. 7	.452
3FG Percentage	.10	327	. 2	.389
3FG Pct. Defense	.9	355	. 3	.298
Reb. Offense	.2	.40.9	. 1	39.6
Reb. Defense	.4	.32.7	. 7	35.2
3FG Made	.6	.7.5	. 2	10.2
Reb. Margin	.2	.+8.2	. 2	+4.4
Blocks	.1	.4.4	. 3	3.8
Assists	.8	. 13.0	. 2	17.2
Steals	.4	.6.3	. 3	7.0
Turnover Margin	.7	0.6	. 4	+1.8
Assist/TO Ratio	.7	.0.9	. 1	1.8
Offensive Rebounds	.1	. 15.3	. 1	13.4
Defensive Rebounds	.6	.25.6	. 3	26.2

Individual *	All Gam	200	MW Games	
Category Player Scoring Kris Clyburn	13	13 /	12 15.6	
Joel Ntambwe				
Amauri Hardy				
Rebounding Mbacke Diong				
Joel Ntambwe				
Kris Clyburn				
J. T. Tchatchoua				
FG Pct Joel Ntambwe				
Assists Noah Robotham				
Amauri Hardy				
FT Pct Joel Ntambwe				
Kris Clyburn				
Steals Noah Robotham				
3FG Pct Joel Ntambwe				
Kris Clyburn				
3FG Made Joel Ntambwe				
Kris Clyburn				
Blocks Mbacke Diong				
J. T. Tchatchoua				
Ast/TO Ratio Noah Robotham				
Amauri Hardy				
Off. Reb J. T. Tchatchoua				
Mbacke Diong				
Joel Ntambwe	. 10	. 1.9		
Kris Clyburn				
Def. Reb Joel Ntambwe			10 4.8	
Min. Played Kris Clyburn	. 16	. 29.4	15 32.8	
Noah Robotham			17 32.0	

^{*} Must appear in at least 75% of team's games to be ranked

UNLV IN THE 2018-19 NCAA STATISTICS

Through Sunday, January 20

Team (Top 75)			
Category		Rank	Stat.
Offensive Rebounds Per Game)	2	15.29
Rebound Margin		11	8.2
Total Rebounds Per Game		18	40.88
Blocked Shots Per Game		61	4.4
Individual (Top 75)			
Category	<u>Player</u>	Rank	Stat.
Blocked Shots Per Game	Mhacke Diong	69	1 73



ROSTER MAKEUP

UNLV returns seven student-athletes who played last season, which is the most for the program from the previous season in seven years. The Runnin' Rebels have been led this year by seniors Shakur Juiston (out for the rest of the season with a knee injury), a second-team All-Mountain West honoree in 2017-18, Noah Robotham, a Las Vegan who transferred from Akron, and Kris Clyburn, who is in his third year at UNLV. The team has welcomed six freshmen this season. In all, the young team has a total of 11 freshmen and sophomores on this year's roster.

"3-POINT GOAL..." - UNLV HOLDS NCAA RECORD

UNLV holds the NCAA record for most consecutive games scoring at least one 3-pointer. Since the 3-point field goal was adopted by the NCAA in 1986-87, UNLV has converted at least one 3-pointer in all 1,056 games played.

NTAMBWE EARNS UNLV'S FIRST MW PLAYER OF THE WEEK HONOR

Freshman forward Joel Ntambwe was named Mountain West Men's Basketball Player of the Week on Dec. 17. It was his first career weekly honor and also the first for a Runnin' Rebel player this season. Originally from Kinshasa, Democratic Republic of the Congo, he scored a career-high 22 points in UNLV's thrilling overtime buzzer-beating victory against BYU on Dec. 15 at T-Mobile Arena. He recorded the first double-double of his career with a game-high-tying 11 rebounds. The win snapped a three-game losing streak for UNLV. Ntambwe sank two free throws with 27 seconds left to send the game into overtime, tied at 83. For the game, he went 6 for 8 (75 percent) from the field, including 3 for 4 (75 percent) from 3-point range. He also made 7 of 8 (87.5 percent) free throws.

ROBOTHAM EARNS OUTSTANDING REBEL OF THE WEEK AWARD

Senior guard Noah Robotham was named the DC Solar Outstanding Rebel of the Week, UNLV announced Dec. 19. The award goes to the student-athlete who turned in the best individual performance during the previous week of competition from Monday through Sunday as voted on by the UNLV Athletic Communications department. Robotham, a local product out of Bishop Gorman High School, delivered the game-winning shot to lift the Runnin' Rebels to a 92-90 overtime victory over BYU at T-Mobile Arena last Saturday. With UNLV trailing 90-89 with under five seconds remaining in overtime, sophomore Amauri Hardy attempted to drive but instead found Robotham on the right wing, who launched a fallaway 3-pointer that hit nothing but net right as the final buzzer sounded, giving UNLV the two-point win. Robotham was one of five Runnin' Rebels to score in double figures, finishing with 12 points in the victory. The buzzer-beater also came in at No. 4 on SportsCenter's Top-10 Plays of the Day.

AT THE THOMAS & MACK CENTER

The 2018-19 season marks the 36th year of Runnin' Rebel basketball in the Thomas & Mack Center. UNLV has posted an all-time record of 485-121 (.800) in the arena since it opened in 1983.

20 WINS LAST SEASON

In Coach Menzies' second year at the helm of the UNLV program (2017-18), the Runnin' Rebels recorded 20 wins, which was their highest win total in four years. It also marked a nine-game improvement in the win column from the previous season.

MORE ON LAST SEASON

The Runnin' Rebels finished the 2017-18 season with an overall record of 20-13 ... UNLV had four players average double figures in scoring and was led by freshman forward Brandon McCoy's 16.9 points per game ... He also led the team in rebounding at 10.3 rebounds per contest ... Shakur Juiston also averaged a double-double with 14.6 ppg and 10.0 rpg ... Jordan Johnson was the team's assist leader with 6.0 per game ... McCoy was named the Mountain West Freshman of the Year and declared for the NBA Draft ... UNLV led the MW in scoring (83.4 ppg) and rebounding (40.5 rpg), ranking 13th and 10th in the nation, respectively.

GETTING IT DONE IN THE CLASSROOM

The Runnin' Rebels have recorded a collective grade point average of at least 3.0 in three consecutive semesters, which is a first for the program. The team set a GPA record with a 3.17 in the spring of 2018.

MOUNTAIN WEST'S SECOND-BEST RECRUITING CLASS

This year's UNLV men's basketball recruiting class has been ranked as high as No. 2 in the Mountain West.

61ST YEAR OF RUNNIN' REBEL BASKETBALL

The 2018-19 year marks the 61st season of Runnin' Rebel basketball at UNLV. Since the program's inception in 1958-59, the Runnin' Rebels have posted an all-time record of 1,281-560 (.696).

FIFTH-WINNINGEST PROGRAM EVER

With an all-time record of 1,245-543 (.696) against four-year American institutions (entering the 2018-19 season), UNLV ranks as the fifth-winningest program by percentage in NCAA Division I history (min. 25 years in Div. I). The only schools ahead of UNLV are Kentucky, North Carolina, Kansas and Duke.

A WINNING PROGRAM

UNLV has finished the season with a winning percentage above .500, 55 times in its 60-year history.



NBA DRAFT PICKS

UNLV had a total of four NBA Draft picks over a four-year span from 2013-16: Anthony Bennett (No. 1 overall in 2013 by the Cleveland Cavaliers), Rashad Vaughn (No. 17 overall in 2015 by the Milwaukee Bucks), Patrick McCaw (No. 38 overall in 2016 by the Golden State Warriors) and Stephen Zimmerman Jr. (No. 41 overall in 2016 by the Orlando Magic).

RUNNIN' REBELS IN THE NBA

As of October, there were six former Runnin' Rebels on NBA rosters. They were Khem Birch (Orlando Magic), Derrick Jones Jr. (Miami Heat), Patrick McCaw (Golden State Warriors), Brandon McCoy (New Orleans Pelicans), Rashad Vaughn (Dallas Mavericks) and Christian Wood (Milwaukee Bucks). Birch, Jones Jr., McCoy and Wood all went undrafted, while McCaw was a second-round selection in 2016 and Vaughn was picked in the first round in 2015.

NEW VIDEO BOARD IN THE THOMAS & MACK CENTER

As part of a \$5 million, multi-year commitment from Boyd Gaming Corporation – the largest corporate commitment in the history of UNLV Athletics - the Thomas & Mack Center has a brand new larger state-of-the-art center-hung video board. The new board, which was installed just prior to the beginning of this year's basketball season, provides over 1,400 square feet of high definition video.

FANTASTIC 20 - ENHANCEMENT TO GAMEDAY EXPERIENCE

New for the 2018-19 season, UNLV Athletics has introduced the FANtastic 20 - 20 new initiatives for Runnin' Rebel fans that will be rolled out over the course of the basketball season. For more information, visit UNLVRebels.com.

NEW STUDENT INITIATIVES FOR MEN'S BASKETBALL

A number of new initiatives for students at UNLV men's basketball games have recently been announced, including giveaways, Parties on the Plaza for some of the season's best matchups and a new Rebellion Student Lounge for weekday games. Full information is available at UNLVRebels.com.

TICKETS

Group tickets, mini-plans and single-game tickets are on sale now and may be purchased online at UNLVtickets.com, on the phone at 702-739-FANS (3267) and in person at the Thomas & Mack Center Box Office.

THE MARVIN MENZIES RADIO SHOW

The Marvin Menzies Radio Show airs live ESPN Radio 1100 AM. The show is held from 6-7 p.m. on select weekdays (full schedule at UNLVRebels.com) and originates from Bailiwick at The Orleans Hotel & Casino in Las Vegas. Hosted by Jon Sandler, UNLV Sports Properties' play-by-play voice of the Runnin' Rebels, the show features UNLV men's basketball head coach Marvin Menzies. Former Runnin' Rebel legend and men's basketball radio analyst Robert Smith will also join the show. Guests will be featured frequently throughout the season, including Runnin' Rebel assistant coaches and student-athletes. The show may also be heard live online through Tuneln and through the UNLV Gameday app. Fans are encouraged to attend the show in person, but for those that can't make it questions may be tweeted to @UNLVonTheRadio. Shows will be archived on LVSportsNetwork.com. The next show is scheduled for Thursday, Jan. 24.

REBZONE TV SHOW ON FOX 5

Now in its sixth season, KVVU FOX5 is the home of the official UNLV television coach's show. Sports Director Kevin Bolinger joins UNLV head coach Marvin Menzies in the studio Sundays during the season for a unique half-hour of game reviews, previews and program features. The award-winning "RebZone Sports Show" aired Sundays nights at 11 p.m. exclusively on FOX5 following FOX5 News at 10 p.m. Weekend Edition and FOX5 SportsPlus. The show is also available on an archived basis on UNIV Athletics' YouTube channel and at UNIV Rebels com.





LOUIS BANGAI C, 6-10, 230, Fr. Yauonde, Cameroon Major: Exploring



TERVELL BECK F, 6-7, 230, So. Cleveland, Ohio Major: Urban Studies



NICK BLAIR F, 6-5, 215, Jr. Las Vegas, Nevada Major: Sociology



KRIS CLYBURN G, 6-6, 180, Sr. Detroit, Michigan Major: Urban Studies



MARVIN COLEMAN G, 6-2, 180, Fr. Las Vegas, Nevada Major: Exploring



2 BEN COUPET, JR.F, 6-7, 185, So.
Chicago, Illinois **Major:** Urban Studies



CHEICKNA DEMBELE F, 6-11, 245, Jr. Banamba, Mali Major: Pre-Business



34 CHEIKH MBACKE DIONG F, 6-11, 220, So. Dakar, Senegal Major: Pre-Business



JAY GREEN G, 6-5, 200, So. Sydney, Australia Major: Kinesiology



BRYCE HAMILTON G, 6-4, 200, Fr. Pasadena, California Major: Sociology



AMAURI HARDY G, 6-2, 190, So. Detroit, Michigan Major: Urban Studies



SHAKUR JUISTON F, 6-7, 220, Sr. Newark, New Jersey Major: Sociology



JOEL NTAMBWE F, 6-9, 210, Fr. Kinshasa, Congo Major: Exploring



NOAH ROBOTHAM G, 6-1, 175, Sr. Las Vegas, Nevada Major: Economics



12 DJORDJIJE SLJIVANCANIN F, 6-10, 230, Jr. Žabljak, Montenegro Major: Sociology



JONATHAN
TCHAMWA TCHATCHOUA
F, 6-8, 230, Fr.
Douala, Cameroon
Major: Exploring



TREY
WOODBURY
G, 6-4, 200, Fr.
Las Vegas, Nevada
Major: Exploring



MARVIN MENZIES
Head Coach
3rd Season



ANDRE LaFLEUR
Assistant Coach
3rd Season



ERIC BROWN
Assistant Coach
3rd Season



PRESTON LAIRD
Assistant Coach
1st Season





Back Row (L to R): Graduate Manager Michael Kish, Athletic Trainer Bryan Lindl, Program Assistant Brandon Jenkins, Assistant Coach Andre LaFleur, Shakur Juiston, Jonathan Tchamwa Tchatchoua, Cheickna Dembele, Cheikh Mbacke Diong, Louis Bangai, Djordjije Sljivancanin, Tervell Beck, Jay Green, Marvin Coleman, Assistant Coach Eric Brown, Director of Basketball Operations Tim Daniels, Academic Support Counselor Connor Robinson, Special Assistant to the Head Coach Joe Esposito, Assistant Coach Preston Laird. Front Row (L to R): Executive Assistant to the Head Coach Sara Seronko, Assistant Director of Athletic Equipment Chris Nelson, Administrative Assistant Jimmie Daly, Trey Woodbury, Joel Ntambwe, Nick Blair, Bryce Hamilton, Head Coach Marvin Menzies, Noah Robotham, Kris Clyburn, Amauri Hardy, Ben Coupet Jr., Director of Strength & Conditioning Jason Kabo, Video Coordinator Ameer Bahhur, Senior Director of Basketball Administration & Alumni Relations Christin Hinton.

2018-19 UNLV RUNNIN' REBEL ROSTER

No.	Name	Pos.	Ht.	Wt.	CI.	Exp.	Hometown (Previous School)
43	Louis Bangai	С	6-10	230	Fr.	HS	Yauonde, Cameroon (Scotland Campus Prep)
14	Tervell Beck	F	6-7	230	So.	1L	Cleveland, Ohio (OnPoint Academy)
20	Nick Blair	F	6-5	215	Jr.	RS-TR	Las Vegas, Nev. (Idaho)
1	Kris Clyburn	G	6-6	180	Sr.	2L-JC	Detroit, Mich. (Ranger College)
31	Marvin Coleman	G	6-2	180	Fr.	HS	Las Vegas, Nev. (Foothill HS)
2	Ben Coupet Jr.	F	6-7	185	So.	RS-1L	Chicago, III. (Simeon Career Academy)
15	Cheickna Dembele	F	6-11	245	Jr.	2L	Banamba, Mali (Scotland Performance Institute)
34	Cheikh Mbacke Diong	F	6-11	220	So.	1L	Dakar, Senegal (Florida Prep)
0	Jay Green	G	6-5	200	So.	1L	Sydney, Australia (Hillcrest Prep)
13	Bryce Hamilton	G	6-4	200	Fr.	HS	Pasadena, Calif. (Pasadena HS)
3	Amauri Hardy	G	6-2	190	So.	1L	Detroit, Mich. (North Farmington HS)
10	Shakur Juiston	F	6-7	220	Sr.	1L-JC	Newark, N.J. (Hutchinson Community College)
24	Joel Ntambwe	F	6-9	210	Fr.	HS	Kinshasa, Dem. Rep. of the Congo (Aspire Acad.)
5	Noah Robotham	G	6-1	175	Sr.	RS-TR	Las Vegas, Nev. (Akron)
12	Djordjije Sljivancanin	F	6-10	230	Jr.	1L	Žabljak, Montenegro (IMG Academy)
30	Jonathan Tchamwa Tchatchou	a F	6-8	230	Fr.	HS	Douala, Cameroon (NBA Global Acad. – Australia)
22	Trey Woodbury	G	6-4	200	Fr.	HS	Las Vegas, Nev. (Clark HS)

Head Coach:	Marvin Menzies (UCLA '87, 3rd season)
Assistant Coaches:	Andre LaFleur (Northeastern '87, 3rd season)
	Eric Brown (Cal State Northridge '98, 3rd season)
	Preston Laird (Memphis '12, 3rd season/1st as A.C.)
Special Assistant to the Head Coach:	Joe Esposito (Marist '88, 1st season)
Director of Basketball Operations:	Tim Daniels (Ohio State '12, 3rd season/1st as DOBO)
Director of Player Personnel:	Aerick Sanders (San Diego State '05, 2nd season)
Video Coordinator:	Ameer Bahhur (Loyola Marymount '17, 2nd season, 1st as VC)
Sr. Director of Basketball Administration & Alumni Relations	:Christin Hinton (UNLV '10, 10th season)
Executive Assistant to the Head Coach:	Sara Seronko (Saginaw Valley St. '14, 2nd season)
Program Assistant:	Brandon Jenkins (Louisville '07, 2nd season)
• • • • • • • • • • • • • • • • • • • •	

SOUAD BREAKDOWN

Letterwinners Returning (7): Beck, Clyburn, Dembele, Diong, Green, Hardy, Juiston

Letterwinners Lost (4): Jordan Johnson, Brandon McCoy, Jovan Mooring, Anthony Smith

Starters Returning (2):

Johnson, McCoy, Mooring

Starters Lost (3): Newcomers (8): Bangai, Blair, Coleman, Hamilton, Ntambwe, Robotham, Tchamwa Tchatchoua, Woodbury

Seniors (3): Clyburn, Juiston, Robotham Juniors (3): Blair, Dembele, Sliivancanin Sophomores (5): Beck, Coupet Jr., Diong, Green, Hardy

Freshmen (6): Bangai, Coleman, Hamilton, Ntambwe, Tchamwa Tchatchoua, Woodbury Clyburn, Coleman, Green, Hamilton, Hardy, Robotham, Woodbury Guards (7): Forwards (9): Beck, Blair, Coupet Jr., Dembele, Diong, Juiston, Ntambwe, Sljivancanin,

Tchamwa Tchatchoua

Center (1): Bangai

NUMERICAL ROSTER PRONOUNCED

Jay Green Kris Clyburn

2 Ben Coupet Jr. con-PFT 3 Amauri Hardy uh-MAHR-ree Noah Robotham roe-BAWH-thum shuh-COOR JUICE-ton 10 Shakur Juiston

Djordjije Sljivancanin Bryce Hamilton

12

Tervell Beck ture-VELL 14

Cheickna Dembele SHECK-nuh dem-BEH-lay 15

20 Nick Blair

Trey Woodbury

JOE-el TOM-bway (N is silent) Joel Ntambwe

30 Jonathan Tchamwa Tchatchoua CHAWM-wuh CHAT-chew-wuh

Marvin Coleman

34 Cheikh Mbacke Diong SHEH em-BAWK-ay JONG

Lewis BONG-guy Louis Bangai

BY STATE/COUNTRY

ILLINOIS (1) AFRICA (5) NEVADA (4) Bangai Coupet Jr. Blair Coleman Dembele MICHIGAN (2) Robotham Diong Ntambwe Clyburn Woodbury

Tchamwa Tchatchoua Hardy

NEW JERSEY (1)

GEORGE-y slih-VAUNCH-en-in

MONTENEGRO (1) AUSTRALIA (1) Juiston

Green Sljivancanin

OHIO (1) CALIFORNIA (1) **Beck**

Hamilton

BY HEIGHT

6-1: Robotham 6-8: Tchamwa Tchatchoua

Coleman, Hardy 6-9: Ntambwe 6-4

Hamilton, Woodbury 6-10: Bangai, Sljivancanin Blair, Green 6-5: 6-11: Dembele, Diong

6-6: Clyburn

6-7: Beck, Coupet Jr., Juiston



Official Basketball Box Score -- Game Totals -- Final Statistics Mont. St. Billings vs UNLV 11/02/18 7:00 PM at Tarkanian Court, Thomas & Mack Center

Mont. St. Billings 81

			Total	3-Ptr		Rel	ooun	ds .							
##	Player		FG-FGA	FG-FGA	FT-FTA	Off	Def	Tot	PF	TP	Α	TO	Blk	Stl	Min
20	Melvin Newbern	f	6-11	0-0	0-0	0	1	1	5	12	1	0	1	3	18
22	Zack Rollins	f	9-17	5-12	0-1	0	2	2	2	23	1	0	0	1	30
32	Brendan Howard	f	3-10	1-5	1-1	1	3	4	2	8	0	1	0	1	25
05	Sven Jeuschede	g	2-5	2-5	0-0	1	2	3	3	6	3	0	0	0	29
13	Tyler Green	g	4-8	3-6	0-0	1	1	2	1	11	2	3	0	2	30
01	Kobe Terashima		0-2	0-1	0-0	1	2	3	1	0	1	1	0	0	10
03	Beijan Newbern		1-2	0-1	0-0	1	0	1	0	2	0	0	0	0	11
04	Hafeez Abdul		2-5	1-3	0-0	1	1	2	0	5	0	0	0	0	10
12	Zharon Richmond		1-4	1-2	3-6	0	3	3	2	6	2	1	0	0	20
45	Seth Christiaens		4-4	0-0	0-1	1	2	3	5	8	1	2	2	0	16
	Team					4	3	7							
	Totals		32-68	13-35	4-9	11	20	31	21	81	11	8	3	7	199

Rebounds

Total 3-Ptr

HINLY 03

			· IOCUI				Jour	ius ,							
##	Player		FG-FGA	FG-FGA	FT-FTA	Off	Def	Tot	PF	TP	Α	TO	Blk	Stl	Min
10	Shakur Juiston	f	7-11	0-0	2-5	4	6	10	3	16	0	3	1	0	27
34	Cheikh Mbacke Diong	f	7-13	0-0	1-3	8	9	17	4	15	0	1	2	0	26
01	Kris Clyburn	g	6-8	1-1	4-5	1	3	4	2	17	3	2	0	1	28
03	Amauri Hardy	g	0-6	0-1	0-0	1	0	1	0	0	1	1	0	0	18
05	Noah Robotham	g	5-8	3-5	1-2	0	2	2	0	14	4	3	0	1	32
00	Jay Green		0-2	0-1	0-0	0	0	0	0	0	1	0	0	0	10
02	Ben Coupet Jr		0-0	0-0	0-0	0	0	0	0	0	0	0	0	0	2
13	Bryce Hamilton		1-6	0-2	1-1	1	1	2	0	3	1	0	0	0	12
14	Tervell Beck		3-5	0-0	2-2	1	0	1	0	8	0	1	0	1	12
15	Cheickna Dembele		3-6	0-0	0-0	2	1	3	2	6	1	0	0	0	11
24	Joel Ntambwe		1-4	0-0	0-0	2	1	3	1	2	0	0	0	0	10
30	Jonathan Tchamwa Tch		1-2	0-0	0-0	0	2	2	1	2	0	2	0	0	14
	Team					2	3	5							
	Totals		34-71	4-10	11-18	22	28	50	13	83	11	13	3	3	202

Officials: Verne Harris, David Hall, Randy McCall Technical fouls: Mont. St. Billings-None. UNLV-None. Attendance: 7032 Exhibition Game

Score by periods	1st	2nd	Total
Mont. St. Billings	29	52	81
UNLV	35	48	83

Last FG - MSUB 2nd-00:08, LV 2nd-00:01. Largest lead - MSUB by 7 1st-04:53, LV by 8 2nd-19:14. MSUB led for 15:23. LV led for 19:45. Game was tied for 04:52.

Points MSUB LV	In Paint 28 54	Off T/O 19 8	2nd Chance 11 32	Fast Break 18 13	Bench 21 21
----------------------	-------------------------	-----------------------	---------------------------	---------------------------	-------------------

Score tied - 6 times. Lead changed - 15 times.

NOTES:

- Senior guard Kris Clyburn drove the left side of the lane and banked in a layup with 1.4 seconds remaining to give the UNLV men's basketball team an 83-81 exhibition victory over MSU Billings on Nov. 2 at the Thomas & Mack Center.
- Four Runnin' Rebels scored in double figures, including two with double-doubles. Clyburn scored a game-high 17 points, senior forward Shakur Juiston had 16 with 10 rebounds, sophomore forward Mbacke Diong scored 15 points with a game-high 17 rebounds and senior guard Noah Robotham scored 14.
- The Yellowjackets were led by Zack Rollins' game-high 23 points.
- The game featured 15 lead changes and six ties.
- STATS OF THE GAME: UNLV outrebounded MSUB 50-31 and scored 54 points in the paint to the Yellowjackets' 28.
- RUNNIN' REBEL OF THE GAME: With a double-double of 15 points and 17 rebounds, Diong made 7 of 13 shots and blocked two on the defensive end.
- QUOTABLE: "It was an interesting game. We had some adversity to deal
 with, probably a little bit more than I wanted, but I thought it was good to
 get a lot of guys playing time and on film so that we can make our assessments. This game is a good learning tool for us." UNLV Head Coach
 Marvin Menzies
- UNLV has won all four of its exhibition games under Coach Menzies.
- This was UNLV's only exhibition game of the season.
- The Runnin' Rebels ended the first half on a 13-0 run over the final 3:51 to take a 35-29 lead at the break.
- MSUB made 13 3-pointers.

Official Basketball Box Score -- Game Totals -- Final Statistics Loyola Marymount vs UNLV 11/10/18 7:00 PM at Tarkanian Court, Thomas & Mack Center

Lovola Marvmount 61 • 2-0

		lotal	3-Ptr		. Rei	ooun	ıds ˌ							
##	Player	FG-FGA	FG-FGA	FT-FTA	Off	Def	Tot	PF	TP	Α	TO	Blk	Stl	Min
01	Zafir Williams	0-0	0-0	0-0	1	1	2	2	0	0	1	0	0	16
14	Mattias Markusson	4-7	0-0	0-0	4	7	11	1	8	0	1	2	0	35
05	James Batemon	8-19	4-7	7-9	1	1	2	3	27	2	4	0	3	38
20	Erik Johansson	0-1	0-1	0-0	0	0	0	0	0	0	2	0	0	13
25	Jeffery McClendon	6-11	0-0	1-1	0	6	6	2	13	2	2	0	3	36
02	Donald Gipson	0-0	0-0	0-0	0	0	0	0	0	0	0	0	0	4
03	Cameron Allen	0-6	0-2	0-0	0	0	0	3	0	3	0	0	0	18
11	Petr Herman	0-3	0-0	0-0	0	1	1	1	0	0	1	0	0	4
13	Dameane Douglas	0-2	0-1	0-0	0	1	1	1	0	0	0	0	1	5
15	Joe Quintana	4-9	1-3	2-2	1	1	2	0	11	0	1	1	3	22
23	Jordan Bell	1-2	0-1	0-0	1	1	2	2	2	0	0	0	0	10
	Team				3	2	5							
	Totals	23-60	5-15	10-12	11	21	32	15	61	7	12	3	10	201

FG % 1st Half: 8-31 25.8% 2nd half: 15-29 51.7% Game: 23-60 38.3% Deadba 3FG % 1st Half: 0-6 0.0% 2nd half: 5-9 55.6% Game: 5-15 33.3% Reboun FT % 1st Half: 2-2 10.00 2nd half: 8-10 80.0% Game: 10-12 83.3% 1

Total 3-Dtr

UNLV 50 • 0-1

			iotai	3-PU		. Rei	Jour	ius							
##	Player		FG-FGA	FG-FGA	FT-FTA	Off	Def	Tot	PF	TP	Α	TO	Blk	Stl	Min
10	JUISTON, Shakur	f	5-11	0-1	2-3	0	7	7	2	12	2	5	1	2	33
24	NTAMBWE, Joel	f	2-5	0-1	0-0	2	0	2	3	4	0	2	1	0	10
34	DIONG, Mbacke	f	4-4	0-0	0-0	1	5	6	0	8	0	0	5	1	33
01	CLYBURN, Kris	g	3-9	1-4	1-1	0	3	3	2	8	3	5	2	0	34
05	ROBOTHAM, Noah	g	1-8	1-7	0-0	1	2	3	4	3	4	6	0	1	35
02	COUPET JR., Ben		1-1	0-0	1-1	1	0	1	1	3	1	0	0	1	9
03	HARDY, Amauri		3-6	0-1	0-0	0	0	0	4	6	0	2	0	0	18
13	HAMILTON, Bryce		0-3	0-1	0-0	0	0	0	1	0	1	0	0	0	6
14	BECK, Tervell		2-4	0-1	0-0	1	3	4	1	4	0	4	0	1	14
15	DEMBELE, Cheickna		0-0	0-0	0-0	0	5	5	0	0	0	0	1	0	6
30	T. TCHATCHOUA, Jonat		0-0	0-0	2-2	0	0	0	0	2	0	0	0	0	3
	Team					4	2	6							
	Totals		21-51	2-16	6-7	10	27	37	18	50	11	24	10	6	201

FG % 1st Half: 10-25 40.0% 2nd half: 11-26 42.3% Game: 21-51 41.2% Deadball 3FG % 1st Half: 1-8 12.5% 2nd half: 1-8 12.5% Game: 2-16 12.5% Rebounds FT% 1st Half: 4-5 80.0% 2nd half: 2-2 100. Game: 6-7 85.7% 0

Officials: Verne Harris, John Higgins, Randy McCall Technical fouls: Loyola Marymount-None. UNLV-None. Attendance: 8501

Score by periods	1st	2nd	Total	ı
Loyola Marymount	18	43	61	
UNLV	25	25	50	

Last FG - LMU 2nd-02:52, LV 2nd-00:04. Largest lead - LMU by 14 2nd-02:52, LV by 9 2nd-18:38. LMU led for 18:03. LV led for 12:39. Game was tied for 09:18. Points Paint T/O Chance Break Benci LMU 36 23 13 11 13 LV 30 11 5 14 15

> Score tied - 10 times. Lead changed - 2 times.

- Loyola Marymount's James Batemon scored 21 of his game-high 27 points in the second half as the Lions spoiled the UNLV men's basketball team's season opener, 61-50, at the Thomas & Mack Center on Nov. 10.
- LMU's Jeffery McClendon and Joe Quintana also scored in double figures with 13 and 11, respectively. Mattias Markusson had a game-high 11 rebounds for LMU (2-0).
- The Runnin' Rebels (0-1) were led by senior forward Shakur Juiston's 12 points and seven rebounds.
- THE TURNING POINT: LMU used a 13-0 run over 4:30 in the second half to take a 47-36 lead with seven minutes to play.
- STAT OF THE GAME: After shooting 26 percent from the field in the first half and trailing 25-18 at halftime, LMU outscored UNLV 43-25 in the second half, shooting 52 percent after the break.
- QUOTABLE: "Obviously, very disappointed with the outcome. I felt like we
 played really hard, but incredibly careless. I thought that our guys were just
 really out of sync offensively and just playing too rushed. Our seniors are
 going to be our backbone and all three of them struggled tonight. When that
 happens we are going to struggle as a team." UNLV Head Coach Marvin
 Menzies
- After going 0 for 6 from 3-point range in the first half, LMU was 5 for 9 from behind the arc during the second half.
- UNLV committed 24 turnovers for the game, 12 in each half.
- UNLV recorded 10 blocked shots as a team, led by sophomore forward Mbacke Diong's career high of five.
- UNLV was just 2 of 16 from 3-point range.
- LMU scored 22 points off turnovers and had 13 second-chance points.
- UNLV has made at least one 3-pointer in a NCAA-record 1,040 straight games.



Official Basketball Box Score -- Game Totals -- Final Statistics UC Riverside vs UNLV 11/13/18 7:00 PM at Tarkanian Court, Thomas & Mack Center

UC Riverside 51 ● 0-3

			Total	3-Ptr		Reb	our	ds .							
##	Player		FG-FGA	FG-FGA	FT-FTA	Off	Def	Tot	PF	TP	Α	TO	Blk	Stl	Min
11	Zac Watson	f	0-3	0-1	0-0	3	3	6	2	0	2	6	0	2	29
13	Eric Rwahwire	f	2-11	1-6	0-0	1	5	6	3	5	0	0	0	1	23
32	Menno Dijkstra	С	2-4	1-2	1-2	1	1	2	2	6	0	1	1	0	16
02	Jordan Gilliam	g	4-7	1-2	0-1	0	1	1	4	9	2	2	0	3	21
15	Dikymbe Martin	g	5-8	2-3	2-2	0	2	2	3	14	2	4	1	1	33
00	Dragan Elkaz		1-4	0-3	0-0	0	0	0	2	2	0	0	0	2	18
03	DJ McDonald		1-3	1-3	0-0	0	0	0	1	3	1	0	0	1	12
10	Ajani Kennedy		1-1	1-1	1-2	1	1	2	3	4	0	0	0	0	7
22	Dominick Pickett		2-2	2-2	0-0	0	0	0	3	6	1	4	0	0	16
24	Kendall Stubblefield		0-2	0-1	0-0	0	1	1	2	0	0	1	0	0	11
25	Callum McRae		1-3	0-0	0-0	0	3	3	2	2	0	2	1	0	15
	Team					0	4	4							
	Totals		19-48	9-24	4-7	6	21	27	27	51	8	20	3	10	201

FG % 1st Half: 8-22 36.4% 2nd half: 11-26 42.3% Game: 19-48 39.6% 3FG % 1st Half: 6-13 46.2% 2nd half: 3-11 27.3% Game: 9-24 37.5% FT % 1st Half: 3-4 75.0% 2nd half: 1-3 33.3% Game: 4-7 57.1%

Deadball Rebounds

UNLV 72 • 1-1

			Total	. 3-Ptr		Rel	ooun	ds .							
##	Player		FG-FGA	FG-FGA	FT-FTA	Off	Def	Tot	PF	TP	Α	TO	Blk	Stl	Min
10	JUISTON, Shakur	f	2-7	0-0	2-4	1	5	6	2	6	1	3	0	3	29
24	NTAMBWE, Joel	f	3-6	0-2	0-1	2	2	4	2	6	0	1	0	0	19
34	DIONG, Mbacke	f	1-3	0-0	4-8	4	3	7	2	6	2	1	2	1	23
01	CLYBURN, Kris	g	3-7	1-3	2-2	0	3	3	0	9	2	1	0	1	20
05	ROBOTHAM, Noah	g	1-6	1-5	1-2	0	0	0	1	4	2	2	0	1	24
03	HARDY, Amauri		1-6	0-4	2-4	0	3	3	1	4	4	3	0	2	25
13	HAMILTON, Bryce		5-5	3-3	3-5	1	3	4	1	16	1	0	0	0	23
14	BECK, Tervell		4-4	2-2	1-3	0	1	1	2	11	0	2	0	0	16
15	DEMBELE, Cheickna		1-4	0-0	2-2	2	2	4	1	4	0	0	0	0	13
30	T. TCHATCHOUA, Jonat		2-2	0-0	0-0	0	0	0	3	4	0	0	0	0	7
31	COLEMAN, Marvin		0-0	0-0	2-2	0	0	0	0	2	0	0	0	1	1
	Team					4	2	6							
	Totals		23-50	7-19	19-33	14	24	38	15	72	12	13	2	9	200

FG % 1st Half: 14-31 45.2% 2nd half: 9-19 47.4% Game: 23-50 46.0% 3FG % 1st Half: 3-10 30.0% 2nd half: 4-9 44.4% Game: 7-19 36.8% FT % 1st Half: 4-8 50.0% 2nd half: 15-25 60.0% Game: 19-33 57.6%

Deadball Rebounds

Officials: Eric Curry, Kelly Self, Lewis Garrison Technical fouls: UC Riverside-None. UNLV-None. Attendance: 7327

Score by periods	1st	2nd	Total
UC Riverside	25	26	51
UNLV	35	37	72

Last FG - UCR 2nd-02:53, LV 2nd-00:33. Largest lead - UCR by 1 1st-05:28, LV by 21 2nd-09:01. UCR led for 00:23. LV led for 38:36. Game was tied for 01:01. Points Paint T/O Chance Break Bench UCR 18 15 8 7 17 LV 28 18 10 20 41

Score tied - 2 times. Lead changed - 2 times.

NOTES:

- UNLV freshman guard Bryce Hamilton was a perfect 5 for 5 from the field and scored a game-high 16 points to lead the UNLV men's basketball team (1-1) to its first victory of the season, 72-51, over UC Riverside Nov. 13 at the Thomas & Mack Center.
- Hamilton also made a game-high three 3-pointers, while UNLV sophomore Tervell Beck also scored in double figures with 11 points on a perfect 4 for 4 from the field, including two 3-pointers.
- UC Riverside (0-3) was led by Dikymbe Martin's 14 points.
- THE TURNING POINT: UNLV closed the first half on a 13-2 run to take a 35-25 halftime lead. The Runnin' Rebels then used a 12-0 run during the second half to take a 54-33 lead with nine minutes to play, their largest of the game.
- RUNNIN' REBEL OF THE GAME: After being held scoreless in six minutes
 of action in the season opener, Hamilton played 23 minutes against UCR,
 making all five of his field-goal attempts, including all three of his 3-point
 tries. He also collected four rebounds and dished out an assist. While he
 was on the court for the Runnin' Rebels, the team outscored UCR by 25
 points.
- STAT OF THE GAME: UNLV's bench outscored UCR's 41-17 for the game.
- QUOTABLE: "I was excited to see the bounce back. We played better basketball, but we still obviously have a lot of growth and development in front of us. Overall, it was good to get a lot of guys minutes." - UNLV Head Coach Marvin Menzies
- UNLV has won 14 straight over UC Riverside and is 9-0 against the Highlanders at home.
- UNLV out-rebounded UCR 38-27 for the game.
- UNLV shot 33 free throws, while UCR attempted just seven.
- After committing 24 turnovers in the season opener vs. Loyola Marymount, UNLV turned the ball over just 13 times vs. UCR.
- UNLV was 7 of 19 from 3-point range vs. UCR.
- UNLV had 20 fast-break points, while limiting UCR to just seven.
- UNLV has made at least one 3-pointer in a NCAA-record 1,041 straight games.

Official Basketball Box Score -- Game Totals -- Final Statistics Oakland vs UNLV 11/16/18 7:00 PM at Tarkanian Court, Thomas & Mack Center

Oakland 61 • 0-3

		Total	3-Ptr		Rel	ooun	ıds ˌ							
##	Player	FG-FGA	FG-FGA	FT-FTA	Off	Def	Tot	PF	TP	Α	TO	Blk	Stl	Min
15	Jordan Nobles f	1-5	0-1	0-0	0	1	1	1	2	2	2	1	1	40
33	Xavier Hill-Mais f	11-15	2-4	5-8	2	4	6	2	29	1	3	0	2	22
13	Brad Brechting c	1-4	0-0	2-2	2	2	4	4	4	0	3	1	0	24
11	Brailen Neely g	0-1	0-1	0-0	0	2	2	2	0	1	1	0	0	13
21	Jaevin Cumberland g	4-8	1-2	3-3	1	2	3	1	12	3	1	0	0	36
01	Braden Norris	0-0	0-0	1-2	0	0	0	0	1	1	0	0	0	8
10	Karmari Newman	2-10	1-8	1-2	0	1	1	0	6	0	0	0	0	25
22	James Beck	1-10	0-0	5-6	2	3	5	1	7	0	0	1	1	32
	Team				1	2	3				1			
	Totals	20-53	4-16	17-23	8	17	25	11	61	8	11	3	4	200

FG % 1st Half: 9-27 33.3% 2nd half: 11-26 42.3% Game: 20-53 37.7% De Statist Half: 2-8 25.0% 2nd half: 2-8 25.0% Game: 4-16 25.0% Rel FT % 1st Half: 8-9 88.9% 2nd half: 9-14 64.3% Game: 17-23 73.9%

UNLV 74 • 2-1

			Total	3-Ptr		Rel	oour	ıds							
##	Player		FG-FGA	FG-FGA	FT-FTA	Off	Def	Tot	PF	TP	Α	TO	Blk	Stl	Min
10	JUISTON, Shakur	f	8-13	0-2	2-2	3	7	10	4	18	2	3	0	1	29
24	NTAMBWE, Joel	f	1-4	0-0	0-0	1	1	2	3	2	0	1	0	0	17
34	DIONG, Mbacke	f	5-8	0-1	2-4	1	7	8	5	12	0	1	3	2	23
01	CLYBURN, Kris	g	4-7	0-2	2-2	0	3	3	0	10	2	1	0	0	27
05	ROBOTHAM, Noah	g	3-7	1-5	0-0	0	0	0	2	7	4	0	0	0	22
03	HARDY, Amauri		5-6	2-3	0-0	0	1	1	0	12	2	1	0	0	23
13	HAMILTON, Bryce		1-3	0-0	0-0	0	1	1	0	2	3	1	1	0	14
14	BECK, Tervell		2-5	1-2	2-3	1	3	4	0	7	0	2	0	0	15
15	DEMBELE, Cheickna		1-2	0-0	0-0	3	2	5	2	2	1	0	0	0	15
22	WOODBURY, Trey		0-1	0-0	0-0	0	0	0	1	0	0	0	0	0	2
30	T. TCHATCHOUA, Jonat		1-3	0-0	0-0	3	2	5	3	2	0	2	0	0	12
31	COLEMAN, Marvin		0-0	0-0	0-0	0	0	0	1	0	0	0	0	0	1
	Team					0	3	3							
	Totals		31-59	4-15	8-11	12	30	42	21	74	14	12	4	3	200

FG % 1st Half: 17-31 54.8% 2nd half: 14-28 50.0% Game: 31-59 52.5% Deadbal 3FG % 1st Half: 3-5 60.0% 2nd half: 1-10 10.0% Game: 4-15 26.7% Rebound FT % 1st Half: 5-5 10.00 2nd half: 3-6 50.0% Game: 8-11 72.7% 2

Officials: Gregory Nixon, Michael Irving, Steve Olson Technical fouls: Oakland-None. UNLV-T. TCHATCHOUA, Jonat. Attendance: 7439

Score by periods	1st	2nd	Total
Oakland	28	33	61
UNLV	42	32	74

Last FG - OAK 2nd-01:11, LV 2nd-01:37. Largest lead - OAK by 5 1st-18:36, LV by 21 2nd-10:22. OAK led for 03:26. LV led for 35:33. Game was tied for 01:01. | In Off 2nd Fast | Points | Points | Points | T/O | Chance Break | Bench | OAK | 28 | 7 | 14 | 2 | 14 | LV | 50 | 11 | 9 | 12 | 25 |

Score tied - 0 times.

- UNLV senior forward Shakur Juiston recorded his first double-double of the season with a team-high 18 points and a game-high 10 rebounds as the UNLV men's basketball team (2-1) rolled to a 74-61 win over Oakland on Nov. 16 at the Thomas & Mack Center. It was the Runnin' Rebels' second straight win.
- Three other Runnin' Rebels scored in double figures: sophomore guard Amauri Hardy and sophomore forward Mbacke Diong each had 12 points, while senior guard Kris Clyburn added 10. Hardy tied his career high, while Diong set his.
- Oakland (0-3) was led by Xavier Hill-Mais' game-high 29 points on 11 of 15 from the field. He also had a team-high-tying six rebounds.
- THE TURNING POINT: Trailing 5-0 early on, UNLV used a 24-2 run over an 11-minute span to take a 24-7 lead with 7:27 to go in the first half. The Runnin' Rebels led 42-28 at halftime.
- RUNNIN' REBEL OF THE GAME: Juiston was 8 of 13 from the field in notching his 16th double-double of his Runnin' Rebel career.
- STAT OF THE GAME: UNLV shot 52.5 percent from the field for the game (31 of 59). It was the first time this season the Runnin' Rebels shot over 50 percent.
- QUOTABLE: "I was very proud of our effort defensively. We still had a lot of breakdowns and we are going to need to have fewer on the defensive side in order for us to be an elite team. Offensively, I thought we went for home runs more than we should have, especially in the second half. Very happy with the result but not totally satisfied. It was a positive step in the right direction and we will continue to grow." - UNLV Head Coach Marvin Menzies
- This was the first meeting between Oakland and UNLV in men's basketball.
- UNLV out-rebounded Oakland 42-25.
- UNLV's biggest lead of the game was 21 points with 10:22 to play in the game (61-40)
- UNLV outscored Oakland in points in the paint, 50-28.
- UNLV had 25 bench points to Oakland's 14.
- UNLV led in fast-break points, 12-2.
- Hardy was 5 of 6 from the field, including 2 of 3 on 3-pointers, while Diong was 5 of 8 shooting with eight rebounds (career high) and three blocked shots.
 - UNLV has made at least one 3-pointer in a NCAA-record 1,042 straight games.



Official Basketball Box Score -- Game Totals -- Final Statistics

11/20/18 7:00 pm at Tarkanian Court, Thomas & Mack Center

Pacific 70 ● 3-2

	CITIC 70 - 5 L														
			Total	3-Ptr		Reb	oun	ds							
##	Player		FG-FGA	FG-FGA	FT-FTA	Off	Def	Tot	PF	TP	Α	TO	Blk	Stl	Min
00	Jahlil Tripp	f	2-2	0-0	1-2	2	3	5	2	5	3	2	0	1	24
05	Anthony Townes	f	5-11	0-0	2-4	1	1	2	5	12	2	0	0	1	28
13	Jeremiah Bailey	f	1-9	1-4	0-0	1	1	2	1	3	2	1	0	0	26
04	Roberto Gallinat	9	4-5	3-3	2-3	0	1	1	2	13	0	2	0	0	15
22	Jahbril Price-Noel	9	3-6	0-1	0-0	1	1	2	1	6	3	3	0	0	23
01	Lafayette Dorsey		2-4	2-2	2-2	0	0	0	2	8	0	2	0	0	15
10	Brandon McGhee	1	0-1	0-0	0-0	1	2	3	0	0	0	1	0	2	15
11	Khy Kabellis	-	2-3	0-0	2-2	0	2	2	0	6	1	2	0	0	19
14	Ajare Sanni	1	2-8	1-1	6-7	0	0	0	1	11	0	1	0	1	18
25	Kendall Small		1-1	0-0	2-4	1	0	1	1	4	0	0	0	0	11
35	Zach Cameron	1	1-2	0-0	0-0	1	1	2	5	2	0	0	0	0	7
	Team					1	4	5							
	Totals	T	23-52	7-11	17-24	9	16	25	20	70	11	14	0	5	201

FG % 1st Half: 11-25 44.0% 2nd half: 12-27 44.4% 3FG % 1st Half: 5-7 71.4% 2nd half: 2-4 50.0% FT % 1st Half: 5-9 55.6% 2nd half: 12-15 80.0% Game: 23-52 44.2% Game: 7-11 63.6% Game: 17-24 70.8%

UNLV 96 • 3-1

			Total	3-Ptr		Rel	ooun	ds							
##	Player		FG-FGA	FG-FGA	FT-FTA	Off	Def	Tot	PF	TP	Α	TO	Blk	Stl	Min
10	JUISTON, Shakur	f	5-8	3-4	0-2	0	3	3	1	13	4	1	0	2	26
24	NTAMBWE, Joel	f	1-4	0-2	2-2	1	2	3	1	4	2	0	0	1	15
34	DIONG, Mbacke	f	7-7	0-0	2-8	4	3	7	3	16	1	0	0	2	28
01	CLYBURN, Kris	g	6-9	3-6	2-3	1	0	1	3	17	0	2	0	1	21
05	ROBOTHAM, Noah	g	4-6	3-5	0-0	1	0	1	1	11	6	0	0	0	22
02	COUPET JR., Ben		1-3	0-2	0-0	0	0	0	0	2	0	0	1	0	4
03	HARDY, Amauri		5-8	0-2	3-3	0	0	0	1	13	5	2	0	1	22
13	HAMILTON, Bryce		2-5	2-4	0-0	0	4	4	2	6	3	3	0	0	15
14	BECK, Tervell		1-2	0-1	0-0	0	2	2	1	2	0	0	0	0	9
15	DEMBELE, Cheickna		1-1	0-0	1-2	0	2	2	1	3	0	0	0	0	8
20	BLAIR, Nick		1-1	0-0	0-0	0	1	1	0	2	0	1	0	0	4
22	WOODBURY, Trey		0-2	0-1	0-0	0	2	2	4	0	0	1	0	0	11
30	T. TCHATCHOUA, Jonat		2-2	0-0	3-4	3	1	4	2	7	0	1	0	0	9
31	COLEMAN, Marvin		0-0	0-0	0-0	0	1	1	0	0	1	0	0	0	4
	Team					1	3	4							
	Totals		36-58	11-27	13-24	11	24	35	20	96	22	11	1	7	198

FG % 1st Half: 18-29 62.1% 2nd half: 18-29 62.1% Game: 36-58 62.1% 3FG % 1st Half: 6-13 46.2% 2nd half: 5-14 35.7% Game: 11-27 40.7% FT % 1st Half: 7-11 63.6% 2nd half: 6-13 46.2% Game: 13-24 54.2%

Officials: Glen Mayberry, David Hall, Verne Harris Technical fouls: Pacific-None. UNLV-None. Attendance: 7338

ore by periods	1st	2nd	Total		In	Off	2nd	Fast
acific	32	38	70	Points	Paint	T/O	Chance	
JNLV	49	47	96	PAC	28 44	8 27	11 17	14 17

Last FG - PAC 2nd-00:38, LV 2nd-01:17. Largest lead - PAC by 2 1st-16:08, LV by 32 2nd-02:47. PAC led for 00:58. LV led for 38:19. Game was tied for 00:43.

Score tied - 1 time. Lead changed - 6 times

NOTES:

- Five Runnin' Rebels scored in double figures as the UNLV men's basketball team (3-1) won its third straight game, 96-70 over Pacific Nov. 20 at the Thomas & Mack Center.
- Senior guard Kris Clyburn led the way with 17 points on 6 of 9 from the field, including three 3-pointers, sophomore forward Mbacke Diong scored a career-high 16 points on a perfect 7 of 7 shooting, senior forward Shakur Juiston and sophomore guard Amauri Hardy both scored 13 (career high for Hardy), and senior guard Noah Robotham pitched in a season-high 11 points.
- Pacific (3-2) had three players score in double figures, led by Roberto Gallinat's 13.
- THE TURNING POINT: UNLV used a 17-1 run during the first half, turning a 32-28 lead with just under six minutes to play in the first half into a 49-29 advantage. The Runnin' Rebels led 49-32 at halftime.
- RUNNIN' REBEL OF THE GAME: Juiston, who made only two 3-pointers all of last season, showed off a new skill connecting on 3 of 4 from long distance vs. the Tigers. He was 5 of 8 from the field overall, dishing out four assists, collecting three rebounds and recording two steals.
- STATS OF THE GAME: UNLV shot season-high percentages of 62.1 from the field (36 of 58) and 40.7 on 3-pointers (11 of 27). The 11 made 3-pointers is also a season high for the Runnin' Rebels and the most for the squad since draining 13 vs. Air Force during the 2016-17 season.
- QUOTABLE: "Obviously, a really good effort on both sides of the ball tonight. It's always nice to give the fans what they want, which is a nice offensive performance. But we are keeping our vision on the defensive side of the ball. We were really pleased with the way that we took pride in defending the ball. We were able to apply some good pressure which put us in position to turn them over and get some points off turnovers." - UNLV Head Coach Marvin Menzies
- UNLV improved to 32-9 all-time vs. Pacific and 17-2 against the Tigers at home. This was the first meeting at the Thomas & Mack Center since both were members of the Big
- Diong had a game-high seven rebounds, while Hardy had a career-high five assists.
- Robotham dished out a game-high six assists with no turnovers.
- UNLV out-rebounded Pacific 35-25, marking the fourth time the Runnin' Rebels have out-rebounded their opponents this season.
- UNLV recorded a season-high 22 assists and a season-low 11 turnovers.
- UNLV's largest lead of the game was 32 points (90-58) with 2:47 to play.
- UNLV scored 25 points off Pacific's 14 turnovers, while the Tigers converted UNLV's turnovers into just eight points.
- UNLV led in points in the paint, 44-28.
- UNLV has made at least one 3-pointer in a NCAA-record 1,043 straight games.

Official Basketball Box Score -- Game Totals -- Final Statistics Southern Utah vs UNI V 11/23/18 7:00 PM at Tarkanian Court, Thomas & Mack Center

Southern Utah 71 • 3-1

		Total	3-Ptr		Re	bour	ıds							
##	Player	FG-FGA	FG-FGA	FT-FTA	Off	Def	Tot	PF	TP	Α	TO	Blk	Stl	Min
25	Dwayne Morgan f	5-13	2-5	0-1	1	1	2	2	12	1	1	2	1	22
32	Andre Adams f	4-8	0-1	1-3	5	3	8	4	9	0	2	1	0	22
03	Jason Richardson g	4-10	1-1	1-2	1	1	2	5	10	3	2	0	1	27
04	Dre Marin g	2-3	1-1	0-0	1	0	1	4	5	2	2	0	0	20
23	Cameron Oluyitan g	4-11	0-3	0-0	0	2	2	4	8	5	4	0	2	37
02	Brandon Better	2-4	2-4	1-2	0	1	1	3	7	0	1	0	1	15
10	Jacob Calloway	4-6	3-4	3-4	1	2	3	4	14	0	0	0	0	21
12	Maizen Fausett	0-2	0-2	0-0	2	0	2	3	0	0	1	0	1	11
15	Harrison Butler	2-4	0-0	2-4	2	0	2	4	6	1	0	0	0	17
22	Ivan Madunic	0-3	0-2	0-0	1	1	2	0	0	0	0	0	0	8
	Team				1	3	4							
	Totals	27-64	9-23	8-16	15	14	29	33	71	12	13	3	6	200

FG % 1st Half: 11-36 30.6% 2nd half: 16-28 57.1% Game: 27-64 42.2% 3FG % 1st Half: 4-13 30.8% 2nd half: 5-10 50.0% Game: 9-23 39.1% FT% 1st Half: 2-7 28.6% 2nd half: 6-9 66.7% Game: 8-16 50.0%

UNLV 76 • 4-1

			lotai	3-Ptr		. Kei	ooun	as .							
##	Player		FG-FGA	FG-FGA	FT-FTA	Off	Def	Tot	PF	TP	Α	TO	Blk	Stl	Min
10	JUISTON, Shakur	f	4-11	0-1	3-4	5	11	16	4	11	0	5	1	2	30
24	NTAMBWE, Joel	f	2-4	1-2	2-2	2	0	2	1	7	0	1	0	1	16
34	DIONG, Mbacke	f	3-6	0-0	3-7	4	2	6	4	9	0	0	3	1	22
01	CLYBURN, Kris	g	3-8	1-4	7-7	1	4	5	0	14	1	0	0	0	27
05	ROBOTHAM, Noah	g	2-8	1-7	2-4	1	2	3	3	7	5	4	0	1	27
03	HARDY, Amauri		2-5	0-2	4-6	3	0	3	4	8	2	2	0	0	22
13	HAMILTON, Bryce		3-7	1-3	2-2	0	2	2	2	9	2	0	1	1	23
14	BECK, Tervell		2-5	0-0	5-9	3	5	8	2	9	1	2	1	0	17
15	DEMBELE, Cheickna		0-0	0-0	2-2	1	1	2	0	2	0	1	0	1	9
30	T. TCHATCHOUA, Jonat		0-1	0-0	0-0	0	0	0	1	0	0	0	1	0	7
	Team					4	2	6				1			
	Totals		21-55	4-19	30-43	24	29	53	21	76	11	16	7	7	200

FG % 1st Half: 12-26 46.2% 2nd half: 9-29 31.0% Game: 21-55 38.2% 3FG % 1st Half: 2-8 25.0% 2nd half: 21-11 18.2% Game: 4-19 21.1% FT % 1st Half: 10-14 71.4% 2nd half: 20-29 69.0% Game: 30-43 69.3%

Officials: Rick O'Neill,Tom O'Neill,Larry Spaulding Technical fouls: Southern Utah-None. UNLV-None. Attendance: 7567

Southern Utah 28 43 71 Points Paint SUU 36	Score by periods	1st	2nd	Total	In	Off	2nd
	Southern Utah	28		71		T/O	Chan
UNLV 36 40 76 LV 32	UNLV	36	40	76	36 32	14 16	16 20

Last FG - SUU 2nd-00:25, LV 2nd-01:17. Largest lead - SUU by 6 1st-15:52, LV by 12 2nd-18:46. SUU led for 08:38. LV led for 29:51. Game was tied for 01:31.

- Senior forward Shakur Juiston scored 11 points and pulled down a game-high 16 rebounds for his second double-double of the season and senior guard Kris Clyburn scored a game-high 14 points to lead the UNLV men's basketball team (4-1) to a 76-71 win over Southern Utah Nov. 23 at the Thomas & Mack Center.
- It was the Runnin' Rebels' fourth straight win this season and 25th in a row over the Thunderbirds.
- Southern Utah (3-1) had three players score in double figures, led by Jacob Calloway's 14 points. Former Runnin' Rebel Dwayne Morgan had 12 points.
- THE TURNING POINT: Tied at 55 with about seven minutes to play, UNLV went on a 9-0 run to take a 64-55 lead with four minutes to go. Southern Utah cut its deficit to just three points with under 30 seconds to play, but Clyburn made a couple of free throws to seal the win for the Runnin' Rebels.
- RUNNIN' REBEL OF THE GAME: Juiston's 16 rebounds are his most in a game since the last time UNLV faced Southern Utah. He also had 16 boards vs. the Thunderbirds on Nov. 25, 2017. His career high in rebounds is 19, which came against Rice last season.
- STAT OF THE GAME: UNLV out-rebounded Southern Utah, 53-29. The Runnin' Rebels have out-rebounded each of their five opponents this season.
- QUOTABLE: "Southern Utah really played hard and came in with a lot of emotion, intensity and enthusiasm. They played together and executed what their coach wanted. I thought they did a really good job and were a formidable foe tonight. We (the coaches) knew we were up for a challenge, however I'm not sure the players knew what they were in store for and I think they got a little shell-shocked at the other team's energy. It's a great opportunity to win and get a lot of lessons - probably more lessons than I wanted. I always want to make incremental improvement and I felt like we did in some areas but in other areas we either went back or stayed the same, which is a little disappointing. But we got the win and now we have to prepare for two really tough teams next week." - UNLY Head Coach Marvin Menzies
- UNLV and Southern Utah have faced each other in each of the last six seasons.
- UNLV got to the free throw line 27 more times than SUU (43-16).
- UNLV's biggest lead of the game was 12 points (44-32) with 18:36 to go in the
- There were four ties and three lead changes throughout the contest.
- Eight Runnin' Rebel players scored at least seven points in the game.
- Tervell Beck pulled down a career-high eight rebounds.
- UNLV has made at least one 3-pointer in a NCAA-record 1,044 straight games.



Official Basketball Box Score -- Game Totals -- Final Statistics

11/28/18 7:30 PM at Tarkanian Court, Thomas & Mack Center

Valparaiso 72 ● 4-3

		Total	. 3-Ptr		Rel	oour	ıds							
##	Player	FG-FGA	FG-FGA	FT-FTA	Off	Def	Tot	PF	TP	Α	TO	Blk	Stl	Min
21	Derrik Smits	8-16	0-0	4-6	3	9	12	4	20	2	3	1	1	31
00	Javon Freeman g	4-8	1-2	0-0	0	2	2	0	9	3	1	0	3	32
02	Deion Lavender g	4-6	1-3	0-0	0	4	4	1	9	3	4	1	4	35
04	Bakari Evelyn g	2-13	2-7	7-8	1	0	1	3	13	5	5	0	4	32
35	Ryan Fazekas g	2-10	1-3	0-0	6	3	9	1	5	1	3	0	0	26
03	Daniel Sackey	0-3	0-1	4-4	0	3	3	1	4	0	0	0	0	11
05	Markus Golder	5-11	0-2	0-0	2	1	3	1	10	2	0	2	1	24
14	Jaume Sorolla	1-3	0-0	0-0	3	0	3	2	2	0	1	0	0	9
	Team				2	2	4							
	Totals	26-70	5-18	15-18	17	24	41	13	72	16	17	4	13	200

FG % 1st Half: 14-37 37.8% 2nd half: 12-33 36.4% Game: 26-70 37.1% 3FG % 1st Half: 1-6 16,7% 2nd half: 4-12 33.3% Game: 5-18 27.8% FT % 1st Half: 2-2 100.0 2nd half: 13-16 81.3% Game: 15-18 83.3%

Deadball Rebounds

UNLV 64 • 4-2

			Total	3-Ptr		Rel	oour	ıds							
#:	≠ Player		FG-FGA	FG-FGA	FT-FTA	Off	Def	Tot	PF	TP	Α	TO	Blk	Stl	Min
10	JUISTON, Shakur	f	7-15	0-2	0-0	4	15	19	3	14	1	5	2	1	37
24	NTAMBWE, Joel	f	1-2	1-1	2-2	1	2	3	2	5	0	1	1	1	12
34	DIONG, Mbacke	f	2-3	0-0	0-0	1	2	3	5	4	0	3	3	0	20
0:	CLYBURN, Kris	g	4-11	0-2	4-4	2	2	4	0	12	1	0	0	0	27
05	ROBOTHAM, Noah	g	4-11	1-6	1-1	0	0	0	1	10	5	1	0	2	28
03	HARDY, Amauri		3-9	1-3	0-0	0	1	1	2	7	1	5	0	0	19
13	HAMILTON, Bryce		2-5	0-2	0-0	0	1	1	2	4	1	2	0	2	18
14	BECK, Tervell		3-4	0-0	0-0	2	1	3	3	6	1	4	0	2	21
15	DEMBELE, Cheickna		1-3	0-0	0-2	3	2	5	1	2	0	3	1	0	11
22	WOODBURY, Trey		0-1	0-1	0-0	0	1	1	0	0	0	1	0	0	4
30	T. TCHATCHOUA, Jonat		0-2	0-0	0-0	1	0	1	0	0	0	0	0	0	3
	Team					2	2	4							
	Totals		27-66	3-17	7-9	16	29	45	19	64	10	25	7	8	200

FG % 1st Half: 15-25 60.0% 2nd half: 12-41 29.3% Game: 27-66 40.9% 3FG % 1st Half: 1-3 33.3% 2nd half: 21-41 14.3% Game: 3-17 17.6% FT % 1st Half: 4-4 100.0 2nd half: 3-5 60.0% Game: 7-9 77.8%

Deadball Rebounds

Mountain West-Missouri Valley Conference Challenge

Score by periods	1st	2nd	Total
Valparaiso	31	41	72
LINLV	35	29	64

Last FG - VALPO 2nd-04:52, LV 2nd-00:21. Largest lead - VALPO by 13 2nd-08:57, LV by 11 1st-05:46. VALPO led for 19:02. LV led for 14:54. Game was tied for 06:04

Points VALPO LV	In Paint 42 38	Off T/O 32 13	2nd Chance 18 6	Fast Break 18 19	Bench 16 19
-----------------------	-------------------------	------------------------	--------------------------	---------------------------	-------------------

Score tied - 11 times. Lead changed - 3 times.

NOTES:

- The UNLV men's basketball team committed a season-high 25 turnovers and had its four-game win streak snapped with a 72-64 loss to Valparaiso Nov. 28 at the Thomas & Mack Center.
- The game was part of the Mountain West-Missouri Valley Conference Challenge.
- Three Runnin' Rebels (4-2) scored in double figures, led by senior forward Shakur Juiston's third double-double of the season with a team-high 14 points and a career-high-tying 19 rebounds. Senior guard Kris Clyburn added 12 points, while senior guard Noah Robotham scored 10.
- The Crusaders (4-3) had also had three score in double figures, led by Derrik Smits' double-double of a game-high 20 points and a team-high 12 rebounds.
- THE TURNING POINT: Trailing 35-25 with 3:37 to go in the first half, Valpo went on a 21-2 run that spanned part of both halves to take a 46-37 lead with 14 minutes to go in the game.
- STATS OF THE GAME: Valpo scored 31 points off of UNLV's turnovers and added 18 second-chance points.
- QUOTABLE: "You are always disappointed after a loss. 49 of their 72 points were a result of us either not blocking out or throwing the ball away. The game slippage is extremely high right now with this young team. That is probably the most challenging thing as a teacher, to watch the process in the early stages when you don't have the result that you play for. We will go back and come up with some creative ways to get our guys to concentrate more on the details and as a result play better basketball." - UNLV Head Coach Marvin Menzies
- This was the first meeting between UNLV and Valparaiso.
- UNLV is now 4-4 all-time in the MW-MVC Challenge.
- UNLV's biggest lead was 11 points with 5:46 to go in the first half, while Valpo led by as many as 14 in the second half.
- There were 11 ties and three lead changes throughout the game.
- UNLV shot 60.0 percent from the field in the first half (15 of 25), but just 29.3 percent in the second (12 of 41) and finished the game at 40.9 percent.
- The Runnin' Rebels led 35-31 at halftime.
- UNLV has out-rebounded its opponent in all six of its games this season (45-41
- UNLV has made at least one 3-pointer in a NCAA-record 1,045 straight games.

Official Basketball Box Score -- Game Totals -- Final Statistics Cincinnati vs UNI V 12/01/18 3:00 PM at Tarkanian Court, Thomas & Mack Center

Cincinnati 65 ● 7-1

٠	iciiiiaci oo • , I														
			Total	3-Ptr		Rel	boun	nds							
##	Player		FG-FGA	FG-FGA	FT-FTA	Off	Def	Tot	PF	TP	Α	TO	Blk	Stl	Min
13	Tre Scott	f	2-6	0-0	0-0	0	2	2	5	4	0	3	0	1	31
33	Nysier Brooks	С	3-4	0-0	3-4	0	4	4	4	9	0	1	2	2	22
02	Keith Williams	g	5-10	2-2	3-4	4	4	8	3	15	0	2	0	0	29
03	Justin Jenifer	g	2-5	1-2	2-4	0	1	1	3	7	6	2	0	1	28
34	Jarron Cumberland	g	1-5	1-2	0-0	0	2	2	5	3	2	1	0	2	25
00	Logan Johnson		2-2	1-1	0-0	0	0	0	1	5	0	2	0	1	8
05	Trevor Moore		1-2	1-2	0-0	1	2	3	0	3	1	0	0	0	7
10	Rashawn Fredericks		0-1	0-0	2-2	1	0	1	0	2	1	1	0	0	9
15	Cane Broome		7-12	0-3	0-1	0	1	1	1	14	4	4	0	0	23
22	Eliel Nsoseme		1-2	0-0	1-1	2	6	8	1	3	0	0	2	0	18
	Team					1	0	1				1			
	Totals		24-49	6-12	11-16	9	22	31	23	65	14	17	4	7	200

FG % 1st Half: 14-26 53.8% 2nd half: 10-23 43.5% Game: 24-49 49.0% 3FG % 1st Half: 3-6 50.0% 2nd half: 3-6 50.0% Game: 12-12 50.0% FT% 1st Half: 2-3 66.7% 2nd half: 9-13 69.2% Game: 11-16 68.8%

UNLV 61 • 4-3

,,,	LV 01 V T-3														
			Total	3-Ptr		Rel	ooun	ıds							
##	Player		FG-FGA	FG-FGA	FT-FTA	Off	Def	Tot	PF	TP	Α	TO	Blk	Stl	Min
10	JUISTON, Shakur	f	0-3	0-2	3-6	1	5	6	5	3	3	5	1	1	24
24	NTAMBWE, Joel	f	2-6	2-3	1-2	1	1	2	1	7	1	1	0	1	16
34	DIONG, Mbacke	f	0-0	0-0	0-0	1	0	1	3	0	1	0	0	0	17
01	CLYBURN, Kris	g	4-10	2-6	2-2	4	5	9	2	12	1	2	1	0	35
05	ROBOTHAM, Noah	g	0-4	0-3	0-0	0	1	1	0	0	1	0	0	3	20
03	HARDY, Amauri		6-11	3-7	7-11	2	2	4	1	22	1	2	0	0	25
13	HAMILTON, Bryce		4-13	0-3	2-2	2	3	5	3	10	0	0	0	0	24
14	BECK, Tervell		1-2	0-0	1-4	2	0	2	2	3	0	1	1	1	19
15	DEMBELE, Cheickna		0-1	0-0	0-0	0	0	0	0	0	0	1	0	0	6
30	T. TCHATCHOUA, Jonat		1-1	0-0	2-2	1	3	4	0	4	0	0	1	0	14
	Team					2	1	3				2			
	Totals		18-51	7-24	18-29	16	21	37	17	61	8	14	4	6	200

FG % 1st Half: 9-24 37.5% 2nd half: 9-27 33.3% Game: 18-51 35.3% 3FG % 1st Half: 3-10 30.0% 2nd half: 4-14 28.6% Game: 7-24 29.2% FT % 1st Half: 3-8 37.5% 2nd half: 15-21 71.4% Game: 18-29 62.1%

Officials: Kelly Self,Randy McCall,Verne Harris Technical fouls: Cincinnati-None. UNLV-None. Attendance: 9572

Score by periods	1st	2nd	Total
Cincinnati	33	32	65
UNLV	24	37	61

Last FG - CIN 2nd-00:34, LV 2nd-00:12. Largest lead - CIN by 12 1st-06:26, LV None. CIN led for 39:04. LV led for 00:00. Game was tied for 00:56.

- The UNLV men's basketball team (4-3) rallied to get within a single possession three times over the final 3:30, but fell short in a 65-61 loss to Cincinnati at the Thomas & Mack Center on Dec. 1.
- Three Runnin' Rebels scored in double figures, led by sophomore guard Amauri Hardy's career-high 22 points. Senior guard Kris Clyburn added 12 with a gamehigh nine rebounds, while freshman guard Bryce Hamilton chipped in 10 points.
- Cincinnati (7-1) won its seventh straight game and was led by Keith Williams' 15 points and eight rebounds. Cane Broome added 14 points.
- The Bearcats led from the start and increased their advantage to 12 points on three different occasions in the first half.
- UNLV fought back to trail 59-56 with 1:45 left, but Cincinnati pushed its lead back to seven with 34 seconds to play. A Hardy 3-pointer cut the deficit to three again at 64-61 with 11 seconds left, but Nysier Brooks put the game away by making one of two free throws.
- STAT OF THE GAME: UNLV missed 11 free throws, going 18 of 29 for the game.
- QUOTABLE: "I'm proud of the guys and proud of their fight. We took a step forward. We took care of the ball really well the second half. We handled their pressure well after those first eight or nine minutes, but we fell short. I think the fans saw the makings of the future in terms of our energy and effort. It always hurts to lose, you feel like they are missed opportunities." - UNLV Head Coach Marvin Menzies
- "It's a 40-minute game. It's never over, we kept grinding and kept trying to pull out the win. Unfortunately we didn't, but it is never over. We don't want to give up. We continued to fight." - Hardy
- Cincinnati is now 6-0 all-time vs. the Runnin' Rebels.
- UNLV turned the ball over on each of its first three possessions and had eight turnovers in the first eight minutes. The Runnin' Rebels committed just six in the final 32 minutes.
- Cincinnati made 6 of 12 3-pointers for the game.
- UNLV shot 35.3 percent from the field and 29.2 percent on 3-pointers.
- Cincinnati scored 19 points off turnovers, while UNLV had nine.
- Cincinnati outscored UNLV in points in the paint, 26-16.
- Cincinnati led 33-24 at the half.
- UNLV has out-rebounded its opponent in all seven of its games this season, including 37-31 vs. Cincinnati.
- UNLV has made at least one 3-pointer in a NCAA-record 1,046 straight games.



Official Basketball Box Score -- Game Totals -- Final Statistics UNLV vs Illinois 12/08/18 1:00 PM at State Farm Center, Champaign, Illinois

UNLV 74 • 4-4

			Total	3-Ptr		Rel	bour	ıds							
##	Player		FG-FGA	FG-FGA	FT-FTA	Off	Def	Tot	PF	TP	Α	TO	Blk	Stl	Min
10	JUISTON, Shakur	f	4-11	1-1	0-0	0	3	3	2	9	3	2	2	0	24
24	NTAMBWE, Joel	f	5-9	2-2	6-7	4	3	7	3	18	0	1	0	1	27
34	DIONG, Mbacke	f	4-7	0-1	5-6	7	6	13	2	13	2	3	1	1	33
01	CLYBURN, Kris	g	1-8	1-4	5-8	0	2	2	3	8	0	2	0	0	22
05	ROBOTHAM, Noah	g	2-5	2-4	0-0	0	1	1	2	6	0	5	0	1	22
03	HARDY, Amauri		3-12	0-4	5-7	0	0	0	1	11	2	1	1	0	29
13	HAMILTON, Bryce		1-6	0-3	1-2	0	2	2	3	3	0	2	0	1	11
14	BECK, Tervell		0-1	0-1	0-0	0	0	0	1	0	0	0	0	0	5
15	DEMBELE, Cheickna		0-0	0-0	0-0	0	1	1	1	0	0	0	0	0	2
22	WOODBURY, Trey		0-3	0-3	0-0	0	0	0	1	0	0	0	0	2	10
30	T. TCHATCHOUA, Jonat		3-6	0-1	0-0	3	0	3	3	6	0	1	1	0	15
	Team					7	3	10							
	Totals		23-68	6-24	22-30	21	21	42	22	74	7	17	5	6	200

FG % 1st Half: 12-41 29.3% 2nd half: 11-27 40.7% Game: 23-68 33.8% 3FG % 1st Half: 3-14 21.4% 2nd half: 3-10 30.0% Game: 6-24 25.0% FT % 1st Half: 7-10 70.0% 2nd half: 15-20 75.0% Game: 22-30 73.8%

Illinois 77 • 3-7

		local	. 3=PU		. Rei	Jour	ius .							
##	Player	FG-FGA	FG-FGA	FT-FTA	Off	Def	Tot	PF	TP	Α	TO	Blk	Stl	Min
02	Kipper Nichols f	4-10	1-5	3-3	2	2	4	4	12	0	1	0	0	25
15	Giorgi Bezhanishvili f	2-6	1-2	4-4	1	1	2	3	9	1	2	0	0	22
01	Trent Frazier g	3-6	2-2	0-1	1	4	5	1	8	2	4	0	0	28
11	Ayo Dosunmu g	4-10	0-4	2-4	0	5	5	3	10	3	4	0	1	26
23	Aaron Jordan g	3-7	1-4	2-4	2	5	7	2	9	2	1	1	2	27
00	Alan Griffin	1-3	0-2	0-0	1	2	3	1	2	1	2	3	1	11
10	Andres Feliz	7-11	1-2	4-4	1	1	2	1	19	2	0	0	1	29
20	Da'Monte Williams	0-1	0-1	0-0	0	2	2	5	0	1	1	0	0	14
32	Tyler Underwood	0-0	0-0	0-0	0	0	0	0	0	0	0	0	1	2
34	Samba Kane	4-5	0-0	0-2	0	1	1	2	8	0	1	2	0	16
	Team				3	2	5				3			
	Totals	28-59	6-22	15-22	11	25	36	22	77	12	19	6	6	200

FG % 1st Half: 14-31 45.2% 2nd half: 14-28 50.0% Game: 28-59 47.5% 3FG % 1st Half: 5-17 29.4% 2nd half: 1-5 20.0% Game: 6-22 27.3% FT % 1st Half: 7-11 63.6% 2nd half: 8-11 72.7% Game: 15-22 63.6% Deadball Rebounds 6,1

Officials: Lewis Garrison,Eric Curry,Larry Scirotto Technical fouls: UNLV-None. Illinois-None. Attendance: 12268

Score by periods	1st	2nd	Total
UNLV	34	40	74
Illinois	40	37	77

Last FG - LV 2nd-00:18, ILL 2nd-02:57. Largest lead - LV by 2 1st-19:42, ILL by 14 2nd-08:23. LV led for 01:09. ILL led for 33:46. Game was tied for 05:05.

In Off 2nd	Fast	
Points Paint T/O Chance	Break	Bench
LV 30 23 20	11	20
ILL 40 16 14	16	29

NOTES:

- Trailing by 14 points with eight minutes to go, the UNLV men's basketball team (4-4) charged back to cut its deficit to just two late, but lost 77-74 at Illinois (3-7) on Dec. 8 at the State Farm Center.
- UNLV used a 9-2 spurt in the final two minutes and had a chance to tie the game on the final possession. Sophomore guard Amauri Hardy looked like he was going to shoot a 3-pointer, but passed the ball instead and it was stolen to seal the win for the Fighting Illini.
- Three Runnin' Rebels scored in double figures, led by freshman forward Joel Ntambwe's career-high 18 points. He was 5 for 9 from the field, including 2 of 2 on 3-pointers. Sophomore forward Mbacke Diong recorded the first double-double of his career with 13 points and a career-high 13 rebounds, while Hardy finished with 11 points. Ntambwe's seven rebounds is also a career high.
- Illinois also had three score in double figures: Andres Feliz (19), Kipper Nichols (12) and Ayo Dosunmu (10).
- STAT OF THE GAME: UNLV shot a season-low 33.8 percent from the field (23
- QUOTABLE: "I hate to say I'm proud of my guys on a loss, but it's the truth. They fought when things could have went left on them again. It was another situation like we had against Cincinnati where the score could have gone the other way. They showed a lot of gumption, fight and grit, but the win just wasn't meant to be today. Illinois is a very talented team. They don't have a great record, but they obviously have a lot of versatility and they are a tough team to guard when they go small." - UNLV Head Coach Marvin Menzies
- Illinois is now 5-2 all-time vs. the Runnin' Rebels after avenging its loss to UNLV at the MGM Grand Garden Arena in Las Vegas last year.
- UNLV forced 19 Illinois turnovers, but committed 17 of its own.
- UNLV allowed Illinois to score 40 of its points in the paint.
- The Illini led 40-34 at halftime.
- UNLV has now lost three straight games.
- UNLV has out-rebounded its opponent in all eight of its games this season, including 42-36 vs. Illinois.
- UNLV has made at least one 3-pointer in a NCAA-record 1,047 straight games.

Official Basketball Box Score -- Game Totals -- Final Statistics BYU vs UNLV 12/15/18 5:30 PM at T-Mobile Arena (Las Vegas, Nev.)

BYU 90 • 8-5

			Total	3-Ptr		Rel	ooun	ds							
##	Player		FG-FGA	FG-FGA	FT-FTA	Off	Def	Tot	PF	TP	Α	то	Blk	Stl	Min
00	Hardnett, Jashire	*	7-14	0-1	5-6	2	1	3	1	19	3	2	0	2	40
02	Seljaas,Zac	*	4-8	2-6	0-0	3	3	6	5	10	0	0	0	1	30
23	Childs, Yoeli	*	12-21	0-1	1-2	3	8	11	3	25	1	4	0	2	44
30	Haws,TJ	*	7-10	1-4	4-4	0	1	1	3	19	6	1	0	3	40
44	Harding,Connor	*	2-5	1-2	0-0	0	0	0	2	5	1	2	0	1	25
01	Bergersen,Rylan		0-1	0-0	0-0	0	0	0	3	0	0	1	0	0	7
04	Emery,Nick		3-6	1-2	2-3	0	4	4	4	9	2	1	0	0	20
24	Cannon, McKay		0-1	0-0	0-0	0	0	0	1	0	0	0	0	0	3
25	Baxter, Gavin		0-0	0-0	0-3	1	1	2	0	0	0	0	0	0	2
33	Nixon,Dalton		1-1	0-0	1-2	0	0	0	1	3	0	0	0	0	10
41	Worthington,Luke		0-1	0-0	0-0	0	0	0	1	0	0	0	0	0	4
	Team					3	5	8							
	Totals		36-68	5-16	13-20	12	23	35	24	90	13	11	0	9	225

FG % 1st Half: 14-31 45.2% 2nd half: 19-31 61.3% OT: 3-6 50.0% Game: 36-68 52.9% Deadball 3FG % 1st Half: 1-4 25.0% 2nd half: 4-11 36.4% OT: 0-1 0.0% Game: 5-16 31.3% Rebounds FT % 1st Half: 1-5 20.0% 2nd half: 11-13 84.6% OT: 1-2 50.0% Game: 13-20 5.0% 1

Rebounds

Total 3-Ptr

UNLV 92 • 5-4

##	Player		FG-FGA	FG-FGA	FT-FTA	Off	Def	Tot	PF	TP	Α	TO	Blk	Stl	Min
01	CLYBURN, Kris	*	8-13	3-7	2-2	1	2	3	5	21	2	0	0	3	33
05	ROBOTHAM, Noah	*	4-14	4-8	0-1	1	2	3	1	12	4	3	1	3	33
24	NTAMBWE, Joel	*	6-8	3-4	7-8	2	9	11	4	22	1	4	1	0	37
30	T. TCHATCHOUA, Jonat	*	1-6	0-0	1-2	2	4	6	2	3	0	2	0	2	40-
34	DIONG, Mbacke	*	2-4	0-0	6-7	5	1	6	3	10	0	2	0	0	29
02	COUPET JR., Ben		0-0	0-0	0-0	0	2	2	2	0	0	0	0	0	2
03	HARDY, Amauri		4-11	2-6	11-12	0	3	3	2	21	6	3	0	0	36
13	HAMILTON, Bryce		1-2	1-2	0-0	0	0	0	2	3	0	2	0	1	10
15	DEMBELE, Cheickna		0-1	0-0	0-0	0	0	0	0	0	0	0	0	0	3
22	WOODBURY, Trey		0-0	0-0	0-0	0	0	0	1	0	0	1	0	0	2
	Team					4	2	6							
	Totals		26-59	13-27	27-32	15	25	40	22	92	13	17	2	9	225

FG % 1st Half: 15-31 48.4% 2nd half: 9-24 37.5% OT: 2-4 50.0% 3FG % 1st Half: 9-16 56.3% 2nd half: 3-10 30.0% OT: 1-1 100.0 FT% 1st Half: 8-11 72.7% 2nd half: 15-17 88.2% OT: 4-4 100.0

Officials: Verne Harris, Mike Reed, Winston Smith Technical fouls: BYU-None. UNLV-None. Attendance: 5107

Score by periods	1st	2nd	ОТ	Total
BYU	30	53	7	90
UNLV	47	36	9	92

Last FG - BYU OT-00:18, LV OT-00:00. Largest lead - BYU by 4 1st-14:52, LV by 17 1st-00:30. BYU led for 10:39. LV led for 28:28. Game was tied for 05:53.

Score tied - 6 times. Lead changed - 12 times.

- Senior guard Noah Robotham's fallaway 3-pointer at the buzzer in overtime gave the UNLV men's basketball team (5-4) a 92-90 victory over BYU (8-5) Dec. 15 at T-Mobile Arena.
- Five Runnin' Rebels scored in double figures, including three with 20 or more points. Freshman forward Joel Ntambwe's 22 (career high) led the team, while senior guard Kris Clyburn (career high) and sophomore guard Amauri Hardy both had 21. Robotham added 12 and Mbacke Diong scored 10. Ntambwe grabbed a game-high-tying 11 rebounds for his first career double-double. Hardy added a career-high six assists.
- BYU was led by Yoeli Childs' double-double of 25 points and 11 rebounds. He was one of four Cougars in double-figure scoring.
- A TALE OF TWO HALVES: UNLV led at halftime by 17 points, 47-30, but BYU outscored the Runnin' Rebels 53-36 in the second half.
- FORCING OVERTIME: Ntambwe made two free throws with 27 seconds left to send the game to overtime, tied at 83. BYU missed a 3-pointer at the buzzer on the final possession of regulation.
- STAT OF THE GAME: UNLV made a season-high 13 3-pointers, led by Robotham with four. The Runnin' Rebels shot 48.1 percent from long distance for the game (13 of 27) after going 9 of 16 in the first half (56.3 percent)
- QUOTABLE: "I'm elated for the players, just really excited for them to be in another tough game, persevere and come out on the right side of the win column." - UNLV Head Coach Marvin Menzies
- UNLV is now 3-1 all-time at T-Mobile Arena and has won its last five games on the Las Vegas Strip, including at the MGM Grand Garden Arena.
- This was the first neutral-court meeting between UNLV and BYU and the first overall meeting since 2011, the Cougars' final year in the Mountain West.
- UNLV improved to 19-16 all-time vs. BYU.
- The win snapped a three-game losing streak for UNLV.
- Senior forward Shakur Juiston was held out of the game with a knee injury. Freshman forward Jonathan Tchamwa Tchatchoua made his first career start in his place.
- This was UNLV's first overtime game of the year.
- UNLV has out-rebounded its opponent in all nine of its games this season, including 40-35 vs BYU
- BYU outscored UNLV in points in the paint 58-20.
- UNLV committed 17 turnovers, resulting in 21 BYU points. 11 of UNLV's turnovers came after halftime.
- UNLV's bench outscored BYU's 24-12.
- UNLV has made at least one 3-pointer in a NCAA-record 1,048 straight games.



Official Basketball Box Score -- Game Totals -- Final Statistics UNLV vs Hawai'i 12/22/18 12:00 PM at Stan Sheriff Center - Honolulu, HI

UNLV 73 • 6-4

			Total	3-Ptr		Reb	ooun	ıds							
##	Player		FG-FGA	FG-FGA	FT-FTA	Off	Def	Tot	PF	TP	Α	TO	Blk	Stl	Min
01	CLYBURN, Kris	*	6-12	3-6	2-4	2	3	5	2	17	0	2	0	0	34
05	ROBOTHAM, Noah	*	3-9	3-7	7-8	1	1	2	0	16	5	6	0	0	36
24	NTAMBWE, Joel	*	6-15	1-6	4-5	2	9	11	4	17	2	3	1	0	34
30	T. TCHATCHOUA, Jonat	*	3-5	0-1	1-1	5	4	9	4	7	0	2	1	1	30
34	DIONG, Mbacke	*	1-5	0-0	1-2	2	8	10	3	3	0	2	1	0	23
02	COUPET JR., Ben		0-1	0-1	0-0	0	0	0	2	0	0	0	1	0	5
03	HARDY, Amauri		4-7	2-3	1-1	1	1	2	1	11	2	3	0	0	29
13	HAMILTON, Bryce		1-2	0-0	0-0	1	1	2	0	2	1	0	0	0	9
	Team					1	2	3							
	Totals		24-56	9-24	16-21	15	29	44	16	73	10	18	4	1	200
		_													

FG % 1st Half: 10-30 33.3% 2nd half: 14-26 53.8% Game: 24-56 42.9% 3FG % 1st Half: 3-13 23.1% 2nd half: 6-11 54.5% Game: 9-24 37.5% FT % 1st Half: 3-4 75.0% 2nd half: 13-17 76.5% Game: 16-21 76.5%

Hawai'i 59 ● 6-5

			lotal	3-Ptr		Rei	ooun	ıds į							
##	Player		FG-FGA	FG-FGA	FT-FTA	Off	Def	Tot	PF	TP	Α	TO	Blk	Stl	Min
01	Buggs, Drew	*	7-14	2-3	0-2	3	2	5	4	16	7	2	0	2	35
03	Stansberry, Eddie	*	4-13	3-11	1-2	0	6	6	1	12	3	1	0	2	36
12	Purchase, Jack	*	1-7	1-6	2-2	0	0	0	4	5	0	1	0	2	20
14	Raimo, Zigmars	*	3-10	0-0	1-2	4	3	7	3	7	0	2	0	1	36
32	Avea, Samuta	*	1-5	1-1	1-2	4	1	5	1	4	1	1	2	0	24
00	Green, Leland		0-1	0-1	0-0	0	1	1	1	0	0	1	0	1	5
02	Stepteau, Brocke		0-3	0-1	2-5	0	0	0	1	2	0	0	0	0	18
11	Colina, Mate		4-4	0-0	5-6	2	1	3	2	13	1	1	0	0	16
15	Hullund, Owen		0-1	0-0	0-0	0	0	0	0	0	0	0	0	0	3
23	Drammeh, Sheriff		0-0	0-0	0-0	0	0	0	0	0	0	0	0	0	3
44	Carper, Dawson		0-2	0-0	0-0	0	0	0	0	0	0	0	0	0	4
	Team					1	1	2	1			3			
	Totals		20-60	7-23	12-21	14	15	29	18	59	12	12	2	8	200

FG % 1st Half: 11-32 34.4% 2nd half: 9-28 32.1% Game: 20-60 33.3% 3F6 % 1st Half: 4-9 44.4% 2nd half: 3-14 21.4% Game: 7-23 30.4% FT% 1st Half: 2-5 40.0% 2nd half: 10-16 62.5% Game: 12-21 57.1%

Officials: Darron George, Chris Beaver, Jeff Melham Technical fouls: UNILV-NTAMBWE, Joel. Hawai'i-Team 2. Attendance: 6049 Hawaiian Airlines Diamond Head Classic Opening Round

Score by periods	1st	2nd	Total
UNLV	26	47	73
Hawai'i	28	31	59

Last FG - LV 2nd-00:15, UH 2nd-01:59. Largest lead - LV by 18 2nd-07:32, UH by 5 2nd-17:13. LV led for 26:25. UH led for 09:28. Game was tied for 04:07.

Points LV	In Paint 22	Off T/O 16	2nd Chance 18	Fast Break 2	Bench 13
UH	27	16	5	5	15

NOTES:

- Four Runnin' Rebels scored in double figures as the UNLV men's basketball team (6-4) defeated Hawaii (6-5), 73-59, Dec. 22 in the quarterfinals of the Hawaiian Airlines Diamond Head Classic at Stan Sheriff Center.
- Senior guard Kris Clyburn and freshman forward Joel Ntambwe each scored a game-high 17 points, while senior guard Noah Robotham added 16 points and sophomore guard Amauri Hardy added 11 points. Ntambwe grabbed a gamehigh 11 rebounds for his second straight double-double, and sophomore forward Mbacke Diong also had double-figure rebounds with 10.
- The Rainbow Warriors had three players score in double figures, led by Drew Buggs' 16 points.
- A GAME OF RUNS: UNLV used a 16-2 run to take a 23-10 lead in the first half, but Hawaii ended the period on an 18-3 run to take a 28-26 halftime lead. Trailing by five early in the second half, the Runnin' Rebels went on a 28-5 run to take control of the game and give themselves their largest lead of the contest
- STAT OF THE GAME: UNLV had 18 second-chance points, to Hawaii's five.
- RUNNIN' REBEL OF THE GAME: Robotham continued his hot 3-point shooting, going 3 for 7 against Hawaii. In his last three games, he is 9 for 19 from behind the arc (47 percent).
- This was UNLV's first true road win of the season (in its second try first was a loss at Illinois).
- UNLV improved to 24-9 all-time against Hawaii and 12-7 against the Rainbow Warriors on the island.
- UNLV is now 3-1 all-time in the Diamond Head Classic. The Runnin' Rebels advanced to the championship game in their only other appearance in 2009, falling to USC.
- UNLV has now won two straight games.
- UNLV has out-rebounded its opponent in all 10 of its games this season, including 44-29 against Hawaii.
- There were five ties and five lead changes in the game.
- UNLV outscored Hawaii 47-31 in the second half.
- UNLV has made at least one 3-pointer in a NCAA-record 1,049 straight games.

Official Basketball Box Score -- Game Totals -- Final Statistics Indiana State vs UNLV 12/23/18 11:30 AM at Stan Sheriff Center - Honolulu, HI

			Total	3-Ptr		Rel	ooun	ıds .							
##	Player		FG-FGA	FG-FGA	FT-FTA	Off	Def	Tot	PF	TP	Α	TO	Blk	Stl	Min
02	Jordan Barnes	*	11-15	2-5	4-4	0	3	3	3	28	5	4	0	1	36
10	Christian Williams	*	2-7	1-1	3-4	2	5	7	5	8	3	1	1	0	27
11	Tyreke Key	*	2-5	2-2	10-12	0	4	4	2	16	0	2	0	1	35
13	Clayton Hughes	*	0-4	0-1	0-0	0	1	1	3	0	0	0	0	0	8
41	Emondre Rickman	*	6-9	0-0	1-3	0	3	3	4	13	1	0	2	0	20
01	Allante Holston		3-5	0-0	2-2	3	1	4	2	8	0	0	0	1	24
04	Cooper Neese		0-2	0-1	0-0	0	2	2	1	0	3	1	0	0	17
05	Bronson Kessinger		5-8	0-1	1-2	0	0	0	5	11	0	0	0	1	14
23	De'Avion Washington		0-1	0-1	0-0	0	0	0	2	0	0	0	0	0	6
35	Devin Thomas		0-1	0-0	0-0	0	4	4	1	0	0	2	0	0	13
	Team					1	5	6							
	Totals		29-57	5-12	21-27	6	28	34	28	84	12	10	3	4	200

UNLV 79 • 6-5

			Total	3-Ptr		Rel	ooun	ds							
##	Player		FG-FGA	FG-FGA	FT-FTA	Off	Def	Tot	PF	TP	Α	TO	Blk	Stl	Min
01	CLYBURN, Kris	*	6-15	0-4	3-4	1	3	4	3	15	3	2	0	4	33
05	ROBOTHAM, Noah	*	2-9	2-9	1-2	1	0	1	2	7	1	0	0	0	34
24	NTAMBWE, Joel	*	5-14	2-4	9-11	4	11	15	1	21	0	3	0	0	35
30	T. TCHATCHOUA, Jonat	*	1-5	0-0	3-6	6	4	10	3	5	2	2	2	0	32
34	DIONG, Mbacke	*	0-3	0-0	0-0	1	3	4	4	0	0	1	3	1	14
02	COUPET JR., Ben		1-1	0-0	0-0	0	1	1	0	2	0	1	1	0	5
03	HARDY, Amauri		7-11	2-3	6-6	0	1	1	5	22	4	2	0	0	26
13	HAMILTON, Bryce		2-6	1-3	2-3	0	1	1	3	7	0	0	0	0	17
22	WOODBURY, Trey		0-1	0-1	0-0	0	1	1	0	0	0	0	0	1	4
	Team					2	0	2							
	Totals		24-65	7-24	24-32	15	25	40	21	79	10	11	6	6	200

FG % 1st Half: 10-32 31.3% 2nd half: 14-33 42.4% Game: 24-65 36.9% 3FG % 1st Half: 4-10 40.0% 2nd half: 3-14 21.4% Game: 7-24 29.2% FT% 1st Half: 4-8 50.0% 2nd half: 20-24 83.3% Game: 24-32 75.0%

Officials: Mike Greenstein, Tony Padilla, Larry Spaulding Officials: Mike Greenstein, 1907 Padilia, Larry Spat Technical fouls: Indiana State-None. UNLV-None. Attendance: 5470 Hawaiian Airlines Diamond Head Classic Semifinals

Score by periods	1st	2nd	Total
Indiana State	35	49	84
UNLV	28	51	79

Last FG - INS 2nd-00:45, LV 2nd-00:24. Largest lead - INS by 12 2nd-14:36, LV None. INS led for 38:54. LV led for 00:00. Game was tied for 01:05.

Points INS LV	In Paint 44 32	Off T/O 13 10	2nd Chance 4 11	Fast Break 2 4	Bench 19 31
---------------------	-------------------------	------------------------	--------------------------	-------------------------	-------------------

- The UNLV men's basketball team (6-5) fought back to cut its deficit to just one point with about a minute to play, but Indiana State (8-3) held on to advance to the Hawaiian Airlines Diamond Head Classic Championship game with an 84-79 win over the Runnin' Rebels Dec. 23 at Stan Sheriff Center.
- Sophomore guard Amauri Hardy led UNLV in scoring with 22 points. He was 7 of 11 from the field, made 2 of 3 3-pointers and was a perfect 6 of 6 from the free-throw line. Freshman forward Joel Ntambwe recorded his third straight double-double with 21 points and 15 rebounds, while senior guard Kris Clyburn added 15 points.
- Jordan Barnes led the Sycamores in scoring with 28 points on 11 of 15 shooting.
- STATS OF THE GAME: Indiana State scored 44 points in the paint and shot 50.9 percent from the field for the game (29 of 57).
- COLD START: UNLV started the game just 1 of 12 from the field and trailed 12-3 seven minutes into the contest. However, the Runnin' Rebels clawed their way back into it, cutting the Sycamore lead to just two at 28-26 with three minutes to go in the first half. UNLV trailed 35-28 at halftime.
- ANOTHER COMEBACK: The Runnin' Rebels' largest deficit came about five minutes into the second half as they trailed by 12 (49-37). UNLV used a 16-8 run to cut the Indiana State lead to one (78-77) late but couldn't get over the hump.
- There were a total of 49 fouls called in the game and a combined 59 free-throw attempts.
- Indiana State improved to 3-0 all-time vs UNLV. The previous two meetings were in 1968 and 1970.
- UNLV is now 3-2 all-time in the Diamond Head Classic. The Runnin' Rebels advanced to the championship game in their only other appearance in 2009,
- The loss snapped a two-game win streak for UNLV (vs. BYU and at Hawaii)
- UNLV has out-rebounded its opponent in all 11 of its games this season, including 40-34 against Indiana State.
- UNLV never led in the game. It was tied for 1:05
- UNLV shot just 36.9 percent for the game (24 of 65).
- UNLV has made at least one 3-pointer in a NCAA-record 1,050 straight games.



Official Basketball Box Score -- Game Totals -- Final Statistics UNLV vs Bucknell 12/25/18 1:30 PM at Stan Sheriff Center - Honolulu, HI

UNLV 72 • 6-6

			Total	3-Ptr		Reb	oun	ds .							
##	Player		FG-FGA	FG-FGA	FT-FTA	Off	Def	Tot	PF	TP	Α	TO	Blk	Stl	Min
24	NTAMBWE, Joel	f	4-17	2-5	3-4	3	4	7	1	13	0	0	1	1	30
30	T. TCHATCHOUA, Jonat	f	4-7	0-0	1-2	5	1	6	3	9	0	1	0	0	17
34	DIONG, Mbacke	f	2-4	0-0	0-0	2	4	6	2	4	0	2	2	0	17
01	CLYBURN, Kris	g	3-12	0-4	0-1	6	4	10	0	6	1	3	0	1	22
05	ROBOTHAM, Noah	g	2-9	0-5	0-0	1	0	1	1	4	3	1	0	0	24
02	COUPET JR., Ben		0-1	0-1	0-0	0	1	1	0	0	0	1	0	0	3
03	HARDY, Amauri		5-10	0-3	2-2	3	3	6	1	12	2	2	0	1	29
13	HAMILTON, Bryce		2-6	2-3	1-2	0	1	1	1	7	0	0	0	0	18
14	BECK, Tervell		3-4	0-1	0-0	1	1	2	5	6	0	0	0	0	16
20	BLAIR, Nick		0-1	0-1	1-2	0	0	0	0	1	0	0	0	0	6
22	WOODBURY, Trey		3-6	0-2	0-1	1	0	1	1	6	1	0	1	1	13
31	COLEMAN, Marvin		2-2	0-0	0-0	0	0	0	0	4	0	0	0	0	5
	Team					2	1	3							
	Totals		30-79	4-25	8-14	24	20	44	15	72	7	10	4	4	200
	lotais		30-79	4-25	8-14	24	20	44	15	/2	/	10	4	4	200

Bucknell 97 ● 6-6

		lotai	3-Ptr		. Kei	ooun	as ,							
##	Player	FG-FGA	FG-FGA	FT-FTA	Off	Def	Tot	PF	TP	Α	TO	Blk	Stl	Min
13	Moore, Bruce f	4-7	2-3	1-2	1	2	3	3	11	0	3	0	0	26
04	Sestina, Nate c	6-9	1-2	2-2	1	5	6	3	15	2	2	0	0	21
01	Mackenzie, Kimbal g	6-13	3-6	1-2	0	2	2	2	16	4	2	0	0	27
03	Sotos, Jimmy g	5-8	1-1	3-3	0	5	5	2	14	12	1	0	0	27
11	Toomer, Avi g	3-5	3-5	2-2	1	2	3	4	11	2	1	0	3	21
00	Newman, Paul	4-6	0-0	0-2	2	2	4	2	8	0	0	3	0	16
02	Ellis, Walter	1-2	0-1	0-0	0	0	0	2	2	1	0	0	0	8
05	Sechan, Jordan	0-1	0-0	0-0	0	0	0	0	0	1	0	0	0	3
10	Funk, Andrew	4-8	3-5	0-0	0	3	3	0	11	1	0	0	0	16
12	Meeks, John	3-4	1-2	0-0	1	1	2	0	7	1	2	0	0	9
14	Robertson, Ben	0-0	0-0	0-0	0	1	1	0	0	1	0	0	0	8
15	Jones, Nate	0-0	0-0	0-0	0	3	3	1	0	1	1	0	0	15
23	Spear, Kahliel	1-1	0-0	0-0	0	0	0	0	2	0	0	0	0	3
	Team				3	1	4							
	Totals	37-64	14-25	9-13	9	27	36	19	97	26	12	3	3	200

FG % 1st Half: 18-33 54.5% 2nd half: 19-31 61.3% Game: 37-64 57.8% 3FG % 1st Half: 8-13 61.5% 2nd half: 6-12 50.0% Game: 14-25 56.0% FT % 1st Half: 3-6 50.0% 2nd half: 6-7 85.7% Game: 9-13 69.2%

Deadball Rebounds 2,2

Officials: Kevin Brill, Bart Lenox, Jeff Malham Technical fouls: UNLV-Team. Bucknell-None.

Attendance: 5752 Hawaiian Airlines Diamond Head Classic 3rd Place Game

Score by periods	1st	2nd	Total
UNLV	30	42	72
Bucknell	47	50	97

Last FG - LV 2nd-00:13, BUCKNELL 2nd-01:05. Largest lead - LV None, BUCKNELL by 36 2nd-06:18. LV led for 00:00. BUCKNELL led for 38:18. Game was tied for 01:42.

NOTES:

- The UNLV men's basketball team (6-6) lost to Bucknell (6-6), 97-72, in the third-place game of the Hawaiian Airlines Diamond Head Classic on
- The Bison had six players score in double figures, led by Kimbal Mackenzie's 16 points. Jimmy Sotos recorded a double-double with 14 points and a game-high 12 assists.
- UNLV was led by freshman forward Joel Ntambwe's 13 points and senior guard Kris Clyburn's 10 rebounds.
- The Runnin' Rebels finished the event with a 1-2 record, defeating host Hawaii (73-59) on Dec. 22 and falling to Indiana State (84-79) on Dec. 23.
- STATS OF THE GAME: Bucknell made 14 3-pointers, shooting 56 percent from beyond the arc (14 of 25). After making its first 3-point attempt of the game, UNLV missed its next 19 and finished the contest 4 of 25 overall from 3-point range.
- Bucknell was 8 of 13 on 3-pointers in the first half, while UNLV made just 1 of 11. The Bison led 47-30 at halftime.
- Bucknell made 19 of 31 shots in the second half (61.3 percent).
- UNLV shot 38 percent from the field for the game and 16 percent from 3-point range.
- Bucknell ended up shooting 57.8 percent from the field for the contest.
- It was the first meeting between the two schools in men's basketball.
- UNLV is now 3-3 all-time in the Diamond Head Classic. The Runnin' Rebels advanced to the championship game in their only other appearance in 2009, falling to USC.
- UNLV has out-rebounded its opponent in all 12 of its games this season, including 44-36 against Bucknell.
- UNLV has made at least one 3-pointer in a NCAA-record 1,051 straight

Official Basketball Box Score -- Game Totals -- Final Statistics Colorado St. vs UNLV 01/02/19 7:30 PM at Tarkanian Court, Thomas & Mack Center

Colorado St. 76 • 5-9, 0-1

			lotal	3-Ptr		. Re	ooun	ıds							
##	Player		FG-FGA	FG-FGA	FT-FTA	Off	Def	Tot	PF	TP	Α	TO	Blk	Stl	Min
31	Adam Thistlewood	f	2-7	1-5	0-0	0	1	1	2	5	0	2	1	0	31
32	Nico Carvacho	С	12-16	0-0	4-10	8	12	20	3	28	4	1	0	0	34
03	Kendle Moore	g	1-4	0-2	0-0	0	6	6	4	2	2	1	0	0	26
15	Anthony Masinton-Bon	g	4-9	0-1	2-2	0	2	2	2	10	2	1	0	0	32
22	J.D. Paige	g	7-18	3-6	3-4	0	4	4	2	20	3	1	0	4	33
00	Hyron Edwards		4-7	0-1	1-2	0	2	2	0	9	0	1	0	1	18
21	Logan Ryan		0-1	0-0	0-0	0	1	1	3	0	0	0	0	0	6
30	Kris Martin		1-4	0-1	0-0	0	1	1	4	2	0	0	0	0	20
	Team					3	0	3				1			
	Totals		31-66	4-16	10-18	11	29	40	20	76	11	8	1	5	200

FG % 1st Half: 17-38 44.7% 2nd half: 14-28 50.0% Game: 31-66 47.0% 3FG % 1st Half: 2-9 22.2% 2nd half: 3-6 50.0% Game: 4-16 25.0% FT % 1st Half: 7-12 58.3% 2nd half: 3-6 50.0% Game: 10-18 55.6%

UNLV 78 • 7-6, 1-0

			Total	3-Ptr		Rel	ooun	ıds							
##	Player		FG-FGA	FG-FGA	FT-FTA	Off	Def	Tot	PF	TP	Α	TO	Blk	Stl	Min
24	NTAMBWE, Joel	f	5-16	2-10	5-5	2	4	6	1	17	0	0	1	0	35
30	T. TCHATCHOUA, Jonat	f	2-7	0-0	9-10	8	4	12	4	13	0	0	0	1	16
01	CLYBURN, Kris	g	6-18	2-8	3-3	5	7	12	1	17	1	1	1	2	38
03	HARDY, Amauri	g	5-10	1-3	0-0	0	1	1	2	11	9	1	0	0	34
05	ROBOTHAM, Noah	g	4-8	3-7	0-0	1	1	2	2	11	2	2	0	1	30
13	HAMILTON, Bryce		0-4	0-2	0-0	0	2	2	1	0	0	0	0	0	10
14	BECK, Tervell		1-6	0-2	2-2	2	1	3	0	4	0	2	0	0	10
22	WOODBURY, Trey		0-3	0-2	0-0	0	2	2	2	0	1	0	0	0	8
34	DIONG, Mbacke		2-2	0-0	1-4	3	7	10	4	5	1	2	1	1	19
	Team					3	0	3							
	Totals		25-74	8-34	20-24	24	29	53	17	78	14	8	3	5	200

FG % 1st Half: 10-40 25.0% 2nd half: 15-34 44.1% Game: 25-74 33.8% 3FG % 1st Half: 2-15 13.3% 2nd half: 6-19 31.6% Game: 8-34 23.5% FT % 1st Half: 14-15 93.3% 2nd half: 6-9 66.7% Game: 20-24 83.5% Deadball

Officials: Kelly Self,Tony Padilla,Mike Reed Technical fouls: Colorado St.-None. UNLV-None. Attendance: 7881

Score by periods	1st	2nd	Total
Colorado St.	43	33	76
UNLV	36	42	78

Last FG - CSU 2nd-01:43, LV 2nd-00:01. Largest lead - CSU by 11 1st-01:15, LV by 4 1st-17:52. CSU led for 30:54. LV led for 06:20. Game was tied for 02:46.

- The UNLV men's basketball team (7-6, 1-0) won its Mountain West opener for the first time in five seasons with a 78-76 thrilling victory over Colorado State Jan. 2 at the Thomas & Mack Center.
- A goaltending call with 1.2 seconds remaining gave the Runnin' Rebels a two-point lead and Colorado State's inbound pass was stolen to secure the win for UNLV.
- The Runnin' Rebels had five players score in double figures, led by senior guard Kris Clyburn and freshman forward Joel Ntambwe each with 17 points. UNLV also had three players with double-digit rebounds, led by freshman forward Jonathan Tchamwa Tchatchoua and Clyburn each with 12.
- CSU (5-9, 0-1) had three players score in double figures, led by Nico Carvacho's 28 points and 20 rebounds.
- STAT OF THE GAME: UNLV overcame a double-digit deficit and was down eight with 4:47 to play, closing the game on a 13-3 run.
- RUNNIN' REBEL OF THE GAME: In his first career start, sophomore quard Amauri Hardy dished out a career-high nine assists with just one turnover. He also added 11 points on 5 of 10 shooting.
- QUOTABLE: "1-0 to start the conference, we will take it. It wasn't pretty but it doesn't have to be when you get to conference play. You just have to be effective and show grit, energy and passion every game and I thought we did that tonight." UNLV head coach Marvin Menzies
- The last time UNLV started 1-0 in Mountain West play was during the 2013-14 season.
- UNLV recorded a season-low eight turnovers in the game.
- Tchamwa Tchatchoua recorded career highs in points (13) and rebounds (12).
- UNLV shot just 25 percent from the field and 13.3 percent from 3-point range in the first half, but rebounded with efforts of 44.1 percent and 31.6 percent in the second half, respectively.
- The Runnin' Rebels made 83.3 percent of their free throws for the game (20 of 24), compared to CSU's 55.6 percent (10 of 18).
- CSU's largest lead of the game was 11 (late in the first half).
- There were four lead changes and four ties throughout the game.
- CSU led 43-36 at halftime.
- UNLV has out-rebounded its opponent in all 13 of its games this season, including 53-40 vs. CSU.
- The win snapped a two-game losing streak for UNLV.
- UNLV has made at least one 3-pointer in a NCAA-record 1,052 straight games.



Official Basketball Box Score -- Game Totals -- Final Statistics Wyoming vs UNLV

01/05/19 7:00 PM at Tarkanian Court, Thomas & Mack Center

Wyoming 56 • 4-11, 0-2

			Total	3-Ptr		Rel	oun	ds .							
##	Player		FG-FGA	FG-FGA	FT-FTA	Off	Def	Tot	PF	TP	Α	TO	Blk	Stl	Min
10	Hunter Thompson	f	6-13	3-6	2-2	0	6	6	4	17	0	4	1	0	33
33	Jordan Naughton	f	1-3	0-0	1-1	2	1	3	2	3	0	1	0	0	18
01	Justin James	g	5-16	0-2	5-6	1	6	7	3	15	4	5	0	2	40
02	A.J. Banks	g	4-8	0-3	1-2	1	5	6	2	9	0	4	2	3	40
11	Trace Young	g	4-6	2-3	0-2	1	7	8	0	10	0	3	0	1	33
13	Trevon Taylor		0-3	0-1	2-4	1	0	1	3	2	0	0	1	0	29
22	Brandon Porter		0-0	0-0	0-0	0	0	0	3	0	0	0	0	0	7
	Team					2	2	4				1			
	Totals		20-49	5-15	11-17	8	27	35	17	56	4	18	4	6	200

FG % 1st Half: 11-22 50.0% 2nd half: 9-27 33.3% Game: 20-49 40.8% 3FG % 1st Half: 3-6 50.0% 2nd half: 2-9 22.2% Game: 5-15 33.3% FT % 1st Half: 7-11 63.6% 2nd half: 4-6 66.7% Game: 11-17 64.7%

UNLV 68 • 8-6, 2-0

			Total	3-PLF		Rei	Journ	us .							
##	Player		FG-FGA	FG-FGA	FT-FTA	Off	Def	Tot	PF	TP	Α	TO	Blk	Stl	Min
24	NTAMBWE, Joel	f	11-17	3-5	6-7	2	8	10	3	31	1	2	1	1	37
30	T. TCHATCHOUA, Jonat	f	2-3	0-0	0-0	2	4	6	3	4	0	0	2	2	25
01	CLYBURN, Kris	g	1-10	1-6	6-8	2	3	5	2	9	0	3	0	0	34
03	HARDY, Amauri	g	1-9	1-5	1-2	0	3	3	2	4	8	2	0	2	31
05	ROBOTHAM, Noah	g	2-9	1-5	3-4	1	1	2	2	8	8	2	0	1	36
13	HAMILTON, Bryce		1-2	1-2	0-0	0	1	1	0	3	0	0	1	0	10
14	BECK, Tervell		3-5	0-1	0-0	0	1	1	0	6	1	1	0	1	10
22	WOODBURY, Trey		1-1	1-1	0-0	0	0	0	0	3	1	0	0	1	4
31	COLEMAN, Marvin		0-0	0-0	0-0	0	1	1	1	0	0	0	0	0	4
34	DIONG, Mbacke		0-1	0-0	0-0	2	3	5	3	0	0	0	2	1	9
	Team					2	0	2							
	Totals		22-57	8-25	16-21	11	25	36	16	68	19	10	6	9	200

FG % 1st Half: 10-30 33.3% 2nd half: 12-27 44.4% Game: 22-57 38.6% 3FG % 1st Half: 3-15 20.0% 2nd half: 5-10 50.0% Game: 8-25 32.0% FT % 1st Half: 7-9 77.8% 2nd half: 9-12 75.0% Game: 16-21 76.2% Deadball

Officials: Rob Kruger, Jon Stigliano, Verne Harris Technical fouls: Wyoming-None. UNLV-None. Attendance: 7903

Score by periods	1st	2nd	Total
Wyoming	32	24	56
UNLV	30	38	68

Last FG - WY 2nd-00:32, LV 2nd-02:26. Largest lead - WY by 7 1st-03:36, LV by 16 2nd-08:28. WY led for 15:28. LV led for 22:39. Game was tied for 01:53.

Points WY LV	In Paint 26 22	Off T/O 12 23	2nd Chance 10 10	Fast Break 2 14	Bench 2 12
--------------------	-------------------------	------------------------	---------------------------	--------------------------	------------------

Score tied - 1 time. Lead changed - 9 times.

NOTES:

- The UNLV men's basketball team defeated Wyoming 68-56 Jan. 5 at the Thomas & Mack Center to improve to 2-0 in Mountain West play for the first time in 13
- The Runnin' Rebels (8-6, 2-0) were led by freshman forward Joel Ntambwe's game- and career-high 31 points. He also had a game-high 10 rebounds for his fourth double-double of the season.
- The Cowboys (4-11, 0-2) had three players score in double figures, with Hunter Thompson scoring a team-high 17 points.
- THE TURNING POINT: UNLV used a 26-4 run during the second half to turn a six-point deficit (36-30) into its largest lead of the game (56-40) with 8:28 to play.
- STAT OF THE GAME: UNLV senior guard Noah Robotham and sophomore guard Amauri Hardy combined to dish out 16 assists and committed just four turnovers.
- RUNNIN' REBEL OF THE GAME: Ntambwe was 11 of 17 from the field, including 3 of 5 on 3-pointers to tally the most points in a game by a Runnin' Rebel since Jovan Mooring scored 31 at UNR last year on Feb. 6. Ntambwe was also 6 of 7 at the free-throw line.
- The last time UNLV started 2-0 in Mountain West play was during the 2005-06
- UNLV improved to 28-3 all-time vs. Wyoming at home and won its 18th straight game against the Cowboys at the Thomas & Mack Center.
- UNLV recorded 19 assists on 22 made field goals, while Wyoming recorded just four assists on 20 makes.
- UNLV followed its season-low eight turnovers vs. CSU with just 10 against Wyoming. The Cowboys turned it over 18 times.
- After allowing Wyoming to shoot 50 percent from the field and 50 percent from 3-point range in the first half, UNLV held the Cowboys to just 33 percent and 22 percent in the second half, respectively.
- The Runnin' Rebels made 5 of 10 3-pointers in the second half.
- UNLV outscored Wyoming by 14 in the second half (38-24).
- There were nine lead changes and one tie throughout the game.
- Wyoming led 32-30 at halftime.
- UNLV has out-rebounded its opponent in all 14 of its games this season, including 36-35 vs. Wyoming.
- The win was UNLV's second straight.
- UNLV has made at least one 3-pointer in a NCAA-record 1,053 straight games.

Official Basketball Box Score -- Game Totals -- Final Statistics

T-1-1 2 Dt-

01/08/19 0:00 PM at Dreamstyle Arena - The Pit

UNLV 80 • 9-6, 3-0

			lotal	3-Ptr		Re	boun	ds							
##	Player		FG-FGA	FG-FGA	FT-FTA	Off	Def	Tot	PF	TP	Α	TO	Blk	Stl	Min
24	NTAMBWE, Joel	f	4-15	1-4	3-4	2	3	5	3	12	1	0	0	2	30
30	T. TCHATCHOUA, Jonat	f	2-4	0-0	0-0	4	2	6	5	4	0	4	0	0	20
01	CLYBURN, Kris	g	8-13	2-2	7-7	2	7	9	1	25	1	2	0	1	35
03	HARDY, Amauri	g	4-8	1-2	3-5	0	2	2	2	12	3	1	0	1	29
05	ROBOTHAM, Noah	g	4-7	1-2	5-5	1	0	1	1	14	8	1	0	2	36
02	COUPET JR., Ben		0-1	0-1	0-0	0	0	0	0	0	0	0	0	0	2
13	HAMILTON, Bryce		4-5	1-2	0-0	1	0	1	3	9	0	1	1	0	12
14	BECK, Tervell		0-0	0-0	0-0	0	1	1	2	0	1	1	0	0	8
20	BLAIR, Nick		0-0	0-0	0-0	0	2	2	0	0	0	0	0	0	9
31	COLEMAN, Marvin		0-0	0-0	0-0	0	0	0	2	0	1	0	0	0	6
34	DIONG, Mbacke		2-3	0-0	0-0	0	3	3	0	4	0	0	0	0	13
	Team					1	3	4							
	Totals		28-56	6-13	18-21	11	23	34	19	80	15	10	1	6	200

FG % 1st Half: 12-28 42.9% 2nd half: 16-28 57.1% Game: 28-56 50.0% 3FG % 1st Half: 3-6 50.0% 2nd half: 3-7 42.9% Game: 6-13 46.2% FT% 1st Half: 8-9 88.9% 2nd half: 10-12 83.3% Game: 18-21 87.3%

New Mexico 69 • 8-7, 2-1

			Total	3-Ptr		Rel	Rebounds										
##	Player		FG-FGA	FG-FGA	FT-FTA	Off	Def	Tot	PF	TP	Α	TO	Blk	Stl	Min		
01	Corey Manigault	f	4-6	0-0	5-6	2	3	5	3	13	0	1	1	3	30		
35	Carlton Bragg	f	5-10	0-1	2-2	2	5	7	2	12	0	2	0	1	21		
10	Makuach Maluach	g	3-8	2-4	4-4	0	2	2	3	12	3	1	0	0	33		
14	Dane Kuiper	g	1-4	0-1	0-0	1	2	3	4	2	2	1	0	1	32		
32	Anthony Mathis	g	3-14	2-10	1-2	2	1	3	2	9	4	5	0	0	38		
02	Vance Jackson		4-9	0-2	6-7	1	3	4	3	14	0	1	1	1	27		
15	Vladimir Pinchuk		1-2	0-0	1-1	2	1	3	3	3	0	0	0	0	8		
22	Drue Drinnon		2-2	0-0	0-0	0	0	0	0	4	0	0	0	0	7		
25	Karim Ezzeddine		0-0	0-0	0-0	0	0	0	0	0	0	0	0	0	4		
	Team					0	2	2									
	Totals		23-55	4-18	19-22	10	19	29	20	69	9	11	2	6	200		

FG % 1st Half: 17-30 56.7% 2nd half: 6-25 24.0% 3FG % 1st Half: 3-8 37.5% 2nd half: 1-10 10.0% FT % 1st Half: 5-5 100.0 2nd half: 14-17 82.4% Game: 23-55 41.8%

Officials: Larry Spaulding,Eric Curry,John Higgins Technical fouls: UNLV-None. New Mexico-Corey Manigault. Attendance: 10242

Score by periods	1st	2nd	Total
UNLV	35	45	80
New Mexico	42	27	69

Last FG - LV 2nd-00:56, NM 2nd-00:30. Largest lead - LV by 11 2nd-00:35, NM by 9 1st-00:56. LV led for 16:11. NM led for 19:40. Game was tied for 04:09.

Score tied - 9 times. Lead changed - 17 times

- The UNLV men's basketball team defeated New Mexico 80-69 at The Pit on Jan. 8 to run its Mountain West record to 3-0 for the first time in its history.
- The last time the Runnin' Rebels (9-6, 3-0) won each of their first three conference games was during the 1998-99 season, their last in the Western Athletic Conference.
- Four UNLV players scored in double figures against the Lobos, led by senior guard Kris Clyburn's career-high 25 points. Senior guard Noah Robotham contributed 14 points and tied his career high in assists with eight, while committing just one turnover. Sophomore guard Amauri Hardy and freshman forward Joel Ntambwe each added 12 points.
- The Lobos (8-7, 2-1) were led by Vance Jackson's 14 points.
- THE TURNING POINT: With a 69-67 lead with just under three minutes to play, the Runnin' Rebels closed the game on an 11-2 run.
- STAT OF THE GAME: After shooting 42.9 percent from the field in the first half, UNLV made 57.1 percent of its shots in the second half (16 of 28).
- RUNNIN' REBEL OF THE GAME: Clyburn was 8 of 13 from the field, including 2 of 2 on 3-pointers. He also made all seven of his free-throw attempts.
- Sophomore forward Mbacke Diong injured his ankle on the final play of the first half and did not return.
- UNLV trailed at the half for the third straight game, but ended up winning also for the third straight game.
- Ntambwe scored in double figures for the eighth straight time.
- UNM shot 56.7 percent in the first half and took a 42-35 halftime lead with a 19-9 run.
- UNLV held the Lobos to just 24 percent shooting in the second half (6 of 25), including 1 of 10 on 3-pointers.
- UNLV is now 4-2 in its last six games at The Pit.
- UNLV has out-rebounded its opponent in all 15 games this season, including 34-29 against UNM.
- UNLV shot 50 percent for the game. It was the third time this season it has shot 50 percent or better from the field and is 3-0 in those games.
- UNLV made 85.7 percent of its free throws (18 of 21) and was 6 of 13 on 3-pointers
- UNLV outscored New Mexico 45-27 in the second half.
- UNLV scored 18 points on New Mexico's 11 turnovers, while the Lobos managed just four points on UNLV's 11 turnovers.
- UNLV led 40-30 in points in the paint and 21-10 in fast-break points.
- New Mexico's largest lead of the game was nine (late in the first half).
- There were 17 lead changes and nine ties throughout the game.
- UNLV has made at least one 3-pointer in a NCAA-record 1,054 straight games.



Official Basketball Box Score -- Game Totals -- Final Statistics 01/16/19 9:00 PM at Clune Arena - USAF Academy, Colo.

UNLV 88 • 9-7, 3-1 MW

			Total	3-Ptr		Reb	oun	ds į							
##	Player		FG-FGA	FG-FGA	FT-FTA	Off	Def	Tot	PF	TP	Α	TO	Blk	Stl	Min
24	NTAMBWE, Joel	f	7-11	2-4	2-4	1	6	7	3	18	1	1	0	1	30
30	T. TCHATCHOUA, Jonat	f	0-0	0-0	0-0	1	0	1	3	0	0	2	0	0	11
01	CLYBURN, Kris	g	5-10	3-6	2-6	1	1	2	3	15	0	3	1	0	33
03	HARDY, Amauri	g	7-14	5-8	4-6	1	1	2	0	23	5	0	0	0	31
05	ROBOTHAM, Noah	g	2-8	1-3	0-0	0	5	5	0	5	7	0	1	1	32
02	COUPET JR., Ben		1-1	0-0	0-0	1	2	3	0	2	0	0	0	0	3
13	HAMILTON, Bryce		2-4	1-3	0-0	0	0	0	2	5	0	0	0	0	14
14	BECK, Tervell		2-4	0-1	2-3	1	0	1	4	6	1	0	2	1	14
20	BLAIR, Nick		3-7	1-2	2-5	4	4	8	1	9	1	0	0	1	24
22	WOODBURY, Trey		1-1	1-1	2-2	0	0	0	0	5	0	1	0	0	6
31	COLEMAN, Marvin		0-2	0-0	0-0	0	0	0	2	0	0	1	0	0	2
	Team					2	0	2							
	Totals		30-62	14-28	14-26	12	19	31	18	88	15	8	4	4	200

FG % 1st Half: 13-29 44.8% 2nd half: 17-33 51.5% Game: 30-62 48.4% 3FG % 1st Half: 6-16 37.5% 2nd half: 8-12 66.7% Game: 14-28 50.0% FT % 1st Half: 2-3 66.7% 2nd half: 12-23 52.2% Game: 14-26 53.8%

Rebounds

Air Force 106 • 7-10, 2-3 MW Total 3-Ptr

##	Player	FG-FGA	FG-FGA	FT-FTA	Off	Def	Tot	PF	TP	Α	TO	Blk	Stl	Min
12	SCOTTIE, Lavelle f	5-9	0-2	4-4	1	2	3	1	14	4	1	0	0	33
34	SWAN, Ryan f	8-14	1-3	5-6	6	3	9	2	22	4	2	1	0	31
03	TOMES, Sid g	1-6	0-2	0-0	1	4	5	4	2	3	0	1	0	26
10	WALKER, AJ g	6-10	1-2	2-2	0	2	2	4	15	3	2	0	0	28
44	VAN SOELEN, Keaton g	1-2	1-2	0-0	0	4	4	2	3	2	1	0	1	20
00	MORRIS, Caleb	6-8	4-6	3-3	0	6	6	2	19	0	0	0	0	22
02	COUPER, Zach	0-1	0-1	0-0	0	0	0	0	0	0	0	0	0	2
05	JOYCE, Chris	6-8	2-2	0-0	1	2	3	3	14	2	0	0	0	16
11	AKAYA, Ameka	4-5	0-0	2-3	0	1	1	1	10	1	0	0	0	9
15	KINRADE, Abe	1-1	0-0	0-0	0	0	0	0	2	0	0	0	0	2
20	MONSON, Isaac	0-0	0-0	1-2	1	0	1	1	1	0	0	0	0	2
22	LOUDER, Pervis	2-2	0-0	0-0	0	0	0	0	4	0	0	0	1	5
25	HUGHES, Bryce	0-1	0-0	0-0	0	0	0	0	0	0	0	0	0	2
35	EDWARDS, James	0-0	0-0	0-0	0	0	0	1	0	1	0	0	0	2
	Team				1	0	1							
	Totals	40-67	9-20	17-20	11	24	35	21	106	20	6	2	2	200

FG % 1st Half: 18-33 54.5% 2nd half: 22-34 64.7% Game: 40-67 59.7% 3FG % 1st Half: 4-9 44.4% 2nd half: 5-11 45.5% Game: 9-20 45.0% FT % 1st Half: 8-9 88.9% 2nd half: 9-11 81.8% Game: 17-20 85.0%

Officials: Randy McCall, Steve Olson, Kelly Pfeifer Technical fouls: UNLV-None. Air Force-None. Attendance: 3761

Score by periods 1st 2nd Total		In	In Off
UNLV 34 54 88	Points		
Air Force 48 58 106	LV AF		

Last FG - LV 2nd-00:19, AF 2nd-01:30. Largest lead - LV by 1 1st-19:18, AF by 23 2nd-02:12. LV led for 01:03. AF led for 38:27. Game was tied for 00:30.

ast reak Bench 7 27 Score tied - 0 times

NOTES:

- The UNLV men's basketball team suffered its first loss in Mountain West play, falling to Air Force 106-88 Jan. 16 at Clune Arena.
- The Runnin' Rebels (9-7, 3-1) had won three straight and were off to their best start to a conference season in 20 years entering the contest.
- Air Force (7-10, 2-3) had six players score in double figures, led by Ryan Swan's 22 points.
- Three UNLV players tallied double figures in scoring with sophomore guard Amauri Hardy leading the way with a career- and game-high 23 points.
- THE TURNING POINT: Air Force used a 10-0 run over 2.5 minutes to take a 26-15 lead midway through the first half. UNLV cut the deficit several times throughout the game, but could never get closer than six points.
- STAT OF THE GAME: The Falcons shot 64.7 percent in the second half (22 of 34) and finished the game at 59.7 percent (40 of 67), which is a season high for a UNLV opponent.
- Sophomore forward Mbacke Diong missed the game because of an injury suffered at New Mexico in UNLV's previous game.
- Freshman forward Joel Ntambwe scored 18 points, marking his ninth straight double-digit scoring game.
- UNLV has now lost four of its last five games at Clune Arena. Its win over that span came last year.
- Air Force improved to 12-12 all-time vs. UNLV at home.
- Hardy made 5 of 8 3-pointers.
- Hardy and senior guard Noah Robotham combined for 12 assists and no
- UNLV shot 51.5 percent (17 of 33) from the field and 66.7 percent (8 of 12) on 3-pointers in the second half.
- Air Force led 48-34 at halftime.
- Air Force led in points in the paint 56-29 and its bench outscored UNLV's 50-27.
- UNLV was out-rebounded for the first time this season, 35-31.
- UNLV has made at least one 3-pointer in a NCAA-record 1,055 straight games.

Official Basketball Box Score -- Game Totals -- Final Statistics San Jose St. vs UNLV 01/19/19 4:30 PM at Tarkanian Court, Thomas & Mack Center

San Jose St. 56 • 3-14, 0-5

			Total	3-Ptr		Rebounds									
##	Player		FG-FGA	FG-FGA	FT-FTA	Off	Def	Tot	PF	TP	Α	то	Blk	Stl	Min
01	Michael Steadman	f	7-13	0-0	0-0	2	5	7	3	14	1	0	0	0	29
13	Oumar Barry	С	3-8	0-2	0-1	1	2	3	0	6	0	1	0	0	21
02	Brae Ivey	g	0-2	0-1	0-0	0	0	0	3	0	0	4	0	0	11
04	Zach Chappell	g	0-2	0-1	0-0	0	0	0	0	0	2	1	0	1	12
20	Noah Baumann	g	2-6	1-3	1-2	1	1	2	1	6	3	2	1	1	25
10	Isaiah Nichols		1-4	0-0	0-0	0	5	5	0	2	2	0	1	0	10
11	Christian Anigwe		0-1	0-0	0-2	2	2	4	0	0	0	2	0	1	12
21	Kaison Hammonds		0-2	0-1	3-4	0	2	2	2	3	0	1	1	1	10
23	Seneca Knight		1-6	1-3	2-4	1	1	2	0	5	0	2	0	0	17
25	Craig LeCesne		3-10	0-0	1-1	2	0	2	0	7	4	0	0	1	16
33	Brian Rodriguez-Flor		2-5	0-2	0-0	1	0	1	0	4	0	2	0	0	10
41	Ashtin Chastain		2-4	0-0	0-0	0	3	3	4	4	1	0	0	0	18
44	Trey Smith		2-3	1-2	0-0	0	1	1	0	5	0	0	0	0	9
	Team					2	3	5							
	Totals		23-66	3-15	7-14	12	25	37	13	56	13	15	3	5	200

FG % 1st Half: 11-35 31.4% 2nd half: 12-31 38.7% Game: 23-66 34.8% 3FG % 1st Half: 1-7 14.3% 2nd half: 2-8 25.0% Game: 3-15 20.0% FT% 1st Half: 2-5 40.0% 2nd half: 5-9 55.6% Game: 7-14 50.0%

UNLV 94 • 10-7, 4-1

								ıds							
##	Player		FG-FGA	FG-FGA	FT-FTA	Off	Def	Tot	PF	TP	Α	TO	Blk	Stl	Min
24	NTAMBWE, Joel	f	6-11	4-7	0-0	1	3	4	3	16	1	2	1	2	19
30	T. TCHATCHOUA, Jonat	f	3-8	0-0	2-3	2	6	8	4	8	1	2	3	0	23
01	CLYBURN, Kris	g	5-7	2-4	0-0	2	1	3	0	12	1	1	0	0	24
03	HARDY, Amauri	g	4-9	1-4	0-0	0	1	1	1	9	5	1	0	0	24
05	ROBOTHAM, Noah	g	5-8	3-6	0-0	0	4	4	0	13	8	1	0	2	26
02	COUPET JR., Ben		0-1	0-0	4-6	0	4	4	2	4	0	2	0	1	5
13	HAMILTON, Bryce		5-10	2-6	0-0	0	2	2	2	12	2	0	0	3	22
14	BECK, Tervell		1-2	0-0	2-2	1	4	5	2	4	1	2	1	0	16
20	BLAIR, Nick		2-2	2-2	1-2	2	10	12	2	7	1	1	0	1	18
22	WOODBURY, Trey		2-3	1-1	0-0	0	0	0	2	5	2	1	0	0	14
31	COLEMAN, Marvin		1-4	0-1	2-2	0	0	0	0	4	1	0	0	2	9
	Team					1	0	1							
	Totals		34-65	15-31	11-15	9	35	44	18	94	23	13	5	11	200

FG % 1st Half: 18-34 52.9% 2nd half: 16-31 51.6% Game: 34-65 52.3% FG % 1st Half: 9-18 50.0% 2nd half: 6-13 46.2% Game: 15-31 48.4% FT % 1st Half: 1-2 50.0% 2nd half: 10-13 76.9% Game: 11-15 73.3%

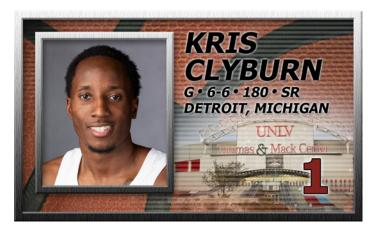
Officials: Brent Meaux,Eric Anderson,Tom o'Neill Technical fouls: San Jose St.-None. UNLV-None. Attendance: 8623

Score by periods	1st	2nd	Total
San Jose St.	25	31	56
UNLV	46	48	94

Last FG - SJSU 2nd-00:39, LV 2nd-01:46. Largest lead - SJSU None, LV by 38 2nd-01:26. SJSU led for 00:00. LV led for 39:44. Game was tied for 00:16.

- The UNLV men's basketball team improved to 4-1 in Mountain West play for the first time in seven seasons with a 94-56 win over San José State Jan. 19 at the Thomas & Mack Center.
- The Runnin' Rebels (10-7, 4-1) raced out to a 39-9 lead thanks to a 21-3 run and led 46-25 at halftime.
- Four UNLV players scored in double figures: freshman forward Joel Ntambwe (16), senior guard Noah Robotham (13), senior guard Kris Clyburn (12) and freshman guard Bryce Hamilton (12). Junior forward Nick Blair grabbed a game- and career-high 12 rebounds.
- San José State (3-14, 0-5) was led by Michael Steadman's 14 points.
- STAT OF THE GAME: UNLV made 9 of 18 3-pointers in the first half, finishing the game at 48.4 percent (15 of 31). The 15 makes were a season high for the Runnin' Rebels.
- RUNNIN' REBEL OF THE GAME: Robotham dished out a career-high-tying eight assists with just one turnover. He was 5 of 8 shooting, including 3 of 6 on 3-pointers.
- UNLV improved to 38-6 all-time vs. SJSU, including 20-2 at home.
- UNLV's last 4-1 start in MW play was in 2011-12 when it started 5-1 before suffering its second loss.
- This was UNLV's largest margin of victory since defeating Florida A&M 106-66 to open last season.
- Seven Runnin' Rebels made at least one 3-pointer vs. SJSU and all 11 that played in the contest scored.
- UNLV ran its record to 4-0 in games where it makes at least 50 percent of its shots. The Runnin' Rebels made 52.3 percent against the Spartans (34 of 65).
- UNLV recorded a season-high 11 steals and a season-high 23 assists.
- UNLV recorded assists on 23 of its 34 made shots.
- UNLV recorded 17 fast-break points, while SJSU had none.
- Sophomore forward Mbacke Diong missed his second straight game because of an injury suffered at New Mexico on Jan. 8
- Ntambwe scored in double figures for the 10th straight game.
- UNLV has out-rebounded its opponent in 16 of its 17 games this season, including 44-37 vs. SJSU.
- UNLV has made at least one 3-pointer in a NCAA-record 1,056 straight games.





PTS - 25 - at New Mexico (1/8)

RBS - 12 - Colorado State (1/2)

AST - 3 - Twice (last - vs. Indiana State - 12/23)

BLK - 2 - Loyola Marymount (11/10)

STL - 4 - vs. Indiana State (12/23)

DOUBLE-DOUBLES - 1 - Colorado State (1/2) - 17 points, 12 rebounds

CAREER HIGHS

PTS - 25 - at New Mexico (1/8)

RBS - 13 - Twice (last - Boise State - 1/4/17)

AST - 6 - San Jose State (1/31/18)

BLK - 2 - Twice (last - Loyola Marymount - 11/10/18)

STL - 4 - Twice (last - vs. Indiana State - 12/23/18)

DOUBLE-DOUBLES - 4 - last - Colorado State (1/2/19) - 17 pts, 12 rebs

CLYBURN'S CAREER STATISTICS (AT UNLV)

YEAR	GP	GS	MIN	AVG	FG	FGA	PCT	3FG	3FGA	PCT	FT	FTA	PCT	OR	DR	TOT	AVG	PF FO	AST	TO	BLK	ST	PTS	AVG
2016-17	32	22	781	24.4	80	220	.364	25	86	.291	47	67	.701	48	122	170	5.3	49 1	40	34	6	22	232	7.3
2017-18	33	20	748	22.7	84	205	.410	34	104	.327	39	69	.565	40	65	105	3.2	43 0	48	43	9	17	241	7.3
2018-19	17	17	499	29.4	76	179	.425	25	78	.321	50	64	.781	30	53	83	4.9	27 1	19	30	5	13	227	13.4
TOTAL	82	59	2028	24.7	240	604	.397	84	268	.313	136	200	.680	118	240	358	4.4	119 2	107	107	20	52	700	8.5

CLYBURN'S 2018-19 SEASON GAME-BY-GAME STATISTICS

							1 5 44	10-12	/ JERS			-DI-U	MIII E											
OPPONENT	DATE	GS	MIN	FG	FGA	PCT	3FG	3FGA	PCT	FT	FTA	PCT	OR	DR	TOT	AVG	PF	FO	AST	TO	BLK	ST	PTS	AVG
L. MARYMOUNT	11/10/18	*	34	3	9	.333	1	4	.250	1	1	1.000	0	3	3	3.0	2	0	3	5	2	0	8	8.0
UC RIVERSIDE	11/13/18	*	20	3	7	.429	1	3	.333	2	2	1.000	0	3	3	3.0	0	0	2	1	0	1	9	8.5
OAKLAND	11/16/18	*	27	4	7	.571	0	2	.000	2	2	1.000	0	3	3	3.0	0	0	2	1	0	0	10	9.0
PACIFIC	11/20/18	*	21	6	9	.667	3	6	.500	2	3	.667	1	0	1	2.5	3	0	0	2	0	1	17	11.0
SOUTHERN UTAH	11/23/18	*	27	3	8	.375	1	4	.250	7	7	1.000	1	4	5	3.0	0	0	1	0	0	0	14	11.6
VALPARAISO	11/28/18	*	27	4	11	.364	0	2	.000	4	4	1.000	2	2	4	3.2	0	0	1	0	0	0	12	11.7
CINCINNATI	12/01/18	*	35	4	10	.400	2	6	.333	2	2	1.000	4	5	9	4.0	2	0	1	2	1	0	12	11.7
at Illinois	12/08/18	*	22	1	8	.125	1	4	.250	5	8	.625	0	2	2	3.8	3	0	0	2	0	0	8	11.3
vs BYU	12/15/18	*	33	8	13	.615	3	7	.429	2	2	1.000	1	2	3	3.7	5	1	2	0	0	3	21	12.3
at Hawai'i	12/22/18	*	34	6	12	.500	3	6	.500	2	4	.500	2	3	5	3.8	2	0	0	2	0	0	17	12.8
vs Indiana State	12/23/18	*	33	6	15	.400	0	4	.000	3	4	.750	1	3	4	3.8	3	0	3	2	0	4	15	13.0
vs Bucknell	12/25/18	*	22	3	12	.250	0	4	.000	0	1	.000	6	4	10	4.3	0	0	1	3	0	1	6	12.4
COLORADO ST.	01/02/19	*	38	6	18	.333	2	8	.250	3	3	1.000	5	7	12	4.9	1	0	1	1	1	2	17	12.8
WYOMING	01/05/19	*	34	1	10	.100	1	6	.167	6	8	.750	2	3	5	4.9	2	0	0	3	0	0	9	12.5
at New Mexico	01/08/19	*	35	8	13	.615	2	2	1.000	7	7	1.000	2	7	9	5.2	1	0	1	2	0	1	25	13.3
at Air Force	01/16/19	*	33	5	10	.500	3	6	.500	2	6	.333	1	1	2	5.0	3	0	0	3	1	0	15	13.4
SAN JOSE ST.	01/19/19	*	24	5	7	.714	2	4	.500	0	0	.000	2	1	3	4.9	0	0	1	1	0	0	12	13.4
Totals		17	499	76	179	.425	25	78	321	50	64	781	30	53	83	49	27	1	19	30	5	13	227	13.4

Games played: 17 Minutes/game: 29.4 Points/game: 13.4 FG Pct: 42.5 3FG Pct: 32.1 FT Pct: 78.1

Rebounds/game: 4.9 Assists/game: 1.1 Turnovers/game: 1.8 Assist/turnover ratio: 0.6 Steals/game: 0.8 Blocks/game: 0.3





PTS - 4 - San José State (1/19)

RBS - 4 - San José State (1/19)

AST - 1 - Loyola Marymount (11/10)

BLK - 1 - Three times (last - vs. Indiana State - 12/23)

STL - 1 - Twice (last - San José State - 1/19/19)

DOUBLE-DOUBLES - 0

CAREER HIGHS

PTS - 8 - UC Riverside (11/16/16)

RBS - 4 - San José State (1/19/19)

AST - 1 - Twice (last - Loyola Marymount - 11/10/18)

BLK - 1 - Three times (last - vs. Indiana State - 12/23/18)

STL - 1 - Twice (last - San José State - 1/19/19)

DOUBLE-DOUBLES - 0

COUPET JR.'S CAREER STATISTICS

YEAR	GP	GS	MIN	AVG	FG	FGA	PCT	3FG	3FGA	PCT	FT	FTA	PCT	OR	DR	TOT	AVG	PF	FO	AST	TO	BLK	ST	PTS	AVG
2016-17	17	2	116	6.8	7	22	.318	0	10	.000	8	10	.800	9	17	26	1.5	12	0	10	6	0	0	22	1.3
2017-18											REDSH	RT YEA	R												
2018-19	9	0	38	4.2	4	10	.400	0	5	.000	5	7	.714	2	10	12	1.3	7	0	1	4	3	2	13	1.4
TOTAL	26	2	154	5.9	11	32	.344	0	15	.000	13	17	.765	11	27	38	1.5	19	0	11	10	3	2	35	1.3

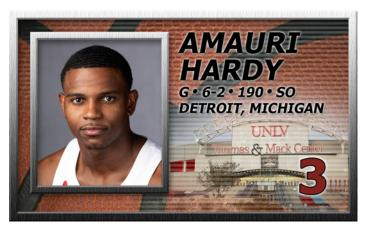
COUPET JR.'S 2018-19 SEASON GAME-BY-GAME STATISTICS

OPPONENT	DATE	GS	MIN	FG	FGA	PCT	3FG	3FGA	PCT	FT	FTA	PCT	OR	DR	TOT	AVG	PF	FO	AST	TO	BLK	ST	PTS	AVG
L. MARYMOUNT	11/10/18		9	1	1	1.000	0	0	.000	1	1	1.000	1	0	1	1.0	1	0	1	0	0	1	3	3.0
PACIFIC	11/20/18		4	1	3	.333	0	2	.000	0	0	.000	0	0	0	0.5	0	0	0	0	1	0	2	2.5
vs BYU	12/15/18		2	0	0	.000	0	0	.000	0	0	.000	0	2	2	1.0	2	0	0	0	0	0	0	1.7
at Hawai'i	12/22/18		5	0	1	.000	0	1	.000	0	0	.000	0	0	0	8.0	2	0	0	0	1	0	0	1.3
vs Indiana State	12/23/18		5	1	1	1.000	0	0	.000	0	0	.000	0	1	1	8.0	0	0	0	1	1	0	2	1.4
vs Bucknell	12/25/18		3	0	1	.000	0	1	.000	0	0	.000	0	1	1	8.0	0	0	0	1	0	0	0	1.2
at New Mexico	01/08/19		2	0	1	.000	0	1	.000	0	0	.000	0	0	0	0.7	0	0	0	0	0	0	0	1.0
at Air Force	01/16/19		3	1	1	1.000	0	0	.000	0	0	.000	1	2	3	1.0	0	0	0	0	0	0	2	1.1
SAN JOSE ST.	01/19/19		5	0	1	.000	0	0	.000	4	6	.667	0	4	4	1.3	2	0	0	2	0	1	4	1.4
Totals		0	38	4	10	.400	0	5	.000	5	7	.714	2	10	12	1.3	7	0	1	4	3	2	13	1.4

Games played: 9 Minutes/game: 4.2 Points/game: 1.4 FG Pct: 40.0 3FG Pct: 0.0 FT Pct: 71.4

Rebounds/game: 1.3 Assists/game: 0.1 Turnovers/game: 0.4 Assist/turnover ratio: 0.3 Steals/game: 0.2 Blocks/game: 0.3





PTS - 23 - at Air Force (1/16)

RBS - 6 - vs. Bucknell (12/25)

AST - 9 - Colorado State (1/2)

BLK - 1 - at Illinois (12/8)

STL - 2 - Twice (last - Wyoming - 1/5)

DOUBLE-DOUBLES - 0

CAREER HIGHS

PTS - 23 - at Air Force (1/16/19)

RBS - 6 - vs. Bucknell (12/25/18)

AST - 9 - Colorado State (1/2/19)

BLK - 2 - Fresno State (2/21/18)

STL - 2 - Four times (last - Wyoming - 1/5/19)

DOUBLE-DOUBLES - 0

HARDY'S CAREER STATISTICS

YEAR	GP	GS	MIN	AVG	FG	FGA	PCT	3FG	3FGA	PCT	FT	FTA	PCT	OR	DR	TOT	AVG	PF	F0	AST	TO	BLK	ST	PTS	AVG
2017-18	33	0	625	18.9	60	148	.405	20	68	.294	24	33	.727	7	44	51	1.5	43	0	54	25	6	14	164	5.0
2018-19	17	5	452	26.6	69	152	.454	21	63	.333	49	65	.754	10	23	33	1.9	30	1	61	33	1	7	208	12.2
TOTAL	50	5	1077	21.5	129	300	.430	41	131	.313	73	98	.745	17	67	84	1.7	73	1	115	58	7	21	372	7.4

HARDY'S 2018-19 SEASON GAME-BY-GAME STATISTICS

OPPONENT	DATE	GS	MIN	FG	FGA	PCT	3FG	3FGA	PCT	FT	FTA	PCT	OR	DR	TOT	AVG	PF	FO	AST	TO	BLK	ST	PTS	AVG
L. MARYMOUNT	11/10/18		18	3	6	.500	0	1	.000	0	0	.000	0	0	0	0.0	4	0	0	2	0	0	6	6.0
UC RIVERSIDE	11/13/18		25	1	6	.167	0	4	.000	2	4	.500	0	3	3	1.5	1	0	4	3	0	2	4	5.0
OAKLAND	11/16/18		23	5	6	.833	2	3	.667	0	0	.000	0	1	1	1.3	0	0	2	1	0	0	12	7.3
PACIFIC	11/20/18		22	5	8	.625	0	2	.000	3	3	1.000	0	0	0	1.0	1	0	5	2	0	1	13	8.8
SOUTHERN UTAH	11/23/18		22	2	5	.400	0	2	.000	4	6	.667	3	0	3	1.4	4	0	2	2	0	0	8	8.6
VALPARAISO	11/28/18		19	3	9	.333	1	3	.333	0	0	.000	0	1	1	1.3	2	0	1	5	0	0	7	8.3
CINCINNATI	12/01/18		25	6	11	.545	3	7	.429	7	11	.636	2	2	4	1.7	1	0	1	2	0	0	22	10.3
at Illinois	12/08/18		29	3	12	.250	0	4	.000	5	7	.714	0	0	0	1.5	1	0	2	1	1	0	11	10.4
vs BYU	12/15/18		36	4	11	.364	2	6	.333	11	12	.917	0	3	3	1.7	2	0	6	3	0	0	21	11.6
at Hawai'i	12/22/18		29	4	7	.571	2	3	.667	1	1	1.000	1	1	2	1.7	1	0	2	3	0	0	11	11.5
vs Indiana State	12/23/18		26	7	11	.636	2	3	.667	6	6	1.000	0	1	1	1.6	5	1	4	2	0	0	22	12.5
vs Bucknell	12/25/18		29	5	10	.500	0	3	.000	2	2	1.000	3	3	6	2.0	1	0	2	2	0	1	12	12.4
COLORADO ST.	01/02/19	*	34	5	10	.500	1	3	.333	0	0	.000	0	1	1	1.9	2	0	9	1	0	0	11	12.3
WYOMING	01/05/19	*	31	1	9	.111	1	5	.200	1	2	.500	0	3	3	2.0	2	0	8	2	0	2	4	11.7
at New Mexico	01/08/19	*	29	4	8	.500	1	2	.500	3	5	.600	0	2	2	2.0	2	0	3	1	0	1	12	11.7
at Air Force	01/16/19	*	31	7	14	.500	5	8	.625	4	6	.667	1	1	2	2.0	0	0	5	0	0	0	23	12.4
SAN JOSE ST.	01/19/19	*	24	4	9	.444	1	4	.250	0	0	.000	0	1	1	1.9	1	0	5	1	0	0	9	12.2
Totals		5	452	69	152	.454	21	63	.333	49	65	.754	10	23	33	1.9	30	1	61	33	1	7	208	12.2

Games played: 17 Minutes/game: 26.6 Points/game: 12.2 FG Pct: 45.4 3FG Pct: 33.3 FT Pct: 75.4

Rebounds/game: 1.9 Assists/game: 3.6 Turnovers/game: 1.9 Assist/turnover ratio: 1.8 Steals/game: 0.4 Blocks/game: 0.1





PTS - 16 - at Hawaii (12/22)

RBS - 5 - at Air Force (1/16)

AST - 8 - Three times (last - San José State - 1/19)

BLK - 1 - Twice (last - at Air Force - 1/16)

STL - 3 - Twice (last - vs. BYU - 12/15)

DOUBLE-DOUBLES - 0

CAREER HIGHS

PTS - 27 - Marshall (12/17/16)

RBS - 6 - Five times (last - Toledo - 2/14/17)

AST - 8 - Four times (last - San José State - 1/19/19)

BLK - 2 - Eastern Michigan (3/10/16)

STL - 5 - Buffalo (3/12/16) DOUBLE-DOUBLES - 0

ROBOTHAM'S	CARFFR	STATISTICS	(AT IINIV)
NUUVIIIMII S	CANLLIN	318131163	IMI WILLI

YEAR	GP	GS	MIN	AVG	FG	FGA	PCT	3FG	3FGA	PCT	FT	FTA	PCT	OR	DR	ŤOT	AVG	PF FO	AST	TO	BLK	ST	PTS	AVG
2018-19	17	17	487	28.6	45	136	.331	28	94	.298	20	27	.741	10	20	30	1.8	23 0	73	34	2	19	138	8.1
TOTAL	17	17	487	28.6	45	136	.331	28	94	.298	20	27	.741	10	20	30	1.8	23 0	73	34	2	19	138	8.1

ROBOTHAM'S 2018-19 SEASON GAME-BY-GAME STATISTICS

OPPONENT	DATE	GS	MIN	FG	FGA	PCT	3FG	3FGA	PCT	FT	FTA	PCT	OR	DR	TOT	AVG	PF	FO	AST	TO	BLK	ST	PTS	AVG
L. MARYMOUNT	11/10/18	*	35	1	8	.125	1	7	.143	0	0	.000	1	2	3	3.0	4	0	4	6	0	1	3	3.0
UC RIVERSIDE	11/13/18	*	24	1	6	.167	1	5	.200	1	2	.500	0	0	0	1.5	1	0	2	2	0	1	4	3.5
OAKLAND	11/16/18	*	22	3	7	.429	1	5	.200	0	0	.000	0	0	0	1.0	2	0	4	0	0	0	7	4.7
PACIFIC	11/20/18	*	22	4	6	.667	3	5	.600	0	0	.000	1	0	1	1.0	1	0	6	0	0	0	11	6.3
SOUTHERN UTAH	11/23/18	*	27	2	8	.250	1	7	.143	2	4	.500	1	2	3	1.4	3	0	5	4	0	1	7	6.4
VALPARAISO	11/28/18	*	28	4	11	.364	1	6	.167	1	1	1.000	0	0	0	1.2	1	0	5	1	0	2	10	7.0
CINCINNATI	12/01/18	*	20	0	4	.000	0	3	.000	0	0	.000	0	1	1	1.1	0	0	1	0	0	3	0	6.0
at Illinois	12/08/18	*	22	2	5	.400	2	4	.500	0	0	.000	0	1	1	1.1	2	0	0	5	0	1	6	6.0
vs BYU	12/15/18	*	33	4	14	.286	4	8	.500	0	1	.000	1	2	3	1.3	1	0	4	3	1	3	12	6.7
at Hawai'i	12/22/18	*	36	3	9	.333	3	7	.429	7	8	.875	1	1	2	1.4	0	0	5	6	0	0	16	7.6
vs Indiana State	12/23/18	*	34	2	9	.222	2	9	.222	1	2	.500	1	0	1	1.4	2	0	1	0	0	0	7	7.5
vs Bucknell	12/25/18	*	24	2	9	.222	0	5	.000	0	0	.000	1	0	1	1.3	1	0	3	1	0	0	4	7.3
COLORADO ST.	01/02/19	*	30	4	8	.500	3	7	.429	0	0	.000	1	1	2	1.4	2	0	2	2	0	1	11	7.5
WYOMING	01/05/19	*	36	2	9	.222	1	5	.200	3	4	.750	1	1	2	1.4	2	0	8	2	0	1	8	7.6
at New Mexico	01/08/19	*	36	4	7	.571	1	2	.500	5	5	1.000	1	0	1	1.4	1	0	8	1	0	2	14	8.0
at Air Force	01/16/19	*	32	2	8	.250	1	3	.333	0	0	.000	0	5	5	1.6	0	0	7	0	1	1	5	7.8
SAN JOSE ST.	01/19/19	*	26	5	8	.625	3	6	.500	0	0	.000	0	4	4	1.8	0	0	8	1	0	2	13	8.1
Totals		17	487	45	136	.331	28	94	.298	20	27	.741	10	20	30	1.8	23	0	73	34	2	19	138	8.1

Games played: 17 Minutes/game: 28.6 Points/game: 8.1 FG Pct: 33.1 3FG Pct: 29.8 FT Pct: 74.1

Rebounds/game: 1.8 Assists/game: 4.3 Turnovers/game: 2.0 Assist/turnover ratio: 2.1 Steals/game: 1.1 Blocks/game: 0.1





PTS - 18 - Oakland (11/16) RBS - 19 - Valparaiso (11/28)

AST - 4 - Pacific (11/20)

BLK - 2 - Twice (last - at Illinois - 12/8)

STL - 3 - UC Riverside (11/13)

DOUBLE-DOUBLES - 3 - last - Valparaiso (11/28) - 14 pts, 19 rebs

CAREER HIGHS

PTS - 30 - Northern Colorado (12/22/17)

RBS - 19 - Twice (last - Valparaiso - 11/28/18)

AST - 6 - Eastern Washington (11/17/17)

BLK - 4 - Arizona (12/2/17)

STL - 4 - San Diego State (1/27/18)

DOUBLE-DOUBLES - 18 - last - Valparaiso (11/28/18) - 14 pts, 19 rebs

JUISTON'S CAREER STATISTICS (AT UNLV)

YEAR	GP	GS	MIN	AVG	FG	FGA	PCT	3FG	3FGA	PCT	FT	FTA	PCT	OR	DR	TOT	AVG	PF FO	AST	TO	BLK	ST	PTS	AVG
2017-18	33	33	1002	30.4	218	341	.639	2	2	1.000	44	86	.512	89	240	329	10.0	93 2	64	84	21	30	482	14.6
2018-19	8	8	232	29.0	35	79	.443	4	13	.308	12	21	.571	14	56	70	8.8	23 1	16	29	7	12	86	10.8
TOTAL	41	41	1234	30.1	253	420	.602	6	15	.400	56	107	.523	103	296	399	9.7	116 3	80	113	28	42	568	13.9

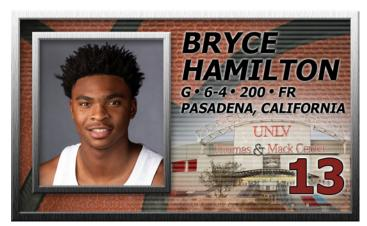
JUISTON'S 2018-19 SEASON GAME-BY-GAME STATISTICS

OPPONENT	DATE	GS	MIN	FG	FGA	PCT	3FG	3FGA	PCT	FT	FTA	PCT	OR	DR	TOT	AVG	PF	FO	AST	TO	BLK	ST	PTS	AVG
L. MARYMOUNT	11/10/18	*	33	5	11	.455	0	1	.000	2	3	.667	0	7	7	7.0	2	0	2	5	1	2	12	12.0
UC RIVERSIDE	11/13/18	*	29	2	7	.286	0	0	.000	2	4	.500	1	5	6	6.5	2	0	1	3	0	3	6	9.0
OAKLAND	11/16/18	*	29	8	13	.615	0	2	.000	2	2	1.000	3	7	10	7.7	4	0	2	3	0	1	18	12.0
PACIFIC	11/20/18	*	26	5	8	.625	3	4	.750	0	2	.000	0	3	3	6.5	1	0	4	1	0	2	13	12.3
SOUTHERN UTAH	11/23/18	*	30	4	11	.364	0	1	.000	3	4	.750	5	11	16	8.4	4	0	0	5	1	2	11	12.0
VALPARAISO	11/28/18	*	37	7	15	.467	0	2	.000	0	0	.000	4	15	19	10.2	3	0	1	5	2	1	14	12.3
CINCINNATI	12/01/18	*	24	0	3	.000	0	2	.000	3	6	.500	1	5	6	9.6	5	1	3	5	1	1	3	11.0
at Illinois	12/08/18	*	24	4	11	.364	1	1	1.000	0	0	.000	0	3	3	8.8	2	0	3	2	2	0	9	10.8
Totals		8	232	35	79	.443	4	13	.308	12	21	.571	14	56	70	8.8	23	1	16	29	7	12	86	10.8

Games played: 8 Minutes/game: 29.0 Points/game: 10.8 FG Pct: 44.3 3FG Pct: 30.8 FT Pct: 57.1

Rebounds/game: 8.8 Assists/game: 2.0 Turnovers/game: 3.6 Assist/turnover ratio: 0.6 Steals/game: 1.5 Blocks/game: 0.9





PTS - 16 - UC Riverside (11/13)

RBS - 5 - Cincinnati (12/1)

AST - 3 - Twice (last - Pacific - 11/20)

BLK - 1 - Four times (last - at New Mexico - 1/8)

STL - 3 - San José State (1/19)

DOUBLE-DOUBLES - 0

CAREER HIGHS

PTS - 16 - UC Riverside (11/13/18)

RBS - 5 - Cincinnati (12/1/18)

AST - 3 - Twice (last - Pacific - 11/20/18)

BLK - 1 - Four times (last - at New Mexico - 1/8/19)

STL - 3 - San José State (1/19/19)

DOUBLE-DOUBLES - 0

HAMILTON'S CAREER STATISTICS

YEAR	GP	GS	MIN	AVG	FG	FGA	PCT	3FG	3FGA	PCT	FT	FTA	PCT	OR	DR	TOT	AVG	PF FO	AST	TO	BLK	ST	PTS	AVG
2018-19	17	0	256	15.1	36	88	.409	15	42	.357	11	16	.688	5	24	29	1.7	28 0	14	11	4	8	98	5.8
TOTAL	17	0	256	15.1	36	88	.409	15	42	.357	11	16	.688	5	24	29	1.7	28 0	14	11	4	8	98	5.8

HAMILTON'S 2018-19 SEASON GAME-BY-GAME STATISTICS

OPPONENT	DATE	GS	MIN	FG	FGA	PCT	3FG	3FGA	PCT	FT	FTA	PCT	OR	DR	TOT	AVG	PF	FO	AST	TO	BLK	ST	PTS	AVG
L. MARYMOUNT	11/10/18		6	0	3	.000	0	1	.000	0	0	.000	0	0	0	0.0	1	0	1	0	0	0	0	0.0
UC RIVERSIDE	11/13/18		23	5	5	1.000	3	3	1.000	3	5	.600	1	3	4	2.0	1	0	1	0	0	0	16	8.0
OAKLAND	11/16/18		14	1	3	.333	0	0	.000	0	0	.000	0	1	1	1.7	0	0	3	1	1	0	2	6.0
PACIFIC	11/20/18		15	2	5	.400	2	4	.500	0	0	.000	0	4	4	2.3	2	0	3	3	0	0	6	6.0
SOUTHERN UTAH	11/23/18		23	3	7	.429	1	3	.333	2	2	1.000	0	2	2	2.2	2	0	2	0	1	1	9	6.6
VALPARAISO	11/28/18		18	2	5	.400	0	2	.000	0	0	.000	0	1	1	2.0	2	0	1	2	0	2	4	6.2
CINCINNATI	12/01/18		24	4	13	.308	0	3	.000	2	2	1.000	2	3	5	2.4	3	0	0	0	0	0	10	6.7
at Illinois	12/08/18		11	1	6	.167	0	3	.000	1	2	.500	0	2	2	2.4	3	0	0	2	0	1	3	6.3
vs BYU	12/15/18		10	1	2	.500	1	2	.500	0	0	.000	0	0	0	2.1	2	0	0	2	0	1	3	5.9
at Hawai'i	12/22/18		9	1	2	.500	0	0	.000	0	0	.000	1	1	2	2.1	0	0	1	0	0	0	2	5.5
vs Indiana State	12/23/18		17	2	6	.333	1	3	.333	2	3	.667	0	1	1	2.0	3	0	0	0	0	0	7	5.6
vs Bucknell	12/25/18		18	2	6	.333	2	3	.667	1	2	.500	0	1	1	1.9	1	0	0	0	0	0	7	5.8
COLORADO ST.	01/02/19		10	0	4	.000	0	2	.000	0	0	.000	0	2	2	1.9	1	0	0	0	0	0	0	5.3
WYOMING	01/05/19		10	1	2	.500	1	2	.500	0	0	.000	0	1	1	1.9	0	0	0	0	1	0	3	5.1
at New Mexico	01/08/19		12	4	5	.800	1	2	.500	0	0	.000	1	0	1	1.8	3	0	0	1	1	0	9	5.4
at Air Force	01/16/19		14	2	4	.500	1	3	.333	0	0	.000	0	0	0	1.7	2	0	0	0	0	0	5	5.4
SAN JOSE ST.	01/19/19		22	5	10	.500	2	6	.333	0	0	.000	0	2	2	1.7	2	0	2	0	0	3	12	5.8
Totals		0	256	36	88	.409	15	42	.357	11	16	.688	5	24	29	1.7	28	0	14	11	4	8	98	5.8

Games played: 17 Minutes/game: 15.1 Points/game: 5.8 FG Pct: 40.9 3FG Pct: 35.7 FT Pct: 68.8

Rebounds/game: 1.7 Assists/game: 0.8 Turnovers/game: 0.6 Assist/turnover ratio: 1.3 Steals/game: 0.5 Blocks/game: 0.2





PTS - 11 - UC Riverside (11/13)

RBS - 8 - Southern Utah (11/23)

AST - 1 - Six times (last - San José State - 1/19)

BLK - 2 - at Air Force (1/16) STL - 2 - Valparaiso (11/28) DOUBLE-DOUBLES - 0

CAREER HIGHS

PTS - 17 - at Utah State (3/3/18)

RBS - 8 - Southern Utah (11/23/18)

AST - 3 - Oral Roberts (12/5/17)

BLK - 2 - Twice (last - at Air Force - 1/16/19)

STL - 2 - Valparaiso (11/28/18)

DOUBLE-DOUBLES - 0

BECK'S CAREER STATISTICS

YEAR	GP	GS	MIN	AVG	FG	FGA	PCT	3FG	3FGA	PCT	FT	FTA	PCT	OR	DR	TOT	AVG	PF F	O AS	Г ТО	BLK	ST	PTS	AVG
2017-18	33	13	533	16.2	88	148	.595	9	25	.360	57	92	.620	35	43	78	2.4	49 1	16	32	4	6	242	7.3
2018-19	14	0	190	13.6	25	48	.521	3	12	.250	15	26	.577	14	23	37	2.6	25 1	6	21	5	6	68	4.9
TOTAL	47	13	723	15.4	113	196	.577	12	37	.324	72	118	.610	49	66	115	2.4	74 2	22	53	9	12	310	6.6

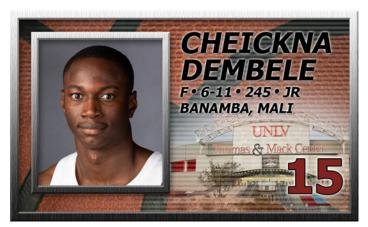
BECK'S 2018-19 SEASON GAME-BY-GAME STATISTICS

OPPONENT	DATE	GS	MIN	FG	FGA	PCT	3FG	3FGA	PCT	FT	FTA	PCT	OR	DR	TOT	AVG	PF	FO	AST	TO	BLK	ST	PTS	AVG
L. MARYMOUNT	11/10/18		14	2	4	.500	0	1	.000	0	0	.000	1	3	4	4.0	1	0	0	4	0	1	4	4.0
UC RIVERSIDE	11/13/18		16	4	4	1.000	2	2	1.000	1	3	.333	0	1	1	2.5	2	0	0	2	0	0	11	7.5
OAKLAND	11/16/18		15	2	5	.400	1	2	.500	2	3	.667	1	3	4	3.0	0	0	0	2	0	0	7	7.3
PACIFIC	11/20/18		9	1	2	.500	0	1	.000	0	0	.000	0	2	2	2.8	1	0	0	0	0	0	2	6.0
SOUTHERN UTAH	11/23/18		17	2	5	.400	0	0	.000	5	9	.556	3	5	8	3.8	2	0	1	2	1	0	9	6.6
VALPARAISO	11/28/18		21	3	4	.750	0	0	.000	0	0	.000	2	1	3	3.7	3	0	1	4	0	2	6	6.5
CINCINNATI	12/01/18		19	1	2	.500	0	0	.000	1	4	.250	2	0	2	3.4	2	0	0	1	1	1	3	6.0
at Illinois	12/08/18		5	0	1	.000	0	1	.000	0	0	.000	0	0	0	3.0	1	0	0	0	0	0	0	5.3
vs Bucknell	12/25/18		16	3	4	.750	0	1	.000	0	0	.000	1	1	2	2.9	5	1	0	0	0	0	6	5.3
COLORADO ST.	01/02/19		10	1	6	.167	0	2	.000	2	2	1.000	2	1	3	2.9	0	0	0	2	0	0	4	5.2
WYOMING	01/05/19		10	3	5	.600	0	1	.000	0	0	.000	0	1	1	2.7	0	0	1	1	0	1	6	5.3
at New Mexico	01/08/19		8	0	0	.000	0	0	.000	0	0	.000	0	1	1	2.6	2	0	1	1	0	0	0	4.8
at Air Force	01/16/19		14	2	4	.500	0	1	.000	2	3	.667	1	0	1	2.5	4	0	1	0	2	1	6	4.9
SAN JOSE ST.	01/19/19		16	1	2	.500	0	0	.000	2	2	1.000	1	4	5	2.6	2	0	1	2	1	0	4	4.9
Totals		0	190	25	48	.521	3	12	.250	15	26	.577	14	23	37	2.6	25	1	6	21	5	6	68	4.9

Games played: 14 Minutes/game: 13.6 Points/game: 4.9 FG Pct: 52.1 3FG Pct: 25.0 FT Pct: 57.7

Rebounds/game: 2.6 Assists/game: 0.4 Turnovers/game: 1.5 Assist/turnover ratio: 0.3 Steals/game: 0.4 Blocks/game: 0.4





PTS - 4 - UC Riverside (11/13)

RBS - 5 - Three times (last - Valparaiso - 11/28)

AST - 1 - Oakland (11/16)

BLK - 1 - Twice (last - Valparaiso - 11/28)

STL - 1 - Southern Utah (11/23)

DOUBLE-DOUBLES - 0

CAREER HIGHS

PTS - 13 - Incarnate Word (12/14/16)

RBS - 11 - at Wyoming (1/25/17)

AST - 3 - Mississippi Valley State (12/20/17)

BLK - 5 - San Diego State (3/8/17)

STL - 1 - 10 times (last - Southern Utah - 11/23/18)

DOUBLE-DOUBLES - 0

DEMBELE'S CAREER STATISTICS

YEAR	GP	GS	MIN	AVG	FG	FGA	PCT	3FG	3FGA	PCT	FT	FTA	PCT	OR	DR	TOT	AVG	PF	FO	AST	TO	BLK	ST	PTS	AVG
2016-17	28	17	537	19.2	42	92	.457	0	0	.000	27	56	.482	53	70	123	4.4	71	2	7	47	35	4	111	4.0
2017-18	25	0	177	7.1	14	30	.467	0	0	.000	13	28	.464	23	9	32	1.3	19	0	10	12	14	5	41	1.6
2018-19	9	0	73	8.1	4	12	.333	0	0	.000	5	8	.625	9	15	24	2.7	6	0	1	5	2	1	13	1.4
TOTAL	62	17	787	12.7	60	134	.448	0	0	.000	45	92	.489	85	94	179	2.9	96	2	18	64	51	10	165	2.7

DEMBELE'S 2018-19 SEASON GAME-BY-GAME STATISTICS

OPPONENT	DATE	GS	MIN	FG	FGA	PCT	3FG	3FGA	PCT	FT	FTA	PCT	OR	DR	TOT	AVG	PF	FO	AST	TO	BLK	ST	PTS	AVG
L. MARYMOUNT	11/10/18		6	0	0	.000	0	0	.000	0	0	.000	0	5	5	5.0	0	0	0	0	1	0	0	0.0
UC RIVERSIDE	11/13/18		13	1	4	.250	0	0	.000	2	2	1.000	2	2	4	4.5	1	0	0	0	0	0	4	2.0
OAKLAND	11/16/18		15	1	2	.500	0	0	.000	0	0	.000	3	2	5	4.7	2	0	1	0	0	0	2	2.0
PACIFIC	11/20/18		8	1	1	1.000	0	0	.000	1	2	.500	0	2	2	4.0	1	0	0	0	0	0	3	2.3
SOUTHERN UTAH	11/23/18		9	0	0	.000	0	0	.000	2	2	1.000	1	1	2	3.6	0	0	0	1	0	1	2	2.2
VALPARAISO	11/28/18		11	1	3	.333	0	0	.000	0	2	.000	3	2	5	3.8	1	0	0	3	1	0	2	2.2
CINCINNATI	12/01/18		6	0	1	.000	0	0	.000	0	0	.000	0	0	0	3.3	0	0	0	1	0	0	0	1.9
at Illinois	12/08/18		2	0	0	.000	0	0	.000	0	0	.000	0	1	1	3.0	1	0	0	0	0	0	0	1.6
vs BYU	12/15/18		3	0	1	.000	0	0	.000	0	0	.000	0	0	0	2.7	0	0	0	0	0	0	0	1.4
Totals		0	73	4	12	.333	0	0	.000	5	8	.625	9	15	24	2.7	6	0	1	5	2	1	13	1.4

Games played: 9 Minutes/game: 8.1 Points/game: 1.4 FG Pct: 33.3 FT Pct: 62.5

Rebounds/game: 2.7 Assists/game: 0.1 Turnovers/game: 0.6 Assist/turnover ratio: 0.2 Steals/game: 0.1 Blocks/game: 0.2





PTS - 9 - at Air Force (1/16)

RBS - 12 - San José State (1/19)

AST - 1 - Twice (last - San José State - 1/19)

BLK - 0

STL - 1 - Twice (last - San José State - 1/19)

DOUBLE-DOUBLES - 0

CAREER HIGHS

PTS - 16 - at Montana State (1/23/16)

RBS - 12 - San José State (1/19/19)

AST - 2 - Five times (last - at Northern Arizona - 3/2/17)

BLK - 1 - Eight times (last - at Eastern Washington - 2/17/17) STL - 1 - 11 times (last - San José State - 1/19/19)

DOUBLE-DOUBLES - 0

BLAIR'S CAREER STATISTICS (AT UNLV)

YEAR	GP	GS	MIN	AVG	FG	FGA	PCT	3FG	3FGA	PCT	FT	FTA	PCT	OR	DR	TOT	AVG	PF	FO	AST	TO	BLK	ST	PTS	AVG
2018-19	5	0	61	12.2	6	11	.545	3	5	.600	4	9	.444	6	17	23	4.6	3	0	2	2	0	2	19	3.8
TOTAL	5	0	61	12.2	6	11	.545	3	5	.600	4	9	.444	6	17	23	4.6	3	0	2	2	0	2	19	3.8


BLAIR'S 2018-19 SEASON GAME-BY-GAME STATISTICS

OPPONENT	DATE	GS	MIN	FG	FGA	PCT	3FG	3FGA	PCT	FT	FTA	PCT	OR	DR	TOT	AVG	PF	FO	AST	TO	BLK	ST	PTS	AVG
PACIFIC	11/20/18		4	1	1	1.000	0	0	.000	0	0	.000	0	1	1	1.0	0	0	0	1	0	0	2	2.0
vs Bucknell	12/25/18		6	0	1	.000	0	1	.000	1	2	.500	0	0	0	0.5	0	0	0	0	0	0	1	1.5
at New Mexico	01/08/19		9	0	0	.000	0	0	.000	0	0	.000	0	2	2	1.0	0	0	0	0	0	0	0	1.0
at Air Force	01/16/19		24	3	7	.429	1	2	.500	2	5	.400	4	4	8	2.8	1	0	1	0	0	1	9	3.0
SAN JOSE ST.	01/19/19		18	2	2	1.000	2	2	1.000	1	2	.500	2	10	12	4.6	2	0	1	1	0	1	7	3.8
Totals		0	61	6	11	.545	3	5	.600	4	9	.444	6	17	23	4.6	3	0	2	2	0	2	19	3.8

Games played: 5 Minutes/game: 12.2 Points/game: 3.8 FG Pct: 54.5 3FG Pct: 60.0 FT Pct: 44.4

Rebounds/game: 4.6 Assists/game: 0.4 Turnovers/game: 0.4 Assist/turnover ratio: 1.0 Steals/game: 0.4





PTS - 6 - vs. Bucknell (12/25)

RBS - 2 - Twice (last - Colorado State - 1/2)

AST - 2 - San José State (1/19) BLK - 1 - vs. Bucknell (12/25) STL - 2 - at Illinois (12/8)

DOUBLE-DOUBLES - 0

CAREER HIGHS

PTS - 6 - vs. Bucknell (12/25/18)

RBS - 2 - Twice (last - Colorado State - 1/2/19)

AST - 2 - San José State (1/19/19) BLK - 1 - vs. Bucknell (12/25/18) STL - 2 - at Illinois (12/8/18)

DOUBLE-DOUBLES - 0

WOODBURY'S CAREER STATISTICS

YEAR	GP	GS	MIN	AVG	FG	FGA	PCT	3FG	3FGA	PCT	FT	FTA	PCT	OR	DR	TOT	AVG	PF FO	AST	TO	BLK	ST	PTS	AVG
2018-19	11	0	78	7.1	7	22	.318	3	13	.231	2	3	.667	1	6	7	0.6	12 0	5	5	1	5	19	1.7
TOTAL	11	0	78	7.1	7	22	.318	3	13	.231	2	3	.667	1	6	7	0.6	12 0	5	5	1	5	19	1.7

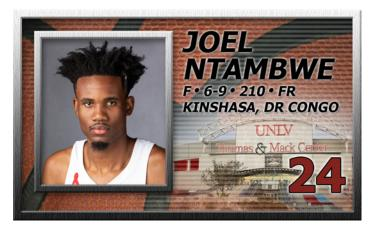
WOODBURY'S 2018-19 SEASON GAME-BY-GAME STATISTICS

									. , ,,,,,,,,,,,,,,,,,,,,,,,,,,,,,,,,,,,															
OPPONENT	DATE	GS	MIN	FG	FGA	PCT	3FG	3FGA	PCT	FT	FTA	PCT	OR	DR	TOT	AVG	PF	FO	AST	TO	BLK	ST	PTS	AVG
OAKLAND	11/16/18		2	0	1	.000	0	0	.000	0	0	.000	0	0	0	0.0	1	0	0	0	0	0	0	0.0
PACIFIC	11/20/18		11	0	2	.000	0	1	.000	0	0	.000	0	2	2	1.0	4	0	0	1	0	0	0	0.0
VALPARAISO	11/28/18		4	0	1	.000	0	1	.000	0	0	.000	0	1	1	1.0	0	0	0	1	0	0	0	0.0
at Illinois	12/08/18		10	0	3	.000	0	3	.000	0	0	.000	0	0	0	8.0	1	0	0	0	0	2	0	0.0
vs BYU	12/15/18		2	0	0	.000	0	0	.000	0	0	.000	0	0	0	0.6	1	0	0	1	0	0	0	0.0
vs Indiana State	12/23/18		4	0	1	.000	0	1	.000	0	0	.000	0	1	1	0.7	0	0	0	0	0	1	0	0.0
vs Bucknell	12/25/18		13	3	6	.500	0	2	.000	0	1	.000	1	0	1	0.7	1	0	1	0	1	1	6	0.9
COLORADO ST.	01/02/19		8	0	3	.000	0	2	.000	0	0	.000	0	2	2	0.9	2	0	1	0	0	0	0	8.0
WYOMING	01/05/19		4	1	1	1.000	1	1	1.000	0	0	.000	0	0	0	8.0	0	0	1	0	0	1	3	1.0
at Air Force	01/16/19		6	1	1	1.000	1	1	1.000	2	2	1.000	0	0	0	0.7	0	0	0	1	0	0	5	1.4
SAN JOSE ST.	01/19/19		14	2	3	.667	1	1	1.000	0	0	.000	0	0	0	0.6	2	0	2	1	0	0	5	1.7
Totals		0	78	7	22	318	3	13	231	2	3	667	1	6	7	0.6	12	0	5	5	1	5	19	17

Games played: 11 Minutes/game: 7.1 Points/game: 1.7 FG Pct: 31.8 3FG Pct: 23.1 FT Pct: 66.7

Rebounds/game: 0.6 Assists/game: 0.5 Turnovers/game: 0.5 Assist/turnover ratio: 1.0 Steals/game: 0.5 Blocks/game: 0.1





PTS - 31 - Wyoming (1/5)

RBS - 15 - vs. Indiana State (12/23)

AST - 2 - Twice (last - at Hawaii - 12/22)

BLK - 1 - Eight times (last - San José State - 1/19)

STL - 2 - Twice (last - San José State - 1/19)

DOUBLE-DOUBLES - 4 - last - Wyoming (1/5) - 31 pts, 10 rebs

CAREER HIGHS

PTS - 31 - Wyoming (1/5/19)

RBS - 15 - vs. Indiana State (12/23/18)

AST - 2 - Twice (last - at Hawaii - 12/22/18)

BLK - 1 - Eight times (last - San José State - 1/19/19)

STL - 2 - Twice (last - San José State - 1/19/19)

DOUBLE-DOUBLES - 4 - last - Wyoming (1/5/19) - 31 pts, 10 rebs

NTAMBWE'S CAREER STATISTICS

YEAR	GP	GS	MIN	AVG	FG	FGA	PCT	3FG	3FGA	PCT	FT	FTA	PCT	OR	DR	TOT	AVG	PF FO	AST	TO	BLK	ST	PTS	AVG
2018-19	17	17	419	24.6	71	164	.433	26	62	.419	52	64	.813	33	68	101	5.9	39 0	10	23	8	12	220	12.9
TOTAL	17	17	419	24.6	71	164	.433	26	62	.419	52	64	.813	33	68	101	5.9	39 0	10	23	8	12	220	12.9

NTAMBWE'S 2018-19 SEASON GAME-BY-GAME STATISTICS

OPPONENT	DATE	GS	MIN	FG	FGA	PCT	3FG	3FGA	PCT	FT	FTA	PCT	OR	DR	TOT	AVG	PF	FO	AST	TO	BLK	ST	PTS	AVG
L. MARYMOUNT	11/10/18	*	10	2	5	.400	0	1	.000	0	0	.000	2	0	2	2.0	3	0	0	2	1	0	4	4.0
UC RIVERSIDE	11/13/18	*	19	3	6	.500	0	2	.000	0	1	.000	2	2	4	3.0	2	0	0	1	0	0	6	5.0
OAKLAND	11/16/18	*	17	1	4	.250	0	0	.000	0	0	.000	1	1	2	2.7	3	0	0	1	0	0	2	4.0
PACIFIC	11/20/18	*	15	1	4	.250	0	2	.000	2	2	1.000	1	2	3	2.8	1	0	2	0	0	1	4	4.0
SOUTHERN UTAH	11/23/18	*	16	2	4	.500	1	2	.500	2	2	1.000	2	0	2	2.6	1	0	0	1	0	1	7	4.6
VALPARAISO	11/28/18	*	12	1	2	.500	1	1	1.000	2	2	1.000	1	2	3	2.7	2	0	0	1	1	1	5	4.7
CINCINNATI	12/01/18	*	16	2	6	.333	2	3	.667	1	2	.500	1	1	2	2.6	1	0	1	1	0	1	7	5.0
at Illinois	12/08/18	*	27	5	9	.556	2	2	1.000	6	7	.857	4	3	7	3.1	3	0	0	1	0	1	18	6.6
vs BYU	12/15/18	*	37	6	8	.750	3	4	.750	7	8	.875	2	9	11	4.0	4	0	1	4	1	0	22	8.3
at Hawai'i	12/22/18	*	34	6	15	.400	1	6	.167	4	5	.800	2	9	11	4.7	4	0	2	3	1	0	17	9.2
vs Indiana State	12/23/18	*	35	5	14	.357	2	4	.500	9	11	.818	4	11	15	5.6	1	0	0	3	0	0	21	10.3
vs Bucknell	12/25/18	*	30	4	17	.235	2	5	.400	3	4	.750	3	4	7	5.8	1	0	0	0	1	1	13	10.5
COLORADO ST.	01/02/19	*	35	5	16	.313	2	10	.200	5	5	1.000	2	4	6	5.8	1	0	0	0	1	0	17	11.0
WYOMING	01/05/19	*	37	11	17	.647	3	5	.600	6	7	.857	2	8	10	6.1	3	0	1	2	1	1	31	12.4
at New Mexico	01/08/19	*	30	4	15	.267	1	4	.250	3	4	.750	2	3	5	6.0	3	0	1	0	0	2	12	12.4
at Air Force	01/16/19	*	30	7	11	.636	2	4	.500	2	4	.500	1	6	7	6.1	3	0	1	1	0	1	18	12.8
SAN JOSE ST.	01/19/19	*	19	6	11	.545	4	7	.571	0	0	.000	1	3	4	5.9	3	0	1	2	1	2	16	12.9
Totals		17	419	71	164	.433	26	62	.419	52	64	.813	33	68	101	5.9	39	0	10	23	8	12	220	12.9

Games played: 17 Minutes/game: 24.6 Points/game: 12.9 FG Pct: 43.3 3FG Pct: 41.9 FT Pct: 81.3

Rebounds/game: 5.9 Assists/game: 0.6 Turnovers/game: 1.4 Assist/turnover ratio: 0.4 Steals/game: 0.7 Blocks/game: 0.5





PTS - 13 - Colorado State (1/2)

RBS - 12 - Colorado State (1/2)

AST - 2 - vs. Indiana State (12/23)

BLK - 3 - San José State (1/19)

STL - 2 - .Twice (last - Wyoming - 1/5)
DOUBLE-DOUBLES - 1 - Colorado State (1/2) - 13 points, 12 rebounds

CAREER HIGHS

PTS - 13 - Colorado State (1/2/19)

RBS - 12 - Colorado State (1/2/19)

AST - 2 - vs. Indiana State (12/23/18)

BLK - 3 - San José State (1/19/19)

STL - 2 - Twice (last - Wyoming - 1/5/19)

DOUBLE-DOUBLES - 1 - Colorado State (1/2/19) - 13 points, 12 rebounds

TCHAMWA TCHATCHOUA'S CAREER STATISTICS

YEAR	GP	GS	MIN	AVG	FG	FGA	PCT	3FG	3FGA	PCT	FT	FTA	PCT	OR	DR	TOT	AVG	PF FO	AST	TO	BLK	ST	PTS	AVG
2018-19	17	9	284	16.7	27	62	.435	0	2	.000	24	32	.750	46	35	81	4.8	43 1	3	19	11	6	78	4.6
TOTAL	17	9	284	16.7	27	62	.435	0	2	.000	24	32	.750	46	35	81	4.8	43 1	3	19	11	6	78	4.6

TCHAMWA TCHATCHOUA'S 2018-19 SEASON GAME-BY-GAME STATISTICS

OPPONENT	DATE	GS	MIN	FG	FGA	PCT	3FG	3FGA	PCT	FT	FTA	PCT	OR	DR	TOT	AVG	PF	FO	AST	TO	BLK	ST	PTS	AVG
L. MARYMOUNT	11/10/18		3	0	0	.000	0	0	.000	2	2	1.000	0	0	0	0.0	0	0	0	0	0	0	2	2.0
UC RIVERSIDE	11/13/18		7	2	2	1.000	0	0	.000	0	0	.000	0	0	0	0.0	3	0	0	0	0	0	4	3.0
OAKLAND	11/16/18		12	1	3	.333	0	0	.000	0	0	.000	3	2	5	1.7	3	0	0	2	0	0	2	2.7
PACIFIC	11/20/18		9	2	2	1.000	0	0	.000	3	4	.750	3	1	4	2.3	2	0	0	1	0	0	7	3.8
SOUTHERN UTAH	11/23/18		7	0	1	.000	0	0	.000	0	0	.000	0	0	0	1.8	1	0	0	0	1	0	0	3.0
VALPARAISO	11/28/18		3	0	2	.000	0	0	.000	0	0	.000	1	0	1	1.7	0	0	0	0	0	0	0	2.5
CINCINNATI	12/01/18		14	1	1	1.000	0	0	.000	2	2	1.000	1	3	4	2.0	0	0	0	0	1	0	4	2.7
at Illinois	12/08/18		15	3	6	.500	0	1	.000	0	0	.000	3	0	3	2.1	3	0	0	1	1	0	6	3.1
vs BYU	12/15/18	*	40	1	6	.167	0	0	.000	1	2	.500	2	4	6	2.6	2	0	0	2	0	2	3	3.1
at Hawai'i	12/22/18	*	30	3	5	.600	0	1	.000	1	1	1.000	5	4	9	3.2	4	0	0	2	1	1	7	3.5
vs Indiana State	12/23/18	*	32	1	5	.200	0	0	.000	3	6	.500	6	4	10	3.8	3	0	2	2	2	0	5	3.6
vs Bucknell	12/25/18	*	17	4	7	.571	0	0	.000	1	2	.500	5	1	6	4.0	3	0	0	1	0	0	9	4.1
COLORADO ST.	01/02/19	*	16	2	7	.286	0	0	.000	9	10	.900	8	4	12	4.6	4	0	0	0	0	1	13	4.8
WYOMING	01/05/19	*	25	2	3	.667	0	0	.000	0	0	.000	2	4	6	4.7	3	0	0	0	2	2	4	4.7
at New Mexico	01/08/19	*	20	2	4	.500	0	0	.000	0	0	.000	4	2	6	4.8	5	1	0	4	0	0	4	4.7
at Air Force	01/16/19	*	11	0	0	.000	0	0	.000	0	0	.000	1	0	1	4.6	3	0	0	2	0	0	0	4.4
SAN JOSE ST.	01/19/19	*	23	3	8	.375	0	0	.000	2	3	.667	2	6	8	4.8	4	0	1	2	3	0	8	4.6
Totals		9	284	27	62	.435	0	2	.000	24	32	.750	46	35	81	4.8	43	1	3	19	11	6	78	4.6

Games played: 17 Minutes/game: 16.7 Points/game: 4.6 FG Pct: 43.5 3FG Pct: 0.0 FT Pct: 75.0

Rebounds/game: 4.8 Assists/game: 0.2 Turnovers/game: 1.1 Assist/turnover ratio: 0.2 Steals/game: 0.4 Blocks/game: 0.6





PTS - 4 - Twice (last - San José State - 1/19)

RBS - 1 - Twice (last - Wyoming - 1/5)

AST - 1 -Three times (last - San José State - 1/19)

BLK - 0

STL - 2 - San José State (1/19)

DOUBLE-DOUBLES - 0

CAREER HIGHS

PTS - 4 - Twice (last - San José State - 1/19/19)

RBS - 1 - Twice (last - Wyoming - 1/5/19)

AST - 1 - Three times (last - San José State - 1/19/19)

BLK - 0

STL - 2 - San José State (1/19/19)

DOUBLE-DOUBLES - 0

COLEMAN'S CAREER STATISTICS

YEAR	GP	GS	MIN	AVG	FG	FGA	PCT	3FG	3FGA	PCT	FT	FTA	PCT	OR	DR	TOT	AVG	PF	FO	AST	TO	BLK	ST	PTS	AVG
2018-19	8	0	32	4.0	3	8	.375	0	1	.000	4	4	1.000	0	2	2	0.3	6	0	3	1	0	3	10	1.3
TOTAL	8	0	32	4.0	3	8	.375	0	1	.000	4	4	1.000	0	2	2	0.3	6	0	3	1	0	3	10	1.3

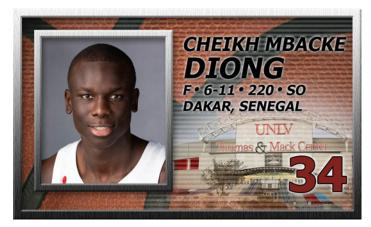
COLEMAN'S 2018-19 SEASON GAME-BY-GAME STATISTICS

OPPONENT	DATE	GS	MIN	FG	FGA	PCT	3FG	3FGA	PCT	FT	FTA	PCT	OR	DR	TOT	AVG	PF	FO	AST	TO	BLK	ST	PTS	AVG
UC RIVERSIDE	11/13/18		1	0	0	.000	0	0	.000	2	2	1.000	0	0	0	0.0	0	0	0	0	0	1	2	2.0
OAKLAND	11/16/18		1	0	0	.000	0	0	.000	0	0	.000	0	0	0	0.0	1	0	0	0	0	0	0	1.0
PACIFIC	11/20/18		4	0	0	.000	0	0	.000	0	0	.000	0	1	1	0.3	0	0	1	0	0	0	0	0.7
vs Bucknell	12/25/18		5	2	2	1.000	0	0	.000	0	0	.000	0	0	0	0.3	0	0	0	0	0	0	4	1.5
WYOMING	01/05/19		4	0	0	.000	0	0	.000	0	0	.000	0	1	1	0.4	1	0	0	0	0	0	0	1.2
at New Mexico	01/08/19		6	0	0	.000	0	0	.000	0	0	.000	0	0	0	0.3	2	0	1	0	0	0	0	1.0
at Air Force	01/16/19		2	0	2	.000	0	0	.000	0	0	.000	0	0	0	0.3	2	0	0	1	0	0	0	0.9
SAN JOSE ST.	01/19/19		9	1	4	.250	0	1	.000	2	2	1.000	0	0	0	0.3	0	0	1	0	0	2	4	1.3
Totals		0	32	3	8	.375	0	1	.000	4	4	1.000	0	2	2	0.3	6	0	3	1	0	3	10	1.3

Games played: 8 Minutes/game: 4.0 Points/game: 1.3 FG Pct: 37.5 3FG Pct: 0.0 FT Pct: 100.0

Rebounds/game: 0.3 Assists/game: 0.4 Turnovers/game: 0.1 Assist/turnover ratio: 3.0 Steals/game: 0.4





PTS - 16 - Pacific (11/20)

RBS - 13 - at Illinois (12/8)

AST - 2 - Twice (last - at Illinois - 12/8) BLK - 5 - Loyola Marymount (11/10)

STL - 2 - Twice (last - Pacific - 11/20)

DOUBLE-DOUBLES - 1 - at Illinois (12/8) - 13 points, 13 rebounds

CAREER HIGHS

PTS - 16 - Pacific (11/20/18)

RBS - 13 - at Illinois (12/8/18)

AST - 2 - Twice (last - at Illinois -12/8/18)

BLK - 5 - Loyola Marymount (11/10/18)

STL - 2 - Six times (last - Pacific - 11/20/18)

DOUBLE-DOUBLES - 1 - at Illinois (12/8/18) - 13 points, 13 rebounds

DIONG'S CAREER STATISTICS

YEAR	GP	GS	MIN	AVG	FG	FGA	PCT	3FG	3FGA	PCT	FT	FTA	PCT	OR	DR	TOT	AVG	PF FO	AST	TO	BLK	ST	PTS	AVG
2017-18	30	0	276	9.2	22	40	.550	0	0	.000	18	29	.621	20	54	74	2.5	59 0	6	21	21	13	62	2.1
2018-19	15	12	323	21.5	35	60	.583	0	2	.000	24	46	.522	38	57	95	6.3	43 2	7	17	26	11	94	6.3
TOTAL	45	12	599	13.3	57	100	.570	0	2	.000	42	75	.560	58	111	169	3.8	102 2	13	38	47	24	156	3.5

DIONG'S 2018-19 SEASON GAME-BY-GAME STATISTICS

OPPONENT	DATE	GS	MIN	FG	FGA	PCT	3FG	3FGA	PCT	FT	FTA	PCT	OR	DR	TOT	AVG	PF	FO	AST	TO	BLK	ST	PTS	AVG
L. MARYMOUNT	11/10/18	*	33	4	4	1.000	0	0	.000	0	0	.000	1	5	6	6.0	0	0	0	0	5	1	8	8.0
UC RIVERSIDE	11/13/18	*	23	1	3	.333	0	0	.000	4	8	.500	4	3	7	6.5	2	0	2	1	2	1	6	7.0
OAKLAND	11/16/18	*	23	5	8	.625	0	1	.000	2	4	.500	1	7	8	7.0	5	1	0	1	3	2	12	8.7
PACIFIC	11/20/18	*	28	7	7	1.000	0	0	.000	2	8	.250	4	3	7	7.0	3	0	1	0	0	2	16	10.5
SOUTHERN UTAH	11/23/18	*	22	3	6	.500	0	0	.000	3	7	.429	4	2	6	6.8	4	0	0	0	3	1	9	10.2
VALPARAISO	11/28/18	*	20	2	3	.667	0	0	.000	0	0	.000	1	2	3	6.2	5	1	0	3	3	0	4	9.2
CINCINNATI	12/01/18	*	17	0	0	.000	0	0	.000	0	0	.000	1	0	1	5.4	3	0	1	0	0	0	0	7.9
at Illinois	12/08/18	*	33	4	7	.571	0	1	.000	5	6	.833	7	6	13	6.4	2	0	2	3	1	1	13	8.5
vs BYU	12/15/18	*	29	2	4	.500	0	0	.000	6	7	.857	5	1	6	6.3	3	0	0	2	0	0	10	8.7
at Hawai'i	12/22/18	*	23	1	5	.200	0	0	.000	1	2	.500	2	8	10	6.7	3	0	0	2	1	0	3	8.1
vs Indiana State	12/23/18	*	14	0	3	.000	0	0	.000	0	0	.000	1	3	4	6.5	4	0	0	1	3	1	0	7.4
vs Bucknell	12/25/18	*	17	2	4	.500	0	0	.000	0	0	.000	2	4	6	6.4	2	0	0	2	2	0	4	7.1
COLORADO ST.	01/02/19		19	2	2	1.000	0	0	.000	1	4	.250	3	7	10	6.7	4	0	1	2	1	1	5	6.9
WYOMING	01/05/19		9	0	1	.000	0	0	.000	0	0	.000	2	3	5	6.6	3	0	0	0	2	1	0	6.4
at New Mexico	01/08/19		13	2	3	.667	0	0	.000	0	0	.000	0	3	3	6.3	0	0	0	0	0	0	4	6.3
Totals		12	323	35	60	.583	0	2	.000	24	46	.522	38	57	95	6.3	43	2	7	17	26	11	94	6.3

Games played: 15 Minutes/game: 21.5 Points/game: 6.3 FG Pct: 58.3 3FG Pct: 0.0 FT Pct: 52.2

Rebounds/game: 6.3 Assists/game: 0.5 Turnovers/game: 1.1 Assist/turnover ratio: 0.4 Steals/game: 0.7 Blocks/game: 1.7



2018-19 UNLV STATISTICS (ALL GAMES)

RECORD:	OVERALL	HOME	AWAY	NEUTRAL
ALL GAMES	10-7	7-3	2-2	1-2
CONFERENCE	4-1	3-0	1-1	0-0
NON-CONFERENCE	6-6	4-3	1-1	1-2

					Total		3-Poir	nt	F-Thro	w		Rebou	ınds									
##	Player	gp-gs	min	avg	fg-fga	fg%	3fg-fga	3fg%	ft-fta	ft%	off	def	tot	avg	pf	dq	а	to	blk	stl	pts	avg
01	CLYBURN, Kris	17-17	499	29.4	76-179	.425	25-78	.321	50-64	.781	30	53	83	4.9	27	1	19	30	5	13	227	13.4
24	NTAMBWE, Joel	17-17	419	24.6	71-164	.433	26-62	.419	52-64	.813	33	68	101	5.9	39	0	10	23	8	12	220	12.9
03	HARDY, Amauri	17-5	452	26.6	69-152	.454	21-63	.333	49-65	.754	10	23	33	1.9	30	1	61	33	1	7	208	12.2
10	JUISTON, Shakur	8-8	232	29.0	35-79	.443	4-13	.308	12-21	.571	14	56	70	8.8	23	1	16	29	7	12	86	10.8
05	ROBOTHAM, Noah	17-17	487	28.6	45-136	.331	28-94	.298	20-27	.741	10	20	30	1.8	23	0	73	34	2	19	138	8.1
34	DIONG, Mbacke	15-12	323	21.5	35-60	.583	0-2	.000	24-46	.522	38	57	95	6.3	43	2	7	17	26	11	94	6.3
13	HAMILTON, Bryce	17-0	256	15.1	36-88	.409	15-42	.357	11-16	.688	5	24	29	1.7	28	0	14	11	4	8	98	5.8
14	BECK, Tervell	14-0	190	13.6	25-48	.521	3-12	.250	15-26	.577	14	23	37	2.6	25	1	6	21	5	6	68	4.9
30	T. TCHATCHOUA, Jon	17-9	284	16.7	27-62	.435	0-2	.000	24-32	.750	46	35	81	4.8	43	1	3	19	11	6	78	4.6
20	BLAIR, Nick	5-0	61	12.2	6-11	.545	3-5	.600	4-9	.444	6	17	23	4.6	3	0	2	2	0	2	19	3.8
22	WOODBURY, Trey	11-0	78	7.1	7-22	.318	3-13	.231	2-3	.667	1	6	7	0.6	12	0	5	5	1	5	19	1.7
15	DEMBELE, Cheickna	9-0	73	8.1	4-12	.333	0-0	.000	5-8	.625	9	15	24	2.7	6	0	1	5	2	1	13	1.4
02	COUPET JR., Ben	9-0	38	4.2	4-10	.400	0-5	.000	5-7	.714	2	10	12	1.3	7	0	1	4	3	2	13	1.4
31	COLEMAN, Marvin	8-0	32	4.0	3-8	.375	0-1	.000	4-4	1.000	0	2	2	0.3	6	0	3	1	0	3	10	1.3
	Team										42	26	68					3				
	Total	17	3424		443-1031	.430	128-392	.327	277-392	.707	260	435	695	40.9	315	7	221	237	75	107	1291	75.9
	Opponents	17	3428		449-1007	.446	107-301	.355	216-310	.697	179	377	556	32.7	344	-	208	226	46	109	1221	71.8

Score by Periods	1st	2nd	OT	Totals
UNLV	592	690	9	1291
Opponents	565	649	7	1221

2018-19 UNLV STATISTICS (MOUNTAIN WEST GAMES)

RECORD:	OVERALL	НОМЕ	AWAY	NEUTRAL
ALL GAMES	4-1	3-0	1-1	0-0
CONFERENCE	4-1	3-0	1-1	0-0
NON-CONFERENCE	0-0	0-0	0-0	0-0

					Total		3-Poi	nt	F-Thro	w		Rebou	ınds									
##	Player	gp-gs	min	avg	fg-fga	fg%	3fg-fga	3fg%	ft-fta	ft%	off	def	tot	avg	pf	dq	а	to	blk	stl	pts	avg
24	NTAMBWE, Joel	5-5	151	30.2	33-70	.471	12-30	.400	16-20	.800	8	24	32	6.4	13	0	4	5	3	6	94	18.8
01	CLYBURN, Kris	5-5	164	32.8	25-58	.431	10-26	.385	18-24	.750	12	19	31	6.2	7	0	3	10	2	3	78	15.6
03	HARDY, Amauri	5-5	149	29.8	21-50	.420	9-22	.409	8-13	.615	1	8	9	1.8	7	0	30	5	0	3	59	11.8
05	ROBOTHAM, Noah	5-5	160	32.0	17-40	.425	9-23	.391	8-9	.889	3	11	14	2.8	5	0	33	6	1	7	51	10.2
13	HAMILTON, Bryce	5-0	68	13.6	12-25	.480	5-15	.333	0-0	.000	1	5	6	1.2	8	0	2	1	2	3	29	5.8
30	T. TCHATCHOUA, Jon	5-5	95	19.0	9-22	.409	0-0	.000	11-13	.846	17	16	33	6.6	19	1	1	8	5	3	29	5.8
20	BLAIR, Nick	3-0	51	17.0	5-9	.556	3-4	.750	3-7	.429	6	16	22	7.3	3	0	2	1	0	2	16	5.3
14	BECK, Tervell	5-0	58	11.6	7-17	.412	0-4	.000	6-7	.857	4	7	11	2.2	8	0	4	6	3	2	20	4.0
22	WOODBURY, Trey	4-0	32	8.0	4-8	.500	3-5	.600	2-2	1.000	0	2	2	0.5	4	0	4	2	0	1	13	3.3
34	DIONG, Mbacke	3-0	41	13.7	4-6	.667	0-0	.000	1-4	.250	5	13	18	6.0	7	0	1	2	3	2	9	3.0
02	COUPET JR., Ben	3-0	10	3.3	1-3	.333	0-1	.000	4-6	.667	1	6	7	2.3	2	0	0	2	0	1	6	2.0
31	COLEMAN, Marvin	4-0	21	5.3	1-6	.167	0-1	.000	2-2	1.000	0	1	1	0.3	5	0	2	1	0	2	4	1.0
	Team										9	3	12									
	Total	5	1000		139-314	.443	51-131	.389	79-107	.738	67	131	198	39.6	88	1	86	49	19	35	408	81.6
	Opponents	5	1000		137-303	.452	25-84	.298	64-91	.703	52	124	176	35.2	91	-	57	58	12	24	363	72.6

Score by Periods	1st	2nd	Totals
UNLV	181	227	408
Opponents	190	173	363



2018-19 UNLV RESULTS

RECORD:	OVERALL	HOME	AWAY	NEUTRAL
ALL GAMES	10-7	7-3	2-2	1-2
CONFERENCE	4-1	3-0	1-1	0-0
NON-CONFERENCE	6-6	4-3	1-1	1-2

Date	Opponent		Score		Att.	High Points	High Rebounds
11/10/18	LOYOLA MARYMOUNT		50-61	L	8501	(12)JUISTON, Shakur	(7)JUISTON, Shakur
11/13/18	UC RIVERSIDE	W	72-51		7327	(16)HAMILTON, Bryce	(7)DIONG, Mbacke
11/16/18	OAKLAND	W	74-61		7439	(18)JUISTON, Shakur	(10)JUISTON, Shakur
11/20/18	PACIFIC	W	96-70		7338	(17)CLYBURN, Kris	(7)DIONG, Mbacke
11/23/18	SOUTHERN UTAH	W	76-71		7567	(14)CLYBURN, Kris	(16)JUISTON, Shakur
11/28/18	VALPARAISO		64-72	L	7587	(14)JUISTON, Shakur	(19)JUISTON, Shakur
12/01/18	CINCINNATI		61-65	L	9572	(22)HARDY, Amauri	(9)CLYBURN, Kris
12/08/18	at Illinois		74-77	L	12268	(18)NTAMBWE, Joel	(13)DIONG, Mbacke
12/15/18	vs BYU	Wot	92-90		5107	(22)NTAMBWE, Joel	(11)NTAMBWE, Joel
12/22/18	#at Hawai'i	W	73-59		6049	(17)NTAMBWE, Joel	(11)NTAMBWE, Joel
						(17)CLYBURN, Kris	
12/23/18	#vs Indiana State		79-84	L	5470	(22)HARDY, Amauri	(15)NTAMBWE, Joel
12/25/18	#vs Bucknell		72-97	L	5752	(13)NTAMBWE, Joel	(10)CLYBURN, Kris
01/02/19	*COLORADO ST.	W	78-76		7881	(17)CLYBURN, Kris	(12)T. TCHATCHOUA, Jona
						(17)NTAMBWE, Joel	(12)CLYBURN, Kris
01/05/19	*WYOMING	W	68-56		7903	(31)NTAMBWE, Joel	(10)NTAMBWE, Joel
01/08/19	*at New Mexico	W	80-69		10242	(25)CLYBURN, Kris	(9)CLYBURN, Kris
01/16/19	*at Air Force		88-106	L	3761	(23)HARDY, Amauri	(8)BLAIR, Nick
01/19/19	*SAN JOSE ST.	W	94-56		8623	(16)NTAMBWE, Joel	(12)BLAIR, Nick

^{# =} Hawaiian Airlines Diamond Head Classic, Stan Sherrif Center, Honolulu, Hawaii

^{* =} Conference game

Attendance Summary	Games	Attend	Avg/Game
Home	10	79738	7974
Away	4	32320	8080
Neutral	3	16329	5443
Total	17	128387	7552



2018-19 UNLV GAME-BY-GAME STATS

Loyola Marymount at UNLV (11/10)	23-60	PCT .383 .412	3FG-FGA 5-15 2-16	PCT .333 .125	FT-FTA 10-12 6-7	PCT .833 .857	REB 32 37	PF-D 15-0 18-0	AST 7 11	TO 12 24	BK 3 10	STL 10 6	1ST 18 25	2ND 43 25	OT1	OT2 0 0	TOT 61 50
UC Riverside at UNLV (11/13)		.396 .460	9-24 7-19	.375 .368	4-7 19-33	.571 .576	27 38	27-0 15-0	8 12	20 13	3 2	10 9	25 35	26 37	0	0	51 72
Oakland at UNLV (11/16)		.377 .525	4-16 4-15	.250 .267	17-23 8-11	.739 .727	25 42	11-0 21-1	8 14	11 12	3 4	4 3	28 42	33 32	0	0	61 74
Pacific at UNLV (11/20)		.442 .621	7-11 11-27	.636 .407	17-24 13-24	.708 .542	25 335	20-2 20-0	11 22	14 11	0 1	5 7	32 49	38 47	0	0	70 96
Southern Utah at UNLV (11/23)		.422 .382	9-23 4-19	.391 .211	8-16 30-43	.500 .698	29 53	33-1 21-0	12 11	13 17	3 7	6 7	28 36	43 40	0	0	71 76
Valparaiso at UNLV (11/28)		.371 .409	5-18 3-17	.278 .176	15-18 7-9	.833 .778	41 45	13-0 19-1	16 10	17 25	4 7	13 8	31 35	41 29	0	0	72 64
Cincinnati at UNLV (12/1)		.490 .353	6-12 7-24	.500 .292	11-16 18-29	.688 .621	31 37	23-2 17-1	14 8	17 14	4 4	7 6	33 24	32 37	0	0	65 61
UNLV (12/8) at Illinois		.338 .475	6-24 6-22	.250 .273	22-30 15-22	.733 .682	42 36	22-0 22-1	7 12	17 19	5 6	6 6	34 40	40 37	0	0	74 77
BYU vs. UNLV (12/15)		.529 .441	5-16 13-27	.313 .481	13-20 27-32	.650 .844	35 40	24-1 22-1	13 13	11 17	0	9 9	30 47	53 36	7 9	0	90 92
UNLV (12/22) at Hawaii		.429 .333	9-24 7-23	.375 .304	16-21 12-21	.762 .571	44 29	16-0 18-0	10 12	18 12	4 2	1 8	26 28	47 31	0	0	73 59
Indiana State vs. UNLV (12/23)		.509 .369	5-12 7-24	.417 .292	21-27 24-32	.778 .750	34 40	28-2 21-1	12 10	10 11	3 6	4 6	35 28	49 51	0	0	84 79
UNLV (12/25) vs. Bucknell		.380 .578	4-25 14-25	.160 .560	8-14 9-13	.571 .692	44 36	15-1 19-0	7 26	10 12	4 3	4 3	30 47	42 50	0	0	72 97
Colorado State at UNLV (1/2)		.470 .338	4-16 8-34	.250 .235	10-18 20-24	.556 .833	40 53	20-0 17-0	11 14	8	1	5 5	43 36	33 42	0	0	76 78
Wyoming at UNLV (1/5)		.408 .386	5-15 8-25	.333 .320	11-17 16-21	.647 .762	35 36	17-0 16-0	4 19	18 10	4 6	6 9	32 30	24 38	0	0	56 68
UNLV (1/8) at New Mexico		.500 .418	6-13 4-18	.462 .222	18-21 19-22	.857 .864	34 29	19-1 20-0	15 9	11 11	1 2	6 6	35 42	45 27	0	0	80 69
UNLV (1/16) at Air Force		.484 .597	14-28 9-20	.500 .450	14-26 17-20	.538 .850	31 35	18-0 21-0	15 20	8 6	4 2	4 2	34 48	54 58	0	0	88 106
San José State at UNLV (1/19)		.348 .523	3-15 15-31	.200 .484	7-14 11-15	.500 .733	37 44	13-0 18-0	13 23	15 13	3 5	5 11	25 46	31 48	0	0	56 94



2018-19 UNLV POINTS - REBOUNDS - ASSISTS

Opponent	Date	Score		CLYBURN,KR	COUPET JR.	HARDY,AMAU	ROBOTHAM,N	JUISTON,SH	HAMILTON,B	BECK,TERVE
LOYOLA MARYMOUNT	11/10/18	50-61	L	8-3-3	3-1-1	6-0-0	3-3-4	12-7-2	0-0-1	4-4-0
UC RIVERSIDE	11/13/18	72-51	W	9-3-2	DNP	4-3-4	4-0-2	6-6-1	16-4-1	11-1-0
OAKLAND	11/16/18	74-61	W	10-3-2	DNP	12-1-2	7-0-4	18-10-2	2-1-3	7-4-0
PACIFIC	11/20/18	96-70	W	17-1-0	2-0-0	13-0-5	11-1-6	13-3-4	6-4-3	2-2-0
SOUTHERN UTAH	11/23/18	76-71	W	14-5-1	DNP	8-3-2	7-3-5	11-16-0	9-2-2	9-8-1
VALPARAISO	11/28/18	64-72	L	12-4-1	DNP	7-1-1	10-0-5	14-19-1	4-1-1	6-3-1
CINCINNATI	12/01/18	61-65	L	12-9-1	DNP	22-4-1	0-1-1	3-6-3	10-5-0	3-2-0
at Illinois	12/08/18	74-77	L	8-2-0	DNP	11-0-2	6-1-0	9-3-3	3-2-0	0-0-0
vs BYU	12/15/18	92-90	W	21-3-2	0-2-0	21-3-6	12-3-4	DNP	3-0-0	DNP
at Hawai'i	12/22/18	73-59	W	17-5-0	0-0-0	11-2-2	16-2-5	DNP	2-2-1	DNP
vs Indiana State	12/23/18	79-84	L	15-4-3	2-1-0	22-1-4	7-1-1	DNP	7-1-0	DNP
vs Bucknell	12/25/18	72-97	L	6-10-1	0-1-0	12-6-2	4-1-3	DNP	7-1-0	6-2-0
COLORADO ST.	01/02/19	78-76	W	17-12-1	DNP	11-1-9	11-2-2	DNP	0-2-0	4-3-0
WYOMING	01/05/19	68-56	W	9-5-0	DNP	4-3-8	8-2-8	DNP	3-1-0	6-1-1
at New Mexico	01/08/19	80-69	W	25-9-1	0-0-0	12-2-3	14-1-8	DNP	9-1-0	0-1-1
at Air Force	01/16/19	88-106	L	15-2-0	2-3-0	23-2-5	5-5-7	DNP	5-0-0	6-1-1
SAN JOSE ST.	01/19/19	94-56	W	12-3-1	4-4-0	9-1-5	13-4-8	DNP	12-2-2	4-5-1
				15	20	22	24	30	31	34
0										
Opponent	Date	Score		DEMBELE,CH	BLAIR,NICK			T. TCHATCH	COLEMAN,MA	DIONG,MBAC
LOYOLA MARYMOUNT	11/10/18	50-61	L	0-5-0	DNP	DNP	4-2-0	2-0-0	DNP	8-6-0
LOYOLA MARYMOUNT UC RIVERSIDE	11/10/18 11/13/18	50-61 72-51	L W	0-5-0 4-4-0	DNP DNP	DNP DNP	4-2-0 6-4-0	2-0-0 4-0-0	DNP 2-0-0	8-6-0 6-7-2
LOYOLA MARYMOUNT UC RIVERSIDE OAKLAND	11/10/18 11/13/18 11/16/18	50-61 72-51 74-61		0-5-0 4-4-0 2-5-1	DNP DNP DNP	DNP DNP 0-0-0	4-2-0 6-4-0 2-2-0	2-0-0 4-0-0 2-5-0	DNP 2-0-0 0-0-0	8-6-0 6-7-2 12-8-0
LOYOLA MARYMOUNT UC RIVERSIDE OAKLAND PACIFIC	11/10/18 11/13/18 11/16/18 11/20/18	50-61 72-51 74-61 96-70	W	0-5-0 4-4-0 2-5-1 3-2-0	DNP DNP DNP 2-1-0	DNP DNP 0-0-0 0-2-0	4-2-0 6-4-0 2-2-0 4-3-2	2-0-0 4-0-0 2-5-0 7-4-0	DNP 2-0-0 0-0-0 0-1-1	8-6-0 6-7-2 12-8-0 16-7-1
LOYOLA MARYMOUNT UC RIVERSIDE OAKLAND PACIFIC SOUTHERN UTAH	11/10/18 11/13/18 11/16/18 11/20/18 11/23/18	50-61 72-51 74-61 96-70 76-71	W	0-5-0 4-4-0 2-5-1 3-2-0 2-2-0	DNP DNP DNP 2-1-0 DNP	DNP DNP 0-0-0 0-2-0 DNP	4-2-0 6-4-0 2-2-0 4-3-2 7-2-0	2-0-0 4-0-0 2-5-0 7-4-0 0-0-0	DNP 2-0-0 0-0-0 0-1-1 DNP	8-6-0 6-7-2 12-8-0 16-7-1 9-6-0
LOYOLA MARYMOUNT UC RIVERSIDE OAKLAND PACIFIC	11/10/18 11/13/18 11/16/18 11/20/18	50-61 72-51 74-61 96-70 76-71 64-72	W W	0-5-0 4-4-0 2-5-1 3-2-0 2-2-0 2-5-0	DNP DNP DNP 2-1-0 DNP DNP	DNP DNP 0-0-0 0-2-0 DNP 0-1-0	4-2-0 6-4-0 2-2-0 4-3-2 7-2-0 5-3-0	2-0-0 4-0-0 2-5-0 7-4-0 0-0-0 0-1-0	DNP 2-0-0 0-0-0 0-1-1 DNP DNP	8-6-0 6-7-2 12-8-0 16-7-1 9-6-0 4-3-0
LOYOLA MARYMOUNT UC RIVERSIDE OAKLAND PACIFIC SOUTHERN UTAH	11/10/18 11/13/18 11/16/18 11/20/18 11/23/18	50-61 72-51 74-61 96-70 76-71 64-72 61-65	W W W	0-5-0 4-4-0 2-5-1 3-2-0 2-2-0 2-5-0 0-0-0	DNP DNP DNP 2-1-0 DNP	DNP DNP 0-0-0 0-2-0 DNP 0-1-0 DNP	4-2-0 6-4-0 2-2-0 4-3-2 7-2-0 5-3-0 7-2-1	2-0-0 4-0-0 2-5-0 7-4-0 0-0-0 0-1-0 4-4-0	DNP 2-0-0 0-0-0 0-1-1 DNP	8-6-0 6-7-2 12-8-0 16-7-1 9-6-0
LOYOLA MARYMOUNT UC RIVERSIDE OAKLAND PACIFIC SOUTHERN UTAH VALPARAISO	11/10/18 11/13/18 11/16/18 11/20/18 11/23/18 11/28/18	50-61 72-51 74-61 96-70 76-71 64-72 61-65 74-77	W W W L	0-5-0 4-4-0 2-5-1 3-2-0 2-2-0 2-5-0 0-0-0 0-1-0	DNP DNP DNP 2-1-0 DNP DNP	DNP 0-0-0 0-2-0 DNP 0-1-0 DNP 0-0-0	4-2-0 6-4-0 2-2-0 4-3-2 7-2-0 5-3-0 7-2-1 18-7-0	2-0-0 4-0-0 2-5-0 7-4-0 0-0-0 0-1-0	DNP 2-0-0 0-0-0 0-1-1 DNP DNP	8-6-0 6-7-2 12-8-0 16-7-1 9-6-0 4-3-0 0-1-1 13-13-2
LOYOLA MARYMOUNT UC RIVERSIDE OAKLAND PACIFIC SOUTHERN UTAH VALPARAISO CINCINNATI	11/10/18 11/13/18 11/16/18 11/20/18 11/23/18 11/28/18 12/01/18	50-61 72-51 74-61 96-70 76-71 64-72 61-65	W W W L L	0-5-0 4-4-0 2-5-1 3-2-0 2-2-0 2-5-0 0-0-0 0-1-0 0-0-0	DNP DNP DNP 2-1-0 DNP DNP DNP	DNP DNP 0-0-0 0-2-0 DNP 0-1-0 DNP 0-0-0	4-2-0 6-4-0 2-2-0 4-3-2 7-2-0 5-3-0 7-2-1	2-0-0 4-0-0 2-5-0 7-4-0 0-0-0 0-1-0 4-4-0 6-3-0 3-6-0	DNP 2-0-0 0-0-0 0-1-1 DNP DNP DNP	8-6-0 6-7-2 12-8-0 16-7-1 9-6-0 4-3-0 0-1-1
LOYOLA MARYMOUNT UC RIVERSIDE OAKLAND PACIFIC SOUTHERN UTAH VALPARAISO CINCINNATI at Illinois	11/10/18 11/13/18 11/16/18 11/20/18 11/23/18 11/28/18 12/01/18 12/08/18	50-61 72-51 74-61 96-70 76-71 64-72 61-65 74-77	W W W L L	0-5-0 4-4-0 2-5-1 3-2-0 2-2-0 2-5-0 0-0-0 0-1-0	DNP DNP DNP 2-1-0 DNP DNP DNP DNP DNP	DNP 0-0-0 0-2-0 DNP 0-1-0 DNP 0-0-0	4-2-0 6-4-0 2-2-0 4-3-2 7-2-0 5-3-0 7-2-1 18-7-0	2-0-0 4-0-0 2-5-0 7-4-0 0-0-0 0-1-0 4-4-0 6-3-0	DNP 2-0-0 0-0-0 0-1-1 DNP DNP DNP DNP	8-6-0 6-7-2 12-8-0 16-7-1 9-6-0 4-3-0 0-1-1 13-13-2
LOYOLA MARYMOUNT UC RIVERSIDE OAKLAND PACIFIC SOUTHERN UTAH VALPARAISO CINCINNATI at Illinois vs BYU	11/10/18 11/13/18 11/16/18 11/20/18 11/23/18 11/28/18 12/01/18 12/08/18 12/15/18	50-61 72-51 74-61 96-70 76-71 64-72 61-65 74-77 92-90	W W W L L	0-5-0 4-4-0 2-5-1 3-2-0 2-2-0 2-5-0 0-0-0 0-1-0 0-0-0	DNP DNP DNP 2-1-0 DNP DNP DNP DNP DNP	DNP DNP 0-0-0 0-2-0 DNP 0-1-0 DNP 0-0-0 0-0-0 DNP 0-1-0	4-2-0 6-4-0 2-2-0 4-3-2 7-2-0 5-3-0 7-2-1 18-7-0 22-11-1	2-0-0 4-0-0 2-5-0 7-4-0 0-0-0 0-1-0 4-4-0 6-3-0 3-6-0	DNP 2-0-0 0-0-0 0-1-1 DNP DNP DNP DNP DNP DNP	8-6-0 6-7-2 12-8-0 16-7-1 9-6-0 4-3-0 0-1-1 13-13-2 10-6-0
LOYOLA MARYMOUNT UC RIVERSIDE OAKLAND PACIFIC SOUTHERN UTAH VALPARAISO CINCINNATI at Illinois vs BYU at Hawai'i	11/10/18 11/13/18 11/16/18 11/20/18 11/23/18 11/28/18 12/01/18 12/08/18 12/15/18 12/22/18	50-61 72-51 74-61 96-70 76-71 64-72 61-65 74-77 92-90 73-59	W W W L L W	0-5-0 4-4-0 2-5-1 3-2-0 2-2-0 2-5-0 0-0-0 0-1-0 0-0-0 DNP	DNP DNP DNP 2-1-0 DNP DNP DNP DNP DNP DNP DNP	DNP DNP 0-0-0 0-2-0 DNP 0-1-0 DNP 0-0-0 DNP	4-2-0 6-4-0 2-2-0 4-3-2 7-2-0 5-3-0 7-2-1 18-7-0 22-11-1 17-11-2	2-0-0 4-0-0 2-5-0 7-4-0 0-0-0 0-1-0 4-4-0 6-3-0 3-6-0 7-9-0	DNP 2-0-0 0-0-0 0-1-1 DNP DNP DNP DNP DNP DNP	8-6-0 6-7-2 12-8-0 16-7-1 9-6-0 4-3-0 0-1-1 13-13-2 10-6-0 3-10-0
LOYOLA MARYMOUNT UC RIVERSIDE OAKLAND PACIFIC SOUTHERN UTAH VALPARAISO CINCINNATI at Illinois vs BYU at Hawai'i vs Indiana State	11/10/18 11/13/18 11/16/18 11/20/18 11/23/18 11/28/18 12/01/18 12/08/18 12/15/18 12/22/18 12/23/18	50-61 72-51 74-61 96-70 76-71 64-72 61-65 74-77 92-90 73-59 79-84	W W W L L W W	0-5-0 4-4-0 2-5-1 3-2-0 2-2-0 2-5-0 0-0-0 0-1-0 DNP DNP	DNP DNP DNP 2-1-0 DNP	DNP DNP 0-0-0 0-2-0 DNP 0-1-0 DNP 0-0-0 0-0-0 DNP 0-1-0	4-2-0 6-4-0 2-2-0 4-3-2 7-2-0 5-3-0 7-2-1 18-7-0 22-11-1 17-11-2 21-15-0	2-0-0 4-0-0 2-5-0 7-4-0 0-0-0 0-1-0 4-4-0 6-3-0 3-6-0 7-9-0 5-10-2	DNP 2-0-0 0-0-0 0-1-1 DNP DNP DNP DNP DNP DNP DNP DNP	8-6-0 6-7-2 12-8-0 16-7-1 9-6-0 4-3-0 0-1-1 13-13-2 10-6-0 3-10-0 0-4-0
LOYOLA MARYMOUNT UC RIVERSIDE OAKLAND PACIFIC SOUTHERN UTAH VALPARAISO CINCINNATI at Illinois vs BYU at Hawai'i vs Indiana State vs Bucknell	11/10/18 11/13/18 11/16/18 11/20/18 11/23/18 11/28/18 12/01/18 12/01/18 12/05/18 12/15/18 12/22/18 12/23/18 12/25/18	50-61 72-51 74-61 96-70 76-71 64-72 61-65 74-77 92-90 73-59 79-84 72-97	W W W L L U L L	0-5-0 4-4-0 2-5-1 3-2-0 2-2-0 2-5-0 0-0-0 0-1-0 0-0-0 DNP DNP	DNP DNP 2-1-0 DNP	DNP 0-0-0 0-2-0 DNP 0-1-0 DNP 0-0-0 DNP 0-1-0 DNP 0-1-0 DNP	4-2-0 6-4-0 2-2-0 4-3-2 7-2-0 5-3-0 7-2-1 18-7-0 22-11-1 17-11-2 21-15-0 13-7-0	2-0-0 4-0-0 2-5-0 7-4-0 0-0-0 0-1-0 4-4-0 6-3-0 3-6-0 7-9-0 5-10-2 9-6-0	DNP 2-0-0 0-0-0 0-1-1 DNP	8-6-0 6-7-2 12-8-0 16-7-1 9-6-0 4-3-0 0-1-1 13-13-2 10-6-0 3-10-0 0-4-0 4-6-0
LOYOLA MARYMOUNT UC RIVERSIDE OAKLAND PACIFIC SOUTHERN UTAH VALPARAISO CINCINNATI at Illinois vs BYU at Hawai'i vs Indiana State vs Bucknell COLORADO ST.	11/10/18 11/13/18 11/16/18 11/20/18 11/23/18 11/28/18 12/01/18 12/08/18 12/15/18 12/22/18 12/23/18 12/25/18 01/02/19	50-61 72-51 74-61 96-70 76-71 64-72 61-65 74-77 92-90 73-59 79-84 72-97 78-76	W W W L L W W W	0-5-0 4-4-0 2-5-1 3-2-0 2-2-0 2-5-0 0-0-0 0-1-0 0-0-0 DNP DNP DNP	DNP DNP 2-1-0 DNP	DNP DNP 0-0-0 0-2-0 DNP 0-1-0 DNP 0-0-0 0-0-0 DNP 0-1-0 6-1-1 0-2-1	4-2-0 6-4-0 2-2-0 4-3-2 7-2-0 5-3-0 7-2-1 18-7-0 22-11-1 17-11-2 21-15-0 13-7-0 17-6-0	2-0-0 4-0-0 2-5-0 7-4-0 0-0-0 0-1-0 4-4-0 6-3-0 3-6-0 7-9-0 5-10-2 9-6-0 13-12-0	DNP 2-0-0 0-0-0 0-1-1 DNP	8-6-0 6-7-2 12-8-0 16-7-1 9-6-0 4-3-0 0-1-1 13-13-2 10-6-0 3-10-0 0-4-0 4-6-0 5-10-1
LOYOLA MARYMOUNT UC RIVERSIDE OAKLAND PACIFIC SOUTHERN UTAH VALPARAISO CINCINNATI at Illinois vs BYU at Hawai'i vs Indiana State vs Bucknell COLORADO ST. WYOMING	11/10/18 11/13/18 11/16/18 11/20/18 11/23/18 11/28/18 12/01/18 12/08/18 12/15/18 12/22/18 12/23/18 12/25/18 01/02/19 01/05/19	50-61 72-51 74-61 96-70 76-71 64-72 61-65 74-77 92-90 73-59 79-84 72-97 78-76 68-56	W W W L L L W W W U W W U W W W W W W W	0-5-0 4-4-0 2-5-1 3-2-0 2-2-0 2-5-0 0-0-0 0-1-0 0-0-0 DNP DNP DNP DNP DNP	DNP DNP 2-1-0 DNP	DNP 0-0-0 0-2-0 DNP 0-1-0 DNP 0-0-0 0-0-0 DNP 0-1-0 6-1-1 0-2-1 3-0-1	4-2-0 6-4-0 2-2-0 4-3-2 7-2-0 5-3-0 7-2-1 18-7-0 22-11-1 17-11-2 21-15-0 13-7-0 17-6-0 31-10-1	2-0-0 4-0-0 2-5-0 7-4-0 0-0-0 0-1-0 4-4-0 6-3-0 3-6-0 7-9-0 5-10-2 9-6-0 13-12-0 4-6-0	DNP 2-0-0 0-0-0 0-1-1 DNP	8-6-0 6-7-2 12-8-0 16-7-1 9-6-0 4-3-0 0-1-1 13-13-2 10-6-0 3-10-0 0-4-0 4-6-0 5-10-1 0-5-0

2018-19 UNLV DOUBLE-DOUBLES (10)

L	Mana
Loyola Marymount (11/10)	
UC Riverside (11/13)	None
Oakland (11/16)	Shakur Juiston (18 points, 10 rebounds)
Pacific (11/20)	
	Shakur Juiston (11 points, 16 rebounds)
	Shakur Juiston (14 points, 19 rebounds)
Cincinnati (12/1)	None
at Illinois (12/8)	Mbacke Diong (13 points, 13 rebounds)
vs. BYU (12/15)	Joel Ntambwe (22 points, 11 rebounds)
at Hawaii (12/22)	Joel Ntambwe (17 points, 11 rebounds)
vs. Indiana State (12/23)	Joel Ntambwe (21 points, 15 rebounds)
vs. Bucknell (!2/25)	None
Colorado State (1/2)	Kris Clyburn (17 points, 12 rebounds)
	Jonathan Tchamwa Tchatchoua (13 points, 12 rebounds)
Wyoming (1/5)	Joel Ntambwe (31 points, 10 rebounds)
at New Mexico (1/8)	None
at Air Force (1/16)	None
San José State (1/19)	None



2018-19 UNLV AND OPPONENT HIGHS AND LOWS

	UN	LV HIGHS
Points Scored/Game:	96	Pacific (11/20)
Points Scored/Half:	54	2nd, at Air Force
Field Goals Made:	36	Pacific (11/20)
Field Goals Attempted:	79	vs. Bucknell (12/2
Field Goal Percentage:	.621	Pacific (11/20)
3-Pt. FG Made:	15	San José State (1
3-Pt. Field Goals Att.:	34	Colorado State (1
3-Pt. Field Goal Pct.:	.500	at Air Force (1/16)
Free Throws Made:	30	Southern Utah (11
Free Throws Attempted:	43	Southern Utah (11
Free Throw Pct.:	.857	Twice (last - at Ne
Rebounds:	53	Twice (last - Color
Offensive Rebounds:	24	Three times (last
Defensive Rebounds:	35	San José State (1
Assists:	23	San José State (1
Turnovers:	25	Valparaiso (11/28)
Blocked Shots:	10	Loyola Marymoun
Steals:	11	San José State (1
Fouls:	22	Twice (last - vs. B

Points Scored/Game: Points Scored/Half: Field Goals Made: Field Goals Attempted: Field Goal Percentage: 3-Pt. FG Made: 3-Pt. Field Goals Att.: 3-Pt. Field Goal Pct.: Free Throws Made: Free Throws Attempted: Free Throw Pct.: Rebounds: Offensive Rebounds:

Defensive Rebounds:

Assists: Turnovers: **Blocked Shots:** Steals:

Fouls:

Assists:

Steals:

Turnovers:

Blocked Shots:

621 Pacific (11/20) 15 San José State (1/19) Colorado State (1/2) 34 500 at Air Force (1/16) Southern Utah (11/23) Southern Utah (11/23) 857 Twice (last - at New Mexico - 1/8) Twice (last - Colorado State - 1/2) 24 Three times (last - Colorado State - 1/2) San José State (1/19) 23 San José State (1/19)

Loyola Marymount (11/10)

San José State (1/19) Twice (last - vs. BYU - 12/15)

96 Pacific (11/20) 54 2nd, at Air Force (1/16) 36 Pacific (11/20) 79 vs. Bucknell (12/25)

UN	LV LOWS
50	Loyola Marymount (11/10)
24	1st, Cincinnati (12/1)
18	Cincinnati (12/1)
50	UC Riverside (11/13)
338	Twice (last - Colorado State - 1/2)
2	Loyola Marymount (11/10)
13	at New Mexico (1/8)
125	Loyola Marymount (11/10)
6	Loyola Marymount (11/10)
7	Loyola Marymount (11/10)
538	at Air Force (1/16)
31	at Air Force (1/16)
9	San José State (1/19)
19	at Air Force (1/16)

9	San Jose State (1/19)
19	at Air Force (1/16)
7	Twice (last - vs. Bucknell - 12/25)
8	Twice (last - at Air Force - 1/16)
1	Twice (last - at New Mexico - 1/8)
1	at Hawaii (12/22)
15	Twice (last - vs. Bucknell - 12/25)

106	at Air Force (1/16)
58	2nd, at Air Force (1/16)
40	at Air Force (1/16)
70	Valparaiso (11/28)
.597	at Air Force (1/16)
14	vs. Bucknell (12/25)
25	vs. Bucknell (12/25)
.636	Pacific (11/20)
21	vs. Indiana State (12/23)
27	vs. Indiana State (12/23)
.864	at New Mexico (1/8)
41	Valparaiso (11/28)
17	Valparaiso (11/28)
29	Colorado State (1/2)
26	vs. Bucknell (12/25)
20	UC Riverside (11/13)
6	at Illinois (12/8)
13	Valparaiso (11/28)
33	Southern Utah (11/23)

OPPONENT HIGHS

33	Southern Utah (11/23)
)P	PONENT LOWS
51	UC Riverside (11/13)
18	1st, Loyola Marymount (11/10)
19	UC Riverside (11/13)
48	UC Riverside (11/13)
333	at Hawaii (12/22)
3	San José State (1/19)
11	Pacific (11/20)
200	San José State (1/19)
4	UC Riverside (11/13)
7	UC Riverside (11/13)
500	Twice (last - San José State - 1/19)
25	Twice (last - Pacific - 11/20)
6	Twice (last - vs. Indiana State - 12/23)
14	Southern Utah (11/23)
4	Wyoming (1/5)
6	at Air Force (1/16)
0	Twice (last - vs. BYU - 12/15)

2 at Air Force (1/16)

11 Oakland (11/16)

OPPONENT INDIVIDUAL HIGHS

2017-18 UNLV AND OPPONENT INDIVIDUAL STATISTICAL HIGHS

	UNLV INDIVIDUAL HIGHS
Points Scored:	31, Ntambwe, Wyoming (1/5)
Field Goals Made:	11, Ntambwe, Wyoming (1/5)
Field Goals Attempted:	18, Clyburn, Colorado State (1/2)
Field Goal Percentage:	1.000* (7-7), Diong, Pacific (11/20)
3-Pt. FG Made:	5, Hardy, at Air Force (1/16)
3-Pt. Field Goals Att.	10, Ntambwe, Colorado State (1/2)
3-Pt. Field Goal Pct.:	1.000** (3-3), Hamilton, UC Riverside (11/13)
Free Throws Made:	11, Hardy, vs. BYU (12/15)
Free Throws Attempted:	12, Hardy, vs. BYU (12/15)
Free Throw Pct.:	1.000*** (7-7), Twice, Clyburn, So. Utah (11/23)/at New Mexico (1/8)
Rebounds:	19, Juiston, Valparaiso (11/28)
Offensive Rebounds:	8, Tchamwa Tchatchoua, Colorado State (1/2)
Defensive Rebounds:	15 Juiston Valparaiso (11/28)

1.000** (3-3), Hamilton, UC Riverside (11/13)	1.0
11, Hardy, vs. BYU (12/15)	10,
12, Hardy, vs. BYU (12/15)	12,
1.000*** (7-7), Twice, Clyburn, So. Utah (11/23)/at New Mexico (1/8)	.87
19, Juiston, Valparaiso (11/28)	20,
8, Tchamwa Tchatchoua, Colorado State (1/2)	8, 0
15, Juiston, Valparaiso (11/28)	12,
9, Hardy, Colorado State (1/2)	12,
6, Twice, Robotham, LMU (11/10)/at Hawaii (12/22)	6, V
5, Diong, Loyola Marymount (11/10)	3, 1
4, Clyburn, vs. Indiana State (12/23)	4, 1

```
29, Hill-Mais, Oakland (11/16)
12, Twice, Childs, vs. BYU (12/15)/Carvacho, Colorado State (1/2)
21, Childs, vs. BYU (12/15)
.750* (12-16), Carvacho, Colorado State (1/2)
4, Twice, Batemon, Loyola Marymount (11/10)/Morris, at Air Force (1/16)
11, Stansberry, at Hawaii (12/22)
  000** (3-3), Gallinat, Pacific (11/20)
  ), Key, vs. Indiana State (12/23)
  2, Key, vs. Indiana State (12/23)
  75*** (7-8), Evelyn, Valparaiso (11/28)
  ), Carvacho, Colorado State (1/2)
  Carvacho, Colorado State (1/2)
  2, Carvacho, Colorado State (1/2)
   Sotos, vs. Bucknell (12/25)
  Watson, UC Riverside (11/13)
  Twice, Griffin, at Illinois (12/8)/Newman, vs. Bucknell (12/25)
  Three times - last - Paige, Colorado State (1/2)
```

* min. 5 fg made ** min. 3 3fg made *** min. 5 ft made