THE UNIVERSITY OF NEW MEXICO SOFTBALL

2020 SOFTBALL NOTES | WEEK 2

@UNMLoboSB

www.GoLobos.com

#GoLobos

Allison Weiss, Assistant Director of Athletic Communications - Softball Contact | Email: allisonweiss@unm.edu | Cell: (661) 313-5402

2020 SCHEDULE

OVERALL: 2-3 • MW: 0-0 • H: 0-0 • A: 1-1 • N: 1-2

Date GCU K 2/7 2/7 2/8 2/8 2/9	Opponent ickoff Tournament Weber State (RV) Stanford (RV) Stanford at Grand Canyon at Grand Canyon	Time/Score Phoenix, Ariz. L, 4-1 L, 7-6 W, 2-0 W, 9-4 L, 7-6
Susan 2/14 2/15 2/15 2/16	Craig Classic Northern Colorado Northern Colorado UCSB UCSB	Albuquerque, N.M. 5:30 p.m. 3:30 p.m. 6 p.m. 12:30 p.m.
Mary 1	Nutter Classic UC Riverside	Cathedral City, Calif. 4:30 p.m.

Lobo Classic		Albuquerque, N.M.
2/20 2/21 2/22 2/22 2/23	USA Olympic Team Arizona State Missouri San Diego California	9 p.m. 7 p.m. 10:30 a.m. 1 p.m. 12:30 p.m.

Lobo Classic		Albuquerque, N.M.
2/28	La Salle	4:30 p.m.
2/28	Northern Colorado	7 p.m.
2/29	La Salle	3:30 p.m.
2/29	South Dakota	6 p.m.
3/1	South Dakota	1 p.m.

Longhorn Invitational

3/7 3/7 3/8 3/8	Texas Southern Liberty at Texas Liberty	11:30 a.m 2 p.m 8:30 a.m 11 a.m
3/11	at New Mexico State	5:30 p.m.
3/13	at San José State *	7 p.m
3/14	at San José State *	1 p.m
3/15	at San José State *	1 p.m
3/20	Utah State *	6 p.m
3/21	Utah State *	4 p.m
3/22	Utah State *	12 p.m
3/27	BYU (in Tucson, Ariz.)	3:30 p.m.
3/28	at Arizona	12 p.m.

3/31	at UTEP	3 p.m.
4/3 4/4 4/5	at Colorado State* at Colorado State * at Colorado State *	6 p.m. 1 p.m. 12 p.m.
4/9 4/10 4/11	Fresno State * Fresno State * Fresno State *	6 p.m. 6 p.m. 12 p.m.
4/15	New Mexico State	5 p.m.

4/17 4/18 4/19	at Nevada* at Nevada * at Nevada *	5 p.m. 2 p.m. 1 p.m.
4/22	UTEP	2 p.m.
4/24 4/25 4/26	UNLV * UNLV * UNLV *	6 p.m. 4 p.m. 11 a.m.
4/29	at Texas Tech	3:30 p.m.

5/7 5/8 5/9	San Diego State * San Diego State* San Diego State *	6 p.m. 6 p.m. 12 p.m.
5/1 5/2 5/3	at Boise State * at Boise State * at Boise State *	4 p.m. 4 p.m. 12 p.m.
4/23	at lexas letti	3.30 p.iii.

Bold denotes home games *denotes Mountain West game All times listed are Mountain Time Game times are subject to change

SUSAN CRAIG CLASSIC



New Mexico Lobos

2020 Record	. 2-3, 0-0 Mountain West	۱
Head Coach	Paula Congleton	1:
Record at UNM	28-83 (Third Season)	'
Career Record (NCAA DI)	61-160 (Fifth Season)	



NORTHERN COLORADO **Bears**

2020 Record Head Coach	1-4, 0-0 Big Sky
Head Coach	Ben Garcia
Record at Northern Colo	15-43 (Second Season)
Career Record	184-92 (Sixth Season)



Austin, Texas

UC SANTA BARBARA Gauchos

2020 Record	1_/ 0_0 Rig Wost
Head Coach	Brie Galiciano
Record at UCSB	302-355 (13th Season)
Career Record	Same

Media Information

Location:....Lobo Softball FieldAlbuquerque, N.M.

Date/Time:

N. Colorado... Friday, Feb. 14 - 5:30 p.m.Saturday, Feb. 15 - 3:30 p.m. UCSB.....Saturday, Feb. 15 - 6 p.m. Sunday, Feb. 16 - 12:30 p.m.

Live Video:.....MW Network **Live Stats:** golobos.com/schedule. aspx?path=softball Social Media: @UNMLoboSB

Notes last updated: Feb. 12, 2020

Series History

US. NORTHERN COLORADO

Overall: 29-13 Last Five: 4-1

Last Meeting: 3/5/17 (W, 3-2)

Last Win: Same Series Trend: W2

US. UC SANTA BARBARA

Overall: 3-3 Last Five: 2-3

Last Meeting: 2/8/15 (W, 6-3)

Last Win: Same Series Trend: W1

NEWS and NOTES

- The 2020 season started at the GCU Kickoff Tournament where the Lobos went 1-1 against (RV) Stanford, 1-1 against host Grand Canyon and 0-1 against Weber State. Two of the games were determined by one run, which both came in walk-off fashion.
- With UNM's win over Stanford, it is the sixth consecutive year that the Lobos have recorded a win over a Power 5 school.
- UNM started three freshmen all five games in Rachael Hathoot (third), Briana Martinez (left field) and Gavyn Shafer (one game at first, four at second), while freshman RHP Brianna Sanchez made four appearances in the circle, recording her first collegiate win in a complete-game shutout versus
- The Lobos hit a home run in four of the five games, with five different players hitting at least one. Andrea Howard led the team with three in five games, followed by Sydney Broderick with two. Bailey Klitzke, Martinez and Hathoot each had one, the first collegiate home runs for Hathoot and Martinez.
- UNM outscored its opponents 7-0 in the first inning, scoring in the first in all but one game. The Lobos were the first to score in all five games.
- Senior shortstop Cameryn O'Grady hit three doubles, with the last one marking the 100th hit of her
- Martinez led the Lobos in batting average (.385), on-base percentage (.579), walks (six) and stolen



news and notes

GENERAL INFORMATION

Name of School	University of New Mexico
City/Zip	Albuquerque, N.M. 87106
Founded	1889 by Territorial Legislature
Enrollment	25,015
Nickname	Lobos
School Colors	Cherry & Silver
Conference	Mountain West
Affiliation	NCAA Division I
President	Dr. Garnett Stokes
Athletic Director	Eddie Nuñez

PROGRAM HISTORY

First Year of Softball	1978
All-Time Record	996-1119-3
Mountain West Record	
NCAA Tournament Appearances	3
1980 (AIAW), 1981 (AIAW) and 1983 (NCAA)	
Last NCAA Postseason Opponent	Cal State Fullerton
Last NCAA Postseason Result	CSUF won series 2-1
Conference Championships	3
1980 (Intermountain), 1981 (Intermountain) a	nd 1983 (High Country)

TEAM INFORMATION

2019 Overall Record	12-41
2019 MW Record	3-21 (9th)
Letterwinners Returning/Lost	11/8
Pitchers Returning/Lost	3/0
Starters Returning/Lost	
Newcomers	

SOFTBALL STAFF

Head Coach	Dr. Paula Congleton (New Mexico, 1984)
Year at UNM	Third season
Record at UNM (Pct.)	28-83 (.252)
MW Record at UNM (Pct.)10-38 (.208)
Career Record (Years)61-160 (4 years)
Assistant Coach	Tyler Heil (San José State, 2009)
Year at UNM	Third season
Assistant CoachBr	eanna Macha Peterson (Arizona State, 2018)
Year at UNM	Second season
Strength Coach	Brett Nakashima
Academic Advisor	Andrea Pierson
Head Athletic Trainer.	Bob Waller
Athletic Trainer	Madison Foust

COMMUNICATIONS

Softball Contact/Asst. Director of	r Comm Allison vveiss
Email	allisonweiss@unm.edu
Cell Phone (Preferred)	(661) 313-5402
Communications Office	(505) 925-5520

DIGITAL MEDIA

Athletics Website	GoLobos.com
Main University Web Site	unm.edu
Conference Website	TheMW.com
Twitter	@UNMLoboSB
Instagram	@UNMLoboSB
Facebook	@NewMexicoLoboSoftball

FACILITIES

Venue	Lobo Softball Field
Dimensions	205-225-205
Capacity	1,500

- bases, going 2-for-2.
- In Saturday's game against Grand Canyon, the Lobos hit four home runs, two of which came
 on the bat of Howard. It was the first time since April 22, 2017 that the Lobos had hit four in a
 game and the last time a player hit two home runs was D'Andra DeFlora in that same game.
- Four different Lobos recorded five hits for the team high, with Hathoot, Howard, Klitzke and
 Martinez
- Howard led the team in total bases (15) and runs-batted-in (six).
- Two of the games (Friday vs. Stanford and Sunday vs. GCU) ended in 7-6 walk-offs.

LOOKING AHEAD TO WEEK 2

- The Lobos (2-3) host the Northern Colorado Bears (1-4) and the UC Santa Barbara Gauchos (1-4) in a seven-game, three day tournament.
- Andrea Howard and Rachael Hathoot enter the weekend on a four-game hitting streak, while Briana Martinez, Hathoot and Howard have a five-game streak of safely reaching base. Klitzke has reached base safely in the last four game and has successfully recorded a hit in the last two games.

PATIENCE AT THE PLATE

- UNM earned its way on base via a walk in 31 of the 130 (23.8%) at-bats in the first five games. In 34 at-bats (26.2%), the Lobos had full counts and of those, 16 resulted in walks. In addition to the 16 full count walks, six walks were of the four-pitch variety and nine were five-pitch walks.
- Against WSU in the first game, the Lobos had eight full counts with six of those resulting in walks.
- UNM is second in the NCAA in walks behind Youngstown St. (34).

STICKING WITH WHAT WORKS

- The Lobos have utilized the same batting order in spots one through five in all five games. Rachael Hathoot has led off in all five games, followed by Cameryn O'Grady, Briana Martinez, Bailey Klitzke and Andrea Howard.
- Hathoot reached base in her first plate appearance in four games with a walk, a single back
 up the middle, a home run and a single through the left side, scoring in three of those games.
 When leading off in any inning, the freshman infielder is 5-for-8 (.625).
- Howard is 2-for-3 in situations in which there is a runner on third and less than two outs, including a RBI double in the last game against Grand Canyon which tied the game at six.

GOING THE DISTANCE X2

- While the Lobos have more depth at the pitcher position than in recent years, the Lobos utilized just two in their two wins on Saturday.
- Freshman right-hander Brianna Sanchez pitched a complete 7.0 innings in her first collegiate start against (RV) Stanford, allowing just four hits and striking out one, while throwing 47 strikes on 86 total pitches for the shutout. The freshman found herself in trouble just once with a bases-loaded situation in the second, but for the most of the morning, the Lobo pitcher kept the Cardinal off of the base paths, retiring the order in the third and fourth. The four hits were scattered through four innings and each time the defense kept the runners stranded, with the Cardinal leaving a total of five runners on base in the game.
- In the next game against host GCU, senior left-hander Kiana Spencer finished with a final stat line of 7.0 innings of work, six hits, four runs (all earned), two strikeouts, four walks and 55 strikes on 93 pitches thrown. It was the 12th complete game for Spencer as a Lobo.

LEADOFF LIFT OFF

- UNM has hit five home runs to lead off an inning, with three coming in the first game against
 Grand Canyon. Sydney Broderick hit a home run in the top of the seventh in the 7-6 loss to
 Stanford, Rachael Hathoot opened up the bottom of the first in the 2-0 win over Stanford with a
 home run, and Bailey Klitzke (bottom third), Broderick (bottom fifth) and Andrea Howard (bottom sixth) all hit home runs in the 9-4 win over Grand Canyon to start the inning. In the case of
 Klitzke's home run, Howard followed that up with a home run of her own, with both coming on
 the first pitch of the at-bats.
- Overall, in the five games, the Lobos had 14 leadoff hitters reach base, with the most coming in the first game against Stanford on Saturday at four.

FRESHMEN STEP UP IN WEEK 1

- UNM had three freshmen start all five games in Briana Martinez, Rachael Hathoot and Gavyn Shafer at the GCU Kickoff Tournament, with four making an appearance overall, and were put in key roles in which they delivered.
- Martinez leads the team in several offensive categories including batting average, on-base
 percentage, walks, stolen bases and tied for the team high in hits, and is among the top five
 in several more categories. Martinez is fourth in slugging percentage, tied for second in RBI
 and runs scored and tied for third in home runs and total bases. The outfielder reached safely
 in all five games and has one multiple hit game and one multiple RBI game. She went 7-10 in
 advancing runners.
- Hathoot leads the team in runs scored, is tied for third in total bases, fourth on the team in batting average, fifth in slugging percentage and tied for the team high in hits.
- Shafer has spent time at both first and second, mostly at second, in her five starts and produced
 her first double play against Stanford in the 2-0 win. Her first RBI came on a sacrifice fly in the
 season opener against Weber State.
- Sanchez has made a team-high four appearances in the circle but also has a team-low ERA of 2.92. Opposing teams have the lowest batting average against the pitcher at .250 as well as the fewest hits (11) and she leads the pitching staff in strikeouts (four). The right-hander has thrown 12.1 innings, and also accounted for a double play to close out the 2-0 win against Stanford in which she caught a line drive and threw it to first for the final out.

ROOM TO IMPROVE

- In the three games that the Lobos lost, there was one common theme: runners left on base.
- In the season opener against Weber State and the next game against Stanford, UNM left 11

NEWS AND NOTES

runners stranded in each game. In the loss to GCU, UNM left 10 runners on base.

NOTIONALLY RANKEN

- Through the first five games of the season, UNM is ranked among the top 20 in a couple of categories.
- The Lobos rank second in the NCAA in walks with 31 and 15th in the country in home runs per game with 1.60, and lead the Mountain West in both categories.
- Individually, Cameryn O'Grady ranks 12th in the NCAA in doubles (three), 28th in doubles per game (0.60) and 36th in walks per game (1.00). Andrea Howard is tied for seventh in home runs (three), 15th in home runs per game (0.60), tied for 13th in sacrifice flies (one), tied for 34th in total bases (15), and tied for 51st in slugging percentage (1.000). Gavyn Shafer is tied with Howard in sacrifice flies, Sydney Broderick is tied for 33rd in home runs (two), Briana Martinez is tied for 22nd in walks per game (1.20) and Brianna Sanchez is tied for eighth in shutouts (one).

PLEASE ALLOW ME TO INTRODUCE MYSELF

- The 2020 UNM Lobos will have many new faces this season with 11 newcomers, comprising half the total team, eight of which are freshmen.
- In the offseason, the Lobos added freshmen Briana Martinez, Rachael Hathoot, Jayden Gandert, Jocelyn Ulrich, Sam Kortsen, Gavyn Shafer, Brianna Sanchez and Jennifer Hernandez. The Lobos also added transfers in Taryn Young (Arizona), Reyan Tuck (Towson) and Alexis Buddenhagen (Bethany College).

STAYING HOME

- There are 10 New Mexico natives on the 2020 roster, seven of which are from Albuquerque.
- Included in the 10 is the 2019 New Mexico Gatorade Softball Player of the Year Briana Martinez from Rio Rancho High School.
- The 10 representing the "Land of Enchantment" are Lauren Wilmert (Albuquerque), Rachael Hathoot (Albuquerque), Andrea Howard (Albuquerque), Taylor Jones (Albuquerque), Alexis Buddenhagen (Albuquerque), Jennifer Hernandez (Albuquerque), Jocelyn Ulrich (Aztec), Kiana Spencer (Gallup) and Martinez (Albuquerque).
- This year's team has the most representatives from New Mexico in the last at least seven years, doubling the number of in-state players on the roster from 2017 and 2018. Previously, the most on a roster was seven in 2008.

PUTTING THE PIECES OF THE PUZZLE TOGETHER

- For the second-straight year, the UNM roster underwent a major renovation with the departure of eight letterwinners and an addition of the aforementioned 11 newcomers.
- The Lobos also have 13 underclassmen on the roster, with a team-high eight freshmen and one redshirt freshman who will have an opportunity to see playing time this season.
- However, in the circle, the Lobos retained all three pitchers from 2019 and doubled their options with the addition of freshmen RHP Jayden Gandert and RHP Brianna Sanchez and junior LHP Alexis Buddenhagen.
- Kiana Spencer recorded the most starts (23) and complete games (11) for the Lobos in 2019, including pitching a complete game against then- No. 7 Alabama, allowing one run on six hits in a 1-0 loss. In addition, the LHP recorded at least one strikeout in 23 games.
- Kennedy Ferguson had a solid rookie campaign for UNM with a team-leading 4.98 ERA, starting in 21 games, making 33 appearances and completing
 nine games. The RHP appeared in the circle a team-high 125.0 innings. Highlights for her on the season included striking out 11 batters against North
 Dakota and pitching a complete game against then- No. 3 Florida, giving up one run in extra innings on five hits while striking out five.
- In addition, the Lobos return six mainstays in the lineup, including senior shortstop Cameryn O'Grady who started all 53 games last season, the only Lobo to do so. O'Grady led the team in batting average (.348), slugging percentage (.603), on-base percentage (.474), runs scored (32), hits (49), doubles (16), total bases (85) and walks (31). Another staple is senior Lauren Wilmert, who started in 47 games in 2019, 23 behind the plate and 24 at first. Wilmert threw out seven runners last season, was second in slugging percentage (.500) and total bases (67) and tied for second in hits (35) and doubles (9), and hit two grand slams on the season.

TOUGH TASK ÄHEAD

- The 2020 schedule will test the Lobos as UNM will play 12 teams that reached the NCAA Tournament in 2019, with two teams reaching the Super Regional (Arizona and Texas) and one going all the way to the Women's College World Series (Arizona).
- Of the 29 teams that the Lobos will face, four teams compiled 40 or more wins in 2019 and 17 posted 30-plus wins last season. Combined, the teams recorded 878 wins last year and represent 13 different conferences. Of those, UNM will face seven schools from the Power 5, including four from the Pac-12, two from the Big 12 and one from the SEC.
- UNM is scheduled to play four teams that were ranked in the USA Today/ NFCA Coaches Preseason Poll and five teams receiving votes. Two of the teams on UNM's schedule (Arizona and Texas) ranked in the top six in the USA Today/ NFCA Coaches preseason rankings (with U of A receiving a first-place vote), as well as No. 18 Texas Tech and No. 22 Arizona State. Missouri, Boise State, Stanford, Fresno State and San José State were all receiving votes.
- In the ESPN.com / USA Softball Collegiate Top 25 Preseason Poll, four teams on the schedule were ranked with four more receiving votes. Arizona was the highest ranked at fifth followed by Texas sixth. Texas Tech ranked 19th and Arizona State 22nd. Receiving votes were Missouri, Stanford, Boise State and San Diego State.
- As an added bonus, the Lobos are scheduled to face the USA Olympic Team on Feb. 20 at the Mary Nutter Classic.

STARTING OFF STRONG

- Following opening day's loss to Weber State, UNM is 26-17 in season openers, including 3-2 in the last five years.
- The last time the Lobos won their season opener was Feb. 8, 2019, a 15-6 win over UTEP.
- In the last 10 years, the best start on opening weekend for the Lobos has been 5-0, achieved in 2012, and a 3-0 start in 2011.

HOME COMFORT

- Unlike last season in which the Lobos began the season with five non-conference tournaments on the road, UNM will host two tournaments at Lobo Softball Field in 2020.
- The Lobos play 24 of their 57 games at home starting with the Susan Craig Classic on Feb. 14.
- All in all, UNM will not travel more than one time zone away, with the farthest distance to travel being San Jose, Calif. (1044 miles) to open Mountain West play March 13-15.

ONE FINAL GO AROUND FOR O'GRADY

- Cameryn O'Grady enters her final season in the Cherry and Silver with several milestones achieved.
- The shortstop currently has a streak of 102 games in the starting lineup dating back to Feb. 18, 2018, all at shortstop. In the last two years, the California native has started all but one game.
- In addition, O'Grady currently sits at 100 career hits, which she recorded against Grand Canyon on Feb. 8.
- Entering her fourth season, O'Grady has started 129 games, played in 137. She had her best season as a Lobo in 2019 with a hitting percentage of .348 with 49 hits, 16 doubles, six home runs, 85 total bases, and tied her season-best total of 26 RBI.
- In 2019, O'Grady had 11 multiple hit games, seven multiple RBI games and had a streak of nine games with a hit and 15 games reaching base safely. Last season, O'Grady recorded a hit in 35 games (66%).
- O'Grady hit in the three spot in 31 games, in the cleanup spot 16 games and led off for the Lobos six games last season.
- As the leadoff hitter, O'Grady was 18-for-33 (.545). With a runner on third and less than two outs, O'Grady was 4-for-9 (.444), was 13-for-38 (.342) with runners in scoring position and was .500 (45-for-90) in successfully advancing runners.
- O'Grady has already made the UNM record book in career walks with 66, which ranks ninth all-time. If she were to replicate her 2019 total of 31 walks, she would move up to third with 97. To date, she has five walks this season. The shortstop could also crack the top 10 in career doubles, which she currently has 28. If she were to match her 2019 total of 16, she would finish with 44 to rank fourth all-time. To date, O'Grady has three.



news and notes

• Speaking of the record book, in 2019, O'Grady posted 16 doubles to rank tied for the fourth-most in a single season, her 31 walks tied for seventh in a single season and she had an on-base percentage of .474 to rank tied for the eighth-highest percentage in a single season in program history.

HOWARD: FROM ABO TO TOKYO

- Junior Andrea Howard qualified with the Italian national team over the summer for the 2020 Olympics in Tokyo, a team that she has played with since 2017.
- On July 27, Italy defeated Great Britain 5-0 in the WBSC Europe/ Africa Qualifier championship game in Utrecht, Netherlands to clinch a bid to the 2020 Olympics.
- Howard would be just the second Lobo softball player to represent their country in the Olympics, joining Jackie Van Hooydonk who played in two Olympics for Canada (2000, 2004).

VERSATILE WILMERT

- Senior Lauren Wilmert started in 52 straight games dating back to May 6, 2018, and started in all 47 games that she appeared in during the 2019 season before being sidelined with injury.
- · Wilmert split time in 2019 almost equally between first and catcher, appearing at first in 24 games and at catcher in 23 games.
- Wilmert led the Lobos with 12 multiple hit games and nine multiple RBI games in 2019 and led the team with seven home runs, two of which were grand slams, and 35 RBI.
- The Albuquerque native hit in the cleanup spot a team-high 31 games and in the fifth spot in 16 games.
- · Heading in to her final season, Wilmert sits at 61 hits, 52 RBI in 113 games played and 90 games started.
- Wilmert could finish her Lobo career in the record books in total putouts. She enters the season with 389 putouts, but if she duplicates her 2019 total of 235, could finish with 624 to rank her eighth all-time.

CLUTCH KLITZKE

- This season, Klitzke has been tasked to hit in the cleanup spot thus far, which is working well as she is currently second on the team in batting average (.357) and on-base percentage (.500). She is also third in slugging percentage (.643) and tied for third in runs scored (three) and home runs (one). Klitzke is among the four Lobos tied for the team high in hits with five.
- In her first initial year at UNM, Bailey Klitzke proved to be a vital member in the lineup, whether in the circle or at the plate. The now-senior played in 46 games, starting in 44 as either the designated player or pitcher.
- The highlight at the plate for Klitzke came in the first game of the doubleheader against North Dakota, hitting a game-winning triple with bases loaded.
- Klitzke produced eight multiple hit games and seven multiple RBI games, hitting in the cleanup spot in five games, the fifth spot in eight, leadoff in three and sixth in 25 games.
- In the circle, Klitzke recorded at least one strikeout in 18 games, with a season-high eight strikeouts twice (UTEP, Feb. 8 and UIC, Feb. 16).

SCOUTING NORTHERN COLORADO

- The Lobos are 29-13 overall against the Bears and enter the weekend having won their last two meetings against UNC.
- UNM and Northern Colorado have two common opponents this season in Weber State and Colorado State. The Bears will also be in the Lobo Classic in two weeks and will face common opponents in South Dakota and La Salle.
- Northern Colorado went 1-4 in its opening weekend with its lone win coming in a 6-5 victory over Memphis. They lost their last two games, with overall losses coming against Hawai'i (11-2 in five), Iowa State (11-0), Memphis (8-3) and Hawai'i (9-0 in five) at the Hawai'i Paradise Classic.
- The Bears concluded the 2019 season with a 14-39 record, 5-12 in conference. They were 5-16 on neutral fields and 5-16 as the away team.
- To date, UNC is hitting .186 with 11 runs, 21 hits, five doubles and one home run with a slugging percentage of .257. They have drawn seven walks and have struck out 13 times. In the circle, they are throwing a team ERA of 9.41, allowing 51 hits, 44 runs (39 earned), while walking 19 and striking out nine. Opponents are hitting .375 off of the staff.
- Mady Young leads the team in batting average (.375) and slugging percentage (.500) with three hits and four total bases on the season. Emma Brockmann is responsible for the lone home run and Reyna Caudillo has two doubles to lead the Bears. Seven different players have accounted for one walk and Lauren Strathearn has the only stolen base and attempt on the team.
- In the circle, the Bears have used five different pitchers with Maggie Thurston holding a 4.38 ERA to lead the rotation. Lainey Hanehan has made the most starts and appearances for the Bears with three starts and four appearances and has a record of 1-3 with an 11.16 ERA in 10.2 innings pitched. She has allowed a team-high 11 walks and struck out a team-high six, but has also given up 16 hits and 22 runs, both team highs.
- UNC returns six starters and has 13 newcomers and was picked to finish sixth in the Big Sky with 13 votes.

SCOUTING UC SANTA BARBARA

- UNM has faced UCSB six times previously, holding an even 3-3 record with the Gauchos. The last meeting was Feb. 8, 2015, a 6-3 win for UNM.
- UNM and UCSB have six common opponents this season in UC Riverside, San Diego, San Jose State, Utah State, Fresno State and Boise State.
- The Gauchos are 1-4 this season with a 2-0 win over Santa Clara. Their losses are to Idaho State (4-3), California Baptist (7-2), Boise State (8-0) and Sacramento State (5-1). Last season, the Gauchos were 10-42, 4-17 in conference but return two from the All-Big West team in Sammy Fabian and Teah Thies (All-Freshman Team).
- UCSB returns 13 players, including six seniors, and has seven newcomers.
- Ally Nodohara leads the team with a .667 batting average (6-for-9), on-base percentage and slugging percentage with Fabian accounting for the only triple on the season as well as a team-high eight total bases. Four different players have hit a double. Fabian and Nodohara each have six hits to tie for the team high.
- The Gauchos have used four pitchers this season with three (Alyssa Molina, Lexi Campbell and Emily Schuttish) each making three appearances. Campbell (0-2) has started three games with Felisha Noriega (0-1) and Molina (1-1) starting one. Molina leads with 11.2 innings in the circle and has a 4.20 ERA. Schuttish leads with a 3.23 ERA in 8.2 innings of work. As a staff, the Gauchos have a team ERA of 4.69, allowing 34 hits, 24 runs and have walked 16 batters while striking out 21.
- UCSB was picked to finish eighth in the Big West Conference with 14 points.

STAT COMPARISON

	<i>UNM</i>	UNC	<i>UCSB</i>	
ВА	.223	.186	.242	
R	24	11	8	
Н	29	21	30	I II.
2B	5	5	4	Hitting
3B	0	0	1	<u> </u> <u>-</u>
HR	8	1	0	ω
RBI	20	10	8	
BB	31	7	9	
SO	24	13	22	
ERA	5.03	9.41	4.69	
SO	10	9	21	l i `
BB	17	19	16	Pitching
Н	37	51	34	
R	22	44	24	Ω
ER	19	39	21	
DP	2	3	1	FId.
FLD%	.972	.968	.976	<u></u>

MOUNTAIN WEST INFORMATION

PRESEASON MOUNTAIN WEST POLL

Rk.	Team (1st-Place Votes)	Points
1.	San José State (2)	53
2.	San Diego State (3)	50
3.	Colorado State (1)	45
3.	UNLV (1)	45
5.	Fresno State (1)	44
6.	Boise State (1)	41
7.	Nevada	23
8.	Utah State	15
9.	New Mexico	8

MOUNTAIN WEST PLAYERS OF THE WEEK

2020 MW Softball Player of the Week Feb. 11 – Alison Seng, Jr., INF, Boise State

2020 MW Softball Pitcher of the Week Feb. 11 – Kelsey Broadus, Sr., LHP, Boise State

ESPN.COM/USA SOFTBALL COLLEGIATE TOP 25

WEEK 1 • FEB. 11

**EER 1 EB: 11						
Rk.	Team (1st Votes)	Pts.	Rec	Prev.		
1.	Washington (10)	5-0	475	2		
2.	UCLA (7)	6-0	463	4		
3.	Oklahoma (2)	4-0	454	3		
4.	Arizona	5-0	437	5		
5.	Florida State (1)	5-0	432	8		
6.	Texas	6-0	402	6		
7.	LSU	5-0	353	T11		
8.	Michigan	5-0	329	14		
9.	Alabama	1-3	311	1		
10.	Kentucky	4-0	293	16		
11.	Florida	4-1	268	9		
12.	Tennessee	2-1	257	T11		
13.	Minnesota	3-2	255	7		
14.	Louisiana	3-1	252	10		
15.	Georgia	5-0	215	17		
16.	Oklahoma State	2-2	198	13		
17.	South Carolina	4-0	152	21		
18.	Missouri	5-0	135	RV		
19.	Texas Tech	5-0	132	19		
20.	James Madison	0-0	111	18		
21.	Oregon	5-0	103	24		
22.	Arizona State	4-1	91	22		
23.	Northwestern	2-3	83	15		
24.	Arkansas	4-1	77	20		
25.	North Carolina	3-2	58	RV		

Others receiving votes: Wisconsin (51), Mississippi State (29), Illinois (18), Baylor (16), Fresno State (9), Ohio State (9), Virginia Tech (9), Auburn (8), Ole Miss (4), Stanford (4), Houston (3), Notre Dame (2), Boise State (1), Central Florida (1), Oregon State (1)

USA TODAY/ NFCA COACHES TOP 25 POLL

WEEK 1 • FEB. 11

WLLK I FLD. II						
Rk.	Team (1st Votes)	Pts.	Rec	Prev.		
1	Washington (25)	5-0	791	1		
2	Oklahoma (2)	4-0	746	3		
3	UCLA (4)	6-0	734	4		
4	Arizona	5-0	709	5		
5	Florida State (1)	5-0	661	9		
6	Texas	6-0	660	6		
7	LSU	5-0	580	11		
8	Florida	4-1	518	7		
9	Alabama	1-3	497	2		
10	Kentucky	4-0	470	15		
11	Michigan	5-0	450	17		
12	Tennessee	2-1	440	12		
13	Louisiana	3-1	387	10		
14	Minnesota	3-2	380	8		
15	Georgia	5-0	282	16		
16	Oklahoma State	2-2	323	13		
17	Texas Tech	5-0	282	18		
18	South Carolina	4-0	259	19		
19	Missouri	5-0	243	RV		
20	James Madison	0-0	177	20		
21	Northwestern	2-3	138	14		
21	Oregon	5-0	138	RV		
23	Arizona State	4-1	134	22		
24	Arkansas	4-1	71	24		
25	North Carolina	3-2	64	RV		

Others receiving votes: Wisconsin (46), Virginia Tech (35), Auburn (23), Mississippi State (18), Illinois (17), Notre Dame (13), Cal State Fullerton (11), Ohio State (9), Boise State (8), Stanford (5), Fresno State (4), Baylor (3), Tulsa (2), BYU (1)

BY THE NUMBERS (2019 FINISH)

Statistic	All Gan	nes MW	MW Gan	nes
Batting Average:	.223	5th		
Slugging Percentage:	.446	3rd		
On Base Percentage:	.380	3rd		
Runs Scored:	24	3rd		
Hits:	29	4th		
RBIs:	20	3rd		
HRs: Total Bases: ERA:	8	1st		
Total Bases:	58	3rd		
ERA:	3.91	7th		
Opp. Batting Avg.:	.276	7th		
Batters Struck Out:	10	9th		
Hits Allowed:	37	7th		
Runs Allowed:	22	7th		
Earned Runs Allowed:	19	8th		
Walks Allowed:	17	T-5th		
Home Runs Allowed:	3	T-6th		
Fielding Percentage:	.972	2nd		
Putouts:	102	3rd		
Fielding Double Plays:	2	5th		
Caught Stealing By:	1	T-5th		

	m	IUNTOIN IIIES	ST STANDING	5	
School Boise State Colorado State San Diego State Fresno State San José State New Mexico UNLV Utah State Nevada	Conf. 0-0 0-0 0-0 0-0 0-0 0-0 0-0 0-	Conf. % 0.000 0.000 0.000 0.000 0.000 0.000 0.000 0.000	Overall 4-1 4-1 4-1 3-2 2-2 2-3 2-3 1-4 0-5	Overall % 0.800 0.800 0.800 0.600 0.500 0.400 0.400 0.200 0.000	Streak L1 W1 W3 L2 W2 L1 W1 L2 L5



חוומ	MERICAL ROSTER					PRONOUNCIATION GUIDE 00 ANDREA HOWARD	on-DRAV-uh
#	NAME	POS	HT	YR	B/T	HOMETOWN (PREVIOUS SCHOOL) 3 Rachael HATHOOT	
00	Andrea Howard	OF	5-6	Jr.	L/L	Albuquerque, N.M. (La Cueva HS)	
1 3	Briana Martinez Rachael Hathoot	IF IF	5-3 5-8	Fr. Fr	R/R	Albuquerque, N.M. (Rio Rancho HS)	
4	Taryn Young	OF	5-8	Jr.	R/R R/R	Albuquerque, N.M. (La Cueva HS) Anaheim, Calif. (Arizona) Alexis BODDENHAGEN Paula CONGLETON	
5	Sydney Broderick	C	5-4	Jr.	R/R	Mesa, Ariz. (Desert Ridge HS) Tyler HEIL	HIGHL
6	Jayden Gandert	Р	5-7	Fr.	R/R	Rio Rancho, N.M. (Cleveland HS)	
7 8	MacKenzie Peterson Bailey Klitzke	OF P/1B	5-9 5-8	So. Sr.	R/R L/L	Gilbert, Ariz. (Phoenix College) Apache Junction, Ariz. (Wichita State) Seniors (4)	
9	Taylor Jones	IF	5-7	Jr.	R/R	Albuquerque, N.M. (La Cueva HS) 8 Bailey Klitzke	P/1B
10	Cameryn O'Grady	SS	5-6	Sr.	L/R	Orange, Calif. (El Modena HS) 10 Cameryn O'Grady	SS
13 14	Kennedy Ferguson Jocelyn Ulrich	P OF	5-6 5-7	So. Fr.	R/R L/R	Camas. Wash. (Camas HS) Aztec, N.M. (Aztec HS) 99 Kiana Spencer	P
15	Sam Kortsen	IF	5-10	Fr.	R/R	Willcox, Ariz. (Thatcher HS) 32 Lauren Wilmert	C/1B
16	Leslie Romero	OF	5-4	So.	R/R	Gonzales, Calif. (Salinas HS) Juniors (5)	
22 24	Gavyn Shafer Skylar Jenkins	IF OF	5-10 5-5	Fr. R-Fr.	R/R R/R	Hillsboro, Ore. (Century HS) Lawrenceville, Ga. (Buford HS) 44 Alexis Buddenhagen	P
25	Brianna Sanchez	P	5-6	Fr.	R/R	West Covina, Calif. (Bishop Amat HS)	OF
32	Lauren Wilmert	C/1B	5-10	Sr.	R/R	Albuquerque, N.M. (Volcano Vista HS) 9 Taylor Jones	IF
44	Alexis Buddenhagen	P IF	5-4 5-2	Jr. Fr.	L/L L/R	Albuquerque, N.M. (Bethany College) 5 Sydney Broderick	
66 77	Jennifer Hernandez Reyan Tuck	IF IF	5-2 6-0	Fr. So.	R/R	Albuquerque, N.M. (Atrisco Heritage Academy) Hillsboro, Ore. (Towson) 4 Taryn Young	OF
99	Kiana Spencer	P	5-6	Sr.	L/L	Gallup, N.M. (Yavapai College) Sophomores (4)	
						13 Kennedy Ferguson	P
	PHABETICAL ROSTER	205		***	D (T	7 MacKenzie Peterson	OF
<u>#</u> 5	NAME Sydney Broderick	P05 C	HT 5-4	<i>YR</i> Jr.	B/T R/R	Mesa, Ariz. (Desert Ridge HS) Mesa, Ariz. (Desert Ridge HS)	OF
44	Alexis Buddenhagen	P	5-4	Jr.	L/L	Albuquerque, N.M. (Bethany College) 77 Reyan Tuck	IF
13	Kennedy Ferguson	Р	5-6	So.	R/R	Camas, Wash. (Camas HS) Freshmen (9)	
6	Jayden Gandert	P	5-7	Fr.	R/R	Rio Rancho, N.M. (Cleveland HS) 6 Jayden Gandert	P
3 66	Rachael Hathoot Jennifer Hernandez	IF IF	5-8 5-2	Fr Fr.	R/R L/R	Albuquerque, N.M. (La Cueva HS) Albuquerque, N.M. (Atrisco Heritage Academy) 3 Rachael Hathoot	IF
00	Andrea Howard	OF	5-6	Jr.	L/L	Albuquerque, N.M. (La Cueva HS) 66 Jennifer Hernandez	IF
24	Skylar Jenkins	OF	5-5	R-Fr.	R/R	Lawrenceville, Ga. (Buford HS) 24 Skylar Jenkins	OF
9	Taylor Jones	IF P/1B	5-7 5-8	Jr.	R/R	Albuquerque, N.M. (La Cueva HS) 15 Sam Kortsen	IF
8 15	Bailey Klitzke Sam Kortsen	IF	5-8 5-10	Sr. Fr.	L/L R/R	Apache Junction, Ariz. (Wichita State) Thatcher, Ariz. (Thatcher HS) 1 Briana Martinez	IF
1	Briana Martinez	iF	5-3	Fr.	R/R	Albuquerque, N.M. (Rio Rancho HS) 25 Brianna Sanchez	P
10	Cameryn O'Grady	SS	5-6	Sr.	L/R	Orange, Calif. (El Modena HS) 22 Gavyn Shafer	IF
7 16	MacKenzie Peterson Leslie Romero	OF OF	5-9 5-4	So. So.	R/R R/R	Gilbert, Ariz. (Phoenix College) Gonzales, Calif. (Salinas HS)	OF
25	Brianna Sanchez	P	5-4 5-6	Fr.	R/R	West Covina, Calif. (Bishop Amat HS)	
22	Gavyn Shafer	IF	5-10	Fr.	R/R	Hillsboro, Ore. (Century HS) Arizona (4)	
99	Kiana Spencer	P	5-6	Sr.	L/L	Gallup, N.M. (Yavapai College) 5 Sydney Broderick	C
77 14	Reyan Tuck Jocelyn Ulrich	IF OF	6-0 5-7	So. Fr.	R/R L/R	Hillsboro, Ore. (Towson) Aztec, N.M. (Aztec HS) 8 Bailey Klitzke	P
32	Lauren Wilmert	C/1B	5-10	Sr.	R/R	Albuguerque, N.M. (Volcano Vista HS) 15 Sam Kortsen	IF
4	Taryn Young	OF	5-8	Jr.	R/R	Anaheim, Calif. (Arizona) 7 MacKenzie Peterson	OF
						California (4)	
RE	TURNERS (11) · 2019	SEASO.	n sta	<i>T5</i>		10 Cameryn O'Grady	SS
No	Name Po	s. Cl.	Avg.	GP-GS	AB	R H 2B 3B HR RBI SLG% FLD% 16 Leslie Romero	OF
00	Andrea Howard OF		.192	46-46	125	25 24 9 2 3 15 .368 .962 25 Brianna Sanchez	
5	Sydney Broderick C	So.	.095	33-30	63	5 6 2 0 1 3 .175 .952 4 Taryn Young	OF
7	MacKenzie PetersonOl		.176	21-13	34	2 6 0 0 0 2 .176 .941 Georgia (1)	
8	Bailey Klitzke P/ Taylor Jones IF	1B Jr. So.	.297 .138	49-45 42-35	118 87	11 35 6 3 2 26 .449 1.000 10 12 1 0 2 5 .218 .963	OF
10	Cameryn O'Grady SS		.348	53-53	141	32 49 16 1 6 26 .603 .894 New Mexico (10)	
16	Leslie Romero OF		.000	10-2	12	0 0 0 0 0 0 .000 1.000 44 Alexis Buddenhagen	
32	Lauren Wilmert C	Jr.	.261	47-47	134	23 35 9 1 7 35 .500 .962 6 Jayden Gandert	P
		(-)				3 Rachael Hathoot	IF
	CHERS RETURNING (66 Jennifer Hernendez	
	Name Cl.		W-L	APP	GS	CG SHO SV IP SO BF 00 Andrea Howard	OF
13	Kennedy Ferguson Fr.		4-15 6-18	33	21 23	9 1/0 0 125.0 74 623 9 Taylor Jones	IF
99	Kiana Spencer Jr. Bailey Klitzke Jr.	6.37 9.97	2-8	33 27	23 9	11 2/0 1 122.0 66 626 2 0/0 1 59.2 56 350 1 Briana Martinez	IF
0	Dalley Killizke Ji.	3.37	2-0	21	9	99 Kiana Spencer	P
KE	Y PLAYERS LOST (3)	· 2019	SEASI	on Sta	T 5	14 Jocelyn Ulrich	OF
		os. Avg		-GS A		H 2B 3B HR RBI SLG% FLD% 32 Lauren Wilmert	C/1B
44	Aleyah Wilbon O	F .32	4 43-	-24 7	4 1	24 1 0 0 3 .338 .971 Oregon (2)	
4	D'Andra DeFlora O					22 001/110110101111111111111111111111111	IF
22	Monica Salas IF	.23	4 49-	-49 12	24 1	29 4 0 5 18 .387 .907 77 Reyan Tuck	IF
						Washington (1)	
ne	WCOMERS (11)					13 Kennedy Ferguson	P
No		Pos	s.	No.	Na	DOCITION	
1	Briana Martinez		F.	22		yn Shafer IF Outfield (6) Catcher (2)	
3	Rachael Hathoot		F	25		nna Sanchez P Infield (8) Pitcher (6)	
4	Taryn Young	0		44		is Buddenhagen P	
6	Jayden Gandert		Р	66		ifer Hernandez IF	
14	Jocelyn Ulrich	0	F	77	Re	an Tuck IF	

15

Sam Kortsen

IF

2020 NEW MEXICO LOBOS RADIO/TV ROSTER



Andrea Howard OF | 5-6 | Jr. Albuquerque, N.M.



Briana Martinez IF | 5-3 | Fr. Albuguergue, N.M.



Rachael Hathoot IF | 5-8 | Fr. Albuquerque, N.M.



Taryn Young OF | 5-8 | Jr. Anaheim, Calif.



Sydney Broderick C | 5-4 | Jr. Mesa, Ariz.



Jayden Gandert P | 5-7 | Fr. Rio Rancho, N.M.



MacKenzie Peterson OF | 5-9 | So. Gilbert, Ariz.



Bailey Klitzke P/1B | 5-8 | Sr. Apache Junction, Ariz.



Taylor Jones IF | 5-7 | Jr. Albuquerque, N.M.



Cameryn O'Grady SS | 5-6 | Sr. Orange, Calif.



Kennedy Ferguson P | 5-6 | So. Camas, Wash.



Jocelyn Ulrich OF | 5-7 | Fr. Aztec, N.M.



Sam Kortsen IF | 5-10 | Fr. Thatcher, Ariz.



Leslie Romero OF | 5-4 | So. Gonzales, Calif.



Gavyn Shafer IF | 5-10 | Fr. Hillsboro, Ore.



Skylar Jenkins OF | 5-5 | R-Fr. Lawrenceville, Ga.



Lauren Wilmert C/1B | 5-10 | Sr. Albuquerque, N.M.



Alexis Buddenhagen P | 5-4 | Jr. Albuquerque, N.M.



Jennifer Hernandez IF | 5-2 | Fr. Albuquerque, N.M.



Reyan Tuck IF | 6-0 | So. Hillsboro, Ore.



Kiana Spencer P | 5-6 | Sr. Gallup, N.M.



Paula Congleton Head Coach



Tyler Heil Assistant Coach



Breanna Macha Peterson Assistant Coach



Madison Foust Athletic Trainer



Brett Nakashima Strength and Conditioning Coach





Paula Congleton
5th Head Coach in UNM Program History Record at UNM: 28-83

NOTEWORTHY:

- Named the fifth head coach in program history on June 20, 2017
- Enters her third season at her alma mater
- Earned her 300th career victory on April 17, 2014
- Earned her 350th career victory on April 22, 2017
- Earned her 400th career victory on May 4, 2018

Earned her first win at UNM against St. Mary's on Feb. 9, 2018 (4-1)

MORE NOTES ON COACH CONGLETON

- Spent 19 seasons at Santa Barbara City College with the Vagueros molding the program into one of the elite programs in the WSC
- Three-time WSC Gold Division Coach of the Year
- 2011 Southern Cal Coaching Staff of the Year
- 2011 NFCA National Coaching Staff of the Year
- Led the Vagueros to four Southern Cal Regional appearances and one trip to the Southern Cal Super Regional
- Guided the Vaqueros to their greatest success of the program, winning a Southern Cal Regional series and advancing to the Super Regional for the first time ever in 2016
- Led the 2016 SBCC squad to the second-most games in program history (30-14)
- The 2016 team finished third WSC Gold Division
- In 2011, led the Vagueros to a program-record 31 wins (31-7 overall), leading the team to a WSC title and the Southern Cal Regional
- Four-time Scholar Athlete first baseman for the Lobos (3.89 GPA)
- Three-time All-American at New Mexico
- Received her Doctorate in educational administration in 2009
- Served as a full-time professor at SBCC teaching health, weight training and kinesiology
- Served as Associate Athletic Director and Coordinator of the Academic Achievement Zone for student-athletes at SBCC

Head Coach:

2017-Present - New Mexico (28-83) 1998-2017 - Santa Barbara City Coll. (Calif.) (354-322) 1996-1998 - Cal. State University Eastbay (33-71)

COACHING EXPERIENCE

Graduate Assistant:

1986-1988 - New Mexico

Overall NCAA DI record (Third Season): 28-83 Overall NCAA record (Fourth Season): 47-110 Overall record (23 years): 415-476 (.466)

ALMA MATER

New Mexico (1984)

TWITTER

Follow @CoachCongleton



2020 NEW MEXICO OVERALL STATISTICS

Record: 2-3 Home: 0-0 Away: 1-1 Neutral: 1-2 MW: 0-0

Player	avg	gp-gs	ab	r	h	2b	3b	hr	rbi	tb	slg%	bb	hp	so	gdp	ob%	sf	sh	sb-att	ро	а	е	fld%
1 MARTINEZ, Briana	.385	5-5	13	4	5	0	0	1	3	8	.615	6	0	1	0	.579	0	0	2-2	6	0	0	1.000
8 KLITZKE, Bailey	.357	5-5	14	3	5	1	0	1	3	9	.643	4	0	3	0	.500	0	0	0-0	0	0	0	.000
0 HOWARD, Andrea	.333	5-5	15	3	5	1	0	3	6	15	1.000	3	0	3	0	.421	1	0	0-0	17	0	0	1.000
3 HATHOOT, Rachael	.278	5-5	18	5	5	0	0	1	1	8	.444	3	0	2	0	.381	0	0	0-0	6	4	1	.909
5 BRODERICK, Sydney	.250	3-3	8	2	2	0	0	2	2	8	1.000	3	0	0	0	.455	0	0	0-0	6	1	1	.875
10 O'GRADY, Cameryn	.214	5-5	14	3	3	3	0	0	2	6	.429	5	1	3	0	.450	0	0	0-0	8	14	1	.957
4 YOUNG, Taryn	.200	4-4	10	2	2	0	0	0	0	2	.200	2	0	4	0	.333	0	0	0-0	6	0	0	1.000
77 TUCK, Reyan	.100	4-3	10	1	1	0	0	0	0	1	.100	0	0	2	0	.100	0	0	0-0	18	0	0	1.000
22 SHAFER, Gavyn	.000	5-5	12	1	0	0	0	0	1	0	.000	3	1	2	0	.235	1	1	0-0	12	11	0	1.000
32 WILMERT, Lauren	.250	3-2	4	0	1	0	0	0	2	1	.250	2	1	2	0	.571	0	0	0-0	11	1	0	1.000
9 JONES, Taylor	.000	3-2	6	0	0	0	0	0	0	0	.000	0	0	1	0	.000	0	1	0-0	7	1	0	1.000
16 ROMERO, Leslie	.000	3-1	4	0	0	0	0	0	0	0	.000	0	0	0	0	.000	0	0	0-0	1	0	0	1.000
24 JENKINS, Skylar	.000	3-0	2	0	0	0	0	0	0	0	.000	0	0	1	0	.000	0	0	0-0	0	0	0	.000
13 FERGUSON, Kennedy	.000	1-1	0	0	0	0	0	0	0	0	.000	0	0	0	0	.000	0	0	0-0	1	2	1	.750
66 HERNANDEZ, Jennifer	.000	2-0	0	0	0	0	0	0	0	0	.000	0	0	0	0	.000	0	0	0-0	0	0	0	.000
Totals	.223	5	130	24	29	5	0	8	20	58	.446	31	3	24	0	.380	2	2	2-2	102	39	4	.972
Opponents	.276	5	134	22	37	3	3	3	21	55	.410	17	0	10	0	.353	2	1	3-4	99	27	9	.933

LOB - Team (45), Opp (30). DPs turned - Team (2).

(All games Sorted by Earned run avg)

Player	era	w-l	арр	gs	cg	sho	sv	ip	h	r	er	bb	so	2b	3b	hr	b/avg	wp	hp	bk	sfa	sha
25 SANCHEZ, Brianna	2.92	1-2	4	1	1	1/0	0	12.1	11	5	4	6	4	1	0	1	.250	0	0	0	1	0
99 SPENCER, Kiana	5.68	1-0	2	2	1	0/0	0	12.2	14	8	8	6	3	1	2	0	.275	0	0	0	1	1
13 FERGUSON, Kennedy	6.23	0-1	2	2	0	0/0	0	8.2	12	8	6	3	3	1	1	2	.308	0	0	0	0	0
8 KLITZKE, Bailey	27.00	0-0	1	0	0	0/0	0	0.1	0	1	1	2	0	0	0	0		1	0	0	0	0
Totals	5.03	2-3	5	5	2	1/0	0	34.0	37	22	19	17	10	3	3	3	.276	1	0	0	2	1
Opponents	4.64	2-2	5	5	1	0/0	1	33.0	29	24	17	31	24	5	0	8	.223	0	3	0	2	2

PB - Team (0), Opp (3). SBA/ATT - BRODERICK (3-3), SANCHEZ (2-2), SPENCER (1-1), WILMERT (0-1), KLITZKE (0-1).



2019 NEW MEXICO MOUNTAIN WEST STATISTICS

Record: 3-21 Home: 1-11 Away: 2-10 MW: 3-21

Player	avg	gp-gs	ab	r	h	2b	3b	hr	rbi	tb	slg%	bb	hp	so	gdp	ob%	sf	sh	sb-att	ро	а	е	fld%
44 WILBON, Aleyah	.340	19-17	50	5	17	1	0	0	2	18	.360	2	0	9	1	.365	0	1	0-0	26	0	1	.963
32 WILMERT, Lauren	.339	18-18	56	8	19	3	0	4	17	34	.607	2	0	17	1	.356	1	0	0-0	84	4	4	.957
10 O'GRADY, Cameryn	.328	24-24	61	13	20	6	0	3	11	35	.574	15	2	15	0	.474	0	0	0-0	28	43	8	.899
8 KLITZKE, Bailey	.262	23-22	61	7	16	3	1	2	11	27	.443	7	0	6	0	.333	1	0	0-0	1	3	0	1.000
4 DeFLORA, D'Andra	.246	23-23	65	11	16	2	0	2	7	24	.369	6	5	22	0	.355	0	1	1-2	38	1	2	.951
22 SALAS, Monica	.241	22-22	54	6	13	2	0	2	7	21	.389	7	1	21	2	.339	0	0	1-1	16	29	4	.918
7 PETERSON, MacKenzie	.231	8-6	13	0	3	0	0	0	2	3	.231	1	0	2	0	.286	0	0	0-0	35	0	4	.897
0 HOWARD, Andrea	.204	17-17	49	11	10	3	1	1	5	18	.367	9	0	15	1	.328	0	0	0-0	39	0	2	.951
66 TOWNES, Sydney	.194	16-13	31	3	6	0	0	0	0	6	.194	8	0	12	0	.359	0	0	0-0	27	0	2	.931
3 JONES, Taylor	.167	19-19	48	6	8	1	0	2	4	15	.313	3	1	19	0	.231	0	0	0-0	59	23	5	.943
9 HALLEEN, Kasey	.154	12-10	26	1	4	0	0	0	2	4	.154	0	1	7	2	.179	1	0	0-0	15	16	1	.969
5 BRODERICK, Sydney	.063	16-16	32	2	2	2	0	0	1	4	.125	8	0	9	0	.250	0	1	1-1	53	10	5	.926
12 HASLAM, Daryn	.000	12-6	22	1	0	0	0	0	0	0	.000	0	0	10	1	.000	0	0	0-0	6	8	2	.875
2 BUCKHOLZ, Maggie	.000	6-2	7	0	0	0	0	0	0	0	.000	1	0	5	0	.125	0	0	0-0	1	0	1	.500
16 ROMERO, Leslie	.000	4-1	5	0	0	0	0	0	0	0	.000	0	0	4	0	.000	0	0	0-0	0	0	0	.000
13 FERGUSON, Kennedy	.000	0-0	0	0	0	0	0	0	0	0	.000	0	0	0	0	.000	0	0	0-0	0	8	0	1.000
23 STELTZER, Emma	.000	0-0	0	0	0	0	0	0	0	0	.000	0	0	0	0	.000	0	0	0-0	0	1	0	1.000
99 SPENCER, Kiana	.000	1-1	0	0	0	0	0	0	0	0	.000	0	0	0	0	.000	0	0	0-0	0	4	0	1.000
Totals	.231	24	580	74	134	23	2	16	69	209	.360	69	10	173	8	.322	3	3	3-4	428	150	41	.934
Opponents	.351	24	659	209	231	49	8	44	193	428	.649	91	16	74	2	.437	7	9	17-23	453	112	20	.966

LOB - Team (138), Opp (146). DPs turned - Team (3), Opp (10). CI - Team (1), BRODERICK 1.

(MW games only Sorted by Earned run avg)

Player	era	w-l	app gs	cg	sho	sv	ip	h	r	er	bb	so	2b	3b	hr	b/avg	wp	hp	bk	sfa	sha
13 FERGUSON, Kennedy	7.11	2-6	15 9	1	0/0	0	43.1	71	57	44	18	16	14	0	13	.360	4	1	0	3	4
99 SPENCER, Kiana	8.17	1-10	16 10	3	0/0	1	49.2	77	68	58	31	26	19	3	12	.341	5	9	0	3	2
8 KLITZKE, Bailey	9.45	0-5	16 5	1	0/0	1	40.0	63	64	54	32	31	13	5	13	.339	12	4	0	1	3
9 HALLEEN, Kasey	10.50	0-0	2 0	0	0/0	0	2.0	3	3	3	2	1	0	0	1	.333	0	0	0	0	0
23 STELTZER, Emma	11.55	0-0	5 0	0	0/0	0	6.2	13	12	11	6	0	2	0	4	.394	0	2	0	0	0
44 WILBON, Aleyah	28.00	0-0	1 0	0	0/0	0	1.0	4	5	4	2	0	1	0	1	.500	1	0	0	0	0
Totals	8.49	3-21	24 24	5	0/0	2	142.2	231	209	173	91	74	49	8	44	.351	22	16	0	7	9
Opponents	2.97	21-3	24 24	10	6/2	3	151.0	134	74	64	69	173	23	2	16	.231	7	10	0	3	3

PB - Team (6), BRODERICK 5, WILMERT 1, Opp (3). SBA/ATT - BRODERICK (12-15), KLITZKE (6-8), WILMERT (5-8), FERGUSON (5-7), SPENCER (4-6), STELTZER (2-2).

2020 NEW MEXICO GAME-BY-GAME STATISTICS

Date	Opponent	ab	r	h	rbi	2b	3b	hr	tb	bb	ibb	sb	CS	hbp	sac	sf	gdp	k	ро	а	е	lob	avg
Feb 07	vs Weber State	23	1	2	1	1	0	0	3	9	0	0	0	0	0	1	0	6	21	11	0	11	.087
Feb 07	vs Stanford	29	6	7	6	1	0	1	11	8	0	0	0	1	0	0	0	7	20	9	1	11	.173
Feb 08	vs Stanford	21	2	3	2	0	0	2	9	3	0	0	0	0	0	0	0	2	21	6	0	4	.164
Feb 08	at Grand Canyon	27	9	8	6	2	0	4	22	6	0	1	0	2	0	1	0	5	21	10	0	9	.200
Feb 09	at Grand Canyon	30	6	9	5	1	0	1	13	5	0	1	0	0	2	0	0	4	19	3	3	10	.223
Totals		130	24	29	20	5	0	8	58	31	0	2	0	3	2	2	0	24	102	39	4	45	.223



2019 NEW MEXICO RECORD AND INNING BREAKDOWN

Score by i New Mexic Opponents	0	5	1 7 0		3 5 2	4 1 4	5 3 8	6 3 2	7 1 5	То	tal 24 22		
		Non-Co Hon Aw N D Nig vs L	Over onferen onferen ne gam ay gam eutral s ay gam iht gam eft star	rall ce ce es es ite es es es ter	2-3 0-0 2-3 0-0 1-1 1-2 2-3 0-0					Afte Afte	er 6 lead trail t er 7 lead trail er 8 lead trail	ing ied ing ing ied ing ing	2-1 0-1 0-1 0-0 0-0 0-0 0-0 0-0
		1-Rì 2-Ri 5+Ri	ght star un gam un gam un gam ra innin	es es es	2-3 0-2 1-0 1-0 0-0					′	home ru I home ru home ru	un	0-1 0-2 2-0
		Scoring	Shutou g 0-2 ru	uts ns	1-0 1-1			C)ppo		home ru I home r 2+ H	un	2-1 0-1 0-1
			. 3-5 ru . 6-9 ru . 10+ ru	ns	0-0 1-2 0-0						de 0 erro 1 er 2+ erro	ror	2-1 0-1 0-1
	C		t 0-2 ru . 3-5 ru . 6-9 ru . 10+ ru	ns ns	1-0 1-1 0-2 0-0				0	pp. ma 	de 0 erro 1 er 2+ erro	ors ror	1-0 0-1 1-2
				1st rst	2-2 0-0 2-3 0-0				0	ut-hit b	t oppone y oppone lits are ti	ent	1-1 1-2 0-0
Record wh Runs W-L	nen tea 0 0-0	am scor 1 0-1	es: 2 1-0	3 0-0	4 0-0		5 0-0	6 0-2	2	7 0-0	8 0-0	9 1-0	10+ 0-0
Record wh Runs W-L	nen op 0 1-0	ponent 1 0-0	scores 2 0-0	3 0-0	4 1-1		5 0-0	6 0-0)	7 0-2	8 0-0	9 0-0	10+ 0-0
Record wh Inn. W-L	nen lea 1 2-2	ding af 2 2-2	ter: 3 2-3	4 2-2	5 2-1		6 2-1	7 0-0		8 0-0			
Record wh Inn. W-L	nen tra 1 0-0	iling aft 2 0-0	er: 3 0-0	4 0-0	5 0-2		6 0-1	7 0-0		8 0-0			
Record wh Inn. W-L	nen tie 1 0-1	d after: 2 0-1	3 0-0	4 0-1	5 0-0		6 0-1	7 0-0		8 0-0			
Current los Longest wi Longest los	nning s	streak: 2											
Home atter Away atten Total attend	idance	: 1331		tes avg	ı = 26	6)							



OO ANDREA HOWARD OF • 5.6 • JR. ALBUQUERQUE, N.M. • LA CUEVA HS

SINGLE-GAME HIGHS

Hits: 3, 2x, Last at Nevada, 3-24-18 Doubles: 1, 15x, Last vs. Boise State, 4-20-19 Triples: 1, 3x, Last at San Diego State, 3-17-19 Home runs: 2, Grand Canyon, 2-8-20 Total bases: 8, Grand Canyon, 2-8-20

RBI: 4, at Nevada, 3-24-18

Runs scored: 3, 3x, Last vs UTEP, 2-8-19

Walks: 4, UTEP, 2-8-19

Hit by pitch: 1, 2x, Last vs. Alabama, 2-15-19

Struck out: 3, 4x, Last at NMSU, 4-2-19 Sac flies: 1, 3x, Last vs. Grand Canyon, 2-8-20 Sac bunts: 1, 3x, Last at Hawai'i, 2-23-19 At bats: 5, 2x, Last at Utah State, 4-6-19 Stolen bases: 1, 4x, Last vs. WCU, 3-8-19

Putouts: 13, at UTEP, 4-16-18 Assists: 1, 9x, Last vs. UTEP, 4-9-19

Named All-Mountain West Second Team in 2018 2019 Google Cloud Academic All-America ®

Second Team

	CAREER STATS (AT UNM)																						
Year	avg	gp-gs	ab	r	h	2b	3b	hr	rbi	tb	slg%	bb	hbp	SO	gdp	ob%	sf	sh	sb-att	po	а	е	fld%
2018	.313	51-50	131	20	41	6	1	7	18	70	.534	23	1	39	1	.414	2	2	3-4	296	5	4	.987
2019	.192	46-46	125	25	24	9	2	3	15	46	.368	24	1	44	1	.327	0	1	1-1	97	4	4	.962
2020	.333	5-5	15	3	5	1	0	3	6	15	1.000	3	0	3	0	.421	1	0	0-0	17	0	0	1.000
TOTAL	.258	102-101	271	48	70	16	3	13	39	131	.483	50	2	86	2	.374	3	3	4-5	410	9	8	.981

				2	02	20 G	AM	E-B	?Y-G	All	IE										
Pate Feb 07 Feb 07 Feb 08 Feb 08 Feb 09 Totals	Opponent vs Weber State vs Stanford vs Stanford at Grand Canyon at Grand Canyon	Pos *of *of *of *of *of 5gs	AB 3 3 2 3 4 15	R 0 0 1 2 0	H 0 1 1 2 1 5	RBI 0 1 1 3 1	2B 0 0 0 0 1	3B 0 0 0 0	HR 0 0 1 2 0	BB 1 1 1 0 0	SB 0 0 0 0	CS 0 0 0 0	HBP SA 0 0 0 0 0	() 0 0 0 0 0 0	SF 0 0 0 0 1 0	O O O O	1 0 0 0 3	PO 0 7 3 3 4 17	A 0 0 0 0 0	0 0 0 0 0	Avg .000 .167 .250 .364 .333

On base pct. .421 • Slugging pct. 1.000





BRIANA MARTINEZ IF • 5.3 • FR. ALBUQUERQUE, N.M. • RIO RANCHO HS

SINGLE-GAME HIGHS

Hits: 3, Grand Canyon, 2-9-20

Doubles: Triples:

Home runs: 1, Grand Canyon, 2-9-20 Total bases: 6, Grand Canyon, 2-9-20 RBI: 2, Grand Canyon, 2-9-20 Runs scored: 2, Grand Canyon, 2-9-20

Walks: 2, 2x, Last at Grand Canyon, 2-8-20

Hit by pitch:

Struck out: 1, Weber State, 2-7-20

Sac flies: Sac bunts:

At bats: 3, 3x, Last at Grand Canyon, 2-9-20 Stolen bases: 1, 2x, Last at Grand Canyon, 2-9-20


Caught stealing:

Field chances: 3, Weber State, 2-7-20 Putouts: 3, Weber State, 2-7-20

Assists:

	CAREER STATS (AT UNM)																							
Year																fld%								
2020	.385	5-5	13	4	5	0	0	1	3	8	.615	6	0	1	0	.579	0	0	2-2	6	6	0	0	1.000
TOTAL																1.000								
	OTAL .385 5-5 13 4 5 0 0 1 3 8 .615 6 0 1 0 .579 0 0 2-2 6 0 0 1.00 2020 GRME-BY-GRME																							
Peb 07 Feb 07 Feb 08 Feb 08 Feb 09 Totals	Opponent vs Weber State vs Stanford vs Stanford at Grand Canyon at Grand Canyon		*of *of *of *of *of *of *of		2 3 2 3	1 (0 (0 (1 (2 (1 1 0	0 1 0 0 2 3	2B 0 0 0 0 0	3B 0 0 0 0 0	HR 0 0 0 0 1	BB 2 1 0 2 1 6	SB 0 0 1 1 2	CS 0 0 0 0 0	0 0 0 0 0 0	SAC 0 0 0 0 0	SF 0 0 0 0	GDP 0 0 0 0 0	1 0 0 0 0	PO 3 0 1 1 1 1	A 0 0 0 0 0))))	Avg .000 .200 .250 .200 .385 .385

On base pct. .579 • Slugging pct. .615



3 RACHAEL HATHOOT IF · 5·8 · FR. ALBUQUERQUE, N.M. · LA CUEVA HS

SINGLE-GAME HIGHS

Hits: 2, at Grand Canyon, 2-9-20

Doubles: Triples:

Home runs:1, Stanford, 2-8-20 Total bases: 4, Stanford, 2-8-20

RBI: 1, Stanford, 2-8-20

Runs scored: 2, 2x, Last vs. GCU, 2-9-20

Walks: 2, Weber State, 2-7-20

Hit by pitch:

Struck out: 1, 2x, Last at GCU, 2-9-20

Sac flies: Sac bunts:

At bats: 5, 2x, Last at GCU, 2-9-20

Stolen bases: Caught stealing:


Field chances: 4, Weber State, 2-7-20 Putouts: 3, Weber State, 2-7-20

Assists: 2, at GCU, 2-8-20

	The second secon																							
					Ĺ	AR	EER	35	TAT	75	(AT	Un	m)											
Year	avg	gp-gs	ab	r	h	2b	3b	hr	rbi	tb	slg%	bb	hbp	SO	gdp	ob%	sf	sh	sb-att	ŗ	00	а	е	fld%
2020	.278	5-5	18	5	5	0	0	1	1	8	.444	3	0	2	0	.381	0	0	0-0		6	4	1	.909
TOTAL	.278	5-5	18	5	5	0	0	1	1	8	.444	3	0	2	0	.381	0	0	0-0		6	4	1	.909
					2	02	O G	Ali	NE-l	BY.	GAI	ME												
Pate Feb 07 Feb 07 Feb 08 Feb 08 Feb 09	Opponent vs Weber State vs Stanford vs Stanford at Grand Canyon at Grand Canyon		Pos *3b *3b *3b *3b *3b	AE	2 (2 5 2 3 1 3 (2 5 2) (<u>2</u> 1 1 1 1 1 2 2	RB ()) 1)	2B : 0 0 0 0	3B 0 0 0 0	HR 0 0 1 0 0 0 0 0 0 0 0 0 0 0 0 0 0 0 0	2 0 0 1	SB 0 0 0 0	CS F 0 0 0 0	0 0 0 0 0	SAC 0 0 0 0	SF 0 0 0 0	GDP 0 0 0 0	0 0 0 1 1	PO 3 1 0 1 1 1 C	A 1 1 0 2 0	0 1 0 0		Avg 000 143 200 231 278
Totals			5gs	18	3 5	5)	l	U	U	ı	3	0	U	U	U	U	U	2	6	4	- 1		278

On base pct. .381 • Slugging pct. .444





4 TARYN YOUNG

SINGLE-GAME HIGHS

Hits: 1, 2x, Last vs. Stanford, 2-7-20

Doubles: Triples: Home runs:

Total bases: 1, 2x, Last vs. Stanford, 2-7-20

RBI:

Runs scored: 1, 5x, Last vs. GCU, 2-8-20 Walks: 1, 3x, Last vs. GCU, 2-8-20

Hit by pitch:

Of • 5.8 • JR. Anaheim, Calif. • Arizona

Struck out: 2, GCU, 2-8-20

Sac flies: Sac bunts:

At bats: 3, 2x, Last vs. Stanford, 2-7-20

Stolen bases: Caught stealing:

Field chances: 4, Stanford, 2-8-20 Putouts: 4, Stanford, 2-8-20

Assists:

					CA	RE	ER .	STI	9TS	(A	T Al	ZIZ	ona	1)									
Year	avg	qp-qs	ab	r	h	2b	3b	hr	rbi	tb	sla%	bb	hbp	SO	gdp	ob%	sf	sh	sb-att	po	а	e	fld%
2018	.000	4-0	0	3	0	0	0	0	0	0	.000	1	0	0	0	1.000	0	0	0-0	0	0	0	.000
2019	019 .000 5-0 1 0 0 0 0 0 0.000 0 0 1 0.000 0 0-0 3 0 0 1.0															1.000							
TOTAL																1.000							
						LHI	itt	K 5) I H	15	(HI	UII	Ш)										
Year	avg	gp-gs	ab	r	h	2b	3b	hr	rbi	tb	slg%	bb	hbp	SO	gdp	ob%	sf	sh	sb-att	po	а	е	fld%
2020	.200	4-4	10	2	2	0	0	0	0	2	.200	2	0	4	0	.333	0	0	0-0	6	0	0	1.000
TOTAL	.200	4-4	10	2	2	0	0	0	0	2	.200	2	0	4	0	.333	0	0	0-0	6	0	0	1.000
													_										
						2			!	E- <i>B</i>	Y-GA	IIII	<u> </u>										

	2020 GAME-BY-GAME																				
Date Feb 07	Opponent vs Weber State	Pos *of	AB 3	R 0	H 1	RBI 0	2B 0	3B 0	HR 0	ВВ 0	SB 0	CS 0	HBP SA	j	SF GI)P 0	K 1	PO 0	A 0	E 0	Avg . 333
Feb 07	vs Stanford	*of	3	1	1	0	0	0	0	1	0	0	0	Š	0	0	1	1	0	0	.333
Feb 08 Feb 08	vs Stanford at Grand Canyon	*of *of	2	1	0	0	0	0	0	1	0	0	0)	0	0	2	1	0	0	.250 .200
Totals		4gs	10	2	2	Ö	Ŏ	Ö	Ö	2	Ö	Ö	0)	0	0	4	6	Ö	0	.200

On base pct. .333 • Slugging pct. .200



5 SYDNEY BRODERICK C • 5.4 • JR. MESA, ARIZ. • DESERT RIDGE HS

SINGLE-GAME HIGHS

Hits: 3, St. Mary's, 3-10-18 Doubles: 1, 4x, Last at Utah State, 4-6-19 Home Runs: 1, 3x, Last at GCU, 2-8-20 Total bases: 4, 4x, Last at GCU, 2-8-20 RBI: 2, 2x, Last at NMSU, 4-2-19 Runs scored: 1, 13x, Last at GCU, 2-8-20 Walks: 2, 3x, Last at GCU, 2-9-20 Hit by pitch: 1, vs Oregon, 2-11-18

Struck out: 3, at Colorado State, 4-8-18

Sac flies: 1, at Nevada, 3-24-18
Sac bunts: 1, 3x, Last vs Boise State, 4-20-19
At bats: 4, 4x, Last at Utah State, 4-6-19
Stolen bases: 1, at Utah State, 4-5-19
Putouts: 10, at Colorado State, 4-7-18
Assists: 3, 2x, Last vs. Nevada, 3-30-19
Runners CS: 2, Utah State, 4-21-18

	CAREER STATS (AT UNITA) Year avg gp-gs ab r h 2b 3b hr rbi tb slq% bb hbp so gdp ob% sf sh sb-att po a e fld%																						
Year	avg	gp-gs	ab	r	h	2b	3b	hr	rbi	tb	slg%	bb	hbp	SO	gdp	ob%	sf	sh	sb-att	po	а	е	fld%
2018	2019 .095 33-30 63 5 6 2 0 1 3 11 .175 10 0 19 1 .219 0 1 1-1 101 19 6 .95 2020 .250 3-3 8 2 2 0 0 2 2 8 1.000 3 0 0 0 .455 0 0 0-0 6 1 1 .87															.956							
2019	2019 .095 33-30 63 5 6 2 0 1 3 11 .175 10 0 19 1 .219 0 1 1-1 101 19 6 .952 2020 .250 3-3 8 2 2 0 0 2 2 8 1.000 3 0 0 0 .455 0 0 0-0 6 1 1 .875															.952							
2020	2020 .250 3-3 8 2 2 0 0 2 2 8 1.000 3 0 0 0 .455 0 0 0-0 6 1 1 .87															.875							
TOTAL	2020 .250 3-3 8 2 2 0 0 2 2 8 1.000 3 0 0 0 .455 0 0 0-0 6 1 1 .															.952							
Date Feb 07 Feb 08 Feb 09 Totals	Opponent vs Stanford at Grand Canyon at Grand Canyon		Pos *c *c *c *c 3gs	,	AB 3 3 2	R 1 1 0	H 1 1 0	RBI 1 1 0	2B 0 0	3B 0 0	HR 1 1 0	BB 0 1 2	SB 0 0	CS 0 0	HBP S 0 0	SAC 0 0	SF 0 0	GDP 0 0	K 0 0 0	PO 2 2 2 2	A 0 0 1	E 0 0	Avg .333 .333 .250 .250

On base pct. .455 • Slugging pct. 1.000





6 Jayden Gandert

P • 5.7 • FR. <u>RIO RANCHO,</u> N.M. • CLEVELAND HS

SINGLE-GAME HIGHS

Hits:
Doubles:
Triples:
Home runs:
Total bases:
RBI:
Runs scored:
Walks:
Hit by pitch:

Struck out:
Sac flies:
Sac bunts:
At bats:
Stolen bases:
Caught stealing:
Field chances:
Putouts:
Assists:

CAREER STATS (AT UNM)

2020 GAME-BY-GAME



7 Mackenzie Peterson

OF • 5.9 • 50. GILBERT, ARIZ. • PHOENIX COLLEGE

SINGLE-GAME HIGHS

Hits: 1, 6x, Last vs. San Jose St., 5-5-19 Doubles:

Total bases: 1, 5x, Last vs. North Dakota, 3-26-19 RBI: 1, 2x, Last vs. San Jose St., 5-3-19

Runs scored: 1, 2x, Last vs. Oregon St., 3-9-19 Walks: 2, 2x, Last vs. Oregon St., 3-9-19 Hit by Pitch: 1, Oregon St., 3-9-19

Struck out: 1, 5x, Last vs. Nevada, 3-29-19

Sac bunts:

At bats: 4, Illinois-Chicago, 2-16-19

Stolen bases: Caught stealing:

Putouts: 10, Oregon State, 3-9-19 Assists: 1, Illinois-Chicago, 2-16-19

						CAH	REE	R S	TA	T5	(AT	UM	m)										
<u>Year</u>	avg	gp-gs	ab	Г	h	2b	3b	hr	rbi	tb	slg%	bb	hbp	SO	gdp	ob%	sf	sh	sb-att	po	а	е	fld%
2019	.176	21-13	34	2	6	0	0	0	2	6	.176	6	1	6	0	.317	0	0	0-0	79	1	5	.941
TOTAL	.176	21-13	34	2	6	0	0	0	2	6	.176	6	1	6	0	.317	0	0	0-0	79	1	5	.941
						2	120) Gl	am.	E-B	Y-GA	ım	E										





8 BAILEY KLITZKE

P/1B • 5-8 • SR. APACHE JUNCTION, ARIZ. • WICHITA ST.

SINGLE-GAME HIGHS

Hits: 4, UTEP, 2-8-19

Doubles: 2, Útah State, 4-6-19

Triples: 1, 3x, Last vs. North Dakota, 3-26-19 Home runs: 1, 3x, Last at GCU, 2-8-20 Total bases: 6, 2x, Last at GCU, 2-8-20 RBI: 4, 2x, North Dakota, 3-26-19

Runs scored: 2, 4x, Last at GCU, 2-9-20 Walks: 2, Stanford, 2-7-20

Struck out: 2, 2x, Last vs. NMSU, 4-23-19 Sac bunts: 1, at Texas, 2-23-18 (at WSU) Sac fly: 1, 3x, Last vs. CSU, 3-22-19

At bats: 5, UTEP, 2-8-19 Stolen bases: 1, 2x, Last vs. UConn, 3-3-19 Innings pitched: 6.0, 2x, Last at Fresno St., 4-27-19 Walks allowed: 7, 3x, Last at CSUF, 3-3-19

Strikeouts: 8, 2x, Last vs. Illinois-Chicago, 2-16-19 Batters faced: 33, Boise State, 4-20-19

Putouts: 1, 2x, Last at Arizona, 2-16-19 Assists: 3, at Okla. St., 3-27-18 (at WSU) Runners CS: 1, 9x, Last vs. Weber St., 2-7-20 Fewest hits allowed (3.0 IP min.): 5, UTEP, 2-8-19

						CAI	REE	R S	TA	T5	(AT	UM	m)										
<u>Year</u>	avg	gp-gs	ab	г	h	2b	3b	hr	rbi	tb	slg%	bb	hbp	SO	gdp	ob%	sf	sh	sb-att	po	а	е	fld%
2019	.297	46-44	118	11	35	6	3	2	26	53	.449	14	0	14	1	.363	3	0	2-2	2	8	0	1.000
2020	.357	5-5	14	3	5	1	0	1	3	9	.643	4	0	3	0	.500	0	0	0-0	0	0	0	.000
TOTAL	.303	51-49	132	14	40	7	3	3	29	62	.470	18	0	17	1	.379	3	0	2-2	2	8	0	1.000

				2	01	9 GI	9M	E-B	Y-G	AM	E										
Pate Feb 07 Feb 07 Feb 08 Feb 08 Feb 09	Opponent vs Weber State vs Stanford vs Stanford at Grand Canyon at Grand Canyon	Pos *dh/p *dh *dh *dh *dh	AB 3 2 2 4 3	R 0 0 0 1 2	H 0 1 0 2 2	RBI 0 0 0 2	2B 0 0 0 1	3B 0 0 0	HR 0 0 0 1	BB 0 2 1 0	SB 0 0 0	CS 0 0 0	HBP SA 0 0 0 0	0 0 0 0 0	SF 0 0 0 0	0 0 0 0 0	1 1 0 0	PO 0 0 0	A 0 0 0 0	0 0 0 0	.000 .200 .143 .273 .357
Totals		5gs	14	3	5	3	1	Ō	1	4	Ö	Ö	Ö	Ö	Ō	Ō	3	Ō	Ö	Ö	.357

On base pct. .500 • Slugging pct. .643

#8 KLITZKE, Bailey - 1 appearance (All games)

Date	Opponent	GS	IΡ	Н	R	ER	BB	SO	2B	3B	HR	WP	BK	HBP	IBB	Score	W-L	Sv	ERA	NP
Feb 07	vs Weber State		0.1	0	1	1	2	0	0	0	0	1	0	0	0	1-4	0-0	0	27.00	10
Totals		0	0.1	0	1	1	2	0	0	0	0	1	0	0	0	1-4	0-0	0	27 00	_



9 TAYLOR JONES

IF • 5-7 • JR. ALBUQUERQUE, N.M. • LA CUEVA HS

SINGLE-GAME HIGHS

Hits: 2, 3x, Last vs. Colorado State, 3-22-19 Doubles: 1, 4x, Last vs. Boise State, 4-19-19 Home runs: 1, 2x, Last vs. CSU, 3-22-19 Total bases: 6, at Boise State, 5-12-18

RBI: 3, Howard, 3-10-18 Runs scored: 2, 2x, Last vs. Boise St., 4-20-19 Walks: 2, North Dakota, 3-26-19

Hit by pitch: 1, Boise State, 4-20-19

Struck out: 2, 13x, Last vs Boise State, 4-18-19

Sac flies: 1, Howard, 3-10-18 Sac bunts: 1, 3x, Last at GCU, 2-9-20 At bats: 4, 5x, Last at Utah State, 4-6-19 Stolen bases: 1, Howard, 3-10-18 Putouts: 11, San Diego State, 3-15-19 Assists: 5, 2x, Last vs. Nevada, 3-29-19

					,						,												
Year	avg	gp-gs	ab	Г	h	2b	3b	hr	rbi	tb	slg%	bb	hbp	SO	gdp	ob%	sf	sh	sb-att	po	а	е	fld%
2018	.216	24-11	37	6	8	3	0	1	4	14	.378	0	0	13	0	.211	1	2	1-1	8	6	2	.875
2019	.138	42-35	87	10	12	1	0	2	5	19	.218	11	1	38	0	.242	0	0	0-0	118	38	6	.963
2020	.000	3-2	6	0	0	0	0	0	0	0	.000	0	0	1	0	.000	0	1	0-0	7	1	0	1.000
TOTAL	.154	69-48	130	16	20	4	0	3	9	33	.254	11	1	52	0	.224	1	3	1-1	133	45	8	.957
						2	020) G	AM	E-B	Y-G	9m	E										
Date Feb 07	Opponent vs Weber State		Pos *2b	,	AB 2	R	Н	RBI •	2B	3B	HR	BB	SB	CS F	HBP S	SAC :	SF	GDP	K	PO	A 1	E	.000
Feb 07	at Grand Canyon		ph/of		1	0	0	0	0	0	0	0	0	0	0	0	0	0	1	0	0	0	.000
Feb 09	at Grand Canyon		*of		2	Ŏ	Ŏ	ŏ	Ŏ	Ŏ	Ŏ	Ŏ	Ŏ	ŏ	Ŏ	Ĭ	Ŏ	ŏ	Ó	4	Ŏ	Ŏ	.000
Totals			2gs		6	0	0	0	0	0	0	0	0	0	0	1	0	0	1	7	1	0	.000

CAREER STATS (AT UNM)

On base pct. .000 • Slugging pct. .000





10 CAMERYN O'GRADY 55 · 5.6 · 5R. ORANGE, CALIF. · EL MODENA HS

SINGLE-GAME HIGHS

Hits: 4, at Texas Tech, 3-2-18 Doubles: 2, 2x, Last vs. CSU, 3-24-19 Triples: 1, 5x, Last vs. Creighton, 2-9-19 Home runs: 1, 10x, Last vs. Boise State, 4-18-19 Total bases: 8, Creighton, 2-9-19

RBI: 4, 2x, Last at SDSU, 3-16-19 Runs scored: 4, at Texas Tech, 3-2-18 Walks: 3, 3x, Last vs UTEP, 2-8-19 Hit by pitch: 1, 9x, Last at GCU, 2-8-20 Struck out: 3, 6x, Last at SDSU, 3-15-19
Sac bunts: 1, 3x, Last Utah State, 4-22-18
At bats: 5, 2x, Last at Nevada, 3-24-18
Stolen bases: 2, vs George Washington, 2-23-18
Putouts: 5, 4x, Last at Boise State, 5-12-18
Assists: 8, at San Jose State, 4-27-18

	CAREER STATS (AT UNM)																							
	LUREER STUTS (AT UMM)																							
Year																fld%								
2017	.109	9	26-19	46	1	5	0	0	0	3	5		3	0	12	0	.163	0	0	0-0	38	39	10	.885
2018	2018 .301 53-52 143 31 43 12 4 4 26 75 .524 32 5 50 0 .444 0 3 4-4 101 118 18 .92 2019 .348 53-53 141 32 49 16 1 6 26 85 .603 31 3 28 0 .474 0 0 0-0 60 84 17 .89															.924								
2019	2019 .348 53-53 141 32 49 16 1 6 26 85 .603 31 3 28 0 .474 0 0 0-0 60 84 17 .894 2020 .214 5-5 14 3 3 3 0 0 2 6 .429 5 1 3 0 .450 0 0 0-0 8 14 1 .957															.894								
2020	2019															.957								
TOTAL	.29	1 1	37-129	344	67	100	31	5	10	57	171	.497	71	9	93	0	.425	0	3	4-4	207	255	46	.909
								nn	0 6	o m		n e	o m	_										
	2020 GAME-BY-GAME																							
Date	Opponent			Pos		AB	R	Н	RBI	2B	3B	HR	BB	SB	CS F	HBP S	AC S	SF (GDP	K	PO	А	F	Ava
Feb 07	vs Weber State			*ss	,	2	Ô	ï	0	1	Ő	0	2	Ö	ŏ	0	ŰÖ Ì	Ö	0	Ô	2	4	Ö	.500
Feb 07	vs Stanford			*ss		4	2	1	2	1	0	0	1	0	0	0	0	0	0	1	0	5	0	.333
Feb 08	vs Stanford			*ss		2	Ò	Ò	0	Ō	0	0	1	0	0	Ō	0	0	0	1	3	1	0	.250
Feb 08	at Grand Canyon			*ss		2	1	1	Ō	1	Ŏ	Ŏ	1	Ŏ	0	1	0	Ŏ	0	Q	1	3	Q	.300
<u>Feb 09</u>	at Grand Canyon			<u>*ss</u>		4	<u>0</u>	<u>Ö</u>	<u> </u>	<u>0</u>	<u> </u>	<u> </u>	<u>Ū</u>	Ŏ	Ň	Ų	Ŭ.	Ŏ	<u>0</u>	1_		1	1	.214
Totals				5as		14	3	3	2	- 3	()	()	5	()	()	1	()	()	()	- 3	8 1	4	1	.214

On base pct. .450 • Slugging pct. .429

Fewest BB allowed (3.0 IP min.): 0, 3x, Last at

SDSU, 3-16-19



13 KENNEDY FERGUSON P • 5-6 • 50. CAMAS. WASH. • CAMAS HS

SINGLE-GAME HIGHS

Innings pitched: 7.1, South Florida, 2-17-19 Walks allowed: 7, Tennessee, 3-1-19
Strikeouts: 11, North Dakota, 3-26-19
Batters faced: 35, North Dakota, 3-26-19
Assists: 3, South Florida, 2-17-19
Runners CS: 1, 6x, Last vs. Fresno St., 4-28-19

Putouts: 1, 3x, Last at GCU, 2-9-20

Fewest hits allowed (3.0 IP min.): 2, Western Carolina,

3-9-19

						CA	REE	R 51	AT.	5 (A	T L	Inn	11)										
Year	era	W-l	app	gs	cg	sho	SV	ip	h	r	er	bb	S0	2b	3b	hr	bf	bavg	wp	hbp	bk	sfa	sha
2019	6.41	4-15	33	21	9	1/0	0	125.0	176	126	89	54	74	25	1	28	623	.322	7	6	0	5	11
2020	6.23	0-1	2	2	0	0/0	0	8.2	12	8	6	3	3	1	1	2	42	.308	0	0	0	0	0
TOTAL	6.40	4-16	35	23	9	1/0	0	133.2	188	134	95	57	77	26	2	30	665	.321	7	6	0	5	11

					20	120	GA.	ME	-BY-	GA	ME									
Date Feb 07 Feb 09	Opponent vs Weber State at Grand Canyon	GS *	IP 4.1 4.1	H 6 6	R 3 5	ER 3 3	BB 1 2	SO 2 1	2B 0 1	3B 1 0	HR 1	WP 0 0	ВК 0 0	HBP 0 0	IBB 0 0	Score 1-4 6-7	₩-L 0-1 0-1	Sv 0 0	ERA 6.23 6.23	NP 82 60
Totals	•	2	8.2	12	8	6	3	3	1	1	2	0	0	0	0	7-11	0-1	0	6.23	-





14 JOCELYN ULRICH OF · 5.7 · FR. AZTEC, N.M. · AZTEC HS

SINGLE-GAME HIGHS

Hits:
Doubles:
Triples:
Home runs:
Total bases:
RBI:
Runs scored:
Walks:

Hit by pitch:

Struck out:
Sac flies:
Sac bunts:
At bats:
Stolen bases:
Caught stealing:
Field chances:
Putouts:
Assists:

CAREER STATS (AT UNM)

2020 GAME-BY-GAME

THE 2020 LOBOS



15 SAM KORTSEN

IF • 5-10 • FR. THATCHER, ARIZ. • THATCHER HS

SINGLE-GAME HIGHS

Hits:
Doubles:
Triples:
Home runs:
Total bases:
RBI:
Runs scored:
Walks:

Hit by pitch:

Struck out:
Sac flies:
Sac bunts:
At bats:
Stolen bases:
Caught stealing:
Field chances:
Putouts:
Assists:

CAREER STATS (AT UNM)

2020 GAME-BY-GAME





16 LESLIE ROMERO

OF • 5.4 • 50. GONZALES, CALIF. • SALINAS HS

SINGLE-GAME HIGHS

Hits: Doubles: Home runs: Total bases: RBI: Runs scored: Walks:

Struck out: 2, UNLV, 5-10-19

Sac bunts:

Sac flies:

At bats: 2, 3x, Last vs. Stanford, 2-8-20

Stolen bases: Putouts: 1, 3x, Last vs. Stanford, 2-8-20

						CAR	REE	R 5	TA	T5	(AT	UM	m)										
Year	avg	gp-gs	ab	Г	h	2b	3b	hr	rbi	tb	slg%	bb	hbp	SO	gdp	ob%	sf	sh	sb-att	ро	а	е	fld%
2019	.000	10-2	12	0	0	0	0	0	0	0	.000	0	0	5	0	.000	0	0	0-0	2	0	0	1.000
2020	.000	3-1	4	0	0	0	0	0	0	0	.000	0	0	0	0	.000	0	0	0-0	1	0	0	1.000
TOTAL	.000	13-3	16	0	0	0	0	0	0	0	.000	0	0	5	0	.000	0	0	0-0	3	0	0	1.000

				2	202	?O G	AM	IE-L	3 <i>Y-</i> C	All	1E										
Date Feb 07 Feb 08 Feb 09	Opponent vs Weber State vs Stanford at Grand Canyon	Pos ph *c ph	AB 1 2 1	R 0 0	0 0 0	RBI 0 0 0	2B 0 0	3B 0 0	HR 0 0	BB 0 0	SB 0 0	CS 0 0	HBP SA 0 0	C 0 0 0	SF G 0 0	DP 0 0	K 0 0	PO 0 1 0	A 0 0 0	0 0 0	Avg .000 .000
Totals		1gs	4	0	0	0	0	0	0	0	0	0	0	0	0	0	0	1	0	0	.000

On base pct. .000 • Slugging pct. .000



22 GAUYN SHAFER HILL

IF • 5-10 • FR. <u>HILLSBORO,</u> ORE. • CENTURY HS

SINGLE-GAME HIGHS

Hits: Doubles: Triples: Home runs: Total bases:

RBI: 1, Weber State, 2-7-20

Runs scored: 1, Grand Canyon, 2-8-20

Walks: 2, Stanford, 2-7-20

Hit by pitch: 1, Grand Canyon, 2-8-20

Struck out: 1, 2x, Last at Grand Canyon, 2-8-20

Sac flies: 1, Weber State, 2-7-20 Sac bunts: 1, at Grand Canyon, 2-9-20 At bats: 3, 2x, Last vs. Stanford, 2-8-20

Stolen bases: Caught stealing:


Putouts: 7, Weber State, 2-7-20

Assists: 4, 2x, Last at Grand Canyon, 2-8-20

	The second secon																					
					C	ARE	ER S	STA	TS	(AT	Un de la companya de	m)										
Year	2020 .000 5-5 12 1 0 0 0 0 1 0 .000 3 1 2 0 .235 1 1 0-0 12 11 0 1.000															fld%						
2020 TOTAL	.000 5-5 12 1 0 0 0 0 1 0 .000 3 1 2 0 .235 1 1 0-0 12 11 0 1.0																					
Feb 07 Feb 07 Feb 08 Feb 08 Feb 09 Totals	Opponent vs Weber State vs Stanford vs Stanford at Grand Canyon at Grand Canyon		Pos *1b *2b *2b *2b *2b *5gs	3	3 0 2 0 3 0 2 1 2 0	0 0 0 0 0	RBI 1 0 0 0 0	2B 0 0 0 0 0	3B 0 0 0 0 0	HR 0 0 0 0 0	BB 0 2 0 0 1	SB 0 0 0 0 0	CS 0	0 0 0 0 1 0	SAC 0 0 0 0 1	SF 1 0 0 0	GDF 0 0 0 0 0	0 0 1 1 0 2	PO 7 1 1 2 1 1 1 2 1 2 1 2	A 0 2 4 4 1	0 0 0 0 0	.000 .000 .000 .000 .000 .000

On base pct. .235 • Slugging pct. .000





24 SKYLAR JENKINS

OF • 5.5 • R.FR. LAWRENCEVILLE, GA. • BUFORD HS

SINGLE-GAME HIGHS

Hits:
Doubles:
Triples:
Home runs:
Total bases:
RBI:
Runs scored:
Walks:
Hit by pitch:

Struck out: 1, Weber State, 2-7-20

Sac flies: Sac bunts:

At bats: 1,2x, Last at GCU, 2-8-20

Stolen bases: Caught stealing: Field chances: Putouts: Assists:

						CAI	REE	R S	TA	T5	(AT	Un	m)										
Year	avg	gp-gs	ab	Г	h	2b	3b	hr	rbi	tb	slg%	bb	hbp	SO	gdp	ob%	sf	sh	sb-att	po	а	е	fld%
2020	.000	3-0	2	0	0	0	0	0	0	0	.000	0	0	1	0	.000	0	0	0-0	0	0	0	.000
TOTAL	.000	3-0	2	0	0	0	0	0	0	0	.000	0	0	1	0	.000	0	0	0-0	0	0	0	.000

				2	202	?O G	AM	E-E	3Y-C	All	1E									
Date Feb 07 Feb 08 Feb 09 Totals	Opponent vs Weber State at Grand Canyon at Grand Canyon	Pos ph ph pr Ogs	AB 1 1 0	R 0 0	H 0 0 0	RBI 0 0 0	2B 0 0	3B 0 0	HR 0 0	BB 0 0	SB 0 0	CS 0 0	HBP SAC 0 0 0 0 0 0	SF 0 0	GDP 0 0	K 1 0 0	PO 0 0	A 0 0 0	E 0 0 0	Avg .000 .000 .000

On base pct. .000 • Slugging pct. .000



25 BRIANNA SANCHEZ P · 5.6 · FR. WEST COVINA, CALIF. · BISHOP AMAT HS

SINGLE-GAME HIGHS

Innings pitched: 7.0, Stanford, 2-8-20 Walks allowed: 3, Stanford, 2-8-20 Strikeouts: 1, 4x, Last at GCU, 2-9-20 Batters faced: 26, Stanford, 2-8-20 Putouts: 2, Stanford, 2-8-20 Assists: 2, Weber State, 2-7-20 Runners CS:

Fewest hits allowed (3.0 IP min.): 4, Stanford,

2-8-20

Fewest BB allowed (3.0 IP min.): 3, Stanford, 2-8-20

						CA	REE	R 51	ATS	5 (A	T L	Inn	1)										
Year	era	W-l	app	gs	cg	sho	SV	ip	h	Г	er	bb	SO	2b	3b	hr	bf	bavg	wp	hbp	bk	sfa	sha
2020 TOTAL	2.27 2.27	1-2 1-2	4 4	1 1	1 1	1/0 1/0	0	12.1 12.1													0 0		0

					20	120	GA	ME	BY-	GAI	ME									
Date Feb 07	Opponent vs Weber State	GS	^{IP} 2.1	∺ 3	R 0	ER 0	BB 0	SO 1	2B 0	3B 0	HR 0	WP 0	ВК 0	HBP 0	IBB 0	Score 1-4	W-L 0-0	Sv 0	ERA 0.00	NP 31
Feb 07 Feb 08 Feb 09	vs Stanford vs Stanford at Grand Canyon	*	1.0 7.0 2.0	3 4 1	3 0 2	3 0 1	1 3 2	1 1 1	0 1 0	0	0 0 1	0 0 0	0	0	0	6-7 2-0 6-7	0-1 1-1 1-2	0 0 0	8.10 2.61 2.92	38 86 36
Totals		1	12.1	11	5	4	6	4	1	Ö	1	Ö	0	Ö	Ö	15-18	1-2	Ö	2.92	





32 LAUREN WILMERT C/18 · 5·10 · SR. 10 LAUREN WILMERT ALBUQUERQUE, N.M. · VOLCANO VISTA HS

SINGLE-GAME HIGHS

Hits: 3, San Diego State, 3-17-19 Doubles: 1, 13x, Last at Utah State, 4-6-19 Triples: 1, North Dakota, 3-26-19

Home runs: 1, 9x, Last vs. Boise State, 4-19-19 Total bases: 6, 4x, Last at Utah State, 4-6-19

RBI: 5, 2x, Last vs. WCU, 3-8-19 Runs scored: 3, UTEP, 2-8-19

Walks: 3, UTEP, 2-8-19

Hit by pitch: 1, 2x, Last vs. UTEP, 2-8-19

Struck out: 3, George Washington, 2-23-18
Sac flies: 1, 4x, Last vs. Boise State, 4-20-19
Sac bunts: 1, 3x, Last vs. Utah State, 4-22-18
At bats: 4, 17x, Last at Fresno State, 4-27-19
Stolen bases: 1, vs Western Michigan, 2-11-17
Putouts: 11, 2x, Last vs. North Dakota, 3-26-19
Assists: 2, 6x, Last vs. Oregon St., 3-9-19
Runners CS: 2, Fresno State, 4-26-19

						CAR	EEI	R 5	TA	T5 ((AT	Uni	m)										
Year																fld%							
2017	.242	34-23	62	5	15	3	0	1	6	21	.339	6	0	15	1	.304	1	2	1-1	67	6	3	.961
2018	.180	32-20	61	5	11	1	0	1	11	15	.246	7	1	23	0	.275	0	1	0-0	87	11	4	.961
2019	.261	47-47	134	23	35	9	1	7	35	67	.500	12	1	40	2	.320	3	0	0-0	235	16	10	.962
2020	.250	3-2	4	0	1	0	0	0	2	1	.250	2	1	2	0	.571	0	0	0-0	11	1	0	1.000
TOTAL	.238	116-92	261	33	62	13	1	9	54	104	.398	27	3	80	3	.312	4	3	1-1	400	34	17	.962

				2	02	0 G	AM	E-E	?Y-G	All	1E										
Date Feb 07 Feb 07	Opponent vs Weber State vs Stanford	Pos *c *1b	AB 0	R 0	0	RBI 0	2B 0	3B 0	HR 0	BB 2	SB 0	CS 0	HBP SAI)	SF G	O O	K 0	PO 3	A 1	0	Avg .000 .000
Feb 07 Feb 09 Totals	at Grand Canyon	ph 2gs	1 4	0	1	1 2	0	0	0	<u>0</u> 2	0	0	0))	0	0	<u>0</u> 2	11	0 1	0	.250 .250

On base pct. .571 • Slugging pct. .250

THE 2020 LOBOS



44 ALEXIS BUDDENHAGEN P · 5.4 · JR. ALBUQUERQUE, N.M. · BETHANY COLLEGE

SINGLE-GAME HIGHS

Innings pitched: Walks allowed: Strikeouts: Batters faced: Field chances: Assists: Runners CS:

CAREER STATS (AT UNM)

2020 GAME-BY-GAME





66 JENNIFER HERNANDEZ IF • 5-2 • FR. ALBUQUERQUE, N.M. • ATRISCO HERITAGE ACADEMY

SINGLE-GAME HIGHS

Hits: Doubles: Triples: Home runs: Total bases: RBI: Runs scored: Walks:

Hit by pitch:

Struck out: Sac flies: Sac bunts: At bats: Stolen bases: Caught stealing: Field chances: Putouts: Assists:

CAREER STATS (AT UNM)

2020 GAME-BY-GAME



77 REYAN TUCK

IF • 6-0 • 50. HILLSBORO, ORE.. • TOWSON

SINGLE-GAME HIGHS

Hits: 1, Grand Canyon, 2-8-20

Doubles: Triples: Home runs:

Total bases: 1, Grand Canyon, 2-8-20

RBI:

Runs scored: 1, Grand Canyon, 2-8-20

Walks: Hit by pitch: Struck out: 1, 2x, Last at GCU, 2-9-20

Sac flies: Sac bunts:

At bats: 4, Grand Canyon, 2-8-20

Stolen bases: Caught stealing: Field chances:

Putouts: 9, Grand Canyon, 2-8-20

Assists:

CAREER STATS (AT TOWSON)

						CAL	REE	R S	5TA	T5	(AT	Uff	lm)										
Year	avg	gp-gs	ab	r	h	2b	3b	hr	rbi	tb	slg%	bb	hbp	SO	gdp	ob%	sf	sh	sb-att	po	а	е	fld%
2020	.100	4-3	10	1	1	0	0	0	0	1	.100	0	0	2	0	.100	0	0	0-0	18	0	0	1.000
TOTAL	.100	4-3	10	1	1	0	0	0	0	1	.100	0	0	2	0	.100	0	0	0-0	18	0	0	1.000

				2	202	?O G	Alli	E-E	3 <i>Y-0</i>	All	IE									
Date Feb 07 Feb 08 Feb 09 Totals	Opponent vs Stanford vs Stanford at Grand Canyon at Grand Canyon	Pos ph *1b *1b *1b 3gs	AB 1 2 4 3	R 0 0 1 0	H 0 0 1 0	RBI 0 0 0 0	2B 0 0 0 0	3B 0 0 0 0	HR 0 0 0 0	BB 0 0 0 0	SB 0 0 0 0	CS 0 0 0	HBP SA 0 0 0 0	000000000000000000000000000000000000000	SF GDF 0 0 0 0 0 0 0 0	1 0 0 1 1 2	PO 0 6 9 3	A 0 0 0 0	0 0 0 0	Avg .000 .000 .143 .100

On base pct. .100 • Slugging pct. .100





99 KIANA SPENCER

P • 5-6 • SR. GALLUP, N.M. • YAVAPAI COLLEGE

SINGLE-GAME HIGHS

Innings pitched: 7.0, 5x, Last vs. Nevada, 3-29-19
Walks allowed: 7, LMU, 3-10-19
Fewest walks allowed (Min. 3.0 IP): 0, at UNLV, 5-0-10

Strikeouts: 7, North Dakota, 3-26-19 Batters faced: 36, Nevada, 3-29-19 Field chances: 2, 3x, Last at GCU, 2-8-20 Assists: 2, 2x, Last vs. Oregon St., 3-8-19 Putouts: 1, Grand Canyon, 2-8-20 Runners CS: 1, 4x, Last at UNLV, 5-9-19

Fewest hits allowed (Min. 3.0 IP): 3, Creighton,

						CA	REE	R 51	TAT	5 (AT (UM	n)										
Year	era	W-l	app	gs	cg	sho	SV	ip	h	Г	er	bb	SO	2b	3b	hr	bf	bavg	wp	hbp	bk	sfa	sha
2019	6.37	6-18	33	23	11	2/0	1	122.0	167	128	111	74	66	36	5	28	626	.320	8	16	0	4	10
2020	4.42	1-0	2	2	1	0/0	0	12.2	14	8	8	6	3	1	2	0	59	.275	0	0	0	1	1
TOTAL	6.19	7-18	35	25	12	2/0	1	134.2	181	136	119	80	69	37	7	28	685	.316	8	16	0	5	11

					20	120	GA	ME-	BY-	GAI	ME									
Date Feb 07 Feb 08 Totals	Opponent vs Stanford at Grand Canyon	GS * *	5.2 7.0 12.2	H 8 6 14	R 4 4 8	ER 4 4	BB 2 4	SO 1 2	2B 0 1	3B 1 1	HR 0 0	WP 0 0	BK 0 0	HBP 0 0	IBB 0 0	Score 6-7 9-4 15-11	W-L 0-0 1-0	Sv 0 0	ERA 6.35 5.68 5.68	NP 101 93