

# 2020 NM State Softball

1815 Wells Street | Stan Fulton Athletic Center | Las Cruces, NM 88003 | @NMStatesoft-• WAC Regular Season Champions: 2011, • NCAA Regionals: 2011, 2015, 2017, 2018 2015, 2016, 2017, 2018

New Mexico | OU Tournament

WAC Tournament Champions: 2011, 2015, 2017, 2018

DATE	OPPONENT	TIME
Feb. 6	Nebraska#	W, 11-6
Feb. 7	Bradley#	W, 13-4 (5)
Feb. 8	#20 Arkansas	L, 5-4
Feb. 9	UTEP#	W, 9-1 (5)
Feb. 14	Omaha (DH)	L, 7-6, W, 10-4
Feb. 25	Omaha (DH)	L, 7-5, W, 6-5
Feb. 21	IUPUI!	W, 12-1 (5)
Feb. 21	Omaha!	W, 8-5
Feb. 22	Omaha!	W, 10-2 (5)
Feb. 23	IUPUI!	W. 16-5 (5)
Feb. 28	Houston^	L, 9-1
Feb. 28	UNLV^	L, 3-0
Feb. 29	UTEP^	W, 8-0
Feb. 29	UNLV^	L, 6-4 (8)
March 1	at Houston	W, 10-8
March 6	Wright State&	L, 11-3 (5)
March 6	#17 Arizona State	
March 7	Oregon State&	W, 4-2
March 8	Nebraska&	W, 4-1
March 8	Lehigh&	L, 7-4
March 11	New Mexico	5:30 p.m.
March 13	Kent State\$	9 a.m.
March 13	Oklahoma\$	2 p.m.
March 14	Houston\$	9 a.m.
March 14	TBD\$	TBD
March 15	TBD\$	TBD
March 18	Texas Tech	4 p.m.
March 24	at UTEP	6 p.m.
March 27	CSU Bakersfield*	
March 28	CSU Bakersfield	• • •
April 1	at Arizona (DH	5 p.m.
April 3	at Utah Valley*	2 p.m.
April 4	at Utah Valley (DF	
April 7	UTEP	4 p.m.
April 10	Seattle U	6 p.m.
April 11	Seattle U (DH)	4 p.m.
April 15	at New Mexico	4 p.m.
April 17	at Kansas City*	4 p.m.
April 18	at Kansas City*(DF	· ·
April 24	at GCU*	6 p.m.
April 25	at GCU* (DH)	4 p.m.
May 1 May 2	California Baptis	
May 2	California Baptis	t* (DH) 4 p.m.

#### **Bold Denotes Home Game**

Western Athletic Conference Game ! UTEP Tournament (El Paso, Texas) # Troy Cox Classic (Las Cruces, N.m.) ^Boyd Gaming Classic (Las Vegas) & Asu Invitational (Tempe, Ariz.) **\$OU Tournament** 

#### All Times Mountain

WAC Standings							
WAC				<u>Ove</u>	rall		
	W	L	GB	W	L	Т	STR
UVU	0	0	-	10	4	0	W2
NM State	0	0	-	11	6	0	W1
Seattle U	0	0	-	8	12	0	W3
Seattle U	0	0	-	5	10	0	L1
Kansas City	0	0	-	3	7	0	L2
GCU	0	0	-	3	12	0	L1
CSUB	0	0	-	1	8	0	W1

@NMStateSoftball 
@NMStateSoftball



NM State (11-6) WAC: 0-0 BA: .342 ERA: 4.75

BA: .317

ERA: 2.68



#6 Okahoma (20-4) Big 12: 0-0



MWC: 0-0 BA: .257 ERA: 4.63

Kent State (9-10) MAC: 0-0 BA: .280 ERA: 4.53



AAC: 0-0 BA: .321 ERA: 3.68

Notes

### **First Pitch**

The New Mexico State softball team is set to host the Battle of I-25 against New Mexico on Wednesday, March 18 at 4 p.m. before heading to Oklahoma for a tournament from March 13-15 where it will take on #6 Oklahoma, Kent State and Houston.

### **Quick Hits**

• The Aggies rank eighth nationally in slugging percentage (.584) and lead the nation in home runs per game (1.82).

• Ramsay Lopez leads the WAC in slugging percentage (1.020), on-base percentage (.589), runs scored (19) and home runs (9).

• The Aggies lead the WAC in slugging percentage (.584), on base percentage (.415), runs scored (150), RBI (139) and home runs (40).

### **Follow Along**

Live stats for the Battle of I-25 can be found here while live stats for this weekend's games will be available on the schedule page when available.

### Where to Watch

The Aggies matchup against New Mexico is set to stream live on the WAC Digital Network while broadcast information for this weekend's action will be posted to the schedule page when made available.

### Scouting the Lobos

New Mexico sits at 11-14 overall and is coming off four losses at the Mary Nutter Classic. The Aggies run-ruled the Lobos three times last season by scores of 8-0, 11-3 and 10-0.

The Lobos are solid offensively and our disciplined at the plate as they rank fourth nationally in walks (104) and 12th nationally in doubles (43). As a team, UNM hits .257. Cameron O'Grady leads the team in batting average at .365.

New Mexico has had some struggles in the circle with a team ERA of 4.63. Kiana

### Preseason Coaches' Poll

Ra	nk Teams (1st-Place Votes)	Points
1.	Seattle U (5)	35
2.	Grand Canyon (2)	30
3.	NM State	28
4.	California Baptist	21
5.	Utah Valley	16
6.	Kansas City	13
7.	CSU Bakersfield	8

### Preseason All-WAC Team

Player	School
Brianna Aguilar	GCU
Nikki Butler	NM State <sup>^</sup>
Madison Cathcart	Seattle U
Ally Choate	Seattle U
Ryan Denhart	GCU*
Abby Doughty	Utah Valley
Brittany Galvez	CBU
Caitlyn Lloyd	CBU
Carley Nance	Seattle U
Shianne Smith	Seattle U
Lyndsay Steverson	Utah Valley
Bailey Thompson	Seattle U
Savannah Tourville	GCU

^ PRESEASON PLAYER OF THE YEAR\* PRESEASON PITCHER OF THE YEAR

Notes

Spencer leads the staff with a 4.15 ERA and a 7-2 record in 59 innings pitched.

#### Last Time Out

NM State competed in the ASU Invitational in Tempe against #17 ASU, Wright State, Oregon State and Nebraska. The Aggies finished the weekend 3-2, picking up three Power 5 wins in the process.

The Aggies took down tournament host and 17th-ranked ASU 2-0 after Analise De La Roca and Felicia De La Torre combined to shut out the Sundevils. New Mexico State followed that up with another win against a Pac-12 team, taking down Oregon State 4-2. Against Nebraska, Matalasi Faapito tossed 7.0 innings and only allowed one run in a 4-1 Aggie win over the Huskers. That was the second the Aggies have defeated Nebraska this season, winning the season opener against the Huskers 11-6.

#### Up Next

The Aggies travel down to El Paso for the Battle of I-10 against UTEP on Tuesday, March 24, at 6 p.m.

2019 Statistical Leaders   NCAA Stats					
		XAC	NCAA		
Batting Average (20 AB)	Ramsay Lopez .451	Abby Doughty .456	Bridgette Rooney, Cor- nell .667		
Slugging Percentage	Ramsay Lopez	Ramsay Lopez	Jessica Chilcot, Iona		
(20 AB)	1.039	1.039	1.167		
On-Base Percentage (20 AB)	Ramsay Lopez .589	RRamsay Lopez .589	Nikki Saibene, Youngstown State .719		
Runs Batted In	Matalasi Faapito	Matalasi Faapito	Alex Martens, Kentucky		
	23	23	39		
Hits	Butler & Faapito	Gianna Nicoletti, GCU	Alyse Rojas, UC Davis		
	24	27	40		
Runs Scored	Ramsay Lopez	Ramsay Lopez	Ciara Bryant, Georgia		
	19	19	31		
Total Bases	Ramsay Lopez	Ramsay Lopez	Alyse Rojas, UC Davis		
	53	53	65		
Home Runs	Ramsay Lopez	Ramsay Lopez	Paige Rauch, Villanova		
	9	9	11		
Walks	Ramsay Lopez 21	Ramsay Lopez 21	Bailey Hemphill, Alabama 23		
Earned Run Average (15 IP)	Felicia De La Torre 4.20	Stefanie Madrigal, SU 2.42	Shelby Wickersham, LSU 0.25		

#### NFCA/USA Today Top 25 Poll (Feb. 17)

No.	Team (1st Place)	Points	Record	Last
1	UCLA (26)	793	19-1	1
2 3	Washington (4)	766	19-2	2
3	Texas (2)	738	20-3	3
4	Arizona	675	17-3	7
5 6	LSU	649	16-3	4
6	Oklahoma	638	15-4	5
7	Florida	589	17-4	6
8	Louisiana	576	14-5	T-10
9	Alabama	493	12-7	8
10	Kentucky	484	17-3	12
11	Oregon	461	17-2	T-10
12	Florida State	433	10-6	9
13	Georgia	398	20-4	14
14	Oklahoma State	390	13-5	15
15	South Carolina	303	14-4	16
16	Michigan	287	12-6	13
17	Arizona State	281	16-6	17
18	Minnesota	220	12-7	18
19	Virginia Tech	198	16-4	19
20	Arkansas	184	16-4	22
21	Baylor	170	17-4	23
22	UCF	139	16-2	NR
23	Missouri	111	15-6	21
24	Mississippi State	78	18-3	NR
25	Fresno State	74	16-4	NR

Others receiving votes: North Texas (47), Utah (43), Tennessee (41), James Madison (27), Stanford (27), San Jose State (21), Texas Tech (19), Oregon State (12), Clemson (10), Houston (9), Notre Dame (5), Duke (3), Loyola Marymount (3), Villanova (2), Wisconsin (2), Tulsa (1)

### At Home ......5-3 On The Road.....0-2 At Neutral Sites......8-3 Non-Conference.....11-6 WAC Games .....0-0 Day Games.....13-7 Night Games.....1-1 vs. Left-Handed Starter.....2-0 vs. Right-Handed Starter...... 12-8 Extra Innings .....0-2 Scored 0-2 Runs .....1-2 Scored 3-5 Runs ......2-5 Scored 6-9 Runs ......4-1 Scored 10+ Runs......7-0 Opp. Scored 0-2 Runs......7-0 Opp. Scored 3-5 Runs......5-2 Opp. Scored 6-9 Runs.....2-5

Opp. Scored 10+ Runs.....0-1

### **Record Breakdown**

Scored In The 1st Opp. Scored In The 1st Scored First Opp. Scored First Leading After The 4th Trailing After The 4th Leading After The 4th Leading After The 5th Trailing After The 5th Leading After The 5th Tied After The 5th Leading After The 6th Trailing After The 6th	5-3 10-3 4-5 11-3 2-4 1-1 6-3 2-2 0-1 8-2 0-2
Tied After The 6th Hit 0 Home Runs Hit 1 Home Run Hit 2+ Home Runs Opp. Hit 0 Home Runs Opp. Hit 1 Home Run Opp. Hit 2+ Home Runs	2-4 4-1 8-3 7-1 4-4 3-3
Led In Hits	11-0

Opp. Led In Hits.....1-7

Hits Are Tied ......2-1

Made 1 Error	
	rors3-5
	ror3-1
	Errors8-2
Opp. Made 2+	EITUIS0-2
Monday	0-0
	0-0
	0-0
,	1-0
	4-4
	5-3
	4-1
Sanady	
February	
March	6-3
April	0-0
May	0-0

#### USA Softball / ESPN Top 25 Poll (Feb. 11)

No.	Team (1st Place) UCLA (20) Washington Texas LSU Oklahoma Florida Arizona Florida State Louisiana Oregoo	Points F	Record	Last
1	UCLA (20)	15-0	1	
2	Washington	15-1	2	
3	Texas	15-1	4	
4	LSU	13-1	7	
5	Oklahoma	11-3	3	
6	Florida	16-2	9	
7	Arizona	12-3	5	
8	Florida State	7-4	8	
9	Louisiana	11-3	10	
H0	Oregon	14-0	17	
11	Michigan	10-3	6	
12		9-5	13	
13	Kentucky	12-3	11	
14	Oklahoma State	8-5	14	
15	Georgia	14-3	18	
16	Arizona State	12-5	16	
17	South Carolina	10-3	22	
18	Minnesota	8-6	15	
19	Baylor	13-2	NR	
20	Virginia Tech	12-3	25	
21	Arkansas	12-2	23	
22	Tennessee	7-6	12	
23	Missouri	12-5	19	
24	Texas Tech	10-5	20	
25	Tennessee Missouri Texas Tech James Madison	6-3	21	

Others receiving votes: Mississippi State; UCF; Duke; Utah; North Texas; Wisconsin; Fresno State; South Florida; Stanford; Northwestern; Notre Dame; San Diego State; Oregon State; Houston

# **2020 NM STATE SOFTBALL ROSTER**

No.	Name	B/T	Pos.	Ht.	CI.	Hometown / High School
1	Brandy Hernandez	L/R	UTL	5-0	Sr.	LasCruces, N.M. / Onate HS
2	Gabby Aragon		OF	5-4	Fr.	Carlsbad, N.M. / Carlsbad HS
3	Hailey Tanori		UTL	5-2	Fr.	Green Valley, Ariz. / Sahuarita HS
4	Caity Szczesny	L/R	OF	5-4	Sr.	Roseville, Calif. / Woodcreek HS
5.	Hope Banales		OF	5-3	Fr.	Oro Valley, Ariz. / Canyon del Oro HS
6	Shelby Shultes	R/R	С	5-6	Sr.	Garden Grove, Calif. / Pacifica HS
7	Keala Brown	L/R	OF	5-7	Jr.	Stockton, Calif. / Tokay HS
8	Maya Martinez		INF	5-8	Fr.	La Mirada, Calif. / La Mirada HS
9	Jeanelle Medina	L/R	UT	5-7	Sr.	Pico Rivera, Calif. / Santa Fe, HS
11	Nikki Butler	R/R	INF	5-8	Sr.	La Habra, Calif. / La Habra HS
15	Sarai Mejia	L/L	INF	5-7	Jr.	Temecula, Calif. / Chaparral HS
18	Casie Roberto	R/R	INF	5-2	So.	Las Cruces, N.M. / Mayfield HS
20	Analise De La Roca	R/R	RHP	5-7	Jr.	San Pedro, Calif. / Port Of Los Ángeles HS
21	Matalasi Faapito	R/R	RHP/UTL	5-11	Fr.	Temecula, Calif. / Great Oak HS
22	Felicia De La Torre	R/R	RHP	5-8	Fr.	West Covina, Calif. / South Hills HS
23	Kayla Bowen	R/R	UTL	5-6	So.	Fresno, Calif. / Edison HS
24	Melika Ofoia	R/R	OF	5-5	So.	Rodeo, Calif. / John Swett HS
25	Asa Vigil		INF	5-6	Fr.	Whittier, Calif. / La Serna HS
30	Riley Carley		UTL	5-9	Fr.	Tucson, Ariz. / Sabino HS
32	Ramsay Lopez		INF	5-9	Fr.	Albuquerque, N.M. / Eldorado HS
33	Chloe Rivas	R/R	UTL/RHP	5-9	Jr.	Porterville, Calif. / Monache HS

# **PRONUNCIATION GUIDE**

	Katie Ses-nee
Shelby Shultes	Shull-tis
Keala Brown	key-al-uh
Sarai Mejia	.Suh-rye MeH-HEE-Ah
Analise De La Ro	caOn-uh-lease

Melika Ofoia.....Muh-Leek-ah Oh-fo-ee-uh Chloe Rivas......Ree-Vus Asa Vigil ......Ay-suh vijil Matalasi Faapito...... Ma-tuh-la-see Fa-ah-pee-toe Felicia De La Torre .....fuh-lee-see-uh

Jeanelle Medina..... Juh-nell (like bell) Casie Roberto..... ...... Kav-see

# WAC WEEKLY HONORS

#### **WAC Players of the Week WAC Pitchers of the Week** Feb. 11: Matalasi Faapito, Fr., NM State Feb. 11: Devyn Cretz, Sr., Utah Valley Feb. 18 Feb. 18 Feb. 25: Nikki Butler, Sr, NM State Feb. 25 Mar. 4 Mar. 4 Mar. 11 Mar. 11 Mar. 18 Mar. 18 Mar.25 Mar.25 Apr. 1 Apr. 1 Apr. 8 Apr. 8 Apr. 15 Apr. 15 APR. 22 APR. 22 Apr. 29 Apr. 29

May 6

Athletics Directo	
Faculty Represer	tative Dr. Kevin Melendrez
SWA	Dr. Renay Scott
Athletic Departn	nent Phone 575) 646-1211
Athletic Ticket O	ffice(575) 646-1420
Website	www.NMStateSports.com
Twitter	NMStatesoftBall
Instagram	@NMStatesoftBall
Facebook	Facebook.com/NMStatesoftball
WAC Website	WACSports.com

**QUICK FACTS** 

Location ..... Las Cruces, N.M. Enrollment......14,289 Founded......1888 Nickname ..... Aggies School Colors..... Crimson & White Conference ...... WAC Affiliation ..... NCAA Division I Home Field ..... NM State Softball Complex Chancellor.....Dr. Dan E. Arvizu

UNIVERSITY INFORMATION

### **AGGIE SOFTBALL**

Athletics Director

Stadium (Capacity)
NM State Softball Complex (1,050)
Year Stadium Constructed1981
Press Box Phone(575) 646-2883
First Year of Softball 1975
All-Time Team Record1,061-1,225(.460)
All-Time WAC Record172-116(.602)
CWS Appearances/LastNone
NCAA Regional Appearances/Last4/2018
2019 Record
2019 WAC Record12-6
2019 Home Record
2019 Away Record8-7
2019 Neutral Site Record5-8

### **TEAM INFORMATION**

Players Returning/Lost	13/9
Newcomers	9
Position Players Returning/Lost	12/8
Pitchers Returning/Lost	2/2

### **STAFF**

hy Rodolph (UTEP '85)
Coach of the Year
498-412 (17th)
(575) 646-5793
krodolph@nmsu.edu
Cat Heifner (UTEP '97)
(575) 646-1046
cheifner@nmsu.edu
Donasthorpe (NM State '15)
karystad@nmsu.edu

### **Media Information**

Media Relations	Ty Stevers
Office Phone	
Cell Phone	
Email	tstevers@nmsu.edu
Fax	(575) 646-2099

# @NMStateSoftball

Mario Moccia



May 6



# **KATHY RODOLPH** - 17TH SEASON

Kathy Rodolph has spent 15 years as head coach of the NM State softball team. Rodolph, the winningest head coach currently at NM State, reached two major milestones during the 2016 season as she compiled her 400th win as the Aggies' head coach against CSU Bakersfield (4/23/16) and her 600th overall win against UMKC (4/30/16).

2018: 29-24 Overall, 11-4 WAC

The New Mexico State softball team had another successful season under Rodolph's guidance in which the Aggies finished the year at 29-24 overall

and 11-4 in Western Athletic Conference play. NM State picked up its fourthconsecutive WAC regular-season title and added its second-straight WAC tournament title during the 2018 season.

The Aggies opened their 2018 campaign with back-to-back victories over thenranked No. 17 Kentucky for the program's first win over a ranked opponent since April 6, 2015. Overall, Rodolph's team came away with four wins against Power-5 opponents as NM State took down Big 12 foe Texas Tech on the road and eventual Big Ten tournament champion Minnesota at the NM State Softball Complex.

With Rodolph at the helm, the Aggies posted a .506 slugging percentage to rank eighth in the NCAA. The team's 1.09 home runs per game put NM State in 13th nationally while the .311 batting average ranked 18th. New Mexico State averaged 1.47 doubles per game, which put the squad 22nd in the nation and the team's .391 on base percentage was good for 25th nationally.

Under Rodolph's guidance, the Aggies ranked first in the conference for batters struck out looking (73), runners picked off, (2), saves (6) and walks allowed (90). The team also posted a league-low 14 wild pitches.

At the conclusion of the regular season, six Aggies earned all-conference honors with Rachel Rodriguez and Victoria Castro earning All-WAC Second Team honors while Nikki Butler, Kayla Green, Fahren Glackin and Kelsey Horton made the All-WAC First Team. Horton was also named the WAC Player of the Year for a second-straight year and earned NFCA All-Pacific Region First Team honors during the 2018 campaign.

After securing the program's second-straight WAC tournament title, four of Rodolph's players were named to the all-tournament team. Butler, Rodriguez, Horton, and Kennedy Johnson walked away with the honor while Horton took home the coveted Most Valuable Player award.

Individually, Horton closed out her junior season ranked in the top-25 in several statistical categories and even led the country in home runs (25) and home runs per game (0.49) heading into the NCAA tournament. She finished the year second in homers and home runs per game (0.47), third in the NCAA for RBI per game (1.21) and total bases (154), seventh in slugging percentage (0.911) and 22nd in runs per game (0.98).

#### 2017: 29-25 Overall, 11-4 WAC

Rodolph led the Aggies to their third-straight regular season title and their third WAC Tournament title in 2017. Overall New Mexico State recorded a 29-25 record and a 11-4 record in league play.

With Rodolph's leadership, NM State compiled 470 hits, 80 doubles, 52 home runs, 65 stolen bases, 294 RBI and 724 total bases. In the circle, New Mexico State posted a 4.48 team ERA and pitched six shutouts over the course over the season. The Aggie pitchers also tallied seven saves and 151 strikeouts.

New Mexico State closed out the season ranked ninth nationally in batting average (.325) and 10th in both on-base percentage (.414) and slugging percentage (.501). New Mexico State was also 16th in scoring (5.93), 23rd in doubles per game (1.48) and 25th in home runs per game (0.96). On defense, the Aggies averaged 0.41 double plays per game which ranked 47th in the country.

In addition to the national rankings, NM State finished first among Western Athletic Conference teams in batting average, slugging percentage, on-base percentage, home runs (52), RBI (294), runs scored (320), and stolen bases (65). Kelsey Horton led the league in batting average, slugging percentage, total bases, RBI, home runs and runs scored (52). Fahren Glackin led the conference with 30 walks and Nikki Butler was hit by a pitch a league-high 13 times. Haley Nakamura put down nine sacrifice bunts and Rachel Rodriguez recorded 22 stolen bases.

At the conclusion of the regular season, Victoria Castro, Kayla Green, and Glackin were named to the All-WAC Second Team while Butler, Horton and Rodriguez were named to the All-WAC First Team. Horton was named the WAC Player of the Year. The sophomore was also named to the National Fastpitch Coaches Association (NFCA) All-Pacific Region Second Team.

After winning the conference tournament for the second time in three seasons, Samaria Diaz, Misty Hoohuli, Castro and Rodriguez were named to the all-tournament team with Rodriguez receiving the coveted most valuable player award.

#### 2016: 38-21 Overall, 14-1 WAC

After guiding the Aggies to a 14-1 Western Athletic Conference (WAC) record and back-to-back regular season titles, Rodolph was named the WAC Coach of the Year for the second consecutive year and the third time overall. Overall, NM State compiled a 38-21 record, which is the fourth consecutive year the team has won 30 or more games. The Aggies also tied a program-best winning streak with 11 games from Apr. 15-May 11.

With Rodolph's guidance, the team racked up 104 stolen bases over the course of the season. This breaks the previous single-season record of 96 stolen bases, which was set in 1998. The team had 48 more stolen bases than any other team in the WAC.

The Aggies were ranked No. 7 in the nation in batting average (.343), No. 11 in on-base percentage (.427), No. 2 in slugging percentage (.508), No. 24 in stolen bases (1.76) per game, No. 27 in triples per game (0.25), No. 29 in scoring (5.95), and No. 50 in win/loss percentage (0.644). The pitching staff, led by head coach Kathy Rodolph, was ranked 59th in the nation in team ERA.

In addition to the national rankings, the Aggies led the WAC in team batting average, slugging percentage, on-base percentage, runs scored, hits, RBIs, triples, home runs, total bases, total plate appearances, at bats, walks, stolen bases, ERA, batters struck out, batters struck out looking, wins, fielding percentage, putouts and fielding double plays. The Aggies had nine players named WAC Hitter and WAC Pitcher of the Week.

In addition to the major awards, eight Aggies were named to the All-WAC Teams. Karysta Donisthorpe, Makayla McAdams, Fiana Finau and Horton earned All-WAC First Team honors, while Corrin Green, Victoria Castro, Rachel Rodriguez and Tatum Reedy were named Second Team All-WAC. Emma Adams, Rodriguez, Reedy and Donisthorpe were also selected for the All-Tournament team during the WAC Tournament. Finau and Adams were chosen for the NFCA All-Region Third Team as well.

Under Rodolph's tutelage, Finau became the first Aggie in program history to be named National Fastpitch Coach's Association (NFCA) National Player of the Week. This honor was given after Finau went 11-for-19 with three doubles, three home runs and five runs scored to help the Aggies' to a 4-2 record for the week. Finau also became the fourth consecutive Aggie to be selected as WAC Player of the Year.

In addition, Kelsey Horton became the first Aggie to be named a Top 10 finalist for the Shutt Sports / NFCA National Freshman of the Year. Horton, who was the second consecutive NM State player to be named WAC Freshman of the Year, led the league and the team with 13 home runs.

During game two of the CSU Bakersfield series, Adams amassed her 10th double of the season and the 43rd of her career to break the record for career doubles. The previous record of 42 doubles was set by Kristi Randall from 2006-09. Adams finished her career with 46 doubles.

#### 2015: 47-16 Overall, 14-1 WAC

Rodolph's team had the best season in program history in 2015. The Aggies amassed a program-high 47 wins overall, which included a 6-4 win over No. 19 Arizona State on Apr. 6. After leading NM State to a 14-1 league record, their best in program history, Rodolph was named WAC Coach of the Year. The squad went on to capture the WAC Tournament title to earn an automatic bid to the NCAA Tournament.

In addition to breaking the program record in wins, Rodolph's Aggies broke the single season team record in slugging percentage (.602), on-base percentage (.445), run scored (465), hits (589), doubles (100) and home runs (103). The

#AggieUp

Aggies also turned the first triple play in program history during the second inning of game two against No. 17 Arizona on Mar. 21.

Rodolph's teams are known for power, which was showcased during the 2015 WAC Tournament. The Aggies went 4-1 in the tournament that was hosted at the NM State Softball Complex. After dominating Utah Valley 13-3, the squad dropped their second contest of the tournament to CSU Bakersfield.

Rodolph then guided her team to three straight wins en route to the WAC Tournament title and an automatic bid to the NCAA Tournament. The final game of the tournament was an 18-10 victory over CSU Bakersfield where the Aggies amassed eight home runs, which is a program record for home runs in a single game. Emma Adams, S. Rodriguez, Dodd and McBride were named to the All-Tournament team, with Adams being chosen as the Tournament MVP.

As a team, Rodolph's Aggies placed five on the All-WAC First Team (Staci Rodriguez, Dallas McBride, Kelsey Dodd, Fiana Finau and Haley Nakamura) and one on the All-WAC Second Team (Karysta Donisthorpe). McBride was also selected as Freshman of the Year.

Under Rodolph's tutelage, senior center fielder Staci Rodriguez was named the WAC Player of the Year for the second time in her career. S. Rodriguez is the only player in NM State history to earn the honor twice. S. Rodriguez broke the program's single season record for runs scored with 73 and sacrifice flies with six. In addition, she ranked No. 3 in the record books for single season doubles and on-base percentage with 16 and .529, respectively.

Overall, S. Rodriguez finished her career with a program-best 194 career runs scored and a program-high 12 career sacrifice flies. She also ranked second in career home runs (56), RBIs (192) and on-base percentage.

With Rodolph's guidance, Fiana Finau tied the all-time single-season program record with 24 home runs. Additionally, Finau broke the all-time single season RBI record with 74 and ranked third in the record books in single-season slugging percentage with a .792.

#### 2014: 31-23 Overall, 10-4 WAC

In 2014, Rodolph reached two important milestones as she earned her 300th win with the Aggies as well as her 500th win overall in her coaching career. Following the 2014 season, she held a 518-396 overall record and a 322-303 record at NM State with the Aggies going 31-23 overall and 10-4 in the Western Athletic Conference.

The 2014 team saw success not only in WAC play, where the Aggies finished second to Grand Canyon (12-3), but also in nonconference play with wins over seasonal foes Texas Tech (2/16) and UNLV (3/1). The team opened the season with the 24th Annual Troy Cox Classic and faced Florida State and Nebraska, teams both ranked in the top-10 nationally.

The Aggies received the No. 1 seed in the WAC Tournament in 2014 after being named the top preseason pick. With wins over No. 3 Seattle U and No. 2 Kansas City, the Aggies were eliminated from the tournament after a two losses to No. 4 Utah Valley.

In the WAC series finale versus Bakersfield (4/12), the Aggies stamped a new conference and NM State record for most runs scored in a single inning with 17. The Aggies' 17 runs shattered the previous WAC record of 13 runs in a single inning set in 2010 by Hawaii against Nevada. The Aggies recorded 11 hits, five walks, two hit batters and 15 RBI in the inning. On 11 hits in the inning, NM State only recorded one extra base hit, with the remainder coming as singles.

NM State had eight players selected to the All-WAC team in 2014 including WAC Player of the Year Lacey Rother. In 125 at bats, Rother averaged a .376 batting average, slugging at .648 and averaged a .512 on base percentage. Rother was seen hitting in the top-5 for NM State, recording 12 multi-hit games, nine multi-RBI games and reached base 18 times, which was her longest streak. In WAC play, Rother was the top hitter for the Aggies averaging a .462 as she went 18-for-39 in conference play. The Aggies also had seven players claim the WAC Hitter of the Week award and two players named WAC Pitcher of the Week. For the 2014 season, the Aggies had the most players win Player of the Week as well and had the most players named to the All-WAC teams.

Rodolph guided the Aggie pitching staff to lead the conference in nearly every pitching category and a team ERA of 3.93 with two shutouts and five saves. Her pitchers held the opponents to a .289 batting average while striking out 67 batters looking.

#### 2013: 37-20 Overall, 16-5 WAC

In 2013, Rodolph led the Aggies to a second-place finish in the Western Athletic Conference with a 37-20 season record. Her Aggies were 16-5 in conference play and held the longest winning streak in program history with 11 wins. The record-setting win for NM State came against No. 17 Arizona (4/9). The feat topped the team's previous record of 10 that was set during the historical 2011 season when the Aggies won the WAC title and made their first ever NCAA appearance.

Rodolph guided her Aggies to lead the conference for much of the 2013 season as senior pitcher Alex Newman marked a career-high 24 wins to finish her career with 58 wins in 91 starts. Under the tutelage of Rodolph, Newman finished the season with a 1.88 ERA, which was second in the WAC. Newman topped off her Aggie career with a First Team All-WAC selection and All-Tournament honors.

Rodolph and her staff also saw success from their hitters as sophomore Staci Rodriguez finished the year as the 2013 WAC Player of the Year with 20 home runs, which led the conference and tied for 10th best in the nation. The 2013 team produced six All-Conference players, two NFCA All-Pacific Region accolades and five weeks of WAC Pitcher/Hitter of the Week honors.

### **The Rodolph File**

							Conference	
Year	School	Position	Overall	Pct.	Conf.	Pct.	Tournament	Postseason
1999-20	00 El Paso CC	Head Coach	124-61	.670				
2002	Angelo State	Head Coach	22-22	.500				
2003	Angelo State	Head Coach	50-9	.847				
2004	NM State	Head Coach	14-49	.222	2-17	.105	1-2	
2005	NM State	Head Coach	29-31	.483	10-10	.500	2-2	
2006	NM State	Head Coach	26-23	.531	8-9	.471	1-2	
2007	NM State	Head Coach	31-27	.534	9-9	.500	1-2	
2008	NM State	Head Coach	26-36	419	7-11	.389	1-2	
2009	NM State	Head Coach	33-21	.611	11-9	.550	1-2	
2010	NM State	Head Coach	27-28	.491	7-14	.333	0-2	
2011	NM State	Head Coach	44-17	.721	17-4	.810	3-0	1-2
2012	NM State	Head Coach	24-29	.453	5-16	.238		
2013	NM State	Head Coach	37-20	.649	16-5	.762	2-2	
2014	NM State	Head Coach	31-23	.574	10-4	.714	2-2	
2015	NM State	Head Coach	47-16	.746	14-1	.933	4-1	1-2
2016	NM State	Head Coach	38-21	.644	14-1	.933	2-2	
2017	NM State	Head Coach	29-25	.537	11-4	.733	4-1	0-2
2018	NM State	Head Coach	29-24	.547	11-4	.733	3-0	0-2
2019	NM State	Head Coach	33-22	.600	12-6	.667	2-2	
2020	NM State	Head Coach	14-8	.625	0-0			
Totals			708-510	.578	164-124	.563	27-22	2-8

## Game-By-Game By Position

Date	Opponent	Р	С	1B	2B	3B	SS	LF	CF	RF	DP
2/8	Nebraska	Faapito	Butler	Bowen	Roberto	Lopez	Medina	Hernandez	Tanori	Aragon	Szczesny
2/9	Bradley	De La Roca	Butler	Bowen	Roberto	Lopez	Medina	Tanori	Aragon	Rivas	Faapito
2/9	Arkansas	Faapito	Butler	Bowen	Roberto	Lopez	Medina	Szczesny	Hernandez	Aragon	Rivas
2/10	UTEP	De La Roca	Butler	Bowen	Roberto	Lopez	Martinez	Brown	Hernandez	Aragon	Faapito
2/14	Omaha	Faapito	Butler	Bowen	Roberto	Lopez	Medina	Szczesny	Hernandez	Aragon	Shultes
2/14	Omaha	De La Roca	Shultes	Bowen	Roberto	Lopez	Medina	Szczesny	Tanori	Aragon	Butler
2/15	Omaha	De La Roca	Butler	Bowen	Roberto	Lopez	Medina	Brown	Tanori	Aragon	Faapito
2/15	Omaha	Rivas	Butler	Carley	Roberto	Lopez	Medina	Hernandez	Tanori	Szczesny	Faapito
2/21	IUPUI	Rivas	Butler	Bowen	Roberto	Lopez	Medina	Szczesny	Hernandez	Aragon	Faapito
2/21	Omaha	Faapito	Butler	Bowen	Roberto	Martinez	Medina	Szczesny	Tanori	Aragon	Rivas
2/22	Omaha	De La Roca	Butler	Bowen	Roberto	Martinez	Medina	Banales	Tanori	Rivas	Lopez
2/23	IUPUI	Faapito	Ofoia	Bowen	Roberto	Martinez	Medina	Brown	Hernandez	Banales	Butler
2/28	Houston	De La Roca	Butler	Bowen	Roberto	Lopez	Medina	Hernandez	Tanori	Aragon	Faapito
2/28	UNLV	Faapito	Shultes	Bowen	Roberto	Lopez	Medina	Banales	Hernandez	Szczesny	Butler
2/29	UTEP	Rivas	Butler	Bowen	Martinez	Lopez	Medina	Szczesny	Tanori	Mejia	Faapito
2/29	UNLV	Faapito	Shultes	Butler	Roberto	Lopez	Medina	Hernandez	Tanori	Banales	Rivas
3/1	Houston	De La Torre	Butler	Bowen	Roberto	Lopez	Medina	Brown	Tanori	Rivas	Faapito
3/6	Wright State	Faapito	Butler	Bowen	Martinez	Lopez	Medina	Banales	Tanori	Aragon	Rivas
3/6	Arizona State	De La Roca	Shultes	Butler	Roberto	Lopez	Medina	Szczesny	Tanori	Rivas	Faapito
3/7	Oregon State	Rivas	Shultes	Butler	Roberto	Lopez	Medina	Hernandez	Tanori	Banales	Faapito
3/8	Nebraska	Faapito	Shultes	Butler	Roberto	Lopez	Medina	Szczesny	Tanori	Aragon	Rivas
3/8	Lehigh	De La Roca	Butler	Carley	Roberto	Lopez	Medina	Banales	Tanori	Rivas	Faapito
3/11	New Mexico										

3/13 Oklahoma
3/14 Houston
3/18 Texas Tech
3/24 UTEP
3/27 CSU Bakersfield
3/28 CSU Bakersfield
3/28 CSU Bakersfield

Kent State

3/13

- 4/1 Arizona4/1 Arizona
- 4/3 Utah Valley
- 4/4 Utah Valley
- 4/4 Utah Valley
- 4/7 UTEP
- 4/10 Seattle U
- 4/11 Seattle U
- 4/11 Seattle U
- 4/15 New Mexico
- 4/17 Kansas City
- 4/18 Kansas City
- 4/18 Kansas City4/24 Grand Canyon
- 4/25 Grand Canyon
- 4/25 Grand Canyon
- 5/1 California Baptist
- 5/2 California Baptist
- 5/2 California Baptist

# Game-By-Game By Batting order

	- )	- )		J							
Date	Opponent	Leadoff	2nd	3rd	Cleanup	5th	6th	7th	8th	9th	
2/6	Nebraska	Medina	Aragon	Butler	Bowen	Lopez	Roberto	Faapito	Szczesny	Tanori	
2/7	Bradley	Bowen	Aragon	Butler	Lopez	Rivas	Roberto	Faapito	Tanori	Medina	
2/8	Arkansas	Bowen	Aragon	Butler	Lopez	Roberto	Faapito	Rivas	Szczesny	Medina	
2/9	UTEP	Brown	Aragon	Butler	Lopez	Faapito	Roberto	Bowen	Martinez	Hernandez	
2/14	Omaha	Medina	Aragon	Butler	Lopez	Faapito	Roberto	Bowen	Shultes	Szczesny	
2/14	Omaha	Tanori	Aragon	Butler	Lopez	Shultes	Szczesny	Roberto	Bowen	Medina	
2/15	Omaha	Brown	Tanori	Butler	Lopez	Faapito	Aragon	Roberto	Bowen	Medina	
2/15	Omaha	Tanori	Szczesny	Butler	Lopez	Faapito	Rivas	Carley	Roberto	Medina	
2/21	IUPUI	Medina	Aragon	Butler	Lopez	Faapito	Roberto	Rivas	Bowen	Tanori	
2/21	Omaha	Medina	Aragon	Butler	Faapito	Roberto	Bowen	Rivas	Martinez	Tanori	
2/22	Omaha	Medina	Tanori	Butler	Lopez	Roberto	Rivas	Martinez	Bowen	Banales	
2/23	IUPUI	Brown	Banales	Butler	Faapito	Roberto	Bowen	Martinez	Ofoia	Medina	
2/28	Houston	Medina	Aragon	Butler	Lopez	Faapito	Bowen	Roberto	Tanori	Hernandez	
2/28	UNLV	Medina	Banales	Butler	Lopez	Roberto	Faapito	Botwn	Shultes	Szczesny	
2/29	UTEP	Medina	Tanori	Butler	Lopez	Rivas	Faapito	Bowen	Martinez	Mejia	
2/29	UNLV	Medina	Banales	Butler	Lopez	Roberto	Faapito	Rivas	Shultes	Tanori	
3/1	Houston	Medina	Tanori	Butler	Lopez	Faapito	Rivas	Roberto	Bowen	Brown	
3/6	Wright State	Tanori	Banales	Lopez	Butler	Faapito	Rivas	Aragon	Martinez	Bowen	
3/6	Arizona State	Medina	Lopez	Butler	Faapito	Rivas	Roberto	Shultes	Szczesny	Tanori	
3/7	Oregon State	Medina	Lopez	Butler	Faapito	Shultes	Roberto	Rivas	Baanales	Tanori	
3/8	Nebraska	Medina	Lopez	Butler	Faapito	Rivas	Shultes	Roberto	Aragon	Tanori	
3/8	Lehigh	Tanori	Lopez	Faapito	Butler	Rivas	Roberto	Carley	Banales	Medina	
2/11	Now Movico										

- New Mexico 3/11 3/13 Kent State
- 3/13 Oklahoma
- 3/14 Houston
- 3/18 Texas Tech
- 3/24 UTEP
- 3/27 CSU Bakersfield
- 3/28 CSU Bakersfield
- 3/28 CSU Bakersfield
- 4/1 Arizona 4/1 Arizona
- 4/3 Utah Valley
- 4/4
- Utah Valley 4/4 Utah Valley
- UTEP 4/7
- 4/10
- Seattle U Seattle U
- 4/11
- 4/11 Seattle U
- 4/15 New Mexico
- 4/17 Kansas City
- 4/18 Kansas City
- 4/18 Kansas City 4/24 Grand Canyon
- 4/25 Grand Canyon
- 4/25 Grand Canyon
- 5/1 California Baptist
- 5/2 California Baptist
- 5/2 California Baptist

5/4 Csu Bakersfield



Career High
3, New Mexico, 4/2/19
3, Kansas City, 4/27/19
1, Creighton, 2/10/19
1, at Creighton, 2/8/19
3, Lehigh, 3/10/19

1, 4x, last, New Mexico, 4/2/19

		2019	Ga	nm	ne	-b	V-	-G	ar	ne	e (	Sta	ati	st	ic	S					
Date Feb 06 Feb 08 Feb 09 Feb 14 Feb 14 Feb 15 Feb 21 Feb 21 Feb 22 Feb 23 Feb 23 Feb 28 Feb 28 Feb 29 Feb 29 Mar 01 Mar 06 Mar 06	Opponent NEBRASKA ARKANSAS UTEP OMAHA-1 OMAHA-2 OMAHA-2 VS IUPUI VS Omaha VS Omaha VS Omaha VS IUPUI VS HOUSTON at UNLV VS UTEP at UNLV VS HOUSTON VS HOUSTON VS HOUSTON VS Wright State at Arizona State	2019 *of *of *of of of of *of pr *of *of *of *of *of *of *of *of *of		R 0 0 0 0 0 0 0 0 0 0 0 0 0 0 0 0 0 0 0	H 0 0 0 0 0 0 0 0 0 0 0 0 0 0 0 0 0 0 0	RBI 0 0 0 0 0 0 0 0 0 0 0 0 0 0 0 0 0 0 0	2B 0 0 0 0 0 0 0 0 0 0 0 0 0 0 0 0 0 0 0	3B 0 0 0 0 0 0 0 0 0 0 0 0 0 0 0 0 0 0 0						SAC 0 0 0 0 0 0 0 0 0 0 0 0 0 0 0 0 0 0 0		S GDP 0 0 0 0 0 0 0 0 0 0 0 0 0	×0000000000000000000000000000000000000	PO 1 30 40 40 00 30002100			Avg .000 .000 .000 .000 .000 .000 .000 .0
Mar 00 Mar 07 Mar 08 Totals	vs Oregon State	*of 	0 0 4	0 0 2	0 0 1	0	0	0000	0	0	0000	0 0 0	0	0000	0	000000000000000000000000000000000000000	000	1 0 19	00000	0 0 0	.250 .250 .250 .250

On base pct. .250 • Slugging pct. .250

	Career Statistics																						
Year	_					3	3						ii y	-			×.	*				E	
27	.200	<b>B</b> 5	10	1Z	Z	D	D	D	D	Z	.200	5	a	4	a	Æ	Q	1	H	10	a	2	833
211		7-0	D	Z	D	D	D	D	D	Ð		0	0	•	•	æ	0	D	90	0	Q.	O.	
28	<b>Z</b> 1	444		73	23	1	D	D	1	24	275		2	F	•	.343	0	4	34	7	7	з	9
r		10-7	1	Z	D	D	D	D	D	D		0	•	•	0	æ	0	D	00	15	Q.	0	1.000
TOTAL	253			Э	z	1	D	D	1	Z	ZX	м	2	п	•	æ	0	5	46	104	7	5	907

## @NMStateSoftball



Stat	Season High	Career High
Hits	1, 9x, last, Houston, 2/28/20	1, 9x, last, Houston, 2/28/20
Runs	2, UTEP, 2/9/20	2, UTEP, 2/9/20
RBI	1, 4x, last, UTEP, 2/29/20	1, 4x, last, UTEP, 2/29/20
Doubles	1, Bradley, 2/7/20	1, Bradley, 2/7/20
Triples		
Home Runs		
Walks	1, 3x, last, UTEP, 2/29/20	1, 3x, last, UTEP, 2/29/20
Stolen Bases		

		2020	Ga	am	ne	-b	V-	-G	ar	n	e (	Sta	ati	st	ic	S					
Date	Opponent	Pos	AB	R	Н	RBI	2B	3B	HR	BB	SB			AC		GDP	К	PO	Α	E	Avg
Feb 06	NEBRASKA	*of	4	1	1	1	Q	Q	0	Q	0	0	0	0	0	Q	2	1	Q	0	.250
Feb 07	BRADLEY	*of	3	1	1	1	1	0	0	0	0	0	0	0	0	0	0	0	1	0	.286
Feb 08	ARKANSAS	*of	3	0	1	0	0	0	0	0	0	0	0	1	0	0	1	0	0	0	.300
Feb 09	UTEP	*of	2	2	1	1	0	0	0	1	0	0	0	0	0	0	0	1	0	0	.333
Feb 14	OMAHA-1	*of	4	1	1	0	0	0	0	0	0	0	0	0	0	0	0	1	0	0	.312
Feb 14	OMAHA-2	*of	2	1	0	0	0	0	0	0	0	0	1	0	0	0	1	0	0	0	.278
Feb 15	OMAHA-1	*of	3	0	0	0	0	0	0	0	0	0	0	0	0	0	1	1	0	0	.238
Feb 15	OMAHA-2	pr	0	1	0	0	0	0	0	0	0	0	0	0	0	0	0	0	0	0	.238
Feb 21	vs IUPUI	*of	2	2	1	0	0	0	0	0	1	0	0	0	0	0	0	0	0	0	.261
Feb 21	vs Omaha	*of/of	4	1	1	0	0	0	0	0	0	0	0	0	0	0	0	2	0	0	.259
Feb 23	vs IUPUI	of	1	1	1	0	0	0	0	1	0	0	0	0	0	0	0	0	0	0	.286
Feb 28	vs Houston	*of/of	3	0	1	0	0	0	0	0	0	0	0	0	0	0	1	0	0	0	.290
Feb 29	vs UTEP	ph	0	0	0	1	0	0	0	1	0	0	0	0	0	0	0	0	0	0	.290
Mar 01	vs Houston	ph/of	1	0	0	0	0	0	0	0	0	0	0	0	0	0	1	2	0	0	.281
Mar 06	vs Wright State	*of/dh	1	0	0	0	0	0	0	0	0	0	0	0	0	0	1	1	0	0	.273
Mar 08	vs Nebraska	*of	3	0	0	0	0	0	0	0	0	0	0	0	0	0	0	1	0	0	.250
Totals		12gs	36	11	9	4	1	0	0	3	1	0	1	1	0	0	8	10	1	0	.250

On base pct. .325 • Slugging pct. .278

					(	Ca	are	e	r S	Sta	atis	sti	CS									
Year							3						liige -				×.					
r. e. (	26	1 <b>1-9</b>	7	11	E	1	D	D	3		2	1	1	5	Q	蕭	Q	1	1-1	6	1	0.1.000
TOTAL	26	11-9	7	11	E	1	D	D	3		321	2	1	5	0	五	0	1	1-1	6	1	0.1.000





Season High
2, 2x, last, UTEP, 2/29/20
2, 3x, last, UTEP, 2/29/20
2, Omaha, 2/14/20
1, at UNLV, 2/29/20
1, Nebraska, 3/8/20
1, Omaha, 2/14/20
1, 6x, last, Houston, 2/28/20
1, Omaha, 2/14/20

Career High 2, 2x, last, UTEP, 2/29/20 2, 3x, last, UTEP, 2/29/20 2, Omaha, 2/14/20 1, at UNLV, 2/29/20 1, Nebraska, 3/8/20 1, Omaha, 2/14/20 1, 6x, last, Houston, 2/28/20

1, Omaha, 2/14/20

		2020	Ga	n	ne	-b	V-	·G	ar	ne	5 2	Sta	ati	st	ic	S					
Date	Opponent	Pos	AB	R	Н	RBI	2B	3B	HR	BB	SB	CS I	HBP S	SAC	SF (	GDP	К	PO	А	Е	Avg
Feb 06	NÉBRASKA	*of	2	2	1	1	0	0	0	1	0	0	0	0	0	0	1	4	0	0	.50Ŭ
Feb 07	BRADLEY	*of	2	0	0	0	0	0	0	0	0	0	0	0	0	0	0	0	0	0	.250
Feb 08	ARKANSAS	pr	0	0	0	0	0	0	0	0	0	0	0	0	0	0	0	0	0	0	.250
Feb 09	UTEP		0	0	0	0	0	0	0	0	0	0	0	0	0	0	0	0	0	0	.250
Feb 14	OMAHA-2	pr *of	4	2	2	2	0	0	1	0	1	0	0	0	0	0	1	3	0	0	.375
Feb 15	OMAHA-1	*of	3	1	1	0	0	0	0	1	0	0	0	0	0	0	1	2	0	0	.364
Feb 15	omaha-2	*of	3	0	0	0	0	0	0	1	0	0	0	0	0	0	0	2	0	0	.286
Feb 21	vs IUPUI	*of	1	0	1	0	0	0	0	0	0	0	0	0	0	0	0	0	0	0	.333
Feb 21	vs Omaha	*of/of	2	0	0	0	0	0	0	1	0	0	0	0	0	0	0	2	0	0	.294
Feb 22	vs Omaha	*of	1	1	1	1	0	0	0	1	0	0	0	0	1	0	0	1	0	0	.333
Feb 23	vs IUPUI	of	0	0	0	0	0	0	0	0	0	0	0	0	0	0	0	0	0	0	.333
Feb 28	vs Houston	*of/of	1	0	0	0	0	0	0	1	0	1	0	0	0	0	0	4	0	0	.316
Feb 28	at UNLV	ph	1	0	0	0	0	0	0	0	0	0	0	0	0	0	0	0	0	0	.300
Feb 29	vs UTEP	*of	3	2	2	1	Q	0	0	Q	0	Q	0	0	0	0	Q	2	0	0	.348
Feb 29	at UNLV	*of	3	Q	1	0	1	0	0	0	0	0	0	0	0	0	1	3	0	0	.346
Mar 01	vs Houston	*of	4	1	1	0	0	0	0	0	0	0	0	0	0	0	2	0	0	0	.333
Mar 06	vs Wright State	*of	3	0	1	0	0	Q	Q	Q	0	0	0	0	0	Q	1	0	0	0	.333
Mar 06	at Arizona State	*of	3	Q	Q	0	0	Q	Q	Q	Q	0	Q	Q	0	Q	1	5	0	0	.306
Mar 07	vs Oregon State	*of	2	0	Q	0	0	Q	0	0	0	0	0	0	0	0	1	1	0	0	.289
Mar 08	vs Nebraska	*of	2	0	1	1	0	1	0	0	Q	0	0	0	0	0	0	1	0	0	.300
<u>Mar 08</u>	vs Lehigh	*of	4_		2	0	0	<u>    0                                </u>	0	0	1	0	0	0	0	0	0	0	0	0	.318
Totals		17gs	44	11	14	6	1	1	1	6	2	1	0	0	1	0	9	30	0	0	.318

On base pct. .392 • Slugging pct. .455

					Ca	are	e	r S	Sta	atis	sti	CS										
Year			<b>•</b>		2	3						۱ip I				1	*				E	
200	35	11-8	15	E	D	D	1	4		.500	5	Q	3	Q	<b>/</b>	1	D	1-1	м	0	Q	1.000
TOTAL	35	11-8	15		Ð	D	1	4	. 9	500	5	•	з	0	<b>/</b>	1	D	1-1	н	0	0	1.000

# @NMStateSoftball



Caity	<u>Stat</u>
Cally	Hits
C	Runs
Szczesny	RBI
<b>,</b>	Doubles
	Triples
Senior	Home Runs
L/R   OF   5-4	Walks
Roseville, Calif	Stolen Bases
Szczesny Senior L/R   OF   5-4 Roseville, Calif Woodcreek HS	

Season High	Career High
1, 3x, last, at UNLV, 2/28/20	3, 6x, last vs. Seattle U, 4/28/18
1, Omaha, 2/14/20	3, 3x, last vs Seattle U, 4/28/18
1, Omaha, 2/14/20	4, vs. Seattle U, 4/28/18
	1, 15x, last, Creighton, 2/8/19
	1, 6x, last, vs. Kansas City, 3/31/18
	1, 4x, last, vs. Seattle U, 4/28/18
2, Omaha, 2/14/20	2, 2x, last, Omaha, 2/14/20
	1, 9x, last, vs. Seattle U, 4/28/18

		2019	Ga	m	ne	-b	V-	-G	ar	n	e (	Sta	ati	st	ic:	S					
Date Feb 06	Opponent NEBRASKA	Pos <b>*dh</b>	AB 1	R	H	RBI	2B	3B	HR	BB	SB			SAC		GDP	K	PO	A	E	Avg .000
Feb 00 Feb 07	BRADLEY			0	0	0	0	0	0	0	0	0	Ň	0	0	0	0	Ň	0	0	.000
Feb 07 Feb 08	ARKANSAS	ot *of	2	0	0	0	0	0	0	0	Ň	0	0	0	0	0	0	Ň	0	0	.000
Feb 08 Feb 14	OMAHA-1	*of	3	1	1	1	0	0	0	2	0	0	0	0	0	0	0	2	0	0	.200
			1	I			0	0	U U	2	0	0	Ŭ Ŭ	0	0	0	0	2	0	0	
Feb 14 Feb 15	OMAHA-2 OMAHA-1	*of		Ň	1	0	0	Ŭ 0	Ŭ N	0	Ŭ	Ŭ Ŭ	Ň	Ŭ 0	Ň	0	Ŭ	Ŭ N	Ŭ 0	Ŭ 0	.167
		ph *of	1	0		0	0	0	Ŭ Ŭ	0	0	0	Ŭ Ŭ	0	Ŭ 0	0	1	0	0	0	.286
Feb 15	OMAHA-2	*of	4	0	Ŭ	0	0	0	0	0	Ŭ,	0	Ŭ,	0	0	0			Ŭ	0	.182
Feb 21	vs IUPUI	*of	Ŭ	Ŭ	Ŭ	0	Ŭ	Ŭ	Ŭ	Ŭ	Ŭ,	Ŭ	0	0	U U	Ŭ	Ŭ	Ŭ	Ŭ	0	.182
Feb 21	vs Omaha	tot	Ŭ	Ŭ	Ų	Ŭ	Ŭ	Ŭ	Ŭ	Ŭ	Ŭ,	Ŭ	Ŭ,	Ŭ	Ŭ	Ŭ	Ų	Ŭ	Ŭ	Ŭ	.182
Feb 28	at UNLV	*of	2	Q	1	Ŭ	Ŭ	0 0	Ŭ	Ŭ	Ŭ	Ŭ	Ŭ 0	Q	Ŭ 0	Ŭ	1	Ŭ	Q	Ŭ	.231
Feb 29	vs UTEP	*of	Ų	Ŭ	Ŭ	Ŭ	Ŭ	Ŭ	Ŭ	Ŭ	Ŭ,	Ŭ	Ŭ,	Ŭ	Ŭ	Ŭ	Ų	Ŭ	Ŭ	Ŭ	.231
Feb 29	at UNLV	ph *of	1	Q	0 0	0 0	Q	0 0	Ŭ	Ŭ	Ŭ	0	0	0 0	0	0	1	0	Q	0	.214
Mar 06	at Arizona State		3	0	0	0	0	0	0	0	0	0 0	0	0	0	0	3	3	0	0	.176
Mar 07	vs Oregon State	ot	0	0	0	0	0	0	0	0	0	0	0	0	0	0	0	1	0	0	.176
Mar 08	vs Nebraska	*of	0	Q	0	0	Q	Q	0	Q	Q	Q	0	0	0	0	Q	2	Q	Q	.176
<u>Mar 08</u>	vs Lehigh		0	<u> </u>	0	0	0	0	0	0	0	0	0	0	0	0	0		0	0	. <u>176</u>
Totals		10gs	17	1	3	1	0	0	0	2	0	0	0	0	0	0	6	10	0	0	.176

On base pct. .263 • Slugging pct. .176

						Ca	are	e	r S	Sta	atis	sti	CS										
Year	-					2	3				-		ling (				<b>s</b>	*				E <b>B</b>	
217	325	43	73	73	40	7	3	Z	14	3	.480	10	З	25	Q	.30	Q	Z	44	57	22	6 9	
21	.200	60	1.5	<b>ZZ</b>	Ŧ	E	3	Z	15	8	.440	11	1	2	•	35	з	1	56		2	2 9	.т.
28	.184	고법	49			1	D	D	5	10	20	- 4	1	20	0	22	0	D	90	20	ТĒ.	4 B	
2	.182	9-E	11	1	Z	D	Ð	D	1	Z	.182	2	•	1	a		0	D	90	3	0	0 1.9	
TOTAL	24	T-105	3	55		15		4	Б	14	.405	27	5	74	0	.344	3	3	9-18	11		12 .5	

\_

B

( and )	Hono	Stat	Season High	Career High
	Норе		3, IUPUI, 2/23/20	3, IUPUI, 2/23/20
		Runs	3, IUPUI, 2/23/20	3, IUPUI, 2/23/20
	Banales	RBI	4, Omaha, 2/22/20	4, Omaha, 2/22/20
		Doubles		
		Triples	2, Omaha, 2/22/20	2, Omaha, 2/22/20
	Freshman	Home Runs		
	L/R   OF   5-3	Walks	1, 4x, last, at UNLV, 2/29/20	1, 4x, last, at UNLV, 2/29/20
	Oro Valley, Ariz.	Stolen Bases		
	Canyon del Oro HS			
5				

		2020	Ga	n	ne	-b	V-	<u>-G</u>	ar	n	e (	<u>Sta</u>	ati	st	<u>ic</u>	S					
Date	Opponent	Pos	AB	R	Н	RBI	2B	3B	HR	BB	SB			SAC		GDP	К	PO	А	Е	Avg
Feb 07	BRADLEY	of	0	0	0	0	0	0	0	1	0	0	0	0	0	0	0	0	0	0	.00Ŏ
Feb 14	OMAHA-2	of	2	0	0	1	0	0	0	1	0	1	0	0	0	0	0	1	0	0	.000
Feb 15	OMAHA-1	pr	0	1	0	0	0	0	0	0	0	0	0	0	0	0	0	0	0	0	.000
Feb 21	vs IUPUI	pr	0	1	0	0	0	0	0	0	0	0	0	0	0	0	0	0	0	0	.000
Feb 21	vs Omaha	pr	0	1	0	0	0	0	0	0	0	0	0	0	0	0	0	0	0	0	.000
Feb 22	vs Omaha	*of	3	2	2	4	0	2	0	0	0	0	0	0	0	0	0	1	0	0	.400
Feb 23	vs IUPUI	*of	4	3	3	1	0	0	0	0	0	0	0	0	0	0	0	2	0	0	.556
Feb 28	at UNLV	*of	2	0	0	0	0	0	0	1	0	0	0	0	0	0	1	2	1	0	.455
Feb 29	at UNLV	*of/of	3	0	0	0	0	0	0	1	0	0	0	0	0	0	0	1	0	0	.357
Mar 06	vs Wright State	*of	3	1	0	0	0	0	0	0	0	0	0	0	0	0	0	2	0	0	.294
Mar 07	vs Oregon State	*of/of	2	0	0	0	0	0	0	0	0	0	0	0	0	0	0	1	0	0	.263
Mar 08	vs Lehigh	*of/of	2	0	0	0	0	0	0	0	0	0	0	0	0	0	1	2	0	0	.2 <u>38</u> .238
Totals	•	7gs	21	9	5	6	0	2	0	4	0	1	0	0	0	0	2	12	1	0	.238

On base pct. .360 • Slugging pct. .429

						Ca	are	ee	r S	Sta	atis	sti	CS										
Your	_						3						liig -				1	*				E	
r. m.	26	7-Z	•	E	5	D	Z	D	Ē	•	100	1	Q	Q	a	Υ.	Q	D	0-1	4	Q	0 1	æ
TOTAL	.26	7-2		E	5	Ð	Z	D.		. 9	1,000	2	•	0	0	Χ.	0	D	0-1	- 4	0	0 1	œ۵,

## @NMStateSoftball



Season High	Career High
1, 5x, vs. Oregon State 3/7/20	3, 2x, last, vs. GCU, 5/10/19
1, 4x, last, Houston, 3/1/20	2, 2x, last, Texas Tech, 4/30/19
4, UTEP, 2/9/20	7, vs. Idaho State, 2/23/18
	1, 6x, last, Texas Tech, 4/30/19
	1, Utah Valley, 4/6/19
1, 4x, last, Houston, 3/1/20	1, 2x, last, IUPUI, 2/23/20
2, Wright Stae, 3/6/20	3, vs. Portland State, 3/9/18
	1, 2x, last, Kansas City, 4/26/19

		2019	Ga	am	ne	-b	V-	-G	lar	ne	e S	Sta	ati	ist	ic	S					
Date	Opponent	Pos	AB	R	Н	RBI	2B	3B	HR	BB	SB	CS H		SAC		GDP	К	PO	A	E	Avg
Feb 07	BRADLEY	ph	Q	Q	Q	Q	Q	Ũ	Q	1	Ũ	Q	Ũ	Ũ	Q	Q	0	0	Q	Q	.000
Feb 09	UTEP	ph	1	1	1	4	0	0	1	0	0	0	0	0	0	0	0	0	0	0	1.000
Feb 14	OMAHA-1	ph *dh	2	0	0	0	0	0	0	1	0	0	0	0	0	0	2	0	0	0	.333
Feb 14	OMAHA-2	*с	2	0	0	0	0	0	0	0	0	0	0	0	0	0	1	0	0	0	.200
Feb 23	vs IUPUI	С	2	1	1	1	0	0	1	0	0	0	0	0	0	0	1	1	0	0	.286
Feb 28	at UNLV	*с	2	0	0	0	0	0	0	0	0	0	0	0	0	0	1	5	0	0	.222
Feb 29	at UNLV	*с	4	1	1	2	0	0	1	0	0	0	0	0	0	0	0	5	1	0	.231
Mar 01	vs Houston	ph ph/c	1	1	1	3	0	0	1	0	0	0	0	0	0	0	0	0	0	0	.286
Mar 06	vs Wright State	ph/c	0	0	0	0	0	0	0	2	0	0	0	0	0	0	0	2	0	0	.286
Mar 06	at Arizona State	*C	3	0	0	1	0	0	0	0	0	0	0	0	0	0	1	3	0	0	.235
Mar 07	vs Oregon State	*с	3	0	1	0	0	0	0	0	0	0	0	0	0	0	2	4	0	0	.250
Mar 08	vs Nebraska	*с	2	0	0	0	0	0	0	0	0	0	0	0	0	0	2	6	0	0	.227
Mar 08	vs Lehigh	С	0	0	0	0	0	0	0	1	0	0	0	0	0	0	0	2	0	0	.227
Totals		7gs	22	4	5	11	0	0	4	5	0	0	0	0	0	0	10	28	1	0	.227

On base pct. .370 • Slugging pct. .773

					I	Ca	are	ee	r S	Sta	atis	sti	CS									
Year	w ag gept at r to 20 30 in all to sign the sign at a state of a s to 20 5																					
27	7 JE71148 14 D 1 D D Z 1 JE713 1 2 0 276 0 D 00 14 1 0 15560																					
21	.254	34 Z	T	E	19	4	D	3	15	Ð	.07	6	0	×.	1	.34Z	0	D	90	3	5	2 571
28	320	31-11	- 50	E	15	Z	1	4	1Z	Ð	500	5	1	10	2	3.8	0	D	22		5	0.1.000
7. N.Y	26	5-Z	7	z	Z	D	D	Z	5	E	110	2	0	- 4	0	<b>M</b> 4	Q	D	90	1	0	0.1.000
TOTAL	<b>Z</b> 5	<b>44</b> -0	6.4	15	3		1		Ξ	73	- V_	×.	2	3	з	30	Q	D	24	117	11	2 95

B

	Koala	Stat	Season High	Career High
A CONTRACTOR OF THE	Keala	Hits	1, 2x, last, Omaha, 2/15/20	1, 2x, last, Omaha, 2/15/20
1928	Ducation	Runs	1, 7x, las, UTEP, 2/29/20	2, at UTEP, 3/19/19
	Brown	RBI		
		Doubles		
		Triples		1, at UTEP, 3/19/19
	Junior	Home Runs		
	L/R   OF   5-7	Walks	1, 2x, last, IUPUI, 2/21/20	1, 5x, last, IUPUI, 2/21/20
	Stockton, Calif.	Stolen Bases	1, 3x, last, at UNLV, 2/29/20	1, 8x, last, at UNLV, 2/29/20
	Fresno State			

		2019	Ga	m	le.	-b	V-	G	ar	ne	э (	Sta	<u>ntis</u>	tic	CS					
Date	Opponent	Pos	AB	R	Н	RBI			HR	BB	SB		BP SAG			K	PO	А	E	Avg
Feb 06	NEBRASKA	pŗ	1	1	Q	0	0	0	0	0	Q	0	0 (	) ()	0	1	0	0	0	.000
Feb 07	BRADLEY	ph	1	0	0	0	0	0	0	0	0	0	0 (	) ()	0	1	0	0	0	.000
Feb 08	ARKANSAS	pr *of	0	0	0	0	0	0	0	0	0	0	0 (	) ()	0	0	0	0	0	.000
Feb 09	UTEP	*of	2	1	1	0	0	0	0	1	1	0	0 (	) ()	0	1	1	0	0	.250
Feb 14	OMAHA-1	pr	0	0	0	0	0	0	0	0	0	0	0 (	) ()	0	0	0	0	0	.250
Feb 14	OMAHA-2	pr	0	1	0	0	0	0	0	0	0	0	0 (	) ()	0	0	0	0	0	.250
Feb 15	OMAHA-1	*of	4	1	1	0	0	0	0	0	0	0	0 (	) ()	0	0	2	0	0	.250
Feb 15	OMAHA-2	pr	0	1	0	0	0	0	0	0	0	0	0 (	) ()	0	0	0	0	0	.250
Feb 21	vs IUPUI	pr ph/of	1	0	0	0	0	0	0	1	0	0	0 (	) ()	0	0	0	0	0	.222
Feb 21	vs Omaha	pr	0	0	0	0	0	0	0	0	0	0	0 (	) ()	0	0	0	0	0	.222
Feb 22	vs Omaha	pr	0	0	0	0	0	0	0	0	0	0	0 (	) ()	0	0	0	0	0	.222
Feb 23	vs IUPUI	*of	3	1	0	0	0	0	0	0	0	0	0 (	) ()	0	0	1	0	0	.167
Feb 28	at UNLV	pr	0	0	0	0	0	0	0	0	0	0	0 (	) ()	0	0	0	0	0	.167
Feb 29	vs UTEP	pr	0	1	0	0	0	0	0	0	1	0	0 (	) ()	0	0	0	0	0	.167
Feb 29	at UNLV	pr	0	0	0	0	0	0	0	0	1	0	0 (	) ()	0	0	0	0	0	.167
<u>Mar 01</u>	vs Houston	*of	0	0	0	0	0	0	0	0	0	0	0 (	) ()	0	0	0	0	0	.167
Totals		4gs	12	7	2	0	0	0	0	2	3	0	0 (	) ()	0	3	4	0	0	.167

On base pct. .286 • Slugging pct. .167

					C	ar	ee	r S	Sta	tis	tic	S								
ر گذاه اس در بشاه گراه اس ما 3 گاه ا																				
	36-8	73	19	Z	D	1	D	D	4	.174	Э	Q	Э	٥	1.2	٥	۵	54	1	٥
.16	12-3	1Z		Z	D	D	D	D	Z	.16	2	Q	Э	Q	2.5	Q	٥	1-1	4	Q
.114	<b>4-11</b>	五	75	4	D	1	D	D	E	.171	S	Q	6	0	775	Q	D	M	12	Q

# @NMStateSoftball



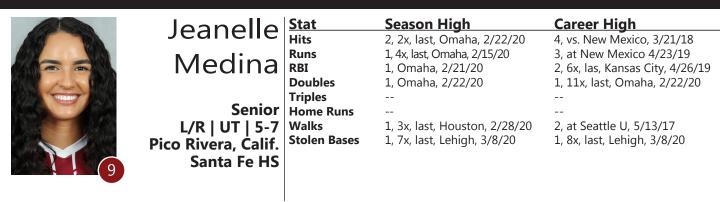
Maya Martinez	Runs RBI Doubles
Freshman	Triples
R/R   INF   5-8	Home Runs
a Mirada, Calif.	Walks
La Mirada HS	Stolen Bases

Season High	Career High
3, Omaha, 2/22/20	3, Omaha, 2/22/20
2, Omaha, 2/22/20	2, Omaha, 2/22/20
1, 2x, last, Omaha, 2/22/20	1, 2x, last, Omaha, 2/22/20
1, Omaha, 2/21/20	1, Omaha, 2/21/20
1, 5x, last, Wright State, 3/6/20	1, 5x, last, Wright State, 3/6/20

		2020	Ga	am	ne	-b	V-	٠G	iar	n	e (	Sta	ati	st		S					
Date	Opponent	Pos	AB	R	Н	RBI	2B	3B	HR	BB	SB	CS I	HBP S	SAC	SF (	GDP	Κ	PO	А	E	Avg
Feb 06	NEBRASKA	ph	0	1	0	Q	0	0	Q	1	0	0	Q	0	0	Q	0	Q	0	0	.000
Feb 07	BRADLEY	SS	1	Q	0	0	0	0	0	Q	0	1	0	0	0	0	0	Q	Q	0	.000
Feb 09	UTEP	*SS	1	1	0	0	0	Q	0	1	0	0	0	0	0	0	0	1	1	0	.000
Feb 14	OMAHA-1	ph/ss	1	0	0	0	0	0	0	0	0	0	0	0	0	0	0	0	0	0	.000
Feb 14	OMAHA-2	SS	1	0	1	0	0	0	0	0	0	0	0	0	0	0	0	0	1	1	.250
Feb 15	OMAHA-1	1b	1	0	0	0	0	0	0	0	0	0	0	0	0	0	0	0	0	0	.200
Feb 21	vs IUPUI	3b	1	1	1	0	0	0	0	0	0	0	0	0	0	0	0	1	1	0	.333
Feb 21	vs Omaha	*3b	4	1	2	1	0	0	1	0	0	0	0	0	0	0	2	1	1	1	.400
Feb 22	vs Omaha	*3b	3	2	3	1	0	0	0	0	0	0	0	0	0	0	0	2	0	0	.538
Feb 23	vs IUPUI	*3b/ss	2	0	1	0	0	0	0	1	0	0	0	0	0	0	0	2	1	0	.533
Feb 28	at UNLV	ph	1	0	0	0	0	0	0	0	0	0	0	0	0	0	1	0	0	0	.500
Feb 29	vs UTEP	ph *2b	2	0	1	0	0	0	0	1	0	0	0	0	0	0	0	2	0	1	.500
Mar 06	vs Wright State	*2b	2	0	0	0	0	0	0	1	0	0	0	0	0	0	0	1	0	0	.450
Mar 07	vs Oregon State	ph	1	0	0	0	0	0	0	0	0	0	0	0	0	0	0	0	0	0	.429
Totals	•	6ġs	21	6	9	2	0	0	1	5	0	1	0	0	0	Ō	3	10	5	3	.429

On base pct. .538 • Slugging pct. .571

						Ca	are	e	r S	Sta	atis	stic	CS										
Year						2	3						liige (				×.	*	-			E	
1	533	104	15	E	E	D	D	1	Z	11	.739	3	Q	2	Q	<b>J</b> 11	Q	D	0-1	7	5	2	80
TOTAL	533	10-4	15		E	D	D	1	Z	11	.739	з	0	2	•	<b>J</b> 11	0	D	0-1	7	5	2	80



		2019	Ga	n	าย	-b	V-	-(-	jar	n	е :	Sta	atı	Ist	IC	S					
Date Feb 06	Opponent NEBRASKA	Pos *SS	AB	R 0	H	RBI	2B	3B	HR 0	BB	SB			SAC		GDP	K	PO	A	E	Avg .333
			3	0 0		U U	Ŭ,	Ŭ,	U U	0	0	0	0	0	0	Ŭ,	Ŭ,	2		Ŭ,	
Feb 07	BRADLEY	*ss	1	Ŭ	1	Q	Ŭ,	Ŭ,	Ŭ	1	1	Ŭ	Ŭ	Ŭ	Ŭ	Ŭ	U U	U U	Ŭ Ŭ	Ŭ	.500
Feb 08	ARKANSAS	*ss	2	Ų	Ų	Ŭ	Ŭ	Ŭ	Ŭ	Ŭ	Ų	Ŭ	Ŭ	Ŭ	Ŭ	Ŭ	1	1	2	Ŭ	.333
Feb 14	OMAHA-1	*ss	3	1	1	0	0	0	0	0	1	0	0	0	0	0	Q	2	2	2	.333
Feb 14	OMAHA-2	*SS	1	0	0	0	0	0	0	0	0	0	0	0	0	0	1	0	0	0	.300 .385
Feb 15	OMAHA-1	*ss	3	1	2	0	0	0	0	0	0	0	0	0	0	0	0	3	4	0	.385
Feb 15	OMAHA-2	*ss	3	0	0	1	0	0	0	0	0	0	0	0	0	0	0	0	3	0	.312
Feb 21 Feb 21	vs IUPUI	*ss	2	1	0	0	0	0	0	1	0	0	0	0	0	0	0	3	1	0	.278
Feb 21	vs Omaha	*ss	2	1	1	0	0	0	0	0	1	0	0	1	0	0	0	1	1	0	.300
Feb 22	vs Omaha	*ss	3	0	2	1	1	0	0	0	1	0	0	0	0	0	0	1	1	0	.348
Feb 22 Feb 23	vs IUPUI	*ss	2	0	0	0	0	0	0	0	0	0	0	0	0	0	0	0	1	0	.320
Feb 28	vs Houston	*ss	2	0	1	0	0	0	0	1	1	0	0	0	0	0	0	1	2	0	.333
Feb 28	at UNLV	*ss	4	Ó	1	Ó	Ó	Ó	Ó	0	0	Ó	Ó	Ó	Ó	Ó	Ó	0	4	Ó	.323
Feb 29	vs UTEP	*ss	3	1	1	Õ	Õ	Õ	Ŏ	Õ	1	Õ	Õ	Õ	Õ	Õ	Õ	Ž	2	Õ	.324
Feb 29	at UNLV	*ss	3	Ó	Ó	Õ	Õ	Õ	Õ	Õ	Ó	Õ	Õ	Õ	Õ	Õ	Ĩ	5	1	Õ	.297
Mar 01	vs Houston	*ss	3	1	1	Õ	Õ	Õ	Õ	Õ	Õ	Õ	Õ	Õ	Õ	Õ	1	2	2	Õ	.300
Mar 06	vs Wright State	*ss	ŏ	Ó	Ó	ŏ	ŏ	ŏ	ŏ	ŏ	ŏ	ŏ	ŏ	ŏ	ŏ	ŏ	Ó	ō	1	ŏ	.300
Mar 06	at Arizona State	*ss	Ă	Ĭ	Ĭ	ŏ	ŏ	ŏ	ŏ	ŏ	ŏ	ŏ	ŏ	ŏ	Ŏ	ŏ	Ĭ	Ĭ	Ż	ŏ	.295
Mar 07	vs Oregon State	*ss	ż	ò	ò	ŏ	ŏ	ŏ	ŏ	ŏ	ŏ	ŏ	ŏ	ŏ	ŏ	ŏ	Ż	Ż	4	ŏ	.277
Mar 08	vs Nebraska	*ss		ŏ	ŏ	ŏ	ŏ	ŏ	ŏ	ŏ	ŏ	ŏ	ŏ	ŏ	ŏ	ŏ	ō	1	2	ŏ	.260
Mar 08	vs Lehigh	*SS	ă	ŏ	1	ŏ	ŏ	ŏ	ŏ	ŏ	1	ŏ	ŏ	ŏ	ŏ	ŏ	ŏ	1	1	ŏ	264
Totals	VO LONIGI	21gs	53	7	14	2	Ĭ	Ŏ	Ŏ	3	7	ŏ	ŏ	1	Ö	ŏ	7	28	37	2	.264

On base pct. .304 • Slugging pct. .283

						Ca	are	ee	r S	Sta	atis	sti	CS										
Your																							
27																							
211	<b>Z</b> 0	53-46	а.	17	Z	1	D	D		Z	.70	з	•	12	0	21	Q.	7	56	- 44	8		95
28	74.	55	147	<b>Z1</b>	41	7	D	D	E	45	377	•	•	20	0	37	Q	Z	13-17	75	·.	5	9
r	300	11-11	25	4	E	1	D	D	Z			2	•	2	0	370	Q	1	44	15	×.	2	985
TOTAL	<b>.27</b> 4	157-124	314	54		11	D	D	<b>Z</b> 3	<b>V</b>		13	•		0	33	0	11	24-32	142	195	π	957

### @NMStateSoftball



		2019 J	GG	am	าe	-D	V-	-(_	ıar	ne	Э.	576	ati	ST	IC	S					
Date	Opponent	Pos	AB	R	Н	RBI	2B	3B	HR	BB	SB	CS		SAC		GDP	K	PO	A	E	Avg
Feb 06	NEBRASKA	*c	4	1	3	2	Q	Q	1	Q	Q	Q	Q	Q	Q	Q	Q	4	1	Q	.750
Feb 07	BRADLEY	*c	3	1	2	1	2	0	0	0	0	0	0	0	0	0	Q	5	0	0	.714
Feb 08	ARKANSAS	*c	4	Q	1	0	0	0	0	0	0	0	0	0	0	0	1	6	0	0	.545
Feb 09 Feb 14	UTEP	*c	3	1	2	1	1	0	Q	0	Q	1	0	0	Q	0	0	5	0	0	.571
Feb 14	OMAHA-1	*c	3	1	1	2	0	0	1	0	0	0	0	0	1	0	0	4	0	0	.529
Feb 14	OMAHA-2	*dh/c	2	2	1	2	0	0	1	2	0	0	0	0	0	1	0	2	0	0	.526
Feb 15	OMAHA-1	*c	2	Q	1	1	0	Q	0	0	Q	0	2	Q	0	0	Q	6	0	0	.524
Feb 15	OMAHA-2	*C	2	0	1	0	0	0	0	0	0	0	2	0	0	0	0	3	0	0	.522
Feb 21	vs IUPUI	*C	2	2	2	3	1	0	1	1	0	0	0	0	0	0	0	6	1	0	.560
Feb 21	vs Qmaha	*c	3	1	2	3	0	Q	1	1	Q	Q	Q	Q	0	0	Q	7	Q	Q	.571
Feb 22	vs Omaha	*C	2	0	0	0	0	0	0	0	0	0	1	0	0	0	1	3	0	0	.533
Feb 23	vs IUPUI	*dh/ph	3	4	2	3	0	0	1	0	0	0	1	0	0	0	0	0	0	0	.545
Feb 28	vs Houston	*c	3	Q	0	Q	0	Q	0	0	Q	0	0	Q	0	0	Q	4	1	0	.500
Feb 28	at UNLV	*dh	3	0	0	0	0	0	0	0	0	0	0	0	0	0	0	0	0	0	.462
Feb 29	vs UTEP	*c	2	1	1	1	0	0	0	0	0	0	1	0	0	0	0	4	0	0	.463
Feb 29	at UNLV	*1b	3	1	2	1	0	Q	1	0	Q	Q	1	Q	0	0	Q	4	Q	Q	.477
Mar 01	vs Houston	*C	4	0	2	0	0	0	0	0	0	0	0	0	0	0	1	5	2	0	.479
Mar 06	vs Wright State	*c/1b	1	0	0	0	0	0	0	1	0	0	1	0	0	0	0	2	0	0	.469
Mar 06	at Arizona State	*1b	3	Q	0	Q	0	Q	0	0	Q	Q	0	Q	0	0	2	6	0	0	.442
Mar 07	vs Oregon State	*1b	4	0	0	0	0	0	0	0	0	0	0	0	0	0	2	6	0	0	.411
Mar 08	vs Nebraska	*1b	1	1	1	0	0	0	0	0	0	0	2	0	0	0	0	5	1	0	.421
<u>Mar 08</u>	vs Lehigh	*c/1b	3	0	0	0	0	0	0	0	0	0	0	0	0	0	0	4	0	0	<u>.400</u> .400
Totals	-	22gs	60	16	24	20	4	0	7	5	0	1	11	0	1	1	7	91	6	0	.400

On base pct. .519 • Slugging pct. .817

						Ca	are	ee	r S	Sta	atis	sti	CS										
Year																							
217	30	3-33		13	Ŧ	7	D	E	Т	2	<b>96</b>	1	13	10	1	æ	Q.	1	90	111	21	1	95
211		S1-6	143	Z		13	Ð	11	52	T2		- 5	15	π	2	<b>A</b> 44	2	D	90	171	34	7	<b>.</b>
28	7	59	17	19	47		Ð	. 9	34	B	-7-	6		π	1		0	1	23	285	N.	6	90
2. 2.1	.545	12-12	в	13	15	4	D		15	40	1212	- 4	•	2	1	Υ.	1	D	0-1	-51	2	a	1.000
TOTAL	.36	15-117	445	70	100	33	D	Ð	112	27		П	÷.	46	5	æ	з	Z	24	<b>1</b> 1	73	15	979

19

	Sarai	Stat	Season High	Career High
		Hits	2, UTEP, 2/29/20	2, 2x, last, UTEP, 2/29/20
	Mejia	Runs	1, UTEP, 2/29/20	2, 2x, CSU Bakersfield, 5/14/19
	iviejia	RBI		3, at Kansas City, 3/31/18
	5	Doubles		1, 2x, last, Kansas City, 4/27/19
2 Star Base		Triples		
	Junior	Home Runs		1, vs. Coastal Carolina, 3/3/18
	L/L   IF   5-7	Walks		2, 2, last, at Bakersfield, 5/4/19
	Temecula, Calif.	Stolen Bases		1, 2x, last, Grand Canyon, 4/20/19
NM STA	Chaparral HS			
	- 2010 (Jar	na_hv_	Gamo Statio	stice

		ZUIA	Ud		ie.	-D	<b>V</b> -	Ū	dl		Ξ.	Σι	dl	เรเ	JI.	2					
Date	Opponent	Pos	AB	R	H	RBI	2B	3B	HR	BB	SB	CS	HBP	SAC	SF	GDP	Κ	PO	A	E	Avg
Feb 07	BRADLEY	of	0	0	0	0	0	0	0	0	0	0	0	0	0	0	0	0	0	0	.00Ŭ
Feb 14	OMAHA-2	of	1	0	0	0	0	0	0	0	0	0	0	0	0	0	1	2	0	0	.000
Feb 15	OMAHA-1	pr/c	0	0	0	0	0	0	0	0	0	0	0	0	0	0	0	1	0	0	.000
Feb 21	vs IUPUI	of	1	0	0	0	0	0	0	0	0	0	0	0	0	0	1	0	0	0	.000
Feb 29	vs UTEP	*of	2	1	2	0	0	0	0	0	0	0	0	0	0	0	0	2	1	0	.500
Mar 01	vs Houston	pr	0	0	0	0	0	0	0	0	0	0	0	0	0	0	0	0	0	0	.500
Mar 06	vs Wright State	of	0	0	0	0	0	0	0	0	0	0	0	0	0	0	0	0	0	0	.500
Mar 07	vs Oregon State	of	0	0	0	0	0	0	0	0	0	0	0	0	0	0	0	0	0	0	.500
Totals	•	1qs	4	1	2	0	0	0	0	0	0	0	0	0	0	0	2	5	1	0	.500

On base pct. .500 • Slugging pct. .500

				(	Ca	are	ee	r S	Sta	atis	stic	CS										
Your	<u>م ب م محمد کی شروع بنا نام کرد ا ان م کار م م مرو</u> به																					
21	20 248	9	4	10	1	D	1	10	14	280	1	1	1	Q	37	Q.	D	1-1	и	1	1	.941
28	Z6 24-13	34		E	1	Ð	Ð	3	. 9	26	- 4	1	5	•	333	0	1	14	15	з	1	947
2. A.I	.000 4-0	Z	D	D	Ð	D	D	D	Ð		•	0	2	•	æ	0	D	90	Э	a.	0	1.000
TOTAL	20 2-2		10	15	z	D	1	13	23	2.	12	2	16	•	.00	0	1	23	32	5	2	919

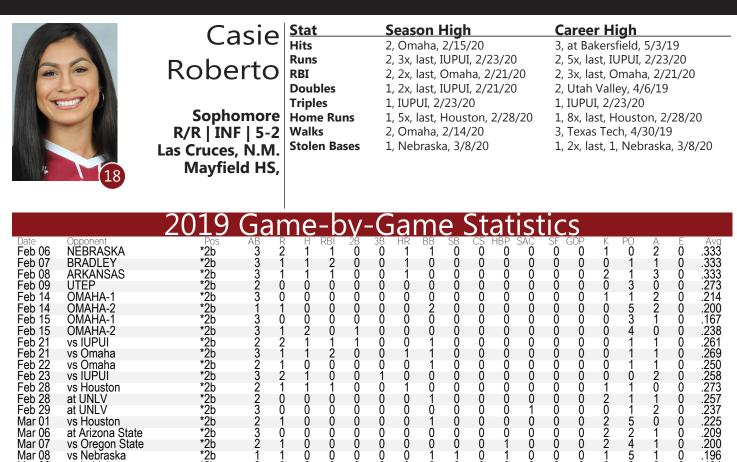
### @NMStateSoftball

n

 <u>.184</u> .184

ŏ

ſ



\*2b \*2b \*2b

20gs

Mar 08

Mar 08 Totals

 $\mathbf{D}$ 

vs Nebraska

On base pct. .333 • Slugging pct. .571

vs Lehigh

ğ

ŏ

è

2

ŏ

0

Õ

						Ca	are	ee	r S	Sta	atis	sti	CS										
Your	-					2	3						۱.				×					E	
28	28	63	<b>Z</b>	16	Z	E	D	4	1Z	45	.488	1	1	21	Q	<b>A</b> 14	Q	D	ы	×	54	3	976
2.00	2.5	12-12	31	1Z	E	z	1	4	7	24	.774	6	•	- 4	•		0	Ð	00	21	×.	Q.	1.990
TOTAL	.265	57- <b>4</b>	125	Z	Б	E	1	E	19	Ð	<b>3</b> 1	2	1	25	•	Æ	0	Ð	14	8		з	<b>91</b>

21

	Analise	Stat	Season High	Career High
	Analise		0	2, at Kansas City 3/31/18
		Runs		2, Kansas City, 4/27/19
	de La Roca	RBI Doubles		2, at Kansas Ćity 3/31/18 1, 2x, last, Kansas City, 4/27/19
		Triples		
		Home Runs		1, at Kansas City, 3/31/18
		Walks		1, 2x, last, Utah Valley, 4/6/19
	Junior	Stolen Bases		
	R/R   RHP   5-7		5.1, at ASU, 3/6/20	9, at Seattle U, 3/29/19
	San Pedro, Calif.	Strikeouts	5, Bradley, 2/7/20	7, vs. Coastal carolina 3/3/18
20	Port of Los Angeles	Earned Runs Hits allowed	9, Houstón, 2/28/20 8, Houston, 2/28/20 7, 2x, last, Houston, 2/28/20	11, Arizona, 3/5/19 8, 2x, last, Houston, 2/28/20 12, Seattle U, 3/29/19
-		Walks allowed	3, 2x, last, ASU, 3/6/20	6, Texas Tech, 4/30/19

2019	Game-	bv-(	Game	Sta	tistics

#20 De La Roca, Analise - 3 games (All games)

Date Feb 06	Opponent NEBRASKA	Pos <b>p</b>	AB 0	R 0	H 0	RBI 0	2B 0	3B 0	HR 0	BB 0	SB 0	CS 0	HBP SAC	SF 0	GDP 0	К 0	PO 0	A 1	E 0	Avg .000
Feb 14	OMAHA-2	*p	0	0	0	0	0	0	0	0	0	0	0 0	0	0	0	0	2	0	.000
Feb 21	vs Omaha	p	0	0	0	0	0	0	0	0	0	0	0 0	0	0	0	0	2	0	.000
Totals		1qs	0	0	0	0	0	0	0	0	0	0	0 0	0	0	0	0	5	0	.000

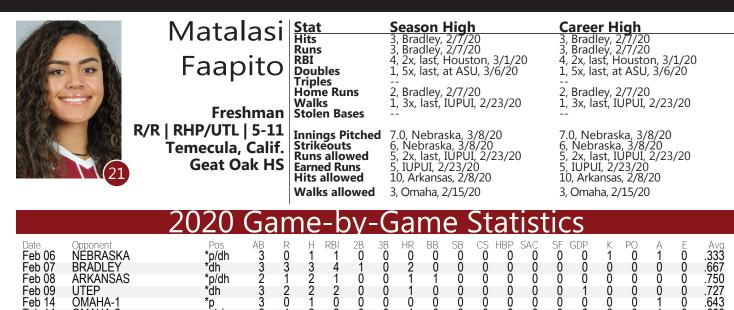
On base pct. .000 • Slugging pct. .000

#20	De La	Roca,	Analise -	10	appearances	(All	games)
-----	-------	-------	-----------	----	-------------	------	--------

Date	Opponent	GS	IP	Н	R	ER	BB	SO	2B	3B	HR	WP	ΒK	HBP	IBB	Score	W-L	Sv	ERA	NP
Feb 06	NÉBRASKA		1.0	0	0	0	0	0	0	0	0	0	0	0	0	11-6	0-0	0	0.00	7
Feb 07	BRADLEY	*	4.2	6	4	4	1	5	1	0	2	Ó	Ó	Ó	0	13-4	1-0	Ó	4.94	67
Feb 09	UTEP	*	3.0	2	1	1	2	0	0	0	1	0	0	1	0	9-1	2-0	0	4.04	48
Feb 14	OMAHA-2	*	4.0	2	2	2	3	0	1	0	1	1	0	2	0	10-4	3-0	0	3.87	67
Feb 15	OMAHA-1	*	2.1	7	5	4	1	2	1	0	0	1	0	0	0	5-7	3-1	0	5.13	54
Feb 21	vs Omaha		4.0	1	0	0	1	4	1	0	0	0	0	4	0	8-5	4-1	0	4.05	68
Feb 22	vs Omaha	*	4.1	5	1	1	1	1	0	1	0	0	0	0	0	10-2	5-1	0	3.60	69
Feb 28	vs Houston	*	4.1	7	9	8	2	3	0	1	4	1	0	2	0	1-9	5-2	0	5.06	92
Mar 06	at Arizona State	*	5.1	4	0	0	3	1	3	0	0	1	0	1	0	2-0	6-2	0	4.24	75
<u>Mar 08</u>	vs Lehigh	*	2.1	6	3	3	0	0	1	0	1	0	0	0	0	4-7	6-2	0	4.56	35
Totals	0	8	35.1	40	25	23	14	16	8	2	9	4	0	10	0	73-45	6-2	0	4.56	-

						Ca	are	eer	· S	ta	tis	tic	CS										
Year	_		-												r÷.		1	i si d	t			E	-
211	.20	6-5	15	Z	3	: 1	D	1	3	7	467	0	0	1	Q.	20	C	D 00		3	11	Q.	1.000
28	.100 7-5 10 3 1 1 0 0 1 2 200 2 1 1 0 3365 0 0 0 5 32 2 949 1800 8-5 0 0 0 0 0 0 0 1 2 1800 0 0 356 0 0 0 0 5 0 1356																						
2		<b>B-D</b>	D	Ð		) D	Ð	D	D	D.		Ο.	Ο.	Ο.	0	æ	0	D 00		0	5	0	1.000
TOTAL	.150	13-11	2	5	4	Z	D	1	4	9.	30	2	1	2	Q.	220	٥	D 00		1	4	2	95
Your		w-I	-	P	9						æ		-	7	3				-	يبتنا		-	-
211	4.30	95	3	12	1	12	1	81		- E1	54	Z	51	R	Z	17	401	70	4	16	D	Z	5
28	3.90	646	21	14	4		D	81.2	116	71	- 50	33	Ð	24	3	13	429	.316	3	13	D	Z	
2.00	3.60	5-1	7	5	0		D	21	Z3	13	1Z		1Z	4	1	- 4	100	23	Z	7	D	Ð	Z
TOTAL	4.01	<b>72-12</b>	7	36	s	19	1	201.0	2(3	145	ΠE	Ε.		45	Ē	34	- 51	20		з	D	4	15

### @NMStateSoftball



Feb 14	OMAHA-2	ph/p	ž	ĭ	2	ž	ŏ	ŏ	ĭ	ŏ	ŏ	ň	ŏ	ŏ	ŏ	ŏ	ŏ	ŏ	1	ŏ	.688
			2		4	2	8	Ň	4	8	0	Ň	0	Ň	Ň	Ň	Ň	Ň	4	8	.000
Feb 15	OMAHA-1	*dh	4	Ŭ,		2	Ŭ	Ŭ	Ŭ	Ŭ	Ŭ	Ŭ	Ŭ	Ŭ,	Ŭ,	Ŭ,	Ŭ,	ų	ų	Ŭ	.600
Feb 15	OMAHA-2	*dh/p	4	0	1	0	0	0	0	0	0	0	0	0	0	0	0	1	1	0	.542
Feb 21	vs IUPUI	*dh <sup>·</sup>	2	0	0	1	0	0	0	0	0	0	0	0	1	0	1	0	0	0	.500
Feb 21	vs Omaha	*p/dh	3	2	1	1	0	0	1	1	0	0	0	0	0	0	1	0	0	0	.483
Feb 23	vs IUPUI	*p/dh	3	2	1	0	1	0	0	1	0	0	0	0	0	0	0	0	0	0	.469
Feb 28	vs Houston	*ḋh	3	0	0	0	0	0	0	0	0	0	0	0	0	0	0	0	0	0	.429
Feb 28	at UNLV	*р	3	0	0	0	0	0	0	0	0	0	0	0	0	0	0	0	0	0	.395
Feb 29	vs UTEP	*ḋh	3	0	1	0	1	0	0	0	0	0	0	0	0	0	0	0	0	0	.390
Feb 29	at UNLV	*p/dh	3	0	0	0	0	0	0	0	0	0	0	1	0	0	1	0	1	0	.364
Mar 01	vs Houston	*ḋh/p	4	2	2	4	0	0	1	0	0	0	0	0	0	0	0	0	2	0	.375
Mar 06	vs Wright State	*p/oł	2	0	1	2	0	0	0	1	0	0	0	0	0	0	0	1	1	0	.380
Mar 06	at Arizona State	*dh	3	0	2	1	1	0	0	0	0	0	0	0	0	0	0	0	0	0	.396
Mar 07	vs Oregon State	*dh/p	2	0	0	0	0	0	0	1	0	0	0	0	0	0	1	0	0	0	.382
Mar 08	vs Nebraska	*p	3	0	2	0	0	0	0	0	0	0	0	0	0	0	1	0	1	0	.397
<u>Mar 08</u>	vs Lehigh	*ḋh/p	1	1	1	2	1	0	0	2	0	0	0	0	0	0	0	1	1	0	.407
Totals		20gs	59	14	24	23	5	Ō	7	7	Ō	0	0	1	1	1	6	3	10	Ō	.407

On base pct. .463 • Slugging pct. .847

 $\mathcal{D}$ 

#### #21 Faapito, Matalasi - 14 appearances (All games)

Date Feb 06	Opponent NEBRASKA	GS *	∣P 3.1	H 4	R 2	ER <b>2</b>	BB 2	SO 0	2B 1	3B 0	HR 1	WP 0	BK 0	HBP 0	IBB 0	Score 11-6	₩-L <b>0-0</b>	Sv 0	ERA 4.20	NP 65
Feb 08	ARKANSAS	*	6.0	10	4	4	1	5	Ó	Õ	2	Ő	Ő	1	Ő	4-5	0-1	Ő	4.50	94
Feb 14	OMAHA-1	*	6.1	7	4	4	2	4	2	0	1	0	0	0	0	6-7	0-1	0	4.47	113
Feb 14	OMAHA-2		3.0	4	2	2	0	2	1	0	0	0	0	1	0	10-4	0-1	1	4.50	56
Feb 15	omaha-2		6.0	2	1	1	3	1	0	0	1	0	0	0	0	6-5	1-1	1	3.69	73
Feb 21	vs Omaha	*	3.0	6	5	4	2	2	2	0	0	0	0	2	0	8-5	1-1	1	4.30	78
Feb 23	vs IUPUI	*	2.2	6	5	5	2	1	1	0	1	0	0	0	0	16-5	1-1	1	5.08	60
Feb 28	at UNLV	*	6.0	7	3	3	2	4	2	2	0	0	0	0	0	0-3	1-2	1	4.82	85
Feb 29	at UNLV	*	5.1	8	3	2	2	2	0	1	0	0	0	0	0	4-6	1-2	1	4.54	92
Mar 01	vs Houston		6.1	5	2	2	2	5	0	0	1	0	0	0	0	10-8	2-2	1	4.23	97
Mar 06	vs Wright State	*	2.1	9	9	7	1	0	1	0	1	0	0	0	0	3-11	2-3	1	5.01	49
Mar 07	vs Oregon State		1.0	0	0	0	0	1	0	0	0	0	0	0	0	4-2	2-3	2	4.91	11
Mar 08	vs Nebraska	*	7.0	3	1	1	3	6	0	0	0	0	0	0	0	4-1	3-3	2	4.44	84
Mar 08	vs Lehigh		3.2	4	4	3	0	4	2	0	0	0	0	1	0	4-7	3-4	2	4.52	67
Totals	•	9	62.0	75	45	40	22	37	12	3	8	0	0	5	0	90-75	3-4	2	4.52	-

						Ca	are	eel	r S	St	a	tis	tic	CS											
Your	-					2	3							يبلنا		•		×	*		:			E	
7. 7. 1	.42	11-10	Ð	11	15	Z	D	E.	14	3	51		3	٥	3	1	<b>30</b>	1	D	90		1	4	0 1	æ
TOTAL	.488	11-10	Ð	11	15	Z	D	Ē	14	3	5 11		3	٥	3	1	50	1	D	90		۱	4	0 1	<u>,</u>
Year		el.			9									=	2	3			•	<b></b>	-	بينان			
Yaar 2020	50	H	7	5	0		1	- 30	1	Э	23	Z	1Z	15	7	D	Ē	- 14	7		D	4	D	1	Z
TOTAL	50	H	7	5	0		1	30	1	Э	<b>Z</b> 3	<b>ZZ</b>	1Z	15	7	D		- 14	7	3	D	4	Ð	1	Z

	Felicia	Stat	Season High	Career High
	Felicia	Hits	•	
		Dunc		
	De La Torre	RBI Doubles		
100 100	De La Torre	Doubles		
		Inples		
		Home Runs		
		Walks		
	Freshman	Stolen Bases		
22	R/R   RHP   5-8 West Covina, Calif. South Hills HS	Strikeouts Runs allowed	5.2, Omaha, 2/15/20 5, Omaha, 2/15/20 6, Houston, 3/1/20 5, Houston, 3/1/20 4, Houston, 3/1/20 4, Omaha, 2/15/20	5.2, Omaha, 2/15/20 5, Omaha, 2/15/20 6, Houston, 3/1/20 5, Houston, 3/1/20 4, Houston, 3/1/20 4, Omaha, 2/15/20

		2020	Ga	m	סו	_h	)//·	_(-	a	m	Δ '	St:	ati	ct	ic	С					
		2020					y y						au	3		<u>ວ</u>					
Date	Opponent	Pos	AB	R	Н	RBI	2B	3B	HR	BB	SB	CS H	HBP S	SAC	SF (	GDP	Κ	PO	А	Е	Avg
Feb 15	OMAHA-1	р	0	0	0	0	0	0	0	0	0	0	0	0	0	0	0	0	0	1	.00Ŏ
Feb 23	vs IUPUI	p	0	0	0	0	0	0	0	0	0	0	0	0	0	0	0	0	1	0	.000
Feb 29	vs UTEP	p	0	0	0	0	0	0	0	1	0	0	0	0	0	0	0	0	0	0	.000
Feb 29	at UNLV	p	0	0	0	0	0	0	0	0	0	0	0	0	0	0	0	0	1	0	.000
Mar 06	at Arizona State	p	0	0	0	0	0	0	0	0	0	0	0	0	0	0	0	0	1	0	.000
Totals		0gs	0	0	0	0	0	0	0	1	0	0	0	0	0	0	0	0	3	1	.000

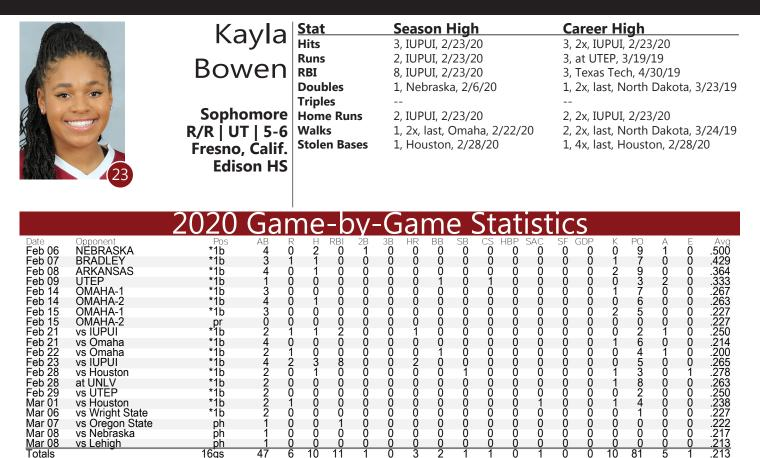
On base pct. 1.000 • Slugging pct. .000

#22 De La Torre, Felicia - 9 appearances (All games)

Date Feb 15	Opponent OMAHA-1	GS	⊮ 5.2	⊢ 3	R 2	er <b>2</b>	вв <b>4</b>	SO 5	2B 0	3B 0	HR 1	WP 0	BK 0	HBP 0	IBB 0	Score <b>5-7</b>	₩-L <b>0-0</b>	Sv 0	era 2.47	NP 108
Feb 22	vs Omaha		0.2	2	1	1	0	1	2	0	0	0	0	0	0	10-2	0-0	0	3.32	13
Feb 23	vs IUPUI		1.1	0	0	0	2	1	0	0	0	0	0	0	0	16-5	1-0	0	2.74	24
Feb 29	vs UTEP		0.2	0	0	0	0	1	0	0	0	0	0	0	0	8-0	1-0	0	2.52	13
Feb 29	at UNLV		2.0	3	3	1	2	2	0	0	1	1	0	0	0	4-6	1-1	0	2.71	69
Mar 01	vs Houston	*	0.2	4	6	5	3	0	0	0	1	0	0	0	0	10-8	1-1	0	5.73	39
Mar 06	at Arizona State		1.2	1	0	0	0	2	1	0	0	0	0	0	0	2-0	1-1	0	4.97	30
Mar 07	vs Oregon State		2.0	2	0	0	0	2	1	0	0	0	0	1	0	4-2	1-1	0	4.30	30
Mar 08	vs Lehigh		0.1	0	0	0	2	0	0	0	0	0	0	0	0	4-7	1-1	0	4.20	13
Totals		1	15.0	15	12	9	13	14	4	0	3	1	0	1	0	63-37	1-1	0	4.20	-

					C	lai	re	er	· S	Sta	ati	st	ic	S										
Year	-					2	3				-		يرانا				4	<b>*</b> :		:			E	
200		ю	D	Ð	D	D	D	D	D	D		0	O.	Q	Q.	æ	Q.	D	90		0	1	1	50
TOTAL	.00	80	D	D	D	D	D	D	D	D	.000	Q	Q	٥	٥	æ	a	D	90		C.	1	1	<b>30</b>
Year		el.			9					•	, ,	-	-	- 24	3				-	-	جينان			
200	2.74	10	3	0	0		D	- 73	Z	5	3		i 7	Z	D	1	3	5.1	72	D	D	D	D	D
TOTAL	2.74	10	3	0	0	00	D	- 73	Z	5	3 3		i 7	Z	D	1	3	5.	12	D	D	D	D	D

### @NMStateSoftball



0

C

ñ

Ó

Ó

0

On base pct. .245 • Slugging pct. .426

vs Omaha

vs Omaha

vs Houston

vs Houston

vs Wright State

vs Nebraska

<u>vs Lehigh</u>

vs Oregon State

vs IUPUI

at UNLV vs UTEP

Feb 28 Feb 29 Mar 01 Mar 06

Mar 07 Mar 08 <u>Mar 08</u> Totals

pr \*1b

\*1b \*1b

\*1Ď

\*1b

\*1b \*1b

\*1b \*1b

ph

ph ph

16gs

0

			(	Ca	ree	r S	Stat	isti	CS								
Year			r 8.	3	3 1			6 M	iiig .						_		z 165
28	<b>22 24</b>	13D Z	7 H	Z	D 7	ZI	<b>T</b> A	11	1	31	3 .33	1 1	Z	33	- 44	7	10 .83
2.00	.26 12-11	34	5 9	1	D 3	10	19 💵	8 2	0	7	0.3	6 (	D	0-1	3	5	0.1.000
TOTAL	72 2 2	<b>1</b> 4 3	2 43	3	D 1D	31	76.4	3 15	1	3	3.2	5 1	Z	34	107	12	10 972

 $\boldsymbol{\mathcal{Z}}$ 

	Molika	Stat	Season High	Career High
Constant and the second	Melika	Hits	1, Omaha, 2/14/20	1, Omaha, 2/14/20
	Ofoia	Runs		
	Olola	RBI		
		Doubles		
Contraction (		Triples		
	Sophomore	Home Runs		
	R/R   OF   5-5	Walks	1, IUPUI, 2/23/20	1, IUPUI, 2/23/20
	Rodeo, Calif.	Stolen Bases		
24	John Swett HS			

		2020	<u>Ga</u>	am	<u> 10</u>	<u>-b</u>	V-	-(-	<u>a</u>	m	<u>e (</u>	<u>St</u>	<u>atı</u>	<u> St</u>	<u> </u>	S					
				#24	Ofoi	ia, Mel	ika -	2 ga	ames	(All g	jame:	s)									
Date Feb 14 Feb 23	Opponent OMAHA-2 vs IUPUI	Pos ph	AB 1	R 0	H 1 0	RBI 0	2B 0	3B 0	HR 0	BB 0 1	SB O	CS O	HBP : 0	SAC O	SF 0	GDP 0	К 0 1	PO 0 1	A 0	E O O	Avg 1.000
Totals		1gs	2	Ŏ	Ĭ	Ŏ	Ŏ	ŏ	Ŏ	1	Ŏ	Ŏ	Ŏ	Ŏ	Ŏ	Ŏ	1	1	Ŏ	Ŏ	<u>.500</u> .500

On base pct. .667 • Slugging pct. .500

					1	Ca	are	e	r S	Sta	atis	stic	CS										
Year	_		<b>.</b>			2	3				-		liig .				1					. M	
212		7-0	7	D	D	D	D	D	D	D		0	0	з	Q.	æ	Q	D	90	a	0	0 <u>0</u>	D
2. 2.1	.500	21	Z	D	1	D	D	Ð	D	1	500	1	•	1	0		0	D	90	1	0	0 1.0	D
TOTAL	.111	5-1		D	1	D	D	Ð	D	1	.111	1	•	- 4	a.	20	Q.	D	00	1	0	0.1.0	D

# @NMStateSoftball

Asa <u>Stat Season High Career High</u>	
111.5	
Vigil         Runs RBI         1, 9x, Oregon State, 3/7/20         1, 9x, Oregon State, 3/7/20	)
Doubles	
Triples	
Freshman Home Runs	
X/X   INF   5-6 Walks	
X/X   INF   5-6 Whittier, Calif. La Serna HS Walks 1, Bradley, 2/7/20 1, Bradley, 2/7/20	

		2020	<u>Ga</u>	m	<u>le</u>	<u>-b</u>	<u>V</u> -	G	ar	<u>ne</u>	<u>ə (</u>	<u>Sta</u>	<u>ati</u>	<u>st</u>	<u>ic</u>	S					
Date Feb 06	Opponent NEBRASKA	Pos <b>pr</b>	AB 0	R O	H 0	RBI 0	2B 0	3B 0	HR 0	BB O	SB 0	CS H	BP S/	AC O	SF (	GDP	K O	PO 0	A 0	E O	Avg .000
Feb 07	BRADLEY	pr	ŏ	ŏ	ŏ	ŏ	ŏ	ŏ	ŏ	ŏ	Ĭ	Ĭ	ŏ	ŏ	ŏ	ŏ	ŏ	ŏ	ŏ	ŏ	.000
Feb 08	ARKANSAS	pr	0	1	0	0	0	0	0	0	0	0	0	0	0	0	0	0	0	0	.000
Feb 14	OMAHA-1	pr	0	1	0	0	0	0	0	0	0	0	0	0	0	0	0	0	0	0	.000
Feb 15	OMAHA-1	ph	1	0	0	Q	Q	0	0	0	0	0	0	Q	Q	0	0	0	0	Q	.000
Feb 15	OMAHA-2	pr	0	1	0	0	0	0	0	0	0	0 0	0	0	0	0	0	0	0	0	.000
Feb 21	vs IUPUI	pr	Ŭ 0	1	0	0	0	0	0	Q	0	0 0	0	Q	Q	0	0	0	Q	0	.000
Feb 21 Feb 22	vs Omaha vs Omaha	pr	0	0	Ŭ	Ü	0	0	0	Ŭ	Ŭ	Ŭ	0	Ŭ	Ü	0	Ŭ	Ŭ	Ŭ	0	.000
Feb 22 Feb 23	vs IUPUI	pr 2b	1		0	0	0	0	0	0	0	0	0	0	0	0	1	0	0	0	.000 .000
Feb 23 Feb 28	at UNLV		4	0	0	0	0	0	0	0	0	Ň	0	0	0	0	0	0	0	0	.000
Feb 20	vs UTEP	pr ph	ŏ	ň	ň	ň	ň	ň	ň	ň	ŏ	ň	Ň	ň	ň	ň	ň	ň	ň	ň	.000
Feb 29	at UNLV	pr/dh	ŏ	1	ŏ	ŏ	ŏ	ŏ	ŏ	ŏ	ŏ	ŏ	ŏ	ŏ	ŏ	ŏ	ŏ	ŏ	ŏ	ŏ	.000
Mar 01	vs Houston	pr	ŏ	Ó	ŏ	ŏ	ŏ	ŏ	ŏ	ŏ	ŏ	ŏ	ŏ	ŏ	ŏ	ŏ	ŏ	ŏ	ŏ	ŏ	.000
Mar 06	vs Wright State	pr	Õ	1	Õ	Õ	Õ	Õ	Õ	Õ	Õ	Õ	Õ	Õ	Õ	Õ	Ō	Õ	Ő	Õ	.000
Mar 06	at Arizona State	pr	Ó	1	Ó	Ó	Ó	Ó	Ó	Ó	Ó	Ó	Ó	Ó	Ó	Ó	Ó	Ó	Ó	Ó	.000
Mar 07	vs Oregon State	pr	0	1	0	0	0	0	0	0	0	0	0	0	0	0	0	0	0	0	.000
<u>Mar 08</u>	vs Nebraska	pr	0	0	0	0	0	0	0	0	0	1	0	0	0	0	0	0	0	0	.000
Totals		0ġs	2	9	0	0	0	0	0	0	1	2	0	0	0	0	1	0	0	0	.000

On base pct. .000 • Slugging pct. .000

				(	Ca	are	ee	r S	Sta	atis	sti	CS										
Year						3						Nig.				1	*	**			E	
2.00	 10-0	Z	5	D	D	D	D	D	D		Q	0	1	Q	æ	Q	D	12	Q	Q	Q	æ
TOTAL	 10-0	Z	5	Ð	Ð	D	Ð	D	D		0	0	1	0	æ	Q	D	H	0	0	O.	æ

 $\overline{\mathcal{I}}$ 

	Pilov	Stat	Season High	Career High
	Riley	<u>Stat</u> Hits	1, 4x, last, Lehigh, 3/8/20	1, 4x, last, Lehigh, 3/8/20
	Carley	Runs	1, 2x, last, UTEP, 2/29/20	1, 2x, last, UTEP, 2/29/20
	Carley	RBI	3, IUPUI, 2/21/20	3, IUPUI, 2/21/20
		Doubles		
		Triples	1, IUPUI, 2/21/20	1, IUPUI, 2/21/20
	Freshman	Home Runs		
	R/R   UTL   5-9	Walks	1, 2x, last, Omaha, 2/14/20	1, 2x, last, Omaha, 2/14/20
	Tucson, Ariz.	Stolen Bases		
30	Sabino HS			
<b>•</b>				

		<u>2020</u>	<u>6</u>	Im	<u>)e</u>	<u>-D</u>	V-	<u>.(</u>	<u>ar</u>	<u>ne</u>	<u>ə :</u>	<u>5ta</u>	atis	<u> 17</u>	<u> </u>					
Date	Opponent	Pos	AB	R	Н	RBI	2B	3B	HR	BB	SB	CS H	HBP SA	c s	F GDP	Κ	PO	А	Е	Avg
Feb 07	BRADLEY	ph	0	1	0	0	0	0	0	1	0	0	0 (	) (	0 C	0	0	0	0	.00Ŏ
Feb 08	ARKANSAS	ph	1	0	0	0	0	0	0	0	0	0	0 (	) (	0 C	1	0	0	0	.000
Feb 14	OMAHA-2	ph	0	0	0	0	0	0	0	1	0	0	0 (	) (	0 C	0	0	0	0	.000
Feb 15	OMAHA-2	*1b	4	0	0	1	0	0	0	0	0	0	0 (	) (	0 C	1	6	0	0	.000
Feb 21	vs IUPUI	1b	1	0	1	3	0	1	0	0	0	0	0 (	) (	0 C	0	1	0	0	.167
Feb 21	vs Omaha	ph	1	0	0	0	0	0	0	0	0	0	0 (	) (	0 0	1	0	0	0	.143
Feb 23	vs IUPUI	ph	1	Q	1	0	Q	0	0	0	0	0	0 (	) (	0 0	0	Q	0	0	.250
Feb 29	vs UTEP	ĺb	1	1	0	0	0	0	0	0	0	0	0 (	) (	0 0	0	1	0	0	.222
Mar 07	vs Oregon State	ph	1	Q	1	1	Q	0	Q	Q	Q	0	0 (	)	0 0	0	Q	Q	0	.300
<u>Mar 08</u>	vs Lehigh	*'1b	2	0	_1_	0	0	0	0	0	0	0	0 (	) (	<u>0 0</u>	0	4	0	2	<u>.333</u> .333
Totals		2gs	12	2	4	5	0	1	0	2	0	0	0 (	)	0 (	3	12	0	2	.333

On base pct. .429 • Slugging pct. .500

					I	Ca	are	e	r S	Sta	atis	sti	CS										
Year						2	3						iiige (	-			×.					E	
r. m.	.20	74	E	1	Z	D	1	D	4	4	.500	1	a	3	a	æ	Q	D	00	7	a	Q	1.000
TOTAL	<b>Z</b> 0	7-1	E	1	Z	D	1	Ð	4	4	.500	2	•	з	0	æ	0	D	90	7	0	0	1.990

### @NMStateSoftball

2, 4x, last, at UNLV, 2/29/20

3, 2x, last, Omaha, 2/14/20

1, 3, last, at ASU, 3/6/20

Career High

3, Bradley, 2/7/20

2, Bradley, 2/7/20

--



		2020	Ga	an	ne	-b	)V-	-(-	iar	n	e S	Sta	ati	st	ic	S					
Date Feb 06	Opponent NEBRASKA	Pos <b>*3b</b>	AB	R 1	H 1	RBI 1	2B 1	3B 0	HR 0	BB 1	SB			SAC		GDP	K	PO	A	E	Avg .333
Feb 00 Feb 07	BRADLEY	*3b	3	3	2	3	6	Ő	2	1	Ň	0	Ő	ň	ň	Ő	Ő	2	5	ň	.500
Feb 08	ARKANSAS	*3b	4	1	1	1	ő	Ő	1	0	Ő	Ő	ň	ň	ŏ	ň	1	1	4	Õ	.400
Feb 09	UTEP	*3b	2	1	1	1	ŏ	ŏ	Ó	ĭ	ŏ	ŏ	ŏ	ŏ	ŏ	ŏ	ó	1	2	ŏ	.417
Feb 14	OMAHA-1	*3b	2	1	1	Ż	ŏ	ŏ	Ĭ	2	ŏ	ŏ	ŏ	ŏ	ŏ	ŏ	ŏ	Ó	2	ŏ	.429
Feb 14	OMAHA-2	*3b	2	1	2	3	Õ	Ő	1	2	Õ	Ō	Õ	Õ	Õ	Ō	Ŏ	2	2	Õ	.500
Feb 15	ÓMAHA-1	*3b	4	1	1	2	Ó	Ó	0	0	Ó	Ó	Ó	Ó	Ó	Ó	1	1	2	Ó	.450
Feb 15	OMAHA-2	*3b	3	1	1	0	0	0	0	1	0	0	0	0	0	0	1	0	0	0	.435
Feb 21	vs IUPUI	*3b	2	0	0	0	0	0	0	0	0	0	0	0	0	0	0	1	1	1	.400
Feb 21	vs Omaha	ph	1	0	0	0	0	0	0	0	0	0	0	0	0	0	0	0	0	0	.385
Feb 22	vs Omaha	*dh	2	0	0	0	0	0	0	1	0	0	0	0	0	0	2	0	0	0	.357
Feb 23	vs IUPUI	ph *3b	0	0	0	0	0	0	0	1	0	0	0	0	0	0	0	0	0	0	.357
Feb 28	vs Houston	*3b	3	Q	2	Q	Q	Q	Q	0	Q	Q	Q	0	Q	Q	1	0	Q	Q	.387
Feb 28	at UNLV	*3b	2	0	1	U Q	Ŭ	Ŭ	0	1	Ŭ	Ŭ	Ŭ	0	0	Ŭ	1	2	2	Ŭ	.394
Feb 29	vs UTEP	*3b	2	1	1	3	1	0	1	0	0	0	0	0		0	0	1	1	1	.400
Feb 29 Mar 01	at UNLV vs Houston	*3b *3b	2	2	2			0		4	0	0	0	0	Ň	0	0		2 1		.432 .410
Mar 06	vs Wright State	*3b	1	1	1	Ň	Ň	Ő	Ň	2	Ň	Ň	ň	ň	Ň	Ň	ň	2	1	1	.410
Mar 06	at Arizona State	*3b	4	0	່	ŏ	1	Ő	Ő	0	Ő	Ő	ň	ň	ŏ	ň	1	1	2	0	.455
Mar 07	vs Oregon State	*3b	2	ĭ	1	ĭ	Ó	ŏ	1	2	ŏ	ŏ	ŏ	ŏ	ŏ	ŏ	1	1	1	ŏ	.457
Mar 08	vs Nebraska	*3b	2	2	1	1	ŏ	ŏ	1	1	ŏ	ŏ	ŏ	ŏ	ŏ	ŏ	1	ò	1	ŏ	.458
Mar 08	vs Lehigh	*3b	3	1	Ò	Ó	Ŏ	Ŏ	Ó	1	Ŏ	Ŏ	Ŏ	Ŏ	Ŏ	Ŏ	1	ž	1	Ŏ	.431
Totals		20gs	51	19	22	19	3	Ŏ	ğ	21	Ŏ	Ó	Ó	Ŏ	1	Ŏ	11	18	32	3	<u>.431</u> .431

On base pct. .589 • Slugging pct. 1.020

				I	Ca	are	e	r S	Sta	atis	sti	CS										
Year						3						i i i i i				×.	*				E	
200	 12-10	7	10	10	1	D	5	13	Z	. /_	10	0	5	0	57	Q	D	00	1	20	1	9
TOTAL	 12-10	7	10	10	1	D	5	13	Z	. •_	10	0	5	0		Q	D	00	1	20	1	9

	Chloe		<b>Season High</b> 2, 5x, last, UTEP, 2/29/20	Career High 2, 9x, last, UTEP, 2/29/20
	Rivas	Runs RBI Doubles Triples	2, 2x, lasť, Bradley, 2/7/20 3, 2x, lasť, Houston, 3/1/20 1, 3x, lasť, Oregon State, 3/7/20	2, 3x, last, Bradley, 2/7/20 3, 3x, last, Houston, 3/1/20 1, 5x, last, Oregon State, 3/7/20
1	Sophomore	Home Runs Walks	1, Nebraska, 2/6/20 1, 8x, last, Oregon State, 3/7/20 1, Omaha, 2/22/20	1, 3x, last, Nebraska, 2/6/20 2, at California Baptist, 4/12/19 1, Omaha, 2/22/20
33	R/R   UTL/RHP   5-9 Porterville, Calif. Monache HS	Innings Pitched Strikeouts Runs allowed Earned Runs Hits allowed Walks allowed	5.0, IUPUI, 2/21/20 5, IUPUI, 2/21/20 4, 2x, last, Omaha, 2/15/20 4, 2x, last, Omaha, 2/15/20 6, IUPUI, 2/21/20 5, IUPUI, 2/21/20	5.0, 2x, last, IUPUI, 2/21/20 5, IUPUI, 2/21/20 4, 2x, last, Omaha, 2/15/20 4, 2x, last, Omaha, 2/15/20 8, at CSU Bakersfield, 5/4/19 5, IUPUI, 2/21/20
Data Oppoppat			Game Statisti	

				4 1 1			/ Y						au	5		<b>၂</b>					
Date Feb 06	Opponent NEBRASKA	Pos <b>p/dh</b>	AB 3	R 2	H 2	RBI 3	2B 1	3B	HR 1	BB	SB	CS	HBP S	AC	SF (	GDP	K	PO	A 1	E	Avg . <b>667</b>
		p/un *of/p	3	2	4	5		0		1	0	0	0	0	0	0	0	0		0	
Feb 07	BRADLEY	*of/p	4	2		U U	Ŭ Ŭ	U U	Ŭ,		Ŭ	0	U U	Ŭ	Ŭ Ŭ	Ŭ	0	Ŭ Ŭ	Ŭ	Ŭ	.600
Feb 08	ARKANSAS	*dh/p	3	Ŭ		Ŭ	Ŭ	Ŭ	Ŭ,	Ŭ	Ŭ,	Ŭ	Ŭ,	Ŭ	Ŭ	Ŭ		Ŭ,	Ŭ	Ŭ	.500
Feb 14	OMAHA-1	_p	1	Ų	Ŭ	Ų	Ŭ	Ŭ	Ų	Ų	Ŭ	Q	Ŭ	Q	Ŭ	Ŭ	1	Ŭ	Ŭ	0	.444
Feb 15	OMAHA-2	*p/dh	3	1	2	4	0	0	1	1	Q	0	0	0	Ũ	Q	Q	0	Q	0	.500
Feb 21	vs IUPUI	*р	2	1	2	1	0	0	0	1	0	0	0	0	0	0	0	0	0	0	.571
Feb 21	vs Omaha	*dh/of	3	0	0	1	0	0	0	1	0	0	0	0	0	0	0	1	0	0	.471
Feb 22	vs Omaha	*of	3	1	2	2	1	0	0	0	1	0	0	0	0	0	0	2	0	0	.500
Feb 28	vs Houston	ph/of	1	0	0	0	0	0	0	0	0	0	0	0	0	0	1	0	0	0	.476
Feb 28	at UNLV	bh	0	0	0	0	0	0	0	1	0	0	0	0	0	0	0	0	0	0	.476
Feb 29	vs UTEP	*p/of	3	0	2	1	0	0	0	0	0	0	0	0	0	0	1	0	0	0	.500
Feb 29	at UNLV	*dh/of	3	0	0	0	0	0	0	1	0	0	0	0	0	0	1	0	0	0	.444
Mar 01	vs Houston	*of/of	2	1	1	3	0	0	1	1	0	0	0	0	0	0	0	2	0	0	.448
Mar 06	vs Wright State	*dh/of	2	0	0	1	0	0	0	0	0	0	0	0	1	0	0	0	1	0	.419
Mar 06	at Arizona State	*of	3	0	0	0	0	0	0	0	0	0	0	0	0	0	1	0	0	0	.382
Mar 07	vs Oregon State	*p/of	2	1	1	1	1	0	0	1	0	0	0	0	0	0	0	0	0	0	.389
Mar 08	vs Nebraska	*ḋh	3	0	1	2	0	0	0	0	0	0	0	0	0	1	0	0	0	0	.385
Mar 08	vs Lehigh	*of/of	3	0	1	2	0	0	0	0	0	0	0	0	0	0	0	0	1	0	.381
Totals	<u>.</u>	14gs	42	9	16	21	3	0	3	8	1	0	0	0	1	1	6	5	3	0	.381

On base pct. .471 • Slugging pct. .667

### #33 Rivas, Chloe - 12 appearances (All games)

Date Feb 06	Opponent NEBRASKA	GS	IP 2.2	⊢ <b>4</b>	R <b>4</b>	ER 4	BB 2	SO 2	2B 0	3B <b>1</b>	HR 1	WP 0	BK 0	HBP 1	IBB 0	Score 11-6	₩-L <b>1-0</b>	Sv O	ERA 10.50	NP 60
Feb 07	BRADLEY		0.1	Ó	Ó	Ó	ō	Ō	Ŏ	Ó	Ó	Ŏ	Ŏ	Ó	Ŏ	13-4	1-Ŏ	Ŏ	9.33	4
Feb 08	ARKANSAS		1.0	2	1	1	0	1	0	0	0	0	0	0	0	4-5	1-0	0	8.75	20
Feb 09	UTEP		2.0	0	0	0	0	4	0	0	0	0	0	0	0	9-1	1-0	0	5.83	35
Feb 14	OMAHA-1		0.2	5	3	3	0	0	1	0	1	0	0	0	0	6-7	1-1	0	8.40	20
Feb 15	OMAHA-2	*	1.0	5	4	4	1	0	3	0	0	0	0	2	0	6-5	1-1	0	10.96	31
Feb 21	vs IUPUI	*	5.0	6	1	1	5	5	3	0	0	0	0	0	0	12-1	2-1	0		109
Feb 23	vs IUPUI		1.0	Q	Q	0	0	0	0	0	0	0	Q	Q	0	16-5	2-1	0	6.66	10
Feb 29	vs UTEP	*	4.1	4	0	0	1	3	0	0	0	Q	0	1	0	8-0	3-1	0	5.06	53
Mar 06	vs Wright State		1.2	1	2	2	1	2	1	0	0	1	0	1	0	3-11	3-1	0	5.34	34
Mar 07	vs Oregon State	*	4.0	5	2	2	0	1	2	0	0	0	0	0	0	4-2	4-1	0	5.03	64
<u>Mar 08</u>	vs Lehigh		0.2	0	0	0	2	0	0	0	0	0	0	0	0	4-7	4-1	0	4.89	21
Totals	-	4	24.1	32	17	17	12	18	10	1	2	1	0	5	0	96-54	4-1	0	4.89	-

Year	-		•			2	3					6 1		iy .				1		-	:			E	
28	763	24-18	3	Ē	15	Z	D	Z		23	.43	1	7	1	10	1	377	0	D	H		2	4	1	80
2. 2.1	.500	H	20	7	10	Z	D	Z	11	15			4	α.	2	0	. S B	Ο.	D	1-1		3	1	0.1	90
TOTAL	.302	2-2	73	13	Z	4	D	4	ZD	41		2 1	1	1	12	1	æ	Q	D	23		5	5	۱	90
Your		w-i		P	9	-	-							=	2	3		1		_	-	يبتنا			
28	5.00	21	н	1	9		P	2	9	13	<b>ZZ</b>	20	15	ZD	Ē	1	4	1	4	32	D	3	D	Z	Z



Brandy Hernande L/R • UT • 5-0 • Sr. Las Cruces, N.M./ Onate HS



Gabby Aragon X/X • OF • 5-4 • Fr. Carlsbad, N.M./ Carlsbad HS



Hailey Tanori X/X • UTL • 5-2 • Fr. Green Valley, Ariz./ Sahuarita HS



Caity Szczesny L/R • OF • 5-4 • Sr. Roseville, Calif./ Woodcreek HS



@NMStateSoftball

Hope Banales X/X • OF • 5-3 • Fr. Oro Valley, Ariz./ Canyon del Oro HS



Shelby Shultes R/R • C • 5-6 • SR. Garden Grove, Calif./ Pacifica HS



Kaela Brown L/R • OF • 5-7 • Jr. Stockton, Calif./ Tokay HS



Maya Martinez X/X• INF • 5-8 • FR. La Mirada, Calif./ La Mirada HS



Jeanelle Medina L/R • UTL • 5-7 • Sr. Pico Rivera, Calif./ Santa Fe HS



Matalasi Faapito R/R • RHP • 5-11 • Fr. Temecula, Calif./ Great Oak HS



Ramsay Lopez X/X • INF • 5-9 • Fr. Albuquerque, N.M. Eldorado HS



Nikki Butler R/R • C • 5-8 • SR. La Habra, Calif./ La Habra HS



Felicia De La Torre R/R • RHP • 5-8 • Fr. West Covina, Calif./ South Hills HS



Chloe Rivas R/R • RHP • 5-9 • So. Porterville, Calif. Monache HS

#WRECKINGCREW212



Sarai Mejia L/L • OF • 5-7 • Jr. Temecula, Calif./ Chaparral HS

Kayla Bowen

R/R • UTL • 5-6 • So.

Fresno, Calif./

Edison HS



Casie Roberto R/R • INF • 5-2 • So. Las Cruces, N.M./ Mayfield HS

Melika Ofoia

R/R • OF • 5-5 • So.

Rodeo, Calif.

John Swett HS



Analise De La Roca R/R • RHP • 5-7 • So. San Pedro, Calif./ Port of Los Angeles HS



Asa Vigil X/X • INF • 5-6 • Fr. Whittier, Calif. La Serna HS







