## **2018-19 NEW MEXICO WOMEN'S BASKETBALL** GAME NOTES

#### DANIEL GALLEGOS | ASSISTANT DIRECTOR OF ATHLETIC COMMUNICATIONS | DMGALLEGOS@UNM.EDU | CELL: 501-442-2930

» Eight NCAA Tournament Appearances | 1998, 2002, 2003, 2004, 2005, 2006, 2007, 2008 « » Five Mountain West Tournament Championships | 2003, 2004, 2005, 2007, 2008 «

#### <u>2018-19 | SCHEDULE AND RESULTS</u>

Overall Record:	
MW RECORD:	
Home Record:	
Road Record:	
NEUTRAL RECORD:	0.0
<b>S</b> тпеак:	

Date	Opponent	Time
11/9	%Texas State	W, 82-51
11/11	%Auburn	L, 76-79
11/18	%Hartford	W, 72-65
11/24	at Houston	W, 89-85 (20T)
11/28	Oklahoma	W, 84-80
12/1	New Mexico State	W, 83-58
12/5	UTEP	W, 69-51
12/8	at Northern Arizona	W, 84-55
12/15	at New Mexico State	W, 75-50
12/19	+Sacramento State	W, 85-53
12/20	+Stephen F. Austin	W, 74-33
12/29	at Long Beach State	Canceled
<b>1/2</b>	*Air Force	<b>W, 78-57</b>
1/5	*at Nevada *at UNLV	W, 66-64
1/9 <b>1/12</b>	*Colorado State	L, 57-66
1/12	*San Diego State	W, 70-58 W, 70-62
1/19	*at Wyoming	2 p.m.
1/23	*UNLV	<b>7 p.m</b> .
1/26	*at Utah State	2 p.m.
2/2	*Fresno State	2 p.m.
2/6	*at San Diego State	Noon
2/9	*Nevada	1 p.m.
2/13	*at San Jose State	8 p.m.
2/16	*at Fresno State	3 p.m.
2/20	*Utah State	7 p.m.
2/27	*San Jose State	7 p.m.
3/2	*at Colorado State	2 p.m.
3/4	*at Boise State	7 p.m.
3/7	*Wyoming	7 p.m.

#### Mountain West Tournament

3/10	First Round	3/5:30/8 pm
3/11	Quarterfinals	1/3:30/7/9:30 pm
3/12	Semifinals	7/9:30 pm
3/13	Championship	8 pm
* - Moi	intain West game	% - Preseason WNIT

^ - Lobo Invitational

Bold - home game at Dreamstyle Arena (15,411)

Game dates & times are Mountain time and subject to change

	Game Information Game Number:	
	Series History Overall: 39-36 On the Road: 11-25 Current Streak: L6 First Meeting: 2/1/75 Last Meeting: 3/6/18	
NEW MEXICO	Analyst	oming wgirls
Record (MW) 14-2 (4-1 MW)		ord (MW) 2-2 MW)
Head CoachMik Alma Mater, YrChattar Record at UNM54-20 Career Record232-145	ooga, 1993 (3rd year)	ning, 1979 I6th Year)

#### TIPPING OFF

The University of New Mexico women's basketball team is looking to keep their season going in a positive direction, but will have to reverse recent history that has not been in their favor to do so as they travel to Laramie to take on Wyoming on Saturday.

Entering play, the Cowgirls have won six-straight against the Lobos dating back to 2015. Half of those victories came last year as Wyoming beat UNM 66-55 in Laramie, 63-62 in Albuquerque, and 69-66 in the Mountain West Tournament.

The Lobos will enter with a 14-2 overall record and a 4-1 mark in conference play. UNM is also riding a two-game winning streak. The Cowgirls are currently 9-4 overall and 2-2 in league play. Wyoming is coming off a loss in their last action a week ago Saturday as they were edged out on the road at Utah State, 50-42. The Cowgirls have yet to win a true road game away from Laramie, but are 8-0 at home.

The Cowgirls currently average 72.8 ppg to rank fourth in the MW and have the third-best scoring defense at 59.3 ppg. With the top offense in terms of shooting percentage overall, the Cowgirls are also tops in the league in 3PT shooting. Conversely, the Lobos have the best 3PT defense in the MW, the second-best scoring average at 75.9 ppg, and the fourthbest scoring defense at 60.4.

Both the Lobos and Cowgirls also have the top-two scoring margins going into the game.

#### **Probable Starters (Based off of Previous Game)**

#	Name	Pos.	Cls.	Ht.	PPG	RPG	APG	SPG	BPG
3	Ahlise Hurst	G	Fr.	5-9	9.0	2.8	0.5	1.3	0.3
4	Jayla Everett	G	Fr.	5-10	13.2	4.2	3.3	1.5	0.8
15	Aisia Robertson	G	RsJr.	5-8	14.6	5.6	7.4	2.6	0.6
21	Nike McClure	F	Sr.	6-3	3.3	7.0	1.1	0.8	3.1
44	Jaisa Nunn	С	Sr.	6-3	14.8	8.6	0.9	1.1	0.9

#### Off the Bench

#	Name	Pos.	Cls.	Ht.	PPG	RPG	APG	SPG	BPG
1	Quincy Noble	G	Fr.	5-10	2.4	0.6		0.4	0.2
2	Bre'Asiajah Mathews	F	Fr.	6-0	1.7	2.3	0.1	0.3	O.1
11	Emily Lines	G	Sr.	6-1	1.7	1.7	0.7	0.1	
13	Shaiquel McGruder	F	Fr.	6-0	2.9	3.2	0.1	1.1	0.6
23	Jaedyn De La Cerda	G	So.	5-6	7.3	2.9	1.4	1.3	O.1
24	Erica Moore	С	RsSr.	6-2	0.5			0.3	
32	Antonia Anderson	G/F	So.	6-2	4.3	4.1	0.6	0.4	0.9
35	Madi Washington	G	So.	5-9	4.4	1.4	0.4	0.6	



#### UNIVERSITY OF NEW MEXICO

### FACILITY INFORMATION

Facility	Dreamstyle Arena - The Pit
AgeE	Built in 1966 (Renovated in 2009-10)
All-Time Home Reco	ord415-206 (.664)

#### **PROGRAM HISTORY**

First Season
Overall Record
Overall MW Record
NCAA Tournament Appearances
Last NCAA Postseason Appearance 2017-18 (WNIT)
Last NCAA Postseason OpponentTCU
Last NCAA Postseason Result L, 72-81
MW Regular Season Championships2
MW Tournament Championships5

#### **TEAM INFORMATION**

2017-18 Overall Record	
2017-18 Mountain West Record	
2017-18 Mountain West Season Finish	6th
2017-18 MW Tournament Finish	Quarterfinals
Letterwinners Returning   Lost	
Starters Returning   Lost	





### COACHING STAFF

Head Coach Mike Bradbury (Chattanooga, 1993) Record at UNM (Years)
Assistant CoachValerie King (3rd Season) Alma MaterCincinnati, 2004 Assistant CoachBill Ferrara (2nd Season) Alma MaterFlorida, 2003 Assistant CoachSymone Denham (1st Season) Alma MaterWright State, 2016
Director of Operations Vera Jo Bustos (5th Season) Video CoordinatorCheyne Dorsey (1st Season) Athletic TrainerAndrea Quintana Strength CoachJeremy Golden (1st Season) Academic AdviserBrian Ferguson

#### **MISCELLANEOUS INFORMATION**

2017-18 Total Attendance Average	106, 026
2017-18 Average Attendance	
2017-18 NCAA Attendance Rank	18th
2017-18 Mountain West Attendance Rank	1st

#### **MULTIMEDIA INFORMATION**

Athletics Website	www.GoLobos.com
Main University Web Site	www.unm.edu
Conference Web Site	www.TheMW.com
Facebook www.facebook	ok.com/NewMexicoLobos
Twitter	@UNMLobos

#### **MEDIA RELATIONS**

Women's Basketball Contact Cell Phone (Preferred) Email	
Address:	
Department o	of Athletics
Colleen J. Maloof Adm	ninistration Building

MSC04 2680 1 University of New Mexico Albuquerque, NM 87131-0001



### THE WEEK AHEAD

Sunday	Monday	Tuesday	Wednesday	Thursday	Friday	<b>S</b> aturday
13	14	15	vs. San Diego State   7 p.m. Dreamstyle Arena - The Pit Albuquerque, N.M.	17	18	at Wyoming   2 p.m. Arena-Auditorium Laramie, Wyo.

### mw standings

2018-19 Standings	(as of 1-1	8-18)			
Team	GAC	Pct.	Overall	Pct.	Streak
Boise State	4-0	1.000	13-2	.867	W8
Fresno State	4-0	1.000	11-4	.733	W5
new mexico	4-1	.800	14-2	.875	W2
Utah State	4-1	.800	9-7	.563	W2
Wyoming	2-2	.500	9-4	.692	L1
UNLV	2-2	.500	4-11	.267	W2
Colorado State	1-3	.250	7-8	.467	L3
San Diego State	1-3	.250	6-9	.400	L1
Air Force	1-4	.200	5-11	.313	L2
Nevada	1-4	.200	5-11	.313	L2
San Jose State	0-4	.000	1-14	.067	L11

#### The Conference Slate

Wednesday, January 16 San Jose State at Utah State | 11 a.m. (MT)

#### Air Force at UNLV | Noon (PT)

**SAN DIEGO STATE AT NEW MEXICO | 7 P.M. (MT)** Boise State at Nevada | 6:30 p.m. (PT)

#### <u>Saturday, January 19</u>

Boise State at Fresno State | 1 p.m. (PT) Nevada at Air Force | 2 p.m. (MT) Utah State at Colorado State | 2 p.m. (MT) *NEW MEXICO AT WYOMING | 2 P.M. (MT)* UNLV at San Jose State | 2 p.m. (PT)

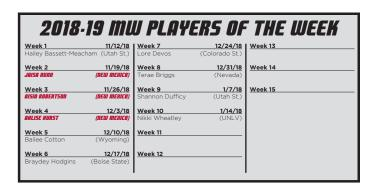


### HOW NM STACKS UP IN THE MW

Team Rankings (as of 1-18-18)				
Category	Stat	Rank		
Scoring Offense		2nd		
Scoring Defense		4th		
Scoring Margin		1st		
Free Throw %		10th		
Field Goal %		5th		
Field Goal % Def		2nd		
3PT Field Goal %		8th		
3PT Field Goals Made		5th		
3PT Field Goal % Def		1st		
Rebounding (Team)		1st		
Rebounding (Opp.)		9th		
Rebounding Margin	+5.9	1st		
Blocked Shots	115 (7.2/gm)	1st		
Assists		T-3rd		
Steals	176 (11.0/gm)	2nd		
Turnover Margin	+3.1	4th		
Assist/Turnover Ratio	0.9	5th		
Offensive Rebounds		1st		
Defensive Rebounding		1st		

#### Individual Rankings (as of 1-18-18)

Category		Stat	Rank
Rebounding	Jaisa Nunn		2nd
Field Goal %	Jaisa Nunn	549 (95-of-173)	2nd
Assists	Aisia Robertson		1st
Free Throw %	Jayla Everett		1st
Steals	Aisia Robertson		1st
3PT FG %	Madi Washington	405 (17-of-42)	6th
3PT FG Made	Ahlise Hurst		9th
Blocked Shots	Nike McClure		1st
AST/TO Ratio	Aisia Robertson	118 AST/101 TO (1.2)	8th
Off. Rebounds	Jaisa Nunn		1st
Def. Rebounds	Robertson/McClure		T-6th
Minutes Played	Aisia Robertson		13th







## LAST TIME IT HAPPENED (UNM)

As A Team	
Scored 100 Points:	
Scored 90 Points:	
Scored Fewer Than 50 Points:	
Scored Fewer Than 40 Points:	
Won by 40 Points:	
Won By 30 Points:	
Lost By 30 Points: Lost By 40 Points:	
Shot 60% or Better:	
Shot Less Than 30%:	. ,
Shot 60% 3FG or Better:	
Shot Less Than 20% 3FG:	
Made 15 3-Pointers:	
Shot 90% on FTs (10 or more):	94.4% (17-18) - vs. Fresno St. (1-13-18)
Shot Less Than 40% On FTs:	
Had 50 Rebounds:	
Had 20 Offensive Rebounds:	. , ,
Had 25 Assists:	
Had 20 Turnovers:	. , ,
Had Less Than 10 Turnovers:	
Had 10 Steals: Had 10 Blocks:	
Had Two 20-Point Scorers:	
Had Three 20-Point Scorers:	. , , , , , , , , , , , , , , , , , , ,
Tesha Buck (30), J	Jaisa Nunn (22) and Cherise Beynon (22)
Had 6 Double-Digit Scorers:	
Had 5 Double-Digit Scorers:	
Had No Double-Digit Scorers:	
Had Two 10+ Rebounders:Ja	
Scored 50 Points In 1st Half:	
Scored 50 Points In 2nd Half:	
Scored 60 Points in a 2nd Half:	
Scored 20 Or Fewer Points In 1st Half:	
Scored 20 Or Fewer Points In 2nd Half:	
Lowest Pts Scored in Quarter:	
Failed To Make a 3FG:	at UNLV (1-11-17)
Defeated a Ranked Team:	
Lost To a Ranked Team:	
Won an OT Game: Lost an OT Game:	
Won a 20T Game:	
Lost a 20T Game:	
As An Individual	
Had a Triple-Double:	
Had a Double-Double (Pts/Reb):	
Had a Double-Double (Pts/Asst):	Aisia Robertson (10 pts & 12 asts)
Had a Double-Double (Reb/Asst):	
Scored 20+ Pts with 10+ Rebs:A. Robe	
Scored 30 Points:	
Scored 40 Points:	
Scored 30 Points (MW Only):	
Secred 40 points (MW Only)	
Scored 40 points (MW Only):	
Had 20 Rebounds: Richelle va	
Had 15 Rebounds:	
Had 15 Assists: Aisi	
Had 5 Steals: Aisia Ro	
Had 5 Blocks:Nike	

### RESILIENT DOWN THE STRETCH

The Lobos led wire-to-wire against San Diego State in their most-recent game and also had a lead as large as 19 points in the first half. The Aztecs, however, did not roll over and roared all the way back to tie the game with 3:30 left in the fourth quarter. From that point on, the Lobos displayed resiliency that was spurred on by the home crowd and ended the game on an 8-0 run to secure the victory.

#### Bounceback effort

Following their first loss in Mountain West play at UNLV, the UNM women's basketball team did not dwell on that game and put forth a tremendous comeback effort at home against Colorado State this past Saturday. In the game against the Rams, the Lobos were able to get back to their winning ways thanks, in part, to success from long range. The Lobos would make their second-most three's in a game this season as they knocked down 11. Leading the charge in the game was **IMADI UNSHINGTON** as she scored a team-high 15 points and made five three-pointers.

#### BALANCED SCORING

The Lobos have played 16 games this season and have shown that their offensive production can come from a number of different places on any given game. Thus far, the Lobos have had six different leading scorers. Two of those have been efforts off the bench by **JREDYN DE LA CERDA** and **IMADI WASHINGTON**. An even more impressive note on the balanced scoring is the fact that the Lobos have had the same leading scorer in consecutive games just once this year (**AISIA ROBERTSON** vs. NMSU (23 pts), 12-1-18; UTEP (20 pts), 12-5-18).

#### <u>Assists by Aisia</u>

In 16 games, redshirt junior **AISIA ROBERTSOII** has been an assist machine. With 118 total assists currently, Robertson has not had fewer than four dimes in a game, and against Oklahoma, Robertson set a new single-game record with 16 assists. Her assists per game are currently fifth in NCAA DI while her total assists are ranked fifth.

#### BLOCK PARTY HOSTED BY MCCLURE

Length and athleticism were projected to be a newfound strength of the 2018-19 Lobos and thus far, senior transfer **IIIKE INCLURE** has exemplified that on the court and is blocking shots at a high clip. In the season-opener against Texas State, McClure blocked six shots on her own as the Lobos would end the night with a new school-record 16. Against Oklahoma, McClure swatted nine shot attempts by the Sooners to set a new single-game high for herself as a Lobo. McClure's 49 total blocked shots is currently fifth in DI, while her 3.1 blocks per game is seventh in the country. As a team, the Lobos are first in the country in blocked shots per game.



#### <u>NUNN'S CLIMB UP THE ALL TIME SCORING LIST</u>

Senior center **JAISA NUM** became the 22nd player in school history to score 1,000-career points at the end of her junior season. She ended that year 19th on the all-time scoring list. In her senior season, Nunn has the chance to climb the ranks even higher. She is currently 10th with 1,264 points.

#### <u>CLEANING THE GLASS</u>

Already a 1,000-point career scorer and climbing up the all-time ranks at UNM, **JAISA NUM** is also climbing the all-time list for rebounding at UNM. The program record for the most rebounds in a career is 982 held by Carol Moreland. Nunn currently ranks 4th with 791. Once she reaches 800 rebounds, Nunn will be one of three players all-time with 1,000-career points and 800-career rebounds.

#### BACK-2-BACK-2-BACK MW POW

For the second time in as many seasons, the University of New Mexico women's basketball team has had three-straight Mountain West Player of the Week honorees. Last season, the Lobos were the first to achieve such as feat since San Diego State did in 2008-09 as **CHERISE BEYNON**, **JAISA NUNN**, and **TESHA BUCK** claimed the first three weekly conference awards.

This year, *MUMI* started the run of MW Player of the Week honors as she had a monster double-double in UNM's 72-65 win over Hartford. In that game, Nunn scored 32 points and hauled in 11 rebounds.

A week later, **AISIA ROBERTSON** matched that double-double and even added to it by posting a triple-double in the Lobos' 89-84 double OT win at Houston. In that game, Robertson scored 28 points and had 11 rebounds and 11 assists.

Most-recently, **AHLISE HURST** garnered the award as she averaged 25.0 ppg and buried 12 three-pointers in UNM's home wins against Oklahoma and New Mexico State. In the game against the Sooners, Hurst exploded for 39 points to set a new UNM and MW record for most points scored in a game by a freshman.

## LAST TIME IT HAPPENED (OPP)

As A Team	
Shot Less Than 30%:1	9.3% (11-57) - vs. Stephen F. Austin (12-20-18)
Shot Less Than 20% 3FG:	
Shot 90% On FTs (10 or more):	
	36.4% (4-11) - at New Mexico State (12-15-18)
Had 20 Offensive Rebounds:	
Had 25 Assists:	
Had 30 Turnovers:	
	at Boise State (2-7-18) Marta Hermida (26), Riley Lupfer (20)
· · · · · · <b>·</b> · · · · · ·	
Had No Double-Digit Scorers:	
Sydney Ra	aggio (12), Megan McKay (10), Stella Beck (10)
	f:9 - vs. Stephen F. Austin (12-20-18)
Failed To Make a 3FG:	
As An Individual	
	Brooke Salas (24 pts, 11 reb)
	at New Mexico State (12-15-18)
Had a Double-Double (Pts/Asst):	Mindy Bonham (17 pts & 10 assts)
	BYU (3-1-11)
	Jasmyne Harris (28 pts & 10 steals)
Had 20+ Points & 10+ Pebounds:	at Houston (11-28-18) Brooke Salas (24 pts, 11 reb)
	Erica Ogwumike (31) - vs. Rice (3-20-18)
	Candice White (32) - at Fresno State (3-2-18)
	Carloice White (32) - at Fresho State (3-2-16) Caylee Johnson (22) - No. 1 Stanford (11-24-14)
	Jasmyne Harris (10) - at Houston (11-24-18)
	Dornstauder (5) - vs. San Diego State (1-16-19)





## Lobos Record When...

	0	
Overall	<u>Overall</u> 14-2	<u>In MW</u> 4-1
At home		
On the road		1-1
At neutral sites		
After a win		
After a loss In overtime		
vs. ranked opponents		
Games decided by 1-4 points		
Games decided by 5-9 points		
Games decided by 10-19 points Games decided by 20+ points		
Games decided by 20+ points		1-0
Leading after Q1		
Trailing after Q1	5-1	1-0
Tied after Q1		
Leading at half		
Trailing at half Tied at half		
Leading after Q3		
Trailing after Q3		
Tied after Q3	0-0	0-0
Shooting 50% or better		
Shooting between 40-49.9% Shooting less than 40%		
Opponent shoots 50% or better		
Opponent shoots b/w 40-49.9%		
Opponent shoots b/w 30-39.9%		
Opponent shoots less than 30%		0-0
UNM higher FG%	12-0	3-0
Opponent higher FG%		
FG% Tied	0-0	0-0
UNM outrebounds		
Opponent outrebounds		
Rebounds tied UNM more made free throws		
Opponent more made free throws		
Made free throws tied		
UNM 3FG% higher		
Opponent 3FG% higher		
3FG% tied UNM has more fouls		
Opponent has more fouls		
Fouls are tied		
UNM more turnovers		
Opponent more turnovers		
Turnovers tied	0-0	0-0
Scoring less than 50 points	0-0	0-0
Scoring 50-59 points		
Scoring 60-69 points	2-0	1-0
Scoring 70-79 points		
Scoring 80-89 points		
Scoring 90-99 points Scoring 100+ points		
Allowing 40 points or less		
Allowing 41-49 points		
Allowing 50-59 points	8-0	2-0
Allowing 60-69 points		
Allowing 70-79 points		
Allowing 80-89 points Allowing 90+ points		
In November		
In December		
In January In February		
In March		

### <u>HURST SETS FRESHMAN SCORING RECORD</u>

In just her fifth collegiate game and making her second start as a Lobo, true freshman **AHLISE HURST** etched her name in the UNM and Mountain West women's basketball record books against Oklahoma has she set a new freshman record for points in a game with 39. The previous record was 35 points by **YUONNE INCKINNON** against Adams State in 1982.

Hurst, who had been averaging 5.8 ppg heading into the contest, heated up quickly as she surpassed her previous single-game high in scoring in just the first quarter as she had 12 points. For the game Hurst's 39 points came on 14-of-24 shooting overall and 9-of-17 from three-point range.

Her nine three's are the second-most makes from long distance in a game in school history.

#### <u>3-X-1</u>

In UNM's road game at Houston, redshirt junior point guard **AISIA ROBERTSON** did something only three other Lobo women's basketball players have done, and that's post a triple-double in a game. It was the seventh overall in program history and the first in the career of Robertson. Former players **CHERISE BEYNON** (3 times), **CAROL INORELAND** (twice) and **JEAN ROSTERIMUNDT** account for the other six instances.

#### LOBOS PICKED 5TH IN PRESEASON MW POLL

The Mountain West recently released its annual preseason predicted order of finish ahead of the 2018-19 women's basketball season and UNM was picked fifth behind preseason favorite Boise State, UNLV, Fresno State and Wyoming. The Lobos were just eight points back of Wyoming as UNM garnered 150 points in the rankings.

#### <u>nunn named preseason all.mw</u>

Senior center **JAISA IIUIII** continues to solicit a lot of preseason attention and deservedly so based off of her stellar junior season. The most-recent accolade to come Nunn's way is inclusion on the 2018-19 Preseason All-Mountain West Team.

#### <u>nunn like her</u>

**JAISA NUMN** set herself apart from many of her counterparts last season as the rising senior was the lone player in the Mountain West to average a double (points/rebounds). In her junior campaign, Nunn was the team's leading scorer and ranked second in the MW with 17.0 ppg while also topping the team and league in rebounds at 10.2





#### <u>nunn named to lisa leslie watch list</u>

Prior to the 2018-19 season tipoff, UNM senior **JAISA NUM** been named to the preseason watch list for the 2019 Lisa Leslie Award. Entering its second year and named after the three-time All-American and 1994 National Player of the Year, the Lisa Leslie Award recognizes the top centers in women's NCAA Division I college basketball and is a part of the larger Naismith Starting 5, honoring the best players at each position. Nunn is among 20 to be on the initial watch list, and is one of two from the Mountain West.

#### Young talent abound

Only one starter from the 2017-18 team returns this season for the Lobos, leaving a significant amount of playing time. While the Lobos do return seven letter-winners from last year, they also hauled in a highly-touted recruiting class that was ranked as high as No. 19 by ESPNW. Among that class, the Lobos inked four prospects that were rated at least 3-Star by ESPNW. The highest ranked among that incoming freshman class was **JAYLA EVERETT**. The St. Louis native was ranked the No. 27 guard and 94th overall in the 2018 class.

Outside of Everett, the Lobos will benefit from the services of fellow incoming freshmen *QUINCY NOBLE, BRE'ASISAJAH MATHEWS, AHLISE HURST* and *SHAIQUEL INCGRUDER*.

#### IMPACT TRANSFERS

In looking to replace the starters from last year, the Lobos also turned to transfers and added three DI transfers over the summer. New to the program are *NIKE INCLURE* (Washington State), *NAJALA HOWELL* (UTEP), and *BRIDE KEINTEDY-HOPOATE* (Iowa State). That trio joins Kansas-transfer *AISIA ROBERTSON*, who will be eligible to play this season after sitting out last season. Only McClure will eligible to play this season as a graduate transfer while Kennedy-Hopoate and Howell will sit this season as Robertson did last year.

#### <u>THERE'S NO PLACE LIKE HOME</u>

Dreamstyle Arena - The Pit is nationally recognized as one of the top basketball venues for college basketball. Need proof?! How about Sports Illustrated ranking it as one of the Top-20 sporting venues, of any sport, in the world for the 20th century!

Yes, The Pit is truly a special place, and it has created an unparalleled environment for the New Mexico women's basketball program over the years. The Lobos have led the Mountain West in attendance every year of the conference's existence since the 1999-00 season. Additionally, during that same span, the program has ranked in the Top-20 nationally in attendance in each of those years.

Wanna talk records?! The UNM women's basketball team is an impressive 405-205 at home all-time, a winning percentage of .664 heading into the 2018-19 season. This year, they are 9-1 at Dreamstyle Arena - The Pit.

### Lobos from near and far

The Lobo women's basketball roster has a mixture of athletes from near and far on its 2018-19 roster. The Lobos have players from eight different states and two by way of the international route. The Lobos feature players from California, Florida, Indiana, Missouri, New Mexico, Ohio, Texas and Washington. Additionally, the Lobos have a pair of players from "Down Under" in Australia.

## UNM STARTING LINEUPS (GAME)

Game	G	G	G	F	с
11/9 Texas St.	Robertson	De La Cerda	Everett	McClure	Nunn
11/11 Auburn	Robertson	De La Cerda	Everett	McClure	Nunn
11/18 Hartford	Robertson	De La Cerda	Everett	McClure	Nunn
11/24 at Houston	Robertson	Hurst	Everett	McClure	Nunn
11/28 Oklahoma	Robertson	Hurst	Everett	McClure	Nunn
12/1 NMSU	Robertson	Hurst	Everett	McClure	Nunn
12/5 UTEP	Robertson	Hurst	Everett	McClure	Nunn
12/8 at NAU	Robertson	Hurst	Everett	McClure	Nunn
12/15 at NMSU	Robertson	Hurst	Everett	McClure	Nunn
12/19 Sacramento St.	Robertson	Hurst	Everett	McClure	Nunn
12/20 Stephen F. Austin	Robertson	Hurst	Everett	McClure	Nunn
12/29 at Long Beach St.			Canceled		
1/2 Air Force	Robertson	Hurst	Everett	McClure	Nunn
1/5 at Nevada	Robertson	Hurst	Everett	McClure	Nunn
1/9 at UNLV	Robertson	Hurst	Everett	McClure	Nunn
1/12 Colorado St.	Robertson	Hurst	Everett	McClure	Nunn
1/16 San Diego St.	Robertson	Hurst	Everett	McClure	Nunn
1/19 at Wyoming					
1/23 UNLV					
1/26 at Utah St.					
2/2 Fresno St.					
2/6 at San Diego St.					
2/9 Nevada					
2/13 at San Jose St.					
2/16 at Fresno St.					
2/20 Utah St.					
2/27 San Jose St.					
3/2 at Colorado St.					
3/4 at Boise St.					
3/7 Wyoming					

### UNM STARTING LINEUPS (RECORD)





## WBCA TOP-25 (AS OF 1/15/19)

#	School (1st-place votes)	Rec.	LW
1.	Notre Dame (26)	16-1	1
2.	Connecticut (4)	14-1	3
3.	Baylor (2)	13-1	4
4.	Louisville	15-1	2 5
5.	Oregon	15-1	5
6.	Mississippi State	16-1	6
7.	Stanford	14-1	7
8.	North Carolina State	17-0	8
9.	Maryland	15-1	9
10.	Oregon State	14-2	10
11.	Texas	14-2	11
12.	Syracuse	14-2	12
13.	Marquette	14-3	14
14.	Gonzaga	16-1	15
15.	Kentucky	15-3	16
16.	Arizona State	12-4	19
17.	Tennessee	12-4	13
18.	lowa	12-4	17
19.	Iowa State	13-3	22
20.	South Carolina	12-4	25
21.	Florida State	14-2	18
22.	Michigan State	12-4	24
23.	Rutgers	13-3	NR
24.	DePaul	12-5	NR
25.	Minnesota	12-4	20

**Others receiving votes:** Missouri (14-4) 45; California (10-5) 31; Texas A&M (13-4) 31; Indiana (15-2) 29; Drake (12-4) 21; Central Michigan (12-3) 20; Central Florida (14-2) 17; Miami (Fla.) (14-4) 17; UAB (15-2) 10; Arizona (13-3) 9; Utah (15-1) 8; Butler (15-1) 7; Purdue (13-5) 5; **IEW INEXICO (13-2) 4**; Troy (13-2) 4; South Alabama (12-3) 2; Tulane (13-3) 2; South Dakota (15-3) 1; Virginia Tech (13-3) 1.



### AP TOP-25 (AS OF 1/14/19)

#	School (1st-place votes)	Pts.	LW
1	Notre Dame (23)	736	1
T-2	Connecticut (1)	706	3
T-2	Baylor (6)	706	4
4	Louisville	652	2
5	Oregon	621	5
6	Stanford	615	6
7	Mississippi State	571	7
8	North Carolina State	542	8
9	Maryland	505	9
10	Oregon State	482	10
11	Texas	452	11
12	Syracuse	427	12
13	Gonzaga	369	14
14	Marquette	352	15
15	South Carolina	273	21
16	Kentucky	243	16
17	Michigan State	217	23
18	Iowa State	202	20
19	Arizona State	192	19
T-20	Tennessee	163	13
T-20	Rutgers	163	NR
22	Iowa	146	17
23	Minnesota	76	18
24	DePaul	57	NR
25	Indiana	56	25

**Others receiving votes:** Florida State 54, Utah 36, Butler 20, Texas A&M 20, Missouri 19, California 17, Georgia 17, Central Michigan 12, Drake 9, South Dakota 7, Auburn 4, UCF 4, Clemson 3, Purdue 3, Arizona 1.

www.golobos.com | @unmlobowbb





HOIMETOWN (LAST SCHOOL/TEAM) McKinney, Texas (McKinney HS) Garland, Texas (Lakeview Centennial HS) Bendigo, Australia (Bendigo Senior-Secondary)

> St. Louis, Mo. (Kirkwood HS) Naples, Fla. (First Baptist Academy) Brisbane, Australia (Iowa State) Trotwood, Ohio (Trotwood-Madison HS)

> > San Francisco, Calif. (Kansas) Tenino, Wash. (Washington State) Roswell, N.M. (Roswell HS) Fishers, Ind. (Purdue)

Cibolo, Texas (Byron P. Steele II HS) Red Oak, Texas (Red Oak HS) Kirkland, Wash. (Juanita HS)

DeSoto, Texas (UTEP)

#### **PRONOUNCIATION GUIDE**

2	BRE'ASIAJAH Matthews	Bre-Asia
3	AHLISE Hurst	AH-lease
12	BRIDE Kennedy-HOPOATE	Bride-EE (Hop-o-ate)
13	SHAIQUEL McGruder	Shy-kell
14	NAJALA Howell	Nah-Juh-La
23	JAEDYN De La Cerda	JAY-dun
44	JAISA Nunn	JAY-suh

#### <u>BY ELIGIBILITY</u>

Ser	iors (4)
11	Emily LinesG
21	Nike McClure F
24	Erica Moore C
44	Jaisa Nunn C
Jun	iors (3)
12	Bride Kennedy-Hopoate F
14	Najala HowellG
15	Aisia RobertsonG
Sop	phomores (3)
23	Jaedyn De La CerdaG
32	Antonia Anderson G/F
35	Madi WashingtonPG
Fre	shmen (5)
1	Quincy NobleG
2	Bre'Asiajah Mathews F
3	Ahlise Hurst G/F
4	Jayla EverettG
13	Shaiquel McGruder F

#### <u>Home State</u>

California (1)
15 Aisia RobertsonG
Florida (1)
11 Emily LinesG
Indiana (1)
24 Erica MooreC
Missouri (1)
4 Jayla EverettG
New Mexico (1)
23 Jaedyn De La CerdaG
Ohio (1)
13 Shaiquel McGruder F
Texas (5)
1 Quincy NobleG
2 Bre'Asiajah Matthews F
14 Najala HowellG
32 Antonia Anderson G/F
35 Madi WashingtonG
Washington (2)
21 Nike McClure F
44 Jaisa Nunn C

#### <u>International</u>

3	Ahlise Hurst (Australia)G/F
12	Bride Kennedy-Hopoate (Australia) F

#### numerical roster

#	name	<b>P05</b>	HT	YR	EXP.
1	Quincy Noble	G	5-10	Fr.	
2	Bre'Asiajah Mathews	F	6-0	Fr.	
3	Ahlise Hurst	G/F	5-9	Fr.	
4	Jayla Everett	G	5-10	Fr.	
11	Emily Lines	G	6-1	Sr.	
12	Bride Kennedy-Hopoat	e F	6-4	RsJr.	
13	Shaiquel McGruder	F	6-0	Fr.	
14	Najala Howell	G	5-10	RsJr.	
15	Aisia Robertson	G	5-8	RsJr.	
21	Nike McClure	F	6-3	Sr.	
23	Jaedyn De La Cerda	G	5-6	So.	
24	Erica Moore	С	6-2	R-Sr.	
32	Antonia Anderson	G/F	6-2	So.	
35	Madi Washington	PG	5-9	So.	
44	Jaisa Nunn	С	6-3	Sr.	

#### COACHING STAFF

Head Coach	Mi
Assistant Coach	Val
Assistant Coach	Bill
Assistant Coach	Syr
Director of Operations	Ve
VIdeo Coordinator	Ch
Athletic Trainer	An
Athletic Performance	Jer
Athletic Communications	Da

Mike Bradbury (Third Season, UT-Chattanooga, 1993) Valerie King (Third Season, Cincinnati, 2004) Bill Ferrara (Second Season, Florida, 2003) Symone Denham (First Season, Wright State, 2016) Vera Jo Bustos (Fifth Season, Adams State, 2011) Cheyne Dorsey (First Season, New Mexico, 2016) Andrea Quintana Jeremy Golden Daniel Gallegos

<b>STA</b>	RTERS RETURNING	G (1)										
No.	Name	Pos.	Cls.		Pts.	Reb.	Ast.	FG%		FT%		
44	Jaisa Nunn	С	Sr.		17.0	10.2	15	.637		.809		
OTHER LETTERWINNERS RETURNING (5)												
No.	Name	Pos.	Cls.		Pts.	Reb.	Ast.	FG%		FT%		
11	Emily Lines	G	Sr.		1.8	1.1	3	.429		.857		
23	Jaedyn De La Cerda	G	So.		1.8	0.5	2	.400		.833		
24	Erica Moore	С	RsSr.		0.8	0.4		.600		1.000		
32	Antonia Anderson	F	So.		4.1	3.0	5	.571		.600		
35	Madi Washington	G	So.		6.4	1.8	27	.381		.789		
<u>STA</u>	RTERS LOST (4)											
No.	Name	Pos.	Cls.		Pts	Reb.	Ast.	FG%		FT%		
0	Cherise Beynon	G	Sr.		16.9	5.9	243	.388		.760		
2	Tesha Buck	G	Sr.		14.6	4.6	117	.424		.833		
3	N'Dea Flye	PG	Fr.		6.1	3.8	84	.291		.564		
4	Alex Lapeyrolerie	G	RsSr.		10.8	4.4	28	.363		.889		
<u>oth</u>	er letterwinne	<u>RS LO:</u>	ST (3)	neu	JCOMER.	5 (8)						
<u>No.</u>	Name	Pos.	Cls.	No.	Name			Pos.	Exp.			
10	Jasmine Smith	G	Fr.	1	Quincy N	Voble		G	HS			
22	Mykiel Burleson	G	So.	2	Bre'Asiaj	ah Mathews		F	HS			
25	Laneah Bryan	G	Sr.	3	Ahlise H	urst		G/F	HS			
				4	Jayla Eve	erett		G	HS			
				12	Bride Ke	nnedy-Hopoa	ate	F	TR			
				13	Shaique	McGruder		F	HS			
								-				

14

21

Najala Howell

Nike McClure

#### www.golobos.com | @unmlobowbb

G

TR

TR





## MIKE BRADBURY | @COACHBRADBURY Record at UNM: 54-28 (3rd Season) Career Record: 232-145 (12th Season)

#### **NOTEWORTHY** :

- Named the sixth head coach in program history on March 31, 2016
- Led UNM to 25 wins in 2017-18; tied for second-most wins in program history
- Spent six years at Wright State (2010-16) and went 128-73 for the Raiders
  - Most single-season wins in Wright State history (26)
  - Five 20-win seasons at Wright State with five postseason appearances

**MIKE BRADBURY** enters his third season as head coach for The University of New Mexico women's basketball team. In his previous two seasons at the helm, Bradbury has guided the Lobos to a 40-26 overall record. Over half of that win total occurred last season as Bradbury's 2017-18 squad went 25-11.

At UNM, Bradbury has coached five All-Mountain West performers with Cherise Beynon, Jaisa Nunn, and Richelle van der Keijl making the All-Mountain West Team. Additional Mountain West plaudits earned under Bradbury have seen Beynon be named to the All-Defensive Team, Mykiel Burleson selected to the All-Freshman Team and van der Keijl and Tesha Buck named the Mountain West Newcomer of the Year in consecutive seasons.

This past season, year two under Bradbury, saw the Lobos have a breakout season, especially offensively as they ended the 2017-18 season averaging 80.4 points per

nine year run as a Division-I head coach with stops at Morehead State (Morehead, Ky.) and Wright State (Dayton, Ohio). Most recently with the Raiders, Bradbury led his squad to five 20-win seasons, including each of his final three seasons. During that time, Wright State has amassed a 75-28 record, the best amongst the 13 Division I programs in the state of Ohio.

Overall at Wright State, Bradbury had five winning seasons, all of which were 20-win seasons, in six years - a feat made all the more remarkable as Wright State had just one winning season in the previous 22 before his arrival. In the previous 37 seasons of women's basketball at Wright State, the Raider program had tallied 20 wins just once before Bradbury led the team to 20 wins in five of his six seasons.

His most prominent three-year run at Wright State started in 2013-14, when the Raiders won a school-record

26 games on the way to a 26-9 season and the program's first-ever appearance in the NCAA Tournament. That season saw the Raiders finish second in the Horizon League and win its first Horizon League Tournament. It also featured the program's first road win at perennial league power Wisconsin-Green Bay. Kim Demmings was named the Horizon League Player of the Year and Tournament MVP, and it marked the first time in school history the program had a pair of first team All-Conference selections.

He followed up that by earning Horizon League Coach of the Year in 2014-15 after a 25-9 season that saw his squad lose its Horizon League Preseason Player of the Year less than two

game while also posting an impressive +9.7 scoring margin. Both marks led the Mountain West and the point-per-game total was 16th-

best in NCAA DI last season. A significant reason for the jump in offensive production was the fact that the Lobos were one of the most potent three-point shooting threats in the country. For the season, the Lobos attempted the eighth-most overall trifectas in DI hoisting 932 long distance shots. Successful 34% of the time, the Lobos made the 11th most 3's burying 319.

Prior to coming to Albuquerque, Bradbury built a successful







minutes into the season opener. The Raiders just missed a second straight NCAA Tournament appearance, falling in overtime in the conference championship game. The team did make its first appearance in the Women's NIT as the league's automatic qualifier, and in 2015-16, the team made it back-to-back WNIT appearances after a 24-11 season, earning the program's first at-large bid.

Those three seasons are the three winningest seasons in the history of Wright State women's basketball.

In his first two seasons at Wright State, he led the team to a 20-13 campaign and a 21-13 mark and berths in the Women's Basketball Invitational, the first NCAA Division I postseason berths for the program. Overall, Bradbury has coached three Horizon League Players of the Year (all in his last three seasons), six first-team All-Horizon League players, three second-team members and four All-Freshman team members. Prior to his time at Wright State, Bradbury was the head coach at Morehead State where he led the Division I program to a 50-44 mark in three seasons, including a watershed 22-11 season, which was the second-most wins in Morehead State history and the most wins by the Eagles in the previous 38 years.

At Morehead State he coached one Ohio Valley Conference Player of the Year, along with one first-team All-OVC pick (two seasons) and three second-team All-OVC picks.

Bradbury also spent time as an assistant coach at Xavier (2002-06), Cincinnati (1996-02), VCU (1995-96), East Tennessee State (1994-95) and Chattanooga (1991-94). In his 27 seasons as an assistant and as a head coach, Bradbury has had 25 winning seasons.

# THE BRADBURY FILE

### EDUCATION

UT-Chattanooga - B.S. Recreation (1993)

#### **COACHING EXPERIENCE**

1991-93	Student Assistant	Chattanooga
1993-94	Assistant Coach	Chattanooga
1994-95	Assistant Coach	East Tennessee
1995-96	Assistant Coach	VCU
1996-02	Assistant Coach	Cincinnati
2002-07	Assistant Coach	Xavier
2007-10	Head Coach	Morehead State
2010-16	Head Coach	Wright State
2016-pres.	Head Coach	New Mexico

### HEAD COACHING RECORD

2007-10	Morehead State	50-44 (.532)
2010-16	Wright State	128-73 (.637)
2016-pres.	New Mexico	<u>54-28 (.659)</u>
11 years		232-145 (.615)

### CAREER HEAD COACHING YEAR BY YEAR

2007-08	11-19 (9-11)	Morehead State
2008-09	17-14 (11-7)	Morehead State
2009-10	22-11 (14-4)	Morehead State
2010-11	20-13 (11-7)	Wright State
2011-12	21-13 (12-6)	Wright State
2012-13	12-18 (6-10)	Wright State
2013-14	26-9 (12-4)	Wright State
2014-15	25-9 (12-4)	Wright State
2015-16	24-11 (12-6)	Wright State
2016-17	15-15 (10-8)	New Mexico
2017-18	25-11 (10-8)	New Mexico
2018-19	14-2 (4-1)	New Mexico
Total	232-145 (141-76)	







**QUINCY NOBLE** G | 5-10 | FR. MCKINNEY, TEXAS



**BRE'ASIAJAH MATHEWS** F| 6-0 | Fr. GARLAND, TEXAS



**AHLISE HURST** G | 5-9 | FR. BENDINGO, AUSTRALIA



**JAYLA EVERETT** G | 5-10 | FR. SAINT LOUIS, MO.



**EMILY LINES** G | 6-1 | SR. NAPLES, FLA.



**BRIDE KENNEDY-HOPOATE** F | 6-4 | RSJR. BRISBANE, AUSTRALIA



**JAEDYN DE LA CERDA** G | 5-6 | SO. ROSWELL, N.M.



SHAIQUEL MCGRUDER F | 6-0 | Fr. TROTWOOD, OHIO



**ERICA MOORE** C | 6-2 | R-SR. FISHERS, IND.



NAJALA HOWELL G | 5-10 | RsJr. DESOTO, TEXAS



**ANTONIA ANDERSON** G/F | 6-2 | SO. CIBOLO, TEXAS

Coaching Staff



**AISIA ROBERTSON** G | 5-8 | RSJR. SAN FRANCISCO, CALIF.



MADI WASHINGTON PG | 5-9 | SO. **RED OAK, TEXAS** 



NIKE MCCLURE F | 6-3 | SR. TENINO, WASH.



**JAISA NUNN** C | 6-3 | SR. KIRKLAND, WASH.



MIKE BRADBURY HEAD COACH THIRD SEASON



VALERIE KING **ASSISTANT COACH** THIRD SEASON



**BILL FERRARA** ASSISTANT COACH SECOND SEASON



SYMONE DENHAM ASSISTANT COACH FIRST SEASON



**VERA JO BUSTOS DIR. OF OPERATIONS** FIFTH SEASON



**CHEYNE DORSEY** VIDEO COORDINATOR FIRST SEASON



www.golobos.com | @unmlobowbb







new mexi

7	ſ		ITU K	INRI	F						No	ble's To	op Performances			
	_					as (Mcl	Kinney	HS)			Points	<u>Season</u> Career	<u>10 vs. SFA (12/20/18)</u> Same			
	_						FGM	<u>Season</u> Career	<u>3 vs. SFA (12/20/18)</u>							
		PPG	.304 .333 .875 0.6 0.4 0.2 <b>DOTEUJORTHY</b> ed at McKinney HS under head coach Debbie Harris ed McKinney to Bi-District Championship in 2014-15 a		<i>MPG</i>	FGA	Season	6 vs. SEA (12/20/18)								
		2.4	.304	.333	.875	0.6		0.4	0.2	6.5		Career	Same			
				1		1				l	3PT FGM	<u>Season</u> Career	2 vs. SFA (12/20/18) Same			
					note	EWOI	RTHY	J			3PT FGA					
		5		5							FTM	<u>Season</u> Career	<u>2 - done three times</u> Same			
1C0		негре 017-18		inney to	) BI-DIS	strict Cr	nampio	nsnip ir	1 2014-1	5 and	FTA	<u>Season</u> Career	<u>2 - done four times</u> Same			
						5				or	Rebounds	<u>Season</u> Career	<u>3 at Northern Arizona (12/8/18)</u> Same			
				0			-	5			Assists	<u>Season</u> Career				
			0	110,	1.0		0,	1.0			Blocks	<u>Season</u> Career	2 vs. Texas State (11/9/18) Same			
											Steals	<u>Season</u> Career	2 vs. Air Force (1/2/19) Same			

### GAME-BY-GAME STATISTICS

Turnovers

Min. Played

<u>Season</u> Career

<u>Season</u> Career <u>1 - done five times</u>

<u>18 vs. SFA (12/20/18)</u> Same

Same

			Tot	al	3-Poin	ters	Free th	rows		Rebou	nds								
Opponent	Date g	as min	fg-fga	pct	3fg-fga	pct	ft-fta	pct	off	def	tot	avg	pf	а	t/o	blk	stl	pts	avg
TEXAS ST.	11/09/18	6	1-3	.333	1-1	1.000	2-2	1.000	1	0	1	1.0	0	0	0	2	0	5	5.0
HARTFORD	11/18/18	7	0-1	.000	0-1	.000	0-0	.000	0	0	0	0.5	1	0	0	0	0	0	2.5
at Houston	11/24/18	12	0-1	.000	0-0	.000	1-2	.500	0	0	0	0.3	1	0	1	0	0	1	2.0
OKLAHOMA	11/28/18	4	0-1	.000	0-1	.000	0-0	.000	0	0	0	0.3	0	0	1	0	1	0	1.5
NEW MEXICO ST.	12/01/18	2	1-1	1.000	0-0	.000	0-0	.000	0	0	0	0.2	1	0	0	0	0	2	1.6
UTEP	12/05/18	2	1-1	1.000	1-1	1.000	0-0	.000	0	0	0	0.2	1	0	0	0	0	3	1.8
at Northern Arizona	12/08/18	6	0-3	.000	0-1	.000	0-0	.000	1	2	3	0.6	2	0	1	0	1	0	1.6
SACRAMENTO ST.	12/19/18	9	1-3	.333	1-3	.333	0-0	.000	0	1	1	0.6	1	0	1	0	0	3	1.8
STEPHEN F. AUSTIN	12/20/18	18	3-6	.500	2-5	.400	2-2	1.000	1	1	2	0.8	4	0	0	0	0	10	2.7
AIR FORCE	01/02/19	3	0-1	.000	0-0	.000	2-2	1.000	0	0	0	0.7	0	0	1	0	2	2	2.6
at Nevada	1/5/19	dnp	-	-	-	-	-	-	-	-	-	-	-	-	-	-	-	-	-
at UNLV	01/09/19	2	0-2	.000	0-2	.000	0-0	.000	0	0	0	0.6	2	0	0	0	0	0	2.4
Totals		0 71	7-23	.304	5-15	.333	7-8	.875	3	4	7	0.6	13	0	5	2	4	26	2.4

### NOBLE'S CAREER STATS AT UNM

			Total		3-Point		F-Throw	s		Rebo	unds								Scori	ng
Season	gp-gs	min/avg	fg-fga	pct	fg-fga	pct	ft-fta	pct	off	def	tot	avg	pf	fo	ast	to	blk	stl	pts	avg
2018-19	11-0	71/6.5	7-23	.304	5-15	.333	7-8	.875	3	4	7	0.6	13	0	0	5	2	4	26	2.4
TOTAL	11-0	71/6.5	7-23	.304	5-15	.333	7-8	.875	3	4	7	0.6	13	0	0	5	2	4	26	2.4







MEXICO

## BRE'ASIAJAH MATHEWS

F | 6-0 | FR | Garland, Texas (Lakeview Centennial HS)

#### BPG FG % **3PT** % FT % RPG **APG** SPG PPG 1.7 .455 .000 .500 2.3 **0.1 0.3 0.1** noteworthy

» Played at Lakeview Centennial HS

 $\boldsymbol{\mathsf{w}}$  3-star recruit and rated as the #14 win player in the 2018 class by ESPNW

- » Averaged 18.4 ppg, 9.6 rpg, and 2.9 spg as a junior
- » 3-time All-District First Team honoree
- » District MVP as a junior

Math	ews' T	op Performances
Points	Season	6 at Northern Arizona (12/8/18)
	Career	Same
FGM	Season	2 at Northern Arizona (12/8/18)
	Career	Same
FGA		3 at Northern Arizona (12/8/18)
	Career	Same
3PT FGM	<u>Season</u>	
	Career	
3PT FGA		1 vs. Hartford (11/18/18)
	Career	Same
FTM	Season	2 - done twice
	Career	Same
FTA		4 at Northern Arizona (12/8/18)
	Career	Same
Rebounds		6 at Northern Arizona (12/8/18)
	Career	Same
Assists		1 vs. SFA (12/20/18)
	Career	Same
Blocks		1 vs. Texas State (11/9/18)
	Career	Same
Steals		1 - done three times
	Career	Same
Turnovers	<u>Season</u>	1 vs. Hartford (11/18/18)
	Career	Same
Min. Played	Season	11 vs. Hartford (11/18/18)
-	Career	Same

*MPG* 

5.3

### GAME-BY-GAME STATISTICS

				Tota		3-Point	ters	Free th	rows		Rebou	nds	1							
Opponent	Date	gs	min	fg-fga	pct	3fg-fga	pct	ft-fta	pct	off	def	tot	avg	pf	а	t/o	blk	stl	pts	avg
TEXAS ST.	11/09/18		5	0-0	.000	0-0	.000	0-0	.000	0	1	1	1.0	1	0	0	1	0	0	0.0
HARTFORD	11/18/18		11	1-2	.500	0-1	.000	0-0	.000	0	3	3	2.0	1	0	1	0	1	2	1.0
NEW MEXICO ST.	12/01/18		8	1-2	.500	0-0	.000	0-0	.000	0	3	3	2.3	1	0	0	0	0	2	1.3
UTEP	12/05/18		5	0-0	.000	0-0	.000	0-0	.000	0	1	1	2.0	0	0	0	0	0	0	1.0
at Northern Arizona	12/08/18		7	2-3	.667	0-0	.000	2-4	.500	4	2	6	2.8	0	0	0	0	1	6	2.0
SACRAMENTO ST.	12/19/18		4	0-1	.000	0-0	.000	2-2	1.000	1	2	3	2.8	0	0	0	0	0	2	2.0
STEPHEN F. AUSTIN	12/20/18		4	1-2	.500	0-0	.000	1-2	.500	1	2	3	2.9	0	1	0	0	1	3	2.1
AIR FORCE	01/02/19		2	0-0	.000	0-0	.000	0-2	.000	0	0	0	2.5	1	0	0	0	0	0	1.9
at Nevada	1/5/19		dnp	-	-	-	-	-	-	-	-	-	-	-	-	-	-	-	-	-
SAN DIEGO ST.	01/16/19		2	0-1	.000	0-0	.000	0-0	.000	1	0	1	2.3	0	0	0	0	0	0	1.7
Totals		0	48	5-11	.455	0-1	.000	5-10	.500	7	14	21	2.3	4	1	1	1	3	15	1.7

## MATHEWS' CAREER STATS AT UNM

			Total		3-Point		F-Throw	s		Rebo	unds								Scorii	ng
Season	gp-gs	min/avg	fg-fga	pct	fg-fga	pct	ft-fta	pct	off	def	tot	avg	pf	fo	ast	to	blk	stl	pts	avg
2018-19	9-0	48/5.3	5-11	.455	0-1	.000	5-10	.500	7	14	21	2.3	4	0	1	1	1	3	15	1.7
TOTAL	9-0	48/5.3	5-11	.455	0-1	.000	5-10	.500	7	14	21	2.3	4	0	1	1	1	3	15	1.7







## **AHLISE HURST**



G   5-9	FR   E	Bendigo	, Austr	alia (Be	endigo S	Senior-S	Second	lary)
PPG	FG %	<b>3PT</b> %	FT %	RPG	APG	SPG	BPG	<i>MPG</i>
<b>9.0</b>	.351	.287	.455	2.8	0.5	1.3	0.3	28.1
39 poir	nts	n scorir	0		0			
threes	in a gai	ers ma me at U	NM	Ū.				
	jo Brave	l playing es	y exper	ience v	VILII VIC	, count	ry and	uie
		Country diao Bra						•

League (SEABL) championship

» Played as a development player for the Bendigo Spirit of the Australian Women's National Basketball League (WNBL)

#### **Hurst's Top Performances** Points Season 39 vs. Oklahoma (11/28/18) Career Same FGM Season 14 vs. Oklahoma (11/28/18) Career Same Season 24 vs. Oklahoma (11/28/18) Career Same FGA 3PT FGM Season 9 vs. Oklahoma (11/28/18) Career Season 17 vs. Oklahoma (11/28/18) **3PT FGA** Career FTM Season 2 vs. Oklahoma (11/28/18) Career FTA eason 4 vs. Oklahoma (11/28/18 Career Same Rebounds <u>Season</u> 7 - done twice Career Same Season 2 - done twice Career Same Assists Blocks Season 1 - done four times Career Same Season <u>4 at New Mexico St. (12/15/18)</u> Career Same Steals Career Turnovers Season 5 at UNLV (1/9/19) Career Same Min. Played Season 43 vs. at Houston (11/24/18 Career Same

### GAME-BY-GAME STATISTICS

				Total		3-Point	ers	Free th	rows		Rebou	nds	1							
Opponent	Date	gs	min	fg-fga	pct	3fg-fga	pct	ft-fta	pct	off	def	tot	avg	pf	а	t/o	blk	stl	pts	avg
TEXAS ST.	11/09/18		23	2-8	.250	2-8	.250	1-2	.500	0	1	1	1.0	4	2	0	1	1	7	7.0
AUBURN	11/11/18		6	1-5	.200	0-4	.000	0-0	.000	0	0	0	0.5	0	0	0	0	0	2	4.5
HARTFORD	11/18/18		22	1-5	.200	1-4	.250	0-0	.000	1	0	1	0.7	4	0	1	1	1	3	4.0
at Houston	11/24/18	*	43	4-11	.364	3-8	.375	0-0	.000	1	5	6	2.0	4	0	2	0	0	11	5.8
OKLAHOMA	11/28/18	*	36	14-24	.583	9-17	.529	2-4	.500	1	1	2	2.0	2	1	1	0	2	39	12.4
NEW MEXICO ST.	12/01/18	*	28	4-10	.400	3-9	.333	0-2	.000	1	2	3	2.2	4	0	2	0	2	11	12.2
UTEP	12/05/18	*	34	3-15	.200	1-8	.125	0-0	.000	0	2	2	2.1	1	0	1	0	0	7	11.4
at Northern Arizona	12/08/18	*	31	6-14	.429	4-10	.400	1-1	1.000	2	5	7	2.8	3	0	4	0	0	17	12.1
at New Mexico St.	12/15/18	*	25	0-4	.000	0-4	.000	0-0	.000	1	0	1	2.6	2	0	2	0	4	0	10.8
SACRAMENTO ST.	12/19/18	*	26	0-1	.000	0-1	.000	0-0	.000	0	2	2	2.5	0	1	0	0	1	0	9.7
STEPHEN F. AUSTIN	12/20/18	*	24	3-11	.273	2-7	.286	0-0	.000	1	2	3	2.5	0	1	2	1	2	8	9.5
AIR FORCE	01/02/19	*	28	3-8	.375	1-5	.200	0-0	.000	0	2	2	2.5	1	0	0	0	2	7	9.3
at Nevada	1/5/19	*	35	5-11	.455	0-3	.000	0-0	.000	0	2	2	2.5	0	0	1	1	2	10	9.4
at UNLV	01/09/19	*	33	2-9	.222	2-7	.286	0-0	.000	0	3	3	2.5	3	2	5	0	0	6	9.1
COLORADO ST.	01/12/19	*	24	3-11	.273	1-7	.143	0-0	.000	1	2	3	2.5	3	1	1	0	1	7	9.0
SAN DIEGO ST.	01/16/19	*	32	3-7	.429	2-6	.333	1-2	.500	2	5	7	2.8	0	0	0	0	2	9	9.0
Totals		13	450	54-154	.351	31-108	.287	5-11	.455	11	34	45	2.8	31	8	22	4	20	144	9.0

## HURST'S CAREER STATS AT UNM

			Total		3-Point		F-Throw	'S		Rebo	unds								Scori	ng
Season	gp-gs	min/avg	fg-fga	pct	fg-fga	pct	ft-fta	pct	off	def	tot	avg	pf	fo	ast	to	blk	stl	pts	avg
2018-19 TOTAL		450/28.1 450/28.1			31-108 31-108		5-11 5-11													







## INUI N CIICDETT



PPG	FG %	<b>3PT</b> %	FT %	RPG	APG	SPG	BPG	<i>mpg</i>
<i>13.2</i>	.400	.325	.821	4.2	3.3	1.5	0.8	29.8
	by a Lo	bo rkwood			d	h Mani		
PIAVE	eu al Ni			e #27 g				

» Averaged 16.9 ppg, 4.0 rpg, 3.8 apg, and 2.2 spg as a senior

» Twice named Missouri Basketball Coaches Association (MBCA) 5A All-State and tabbed as Player of the Year as a senior

Ever	ett's To	op Performances
Points	Season	25 vs. Auburn (11/11/18)
	Career	Same
FGM	Season	8 vs. Air Force (1/2/19)
	Career	Same
FGA	Season	15 vs. Air Force (1/2/19)
	Career	Same
3PT FGM		7 - done twice
	Career	Same
3PT FGA		11 at UNLV (1/9/19)
	Career	Same
FTM		6 vs. Hartford (11/18/18)
	Career	Same
FTA		8 at Nevada (1/5/19)
	Career	Same
Rebounds		8 at Houston (11/24/18)
	Career	Same
Assists		7 at Northern Arizona (12/8/18)
	Career	Same
Blocks		3 vs. Air Force (1/2/19)
	Career	Same
Steals		3 - done twice
	Career	Same
Turnovers		6 at Nevada (1/5/19)
	Career	Same
Min. Played		45 at Houston (11/24/18)
	Career	Same

Г

## GAME-BY-GAME STATISTICS

				Total	1	3-Point	ers	Free th	rows		Rebou	nds	1							
Opponent	Date	qs	min	fg-fga	pct	3fg-fga	pct	ft-fta	pct	off	def	tot	avg	pf	а	t/o	blk	stl	pts	avg
TEXAS ST.	11/09/18	*	29	3-10	.300	1-3	.333	4-4	1.000	2	1	3	3.0	2	2	4	1	1	11	11.0
AUBURN	11/11/18	*	38	7-11	.636	7-10	.700	4-4	1.000	3	3	6	4.5	3	2	3	0	0	25	18.0
HARTFORD	11/18/18	*	33	4-10	.400	1-5	.200	6-6	1.000	2	3	5	4.7	1	4	3	0	3	15	17.0
at Houston	11/24/18	*	45	5-14	.357	3-7	.429	4-4	1.000	1	7	8	5.5	3	2	5	0	2	17	17.0
OKLAHOMA	11/28/18	*	26	5-12	.417	1-2	.500	2-3	.667	0	1	1	4.6	1	4	1	1	3	13	16.2
NEW MEXICO ST.	12/01/18	*	21	4-7	.571	1-2	.500	0-0	.000	0	4	4	4.5	0	3	1	1	2	9	15.0
UTEP	12/05/18	*	30	5-8	.625	1-3	.333	3-4	.750	2	4	6	4.7	3	1	1	1	2	14	14.9
at Northern Arizona	12/08/18	*	28	3-8	.375	0-1	.000	0-0	.000	2	3	5	4.8	3	7	0	0	1	6	13.8
at New Mexico St.	12/15/18	*	29	4-13	.308	1-4	.250	1-3	.333	3	1	4	4.7	1	0	4	1	2	10	13.3
SACRAMENTO ST.	12/19/18	*	25	7-12	.583	0-3	.000	4-4	1.000	0	3	3	4.5	2	2	3	0	1	18	13.8
STEPHEN F. AUSTIN	12/20/18	*	24	2-9	.222	1-5	.200	0-0	.000	2	1	3	4.4	1	4	1	1	1	5	13.0
AIR FORCE	01/02/19	*	27	8-15	.533	0-2	.000	3-5	.600	2	1	3	4.3	1	3	3	3	2	19	13.5
at Nevada	1/5/19	*	34	4-9	.444	3-6	.500	5-8	.625	0	4	4	4.2	1	6	6	2	0	16	13.7
at UNLV	01/09/19	*	29	3-13	.231	2-11	.182	3-4	.750	0	5	5	4.3	3	4	3	1	2	11	13.5
COLORADO ST.	01/12/19	*	28	2-10	.200	1-5	.200	4-4	1.000	1	2	3	4.2	3	4	3	0	1	9	13.2
SAN DIEGO ST.	01/16/19	*	30	4-14	.286	2-8	.250	3-3	1.000	0	4	4	4.2	1	4	4	0	1	13	13.2
Totals		16	476	70-175	.400	25-77	.325	46-56	.821	20	47	67	4.2	29	52	45	12	24	211	13.2

## EVERETT'S CAREER STATS AT UNM

		1	Total		3-Point		F-Throw	s		Rebo	unds								Scoring
Season	gp-gs	min/avg	fg-fga	pct	fg-fga	pct	ft-fta	pct	off	def	tot	avg	pf	fo	ast	to	blk	stl	pts avg
2018-19 TOTAL		476/29.8 476/29.8	70-175 70-175	.400 .400		.325 .325													211 13.2 211 13.2



BPG

----

mpg

6.4





### EMILY LINES

FG %

.273

PPG

1.7

G | 6-1 | SR | Naples, Fla. (First Baptist Academy)

# 3PT % FT % RPG APG SPG .400 .800 1.7 0.7 0.1

- » 3-year letterwinner for the Lobos
- » Career 41% 3pt shooter (21-of-51)

**»** 3-time Academic All-Mountain West and Mountain West Scholar-Athlete

 $\boldsymbol{\mathsf{\textit{w}}}$  In HS, 3-time Florida Association of Basketball Coaches All-State selection

» Twice was a finalist for Class 2A Florida Miss Basketball

 $\pmb{\ast}$  Scored over 2,000 career points and hauled in over 1,000 career rebounds in HS

Lin	es' Top	o Performances
oints	Season	7 at Northern Arizona (12/8/18)
	Career	15 vs. Boise State (1/30/16)
GM	Season	1 - done three times
	Career	5 - done Twice
GA	Season	4 - done twice
	Career	11 vs. Boise State (1/30/16)
PT FGM	Season	1 - done twice
	Career	3 - done three times
PT FGA	Season	3 at Northern Arizona (12/8/18)
	Career	5 - done twice
тм	Season	4 at Northern Arizona (12/8/18)
	Career	4 - done twice
TA	Season	4 at Northern Arizona (12/8/18)
	Career	5 vs. Fresno State (1/2/16)
ebounds	Season	4 - done twice
	Career	5 - done twice
ssists	Season	2 at Northern Arizona (12/8/18)
	Career	4 at San Diego St. (3/1/16)
locks	Season	
	Career	1 - done three times
teals	Season	1 at Northern Arizona (12/8/18)
	Career	1 - done four times
urnovers	Season	1 - done twice
	Career	2 - done twice
1in. Played	Season	19 at Northern Arizona (12/8/18)
	Career	21 - done twice

### GAME-BY-GAME STATISTICS

			Tota	·	3-Poin	ters	Free th	rows		Rebou	nds	- 1							
Opponent	Date gs	s min	fg-fga	pct	3fg-fga	pct	ft-fta	pct	off	def	tot	avg	pf	а	t/o	blk	stl	pts	avg
UTEP	12/05/18	2	0-0	.000	0-0	.000	0-0	.000	0	0	0	0.0	0	0	0	0	0	0	0.0
at Northern Arizona	12/08/18	19	1-4	.250	1-3	.333	4-4	1.000	0	4	4	2.0	2	2	1	0	1	7	3.5
at New Mexico St.	12/15/18	9	0-1	.000	0-0	.000	0-0	.000	0	2	2	2.0	0	1	1	0	0	0	2.3
SACRAMENTO ST.	12/19/18	4	1-4	.250	0-1	.000	0-1	.000	1	1	2	2.0	1	0	0	0	0	2	2.3
STEPHEN F. AUSTIN	12/20/18	8	1-2	.500	1-1	1.000	0-0	.000	1	3	4	2.4	1	1	0	0	0	3	2.4
AIR FORCE	01/02/19	2	0-0	.000	0-0	.000	0-0	.000	0	0	0	2.0	0	0	0	0	0	0	2.0
at Nevada	1/5/19	dnp	-	-	-	-	-	-	-	-	-	-	-	-	-	-	-	-	-
SAN DIEGO ST.	01/16/19	1	0-0	.000	0-0	.000	0-0	.000	0	0	0	1.7	0	1	0	0	0	0	1.7
Totals	0	45	3-11	.273	2-5	.400	4-5	.800	2	10	12	1.7	4	5	2	0	1	12	1.7

### LINES' CAREER STATS AT UNM

			Total		3-Point		F-Throw	/S		Rebo	ounds								Scori	ng
Season	gp-gs	min/avg	fg-fga	pct	fg-fga	pct	ft-fta	pct	off	def	tot	avg	pf	fo	ast	to	blk	stl	pts	avg
2015-16	24-0	141/5.9	19-44	.432	9-21	.429	9-19	.474	11	12	23	1.0	7	0	10	9	1	1	56	2.3
2016-17	9-0	71/7.9	8-19	.421	7-16	.438	3-6	.500	1	10	11	1.2	3	0	4	5	1	1	26	2.9
2017-18	16-0	74/4.6	9-21	.429	5-14	.357	6-7	.857	2	16	18	1.1	3	0	3	3	1	1	29	1.8
2018-19	7-0	45/6.4	3-11	.273	2-5	.400	4-5	.800	2	10	12	1.7	4	0	5	2	0	1	12	1.7
TOTAL	56-0	331/5.9	39-95	.411	23-56	.411	22-37	.595	16	48	64	1.1	17	0	22	19	3	4	123	2.2





Caree

<u>Seasor</u> Career

Min. Played



7	BRID	E KE	nne	DY-H	OPOI	<b>TE</b>					H's Top Performances
	F 6-4	RsJR	Brisba	ine, Aus	stralia (	lowa S	tate)			Points	<u>Season</u> Career
	885	<b>65</b> 0/	787 0/	<b>CT</b> 0/	885	0.05	CRC	BBC	mag	FGM	<u>Season</u> Career
	PPG	FG %	<b>3PT</b> %	FT %	RPG	APG	SPG	BPG	MPG	FGA	<u>Season</u> Career
										3PT FGM	Season
				IOTE	WOR	THY				3PT FGA	Career <u>Season</u> Career
	» Trans				must s	it out 2	018-19	season	due	FTM	<u>Season</u> Career
	» Playe				to low	a State	and wa	as ranke	ed as	FTA	<u>Season</u> Career
	the #1.			•						Rebounds	<u>Season</u> Career
	» Name » Appe						1 5		6-17	Assists	<u>Season</u> Career
	» Avera	-			rpg at	lowa St	tate - so	cored in	)	Blocks	<u>Season</u> Career
	double	tigures	s in five	games						Steals	<u>Season</u> Career
										Turnovers	Season

## GAME-BY-GAME STATISTICS

## KENNEDY-HOPOATE'S CAREER STATS AT UNM





Career

Min. Played

Same

Season 19 vs. Air Force (1/2/19) Career Same



#### SHAIQUEL McGRUDER **McGruder's Top Performances** Points Season 9 - done twice F | 6-0 | FR | Trotwood, Ohio (Trotwood-Madison HS) Career Same FGM Season <u>4 - done twice</u> Career PPG FG % **3PT** % FT % RPG **APG** SPG BPG mpg FGA Season 6 - done twi 2.9 .541 .... .500 3.2 **0.1** 1.1 0.6 8.6 **3PT FGM** Season Caree noteworthy 3PT FGA Season Caree » Finished her HS career at Trotwood-Madison HS after FTM Season 1 - done four time Career Same previously playing at Wayne Memorial HS FTA eason <u>2 - done four time</u> FILI MERILO » 3-star recruit and ranked as the #19 forward in the 2018 class Career Same by ESPNW Rebounds Season 13 vs. Texas State (11/9 Career Same » Averaged 25.8 ppg and 9.4 rpg as a senior Assists Season 1 - done twice » Led Wayne Memorial to consecutive Greater Western Ohio Blocks Conference (GWOC) titles as a sophomore and junior Season 3 vs. SFA (12/20/18) » Then lead Trotwood-Madison to GWOC title as a senior Steals Season 4 vs. Texas State (11/9/18 » Named GWOC East Division Player of the Year and All-Ohio Career Same Turnovei Season 2 at UNLV (1/9/19) First Team as a senior

### GAME-BY-GAME STATISTICS

			Tota	al	3-Point	ters	Free th	rows		Rebou	nds								
Opponent	Date gs	min	fg-fga	pct	3fg-fga	pct	ft-fta	pct	off	def	tot	avg	pf	а	t/o	blk	stl	pts	avg
TEXAS ST.	11/09/18	16	3-6	.500	0-0	.000	0-0	.000	5	8	13	13.0	0	0	1	2	4	6	6.0
AUBURN	11/11/18	4	0-0	.000	0-0	.000	0-0	.000	0	1	1	7.0	0	0	0	0	0	0	3.0
HARTFORD	11/18/18	1	0-0	.000	0-0	.000	1-2	.500	0	0	0	4.7	0	0	0	0	0	1	2.3
OKLAHOMA	11/28/18	2	0-0	.000	0-0	.000	0-0	.000	0	0	0	3.5	0	0	0	0	0	0	1.8
NEW MEXICO ST.	12/01/18	3	2-2	1.000	0-0	.000	0-0	.000	0	1	1	3.0	1	0	0	0	1	4	2.2
UTEP	12/05/18	9	1-3	.333	0-0	.000	0-0	.000	3	2	5	3.3	0	0	0	0	3	2	2.2
at Northern Arizona	12/08/18	10	0-5	.000	0-0	.000	0-0	.000	2	0	2	3.1	1	0	0	1	0	0	1.9
at New Mexico St.	12/15/18	1	0-0	.000	0-0	.000	0-0	.000	0	0	0	2.8	0	0	0	0	0	0	1.6
SACRAMENTO ST.	12/19/18	12	3-5	.600	0-0	.000	1-2	.500	4	2	6	3.1	0	0	0	0	1	7	2.2
STEPHEN F. AUSTIN	12/20/18	10	3-4	.750	0-0	.000	0-0	.000	0	2	2	3.0	0	1	0	3	1	6	2.6
AIR FORCE	01/02/19	19	4-4	1.000	0-0	.000	1-2	.500	4	5	9	3.5	3	0	0	2	2	9	3.2
at Nevada	1/5/19	18	4-6	.667	0-0	.000	1-2	.500	2	2	4	3.6	2	1	1	0	2	9	3.7
at UNLV	01/09/19	15	0-1	.000	0-0	.000	0-0	.000	2	2	4	3.6	1	0	2	1	2	0	3.4
COLORADO ST.	01/12/19	4	0-1	.000	0-0	.000	0-0	.000	0	1	1	3.4	1	0	0	0	0	0	3.1
SAN DIEGO ST.	01/16/19	5	0-0	.000	0-0	.000	0-0	.000	0	0	0	3.2	0	0	0	0	0	0	2.9
Totals	0	129	20-37	.541	0-0	.000	4-8	.500	22	26	48	3.2	9	2	4	9	16	44	2.9

## McGRUDER'S CAREER STATS AT UNM

			Total		3-Point		F-Throw	s		Rebo	unds								Scori	ng
Season	gp-gs	min/avg	fg-fga	pct	fg-fga	pct	ft-fta	pct	off	def	tot	avg	pf	fo	ast	to	blk	stl	pts	avg
2018-19 TOTAL	15-0 15-0	129/8.6 129/8.6	20-37 20-37	.541 .541	0-0 0-0	.000 .000	4-8 4-8					3.2 3.2						-	44 44	







#### **Howell's Top Performances** najala howell Points <u>Season</u> Career G | 5-10 | RsJR | DeSoto, Texas (UTEP) FGM <u>Season</u> Career FG % FT % BPG PPG **3PT** % RPG **APG** SPG *mpg* FGA <u>Seasor</u> Career .... .... .... .... .... .... .... .... .... **3PT FGM** Season Career noteworthy 3PT FGA Season Career » Transferring from UTEP - must sit out 2018-19 season due FTM Season Caree to NCAA transfer rules FTA <u>Season</u> Career » Started all 31 games last season for UTEP and led the team in 3PT% (.359) Rebounds <u>Seasor</u> Career » Ranked second on team in scoring (11.9) and rebounding Assists Seasor Career (6.3 rpg) » In HS was named the MVP of the Texas Girls Coaches Blocks Season Association All-Star Game in summer of 2015 Steals Season Career » Two-time Texas Association of Basketball Coaches All-State First Team Turnover Seasor Caree

Min. Plaved

Seasor Career

GAME-BY-GAME STATISTICS

### HOWELL'S CAREER STATS AT UNM







#### **Robertson's Top Performances** AISIA ROBERTSON Points Season 28 at Houston (11/24/18) G | 5-8 | RsJR | San Francisco, Calif. (Kansas) Career Same FGM Season 11 vs. New Mexico St. (12/1/18) Career Same FT % PPG FG % **3PT** % RPG **APG** SPG BPG *MPG* FGA Season 25 at Houston (11/24/18 14.6 .382 .239 .556 5.6 7.4 2.6 0.6 30.0 **3PT FGM** Season 2 - done twice Career Same noteworthy **3PT FGA** Season 7 vs. Auburn (11/11/18) » Registered triple-double against Houston; 7th triple-double in FTM Season 7 at Houston (11/24/18) Career UNM history FTA eason 10 at Houston (11/24/18) EW MEXICO » Eligible to play after sitting out last season as a transfer from Career Same Season 11 at Houston (11/24/18 Career Same Kansas Rebounds » Selected to play in the 2018 USA Basketball 3x3 Open Assists Season 16 vs. Oklahoma (11/28/1 National Championships with teammates Antonia Anderson, Season 3 vs. San Diego State (1/16/19) Jaisa Nunn and Madi Washington Blocks » Played in over 50 games in two seasons at Kansas Steals Season 5 - done four times » Ranked #18 guard and #85 overall player out of HS by Career Same Season 13 at Houston (11/24/18) ProspectNation Turnovei Career Same » Received a McDonald's All-America Nomination in 2015 Min. Plaved Season 43 at Houston (11/24/18) Career Same

### GAME-BY-GAME STATISTICS

				Total	1	3-Point	ters	Free th	rows		Rebou	nds								
Opponent	Date	gs	min	fg-fga	pct	3fg-fga	pct	ft-fta	pct	off	def	tot	avg	pf	а	t/o	blk	stl	pts	avg
TEXAS ST.	11/09/18	*	24	8-16	.500	1-2	.500	0-2	.000	3	5	8	8.0	2	9	10	2	3	17	17.0
AUBURN	11/11/18	*	40	3-18	.167	1-7	.143	2-6	.333	0	7	7	7.5	4	8	5	0	2	9	13.0
HARTFORD	11/18/18	*	35	4-8	.500	0-0	.000	2-7	.286	0	3	3	6.0	4	12	9	1	3	10	12.0
at Houston	11/24/18	*	43	10-25	.400	1-3	.333	7-10	.700	0	11	11	7.3	2	11	13	0	5	28	16.0
OKLAHOMA	11/28/18	*	36	1-13	.077	0-5	.000	3-6	.500	2	4	6	7.0	3	16	9	0	2	5	13.8
NEW MEXICO ST.	12/01/18	*	31	11-17	.647	1-4	.250	0-2	.000	0	4	4	6.5	1	6	6	0	0	23	15.3
UTEP	12/05/18	*	32	9-18	.500	2-6	.333	0-0	.000	0	5	5	6.3	2	6	8	1	1	20	16.0
at Northern Arizona	12/08/18	*	22	3-12	.250	1-5	.200	3-4	.750	0	3	3	5.9	2	6	4	1	0	10	15.3
at New Mexico St.	12/15/18	*	24	5-15	.333	0-0	.000	4-7	.571	0	4	4	5.7	4	4	3	0	3	14	15.1
SACRAMENTO ST.	12/19/18	*	27	5-10	.500	0-1	.000	6-8	.750	0	6	6	5.7	2	9	7	0	2	16	15.2
STEPHEN F. AUSTIN	12/20/18	*	23	5-13	.385	1-2	.500	1-2	.500	1	5	6	5.7	1	5	3	0	2	12	14.9
AIR FORCE	01/02/19	*	23	6-15	.400	0-1	.000	3-5	.600	0	0	0	5.3	4	5	7	0	5	15	14.9
at Nevada	1/5/19	*	31	8-18	.444	2-3	.667	3-3	1.000	3	4	7	5.4	3	5	2	0	5	21	15.4
at UNLV	01/09/19	*	25	0-10	.000	0-3	.000	4-4	1.000	1	2	3	5.2	5	6	4	0	1	4	14.6
COLORADO ST.	01/12/19	*	34	4-12	.333	1-3	.333	1-3	.333	3	5	8	5.4	2	5	5	1	3	10	14.3
SAN DIEGO ST.	01/16/19	*	30	9-18	.500	0-1	.000	1-3	.333	2	6	8	5.6	3	5	6	3	5	19	14.6
Totals		16	480	91-238	.382	11-46	.239	40-72	.556	15	74	89	5.6	44	118	101	9	42	233	14.6

## Robertson's career stats at unm

			Total		3-Point		F-Throw	s		Rebo	unds								Scori	ng
Season	gp-gs	min/avg	fg-fga	pct	fg-fga	pct	ft-fta	pct	off	def	tot	avg	pf	fo	ast	to	blk	stl	pts	avg
2018-19 TOTAL	16-16 16-16	480/30.0 480/30.0	91-238 91-238	.382 .382	11-46 11-46	.239 .239	40-72 40-72				89 89	5.6 5.6	44 44					42 42	233 233	







elli m

nike	e mrl	CLUR	E						McC	ure's T	op Performances
		enino, \	_	Washir	ngton S	tate)			Points	<u>Season</u> Career	8 vs. Sacramento St. (12/19/18) Same
			Ň		Ŭ	ŕ	Í	1	FGM	<u>Season</u> Career	4 vs. Sacramento St. (12/19/18) Same
PPG	FG %	<b>3PT</b> %	FT %	RPG	APG	SPG	BPG	<i>MPG</i>	FGA	<u>Season</u> Career	10 vs. Sacramento St. (12/19/18) Same
3.3	.434	.000	.269	7.0	1.1	0.8	3.1	23.0	3PT FGM	Season	Same
			note		RTHL				- 3PT FGA	Career	1 - done five times
									-	Career	Same
		ks agair			•		obos se	et a	FTM	<u>Season</u> Career	2 - done twice Same
		rd for b e shots		-			Top-10	) in DI	FTA	<u>Season</u> Career	<u>4 - done twice</u> Same
	ks per (		agamet	ordari		an onery	rop ie		Rebounds	<u>Season</u> Career	12 vs. Colorado State (1/12/19) Same
	-	to UNN	1 from	Washir	ngton S	tate - e	ligible 1	to play	Assists	Season	3 vs. Colorado State (1/12/19)
this sea		00000	0.000.000	at \//aa	hipator		2) (2/2)	and 70	Blocks	Career	Same 9 vs. Oklahoma (11/28/18)
-		career ( and 1.7 k	-	al vvas	ningtor	i State.	averaç	yeu s.8	BIOCKS	Career	Same
	i WSU s			ecord i	n block	s with 6			Steals	<u>Season</u> Career	<u>3 vs. Sacramento St. (12/19/18)</u> Same
<i>»</i> Jel a			2020111			J WILLIN	od as a				
sophor	more - I	has tota single-g	aled 153	career	blocks				Turnovers	<u>Season</u> Career	5 at Houston (11/24/18) Same

## GAME-BY-GAME STATISTICS

				Tota	al	3-Point	ters	Free th	rows		Rebou	nds								
Opponent	Date	gs	min	fg-fga	pct	3fg-fga	pct	ft-fta	pct	off	def	tot	avg	pf	а	t/o	blk	stl	pts	avg
TEXAS ST.	11/09/18	*	20	2-4	.500	0-1	.000	0-0	.000	2	5	7	7.0	2	0	1	6	0	4	4.0
AUBURN	11/11/18	*	23	1-2	.500	0-0	.000	0-4	.000	1	6	7	7.0	2	2	2	1	1	2	3.0
HARTFORD	11/18/18	*	22	2-4	.500	0-0	.000	0-2	.000	8	3	11	8.3	2	2	0	1	1	4	3.3
at Houston	11/24/18	*	38	2-3	.667	0-0	.000	2-2	1.000	2	5	7	8.0	4	2	5	3	2	6	4.0
OKLAHOMA	11/28/18	*	30	2-3	.667	0-1	.000	1-3	.333	3	7	10	8.4	3	2	1	9	1	5	4.2
NEW MEXICO ST.	12/01/18	*	20	0-3	.000	0-0	.000	0-2	.000	3	2	5	7.8	0	1	1	0	1	0	3.5
UTEP	12/05/18	*	17	0-0	.000	0-0	.000	0-0	.000	0	2	2	7.0	2	1	0	1	1	0	3.0
at Northern Arizona	12/08/18	*	18	2-2	1.000	0-0	.000	1-2	.500	2	6	8	7.1	1	0	0	2	0	5	3.3
at New Mexico St.	12/15/18	*	16	1-2	.500	0-0	.000	0-2	.000	2	4	6	7.0	1	0	1	2	0	2	3.1
SACRAMENTO ST.	12/19/18	*	19	4-10	.400	0-1	.000	0-1	.000	5	3	8	7.1	2	2	0	5	3	8	3.6
STEPHEN F. AUSTIN	12/20/18	*	21	1-2	.500	0-1	.000	0-0	.000	0	6	6	7.0	3	0	0	3	0	2	3.5
AIR FORCE	01/02/19	*	23	2-4	.500	0-1	.000	1-2	.500	3	7	10	7.3	2	1	2	3	0	5	3.6
at Nevada	1/5/19	*	17	0-3	.000	0-0	.000	0-2	.000	0	0	0	6.7	5	1	1	1	1	0	3.3
at UNLV	01/09/19	*	27	2-3	.667	0-0	.000	0-0	.000	2	4	6	6.6	0	1	1	4	1	4	3.4
COLORADO ST.	01/12/19	*	28	2-6	.333	0-0	.000	2-4	.500	4	8	12	7.0	0	3	2	3	1	6	3.5
SAN DIEGO ST.	01/16/19	*	29	0-2	.000	0-0	.000	0-0	.000	1	6	7	7.0	1	0	2	5	0	0	3.3
Totals		16	368	23-53	.434	0-5	.000	7-26	.269	38	74	112	7.0	30	18	19	49	13	53	3.3

## McCLURE'S CAREER STATS AT UNM

			Total		3-Point	- 1	F-Throw	s		Rebo	ounds								Scorii	ng
Season	gp-gs	min/avg	fg-fga	pct	fg-fga	pct	ft-fta	pct	off	def	tot	avg	pf	fo	ast	to	blk	stl	pts	avg
2018-19 TOTAL	16-16 16-16	368/23.0 368/23.0	23-53 23-53	.434 .434	0-5 0-5	.000 .000	7-26 7-26				112 112							13 13	53 53	







MEXIC

		1911	Ue La	I FR						DeLa	Cen
			Roswell			I HS)				Points	<u>Sea</u> Car
										FGM	<u>Sea</u> Car
	PPG	FG %	<b>3PT</b> %	FT %	RPG	APG	SPG	BPG	<i>MPG</i>	FGA	
	7.3	.382	.241	.773	2.9	1.4	1.3	0.1	17.5		<u>Sea</u> Car
										3PT FGM	<u>Sea</u> Car
				note	WO	RTHY				3PT FGA	<u>Sea</u> Car
	5		s games							FTM	<u>Sea</u> Car
0			amed th omen's			v Mexic	o Gato	rade Pl	ayer of	FTA	<u>Sea</u> Car
			HS to t	the 2016	6 New	Mexico	5A Sta	te		Rebounds	<u>Sea</u> Car
	Champ » Name		) 2016 A	ll-State	honore	ee as w	ell as ai	n Adida	as All-	Assists	<u>Sea</u> Car
	Americ	can	-		-	-				Blocks	<u>Sea</u> Car
										Steals	Sea

De La C	Cerda's	Top Performances
		-
Points	<u>Season</u> Career	21 at New Mexico St. (12/15/18) Same
	Curcer	Same
FGM		7 at New Mexico St. (12/15/18)
	Career	Same
FGA	Season	11 - done twice
	Career	
3PT FGM		3 at UNLV (1/9/19)
	Career	Same
3PT FGA	Season	7 vs. UTEP (12/5/18)
	Career	Same
	~	
FTM	<u>Season</u> Career	6 at New Mexico St. (12/15/18) Same
	Career	Same
FTA	Season	8 at New Mexico St. (12/15/18)
	Career	Same
Rebounds	Season	7 at New Mexico St. (12/15/18)
Rebounds	Career	Same
Assists		4 vs. New Mexico St. (12/1/18)
	Career	Same
Blocks	Season	1 vs. UTEP (12/5/18)
	Career	1 - done twice
	~	
Steals	<u>Season</u> Career	4 vs. Air Force (1/2/19) Same
	Career	Sume
Turnovers	Season	3 - done twice
	Career	Same
Min. Played	Sooson	27 - done twice
Played	Career	Same

### GAME-BY-GAME STATISTICS

				Tota	1	3-Point	ers	Free th	rows		Rebou	nds	1							
Opponent	Date	gs	min	fg-fga	pct	3fg-fga	pct	ft-fta	pct	off	def	tot	avg	pf	а	t/o	blk	stl	pts	avg
TEXAS ST.	11/09/18	*	27	4-11	.364	1-6	.167	0-0	.000	0	4	4	4.0	0	2	0	0	2	9	9.0
AUBURN	11/11/18	*	10	1-5	.200	0-3	.000	2-2	1.000	0	1	1	2.5	3	2	3	0	2	4	6.5
HARTFORD	11/18/18	*	11	0-2	.000	0-2	.000	0-0	.000	0	1	1	2.0	0	1	0	0	0	0	4.3
OKLAHOMA	11/28/18		16	3-9	.333	0-4	.000	0-0	.000	1	1	2	2.0	1	1	0	0	2	6	4.8
NEW MEXICO ST.	12/01/18		23	4-7	.571	1-3	.333	0-0	.000	2	3	5	2.6	1	4	1	0	2	9	5.6
UTEP	12/05/18		20	2-10	.200	0-7	.000	2-2	1.000	1	1	2	2.5	1	2	0	1	0	6	5.7
at Northern Arizona	12/08/18		18	3-8	.375	1-3	.333	2-2	1.000	0	3	3	2.6	3	2	2	0	3	9	6.1
at New Mexico St.	12/15/18		27	7-11	.636	1-4	.250	6-8	.750	1	6	7	3.1	0	1	0	0	2	21	8.0
SACRAMENTO ST.	12/19/18		19	1-6	.167	1-4	.250	5-6	.833	0	5	5	3.3	0	0	1	0	0	8	8.0
STEPHEN F. AUSTIN	12/20/18		19	1-6	.167	1-4	.250	0-2	.000	0	5	5	3.5	1	1	2	0	1	3	7.5
AIR FORCE	01/02/19		19	5-7	.714	1-3	.333	0-0	.000	2	1	3	3.5	3	2	3	0	4	11	7.8
at Nevada	1/5/19		10	1-4	.250	1-3	.333	0-0	.000	0	1	1	3.3	1	0	1	0	1	3	7.4
at UNLV	01/09/19		24	4-7	.571	3-6	.500	0-0	.000	0	4	4	3.3	0	0	1	0	0	11	7.7
COLORADO ST.	01/12/19		10	2-5	.400	2-4	.500	0-0	.000	0	0	0	3.1	0	1	2	0	0	6	7.6
SAN DIEGO ST.	01/16/19		9	1-4	.250	1-2	.500	0-0	.000	0	0	0	2.9	1	2	0	0	0	3	7.3
Totals		3	262	39-102	.382	14-58	.241	17-22	.773	7	36	43	2.9	15	21	16	1	19	109	7.3

## De la Cerda's career stats at unm

			Total		3-Point		F-Throw	s		Rebo	unds								Scorii	ng
Season	gp-gs	min/avg	fg-fga	pct	fg-fga	pct	ft-fta	pct	off	def	tot	avg	pf	fo	ast	to	blk	stl	pts	avg
2017-18	13-0	35/2.7	8-20	.400	2-10	.200	5-6	.833	2	5	7	0.5	3	0	2	4	1	5	23	1.8
2018-19	15-3	262/17.5	39-102	.382	14-58	.241	17-22	.773	7	36	43	2.9	15	0	21	16	1	19	109	7.3
TOTAL		297/10.6	47-122	.385	16-68	.235	22-28	.786		41	50								132	







IEW MEX

	FRIC	PPGFG %3PT %FT %RPGAPGSPGBPGMPG0.51.0000.32.0Intersection of the section of the sec	Мо	ore'							
1		PPG       FG %       3PT %       FT %       RPG       APG       SPG       BPG       MPG         0.5       1.000          0.3        2.0         Image: Second Secon	Points	<u>Sea</u> Car							
		PFG       FG %       3PT %       FT %       RPG       APG       SPG       BPG       MPG         0.5       1.000         0.3        2.0         Interstand         Played in nine games last season after transferring from         Purdue       Played in 17 career games as a Boilermaker            Played in 17 career games as a Boilermaker             In HS, played in the Indiana All-Star game as a junior and enior             Injured majority of her senior season, but led Mount Vernon-	FGM	<u>Sea</u> Car							
	PPG	PFG       FG %       3PT %       FT %       BPG       APG       SPG       BPG       MPG         0.5       1.000          0.3        2.0         Interference         Played in nine games last season after transferring from urdue         Played in 17 career games as a Boilermaker       In HS, played in the Indiana All-Star game as a junior and enior         Injured majority of her senior season, but led Mount Vernon-ortville to the 2013 Indiana Class 3A State title       Ranked as the #78 overall prospect out of HS by All-Star Girls	FGA								
	0.5	1.000					0.3		<b>2.0</b>		<u>Sea</u> Car
							_			3PT FGM	<u>Sea</u> Car
		PPG       FG %       3PT %       FT %       RPG       APG       SPG       BPG       MPG         0.5       1.000          0.3        2.0         Image: SPG	3PT FGA	<u>Sea</u> Car							
	5		ne game	es last s	season	after tr	ansferri	ing fror	n	FTM	<u>Sea</u> Car
		PPG       FG %       3PT %       FT %       RPG       APG       SPG       BPG       MPG         0.5       1.000          0.3        2.0         Interference         Played in nine games last season after transferring from         Purdue       Played in 17 career games as a Boilermaker       In HS, played in the Indiana All-Star game as a junior and senior         In HS, played in the Indiana Class 3A State title       Ranked as the #78 overall prospect out of HS by All-Star Girls	FTA	<u>Sea</u> Car							
		PPG       FG %       3PT %       FT %       RPG       APG       SPG       BPG       MPG         0.5       1.000          0.3        2.0         Import SPG       BPG       MPG       APG       SPG       BPG       MPG         0.5       1.000           0.3        2.0         Import SPG       BPG       MPG       APG       SPG       BPG       MPG         0.5       1.000           0.3        2.0         Import Sector	Rebounds	<u>Sea</u> Car							
	C   6-2   SR   Fishers, Ind. (Purdue)         PPG       FG %       3PT %       FT %       RPG       APG       SPG       BPG       MPG         0.5       1.000          0.3        2.0         Interpretation of the season after transferring from Purdue         > Played in 17 career games as a Boilermaker         and senior         > In HS, played in the Indiana All-Star game as a junior and senior            > Najority of her senior season, but led Mount Vernon-Fortville to the 2013 Indiana Class 3A State title           > Ranked as the #78 overall prospect out of HS by All-Star Girls	Assists	<u>Sea</u> Car								
Price       G       6-2   SR   Fishers, Ind. (Purdue)       Points         Price       FG %       3PT %       FT %       RPG       APG       SPG       MPG         a.5       1.000          0.3        2.0         Price       FG %       3PT %         0.3        2.0         Price       Distribution          0.3        2.0         Price       Distribution       Distribution        Distribution       Distribution       Price       Distribution         Played in 17 career games as a Boilermaker	Blocks	<u>Sea</u> Car									
	_		ne #78 (	overall	prospe	ect out o	of HS b	y All-St	ar Girls	Steals	<u>Sea</u> Car
										Turnovers	<u>Sea</u>

Points	Season	2 vs. SFA (12/20/18)
	Career	5 at Air Force (12/28/17)
FGM	Season	1 vs. SFA (12/20/18)
	Career	2 at Air Force (12/28/17)
FGA	Season	1 vs. SFA (12/20/18)
	Career	2 - done twice
3PT FGM	Season	
	Career	None
3PT FGA	Season	
	Career	None
FTM	Season	
	Career	1 at Air Force (12/28/17)
FTA		1 vs. SFA (12/20/18)
	Career	1 - done twice
Rebounds	Season	
	Career	3 vs. Northern N.M. (11/15/17)
Assists	Season	
	Career	None
Blocks	Season	
	Career	2 - done twice
Steals		1 vs. Texas State (11/9/18)
	Career	1 - done twice
Turnovers		1 vs. SFA (12/20/18)
	Career	1 - done twice
Min. Played		3 vs. SFA (12/20/18)
	Career	11 vs. Northern N.M. (11/15/17)

**Moore's Top Performances** 

## GAME-BY-GAME STATISTICS

				Tota	al	3-Point	ers	Free th	OWS		Rebou	nds	1							
Opponent	Date	gs	min	fg-fga	pct	3fg-fga	pct	ft-fta	pct	off	def	tot	avg	pf	а	t/o	blk	stl	pts	avg
TEXAS ST.	11/09/18		1	0-0	.000	0-0	.000	0-0	.000	0	0	0	0.0	1	0	0	0	1	0	0.0
at Northern Arizona	12/08/18		2	0-0	.000	0-0	.000	0-0	.000	0	0	0	0.0	0	0	0	0	0	0	0.0
STEPHEN F. AUSTIN	12/20/18		3	1-1	1.000	0-0	.000	0-1	.000	0	0	0	0.0	1	0	1	0	0	2	0.7
AIR FORCE	01/02/19		2	0-0	.000	0-0	.000	0-0	.000	0	0	0	0.0	0	0	0	0	0	0	0.5
at Nevada	1/5/19		dnp	-	-	-	-	-	-	-	-	-	-	-	-	-	-	-	-	-
Totals		0	8	1-1	1.000	0-0	.000	0-1	.000	0	0	0	0.0	2	0	1	0	1	2	0.5

## MOORE'S CAREER STATS AT UNM

			Total		3-Point		F-Throv	vs		Rebo	unds								Scori	ng
Season	gp-gs	min/avg	fg-fga	pct	fg-fga	pct	ft-fta	pct	off	def	tot	avg	pf	fo	ast	to	blk	stl	pts	avg
2017-18	9-0	30/3.3	3-5	.600	0-0	.000	1-1	1.000	1	3	4	0.4	4	0	0	1	4	1	7	0.8
2018-19	4-0	8/2.0	1-1	1.000	0-0	.000	0-1	.000	0	0	0	0.0	2	0	0	1	0	1	2	0.5
TOTAL	13-0	38/2.9	4-6	.667	0-0	.000	1-2	.500	1	3	4	0.3	6	0	0	2	4	2	9	0.7







## Antonia Anderson



PPG	FG %	<b>3PT</b> %	FT %	RPG	APG	SPG	BPG	<i>mpg</i>
4.3	.328	.267	.690	4.1	0.6	0.4	0.9	17.0
			пот	-11101				
			note	:////	<u> </u>			
Anne	eared in	32 gar	nes and	1 mada	ana ata	wt as a	C I	6
'PPC		i oz gai	nes une	Indue	one sta	artasa	treshm	an for
		i oz gai		inaue	one sta	artasa	tresnm	an for
e Lok _ed t	oos :he tear	n and ra	anked t					
e Lok Led t	bos :he tear d shots	n and ra with 34	anked t 4	hird in	the Mo	untain '	West in	
e Lok Led t Docke Selec	bos he tear d shots ted to	n and ra with 34 compet	anked t 4 te in the	hird in e 2018 l	the Mo JSA Ba	untain ' sketbal	West in I 3x3 O	pen
e Lok Led t Docke Selec ation	bos the tear d shots tted to al Chan	n and ra with 34	anked t 4 te in the iips alor	hird in e 2018 l ng with	the Mo JSA Ba teamm	untain ' sketbal	West in I 3x3 O	pen

» Additional HS accolades included: All-State, All-District, All-Area, and All-Region

Ander	son's	Top Performances
Points	Season	9 vs. Auburn (11/11/18)
	Career	13 vs. Boise State (1/3/18)
GM	Season	3 vs. Sacramento St. (12/19/18)
	Career	5 vs. Boise State (1/3/18)
FGA	Season	9 vs. Sacramento St. (12/19/18)
	Career	6 - done four times
SPT FGM		1 - done four times
	Career	1 - done six times
SPT FGA	Season	3 - done twice
	Career	Same
тм	Season	4 - done twice
	Career	5 at Air Force (12/28/17)
TA	Season	4 - done twice
	Career	6 vs. Saint Mary's (3/15/18)
Rebounds	Season	8 - done twice
	Career	Same
Assists	Season	2 - done three times
	Career	Same
Blocks	Season	2 - done six times
	Career	5 vs. Colorado State (2/27/18)
Steals	Season	3 vs. Oklahoma (11/28/18)
	Career	Same
Furnovers	Season	5 vs. Hartford (11/18/18)
	Career	Same
Min. Played	<u>Seaso</u> n	24 vs. Oklahoma (11/28/18)
	Career	Same

### GAME-BY-GAME STATISTICS

			Tot	al	3-Poin	ters	Free th	rows		Rebou	nds								
Opponent	Date g	gs min	fg-fga	pct	3fg-fga	pct	ft-fta	pct	off	def	tot	avg	pf	а	t/o	blk	stl	pts	avg
TEXAS ST.	11/09/18	20	2-2	1.000	0-0	.000	2-3	.667	1	0	1	1.0	4	1	1	0	0	6	6.0
AUBURN	11/11/18	18	2-6	.333	1-3	.333	4-4	1.000	4	4	8	4.5	2	2	3	1	1	9	7.5
HARTFORD	11/18/18	12	1-2	.500	0-1	.000	0-0	.000	0	2	2	3.7	2	0	5	0	0	2	5.7
at Houston	11/24/18	14	2-3	.667	1-1	1.000	0-0	.000	3	0	3	3.5	2	0	1	0	0	5	5.5
OKLAHOMA	11/28/18	24	1-5	.200	0-1	.000	2-2	1.000	3	5	8	4.4	0	0	2	2	3	4	5.2
NEW MEXICO ST.	12/01/18	19	2-6	.333	0-3	.000	4-4	1.000	1	4	5	4.5	3	0	1	2	0	8	5.7
UTEP	12/05/18	20	2-6	.333	0-1	.000	1-2	.500	3	2	5	4.6	1	2	0	2	1	5	5.6
at Northern Arizona	12/08/18	17	2-4	.500	0-0	.000	0-2	.000	2	5	7	4.9	4	0	0	1	1	4	5.4
at New Mexico St.	12/15/18	23	1-8	.125	0-2	.000	3-4	.750	2	3	5	4.9	1	0	1	0	0	5	5.3
SACRAMENTO ST.	12/19/18	19	3-9	.333	0-0	.000	2-2	1.000	3	4	7	5.1	0	1	2	2	0	8	5.6
STEPHEN F. AUSTIN	12/20/18	21	2-3	.667	1-1	1.000	2-2	1.000	2	1	3	4.9	0	1	0	2	1	7	5.7
AIR FORCE	01/02/19	13	0-6	.000	0-1	.000	0-2	.000	3	0	3	4.8	1	0	1	0	0	0	5.3
at Nevada	1/5/19	20	0-1	.000	0-0	.000	0-2	.000	2	1	3	4.6	2	0	2	0	0	0	4.8
at UNLV	01/09/19	5	1-2	.500	0-0	.000	0-0	.000	0	0	0	4.3	0	0	2	0	0	2	4.6
COLORADO ST.	01/12/19	11	1-3	.333	1-1	1.000	0-0	.000	2	2	4	4.3	3	2	1	0	0	3	4.5
SAN DIEGO ST.	01/16/19	16	0-1	.000	0-0	.000	0-0	.000	0	2	2	4.1	3	1	0	2	0	0	4.3
Totals		0 272	22-67	.328	4-15	.267	20-29	.690	31	35	66	4.1	28	10	22	14	7	68	4.3

## ANDERSON'S CAREER STATS AT UNM

			Total		3-Point		F-Throw	'S		Rebo	unds								Scorir	ng
Season	gp-gs	min/avg	fg-fga	pct	fg-fga	pct	ft-fta	pct	off	def	tot	avg	pf	fo	ast	to	blk	stl	pts	avg
2017-18	32-1	417/13.0	52-91	.571	2-10	.200	24-40	.600	31	65	96	3.0	50	0	5	17	34	13	130	4.1
2018-19	16-0	272/17.0	22-67	.328	4-15	.267	20-29	.690	31	35	66	4.1	28	0	10	22	14	7	68	4.3
TOTAL	48-1	689/14.4	74-158	.468	6-25	.240	44-69	.638	62	100	162	3.4	78	0	15	39	48	20	198	4.1





27 vs. Northern N.M. (11/15/17) <u>5 vs. Colorado State (1/12/19)</u> 7 vs. Northern N.M. (11/15/17)

<u>10 vs. Auburn (11/11/18)</u> 15 vs. Northern N.M. (11/15/17)

5 vs. Colorado State (1/12/19)

2 vs. Air Force (1/2/19) 8 vs. Northern N.M. (11/15/17)

8 vs. Northern N.M. (11/15/17)

6 vs. Colorado State (1/12/19) 7 vs. Nevada (12/30/17)

2 vs. New Mexico St. (12/1/18)

vs. Rice (3/20/18)

2 vs. Auburn (11/11/18)

28 vs. Auburn (11/11/18) 34 vs. Colorado St. (2/27/18)

1 - done twice

2 - done twice

3 - done twice

Same

<u>Season</u> Career

Min. Played

5 - done three times

4 vs. SFA (12/20/18)



#### Washington's Top Performances madi washington Points Season 15 vs. Colorado State (1/12/19) PG | 5-9 | SO | Red Oak, Texas (Red Oak HS) Career FGM Caree PPG FG % **3PT** % FT % RPG **APG** SPG BPG mpg FGA 4.4 .370 .405 .667 1.4 0.4 0.6 .... 13.2 **3PT FGM** Season Career noteworthy **3PT FGA** Season 10 vs. Auburn (11/11/18) Caree » Key reserve for the Lobos playing in 34 games as a true FTM Season Career freshman FTA » Team's fifth-leading scorer on the season Career » Scored in double figures nine times and had two 20+ point Rebounds Career games as well Assists Season » Selected to play in the 2018 USA Basketball 3xe Open Caree National Championships along with teammates Antonia Blocks Season Anderson, Jaisa Nunn, and Aisia Robertson Steals Season » In HS was named the Offensive Player of the Year as a Career freshman Turnover Season Career » Also named All-District in 2014-15 and 2015-16

### GAME-BY-GAME STATISTICS

			Total	I	3-Point	ters	Free th	rows		Rebou	nds	1							
Opponent	Date gs	min	fg-fga	pct	3fg-fga	pct	ft-fta	pct	off	def	tot	avg	pf	а	t/o	blk	stl	pts	avg
TEXAS ST.	11/09/18	10	1-4	.250	1-2	.500	0-0	.000	0	1	1	1.0	1	0	0	0	0	3	3.0
AUBURN	11/11/18	28	3-10	.300	3-10	.300	0-0	.000	0	0	0	0.5	2	1	0	0	2	9	6.0
HARTFORD	11/18/18	13	1-6	.167	1-5	.200	0-0	.000	0	1	1	0.7	2	1	1	0	1	3	5.0
at Houston	11/24/18	8	0-1	.000	0-0	.000	0-0	.000	0	1	1	0.8	0	0	1	0	0	0	3.8
OKLAHOMA	11/28/18	2	0-0	.000	0-0	.000	0-0	.000	0	0	0	0.6	0	0	1	0	0	0	3.0
NEW MEXICO ST.	12/01/18	15	1-3	.333	0-2	.000	0-0	.000	0	3	3	1.0	0	2	0	0	1	2	2.8
at Northern Arizona	12/08/18	dnp	-	-	-	-	-	-	-	-	-	-	-	-	-	-	-	-	-
at New Mexico St.	12/15/18	13	3-4	.750	2-3	.667	0-0	.000	0	1	1	1.0	3	1	0	0	0	8	3.6
SACRAMENTO ST.	12/19/18	12	1-3	.333	1-2	.500	0-0	.000	0	1	1	1.0	1	0	1	0	1	3	3.5
STEPHEN F. AUSTIN	12/20/18	10	0-1	.000	0-1	.000	2-4	.500	0	0	0	0.9	1	0	2	0	1	2	3.3
AIR FORCE	01/02/19	17	0-3	.000	0-1	.000	2-2	1.000	0	3	3	1.1	2	1	1	0	1	2	3.2
at Nevada	1/5/19	10	1-4	.250	0-1	.000	0-0	.000	0	0	0	1.0	1	0	1	0	0	2	3.1
at UNLV	01/09/19	4	0-0	.000	0-0	.000	0-0	.000	0	0	0	0.9	0	0	1	0	0	0	2.8
COLORADO ST.	01/12/19	25	5-8	.625	5-8	.625	0-0	.000	0	6	6	1.3	2	0	2	0	0	15	3.8
SAN DIEGO ST.	01/16/19	18	4-7	.571	4-7	.571	0-0	.000	0	2	2	1.4	1	0	1	0	1	12	4.4
Totals	0	185	20-54	.370	17-42	.405	4-6	.667	0	19	19	1.4	16	6	12	0	8	61	4.4

## WASHINGTON'S CAREER STATS AT UNM

			Total		3-Point		F-Throw	s		Rebo	unds								Scori	ng
Season	gp-gs	min/avg	fg-fga	pct	fg-fga	pct	ft-fta	pct	off	def	tot	avg	pf	fo	ast	to	blk	stl	pts	avg
2017-18	34-0	604/17.8	74-194	.381	39-106	.368	30-38	.789	14	46	60	1.8	29	0	27	27	2	10	217	6.4
2018-19	14-0	185/13.2	20-54	.370	17-42	.405	4-6	.667	0	19	19	1.4	16	0	6	12	0	8	61	4.4
TOTAL	48-0	789/16.4	94-248	.379	56-148	.378	34-44	.773	14	65	79	1.6	45	0	33	39	2	18	278	5.8







EW MEXICO

PPG	FG %	<b>3PT</b> %	FT %	RPG	APG	SPG	BPG	mpg
14.8	.549	.300	.729	8.6	<i>0.9</i>	1.1	<i>0.9</i>	28.6
		o be nar		Lisa Le	slie Aw	ard Wa	atch Lis	t
> 2018	-19 Pres	season /	All-MW					
			ast sea					

 $\boldsymbol{\textit{w}}$  Currently No. 10 on the all-time scoring list with 1,236 pts.

» Lone returning starter from last season

Nur	Nunn's Top Performances													
Null	11310	prenomances												
Points	Season	32 vs. Hartford (11/18/18)												
	Career	39 vs. Marquette (11/13/17)												
FGM	Season	11 vs. Hartford (11/18/18)												
	Career	14 vs. Marquette (11/13/17)												
FGA	Season	18 vs. Hartford (11/18/18)												
	Career	Same												
3PT FGM	<u>Season</u>	2 vs. New Mexico St. (12/1/18)												
	Career	2 - done twice												
3PT FGA	Season	3 vs. New Mexico St. (12/1/18)												
	Career	4 - done twice												
FTM	Season	9 vs. Hartford (11/18/18)												
	Career	11 - done twice												
FTA	Season	12 vs. Hartford (11/18/18)												
	Career	12 - done three times												
Rebounds	Season	16 at New Mexico St. (12/15/18)												
	Career	18 vs. UC Irvine (11/25/17)												
Assists	Season	2 - done four times												
	Career	4 vs. Illinois (11/26/17)												
Blocks	Season	3 at Houston (11/24/18)												
	Career	4 vs. Lamar (12/20/17)												
Steals	Season	3 - done twice												
	Career	5 vs. TCU (3/22/18)												
Turnovers	Season	6 at Houston (11/24/18)												
	Career	Same												
Min. Played	Season	47 at Houston (11/24/18)												
	Career	Same												

### GAME-BY-GAME STATISTICS

				Tota	al	3-Poin	ters	Free th	rows		Rebou	nds	1							
Opponent	Date	gs	min	fg-fga	pct	3fg-fga	pct	ft-fta	pct	off	def	tot	avg	pf	а	t/o	blk	stl	pts	avg
TEXAS ST.	11/09/18	*	18	5-7	.714	0-0	.000	4-6	.667	2	1	3	3.0	2	2	0	1	3	14	14.0
AUBURN	11/11/18	*	33	6-6	1.000	0-0	.000	4-4	1.000	4	0	4	3.5	2	1	0	0	3	16	15.0
HARTFORD	11/18/18	*	35	11-18	.611	1-1	1.000	9-12	.750	4	7	11	6.0	2	0	0	1	2	32	20.7
at Houston	11/24/18	*	47	9-17	.529	0-1	.000	3-4	.750	5	7	12	7.5	3	2	6	3	2	21	20.8
OKLAHOMA	11/28/18	*	24	6-15	.400	0-1	.000	0-0	.000	4	6	10	8.0	5	0	0	2	1	12	19.0
NEW MEXICO ST.	12/01/18	*	30	5-8	.625	2-3	.667	1-2	.500	3	7	10	8.3	0	1	0	1	2	13	18.0
UTEP	12/05/18	*	29	6-8	.750	0-0	.000	0-0	.000	2	6	8	8.3	1	0	1	2	1	12	17.1
at Northern Arizona	12/08/18	*	22	8-12	.667	0-0	.000	4-4	1.000	0	3	3	7.6	3	0	1	1	0	20	17.5
at New Mexico St.	12/15/18	*	33	7-16	.438	0-1	.000	1-2	.500	11	5	16	8.6	3	1	2	0	0	15	17.2
SACRAMENTO ST.	12/19/18	*	24	5-12	.417	0-1	.000	0-0	.000	6	3	9	8.6	1	1	0	0	0	10	16.5
STEPHEN F. AUSTIN	12/20/18	*	15	4-6	.667	0-0	.000	3-4	.750	4	4	8	8.5	2	2	1	0	0	11	16.0
AIR FORCE	01/02/19	*	22	3-6	.500	0-1	.000	2-2	1.000	2	7	9	8.6	3	0	1	1	1	8	15.3
at Nevada	1/5/19	*	25	2-4	.500	0-0	.000	1-2	.500	3	4	7	8.5	4	0	3	0	0	5	14.5
at UNLV	01/09/19	*	36	8-14	.571	0-1	.000	3-6	.500	5	6	11	8.6	3	1	1	1	1	19	14.9
COLORADO ST.	01/12/19	*	36	4-10	.400	0-0	.000	6-7	.857	4	3	7	8.5	1	2	2	0	1	14	14.8
SAN DIEGO ST.	01/16/19	*	28	6-14	.429	0-0	.000	2-4	.500	6	3	9	8.6	4	1	2	1	1	14	14.8
Totals		16	457	95-173	.549	3-10	.300	43-59	.729	65	72	137	8.6	39	14	20	14	18	236	14.8

### nunn's career stats at unm

			Total		3-Poin	t	F-Throw	'S		Rebo	ounds								Scori	ng
Season	gp-gs	min/avg	fg-fga	pct	fg-fga	pct	ft-fta	pct	off	def	tot	avg	pf	fo	ast	to	blk	stl	pts	avg
2015-16	30-11	544/18.1	93-172	.541	0-0	.000	29-50	.580	61	87	148	4.9	42	1	27	30	10	13	215	7.2
2016-17	21-2	430/20.5	87-183	.475	6-28	.214	38-63	.603	48	100	148	7.0	34	0	16	31	5	11	218	10.4
2017-18	35-35	984/28.1	221-347	.637	1-1	1.000	152-188	.809	177	181	358	10.2	82	3	15	38	26	36	595	17.0
2018-19	16-16	457/28.6	95-173	.549	3-10	.300	43-59	.729	65	72	137	8.6	39	1	14	20	14	18	236	14.8
TOTAL	102-64	2415/23.7	496-875	.567	10-39	.256	262-360	.728	351	440	791	7.8	197	5	72	119	55	78	1264	12.4







#### 2018-19 New Mexico Women's Basketball

New Mexico Combined Team Statistics (as of Jan 18, 2019)

All games

RECORD: ALL GAMES CONFERENCE NON-CONFERENCE			OVERALL 14-2 4-1 10-1			HOME 10-1 3-0 7-1		<b>AWAY</b> 4-1 1-1 3-0					-0 -0	AL .	-							
	NON-C	ONFE	RENC	Е		10-1			7-1			3-0			0	-0						
					Total		3-Poir	nt.	F-Thro	NA/		Rebou	inds									
# Player		qp-qs	min	avg	fg-fga	fg%	3fq-fqa	3fg%	ft-fta	ft%	off	def	tot	avg	pf	dq	а	to	blk	stl	pts	;
4 NUNN, Jaisa		16-16			95-173	.549	3-10	.300	43-59	.729	65	72	137	8.6	39	1	14	20		18	236	1
5 ROBERTSON	I. Aisia	16-16			91-238	.382	11-46	.239	40-72	.556	15	74	89	5.6	44	1	118	101			233	1
4 EVERETT, Ja		16-16			70-175	.400	25-77	.325	46-56	.821	20	47	67	4.2	29	0	52	45		24	211	1
3 HURST, Ahlis	-	16-13			54-154		31-108	.287	5-11	.455	11	34	45	2.8	31	0	8	22			144	
3 DE LA CERD					39-102	.382	14-58	.241	17-22	.773	7	36	43	2.9	15	0	21	16	1	19	109	
5 WASHINGTO		14-0			20-54	.370	17-42	.405	4-6	.667	0	19	19	1.4	16	0	6	12	0	8	61	
2 ANDERSON,		16-0			22-67	.328	4-15	.267	20-29	.690	31	35	66	4.1	28	0	10		14	7	68	
1 MCCLURE, N		16-16		23.0		.434	0-5	.000	7-26	.269	38	74	112	7.0	30	1	18		49	13	53	
3 MCGRUDER			129	8.6		.541	0-0	.000	4-8	.500	22	26	48	3.2	9	0	2	4	9	16	44	
1 NOBLE, Quin		11-0	71	6.5	7-23	.304	5-15	.333	7-8	.875	3	4	40	0.6	13	0	0	5	2	4	26	
									4-5	.800	2		12				5	2	2			
1 LINES, Emily		7-0	45	6.4	3-11	.273	2-5	.400				10		1.7	4	0		2		1	12	
2 MATHEWS, E	,	9-0	48	5.3	5-11	.455	0-1	.000	5-10	.500	7	14	21	2.3	4	0	1	1	1	3	15	
4 MOORE, Eric	а	4-0	8	2.0	1-1	1.000	0-0	.000	0-1	.000	0	0	0	0.0	2	0	0		0	1	2	
Team		40	0054		150 1000	400	440.000	000	000 040	0.45	41	47	88	47.4	004		055	1	445	470	4044	_
Total		16	3251		450-1099		112-382		202-313	.645	262	492	754		264		255				1214	7
Opponents		16	3253		356-1025	.347	83-340	.244	171-265	.645	223	430	659	41.2	2/1	-	172	320	56	145	966	(
SCORING Points per game Scoring margin Field GOALS-A' Field goal pct POINT FG-ATT 3-point FG pct 3-pt FG made pc REE THROWS- Free throw pct F-Throws made Rebounds per g. Rebounds per g. Rebounds per g. Rebounding mai ASSISTS Assists per gam URNOVERS Turnover margin Assist/turnover Steals per game BLOCKS Blocks per game ATTENDANCE	TT er game ATT per game ame gin e ame atio		7 +1 450-11 112-2 202-1 202-1 1 1 1 1 1 1 1 1	409 382 293 7.0 313 645 2.6 754 7.1 5.9 2255 5.9 271 6.9 3.1 0.9 176 1.0 115 7.2	171-26 .64 10 65 41 17 10 32 20 0 14 9 5	.4 25 77 70 72 80 .0 .5 515 1.5 6.5 29		* * *	11/09/18 11/11/18/18 11/18/18 11/24/18 11/24/18 12/05/18 12/05/18 12/15/18 12/15/18 12/20/18 01/02/19 01/02/19 01/02/19 01/12/19 01/16/19	AI H, at O N U at S S AI at C S	EXAS JBUR ARTF( Housis KLAHH EW M TEP North New I ACRA TEPHI R FOI Neva UNLV OLOR AN DII	N ORD ton OMA EXICO MENT MENT EN F. RCE da / XADO	rizona o St. O ST AUST ST.				W L W W W W W W W W W W W W W W W W W W	92	82-57 72-68 89-88 83-55-58 74-55-57 85-55 78-56-66 57-65 70-57 70-6	79 55 34 30 58 55 55 55 55 55 55 55 55 55 55 55 55	4 5 5 4 4 4 4 1 5	58 41 33 515 49 40 515 49 40 515 49 40 57 50 57 50 57 50 57 50 57 50 57 50 57 50 57 50 57 50 57 50 57 50 50 50 50 50 50 50 50 50 50 50 50 50







\* - Conference game

Attendance Summary	Games	Attend	Avg/Game
Home	11	53106	4828
Away	5	3929	786
Neutral	0	0	0
Total	16	57035	3565





					Nev		8-19 Nev tico Seas	son B		e (as c											1	
RE	CORD:			O١	/ERALL			HOM	E		/	AWA`	Y			NE	UTR	AL				
AL	L GAMES			-	14-2			10-1				4-1					0-0			-		
CC	NFERENCE				4-1			3-0				1-1					0-0					
NC	N-CONFERENCE				10-1			7-1				3-0					0-0					
					Total		3-Poir	ht	F-Thro	14/		Rebou	inde									
##	Plaver	ap-as	min	ava	fa-faa	fa%	3fa-faa	3fg%	ft-fta	ft%	off	def	tot	ava	pf	da	а	to	blk	stl	pts	avq
44	NUNN, Jaisa	16-16	457	28.6	0.0	.549	3-10	.300	43-59	.729	65	72	137	8.6	39	1	14	20	14	18	236	14.8
15	ROBERTSON, Aisia	16-16	480	30.0	91-238	.382	11-46	.239	40-72	.556	15	74	89	5.6	44	1	118	101	9	42	233	14.6
04	EVERETT, Jayla	16-16	476	29.8	70-175	.400	25-77	.325	46-56	.821	20	47	67	4.2	29	0	52	45	12	24	211	13.2
03	HURST, Ahlise	16-13	450	28.1	54-154	.351	31-108	.287	5-11	.455	11	34	45	2.8	31	0	8	22	4	20	144	9.0
23	DE LA CERDA, Jaedyn	15-3	262	17.5	39-102	.382	14-58	.241	17-22	.773	7	36	43	2.9	15	0	21	16	1	19	109	7.3
35	WASHINGTON, Madi	14-0	185	13.2	20-54	.370	17-42	.405	4-6	.667	0	19	19	1.4	16	0	6	12	0	8	61	4.4
32	ANDERSON, Antonia	16-0	272	17.0	22-67	.328	4-15	.267	20-29	.690	31	35	66	4.1	28	0	10	22	14	7	68	4.3
21	MCCLURE, Nike	16-16	368	23.0	23-53	.434	0-5	.000	7-26	.269	38	74	112	7.0	30	1	18	19	49	13	53	3.3
13	MCGRUDER, Shaiquel	15-0	129	8.6	20-37	.541	0-0	.000	4-8	.500	22	26	48	3.2	9	0	2	4	9	16	44	2.9
01	NOBLE, Quincy	11-0	71	6.5	7-23	.304	5-15	.333	7-8	.875	3	4	7	0.6	13	0	0	5	2	4	26	2.4
11	LINES, Emily	7-0	45	6.4	3-11	.273	2-5	.400	4-5	.800	2	10	12	1.7	4	0	5	2	0	1	12	1.7
02	MATHEWS, Bre'Asiaja	9-0	48	5.3	5-11	.455	0-1	.000	5-10	.500	7	14	21	2.3	4	0	1	1	1	3	15	1.7
24	MOORE, Erica	4-0	8	2.0	1-1	1.000	0-0	.000	0-1	.000	0	0	0	0.0	2	0	0	1	0	1	2	0.5
	Team										41	47	88					1				
	Total	16	3251		450-1099		112-382		202-313	.645	262	492		47.1	264	3	255	271			1214	75.9
	Opponents	16	3253		356-1025	.347	83-340	.244	171-265	.645	223	436	659	41.2	271	-	172	320	56	145	966	60.4

Score by Periods	1st	2nd	3rd	4th	OT	OT2	Totals
New Mexico	272	303	298	320	8	13	1214
Opponents	235	213	232	270	8	8	966







2018-19 New Mexico Women's Basketball New Mexico Overall Team Statistics (as of Jan 18, 2019) All games

FEAM STATISTICS				NM		OPP	
SCORING				1214		966	
Points per game				75.9		60.4	
Scoring margin			+	15.5		-	
FIELD GOALS-ATT			450-1	1099		356-1025	
Field goal pct				.409		.347	
POINT FG-ATT			112	-382		83-340	
3-point FG pct				.293		.244	
3-pt FG made per game				7.0		5.2	
REE THROWS-ATT			202	-313		171-265	
Free throw pct				.645		.645	
F-Throws made per game				12.6		10.7	
REBOUNDS				754		659	
Rebounds per game				47.1		41.2	
Rebounding margin				+5.9		-	
ASSISTS				255		172	
Assists per game				15.9		10.8	
[URNOVERS				271		320	
Turnovers per game				16.9		20.0	
Turnover margin				+3.1		-	
Assist/turnover ratio				0.9		0.5	
STEALS				176		145	
Steals per game				11.0		9.1	
BLOCKS				115		56	
Blocks per game				7.2		3.5	
WINNING STREAK				2		-	
Home win streak				9		-	
ATTENDANCE			53	3106		3929	
Home games-Avg/Game			11-4	4828		5-786	
Neutral site-Avg/Game				-		0-0	
Score by Periods	1st	2nd	3rd	4th	OT	OT2	Tot
			~~~		0	13	12
lew Mexico	272	303	298	320	8	13	12





		New M			New Mexico V ame-by-Game All ga	Compariso	asketball n (as of Jan 1	8, 2019)		M		
Opponent	1st	2nd	Score	Mar	Total FG	FG Pct	3-Pointers	3FG Pct	Free Throws	FT Pct	Rebo	unds
TEXAS ST.	29/27	53/24	82-51	+31	31-71/18-62	.437/.290	7-23/4-12	.304/.333	13-19/11-14	.684/.786	47/40	+7
AUBURN	33/36	43/43	76-79	(3)	24-63/28-68	.381/.412	12-37/4-17	.324/.235	16-24/19-25	.667/.760	39/45	(6)
HARTFORD	33/26	39/39	72-65	+7	25-58/24-59	.431/.407	4-20/6-21	.200/.286	18-29/11-16	.621/.688	45/27	+18
Houston	43/38	25/30	89-84	+5	32-75/31-84	.427/.369	8-20/9-44	.400/.205	17-22/13-19	.773/.684	58/43	+15
OKLAHOMA	41/40	43/40	84-80	+4	32-82/29-69	.390/.420	10-32/10-22	.313/.455	10-18/12-22	.556/.545	48/50	(2)
NEW MEXICO ST.	45/25	38/33	83-58	+25	35-66/25-71	.530/.352	8-26/3-17	.308/.176	5-12/5-13	.417/.385	45/40	+5
UTEP	31/27	38/24	69-51	+18	29-69/20-55	.420/.364	5-26/5-13	.192/.385	6-8/6-12	.750/.500	41/38	+3
Northern Arizona	37/30	47/25	84-55	+29	30-75/16-68	.400/.235	7-23/6-26	.304/.231	17-23/17-23	.739/.739	59/45	+14
New Mexico St.	31/27	44/23	75-50	+25	28-74/21-62	.378/.339	4-18/4-17	.222/.235	15-26/4-11	.577/.364	49/47	+2
SACRAMENTO ST.	41/34	44/19	85-53	+32	31-76/16-67	.408/.239	3-17/11-47	.176/.234	20-26/10-14	.769/.714	60/43	+17
STEPHEN F. AUSTIN	35/9	39/24	74-33	+41	27-66/11-57	.409/.193	9-27/5-27	.333/.185	11-19/6-12	.579/.500	52/42	+10
AIR FORCE	37/25	41/32	78-57	+21	31-69/23-58	.449/.397	2-15/1-12	.133/.083	14-24/10-19	.583/.526	44/37	+7
Nevada	30/22	36/42	66-64	+2	25-60/27-61	.417/.443	6-16/3-12	.375/.250	10-19/7-12	.526/.583	34/41	(7)
UNLV	31/30	26/36	57-66	(9)	20-61/26-62	.328/.419	7-30/2-15	.233/.133	10-14/12-17	.714/.706	39/41	(2)
COLORADO ST.	36/26	34/32	70-58	+12	23-66/18-52	.348/.346	11-28/6-20	.393/.300	13-18/16-22	.722/.727	49/33	+16
SAN DIEGO ST.	42/26	28/36	70-62	+8	27-68/23-70	.397/.329	9-24/4-18	.375/.222	7-12/12-14	.583/.857	45/47	(2)

Note: Game totals are displayed in the format TEAM/OPPONENT for each category

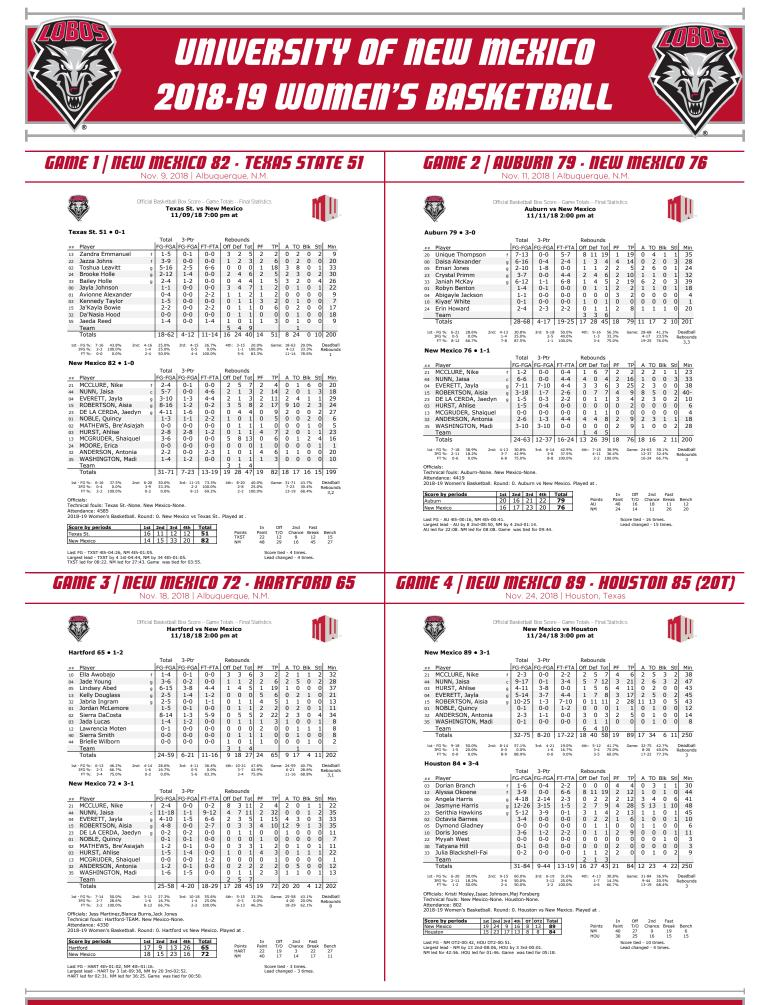


10BUS

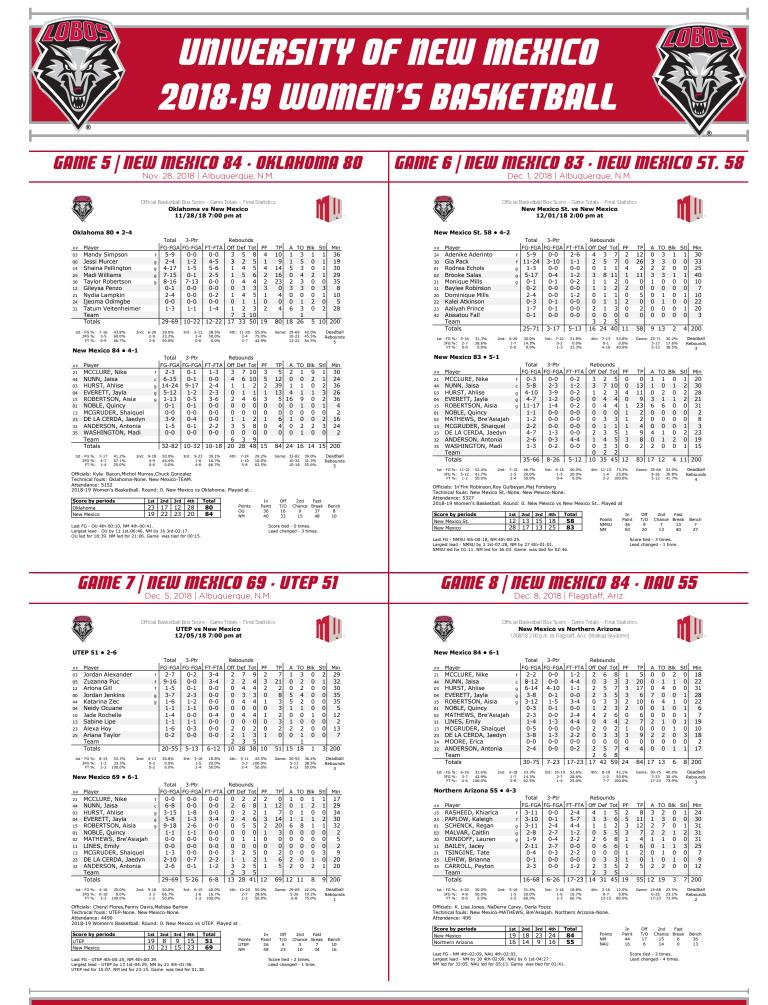
## UNIVERSITY OF NEW MEXICO 2018-19 WOMEN'S BASKETBALL

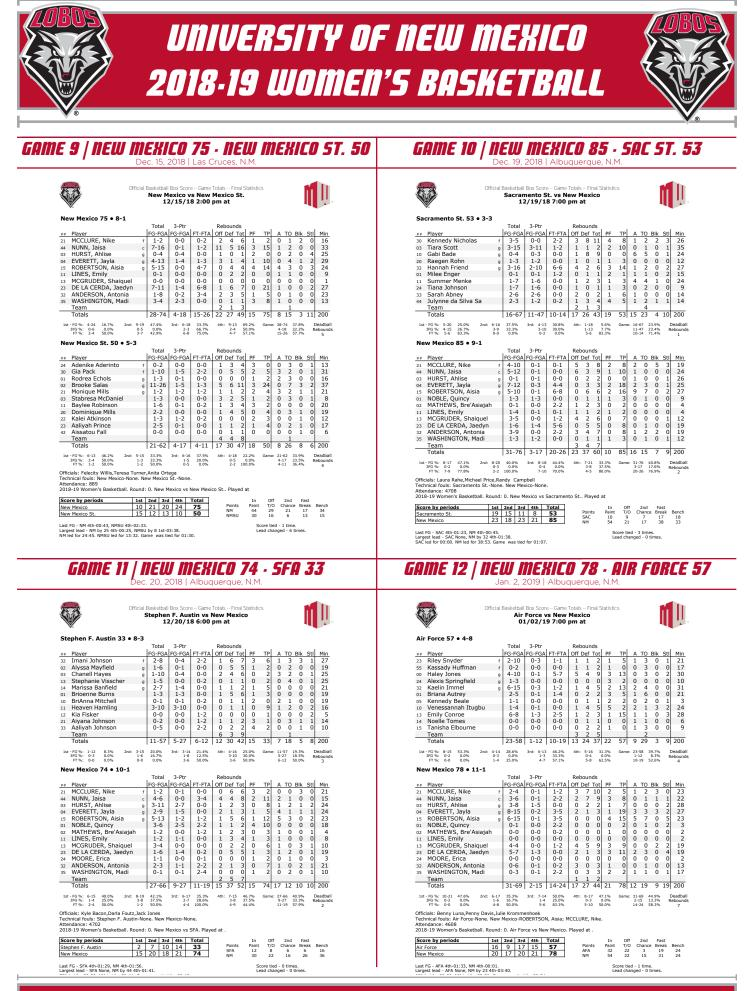


	2018-19 New Mexico Women's Basketball New Mexico Points-Rebounds-Assists (as of Jan 18, 2019) All games												
		-		01	02	03	04	11	13	15			
Opponent	Date	Score		NOBLE,QUIN	MATHEWS,BR	HURST,AHLI	EVERETT, JA	LINES,EMIL	MCGRUDER,S	ROBERTSON,			
TEXAS ST.	11/09/18 11/11/18	82-51	W	5-1-0 DNP	0-1-0 DNP	7-1-2 2-0-0	11-3-2 25-6-2	DNP	6-13-0 0-1-0	17-8-9			
AUBURN HARTFORD	11/11/18	76-79 72-65	L	0-0-0	2-3-0	2-0-0	25-6-2 15-5-4	DNP DNP	1-0-0	9-7-8 10-3-12			
at Houston	11/24/18	89-84	W	1-0-0	DNP	11-6-0	15-5-4	DNP	DNP	28-11-11			
OKLAHOMA	11/24/18	84-80	W	0-0-0	DNP	39-2-1	17-6-2	DNP	0-0-0	5-6-16			
NEW MEXICO ST.	12/01/18	83-58	W	2-0-0	2-3-0	11-3-0	9-4-3	DNP	0-0-0 4-1-0	23-4-6			
UTEP	12/01/18	69-51	W	3-0-0	0-1-0	7-2-0	9-4-3 14-6-1	0-0-0	2-5-0	23-4-0			
at Northern Arizona	12/05/18	84-55	W	0-3-0	6-6-0	17-2-0	6-5-7	7-4-2	2-5-0 0-2-0	20-5-6			
at New Mexico St.	12/06/18	04-55 75-50	W	DNP	DNP	0-1-0	0-5-7 10-4-0	0-2-1	0-2-0	10-3-6			
SACRAMENTO ST.	12/15/18	85-53	W	3-1-0	2-3-0	0-1-0	18-3-2	2-2-0	7-6-0	14-4-4			
STEPHEN F. AUSTIN	12/19/18	00-00 74-33	W	10-2-0	2-3-0 3-3-1	8-3-1	5-3-4	3-4-1	6-2-1	12-6-5			
AIR FORCE	01/02/19	78-57	W	2-0-0	0-0-0	7-2-0	19-3-3	0-0-0	9-9-0	12-0-5			
at Nevada	1/5/19	66-64	W	DNP	DNP	10-2-0	19-3-3	DNP	9-9-0 9-4-1	21-7-5			
	01/09/19	57-66		0-0-0	DNP	6-3-2	11-5-4	DNP	9-4-1 0-4-0	4-3-6			
at UNLV COLORADO ST.	01/09/19	57-66 70-58	L W	DNP	DNP	7-3-1	9-3-4	DNP	0-4-0	4-3-6			
SAN DIEGO ST.	01/12/19	70-56	W	DNP	0-1-0	9-7-0	9-3-4 13-4-4	0-0-1	0-1-0	10-8-5			
SAN DIEGO ST.	01/10/19	70-02	VV	DINF	0-1-0	9-7-0	10-4-4	0-0-1	0-0-0	19-0-0			
				21	23	24	32	35	44				
Opponent	Date	Score		MCCLURE,NI	DE LA CERD	MOORE,ERIC	ANDERSON,A	WASHINGTON	NUNN, JAISA	-			
TEXAS ST.	11/09/18	82-51	W	4-7-0	9-4-2	0-0-0	6-1-1	3-1-0	14-3-2				
AUBURN	11/11/18	76-79	L	2-7-2	4-1-2	DNP	9-8-2	9-0-1	16-4-1				
HARTFORD	11/18/18	72-65	W	4-11-2	0-1-1	DNP	2-2-0	3-1-1	32-11-0				
at Houston	11/24/18	89-84	W	6-7-2	DNP	DNP	5-3-0	0-1-0	21-12-2				
OKLAHOMA	11/28/18	84-80	W	5-10-2	6-2-1	DNP	4-8-0	0-0-0	12-10-0				
NEW MEXICO ST.	12/01/18	83-58	W	0-5-1	9-5-4	DNP	8-5-0	2-3-2	13-10-1				
JTEP	12/05/18	69-51	W	0-2-1	6-2-2	DNP	5-5-2	DNP	12-8-0				
at Northern Arizona	12/08/18	84-55	W	5-8-0	9-3-2	0-0-0	4-7-0	DNP	20-3-0				
at New Mexico St.	12/15/18	75-50	W	2-6-0	21-7-1	DNP	5-5-0	8-1-1	15-16-1				
SACRAMENTO ST.	12/19/18	85-53	W	8-8-2	8-5-0	DNP	8-7-1	3-1-0	10-9-1				
STEPHEN F. AUSTIN	12/20/18	74-33	W	2-6-0	3-5-1	2-0-0	7-3-1	2-0-0	11-8-2				
AIR FORCE	01/02/19	78-57	W	5-10-1	11-3-2	0-0-0	0-3-0	2-3-1	8-9-0				
at Nevada	1/5/19	66-64	W	0-0-1	3-1-0	DNP	0-3-0	2-0-0	5-7-0				
at UNLV	01/09/19	57-66	L	4-6-1	11-4-0	DNP	2-0-0	0-0-0	19-11-1				
COLORADO ST.	01/12/19	70-58	W	6-12-3	6-0-1	DNP	3-4-2	15-6-0	14-7-2				
SAN DIEGO ST.	01/16/19	70-62	W	0-7-0	3-0-2	DNP	0-2-1	12-2-0	14-9-1				



www.golobos.com | @unmlobowbb





WWW.GOLOBOS.COM | @UNMLOBOWBB

