

ATHLETIC COMMUNICATIONS

Frank Mercogliano, Asst. A.D. for Communications Email: fmercog@unm.edu Cell Phone: 505-410-4844 Twitter: @fmmercogliano www.GoLobos.com

1939 Sun Bowl * 1944 Sun Bowl * 1946 Sun Bowl * 1947 Harbor Bowl * 1961 Aviation Bowl * 1997 Insight.com Bowl * 2002 Las Vegas Bowl * 2003 Las Vegas Bowl * 2004 Emerald Bowl * 2006 New Mexico Bowl * 2007 New Mexico Bowl * 2015 Gildan New Mexico Bowl * 2016 Gildan New Mexico Bowl * 2007 New Mexico Bowl * 2015 Gildan New Mexico Bowl * 2016 Gildan New Mexico Bowl * 2007 New Mexico Bowl * 2016 Gildan New Mexico Bowl * 2007 New Mexico Bowl * 2015 Gildan New Mexico Bowl * 2016 Gildan New Mexico Bowl * 2007 New Mexico Bowl * 2015 Gildan New Mexico Bowl * 2016 Gildan New Mexico Bowl * 2016 Gildan New Mexico Bowl * 2016 Gildan New Mexico Bowl * 2017 New Mexico Bowl * 2015 Gildan New Mexico Bowl * 2016 Gildan New Mexico Bowl * 2016 Gildan New Mexico Bowl * 2017 New Mexico Bowl * 2015 Gildan New Mexico Bowl * 2016 G

2007 SCIEDULE

Date	Opponent	Time/Resul	t TV
9/2	Abilene Christian	W 38-14	None
9/9	New Mexico State	L 28-30	Stadium/FB Live
9/14	*at Boise State (Thurs.) 6 p.m.	ESPN
9/23	at Tulsa	11:30 a.m.	ESPN3
9/30	*Air Force	5 p.m.	CBSSN
10/14	*at Fresno State	8 p.m.	AT&T Sports
10/20	*Colorado State (Fri.)	8:15 p.m.	ESPN2
10/28	*at Wyoming	TBA	ESPN Family
11/4	*Utah State	3:30 p.m.	AT&T Sports
11/11	at Texas A&M	TBA	TBA
11/17	*UNLV (Fri.)	7:30 p.m.	ESPN2
11/24	*at San Diego State (Fr	i.)1:30 p.m.	CBSSN
*Mour	ntain West game BOLD	denotes ho	me game

Game Times are MOUNTAIN Idenotes Rio Grande Rivalry Game

BROADAAST MITORMATION

TV: ESPN

Play-by-Play	Dave Flemming
Analyst	Brock Huard
Sidelines	Laura Rutledge

RADIO: Lobo Radio Network

(770 KKOB-AM flagship in Albuquer	que)
Play-by-Play	Robert Portnoy
Analyst	DonTrell Moore
Sidelines	Ned James

<u>new mexico condiind staff</u>

SIDELI	NES
Bob Davie	Head Coach
Scott Baumgartner	RBs
Saga Tuitele	Run Game Coordinator/OL
Apollo Wright	Special Teams/QBs
Kevin Cosgrove	Def. Coord./LBs
Stan Eggen	DL
Jordan Peterson	

<u>BOOTH</u>

Bob DeBesse	Off. Coord./WRs
Clay Davie	TEs
Jacob Bronowski	Grad. Asst. (Offense)
Ben Sherman	Grad. Asst. (Offense)
Al Simmons	
Greg Svarczkopf	Grad. Asst. (Defense)
Michael Smith	Grad. Asst. (Defense)



New Mexico Lobos

Record: 1-1 MW: 0-0

Head Coach: Bob Davie UNM Record: 28-37 (Sixth Year) Career Record: 63-62 (11th Year)



Boise State Broncos

Record: 1-1 MW: 0-0

Head Coach: Bryan Harsin NMSU Record: 32-10 (Fourth Year) Career Record: 39-15 (Fifth Year)

Game 3

Date	Thursday, September 14
Time	6:00 p.m. MT
Location	Boise, Idaho
Venue	Albertsons Stadium
Capacity	
Television	
Series Record	BSU Leads 7-1
In ABQ	BSU leads 4-0
In Boise	BSU leads 3-1
Current Streak	Boise State, 1
Last Meeting in Albuquerque	
Last Meeting in Boise	11/14/15, UNM 31-24

#GoLobos at a Glance (#GoLobos)

The Season:

The University of New Mexico Lobos nearly pulled off an epic comeback as they were down 30-5 in the fourth quarter and fell a two-point conversion short, losing 30-28. The loss dropped UNM to 1-1 on the year. Boise State was the victim of an epic comeback, as No. 20 Washington State overcame a 31-10 fourth quarter deficit to beat the Broncos 47-44 in triple overtime. That loss also dropped Boise State to 1-1.

The Coaches:

The University of New Mexico Lobos are coached by Bob Davie, who is 28-37 in his sixth season with the Lobos, and he is 63-62 overall in his 11th seasons. He spent his first five seasons as a head coach manning the Notre Dame Fighting Irish. After leading the Lobos to back-to-back bowl games, Davie has now been the head coach for five bowl teams, three at Notre Dame and two at New Mexico. He is looking to become just the second coach in UNM history to lead the Lobos to three straight bowl games. Bryan Harsin is 32-10 in his fourth season with Boise State. He is 39-15 overall having gone 7-5 in one season at Arkansas State.

What's Inside

Must Haves for the Media Section

Schedule/Staff/At a Glance	
Media Schedule/Policies	2
Roster	
Two-Deep	5
Where They Come From	6
Making National Headlines	7

Section That Will Make Any Broadcast Better

Notes	
Uniform Tracker	
Game-by-Game and Career Individual Stats	
2016 Opponent Schedules	
About Head Coach Bob Davie	

Section That Will Make Any Stats & Numbers Pers	on Happy
Red Zone Report/Starting Lineups	
Results and Team Statistics	
Offensive Statistics	29-31
Defensive Statistics	
Season and Career Statistics	33-36

The Game-by-Game Section

UNM Game-by-Game Statistics	37
Opponent Game-by-Game Statistics	38
Game-by-Game Passing/Rushing/Receiving	
Game-by-Game UNM Tackles	
The Last Time it Happened	
Game Recaps	

GENERAL INFORMATION

Name of School University of New Mexico
City/ZipAlbuquerque, N.M. 87106
Founded 1889 by Territorial Legislature
Enrollment
NicknameLobos
School Colors Cherry and Silver
Stadium Branch Field at University Stadium
Capacity
Conference Mountain West
Affiliation NCAA I
Interim President Dr. Chaouki T. Abdullah
Interim Athletic Director Janice Ruggiero
Athletic Dept. Phone505-925-5501
Ticket Office Phone505-925-LOBO

COACHING STREE

Head Coach
Assistant Coaches
Bob DeBesse Off. Coord./WRs
Saga Tuitele Run Game Coord./OL
Scott Baumgartner RBs
Clay DavieTEs
Apollo WrightSpecial Teams/QBs
Jacob Bronowski Grad. Asst. (Offense)
Ben Sherman Grad. Asst. (Offense)
Kevin Cosgrove Def. Coord./LBs
Jordan PetersonSafeties
Stan EggenDL
Al Simmons CBs
Michael Smith Grad. Asst. (Defense)
Greg Svarczkopf Grad. Asst. (Defense)
Asst. A.D. for Football OpsBrian DeSpain
Assistant Ops Adam Szilagyi
Video Coordinator Chris Crooks
Dir. of Recruiting Vince Natali
Athletic PerformanceAurmon Satchell
Asst. Athletic Performance Andy Grubb
G.A. Athletic PerformanceJohn McWilliams

TEAM INFORMATION

2016 Overall Record	9-4
2016 Mountain West Record/Finish 6-2/T-1s	t Mt.

HISTORY

First Year of Football	
Overall All-Time Record	
Number of Bowls/last	13/2016
Bowl Record	
NFL Draft Picks	64

COMMUNICATIONS

Press Box Phone505-925-5805 SID Mailing Address..... New Mexico Athletics Colleen J. Maloof Administration Building 1 University of New Mexico MSC04 2680 Albuquerque, NM 87131-0001 Overnight Address New Mexico Athletics Colleen J. Maloof Administration Building 1414 University Boulevard SE Albuquerque, NM 87106

SOCIALIMEDIA

Website www.golobos.com

@NewMexicoFB



Media Policies and Procedures

Monday	TUESDAY	WEDNESDAY	THURSDAY	FRIDAY	SATURDAY	SUNDAY
<u>Practice</u> 9:45 - 11:30 a.m.	<u>Practice</u> 9:00 - 11:15 a.m.	<u>Practice</u> Travel	<u>Game</u> 6 p.m.	<u>Practice</u> Meetings	<u>Game</u> Off	<u>Practice</u> TBA
<u>Media</u> Open first 30 minutes Interviews after practice (Players) Press Conference at 12:30 p.m. (Press Box Zia II)	<u>Media</u> Open first 30 minutes Interviews after practice (Coaches/ Players)	<u>Media</u> TV Production Meeting	Media Coach Davie and players after the game	<u>Media</u> None	<u>Media</u> Off	<u>Media</u> TBA
(Game	Weel	(Med	ia Sch	edule	

Media At Practice

Practice is only open for media for the first 30 minutes, and it is closed to the public. Contact Frank Mercogliano for more information about the class schedules for players needed for interviews (some players are not available due to class after practice, but we will make all efforts to get everyone the interviews they need.

Bob Davie Interview Opportunities

Coach Davie has several media availability times during the week. During game week, he is available after practices on Monday, Wednesday and Thursday. He also meets with the local media on Tuesday at noon as part of UNM's weekly fall sports media luncheon (other fall sport coaches meet with the media at 11:30 a.m. prior to Davie speaking).

Schedules for the four short weeks (one Thursday game and two Friday games) will be announced at a later date.

New Mexico Media Luncheon

The New Mexico Media Luncheons are Tuesdays from 11:30 a.m. to 12:30 p.m. Coach Davie is available at approximately noon. Audio and video clips from Davie are available at www.golobos.com. The press conferences are also streamed on GoLobos.com by LoboTV. Please note that the Mountain West no longer will conduct a football coaches teleconference. The luncheon is on the Zia II level of the West press box.

New Mexico Player Interview Opportunities

All player interviews must be arranged through the UNM athletics communications office. The main time for interviews is after practice. Wednesday is the last day for player interviews. For lengthier interviews, please call the communications office to arrange, which we are happy to do, working around class schedules. These will normally take place in the communications suite in the Maloof Center.

Postgame: The UNM locker room is closed. Requested players will be brought to an area to be determined after home games and outside the locker room for road games.

For road games, all interviews will be posted to UNM's Media Dropbox account, along with selected highlights. These are provided for your useage, but please credit LoboTV.

Wireless in the Press Box

The press box at University Stadium is fully equipped for wireless connections. Access is free, but those wanting access need their own internal or external wireless cards. Phone lines are available.

www.collegepressbox.com

CollegePressBox.com gives the media one-stop access to updated contact information, media guides, game books, photos, quotes, links and more for each of the league's schools and the Mountain West office. Log-in information will be provided by the MW office to accredited media, or you can apply for a password by sending an e-mail to password@collegepressbox.com.

Ticket Information

online at unmtickets.com

• by calling 925-5858 or toll-free at 800-955-HOWL.

- Albertson's stores in Albuquerque, Rio Rancho, Los Lunas and Santa Fe
- Lobo Ticket Office inside the Pit at the NW corner of University & Cesar Chavez boulevards from 8:30-5 Monday-Friday

• UNM Bookstore (Bookstore Ticket Office is closed on Mondays) For more information call the New Mexico Athletics Ticket Office at (505) 925-5626 or 1-800-955-HOWL (4695). Call (505) 925-5500 for group tickets and ask to speak to a customer service representative.

On Game Day, the northeast box office at University Stadium opens four hours prior to kickoff, and the Lobo Ticket Office at the Pit opens three hours before game time. The northwest University Stadium box office opens 90 minutes before kickoff.

Lobo Talk & The Lobo Coaches Show

Host Robert Portnoy and coach Bob Davie discuss UNM football at Lobo Talk primarily on Wednesdays. The show airs from 7-9 p.m. at Kelly's Brew Pub in Nob Hill. Fans can call 866-350-4309 to ask coach Davie a question. The Lobo Coaches Show will be on AT&T Sports.

Game Credentials

Regular UNM media will receive game credentials prior to the start of the season. For media members with season credentials, that pass also serves as a parking pass for the Baseball East or Baseball South lot across from the stadium.

Visiting team media should request single-game credentials through their team's media relations office. Parking passes for the Baseball East and media lots will be needed.

Media members not associated directly with a team can email requests to fmercog@unm.edu. Please have these Wednesday of game week (Tuesday for Friday night home games).

For media members picking up credentials at will call without parking passes, it is located in the Northeast corner of the stadium by Gate 7 or 8. For media members picking up with parking passes, credentials will be located at the University Drive entrance to the Baseball & Pit East lots with the parking attendant. This should allow you to get your credential without having to wait in line or deal with parking on the north side of the stadium.

2017 Numerical Roster

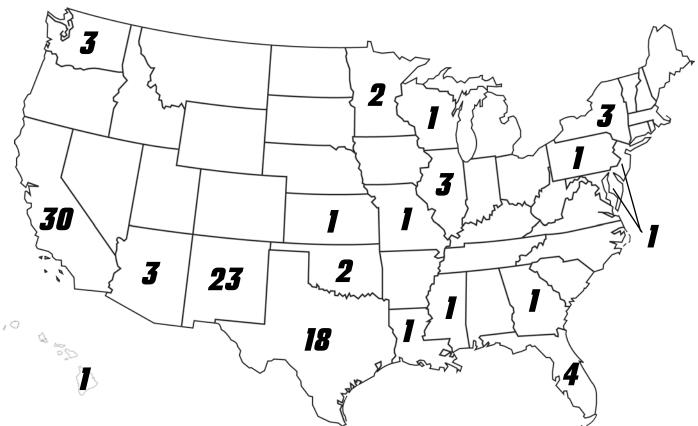
<u>No.</u> 2	Name Delane Hart-Johnson	Pos. WR	<u>Ht.</u> 6-4	Wt. 213	Cl-Exp. Jr-1L-RS	Hometown (Last School) Philadelphia, Pa. (L.A. Valley College/Martin Luther King HS)	Pronunciation
2	Kimmie Carson	LB	6-4 6-1	215	Sr-3L-RS	Tulsa, Okla. (East Central HS)	
3	Richard McQuarley	RB	5-11	221	Sr-2L	Meridian, Miss. (Itawamba CC/Meridian HS)	
3	D'Angelo Ross	CB	5-8	175	Jr-JC	La Puente, Calif. (Fullerton JC/South Hills HS)	
4	Romell Jordan	RB	5-9	173	Sr-2L-RS	Rio Rancho, N.M. (Cleveland HS)	rah MEL
4	Bijon Parker	S	6-0	195	Jr-2L-RS	Los Angeles, Calif. (Fairfax HS)	bee ZHAHN
5	Patrick Reed	ŴR	6-2	188	Jr-2L-RS	Silsbee, Texas (Silsbee HS)	
5	Michael Sewell, Jr.	S	6-1	193	Jr-JC	Palmdale, Calif. (L.A. Valley College/Highland HS)	
6	Austin Ocasio	LB	6-1	228	Sr-1L	Babylon, N.Y. (College of the Siskiyous/Saint Cloud HS)	oh cah SEE yo
7	Anselem Umeh	WR	5-11	181	Fr-RS	Bellflower, Calif. (St. John Bosco HS)	,
7	Blair Manly	CB	6-1	196	So-1L-RS	Albuquerque, N.M. (Cibola HS)	
8	Q' Drennan	WR	6-1	199	So-1L-RS	El Paso, Texas (Americas HS)	QUE
8	Willie Hobdy	S	6-2	182	So-JC	Garland, Texas (Coffeyville CC/North Garland HS)	
9	Bryson Carroll	QB	5-6	183	Fr-HS	San Antonio, Texas (Roosevelt HS)	
9	Stanley Barnwell, Jr.	S	6-2	198	Jr-1L	Opa-Locka, Fla. (Coffeyville CC/Monsignor Pace)	
10	Zahneer Shuler	RB	6-1	235	Jr-JC	Woodbridge, N.J. (Lackawanna College/Woodbridge HS)	za NEAR
11	Coltin Gerhart	QB	6-0	205	Jr-TR	Murrieta, Calif. (Arizona State/Vista HS)	
12	Derek Martinez	QB	6-0	172	Jr-1SQ-RS	Albuquerque, N.M. (Cibola HS)	
12	Steven Steele	S	5-11	194	Sr-1L-RS	Rio Rancho, N.M. (Eastern New Mexico/Cleveland HS)	
13	Lamar Jordan	QB	6-0	192	Sr-3L-RS	Frisco, Texas (Centennial HS)	
13	Jalin Burrell	CB	6-0	195	Jr-JC	Riverside, Calif. (Moorpark JC/Patriot HS)	
14	Rafael Hidalgo	WR	5-10	170	Jr-TR-RS	Brooklyn, N.Y. (Hudson Valley JC/Lane HS)	
14	Gabe Ortega	S	6-1	195	Fr-RS	Rio Rancho, N.M. (Cleveland HS)	
15	Emmanuel Harris	WR	5-9	197	Sr-1L	Dallas, Texas (Trinity Valley JC/Skyline HS)	
15	Kameron Miller	S	6-2	197	Fr-RS	Las Cruces, N.M. (Las Cruces HS)	
16	Tevaka Tuioti	QB	6-0	190	Fr-RS	La Mirada, Calif. (La Mirada HS)	teh VAH KAH TOO ee OH tea
16	Jacob Girgle	S	5-11	187	Sr-1L-RS	Rancho Cucamonga, Calif. (Santa Barbara CC/Los Osos HS)	GRR gill
17	Jacob Hennie	QB	5-10	185	Fr-HS	Corona, Calif. (Air Force Prep/Santiago HS)	
17	Nico Bolden	S	6-3	199	Fr-HS	Woodbury, Minn. (Woodbury HS)	
18	Chris Davis, Jr.	WR	5-7	175	Sr-3L	Westlake Village, Calif. (Oaks Christian HS)	
19	Bobby Cole	RB	5-9	193	Fr-HS	Chatsworth, Calif. (Sierra Canyon HS)	
19	Elijah Lilly	CB	5-10	152	So-1L	San Bernardino, Calif. (Cajon HS)	
20	Daryl Chestnut	RB	5-8	192	Sr-2L	Coconut Grove, Fla. (Coffeyville JC/Christopher Columbus HS)	
20	Rayshawn Boyce	LB	6-5 5-7	248	Jr-JC	Compton, Calif. (L.A. Valley College/Salesian HS)	DAV
21	Daevon Vigilant	RB		182	Fr-RS	Downey, Calif. (Downey HS)	DAY von
21 23	Corey Hightower Jay Griffin IV	CB WR	5-11 5-10	175 162	Fr-RS Fr-RS	Huntsville, Texas (Huntsville HS) Huntsville, Texas (Huntsville HS)	
23	Marcus Hayes	S	6-0	102	Fr-HS	Rockford, Ill. (Rockford East HS)	
23	Kentrail Moran	RB	0-0 5-9	192	Fr-RS	O'Fallon, III. (O'Fallon HS)	ken TRAIL
25	Tyrone Owens	RB	5-9	190	Jr-2L-RS	Manor, Texas (Manor HS)	KEITTRAIL
26	Jacob Smith	RB	5-11	187	Fr-RS	Albuquerque, N.M. (Cibola HS)	
26	Sitiveni Tamaivena	LB	6-1	230	Jr-JC		sih TEE veh KNEE ta ME ah VEHN ah
20	Cade Hackey	WR	6-3	195	Fr-HS	Hatch, N.M (Hatch Valley HS)	
28	Cameron Thomas	WR	6-1	199	Fr-RS	Katy, Texas (Seven Lakes HS)	
28	Jake Rothschiller	S	5-8	181	Sr-2L-RS	Westlake Village, Calif. (Moorpark College/Westlake HS)	ROTH shill er
29	Joshua Woisin	RB	5-10	205	Fr-HS	Albuquerque, N.M (La Cueva HS)	Rhymes with Poison
29	Jordan Flack	LB	6-3	220	Jr-JC	Newbury Park, Calif. (Moorpark JC/Newbury Park HS)	
30	Corey Bojorquez	P	6-0	200	Sr-1L	Bellflower, Calif. (Cerritos College/Mayfair HS)	bo HOR kez
31	Thomas Vieira	WR	5-11	181	So-1SQ-RS	Albuquerque, N.M. (La Cueva HS)	
32	Micah Gray	RB	5-11	185	Fr-HS	Clovis, N.M. (Clovis HS)	
32	Kyle Rothschiller	S	5-8	183	Sr-1L	Westlake Village, Calif. (Moorpark Coll./Nevada/Westlake HS)	ROTH shill er
33	Javohn Jones	RB	5-10	191	So-1L-RS	Albuquerque, N.M. (La Cueva HS)	jah VON
33	Alex Hart	LB	6-3	230	Jr-2L	Prior Lake, Minn. (Prior Lake HS)	, -
34	Jared EnRico	LS	6-1	199	Fr-RS	La Mirada, Calif. (La Mirada HS)	on REE coh
35	Kenneth Maxwell	S	6-0	193	Sr-2L-RS	Center Hill, Fla. (Prairie View A&M/South Sumpter HS)	
36	Dorsett Valdez	CB	5-10	175	Sr-1SQ-RS	Albuquerque, N.M. (Central New Mexico/Volcano Vista HS)	
37	DaQuan Baker	LB	6-2	225	Jr-RS-TR	Compton, Calif. (University of North Dakota/Centennial HS)	dah KWAN
38	Matt French	LB	6-0	223	Fr-RS	Crestview, Fla. (Crestview HS)	
39	Johnny Hernandez	S	5-10	190	Jr-JC	Temecula, Calif. (Saddleback JC/Great Oak HS)	
41	James Portilla	LB	6-1	215	Jr-1SQ-RS	El Dorado Hills, Calif. (Oak Ridge HS)	
		LB	6-2	236	Jr-RS	Phoenix, Ariz. (Glendale CC/North Canyon HS)	EH vah TOE ee
45	Evahelotu Tohi	LD	• =				

				201	17 Nu	merical Roster	
No.	Name	Pos.	Ht.	Wt.	Cl-Exp.	Hometown (Last School)	Pronunciation
50	Teton Saltes	DL	6-5	270	Fr-RS	Albuquerque, N.M. (Valley HS)	TEE tahn
51	Jacob Barnhill	OL	6-3	267	Fr-HS	Albuquerque, N.M. (Sandia HS)	
52	Aaron Blackwell	DL	6-3	298	So-JC	Peoria, Ariz. (Mesa CC/Liberty HS)	
53	Cody Baker	DL	6-3	274	Jr-2L	Issaquah, Wash. (Eastside Catholic HS)	
54	Radson Jang	OL	6-2	265	Fr-HS	Honolulu, Hi. (Army Prep/Kamehameha HS)	
54	Langston Murray	DL	6-2	335	Fr-HS	Logansport, La. (Logansport HS)	
55	Aaron Jenkins	OL	6-2	307	Jr-2L-RS	Dallas, Texas (Lincoln HS)	
55	Emmanuel Joseph	DL	6-4	260	Fr-RS	Los Angeles, Calif. (Alexander Hamilton HS)	
56	Jacob Mairson	OL	6-3	275	Fr-HS	Los Alamos, N.M. (Los Alamos HS)	
57	Everett Powell	LB	6-4	238	Jr-1L-RS	Livermore, Calif. (Laney College/Livermore HS)	
59	Blaise Fountain	OL	6-1	280	Sr-1L	Wichita, Kan. (Butler CC/Maize HS)	
66	Dylan Weaver	OL	6-6	300	Fr-HS	Farmington, N.M. (Piedra Vista HS)	
67	Hayden Wilson	OL	6-5	271	Fr-HS	Rio Rancho, N.M. (Cleveland HS)	
68	Nick lacovangelo	OL	6-7	342	So-RS	Rochester, N.Y. (ASA College-Brooklyn/McQuaid Jesuit HS)	YOCK oh van JEL oh
69	Beau Hott	OL	6-3	275	So-1L-RS	Plano, Texas (Plano HS)	
71	Kameron Smith	OL	6-7	320	Fr-RS	Tacoma, Wash (Lincoln HS)	
72	Avery Jordan	OL	6-5	265	Sr-1L	Houston, Texas (Blinn CC/Pearland HS)	
74	Ray Baylor III	OL	6-3	293	Sr-1SQ	Houston, Texas (ASA College-Brooklyn/Hightower HS)	
77	Charlie Grammel	OL	6-3	310	So-1L-RS	Frisco, Texas (Lone Star HS)	
78	Izrael Castellanos	OL	6-4	266	So-1SQ-RS	Mission Viejo, Calif. (Mission Viejo HS)	cast EYE YAH nos
79	Chris Estrella	OL	6-5	288	So-JC	San Jacinto, Calif. (Mt. San Jacinto JC/San Jacinto HS)	
81	Aaron Molina	WR	6-2	191	Jr-JC	Albuquerque, N.M. (College of the Canyons/Valley HS)	
84	Erik Beilman	TE	6-4	240	So-1L-RS	San Antonio, Texas (Brandeis HS)	BEEL man
85	Aaron Overacker	TE	6-3	232	So-1SQ-RS	Albuquerque, N.M. (La Cueva HS)	
86	Daniel Peabody	TE	6-2	213	Fr-HS	Tucson, Ariz. (Ironwood Ridge HS)	
87	Anu Somoye	WR	6-2	196	So-1L-RS	Houston, Texas (Alief Taylor HS)	ah NEW sa MOY yea
88	Marcus Williams	TE	6-3	207	Fr-HS	Rio Rancho, N.M. (Cleveland HS)	
89	Dyson Chmura	TE	6-3	223	So-1SQ-RS	Waukesha, Wisc. (Waukesha West HS)	CHMOORE ah
91	John Mitchell	Р	6-0	180	Fr-HS	Great Falls, Va. (Our Lady of Good Counsel HS)	
92	Jermane Conyers	DL	6-2	326	Jr-JC	Rossville, Ga. (Dodge City CC/Ridgeland HS)	
93	Nahje Flowers	DL	6-3	263	Fr-RS	Los Angeles, Calif. (Dorsey HS)	NAH zhay
94	David Brown	LB	6-1	217	Fr-RS	Albuquerque, N.M. (Eldorado HS)	
94	Andrew Shelley	К	6-1	179	Fr-HS	Albuquerque, N.M. (Eldorado HS)	
95	Jason Sanders	К	5-11	190	Sr-3L	Orange, Calif. (Villa Park HS)	
95	Garrett Hughes	DL	6-2	264	Sr-3L	Corona, Calif. (Centennial HS)	
96	Johnny Williams	DL	6-2	303	Sr-1L-RS	Hemet, Calif. (Mt. San Jacinto JC/West Valley HS)	
97	Lon Hampton	LS	6-1	231	Jr-RS	Zena, Okla. (Northeast Okla. A&M College/Grove HS)	
98	Kene Okonkwo	DL	6-3	272	Sr-3L	Mesquite, Texas (Horn HS)	Kenny oh CONK whoa
99	Rhashaun Epting	LB	6-3	219	Fr-RS	Chicago, III. (Proviso West HS)	ra SHAWN

Coaching Staff:

Head Coach: Bob Davie (Youngstown State, 1976) Offensive Coordinator/WRs: Bob DeBesse (Southwest Texas State, 1982) Defensive Coordinator/LBs: Kevin Cosgrove (Wisconsin-Oshkosh, 1980) Offensive Run Game Coordinator/OL: Saga Tuitele (Portland State, 2002) Special Teams Coordinator/QBs: Apollo Wright (Cheyney [PA], 1998) Running Backs: Scott Baumgartner (Pacific, 1989) Tight Ends: Clay Davie (Arizona State, 2007) Cornerbacks: Al Simmons (Cal State Hayward, 1987) Defensive Line: Stan Eggen (Moorhead State, 1977) Safeties: Jordan Peterson (Texas A&M, 2009) Offensive Graduate Assistants: Jacob Bronowski, Ben Sherman Defensive Graduate Assistants: Michael Smith, Greg Svarczkopf Assistant Athletic Director for Football: Brian DeSpain Director of Athletic Performance: Aurmon Satchell Asst. Director of Athletic Performance: Andy Grubb Athletic Performance Graduate Assistant: John McWilliams Director of Recruiting: Vince Natali

Assistant Athletic Director for Communications (Football Contact): Frank Mercogliano



Arizo	ona (3)	

Aaron Blackwell	Peoria
Evahelotu Tohi	Phoenix
Daniel Peabody	Tucson

California (30) arov Polorquo

cumornia (50)	
	Bellflower
	Bellflower
Bobby Cole	Chatsworth
DaQuan Baker	Compton
Rayshawn Boyce	Compton
Jacob Hennie	Corona
Garrett Hughes	Corona
Daevon Vigilant	Downey
James Portilla	El Dorado
Johnny Williams	Hemet
Jared EnRico	La Mirada
Tevaka Tuioti	La Mirada
D'Angelo Ross	La Puente
	Livermore
	Los Angeles
	Los Angeles
Bijon Parker	Los Angeles
	Mission Viejo
	Murrieta
	Newbury Park
	Orange
	Palmdale
	. Rancho Cucamonga
	Riverside
	San Bernardino
	San Jacinto
	Simi Valley
Johnny Hernandez	Temecula
	Westlake Village
	Westlake Village
Kyle Rothschiller	Westlake Village

Florida (4)

Kenneth Maxwell	Center Hill
Daryl Chestnut	Coconut Grove
Matthew French	Crestview
Stanley Barnwell, Jr	Opa-Locka
, ,	

Georgia (1)

Jermane Conyers Rossville

Hawaii (1) Radson Jang..... Honolulu

Illinois (3)

minois (3)	
Rhashaun Epting	Chicago
Kentrail Moran	O'Fallon
Marcus Hayes	Rockford
Kansas (1) Blaise Fountain	Wichita
Louisiana (1) Langston Murray	Logansport

Minnesota (2) Alex Hart..... Prior Lake

Nico Bolden	Woodbury
Mississippi (1)	

Richard McQuarley......Meridian Nick lacovangelo.....Rochester Wisconsin (1)

New Jersey (1) Zahneer Shuler Woodbridge

New Mexico (23)

Jacob Barnhill	
David Brown	Albuquerque
Jahvon Jones	Albuquerque
Blair Manly	
Derek Martinez	Albuquerque
Aaron Molina	
Aaron Overacker	Albuquerque
Teton Saltes	
Andrew Shelley	Albuquerque
Jacob Smith	
Dorsett Valdez	Albuquerque
Thomas Vieira	
Josh Woisin	Albuquerque
Micah Gray	Clovis
Dylan Weaver	
Cade Hackey	Hatch
Kameron Miller	Las Cruces
Jacob Mairson	Los Alamos
Romell Jordan	Rio Rancho
Gabe Ortega	Rio Rancho
Steven Steele	Rio Rancho
Marcus Williams	
Hayden Wilson	
•	

Texas (18)

que	Emmanuel Harris	Dallas
que	Aaron Jenkins	Dallas
que	Q' Drennan	El Paso
que	William Hobdy	Garland
que	Charlie Grammel	Frisco
que	Lamar Jordan	Frisco
que	Ray Baylor III	Houston
que	Avery Jordan	Houston
que	Anu Somoye	Houston
que	Jay Griffin IV	Huntsville
que	Corey Hightower	Huntsville
que	Cameron Thomas	Katy
que	Tyrone Owens	Manor
ovis	Kene Okonkwo	Mesquite
gton	Beau Hott	Plano
atch	Erik Beilman	San Antonio
uces	Bryson Carroll	San Antonio
mos	Patrick Reed	Silsbee
ncho		

Virginia (1)

John Mitchell	Great Falls
---------------	-------------

Washington (3)

	Cody BakerIssaquah
New York (3)	Sitiveni TamaivenaRenton
Rafael HidalgoBrooklyn	Kameron SmithTacoma
Austin Ocasio Babylon	

Dyson ChmuraW	aukesha
---------------	---------

Pennsylvania (1)

Oklahoma (2)

Delane Hart-Johnson Philadelphia

Kimmie Carson Tulsa Lon Hampton..... Zena

2017 Primary Two-Deep & Flash Stats

OFI	FEII	SE					
Pos.	#	Player	Ht.	Wt.	ClEx.	Hometown (Last School)	2017 Stats
WR-X	5	Patrick Reed	6-2	188	Jr-2VL-RS	Silsbee, Texas (Silsbee HS)	Has 0 catches for 0 yards
	2	Delane Hart-Johnsor	n 6-4	213	Jr-1L-RS	Philadelphia, Pa. (L.A. Valley College/Martin Luther King HS)	Has 5 catches for 119 yards, long of 47
LT	72	Avery Jordan	6-5	265	Sr-1VL	Houston, Texas (Blinn CC/Pearland HS)	Started 2 games at LT
	79	Chris Estrella	6-5	288	So-JC	San Jacinto, Calif. (Mt. San Jacinto JC/San Jacinto HS)	Played 2 games
LG	74	Ray Baylor III	6-3	293	Sr-1SQ	Houston, Texas (ASA College-Brooklyn/Hightower HS)	Started 1 game at LG, played 2 games
	77	Charlie Grammel	6-3	310	So-1VL	Frisco, Texas (Lone Star HS)	Started 1 game at LG, played 2 games
<u>c</u>	59	Blaise Fountain	6-1	280	Sr-1VL	Wichita, Kan. (Butler CC/Maize HS)	Started 2 game at C
	69	Beau Hott	6-3	275	So-1VL-RS	Plano, Texas (Plano HS)	Played 2 game
RG	55	Aaron Jenkins	6-2	307	Jr-2L-RS	Dallas, Texas (Lincoln HS)	Started 2 game at RG
	71	Kameron Smith	6-7	320	Fr-RS	Tacoma, Wash. (Lincoln HS)	Played 1 game
RT	7 8	Izrael Castellanos	6-4	266	So-1SQ-RS	Mission Viejo, Calif. (Mission Viejo HS)	Started 2 game at RT
	50	Teton Saltes	6-5	270	Fr-RS	Albuquerque, N.M. (Volcano Vista HS)	Played 1 game
TE	89	Dyson Chmura	6-3	223	So-1SQ-RS	Waukesha, Wisc. (Waukesha West HS)	Has 0 catches for 0 yards
	10	Zahneer Shuler	6-1	235	Jr-JC	Woodbridge, N.J. (Lackawanna College/Woodbridge HS)	Has 0 catches for 0 yards
	84	Erik Beilman	6-4	240	So-1L-RS	San Antonio, Texas (Brandeis HS)	Has 0 catches for 0 yards
WR-H	18	Chris Davis	5-7	175	Sr-3L	Westlake Village, Calif. (Oaks Christian HS)	Has 11 catches for 136 yards, long of 27, 1 TD
	23	Jay Griffin IV	5-0	162	Fr-RS	Huntsville, Texas (Huntsville HS)	Has 7 catches for 131 yards, long of 37, 2 TDs, 1 rush for 61 yards, long of 61, 1 TD
WR-Z	8	Q' Drennan	6-1		So-1VL-RS	El Paso, Texas (Americas HS)	Has 1 catch for 42 yards, long of 42
	81	Aaron Molina	6-2	191	Jr-JC	Albuquerque, N.M. (College of the Canyons/Valley HS)	Has 0 catches for 0 yards
QB	13	Lamar Jordan	6-0	192	Sr-3L-RS	Frisco, Texas (Centennial HS)	21-36-2, 316 yards, 1 TD, long of 47, 11 rushes for 44 yards, long of 27
	16	Tevaka Tuioti	6-0	190	Fr-RS	La Mirada, Calif. (La Mirada HS)	11-20-0, 160 yards, 2 TD, long of 27, 2 rushes for 8 yards, long of 5
	11	Coltin Gerhart	6-0	205	Jr-TR	Murrieta, Calif. (Arizona State/Vista HS)	0-0-0 passing
RB	25	Tyrone Owens	5-9	187	Jr-2L-RS	Manor, Texas (Manor HS)	17 rushes for 74 yards, long of 15, 1 TDtwo catches for 7 yards, long of 4
	20	Daryl Chestnut	5-8	192	Sr-2L	Coconut Grove, Fla. (Coffeyville JC/Christopher Columbus HS)	13 rushes for 108 yards, long of 54, 2 TD, 2 catches for 24 yards, long of 18
TB	3	Richard McQuarley		221	Sr-2L	Meridian, Miss. (Itawamba CC/Meridian HS)	20 rushes for 52 yards, long of 9, 2 catches for -1 yard, long of 3
	4	Romell Jordan	5-9	173	Sr-2L-1SQ-RS	Rio Rancho, N.M. (Cleveland HS)	3 rushes for 65 yards, long of 44, 1 catch for 5 yards, long of 5

DEFENSE

Pos.	#	Player	Ht.	Wt.	ClEx.	Hometown (Last School)	2017 Stats
LE	53	Cody Baker	6-3	274	Jr-2L	Issaquah, Wash. (Eastside Catholic HS)	4 tackles, 0.5 TFLs for 1 yard
	98	Kene Okonkwo	6-3	272	Sr-3L	Mesquite, Texas (Horn HS)	6 tackles, 1 QBH
NT	96	Johnny Williams	6-2	303	Sr-1L-RS	Hemet, Calif. (Mt. San Jacinto HC/West Valley HS)	0 tackles
	92	Jermane Conyers	6-2	326	Jr-JC	Rossville, Ga. (Dodge City CC/Ridgeland HS)	2 tackles, 1 FF
RE	95	Garrett Hughes	6-2	264	Sr-3L	Corona, Calif. (Centennial HS)	4 tackles
	55	Emmanuel Joseph	6-4	260	Fr-RS	Los Angeles, Calif. (Alexander Hamilton HS)	0 tackles
RUSH	99	Rhashaun Epting	6-3	219	Fr-RS	Chicago, Ill. (Provisio West HS)	7 tackles, 0.5 TFLs for 0 yards
	29	Jordan Flack	6-3	220	Jr-JC	Newbury Park, Calif. (Moorpark JC/Newbury Park HS)	5 tackles, 1 QBH
	57	Everett Powell	6-4	238	Jr-1L-RS	Livermore, Calif. (Laney College/Livermore)	0 tackles
MLB	33	Alex Hart	6-2	234	Jr-2L	Prior Lake, Minn. (Prior Lake HS)	9 tackles, 1.0 TFLs for 1 yard, 1 FR for 0 yards, 2 PBU, 1 QBH
	45	Evahelotu Tohi	6-2	236	Jr-RS	Phoenix, Ariz. (Glendale CC/North Canyon HS)	3 tackles
WLB	6	Austin Ocasio	6-1	223	Sr-1VL	Babylon, N.Y. (College of the Siskiyous/Saint Cloud HS)	5 tackles, 1.0 sacks for 4 yards, 1.0 TFLs for 4 yards
	26	Sitivena Tamaivena	6-1	230	Jr-JC	Renton, Wash. (Mt. San Antonio College/Palo Alto HS)	4 tackles
LCB	3	D'Angelo Ross	5-8	175	Jr-JC	La Puente, Calif. (Fullerton JC/South Hills HS)	2 tackles, 1 PBU
	19	Elijah Lilly	5-10	152	So-1L	San Bernardino, Calif. (Cajon HS)	6 tackles, 1 TLF for 1 yard, 1 PBU
SS	16	Jacob Girgle	5-11	187	Sr-1L-RS	Rancho Cucamonga, Calif. (Santa Barbara CC/Los Osos HS)	11 tackles, 2 INT for 34 yards, 2 PBU
	9	Stanley Barnwell, Jr.	6-2	198	Jr-1L	Opa-Locka, Fla. (Coffeyville CC/Monsignor Pace)	5 tackles, 1.0 TFLs for 1 yard
FS	4	Bijon Parker	6-0	195	Jr-2L-RS	Los Angeles, Calif. (Fairfax HS)	9 tackles, 1 PBU
	5	Michael Sewell, Jr.	6-1	193	Jr-JC	Palmdale, Calif. (L.A. Valley College/Highland HS)	2 tackles
NICK	28	Jake Rothschiller	5-8	181	Sr-2L-RS	Westlake Village, Calif. (Westlake HS) 14 tackles, 1.0 sacks for 18 yards, 3.	0 TFLs for 23 yards, 2 FF, 1 FR for 7 yards, 1 INT for 91 yards, 1 TD
	35	Kenneth Maxwell	6-0	193	Sr-2L-RS	Center Hill, Fla. (Prairie View A&M/South Sumpter HS)	5 tackles, 1.0 TFLs for 6 yards
RCB	13	Jalin Burrell	6-0	195	Jr-JC	Riverside, Calif. (Moorpark JC/Patriot HS)	13 tackles, 4 PBU
	21	Corey Hightower	5-11	175	Fr-HS	Huntsville, Texas (Huntsville HS)	0 tackles

SPECIAL TEAMS

Pos.	#	Player	Ht.	Wt.	ClEx.	Hometown (Last School)	2017 Stats
FGs	95	Jason Sanders	5-11	190	Sr-2L	Orange, Calif. (Villa Park HS)	5-5 XP, 3-3 FG (25G, 23G, 22G)
	94	Andrew Shelley	6-1	179	Fr-HS	Albuquerque, N.M. (Eldorado HS)	Has not seen action
KOs	95	Jason Sanders	5-11	190	Sr-2L	Orange, Calif. (Villa Park HS)	9 touchbacks on 12 kickoffs
	94	Andrew Shelley	6-1	179	Fr-HS	Albuquerque, N.M. (Eldorado HS)	Has not seen action
Р	30	Corey Bojorquez	6-0	200	Sr-1L	Bellflower, Calif. (Cerritos College/Mayfair HS)	9 punts , 48.7 avg, 44.2 net, 5 50+, 3 I20, 2 TB
	95	Jason Sanders	5-11	190	Sr-2L	Orange, Calif. (Villa Park HS)	Has not punted
DS	34	Jared EnRico	6-1	299	Fr-RS	La Mirada, Calif. (La Mirada HS)	Started 2 games
	97	Lon Hampton	6-1	231	Jr-RS	Zena, Okla. (Northerast Okla. A&M College/Grove HS)	Has not seen action
Hold	30	Corey Bojorquez	6-0	200	Sr-1L	Bellflower, Calif. (Cerritos College/Mayfair HS)	Started 2 game
	16	Tevaka Tuioti	6-0	190	Fr-RS	La Mirada, Calif. (La Mirada HS)	Has not seen action
KOR	19	Elijah Lilly	5-10	152	So-1L	San Barnardino, Calif (Cajon HS)	1 return for 35 yards, 35.0 avg, long of 35
	20	Daryl Chestnut	5-8	192	Sr-2L	Coconut Grove, Fla. (Christopher Columbus HS/Coffeyville JC)	2 returns, 23.5 avg, long of 27
	4	Romell Jordan	5-9	173 S	r-2L-1SQ-RS	Rio Rancho, N.M. (Cleveland HS)	0 returns
	21	Corey Hightower	5-11	175	Fr-HS	Huntsville, Texas (Huntsville HS)	0 returns
PR	18	Chris Davis, Jr.	5-7	175	Sr-3L	Westlake Village, Calif. (Oaks Christian HS)	2 return, 2.0 avg, long of 15
	4	Romell Jordan	5-9	173 Si	r-2L-1SQ-RS	Rio Rancho, N.M. (Cleveland HS)	0 returns

A study for 2016 showed New Mexico Football had over 10,000 articles in print and on the web in addition to seven games on

articles in print and on the web in addition to seven games on ESPN, three on ROOT Sports and one on CBS Sports Network



Featured Lobo Football in its Bowl Preview Section

Gave Lobo Football an 'A' Rating in its 2016 Report Card

Listed Coach Davie among top 10 for best coaching jobs in 2016



1.39 million viewers for Gildan New Mexico Bowl

Seven games on ESPN, ESPN2 and ESPNU, four in primetime



Numerous articles, including, "New Mexico Football Using Unique Offense in Recent Rise"

The same study showed New Mexico Football's coverage intensity is highest not just in New Mexico, but in media hot spots of California, New York, Texas and Ohio



Lobo Radio Network

Every New Mexico football game is broadcast over the Lobo Radio Network. 770 KKOB-AM in Albuquerque is the flagship. Robert Portnoy is in his third season of play-by-play broadcasting with the University of New Mexico. The Lobo Radio Network:

Albuquerque	KKOB-AM	770 AM	
Aztec	KLJH-FM	96.1 FM	
Bloomfield	KLJH-2	107.1FM	
Carlsbad	KATK-AM	740 AM	
Farmington	KLJH-FM	107.1 FM	
Farmington	KLJH-FM	96.1 FM	
Farmington	KLJH-1	107.1 FM	
Gallup	KYVA-AM	1230 AM	
Gallup	KYVA-AM	94.9 FM	
Grants	KMIN-AM	980 AM	
Hobbs	KWMW-FM	105.1 FM	
Las Vegas	KBQL-FM	92.7 FM	
Mancos, CO	KLJH-FM	107.9 FM	
Pagosa Springs, CO	KLJH-FM	98.3 FM	
Santa Fe	KVSF-AM	1400 AM	
Ruidoso	KWMW-FM	99.1 FM	
Ruidoso	KRUI-AM	1490 AM	
Socorro	KYRN-FM	102.1 FM	
Window Rock, AZ	KLJH-FM	92.3 FM	

Lobo games will be broadcast in Spanish on ESPN Deportes New Mexico on KRZY-AM 1450 and José 105.9 FM, Albuquerque, thanks to an agreement between UNM Athletics and Entrevision NM. Carlos Fourzan will handle the play-by-play duties with Ben Becerra providing analysis.

Roster Breakdown

2016 LETTERMEN RETURNING (37) (34 from 2016, three redshirts have also lettered)

Offense (16): QB (1) Lamar Jordan*** RB (4) Daryl Chestnut**, Jahvon Jones*; Richard McQuarley**, Tyrone Owens**; WR (5) Chris Davis, Jr.***, Q' Drennan*, Emmanuel Harris*, Patrick Reed**, Anu Somoye*; TE (1) Erik Beilman*; OL (5) Blaise Fountain*, Charlie Grammel*, Beau Hott*, Aaron Jenkins*, Avery Jordan*

Defense (16): DL (5) Garrett Hughes***, Kene Okonkwo***; Cody Baker**, Everett Powell*, Johnny Williams* LB (2) Alex Hart**, Austin Ocasio*; S (6) Stanley Barnwell, Jr.*, Jacob Girgle*, Bijon Parker**, Jake Rothschiller**; Kyle Rothschiller*, Steven Steele* CB (3) Jadon Boatright***, Elijah Lilly*, Blair Manly*

Specialists (2): P Corey Bojorquez*, KO/K Jason Sanders*** denotes letters won

STARTERS RETURNING (11)

Offense (6): QB Lamar Jordan, RB Tyrone Owens, OL Blaise Fountain, OL Aaron Jenkins, OL Avery Jordan, WR Patrick Reed Defense (3): DL Garrett Hughes, LB Kimmie Carson, NICK Jake Rothschiller

Specialists (2): P Corey Bojorquez*, KO/K Jason Sanders***

STARTERS LOST (13)

Offense (5): OL Reno Henderson, OL Chris Lewis, RB Teriyon Gipson, TE Cole Gautsche, WR Matt Quarrels

Defense (8): CB I.B. Brown, CB Nias Martin, S Daniel Henry, Ryan Santos, LB Dakota Cox, LB Donnie White, DL Nik D'Avanzo, DL William Udeh

Specialists (1): LS Steven Romero

REDSHIRTS/SQUAD RETURNING (36)

Offense (18): QB (2) Derek Martinez (SQ), Tevaka Tuioti (RS); RB (4) Romell Jordan** (SQ), Kentrail Moran (RS), Jacob Smith (RS), Daevon Vigilant (RS); WR (6) Jay Griffin IV (RS), Delane Hart-Johnson* (RS), Rafael Hidalgo (RS), Cameron Thomas (RS), Thomas Vieira (SQ), Anselem Umeh (RS); TE (1) Dyson Chmura (SQ), OL (5) Ray Baylor III (SQ), Jonathan Brys (RS), Izrael Castellanos (SQ), Nick lacovangelo (RS), Kameron Smith (RS)

Defense (15): DL (3) Nahje Flowers (RS), Emmanuel Joseph (RS), Teton Saltes (RS), LB (7) DaQuan Baker (RS), David Brown (RS), Rashaun Epting (RS), Matthew French (RS), Aaron Overacker (SQ), James Portilla (SQ); Evahelotu Tohi (RS) S (3) Kenneth Maxwell** (RS), Kameron Miller (RS), Gabe Ortega (RS) CB (2) Corey Hightower (RS), Dorsett Valdez (RS)

Specialists (1): LS Jared EnRico (RS) *denotes letters won

The Opening List

New Mexico was forced to go for two quite often in attempting to come back from 25 points down in the fourth quarter, and while UNM went 1-for-3, it's the three that was interesting. In the Bob Davie era, the Lobos have attempted more than three two-point conversions in an entire season only once, and that was four in his first season in 2012. Additionally, UNM attempted all three in the air after doing so just twice his first five seasons. Incidentally, in the four years prior to Bob Davie's arrival, UNM was 0-for-7 in two-pointers. UNM's two-point conversion chart in the Bob Davie era is the subject of this week's opening list.

Year	Conv/Att	Passing	Rushing
2017	1/3		0/0
2016	1/1		1/1
2015	1/3		
2014	1/1		
2013	1/3		0/2
2012		0/1	
Total			5/10

Must See TV

There was a time when Thursday night's were considered "Must See TV", and while this is a Thursday night game, the Lobos have turned into "Must See TV" when on the ESPN Family of Networks. Last season the Lobos were 5-2 last year on ESPN's networks, going 1-1 on ESPN News, 1-0 on ESPNU, 2-1 on ESPN2, and 1-0 on ESPN. The game with Boise State is one of four that will be broadcast by ESPN or some of its networks. UNM has a pair of games on ESPN2 later in the year (home Friday night games with Colorado State and UNLV), and UNM's game at Wyoming will be announced for a network.

A Look at What UNM Has Done the Last Two Seasons

The Lobos have won 17 games over the last two-plus seasons. They tied the record for most wins in a two-season span with 16.

16 wins (3 times): 1938-39 (8-2, 8-3 - Ted Shipkey); 1982-83 (10-1, 6-6 Joe Morrison/Joe Lee Dunn); **2015-16 (7-6, 9-4 - Bob Davie)** 15 wins (5 times): 1963-64 (6-4, 9-2 - Bill Weeks); 1996-97 (6-5, 9-4 - Dennis Franchione); 2002-03 (7-7, 8-5 - Rocky Long); 2003-04 (8-5, 7-6 - Rocky Long); 2006-07 (6-7, 9-4 - Rocky Long)

14 wins (4 times): 1934-35 (8-1, 6-4 - Gwinn Henry); 1958-59 (7-3, 7-3 - Marv Levy); 1961-62 (7-4, 7-2-1 - Bill Weeks); 1981-82 (4-7-1, 10-1 - Joe Morrison)

The record for most wins in a three-year stretch is 22, which was done twice. First it was accomplished by Bill Weeks from 1962-64, as the team went 22-8-1. Rocky Long's 2002-04 Lobos tied that win total, going 22-17 over those three years.

Same Note as Above, but the Conference Version

The Lobos now have won 11 conference games over the last two seasons, and that's the most conference wins in back-to-back seasons in school history.

11 wins (1 time): 2015-16 (5-3, 6-2 - Bob Davie)

10 wins (4 times): 1970-71 (5-1, 5-1 - Rudy Feldman); 1982-83 (6-1, 4-3 Joe Morrison/Joe Lee Dunn); 2002-03 (5-2, 5-2 - Rocky Long); 2003-04 (5-2, 5-2 - Rocky Long)

Rocky Long's 2002-04 Lobos have the record for most conference wins in three year span, with 15.

That's Entertainment

SportsOnEarth.com's Matt Brown has named Bob Davie's Lobos as the Most Entertaining Team to watch in the Mountain West, and one of the Most Entertaining Teams in all of college football.

Here's some of what Brown had to say about the team. "Davie has done a fantastic job with the Lobos, embracing an explosive running offense that led the nation in both yards per carry (6.6) and yards per game (350) last season, when they went 9-4 for their best season in nearly a decade. They have a veteran quarterback in Lamar Jordan, and while they lose top rusher Teriyon Gipson, they have three players who ran for over 650 yards last year, plus solid experience on the offensive line."

Brown added, "The Lobos are in a tough Mountain West Mountain Division that should be entertaining as a whole, with star QBs in Boise State's Brett Rypien and Wyoming's Josh Allen, a potentially dangerous Colorado State offense and Air Force's option attack. So, yes, nearly this entire division would be a good answer here, but New Mexico exists as a wild card that is capable of piling up yards and springing upsets, making the Lobos intriguing to follow."

unm vs. BSU stat comparison

UNM (2 gms)	Category	BSU (2 gms)
	Points Per Game For	
22.0	Points Per Game Against	
43	First Downs	
77	Rushing Attempts	
435	Rushing Yards	
5.6	Average Per Rush	
217.5	Average Per Game	
	Rushing TDs	
32-56-2	Passing (Comp-Att-Int)	
57.1%	Completion Pct	63.3%
476	Passing Yards	
238.0	Average Per Game	
	TD Passes	
-	Total Offense	
	Avg. Per Play	
	Avg Per Game	
	Fumbles-Lost	
	Turnover margin/game	
	Punts-Net Avg	
	Third Down Conversion	
	Fourth Down Conversion	
	Average time of possession.	
3-35	Sacks-Yards	9-65

THE UNIVERSITY OF NEW MEXICO FOOTBALL

Pts.

17

0

7

7

0

0

10

7

0

0

0

7

0

55

Pts.

10

3

13

Giveaways

1

2

2

1

1

0

3

1

2

0

0

1

0

14

Giveawavs

2

4

6

Pts.

7

10

3

7

0

0

10

0

14

0

0

7

0

58

Pts.

7

10

17

Turnover Table

Takeaways

3

0

1

1

0

0

2

1

2

1

0

1

1

13

Takeaways

3

2

5

UNM TO Scoring Margin: -4 (UNM 3-5, Opp 3-6)

UNM TO Scoring Margin: -3 (UNM 9-13, Opp 10-14)

UNM Turnover Margin: -1

Lobos in th	e MW/	NCAA
Stat	Rank	Value
Total Offense	42	455.5
Rushing Offense	40	217.5
Passing Offense	59	238.0
Team Passing Efficiency	57	139.08
Scoring Offense	T-60	33.0
Total Defense	T-79	391.0
Rushing Defense	8	53.5
Passing Yards Allowed	122	337.5
Team Passing Efficiency Defense	75	124.55
Scoring Defense	57	22.0
Turnover Margin	T-80	-0.50
3rd Down Conversion Pct	124	0.227
4th Down Conversion Pct	T-55	0.500
3rd Down Conversion Pct Defense	64	0.361
4th Down Conversion Pct Defense	T-54	0.500
Red Zone Offense	T-54	0.875
Red Zone Defense	T-23	0.667
Net Punting	18	44.22
Punt Returns	T-97	2.00
Kickoff Returns	54	21.75
First Downs Offense	T-61	42
First Downs Defense	T-91	43
Fewest Penalties Per Game	T-98	8.50
Fewest Penalty Yards Per Game	94	66.50
Time of Possession	86	27:59
Stat	Player	Value
APY	Jay Griffin IV	192
FGM	Jason Sanders	3
Int	Jacob Girgle	2
Pass Eff	Tevaka Tuioti	155.20
Points	Jay Griffin IV	18
Punt Avg	Corey Bojorquez	87.1
Punt Ret Yds	Chris Davis	4
Rec	Chris Davis	11

usii ivet falus	Dai yi Chesthut	
acks	Austin Ocasio	
ackles	Jake Rothschiller	
ot Off	Lamar Jordan	

Chris Davis

136

108

1.0

14

360

Season Honors

Jason Sanders - PK Lou Groza Watch List Phil Steele Preseason Fourth Team

Receiving Yards

Ru

Sa

Та

То

Blaise Fountain - C Rimington Watch List Athlon Preseason Fourth Team Aaron Jenkins - OL Phil Steele Preseason First Team Athlon Preseason Second Team

Athlon Preseason Second Team CFN Preseason First Team Preseason All-Mountain West Garrett Hughes - DL

Garrett Hughes - DL Phil Steele Preseason First Team Athlon Preseason First Team CFN Preseason First Team Preseason All-Mountain West

Tyrone Owens - RB Earl Campbell Tyler Rose Watch List Phil Steele Preseason Second Team Athlon Preseason Second Team CFN Preseason First Team Preseason All-Mountain West

<u>Kimmie Carson - LB</u> Phil Steele Preseason Second Team

<u>Elijah Lilly - KR</u> Phil Steele Preseason Second Team

<u>Corey Bojorquez - P</u> Phil Steele Preseason Fourth Team

<u>Richard McQuarley - RB</u> Athlon Preseason Fourth Team

Avery Jordan - OL Athlon Preseason Fourth Team

Jake Rothschiller - DB Mountain West Defensive Player of the Week

Conference Openers				
	Mexico Lobos will be lookin			
	never done in their history			
'	ight Mountain West opener			
	he road to beat San Diego S	· ·		
	at home in 2000. The Lobo			
feat by be	ating Wyoming on the road	38-28 in 2015 and		
then San J	lose State at home last year	48-41.		
UNM is op	pening on the road for the s	econd time in the		
last three	years, but just the second t	ime in the last		
11 years.				
,	NM is 5-13 in Mountain We			
	2-3. Here is the list of all o	t UNIVI'S MOUNTAIN		
west oper	ning games.			
1999	at San Diego State	W 24-21		
2000	Wyoming	W 45-10		
2001	at Utah	L 16-37		
2002	at Air Force	L 31-38 (OT)		
2003	BYU	L 7-10		
2004	Utah (14)	L 7-28		
2005	UNLV	W 24-22		
2006	at Air Force	L 7-24		
2007	BYU	L 24-27		
2008	TCU	L 3-26		
2009	Air Force	L 13-37		
2010	Utah (14)	L 14-56		
2011	Colorado State	L 10-14		

20 Is the Loneliest Number, Despite what Three Dog Night Says

Boise State (24)

Fresno State

at Wyoming

San Jose State

UNLV

2012

2013

2014

2015

2016

Three Dog Night had a hit song with "One", saying it's

the loneliest number. As far as UNM is concerned, that number is 20. Under Bob Davie, the Lobos have attempted fewer than 20 passes in a game 40 times, going 27-24. However, when UNM has attempted 20 or more passes in a game under Bob Davie the Lobos are just 1-13. Against New Mexico State, the Lobos were 20-of-38 throwing, passing that number 20, and UNM dropped a 30-28 decision.

UNM Turnover Margin: -1

2016

USD

at RU

SJSU

BSU

ULM

at UH

NEV

at USU

at CSU

WYO

UTSA

Total

2017

ACU

NMSU

at BSU

AFA

at FS

CSU

USU

UNLV

Total

at WYO

at TAMU

at SDSU

at TULSA

vs. AFA

at NMSU

Here are those 14 games under Bob Davie, only three of which have occurred in the last two seasons.

L 29-32

L 42-56

L 24-35

W 38-28

W 48-41

Date	Opponent	Passes	Score
11/24/12	Colorado State	21	L 20-24
10/12/13	at Wyoming	24	L 31-38
10/19/13	Utah State	20	L 10-45
11/2/13	at San Diego State	20	L 30-35
10/10/14	San Diego State	24	L 24-35
9/12/15	Tulsa	21	L 21-40
9/18/15	at Arizona State	29	L 10-34
10/10/15	at Nevada	24	L 17-35
10/17/15	Hawai'i	26	W 28-27
10/24/15	at San Jose State	20	L 21-31
12/19/15	Arizona	22	L 37-45
9/10/16	at New Mexico State	23	L 31-32
9/17/16	at Rutgers	24	L 28-37
9/9/17	New Mexico State	38	L 28-30

Stat You Didn't Know

New Mexico missed on a chance to move to 2-0 for the first time since the 2005 season. The Lobos have opened 1-1 in five of Bob Davie's six seasons. The last time UNM started 2-0 was in 2005 when they started 3-0, finishing 6-5.

Rushing Defense Continues to Shine

After holding Abilene Christian to just eight yards rushing, UNM held New Mexico State and All-American Larry Rose III to just 99 yards. UNM is now allowing an average of 53.5 yards per game, and will face another test with Boise State. While there is a lot of season left, UNM's best defensive season against the rush was in 2003, when the team allowed an average of 86.1 yards per game (1,119 yards in 13 games)

The eight yards rushing allowed should hold up for a while in the national top 10 list for the fewest yards allowed rushing in a game this year, but Boise State allowed just 22 against Washington State, so both teams make an appearance in this list of the fewest rushing yards allowed in a game this season. Here are the top 10 this season:

Associated Press Poll (Week 3)

Pl. Team (First-place votes)	Record	Pts	+/-
1 Alabama (58)			
2 Oklahoma (2)	1,447	2-0	5
3 Clemson (1)	1,380	2-0	3
4 USC	1,324	2-0	6
5 Penn State	1,299	2-0	4
6 Washington	1,124	2-0	7
7 Michigan	1,107	2-0	8
8 Ohio State	1,003	1-1	2
9 Oklahoma State	1,002	2-0	11
10 Wisconsin		2-0	9
11 Florida State		0-1	10
12 LSU		2-0	12
13 Georgia	882	2-0	15
14 Louisville	658	2-0	17
15 Auburn	591	1-1	13
16 Virginia Tech	559	2-0	18
17 Miami (FL)	542	1-0	16
18 Kansas State	475	2-0	19
19 Stanford	364	1-1	14
20 TCU	352	2-0	23
21 Washington State	233	2-0	20
22 USF	188	2-0	21
23 Tennessee	159	2-0	25
24 Floirda	146	0-1	22
25 UCLA	119	2-0	NR
Dusing a difference and discovery May 24	Nature Damas		

Dropped from rankings: No. 24 Notre Dame

Others receiving votes: Utah 101, South Carolina 72, Colorado 66, West Virginia 63, Oregon 61, Maryland 42, Notre Dame 31, San Diego St. 16, Houston 10, Mississippi St. 3, Boise St. 3, Texas Tech 2, Iowa 2, California 2, Vanderbilt 2, Michigan St. 1

Amway/USA Today Coaches Poll (Week 3)

<u>PI.</u>	Team (First-place votes)	Record	Pts	LW
1	Alabama (58)	2-0	1497	1
2	Clemson (2)		1386	3
3	Oklahoma		1385	6
4	USC		1308	5
5	Penn State		1256	4
6	Washington		1173	7
7	Michigan		1082	8
8	Oklahoma State	2-0	1026	10
9	Ohio State		962	2
10	Florida State	0-1	926	9
11	LSU		920	12
12	Wisconsin		919	11
13	Georgia	2-0	830	15
14	Louisville	2-0	658	16
15	Miami	1-0	551	17
16	Virginia Tech	2-0	509	18
17	Auburn		488	13
18	Kansas State	2-0	487	19
19	Stanford		372	14
20	TCU		271	NR
21	South Florida		249	20
22	Washington State		244	22
23	Tennessee		219	21
24	Utah	2-0	182	23
25	Florida	0-1	134	24
-	14 11 11 05 11			

Dropped from rankings: No. 25 Notre Dame

Others receiving votes: West Virginia 74; Colorado 70; Oregon 68; UCLA 57; Mississippi State 37; South Carolina 27; Maryland 26; Notre Dame 24; San Diego State 19; Memphis 11; North Carolina State 10; Minnesota 9; Houston 7; Navy 6; Vanderbilt 5; Iowa 4; Duke 3; Army 2; Central Florida 2; Michigan State 2; Boise State 1; Appalachian State 1; Kentucky 1.

Rk	Team	vs. Opponent	Game Date	Opp Rush	Opp Rush Yds
1	Fresno St. (Mountain West)	Incarnate Word	09/02/2017	27	-30
2	LSU (Southeastern)	BYU	09/02/2017	14	-5
3	Illinois (Big Ten)	Western Ky.	09/09/2017	16	6
4	New Mexico (Mountain West)	Abilene Christian	09/02/2017	21	8
5	Michigan (Big Ten)	Florida	09/02/2017	27	11
6	Louisville (Atlantic Coast)	North Carolina	09/09/2017	23	17
6	Ohio St. (Big Ten)	Indiana	08/31/2017	27	17
8	Mississippi St. (Southeastern)	Charleston So.	09/02/2017	39	18
9	Temple (AAC)	Villanova	09/09/2017	30	20
10	Duke (Atlantic Coast)	Northwestern	09/09/2017	21	22
10	Boise St. (Mountain West)	Washington St.	09/09/2017	27	22

Respect...It was Five Years in the Making

The New Mexico Lobos at one time, not all that long ago, were not thought of very highly. In 2012, every publication that came out with a ranking of all 127 college football teams ranked the Lobos in the exact same spot.

USA Today? 127. Orlando Sentinel? 127. Anyone else? 127.

Well, those Lobos do not exist. Nothing shows the progress of the New Mexico Lobos under Bob Davie than the 1-128 list published by College Football News, which listed the Lobos No. 51 in the nation, predicting an 8-4 regular season record. The publication has New Mexico listed as the fourth team from the Mountain West, and the Lobos are listed ahead of 24 Power 5 conference teams. including Mississippi State (53), Syracuse (54), Ole Miss (56), Pitt (57), Michigan State (59), Missouri (62), Kentucky (67), Baylor (68), Vanderbilt (69) and Texas Tech (70).

Passing Grades

The postseason media was truly kind to New Mexico and its 9-4 bowl winning season. USA Today gave a letter grade to all 128 FBS teams, and the Lobos came out with an A, one of just 15 teams with either an A or an A+. In addition, USA Today also ranked the top 10 coaching performances of the 2016 season, and Bob Davie's work with the team was listed among the top 10.

Stat of the Week



The number of times in 64 games that UNM has had a 100-yard rusher. UNM has actually gone three straight games without a 100-yard rusher. Only once in the Davie era has UNM gone four straight without a 100-yard rusher (2015, Nevada/ Hawai'i/San Jose State/Utah State)

It's easy to see why with a rushing offense that has finished in the top 10 in all five of Coach Davie's seasons, and a defense that has now chopped 50 yards or more from its defensive average the last three seasons. Last year the Lobos led the nation in rushing yards per game, total rushing yards, and yards per carry, as well as setting school records for total offense, rushing offense, and scoring offense.

The 2017 Respect Tour for Jason Sanders

While it has seemed like Jason Sanders flew under everyone's radar in 2016, perhaps he is starting to get some much due respect in 2017. Sanders, who was nearly perfect kicking last season and was the nation's top kickoff man, was one of 30 kickers named to the initial Lou Groza Watch List, as announced by the Palm Beach County Sports Commission.

Sanders is the fifth Lobo kicker to make a Groza Watch List, joining Vladimir Borombozin (2001), Wes Zunker (2003), Kenny Byrd (2005 and 2006) and James Aho (2009). Sanders is one of five Mountain West kickers on the list, joining San Diego State's John Baron II, San Jose State's Bryce Crawford, Fresno State's Kody Kroening and Air Force's Luke Strebel.

Sanders is already off to a good start in 2017 after his stellar 2016. Sanders has hit all three field goals this season to extend his streak of successful kicks to 12 straight. He also added five extra points and had nine touchbacks on 12 kickoffs. Sanders now has made 88 career extra points and is 12 away from tying for the UNM career record.

Against New Mexico State, he hit four of his five kickoffs for touchbacks, and the one that didn't was internationally kicked short of the goal line as the Aggies were in onside kick prevent. Sanders now has hit 78 of his last 96 kickoffs for touchbacks.

The Award is named for National Football League Hall of Fame kicker Lou "The Toe" Groza, who played 21 seasons with the Cleveland Browns. Groza won four NFL championships with Cleveland and was named NFL Player of the Year in 1954. Although an All-Pro offensive lineman as well, Groza ushered in the notion that there should be a place on an NFL roster for a kicker.

Davis with a Career Game

Chris Davis, Jr. is continuing to have a great senior season. The receiver, who entered the 2017 season with 10 career catches in his first three years, now has 11 in two games after nabbing a career-high eight catches for 81 yards and his first career touchdown. Davis now has 136 yards receiving this season after having 118 over his first three seasons.

He also returned a punt 15 yards as well in the game.

Special Teams Tackles (2017)							
Player	Total	КО	Punt				
Player Romell Jordan	1	1	0				
Michael Sewell, Jr.	1	1	0				
Total	2	2	0				

M

Career Starts

OFFENSE	
QBs'13'14	4'15'16'17 Total
QBs'13'14 13 L. Jordan 4.	
RBs'13'14	4'15'16'17 Total
25 Owens	
3 McQuarley	
20 Chestnut	0 1 1 2
4 R. Jordan 1.	0 0 0 1
TEs	
 WRs	
	4 15 16 17 lotal
5 Reed	
8 Drennan	
11 Hart-Johnson	
23 Griffin IV	11
18 Davis, Jr 0.	
OL'13'14	4'15'16'17 Total
55 Jenkins0.	
59 Fountain	- 13 2 15
77 Grammel	- 7 1 8
72 A. Jordan	
78 Castellanos	
74 Baylor III	
DEFENSE	
DL	4 15 16 17 lotal
95 Hughes 1.	
53 C. Baker	
96 Williams	
98 Okonkwo 0.	
LBs'13'14	4'15'16'17 Total
2 Carson 9.	
47 Ocasio	
33 Hart	
99 Epting	
DBs'13'14	
28 J. Rothschiller	
16 Jacob Girgle	
3 D'Angelo Ross	······································
3 DAIIgelu NUSS	·······2······2
13 Jalin Burrell	
35 Kenneth Maxwell 0.	

Give the Ball to "The Rock"

Richard "Rock" McQuarley's is the current leader on the team with 25 career rushing touchdowns, and with just 10, he would climb all the way into second place on the UNM career list. Here is the current top-10 list at UNM.

CARFER TOUCHDOWNS

	TDs	Player	Year
1.	51	DonTrell Moore	2002-05
2.	35	Jhurell Pressley	2012-15
3.	34	Rodney Ferguson	2004-08
4.	32	Teriyon Gipson	2013-16
5.	31	Stoney Case	1991-94
6.	29	Willie Turral	1982-85
7.	27	Mike Williams	1975-78
8.	26	Kasey Carrier	2009-13
9.	25	Richard McQuarley	2015-present
10.	24	Jhurell Pressley	2012-15


Lobos Can Add to This Chart, Which Would Be Awesome

Of the top 10 teams that UNM has defeated the most, the Lobos will face off with four of them this season. UNM still has three more opportunities to add to this list. Below is the list:

Pl.	Wins	Opponent
1.	70	New Mexico State
2.	43	UTEP
З.	33	Wyoming
4.	25	Colorado State
5.	24	Northern Arizona
6.	20	Arizona
7.	17	Utah
8.	15	San Diego State
9.	14	BYU
	14	Albuquerque Indian School

Continuing to Roll in Mountain West play

Over its last 17 Mountain West games going back to 2014, the Lobos are 12-5 in conference play. This 12-5 mark is a winning percentage of .706, and the 12-5 record is tied for the best over that time frame in the Mountain Division, a division that this year was rated higher than the SEC East. So, how much progress have



the new record holder.

the Lobos made under Bob Davie? There might be no better single stat than this... New Mexico has won 12 conference games in the last 17. To get to the previous 12 conference wins, you would have to go back 61 games as UNM was 12-49, which is a winning percentage of .197, and it's also back into the presidency of George Bush.

Academic Honors Keep Adding Up

Not only does New Mexico succeed on the field, but they succeed in the classroom as well. For 2016, the Lobos picked up 19 Mountain West All-Academic selections, tying for the second-most in the history of the program and equaling the 19 from last season. The school record was under Coach Davie as well, in 2014 when the team picked up 20. Overall the 58 honorees over the last three years is the best three-year stretch in school history.

yard return for a touchdown was called back against the Aggies due to a holding call. Still the nine over the last six seasons ties with

Kansas State and San Diego State. Below are the top 10 FBS teams in terms of kickoff return touchdowns since 2012 and the top streaks

The Lobos in 2016 had a team GPA of 2.68, and that was the second-best grade point average over the past 30 Fall semesters. In addition, the Lobos also had a First Team CoSIDA Academic All-America selection in Garrett Adcock, the first since Vince Natali in 2007.

The Lobos also had five players, Dakota Cox, Javohn Jones, James McNeely, Jake Rothschiller and Kyle Rothschiller all earn Mountain West scholar-athlete.

Streaks Intact...Thanks Elijah & Co.

One of the hallmarks of Bob Davie's teams at New Mexico are kickoff returns. Specifically kickoff return touchdowns. The University of New Mexico now has had nine in the last six seasons, and it could have been 10. but Elijah Lilly's 100Personnel Stats



That's the percentage of players that made their Lobo debut in UNM's 38-14 season opening win over Abilene Christian. Of the 66 players that played in the game, 29 made their debut.

Glover Quin Detroit Lions Safety Quin is in his ninth season in the NFL, and fifth with Detroit. Glover was a 4th round draft choice, and the 112th overall pick by the Houston Texans in 2009. He has played in 118 out of a possible 119 games in his career with 541 total tackles, 3.0 sacks, five forced fumbled, four fumble recoveries, 20 interceptions and 73 passes defensed.

Lobos in the NFL

Offensive Tackle

Running Back

Tennessee Titans

Atlanta Falcons

Pressley was signed to the practice squad of Green Bay before

being released, and then he was signed to Atlanta's practice

squad. He is entering his second NFL season.

Bell was an undrafted free agent and is his sixth season in the

NFL and second with Tennessee after four with the Panthers. He

has started 72 games in his NFL career, playing in 78 of 80 games.

Marguis Bundy New York Giants Wide Receiver Bundy is in his first season with the Giants after spending part of the 2016 season with the Arizona Cardinals, getting signed to the practice squad after week 12. He joined the Giants in 2017 camp and is on their practice squad.

Current Streaks (Years) Kansas State 12* New Mexico 7* 4* Oregon State 4* Duke Marshall 4 *not extended yet

in years.

Byron Bell

Jhurell Pressley

Decord Watch

	Record Watch						
CAR	CAREER RUSHING YARDS						
	Yds.	Player	Years				
1.	4,973	DonTrell Moore	2002-05				
2.	3,862	Mike Williams	1975-78				
3.	3,564	Rodney Ferguson	2004-08				
4.	3,332	Winslow Oliver	1992-95				
5.	3,233	Kasey Carrier	2009-13				
6.	3,146	Teriyon Gipson	2013-16				
7.	2,935	Fred Henry	1970-72				
8.	2,725	Jhurell Pressley	2012-15				
9.	2,520	Willie Turral	1982-85				
10.	2,364	Mike Carter	1978-82				
11.	2,202	Lamar Jordan	2014-pres.				
12.	2,131	Lennox Gordon	1995-98				
13.	2,090	Jarrod Baxter	1998-01				
14.	2,071	Rocky Long	1969-71				
15.	2,030	Jimmy Sayers	1977-80				
16.	2,001	Don Perkins	1957-59				
17.	1,971	Dave Bookert	1967-69				
18.	1,937	Bobby Santiago	1960-62				
19.	1,860	Cole Gautsche	2012-16				
20.	1,840	Rich Diller	1971-73				
21.	1,833	Holmon Wiggins	1998-01				
22.	1,667	David Osborn	1979-82				
23.	1,663	Michael Johnson	1980-83				
24.	1,603	Crusoe Gongbay	2011-14				
25.	1,531	Sam Scarber	1968-70				
26.	1,471	Rudy Krall	1946-48				
27.	1,466	Nate McCall	1970-71				
	1,289	Tyrone Owens	2015-pres.				
		aha Walk Ons					

Lobo Walk Ons

Here are the Lobo Walk-ons by position that are on the active roster

- QB (3) Jacob Hennie, Corona, Calif. (Air Force Prep/Santiago HS) Derek Martinez, Albuquerque, N.M. (Cibola HS) Jonah Leyva, Carlsbad, N.M. (Carlsbad HS)
- RB (5) Javohn Jones, Albuquerque, N.M. (La Cueva HS) Bobby Cole, Chatsworth, Calif. (Sierra Canyon HS) Micah Gray, Clovis, N.M. (Clovis HS) Jacob Smith, Albuquerque, N.M. (Cibola HS) Josh Woison, Albuquerque, N.M. (La Cueva HS) WR (4) Cade Hackey, Hatch, N.M. (Hatch HS)
- Rafael Hidalgo, Brooklyn, N.Y. (Hudson Valley JC/Lane HS) Cameron Thomas, Katy, Texas (Seven Lakes HS) Thomas Viera, Albuquerque, N.M. (La Cueva HS)
- Aaron Overacker, Albuquerque, N.M. (La Cueva HS) TE (1) OL (3) Jacob Barnhill, Albuquerque, N.M. (Sandia HS) Jacob Mairson, Los Alamos, N.M. (Los Alamos HS)
- Hayden Wilson, Rio Rancho, N.M. (Cleveland HS) P(1) John Mitchell III, Great Falls, Va. (OLOGC HS) K (2) Gabriel Dunkle, Glendora, Calif. (Glendora HS)
- Dvlan Kelly-Romero, Los Lunas, N.M. (Los Lunas HS) Andrew Shelly, Albuquerque, N.M. (Eldorado HS) LS (1) Jared EnRico, La Mirada, Calif. (La Mirada HS)
- Johnny Hernandez, Tececula, Calif. (DB (4) Kyle Rothschiller, Westlake Village, Calif. (Westlake HS) Steven Steele, Rio Rancho, N.M. (Cleveland HS) Dorsett Valdez, Albuquerque, N.M. (Volcano Vista HS)
- LB (4) DaQuan Baker, Compton, Calif. (North Dakota/Centennial HS) Matt French, Crestview, Fla (Crestview HS) James Portilla, El Dorado Hills, Calif. (Oak Ridge HS) David Brown, Albuquerque, N.M. (Eldorado HS)

Lobo Captains

New Mexico has four captains for the season, all selected by a vote of the players. The selections are three-time captain Lamar Jordan and three first-time captains in Blaise Fountain, Alex Hart and Jake Rothschiller.

For Lamar Jordan, he is the first three-time offensive captain in the history of the program, and he is only the second overall, joining former teammate Dakota Cox.

School	2017	2016	2015	2014	2013	2012	-	Total
New Mexico	0	1	1	2	3	2	-	9
Kansas State	0	1	4	1	1	2	-	9
San Diego State	1	3	3	0	0	2	-	9
Duke	0	1	4	1	2	0	-	8
Utah	0	1	1	1	0	4	-	7
Rutgers	0	1	3	0	2	0	-	6
UTEP	0	0	0	2	2	2	-	6
Marshall	2	1	2	1	0	0	-	6
UAB	0	х	х	4	1	0	-	5
Texas Tech	0	0	2	0	1	2	-	5
Oklahoma State	0	0	0	2	1	2	-	5

Remembering JFK

While the Lobos have played two bowl games in their own stadium, UNM's current home stretch in regular season games has been epically spectacular. UNM has gone 12-4 over its last 16 regular season home games, and that 16 game stretch is the best since going 13-3 over the 1961-63 seasons. That is a span of nearly 54 years, and it was so long ago that President Kennedy was alive. That 13-2 stretch that ended in 1963 occurred 13 days prior to the assassination of President John F. Kennedy.

Griffin IV Leads the Way...Twice

Jay Griffin IV led the Lobos with 95 yards receiving, doing so on five catches. However, his lone rush went for 61 yards, and that turned out to lead the Lobos as well, meaning he led in yards in both categories. When was the last time a

Lobo led the team in both rushing and receiving yards? That would be on October 24, 2015 when Teriyon Gipson led the team in both categories.

Gipson however is a running back, and Griffin is a receiver. When was the last time a Lobo receiver led the team in both categories? Research is still ongoing, but it hasn't happened since at least the 2003 season, which is a span of 15 seasons.

The Left-Footed Bomber

Last season Corey Bojorquez hit an 80-yard punt, which is the second-longest in UNM history. The Lobo punter was at it against on Saturday, averaging 50.1 yards per kick, including a 77-yarder in the second quarter. That punt was the sixth-longest in school history

81	Bob Crandall vs. Colorado State	11/15/1958
80	Corey Bojorquez at Colorado State	11/19/2016
79	Jim Haynes vs. BYU	10/3/1975
79	A.L. Terpening vs. Wyoming	10/18/1952
78	Cort Moffitt vs. Texas Tech	8/26/2000
77	Corey Bojorquez vs. New Mexico State	9/9/2017

Bojorquez is averaging 48.7 yards per punt, and 44.2 net. That 48.7 yard average shouldn't be a shocker. Over his last nine games, Bojorquez is averaging 47.6 yards per punt. His 48.7 yard average would rank as the fourth-best ever in FBS history, and his current 9-game average of 47.6 yards per punt would be 26th in NCAA history.

He's Halfway There...

Bob Davie is one of only two Lobo coaches to record two non-conference wins in each of his first five seasons at the helm of the Lobos. The only other Lobo coach to ever win at least two non-conference match-ups in the same season was Ted Shipkey, who did it from 1937-41, and no coach has ever done it over his first six seasons. With the win over Abilene Christian, Coach Davie is halfway there. Here are a few things that did not exist the last time a Lobo coach won at least two non-conference games in his first five seasons:

World War I (World War II hadn't started yet, so World War I was referred to as the Great War.

Daylight Savings Time (started in 1942)

Anne Frank's Diary (she started writing it on her 13th birthday in 1942)

Stephen Hawking (he was born in 1942)

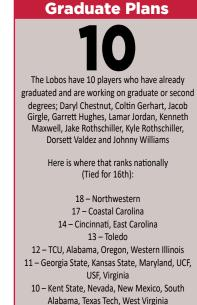
Color Film (Eastman Kodak invented it in 1942)

Chemotherapy (This was first tested in 1942 by Alfred Gilman, Louis S. Goodman and Frederick S. Philips)

Breaking 5.000

The Lobos hit the 5,000-yard mark for the season in the penultimate game of the 2016 season and it marked the eighth time in school history that UNM has broken the 5,000-yard mark. UNM then set the school record for total yards in the bowl game. After doing it just once from 1995-2011, the 5,000-yard mark has now happened in three of Bob Davie's five seasons. Here are all eight seasons of 5,000 vards for New Mexico football.

yurus ioi iicii	Michico lootball.
2016	5,939 yards
1994	5,664 yards
1986	5,269 yards
2003	5,207 yards
1985	5,165 yards
1971	5,148 yards
2013	5,062 yards
2015	5,046 yards



Home Stat of the Week

7-4

New Mexico's home record in its last 16 regular

season home games. It's the best streak since 1961-63 when the Lobos went 13-3 over a 16-

game stretch.

100-yard Rushing Games Under Bob Davie (by Date)

PI.	Total	Player	Opponent	Date
1.	103	Demarcus Rogers	Southern	9/1/2012
2.	129	Kasey Carrier	at New Mexico State	9/22/2012
3.	191	Kasey Carrier	Texas State	10/6/2012
4.	161	Kasey Carrier	at Hawai'i	10/13/2012
5.	104	Cole Gautsche	at Hawai'i	10/13/2012
6.	338	Kasey Carrier	at Air Force	10/20/2012
7.	136	Kasey Carrier	Fresno State	10/27/2012
8.	149	Cole Gautsche	at Wyoming	11/10/2012
9.	109	Kasey Carrier	at Wyoming	11/10/2012
10.	145	Kasey Carrier	Nevada	11/17/2012
11.	118	Cole Gautsche	UTSA	8/31/2013
12.	291	Kasey Carrier	at UTEP	9/7/2013
13.	191	Kasey Carrier	UNLV	9/28/2013
14.	119	Carlos Wiggins	UNLV	9/28/2013
15.	108	Cole Gautsche	UNLV	9/28/2013
16.	127	Cole Gautsche	New Mexico State	10/5/2013
17.	126	Kasey Carrier	New Mexico State	10/5/2013
18.	113	Cole Gautsche	at Wyoming	10/12/2013
19.	104	Kasey Carrier	at Wyoming	10/12/2013
20.	179	Kasey Carrier	Air Force	11/8/2013
21.	140	Cole Gautsche	Air Force	11/8/2013
22.	184	Cole Gautsche	UTEP	8/30/2014
23.	139	Crusoe Gongbay	at New Mexico State	9/20/2014
	163	Crusoe Gongbay	Fresno State	9/26/2014
25.	106	Lamar Jordan	at UTSA	10/4/2014
26.	102	Jhurell Pressley	at UTSA	10/4/2014
27.	148	Jhurell Pressley	at Air Force	10/18/2014
28.	138	Jhurell Pressley	at UNLV	11/1/2014
	154	Jhurell Pressley	vs. Boise State	11/8/2014
	205	Teriyon Gipson	vs. Boise State	11/8/2014
	109	Jhurell Pressley	at Colorado State	11/22/2014
	101	Jhurell Pressley	Wyoming	11/29/2014
	108	Daryl Chestnut	Mississippi Valley St.	9/5/2015
	147	Lamar Jordan	at Wyoming	9/26/2015
	103	Jhurell Pressley	at Wyoming	9/26/2015
	157	Lamar Jordan	New Mexico State	10/3/2015
	142	Teriyon Gipson	New Mexico State	10/3/2015
	132	Jhurell Pressley	Boise State	11/14/2015
	170	Jhurell Pressley	Air Force	11/28/2015
	135	Lamar Jordan	Arizona	12/19/2015
	181	Teriyon Gipson	South Dakota	9/1/2016
	101	Lamar Jordan	at Rutgers	9/17/2016
	156	Teriyon Gipson	San Jose State	10/1/2016
	117	Tyrone Owens	San Jose State	10/1/2016
	139	Lamar Jordan	Boise State	10/7/2016
	140	Teriyon Gipson	vs. Air Force	10/15/2016
	126	Tyrone Owens	vs. Air Force	10/15/2016
	171	Tyrone Owens	ULM	10/22/2016
	134	Tyrone Owens	at Hawai'i	10/29/2016
	121	Teriyon Gipson	Nevada	11/5/2016
	107	Teriyon Gipson	at Utah State	11/12/2016
	157	Tyrone Owens	at Colorado State	11/19/2016
	217	Teriyon Gipson	Wyoming	11/26/2016
	176	Lamar Jordan	Wyoming	11/26/2016
55.	121	Richard McQuarley	Wyoming	11/26/2016

UNM over a 12 game season needs to average 416.7 yards per game in total offense. UNM is currently averaging 455.5 yards per game, and over the course of a 12-game season, that would equate to 5,466 yards for the season, which would be the third-best in school history.

2016, the Greatest Offense in School History

New Mexico set a pair of school records in terms of scoring in 2016, with a 36.7 points per game, and 477 points. UNM has averaged 30 or more points in a season eight times, but no season has finished above 34.0. UNM is currently averaging 33.0 points per game.

HIGHEST PER GAME AVERAGE (Season)

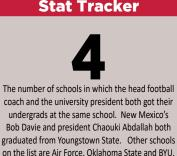
Avg.	Games	Points	Year
36.69	13	477	2016
34.00	11	374	1982
33.42	12	401	1994
32.75	12	393	2013
32.50	12	390	1997
31.00	11	341	1971
30.45	11	335	1993
30.09	11	331	1996
30.07	13	391	2003

For perspective, in the previous two seasons combined before Bob Davie's arrival, New Mexico scored a grand total 344 points.

Davie Keeps Moving Up the Charts

Bob Davie is in sole possession of seventh place on the UNM all-time coaching charts, and that's among 31 coaches in the program's history.

Pl. Coach	Years	.w	L	тт	.PCT
1. Rocky Long	.1998-08	.65	.69	.0	.485
2. Roy Johnson	.1920-30	.41	.32	6	.557
3. Bill Weeks	.1960-67	.40	.41	. 1	.494
4. Dennis Franchoine	.1992-97	.33	.36	0	.478
5. Bill Mondt	.1974-79	.31	.37	. 1	.457
6. Ted Shipkey	.1937-41	.30	.17	. 2	.633
7. Bob Davie	2012-present	.28	. 37	.0	.430
8. Rudy Feldman	.1968-73	.24	.37	. 2	.397
9. Willis Barnes	.1942-46	.19	.20	. 5	.489
10. Joe Morrison	.1980-82	.18	.15	. 1	.544



Those other three are all at their alma maters.

Incidentally, Bob Davie is on pace with all-time wins leader Rocky Long, who had 25 wins after his first five seasons at UNM.

Defensive Improvement Abounds

New Mexico's total defense is continuing a trend of improvement as UNM's total defense has improved every season since 2013. While the yardage totals are improved, it's really noticeable in the improvement in the NCAA rushing defense rankings:

Yardage	2017	2016	2015	2014	2013
Rushing Defense	53.5	172.5	192.7	269.0	256.8
Passing Defense	337.5	222.3	244.7	250.0	259.4
Total Defense	391.0	394.8	437.4	519.0	516.2
NCAA Rank	2017	2016	2015	2014	2013
Rushing Defense	8	65	93	125	122
Passing Defense	122	59	93	95	103
Total Defense	79	76	97	127	121

Incidentally, four of the top 10 rushing defenses currently reside in the Mountain West.

We Prefer the Term "Veteran"

The Lobo coaching staff has been amazing in its consistency, and the squad has a very veteran top three of head man, defensive coordinator and offensive coordinator. On opening day, New Mexico head coach Bob Davie will be 62, defensive coordinator Kevin Cosgrove will be 62, and offensive coordinator Bob DeBesse will be 57. That means UNM's top three add up to 181 years. In looking around the FBS, that's easily the most veteran top three among any of the current FBS staffs. Here are the top five staffs in terms of years.





The number of players from New Mexico that are on the roster. The only state with more student-athletes represented on the roster is California, with 31. Based on online rosters of all 130 FBS teams, UNM's 23 New Mexico players is more than double any other team

B

100-yard Rushing Games Under Bob Davie (by Yards)

I	Unde			
	Pl. Total	Player	Opponent	Date
I	1. 338	Kasey Carrier	at Air Force	10/20/2012
I	2. 291	Kasey Carrier	at UTEP	9/7/2013
I	3. 217	Teriyon Gipson	Wyoming	11/26/2016
I	4. 205	Teriyon Gipson	vs. Boise State	11/8/2014
I	5. 191	Kasey Carrier	UNLV	9/28/2013
I	191	Kasey Carrier	Texas State	10/6/2012
I	7. 184	Cole Gautsche	UTEP	8/30/2014
I	8. 181	Teriyon Gipson	South Dakota	9/1/2016
I	9. 179	Kasey Carrier	Air Force	11/8/2013
I	10. 176	Lamar Jordan	Wyoming	11/26/2016
I	11. 171	Tyrone Owens	ULM	10/22/2016
I	12. 170	Jhurell Pressley	Air Force	11/28/2015
I	13. 163	Crusoe Gongbay	Fresno State	9/26/2014
I	13. 165	Kasey Carrier	at Hawai'i	10/13/2012
I	14. 101	Tyrone Owens	at Colorado State	11/19/2016
I	15. 157	Lamar Jordan	New Mexico State	10/3/2015
I	17. 156	Teriyon Gipson	San Jose State	10/3/2013
I	17. 156 18. 154	Jhurell Pressley	vs. Boise State	
I		,		11/8/2014
I	19.149	Cole Gautsche	at Wyoming	11/10/2012
I	20. 148	Jhurell Pressley	at Air Force	10/18/2014
I	21. 147	Lamar Jordan	at Wyoming	9/26/2015
I	22. 145	Kasey Carrier	Nevada	11/17/2012
I	23. 142	Teriyon Gipson	New Mexico State	10/3/2015
I	24. 140	Teriyon Gipson	vs. Air Force	10/15/2016
I	25. 140	Cole Gautsche	Air Force	11/8/2013
I	26. 139	Lamar Jordan	Boise State	10/7/2016
I	139	Crusoe Gongbay	at New Mexico State	9/20/2014
I	28. 138	Jhurell Pressley	at UNLV	11/1/2014
I	29. 136	Kasey Carrier	Fresno State	10/27/2012
I	30. 135	Lamar Jordan	Arizona	12/19/2015
I	31. 134	Tyrone Owens	at Hawai'i	10/29/2016
I	32. 132	Jhurell Pressley	Boise State	11/14/2015
I	33. 129	Kasey Carrier	at New Mexico State	9/22/2012
I	34. 127	Cole Gautsche	New Mexico State	10/5/2013
I	35. 126	Tyrone Owens	vs. Air Force	10/15/2016
I	36. 126	Kasey Carrier	New Mexico State	10/5/2013
I	37. 121	Richard McQuarley	Wyoming	11/26/2016
I	38. 121	Teriyon Gipson	Nevada	11/5/2016
I	39. 119	Carlos Wiggins	UNLV	9/28/2013
I	40. 118	Cole Gautsche	UTSA	8/31/2013
I	41. 117	Tyrone Owens	San Jose State	10/1/2016
I	42. 113	Cole Gautsche	at Wyoming	10/12/2013
I	43. 109	Kasey Carrier	at Wyoming	11/10/2012
I	109	Jhurell Pressley	at Colorado State	11/22/2014
I	45. 108	Daryl Chestnut	Mississippi Valley St.	9/5/2015
I	108	Cole Gautsche	UNLV	9/28/2013
l	47. 107	Teriyon Gipson	at Utah State	11/12/2016
l	48. 106	Lamar Jordan	at UTSA	10/4/2014
l	49. 104	Cole Gautsche	at Hawai'i	10/13/2012
l	104	Kasey Carrier	at Wyoming	10/12/2013
l	51. 103	Jhurell Pressley	at Wyoming	9/26/2015
l	103	Demacrus Rogers	Southern	9/1/2012
l	53. 102	Jhurell Pressley	at UTSA	10/4/2014
	54. 101	Lamar Jordan	at Rutgers	9/17/2016
l	101	Jhurell Pressley	Wyoming	11/29/2014
I				

School	Total
New Mexico	181
Tulsa	166
Akron	163
Navy	163
Nebraska	150

Quarterback Wins...Who Can Figure?

The single most subjective stat is quarterback wins. UNM's record book lists wins by a starting quarterback, which is hard to figure these days when UNM uses two quarterbacks. If you go back through Lamar Jordan's career, you would probably credit him with 15 wins, which means regardless of when he was the starter or not he is now tied for fifth in school history for QB wins.

MOST WINS - QUARTERBACK - CAREER

	Quarterback	Wins	Years
1.	Casey Kelly	19	2000-03
2.	Jim Cromartie	18	1960-62
3.	Rocky Long	16	1969-71
4.	Stan Quintana	16	1963-65
5.	Lamar Jordan	15 2	014-present
	Stoney Case	15	1991-94
7.	David Osborn	14	1979-82
	Donovan Porterie	14	2006-09
9.	Kole McKamey	13	2003-06
10.	Graham Leigh	12	1996-98

On This Date

The game on September 14 will be UNM's eight game ever on this date, and the team 4-3 in those games. The Lobos are 1-2 on the road on September 14, and this will be the first meeting with Boise State on this date.

Res	Date	Opponent	Score	Site
L	9/14/2013	Pittsburgh (PA)	27-49	Pittsburgh, PA
W	9/14/2002	Baylor (TX)	23-0	Albuquerque, NM
W	9/14/1996	Central Florida	17-7	Albuquerque, NM
L	9/14/1991	Hawaii	13-35	Honolulu, HI
W	9/14/1985	New Mexico State	34-27	Las Cruces, NM
W	9/14/1974	Colorado State	32-23	Albuquerque, NM
L	9/14/1968	Colorado State	13-21	Albuquerque, NM

Plenty of things have happened on September 14 in history. Estonia joined the European Union (2003), the historic National Prayer Service for the victims of 9/11 was held in Washington (2001), the quickly forgotten Windows ME was released (2000), Major League Baseball announced the cancellation of the World Series for the first time in 90 years (1994), Joe Kittenger became the first person to fly a gas balloon across the U.S. (1984), Elizabeth Anne Section becomes the first American Saint as canonized by Pope Paul VI (1975), September 14 was picked as the first U.S. Draft Date in a Lottery by Selective Service (1969), OPEC, the Organization of Petroleum Exporting Companies is founded (1960), Luna 2, a Soviet probe, becomes the first man-made object to reach the Moon when it crashes into it (1959), Russia officially became a republic (1917), the Royal Australian Navy's first submarine, the AE1, was lost at sea (1914), President McKinley dies eight days after an assassination attempt (1901) and the British Empire officially adopts the Gregorian Calendar, meaning they went from September 2 to September 14 (1752).

Famous people born on September 14 include actor Jesse James (Pearl Harbor, 1989), receiver Michael Crabtree (Oakland Raiders, 1987), baseball player Delmon Young (Tampa Bay Rays, 1985), singer Amy Winehouse (Rehab, 1984), football player Frostee Rucker (Arizona Cardinals, 1983), pitcher Josh Outman (Colorado Rockies, 1983), chef/author and former Mrs. Billy Joel Katie Lee (1981), actor Andrew Lincoln (Rick Grimes on The Walking Dead, 1973), rapper Nas (1973), golfer Notah Begay III (1972), actress Kimberly Paisley-Williams (Father of the Bride, 1971), actress Michelle Stafford (The Young and the Restless, 1968), actress Faith Ford (Murphy Brown, 1964), Wendy Thomas (the logo for Wendy's, 1961), actress Melissa Leo (I'm Dying Up Here, 1960), singer Barry Cowsill (The Cowsills, 1954), singer Tommy Seebach (Apache, the greatest music video ever, 1949), basketball coach Larry Brown (too many to list, 1940), actor Walter Koenig (Chevok on the original Star Trek, 1936), former San Diego Padres announcer and manager Jerry Coleman (1924), actor Clayton Moore (The Lone Ranger, 1914) and Maria, Queen of Aragon (1401).

On this day the world lost actor Patrick Swayze (Roadhouse, Dirty Dancing, 2009), Princess of Monaco and former actress Grace Kelly (1982), President William McKinley (1901), Aaron Burr, the third Vice President of the United States, who lost a duel with Alexander Hamilton (1836), French monk Dom Pérignon (yes, the guy the champagne is named after (1715), minister and philanthropist John Harvard, who on his deathbed bequeathed his estate to the Massachusetts Bay Colony, which would change it's name to Harvard University (1638) and Drusus Julius Caesar (23).

THE UNIVERSITY OF NEW MEXICO FOOTBALL

Stat Tracker



The number of schools with three-year captains this season:

Lamar Jordan, New Mexico Phillip Lindsay, Colorado Ja'Whaun Bentley, Purdue Justin Lawler, SMU Courtland Sutton, SMU JT Barrett, Ohio State

Record Watch

CAF	REER PAT		
	PATs	Player	Years
1.	100	Colby Cason	1995-97
2.	99	Joe Hartshorne	1969-71
3.	91	Kenny Byrd	2002-06
4.	89	Justus Adams	2010-13
5.	88	Jason Sanders	2014-present
6.	85	David Margolis	1989-92
7.	84	Joe Bibbo	1983-86
8.	83	James Aho	2008-11
9.	80	Wes Zunker	2001-04
10.	72	Bob Berg	1973-75

In Season Birthdays

September

Date	Player/Coach	Age
7	Michael Sewell, Jr.	21
13	Corey Bojorquez	21
13	Aaron Jenkins	22
15	Jared EnRico	20
15	Saga Tuitele	36
20	Jalin Burrell	21
22	Corey Hightower	20
23*	Micah Gray	19
26	Clay Davie	30
30*	Bob DeBesse	58
30*	Bob Davie	63
Octob	ber	
Date	Player/Coach	Age
2	Lamar Jordan	23
7	Avery Jordan	23
9	Hayden Wilson	19
15	Nico Bolden	19
27	Blair Manly	21
31	Apollo Wright	42
Nove	mber	
Date	Player/Coach	Age
9	Jacob Barnhill	19
16	Jason Sanders	22
17*	Delane Hart-Johnson	22
18	Kentrail Moran	20
23	Kene Okonkwo	22
29	D'Angelo Ross	21
Decer		
	Player/Coach	Age
1	Garrett Hughes	23
3	Daryl Chestnut	23
5	Steven Steele	23
6	Izrael Castellanos	21
7	Emmanuel Joseph	20
12	Anselem Umeh	20
14	Brandon Shook	20
17	Patrick Reed	22
20	Austin Ocasio	23
21	Ccharlie Grammel	21
22	Anu Somoye	21
27	Blaise Fountain	23
27	Kevin Cosgrove	62
*dend	otes game date	

The New Mexico Man

Ever since Bob Davie became head coach, UNM has designated a walk-on, or former walk-on player as the "New Mexico Man" each week during the season. The designated player leads the team onto the field with the New Mexico state flag before home games as well as in Las Cruces at the Rio Grande Rivalry game between the Lobos and New Mexico State. The player runs with the flag across the field to the north end zone, where he waves it for the home crowd.

Coach Davie and his staff will select the weekly player, based on dedication, work ethic, team spirit and unselfishness that exemplifies Lobo football and the state of New Mexico. "Walk-ons are critical to our success here at UNM," Davie said at the implementation of the program. "I have tremendous respect for all of them and want to have a way to recognize their importance and contributions to the program." The following is the complete list of New Mexico Men for the program since its inception in 2012.

2012 New Mexico Men

ZUIZ NEV	<u>/ Mexico Men</u>		
Sept. 1	Jeric Magnant (Rio Rancho)	Southern	
Sept. 22	David Anaya (Roswell)	at New Mexico State	
Sept. 29	David Anaya (Roswell)	Boise State	
Oct. 6	Reece White (Rio Rancho)	Texas State	
Oct. 27	Tim Foley (Rio Rancho)	Fresno State	
Nov. 10	Greg Rivara (Albuquerque)	Wyoming	
Nov. 17	Matt Raymer (Albuquerque)	Nevada	
2013 Nev	v Mexico Men		
Aug. 31	Reece White (Rio Rancho)	UTSA	
Sept. 28	Randy Williams (Albuquerque)	UNLV	
Oct. 5	David Anaya (Roswell)	New Mexico State	
Oct. 19	Steven Romero (Albuquerque)	Utah State	
Nov. 8	Tim Foley (Rio Rancho)	Air Force	
Nov. 16	Jack Lamm (Albuquerque)	Colorado State	
2014 Nev	/ Mexico Men		
Aug. 30	Greg Wortman (Los Lunas)	UTEP	
Sept. 6	Randy Williams (Albuquerque)	Arizona State	
Sept. 20	David Anaya (Roswell)	at New Mexico State	
Sept. 26	Geoff Smelser (Las Cruces)	Fresno State	
Oct. 10	Zack Rogers (Rio Rancho)	San Diego State	
Nov. 8	John Russo (Albuquerque)	Boise State	
Nov. 29	Marcus Lopez (Santa Rosa)	Wyoming	
<u>2015 Nev</u>	<u>/ Mexico Men</u>		
<u>2015 Nev</u> Sept. 5	<u><pre>/ Mexico Men</pre></u> David Georges (Albuquerque)	Miss. Valley State	
	David Georges (Albuquerque) Sam Gentry (Albuquerque)	Miss. Valley State Tulsa	
Sept. 5	David Georges (Albuquerque) Sam Gentry (Albuquerque) David Anaya (Roswell)	-	
Sept. 5 Sept. 12 Oct. 3 Oct. 17	David Georges (Albuquerque) Sam Gentry (Albuquerque) David Anaya (Roswell) Jack Lamm (Albuquerque)	Tulsa New Mexico State Hawai'i	
Sept. 5 Sept. 12 Oct. 3	David Georges (Albuquerque) Sam Gentry (Albuquerque) David Anaya (Roswell)	Tulsa New Mexico State	
Sept. 5 Sept. 12 Oct. 3 Oct. 17 Nov. 7 Nov. 21	David Georges (Albuquerque) Sam Gentry (Albuquerque) David Anaya (Roswell) Jack Lamm (Albuquerque) Geoff Smelser (Las Cruces) David Anaya (Roswell)	Tulsa New Mexico State Hawai'i	
Sept. 5 Sept. 12 Oct. 3 Oct. 17 Nov. 7	David Georges (Albuquerque) Sam Gentry (Albuquerque) David Anaya (Roswell) Jack Lamm (Albuquerque) Geoff Smelser (Las Cruces)	Tulsa New Mexico State Hawai'i Utah State	
Sept. 5 Sept. 12 Oct. 3 Oct. 17 Nov. 7 Nov. 21 Nov. 28	David Georges (Albuquerque) Sam Gentry (Albuquerque) David Anaya (Roswell) Jack Lamm (Albuquerque) Geoff Smelser (Las Cruces) David Anaya (Roswell)	Tulsa New Mexico State Hawai'i Utah State Colorado State	
Sept. 5 Sept. 12 Oct. 3 Oct. 17 Nov. 7 Nov. 21 Nov. 28 2016 New Sept. 1	David Georges (Albuquerque) Sam Gentry (Albuquerque) David Anaya (Roswell) Jack Lamm (Albuquerque) Geoff Smelser (Las Cruces) David Anaya (Roswell) Reece White (Rio Rancho) Mexico Men Jack Lamm (Albuquerque)	Tulsa New Mexico State Hawai'i Utah State Colorado State Air Force South Dakota	
Sept. 5 Sept. 12 Oct. 3 Oct. 17 Nov. 7 Nov. 21 Nov. 28	David Georges (Albuquerque) Sam Gentry (Albuquerque) David Anaya (Roswell) Jack Lamm (Albuquerque) Geoff Smelser (Las Cruces) David Anaya (Roswell) Reece White (Rio Rancho)	Tulsa New Mexico State Hawai'i Utah State Colorado State Air Force	
Sept. 5 Sept. 12 Oct. 3 Oct. 17 Nov. 7 Nov. 21 Nov. 28 2016 New Sept. 1	David Georges (Albuquerque) Sam Gentry (Albuquerque) David Anaya (Roswell) Jack Lamm (Albuquerque) Geoff Smelser (Las Cruces) David Anaya (Roswell) Reece White (Rio Rancho) Mexico Men Jack Lamm (Albuquerque) Cole Gautsche (Rio Rancho) John Russo (Albuquerque)	Tulsa New Mexico State Hawai'i Utah State Colorado State Air Force South Dakota	
Sept. 5 Sept. 12 Oct. 3 Oct. 17 Nov. 7 Nov. 21 Nov. 28 2016 New Sept. 1 Sept. 1	David Georges (Albuquerque) Sam Gentry (Albuquerque) David Anaya (Roswell) Jack Lamm (Albuquerque) Geoff Smelser (Las Cruces) David Anaya (Roswell) Reece White (Rio Rancho) Mexico Men Jack Lamm (Albuquerque) Cole Gautsche (Rio Rancho)	Tulsa New Mexico State Hawai'i Utah State Colorado State Air Force South Dakota at New Mexico State	
Sept. 5 Sept. 12 Oct. 3 Oct. 17 Nov. 7 Nov. 21 Nov. 28 2016 New Sept. 1 Sept. 10 Oct. 1	David Georges (Albuquerque) Sam Gentry (Albuquerque) David Anaya (Roswell) Jack Lamm (Albuquerque) Geoff Smelser (Las Cruces) David Anaya (Roswell) Reece White (Rio Rancho) Mexico Men Jack Lamm (Albuquerque) Cole Gautsche (Rio Rancho) John Russo (Albuquerque)	Tulsa New Mexico State Hawai'i Utah State Colorado State Air Force South Dakota at New Mexico State San Jose State	
Sept. 5 Sept. 12 Oct. 3 Oct. 17 Nov. 7 Nov. 21 Nov. 28 2016 Nev Sept. 1 Sept. 10 Oct. 1 Oct. 7	David Georges (Albuquerque) Sam Gentry (Albuquerque) David Anaya (Roswell) Jack Lamm (Albuquerque) Geoff Smelser (Las Cruces) David Anaya (Roswell) Reece White (Rio Rancho) Angene White (Rio Rancho) Jack Lamm (Albuquerque) Cole Gautsche (Rio Rancho) John Russo (Albuquerque) Michael Walsh (Albuquerque)	Tulsa New Mexico State Hawai'i Utah State Colorado State Air Force South Dakota at New Mexico State San Jose State Boise State	
Sept. 5 Sept. 12 Oct. 3 Oct. 17 Nov. 7 Nov. 21 Nov. 28 2016 Nev Sept. 1 Sept. 10 Oct. 1 Oct. 7 Oct. 22	David Georges (Albuquerque) Sam Gentry (Albuquerque) David Anaya (Roswell) Jack Lamm (Albuquerque) Geoff Smelser (Las Cruces) David Anaya (Roswell) Reece White (Rio Rancho) Angene White (Rio Rancho) Jack Lamm (Albuquerque) Cole Gautsche (Rio Rancho) John Russo (Albuquerque) Michael Walsh (Albuquerque) Steven Steele (Rio Rancho)	Tulsa New Mexico State Hawai'i Utah State Colorado State Air Force South Dakota at New Mexico State San Jose State Boise State ULM Nevada	
Sept. 5 Sept. 12 Oct. 3 Oct. 17 Nov. 7 Nov. 21 Nov. 28 2016 New Sept. 1 Sept. 10 Oct. 1 Oct. 7 Oct. 22 Nov. 5 Nov. 26 2017 New	David Georges (Albuquerque) Sam Gentry (Albuquerque) David Anaya (Roswell) Jack Lamm (Albuquerque) Geoff Smelser (Las Cruces) David Anaya (Roswell) Reece White (Rio Rancho) Anak Lamm (Albuquerque) Cole Gautsche (Rio Rancho) John Russo (Albuquerque) Michael Walsh (Albuquerque) Steven Steele (Rio Rancho) Javohn Jones (Albuquerque) Steven Romero (Albuquerque)	Tulsa New Mexico State Hawai'i Utah State Colorado State Air Force South Dakota at New Mexico State San Jose State Boise State ULM Nevada Wyoming	
Sept. 5 Sept. 12 Oct. 3 Oct. 17 Nov. 7 Nov. 21 Nov. 28 2016 New Sept. 1 Sept. 10 Oct. 1 Oct. 7 Nov. 5 Nov. 26 2017 New Sept. 2	David Georges (Albuquerque) Sam Gentry (Albuquerque) David Anaya (Roswell) Jack Lamm (Albuquerque) Geoff Smelser (Las Cruces) David Anaya (Roswell) Reece White (Rio Rancho) Anack Lamm (Albuquerque) Cole Gautsche (Rio Rancho) John Russo (Albuquerque) Michael Walsh (Albuquerque) Steven Steele (Rio Rancho) Javohn Jones (Albuquerque) Steven Romero (Albuquerque)	Tulsa New Mexico State Hawai'i Utah State Colorado State Air Force South Dakota at New Mexico State San Jose State Boise State ULM Nevada Wyoming	
Sept. 5 Sept. 12 Oct. 3 Oct. 17 Nov. 7 Nov. 21 Nov. 28 2016 New Sept. 1 Sept. 10 Oct. 1 Oct. 7 Oct. 22 Nov. 26 2017 New Sept. 2 Sept. 2 Sept. 9	David Georges (Albuquerque) Sam Gentry (Albuquerque) David Anaya (Roswell) Jack Lamm (Albuquerque) Geoff Smelser (Las Cruces) David Anaya (Roswell) Reece White (Rio Rancho) Anak Lamm (Albuquerque) Cole Gautsche (Rio Rancho) John Russo (Albuquerque) Michael Walsh (Albuquerque) Steven Steele (Rio Rancho) Javohn Jones (Albuquerque) Steven Romero (Albuquerque)	Tulsa New Mexico State Hawai'i Utah State Colorado State Air Force South Dakota at New Mexico State Boise State ULM Nevada Wyoming Abilene Christian New Mexico State	
Sept. 5 Sept. 12 Oct. 3 Oct. 17 Nov. 7 Nov. 21 Nov. 28 2016 New Sept. 1 Sept. 10 Oct. 1 Oct. 7 Nov. 26 2017 New Sept. 2 Sept. 2 Sept. 9 Sept. 30	David Georges (Albuquerque) Sam Gentry (Albuquerque) David Anaya (Roswell) Jack Lamm (Albuquerque) Geoff Smelser (Las Cruces) David Anaya (Roswell) Reece White (Rio Rancho) Anack Lamm (Albuquerque) Cole Gautsche (Rio Rancho) John Russo (Albuquerque) Michael Walsh (Albuquerque) Steven Steele (Rio Rancho) Javohn Jones (Albuquerque) Steven Romero (Albuquerque)	Tulsa New Mexico State Hawai'i Utah State Colorado State Air Force South Dakota at New Mexico State Boise State Boise State ULM Nevada Wyoming Abilene Christian New Mexico State Air Force	
Sept. 5 Sept. 12 Oct. 3 Oct. 17 Nov. 7 Nov. 21 Nov. 28 Sept. 1 Sept. 10 Oct. 1 Oct. 7 Nov. 26 2017 Nev Sept. 2 Sept. 2 Sept. 9 Sept. 30 Oct. 20	David Georges (Albuquerque) Sam Gentry (Albuquerque) David Anaya (Roswell) Jack Lamm (Albuquerque) Geoff Smelser (Las Cruces) David Anaya (Roswell) Reece White (Rio Rancho) Anack Lamm (Albuquerque) Cole Gautsche (Rio Rancho) John Russo (Albuquerque) Michael Walsh (Albuquerque) Steven Steele (Rio Rancho) Javohn Jones (Albuquerque) Steven Romero (Albuquerque)	Tulsa New Mexico State Hawai'i Utah State Colorado State Air Force South Dakota at New Mexico State Boise State Boise State ULM Nevada Wyoming Abilene Christian New Mexico State Air Force Colorado State	
Sept. 5 Sept. 12 Oct. 3 Oct. 17 Nov. 7 Nov. 21 Nov. 28 2016 New Sept. 1 Sept. 10 Oct. 1 Oct. 7 Nov. 26 2017 New Sept. 2 Sept. 2 Sept. 9 Sept. 30	David Georges (Albuquerque) Sam Gentry (Albuquerque) David Anaya (Roswell) Jack Lamm (Albuquerque) Geoff Smelser (Las Cruces) David Anaya (Roswell) Reece White (Rio Rancho) Anack Lamm (Albuquerque) Cole Gautsche (Rio Rancho) John Russo (Albuquerque) Michael Walsh (Albuquerque) Steven Steele (Rio Rancho) Javohn Jones (Albuquerque) Steven Romero (Albuquerque)	Tulsa New Mexico State Hawai'i Utah State Colorado State Air Force South Dakota at New Mexico State Boise State Boise State ULM Nevada Wyoming Abilene Christian New Mexico State Air Force	



SEPT. 14 AT BOISE STATE SEPT. 23 AT TULSA





SEPT. 30 US. AIR FORCE

OCT. 14 AT FRESNO STATE OCT. 20 VS. COLORADO ST.

oct. 28 at wyoming

NOV. 4 VS. UTAH STATE NOV. 11 AT TEXAS AÉM NOV. 17 VS. UNLV NOV. 24 AT SAN DIEGO ST.

INDIVIDUAL CAREER GAME:BY+GAME

| | فليك | GL | ШС | -91

 | шч | ш

 | ШS | עש | и | |
 | |

 | |
 | | | | | |
 | | <u> </u> | |
 | | | |
|--|---|--|--
--
--|---
--
---|---|--|---|---
--
---|---
--
---|--
--
---|---|---|--|---|---|---|---
--	---	--
Coltin Gerh	art	

 | |

 | | | | Tevaka Tuioti | i
 | |

 | |
 | | | | 2015 | |
 | | | |
 | | | |
| . . | | | - |

 | |

 | - | | | <u> </u> |
 | |

 | |
 | | | | Date | Opponent | Rush
 | Yds | | | Rec
 | Yds | | |
| | | | |

 | |

 | | | | |
 | |

 | |
 | | | | | | 6
 | 33 | | | |
 | 0 | 0 | 0 |
| | | | |

 | |

 | | | | |
 | |

 | |
 | | | | | |
 | | | |
 | | | |
| | 0-0-0 | 0 | 0 | 0

 | 0 | 0

 | 0 | 0 | | | 10-19-0
 | 151 | 2

 | 27 | 2
 | 8 | 0 | 5 | | |
 | | | |
 | | | |
| | | | |

 | |

 | | | | |
 | |

 | |
 | | | | | |
 | | | |
 | | | |
| | | | |

 | |

 | | | | |
 | |

 | |
 | | | | | | 4
 | 2 | | | |
 | - | • | - |
| | | | |

 | |

 | | | | |
 | |

 | |
 | | | | | | -
 | | | | |
 | | | 7 |
| | | | |

 | |

 | | | | |
 | |

 | |
 | | | | | |
 | | | |
 | | | 8 |
| | | | |

 | |

 | | | | |
 | |

 | |
 | | | | | | -
 | | | | |
 | | - | 0 |
| | | | |

 | |

 | | | | |
 | |

 | |
 | | | | | | 1
 | 1 | | | |
 | U | U | 0 |
| | | | |

 | |

 | | | | |
 | |

 | |
 | | | | | |
 | | | |
 | | | |
| | | | |

 | |

 | | | | |
 | |

 | |
 | | | | | | 0
 | 0 | | | |
 | 15 | 0 | 10 |
| | | | |

 | |

 | | | | |
 | |

 | |
 | | | | | |
 | | | | -
 | | | 15
0 |
| al 3D30 | 000 | • | • | •

 | • | •

 | • | • | | dl 3D30 | 11 20 0
 | 160 | 2

 | 27 | ,
 | • | • | | | ANIZ |
 | | | |
 | | | 15 |
| | 0-0-0 | U | U | U

 | U | U

 | U | U | IUIAL | | 11-20-0
 | 100 | 2

 | 21 | 2
 | 0 | U | 2 | TUTAL | | 15
 | 01 | U | 10 | 4
 | 33 | U | 15 |
| Lamar Jorda | an | | |

 | |

 | | | RB - #3 R | ichard McOu | arlev
 | |

 | |
 | | | | 2017 | |
 | | | |
 | | | |
| | | | |

 | |

 | | | 2015 | ••••• | ,
 | |

 | |
 | | | | | Opponent | Rush
 | Yds | TD | LG | Rec
 | Yds | TD | LG |
| Opponent | C-A-I | Yds | TD | LG

 | Rush | Yds

 | TD | LG | Date | Opponent | Rush
 | Yds | TD

 | LG | Rec
 | Yds | TD | LG | Sept 2 | ACU | 3
 | 65 | 0 | 44 | 0
 | 0 | 0 | 0 |
| UTEP | | Did | Not P | lay

 | |

 | | | Sept 5 | MVSU | 11
 | 53 | 0

 | 7 | 0
 | 0 | 0 | 0 | Sept 9 | NMSU | 2
 | 8 | 0 | 6 | 1
 | 5 | 0 | 5 |
| ASU | 7-11-0 | 130 | 1 | 44

 | 12 | 32

 | 0 | 14 | Sept 12 | Tulsa | 1
 | 2 | 0

 | 2 | 0
 | 0 | 0 | 0 | Sept 14 | at BSU |
 | | | |
 | | | |
| at NMSU | 3-3-0 | 16 | 1 | 10

 | 9 | 34

 | 0 | 13 | Sept 18 | at ASU | 3
 | 3 | 0

 | 2 | 0
 | 0 | 0 | 0 | Sept 23 | at Tulsa |
 | | | |
 | | | |
| FS | 4-7-0 | 97 | 1 | 36

 | 8 | 35

 | 1 | 26 | Sept 26 | at WYO | 5
 | 55 | 2

 | 43 | 0
 | 0 | 0 | 0 | Sept 30 | AFA |
 | | | |
 | | | |
| at UTSA | 7-11-0 | 72 | 0 | 41

 | 9 | 106

 | 1 | 61 | Oct 3 | NMSU | 4
 | 14 | 1

 | 6 | 0
 | 0 | 0 | 0 | Oct 14 | at FS |
 | | | |
 | | | |
| SDSU | 8-18-1 | 97 | 1 | 45

 | 6 | 52

 | 0 | 27 | Oct 10 | at UNR | 4
 | 6 | 0

 | 2 | 0
 | 0 | 0 | 0 | Oct 20 | CSU |
 | | | |
 | | | |
| at AFA | 2-3-0 | 6 | 0 | 12

 | 3 | 10

 | 0 | 6 | Oct 17 | HAW | 1
 | 2 | 0

 | 2 | 0
 | 0 | 0 | 0 | Oct 28 | at WYO |
 | | | |
 | | | |
| at UNLV | 2-7-0 | 5 | 0 | 5

 | 15 | 60

 | 0 | 16 | Oct 24 | at SJSU |
 | |

 | |
 | | | | Nov 4 | USU |
 | | | |
 | | | |
| BSU | 9-16-0 | 122 | 0 | 27

 | 12 | 53

 | 0 | 15 | Nov 7 | USU | 2
 | 9 | 1

 | 6 | 0
 | 0 | 0 | 0 | Nov 11 | TA&M |
 | | | |
 | | | |
| at USU | 8-18-1 | 154 | 1 | 59

 | 23 | 80

 | 0 | 11 | Nov 14 | at BSU | 2
 | 2 | 1

 | 1 | 0
 | 0 | 0 | 0 | Nov 17 | UNLV |
 | | | |
 | | | |
| at CSU | 3-11-2 | 55 | 0 | 41

 | 14 | 74

 | 1 | 23 | Nov 21 | CSU | 4
 | 5 | 0

 | 2 | 0
 | 0 | 0 | 0 | Nov 24 | at SDSU |
 | | | |
 | | | |
| WYO | | | |

 | |

 | | | Nov 28 | |
 | |

 | 44 | -
 | | | | | | 5
 | | 0 | 44 | 1
 | 5 | | 5 |
| | 59-112-5 | 895 | 6 | 75

 | 120 | 612

 | 3 | 61 | Dec. 19 | ARIZ |
 | |

 | 4 |
 | | | | CAREER | | 54
 | 357 | 3 | 72 | 6
 | 60 | 0 | 22 |
| | | | |

 | |

 | | | TOTAL | | 52
 | 229 | 7

 | 44 | 0
 | 0 | 0 | 0 | DD #40 | 7-hChl |
 | | | |
 | | | |
| Onnonent | C-A-I | Vds | TD | IG

 | Rush | Vds

 | тр | IG | 2016 | |
 | |

 | |
 | | | | | Zanneer Snuler |
 | | | |
 | | | |
| | | | |

 | |

 | | _ | | Opponent | Rush
 | Yds | TD

 | IG | Rec
 | Yds | TD | IG | | Opponent | Rush
 | Yds | TD | IG | Rec
 | Yds | TD | LG |
| | | | |

 | |

 | | | | |
 | |

 | |
 | | | _ | | |
 | | | |
 | | | 0 |
| | | | |

 | |

 | | | · · | |
 | |

 | | 0
 | | | | | | -
 | 0 | | | |
 | | | 0 |
| | | | |

 | |

 | | | · · | |
 | |

 | | 0
 | | | | | | •
 | - | - | - | -
 | - | - | - |
| | | | |

 | |

 | | | · · | |
 | |

 | | 0
 | 0 | | | | |
 | | | |
 | | | |
| at UNR | 9-12-0 | | 0 | 12

 | 8 | 22

 | 0 | 15 | Oct 7 | BSU | 7
 | 40 | 0

 | 13 | 0
 | 0 | 0 | 0 | | |
 | | | |
 | | | |
| HAW | 9-16-0 | 125 | 1 | 37

 | 15 | 29

 | 0 | 17 | Oct 15 | vs. AFA | 14
 | 31 | 2

 | 5 | 0
 | 0 | 0 | 0 | Oct 14 | at FS |
 | | | |
 | | | |
| at SJSU | | Did | Not P | lay

 | |

 | | | Oct 22 | ULM | 9
 | 68 . | 1

 | 13 | 0
 | 0 | 0 | 0 | Oct 20 | CSU |
 | | | |
 | | | |
| USU | 2-5-0 | 97 | 1 | 86

 | 11 | 45

 | 0 | 14 | Oct 29 | at UH | 6
 | 17 | 1

 | 9 | 1
 | 6 | 0 | 6 | Oct 28 | at WYO |
 | | | |
 | | | |
| at BSU | 1-1-0 | 46 | 0 | 46

 | 6 | 7

 | 1 | 19 | Nov 5 | NEV | 14
 | 43 | 1

 | 8 | 1
 | 5 | 0 | 5 | Nov 4 | USU |
 | | | |
 | | | |
| CSU | 4-9-3 | 58 | 0 | 25

 | 23 | 97

 | 1 | 27 | Nov 12 | at USU | 14
 | 44 | 0

 | 8 | 0
 | 0 | 0 | 0 | Nov 11 | TA&M |
 | | | |
 | | | |
| AFA | 4-9-1 | 135 | 0 | 58

 | 12 | 68

 | 1 | 23 | Nov 19 | at CSU | 7
 | 22 | 1

 | 7 | 0
 | 0 | 0 | 0 | Nov 17 | UNLV |
 | | | |
 | | | |
| ARIZ | 3-9-2 | 110 | 1 | 92

 | 21 | 135

 | 3 | 31 | Nov 26 | WYO | 15
 | 121 | 3

 | 53 | 2
 | 58 | 0 | 30 | Nov 24 | at SDSU |
 | | | |
 | | | |
| | 61-118-8 | 1045 | 5 | 92

 | 147 | 807

 | 8 | 56 | Dec 17 | UTSA | 17
 | 68 | 2

 | 17 | 1
 | 25 | | | TOTAL | | 0
 | 0 | 0 | 0 | 0
 | 0 | 0 | 0 |
| | | | |

 | |

 | | | TOTAL | | 143
 | 656 | 18

 | 53 | 5
 | 94 | 0 | 30 | DD #30 | |
 | | | |
 | | | |
| Onnonent | C-A-I | Vdc | тр | 16

 | Ruch | Vrlc

 | тп | 16 | 2017 | |
 | |

 | |
 | | | | | Daryi Chesthut |
 | | | |
 | | | |
| | CAI | 145 | |

 | | 145

 | | | | Opponent | Rush
 | Yds | TD

 | LG | Rec
 | Yds | TD | LG | | Opponent | Rush
 | Yds | TD | LG | Rec
 | Yds | TD | LG |
| | 0-0-0 | 0 | 0 |

 | ., | 2

 | 0 | 2 | | |
 | |

 | |
 | | | _ | | |
 | | | | 0
 | 0 | 0 | 0 |
| | | | 0 |

 | |

 | | | | |
 | |

 | |
 | | | | | | 2
 | | | 1 | |
 | | 0 | 0 |
| | | | |

 | |

 | | | | | 10
 | 55 | 5

 | 2 | -
 | - | | J | | | 0
 | 0 | | 0 | |
 | | 0 | 2 |
| BSU | | | |

 | 21 |

 | 0 | | | |
 | |

 | |
 | | | | | | 0
 | 0 | õ | 0 | 0
 | 0 | Ő | 0 |
| vs. AFA | | | | 45

 | 6 |

 | Ő | | | |
 | |

 | |
 | | | | | | 0
 | Ő | Ő | 0 | Ő
 | Ő | 0 | 0 |
| | | | |

 | 5 |

 | Ő | | | |
 | |

 | |
 | | | | | | 1
 | | | 0 | Ő
 | Ő | 0 | 0 |
| | 4-6-1 | 58 | 0 | 20

 | 2 | 12

 | 0 | 13 | Oct 20 | CSU |
 | |

 | |
 | | | | Oct 17 | HAW | 0
 | 0 | 0 | 0 | Ő
 | 0 | 0 | 0 |
| at UH | | | | 4

 | 9 | 88

 | 1 | 26 | Oct 28 | at WYO |
 | |

 | |
 | | | | Oct 24 | at SJSU | 0
 | 0 | 0 | 0 | 0
 | 0 | 0 | 0 |
| at UH
NEV | 1-3-1 | 4 | 0 |

 | | -

 | | | Nov 4 | USU |
 | |

 | |
 | | | | Nov 7 | USU | 2
 | 4 | 0 | 3 | 0
 | 0 | 0 | 0 |
| | | | 0
0 | 41

 | 8 | 17

 | 0 | 10 | | |
 | |

 | |
 | | | | Nov 14 | at BSU | 2
 | 14 | 0 | 11 | 1
 | 30 | | 30 |
| NEV | 1-3-1 | 4 | |

 | 8
9 | 17
32

 | 0
0 | 10
10 | Nov 11 | TA&M |
 | |

 | |
 | | | | | - |
 | 3 | Ő | 3 |
 | 0 | Ő | 0 |
| NEV
at USU | 1-3-1
2-4-0 | 4
45 | 0 | 41

 | |

 | | | Nov 11
Nov 17 | TA&M
UNLV |
 | |

 | |
 | | | | Nov 21 | CSU | 1
 | 5 | 0 | 5 | 0
 | | | |
| NEV
at USU
at CSU | 1-3-1
2-4-0
2-5-0 | 4
45
30 | 0
1 | 41
18

 | 9 | 32

 | 0 | 10 | | UNLV |
 | |

 | |
 | | | | Nov 21
Nov 28 | CSU
AFA | 1
 | 0 | 0 | 0 | 0
0
 | 0 | 0 | 0 |
| NEV
at USU
at CSU
WYO | 1-3-1
2-4-0
2-5-0
4-5-0 | 4
45
30
122 | 0
1
1 | 41
18
49

 | 9
12 | 32
176

 | 0
1 | 10
53 | Nov 17 | UNLV | 20
 | 52 | 0

 | 9 | 2
 | -1 | 0 | 3 | | |
 | | | |
 | | 0
0 | 0
0 |
| NEV
at USU
at CSU
WYO | 1-3-1
2-4-0
2-5-0
4-5-0
3-4-0 | 4
45
30
122
77 | 0
1
1
0 | 41
18
49
34

 | 9
12
13 | 32
176
81

 | 0
1
0 | 10
53
16 | Nov 17
Nov 24 | UNLV | 20
205
 | | 0
25

 | 9
53 | 2
7
 | -1
93 | | 3
30 | Nov 28 | AFA | 0
 | 0 | 0 | 0 | 0
 | 0 | 0 | |
| NEV
at USU
at CSU
WYO
UTSA | 1-3-1
2-4-0
2-5-0
4-5-0
3-4-0
40-75-4 | 4
45
30
122
77
574 | 0
1
1
0
6 | 41
18
49
34
45

 | 9
12
13
114 | 32
176
81
739

 | 0
1
0
3 | 10
53
16
53 | Nov 17
Nov 24
TOTAL
CAREER | UNLV
at SDSU | 205
 | |

 | |
 | | | | Nov 28
Dec. 19
TOTAL | AFA | 0
2
 | 0
7 | 0
0 | 0
5 | 0
0
 | 0
0 | 0 | 0 |
| NEV
at USU
at CSU
WYO
UTSA
Opponent | 1-3-1
2-4-0
2-5-0
4-5-0
3-4-0
40-75-4 | 4
45
30
122
77
574
Yds | 0
1
1
0
6
TD | 41
18
49
34
45
LG

 | 9
12
13
114
Rush | 32
176
81
739
Yds

 | 0
1
3
3 | 10
53
16
53
LG | Nov 17
Nov 24
TOTAL
CAREER
RB - #4 R | UNLV | 205
 | |

 | |
 | | | | Nov 28
Dec. 19
TOTAL
2016 | AFA
ARIZ | 0
2
16
 | 0
7
129 | 0
0
2 | 0
5
64 | 0
0
2
 | 0
0
32 | 0
0 | 0
30 |
| NEV
at USU
at CSU
WYO
UTSA
Opponent
ACU | 1-3-1
2-4-0
2-5-0
4-5-0
3-4-0
40-75-4
C-A-I
11-17-0 | 4
45
30
122
77
574
Yds
213 | 0
1
1
0
6
TD
1 | 41
18
49
34
45
LG
47

 | 9
12
13
114
Rush
7 | 32
176
81
739
<u>Yds</u>
52

 | 0
1
3
TD
0 | 10
53
16
53
LG
27 | Nov 17
Nov 24
TOTAL
CAREER
RB - #4 R
2014 | UNLV
at SDSU
comell Jordan | 205
 | 937 | 25

 | 53 | 7
 | 93 | 0 | 30 | Nov 28
Dec. 19
TOTAL
2016
Date | AFA
ARIZ
Opponent | 0
2
16
Rush
 | 0
7
129
Yds | 0
0
2
TD | 0
5
64
LG | 0
0
2
Rec
 | 0
0
32
Yds | 0
0
TD | 0
30
LG |
| NEV
at USU
at CSU
WYO
UTSA
Opponent
ACU
NMSU | 1-3-1
2-4-0
2-5-0
4-5-0
3-4-0
40-75-4 | 4
45
30
122
77
574
Yds | 0
1
1
0
6
TD | 41
18
49
34
45
LG

 | 9
12
13
114
Rush | 32
176
81
739
Yds

 | 0
1
3
3 | 10
53
16
53
LG | Nov 17
Nov 24
TOTAL
CAREER
RB - #4 R
2014
Date | UNLV
at SDSU
Comell Jordan | 205
 | 937 | 25
TD

 | 53
LG | 7
Rec
 | 93 | 0 | 30 | Nov 28
Dec. 19
TOTAL
2016
<u>Date</u>
Sept 1 | AFA
ARIZ
Opponent
USD | 0
2
16
<u>Rush</u>
6
 | 0
7
129
<u>Yds</u>
36 | 0
0
2
TD | 0
5
64
LG
13 | 0
0
2
2
<u>Rec</u>
0
 | 0
0
32
<u>Yds</u>
0 | 0
0
TD
0 | 0
30
<u>LG</u>
0 |
| NEV
at USU
at CSU
WYO
UTSA
Opponent
ACU
NMSU
at BSU | 1-3-1
2-4-0
2-5-0
4-5-0
3-4-0
40-75-4
C-A-I
11-17-0 | 4
45
30
122
77
574
Yds
213 | 0
1
1
0
6
TD
1 | 41
18
49
34
45
LG
47

 | 9
12
13
114
Rush
7 | 32
176
81
739
<u>Yds</u>
52

 | 0
1
3
TD
0 | 10
53
16
53
LG
27 | Nov 17
Nov 24
TOTAL
CAREER
RB - #4 R
2014
Date
Aug 30 | UNLV
at SDSU
comell Jordan
Opponent
UTEP | 205
 | 937 | 25
TD

 | 53
<u>LG</u>
d Not F | 7
<u>Rec</u>
Play
 | 93 | 0 | 30 | Nov 28
Dec. 19
TOTAL
2016
Date
Sept 1
Sept 10 | AFA
ARIZ
Opponent
USD
at NMSU | 0
2
16
<u>Rush</u>
6
3
 | 0
7
129
<u>Yds</u>
36
8 | 0
0
2
TD
0
0 | 0
5
64
LG
13
5 | 0
0
2
2
<u>Rec</u>
0
0
 | 0
0
32
<u>Yds</u>
0
0 | 0
0
TD
0
0 | 0
30
LG
0 |
| NEV
at USU
at CSU
WYO
UTSA
Opponent
ACU
NMSU
at BSU
at Tulsa | 1-3-1
2-4-0
2-5-0
4-5-0
3-4-0
40-75-4
C-A-I
11-17-0 | 4
45
30
122
77
574
Yds
213 | 0
1
1
0
6
TD
1 | 41
18
49
34
45
LG
47

 | 9
12
13
114
Rush
7 | 32
176
81
739
<u>Yds</u>
52

 | 0
1
3
TD
0 | 10
53
16
53
LG
27 | Nov 17
Nov 24
TOTAL
CAREER
RB - #4 R
2014
Date
Aug 30
Sept 6 | UNLV
at SDSU
comell Jordan
Opponent
UTEP
ASU | 205
 | 937 | 25
TD
Die
Die

 | 53
LG
d Not F
d Not F | 7
Rec
Play
Play
 | 93 | 0 | 30 | Nov 28
Dec. 19
TOTAL
2016
Date
Sept 1
Sept 10
Sept 17 | AFA
ARIZ
Opponent
USD
at NMSU
at RU | 0
2
16
<u>Rush</u>
6
3
9
 | 0
7
129
<u>Yds</u>
36
8
41 | 0
0
2
TD
0
1 | 0
5
64
13
5
19 | 0
0
2
2
<u>Rec</u>
0
0
0
 | 0
0
32
<u>Yds</u>
0
0
0 | 0
0
TD
0
0
0 | 0
30
LG
0
0
0 |
| NEV
at USU
at CSU
WYO
UTSA
ACU
NMSU
at BSU
at Tulsa
AFA | 1-3-1
2-4-0
2-5-0
4-5-0
3-4-0
40-75-4
C-A-I
11-17-0 | 4
45
30
122
77
574
Yds
213 | 0
1
1
0
6
TD
1 | 41
18
49
34
45
LG
47

 | 9
12
13
114
Rush
7 | 32
176
81
739
<u>Yds</u>
52

 | 0
1
3
TD
0 | 10
53
16
53
LG
27 | Nov 17
Nov 24
TOTAL
CAREER
RB - #4 R
2014
Date
Aug 30
Sept 6
Sept 20 | UNLV
at SDSU
comell Jordan
Opponent
UTEP
ASU
at NMSU | 205
Rush
 | 937
Yds | 25
TD
Die
Die

 | 53
LG
d Not F
d Not F
d Not F | 7
Rec
Play
Play
Play
 | 93
Yds | 0
TD | 30
<u>LG</u> | Nov 28
Dec. 19
TOTAL
2016
Date
Sept 1
Sept 10
Sept 17
Oct 1 | AFA
ARIZ
USD
at NMSU
at RU
SJSU | 0
2
16
6
3
9
5
 | 0
7
129
<u>Yds</u>
36
8
41
36 | 0
0
2
TD
0
0
1
0 | 0
5
64
13
5
19
12 | 0
0
2
2
<u>Rec</u>
0
0
0
1
 | 0
0
32
Yds
0
0
0
0
14 | 0
0
TD
0
0
0
0 | 0
30
LG
0 |
| NEV
at USU
at CSU
WYO
UTSA
Opponent
ACU
NMSU
at BSU
at TuIsa
AFA
at FS | 1-3-1
2-4-0
2-5-0
4-5-0
3-4-0
40-75-4
C-A-I
11-17-0 | 4
45
30
122
77
574
Yds
213 | 0
1
1
0
6
TD
1 | 41
18
49
34
45
LG
47

 | 9
12
13
114
Rush
7 | 32
176
81
739
<u>Yds</u>
52

 | 0
1
3
TD
0 | 10
53
16
53
LG
27 | Nov 17
Nov 24
TOTAL
CAREER
RB - #4 R
2014
Date
Aug 30
Sept 6
Sept 20
Sept 26 | UNLV
at SDSU
comell Jordan
Opponent
UTEP
ASU
at NMSU
FS | 205
Rush
 | 937 | 25
TD
Die
Die
0

 | 53
LG
d Not F
d Not F
d Not F
0 | 7
Rec
Play
Play
Play
0
 | 93
Yds | 0
TD
0 | 30
LG | Nov 28
Dec. 19
TOTAL
2016
Date
Sept 1
Sept 10
Sept 17
Oct 1
Oct 7 | AFA
ARIZ
USD
at NMSU
at RU
SJSU
BSU | 0
2
16
6
3
9
5
8
 | 0
7
129
<u>Yds</u>
36
8
41
36
32 | 0
0
2
TD
0
0
1
0
0 | 0
5
64
13
5
19
12
13 | 0
0
2
2
<u>Rec</u>
0
0
0
 | 0
0
32
Yds
0
0
0
14
0 | 0
0
7
0
0
0
0
0
0
0 | 0
30
LG
0
0
14
0 |
| NEV
at USU
at CSU
WYO
UTSA
ACU
NMSU
at BSU
at Tulsa
AFA
at FS
CSU | 1-3-1
2-4-0
2-5-0
4-5-0
3-4-0
40-75-4
C-A-I
11-17-0 | 4
45
30
122
77
574
Yds
213 | 0
1
1
0
6
TD
1 | 41
18
49
34
45
LG
47

 | 9
12
13
114
Rush
7 | 32
176
81
739
<u>Yds</u>
52

 | 0
1
3
TD
0 | 10
53
16
53
LG
27 | Nov 17
Nov 24
TOTAL
CAREER
RB - #4 R
2014
Date
Aug 30
Sept 6
Sept 20
Sept 26
Oct 4 | UNLV
at SDSU
comell Jordan
Opponent
UTEP
ASU
at NMSU
FS
at UTSA | 205
Rush
0
0
 | 937
Yds
0
0 | 25
TD
Dia
Dia
0
0

 | 53
LG
d Not F
d Not F
d Not F
0
0 | 7
Play
Play
Play
O
O
 | 93
Yds | 0
TD
0
0 | 30
LG
0 | Nov 28
Dec. 19
TOTAL
2016
Date
Sept 1
Sept 10
Sept 17
Oct 1
Oct 7
Oct 15 | AFA
ARIZ
USD
at NMSU
at RU
SJSU
BSU
vs. AFA | 0
2
16
6
3
9
5
8
5
 | 0
7
129
Yds
36
8
41
36
32
13 | 0
0
2
7
0
0
1
0
0
0
0
0 | 0
5
64
13
5
19
12
13
6 | 0
0
2
2
0
0
0
0
1
0
0
0
 | 0
0
32
Yds
0
0
0
14
0
0 | 0
0
0
0
0
0
0
0
0
0 | 0
30
LG
0
0
0
14
0
0 |
| NEV
at USU
at CSU
WYO
UTSA
ACU
NMSU
at BSU
at Tulsa
AFA
at FS
CSU
at WYO | 1-3-1
2-4-0
2-5-0
4-5-0
3-4-0
40-75-4
C-A-I
11-17-0 | 4
45
30
122
77
574
Yds
213 | 0
1
1
0
6
TD
1 | 41
18
49
34
45
LG
47

 | 9
12
13
114
Rush
7 | 32
176
81
739
<u>Yds</u>
52

 | 0
1
3
TD
0 | 10
53
16
53
LG
27 | Nov 17
Nov 24
TOTAL
CAREER
RB - #4 R
2014
Date
Aug 30
Sept 6
Sept 20
Sept 20
Sept 26
Oct 4
Oct 10 | UNLV
at SDSU
comell Jordan
UTEP
ASU
at NMSU
FS
at UTSA
SDSU | 205
Rush
0
0
0
 | 937
Yds
0
0
0 | 25
TD
Dia
Dia
Dia
0
0
0
0

 | 53
LG
d Not F
d Not F
0
0
0 | 7
Play
Play
Play
D
O
O
O
 | 93
Yds
0
0
0 | 0
TD
0
0
0 | 30
LG
0
0 | Nov 28
Dec. 19
TOTAL
2016
Date
Sept 1
Sept 10
Sept 17
Oct 1
Oct 1
Oct 7
Oct 15
Oct 22 | AFA
ARIZ
USD
at NMSU
at RU
SJSU
BSU
VS. AFA
ULM | 0
2
16
8
3
9
5
8
5
8
5
10
 | 0
7
129
Yds
36
8
41
36
32
13
48 | 0
0
2
7
0
0
1
0
0
0
1
0
0
1 | 0
5
64
13
5
19
12
13
6
23 | 0
0
2
2
0
0
0
0
1
0
0
0
0
0
 | 0
0
32
Yds
0
0
0
0
14
0
0
0 | 0
0
0
0
0
0
0
0
0
0
0
0
0
0 | 0
30
LG
0
0
14
0
0
0 |
| NEV
at USU
at CSU
WYO
UTSA
ACU
NMSU
at BSU
at Tulsa
AFA
at FS
CSU
at WYO
USU | 1-3-1
2-4-0
2-5-0
4-5-0
3-4-0
40-75-4
C-A-I
11-17-0 | 4
45
30
122
77
574
Yds
213 | 0
1
1
0
6
TD
1 | 41
18
49
34
45
LG
47

 | 9
12
13
114
Rush
7 | 32
176
81
739
<u>Yds</u>
52

 | 0
1
3
TD
0 | 10
53
16
53
LG
27 | Nov 17
Nov 24
TOTAL
CAREER
RB - #4 R
2014
Date
Aug 30
Sept 6
Sept 20
Sept 26
Oct 4
Oct 10
Oct 18 | UNLV
at SDSU
comell Jordan
UTEP
ASU
at NMSU
FS
at UTSA
SDSU
at AFA | 205
Rush
0
0
0
0
6
 | 937
Yds
0
0
0
45 | 25
TD
Dia
Dia
0
0
0
0
0

 | LG
d Not F
d Not F
d Not F
0
0
29 | 7
Play
Play
Play
0
0
0
0
0
 | 93
Yds
0
0
0
0 | 0
TD
0
0
0
0 | 30
LG
0
0
0 | Nov 28
Dec. 19
TOTAL
2016
Date
Sept 1
Sept 10
Sept 17
Oct 1
Oct 7
Oct 7
Oct 15
Oct 22
Oct 29 | AFA
ARIZ
USD
at NMSU
at RU
SJSU
BSU
vs. AFA
ULM
at UH | 0
2
16
6
3
9
5
8
5
5
10
1
 | 0
7
129
36
8
41
36
32
13
48
-2 | 0
0
2
TD
0
0
1
0
0
1
0
0
1
0 | 0
5
64
13
5
19
12
13
6
23
0 | 0
0
2
2
0
0
0
0
1
0
0
0
0
0
0
0
0
0
 | 0
0
32
7
4
0
0
0
14
0
0
0
0
0
0
0 | 0
0
0
0
0
0
0
0
0
0
0
0
0
0
0
0 | 0
30
LG
0
0
14
0
0
0
0
0 |
| NEV
at USU
at CSU
WYO
UTSA
ACU
ACU
NMSU
at BSU
at Tulsa
AFA
at FS
CSU
at WYO
USU
TA&M | 1-3-1
2-4-0
2-5-0
4-5-0
3-4-0
40-75-4
C-A-I
11-17-0 | 4
45
30
122
77
574
Yds
213 | 0
1
1
0
6
TD
1 | 41
18
49
34
45
LG
47

 | 9
12
13
114
Rush
7 | 32
176
81
739
<u>Yds</u>
52

 | 0
1
3
TD
0 | 10
53
16
53
LG
27 | Nov 17
Nov 24
TOTAL
CAREER
RB - #4 R
2014
Date
Aug 30
Sept 6
Sept 20
Sept 26
Oct 4
Oct 10
Oct 18
Nov 1 | UNLV
at SDSU
comell Jordan
Opponent
UTEP
ASU
at NMSU
FS
at UTSA
SDSU
at AFA
at UNLV | 205
Rush
0
0
0
6
8
 | 937
Yds
0
0
0
45
19 | 25
TD
Dia
Dia
Dia
0
0
0
0
0
0
0

 | LG
d Not F
d Not F
d Not F
0
0
0
29
6 | 7
Rec
Play
Play
Play
Play
0
0
0
0
0
 | 93
Yds
0
0
0
0
0 | 0
TD
0
0
0
0
0
0 | 30
LG
0
0
0
0
0 | Nov 28
Dec. 19
TOTAL
2016
Date
Sept 1
Sept 10
Sept 17
Oct 1
Oct 7
Oct 15
Oct 22
Oct 29
Nov 5 | AFA
ARIZ
USD
at NMSU
at RU
SJSU
BSU
vs. AFA
ULM
at UH
NEV | 0
2
16
6
3
9
5
8
5
5
10
1
3
 | 0
7
129
36
8
41
36
32
13
48
-2
11 | 0
0
2
0
0
1
0
0
0
1
0
0
0
1
0
0 | 0
5
64
13
5
19
12
13
6
23
0
7 | 0
0
2
0
0
0
0
1
0
0
0
0
0
0
0
0
0
0
 | 0
0
32
0
0
0
0
14
0
0
0
0
0
0
0
0 | 0
0
0
0
0
0
0
0
0
0
0
0
0
0
0
0
0 | 0
30
LG
0
0
14
0
0
0
0
0
0
0
0 |
| NEV
at USU
at CSU
WYO
UTSA
ACU
NMSU
at BSU
at TUSa
AFA
at FS
CSU
at WYO
USU
TA&M
UNLV | 1-3-1
2-4-0
2-5-0
4-5-0
3-4-0
40-75-4
C-A-I
11-17-0 | 4
45
30
122
77
574
Yds
213 | 0
1
1
0
6
TD
1 | 41
18
49
34
45
LG
47

 | 9
12
13
114
Rush
7 | 32
176
81
739
<u>Yds</u>
52

 | 0
1
3
TD
0 | 10
53
16
53
LG
27 | Nov 17
Nov 24
TOTAL
CAREER
RB - #4 R
2014
Date
Aug 30
Sept 6
Sept 20
Sept 26
Oct 4
Oct 10
Oct 18
Nov 1
Nov 8 | UNLV
at SDSU
comell Jordan
Opponent
UTEP
ASU
at NMSU
FS
at UTSA
SDSU
at AFA
at UNLV
BSU | 205
Rush
0
0
0
6
8
3
 | 937
Yds
0
0
0
45
19
14 | 25
TD
Dia
Dia
0
0
0
0
0
0
0
0
0
0
0
0
0

 | LG
d Not F
d Not F
d Not F
0
0
0
29
6
7 | 7
Rec
Play
Play
Play
0
0
0
0
0
0
0
0
0
0
0
0
0
 | 93
Yds
0
0
0
0
0
0
0 | 0
TD
0
0
0
0
0
0
0
0 | 30
LG
0
0
0
0
0
0
0 | Nov 28
Dec. 19
TOTAL
2016
Date
Sept 1
Sept 10
Sept 17
Oct 1
Oct 7
Oct 15
Oct 22
Oct 29
Nov 5
Nov 12 | AFA
ARIZ
USD
at NMSU
at RU
SISU
BSU
vs. AFA
ULM
at UH
NEV
at USU | 0
2
16
6
3
9
5
8
5
5
10
1
3
3
 | 0
7
129
36
8
41
36
32
13
48
-2
11
12 | 0
0
2
0
0
1
0
0
0
1
0
0
0
1
0
0
0 | 0
5
64
13
5
19
12
13
6
23
0
7
8 | 0
0
2
0
0
0
0
1
0
0
0
0
0
0
0
0
0
0
0
 | 0
0
32
0
0
0
0
14
0
0
0
0
0
0
0
0
0
0 | 0
0
0
0
0
0
0
0
0
0
0
0
0
0
0
0
0
0
0 | 0
30
LG
0
0
14
0
0
0
0
0
0
0
0
0
0 |
| NEV
at USU
at CSU
WYO
UTSA
ACU
ACU
NMSU
at BSU
at Tulsa
AFA
at FS
CSU
at WYO
USU
TA&M | 1-3-1
2-4-0
2-5-0
3-4-0
40-75-4
C-A-I
11-17-0
10-19-2 | 4
45
30
122
77
574
Yds
213
103 | 0
1
1
0
6
TD
1
0 | 41
18
49
34
45
LG
26

 | 9
12
13
114
Rush
7
4 | 32
176
81
739
<u>Yds</u>
52
-8

 | 0
1
0
3
7
D
0
0 | 10
53
16
53
27
3 | Nov 17
Nov 24
TOTAL
CAREER
RB - #4 R
2014
Date
Aug 30
Sept 6
Sept 20
Sept 20
Sept 26
Oct 4
Oct 10
Oct 18
Nov 1
Nov 8
Nov 15 | UNLV
at SDSU
comell Jordan
Opponent
UTEP
ASU
at NMSU
FS
at UTSA
SDSU
at AFA
at UNLV
BSU
at USU | 205
Rush
0
0
0
6
8
3
9
 | 937
Yds
0
0
0
45
19
14
96 | 25
TD
Div
Div
Div
0
0
0
0
0
0
1

 | LG
d Not F
d Not F
d Not F
0
0
0
29
6
7
7
2 | 7
Play
Play
0
0
0
0
0
0
0
0
0
1
 | 93
Yds
0
0
0
0
0
0
0
22 | 0
TD
0
0
0
0
0
0
0
0
0
0 | 30
LG
0
0
0
0
0
0
22 | Nov 28
Dec. 19
TOTAL
2016
Date
Sept 1
Sept 10
Sept 17
Oct 1
Oct 7
Oct 15
Oct 22
Oct 29
Nov 5
Nov 5
Nov 12
Nov 19 | AFA
ARIZ
USD
at NMSU
at RU
SJSU
BSU
vs. AFA
ULM
at UH
NEV
at USU
at USU
at CSU | 0
2
16
6
3
9
5
8
5
10
1
3
3
2
 | 0
7
129
36
8
41
36
32
13
48
-2
11
12
14 | 0
0
2
7
0
0
0
1
0
0
0
0
1
0
0
0
0
0
0
0 | 0
5
64
13
5
19
12
13
6
23
0
7
8
12 | 0
0
2
2
0
0
0
0
0
0
0
0
0
0
0
0
0
0
0
0
 | 0
0
32
Yds
0
0
0
14
0
0
0
0
0
0
0
0
0
0
0
0
0 | 0
0
0
0
0
0
0
0
0
0
0
0
0
0
0
0
0
0
0 | 0
30
LG
0
0
0
14
0
0
0
0
0
0
0
0
0
0
0 |
| NEV
at USU
at CSU
WYO
UTSA
ACU
NMSU
at BSU
at Tulsa
AFA
at FS
CSU
at WYO
USU
TA&M
UNLV
at SDSU | 1-3-1
2-4-0
2-5-0
3-4-0
40-75-4
C-A-I
11-17-0
10-19-2
21-36-2 | 4
45
30
122
77
574
213
103
316 | 0
1
1
0
6
TD
1
0 | 41
18
49
34
45
LG
26

 | 9
12
13
114
Rush
7
4 | 32
176
81
739
52
-8

 | 0
1
0
3
0
0
0 | 10
53
16
53
27
3 | Nov 17
Nov 24
TOTAL
CAREER
RB - #4 R
2014
Date
Aug 30
Sept 6
Sept 20
Oct 4
Oct 10
Oct 18
Nov 1
Nov 15
Nov 22 | UNLV
at SDSU
Comell Jordan
Opponent
UTEP
ASU
at NMSU
FS
at UTSA
SDSU
at AFA
at UTSA
SDSU
at AFA
at UNLV
BSU
at USU
at USU
at USU | 205
Rush
0
0
0
6
8
3
9
6
 | 937
Yds
0
0
0
45
19
14
96
32 | 25
TD
Diu
Diu
0
0
0
0
0
0
0
1
1

 | LG
d Not F
d Not F
d Not F
0
0
0
29
6
7
7
2
11 | 7
Play
Play
0
0
0
0
0
0
0
0
0
0
1
0
 | 93
Yds
0
0
0
0
0
0
0
22
0 | 0
TD
0
0
0
0
0
0
0
0
0
0
0
0 | 30
LG
0
0
0
0
0
0
22
0 | Nov 28
Dec. 19
TOTAL
2016
Date
Sept 1
Sept 10
Sept 17
Oct 1
Oct 7
Oct 15
Oct 22
Oct 29
Nov 5
Nov 19
Nov 26 | AFA
ARIZ
USD
at NMSU
at RU
SJSU
BSU
VS. AFA
ULM
at UH
NEV
at USU
at CSU
WYO | 0
2
16
6
3
9
5
8
5
10
1
3
3
2
2
2
 | 0
7
129
36
8
41
36
32
13
48
-2
11
12
14
6 | 0
0
2
7
0
0
0
0
0
0
0
0
0
0
0
0
0
0
0
0 | 0
5
64
13
5
19
12
13
6
23
0
7
8
12
3 | 0
0
2
2
0
0
0
0
0
0
0
0
0
0
0
0
0
0
0
0
 | 0
0
32
7
4
0
0
0
0
0
0
0
0
0
0
0
0
0
0
0
0
0
0 | 0
0
0
0
0
0
0
0
0
0
0
0
0
0
0
0
0
0
0 | 0
30
LG
0
0
14
0
0
0
0
0
0
0
0
0
0
0
0
0
0
0
0 |
| NEV
at USU
at CSU
WYO
UTSA
ACU
NMSU
at BSU
at Tulsa
AFA
at FS
CSU
at WYO
USU
TA&M
UNLV
at SDSU | 1-3-1
2-4-0
2-5-0
3-4-0
40-75-4
C-A-I
11-17-0
10-19-2 | 4
45
30
122
77
574
213
103
316 | 0
1
1
0
6
TD
1
0 | 41
18
49
34
45
LG
26

 | 9
12
13
114
Rush
7
4 | 32
176
81
739
<u>Yds</u>
52
-8

 | 0
1
0
3
0
0
0 | 10
53
16
53
27
3 | Nov 17
Nov 24
TOTAL
CAREER
RB - #4 R
2014
Date
Aug 30
Sept 6
Sept 20
Sept 20
Sept 26
Oct 4
Oct 10
Oct 18
Nov 1
Nov 8
Nov 15 | UNLV
at SDSU
comell Jordan
Opponent
UTEP
ASU
at NMSU
FS
at UTSA
SDSU
at AFA
at UNLV
BSU
at USU | 205
Rush
0
0
0
6
8
3
9
 | 937
Yds
0
0
0
45
19
14
96 | 25
TD
Div
Div
Div
0
0
0
0
0
0
1

 | LG
d Not F
d Not F
d Not F
0
0
0
29
6
7
7
2 | 7
Play
Play
0
0
0
0
0
0
0
0
0
1
 | 93
Yds
0
0
0
0
0
0
0
22 | 0
TD
0
0
0
0
0
0
0
0
0
0
0
0
0
0
0 | 30
LG
0
0
0
0
0
0
22 | Nov 28
Dec. 19
TOTAL
2016
Date
Sept 1
Sept 10
Sept 17
Oct 1
Oct 7
Oct 15
Oct 22
Oct 29
Nov 5
Nov 5
Nov 12
Nov 19 | AFA
ARIZ
USD
at NMSU
at RU
SJSU
BSU
vs. AFA
ULM
at UH
NEV
at USU
at USU
at CSU | 0
2
16
6
3
9
5
8
5
10
1
3
3
2
 | 0
7
129
36
8
41
36
32
13
48
-2
11
12
14 | 0
0
2
7
0
0
0
1
0
0
0
0
1
0
0
0
0
0
0
0 | 0
5
64
13
5
19
12
13
6
23
0
7
8
12 | 0
0
2
2
0
0
0
0
0
0
0
0
0
0
0
0
0
0
0
0
 | 0
0
32
Yds
0
0
0
14
0
0
0
0
0
0
0
0
0
0
0
0
0 | 0
0
0
0
0
0
0
0
0
0
0
0
0
0
0
0
0
0
0 | 0
30
LG
0
0
0
14
0
0
0
0
0
0
0
0
0
0
0 |
| | Opponent
ACU
NMSU
at BSU
at Tulsa
AFA
at FS
CSU
at WYO
USU
TA&M
UNLV
at SDSU
Copponent
UTEP
ASU
at NMSU
at UTSA
SDSU
at AFA
at UTSA
SDSU
at AFA
at UTSA
SDSU
at AFA
at UTSA
SDSU
at AFA
at UTSA
SDSU
at AFA
at USU
at CSU
WYO
Opponent
MVSU
Tulsa
at ASU
at SSU
USU
at NMSU
at SSU
USU
at NMSU
at SSU
USU
at NMSU
at | NMSU 0-0-0 at BSU | Opponent C-A-I Yds ACU 0-0-0 0 MSU 0-0-0 0 at BSU at BSU - at FS - - AFA - - at FS - - CSU - - at FS - - USU - - TA&M - - UNLV - - at SDSU - - Opponent C-A-I Yds ASU 7-11-0 130 at MSU 3-3.0 16 FS 4-7.0 97 at UTSA 7-11-0 72 SDSU 8-18-1 97 at AFA 2-3.0 6 at UIVX 2-7.0 5 SDSU 9-16-0 122 SDSU 8-18-1 141 at CSU 3-11-2 55 MVSO 7-7 | Opponent C.A.I Yds TD ACU 0-0-0 0 0 MSU 0-0-0 0 0 MSU 0-0-0 0 0 at BSU at TUIsa - - AFA - - - AFA - - - at FS - - - CSU - - - at WYO - - - USU - - - TA&M - - - UNLV at SOSU - - at SOSU - - - DTEP Did Not F 1 1 ASU 7-11-0 130 1 at MSU 3-3-0 16 1 SSU 9-16-0 122 0 SDSU 8-18-1 14 1 at CSU 3-11-2 55 0 <t< td=""><td>Opponent C-A-I Yds TD I.G ACU 0-0-0 0 0 0 MSU 0-0-0 0 0 0 MSU 0-0-0 0 0 0 at BSU at SU - - - AFA - - - - at FS - - - - at WYO - - - - USU - - - - TA&M - - - - UNLV - - - - at MYO - - - - UTEP Did-O 0 0 - ASU 7-11-0 130 1 44 at MNSU 3-30 16 1 10 FS 4-7-0 97 1 45 at AFA 2-3-0 6 0 12</td><td>Opponent C.A.I Yds TD LG Nushie ACU 0-0-0 0 0 0 0 MSU 0-0-0 0 0 0 0 MSU 0-0-0 0 0 0 0 at BSU at SU - - - - AFA - - - - - - at FS - - - - - - - at WYO USU - - - - - - - - TA&M -<!--</td--><td>OpponentC-A-1YdsTDLGRushYdsACU0-0-0000000MSU0-0-0000000MSU0-0-0000000at BSUAFAat FSTA&MUNU000000at WYOTA&MUTEPDid-O000000CpponentC-A-1YdsTDLGRushYdsASU7-11-01301441232at MNSU3-3016110934FS4-70971368335at UTSA7-11-0130149100SDSU8-18-197145652at AFA2-3-060123310at USU8-11-2550411474WYO6-7-1141175976SDSU9-16-0122013633</td><td>OpponentCA-IYdsTDIGRushYdsTDACU0-0-000000000MSU0-0-000000000MSU0-0-000000000at ESU</td><td>OpponentC-A-IYdsTDLGRushYdsTDLGACU0-0-00000000000MSU0-0-000000000000at BSUACAA<</td><td>OpponentC.A.IYdsTDIGNushVdsTDIGDateACU0-000000000000Sept 2ANSU0-00000000000Sept 3at SUSept 3ATASept 3ATASept 3ATASept 3ATASept 3ATASept 3ATANov 4CSUNov 4Nov 11Nov 17ATANov 4Nov 17ATANov 4Nov 17ATA<</td><td>OpponentCA-IVisTDLGRusVisTDLGDateOpponentACU0-0000000000000MISU0-00000000000000MISU0-00<td>OpponentCA-IVBTDIGNGNDIGPACOpponentCA-IACU0-00<</td><td>OpponentCA4VBVDIOPD<t< td=""><td>Caponent CA-I Vis To LG No. Vis To CA-I Vis To Dis NMSU 0-00 0</td><td>OpponentCAIVisToLGNusbVisToLGSept 2ACU0-0-00<td< td=""><td>Opponent C-AI Viss To Kiss Opponent C-AI Viss To G NMSU 0-0 0</td><td>Opponent 6.4 Vis TO LG Number 0</td><td>Compone C.4. Vis TO Construct C.4. Vis TO Construct Construct Vis Vis Vis</td><td>Opponent C-H Vis TO Vis Vis Vis</td><td>conceri CA U <thu< th=""> U U U <</thu<></td><td>Propertic C+I Vis To G Bute Opcome C+I Vis Vis Opcome Vis <</td><td>conc i.e. i.e.</td><td>b b b Display <thdisplay< t<="" td=""><td>bit bit bit</td><td>betw betw <thw< th=""> betw betw betw betw<td>Part Part Part</td><td>Barbolic<!--</td--><td>convert convert convert</td></td></thw<></td></thdisplay<></td></td<></td></t<></td></td></td></t<> | Opponent C-A-I Yds TD I.G ACU 0-0-0 0 0 0 MSU 0-0-0 0 0 0 MSU 0-0-0 0 0 0 at BSU at SU - - - AFA - - - - at FS - - - - at WYO - - - - USU - - - - TA&M - - - - UNLV - - - - at MYO - - - - UTEP Did-O 0 0 - ASU 7-11-0 130 1 44 at MNSU 3-30 16 1 10 FS 4-7-0 97 1 45 at AFA 2-3-0 6 0 12 | Opponent C.A.I Yds TD LG Nushie ACU 0-0-0 0 0 0 0 MSU 0-0-0 0 0 0 0 MSU 0-0-0 0 0 0 0 at BSU at SU - - - - AFA - - - - - - at FS - - - - - - - at WYO USU - - - - - - - - TA&M - </td <td>OpponentC-A-1YdsTDLGRushYdsACU0-0-0000000MSU0-0-0000000MSU0-0-0000000at BSUAFAat FSTA&MUNU000000at WYOTA&MUTEPDid-O000000CpponentC-A-1YdsTDLGRushYdsASU7-11-01301441232at MNSU3-3016110934FS4-70971368335at UTSA7-11-0130149100SDSU8-18-197145652at AFA2-3-060123310at USU8-11-2550411474WYO6-7-1141175976SDSU9-16-0122013633</td> <td>OpponentCA-IYdsTDIGRushYdsTDACU0-0-000000000MSU0-0-000000000MSU0-0-000000000at ESU</td> <td>OpponentC-A-IYdsTDLGRushYdsTDLGACU0-0-00000000000MSU0-0-000000000000at BSUACAA<</td> <td>OpponentC.A.IYdsTDIGNushVdsTDIGDateACU0-000000000000Sept 2ANSU0-00000000000Sept 3at SUSept 3ATASept 3ATASept 3ATASept 3ATASept 3ATASept 3ATANov 4CSUNov 4Nov 11Nov 17ATANov 4Nov 17ATANov 4Nov 17ATA<</td> <td>OpponentCA-IVisTDLGRusVisTDLGDateOpponentACU0-0000000000000MISU0-00000000000000MISU0-00<td>OpponentCA-IVBTDIGNGNDIGPACOpponentCA-IACU0-00<</td><td>OpponentCA4VBVDIOPD<t< td=""><td>Caponent CA-I Vis To LG No. Vis To CA-I Vis To Dis NMSU 0-00 0</td><td>OpponentCAIVisToLGNusbVisToLGSept 2ACU0-0-00<td< td=""><td>Opponent C-AI Viss To Kiss Opponent C-AI Viss To G NMSU 0-0 0</td><td>Opponent 6.4 Vis TO LG Number 0</td><td>Compone C.4. Vis TO Construct C.4. Vis TO Construct Construct Vis Vis Vis</td><td>Opponent C-H Vis TO Vis Vis Vis</td><td>conceri CA U <thu< th=""> U U U <</thu<></td><td>Propertic C+I Vis To G Bute Opcome C+I Vis Vis Opcome Vis <</td><td>conc i.e. i.e.</td><td>b b b Display <thdisplay< t<="" td=""><td>bit bit bit</td><td>betw betw <thw< th=""> betw betw betw betw<td>Part Part Part</td><td>Barbolic<!--</td--><td>convert convert convert</td></td></thw<></td></thdisplay<></td></td<></td></t<></td></td> | OpponentC-A-1YdsTDLGRushYdsACU0-0-0000000MSU0-0-0000000MSU0-0-0000000at BSUAFAat FSTA&MUNU000000at WYOTA&MUTEPDid-O000000CpponentC-A-1YdsTDLGRushYdsASU7-11-01301441232at MNSU3-3016110934FS4-70971368335at UTSA7-11-0130149100SDSU8-18-197145652at AFA2-3-060123310at USU8-11-2550411474WYO6-7-1141175976SDSU9-16-0122013633 | OpponentCA-IYdsTDIGRushYdsTDACU0-0-000000000MSU0-0-000000000MSU0-0-000000000at ESU | OpponentC-A-IYdsTDLGRushYdsTDLGACU0-0-00000000000MSU0-0-000000000000at BSUACAA< | OpponentC.A.IYdsTDIGNushVdsTDIGDateACU0-000000000000Sept 2ANSU0-00000000000Sept 3at SUSept 3ATASept 3ATASept 3ATASept 3ATASept 3ATASept 3ATANov 4CSUNov 4Nov 11Nov 17ATANov 4Nov 17ATANov 4Nov 17ATA< | OpponentCA-IVisTDLGRusVisTDLGDateOpponentACU0-0000000000000MISU0-00000000000000MISU0-00 <td>OpponentCA-IVBTDIGNGNDIGPACOpponentCA-IACU0-00<</td> <td>OpponentCA4VBVDIOPD<t< td=""><td>Caponent CA-I Vis To LG No. Vis To CA-I Vis To Dis NMSU 0-00 0</td><td>OpponentCAIVisToLGNusbVisToLGSept 2ACU0-0-00<td< td=""><td>Opponent C-AI Viss To Kiss Opponent C-AI Viss To G NMSU 0-0 0</td><td>Opponent 6.4 Vis TO LG Number 0</td><td>Compone C.4. Vis TO Construct C.4. Vis TO Construct Construct Vis Vis Vis</td><td>Opponent C-H Vis TO Vis Vis Vis</td><td>conceri CA U <thu< th=""> U U U <</thu<></td><td>Propertic C+I Vis To G Bute Opcome C+I Vis Vis Opcome Vis <</td><td>conc i.e. i.e.</td><td>b b b Display <thdisplay< t<="" td=""><td>bit bit bit</td><td>betw betw <thw< th=""> betw betw betw betw<td>Part Part Part</td><td>Barbolic<!--</td--><td>convert convert convert</td></td></thw<></td></thdisplay<></td></td<></td></t<></td> | OpponentCA-IVBTDIGNGNDIGPACOpponentCA-IACU0-00< | OpponentCA4VBVDIOPD <t< td=""><td>Caponent CA-I Vis To LG No. Vis To CA-I Vis To Dis NMSU 0-00 0</td><td>OpponentCAIVisToLGNusbVisToLGSept 2ACU0-0-00<td< td=""><td>Opponent C-AI Viss To Kiss Opponent C-AI Viss To G NMSU 0-0 0</td><td>Opponent 6.4 Vis TO LG Number 0</td><td>Compone C.4. Vis TO Construct C.4. Vis TO Construct Construct Vis Vis Vis</td><td>Opponent C-H Vis TO Vis Vis Vis</td><td>conceri CA U <thu< th=""> U U U <</thu<></td><td>Propertic C+I Vis To G Bute Opcome C+I Vis Vis Opcome Vis <</td><td>conc i.e. i.e.</td><td>b b b Display <thdisplay< t<="" td=""><td>bit bit bit</td><td>betw betw <thw< th=""> betw betw betw betw<td>Part Part Part</td><td>Barbolic<!--</td--><td>convert convert convert</td></td></thw<></td></thdisplay<></td></td<></td></t<> | Caponent CA-I Vis To LG No. Vis To CA-I Vis To Dis NMSU 0-00 0 | OpponentCAIVisToLGNusbVisToLGSept 2ACU0-0-00 <td< td=""><td>Opponent C-AI Viss To Kiss Opponent C-AI Viss To G NMSU 0-0 0</td><td>Opponent 6.4 Vis TO LG Number 0</td><td>Compone C.4. Vis TO Construct C.4. Vis TO Construct Construct Vis Vis Vis</td><td>Opponent C-H Vis TO Vis Vis Vis</td><td>conceri CA U <thu< th=""> U U U <</thu<></td><td>Propertic C+I Vis To G Bute Opcome C+I Vis Vis Opcome Vis <</td><td>conc i.e. i.e.</td><td>b b b Display <thdisplay< t<="" td=""><td>bit bit bit</td><td>betw betw <thw< th=""> betw betw betw betw<td>Part Part Part</td><td>Barbolic<!--</td--><td>convert convert convert</td></td></thw<></td></thdisplay<></td></td<> | Opponent C-AI Viss To Kiss Opponent C-AI Viss To G NMSU 0-0 0 | Opponent 6.4 Vis TO LG Number 0 | Compone C.4. Vis TO Construct C.4. Vis TO Construct Construct Vis Vis Vis | Opponent C-H Vis TO Vis Vis Vis | conceri CA U <thu< th=""> U U U <</thu<> | Propertic C+I Vis To G Bute Opcome C+I Vis Vis Opcome Vis < | conc i.e. | b b b Display Display <thdisplay< t<="" td=""><td>bit bit bit</td><td>betw betw <thw< th=""> betw betw betw betw<td>Part Part Part</td><td>Barbolic<!--</td--><td>convert convert convert</td></td></thw<></td></thdisplay<> | bit | betw <thw< th=""> betw betw betw betw<td>Part Part Part</td><td>Barbolic<!--</td--><td>convert convert convert</td></td></thw<> | Part | Barbolic </td <td>convert convert convert</td> | convert convert |

INDIVIDUAL CAREER GAME BY GAME

2017			Cn			ĽС			ΠĴΙ	2017										10047									
Date	Opponent	Rush	Yds	TD	LG	Rec	Yds	TD	LG	Date	Opponent	Rush	Yds	TD	LG	Rec	Yds	TD	LG	2017 Date	Opponent	Rush	Yds	TD	LG	Rec	Yds	TD	LG
Sept 2	ACU	4	64	2	54	1	6	0	6	Sept 2	ACU	8	41	1	15	1	3	0	3	Sept 2	ACU	0	0	0	0	3	77	0	47
Sept 9	NMSU	9	44	0	9	1	18	0	18	Sept 9	NMSU	9	33	0	8	1	4	0	4	Sept 9	NMSU	0	0	0	0	2	42	0	27
	at BSU									Sept 14										Sept 14	at BSU								
	at Tulsa AFA									Sept 23 Sept 30	at Tulsa AFA									Sept 23	at Tulsa								
Sept 30 Oct 14	at FS									Oct 14	at FS									Sept 30 Oct 14	AFA at FS								
Oct 20	CSU									Oct 20	CSU									Oct 14 Oct 20	CSU								
Oct 28	at WYO									Oct 28	at WYO									Oct 28	at WYO								
Nov 4	USU									Nov 4	USU									Nov 4	USU								
Nov 11	TA&M									Nov 11	TA&M									Nov 11	TA&M								
Nov 17	UNLV									Nov 17	UNLV									Nov 17	UNLV								
Nov 24 TOTAL	at SDSU	13	108	2	54	2	24	0	18	Nov 24 TOTAL	at SDSU	17	74	1	15	2	7	0	4	Nov 24	at SDSU			•		-			
CAREER		86	492	6	64	5	70	0	30	CAREER		178	1289			9	, 61	0	23	TOTAL CAREER		0	0	0 0	0 0	5 14	119 446	0 2	47 92
	D 1/1																					•	•	•	•			-	-
кв - #21 2017	Daevon Vigilan	nt								RB - #33 2016	Javohn Jones									WR - #5 2015	Patrick Reed								
Date	Opponent	Rush	Yds	TD	LG	Rec	Yds	TD	LG	Date	Opponent	Rush	Yds	TD	LG	Rec	Yds	TD	LG	Date	Opponent	Rush	Yds	TD	LG	Rec	Yds	TD	LG
Sept 2	ACU	4	3	0	4	0	0	0	0	Sept 1	USD	1	-1	0	0	0	0	0	0	Sept 5	MVSU	0	0	0	0	0	0	0	0
Sept 9	NMSU			Di	d Not F	Play				Sept 10	at NMSU				d Not I					Sept 12	Tulsa	0	0	0	0	0	0	0	0
	at BSU									Sept 17	at RU				d Not I					Sept 18	at ASU	0	0	0	0	0	0	0	0
	at Tulsa									Oct 1	SJSU				d Not I					Sept 26	at WYO	0	0	0	0	0	0	0	0
ept 30										Oct 7	BSU				d Not I					Oct 3	NMSU	0	0	0	0	0	0	0	0
Oct 14	at FS									Oct 15	vs. AFA	-			id Not I					Oct 10	at UNR	0	0	0	0	1	1	0	1
Oct 20	CSU									Oct 22	ULM	5	38		11	0	0	0	0	Oct 17	HAW				d Not P				
Oct 28	at WYO									Oct 29 Nov 5	at UH NEV				d Not I					Oct 24	at SJSU				d Not P				
lov 4 lov 11	USU TA&M									Nov 5 Nov 12	NEV at USU				id Not I id Not I					Nov 7	USU				d Not P				
lov 11	UNLV									Nov 12 Nov 19	at CSU				id Not F	'				Nov 14	at BSU				d Not P				
lov 24	at SDSU									Nov 15	WYO				id Not I					Nov 21	CSU				d Not P				
OTAL	at 5050	0	0	0	0	0	0	0	0	Dec 17	UTSA				id Not I					Nov 28	AFA ARIZ				d Not P d Not P				
UNL.		Ŭ	Ŭ	v	Ũ	Ŭ	Ŭ	Ũ	Ū	TOTAL	013/1	6	37	0	11	0	0	0	0	Dec. 19 TOTAL	ARIZ	0	0	0	0 NOLP	1 1 1	1	0	1
	Kentrail Moran	n																				•	•	•	•	-	-	•	-
017	0	Duch	Vala	TD	10	Dee	Vala	TD		2017 Data	Onnonant	Duch	Vala	TD	10	Dee	Vala	TD	10	2016						_			
ont 2	Opponent	Rush	<u>Yds</u>	TD	10	<u>Rec</u>	<u>Yds</u> 0	0	<u>LG</u> 0	Date	Opponent	Rush 0	<u>Yds</u> 0	<u>TD</u> 0	<u>LG</u> 0	<u>Rec</u> 0	<u>Yds</u> 0	<u>TD</u> 0		Date	Opponent	Rush	Yds	TD	LG	Rec	Yds	TD	
ept 2 ept 9	ACU NMSU	3	13	0	10 d Not F	-	U	U	U	Sept 2 Sept 9	ACU NMSU	U	U		id Not I		U	0	0	Sept 1	USD	0	0	0	0	4	47	0	15
	at BSU			Di	linotr	ay				Sept 3	at BSU			DI	unour	ay				Sept 10	at NMSU	0 0	0 0	0	0	1	17	0	17 26
	at Tulsa									Sept 23	at Tulsa									Sept 17 Oct 1	at RU SJSU	0	0	0 0	0 0	2 0	55 0	1 0	36 0
Sept 30										Sept 30	AFA									Oct 7	BSU	0	0	0	0	0	0	0	0
Dct 14	at FS									Oct 14	at FS									Oct 15	vs. AFA	0	0	Ő	0	0 0	0	0	0
Oct 20	CSU									Oct 20	CSU			•						Oct 22	ULM	0	0	0	0	1	45	0	45
Oct 28	at WYO									Oct 28	at WYO									Oct 29	at UH	0	0	0	0	0	0	0	0
Nov 4	USU									Nov 4	USU									Nov 5	NEV	0	0	0	0	2	26	0	13
lov 11	TA&M									Nov 11	TA&M									Nov 12	at USU	0	0	0	0	3	32	0	13
lov 17	UNLV									Nov 17	UNLV									Nov 19	at CSU	0	0	0	0	0	0	0	0
lov 24	at SDSU									Nov 24	at SDSU									Nov 26	WYO	0	0	0	0	1	15	0	15
otal		0	0	0	0	0	0	0	0	TOTAL TOTAL		0 6	0 37	0 0	0 11	0 0	0 0	0	0 0	Dec 17 TOTAL	UTSA	0	0	0 0	0	0 14	0 237	0 1	0 45
RB - #25	Tyrone Owens											·	•	•		•	•	•	•	IUIAL		U	U	U	U	14	257	1	45
015	Onnonont	Duch	Vala	TD		Dee	Vala	TD			Delane Hart-Jo	hnson								2017	_					_			
Date Sept 5	Opponent MVSU	Rush 3	<u>ras</u> 11	<u>TD</u> 2	8	<u>Rec</u> 0	Yds 0	0	<u>LG</u> 0	2015 Date	Opponent	Rush	Yds	TD	LG	Rec	Yds	TD	LG	Date	Opponent	Rush					Yds		
Sept 12		4	3	0	1	0	0	0	0	Sept 5	MVSU	0	0	0	0	2	25	0	16	Sept 2	ACU	0 0	0 0	0	0 0	0 0	0 0	0 0	0 0
		4	72	1	65	0	0	0	0	Sept 3	Tulsa	0	0	0	0	1	-2	0	0	Sept 9 Sept 14	NMSU at BSU	U	U	0	U	U	U	U	U
	at WYO	1	2	0	2	0	0	Ő	Ő	Sept 12 Sept 18	at ASU	Ő	0	0	Ő	1	2	Ő	2	Sept 14 Sept 23	at Tulsa								
Oct 3	NMSU	0	0	0	0	0	0	0	0	Sept 26	at WYO	0	0	0	0	1	11	0	11	Sept 23	AFA								
Oct 10	at UNR	3	15	0	10	0	0	0	0	Oct 3	NMSU	0	0	0	0	1	12	0	12	Oct 14	at FS								
Oct 17	HAW				d Not F	Play				Oct 10	at UNR	0	0	0	0	2	20	0	11	Oct 20	CSU								
Oct 24	at SJSU	1	7	0	7	0	0	0	0	Oct 17	HAW	0	0	0	0	0	0	0	0	Oct 28	at WYO								
lov 7	USU	0	0	0	0	0	0	0	0	Oct 24	at SJSU	0	0	0	0	0	0	0	0	Nov 4	USU								
lov 14	at BSU	1	-3	0	0	0	0	0	0	Nov 7	USU	0	0	0	0	1	86	1	86	Nov 11	TA&M								
Vov 21	CSU	2	12	0	6	0	0	0	0	Nov 14	at BSU	0	0	0	0	1	81	0	81	Nov 17	UNLV								
Vov 28	AFA	2	1	0	1	0	0	0	0	Nov 21	CSU	0	0	0	0	0	0	0	0	Nov 24	at SDSU								
Dec. 19	ARIZ	3	-2	0	4	0	0	0	0	Nov 28	AFA	0	0	0	0	0	0	0	0	TOTAL		0	0	0	0	0	0	0	0
		24	118	3	65	0	0	0	0	Dec. 19 TOTAL	ARIZ	0 0	0 0	0 0	0 0	1 11	92 327	1 2	92 92	CAREER		0	0	0	0	15	238	1	45
OTAL										TOTAL		Ū	Ū	v	Ŭ		527	-	52	WR - #7	Anselem Umeh								
						Rec	Yds	TD	LG	2016										2017									
2016	Opponent	Rush	Yds	TD	LG		•	0	0	Date	Opponent	Rush	Yds		LG	Rec	Yds	TD	LG	Date	Opponent	Rush	Yds	TD	LG	Rec	Yds	TD	LG
2016 Date Gept 1	USD	10	48	0	10	0	0				USD			Di	d Not I					Sept 2	ACU	0	0	0					
2016 Date Gept 1 Gept 10	USD at NMSU	10 16	48 76	0 0	10 15	1	10	0	10	Sept 1				-	1.4.1										0	0	0	0	0
2016 Date Gept 1 Gept 10 Gept 17	USD at NMSU at RU	10 16 14	48 76 67	0 0 0	10 15 22	1 0	10 0	0 0	10 0	Sept 10	at NMSU				d Not I					Sept 9	NMSU	0	0	0	0 0			0 0	0 0
2016 Date Gept 1 Gept 10 Gept 17 Doct 1	USD at NMSU at RU SJSU	10 16 14 16	48 76 67 117	0 0 0 1	10 15 22 42	1 0 2	10 0 27	0 0 0	10 0 23	Sept 10 Sept 17	at NMSU at RU			Di	d Not I	Play				Sept 9 Sept 14	NMSU at BSU	0	0			0	0		
2016 Date Gept 1 Gept 10 Gept 17 Dct 1 Dct 7	USD at NMSU at RU SJSU BSU	10 16 14 16 7	48 76 67 117 82	0 0 1 1	10 15 22 42 62	1 0 2 0	10 0 27 0	0 0 0 0	10 0 23 0	Sept 10 Sept 17 Oct 1	at NMSU at RU SJSU			Di Di	d Not I d Not I	Play Play				Sept 9 Sept 14 Sept 23	NMSU at BSU at Tulsa	0	0			0	0		
2016 Date Sept 1 Sept 10 Sept 17 Oct 1 Oct 7 Oct 15	USD at NMSU at RU SJSU BSU vs. AFA	10 16 14 16 7 16	48 76 67 117 82 126	0 0 1 1 1	10 15 22 42 62 58	1 0 2 0 0	10 0 27 0 0	0 0 0 0	10 0 23 0 0	Sept 10 Sept 17 Oct 1 Oct 7	at NMSU at RU SJSU BSU			Di Di Di	id Not F id Not F id Not F	Play Play Play				Sept 9 Sept 14 Sept 23 Sept 30	NMSU at BSU at Tulsa AFA	0	0			0	0		
2016 Date Sept 1 Sept 10 Sept 17 Oct 1 Oct 1 Oct 15 Oct 22	USD at NMSU at RU SJSU BSU vs. AFA ULM	10 16 14 16 7 16 9	48 76 67 117 82 126 171	0 0 1 1 1 1	10 15 22 42 62 58 83	1 0 2 0 0 1	10 0 27 0 0 4	0 0 0 0 0	10 0 23 0 0 4	Sept 10 Sept 17 Oct 1 Oct 7 Oct 15	at NMSU at RU SJSU BSU vs. AFA			Di Di Di Di	id Not F id Not F id Not F id Not F	Play Play Play Play Play				Sept 9 Sept 14 Sept 23 Sept 30 Oct 14	NMSU at BSU at Tulsa AFA at FS	0	0			0	0		
2016 Date Gept 1 Gept 10 Gept 17 Oct 1 Oct 7 Oct 15 Oct 22 Oct 29	USD at NMSU at RU SJSU BSU vs. AFA ULM at UH	10 16 14 16 7 16 9 12	48 76 67 117 82 126 171 134	0 0 1 1 1 1 1	10 15 22 42 62 58 83 72	1 0 2 0 0 1 2	10 0 27 0 0 4 9	0 0 0 0 0 0	10 0 23 0 0 4 15	Sept 10 Sept 17 Oct 1 Oct 7 Oct 15 Oct 22	at NMSU at RU SJSU BSU vs. AFA ULM			Di Di Di Di Di	d Not F d Not F d Not F d Not F d Not F	Play Play Play Play Play Play				Sept 9 Sept 14 Sept 23 Sept 30 Oct 14 Oct 20	NMSU at BSU at Tulsa AFA at FS CSU	0	0			0	0		
2016 Date Jept 1 Jept 10 Jept 17 Oct 1 Det 7 Det 15 Det 22 Det 29 Nov 5	USD at NMSU at RU SJSU BSU vs. AFA ULM at UH NEV	10 16 14 16 7 16 9 12 12	48 76 67 117 82 126 171 134 69	0 0 1 1 1 1 1 1	10 15 22 42 62 58 83 72 25	1 0 2 0 0 1	10 0 27 0 4 9 4	0 0 0 0 0 0 0	10 0 23 0 4 15 4	Sept 10 Sept 17 Oct 1 Oct 7 Oct 15 Oct 22 Oct 29	at NMSU at RU SJSU BSU vs. AFA ULM at UH			Di Di Di Di Di Di	d Not F d Not F d Not F d Not F d Not F d Not F	Play Play Play Play Play Play				Sept 9 Sept 14 Sept 23 Sept 30 Oct 14 Oct 20 Oct 28	NMSU at BSU at Tulsa AFA at FS CSU at WYO	0	0			0	0		
2016 Date iept 1 iept 10 iept 17 Oct 1 Oct 1 Oct 20 Oct 29 Nov 5 Nov 12	USD at NMSU at RU SJSU BSU vs. AFA ULM at UH NEV at USU	10 16 14 16 7 16 9 12 12 12	48 76 67 117 82 126 171 134 69 37	0 0 1 1 1 1 1 1 0	10 15 22 42 62 58 83 72 25 9	1 0 2 0 1 2 1	10 0 27 0 4 9 4 0	0 0 0 0 0 0 0 0	10 0 23 0 0 4 15	Sept 10 Sept 17 Oct 1 Oct 7 Oct 15 Oct 22 Oct 29 Nov 5	at NMSU at RU SJSU BSU vs. AFA ULM at UH NEV			Di Di Di Di Di Di Di	d Not F d Not F d Not F d Not F d Not F d Not F	Play Play Play Play Play Play Play				Sept 9 Sept 14 Sept 23 Sept 30 Oct 14 Oct 20 Oct 28 Nov 4	NMSU at BSU at Tulsa AFA at FS CSU at WYO USU	0	0			0	0		
2016 Date Gept 1 Gept 10 Gept 17 Oct 1 Oct 7 Oct 15 Oct 22 Oct 29 Nov 5 Nov 5 Nov 12 Nov 19	USD at NMSU at RU SJSU BSU vs. AFA ULM at UH NEV	10 16 14 16 7 16 9 12 12	48 76 67 117 82 126 171 134 69	0 0 1 1 1 1 1 0 1	10 15 22 42 62 58 83 72 25	1 0 0 1 2 1 0 0	10 0 27 0 4 9 4	0 0 0 0 0 0 0	10 0 23 0 4 15 4 0	Sept 10 Sept 17 Oct 1 Oct 7 Oct 15 Oct 22 Oct 29	at NMSU at RU SJSU BSU vs. AFA ULM at UH			Di Di Di Di Di Di Di	d Not F d Not F d Not F d Not F d Not F d Not F d Not F	Play Play Play Play Play Play Play Play				Sept 9 Sept 14 Sept 23 Sept 30 Oct 14 Oct 20 Oct 28 Nov 4 Nov 11	NMSU at BSU at Tulsa AFA at FS CSU at WYO USU TA&M	0	0			0	0		
2016 Date Jept 1 Jept 10 Jept 17 Oct 1 Dct 7 Dct 15 Dct 22 Dct 29 Nov 5 Nov 12 Nov 19 Nov 26	USD at NMSU at RU SJSU BSU vs. AFA ULM at UH NEV at USU at CSU	10 16 14 16 7 16 9 12 12 12	48 76 67 117 82 126 171 134 69 37	0 0 1 1 1 1 1 0 1	10 15 22 42 62 58 83 72 25 9 79	1 0 0 1 2 1 0 0	10 0 27 0 4 9 4 0	0 0 0 0 0 0 0 0	10 0 23 0 4 15 4 0	Sept 10 Sept 17 Oct 1 Oct 7 Oct 15 Oct 22 Oct 29 Nov 5 Nov 12	at NMSU at RU SJSU BSU vs. AFA ULM at UH NEV at USU			Di Di Di Di Di Di Di Di	d Not F d Not F d Not F d Not F d Not F d Not F	Play Play Play Play Play Play Play Play				Sept 9 Sept 14 Sept 23 Sept 30 Oct 14 Oct 20 Oct 28 Nov 4 Nov 11 Nov 17	NMSU at BSU at Tulsa AFA at FS CSU at WYO USU TA&M UNLV	0	0			0	0		
2016 Date Sept 1 Sept 10 Sept 17 Oct 1 Oct 1 Oct 22 Oct 29 Nov 5 Nov 12 Nov 19 Nov 26 Dec 17	USD at NMSU at RU SJSU BSU VS. AFA ULM at UH NEV at USU at USU at CSU WYO	10 16 14 16 7 16 9 12 12 10 12	48 76 67 117 82 126 171 134 69 37 157	0 0 1 1 1 1 1 0 1 Di 0	10 15 22 42 62 58 83 72 25 9 79 79 d Not F	1 0 2 0 1 2 1 0 0 Play	10 0 27 0 4 9 4 0 0	0 0 0 0 0 0 0 0 0	10 0 23 0 4 15 4 0 0	Sept 10 Sept 17 Oct 1 Oct 7 Oct 15 Oct 22 Oct 29 Nov 5 Nov 12 Nov 19	at NMSU at RU SJSU BSU vs. AFA ULM at UH NEV at USU at CSU			Di Di Di Di Di Di Di Di Di	d Not F d Not F	Play Play Play Play Play Play Play Play				Sept 9 Sept 14 Sept 23 Sept 30 Oct 14 Oct 20 Oct 28 Nov 4 Nov 11	NMSU at BSU at Tulsa AFA at FS CSU at WYO USU TA&M	0	0			0	0		
2016 Date Sept 1 Sept 10 Sept 17 Oct 1 Oct 7 Oct 15 Oct 22 Oct 29 Nov 5 Nov 12 Nov 19 Nov 26 Dec 17	USD at NMSU at RU SJSU BSU VS. AFA ULM at UH NEV at USU at USU at CSU WYO	10 16 14 16 7 16 9 12 12 10 12 3	48 76 67 117 82 126 171 134 69 37 157 13	0 0 1 1 1 1 1 0 1 Di 0	10 15 22 42 62 58 83 72 25 9 79 79 11	1 0 2 0 1 2 1 0 0 9 Play 0	10 0 27 0 4 9 4 0 0	0 0 0 0 0 0 0 0 0 0	10 0 23 0 4 15 4 0 0	Sept 10 Sept 17 Oct 1 Oct 7 Oct 15 Oct 22 Oct 29 Nov 5 Nov 12 Nov 19 Nov 26	at NMSU at RU SJSU BSU vs. AFA ULM at UH NEV at USU at USU at CSU WYO	0	0	Di Di Di Di Di Di Di Di Di	d Not F d Not F	Play Play Play Play Play Play Play Play	0	0	0	Sept 9 Sept 14 Sept 23 Sept 30 Oct 14 Oct 20 Oct 28 Nov 4 Nov 11 Nov 17 Nov 24	NMSU at BSU at Tulsa AFA at FS CSU at WYO USU TA&M UNLV			0	0	0	0	0	0
TOTAL 2016 Date Sept 1 Sept 1 Sept 10 Sept 17 Oct 1 Oct 7 Oct 15 Oct 22 Oct 29 Nov 5 Nov 12 Nov 19 Nov 26 Dec 17 TOTAL	USD at NMSU at RU SJSU BSU VS. AFA ULM at UH NEV at USU at USU at CSU WYO	10 16 14 16 7 16 9 12 12 10 12 3	48 76 67 117 82 126 171 134 69 37 157 13	0 0 1 1 1 1 1 0 1 Di 0	10 15 22 42 62 58 83 72 25 9 79 79 11	1 0 2 0 1 2 1 0 0 9 Play 0	10 0 27 0 4 9 4 0 0	0 0 0 0 0 0 0 0 0 0	10 0 23 0 4 15 4 0 0	Sept 10 Sept 17 Oct 1 Oct 7 Oct 15 Oct 22 Oct 29 Nov 5 Nov 12 Nov 19 Nov 26 Dec 17	at NMSU at RU SJSU BSU vs. AFA ULM at UH NEV at USU at USU at CSU WYO	0	0	Di Di Di Di Di Di Di Di Di	d Not F d Not F	Play Play Play Play Play Play Play Play	0	0	0	Sept 9 Sept 14 Sept 23 Sept 30 Oct 14 Oct 20 Oct 28 Nov 4 Nov 11 Nov 17 Nov 24	NMSU at BSU at Tulsa AFA at FS CSU at WYO USU TA&M UNLV			0	0	0	0	0	0

Individual career game=by=game

WR - #8			-		-											
	Q' Drennan									2015						
2016	0	Durk	v.l.	TD		D	v	TD	10	Date	Opponent	Rush	Yds	TD	LG	Rec
Date Sept 1	Opponent USD	Rush 0	<u>Yds</u> 0	<u>TD</u> 0	<u>LG</u> 0	Rec 1	<u>Yds</u> 26	<u>TD</u> 1	<u>LG</u> 26	Sept 5 Sept 12	MVSU Tulsa	0	0	0 Dic	0 d Not F	2 Plav
Sept 10	at NMSU	0	0	0	0	0	0	0	0	Sept 12 Sept 18	at ASU	0	0	0	0	1
Sept 17	at RU	0	0	0	0	3	23	0	11	Sept 26	at WYO	0	0	0	0	0
Oct 1	SJSU	1	10	0	10	0	0	0	0	Oct 3	NMSU	0	0	0	0	0
Oct 7	BSU	0	0	0	0	1	11	0	11	Oct 10	at UNR	0	0	0	0	0
Oct 15	vs. AFA	0	0	0	0	2	58	1	45	Oct 17	HAW	0	0	0	0	2
Oct 22	ULM	0	0	0	0	1	39	0	39	Oct 24	at SJSU	0	0	0	0	0
Oct 29 Nov 5	at UH NEV	0 0	0 0	0 0	0 0	0 0	0 0	0 0	0 0	Nov 7 Nov 14	USU at BSU	0 0	0 0	0 0	0 0	0 0
Nov 12	at USU	0	0	0	0	2	78	0	41	Nov 14	CSU	0	U		d Not F	
Nov 19	at CSU	Ő	Ő	Ő	Ő	0	0	0	0	Nov 28	AFA	0	0	0	0	0
Nov 26	WYO	0	0	0	0	1	49	1	49	Dec. 19	ARIZ	1	-10	0	0	1
Dec 17	UTSA	0	0	0	0	0	0	0	0	TOTAL		1	-10	0	0	6
TOTAL		1	10	0	10	11	284	3	49							
										2016	. .					
2017 Data	0	Duch	Vala	TD	10	Dee	Vala	TD	10	Date	Opponent	Rush 0	<u>Yds</u> 0	TD	<u>LG</u> 0	Rec
Date Sept 2	Opponent ACU	<u>Rush</u> 0	<u>Yds</u> 0	<u>TD</u> 0	<u>LG</u> 0	<u>Rec</u>	<u>Yds</u> 42	<u>TD</u> 0	<u>LG</u> 42	Sept 1 Sept 10	USD at NMSU	0	0	0 0	0	1 1
Sept 2	NMSU	0	0	0	0	0	42	0	42 0	Sept 10 Sept 17	at RU	0	0	0	0	0
Sept 14	at BSU	Ū	Ũ	Ũ	Ũ	Ũ	Ũ	Ũ	Ũ	Oct 1	SJSU	Ő	0	Ő	0	0
Sept 23	at Tulsa									Oct 7	BSU	0	0	0	0	0
Sept 30	AFA									Oct 15	vs. AFA	0	0	0	0	0
Oct 14	at FS									Oct 22	ULM	0	0	0	0	1
Oct 20	CSU									Oct 29	at UH	0	0	0	0	0
Oct 28	at WYO									Nov 5	NEV	0	0	0	0	1
Nov 4	USU									Nov 12	at USU	0	0	0	0	0
Nov 11	TA&M									Nov 19	at CSU	0	0	0	0	0
Nov 17	UNLV									Nov 26	WYO	0	0	0	0	0
Nov 24	at SDSU		_	_						Dec 17	UTSA	0	0	0	0	0
TOTAL		0 1	0	0	0	1	42	0	42	TOTAL		0	0	0	0	4
CAREER		1	10	0	10	12	326	3	49	2017						
WR - #15	5 Emmanuel H	arris								Date	Opponent	Rush	Yds	TD	LG	Rec
2016										Sept 2	ACU	0	0	0	0	3
Date	Opponent	Rush	Yds	TD	LG	Rec	Yds	TD	LG	Sept 9	NMSU	0	0	0	0	8
Sept 1	USD	0	0	0	0	0	0	0	0	Sept 14	at BSU					
Sept 10	at NMSU	0	0	0	0	0	0	0	0	Sept 23	at Tulsa					
Sept 17	at RU	0	0	0	0	0	0	0	0	Sept 30	AFA					
Oct 1	SJSU	1	1	0	1	1	4	0	4	Oct 14	at FS					
Oct 7	BSU	0	0	0	0	0	0	0	0	Oct 20	CSU					
Oct 15	vs. AFA	0	0	0	0	1	13	0	13	Oct 28	at WYO					
Oct 22	ULM	0	0	0	0	1	10	0	10	Nov 4	USU					
Oct 29	at UH	0	0	0	0	1	44	1	44	Nov 11	TA&M					
Nov 5	NEV at USU	0 0	0 0	0 0	0 0	1 1	6 5	0	6 5	Nov 17	UNLV at SDSU					
Nov 12 Nov 19	at CSU	0	0	0	0	1	5 5	0 0	5 5	Nov 24 TOTAL	al SDSO	0	0	0	0	11
Nov 15	WYO	0	0	0	0	0	0	0	0	CAREER		1	-10	0	ō	21
Dec 17	UTSA	0	0	0	0	0	0	0	0	CARLER		-	-10	v	v	21
TOTAL	0.000	1	1	Ő	1	7	93	1	44	WR - #23	Jay Griffin IV					
										2017	•					
2017										Date	Opponent	Rush	Yds	TD	LG	Rec
Date	Opponent	Rush	Yds		LG		Yds	TD	LG	Sept 2	ACU	0	0	0	0	2
Sept 2	ACU				Not F					Sept 9			0			5
Sept 9	NMSU			Dic	l Not F	200					NMSU	1	61	1	61	5
Sept 14	at BSU					lay				Sept 14	at BSU				61	5
Sept 23						ldy				Sept 14 Sept 23	at BSU at Tulsa				61	5
	at Tulsa					ıdy				Sept 14 Sept 23 Sept 30	at BSU at Tulsa AFA				61	5
Sept 30	AFA					lay				Sept 14 Sept 23 Sept 30 Oct 14	at BSU at Tulsa AFA at FS				61	5
Sept 30 Oct 14	AFA at FS					ıdy				Sept 14 Sept 23 Sept 30 Oct 14 Oct 20	at BSU at Tulsa AFA at FS CSU				61	5
Sept 30 Oct 14 Oct 20	AFA at FS CSU					ıdy				Sept 14 Sept 23 Sept 30 Oct 14 Oct 20 Oct 28	at BSU at Tulsa AFA at FS CSU at WYO				61	5
Sept 30 Oct 14 Oct 20 Oct 28	AFA at FS CSU at WYO					ldy				Sept 14 Sept 23 Sept 30 Oct 14 Oct 20 Oct 28 Nov 4	at BSU at Tulsa AFA at FS CSU at WYO USU				61	5
Sept 30 Oct 14 Oct 20 Oct 28 Nov 4	AFA at FS CSU at WYO USU					idy				Sept 14 Sept 23 Sept 30 Oct 14 Oct 20 Oct 28 Nov 4 Nov 11	at BSU at Tulsa AFA at FS CSU at WYO USU TA&M				61	5
Sept 30 Oct 14 Oct 20 Oct 28 Nov 4 Nov 11	AFA at FS CSU at WYO USU TA&M					lay				Sept 14 Sept 23 Sept 30 Oct 14 Oct 20 Oct 28 Nov 4 Nov 11 Nov 17	at BSU at Tulsa AFA at FS CSU at WYO USU TA&M UNLV				61	5
Sept 30 Oct 14 Oct 20 Oct 28 Nov 4 Nov 11 Nov 17	AFA at FS CSU at WYO USU TA&M UNLV					lay				Sept 14 Sept 23 Sept 30 Oct 14 Oct 20 Oct 28 Nov 4 Nov 11 Nov 17 Nov 24	at BSU at Tulsa AFA at FS CSU at WYO USU TA&M	1	61	1		
Sept 30 Oct 14 Oct 20 Oct 28 Nov 4 Nov 11 Nov 17 Nov 24	AFA at FS CSU at WYO USU TA&M	0	0	0	0	0	0	0	0	Sept 14 Sept 23 Sept 30 Oct 14 Oct 20 Oct 28 Nov 4 Nov 11 Nov 17	at BSU at Tulsa AFA at FS CSU at WYO USU TA&M UNLV				61 61	7
	AFA at FS CSU at WYO USU TA&M UNLV	0	0				0 93	0	0 44	Sept 14 Sept 23 Sept 30 Oct 14 Oct 20 Oct 28 Nov 4 Nov 11 Nov 17 Nov 24 TOTAL	at BSU at Tulsa AFA at FS CSU at WYO USU TA&M UNLV	1	61	1		
Sept 30 Oct 14 Oct 20 Oct 28 Nov 4 Nov 11 Nov 17 Nov 24 TOTAL CAREER	AFA at FS CSU at WYO USU TA&M UNLV at SDSU			0	0	0				Sept 14 Sept 23 Sept 30 Oct 14 Oct 20 Oct 28 Nov 4 Nov 11 Nov 17 Nov 24 TOTAL WR - #87 2016	at BSU at Tulsa AFA at FS CSU at WYO USU TA&M UNLV at SDSU	1	61 61	1 1	61	7
Sept 30 Oct 14 Oct 20 Oct 28 Nov 4 Nov 11 Nov 17 Nov 24 TOTAL CAREER WR - #18	AFA at FS CSU at WYO USU TA&M UNLV			0	0	0				Sept 14 Sept 23 Sept 30 Oct 14 Oct 20 Oct 28 Nov 4 Nov 11 Nov 17 Nov 24 TOTAL WR - #87 2016 Date	at BSU at Tulsa AFA at FS CSU at WYO USU TA&M UNUV at SDSU Anu Somoye Opponent	1 1 Rush	61 61 Yds	1 1 TD	61 LG	7 Rec
Sept 30 Oct 14 Oct 20 Oct 28 Nov 4 Nov 11 Nov 17 Nov 24 TOTAL CAREER WR - #18 2014	AFA at FS CSU at WYO USU TA&M UNLV at SDSU B Chris Davis	1	1	0 0	0 1	0 7	93	1	44	Sept 14 Sept 23 Sept 30 Oct 14 Oct 20 Oct 28 Nov 4 Nov 11 Nov 17 Nov 24 TOTAL WR - #87 2016 Date Sept 1	at BSU at Tulsa AFA at FS CSU at WYO USU TA&M UNLV at SDSU Anu Somoye Opponent USD	1 1 <u>Rush</u> 0	61 61 <u>Yds</u> 0	1 1 TD 0	61 <u>LG</u> 0	7 <u>Rec</u> 0
Sept 30 Oct 14 Oct 20 Oct 28 Nov 4 Nov 11 Nov 17 Nov 24 TOTAL CAREER WR - #18 2014 Date	AFA at FS CSU at WYO USU TA&M UNLV at SDSU 3 Chris Davis Opponent	1 Rush	1 Yds	0 0 TD	0 1 LG	0 7 <u>Rec</u>	93 Yds	1 TD	44 LG	Sept 14 Sept 23 Sept 30 Oct 14 Oct 20 Oct 28 Nov 4 Nov 11 Nov 17 Nov 24 TOTAL WR - #87 2016 Date Sept 1 Sept 10	at BSU at Tulsa AFA at FS CSU at WYO USU TA&M UNLV at SDSU Anu Somoye Opponent USD at NMSU	1 1 <u>Rush</u> 0 0	61 61 <u>Yds</u> 0	1 1 TD 0 0	61 LG 0	7 <u>Rec</u> 0 0
Sept 30 Oct 14 Oct 20 Oct 28 Nov 4 Nov 11 Nov 17 Nov 24 TOTAL CAREER WR - #18 2014 Date Aug 30	AFA at FS CSU USU TA&M UNLV at SDSU B Chris Davis Opponent UTEP	1 <u>Rush</u> 0	1 <u>Yds</u> 0	0 0 TD	0 1 <u>IG</u> 0	0 7 <u>Rec</u> 0	93 <u>Yds</u> 0	1 TD 0	44 <u>LG</u> 0	Sept 14 Sept 23 Sept 30 Oct 14 Oct 20 Oct 28 Nov 4 Nov 11 Nov 17 Nov 24 TOTAL WR - #87 2016 Date Sept 1 Sept 10 Sept 17	at BSU at Tulsa AFA at FS CSU at WYO USU TA&M UNLV at SDSU Anu Somoye Opponent USD at NMSU at RU	1 1 <u>Rush</u> 0 0	61 61 <u>Yds</u> 0 0	1 1 TD 0 0 0	61 0 0 0	7 <u>Rec</u> 0 0 1
Sept 30 Oct 14 Oct 20 Oct 28 Nov 4 Nov 11 Nov 17 Nov 24 TOTAL CAREER WR - #18 2014 Date Aug 30 Sept 6	AFA at FS CSU at WYO USU TA&M UNLV at SDSU B Chris Davis Opponent UTEP ASU	1 <u>Rush</u> 0 0	1 Yds 0 0	0 0 TD 0	0 1 0 0	0 7 <u>Rec</u> 0 0	93 Yds 0 0	1 TD 0 0	44 LG 0	Sept 14 Sept 23 Sept 30 Oct 14 Oct 20 Oct 28 Nov 4 Nov 11 Nov 17 Nov 24 TOTAL WR - #87 2016 Date Sept 10 Sept 10 Sept 17 Oct 1	at BSU at Tulsa AFA at FS CSU at WYO USU TA&M UNLV at SDSU Anu Somoye Opponent USD at NMSU at RU SJSU	1 1 <u>Rush</u> 0 0 0	61 61 <u>Yds</u> 0 0 0 0	1 1 TD 0 0 0 0 0	61 0 0 0	7 <u>Rec</u> 0 0 1 0
Sept 30 Oct 14 Oct 20 Oct 28 Nov 4 Nov 11 Nov 17 Nov 24 TOTAL CAREER WR - #18 2014 Date Aug 30 Sept 6 Sept 20	AFA at FS CSU at WYO USU TA&M UNLV at SDSU 3 Chris Davis Opponent UTEP ASU at NMSU	1 <u>Rush</u> 0 0 0	1 Yds 0 0 0	0 0 10 0 0 0	0 1 0 0 0	0 7 0 0 0 0	93 Yds 0 0 0 0	1 TD 0 0 0	44 LG 0 0	Sept 14 Sept 23 Sept 30 Oct 14 Oct 20 Oct 28 Nov 4 Nov 11 Nov 24 TOTAL WR - #87 2016 Date Sept 1 Sept 10 Sept 17 Oct 1 Oct 7	at BSU at Tulsa AFA at FS CSU at WYO USU TA&M UNLV at SDSU Anu Somoye Opponent USD at NMSU at RU SJSU BSU	1 1 0 0 0 0 0 0 0	61 61 <u>Yds</u> 0 0 0 0 0	1 1 0 0 0 0 0 0	61 0 0 0 0 0	7 <u>Rec</u> 0 0 1 0 1
Sept 30 Oct 14 Oct 20 Oct 28 Nov 4 Nov 11 Nov 17 Nov 24 TOTAL CAREER WR - #18 2014 Date Aug 30 Sept 6 Sept 20 Sept 26	AFA at FS CSU at WYO USU TA&M UNLV at SDSU B Chris Davis Opponent UTEP ASU at NMSU FS	1 <u>Rush</u> 0 0 0 0 0	1 Yds 0 0 0 0	0 0 0 0 0 0 0 0	0 1 0 0 0 0 0	0 7 8 0 0 0 0 0 0	93 Yds 0 0 0 0 0	1 TD 0 0 0 0	44 LG 0 0 0	Sept 14 Sept 23 Sept 30 Oct 14 Oct 20 Oct 28 Nov 4 Nov 11 Nov 17 Nov 24 TOTAL WR - #87 2016 Date Sept 1 Sept 10 Sept 17 Oct 1 Oct 7 Oct 15	at BSU at Tulsa AFA at FS CSU USU TA&M UNLV UNLV at SDSU Anu Somoye Opponent USD at NMSU at NMSU at RU SJSU BSU vs. AFA	1 1 <u>Rush</u> 0 0 0	61 61 0 0 0 0 0 0 0	1 1 0 0 0 0 0 0 0 0 0 0	61 0 0 0	7 0 0 1 0 1 0
Sept 30 Oct 14 Oct 20 Oct 28 Nov 2 Nov 17 Nov 24 TOTAL CAREER WR - #18 2014 Date Aug 30 Sept 6 Sept 20 Sept 20 Sept 26 Oct 4	AFA at FS CSU at WYO USU TA&M UNLV at SDSU B Chris Davis Opponent UTEP ASU at NMSU FS at UTSA	1 <u>Rush</u> 0 0 0 0 0 0	1 Yds 0 0 0 0 0 0	0 0 0 0 0 0 0 0 0	0 1 0 0 0 0 0 0 0	0 7 8 0 0 0 0 0 0 0 0	93 Yds 0 0 0 0 0 0	1 TD 0 0 0 0 0 0	LG 0 0 0 0 0	Sept 14 Sept 23 Sept 30 Oct 14 Oct 20 Oct 28 Nov 4 Nov 11 Nov 24 Nov 27 Nov 24 TOTAL WR - #87 2016 Date Sept 1 Sept 10 Sept 17 Oct 1 Oct 15 Oct 22	at BSU at Tulsa AFA at FS CSU USU TA&M UNLV at SDSU Anu Somoye Opponent USD at NMSU at RU SJSU BSU VS. AFA ULM	1 1 8 0 0 0 0 0 0 0 0 0 0 0 0 0 0	61 61 0 0 0 0 0 0 0 0 0 0	1 1 0 0 0 0 0 0 0 0 0 0 0 0 0	61 0 0 0 0 0 0 0 0 0 0	7 0 0 1 0 1 0 1 0 0
Sept 30 Oct 14 Oct 20 Oct 28 Nov 28 Nov 11 Nov 17 Nov 24 TOTAL CAREER WR - #18 2014 Date Aug 30 Sept 6 Sept 26 Oct 4 Oct 10	AFA at FS CSU at WYO USU TA&M UNLV at SDSU B Chris Davis Opponent UTEP ASU at NMSU FS at UTSA SDSU	1 <u>Rush</u> 0 0 0 0 0	1 Yds 0 0 0 0	0 0 0 0 0 0 0 0	0 1 0 0 0 0 0	0 7 8 0 0 0 0 0 0	93 Yds 0 0 0 0 0	1 TD 0 0 0 0	44 LG 0 0 0	Sept 14 Sept 23 Sept 30 Oct 14 Oct 22 Nov 4 Nov 11 Nov 77 Nov 24 TOTAL WR - #87 2016 Date Sept 10 Sept 17 Oct 1 Oct 7 Oct 12 Oct 22 Oct 29	at BSU at Tulsa AFA at FS CSU at WYO USU TA&M UNLV at SDSU Anu Somoye Opponent USD at NMSU at RU SJSU BSU vs. AFA ULM at UH	1 1 0 0 0 0 0 0 0 0 0 0 0 0 0	61 61 0 0 0 0 0 0 0	1 1 0 0 0 0 0 0 0 0 0 0	61 0 0 0 0 0 0 0	7 0 0 1 0 1 0
Sept 30 Oct 14 Oct 20 Oct 28 Nov 4 Nov 11 Nov 17 Nov 24 TOTAL CAREER WR - #18 2014 Date Aug 30 Sept 6 Sept 20 Sept 26 Oct 4 Oct 10 Oct 18	AFA at FS CSU at WYO USU TA&M UNLV at SDSU B Chris Davis Opponent UTEP ASU at NMSU FS at UTSA	1 Rush 0 0 0 0 0 0 0 0 0 0	1 Yds 0 0 0 0 0 0 0 0 0	0 0 0 0 0 0 0 0 0 0 0	0 1 0 0 0 0 0 0 0 0	0 7 0 0 0 0 0 0 0 0 0 0 0	93 Yds 0 0 0 0 0 0 0 0	1 TD 0 0 0 0 0 0 0 0	LG 0 0 0 0 0 0 0	Sept 14 Sept 23 Sept 30 Oct 14 Oct 20 Oct 28 Nov 4 Nov 11 Nov 24 Nov 27 Nov 24 TOTAL WR - #87 2016 Date Sept 1 Sept 10 Sept 17 Oct 1 Oct 15 Oct 22	at BSU at Tulsa AFA at FS CSU USU TA&M UNLV at SDSU Anu Somoye Opponent USD at NMSU at RU SJSU BSU VS. AFA ULM	1 1 Rush 0 0 0 0 0 0 0 0 0 0 0 0 0	61 61 Vds 0 0 0 0 0 0 0 0 0 0 0 0	1 1 0 0 0 0 0 0 0 0 0 0 0 0 0 0 0	61 0 0 0 0 0 0 0 0 0 0	7 0 0 1 0 1 0 0 0 0 0 0 0
Sept 30 Oct 14 Oct 20 Oct 28 Nov 4 Nov 11 Nov 17 Nov 24 TOTAL CAREER WR - #118 Date Aug 30 Sept 6 Sept 20 Sept 26 Oct 4 Oct 4 Oct 18 Nov 1	AFA at FS CSU at WYO USU TA&M UNLV at SDSU 3 Chris Davis Opponent UTEP ASU at NMSU FS at UTSA SDSU at AFA at UNLV	1 Rush 0 0 0 0 0 0 0 0 0 0 0 0 0	1 Yds 0 0 0 0 0 0 0 0 0 0	0 0 0 0 0 0 0 0 0 0 0 0 0 0 0	0 1 0 0 0 0 0 0 0 0 0 0 0 0 0	0 7 0 0 0 0 0 0 0 0 0 0 0 0 0 0 0 0	93 Yds 0 0 0 0 0 0 0 0 0 0	1 0 0 0 0 0 0 0 0 0	LG 0 0 0 0 0 0 0 0	Sept 14 Sept 23 Sept 20 Oct 14 Oct 20 Oct 28 Nov 4 Nov 11 Nov 24 TOTAL WR - #87 2016 Date Sept 1 Sept 10 Sept 17 Oct 15 Oct 22 Oct 29 Nov 5 Nov 22	at BSU at Tulsa AFA at FS CSU at WYO USU TA&M UNLV at SDSU Anu Somoye Opponent USD at NMSU at NMSU at RU SJSU BSU vs. AFA ULM at UH NEV at USU	1 Rush 0 0 0 0 0 0 0 0 0 0 0 0 0	61 61 Vds 0 0 0 0 0 0 0 0 0 0 0 0 0 0 0	1 1 0 0 0 0 0 0 0 0 0 0 0 0 0 0 0	61 0 0 0 0 0 0 0 0 0 0 0 0	7 0 1 0 1 0 0 0 0 0 0 0 0
Sept 30 Oct 14 Oct 20 Nov 4 Nov 12 Nov 24 TOTAL CAREER WR - #112 2014 Date Date 2014 Date 2014 Date 2014 CAREER Sept 20 Sept 26 Sept 20 Sept 26 Oct 4 Oct 10 Nov 11 Nov 24 Aug 30 Sept 26 Sept 20 Sept 26 Not 24 Nov 12 Nov 24 Aug 30 Sept 26 Sept 20 Sept 26 Not 24 Nov 12 Nov 24 Nov 24 Nov 12 Nov 24 Nov 24 Nov 12 Nov 24 Nov 12 Nov 24 Nov 12 Nov 24 Nov 24	AFA at FS CSU at WYO USU TA&M UNLV at SDSU 3 Chris Davis Opponent UTEP ASU at NMSU FS at UTSA SDSU at AFA	1 Rush 0 0 0 0 0 0 0 0 0 0 0 0 0	1 Yds 0 0 0 0 0 0 0 0 0 0	0 0 0 0 0 0 0 0 0 0 0 0 0 0 0 0 0 0 0	0 1 0 0 0 0 0 0 0 0 0 0 0	0 7 0 0 0 0 0 0 0 0 0 0 0 0 0 0 0 0 0 0	93 Yds 0 0 0 0 0 0 0 0 0 0	1 0 0 0 0 0 0 0 0 0	LG 0 0 0 0 0 0 0 0	Sept 14 Sept 23 Sept 20 Oct 14 Oct 20 Oct 28 Nov 4 Nov 11 Nov 17 Nov 24 TOTAL WR - #87 2016 Date Sept 1 Sept 10 Sept 17 Oct 15 Oct 22 Oct 22 Oct 29 Nov 5	at BSU at Tulsa AFA at FS CSU at WYO USU TA&M UNLV at SDSU Anu Somoye Opponent USD at NMSU at NMSU at RU SJSU BSU vs. AFA ULM at UH NEV	1 Rush 0 0 0 0 0 0 0 0 0 0 0 0 0	61 61 0 0 0 0 0 0 0 0 0 0 0 0 0 0 0 0 0	1 1 0 0 0 0 0 0 0 0 0 0 0 0 0 0 0 0 0 0	61 0 0 0 0 0 0 0 0 0 0 0 0 0 0	7 Rec 0 0 1 0 0 1 0 0 0 0 0 0 0 0 0 0 0 0 0
Sept 30 Oct 14 Oct 20 Oct 28 Nov 4 Nov 11 Nov 17 Nov 24 TOTAL CAREER WR - #18 2014 Date Aug 30 Sept 6 Sept 20	AFA at FS CSU at WYO USU TA&M UNLV at SDSU 3 Chris Davis Opponent UTEP ASU at NMSU FS at UTSA SDSU at AFA at UNLV BSU	1 Rush 0 0 0 0 0 0 0 0 0 0 0 0 0	1 Yds 0 0 0 0 0 0 0 0 0 0	0 0 0 0 0 0 0 0 0 0 0 0 0 0 0 0 0 0 0	0 1 0 0 0 0 0 0 0 0 0 0 0 0 0	0 7 0 0 0 0 0 0 0 0 0 0 0 0 0 0 0 0 0 0	93 Yds 0 0 0 0 0 0 0 0 0 0	1 0 0 0 0 0 0 0 0 0	LG 0 0 0 0 0 0 0 0	Sept 14 Sept 23 Sept 30 Oct 14 Oct 20 Oct 28 Nov 4 Nov 11 Nov 17 Nov 24 TOTAL WR - #87 2016 Sept 1 Sept 10 Sept 10 Sept 17 Oct 1 Oct 7 Oct 15 Oct 22 Oct 29 Nov 52 Nov 12 Nov 12 Nov 19	at BSU at Tulsa AFA at FS CSU at WYO USU TA&M UNLV at SDSU Anu Somoye Opponent USD at NMSU at NMSU at NMSU at NMSU at RU SJSU BSU VS. AFA ULM at UH NEV at USU at CSU	1 Rush 0 0 0 0 0 0 0 0 0 0 0 0 0	61 61 Yds 0 0 0 0 0 0 0 0 0 0 0 0 0	1 1 0 0 0 0 0 0 0 0 0 0 0 0 0 0 0 0 0 0	61 0 0 0 0 0 0 0 0 0 0 0 0 0 0 0 0	7 0 0 1 0 1 0 0 0 0 0 0 0 0 0 0 0
Sept 30 Oct 14 Oct 20 Nov 4 Nov 11 Nov 17 Nov 24 Nov 17 TOTAL CAREER WR - #11E 2014 Date Aug 30 Sept 6 Sept 20 Oct 4 Oct 10 Oct 18 Nov 18 Nov 18	AFA at FS CSU at WYO USU TA&M UNLV at SDSU B Chris Davis Opponent UTEP ASU at NMSU FS at UTSA SDSU at UTSA SDSU at UNLV BSU at USU	1 0 0 0 0 0 0 0 0 0 0 0	1 0 0 0 0 0 0 0 0 0	0 0 0 0 0 0 0 0 0 0 0 0 0 0 0 0 0 0 0	0 1 0 0 0 0 0 0 0 0 0 0 0 0 0 0 0 1 NOT F	0 7 7 0 0 0 0 0 0 0 0 0 0 0 0 0 0 0 0 0	93 Yds 0 0 0 0 0 0 0 0 0 0	1 TD 0 0 0 0 0 0 0 0 0 0 0 0 0	LG 0 0 0 0 0 0 0 0 0	Sept 14 Sept 23 Sept 30 Oct 14 Oct 20 Oct 28 Nov 4 Nov 11 Nov 17 Nov 24 TOTAL WR - #87 2016 Date Date Sept 1 Sept 10 Sept 17 Oct 1 Oct 15 Oct 22 Oct 29 Nov 5 Nov 19 Nov 26	at BSU at Tulsa AFA at FS CSU USU TA&M UNLV at SDSU Anu Somoye Opponent USD at NMSU at RU SJSU BSU VS. AFA ULM at UH NEV at USU at CSU WYO	1 Rush 0 0 0 0 0 0 0 0 0 0 0 0 0	61 61 Yds 0 0 0 0 0 0 0 0 0 0 0 0 0 0 0 0 0 0 0	1 1 TD 0 0 0 0 0 0 0 0 0 0 0 0 0 0 0 0 0 0	61 0 0 0 0 0 0 0 0 0 0 0 0 0 0 0 0 0 0 0	7 0 0 1 0 1 0 0 0 0 0 0 0 0 0 0 0 0

			_	-					ΕUII	WEIDIN	ישר	UI EU	IJШ	IEň	ЦU	ιΨ	Шġ	: 145
									2017									
	Rush	Yds	TD	LG	Rec	Yds	TD	LG	Date	Opponent	Rush	Yds	TD	LG	Rec	Yds	TD	LG
	0	0	0	0	2	19	0	10	Sept 2	ACU	0	0	0	0	0	0	0	0
				d Not I					Sept 9	NMSU	0	0	0	0	0	0	0	0
	0	0	0	0	1	12	0	12	Sept 14	at BSU at Tulsa								
	0 0	0	0 0	0 0	0	0 0	0	0	Sept 23 Sept 30	AFA								
	0	0 0	0	0	0 0	0	0 0	0 0	Oct 14	at FS								
	0	0	0	0	2	22	0	0 18	Oct 20	CSU								
	0 0	0	0	Ő	0	0	0	0	Oct 28	at WYO								
	0	0	0	0	0	0	0	0	Nov 4	USU								
	0	0	0	0	0	0	0	0	Nov 11	TA&M								
			Dio	d Not I	Play				Nov 17	UNLV								
	0	0	0	0	0	0	0	0	Nov 24	at SDSU		•	•	•	•	•	•	•
	1	-10	0	0	1	12	0	12	TOTAL CAREER		0	0 0	0 0	0 0	0 2	0 37	0 1	0 25
	1	-10	0	0	6	65	0	18	CAREER		U	U	U	U	2	57	1	25
									TE - #84	Erik Beilman								
	Rush	Yds	TD	LG	Rec	Yds	TD	LG	2016									
	0	0	0	0	1	15	0	15	Date	Opponent	Rush	Yds	TD	LG	Rec	Yds	TD	LG
	0	0	0	0	1	5	0	5	Sept 1	USD	0	0	0	0	0	0	0	0
	0	0	0	0	0	0	0	0	Sept 10	at NMSU at RU	0 0	0 0	0 0	0 0	0 0	0 0	0 0	0 0
	0	0	0	0	0	0	0	0	Sept 17 Oct 1	SJSU	0	0	0	0	0	0	0	0
	0 0	0 0	0 0	0 0	0 0	0 0	0 0	0 0	Oct 7	BSU	0	0	0	0	0	0	0	0
	0	0	0	0	1	26	0	26	Oct 15	vs. AFA	0	0	0	0	0	0	0	0
	0	0	0	0	0	0	0	0	Oct 22	ULM	0	0	0	0	0	0	0	0
	Ő	0	0	0	1	7	0	7	Oct 29	at UH	0	0	0	0	0	0	0	0
	0	0	0	0	0	0	0	0	Nov 5	NEV	0	0	0	0	0	0	0	0
	0	0	0	0	0	0	0	0	Nov 12	at USU	0	0	0	0	0	0	0	0
	0	0	0	0	0	0	0	0	Nov 19	at CSU	0	0	0	0	0	0	0	0
	0	0	0	0	0	0	0	0	Nov 26 Dec 17	WYO UTSA	0 0	0 0	0 0	0 0	0 0	0 0	0 0	0 0
	0	0	0	0	4	53	0	26	TOTAL	UIJA	0	0	0	0	0	0	0	0
											•	•	•	•	•	•	•	•
	Rush	Yds	TD	LG	Rec	Yds	TD	LG	2017									
	0	0	0	0	3	55	0	27	Date	Opponent	Rush	Yds	TD	LG	Rec	Yds	TD	LG
	0	0	0	0	8	81	1	26	Sept 2	ACU NMSU	0 0	0 0	0 0	0 0	0 0	0 0	0 0	0 0
									Sept 9 Sept 14	at BSU	U	0	0	0	U	0	0	U
									Sept 14 Sept 23	at Tulsa								
									Sept 30	AFA								
									Oct 14	at FS								
									Oct 20	CSU								
									Oct 28	at WYO								
									Nov 4	USU								
									Nov 11	TA&M								
	•	•	•	•		120		27	Nov 17 Nov 24	UNLV at SDSU								
	0 1	0 -10	0 0	0 0	11 21	136 254	1 1	27 27	TOTAL	al 3030	0	0	0	0	0	0	0	0
	-	-10	v	Ū	21	234	-	27	CAREER		0	0	0	0	0	0	0	0
1																		
					-					Marcus William	S							
	Rush 0	Yds 0	<u>TD</u> 0	<u>LG</u> 0	Rec 2	Yds 36	<u>TD</u> 1	<u>LG</u> 37	2017 Date	Opponent	Rush	Yds	TD	LG	Rec	Yds	TD	LG
	1	61	1	61	5	95	1	20	Sept 2	ACU	0	0	0	0	0	0	0	0
									Sept 9	NMSU	0	0	0	0	0	0	0	0
									Sept 14	at BSU								
									Sept 23	at Tulsa								
									Sept 30 Oct 14	AFA at FS								
									Oct 14 Oct 20	at FS CSU								
									Oct 20 Oct 28	at WYO								
									Nov 4	USU								
									Nov 11	TA&M								
									Nov 17	UNLV								
	1	61	1	61	7	131	2	37	Nov 24	at SDSU					•	•		•
									TOTAL		0	0	0	0	0	0	0	0
:									TE - # 89	Dyson Chmura								
	Rush	Yds	TD	LG	Rec	Yds	TD	LG	2016		. .				-			
	0	0	0	0	0	0	0	0	Date Sept 1	Opponent USD	Rush	Yds	TD Die	LG 1 Not F	Rec	Yds	TD	LG
	0 0	0 0	0 0	0 0	0 1	0 25	0 0	0 25	Sept 1 Sept 10	at NMSU				d Not F				
	0	0	0	0	0	25 0	0	25 0	Sept 10 Sept 17	at RU				d Not F				
	0	0	0	0	1	12	1	12	Oct 1	SJSU				l Not F				
	0 0	0	0	0	0	0	0	0	Oct 7	BSU				d Not F				
	0	0	0	0	0	0	0	0	Oct 15	vs. AFA				l Not F				
	0	0	0	0	0	0	0	0	Oct 22	ULM				Not F				
	0	0	0	0	0	0	0	0	Oct 29	at UH				Not F				
	0	0	0	0	0	0	0	0	Nov 5 Nov 12	NEV at USU				d Not F d Not F				
	0 0	0 0	0 0	0 0	0 0	0 0	0 0	0 0	Nov 12 Nov 19	at CSU				d Not F				
	0	0	0	0	0	0	0	0	Nov 26	WYO				d Not F				
	Ő	0	0	0	2	37	1	25	Dec 17	UTSA				l Not F				
									TOTAL		0	0	0	0	0	0	0	0
									1									

In		IJŗ		AR	2	R C	\square	Î][4	B	l'EG	ME									IE UN	IVERSI	TY (OF II	EWI	1EX	E O	Ð	ΠĽ	70
2017											Michael Sewe	ell -								2017 Data	0	TVI	TEL Vela	Coole Vela			DDU		
Date	Opponent			ds TD	LG	Rec	Yds	TD	_	2017 Date	Opponent	ти		Sack Vds		ED_Vdc	DRII	INT.vde	тп	Date Sept 2	Opponent ACU	<u>1KL</u> 2	0.0-0	<u>Sack-Yds</u> 0.0-0	<u>6 FF</u> 0	0-0	0	<u>IN I-yas</u> 0-0	<u>s ID</u> 0
Sept 2 Sept 9	ACU NMSU			0 0 0 0	0 0	0 0	0 0	0 0	0 0	Sept 2	ACU	2	0.0-0	0.0-0	0	0-0	0	0-0	0	Sept 9	NMSU	3	1.0-1	0.0-0	0	0-0	0	0-0	0
Sept 14			•	0 0	Ū	Ū	Ū	Ū	Ū	Sept 9	NMSU			Dic	d Not F	lay				Sept 14	at BSU								
Sept 23										Sept 14	at BSU									Sept 23 Sept 30	at Tulsa AFA								
Sept 30										Sept 23 Sept 30	at Tulsa AFA									Oct 14	at FS								
Oct 14 Oct 20	at FS CSU									Oct 14	at FS									Oct 20	CSU								
Oct 28	at WYO									Oct 20	CSU									Oct 28 Nov 4	at WYO USU								
Nov 4	USU									Oct 28 Nov 4	at WYO USU									Nov 11	TA&M								
Nov 11 Nov 17	ta&m Unlv									Nov 11	TA&M									Nov 17	UNLV								
Nov 24	at SDSU									Nov 17	UNLV									Nov 24	at SDSU	-							
TOTAL			-	0 0	0	0	0	0	0	Nov 24 TOTAL	at SDSU	2	0.0-0	0.0-0	0	0-0	0	0-0	0	TOTAL CAREER		5 14	1.0-1 2.0-2	0.0-0 0.0-0	0	0-0 0-0	0 1	0-0 0-0	0 1
CAREER			0	0 0	0	0	0	0	0			-	0.00	0.00	•		•		•										
	O'Angelo Ross									CB - #7 2016	Blair Manly									2017	Kameron M	iller							
2017 Date	Opponent	TKL	TFL-Yds	Sack-Yd	s FF	FR-Yds	PBU	INT-yds	s TD	Date	Opponent	TKL	TFL-Yds	Sack-Yds			PBU	INT-yds	TD	Date	Opponent			Sack-Yds					
Sept 2	ACU	1	0.0-0	0.0-0	0	0-0	1	0-0	0	Sept 1	USD	•			d Not F		•	0.0	•	Sept 2 Sept 9	ACU NMSU	0	0.0-0	0.0-0	0 d Not F	0-0	0	0-0	0
Sept 9	NMSU	1	0.0-0	0.0-0	0	0-0	0	0-0	0	Sept 10 Sept 17	at NMSU at RU	0 0	0.0-0 0.0-0	0.0-0 0.0-0	0 0	0-0 0-0	0 0	0-0 0-0	0 0	Sept 9	at BSU			Di	u NOL P	ridy			
Sept 14 Sept 23										Oct 1	SJSU				d Not F					Sept 23	at Tulsa								
Sept 25 Sept 30										Oct 7	BSU	0	0.0-0	0.0-0	0	0-0	0	0-0	0	Sept 30	AFA								
Oct 14	at FS									Oct 15 Oct 22	vs. AFA ULM	1	0.0-0	Dic 0.0-0	l Not F 0	'lay 0-0	0	0-0	0	Oct 14 Oct 20	at FS CSU								
Oct 20	CSU									Oct 22 Oct 29	at UH	-	0.0.0		d Not F		U	50	U	Oct 20 Oct 28	at WYO								
Oct 28 Nov 4	at WYO USU									Nov 5	NEV			Dic	d Not F	lay				Nov 4	USU								
Nov 11	TA&M									Nov 12 Nov 19	at USU at CSU				d Not F					Nov 11 Nov 17	TA&M UNLV								
Nov 17	UNLV									Nov 19	WYO				d Not F d Not F					Nov 17	at SDSU								
Nov 24 TOTAL	at SDSU	2	0.0-0	0.0-0	0	0-0	1	0-0	0	Dec 17	UTSA			Dic	d Not F	lay				TOTAL		0	0.0-0	0.0-0	0	0-0	0	0-0	0
IUIAL		2	0.0-0	0.0-0	Ŭ	0-0	1	0-0	Ū	TOTAL		1	0.0-0	0.0-0	0	0-0	0	0-0	0	DB - #12	Steven Stee	ما							
	Bijon Parker									2017										2016	Steven Stee								
2015 Date	Opponent	TKL	TFL-Yds	Sack-Yds	s FF	FR-Yds	PBU	INT-vds	s TD	Date	Opponent ACU	<u>TKL</u> 0		Sack-Yds		FR-Yds 0-0				Date	Opponent	TKL	TFL-Yds				PBU	INT-yds	s TD
Sept 5	MVSU	1	0.0-0	0.0-0	0	0-0	0	0-0	0	Sept 2 Sept 9	NMSU	U	0.0-0	0.0-0 Dic	0 d Not F		0	0-0	0	Sept 1 Sept 10	USD at NMSU				d Not F d Not F				
Sept 12	Tulsa	0	0.0-0	0.0-0	0	0-0	0	0-0	0	Sept 14	at BSU					- /				Sept 17	at RU				d Not F				
Sept 18 Sept 26		0 0	0.0-0 0.0-0	0.0-0 0.0-0	0 0	0-0 0-0	0 0	0-0 0-0	0 0	Sept 23	at Tulsa									Oct 1	SJSU				d Not F				
Oct 3	NMSU	1	0.0-0	0.0-0	0	0-0	0	0-0	0	Sept 30 Oct 14	AFA at FS									Oct 7 Oct 15	BSU vs. AFA				d Not F d Not F				
Oct 10	at UNR				d Not					Oct 20	CSU									Oct 22	ULM				d Not F				
Oct 17 Oct 24	HAW at SJSU				d Not d Not					Oct 28	at WYO									Oct 29	at UH			Die	d Not F	Play			
Nov 7	USU				d Not					Nov 4 Nov 11	USU TA&M									Nov 5	NEV	•			d Not F		0	0.0	•
Nov 14	at BSU			Di	d Not	Play				Nov 17	UNLV									Nov 12 Nov 19	at USU at CSU	0	0.0-0	0.0-0 Dia	0 d Not F	0-0 Plav	0	0-0	0
Nov 21	CSU				d Not					Nov 24	at SDSU									Nov 26	WYO	0	0.0-0	0.0-0	0	0-0	0	0-0	0
Nov 28 Dec. 19	afa Ariz				d Not d Not	. '				TOTAL CAREER		0	0.0-0 0.0-0	0.0-0 0.0-0	0	0-0 0-0	0 0	0-0 0-0	0 0	Dec 17 TOTAL	UTSA	0 0	0.0-0 0.0-	0.0-0 0.0-0	0 0	0-0 0-0	0 0	0-0 0-0	0 0
TOTAL		0	0.0-0	0.0-0	0	0-0	0	0-0	0											IUIAL		U	0.0-	0.0-0	U	0-0	U	0-0	U
2016										DB - #8 \ 2017	Villie Hobdy									2017 Date	Opponent	ткі	TEL_Vds	Sack-Yds	FF	FR-Vds	DRII	INT-vd	e TD
Date	Opponent									Date	Opponent									Sept 2	ACU	0	0.0-0	0.0-0	0	0-0	0	0-0	0
Sept 1 Sept 10	USD at NMSU	0 0	0.0-0 0.0-0	0.0-0 0.0-0	0 0	0-0 0-0	0 0	0-0 0-0	0 0	Sept 2 Sept 9	ACU NMSU	1	0.0-0	0.0-0 Dic	0 d Not F	0-0 Iav	0	0-0	0	Sept 9	NMSU	0	0.0-0	0.0-0	0	0-0	0	0-0	0
Sept 17		1	0.0-0	0.0-0	0	1-0	0	0-0	0	Sept 14	at BSU			Dic		iu,				Sept 14 Sept 23	at BSU at Tulsa								
Oct 1	SJSU	2	0.0-0	0.0-0	0	0-0	0	0-0	0	Sept 23	at Tulsa									Sept 30	AFA								
Oct 7 Oct 15	BSU vs. AFA	2 0	0.0-0 0.0-0	0.0-0 0.0-0	0 0	0-0 0-0	0 0	0-0 0-0	0 0	Sept 30 Oct 14	AFA at FS									Oct 14	at FS								
Oct 22	ULM	0	0.0-0	0.0-0	0	0-0	0	0-0	0	Oct 14 Oct 20	CSU									Oct 20	CSU								
Oct 29	at UH	1	0.0-0	0.0-0	0	0-0	0	0-0	0	Oct 28	at WYO									Oct 28 Nov 4	at WYO USU								
Nov 5	NEV	0	0.0-0	0.0-0	0	0-0	0	0-0	0	Nov 4	USU									Nov 11									
Nov 12 Nov 19	at USU at CSU	0 0	0.0-0 0.0-0	0.0-0 0.0-0	0 0	0-0 0-0	0 0	0-0 0-0	0 0	Nov 11 Nov 17	TA&M UNLV									Nov 17	UNLV								
Nov 26	WYO	0	0.0-0	0.0-0	0	0-0	0	0-0	0	Nov 24	at SDSU									Nov 24 TOTAL	at SDSU	0	0.0-0	0.0-0	0	0-0	0	0-0	0
Dec 17	UTSA	0	0.0-0	0.0-0	0	0-0	0 0	0-0	0	TOTAL		1	0.0-0	0.0-0	0	0-0	0	0-0	0	CAREER		0	0.0-0	0.0-0	0	0-0	ō	0-0	0
TOTAL		5	0.0-0	0.0-0	0	1-0	U	0-0	0		tanley Barnw	vell, Jr								DB - #14	Gabe Orteg	9							
2017 Data	0	T 1/1	TF1 14-1	Carley		FD V-	0011	INIT		2016 Data	0	T 1/1		Cacle Vel-			ייסח	INIT	TD	2017	Jane Ofteg	u							
Date Sept 2	Opponent ACU	<u>TKL</u> 6	TFL-Yds 0.0-0	<u>Sack-Yds</u> 0.0-0	<u>s FF</u> 0	FR-Yds 0-0	<u>PBU</u> 0	<u>INT-yds</u> 0-0	<u>s TD</u> 0	Date Sept 1	Opponent USD	<u>TKL</u>	0.0-0	Sack-Yds 0.0-0	<u>6 FF</u> 0	PR-Yds 0-0	0 0	<u>INT-yds</u> 0-0	<u>TD</u> 0	Date	Opponent			Sack-Yds					
Sept 9	NMSU	3	0.0-0	0.0-0	0	0-0	1	0-0	0	Sept 10	at NMSU	0	0.0-0	0.0-0	0	0-0	0	0-0	0	Sept 2 Sept 9	ACU NMSU	2 0	0.0-0 0.0-0	0.0-0 0.0-0	0 0	0-0 0-0	0 0	0-0 0-0	0 0
Sept 14										Sept 17	at RU	0	0.0-0	0.0-0	0	0-0	0	0-0	0	Sept 9		0	0.0-0	0.0-0	U	50	U	50	0
Sept 23 Sept 30	at Tulsa ∆F∆									Oct 1 Oct 7	SJSU BSU	0 0	0.0-0 0.0-0	0.0-0 0.0-0	0 0	0-0 0-0	0 0	0-0 0-0	0 0		at Tulsa								
Oct 14										Oct 15	vs. AFA	0	0.0-0	0.0-0	0	0-0	0	0-0	Ö	Sept 30	AFA								
Oct 20	CSU									Oct 22	ULM	6	1.0-1	0.0-0	0	0-0	0	0-0	0	Oct 14 Oct 20	at FS CSU								
Oct 28	at WYO									Oct 29	at UH	0 0	0.0-0 0.0-0	0.0-0	0	0-0	0	0-0	0 0	Oct 20 Oct 28	at WYO								
Nov 4 Nov 11	USU ta&m									Nov 5 Nov 12	NEV at USU	U	0.0-0	0.0-0 Dic	0 d Not F	0-0 Iav	0	0-0	U	Nov 4	USU								
Nov 11 Nov 17										Nov 12	at CSU	0	0.0-0	0.0-0	0	0-0	0	0-0	0	Nov 11	TA&M								
Nov 24	at SDSU	_				-				Nov 26 Dec 17	WYO	0	0.0-0	0.0-0	0	0-0	0	0-0	0	Nov 17 Nov 24	UNLV at SDSU								
TOTAL CAREER		9 17	0.0-0 0.0-0	0.0-0 0.0-0	0 0	0-0 1-0	1 1	0-0 0-0	0	Dec 17 TOTAL	UTSA	2 9	0.0-0 1.0-1	0.0-0 0.0-0	0 0	0-0 0-0	1 1	0-0 0-0	0 0	TOTAL		2	0.0-0	0.0-0	0	0-0	0	0-0	0
CANEER		1/	0.0-0	0.0-0	U	1-0	1	0-0	0			-			-				-										

Individual career game by game

		~			~																								
DB - #16 2016	Jacob Girgle									DB - #28	Jake Rothsch	iller									Kenneth Max	well							
Date	Opponent	TKL	TFL-Yds	Sack-Yds	s FF	FR-Yds	PBU	INT-vds	5 TD	2015										2014 Data	0	TVI		Cool: Velo			ווחח	NIT use	TD
Sept 1	USD	1	0.0-0	0.0-0	0	0-0	0	0-0	0	Date	Opponent			Sack-Yds					_	Date Aug 30	Opponent UTEP	INL	IFL-IUS		Not P		PDU	ini i-yus	10
Sept 10	at NMSU	1	0.0-0	0.0-0	0	0-0	0	0-0	0	Sept 5 Sept 12	MVSU Tulsa	1 0	0.0-0 0.0-0	0.0-0 0.0-0	0	0-0 0-0	0 0	0-0 0-0	0 0	Sept 6	ASU				Not P	. '			
Sept 17	at RU	1	0.0-0	0.0-0	0	0-0	0	0-0	0	Sept 12 Sept 18	at ASU	1	0.0-0	0.0-0	0	0-0	0	0-0	0	Sept 20	at NMSU				l Not P				
Oct 1	SJSU	0	0.0-0	0.0-0	0	0-0	0	0-0	0	Sept 26	at WYO	1	0.0-0	0.0-0	0	0-0	0	0-0	0	Sept 26	FS			Did	l Not P	lay			
Oct 7	BSU VIC AFA	1 2	0.0-0	0.0-0 0.0-0	0 0	0-0	0 0	0-0 0-0	0 0	Oct 3	NMSU	1	0.0-0	0.0-0	0	0-0	0	0-0	0	Oct 4	at UTSA				Not P	lay			
Oct 15 Oct 22	vs. AFA ULM	2	0.0-0 0.0-0	0.0-0	0	0-0 0-0	0	0-0	0	Oct 10	at UNR	2	0.0-0	0.0-0	0	0-0	0	0-0	0	Oct 10	SDSU	0	0.0-0	0.0-0	0	0-0	0	0-0	0
Oct 22 Oct 29	at UH	5	0.0-0	0.0-0	0	0-0	0	0-0	0	Oct 17	HAW	2	0.0-0	0.0-0	0	0-0	0	0-0	0	Oct 18	at AFA	0	0.0-0	0.0-0	0	0-0	0	0-0	0
Nov 5	NEV	0	0.0-0	0.0-0	0	0-0	Ő	0-0	Ő	Oct 24	at SJSU	6	0.0-0	0.0-0	0	0-0	0	0-0	0	Nov 1	at UNLV	0	0.0-0	0.0-0		0-0	0	0-0	0
Nov 12	at USU	3	0.0-0	0.0-0	0	0-0	0	0-0	0	Nov 7	USU	1	0.0-0	0.0-0	0	0-0	1	0-0	0	Nov 8 Nov 15	BSU at USU				l Not P l Not P				
Nov 19	at CSU	2	0.0-0	0.0-0	0	0-0	0	0-0	0	Nov 14	at BSU	5	2.0-2	0.0-0	0	0-0	0	0-0	0	Nov 15	at CSU				l Not P				
Nov 26	WYO	0	0.0-0	0.0-0	0	0-0	0	0-0	0	Nov 21	CSU	6	1.0-4	0.0-0	0	0-0	0	0-0	0	Nov 29	WYO				Not P				
Dec 17	UTSA	3	1.0-2	0.0-0	0	0-0	0	0-0	0	Nov 28 Dec. 19	AFA ARIZ	2 1	0.0-0 0.0-0	0.0-0 0.0-0	0 0	0-0 0-0	0 0	0-0 0-0	0 0	TOTAL		0	0.0-0	0.0-0	0	0-0	0	0-0	0
TOTAL		19	1.0-2	0.0-0	0	0-0	0	0-0	0	TOTAL	ANIZ	29	3.0-6	0.0-0 0.0-0	0	0-0 0-0	1	0-0 0-0	0										
													0.0 0		•	•••	-	•••	•	2015									
2017	0	T 1/1						181 7		2016										Date	Opponent	TKL	TFL-Yds	Sack-Yds	FF	FR-Yds	PBU	INT-yds	TD
Date	Opponent	7	TFL-Yds			FR-Yds				Date	Opponent	TKL	TFL-Yds	Sack-Yds	FF	FR-Yds	PBU	INT-yds	TD	Sept 5	MVSU			Did	Not P	lay			
Sept 2 Sept 9	ACU NMSU	4	0.0-0 0.0-0	0.0-0 0.0-0	0 0	0-0 0-0	1 1	1-17 1-17	0	Sept 1	USD	0	0.0-0	0.0-0	0	0-0	0	0-0	0	Sept 12	Tulsa				Not P		_		_
	at BSU	7	0.0 0	0.0 0	0	00	1	11/	U	Sept 10	at NMSU	0	0.0-0	0.0-0	0	0-0	0	0-0	0	Sept 18	at ASU	1	0.0-0	0.0-0	0	0-0	0	0-0	0
Sept 23										Sept 17	at RU	1	0.0-0	0.0-0	0	0-0	0	0-0	0	Sept 26 Oct 3	at WYO NMSU				Not P				
Sept 30										Oct 1	SJSU	2	1.0-1	0.0-0	0	0-0	0	0-0	0	Oct 10	at UNR	1	0.0-0	0.0-0	l Not P 0	0-0	0	0-0	0
Oct 14	at FS									Oct 7	BSU	1	0.0-0	0.0-0	0 0	0-0	1	0-0	0 0	Oct 10	HAW	3	0.0-0	0.0-0	0	0-0	0	0-0	0
Oct 20	CSU									Oct 15 Oct 22	vs. AFA ULM	6 4	1.0-5 0.0-0	0.0-0 0.0-0	0	0-0 0-0	0 0	0-0 1-0	0	Oct 24	at SJSU	0	0.0-0	0.0-0	0	0-0	Ő	0-0	0
Oct 28	at WYO									Oct 22 Oct 29	at UH	2	0.0-0	0.0-0	0	0-0	0	0-0	0	Nov 7	USU	0	0.0-0	0.0-0	0	0-0	0	0-0	0
Nov 4	USU									Nov 5	NEV	1	0.0-0	0.0-0	0	0-0	1	0-0	0	Nov 14	at BSU	3	0.0-0	0.0-0	0	0-0	0	0-0	0
Nov 11	TA&M									Nov 12	at USU	3	0.0-0	0.0-0	0	0-0	0	0-0	0	Nov 21	CSU	0	0.0-0	0.0-0	0	0-0	0	0-0	0
Nov 17	UNLV									Nov 19	at CSU	3	0.0-0	0.0-0	0	0-0	0	0-0	0	Nov 28	AFA	0	0.0-0	0.0-0	0	0-0	0	0-0	0
Nov 24	at SDSU				•	• •	-	2.24	0	Nov 26	WYO	1	0.0-0	0.0-0	0	0-0	0	0-0	0	Dec. 19	ARIZ	0	0.0-0	0.0-0	0	0-0	0	0-0	0
total Career		11 30	0.0-0 1.0-2	0.0-0 0.0-0	0	0-0 0-0	2 2	2-34 2-34	0	Dec 17	UTSA	3	0.0-0	0.0-0	0	0-0	0	0-0	0	TOTAL		7	0.0-0	0.0-0	0	0-0	0	0-0	0
CANLEN		30	1.0-2	0.0-0	U	0-0	2	2-34	U	TOTAL		27	2.0-6	0.0-0	0	0-0	2	1-0	0	2017									
DB - #19	Elijah Lilly																			2017 Data	0	TVI		Cool: Velo			ווחח	NIT use	TD
2016										2017	_									Date	Opponent ACU	<u>TKL</u> 2	TFL-Yds 0.0-0	Sack-Yds 0.0-0	<u>FF</u> 0	<u>FR-Yds</u> 0-0	0 0	<u>INT-yds</u> 0-0	0
Date	Opponent	TKL	TFL-Yds	Sack-Yds	s FF	FR-Yds	PBU	INT-yds	5 TD	Date	Opponent			Sack-Yds						Sept 2 Sept 9	NMSU	2	0.0-0	0.0-0	0	0-0	0	0-0	0
Sept 1	USD			Dio	d Not	Play				Sept 2	ACU	8	1.0-18	1.0-18	1	0-0	0	1-91	1	Sept 14	at BSU	5	0.0-0	0.0-0	0	0-0	0	0-0	0
Sept 10	at NMSU			Dio	d Not	Play				Sept 9	NMSU at BSU	6	2.0-5	0.0-0	1	1-7	0	0-0	0	Sept 23	at Tulsa								
Sept 17	at RU			Dio	d Not	Play				Sept 14 Sept 23	at Tulsa									Sept 30	AFA								
Oct 1	SJSU				d Not	Play				Sept 30	AFA									Oct 14	at FS								
Oct 7	BSU	0	0.0-0	0.0-0	0	0-0	0	0-0	0	Oct 14	at FS									Oct 20	CSU								
	vs. AFA	0	0.0-0	0.0-0	0																								
Oct 15						0-0	0	0-0	0	Oct 20	CSU			•						Oct 28	at WYO								
Oct 22	ULM	0	0.0-0	0.0-0	0	0-0	0	0-0	0		CSU at WYO									Oct 28 Nov 4	USU								
Oct 22 Oct 29	ULM at UH	0 0	0.0-0 0.0-0	0.0-0 0.0-0	0 0	0-0 0-0	0 0	0-0 0-0	0 0	Oct 20				·						Nov 4 Nov 11	USU TA&M								
Oct 22 Oct 29 Nov 5	ULM at UH NEV	0 0 0	0.0-0 0.0-0 0.0-0	0.0-0 0.0-0 0.0-0	0 0 0	0-0 0-0 0-0	0 0 0	0-0 0-0 0-0	0 0 0	Oct 20 Oct 28	at WYO			·						Nov 4 Nov 11 Nov 17	USU TA&M UNLV								
Oct 22 Oct 29 Nov 5 Nov 12	ULM at UH NEV at USU	0 0 0 0	0.0-0 0.0-0 0.0-0 0.0-0	0.0-0 0.0-0 0.0-0 0.0-0	0 0 0 0	0-0 0-0 0-0 0-0	0 0 0 0	0-0 0-0 0-0 0-0	0 0 0 0	Oct 20 Oct 28 Nov 4	at WYO USU TA&M UNLV									Nov 4 Nov 11 Nov 17 Nov 24	USU TA&M	_							
Oct 22 Oct 29 Nov 5 Nov 12 Nov 19	ULM at UH NEV at USU at CSU	0 0 0 0	0.0-0 0.0-0 0.0-0 0.0-0 0.0-0	0.0-0 0.0-0 0.0-0 0.0-0 0.0-0	0 0 0 0	0-0 0-0 0-0 0-0 0-0	0 0 0 0	0-0 0-0 0-0 0-0 0-0	0 0 0 0 0	Oct 20 Oct 28 Nov 4 Nov 11 Nov 17 Nov 24	at WYO USU TA&M			·						Nov 4 Nov 11 Nov 17 Nov 24 TOTAL	USU TA&M UNLV	5	0.0-0	0.0-0	0	0-0	0	0-0	0
Oct 22 Oct 29 Nov 5 Nov 12	ULM at UH NEV at USU	0 0 0 0	0.0-0 0.0-0 0.0-0 0.0-0	0.0-0 0.0-0 0.0-0 0.0-0	0 0 0 0	0-0 0-0 0-0 0-0	0 0 0 0	0-0 0-0 0-0 0-0	0 0 0 0	Oct 20 Oct 28 Nov 4 Nov 11 Nov 17 Nov 24 TOTAL	at WYO USU TA&M UNLV		3.0-23		2	1-7	0	1-91	1	Nov 4 Nov 11 Nov 17 Nov 24	USU TA&M UNLV	5 12	0.0-0 0.0-0	0.0-0 0.0-0	0 0	0-0 0-0	0 0	0-0 0-0	0 0
Oct 22 Oct 29 Nov 5 Nov 12 Nov 19 Nov 26	ULM at UH NEV at USU at CSU WYO	0 0 0 0 0	0.0-0 0.0-0 0.0-0 0.0-0 0.0-0 0.0-0	0.0-0 0.0-0 0.0-0 0.0-0 0.0-0 0.0-0	0 0 0 0 0	0-0 0-0 0-0 0-0 0-0 0-0	0 0 0 0 0	0-0 0-0 0-0 0-0 0-0 0-0	0 0 0 0 0	Oct 20 Oct 28 Nov 4 Nov 11 Nov 17 Nov 24	at WYO USU TA&M UNLV	14 70		1.0-18 1.0-18	2	1-7 1-7	0 3	1-91 2-91	1 1	Nov 4 Nov 11 Nov 17 Nov 24 TOTAL CAREER	USU TA&M UNLV at SDSU	12			-		-		-
Oct 22 Oct 29 Nov 5 Nov 12 Nov 19 Nov 26 Dec 17 TOTAL	ULM at UH NEV at USU at CSU WYO	0 0 0 0 0 0	0.0-0 0.0-0 0.0-0 0.0-0 0.0-0 0.0-0 0.0-0	0.0-0 0.0-0 0.0-0 0.0-0 0.0-0 0.0-0 0.0-0	0 0 0 0 0 0	0-0 0-0 0-0 0-0 0-0 0-0	0 0 0 0 0 0	0-0 0-0 0-0 0-0 0-0 0-0 0-0	0 0 0 0 0 0	Oct 20 Oct 28 Nov 4 Nov 11 Nov 17 Nov 24 TOTAL CAREER	at WYO USU TA&M UNLV at SDSU	70								Nov 4 Nov 11 Nov 17 Nov 24 TOTAL CAREER	USU TA&M UNLV	12			-		-		-
Oct 22 Oct 29 Nov 5 Nov 12 Nov 19 Nov 26 Dec 17 TOTAL 2017	ULM at UH NEV at USU at CSU WYO UTSA	0 0 0 0 0 0 0 0	0.0-0 0.0-0 0.0-0 0.0-0 0.0-0 0.0-0 0.0-0 0.0-0	0.0-0 0.0-0 0.0-0 0.0-0 0.0-0 0.0-0 0.0-0 0.0-0	0 0 0 0 0 0 0 0	0-0 0-0 0-0 0-0 0-0 0-0 0-0 0-0	0 0 0 0 0 0 0 0	0-0 0-0 0-0 0-0 0-0 0-0 0-0 0-0	0 0 0 0 0 0 0 0 0	Oct 20 Oct 28 Nov 4 Nov 11 Nov 17 Nov 24 TOTAL CAREER DB - #32	at WYO USU TA&M UNLV	70								Nov 4 Nov 11 Nov 17 Nov 24 TOTAL CAREER LB - #2 K	USU TA&M UNLV at SDSU	12	0.0-0	0.0-0	0	0-0	0	0-0	0
Oct 22 Oct 29 Nov 5 Nov 12 Nov 19 Nov 26 Dec 17 TOTAL 2017 Date	ULM at UH NEV at USU at CSU WYO UTSA Opponent	0 0 0 0 0 0 0 0	0.0-0 0.0-0 0.0-0 0.0-0 0.0-0 0.0-0 0.0-0 0.0-0 TFL-Yds	0.0-0 0.0-0 0.0-0 0.0-0 0.0-0 0.0-0 0.0-0 0.0-0 0.0-0	0 0 0 0 0 0 0 0 0 5 5	0-0 0-0 0-0 0-0 0-0 0-0 0-0 0-0 FR-Yds	0 0 0 0 0 0 0 0 0 0	0-0 0-0 0-0 0-0 0-0 0-0 0-0 0-0	0 0 0 0 0 0 0 0 0 0 0 0	Oct 20 Oct 28 Nov 4 Nov 11 Nov 17 Nov 24 TOTAL CAREER DB - #32 2016	at WYO USU TA&M UNLV at SDSU Kyle Rothsch	70 iiller	8.0-35	1.0-18	2	1-7	3	2-91	1	Nov 4 Nov 11 Nov 17 Nov 24 TOTAL CAREER LB - #2 K 2014	USU TA&M UNLV at SDSU	12	0.0-0	0.0-0	0	0-0	0	0-0	0
Oct 22 Oct 29 Nov 5 Nov 12 Nov 19 Nov 26 Dec 17 TOTAL 2017 <u>Date</u> Sept 2	ULM at UH NEV at USU at CSU WYO UTSA Opponent ACU	0 0 0 0 0 0 0 0 0 1 TKL	0.0-0 0.0-0 0.0-0 0.0-0 0.0-0 0.0-0 0.0-0 0.0-0 TFL-Yds 1.0-1	0.0-0 0.0-0 0.0-0 0.0-0 0.0-0 0.0-0 0.0-0 0.0-0 Sack-Yds 0.0-0	0 0 0 0 0 0 0 0 0 0 0 0	0-0 0-0 0-0 0-0 0-0 0-0 0-0 0-0 FR-Yds	0 0 0 0 0 0 0 0 0 PBU 0	0-0 0-0 0-0 0-0 0-0 0-0 0-0 0-0 <u>INT-yds</u>	0 0 0 0 0 0 0 0 0 0 0 0	Oct 20 Oct 28 Nov 4 Nov 11 Nov 17 Nov 24 TOTAL CAREER DB - #32	at WYO USU TA&M UNLV at SDSU	70 iiller	8.0-35	1.0-18 Sack-Yds	2	1-7 FR-Yds	3	2-91	1	Nov 4 Nov 11 Nov 17 Nov 24 TOTAL CAREER LB - #2 K 2014 Date	USU TA&M UNLV at SDSU immie Carsor Opponent	12 1 TKL	0.0-0 TFL-Yds	0.0-0 <u>Sack-Yds</u>	0 FF	0-0 FR-Yds	0 PBU	0-0 INT-yds 0-0 0-0	0 TD
Oct 22 Oct 29 Nov 5 Nov 12 Nov 19 Nov 26 Dec 17 TOTAL 2017 Date Sept 2 Sept 9	ULM at UH NEV at USU at CSU WYO UTSA Opponent ACU NMSU	0 0 0 0 0 0 0 0	0.0-0 0.0-0 0.0-0 0.0-0 0.0-0 0.0-0 0.0-0 0.0-0 TFL-Yds	0.0-0 0.0-0 0.0-0 0.0-0 0.0-0 0.0-0 0.0-0 0.0-0 0.0-0	0 0 0 0 0 0 0 0 0 5 5	0-0 0-0 0-0 0-0 0-0 0-0 0-0 0-0 FR-Yds	0 0 0 0 0 0 0 0 0 0	0-0 0-0 0-0 0-0 0-0 0-0 0-0 0-0	0 0 0 0 0 0 0 0 0 0 0 0	Oct 20 Oct 28 Nov 4 Nov 11 Nov 17 Nov 24 TOTAL CAREER DB - #32 2016 Date	at WYO USU TA&M UNLV at SDSU Kyle Rothsch	70 iiller	8.0-35	1.0-18 Sack-Yds Did	2 FF	1-7 FR-Yds Play	3	2-91	1	Nov 4 Nov 11 Nov 24 TOTAL CAREER LB - #2 K 2014 Date Aug 30 Sept 6 Sept 20	USU TA&M UNLV at SDSU immie Carsor Opponent UTEP ASU at NMSU	12 TKL 7 2 5	0.0-0 TFL-Yds 0.0-0 0.0-0 0.0-0	0.0-0 <u>Sack-Yds</u> 0.0-0 0.0-0 0.0-0	0 FF 0	0-0 FR-Yds 0-0 0-0 0-0	0 <u>PBU</u> 0	0-0 INT-yds 0-0 0-0 0-0	0 TD 0 0 0
Oct 22 Oct 29 Nov 5 Nov 12 Nov 19 Nov 26 Dec 17 TOTAL 2017 Date Sept 2 Sept 2 Sept 14	ULM at UH NEV at USU at CSU WYO UTSA Opponent ACU NMSU at BSU	0 0 0 0 0 0 0 0 0 1 TKL	0.0-0 0.0-0 0.0-0 0.0-0 0.0-0 0.0-0 0.0-0 0.0-0 TFL-Yds 1.0-1	0.0-0 0.0-0 0.0-0 0.0-0 0.0-0 0.0-0 0.0-0 0.0-0 Sack-Yds 0.0-0	0 0 0 0 0 0 0 0 0 0 0 0	0-0 0-0 0-0 0-0 0-0 0-0 0-0 0-0 FR-Yds	0 0 0 0 0 0 0 0 0 PBU 0	0-0 0-0 0-0 0-0 0-0 0-0 0-0 0-0 <u>INT-yds</u>	0 0 0 0 0 0 0 0 0 0 0 0	Oct 20 Oct 28 Nov 4 Nov 11 Nov 17 Nov 24 TOTAL CAREER DB - #32 2016 <u>Date</u> Sept 1	at WYO USU TA&M UNLV at SDSU Kyle Rothsch Opponent USD	70 iiller	8.0-35	1.0-18 Sack-Yds Did Did	2 FF	1-7 FR-Yds Play Play	3	2-91	1	Nov 4 Nov 11 Nov 17 Nov 24 TOTAL CAREER LB - #2 K 2014 Date Aug 30 Sept 6 Sept 20 Sept 26	USU TA&M UNLV at SDSU immie Carsor Opponent UTEP ASU at NMSU FS	12 TKL 7 2 5 5	0.0-0 TFL-Yds 0.0-0 0.0-0 0.0-0 0.0-0	0.0-0 <u>Sack-Yds</u> 0.0-0 0.0-0 0.0-0 0.0-0	0 FF 0 1 0 0	0-0 FR-Yds 0-0 0-0 0-0 0-0 0-0	PBU 0 0 0 0	0-0 INT-yds 0-0 0-0 0-0 0-0	0 TD 0 0 0 0
Oct 22 Oct 29 Nov 5 Nov 12 Nov 26 Dec 17 TOTAL 2017 Date Sept 2 Sept 2 Sept 14 Sept 23	ULM at UH NEV at USU at CSU WYO UTSA ACU ACU ACU AMSU at BSU at Tulsa	0 0 0 0 0 0 0 0 0 1 TKL	0.0-0 0.0-0 0.0-0 0.0-0 0.0-0 0.0-0 0.0-0 0.0-0 TFL-Yds 1.0-1	0.0-0 0.0-0 0.0-0 0.0-0 0.0-0 0.0-0 0.0-0 0.0-0 Sack-Yds 0.0-0	0 0 0 0 0 0 0 0 0 0 0 0	0-0 0-0 0-0 0-0 0-0 0-0 0-0 0-0 FR-Yds	0 0 0 0 0 0 0 0 0 PBU 0	0-0 0-0 0-0 0-0 0-0 0-0 0-0 0-0 <u>INT-yds</u>	0 0 0 0 0 0 0 0 0 0 0 0	Oct 20 Oct 28 Nov 4 Nov 11 Nov 24 TOTAL CAREER DB - #32 2016 Date Sept 1 Sept 10	at WYO USU TA&M UNLV at SDSU Kyle Rothsch Opponent USD at NMSU	70 iiller	8.0-35	1.0-18 Sack-Yds Did Did	2 FF Not Not	1-7 FR-Yds Play Play	3	2-91	1	Nov 4 Nov 11 Nov 17 Nov 24 TOTAL CAREER LB - #2 K 2014 Date Aug 30 Sept 6 Sept 20 Sept 26 Oct 4	USU TA&M UNLV at SDSU immie Carsor Opponent UTEP ASU at NMSU FS at UTSA	12 TKL 7 2 5 5 3	0.0-0 TFL-Yds 0.0-0 0.0-0 0.0-0 0.0-0 0.0-0 0.5-2	0.0-0 Sack-Yds 0.0-0 0.0-0 0.0-0 0.0-0 0.0-0 0.0-0	0 FF 0 1 0 0 0 0	0-0 FR-Yds 0-0 0-0 0-0 0-0 0-0	0 PBU 0 0 0 0 1	0-0 INT-yds 0-0 0-0 0-0 0-0 0-0	0 TD 0 0 0 0 0
Oct 22 Oct 29 Nov 5 Nov 12 Nov 26 Dec 17 TOTAL 2017 <u>Date</u> Sept 2 Sept 9 Sept 14 Sept 23 Sept 30	ULM at UH NEV at USU at CSU WYO UTSA ACU NMSU at BSU at TuIsa AFA	0 0 0 0 0 0 0 0 0 1 TKL	0.0-0 0.0-0 0.0-0 0.0-0 0.0-0 0.0-0 0.0-0 0.0-0 TFL-Yds 1.0-1	0.0-0 0.0-0 0.0-0 0.0-0 0.0-0 0.0-0 0.0-0 0.0-0 Sack-Yds 0.0-0	0 0 0 0 0 0 0 0 0 0 0 0	0-0 0-0 0-0 0-0 0-0 0-0 0-0 0-0 FR-Yds	0 0 0 0 0 0 0 0 0 PBU 0	0-0 0-0 0-0 0-0 0-0 0-0 0-0 0-0 <u>INT-yds</u>	0 0 0 0 0 0 0 0 0 0 0 0	Oct 20 Oct 28 Nov 4 Nov 11 Nov 24 TOTAL CAREER DB - #32 2016 Date Sept 10 Sept 10 Sept 17 Oct 1 Oct 7	at WYO USU TA&M UNLV at SDSU Kyle Rothsch Opponent USD at NMSU at RU SJSU BSU	70 iiller <u>TKL</u> 0 0	8.0-35 TFL-Yds 0.0-0 0.0-0	Sack-Yds Did Did 0.0-0 0.0-0	2 FF Not Not Not 0 0	1-7 FR-Yds Play Play Play 0-0 0-0	3 PBU 0 0	2-91 INT-yds 0-0 0-0	1 TD 0 0	Nov 4 Nov 11 Nov 17 Nov 24 TOTAL CAREER LB - #2 K 2014 Date Aug 30 Sept 6 Sept 6 Sept 20 Sept 26 Oct 4 Oct 10	USU TA&M UNLV at SDSU mmie Carson Opponent UTEP ASU at NMSU FS at UTSA SDSU	12 TKL 7 2 5 5 3 2	0.0-0 TFL-Yds 0.0-0 0.0-0 0.0-0 0.0-0 0.5-2 0.0-0	0.0-0 Sack-Yds 0.0-0 0.0-0 0.0-0 0.0-0 0.0-0 0.0-0	0 FF 0 1 0 0 0 0 0	0-0 FR-Yds 0-0 0-0 0-0 0-0 0-0 0-0 0-0	0 PBU 0 0 0 0 1 0	0-0 INT-yds 0-0 0-0 0-0 0-0 0-0 0-0 0-0	0 TD 0 0 0 0 0 0
Oct 22 Oct 29 Nov 5 Nov 12 Nov 26 Dec 17 TOTAL 2017 Date Sept 2 Sept 2 Sept 14 Sept 23	ULM at UH NEV at USU at CSU WYO UTSA ACU ACU ACU AMSU at BSU at Tulsa	0 0 0 0 0 0 0 0 1 TKL 3	0.0-0 0.0-0 0.0-0 0.0-0 0.0-0 0.0-0 0.0-0 0.0-0 TFL-Yds 1.0-1	0.0-0 0.0-0 0.0-0 0.0-0 0.0-0 0.0-0 0.0-0 0.0-0 Sack-Yds 0.0-0	0 0 0 0 0 0 0 0 0 0 0 0	0-0 0-0 0-0 0-0 0-0 0-0 0-0 0-0 FR-Yds	0 0 0 0 0 0 0 0 0 PBU 0	0-0 0-0 0-0 0-0 0-0 0-0 0-0 0-0 <u>INT-yds</u>	0 0 0 0 0 0 0 0 0 0 0 0	Oct 20 Oct 28 Nov 4 Nov 11 Nov 17 Nov 24 TOTAL CAREER DB - #32 2016 Date Sept 1 Sept 10 Sept 17 Oct 1 Oct 7 Oct 15	at WYO USU TA&M UNLV at SDSU Kyle Rothsch Opponent USD at NMSU at RU SJSU BSU vs. AFA	70 iiller <u>TKL</u> 0 0 0	8.0-35 TFL-Yds 0.0-0 0.0-0 0.0-0	1.0-18 Sack-Yds Did Did 0.0-0 0.0-0 0.0-0 0.0-0	2 FF Not Not Not Not 0 0 0	FR-Yds Play Play Play 0-0 0-0 0-0	3 PBU 0 0 0 0	2-91 INT-yds 0-0 0-0 0-0	1 TD 0 0 0	Nov 4 Nov 11 Nov 17 Nov 24 TOTAL CAREER LB - #2 K 2014 Aug 30 Sept 6 Sept 20 Sept 26 Oct 4 Oct 10 Oct 18	USU TA&M UNLV at SDSU immie Carsor Opponent UTEP ASU at NMSU FS at UTSA SDSU at AFA	12 7 2 5 5 3 2 1	0.0-0 TFL-Yds 0.0-0 0.0-0 0.0-0 0.0-0 0.5-2 0.0-0 0.0-0	0.0-0 Sack-Yds 0.0-0 0.0-0 0.0-0 0.0-0 0.0-0 0.0-0 0.0-0	0 FF 0 1 0 0 0 0 0 0	0-0 FR-Yds 0-0 0-0 0-0 0-0 0-0 0-0 0-0 0-0	0 0 0 0 0 0 1 0 0	0-0 INT-yds 0-0 0-0 0-0 0-0 0-0 0-0 0-0 0-	0 TD 0 0 0 0 0 0 0 0
Oct 22 Oct 29 Nov 5 Nov 12 Nov 19 Nov 26 Dec 17 TOTAL 2017 Date Sept 2 Sept 14 Sept 23 Sept 30 Oct 14	ULM at UH NEV at USU at CSU WYO UTSA ACU NMSU at BSU at Tulsa AFA at FS	0 0 0 0 0 0 0 0 1 TKL 3	0.0-0 0.0-0 0.0-0 0.0-0 0.0-0 0.0-0 0.0-0 0.0-0 TFL-Yds 1.0-1	0.0-0 0.0-0 0.0-0 0.0-0 0.0-0 0.0-0 0.0-0 0.0-0 Sack-Yds 0.0-0	0 0 0 0 0 0 0 0 0 0 0 0	0-0 0-0 0-0 0-0 0-0 0-0 0-0 0-0 FR-Yds	0 0 0 0 0 0 0 0 0 PBU 0	0-0 0-0 0-0 0-0 0-0 0-0 0-0 0-0 <u>INT-yds</u>	0 0 0 0 0 0 0 0 0 0 0 0	Oct 20 Oct 28 Nov 4 Nov 11 Nov 24 TOTAL CAREER DB - #32 2016 Date Sept 1 Sept 10 Sept 17 Oct 1 Oct 15 Oct 22	at WYO USU TA&M UNLV at SDSU Kyle Rothsch Opponent USD at NMSU at RU SJSU VS. AFA ULM	70 iiller TKL 0 0 0 0	8.0-35 TFL-Yds 0.0-0 0.0-0 0.0-0 0.0-0	1.0-18 Sack-Yds Did Did 0.0-0 0.0-0 0.0-0 0.0-0 0.0-0	2 FF Not Not Not Not 0 0 0 0	1-7 FR-Yds Play Play Play 0-0 0-0 0-0 0-0 0-0	3 PBU 0 0 0 0	2-91 INT-yds 0-0 0-0 0-0 0-0 0-0	1 TD 0 0 0 0	Nov 4 Nov 11 Nov 17 Nov 24 TOTAL CAREER LB - #2 K 2014 Date Aug 30 Sept 6 Sept 20 Sept 26 Oct 4 Oct 10 Oct 10 Oct 18 Nov 1	USU TA&M UNLV at SDSU immie Carsor Opponent UTEP ASU at NMSU FS at UTSA SDSU at AFA at UNLV	12 7 2 5 5 3 2 1 4	0.0-0 TFL-Yds 0.0-0 0.0-0 0.0-0 0.0-0 0.5-2 0.0-0 0.0-0 0.0-0 0.0-0	0.0-0 Sack-Yds 0.0-0 0.0-0 0.0-0 0.0-0 0.0-0 0.0-0 0.0-0 0.0-0 0.0-0	0 FF 0 1 0 0 0 0 0 0 0 0	0-0 FR-Yds 0-0 0-0 0-0 0-0 0-0 0-0 0-0 0-0 0-0	0 0 0 0 0 1 0 0 0 0	0-0 INT-yds 0-0 0-0 0-0 0-0 0-0 0-0 0-0 0-	0 TD 0 0 0 0 0 0 0 0 0 0
Oct 22 Oct 29 Nov 5 Nov 12 Nov 10 Nov 26 Dec 17 TOTAL 2017 Date Sept 2 Sept 14 Sept 23 Sept 30 Oct 14 Oct 20	ULM at UH NEV at USU at CSU WYO UTSA ACU NMSU at BSU at TuSa AFA at FS CSU	0 0 0 0 0 0 0 0 1 TKL 3	0.0-0 0.0-0 0.0-0 0.0-0 0.0-0 0.0-0 0.0-0 0.0-0 TFL-Yds 1.0-1	0.0-0 0.0-0 0.0-0 0.0-0 0.0-0 0.0-0 0.0-0 0.0-0 Sack-Yds 0.0-0	0 0 0 0 0 0 0 0 0 0 0 0	0-0 0-0 0-0 0-0 0-0 0-0 0-0 0-0 FR-Yds	0 0 0 0 0 0 0 0 0 PBU 0	0-0 0-0 0-0 0-0 0-0 0-0 0-0 0-0 <u>INT-yds</u>	0 0 0 0 0 0 0 0 0 0 0 0	Oct 20 Oct 28 Nov 4 Nov 11 Nov 24 TOTAL CAREER DB - #32 2016 Date Sept 1 Sept 10 Sept 17 Oct 1 Oct 7 Oct 15 Oct 22 Oct 29	at WYO USU TA&M UNLV at SDSU Kyle Rothsch Opponent USD at NMSU at RU SJSU VS. AFA ULM at UH	70 iiller TKL 0 0 0 0 0	8.0-35 TFL-Yds 0.0-0 0.0-0 0.0-0 0.0-0 0.0-0	1.0-18 Sack-Yds Did Did Did 0.0-0 0.0-0 0.0-0 0.0-0 0.0-0 0.0-0 0.0-0	2 FF Not Not Not Not Not 0 0 0 0 0	1-7 FR-Yds Play Play Play 0-0 0-0 0-0 0-0 0-0 0-0 0-0	3 PBU 0 0 0 0 0 0 0	2-91 INT-yds 0-0 0-0 0-0 0-0 0-0 0-0	1 TD 0 0 0 0 0	Nov 4 Nov 11 Nov 17 Nov 24 TOTAL CAREER LB - #2 K 2014 Date Aug 30 Sept 6 Sept 20 Sept 26 Oct 4 Oct 10 Oct 18 Nov 1 Nov 8	USU TA&M UNLV at SDSU immie Carsor Opponent UTEP ASU at NMSU FS at UTSA SDSU at AFA at UNLV BSU	12 TKL 7 2 5 5 3 2 1 4 2	0.0-0 TFL-Yds 0.0-0 0.0-0 0.0-0 0.0-0 0.5-2 0.0-0 0.0-0 0.0-0 0.0-0 0.0-0	0.0-0 Sack-Yds 0.0-0 0.0-0 0.0-0 0.0-0 0.0-0 0.0-0 0.0-0 0.0-0 0.0-0 0.0-0 0.0-0 0.0-0	0 FF 0 1 0 0 0 0 0 0 0 0 0	0-0 FR-Yds 0-0 0-0 0-0 0-0 0-0 0-0 0-0 0-0 0-0 0-	0 0 0 0 0 1 0 0 0 0 0 0 0	0-0 0-0 0-0 0-0 0-0 0-0 0-0 0-0	0 TD 0 0 0 0 0 0 0 0 0 0 0 0 0
Oct 22 Oct 29 Nov 5 Nov 12 Nov 26 Dec 17 TOTAL 2017 Date Sept 2 Sept 2 Sept 2 Sept 3 Sept 30 Oct 14 Oct 20 Oct 28 Nov 4	ULM at UH NEV at USU at CSU UTSA UTSA ACU NMSU at Tulsa AFA at FS CSU at WYO	0 0 0 0 0 0 0 0 1 TKL 3	0.0-0 0.0-0 0.0-0 0.0-0 0.0-0 0.0-0 0.0-0 0.0-0 TFL-Yds 1.0-1	0.0-0 0.0-0 0.0-0 0.0-0 0.0-0 0.0-0 0.0-0 0.0-0 Sack-Yds 0.0-0	0 0 0 0 0 0 0 0 0 0 0 0	0-0 0-0 0-0 0-0 0-0 0-0 0-0 0-0 FR-Yds	0 0 0 0 0 0 0 0 0 PBU 0	0-0 0-0 0-0 0-0 0-0 0-0 0-0 0-0 <u>INT-yds</u>	0 0 0 0 0 0 0 0 0 0 0 0	Oct 20 Oct 28 Nov 4 Nov 17 Nov 24 TOTAL CAREER DB - #32 2016 Date Sept 1 Sept 10 Sept 10 Sept 17 Oct 1 Oct 7 Oct 15 Oct 29 Nov 5	at WYO USU TA&M UNLV at SDSU Kyle Rothsch Opponent USD at NMSU at RU SJSU USU VS. AFA ULM at UH NEV	70 iiller <u>TKL</u> 0 0 0 0 0 0 0	8.0-35 TFL-Yds 0.0-0 0.0-0 0.0-0 0.0-0 0.0-0 0.0-0 0.0-0	1.0-18 Sack-Yds Did Did Did 0.0-0 0.0-0 0.0-0 0.0-0 0.0-0 0.0-0 0.0-0 0.0-0 0.0-0	2 FF 1 Not 1 Not 1 Not 0 0 0 0 0 0 0 0	1-7 FR-Yds Play Play Play 0-0 0-0 0-0 0-0 0-0 0-0 0-0 0-	3 PBU 0 0 0 0 0 0 0 0 0 0	2-91 INT-yds 0-0 0-0 0-0 0-0 0-0 0-0 0-0 0-0	1 TD 0 0 0 0 0 0 0 0	Nov 4 Nov 11 Nov 17 Nov 24 TOTAL CAREER LB - #2 K 2014 Date Aug 30 Sept 6 Sept 20 Sept 26 Oct 4 Oct 10 Oct 18 Nov 1 Nov 8 Nov 15	USU TA&M UNLV at SDSU immie Carsor Opponent UTEP ASU at NMSU FS at UTSA SDSU at AFA at UNU BSU at USU	12 TKL 7 2 5 5 3 2 1 4 2 5	0.0-0 TFL-Yds 0.0-0 0.0-0 0.0-0 0.0-0 0.0-0 0.0-0 0.0-0 0.0-0 0.0-0 0.0-0	Sack-Yds 0.0-0 0.0-0 0.0-0 0.0-0 0.0-0 0.0-0 0.0-0 0.0-0 0.0-0 0.0-0 0.0-0	FF 0 1 0 0 0 0 0 0 0 0 0 0 0	0-0 FR-Yds 0-0 0-0 0-0 0-0 0-0 0-0 0-0 0-0 0-0 0-	0 PBU 0 0 0 0 1 0 0 0 0 0 0 0 0 0 0 0 0 0	0-0 INT-yds 0-0 0-0 0-0 0-0 0-0 0-0 0-0 0-	0 1 1 1 1 1 1 1 1 1 1
Oct 22 Oct 29 Nov 5 Nov 12 Nov 26 Dec 17 TOTAL 2017 Date Sept 2 Sept 2 Sept 2 Sept 3 Sept 30 Oct 14 Oct 20 Oct 28 Nov 4	ULM at UH NEV at USU at CSU WYO UTSA ACU NMSU at BSU at Tulsa AFA at FS CSU at WYO USU	0 0 0 0 0 0 0 0 0 1 TKL	0.0-0 0.0-0 0.0-0 0.0-0 0.0-0 0.0-0 0.0-0 0.0-0 TFL-Yds 1.0-1	0.0-0 0.0-0 0.0-0 0.0-0 0.0-0 0.0-0 0.0-0 0.0-0 Sack-Yds 0.0-0	0 0 0 0 0 0 0 0 0 0 0 0	0-0 0-0 0-0 0-0 0-0 0-0 0-0 0-0 FR-Yds	0 0 0 0 0 0 0 0 0 PBU 0	0-0 0-0 0-0 0-0 0-0 0-0 0-0 0-0 <u>INT-yds</u>	0 0 0 0 0 0 0 0 0 0 0 0	Oct 20 Oct 28 Nov 4 Nov 11 Nov 17 Nov 24 TOTAL CAREER DB - #322 2016 <u>Date</u> Sept 1 Sept 17 Oct 1 Oct 1 Oct 1 Oct 15 Oct 22 Oct 22 Oct 25 Nov 5 Nov 5	at WYO USU TA&M UNLV at SDSU Kyle Rothsch Opponent USD at NMSU at NMSU at RU SJSU BSU vs.AFA ULM at UH NEV at USU	70 iiller TKL 0 0 0 0 0	8.0-35 TFL-Yds 0.0-0 0.0-0 0.0-0 0.0-0 0.0-0	1.0-18 Sack-Yds Did Did Did 0.0-0 0.0-0 0.0-0 0.0-0 0.0-0 0.0-0 0.0-0 0.0-0 0.0-0	2 FF 1 Not 1 Not 1 Not 0 0 0 0 0 0 0 0 0 0	1-7 FR-Yds Play Play 0-0 0-0 0-0 0-0 0-0 0-0 0-0 0-	3 PBU 0 0 0 0 0 0 0	2-91 INT-yds 0-0 0-0 0-0 0-0 0-0 0-0	1 TD 0 0 0 0 0	Nov 4 Nov 11 Nov 17 Nov 24 TOTAL CAREER LB - #2 K 2014 Date Aug 30 Sept 6 Sept 20 Sept 26 Oct 4 Oct 10 Oct 18 Nov 1 Nov 8	USU TA&M UNLV at SDSU immie Carson Opponent UTEP ASU at NMSU FS at UTSA SDSU at AFA at UTSA SDSU at AFA at USU at USU at USU at USU	12 TKL 7 2 5 5 3 2 1 4 2 5 10	0.0-0 TFL-Yds 0.0-0 0.0-0 0.0-0 0.0-0 0.0-0 0.0-0 0.0-0 0.0-0 0.0-0 2.5-10	0.0-0 Sack-Yds 0.0-0 0.0-0 0.0-0 0.0-0 0.0-0 0.0-0 0.0-0 0.0-0 0.0-0 0.0-0 0.0-0 0.0-0	0 FF 0 1 0 0 0 0 0 0 0 0 0	0-0 FR-Yds 0-0 0-0 0-0 0-0 0-0 0-0 0-0 0-0 0-0 0-	0 0 0 0 0 0 1 0 0 0 0 0 0	0-0 0-0 0-0 0-0 0-0 0-0 0-0 0-0	0 TD 0 0 0 0 0 0 0 0 0 0 0 0 0
Oct 22 Oct 29 Nov 5 Nov 12 Nov 10 Nov 26 Dec 17 TOTAL 2017 Date Sept 2 Sept 2 Sept 14 Sept 23 Sept 30 Oct 14 Oct 20 Oct 28 Nov 4 Nov 17 Nov 24	ULM at UH NEV at USU at CSU WYO UTSA ACU NMSU ACU NMSU at Tuisa AFA at Tiss AFA at Tiss at WYO USU TA&M	0 0 0 0 0 0 0 0 0 1 TKL	0.0-0 0.0-0 0.0-0 0.0-0 0.0-0 0.0-0 0.0-0 0.0-0 TFL-Yds 1.0-1 0.0-0	0.0-0 0.0-0 0.0-0 0.0-0 0.0-0 0.0-0 0.0-0 5ack-Yds 0.0-0 0.0-0	0 0 0 0 0 0 0 0 0 0	0-0 0-0 0-0 0-0 0-0 0-0 0-0 0-0 0-0 0-0	0 0 0 0 0 0 0 0 0 1	0-0 0-0 0-0 0-0 0-0 0-0 0-0 0-0 0-0 0-0 0-0	0 0 0 0 0 0 0 0 0 0 0	Oct 20 Oct 28 Nov 4 Nov 11 Nov 24 TOTAL CAREER DB - #32 2016 Date Sept 1 Sept 10 Sept 17 Oct 1 Oct 7 Oct 15 Oct 22 Oct 29 Nov 5 Nov 12 Nov 12 Nov 19	at WYO USU TA&M UNLV at SDSU Kyle Rothsch USD at NMSU at NMSU at RU SJSU BSU vs. AFA ULM at UH at USU at USU at CSU	70 iiller <u>TKL</u> 0 0 0 0 0 0 0	8.0-35 TFL-Yds 0.0-0 0.0-0 0.0-0 0.0-0 0.0-0 0.0-0 0.0-0	1.0-18 Sack-Yds Did Did Did 0.0-0 0.0-0 0.0-0 0.0-0 0.0-0 0.0-0 0.0-0 0.0-0 Did 0.0-0	2 FF Not Not Not 0 0 0 0 0 0 0 0 0 0 0 0 0 0 0 0 0 0 0	1-7 FR-Yds Play Play 0-0 0-0 0-0 0-0 0-0 0-0 0-0 0-	3 PBU 0 0 0 0 0 0 0 0 0 0	2-91 INT-yds 0-0 0-0 0-0 0-0 0-0 0-0 0-0 0-0	1 TD 0 0 0 0 0 0 0 0	Nov 4 Nov 11 Nov 17 Nov 24 TOTAL CAREER LB - #2 K 2014 Date Aug 30 Sept 6 Sept 20 Sept 20 Sept 20 Sept 20 Sept 20 Sept 26 Oct 4 Oct 10 Oct 18 Nov 1 Nov 8 Nov 15 Nov 22	USU TA&M UNLV at SDSU immie Carsor Opponent UTEP ASU at NMSU FS at UTSA SDSU at AFA at UNU BSU at USU	12 TKL 7 2 5 5 3 2 1 4 2 5 10 16	0.0-0 TFL-Yds 0.0-0 0.0-0 0.0-0 0.0-0 0.0-0 0.0-0 0.0-0 0.0-0 0.0-0 0.0-0	0.0-0 Sack-Yds 0.0-0 0.0-0 0.0-0 0.0-0 0.0-0 0.0-0 0.0-0 0.0-0 0.0-0 0.0-0 0.0-0 0.0-0 0.0-0 0.0-0	FF 0 1 0 0 0 0 0 0 0 0 0 0 0 0 0	0-0 FR-Yds 0-0 0-0 0-0 0-0 0-0 0-0 0-0 0-	0 PBU 0 0 0 0 1 0 0 0 0 0 0 1 0 0 0 1 0 0 0 1 0 0 1 0 0 0 1 0 0 0 1 0 0 0 1 0 0 0 1 0 0 0 0 0 0 0 0 0 0 0 0 0	0-0 NT-yds 0-0 0-0 0-0 0-0 0-0 0-0 0-0 0-	0 TD 0 0 0 0 0 0 0 0 0 0 0 0 0 0 0 0 0 0 0
Oct 22 Oct 29 Nov 5 Nov 12 Nov 26 Dec 17 TOTAL 2017 <u>Date</u> Sept 2 Sept 2 Sept 2 Sept 30 Oct 14 Oct 20 Oct 28 Nov 4 Nov 11 Nov 24 TOTAL	ULM at UH NEV at USU at CSU WYO UTSA ACU NMSU at RSU at Tulsa AFA at FS CSU at WYO USU TA&M UNLV	0 0 0 0 0 0 0 0 0 0 0 0 0 0 0 0 0 0 0	0.0-0 0.0-0 0.0-0 0.0-0 0.0-0 0.0-0 0.0-0 0.0-0 0.0-0 0.0-0 0.0-0 1.0-1	0.0-0 0.0-0 0.0-0 0.0-0 0.0-0 0.0-0 0.0-0 0.0-0 0.0-0 0.0-0 0.0-0	0 0 0 0 0 0 0 0 0 0	0-0 0-0 0-0 0-0 0-0 0-0 0-0 0-0 0-0 0-0	0 0 0 0 0 0 0 0 1	0-0 0-0 0-0 0-0 0-0 0-0 0-0 0-0 0-0 0-0	0 0 0 0 0 0 0 0 0 0 0 0 0 0	Oct 20 Oct 28 Nov 4 Nov 11 Nov 24 TOTAL CAREER DB - #32 2016 Date Sept 1 Sept 10 Sept 17 Oct 1 Oct 7 Oct 15 Oct 22 Oct 29 Nov 5 Nov 22 Nov 5 Nov 26	at WYO USU TA&M UNLV at SDSU Kyle Rothsch USD at NMSU at NMSU at RU SJSU BSU VS. AFA ULM at UH NEV at USU at CSU WYO	70 iiller <u>TKL</u> 0 0 0 0 0 0 0	8.0-35 TFL-Yds 0.0-0 0.0-0 0.0-0 0.0-0 0.0-0 0.0-0 0.0-0	1.0-18 Sack-Yds Did Did Did 0.0-0 0.0-	2 FF Not Not Not 0 0 0 0 0 0 0 0 0 0 0 0 0 0 0 0 0 0 0	1-7 Play Play Play 0-0 0-0 0-0 0-0 0-0 0-0 0-0 0-0 0-0 Play Play	3 PBU 0 0 0 0 0 0 0 0 0 0	2-91 INT-yds 0-0 0-0 0-0 0-0 0-0 0-0 0-0 0-0	1 TD 0 0 0 0 0 0 0 0	Nov 4 Nov 11 Nov 17 Nov 24 TOTAL CAREER LB - #2 K 2014 Aug 30 Sept 6 Sept 20 Sept 26 Oct 4 Oct 10 Oct 18 Nov 1 Nov 15 Nov 22 Nov 29	USU TA&M UNLV at SDSU immie Carson Opponent UTEP ASU at NMSU FS at UTSA SDSU at AFA at UTSA SDSU at AFA at USU at USU at USU at USU	12 TKL 7 2 5 5 3 2 1 4 2 5 10 16	0.0-0 TFL-Yds 0.0-0 0.0-0 0.0-0 0.5-2 0.0-0 0.0-0 0.0-0 0.0-0 0.0-0 0.0-0 0.0-0 0.0-0 2.5-10 2.0-5	0.0-0 Sack-Yds 0.0-0 0.0-0 0.0-0 0.0-0 0.0-0 0.0-0 0.0-0 0.0-0 0.0-0 0.0-0 0.0-0 0.0-0 0.0-0 1.0-1	FF 0 1 0 0 0 0 0 0 0 0 0 0 0 0 0 0 0 0 0	0-0 FR-Yds 0-0 0-0 0-0 0-0 0-0 0-0 0-0 0-	0 PBU 0 0 0 0 0 0 0 0 0 0 0 1 1 1 1	0-0 NT-yds 0-0 0-0 0-0 0-0 0-0 0-0 0-0 0-	0 1 1 1 1 1 1 1 1 1 1
Oct 22 Oct 29 Nov 5 Nov 12 Nov 10 Nov 26 Dec 17 TOTAL 2017 Date Sept 2 Sept 2 Sept 14 Sept 23 Sept 30 Oct 14 Oct 20 Oct 28 Nov 4 Nov 17 Nov 24	ULM at UH NEV at USU at CSU WYO UTSA ACU NMSU at RSU at Tulsa AFA at FS CSU at WYO USU TA&M UNLV	0 0 0 0 0 0 0 0 0 0 0 0 0 0 0 0 0 0	0.0-0 0.0-0 0.0-0 0.0-0 0.0-0 0.0-0 0.0-0 0.0-0 TFL-Yds 1.0-1 0.0-0	0.0-0 0.0-0 0.0-0 0.0-0 0.0-0 0.0-0 0.0-0 5ack-Yds 0.0-0 0.0-0	0 0 0 0 0 0 0 0 0 0	0-0 0-0 0-0 0-0 0-0 0-0 0-0 0-0 0-0 0-0	0 0 0 0 0 0 0 0 0 1	0-0 0-0 0-0 0-0 0-0 0-0 0-0 0-0 0-0 0-0 0-0	0 0 0 0 0 0 0 0 0 0 0	Oct 20 Oct 28 Nov 4 Nov 11 Nov 24 TOTAL CAREER DB - #32 2016 Date Sept 1 Sept 10 Sept 17 Oct 1 Oct 7 Oct 15 Oct 22 Oct 29 Nov 5 Nov 12 Nov 12 Nov 19	at WYO USU TA&M UNLV at SDSU Kyle Rothsch USD at NMSU at NMSU at RU SJSU BSU vs. AFA ULM at UH at USU at USU at CSU	70 iiller <u>TKL</u> 0 0 0 0 0 0 0	8.0-35 TFL-Yds 0.0-0 0.0-0 0.0-0 0.0-0 0.0-0 0.0-0 0.0-0	1.0-18 Sack-Yds Did Did Did 0.0-0 0.0-	2 FF Not Not Not 0 0 0 0 0 0 0 0 0 0 0 0 0 0 0 0 0 0 0	1-7 Play Play Play 0-0 0-0 0-0 0-0 0-0 0-0 0-0 0-0 0-0 Play Play	3 PBU 0 0 0 0 0 0 0 0 0 0	2-91 INT-yds 0-0 0-0 0-0 0-0 0-0 0-0 0-0 0-0	1 TD 0 0 0 0 0 0 0 0	Nov 4 Nov 11 Nov 17 Nov 24 TOTAL CAREER LB - #2 K 2014 Date Aug 30 Sept 20 Sept 26 Sept 26 Sept 26 Oct 4 Oct 10 Oct 18 Nov 1 Nov 8 Nov 15 Nov 22 Nov 29 TOTAL 2015	USU TA&M UNLV at SDSU immie Carsor Opponent UTEP ASU at NMSU FS at UTSA SDSU at AFA at UTSA SDSU at AFA at USU at USU at CSU WYO	12 7 2 5 5 3 2 1 4 2 5 10 16 62	0.0-0 TFL-Yds 0.0-0 0.0-0 0.0-0 0.0-0 0.0-0 0.0-0 0.0-0 0.0-0 0.0-0 2.5-10 2.0-5 5.0-17	0.0-0 Sack-Yds 0.0-0 0.0-0 0.0-0 0.0-0 0.0-0 0.0-0 0.0-0 0.0-0 0.0-0 0.0-0 1.0-1 1.0-1	FF 0 1 0 0 0 0 0 0 0 0 0 0 0 0 0 0 0 0 0	0-0 FR-Yds 0-0 0-0 0-0 0-0 0-0 0-0 0-0 0-	0 PBU 0 0 0 0 0 0 0 0 0 0 0 1 1 3	0-0 INT-yds 0-0 0-0 0-0 0-0 0-0 0-0 0-0 0-	TD 0 0 0 0 0 0 0 0 0 0 0 0 0 0 0 0 0 0 0
Oct 22 Oct 29 Nov 5 Nov 12 Nov 19 Nov 26 Dec 17 TOTAL 2017 Date Sept 2 Sept 14 Sept 23 Sept 30 Oct 14 Oct 28 Nov 4 Nov 11 Nov 17 Nov 24 TOTAL CAREER	ULM at UH NEV at USU at CSU WYO UTSA ACU NMSU at Tuisa AFA at Tuisa AFA at Tuisa AFA at Tuisa USU TA&M UNLV at SDSU	0 0 0 0 0 0 0 0 0 0 0 0 0 0 0 0 0 0 0	0.0-0 0.0-0 0.0-0 0.0-0 0.0-0 0.0-0 0.0-0 0.0-0 0.0-0 0.0-0 0.0-0 1.0-1	0.0-0 0.0-0 0.0-0 0.0-0 0.0-0 0.0-0 0.0-0 0.0-0 0.0-0 0.0-0 0.0-0	0 0 0 0 0 0 0 0 0 0	0-0 0-0 0-0 0-0 0-0 0-0 0-0 0-0 0-0 0-0	0 0 0 0 0 0 0 0 1	0-0 0-0 0-0 0-0 0-0 0-0 0-0 0-0 0-0 0-0	0 0 0 0 0 0 0 0 0 0 0 0 0 0	Oct 20 Oct 28 Nov 4 Nov 17 Nov 24 TOTAL CAREER DB - #32 2016 Date Sept 10 Sept 10 Sept 10 Sept 17 Oct 1 Oct 7 Oct 15 Oct 22 Oct 29 Nov 5 Nov 12 Nov 12 Nov 12 Nov 12	at WYO USU TA&M UNLV at SDSU Kyle Rothsch USD at NMSU at NMSU at RU SJSU BSU VS. AFA ULM at UH NEV at USU at CSU WYO	70 iiller TKL 0 0 0 0 0 0 0 0	8.0-35 TFL-Yds 0.0-0 0.0-0 0.0-0 0.0-0 0.0-0 0.0-0	1.0-18 Sack-Yds Did Did Did 0.0-0 0.0-0 0.0-0 0.0-0 0.0-0 0.0-0 Did Did Did Did Did Did Did Did	2 FF 1 Not 1 Not 1 Not 0 0 0 0 0 0 0 0 0 0 0 0 0 0 0 0 0 0 0	1-7 FR-Yds Play Play 0-0 0-0 0-0 0-0 0-0 0-0 0-0 0-	3 PBU 0 0 0 0 0 0 0 0 0	2-91 INT-yds 0-0 0-0 0-0 0-0 0-0 0-0 0-0 0-0	1 TD 0 0 0 0 0 0 0 0	Nov 4 Nov 11 Nov 17 Nov 24 TOTAL CAREER LB - #2 K 2014 Aug 30 Sept 26 Sept 26 Sept 20 Sept 26 Oct 4 Oct 10 Oct 10 Oct 18 Nov 1 Nov 15 Nov 22 Nov 29 TOTAL 2015 Date	USU TA&M UNLV at SDSU immie Carsor Opponent UTEP ASU at NMSU FS at UTSA SDSU at VTSA SDSU at VTSA SDSU at VTSA SU at USU at USU at USU WYO	12 7 5 5 3 2 1 4 2 5 10 16 62 TKL	0.0-0 TFL-Yds 0.0-0 0.0-0 0.0-0 0.0-0 0.0-0 0.0-0 0.0-0 0.0-0 2.5-10 2.0-5 5.0-17 TFL-Yds	5.0.0-0 5.0.0-0 0.0-0 0.0-0 0.0-0 0.0-0 0.0-0 0.0-0 0.0-0 0.0-0 0.0-0 1.0-1 1.0-1 5.0000 5.000000 5.000000 5.00000000 5.00000000 5.0000000000	FF 0 1 0 0 0 0 0 0 0 0 0 0 0 0 0 0 0 0 0	0-0 FR-Yds 0-0 0-0 0-0 0-0 0-0 0-0 0-0 0-	0 PBU 0 0 0 0 0 0 0 0 0 0 1 1 3 PBU	0-0 INT-yds 0-0 0-0 0-0 0-0 0-0 0-0 0-0 0-	0 TD 0 0 0 0 0 0 0 0 0 0 0 0 0
Oct 22 Oct 29 Nov 5 Nov 12 Nov 10 Nov 26 Dec 17 TOTAL 2017 Date Sept 2 Sept 9 Sept 14 Sept 23 Sept 30 Oct 14 Oct 20 Oct 14 Oct 20 Oct 14 Oct 28 Nov 4 Nov 11 Nov 17 Nov 24 TOTAL CAREER DB - #21	ULM at UH NEV at USU at CSU WYO UTSA ACU NMSU at RSU at Tulsa AFA at FS CSU at WYO USU TA&M UNLV	0 0 0 0 0 0 0 0 0 0 0 0 0 0 0 0 0 0 0	0.0-0 0.0-0 0.0-0 0.0-0 0.0-0 0.0-0 0.0-0 0.0-0 0.0-0 0.0-0 0.0-0 1.0-1	0.0-0 0.0-0 0.0-0 0.0-0 0.0-0 0.0-0 0.0-0 0.0-0 0.0-0 0.0-0 0.0-0	0 0 0 0 0 0 0 0 0 0	0-0 0-0 0-0 0-0 0-0 0-0 0-0 0-0 0-0 0-0	0 0 0 0 0 0 0 0 1	0-0 0-0 0-0 0-0 0-0 0-0 0-0 0-0 0-0 0-0	0 0 0 0 0 0 0 0 0 0 0 0 0 0	Oct 20 Oct 28 Nov 4 Nov 11 Nov 17 Nov 24 TOTAL CAREER DB - #32 2016 Date Sept 1 Sept 10 Sept 17 Oct 1 Oct 1 Oct 7 Oct 15 Oct 22 Oct 29 Nov 5 Nov 12 Nov 12 Nov 12 Nov 12 Nov 26 Dec 17 TOTAL	at WYO USU TA&M UNLV at SDSU Kyle Rothsch USD at NMSU at NMSU at RU SJSU BSU vs. AFA ULM at USU at USU at USU at CSU WYO UTSA	70 iiller TKL 0 0 0 0 0 0 0 0 0 0 0 0 0	8.0-35 TFL-Yds 0.0-0 0.0-0 0.0-0 0.0-0 0.0-0 0.0-0 0.0-0 0.0-0	1.0-18 Sack-Yds Did Did Did Did 0.0-0 0.0-0 0.0-0 0.0-0 0.0-0 Did Did 0.0-0 0.0-0 0.0-0 Did 0.0-0	2 FF Not Not Not 0 0 0 0 0 0 0 0 0 0 0 0 0	1-7 FR-Yds Play Play 0-0 0-0 0-0 0-0 0-0 0-0 0-0 0-	3 PBU 0 0 0 0 0 0 0 0 0 0 0 0 0	2-91 INT-yds 0-0 0-0 0-0 0-0 0-0 0-0 0-0 0-0 0-0 0-	1 <u>TD</u> 0 0 0 0 0 0 0 0 0 0 0 0 0	Nov 4 Nov 11 Nov 17 Nov 24 CAREER LB - #2 K 2014 Aug 30 Sept 6 Sept 20 Sept 26 Oct 4 Oct 10 Oct 10 Oct 18 Nov 1 Nov 22 Nov 29 TOTAL 2015 Date Sept 5	USU TA&M UNLV at SDSU immie Carsor Opponent UTEP ASU at NTSA SDSU at UTSA SDSU at UNLV BSU at UNLV BSU at UNLV BSU at UNLV BSU at UNLV BSU at UNLV BSU MVYO	12 TKL 7 2 5 3 2 1 4 2 5 10 16 62 TKL 3	0.0-0 TFL-Yds 0.0-0 0.0-0 0.5-2 0.0-0 0.0-0 0.0-0 0.0-0 0.0-0 2.5-10 2.0-5 5.0-17 TFL-Yds 1.0-9	0.0-0 Sack-Yds 0.0-0 0.0-0 0.0-0 0.0-0 0.0-0 0.0-0 0.0-0 0.0-0 0.0-0 0.0-0 1.0-1 1.0-1 Sack-Yds 1.0-9	FF 0 1 0 0 0 0 0 0 0 0 0 0 0 0 0 0 0 0 0	0-0 FR-Yds 0-0 0-0 0-0 0-0 0-0 0-0 0-0 0-	0 PBU 0 0 0 0 0 0 0 0 0 1 1 3 PBU 0	0-0 <u>INT-yds</u> 0-0 0-0 0-0 0-0 0-0 0-0 0-0 0-	TD 0 0 0 0 0 0 0 0 0 0 0 0 0 0 0 0 0 0 0
Oct 22 Oct 29 Nov 5 Nov 12 Nov 19 Nov 26 Dec 17 TOTAL 2017 Date Sept 2 Sept 14 Sept 23 Sept 30 Oct 14 Oct 28 Nov 4 Nov 11 Nov 17 Nov 24 TOTAL CAREER	ULM at UH NEV at USU at CSU WYO UTSA ACU NMSU at Tuisa AFA at Tuisa AFA at Tuisa AFA at Tuisa USU TA&M UNLV at SDSU	0 0 0 0 0 0 0 0 0 0 0 0 0 0 0 0 0 0 0	0.0-0 0.0-0 0.0-0 0.0-0 0.0-0 0.0-0 0.0-0 0.0-0 1.0-1 1.0-1	0.0-0 0.0-0 0.0-0 0.0-0 0.0-0 0.0-0 0.0-0 0.0-0 0.0-0 0.0-0 0.0-0	0 0 0 0 0 0 0 0 0 0 0 0 0 0 0 0 0	0-0 0-0 0-0 0-0 0-0 0-0 0-0 0-0 0-0 0-0	0 0 0 0 0 0 0 0 0 1 1	0-0 0-0 0-0 0-0 0-0 0-0 0-0 0-0 0-0 0-0	0 0 0 0 0 0 0 0 0 0 0 0 0 0 0 0	Oct 20 Oct 28 Nov 4 Nov 17 Nov 24 TOTAL CAREER DB - #32 2016 Date Sept 10 Sept 10 Sept 10 Sept 10 Sept 17 Oct 15 Oct 22 Oct 29 Nov 5 Nov 12 Nov 19 Nov 26 Dec 17 TOTAL 2017 Date	at WYO USU TA&M UNLV at SDSU Kyle Rothsch Opponent USD at NMSU at RU SJSU BSU VS. AFA ULM at UH NEV at USU at CSU WYO UTSA	70 iller TKL 0 0 0 0 0 0 0 0 0 0 0 0 0	8.0-35 TFL-Yds 0.0-0 0.0-0 0.0-0 0.0-0 0.0-0 0.0-0 0.0-0 0.0-0 0.0-0 TFL-Yds	1.0-18 Sack-Yds Did Did Did Did 0.0-0 0.0-0 0.0-0 0.0-0 Did Did Did Did 0.0-0 0.0-0 0.0-0 Did 0.0-0 0.	2 FF Not Not Not 0 0 0 0 0 0 0 0 0 0 0 0 0	1-7 FR-Yds Play Play 0-0 0-0 0-0 0-0 0-0 0-0 0-0 0-	3 PBU 0 0 0 0 0 0 0 0 0 0 0 0 0	2-91 INT-yds 0-0 0-0 0-0 0-0 0-0 0-0 0-0 0-0 0-0 0-	1 <u>TD</u> 0 0 0 0 0 0 0 0 0 0 0 0 0	Nov 4 Nov 11 Nov 17 Nov 24 TOTAL CAREER LB - #2 K 2014 Date Aug 30 Sept 6 Sept 20 Sept 26 Oct 4 Oct 10 Oct 10 Oct 10 Oct 18 Nov 15 Nov 22 Nov 29 TOTAL 2015 Date Sept 5 Sept 12	USU TA&M UNLV at SDSU immie Carsor Opponent UTEP ASU at NMSU FS at UTSA SDSU at AFA at UNLV BSU at CSU WYO Opponent MVSU Tulsa	12 TKL 7 2 5 3 2 1 4 2 5 10 16 62 TKL 3 12	0.0-0 TFLYds 0.0-0 0.0-0 0.0-0 0.0-0 0.0-0 0.0-0 0.0-0 0.0-0 0.0-0 0.0-0 2.0-5 5.0-17 TFLYds 1.0-9 1.0-3	0.0-0 Sack-Yds 0.0-0 0.0-0 0.0-0 0.0-0 0.0-0 0.0-0 0.0-0 0.0-0 0.0-0 1.0-1 1.0-1 Sack-Yds 1.0-9 0.0-0	FF 0 1 0 0 0 0 0 0 0 0 0 0 0 0 0 0 0 0 0	0-0 FR-Yds 0-0 0-0 0-0 0-0 0-0 0-0 0-0 0-	0 0 0 0 0 0 0 0 0 0 0 0 0 0 0 0 1 1 3 3 9 BU 0 0 0	0-0 INT-yds 0-0 0-0 0-0 0-0 0-0 0-0 0-0 0-	TD 0 0 0 0 0 0 0 0 0 0 0 0 0 0 0 0 0 0 0
Oct 22 Oct 29 Nov 5 Nov 12 Nov 10 Nov 26 Dec 17 TOTAL 2017 Date Sept 2 Sept 2 Sept 14 Sept 23 Sept 14 Sept 23 Sept 10 Oct 14 Oct 20 Oct 14 Oct 28 Nov 4 Nov 17 Nov 24 TOTAL CAREER DB - #21 2017	ULM at UH NEV at USU at CSU WYO UTSA ACU NMSU at BSU at Tulsa AFA at FS CSU at WYO USU TA&M UNLV at SDSU	0 0 0 0 0 0 0 0 0 0 0 0 0 0 0 0 0 0 0	0.0-0 0.0-0 0.0-0 0.0-0 0.0-0 0.0-0 0.0-0 0.0-0 1.0-1 1.0-1	0.0-0 0.0-0 0.0-0 0.0-0 0.0-0 0.0-0 0.0-0 0.0-0 0.0-0 0.0-0 0.0-0	0 0 0 0 0 0 0 0 0 0 0 0 0 0 0 0 0	0-0 0-0 0-0 0-0 0-0 0-0 0-0 0-0 0-0 0-0	0 0 0 0 0 0 0 0 0 1 1	0-0 0-0 0-0 0-0 0-0 0-0 0-0 0-0 0-0 0-0	0 0 0 0 0 0 0 0 0 0 0 0 0 0 0 0	Oct 20 Oct 28 Nov 4 Nov 17 Nov 24 TOTAL CAREER DB - #32 2016 Date Sept 10 Sept 10 Sept 10 Sept 17 Oct 1 Oct 7 Oct 15 Oct 22 Oct 29 Nov 5 Nov 12 Nov 12 Nov 12 Nov 12 Nov 12 Nov 12 Sept 1 Sept 1 Sept 10 Sept 17 Oct 15 Oct 22 Oct 29 Nov 5 Nov 12 Nov 12 Nov 19 Nov 26 Dec 17 TOTAL Z017 Date Sept 2	at WYO USU TA&M UNLV at SDSU Kyle Rothsch Opponent USD at NMSU at NMSU at NMSU at NMSU at SU SSU BSU VS. AFA ULM at UH NEV at USU at USU WYO UTSA Opponent ACU	70 iller TKL 0 0 0 0 0 0 0 0 0 0 0 0 0	8.0-35 TFL-Yds 0.0-0 0.0-0 0.0-0 0.0-0 0.0-0 0.0-0 0.0-0 TFL-Yds 0.0-0	1.0-18 Sack-Yds Did Did Did Did 0.0-0 0.0-0 0.0-0 0.0-0 0.0-0 Did Did 0.0-0 0.0-0 Did Did 0.0-0 0.0-0 0.0-0 Did Did 0.0-0 0.0-	2 FF Not Not Not 0 0 0 0 0 0 0 0 0 0 0 0 0	1-7 FR-Yds FR-Yds 0-0 0-0 0-0 0-0 0-0 0-0 0-0 0-	3 PBU 0 0 0 0 0 0 0 0 0 0 0 0 0	2-91 INT-yds 0-0 0-0 0-0 0-0 0-0 0-0 0-0 0-0 0-0 0-	1 <u>TD</u> 0 0 0 0 0 0 0 0 0 0 0 0 0	Nov 4 Nov 11 Nov 17 Nov 24 TOTAL CAREER LB - #2 K 2014 Date Aug 30 Sept 26 Oct 4 Oct 10 Oct 18 Nov 15 Nov 22 Nov 29 TOTAL 2015 Date Sept 5 Sept 12 Sept 18	USU TA&M UNLV at SDSU immie Carsor Opponent UTEP ASU at NMSU FS at UTSA SDSU at AFA at UTSA SDSU at AFA at USU at CSU WYO Opponent MVSU Tulsa at ASU	12 TKL 7 2 5 3 2 1 4 2 5 10 16 62 TKL 3 12 6	0.0-0 TFL-Yds 0.0-0 0.0-0 0.0-0 0.0-0 0.0-0 0.0-0 0.0-0 0.0-0 0.0-0 0.0-0 0.0-0 0.0-0 0.0-0 TFL-Yds 1.0-9 1.0-3 0.0-0	0.0-0 Sack-Yds 0.0-0 0.0-0 0.0-0 0.0-0 0.0-0 0.0-0 0.0-0 0.0-0 1.0-1 1.0-1 Sack-Yds 1.0-9 0.0-0 0.0-0 0.0-0	FF 0 1 0 0 0 0 0 0 0 0 0 0 0 0 0 0 0 0 0	0-0 FR-Yds 0-0 0-0 0-0 0-0 0-0 0-0 0-0 0-	0 PBU 0 0 0 0 0 0 0 0 0 0 1 1 3 PBU 0 0 0 0 0 0 0 0 0 0 0 0 0	0-0 INT-yds 0-0 0-0 0-0 0-0 0-0 0-0 0-0 0-	0 TD 0 0 0 0 0 0 0 0 0 0 0 0 0
Oct 22 Oct 29 Nov 5 Nov 12 Nov 26 Dec 17 TOTAL 2017 <u>Date</u> Sept 2 Sept 2 Sept 2 Sept 2 Sept 30 Oct 14 Oct 20 Oct 28 Nov 4 Nov 11 Nov 24 Nov 11 Nov 24 DEC Sept 2 Sept 30 Oct 14 Oct 20 Ct 28 Nov 4 Nov 11 Nov 24 DEC Sept 2 Sept 30 Oct 14 Oct 20 Ct 28 Nov 4 Nov 11 Nov 12 Nov 24 DEC Sept 30 Sept 30 Oct 14 Oct 20 Ct 28 Nov 4 Nov 17 DEC Sept 30 Sept 30 Oct 14 Oct 20 Ct 28 Nov 4 Nov 11 Nov 12 Nov 24 DEC Sept 30 Oct 14 Oct 20 Ct 28 Nov 4 Nov 11 Nov 12 Sept 30 Oct 14 Oct 20 Ct 28 Nov 4 Nov 11 Nov 24 DEC Sept 30 Oct 14 Oct 20 Ct 28 Nov 4 Nov 11 Nov 17 Nov 24 DEC Sept 30 Oct 14 Oct 20 Ct 28 Nov 4 Nov 11 Nov 17 DEC Sept 30 Oct 14 Oct 20 Ct 28 Nov 4 DEC Sept 30 Oct 14 Oct 20 Ct 28 Nov 4 DEC Sept 30 Oct 12 Oct 28 Nov 4 DEC Sept 30 Oct 12 Oct 28 Nov 4 DEC Sept 30 Oct 12 Oct 20 DEC Sept 30 Oct 12 Oct 20 DEC Sept 30 Oct 20 DEC Sept 30 DEC Sept 30 Oct 20 DEC Sept 30 DEC Sept 30 DEC	ULM at UH NEV at USU at CSU WYO UTSA	0 0 0 0 0 0 0 0 0 0 0 0 0 0 0 0 0 0 0	0.0-0 0.0-0 0.0-0 0.0-0 0.0-0 0.0-0 0.0-0 1.0-1 1.0-1 1.0-1 1.0-1	0.0-0 0.0-0 0.0-0 0.0-0 0.0-0 0.0-0 0.0-0 0.0-0 0.0-0 0.0-0 0.0-0 0.0-0 0.0-0 0.0-0 0.0-0 0.0-0	0 0 0 0 0 0 0 0 0 0 0 0 0 0 0 0 0 0 0	0-0 0-0 0-0 0-0 0-0 0-0 0-0 0-0 0-0 0-0	0 0 0 0 0 0 0 0 1 1 1 1 1	0-0 0-0 0-0 0-0 0-0 0-0 0-0 0-0 0-0 0-0	0 0 0 0 0 0 0 0 0 0 0 0 0 0 0 0 0 0 0	Oct 20 Oct 28 Nov 4 Nov 11 Nov 17 Nov 24 TOTAL CAREER DB - #32 2016 Date Sept 10 Sept 10 Sept 10 Sept 17 Oct 1 Oct 7 Oct 15 Oct 22 Nov 5 Nov 12 Nov 26 Dec 17 TOTAL 2017 Date Sept 2 Sept 2 Sept 9	at WYO USU TA&M UNLV at SDSU Kyle Rothsch Opponent USD at NMSU at NMSU at NMSU SISU BSU vs. AFA ULM at USU at USU at USU at USU at USU at USU at CSU WYO UTSA	70 iller TKL 0 0 0 0 0 0 0 0 0 0 0 0 0 0 0 0 0 0 0	8.0-35 TFL-Yds 0.0-0 0.0-0 0.0-0 0.0-0 0.0-0 0.0-0 0.0-0 0.0-0 0.0-0 TFL-Yds	1.0-18 Sack-Yds Did Did Did Did 0.0-0 0.0-0 0.0-0 0.0-0 0.0-0 Did Did Did 0.0-0 0.0-0 Sack-Yds	2 FF Not Not Not 0 0 0 0 0 0 0 0 0 0 0 0 0	1-7 FR-Yds Play Play 0-0 0-0 0-0 0-0 0-0 0-0 0-0 0-	3 PBU 0 0 0 0 0 0 0 0 0 0 0 0 0	2-91 INT-yds 0-0 0-0 0-0 0-0 0-0 0-0 0-0 0-0 0-0 0-	1 <u>TD</u> 0 0 0 0 0 0 0 0 0 0 0 0 0	Nov 4 Nov 11 Nov 17 Nov 24 TOTAL LB - #2 K 2014 Date Aug 30 Sept 6 Sept 20 Sept 26 Sept 20 Sept 26 Oct 4 Oct 10 Oct 10 Oct 10 Oct 10 Oct 10 Oct 10 Oct 10 Nov 8 Nov 15 Nov 22 Nov 29 TOTAL 2015 Date Sept 5 Sept 12 Sept 13 Sept 12 Sept 13 Sept 12	USU TA&M UNLV at SDSU immie Carsor Opponent UTEP ASU at NMSU FS at UTSA SDSU at UTSA SDSU at UTSA SDSU at USU at USU at USU at USU at USU at USU MVYO Opponent MVSU Tulsa at ASU at ASU at WYO	12 7 2 5 3 2 1 4 2 5 10 16 62 TKL 3 12 6 10	0.0-0 TFL-Yds 0.0-0 0.0-0 0.0-0 0.0-0 0.0-0 0.0-0 0.0-0 0.0-0 0.0-0 0.0-0 0.0-0 1.0-3 TFL-Yds 1.0-9 1.0-3 1.0-9 1.0-3 1.0-9 1.0-3 1.0-9 1.0-3 1.0-9 1.0-3 1.0-9 1.0-3 1.0-9 1.0-3 1.0-9 1.0-3 1.0-9 1.0-3 1.0-9	0.0-0 Sack-Yds 0.0-0 0.0-0 0.0-0 0.0-0 0.0-0 0.0-0 0.0-0 0.0-0 0.0-0 1.0-1 1.0-1 Sack-Yds 1.0-9 0.0-0 0.0	FF 0 1 0 0 0 0 0 0 0 0 0 0 0 0 0 0 0 0 0	0-0 FR-Yds 0-0 0-0 0-0 0-0 0-0 0-0 0-0 0-	0 PBU 0 0 0 0 0 0 0 0 0 0 0 1 1 3 PBU 0 0 0 0 0 0 0 0 0 0 0 0 0	0-0 INT-yds 0-0 0-0 0-0 0-0 0-0 0-0 0-0 0-	TD 0 0 0 0 0 0 0 0 0 0 0 0 0 0 0 0 0 0 0
Oct 22 Oct 29 Nov 5 Nov 12 Nov 19 Nov 26 Dec 17 TOTAL 2017 Date Sept 2 Sept 2 Sept 30 Oct 14 Sept 23 Sept 30 Oct 14 Sept 23 Sept 30 Oct 14 Oct 20 Oct 28 Nov 4 Nov 11 Nov 17 Nov 24 TOTAL DB - #21 2017 Date DB - #21 2017 Date DB - #21 2017 Date DB - #21 2017 Date DB - #21	ULM at UH NEV at USU at CSU WYO UTSA ACU NMSU ACU NMSU AFA at Tusa AFA at Tusa AFA at Tusa AFA at Tusa AFA at Tusa CSU USU TA&M UNLV at SDSU Corey Highto ACU NMSU	0 0 0 0 0 0 0 0 0 0 0 0 0 0 0 0 0 0 0	0.0-0 0.0-0 0.0-0 0.0-0 0.0-0 0.0-0 0.0-0 0.0-0 TFL-Yds 1.0-1 1.0-1 1.0-1 1.0-1	0.0-0 0.0-0 0.0-0 0.0-0 0.0-0 0.0-0 0.0-0 0.0-0 0.0-0 0.0-0 0.0-0 0.0-0 0.0-0 0.0-0 0.0-0	0 0 0 0 0 0 0 0 0 0 0 0 0 0 0 0 0 0 0	0-0 0-0 0-0 0-0 0-0 0-0 0-0 0-0 0-0 0-0	0 0 0 0 0 0 0 0 0 1 1 1 1 1 1 0	0-0 0-0 0-0 0-0 0-0 0-0 0-0 0-0 0-0 0-0	0 0 0 0 0 0 0 0 0 0 0 0 0 0 0 0 0 0 0	Oct 20 Oct 28 Nov 4 Nov 11 Nov 17 Nov 24 TOTAL CAREER DB - #32 2016 Date Sept 1 Sept 10 Sept 17 Oct 1 Oct 7 Oct 15 Oct 22 Oct 29 Nov 5 Nov 12 Nov 5 Nov 12 Nov 5 Nov 12 Nov 5 Nov 12 Nov 5 Sept 17 Date Sept 2 Sept 9 Sept 14	at WYO USU TA&M UNLV at SDSU Kyle Rothsch Opponent USD at NMSU at NMSU at RU SJSU BSU VS.AFA ULM at UH NEV at USU at USU at CSU WYO UTSA Opponent ACU NMSU at BSU	70 iller TKL 0 0 0 0 0 0 0 0 0 0 0 0 0	8.0-35 TFL-Yds 0.0-0 0.0-0 0.0-0 0.0-0 0.0-0 0.0-0 0.0-0 TFL-Yds 0.0-0	1.0-18 Sack-Yds Did Did Did Did 0.0-0 0.0-0 0.0-0 0.0-0 0.0-0 Did Did 0.0-0 0.0-0 Did Did 0.0-0 0.0-0 0.0-0 Did Did 0.0-0 0.0-	2 FF Not Not Not 0 0 0 0 0 0 0 0 0 0 0 0 0	1-7 FR-Yds FR-Yds 0-0 0-0 0-0 0-0 0-0 0-0 0-0 0-	3 PBU 0 0 0 0 0 0 0 0 0 0 0 0 0	2-91 INT-yds 0-0 0-0 0-0 0-0 0-0 0-0 0-0 0-0 0-0 0-	1 <u>TD</u> 0 0 0 0 0 0 0 0 0 0 0 0 0	Nov 4 Nov 11 Nov 17 Nov 24 TOTAL CAREER LB - #2 K 2014 Date Aug 30 Sept 6 Sept 20 Sept 20 Sept 26 Oct 4 Oct 10 Oct 10 Oct 10 Oct 10 Oct 10 Oct 10 Oct 10 Oct 10 Nov 8 Nov 15 Nov 22 Nov 29 TOTAL 2015 Date Sept 12 Sept 18 Sept 12 Sept 18 Sept 26 Oct 3	USU TA&M UNLV at SDSU immie Carsor Opponent UTEP ASU at NTSA SDSU at UTSA SDSU at UTSA SDSU at UTSA SDSU at UTSA SDSU at USU at USU at USU WYO MVSU Tulsa at AFN at WYO NMSU	12 7 2 5 3 2 1 4 2 5 10 16 62 TKL 3 12 6 10 7	0.0-0 TFL-Yds 0.0-0	0.0-0 Sack-Yds 0.0-0 0.0-0 0.0-0 0.0-0 0.0-0 0.0-0 0.0-0 0.0-0 0.0-0 1.0-1 1.0-1 Sack-Yds 1.0-9 0.0-0 0.0	FF 0 1 0 0 0 0 0 0 0 0 0 0 0 0 0 0 0 0 0	0-0 FR-Yds 0-0 0-0 0-0 0-0 0-0 0-0 0-0 0-	0 PBU 0 0 0 0 0 0 0 0 0 0 0 0 0	0-0 INT-yds 0-0 0-0 0-0 0-0 0-0 0-0 0-0 0-	0 TD 0 0 0 0 0 0 0 0 0 0 0 0 0
Oct 22 Oct 29 Nov 5 Nov 12 Nov 19 Nov 26 Dec 17 TOTAL 2017 Date Sept 2 Sept 14 Sept 23 Sept 30 Oct 14 Oct 28 Nov 4 Nov 11 Nov 17 Nov 24 TOTAL CAREER DB - #21 2017 Date Sept 2 Sept 2 Sept 9 Sept 14 Sept 2 Sept 2 Sept 14 Sept 2 Sept 2 Sept 14 Sept 2 Sept 2 Sept 14 Sept 2 Sept 3	ULM at UH NEV at USU at CSU WYO UTSA ACU NMSU at Tulsa AFA at Tulsa AFA at Tulsa AFA at Tulsa AFA at SSU USU USU TA&M UNLV at SDSU Corey Highto ACU NMSU at BSU	0 0 0 0 0 0 0 0 0 0 0 0 0 0 0 0 0 0 0	0.0-0 0.0-0 0.0-0 0.0-0 0.0-0 0.0-0 0.0-0 0.0-0 TFL-Yds 1.0-1 1.0-1 1.0-1 1.0-1	0.0-0 0.0-0 0.0-0 0.0-0 0.0-0 0.0-0 0.0-0 0.0-0 0.0-0 0.0-0 0.0-0 0.0-0 0.0-0 0.0-0 0.0-0	0 0 0 0 0 0 0 0 0 0 0 0 0 0 0 0 0 0 0	0-0 0-0 0-0 0-0 0-0 0-0 0-0 0-0 0-0 0-0	0 0 0 0 0 0 0 0 0 1 1 1 1 1 1 0	0-0 0-0 0-0 0-0 0-0 0-0 0-0 0-0 0-0 0-0	0 0 0 0 0 0 0 0 0 0 0 0 0 0 0 0 0 0 0	Oct 20 Oct 28 Nov 4 Nov 17 Nov 24 TOTAL CAREER DB - #32 2016 Date Sept 10 Sept 10 Sept 10 Sept 10 Sept 10 Sept 17 Oct 15 Oct 22 Oct 29 Nov 5 Nov 12 Nov 5 Nov 12 Nov 5 Nov 12 Nov 5 Sept 2 Sept 2 Sept 2 Sept 2 Sept 14 Sept 23	at WYO USU TA&M UNLV at SDSU Kyle Rothsch USD at NMSU at NMSU at NMSU at NMSU at RU ULM at USU at USU at USU at USU at CSU WYO UTSA Opponent ACU NMSU at BSU at Tulsa	70 iller TKL 0 0 0 0 0 0 0 0 0 0 0 0 0	8.0-35 TFL-Yds 0.0-0 0.0-0 0.0-0 0.0-0 0.0-0 0.0-0 0.0-0 TFL-Yds 0.0-0	1.0-18 Sack-Yds Did Did Did Did 0.0-0 0.0-0 0.0-0 0.0-0 0.0-0 Did Did 0.0-0 0.0-0 Did Did 0.0-0 0.0-0 0.0-0 Did Did 0.0-0 0.0-	2 FF Not Not Not 0 0 0 0 0 0 0 0 0 0 0 0 0	1-7 FR-Yds FR-Yds 0-0 0-0 0-0 0-0 0-0 0-0 0-0 0-	3 PBU 0 0 0 0 0 0 0 0 0 0 0 0 0	2-91 INT-yds 0-0 0-0 0-0 0-0 0-0 0-0 0-0 0-0 0-0 0-	1 <u>TD</u> 0 0 0 0 0 0 0 0 0 0 0 0 0	Nov 4 Nov 11 Nov 17 Nov 24 TOTAL CAREER Aug 30 Sept 6 Sept 20 Sept 26 Oct 4 Oct 10 Oct 18 Nov 15 Nov 22 Nov 29 TOTAL 2015 Date Sept 5 Sept 12 Sept 18 Sept 26 Oct 3 Oct 10	USU TA&M UNLV at SDSU immie Carsor Opponent UTEP ASU at NMSU FS at UTSA SDSU at UNLV BSU at UNLV BSU at UNLV BSU at UNLV WYO Opponent MVSU Tulsa at ASV at WYO NMSU at UNR	12 7 2 5 3 2 1 4 2 5 10 16 62 TKL 3 12 6 10	0.0-0 TFL Yds 0.0-0 0.0-0 0.0-0 0.0-0 0.0-0 0.0-0 0.0-0 2.5-10 2.5-5 5.0-17 TFL Yds 1.0-9 1.0-3 0.0-0 2.5-8 0.0-0 0.5-2 0.0-0 0.0	0.0-0 <u>Sack-Yds</u> 0.0-0 0.0-0 0.0-0 0.0-0 0.0-0 0.0-0 0.0-0 0.0-0 1.0-1 <u>1.0-1</u> <u>Sack-Yds</u> 1.0-9 0.0-0 0.0-	FF 0 1 0 0 0 0 0 0 0 0 0 0 0 0 0 0 0 0 0	0-0 FR-Yds 0-0 0-0 0-0 0-0 0-0 0-0 0-0 0-	0 PBU 0 0 0 0 0 0 0 0 0 0 0 1 1 3 PBU 0 0 0 0 0 0 0 0 0 0 0 0 0	0-0 INT-yds 0-0 0-0 0-0 0-0 0-0 0-0 0-0 0-	0 TD 0 0 0 0 0 0 0 0 0 0 0 0 0
Oct 22 Oct 29 Nov 5 Nov 12 Nov 10 Nov 26 Dec 17 TOTAL 2017 Date Sept 2 Sept 9 Sept 14 Sept 23 Sept 30 Oct 14 Oct 20 Oct 14 Oct 20 Oct 14 Oct 20 Nov 4 Nov 11 Nov 17 Nov 24 TOTAL CAREER DB - #21 2017 Date Sept 2 Sept 9 Sept 14	ULM at UH NEV at USU at CSU WYO UTSA ACU NMSU at CSU ACU NMSU at Tulsa AFA at FS CSU at WYO USU TA&M UNLV at SDSU Corey Hightor ACU MMSU at BSU at Tulsa	0 0 0 0 0 0 0 0 0 0 0 0 0 0 0 0 0 0 0	0.0-0 0.0-0 0.0-0 0.0-0 0.0-0 0.0-0 0.0-0 0.0-0 TFL-Yds 1.0-1 1.0-1 1.0-1 1.0-1	0.0-0 0.0-0 0.0-0 0.0-0 0.0-0 0.0-0 0.0-0 0.0-0 0.0-0 0.0-0 0.0-0 0.0-0 0.0-0 0.0-0 0.0-0	0 0 0 0 0 0 0 0 0 0 0 0 0 0 0 0 0 0 0	0-0 0-0 0-0 0-0 0-0 0-0 0-0 0-0 0-0 0-0	0 0 0 0 0 0 0 0 0 1 1 1 1 1 1 0	0-0 0-0 0-0 0-0 0-0 0-0 0-0 0-0 0-0 0-0	0 0 0 0 0 0 0 0 0 0 0 0 0 0 0 0 0 0 0	Oct 20 Oct 28 Nov 4 Nov 17 Nov 24 TOTAL CAREER DB - #32 2016 Date Sept 10 Sept 10 Sept 17 Oct 15 Oct 22 Oct 29 Nov 5 Nov 12 Nov 26 Dec 17 TOTAL 2017 Date Sept 2 Sept 14 Sept 13 Sept 13 Sept 13 Sept 2 Sept 14 Sept 23 Sept 30	at WYO USU TA&M UNLV at SDSU Kyle Rothsch USD at NMSU at NMSU at NMSU at NMSU at RU SJSU BSU VS. AFA ULM at UH NEV at USU at USU at USU at USU at USU at USU at USU at CSU WYO UTSA Opponent ACU NMSU at BSU at Tulsa AFA	70 iller TKL 0 0 0 0 0 0 0 0 0 0 0 0 0	8.0-35 TFL-Yds 0.0-0 0.0-0 0.0-0 0.0-0 0.0-0 0.0-0 0.0-0 TFL-Yds 0.0-0	1.0-18 Sack-Yds Did Did Did Did 0.0-0 0.0-0 0.0-0 0.0-0 0.0-0 Did Did 0.0-0 0.0-0 Did Did 0.0-0 0.0-0 0.0-0 Did Did 0.0-0 0.0-	2 FF Not Not Not 0 0 0 0 0 0 0 0 0 0 0 0 0	1-7 FR-Yds FR-Yds 0-0 0-0 0-0 0-0 0-0 0-0 0-0 0-	3 PBU 0 0 0 0 0 0 0 0 0 0 0 0 0	2-91 INT-yds 0-0 0-0 0-0 0-0 0-0 0-0 0-0 0-0 0-0 0-	1 <u>TD</u> 0 0 0 0 0 0 0 0 0 0 0 0 0	Nov 4 Nov 11 Nov 17 Nov 24 TOTAL CAREER LB - #2 K 2014 Date Aug 30 Sept 6 Sept 20 Sept 20 Sept 26 Oct 4 Oct 10 Oct 10 Oct 10 Oct 10 Oct 10 Oct 10 Oct 10 Oct 10 Nov 8 Nov 15 Nov 22 Nov 29 TOTAL 2015 Date Sept 12 Sept 18 Sept 12 Sept 18 Sept 26 Oct 3	USU TA&M UNLV at SDSU immie Carsor Opponent UTEP ASU at NTSA SDSU at UTSA SDSU at UTSA SDSU at UTSA SDSU at UTSA SDSU at USU at USU at USU WYO MVSU Tulsa at AFN at WYO NMSU	12 7 2 5 5 3 2 1 4 2 5 3 2 1 4 2 5 3 2 1 4 2 5 5 3 2 1 4 2 5 5 3 2 1 4 2 5 5 7 3 2 1 4 2 5 5 5 3 2 1 1 4 2 5 5 5 3 2 1 1 4 2 5 5 5 3 2 1 1 4 2 5 5 5 3 2 1 1 4 2 5 5 5 3 2 1 1 4 2 5 5 5 3 2 1 1 4 2 5 5 5 5 3 2 1 1 4 2 5 5 5 5 3 2 1 1 4 2 5 5 5 5 3 2 1 1 4 2 5 5 5 5 3 2 1 1 4 2 5 5 5 5 3 2 1 1 4 2 5 5 5 5 5 3 2 1 1 4 2 5 5 5 5 5 5 5 5 5 5 5 5 5 5 5 5 5 5	0.0-0 TFL-Yds 0.0-0	0.0-0 Sack-Yds 0.0-0 0.0-0 0.0-0 0.0-0 0.0-0 0.0-0 0.0-0 0.0-0 0.0-0 1.0-1 1.0-1 Sack-Yds 1.0-9 0.0-0 0.0	FF 0 1 0 0 0 0 0 0 0 0 0 0 0 0 0 0 0 0 0	0-0 FR-Yds 0-0 0-0 0-0 0-0 0-0 0-0 0-0 0-	0 PBU 0 0 0 0 0 0 0 0 0 0 0 0 0	0-0 INT-yds 0-0 0-0 0-0 0-0 0-0 0-0 0-0 0-	0 TD 0 0 0 0 0 0 0 0 0 0 0 0 0
Oct 22 Oct 29 Nov 5 Nov 12 Nov 19 Nov 26 Dec 17 TOTAL 2017 Date Sept 2 Sept 9 Sept 14 Sept 23 Sept 30 Oct 14 Oct 20 Oct 28 Nov 4 Nov 11 Nov 17 Nov 24 TOTAL DB - #21 2017 Date Sept 2 Sept 9 Sept 14 Sept 2 Sept 9 Sept 14 Sept 2 Sept 14 Sept 23 Sept 15 Sept 15 Sept 15 Sept 15 Sept 16 Sept 17 Sept 17 Sept 17 Sept 17 Sept 18 Sept 18 Sept 18 Sept 18 Sept 19 Sept 10 Sept 19 Sept 19 Sept 19 Sept 19 Sept 10 Sept 19 Sept 10 Sept 19 Sept 10 Sept 10 Se	ULM at UH NEV at USU at CSU WYO UTSA ACU NMSU at BSU at TuIsa AFA at TIS CSU at TUIsa AFA at TS CSU USU TA&M UNLV at SDSU Corey Highto Opponent ACU NMSU at SU at TuIsa AFA at S SCU USU	0 0 0 0 0 0 0 0 0 0 0 0 0 0 0 0 0 0 0	0.0-0 0.0-0 0.0-0 0.0-0 0.0-0 0.0-0 0.0-0 0.0-0 TFL-Yds 1.0-1 1.0-1 1.0-1 1.0-1	0.0-0 0.0-0 0.0-0 0.0-0 0.0-0 0.0-0 0.0-0 0.0-0 0.0-0 0.0-0 0.0-0 0.0-0 0.0-0 0.0-0 0.0-0	0 0 0 0 0 0 0 0 0 0 0 0 0 0 0 0 0 0 0	0-0 0-0 0-0 0-0 0-0 0-0 0-0 0-0 0-0 0-0	0 0 0 0 0 0 0 0 0 1 1 1 1 1 1 0	0-0 0-0 0-0 0-0 0-0 0-0 0-0 0-0 0-0 0-0	0 0 0 0 0 0 0 0 0 0 0 0 0 0 0 0 0 0 0	Oct 20 Oct 28 Nov 4 Nov 17 Nov 24 TOTAL CAREER DB - #32 2016 Date Sept 10 Sept 10 Oct 7 Oct 1 Oct 7 Oct 15 Oct 22 Oct 29 Nov 5 Nov 12 Nov 26 Dec 17 TOTAL 2017 Date Sept 2 Sept 14 Sept 23 Sept 13 Oct 14	at WYO USU TA&M UNLV at SDSU Kyle Rothsch Opponent USD at NMSU at NMSU at NMSU at SJSU SJSU ULM at USU at UH NEV at USU at USU at USU at USU at CSU WYO UTSA Opponent ACU NMSU at BSU at FS	70 iller TKL 0 0 0 0 0 0 0 0 0 0 0 0 0	8.0-35 TFL-Yds 0.0-0 0.0-0 0.0-0 0.0-0 0.0-0 0.0-0 0.0-0 TFL-Yds 0.0-0	1.0-18 Sack-Yds Did Did Did Did 0.0-0 0.0-0 0.0-0 0.0-0 0.0-0 Did Did 0.0-0 0.0-0 Did Did 0.0-0 0.0-0 0.0-0 Did Did 0.0-0 0.0-	2 FF Not Not Not 0 0 0 0 0 0 0 0 0 0 0 0 0	1-7 FR-Yds FR-Yds 0-0 0-0 0-0 0-0 0-0 0-0 0-0 0-	3 PBU 0 0 0 0 0 0 0 0 0 0 0 0 0	2-91 INT-yds 0-0 0-0 0-0 0-0 0-0 0-0 0-0 0-0 0-0 0-	1 <u>TD</u> 0 0 0 0 0 0 0 0 0 0 0 0 0	Nov 4 Nov 11 Nov 17 Nov 24 TOTAL CAREER Aug 30 Sept 6 Sept 20 Sept 20 Sept 26 Oct 4 Oct 10 Oct 10 Oct 18 Nov 1 Sov 22 Nov 29 TOTAL 2015 Date Sept 5 Sept 12 Sept 12 Sept 18 Sept 26 Oct 4 Oct 10 Oct 1	USU TA&M UNLV at SDSU immie Carsor Opponent UTEP ASU at NMSU FS at UTSA SDSU at VTSA SDSU at UTSA SDSU at USU at USU at USU at USU at USU at USU TUISa at ASU TUISa at ASU at UNV TUISa at UNV TUISa at UNV TUISA	12 TKL 7 2 5 3 2 1 4 2 5 3 2 1 4 2 5 3 2 1 4 2 5 3 2 1 4 2 5 3 2 1 4 2 5 5 3 2 1 4 2 5 5 3 2 1 4 2 5 5 3 2 1 4 2 5 5 3 2 1 4 2 5 5 3 2 1 4 2 5 5 3 2 1 4 2 5 5 3 2 1 4 2 5 5 3 2 1 4 2 5 5 3 2 1 4 2 5 5 3 2 1 4 2 5 5 3 2 1 4 2 5 5 5 3 2 1 4 2 5 5 5 1 6 6 6 6 6 7 7 7 7 7 7 7 7 7 7 7 7 7	0.0-0 TFLYds 0.0-0 0.0-0 0.0-0 0.0-0 0.0-0 0.0-0 0.0-0 0.0-0 0.0-0 2.5-10 2.5-10 1.0-9 1.0-3 0.0-0 2.5-8 0.0-0	0.0-0 Sack-Yds 0.0-0 0.0-0 0.0-0 0.0-0 0.0-0 0.0-0 0.0-0 0.0-0 1.0-1 1.0-1 Sack-Yds 1.0-9 0.0-0 0.0	FF 0 1 0	0-0 FR-Yds 0-0 0-0 0-0 0-0 0-0 0-0 0-0 0-	0 PBU 0 0 0 0 0 0 0 0 0 0 1 1 3 PBU 0 0 0 0 0 0 0 0 0 0 0 0 0	0-0 INT-yds 0-0 0-0 0-0 0-0 0-0 0-0 0-0 0-	0 TD 0 0 0 0 0 0 0 0 0 0 0 0 0
Oct 22 Oct 29 Nov 5 Nov 12 Nov 19 Nov 26 Dec 17 TOTAL 2017 Date Sept 2 Sept 9 Sept 14 Sept 23 Sept 30 Oct 14 Oct 28 Nov 4 Nov 11 Nov 17 Nov 24 TOTAL CAREER DB - #21 2017 Date Sept 2 Sept 2 Sept 30 Oct 14 Oct 28 Nov 4 Nov 11 Nov 17 Nov 24 TOTAL CAREER DB - #21 Sept 2 Sept 3 Oct 14 Oct 20 DC 20 Sept 2 Sept 3 Oct 14 Oct 20 DC 20 Sept 2 Sept 3 Oct 14 Oct 20 DC 20 Sept 3 Sept 3 Sept 3 Oct 14 Oct 20 DC 20 Sept 3 Sept	ULM at UH NEV at USU at CSU WYO UTSA ACU NMSU at BSU at TuIsa AFA at Tis at TuIsa AFA at TS CSU USU TA&M UNLV at SDSU Corey Highto Opponent ACU NMSU at ESU at ESU at ESU at FS CSU	0 0 0 0 0 0 0 0 0 0 0 0 0 0 0 0 0 0 0	0.0-0 0.0-0 0.0-0 0.0-0 0.0-0 0.0-0 0.0-0 0.0-0 TFL-Yds 1.0-1 1.0-1 1.0-1 1.0-1	0.0-0 0.0-0 0.0-0 0.0-0 0.0-0 0.0-0 0.0-0 0.0-0 0.0-0 0.0-0 0.0-0 0.0-0 0.0-0 0.0-0 0.0-0	0 0 0 0 0 0 0 0 0 0 0 0 0 0 0 0 0 0 0	0-0 0-0 0-0 0-0 0-0 0-0 0-0 0-0 0-0 0-0	0 0 0 0 0 0 0 0 0 1 1 1 1 1 1 0	0-0 0-0 0-0 0-0 0-0 0-0 0-0 0-0 0-0 0-0	0 0 0 0 0 0 0 0 0 0 0 0 0 0 0 0 0 0 0	Oct 20 Oct 28 Nov 4 Nov 11 Nov 17 Nov 24 TOTAL CAREER DB - #32 2016 Date Sept 17 Sept 10 Sept 17 Oct 1 Oct 7 Oct 1 Oct 7 Oct 15 Oct 22 Nov 5 Nov 12 Nov 26 Dec 17 TOTAL 2017 Date Sept 2 Sept 2 Sept 14 Sept 23 Sept 3 Sept 3	at WYO USU TA&M UNLV at SDSU Kyle Rothsch Opponent USD at NMSU at NMSU at RU SJSU BSU vs. AFA ULM at USU at UH NEV at USU at CSU WYO UTSA Opponent ACU NMSU at BSU at FS CSU	70 iller TKL 0 0 0 0 0 0 0 0 0 0 0 0 0	8.0-35 TFL-Yds 0.0-0 0.0-0 0.0-0 0.0-0 0.0-0 0.0-0 0.0-0 TFL-Yds 0.0-0	1.0-18 Sack-Yds Did Did Did Did 0.0-0 0.0-0 0.0-0 0.0-0 0.0-0 Did Did 0.0-0 0.0-0 Did Did 0.0-0 0.0-0 0.0-0 Did Did 0.0-0 0.0-	2 FF Not Not Not 0 0 0 0 0 0 0 0 0 0 0 0 0	1-7 FR-Yds FR-Yds 0-0 0-0 0-0 0-0 0-0 0-0 0-0 0-	3 PBU 0 0 0 0 0 0 0 0 0 0 0 0 0	2-91 INT-yds 0-0 0-0 0-0 0-0 0-0 0-0 0-0 0-0 0-0 0-	1 <u>TD</u> 0 0 0 0 0 0 0 0 0 0 0 0 0	Nov 4 Nov 11 Nov 17 Nov 24 TOTAL CAREER Aug 30 Sept 26 Sept 20 Sept 26 Oct 4 Oct 10 Oct 10 Oct 18 Nov 1 Nov 2 Nov 2 Nov 29 TOTAL 2015 Date Sept 5 Sept 15 Sept 12 Sept 12 Sept 12 Sept 13 Sept 26 Oct 3 Oct 10 Oct 17 Oct 17 Oct 24	USU TA&M UNLV at SDSU immie Carsor Opponent UTEP ASU at NMSU FS at UTSA SDSU at ASU at USU at USU at USU at USU at USU at CSU WYO Opponent MVSU Tulsa at ASU at WYO NMSU at USU	12 7 2 5 5 3 2 1 4 2 5 10 16 62 7 3 12 6 10 7 3 4 6	0.0-0 TFL-Yds 0.0-0	0.0-0 Sack-Yds 0.0-0 0.0-0 0.0-0 0.0-0 0.0-0 0.0-0 0.0-0 0.0-0 0.0-0 0.0-0 1.0-1 1.0-1 1.0-1 Sack-Yds 0.0-0 0.0-0 0.0-0 0.0-0 0.0-0 0.0-0 0.0-0 1.0-1 0.0-0.	FF 0 1 0 <p< td=""><td>0-0 FR-Yds 0-0 0-0 0-0 0-0 0-0 0-0 0-0 0-</td><td>0 PBU 0 0 0 0 0 0 0 0 0 0 0 1 1 3 PBU 0 0 0 0 0 0 0 0 0 0 0 0 0</td><td>0-0 INT-yds 0-0 0-0 0-0 0-0 0-0 0-0 0-0 0-</td><td>0 TD 0 0 0 0 0 0 0 0 0 0 0 0 0</td></p<>	0-0 FR-Yds 0-0 0-0 0-0 0-0 0-0 0-0 0-0 0-	0 PBU 0 0 0 0 0 0 0 0 0 0 0 1 1 3 PBU 0 0 0 0 0 0 0 0 0 0 0 0 0	0-0 INT-yds 0-0 0-0 0-0 0-0 0-0 0-0 0-0 0-	0 TD 0 0 0 0 0 0 0 0 0 0 0 0 0
Oct 22 Oct 29 Nov 5 Nov 12 Nov 12 Nov 26 Dec 17 TOTAL 2017 <u>Date</u> Sept 2 Sept 9 Sept 14 Sept 23 Sept 30 Oct 14 Oct 20 Oct 28 Nov 4 Nov 11 Nov 17 Nov 24 TOTAL CAREER DB - #21 2017 <u>Date</u> Sept 9 Sept 14 Sept 23 Sept 9 Sept 14 Sept 23 Sept 9 Sept 14 Sept 23 Sept 9 Sept 14 Oct 20 Oct 28 Nov 24 TOTAL	ULM at UH NEV at USU at CSU WYO UTSA ACU NMSU at SU at Tulsa AFA at FS CSU USU USU TA&M UNLV at SDSU Corey Highto COpponent ACU NMSU at SDSU COPPONENT ACU NMSU at SDSU	0 0 0 0 0 0 0 0 0 0 0 0 0 0 0 0 0 0 0	0.0-0 0.0-0 0.0-0 0.0-0 0.0-0 0.0-0 0.0-0 0.0-0 TFL-Yds 1.0-1 1.0-1 1.0-1 1.0-1	0.0-0 0.0-0 0.0-0 0.0-0 0.0-0 0.0-0 0.0-0 0.0-0 0.0-0 0.0-0 0.0-0 0.0-0 0.0-0 0.0-0 0.0-0	0 0 0 0 0 0 0 0 0 0 0 0 0 0 0 0 0 0 0	0-0 0-0 0-0 0-0 0-0 0-0 0-0 0-0 0-0 0-0	0 0 0 0 0 0 0 0 0 1 1 1 1 1 1 0	0-0 0-0 0-0 0-0 0-0 0-0 0-0 0-0 0-0 0-0	0 0 0 0 0 0 0 0 0 0 0 0 0 0 0 0 0 0 0	Oct 20 Oct 28 Nov 4 Nov 17 Nov 24 TOTAL CAREER DB - #32 2016 Date Sept 10 Sept 10 Oct 7 Oct 1 Oct 7 Oct 15 Oct 22 Oct 29 Nov 5 Nov 12 Nov 26 Dec 17 TOTAL 2017 Date Sept 2 Sept 14 Sept 23 Sept 13 Oct 14	at WYO USU TA&M UNLV at SDSU Kyle Rothsch Opponent USD at NMSU at NMSU at NMSU at SJSU SJSU ULM at USU at UH NEV at USU at USU at USU at USU at CSU WYO UTSA Opponent ACU NMSU at BSU at FS	70 iller TKL 0 0 0 0 0 0 0 0 0 0 0 0 0	8.0-35 TFL-Yds 0.0-0 0.0-0 0.0-0 0.0-0 0.0-0 0.0-0 0.0-0 TFL-Yds 0.0-0	1.0-18 Sack-Yds Did Did Did Did 0.0-0 0.0-0 0.0-0 0.0-0 0.0-0 Did Did 0.0-0 0.0-0 Did Did 0.0-0 0.0-0 0.0-0 Did Did 0.0-0 0.0-	2 FF Not Not Not 0 0 0 0 0 0 0 0 0 0 0 0 0	1-7 FR-Yds FR-Yds 0-0 0-0 0-0 0-0 0-0 0-0 0-0 0-	3 PBU 0 0 0 0 0 0 0 0 0 0 0 0 0	2-91 INT-yds 0-0 0-0 0-0 0-0 0-0 0-0 0-0 0-0 0-0 0-	1 <u>TD</u> 0 0 0 0 0 0 0 0 0 0 0 0 0	Nov 4 Nov 11 Nov 17 Nov 24 TOTAL CAREER LB - #2 K 2014 Date Aug 30 Sept 6 Sept 20 Sept 26 Sept 20 Sept 26 Oct 4 Oct 10 Oct 10 Oct 18 Nov 8 Nov 15 Nov 8 Nov 15 Nov 22 Nov 29 TOTAL 2015 Date Sept 12 Sept 13 Sept 15 Sept 12 Sept 13 Sept 12 Sept 20 Sept 20 S	USU TA&M UNLV at SDSU immie Carsor Opponent UTEP ASU at NMSU FS at NMSU FS at UTSA SDSU at UTSA SDSU at UTSA SDSU at UTSA SDSU at UTSA SU at USU at USU at USU at USU MVSU Tulsa at ASU at WYO NMSU at USU at USU at USU SU SU SU SU SU SU SU SU SU SU SU SU	12 7 2 5 5 3 2 1 4 2 5 3 2 1 4 2 5 10 16 62 TKL 3 12 6 10 7 3 4 6 3	0.0-0 TFL-Yds 0.0-0 0.0-0 0.0-0 0.0-0 0.0-0 0.0-0 0.0-0 0.0-0 2.5-10 2.0-5 5.0-17 TFL-Yds 1.0-9 1.0-3 0.0-0 0.0	0.0-0 Sack-Yds 0.0-0 0.0-0 0.0-0 0.0-0 0.0-0 0.0-0 0.0-0 0.0-0 0.0-0 0.0-0 1.0-1 1.0-1 1.0-1 1.0-9 0.0-0 0.00000000	FF 0 1 0 <p< td=""><td>0-0 FR-Yds 0-0 0-0 0-0 0-0 0-0 0-0 0-0 0-</td><td>0 PBU 0 0 0 0 0 0 0 0 0 0 0 0 0</td><td>0-0 INT-yds 0-0 0-0 0-0 0-0 0-0 0-0 0-0 0-</td><td>0 0 0 0 0 0 0 0 0 0 0 0 0 0 0 0 0 0 0</td></p<>	0-0 FR-Yds 0-0 0-0 0-0 0-0 0-0 0-0 0-0 0-	0 PBU 0 0 0 0 0 0 0 0 0 0 0 0 0	0-0 INT-yds 0-0 0-0 0-0 0-0 0-0 0-0 0-0 0-	0 0 0 0 0 0 0 0 0 0 0 0 0 0 0 0 0 0 0
Oct 22 Oct 29 Nov 5 Nov 12 Nov 26 Dec 17 TOTAL 2017 Date Sept 2 Sept 2 Sept 2 Sept 30 Oct 14 Oct 20 Oct 28 Nov 4 Nov 11 Nov 24 Nov 11 Nov 24 TOTAL CAREER DB - #21 2017 Date Sept 2 Sept 2 Sept 30 Oct 14 Oct 20 Sept 2 Sept 3 Sept 3 Oct 14 Oct 20 Sept 3 Sept 3 Nov 24 Nov 4 Nov 11 Nov 24 Nov 24 Nov 4 Nov 11 Nov 24 Sept 2 Sept 3 Sept 3 Oct 14 Oct 20 Sept 3 Sept 3 Sept 3 Oct 14 Oct 20 Oct 14 Oct 20 Sept 3 Sept 3 Sept 3 Oct 14 Oct 20 Oct 14 Oct 20 Sept 3 Sept 3 Sept 3 Oct 14 Oct 20 Sept 3 Sept 3 Sept 3 Sept 3 Sept 3 Sept 3 Sept 3 Sept 3 Sept 3 Oct 14 Oct 20 Oct 28 Nov 4 Nov 24 Nov 24 Sept 3 Sept 3	ULM at UH NEV at USU at CSU WYO UTSA ACU NMSU at CSU WYO UTSA ACU NMSU at BSU at Tulsa AFA at FS CSU at WYO USU Corey Highto Opponent ACU NMSU at SDSU ACU SU ACU SU ACU ACU SU ACU ACU ACU SU ACU ACU SU ACU ACU SU ACU ACU ACU SU ACU ACU SU ACU ACU SU ACU ACU SU ACU ACU SU ACU ACU SU ACU ACU ACU ACU ACU ACU ACU ACU ACU AC	0 0 0 0 0 0 0 0 0 0 0 0 0 0 0 0 0 0 0	0.0-0 0.0-0 0.0-0 0.0-0 0.0-0 0.0-0 0.0-0 0.0-0 TFL-Yds 1.0-1 1.0-1 1.0-1 1.0-1	0.0-0 0.0-0 0.0-0 0.0-0 0.0-0 0.0-0 0.0-0 0.0-0 0.0-0 0.0-0 0.0-0 0.0-0 0.0-0 0.0-0 0.0-0	0 0 0 0 0 0 0 0 0 0 0 0 0 0 0 0 0 0 0	0-0 0-0 0-0 0-0 0-0 0-0 0-0 0-0 0-0 0-0	0 0 0 0 0 0 0 0 0 1 1 1 1 1 1 0	0-0 0-0 0-0 0-0 0-0 0-0 0-0 0-0 0-0 0-0	0 0 0 0 0 0 0 0 0 0 0 0 0 0 0 0 0 0 0	Oct 20 Oct 28 Nov 4 Nov 11 Nov 17 Nov 24 TOTAL CAREER DB - #32 2016 Date Sept 1 Sept 10 Sept 17 Oct 1 Oct 7 Oct 15 Oct 22 Oct 29 Nov 5 Nov 12 Nov 5 Nov 12 Nov 5 Nov 12 Nov 5 Nov 12 Nov 5 Nov 12 Sopt 2 Sept 9 Sept 14 Sept 23 Sept 30 Oct 14 Oct 20 Oct 28	at WYO USU TA&M UNLV at SDSU Kyle Rothsch USD at NMSU at RU USD at RU USD at RU SJSU BSU vs. AFA ULM at UH NEV at USU at UH NEV at USU at UH NEV at USU at CSU VYO uTSA	70 iller TKL 0 0 0 0 0 0 0 0 0 0 0 0 0	8.0-35 TFL-Yds 0.0-0 0.0-0 0.0-0 0.0-0 0.0-0 0.0-0 0.0-0 TFL-Yds 0.0-0	1.0-18 Sack-Yds Did Did Did Did 0.0-0 0.0-0 0.0-0 0.0-0 0.0-0 Did Did 0.0-0 0.0-0 Did Did 0.0-0 0.0-0 0.0-0 Did Did 0.0-0 0.0-	2 FF Not Not Not 0 0 0 0 0 0 0 0 0 0 0 0 0	1-7 FR-Yds FR-Yds 0-0 0-0 0-0 0-0 0-0 0-0 0-0 0-	3 PBU 0 0 0 0 0 0 0 0 0 0 0 0 0	2-91 INT-yds 0-0 0-0 0-0 0-0 0-0 0-0 0-0 0-0 0-0 0-	1 <u>TD</u> 0 0 0 0 0 0 0 0 0 0 0 0 0	Nov 4 Nov 11 Nov 17 Nov 24 TOTAL CAREER Aug 30 Sept 26 Oct 4 Oct 10 Oct 18 Nov 15 Nov 2 Nov 29 TOTAL 2015 Date Sept 26 Oct 4 Oct 10 Oct 18 Nov 29 TOTAL 2015 Date Sept 25 Sept 12 Sept 26 Oct 3 Oct 10 Oct 10 Sept 26 Sept 26 Oct 4 Sept 26 Oct 4 Sept 26 Sept 26 Oct 4 Sept 26 Sept 12 Sept 13 Sept 26 Sept 2	USU TA&M UNLV at SDSU immie Carsor Opponent UTEP ASU at NMSU FS at UTSA SDSU at ASU at USU at ASU at ASU at WYO NMSU TUISa at ASU at UWR HAW at SISU USU at BSU CSU AFA	12 TKL 7 2 5 5 3 2 1 4 2 5 10 16 62 TKL 3 12 6 10 7 3 4 6 3 2 4 3 4 3	0.0-0 TFLYds 0.0-0 0.0-0 0.0-0 0.0-0 0.0-0 0.0-0 0.0-0 0.0-0 0.0-0 2.5-10 2.0-5 5.0-17 TFLYds 1.0-9 1.0-3 0.0-0 2.5-8 0.0-0 2.5-8 0.0-0 2.5-8 0.0-0 0.5-2 0.0-0 0.0-0 0.0-0 0.5-2 0.0-0 0.0-0 0.5-2 0.0-0 0.0-0 0.5-2 0.0-0 0.0-0 0.5-2 0.0-0 0.0-0 0.5-2 0.0-0 0.0-0 0.5-2 0.0-0 0.0-0 0.5-2 0.0-0 0.0-0 0.5-2 0.0-0	0.0-0 Sack-Yds 0.0-0 0.0-0 0.0-0 0.0-0 0.0-0 0.0-0 0.0-0 0.0-0 1.0-1 1.0-1 Sack-Yds 1.0-9 0.0-0 0.0-0 0.0-0 0.0-0 1.0-1 1.0-9 0.0-0 0.0	FF 0 1 0 0 0	0-0 FR-Yds 0-0 0-0 0-0 0-0 0-0 0-0 0-0 0-	0 PBU 0 0 0 0 0 0 0 0 0 0 0 0 0	0-0 INT-yds 0-0 0-0 0-0 0-0 0-0 0-0 0-0 0-	TD 0 0 0 0 0 0 0 0 0 0 0 0 0 0 0 0 0 0 0
Oct 22 Oct 29 Nov 5 Nov 12 Nov 19 Nov 26 Dec 17 TOTAL 2017 Date Sept 2 Sept 2 Sept 2 Sept 2 Sept 30 Oct 14 Oct 20 Oct 28 Nov 4 Nov 11 Nov 24 TOTAL DB - #21 2017 Date Sept 2 Sept 9 Sept 14 Sept 2 Sept 9 Sept 14 Sept 2 Sept 9 Sept 14 Sept 2 Sept 9 Sept 14 Sept 2 Sept 9 Sept 14 Oct 20 Oct 18 Nov 4 Nov 17 Nov 24 DB - #21 2017 Date Sept 2 Sept 9 Sept 14 Sept 20 Sept 30 Sept 40 Sept 30 Sept 40 Sept	ULM at UH NEV at USU at CSU WYO UTSA ACU NMSU at ESU at TuIsa AFA at FS CSU at WYO USU TA&M UNLV at SDSU Corey Highto Opponent ACU NMSU at TuIsa AFA at FS CSU at TuIsa AFA at TS CSU at TUSA	0 0 0 0 0 0 0 0 0 0 0 0 0 0 0 0 0 0 0	0.0-0 0.0-0 0.0-0 0.0-0 0.0-0 0.0-0 0.0-0 0.0-0 TFL-Yds 1.0-1 1.0-1 1.0-1 1.0-1	0.0-0 0.0-0 0.0-0 0.0-0 0.0-0 0.0-0 0.0-0 0.0-0 0.0-0 0.0-0 0.0-0 0.0-0 0.0-0 0.0-0 0.0-0	0 0 0 0 0 0 0 0 0 0 0 0 0 0 0 0 0 0 0	0-0 0-0 0-0 0-0 0-0 0-0 0-0 0-0 0-0 0-0	0 0 0 0 0 0 0 0 0 1 1 1 1 1 1 0	0-0 0-0 0-0 0-0 0-0 0-0 0-0 0-0 0-0 0-0	0 0 0 0 0 0 0 0 0 0 0 0 0 0 0 0 0 0 0	Oct 20 Oct 28 Nov 4 Nov 17 Nov 24 TOTAL CAREER DB - #32 2016 Date Sept 10 Sept 10 Sept 10 Sept 17 Oct 15 Oct 22 Oct 29 Nov 5 Nov 12 Nov 5 Nov 12 Nov 5 Nov 12 Nov 5 Nov 12 Nov 5 Sept 14 Sept 2 Sept 2 Sept 2 Sept 3 Sept 3 Sept 3 Sept 3 Oct 14 Oct 28 Nov 4	at WYO USU TA&M UNLV at SDSU Kyle Rothsch USD at SDSU at NMSU at NMSU at NMSU at RU ULM at USU at USU at USU at USU at USU at USU at CSU WYO UTSA Opponent ACU NMSU at BSU at Tulsa AFA at FS CSU at WYO USU	70 iller TKL 0 0 0 0 0 0 0 0 0 0 0 0 0	8.0-35 TFL-Yds 0.0-0 0.0-0 0.0-0 0.0-0 0.0-0 0.0-0 0.0-0 TFL-Yds 0.0-0	1.0-18 Sack-Yds Did Did Did Did 0.0-0 0.0-0 0.0-0 0.0-0 0.0-0 Did Did 0.0-0 0.0-0 Did Did 0.0-0 0.0-0 0.0-0 Did Did 0.0-0 0.0-	2 FF Not Not Not 0 0 0 0 0 0 0 0 0 0 0 0 0	1-7 FR-Yds FR-Yds 0-0 0-0 0-0 0-0 0-0 0-0 0-0 0-	3 PBU 0 0 0 0 0 0 0 0 0 0 0 0 0	2-91 INT-yds 0-0 0-0 0-0 0-0 0-0 0-0 0-0 0-0 0-0 0-	1 <u>TD</u> 0 0 0 0 0 0 0 0 0 0 0 0 0	Nov 4 Nov 11 Nov 17 Nov 24 TOTAL CAREER LB - #2 K 2014 Date Aug 30 Sept 6 Sept 20 Sept 20 Sept 26 Sept 20 Cct 4 Oct 10 Oct 18 Nov 1 Nov 8 Nov 15 Nov 22 Nov 29 TOTAL 2015 Date Sept 5 Sept 13 Sept 16 Sept 26 Oct 3 Oct 10 Oct 17 Nov 7 Nov 7 Nov 14 Nov 24 Nov 21 Nov 21 Nov 22	USU TA&M UNLV at SDSU immie Carsor Opponent UTEP ASU at NSU FS at UTSA SDSU at UTSA SDSU at UNLV BSU at UNLV BSU at UNLV BSU at UNLV BSU at UNLV MVSU Tulsa at ASU at VSU Tulsa at AFA at UNR HAW at SJSU at BSU CSU	TKL 7 2 5 3 2 1 4 2 5 10 16 62 TKL 3 12 6 3 2 4 6 3 2 4 6 3 2 4 3 3	0.0-0 TFL-Yds 0.0-0	0.0-0 Sack-Yds 0.0-0 0.0	FF 0 1 0 0 0 0 0 0 0 0 0 0 0 0 0 0 0 0 0	0-0 FR-Yds 0-0 0-0 0-0 0-0 0-0 0-0 0-0 0-	0 PBU 0 0 0 0 0 0 0 0 0 0 0 0 0	0-0 INT-yds 0-0 0-0 0-0 0-0 0-0 0-0 0-0 0-	TD 0 0 0 0 0 0 0 0 0 0 0 0 0 0 0 0 0 0 0
Oct 22 Oct 29 Nov 5 Nov 12 Nov 19 Nov 26 Dec 17 TOTAL 2017 Date Sept 2 Sept 9 Sept 14 Sept 23 Sept 30 Oct 14 Oct 20 Oct 28 Nov 4 Nov 11 Nov 17 Date Sept 2 Sept 9 Sept 14 Sept 2 Sept 9 Sept 14 Sept 23 Sept 10 Oct 28 Sept 14 Sept 23 Sept 10 Oct 14 Oct 20 Oct 28 Sept 14 Sept 23 Sept 10 Sept 12 Sept 10 Sept 12 Sept 10 Sept 1	ULM at UH NEV at USU at CSU WYO UTSA ACU NMSU at BSU at TuIsa AFA at TS CSU at WYO USU TA&M UNLV at SDSU Corey Highto Opponent ACU NMSU at FS CSU at WYO USU TA&M UNLV at SDSU	0 0 0 0 0 0 0 0 0 0 0 0 0 0 0 0 0 0 0	0.0-0 0.0-0 0.0-0 0.0-0 0.0-0 0.0-0 0.0-0 0.0-0 TFL-Yds 1.0-1 1.0-1 1.0-1 1.0-1	0.0-0 0.0-0 0.0-0 0.0-0 0.0-0 0.0-0 0.0-0 0.0-0 0.0-0 0.0-0 0.0-0 0.0-0 0.0-0 0.0-0 0.0-0	0 0 0 0 0 0 0 0 0 0 0 0 0 0 0 0 0 0 0	0-0 0-0 0-0 0-0 0-0 0-0 0-0 0-0 0-0 0-0	0 0 0 0 0 0 0 0 0 1 1 1 1 1 1 0	0-0 0-0 0-0 0-0 0-0 0-0 0-0 0-0 0-0 0-0	0 0 0 0 0 0 0 0 0 0 0 0 0 0 0 0 0 0 0	Oct 20 Oct 28 Nov 4 Nov 17 Nov 24 TOTAL CAREER DB - #32 2016 Date Sept 10 Sept 10 Sept 10 Sept 17 Oct 1 Oct 7 Oct 15 Oct 22 Oct 29 Nov 5 Nov 12 Nov 19 Nov 26 Dec 17 TOTAL 2017 Date Sept 2 Sept 14 Sept 2 Sept 3 Sept 30 Oct 14 Oct 20 Oct 28 Nov 4	at WYO USU TA&M UNLV at SDSU Kyle Rothsch Opponent USD at NMSU at RU SJSU BSU vs. AFA ULM at USU at USU at USU at USU at USU uTSA Opponent ACU NMSU at Tulsa AFA at FS CSU at WYO USU TA&M	70 iller TKL 0 0 0 0 0 0 0 0 0 0 0 0 0	8.0-35 TFL-Yds 0.0-0 0.0-0 0.0-0 0.0-0 0.0-0 0.0-0 0.0-0 TFL-Yds 0.0-0	1.0-18 Sack-Yds Did Did Did Did 0.0-0 0.0-0 0.0-0 0.0-0 0.0-0 Did Did 0.0-0 0.0-0 Did Did 0.0-0 0.0-0 0.0-0 Did Did 0.0-0 0.0-	2 FF Not Not Not 0 0 0 0 0 0 0 0 0 0 0 0 0	1-7 FR-Yds FR-Yds 0-0 0-0 0-0 0-0 0-0 0-0 0-0 0-	3 PBU 0 0 0 0 0 0 0 0 0 0 0 0 0	2-91 INT-yds 0-0 0-0 0-0 0-0 0-0 0-0 0-0 0-0 0-0 0-	1 <u>TD</u> 0 0 0 0 0 0 0 0 0 0 0 0 0	Nov 4 Nov 11 Nov 17 Nov 24 TOTAL CAREER Aug 30 Sept 26 Oct 4 Oct 10 Oct 18 Nov 15 Nov 2 Nov 29 TOTAL 2015 Date Sept 26 Oct 4 Oct 10 Oct 18 Nov 29 TOTAL 2015 Date Sept 25 Sept 12 Sept 26 Oct 3 Oct 10 Oct 10 Sept 26 Sept 26 Oct 4 Sept 26 Oct 4 Sept 26 Sept 26 Oct 4 Sept 26 Sept 12 Sept 13 Sept 26 Sept 2	USU TA&M UNLV at SDSU immie Carsor Opponent UTEP ASU at NMSU FS at UTSA SDSU at ASU at USU at ASU at ASU at WYO NMSU TUISa at ASU at UWR HAW at SISU USU at BSU CSU AFA	12 TKL 7 2 5 5 3 2 1 4 2 5 10 16 62 TKL 3 12 6 10 7 3 4 6 3 2 4 3 4 3	0.0-0 TFL-Yds 0.0-0	0.0-0 Sack-Yds 0.0-0 0.0-0 0.0-0 0.0-0 0.0-0 0.0-0 0.0-0 0.0-0 1.0-1 1.0-1 Sack-Yds 1.0-9 0.0-0 0.0-0 0.0-0 0.0-0 1.0-1 1.0-9 0.0-0 0.0	FF 0 1 0 0 0	0-0 FR-Yds 0-0 0-0 0-0 0-0 0-0 0-0 0-0 0-	0 PBU 0 0 0 0 0 0 0 0 0 0 0 0 0	0-0 INT-yds 0-0 0-0 0-0 0-0 0-0 0-0 0-0 0-	TD 0 0 0 0 0 0 0 0 0 0 0 0 0 0 0 0 0 0 0
Oct 22 Oct 29 Nov 5 Nov 12 Nov 19 Nov 26 Dec 17 TOTAL 2017 Date Sept 2 Sept 9 Sept 14 Sept 23 Sept 30 Oct 14 Oct 20 Oct 28 Nov 4 Nov 11 Nov 17 Nov 24 TOTAL CAREER DB - #21 2017 Date Sept 2 Sept 2 Sept 9 Sept 14 Sept 23 Sept 30 Oct 14 Oct 28 Nov 4 Nov 4 Nov 11 Nov 17 Nov 24	ULM at UH NEV at USU at CSU WYO UTSA ACU NMSU at ESU at TuIsa AFA at FS CSU at WYO USU TA&M UNLV at SDSU Corey Highto Opponent ACU NMSU at TuIsa AFA at FS CSU at TuIsa AFA at TS CSU at TUSA	0 0 0 0 0 0 0 0 0 0 0 0 0 0 0 0 0 0 0	0.0-0 0.0-0 0.0-0 0.0-0 0.0-0 0.0-0 1.0-1 1.0-1 1.0-1 1.0-1	0.0-0 0.0-0 0.0-0 0.0-0 0.0-0 0.0-0 0.0-0 0.0-0 0.0-0 0.0-0 0.0-0 0.0-0 0.0-0 0.0-0	0 0 0 0 0 0 0 0 0 0 0 0 0 0 0 0 0 0 0	0-0 0-0 0-0 0-0 0-0 0-0 0-0 0-0 0-0 0-0	0 0 0 0 0 0 0 0 1 1 1 1 1 0 0 0	0-0 0-0 0-0 0-0 0-0 0-0 0-0 0-0 0-0 0-0	0 0 0 0 0 0 0 0 0 0 0 0 0 0 0 0 0 0 0	Oct 20 Oct 28 Nov 4 Nov 17 Nov 24 TOTAL CAREER DB - #32 2016 Date Sept 10 Sept 10 Sept 10 Sept 10 Sept 10 Sept 17 Oct 15 Oct 22 Oct 29 Nov 5 Nov 12 Nov 19 Nov 26 Dec 17 TOTAL 2017 Date Sept 2 Sept 2 Sept 3 Sept 3	at WYO USU TA&M UNLV at SDSU Kyle Rothsch Opponent USD at NMSU at NMSU at NMSU at NMSU at UH NEV at USU at UH NEV at USU at USU TSA MSU at SSU ULM at SSU at SSU AT SSU AT SSU AT SSU AFA at SSU at SSU at SSU AFA at SSU at WYO USU TSA MSU at WYO USU TA&M USU	70 iller TKL 0 0 0 0 0 0 0 0 0 0 0 0 0	8.0-35 TFL-Yds 0.0-0 0.0-0 0.0-0 0.0-0 0.0-0 0.0-0 TFL-Yds 0.0-0 0.0	1.0-18 Sack-Yds Did Did Did O.0-0 0.0-0 0.0-0 0.0-0 Did Did Did Did 0.0-0	2 FF 1 Not 1 Not 1 Not 0 0 0 0 0 0 0 0 0 0 0 0 0	1-7 FR-Yds Play	3 PBU 0 0 0 0 0 0 0 0 0 0 0 0 0	2-91 INT-yds 0-0 0-0 0-0 0-0 0-0 0-0 0-0 0-0 0-0 0-	1 TD 0 0 0 0 0 0 0 0 0 0 0 0 0	Nov 4 Nov 11 Nov 17 Nov 24 TOTAL CAREER LB - #2 K 2014 Date Aug 30 Sept 6 Sept 20 Sept 20 Sept 26 Sept 20 Cct 4 Oct 10 Oct 18 Nov 1 Nov 8 Nov 15 Nov 22 Nov 29 TOTAL 2015 Date Sept 5 Sept 13 Sept 16 Sept 26 Oct 3 Oct 10 Oct 17 Nov 7 Nov 7 Nov 14 Nov 24 Nov 21 Nov 21 Nov 22	USU TA&M UNLV at SDSU immie Carsor Opponent UTEP ASU at NMSU FS at UTSA SDSU at ASU at USU at ASU at ASU at WYO NMSU TUISa at ASU at UWR HAW at SISU USU at BSU CSU AFA	TKL 7 2 5 3 2 1 4 2 5 10 16 62 TKL 3 12 6 3 2 4 6 3 2 4 6 3 2 4 3 3	0.0-0 TFL-Yds 0.0-0	0.0-0 Sack-Yds 0.0-0 0.0	FF 0 1 0 0 0 0 0 0 0 0 0 0 0 0 0 0 0 0 0	0-0 FR-Yds 0-0 0-0 0-0 0-0 0-0 0-0 0-0 0-	0 PBU 0 0 0 0 0 0 0 0 0 0 0 0 0	0-0 INT-yds 0-0 0-0 0-0 0-0 0-0 0-0 0-0 0-	TD 0 0 0 0 0 0 0 0 0 0 0 0 0 0 0 0 0 0 0
Oct 22 Oct 29 Nov 5 Nov 12 Nov 19 Nov 26 Dec 17 TOTAL 2017 Date Sept 2 Sept 9 Sept 14 Sept 23 Sept 30 Oct 14 Oct 20 Oct 28 Nov 4 Nov 11 Nov 17 Date Sept 2 Sept 9 Sept 14 Sept 2 Sept 9 Sept 14 Sept 23 Sept 10 Oct 28 Sept 14 Sept 23 Sept 10 Oct 14 Oct 20 Oct 28 Sept 10 Sept 12 Sept 10 Sept 1	ULM at UH NEV at USU at CSU WYO UTSA ACU NMSU at BSU at TuIsa AFA at TS CSU at WYO USU TA&M UNLV at SDSU Corey Highto Opponent ACU NMSU at FS CSU at WYO USU TA&M UNLV at SDSU	0 0 0 0 0 0 0 0 0 0 0 0 0 0 0 0 0 0 0	0.0-0 0.0-0 0.0-0 0.0-0 0.0-0 0.0-0 0.0-0 0.0-0 TFL-Yds 1.0-1 1.0-1 1.0-1 1.0-1	0.0-0 0.0-0 0.0-0 0.0-0 0.0-0 0.0-0 0.0-0 0.0-0 0.0-0 0.0-0 0.0-0 0.0-0 0.0-0 0.0-0 0.0-0	0 0 0 0 0 0 0 0 0 0 0 0 0 0 0 0 0 0 0	0-0 0-0 0-0 0-0 0-0 0-0 0-0 0-0 0-0 0-0	0 0 0 0 0 0 0 0 0 1 1 1 1 1 1 0	0-0 0-0 0-0 0-0 0-0 0-0 0-0 0-0 0-0 0-0	0 0 0 0 0 0 0 0 0 0 0 0 0 0 0 0 0 0 0	Oct 20 Oct 28 Nov 4 Nov 11 Nov 17 Nov 24 TOTAL CAREER DB - #32 2016 Date Sept 17 Sept 10 Sept 10 Sept 17 Oct 1 Oct 7 Oct 1 Oct 7 Oct 15 Oct 22 Nov 5 Nov 26 Dec 17 TOTAL 2017 Date Sept 2 Sept 2 Sept 2 Sept 3 Sept 3 Sept 3 Sept 3 Oct 4 Nov 26 Dec 17 Date Sept 2 Sept 2 Sept 3 Sept 3	at WYO USU TA&M UNLV at SDSU Kyle Rothsch Opponent USD at NMSU at NMSU at NMSU at NMSU at UH NEV at USU at UH NEV at USU at USU TSA MSU at SSU ULM at SSU at SSU AT SSU AT SSU AT SSU AFA at SSU at SSU at SSU AFA at SSU at WYO USU TSA MSU at WYO USU TA&M USU	70 iiller TKL 0 0 0 0 0 0 0 0 0 0 0 0 0 0 0 0 0 0 0	8.0-35 TFL-Yds 0.0-0 0.0-0 0.0-0 0.0-0 0.0-0 0.0-0 TFL-Yds 0.0-0 0.0-0 0.0-0	1.0-18 Sack-Yds Did Did 0.0-0 0.0-0 0.0-0 0.0-0 0.0-0 Did Did 0.0-0 0.0-0 Sack-Yds 0.0-0 0.0-0 0.0-0 0.0-0 Did Did Did 0.0-0 Did Did Did 0.0-0 Did Did 0.0-0 0.0-0 0.0-0 Did Did 0.0-0 0.0-0 Did 0.0-0 Did 0.0-0 Did 0.0-0 Did 0.0-0 Did 0.0-0 Did 0.0-0 Did 0.0-0 Did 0.0-0 Did 0.0-0 Did 0.0-0 Did 0.0-0 Did Did 0.0-0 Did Did 0.0-0 Did Did 0.0-0 Did Did 0.0-0 Did Did 0.0-0 Did Did 0.0-0 Didi	2 FF Not Not Not 0 0 0 0 0 0 0 0 0 0 0 0 0	1-7 PR-Yds Play Play 0-0 0-0 0-0 0-0 0-0 0-0 0-0 0-	3 PBU 0 0 0 0 0 0 0 0 0 0 0 0 0	2-91 INT-yds 0-0 0-0 0-0 0-0 0-0 0-0 0-0 0-	1 <u>TD</u> 0 0 0 0 0 0 0 0 0 0 0 0 0	Nov 4 Nov 11 Nov 17 Nov 24 TOTAL CAREER LB - #2 K 2014 Date Aug 30 Sept 6 Sept 20 Sept 20 Sept 26 Sept 20 Cct 4 Oct 10 Oct 18 Nov 1 Nov 8 Nov 15 Nov 22 Nov 29 TOTAL 2015 Date Sept 5 Sept 13 Sept 16 Sept 26 Oct 3 Oct 10 Oct 17 Nov 7 Nov 7 Nov 14 Nov 24 Nov 21 Nov 21 Nov 22	USU TA&M UNLV at SDSU immie Carsor Opponent UTEP ASU at NMSU FS at UTSA SDSU at ASU at USU at ASU at ASU at WYO NMSU TUISa at ASU at UWR HAW at SISU USU at BSU CSU AFA	TKL 7 2 5 3 2 1 4 2 5 10 16 62 TKL 3 12 6 3 2 4 6 3 2 4 6 3 2 4 3 3	0.0-0 TFL-Yds 0.0-0	0.0-0 Sack-Yds 0.0-0 0.0	FF 0 1 0 0 0 0 0 0 0 0 0 0 0 0 0 0 0 0 0	0-0 FR-Yds 0-0 0-0 0-0 0-0 0-0 0-0 0-0 0-	0 PBU 0 0 0 0 0 0 0 0 0 0 0 0 0	0-0 INT-yds 0-0 0-0 0-0 0-0 0-0 0-0 0-0 0-	TD 0 0 0 0 0 0 0 0 0 0 0 0 0 0 0 0 0 0 0

		IJŗ	LC	AR		R G		ÎE	B	/// /	Î								T	e univ	ERSII	7	F M	WM	EX	D	FOU	TB	Ш
2016											Jordan Flack									2017		-		C		FD 141			
Date	Opponent			Sack-Yds		FR-Yds				2017 Date	Onnonont	TKL	TEL Vde	Sack-Yds	FF		וופח	INT-yds	TD	Date Op Sept 2 AC	••	<u>TKL</u> 3	TFL-Yds 0.0-0	Sack-Yds 0.0-0	<u>FF</u> 0	FR-Yds 0-0	<u>PBU</u> 0	INT-yds 0-0	<u>s TD</u> 0
Sept 1 Sept 10	USD at NMSU	4 10	1.0-3 0.5-0	0.0-0 0.0-0	0 0	0-0 0-0	0 0	0-0 0-0	0 0	Sept 2	Opponent ACU	0	0.0-0	0.0-0	0	0-0	0		0		MSU	0	0.0-0	0.0-0	0	0-0	0	0-0	0
	at RU	7	1.0-6	0.0-0	0	0-0	0	0-0	0	Sept 9	NMSU	5	0.0-0	0.0-0	0	0-0	0		0		BSU								
Oct 1	SJSU	2	1.0-5	0.0-0	0	0-0	0	0-0	0	Sept 14	at BSU									Sept 23 at Sept 30 AF	t Tulsa								
Oct 7	BSU	2	0.0-0	0.0-0	0	0-0	0	0-0	0	Sept 23 Sept 30	at Tulsa AFA										FA FS								
Oct 15 Oct 22	vs. AFA ULM	7 1	0.0-0 1.0-4	0.0-0 1.0-4	0 0	0-0 0-0	0 0	0-0 0-0	0	Oct 14	at FS									Oct 20 CS									
	at UH	1	1.0-4		d Not		0	0-0	0	Oct 20	CSU										WYO								
Nov 5	NEV	5	1.0-3	0.0-0	0	0-0	0	0-0	0	Oct 28	at WYO									Nov 4 US	SU A&M								
	at USU	0	0.0-0	0.0-0	0	0-0	1	0-0	0	Nov 4	USU										NLV								
	at CSU WYO	5 8	1.0-1 0.0-0	0.0-0 0.0-0	0 0	0-0 0-0	0 0	0-0 0-0	0 0	Nov 11 Nov 17	TA&M UNLV										SDSU								
Dec 17	UTSA	° 7	1.0-2	0.0-0	0	0-0	1	0-0	0	Nov 24	at SDSU									TOTAL		3	0.0-0	0.0-0	0	0-0	0	0-0	0
TOTAL			7.5-24	1.0-4	0	0-0	2	0-0	0	TOTAL		5	0.0-0	0.0-0	0	0-0	0	0-0	0	CAREER		4	0.0-0	0.0-0	0	0-0	0	0-0	0
2017										LB - #33	Alex Hart									LB - #57 Eve 2016	rett Powel	I							
Date Sept 2	Opponent ACU	TKL	TFL-Yds		FF Not		PBU	INT-yds	<u>s td</u>	2015 <u>Date</u>	Opponent	TKL	TFL-Yds	Sack-Yds	FF	FR-Yds	PBU	INT-yds	TD	Date Op	••	TKL		Sack-Yds					
Sept 9	NMSU				d Not					Sept 5	MVSU				Not I	'				Sept 1 US Sept 10 at	SD : NMSU	0 0	0.0-0 0.0-0	0.0-0 0.0-0	0 0	0-0 0-0	0 0	0-0 0-0	0
Sept 14										Sept 12 Sept 18	Tulsa at ASU				l Not I I Not I	'					RU	Ő	0.0-0	0.0-0	0	0-0	0	0-0	0
	at Tulsa AFA									Sept 10	at WYO				Not	'					SU	0	0.0-0	0.0-0	0	0-0	0	0-0	0
	at FS									Oct 3	NMSU	0	0.0-0	0.0-0	0	0-0	0		0	Oct 7 BS		0	0.0-0	0.0-0	0	0-0	0	0-0	0
Oct 20	CSU									Oct 10	at UNR	0	0.0-0	0.0-0	0	0-0	0		0		5. AFA LM	0 0	0.0-0 0.0-0	0.0-0 0.0-0	0 0	0-0 0-0	0 0	0-0 0-0	0
	at WYO									Oct 17 Oct 24	HAW at SJSU	1 0	0.0-0 0.0-0	0.0-0 0.0-0	0	0-0 0-0	0 0		0 0		UH	0	0.0-0	0.0-0	0	0-0	0	0-0	0
Nov 4	USU TA&M									Nov 7	USU	0	0.0-0	0.0-0	0	0-0	0		0	Nov 5 NE		0	0.0-0	0.0-0	0	0-0	0	0-0	0
	UNLV									Nov 14	at BSU	1	0.0-0	0.0-0	0	0-0	0	0-0	0		USU	0	0.0-0	0.0-0	0	0-0	0	0-0	0
	at SDSU									Nov 21	CSU	0	0.0-0	0.0-0	0	0-0	0		0		CSU	0 0	0.0-0	0.0-0	0 0	0-0	0 0	0-0 0-0	0 0
TOTAL		0	0.0-0	0.0-0	0	0-0	0	0-0	0	Nov 28 Dec. 19	afa Ariz	0 0	0.0-0 0.0-0	0.0-0 0.0-0	0	0-0 0-0	0 0		0 0		/YO TSA	0	0.0-0 0.0-0	0.0-0 0.0-0	0	0-0 0-0	0	0-0	0
CAREER		177	20.0-74	5.5-31	2	1-0	5	0-0	0	TOTAL	7002	2	0.0-0	0.0-0	ŏ	0-0	Ő		Ő	TOTAL		0	0.0-0	0.0-0	0	0-0	0	0-0	0
LB - #6 Au 2016	ustin Ocasio									2016										2017									
Date				Sack-Yds		FR-Yds		INT-yds		Date	Opponent USD	<u>TKL</u> 3	TFL-Yds 0.0-0	Sack-Yds 0.0-0	FF 0	FR-Yds 0-0	PBU 0	INT-yds 1 0-0	<u>TD</u> 0		pponent CU	0 0	TFL-Yds 0.0-0	Sack-Yds 0.0-0	FF	FR-Yds 0-0	PBU 0	INT-yds 0-0	<u>s TD</u> 0
Sept 1	USD	3	0.0-0	0.0-0	0	0-0	0	0-0	0	Sept 1 Sept 10	at NMSU	3 4	1.0-1	0.0-0 1.0-1	0	0-0 0-0	0		0		MSU	0	0.0 0		Not F		U	00	0
	at NMSU at RU	2 0	1.0-2 0.0-0	0.0-0 0.0-0	0 0	0-0 0-0	0 0	0-0 0-0	0 0	Sept 17	at RU	4	1.0-1	0.0-0	0	0-0	1	0-0	0	Sept 14 at	: BSU								
Oct 1	SJSU	Ő	0.0-0	0.0-0	0	0-0	0	1-37	1	Oct 1	SJSU	0	0.0-0	0.0-0	0	0-0	0		0		: Tulsa								
Oct 7	BSU	1	0.0-0	0.0-0	0	0-0	0	0-0	0	Oct 7 Oct 15	BSU vs. AFA	2 1	0.0-0 0.0-0	0.0-0 0.0-0	0	0-0 0-0	0 0		0 0	Sept 30 AF Oct 14 at	FA : FS								
	vs. AFA	3	1.0-1	0.0-0	0	0-0	0	0-0	0	Oct 22	ULM	3	0.0-0	0.0-0	0	0-0	0		0	Oct 20 CS									
Oct 22 Oct 29	ULM at UH	4 7	0.0-0 1.0-1	0.0-0 0.0-0	0 0	0-0 0-0	0 1	0-0 0-0	0 0	Oct 29	at UH	1	0.0-0	0.0-0	0	0-0	0		0		WYO								
Nov 5	NEV	4	0.0-0	0.0-0	0	0-0	0	1-3	0	Nov 5	NEV	3	1.0-4	0.0-0	0	0-0	0		0	Nov 4 US									
Nov 12	at USU	2	0.0-0	0.0-0	0	0-0	0	0-0	0	Nov 12 Nov 19	at USU at CSU	1 3	1.0-2 0.0-0	0.0-0 0.0-0	0 1	0-0 0-0	0 0		0 0		A&M NLV								
	at CSU	0	0.0-0	0.0-0	0	0-0	0	0-0	0	Nov 19	WYO	5 1	0.0-0	0.0-0	0	0-0 1-0	0		0		SDSU								
Nov 26 Dec 17	WYO UTSA	5 0	0.0-0 0.0-0	0.0-0 0.0-0	0 0	0-0 0-0	0 0	0-0 0-0	0 0	Dec 17	UTSA	0	0.0-0	0.0-0	0	0-0	0		0	TOTAL		0	0.0-0	0.0-0	0	0-0	0	0-0	0
TOTAL		29	3.0-4	0.0-0	0	0-0	1	2-40	0	TOTAL		26	4.0-8	1.0-1	1	1-0	1	0-0	0										
2017 Date	Opponent	ткі	TFI -Vds	Sack-Vds	FF	FR-Vds	PRII	INT-vds	TD	2017 <u>Date</u>	Opponent	TKL	TFL-Yds	Sack-Yds	FF	FR-Yds	PBU	INT-yds	TD	#LB - 99 Rha 2017	ashaun Ept	ing							
	ACU	4	0.0-0	0.0-0	0	0-0	0	0-0	0	Sept 2	ACU NMSU	3 6	0.0-0	0.0-0	0 0	1-0 0-0	0 2		0 0					Sack-Yds					s TD
	NMSU	1	1.0-4	1.0-4	0	0-0	0	0-0	0	Sept 9 Sept 14		0	1.0-1	0.0-0	U	0-0	2	0-0	U	Sept 2 AC Sept 9 NM	lu MSU	1 6	0.0-0 0.5-0	0.0-0 0.0-0	0 0	0-0 0-0	0 0	0-0 0-0	0
ept 14										- · ·	at Tulsa									Sept 14 at		Ŭ	0.5 0	0.0 0	Ŭ	00	Ū	00	Ū
Sept 30	at Tulsa AFA									Sept 30										Sept 23 at	: Tulsa								
	at FS									Oct 14	at FS									Sept 30 AF									
	CSU									Oct 20 Oct 28	CSU at WYO									Oct 14 at Oct 20 CS									
	at WYO USU									Nov 4	USU										: WYO								
NOV 4 Nov 11										Nov 11	TA&M									Nov 4 US	SU								
	UNLV									Nov 17	UNLV										A&M								
Nov 24	at SDSU									Nov 24 TOTAL	at SDSU	9	1.0-1	0.0-0	0	1-0	2	0-0	0		NLV : SDSU								
		5 34	1.0-4 4.0-8	1.0-4 1.0-4	0 0	0-0 0-0	0 1	0-0 2-40	0 1	CAREER		37	5.0-9	1.0-1	1	2-0	3		0	TOTAL	. 5050	7	0.5-0	0.0-0	0	0-0	0	0-0	0
											Evahelotu To	ohi								DL - #52 Aar	ron Blackw	ell							
CAREER	Sitiveni Tama									2016 Date	Opponent	TKL	TFL-Yds	Sack-Yds	FF	FR-Yds	PBU	INT-yds	TD	2017 Date Op	pponent	TKL	TFL-Yds	Sack-Yds	FF	FR-Yds	PBU	INT-yds	s TD
CAREER .B - #26 S 2017	Sitiveni Tama	aivena		Cool: V-				INT	TD						l Not I	Play			-		CU								0
CAREER _B - #26 S 2017 Date	Sitiveni Tama Opponent ACU	aivena TKL	TFL-Yds 0.0-0		5 FF 0	FR-Yds 0-0	PBU 0		5 TD 0	Sept 1	USD								~			1	0.0-0	0.0-0	0	0-0	0	0-0	v
CAREER .B - #26 S 2017 Date Sept 2	Opponent	aivena		<u>Sack-Yds</u> 0.0-0 0.0-0				<u>INT-yds</u> 0-0 0-0		Sept 10	at NMSU	1	0.0-0	0.0-0 Dic		0-0	0	0-0	0	Sept 9 NM	MSU	1	0.0-0		0 Not F		0	0-0	Ū
CAREER .B - #26 S 2017 Date Sept 2 Sept 9 Sept 14	Opponent ACU NMSU at BSU	aivena <u>TKL</u> 2	0.0-0	0.0-0	0	0-0	0	0-0	0		at NMSU	1	0.0-0	Dic	l Not I	Play	0	0-0	0	Sept 9 NM Sept 14 at	MSU : BSU	1	0.0-0				0	0-0	Ū
AREER B - #26 S 2017 Date ept 2 ept 9 ept 14 ept 23	Opponent ACU NMSU at BSU at Tulsa	aivena <u>TKL</u> 2	0.0-0	0.0-0	0	0-0	0	0-0	0	Sept 10 Sept 17	at NMSU at RU	1	0.0-0	Dic Dic		Play Play	U	0-0	0	Sept 9 NM	MSU : BSU : Tulsa	1	0.0-0				0	0-0	U
CAREER LB - #26 S 2017 Date Sept 2 Sept 2 Sept 9 Sept 14 Sept 23 Sept 30	Opponent ACU NMSU at BSU at Tulsa AFA	aivena <u>TKL</u> 2	0.0-0	0.0-0	0	0-0	0	0-0	0	Sept 10 Sept 17 Oct 1 Oct 7 Oct 15	at NMSU at RU SJSU BSU vs. AFA	1	0.0-0	Dic Dic Dic Dic	l Not I Not I Not I Not I	Play Play Play Play	U	0-0	0	Sept 9NMSept 14atSept 23atSept 30AF	MSU : BSU : Tulsa	1	0.0-0				0	0-0	U
CAREER B - #26 S 2017 Date Sept 2 Sept 2 Sept 14 Sept 23 Sept 30 Dct 14	Opponent ACU NMSU at BSU at Tulsa	aivena <u>TKL</u> 2	0.0-0	0.0-0	0	0-0	0	0-0	0	Sept 10 Sept 17 Oct 1 Oct 7 Oct 15 Oct 22	at NMSU at RU SJSU BSU vs. AFA ULM	1	0.0-0	Dic Dic Dic Dic Dic	l Not I Not I Not I Not I Not I	Play Play Play Play Play	U	0-0	0	Sept 9NMSept 14atSept 23atSept 30AFOct 14atOct 20CS	MSU : BSU : Tulsa FA : FS SU	1	0.0-0				0	0-0	Ū
AREER B - #26 S 2017 Date Sept 2 Sept 2 Sept 14 Sept 30 Oct 14 Oct 14 Oct 20 Oct 28	Opponent ACU NMSU at BSU at Tulsa AFA at FS CSU at WYO	aivena <u>TKL</u> 2	0.0-0	0.0-0	0	0-0	0	0-0	0	Sept 10 Sept 17 Oct 1 Oct 7 Oct 15	at NMSU at RU SJSU BSU vs. AFA	1	0.0-0	Dic Dic Dic Dic Dic Dic	l Not I Not I Not I Not I	Play Play Play Play Play Play	U	0-0	0	Sept 9NMSept 14atSept 23atSept 30AFOct 14atOct 20CSOct 28at	MSU : BSU : Tulsa FA : FS SU : WYO	1	0.0-0				0	0-0	Ū
CAREER B - #26 S 2017 Date Sept 2 Sept 2 Sept 14 Sept 23 Sept 30 Oct 14 Oct 20 Oct 28 Nov 4	Opponent ACU NMSU at BSU at Tulsa AFA at FS CSU at WYO USU	aivena <u>TKL</u> 2	0.0-0	0.0-0	0	0-0	0	0-0	0	Sept 10 Sept 17 Oct 1 Oct 7 Oct 15 Oct 22 Oct 29	at NMSU at RU SJSU BSU vs. AFA ULM at UH	1	0.0-0	Dic Dic Dic Dic Dic Dic Dic	Not Not Not Not Not Not	Play Play Play Play Play Play	U	0-0	0	Sept 9NMSept 14atSept 23atSept 30AFOct 14atOct 20CSOct 28atNov 4US	MSU : BSU : Tulsa FA : FS SU : WYO	1	0.0-0				0	0-0	Ū
CAREER B - #26 S 2017 Date Sept 2 Sept 2 Sept 14 Sept 23 Sept 30 Dct 14 Dct 20 Dct 14 Dct 20 Dct 28 Nov 4 Nov 11	Opponent ACU NMSU at BSU at Tulsa AFA at FS CSU at WYO USU TA&M	aivena <u>TKL</u> 2	0.0-0	0.0-0	0	0-0	0	0-0	0	Sept 10 Sept 17 Oct 1 Oct 7 Oct 15 Oct 22 Oct 29 Nov 5 Nov 12 Nov 19	at NMSU at RU SJSU BSU vs. AFA ULM at UH NEV at USU at CSU	1	0.0-0	Dia Dia Dia Dia Dia Dia Dia Dia	Not I Not I Not I Not I Not I Not I Not I Not I Not I	Play Play Play Play Play Play Play Play	U	0-0	0	Sept 9NMSept 14atSept 23atSept 30AFOct 14atOct 20CSOct 28atNov 4USNov 11TA	MSU : BSU : Tulsa FA : FS SU : WYO SU	1	0.0-0				0	0-0	
CAREER B - #26 S 2017 Date Sept 2 Sept 2 Sept 14 Sept 23 Sept 30 Dct 14 Dct 20 Dct 24 Nov 4 Nov 11 Nov 17	Opponent ACU NMSU at BSU at Tulsa AFA at FS CSU at WYO USU	aivena <u>TKL</u> 2	0.0-0	0.0-0	0	0-0	0	0-0	0	Sept 10 Sept 17 Oct 1 Oct 7 Oct 15 Oct 22 Oct 29 Nov 5 Nov 12 Nov 19 Nov 26	at NMSU at RU SJSU BSU vs. AFA ULM at UH NEV at USU at CSU WYO	1	0.0-0	Dia Dia Dia Dia Dia Dia Dia Dia Dia Dia	Not Not	Play Play Play Play Play Play Play Play	U	0-0	0	Sept 9 NM Sept 14 at Sept 23 at Sept 30 AF Oct 14 at Oct 20 CS Oct 28 at Nov 4 US Nov 11 TA Nov 24 at	MSU : BSU : Tulsa FA : FS SU : WYO SU A&M			Did	Not F	Play			
CAREER LB - #26 S 2017 Date Sept 2 Sept 2 Sept 2 Sept 3 Sept 30 Oct 14 Oct 20 Oct 20 Oct 28 Nov 4 Nov 11 Nov 17 Nov 24	Opponent ACU NMSU at BSU at Tulsa AFA at FS CSU at WYO USU TA&M UNLV	aivena <u>TKL</u> 2	0.0-0	0.0-0	0	0-0	0	0-0	0	Sept 10 Sept 17 Oct 1 Oct 7 Oct 15 Oct 22 Oct 29 Nov 5 Nov 12 Nov 19	at NMSU at RU SJSU BSU vs. AFA ULM at UH NEV at USU at CSU	1	0.0-0	Dia Dia Dia Dia Dia Dia Dia Dia Dia Dia	Not I Not I Not I Not I Not I Not I Not I Not I Not I	Play Play Play Play Play Play Play Play	0		0	Sept 9NMSept 14atSept 23atSept 30AFOct 14atOct 20CSOct 28atNov 4USNov 11TANov 17UM	MSU : BSU : Tulsa FA : FS SU : WYO SU A&M NLV	1	0.0-0 0.0-0				0	0-0	0
2017 Date Sept 2 Sept 2 Sept 30 Sept 30 Oct 14 Oct 20 Oct 28 Nov 4 Nov 11 Nov 17	Opponent ACU NMSU at BSU at Tulsa AFA at FS CSU at WYO USU TA&M UNLV	aivena <u>TKL</u> 2	0.0-0	0.0-0	0	0-0 0-0	0	0-0	0	Sept 10 Sept 17 Oct 1 Oct 7 Oct 15 Oct 22 Oct 29 Nov 5 Nov 12 Nov 19 Nov 26 Dec 17	at NMSU at RU SJSU BSU vs. AFA ULM at UH NEV at USU at CSU WYO			Dic Dic Dic Dic Dic Dic Dic Dic Dic Dic	Not I Not I	Play Play Play Play Play Play Play Play				Sept 9 NM Sept 14 at Sept 23 at Sept 30 AF Oct 14 at Oct 20 CS Oct 28 at Nov 4 US Nov 11 TA Nov 24 at	MSU : BSU : Tulsa FA : FS SU : WYO SU A&M NLV			Did	Not F	Play			

Individual career game by game

THE UNIVERSITY OF NEW MEXICO FOOTBALL

$\Pi \Pi^{I}$	للللالا	ЧĿ	ĽĽ	ЧПĽ	44	שנ	ĽЦ	ШФ	ויי	ſЧÏ	ШĿ								ш	سنات			ш	ш		النجا	ľĽ	ليك ال	حك
_		-	-				-	_	-	#DL - #9	3 Nahje FLow	ers								DL - #96	Johnny Willia	ams							
	Cody Baker									2017										2016									
2015 Date	Opponent	TKL	TFL-Yds	Sack-Yds	FF	FR-Yds	PBU	INT-vds	TD	Date	Opponent			Sack-Yds				INT-yds		Date	Opponent USD	<u>TKL</u> 0				FR-Yds 0-0	0 0		<u>TD</u> 0
Sept 5	MVSU	1	0.0-0	0.0-0	0	0-0	0	0-0	0	Sept 2 Sept 9	ACU NMSU	0 0	0.0-0 0.0-0	0.0-0 0.0-0	0 0	0-0 0-0	0 0	0-0 0-0	0 0	Sept 1 Sept 10	at NMSU	1	0.0-0 0.0-0	0.0-0 0.0-0	0 0	0-0 0-0	0	0-0 0-0	0
Sept 12	Tulsa	0	0.0-0	0.0-0	0	0-0	0	0-0	0	Sept 14	at BSU	0	0.0 0	0.0 0	0	00	0	00	U	Sept 17	at RU				Not F				
Sept 18 Sept 26	at ASU at WYO	0 0	0.0-0 0.0-0	0.0-0 0.0-0	0 0	0-0 0-0	0 0	0-0 0-0	0 0	Sept 23	at Tulsa									Oct 1	SJSU	1	0.0-0	0.0-0	0	0-0	0	0-0	0
Oct 3	NMSU	0	0.0-0	0.0-0	0	0-0	0	0-0	0	Sept 30	AFA									Oct 7 Oct 15	BSU vs. AFA	1 1	0.0-0 0.0-0	0.0-0 0.0-0	0 0	0-0 0-0	0 0	0-0 0-0	0 0
Oct 10	at UNR	0	0.0-0	0.0-0	0	0-0	0	0-0	0	Oct 14 Oct 20	at FS CSU									Oct 22	ULM	1	1.0-1	0.0-0	0	0-0	0	0-0	0
Oct 17	HAW	6	0.0-0	0.0-0	0	0-0	0	0-0	0	Oct 28	at WYO									Oct 29	at UH	1	1.0-2	0.0-0	0	0-0	0	0-0	0
Oct 24 Nov 7	at SJSU USU	7 2	0.5-0 0.0-0	0.0-0 0.0-0	0 0	0-0 0-0	0 0	0-0 0-0	0 0	Nov 4	USU									Nov 5	NEV	0	0.0-0	0.0-0	0	0-0	0	0-0	0
Nov 14	at BSU	6	1.0-8	1.0-8	0	0-0	0	0-0	0	Nov 11	TA&M									Nov 12 Nov 19	at USU at CSU	0 2	0.0-0 1.0-1	0.0-0 0.0-0	0 0	0-0 0-0	0 0	0-0 0-0	0 0
Nov 21	CSU	1	0.0-0	0.0-0	0	0-0	0	0-0	0	Nov 17 Nov 24	UNLV at SDSU									Nov 26	WYO	0	0.0-0	0.0-0	0	0-0	0	0-0	0
Nov 28	AFA	5	0.0-0	0.0-0	0	0-0	0	0-0	0	TOTAL	ut 5050	0	0.0-0	0.0-0	0	0-0	0	0-0	0	Dec 17	UTSA	1	0.0-0	0.0-0	0	0-0	0	0-0	0
Dec. 19 TOTAL	ARIZ	3 २ 1	1.0-5 2.5-13	0.0-0 1.0-8	0 0	0-0 0-0	0 0	0-0 0-0	0 0											TOTAL		9	3.0-4	0.0-0	0	0-0	0	0-0	0
		•-			•	•••	•	•••	•	DL - #95 2014	Garrett Hugh	nes								2017									
2016	_									Date	Opponent	TKL	TFL-Yds	Sack-Yds	FF	FR-Yds	PBU	INT-yds	TD	Date	Opponent	TKL	TFL-Yds	Sack-Yds	FF	FR-Yds	PBU	INT-yds	TD
Date Sont 1	Opponent USD	<u>TKL</u> 2	TFL-Yds 0.0-0	Sack-Yds 0.0-0	5 FF 0	FR-Yds 0-0	0 0	INT-yds 0-0	<u>TD</u> 0	Aug 30	UTEP	1	0.0-0	0.0-0	0	0-0	0	0-0	0	Sept 2	ACU	0	0.0-0	0.0-0	0	0-0	0	0-0	0
Sept 1 Sept 10	at NMSU	1	0.0-0	0.0-0	0	0-0	0	0-0	0	Sept 6	ASU	1	0.0-0	0.0-0	0	0-0	0	0-0	0	Sept 9	NMSU at BSU	0	0.0-0	0.0-0	0	0-0	0	0-0	0
Sept 17	at RU	1	0.0-0	0.0-0	0	0-0	0	0-0	0	Sept 20 Sept 26	at NMSU FS	0 0	0.0-0 0.0-0	0.0-0 0.0-0	0 0	0-0 0-0	0 0	0-0 0-0	0 0	Sept 14 Sept 23	at Tulsa								
Oct 1	SJSU	2	0.0-0	0.0-0	0	0-0	0	0-0	0	Oct 4	at UTSA	0	0.0-0		Not F		U	0-0	U	Sept 30	AFA								
Oct 7 Oct 15	BSU vs. AFA	0 0	0.0-0 0.0-0	0.0-0 0.0-0	0 0	0-0 0-0	0 0	0-0 0-0	0	Oct 10	SDSU	0	0.0-0	0.0-0	0	0-0	0	0-0	0	Oct 14	at FS								
Oct 22	ULM	1	0.0-0	0.0-0	0	0-0	0	0-0	0	Oct 18	at AFA	0	0.0-0	0.0-0	0	0-0	0	0-0	0	Oct 20 Oct 28	CSU at WYO								
Oct 29	at UH	1	0.0-0	0.0-0	0	0-0	1	0-0	0	Nov 1 Nov 8	at UNLV BSU	1 0	0.0-0 0.0-0	0.0-0 0.0-0	0 0	0-0 0-0	0	0-0 0-0	0 0	Nov 4	USU								
Nov 5	NEV	1	0.5-1	0.0-0	0	0-0	0	0-0	0	Nov 15	at USU	0	0.0-0	0.0-0	0	0-0	0	0-0	0	Nov 11	TA&M								
Nov 12 Nov 19	at USU at CSU	1 1	0.0-0 0.0-0	0.0-0 0.0-0	0 0	0-0 0-0	0 0	0-0 0-0	0 0	Nov 22	at CSU	1	0.0-0	0.0-0	1	0-0	0	0-0	0	Nov 17	UNLV								
Nov 26	WYO	3	0.0-0	0.0-0	0	0-0	0	0-0	0	Nov 29	WYO	0	0.0-0	0.0-0	0	0-0	1	0-0	0	Nov 24 TOTAL	at SDSU	0	0.0-0	0.0-0	0	0-0	0	0-0	0
Dec 17	UTSA	2	0.5-1	0.0-0	0	0-0	0	0-0	0	TOTAL		4	0.0-0	0.0-0	1	0-0	1	0-0	0	CAREER		9	3.0-4	0.0-0	ō	0-0	0	0-0	ō
TOTAL		16	1.0-2	0.0-0	0	0-0	1	0-0	0	2015																			
2017										Date	Opponent			Sack-Yds				INT-yds		DL - #98 2014	Kene Okonky	vo							
Date	Opponent	TKL	TFL-Yds	Sack-Yds	5 FF	FR-Yds	PBU	INT-yds	TD	Sept 5 Sept 12	MVSU Tulsa	2 4	1.0-5 2.0-7	1.0-5 1.0-6	0 0	0-0 0-0	0 0	0-0 0-0	0 0	Date	Opponent	TKL	TFL-Yds	Sack-Yds	FF	FR-Yds	PBU	INT-yds	TD
Sept 2	ACU	2	0.0-0	0.0-0	0	0-0	0	0-0	0	Sept 12	at ASU	2	0.0-0	0.0-0	0	0-0	0	0-0	0	Aug 30	UTEP			Did	Not F	Play			
Sept 9 Sept 14	NMSU at BSU	2	0.5-1	0.0-0	0	0-0	0	0-0	0	Sept 26	at WYO	1	0.5-2	0.0-0	0	0-0	1	0-0	0	Sept 6	ASU				Not F				
Sept 23	at Tulsa									Oct 3	NMSU	1	0.0-0	0.0-0	0	0-0	0	0-0	0	Sept 20 Sept 26	at NMSU FS	2	1.0-8	Did 1.0-8	Not F	Play 0-0	0	0-0	0
Sept 30	AFA									Oct 10 Oct 17	at UNR HAW	0	0.0-0 0.0-0	0.0-0 0.0-0	0 0	0-0 0-0	0 0	0-0 0-0	0 0	Oct 4	at UTSA	2	1.0-0		Not F		U	0-0	0
Oct 14	at FS									Oct 24	at SJSU	Ũ	0.0 0		Not F		Ũ		Ũ	Oct 10	SDSU	0	0.0-0	0.0-0	0	0-0	0	0-0	0
Oct 20 Oct 28	CSU at WYO									Nov 7	USU	1	0.0-0	0.0-0	0	0-0	0	0-0	0	Oct 18	at AFA	0	0.0-0	0.0-0	0	0-0	0	0-0	0
Nov 4	USU									Nov 14	at BSU	2	2.0-7	2.0-0	0	0-0	0	0-0	0	Nov 1 Nov 8	at UNLV BSU	0	0.0-0	0.0-0 Did	0 Not F	0-0	0	0-0	0
Nov 11	TA&M									Nov 21 Nov 28	CSU AFA	0	0.0-0 0.0-0	0.0-0 0.0-0	0 0	0-0 0-0	0	0-0 0-0	0 0	Nov 15	at USU	0	0.0-0	0.0-0	0	0-0	0	0-0	0
Nov 17	UNLV									Dec. 19	ARIZ	0	0.0-0	0.0-0	0	0-0	0	0-0	0	Nov 22	at CSU	1	0.0-0	0.0-0	0	0-0	0	0-0	0
Nov 24 TOTAL	at SDSU	4	0.5.1	0.0-0	0	0-0	0	0-0	0	TOTAL		13	5.5-21	2.0-11	0	0-0	1	0-0	0	Nov 29	WYO	•			Not F				•
CAREER		51	4.0-16	1.0-8	Ō	0-0	1	0-0	0											0TOTAL		3	1.0-8	1.0-8	0	0-0	0	0-0	0
	Emmanuel Jo	ronh								2016																			
2017	Emmanuel Ju	sehu								Date	Opponent	TKL		Sack-Yds		FR-Yds	-	INT-yds		2015 Date	Opponent	ти		Sack Vds		ED Vde	DRII	INTade	тп
Date	Opponent	TKL	TFL-Yds	Sack-Yds	FF	FR-Yds	PBU	INT-yds	TD	Sept 1 Sept 10	USD at NMSU	2 3	0.0-0 2.5-16	0.0-0 2.5-16	0	0-0 0-0	0 0	0-0 0-0	0 0	Sept 5	MVSU	0	0.0-0	0.0-0	0	0-0	0	0-0	0
Sept 2	ACU	0	0.0-0	0.0-0	0	0-0	0	0-0	0	Sept 17	at RU	3	0.0-0	0.0-0	0	0-0	0	0-0	0	Sept 12	Tulsa	2	0.5-0	0.0-0	0	0-0	0	0-0	0
Sept 9	NMSU at BSU			Dic	d Not	Play				Oct 1	SJSU	4	1.5-11	1.5-11	0	0-0	0	0-0	0	Sept 18	at ASU	0	0.0-0	0.0-0	0	0-0	0	0-0	0
Sept 14 Sept 23	at Tulsa									Oct 7	BSU	1	0.0-0	0.0-0	0	0-0	0	0-0	0	Sept 26	at WYO	0 0	0.0-0	0.0-0	0	0-0	0 0	0-0 0-0	0 0
Sept 30	AFA									Oct 15 Oct 22	vs. AFA ULM	1 2	0.0-0 1.5-10	0.0-0 1.5-10	0 0	0-0 0-0	0 0	0-0 0-0	0 0	Oct 3 Oct 10	NMSU at UNR	0	0.0-0	0.0-0 Did	0 Not F	0-0 Plav	U	0-0	U
Oct 14	at FS									Oct 22 Oct 29	at UH	2	0.0-0	0.0-0	0	0-0	0	0-0	0	Oct 17	HAW				Not F				
Oct 20 Oct 28	CSU at WYO									Nov 5	NEV	2	0.0-0	0.0-0	0	0-0	0	0-0	0	Oct 24	at SJSU				Not F				
Nov 4	USU									Nov 12	at USU	2	0.0-0	0.0-0	0	0-0	0	0-0	0	Nov 7	USU at PSU				Not F				
Nov 11	TA&M									Nov 19 Nov 26	at CSU WYO	2 1	2.0-8 0.0-0	1.0-6 0.0-0	0 0	0-0 0-0	0 0	0-0 0-0	0 0	Nov 14 Nov 21	at BSU CSU				Not F Not F				
Nov 17	UNLV									Dec 17	UTSA	3	0.0-0	0.0-0	0	0-0	0	0-0	0	Nov 28	AFA				Not F				
Nov 24 TOTAL	at SDSU	0	0.0-0	0.0-0	0	0-0	0	0-0	0	TOTAL			7.5-45	6.5-43	0	0-0	0	0-0	0	Dec. 19	ARIZ				Not F				
					5		5		-	2017										TOTAL		2	0.5-0	0.0-0	0	0-0	0	0-0	0
	Jermane Con	yers								Date	Opponent	TKL	TFL-Yds	Sack-Yds	FF	FR-Yds	PBU	INT-yds	TD	2016	_	_			_				
2017 Date	Opponent	TKL	TFL-Yds	Sack-Yds	FF	FR-Yds	PBU	INT-yds	TD	Sept 2	ACU	1	0.0-0	0.0-0	0	0-0	0	0-0	0	Date Sent 1	Opponent USD	<u>ткі</u> 0	TFL-Yds 0.0-0	Sack-Yds 0.0-0	FF	FR-Yds 0-0	PBU 0	INT-yds 0-0	<u>TD</u> 0
Sept 2	ACU	0	0.0-0	0.0-0	0	0-0	0	0-0	0	Sept 9	NMSU at BSU	3	0.0-0	0.0-0	0	0-0	0	0-0	0	Sept 1 Sept 10	at NMSU	1	0.0-0	0.0-0	0	0-0 0-0	0	0-0	0
Sept 9	NMSU	2	0.0-0	0.0-0	1	0-0	0	0-0	0		at Tulsa									Sept 17	at RU	1	0.0-0	0.0-0	0	0-0	0	0-0	0
Sept 14											AFA									Oct 1	SJSU	1	0.0-0	0.0-0	0	0-0	0	0-0	0
Sept 23 Sept 30										Oct 14	at FS									Oct 7	BSU MG AFA	2	0.0-0	0.0-0	0	0-0	0	0-0	0
Oct 14	at FS									Oct 20	CSU at WVO									Oct 15 Oct 22	vs. AFA ULM	2 8	0.0-0 0.5-2	0.0-0 0.5-2	0 0	0-0 0-0	0 0	0-0 0-0	0 0
Oct 20	CSU									Oct 28 Nov 4	at WYO USU									Oct 22 Oct 29	at UH	1	0.0-0	0.0-0	0	0-0	0	0-0	0
Oct 28	at WYO									Nov 11	TA&M									Nov 5	NEV	1	0.0-0	0.0-0	0	0-0	0	0-0	0
Nov 4 Nov 11	USU TA&M									Nov 17	UNLV									Nov 12	at USU	1	0.0-0	0.0-0	0	0-0	0	0-0	0
Nov 11	UNLV									Nov 24	at SDSU				~	• •	~	• •	~	Nov 19 Nov 26	at CSU WYO	4 0	0.0-0 0.0-0	0.0-0 0.0-0	0 0	0-0 0-0	0 0	0-0 0-0	0 0
Nov 24	at SDSU	-				-			-	TOTAL CAREER		4 49	0.0-0 13.0-66	0.0-0 8.5-54	0 1	0-0 0-0	0 2	0-0 0-0	0 0	Dec 17	UTSA	1	0.0-0	0.0-0	0	0-0	0	0-0	0
TOTAL		2	0.0-0	0.0-0	1	0-0	0	0-0	0			-							-	TOTAL		23	0.5-2	0.5-2	0	0-0	0	0-0	0
02		_			_															I									

Individual career game=by=game

2017			-			_		-	_														
Date	Opponent	TKL	TFL-Yo	ls Sacl	(-Yds	FF I	R-Yds	5 PBU	INT-yd	5 TD	2016												
Sept 2	ACU	1	0.0-0		D-0	0	0-0	0	0-0	0	Date	Opponent	FGM	FGA	LG	XPMX	(PA	PTS	KO	YDS	AVG	ΤВ	OB
Sept 9	NMSU	5	0.0-0	0.0	D-0	0	0-0	0	0-0	0	Sept 1	USD	2	2	27	6	6	12	9	577	64.1	8	0
Sept 14	at BSU										Sept 10	at NMSU	1	1	41	4	4	7	6	379	63.2	4	0
Sept 23	at Tulsa										Sept 17	at RU	0	1	0	4	4	4	4	260	65.0	4	0
Sept 30	AFA										Oct 1	SJSU	2	2	45	6	6	12	8	520	65.0	8	0
Oct 14	at FS										Oct 7	BSU	0	0	0	3	3	3	4	260	65.0	4	0
Oct 20	CSU										Oct 15	vs. AFA	1	1	49	6	6	9	8	516	64.5	7	0
Oct 28	at WYO										Oct 22	ULM	1	1	36	8	8	11	10	650	65.0	10	0
Nov 4	USU										Oct 29	at UH	0	0	0	4	4	4	5	311	62.2	2	1
Nov 11	TA&M										Nov 5	NEV	0	0	0	5	5	5	6	390	65.0	5	0
Nov 11	UNLV										Nov 12	at USU	3	3	40		1	10	6	390	65.0	4	0
Nov 17	at SDSU										Nov 19	at CSU	1	1	51		4	7	5	295	59.0		0
TOTAL	al 3030	6	0.0-0		0-0	0	0-0	0	0-0	0	Nov 26	WYO	Ō	0	0		8	8	9	580	64.4		õ
CAREER		6 34	2.0-1		-10	0	0-0	0	0-0	0	Dec 17	UTSA	1	1	52		3	5	4		63.2		0
CAREER		54	2.0-1	0 1.5	-10	U	0-0	U	0-0	U	TOTAL	0.07	12	13	52	61		97	84		64.1		1
P - #30 C	orey Bojorqu	07														•-			•.		•		-
2016	orey bojorqu	ez									2017												
	Onnonont	No	Vela	Aur	10	Dika	тв	FC	501	:20	Date	Opponent	FGM	FGA	IG	хрмх	(PA	PTS	ко	YDS	AVG	тв	OB
Date	Opponent	No	<u>Yds</u> 116	Avg	Lg	Bikd 0	0	1	<u>50+</u> 0	<u>i20</u> 1	Sept 2	ACU	1	1	25		5	8	7	440		5	0
Sept 1	USD	4		29.0	45						Sept 9	NMSU	2	2	23		0	6	5	321	64.2		õ
Sept 10	at NMSU	2	81	40.5	46	0	1	0	0	0		at BSU	2	2	25	0	0	0	5	521	04.2	7	0
Sept 17	at RU	8	308	38.5	52	0	1	0	2	2	Sept 14												
Oct 1	SJSU	5	221	44.2	53	0	1	2	2	1	Sept 23	at Tulsa											
Oct 7	BSU	3	116	38.7	56	0	0	0	1	1	Sept 30	AFA											
Oct 15	vs. AFA	5	185	37.0	46	0	0	3	0	2	Oct 14	at FS											
Oct 22	ULM	1	44	44.0	44	0	0	0	0	0	Oct 20	CSU											
Oct 29	at UH	6	283	47.2	56	0	0	1	3	1	Oct 28	at WYO											
Nov 5	NEV	4	211	52.8	66	0	0	3	2	2	Nov 4	USU											
Nov 12	at USU	2	87	43.5	48	0	0	2	0	0	Nov 11	TA&M											
Nov 19	at CSU	4	202	50.5	80	0	Ő	0	1	1	Nov 17	UNLV											
Nov 19	WYO	2	202 96	48.0	50	0	0	0	1	2	Nov 24	at SDSU											
Dec 17	UTSA	3	90 117	48.0 39.0	43	0	1	1	0	0	TOTAL		3	3	25	5	5	14	12	761	62.9	5	0
TOTAL	UIJA	3 49	2067	39.0 42.2		0	4	1 13	12	0 13	CAREER		18							14,596			
IUIAL		49	2007	4Z.Z	80	U	4	15	12	13	Criticen		10	20	52				200	14,550	, 03.4	105	
2017																							
	Oppopert	No	Yds	Δυσ	Lg	Blkd	тв	FC	50+	i20													
Date	Opponent	1		Avg	-			<u>- rc</u> 1	<u> </u>														
Sept 2	ACU		37	37.0	37	0	0			1													
Sept 9	NMSU	8	401	50.1	77	0	2	2	5	2													
Sept 14	at BSU																						
Sept 23	at Tulsa																						
Sept 30	AFA																						
Oct 14	at FS																						
Oct 20	CSU															•							
Oct 28	at WYO																						
Nov 4	USU																						
Nov 11	TA&M																						
Nov 17	UNLV																						
Nov 24	at SDSU																						
TOTAL		9	438	48.7	77	0	2	3	5	3													
CAREER		58	2505	43.1	80	0	6	16	17	16													
K - #95 Ja	ason Sanders																						
2014																							
Date	Opponent	FGM	FGA	lg XPM	ИХРА	PTS	ко	YDS	AVG TI	B OB													
Aug 30	UTEP	0	0	0 0	0	0	5		65.0 3														
Sept 6	ASU	0	0	0 0	0	0	4		65.0 4														
Sept 20	at NMSU	0	0	0 0	0	0	7		59.1 4														
							5																
Sept 26	FS	0	0	0 0	0	0			62.8 3														
Oct 4	at UTSA	0	0	0 0	0	0	4		64.5 3														
Oct 10	SDSU	0		0 0	0	0	3		52.3 1														
Oct 18	at AFA	0	0	0 0	0	0	6		64.5 5														
Nov 1	at UNLV	0	0	0 0	0	0	6		61.2 2														
Nov 8	BSU	0	0	0 0	0	0	8		64.2 5														
Nov 15	at USU	0	0	0 0	0	0	4	252	63.0 2	0													
Nov 22	at CSU	0	0	0 0	0	0	4	220	55.0 2	0													
Nov 29	WYO	0	0	0 0	0	0	6		63.8 3														
0TOTAL	-	Ő		0 0	Ő	Ő			62.1 3														
		-	-	5	,	-			5.	-													
2015																							
Date	Opponent	<u>FG</u> M	FGA	L <u>G X</u> PN	<u>NXPA</u>	PTS	ко	YDS	AVG TI	<u>0</u> B													
Sept 5	MVSU	1		28 9	9	12	11		65.0 5														
Sept 12	Tulsa	0		0 3	3	3	4		65.0 4														
Sept 18	at ASU	1		32 I	1	4	3		65.0 2														
Sept 18	at WYO	1		22 5	5	8	7		62.9 7														
Oct 3	NMSU	0		0 4	4	4	6		64.7 5														
Oct 10	at UNR	0		0 0	0	0	4		65.0 3														
Oct 17	HAW	0		0 0	0	0	5		61.6 4														
Oct 24	at SJSU	0		0 0	0	0	4		64.8 1														
Nov 7	USU	0	0	0 0	0	0	3	191	63.7 2	0													
Nov 14	at BSU	0	0	0 0	0	0	6	385	64.2 3	1													
Nov 21	CSU	0		0 0	0	0	4		64.0 2														
Nov 28	AFA	0		0 0	0	0			62.0 8														
	ARIZ	0		0 0	0	0	9 6		64.7 4														
Dec. 19	ANIZ	3			22																		
TOTAL		3	/	JL 22	22	31	72	-003	63.9 50	, 1													
24																							

2017 OPPONENT SCHEDULES

Abilene Christian (0-2, 0-0)

9/2 at New Mexico L 14-38 9/9 at Colorado State L 10-38
9/16 *Houston Baptist
9/23 *Stephen F. Austin
9/30
10/7 *McNeese State
10/14 *Nicholls State
10/21 *Southeast Louisiana
11/4 *at Northwestern State
11/11 *Sam Houston State
11/18 *at Central Arkansas

Air Force (1-0, 0-0)

9/2 VMI W 62-0
9/16 at Michigan
9/23 *San Diego State
9/30 at New Mexico
10/7 at Navy
10/14 *UNLV
10/20 *at Nevada
10/28 *at Colorado State
11/4 Army
11/11 *Wyoming
11/18 *at Boise State
11/25 *Utah State

New Mexico State (1-1, 0-0)

8/31 at Arizona State L 31-37 9/9...... at New Mexico...... W 30-28 C 9/16...... *Troy..... C 9/23 UTEP 9 9/30 at Arkansas 10/7 *at Appalachian State..... 10/14...... *at Georgia Southern 10/28...... *Arkansas State 11/4 *at Texas State 11/18...... *at Louisiana-Lafayette..... 11/25...... *Idaho..... 12/2 *South Alabama

Boise State (1-1, 0-0)

9/2
9/9L (30T) 44-47
9/14 *New Mexico
9/22 Virginia
10/6 at BYU
10/14 *at San Diego State
10/21 *Wyoming
10/28 *at Utah State
11/4 *Nevada
11/11 *at Colorado State
11/18 *Air Force
11/25 *at Fresno State

Tulsa (1-1, 0-0)

8/31 at #10 Oklahoma State L 24-59	9/
9/9 Louisiana-Lafayette W 66-42	9/
9/16 at Toledo	9/
9/23 New Mexico	9/
9/30 *Navy	9/
10/7 *at Tulane	10
10/14 *Houston	10
10/21 *at UConn	10
10/27 *at SMU	11
11/3 *Memphis	11
11/16 *at USF	11
11/25 *Temple	11

Fresno State (1-1, 0-0)

9/2	Incarnate Word	W 66-0
9/9	at #1 Alabama	L 10-41
9/16	at Washington	
9/30	*Nevada	
	*at San Jose State	
	*New Mexico	
10/21	*at San Diego State	
10/28	*UNLV	
11/4	BYU	
11/11	*at Hawai'i	
11/18	*at Wyoming	
	*Boise State	

Colorado State (2-1, 0-0)

	5 Oregon State W 58-27 vs. Colorado (Denver, Colo.) L 3-17
9/9.	Abilene Christian W 38-10
	5 at Alabama) *at Hawai'i
	7 *at Utah State 14 *Nevada
10/2	20 *at New Mexico 28 *Air Force
11/4	4 *at Wyoming
	11 *Boise State 18 *San Jose State

Wyoming (1-1, 0-0)

9/2 at lo	wa	L 3-24
9/9 Garc	Iner-Webb	W 27-0
9/16 at O	regon	
9/23 *Hav	wai'i	
9/30 Texa	s State	
10/14 *at l	Jtah State	
10/21 *at E	Boise State	
10/28 *Ne	w Mexico	
11/4 *Col	orado State	
11/11 *at A	Air Force	
11/18 *Fre	sno State	
11/25 *at S	San Jose State	

THE UNIVERSITY OF NEW MEXICO FOOTBALL

Utah State (1-1, 0-0)

9/1 at Wisconsin L 10-59
9/7 Idaho State W 51-13
9/16at Wake Forest
9/23 *at San Jose State
9/29 BYU
10/7 *Colorado State
10/14 *Wyoming
10/21 *at UNLV
10/28 *Boise State
11/4 *at New Mexico
11/18 *Hawai'i
11/25 *at Air Force

Texas A&M (1-1, 0-0)

9/3 at UCLA L 44-45
9/9 Nichols State W 24-14
9/16 Louisiana-Lafayette
9/23 *at Arkansas
9/30 *South Carolina
10/7 *Alabama
10/14 *at Florida
10/28 *Mississippi State
11/4 *Auburn
11/11 New Mexico
11/18 *at Mississippi
11/25 *at LSU

UNLV (1-1, 0-0)

9/2	Howard	L 40-43
9/9	at Idaho	W 44-16
9/23	at Ohio State	
9/30	*San Jose State	
10/7	*San Diego State	
10/14	*at Air Force	
10/21	*Utah State	
10/28	*at Fresno State	
11/4	*Hawai'i	
11/10	BYU	
11/18	*at New Mexico	
	*at Nevada	

San Diego State (2-0, 0-0)

9/2 UC Davis W 38-17
9/9 at Arizona State W 30-20
9/16 Stanford
9/23 *at Air Force
9/30 Northern Illinois
10/7 *at UNLV
10/14 *Boise State
10/21 *Fresno State
10/28 *at Hawai'i
11/4 *at San Jose State
11/18 *Nevada
11/25 *New Mexico

HEAD COACH BOB DAVIE

THE UNIVERSITY OF NEW MEXICO FOOTBALL

THE DAVIE FILE

Born: Sept. 30, 1954 Birthplace: Sewickley, Pa. Alma Mater: Youngstown State, 1977 Playing Experience: Youngstown State, 1975-76 Family: Wife, Joanne; daughter Audra, son, Clay

Bowl Games Coached:

(corresponding to the season, not the actual year of the bowl game) 2016 Gildan New Mexico 2015 Gildan New Mexico 2000 Fiesta Bowl 1998 Gator Bowl 1997 Independence Bowl 1995 Orange Bowl 1994 Fiesta Bowl 1993 Cotton Bowl 1992 Cotton Bowl 1991 Cotton Bowl 1990 Holiday Bowl 1989 Sun Bowl 1987 Cotton Bowl 1986 Cotton Bowl 1985 Cotton Bowl 1982 Cotton Bowl 1981 Sugar Bowl 1980 Gator Bowl 1979 Fiesta Bowl 1977 Gator Bowl

Head Coaching Experience

	Year	School	Reco	ord Bowl		
	2017	New Mexico	1-1			
	2016	New Mexico	9-4 (Gildan New Mexico Bowl		
	2015	New Mexico	7-6 (Gildan New Mexico Bowl		
	2014	New Mexico	4-8	-		
	2013	New Mexico	3-9	-		
	2012	New Mexico	4-9	-		
	2001	Notre Dame	5-6	-		
	2000	Notre Dame	9-3	Fiesta Bowl		
	1999	Notre Dame	5-7	-		
	1998	Notre Dame	9-3	Gator Bowl		
	1997	Notre Dame	7-6	Independence Bowl		
		Career record:	63-62	· ·		

Assistant Coaching Experience

Assistant Coaching Experience						
Year	School	Position				
1996	Notre Dame	Defensive Coordinator				
1995	Notre Dame	Defensive Coordinator				
1994	Notre Dame	Defensive Coordinator				
1993	Texas A&M	Defensive Coordinator				
1992	Texas A&M	Defensive Coordinator				
1991	Texas A&M	Defensive Coordinator				
1990	Texas A&M	Defensive Coordinator				
1989	Texas A&M	Defensive Coordinator				
1988	Texas A&M	Outside Linebackers				
1987	Texas A&M	Outside Linebackers				
1986	Texas A&M	Outside Linebackers				
1985	Texas A&M	Outside Linebackers				
1984	Tulane	DC./Asst. Head Coach				
1983	Tulane	DC./Asst. Head Coach				
1982	Pittsburgh	Linebackers				
1981	Pittsburgh	Linebackers				
1980	Pittsburgh	Linebackers				
1979	Arizona	Linebackers				
1978	Arizona	Linebackers				
1977	Pittsburgh	Graduate Assistant				



Bob Davie completed his fifth season at The University of New Mexico, where he has led the program to back-to-back bowls, a 2016 Gildan New Mexico Bowl win and tremendous national respect. The Lobos under Davie have now won 11 of their last 14 regular season home games and have set a school record with 11 conference wins over the last two seasons. Last year UNM qualified for the 2015 Gildan New Mexico Bowl, the first bowl game for the Lobos since 2007.

Davie's 26 wins in his first five seasons already has him seventh on the career wins list at UNM, and he has helped the program achieve levels not seen in Albuquerque for many years. Yet it's how he has been able to do it that is what has Lobo fans excited for the program.

Davie has completely flipped and turned his rosters over, combining an energetic mix of talent from Texas and California while averaging nearly 25 native New Mexican players per season on the roster, with many of those major contributors.

After a big season in 2015 which saw UNM go 7-5 and tie for second place in the Mountain Division of the Mountain West, his team not only met that mark but surpassed it in 2016 as New Mexico went 8-4 overall and 6-2 in the Mountain Division, trying for first place and delivering UNM's first division title since 1997. The Lobos defeated four 2016 bowl teams in Air Force (45-40), Hawa'i (28-21), Wyoming (56-35) and UTSA (23-20), giving the program seven wins over bowl teams in the last two years after going seven straight seasons without a win over a bowl team. The 2016 Lobos feature the nation's best rushing attack, as UNM leads the nation in rushing yards, yards per game, yards per rush, and runs of 10, 20, 30, 40, 50, 60 and 70 yards. The 2016 squad has also set school records for total points scored, points per game, and total offense, nearly hitting the 6,000-yard mark.

The Lobos also tied for the most conference wins in a single season, going 6-2, a mark that was also accomplished in 1982 and 1997. In addition, the Lobos have excelled on national television, winning four games on ESPN's various networks, including a pair of games in November on ESPN2 with a 24-21 win at Utah State and 56-35 over Wyoming, a game in which UNM totaled 690 yards of total offense and 568 yards on the ground.

Defensively, UNM showed vast improvement in its rushing defense, going from 98th nationally to top 40. Dakota Cox led the team in tackles, marking the first time that a Lobo has ever led the team in tackles four straight seasons. Once again, New Mexico got three defensive scores, making UNM one of eight teams in the last two years to register three defensive touchdowns in 2015 and 2016. UNM's defense also had a stretch in 2016 where it allowed 350 yards or less in three straight game, the first time since 2007 it accomplished that feat. The Lobos had eight players earn All-MW honors, including four on the second team.

Last season was the start of UNM's resurgence under Davie, going 7-5 in the regular season and 5-3 in the Mountain West, good for second place in the Mountain West's Mountain Division and a berth in the 2015 Gildan New Mexico Bowl, which UNM fought down to the wire in a 45-37 loss to Arizona. UNM picked up four All-Mountain West honors, including a Second Team selection as a returner for Carlos Wiggins. The Lobos also picked up 19 Mountain West All-Academic honors, the second-highest total in program history.

An overall hallmark of the program under Davie has been special teams, as UNM's nine touchdowns on kickoff returns over his first five seasons are tied with Kansas State for the most in the FBS over that time frame.

And the success and improvement isn't just on the field ... it's off it. Under Davie, the Lobos have picked up 69 Mountain West All-Academic selections, including a program record 20 in 2014, and 19 in 2015, the second-best total for football in school history. UNM also had five Mountain West Scholar-Athletes in 2013, the second-best total among the MW's 12 football programs. In 2016, Garrett Adcock was UNM's first CoSIDA Academic All-American in eight years, earning first team honors.

Over his time, the Lobos have posted the second-highest single semester GPA in program history (Spring of 2016) and two of the top three Fall semester GPAs in program history (Fall of 2013 and Fall of 2015).

UNDER DAVIE							
NEW MEXICO RECORD WHEN	2012 .	. 2013 .	.2014	2015.	.2016	. 2017	. OVERALL
Lobos lead after 1st quarter							
Lobos trail after 1st quarter							
Score tied after 1st quarter							
Lobos lead after halftime							
Lobos trail after halftime							
Score tied after halftime							
Lobos lead after 3rd quarter							
Lobos trail after 3rd quarter							
Score tied after 3rd quarter							
SCHEDULE BREAKDOWN							
Overall							
August							
September							
October							
November							
December							
CONFERENCE GAMES							
Home							
Road							
Neutral							
non-conference Games							
Home							
Road MISCELLANEOUS							
Games Decided by a TD or less (8 pts)							
Games Decided by a FG or less (3 pts)	0-5 -\ 0 1	2-5 0 0	כ-כ ס ר	5-2 2 0	5-1 2 1	0-1	15-15 6 2
Games Played on Grass	5)0-1 1 0	0-0 0 1	2-0	2-0 0 1	2-1 1 0	0-1	כ-ס ר ר
Games Played on Turf							
Day Games (start before 6 pm)							
Night Games (start before 6 pm)							
vs. Ranked							
Overtime							
		1-0	0-0	0-0	0-0	0-0	1-0

RED ZOME REPORT/STARTING UME-UPS

New Mexico Inside Opponent Red-Zone

				Times	Times	Total		Rush	Pass	FGs		Failed	to sco	re inside	e RZ	
Date	Opponent		Score	In RZ	Scored	Pts	TDs	TDs	TDs	Made	FGA	Down	Int	Fumb	Half	Game
Sep 02, 2017	ABILENE CHRISTIAN	W	38-14	4	3	17	2	2	0	1	0	1	0	0	0	0
Sep 09, 2017	NEW MEXICO STATE	L	28-30	4	4	18	2	0	2	2	0	0	0	0	0	0
Sep 14, 2017	at Boise State															
Sep 23, 2017	at Tulsa															
Sep 30, 2017	AIR FORCE															
Oct 14, 2017	at Fresno State															
Oct 20, 2017	COLORADO STATE															
Oct 28, 2017	at Wyoming															
Nov 04, 2017	UTAH STATE															
Nov 11, 2017	at Texas A&M															
Nov 17, 2017	UNLV															
Nov 24, 2017	at San Diego State															
	Totals			8	7	35	4	2	2	3	0	1	0	0	0	0
	7 of 8 (87.5%)															

Opponents Inside New Mexico Red-Zone

				Times	Times	Total		Rush	Pass	FGs		Failed	to sco	re inside	RZ	
Date	Opponent		Score	In RZ	Scored	Pts	TDs	TDs	TDs	Made	FGA	Down	Int	Fumb	Half	Game
Sep 02, 2017	ABILENE CHRISTIAN	W	38-14	1	0	0	0	0	0	0	0	0	1	0	0	0
Sep 09, 2017	NEW MEXICO STATE	L	28-30	2	2	14	2	0	2	0	0	0	0	0	0	0
Sep 14, 2017	at Boise State															
Sep 23, 2017	at Tulsa															
Sep 30, 2017	AIR FORCE															
Oct 14, 2017	at Fresno State															
Oct 20, 2017	COLORADO STATE															
Oct 28, 2017	at Wyoming															
Nov 04, 2017	UTAH STATE															
Nov 11, 2017	at Texas A&M															
Nov 17, 2017	UNLV															
Nov 24, 2017	at San Diego State															
	Totals			3	2	14	2	0	2	0	0	0	1	0	0	0
	2 of 3 (66.7%)							•								

2017 ST OFFENSE	ARTING LII	IEUPS								
OPPONENT ACU NMSU at TUL AFA at FS CSU at WYO USU at TAMU UNLV at SDSU	OB L. Jordan L. Jordan	WR Reed Reed	UR Drennan Drennan	WR/RB Davis Chestnut	RB McQuarley McQuarley	TE/WR/RB Griffin IV Owens	LT A. Jordan A. Jordan	LG Grammel Baylor III	L Fountain Fountain	RG BT Jenkins Castellanos Jenkins Castellanos at BSU

DEFENSE OPPONENT ACU NMSU at BSU at TUL AFA at FS CSU at WYO USU at TAMU UNIV	DE C. Baker C. Baker	IIT Williams Williams	RE Hughes Hughes	RUSH Epting Epting	MLB Hart Hart	ULB Ocasio Ocasio	LCB Ross Ross	55 Girgle Girgle	F5 Parker Parker	RCB Burrell Burrell	IIICK J. Rothschiller J. Rothschiller
UNLV at SDSU											

2017 RESULTS/TEAM STATS

Date	Opponent		Score	Overall	Conference	Time	Attend
						_	
Sep 02, 2017	ABILENE CHRISTIAN	W	38-14	1-0	0-0	3:16	21475
Sep 09, 2017	NEW MEXICO STATE	L	28-30	1-1	0-0	3:30	32427
* Sep 14, 2017	at Boise State						
Sep 23, 2017	at Tulsa						
* Sep 30, 2017	AIR FORCE						
* Oct 14, 2017	at Fresno State						
* Oct 20, 2017	COLORADO STATE						
* Oct 28, 2017	at Wyoming						
*Nov 04, 2017	UTAH STATE						
Nov 11, 2017	at Texas A&M						
* Nov 17, 2017	UNLV						
* Nov 24, 2017	at San Diego State						

Team Statistics	NM	OPP
SCORING	66	44
Points Per Game	33.0	22.0
Points Off Turnovers	15	16
FIRST DOWNS	42	43
Rushing	17	10
Passing	20	31
Penalty	5	2
RUSHING YARDAGE	435	107
Yards gained rushing	476	185
Yards lost rushing	41	78
Rushing Attempts	77	47
Average Per Rush	5.6	2.3
Average Per Game	217.5	53.5
TDs Rushing	4	0
PASSING YARDAGE	476	675
Comp-Att-Int	32-56-2	69-112-3
Average Per Pass	8.5	6.0
Average Per Catch	14.9	9.8
Average Per Game	238.0	337.5
TDs Passing	3	6
TOTAL OFFENSE	911	782
Total Plays	133	159
Average Per Play	6.8	4.9
Average Per Game	455.5	391.0
KICK RETURNS: #-Yards	4-87	3-41
PUNT RETURNS: #-Yards	2-4	0-0
INT RETURNS: #-Yards	3-125	2-29
KICK RETURN AVERAGE	21.8	13.7
PUNT RETURN AVERAGE	2.0	0.0
INT RETURN AVERAGE	41.7	14.5
FUMBLES-LOST	4-4	5-2
PENALTIES-Yards	17-133	16-130
Average Per Game	66.5	65.0
PUNTS-Yards	9-438	15-624
Average Per Punt	48.7	41.6
Net punt average	44.2	40.0
KICKOFFS-Yards	12-761	9-505
Average Per Kick	63.4	56.1
Net kick average	41.2	38.1
TIME OF POSSESSION/Game	28:00	32:01
3RD-DOWN Conversions	5/22	13/36
3rd-Down Pct	23%	36%
4TH-DOWN Conversions	2/4	1/2
4th-Down Pct	50%	50%
SACKS BY-Yards	3-35	4-21
MISC YARDS	0	0
TOUCHDOWNS SCORED FIELD GOALS-ATTEMPTS	8 3-3	6 1-2
ON-SIDE KICKS	0-1	0-0
RED-ZONE SCORES	(7-8) 88%	(2-3) 67%
RED-ZONE TOUCHDOWNS		
PAT-ATTEMPTS	(4-8) 50% (5-5) 100%	(2-3) 67% (5-5) 100%
ATTENDANCE	53902	0 00 100
Games/Avg Per Game	2/26951	0/0
Neutral Site Games	2/20551	0/0
Neutral Site Games		0/0
Score by Quarters 1st 2nd 3rd 4th OT Total		
New Mexico 9 10 10 37 0 66		
Opponents 20 10 7 7 0 44		

2017/OFFENSIVE STATISTICS

Rushing	gp	att	gain	loss	net	avg	td	lg	avg	ı/g
CHESTNUT, Daryl	2	13	108	0	108	8.3	2	54	54	.0
OWENS, Tyrone	2	17	79	5	74	4.4	1	15	37	.0
JORDAN, Romell	2	5	73	0	73	14.6	0	44	36	.5
GRIFFIN IV, Jay	2	1	61	0	61	61.0	1	61	30	.5
McQUARLEY, Richard	2	20	62	10	52	2.6		9	26	
JORDAN, Lamar	2	11	65	21	44	4.0	0	27	22	.0
MORAN, Kentrail	1	3	13	0	13	4.3	0	10	13	.0
TUIOTI, Tekava	2	2	8	0	8	4.0	0	5	4	.0
VIGILANT, Daevon	1	4	7	4	3	0.8	0	4	3	.0
TEAM	2	1	0	1	-1	-1.0		0	-0	.5
Total	2	77	476	41	435	5.6		61	217	
Opponents	2	47	185	78	107	2.3	0	16	53	.5
Passing	gp			np-att-in		oct	yds	td	lg	avg/g
JORDAN, Lamar	2	130.12		1-36-2		3.3	316	1	47	158.0
TUIOTI, Tekava	2	155.20		1-20-0		5.0	160	2	27	80.0
Total	2	139.08		2-56-2	57		476	3	47	238.0
Opponents	2	124.55	69	-112-3	61	.6	675	6	81	337.5
Receiving	gp	no.	yds	avg	td	lg	U			
DAVIS, Chris	2	11	136	12.4	1	27				
GRIFFIN IV, Jay	2	7	131	18.7	2	37				
HART-JOHNSON, Dela		5	119	23.8	0	47				
CHESTNUT, Daryl	2	2	24	12.0	0	18				
OWENS, Tyrone	2	2	7	3.5	0	4		.5		
McQUARLEY, Richard	2	2	-1	-0.5	0	3				
DRENNAN, Q'	2	1	42	42.0	0	42				
HIDALGO, Rafael	1	1	13	13.0	0	13				
JORDAN, Romell	2	1	5	5.0	0	5		.5		
Total	2	32	476	14.9	3	47				
Opponents	2	69	675	9.8	6	81	337	.5		

Punt Returns	no.	yds	avg	td	lg
DAVIS, Chris	2	4	2.0	0	15
Total	2	4	2.0	0	15
Opponents	0	0	0.0	0	0
Interceptions	no.	yds	avg	td	lg
GIRGLE, Jacob	2	34	17.0	0	17
ROTHSCHILLER, Jake	1	91	91.0	1	91
Total	3	125	41.7	1	91
Opponents	2	29	14.5	0	29
Kick Returns	no.	yds	avg	td	lg
Kick Returns CHESTNUT, Daryl	no. 2		avg 23.5	td 0	lg 27
			0		
CHESTNUT, Daryl	2	47 5	23.5	0	27 5
CHESTNUT, Daryl WILLIAMS, Marcus	2 1	47 5 35	23.5 5.0	0 0	27
CHESTNUT, Daryl WILLIAMS, Marcus LILLY, Elijah Total	2 1 1	47 5 35	23.5 5.0 35.0 21.8	0 0 0	27 5 35
CHESTNUT, Daryl WILLIAMS, Marcus LILLY, Elijah	2 1 1 4	47 5 35 87	23.5 5.0 35.0 21.8	0 0 0	27 5 35 35
CHESTNUT, Daryl WILLIAMS, Marcus LILLY, Elijah Total	2 1 1 4	47 5 35 87	23.5 5.0 35.0 21.8	0 0 0	27 5 35 35 17
CHESTNUT, Daryl WILLIAMS, Marcus LILLY, Elijah Total Opponents	2 1 1 4 3	47 5 35 87 41	23.5 5.0 35.0 21.8 13.7	0 0 0 0	27 5 35 35 17
CHESTNUT, Daryl WILLIAMS, Marcus LILLY, Elijah Total Opponents Fumble Returns	2 1 1 3 No.	47 5 35 87 41 yds	23.5 5.0 35.0 21.8 13.7 avg	0 0 0 0 0 0 td	27 5 35 35 17
CHESTNUT, Daryl WILLIAMS, Marcus LILLY, Elijah Total Opponents Fumble Returns ROTHSCHILLER, Jake	2 1 4 3 no.	47 5 35 87 41 yds 7	23.5 5.0 35.0 21.8 13.7 avg 7.0	0 0 0 0 0 td	27 5 35 35 17

2017/ OFFENSIVE STATISTICS

				the second s			1		_
				PAT					
Scoring	td	fg	kick	rush	rcv	pass	dxp	saf	pts
GRIFFIN IV, Jay	3	-	-	-	-	-	-	-	18
SANDERS, Jason	-	3-3	5-5	-	-	-	-	-	14
CHESTNUT, Daryl	2	-	-	-	-	-	-	-	12
OWENS, Tyrone	1	-	-	-	-	-	-	-	6
DAVIS, Chris	1	-	-	-	-	-	-	-	6
ROTHSCHILLER, Jake	1	-	-	-	-	-	-	-	6
BURRELL, Jalin	-	-	-	-	-	-	1	-	2
McQUARLEY, Richard	-	-	-	-	1	-	-	-	2
TUIOTI, Tekava	-	-	-	-	-	1-3	-	-	0
Total	8	3-3	5-5	-	1	1-3	1	-	66
Opponents	6	1-2	5-5	0-1	-	-	-	-	44

THE UNIVERSITY OF NEW MEXICO FOOTBALL

Total Offense	g	plays	rush	pass	total	avg/g
JORDAN, Lamar	2	47	44	316	360	180.0
TUIOTI, Tekava	2	22	8	160	168	84.0
CHESTNUT, Daryl	2	13	108	0	108	54.0
OWENS, Tyrone	2	17	74	0	74	37.0
JORDAN, Romell	2	5	73	0	73	36.5
GRIFFIN IV, Jay	2	1	61	0	61	30.5
McQUARLEY, Richard	2	20	52	0	52	26.0
MORAN, Kentrail	1	3	13	0	13	13.0
VIGILANT, Daevon	1	4	3	0	3	3.0
TEAM	2	1	-1	0	-1	-0.5
Total	2	133	435	476	911	455.5
Opponents	2	159	107	675	782	391.0

Field Goals	fg pct. 01-19	20-29 30-39 40-49	50-99 lg blk
SANDERS, Jason	3-3 100.0 0-0	3-3 0-0 0-0	0-0 25 0
FG Sequence	New Mexico	Opponents	
Abilene Christian	(25)	51	
New Mexico State	(23),(22)	(39)	
Boise State	-	-	
Tulsa	-	-	
Air Force	-	-	
Fresno State	-	-	
Colorado State	-	-	
Wyoming	-	-	
Utah State	-	-	
Texas A&M	-	-	
UNLV	-	-	
San Diego State	-	-	

)	20-29	30-39	40-49	50-99	lg	blk	Punting	no.	yds	avg	lg	tb	fc	i20 50)+ b	0lk
	3-3	0-0	0-0	0-0	25	0	BOJORQUEZ, Corey	9	438	48.7	77	2	4	3	5	0
							Total	9	438	48.7	77	2	4	3	5	0
		Орро	nents				Opponents	15	624	41.6	69	1	4	6	4	0
		51														
		(39)					Kickoffs	no.	yds	avg	tb	ob	retn	net	yo	IIn
		-					SANDERS, Jason	12	761	63.4	9	0				
		-					Total	12	761	63.4	9	0	13.7	41.2		23
		-					Opponents	9	505	56.1	3	0	21.8	38.1	2	26
							opponente	Ũ	000	00.1	v	v		00.1		

Numbers in (parentheses) indicate field goal was made.

2017/OFFEIISIVE STATISTICES

All Purpose	g	rush	rcv	pr	kr	ir	total	avg/g
GRIFFIN IV, Jay	2	61	131	0	0	0	192	96.0
CHESTNUT, Da	2	108	24	0	47	0	179	89.5
DAVIS, Chris	2	0	136	4	0	0	140	70.0
HART-JOHNSO	2	0	119	0	0	0	119	59.5
ROTHSCHILLE	2	0	0	0	0	91	91	45.5
OWENS, Tyrone	2	74	7	0	0	0	81	40.5
JORDAN, Romel	2	73	5	0	0	0	78	39.0
McQUARLEY, R	2	52	-1	0	0	0	51	25.5
JORDAN, Lamar	2	44	0	0	0	0	44	22.0
DRENNAN, Q'	2	0	42	0	0	0	42	21.0
LILLY, Elijah	2	0	0	0	35	0	35	17.5
GIRGLE, Jacob	2	0	0	0	0	34	34	17.0
HIDALGO, Rafa	1	0	13	0	0	0	13	13.0
MORAN, Kentrai	1	13	0	0	0	0	13	13.0
TUIOTI, Tekava	2	8	0	0	0	0	8	4.0
WILLIAMS, Mar	2	0	0	0	5	0	5	2.5
VIGILANT, Daev	1	3	0	0	0	0	3	3.0
TEAM	2	-1	0	0	0	0	-1	-0.5
Total	2	435	476	4	87	125	1127	563.5
Opponents	2	107	675	0	41	29	852	426.0

2017/DEFENSIVE STANISTICES

			Та	ckles		Sacks	Pass	defens	e	Fumbles		blkd	
# Defensive Leaders	gp	ua	а	tot	tfl/yds	no-yds	int-yds	brup	qbh	rcv-yds	ff	kick	saf
28 ROTHSCHILLER, Jake	2	9	5	14	3.0-23	1.0-18	1-91			1-7	2		
1B BURRELL, Jalin	2	9	4	13				4					
1G GIRGLE, Jacob	2	6	5	11			2-34	2					
33 HART, Alex	2	5	4	9	1.0-1			2	2	1-0			
4P PARKER, Bijon	2	5	4	9				1					
99 EPTING, Rashaun	2	5	2	7	0.5-0								
19 LILLY, Elijah	2	6		6	1.0-1			1					
98 OKONKWO, Kene	2	4	2	6					1				
9 BARNWELL Jr., Stanle	2	2	3	5	1.0-1								
29 FLACK, Jordan	2	4	1	5					1				
6 OCASIO, Austin	2	2	3	5	1.0-4	1.0-4							
35 MAXWELL, Kenneth	2	5		5	1.0-6								
53 BAKER, Cody	2	1	3	4	0.5-1								
9H HUGHES, Garrett	2	3	1	4									
26 TAMAIVENA, Sitivena	2	1	3	4									
32 ROTHSCHILLER, Kyle	2		3	3									
45 TOHI, Evahelotu	2	1	2	3									
3R ROSS, D'Angelo	2	2		2				1					
10 ORTEGA, Gabe	2	2		2									
92 CONYERS, Jermane	2	1	1	2							1		
5S SEWELL, Jr., Michael	1	2		2									
52 BLACKWELL, Aaron	1	1		1					1				
8H HOBDY, Jr., Willie	1	1		1									
4 JORDAN, Romell	2	1		1									
18 DAVIS, Chris	2	1		1									
2B BOYCE, Rayshawn	2	1		1	1.0-13	1.0-13							
Total	2	80	46	126	10-50	3-35	3-125	11	5	2-7	3		
Opponents	2	74	41	115	9-31	4-21	2-29	5		4-0	2		

2017/ INDIVIDUAL & CAREER STATISTICS

SEASON

CAREER

Rushing CHESTNUT, Daryl OWENS, Tyrone JORDAN, Romell GRIFFIN IV, Jay McQUARLEY, Richard JORDAN, Lamar MORAN, Kentrail TUIOTI, Tekava VIGILANT, Daevon TEAM Total Opponents	2 2 2 2 2 2 1 2 1 2 1 2 2 2 2 2 2 2 2 2	gain 13 108 17 79 5 73 1 61 20 62 11 65 3 13 2 8 4 7 1 0 77 476 47 185	10 5 21 4 0 1 0	$\begin{array}{cccccccccccccccccccccccccccccccccccc$	54 15 44 61 9 27 10 5 4 0 61	avg/g 54.0 37.0 36.5 30.5 26.0 22.0 13.0 4.0 3.0 -0.5 217.5 53.5		19 2 27	54 1 216	515 1318 360 61 978	23 29 3 0 38 80 0 0 4	net 492 1289 357 61 940 2202 13 8 3	avg 5.7 7.2 6.6 61.0 4.4 5.6 4.3 4.0 0.8	td 6 11 3 1 25 15 0 0 0 0	lg 64 83 72 61 53 70 10 5 4	avg/g 17.6 49.6 18.8 30.5 34.8 59.5 13.0 4.0 3.0
Passing JORDAN, Lamar TUIOTI, Tekava Total Opponents	2 15	30.12 2 [°] 55.20 1 [°] 39.08 32	1-20-0 { 2-56-2 {	pct yds 58.3 316 55.0 160 57.1 476 51.6 675	1 2 3	lg avg/g 47 158.0 27 80.0 47 238.0 81 337.5			effic 131.70 155.20	comp-ati 181-341 11-20-	-19	pct 53.1 55.0	yds 2937 160	' 18	lg 92 27	avg/g 79.4 80.0
Receiving DAVIS, Chris GRIFFIN IV, Jay HART-JOHNSON, Dela CHESTNUT, Daryl OWENS, Tyrone McQUARLEY, Richard DRENNAN, Q' HIDALGO, Rafael JORDAN, Romell Total Opponents	2 2 2 2 2 2 2 2 1 2 2 1 2 2 2 2 2 2 2 2	$\begin{array}{c cccc} & yds \\ \hline 11 & 136 \\ \hline 7 & 131 \\ 5 & 119 \\ 2 & 24 \\ 2 & 7 \\ 2 & -1 \\ 1 & 42 \\ 1 & 13 \\ 1 & 5 \\ \hline 32 & 476 \\ \hline 69 & 675 \\ \end{array}$	12.4 18.7 23.8 12.0 3.5 -0.5 42.0 13.0 5.0 14.9	1 27 6 2 37 6 0 47 5 0 18 1 0 4 3 0 4 0 3 - 0 42 2 0 13 1				90 34 2 15 28 26 27 15 15 19	no. 21 7 16 5 9 7 12 1 6	131 446 70 61 93 326 13	avg 12.1 18.7 27.9 14.0 6.8 13.3 27.2 13.0 10.0	td 1 2 2 0 0 0 0 3 0 0 0	lg 27 37 92 30 23 30 49 13 22	avg/q 7.5 65.5 29.7 2.5 2.3 3.4 21.7 13.0 3.2		
Total Offense JORDAN, Lamar TUIOTI, Tekava CHESTNUT, Daryl OWENS, Tyrone JORDAN, Romell GRIFFIN IV, Jay McQUARLEY, Richard MORAN, Kentrail VIGILANT, Daevon TEAM Total Opponents	g pla 2 2 2 2 2 2 2 2 2 2 1 1 1 2 2 1 2 1		pass to 316 3 160 1 0 1 0 0 0 0 0 0 0 0 0 0 0 0 0 476	tal avg/g 60 180.0 68 84.0 08 54.0 74 37.0 73 36.5 61 30.5 52 26.0 13 13.0 3 3.0 -1 -0.5 11 455.5 82 391.0			g 37 2 8 26 19 2 27 1 1	21	3 220 2 6 49 8 128 4 39 1 6 7 94	02 293 8 16 02 39 57 51 40 13	7	total 5139 168 492 1289 357 61 940 13 3	avg/g 138.9 84.0 17.6 49.6 18.8 30.5 34.8 13.0 3.0			
Scoring GRIFFIN IV, Jay SANDERS, Jason CHESTNUT, Daryl ROTHSCHILLER, Jake DAVIS, Chris OWENS, Tyrone McQUARLEY, Richard BURRELL, Jalin <u>TUIOTI, Tekava</u> Total Opponents	td fg 3 - - 3.2 2 - 1 - 1 - 1 - 8 3.2 6 1.2	- - - - - - - - - - - - - -	PAT rush r - - - - - - - - - - - - - - - - - - -	cv pass c 	dxp sa - - - - - - 1 - 1 - 1 -	af pts - 18 - 14 - 12 - 6 - 6 - 6 - 2 - 2 - 0 - 66 - 44	td 3 6 1 1 11 25 -	fg 18-23 - - - - - - -	kia 88- - - - - - - - -		<u>h r</u> a	cv pass 	dxp s - - - - - - - - - - - - - - - - - - -	- 14 - 3 - -	ts 18 12 36 6 6 6 6 6 54 2 0	

2017/ INDIVIDUAL È CAREER STATISTICS

THE UNIVERSITY OF NEW MEXICO FOOTBALL

avg/g 96.0

31.2

12.7

30.9

3.2

51.9

21.9

38.5

59.5

22.4

50.5

2.3 13.0

13.0

4.0 2.5

3.0

SEASON	
SEASON	

CAREER

Punt Returns		no.	yds			lg			no.	yds	avg	td	lg			
DAVIS, Chris		2	4	2.0	0 1	5			32	189	5.9	0	34			
Total		2	4	2.0		5										
Opponents		0	0	0.0	0	0										
Kick Returns		no.	yds	avg	td	lg			NO.	yds	avg	td	lg			
CHESTNUT, Daryl		2	47	23.5	0 2	27			16	313	19.6	0	32			
LILLY, Elijah		1		35.0		35			20	556	27.8		93			
WILLIAMS, Marcus		1	5	5.0		5			1	5	5.0	0	5			
Total	,	4		21.8	0 3	35			I.	0	0.0	U	0			
Opponents		3		13.7		7										
oppononio		Ũ		10.1	•											
Interceptions GIRGLE, Jacob		no. 2	yds 34	avg 17.0		lg 7			no. 2	yds 34	avg 17.0	td 0	<u>lg</u> 17			
	lal.a															
ROTHSCHILLER, J	Јаке	1		91.0		<u>91</u>			2	91	45.5	1	91			
Total		3		41.7		91										
Opponents		2	29	14.5	0 2	29										
Fumble Returns		no.	yds	avg	td	lg			no.	yds	avg	td	lg 7			
ROTHSCHILLER, J	Jake	1	7	7.0	0	7			 1	7	7.0	0	7			
Total		1	7	7.0	0	7										
Opponents		0	0	0.0	0	0										
All Purpose	g	rush	rcv	pr	kr	ir	total	avg/g	q	rush	rcv	pr	kr	ir	total	
GRIFFIN IV, Jay	2	61	131	0	0	0	192		2	61	131	0	0	0	192	_
CHESTNUT, Dar	2	108	24	0	47	0	179		28	492	70	0	313	0	875	
DAVIS, Chris	2	0	136	4	0	0	140		34	-10	254	189	0	0	433	
HART-JOHNSO	2	0	119	0	0	0	119		15	0	446	0	18	0	464	
ROTHSCHILLER	2	0	0	0	0	91	91		28	0	0	0	0	91	91	
OWENS, Tyrone	2	74	7	0	0	0	81		26	1289	61	0	0	0	1350	
JORDAN, Romell	2	73	5	0	0	0	78		19	357	60	0	0	0	417	
McQUARLEY, Ri	2	52	-1	0	0	0	51		27	940	93	0	7	0	1040	
JORDAN, Lamar	2	44	0	0	0	0	44		37	2202	0	0	0	0	2202	
DRENNAN, Q'	2	0	42	0	0	0	42		15	10	326	0	0	0	336	
LILLY, Elijah	2	0	0	0	35	0	35	17.5	11	0	0	0	556	0	556	
GIRGLE, Jacob	2	0	0	0	0	34	34	17.0	15	0	0	0	0	34	34	
MORAN, Kentrail	1	13	0	0	0	0	13	13.0	1	13	0	0	0	0	13	
HIDALGO, Rafae	1	0	13	0	0	0	13	13.0	1	0	13	0	0	0	13	
TUIOTI, Tekava	2	8	0	0	0	0	8		2	8	0	0	0	0	8	
WILLIAMS, Marc	2	Ō	0	0	5	0	5		2	0	0	0	5	0	5	
VIGILANT, Daev	1	3	0	0	Õ	0	3		1	3	0	0	0	0	3	
TEAM	2	-1	0	0	Ő	0	-1	-0.5		Ŭ	0	Ŭ	Ŭ	Ũ	U	
Total	2	435	476	4	87	125		563.5								
Opponents	2	107	675	0	41	29		426.0								
Field Goals SANDERS, Jason		at	t good 3 3			(d) 0			 att 23	good 18	long 52	blkd 0				
Total			3 3			0						5				
Opponents			2 1			0										
Punting BOJORQUEZ, Core	21/				yds a 438 4		g blk 7 0		no. 58	yds 2505		lg blk 30 0				
Total	<u>y</u>				438 4				00	2000	.U.Z (
Opponents						0.7 7 1.6 69	-									
							- V									
Kickoffs SANDERS, Jason			yds av 761 63	/g tb .4 9	ob 0				no. 230 1	yds	avg 63.5 16	tb ob 35 3				
									230	14090	00.0 10	5 3				
Total			761 63		0											
Opponents		9	505 56	.1 3	0											

2017 Individual & Career Statistics

## Defensive Leaders	gp	ua		total		sack	int p	bu	fr	ff	blk	gp	ua	а	total	tfl	sack	int p	bu	fr	ff b	blk
28 ROTHSCHILLER, Jake	2	9	5	14	3.0	1.0	1		1	2		28	40	30	70	8.0	1.0	2	3	1	2	
1B BURRELL, Jalin	2	9	4	13	0.0			4				2	9	4	13	0.0			4			
1G GIRGLE, Jacob	2	6	5	11	0.0		2	2				15	18	12	30	1.0		2	2			
4P PARKER, Bijon	2	5	4	9	0.0			1				20	12	5	17	0.0			1	1		
33 HART, Alex	2	5	4	9	1.0			2	1			24	23	14	37	5.0	1.0		3	2	1	
99 EPTING, Rashaun	2	5	2	7	0.5							2	5	2	7	0.5						
98 OKONKWO, Kene	2	4	2	6	0.0							28	15	22	37	3.0	1.5					
19 LILLY, Elijah	2	6		6	1.0			1				11	6		6	1.0	-		1			
9 BARNWELL Jr., Stanley	2	2	3	5	1.0							15	10	5	15	2.0			1			
29 FLACK, Jordan	2	4	1	5	0.0							2	4	1	5	0.0	•					
35 MAXWELL, Kenneth	2	5		5	1.0							2	5		5	1.0						
6 OCASIO, Austin	2	2	3	5	1.0	1.0						15	20	16	36	4.0	1.0	2	1			
9H HUGHES, Garrett	2	3	1	4	0.0							38	26	24	50	14.0	8.5		2		1	
26 TAMAIVENA, Sitivena	2	1	3	4	0.0							2	1	3	4	0.0	•					
53 BAKER, Cody	2	1	3	4	0.5							28	18	33	51	4.0	1.0		1			
45 TOHI, Evahelotu	2	1	2	3	0.0							3	2	2	4	0.0	-					
32 ROTHSCHILLER, Kyle	2		3	3	0.0							9		3	3	0.0						
92 CONYERS, Jermane	2	1	1	2	0.0					1		2	1	1	2	0.0					1	
10 ORTEGA, Gabe	2	2		2	0.0							2	2		2	0.0						
3R ROSS, D'Angelo	2	2		2	0.0			1				2	2		2	0.0			1			
5S SEWELL, Jr., Michael	1	2		2	0.0							1	2		2	0.0						
52 BLACKWELL, Aaron	1	1		1	0.0							1	1		1	0.0						
4 JORDAN, Romell	2	1		1	0.0							19	3	1	4	0.0						
18 DAVIS, Chris	2	1		1	0.0							34	1		1	0.0						
2B BOYCE, Rayshawn	2	1		1	1.0	1.0						2	1		1	1.0	1.0					
8H HOBDY, Jr., Willie	1	1		1	0.0							1	1		1	0.0						
Total	2	80	46	126	10	3	3	11	2	3												
Opponents	2	74	41	115	9	4	2	5	4	2												

2017 UNM GAMEBY-GAME STATISTICS

THE UNIVERSITY OF NEW MEXICO FOOTBALL

TEAM STATISTICS

		1	Rushin	g		F	Receivir	ng		Pas	sing			Kic	k Reti	urns		Pu	nt Reti	urns		tot
Date	Opponent	no.	,			no.	yds	td	lg	cmp-att-int	yds	td	lg	no.	yds	td	Ig	no.	yds	td	lg	off
Sep 02	ABILENE CHRISTIAN	40	259	3	54	12	222	1	47	12-18-0	222	1	47	2	47	0	27	1	-11	0	0	481
Sep 09	NEW MEXICO STATE	37	176	1	61	20	254	2	27	20-38-2	254	2	27	2	40	0	35	1	15	0	15	430
New Mex	ico	77	435	4	61	32	476	3	47	32-56-2	476	3	47	4	87	0	35	2	4	0	15	911
		47	107 0 16 69		675	6	81	69-112-3	675	6	81	3	41	0	17	0	0	0	0	782		

Games: 2 • Avg/rush: 5.6 • Avg/catch: 14.9 • Pass effic: 139.08 • KR avg: 21.8 • PR avg: 2.0 • All purpose avg/game: 563.5 • Total offense avg/gm: 455.5

		Та	ckles		Sacks	Fur	nble	Pass	Defens	e	blkd	PAT	Attemp	ts		off	
Date Opponent	ua	а	total	tfl-yds	no-yds	ff	fr-yds	int-yds	qbh	brup	kick	kick	rush	rcv	saf	t/o	pts
Sep 02 ABILENE CHRISTIAN	38	24	62	4.0-38	2.0-31	1	1-0	2-108	4	5	0	5-5	0	0	0	10	38
Sep 09 NEW MEXICO STATE	42	22	64	6.0-12	1.0-4	2	1-7	1-17	1	6	0	0-0	0	1	0	5	28
New Mexico	80	46	126	10.0-50	3.0-35	3	2-7	3-125	5	11	0	5-5	0	1	0	15	66
	74	41	115	9.0-31	4.0-21	2	4-0	2-29	0	5	0	5-5	0	0	0	16	44

				Pur	nting					Field	Goals			Ki	ckoffs		
Date Opponent	no.	yds	avg	long	blkd	tb	fc	50+	i20	md-att	long bl	lkd	no.	yds	avg	tb	ob
Sep 02 ABILENE CHRISTIAN	1	37	37.0	37	0	0	1	0	1	1-1	25	0	7	440	62.9	5	0
Sep 09 NEW MEXICO STATE	8	401	50.1	77	0	2	3	5	2	2-2	23	0	5	321	64.2	4	0
New Mexico	9	438	48.7	77	0	2	4	5	3	3-3	25	0	12	761	63.4	9	0
	15	624	41.6	69	0	1	4	4	6	1-2	39	0	9	505	56.1	3	0

2017 OPPONENT GAMEBY-GAME STATISTICS

			Rushin	g		F	Receivir	ng		Pas	sing			Kic	k Reti	urns		Pu	nt Ret	urns		tot
Date	Opponent	no.	1.1.1.1			no.	yds	td	lg	cmp-att-int	yds	td	lg	no.	yds	td	lg	no.	yds	td	lg	off
Sep 02	ABILENE CHRISTIAN	21	8	0	12	35	274	2	36	35-55-2	274	2	36	2	34	0	17	0	0	0	0	282
Sep 09	NEW MEXICO STATE	26	99	0	16	34	401	4	81	34-57-1	401	4	81	1	7	0	7	0	0	0	0	500
Opponent	ts	47	107	0	16	69	675	6	81	69-112-3	675	6	81	3	41	0	17	0	0	0	0	782
		77	435	4	61	32	476	3	47	32-56-2	476	3	47	4	87	0	35	2	4	0	15	911

Games: 2 • Avg/rush: 2.3 • Avg/catch: 9.8 • Pass effic: 124.55 • KR avg: 13.7 • All purpose avg/game: 426.0 • Total offense avg/gm: 391.0

Sep 02 ABILENE CHRISTI	N	6	274	45.7	69	0	0	2	0	E	0)-1	0	0 3	3 17	2	57 7	0	
Date Opponent		no.	yds	avg	long	blkd	tb	fc	50+	i20	md-	att	long blk	d no	. yd	S	avg	tb	ob
					Pun	ting					Fi	eld G	oals			Kick	koffs		
													-						
		80	46	126	10.0-50	3.0-35	3	2-	-7	3-125	5	11	0	5-5	0	1	0	15	66
Opponents		74	41	115	9.0-31	4.0-21	2	4-	-0	2-29	0	5	0	5-5	0	0	0	16	44
Sep 09 NEW MEXICO STA	re	40	28	68	4.0-19	1.0-11	1	2-	-0	2-29	0	4	0	3-3	0	0	0	9	30
Sep 02 ABILENE CHRISTIA	N	34	13	47	5.0-12	3.0-10	1	2-	-0	0-0	0	1	0	2-2	0	0	0	7	14
Date Opponent		ua	а	total	tfl-yds	no-yds	ff	fr-yc	ds	int-yds	qbh	brup	kick	kick	rush	rcv	saf	t/o	pts
			Tac	kles		Sacks	Fu	mble		Pass D	Defense)	blkd	PAT A	ttempts	S		off	

Date Opponent	110.	yus	avy	iong	UIKU	ιu	IC.	001	120	mu-att	TOTIQ DIK	u 110	. yus	avy	i.u	00
Sep 02 ABILENE CHRISTIAN	6	274	45.7	69	0	0	2	2	5	0-1	0	0 3	173	57.7	0	0
Sep 09 NEW MEXICO STATE	9	350	38.9	52	0	1	2	2	1	1-1	39	0 6	332	55.3	3	0
Opponents	15	624	41.6	69	0	1	4	4	6	1-2	39	0 9	505	56.1	3	0
	9	438	48.7	77	0	2	4	5	3	3-3	25	0 12	761	63.4	9	0

GAME:BY-GAME PASSING/RUSHING & REC.

				PASSIN	G				
#13 JORDAN, Lamar	Comp	Att	Int	Pct	Yards	TD I	Long	Sacked	Effic
Abilene Christian	11	17	0	64.7	213	1	47	3-10	189.36
New Mexico State	10	19	2	52.6	103	0	26	1-11	77.12
TOTALS	21	36	2	58.3	316	1	47	4-21	130.12
#16 TUIOTI, Tekava	Comp	Att	Int	Pct	Yards	TD I	Long	Sacked	Effic
Abilene Christian	1	1	0	100.0	9	0	9	0-0	175.60
New Mexico State	10	19	0	52.6	151	2	27	0-0	154.13
TOTALS	11	20	0	55.0	160	2	27	0-0	155.20

RUSHING & RECEIVING

RUSHING	No-Yds/TD	ACU	NMS	BSU	TUL .	AF	FS	CS	WY	US	TAM	LV	SD
CHESTNUT, Daryl RB	13-108/2	4-64/2	9-44/0										
OWENS, Tyrone RB	17-74/1	8-41/1	9-33/0										
JORDAN, Romell RB	5-73/0	3-65/0	2-8/0										
GRIFFIN IV, Jay WR	1-61/1	-	1-61/1										
McQUARLEY, R. RB	20-52/0	10-22/0	10-30/0										
JORDAN, Lamar QB	11-44/0	7-52/0	48/0										
MORAN, Kentrail RB	3-13/0	3-13/0	DNP										
TUIOTI, Tekava QB	2-8/0	-	2-8/0										
VIGILANT, Dae. RB	4-3/0	4-3/0	DNP										
TEAM	11/0	11/0	-										
RECEIVING	No-Yds/TD	ACU	NMS	BSU	TUL	AF	FS	CS	WY	US	TAM	LV	SD
RECEIVING DAVIS, Chris WR	No-Yds/TD 11-136/1	ACU 3-55/0	NMS 8-81/1	BSU	TUL	AF	FS	CS	WY	US	TAM	LV	SD
				BSU	TUL	AF	FS	CS	WY	US	TAM	LV	SD
DAVIS, Chris WR	11-136/1	3-55/0	8-81/1	BSU	TUL	AF	FS	CS	WY	US	TAM	LV	SD
DAVIS, Chris WR GRIFFIN IV, Jay WR	11-136/1 7-131/2	3-55/0 2-36/1	8-81/1 5-95/1	BSU	TUL	AF	FS	CS	WY	US	TAM	LV	SD
DAVIS, Chris WR GRIFFIN IV, Jay WR HART-JOHNSON, D WR	11-136/1 7-131/2 5-119/0	3-55/0 2-36/1 3-77/0	8-81/1 5-95/1 2-42/0	BSU	TUL	AF	FS	CS	WY	US	TAM	LV	SD
DAVIS, Chris WR GRIFFIN IV, Jay WR HART-JOHNSON, D WR DRENNAN, Q' WR	11-136/1 7-131/2 5-119/0 1-42/0	3-55/0 2-36/1 3-77/0 1-42/0	8-81/1 5-95/1 2-42/0 -	BSU	TUL	AF	FS	CS	WY	US	TAM	LV	SD
DAVIS, Chris WR GRIFFIN IV, Jay WR HART-JOHNSON, D WR DRENNAN, Q' WR CHESTNUT, Daryl RB	11-136/1 7-131/2 5-119/0 1-42/0 2-24/0	3-55/0 2-36/1 3-77/0 1-42/0 1-6/0	8-81/1 5-95/1 2-42/0 - 1-18/0	BSU	TUL	AF	FS	CS	WY	US	TAM	LV	SD
DAVIS, Chris WR GRIFFIN IV, Jay WR HART-JOHNSON, D WR DRENNAN, Q' WR CHESTNUT, Daryl RB HIDALGO, Rafael WR	11-136/1 7-131/2 5-119/0 1-42/0 2-24/0 1-13/0	3-55/0 2-36/1 3-77/0 1-42/0 1-6/0 DNP	8-81/1 5-95/1 2-42/0 - 1-18/0 1-13/0	BSU	TUL	AF	FS	CS	WY	US	TAM	LV	SD

GAME-BY-GAME TACKLES

Total Tackles	UA-A	Total	ACU	NMS	BSU	TUL	AF	FS	CS	WY	US	TAM	LV	SD
ROTHSCHILLER, J DB	9-5	14	4-4	5-1										
BURRELL, Jalin DB	9-4	13	4-1	5-3										
GIRGLE, Jacob DB	6-5	11	3-4	3-1										
HART, Alex LB	5-4	9	2-1	3-3										
PARKER, Bijon DB	5-4	9	4-2	1-2										
EPTING, Rashaun DB	5-2	7	1-0	4-2										
LILLY, Elijah DB	6-0	6	3-0	3-0										
OKONKWO, Kene DL	4-2	6	1-0	3-2										
OCASIO, Austin LB	2-3	5	1-3	1-0										
FLACK, Jordan LB	4-1	5	-	4-1										
BARNWELL, Jr. DB	2-3	5	1-1	1-2										
MAXWELL, Ken. S	5-0	5	2-0	3-0										
BAKER, Cody DL	1-3	4	1-1	0-2										
HUGHES, Garrett DL	3-1	4	1-0	2-1										
TAMAIVENA, Siti LB	1-3	4	0-2	1-1										
ROTHSCHILLER, K DB	0-3	3	0-3	-										
TOHI, Evahelotu LB	1-2	3	1-2	-										
CONYERS, Jer. DL	1-1	2	-	1-1										
SEWELL, Jr., M. DB	2-0	2	2-0	DNP										
ROSS, D'Angelo DB	2-0	2	1-0	1-0										
ORTEGA, Gabe DB	2-0	2	2-0	-										
HOBDY, Jr., W. DB	1-0	1	1-0	DNP										
JORDAN, Romell	1-0	1	1-0	-										
BLACKWELL, Aa.	1-0	1	1-0	DNP										
BOYCE, Rayshawn LB	1-0	1	1-0	-										
DAVIS, Chris	1-0	1	-	1-0										

LAST TIME IT HAPPENED...

INDIVIDUAL **50-YARD TOUCHDOWN RUN** New Mexico: 61, Jay Griffin IV vs. New Mexico State (9/9/2017) Opponent: 75, Marvin Kinsey, Colorado State (11/19/2016) 70-YARD RUN New Mexico: 73, Teriyon Gipson vs. Wyoming (11/26/2016) Opponent: 75, Marvin Kinsey, Colorado State (11/19/2016) 70-YARD RECEPTION New Mexico: 92, Delane Hart-Johnson from Lamar Jordan vs. Arizona (12/19/2015) Opponent: 81, Izaiah Lottie from Tyler Rogers, New Mexico State (9/9/2017) **30 RUSHING ATTEMPTS** New Mexico: 41, Kasey Carrier at UTEP (9/5/2013) Opponent: 36, Tyler Ervin, San José State (10/24/2015) **150 YARDS RUSHING** New Mexico: 176, Lamar Jordan vs. Wyoming (11/26/2016) Opponent: 169, Robert Martin, Rutgers (9/17/2016) 200 YARDS RUSHING New Mexico: 217, Teriyon Gipson vs. Wyoming (11/26/2016) Opponent: 263, Tyler Ervin, San José State (10/24/2015) TWO PLAYERS, 100 + YARDS RUSHING New Mexico: Teriyon Gipson (217), Lamar Jordan (176) & Richard McQuarley (121) vs. Wyoming (11/26/2016) Opponent: Don Jackson (152) & James Butler (145), Nevada (10/10/2015)THREE PLAYERS, 100 + YARDS RUSHING New Mexico: Teriyon Gipson (217), Lamar Jordan (176) & Richard McQuarley (121) vs. Wyoming (11/26/2016) Opponent: Marvin Kinsey (127), Izzy Matthews (107) & Dalyn Dawkins (102), Colorado State (11/19/2016) **30 PASS COMPLETIONS** New Mexico: 30, B.R. Holbrook vs. Texas Tech (2010) Opponent: 34, Tyler Rogers, New Mexico State (9/9/2017) 50 PASS ATTEMPTS New Mexico: 50, B.R. Holbrook vs. Texas Tech (2010) Opponent: 57, Tyler Rogers, New Mexico State (9/9/2017) 400 YARDS PASSING New Mexico: 408, Casey Kelly vs. UNLV (2003) Opponent: 401, Tyler Rogers, New Mexico State (9/9/2017) **100 YARDS RUSHING & PASSING** New Mexico: Lamar Jordan (176 rushing, 122 passing) vs. Wyoming (11/26/2016) Opponent: Brett Smith, Wyoming (138 rushing, 247 passing) (2013) 500 YARDS TOTAL OFFENSE New Mexico: 594, Jeremy Leach vs. Utah (1989) Opponent: 527, Derek Carr, Fresno State (2013) **10 PASS RECEPTIONS** New Mexico: 11, Ty Kirk vs. New Mexico State (2011) Opponent: 20, Thomas Sperbeck, Boise State (11/14/2015) 150 YARDS RECEIVING New Mexico: 209, Deon Long vs. Sam Houston State (2011) Opponent: 182, Jalen Robinette, Air Force (10/15/2016) 2+ PLAYERS, 100 + YARDS RECEIVING New Mexico: Deon Long (209) & Ty Kirk (127) vs. Sam Houston State (2011) Opponent: Thomas Sperbeck (198) and Cedrick Wilson (167), Boise State (10/7/2016) SCORED THREE TOUCHDOWNS New Mexico: 3, Richard McQuarley vs. Wyoming (11/26/2016) Opponent: 3, Brian Hill, Wyoming (11/26/2016) FOUR TOUCHDOWN PASSES New Mexico: 4, Graham Leigh vs. Utah State (1998) Opponent: 4, Tyler Rogers, New Mexico State (9/9/2017) FOUR RUSHING TOUCHDOWNS New Mexico: 4, Kasey Carrier at UTEP (2013) Opponent: 5, Dee Hart, Colorado State (11/22/2014) THREE TOUCHDOWN RECEPTIONS New Mexico: 3, Deon Long vs. Sam Houston State (2011) Opponent: 3, Cedrick Wilson, Boise State (10/7/2016) FIVE FIELD GOALS New Mexico: 5, James Aho vs. Arizona (2008) Opponent: 5, Drew Dunning, Washington St. (2003) 50-YARD FIELD GOAL New Mexico: 52, Jason Sanders vs. UTSA (12/17/2016) Opponent: 52, Ben Jaekle, UNLV (2008)

TWO FUMBLE RECOVERIES

New Mexico: 2, A.J. Butler vs. Utah (2010) PUNT RETURN FOR TOUCHDOWN (no block) New Mexico: 63 yards, Dwight Counter vs. Weber State (2002) Opponent: 69 yards, Janarion Grant, Rutgers (9/17/2016) TWO PUNT RETURNS FOR TOUCHDOWN (no block) New Mexico: Has not occurred Opponent: 64 yards, 61 yards Cliff Harris, Oregon (2010) KICKOFF RETURN FOR A TOUCHDOWN New Mexico: 93 yards, Elijah Lilly vs. ULM (10/22/16) Opponent: 100 yards, Mike Edwards, Hawai'i (2012) INTERCEPTION RETURN FOR TOUCHDOWN New Mexico: 91 yards, Jake Rothschiller vs. Abilene Christian (9/2/2017) **Opponent:** 65 yards, Alex Means, Air Force (2012) BLOCKED PAT New Mexico: Ryan Santos vs. Nevada (11/5/2016) Opponent: Kevin Strong, Jr., UTSA (12/17/2016) BLOCKED FIELD GOAL New Mexico: Nik D'Avanzo vs. Colorado State (11/21/2015) Opponent: DeAndre Elliott, Colorado State (11/21/2015) **BLOCKED FIELD GOAL RETURN** New Mexico: 45 yards, Anthony Hooks vs. UTEP (2010) Opponent: Has not occurred BLOCKED PUNT New Mexico: Victor James at San Diego State (2009) Opponent: Kamalei Correa, Boise State (11/8/2014) FUMBLE RETURN FOR A TOUCHDOWN New Mexico: 46 yards, Lee Crosby at Hawai'i (10/29/2016) Opponent: 25 yards, Marlon Johnson, Nevada (2011) DEFENSIVE TWO-POINT CONVERSION New Mexico: Jalin Burrell vs. New Mexico State (9/9/2017) Opponent: Has not occurred TEAM OVERTIME GAME Won 42-35 (OT) at UTEP (2013) **SHUTOUT** New Mexico: 66-0 vs. Mississippi Valley State (9/5/2015); FBS: 24-0 vs. Wyoming (2008) **Opponent**: 45-0, Texas (2012) 50 POINTS New Mexico: 56 vs. Wyoming (11/26/2016) **Opponent:** 60, Boise State (11/8/2014) 60 RUSHING ATTEMPTS New Mexico: 64 vs. Nevada (11/5/2016) Opponent: 74, Air Force (10/18/2014) **300 YARDS RUSHING** New Mexico: 568 vs. Wyoming (11/26/2016) Opponent: 412, Colorado State (11/19/2016)

THE UNIVERSITY OF NEW MEXICO FOOTBALL

400 YARDS RUSHING New Mexico: 568 vs. Wyoming (11/26/2016) Opponent: 412, Colorado State (11/19/2016) FOUR RUSHING TDS New Mexico: 7 vs. Wyoming (11/26/2016) Opponent: 5, Colorado State (11/19/2016) 400 YARDS PASSING New Mexico: 434 vs. Sam Houston State (2011) Opponent: 401, New Mexico State (9/9/2017) FOUR PASSING TDS New Mexico: 4 vs. Sam Houston State (2011) Opponent: 4, New Mexico State (9/9/2017) **500 YARDS TOTAL OFFENSE** New Mexico: 690 vs. Wyoming (11/26/2016) Opponent: 500, New Mexico State (9/9/2017) **30 FIRST DOWNS** New Mexico: 33 vs. San Diego State (2005) **Opponent:** 40, Boise State (11/14/2015) INTERCEPTED FIVE PASSES New Mexico: 5 vs. San Diego State (2003) Opponent: 5, Colorado State (2001) **100 YARDS IN PENALTIES** New Mexico: 104 vs. New Mexico State (9/9/2017) Opponent: 141, BYU (2010) LOST FIVE FUMBLES New Mexico: 5 vs. Brigham Young (1984) Opponent: 5, Air Force (2007) FAILED TO GAIN 100 YARDS RUSHING New Mexico: 84 vs. Texas Tech (2012) **Opponent:** 8, Abilene Christian (9/2/2017) FAILED TO GAIN 100 YARDS PASSING New Mexico: 77 vs. UTSA (12/17/2016) Opponent: 48 vs. Mississippi Valley State (9/5/2015) FAILED TO GAIN 200 YARDS TOTAL OFFENSE New Mexico: 127, Texas Tech (2012) Opponent: 74 vs. Mississippi Valley State (9/5/2015) **RECORDED A SAFETY** New Mexico: Maurice Daniels sacked New Mexico State's Nick Jeanty in the end zone (10/3/2015) Opponent: Team safety, TCU (2009) NO PUNTS New Mexico: vs. Colorado State (2013) Opponent: Colorado State (11/21/2015) SCORED TDS ON OFFENSE, DEFENSE AND SPECIAL TEAMS New Mexico: vs. ULM (10/22/2016) Opponent: Utah (2010)

TOP MARIE BY UND OFFONENTS VS. 40305

1		
	INDIVIDUAL TEAM	
First Downs	40, Boise State (11/14/2015)	INTs
Rushing Att.	47, Steve Bartalo, CSU (1985)	
_	82, Air Force (1987)	
Rushing Yards	325, Andre Davis, TCU (1994)	
	646, Air Force (1987)	
Long TD	94, Alvester Alexander, Wyoming (2010)	
Rushing TDs	6, Kapri Bibbs, Colorado State (2013)	Rec. Ya
, , , , , , , , , , , , , , , , , , ,	10, Air Force (1987)	Recepti
Pass Att.	75, Brett Rypien, Boise State (11/14/2015)	TD Rec.
	75, Boise State (11/14/2015)	
Pass Comp.	47, Chase Holbrook, New Mexico St. (2007)	INT Ret
	47, New Mexico St. (2007)	Field G
Passing Yards	585, Robbie Bosco, BYU (1985)	
	585, BYU (1985)	Long FG
Long Pass	98, Jack Steptoe from Dan Hagemann, Utah (1976)	Punts
Total Plays	84, Brad Smith, Missouri (2005)	
	105, Missouri (2005)	
Total Off.	592, Robbie Bosco, BYU (1985)	Long Pu
	822, Fresno State (2013)	Punt Re
TD Passes	7, Derek Carr, Fresno State (2013)	KO Retu
	7, Fresno State (2013)	
	7, UTEP (1967)	

	INDIVIDUAL TEAM
;	3, Gerald Campbell, UTEP (1950)
	3, Gene Franz, BYU (1962)
	3, Derwin Gray, BYU (1990)
	7, UTEP (1950)
	7, West Texas (1950)
	7, Arizona (1953)
Yards	281, Thomas Sperbeck, Boise State (11/14/2015)
eptions	22, Jay Miller, BYU (1973)
Rec.	4, Kirk Pendleton, BYU (1983)
	4, Roger Garidel, Utah (1971)
Return	100, Larry Durham, UTEP (1962)
d Goals	5, Hawai'i (1981)
	5, Washington St. (2003)
g FG	56, Owen Pochman, BYU (2000)
ts	13, Lonnie Crittenden, UTEP (1962)
	13, UTEP (1962)
	13, UTEP (1983)
g Punt	89, Jeff Babcock, Colorado St. (2004)
t Return	95, Morris Owens, Arizona St. (1972)
Return	100, Cedric Johnson, UTEP (1996)
	100, Ivory McCann, Texas Tech (2001)

40

TWO INTERCEPTIONS

New Mexico: 2, Lee Crosby vs. Hawai'i (10/17/15) Opponent: 2, Ron Laforce, New Mexico State (9/9/2017)



ALBUQUERQUE, N.M. - Lamar Jordan threw for a career-high 213 yards and a touchdown as New Mexico rolled to 481 yards of offense, and combined that with a stellar defensive effort for a 38-14 season-opening win over Abilene Christian. The win was UNM's eighth in the last nine games dating back to last season, and its third in a row.

Defensively, UNM put forth a terrific effort, scoring a touchdown and limiting the Wildcats to just eight vards rushing and 4.98 vards per passing attempt. The touchdown came in the fourth quarter after the Wildcats recovered a fumbled punt at the UNM 6-yard line. On fourth down from the UNM 5-yard line, Dallas Sealey's pass was picked off by Jake Rothschiller, and the defensive captain weaved his way 91 yards for his first career score.

UNM's defense actually got off to a slow start. After Richard McQuarley was stopped on fourth and goal at the 1-yard line, Abilene Christian drove 99 yards for a touchdown and a 7-0 lead. However, UNM would roll to the next 38 points in putting the contest away.

First, the Lobos answered on a five-play, 71-yard drive highlighted by a Jordan to Chris Davis 27-yard pass. Another pass, this to Delane Hart-Johnson, set up Daryl Chestnut's first touchdown of the evening, a four-yarder for a 7-7 tie. After a missed 51-yard field goal by ACU, UNM went to the air again with Hart-Johnson hauling in a 47-yard bomb. Tyrone Owens then scored two plays later to make it 14-7, and the score stayed that way through halftime.

In the third UNM scored on its opening possession with a 75-yard drive that took eight plays. On that eighth play, Chestnut got a crucial block from Romell Jordan, springing him like a bullet for a 54-yard touchdown. Rothschiller on the next drive sacked Sealey, forcing a fumble that Alex Hart recovered, leading to a 25-yard Jason Sanders field goal, making it 24-7.

It stayed that way until the fourth and Rothschiller's 91-yard touchdown. UNM got its last score when on fourth and six from the Abilene Christian 36, Jordan lofted a pass down the sideline that was hauled in by Jay Griffin IV for his first career catch and touchdown, making it 38-7.

.

ACU tacked on a touchdown with 14 seconds left to account for the final score.

Sco	ore by	Quarters	1	2	3	4	Total]	
Abi	lene Ch	ristian	7	0	0	7	14	-	
New Mexico		7	7	10	14	38			
Dtr	Time	Scoring pla	v						
İst	03:54	ACU - C. Wh		yd pass	from D.	Sealey	(N. Grau I	<pre>kick), 15-99 5:46</pre>	
	01:28	NM - CHESTI	NUT, Da	ryl 4 yd	run (SAI	NDERS,	Jason kick	(), 5-71 2:20	
2nd	11:20	NM - OWENS	5, Tyrone	e 4 yd rι	ın (SANE	DERS, Ja	ason kick)	, 3-66 1:30	
3rd	06:04	NM - CHEST	NUT, Da	ryl 54 yo	i run (SA	ANDERS	, Jason ki	ck), 8-75 3:25	
	02:40	NM - SANDE	RS, Jaso	n 25 yd	field goa	al, 5-13	2:03		
4th	13:57	NM - GRIFFI	N IV, Jay	/ 37 yd	bass fror	n JORD.	AN, Lamai	(SANDERS, Jason kick), 5-85 1:	38
	11:06	NM - ROTHS	CHILLER	, Jake 9	1 yd inte	erceptio	n return (SANDERS, Jason kick)	
	00:14	ACU - H. Lee	es 34 yd	pass fro	m L. Ant	thony (I		ck), 2-34 0:37	
	00:14	ACU - H. Lee	es 34 yd	pass fro	m L. Ant	thony (f			
FIR	00:14		es 34 yd	pass fro		thony (f	N. Grau ki		
RUS	ST DOW	/NS ARDS (NET)	es 34 yd	pass fro	ACU 20 21-8		N. Grau kie <u>NM</u> 21 0-259		
RUS	ST DOW	/NS	es 34 yd	pass fro	ACU 20		N. Grau kie <u>NM</u> 21		
RUS PAS Pass	ST DOW HES-YA SING Y Ses Att-C	/NS ARDS (NET) DS (NET) Comp-Int			ACU 20 21-8 274 55-35-2	40	N. Grau kie 21 0-259 222 -12-0		
RUS PAS Pass	ST DOW HES-YA SING Y Ses Att-C	/NS ARDS (NET) DS (NET)			ACU 20 21-8 274 55-35-2 76-282	40	N. Grau kie 21 0-259 222 -12-0 3-481		
RUS PAS Pass TOT	ST DOW HES-YA SING Y Ses Att-C AL OFF	/NS ARDS (NET) DS (NET) Comp-Int			ACU 20 21-8 274 55-35-2	40	N. Grau kie 21 0-259 222 -12-0		
RUS PAS Pass TOT Fum	ST DOW HES-YA SING Y Ses Att-C AL OFF	/NS ARDS (NET) DS (NET) Comp-Int ENSE PLAYS Irns-Yards			ACU 20 21-8 274 55-35-2 76-282 0-0 0-0	40 18 58	N. Grau kie 21 0-259 222 -12-0 3-481		
RUS PAS Pass TOT Fum Punt	ST DOW SHES-YA SING Y ses Att-C AL OFF ble Returns	/NS ARDS (NET) DS (NET) Comp-Int ENSE PLAYS Irns-Yards			ACU 20 21-8 274 55-35-2 76-282 0-0	4(18 58	N. Grau kie 21 0-259 222 -12-0 3-481 0-0		
RUS PAS Pass TOT Fum Punt Kick Inte	ST DOW SHES-YA SING Y Ses Att-C AL OFF ble Returns off Returns off Returns	INS ARDS (NET) DS (NET) Comp-Int ENSE PLAYS ENSE PLAYS Irns-Yards S-Yards Returns-Yards Returns-Yards	-YARDS		ACU 20 21-8 274 55-35-2 76-282 0-0 0-0 2-34 0-0	40 18 58	N. Grau kie 21 0-259 222 -12-0 3-481 0-0 111		
RUS PAS Pass TOT Fum Punt Kick Inte	ST DOW SHES-YA SING Y Ses Att-C AL OFF ble Returns off Returns off Returns	INS ARDS (NET) DS (NET) Comp-Int ENSE PLAYS- Irns-Yards Yards rns-Yards	-YARDS		ACU 20 21-8 274 55-35-2 76-282 0-0 0-0 2-34	40	N. Grau kie <u>NM</u> 21 0-259 222 -12-0 3-481 0-0 111 2-47		

RUSHING: Abilene Christian-J. Miller 4-26; T. James 4-19; D. Brown 5-minus 1; D. Sealey 7-minus 10; TEAM 1-minus 26. New Mexico-JORDAN, Romell 3-65; CHESTNUT, Daryl 4-64; JORDAN, Lamar 7-52; OWENS, Tyrone 8-41; McQUARLEY, Richard 10-22; MORAN, Kentrail 3-13; VIGILANT, Daevon 4-3; TEAM 1-minus 1

4-29 26:21 3 of 9 1 of 3

2-31

PASSING: Abilene Christian-D. Sealey 33-53-2-240; L. Anthony 2-2-0-34. New Mexico-JORDAN, Lamar 11-17-0-213; TUIOTI, Tekava 1-1-0-9.

of 18

0 of 1

3-10

RECEIVING: Abilene Christian-D. Qualls 9-37; T. Grant 7-49; C. Whitley 4-59; D. Brown 4-19; J. Fink 3-24; J. Miller 3-16; H. Lees 2-34; K. Sadler 2-34; C. Cokley 1-2. New Mexico-HART-JOHNSON, Delane 3-77; DAVIS, Chris 3-55; CRIFFIN IV, Jay 2-36; DRENNAN, Q' 1-42; CHESTNUT, Daryl 1-6; McQUARLEY, Richard 1-3; OWENS, Tyrone 1-3.

INTERCEPTIONS: Abilene Christian-None. New Mexico-ROTHSCHILLER, Jake 1-91; GIRGLE, Jacob 1-17.

FUMBLES: Abilene Christian-TEAM 1-0; D. Sealey 1-1. New Mexico-VIGILANT, Daevon 1-1; DAVIS, Chris 1-1.

Abilene Christian (0-1) vs. New Mexico (1-0) Date: Sep 02, 2017 • Site: Albuquerque, N.M. • Stadium: Dreamstyle Stadium Attendance: 21475

Kickoff time: 6:05 pm • End of Game: 9:21 • Total elapsed time: 3:16 Officials: Referee: Kevin Boitmann; Umpire: Jason Parker; Lines n: Gregory Downum; Line judge: Jay Bilbo; Back judge: Al Moore; Field judge: Robert Asel; Side judge: Dave Curschman; Center judge: Tyree Walton; Temperature: 91 • Wind: Calm • Weather: Hazy

THE UNIVERSITY OF NEW MEXICO FOOTBALL



ALBUQUERQUE, N.M. - It was nearly the greatest comeback in Lobo football history. Nearly.

Down 30-5 in the fourth quarter, New Mexico, behind backup redshirt freshman quarterback Tevaka Tuioti, went on a furious rally, but it fell just short as a potential tying 2-point conversion was knocked away and New Mexico State escaped with a 30-28 win in front of 32,427 fans, the largest home crowd for the Lobos since the 2009 Rio Grande Rivalry matchup.

After entering the fourth quarter down 30-5, the Lobos scored the final 23 points of the game as they found their rhythm late. Backup guarterback Tekava Tuioti spurred the UNM comeback with a fiveyard touchdown pass to Chris Davis, but the failed two-point conversion kept the score at 30-11. Two minutes later, Jay Griffin IV ran the ball 61 yards into the end zone, and this time a successful two-point attempt made the score 30-19. The Lobos then cut the lead to eight points on their next possession with a 22-yard field goal. The field goal came about after it looked like Tyrone Owens was going to waltz into the end zone, but he got tripped up by the feet on one of his own linemen.

UNM got the ball back after a three-and-out with 2:38 on the clock needing 80 yards. After an incomplete pass, Tuioti hit Delane Hart-Johnson near midfield. Then Griffin caught a pass to move inside Aggie territory. After a false start, Rafael Hidalgo, seeing his first career action, made a 13-yard catch, and Romell Hordan picked up the first down on third-and-two.

With 1:11 left on the game clock, Tuioti completed a 19-yard touchdown pass to Griffin IV, giving the Lobos a chance to tie with a two-point conversion, but the attempt failed and the Aggies recovered the UNM onside kick to run the clock out.

The Lobos compiled 226 of their total 430 yards of offense in the fourth quarter, and Tuioti threw his first career touchdown pass with 12:42 on the clock before adding another score to finish the night with 151 passing yards.

The Lobos struggled to take care of the ball, finishing the night with four turnovers for the first time since a 40-7 loss to BYU on Nov. 20, 2010. Lamar Jordan failed to find his stride, throwing two interceptions while compiling 103 yards in the air. Jay Griffin IV led the Lobos with 61 yards rushing and 95 receiving, while Chris Davis added another 81 on the ground including his first career touchdown.

On the other side, the NMSU offense compiled 500 total yards of offense, with Tyler Rogers throwing for 401 yards and four scores. Larry Rose III rushed for an additional 99 yards on 21 carries.

. . .

Score by Quarters	1	2	3	4	Total
New Mexico State	13	10	7	0	30
New Mexico	2	3	0	23	28

. .

-

 Qtr
 Time
 Scoring play

 1st
 12:56
 NMS - Clark, OJ 30 yd pass from Rogers, Tyler (Cramer, Conner rush fumbld), 5-42 1:19
 NMS - Clark, OJ 30 vd pass from Rogers, Tyler (Cramer, Conner rush fumbld), 5-42 1:19
NM - BURRELL, Jalin PAT return
NMS - Lottie, Izalah 81 vd pass from Rogers, Tyler (Brown, Dylan kick), 3-93 1:11
NMS - Brown, Dylan 39 vd field goal, 11-56 4:27
NMS - Brown, Dylan 39 vd field goal, 7-21 1:54
NMS - Lottie, Izalah 17 vd pass from Rogers, Tyler (Brown, Dylan kick), 7-80 2:09
NMS - Stown, Jaleel 8 vd pass from Rogers, Tyler (Brown, Dylan kick), 9-63 2:09
NMS - Sorut, Jaleel 8 vd pass from Rogers, Tyler (Brown, Dylan kick), 9-63 2:09
NM - GRIFFIN IV, Jay 61 vd run (McQUARLEY, Richard pass from TUIOTI, Tekava), 1-61 0:13
NM - GRIFFIN IV, Jay 19 vd pass from TUIOTI, Tekava (TUIOTI, Tekava pass failed), 8-80 1:27 12:56 04:25

- 2nd 11:02
- 06:14 02.22
- 03.28 3rd
- 4th
- 03:28 12:42 10:09 06:11

	NMS	NM
FIRST DOWNS	23	21
RUSHES-YARDS (NET)	26-99	37-176
PASSING YDS (NET)	401	254
Passes Att-Comp-Int	57-34-1	38-20-2
TOTAL OFFENSE PLAYS-YARDS	83-500	75-430
Fumble Returns-Yards	0-0	1-7
Punt Returns-Yards	0-0	1-15
Kickoff Returns-Yards	1-7	2-40
Interception Returns-Yards	2-29	1-17
Punts (Number-Avg)	9-38.9	8-50.1
Fumbles-Lost	3-1	2-2
Penalties-Yards	10-82	13-104
Possession Time	30:22	29:38
Third-Down Conversions	6 of 18	2 of 13
Fourth-Down Conversions	1 of 1	1 of 1
Red-Zone Scores-Chances	2-2	4-4
Sacks By: Number-Yards	1-11	1-4

RUSHING: New Mexico State-Rose III, Larry 21-99; Huntley, Jason 2-4; Rogers, Tyler 2-1; TEAM 1-minus 5. New Mexico-GRIFFIN IV, Jay 1-61; CHESTNUT, Daryl 9-44; OWENS, Tyrone 9-33; McQUARLEY, Richard 10-30; TUIOTI, Tekava 2-8; JORDAN, Komell 2-8; JORDAN, Lamar 4-minus 8.

PASSING: New Mexico State-Rogers, Tyler 34-57-1-401. New Mexico-JORDAN, Lamar 10-19-2-103; TUIOTI, Tekava 10-19-0-151.

RECEIVING: New Mexico State-Scott, Jaleel 8-91; Rose III, Larry 7-48; Clark, OJ 4-49; Cramer, Conner 4-19; Lottie, Izaiah 3-102; Boone, J. 2-25; Huntley, Jason 2-24; Aganon, Josh 2-11; Muse, Anthony 1-26; Dan, Drew 1-6. New Mexico-DAVIS; Chris 8-81; GRIFFIN IV, Jay 5-95; HART-JOHNSON, Delane 2 CHESTNUT, Daryl 1-18; HIDALGO, Rafael 1-13; JORDAN, Romell 1-5; OWENS, Tyrone 1-4; McQUARLEY ne 2-42; Richard 1-minus 4

INTERCEPTIONS: New Mexico State-Laforce, Ron 2-29. New Mexico-GIRGLE, Jacob 1

FUMBLES: New Mexico State-Huntley, Jason 2-0; Clark, OJ 1-1. New Mexico-OWENS, Tyrone 1-1; McQUARLEY, Richard 1-1.

New Mexico State (1-1) vs. New Mexico (1-1) Date: Sep 09, 2017 • Site: Albuquerque, N.M. • Stadium: Dreamstyle Stadium Attendance: 32427

Kickoff time: 6:06 pm • End of Game: 9:36 • Total elapsed time: 3:30 Officials: Refere: Jason McArthur; Umpire: Chad Walker; Linesmai: Greg LeFils, Sr; Line judge: Walter Flowers; Back judge: Frank Sanchez; Field judge: Dan Moore; Side judge: Keith Claiborne; Center judge: Greg LeFils, Jr; Temperature: 88 F • Wind: SSW 11 • Weather: Mostly cloudy

Penalties-Yards Possession Time Third-Down Conversions

Fourth-Down Conversions

Red-Zone Scores-Chances Sacks By: Number-Yards