

THE UNIVERSITY OF NEW MEXICO obo footral

ATHLETIC COMMUNICATIONS

Frank Mercogliano, Asst. A.D. for Communications

Email: fmercog@unm.edu Cell Phone: 505-410-4844 Twitter: @fmmercogliano

www.GoLobos.com

1939 Sun Bowl * 1944 Sun Bowl * 1946 Sun Bowl * 1947 Harbor Bowl * 1961 Aviation Bowl * 1997 Insight.com Bowl * 2002 Las Vegas Bowl * 2003 Las Vegas Bowl * 2004 Emerald Bowl * 2006 New Mexico Bowl * 2007 New Mexico Bowl * 2015 Gildan New Mexico Bowl * 2016 Gildan New Mexico Bowl

2016 STHEDULE & RESULTS

Date	Opponent	Time/Result	TV
9/3	South Dakota	W 48-21	ROOT Sports
9/10	at New Mexico St.	L 31-32	ESPN3
9/17	at Rutgers	L 28-37	ESPN News
10/1	*San José State	W 48-41	ROOT Sports
10/8	*(19/19) Boise St.	L 21-49	CBS Sports Net
10/15	*\$vs. (RV/) Air Fore	ce W 45-40	ESPN News
10/22	*ULM	W 59-17	ROOT Sports
10/29	*at Hawai'i	W 28-21	Oceanic/PPV
11/5	*Nevada	W 35-26	ESPNU
11/12	*at Utah State	W 24-21	ESPN2
11/19	*at Colorado State	L 31-49	ESPN2
11/26	*Wyoming (RV/RV)	W 56-31	ESPN2
12/17	&UTSA	Noon	ESPN

*Mountain West game BOLD denotes home game Sdenotes at the Cotton Bowl (Dallas, Texas)

&denotes Gildan New Mexico Bowl (Albuquerque, N.M.)

NEW MEKIAD ADDAHING STAFF **SIDELINES**

Bob Davie	Head Coach
Scott Baumgartner	RBs
Saga Tuitele	Run Game Coordinator/OL
Apollo Wright	Special Teams/QBs
Kevin Cosgrove	Def. Coord./LBs
Stan Eggen	DL
Charles McMillian	Passing Game Coord/S

BOOTH

Bob DeBesse	Off. Coord./QBs
Clay Davie	TEs
Jacob Bronowski	Grad. Asst. (Offense)
Mitchell Kleinschrodt	Grad. Asst. (Offense)
Al Simmons	CBs
Trajuan Briggs	Grad. Asst. (Defense)
Ivan Cordova	Grad. Asst. (Defense)

TV: ESPN (Dish 140, Direct 208, Comcast 252)

Play-by-Play	Adam Amin
Analyst	Mack Brown
Sidelines	Molly McGrath

RADIO: Lobo Radio Network

(770 KKOB-AIVI Hagsilip III Albuq	uerque)
Play-by-Play	Robert Portnov
Analyst	DonTrell Moore
Sidelines	



New Mexico Lobos

Record: 8-4 MW: 6-2

Head Coach: Bob Davie, fifth season

UNM Record: 26-36 Career Record: 61-61 (10) vs. UTSA: 1-1



UTSA Roadrunners Record: 6-6 CUSA: 5-3

Head Coach: Frank Wilson, first season UTSA/Career Record: 6-6 vs. UNM: 0-0

Game 13

Date	Saturday, December 17
Time	12:02 p.m. MT
Location	Albuquerque, N.M.
Venue	Branch Field at University Stadium
Capacity	39,224
Television	ESPN
Series Record	Series tied 1-1
In ABQ	UTSA leads 1-0
In San Antonio	New Mexico leads 1-0
Current Streak	New Mexico, 1
Last Meeting	UNM, 10/4/14, 21-9
Last Meeting in Albuquerqu	ieUNM, 8/31/13, 21-13

#GoLobos at a Glance (#UNMvsUTSA)

The Game:

The University of New Mexico Lobos (8-4, 6-2 MW) will take on the UTSA Roadrunners (6-6. 5-3 CUSA) in the 2016 Gildan New Mexico Bowl. The Lobos will be making their fourth appearance in the game, the most of any team. UNM is 1-2 overall in the game, and it's UNM's second straight bowl game. UTSA is playing in its first bowl game as the program is in just its sixth year of existence.

The Coaches:

The University of New Mexico Lobos are coached by Bob Davie, who is 26-36 in his fifth season with the Lobos, and he is 61-61 overall in his 10th season. He spent his first five seasons as a head coach manning the Notre Dame Fighting Irish and this is his fifth bowl game as a head coach. For the Roadrunners, Frank Wilson is in his first season and this is UTSA's first bowl

appearance. His record is 6-6 overall.

Series History:

The Lobos and the Roadrunners will meet for the third time, with each team winning on the other teams' home field. The first meeting was a 21-13 UTSA win in Albuguergue in 2013, and in 2014 the Lobos returned the favor with a 21-9 win over UTSA in the Alamodome.

Red Zone Report/Starting Lineups25

Results and Team Statistics26



Where They Come From50

Updated 2016 Player Biographies51-79

Offensive Statistics27-29 Must Haves for the Media Section Defensive Statistics......30 Schedule/Staff/At a Glance 1 Media Schedule/Policies2 Season and Career Statistics31-34 Roster......3-4 The Game-by-Game Section UNM Game-by-Game Statistics......35 Section That Will Make Any Broadcast Better Notes.......6-13 Game-by-Game Passing/Rushing/Receiving......37 Uniform Tracker 14 Game-by-Game UNM Tackles38 Game-by-Game and Career Individual Stats 15-22 The Last Time it Happened39 2016 Opponent Schedules23 Game Recaps.......40-45 About Head Coach Bob Davie24 Bonus Gildan New Mexico Bowl Stuff Section That Will Make Any Stats & Numbers Person Happy Bowl History......46-49

GENERAL INFORMATION	
Name of School University of New Mexi	СО
City/ZipAlbuquerque, N.M. 8710	06
Founded 1889 by Territorial Legislatu	
Enrollment	
NicknameLob	
School ColorsCherry and Silv	er
Stadium Branch Field at University Stadiu	
Capacity39,2	
Conference Mountain We	est
Affiliation NCA	AΙ
PresidentDr. Robert G. Fra	nk
Vice President for Athletics Paul Kre	hs
Athletic Dept. Phone505-925-55	N1
Ticket Office Phone505-925-LOE	
Ticket Office Filorie	,0
TONGHING STAFF	_
Head CoachBob Day	/io
Alma Mater, YearYoungstown State, 19	
Record at School (years)26-36, 5th seaso	on
Career Record (years)61-61, 10th seaso	on
Football Office Phone505-925-570	00
Best Time of Day to Reach CoachContact S	ID
Assistant Coaches	
Bob DeBesseOff. Coord./W	Rs
Saga TuiteleRun Game Coord./0	OL
Scott Baumgartner R	Bs
Clay DavieT	
Apollo WrightSpecial Teams/Q	
Jacob Bronowski Grad. Asst. (Offens	
Mitchell Kleinschrodt Grad. Asst. (Offens	
Kevin Cosgrove Def. Coord./L	
Charles McMillian Passing Game Coord	
Stan Eggen	
Al Simmons C	
Trajuan Briggs Grad. Asst. (Defens	e)
Ivan Cordova Grad. Asst. (Defens	e)
Asst. A.D. for Football OpsBrian DeSpa	
Asst. Dir. of Ops Evan Bark	
Video Coordinator Chris Croo	
VideographerPaul Kase	
Dir. of RecruitingVince Nat	
Athletic PerformanceAurmon Satch	
Asst. Athletic Performance Andy Grul	b
TOWNING AND THE STATE OF THE ST	
TEAM INFORMATION	
2015 Overall Record7	-6
2015 Mountain West Record/Finish5-3/T-2nd N	1t.
HISTORY -	_
First Year of Football189	92
Overall All-Time Record479-580-	31
Number of Bowls/last12/20	15
Bowl Record3-8	
NFL Draft Picks	
INFL DIGIT FICKS	J4
communications	
Press Box Phone505-925-58	nΕ
CID Mailing Address Now Maria - Address	00
SID Mailing Address New Mexico Athleti	CS
Colleen J. Maloof Administration Buildi	
1 University of New Mexi	
MSCO4 26	2n

Bowl Week Media Schedule

,	BOWL	VVCCK	riical	u scii	caulc	
Monday	TUESDAY	WEDNESDAY	THURSDAY	FRIDAY	SATURDAY	Sunday
កា ខេន	annaling:	DTHEWE	<i>33 M3 11.113</i>	ATUMAN ME	III MEXIGO	RAIIIL
		حدث حسانا ک		عبير بيبيروعبير		Booss
1			1	l		

Media Policies and Procedures

Bob Davie Interview Opportunities

Coach Davie has several media availability times during the week. He is available after practices on Monday, Wednesday and Thursday. He also meets with the local media on Tuesday at noon as part of UNM's weekly fall sports media luncheon (other fall sport coaches meet with the media at 11:30 a.m. prior to Davie speaking).

For South Dakota (Thursday game), the entire week is pushed backwards two days. For Boise State week (Friday game), the entire week is pushed backwards one day.

New Mexico Media Luncheon

The New Mexico Media Luncheons are Tuesdays from 11:30 a.m. to 12:30 p.m. Coach Davie is available at approximately noon. Audio and video clips from Davie are available at www.golobos.com. The press conferences are also streamed on GoLobos.com by LoboTV. Please note that the Mountain West no longer will conduct a football coaches teleconference. The luncheon is on the Zia II level of the West Pressbox.

New Mexico Player Interview Opportunities

All player interviews must be arranged through the UNM athletics communications office. The main time for interviews is after practice. Wednesday is the last day for player interviews, and Tuesday is the last day for quarterback interviews. For lengthier interviews, please call the communications office to arrange, which we are happy to do, working around class schedules. These will normally take place in the communications suite in the Maloof Center.

Postgame: The UNM locker room is closed. Requested players will be brought to an area to be determined after home games and outside the locker room for road games.

For road games, all interviews will be posted to UNM's Media Dropbox account, along with selected highlights. These are provided for your useage, but please credit LoboTV.

Wireless in the Press Box

The press box at University Stadium is fully equipped for wireless connections. Access is free, but those wanting access need their own internal or external wireless cards. Phone lines are available.

www.collegepressbox.com

CollegePressBox.com gives the media one-stop access to updated contact information, media guides, game books, photos, quotes, links and more for each of the league's schools and the Mountain West office. Log-in information will be provided by the MW office to accredited media, or you can apply for a password by sending an e-mail to password@collegepressbox.com.

Ticket Information

- online at unmtickets.com
- \bullet by calling 925-5858 or toll-free at 800-955-HOWL.
- Albertson's stores in Albuquerque, Rio Rancho, Los Lunas and Santa Fe
- Lobo Ticket Office inside the Pit at the NW corner of University & Cesar Chavez boulevards from 8:30-5 Monday-Friday
- UNM Bookstore (Bookstore Ticket Office is closed on Mondays) For more information call the New Mexico Athletics Ticket Office at (505) 925-5626 or 1-800-955-HOWL (4695). Call (505) 925-5500 for group tickets and ask to speak to a customer service representative.

On Game Day, the northeast box office at University Stadium opens four hours prior to kickoff, and the Lobo Ticket Office at the Pit opens three hours before game time. The northwest University Stadium box office opens 90 minutes before kickoff.

Lobo Talk & The Lobo Coaches Show

Host Robert Portnoy and coach Bob Davie discuss UNM football at Lobo Talk primarily on Wednesdays. The show airs from 7-9 p.m. at Kelly's Brew Pub in Nob Hill. Fans can call 866-350-4309 to ask coach Davie a question. The Lobo Coaches Show will be on ROOT Sports. The show does move around a little due to non-Saturday games and Presidential debates.

Game Credentials

Regular UNM media will receive game credentials prior to the start of the season. For media members with season credentials, that pass also serves as a parking pass for the Baseball East or Baseball South lot across from the stadium.

Visiting team media should request single-game credentials through their team's media relations office. Parking passes for the Baseball East and media lots will be needed.

Media members not associated directly with a team can email requests to fmercog@unm.edu. Please have these Wednesday of game week (Tuesday for Friday night home games).

For media members picking up credentials at will call without parking passes, it is located in the Northeast corner of the stadium by Gate 7 or 8. For media members picking up with parking passes, credentials will be located at the University Drive entrance to the Baseball & Pit East lots with the parking attendant. This should allow you to get your credential without having to wait in line or deal with parking on the north side of the stadium.

Colleen J. Maloof Administration Building 1414 University Boulevard SE Albuquerque, NM 87106 Fact an

Albuquerque, NM 87131-0001

Website www.golobos.com

Overnight Address..... New Mexico Athletics





MSC04 2680

2016 Numerical Roster

No.	Player	Pos.	Ht.	Wt.	Cl-Exp.	Hometown (Last School)	Pronunciation
2	Dameon Gamblin	WR	5-10	176	Sr-3L	Mesquite, Texas (Mesquite HS)	DAY ME in
2	Kimmie Carson	LB	6-1	213	Jr-2L-RS	Tulsa, Okla. (East Central HS)	
3	Richard McQuarley	RB	5-11	218	Jr-1L	Meridian, Miss. (Itawamba CC/Meridian HS)	
3	Nias Martin	CB	5-10	182	Sr-1L	Baltimore, Md. (Hartnell College/Dunbar HS)	
4	Romell Jordan	RB	5-8	185	Jr-2L-RS	Rio Rancho, N.M. (Cleveland HS)	rah MEL
4	Isaiah "I.B." Brown	CB	5-11	184	Sr-3L	San Antonio, Texas (Katy HS)	
5	Patrick Reed	WR	6-2	191	So-1L-RS	Silsbee, Texas (Silsbee HS)	
5	Lee Crosby	S	5-11	188	Sr-1L-RS	Baltimore, Md. (Snow College/Baltimore City HS)	
6	Diquon Woodhouse	RB	5-9	188	So-1L-RS	Altus, Okla. (Altus HS)	DYE kwan
7	Teriyon Gipson	RB	5-8	182	Sr-3L	Dallas, Texas (Kimball HS)	teh REE ON GIP son
7	Blair Manly	CB	6-1	190	Fr-RS	Albuquerque, N.M. (Cibola HS)	
8	Cole Gautsche	TE	6-4	252	Sr-3L-RS	Rio Rancho, N.M. (Cleveland HS)	GOW chee
9	Q' Drennan	WR	6-1	185	Fr-RS	El Paso, Texas (Americas HS)	QUE
9	Stanley Barnwell, Jr.	S	6-2	190	So-JC	Opa-Locka, Fla. Coffeyville CC/Monsignor Pace)	
10	Austin Apodoca	QB	6-3	212	Sr-1L	Longmont, Colo. (Mesa CC/Washington State/Silver Creek HS)	ah pa DAH CAH
10	John Russo	S	5-11	178	Sr-3L-RS	Albuquerque, N.M. (Eldorado HS)	
11	Delane Hart-Johnson	WR	6-4	210	Jr-1VL	Philadelphia, Pa. (L.A. Valley College/Martin Luther King HS)	
11	Jadon Boatright	CB	5-10	173	Jr-2VL-RS	Liberty Hill, Texas (Liberty Hill HS)	JAY din
12	Derek Martinez	QB	6-0	172	Fr-RS	Albuquerque, N.M. (Cibola HS)	
12	Ryan Santos	S	5-10	194	Sr-3L-RS	Klein, Texas (Klein Collins HS)	
13	Lamar Jordan	QB	5-10	178	Jr-2L-RS	Frisco, Texas (Centennial HS)	
14	Anselem Umeh	WR	5-11	182	Fr-HS	Bellflower, Calif. (St. John Bosco HS)	
14	Daniel Henry	S	6-1	195	Sr-1L-RS	San Diego, Calif. (Iowa Western CC/Weber State/La Jolla Country Day	/)
15	Emmanuel Harris	WR	5-9	202	Jr-JC	Dallas, Texas (Trinity Valley JC/Skyline HS)	
15	Kameron Miller	S	6-2	189	Fr-HS	Las Cruces, N.M. (Las Cruces HS)	
16	Tevaka Tuioti	QB	6-0	182	Fr-HS	La Mirada, Calif. (La Mirada HS)	teh VAH KAH TOO ee OH tea
16	Jacob Girgle	S	6-0	189	Jr-RS	Rancho Cucamonga, Calif. (Santa Barbara CC/Los Osos HS)	GRR gill
17	JaJuan Lawson	QB	6-0	203	So-1SQ-RS	Petaluma, Calif. (Casa Grande HS)	ja WAHN
18	Chris Davis, Jr.	WR	5-6	173	Jr-2L	Westlake Village, Calif. (Oaks Christian HS)	
18	Rhashaun Epting	LB	6-3	216	Fr-HS	Berkeley, III. (Proviso West HS)	ra SHAWN
19	Matt Quarells	WR	6-1	195	So-1L-RS	St. Louis, Mo. (Hazelwood Central HS)	
19	Elijah Lilly	DB	5-11	160	Fr-HS	San Bernardino, Calif. (Cajon HS)	
20	Daryl Chestnut	RB	5-8	186	Jr-1L	Miami, Fla. (Coffeyville JC/Christopher Columbus HS)	
21	Daevon Vigilant	RB	5-7	180	Fr-HS	Downey, Calif. (Downey HS)	DAY von
21	Corey Hightower	CB	5-11	171	Fr-HS	Huntsville, Texas (Huntsville HS)	
23	Jay Griffin IV	WR	5-10	160	Fr-HS	Huntsville, Texas (Huntsville HS)	
24	Kentrail Moran	RB	5-10	197	Fr-HS	O'Fallon, III. (O'Fallon HS)	ken TRAIL
25	Tyrone Owens	RB	5-9	187	Fr-1L-RS	Manor, Texas (Manor HS)	
26	Jacob Smith	RB	5-10	178	Fr-HS	Albuquerque, N.M. (Cibola HS)	
26	Marquez Mackey	CB	5-9	174	So-RS	Gulfport, Fla. (Contra Costa College/Boca Ciega HS)	
27	Bijon Parker	S	6-1	188	So-1L-RS	Los Angeles, Calif. (Fairfax HS)	bee ZHAHN
28	Cameron Thomas	WR	6-2	190	Fr-HS	Katy, Texas (Seven Lakes HS)	
28	Jake Rothschiller	S	5-8	189	Jr-1L-RS	Westlake Village, Calif. (Moorpark College/Westlake HS)	ROTH shill er
29	Kenya Donaldson	LB	6-1		Sr-1L-2SQ-RS	Collierville, Tenn. (Collierville HS)	
30	Corey Bojorquez	Р	6-0	227	Jr-JC	Bellflower, Calif. (Cerritos College/Mayfair HS)	bo HOR kez
31	Thomas Vieira	WR	5-11	182	Fr-RS	Albuquerque, N.M. (La Cueva HS)	
31	Steven Steele	S	5-10	192	So-RS	Rio Rancho, N.M. (Eastern New Mexico/Cleveland HS)	
32	Kyle Rothschiller	S	5-8	190	So-TR	Westlake Village, Calif. (Moorpark College/Nevada/Westlake HS)	ROTH shill er
33	Javohn Jones	RB	5-10	178	Fr-RS	Albuquerque, N.M. (La Cueva HS)	jah VON
33	Alex Hart	LB	6-2	234	So-1L	Prior Lake, Minn. (Prior Lake HS)	
34	Jared EnRico	LS	6-2	224	Fr-HS	La Mirada, Calif. (La Mirada HS)	on REE coh
35	Kenneth Maxwell	S	6-0	199	Sr-1L	Center Hill, Fla. (Prairie View A&M/South Sumter HS)	
36	Dorsett Valdez	CB	5-10	166	So-RS	Albuquerque, N.M. (Central New Mexico/Volcano Vista HS)	
37	DaQuan Baker	LB	6-0	240	So-TR	Compton, Calif. (University of North Dakota/Centennial HS)	dah KWAN
38	Matt French	LB	6-2	210	Fr-HS	Crestview, Fla. (Crestview HS)	
39	Gabe Ortega	S	6-0	188	Fr-HS	Rio Rancho, N.M. (Cleveland HS)	

2016 Numerical Roster

No.	Player	Pos.	Ht.	Wt.	Cl-Exp.	Hometown (Last School)	Pronunciation
41	James Portilla	LB	6-0	229	Fr-RS	El Dorado Hills, Calif. (Oak Ridge HS)	
45	Evahelotu Tohi	LB	6-2	235	Jr-JC	Phoenix, Ariz. (Glendale CC/North Canyon HS)	EH vah TOE ee
46	Michael Walsh	TE	6-2	208	Sr-1L-2SQ-RS	Albuquerque, N.M. (La Cueva HS)	
47	Austin Ocasio	LB	6-1	223	Jr-RS	Babylon, N.Y. (College of the Siskiyous/Saint Cloud HS)	oh cah SEE yo
48	Isaiah Taylor	LB	6-3	227	So-TR	Santa Fe, N.M. (Eastern New Mexico/Santa Fe HS)	
49	Dakota Cox	LB	6-0	231	Sr-3L	Draper, Utah (Juan Diego HS)	
50	Chris Lewis	OL	6-3	311	Sr-1L	Compton, Calif. (Riverside JC/Compton HS)	
50	Teton Saltes	DL	6-5	255	Fr-HS	Albuquerque, N.M. (Valley HS)	TEE tahn
53	Cody Baker	DL	6-3	271	So-1L	Issaquah, Wash. (Eastside Catholic HS)	
54	Donnie White	LB	6-2	227	Sr-3L	St. Louis, Mo. (De Smet HS)	
55	Aaron Jenkins	OL	6-1	311	So-1L-RS	Dallas, Texas (Lincoln HS)	
55	Emmanuel Joseph	DL	6-3	260	Fr-HS	Los Angeles, Calif. (Alexander Hamilton HS)	
56	Taylor Lindsey	OL	6-4	271	So-JC	Corona, Calif. (Santa Ana JC/Corona HS)	
57	Everett Powell	DL	6-4	230	Jr-RS	Livermore, Calif. (Laney College/Livermore HS)	
58	Maurice Daniels	LB	6-2	224	Sr-1L	Coalinga, Calif. (West Hills College/Robeson HS)	
59	Blaise Fountain	OL	6-0	284	Jr-JC	Wichita, Kan. (Butler CC/Maize HS)	
61	Darian Allen	OL	6-3	304	Sr-1L-2SQ-RS	Dallas, Texas (W.W. Samuell HS)	
62	Garrett Adcock	OL	6-2	288	Sr-3L-RS	Dallas, Texas (Dallas Christian HS)	
64	Jack Lamm	OL	6-3	273	Sr-1L-2SQ-RS	Albuquerque, N.M. (Sandia HS)	
65	Nick lacovangelo	OL	6-8	339	So-JC	Rochester, N.Y. (ASA College-Brooklyn/McQuaid Jesuit HS)	YOCK oh van JEL oh
65	Jack Ziltz	DL	6-2	295	Sr-2L	Crete, Ill. (College of Dupage/Marian Catholic HS)	
66	Tevita Fonua	OL	6-2	295	Sr-1SQ-JC	Oakland, Calif. (Laney College/John F. Kennedy HS)	tah VEE tah foe NEW ah
69	Beau Hott	OL	6-2	269	Fr-RS	Plano, Texas (Plano HS)	tan vee tan ioe new an
70	Jonathan Brys	OL	6-5	229	Fr-HS	Jackson, Mich. (Lumen Christi Catholic HS)	rhymes with FRIES
71	Kameron Smith	OL	6-7	325	Fr-HS	Tacoma, Wash (Lincoln HS)	mymes with rides
72	Avery Jordan	OL	6-4	286	Jr-JC	Pearland, Texas (Blinn CC/Pearland HS)	
74	Izrael Castellanos	OL	6-4	292	Fr-RS	Mission Viejo, Calif. (Mission Viejo HS)	cast EYE YAH nos
75	Reno Henderson	OL	6-4	271	Sr-2L-RS	Ocala, Fla. (New Mexco Military Institute)	cust ETE TAIT 1103
73 77	Charlie Grammel	OL	6-2	304	Fr-RS	Frisco, Texas (Lone Star HS)	
79	Ray Baylor III	OL	6-1	308	Jr-JC	Houston, Texas (ASA College-Brooklyn/Hightower HS)	
81	Rafael Hidalgo	WR	6-0	170	So-JC	Brooklyn, N.Y. (Hudson Valley JC/Lane HS)	
82	James McNeeley	WR	6-0	184	So-1SQ-RS	Albuquerque, N.M. (Valley HS)	
83	Jacob Willcox	WR	5-11	189	So-1SQ-RS	Grants, N.M. (Grants HS)	
84	Erik Beilman	TE	6-3	242	Fr-RS	San Antonio, Texas (Brandeis HS)	BEEL man
85	Aaron Overacker	LB	6-3	218	Fr-RS	Albuquerque, N.M. (La Cueva HS)	DLLL IIIaii
87	Anu Somoye	WR	6-2	192	Fr-RS	Houston, Texas (Alief Taylor HS)	ah NEW sa MOY yea
88	Nick Lehman	TE	6-3	232	Sr-2L	Bellflower, Calif. (Long Beach CC/St. John Bosco Prep)	all NEW 3a MOT yea
89	Dyson Chmura	TE	6-3	230	Fr-RS	Waukesha, Wisc. (Waukesha West HS)	
90	Matt Naranjo	Р	5-10	185	Fr-HS	Skokie, III. (Niles North HS)	
90	Ewing Simmons	DL	6-2	262	Jr-RS	Stockton, Calif. (American River College/St. Mary's College)	
91	Nik D'Avanzo	DL	6-3	292	Sr-3L	Baltimore, Md. (Archbishop Curley HS)	DEE ah VAAN zo
92	William Udeh	DL	6-0	301	Sr-3L	Coppell, Texas (Coppell HS)	DEL dii VAAN 20
93	Nahje Flowers		6-3	259	Fr-HS	Los Angeles, California (Dorsey HS)	NAH zhou
	•	DL	6-6				NAH zhay
94	Sam Gentry	Р		229	Sr-1L-2SQ-RS	Albuquerque, N.M. (Eldorado HS)	jen TREE
94 or	David Brown	LB	6-3	215	Fr-HS	Albuquerque, N.M. (Eldorado HS)	
95 05	Jason Sanders	K	5-11	185	Jr-2L	Orange, Calif. (Villa Park HS)	
95 06	Garrett Hughes	DL	6-2	262	Jr-2L	Corona, Calif. (Centennial HS)	
96	Johnny Williams	DL	6-2	292	Jr-RS	Hemet, Calif. (Mt. San Jacinto JC/West Valley HS)	
96	Vincent Alerding	K	5-8	160	Fr-HS	Indianapolis, Ind. (Cathedral HS)	
97	Steven Romero	DS	6-1	204	Sr-3L	Albuquerque, N.M. (La Cueva HS)	V 1 00MV 1
98	Kene Okonkwo	DL	6-3	285	Jr-2L	Mesquite, Texas (Horn HS)	Kenny oh CONK whoa
99	Taylor Timmons	DL	6-0	298	Sr-1L	Tampa, Fla. (New Mexico Military Institute/Tampa Catholic HS)	

2016 Primary Two-Deep & Quick Notes

_	_	_		-	_	
11		E	E		┎	L
II		_	-		7	•

Pos.	#	Player	Ht.	Wt.	ClEx.	Hometown (Last School)	Notes Notes
WR-X	5	Patrick Reed	6-2	191	So-1VL-RS	Silsbee, Texas (Silsbee HS)	Has 14 catches for 237 yards, 1 TD, long of 45
	87	Anu Somoye	6-2	192	Fr-RS	Houston, Texas (Alief Taylor HS)	Has 2 catches for 38 yards, 1 TD, long of 25
LT	75	Reno Henderson	6-4	271	Sr-2L-RS	Ocala, Fla. (New Mexico Military Inst./Vanguard H	S) Started 13 games
	61	Darian Allen	6-3	304 9	Sr-1L-2SQ-RS	Dallas, Texas (W.W. Samuell HS)	Played in 2 games
LG	50	Chris Lewis	6-3	311	Sr-1L	Compton, Calif. (Riverside JC/Compton HS)	Started 8 games, played in 12
	77	Charlie Grammel	6-2	304	Fr-RS	Frisco, Texas (Lone Star HS)	Started 6 games, played in 12
C	59	Blaise Fountain	6-0	284	Jr-JC	Wichita, Kan. (Butler CC/Maize HS)	Started 12 games
	69	Beau Hott	6-2	269	Fr-RS	Plano, Texas (Plano HS)	Played in 12 games
RG	55	Aaron Jenkins	6-1	311	So-1L-RS	Dallas, Texas (Lincoln HS)	Started 12 games, 2 at right tackle
	66	Tevita Fonua	6-2	295	Sr-1L	Oakland, Calif. (Laney College/John F. Kennedy HS)	Played in 12 games
RT	72	Avery Jordan	6-4	286	Jr-JC	Pearland, Texas (Blinn CC/Pearland HS)	Started 7 games, played in 12 games
	61	Darian Allen	6-3	304 9	Sr-1L-2SQ-RS	Dallas, Texas (W.W. Samuell HS)	Played in 2 games
TE	8	Cole Gautsche	6-4	252	Sr-3L-RS	Rio Rancho, N.M. (Cleveland HS) Has 1	1,860 career rushing yards, good for 18th in school history, has 2 catches for 14 yards, long of 8
	46	Michael Walsh	6-2	208 9	Sr-1L-2SQ-RS	Albuquerque, N.M. (La Cueva HS)	Has 1 catch for 6 yards
-and-	88	Nick Lehman	6-3	232	Sr-2L	Bellflower, Cali. (Long Beach CC/St. John Bosco Prep	Played in all 12 games
WR-F	1 2	Dameon Gamblin	5-10	176	Sr-3L	Mesquite, Texas (Mesquite HS)	Has 22 catches for 220 yards, 3 TD, long of 24, 5 rushes for 22 yards, long of 14
	18	Chris Davis	5-6	173	Jr-2L	Westlake Village, Calif. (Oaks Christian HS)	Has 4 catches for 53 yards, long of 26
	15	Emmanuel Harris	5-9	202	Jr-JC	Dallas, Texas (Trinity Valley JC/Skyline HS)	Has 6 catches for 82 yards, 1 TD, long of 44, 1 rush for 1 yard, long of 1
WR-Y	19	Matt Quarells	6-1	195	So-1VL-RS	St. Louis, Mo. (Hazelwood Central HS)	Has 11 catches for 180 yards, 1 TD, long of 62
	9	Q' Drennan	6-1	185	Fr-RS	El Paso, Texas (Americas HS)	Has 11 catches for 284 yards, 3 TD, long of 49, 1 rush for 10 yards, long of 10
QB	13	Lamar Jordan	5-10	178	Jr-2L-RS	Frisco, Texas (Centennial HS)	37-71-4 for 604 yards, 6 TDs, long of 49, 101 rushes for 658 yards, 3 TDs, long of 53
	10	Austin Apodaca	6-3	212	Sr-1L	Longmont, Colo. (Mesa CC/Washington State/Silver	Creek HS) 53-96-2 for 654 yards, 5 TDs, 31 rushes for 181 yards, 2 TDs, long of 29
	17	JaJuan Lawson	6-0	203	So-1SQ-RS	Petaluma, Calif. (Casa Grande HS)	3-5-0 for 54 yards, 0 TDs, long of 26, 12 rushes for 67 yards, 1 TD, long of 16
RB	25	Tyrone Owens	5-9	187	So-1L-RS	Manor, Texas (Manor HS)	134 rushes for 1084 yards, 7 TD, long of 83, 7 catches for 54 yards, long of 23
	3	Richard McQuarley	5-11	218	Jr-1L	Meridian, Miss. (Itawamba CC/Meridian HS)	126 rushes for 588 yards, 16 TDs, long of 53, 4 catches for 69, long of 30
ТВ	7	Teriyon Gipson	5-8	182	Sr-3VL	Dallas, Texas (Kimball HS)	131 rushes for 1209 yards, 10 TDs, long of 84, 8 catches for 62 yards, long of 13, 1 TD
	20	Daryl Chestnut	5-8	186	Jr-1L	Miami, Fla. (Coffeyville JC/Christopher Columbus HS	S) 57 rushes for 255 yards, 2 TD, long of 23, 1 catch for 14 yards, long of 14
	6	Diquon Woodhouse	5-9	188	So-1L-RS	Altus, Okla. (Altus HS)	26 rushes for 229 yards, 2 TD, long of 60

DEFENSE

Pos.	#	Player	Ht.	Wt.	ClEx.	Hometown (Last School)	Notes Notes
LE	95	Garrett Hughes	6-2	262	Jr-2L	Corona, Calif. (Centennial HS)	25 tackles, 7.5 TFLs for 45 yards, 6.5 sacks for 43 yards, 1 QBH
	53	Cody Baker	6-3	271	So-1L	Issaquah, Wash. (Eastside Catholic HS)	14 tackles, 0.5 TFLs for 1 yard
NT	92	William Udeh	6-0	301	Sr-2L	Coppell, Texas (Coppell HS)	12 tackles, 1.5 TFLs for 2 yards, 1.0 sacks for 1 yard
	96	Johnny Williams	6-2	292	Jr-RS	Hemet, Calif. (Mt. San Jacinto HC/West Valley HS)	8 tackles, 3.0 TFLs for 4 yards
	99	Taylor Timmons	6-0	298	Sr-1L-RS	Tampa, Fla. (Mew Mexico Military Inst./Tampa Catholic HS)	5 tackles, 1.0 TFLs for 4 yards. 0.5 sacks for 3 yards
RE	91	Nik D'Avanzo	6-3	292	Sr-3L	Baltimore, Md. (Archbishop Curley HS)	60 tackles, 9.0 TFLs for 47 yards, 5.0 sacks for 35 yards, 1 FR, 1 BL (XP), 3 QBH
	98	Kene Okonkwo	6-3	285	Jr-2L	Mesquite, Texas (Horn HS)	22 tackles, 0.5 TFLs for 2 yards, 0.5 sacks for 2 yards
RUSH	1 54	Donnie White	6-2	227	Sr-3L	St. Louis, Mo. (De Smet HS)	43 tackles, 5.5 TFLs for 29 yards, 3.5 sacks for 23 yards, 2 PBU, 2 QBH
	58	Maurice Daniels	6-4	224	Sr-1L	Coalinga, Calif. (West Hills College/Robeson HS)	27 tackles, 5.5 TFLs for 32 yards, 4.5 sacks for 28 yards, 2 PBU, 5 QBH
MLB	49	Dakota Cox	6-0	231	Sr-3L	Draper, Utah (Juan Diego HS)	81 tackles, 5.0 TFLs for 21 yards, 2.0 sacks for 14 yards, 1 FF, 1 INT for 0 yards, 1 PBU
	33	Alex Hart	6-2	234	So-1L	Prior Lake, Minn. (Prior Lake HS)	26 tackles, 4.0 TFLs for 10 yards, 1.0 sacks for 1 yard, 1 FF, 1 FR, 1 PBU
WLB	2	Kimmie Carson	6-1	222	Jr-1L-RS	Tulsa, Okla. (East Central HS)	51 tackles, 6.5 TFL for 20 yards, 1.0 sacks for 2 yards, 1 PBU, 2 QBH
	47	Austin Ocasio	6-1	223	Jr-RS	Babylon, N.Y. (College of the Siskiyous/Saint Cloud HS)	31 tackles, 3.0 TFLs for 4 yards, 2 INTs for 40 yards, 1 TD, 1 PBU
LCB	11	Jadon Boatright	5-10	173	Jr-2L-RS	Liberty Hill, Texas (Liberty Hill HS)	25 tackles, 0.5 TFLs for 1 yard, 1 INT for 40 yards, 1 TD, 2 PBU
	4	Isaiah "I.B." Brown	5-11	187	Sr-3L	San Antonio, Texas (Katy HS)	11 tackles, 1.0 TFLs for 4 yards, 3 PBU
SS	16	Jacob Girgle	6-0	189	Jr-RS	Rancho Cucamonga, Calif. (Santa Barbara CC/Los Osos HS)	16 tackles
-and-	12	Ryan Santos	5-10	194	Sr-3L-RS	Klein, Texas (Klein Collins HS)	55 tackles, 1.5 TFLs for 2 yards, 2 INT for 6 yards, 2 PBU, 2 QBH
	9	Stanley Barnwell, Jr.	6-2	190	So-JC	Opa-Locka, Fla. (Coffeyville CC/Monsignor Pace)	8 tackles, 1.0 TFLs for 1 yard
FS	14	Daniel Henry	6-1	195	Sr-1L-RS	San Diego, Calif. (Iowa Western CC/Weber State/La Jolla Country D	Day) 60 tackles, 2.5 TFLs for 6 yards, 6 PBU, 2 FF
	27	Bijon Parker	6-1	188	So-1L-RS	Los Angeles, Calif. (Fairfax HS)	6 tackles, 1 FR for 0 yards
	9	Stanley Barnwell, Jr.	6-2	190	So-JC	Opa-Locka, Fla. (Coffeyville CC/Monsignor Pace)	8 tackles, 1.0 TFLs for 1 yard
NICK	5	Lee Crosby	5-11	188	Sr-1L-RS	Baltimore, Md. (Snow College/Baltimore City HS)	31 tackles, 1.0 TFLs for 2 yards, 3 PBU, 1 FR for 46 yards, 1 TD
	28	Jake Rothschiller	5-8	189	Jr-1L-RS	Westlake Village, Calif. (Westlake HS)	24 tackles, 2.0 TFLs for 6 yards, 1 INT for 0 yards, 2 PBU
RCB	3	Nias Martin	5-10	182	Sr-1L	Baltimore, Md. (Hartnell College/Dunbar HS)	48 tackles, 2.5 TFLs for 3 yards, 11 PBU
	26	Marquez Mackey	5-9	174	So-RS	Gulfport, Fla. (Contra Costa College/Boca Ciega HS)	4 tackles

SPECIAL TEAMS

Pos.	#	Player	Ht.	Wt.	ClEx.	Hometown (Last School)	Notes
FGs	95	Jason Sanders	5-11	185	Jr-2L	Orange, Calif. (Villa Park HS)	11-12 FG (27G, 22G, 41G, 32 WL, 45G, 35G, 49G, 36G, 36G, 37G, 40G, 51G), 59-59 on XP
	96	Vincent Alerding	5-8	160	Fr-HS	Indianapolis, Ind. (Cathedral HS)	Has not played this season
KOs	95	Jason Sanders	5-11	185	Jr-2L	Orange, Calif. (Villa Park HS)	67 touchbacks on 80 kickoffs. start position of the 25 yard line
	96	Vincent Alerding	5-8	160	Fr-HS	Indianapolis, Ind. (Cathedral HS)	True Freshman
P	30	Corey Bojorquez	6-0	227	Jr-JC	Bellflower, Calif. (Cerritos College/Mayfair HS)	46 punts, 42.4 average, long of 80, 12 FC, 3 TB, 13 I20
	94	Sam Gentry	6-6	229 Sr	-1L-2SQ-RS	Albuquerque, N.M. (Eldorado HS)	5 punts, 34.4 average, long of 43, 1 FC, 1 TB
DS	97	Steven Romero	6-1	204	Sr-3L	Albuquerque, N.M. (La Cueva HS)	Starting long snapper since 2013, recovered fumble vs. South Dakota
	34	Jared EnRico	6-2	224	Fr-HS	La Mirada, Calif. (La Mirada HS)	Has not played this season
Hold	94	Sam Gentry	6-6	229 Sr	-1L-2SQ-RS	Albuquerque, N.M. (Eldorado HS)	Held last year
	30	Corey Bojorquez	6-0	227	Jr-JC	Bellflower, Calif. (Cerritos College/Mayfair HS)	Held at JC, held for last FG of Rutgers game
KOR	19	Elijah Lilly	5-11	160	Fr-HS	San Barnardino, Calif (Cahon HS)	19 returns for 521 yards, 27.4 average, long of 93, 1 TD
	20	Daryl Chestnut	5-8	186	Jr-1L	Miami, Fl. (Christopher Columbus HS/Coffeyville JC)	8 returns for 157 yards, 19.6 average, long of 32
	7	Teriyon Gipson	5-8	182	Sr-3L	Dallas, Texas (Kimball HS)	5 returns for 127 yards, 25.4 average, long of 56
PR	18	Chris Davis, Jr.	5-6	173	Jr-2L	Westlake Village, Calif. (Oaks Christian HS)	Has 21 returns for 147 yards, 7.0 average, long of 34

Lobo Radio Network

Every New Mexico football game is broadcast over the Lobo Radio Network. 770 KKOB-AM in Albuquerque is the flagship. Robert Portnoy is in his third season of play-by-play broadcasting with the University of New Mexico. The Lobo Radio Network:

Albuquerque	KKOB-AM	770 AM
Aztec	KLJH-FM	96.1 FM
Bloomfield	KLJH-2	107.1FM
Carlsbad	KATK-AM	740 AM
Farmington	KLJH-FM	107.1 FM
Farmington	KLJH-FM	96.1 FM
Farmington	KLJH-1	107.1 FM
Gallup	KYVA-AM	1230 AM
Gallup	KYVA-AM	94.9 FM
Grants	KMIN-AM	980 AM
Hobbs	KWMW-FM	105.1 FM
Las Vegas	KBQL-FM	92.7 FM
Mancos, CO	KLJH-FM	107.9 FM
Pagosa Springs, CO	KLJH-FM	98.3 FM
Santa Fe	KVSF-AM	1400 AM
Ruidoso	KWMW-FM	99.1 FM
Ruidoso	KRUI-AM	1490 AM
Socorro	KYRN-FM	102.1 FM
Window Rock, AZ	KLJH-FM	92.3 FM

Lobo games will be broadcast in Spanish on ESPN Deportes New Mexico on KRZY-AM 1450 and José 105.9 FM, Albuquerque, thanks to an agreement between UNM Athletics and Entrevision NM. Carlos Fourzan will handle the play-by-play duties with Ben Becerra providing analysis.

Roster Breakdown

2015 LETTERMEN RETURNING (44)

Offense (19): QB (2) Lamar Jordan**, Austin Apodaca*; RB (3) Teriyon Gipson***, Romell Jordan**, Daryl Chestnut*, Richard McQuarley*, Tyrone Owens*; WR (5) Dameon Gamblin*** Chris Davis**, Delane Hart-Johnson*, Matt Quarells*, Patrick Reed*; TE (2) Nick Lehman**, Michael Walsh*; OL (7) Garrett Adcock***, Reno Henderson**, Jack Ziltz**, Aaron Jenkins*, Chris Lewis*, Darian Allen*, Jack Lamm*

Defense (22): DL (6) Nik D'Avanzo**, William Udeh***, Garrett
Hughes**, Kene Okonkwo**; Cody Baker*, Taylor Timmons*; LB (6)
Dakota Cox ***, Donnie White ***, Kimmie Carson**; Mauro Daniels*,
Kenya Donaldson*, Alex Hart*; S (7) John Russo***, Ryan Santos***, Lee
Crosby*, Daniel Henry*, Kenneth Maxwell**, Jake Rothschiller*, Diquon
Woodhouse*, CB (3) Isaiah "I.B." Brown***, Nias Martin*, Bijon Parker*

Specialists (3): Steven Romero*** (LS), Jason Sanders** (KO/PK); Sam Gentry* (P/H)

*denotes letters won

STARTERS RETURNING (17)

Offense (5): QB Lamar Jordan, RB Teriyon Gipson, OL Reno Henderson, OL Aaron Jenkins. WR Dameon Gamblin

Defense (10): DE Nik D'Avanzo, DE, Garrett Hughes, DT William Udeh, LB Kimmie Carson, LB Dakota Cox, LB Donnie White, CB Nias Martin, SS Ryan Santos, FS Daniel Henry, NS Lee Crosby

Specialists (2): LS Steven Romero, KO/K Jason Sanders

STARTERS LOST (9)

Offense (7): RB Jhurell Pressley, OL Dillon Romine, OL Eden Mahina, OL Bryan Oldenkamp, WR Carlos Wiggins, WR Marquis Bundy, TE Reece White

Defense (1): CB Cranston Jones **Specialists (1):** P/K Zack Rogers

REDSHIRTS/SQUAD RETURNING (27)

Offense (16): Q8 (1) JaJuan Lawson (SQ); R8 (1) Jahvon Jones (RS); WR (5) Q' Drennan (RS), James McNeely (SQ), Anu Somoye (RS), Thomas Vieira (RS), Jacob Willcox (SQ); TE (4) Erik Beilman (RS), Dyson Chmura (RS), Cole Gautsche***(RS), Aaron Overacker (RS); OL (5) Izrael Castellanos (RS), Tevita Fonua (SQ), Charlie Grammel (RS), Beau Hott (RS)

Defense (11): DL (3) Everett Powell (RS), Ewing Simmons (RS), Johnny Williams (RS); LB (2) Austin Ocasio (RS), James Portilla (RS); S (2) Jacob Girgle (RS), Steven Steele (RS); CB (4) Marquez Mackey (RS), Blair Manly (RS), Dorsett Valdez (RS), Jadon Boatright **(RS)

Specialists (0):
*denotes letters won

The Opening List

It's Bowl Season, and The University of New Mexico Lobos are partaking in back-to-back bowls for just the fourth time in school history, and the first since 2006-07. The 2016 Gildan New Mexico Bowl will be the 13th bowl in UNM's history. The Lobos are 3-8-1 all-time in bowl games. Of UNM's 13 bowl games, this year's Gildan New Mexico Bowl will be the seventh in the last 14 years. UNM's bowl history is the subject of our Gildan New Mexico Bowl version of the Opening List.

1939 Sun Bowl:Utah 26, New Mexico 01944 Sun Bowl:Southwestern 7, New Mexico 01946 Sun Bowl:New Mexico 34, Denver 241947 Harbor Bowl:New Mexico 13, Montana State 13 (Tie)1961 Aviation Bowl:New Mexico 28, Western Michigan 12

1997 Insight.com Bowl: Arizona 20, New Mexico 14
1997 Insight.com Bowl: Arizona 20, New Mexico 14
1998 UCLA 27, New Mexico 13
1998 UCLA 27, New Mexico 13
1999 Insight.com Bowl: Oregon State 55, New Mexico 14
1990 Insight.com Bowl: New Mexico 19
1990 Insight.com Bowl: New Mexico 19
1991 Insight.com Bowl: New Mexico 19
1992 Insight.com Mexico 19
1997 Insight.com Bowl: New Mexico 19
1993 Insight.com Bowl: New Mexico 19
1994 Insight.com Bowl: New Mexico 19
1996 Insight.com Bowl: New Mexico 19
1997 Insight.com Bowl: New Mexico 19
1997 Insight.com Bowl: New Mexico 19
1997 Insight.com Bowl: New Mexico 14
1998 Insight.com Bowl: New Mexico 14
1999 Insight.com Bowl: New Mexico 14
1990 Insight.com Bowl: New Mexico 19
1999 Insight.com Bowl: New Mexico 1

A Look at What UNM Has Done the Last Two Seasons

The Lobos now have won 15 games over the last two seasons, just one win away from tying the record for the most wins ever by back-to-back Lobo teams. Overall, the current two-year set for New Mexico ties for the third-most back-to-back wins in school history.

16 wins (2 times): 1938-39 (8-2, 8-3 - Ted Shipkey); 1982-83 (10-1, 6-6 Joe Morrison/Joe Lee Dunn)

15 wins (6 times): 1963-64 (6-4, 9-2 - Bill Weeks); 1996-97 (6-5, 9-4 - Dennis Franchione); 2002-03 (7-7, 8-5 - Rocky Long); 2003-04 (8-5, 7-6 - Rocky Long); 2006-07 (6-7, 9-4 - Rocky Long); 2015-16 (7-6, 8-4 - Bob Davie)

14 wins (4 times): 1934-35 (8-1, 6-4 - Gwinn Henry); 1958-59 (7-3, 7-3 - Marv Levy); 1961-62 (7-4, 7-2-1 - Bill Weeks); 1981-82 (4-7-1, 10-1 - Joe Morrison)

Same Note as Above, but the Conference Version

The Lobos now have won 11 conference games over the last two seasons, and that's the most conference wins in back-to-back seasons in school history.

11 wins (1 time): 2015-16 (5-3, 6-2 - Bob Davie)

10 wins (4 times): 1970-71 (5-1, 5-1 - Rudy Feldman); 1982-83 (6-1, 4-3 Joe Morrison/Joe Lee Dunn); 2002-03 (5-2, 5-2 - Rocky Long); 2003-04 (5-2, 5-2 - Rocky Long)

We're Still Number 1

The Lobos rushed for 568 yards at Wyoming, putting UNM's single-game rushing average at 360.9 yards per game, a total that leads the nation by 18.9 yards per game over Navy, which is second averaging 342.0 yards per game. The 568 yards rushing were the most by a team in the NCAA this season and it was the second-most rushing yards in a game in school history.

UNM's 12-game total of 4,331 yards is the most rushing yards in school history. UNM's 360.9 yards per game is good for the second-most in school history, and the team. The team record of 384.5 yards per game is out of reach unless UNM rushes for 687 yards.

<u>Year</u>	<u>Yards</u>
2016	4,311
1971	4,229
2012	3,917
2014	3,725
2013	3,706
1970	3,501
2015	3,278
1972	3.085

New Mexico has never won an NCAA rushing title, finishing second in both 1970 and 1971.

Adcock Named a Finalist for Wuerffel Trophy

Garrett Adcock, the only college football player that is in his second year of law school, has been named one of three finalists for the 2016 Wuerffel Trophy, known as "College Football's Premier Award for Community Service," presented annually by the All Sports Association in Fort Walton Beach.

Along with Adcock, other finalists are Christian McCaffrey of Stanford and Trevor Knight of Texas A&M.

UNM VS. UTSA STAT COMPARISON

	Category	
37.8	Points Per Game For	29.9
32.4	Points Per Game Against	28.3
254	First Downs	235
636	Rushing Attempts	486
4331	Rushing Yards	1858
6.8	Average Per Rush	3.8
360.9	Average Per Game	154.8
45	Rushing TDs	22
93-173-6	Passing (Comp-Att-Int)	206-357-7
53.8%	Completion Pct	57.7%
1312	Passing Yards	2659
109.3	Average Per Game	221.6
11	TD Passes	24
5643	Total Offense	4517
7.0	Avg. Per Play	5.4
470.2	Avg Per Game	376.4
16-8	Fumbles-Lost	17-7
-0.17	Turnover margin/game	+0.33
	Punts-Net Avg	
	Third Down Conversion	
14/19 (74%)	Fourth Down Conversion	12/23 (52%)
	Average time of possession.	
	Sacks-Yards	

Lobos in the MW/NCAA

	<u> </u>		
Category	Avg	MW	NCAA
Rushing Offense	360.9	1	1
Passing Offense	109.3	12	127
Total Offense	470.3	2	27
Scoring Offense	37.8	1	23
Rushing Defense	166.3	3	61
Pass Defense	231.0	9	69
Total Defense	397.3	5	56
Scoring Defense	32.4	8	96
Net Punting	36.1	10	94
Punt Returns	7.0	7	79
Kickoff Returns	22.8	4	34
Turnover Margin	-0.17	8	77
Passing Eff.	131.5	6	65
Pass Eff. Defense	151.2	12	119
Time of Possession	34:11	1	3
3rd Down Conversions	45.9	4	21
Opp 3rd Down Conversions	38.6	3	55
4th Down Conversions	73.7	1	5
Opp 4th Down Conversions	53.8	6	76
Sacks For	2.25	2	28
Sacks Against	0.92	2	6
Penalties Per Game	6.67	9	92
Penalty Yards Per Game	58.9	9	86
Red Zone Offense	88.6%	6	29
Red Zone Defense	87.8%	7	89
Individual	Avg	MW	NCAA
All Purpose-Gipson	139.8	5	19
Owens	103.5	9	102
Field Goal %-Sanders	91.7	2	9
FGs Per Game-Sanders	0.92	8	75
Forced Fumbles-Henry	0.18		
Fumble Recoveries-Crosby	1		
D'Avanzo	1		
Romero	1		
Parker	1		
Hart	1		
Kickoff Returns-Lilly	27.4		
Punt Returns-Davis	7.0	4	46
Punting-Bojorquez	42.4	6	43
Rushing Yards Per Carry-Gipson	9.3	1	1
Owens	8.1	2	2
Rushing TDs-McQuarley	13	4	11
Gipson	10	6	43
Owens	7		87

Honors

120 9

98.5

0.54

8.2

7.8

7.7

24

39

49

49

64

69

5

5

Rushing Yards Per Game-Gipson

Garrett Adcock - OL Wuerffel Trophy Finalist AFCA State Farm Good Works Team Nominee

Owens

Ginson

Sanders Interceptions-Ocasio

Sacks-Hughes

Scoring-McQuarley

<u>Dakota Cox - LB</u> Preseason All-Mountain West Mountain West Defensive Player of the Week Honorable Mention All-MW

Nik D'Avanzo - DL Preseason All-Mountain West Second Team All-MW

<u>Jason Sanders - PK</u> Mountain West Special Teams Player of the Week (2 times) Honorable Mention All-MW

Teriyon Gipson - RB Earl Campbell Tyler Rose Player of the Week - Runner-up (2 times) Second Team All-MW

Elijah Lilly - KR Mountain West Special Teams Player of the Week

<u>Corey Bojorquez - P</u> Mountain West Special Teams Player of the Week

Daniel Henry - DB Honorable Mention All-MW

Aaron Jenkins - OL

The Wuerffel Trophy, named after Wuerffel, the 1996 Heisman Trophy winning quarterback from the University of Florida, is awarded to the Football Bowl Subdivision player who best combines exemplary community service with athletic and academic achievement.

Voting for the Wuerffel Trophy is performed by a National Selection Committee that includes college football television and print media, industry notables, former head coaches and prior Wuerffel Trophy recipients. The formal announcement of the 2016 Wuerffel Trophy recipient will be on Dec. 6, 2016, at the National Football Foundation's press conference in New York City.

While Adcock has ended his playing career due to injuries, it doesn't diminish his well documented service and academic feats. Soon to be a four-time Mountain West All-Academic selection, Adcock is a two-time CoSIDA Academic All-District selection. His voluntarism extends to the nation of Ghana, where he three times has traveled abroad to volunteer, including the building of the Christian Adcock & Sons Christian Hospital in Ateiku.

McQuarley Into Second

Richard "Rock" McQuarley's 16 rushing touchdowns have him second on the single season rushing touchdowns list. McQuarley is three rushing touchdowns away from tying DonTrell Moore for first on the all-time single season list and teammate Teriyon Gipson has 12 and is tied for 11th.

SINGLE SEASON TOUCHDOWNS

	TDs	Player	Year
1.	19	DonTrell Moore	2003
2.	16	Richard McQuarley	2016
3.	15	Kasey Carrier	2012
4.	14	Stoney Case	1993
	14	DonTrell Moore	2005
6.	13	Sam Scarber	1970
	13	Rocky Long	1971
	13	DonTrell Moore	2002
	13	Rodney Ferguson	2007
	13	Rodney Ferguson	2008
11.	12	Teriyon Gipson	2016
	12	Jhurell Pressley	2014
	12	Willie Turral	1985

Turnover Table

2015	Takeaways	Pts.	Giveaways	Pts.		
MVSU	3	17	0	0		
TULSA	1	0	2	10		
at ASU	1	3	1	0		
at WYO	2	3	0	0		
NMSU	3	7	2	6		
at UNR	2	10	2	7		
HAW	2	7	2	10		
at SJSU	0	0	2	7		
USU	2	7	1	3		
at BSU	4	10	2	7		
CSU	0	0	3	7		
AFA	3	3	1	7		
ARIZ	2	3	3	14		
Total	25	70	21	78		
UNM Turnover Margin: +0.31						

UNM TO Scoring Margin: -8 (UNM 14-25, Opp 14-21)

2016	Takeaways	Pts.	Giveaways	Pts.		
USD	3	17	1	7		
at NMSU	0	0	2	10		
at RU	1	7	2	3		
SJSU	1	7	1	7		
BSU	0	0	1	0		
vs. AFA	0	0	0	0		
ULM	2	10	3	10		
at UH	1	7	1	0		
NEV	2	0	2	14		
at USU	1	0	0	0		
at CSU	0	0	0	0		
WYO	1	7	1	7		
Total	12	55	14	58		
UNM Turnover Margin: -2						

UNM TO Scoring Margin: -3 (UNM 9-12, Opp 10-14)

Division Title Fact

New Mexico won the 2016 Mountain Division title (tying for first along with Wyoming and Boise State). The Lobos lost the tiebreaker to get into the Mountain West Championship because Air Force missed a 30-yard field goal at the end of regulation and lost eventually in overtime. Had Air Force won UNM would have won the tiebreaker.

McQuarley and Gipson's 28 combined rushing touchdowns are more than 93 other FBS teams and would rank tied for 31st nationally.

Five-Game Streak Was Great

New Mexico's five-game winning streak was the longest since the team won five in a row in 2004. The five wins in a row tied for the longest winning streak in the last 20 seasons. The 1997 team opened the season with six consecutive wins.

Going Back to 1997 without Breaking 88 Miles Per Hour

There are some interesting parallels between things that happened in 1997 and then again in 2016 ...

In 2016, Indians lost World Series in seven games, losing that 7th game in extra innings. Last time that happened: 1997 In 2016, the NFL had two tie games in the course of the regular season. Last time that happened: 1997 In 2016, the New Mexico Lobo defensive line was coached by Stan Eggen Last time that happened: 1997 In 2016, the New Mexico Lobos won the Mountain Division title Last time that happened: 1997 In 2016, the New Mexico Lobos won a school record-tying six conference games Last time that happened: 1997

Get'em In Third Down and the Defense Does the Rest

During UNM's final seven-game stretch in which it went 6-1, there have been a number of great marks to look at, but maybe none better than UNM's third down defensive efficiency. Through the first five games of the season, UNM's opponents were converting 29 of 66 attempts, converting at 43.9%. Since then however, UNM has held it's opponents to just a measly 34.2% as opponents are a combined 27-for-79. Air Force was just 3-for-11, ULM 7-for-17, Hawai'i 2-for-13, Nevada 3-for-10, Utah State 4-for-11, Colorado State 1-for-4 and Wyoming 7-for-13. Conversely, over those seven games UNM is converting at a 50.6% mark, going 48-for-90, a mark of 53.3%.

Stat of the Week

The number of times in 62 games that UNM has had a 100-yard rusher. Against Wyoming the Lobos had three players hit the 100-yard mark in Teriyon Gipson (217), Lamar Jordan (176) and Richard McQuarley (121). UNM has also had a

100-yard rusher in 10 straight games and in 11 of

12 this year.

Associated Press Poll (12/3/16)

<u>Pl.</u>	Team (First-place votes)	Record	Pts	+/-
1	Alabama(61)	13-0	1525	
2	Ohio State	11-1	1444	–
3	Clemson	12-1	1396	–
4	Washington	12-1	1329	–
5	Penn State	11-2	1252	+3
6	Michigan	10-2	1249	1
7	Oklahoma	10-2	1173	–
8	Wisconsin	10-3	1054	2
9	USC	9-3	1040	+1
10	Florida State	9-3	889	+2
11	Colorado	10-3	886	2
12	Western Michigan	13-0	871	+1
13	Oklahoma State	9-3	800	2
14	West Virginia	10-2	788	
15	Louisville	9-3	542	+1
16	Stanford	9-3	508	+1
17	Auburn	8-4	493	+1
18	Virginia Tech	9-4	372	+1
19	LSU	7-4	351	+2
20	Florida	8-4	331	5
21	lowa	8-4	272	+1
22	Pittsburgh	8-4	237	+2
23	Temple	10-3	229	NR
24	Nebraska	9-3	196	1
25	South Florida	10-2	173	1
Dr	onned from rankings: Navy 20			

Dropped from rankings: Navy 20

Others receiving votes: Houston 101, Utah 99, Boise State 95, Washington State 31, Texas A&M 26, Air Force 20, Navy 15, Tennessee 12, San Diego State 8, Western Kentucky 7, Miami 6, Georgia Tech 3, Kansas State 2

Amway/USA Today Coaches Poll (12/3/16)

Pl. Team (First-place votes)	Record	Pts	LW
1 Alabama(58)			
2 Ohio State	11-1	1354	–
3 Clemson	12-1	1347	–
4 Washington	12-1	1283	–
5 Penn State	11-2	1186	+3
6 Michigan	10-2	1181	–
7 Oklahoma	10-2	1128	–
8 Wisconsin	10-3	992	3
9 USC	9-3	981	+2
10 Florida State	9-3	898	+2
11 Colorado	10-3	828	2
12 West Virginia	10-2	806	+1
13 Oklahoma State	9-3	754	3
14 Western Michigan	13-0	635	
15 Louisville	9-3	631	
16 Stanford	9-3	542	+1
17 Auburn	8-4	504	+2
18 Florida	8-4	421	2
19 Virginia Tech	9-4	374	1
20 LSU	7-4	359	+1
21 Nebraska	9-3	241	+1
22 South Florida	10-2	197	+1
23 Utah	8-4	170	+1
24 Temple	10-3	126	NR
25 lowa	8-4	97	
Dropped from rankings: Navy 20			

Dropped from rankings: Navy 20

Others receiving votes: Pittsburgh 61, Boise State 50, Houston 43, Navy 42, Washington State 39, San Diego State 36, Tennessee 33, Texas A&M 22, Western Kentucky 14, Miami 14, North Carolina 7, Kentucky 2, Appalachian State 2

UNM is Like Prudential, We "Get a Piece of the Rock"

Richard "Rock" McQuarley is built like a rock. He's also tough to move, as defenses are learning. The Lobo running back has scored 16 rushing touchdowns this season, a total that is good for a tie for ninth place nationally. However, McQuarley has those 16 touchdowns on just 126 carries, and his average of one rushing touchdown for every 7.88 carries leads the nation among all rushers with at least 13 rushing touchdowns (there's 35 such players). Here is the top five on that list.

Player	School	Rushes	TD	TD/Rush
Richard McQuarley	New Mexico	126	16	7.88
Anthony Wales	Western Kentuck	y 202	24	8.42
Kalen Ballage	Arizona State	126	14	9.00
Jeremy Cox	Old Dominion	119	13	9.15
Will Worth	Navy	264	25	10.56

Teriyon My Wayward Son

Teriyon Gipson is the best in the business as it stands right now. Gipson now has 131 carries for 1,209 yards and 12 touchdowns, and that equates to a 9.23 yard per carry average, and that leads the FBS. His own teammate Tyrone Owens is second. Jhurell Pressley owns the UNM record with a 9.50 yard per carry average, which he accomplished in 2014, rushing for 1,083 yards on 114 carries).

Rank	Player	Cl	Pos	G	Rush Yds	Rushes	Avg
1	Teriyon Gipson, New Mexico (Mountain West)	Sr.	RB	10	1,209	131	9.23
2	Tyrone Owens, New Mexico (Mountain West)	Fr.	RB	11	1,084	134	8.09
3	Quinton Flowers, South Fla. (AAC)	Jr.	QB	12	1,425	177	8.05
4	Derrius Guice, LSU (Southeastern)	So.	RB	11	1,249	157	7.96
5	Aaron Jones, UTEP (Conference USA)	Jr.	RB	12	1,773	229	7.74

Not Giving Things Away

For the season the Lobos have committed just 14 giveaways, six interceptions and eight fumbles lost, with just one coming over the last three games. Not turning the ball over has been a hallmark of the Bob Davie era, amazing for an option team. In three of Bob Davie's first four seasons at the helm of the Lobos have ranked in the top five in fewest giveaways. Currently this Lobo team with 14 giveaways would rank tied for second for fewest giveaways in a single-season, behind the 1996 team that suffered just 12 turnovers. Following are the top eight seasons in school history for fewest turnovers, including this season.

FEWEST TURNOVERS IN A SEASON

NO.	rear
12 (5 Fumb., 7 INT)	1996
14 (7 Fumb., 6 INT)	2016
14 (9 Fumb., 5 INT)	2013
14 (10 Fumb., 4 INT)	2012
17 (8 Fumb., 9 INT)	1993
18 (12 Fumb, 6 INT)	2014
18 (8 Fumb., 10 INT)	1995
18 (5 Fumb., 13 INT)	1999

Continuing to Roll in Mountain West play

Over its last 17 Mountain West games going back to 2014, the Lobos are 12-5 in conference play. This 12-5 mark is a winning percentage of .706, and the 12-5 record is tied for the best over that time frame in the Mountain Division, a division that this year was rated higher than the SEC East. So, how much progress have the Lobos made under Bob Davie? There might be no better single stat than

this... New Mexico has won 12 conference games in the last 17. To get to the previous 11 conference wins, you would have to go back 60 games as UNM was 12-49, which is a winning percentage of .197, and it's also back into the presidency of George Bush.

TnT Explodes for 1,000 Yards Each

For the first time in school history, UNM has two 1,000-yard rushers in the same season. Tyrone Owens became the 19th Lobo to hit the 1,000-yard mark against Colorado State, and teammate Teriyon Gipson eclipsed the mark against Wyoming and sits at 1,209 for the season. Of the previous 18 times that UNM has ever had a 1,000-yard rusher, it has happened over 18 different seasons. The Gildan New Mexico Bowl will see two 1,000-yard rushers for UNM on the field at the same time for the first time in school history.

Here are the 2016 Senior Class members that will be honored on Saturday, along with their win totals

23 wins - Garrett Adcock (4)

22 wins - Darian Allen (4), Isaiah "I.B." Brown (4), Dakota Cox (4), Nik D'Avanzo (4), Kenya Donaldson (4), Dameon Gamblin (4), Sam Gentry (4), Teriyon Gipson (4), Jack Lamm (4), Steven Romero (4), John Russo (4), Ryan Santos (4), William Udeh (4), Michael Walsh (4),

19 wins - Cole Gautsche (4), Reno Henderson (3), Nick Lehman (3), Jack Ziltz (3)

15 wins - Austin Apodaca (2), Lee Crosby (2), Maurice Daniels (2), Tevita Fonua (2), Daniel Henry (2), Chris Lewis (2), Nias Martin (2), Taylor Timmons (2)

NOTE: Adcock played in 2012 and redshirted in 2013 and Gautsche played in 2012 and redshirted in 2015.

Career Starts OFFENSE QBs'12'13'14.....'15'16.... Total 13 L. Jordan -....... 24 10 Apodaca ... RBs.....'12'13'14.....'15'16.... Total Gipson -....... 3.......9.......1010 .. 25 Owens ... McQuarley.... 20 Chestnut... 0..... 4 R. Jordan.... '12'13'14.....'15'16.... Total TEs 8 Gautsche %4..... %5 %6 0 8 23 46 Walsh... .. 0......0...... 88 Lehman.. ..0.....0. WRs.....'12'13'14.....'15'16.... Total 2 Gamblin.. -...... 4.......1........64 . 5 Reed.. 19 Quarells 11 12 11 Hart-Johnson.. OL'12'13'14'15'16.... Total Henderson......12.....131237 55 Jenkins..... -.....1312 59 Fountain 12 12 50 Lewis 72 A. Jordan 66 Fonua DEFENSE'12'13'14.....'15'16.... Total 91 D'Avanzo 1....... 10....... 11 12 34 92 Udeh......121129 95 Hughes -...... 11 20 53 Baker 99 Timmons 98 Okonkwo LBs 49 Cox.... -...... 9.......9....... 13 11 42 .12 Carson ... 54 D. White -....... 0 58 Daniels..... 47 Ocasio 33 Hart ... DBs.....'12'13'14'15'16.... Total 12 Santos... 14 Henry. ...-0.......1212 Martin 3 Crosby Brown. 11 Boatright 28 J. Rothschiller4 35 Kenneth Maxwell 1 1 1 %started as a quarterback

Lobos in the NFL

Byron Bell Tennessee Titans Offensive Tackle
Bell was an undrafted free agent and is his fifth season in the NFL
and first with Tennessee after four with the Panthers. He has
started 72 games in his NFL career, playing in 78 of 80 games. He
was placed on injured reserve.

Sagwan Edwards Oakland Raiders Cornerback

Edwards was an undrafted free agent and is his second season in the NFL. He played in one game last season. He was placed on injured reserve.

Jhurell Pressley Atlanta Falcons Running Back

Pressley was signed to the practice squad of Green Bay before being released, and then he was signed to Atlanta's practice squad.

Glover Quin Detroit Lions Safet

Quin is in his eighth season in the NFL, and fourth with Detroit. Glover was a 4th round draft choice, and the 112th overall pick by the Houston Texans in 2009. He has played in 118 out of a possible 119 games in his career with 541 total tackles, 3.0 sacks, five forced fumbled, four fumble recoveries, 20 interceptions and 73 passes defensed.

Marquis Bundy Arizona Cardinals Wide Receiver Bundy is in his first season with the Cardinals, getting signed to the practice squad after week 12.

Sanders Continues Amazing Season, Despite Lack of Groza Accolades

Jason Sanders, who missed out on the Groza Finalist list because he didn't kick enough field goals over the first eight games of the season, is a two-time Mountain West Special Teams Player of the Week award winner. Sanders this week went 8-for-8 on extra points. He now is 11-for-12 on field goals and 59-for-59 on extra points. Combining kicks he is 70-of-71, and of players that have attempted 55 combined kicks, that 98.6% mark is the best in the FBS.

Just Call Him Mr. Touchback

Jason Sanders had seven touchbacks on nine kickoffs. Sanders is currently the national leader in touchback percentage as the Lobo junior has hit 67 of his 80 kickoffs for touchbacks, a mark of 83.8%. He is also second in the country in total touchbacks with his 67 (Virginia Tech's Joel Slye has one more at 68, on seven more kickoffs).

Special Teams Tackles (2016)

		(_	
Player	Total	КО	Punt
Alex Hart	4	1	3
Diquon Woodhouse	4	1	3
John Russo	3	0	3
Jason Sanders	3	3	0
Bijon Parker	2	0	2
Daniel Henry	1	0	1
Cole Gautsche	1	0	1
Michael Walsh	1	1	0
Jake Rothschiller	2	1	1
Marquez Mackey	1	0	1
Corey Bojorquez	1	0	1
Lee Crosby	1	1	0
Emmanuel Harris	1	1	0
Stanley Barnwell, Jr.	1	1	0
Ryan Santos	1	1	0
Jacob Girgle	1	1	0
Anu Somoye	1	1	0
Totals	29	13	16

C-Note

Jason Sanders hit all eight of his extra points he attempted on Saturday, running his streak to 81 in a row. He is now in first place on the UNM consecutive PAT chart, surpassing Justus Adams, who hit 76 in a row over the 2012 and 2013 seasons.

Counting his streak with former kicker Zack Rogers, who hit 32, UNM has a current streak of 113 consecutive extra points made dating back to November 22, 2014. Sanders also is the UNM single-season record holder for most PATs in a season.

SEASON PAT

	PATs	Player	Year
1.	59	Jason Sanders	2016
2.	49	Justus Adams	2013
3.	45	Pete Parks	1982
4.	43	Zack Rogers	2014
	43	Joe Hartshorne	1971
6.	42	Wes Zunker	2003
7.	40	Colby Cason	1997
	40	Justus Adams	2012
9.	39	Nathan Vail	1994
	37	Joe Hartshorne	1970

Eying Portions = Teriyon Gipson's View of the End Zone

Teriyon Gipson, who has missed two games this season, has 29 rushing touchdowns for his career. Gipson needs two rushing touchdowns to move into a tie with Stoney Case for fourth place on the list.

CARFER RUSHING TOUCHDOWNS

	TDs	Player	Years
1.	51	DonTrell Moore	2002-04
2.	35	Jhurell Pressley	2012-15
3.	34	Rodney Ferguson	2004-08
4.	31	Teriyon Gipson	2013-pres.
	31	Stoney Case	1991-94
6.	29	Willie Turral	1982-85
7.	27	Mike Williams	1975-78
8.	26	Kasey Carrier	2009-13
9.	23	Richard McQuarley	2015-pres.
	23	Fred Henry	1970-72
11.	21	Rocky Long	1969-71

Stat of Note

49

The number of games played by long snapper Steven Romero and receiver Dameon Gamblin, who both have never missed a game. When they take the field for the first time, they will tie David Anaya, Marquis Bundy and Jhurell Pressley with the most games played in UNM history with 50.

Another Record Breaking Rushing Stat

45

That's the number rushing touchdowns for New Mexico, breaking the school record of 42. The previous mark was set in 1971 and tied last year by the 2015 team. The bulk of those rushing touchdowns are accounted for by three student-athletes: Richard McQuarley (16), Teriyon Gipson (12) and Tyrone Owens (7).

Rocky Mountain Historic

This note is courtesy of David Plati at Colorado, who certainly did some research on this one. All five Division I teams along the Rocky Mountain Front Range will finish the season with winning record. Currently, Colorado (10-3), Wyoming (8-5), Air Force (9-3), New Mexico (8-4) and Colorado State (7-5) are all at least two games over .500. The last time in which all finished with winning records was in 1996, with Colorado and Wyoming 10-2; Colorado State 7-5; and Air Force and New Mexico 6-5. It marks just the third time overall, with the other season being 1958 when Air Force was 9-0-2, Wyoming 8-3, New Mexico 7-3, Colorado and Colorado State 6-4.

Record Watch

CAREER RUSHING YARDS					
	Yds.	Player	Years		
1.	4,973	DonTrell Moore	2002-05		
2.	3,862	Mike Williams	1975-78		
3.	3,564	Rodney Ferguson	2004-08		
4.	3,332	Winslow Oliver	1992-95		
5.	3,233	Kasey Carrier	2009-13		
6.	3,086	Teriyon Gipson	2013-pres.		
7.	2,935	Fred Henry	1970-72		
8.	2,725	Jhurell Pressley	2012-15		
9.	2,520	Willie Turral	1982-85		
10.	2,364	Mike Carter	1978-82		
11.	2,131	Lennox Gordon	1995-98		
12.	2,090	Jarrod Baxter	1998-01		
13.	2,077	Lamar Jordan	2014-pres.		
14.	2,071	Rocky Long	1969-71		
15.	2,030	Jimmy Sayers	1977-80		
16.	2,001	Don Perkins	1957-59		
17.	1,971	Dave Bookert	1967-69		
18.	1,937	Bobby Santiago	1960-62		
19.	1,860	Cole Gautsche	2012-pres.		
20.	1,840	Rich Diller	1971-73		
21.	1,833	Holmon Wiggins	1998-01		
22.	1,667	David Osborn	1979-82		
23.	1,663	Michael Johnson	1980-83		
24.	1,603	Crusoe Gongbay	2011-14		
25.	1,531	Sam Scarber	1968-70		
26.	1,471	Rudy Krall	1946-48		
27.	1,466	Nate McCall	1970-71		

Lobo Walk Ons

Here are the Lobo Walk-ons by position that are on the active roster:

QB (1) Derek Martinez, Albuquerque, N.M. (Cibola HS) RB (2) Javohn Jones, Albuquerque, N.M. (La Cueva HS) Jacob Smith, Albuquerque, N.M. (Cibola HS) WR (5) Cameron Thomas, Katy, Texas (Seven Lakes HS) Rafael Hidalgo, Brooklyn, N.Y. (Hudson Valley JC/Lane HS) Thomas Viera, Albuquerque, N.M. (La Cueva HS) James McNeely, Albuquerque, N.M. (Valley HS) Jacob Willcox, Grants, N.M. (Grants HS) OL (1) Jack Lamm, Albuquerque, N.M. (Sandia HS) Sam Gentry, Albuquerque, N.M. (Eldorado HS) P (2) Matt Naranjo, Skokie, Ill. (Niles North HS) K (1) Vincent Alerding, Indianapolis, Ind. (Cathedral HS) LS (1) Jared EnRico, La Mirada, Calif. (La Mirada HS) DB (3) Kyle Rothschiller, Westlake Village, Calif. (Westlake HS) Steven Steele, Rio Rancho, N.M. (Cleveland HS) Dorsett Valdez, Albuquerque, N.M. (Volcano Vista HS) LB (7) DaQuan Baker, Compton, Calif. (North Dakota/Centennial HS) Kenya Donaldson, Collierville, Tenn. (Collierville HS) Matt French, Crestview, Fla (Crestview HS) James Portilla, El Dorado Hills, Calif. (Oak Ridge HS) Isaiah Taylor, Santa Fe, N.M. (ENMU/Santa Fe HS)

David Brown, Albuquerque, N.M. (Eldorado HS) Lobo Captains

Aaron Overacker, Albuquerque, N.M. (La Cueva HS)

UNM's captains this year are Dakota Cox, Austin Apodaca, Daniel Henry and Lamar Jordan. For Cox, he is a three-time captain, the first three-time captain in the 118-year history of Lobo football. UNM's captains are voted upon by the team.

Here is a list of the three-time captains currently serving in the FBS this season:

Dakota Cox, New Mexico, LB Sefo Liufau, Colorado, QB Ryan Janvion, Wake Forest, S Mitch Leidner, Minnesota, QB Taysom Hill, BYU, QB

Pat O'Connor, Eastern Michigan, DL

Justin Thomas, Georgia Tech

*North Carolina's Mack Hollins is a three-time captain, but UNC elects captains after the season

The Graduate(s)

The ultimate goal of any college student-athlete is to graduate. UNM has certainly been successful at that too. The Lobos last season saw 23 student-athletes walk across the stage and pick up a diploma. Six of those student-athletes will be back for the 2016 season, and will work on their graduate degrees while playing football, and that doesn't count Garrett Adcock, who graduated in 2014 and will be in his second year of law school at UNM this season. Here is the list of all seven graduates for UNM in the 2016 season.

Garrett Adcock - Biology Austin Apodaca - Liberal Arts Dakota Cox - Business Administration Cole Gautsche - Administration Daniel Henry - Business Administration Jack Lamm - Business Administration Jack Ziltz - Liberal Arts

In case you were wondering where New Mexico's seven graduate students rank on the list of most in the country...it's tied for 18th.

New Mexico also did it in other ways. UNM had 19 Mountain West All-Academic selections, which was the second-most in program history (UNM had 20 two years ago). Also, the Lobos had their second-highest GPA in the last 30 years this past Spring.

Time, The Clock of My Heart

When you see the top-10 teams in terms of time of possession, it's probably not a shocker to see several option-based teams in there, but New Mexico currently ranks second overall, which is pretty good when you consider how quickly some of UNM's drives actually are since the Lobos also are among the best in the nation in explosive run plays. Here are the top 10 teams in terms of time of possession.

_	Name	G	Total Time	TOP
1	Wisconsin	13	459:30	35:21
2	Arkansas	12	420:14	35:01
3	Western Michigan	13	446:41	34:22
4	New Mexico	12	410:12	34:11
5	Ohio State	12	407:06	33:56
6	Army	11	372:59	33:55
7	Temple	13	438:38	33:45
8	Georgia	12	404:52	33:45
9	Southern Miss.	12	404:22	33:42
10	Utah	12	404:05	33:40

Streaks Intact...Thanks Elijah & Co.

One of the hallmarks of Bob Davie's teams at New Mexico are kickoff returns. Specifically kickoff return touchdowns. The University of New Mexico now has

had nine in the last five seasons, and that number ties with Kansas State, as both schools have nine since the 2012 season. Below are the top 10 FBS teams in terms of kickoff return touchdowns over the past five seasons and the top streaks in years.

Current Streaks	(Years)
Kansas State	12
New Mexico	7
Oregon State	4
Duke	4
Louisville	3*
Massachusetts	3*

*Hasn't been extended yet in 2016

School	2016	2015	2014	2013	2012	-	Total
New Mexico	1	1	2	3	2	-	9
Kansas State	1	4	1	1	2	-	9
San Diego State	3	3	0	0	2	-	8
Duke	1	4	1	2	0	-	8
Utah	1	1	1	0	4	-	7
Rutgers	1	3	0	2	0	-	6
UTEP	0	0	2	2	2	-	6
UAB	Х	Х	4	1	0	-	5
Texas Tech	0	2	0	1	2	-	5
Oklahoma State	0	0	2	1	2	-	5

Breaking 5,000

The Lobos hit the 5,000-yard mark for the season in the Wyoming game, and it marked the eighth time in school history that UNM has broken the 5,000-yard mark, and the Lobos should set a new school record for yards in a season in their final game as they need just 21 yards.

After doing it just once from 1995-2011, the 5,000-yard mark has now happened in three of Bob Davie's five seasons. Here are all eight seasons of 5,000 yards for New Mexico football, and where UNM sits right now.

Stat Tracker

184

That is the number of games since UNM's last punt return touchdown (August 31, 2002 against Weber State). Since that punt return TD, UNM has returned 321 punts, and forced 831 punts. UNM does have five blocked punts for TDs over that time frame.

Stat of Note

48.6

Punting average for the last six games for Corey Bojorquez. That's over 19 punts, and includes seven 50-yarders, six inside the 20 and zero touchbacks, with a long of 80. Over his first six games, he averaged just 38.0. That 48.6-yard average would be the fourth-best single-season average in NCAA FBS history.

Home Stat of the Week

11-3

New Mexico's home record in its last 14 regular season home games. It's the best streak since 2001-2003 when the Lobos went 11-3 over a 14-game stretch.

100-yard Rushing Games Under Bob Davie (by Date)

U	nd	er Rop D	avie (by	Date)
Pl.	Total	Player	Opponent	Date
1.	103	Demarcus Rogers	Southern	9/1/2012
2.	129	Kasey Carrier	at New Mexico State	9/22/2012
3.	191	Kasey Carrier	Texas State	10/6/2012
4.	161	Kasey Carrier	at Hawai'i	10/13/2012
5.	104	Cole Gautsche	at Hawai'i	10/13/2012
6.	338	Kasey Carrier	at Air Force	10/20/2012
7.	136	Kasey Carrier	Fresno State	10/27/2012
8.	149	Cole Gautsche	at Wyoming	11/10/2012
9.	109	Kasey Carrier	at Wyoming	11/10/2012
10.	145	Kasey Carrier	Nevada	11/17/2012
11.	118	Cole Gautsche	UTSA	8/31/2013
12.	291	Kasey Carrier	at UTEP	9/7/2013
13.	191	Kasey Carrier	UNLV	9/28/2013
14.	119	Carlos Wiggins	UNLV	9/28/2013
15.	108	Cole Gautsche	UNLV	9/28/2013
16.	127	Cole Gautsche	New Mexico State	10/5/2013
17.	126	Kasey Carrier	New Mexico State	10/5/2013
18.	113	Cole Gautsche	at Wyoming	10/12/2013
19.	104	Kasey Carrier	at Wyoming	10/12/2013
20.	179	Kasey Carrier	Air Force	11/8/2013
21.	140	Cole Gautsche	Air Force	11/8/2013
22.	184	Cole Gautsche	UTEP	8/30/2014
	139	Crusoe Gongbay	at New Mexico State	9/20/2014
	163	Crusoe Gongbay	Fresno State	9/26/2014
	106	Lamar Jordan	at UTSA	10/4/2014
	102	Jhurell Pressley	at UTSA	10/4/2014
	148	Jhurell Pressley	at Air Force	10/18/2014
	138	Jhurell Pressley	at UNLV	11/1/2014
	154	Jhurell Pressley	vs. Boise State	11/8/2014
	205	Teriyon Gipson	vs. Boise State	11/8/2014
	109 101	Jhurell Pressley Jhurell Pressley	at Colorado State	11/22/2014
	101	Daryl Chestnut	Wyoming Mississippi Valley St.	11/29/2014 9/5/2015
	147	Lamar Jordan	at Wyoming	9/26/2015
	103	Jhurell Pressley	at Wyoming	9/26/2015
	157	Lamar Jordan	New Mexico State	10/3/2015
	142	Teriyon Gipson	New Mexico State	10/3/2015
	132	Jhurell Pressley	Boise State	11/14/2015
	170	Jhurell Presslev	Air Force	11/28/2015
	135	Lamar Jordan	Arizona	12/19/2015
	181	Teriyon Gipson	South Dakota	9/1/2016
42.	101	Lamar Jordan	at Rutgers	9/17/2016
43.	156	Teriyon Gipson	San Jose State	10/1/2016
44.	117	Tyrone Owens	San Jose State	10/1/2016
45.	139	Lamar Jordan	Boise State	10/7/2016
46.	140	Teriyon Gipson	vs. Air Force	10/15/2016
	126	Tyrone Owens	vs. Air Force	10/15/2016
48.	171	Tyrone Owens	ULM	10/22/2016
	134	Tyrone Owens	at Hawai'i	10/29/2016
	121	Teriyon Gipson	Nevada	11/5/2016
	107	Teriyon Gipson	at Utah State	11/12/2016
	157	Tyrone Owens	at Colorado State	11/19/2016
	217	Teriyon Gipson	Wyoming	11/26/2016
	176	Lamar Jordan	Wyoming	11/26/2016
55.	121	Richard McQuarley	vvyoming	11/26/2016

1994	5,664 yards
2016	5,643 yards
1986	5,269 yards
2003	5,207 yards
1985	5,165 yards
1971	5,148 yards
2013	5,062 yards
2015	5,046 yards

Still Easily a School Record Pace

New Mexico is currently averaging 37.8 points per game, as UNM has scored a school record 454 points this season. UNM has averaged 30 or more points in a season eight times, but no season has finished above 34.0. UNM will break the single-season scoring average record as even if UNM didn't score in the Gildan New Mexico Bowl, the season average would still be 34.9 points per game.

HIGHEST PER GAME AVERAGE (Season)

Avg.	Games	Points	Year
37.83	12	454	2016
34.00	11	374	1982
33.42	12	401	1994
32.75	12	393	2013
32.50	12	390	1997
31.00	11	341	1971
30.45	11	335	1993
30.09	11	331	1996
30.07	13	391	2003

Stat of Importance

2

That's the number of Mountain West players who have ever recorded 400 tackles. UNM's Carmen Messina had 454 from 2008-11, and UNLV's Adam Seward had 433 from 2001-04. Dakota Cox needs seven tackles to join those two on that list as Mountain West players with 400 career tackles.

For perspective, in the previous two seasons combined before Bob Davie's arrival, New Mexico scored a grand total 344 points.

The Man Who Could Be King

Dakota Cox has led the team in tackles in each of his first three seasons, and barring something really weird, he will become the first player in UNM history to lead the team in tackles in four consecutive seasons. Cox has 393 tackles in his career. He is sixth in career tackles at UNM, and is sixth amongst all UNM linebackers. He is also now fourth in Mountain West history for tackles. He needs two tackles to move into third in Mountain West history. Here are the top 20 tackles for a career at UNM.

CAREER TACKLES

No.	Player	Years
483	Johnny Jackson (LB)	1981-84
474	Blake Irwin (LB)	1994-97
454	Carmen Messina (LB)	2008-11
442	Brian Urlacher (LB/FS)	1996-99
406	Robin Cole (DE)	1973-76
394	Dave Thompson (LB)	1974-76
393	Dakota Cox (LB)	2013-present
389	Jimmie Carter (DE)	1980-83
371	Houston Ross (LB)	1969-71
362	Mike Forrest (LB)	1976-79
353	Charlie Baker (DE)	1976-79
342	Daniel Johnson (LB)	1993-96
335	Ray Hornfeck (S)	1981-84
328	Herm Fredenburg (LB)	1969-71
319	Randy Rich (S)	1972-75
317	Nick Speegle (LB)	2001-04
316	Scott McGarrahan (S)	1994-97
316	Billy Austin (S)	1994-97
302	John Bell (DT)	1987-90
301	Robert Rumbaugh (DT)	1974-76
	483 474 454 442 406 394 393 389 371 362 353 342 335 328 319 317 316 316 302	483 Johnny Jackson (LB) 474 Blake Irwin (LB) 454 Carmen Messina (LB) 442 Brian Urlacher (LB/FS) 406 Robin Cole (DE) 394 Dave Thompson (LB) 393 Dakota Cox (LB) 389 Jimmie Carter (DE) 371 Houston Ross (LB) 362 Mike Forrest (LB) 353 Charlie Baker (DE) 342 Daniel Johnson (LB) 335 Ray Hornfeck (S) 328 Herm Fredenburg (LB) 319 Randy Rich (S) 317 Nick Speegle (LB) 316 Scott McGarrahan (S) 316 Billy Austin (S) 302 John Bell (DT)

Cox is all over the career active charts for tackles as well.

Total Tackles per Game

Rank	Player	Div	CL	Pos	Games	Solo	Assisted	Total	Tackles/Game
1	Andrew Wingard , Wyoming	FBS	So.	DB	25	156	94	250	10.00
2	Quin Blanding , Virginia	FBS	Jr.	DB	36	198	160	358	9.94
3	Nate Holley , Kent St.	FBS	Sr.	DB	44	255	171	426	9.68
4	Christian Tago , San Jose St.	FBS	Sr.	LB	43	222	162	384	8.93
5	Dakota Cox , New Mexico	FBS	Sr.	LB	45	183	210	393	8.73
Total	Tackles								
Rank	Player	Div	CL	Pos	Games	Solo	Assisted	Total	
1	Nate Holley , Kent St.	FBS	Sr.	DB	44	255	171	426	
2	Dakota Cox , New Mexico	FBS	Sr.	LB	45	183	210	393	
3	Christian Tago , San Jose St.	FBS	Sr.	LB	43	222	162	384	
4	Rodney Butler , New Mexico St.	FBS	Sr.	LB	47	163	216	379	
5	Ouin Blanding , Virginia	FBS	Jr.	DB	36	198	160	358	

100-yard Rushing Games Under Bob Davie (by Yards)

U	nde	er Bob Da	avie (by \	(ards)
Pl.	Total	Player	Opponent	Date
1.	338	Kasey Carrier	at Air Force	10/20/2012
2.	291	Kasey Carrier	at UTEP	9/7/2013
3.	217	Teriyon Gipson	Wyoming	11/26/2016
4.	205	Teriyon Gipson	vs. Boise State	11/8/2014
5.	191	Kasey Carrier	UNLV	9/28/2013
	191	Kasey Carrier	Texas State	10/6/2012
7.	184	Cole Gautsche	UTEP	8/30/2014
8.	181	Teriyon Gipson	South Dakota	9/1/2016
9.	179	Kasey Carrier	Air Force	11/8/2013
	176	Lamar Jordan	Wyoming	11/26/2016
	171	Tyrone Owens	ULM	10/22/2016
	170	Jhurell Pressley	Air Force	11/28/2015
	163	Crusoe Gongbay	Fresno State	9/26/2014
	161	Kasey Carrier	at Hawai'i	10/13/2012
15.	157	Tyrone Owens	at Colorado State	11/19/2016
	157	Lamar Jordan	New Mexico State	10/3/2015
	156	Teriyon Gipson	San Jose State	10/1/2016
	154	Jhurell Pressley	vs. Boise State	11/8/2014
	149	Cole Gautsche	at Wyoming	11/10/2012
	148	Jhurell Pressley	at Air Force	10/18/2014
	147	Lamar Jordan	at Wyoming	9/26/2015
	145	Kasey Carrier	Nevada	11/17/2012
	142	Teriyon Gipson	New Mexico State	10/3/2015
	140	Teriyon Gipson	vs. Air Force Air Force	10/15/2016
	140 139	Cole Gautsche		11/8/2013
20.		Lamar Jordan	Boise State at New Mexico State	10/7/2016
20	139 138	Crusoe Gongbay Jhurell Pressley	at UNLV	9/20/2014
	136	Kasey Carrier	Fresno State	10/27/2012
	135	Lamar Jordan	Arizona	12/19/2015
	134	Tyrone Owens	at Hawai'i	10/29/2016
	132	Jhurell Pressley	Boise State	11/14/2015
	129	Kasey Carrier	at New Mexico State	1. 1.
	127	Cole Gautsche	New Mexico State	10/5/2013
	126	Tyrone Owens	vs. Air Force	10/15/2016
	126	Kasey Carrier	New Mexico State	10/5/2013
	121	Richard McQuarley		11/26/2016
	121	Teriyon Gipson	Nevada	11/5/2016
39.	119	Carlos Wiggins	UNLV	9/28/2013
40.	118	Cole Gautsche	UTSA	8/31/2013
41.	117	Tyrone Owens	San Jose State	10/1/2016
42.	113	Cole Gautsche	at Wyoming	10/12/2013
43.	109	Kasey Carrier	at Wyoming	11/10/2012
	109	Jhurell Pressley	at Colorado State	11/22/2014
45.	108	Daryl Chestnut	Mississippi Valley St.	9/5/2015
	108	Cole Gautsche	UNLV	9/28/2013
47.	107	Teriyon Gipson	at Utah State	11/12/2016
48.	106	Lamar Jordan	at UTSA	10/4/2014
49.	104	Cole Gautsche	at Hawai'i	10/13/2012
	104	Kasey Carrier	at Wyoming	10/12/2013
51.	103	Jhurell Pressley	at Wyoming	9/26/2015
	103	Demacrus Rogers	Southern	9/1/2012
	102	Jhurell Pressley	at UTSA	10/4/2014
54.	101	Lamar Jordan	at Rutgers	9/17/2016
	101	Jhurell Pressley	Wyoming	11/29/2014

Assisted Tackles per Game

Rank	Player	Div	CL	Pos	Games	Solo	Assisted
1	Rodney Butler , New Mexico St.	FBS	Sr.	LB	47	163	216
2	Dakota Cox , New Mexico	FBS	Sr.	LB	45	183	210
3	Hardy Nickerson , Illinois	FBS	Sr.	LB	47	160	193
4	Zack Ryan , Ball St.	FBS	Sr.	LB	49	143	176
5	TJ Ricks , Old Dominion	FBS	Sr.	LB	48	140	174

Oh Hey, Another Big Play for UNM

When you are The University of New Mexico, every play is a scoring opportunity. While teams do all this fancy dandy no-huddle, hurry-up call the play quickly stuff, UNM just lines up and scores. From everywhere. From anywhere really.

Last season UNM led the nation in plays of 60 yards or more and of 70 yards or more. Also, UNM, a team that runs the ball, was the only one in the nation with three pass plays of 80 yards or more (and those all came in the last five games). Here is where UNM ranks on the long rushes and long plays from scrimmage charts this season:

Long Rushing Plays			Long Scrimmage Plays		
Runs of 10 yards or more	121	1st	Plays of 40 yards or more	27	5th
Runs of 20 yards or more	47	1st	Plays of 50 yards or more	18	3rd
Runs of 30 yards or more	28	1st	Plays of 60 yards or more	11	T-3rd
Runs of 40 yards or more	21	1st	Plays of 70 yards or more	6	T-4th
Runs of 50 yards or more	17	1st	Plays of 80 yards or more	2	T-9th
Runs of 60 yards or more	10	1st			
Runs of 70 yards or more	6	1st			
Runs of 80 yards or more	2	T-2nd			

UNM has had at least one play of 43 or more yards in 25 of the last 29 games, dating back to Nov. 1, 2014 against UNLV, when the Lobos didn't have a play longer than 43 yards.

Davie Keeps Moving Up the Charts

Bob Davie is in sole possession of eighth place on the UNM all-time coaching charts, and that's among 31 coaches in the program's history

Pl. Coach	. Years	W	L	T	.PCT
1. Rocky Long	1998-08	65	69	0	.485
2. Roy Johnson	1920-30	41	32	6	.557
3. Bill Weeks	1960-67	40	41	1	.494
4. Dennis Franchoine	1992-97	33	36	0	.478
5. Bill Mondt	1974-79	31	37	1	.457
6. Ted Shipkey	1937-41	30	17	2	.633
7. Bob Davie	. 2012-present	26	36	0	.419
8. Rudy Feldman	1968-73	24	37	2	.397
9. Willis Barnes	1942-46	19	20	5	.489
10. Joe Morrison	1980-82	18	15	1	.544



New Mexico's record against current CUSA members, going 43-32-3 against UTEP, 1-1 vs. Rice, 1-1 vs. UTSA, 1-0 vs. Louisiana Tech and 0-3 vs. Rice.

Incidentally, Bob Davie is on pace with all-time wins leader Rocky Long, who had 25 wins after his first five seasons at UNM.

Things That Didn't Exist...

The win over ULM gave Bob Davie at least two non-conference wins in each of his first five seasons at the helm of the Lobos. Amazingly, he is just the second Lobo coach to ever accomplish that feat. The only other Lobo coach to ever win at least two non-conference matchups in the same season was Ted Shipkey, who did it from 1937-41. Here are a few things that did not exist the last time a Lobo coach won at least two non-conference games in his first five seasons:

World War I (World War II hadn't started yet, so World War I was referred to as the Great War.

Daylight Savings Time (started in 1942)

Anne Frank's Diary (she started writing it on her 13th birthday in 1942)

Stephen Hawking (he was born in 1942)

Color Film (Eastman Kodak invented it in 1942)

Chemotherapy (This was first tested in 1942 by Alfred Gilman, Louis S. Goodman and Frederick S. Philips)

Defensive Improvement Abounds

New Mexico has certainly seen an improvement on the defensive side of the ball once again, and that has aided it greatly in UNM's five-game winning streak, but this entire season. While the yardage totals are improved, it's really noticeable in the improvement in the NCAA rankings:

Yardage	2016	2015	2014	2013
Rushing Defense	166.3	192.7	269.0	256.8
Passing Defense	231.0	244.7	250.0	259.4
Total Defense	397.3	437.4	519.0	516.2
NCAA Rank	2016	2015	2014	2013
Rushing Defense	61	93	125	122
Passing Defense	71	93	95	103
Total Defense	57	97	127	121

Record Watch

SINGLE SEASON RUSHING YARDS					
	Yds.	Player	Years		
1.	1,469	Kasey Carrier	2012		
2.	1,450	DonTrell Moore	2003		
3.	1,298	DonTrell Moore	2005		
4.	1,240	Mike Williams	1976		
5.	1,234	Rodney Ferguson	2006		
6.	1,209	Teriyon Gipson	2016		
7.	1,177	Rodney Ferguson	2007		
8.	1,134	DonTrell Moore	2002		
9.	1,129	Fred Henry	1971		
10.	1,122	Kasey Carrier	2013		
11.	1,105	Rodney Ferguson	2008		
12.	1,096	Mike Williams	1977		
13.	1,091	DonTrell Moore	2004		
14.	1,084	Tyrone Owens	2016		
15.	1,083	Jhurell Pressley	2014		
16.	1,064	Willie Turral	1984		
17.	1,063	Winslow Oliver	1992		
18.	1,023	Kevin Burgess	1986		
19.	1,015	Mike Williams	1978		
20.	1,008	Lennox Gordon	1996		

CAREER PAT

CAIN	LIVIAI		
	PATs	Player	Years
1.	100	Colby Cason	1995-97
2.	99	Joe Hartshorne	1969-71
3.	91	Kenny Byrd	2002-06
4.	89	Justus Adams	2010-13
5.	85	David Margolis	1989-92
6.	84	Joe Bibbo	1983-86
7.	83	James Aho	2008-11
8.	81	Jason Sanders	2014-present
9.	80	Wes Zunker	2001-04
10.	72	Bob Berg	1973-75
11.	70	Zack Rogers	2012-15
	70	Pete Parks	1981-82

The New Mexico Man

Ever since Bob Davie became head coach, UNM has designated a walk-on, or former walk-on player as the "New Mexico Man" each week during the season. The designated player leads the team onto the field with the New Mexico state flag before home games as well as in Las Cruces at the Rio Grande Rivalry game between the Lobos and New Mexico State. The player runs with the flag across the field to the north end zone, where he waves it for the home crowd.

Coach Davie and his staff will select the weekly player, based on dedication, work ethic, team spirit and unselfishness that exemplifies Lobo football and the state of New Mexico. "Walk-ons are critical to our success here at UNM," Davie said at the implementation of the program. "I have tremendous respect for all of them and want to have a way to recognize their importance and contributions to the program." The following is the complete list of New Mexico Men for the program since its inception in 2012.

2012 Nev	v Mexico Men		2015 Nev	Mexico Men
Sept. 1	Jeric Magnant (Rio Rancho)	Southern	Sept. 5	David George
Sept. 22	David Anaya (Roswell)	at New Mexico State	Sept. 12	Sam Gentry (A
Sept. 29	David Anaya (Roswell)	Boise State	Oct. 3	David Anaya (
Oct. 6	Reece White (Rio Rancho)	Texas State	Oct. 17	Jack Lamm (A
Oct. 27	Tim Foley (Rio Rancho)	Fresno State	Nov. 7	Geoff Smelser
Nov. 10	Greg Rivara (Albuquerque)	Wyoming	Nov. 21	David Anaya (
Nov. 17	Matt Raymer (Albuquerque)	Nevada	Nov. 28	Reece White (

2013 New Mexico Men

Aug. 31	Reece White (Rio Rancho)	UTSA
Sept. 28	Randy Williams (Albuquerque)	UNLV
Oct. 5	David Anaya (Roswell)	New Mexico State
Oct. 19	Steven Romero (Albuquerque)	Utah State
Nov. 8	Tim Foley (Rio Rancho)	Air Force
Nov. 16	Jack Lamm (Albuquerque)	Colorado State

2014 New Mexico Men

Aug. 30 Greg Wortman (Los Lunas) UT	1 -
Sept. 6 Randy Williams (Albuquerque) Arizona Sta	ate
Sept. 20 David Anaya (Roswell) at New Mexico Sta	ate
Sept. 26 Geoff Smelser (Las Cruces) Fresno Sta	ate
Oct. 10 Zack Rogers (Rio Rancho) San Diego Sta	ate
Nov. 8 John Russo (Albuquerque) Boise Sta	ate
Nov. 29 Marcus Lopez (Santa Rosa) Wyom	ing

Sept. 5	David Georges (Albuquerque)	Miss. Valley State
Sept. 12	Sam Gentry (Albuquerque)	Tulsa
Oct. 3	David Anaya (Roswell)	New Mexico State
Oct. 17	Jack Lamm (Albuquerque)	Hawai'i
Nov. 7	Geoff Smelser (Las Cruces)	Utah State
Nov. 21	David Anaya (Roswell)	Colorado State
Nov. 28	Reece White (Rio Rancho)	Air Force

2016 New Mexico Men

Sept. 1	Jack Lamm (Albuquerque)	South Dakota
Sept. 10	Cole Gautsche (Rio Rancho)	at New Mexico State
Oct. 1	John Russo (Albuquerque)	San Jose State
Oct. 7	Michael Walsh (Albuquerque)	Boise State
Oct. 22	Steven Steele (Rio Rancho)	ULM
Nov. 5	Javohn Jones (Albuquerque)	Nevada
Nov. 26	Steven Romero (Albuquerque)	Wyoming

Of the 16 different players who have been honored as a weekly New Mexico Man, seven (Jeric Magnant, David Anaya, Reece White, Steven Romero, Zack Rogers, Randy Williams and John Russo) were eventually been awarded scholarships by head coach Bob Davie.

On This Date

The game on December 17 will be UNM's first game ever on this date.

Plenty of things have happened on December 17 in history. The United States and Cuba established diplomatic relations after 55 years (2014), SpaceShipOne makes its first supersonic flight (2003), the U.S. Air Force officially ends its study of UFOs (1969), Australian Prime Minister Harold Holt went swimming and never returned, presumably drowning (1967), the first U.S. ICBM is launched from Cape Canaveral (1957), the Wright Brothers get the *Wright Flyer* up for a controlled flight, the first airplane flight (1903), the first issue of Vogue is published (1892), The great fire of Manhattan destroys much of New York City (1835), the Aztec Calendar is discovered (1790), France formally recognizes the United States of America (1777), and Henry VIII is formally excommunicated by Pope Paul III (1538),

Famous people born on December 17 include actress Emma Bell (The Walking Dead, 1986), baseball player Josh Barfield (Albuquerque Isotopes, 1982), baseball player Chase Utley (Philadelphia/Los Angeles, 1978), boxer/politician Manny Pacquiao (1978), actress Milla Jovovich (Underworld, 1975), actor Giovanni Ribisi (The Mod Squad, 1974), mixed martial arts athlete Chuck Liddell (1969), hockey player Vincent Damphousse (Tampa Bay Lightning, 1967), singer Tracy Byrd (Ten Rounds, 1965), journalist Michele Tafoya (1964), golfer Rocco Mediate (1962), bassist Mike Mills (REM, 1958), pitcher Bob Ojeda (New York Mets, 1957), director Peter Farrelly (Dumb and Dumber, 1956), actor Bill Pullman (Independence Day, 1953), singer Paul Rodgers (Bad Company, 1949), actor Eugene Levy (American Pie/SCTV, 1946), journalist Chris Matthews (1945), baseball manager Cal Ripken, Sr. (Baltimore Orioles, 1935), businessman and ice cream maven Burt Baskin (Baskin-Robbins, 1913), poet Ford Ford (1873) and Japanese shogun Kujo Yoritsugu (1239).

On this day the world lost pitcher Frank Pastore (New York Mets, 2012), Kim Jong-II (2nd Supreme Leader of North Korea, 2011), singer Captain Beefheart (2010), pitcher Dave Smith (Houston Astros, 2009), quarterback Sammy Baugh (Washington Redskins, 2008), football coach Otto Graham (Cleveland Browns, 2003), the 13th Dalia Lama (1933), and al-Abbas ibn al-Hasan al-Jarjara'i (Abbasid vizier, 908).

SEPT. 1 US. SOUTH DAKOTA



SEPT. 17 AT RUTGERS

OCT. 1 US. SAN JOSE STATE









OCT. 7 US. BOISE STATE

OCT. 15 US. AIR FORCE

OCT. 22 V5. ULM

OCT. 29 AT HAWAI'I









NOV. 5 US. NEVADA

NOV. 12 AT UTAH STATE

NOV. 19 AT COLORADO ST.

nov. 26 vs. wyoming









	עעע		4!	REE	R C	!!!	NE-L																
QB - #10	Austin Apod	daca							JaJuan Lawso	n							15						
2015	•							2015 Date	0	C A I	Vala	TD 14	C Duck	Vala	TD I	<u>Da</u>		Rush 6	Yds 33	TD LG 0 18		Yds_	TD LG
Date	Opponent	C-A-I	Yds	TD LG			TD LG	Date Sept 5	Opponent MVSU	C-A-I	Yds	Did No		tus	TD L		pt 5 MVSU pt 12 Tulsa	0	33	0 18 Did No		0	0 0
Sept 5 Sept 12	MVSU Tulsa	5-12-0 3-7-0	69 25	0 21 0 10	0 2	0 -9	0 0	Sept 12	Tulsa			Did N	,				pt 18 at ASU			Did No	,		
Sept 12		8-18-1	89	0 10	3	-2	0 5	Sept 18	at ASU			Did N				Se	pt 26 at WYO			Did No	t Play		
Sept 26		0-0-0	0	0 0	0	0	0 0	Sept 26	at WYO			Did N	ot Play			Oc	ct 3 NMSU			Did No	t Play		
Oct 3	NMSU			Did No				Oct 3	NMSU			Did N					ct 10 at UNR	1	2	0 2	1	7	0 7
Oct 10	at UNR	10-12-1	82	0 13	1	4	0 4	Oct 10	at UNR			Did N					t 17 HAW	5	21	0 6	2	11	0 8
Oct 17	HAW	6-10-0	70	1 28	0	0	0 0	Oct 17	HAW			Did N					ct 24 at SJSU	1	1	0 1 0 1	0	0	0 0
Oct 24	at SJSU	8-20-1	130	0 44	12	59	0 15	Oct 24 Nov 7	at SJSU USU			Did No	ot Play				ov 7 USU ov 14 at BSU	1	1	Did No	•	U	0 0
Nov 7	USU	2-5-1	7	0 4	4	-18	0 3	Nov 14	at BSU	0-0-0	0	0 (,	-2	0 0		ov 21 CSU			Did No	,		
Nov 14 Nov 21	at BSU CSU	8-12-1 0-1-0	172 0	0 81	8	14 0	0 8	Nov 21	CSU		ŭ	Did N		-			ov 28 AFA	0	0	0 0	1	15	0 15
Nov 21 Nov 28	AFA	0-1-0	U	Did No	-	U	0 0	Nov 28	AFA			Did N					ec. 19 ARIZ	1	3	0 3	0	0	0 0
Dec. 19	ARIZ	7-12-1	79	0 26	,	-4	1 4	TOTAL		0-0-0	0	0 () 1	-2	0 (то	TAL	15	61	0 18	4	33	0 15
TOTAL		57-108-6	723	1 81	33	44	1 15	2016								CA	AREER	49	284	3 72	5	55	0 22
2016								Date	Opponent	C-A-I	Yds	TD L	G Rush	Yds	TD L	RB	3 - #6 Diquon Woodho	ouse					
Date	Opponent	C-A-I	Yds	TD LG	Rush	Yds	TD LG	Sept 1	USD	1-2-0	15	0 1	5 0	0	0 0	20	15						
Sept 1	USD	12-16-0	172	2 62	7	41	0 23	Sept 10	at NMSU			Did N				<u>Da</u>		Rush	Yds	TD LG		Yds	TD LG
Sept 10	at NMSU	12-23-1	115	0 21	4	58	1 26	Sept 17	at RU				ot Play				pt 5 MVSU	5	5	0 7	0	0	0 0
Sept 17	at RU	5-13-1	85	1 36	9	23	0 12	Oct 1 Oct 7	SJSU BSU	010	0	Did No	,	ca	1 1		pt 12 Tulsa	0	0	0 0	0	0	0 0
Oct 1	SJSU			Did Not	,			Oct 15	vs. AFA	0-1-0	U) 11 ot Play	62	1 1		pt 18 at ASU pt 26 at WYO	0	0	0 0	0	0	0 0
Oct 7	BSU			Did Not		_		Oct 22	ULM	2-2-0	39	0 2	,	5	0 5		t 3 NMSU	0	0	0 0	0	0	0 0
Oct 15 Oct 22	vs. AFA ULM	0-2-0	0	0 0 Did Not	2 H Dlay	2	0 3	Oct 29	at UH		55		ot Play	J			et 10 at UNR	·	ŭ	Did No	-	·	0 0
Oct 22	at UH	7-9-0	26	0 14	t riay 0	0	0 0	Nov 5	NEV			Did N				Oc	t 17 HAW	0	0	0 0	0	0	0 0
Nov 5	NEV	7-9-0	96	1 44	5	43	1 29	Nov 12	at USU			Did N	ot Play			Oc	ct 24 at SJSU	2	7	1 4	0	0	0 0
Nov 12	at USU	6-13-0	109	0 37	2	26	0 26	Nov 19	at CSU	0-0-0	0	0 (0	0 (No	ov 7 USU	0	0	0 0	0	0	0 0
Nov 19	at CSU	4-11-0	51	1 24	2	-12	0 0	Nov 26	WYO				ot Play			1 1	ov 14 at BSU	0	0	0 0	0	0	0 0
Nov 26	WYO			Did Not	t Play			TOTAL		3-5-0	54	0 2		67 65	1 1		ov 21 CSU	0	0	0 0	0	0	0 0
TOTAL CAREER		53-96-2 110-204-8	654	5 62 6 81		181 225	2 29 3 29	CAREER		3-5-0	54	0 2	6 13	65	1 1	1 1	ov 28 AFA ec. 19 ARIZ	0	0	0 0	0	0	0 0
CAREER		110-204-0	13//	0 01	04	223	3 23		Richard McQu	arley						то	DTAL	7	12	1 11	. 0	0	0 0
	Lamar Jorda	an						2015 Date	Opponent	Rush	Yds	TD L	G Rec	Yds	TD L	20	116						
2014				TD 10			TD 10	Sept 5	MVSU	11	53	0 7		0	0 (ate Opponent	Rush	Yds	TD LG	Rec	Yds	TD LG
Date	Opponent	C-A-I		TD LG	Rush	Yds	TD LG	Sept 12	Tulsa	1	2	0 2		0	0 0		pt 1 USD	4	68	0 60		0	0 0
Aug 30 Sept 6	UTEP ASU	7-11-0	130	Not Play 1 44	12	32	0 14	Sept 18	at ASU	3	3	0 2	2 0	0	0 0	Se	pt 10 at NMSU	3	3	0 2	0	0	0 0
		3-3-0	16	1 10	9	34	0 13	Sept 26	at WYO	5	55	2 4	3 0	0	0 0	Se	pt 17 at RU	3	7	0 4	0	0	0 0
Sept 26		4-7-0	97	1 36	8	35	1 26	Oct 3	NMSU	4	14	1 6		0	0 (ct 1 SJSU			Did No			
Oct 4	at UTSA	7-11-0	72	0 41	9	106	1 61	Oct 10	at UNR	4	6	0 2		0	0 (ct 7 BSU	5	26	0 18		0	0 0
Oct 10	SDSU	8-18-1	97	1 45	6	52	0 27	Oct 17	HAW at SJSU	1	2	0 2		0	0 (ct 15 vs. AFA ct 22 ULM	0 4	0 67	0 0	0	0	0 0
Oct 18	at AFA	2-3-0	6	0 12	3	10	0 6	Oct 24 Nov 7	USU	2	9	Did No	,	0	0 (ct 29 at UH	1	5	0 5	0	0	0 0
Nov 1	at UNLV	2-7-0	5	0 5	15	60	0 16	Nov 14	at BSU	2	2	1 1		0	0 0		ov 5 NEV	0	0	0 0	0	0	0 0
Nov 8	BSU at USU	9-16-0 8-18-1	122 154	0 27 1 59	12 23	53 80	0 15 0 11	Nov 21	CSU	4	5	0 2		0	0 0		ov 12 at USU	1					0 0
Nov 15 Nov 22	at CSU	3-11-2		1 23	23		1 23	Nov 28	AFA	7								1	1	0 1	0	0	
Nov 29	WYO		55	0 /11	1/1	//		1107 20		/	55	2 4	4 0	0	0 0	No	ov 19 at CSU	1	1 4	0 1 0 4	0	0	0 0
			55 141	0 41 1 75	14 9	74 76		Dec. 19	ARIZ	8	23	2 4		0	0 (ov 19 at CSU ov 26 WYO	_			0	-	0 0 0 0
TOTAL	WIO	6-7-1 59-112-5	55 141 895	0 41 1 75 6 75	14 9 120	74 76 612	0 53 3 61			-			0			No TO	ov 26 WYO OTAL	1 4 26	4 48 229	0 4 1 39 2 60	0 0 0	0 0 0	0 0 0 0
	WIO	6-7-1	141	1 75	9	76	0 53	Dec. 19 TOTAL		8	23	0 4	0	0	0 0	No TO	ov 26 WYO	1 4	4 48	0 4 1 39	0 0 0	0	0 0
2015		6-7-1 59-112-5	141 895	1 75 6 75	9 120	76 612	0 53 3 61	Dec. 19		8	23 229	0 4	1 0 4 0	0	0 0	No TO CA	ov 26 WYO OTAL	1 4 26	4 48 229	0 4 1 39 2 60	0 0 0	0 0 0	0 0 0 0
	Opponent MVSU	6-7-1 59-112-5	141	1 75	9 120	76 612	0 53	Dec. 19 TOTAL 2016 Date Sept 1	ARIZ Opponent USD	8 52 Rush	23 229 Yds 55	0 4 7 4 TD LC 2 1	0	0 0 Yds	0 (0 (TD L(0 (NO TO CA RB 20	ov 26 WYO OTAL AREER 3 - #7 Teriyon Gipson 113	1 4 26 33	4 48 229 241	0 4 1 39 2 60 3 60	0 0 0 0	0 0 0 0	0 0 0 0 0 0
2015 Date	Opponent MVSU	6-7-1 59-112-5 C-A-I	141 895 Yds	1 75 6 75	9 120 Rush 5	76 612 Yds	0 53 3 61 TD LG	Dec. 19 TOTAL 2016 Date Sept 1 Sept 10	Opponent USD at NMSU	8 52 Rush 13 5	23 229 Yds 55 12	0 4 7 4 TD L0 2 1 1 5	G Rec 4 0 5 0	0 0 Yds 0 0	0 0 0 0 0 0 0 0 0 0 0 0 0 0 0 0 0 0 0	No TO CA RB 20 Da	ov 26 WYO OTAL AREER 3 - #7 Teriyon Gipson 113 ate Opponent	1 4 26	4 48 229 241	0 4 1 39 2 60 3 60	0 0 0 0 0	0 0 0 0	0 0 0 0
2015 <u>Date</u> Sept 5 Sept 12 Sept 18	Opponent MVSU Tulsa at ASU	6-7-1 59-112-5 C-A-I 7-7-0 8-14-1 4-11-0	141 895 Yds 103 141 22	1 75 6 75 TD LG 0 26 1 62 0 13	9 120 Rush 5 9 6	76 612 Yds 62 35 3	0 53 3 61 TD LG 1 28 0 15 0 5	Dec. 19 TOTAL 2016 Date Sept 1 Sept 10 Sept 17	Opponent USD at NMSU at RU	8 52 Rush 13 5 6	23 229 Yds 55 12 52	0 4 7 4 1 1 1 1 1 1 1 1 1 1 1 1 1 1 1 1 1	G Rec 4 0 5 0 2 0	0 0 1 Yds 0 0	0 0 0 0 0 0 0 0 0 0 0 0 0 0 0 0 0 0 0	No TO CA RB 20 Da Au	ov 26 WYO OTAL AREER 8 - #7 Teriyon Gipson 113 ate Opponent 1g 31 UTSA	1 4 26 33	4 48 229 241	0 4 1 39 2 60 3 60 TD LG	0 0 0 0 0	0 0 0 0	0 0 0 0 0 0
2015 <u>Date</u> Sept 5 Sept 12 Sept 18 Sept 26	Opponent MVSU Tulsa at ASU at WYO	6-7-1 59-112-5 C-A-I 7-7-0 8-14-1 4-11-0 5-8-0	141 895 Yds 103 141 22 107	1 75 6 75 TD LG 0 26 1 62 0 13 1 64	9 120 Rush 5 9 6 15	76 612 Yds 62 35 3 147	0 53 3 61 TD LG 1 28 0 15 0 5 1 56	Dec. 19 TOTAL 2016 Date Sept 1 Sept 10 Sept 17 Oct 1	Opponent USD at NMSU at RU SJSU	8 52 Rush 13 5 6 16	23 229 Yds 55 12 52 83	0 4 7 4 1 1 2 1 1 2 3 1 1	G Rec 4 0 5 0 2 0 9 0	0 0 Vds 0 0 0	0 0 0 0 0 0 0 0 0 0 0 0 0 0 0 0 0 0 0	No TO CA	ov 26 WYO OTAL REER 3 - #7 Teriyon Gipson 113 ste Opponent Ig 31 UTSA pt 7 at UTEP	1 4 26 33	4 48 229 241 Yds	0 4 1 39 2 60 3 60 TD LG Did No	0 0 0 0 0	0 0 0 0	0 0 0 0 0 0 TD LG
2015 <u>Date</u> Sept 5 Sept 12 Sept 18 Sept 26 Oct 3	Opponent MVSU Tulsa at ASU at WYO NMSU	6-7-1 59-112-5 C-A-I 7-7-0 8-14-1 4-11-0 5-8-0 5-17-1	141 895 Yds 103 141 22 107 45	1 75 6 75 TD LG 0 26 1 62 0 13 1 64 0 12	9 120 Rush 5 9 6 15 16	76 612 Yds 62 35 3 147 157	0 53 3 61 TD LG 1 28 0 15 0 5 1 56 1 70	Dec. 19 TOTAL 2016 Date Sept 1 Sept 10 Sept 17 Oct 1 Oct 7	Opponent USD at NMSU at RU SJSU BSU	8 52 Rush 13 5 6	23 229 Yds 55 12 52	TD Lu 2 1 1 2 3 1 0 1	G Rec 4 0 5 0 2 0 9 0 3 0	0 0 1 Yds 0 0	0 0 0 0 0 0 0 0 0 0 0 0 0 0 0 0 0 0 0	No TO CA RB 20 Da Au Se Se	ov 26 WYO OTAL REER 3 - #7 Teriyon Gipson 113 Opponent 18 31 UTSA pt 7 at UTEP pt 14 at Pitt	1 4 26 33	4 48 229 241	0 4 1 39 2 60 3 60 TD LG	0 0 0 0 0	0 0 0 0	0 0 0 0 0 0
2015 Date Sept 5 Sept 12 Sept 18 Sept 26 Oct 3 Oct 10	Opponent MVSU Tulsa at ASU at WYO NMSU at UNR	6-7-1 59-112-5 C-A-I 7-7-0 8-14-1 4-11-0 5-8-0 5-17-1 9-12-0	141 895 Yds 103 141 22 107 45 56	1 75 6 75 TD LG 0 26 1 62 0 13 1 64 0 12 0 12	9 120 Rush 5 9 6 15 16 8	76 612 Yds 62 35 3 147 157 22	0 53 3 61 TD LG 1 28 0 15 0 5 1 56 1 70 0 15	Dec. 19 TOTAL 2016 Date Sept 1 Sept 10 Sept 17 Oct 1	Opponent USD at NMSU at RU SJSU	8 52 Rush 13 5 6 16 7	23 229 Yds 55 12 52 83 40	TD Let 1 2 1 1 2 3 1 0 1 1	G Rec 4 0 5 0 2 0 9 0 3 0 6 0	0 0 0 0 0 0 0 0	0 C C C C C C C C C C C C C C C C C C C	NO TO CA RB 20 Da Au Se Se Se Se Se	ov 26 WYO OTAL REER 3 - #7 Teriyon Gipson 113 ste Opponent Ig 31 UTSA pt 7 at UTEP	1 4 26 33 Rush	4 48 229 241 Yds	0 4 1 39 2 60 3 60 TD LG Did No Did No 0 9	0 0 0 0 0 t Play t Play t Play	0 0 0 0 Yds	0 0 0 0 0 TD LG
2015 Date Sept 5 Sept 12 Sept 18 Sept 26 Oct 3 Oct 10 Oct 17	Opponent MVSU Tulsa at ASU at WYO NMSU at UNR HAW	6-7-1 59-112-5 C-A-I 7-7-0 8-14-1 4-11-0 5-8-0 5-17-1	141 895 Yds 103 141 22 107 45 56 125	TD LG 0 26 1 62 0 13 1 64 0 12 0 12 1 37	9 120 Rush 5 9 6 15 16	76 612 Yds 62 35 3 147 157	0 53 3 61 TD LG 1 28 0 15 0 5 1 56 1 70	Dec. 19 TOTAL 2016 Date Sept 1 Sept 10 Sept 17 Oct 1 Oct 7 Oct 15	Opponent USD at NMSU at RU SJSU BSU vs. AFA	Rush 13 5 6 16 7 14	23 229 Yds 55 12 52 83 40 31	TD Le 1 1 2 1 2 3 1 0 1 2 5 5	G Rec 4 0 5 0 2 0 9 0 3 0 6 0 3 0	0 0 0 0 0 0 0 0 0	TD L(0 0 0 0 0 0 0 0 0 0 0 0 0 0 0 0 0 0 0	No TO CA RB 20 Da Au Se Se Se Oc	ov 26 WYO OTAL RREER 3-#7 Teriyon Gipson 13 Opponent UTSA UTSA Opt 1 UTSA UTSA Opt 1 UTSA	1 4 26 33 Rush	4 48 229 241 Yds	0 4 1 39 2 60 3 60 TD LG Did No Did No 0 9 0 0	0 0 0 0 0 t Play t Play t Play	0 0 0 0 0 Yds	0 0 0 0 0 0 0 0 0 0 0 0 0 0 0 0 0 0 0
2015 Date Sept 5 Sept 12 Sept 18 Sept 26 Oct 3 Oct 10 Oct 17 Oct 24	Opponent MVSU Tulsa at ASU at WYO NMSU at UNR HAW at SJSU	6-7-1 59-112-5 C-A-I 7-7-0 8-14-1 4-11-0 5-8-0 5-17-1 9-12-0 9-16-0	141 895 Yds 103 141 22 107 45 56 125 Did	1 75 6 75 TD LG 0 26 1 62 0 13 1 64 0 12 0 12 1 37 Not Play	9 120 Rush 5 9 6 15 16 8 15	76 612 Yds 62 35 3 147 157 22 29	TD LG 1 28 0 15 0 5 1 56 1 70 0 15 0 17	Dec. 19 TOTAL 2016 Date Sept 1 Sept 10 Sept 17 Oct 1 Oct 7 Oct 15 Oct 22	Opponent USD at NMSU at RU SJSU BSU vs. AFA ULM	Rush 13 5 6 16 7 14 9	23 229 Yds 55 12 52 83 40 31 68	TD LC 2 1 1 2 3 1 0 1 2 5 1 1	G Rec 4 0 0 0 0 0 0 0 0 0 0 0 0 0 0 0 0 0 0	0 0 0 0 0 0 0 0 0 0	TD L(0	NO TO CA RB 20 Da Au Se Se Se Octoor	ov 26 WYO OTAL RREER 3-#7 Teriyon Gipson 13 ste Opponent II 3 UTSA pt 7 at UTEP pt 14 at Pitt pt 28 UNILV ct 5 NMSU	1 4 26 33 Rush	4 48 229 241 Yds	0 4 1 39 2 60 3 60 TD LG Did No Did No 0 9 0 0 0 10	0 0 0 0 0 0 c t Play t Play 0 0 0 0	0 0 0 0 0 Yds	0 0 0 0 0 TD LG
2015 Date Sept 5 Sept 12 Sept 18 Sept 26 Oct 3 Oct 10 Oct 17 Oct 24 Nov 7	Opponent MVSU Tulsa at ASU at WYO NMSU at UNR HAW	6-7-1 59-112-5 C-A-I 7-7-0 8-14-1 4-11-0 5-8-0 5-17-1 9-12-0	141 895 Yds 103 141 22 107 45 56 125	TD LG 0 26 1 62 0 13 1 64 0 12 0 12 1 37	9 120 Rush 5 9 6 15 16 8 15	76 612 Yds 62 35 3 147 157 22	0 53 3 61 TD LG 1 28 0 15 0 5 1 56 1 70 0 15	Dec. 19 TOTAL 2016 Date Sept 1 Sept 10 Ct 1 Oct 7 Oct 15 Oct 22 Nov 5 Nov 12	Opponent USD at NMSU at RU SJSU BSU vs. AFA ULM at UH NEV at USU	8 52 Rush 13 5 6 16 7 14 9 6 14 14 14	23 229 Yds 55 12 52 83 40 31 68 17 43 44	TD L(2 1 1 2 3 1 1 2 5 1 1 2 5 1 1 8 0 8	G Rec 4 0 0 0 0 0 0 0 0 0 0 0 0 0 0 0 0 0 0	0 0 0 0 0 0 0 0 0 0 0 0 6 5	TD LI	No TO CA RB 20 Da Au See See Oc Oc Oc No No	DV 26 WYO DTAL AREER 3-#7 Teriyon Gipson 113 te Opponent 118 JUTSA 119 JUT	1 4 26 33 Rush	4 48 229 241 Yds 12 0 27 -1 0 45	TD LG Did No Did No 0 9 0 0 0 10 0 0 2 20	0 0 0 0 0 0 0 0 0 0 0 0 0 0 0 0 0 0 0	0 0 0 0 0 0 0 0 0 0 0	0 0 0 0 0 0 0 0 0 0 0 0 0 0 0 0 0 0 0
2015 Date Sept 5 Sept 12 Sept 18 Sept 26 Oct 3 Oct 10 Oct 17 Oct 24 Nov 7	Opponent MVSU Tulsa at ASU at WYO NMSU at UNR HAW at SJSU USU	6-7-1 59-112-5 C-A-I 7-7-0 8-14-1 4-11-0 5-8-0 5-17-1 9-12-0 9-16-0 2-5-0	141 895 103 141 22 107 45 56 125 Did 97	1 75 6 75 TD LG 0 26 1 62 0 13 1 64 0 12 0 12 1 37 Not Play 1 86	9 120 Rush 5 9 6 15 16 8 15	76 612 Yds 62 35 3 147 157 22 29	TD LG 1 28 0 15 0 5 1 70 1 70 0 15 0 17	Dec. 19 TOTAL 2016 Date Sept 1 Sept 10 Ct 1 Oct 7 Oct 15 Oct 29 Nov 5 Nov 12 Nov 19	Opponent USD at NMSU at RU SISU BSU vs. AFA ULM at UH NEV at USU at CSU	Rush 13 5 6 16 7 14 9 6 14 14 7	23 229 Yds 55 12 52 83 40 31 68 17 43 44 22	TD L(2 1 1 2 3 1 0 1 2 5 1 1 8 0 8 1	G Rec 4 0 0 0 0 0 0 0 0 0 0 0 0 0 0 0 0 0 0	0 0 0 0 0 0 0 0 0 0 0 0 0 0 0	TD LI	RBB 20 Daa Au See See Occ Occ Noo Noo Noo Noo Noo Noo Noo Noo Noo N	DV 26 WYO DTAL RREER 3-#7 Teriyon Gipson 113 ste	1 4 26 33 Rush	4 48 229 241 Yds 12 0 27 -1 0 45 7	TD LG TD NO 0 0 0 0 0 0 2 20 1 5	0 0 0 0 0 0 0 0 0 0 0 0 0 0 0 0 0 0 0	0 0 0 0 0 0 0 0 0 0 0 0	0 0 0 0 0 0 0 0 0 0 0 0 0 0 0 0 0 0 0
2015 Date Sept 5 Sept 12 Sept 18 Sept 26 Oct 3 Oct 10 Oct 17 Oct 24 Nov 7 Nov 14 Nov 21 Nov 28	Opponent MVSU Tulsa at ASU at WYO NMSU at UNR HAW at SJSU USU at BSU CSU AFA	6-7-1 59-112-5 C-A-I 7-7-0 8-14-1 4-11-0 5-8-0 5-17-1 9-12-0 9-16-0 2-5-0 1-1-0 4-9-3 4-9-1	141 895 Yds 103 141 22 107 45 56 125 Did 97 46	1 75 6 75 TD LG 0 26 1 62 0 13 1 64 0 12 0 12 1 37 Not Play 1 86 0 46 0 25 0 58	9 120 Rush 5 9 6 15 16 8 15 11 6 23 12	76 612 Yds 62 35 3 147 157 22 29 45 7 97 68	0 53 3 61 TD LG 1 28 0 5 1 56 1 70 0 15 0 17 0 14 1 19 1 27 1 23	Dec. 19 TOTAL 2016 Date Sept 1 Sept 10 Sept 17 Oct 1 Oct 7 Oct 15 Oct 22 Oct 29 Nov 5 Nov 12 Nov 19 Nov 26	Opponent USD at NMSU at RU SJSU BSU vs. AFA ULM at UH NEV at USU	8 52 Rush 13 5 6 16 7 14 9 6 14 14 7 15	23 229 Yds 55 12 52 83 40 31 68 17 43 44 22 121	TD LU 2 1 1 5 1 2 3 1 0 1 2 5 1 1 8 0 8 1 7 3 5	G Rec 4 0 0 0 0 0 0 0 0 0 0 0 0 0 0 0 0 0 0	Yds 0 0 0 0 0 0 0 0 0 0 0 0 0 0 0 5 0 0 58	0 C C C C C C C C C C C C C C C C C C C	RBB 20 Daa Au Seel Seel Occ Occ No	20 2 6 WYO DTAL RREER 3 - #7 Teriyon Gipson 13 ste	1 4 26 33 Rush	4 48 229 241 Yds 12 0 27 -1 0 45 7 48	TD LG TD NO Did No 0 9 0 0 0 0 0 10 2 20 1 5 1 10	0 0 0 0 0 0 0 0 0 0 0 0 0 0 0 0 0 0 0	0 0 0 0 0 0 0 0 0 0 0 0	0 0 0 0 0 0 0 0 0 0 0 0 0 0 0 0 0 0 0
2015 <u>Date</u> Sept 5 Sept 12 Sept 18 Sept 26 Oct 3 Oct 10 Oct 17 Oct 24 Nov 7 Nov 14 Nov 21 Nov 28 Dec. 19	Opponent MVSU Tulsa at ASU at WYO NMSU at UNR HAW at SJSU USU at BSU CSU AFA	6-7-1 59-112-5 C-A-I 7-7-0 8-14-1 4-11-0 5-8-0 5-17-1 9-12-0 9-16-0 2-5-0 1-1-0 4-9-3 4-9-1 3-9-2	141 895 103 141 22 107 45 56 125 Did 97 46 58 135 110	1 75 6 75 TD LG 0 26 1 62 0 13 1 64 0 12 0 12 1 37 Not Play 1 86 0 46 0 25 0 58 1 92	9 120 Rush 5 9 6 15 16 8 15 11 6 23 12 21	76 612 Yds 62 35 3 147 157 22 29 45 7 97 68 135	0 53 3 61 TD LG 1 28 0 15 0 5 1 56 1 76 0 17 0 14 1 19 1 27 1 23 3 31	Dec. 19 TOTAL 2016 Date Sept 1 Sept 10 Sept 17 Oct 1 Oct 7 Oct 15 Oct 22 Oct 29 Nov 5 Nov 12 Nov 19 Nov 26 TOTAL	Opponent USD at NMSU at RU SISU BSU vs. AFA ULM at UH NEV at USU at CSU	8 52 Rush 13 5 6 16 7 14 9 6 14 14 7 15 126	23 229 Yds 55 12 52 83 40 31 68 17 43 44 22 121 588	TD Let 2 1 1 2 3 1 1 2 5 1 1 1 1 5 1 1 8 8 1 5 1 6 5 5 5	G Rec 4 0 0 2 0 0 2 0 0 0 0 0 0 0 0 0 0 0 0 0	Yds 0 0 0 0 0 0 0 0 0 0 0 0 0 0 6 5 0 0 58 69	TD LI	RB 20 Da Au Sel Sel Occ Occ No	20 v 26 WYO DTAL RREER 3 - #7 Teriyon Gipson 13 ste Opponent 18 31 UTSA pt 7 at UTEP pt 14 at Pitt pt 28 UNIV ct 5 NMSU ct 12 at Wyo ct 19 USU 20 v 2 at SDSU 20 v 8 AFA 20 v 16 CSU 20 v 23 at FS	1 4 26 33 Rush	4 48 229 241 Yds 12 0 27 -1 0 45 7 48 6	TD LG Did No Did No 0 0 0 0 0 0 0 0 0 0 2 20 1 5 1 10 0 5	0 0 0 0 0 0 0 0 0 0 0 0 0 0 0 0 0 0 0	0 0 0 0 0 0	0 0 0 0 0 0 0 0 0 0 0 0 0 0 0 0 0 0 0
2015 Date Sept 5 Sept 12 Sept 18 Sept 26 Oct 3 Oct 10 Oct 17 Oct 24 Nov 7 Nov 14 Nov 21 Nov 28	Opponent MVSU Tulsa at ASU at WYO NMSU at UNR HAW at SJSU USU at BSU CSU AFA	6-7-1 59-112-5 C-A-I 7-7-0 8-14-1 4-11-0 5-8-0 5-17-1 9-12-0 9-16-0 2-5-0 1-1-0 4-9-3 4-9-1	141 895 103 141 22 107 45 56 125 Did 97 46 58 135 110	1 75 6 75 TD LG 0 26 1 62 0 13 1 64 0 12 0 12 1 37 Not Play 1 86 0 46 0 25 0 58	9 120 Rush 5 9 6 15 16 8 15 11 6 23 12 21	76 612 Yds 62 35 3 147 157 22 29 45 7 97 68	0 53 3 61 TD LG 1 28 0 5 1 56 1 70 0 15 0 17 0 14 1 19 1 27 1 23	Dec. 19 TOTAL 2016 Date Sept 1 Sept 10 Sept 17 Oct 1 Oct 7 Oct 15 Oct 22 Oct 29 Nov 5 Nov 12 Nov 19 Nov 26	Opponent USD at NMSU at RU SISU BSU vs. AFA ULM at UH NEV at USU at CSU	8 52 Rush 13 5 6 16 7 14 9 6 14 14 7 15	23 229 55 12 52 83 40 31 68 17 43 44 22 121 588	TD LU 2 1 1 5 1 2 3 1 0 1 2 5 1 1 8 0 8 1 7 3 5	G Rec 4 0 0 2 0 0 2 0 0 0 0 0 0 0 0 0 0 0 0 0	Yds 0 0 0 0 0 0 0 0 0 0 0 0 0 0 0 5 0 0 58	0 C C C C C C C C C C C C C C C C C C C	NOOTO CA	20 2 6 WYO DTAL RREER 3 - #7 Teriyon Gipson 13 ste	1 4 26 33 Rush	4 48 229 241 Yds 12 0 27 -1 0 45 7 48	TD LG TD NO Did No 0 9 0 0 0 0 0 10 2 20 1 5 1 10	0 0 0 0 0 0 0 0 0 0 0 0 0 0 0 0 0 0 0	0 0 0 0 0 0 0 0 0 0 0 0	0 0 0 0 0 0 0 0 0 0 0 0 0 0 0 0 0 0 0
2015 <u>Date</u> Sept 5 Sept 12 Sept 18 Sept 26 Oct 3 Oct 10 Oct 17 Oct 24 Nov 7 Nov 14 Nov 21 Nov 28 Dec. 19	Opponent MVSU Tulsa at ASU at WYO NMSU at UNR HAW at SJSU USU at BSU CSU AFA	6-7-1 59-112-5 C-A-I 7-7-0 8-14-1 4-11-0 5-8-0 5-17-1 9-12-0 9-16-0 2-5-0 1-1-0 4-9-3 4-9-1 3-9-2	141 895 103 141 22 107 45 56 125 Did 97 46 58 135 110	1 75 6 75 TD LG 0 26 1 62 0 13 1 64 0 12 0 12 1 37 Not Play 1 86 0 46 0 25 0 58 1 92	9 120 Rush 5 9 6 15 16 8 15 11 6 23 12 21	76 612 Yds 62 35 3 147 157 22 29 45 7 97 68 135	0 53 3 61 TD LG 1 28 0 15 0 5 1 56 1 76 0 17 0 14 1 19 1 27 1 23 3 31	Dec. 19 TOTAL 2016 Date Sept 1 Sept 10 Sept 17 Oct 1 Oct 7 Oct 15 Oct 22 Oct 29 Nov 5 Nov 12 Nov 19 Nov 26 TOTAL CAREER RB - #4	Opponent USD at NMSU at RU SISU BSU vs. AFA ULM at UH NEV at USU at CSU	8 52 Rush 13 5 6 16 7 14 9 6 14 14 7 15 126	23 229 55 12 52 83 40 31 68 17 43 44 22 121 588	TD Let 2 1 1 2 3 1 1 2 5 1 1 1 1 5 1 1 8 8 1 5 1 6 5 5 5	G Rec 4 0 0 2 0 0 2 0 0 0 0 0 0 0 0 0 0 0 0 0	Yds 0 0 0 0 0 0 0 0 0 0 0 0 0 0 6 5 0 0 58 69	TD LI	Noon TO	DV 26 WYO DTAL RREER 3-#7 Teriyon Gipson 113 ste	1 4 26 33 Rush 2 0 5 1 0 5 2 6 7 10	4 48 229 241 Yds 12 0 27 -1 0 45 7 48 6 76	TD LG Did No Did No 0 0 10 0 0 0 2 20 1 5 1 10 0 5 1 22	0 0 0 0 0 0 0 0 0 0 0 0 0 0 0 0 0 0 0	0 0 0 0 0 0 0 0 0 0 0 0 0 0 0 0 0 0 0	TD LG 0 0 0 0 0 0 0 0 0 0 0 0 0 0 0 0 0 0 0
2015 Date Sept 5 Sept 12 Sept 18 Sept 26 Oct 3 Oct 10 Oct 17 Oct 24 Nov 7 Nov 14 Nov 21 Nov 28 Dec. 19 TOTAL	Opponent MYSU Tulsa at ASU at WYO NMSU at UNR HAW at SJSU USU CSU AFA ARIZ	6-7-1 59-112-5 C-A-I 7-7-0 8-14-1 4-11-0 5-8-0 5-17-1 9-12-0 9-16-0 2-5-0 1-1-0 4-9-3 4-9-1 3-9-2 61-118-8	Yds 103 141 22 107 45 56 125 Did 58 135 110 1045	1 75 6 75 TD LG 0 26 1 62 0 13 1 64 0 12 0 12 1 37 Not Play 1 86 0 46 0 25 0 58 1 92 5 92 TD LG	9 120 Rush 5 9 6 15 16 8 15 15 16 6 23 12 21 147 Rush	76 612 Yds 62 35 3 147 157 22 29 45 7 97 68 135 807	0 53 3 61 TD LG 1 28 0 15 0 5 1 56 1 76 0 17 0 14 1 19 1 27 1 23 3 31	Dec. 19 TOTAL 2016 Date Sept 1 Sept 10 Sept 17 Oct 1 Oct 7 Oct 15 Oct 22 Oct 29 Nov 5 Nov 12 Nov 19 Nov 26 TOTAL CAREER RB - #4 1 2014	Opponent USD at NMSU at RU SJSU BSU vs. AFA ULM at UH NEV at USU at CSU WYO	Rush 13 5 6 16 7 14 9 6 14 14 15 126 168	23 229 Yds 55 12 52 83 40 31 68 17 43 44 22 121 121 588 817	0 4 7 4 TD 11 1 1 1 1 1 1 1 1 1 1 1 1 1 1 1 1 1	G Rec 4 0 0 0 0 0 0 0 0 0 0 0 0 0 0 0 0 0 0	Yds 0 0 0 0 0 0 0 0 0 0 0 0 6 5 0 0 5 8 6 9 6 9	TD LI	Noon TO	20 2 6 WYO DTAL RREER 3 - #7 Teriyon Gipson 13 ste	2 0 5 1 0 5 2 6 6 7 10 38	4 48 229 241 Yds 12 0 27 -1 0 45 7 48 6 76 220	0 4 4 39 4 1 39 4 1 3 1 3 1 3 1 4 1 1 1 1 1 1 1 1 1 1 1	0 0 0 0 0 0 0 0 0 0 0 0 0 0 0 0 0 0 0	0 0 0 0 0 0 0 0 0 0 0 0 0 0 0 0 0 0 0	0 0 0 0 0 0 0 0 0 0 0 0 0 0 0 0 0 0 0
2015 Date Sept 5 Sept 12 Sept 18 Sept 26 Oct 3 Oct 10 Oct 17 Oct 24 Nov 7 Nov 14 Nov 21 Nov 28 Dec. 19 TOTAL 2016 Date Sept 1	Opponent MYSU Tulsa at ASU at WYO NMSU at UNR HAW at SJSU USU at BSU CSU AFA ARIZ	6-7-1 59-112-5 C-A-I 7-7-0 8-14-1 4-11-0 5-8-0 5-17-1 9-12-0 9-16-0 2-5-0 1-1-0 4-9-3 4-9-1 3-9-2 61-118-8	Yds 103 141 22 107 45 56 125 Did 97 46 58 135 110 1045	1 75 6 75 TD LG 0 26 1 62 0 13 1 64 0 12 0 12 1 37 Not Play 1 86 0 46 0 25 0 58 1 92 5 92 TD LG	9 120 Rush 5 9 6 15 16 8 15 16 23 12 21 147 Rush	76 612 Yds 62 35 3 147 157 22 29 45 7 97 68 135 807	0 53 3 61 TD LG 1 28 0 15 0 5 1 56 1 76 0 14 1 19 1 27 1 23 3 31 8 56	Dec. 19 TOTAL 2016 Date Sept 1 Sept 10 Sept 17 Oct 1 Oct 7 Oct 15 Oct 22 Oct 29 Nov 12 Nov 19 Nov 26 TOTAL CAREER RB - #44 Date	Opponent USD at NMSU at RU SISU BSU vs. AFA ULM at UH NEV at USU at CSU WYO	8 52 Rush 13 5 6 16 7 14 9 6 14 14 7 15 126	23 229 Yds 55 12 52 83 40 31 68 17 43 44 22 121 121 588 817	TD L0 TD L1 TD L1 TD L1 TD L1 TD L2 TD L3 TD L3 TD L5 TD	G Rec 4 0 0 0 0 0 0 0 0 0 0 0 0 0 0 0 0 0 0	Yds 0 0 0 0 0 0 0 0 0 0 0 0 6 5 0 0 5 8 6 9 6 9	TD LI	No. No.	20 v 26 WYO DTAL RREER 3 - #7 Teriyon Gipson 13 ste	1 4 26 33 Rush	4 48 229 241 Yds 12 0 27 -1 0 45 7 48 6 6 76 220	0 4 4 39 2 60 3 60 60 7 1 1 1 1 1 1 1 1 1 1 1 1 1 1 1 1 1 1	0 0 0 0 0 0 0 0 0 0 0 0 0 0 0 0 0 0 0	7ds Yds 7ds	TD LG 0 0 0 0 0 0 0 0 0 0 0 0 0 0 0 0 0 0 0
2015 Date Sept 5 Sept 12 Sept 18 Sept 26 Oct 3 Oct 10 Oct 17 Oct 24 Nov 7 Nov 14 Nov 21 Nov 28 Dec. 19 TOTAL 2016 Date Sept 1 Sept 10	Opponent MYSU Tulsa at ASU at WYO NMSU at UNR HAW at SJSU USU at BSU CSU AFA ARIZ Opponent USD at NMSU	6-7-1 59-112-5 C-A-I 7-7-0 8-14-1 4-11-0 5-8-0 5-17-1 9-12-0 9-16-0 2-5-0 1-1-0 4-9-3 4-9-1 3-9-2 61-118-8 C-A-I	141 895 103 141 22 107 45 56 125 Did 97 46 58 135 110 1045	TD LG 0 26 1 62 0 13 1 64 0 12 0 12 1 37 Not Play 1 86 0 46 0 25 0 58 1 92 TD LG Did Not 0 0 0	9 120 Rush 5 9 6 15 16 8 15 11 6 23 12 21 147 Rush E Play 2	76 612 Yds 62 35 3 147 157 22 29 45 7 97 68 135 807 Yds	TD LG 1 28 0 15 0 5 1 70 0 15 0 17 0 14 1 19 1 27 1 23 3 31 8 56 TD LG	Dec. 19 TOTAL 2016 Date Sept 1 Sept 10 Sept 17 Oct 1 Oct 7 Oct 15 Oct 22 Oct 29 Nov 5 Nov 12 Nov 19 Nov 26 TOTAL CAREER RB - #4 2014 Date Aug 30	Opponent USD at NMSU at RU SISU BSU VS. AFA ULM at UH NEV at USU at CSU WYO COMMENT OF THE PROPERTY OF THE PR	Rush 13 5 6 16 7 14 9 6 14 14 15 126 168	23 229 Yds 55 12 52 83 40 31 68 17 43 44 22 121 121 588 817	0 4 7 4 1 1 1 1 1 1 1 1 1 1 1 1 1 1 1 1 1	G Rec 0 0 3 0 1 1 8 1 0 0 3 2 2 3 4 4 3 4 4 6 6 6 6 6 6 6 6 6 6 6 6 6 6	Yds 0 0 0 0 0 0 0 0 0 0 0 0 6 5 0 0 5 8 6 9 6 9	TD LI	No. No.	DV 26 WYO DTAL AREER 3-#7 Teriyon Gipson 113 ste Opponent 118 119 31 UTSA 117 Teriyon Gipson 119 31 UTSA 110 UTSA 111	1 4 26 33 3 Rush 2 0 5 1 0 0 5 5 2 6 6 7 10 38 Rush 13	4 48 229 241 Yds 12 0 27 -1 0 45 7 48 6 6 76 220 Yds	TD LG 1 22 60 3 60 TD LG 0 9 0 0 0 0 10 0 0 0 2 20 1 5 1 10 0 5 1 22 5 22	0 0 0 0 0 0 0 0 0 0 0 0 0 0 0 0 0 0 0	0 0 0 0 0 0 0 0 0 0 0 0 0 0 0 0 1 1	TD LG 0
2015 Date Sept 5 Sept 12 Sept 18 Sept 26 Oct 3 Oct 10 Oct 17 Oct 24 Nov 7 Nov 14 Nov 21 Nov 28 Dec. 19 TOTAL 2016 Date Sept 10 Sept 10 Sept 17	Opponent MYSU Tulsa at ASU at WYO NMSU at UNR HAW at SISU USU at BSU CSU AFA ARIZ Opponent USD at NMSU at NMSU at RU	6-7-1 59-112-5 C-A-I 7-7-0 8-14-1 4-11-0 5-8-0 5-17-1 9-12-0 9-16-0 2-5-0 1-1-0 4-9-3 4-9-1 3-9-2 61-118-8 C-A-I	Yds 103 141 22 107 45 56 125 Did 58 135 110 1045 Yds 0 84	TD LG 0 26 1 62 0 13 1 64 0 12 1 37 Not Play 1 86 0 25 0 58 1 92 5 92 TD LG Did Not 0 0 0 0 25	9 120 Rush 5 9 6 15 16 8 15 16 6 23 12 21 147 Rush Play	76 612 Yds 62 35 3 147 157 22 29 45 7 97 68 135 807 Yds	TD LG 1 28 0 15 0 5 1 56 1 76 0 17 0 14 1 19 1 27 1 23 3 31 8 56 TD LG	Dec. 19 TOTAL 2016 Date Sept 1 Sept 10 Ct 1 Oct 7 Oct 15 Oct 22 Oct 29 Nov 5 Nov 12 Nov 19 Nov 26 TOTAL CAREER RB - #44 2014 Date Aug 30 Sept 6	Opponent USD at NMSU at RU SISU BSU vs. AFA ULM at UH NEV at USU at CSU WYO Opponent UTEP ASU	Rush 13 5 6 16 7 14 9 6 14 14 15 126 168	23 229 Yds 55 12 52 83 40 31 68 17 43 44 22 121 121 588 817	0 4 7 4 4 1 1 1 1 1 1 1 1 1 1 1 1 1 1 1 1	G Rec 4 0 0 0 0 0 0 0 0 0 0 0 0 0 0 0 0 0 0	Yds 0 0 0 0 0 0 0 0 0 0 0 0 6 5 0 0 5 8 6 9 6 9	TD LI	No. No.	DV 26 WYO DTAL IREER 3-#7 Teriyon Gipson 113 125 Opponent 123 UTSA Opponent 124 at Pitt 125 UNLV tt 5 MMSU tt 12 at Wyo tt 12 at SDSU DV 2 at SDSU DV 2 at SDSU DV 2 at SDSU DV 3 at FS DV 30 at FS DV 30 at BSU DTAL 114 STEP pt 6 ASU UTEP pt 6 ASU	1 4 26 33 8 Rush 2 0 5 1 0 5 5 2 6 6 7 10 38 8 Rush 13 15	4 48 229 241 Yds 12 0 27 -1 0 45 7 7 48 6 76 220 Yds 71 73	TD LG 0 0 0 0 0 0 0 10 0 0 0 0 1 1 1 2 2 2 5 22 TD LG 0 1 1 13 39 60 0 0 0 1 1 1 2 2 2 1 5 1 1 1 1 1 1 1 1 1 1 1 1	0 0 0 0 0 0 0 0 0 0 0 0 0 0 0 0 0 0 0	7ds 0 0 0 0 0 0 0 0 0 0 0 0 0 0 0 0 0 0 1-1 -1 7ds 0 65	0 0 0 0 0 0 0 0 0 0 0 0 0 0 0 0 0 0 0
2015 Date Sept 5 Sept 12 Sept 18 Sept 26 Oct 3 Oct 10 Oct 17 Oct 24 Nov 7 Nov 14 Nov 21 Nov 28 Dec. 19 TOTAL 2016 Date Sept 1 Sept 10 Sept 17 Oct 1	Opponent MYSU Tulsa at ASU at WYO NMSU at UNR HAW at SISU USU at BSU CSU AFA ARIZ Opponent USD at NMSU at NMSU at RU	6-7-1 59-112-5 C-A-I 7-7-0 8-14-1 4-11-0 5-8-0 9-16-0 2-5-0 1-1-0 4-9-3 4-9-1 3-9-2 61-118-8 C-A-I 0-0-0 8-11-0 4-8-1	141 895 103 122 107 45 56 125 Did 97 46 58 135 110 1045 Vds	TD LG 0 26 1 62 0 13 1 64 0 12 0 12 1 37 Not Play 1 86 0 25 0 58 1 92 5 92 TD LG Did Not 0 0 0 0 0 25 0 23	9 120 Rush 5 9 6 15 16 8 15 12 21 147 Rush 2 Play 2 14 13	76 612 Yds 62 35 3 147 157 22 29 45 7 97 68 135 807 Yds	TD LG 1 28 0 15 0 5 1 56 1 76 0 15 0 17 0 14 1 19 1 27 1 23 3 31 8 56 TD LG	Dec. 19 TOTAL 2016 Date Sept 1 Sept 10 Sept 17 Oct 1 Oct 7 Oct 15 Oct 22 Oct 29 Nov 5 Nov 12 Nov 19 Nov 26 TOTAL CAREER RB - #4 2014 Date Aug 30	Opponent USD at NMSU at RU SISU BSU VS. AFA ULM at UH NEV at USU at CSU WYO COMMENT OF THE PROPERTY OF THE PR	Rush 13 5 6 16 7 14 9 6 14 14 15 126 168	23 229 Yds 55 12 52 83 40 31 68 17 43 44 22 121 121 588 817	0 4 7 4 4 1 1 1 1 1 1 1 1 1 1 1 1 1 1 1 1	G Rec 4 0 0 0 0 0 0 0 0 0 0 0 0 0 0 0 0 0 0	Yds 0 0 0 0 0 0 0 0 0 0 0 0 6 5 0 0 5 8 6 9 6 9	TD LI	No. TO Da. Da. Au. See See	DV 26 WYO DTAL AREER 3-#7 Teriyon Gipson 113 ste Opponent 118 119 31 UTSA 117 Teriyon Gipson 119 31 UTSA 110 UTSA 111	1 4 26 33 3 Rush 2 0 5 1 0 0 5 5 2 6 6 7 10 38 Rush 13	4 48 229 241 Yds 12 0 27 -1 0 45 7 48 6 6 76 220 Yds	TD LG 1 22 60 3 60 TD LG 0 9 0 0 0 0 10 0 0 0 2 20 1 5 1 10 0 5 1 22 5 22	0 0 0 0 0 0 0 0 0 0 0 0 0 0 0 0 0 0 0	0 0 0 0 0 0 0 0 0 0 0 0 0 0 0 0 1 1	0 0 0 0 0 0 0 0 0 0 0 0 0 0 0 0 0 0 0
2015 Date Sept 5 Sept 12 Sept 18 Sept 26 Oct 3 Oct 10 Oct 24 Nov 7 Nov 14 Nov 21 Nov 28 Dec. 19 TOTAL 2016 Date Sept 17 Sept 10 Sept 17 Oct 1 Oct 7	Opponent MYSU Tulsa at ASU at WYO NMSU at UNR HAW at SJSU USU AFA ARIZ Opponent USD at NMSU at RU SJSU BSU	6-7-1 59-112-5 C-A-I 7-7-0 8-14-1 4-11-0 5-8-0 5-17-1 9-12-0 9-16-0 2-5-0 1-1-0 4-9-3 4-9-1 3-9-2 61-118-8 C-A-I 0-0-0 8-11-0 4-8-1 4-14-1	141 895 Yds 103 141 22 107 45 56 125 Did 97 46 58 135 110 1045 Yds	TD LG 0 26 1 62 0 13 1 64 0 12 0 12 1 37 Not Play 1 86 0 45 0 45 0 58 1 92 5 92 TD LG Did Not 0 0 0 25 0 25 0 25 1 13	9 120 Rush 5 9 6 15 16 8 15 16 6 23 12 21 147 Rush 1 1Play 2 14 13 21	76 612 Yds 62 35 3 147 157 22 29 45 7 97 68 135 807 Yds 2 101 45 139	TD LG 1 28 0 15 0 5 1 76 0 15 0 17 0 14 1 19 1 27 1 23 3 31 8 56 TD LG 0 2 1 52 0 16 0 37	Dec. 19 TOTAL 2016 Date Sept 1 Sept 10 Sept 17 Oct 1 Oct 7 Oct 15 Oct 22 Oct 29 Nov 5 Nov 12 Nov 19 Nov 26 TOTAL CAREER RB - #4 2014 Date Aug 30 Sept 6 Sept 20	Opponent USD at NMSU at RU SJSU BSU vs. AFA ULM at UH NEV at USU at CSU WYO Comell Jordan Opponent UTEP ASU at NMSU	Rush 13 5 6 16 7 14 9 6 14 14 15 126 168 Rush	23 229 Yds 55 12 52 83 40 17 43 44 22 121 1288 817	0 4 7 4 1 1 1 1 2 1 1 1 2 1 1 1 2 1 1 1 2 1 1 1 1 2 1 1 1 1 2 1 1 1 1 2 1	G Rec 4 0 0 0 0 0 0 0 0 0 0 0 0 0 0 0 0 0 0	Yds 0 0 0 0 0 0 0 0 0 0 0 0 58 69 69	TD L	No. No.	DV 26 WYO DTAL RREER 3-#7 Teriyon Gipson 113 ste	1 4 26 33 8 Rush 2 0 5 1 0 5 5 2 6 6 7 10 38 8 Rush 13 15	4 48 229 241 Yds 12 0 27 -1 0 45 7 7 48 6 76 220 Yds 71 73	TD LG TD 101 No 0 9 0 0 10 0 0 0 1 10 0 5 1 1 22 TD LG TD 100 No 0 9 0 0 10 0 10 0 10 0 10 0 0 0 0 2 20 1 5 5 1 10 0 5 22 TD LG TD 100 LG	0 0 0 0 0 0 0 0 0 0 0 0 0 0 0 0 0 0 0	7ds 0 0 0 0 0 0 0 0 0 0 0 0 0 0 0 0 0 0 1-1 -1 7ds 0 65	0 0 0 0 0 0 0 0 0 0 0 0 0 0 0 0 0 0 0
2015 Date Sept 5 Sept 12 Sept 18 Sept 26 Oct 3 Oct 10 Oct 17 Oct 24 Nov 7 Nov 14 Nov 21 Nov 28 Dec. 19 TOTAL 2016 Date Sept 1 Sept 10 Sept 17 Oct 1 Oct 7 Oct 15	Opponent MYSU Tulsa at ASU at WYO NMSU at UNR HAW at SJSU USU at BSU CSU AFA ARIZ Opponent USD at NMSU at RU SJSU USD USD USD USD USD USD USD USD USD U	6-7-1 59-112-5 C-A-I 7-7-0 8-14-1 4-11-0 5-8-0 5-17-1 9-12-0 9-16-0 2-5-0 1-1-0 4-9-3 4-9-1 3-9-2 61-118-8 C-A-I 0-0-0 8-11-0 4-8-1 4-14-1 3-6-0	Yds 103 141 22 107 45 56 125 Did 97 46 58 135 110 1045 Yds	TD LG 0 26 1 62 0 13 1 64 0 12 0 12 1 37 Not Play 1 86 0 46 0 25 0 58 1 92 5 92 TD LG Did Not 0 0 0 25 0 23 1 13 2 45	9 120 Rush 5 9 6 15 16 8 15 12 21 147 Rush 12 144 13 21 6	76 612 35 3 147 157 22 29 45 7 97 68 135 807 Yds 2 101 45 139 51	TD LG 1 28 0 15 0 5 1 56 1 76 0 17 0 14 1 19 1 23 3 31 8 56 TD LG 0 2 1 52 0 16 0 37 0 32	Dec. 19 TOTAL 2016 Date Sept 1 Sept 10 Sept 17 Oct 1 Oct 7 Oct 15 Oct 22 Oct 29 Nov 5 Nov 12 Nov 19 Nov 26 TOTAL CAREER RB - #4 2014 Date Aug 30 Sept 6 Sept 20 Sept 26	Opponent USD at NMSU at RU SJSU BSU vs. AFA ULM at UH NEV at USU at CSU WYO COMMENT OF THE PARTY WYO Opponent UTEP ASU at NMSU FS	Rush 13 5 6 16 7 14 9 6 14 14 15 126 168 Rush	23 229 Yds 55 12 52 83 40 31 68 17 44 22 121 121 588 817 Yds	0	G Rec 0 0 0 0 0 0 0 0 0 0 0 0 0 0 0 0 0 0 0	Yds 0 0 0 0 0 0 0 0 0 0 0 0 5 0 0 5 8 69 69	0 C C C C C C C C C C C C C C C C C C C	No. No.	DV 26 WYO DTAL RREER 3-#7 Teriyon Gipson 113 ste	1 4 26 33 8 Rush 2 0 5 5 1 0 5 5 2 6 6 7 10 38 8 Rush 13 15 7	4 48 229 241 Yds 12 0 27 -1 0 45 7 48 6 76 220 Yds 71 3 50 32 33	TD LG 1 139 0 9 0 0 0 0 10 0 0 0 2 20 1 5 1 130 0 5 1 222 5 22 TD LG 1 131 0 24 0 12 1 131 0 24 0 12 1 131 0 24 0 12 1 131 0 24 0 12 1 131 0 24 0 12 1 131 0 24 0 12 1 131 0 24 0 12 1 131 0 24 0 12 1 131 0 24 0 12 1 131 0 24 0 12 1 131 0 24 0 12 1 131 0 24 0 12 1 131 0 24 0 131 0 34 0 34 0 34 0 34 0 34 0 34 0 34 0 34	0 0 0 0 0 0 0 0 0 0 0 0 0 0 0 0 0 0 0	7ds 0 0 0 0 0 0 0 0 0 0 0 0 0 0 0 0 0 0	0 0 0 0 0 0 0 0 0 0 0 0 0 0 0 0 0 0 0
2015 Date Sept 5 Sept 12 Sept 18 Sept 26 Oct 3 Oct 10 Oct 17 Oct 24 Nov 7 Nov 14 Nov 21 Nov 28 Dec. 19 TOTAL 2016 Date Sept 10 Sept 10 Sept 17 Oct 1 Oct 1 Oct 1 Oct 1 Oct 1 Oct 1 Oct 2 Oct 1 Oct 2 Oct 1 Oct 2 Oct 1 Oct 1 Oct 2 Oct 1 Oct 1 Oct 1 Oct 1 Oct 1 Oct 1 Oct 2	Opponent MYSU Tulsa at ASU at WYO NMSU at UNR HAW at SJSU USU AFA ARIZ Opponent USD at NMSU at RU SJSU BSU	6-7-1 59-112-5 C-A-I 7-7-0 8-14-1 4-11-0 5-8-0 5-17-1 9-12-0 9-16-0 2-5-0 1-1-0 4-9-3 4-9-1 3-9-2 61-118-8 C-A-I 0-0-0 8-11-0 4-8-1 4-14-1 3-6-0 5-9-0	Yds 103 141 22 107 45 56 125 Did 58 135 110 1045 Yds 0 84 45 39 70 107	TD LG 0 26 1 62 0 13 1 64 0 12 0 12 1 37 Not Play 1 86 0 45 0 45 0 58 1 92 5 92 TD LG Did Not 0 0 0 25 0 25 0 25 1 13	9 120 Rush 5 9 6 15 16 8 15 16 6 23 12 21 147 Rush 1 1Play 2 14 13 21	76 612 Yds 62 35 3 147 157 22 29 45 7 97 68 135 807 Yds 2 101 45 139	TD LG 1 28 0 15 0 5 1 76 0 15 0 17 0 14 1 19 1 27 1 23 3 31 8 56 TD LG 0 2 1 52 0 16 0 37	Dec. 19 TOTAL 2016 Date Sept 1 Sept 10 Sept 17 Oct 1 Oct 7 Oct 15 Oct 22 Oct 29 Nov 5 Nov 12 Nov 19 Nov 26 TOTAL CAREER RB - #4 2014 Date Aug 30 Sept 6 Sept 20 Oct 4	Opponent USD at NMSU at RU SISU BSU vs. AFA ULM at UH NEV at USU at CSU WYO Opponent UTEP ASU at NMSU FS at UNSU at UNSU at UNSU at CSU at CSU at NMSU FS at UNSU FS at UNSA SDSU at AFA	Rush 13 5 6 16 7 14 9 6 14 14 14 7 15 126 168 Rush	23 229 55 12 52 52 83 40 31 68 17 43 44 22 121 121 588 817 Yds	0	G Rec 4 0 0 0 0 0 0 0 0 0 0 0 0 0 0 0 0 0 0	Yds 0 0 0 0 0 0 0 0 0 0 0 0 0 0 0 0 0 0 0	TD L	No. No.	DY 26 WYO DTAL RREER 3-#7 Teriyon Gipson 113 ste	1 4 26 33 8 Rush 2 0 5 1 0 5 5 2 6 6 7 10 38 8 Rush 13 15 7 15 14 16	4 48 229 241 Yds 12 0 27 -1 0 45 7 48 6 6 76 220 Yds 71 73 50 32 33 87	TD LG 0 0 0 0 0 0 0 0 0 0 0 0 0 0 0 0 0 0 0	0 0 0 0 0 0 0 0 0 0 0 0 0 0 0 0 0 0 0	7ds 0 0 0 0 0 0 0 0 0 0 0 0 0 0 0 0 0 0	0 0 0 0 0 0 0 0 0 0 0 0 0 0 0 0 0 0 0
2015 Date Sept 5 Sept 12 Sept 18 Sept 26 Oct 3 Oct 10 Oct 17 Oct 24 Nov 7 Nov 14 Nov 21 Nov 28 Dec. 19 TOTAL 2016 Date Sept 1 Sept 10 Sept 17 Oct 1 Oct 7 Oct 15	Opponent MYSU Tulsa at ASU at WYO NMSU at UNR HAW at SJSU USU at BSU CSU AFA ARIZ Opponent USD at NMSU at RU SJSU USD USD at NMSU at RU SJSU USD AFA ARIZ	6-7-1 59-112-5 C-A-I 7-7-0 8-14-1 4-11-0 5-8-0 5-17-1 9-12-0 9-16-0 2-5-0 1-1-0 4-9-3 4-9-1 3-9-2 61-118-8 C-A-I 0-0-0 8-11-0 4-8-1 4-14-1 3-6-0	Yds 103 141 22 107 45 56 125 Did 97 46 58 135 110 1045 Yds	TD LG 0 26 1 62 0 13 1 64 0 12 0 12 1 37 Not Play 1 86 0 46 0 25 0 58 1 92 5 92 TD LG Did Not 0 0 0 0 25 0 23 1 13 2 45 1 45	9 120 Rush 5 9 6 15 16 8 15 16 6 23 12 21 147 Rush 1 Play 2 14 13 321 6 5 5	76 612 Yds 62 35 3 147 157 22 29 45 7 97 68 135 807 Yds 2 101 45 139 51 -5	TD LG 1 28 0 15 0 5 1 70 0 15 0 17 0 14 1 19 1 27 1 23 3 31 8 56 TD LG 0 2 1 52 0 16 0 37 0 32 0 5	Dec. 19 TOTAL 2016 Date Sept 1 Sept 10 Sept 17 Oct 1 Oct 7 Oct 15 Oct 22 Oct 29 Nov 5 Nov 12 Nov 19 Nov 26 TOTAL CAREER RB - #4 2014 Date Aug 30 Sept 6 Sept 20 Sept 26 Oct 4 Oct 10 Oct 18 Nov 1	Opponent USD at NMSU at RU SJSU BSU vs. AFA ULM at UH NEV at USU at CSU WYO Comell Jordan Opponent UTEP ASU at NMSU FS at UTSA SDSU at AFA at UNIV	Rush 13 5 6 16 7 14 9 6 14 14 15 126 168 Rush	23 229 Yds 55 12 52 83 40 31 68 17 43 44 22 121 588 817 Yds	0	G Rec 4 0 0 0 0 0 0 0 0 0 0 0 0 0 0 0 0 0 0	Yds 0 0 0 0 0 0 0 0 0 0 0 0 58 69 69 Yds	TD L	No. No.	DV 26 WYO DTAL RREER 3-#7 Teriyon Gipson 113 ste	1 4 26 33 8 Rush 2 0 5 5 1 0 5 5 2 6 6 7 10 38 8 Rush 13 15 7 15 14 16 12	4 48 229 241 Yds 12 0 27 -1 0 45 7 48 6 76 220 Yds Yds 33 387 80	TD LG TD 101 NO 0 9 0 0 10 0 0 0 1 15 1 10 0 5 1 22 TD LG TD 101 NO 0 9 0 0 0 10 0 0 0 0 0 0 10 0 0 0 0 0 1 10 0 0 0 0	0 0 0 0 0 0 0 0 0 0 0 0 0 0 0 0 0 0 0	7ds 0 0 0 0 0 0 0 0 0 0 0 0 0 0 0 0 0 1 -1 1 7ds 14 17 0 5	0 0 0 0 0 0 0 0 0 0 0 0 0 0 0 0 0 0 0
2015 Date Sept 5 Sept 12 Sept 18 Sept 26 Oct 3 Oct 10 Oct 17 Oct 24 Nov 7 Nov 14 Nov 21 Nov 28 Dec. 19 TOTAL 2016 Date Sept 10 Sept 10 Oct 17 Oct 15 Oct 20 Oct 20 Nov 5	Opponent MYSU Tulsa at ASU at WYO NMISU at UNR HAW at SISU USU at BSU CSU AFA ARIZ Opponent USD at NMISU at NMISU at NMISU at NMISU at RU USD at NMISU at RU USAFA ULIM at UH	C-A-I 7-7-0 8-14-1 4-11-0 5-8-0 9-16-0 2-5-0 1-1-0 4-9-3 4-9-1 3-9-2 61-118-8 C-A-I 0-0-0 8-11-0 4-8-1 4-14-1 3-6-0 5-9-0 4-6-1	141 895 103 141 22 107 45 56 125 Did 97 46 58 135 110 1045 Vds 0 84 45 39 70 107 58	TD LG 0 26 1 62 0 13 1 64 0 12 1 37 Not Play 1 86 0 25 0 58 1 92 5 92 TD LG Did Not 0 0 25 0 23 1 13 2 45 0 20	9 120 Rush 5 9 6 15 16 8 15 12 11 147 Rush 2 11 147 Rush 1 13 21 6 5 2 2	76 612 Yds 62 35 3 147 157 22 29 45 7 97 68 135 807 Yds 2 101 45 139 51 1-5 12	TD LG 1 28 0 15 0 5 1 56 1 76 0 15 0 17 0 14 1 19 1 27 1 23 3 31 8 56 TD LG 0 2 1 52 0 16 0 37 0 32 0 5 0 13	Dec. 19 TOTAL 2016 Date Sept 1 Sept 10 Sept 17 Oct 1 Oct 7 Oct 15 Oct 22 Oct 29 Nov 5 Nov 12 Nov 19 Nov 26 TOTAL CAREER RB - #4 2014 Date Aug 30 Sept 6 Sept 20 Sept 26 Oct 4 Oct 10 Oct 18 Nov 1	Opponent USD at NMSU at RU SJSU BSU vs. AFA ULM at UH NEV at USU at CSU WYO Opponent UTEP ASU at NMSU FS at UTSA SDSU at AFA at UHIX BSU	Rush 13 5 6 16 7 14 9 6 14 14 15 126 168 Rush	23 229 Yds 55 12 52 83 40 31 68 17 43 44 22 121 588 817 Yds	0	G Rec 4 0 0 0 0 0 0 0 0 0 0 0 0 0 0 0 0 0 0	Yds 0 0 0 0 0 0 0 0 0 0 0 0 0 0 0 0 0 0 0	TD L	No. No.	DV 26 WYO DTAL RREER 3-#7 Teriyon Gipson 113 ste	2 0 5 1 0 5 2 6 6 7 10 38 Rush 13 15 7 15 14 16 12 24	4 48 229 241 Yds 12 0 27 -1 0 45 7 48 6 76 220 Yds Yds 32 33 87 80 205	TD	0 0 0 0 0 0 0 0 0 0 0 0 0 0 0 0 0 0 0	7ds 0 0 0 0 0 0 0 0 0 0 0 0 0 0 0 0 0 0 1 -1 1 7ds 14 17 0 5 -2	TD LG 0 0 0 0 0 0 0 0 0 0 0 0 0 0 0 0 0 0 0
2015 Date Sept 5 Sept 12 Sept 18 Sept 26 Oct 3 Oct 10 Oct 17 Oct 24 Nov 7 Nov 14 Nov 21 Nov 28 Dec. 19 TOTAL 2016 Date Sept 1 Sept 10 Sept 17 Oct 15 Oct 22 Oct 29 Nov 5 Nov 12 Nov 19	Opponent MYSU Tulsa at ASU at WYO NMSU at UNR HAW at SJSU USU at BSU CSU AFA ARIZ Opponent USD at NMSU at RU SJSU BSU vs. AFA ULM at UH NEV at USU at USU at USU at CSU	6-7-1 59-112-5 C-A-I 7-7-0 8-14-1 4-11-0 5-8-0 5-17-1 9-12-0 9-16-0 2-5-0 1-1-0 4-9-3 4-9-1 3-9-2 61-118-8 C-A-I 0-0-0 8-11-0 4-8-1 4-14-1 3-6-0 5-9-0 4-6-1 1-3-1 2-4-0 2-5-0	Yds 103 141 22 107 45 56 125 Did 58 135 110 1045 Yds 0 84 45 39 70 107 58 4 45 30	TD LG 0 26 1 62 0 13 1 64 0 12 0 12 1 37 Not Play 1 86 0 46 0 25 0 58 1 92 5 92 TD LG Did Not 0 0 0 25 0 25 0 23 1 13 2 45 1 45 0 20 0 41 1 18	9 120 Rush 5 9 6 15 16 8 15 16 23 12 21 147 Rush 11 16 6 5 2 2 14 13 21 6 5 2 9 8 9 9	76 612 Yds 62 35 3 147 157 22 29 45 7 97 68 135 807 Yds 2 101 45 139 51 -5 12 88 817 32	TD LG 1 28 0 15 0 5 1 56 1 76 0 17 0 14 1 19 1 27 1 23 3 31 8 56 TD LG 0 2 1 52 0 16 0 37 0 32 0 5 0 13 1 26 0 10 0 10	Dec. 19 TOTAL 2016 Date Sept 1 Sept 10 Sept 17 Oct 1 Oct 7 Oct 15 Oct 22 Oct 29 Nov 5 Nov 12 Nov 19 Nov 26 TOTAL CAREER RB - #4 2014 Date Aug 30 Sept 6 Sept 20 Sept 20 Oct 4 Oct 10 Oct 18 Nov 1 Nov 8 Nov 15	Opponent USD at NMSU at RU SISU BSU VS. AFA ULM AT USU at USU at USU at USU at USU at USU at CSU WYO Opponent UTEP ASU at NMSU FS at UTSA SDSU at AFA at UNIV BSU at USU at USU	8 52 Rush 13 5 6 16 7 14 9 6 14 14 7 15 126 168 Rush 0 0 0 0 6 8 3 9	23 229 55 12 52 52 83 40 31 68 17 43 44 22 121 121 588 817 Yds	0	G Rec 4 0 0 0 0 0 0 0 0 0 0 0 0 0 0 0 0 0 0	0 0 0 0 0 0 0 0 0 0 0 0 0 0 0 0 0 0 0	TD LI TD	No. No.	DY 26 WYO DTAL AREER 3-#7 Teriyon Gipson 113 ste	1 4 26 33 3 Rush 2 0 5 1 0 0 5 5 2 6 6 7 100 38 Rush 13 15 7 15 14 16 12 24 12	4 48 229 241 Yds 12 0	TD	0 0 0 0 0 0 0 0 0 0 0 0 0 0 0 0 0 0 0	7ds 0 0 0 0 0 0 0 0 0 0 0 0 0 0 0 0 0 0	TD LG 0
2015 Date Sept 5 Sept 12 Sept 18 Sept 26 Oct 3 Oct 10 Oct 17 Oct 24 Nov 7 Nov 14 Nov 21 Nov 28 Dec. 19 TOTAL 2016 Date Sept 10 Sept 10 Sept 17 Oct 1 Oct 2 Oct 2 Oct 2 Nov 5 Nov 12 Nov 5 Nov 12 Nov 5 Nov 12 Nov 5	Opponent MYSU Tulsa at ASU at WYO NMSU at UNR HAW at SISU USU at BSU CSU AFA ARIZ Opponent USD at NMSU at RU SISU BSU vs. AFA ULM at ULM at UH NEV at USU	6-7-1 59-112-5 C-A-I 7-7-0 8-14-1 4-11-0 5-8-0 9-16-0 2-5-0 1-1-0 4-9-3 4-9-1 3-9-2 61-118-8 C-A-I 0-0-0 8-11-0 4-8-1 4-14-1 3-6-0 5-9-0 4-6-1 1-3-1 2-4-0 4-5-0	Yds 103 141 22 107 45 56 125 Did 58 135 110 1045 Yds 4 45 39 70 107 58 4 4 45 30 122	TD LG 0 26 1 62 0 13 1 64 0 12 0 12 1 37 Not Play 1 86 0 46 0 25 0 58 1 92 5 92 TD LG 0 0 23 1 13 2 45 1 45 0 20 0 4 0 41 1 18 1 49	9 120 Rush 5 9 6 15 16 8 15 16 6 23 12 21 147 Rush 1 1 1 2 1 6 5 2 9 8 9 12	76 612 Yds 62 35 3 147 157 22 29 45 7 97 68 135 807 Yds 2 101 45 139 51 -5 12 88 17 32 176	TD LG 1 28 0 15 0 5 1 56 1 70 0 15 0 17 0 14 1 19 1 27 1 23 3 31 8 56 TD LG 0 2 1 52 0 16 0 37 0 32 0 5 0 13 1 26 0 10 0 10 1 53	Dec. 19 TOTAL 2016 Date Sept 1 Sept 10 Sept 17 Oct 1 Oct 7 Oct 15 Oct 22 Oct 29 Nov 5 Nov 12 Nov 19 Nov 26 TOTAL CAREER RB - #41 2014 Date Aug 30 Sept 6 Sept 20 Sept 20 Oct 18 Nov 1 Nov 8 Nov 1 Nov 8	Opponent USD at NMSU at RU SISU BSU vs. AFA ULM at UH NEV at USU at CSU WYO Opponent UTEP ASU at NMSU FS at UTSA SDSU at UTSA SDSU at UTSA SDSU at USU at USU at USU at UTSA SDSU at USU at USU at USU at USU at USU at USU	Rush 13 5 6 16 7 14 9 6 14 14 15 126 168 Rush 0 0 6 8 3 9 6	23 229 Yds 55 12 52 83 40 31 68 17 43 44 22 121 121 588 817 Yds 0 0 0 45 19 19 19 19 19 19 19 19 19 19	0	G Rec 4 0 0 0 0 0 0 0 0 0 0 0 0 0 0 0 0 0 0	Yds 0 0 0 0 0 0 0 0 0 0 0 58 69 69 7ds	TD L	No. No.	20	20 5 10 5 10 5 2 6 7 10 38 8 Rush 13 15 7	4 48 229 241 Yds 12 0 27 -1 0 45 7 48 6 76 220 Yds 71 73 50 32 33 87 80 205 42 86	TD	0 0 0 0 0 0 0 0 0 0 0 0 0 0 0 0 0 0 0	7ds 0 0 0 0 0 0 0 0 0 0 0 0 0 0 0 0 0 0	TD LG 0 0 0 0 0 0 0 0 0 0 0 0 0 0 0 0 0 0 0
2015 Date Sept 5 Sept 12 Sept 18 Sept 26 Oct 3 Oct 10 Oct 17 Oct 24 Nov 7 Nov 14 Nov 21 Nov 28 Dec. 19 TOTAL 2016 Date Sept 1 Sept 10 Sept 17 Oct 15 Oct 22 Oct 29 Nov 5 Nov 12 Nov 19	Opponent MYSU Tulsa at ASU at WYO NMSU at UNR HAW at SISU USU at BSU CSU AFA ARIZ Opponent USD at NMSU at NMSU at UNR HAW at JSU USU at BSU CSU AFA ARIZ	6-7-1 59-112-5 C-A-I 7-7-0 8-14-1 4-11-0 5-8-0 5-17-1 9-12-0 9-16-0 2-5-0 1-1-0 4-9-3 4-9-1 3-9-2 61-118-8 C-A-I 0-0-0 8-11-0 4-8-1 4-14-1 3-6-0 5-9-0 4-6-1 1-3-1 2-4-0 2-5-0	Yds 103 141 22 107 45 56 125 Did 97 46 58 135 110 1045 Yds 4 45 39 70 107 58 4 4 45 30 122 497	TD LG 0 26 1 62 0 13 1 64 0 12 1 37 Not Play 1 86 0 25 0 58 1 92 5 92 TD LG 0 0 23 1 13 2 45 1 93 1 13 2 45 0 20 0 4 0 41 1 18 1 49 6 45	9 120 Rush 5 9 6 15 16 8 15 16 6 23 12 21 147 Rush 13 22 1 6 5 2 9 9 8 9 12 101	76 612 Yds 62 35 3 147 157 22 29 45 7 97 68 135 807 Yds 2 101 45 139 51 12 88 8 17 32 2 166 658	TD LG 1 28 0 15 0 5 1 56 1 76 0 17 0 14 1 19 1 27 1 23 3 31 8 56 TD LG 0 2 1 52 0 16 0 37 0 32 0 5 0 13 1 26 0 10 0 10	Dec. 19 TOTAL 2016 Date Sept 1 Sept 10 Sept 17 Oct 1 Oct 7 Oct 15 Oct 22 Oct 29 Nov 5 Nov 12 Nov 19 Nov 26 TOTAL CAREER RB - #4 2014 Date Aug 30 Sept 6 Sept 20 Sept 20 Oct 4 Oct 10 Oct 18 Nov 1 Nov 8 Nov 15	Opponent USD at NMSU at RU SISU BSU VS. AFA ULM AT USU at USU at USU at USU at USU at USU at CSU WYO Opponent UTEP ASU at NMSU FS at UTSA SDSU at AFA at UNIV BSU at USU at USU	8 52 Rush 13 5 6 16 7 14 9 6 14 14 7 15 126 168 Rush 0 0 0 0 6 8 3 9	23 229 55 12 52 52 83 40 31 68 17 43 44 22 121 121 588 817 Yds	0	G Rec 4 0 0 0 0 0 0 0 0 0 0 0 0 0 0 0 0 0 0	0 0 0 0 0 0 0 0 0 0 0 0 0 0 0 0 0 0 0	TD LI TD	No. No.	DY 26 WYO DTAL AREER 3-#7 Teriyon Gipson 113 ste	1 4 26 33 3 Rush 2 0 5 1 0 0 5 5 2 6 6 7 100 38 Rush 13 15 7 15 14 16 12 24 12	4 48 229 241 Yds 12 0	TD	0 0 0 0 0 0 0 0 0 0 0 0 0 0 0 0 0 0 0	7ds 0 0 0 0 0 0 0 0 0 0 0 0 0 0 0 0 0 0	TD LG 0

	<u>A</u> L		R	44	ß C	Mi		B	/£ [[;				_														
Date Opponent Sept 5 MVSU Sept 12 Tulsa Sept 18 at ASU Sept 26 at WYO Oct 3 NMSU Oct 10 at UNR Oct 27 HAW Oct 24 at SJSU Nov 7 USU Nov 14 at BSU Nov 21 CSU Nov 28 AFA Dec. 19 ARIZ TOTAL TOTAL	9 10 4 19 11 16 9 18 10 14 12 15 147	71 35 7 142 68 80 99 86 31 76 68 84	Dio 2 0 0 1 1 0 0 1 0 0 0 5 5	LG d Not P 20 7 3 36 38 14 79 17 10 17 45 12 79	Rec Play 1 1 1 1 1 1 2 1 1 0 3 17	Yds -2 1 4 6 29 3 44 15 42 16 0 27 185	TD 0 0 0 0 0 0 0 0 0 0 0 0 0 0 0 0 0 0 0	0 1 4 6 12 3 444 111 42 16 0 9 444	2016 Date Sept 1 Sept 10 Sept 17 Oct 1 Oct 7 Oct 15 Oct 22 Oct 29 Nov 5 Nov 12 Nov 19 Nov 26 TOTAL CAREER	Opponent USD at NMSU at RU SJSU BSU vs. AFA ULM at UH NEV at USU at CSU WYO	Rush 10 16 14 16 7 16 9 12 12 12 10 12	Yds 48 76 67 117 82 126 171 134 69 37 157 1084 1202	0 0 0 1 1 1 1 1 1 0 1 Dic 7	10 15 22 42 62 58 83 72 25 9 79 19 Not F	Rec 0 1 0 2 0 0 1 1 2 1 0 0 1 2 1 7 7	Yds 0 10 0 27 0 0 4 9 4 0 0 54 54	TD 0 0 0 0 0 0 0 0 0 0 0 0 0 0 0 0 0 0 0	10 0 0 23 0 0 4 15 4 0 0	Sept 1 U Sept 10 at Sept 17 at Oct 1 SJ Oct 7 B: Oct 15 vs Oct 22 U Oct 29 at Nov 5 N Nov 12 at Nov 19 at	Dpponent JSD JSD It NMSU It RU JSU JSU JSSU JSSU JSSU JSSU JSSU JSSU	Rush 0 0 1 0 0 1 0 0 1 0 0 1 0 0 3 14	Yds 0 0 2 0 0 14 0 0 5 0 0 21 102	TD 0 0 0 0 0 0 0 0 0 0 0 0 0 0 0 0 0 0 0	0 0 2 0 0 14 0 0 0 5 0 0 14 14 19	Rec 4 4 1 0 1 0 1 4 1 5 0 22 65	Yds 20 47 11 0 3 0 10 41 8 4 76 0 200 676	TD LG 0 8 0 21 0 11 0 0 0 0 3 0 0 1 10 0 20 0 20 0 4 2 24 0 0 3 24 5 62
Date	8 12 11 9 8 17 20 18 15 13 131 466	Yds 181 62 156 140 84 73 121 107 68 217 1209 3086	1 Did 1 1 1 0 2 0 2 12	15 d Not P 61 d Not P 60 58 15 14 15 11 73 84 84	0	Yds 7 28 0 12 0 15 0 0 62 369	0 0 0 1 0 0 0 0 0 0	12 0 12 0 13 0 0 0 0 13 44	RB - #33 2016 Date Sept 1 Sept 10 Sept 17 Oct 1 Oct 7 Oct 22 Oct 29 Nov 5 Nov 12 Nov 19 Nov 26 TOTAL/O	Javohn Jones Opponent USD at NMSU at RU SJSU BSU vs. AFA ULM At UH NEV at USU at USU at CSU WYO AREER	8ush 1 5 5	Yds -1 38	Did Did Did O Did Did Did Did	LG 0 0 1 Not P 1 Not P 1 Not P 11 Not P 11 Not P 11 Not P 11 Not P 1 Not P 1 Not P	lay lay lay lay O lay lay	9 Yds 0 0 0 0 0 0 0 0 0 0 0 0 0 0 0 0 0 0 0	0 0	0 0	Sept 5 N Sept 12 Tu Sept 18 at Sept 26 at Oct 3 N Oct 10 at Oct 17 H Oct 24 Nov 7 U Nov 14 at Nov 21 C: Nov 28 A Dec. 19 A	trick Reed Deponent VVSU Vulsa It ASU It WYO JMSU It UNR HAW It SJSU JSU It BSU JSU JSU JSU JSU JSU JSU JSU JSU JSU J	Rush 0 0 0 0 0 0 0	Yds 0 0 0 0 0 0 0 0 0 0 0 0 0 0 0 0 0 0 0	Did Did Did Did Did Did	LG 0 0 0 0 0 0 i Not Pi	lay lay lay lay lay lay	Yds 0 0 0 0 0 0 1	TD LG 0 0 0 0 0 0 0 0 0 0 0 1
RB - #20 Daryl Chestnut 2015 Date Opponent Sept 5 MVSU Sept 12 Tulsa Sept 18 at ASU Sept 26 at WYO Oct 3 NMSU Oct 10 at UNR Oct 24 at SISU Nov 7 USU Nov 14 at BSU Nov 21 CSU Nov 28 AFA Dec. 19 ARIZ TOTAL	Rush 6 2 0 0 1 0 0 2 2 1 0 2 16	Yds 108 -5 0 0 0 -2 0 0 4 14 3 0 7 129	TD 2 0 0 0 0 0 0 0 0 0 0 0 0 0 2	LG 64 1 0 0 0 0 0 0 3 11 3 0 5 64	Rec 0 0 0 1 0 0 0 0 0 1 0 0 0 0 0 0 0 0 0	Yds 0 0 2 0 0 0 0 0 0 0 0 0 0 0 30 0 0 0 32	TD 0 0 0 0 0 0 0 0 0 0 0 0 0 0 0 0 0 0 0	LG 0 0 2 0 0 0 0 0 0 0 0 0 0 0 0 0 0 0 0	WR - #2 2013 Date Aug 31 Sept 7 Sept 14 Sept 28 Oct 5 Oct 12 Oct 19 Nov 2 Nov 8 Nov 16 Nov 23 Nov 30 TOTAL	Dameon Gambi Opponent UTSA at UTEP at Pitt UNLV NMSU at Wyo USU AFA CSU at FS at BSU	Rush 0 0 1 1 0 0 0 0 0 0 0 0 2	Yds 0 0 19 11 0 0 0 0 0 0 0 0 0 0 0 0 0 0		LG 0 0 0 19 111 0 0 0 0 0 0 0 0 19	Rec olay olay olay olay olay olay olay olay	Yds 0 -3 0 0 0 0 0 0 0 0 0 -3 -3	0 0 0 0 0 0 0 0 0 0 0 0	0 0 0 0 0 0 0 0 0 0 0 0 0 0 0 0 0 0 0	Sept 1 U Sept 10 at Sept 17 at Oct 1 SJ Oct 7 B: Oct 22 U Oct 29 at Nov 5 N Nov 12 at Nov 19 at Sept 10 at Sep	Dpponent JSD it NMSU it RU JSSU JSSU JSSU JSS. AFA JLM it UH JEV it USU it CSU WYO	Rush 0 0 0 0 0 0 0 0 0 0 0 0 0 0 0 0 0 0 0	Yds 0 0 0 0 0 0 0 0 0 0 0 0 0 0 0 0 0 0 0	TD 0 0 0 0 0 0 0 0 0 0 0 0 0 0 0 0 0 0 0	0 0 0 0 0 0 0 0 0 0 0 0 0 0 0 0 0 0 0	Rec 4 1 2 0 0 0 1 0 2 3 0 1 14 15	Yds 47 17 55 0 0 45 0 26 32 0 15 237 238	TD LG 0 15 0 17 1 36 0 0 0 0 0 0 0 0 13 0 13 0 13 0 0 1 1 45 1 45
2016 Opponent Sept 1 USD Sept 10 at NMSU Sept 17 at RU Oct 1 SISU Oct 25 vs. AFA Oct 22 ULM Oct 29 at UH Nov 5 NEV Nov 12 at USU Nov 26 WYO TOTAL CAREER	Rush 6 3 9 5 8 5 10 1 3 3 2 2 57 73	Yds 36 8 41 36 32 13 48 -2 11 12 14 6 255 384	TD 0 0 0 1 0 0 0 0 0 0 0 0 0 2 4	13 5 19 12 13 6 23 0 7 8 12 3 23 64	Rec 0 0 0 1 0 0 0 0 0 0 0 0 0 1 1 1 1 1 1	Yds 0 0 0 14 0 0 0 0 0 0 14 14 10 10 10 11 14 16	0 0 0 0 0 0 0	LG 0 0 0 14 0 0 0 0 0 0 0 14 14 0 0 0 0 14 0 0 0 0	2014 Date Aug 30 Sept 6 Sept 20 Sept 26 Oct 4 Oct 10 Oct 18 Nov 1 Nov 8 Nov 15 Nov 22 Nov 29 TOTAL	Opponent UTEP ASU at NMSU FS at UTSA SDSU at AFA at UNIV BSU at USU at CSU WYO	Rush 0 0 0 0 0 0 0 0 0 0 0 0 0 0 0 0 0 0 0	Yds 0 0 0 0 0 0 0 0 0 0 0 0 0 0 0 0 0 0 0	TD 0 0 0 0 0 0 0 0 0 0 0 0 0 0 0 0 0 0 0	0 0 0 0 0 0 0 0 0 0	Rec 1 1 0 0 0 0 0 0 1 0 0 3	Yds 2 8 0 0 0 0 0 25 0 0 35	TD 0 0 0 0 0 0 0 0 0 0 0 0 0 0 0 0 0 0 0	2 8 0 0 0 0 0 0 0 0 0 0 0 0 0 0 0 0 0 0	Sept 1 U Sept 10 al Sept 17 al Oct 1 SJ Oct 7 B: Oct 15 vs Oct 22 U Oct 29 al Nov 5 N Nov 12 al Nov 19 at	Dpponent JSD	Rush 0 0 0 1 1 0 0 0 0 0 0 0 0 1 1 1 1 1 1	Yds 0 0 0 10 0 0 0 0 0 0 0 0 10 10 10 10 10	TD 0 0 0 0 0 0 0 0 0 0 0 0 0 0 0 0 0 0 0	LG 0 0 0 10 0 0 0 0 0 0 0 0 0 10 10	Rec 1 0 3 0 1 2 1 0 0 1 1 1 1 1	Yds 26 0 23 0 11 58 39 0 0 78 0 49 284	TD LG 1 26 0 0 0 11 0 0 0 11 1 45 0 39 0 0 0 0 0 41 0 0 0 1 49 3 49
RB - #25 Tyrone Owens 2015 Date	Rush 3 4 4 1 0 3 1 0 1 2 2 3 24	Yds 11 3 72 2 0 15 7 0 -3 12 1 -2 118	TD 2 0 1 0 0 0 0 0 0 0 0 0 0 3	EG 8 1 65 2 0 10 d Not P 7 0 0 6 1 4 65	Rec 0 0 0 0 0 0 0 0 0	Yds 0 0 0 0 0 0 0 0 0 0 0 0 0 0 0 0 0 0 0	TD 0 0 0 0 0 0 0 0 0 0 0 0 0 0 0 0 0 0 0	LG 0 0 0 0 0 0 0 0 0 0 0 0 0 0 0 0 0 0 0	Date Sept 5 Sept 12 Sept 18 Sept 26 Oct 3 Oct 10 Oct 17 Oct 24 Nov 7 Nov 14 Nov 21 Nov 21 Nov 28 Dec. 19	Opponent MVSU Tulsa at ASU at WYO NMSU at UNR HAW at SISU USU at BSU CSU AFA ARIZ	Rush 2 4 1 0 0 0 1 0 0 0 1 0 9	Yds 11 42 -5 0 0 -1 0 0 0 4 0 51	0 0 0 0 0 0 0 0 0 0 0 0 0 0 0 0 0 0 0	8 16 0 0 0 0 0 0 0 4 0 16	8 4 0 1 8 3 1 1 2 2 0 2 2 355	45 131 54 0 12 71 47 11 3 6 17 0 27 424	10 0 0 0 0 0 0 0 0 0 0 0 0 0 0 0 0 0 0	21 62 36 0 12 13 28 5 3 3 10 0 26 62	2015 Date O Sept 5 M Sept 12 To Sept 18 at Oct 10 at Oct 17 H Oct 24 at Nov 7 U Nov 14 at Nov 21 C Nov 28 A	it ASU	Rush 0 0 0 0 0 0 0 0 0 0 0 0 0 0 0 0 0 0 0	Yds 0 0 0 0 0 0 0 0 0 0 0 0 0 0 0 0 0 0	TD 0 0 0 0 0 0 0 0 0 0 0 0 0 0 0 0 0 0 0	LG 0 0 0 0 0 0 0 0 0 0 0 0 0 0 0 0 0 0 0	Rec 2 1 1 1 1 2 0 0 1 1 1 1 1 1 1 1 1 1 1 1	Yds 25 -2 2 11 12 20 0 86 81 0 0 92 327	TD LG 0 16 0 0 2 0 11 0 12 0 11 0 0 0 1 86 0 81 0 0 0 1 92 1 92

	IAL		R	a a i	RG	ni	NE	B	<i>_</i> G?III	Z																		
WR - #15 Emmanuel H	_								2016										2016									
2016					_					onent	Rush	Yds	TD	LG	Rec	Yds		<u>LG</u>	Date Sont 1	Opponent	Rush 0	Yds 0	TD 0	LG	Rec 0	Yds 0	TD 0	LG 0
Date Opponent Sept 1 USD	Rush 0	Yds 0	TD 0	<u>LG</u> 0	Rec 0	Yds 0	<u>TD</u> 0	<u>LG</u> 0	Sept 1 USD Sept 10 at NN	JSH	0	0	0	0	2	72 0	1 0	62 0	Sept 1 Sept 10	USD at NMSU	0	0	0	0	1	8	0	8
Sept 10 at NMSU	0	0	0	0	0	0	0	0	Sept 17 at RU		0	0	0	0	5	49		17	Sept 17	at RU	0	0	0	0	0	0	0	0
Sept 17 at RU	0	0	0	0	0	0	0	0	Oct 1 SJSU		0	0	0	0	0	0	0	0	Oct 1	SJSU	_			Not P	,		_	
Oct 1 SJSU	1	1	0	1	1	4	0	4	Oct 7 BSU		0	0	0	0	1	13		13	Oct 7 Oct 15	BSU vs. AFA	0	0	0	0	0	0	0	0
Oct 7 BSU Oct 15 vs. AFA	0	0	0	0	0 1	0 13	0	0 13	Oct 15 vs. Al Oct 22 ULM	FA.	0	0	0	0	0 1	0 9	0	0 9	Oct 22	ULM	0	0	0	0	0	0	0	0
Oct 22 ULM	0	0	0	0	1	10	0	10	Oct 29 at UF	1	0	0	0	0	1	3	0	3	Oct 29	at UH	0	0	0	0	0	0	0	0
Oct 29 at UH	0	0	0	0	1	44	1	44	Nov 5 NEV		0	0	0	0	0	0	0	0	Nov 5	NEV	0	0	0	0	1	6	0	6
Nov 5 NEV	0	0	0	0	1	6	0	6	Nov 12 at US		0	0	0	0	1	34		34	Nov 12 Nov 19	at USU at CSU	0	0	0	0	0	0	0	0
Nov 12 at USU Nov 19 at CSU	0	0	0	0	1	5 5	0	5 5	Nov 19 at CS Nov 26 WYO		0	0	0	0	0	0 0	0	0	Nov 26	WYO	0	0	0	0	0	0	0	0
Nov 26 WYO	0	0	0	0	0	0	0	0	TOTAL		0	0	0	0	11	180		62	TOTAL		Ō	Ō	0	0	2	14	Ō	8
TOTAL CAREER	1 1	1 1	0	1 1	7 7	93 93	1 1	44 44	CAREER		0	0	0	0	13	203	1	62	CAREER		268	1860	17	76	2	14	0	8
WR - #18 Chris Davis								_	WR - #87 Anu S 2016	Somoye									TE - #46 2014	Michael Walsh								
2014	DL	- ۱۰۸	TD	ıc	Dar	- اد۷	TD	10	Date Oppo	onent	Rush 0	Yds 0	TD	LG	Rec 0	Yds 0	TD	LG 0	Date Aug 30	Opponent UTEP	Rush	Yds		LG I Not P		Yds	TD	<u>LG</u>
Date Opponent Aug 30 UTEP	Rush 0	Yds 0	TD 0	LG 0	Rec 0	Yds 0	TD 0	<u>LG</u> 0	Sept 1 USD Sept 10 at NN	USU	0	0	0	0	0	0	0	0	Sept 6	ASU				Not P	- /			
Sept 6 ASU	0	0	0	0	0	0	0	0	Sept 17 at RU		0	0	0	0	1	25		25	Sept 20	at NMSU			Dic	l Not P	lay			
Sept 20 at NMSU	0	0	0	0	0	0	0	0	Oct 1 SJSU		0	0	0	0	0	0	0	0	Sept 26	FS				Not P	,			
Sept 26 FS	0	0	0	0	0	0	0	0	Oct 7 BSU	ΓΛ.	0	0	0	0	1 0	12 0	1 0	12 0	Oct 4 Oct 10	at UTSA SDSU				l Not P l Not P	,			
Oct 4 at UTSA Oct 10 SDSU	0	0	0	0	0	0	0	0	Oct 15 vs. Al Oct 22 ULM	rA	0	0	0	0	0	0	0	0	Oct 18	at AFA				Not P	,			
Oct 18 at AFA	0	0	0	0	0	0	0	0	Oct 29 at UF	1	0	0	0	0	0	0	0	0	Nov 1	at UNLV			Dic	Not P	lay			
Nov 1 at UNLV	0	0	0	0	0	0	0	0	Nov 5 NEV		0	0	0	0	0	0	0	0	Nov 8	BSU				Not P	,			
Nov 8 BSU				Not Pla	,				Nov 12 at US		0	0	0	0	0	0	0	0	Nov 15 Nov 22	at USU at CSU				l Not P l Not P				
Nov 15 at USU Nov 22 at CSU	0	0	0	l Not Pla 0	ay O	0	0	0	Nov 19 at CS Nov 26 WYO	U	0	0	0	0	0	0	0	0	Nov 29	WYO	0	0	0	0	0	0	0	0
Nov 29 WYO	0	0	0	0	0	0	0	0	TOTAL/CAREER	l	Ö	0	0	Ö	2	37	-	25	TOTAL		0	0	0	0	0	0	0	0
TOTAL	0	0	0	0	0	0	0	0										_	2045									
2015									TE - #8 Cole Ga 2012	utsche									2015 Date	Opponent	Rush	Yds	TD	LG	Rec	Yds	TD	LG
Date Opponent	Rush	Yds	TD	LG	Rec	Yds	TD	LG		onent	Rush	Yds	TD	LG	Rec	Yds	TD	LG	Sept 5	MVSU	0	0	0	0	0	0	0	0
Sept 5 MVSU	0	0	0	0	2	19	0	10	Sept 1 SOU	,,,,,,,,	8	88	2	47	0	0	0	0	Sept 12	Tulsa	0	0	0	0	0	0	0	0
Sept 12 Tulsa				Not Pla	ay				Sept 8 at TE	Χ	13	35	0	11	0	0	0	0	Sept 18	at ASU	0	0	0	0	0	0	0	0
Sept 18 at ASU	0	0	0	0	1	12	0	12	Sept 15 at TT		8	36	0	9	. 0	0	0	0	Sept 26 Oct 3	at WYO NMSU	0	0	0	0	0	0	0	0
Sept 26 at WYO Oct 3 NMSU	0	0	0	0	0	0	0	0	Sept 22 at NN Sept 29 BSU	VISU	11	71	Dic 2	l Not Pl 40	lay O	0	0	0	Oct 10	at UNR	0	0	0	0	0	0	0	0
Oct 10 at UNR	0	0	0	0	0	0	0	0	Oct 6 TXST		7	71 79	0	53	0	0	0	0	Oct 17	HAW	0	0	0	0	0	0	0	0
Oct 17 HAW	0	0	0	0	2	22	0	18	Oct 13 at UF	1	5	104	1	76	0	0	0	0	Oct 24	at SJSU	0	0	0	0	0	0	0	0
Oct 24 at SJSU	0	0	0	0	0	0	0	0	Oct. 20 AFA				Dio	Not P	lay				Nov 7	USU	0	0	0	0	0	0	0	0
Nov 7 USU	0	0	0	0	0	0	0	0	Oct 27 FS		3	50	0	41	0	0	0	0	Nov 14	at BSU CSU	0	0	0	0	0	0	0	0
Nov 14 at BSU	0	0	0	0 I Not Di	0	0	0	0	Nov 3 at UN	NLV	11	35	0	28	0	0	0	0	Nov 21 Nov 28	AFA	0	0	0	0	0	0	0	0
Nov 21 CSU Nov 28 AFA	0	0	0	l Not Pla 0	ay O	0	0	0	Nov 10 WYO Nov 17 NEV		17 16	149 72	0 2	35 20	0	0	0	0	Dec. 19	ARIZ	0	0	0	0	0	0	0	0
Dec. 19 ARIZ	1		0	0	1	12	0	12	Nov 24 at CS	U	10	41	0	16	-	•	-	-	TOTAL		0	0	0	0	0	0	0	0
TOTAL		-10	•			65	0	18	TOTAL		109	760	7	76	0	0	0	0										
TOTAL	1	-10 -10	Ö	0	6	03													2016								TD	LG
2016	1			0	6	03			2013										2016 Date	Opponent	Rush	Yds	TD	LG	Rec	Yds		
2016 Date Opponent	Rush	-10 Yds	0 TD	LG	Rec	Yds	TD		2013 <u>Date Oppo</u>	onent	Rush	Yds	TD	LG	Rec	Yds	TD	_	Date Sept 1	USD	0	0	0	0	0	0	0	0
2016 Date Opponent Sept 1 USD	Rush 0	-10 Yds 0	0 TD 0	LG	Rec 1	Yds 15	0	15	2013 Date Oppo Aug 31 UTSA	١		Yds 118	0	36	0	Yds 0	TD	LG 0	Date Sept 1 Sept 10	USD at NMSU	0 0	0	0	0	0	0	0 0	0
2016 Date Opponent Sept 1 USD Sept 10 at NMSU	Rush 0 0	-10 Yds 0 0	0 TD 0 0	LG 0 0	Rec 1 1	Yds 15 5	0	15 5	2013 Date Oppo Aug 31 UTSA Sept 7 at UT	EP	Rush 16	118	0 Dic	36 Not P	0 lay	0	0	0	Date Sept 1 Sept 10 Sept 17	USD at NMSU at RU	0	0	0 0 0	0	0 0 1	0 0 6	0 0 0	0 6
2016 Date Opponent Sept 1 USD	Rush 0	-10 Yds 0	0 TD 0	LG	Rec 1	Yds 15	0	15	2013 Date Oppo Aug 31 UTSA Sept 7 at UT Sept 14 at Pit	EP t	Rush		0	36	0			_	Date Sept 1 Sept 10	USD at NMSU	0 0 0	0 0 0	0	0 0 0	0	0	0 0	0
2016 Opponent Sept 1 USD Sept 10 at NMSU Sept 17 at RU Oct 1 SJSU Oct 7 BSU	Rush 0 0 0	-10 Yds 0 0 0 0 0	0 TD 0 0 0 0	LG 0 0	1 1 0 0	Yds 15 5 0	0 0 0 0	15 5 0 0 0	2013 Date Oppo Aug 31 UTSA Sept 7 at UT Sept 14 at Pit Sept 28 UNLV Oct 5 NMS	TEP t (U	Rush 16 10	118 50	0 Dio 2	36 I Not Pl 12	0 lay 0	0 0 0 0	0 0 0 0	0 0 0 0	Date Sept 1 Sept 10 Sept 17 Oct 1 Oct 7 Oct 15	USD at NMSU at RU SJSU BSU vs. AFA	0 0 0 0	0 0 0 0	0 0 0 0 0 Dic	0 0 0 0 0 0 Not P	0 0 1 0 0	0 0 6 0	0 0 0 0	0 6 0 0
2016 Opponent Sept 1 USD Sept 10 at NMSU Sept 17 at RU Oct 1 SJSU Oct 7 BSU Oct 15 vs. AFA	Rush 0 0 0 0 0 0 0	-10 Yds 0 0 0 0 0	0 0 0 0 0 0 0	LG 0 0 0 0 0 0 0 0 0 0 0 0 0 0 0 0 0 0 0	Rec 1 1 0 0 0 0	Yds 15 5 0 0 0 0	0 0 0 0 0	15 5 0 0 0 0	2013 Date Oppo Aug 31 UTSA Sept 7 at UT Sept 14 at Pit Sept 28 UNLV Oct 5 NMS Oct 12 at W	TEP t (U	Rush 16 10 18 12 14	50 108 127 113	0 Dic 2 2 1 1	36 1 Not Pl 12 20 36 49	0 lay 0 0 0	0 0 0 0	0 0 0 0	0 0 0 0	Date Sept 1 Sept 10 Sept 17 Oct 1 Oct 7 Oct 15 Oct 22	USD at NMSU at RU SJSU BSU vs. AFA ULM	0 0 0 0 0	0 0 0 0 0	0 0 0 0 0 Dic	0 0 0 0 0 1 Not P	0 0 1 0 0 Play	0 0 6 0 0	0 0 0 0 0	0 6 0 0
2016 Opponent Sept 1 USD Sept 10 at NMSU Sept 17 at RU Oct 1 SJSU Oct 7 BSU Oct 15 vs. AFA Oct 22 ULM	Rush 0 0 0 0 0 0 0 0 0	-10 Yds 0 0 0 0 0 0	0 0 0 0 0 0 0	LG 0 0 0 0 0 0 0 0 0 0 0 0 0 0 0 0 0 0 0	Rec 1 1 0 0 0 0 0 1	Yds 15 5 0 0 0 26	0 0 0 0 0	15 5 0 0 0 0 0 26	2013 Date Oppo Aug 31 UTSA Sept 7 at UT Sept 14 at Pit Sept 28 UNLV Oct 5 NMS Oct 12 at W Oct 19 USU	t t / U YO	16 10 18 12 14 4	50 108 127 113 7	0 Dio 2 2 1 1	36 1 Not Pl 12 20 36 49 7	0 0 0 0 0 0	0 0 0 0 0	0 0 0 0 0	0 0 0 0 0	Sept 1 Sept 10 Sept 17 Oct 1 Oct 7 Oct 15 Oct 22 Oct 29	USD at NMSU at RU SJSU BSU vs. AFA ULM at UH	0 0 0 0	0 0 0 0	0 0 0 0 0 Dic	0 0 0 0 0 0 Not P	0 0 1 0 0	0 0 6 0 0	0 0 0 0 0	0 6 0 0
2016 Opponent Sept 1 USD Sept 10 at NMSU Sept 17 at RU Oct 1 SISU Oct 7 BSU Oct 15 vs. AFA Oct 22 ULM Oct 29 at UH	Rush 0 0 0 0 0 0 0	-10 Yds 0 0 0 0 0 0 0 0 0	0 0 0 0 0 0 0 0 0	LG 0 0 0 0 0 0 0 0 0 0 0 0 0 0 0 0 0 0 0	Rec 1 1 0 0 0 1 1 0 0	Yds 15 5 0 0 0 26 0	0 0 0 0 0 0	15 5 0 0 0 0 26 0	2013 Date Oppo Aug 31 UTSA Sept 7 at UTS Sept 14 at Pit Sept 28 UNLV Oct 5 NMS Oct 12 at W Oct 19 USU Nov 2 at SD	t t / U YO	Rush 16 10 18 12 14 4 13	50 108 127 113 7 54	0 Dio 2 2 1 1 0	36 1 Not Pl 12 20 36 49 7 20	0 lay 0 0 0	0 0 0 0 0	0 0 0 0 0	0 0 0 0 0 0	Date Sept 1 Sept 10 Sept 17 Oct 1 Oct 7 Oct 15 Oct 22	USD at NMSU at RU SJSU BSU vs. AFA ULM	0 0 0 0 0	0 0 0 0 0	0 0 0 0 0 Dic	0 0 0 0 0 1 Not P 0	0 0 1 0 0 0 Play 0	0 0 6 0 0	0 0 0 0 0	0 6 0 0
2016 Opponent Sept 1 USD Sept 10 at NMSU Sept 17 at RU Oct 1 SJSU Oct 7 BSU Oct 15 vs. AFA Oct 22 ULM	Rush 0 0 0 0 0 0 0 0 0 0	-10 Yds 0 0 0 0 0 0	0 0 0 0 0 0 0	LG 0 0 0 0 0 0 0 0 0 0 0 0 0 0 0 0 0 0 0	Rec 1 1 0 0 0 0 0 1	Yds 15 5 0 0 0 26	0 0 0 0 0	15 5 0 0 0 0 0 26	2013 Date Oppo Aug 31 UTSA Sept 7 at UT Sept 14 at Pit Sept 28 UNLV Oct 5 NMS Oct 12 at W Oct 19 USU	t t / U YO	16 10 18 12 14 4	50 108 127 113 7	0 Dio 2 2 1 1	36 1 Not Pl 12 20 36 49 7	0 lay 0 0 0 0 0	0 0 0 0 0	0 0 0 0 0	0 0 0 0 0	Date Sept 1 Sept 10 Sept 17 Oct 1 Oct 7 Oct 15 Oct 22 Oct 29 Nov 5 Nov 12 Nov 19	USD at NMSU at RU SJSU BSU vs. AFA ULM at UH NEV at USU at CSU	0 0 0 0 0 0	0 0 0 0 0 0	0 0 0 0 0 0 Dic 0 0 0	0 0 0 0 0 Not P 0 0 0	0 0 1 0 0 0 Play 0 0 0	0 0 6 0 0 0	0 0 0 0 0 0	0 6 0 0 0 0 0
2016 Opponent Sept 1 USD Sept 10 at NMSU Sept 17 at RU Oct 1 SJSU Oct 7 BSU Oct 15 vs. AFA Oct 22 ULM Nov 5 NEV	Rush 0 0 0 0 0 0 0 0 0 0 0 0 0 0	-10 Yds 0 0 0 0 0 0 0 0 0 0 0 0 0 0	0 0 0 0 0 0 0 0 0 0 0	LG 0 0 0 0 0 0 0 0 0 0 0 0 0 0 0 0 0 0 0	Rec 1 1 0 0 0 1 0 1 0 1 0 0	Yds 15 5 0 0 0 26 0 7	0 0 0 0 0 0 0 0	15 5 0 0 0 0 26 0 7 0	2013 Date Oppor Aug 31 UTSA Sept 7 at UT Sept 14 at Pit Sept 28 UNLV Oct 5 NMS Oct 12 at W' Oct 19 USU Nov 2 at SD Nov 8 AFA Nov 16 CSU Nov 23 at FS	TEP tt / U YO	Rush 16 10 18 12 14 4 13 20	50 108 127 113 7 54 140	0 Dio 2 2 1 1 0 0 2	36 I Not Pl 12 20 36 49 7 20 15	0 lay 0 0 0 0 0 0	0 0 0 0 0 0	0 0 0 0 0 0	0 0 0 0 0 0	Date Sept 1 Sept 10 Sept 17 Oct 1 Oct 7 Oct 15 Oct 22 Oct 29 Nov 5 Nov 12 Nov 19 Nov 26	USD at NMSU at RU SJSU BSU vs. AFA ULM at UH NEV at USU	0 0 0 0 0 0	0 0 0 0 0 0	0 0 0 0 0 0 0 0 0 0	0 0 0 0 0 1 Not P 0 0 0	0 0 1 0 0 0 Play 0 0 0	0 0 6 0 0 0 0 0	0 0 0 0 0 0	0 6 0 0 0 0 0 0
2016 Opponent Date Opponent Sept 1 USD Sept 10 at NMSU Sept 17 at RU Oct 1 SJSU Oct 7 BSU Oct 15 vs. AFA Oct 22 ULM Oct 29 at UH Nov 5 NEV Nov 12 at USU Nov 26 WYO	Rush 0 0 0 0 0 0 0 0 0 0 0 0 0 0 0 0 0 0 0	-10 Yds 0 0 0 0 0 0 0 0 0 0 0 0 0 0 0 0 0 0	0 0 0 0 0 0 0 0 0 0 0 0 0 0 0 0 0 0 0	LG 0 0 0 0 0 0 0 0 0 0 0 0 0 0 0 0 0 0 0	Rec 1 1 0 0 0 1 0 1 0 1 0 0 0 0 0 0 0 0 0	Yds 15 5 0 0 0 26 0 7 0 0 0	0 0 0 0 0 0 0 0	15 5 0 0 0 0 26 0 7 0 0	2013 Date Oppot Aug 31 UTSA Sept 7 at UT Sept 14 at Pit Sept 28 UNILV Oct 5 NMS Oct 12 at W' Oct 19 USU Nov 2 at SD Nov 8 AFA Nov 8 AFA Nov 30 at FS Nov 30 at FS	TEP t t V U YO SU	Rush 16 10 18 12 14 4 13 20 11	50 108 127 113 7 54 140 60	0 Dio 2 2 1 1 0 0 2 0 Dio	36 1 Not Pl 12 20 36 49 7 20 15 26 1 Not Pl	0 lay 0 0 0 0 0 0 0 0	0 0 0 0 0 0 0	0 0 0 0 0 0	0 0 0 0 0 0 0	Date Sept 1 Sept 10 Sept 17 Oct 1 Oct 7 Oct 15 Oct 22 Oct 29 Nov 5 Nov 12 Nov 19 Nov 26 TOTAL	USD at NMSU at RU SJSU BSU vs. AFA ULM at UH NEV at USU at CSU	0 0 0 0 0 0 0	0 0 0 0 0 0 0 0	0 0 0 0 0 0 0 0 0 0	0 0 0 0 0 1 Not P 0 0 0 0	0 0 1 0 0 0 Play 0 0 0 0	0 0 6 0 0 0 0 0 0	0 0 0 0 0 0 0 0	0 6 0 0 0 0 0 0 0 0
2016 Opponent Sept 1 USD Sept 10 at NMSU Sept 17 at RU Oct 1 SJSU Oct 7 BSU Oct 15 vs. AFA Oct 22 ULM Oct 29 at UH Nov 5 NEV Nov 12 at USU Nov 19 at CSU	Rush 0 0 0 0 0 0 0 0 0 0 0 0 0 0 0 0 0	-10 Yds 0 0 0 0 0 0 0 0 0 0 0 0 0 0	0 0 0 0 0 0 0 0 0 0 0	LG 0 0 0 0 0 0 0 0 0 0 0 0 0 0 0 0 0 0 0	Rec 1 1 0 0 0 1 0 1 0 1 0 0	Yds 15 5 0 0 0 0 26 0 7 0 0	0 0 0 0 0 0 0 0	15 5 0 0 0 0 26 0 7 0	2013 Date Oppor Aug 31 UTSA Sept 7 at UT Sept 14 at Pit Sept 28 UNLV Oct 5 NMS Oct 12 at W' Oct 19 USU Nov 2 at SD Nov 8 AFA Nov 16 CSU Nov 23 at FS	TEP t t V U YO SU	Rush 16 10 18 12 14 4 13 20	50 108 127 113 7 54 140	0 Dio 2 2 1 1 0 0 2 0 Dio	36 1 Not Pl 12 20 36 49 7 20 15 26	0 lay 0 0 0 0 0 0 0	0 0 0 0 0 0	0 0 0 0 0 0	0 0 0 0 0 0	Date Sept 1 Sept 10 Sept 17 Oct 1 Oct 7 Oct 15 Oct 22 Oct 29 Nov 5 Nov 12 Nov 19 Nov 26 TOTAL CAREER	USD at NMSU at RU SJSU BSU vs. AFA ULM at UH NEV at USU at CSU WYO	0 0 0 0 0 0	0 0 0 0 0 0	0 0 0 0 0 0 0 0 0 0	0 0 0 0 0 1 Not P 0 0 0	0 0 1 0 0 0 Play 0 0 0	0 0 6 0 0 0 0 0	0 0 0 0 0 0	0 6 0 0 0 0 0 0
2016 Opponent	Rush 0 0 0 0 0 0 0 0 0 0 0 0 0 0 0 1	-10 Yds 0 0 0 0 0 0 0 0 0 0 0 0 0 0 0 0 0 0	TD 0 0 0 0 0 0 0 0 0 0 0 0 0 0 0 0 0 0 0	LG 0 0 0 0 0 0 0 0 0 0 0 0 0 0 0 0 0 0 0	Rec 1 1 0 0 0 1 0 1 0 1 0 4	Yds 15 5 0 0 0 26 0 7 0 0 0 53	0 0 0 0 0 0 0 0	15 5 0 0 0 0 26 0 7 0 0 0 26 0 0	2013	TEP t t V U YO SU	Rush 16 10 18 12 14 4 13 20 11	50 108 127 113 7 54 140 60	0 Dio 2 2 1 1 0 0 2 0 Dio	36 1 Not Pl 12 20 36 49 7 20 15 26 1 Not Pl	0 lay 0 0 0 0 0 0 0 0	0 0 0 0 0 0 0	0 0 0 0 0 0	0 0 0 0 0 0 0 0	Date Sept 1 Sept 10 Sept 17 Oct 1 Oct 7 Oct 15 Oct 22 Oct 29 Nov 5 Nov 12 Nov 19 Nov 26 TOTAL CAREER	USD at NMSU at RU SJSU BSU vs. AFA ULM at UH NEV at USU at CSU	0 0 0 0 0 0 0	0 0 0 0 0 0 0 0	0 0 0 0 0 0 0 0 0 0	0 0 0 0 0 1 Not P 0 0 0 0	0 0 1 0 0 0 Play 0 0 0 0	0 0 6 0 0 0 0 0 0	0 0 0 0 0 0 0 0	0 6 0 0 0 0 0 0 0 0
2016 Date Opponent	Rush 0 0 0 0 0 0 0 0 0 0 0 0 0 0 1	-10 Yds 0 0 0 0 0 0 0 0 0 0 0 0 0 -10	0 0 0 0 0 0 0 0 0 0 0 0 0 0 0 0 0 0 0	LG 0 0 0 0 0 0 0 0 0 0 0 0 0 0 0 0 0 0 0	Rec 1 1 0 0 0 1 0 1 0 1 0 0 4 10	Yds 15 5 0 0 0 26 0 7 0 0 53 118	0 0 0 0 0 0 0 0 0 0 0 0 0 0	15 5 0 0 0 0 26 0 7 0 0 0 0 0 26 0 0 26 0 0	2013 Date	TEP t t V U YO SSU U	Rush 16 10 18 12 14 4 13 20 11	50 108 127 113 7 54 140 60	0 Dic 2 2 1 1 0 0 0 2 0 Dic 8 8 TD 2	36 i Not Pi 12 20 36 49 7 7 20 15 26 if Not Pi 49 49 LG 68	0 lay 0 0 0 0 0 0 0 lay lay 0 0 Rec 0	0 0 0 0 0 0 0	0 0 0 0 0 0 0 0	0 0 0 0 0 0 0 0	Date Sept 1 Sept 10 Sept 17 Oct 1 Oct 7 Oct 15 Oct 22 Oct 29 Nov 5 Nov 12 Nov 19 Nov 26 TOTAL CAREER TE - #84 1 2016 Date	USD at NMSU at RU SJSU BSU vs. AFA ULM at UH NEV at USU at CSU WYO	0 0 0 0 0 0 0 0 0 0 0 0	0 0 0 0 0 0 0 0 0 0 0 0 0 0 0 0	0 0 0 0 0 0 0 0 0 0 0 0 0 0	0 0 0 0 0 0 1 Not P 0 0 0 0 0 0	0 0 1 0 0 0 0 0 0 0 0 0 0 0	0 0 6 0 0 0 0 0 0 0 0 0 0 0 0 0 0 0 0 0	0 0 0 0 0 0 0 0 0 0 0 0	0 6 0 0 0 0 0 0 0 0 0 0 0 0
2016 Opponent	Rush 0 0 0 0 0 0 0 0 0 0 0 0 0 0 1 Is	-10 Yds 0 0 0 0 0 0 0 0 0 0 0 The state of	TD 0 0 0 0 0 0 0 0 0 0 0 0 0 TD	LG 0 0 0 0 0 0 0 0 0 0 0 0 0 0 0 0 0 0 0	Rec 1	Yds 15 5 0 0 0 26 0 7 0 0 53 118	0 0 0 0 0 0 0 0 0 0 0 0 0 0	15 5 0 0 0 0 26 0 7 0 0 0 0 0 26 26 26	2013 Date Oppor Aug 31 UTSA Sept 7 at UT Sept 14 at Pit Sept 28 UNLV Oct 5 NMS Oct 12 at W' Oct 19 USU Nov 2 at SD Nov 8 AFA Nov 16 CSU Nov 23 at FS Nov 30 at BS TOTAL 2014 Date Oppor Sept 6 ASU UTEP Sept 6 ASU	TEP tt V U VYO U U U D D D D D D D D D D D D D D D D	Rush 16 10 18 12 14 4 13 20 11 118 Rush 14	50 108 127 113 7 54 140 60 777	0 Dic 2 2 1 1 0 0 2 0 Dic 8 TD 2 Dic	36 i Not Pi 12 20 36 49 7 20 15 26 il Not Pi 49 49 LG 68 il Not Pi 14 Not Pi 15 68 il Not Pi 16 68 il Not Pi 1	0 lay	0 0 0 0 0 0 0 0 0 0 0 0	0 0 0 0 0 0 0 0 0	0 0 0 0 0 0 0 0	Date Sept 1 Sept 10 Sept 17 Oct 1 Oct 1 Oct 7 Oct 15 Oct 22 Oct 29 Nov 52 Nov 12 Nov 19 Nov 26 TOTAL CAREER TE - #84 2016 Date Sept 1	USD at NMSU at RU SJSU BSU vs. AFA ULM at UH NEV at USU at CSU WYO	0 0 0 0 0 0 0 0 0 0 0 0 0 0	0 0 0 0 0 0 0 0 0 0 0 0 0 0 0 0 0 0 0	0 0 0 0 0 0 0 0 0 0 0 0 0 0 0 0	0 0 0 0 0 0 0 0 0 0 0 0 0 0 0 0 0 0 0	0 0 1 0 0 0 0 0 0 0 0 0 0 0 0	0 0 6 0 0 0 0 0 0 0 0 0 0 0 0 0 0 0 0 0	0 0 0 0 0 0 0 0 0 0 0 0 0 0	0 6 0 0 0 0 0 0 0 0 0 0 0 0 0 0 0
2016 Date Opponent	Rush 0 0 0 0 0 0 0 0 0 0 0 0 0 0 1	-10 Yds 0 0 0 0 0 0 0 0 0 0 0 0 -10	0 0 0 0 0 0 0 0 0 0 0 0 0 0 0 0 0 0 0	LG 0 0 0 0 0 0 0 0 0 0 0 0 0 0 0 0 0 0 0	Rec	Yds 15 5 0 0 0 26 0 7 0 0 53 118	0 0 0 0 0 0 0 0 0 0 0 0 0 0	15 5 0 0 0 0 26 0 7 0 0 0 0 0 26 26 26	2013 Date Oppor Aug 31 UTSA Sept 7 at UT Sept 14 at Pit Sept 28 UNLV Oct 5 NMS Oct 12 at W Nov 2 at SD Nov 8 AFA Nov 16 CSU Nov 23 at FS Nov 30 at BS TOTAL 2014 Date Oppor Sept 6 ASU Sept 20 at NM	TEP tt V U VYO U U U D D D D D D D D D D D D D D D D	Rush 16 10 18 12 14 4 13 20 11 118 Rush	50 108 127 113 7 54 140 60 777	0 Dic 2 2 1 1 0 0 2 0 Dic 5 Dic 8 8 TD 2 Dic 0 0	36 i Not Pi 12 20 36 49 7 20 15 26 ii Not Pi 49 49 LG 68 ii Not Pi 26	0 lay 0 0 0 0 0 0 0 0 0 0 0 0 lay lay lay 0 0 Rec 0 0 lay 0 0 0 0 0 0 0 0 0 0 0 0 0 0 0 0 0 0 0	0 0 0 0 0 0 0 0	0 0 0 0 0 0 0 0 0 0	0 0 0 0 0 0 0 0	Date Sept 1 Sept 10 Sept 17 Oct 1 Oct 7 Oct 15 Oct 22 Oct 29 Nov 5 Nov 12 Nov 19 Nov 26 TOTAL CAREER TE - #84 2016 Date Sept 1 Sept 10	USD at NMSU at RU SJSU BSU vs. AFA ULM at UH NEV at USU at CSU WYO Crik Beilman Opponent USD at NMSU	0 0 0 0 0 0 0 0 0 0 0 0 0 0	0 0 0 0 0 0 0 0 0 0 0 0 0 0 0 0 0 0 0	0 0 0 0 0 0 0 0 0 0 0 0 0 0 0 0	0 0 0 0 0 0 0 0 0 0 0 0 0 0 0 0 0 0 0	0 0 1 0 0 0 0 0 0 0 0 0 0 0 0 0 0 0 0 0	0 0 6 0 0 0 0 0 0 0 0 0 0 0 6 0 0 0 0 0 0 0 0 0 0 0 0 0 0 0 0 0 0 0	0 0 0 0 0 0 0 0 0 0 0 0 0 0	0 6 0 0 0 0 0 0 0 0 0 6 0
2016 Date Opponent	Rush 0 0 0 0 0 0 0 0 0 0 0 0 0 0 1 Is	-10 Yds 0 0 0 0 0 0 0 0 0 0 0 The state of	TD 0 0 0 0 0 0 0 0 0 0 0 0 0 0 0 0 0 0 0	LG 0 0 0 0 0 0 0 0 0 0 0 0 0 0 0 0 0 0 0	Rec 1 1 1 0 0 0 0 1 1 0 0 0 4 10 PRec 1 1 aay	Yds 15 5 0 0 0 26 0 7 0 0 53 118	0 0 0 0 0 0 0 0 0 0 0 0 0 0	15 5 0 0 0 0 26 0 7 0 0 0 0 0 26 26 26	2013	TEP t t V U YO SSU U Onent	Rush 16 10 18 12 14 4 13 20 11 118 Rush 6	50 108 127 113 7 54 140 60 777 Yds 184	0 Dic 2 2 1 1 0 0 2 0 Dic 5 Dic 8 8 TD 2 Dic 0 0	36 I Not PI 12 20 36 49 7 20 15 26 I Not PI 49 49 LG 68 I Not PI 26 I Not PI 46 I Not PI 26 I Not PI 2	0 lay 0 0 0 0 0 0 0 0 0 0 0 lay lay lay 0 0 Rec 0 0 lay 0 0 0 0 0 0 0 0 0 0 0 0 0 0 0 0 0 0 0	0 0 0 0 0 0 0 0 0 0 0 0	0 0 0 0 0 0 0 0 0 0 0 0 0	0 0 0 0 0 0 0 0	Date Sept 1 Sept 10 Sept 17 Oct 1 Oct 1 Oct 7 Oct 15 Oct 22 Oct 29 Nov 52 Nov 12 Nov 19 Nov 26 TOTAL CAREER TE - #84 2016 Date Sept 1	USD at NMSU at RU SJSU BSU vs. AFA ULM at UH NEV at USU at CSU WYO	0 0 0 0 0 0 0 0 0 0 0 0 0 0	0 0 0 0 0 0 0 0 0 0 0 0 0 0 0 0 0 0 0	0 0 0 0 0 0 0 0 0 0 0 0 0 0 0 0	0 0 0 0 0 0 0 0 0 0 0 0 0 0 0 0 0 0 0	0 0 1 0 0 0 0 0 0 0 0 0 0 0 0	0 0 6 0 0 0 0 0 0 0 0 0 0 0 0 0 0 0 0 0	0 0 0 0 0 0 0 0 0 0 0 0 0 0	0 6 0 0 0 0 0 0 0 0 0 0 0 0 0 0 0
2016 Date Opponent	Rush 0 0 0 0 0 0 0 0 0 0 0 0 0 0 1 Is	-10 Yds 0 0 0 0 0 0 0 0 0 0 0 The state of	0 0 0 0 0 0 0 0 0 0 0 0 0 0 0 0 0 0 0	LG 0 0 0 0 0 0 0 0 0 0 0 0 0 0 0 0 0 0 0	Rec 1 1 0 0 0 0 0 1 0 0 0 0 4 10	Yds 15 5 0 0 0 26 0 7 0 0 53 118	0 0 0 0 0 0 0 0 0 0 0 0 0 0	15 5 0 0 0 0 26 0 7 0 0 0 0 0 26 26 26	2013 Date Oppor Aug 31 UTSA Sept 7 at UT Sept 14 at Pit Sept 28 UNLV Oct 5 NMS Oct 12 at W Nov 2 at SD Nov 8 AFA Nov 16 CSU Nov 23 at FS Nov 30 at BS TOTAL 2014 Date Oppor Sept 6 ASU Sept 20 at NM	TEP tt / U YO SSU U Denent / MSU	Rush 16 10 18 12 14 4 13 20 11 118 Rush 14	50 108 127 113 7 54 140 60 777	0 Dic 2 2 1 1 0 0 0 2 0 Dic 8 8 TD 2 Dic 0	36 i Not Pi 12 20 36 49 7 20 15 26 ii Not Pi 49 49 LG 68 ii Not Pi 26	0 lay	0 0 0 0 0 0 0 0 0 0 0 0	0 0 0 0 0 0 0 0 0	0 0 0 0 0 0 0 0 0 0	Date Sept 1 Sept 10 Sept 17 Oct 1 Oct 7 Oct 15 Oct 22 Oct 29 Nov 5 Nov 12 Nov 12 Nov 12 CAREER TE - #84 2016 Date Sept 17 Oct 1 Oct 7	USD at NMSU at RU SJSU BSU vs. AFA ULM at UH NEV at USU at CSU WYO Erik Beilman Opponent USD at NMSU at RU SJSU BSU	0 0 0 0 0 0 0 0 0 0 0 0 0 0 0 0 0 0 0	0 0 0 0 0 0 0 0 0 0 0 0 0 0 0 0 0 0	0 0 0 0 0 0 0 0 0 0 0 0 0 0 0 0	0 0 0 0 0 0 0 0 0 0 0 0 0 0 0 0 0 0 0	0 0 1 0 0 0 0 0 0 0 0 0 0 0 0 0 0 0 0 0	0 0 6 0 0 0 0 0 0 0 0 0 0 0 0 0 0 0 0 0	0 0 0 0 0 0 0 0 0 0 0 0 0 0 0 0	0 6 0 0 0 0 0 0 0 0 0 0 0 0 0 0 0 0 0 0
2016 Date	Rush 0 0 0 0 0 0 0 0 0 0 0 0 0 0 1 Is	-10 Yds 0 0 0 0 0 0 0 0 0 0 0 The state of	TD 0 0 0 0 0 0 0 0 0 0 0 0 0 0 0 0 0 0 0	LG 0 0 0 0 0 0 0 0 0 0 0 0 0 0 0 0 0 Not Pli: Not Pli	Rec	Yds 15 5 0 0 0 26 0 7 0 0 53 118	0 0 0 0 0 0 0 0 0 0 0 0 0 0	15 5 0 0 0 0 26 0 7 0 0 0 0 0 26 26 26	2013 Date	CEP t t V U YO SSU U Onent O SSA O A	Rush 16 10 18 12 14 4 13 20 11 118 Rush 14 6 3 3 12	50 108 127 113 7 54 140 60 777 Yds 184 53 28 0 46	0 Dicc 2 2 1 1 0 0 0 2 0 Dicc 8 8 TD 2 Dicc 0 0 0 0 0 0 0	36 d Not PI 12 20 36 49 7 20 15 26 d Not PI 49 49 49 LG 68 d Not PI 19 1 32	0 lay 0 0 lay 0 0 lay 0 0 0 0 0 0 0 0 0 0 0 0 0 0 0 0 0 0 0	0 0 0 0 0 0 0 0 0 0 0 0 0 0 0 0 0 0 0	0 0 0 0 0 0 0 0 0 0 0 0 0	0 0 0 0 0 0 0 0 0 0 0	Date Sept 1 Sept 10 Sept 17 Oct 1 Oct 7 Oct 15 Oct 22 Nov 5 Nov 12 Nov 12 Nov 19 Nov 26 TOTAL CAREER TE - #84 2016 Sept 1 Sept 10 Sept 17 Oct 15 Oct 17 Oct 15	USD at NMSU at RU SJSU BSU vs. AFA ULM at UH NEV at USU at CSU WYO Erik Beilman Opponent USD at NMSU at RU SJSU BSU vs. AFA	0 0 0 0 0 0 0 0 0 0 0 0 0 0	0 0 0 0 0 0 0 0 0 0 0 0 0 0 0 0 0	0 0 0 0 0 0 0 0 0 0 0 0 0 0 0 0 0 0 0	0 0 0 0 0 0 0 0 0 0 0 0 0 0 0 0 0 0 0	0 0 1 0 0 0 0 0 0 0 0 0 0 0 0 0 0 0 0 0	0 0 6 0 0 0 0 0 0 0 0 0 0 0 0 0 0 0 0 0	0 0 0 0 0 0 0 0 0 0 0 0 0 0 0 0 0	0 6 0 0 0 0 0 0 0 0 0 0 0 0 0 0 0 0 0 0
2016 Date Opponent	Rush	-10 Yds 0 0 0 0 0 0 0 0 0 -10 Yds	0 0 0 0 0 0 0 0 0 0 0 0 0 0 0 0 0 0 0	LG 0 0 0 0 0 0 0 0 0 0 0 0 0 0 0 0 0 0 0	Rec	Yds 15 5 0 0 0 0 26 0 7 7 0 0 53 118 Yds 17	0 0 0 0 0 0 0 0 0 0 0 0 0 0 0 0 0	15 5 0 0 0 0 26 0 7 0 0 0 26 26 26 17	2013 Date	CEP t t V U YO SSU U Onent O SSA O A	Rush 16 10 18 12 14 4 13 20 11 118 Rush 14 6 3 3 3	50 108 127 113 7 54 140 60 7777 Yds 184 53 28 0	0 Dicc 2 2 1 1 0 0 0 2 0 Dicc 8 8 TD 2 Dicc 0 0 0 0 0 0 0 0	36 d Not Pl 12 20 36 49 7 20 15 26 d Not Pl 49 49 49 49 49 1 1 32 1 1 1 1 1 1 1 1 1 1 1 1 1 1 1 1	0 lay 0 0 0 0 0 0 0 0 0 0 0 0 0 0 0 0 0 0 0	0 0 0 0 0 0 0 0 0 0 0 0 0 0 0 0	0 0 0 0 0 0 0 0 0 0 0 0	0 0 0 0 0 0 0 0 0 0 0	Date Sept 1 Sept 17 Sept 17 Oct 17 Oct 15 Oct 22 Oct 29 Nov 5 Nov 12 Nov 19 Nov 26 TOTAL CAREER TE - #841 2016 Date Sept 1 Sept 10 Sept 17 Oct 1 Oct 1 Oct 7 Oct 15 Oct 22	USD at NMSU at RU SJSU BSU vs. AFA ULM at UH NEV at USU at CSU WYO	0 0 0 0 0 0 0 0 0 0 0 0 0 0 0 0	0 0 0 0 0 0 0 0 0 0 0 0 0 0 0 0 0 0 0	0 0 0 0 0 0 0 0 0 0 0 0 0 0 0 0 0 0 0	0 0 0 0 0 1 Not P 0 0 0 0 0 0 0 0 0 0 0 0 0 0 0 0 0 0	0 0 1 0 0 0 0 0 0 0 0 0 0 0 0 0 0 0 0 0	0 0 6 0 0 0 0 0 0 0 0 0 0 0 0 0 0 0 0 0	0 0 0 0 0 0 0 0 0 0 0 0 0 0 0 0 0 0 0	0 6 0 0 0 0 0 0 0 0 0 0 0 0 0 0 0 0 0 0
2016 Date Opponent	Rush	-10 Yds 0 0 0 0 0 0 0 0 0 0 0 0 0 This is a second of the second of th	TD 0 0 0 0 0 0 0 0 0 0 0 0 0 0 0 0 0 0 0	LG 0 0 0 0 0 0 0 0 0 0 0 0 0 0 0 0 0 0 0	Rec 1 1 0 0 0 0 1 0 0 1 0 0	Yds 15 5 0 0 0 26 0 7 0 0 53 118 Yds 17	0 0 0 0 0 0 0 0 0 0 0 0 0 0 0 0 0 0 0	15 5 0 0 0 0 26 0 0 7 0 0 0 26 26 26 26 17	2013	CEP t t V U V YO	Rush 16 10 18 12 14 4 13 20 11 118 Rush 14 6 3 3 12	50 108 127 113 7 54 140 60 777 Yds 184 53 28 0 46	0 Dicc 2 2 1 1 0 0 0 2 0 Dicc 8 8 TD 2 Dicc 0 0 0 0 0 Dicc 0 0 Dicc 0 0 Dicc 0 0 Dicc Dicc	36 d Not Pl 12 20 36 49 7 20 15 26 d Not Pl 26 68 d Not Pl 19 1 32 10 d Not Pl 1 d Not Pl Not Pl 1 d Not Pl 1	0 lay 0 0 0 0 0 0 0 0 0 0 0 0 0 0 0 0 0 0 0	0 0 0 0 0 0 0 0 0 0 0 0 0 0 0 0 0 0 0	0 0 0 0 0 0 0 0 0 0 0 0 0	0 0 0 0 0 0 0 0 0 0 0	Date Sept 1 Sept 10 Sept 17 Oct 1 Oct 7 Oct 15 Oct 22 Nov 5 Nov 12 Nov 12 Nov 19 Nov 26 TOTAL CAREER TE - #84 2016 Sept 1 Sept 10 Sept 17 Oct 15 Oct 17 Oct 15	USD at NMSU at RU SJSU BSU vs. AFA ULM at UH NEV at USU at CSU WYO Erik Beilman Opponent USD at NMSU at RU SJSU BSU vs. AFA	0 0 0 0 0 0 0 0 0 0 0 0 0 0	0 0 0 0 0 0 0 0 0 0 0 0 0 0 0 0 0	0 0 0 0 0 0 0 0 0 0 0 0 0 0 0 0 0 0 0	0 0 0 0 0 0 0 0 0 0 0 0 0 0 0 0 0 0 0	0 0 1 0 0 0 0 0 0 0 0 0 0 0 0 0 0 0 0 0	0 0 6 0 0 0 0 0 0 0 0 0 0 0 0 0 0 0 0 0	0 0 0 0 0 0 0 0 0 0 0 0 0 0 0 0 0	0 6 0 0 0 0 0 0 0 0 0 0 0 0 0 0 0 0 0 0
2016 Date Opponent	Rush	-10 Yds 0 0 0 0 0 0 0 0 0 -10 Yds	0 0 0 0 0 0 0 0 0 0 0 0 0 0 0 0 0 0 0	LG 0 0 0 0 0 0 0 0 0 0 0 0 0 0 0 0 0 0 0	Rec	Yds 15 5 0 0 0 0 26 0 7 7 0 0 53 118 Yds 17	0 0 0 0 0 0 0 0 0 0 0 0 0 0 0 0 0	15 5 0 0 0 0 26 0 7 0 0 0 26 26 26 17	2013 Date	CEP t t V U YO SSU U SSU SSSU SSSU SSSU SSSU SSSU	Rush 16 10 18 12 14 4 13 20 11 118 Rush 14 6 3 3 12	50 108 127 113 7 54 140 60 777 Yds 184 53 28 0 46	0 Dic 0 Dic 0 Dic 0 Dic 0 Dic 0 Dic	36 d Not Pl 12 20 36 49 7 20 15 26 d Not Pl 49 49 49 49 49 1 1 32 1 1 1 1 1 1 1 1 1 1 1 1 1 1 1 1	0 lay 0 0 0 0 0 0 0 0 0 0 0 0 0 0 0 0 0 0 0	0 0 0 0 0 0 0 0 0 0 0 0 0 0 0 0 0 0 0	0 0 0 0 0 0 0 0 0 0 0 0 0	0 0 0 0 0 0 0 0 0 0 0	Date Sept 1 Sept 10 Sept 17 Oct 17 Oct 15 Oct 22 Oct 29 Nov 5 Nov 12 Nov 19 Nov 26 TOTAL CAREER TE - #84 2016 Date Sept 1 Sept 10 Sept 17 Oct 1 Oct 7 Oct 15 Oct 22 Oct 29	USD at NMSU at RU SJSU BSU vs. AFA ULM at UH NEV at USU at CSU WYO Crik Beilman Opponent USD at NMSU at RU SJSU BSU vs. AFA ULM at UH Crik Beilman Opponent USD at NMSU at RU SJSU BSU ULM at UH	0 0 0 0 0 0 0 0 0 0 0 0 0 0 0 0 0 0 0	0 0 0 0 0 0 0 0 0 0 0 0 0 0 0 0 0 0 0	0 0 0 0 0 0 0 0 0 0 0 0 0 0 0 0 0 0 0	0 0 0 0 0 0 0 0 0 0 0 0 0 0 0 0 0 0 0	0 0 1 0 0 0 0 0 0 0 0 0 0 0 0 0 0 0 0 0	0 0 6 0 0 0 0 0 0 0 0 0 0 0 0 0 0 0 0 0	0 0 0 0 0 0 0 0 0 0 0 0 0 0 0 0 0 0 0	0 6 0 0 0 0 0 0 0 6 0 0 0 0 0 0 0 0 0 0
2016 Date Opponent	Rush	-10 Yds 0 0 0 0 0 0 0 0 0 0 0 0 0 0 0 0 0 0 0	TD 0 0 0 0 0 0 0 0 0 0 0 0 0 0 0 0 0 0 0	LG 0 0 0 0 0 0 0 0 0 0 0 0 0 0 0 0 0 0 0	Rec	Yds 15 5 0 0 0 0 26 0 7 0 0 0 1118 Yds 17	0 0 0 0 0 0 0 0 0 0 0 0 0 0 0 0	15 5 0 0 0 0 26 0 7 0 0 0 26 26 26 26 26 27 0 0 0 0 0 0 0 0 0 0 0 0 0 0 0 0 0 0	2013 Date	TEP t t V U YYO SSU Onent SSA A A A A SILV SU U U	Rush 16 10 18 12 14 4 13 20 11 118 Rush 14 6 3 3 12	118 50 108 127 113 7 54 140 60 777 Yds 184 53 28 0 46 11	0 Dicc 2 2 1 1 1 0 0 0 2 0 Dicc 8 8 8 TD 0 0 0 0 0 0 0 Dicc Dicc Dicc Dicc Dicc	36 d Not Pl 12 20 36 d 49 7 20 15 26 d Not Pl 49 1 32 10 1 32 10 d Not Pl 1 32 10 d Not Pl 1 32 10 d Not Pl 1 30 d Not Pl 1 N	0 lay 0 0 0 0 0 0 0 0 0 0 0 0 0 0 0 0 0 0 0	0 0 0 0 0 0 0 0 0 0 0 0 0 0 0 0 0 0 0	0 0 0 0 0 0 0 0 0 0 0 0 0	0 0 0 0 0 0 0 0 0 0 0	Date Sept 1 Sept 10 Sept 17 Oct 1 Oct 7 Oct 15 Oct 22 Nov 5 Nov 12 Nov 19 Nov 26 TOTAL CAREER TE - #84 2016 Sept 17 Oct 1 Sept 10 Sept 17 Oct 1 Oct 7 Oct 15 Oct 22 Oct 29 Nov 5 Nov 12 Nov 19 Nov 10 Sept 10 Sept 10 Sept 10 Sept 17 Oct 1 Sept 17 Oct 1 Sept 17 Oct 1 Sept 17 Oct 15 Oct 22 Oct 29 Nov 5 Nov 12 Nov 19	USD at NMSU at RU SJSU BSU vs. AFA ULM at UH NEV at USU at CSU WYO	0 0 0 0 0 0 0 0 0 0 0 0 0 0 0 0 0 0 0	0 0 0 0 0 0 0 0 0 0 0 0 0 0 0 0 0 0 0	0 0 0 0 0 0 0 0 0 0 0 0 0 0 0 0 0 0 0	0 0 0 0 0 0 0 0 0 0 0 0 0 0 0 0 0 0 0	0 0 1 0 0 0 0 0 0 0 0 0 0 0 0 0 0 0 0 0	0 0 6 0 0 0 0 0 0 0 0 0 0 0 0 0 0 0 0 0	0 0 0 0 0 0 0 0 0 0 0 0 0 0 0 0 0 0 0	0 6 0 0 0 0 0 0 0 0 0 0 0 0 0 0 0 0 0 0
2016 Date Opponent	Rush	-10 Yds 0 0 0 0 0 0 0 0 0 0 0 0 0 0 0 0 0 0 0	TD 0 0 0 0 0 0 0 0 0 0 0 0 0 0 0 0 0 0 0	LG 0 0 0 0 0 0 0 0 0 0 0 0 0 0 0 0 0 0 0	Rec	Yds 15 5 0 0 0 26 0 7 0 0 53 118 Yds 17	0 0 0 0 0 0 0 0 0 0 0 0 0 0 0 0	15 5 0 0 0 0 26 0 7 0 0 0 26 26 26 26 17	2013 Date	TEP t t V U YYO SSU Onent SSA A A A A SILV SU U U	Rush 16 10 18 12 14 4 13 20 11 118 Rush 14 6 3 3 12	50 108 127 113 7 54 140 60 777 Yds 184 53 28 0 46	0 Dic 2 2 1 1 1 0 0 2 0 Dic 5 0 0 0 0 Dic 5 0 0 0 Dic 5 Dic 5 0 Dic 5 Di	36 d Not Pl 12 20 36 d 49 7 20 15 26 d Not Pl 49 1 32 10 1 32 10 d Not Pl 1 32 10 d Not Pl 1 32 10 d Not Pl 1 30 d Not Pl 1 N	0 lay 0 0 0 0 0 0 0 0 0 0 0 0 0 0 0 0 0 0 0	0 0 0 0 0 0 0 0 0 0 0 0 0 0 0 0 0 0 0	0 0 0 0 0 0 0 0 0 0 0 0 0	0 0 0 0 0 0 0 0 0 0 0	Date Sept 1 Sept 17 Sept 17 Oct 17 Oct 15 Oct 22 Oct 29 Nov 5 Nov 12 Nov 19 Nov 26 TOTAL CAREER TE - #84 2016 Date Sept 1 Sept 10 Sept 17 Oct 1 Oct 22 Oct 29 Nov 5 Nov 12 Nov 19 Nov 26	USD at NMSU at RU SUSU BSU vs. AFA ULM at UH NEV at USU at CSU WYO	0 0 0 0 0 0 0 0 0 0 0 0 0 0 0 0 0 0 0	0 0 0 0 0 0 0 0 0 0 0 0 0 0 0 0 0 0 0	0 0 0 0 0 0 0 0 0 0 0 0 0 0 0 0 0 0 0	0 0 0 0 0 0 0 0 0 0 0 0 0 0 0 0 0 0 0	0 0 1 0 0 0 0 0 0 0 0 0 0 0 0 0 0 0 0 0	0 0 6 0 0 0 0 0 0 0 0 0 0 0 0 0 0 0 0 0	0 0 0 0 0 0 0 0 0 0 0 0 0 0 0 0 0 0 0	0 6 0 0 0 0 0 0 0 0 0 0 0 0 0 0 0 0 0 0
2016 Date Opponent	Rush	-10 Yds 0 0 0 0 0 0 0 0 0 0 0 0 0 0 0 0 0 0 0	TD 0 0 0 0 0 0 0 0 0 0 0 0 0 0 0 0 0 0 0	LG 0 0 0 0 0 0 0 0 0 0 0 0 0 0 0 0 0 0 0	Rec 1 1 0 0 0 0 1 0 0 0	Yds 15 5 0 0 0 0 26 0 7 0 0 53 118 Yds 17	0 0 0 0 0 0 0 0 0 0 0 0 0 0 0 0 0 0 0	15 5 0 0 0 0 0 26 0 7 0 0 0 26 26 26 17	2013 Date	TEP t t V U YYO SSU Onent SSA A A A A SILV SU U U	Rush 16 10 18 12 14 4 13 20 11 118 Rush 14 6 3 3 12 3	118 50 108 127 113 7 54 140 60 777 Yds 184 53 28 0 46 11	0 Dicc 2 2 1 1 1 0 0 0 2 0 Dicc 8 8 8 TD 0 0 0 0 0 0 0 Dicc Dicc Dicc Dicc Dicc	36 d Not Pl 12 20 36 d 49 7 20 15 26 d Not Pl 49 1 32 10 1 32 10 d Not Pl 1 32 10 d Not Pl 1 32 10 d Not Pl 1 30 d Not Pl 1 N	0 lay 0 0 0 0 0 0 0 0 0 0 0 0 0 0 0 0 0 0 0	0 0 0 0 0 0 0 0 0 0 0 0 0 0 0 0 0 0 0	0 0 0 0 0 0 0 0 0 0 0 0 0 0 0 0 0 0 0	0 0 0 0 0 0 0 0 0 0 0 0	Date Sept 1 Sept 10 Sept 17 Oct 1 Oct 7 Oct 15 Oct 22 Nov 5 Nov 12 Nov 19 Nov 26 TOTAL CAREER TE - #84 2016 Sept 17 Oct 1 Sept 10 Sept 17 Oct 1 Oct 7 Oct 15 Oct 22 Oct 29 Nov 5 Nov 12 Nov 19 Nov 10 Sept 10 Sept 10 Sept 10 Sept 17 Oct 1 Sept 17 Oct 1 Sept 17 Oct 1 Sept 17 Oct 15 Oct 22 Oct 29 Nov 5 Nov 12 Nov 19	USD at NMSU at RU SUSU BSU vs. AFA ULM at UH NEV at USU at CSU WYO	0 0 0 0 0 0 0 0 0 0 0 0 0 0 0 0 0 0 0	0 0 0 0 0 0 0 0 0 0 0 0 0 0 0 0 0 0 0	0 0 0 0 0 0 0 0 0 0 0 0 0 0 0 0 0 0 0	0 0 0 0 0 0 0 0 0 0 0 0 0 0 0 0 0 0 0	0 0 1 0 0 0 0 0 0 0 0 0 0 0 0 0 0 0 0 0	0 0 6 0 0 0 0 0 0 0 0 0 0 0 0 0 0 0 0 0	0 0 0 0 0 0 0 0 0 0 0 0 0 0 0 0 0 0 0	0 6 0 0 0 0 0 0 0 0 0 0 0 0 0 0 0 0 0 0
2016 Date	Rush	-10 Yds 0 0 0 0 0 0 0 0 0 0 0 0 0 0 0 0 0 0 0	TD 0 0 0 0 0 0 0 0 0 0 0 0 0 0 0 0 0 0 0	LG 0 0 0 0 0 0 0 0 0 0 0 0 0 0 0 0 0 0 0	Rec	Yds 15 5 0 0 0 0 0 0 53 118 Yds 17 0 0 0 6 0 0 0 0 0 0 0 0 0 0 0 0 0 0 0	0 0 0 0 0 0 0 0 0 0 0 0 0 0 0 0 0 0 0	15 5 0 0 0 0 26 0 7 0 0 0 26 26 26 17	2013 Date	TEP t t V U YYO SSU Onent SSA A A A A SILV SU U U	Rush 16 10 18 12 14 4 13 20 11 118 Rush 14 6 3 3 12 3	118 50 108 127 113 7 54 140 60 777 Yds 184 53 28 0 46 11	0 Dicc 2 2 1 1 1 0 0 0 2 0 Dicc 8 8 8 TD 0 0 0 0 0 0 0 Dicc Dicc Dicc Dicc Dicc	36 d Not Pl 12 20 36 d 49 7 20 15 26 d Not Pl 49 1 32 10 1 32 10 d Not Pl 1 32 10 d Not Pl 1 32 10 d Not Pl 1 30 d Not Pl 1 N	0 lay 0 0 0 0 0 0 0 0 0 0 0 0 0 0 0 0 0 0 0	0 0 0 0 0 0 0 0 0 0 0 0 0 0 0 0 0 0 0	0 0 0 0 0 0 0 0 0 0 0 0 0 0 0 0 0 0 0	0 0 0 0 0 0 0 0 0 0 0 0	Date Sept 1 Sept 17 Sept 17 Oct 17 Oct 15 Oct 22 Oct 29 Nov 5 Nov 12 Nov 19 Nov 26 TOTAL CAREER TE - #84 2016 Date Sept 1 Sept 10 Sept 17 Oct 1 Oct 22 Oct 29 Nov 5 Nov 12 Nov 19 Nov 26	USD at NMSU at RU SUSU BSU vs. AFA ULM at UH NEV at USU at CSU WYO	0 0 0 0 0 0 0 0 0 0 0 0 0 0 0 0 0 0 0	0 0 0 0 0 0 0 0 0 0 0 0 0 0 0 0 0 0 0	0 0 0 0 0 0 0 0 0 0 0 0 0 0 0 0 0 0 0	0 0 0 0 0 0 0 0 0 0 0 0 0 0 0 0 0 0 0	0 0 1 0 0 0 0 0 0 0 0 0 0 0 0 0 0 0 0 0	0 0 6 0 0 0 0 0 0 0 0 0 0 0 0 0 0 0 0 0	0 0 0 0 0 0 0 0 0 0 0 0 0 0 0 0 0 0 0	0 6 0 0 0 0 0 0 0 0 0 0 0 0 0 0 0 0 0 0
2016 Date Opponent	Rush	-10 Yds 0 0 0 0 0 0 0 0 0 0 0 0 0 0 0 0 0 0 0	TD 0 0 0 0 0 0 0 0 0 0 0 0 0 0 0 0 0 0 0	LG 0 0 0 0 0 0 0 0 0 0 0 0 0 0 0 0 0 0 0	Rec 1 1 0 0 0 0 1 0 0 0	Yds 15 5 0 0 0 0 26 0 7 0 0 53 118 Yds 17	0 0 0 0 0 0 0 0 0 0 0 0 0 0 0 0 0 0 0	15 5 0 0 0 0 0 26 0 7 0 0 0 26 26 26 17	2013 Date	TEP t t V U YYO SSU Onent SSA A A A A SILV SU U U	Rush 16 10 18 12 14 4 13 20 11 118 Rush 14 6 3 3 12 3	118 50 108 127 113 7 54 140 60 777 Yds 184 53 28 0 46 11	0 Dicc 2 2 1 1 1 0 0 0 2 0 Dicc 8 8 8 TD 0 0 0 0 0 0 0 Dicc Dicc Dicc Dicc Dicc	36 d Not Pl 12 20 36 d 49 7 20 15 26 d Not Pl 49 1 32 10 1 32 10 d Not Pl 1 32 10 d Not Pl 1 32 10 d Not Pl 1 30 d Not Pl 1 N	0 lay 0 0 0 0 0 0 0 0 0 0 0 0 0 0 0 0 0 0 0	0 0 0 0 0 0 0 0 0 0 0 0 0 0 0 0 0 0 0	0 0 0 0 0 0 0 0 0 0 0 0 0 0 0 0 0 0 0	0 0 0 0 0 0 0 0 0 0 0 0	Date Sept 1 Sept 17 Sept 17 Oct 17 Oct 15 Oct 22 Oct 29 Nov 5 Nov 12 Nov 19 Nov 26 TOTAL CAREER TE - #84 2016 Date Sept 1 Sept 10 Sept 17 Oct 1 Oct 22 Oct 29 Nov 5 Nov 12 Nov 19 Nov 26	USD at NMSU at RU SUSU BSU vs. AFA ULM at UH NEV at USU at CSU WYO	0 0 0 0 0 0 0 0 0 0 0 0 0 0 0 0 0 0 0	0 0 0 0 0 0 0 0 0 0 0 0 0 0 0 0 0 0 0	0 0 0 0 0 0 0 0 0 0 0 0 0 0 0 0 0 0 0	0 0 0 0 0 0 0 0 0 0 0 0 0 0 0 0 0 0 0	0 0 1 0 0 0 0 0 0 0 0 0 0 0 0 0 0 0 0 0	0 0 6 0 0 0 0 0 0 0 0 0 0 0 0 0 0 0 0 0	0 0 0 0 0 0 0 0 0 0 0 0 0 0 0 0 0 0 0	0 6 0 0 0 0 0 0 0 0 0 0 0 0 0 0 0 0 0 0

					,,														_										
			4	: <u> :</u>	di		[:][ß					_															
TE #00	Nick Lehman	_	-			•			_	2016										DB - #5 L	ee Crosby								
2014	NICK LEHMAN									Date	Opponent	TKL	TFL-Yds	Sack-Yds	FF	FR-Yds	PBU	INT-yds	TD	2015						ED 1/ 1			
Date	Opponent	Rush	Yds	TD	LG	Rec	Yds	TD	LG	Sept 1	USD	3	0.0-0	0.0-0	0	0-0	1	0-0	0	Date Sept 5	Opponent MVSU	7KL 2	0.0-0	Sack-Yds 0.0-0	0 FF	FR-Yds 0-0	0 0	INT-yds 0-0	<u>נוד :</u> 0
Aug 30	UTEP	0	0	0	0	0	0	0	0	Sept 10 Sept 17	at NMSU at RU	3	0.0-0	0.0-0	0	0-0 0-0	3	0-0 0-0	0	Sept 12	Tulsa	8	0.0-0	0.0-0	0	0-0	0	0-0	0
Sept 6 Sept 20	ASU at NMSU	0	0	0	0	0	0	0	0	Oct 1	SJSU	5	1.0-1	0.0-0	0	0-0	0	0-0	0	Sept 18	at ASU	5	1.0-2	0.0-0	0	0-0	0	0-0	0
Sept 26		0	0	0	0	0	0	0	0	Oct 7	BSU	5	0.5-1	0.0-0	0	0-0	0	0-0	0	Sept 26	at WYO	3	0.0-0	0.0-0	0	0-0	2	0-0	0
Oct 4	at UTSA	0	0	0	0	0	0	0	0	Oct 15	vs. AFA	3	0.0-0	0.0-0	0	0-0	1	0-0	0	Oct 3 Oct 10	NMSU at UNR	9 7	2.0-8 0.5-2	1.0-7 0.0-0	1	1-0 0-0	0	0-0 0-0	1
Oct 10	SDSU	0	0	0	0	0	0	0	0	Oct 22 Oct 29	ULM at UH	0 8	0.0-0 0.0-0	0.0-0 0.0-0	0	0-0 0-0	0 2	0-0 0-0	0	Oct 17	HAW	6	0.0-0	0.0-0	0	0-0	1	2-29	0
Oct 18 Nov 1	at AFA at UNLV	0	0	0 Did	0 Not Pla	0	0	0	U	Nov 5	NEV	5	0.0-0	0.0-0	0	0-0	1	0-0	0	Oct 24	at SJSU	4	0.0-0	0.0-0	0	0-0	0	0-0	0
Nov 8	BSU				Not Play					Nov 12	at USU	9	1.0-1	0.0-0	0	0-0	0	0-0	0	Nov 7 Nov 14	USU at BSU	1 4	0.0-0 2.0-6	0.0-0	0	0-0 0-0	0	0-0 0-0	0
Nov 15	at USU				Not Play	,				Nov 19	at CSU WYO	3	0.0-0	0.0-0	0	0-0 0-0	1 2	0-0 0-0	0	Nov 21	CSU	1	0.0-0	0.0-0	0	0-0	0	0-0	0
Nov 22 Nov 29	at CSU WYO				Not Play Not Play					Nov 26 TOTAL	WTO	44	0.0-0 2.5-3	0.0-0	0	0-0 0-0	11	0-0	0	Nov 28	AFA			Dic	l Not F	Play			
TOTAL	WIO	0	0	0	0	0	0	0	0	CAREER		78	4.5-7	0.0-0	0	1-77	17	0-0	1	Dec. 19	ARIZ	3	1.0-4	1.0-4	0	0-0	0	0-0	0
																				TOTAL		53	6.5-22	2.0-11	1	1-0	3	2-29	1
2015	0	Dorah	V-I-	TD		n	V-I-	TD		DB - #4 I 2013	saiah "I.B." E	Brown								2016									
Date Sept 5	Opponent MVSU	Rush ()	Yds 0	TD 0	LG 0	Rec 0	Yds 0	TD 0	<u>LG</u> 0	Date	Opponent	TKL	TFL-Yds	Sack-Yds	FF	FR-Yds	PBU	INT-yds	TD	Date	Opponent			Sack-Yds			PBU		
Sept 12		0	0	0	0	0	0	0	0	Aug 31	UTSA	0	0.0-0	0.0-0	0	0-0	0	0-0	0	Sept 1	USD at NIMCLI	6 7	0.0-0	0.0-0	0	0-0 0-0	0	0-0 0-0	0
Sept 18		0	0	0	0	0	0	0	0	Sept 7	at UTEP	0	0.0-0	0.0-0	0	0-0	0	0-0	0	Sept 10 Sept 17	at NMSU at RU	2	0.0-0	0.0-0	0	0-0	0	0-0	0
Sept 26		0	0	0	0	0	0	0	0	Sept 14 Sept 28	at Pitt UNLV	2	0.5-1 0.0-0	0.0-0 0.0-0	0	1-0 0-0	0	0-0 0-0	0	Oct 1	SJSU	2	0.0-0	0.0-0	0	0-0	0	0-0	0
Oct 3 Oct 10	NMSU at UNR	0	0	0	0	0	0	0	0	Oct 5	NMSU	0	0.0-0	0.0-0	0	0-0	1	0-0	0	Oct 7	BSU	3	0.5-2	0.0-0	0	0-0	0	0-0	0
Oct 17	HAW	0	0	0	0	0	0	0	0	Oct 12	at Wyo	1	0.0-0	0.0-0	0	0-0	0	0-0	0	Oct 15 Oct 22	vs. AFA ULM	2	0.0-0	0.0-0	0	0-0 0-0	1 0	0-0 0-0	0
Oct 24	at SJSU	0	0	0	0	0	0	0	0	Oct 19 Nov 2	USU at SDSU	1	0.0-0 0.0-0	0.0-0 0.0-0	0	0-0 0-0	0	0-0 0-0	0	Oct 29	at UH	1	0.0-0	0.0-0	0	1-46	1	0-0	1
Nov 7 Nov 14	USU at BSU	0	0	0	0	0	0	0	0	Nov 8	AFA	2	0.0-0		d Not I		U	0-0	U	Nov 5	NEV	1	0.0-0	0.0-0	0	0-0	0	0-0	0
Nov 14	CSU	0	0	0	0	0	0	0	0	Nov 16	CSU				l Not I					Nov 12	at USU	1	0.5-0	0.0-0	0	0-0	0	0-0	0
Nov 28	AFA	0	0	0	0	0	0	0	0	Nov 23	at FS	0	0.0-0	0.0-0	0	0-0	0	0-0	0	Nov 19 Nov 26	at CSU WYO	2	0.0-0 0.0-0	0.0-0	0	0-0 0-0	0	0-0 0-0	0
Dec. 19	ARIZ	0	0	0	0	0	0	0	0	Nov 30	at BSU	0 7	0.0-0 0.5-1	0.0-0 0.0-0	0 0	0-0 1-0	0 1	0-0 0-0	0	TOTAL	****	31	1.0-2	0.0-0	0	1-46	2	0-0	1
TOTAL		0	0	0	0	0	0	0	0	IOIAL		′	0.5-1	0.0-0	U	1-0	-	0-0	۰	CAREER		84	7.5-24	2.0-11	1	2-46	5	2-29	2
2016										2014										CB - #7 F	Blair Manly								_
Date	Opponent	Rush	Yds			Rec	Yds	TD	LG	Date	Opponent UTEP	<u>TKL</u> 2	7FL-Yds 0.0-0	Sack-Yds	FF 0	FR-Yds 0-0	PBU 1	INT-yds 0-0	<u>TD</u> 0	2016	olali ivialliy								
Sept 1	USD at NMSU	0	0	0	0	0	0	0	0	Aug 30 Sept 6	ASU	2	0.0-0	0.0-0 0.0-0	0	0-0	0	0-0	0	Date	Opponent	TKL	TFL-Yds	Sack-Yds	FF	FR-Yds	PBU	INT-yds	TD
Sept 10 Sept 17		0	0	0	0	0	0	0	0	Sept 20	at NMSU	0	0.0-0	0.0-0	0	0-0	0	0-0	0	Sept 1	USD				Not F	,		0.0	
Oct 1	SJSU	0	0	0	0	0	0	0	0	Sept 26	FS	0	0.0-0	0.0-0	0	0-0	0	0-0	0	Sept 10 Sept 17	at NMSU at RU	0	0.0-0 0.0-0	0.0-0	0	0-0 0-0	0	0-0 0-0	0
Oct 7	BSU	0	0	0	0	0	0	0	0	Oct 4 Oct 10	at UTSA SDSU				d Not I d Not I	,				Oct 1	SJSU	U	0.0 0		l Not F		U	0 0	U
Oct 15 Oct 22	vs. AFA ULM	0	0	0	0	0	0	0	0	Oct 18	at AFA				d Not I	. *				Oct 7	BSU	0	0.0-0	0.0-0	0	0-0	0	0-0	0
Oct 22	at UH	0	0	0	0	0	0	0	0	Nov 1	at UNLV	0	0.0-0	0.0-0	0	0-0	0	1-43	0	Oct 15	vs. AFA	1	0.0.0		Not F 0	,	٥	0.0	0
Nov 5	NEV	0	0	0	0	0	0	0	0	Nov 8	BSU				l Not I	,				Oct 22 Oct 29	ULM at UH	1	0.0-0	0.0-0 Dic	l Not F	0-0 Plav	0	0-0	U
Nov 12	at USU	0	0	0	0	0	0	0	0	Nov 15 Nov 22	at USU at CSU				d Not I d Not I	. *				Nov 5	NEV				Not F	. "			
Nov 19 Nov 26	at CSU WYO	0	0	0	0	0	0	0	0	Nov 29	WYO				l Not I	. *				Nov 12	at USU				Not F	. *			
TOTAL		0	0	0	0	0	0	0	0	TOTAL		4	0.0-0	0.0-0	0	0-0	2	1-43	0	Nov 19 Nov 26	at CSU WYO				l Not F l Not F				
CAREER	l	0	0	0	0	0	0	0	0	2015										TOTAL/C		1	0.0-0	0.0-0	0	0-0	0	0-0	0
TE - # 89	9 Dyson Chmur	а								Date	Opponent	TKL	TFL-Yds	Sack-Yds	FF	FR-Yds	PBU	INT-yds	TD										_
2016	- ,									Sept 5	MVSU				l Not I	,				CB - #9 S 2016	tanley Barnw	ell, Jr							
Date Count 1	Opponent	Rush	Yds				Yds	TD	LG	Sept 12 Sept 18	Tulsa at ASU	1	0.0-0	0.0-0	0 d Not I	0-0 Play	1	0-0	0	Date	Opponent	TKL	TFL-Yds	Sack-Yds	FF	FR-Yds	PBU	INT-yds	TD
Sept 1 Sept 10	USD at NMSU				Not Play Not Play					Sept 26	at WYO	1	0.0-0	0.0-0	0	0-0	0	0-0	0	Sept 1	USD	1	0.0-0	0.0-0	0	0-0	0	0-0	0
Sept 17					Not Pla					Oct 3	NMSU	3	0.0-0	0.0-0	0	0-0	0	0-0	0	Sept 10 Sept 17	at NMSU at RU	0	0.0-0	0.0-0	0	0-0 0-0	0	0-0 0-0	0
Oct 1	SJSU				Not Play					Oct 10	at UNR				d Not I d Not I					Oct 1	SJSU	0	0.0-0	0.0-0	0	0-0	0	0-0	0
Oct 7 Oct 15	BSU vs. AFA				Not Play Not Play					Oct 17 Oct 24	HAW at SJSU				d Not I	,				Oct 7	BSU	0	0.0-0	0.0-0	0	0-0	0	0-0	0
Oct 22	ULM				Not Pla					Nov 7	USU	1	0.0-0	0.0-0	0	0-0	0	0-0	0	Oct 15	vs. AFA	0	0.0-0	0.0-0	0	0-0	0	0-0	0
Oct 29	at UH			Did	Not Pla	y				Nov 14	at BSU	5	0.0-0	0.0-0	0	0-0	1	0-0	0	Oct 22 Oct 29	ULM at UH	6 0	1.0-1 0.0-0	0.0-0	0	0-0 0-0	0	0-0 0-0	0
Nov 5	NEV				Not Play	,				Nov 21 Nov 28	CSU AFA	1	0.0-0	0.0-0	0 d Not I	0-0 Play	1	0-0	0	Nov 5	NEV	0	0.0-0	0.0-0	0	0-0	0	0-0	0
Nov 12 Nov 19	at USU at CSU				Not Play Not Play					Dec. 19	ARIZ	2	0.0-0	0.0-0	0	0-0	0	0-0	0	Nov 12	at USU				Not F				
Nov 26					Not Pla					TOTAL		14	0.0-0	0.0-0	0	0-0	3	0-0	0	Nov 19	at CSU	0	0.0-0	0.0-0	0	0-0	0	0-0	0
TOTAL/0		0	0	0	0	0	0	0	0	2046										Nov 26 TOTAL/C	WYO AREER	0 7	0.0-0 1.0-1	0.0-0 0.0-0	0 0	0-0 0-0	0 0	0-0 0-0	0 0
DR - #2	Nias Martin									2016 Date	Opponent	TKL	TFL-Yds	Sack-Yds	FF	FR-Yds	PBU	INT-vds	TD										_
2015	IVIAS IVIAI LIII									Sept 1	USD	0	0.0-0	0.0-0	0	0-0	0	0-0	0		Jadon Boatri	ght							
Date	Opponent	TKL TFL	-Yds S	ack-Yds	FF FI	R-Yds	PBU	_		Sept 10	at NMSU	3	1.0-4	0.0-0	0	0-0	1	0-0	0	2013 Date	Opponent	TKL	TFI-Yds	Sack-Yds	FF	FR-Yds	PRU	INT-vds	TD
Sept 5	MVSU			0.0-0		0-0	0	0-0	0	Sept 17 Oct 1	at RU SJSU	0	0.0-0	0.0-0 0.0-0	0	0-0 0-0	0	0-0 0-0	0	Aug 31	UTSA	0	0.0-0	0.0-0	0	0-0	0	0-0	0
Sept 12 Sept 18				0.0-0		0-0 0-0	0	0-0 0-0	0	Oct 7	BSU	0	0.0-0	0.0-0	0	0-0	0	0-0	0	Sept 7	at UTEP	0	0.0-0	0.0-0	0	0-0	0	0-0	0
Sept 16				0.0-0		0-0	0	0-0	0	Oct 15	vs. AFA			Die	d Not I	Play				Sept 14	at Pitt	1	0.0-0	0.0-0	0	0-0 0-0	0	0-0 0-0	0
Oct 3	NMSU	2 1.		0.0-0		0-0	0	0-0	0	Oct 22	ULM				Not I					Sept 28 Oct 5	UNLV NMSU	3	0.0-0	0.0-0	0	0-0	0	0-0	0
_	at UNR	3 1.		0.0-0		L-77 n-n	0	0-0	1	Oct 29 Nov 5	at UH NEV	1	0.0-0	0.0-0	l Not I 0	Play 0-0	0	0-0	0	Oct 12	at Wyo	0	0.0-0	0.0-0	0	0-0	0	0-0	0
Oct 10			0-0	0.0-0		0-0 0-0	1 0	0-0 0-0	0	Nov 12	at USU	2	0.0-0	0.0-0	0	0-0	2	0-0	0	Oct 19	USU	0	0.0-0	0.0-0	0	0-0	0	0-0	0
Oct 17	HAW	2 0.0	0-0	0.0-0	U				-	Nov 10	at CSU	2	0.0-0	0.0-0	0	0-0	0	0.0		Nov 2	at SDSU	1	0.0-0						0
		3 0.		0.0-0 0.0-0		0-0	0	0-0	0	Nov 19								0-0	0					0.0-0	0	0-0 0-0	0	0-0 0-0	
Oct 17 Oct 24 Nov 7 Nov 14	HAW at SJSU USU at BSU	3 0.0 3 0.0 5 0.0	0-0 0-0	0.0-0 0.0-0	0 0	0-0 0-0	1	0-0	0	Nov 26	WYO	1	0.0-0	0.0-0	0	0-0	0	0-0	0	Nov 8 Nov 16	AFA CSU	0	0.0-0 0.0-0	0.0-0 0.0-0	0	0-0 0-0 0-0	0	0-0 0-0 0-0	0
Oct 17 Oct 24 Nov 7 Nov 14 Nov 21	HAW at SJSU USU at BSU CSU	3 0.0 3 0.0 5 0.0 5 0.0	0-0 0-0 0-0	0.0-0 0.0-0 0.0-0	0 0 0	0-0 0-0 0-0	1 2	0-0 0-0	0	Nov 26 TOTAL			0.0-0 1.0-4	0.0-0 0.0-0		0-0 0-0	0 3			Nov 8 Nov 16 Nov 23	AFA CSU at FS	0 0 3	0.0-0 0.0-0 0.0-0	0.0-0 0.0-0 0.0-0	0 0 0	0-0 0-0 0-0	0 0 1	0-0 0-0 0-0	0 0
Oct 17 Oct 24 Nov 7 Nov 14	HAW at SJSU USU at BSU CSU AFA	3 0.0 3 0.0 5 0.0 1 0.0	0-0 0-0 0-0 0-0	0.0-0 0.0-0	0 0 0 0	0-0 0-0	1	0-0	0	Nov 26		1 11	0.0-0	0.0-0	0 0	0-0	0	0-0 0-0	0	Nov 8 Nov 16 Nov 23 Nov 30	AFA CSU	0 0 3 0	0.0-0 0.0-0 0.0-0 0.0-0	0.0-0 0.0-0 0.0-0 0.0-0	0 0 0	0-0 0-0 0-0 0-0	0 0 1 0	0-0 0-0 0-0 0-0	0 0 0
Oct 17 Oct 24 Nov 7 Nov 14 Nov 21 Nov 28	HAW at SJSU USU at BSU CSU AFA	3 0.0 3 0.0 5 0.0 1 0.0	0-0 0-0 0-0 0-0 0-0	0.0-0 0.0-0 0.0-0 0.0-0	0 0 0 0	0-0 0-0 0-0 0-0	1 2 1	0-0 0-0 0-0	0 0	Nov 26 TOTAL		1 11	0.0-0 1.0-4	0.0-0 0.0-0	0 0	0-0 0-0	0 3	0-0 0-0	0	Nov 8 Nov 16 Nov 23	AFA CSU at FS	0 0 3	0.0-0 0.0-0 0.0-0	0.0-0 0.0-0 0.0-0	0 0 0	0-0 0-0 0-0	0 0 1	0-0 0-0 0-0	0 0

Individual career game by game 2015 DB - #14 Daniel Henry 2014 Date Opponent TKL TFL-Yds Sack-Yds FF FR-Yds PBU INT-yds TD 2014 Opponent TKL TFL-Yds Sack-Yds FF FR-Yds PBU INT-yds TD Date Sept 5 MVSU 0 0.0-0 0.0-0 0 0-0 0 0-0 Opponent TKL TFL-Yds Sack-Yds FF FR-Yds PBU INT-yds TD 0 Date 0.0-0 0.0-0 0-0 Aug 30 UTEP 0 0-0 0 Sept 12 Tulsa 0.0-0 0.0-0 0-0 0-0 Λ Λ Λ Λ Aug 30 UTEP 0.0-00.0-0 0 0-0 0 0-0 0 Sept 6 ASU 0.0-0 0.0-0 0 0-0 0 0-0 0 at ASU 0.0-0 0.0-0 0-0 0-0 0 Sept 18 2 0 0 0.0-0 0.0-0 0 0-0 Sept 6 ASU 0 0-0 0 Sept 20 at NMSU 1.0-1 0.0-0 0-0 0 0-0 0 Sept 26 at WYO 0 0.0-0 0.0-0 0 0-0 0-0 0 Sept 20 at NMSU Did Not Play Sept 26 FS 0.0-0 0.0-0 0-0 0 0-0 0 Oct 3 NMSU 0 0.0-0 0.0-0 0-0 0-0 Sept 26 FS Did Not Play at UTSA 0.0-0 0.0-0 0-0 0 0-0 Oct 4 0 0 0 Oct 10 at UNR 0 0.0-0 0.0-0 0 0-0 0-0 0 at UTSA Oct 4 Did Not Play 0.0-0 Oct 10 1.0-5 0-0 0 0-0 SDSU 0 0 HAW 0.0-0 0.0-0 0-0 0 0-0 0 Oct 17 0 Oct 10 SDSU Did Not Play 1 4 0.0-0 0.0-0 0-0 0 0-0 Oct 18 at AFA 0 0 Oct 24 0.0-0 0.0-0 0 at SJSU 1 0 0-0 0 0-0 Oct 18 at AFA Did Not Play Nov 1 at UNIV 1 0.0-0 0.0-0 0 0-0 0 0-0 0 Nov 7 USU 0 0.0-0 0.0 - 00 0-0 0 0-0 0 Nov 1 at UNLV Did Not Play Nov 8 RSU 1 0.0-0 0.0-0 0 0-0 0 0-0 0 Nov 14 at BSU 0 0.0-0 0.0-0 0 0-0 0 0-0 0 Nov 8 BSU Did Not Play Nov 15 at USU 0.0-0 0.0-0 0 0-0 0 0-0 n Nov 21 CSU 0 0.0-0 0.0-0 0 0-0 0 0-0 0 at USU Did Not Play Nov 15 0.0-0 0-0 0 0-0 Nov 22 at CSU 6 0.5-0 0 0 Nov 28 AFA 1 0.0-0 0.0-0 0 0-0 0 0-0 0 Nov 22 at CSU Did Not Play 0-0 0 Nov 29 WYO 0 0.0-0 0.0-0 0 0-0 0 Dec. 19 0 0.0-0 0.0-0 0 0-0 0 0-0 0 ARI7 Nov 29 WYO Did Not Play TOTAL 2.5-6 0.0-0 0-0 TOTAL 5 0.0-0 0.0-0 0 0-0 0 0-0 0 ΤΩΤΔΙ 12 0.0-0 0.0-0 0 0-0 Λ 0-0 n 2016 2016 TKL TFL-Yds Sack-Yds FF FR-Yds PBU INT-yds TD Date Opponent TKL TFL-Yds Sack-Yds FF FR-Yds PBU INT-vds TD Date Opponent Date Opponent TKL TFL-Yds Sack-Yds FF FR-Yds PBU INT-yds TD Sept 1 USD 2 0.0-0 0.0-0 0 0-0 0 0-0 Sept 1 USD 0 0.0-0 0.0-0 0 0-0 0 0-0 0 0.0-0 0.0-0 0 0-0 Sept 5 **Did Not Play** Sept 10 at NMSU Sept 10 at NMSU 1 0.0-0 0.0-0 0 0-0 0 0-0 0 Sept 12 1 0.0-0 0.0-0 0 0-0 0 0-0 0 Tulsa Sept 17 at RU Did Not Play Sept 17 at RU 1 0.0-0 0.0-0 0 0-0 0 0-0 0 Sept 18 at ASU 0.0-0 0.0-0 0 0-0 0-0 0 1 Did Not Play Oct 1 SISU Oct 1 SJSU 0.0-0 0.0-0 0 0-0 Λ 0-0 0 1 Sept 26 at WYO 6 0.0-0 0.0-0 0 0-0 0 0-0 0 Oct 7 BSU Did Not Play Oct 7 BSU 0 0.0-0 0.0-0 0 0-0 0 0-0 0 Oct 3 NMSU 4 1 0-4 1 0-4 0 0-0 0 0-0 0 Oct 15 vs. AFA 4 0.0-0 0.0-0 0 0-0 0 0-0 0 Oct 15 vs. AFA Did Not Play Oct 10 at UNR 5 0.0-0 0.0-0 0 0-0 0 0-0 0 Oct 22 ULM 5 0.0-0 0.0-0 0-0 0 1-40 1 Did Not Play Oct 22 ULM Oct 17 HAW 1 0.0-0 0.0-0 0-0 0 0-0 0 0 Oct 29 at UH 0.0-0 0.0-0 0 0-0 0 1-40 Oct 29 at UH Did Not Play Oct 24 at SJSU 12 1.0-2 0.0-0 0-0 1 0-0 0 NEV 2 0.0-0 0.0-0 0-0 2 0-0 0 Nov 5 0 Nov 5 NEV Did Not Play Nov 7 USU 4 1.0-5 0.0-0 1-0 0 0-0 0 Nov 12 at USU 0.5-1 0.0-0 0 0-0 0 0-0 0 Nov 12 at USU Did Not Play Nov 14 at BSU 9 0.0-0 0.0-0 0 0-0 0 0-0 Nov 19 at CSU 1 0.0 - 00.0 - 00 0-0 0 0 Nov 19 at CSU Did Not Play CSU 8 0.0-0 0.0-0 0-0 0-0 0 Nov 21 1 Nov 26 WYO 5 0.0-0 0.0-0 0 0-0 0 0-0 0 Nov 26 WYO Did Not Play 0.0-0 0.0-0 0 0-0 0-0 0 Nov 28 AFA 6 1 1-40 ΤΩΤΔΙ 21 0.5-1 0.0-0 0 0-0 2 TOTAL 3 0.0-0 0.0-0 0 0-0 0 0-0 0 Dec. 19 ARIZ q 0.0-0 0.0-0 1 1-0 0 0-0 0 1-40 CAREER 63 3.0-7 0.0-0 0 0-0 5 CAREER 12 0.0-0 0 0 0.0-0 0-0 0-0 0 TOTAL 68 3.0-11 1.0-4 2 2-0 4 0-0 0 DB - #12 Ryan Santos DB - #16 Jacob Girgle 2016 2014 2016 TKL TFL-Yds Sack-Yds FF FR-Yds PBU INT-yds TD Date Opponent Opponent TKL TFL-Yds Sack-Yds FF FR-Yds PBU INT-yds TD Date Opponent TKL TFL-Yds Sack-Yds FF FR-Yds PBU INT-yds TD Date Sept 1 USD 8 0.0-0 0.0-0 0 0-0 0 0-0 Aug 30 UTEP Did Not Play Sept 1 USD 1 0.0-0 0.0-0 0 0-0 0 0-0 0 Sept 10 at NMSU 6 0.0-0 0.0-0 0-0 0 Sept 6 ASU 0 0.0-0 0.0-0 0 0-0 0 0-0 0 at NMSU at RU 6 0.0-0 0.0-0 0-0 0-0 0 Sept 10 1 0.0 - 00.0 - 00 0-0 0 0-0 0 Sept 17 1 Sept 20 at NMSU 4 0.0-0 0.0-0 0 0-0 0 0-0 0 Sept 17 at RU 1 0.0 - 00.0 - 00 0-0 0 0-0 0 SISU 0.0-0 0.0-0 0-0 2 0-0 0 Oct 1 Sept 26 FS 2 1 0-5 0.0-0 0 0-0 0 0-0 0 Oct 1 SISU 0 0.0-0 0.0-0 0 0-0 0 0-0 0 BSU 0.0-0 0.0-0 0-0 0-0 0 Oct 7 2 0 1 0.0-0 0.0-0 0-0 0 0-0 Oct 4 at UTSA 0 0 Oct 7 RSU 1 0.0-0 0.0-0 0 0-0 0 0-0 0 0.0-0 0-0 0 0-0 0 Oct 15 vs. AFA 0.0-0 0 Oct 10 **SDSU** 0.0-0 0.0-0 0-0 0 0-0 0 vs. AFA Oct 15 2 0.0-0 0.0-0 0-0 n 0-0 n 0 Oct 22 ULM 3 0.0-0 0.0-0 0 0-0 0 0-0 0 Oct 18 at AFA 0.0-0 0.0-0 0 0-0 0 0-0 0 0 Oct 22 ULM 0.0-0 0.0-0 0 0-0 0-0 0 Oct 29 at LIH 8 2 0-3 0.0-0 0-0 1 0-0 0 1 at UNLV 0.0-0 0.0-0 0-0 0 0-0 Nov 1 Oct 29 at UH 5 0.0-0 0.0-0 0 0-0 0-0 0 NEV 0.5-3 0.0-0 0-0 0 0-0 0 Nov 5 2 0 0.0-0 0.0-0 0 0-0 0 0-0 BSU 5 0 Nov 8 Nov 5 NEV 0 0.0-0 0.0-0 0 0-0 0 0-0 0 0.0-0 0.0-0 0-0 0 0-0 0 Nov 12 at USU 0.0-0 0.0-0 0-0 0 0-0 Nov 15 at USU 0 0 0.0-0 0.0-0 0 0-0 0 0-0 0 Nov 12 at USU 3 Nov 19 0.0-0 0.0-0 0-0 0 0-0 0.0-0 0.0-0 0 0-0 0 0-0 Nov 22 at CSU 0 at CSU 2 0.0-0 0.0-0 0 0-0 0 0 WYO 8 0.0-0 0.0-0 0-0 0-0 0 Nov 19 0-0 Nov 29 WYO 10 0.0-0 0.0 - 00 0-0 0 0-0 0 WYO Nov 26 TOTAL 2.5-6 0.0-0 2 0-0 6 0-0 0 ΤΩΤΔΙ 1.0-5 0.0-0 n 0-0 n n 39 0-0 CARFFR 140 5.5-17 1.0-4 4 2-0 10 0-0 0 TOTAL/CAREER 16 0.0-0 0.0-0 0 0-0 0 0-0 0 2015 DB - #26 Marquez Mackey DB - #10 John Russo Opponent TKL TFL-Yds Sack-Yds FF FR-Yds PBU INT-yds TD Date 2016 2013 Sept 5 0.0-0 0.0-0 0-0 0 Date Opponent TKL TFL-Yds Sack-Yds FF FR-Yds PBU INT-yds TD Date Opponent TKL TFL-Yds Sack-Yds FF FR-Yds PBU INT-yds TD Sept 12 Tulsa 5 0.0-0 0.0-0 0-0 1 0-0 0 Sept 1 USD 0.0-0 Aug 31 UTSA 0.0-0 0 0-0 0 0-0 0.0-0 0-0 0 0-0 Sept 18 at ASU 0.0-0 0 0 Sept 10 at NMSU Did Not Play at UTEP Sept 7 Did Not Play 0.0-0 0.0-0 0-0 0 0-0 Sept 26 at WYO 2 0 0 Sept 17 at RU Did Not Play Sept 14 at Pitt Did Not Play Oct 3 NMSU 0.0-0 0.0-0 0 0-0 0 0-0 0 0 SJSU 0.0-0 0.0-0 0 0 0-0 0 Oct 1 0-0 Sept 28 UNLV Did Not Play Oct 10 at UNR 0.0 - 00.0 - 00 0-0 0 0-0 0 Oct 7 RSU 1 0.0-0 0.0-0 0 0-0 0 0-0 0 NMSU 0.0-0 0 Oct 5 0.0-0 0 0-0 0-0 0 Oct 17 HΔW 0.0-0 0.0-0 Λ 0-0 0 0-0 Λ Oct 15 vs AFA 0 0.0-0 0.0-0 0 0-0 0 0-0 0 Oct 12 Did Not Play at Wvo 9 0.0-0 0.0-0 0 0-0 0 0-0 0 Oct 24 at SJSU Oct 22 UIM 2 0.0-0 0.0-0 0 0-0 0 0-0 0 Oct 19 USU Did Not Play 0.0-0 0.0-0 0-0 0 0-0 Nov 7 USU 2 0 0 at UH Oct 29 Did Not Play Nov 2 at SDSU Did Not Play Nov 14 at BSU 0.0-0 0.0-0 0-0 0 0-0 Nov 5 NEV Did Not Play Did Not Play Nov 8 AFA 0.0-0 0.0-0 0-0 0 0-0 0 Nov 21 CSU 3 Nov 12 at USU 0.0-0 0 0-0 0 Nov 16 CSU 0.0-0 0.0-0 0 0-0 0 0-0 0 Nov 28 AFA 0.0-0 0.0-0 0 0-0 0 1-(-1) 0 5 at CSU Did Not Play Nov 19 Nov 23 at FS Did Not Play 0.0-0 0-0 0-0 Dec. 19 ARI7 0.0-0 0 2 n 0.0-0 0 WYO 0.0-0 0 0-0 0 0-0 0.0-0 0 Nov 26 Nov 30 at BSU 0 0.0-0 0 0-0 0-0 0 0.0-0 0 3 TOTAL 51 0.0-0 0-0 1-(-1) 0 TOTAL/CAREER 0 4 0.0-0 0.0-0 0 0-0 0-0 0 TOTAL 0.0-0 0.0-0 0 0-0 0 0-0 2016 DB - #27 Bijon Parker 2014 TKL TFL-Yds Sack-Yds FF FR-Yds PBU INT-yds TD Date Opponent 2015 Date Opponent TKL TFL-Yds Sack-Yds FF FR-Yds PBU INT-yds TD Sept 1 USD 4 0.0-0 0.0-0 0 0-0 0 0-0 Opponent TKL TFL-Yds Sack-Yds FF FR-Yds PBU INT-yds TD Date Aug 30 UTEP 0 0.0-0 0.0-0 0 0-0 0 0-0 0 Sept 10 at NMSU 0.0-0 0.0-0 0 Sept 5 MVSU 0.0-0 0.0-0 0 0-0 0 0-0 Sept 6 ASU 0 0.0 - 00.0 - 00 0-0 0 0-0 0 Sept 17 0.0-0 0.0-0 0-0 0 0-0 0 Sept 12 0.0-0 0.0-0 0 n Sept 20 at NMSU 0 0.0-0 0.0-0 0 0-0 Λ 0-0 0 SJSU 0.0-0 0.0-0 0-0 0-0 0 Oct 1 1 Sept 18 at ASU 0 0.0-0 0.0-0 0 0-0 0 0-0 0 0.0-0 0.0-0 0-0 0 0-0 0 Sept 26 FS 0 0-0 8 1.0-1 0-0 0 BSU 0.0-0 0 0 Oct 7 Sept 26 at WYO 0 0.0-0 0.0-0 0 0-0 0 0-0 0 0-0 Oct 4 at UTSA 0 0.0-0 0.0-0 0-0 0 0 Oct 15 vs. AFA 3 0.0-0 0.0-0 0 0-0 0 0-0 0 Oct 3 NMSU 0.0-0 0.0-0 0 0-0 0 0-0 0 Oct 10 SDSU 0.0-0 0.0-0 0-0 0-0 0 1 Did Not Play Oct 22 ULM Oct 10 at UNR Did Not Play Oct 18 at AFA 0 0.0-0 0.0-0 0-0 0 0-0 0 Oct 29 at UH 0.0-0 0.0-0 0 0-0 0-0 0 Oct 17 HAW Did Not Play at UNLV 0 0-0 0 0-0 0 0.0-0 0.0-0 Nov 1 NEV 3 0.5-1 0.0-0 0 0-0 0 Nov 5 1-6 0 Oct 24 at SJSU Did Not Play 0.0-0 BSU 0 0.0-0 0 0-0 0 0-0 0 Nov 8 Nov 12 3 0.0-0 0.0-0 0 0-0 0 1-0 n at USU Nov 7 USU Did Not Play Nov 15 at USU 0 0.0-0 0.0-0 0 0-0 0 0-0 0 0.0-0 0.0-0 0-0 0 0-0 Nov 19 at CSU 9 0 0 Nov 14 at BSU Did Not Play Nov 22 at CSU 0 0.0-0 0.0-0 0 0-0 0 0-0 0 Nov 26 WYO 6 0.0-0 0.0-0 0 0-0 0 0-0 0 Nov 21 CSU Did Not Play Nov 29 WYO 1 0.0-0 0.0-0 0 0-0 0 0-0 0 TOTAL 1.5-2 0.0-0 0 0-0 2 2-6 Nov 28 Did Not Play TOTAL 0 0 0.0-0 0.0-0 0 0-0 0-0 146 2.5-7 CAREER 0.0-0 0 0-0 5 3-5 0 Dec. 19 Did Not Play 0.0-0 0.0-0 0 0-0 0 0-0 0 TOTAL

	עעע	ווע	<u> </u>	ine	14	ij U		儿乳	-	-				_						l aava									
2016	_								- I	16	Onnonent	TVI	TEL Vde	Cack Vde		ED Vdc	DDII	INT vdc	TD	2016 Date	Opponent	TKI	TFI-Yds	Sack-Yds	FF	FR-Yds	PRU	INT-yds	TD
Date Care 1	Opponent			Sack-Yds				INT-yds 1	<u>-</u>	ete pt 1	Opponent USD	4	1.0-3	0.0-0	0	0-0	0	0-0	0	Sept 1	USD	3	0.0-0	0.0-0	0	0-0	0	0-0	0
Sept 1 Sept 10	USD at NMSU	0	0.0-0 0.0-0	0.0-0 0.0-0	0	0-0 0-0	0		٠ ا	pt 10	at NMSU	10	0.5-0	0.0-0	0	0-0	0	0-0	0	Sept 10	at NMSU	4	1.0-1	1.0-1	0	0-0	0	0-0	0
Sept 17		1	0.0-0	0.0-0	0	1-0	0		~	pt 17	at RU	7	1.0-6	0.0-0	0	0-0	0	0-0	0	Sept 17	at RU	4	1.0-1	0.0-0	0	0-0	1	0-0	0
Oct 1	SJSU	2	0.0-0	0.0-0	0	0-0	0		٠ ا	ct 1	SJSU	2	1.0-5	0.0-0	0	0-0	0	0-0	0	Oct 1	SJSU	0	0.0-0	0.0-0	0	0-0	0	0-0	0
Oct 7	BSU	2	0.0-0	0.0-0	0	0-0	0			ct 7	BSU	2	0.0-0	0.0-0	0	0-0	0	0-0	0	Oct 7	BSU	2	0.0-0	0.0-0	0	0-0	0	0-0	0
Oct 15	vs. AFA	0	0.0-0	0.0-0	0	0-0	0	0-0	0 0	ct 15	vs. AFA	7	0.0-0	0.0-0	0	0-0	0	0-0	0	Oct 15	vs. AFA	1	0.0-0	0.0-0	0	0-0	0	0-0	0
Oct 22	ULM	0	0.0-0	0.0-0	0	0-0	0	0-0	٠ ا	ct 22	ULM	1	1.0-4	1.0-4	0	0-0	0	0-0	0	Oct 22	ULM	3	0.0-0	0.0-0	0	0-0	0	0-0	0
Oct 29	at UH	1	0.0-0	0.0-0	0	0-0	0	0-0	٠ ا	ct 29	at UH	_			Not					Oct 29	at UH	1	0.0-0	0.0-0	0	0-0	0	0-0	0
Nov 5	NEV	0	0.0-0	0.0-0	0	0-0	0		° I.,	ov 5	NEV	5	1.0-3	0.0-0	0	0-0	0	0-0	0	Nov 5 Nov 12	NEV at USU	3 1	1.0-4 1.0-2	0.0-0 0.0-0	0	0-0 0-0	0	0-0 0-0	0
Nov 12	at USU	0	0.0-0	0.0-0	0	0-0	0		° I.,	ov 12	at USU	0 5	0.0-0	0.0-0	0	0-0	1	0-0	0	Nov 12	at CSU	3	0.0-0	0.0-0	1	0-0	0	0-0	0
Nov 19	at CSU	0	0.0-0	0.0-0	0	0-0	0		° I.,	ov 19 ov 26	at CSU WYO	8	1.0-1 0.0-0	0.0-0	0	0-0 0-0	0	0-0 0-0	0	Nov 26	WYO	1	0.0-0	0.0-0	0	1-0	0	0-0	0
Nov 26	WYO	0	0.0-0	0.0-0	0	0-0	0		ٽΙ_	OV 20	WIO	o 45	6.5-22	0.0-0 1.0-4	0	0-0 0-0	1	0-0 0-0	0	TOTAL	*****	26	4.0-8	1.0-1	1	1-0	1	0-0	0
TOTAL CAREER		5 8	0.0-0 0.0-0	0.0-0 0.0-0	0	1-0 1-0	0		٧	AREER			19.0-72		2	1-0	4	0-0	0	CAREER		28	4.0-8	1.0-1	1	1-0	1	0-0	Ō
CAREER	1	•	0.0-0	0.0-0		1-0		0-0	<u>" -</u>				-5.0 /-	0.0 02	_				_										
DB - #28	8 Jake Rothsch	iller							L	- #29	Kenya Donal	dson								ı	Austin Ocasio)							
2015									- 1	14										2016	0	T 1/1	TEL VII.	CI. V-I-		ED V-I-	DD11	INITl.	
Date	Opponent	TKL	TFL-Yds	Sack-Yds		FR-Yds		INT-yds 1		ate	Opponent	TKL	TFL-Yds				PBU	INT-yds	<u>TD</u>	Date Sont 1	Opponent USD	TKL 3	0.0-0	Sack-Yds 0.0-0	FF 0	FR-Yds 0-0	0 PBO	INT-yds 0-0	0
Sept 5	MVSU	1	0.0-0	0.0-0	0	0-0	0			ng 30	UTEP ASU				Not	. "				Sept 1 Sept 10	at NMSU	2	1.0-2	0.0-0	0	0-0	0	0-0	0
Sept 12		0	0.0-0	0.0-0	0	0-0	0		۔ ا	pt 6 pt 20	at NMSU				l Not l Not	,				Sept 17	at RU	0	0.0-0	0.0-0	0	0-0	0	0-0	0
Sept 18		1	0.0-0	0.0-0	0	0-0	0		٠ ا	pt 26	FS				Not	. *				Oct 1	SJSU	0	0.0-0	0.0-0	0	0-0	0	1-37	1
Sept 26 Oct 3	at WYO NMSU	1	0.0-0 0.0-0	0.0-0 0.0-0	0	0-0 0-0	0		٠ ا	ct 4	at UTSA				Not	,				Oct 7	BSU	1	0.0-0	0.0-0	0	0-0	0	0-0	0
Oct 10	at UNR	2	0.0-0	0.0-0	0	0-0	0		٠ ا	t 10	SDSU				Not	. *				Oct 15	vs. AFA	3	1.0-1	0.0-0	0	0-0	0	0-0	0
Oct 17	HAW	2	0.0-0	0.0-0	0	0-0	0		- 1	t 18	at AFA			Dio	l Not	Play				Oct 22	ULM	4	0.0-0	0.0-0	0	0-0	0	0-0	0
Oct 24	at SJSU	6	0.0-0	0.0-0	0	0-0	0			ov 1	at UNLV			Dio	Not	Play				Oct 29	at UH	7	1.0-1	0.0-0	0	0-0	1	0-0	0
Nov 7	USU	1	0.0-0	0.0-0	0	0-0	1	0-0	٠ ا	ov 8	BSU		_		Not			_		Nov 5	NEV	4	0.0-0	0.0-0	0	0-0	0	1-3	0
Nov 14	at BSU	5	2.0-2	0.0-0	0	0-0	0	0-0	٠ ا	ov 15	at USU	0	0.0-0	0.0-0	0	0-0	0	0-0	0	Nov 12	at USU at CSU	2	0.0-0	0.0-0	0	0-0 0-0	0	0-0 0-0	0
Nov 21	CSU	6	1.0-4	0.0-0	0	0-0	0		° I.,	ov 22	at CSU	0	0.0-0	0.0-0	0	0-0	0	0-0	0	Nov 19 Nov 26	WYO	5	0.0-0	0.0-0 0.0-0	0	0-0	0	0-0	0
Nov 28	AFA	2	0.0-0	0.0-0	0	0-0	0		ٽΙ_	ov 29 Otal	WYO	0 62	0.0-0 2.0-8	0.0-0 0.0-0	0 0	0-0 0-0	0 0	0-0 0-0	0	TOTAL/C		29	3.0-4	0.0-0	0	0-0	1	2-40	1
Dec. 19 TOTAL	ARIZ	1 29	0.0-0	0.0-0 0.0-0	0 0	0-0 0-0	0 1		0 1	IAL		02	2.0-0	0.0-0	U	0-0	U	0-0	U										_
IUIAL		23	3.0-6	0.0-0	U	0-0	-	0-0		15										LB - #49	Dakota Cox								
2016									₫	ate	Opponent	TKL	TFL-Yds	Sack-Yds	FF	FR-Yds	PBU	INT-yds	TD	2013									
Date	Opponent	TKL	TFL-Yds	Sack-Yds	FF	FR-Yds	PBU	INT-yds 1	r <u>o</u> S	pt 5	MVSU	3	0.5-4	0.0-0	0	0-0	0	0-0	0	Date	Opponent			Sack-Yds		FR-Yds		INT-yds	
Sept 1	USD	0	0.0-0	0.0-0	0	0-0	0	0-0	0 S	pt 12	Tulsa	1	0.0-0	0.0-0	0	0-0	0	0-0	0	Aug 31	UTSA	0	0.0-0	0.0-0	0	0-0	0	0-0	0
Sept 10	at NMSU	0	0.0-0	0.0-0	0	0-0	0	0-0	٠ ا	pt 18	at ASU	0	0.0-0	0.0-0	0	0-0	0	0-0	0	Sept 7	at UTEP	3	0.0-0	0.0-0	0	0-0	0	0-0	0
Sept 17	at RU	1	0.0-0	0.0-0	0	0-0	0		ĭ١؞	pt 26	at WYO	0	0.0-0	0.0-0	0	0-0	0	0-0	0	Sept 14 Sept 28	at Pitt UNLV	3 8	0.0-0 0.0-0	0.0-0 0.0-0	0	0-0 0-0	0	0-0 0-0	0
Oct 1	SJSU	2	1.0-1	0.0-0	0	0-0	0		ΥI	ct 3	NMSU	0	000		Not	,	0	0.0	0	Oct 5	NMSU	6	0.0-0	0.0-0	0	0-0	0	0-0	0
Oct 7	BSU	1	0.0-0	0.0-0	0	0-0	1		~	ct 10 ct 17	at UNR HAW	0	0.0-0 0.0-0	0.0-0	0	0-0 0-0	0	0-0 0-0	0	Oct 12	at Wyo	9	0.0-0	0.0-0	0	0-0	0	0-0	0
Oct 15 Oct 22	vs. AFA ULM	6 4	1.0-5 0.0-0	0.0-0 0.0-0	0	0-0 0-0	0		٠ ا	ct 24	at SJSU	0	0.0-0	0.0-0	0	0-0	0	0-0	0	Oct 19	USU	8	0.5-1	0.0-0	0	0-0	0	0-0	0
Oct 22	at UH	2	0.0-0	0.0-0	0	0-0	0		٠ ا	ov 7	USU	•	0.0 0		l Not		·	0.0	·	Nov 2	at SDSU	12	0.0-0	0.0-0	0	0-0	0	0-0	0
Nov 5	NEV	1	0.0-0	0.0-0	0	0-0	1		٠ ا	ov 14	at BSU				Not					Nov 8	AFA	14	0.5-0	0.0-0	0	0-0	0	0-0	0
Nov 12	at USU	3	0.0-0	0.0-0	0	0-0	0		-	ov 21	CSU			Dio	l Not	Play				Nov 16	CSU	14	0.0-0	0.0-0	0	0-0	0	0-0	0
Nov 19	at CSU	3	0.0-0	0.0-0	0	0-0	0			ov 28	AFA	0	0.0-0	0.0-0	0	0-0	0	0-0	0	Nov 23	at FS	9	0.0-0	0.0-0	0	0-0	0	0-0	0
Nov 26	WYO	1	0.0-0		0		0	0-0	0 D	ec. 19	ARIZ	1	0.0-0	0.0-0	0	0-0	0	0-0	0			13	0.0-0	0.0-0	0		1	0-0	0
TOTAL				0.0-0	U	0-0	U	0-0	U -		, <u>-</u>								•	Nov 30	at BSU					0-0			0
CAREER		24	2.0-6	0.0-0 0.0-0	0	0-0 0-0	2		٠ ا	OTAL	,	5	0.5-4	0.0-0	0	0-0	0	0-0	Ö	Nov 30 TOTAL	at BSO	99	1.0-1	0.0-0	0	0-0 0-0	1	0-0	
	l	24 53						1-0	0 T	OTAL	71112	5	0.5-4	0.0-0	0	0-0	0	0-0	-	TOTAL	at B20	99		0.0-0			1	0-0	
ID #2#		53	2.0-6	0.0-0	0	0-0	2	1-0	0 T	OTAL 016									0	TOTAL 2014			1.0-1	0.0-0 Sack-Yds	0	0-0			TD
	Kimmie Carso	53	2.0-6	0.0-0	0	0-0	2	1-0	0 T 0 2 D	OTAL 016 ate	Opponent	TKL	TFL-Yds	Sack-Yds	FF	FR-Yds	PBU	INT-yds	0	TOTAL 2014 <u>Date</u>	Opponent UTEP		1.0-1		0	0-0			TD
2014	Kimmie Carso	53 1	2.0-6 5.0-12	0.0-0 0.0-0	0	0-0 0-0	2 3	1-0 1-0	0 T	OTAL O16 ote opt 1	Opponent USD	TKL 0	TFL-Yds 0.0-0	Sack-Yds 0.0-0	• FF 0	FR-Yds 0-0	PBU 0	INT-yds 0-0	TD	TOTAL 2014	Opponent	TKL	1.0-1 TFL-Yds	Sack-Yds	0 FF	0-0 FR-Yds	PBU	INT-yds	
2014 <u>Date</u>	Kimmie Carso	53 n TKL	2.0-6 5.0-12 TFL-Yds	0.0-0 0.0-0 Sack-Yds	0 0	0-0 0-0 FR-Yds	2 3	1-0 1-0 INT-yds 1	0 T' 0 2 D Si	otal ote ott opt 1	Opponent	TKL	TFL-Yds	Sack-Yds	FF	FR-Yds	PBU	INT-yds	0 TD	TOTAL 2014 Date Aug 30 Sept 6	Opponent UTEP	TKL 17	1.0-1 TFL-Yds 0.5-2	Sack-Yds 0.0-0	0 FF 0	0-0 FR-Yds 0-0	PBU	INT-yds 0-0	0
2014	Kimmie Carso	53 n <u>TKL</u> 7	2.0-6 5.0-12	0.0-0 0.0-0	0	0-0 0-0	2 3 PBU	1-0 1-0 INT-yds 1 0-0	0 T' 0 2 D Si	OTAL O16 ote opt 1	Opponent USD at NMSU	TKL 0 0	TFL-Yds 0.0-0 0.0-0	Sack-Yds 0.0-0 0.0-0 0.0-0	5 FF 0 0	FR-Yds 0-0 0-0 0-0	PBU 0 0	INT-yds 0-0 0-0	0 TD 0 0	TOTAL 2014 Date Aug 30 Sept 6	Opponent UTEP ASU at NMSU FS	TKL 17 10 18 19	1.0-1 TFL-Yds 0.5-2 0.0-0 0.0-0 0.0-0	Sack-Yds 0.0-0 0.0-0 0.0-0 0.0-0	0 FF 0 0 0	0-0 FR-Yds 0-0 0-0 0-0 0-0	PBU 1 0 1 0	0-0 0-0 1-16 0-0	0 0 0 0
2014 Date Aug 30 Sept 6	Kimmie Carson Opponent UTEP	53 n TKL	2.0-6 5.0-12 TFL-Yds 0.0-0	0.0-0 0.0-0 Sack-Yds 0.0-0	0 0 FF 0	0-0 0-0 FR-Yds 0-0	2 3 PBU 0	1-0 1-0 INT-yds 1 0-0 0-0	0 T 0 2 D S S S S S S S S S S S S S S S S S S	otal ote opt 1 opt 10 opt 17	Opponent USD at NMSU at RU	TKL 0 0	TFL-Yds 0.0-0 0.0-0	Sack-Yds 0.0-0 0.0-0 0.0-0 Dic	5 FF 0 0 0	FR-Yds 0-0 0-0 0-0 Play	PBU 0 0	INT-yds 0-0 0-0	0 TD 0 0	TOTAL 2014 Date Aug 30 Sept 6 Sept 20 Sept 26 Oct 4	Opponent UTEP ASU at NMSU FS at UTSA	TKL 17 10 18 19 9	1.0-1 TFL-Yds 0.5-2 0.0-0 0.0-0 0.0-0 0.5-2	Sack-Yds 0.0-0 0.0-0 0.0-0 0.0-0 0.0-0	0 FF 0 0 0 0	0-0 FR-Yds 0-0 0-0 0-0 0-0 0-0	PBU 1 0 1 0 0 0	0-0 0-0 1-16 0-0 0-0	0 0 0 0
2014 Date Aug 30 Sept 6	Opponent UTEP ASU at NMSU	53 n TKL 7 2	2.0-6 5.0-12 TFL-Yds 0.0-0 0.0-0	0.0-0 0.0-0 Sack-Yds 0.0-0 0.0-0	0 0 0 FF 0 1	0-0 0-0 FR-Yds 0-0 0-0	2 3 PBU 0 0	1-0 1-0 INT-yds 1 0-0 0-0 0-0	0 T 0 2 D S S S S S S S S S S S S S S S S S S	otal ept 1 ept 10 ept 17 ct 1 ct 7 ct 15	Opponent USD at NMSU at RU SJSU BSU vs. AFA	TKL 0 0	TFL-Yds 0.0-0 0.0-0	Sack-Yds 0.0-0 0.0-0 0.0-0 Dic Dic	0 0 0 d Not	FR-Yds 0-0 0-0 0-0 Play Play	PBU 0 0	INT-yds 0-0 0-0	0 TD 0 0	TOTAL 2014 Date Aug 30 Sept 6 Sept 20 Sept 26 Oct 4 Oct 10	Opponent UTEP ASU at NMSU FS at UTSA SDSU	17 10 18 19 9 10	1.0-1 TFL-Yds 0.5-2 0.0-0 0.0-0 0.0-0 0.5-2 0.0-0	Sack-Yds 0.0-0 0.0-0 0.0-0 0.0-0 0.0-0 0.0-0	0 FF 0 0 0 0 0	0-0 FR-Yds 0-0 0-0 0-0 0-0 0-0 1-0	PBU 1 0 1 0 0 0	0-0 0-0 1-16 0-0 0-0 0-0	0 0 0 0 0
2014 <u>Date</u> Aug 30 Sept 6 Sept 20	Opponent UTEP ASU at NMSU	7 7 2 5	2.0-6 5.0-12 TFL-Yds 0.0-0 0.0-0 0.0-0	0.0-0 0.0-0 Sack-Yds 0.0-0 0.0-0 0.0-0	0 0 0 FF 0 1 0	0-0 0-0 FR-Yds 0-0 0-0 0-0	2 3 PBU 0 0 0	1-0 1-0 1-0 1-0 0-0 0-0 0-0 0-0	0 T 0 2 2 D S S S S S S S S S S S S S S S S S	DTAL D16 pt 1 pt 10 pt 17 ct 1 ct 7 ct 15 ct 22	Opponent USD at NMSU at RU SJSU BSU vs. AFA ULM	0 0 0	TFL-Yds 0.0-0 0.0-0 0.0-0	Sack-Yds 0.0-0 0.0-0 0.0-0 Dic Dic	0 0 0 Not Not Not	FR-Yds 0-0 0-0 0-0 Play Play Play	PBU 0 0 0	1NT-yds 0-0 0-0 0-0	TD 0 0 0	2014 Date Aug 30 Sept 6 Sept 20 Sept 26 Oct 4 Oct 10 Oct 18	Opponent UTEP ASU at NMSU FS at UTSA SDSU at AFA	17 10 18 19 9 10 12	1.0-1 TFL-Yds 0.5-2 0.0-0 0.0-0 0.0-0 0.5-2 0.0-0 0.0-0	Sack-Yds 0.0-0 0.0-0 0.0-0 0.0-0 0.0-0 0.0-0	0 FF 0 0 0 0 0	0-0 FR-Yds 0-0 0-0 0-0 0-0 1-0 0-0	PBU 1 0 1 0 0 0 0	0-0 0-0 1-16 0-0 0-0 0-0 0-0	0 0 0 0 0 0
2014 Date Aug 30 Sept 6 Sept 20 Sept 26	Opponent UTEP ASU at NMSU FS	7 2 5 5 5	2.0-6 5.0-12 TFL-Yds 0.0-0 0.0-0 0.0-0 0.0-0	0.0-0 0.0-0 Sack-Yds 0.0-0 0.0-0 0.0-0 0.0-0 0.0-0 0.0-0	0 0 0 FF 0 1 0 0	0-0 0-0 FR-Yds 0-0 0-0 0-0 0-0	PBU 0 0 0 1 0	1-0 1-0 1-0 1NT-yds 1 0-0 0-0 0-0 0-0 0-0 0-0	0 T 0 2 D S S S S S S S S S S S S S S S S S S	2016 ept 1 ept 10 ept 17 ct 1 ct 7 ct 15 ct 22 ct 29	Opponent USD at NMSU at RU SJSU BSU vs. AFA ULM at UH	0 0 0	TFL-Yds 0.0-0 0.0-0 0.0-0	Sack-Yds 0.0-0 0.0-0 0.0-0 Dic Dic Dic 0.0-0	0 0 0 d Not d Not d Not d Not d Not	FR-Yds 0-0 0-0 0-0 Play Play Play 0-0	PBU 0 0 0 0	0-0 0-0 0-0 0-0	0 TD 0 0 0	2014 Date Aug 30 Sept 6 Sept 20 Sept 26 Oct 4 Oct 10 Oct 18 Nov 1	Opponent UTEP ASU at NMSU FS at UTSA SDSU at AFA at UNLV	TKL 17 10 18 19 9 10 12 7	1.0-1 TFL-Yds 0.5-2 0.0-0 0.0-0 0.0-0 0.5-2 0.0-0 0.0-0 0.0-0	Sack-Yds 0.0-0 0.0-0 0.0-0 0.0-0 0.0-0 0.0-0 0.0-0	0 0 0 0 0 0 0	0-0 FR-Yds 0-0 0-0 0-0 0-0 1-0 0-0 0-0	PBU 1 0 1 0 0 0 0 0 0	0-0 0-0 1-16 0-0 0-0 0-0 0-0 0-0	0 0 0 0 0 0 0
2014 Date Aug 30 Sept 6 Sept 20 Sept 26 Oct 4 Oct 10 Oct 18	Opponent UTEP ASU at NMSU FS at UTSA SDSU at AFA	7 2 5 3 2 1	2.0-6 5.0-12 TFL-Yds 0.0-0 0.0-0 0.0-0 0.5-2 0.0-0 0.0-0	Sack-Yds 0.0-0 0.0-0 0.0-0 0.0-0 0.0-0 0.0-0 0.0-0 0.0-0	0 0 0 1 0 0 0 0 0	0-0 0-0 FR-Yds 0-0 0-0 0-0 0-0 0-0 0-0 0-0	PBU 0 0 0 0 1 0 0	1-0 1-0 1-0 1NT-yds 1 0-0 0-0 0-0 0-0 0-0 0-0 0-0	0 T 0 2 D S S S S S S S S S S S S S S S S S S	otal ept 1 ept 10 ept 17 et 1 et 1 et 7 et 15 et 22 et 29 ev 5	Opponent USD at NMSU at RU SJSU BSU vs. AFA ULM at UH NEV	7KL 0 0 0	0.0-0 0.0-0 0.0-0 0.0-0	Sack-Yds 0.0-0 0.0-0 0.0-0 Dic Dic Dic 0.0-0 0.0-0	0 0 0 d Not d Not d Not d Not d Not d Not d Not	FR-Yds 0-0 0-0 0-0 Play Play Play Play 0-0 0-0	PBU 0 0 0 0 0 0 0 0 0 0 0 0 0 0 0 0 0 0 0	0-0 0-0 0-0 0-0	TD 0 0 0 0 0	2014 Date Aug 30 Sept 6 Sept 20 Sept 26 Oct 4 Oct 10 Oct 18 Nov 1 Nov 8	Opponent UTEP ASU at NMSU FS at UTSA SDSU at AFA at UNLV BSU	17 10 18 19 9 10 12	1.0-1 TFL-Yds 0.5-2 0.0-0 0.0-0 0.0-0 0.5-2 0.0-0 0.0-0	Sack-Yds 0.0-0 0.0-0 0.0-0 0.0-0 0.0-0 0.0-0 0.0-0 0.0-0	0 0 0 0 0 0 0 0	0-0 FR-Yds 0-0 0-0 0-0 0-0 1-0 0-0 0-0 0-0	PBU 1 0 1 0 0 0 0	0-0 0-0 1-16 0-0 0-0 0-0 0-0	0 0 0 0 0 0
2014 Date Aug 30 Sept 6 Sept 20 Sept 26 Oct 4 Oct 10 Oct 18 Nov 1	Opponent UTEP ASU at NMSU FS at UTSA SDSU at AFA at UNLV	7 2 5 3 2 1 4	2.0-6 5.0-12 TFL-Yds 0.0-0 0.0-0 0.0-0 0.5-2 0.0-0 0.0-0 0.0-0	Sack-Yds 0.0-0 0.0-0 0.0-0 0.0-0 0.0-0 0.0-0 0.0-0 0.0-0 0.0-0	0 0 0 FF 0 1 0 0 0 0 0 0	0-0 0-0 0-0 0-0 0-0 0-0 0-0 0-0 0-0 0-0	2 3 PBU 0 0 0 0 1 0 0 0	1-0 1-0 1-0 0-0 0-0 0-0 0-0 0-0 0-0 0-0	0 T 0 2 D S S S S S S S S S S S S S S S S S S	oral oral oral oral oral oral oral oral	Opponent USD at NMSU at RU SJSU BSU vs. AFA ULM at UH NEV at USU	0 0 0 0	0.0-0 0.0-0 0.0-0 0.0-0	Sack-Yds 0.0-0 0.0-0 0.0-0 Dic Dic 0.0-0 0.0-0 0.0-0 0.0-0 0.0-0	0 0 0 1 Not 1 Not 1 Not 1 Not 0 0	0-0 0-0 0-0 Play Play Play 0-0 0-0	PBU 0 0 0 0 0 0 0 0 0 0 0 0 0 0 0 0 0 0 0	0-0 0-0 0-0 0-0	0 0 0 0 0 0	TOTAL 2014 Date Aug 30 Sept 6 Sept 20 Sept 26 Oct 4 Oct 10 Oct 18 Nov 1 Nov 8 Nov 15	Opponent UTEP ASU at NMSU FS at UTSA SDSU at AFA at UNLV BSU at USU	TKL 17 10 18 19 9 10 12 7	1.0-1 TFL-Yds 0.5-2 0.0-0 0.0-0 0.0-0 0.5-2 0.0-0 0.0-0 0.0-0	Sack-Yds 0.0-0 0.0-0 0.0-0 0.0-0 0.0-0 0.0-0 0.0-0 0.0-0 Did	0 0 0 0 0 0 0 0 0	0-0 FR-Yds 0-0 0-0 0-0 0-0 1-0 0-0 0-0 0-0 Play	PBU 1 0 1 0 0 0 0 0 0	0-0 0-0 1-16 0-0 0-0 0-0 0-0 0-0	0 0 0 0 0 0 0
2014 Date Aug 30 Sept 6 Sept 20 Sept 26 Oct 4 Oct 10 Oct 18 Nov 1 Nov 8	Opponent UTEP ASU at NMSU FS at UTSA SDSU at AFA at UNLV BSU	53 TKL 7 2 5 5 5 3 2 1 4 2	2.0-6 5.0-12 TFL-Yds 0.0-0 0.0-0 0.0-0 0.5-2 0.0-0 0.0-0 0.0-0 0.0-0	0.0-0 0.0-0 0.0-0 0.0-0 0.0-0 0.0-0 0.0-0 0.0-0 0.0-0 0.0-0 0.0-0	0 0 0 1 0 0 0 0 0 0 0	0-0 0-0 0-0 0-0 0-0 0-0 0-0 0-0 0-0 0-0	2 3 PBU 0 0 0 0 0 1 0 0 0 0 0	1-0 1-0 1-0 0-0 0-0 0-0 0-0 0-0 0-0 0-0	0 T 0 2 D S S S S S S S S S S S S S S S S S S	oral oral oral oral oral oral oral oral	Opponent USD at NMSU at RU SJSU BSU vs. AFA ULM at UH NEV at USU at CSU	TKL 0 0 0 0 0 0 0 0 0 0 0 0 0 0 0 0 0 0 0	0.0-0 0.0-0 0.0-0 0.0-0 0.0-0 0.0-0 0.0-0 0.0-0	Sack-Yds 0.0-0 0.0-0 0.0-0 Dic Dic 0.0-0 0.0-0 0.0-0 0.0-0	0 0 0 0 li Not li Not li Not 0 0 0	Play Play 0-0 0-0 0-0 0-0 0-0 0-0 0-0 0-0 0-0 0-	PBU 0 0 0 0 0 0 0 0 0 0 0 0 0 0 0 0 0 0 0	0-0 0-0 0-0 0-0 0-0 0-0 0-0 0-0	TD 0 0 0 0 0 0 0 0 0 0 0 0 0 0 0 0 0 0 0	TOTAL 2014 Date Aug 30 Sept 6 Sept 20 Sept 26 Oct 4 Oct 10 Oct 18 Nov 1 Nov 8 Nov 15 Nov 22	Opponent UTEP ASU at NMSU FS at UTSA SDSU at AFA at UNIV BSU at USU at CSU	TKL 17 10 18 19 9 10 12 7	1.0-1 TFL-Yds 0.5-2 0.0-0 0.0-0 0.0-0 0.5-2 0.0-0 0.0-0 0.0-0	Sack-Yds 0.0-0 0.0-0 0.0-0 0.0-0 0.0-0 0.0-0 0.0-0 0.0-0 0.0-0 0.0-0 Did	0 FF 0 0 0 0 0 0 0 0 0	0-0 FR-Yds 0-0 0-0 0-0 0-0 1-0 0-0 0-0 0-0 Play Play	PBU 1 0 1 0 0 0 0 0 0	0-0 0-0 1-16 0-0 0-0 0-0 0-0 0-0	0 0 0 0 0 0 0
2014 Date Aug 30 Sept 6 Sept 20 Sept 26 Oct 4 Oct 10 Oct 18 Nov 1 Nov 8 Nov 15	Opponent UTEP ASU at NMSU FS at UTSA SDSU at AFA at UNLV BSU at USU	53 1 7 2 5 5 5 3 2 1 4 2 5	2.0-6 5.0-12 TFL-Yds 0.0-0 0.0-0 0.0-0 0.5-2 0.0-0 0.0-0 0.0-0 0.0-0 0.0-0	0.0-0 0.0-0 0.0-0 0.0-0 0.0-0 0.0-0 0.0-0 0.0-0 0.0-0 0.0-0 0.0-0 0.0-0	0 0 0 1 0 0 0 0 0 0 0	PR-Yds 0-0 0-0 0-0 0-0 0-0 0-0 0-0 0-0 0-0 0-	2 3 PBU 0 0 0 0 0 1 0 0 0 0 0 0 0	1-0 1-0 1-0 1-0 0-0 0-0 0-0 0-0 0-0 0-0	0 T O O O O O O O O O O O O O O O O O O	oral oral oral oral oral oral oral oral	Opponent USD at NMSU at RU SJSU BSU vs. AFA ULM at UH NEV at USU	0 0 0 0	0.0-0 0.0-0 0.0-0 0.0-0 0.0-0 0.0-0 0.0-0 0.0-0 0.0-0	Sack-Yds 0.0-0 0.0-0 0.0-0 Dio Dio 0.0-0 0.0-0 0.0-0 0.0-0 0.0-0	0 0 0 0 11 Not 11 Not 11 Not 0 0 0 0 0 0	FR-Yds 0-0 0-0 0-0 Play Play Play 0-0 0-0 0-0 0-0 0-0	PBU 0 0 0 0 0 0 0 0 0 0 0 0 0 0 0 0 0 0 0	0-0 0-0 0-0 0-0 0-0 0-0 0-0 0-0	0 0 0 0 0 0	TOTAL 2014 Date Aug 30 Sept 6 Sept 20 Sept 26 Oct 4 Oct 10 Oct 18 Nov 1 Nov 8 Nov 15	Opponent UTEP ASU at NMSU FS at UTSA SDSU at AFA at UNLV BSU at USU	17 10 18 19 9 10 12 7 14	1.0-1 TFL-Yds 0.5-2 0.0-0 0.0-0 0.0-0 0.5-2 0.0-0 0.0-0 0.0-0	Sack-Yds 0.0-0 0.0-0 0.0-0 0.0-0 0.0-0 0.0-0 0.0-0 0.0-0 0.0-0 0.0-0 Did	0 0 0 0 0 0 0 0 0	0-0 FR-Yds 0-0 0-0 0-0 0-0 1-0 0-0 0-0 0-0 Play Play	PBU 1 0 1 0 0 0 0 0 0	0-0 0-0 1-16 0-0 0-0 0-0 0-0 0-0	0 0 0 0 0 0 0 0
2014 Date Aug 30 Sept 6 Sept 20 Sept 26 Oct 4 Oct 10 Oct 18 Nov 1 Nov 8 Nov 15 Nov 22	Opponent UTEP ASU at NMSU FS at UTSA SDSU at AFA at UNLV BSU at USU at CSU	7 2 5 5 3 2 1 4 2 5 10	2.0-6 5.0-12 TFL-Yds 0.0-0 0.0-0 0.0-0 0.5-2 0.0-0 0.0-0 0.0-0 0.0-0 0.0-0 2.5-10	0.0-0 0.0-0 0.0-0 0.0-0 0.0-0 0.0-0 0.0-0 0.0-0 0.0-0 0.0-0 0.0-0 0.0-0	0 0 0 1 0 0 0 0 0 0 0 0	PR-Yds 0-0 0-0 0-0 0-0 0-0 0-0 0-0 0-0 0-0 0-	2 3 PBU 0 0 0 0 0 0 0 0 0 0 0 0 0 0 0 0 0 0 0	1-0 1-0 1-0 1-0 0-0 0-0 0-0 0-0 0-0 0-0	0 T O O O O O O O O O O O O O O O O O O	oral oral oral oral oral oral oral oral	Opponent USD at NMSU at RU SJSU BSU vs. AFA ULM at UH NEV at USU at CSU	TKL 0 0 0 0 0 0 0 0 0 0 0 0 0 0 0 0 0 0 0	0.0-0 0.0-0 0.0-0 0.0-0 0.0-0 0.0-0 0.0-0 0.0-0	Sack-Yds 0.0-0 0.0-0 0.0-0 Dic Dic 0.0-0 0.0-0 0.0-0 0.0-0	0 0 0 0 li Not li Not li Not 0 0 0	Play Play 0-0 0-0 0-0 0-0 0-0 0-0 0-0 0-0 0-0 0-	PBU 0 0 0 0 0 0 0 0 0 0 0 0 0 0 0 0 0 0 0	0-0 0-0 0-0 0-0 0-0 0-0 0-0 0-0	TD 0 0 0 0 0 0 0 0 0 0 0 0 0 0 0 0 0 0 0	TOTAL 2014 Date Aug 30 Sept 6 Sept 20 Sept 26 Oct 4 Oct 10 Oct 18 Nov 1 Nov 8 Nov 15 Nov 22 Nov 29	Opponent UTEP ASU at NMSU FS at UTSA SDSU at AFA at UNIV BSU at USU at CSU	17 10 18 19 9 10 12 7 14	1.0-1 TFL-Yds 0.5-2 0.0-0 0.0-0 0.5-2 0.0-0 0.0-0 1.0-3	Sack-Yds 0.0-0 0.0-0 0.0-0 0.0-0 0.0-0 0.0-0 0.0-0 0.0-0 0.0-0 0.0-0 Did Did	0 FF 0 0 0 0 0 0 0 0 0 0 0	0-0 FR-Yds 0-0 0-0 0-0 0-0 1-0 0-0 0-0 0-0 Play Play Play	PBU 1 0 1 0 0 0 0 0 0 0	0-0 0-0 1-16 0-0 0-0 0-0 0-0 0-0 0-0	0 0 0 0 0 0 0 0
2014 Date Aug 30 Sept 6 Sept 20 Sept 26 Oct 4 Oct 10 Oct 18 Nov 1 Nov 8 Nov 15	Opponent UTEP ASU at NMSU FS at UTSA SDSU at AFA at UNLV BSU at USU	7 2 5 5 3 2 1 4 2 5 10 16	2.0-6 5.0-12 TFL-Yds 0.0-0 0.0-0 0.0-0 0.5-2 0.0-0 0.0-0 0.0-0 0.0-0 0.0-0	0.0-0 0.0-0 0.0-0 0.0-0 0.0-0 0.0-0 0.0-0 0.0-0 0.0-0 0.0-0 0.0-0 0.0-0	0 0 0 1 0 0 0 0 0 0 0	PR-Yds 0-0 0-0 0-0 0-0 0-0 0-0 0-0 0-0 0-0 0-	2 3 PBU 0 0 0 0 0 1 0 0 0 0 0 0 0	1-0 1-0 1-0 0-0 0-0 0-0 0-0 0-0 0-0 0-0	T T T T T T T T T T	DTAL D16 ate ppt 1 ppt 10 ppt 17 ct 1 ct 7 ct 15 ct 22 ct 29 ov 12 ov 19 ov 26 DTAL	Opponent USD at NMSU at RU SJSU BSU vs. AFA ULM at UH NEV at USU at CSU	TKL 0 0 0 0 0 0 0 0 0 0 0 0 0 0 0 0 0 0 0	0.0-0 0.0-0 0.0-0 0.0-0 0.0-0 0.0-0 0.0-0 0.0-0 0.0-0	Sack-Yds 0.0-0 0.0-0 0.0-0 Dic Dic 0.0-0 0.0-0 0.0-0 0.0-0 0.0-0 0.0-0 0.0-0 0.0-0	0 0 0 0 11 Not 11 Not 0 0 0 0 0 0 0 0 0	FR-Yds 0-0 0-0 0-0 Play Play Play 0-0 0-0 0-0 0-0 0-0 0-0	PBU 0 0 0 0 0 0 0 0 0 0 0 0 0 0 0 0 0 0 0	0-0 0-0 0-0 0-0 0-0 0-0 0-0 0-0 0-0	0 0 0 0 0 0 0 0 0	TOTAL 2014 Date Aug 30 Sept 6 Sept 20 Sept 26 Oct 4 Oct 10 Oct 18 Nov 1 Nov 8 Nov 15 Nov 22 Nov 29 TOTAL 2015	Opponent UTEP ASU at NMSU FS at UTSA SDSU at AFA at UNLV BSU at USU at CSU WYO	17 10 18 19 9 10 12 7 14 116	1.0-1 TFL-Yds 0.5-2 0.0-0 0.0-0 0.5-2 0.0-0 0.0-0 0.0-0 1.0-3	Sack-Yds 0.0-0 0.0-0 0.0-0 0.0-0 0.0-0 0.0-0 0.0-0 0.0-0 0.0-0 0.0-0 0.0-0 Did Did 0.0-0	0 FF 0 0 0 0 0 0 0 0 0 0 0 0 0 0 0 0 0 0	0-0 FR-Yds 0-0 0-0 0-0 0-0 1-0 0-0 0-0 0-0 Play Play Play 1-0	PBU 1 0 1 0 0 0 0 0 0 0 2	0-0 0-0 1-16 0-0 0-0 0-0 0-0 0-0 0-0	0 0 0 0 0 0 0 0
2014 Date Aug 30 Sept 6 Sept 20 Sept 26 Oct 4 Oct 10 Oct 18 Nov 1 Nov 8 Nov 15 Nov 22 Nov 29	Opponent UTEP ASU at NMSU FS at UTSA SDSU at AFA at UNLV BSU at USU at CSU	7 2 5 5 3 2 1 4 2 5 10 16	2.0-6 5.0-12 TFL-Yds 0.0-0 0.0-0 0.0-0 0.5-2 0.0-0 0.0-0 0.0-0 0.0-0 0.0-0 2.5-10 2.0-5	0.0-0 0.0-0 0.0-0 0.0-0 0.0-0 0.0-0 0.0-0 0.0-0 0.0-0 0.0-0 0.0-0 0.0-0	FF 0 1 0 0 0 0 0 0 0 0 0 0 0 0 0 0 0 0 0	0-0 0-0 0-0 0-0 0-0 0-0 0-0 0-0 0-0 0-0	2 3 0 0 0 0 0 0 0 0 0 0 0 0 0 0 0 0 0 0	1-0 1-0 1-0 0-0 0-0 0-0 0-0 0-0 0-0 0-0	D D D D D D D D D D	DTAL 2016 2017	Opponent USD at NMSU at RU SJSU BSU vs. AFA ULM at UH NEV at USU at CSU	TKL 0 0 0 0 0 0 0 0 0 0 0 0 0 0 0 0 0 0 0	0.0-0 0.0-0 0.0-0 0.0-0 0.0-0 0.0-0 0.0-0 0.0-0 0.0-0	Sack-Yds 0.0-0 0.0-0 0.0-0 Dic Dic 0.0-0 0.0-0 0.0-0 0.0-0 0.0-0 0.0-0 0.0-0 0.0-0	0 0 0 0 11 Not 11 Not 0 0 0 0 0 0 0 0 0	FR-Yds 0-0 0-0 0-0 Play Play Play 0-0 0-0 0-0 0-0 0-0 0-0	PBU 0 0 0 0 0 0 0 0 0 0 0 0 0 0 0 0 0 0 0	0-0 0-0 0-0 0-0 0-0 0-0 0-0 0-0 0-0	0 0 0 0 0 0 0 0 0	TOTAL 2014 Date Aug 30 Sept 6 Sept 20 Sept 26 Oct 4 Oct 10 Nov 1 Nov 8 Nov 15 Nov 22 Nov 29 TOTAL 2015 Date	Opponent UTEP ASU at NMSU FS at UTSA SDSU at AFA at UNLV BSU at USU at CSU WYO Opponent	TKL 17 10 18 19 9 10 12 7 14 116	1.0-1 TFL-Yds 0.5-2 0.0-0 0.0-0 0.5-2 0.0-0 0.0-0 1.0-3	Sack-Yds 0.0-0 0.0-0 0.0-0 0.0-0 0.0-0 0.0-0 0.0-0 0.0-0 0.0-0 0.0-0 Did Did 0.0-0 Sack-Yds	0 FF 0 0 0 0 0 0 0 0 0 0 0 0 0 0 0 0 0 0	PFR-Yds 0-0 0-0 0-0 0-0 0-0 0-0 1-0 0-0 0-0 0-	PBU 1 0 1 0 0 0 0 0 0 2 PBU	0-0 0-0 1-16 0-0 0-0 0-0 0-0 0-0 0-0 1-16	0 0 0 0 0 0 0 0 0
2014 Date Aug 30 Sept 6 Sept 20 Sept 26 Oct 4 Oct 10 Oct 18 Nov 1 Nov 8 Nov 15 Nov 22 Nov 29 TOTAL	Opponent UTEP ASU at NMSU FS at UTSA SDSU at AFA at UNLV BSU at USU at CSU	53 1 7 2 5 5 3 2 1 4 2 5 5 10 16 62	2.0-6 5.0-12 TFL-Yds 0.0-0 0.0-0 0.0-0 0.0-0 0.0-0 0.0-0 0.0-0 0.0-0 0.0-0 0.0-0 0.0-0 5.5-10 2.0-5 5.0-17	0.0-0 0.0-0 0.0-0 0.0-0 0.0-0 0.0-0 0.0-0 0.0-0 0.0-0 0.0-0 0.0-0 1.0-1 1.0-1	FF 0 1 0 0 0 0 0 0 0 0 0 1 1	FR-Yds 0-0 0-0 0-0 0-0 0-0 0-0 0-0 0-0 0-0 0-	PBU 0 0 0 0 0 0 0 0 0 0 1 1 1 3 3	1-0 1-0 1-0 1-0 1-0 0-0 0-0 0-0 0-0 0-0	D D D D D D D D D D	DTAL 1016 1017 1019	Opponent USD at NMSU at RU SJSU BSU vs. AFA ULM at UH NEV at USU at CSU WYO	0 0 0 0 0 0 0 0 0 5	0.0-0 0.0-0 0.0-0 0.0-0 0.0-0 0.0-0 0.0-0 0.0-0 0.0-0 0.5-4	Sack-Yds 0.0-0 0.0-0 0.0-0 Dic Dic Dic 0.0-0 0.0-0 0.0-0 0.0-0 0.0-0 0.0-0 0.0-0 0,0-0	0 0 0 0 11 Not 11 Not 11 Not 11 Not 0 0 0 0 0 0 0 0	FR-Yds 0-0 0-0 0-0 Play Play 0-0 0-0 0-0 0-0 0-0 0-0 0-0	PBU 0 0 0 0 0 0 0 0 0 0 0 0 0 0 0 0 0 0 0	0-0 0-0 0-0 0-0 0-0 0-0 0-0 0-0 0-0 0-0	0 0 0 0 0 0 0 0 0	TOTAL 2014 Date Aug 30 Sept 6 Sept 20 Sept 26 Oct 4 Oct 10 Oct 18 Nov 1 Nov 22 Nov 29 TOTAL 2015 Date Sept 5	Opponent UTEP ASU at NMSU FS at UTSA SDSU at AFA at UNIV BSU at CSU WYO Opponent MVSU	TKL 17 10 18 19 9 10 12 7 14 116	1.0-1 TFL-Yds 0.5-2 0.0-0 0.0-0 0.5-2 0.0-0 0.0-0 1.0-3 TFL-Yds 0.5-1	Sack-Yds 0.0-0 0.0-0 0.0-0 0.0-0 0.0-0 0.0-0 0.0-0 0.0-0 0.0-0 0.0-0 Did Did 0.0-0 Sack-Yds	0 FF 0 0 0 0 0 0 0 0 0 0 0 0 0 0 0 0 0 0	FR-Yds 0-0 0-0 0-0 0-0 0-0 0-0 0-0 0-0 0-0 Play Play 1-0 FR-Yds 0-0	PBU 1 0 0 0 0 0 0 0 0 0 0 0 0 0 0 0 0 0 0	0-0 0-0 1-16 0-0 0-0 0-0 0-0 0-0 0-0 0-0 0-0 0-0	0 0 0 0 0 0 0 0 0
2014 Date Aug 30 Sept 6 Sept 20 Sept 26 Oct 4 Oct 10 Oct 18 Nov 15 Nov 22 Nov 29 TOTAL 2015 Date	Opponent UTEP ASU at NMSU FS at UTSA SDSU at AFA at UNLV BSU at USU at CSU WYO	53 1 7 2 5 5 3 2 1 4 2 5 10 16 62 TKL	2.0-6 5.0-12 0.0-0 0.0-0 0.0-0 0.0-0 0.0-0 0.0-0 0.0-0 0.0-0 0.0-0 0.0-0 0.0-0 0.0-0 TFL-Yds	0.0-0 0.0-0 Sack-Yds 0.0-0 0.0-0 0.0-0 0.0-0 0.0-0 0.0-0 0.0-0 0.0-0 1.0-1 1.0-1	FF 0 1 0 0 0 0 0 0 0 0 1 FF	PR-Yds 0-0 0-0 0-0 0-0 0-0 0-0 0-0 0-0 0-0 0-	PBU 0 0 0 0 0 0 0 0 0 1 1 1 3 PBU	1-0 1-0 1-0 0-0 0-0 0-0 0-0 0-0 0-0 0-0	D	DTAL 1016 1016 1017	Opponent USD at NMSU at RU SISU BSU vs. AFA ULM at UH NEV at USU AUVYO Alex Hart Opponent	0 0 0 0 0 0 0 0 0 5	0.0-0 0.0-0 0.0-0 0.0-0 0.0-0 0.0-0 0.0-0 0.0-0 0.0-0	Sack-Yds 0.0-0 0.0-0 0.0-0 Dio Dio Dio Dio 0.0-0 0.0-0 0.0-0 0.0-0 0.0-0 0.0-0 0.0-0 Sack-Yds	0 0 0 0 11 Not 11 Not 11 Not 11 Not 0 0 0 0 0 0 0 0 0 0 0 0 0 0 0 0 0 0 0	FR-Yds 0-0 0-0 0-0 Play Play Play 0-0 0-0 0-0 0-0 0-0 FR-Yds	PBU 0 0 0 0 0 0 0 0 0 0 0 0 0 0 0 0 0 0 0	0-0 0-0 0-0 0-0 0-0 0-0 0-0 0-0 0-0 0-0	0 0 0 0 0 0 0 0 0	TOTAL 2014 Date Aug 30 Sept 6 Sept 20 Sept 26 Oct 4 Oct 10 Oct 18 Nov 1 Nov 8 Nov 15 Nov 22 Nov 29 TOTAL 2015 Date Sept 5 Sept 12	Opponent UTEP ASU at NMSU FS at UTSA SDSU at AFA at UNIV BSU at USU at CSU WYO Opponent MVSU Tulsa	TKL 17 10 18 19 9 10 12 7 14 116 TKL 3 12	TFL-Yds 0.5-2 0.0-0 0.0-0 0.0-0 0.0-0 0.0-0 0.0-0 0.0-0 1.0-3 TFL-Yds 0.5-1 0.5-1	Sack-Yds 0.0-0 0.0-0 0.0-0 0.0-0 0.0-0 0.0-0 0.0-0 0.0-0 0.0-0 0.0-0 Did Did 0.0-0 Sack-Yds	0 FF 0 0 0 0 0 0 0 0 0 0 0 0 0 0 0 0 0 0	FR-Yds 0-0 0-0 0-0 0-0 0-0 1-0 0-0 0-0 0-0 Play Play Play 1-0 FR-Yds 0-0 0-0 0-0	PBU 1 0 0 0 0 0 0 0 0 0 0 0 0 0 0 0 0 0 1 1 0 0 0 0 0 1 1 0	1-16 1NT-yds 0-0 0-0 1-16 0-0 0-0 0-0 0-0 0-0 0-0 0-0 0-0 0-0 0-	0 0 0 0 0 0 0 0 0 0
2014 Date Aug 30 Sept 6 Sept 20 Oct 4 Oct 10 Oct 18 Nov 1 Nov 8 Nov 15 Nov 22 Nov 29 TOTAL 2015 Date Sept 5	Opponent UTEP ASU at NMSU FS at UTSA SDSU at AFA at UNLV BSU at USU at CSU WYO	53 TKL 7 2 5 3 2 1 4 2 5 10 16 62 TKL 3	2.0-6 5.0-12 TFL-Yds 0.0-0 0.0 0.	0.0-0 0.0-0 0.0-0 0.0-0 0.0-0 0.0-0 0.0-0 0.0-0 0.0-0 0.0-0 1.0-1 1.0-1 Sack-Yds	FF 0 1 0 0 0 0 0 0 0 0 1 FF 0 0	FR-Yds 0-0 0-0 0-0 0-0 0-0 0-0 0-0 0-0 0-0 0-	PBU 0 0 0 0 0 0 0 0 1 1 1 3 PBU 0	1-0 1-0 1-0 0-0 0-0 0-0 0-0 0-0 0-0 0-0	D	DTAL 116 ate 127 128 138 148 148 158 158 158 158 158 15	Opponent USD at NMSU at RU SISU BSU vs. AFA ULM at UH NEV at USU at CSU WYO Alex Hart Opponent MVSU	0 0 0 0 0 0 0 0 0 5	0.0-0 0.0-0 0.0-0 0.0-0 0.0-0 0.0-0 0.0-0 0.0-0 0.0-0 0.5-4	Sack-Yds 0.0-0 0.0-0 0.0-0 0.0-0 Dic Dic Dic 0.0-0 0.0-0 0.0-0 0.0-0 0.0-0 0.0-0 0.0-0 0.0-0 0.0-0 0.0-0 0.0-0	0 0 0 0 1 Not 1 Not 1 Not 1 Not 0 0 0 0 0 0 0 0 0 0 0 0 0 0 0 0 0 0 0	FR-Yds 0-0 0-0 0-0 Play Play Play Play 0-0 0-0 0-0 0-0 0-0 0-0 FR-Yds	PBU 0 0 0 0 0 0 0 0 0 0 0 0 0 0 0 0 0 0 0	0-0 0-0 0-0 0-0 0-0 0-0 0-0 0-0 0-0 0-0	0 0 0 0 0 0 0 0 0	TOTAL 2014 Date Aug 30 Sept 6 Sept 20 Sept 26 Oct 4 Oct 10 Oct 18 Nov 1 Nov 8 Nov 12 Nov 29 TOTAL 2015 Date Sept 5 Sept 12 Sept 18	Opponent UTEP ASU at NMSU FS at UTSA SDSU at AFA at UNIV BSU at USU at CSU WYO Opponent MVSU Tulsa at ASU	TKL 17 10 18 19 9 10 12 7 14 116 TKL 3 12 7	1.0-1 TFL-Yds 0.0-0 0.0-0 0.0-0 0.0-0 0.0-0 0.0-0 0.0-0 1.0-3 TFL-Yds 0.5-1 0.0-0	Sack-Yds 0.0-0 0.0-0 0.0-0 0.0-0 0.0-0 0.0-0 0.0-0 0.0-0 0.0-0 0.0-0 Sack-Yds 0.0-0 0.0-0 0.0-0	0 FF 0 0 0 0 0 0 0 0	PR-Yds 0-0 0-0 0-0 0-0 0-0 0-0 1-0 0-0 0-0 0-0	PBU 1 0 1 0 0 0 0 0 0 0 2 PBU 0 1 0 0 1 0 0 0 0 0 0 0 0 0 0 0 0 0 0	1-16 INT-yds 0-0 0-0 1-1-16 0-0 0-0 0-0 0-0 0-0 0-0 0-0 0-0 0-0 0-	0 0 0 0 0 0 0 0 0 0
2014 Date Aug 30 Sept 20 Sept 20 Sept 26 Oct 4 Oct 10 Oct 18 Nov 15 Nov 22 Nov 29 TOTAL 2015 Date Sept 5 Sept 12	Opponent UTEP ASU at NMSU FS at UTSA SDSU at AFA at UNLV BSU at USU at CSU WYO Opponent MVSU Tulsa	TKL 7 2 5 5 3 2 1 4 2 2 5 10 166 62 TKL 3 12	2.0-6 5.0-12 TFL-Yds 0.0-0 0.0-0 0.0-0 0.0-0 0.0-0 0.0-0 0.0-0 0.0-0 0.0-0 0.0-0 0.0-0 0.0-0 TFL-Yds 1.0-9 1.0-3	0.0-0 0.0-0 0.0-0 0.0-0 0.0-0 0.0-0 0.0-0 0.0-0 0.0-0 0.0-0 1.0-1 1.0-1 Sack-Yds 1.0-9 0.0-0	FF 0 1 0 0 0 0 0 0 0 1 1 FF 0 0 0	PR-Yds 0-0 0-0 0-0 0-0 0-0 0-0 0-0 0-0 0-0 0-	PBU 0 0 0 0 0 0 0 0 0 0 1 1 1 3 3 PBU 0 0 0 0 0 0 0 0 0 0 0 0 0 0 0 0 0 0 0	1-0 1-0 1-0 0-0 0-0 0-0 0-0 0-0 0-0 0-0	D	DTAL 1016 1017	Opponent USD at NMSU at RU SJSU BSU VS. AFA ULM at UH NEV at USU at CSU WYO Alex Hart Opponent MVSU Tulsa	0 0 0 0 0 0 0 0 0 5	0.0-0 0.0-0 0.0-0 0.0-0 0.0-0 0.0-0 0.0-0 0.0-0 0.0-0 0.5-4	Sack-Yds 0.0-0 0.0-0 0.0-0 Dic Dic 0.0-0 0.0-0 0.0-0 0.0-0 0.0-0 0.0-0 0.0-0 0.0-0 0.0-0 0.0-0 0.0-0 Dic Sack-Yds Dic	FF O O O O O O O O O	FR-Yds 0-0 0-0 0-0 Play Play Play 0-0 0-0 0-0 0-0 0-0 FR-Yds Play Play	PBU 0 0 0 0 0 0 0 0 0 0 0 0 0 0 0 0 0 0 0	0-0 0-0 0-0 0-0 0-0 0-0 0-0 0-0 0-0 0-0	0 0 0 0 0 0 0 0 0	TOTAL 2014 Date Aug 30 Sept 6 Sept 20 Cot 4 Oct 10 Oct 18 Nov 1 Nov 8 Nov 15 Nov 22 Nov 29 TOTAL 2015 Date Sept 5 Sept 5 Sept 12 Sept 18 Sept 26	Opponent UTEP ASU at NMSU FS at UTSA SDSU at AFA at UNLV BSU at USU at CSU WYO Opponent MVSU TIME MVSU AT ASU AT	TKL 17 10 18 19 9 10 12 7 14 116 TKL 3 12 7 8	1.0-1 TFL-Yds 0.5-2 0.0-0 0.0-0 0.0-0 0.0-0 0.0-0 0.0-0 1.0-3 TFL-Yds 0.5-1 0.5-1 0.5-1 0.5-1 0.5-1	Sack-Yds 0.0-0 0.0-0 0.0-0 0.0-0 0.0-0 0.0-0 0.0-0 0.0-0 0.0-0 0.0-0 Did 0.0-0 Sack-Yds 0.0-0 0.0-0 0.0-0 0.0-0	0 FF 0 0 0 0 0 0 0 0	FR-Yds 0-0 0-0 0-0 0-0 0-0 0-0 1-0 0-0 0-0 0-0	PBU 1 0 0 0 0 0 0 0 0 2 PBU 0 1 0 0 0 0 0 0 0 0 0 0 0 0 0 0 0 0 0	1-16 INT-yds 0-0 0-0 1-1-16 0-0 0-0 0-0 0-0 0-0 0-0 0-0 0-0 1-16	0 0 0 0 0 0 0 0 0 0 0
2014 Date Aug 30 Sept 6 Sept 20 Sept 26 Oct 4 Oct 10 Oct 18 Nov 15 Nov 22 Nov 29 TOTAL 2015 Date Sept 5 Sept 12 Sept 18	Opponent UTEP ASU at NMSU FS at UTSA SDSU at AFA at UNLV BSU at USU at CSU WYO Opponent MVSU Tulsa at ASU	53 1 7 2 5 5 3 2 1 4 2 5 10 16 62 TKL 3 12 6	2.0-6 5.0-12 TFL-Yds 0.0-0 0.0-0 0.0-0 0.0-0 0.0-0 0.0-0 0.0-0 0.0-0 0.0-0 0.0-0 0.0-0 0.0-0 0.0-0 TFL-Yds 1.0-9 1.0-3 0.0-0	0.0-0 0.0-0 0.0-0 0.0-0 0.0-0 0.0-0 0.0-0 0.0-0 0.0-0 0.0-0 1.0-1 1.0-1 1.0-9 0.0-0	FF 0 0 0 0 0 0 0 0 1 FF 0 0 0 0 0 0 0 0	PR-Yds 0-0 0-0 0-0 0-0 0-0 0-0 0-0 0-0 0-0 0-	PBU 0 0 0 0 0 0 0 1 1 1 3 3 PBU 0 0 0 0 0 0 0 0 0 0 0 0 0 0 0 0 0 0 0	1-0 1-0 1-0 0-0 0-0 0-0 0-0 0-0 0-0 0-0	D D S S S S S S S S	DTAL 116 127 128 139 141 151 161 161 161 161 161 161	Opponent USD at NMSU at RU SJSU BSU VS. AFA ULM at UH NEV at USU at CSU WYO Alex Hart Opponent MVSU Tulsa at ASU	0 0 0 0 0 0 0 0 0 5	0.0-0 0.0-0 0.0-0 0.0-0 0.0-0 0.0-0 0.0-0 0.0-0 0.0-0 0.5-4	Sack-Yds 0.0-0 0.0-0 0.0-0 Dic Dic 0.0-0 0.0-0 0.0-0 0.0-0 0.0-0 0.0-0 0.0-0 0.0-0 0.0-0 Dic Sack-Yds Dic	FF 0 0 0 0 1 Not 1 Not 0 0 0 0 0 0 0 1 Not 1 N	FR-Yds 0-0 0-0 0-0 Play Play 0-0 0-0 0-0 0-0 0-0 FR-Yds Play Play	PBU 0 0 0 0 0 0 0 0 0 0 0 0 0 0 0 0 0 0 0	0-0 0-0 0-0 0-0 0-0 0-0 0-0 0-0 0-0 0-0	0 0 0 0 0 0 0 0 0	TOTAL 2014 Date Aug 30 Sept 6 Sept 20 Oct 10 Oct 18 Nov 1 Nov 8 Nov 15 Nov 22 Nov 29 TOTAL 2015 Date Sept 5 Sept 12 Sept 18 Sept 18 Sept 12 Oct 3	Opponent UTEP ASU at NMSU FS at UTSA SDSU at AFA at UNIV BSU at USU at CSU WYO Opponent MVSU Tulsa at ASU at ASU at ASU at ASU at ASU at MVO NMSU	TKL 17 10 18 19 9 10 12 7 14 116 TKL 3 12 7	1.0-1 TFL-Yds 0.5-2 0.0-0 0.0-0 0.0-0 0.0-0 0.0-0 0.0-0 1.0-3 TFL-Yds 0.5-1 0.5-1 0.5-1 0.0-0 3.5-12 2.0-4	Sack-Yds 0.0-0 0.0-0 0.0-0 0.0-0 0.0-0 0.0-0 0.0-0 0.0-0 0.0-0 0.0-0 Sack-Yds 0.0-0 0.0-0 0.0-0	0 FF 0 0 0 0 0 0 0 0	PR-Yds 0-0 0-0 0-0 0-0 0-0 0-0 1-0 0-0 0-0 0-0	PBU 1 0 1 0 0 0 0 0 0 0 2 PBU 0 1 0 0 1 0 0 0 0 0 0 0 0 0 0 0 0 0 0	1-16 INT-yds 0-0 0-0 1-1-16 0-0 0-0 0-0 0-0 0-0 0-0 0-0 0-0 0-0 0-	0 0 0 0 0 0 0 0 0 0
2014 Date Aug 30 Sept 6 Sept 20 Sept 20 Oct 4 Oct 10 Oct 18 Nov 15 Nov 22 Nov 29 TOTAL 2015 Date Sept 12 Sept 12 Sept 18 Sept 26	Opponent UTEP ASU at NMSU FS at UTSA SDSU at AFA at UNILV BSU at CSU WYO Opponent MVSU Tulsa at ASU at ASU at WYO	53 1 7 2 5 5 3 2 1 4 2 5 10 16 62 TKL 3 12 6 10	2.0-6 5.0-12 TFL-Yds 0.0-0 0.0-0 0.0-0 0.0-0 0.0-0 0.0-0 0.0-0 0.0-0 0.0-0 0.0-0 0.0-0 0.0-0 TFL-Yds 1.0-9 1.0-9 1.0-9 0.0-0 0.0-1 0	0.0-0 0.0-0 0.0-0 0.0-0 0.0-0 0.0-0 0.0-0 0.0-0 0.0-0 1.0-1 1.0-1 Sack-Yds 1.0-9 0.0-0 0.5-6	FF 0 1 0 0 0 0 0 0 0 1 FF 0 0 0 0 0 0 0	PR-Yds 0-0 0-0 0-0 0-0 0-0 0-0 0-0 0-0 0-0 0-	PBU 0 0 0 0 0 0 1 1 3 PBU 0 0 0 0 0 0 0 0 0 0 0 0 0 0 0 0 0 0 0	1-0 1-0 1-0 0-0 0-0 0-0 0-0 0-0 0-0 0-0	D D D D D D D D D D	DTAL D16 ate pp 1 pp 1 10 pp 1 17 ct 1 ct 7 ct 15 ct 22 ct 29 ov 5 ov 5 ov 12 ov 19 ov 12 ov 19 ov 10 are ER are ER pp 1 5 pp 1 12 pp 1 18 pp 1 26	Opponent USD at NMSU at RU SJSU BSU VS. AFA ULM at UH NEV at USU at CSU WYO Alex Hart Opponent MVSU Tulsa at ASU at WYO	TKL 0 0 0 0 0 0 0 0 5 TKL	TFL-Yds 0.0-0 0.0-0 0.0-0 0.0-0 0.0-0 0.0-0 0.0-0 0.0-0 0.0-0 0.0-0 0.0-0 TFL-Yds	Sack-Yds 0.0-0 0.0	FF 0 0 0 0 1 Not 1	FR-Yds 0-0 0-0 0-0 Play Play Play 0-0 0-0 0-0 0-0 0-0 Play Play Play	PBU 0 0 0 0 0 0 0 0 0 0 0 0 0 0 0 0 0 0 0	0-0 0-0 0-0 0-0 0-0 0-0 0-0 0-0 0-0	0 0 0 0 0 0 0 0 0	TOTAL 2014 Date Aug 30 Sept 6 Sept 20 Cot 4 Oct 10 Oct 18 Nov 1 Nov 8 Nov 15 Nov 22 Nov 29 TOTAL 2015 Date Sept 5 Sept 5 Sept 12 Sept 18 Sept 26	Opponent UTEP ASU at NMSU FS at UTSA SDSU at AFA at UNLV BSU at USU at CSU WYO Opponent MVSU TIME MVSU AT ASU AT	TKL 17 10 18 19 9 10 12 7 14 116 TKL 3 12 7 8 7	1.0-1 TFL-Yds 0.5-2 0.0-0 0.0-0 0.0-0 0.0-0 0.0-0 0.0-0 1.0-3 TFL-Yds 0.5-1 0.5-1 0.5-1 0.5-1 0.5-1	Sack-Yds 0.0-0 0.0-0 0.0-0 0.0-0 0.0-0 0.0-0 0.0-0 0.0-0 0.0-0 Did Did 0.0-0 Sack-Yds 0.0-0 0.0-0 0.0-0 0.0-0 0.0-0 0.0-0 0.0-0 0.0-0 0.0-0	0 FF 0 0 0 0 0 0 0 0	FR-Yds 0-0 0-0 0-0 0-0 0-0 0-0 1-0 0-0 0-0 Play Play 1-0 FR-Yds 0-0 0-0 0-0 0-0 0-0 0-0 0-0 0-0 0-0 0-	PBU 1 0 0 0 0 0 0 0 0 2 PBU 0 1 0 0 0 0 0 0 0 0 0 0 0 0 0 0 0 0 0	1-16 1-16 1-16 1-16 1-16 1-16 1-16 1-16 1-16 1-16 1-16 1-16 1-16 1-16 1-16 1-16 1-16	0 0 0 0 0 0 0 0 0 0 0 0
2014 Date Aug 30 Sept 6 Sept 20 Oct 4 Oct 10 Oct 18 Nov 1 Nov 8 Nov 15 Nov 22 Nov 29 TOTAL 2015 Date Sept 12 Sept 12 Sept 12 Sept 18 Sept 26 Oct 3	Opponent UTEP ASU at NMSU FS at UTSA SDSU at AFA at UNLV BSU at USU at CSU WYO Opponent MVSU Tulsa at ASU at WYO NMSU	TKL 7 2 5 5 3 2 1 4 2 5 10 16 62 TKL 3 12 6 10 7	2.0-6 5.0-12 TFL-Yds 0.0-0 0.0-0 0.0-0 0.0-0 0.0-0 0.0-0 0.0-0 0.0-0 2.5-10 2.0-5 5.0-17 TFL-Yds 1.0-9 1.0-3 0.0-0 2.5-8 0.0-0	0.0-0 0.0-0 0.0-0 0.0-0 0.0-0 0.0-0 0.0-0 0.0-0 0.0-0 0.0-0 1.0-1 1.0-1 Sack-Yds 1.0-9 0.0-0 0.0-0 0.0-0 0.0-0	FF 0 1 0 0 0 0 0 0 0 1 FF 0 0 0 0 0 0 0	PFR-Yds 0-0 0-0 0-0 0-0 0-0 0-0 1-0 0-0 0-0 0-0	PBU 0 0 0 0 0 0 1 1 3 3 PBU 0 0 0 0 0 0 0 0 0 0 0 0 0 0 0 0 0 0 0	1-0 1-0 1-0 0-0 0-0 0-0 0-0 0-0 0-0 0-0	D D D D D D D D D D	DTAL D16 pt 1 pt 1 pt 10 pt 17 pt 18 pt 17	Opponent USD at NMSU at RU SISU BSU VS. AFA ULM at UH NEV at USU at CSU WYO Alex Hart Opponent MVSU TISBO TISBO TISBO TISBO NMSU	0 0 0 0 0 0 0 0 0 5	0.0-0 0.0-0 0.0-0 0.0-0 0.0-0 0.0-0 0.0-0 0.0-0 0.0-0 0.5-4	Sack-Yds 0.0-0 0.0	FF 0 0 0 0 1 Not 1 Not 0 0 0 0 0 0 0 1 Not 1 N	FR-Yds 0-0 0-0 0-0 Play Play 0-0 0-0 0-0 0-0 0-0 FR-Yds Play Play	PBU 0 0 0 0 0 0 0 0 0 0 0 0 0 0 0 0 0 0 0	0-0 0-0 0-0 0-0 0-0 0-0 0-0 0-0 0-0 0-0	0 0 0 0 0 0 0 0 0	TOTAL 2014 Date Aug 30 Sept 6 Sept 20 Sept 26 Oct 4 Oct 10 Oct 18 Nov 1 Nov 8 Nov 15 Nov 22 Nov 29 TOTAL 2015 Date Sept 5 Sept 12 Sept 18 Sept 18 Sept 26 Oct 3 Oct 10	Opponent UTEP ASU at NMSU FS at UTSA SDSU at AFA at UNIV BSU at CSU WYO Opponent MVSU Tulsa at ASU at AVU at WU AVU AVI MUSU TUISA AVU at WYO AVI MUSU AVI MUSU AVI	TKL 17 10 18 19 9 10 12 7 14 116 TKL 3 12 7 8 7 4	1.0-1 TFL-Yds 0.5-2 0.0-0 0.0-0 0.0-0 0.5-2 0.0-0 0.0-0 1.0-3 TFL-Yds 0.5-1 0.5-1 0.5-1 0.0-0	Sack-Yds 0.0-0 0.0-0 0.0-0 0.0-0 0.0-0 0.0-0 0.0-0 0.0-0 0.0-0 Did Did 0.0-0 Sack-Yds 0.0-0 0.0-0 0.0-0 0.0-0 0.0-0 0.0-0 0.0-0 0.0-0 0.0-0 0.0-0 0.0-0	0 FF 0 0 0 0 0 0 0 0	Play Play Play Play 0-0 0-0 0-0 0-0 0-0 0-0 0-0 0-0 0-0 0-	PBU 1 0 1 0 0 0 0 0 0 2 PBU 1 0 1 0 0 0 0 0 0 0 0 0 0 0 0 0 0 0 0	1-16 INT-yds 0-0 0-0 1-16 0-0 0-0 0-0 0-0 0-0 0-0 0-0 1-16 INT-yds 0-0 0-0 0-0 0-0 0-0 0-0 0-0 0-0 0-0 0-	0 0 0 0 0 0 0 0 0 0 0 0
2014 Date Aug 30 Sept 20 Sept 26 Oct 4 Oct 18 Nov 1 Nov 8 Nov 15 Nov 22 TOTAL 2015 Date Sept 5 Sept 12 Sept 18 Sept 26 Oct 3 Oct 10	Opponent UTEP ASU at NMSU FS at UTSA SDSU at AFA at UNLV BSU at USU at CSU WYO Opponent MVSU Tulsa at ASU at WYO NMSU at UNR	7 2 5 5 3 2 1 4 2 5 10 16 62 TKL 3 12 6 10 7 3	2.0-6 5.0-12 TFL-Yds 0.0-0 0.0-0 0.0-0 0.0-0 0.0-0 0.0-0 0.0-0 0.0-0 0.0-0 1.0-3 1.0-9 1.0-3 0.0-0 0.0-3 2.5-10 1.0-9 1.0-3 0.0-0 0 0.0-0 0.0-0 0.0-0 0.0-0 0.0-0 0.0-0 0.0-0 0.0-0 0.0-0 0.0-0 0.0-	0.0-0 0.0-0 0.0-0 0.0-0 0.0-0 0.0-0 0.0-0 0.0-0 0.0-0 0.0-0 1.0-1 1.0-1 Sack-Yds 1.0-9 0.0-0 0.5-6 0.0-0 0.0-0	FF 0 1 0 0 0 0 0 0 0 1 FF 0 0 0 0 0 0 0	PFR-Yds 0-0 0-0 0-0 0-0 0-0 0-0 0-0 0-0 0-0 0-	PBU 0 0 0 0 0 1 1 1 3 3 PBU 0 0 0 0 0 0 0 0 0 0 0 0 0 0 0 0 0 0 0	1-0 1-0 1-0 0-0 0-0 0-0 0-0 0-0 0-0 0-0	D D D D D D D D D D	DTAL 116 ate ppt 1 ppt 10 ppt 17 ct 1 ct 1 ct 2 ct 29 pp 26 DTAL AREER ppt 5 ppt 15 ate ppt 5 ct 23 ct 29 ct 25 ct 25 ct 27 ct 25 ct 29 ct 25 ct 25 ct 26 ct 26 ct 27 ct 27	Opponent USD at NMSU at RU SISU BSU vs. AFA ULM at UH NEV at USU WYO Alex Hart Opponent MVSU Tulsa at ASU at WYO NMSU at UNR	TKL 0 0 0 0 0 0 0 0 5 TKL	TFL-Yds 0.0-0 0.0-0 0.0-0 0.0-0 0.0-0 0.0-0 0.0-0 0.0-0 TFL-Yds	Sack-Yds 0.0-0 0.0-0 0.0-0 Dic Dic 0.0-0 0.0-0 0.0-0 0.0-0 0.0-0 0.0-0 0.0-0 0.0-0 0.0-0 Dic	FF 0 0 0 0 1 Not 1 Not 1 Not 1 Not 0 0 0 0 0 0 0 0 0	FR-Yds 0-0 0-0 0-0 0-0 Play Play Play 0-0 0-0 0-0 0-0 0-0 FR-Yds Play Play Play 0-0 0-0 0-0 0-0 0-0 0-0 0-0 0-0 0-0 0-	PBU 0 0 0 0 0 0 0 0 0 0 0 0 0 0 0 0 0 0 0	0-0 0-0 0-0 0-0 0-0 0-0 0-0 0-0 0-0 0-0	0 0 0 0 0 0 0 0 0 0 0	TOTAL 2014 Date Aug 30 Sept 6 Sept 20 Sept 26 Oct 4 Oct 10 Oct 18 Nov 1 Nov 8 Nov 15 Nov 22 Nov 29 TOTAL 2015 Date Sept 5 Sept 12 Sept 18 Sept 26 Oct 3 Oct 10 Oct 17	Opponent UTEP ASU at NMSU FS at UTSA SDSU at AFA at UNIV BSU at CSU WYO Opponent MVSU Tulsa at ASU at WYO NMSU at WYO NMSU at USU	TKL 17 10 18 19 9 10 12 7 14 116 TKL 3 12 7 8 7 4 11	1.0-1 TFL-Yds 0.5-2 0.0-0 0.0-0 0.0-0 0.0-0 0.0-0 0.0-0 1.0-3 TFL-Yds 0.5-1 0.0-0 3.5-12 0.0-0 1.5-2	Sack-Yds 0.0-0 0.0-0 0.0-0 0.0-0 0.0-0 0.0-0 0.0-0 0.0-0 0.0-0 0.0-0 Sack-Yds 0.0-0 0.0-0 0.0-0 0.0-0 0.0-0 0.0-0 0.0-0 0.0-0 0.0-0 0.0-0 0.0-0	0 FF 0 0 0 0 0 0 0 0	FR-Yds 0-0 0-0 0-0 0-0 0-0 0-0 0-0 1-0 0-0 0-0	PBU 1 0 1 0 0 0 0 0 0 0 1 2 PBU 0 1 0 0 0 0 0 0 0 0 0 0 0 0 0 0 0 0 0	1NT-yds 0-0 0-0 1-16 0-0 0-0 0-0 0-0 0-0 0-0 0-0 0-0 0-0 1-16 0-0 0-0 0-0 0-0 0-0 0-0 0-0 0-0 0-0 0-	0 0 0 0 0 0 0 0 0 0 0
2014 Date Aug 30 Sept 6 Sept 20 Sept 26 Oct 4 Oct 10 Nov 8 Nov 15 Nov 22 Nov 29 TOTAL 2015 Date Sept 12 Sept 18 Sept 26 Oct 3 Oct 10 Oct 17	Opponent UTEP ASU at NMSU FS at UTSA SDSU at AFA at UNLV BSU at USU at CSU WYO Opponent MVSU Tulsa at ASU at WYO NMSU at UNR HAW	7 TKL 7 2 5 5 3 2 1 4 2 2 5 10 166 62 TKL 3 12 6 10 7 3 4	2.0-6 5.0-12 TFL-Yds 0.0-0 0.0-0 0.0-0 0.0-0 0.0-0 0.0-0 0.0-0 0.0-0 2.5-10 2.0-5 5.0-17 TFL-Yds 1.0-9 1.0-3 0.0-0 2.5-8 0.0-0	0.0-0 0.0-0 0.0-0 0.0-0 0.0-0 0.0-0 0.0-0 0.0-0 0.0-0 0.0-0 1.0-1 1.0-1 Sack-Yds 1.0-9 0.0-0 0.0-0 0.0-0 0.0-0	FF 0 1 0 0 0 0 0 0 0 1 FF 0 0 0 0 0 0 0	PFR-Yds 0-0 0-0 0-0 0-0 0-0 0-0 1-0 0-0 0-0 0-0	PBU 0 0 0 0 0 0 1 1 3 3 PBU 0 0 0 0 0 0 0 0 0 0 0 0 0 0 0 0 0 0 0	1-0 1-0 1-0 0-0 0-0 0-0 0-0 0-0 0-0 0-0	Description Column Colum	DTAL D16 pt 1 pt 1 pt 10 pt 17 pt 18 pt 17	Opponent USD at NMSU at RU SISU BSU VS. AFA ULM at UH NEV at USU at CSU WYO Alex Hart Opponent MVSU TISBO TISBO TISBO TISBO NMSU	TKL 0 0 0 0 0 0 0 5 TKL 0 0 0 0 0 0 0 0 0 0 0 0 0 0 0 0 0 0 0	TFL-Yds 0.0-0 0.0-0 0.0-0 0.0-0 0.0-0 0.0-0 0.0-0 0.0-0 0.0-0 0.0-0 TFL-Yds	Sack-Yds 0.0-0 0.0	FF 0 0 0 0 1 Not 1 Not 1 Not 1 Not 0 0 0 0 0 0 0 0 0	FR-Yds 0-0 0-0 0-0 0-0 Play Play Play Play 0-0 0-0 0-0 0-0 0-0 FR-Yds Play Play Play Play 0-0 0-0 0-0 0-0 0-0 0-0 0-0 0-0 0-0 0-	PBU 0 0 0 0 0 0 0 0 0 0 0 0 0 0 0 0 0 0 0	INT-yds 0-0 0-0 0-0 0-0 0-0 0-0 0-0 0-0 0-0 0-	0 0 0 0 0 0 0 0 0 0 0 0	TOTAL 2014 Date Aug 30 Sept 6 Sept 20 Sept 26 Oct 4 Oct 10 Oct 18 Nov 1 Nov 8 Nov 15 Nov 22 TOTAL 2015 Date Sept 5 Sept 12 Sept 18 Sept 26 Oct 3 Oct 10 Oct 17 Oct 24	Opponent UTEP ASU at NMSU FS at UTSA SDSU at AFA at UNIV BSU at USU at CSU WYO Opponent MVSU Tulsa at ASU at ASU at ASU at ASU at ASU at SSU UNIX USU at SSU	TKL 17 10 18 19 9 10 12 7 14 116 TKL 3 12 7 8 7 4 11 9 6 6	TFL-Yds 0.5-2 0.0-0 0.0-0 0.5-2 0.0-0 0.0-0 0.0-0 0.0-0 1.0-3 TFL-Yds 0.5-1 0.5-1 0.5-1 0.5-1 0.5-1 0.5-1 0.5-1 0.5-1 0.5-1 0.5-1 0.5-1 0.5-1 0.5-1 0.5-1 0.5-1 0.5-1 0.5-1	Sack-Yds 0.0-0 0.0-0 0.0-0 0.0-0 0.0-0 0.0-0 0.0-0 0.0-0 0.0-0 Did Did 0.0-0	0 FF 0 0 0 0 0 0 0 0	FR-Yds FR-Yds 0-0 0-0 0-0 0-0 0-0 0-0 0-0 0-0 0-0 0	PBU 1 0 0 0 0 0 0 0 0 2 PBU 1 0 0 0 0 0 0 0 0 0 0 0 0 0 0 0 0 0 0	1-16 1-16	0 0 0 0 0 0 0 0 0 0 0 0 0 0 0 0 0 0 0
2014 Date Aug 30 Sept 20 Sept 26 Oct 4 Oct 18 Nov 1 Nov 8 Nov 15 Nov 22 TOTAL 2015 Date Sept 5 Sept 12 Sept 18 Sept 26 Oct 3 Oct 10	Opponent UTEP ASU at NMSU FS at UTSA SDSU at AFA at UNLV BSU at USU at CSU WYO Opponent MVSU Tulsa at ASU at WYO NMSU at UNR	7 2 5 5 3 2 1 4 2 5 10 16 62 TKL 3 12 6 10 7 3	2.0-6 5.0-12 0.0-0 0.0-0 0.0-0 0.0-0 0.0-0 0.0-0 0.0-0 0.0-0 0.0-0 0.0-0 1.0-1 1.0-9 1.0-3 0.0-0 2.5-10 2.5-10 2.5-2 0.0-0 0 0.0-0 0.0-0 0.0-0 0.0-0 0.0-0 0 0.0-0	0.0-0 0.0-0 0.0-0 0.0-0 0.0-0 0.0-0 0.0-0 0.0-0 0.0-0 1.0-1 1.0-1 Sack-Yds 1.0-9 0.0-0 0.0-0 0.0-0 0.0-0 0.0-0 0.0-0 0.0-0 0.0-0 0.0-0 0.0-0 0.0-0 0.0-0 0.0-0 0.0-0 0.0-0 0.0-0 0.0-0 0.0-0	FF 0 1 0 0 0 0 0 0 0 1 1 FF 0 0 0 0 0 0	FR-Yds 0-0 0-0 0-0 0-0 0-0 0-0 0-0 0-0 0-0 1-0 1	PBU 0 0 0 0 0 1 0 0 0 1 1 3 PBU 0 0 0 0 0 0 0 0 0 0 0 0 0 0 0 0 0 0 0	1-0 1-0 1-0 0-0 0-0 0-0 0-0 0-0 0-0 0-0	D	DTAL 2016 2016 2017 2017 2017 2017 2017 2017 2017 2017	Opponent USD at NMSU at RU SJSU BSU vs. AFA ULM at UH NEV at USU at CSU WYO Alex Hart Opponent MVSU Tulsa at ASU at WO NMSU at UNR HAW	TKL 0 0 0 0 0 0 0 5 TKL 0 0 0 1	TFL-Yds 0.0-0 0.0-0 0.0-0 0.0-0 0.0-0 0.0-0 0.0-0 0.0-0 0.0-0 0.5-4 TFL-Yds	Sack-Yds 0.0-0	FF 0 0 0 1 Not 1 Not	FR-Yds 0-0 0-0 0-0 0-0 Play Play Play Play 0-0 0-0 0-0 0-0 0-0 0-0 Play Play Play Play Play Play Play Play	PBU 0 0 0 0 0 0 0 0 0 0 0 0 0 0 0 0 0 0 0	0-0 0-0 0-0 0-0 0-0 0-0 0-0 0-0 0-0 0-0	0 0 0 0 0 0 0 0 0 0 0	TOTAL 2014 Date Aug 30 Sept 6 Sept 20 Sept 26 Oct 4 Oct 10 Oct 18 Nov 1 Nov 8 Nov 22 Nov 29 TOTAL 2015 Date Sept 5 Sept 12 Sept 12 Sept 18 Sept 26 Oct 3 Oct 10 Oct 17 Oct 24 Nov 7 Nov 14 Nov 21	Opponent UTEP ASU at NMSU FS at UTSA SDSU at AFA at UNIV BSU at CSU WYO Opponent MVSU Tulsa at ASU at WYO NMSU at UNR HAW at SISU USU SUSU CSU	TKL 17 10 18 19 9 10 12 7 14 116 TKL 7 8 7 4 11 9 6 6 6 6	TFL-Yds 0.0-0 0.0-0 0.0-0 0.0-0 0.0-0 0.0-0 0.0-0 0.0-0 1.0-3 TFL-Yds 0.5-1 0.5-1 0.0-0 1.5-2 1.0-3 0.5-2 1.0-3 0.5-2 1.0-3 0.5-2 1.0-3	Sack-Yds 0.0-0 0.0-0 0.0-0 0.0-0 0.0-0 0.0-0 0.0-0 0.0-0 0.0-0 Did Did 0.0-0	0 FF 0 0 0 0 0 0 0 0	Play Play Play Play 0-0 0-0 0-0 0-0 0-0 0-0 0-0 0-0 0-0 0-	PBU 1 0 0 0 0 0 0 0 0 2 PBU 1 0 0 0 0 0 0 0 0 0 0 0 0 0 0 0 0 0 0	1NT-yds 0-0 0-0 1-16 0-0 0-0 0-0 0-0 0-0 0-0 0-0 0-0 0-0 0-	0 0 0 0 0 0 0 0 0 0 0 0 0 0 0 0 0 0 0
2014 Date Aug 30 Sept 6 Sept 20 Sept 26 Oct 4 Oct 10 Oct 18 Nov 15 Nov 22 Nov 29 TOTAL 2015 Date Sept 5 Sept 12 Sept 18 Sept 26 Oct 3 Oct 17 Oct 24	Opponent UTEP ASU at NMSU FS at UTSA SDSU at AFA at UNLV BSU at CSU WYO Opponent MVSU Tulsa at ASU at WYO NMSU at UNR HAW at SJSU	TKL 7 2 5 3 2 1 4 2 5 10 16 62 TKL 3 12 6 10 7 3 4 6	2.0-6 5.0-12 0.0-0 0.0-0 0.0-0 0.0-0 0.0-0 0.0-0 0.0-0 0.0-0 0.0-0 0.0-0 2.5-5 5.0-17 TFL-Yds 1.0-9 1.0-3 0.0-0 0.	0.0-0 0.0-0 0.0-0 0.0-0 0.0-0 0.0-0 0.0-0 0.0-0 0.0-0 0.0-0 1.0-1 1.0-1 Sack-Yds 1.0-9 0.0-0 0.5-6 0.0-0 0.0-0 1.0-6	FFF 0 0 0 0 0 0 0 0 0 0 0 0 0 0 0 0 0 0	FR-Yds 0-0 0-0 0-0 0-0 0-0 0-0 0-0 0-0 0-0 1-0 0-0 1-0 0-0 0	PBU 0 0 0 0 0 0 1 1 1 3 PBU 0 0 0 0 0 0 0 0 0 0 0 0 0 0 0 0 0 0 0	1-0 1-0 1-0 0-0 0-0 0-0 0-0 0-0 0-0 0-0	D C C C C C C C C C	DTAL D16 Steep 11 Step 10 Step 17	Opponent USD at NMSU at RU SISU BSU WS. AFA ULM at UH NEV at USU AIC SU WYO AIC SU WYO AIC SU WYO NMSU at UNR HAW AIC SU USU at SSU USD at SSU USD at SSU USD at SSU	TKL 0 0 0 0 0 0 0 5 TKL 0 0 0 1 1 0 0 0 1	TFL-Yds 0.0-0	Sack-Yds 0.0-0	FF 0 0 0 1 Not 0 0 0 0 0 0 0 0 0	FR-Yds 0-0 0-0 0-0 0-0 Play Play Play 0-0 0-0 0-0 0-0 0-0 0-0 Play Play 0-0 0-0 0-0 0-0 0-0 0-0 0-0 0-0 0-0 0-	PBU 0 0 0 0 0 0 0 0 0 0 0 0 0 0 0 0 0 0 0	INT-yds	0 0 0 0 0 0 0 0 0 0 0 0	TOTAL 2014 Date Aug 30 Sept 6 Sept 20 Sept 26 Oct 41 Oct 10 Oct 18 Nov 1 Nov 8 Nov 15 Nov 22 Nov 29 TOTAL 2015 Date Sept 5 Sept 12 Sept 18 Sept 26 Oct 3 Oct 10 Oct 17 Oct 24 Nov 7 Nov 14 Nov 28	Opponent UTEP ASU at NMSU FS at UTSA SDSU at AFA at UNIV BSU at USU at CSU WYO Opponent MVSU Tulsa at ASU at WYO NMSU at UNR HAW at SISU USU AFA	TKL 17 10 18 19 9 10 12 7 14 116 TKL 3 12 7 8 7 4 11 9 6 6 6 10	1.0-1 TFL-Yds 0.5-2 0.0-0 0.0-0 0.0-0 0.0-0 0.0-0 0.0-0 1.0-3 TFL-Yds 0.5-1 0.5-1 0.0-0 1.5-2 1.0-3 0.5-2 1.0-3 0.5-2 1.0-3 0.5-2 1.0-3 0.5-1	Sack-Yds 0.0-0 0.0-0 0.0-0 0.0-0 0.0-0 0.0-0 0.0-0 0.0-0 0.0-0 0.0-0 0.0-0 0.0-0 0.0-0 0.0-0 0.0-0 0.0-0 0.0-0 1.5-9 2.0-4 0.0-0 0.0-0 0.0-0 0.0-0 0.0-0 0.0-0 0.0-0 1.0-3	0 FF 0 0 0 0 0 0 0 1 Not 1 Not 1 Not 1 Not 0 0 0 0 0 0 0 0 0	FR-Yds 0-0 0-0 0-0 0-0 0-0 0-0 0-0 0-0 0-0 0-	PBU 1 0 1 0 0 0 0 0 0 0 0 2 PBU 0 1 0 0 0 0 0 0 0 0 0 0 0 0 0 0 0 0 0	1NT-yds 0-0 0-0 1-16 0-0 0-0 0-0 0-0 0-0 0-0 0-0 0-0 0-0 0-	0 0 0 0 0 0 0 0 0 0 0 0 0 0 0 0 0 0 0
2014 Date Aug 30 Sept 6 Sept 20 Sept 20 Oct 4 Oct 10 Oct 18 Nov 15 Nov 22 Nov 29 TOTAL 2015 Date Sept 12 Sept 12 Sept 18 Sept 26 Oct 3 Oct 10 Oct 17 Oct 24 Nov 7	Opponent UTEP ASU at NMSU FS at UTSA SDSU at AFA at UNILV BSU WYO Opponent MVSU Tulsa at ASU at WYO NMSU at UNR HAW at SJSU USU	53 1 7 2 5 5 3 2 1 4 2 5 10 16 62 TKL 3 12 6 10 7 3 4 6 3	2.0-6 5.0-12 0.0-0 0.0-0 0.0-0 0.0-0 0.0-0 0.0-0 0.0-0 0.0-0 0.0-0 2.5-10 2.0-5 5.0-17 TFL-Yds 0.0-0 0	0.0-0 0.0-0 0.0-0 0.0-0 0.0-0 0.0-0 0.0-0 0.0-0 0.0-0 1.0-1 1.0-1 Sack-Yds 1.0-9 0.0-0 0.5-6 0.0-0 0.0-0 0.0-0 0.5-6 0.0-0 0.0-0 0.0-0 0.0-0 0.0-0 0.0-0 0.0-0 0.0-0 0.0-0 0.0-0 0.0-0 0.0-0 0.0-0 0.0-0 0.0-0 0.0-0	FF 0 0 0 0 0 0 0 0 0 0 0 0 0 0 0 0 0 0	FR-Yds 0-0 0-0 0-0 0-0 0-0 0-0 0-0 0-0 0-0 0-	PBU 0 0 0 0 0 0 1 1 1 3 3 PBU 0 0 0 0 0 0 0 0 0 0 0 0 0 0 0 0 0 0 0	1-0 1-0 1-0 0-0 0-0 0-0 0-0 0-0 0-0 0-0	D	DTAL D16 D16 D17 D17 D17 D18 D17 D18 D18 D18	Opponent USD at NMSU at RU SISU BSU vs. AFA ULM at UH NEV at CSU WYO Alex Hart Opponent MVSU Tulsa at ASU at WYO NMSU at UNR HAW at SISU USU at BSU CSU	TKL 0 0 0 0 0 0 0 5 TKL 0 0 1 0 0 1 0 0 1 0 0 1 0 0 1 0 0 1 0 0 1 0 0 0 1 0 0 0 1 0 0 0 1 0 0 0 1 0 0 0 0 1 0 0 0 0 1 0 0 0 0 1 0 0 0 0 1 0 0 0 0 1 0 0 0 0 1 0 0 0 0 1 0 0 0 0 1 0 0 0 0 1 0 0 0 0 1 0	TFL-Yds 0.0-0	Sack-Yds 0.0-0	FF 0 0 0 0 0 0 0 0 0	FR-Yds 0-0 0-0 0-0 0-0 Play Play Play Play 0-0 0-0 0-0 0-0 0-0 0-0 0-0 0-0 0-0 0-	PBU 0 0 0 0 0 0 0 0 0 0 0 0 0 0 0 0 0 0 0	INT-yds	TD 0 0 0 0 0 0 0 0 0 0 0 0 0 0 0 0 0 0 0	TOTAL 2014 Date Aug 30 Sept 6 Sept 20 Cot 4 Oct 10 Oct 18 Nov 1 Nov 22 Nov 29 TOTAL 2015 Date Sept 12 Sept 12 Sept 12 Sept 13 Sept 12 Sept 18 Sept 17 Oct 24 Nov 7 Nov 14 Nov 21 Nov 22 Dov 29 TOTAL Date Sept 19	Opponent UTEP ASU at NMSU FS at UTSA SDSU at AFA at UNIV BSU at CSU WYO Opponent MVSU Tulsa at ASU at WYO NMSU at UNR HAW at SISU USU SUSU CSU	TKL 17 10 18 19 9 10 12 7 14 116 TKL 3 12 7 8 7 4 11 9 6 6 6 10 8	TFL-Yds 0.0-0 0.0-0 0.0-0 0.0-0 0.0-0 0.0-0 0.0-0 1.0-3 TFL-Yds 2.0-7 TFL-Yds 0.5-1 0.5-1 0.0-0 1.5-2 1.0-3 0.5-2 0.5-1 1.0-3 0.0-0 1.0-3	Sack-Yds 0.0-0 0.0-0 0.0-0 0.0-0 0.0-0 0.0-0 0.0-0 0.0-0 0.0-0 0.0-0 0.0-0 0.0-0 0.0-0 0.0-0 0.0-0 0.0-0 0.0-0 1.5-9 2.0-4 0.0-0	0 FF 0 0 0 0 0 0 0 0	FR-Yds 0-0 0-0 0-0 0-0 0-0 0-0 0-0 0-0 0-0 0-	PBU 1 0 0 0 0 0 0 0 0 0 0 0 0 0 0 0 0 0 0	1NT-yds 0-0 0-0 1-16 0-0 0-0 0-0 0-0 0-0 0-0 0-0 0-0 1-16 INT-yds 0-0 0-0 0-0 0-0 0-0 0-0 0-0 0-0 0-0 0-	0 0 0 0 0 0 0 0 0 0 0 0 0 0 0 0 0 0 0
2014 Date Aug 30 Sept 6 Sept 20 Sept 26 Oct 4 Oct 18 Nov 1 Nov 8 Nov 15 Nov 22 Nov 29 TOTAL 2015 Date Sept 12 Sept 18 Sept 26 Oct 3 Oct 10 Oct 17 Oct 24 Nov 7 Nov 14 Nov 21 Nov 28	Opponent UTEP ASU at NMSU FS at UTSA SDSU at AFA at UNLV BSU at USU at CSU WYO Opponent MVSU Tulsa at ASU at WYO NMSU at UNR HAW at SJSU USU at SJSU USU at SJSU USU AT ASU AT	53 TKL 7 2 5 5 3 2 1 4 2 5 10 16 62 TKL 3 12 6 10 7 3 4 6 3 2 4 3	2.0-6 5.0-12 0.0-0 0.0-0 0.0-0 0.0-0 0.0-0 0.0-0 0.0-0 0.0-0 0.0-0 2.5-10 2.0-5 5.0-17 TFL-Yds 0.0-0 2.5-8 0.0-0 2.5-8 0.0-0 0.5-2 0.0-0 0	0.0-0 0.0-0 0.0-0 0.0-0 0.0-0 0.0-0 0.0-0 0.0-0 0.0-0 1.0-1 1.0-1 Sack-Yds 1.0-9 0.0-0	FF 0 0 0 0 0 0 0 0 0 0 0 0 0 0 0 0 0 0	FR-Yds 0-0 0-0 0-0 0-0 0-0 0-0 0-0 0-0 0-0 1-0 1	2 3 9 PBU 0 0 0 0 0 0 1 1 1 3 3 9 PBU 0 0 0 0 0 0 0 0 0 0 0 0 0 0 0 0 0 0 0	1-0 1-0 1-0 0-0 0-0 0-0 0-0 0-0	TD S S S S S S S S S	DTAL D16 ate ppt 1 ppt 10 ppt 17 ct 17 ct 15 ct 22 ct 29 ppv 26 DTAL AREER i - #33 115 ate ppt 1 ct 17 ct 15 ct 22 ct 29 cv 19	Opponent USD at NMSU at RU SJSU BSU vs. AFA ULM at UH NEV at USU at CSU WYO Alex Hart Opponent MVSU Tulsa at ASU at WVO NMSU Tulsa t UWO NMSU Tulsa t UWO NMSU Tulsa t UWO NMSU Tulsa t ASU at UWO Tulsa t ASU at ESU CSU AFA	TKL 0 0 0 0 0 0 0 5 TKL 0 0 0 1 0 0 0 0 0 0 0 0 0 0 0 0 0 0 0	TFL-Yds 0.0-0	Sack-Yds 0.0-0	FF 0 0 0 1 Not 0 0 0 0 0 0 0 0 0	FR-Yds 0-0 0-0 0-0 0-0 Play Play Play Play Play 0-0 0-0 0-0 0-0 0-0 0-0 0-0 0-0 0-0 0-	PBU 0 0 0 0 0 0 0 0 0 0 0 0 0 0 0 0 0 0 0	0-0 0-0 0-0 0-0 0-0 0-0 0-0 0-0 0-0 0-0	TD 0 0 0 0 0 0 0 0 0 0 0 0 0 0 0 0 0 0 0	TOTAL 2014 Date Aug 30 Sept 6 Sept 20 Sept 26 Oct 41 Oct 10 Oct 18 Nov 1 Nov 8 Nov 15 Nov 22 Nov 29 TOTAL 2015 Date Sept 5 Sept 12 Sept 18 Sept 26 Oct 3 Oct 10 Oct 17 Oct 24 Nov 7 Nov 14 Nov 28	Opponent UTEP ASU at NMSU FS at UTSA SDSU at AFA at UNIV BSU at USU at CSU WYO Opponent MVSU Tulsa at ASU at WYO NMSU at UNR HAW at SISU USU AFA	TKL 17 10 18 19 9 10 12 7 14 116 TKL 3 12 7 8 7 4 111 9 6 6 6 6 10 8	TFL-Yds 0.0-0 0.0-0 0.0-0 0.0-0 0.0-0 0.0-0 0.0-0 1.0-3 TFL-Yds 2.0-7 TFL-Yds 0.5-1 0.5-1 0.0-0 1.5-2 1.0-3 0.5-2 0.5-1 1.0-3 0.0-0 1.0-3	Sack-Yds 0.0-0 0.0-0 0.0-0 0.0-0 0.0-0 0.0-0 0.0-0 0.0-0 0.0-0 0.0-0 0.0-0 0.0-0 0.0-0 0.0-0 0.0-0 0.0-0 0.0-0 1.5-9 2.0-4 0.0-0	0 FF 0 0 0 0 0 0 0 1 Not 1 Not 1 Not 1 Not 0 0 0 0 0 0 0 0 0	FR-Yds 0-0 0-0 0-0 0-0 0-0 0-0 0-0 0-0 0-0 0-	PBU 1 0 1 0 0 0 0 0 0 0 0 2 PBU 0 1 0 0 0 0 0 0 0 0 0 0 0 0 0 0 0 0 0	1NT-yds 0-0 0-0 1-16 0-0 0-0 0-0 0-0 0-0 0-0 0-0 0-0 0-0 0-	0 0 0 0 0 0 0 0 0 0 0 0 0 0 0 0 0 0 0
2014 Date Aug 30 Sept 6 Sept 20 Sept 26 Oct 4 Oct 10 Oct 18 Nov 15 Nov 22 Nov 29 TOTAL 2015 Date Sept 5 Sept 12 Sept 18 Sept 26 Oct 3 Oct 10 Oct 17 Oct 24 Nov 7 Nov 14 Nov 21 Nov 28 Dec. 19	Opponent UTEP ASU at NMSU FS at UTSA SDSU at AFA at UNLV BSU at USU at CSU WYO Opponent MVSU Tulsa at ASU at WYO NMSU at UNR HAW at SJSU USU at SJSU USU at SJSU USU AT ASU AT	TKL 7 2 5 5 3 2 1 4 2 5 10 16 62 TKL 3 12 6 10 7 3 4 6 3 2 4 3 3	2.0-6 5.0-12 0.0-0 0.0-0 0.0-0 0.0-0 0.0-0 0.0-0 0.0-0 0.0-0 0.0-0 0.0-0 2.0-5 5.0-17 TFL-Yds 0.0-0 0.0-0 2.5-10 2.0-5 0.0-0 0	0.0-0 0.0-0 0.0-0 0.0-0 0.0-0 0.0-0 0.0-0 0.0-0 0.0-0 0.0-0 1.0-1 1.0-1 \$\frac{\text{Sack-Yds}}{\text{0.0}}\$ 0.0-0	FF 0 0 0 0 0 0 0 0 0 0 0 0 0 0 0 0 0 0	FR-Yds 0-0 0-0 0-0 0-0 0-0 0-0 0-0 0-0 0-0 0-	PBU 0 0 0 0 0 0 1 1 1 3 3 PBU 0 0 0 0 0 0 0 0 0 0 0 0 0 0 0 0 0 0 0	1-0 1-0 1-0 0-0 0-0 0-0 0-0 0-0 0-0 0-0	TD C C C C C C C C C	DTAL D16 ate ppt 1 ppt 1 ppt 10 ppt 17 ct 1 ct 15 ct 22 ppt 2 ppt 2 ppt 2 ppt 3 ppt 1 ppt 2 ppt 1 ppt 2 ppt 3 ppt 1 ppt 2 ppt 3 ppt 1 ppt 2 ppt 3 ppt 4 ppt 3 ppt 3 ppt 4 ppt 3 ppt 4 ppt 3 ppt 4	Opponent USD at NMSU at RU SISU BSU vs. AFA ULM at UH NEV at CSU WYO Alex Hart Opponent MVSU Tulsa at ASU at WYO NMSU at UNR HAW at SISU USU at BSU CSU	TKL 0 0 0 0 0 0 0 5 TKL 0 0 0 0 1 0 0 0 0 0 0 0 0 0 0 0 0 0 0	TFL-Yds 0.0-0	Sack-Yds 0.0-0	FF 0 0 0 1 Not 0 0 0 0 0 0 0 0 0	FR-Yds 0-0 0-0 0-0 0-0 0-0 Play Play Play 0-0 0-0 0-0 0-0 0-0 0-0 0-0 0-0 0-0 0-	PBU 0 0 0 0 0 0 0 0 0 0 0 0 0 0 0 0 0 0 0	0-0 0-0 0-0 0-0 0-0 0-0 0-0 0-0 0-0 0-0	0 0 0 0 0 0 0 0 0 0 0 0 0 0 0 0 0 0 0	TOTAL 2014 Date Aug 30 Sept 6 Sept 20 Cot 4 Oct 10 Oct 18 Nov 1 Nov 22 Nov 29 TOTAL 2015 Date Sept 12 Sept 12 Sept 12 Sept 13 Sept 12 Sept 18 Sept 17 Oct 24 Nov 7 Nov 14 Nov 21 Nov 22 Dov 29 TOTAL Date Sept 19	Opponent UTEP ASU at NMSU FS at UTSA SDSU at AFA at UNIV BSU at USU at CSU WYO Opponent MVSU Tulsa at ASU at WYO NMSU at UNR HAW at SISU USU AFA	TKL 17 10 18 19 9 10 12 7 14 116 TKL 3 12 7 8 7 4 111 9 6 6 6 6 10 8	TFL-Yds 0.0-0 0.0-0 0.0-0 0.0-0 0.0-0 0.0-0 0.0-0 1.0-3 TFL-Yds 2.0-7 TFL-Yds 0.5-1 0.5-1 0.0-0 1.5-2 1.0-3 0.5-2 0.5-1 1.0-3 0.0-0 1.0-3	Sack-Yds 0.0-0 0.0-0 0.0-0 0.0-0 0.0-0 0.0-0 0.0-0 0.0-0 0.0-0 0.0-0 0.0-0 0.0-0 0.0-0 0.0-0 0.0-0 0.0-0 0.0-0 1.5-9 2.0-4 0.0-0	0 FF 0 0 0 0 0 0 0 0	FR-Yds 0-0 0-0 0-0 0-0 0-0 0-0 0-0 0-0 0-0 0-	PBU 1 0 0 0 0 0 0 0 0 0 0 0 0 0 0 0 0 0 0	1NT-yds 0-0 0-0 1-16 0-0 0-0 0-0 0-0 0-0 0-0 0-0 0-0 1-16 INT-yds 0-0 0-0 0-0 0-0 0-0 0-0 0-0 0-0 0-0 0-	0 0 0 0 0 0 0 0 0 0 0 0 0 0 0 0 0 0 0
2014 Date Aug 30 Sept 6 Sept 20 Sept 26 Oct 4 Oct 18 Nov 1 Nov 8 Nov 15 Nov 22 Nov 29 TOTAL 2015 Date Sept 12 Sept 18 Sept 26 Oct 3 Oct 10 Oct 17 Oct 24 Nov 7 Nov 14 Nov 21 Nov 28	Opponent UTEP ASU at NMSU FS at UTSA SDSU at AFA at UNLV BSU at USU at CSU WYO Opponent MVSU Tulsa at ASU at WYO NMSU at UNR HAW at SJSU USU at SJSU USU at SJSU USU AT ASU AT	TKL 7 2 5 5 3 2 1 4 2 5 10 16 62 TKL 3 12 6 10 7 3 4 6 3 2 4 3 3	2.0-6 5.0-12 0.0-0 0.0-0 0.0-0 0.0-0 0.0-0 0.0-0 0.0-0 0.0-0 0.0-0 2.5-10 2.0-5 5.0-17 TFL-Yds 0.0-0 2.5-8 0.0-0 2.5-8 0.0-0 0.5-2 0.0-0 0	0.0-0 0.0-0 0.0-0 0.0-0 0.0-0 0.0-0 0.0-0 0.0-0 0.0-0 1.0-1 1.0-1 Sack-Yds 1.0-9 0.0-0	FF 0 0 0 0 0 0 0 0 0 0 0 0 0 0 0 0 0 0	FR-Yds 0-0 0-0 0-0 0-0 0-0 0-0 0-0 0-0 0-0 1-0 1	2 3 9 PBU 0 0 0 0 0 0 1 1 1 3 3 9 PBU 0 0 0 0 0 0 0 0 0 0 0 0 0 0 0 0 0 0 0	1-0 1-0 1-0 0-0 0-0 0-0 0-0 0-0 0-0 0-0	TD C C C C C C C C C	DTAL D16 ate ppt 1 ppt 10 ppt 17 ct 17 ct 15 ct 22 ct 29 ppv 26 DTAL AREER i - #33 115 ate ppt 1 ct 17 ct 15 ct 22 ct 29 cv 19	Opponent USD at NMSU at RU SJSU BSU vs. AFA ULM at UH NEV at USU at CSU WYO Alex Hart Opponent MVSU Tulsa at ASU at WVO NMSU Tulsa t UWO NMSU Tulsa t UWO NMSU Tulsa t UWO NMSU Tulsa t ASU at UWO Tulsa t ASU at ESU CSU AFA	TKL 0 0 0 0 0 0 0 5 TKL 0 0 0 1 0 0 0 0 0 0 0 0 0 0 0 0 0 0 0	TFL-Yds 0.0-0	Sack-Yds 0.0-0	FF 0 0 0 1 Not 0 0 0 0 0 0 0 0 0	FR-Yds 0-0 0-0 0-0 0-0 Play Play Play Play Play 0-0 0-0 0-0 0-0 0-0 0-0 0-0 0-0 0-0 0-	PBU 0 0 0 0 0 0 0 0 0 0 0 0 0 0 0 0 0 0 0	0-0 0-0 0-0 0-0 0-0 0-0 0-0 0-0 0-0 0-0	TD 0 0 0 0 0 0 0 0 0 0 0 0 0 0 0 0 0 0 0	TOTAL 2014 Date Aug 30 Sept 6 Sept 20 Cot 4 Oct 10 Oct 18 Nov 1 Nov 22 Nov 29 TOTAL 2015 Date Sept 12 Sept 12 Sept 12 Sept 13 Sept 12 Sept 18 Sept 17 Oct 24 Nov 7 Nov 14 Nov 21 Nov 22 Dov 29 TOTAL Date Sept 19	Opponent UTEP ASU at NMSU FS at UTSA SDSU at AFA at UNIV BSU at USU at CSU WYO Opponent MVSU Tulsa at ASU at WYO NMSU at UNR HAW at SISU USU AFA	TKL 17 10 18 19 9 10 12 7 14 116 TKL 3 12 7 8 7 4 111 9 6 6 6 6 10 8	TFL-Yds 0.0-0 0.0-0 0.0-0 0.0-0 0.0-0 0.0-0 0.0-0 1.0-3 TFL-Yds 2.0-7 TFL-Yds 0.5-1 0.5-1 0.0-0 1.5-2 1.0-3 0.5-2 0.5-1 1.0-3 0.0-0 1.0-3	Sack-Yds 0.0-0 0.0-0 0.0-0 0.0-0 0.0-0 0.0-0 0.0-0 0.0-0 0.0-0 0.0-0 0.0-0 0.0-0 0.0-0 0.0-0 0.0-0 0.0-0 0.0-0 1.5-9 2.0-4 0.0-0	0 FF 0 0 0 0 0 0 0 0	FR-Yds 0-0 0-0 0-0 0-0 0-0 0-0 0-0 0-0 0-0 0-	PBU 1 0 0 0 0 0 0 0 0 0 0 0 0 0 0 0 0 0 0	1NT-yds 0-0 0-0 1-16 0-0 0-0 0-0 0-0 0-0 0-0 0-0 0-0 1-16 INT-yds 0-0 0-0 0-0 0-0 0-0 0-0 0-0 0-0 0-0 0-	0 0 0 0 0 0 0 0 0 0 0 0 0 0 0 0 0 0 0

Individual career game by game 2015 LB - #58 Maurice Daniels 2016 Opponent TKL TFL-Yds Sack-Yds FF FR-Yds PBU INT-yds TD Date 2015 Opponent TKL TFL-Yds Sack-Yds FF FR-Yds PBU INT-yds TD Date Opponent TKL TFL-Yds Sack-Yds FF FR-Yds PBU INT-yds TD Sept 5 MVSU 0.0 0.0-0 0 0-0 0 0-0 Date Sept 1 USD 14 2.0-8 1.0-6 1 0-0 0 1-0 0 Sept 12 Tulsa Did Not Play Sept 5 MVSU 7 2.5-17 1.5-10 1 0-0 0 0-0 Sept 10 at NMSU 6 0.5-1 0.0-0 0 0-0 0 0-0 0 Sept 18 at ASU Did Not Play Sept 12 Tulsa 0.0-0 0.0-0 0-0 0 Did Not Play Sept 17 at RU Sept 26 at WYO Did Not Play Sept 18 4 1.0-11 1.0-11 0 0-0 0 0-0 0 SISU 1 0.0-0 0.0-0 0 0-0 0 0-0 n Oct 1 Did Not Play Oct 3 NMSU at WYO 2 1.0-4 0.0-0 0 0-0 0 0-0 0 Sept 26 1.0-4 Oct 7 BSU 0.0-0 0 0-0 0 0-0 0 Did Not Play Oct 10 at UNR Oct 3 NMSU 2.0-6 1 0-3 0 0-0 0 0-0 0 Oct 15 vs. AFA 1.0-8 1.0-8 0-0 0-0 0 Oct 17 HAW at UNR 0.0-0 Did Not Play Oct 10 0.5-3 0 0-0 0 0-0 0 3 Oct 22 ULM 0.0-0 0.0-0 0-0 0 0-0 Oct 24 at SJSU 0.0-0 0.0-0 0 0-0 0 0-0 0 Oct 17 HAW 2 2 0-9 1 0-7 0 0-0 0 0-0 0 Oct 29 at UH 8 0.0-0 0.0-0 0-0 0 0-0 0 Nov 7 USU Did Not Play Oct 24 at SISU 4 1 0-1 1 0-1 0 0-0 0 0-0 0 0.0-0 0.0-0 0 0-0 0 0-0 NEV 6 0 Nov 5 at BSU Nov 14 Did Not Play Nov 7 USU 5 0.5-1 0.0-0 0 0-0 0 0-0 0 Nov 12 at USU 10 0.5-0 0.0-0 0 0-0 0 0-0 0 Nov 21 CSU Did Not Play Nov 14 at BSU 2 1.0-6 0.0-0 0 0-0 3 0-0 0 Nov 19 at CSU 4 0.0-0 0.0-0 0 0-0 0 0-0 0 Nov 21 CSU 3 0.0-0 0.0-0 0 0-0 0 0-0 0 Nov 28 AFA Did Not Play Nov 26 WYO 14 Dec. 19 ARIZ Did Not Play Nov 28 2 0.0-0 0.0-0 0-0 0 0-0 0 ΤΩΤΔΙ 81 5.0-13 2.0-14 1 0-0 1 1-0 n ARIZ 1.0-3 0.0-0 0 0-0 0 0-0 0 TOTAL 0 0.0-0.0-0 0 0-0 0 0-0 0 Dec. 19 CAREER 393 19.0-50 7.0-31 1 1-0 5 3-24 0 TOTAL 0-0 0 40 12.5-61 5.5-32 1 4 0-0 2016 LB - #54 Donnie White Date Opponent TKL TFL-Yds Sack-Yds FF FR-Yds PBU INT-yds TD 2016 2013 Sept 1 USD 0.0-0 0.0-0 0 0-0 Opponent TKL TFL-Yds Sack-Yds FF FR-Yds PBU INT-yds TD Date Opponent TKL TFL-Yds Sack-Yds FF FR-Yds PBU INT-yds TD Date at NMSU Did Not Play Sept 10 Sept 1 USD 0 0.0-0 0.0-0 0 0-0 0 0-0 0 Aug 31 UTSA 0 0.0-0 0.0-0 0 0-0 0 0-0 Sept 10 at NMSU at RU Did Not Play Sept 17 2 0.0-0 0.0-0 0 0-0 0 0-0 0 Sept 7 at UTEP Did Not Play Oct 1 at RU SJSU Did Not Play 0.0-0 0.0-0 0-0 0 0-0 0 Sept 17 2 0 Sept 14 at Pitt 0 0.0-0 0.0-0 0 0-0 0 0-0 0 Oct 7 BSU Oct 1 SISU 1.0-4 0.0-0 0-0 0 0-0 0 Did Not Play Did Not Play Sept 28 UNLV Oct 7 BSU 0 0.0-0 0.0-0 0 0-0 0 0-0 0 Oct 15 vs AFA Did Not Play Oct 5 NMSH 2 0.0-0 0.0-0 Λ 0-0 0 0-0 Λ Oct 22 UIM 0 0.0-0 0.0-0 0 0-0 0 0-0 0 Oct 15 vs. AFA 5 0.0-0 0.0-0 n 0-0 0 0-0 0 0 0.0-0 0.0-0 0 0-0 Oct 12 at Wyo 0 0-0 0 Oct 29 at UH Did Not Play ULM 0.5-2 0.5-2 Oct 22 5 0 0-0 0-0 0 1 Oct 19 USU 0.0-0 0.0-0 0 0-0 0 0-0 0 Nov 5 NEV Did Not Play Oct 29 at UH 1.0-5 1.0-5 0 0-0 0 0-0 0 1 Nov 2 at SDSU 0.0-0 0.0-0 0-0 0 0-0 0 Nov 12 at USU Did Not Play Nov 5 NEV 1 1.0 - 101.0-10 0 0-0 0 0-0 0 Nov 8 AFA 3 0.0-0 0.0-0 0 0-0 0 0-0 0 Nov 19 at CSU Did Not Play Nov 12 at USU 2 1.0-5 1.0-5 0 0-0 0 0-0 0 0.0-0 0.0-0 0-0 Nov 16 CSU 1 0 1 0-0 0 Did Not Play at CSU Nov 26 WYO Nov 19 2 0.0-0 0.0-0 0 0-0 0 0-0 0 0-0 0.0-0 0.0-0 0 0 0-0 at FS 2 0 Nov 23 0 0-0 0-0 0 TOTAL 0.0-0 0.0-0 0 Nov 26 WYO 1.0-6 1.0-6 0 0-0 0 0-0 0 0.0-0 0.0-0 0-0 0 Nov 30 at BSU 3 0 0-0 0 CAREER 1.0-1 0.0-0 0 0-0 0 0-0 0 8 TOTAL 25 5.5-32 4.5-28 0-0 1 0-0 0 TOTAL 16 0.0-0 0.0-0 0 0-0 1 0-0 0 CAREER 65 18.0-93 10.0-60 0-0 5 0-0 DL - #90 Ewing Simmons 2014 DL - #53 Cody Baker 2016 Date TKL TFL-Yds Sack-Yds FF FR-Yds PBU INT-yds TD Opponent Date Opponent TKL TFL-Yds Sack-Yds FF FR-Yds PBU INT-yds TD 2015 Aug 30 0.0-0 0.0-0 0 0-0 Sept 1 USD 1 1.0-1 0.0-0 0 0-0 0 0-0 Opponent TKL TFL-Yds Sack-Yds FF FR-Yds PBU INT-yds TD Date ASU Did Not Play Sept 6 Did Not Play Sept 10 at NMSU Sept 5 MVSU 1 0.0-0 0.0-0 0 0-0 0 0-0 0 Sept 20 0 0.0-0 0.0-0 0-0 0-0 at NMSL 0 Sept 17 at RU Did Not Play Sept 12 Tulsa 0 0.0-0 0.0-0 0 0-0 0 0-0 0 0.0-0 0.0-0 0 0-0 0 0-0 0 Sept 26 FS 1 Oct 1 SISU Did Not Play at ASU 0 0.0-0 0.0-0 0-0 0 0-0 0 Sept 18 0 at UTSA 1.0-6 0-0 0 0-0 Oct 4 2.0-13 1 0 Oct 7 BSU Did Not Play 0.0-0 0-0 0 0-0 0 Sept 26 at WYO 0 0.0-0 0 Oct 10 SDSU 3 0.0-0 0.0-0 0 0-0 0 0-0 0 Oct 15 vs. AFA 0.0-0 0-0 0 Did Not Play Oct 3 NMSU 0 0.0-0 0-0 0 at AFA Oct 18 1 0.0-0 0.0-0 Λ 0-0 0 0-0 Λ Oct 22 ULM 0 0.0-0 0.0-0 0 0-0 0 0-0 0 Oct 10 at UNR 0.0-0 0.0-0 0-0 0 0-0 0 at UNLV Nov 1 0 0.0-0 0.0-0 0 0-0 1 0-0 0 Oct 29 at LIH Did Not Play HAW 6 0.0-0 0.0-0 0-0 0 0-0 0 Oct 17 0 Nov 8 BSU 0.0-0 0.0-0 0 0-0 0 0-0 0 Nov 5 NEV 0.0-0 0.0-0 0 0-0 0 0-0 0 0-0 Λ Oct 24 at SJSU 0.5-0 0.0-0 0 0-0 0 0 0.0-0 0-0 0 0-0 Nov 15 at USU 0.5-1 0 0 Nov 12 at USU Did Not Play 0.0-0 0-0 Nov 7 USU 2 0.0-0 0 0-0 0 0 0-0 0 Nov 22 at CSU 0.0-0 0.0-0 0 0-0 0 Nov 19 at CSU Did Not Play Nov 14 at BSU 6 1.0-8 1.0-8 0 0-0 0 0-0 0 Nov 29 0.0-0 0.0-0 0 0-0 0 0-0 0 WYO Nov 26 WYO Did Not Play Nov 21 CSU 1 0.0-0 0.0-0 0 0-0 0 0-0 0 0-0 TOTAL 20 2.5-14 1.0-6 1 1 0-0 0 TOTAL/CAREER 1 1.0-1 0.0-0 0 0-0 0-0 Nov 28 AFA 5 0.0-0 0.0-0 0 0-0 0 0-0 0 Dec 19 ARI7 3 1 0-5 0.0-0 0 0-0 0 0-0 0 2015 DL - #91 Nik D'Avanzo 0 0-0 0 0-0 0 TOTAL 31 2.5-13 1.0-8 Date TKL TFL-Yds Sack-Yds FF FR-Yds PBU INT-yds TD Opponent 2013 Sept 5 MVSU 5 2.5-18 2.0-17 0 0-0 0 0-0 0 Date TKL TFL-Yds Sack-Yds FF FR-Yds PBU INT-yds TD 2016 Opponent 2 0.0-0 0.0-0 0 0-0 0 0-0 0 Sept 12 Tulsa Aug 31 UTSA 2 0.0-0 0.0-0 0 TKL TFL-Yds Sack-Yds FF FR-Yds PBU INT-yds TD 0-0 0 0-0 0 Date Opponent 0.0-0 0.0-0 Sept 18 at ASU 0 0-0 1 0-0 0 0.0-0 Sept 7 at UTEP 0.0-0 0 0-0 0 0-0 0 0-0 Sept 1 USD 2 0.0-00.0-00 0 0-0 0 Sept 26 at WYC 1.0-5 0.0-0 0 0-0 0 0-0 0 Sept 14 at Pitt 0 0.0-0 0.0-0 0 0-0 0 0-0 0 at NMSU 0.0-0 0-0 0-0 0 Sept 10 1 0.0-0 0 0 NMSU 0.0-0 0.0-0 0-0 0 0-0 0 Oct 3 Sept 28 UNLV 0.0-0 0.0-0 0 0-0 0-0 0 Sept 17 at RU 1 0.0-0 0.0-0 0 0-0 0 0-0 0 0-0 0 0-0 at UNR 0.0-0 0.0-0 0 0 Oct 10 3 Oct 5 NMSU 2 0.0-0 0.0-0 0 0-0 0 Oct 1 SISH 2 0.0-0 0.0-0 0 0-0 Λ 0-0 0 0.0-0 HAW 0.0-0 0-0 0 0-0 Oct 17 0 0 0.0-0 0.0-0 0-0 0 Oct 12 at Wyo 4 0 0 0-0 Oct 7 0 0.0-0 0.0-0 0-0 0 0-0 0 BSU 0 0.0-0 0 Oct 24 at SJSU 4 0.0-0 0 0-0 0-0 0 Oct 19 USU 6 0.5-1 0.0-0 0-0 0 0-0 0 0.0-0 0-0 0-0 0 0 Oct 15 vs. AFA 0 0.0-0 0 0 Nov 7 USU 4 0.0-0 0.0-0 0 0-0 0 0-0 0 at SDSU 1.0-11 Oct 22 ULM 0.0-0 0.0-0 0-0 0 0-0 0 Nov 2 1 1.0 - 110 0-0 0 0-0 0 Nov 14 at RSU 6 1 0-3 1 0-3 0 0-0 0 0-0 0 Oct 29 at UH 0.0-0 0.0-0 0-0 0-0 0 Nov 8 AFA 4 0.0-0 0.0-0 0 0-0 0 0-0 0 Nov 21 CSU 4 0.0-0 0.0-0 0 0-0 0 0-0 n Nov 16 CSU 0.0-0 0.0-0 0 0-0 0 0-0 0 NEV 1 0.5-1 0.0-0 0-0 0 0-0 0 1 Nov 5 0.0-0 0.0-0 0 0-0 0 0-0 0 Nov 28 AFA 3 0.0-0 0-0 Nov 23 at FS 1 1.0-2 0.0-0 1 0-0 0 0-0 0 at USU 0.0-0 0 0-0 0 0 Nov 12 1 Dec. 19 ARIZ 1 0.0-0 0.0-0 0 0-0 0 0-0 0 0.5-0 0.0-0 0 0-0 0 0-0 0 Nov 30 at BSU 2 Nov 19 at CSU 1 0.0-0 0.0-0 0 0-0 0 0-0 0 TOTAL 4.5-26 3.0-20 0-0 TOTAL 31 3.0-14 1.0-11 1 0-0 0 0-0 0 Nov 26 WYO 3 0.0-0 0.0-0 0 0-0 0 0-0 0 TOTAL 14 0.5-1 0.0-0 0 0-0 1 0-0 0 2016 2014 CAREER 45 3.0-14 1.0-8 0 0-0 1 0 0-0 TKL TFL-Yds Sack-Yds FF FR-Yds PBU INT-yds TD Date Opponent TKL TFL-Yds Sack-Yds FF FR-Yds PBU INT-yds TD Opponent Date Sept 1 USD 3 1.0-1 1.0-1 0 0-0 0 0-0 U Aug 30 UTEP Did Not Play DL - #65 Jack Ziltz Sept 10 at NMSU 9 1.0-4 0.5-4 0 0-0 0 0-0 0 0-0 0.0-0 0.0-0 0 Sept 6 ASU 0 1-0 0 2014 Sept 17 at RU 1.0-3 0.0-0 0 0-0 0 0-0 0 Date Opponent TKL TFL-Yds Sack-Yds FF FR-Yds PBU INT-yds TD Sept 20 at NMSU 9 0.5 - 10.0 - 00 0-0 0 0-0 0 Oct 1 SJSU 0.0-0 0.0-0 0 0-0 1 0-0 0 Sept 26 FS 6 0.0-0 0.0-0 n 0-0 0 0-0 0 Aug 30 UTEP Did Not Play 0.0-0 0.0-0 0-0 0 0-0 0 Oct 7 RSU 4 0 at UTSA 0.0-0 0.0-0 0-0 0 0-0 0 Oct 4 2 0 ASU Did Not Play Sept 6 0 Oct 15 vs. AFA 1.5-8 1.0-5 0 0-0 0-0 0 Oct 10 SDSU 4 0.0-0 0.0-0 0 0-0 0 0-0 0 Did Not Play Sept 20 at NMSU Oct 22 0.0-0 0.0-0 0 0-0 1 0-0 0 Oct 18 at AFA 5 1.0-2 0.0-0 0 0-0 0 **Did Not Play** Sept 26 FS Oct 29 at UH 3 0.0-0 0.0-0 0 0-0 0 0-0 0 at UNLV 2.0-9 1.0-7 0 0-0 0 0-0 0 Did Not Play Nov 1 Oct 4 at UTSA 4 0.0-0 0.0-0 0 0-0 0 0-0 Nov 5 NFV 0 0.0-0 0.0-0 0 0-0 0 0-0 0 Oct 10 SDSU 0 0.0-0 0.0-0 0-0 0 0-0 n Nov 8 BSU 6 0

0.0-0

1 0.0-0

1 1.0-1

2

8 1.0-1

0.0-0

0.0-0

Oct 18

Nov 1

Nov 8

Nov 15

Nov 22

Nov 29

TOTAL

at AFA

BSU

at USU

at CSU

WYO

at UNLV

0.0-0

0.0-0 0 0-0 0 0-0 0 Nov 22

0.0-0 0 0-0 0 0-0 0

0.0-0

0.0-0 0 0-0 0 0-0 0

0.0-0 0 0-0 0 0-0 0

0-0 0 0-0

0-0 0

0

Did Not Play

0

2.0-8

0.0-0

15-8 0 0-0 0 0-0 0

4.5-23 0 2-0 0 0-0 0

0 0-0 0 0-0 0

0 1-0

0

0-0 0

Nov 15

Nov 29

TOTAL

0

0

0-0

at USU

at CSU

WYO

3 2.0-8

3

5 15-8

52 7.0-28

0.0-0

Nov 12

Nov 19

Nov 26

ΤΩΤΔΙ

CAREER

at USU

at CSU

WYO

3 0.0-0

43 5 5-29

0.0-0

1.0-13

120 12.5-69

0.0-0 0 0-0 0 0-0 0

0.0-0 0 0-0 0 0-0 0

1.0-13 0 0-0 0 0-0 0

3.5-23 0 0-0 2 0-0 0

7.5-49 1

0-0 5

0-0 0

Individual career game:by-game DL - #98 Kene Okonkwo 2015 2016 2014 Date Opponent TKL TFL-Yds Sack-Yds FF FR-Yds PBU INT-yds TD Opponent TKL TFL-Yds Sack-Yds FF FR-Yds PBU INT-yds TD Opponent TKL TFL-Yds Sack-Yds FF FR-Yds PBU INT-yds TD 1.5-8 0.5-4 1-0 0 0-0 Date Date Sept 5 MVSU 4 0 0 0.0-0 Sept 1 USD 2 0.0-0 0.0-0 0 0-0 0 0-0 0 Aug 30 UTEP Did Not Play Sept 12 Tulsa 0.0-0 0 0-0 Λ 0-0 0 Sept 18 Sept 10 at NMSU 0 0.0-0 0.0-0 0 0-0 0 0-0 0 Sept 6 ASU Did Not Play at ASU 0.0-0 0.0-0 0-0 0 0-0 0 **Did Not Play** Sept 17 at RU 0.0-0 0.0-0 0 0-0 0 0-0 0 Sept 20 at NMSU Sept 26 0.5-1 0.0-0 0 0-0 0 0-0 0 1 Oct 1 SJSU 1.0-1 1.0-1 0-0 0 0-0 0 FS 1.0-8 1.0-8 Λ 0-0 0 0-0 0 NMSU 0 0.0-0 0.0-0 0-0 0 0-0 0 0 Sept 26 Oct 3 Did Not Play Oct 7 RSU 0 0.0-0 0.0-0 0 0-0 0 0-0 0 Oct 4 at UTSA Oct 10 at UNR 5 2.0-2 0.0-0 0 0-0 0 0-0 0 Oct 15 2 0.0-0 0.0-0 0-0 0 0-0 0 Oct 10 SDSU 0 0.0-0 0.0-0 0 0 0-0 0 vs. AFA 0 0-0 HAW 0.0-0 0.0-0 0-0 0-0 Oct 17 5 0 1 0 Oct 22 ULM 1 0.0-0 0.0-0 0 0-0 0 0-0 0 Oct 18 at AFA 0 0.0-0 0.0 - 00 0-0 0 0-0 0 Oct 24 at SISU 5 0.5-1 0.0-0 0 0-0 0 0-0 0 Oct 29 at UH 0.0-0 0.0-0 0 0-0 0 0-0 0 Nov 1 at UNLV 0 0.0-0 0.0-0 0 0-0 0 0-0 0 Nov 7 USU 9 2 0-9 0.0-0 0 0-0 0 0-0 0 Nov 5 0.0-0 0-0 0 0-0 0 Did Not Play NEV 1 0.0-0 0 Nov 8 BSU at BSU 2 0.0-0 0.0-0 0 0-0 1 0-0 n Nov 14 0 at USU 0.5-1 0.0-0 0 0-0 0 0-0 0 at USU 0.0-0 0.0-0 0 0 0-0 0 Nov 12 1 Nov 15 0-0 Nov 21 CSU 5 1.0-1 0.0-0 0 0-0 0 0-0 0 Nov 28 AFA 1.0-2 0.0-0 0 0-0 0 0-0 0 Nov 19 at CSU 1 0.0-0 0.0-0 0 0-0 0 0-0 0 Nov 22 at CSU 1 0.0-0 0.0-0 0 0-0 0 0-0 0 Nov 26 WYO Did Not Play Nov 29 WYO Did Not Play Dec. 19 0.0-0 0.0-0 0 0-0 0 0-0 0 TOTAL 51 9.0-24 0.5-4 0 1-0 2 0-0 TOTAL 12 1.5-2 1.0-1 0 0-0 0 0-0 0 OTOTAL 3 1.0-8 1.0-8 0 0-0 0 0-0 0 CAREER 54 5.0-20 1.5-11 0 0-0 1 0-0 0 2015 2016 DL - #95 Garrett Hughes Date Opponent TKL TFL-Yds Sack-Yds FF FR-Yds PBU INT-yds TD Date Opponent TKL TFL-Yds Sack-Yds FF FR-Yds PBU INT-yds TD 2014 Sept 5 MVSU 0 0.0-0 0.0-0 0 0-0 0 LISD 0.0-0 0.0-0 Λ 1-0 0-0 Sept 1 5 Λ Λ Opponent TKL TFL-Yds Sack-Yds FF FR-Yds PBU INT-yds TD Sept 12 Tulsa 0.5-0 0.0-0 0 0-0 0-0 0 Date Sept 10 at NMSU 8 1 0-8 1 0-8 0 0-0 0 0-0 0 Aug 30 UTEP 0-0 at ASU 0 0.0-0 0.0-0 0 0-0 0 0-0 0 0.0-0 0.0-0 0 0 0-0 Sept 18 Sept 17 at RU 7 0.0-0 0.0-0 0 0-0 0 0-0 0 1 0-0 0.0-0 0.0-0 0 0-0 0 0-0 0 at WYO 0 0 Sept 6 ASU 1 Sept 26 0.0-0 0.0-0 0 0-0 0 SJSU 0.0-0 0.0-0 0-0 0 0-0 Oct 1 4 0 0 at NMSU 0.0-0 0.0-0 0 0-0 0-0 NMSU 0.0-0 Oct 7 4 0.0-0 0.0-0 0 0-0 0 0-0 0 Sept 20 0 0 0 Oct 3 0 0.0-0 0 0-0 0 0-0 0 Did Not Play Oct 15 vs. AFA 8 2.5-16 1.0-7 0-0 0 0-0 0 Sept 26 FS 0 0.0-0 0.0-0 0 0-0 0 0-0 0 Oct 10 at UNR Did Not Play Did Not Play Oct 4 at UTSA Oct 17 HAW UIM 1.0-2 1 0-2 0 0-0 0 0-0 n Oct 22 Oct 10 SDSU 0 0.0-0 0.0-0 0-0 0 0-0 0 Oct 24 at SJSU Did Not Play 0 1.0-5 0-0 at UH 4 1.0-5 0 0 0-0 Oct 29 0 0.0-0 Oct 18 at AFA 0 0.0-0 0-0 0 0-0 0 Nov 7 USU Did Not Play 0.5-0 0.0-0 0 0-0 0 0-0 Nov 5 NEV 2 0 at UNLV 0.0-0 0-0 0 Nov 1 0.0-0 0 0-0 0 Nov 14 at BSU Did Not Play Nov 12 at USU 4 1.0-2 0.0-0 0 0-0 0 0-0 0 Nov 8 BSU 0 0.0-0 0.0-0 0-0 0 0-0 0 Nov 21 CSU Did Not Play Nov 19 at CSU 2 0.0-0 0.0-0 0 0-0 0 0-0 0 at USU 0 0.0-0 0.0-0 0 0-0 0 0-0 0 Nov 28 AFA Did Not Play Nov 15 2.0-14 1.0-13 0 0-0 0 0-0 0 Nov 26 WYO 0.0-0 0.0-0 0-0 0 0-0 0 5.0-35 Nov 22 at CSU Dec. 19 ARIZ Did Not Play TOTAL 60 9.0-47 0 1-0 0 0-0 0 1 1 0 0.0-0 0.0-0 0 0-0 0-0 0 TOTAL 2 0.5-0 0.0-0 0-0 Nov 29 WYO 1 0 0-0 0 0 CAREER 193 27.5-113 11.0-73 4-0 2 0-0 0 TOTAL 4 0.0-0 0.0-0 1 0-0 1 0-0 0 2016 DL - #92 William Udeh 2015 Date Opponent TKL TFL-Yds Sack-Yds FF FR-Yds PBU INT-yds TD 2013 Opponent TKL TFL-Yds Sack-Yds FF FR-Yds PBU INT-yds TD Date Opponent TKL TFL-Yds Sack-Yds FF FR-Yds PBU INT-yds TD Sept 1 USD 0 0.0-0 0.0-0 0 0-0 0 0-0 Λ Date 0 1 0.0-0 Sept 5 MVSU 2 1.0-5 1.0-5 0 0-0 0-0 0 Sept 10 at NMSU 0.0-0 0 0-0 0 0-0 0 Aug 31 UTSA Did Not Play Sept 12 Tulsa 4 2.0-7 1.0-6 0-0 0 0-0 0 Sept 17 at RU 0.0-0 0.0-0 0 0-0 0 0-0 0 Sept 7 at LITEP 0.0-0 0.0-0 0 0-0 0 0-0 0 at ASU 2 0.0-0 0.0-0 0 0-0 0 0-0 0 Oct 1 SJSU 0.0-0 0.0-0 0 0-0 0 0-0 0 Sept 18 1 Sept 14 at Pitt 0 0.0-0 0.0-0 0 0-0 0 0-0 0 at WYO 0.5-2 0.0-0 0 0-0 0-0 0 Oct 7 RSU n Sept 26 1 1 2 0.0-0 0.0-0 0 0-0 0 0-0 Sept 28 UNIV Did Not Play NMSU 0.0-0 0.0-0 0 0-0 0 0-0 0 Oct 15 vs. AFA 0.0-0 0.0-0 0 0.0-0 0.0-0 0 0-0 0 Oct 3 1 2 0 0-0 0 0-0 Oct 5 NMSU 1 0 0-0 at UNR 0 0.0-0 0.0-0 0 0-0 0 0-0 0 Oct 22 0.5-2 0 Oct 10 ULM 0.5-2 0 0-0 0 0-0 Oct 12 at Wyo 0 0.0-0 0.0-0 0 0-0 0 0-0 0 0 0 Oct 17 HAW 0 0.0-0 0.0-0 0-0 0 0-0 Oct 29 at UH 1 0.0-0 0.0-0 0 0-0 0 0-0 0 Oct 19 USU 0.0-0 0.0-0 0-0 0 0-0 0 Oct 24 at SISII Did Not Play Nov 5 NFV 1 0.0-0 0.0-0 Λ 0-0 Λ 0-0 Λ at SDSU 0 0.0-0 0.0-0 0-0 0 0-0 Nov 2 0 0 at USU 0-0 Nov 7 USU 0.0-0 0.0-0 0-0 Λ 0-0 0 0.0-0 0.0-0 0 0 0-0 1 0 Nov 12 1 0 0-0 Nov 8 AFA 1 0.0-0 0.0-0 0 0 0-0 0 2.0-7 2.0-0 0-0 0-0 0.0-0 0.0-0 Nov 14 at BSU 0 0 0 Nov 19 at CSU 4 0 0-0 0 0-0 0 0.0-0 0-0 0 0-0 Nov 16 CSU 1 0.0-0 0 0 Nov 21 0 0.0-0 0.0-0 0-0 0 0-0 0 Nov 26 WYO 0 0.0-0 0.0-0 0 0-0 0 0-0 0 Nov 23 at FS 0.0-0 0.0-0 0 0-0 0 0-0 0 Nov 28 AFA 0 0.0-0 0.0-0 0 0-0 0 0-0 0 TOTAL 22 0.5-2 0.5-2 0 0-0 0 0-0 0 Nov 30 at BSU 0 0.0-0 0.0-0 0 0-0 0 0-0 0 Dec. 19 ARIZ 0.0-0 0.0-0 0 0-0 0 0-0 0 CAREER 27 2.0-10 1.5-10 0-0 TOTAL 7 0.0-0 0.0-0 0 0-0 0 0-0 0 TOTAL 13 5.5-21 2.0-11 0 0-0 1 0-0 0 DL - #99 Taylor Timmons 2014 2016 2015 Opponent TKL TFL-Yds Sack-Yds FF FR-Yds PBU INT-yds TD Date Date Opponent TKL TFL-Yds Sack-Yds FF FR-Yds PBU INT-yds TD Date TKL TFL-Yds Sack-Yds FF FR-Yds PBU INT-yds TD Aug 30 0.0-0 0.0-0 0 0-0 0-0 Opponent UTER 0 0 0 USD 2 0.0-0 0.0-0 0 0-0 0 0-0 MVSU 2 1 5-5 0.0-0 0 0.0-0 Sept 1 0 Sept 5 0-0 0 0-0 0 0 0-0 0 Sept 6 ASU 0 0.0-0 0-0 0 at NMSU 3 2.5-16 2.5-16 0-0 0 0-0 0 1.0-13 1.0-13 Sept 10 0 Sept 12 Tulsa 1 0 0-0 0 0-0 0 Sept 20 at NMSU Did Not Play Sept 17 at RU 3 0.0-0 0.0-0 0-0 0 0-0 0 Sept 18 at ASU 0.0-0 0.0-0 0 0-0 0 0-0 0 0.0-0 0.0-0 0-0 0 0-0 Sept 26 FS 1 0 Λ Oct 1 SJSU 4 1.5-11 1.5-11 0 0-0 0 0-0 0 Sept 26 at WYO 2 0.0-0 0.0-0 0 0-0 0 0-0 0 Oct 4 at UTSA 4 1.5-5 0.5-40 0-0 1 0-0 0 Oct 7 BSU 1 0.0-0 0.0-0 0-0 0 0-0 0 Oct 3 NMSU 1 0.5-5 0.5-5 0 0-0 Oct 10 SDSH 2 0.0-0 0.0-0 Λ 0-0 Λ 0-0 Λ vs. AFA 0.0-0 0.0-0 0-0 0-0 0 0 0 Oct 15 0 0 Oct 10 at UNR 0.0-0 0.0-0 0 0-0 0 0-0 0.0-0 0.0-0 0-0 0 0-0 Oct 18 at AFA 0 0 ULM 2 1.5-10 1.5-10 0-0 0 0-0 0 Oct 17 HAW 0 0.0-0 0.0-0 0-0 0 0-0 0 0-0 0 Oct 22 0 0 Nov 1 at UNLV 2 0.0-0 0.0-0 0 0-0 0 0 Nov 8 0.0-0 0.0-0 0 0-0 0 0-0 0 Oct 29 at UH 2 0.0-0 0.0-0 0 0-0 0 0-0 Oct 24 at SJSU 2 1.0-1 1.0-1 0 0-0 0 0-0 0 Nov 15 at USU 1.0-7 1.0-7 0 0-0 0 0-0 0 Nov 5 NEV 2 0.0-0 0.0-0 0 0-0 0 0-0 0 Nov 7 USU 2 1.0-8 1.0-8 0 0-0 0 0-0 0 Nov 12 at USU 0.0-0 0.0-0 0-0 Λ 0-0 0 Nov 14 at BSU 0 0.0-0 0.0-0 0 0-0 Λ 0-0 0 Nov 22 0.0-0 0 0-0 0 0 at CSU 0.0-0 0-0 Nov 19 at CSU 2 2 0-8 1 0-6 0 0-0 0 0-0 0 Nov 21 CSU 1 0.0-0 0.0-0 0 0-0 0 0-0 0 Did Not Play Nov 29 WYO 0.0-0 0.0-0 0 0-0 0 0-0 0 0 0.0-0 0.0-0 0 0-0 0 0-0 0 Nov 26 WYO 1 Nov 28 AFA TOTAL 18 2.5-12 1.5-11 0 0-0 1 0-0 0 0 TOTAL 25 7.5-45 6.5-43 0 0-0 0-0 Dec. 19 ARIZ 0 0.0-0 0.0-0 0 0-0 0 0-0 0 CAREER 42 13.0-66 8.5-54 0-0 2 TOTAL 5.0-32 3.5-27 2015 TKL TFL-Yds Sack-Yds FF FR-Yds PBU INT-yds TD Date Opponent DL - #96 Johnny Williams 2016 Sept 5 MVSU 0.0-0 0.0-0 0 0-0 0 0-0 0 2016 Date Opponent TKL TFL-Yds Sack-Yds FF FR-Yds PBU INT-vds TD Sept 12 Tulsa 0.0-0 0.0-0 0 0-0 0 0-0 0 Opponent TKL TFL-Yds Sack-Yds FF FR-Yds PBU INT-yds TD Date Sept 1 USD 0 0.0-0 0.0-0 0 0-0 0 0-0 Sept 18 at ASU 0.0-0 0.0-0 0 0-0 0 0-0 0 0 at WYO 0.0-0 0.0-0 0-0 0 0-0 0 Sept 1 USD 0 0.0-0 0.0-0 0 0-0 0 0-0 0 Sept 10 at NMSU 1 0.5 - 10.0-0 0 0-0 0 0-0 0 Sept 26 NMSU Sept 10 at NMSU 1 0.0-0 0.0-0 0 0-0 0 0-0 0 Sept 17 at RU 0 0.0-0 0.0-0 0 0-0 0 0-0 0 0 0.0-0 0.0-0 0-0 0 0-0 0 Oct 3 0 at RU Did Not Play SJSU 0.5-3 0 0-0 0 Sept 17 Oct 1 1 0.5-3 0 0-0 0.0-0 0.0-0 0-0 0 0-0 Oct 10 at UNR 0 0 0 0.0-0 0-0 Oct 1 SJSU 0.0-0 0-0 0 0 Oct 7 BSU 2 0.0-0 0.0-0 0 0-0 0 0-0 0 Oct 17 HAW 1 0.0 - 00.0 - 00 0-0 0 0-0 0 Oct 7 BSU 1 0.0-0 0.0-0 0-0 0 0-0 0 Oct 15 vs. AFA 0.0-0 0.0-0 0 Oct 24 at SISII 2 0-7 0.0-0 Λ 0-0 Λ 0-0 Λ vs. AFA 0.0-0 0.0-0 0-0 0 0-0 0 Oct 22 ULM 0 0.0-0 0.0-0 0 0-0 0 0-0 0 Oct 15 0 Nov 7 USU 2 0.0-0 0.0-0 0 0-0 0 0-0 0 0.0-0 0-0 0 0-0 0 at UH 0 0.0-0 0.0-0 0 0 at BSU 0.0-0 0.0-0 0 0-0 0 0-0 n Oct 22 ULM 1.0-1 Oct 29 0 0-0 0-0 Nov 14 1 0-0 0 Oct 29 at UH 1 1.0-2 0.0-0 0 0-0 0 0 Nov 5 NEV 0.0-0 0.0-0 0 0-0 0 0-0 0 0.0-0 0.0-0 0 0-0 0 0-0 0 Nov 21 CSU 1 Nov 28 AFA 1 0.0-0 0.0-0 0 0-0 0 0-0 0 Nov 5 NEV 0 0.0-0 0.0-0 0 0-0 0 0-0 0 Nov 12 at USU 0 0.0-0 0.0-0 0 0-0 0 0-0 0 Nov 12 at USU 0 0.0-0 0.0-0 0 0-0 0 0-0 0 Nov 19 at CSU 1 0.0-0 0.0-0 0 0-0 0 0-0 0 Dec. 19 0.0-0 0.0-0 0 0-0 0 0-0 0 Nov 19 at CSU 2 1 0-1 0.0-0 0 0-0 0 0-0 0 Nov 26 WYO 0 0.0-0 0.0-0 0 0-0 0 0-0 0 TOTAL 17 2.0-7 0.0-0 0 0-0 0 0-0 0 1.0-4 WYO 0 0.0-0 0.0-0 0 0-0 0 0-0 0 ΤΩΤΔΙ 0.5-3 0 0-0 0 0-0 0 Nov 26 5 TOTAL/CAREER 8 3.0-4 0.0-0 0 0-0 0 0-0 0 CAREER 17 6.0-36 4.0-30 0 0-0 0 0-0 0

2016 OPPONENT SCHEDULES South Dakota (4-7, 3-5) Boise State (10-2, 6-2) Nevada (5-7, 3-5) 9/1.....L 48-21 9/10 at Notre Dame L 10-39 9/17 at North Dakota L (20T) 44-47 10/1...... *at Youngstown State L 20-30 9/24 at PurdueL 14-24 10/1...... *at Hawai'i.....L 17-38 10/15 *Colorado State W 28-23 10/15 *at San Jose State L 10-14 10/29 *Western Illinois L 34-35 10/29 *at WyomingL 28-30 10/22 *Wyoming L 34-42 11/5 *at Southern Illinois L 28-35 11/5 *at New Mexico L 26-35 11/12...... *at South Dakota State.....L 21-28 11/12 *at Hawai'i...... W 52-16 11/12...... *San Diego State......L 16-46 11/19...... * North Dakota State L 21-28 11/19 *Utah State W 38-37 11/25 *at Air ForceL 20-27 12/27 vs. Baylor (Motel 6 Cactus Bowl) 8:15 p.m. New Mexico St. (3-8, 2-5) **Air Force (9-3, 5-3)** Utah State (3-9, 1-7) 9/3 at UTEP L 22-38 9/10...... at USC.....L 7-45 9/17 at Kentucky L 42-62 9/16 Arkansas State W 34-20 9/24 *at Troy......L 6-52 9/24 *Air ForceL 20-27 10/8 *at WyomingL 26-35 10/1 *at Boise State L 10-21 10/15 *at Idaho......L 23-55 10/15...... *vs. New Mexico......L 40-45 10/8 *at Colorado State L 24-31 10/22 *Georgia Southern L 19-22 10/22 *Hawai'i L (2 OT) 27-34 10/22 *Fresno State W 38-20 10/29 at Texas A&ML 10-52 10/28 *San Diego State L 13-40 11/12 *at Arkansas State L 22-41 11/5 W 31-12 11/5 *at Wyoming L 28-52 11/12 *Colorado State W 49-46 11/12 *New MexicoL 21-24 11/26 *Appalachian State L 7-37 11/19 *at San Jose State W 41-38 11/19 *at NevadaL 37-38 12/3 *at South Alabama11 a.m. 11/25 *Boise State W 27-20 11/26 at BYUL 10-28 12/30.....vs. South Alabama (Nova Home Loans Arizona Bowl).. 3:30 p.m **Rutgers (2-10, 0-9)** Colorado St. (7-5, 5-3) ULM (4-7, 3-4) 9/3...... at WashingtonL 13-48 9/2...... vs. Colorado......L 7-44 9/10 W 52-14 9/10 at No. 14 Oklahoma L 14-59 9/10 W 23-14 9/17 *at Georgia Southern L 21-23 9/24 at MinnesotaL 24-31 9/24 *lowaL 7-14 10/1 at Auburn L 7-58 10/1 *at Ohio State L 0-58 10/8......L 31-34 10/1...... *WyomingL 17-38 10/8...... *Michigan......L 0-78 10/15 *Texas State W 40-34 10/15...... *IllinoisL 7-24 10/22 at New Mexico L 17-59 10/15 *at No. 15 Boise State L 23-28 10/22 *at Minnesota L 32-34 10/29 *at Arkansas State L 10-51 11/5...... *Indiana.....L 27-33 11/5 *at South Alabama W (OT) 42-35 11/12 *at Michigan State L 0-49 11/12 *at Air Force L 46-49 11/19...... *Penn State......L 0-39 11/19 *at Appalachian State L 17-42 11/26 *at MarylandL 13-31 11/26 *at San Diego State...... L 31-63 12/22 vs. Idaho (Famous Idaho Potato Bowl) 5:00 p.m. San Jose St. (4-8, 3-5) Hawai'i (6-7, 4-4) **Wyoming (8-4, 6-2)** 9/3......L 10-45 8/26 vs. California (Sydney, Australia) L 31-51 9/3............ W (30T) 40-34 9/10 W 66-35 9/3 at No. 7 Michigan L 3-63 9/10 at Nebraska......L 17-52 9/17...... Utah.....L 17-34 9/10 UT Martin W 41-36 9/24 at Iowa State L 10-44 9/17 at Arizona..... L 28-47 9/23 at Eastern Michigan L 24-27 10/1 *at New Mexico L 41-48 10/8...... *Hawai'i......L 17-34 10/15 *Nevada...... W 14-10 10/15...... *UNLV......L 38-41 10/21...... *at San Diego State......L 3-42 10/22 *at Air Force W (2 OT) 34-27 10/29 *UNLV W 30-24 10/29 *New MexicoL 21-28 11/4 *at Boise State L 31-45 11/5 *at San Diego State...... L 0-55 11/12 *at UNLV L (30T) 66-69 11/19...... *Air ForceL 38-41 11/12 *Boise State L 16-52 11/26 *at New Mexico L 35-56 11/19 11/26 W 46-40 12/3 San Diego State 5:45 p.m. 12/24 vs. Midd. Tenn. St. (Hawai'i Bowl) ...6 p.m. 12/21 vs. BYU (SDCU Poinsettia Bowl) p.m.

HEAD COACH BOB DAVIE

THE DAVIE FILE

Born: Sept. 30, 1954 Birthplace: Sewickley, Pa.

Alma Mater: Youngstown State, 1977 Playing Experience: Youngstown

State, 1975-76

Family: Wife, Joanne; daughter Audra,

son, Clay

Bowl Games Coached:

(corresponding to the season, not the actual year of the bowl game)

2015 Gildan New Mexico

2000 Fiesta Bowl

2000 Flesta Bow

1998 Gator Bowl

1997 Independence Bowl

1995 Orange Bowl

1994 Fiesta Bowl

1993 Cotton Bowl

1992 Cotton Bowl

1991 Cotton Bowl

1990 Holiday Bowl

1989 Sun Bowl

1987 Cotton Bowl

1986 Cotton Bowl

1985 Cotton Bowl

1982 Cotton Bowl

1981 Sugar Bowl

1980 Gator Bowl

1979 Fiesta Bowl

1977 Gator Bowl

Head Coaching Experience

<u>Year</u>	School	Reco	rd Bowl
2016	New Mexico	8-4	-
2015	New Mexico	7-6	Gildan New Mexico
2014	New Mexico	4-8	-
2013	New Mexico	3-9	-
2012	New Mexico	4-9	-
2001	Notre Dame	5-6	-
2000	Notre Dame	9-3	Fiesta Bowl
1999	Notre Dame	5-7	-
1998	Notre Dame	9-3	Gator Bowl
1997	Notre Dame	7-6	Independence Bowl
	Career record:	61-61	•

Assistant Coaching Experience

<u>Year</u>	School	Position
1996	Notre Dame	Defensive Coordinator
1995	Notre Dame	Defensive Coordinator
1994	Notre Dame	Defensive Coordinator
1993	Texas A&M	Defensive Coordinator
1992	Texas A&M	Defensive Coordinator
1991	Texas A&M	Defensive Coordinator
1990	Texas A&M	Defensive Coordinator
1989	Texas A&M	Defensive Coordinator
1988	Texas A&M	Outside Linebackers
1987	Texas A&M	Outside Linebackers
1986	Texas A&M	Outside Linebackers
1985	Texas A&M	Outside Linebackers
1984	Tulane	DC./Asst. Head Coach
1983	Tulane	DC./Asst. Head Coach
1982	Pittsburgh	Linebackers
1981	Pittsburgh	Linebackers
1980	Pittsburgh	Linebackers
1979	Arizona	Linebackers
1978	Arizona	Linebackers
1977	Pittsburgh	Graduate Assistant



Bob Davie is in his fifth season at The University of New Mexico, where he has led the program back-to-back bowls and a level of national respect. The Lobos under Davie have now won 11 of their last 14 regular season home games and have set a school record with 11 conference wins over the last two seasons. Last year UNM qualified for the 2015 Gildan New Mexico Bowl, the first bowl game for the Lobos since 2007.

Davie's 26 wins in his first five seasons already has him seventh on the career wins list at UNM, and he has helped the program achieve levels not seen in Albuquerque for many years. Yet it's how he has been able to do it that is what has Lobo fans excited for the program.

Davie has completely flipped and turned his rosters over, combining an energetic mix of talent from Texas and California while averaging nearly 25 native New Mexican players per season on the roster, with many of those major contributors.

After a big season in 2015 which saw UNM go 7-5 and tie for second place in the Mountain Division of the Mountain West, his team not only met that mark but surpassed it in 2016 as New Mexico went 8-4 overall and 6-2 in the Mountain Division, tying for first place and delivering UNM's first division title since 1997. The Lobos defeated three 2016 bowl teams in Air Force (45-40), Hawai'i (28-21) and Wyoming (56-35), giving the program six wins over bowl teams in the last two years after going seven straight seasons without a win over a bowl team. The 2016 Lobos feature the nation's best rushing attack, as UNM leads the nation in rushing yards, yards per game, yards per rush, and runs of 10, 20, 30, 40, 50, 60 and 70 yards. The 2016 squad has also set school records for total points scored, points per game, and it should surpass the school record for total offensive yards, needing fewer than 100.

The Lobos also tied for the most conference wins in a single season, going 6-2, a mark that was also accomplished in 1982 and 1997. In addition, the Lobos have excelled on national television, winning four games on ESPN's various networks, including a pair of games in November on ESPN2 with a 24-21 win at Utah State and 56-35 over Wyoming, a game in which UNM totaled 690 yards of total offense and 568 yards on the ground.

Defensively, UNM showed vast improvement in its rushing defense, going from 98th nationally to top 40. Dakota Cox led the team in tackles, marking the first time that a Lobo has ever led the team in tackles four straight seasons. Once again, New Mexico got three defensive scores, making UNM one of eight teams in the last two years to register three defensive touchdowns in 2015 and 2016. UNM's defense also had a stretch in 2016 where it allowed 350 yards or less in three straight game, the first time since 2007 it accomplished that feat. The Lobos had eight players earn All-MW honors, including four on the second team.

Last season was the start of UNM's resurgence under Davie, going 7-5 in the regular season and 5-3 in the Mountain West, good for second place in the Mountain West's Mountain Division and a berth in the 2015 Gildan New Mexico Bowl, which UNM fought down to the wire in a 45-37 loss to Arizona. UNM picked up four All-Mountain West honors, including a Second Team selection as a returner for Carlos Wiggins. The Lobos also picked up 19 Mountain West All-Academic honors, the second-highest total in program history.

An overall hallmark of the program under Davie has been special teams, as UNM's nine touchdowns on kickoff returns over his first five seasons are tied with Kansas State for the most in the FBS over that time frame.

And the success and improvement isn't just on the field ... it's off it. Under Davie, the Lobos have picked up 69 Mountain West All-Academic selections, including a program record 20 in 2014, and 19 in 2015, the second-best total for football in school history. UNM also had five Mountain West Scholar-Athletes in 2013, the second-best total among the MW's 12 football programs. In 2016, Garrett Adcock was UNM's first CoSIDA Academic All-American in eight years, earning first team honors.

Over his time, the Lobos have posted the second-highest single semester GPA in program history (Spring of 2016) and two of the top three Fall semester GPAs in program history (Fall of 2013 and Fall of 2015).

INDER DAVIE						
NEW MEXICO RECORD WHEN						
Lobos lead after 1st quarter						
Lobos trail after 1st quarter	0-5	0-7	0-4	2-2	1-2	3-20
Score tied after 1st quarter	0-1	0-0	1-2	1-2	1-0	3-5
Lobos lead after halftime						
Lobos trail after halftime						
Score tied after halftime						
Lobos lead after 3rd quarter						
Lobos trail after 3rd quarter	0-9	1-8	2-7	1-5	0-3	4-32
Score tied after 3rd quarter						
SCHEDULE BREAKDOWN						
Overall						
August						
September						
October						
November						
December						
CONFERENCE GAMES						
Home						
Road	0		= 0		····· ·····	
Neutral						
non-conference games						
Home						
Road						
MISCELLANEOUS						
Games Decided by a TD or less (8 p	ots).0-5	2-3	3-3	3-2	4-1	12-14
Games Decided by a FG or less (3 p	ots).0-1	0-0	2-0	2-0	1-1	5-2
Games Played on Grass	1-0	0-1	0-0	0-1	1-0	2-2
Games Played on Turf	3-9	3-8	4-8	7-5	7-4	24-34
Day Games (start before 6 pm)	2-7	1-6	3-5	4-4	2-2	12-24
Night Games (start 6 pm or later)	2-2	2-4	1-3	3-2	6-2	14-14
vs. Ranked						
Overtime	0-0	1-0	0-0	0-0	0-0	1-0

New Mexico Inside Opponent Red-Zone

				Times	Times	Total		Rush	Pass	FGs		Failed	to sco	re inside	· RZ	
Date	Opponent		Score	In RZ	Scored	Pts	TDs	TDs	TDs	Made	FGA	Down	Int	Fumb	Half	Game
Sep 01, 2016	SOUTH DAKOTA	W	48-21	5	4	20	2	2	0	2	0	0	0	1	0	0
Sep 10, 2016	at New Mexico State	L	31-32	4	4	24	3	3	0	1	0	0	0	0	0	0
Sep 17, 2016	at Rutgers	L	28-37	3	1	7	1	1	0	0	1	1	0	0	0	0
Oct 01, 2016	SAN JOSE STATE	W	48-41	5	5	31	4	4	0	1	0	0	0	0	0	0
Oct 07, 2016	BOISE STATE	L	21-49	2	2	14	2	1	1	0	0	0	0	0	0	0
Oct 15, 2016	vs Air Force	W	45-40	4	4	28	4	3	1	0	0	0	0	0	0	0
Oct 22, 2016	ULM	W	59-17	5	5	31	4	3	1	1	0	0	0	0	0	0
Oct 29, 2016	at Hawai'i	W	28-21	2	2	14	2	2	0	0	0	0	0	0	0	0
Nov 05, 2016	NEVADA	W	35-26	4	3	21	3	3	0	0	0	0	1	0	0	0
Nov 12, 2016	at Utah State	W	24-21	5	4	21	2	2	0	2	0	1	0	0	0	0
Nov 19, 2016	at Colorado State	L	31-49	2	2	14	2	1	1	0	0	0	0	0	0	0
Nov 26, 2016	WYOMING	W	56-35	3	3	21	3	3	0	0	0	0	0	0	0	0
	Totals			44	39	246	32	28	4	7	1	2	1	1	0	0
	39 of 44 (88.6%)															

Opponents Inside New Mexico Red-Zone

				Times	Times	Total		Rush	Pass	FGs		Failed	to sco	re inside	RZ	
Date	Opponent		Score	In RZ	Scored	Pts	TDs	TDs	TDs	Made	FGA	Down	Int	Fumb	Half	Game
Sep 01, 2016	SOUTH DAKOTA	W	48-21	0	0	0	0	0	0	0	0	0	0	0	0	0
Sep 10, 2016	at New Mexico State	L	31-32	5	5	26	3	1	2	2	0	0	0	0	0	0
Sep 17, 2016	at Rutgers	L	28-37	2	2	6	0	0	0	2	0	0	0	0	0	0
Oct 01, 2016	SAN JOSE STATE	W	48-41	3	2	14	2	1	1	0	1	0	0	0	0	0
Oct 07, 2016	BOISE STATE	L	21-49	4	4	28	4	2	2	0	0	0	0	0	0	0
Oct 15, 2016	vs Air Force	W	45-40	4	4	23	3	2	1	1	0	0	0	0	0	0
Oct 22, 2016	ULM	W	59-17	2	2	10	1	1	0	1	0	0	0	0	0	0
Oct 29, 2016	at Hawai'i	W	28-21	4	3	21	3	3	0	0	0	1	0	0	0	0
Nov 05, 2016	NEVADA	W	35-26	3	3	20	3	1	2	0	0	0	0	0	0	0
Nov 12, 2016	at Utah State	W	24-21	4	2	14	2	2	0	0	0	1	0	0	1	0
Nov 19, 2016	at Colorado State	L	31-49	4	4	28	4	3	1	0	0	0	0	0	0	0
Nov 26, 2016	WYOMING	W	56-35	6	5	35	5	5	0	0	0	1	0	0	0	0
	Totals			41	36	225	30	21	9	6	1	3	0	0	1	0
	36 of 41 (87.8%)							•								

2016 ST OFFENSE	ARTING LI	NEUPS									
OPPONENT	QB	WR	WR	WR/RB	RB	TE/WR/RB	LT	LG	C	RG	RT
USD	Apodaca	Reed	Quarells	Owens	Gipson	Gautsche	Henderson	Lewis	Fountain	Grammel	Jenkins
at NMSU	Apodaca	Reed	Quarells	Owens	Gipson	Gautsche	Henderson	Lewis	Fountain	Jenkins	Adcock
at RU	Apodaca	Reed	Quarells	Gamblin	Owens	Gautsche	Henderson	Lewis	Fountain	Jenkins	Adcock
SJSU	L. Jordan	Reed	Gamblin	Owens	Gipson	Walsh	Henderson	Grammel	Fountain	Jenkins	Adcock
BSU	L. Jordan	Reed	Gamblin	Owens	Gipson	Quarells	Henderson	Grammel	Fountain	Jenkins	Adcock
vs. AFA	L. Jordan	Reed	Gamblin	Owens	Gipson	Gautsche	Henderson	Lewis	Fountain	Jenkins	A. Jordan
ULM	L. Jordan	Reed	Gamblin	Owens	Gipson	Gautsche	Henderson	Lewis	Fountain	Jenkins	A. Jordan
at UH	L. Jordan	Reed	Quarells	Gamblin	Gipson	Gautsche	Henderson	Lewis	Fountain	Jenkins	A. Jordan
NEV	L. Jordan	Reed	Quarells	McQuarley	Gipson	Owens	Henderson	Grammel	Fountain	Jenkins	A. Jordan
at USU	L. Jordan	Reed	Quarells	McQuarley	Gipson	Owens	Henderson	Grammel	Fountain	Jenkins	A. Jordan
at CSU	Apodaca	Reed	Quarells	Owens	Gipson	Gautsche	Henderson	Grammel	Fountain	Jenkins	A. Jordan
WYO	L. Jordan	Reed	Quarells	McQuarley	Gipson	Gautsche	Henderson	Lewis	Fountain	Grammel	Jenkins
DEFENSE											
OPPONENT	DE	NT	RE	RUSH	MLB	WLB	LCB	<i>55</i>	F5	RCB	nick
USD	D'Avanzo	Udeh	Hughes	White	Cox	Carson	Brown	Santos	Henry	Martin	Crosby
at NMSU	D'Avanzo	Udeh	Hughes	White	Cox	Carson	Brown	Santos	Henry	Martin	Crosby
at RU	D'Avanzo	Udeh	Hughes	White	Hart	Carson	Brown	Santos	Henry	Martin	Crosby
SJSU	D'Avanzo	Udeh	Hughes	White	Cox	Carson	Brown	Santos	Henry	Martin	Crosby
BSU	D'Avanzo	Udeh	Hughes	White	Cox	Carson	Brown	Santos	Henry	Martin	Crosby
vs. AFA	D'Avanzo	Udeh	Hughes	Daniels	Cox	Carson	Boatright	Santos	Henry	Martin	J. Rothschiller
ULM	D'Avanzo	Udeh	Hughes	Daniels	Cox	Carson	Boatright	Girgle	Henry	Martin	J. Rothschiller
at UH	D'Avanzo	Udeh	Hughes	White	Cox	Ocasio	Boatright	Santos	Henry	Martin	J. Rothschiller
NEV	D'Avanzo	Udeh	Baker	White	Cox	Carson	Boatright	Santos	Henry	Martin	J. Rothschiller
at USU	D'Avanzo	Udeh	Hughes	Daniels	Cox	Carson	Brown	Santos	Henry	Martin	J. Rothschiller
at CSU	D'Avanzo	Udeh	Hughes	White	Cox	Carson	Brown	Santos	Henry	Martin	J. Rothschiller
WYO	D'Avanzo	Hughes	Baker	White	Cox	Carson	Boatright	Santos	Henry	Martin	Crosby

2016 1:145/1/115/1/11111 51/1115

Date	Opponent		Score	Overall	Conference	Time	Attend
Sep 01, 2016	SOUTH DAKOTA	W	48-21	1-0	0-0	2:56	20221
Sep 10, 2016	at New Mexico State	L	31-32	1-1	0-0	3:24	17852
Sep 17, 2016	at Rutgers	L	28-37	1-2	0-0	3:36	39680
* Oct 01, 2016	SAN JOSE STATE	W	48-41	2-2	1-0	3:17	19852
* Oct 07, 2016	#19 BOISE STATE	L	21-49	2-3	1-1	3:32	20090
* Oct 15, 2016	vs Air Force	W	45-40	3-3	2-1	3:44	18756
Oct 22, 2016	ULM	W	59-17	4-3	2-1	3:10	18099
* Oct 29, 2016	at Hawai'i	W	28-21	5-3	3-1	3:09	23964
* Nov 05, 2016	NEVADA	W	35-26	6-3	4-1	2:55	17290
* Nov 12, 2016	at Utah State	W	24-21	7-3	5-1	3:22	15212
* Nov 19, 2016	at Colorado State	L	31-49	7-4	5-2	3:27	29133
* Nov 26, 2016	WYOMING	W	56-35	8-4	6-2	3:23	16698

Team Statistics	NM	OPP
SCORING	454	389
Points Per Game	37.8	32.4
Points Off Turnovers	55	58
FIRST DOWNS	254	234
Rushing	187	94
Passing	57	116
Penalty	10	24
RUSHING YARDAGE	4331	1996
Yards gained rushing	4554	2272
Yards lost rushing	223	276
Rushing Attempts	636	433
Average Per Rush	6.8	4.6
Average Per Game	360.9	166.3
TDs Rushing	45	29
PASSING YARDAGE	1312	2772
Comp-Att-Int	93-173-6	191-319-7
Average Per Pass	7.6	8.7
Average Per Catch	14.1	14.5
Average Per Game	109.3	231.0
TDs Passing	107.3	22
TOTAL OFFENSE	5643	4768
Total Plays	809	752
Average Per Play	7.0	6.3
Average Per Game	470.2	397.3
KICK RETURNS: #-Yards	38-864	11-281
PUNT RETURNS: #-Yards	21-147	23-201
INT RETURNS: #-Yards	7-86	6-16
KICK RETURN AVERAGE	22.7	25.5
PUNT RETURN AVERAGE	7.0	8.7
INT RETURN AVERAGE	12.3	2.7
FUMBLES-LOST	16-8	12-5
PENALTIES-Yards	80-707	53-484
Average Per Game	58.9	40.3
PUNTS-Yards	51-2122	57-2544
Average Per Punt	41.6	44.6
	36.1	40.6
Net punt average KICKOFFS-Yards	80-5128	71-4201
		59.2
Average Per Kick Net kick average	64.1 39.7	36.4
TIME OF POSSESSION/Game		25:49
3RD-DOWN Conversions	34:11	56/145
	73/159	
3rd-Down Pct	46%	39%
4TH-DOWN Conversions	14/19	7/13
4th-Down Pct	74%	54%
SACKS BY-Yards	27-169	11-61
MISC YARDS	0	0
TOUCHDOWNS SCORED	60	52
FIELD GOALS-ATTEMPTS	11-12	10-12
ON-SIDE KICKS	0-2	0-1
RED-ZONE SCORES	(39-44) 89%	(36-41) 88%
RED-ZONE TOUCHDOWNS	(32-44) 73%	(30-41) 73%
PAT-ATTEMPTS	(59-59) 100%	(47-50) 94%
ATTENDANCE	112250	125841
Games/Avg Per Game	6/18708	5/25168
Neutral Site Games		1/18756

 Score by Quarters
 1st
 2nd
 3rd
 4th
 0T
 Total

 New Mexico
 161
 99
 100
 94
 0
 454

 Opponents
 89
 137
 73
 90
 0
 389

					-					
Rushing	gp	att	gain	loss	net	avg	td	lg	avg	<u>/g</u>
GIPSON, Teriyon	10	131	1218	9	1209	9.2	12	84	120	1.9
OWENS, Tyrone	11	134	1096	12	1084	8.1	7	83	98	3.5
JORDAN, Lamar	11	101	758	100	658	6.5	3	53	59	
McQUARLEY, Richard	12	126	603	15	588	4.7	16	53	49	0.0
CHESTNUT, Daryl	12	57	270	15	255	4.5	2	23	21	.2
WOODHOUSE, Diquor		26	232	3	229	8.8	2	60	20	
APODACA, Austin	9	31	233	52	181	5.8	2	29	20	
LAWSON, JuJuan	3	12	68	1	67	5.6	1	16	22	
JONES, Jahvon	4	6	38	1	37	6.2	0	11	9	.2
GAMBLIN, Dameon	12	5	27	5	22	4.4	0	14	1	.8
Drennan, Q'	12	1	10	0	10	10.0	0	10		8.0
HARRIS, Emmanuel	12	1	1	0	1	1.0	0	1	0).1
TEAM	12	5	0	10	-10	-2.0	0	0		<u>8.0</u>
Total	12	636	4554	223	4331	6.8	45	84	360	
Opponents	12	433	2272	276	1996	4.6	29	80	166	.3
Passing	gp		ic com	•			yds	td	lg	avg/g
APODACA, Austin	9	125.4		3-96-2			654	5	62	72.7
JORDAN, Lamar	11	140.1		7-71-4			604	6	49	54.9
LAWSON, JuJuan	3	150.7		3-5-0	60		54	0	26	18.0
TEAM	12	0.0)-1-0		.0	0	0	0	0.0
Total	12	131.5		-173-6			312	11	62	109.3
Opponents	12	151.2	24 191	1-319-	7 59	.9 2	772	22	75	231.0
Receiving	gp	no.	yds	avg		lg	avç			
GAMBLIN, Dameon	12	22	220	10.0		24	18			
REED, Patrick	12	14	237	16.9		45	19			
DRENNAN, Q'	12	11	284	25.8		49	23			
QUARELLS, Matt	12	11	180	16.4		62	15			
GIPSON, Teriyon	10	8	62	7.8		13		.2		
OWENS, Tyrone	11	7	54	7.7		23		.9		
HARRIS, Emmanuel	12	6	82	13.7		44		8.0		
McQUARLEY, Richard	12	4	69	17.2		30		8.8		
DAVIS, Chris	12	4	53	13.2		26		.4		
SOMOYE, Anu	12	2	37	18.5		25		1.1		
GAUTSCHE, Cole	11	2	14	7.0		8		.3		
CHESTNUT, Daryl	12	1	14	14.0		14		.2		
WALSH, Michael	11	1	6	6.0		6		<u>.5</u>		
Total	12	93	1312	14.1		62	109			
Opponents	12	191	2772	14.5	22	75	231	.0		

Punt Returns	no.	yds	avg	td	lg
DAVIS, Chris	21	147	7.0	0	34
Total	21	147	7.0	0	34
Opponents	23	201	8.7	1	69
Interceptions	no.	yds	avg	td	lg
SANTOS, Ryan	2	6	3.0	0	6
OCASIO, Austin	2	40	20.0	1	37
ROTHSCHILLER, Jake	1	0	0.0	0	0
COX, Dakota	1	0	0.0	0	0
BOATRIGHT, Jadon	1	40	40.0	1	40
Total	7	86	12.3	2	40
Opponents	6	16	2.7	0	8
Kick Returns	no.	yds	avg	td	lg
LILLY, Elijah	19	521	27.4	1	93
CHESTNUT, Daryl	8	157	19.6	0	32
GIPSON, Teriyon	5	127	25.4	0	56
HARRIS, Emmanuel	2	32	16.0	0	16
McQUARLEY, Richard	2	7	3.5	0	9
SOMOYE, Anu	1	3	3.0	0	3
QUARELLS, Matt	1	17	17.0	0	17
Total	38	864	22.7	1	93
Opponents	11	281	25.5	0	38
Fumble Returns	no.	yds	avg	td	lg
CROSBY, Lee	1	46	46.0	1	46
Total	1	46	46.0	1	46
Opponents	3	19	6.3	0	13

2016 OFFENSIVE STATISTICS

			الالحلال						-
				PAT					
Scoring	td	fg	kick	rush	rcv	pass	dxp	saf	pts
McQUARLEY, Richard	16	-	-	1-1	-	-	-	-	98
SANDERS, Jason	-	11-12	59-59	-	-	-	-	-	92
GIPSON, Teriyon	13	-	-	-	-	-	-	-	78
OWENS, Tyrone	7	-	-	-	-	-	-	-	42
GAMBLIN, Dameon	3	-	-	-	-	-	-	-	18
DRENNAN, Q'	3	-	-	-	-	-	-	-	18
JORDAN, Lamar	3	-	-	-	-	-	-	-	18
WOODHOUSE, Diquon	2	-	-	-	-	-	-	-	12
CHESTNUT, Daryl	2	-	-	-	-	-	-	-	12
APODACA, Austin	2	-	-	-	-	-	-	-	12
LILLY, Elijah	1	-	-	-	-	-	-	-	6
LAWSON, JuJuan	1	-	-	-	-	-	-	-	6
REED, Patrick	1	-	-	-	-	-	-	-	6
BOATRIGHT, Jadon	1	-	-	-	-	-	-	-	6
OCASIO, Austin	1	-	-	-	-	-	-	-	6
QUARELLS, Matt	1	-	-	-	-	-	-	-	6
SOMOYE, Anu	1	-	-	-	-	-	-	-	6
HARRIS, Emmanuel	1	-	-	-	-	-	-	-	6
CROSBY, Lee	1	-	-	-	-	-	-	-	6
Total	60	11-12	59-59	1-1	-	-	-	-	454
Opponents	52	10-12	47-50	-	-	0-2	-	-	389

Total Offense	g	plays	rush	pass	total	avg/g
JORDAN, Lamar	11	172	658	604	1262	114.7
GIPSON, Teriyon	10	131	1209	0	1209	120.9
OWENS, Tyrone	11	134	1084	0	1084	98.5
APODACA, Austin	9	127	181	654	835	92.8
McQUARLEY, Richard	12	126	588	0	588	49.0
CHESTNUT, Daryl	12	57	255	0	255	21.2
WOODHOUSE, Diquon	11	26	229	0	229	20.8
LAWSON, JuJuan	3	17	67	54	121	40.3
JONES, Jahvon	4	6	37	0	37	9.2
GAMBLIN, Dameon	12	5	22	0	22	1.8
DRENNAN, Q'	12	1	10	0	10	8.0
HARRIS, Emmanuel	12	1	1	0	1	0.1
TEAM	12	6	-10	0	-10	-0.8
Total	12	809	4331	1312	5643	470.2
Opponents	12	752	1996	2772	4768	397.3

Field Goals	fg	pct.	01-19	20-29	30-39	40-49	50-99	Ig	blk
SANDERS, Jason	11-12	91.7	0-0	2-2	4-5	4-4	1-1	51	0

FG Sequence	New Mexico	Opponents
South Dakota	(27),(22)	-
New Mexico State	(41)	(45),(41),(37),(30)
Rutgers	32	(41),(33),(28)
San Jose State	(45),(35)	29
Boise State	-	-
Air Force	(49)	(48),(37)
ULM	(36)	(33)
Hawai'i	-	-
Nevada	-	47
Utah State	(36),(37),(40)	-
Colorado State	(51)	-
Wyoming	-	-

Punting	no.	yds	avg	lg	tb	fc	i20	50+	blk
BOJORQUEZ, Corey	46	1950	42.4	80	3	12	13	12	0
GENTRY, Sam	5	172	34.4	43	1	1	0	0	0
Total	51	2122	41.6	80	4	13	13	12	0
Opponents	57	2544	44.6	66	4	17	19	20	0
Kickoffs	no.	yds	avg	tb	ob	retr	n r	net	ydln
SANDERS, Jason	80	5128	64.1	67	1				
Total	80	5128	64.1	67	1	25.5	39	9.7	25
Opponents	71	4201	59.2	30	1	22.7	36	5.4	28

Numbers in (parentheses) indicate field goal was made.

All Purpose	g	rush	rcv	pr	kr	ir	total	avg/g
GIPSON, Teriyo	10	1209	62	0	127	0	1398	139.8
OWENS, Tyrone	11	1084	54	0	0	0	1138	103.5
McQUARLEY, R	12	588	69	0	7	0	664	55.3
JORDAN, Lamar	11	658	0	0	0	0	658	59.8
LILLY, Elijah	8	0	0	0	521	0	521	65.1
CHESTNUT, Da	12	255	14	0	157	0	426	35.5
DRENNAN, Q'	12	10	284	0	0	0	294	24.5
GAMBLIN, Dam	12	22	220	0	0	0	242	20.2
REED, Patrick	12	0	237	0	0	0	237	19.8
WOODHOUSE,	11	229	0	0	0	0	229	20.8
DAVIS, Chris	12	0	53	147	0	0	200	16.7
QUARELLS, Ma	12	0	180	0	17	0	197	16.4
APODACA, Aust	9	181	0	0	0	0	181	20.1
HARRIS, Emma	12	1	82	0	32	0	115	9.6
LAWSON, JuJu	3	67	0	0	0	0	67	22.3
SOMOYE, Anu	12	0	37	0	3	0	40	3.3
BOATRIGHT, Ja	8	0	0	0	0	40	40	5.0
OCASIO, Austin	12	0	0	0	0	40	40	3.3
JONES, Jahvon	4	37	0	0	0	0	37	9.2
GAUTSCHE, Co	11	0	14	0	0	0	14	1.3
SANTOS, Ryan	11	0	0	0	0	6	6	0.5
WALSH, Michae	11	0	6	0	0	0	6	0.5
TEAM	12	-10	0	0	0	0	-10	-0.8
Total	12	4331	1312	147	864	86	6740	561.7
Opponents	12	1996	2772	201	281	16	5266	438.8

			Ta	ickles		Sacks	Pass	defens	se	Fumbles	;	blkd	
# Defensive Leaders	gр	ua	а	tot	tfl/yds	no-yds	int-yds	brup	qbh	rcv-yds	ff	kick	saf
49 COX, Dakota	11	45	36	81	5.0-21	2.0-14	1-0	1			1		
1H HENRY, Daniel	12	39	21	60	2.5-6			6			2		
91 D'AVANZO, Nik	12	31	29	60	9.0-47	5.0-35			3	1-0		1	
1S SANTOS, Ryan	11	32	23	55	1.5-2		2-6	2	2			1	
2C CARSON, Kimmie	11	22	29	51	6.5-22	1.0-4		1	2				
3M MARTIN, Nias	12	39	9	48	2.5-3			11					
54 WHITE, Donnie	12	18	25	43	5.5-29	3.5-23		2	2				
5C CROSBY, Lee	12	19	12	31	1.0-2			3		1-46			
47 OCASIO, Austin	12	18	13	31	3.0-4		2-40	1					
58 DANIELS, Maurice	12	18	9	27	5.5-32	4.5-28		2	5				
3H HART, Alex	12	17	9	26	4.0-8	1.0-1		1		1-0	1		
95 HUGHES, Garrett	12	11	14	25	7.5-45	6.5-43			1				
11 BOATRIGHT, Jadon	8	20	5	25	0.5-1		1-40	2					
2R ROTHSCHILLER, Jake	12	15	9	24	2.0-6		1-0	2					
98 OKONKWO, Kene	12	5	17	22	0.5-2	0.5-2							
1G GIRGLE, Jacob	12	10	6	16									
53 BAKER, Cody	12	2	12	14	0.5-1			1					
92 UDEH, William	11	5	7	12	1.5-2	1.0-1							
4 BROWN, Isaiah	9	11		11	1.0-4			3					
96 WILLIAMS, Johnny	11	7	1	8	3.0-4								
9B BARNWELL Jr., Stanle	12	7	1	8	1.0-1								
27 PARKER, Bijon	12	5	1	6						1-0			
99 TIMMONS, Taylor	12	1	4	5	1.0-4	0.5-3			·				
26 MACKEY, Marquez	6	3	1	4		3.3 3	·		·				
6 WOODHOUSE, Diquo	11	4		4					·				
1R RUSSO, John	7	2	1	3		·	•		·	·		•	·
9S SANDERS, Jason	12	2	1	3		·	•	•	·	·	- 1	•	•
57 POWELL, Everett	12	1	1	2	0.5-1	0.5-1		•	2	·	i		·
50 LEWIS, Chris	11	1		1	0.0 1	0.0 1	•	•	_	·	- 1	•	•
90 SIMMONS, Ewing	3	1	•	1	1.0-1	·	•	•		·		•	
30 BOJORQUEZ, Corey	12	1	•	1	1.0 1	·	•	•		•		•	•
46 WALSH, Michael	11		1	1		·	•	•		·		•	•
8 GAUTSCHE, Cole	11	1		1	•	·	•	•	•	•		•	•
87 SOMOYE, Anu	12		1	1		·			•		•	•	•
15 HARRIS, Emmanuel	12	•	1	1	•	·	•	•	•	•		•	•
19 QUARELLS, Matt	12	1		1		·		•					
5 REED, Patrick	12	1	•	1	•	•	•	•	•		•	•	•
7M MANLY, Blair	3		1	1	•		•	•			- 1	•	
9 DRENNAN, Q'	12	1		1				•		•	•		•
45 TOHI, Evahelotu	1	1		1		·	•			•		•	•
TM TEAM	12	1		1	1.0-14	1.0-14	•	•				•	•
97 ROMERO, Steven	12	ı	•	ı	1.0-14	1.0-14			•	1-0			•
Total	12	418	300	718	67-262	27-169	7-86	38	17	5-46	4	2	•
Opponents	12		398	885	61-187	11-61	6-16	25	14	8-19	9	2	
Ομροιτείτις	12	407	370	000	01-10/	11-01	0-10	25	14	0-17	7		•

2016 INDIVIDUAL & CAREER STATISTICS

SEASON	CAREER
--------	--------

Rushing	gp		gain	loss	net	avg	td	lg	avg/g		gp	att	gain	loss	net	avg	td		avg/g
GIPSON, Teriyon	10		1218		1209		12	84	120.9		43	465	3142	56	3086	6.6	31	84	71.8
OWENS, Tyrone	11	134	1096		1084	8.1	7	83	98.5		23	158	1226	24	1202	7.6	10	83	52.3
JORDAN, Lamar	11		758	100	658	6.5	3	53	59.8		34	368	2426	349	2077	5.6	15	70	61.1
McQUARLEY, Richard	12		603	15	588		16	53	49.0		24	179	848	28	820	4.6	23	53	34.2
CHESTNUT, Daryl	12		270	15	255	4.5	2	23	21.2		25	73	407	23	384	5.3	4	64	15.4
WOODHOUSE, Diquon	11	26	232	3	229	8.8	2	60	20.8		22	33	250	9	241	7.3	3	60	11.0
APODACA, Austin	9		233	52	181	5.8	2	29	20.1		20	64	329	104	225	3.5	3	29	11.2
LAWSON, JuJuan	3	12	68	1	67	5.6	1	16	22.3		4	13	68	3	65	5.0	1	16	16.2
JONES, Jahvon	4		38	1	37	6.2	0	11	9.2		4	6	38	1	37	6.2	0	11	9.2
GAMBLIN, Dameon	12		27	5	22	4.4	0	14	1.8		48	16	114	11	103	6.4	0	19	2.1
DRENNAN, Q'	12	1	10	0	10	10.0	0	10	8.0		12	1	10	0	10	10.0	0	10	8.0
HARRIS, Emmanuel	12		1	0	1		0	1	0.1		12	1	1	0	1	1.0	0	1	0.1
TEAM	12		0	10		-2.0	0	0	-0.8										
Total	12	636	4554	223	4331	6.8	45	84	360.9										
Opponents	12	433	2272	276	1996	4.6	29	80	166.3										
Passing	gp	ef	fic con	np-att-in	nt po		/ds	td	lg avg/g		gp	effic	com	o-att-int	pct	yds		lg	avg/g
APODACA, Austin	9	125.	45 5	3-96-2	55.	2 6	54	5	62 72.7		20	111.94	110	-205-8	53.7	1377	6	81	68.8
JORDAN, Lamar	11	140.	19 3	7-71-4	52.	1 6	04	6	49 54.9		34	130.50	157-	301-17	52.2	2544	17	92	74.8
LAWSON, JuJuan	3	150.	72	3-5-0	60.	0	54	0	26 18.0		4	150.72	2 3	-5-0	60.0	54	0	26	13.5
TEAM	12	0.0	00 (0-1-0	0.	0	0	0	0.0										
Total	12	131.	51 93	-173-6	53.	8 13	12	11	62 109.3										
Opponents	12	151.	24 19°	1-319-7	59.	9 27	72	22	75 231.0										
Receiving	gp	no.	yds	avg	td	lg	avg/	/g			gp	no.	yds	avg	td	lg	avg/g		
GAMBLIN, Dameon	12		220	10.0	3	24	18.				48	61	676	11.1	5	62	14.1		
REED, Patrick	12		237	16.9	1	45	19.	.8			18	15	238	15.9	1	45	13.2		
DRENNAN, Q'	12	11	284	25.8	3	49	23.	.7			12	11	284	25.8	3	49	23.7		
QUARELLS, Matt	12	11	180	16.4	1	62	15.	.0			21	13	203	15.6	1	62	9.7		
GIPSON, Teriyon	10	8	62	7.8	1	13	6.	.2			43	41	369	9.0	2	44	8.6		
OWENS, Tyrone	11	7	54	7.7	0	23	4.	.9			23	7	54	7.7	0	23	2.3		
HARRIS, Emmanuel	12	6	82	13.7	1	44	6.	.8			12	6	82	13.7	1	44	6.8		
McQUARLEY, Richard	12		69	17.2	0	30	5.	.8			24	4	69	17.2	0	30	2.9		
DAVIS, Chris	12	4	53	13.2	0	26	4.	.4			31	10	118	11.8	0	26	3.8		
SOMOYE, Anu	12	2	37	18.5	1	25	3.	.1			12	2	37	18.5	1	25	3.1		
GAUTSCHE, Cole	11	2	14	7.0	0	8	1.				37	2	14	7.0	0	8	0.4		
CHESTNUT, Daryl	12		14	14.0	0	14	1.				25	3	46	15.3	0	30	1.8		
WALSH, Michael	11		6	6.0	0	6	0.				25	1	6	6.0	0	6	0.2		
Total	12	93	1312	14.1	11	62													
Opponents	12		2772	14.5	22	75													
Total Offense	g	plays	rush	pass	total	avg/	g			g	pla	ays ri	ush	pass	total	avg/g	ı		
JORDAN, Lamar	11	172	658	604	1262	114.	7			34)77	2544	4621	135.9			
GIPSON, Teriyon	10	131	1209	0						43			086	0	3086	71.8			
OWENS, Tyrone	11	134	1084	0						23	1	158 12	202	0	1202	52.3	3		
APODACA, Austin	9	127	181	654	835	92.				20				1377	1602	80.1			
McQUARLEY, Richard	12	126	588	0						24			320	0	820	34.2			
CHESTNUT, Daryl	12	57	255	0						25			384	0	384	15.4			
WOODHOUSE, Diquon	11	26	229	0		20.				22			241	0	241	11.0			
LAWSON, JuJuan	3	17	67	54	121	40.				4		18	65	54	119	29.8			
JONES, Jahvon	4	6	37	0		9.				4		6	37	0	37	9.2			
GAMBLIN, Dameon	12	5	22	0						48			103	0	103	2.1			
DRENNAN, Q'	12	1	10	0						12		1	10	0	103	0.8			
HARRIS, Emmanuel	12	1	10	0		0.				12		1	1	0	10	0.1			
TEAM	12	6	-10	0						12				U		0.1			
Total	12	809	4331	1312															
Opponents	12		1996																
Ohhoueura	12	132	1770	2112	4/00	371.	J												

2015 IIII WWW.L. & CHREEK STANDSTAGES SEASON

CAREER

			ı	PAT			ı						P/	١T					
Scoring	td	fq	kick	rush		pass	dxp	saf	pts	td	fq	kick	rus		٠v	pass	dxp	saf	pts
McQUARLEY, Richard	16	<u> </u>	- KICK	1-1	-	- -	- uxp	Jui -	98	23	<u> </u>	- KICK	1-			- -	<u>uxp</u>	<u>-</u>	140
SANDERS, Jason		11-12	59-59		_	_	_	_	92	-	14-19	81-81			_	_	_	_	123
GIPSON, Teriyon	13		-	_		_	-	_	78	33	-	-	0-			_	_		198
OWENS, Tyrone	7	-	-	-	-	-	-	-	42	10	-	-	-		-	-	-	-	60
JORDAN, Lamar	3	-	-	-	-	-	-	-	18	15	_	-	1-:	2		-	-	-	92
DRENNAN, Q'	3	-	-	-	-	-	-	-	18	3	-	-	-		-	-	-	-	18
GAMBLIN, Dameon	3	-	-	-	-	-	-	-	18	5	-	-	-			-	-	-	30
APODACA, Austin	2	-	-	-	-	-	-	-	12	3	-	-	-		-	-	-	-	18
WOODHOUSE, Diquon	2	-	-	-	-	-	-	-	12	3	-	-	-		-	-	-	-	18
CHESTNUT, Daryl	2	-	-	-	-	-	-	-	12	4	-	-	-		-	-	-	-	24
CROSBY, Lee	1	-	-	-	-	-	-	-	6	2	-	-	-		-	-	-	-	12
HARRIS, Emmanuel	1	-	-	-	-	-	-	-	6	1	-	-	-		-	-	-	-	6
BOATRIGHT, Jadon	1	-	-	-	-	-	-	-	6	1	-	-	-		-	-	-	-	6
QUARELLS, Matt	1	-	-	-	-	-	-	-	6	1	-	-	-		-	-	-	-	6
LILLY, Elijah	1	-	-	-	-	-	-	-	6	1	-	-	-		-	-	-	-	6
OCASIO, Austin	1	-	-	-	-	-	-	-	6	1	-	-	-		-	-	-	-	6
REED, Patrick	1	-	-	-	-	-	-	-	6	1	-	-	-		-	-	-	-	6
LAWSON, JuJuan	1	-	-	-	-	-	-	-	6	1	-	-	-		-	-	-	-	6
SOMOYE, Anu	1	-	-	-	-	-	-	-	6	1	-	-	-		-	-	-	-	6
Total		11-12	59-59	1-1	-	-	-	-	454										
Opponents	52	10-12	47-50	-	-	0-2	-	-	389										
Punt Returns	no.			td lo						no.	yds	avg	td	<u>Ig</u> 34					
DAVIS, Chris	21			0 34						29	182	6.3	0	34					
Total	21			0 34															
Opponents	23	201	8.7	1 69)														
Kick Returns	no	. yds	. ava	td lo						no	yds	ava	td	la					
LILLY, Elijah	no. 19			1 93						no. 19	521	avg 27.4	<u>td</u> 1	<u>lg</u> 93					
CHESTNUT, Daryl	8		19.6	0 32						14	266	19.0	0	32					
GIPSON, Teriyon	5			0 56						7	167	23.9	0	56					
HARRIS, Emmanuel	2		2 16.0	0 16						2	32	16.0	0	16					
McQUARLEY, Richard	2			0 9						2	7	3.5	0	9					
QUARELLS, Matt	1		17.0	0 17						1	17	17.0	0	17					
SOMOYE, Anu	1			0 3						1	3	3.0	0	3					
Total	38			1 93	3					•	Ü	0.0	Ü	Ü					
Opponents	11		25.5	0 38															
11																			
Interceptions	no.	. yds	avg	td Ic	ı					no.	yds	avq	td	lg					
SANTOS, Ryan	2			0 6)					3	5	1.7	0	6					
OCASIO, Austin	2		20.0	1 37						2	40	20.0	1	37					
BOATRIGHT, Jadon	1	40	40.0	1 40)					1	40	40.0	1	40					
COX, Dakota	1	0	0.0	0 0)					3	24	8.0	0	16					
ROTHSCHILLER, Jake	1			0 0						1	0	0.0	0	0					
Total	7	86	12.3	2 40)														
Opponents	6	16	2.7	0 8	}														
Fumble Returns	no.			td lo						no.	yds	avg	td	lg					
CROSBY, Lee	1		46.0	1 46						1	46	46.0	2	46					
Total	1		46.0	1 46															
Opponents	3	3 19	6.3	0 13	3														

2016 INDIVIDUAL & CAREER STATISTICS

SEASON									CAREER											
All Purpose	g	rush	rcv	pr	kr	ir	total	avg/g	g	rush	rcv	pr	kr	ir	total	avg/g				
GIPSON, Teriyon	10	1209	62	0	127	0	1398	139.8	43	3086	369	0	167	0	3622	84.2				
OWENS, Tyrone	11		54	0	0	0		103.5	23	1202	54	0	0	0	1256	54.6				
McQUARLEY, Ri	12	588	69	0	7	0	664	55.3	24	820	69	0	7	0	896	37.3				
	11	658	0	0	0	0	658	59.8	34	2077	0	0	0	0	2077	61.1				
LILLY, Elijah	8	0	0	0	521	0	521	65.1	8	0	0	0	521	0	521	65.1				
	12	255	14	0	157	0	426	35.5	25	384	46	0	266	0	696	27.8				
Drennan, Q'	12	10	284	0	0	0	294	24.5	12	10	284	0	0	0	294	24.5				
GAMBLIN, Dame		22	220	0	0	0	242	20.2	48	103	676	59	0	0	838	17.5				
REED, Patrick	12	0	237	0	0	0	237	19.8	18	0	238	0	0	0	238	13.2				
WOODHOUSE,	11	229	0	0	0	0	229	20.8	22	241	0	0	0	0	241	11.0				
DAVIS, Chris	12	0	53	147	0	0	200	16.7	31	-10	118	182	0	0	290	9.4				
	12	0	180	0	17	0	197	16.4	21	0	203	0	17	0	220	10.5				
APODACA, Austi	9	181	0	0	0	0	181	20.1	20	225	0	0	0	0	225	11.2				
- 1	12	1	82	0	32	0	115	9.6	12	1	82	0	32	0	115	9.6				
LAWSON, JuJua	3	67	0	0	0	0	67	22.3	4	65	0	0	0	0	65	16.2				
BOATRIGHT, Ja	8	0	0	0	0	40	40	5.0	8	0	0	0	0	40	40	5.0				
OCASIO, Austin	12	0	0	0	0	40	40	3.3	12	0	0	0	0	40	40	3.3				
SOMOYE, Anu	12	0	37	0	3	0	40	3.3	12	0	37	0	3	0	40	3.3				
JONES, Jahvon	4	37	0	0	0	0	37	9.2	4	37	0	0	0	0	37	9.2				
GAUTSCHE, Col	11	0	14	0	0	0	14	1.3	37	1859	14	0	0	0	1873	50.6				
WALSH, Michael	11	0	6	0	0	0	6	0.5	25	0	6	0	0	0	6	0.2				
SANTOS, Ryan	11	0	0	0	0	6	6	0.5	46	0	0	0	0	5	5	0.1				
TEAM	12	-10	0	0	0	0	-10	-0.8												
Total	12	4331	1312	147	864	86	6740	561.7												
Opponents	12	1996	2772	201	281	16	5266	438.8												
Field Goals			itt goo						att	good	long	blkd								
SANDERS, Jason			2 1			<u>)</u>			19	14	51	0								
Total			2 1			5														
Opponents		1	2 1	0 4	8 ()														
Punting							blk		no.	yds	avg lg	blk								
BOJORQUEZ, Cor	rey				950 42				46	1950	42.4 80	0								
GENTRY, Sam					172 34				5	172	34.4 43	0								
Total					2122 41															
Opponents				57 2	2544 44	.6 66	0													
Kickoffs		no.		vg tb	ob				no.	yds	avg tb	ob								
SANDERS, Jason			5128 64		1				214	13582	63.5 154	3								
Total			5128 64		1															
Opponents		71 -	4201 59	9.2 30	1															

2016 INDIVIDUAL & CAREER STATISTICS

##	Defensive Leaders	gp	ua		total		sack	int	pbu	fr	ff	blk	gp	ua	a	total	tfl	sack		bu	fr	ff	blk
49	COX, Dakota	11	45	36	81	5.0	2.0	1	1		1		45	183	210	393	19.0	7.0	3	5	1	1	
91	D'AVANZO, Nik	12	31	29	60	9.0	5.0			1		1	48	98	99	197	27.5	11.0		2	4	1	3
1H	HENRY, Daniel	12	39	21	60	2.5			6		2		27	90	54	144	5.5	1.0		10	2	4	
1S	SANTOS, Ryan	11	32	23	55	1.5		2	2			1	46	93	73	166	3.5		3	5		1	1
2C		11	22	29	51	6.5	1.0		1				36	102	77	179	19.5	5.5		4	1	2	
3M	MARTIN, Nias	12	39	9	48	2.5			11				25	71	12	83	4.5			17	1		
54	WHITE, Donnie	12	18	25	43	5.5	3.5		2				46	53	66	119	12.5	7.5		5		1	
5C	CROSBY, Lee	12	19	12	31	1.0			3	1			24	55	30	85	7.0	2.0	2	6	2	1	
47	OCASIO, Austin	12	18	13	31	3.0		2	1				12	18	13	31	3.0		2	1			
58	DANIELS, Maurice	12	18	9	27	5.5	4.5		2				25	45	25	70	18.0	10.0		6		1	
3H	HART, Alex	12	17	9	26	4.0	1.0		1	1	1		21	18	10	28	4.0	1.0		1	1	1	
95	HUGHES, Garrett	12	11	14	25	7.5	6.5						35	22	21	43	14.0	8.5		2		1	
11	BOATRIGHT, Jadon	8	20	5	25	0.5		1	2				8	20	5	25	0.5		1	2			
2R	ROTHSCHILLER, Jake	12	15	9	24	2.0		1	2				25	29	24	53	5.0		1	3			
98	OKONKWO, Kene	12	5	17	22	0.5	0.5						25	10	20	30	3.0	1.5					
1G		12	10	6	16	0.0							12	10	6	16	0.0						
53	BAKER, Cody	12	2	12	14	0.5			1				25	16	29	45	3.0	1.0		1			
92	UDEH, William	11	5	7	12	1.5	1.0						44	26	28	54	6.0	2.5		1			
4	BROWN, Isaiah	9	11		11	1.0			3				31	27	9	36	1.5		1	8	1		
9B	BARNWELL Jr., Stanley	12	7	1	8	1.0							12	7	1	8	1.0						
96	WILLIAMS, Johnny	11	7	1	8	3.0							11	7	1	8	3.0						
27	PARKER, Bijon	12	5	1	6	0.0				1			17	7	1	8	0.0				1		
99	TIMMONS, Taylor	12	1	4	5	1.0	0.5						24	8	9	17	6.0	4.0					
6	WOODHOUSE, Diquon	11	4		4	0.0							22	5		5	0.0						
26	MACKEY, Marquez	6	3	1	4	0.0							6	3	1	4	0.0						
9S	SANDERS, Jason	12	2	1	3	0.0							37	3	5	8	0.0						
1R	RUSSO, John	7	2	1	3	0.0							36	6	6	12	0.0						
57	POWELL, Everett	12	1	1	2	0.5	0.5						12	1	1	2	0.5	0.5					
90	SIMMONS, Ewing	3	1		1	1.0							3	1		1	1.0						
7M		3		1	1	0.0							3		1	1	0.0						
50	LEWIS, Chris	11	1		1	0.0							20	1		1	0.0						
46	WALSH, Michael	11		1	1	0.0							25	3	3	6	0.0				1		
8	GAUTSCHE, Cole	11	1		1	0.0							37	1		1	0.0						
87	SOMOYE, Anu	12		1	1	0.0							12		1	1	0.0						
15	HARRIS, Emmanuel	12		1	1	0.0							12		1	1	0.0						
19	QUARELLS, Matt	12	1		1	0.0							21	2		2	0.0						
5	REED, Patrick	12	1		1	0.0							18	1		1	0.0						
9	DRENNAN, Q'	12	1		1	0.0							12	1		1	0.0						
TIV	I TEAM	12	1		1	1.0	1.0																
45	TOHI, Evahelotu	1	1		1	0.0							1	1		1	0.0						
30	BOJORQUEZ, Corey	12	1		1	0.0							12	1		1	0.0						
97		12				0.0				_1			48		3	3	0.0				1		
	Total	12	418	300	718	67	27	7	38	5	4	2											
	Opponents	12	487	398	885	61	11	6	25	8	9												

TEAM STATISTICS

			Rushin	g		ı	Receivir	ng	- 1	Passing				Kic	k Retu	ırns		Pui	nt Retu	ırns		tot
Date	Opponent	no.	yds	td	Ig	no.	yds	td	lg	cmp-att-int	yds	td	lg	no.	yds	td	lg	no.	yds	td	lg	off
Sep 01	SOUTH DAKOTA	49	428	4	84	13	187	2	62	13-19-0	187	2	62	2	26	0	15	3	37	0	31	615
Sep 10	at New Mexico State	45	221	4	26	12	115	0	21	12-23-1	115	0	21	3	101	0	56	1	9	0	9	336
Sep 17	at Rutgers	56	293	3	52	13	169	1	36	13-24-1	169	1	36	8	138	0	32	3	19	0	14	462
Oct 01	SAN JOSE STATE	64				4	45	0	23	4-8-1	45	0	23	0	0	0	0	4	44	0	34	491
Oct 07	BOISE STATE	61					39	1	13	4-15-1	39	1	13	4	64	0	18	1	-5	0	0	421
Oct 15	vs Air Force	55	55 373 4 60 3		3	70	2	45	3-8-0	70	2	45	4	160	0	51	1	4	0	4	443	
Oct 22	ULM	51				7	146	1	45	7-11-0	146	1	45	3	117	1	93	1	9	0	9	622
Oct 29	at Hawai'i	40	237	3	72	11	84	0	20	11-15-1	84	0	20	1	18	0	18	4	16	0	9	321
Nov 05	NEVADA	64	373	4	29	8	100	1	44	8-12-1	100	1	44	3	47	0	23	1	6	0	6	473
Nov 12	at Utah State	57	249	2	26	8	154	0	41	8-17-0	154	0	41	3	61	0	25	0	0	0	0	403
Nov 19	at Colorado State	48				6	81	2	24	6-16-0	81	2	24	4	77	0	48	1	5	0	5	366
Nov 26	WYOMING	46					122	1	49	4-5-0	122	1	49	3	55	0	36	1	3	0	3	690
New Mexi	СО	636	4331	45	84	93	1312	11	62	93-173-6	1312	11	62	38	864	1	93	21	147	0	34	5643
		433	1996	29	80	191	191 2772 22 75 19			191-319-7	2772	22	75	11	281	0	38	23	201	1	69	4768

Games: 12 • Avg/rush: 6.8 • Avg/catch: 14.1 • Pass effic: 131.51 • KR avg: 22.7 • PR avg: 7.0 • All purpose avg/game: 561.7 • Total offense avg/gm: 470.2

			Tac	ckles		Sacks	Fun	nble	Pass I	Defens	e	blkd	PAT A	Attempt	s		off	
Date Op	pponent	ua	a	total	tfl-yds	no-yds	ff	fr-yds	int-yds	qbh	brup	kick	kick	rush	rcv	saf	t/o	pts
Sep 01 SC	OUTH DAKOTA	39	26	65	6.0-27	3.0-21	1	2-0	1-0	0	1	0	6-6	0	0	0	17	48
Sep 10 at	New Mexico State	29	48	77	9.0-37	5.0-29	0	0-0	0-0	0	4	0	4-4	0	0	0	0	31
Sep 17 at	Rutgers	36	16	52	3.0-10	0.0-0	1	1-0	0-0	2	2	0	4-4	0	0	0	7	28
Oct 01 SA	AN JOSE STATE	27	16	43	7.0-26	3.0-15	0	0-0	1-37	0	5	1	6-6	0	0	0	7	48
Oct 07 BC	OISE STATE	26	24	50	3.0-8	0.0-0	0	0-0	0-0	3	2	0	3-3	0	0	0	0	21
Oct 15 vs	S Air Force	48	16	64	7.0-38	3.0-20	0	0-0	0-0	1	3	0	6-6	0	0	0	0	45
Oct 22 UL	LM	38	26	64	7.0-23	5.0-21	0	0-0	2-40	2	2	0	8-8	0	0	0	10	59
Oct 29 at	Hawai'i	48	20	68	6.0-16	2.0-10	1	1-46	0-0	1	7	0	4-4	0	0	0	7	28
Nov 05 NE	EVADA	27	18	45	5.0-22	1.0-10	0	0-0	2-9	5	4	1	5-5	0	0	0	0	35
Nov 12 at	Utah State	31	26	57	6.0-12	1.0-5	0	0-0	1-0	2	4	0	1-1	1	0	0	0	24
Nov 19 at	Colorado State	31	28	59	4.0-10	1.0-6	1	0-0	0-0	0	1	0	4-4	0	0	0	0	31
Nov 26 W'	YOMING	38	36	74	4.0-33	3.0-32	0	1-0	0-0	1	3	0	8-8	0	0	0	7	56
New Mexico	0	418	300	718	67.0-262	27.0-169	4	5-46	7-86	17	38	2	59-59	1	0	0	55	454
		487	398	885	61.0-187	11.0-61	9	8-19	6-16	14	25	0	47-50	0	0	0	58	389

					Pun	iting			Field	Goals			Ki	ckoffs				
Date	Opponent	no.	yds	avg	long	blkd	tb	fc	50+	i20	md-att	long	blkd	no.	yds	avg	tb	ob
Sep 01	SOUTH DAKOTA	4	116	29.0	45	0	0	1	0	1	2-2	27	0	9	577	64.1	8	0
Sep 10	at New Mexico State	2	81	40.5	46	0	1	0	0	0	1-1	41	0	6	379	63.2	4	0
Sep 17	at Rutgers	8	308	38.5	52	0	1	0	2	2	0-1	0	0	4	260	65.0	4	0
Oct 01	SAN JOSE STATE	5	221	44.2	53	0	1	2	2	1	2-2	45	0	8	520	65.0	8	0
Oct 07	BOISE STATE	6	221	36.8	56	0	0	1	1	1	0-0	0	0	4	260	65.0	4	0
Oct 15	vs Air Force	5	185	37.0	46	0	0	3	0	2	1-1	49	0	8	516	64.5	7	0
Oct 22	ULM	1	44	44.0	44	0	0	0	0	0	1-1	36	0	10	650	65.0	10	0
Oct 29	at Hawai'i	6	283	47.2	56	0	0	1	3	1	0-0	0	0	5	311	62.2	2	1
Nov 05	NEVADA	4	211	52.8	66	0	0	3	2	2	0-0	0	0	6	390	65.0	5	0
Nov 12	at Utah State	3	125	41.7	48	0	1	2	0	0	3-3	40	0	6	390	65.0	4	0
Nov 19	at Colorado State	5	231	46.2	80	0	0	0	1	1	1-1	51	0	5	295	59.0	4	0
Nov 26	WYOMING	2	96	48.0	50	0	0	0	1	2	0-0	0	0	9	580	64.4	7	0
New Me	exico	51	2122	41.6	80	0	4	13	12	13	11-12	51	0	80	5128	64.1	67	1
		57	2544	44.6	66	0	4	17	20	19	10-12	48	0	71	4201	59.2	30	1

			Rushin	g	- 1	Receiving			Passing			Kick Returns				Punt Returns				tot		
Date	Opponent	no.	yds	td	Ig	no.	yds	td	lg	cmp-att-int	yds	td	lg	no.	yds	td	lg	no.	yds	td	lg	off
Sep 01	SOUTH DAKOTA	43	183	2	55	14	140	1	41	14-21-1	140	1	41	1	13	0	13	1	-2	0	0	323
Sep 10	at New Mexico State	35	102	1	17	21	205	2	49	21-35-0	205	2	49	2	50	0	31	1	4	0	4	307
Sep 17	at Rutgers	32	177	1	80	12	173	2	75	12-30-0	173	2	75	0	0	0	0	7	112	1	69	350
Oct 01	SAN JOSE STATE	26	129	3	75	16	314	3	65	16-30-1	314	3	65	0	0	0	0	2	4	0	2	443
Oct 07	BOISE STATE	29	65	2	9	21	391	5	54	21-30-0	391	5	54	0	0	0	0	2	16	0	17	456
Oct 15	vs Air Force	49	251	3	43	12	280	2	53	12-24-0	280	2	53	1	22	0	22	1	7	0	7	531
Oct 22	ULM	41	115	1	13	12	120	1	33	12-22-2	120	1	33	0	0	0	0	1	19	0	19	235
Oct 29	at Hawai'i	40	125	3	23	16	173	0	31	16-28-0	173	0	31	2	67	0	38	4	36	0	30	298
Nov 05	NEVADA	23	108	1	20	19	301	3	57	19-34-2	301	3	57	1	23	0	23	0	0	0	0	409
Nov 12	at Utah State	28	128	2	26	21	263	1	48	21-27-1	263	1	48	2	50	0	25	0	0	0	0	391
Nov 19	at Colorado State	42	412	5	75	9	164	2	65	9-10-0	164	2	65	0	0	0	0	2	9	0	8	576
Nov 26	WYOMING	45	201	5	20	18	248	0	46	18-28-0	248	0	46	2	56	0	29	2	-4	0	4	449
Opponents	S	433	1996	29	80	191	2772	22	75	191-319-7	2772	22	75	11	281	0	38	23	201	1	69	4768
		636	4331	45	84	93	1312	11	62	93-173-6	1312	11	62	38	864	1	93	21	147	0	34	5643

Games: 12 • Avg/rush: 4.6 • Avg/catch: 14.5 • Pass effic: 151.24 • KR avg: 25.5 • PR avg: 8.7 • All purpose avg/game: 438.8 • Total offense avg/gm: 397.3

		Ta	ckles		Sacks	Fur	nble	Pass I	Defens	e	blkd	PAT A	Attempt	S		off	
Date Opponent	ua	a	total	tfl-yds	no-yds	ff	fr-yds	int-yds	qbh	brup	kick	kick	rush	rcv	saf	t/o	pts
Sep 01 SOUTH DAKOTA	43	34	77	8.0-19	2.0-9	1	1-0	0-0	0	1	0	3-3	0	0	0	7	21
Sep 10 at New Mexico State	19	74	93	2.0-7	1.0-5	1	1-0	1-8	2	4	0	2-3	0	0	0	10	32
Sep 17 at Rutgers	54	38	92	9.0-34	3.0-16	1	1-13	1-5	2	3	0	4-4	0	0	0	3	37
Oct 01 SAN JOSE STATE	45	26	71	3.0-7	1.0-3	0	0-0	1-0	0	1	0	5-6	0	0	0	7	41
Oct 07 BOISE STATE	49	28	77	10.0-37	3.0-19	0	0-0	1-0	1	0	0	7-7	0	0	0	0	49
Oct 15 vs Air Force	44	20	64	4.0-10	0.0-0	1	0-0	0-0	1	2	0	4-4	0	0	0	0	40
Oct 22 ULM	37	22	59	2.0-6	0.0-0	1	3-6	0-0	0	0	0	2-2	0	0	0	10	17
Oct 29 at Hawai'i	35	34	69	5.0-12	0.0-0	1	0-0	1-3	1	2	0	3-3	0	0	0	0	21
Nov 05 NEVADA	55	22	77	3.0-5	0.0-0	1	1-0	1-0	0	2	0	2-3	0	0	0	14	26
Nov 12 at Utah State	29	64	93	5.0-16	0.0-0	0	0-0	0-0	3	4	0	3-3	0	0	0	0	21
Nov 19 at Colorado State	37	28	65	4.0-14	1.0-9	0	0-0	0-0	4	6	0	7-7	0	0	0	0	49
Nov 26 WYOMING	40	8	48	6.0-20	0.0-0	2	1-0	0-0	0	0	0	5-5	0	0	0	7	35
Opponents	487	398	885	61.0-187	11.0-61	9	8-19	6-16	14	25	0	47-50	0	0	0	58	389
	418	300	718	67.0-262	27.0-169	4	5-46	7-86	17	38	2	59-59	1	0	0	55	454

					Pun	ıting					Field	Goals			Ki	ckoffs		
Date	Opponent	no.	yds	avg	long	blkd	tb	fc	50+	i20	md-att	long	blkd	no.	yds	avg	tb	ob
Sep 01	SOUTH DAKOTA	5	279	55.8	64	0	2	0	5	1	0-0	0	0	4	260	65.0	2	0
Sep 10	at New Mexico State	3	140	46.7	59	0	0	0	2	2	4-4	45	0	8	474	59.2	4	0
Sep 17	at Rutgers	7	242	34.6	49	0	0	2	0	2	3-3	41	0	8	422	52.8	0	0
Oct 01	SAN JOSE STATE	6	333	55.5	64	0	0	0	5	2	0-1	0	0	6	350	58.3	4	1
Oct 07	BOISE STATE	3	128	42.7	46	0	0	1	0	1	0-0	0	0	8	516	64.5	4	0
Oct 15	vs Air Force	4	187	46.8	54	0	0	2	2	2	2-2	48	0	7	437	62.4	3	0
Oct 22	ULM	8	337	42.1	53	0	1	5	1	3	1-1	33	0	4	226	56.5	1	0
Oct 29	at Hawai'i	6	269	44.8	51	0	0	1	2	2	0-0	0	0	3	95	31.7	2	0
Nov 05	NEVADA	4	165	41.2	45	0	0	2	0	0	0-1	0	0	5	322	64.4	2	0
Nov 12	at Utah State	4	134	33.5	41	0	0	1	0	1	0-0	0	0	4	251	62.8	1	0
Nov 19	at Colorado State	2	117	58.5	66	0	1	0	2	1	0-0	0	0	8	463	57.9	4	0
Nov 26	WYOMING	5	213	42.6	63	0	0	3	1	2	0-0	0	0	6	385	64.2	3	0
Oppone	nts	57	2544	44.6	66	0	4	17	20	19	10-12	48	0	71	4201	59.2	30	1
		51	2122	41.6	80	0	4	13	12	13	11-12	51	0	80	5128	64.1	67	1

जगणक्रअस्जगणद्व सम्बद्धालिक्षण्डभावि है सबद

PASSING

			_		_				
#10 APODACA, Austin	Comp	Att	Int	Pct	Yards	TD I	Long	Sacked	Effic
South Dakota	12	16	0	75.0	172	2	62	2-9	206.55
New Mexico State	12	23	1	52.2	115	0	21	1-5	85.48
Rutgers	5	13	1	38.5	85	1	36	2-15	103.38
Air Force	0	2	0	0.0	0	0	0	0-0	0.00
Hawai'i	7	9	0	77.8	26	0	14	0-0	102.04
Nevada	7	9	0	77.8	96	1	44	0-0	204.04
Utah State	6	13	0	46.2	109	0	37	0-0	116.58
Colorado State	4	11	0	36.4	51	1	24	1-9	105.31
TOTALS	53	96	2	55.2	654	5	62	6-38	125.45
#13 JORDAN, Lamar	Comp	Att	Int	Pct	Yards	TD I	Long	Sacked	Effic
Rutgers	8	11	0	72.7	84	0	25	1-1	136.87
San Jose State	4	8	1	50.0	45	0	23	1-3	72.25
Boise State	4	14	1	28.6	39	1	13	3-19	61.26
Air Force	3	6	0	50.0	70	2	45	0-0	258.00
ULM	5	9	0	55.6	107	1	45	0-0	192.09
Hawai'i	4	6	1	66.7	58	0	20	0-0	114.53
Nevada	1	3	1	33.3	4	0	4	0-0	-22.13
Utah State	2	4	0	50.0	45	0	41	0-0	144.50
Colorado State	2	5	0	40.0	30	1	18	0-0	156.40
Wyoming	4	5	0	80.0	122	1	49	0-0	350.96
TOTALS	37	71	4	52.1	604	6	49	5-23	140.19
#17 LAWSON, JuJuan	Comp	Att	Int	Pct	Yards	TD I	Long	Sacked	Effic
South Dakota	1	2	0	50.0	15	0	15	0-0	113.00
Boise State	0	1	0	0.0	0	0	0	0-0	0.00
ULM	2	2	0	100.0	39	0	26	0-0	263.80
TOTALS	3	5	0	60.0	54	0	26	0-0	150.72
#TM TEAM	Comp	Att	Int	Pct	Yards	TD I	Long	Sacked	Effic
South Dakota	0	1	0	0.0	0	0	0	0-0	0.00
TOTALS	0	1	0	0.0	0	0	0	0-0	0.00

RUSHING & RECEIVING

RUSHING	No-Yds/TD	USD	NMS	RUT	SJ	BSU	AF	ULM	UH	NV	US	CS	WY
GIPSON, Teriyon RB	131-1209/12	8-181/2	12-62/2	DNP	11-156/1	DNP	9-140/1	8-84/1	17-73/1	20-121/0	18-107/2	15-68/0	13-217/2
OWENS, Tyrone RB	134-1084/7	10-48/0	16-76/0	14-67/0	16-117/1	7-82/1	16-126/1	9-171/1	12-134/1	12-69/1	10-37/0	12-157/1	DNP
JORDAN, Lamar QB	101-658/3	DNP	2-2/0	14-101/1	13-45/0	21-139/0	6-51/0	55/0	2-12/0	9-88/1	8-17/0	9-32/0	12-176/1
McQUARLEY, R. RB	126-588/16	13-55/2	5-12/1	6-52/1	16-83/3	7-40/0	14-31/2	9-68/1	6-17/1	14-43/1	14-44/0	7-22/1	15-121/3
CHESTNUT, Daryl RB	57-255/2	6-36/0	3-8/0	9-41/1	5-36/0	8-32/0	5-13/0	10-48/1	12/0	3-11/0	3-12/0	2-14/0	2-6/0
WOODHOUSE, Diq. RB	26-229/2	4-68/0	3-3/0	3-7/0	DNP	5-26/0	-	4-67/1	1-5/0	-	1-1/0	1-4/0	4-48/1
APODACA, Austin QB	31-181/2	7-41/0	4-58/1	9-23/0	-	DNP	2-2/0	DNP	-	5-43/1	2-26/0	212/0	DNP
LAWSON, JuJuan QB	12-67/1	-	DNP	DNP	DNP	11-62/1	DNP	1-5/0	DNP	DNP	DNP	DNP	DNP
JONES, Jahvon RB	6-37/0	11/0	DNP	DNP	DNP	-	DNP	5-38/0	DNP	DNP	-	DNP	DNP
GAMBLIN, Dameon WR	5-22/0	-	-	1-2/0	-	2-1/0	1-14/0	-	-	-	1-5/0	-	-
DRENNAN, Q' WR	1-10/0	-	-	-	1-10/0	-	-	-	-	-	-	-	-
HARRIS, Emman. WR	1-1/0	-	-	-	1-1/0	-	-	-	-	-	-	-	-
TEAM	510/0	-	-	-	12/0	-	24/0	-	12/0	12/0	-	-	-
RECEIVING	No-Yds/TD	USD	NMS	RUT	SJ	BSU	AF	ULM	UH	NV	US	CS	WY
DRENNAN, Q' WR	11-284/3	1-26/1	-	3-23/0	-	1-11/0	2-58/1	1-39/0	-	-	2-78/0	-	1-49/1
REED, Patrick WR	14-237/1	4-47/0	1-17/0	2-55/1	-	-	-	1-45/0	-	2-26/0	3-32/0	-	1-15/0
GAMBLIN, Dameon WR	22-220/3	4-20/0	4-47/0	1-11/0	-	1-3/0	-	1-10/1	4-41/0	1-8/0	1-4/0	5-76/2	-
QUARELLS, Matt WR	11-180/1	2-72/1	-	5-49/0	-	1-13/0	-	1-9/0	1-3/0	-	1-34/0	-	-
HARRIS, Emman. WR	6-82/1	-	-	-	1-4/0	-	-	1-13/0	1-10/0	1-44/1	1-6/0	1-5/0	-
McQUARLEY, R. RB	4-69/0	-	-	-	-	-	-	-	1-6/0	1-5/0	-	-	2-58/0
GIPSON, Teriyon RB	8-62/1	1-7/0	4-28/0	DNP	-	DNP	1-12/1	-	2-15/0	-	-	-	-
OWENS, Tyrone RB	7-54/0	-	1-10/0	-	2-27/0	-	-	1-4/0	2-9/0	1-4/0	-	-	DNP
DAVIS, Chris WR	4-53/0	1-15/0	1-5/0	-	-	-	-	1-26/0	-	1-7/0	-	-	-
SOMOYE, Anu WR	2-37/1	-	-	1-25/0	-	1-12/1	-	-	-	-	-	-	-
CHESTNUT, Daryl RB	1-14/0	-	-	-	1-14/0	-	-	-	-	-	-	-	-
GAUTSCHE, Cole TE	2-14/0	-	1-8/0	-	DNP	-	-	-	-	1-6/0	-	-	-
WALSH, Michael TE	1-6/0	-	-	1-6/0	-	-	DNP	-	-	-	-	-	-

GAMEBY+GAME TACKLES

Total Tackles	UA-A	Total	USD	NMS	RUT	SJ	BSU	AF	ULM	UH	NV	US	CS	WY
COX, Dakota LB	45-36	81	9-5	2-4	DNP	1-0	4-3	4-2	4-1	5-3	4-2	4-6	1-3	7-7
D'AVANZO, Nik DL	31-29	60	3-2	2-6	5-2	1-3	2-2	6-2	2-2	3-1	0-2	1-3	2-0	4-4
HENRY, Daniel DB	39-21	60	5-3	4-2	4-2	1-0	1-1	3-1	3-0	5-3	1-1	3-2	4-3	5-3
SANTOS, Ryan DB	32-23	55	3-1	0-3	5-2	2-2	6-2	2-1	DNP	3-2	1-2	2-1	5-4	3-3
CARSON, Kimmie LB	22-29	51	1-3	2-8	5-2	1-1	0-2	6-1	1-0	DNP	2-3	-	2-3	2-6
MARTIN, Nias DB	39-9	48	2-1	2-1	2-0	5-0	3-2	3-0	-	7-1	5-0	7-2	1-2	2-0
WHITE, Donnie LB	18-25	43	2-1	2-7	2-0	0-3	3-1	1-2	0-3	2-1	2-2	2-1	1-2	1-2
OCASIO, Austin LB	18-13	31	2-1	1-1	-	-	0-1	3-0	2-2	5-2	2-2	1-1	-	2-3
CROSBY, Lee DB	19-12	31	4-2	3-4	2-0	1-1	2-1	2-0	2-0	0-1	1-0	0-1	2-0	0-2
DANIELS, Mauric LB	18-9	27	-	1-1	1-1	3-0	-	4-1	2-3	1-0	1-0	2-0	1-1	2-2
HART, Alex LB	17-9	26	2-1	2-2	2-2	-	1-1	1-0	2-1	0-1	3-0	1-0	2-1	1-0
HUGHES, Garrett DL	11-14	25	0-2	2-2	1-2	2-2	0-1	0-1	1-1	1-0	1-1	0-2	2-0	1-0
BOATRIGHT, Jad. DB	20-5	25	2-0	DNP	DNP	DNP	DNP	3-1	2-3	4-0	2-0	1-1	1-0	5-0
ROTHSCHILLER, J DB	15-9	24	-	-	0-1	1-1	0-1	4-2	3-1	2-0	1-0	3-0	1-2	0-1
OKONKWO, Kene DL	5-17	22	-	0-1	0-1	0-1	0-2	1-1	3-5	0-1	0-1	0-1	1-3	-
GIRGLE, Jacob DB	10-6	16	1-0	0-1	1-0	-	0-1	2-0	-	4-1	-	1-2	1-1	-
BAKER, Cody DL	2-12	14	0-2	0-1	0-1	1-1	-	-	0-1	0-1	0-1	0-1	0-1	1-2
UDEH, William DL	5-7	12	0-2	-	1-0	2-0	-	1-1	0-1	0-1	0-1	0-1	1-0	DNP
BROWN, Isaiah DB	11-0	11	-	3-0	-	2-0	-	DNP	DNP	DNP	1-0	2-0	2-0	1-0
WILLIAMS, John. DL	7-1	8	-	1-0	DNP	1-0	1-0	1-0	1-0	1-0	-	-	1-1	-
BARNWELL, Jr. DB	7-1	8	1-0	-	-	-	-	-	6-0	-	-	0-1	-	-
PARKER, Bijon DB	5-1	6	-	-	1-0	2-0	1-1	-	-	1-0	-	-	-	-
TIMMONS, Ťaylor DL	1-4	5	-	0-1	-	0-1	1-1	-	-	-	-	-	0-1	-
MACKEY, Marquez DB	3-1	4	-	DNP	DNP	-	0-1	-	2-0	DNP	DNP	1-0	DNP	DNP
WOODHOUSE, Diq.	4-0	4	-	-	-	DNP	1-0	1-0	-	1-0	-	-	-	1-0
SANDERS, Jason	2-1	3	-	1-1	-	-	-	-	-	1-0	-	-	-	-
RUSSO, John DB	2-1	3	-	0-1	1-0	1-0	-	DNP	-	DNP	-	DNP	DNP	DNP
POWELL, Everett DL	1-1	2	-	-	-	-	-	-	1-1	-	-	-	-	-
LEWIS, Chris	1-0	1	-	-	-	-	-	-	1-0	-	DNP	-	-	-
SOMOYE, Anu	0-1	1	-	-	-	-	-	-	-	-	-	-	-	0-1
BOJORQUEZ, C.	1-0	1	-	-	1-0	-	-	-	-	-	-	-	-	-
REED, Patrick	1-0	1	-	-	1-0	-	-	-	-	-	-	-	-	-
QUARELLS, Matt	1-0	1	-	-	1-0	-	-	-	-	-	-	-	-	-
DRENNAN, Q'	1-0	1	-	-	-	-	-	-	-	1-0	-	-	-	-
HARRIS, Emman.	0-1	1	-	0-1	-	-	-	-	-	-	-	-	-	-
GAUTSCHE, Cole	1-0	1	-	-	-	DNP	-	-	-	1-0	-	-	-	-
TOHI, Evahelotu LB	1-0	1	DNP	1-0	DNP									
MANLY, Blair DB	0-1	1	DNP	DNP	-	DNP	-	DNP	0-1	DNP	DNP	DNP	DNP	DNP
TEAM	1-0	1	1-0	-	-	-	-	-	-	-	-	-	-	-
SIMMONS, Ewing DL	1-0	1	1-0	DNP	DNP	DNP	DNP	DNP	-	DNP	-	DNP	DNP	DNP
WALSH, Michael	0-1	1	-	-	-	-	-	DNP	-	0-1	-	-	-	-

LAST TIME IT HARRENED...

INDIVIDUAL

50-YARD TOUCHDOWN RUN

New Mexico: 53, Lamar Jordan vs. Wyoming (11/26/2016) Opponent: 75, Marvin Kinsey, Colorado State (11/19/2016) 70-YARD RUN

New Mexico: 73, Teriyon Gipson vs. Wyoming (11/26/2016) Opponent: 75, Marvin Kinsey, Colorado State (11/19/2016) 70-YARD RECEPTION

New Mexico: 92, Delane Hart-Johnson from Lamar Jordan vs. Arizona

(12/19/2015) Opponent: 75, Juwuan Harris from Chris Loviato, Rutgers (9/17/2016)

30 RUSHING ATTEMPTS

New Mexico: 41, Kasey Carrier at UTEP (9/5/2013) Opponent: 36, Tyler Ervin, San José State (10/24/2015)

150 YARDS RUSHING

New Mexico: 176, Lamar Jordan vs. Wyoming (11/26/2016) Opponent: 169, Robert Martin, Rutgers (9/17/2016) **200 YARDS RUSHING**

New Mexico: 217, Teriyon Gipson vs. Wyoming (11/26/2016)

Opponent: 263, Tyler Ervin, San José State (10/24/2015)

TWO PLAYERS, 100 + YARDS RUSHING

New Mexico: Teriyon Gipson (140) & Tyrone Owens (126) vs. Air Force (10/15/2016)

Opponent: Don Jackson (152) & James Butler (145), Nevada (10/10/2015)

THREE PLAYERS, 100 + YARDS RUSHING

New Mexico: Teriyon Gipson (217), Lamar Jordan (176) & Richard McQuarley (121) vs. Wyoming (11/26/2016)

Opponent: Marvin Kinsey (127), Izzy Matthews (107) & Dalyn Dawkins

(102), Colorado State (11/19/2016)

30 PASS COMPLETIONS

New Mexico: 30, B.R. Holbrook vs. Texas Tech (2010) Opponent: 41, Brett Rypien, Boise State (11/14/2015)

50 PASS ATTEMPTS

New Mexico: 50, B.R. Holbrook vs. Texas Tech (2010) Opponent: 75, Brett Rypien, Boise State (11/14/2015)

400 YARDS PASSING

New Mexico: 408, Casey Kelly vs. UNLV (2003) Opponent: 506, Brett Rypien, Boise State (11/14/2015)

100 YARDS RUSHING & PASSING

New Mexico: Lamar Jordan (176 rushing, 122 passing) vs. Wyoming

(11/26/2016) Opponent: Brett Smith, Wyoming (138 rushing, 247 passing) (2013)

500 YARDS TOTAL OFFENSE

New Mexico: 594, Jeremy Leach vs. Utah (1989) Opponent: 527, Derek Carr, Fresno State (2013)

10 PASS RECEPTIONS

New Mexico: 11, Ty Kirk vs. New Mexico State (2011) Opponent: 20, Thomas Sperbeck, Boise State (11/14/2015)

150 YARDS RECEIVING

New Mexico: 209, Deon Long vs. Sam Houston State (2011) Opponent: 182, Jalen Robinette, Air Force (10/15/2016)

2+ PLAYERS, 100 + YARDS RECEIVING

New Mexico: Deon Long (209) & Ty Kirk (127) vs. Sam Houston State (2011)

Opponent: Thomas Sperbeck (198) and Cedrick Wilson (167), Boise

State (10/7/2016)

SCORED THREE TOUCHDOWNS

New Mexico: 3, Richard McQuarley vs. Wyoming (11/26/2016)

Opponent: 3, Brian Hill, Wyoming (11/26/2016)

FOUR TOUCHDOWN PASSES

New Mexico: 4, Graham Leigh vs. Utah State (1998) Opponent: 5, Brett Rypien, Boise State (10/7/2016)

FOUR RUSHING TOUCHDOWNS

New Mexico: 4, Kasey Carrier at UTEP (2013) Opponent: 5, Dee Hart, Colorado State (11/22/2014)

THREE TOUCHDOWN RECEPTIONS

New Mexico: 3, Deon Long vs. Sam Houston State (2011) Opponent: 3, Cedrick Wilson, Boise State (10/7/2016)

FIVE FIELD GOALS

New Mexico: 5, James Aho vs. Arizona (2008) Opponent: 5, Drew Dunning, Washington St. (2003)

50-YARD FIELD GOAL

New Mexico: 51, Jason Sanders at Colorado State (11/19/2016)

Opponent: 52, Ben Jaekle, UNLV (2008)

TWO INTERCEPTIONS

New Mexico: 2, Lee Crosby vs. Hawai'i (10/17/15) Opponent: 2, Jon Davis, Air Force (2009)

TWO FUMBLE RECOVERIES

New Mexico: 2, A.J. Butler vs. Utah (2010) **PUNT RETURN FOR TOUCHDOWN (no block)**

New Mexico: 63 yards, Dwight Counter vs. Weber State (2002) Opponent: 69 yards, Janarion Grant, Rutgers (9/17/2016) TWO PUNT RETURNS FOR TOUCHDOWN (no block)

New Mexico: Has not occurred

Opponent: 64 yards, 61 yards Cliff Harris, Oregon (2010)

KICKOFF RETURN FOR A TOUCHDOWN

New Mexico: 93 yards, Elijah Lilly vs. ULM (10/22/16) Opponent: 100 yards, Mike Edwards, Hawai'i (2012) INTERCEPTION RETURN FOR TOUCHDOWN

New Mexico: 40 yards, Jadon Boatright vs. ULM (10/22/2016)

Opponent: 65 yards, Alex Means, Air Force (2012)

BLOCKED PAT

New Mexico: Ryan Santos vs. Nevada (11/5/2016) Opponent: Troy Timmerman, Air Force (11/8/2013)

BLOCKED FIELD GOAL

New Mexico: Nik D'Avanzo vs. Colorado State (11/21/2015) Opponent: DeAndre Elliott, Colorado State (11/21/2015)

BLOCKED FIELD GOAL RETURN

New Mexico: 45 yards, Anthony Hooks vs. UTEP (2010)

Opponent: Has not occurred

BLOCKED PUNT

New Mexico: Victor James at San Diego State (2009) Opponent: Kamalei Correa, Boise State (11/8/2014)

FUMBLE RETURN FOR A TOUCHDOWN

New Mexico: 46 yards, Lee Crosby at Hawai'i (10/29/2016)

Opponent: 25 yards, Marlon Johnson, Nevada (2011)

DEFENSIVE TWO-POINT CONVERSION

New Mexico: Brandon Branch vs. Arizona State (9/6/2014)

Opponent: Has not occurred

TEAM

OVERTIME GAME

Won 42-35 (OT) at UTEP (2013)

SHUTOUT

New Mexico: 66-0 vs. Mississippi Valley State (9/5/2015); FBS: 24-0

vs. Wyoming (2008)

Opponent: 45-0, Texas (2012)

50 POINTS

New Mexico: 56 vs. Wyoming (11/26/2016) **Opponent:** 60, Boise State (11/8/2014)

60 RUSHING ATTEMPTS

New Mexico: 64 vs. Nevada (11/5/2016) **Opponent:** 74, Air Force (10/18/2014)

300 YARDS RUSHING

New Mexico: 568 vs. Wyoming (11/26/2016) Opponent: 412, Colorado State (11/19/2016) **400 YARDS RUSHING**

New Mexico: 568 vs. Wyoming (11/26/2016) Opponent: 412, Colorado State (11/19/2016)

FOUR RUSHING TDS

New Mexico: 7 vs. Wyoming (11/26/2016) Opponent: 5, Colorado State (11/19/2016)

400 YARDS PASSING

New Mexico: 434 vs. Sam Houston State (2011) Opponent: 506, Boise State (11/14/2015) **FOUR PASSING TDS**

New Mexico: 4 vs. Sam Houston State (2011) Opponent: 5, Boise State (10/7/2016)

500 YARDS TOTAL OFFENSE

New Mexico: 690 vs. Wyoming (11/26/2016) Opponent: 576, Colorado State (11/19/2016)

30 FIRST DOWNS

New Mexico: 33 vs. San Diego State (2005) **Opponent:** 40, Boise State (11/14/2015) **INTERCEPTED FIVE PASSES**

New Mexico: 5 vs. San Diego State (2003) Opponent: 5, Colorado State (2001)

100 YARDS IN PENALTIES

New Mexico: 103 vs. Arizona (12/19/2015)

Opponent: 141, BYU (2010) **LOST FIVE FUMBLES**

New Mexico: 5 vs. Brigham Young (1984) Opponent: 5, Air Force (2007) **FAILED TO GAIN 100 YARDS RUSHING** New Mexico: 84 vs. Texas Tech (2012) Opponent: 65, Boise State (10/7/2016) **FAILED TO GAIN 100 YARDS PASSING**

New Mexico: 81 at Colorado State (11/19/2016) Opponent: 48 vs. Mississippi Valley State (9/5/2015) **FAILED TO GAIN 200 YARDS TOTAL OFFENSE** New Mexico: 127, Texas Tech (2012)

Opponent: 74 vs. Mississippi Valley State (9/5/2015)

RECORDED A SAFETY

New Mexico: Maurice Daniels sacked New Mexico State's Nick Jeanty

in the end zone (10/3/2015) Opponent: Team safety, TCU (2009) **NO PUNTS**

New Mexico: vs. Colorado State (2013) Opponent: Colorado State (11/21/2015)

SCORED TDS ON OFFENSE, DEFENSE AND SPECIAL TEAMS

New Mexico: vs. ULM (10/22/2016)

Opponent: Utah (2010)

TOP MARIS BY WIM ORPONENTS VS. LOBOS

	INDIVIDUAL TEAM		INDIVIDUAL	TEAM
First Downs	40, Boise State (11/14/2015)	INTs	3, Gerald Campbell, UTEP (1950)	
Rushing Att.	47, Steve Bartalo, CSU (1985)		3, Gene Franz, BYU (1962)	
	82, Air Force (1987)		3, Derwin Gray, BYU (1990)	
Rushing Yards	325, Andre Davis, TCU (1994)			7, UTEP (1950)
	646, Air Force (1987)		7, V	Vest Texas (1950)
Long TD	94, Alvester Alexander, Wyoming (2010)			7, Arizona (1953)
Rushing TDs	6, Kapri Bibbs, Colorado State (2013)	Rec. Yards	281, Thomas Sperbeck, Boise State (11/14/2015)
	10, Air Force (1987)	Receptions	22, Jay Miller, BYU (1973)	
Pass Att.	75, Brett Rypien, Boise State (11/14/2015)	TD Rec.	4, Kirk Pendleton, BYU (1983)	
	75, Boise State (11/14/2015)		4, Roger Garidel, Utah (1971)	
Pass Comp.	47, Chase Holbrook, New Mexico St. (2007)	INT Return	100, Larry Durham, UTEP (1962)	
	47, New Mexico St. (2007)	Field Goals	5, Hawai'i (1981)	
Passing Yards	585, Robbie Bosco, BYU (1985)		5, Washington St. (2003)	
	585, BYU (1985)	Long FG	56, Owen Pochman, BYU (2000)	
Long Pass	98, Jack Steptoe from Dan Hagemann, Utah (1976)	Punts	13, Lonnie Crittenden, UTEP (1962)	
Total Plays	84, Brad Smith, Missouri (2005)			13, UTEP (1962)
	105, Missouri (2005)			13, UTEP (1983)
Total Off.	592, Robbie Bosco, BYU (1985)	Long Punt	89, Jeff Babcock, Colorado St. (2004)	
	822, Fresno State (2013)	Punt Return	95, Morris Owens, Arizona St. (1972)
TD Passes	7, Derek Carr, Fresno State (2013)	KO Return	100, Cedric Johnson, UTEP (1996)	
	7, Fresno State (2013)		100, Ivory McCann, Texas Tech (2001	L)
	7, UTEP (1967)			



ALBUQUERQUE, N.M. — The University of New Mexico Lobos scored 31 unanswered points to wrestle away a quick lead by South Dakota, taking down the Coyotes 48-21 in the season opener for both teams. UNM's offense rolled up 615 yards, the 15th-best total in school history.

If the opening play is any indication of how a season will go, it's going to be explosive. Teriyon Gipson took the opening handoff and raced 75 yards for a touchdown just 12 seconds into the contest. South Dakota did have an answer, as they went 75 yards in five plays, and then after a fumble, USD went 90 yards in nine plays to make it 14-7 9:10 into the game.

To that point, the Coyotes had 165 yards of offense, but UNM's veteran defense took charge after that, limiting the USD squad to just 158 the rest of the game, 75 of which came on the only scoring drive of the final three quarters for the Coyotes.

UNM was led by starting quarterback Austin Apodaca, who was nothing short of brilliant, rushing 41 yards on seven carries and going 12-for-16 through the air for 172 yards and two touchdowns. Both of those TDs were on brilliant catches. The first was over the middle by Matt Quarells, who caught a pass with a defender draped all over him and broke away for a 62-yard score. The second was at the end of a perfect two-minute drill as Apodaca hit Q' Drennan near the five yard line, leaping for the grab and then spinning into the end zone for his first career catch.

That made it 35-14 at the break and it was pretty much over from there as USD never really threatened

Gipson, who scored on that opening 75-yard run, went 84 on his next touch to make it 14-14 just 59 seconds after USD went up 14-7. Quarells' catch gave UNM its lead for good, and then Richard McQuarley scored the first of his two touchdowns.

In the second half, Jason Sanders hit a pair of field goals sandwiched around USD's lone touchdown, but with the game at 41-21, McQuarley scored on a bruising 14-yard run through the middle for the final score of the game.

However, while the offense was rolling, the defense did as well over the final three quarters. Dakota Cox, who is looking to become the first player to lead the team in tackles all four seasons, got off to the right start with 14 tackles, 2.0 for loss, a sack, a forced fumble and an interception. Both turnovers he had a hand in turned into second half scores.

Overall, the Lobos recorded three sacks and six tackles for loss along with forcing three turnovers. After allowing two touchdowns on the first two drives, UNM forced five punts, two turnovers, a turnover on downs and two end of halves, getting 10 stops on the final 11 possessions, only two of which saw the Coyotes gain more than 20 yards.

Score by Quarters	1	2	3	4	Total
South Dakota	14	0	7	0	21
New Mexico	14	21	6	7	48

Qtr	Time	Scoring play
1st	14:48	NM - GIPSON, Teriyon 75 yd run (SANDERS, Jason kick), 1-75 0:12
		USD - Streveler, Chris 55 yd run (Bergner, Miles kick), 5-75 1:49
		USD - Streveler, Chris 42 yd run (Bergner, Miles kick), 9-90 3:20
		NM - GIPSON, Teriyon 84 yd run (SANDERS, Jason kick), 3-89 0:54
2nd		NM - QUARELLS, Matt 62 yd pass from APODACA, Austin (SANDERS, Jason kick), 4-74 1:18
	05:19	NM - McQUARLEY, Richard 4 yd run (SANDERS, Jason kick), 7-46 3:59
	00:10	NM - DRENNAN, Q' 26 yd pass from APODACA, Austin (SANDERS, Jason kick), 11-63 2:16
3rd	09:47	NM - SANDERS, Jason 27 yd field goal, 7-16 3:50
		USD - Carpenter, T. 41 yd pass from Streveler, Chris (Bergner, Miles kick), 8-75 2:59
	01:43	NM - SANDERS, Jason 22 yd field goal, 8-80 5:00
4th	11:26	NM - McQUARLEY, Richard 14 yd run (SANDERS, Jason kick), 6-48 3:29

USD	NM
16	24
43-183	49-428
140	187
21-14-1	19-13-0
64-323	68-615
0-0	0-0
12	3-37
1-13	2-26
0-0	1-0
5-55.8	4-29.0
2-2	1-1
2-15	4-30
25:03	34:57
7 of 15	8 of 14
1 of 2	0 of 0
0-0	4-5
2-9	3-21
	16 43-183 140 21-14-1 64-323 0-0 12 1-13 0-0 5-55.8 2-2 2-15 25:03 7 of 15 1 of 2 0-0

RUSHING: South Dakota-Streveler, Chris 16-131; Bouma, Trevor 14-39; Ducker, Trystn 2-5; Kilgore, Khorey 3-4; Fredrick, M. 2-4; Saeger, Ryan 1-2; Jackson, Shamar 1-2; TEAM 1-minus 1; Simmons, Austin 3-minus 3. New Mexico-GIPSON, Teriyon 8-181; WOODHOUSE, Diguno 4-68; MCOUJARLEY, Richard 13-55; OWENS, Tyrone 10-48; APODACA, Austin 7-41; CHESTNUT, Daryl 6-36; JONES, Jahvon 1-minus 1.

PASSING: South Dakota-Streveler, Chris 10-13-0-117; Saeger, Ryan 4-7-1-23; Simmons, Austin 0-1-0-0. New Mexico-APODACA, Austin 12-16-0-172; LAWSON, Juluan 1-2-0-15; TEAM 0-1-0-0.

RECEIVING: South Dakota-Carpenter, T. 3-59; Bouma, Trevor 3-25; Van Roekel, B. 2-19; Brooks, Alonge 2-14; Ramsey, Aaron 1-12; Donovan, Riley 1-8; Potter, Drew 1-6; Kilgore, Khorey 1-minus 3. New Mexico-REED, Patrick 4-47; GAMBLIN, Dameon 4-20; QUARELLS, Matt 2-72; DRENNAN, Q' 1-26; DAVIS, Chris 1-15: GIPSON, Terivon 1-7.

INTERCEPTIONS: South Dakota-None. New Mexico-COX, Dakota 1-0.

FUMBLES: South Dakota-Simmons, Austin 1-1; Streveler, Chris 1-1. New Mexico-McQUARLEY, Richard 1-1.

South Dakota (0-1) vs. New Mexico (1-0)
Date: Sep 01, 2016 • Site: Albuquerque, N.M. • Stadium: University Stadium
Attendance: 20221

Kickoff time: 7 pm • End of Game: 9:56 • Total elapsed time: 2:56
Officials: Referee: Marvel July: Umpire: Rico Orsot: Linesman: Bill Scott:
Line judge: John Kilmer; Back judge: Robert Lewis; Field Judge: Matt Binford:
Side Judge: Steve Heiman: Center Judge: Greg Relid:
Temperature: 82 • Wind: 4 mph • Weather: Mostly Sunny



LAS CRUCES, N.M. --- The New Mexico Lobos led for almost the entire game. They didn't have the lead when it counted though...the end. New Mexico State took advantage of a short field and scored on an 8-yard pass with 5:46 to go, and UNM's fourth and 15 try fell three yards short as New Mexico State won the Rio Grande Rivalry for the first time since 2011 with a 32-31 victory in front of 17,852.

After two straight seasons in which UNM needed second half comebacks in order to win, it was NMSU's turn to pull the same trick. The Lobos took the opening kickoff and marched right down the field without an issue, going 75 yards in eight plays with Teriyon Gipson barreling over from 12-yards out just 4:35 into the game. UNM would then lead for the next 49:44, but the Lobos never could put away NMSU, and that would prove costly.

The Lobos took a 31-22 lead with 14:04 remaining when on a fourth-and-goal play, quarterback Austin Apodaca fakes a handoff to Richard McQuarley, and pitched to Gipson who walked into the end zone.

New Mexico State drove to the UNM 28, but back-to-back sacks moved the Aggies out of field goal range at the 37, facing third and 19. Tyler Rogers however converted, hitting a 26-yard pass, setting up Parker Davidson's fourth field goal of the game to make it 31-25 with 10:12 to go.

The killer for the Lobos came on the next drive. Facing third and five, Apodaca threw behind his intended receiver, and instead of a first down, NMSU's Terrill Hanks picked it off, giving the Aggies life at the Lobo 27.

On third and 2 from the 8-yard line, Rogers hit Gregory Hogan for a touchdown, and Davidson, who missed an earlier extra point, hit this one for NMSU's only lead at 32-31.

UNM wasn't done. Starting from their 30, the Lobos got a key fourth down conversion to Chris Davis, Jr.to the NMSU 45, and with just over two minutes left, it looked like one more first down would give kicker Jason Sanders a shot at being a hero.

That shot never came.

A pass to Patrick Reed was incomplete, and then NMSU's only sack of the game made it third and 15. After another incompletion, UNM was left facing a fourth-and-15. Apodaca hit Gipson underneath for 12, falling three yards short, although a UNM penalty would have negated the gain. From there the Aggie ran off the final 1:28 for the win.

It looked early like NMSU would never stop UNM. After the opening 75-yard drive for UNM was answered with a field goal, The Lobos drove 80 yards, with Apodaca keeping and scoring from 23 yards out for his second career touchdown. From there, UNM's offense dried up in the first half, mustering only a field goal with 28 seconds left to lead 17-9.

Score by Quarters	1	2	3	4	Total
New Mexico	14	3	7	7	31
New Mexico State	3	12	7	10	32

Qtr	Time	Scoring play
1st	10:25	NM - GIPSON, Teriyon 12 yd run (SANDERS, Jason kick), 8-75 4:35
	05:59	NMS - Davidson,P 45 yd field goal, 11-48 4:26
		NM - APODACA, Austin 23 yd run (SANDERS, Jason kick), 8-80 3:12
2nd		NMS - Davidson,P 41 yd field goal, 11-52 3:45
		NMS - Davidson,P 37 yd field goal, 4-0 0:21
		NM - SANDERS, Jason 41 yd field goal, 13-51 6:14
		NMS - Scott, Jaleel 5 yd pass from Rogers, Tyler (Davidson, P kick failed), 2-69 0:17
3rd	10:54	NM - McQUARLEY, Richard 5 yd run (SANDERS, Jason kick), 6-42 3:06
		NMS - Hall, Xavier 1 yd run (Davidson, P kick), 14-63 5:20
4th		NM - GIPSON, Teriyon 1 yd run (SANDERS, Jason kick), 7-28 3:21
		NMS - Davidson,P 30 yd field goal, 10-57 3:47
	05:46	NMS - Hogan, Gregory 8 yd pass from Rogers, Tyler (Davidson, P kick), 6-27 2:51

	NM	NMS
FIRST DOWNS	23	22
RUSHES-YARDS (NET)	45-221	35-102
PASSING YDS (NET)	115	205
Passes Att-Comp-Int	23-12-1	35-21-0
TOTAL OFFENSE PLAYS-YARDS	68-336	70-307
Fumble Returns-Yards	0-0	0-0
Punt Returns-Yards	1-9	1-4
Kickoff Returns-Yards	3-101	2-50
Interception Returns-Yards	0-0	1-8
Punts (Number-Avg)	2-40.5	3-46.7
Fumbles-Lost	1-1	0-0
Penalties-Yards	5-55	7-75
Possession Time	32:20	27:40
Third-Down Conversions	3 of 10	9 of 17
Fourth-Down Conversions	2 of 3	1 of 1
Red-Zone Scores-Chances	4-4	5-5
Sacks By: Number-Yards	5-29	1-5

RUSHING: New Mexico-OWENS, Tyrone 16-76; GIPSON, Teriyon 12-62; APODACA, Austin 4-58; McOUARLEY, Richard 5-12; CHESTNUT, Daryl 3-8; WOODHOUSE, Diquon 3-3; JORDAN, Lamar 2-2. New Mexico State-Hall, Xavier 11-61; Rogers Tyler 15-21; Caldwell, Royce 4-20; Girdy, Gamar 1-4; Huntley, Jason 1-1; Burke, King 1-minus 1; TEAM 2-minus 4.

PASSING: New Mexico-APODACA, Austin 12-23-1-115. New Mexico State-Rogers, Tyler 21-35-0-205

RECEIVING: New Mexico-GAMBLIN, Dameon 4-47; GIPSON, Teriyon 4-28; REED, Patrick 1-17; OWENS, Tyrone 1-10; GAUTSCHE, Cole 1-8; DAVIS, Chris 1-5. New Mexico State-Clark, OJ 6-13; Hogan, Gregory 4-41; Caldwell, Royce 2-57; Lottie, Izaiah 2-33; Boone, Johnathan 2-19; Scott, Jaleel 2-16; Solebeck, J 2-12; Hall, Xavier 1-14.

INTERCEPTIONS: New Mexico-None. New Mexico State-Hanks, Terrill 1-8.

FUMBLES: New Mexico-McQUARLEY, Richard 1-1. New Mexico State-None.

New Mexico (1-1) vs. New Mexico State (1-1)
Date: Sep 10, 2016 • Site: Las Cruces, NM • Stadium: Aggie Memorial
Attendance: 17852

Kickoff time: 6:07pm • End of Game: 9:31pm • Total elapsed time: 3:24
Officials: Referee: David Alvarez: Umpire: Stuart Schake; Linesman: George Shoup:
Line judge: Steve Hoslett: Back judge: Mike Aaronian: Field judge: Scotty Melancon:
Side judge: Rick Ockey: Center judge: Tim Davis;
Temperature: 82deg • Wind: ESEI.2mph • Weather: Sunny



Game 3: 9-17-2016 Piscataway, N.J. Att: 39,680

PISCATAWAY, N.J. --- Rutgers scored 31 straight points, and despite UNM's defense limiting the Scarlet Knights to just 350 yards, the Lobos dropped a 37-28 decision in Piscataway in a game in which three long Rutgers touchdowns basically amounted to their offense.

The Lobos defensively allowed just 88 yards in the second half, but The Scarlet Knights took advantage of two short fields, getting fourth quarter field goals on drives that started at the UNM 35 and the UNM 16. UNM might have lost more than just the game as starting quarterback Austin Apodaca suffered an injury to his throwing shoulder late in the game on a sack.

Down 31-21 in the fourth, the Lobos made a game of it, converting a fourth down on the way to a touchdown as Richard McQuarley bolted in from 22 yards out to make it 31-28 with 12:06 to go. UNM went for the surprise onside kick, but Rutgers recovered at midfield, setting up a field position battle that eventually led to a field goal.

Needing nine points, UNM went for a late field goal, but it was missed, allowing Rutgers to take a knee and end the game.

Overall, UNM's defense allowed 350 yards, 155 on two long scoring plays, and then just 195 on the other 60 plays. Offensively, the Lobos rolled for 462 yards on 80 plays and holding the ball for

Everything went UNM's way early. Corey Bojorquez' first punt went 50 yards and was fumbled by Janarion Grant, with Bijon Parker recovering at the Rutgers 19-yard line. Daryl Chestnut scored on the next play to make it 7-0. After a drive that ended on fourth-and-one at the 20, UNM got on the board again when Apodaca had time and hit Patrick Reed for a 36-yard score.

Right before the quarter ended, Lamar Jordan somehow escaped a tackle and raced 52 yards for a touchdown and with 13 seconds left in the first quarter, UNM led 21-0. However, Rutgers got the first of three long scoring plays on a 75-yard pass from Chris Lovianoto to Jawuan Harris with three seconds left in the quarter.

The next drive saw some trickery as Grant, a receiver, threw a TD pass to make it 21-14, and then on the next offensive play, Robert Martin raced up the middle 80 yards to tie the game up. Rutgers took the lead with 1:04 left in the half when Grant made up for his earlier mistake on the fumbled punt with a 69-yard punt return for a touchdown, his eighth return for a TD in his career on either punts or kickoffs. That made it 28-21, although UNM had a shot to put point up at the end of the half, but Apodaca was intercepted on a deep ball at the three-yard line.

Score by Quarters	1	2	3	4	Total
New Mexico	21	0	0	7	28
Rutgers	7	21	3	6	37

Qtr	Time	Scoring play
1st	12:56	NM - CHESTNUT, Daryl 19 yd run (SANDERS, Jason kick), 1-19 0:05
		NM - REED, Patrick 36 yd pass from APODACA, Austin (SANDERS, Jason kick), 7-62 3:26
	00:13	NM - JORDAN, Lamar 52 yd run (SANDERS, Jason kick), 2-59 0:43
		RUT - Harris, Jawuan 75 yd pass from Laviano, Chris (Bonagura, David kick), 1-75 0:10
2nd	09:38	RUT - Patton, Andre 21 yd pass from Grant, Janarion (Bonagura, David kick), 10-82 3:22
	05:47	
	01:04	RUT - Grant, Janarion 69 yd punt return (Bonagura, David kick)
3rd		
4th	12:06	NM - McQUARLEY, Richard 22 yd run (SANDERS, Jason kick), 10-69 5:30
	05:30	RUT - Bonagura, David 33 yd field goal, 7-20 2:18
	03:05	RUT - Bonagura, David 28 yd field goal, 4-6 0:59

	IVIVI	RUI
FIRST DOWNS	21	14
RUSHES-YARDS (NET)	56-293	32-177
PASSING YDS (NET)	169	173
Passes Att-Comp-Int	24-13-1	30-12-0
TOTAL OFFENSE PLAYS-YARDS	80-462	62-350
Fumble Returns-Yards	0-0	1-13
Punt Returns-Yards	3-19	7-112
Kickoff Returns-Yards	8-138	0-0
Interception Returns-Yards	0-0	1-5
Punts (Number-Avg)	8-38.5	7-34.6
Fumbles-Lost	1-1	2-1
Penalties-Yards	7-65	5-37
Possession Time	38:17	21:43
Third-Down Conversions	3 of 15	6 of 17
Fourth-Down Conversions	2 of 3	0 of 0
Red-Zone Scores-Chances	1-3	2-2
Sacks By: Number-Yards	0-0	3-16

RUSHING: New Mexico-JORDAN, Lamar 14-101; OWENS, Tyrone 14-67; McQUARLEY, Richard 6-52; CHESTNUT, Daryl 9-41; APODACA, Austin 9-23; WOODHOUSE, Diquon 3-7; GAMBLIN, Dameon 1-2. Rutgers-Martin, Robert 21-169; Grant, Janarion 4-10; Hicks, Josh 3-6; Laviano, Chris 1-1; Allen, Zach 1-1; TEAM 2-minus 10.

PASSING: New Mexico-APODACA, Austin 5-13-1-85; JORDAN, Lamar 8-11-0-84. Rutgers-Laviano, Chris 11-27-0-152; Allen, Zach 0-2-0-0; Grant, Janarion 1-1-0-21.

RECEIVING: New Mexico-QUARELLS, Matt 5-49; DRENNAN, Q' 3-23; REED, Patrick 2-55; SOMOYE, Anu 1-25; GAMBLIN, Dameon 1-11; WALSH, Michael 1-6. Rutgers-Grant, Janarion 4-32; Harris, Jawuan 3-94; Patton Andre 2-28; Martin, Robert 2-6; Arcidiacono, N. 1-13.

INTERCEPTIONS: New Mexico-None, Rutgers-Gray, K. J. 1-5

FUMBLES: New Mexico-OWENS, Tyrone 1-1, Rutgers-Martin, Robert 1-0; Grant, Janarion 1-1

New Mexico (1-2) vs. Rutgers (2-1) Date: Sep 17, 2016 • Site: Piscataway, N.J. • Stadium: High Point Solutions Attendance: 39680

Kickoff time: 12:01 pm • End of Game: 3:37 pm • Total elapsed time: 3:36 Officials: Referee: Mark Kluczynski; Umpire: I'm Owens: Linesman: Kelly Saalfeld; Line judge: Rick Kruger: Back judge: Scott Buchanan; Field judge: Gary Powers; Side judge: Scott McElwee; Center judge: Jason Nickleby; Temperature: 81 F • Wind: SSW 6mph • Weather: Mostly Sunny



ALBUQUERQUE, N.M. --- New Mexico scored on the second play of the game, and never trailed after that, gouging San José State for 446 yards on the ground as the Lobos improved to 1-0 in Mountain West play at 2-2 overall with a 48-41 victory over the Spartans in front of a Homecoming crowd of 19,852 at University Stadium.

It took just two plays, 75 yards on the ground and 55 seconds for UNM to take the lead for good. Terivon Gipson went for the first 61 yards, and Tyrone Owens finished the drive with 14 more and quickly it was a 7-0 lead and a harbinger of things to come. Both Gipson and Owens rushed for 100 yards, Gipson's fourth 100-yard rushing game of his career, and Owens' first.

UNM got a quick three-and-out and went right down the field again, with Gipson scoring from 40 yards out to make it 14-0. San Jose State responded with two touchdowns, a 75-yard jaunt by Zamore Zigler and a 21-yard end around by Tim Crawley, but the second extra point was blocked by Nik D'Avanzo, keeping UNM in the lead 14-13.

The teams traded touchdowns in the second quarter, UNM with the first of Richard McQuarley's three rushing scores and San José State with a Crawley 65 reception, but UNM would score the next 20 points.

Up 21-20, McQuarley scored again from a yard out, and then after a missed SJSU field goal, Jason Sanders ended the half with a career-long 45 yarder to give UNM a 31-20 lead.

Sanders added a field goal on UNM's first drive of the third quarter, and then the defense got a big play when Austin Ocasio, who had just checked in at linebacker, dropped into coverage and picked off Kenny Potter and zig-zagged his was to a 37-yard touchdown, and UNM led 41-20 after three.

San José State however wasn't done. Deontae Cooper scored on a short run, and then after an interception, he scored on a 45-yard screen pass to cut the lead to 41-34 with 9:27 left. However, UNM's defense forced three-and-outs on the next two Spartan drives, and UNM then put together a drive to salt the game away, going 79 yards in six plays, with McQuarley scoring on third down for a 48-34 lead with 2:54 left.

San José State got a late touchdown with 31 seconds left, but the ensuing onside kick went out of bounds, allowing UNM to take one knee and end the game.

The Lobos racked up 491 yards of offense, including 446 on the ground. UNM also dominated time of possession, holding the ball for 37:07. Defensively UNM allowed 41 points, but held San José State to just 2-for-9 on third down, and scored on an interception. UNM also forced six three-and-outs in the game, including two after the Spartans closed to within 41-34 in the fourth quarter.

Score by Quarters	1	2	3	4	Total
San Jose State	13	7	0	21	41
New Mexico	14	17	10	7	48

Qtr	Time	Scoring play
1st	14:05	NM - OWENS, Tyrone 14 yd run (SANDERS, Jason kick), 2-75 0:55
	07:32	NM - GIPSON, Teriyon 40 yd run (SANDERS, Jason kick), 9-85 4:36
	07:21	SJ - ZIGLER, Zamore 75 yd run (CRAWFORD, Bryce kick), 1-75 0:11
		SJ - CRAWLEY, Tim 21 yd run (CRAWFORD, Bryce kick blockd), 8-80 4:00
2nd	11:13	NM - McQUARLEY, Richard 9 yd run (SANDERS, Jason kick), 4-42 1:55
		SJ - CRAWLEY, Tim 65 yd pass from POTTER, Kenny (CRAWFORD, Bryce kick), 3-75 1:14
	05:58	NM - McQUARLEY, Richard 1 yd run (SANDERS, Jason kick), 8-75 4:01
		NM - SANDERS, Jason 45 yd field goal, 11-52 4:10
3rd		NM - SANDERS, Jason 35 yd field goal, 15-62 8:20
		NM - OCASIO, Austin 37 yd interception return (SANDERS, Jason kick)
4th		SJ - COOPER, Deontae 2 yd run (CRAWFORD, Bryce kick), 5-46 2:06
	09:27	SJ - COOPER, Deontae 45 yd pass from POTTER, Kenny (CRAWFORD, Bryce kick), 3-58 1:02
		NM - McQUARLEY, Richard 6 yd run (SANDERS, Jason kick), 6-79 1:55
	00:31	SJ - HARTLEY, Tre 14 yd pass from POTTER, Kenny (CRAWFORD, Bryce kick), 8-75 2:23

	SJ	NM
FIRST DOWNS	20	22
RUSHES-YARDS (NET)	26-129	64-446
PASSING YDS (NET)	314	45
Passes Att-Comp-Int	30-16-1	8-4-1
TOTAL OFFENSE PLAYS-YARDS	56-443	72-491
Fumble Returns-Yards	0-0	0-0
Punt Returns-Yards	2-4	4-44
Kickoff Returns-Yards	0-0	0-0
Interception Returns-Yards	1-0	1-37
Punts (Number-Avg)	6-55.5	5-44.2
Fumbles-Lost	1-0	0-0
Penalties-Yards	2-25	8-70
Possession Time	22:53	37:07
Third-Down Conversions	2 of 9	5 of 14
Fourth-Down Conversions	0 of 0	1 of 1
Red-Zone Scores-Chances	2-3	5-5
Sacks By: Number-Yards	1-3	3-15

RUSHING: San Jose State-ZIGLER, Zamore 9-91; CRAWLEY, Tim 2-20; COOPER, Deontae 7-19; POTTER, Kenny 8-minus 1. New Mexico-GIPSON, Teriyon 11-156; OWENS, Tyrone 16-117; McQUARLEY, Richard 16-83; JORDAN, Lamar 13-45; CHESTNUT, Daryl 5-36; DRENNAN, Q' 1-10; HARRIS, Emmanuel 1-1; TEAM 1-minus 2.

PASSING: San Jose State-POTTER, Kenny 16-29-1-314; CRAWLEY, Tim 0-1-0-0. New Mexico-JORDAN, Lamar

RECEIVING: San Jose State-HOLMES, Justin 4-99; HARTLEY, Tre 4-67; CRAWLEY, Tim 2-76; COOPER, Deontae 2-59; FREEMAN, Billy 2-4; COTTRELL, Thai 1-8; ZIGLER, Zamore 1-1. New Mexico-OWENS, Tyrone 2-27; CHESTNUT, Daryl 1-14; HARRIS, Emmanuel 1-4.

INTERCEPTIONS: San Jose State-McKNIGHT, Mauri 1-0, New Mexico-OCASIO, Austin 1-37,

FUMBLES: San Jose State-COTTRELL, Thai 1-0. New Mexico-None

San Jose State (1-4,0-1) vs. New Mexico (2-2,1-0) Date: Oct 01, 2016 • Site: Albuquerque, N.M. • Stadium: University Stadium Attendance: 19852

Kickoff time: 2:08 pm • End of Game: 5:25 • Total elapsed time: 3:17 Officials: Referee: Kevin Hassell; Umpire: Apollo Martin; Linesman: Tim Crowley: Line judge: David Young: Back judge: Bobby Lynn; Field judge: Gabriel DeLeon; Side judge: Mark Graves; Center judge: Bill Bishop; Temperature: 77 • Wind: 5 MPH • Weather: Paradise



ALBUQUERQUE, N.M. --- Boise State exacted a measure of revenge against New Mexico as Brett Rypien looked every bit the part of a first team all-conference quarterback, going 21-for-28 for 391 yards and five touchdowns in first half as the No. 19 Broncos defeated the Lobos 49-21.

The loss dropped the Lobos to 2-3 overall and 1-1 in the Mountain West, with a date with Air Force in the Cotton Bowl on tap next Saturday at 1:30 p.m. Mountain Time in a game on ESPN News.

Both teams went 3-and-out on their opening possessions, but BSU went on top 7-0 after an 81yard drive aided by two 15-yard face mask penalties on UNM and a dropped interception. The drive ended with the first of five touchdowns from Rypien as he hit Cedrick Wilson on a fade in the end zone. Those penalties would be a theme throughout the evening as UNM was whistled for a season-high 12.

The Lobos were able to tie the game on its next drive as after Lamar Jordan rushed three times, converting on third down, he handed the ball to Tyrone Owens, who raced up the gut untouched for a 62-yard touchdown, tying the game at 7-7, but that was the last time it would be tied.

BSU would score touchdowns on its next five drives of the half, pushing the lead to 42-7 at the half. BSU would score on its opening second half possession before UNM finally was able to answer in the fourth quarter. Most of those touchdowns were from the arm of Rypien, who threw touchdown passes of 7, 53, 54, 8 and 35 yards, two to Thomas Sperbeck and three to Wilson.

The Lobos finally ended the run of points when JuJuan Lawson, who entered at the start of the fourth quarter, led the Lobos on a 14-play, 82-yard drive as he rushed over for a touchdown on fourth down. UNM added one last score with 20 seconds left when Lamar Jordan came in and hit Anu Somoye for a 12-yard score, Somoye's first career touchdown.

New Mexico, which won the turnover battle in last year's game 4-2, threw an interception to end the first half and didn't force a turnover in the game.

The Lobos did keep up the good work on the ground, rushing for 382 yards on 61 carries, and limiting Boise State to just 65 yards on the ground on 29 carries. However, the air was a different story as Boise State went 21-for-30 for 391 yards, while UNM was just 4-for-15 for 39 yards.

Jordan led the way with 139 yards, Tyrone Owens added 82 and JuJuan Lawson had 62.

Score by Quarters	1	2	3	4	Total
Boise State	14	28	7	0	49
New Mexico	7	0	0	14	21

Nev	v Mexic	0	7	0	0	14	21			
~	T1	C!								
		Scoring play								
1st	06:49	BSU - WILSO	ON, Cedric	k 7 yd p	ass fron	n RYPIEN	, Brett (RAUSA, Ty	yler kick), 1	12-81 5:11
	05:01	NM - OWENS	, Tyrone 6	52 yd ru	n (SANE	ERS, Jas	on kick)	, 4-75 1:4	18	
	03:37	BSU - WILSO	DN, Cedricl	k 53 yd	pass fro	m RYPIE	N, Brett	(RAUSA, 1	Tyler kick),	4-75 1:24
									-	

14:01 BSU - McNICHOLS, J. 9 yd run (RAUSA, Tyler kick), 8-52 2:35
10:44 BSU - SPERBECK, T. 54 yd pass from RYPIEN, Brett (RAUSA, Tyler kick), 4-94 1:09
10:41 BSU - WILSON, Cedrick 8 yd pass from RYPIEN, Brett (RAUSA, Tyler kick), 7-56 3:25 BSU - SPERBECK, T. 35 yd pass from KIPILIN, Blett (MAUSA, Tyler kick), 6-76 1:45 BSU - McNICHOLS, J. 3 yd run (RAUSA, Tyler kick), 8-58 4:02 NM - LAWSON, Julian 6 yd run (SANDERS, Jason kick), 14-82 7:06 NM - SOMOYE, Anu 12 yd pass from JORDAN, Lamar (SANDERS, Jason kick), 11-74 5:23 01:10

RSII

	530	INIVI
FIRST DOWNS	22	23
RUSHES-YARDS (NET)	29-65	61-382
PASSING YDS (NET)	391	39
Passes Att-Comp-Int	30-21-0	15-4-1
TOTAL OFFENSE PLAYS-YARDS	59-456	76-421
Fumble Returns-Yards	0-0	0-0
Punt Returns-Yards	2-16	15
Kickoff Returns-Yards	0-0	4-64
Interception Returns-Yards	1-0	0-0
Punts (Number-Avg)	3-42.7	6-36.8
Fumbles-Lost	1-0	1-0
Penalties-Yards	2-15	12-88
Possession Time	23:53	36:07
Third-Down Conversions	5 of 8	6 of 16
Fourth-Down Conversions	0 of 0	3 of 4
Red-Zone Scores-Chances	4-4	2-2
Cacke Dv. Number Varde	2 10	0.0

RUSHING: Boise State-McNICHOLS, J. 21-54; MATTISON, Alex 2-9; WOLPIN, Ryan 3-9; RYPIEN, Brett 1-1; TEAM 2-minus 8. New Mexico-JORDAN, Lamar 21-139; OWENS, Tyrone 7-82; LAWSON, JuJuan 11-62; McQUARLEY, Richard 7-40; CHESTNUT, Daryl 8-32; WOODHOUSE, Diquon 5-26; GAMBLIN, Dameon 2-1.

PASSING: Boise State-RYPIEN, Brett 21-28-0-391; STUART, Thomas 0-2-0-0. New Mexico-JORDAN, Lamai 4-14-1-39; LAWSON, JuJuan 0-1-0-0.

RECEIVING: Boise State-SPERBECK, T. 9-198; WILSON, Cedrick 9-167; ANDERSON, Chaz 2-15; MODSTER, Sean 1-11. New Mexico-QUARELLS, Matt 1-13; SOMOYE, Anu 1-12; DRENNAN, Q' 1-11; GAMBLIN, Dameon 1-3.

INTERCEPTIONS: Boise State-FORD, Raymond 1-0. New Mexico-None

FUMBLES: Boise State-TEAM 1-0. New Mexico-JORDAN, Lamar 1-0

Boise State (5-0,2-0) vs. New Mexico (2-3,1-1)
Date: Oct 07, 2016 • Site: Albuquerque, N.M. • Stadium: University Stadium

Kickoff time: 7:05 pm • End of Game: 10:37 • Total elapsed time: 3:32 Officials: Referee: C. Castleberry; Umpire: Jin Adams; Linesman: Cal McNeill; Line Judge: Kelly Deterding: Back Judge: Donie Aultman; Field Judge: Scott Gaines; Side Judge: Anth. Flemming: Center Judge: Chris Tallent; Temperature: 66 F • Wind: 10 MPH • Weather: Clear



DALLAS, Texas --- In a game in which the offenses were the stars and main attraction, it was UNM's defense that came up huge time and again in the fourth quarter when it needed it. The Lobos, holding onto a 45-40 lead, twice made fourth down stops in the final three minutes, and the offense ran for 373 yards as New Mexico evened its record at 3-3 with a 45-40 win over Air Force, a team receiving votes in the national poll.

The Lobos also improved to 2-1 in the Mountain West, and have now won seven conference games

Up 35-27 at the break, the Lobo defense forced an immediate three-and-out to open the half, and Lamar Jordan and company went 80 yards in nine plays, with Richard McQuarley scoring UNM's third 1-yard TD of the game, making it 42-27. Air Force answered with a 20-yard touchdown pass on thirdand-16, making it 42-34. The Lobos then got a key score late in the third when after the offense stalled, Jason Sanders bombed a 49-yard field goal that easily had another 15 yards on it. That career-long kick made it 45-34, and kept the game at two scores.

From there the defenses took over. The Lobos forced a punt after a first down, but UNM's offense stalled as Lamar Jordan went out with a hamstring issue, forcing Austin Apodaca into the game for the first time since injuring his collar bone at Rutgers. The Lobo offense would go four straight drives without a first down, forcing UNM's defense to have to answer.

On the next drive the Lobos forced a three-and-out after one of Nik D'Avanzo's 2.5 tackles for a loss. After another punt, the Lobos finally allowed a score as Air Force went 54 yards in seven plays, cutting the lead to 45-40. The two-point conversion pass was knocked away, keeping it a five-point margin.

Air Force got the ball back with 3:45 to go at its own 37, but the Falcons lost one yard on the drive, with three straight incompletions giving UNM the ball at the Air Force 36. UNM couldn't get the first down it needed and punted to the 12-yard line, and Air Force with 1:54 left had one last shot.

After a holding penalty and a short completion, Air Force's Nate Romine somehow flipped an underhanded toss to Tim McVey for a 20-yard gain to the Air Force 40 with just over a minute to go, but the defense forced four straight incompletions with breakups by Lee Crosby and Dakota Cox. UNM then took two kneel downs to end the game.

It looked like there were going to be fireworks in the daytime of the Texas State Fair, as the Cotton Bowl turf saw plenty of offense to the tune of 974 combined yards. UNM scored a season-high 35 points in the first half as Lamar Jordan and the offense had the option working.

Score by Quarters	1	2	3	4	Total
New Mexico	14	21	10	0	45
Air Force	10	17	7	6	40

Qtr	Time	Scoring play
1st		NM - McQUARLEY, Richard 1 yd run (SANDERS, Jason kick), 3-75 1:03
		AF - STREBEL, Luke 48 yd field goal, 7-43 3:19
		NM - GIPSON, Teriyon 60 yd run (SANDERS, Jason kick), 3-75 1:12
		AF - OWENS, Jacobi 43 yd run (STREBEL, Luke kick), 4-75 1:25
2nd		NM - OWENS, Tyrone 1 yd run (SANDERS, Jason kick), 12-71 6:42
		AF - ROBINETTE, Jale 53 yd pass from ROMINE, Nate (STREBEL, Luke kick), 6-75 2:51
		NM - GIPSON, Teriyon 12 yd pass from JORDAN, Lamar (SANDERS, Jason kick), 7-60 3:34
		AF - ROMINE, Nate 1 yd run (STREBEL, Luke kick), 10-75 4:49
		NM - DRENNAN, Q' 45 yd pass from JORDAN, Lamar (SANDERS, Jason kick), 2-42 0:42
		AF - STREBEL, Luke 37 yd field goal, 7-55 1:10
3rd		NM - McQUARLEY, Richard 1 yd run (SANDERS, Jason kick), 9-80 4:50
		AF - CLEVELAND, R. 20 yd pass from ROMINE, Nate (STREBEL, Luke kick), 7-75 1:54
		NM - SANDERS, Jason 49 yd field goal, 10-23 4:52
4th	05:22	AF - McVEY, TIM 6 yd run (ROMINE, Nate pass failed), 7-54 2:13

	NM	AF
FIRST DOWNS	18	24
RUSHES-YARDS (NET)	55-373	49-251
PASSING YDS (NET)	70	280
Passes Att-Comp-Int	8-3-0	24-12-0
TOTAL OFFENSE PLAYS-YARDS	63-443	73-531
Fumble Returns-Yards	0-0	0-0
Punt Returns-Yards	1-4	1-7
Kickoff Returns-Yards	4-160	1-22
Interception Returns-Yards	0-0	0-0
Punts (Number-Avg)	5-37.0	4-46.8
Fumbles-Lost	1-0	2-0
Penalties-Yards	3-25	4-41
Possession Time	31:25	28:35
Third-Down Conversions	9 of 15	3 of 11
Fourth-Down Conversions	0 of 0	1 of 3
Red-Zone Scores-Chances	4-4	4-4
Sacks By: Number-Yards	3-20	0-0

RUSHING: New Mexico-GIPSON, Teriyon 9-140; OWENS, Tyrone 16-126; JORDAN, Lamar 6-51; McQUARLEY, Richard 14-31; GAMBLIN, Dameon 1-14; CHESTNUT, Daryl 5-13; APODACA, Austin 2-2; TEAM 2-minus 4. Air Force-OWENS, Jacobi 10-166; JOHNSON, D.J. 10-65; McVEY, TIM 6-44; DAVERN, Shayne 7-23; ROMINE, Nate 13-15; WILLIAMS, Tyler 1-1; CLEVELAND, R. 2-minus 3.

PASSING: New Mexico-JORDAN, Lamar 3-6-0-70; APODACA, Austin 0-2-0-0, Air Force-ROMINE, Nate

RECEIVING: New Mexico-DRENNAN, Q' 2-58; GIPSON, Teriyon 1-12. Air Force-ROBINETTE, Jale 7-182; DAVERN, Shayne 3-57; McVEY, TIM 1-21; CLEVELAND, R. 1-20.

INTERCEPTIONS: New Mexico-None. Air Force-None

FUMBLES: New Mexico-GAMBLIN, Dameon 1-0. Air Force-OWENS, Jacobi 1-0; CLEVELAND, R. 1-0

New Mexico (3-3,2-1) vs. Air Force (4-2,1-2) Date: Oct 15, 2016 • Site: Dallas, Texas • Stadium: Cotton Bowl Attendance: 18756

Kickoff time: 2:32 pm • End of Game: 6:16 pm • Total elapsed time: 3:44 Officials: Referee: Kevin Mar: Umpire: Matt Salas: Linesman: John Braun; Line judge: Darren Deckard: Back Judge: David Baldwin: Field judge: John Wisnewski: Side judge: Mario Seneca: Center judge: Corey Long: Temperature: 85 • Wind: 51 4 mph • Weather: Partly Cloudy

SEASON BOX SCORES



ALBUQUERQUE, N.M. --- In an amazing coincidence that defies statistics, the Lobos lost the opening coin toss for the seventh time in seven games this year. That was about the only thing that didn't go UNM's way on this night.

The Lobos picked off a pass and scored on the third play of the game and the squad got eight touchdowns from eight different players as New Mexico rolled to 622 yards of offense and an easy 59-17 win over ULM. The win pushed UNM to 4-3 on the season and dropped ULM to 2-5, and it sets up a big game on Saturday night in Honolulu against Hawai'l, a 34-27 double-overtime winner over Air Force on Saturday.

The 622 yards for UNM marked the second time this season that the team eclipsed the 600-yard mark, and the third time under Bob Davie. It tied for the 11th-most yards in school history, equaling the amount UNM picked up against Utah in 1971. It was the most yards since getting 633 against Utah in 2003.

ULM had the opening possession, and on third-and-1, Will Collins, a freshman making his first career start, was picked off by Jadon Boatright right at the 40-yard line. Boatright raced in from there with a touchdown on his first career interception. UNM then forced a three and out and UNM wasted little time making it 14-0 as Richard McQuarley scored to cap a four-play, 72-yard drive, and the rout was on.

UNM would score two more times in the quarter, on a 6-yard Teriyon Gipson run and an 83-yard run by Tyrone Owens, the fifth-longest run in school history, to give UNM a commanding 28-0 lead after one quarter, and it was basically on cruise control from there. Even when things didn't go right, they sort of went right.

After a 10-yard catch with 12 second left in the half for a touchdown to make it 34-3, UNM picked up a 15-yard penalty and then a 10-yard penalty, making the extra point the equivalent of a 45-yard field goal. Didn't matter to Jason Sanders, who went 8-for-8 on PATs, hit a 36-yard field goal and 10 touchbacks on 10 kickoffs.

Up 35-3 at the break, UNM received the opening kickoff for the second half, and Elijah Lilly made ULM pay, taking the kick at the 7-yard line, racing around the left side, breaking a tackle and scampering in for a 93-yard touchdown. The reigning Mountain West Special Teams Player of the Week, Lilly extended UNM's streak to seven straight years with a kickoff return touchdown.

UNM got the lead all the way up to 52-3 after a Diquon Woodhouse touchdown and Sanders' field goal before ULM scored two fourth quarter touchdowns within a minute of each other on a 1-yard run and then a 30-yard pass after a fumble, UNM's third lost fumble of the game.

Daryl Chestnut capped the scoring with a 4-yard touchdown run.

Overall, UNM rushed for 476 yards on 51 carries, and Lamar Jordan and Juluan Lawson combined to throw for 146 yards through the air. Defensively, UNM allowed just 235 yards, the lowest total to an FBS opponent since a 16-14 loss at New Mexico State when UNM allowed just 208 yards to the Aggies.

Score by Quarters	1	2	3	4	Total
ULM	0	3	0	14	17
New Mexico	28	7	17	7	59

Qtr	Time	Scoring play
1st	13:44	NM - BOATRIGHT, Jadon 40 yd interception return (SANDERS, Jason kick)
	11:21	NM - McQUARLEY, Richard 12 yd run (SANDERS, Jason kick), 4-72 1:26
	04:07	NM - GIPSON, Teriyon 6 yd run (SANDERS, Jason kick), 11-85 4:25
	01:04	NM - OWENS, Tyrone 83 yd run (SANDERS, Jason kick), 1-83 0:11
2nd		ULM - Ford, Craig 33 yd field goal, 45 1:49
	00:12	NM - GAMBLIN, Dameon 10 yd pass from JORDAN, Lamar (SANDERS, Jason kick), 8-86 4:4
3rd		NM - LILLY, Elijah 93 yd kickoff return (SANDERS, Jason kick)
	06:21	NM - WOODHOUSE, Diquon 36 yd run (SANDERS, Jason kick), 8-89 4:43
	02:33	NM - SANDERS, Jason 36 yd field goal, 5-25 2:13
4th	13:35	ULM - Koufie, Thomas 1 yd run (Ford, Craig kick), 10-75 3:58
	12:33	ULM - Brown, Xavier 30 yd pass from Evans, Caleb (Ford, Craig kick), 1-30 0:07
	06:06	NM - CHESTNUT, Daryl 4 yd run (SANDERS, Jason kick), 11-75 6:27

	ULM	NM
FIRST DOWNS	12	23
RUSHES-YARDS (NET)	41-115	51-476
PASSING YDS (NET)	120	146
Passes Att-Comp-Int	22-12-2	11-7-0
TOTAL OFFENSE PLAYS-YARDS	63-235	62-622
Fumble Returns-Yards	2-6	0-0
Punt Returns-Yards	1-19	1-9
Kickoff Returns-Yards	0-0	3-117
Interception Returns-Yards	0-0	2-40
Punts (Number-Avg)	8-42.1	1-44.0
Fumbles-Lost	0-0	4-3
Penalties-Yards	6-52	7-70
Possession Time	27:30	32:30
Third-Down Conversions	7 of 17	7 of 10
Fourth-Down Conversions	0 of 0	0 of 0
Red-Zone Scores-Chances	2-2	5-5
Sacks By: Number-Yards	0-0	5-21

RUSHING: ULM-Collins, Will 11-35; Koufie, Thomas 6-28; Carter, Duke 7-24; Luckett, Ben 9-19; Green, Marcus 2-7; Evans, Caleb 6-2. New Mexico-OWENS, Tyrone 9-171; GIPSON, Teriyon 8-84; McOUARLEY, Richard 9-68; WOODHOUSE, Diquon 4-67; CHESTNUT, Daryl 10-48; JONES, Jahvon 5-38; LAWSON, Julian 1-5; JORDAN, Lamar 5-minus 5.

PASSING: ULM-Evans, Caleb 12-15-1-120; Collins, Will 0-7-1-0. New Mexico-JORDAN, Lamar 5-9-0-107; LAWSON, JuJuan 2-2-0-39.

RECEIVING: ULM-Brown, Xavier 2-32; Holley, Ajalen 2-17; McCray, Markis 2-13; Williams, Brian 1-33; Perrier, Tre' 1-8: Carter, Duke 1-6: Newels, Kyle 1-4: Koufle, Thomas 1-4: Green, Marcus 1-3. New Mexico-REED, Patrick 1-45; DRENNAN, O' 1-39; DAVIS, Chris 1-26; HARRIS, Emmanuel 1-13; GAMBLIN, Dameon 1-10; QUARELLS, Matt 1-9: OWENS, Tyrone 1-4.

INTERCEPTIONS: ULM-None. New Mexico-BOATRIGHT, Jadon 1-40; ROTHSCHILLER, Jake 1-0.

FUMBLES: ULM-None. New Mexico-GIPSON, Teriyon 1-1; WOODHOUSE, Diquon 1-1; JORDAN, Lamar 1-1; CHESTNUT, Daryl 1-0.

ULM (2-5) vs. New Mexico (4-3)
Date: Oct 22, 2016 • Site: Albuquerque, N.M. • Stadium: University Stadium

Kickoff time: 7 pm • End of Game: 10:10 pm • Total elapsed time: 3:10 Officials: Referee: Ted Pitts: Umpire: Ken Huffhines: Linesman: Greg LeFils Sr. Line judge: Walter Flowers; Back judge: Jay Brown; Field judge: Mike Boshers: Side judge: Chip Shields; Center judge: Chris Garner: Temperature: 70 • Wind: Soll • a Weather: Partly cloud; 0%6

28 21

Game 8: 10-29-2016 Honolulu, Haw. Att: 18,099

HONOLULU, Hawaii --- In a game that felt like a defensive play would win it ... a defensive play won it. Daniel Henry zipped through the line and forced a Diocemy Saint Juste fumble and Lee Crosby scooped and scored from 46 yards out as New Mexico won its third straight for the first time since 2007 as UNM beat Hawai'i 28-21 in a game marred by torrential rain throughout.

After Crosby's and Henry's heroics, UNM needed one more stop defensively, and the third time on the drive was the charm. Hawai'i methodically moved down the field after Crosby's touchdown with 8:53 left, converting two straight fourth-and-2 opportunities. After an eight-yard pass to the UNM 8-yard line, Nik D'Avanzo and Donnie White teamed up to hold Steve Lakalaka to a yard on third down, setting up another fourth down opportunity. With the clock winding down and under 2:30 to go, D'Avanzo knifed through the Hawai'i line and took down Lakalaka for no gain after a measurement.

From there, UNM needed two first downs and Diquon Woodhouse, Teriyon Gipson and Tyrone Owens combined to get them, giving UNM a hard fought win on the island of Oahu.

Tied at 14-14, UNM took the lead late in the third quarter when Owens burst up the middle and got a tremendous downfield block from Matt Quarells and scored to make it 21-14, pushing him over the 100-yard mark in the process. The Rainbow Warriors (4-5, 3-2 MW) answered with a 56-yard drive to tie it at 21-21 as Lakalaka scored from four yards out.

UNM punted after that, but a big tackle on coverage by Bijon Parker set up the stage for the ensuing run plays by Hawai'i and the fumble recovery that won it.

UNM went up 14-0 in the first quarter, scoring on runs by Richard McQuarley of 1-yard and 11 yards by Teriyon Gipson. Hawai'i answered with 14 in the second quarter, scoring on a 6-yard quarterback run and a 2-yard run on a fake field goal at the halftime gun.

Lamar Jordan started for UNM and was 4-for-6 for 58 yards and a pick in the first half. Austin Apodaca came in for the second half and was 7-for-9 for 26 yards, but his accuracy opened up the middle of the field, allowing Owens to take advantage.

Score by Quarters	1	2	3	4	Total
New Mexico	14	0	7	7	28
Hawai'i	0	14	0	7	21

Qtr	Time	Scoring play
1st	06:59	NM - McQUARLEY, Richard 1 yd run (SANDERS, Jason kick), 11-56 5:4
	00:33	NM - GIPSON, Teriyon 11 yd run (SANDERS, Jason kick), 9-75 4:51
2nd	10:56	UH - BROWN, Dru 6 yd run (SANCHEZ, R. kick), 10-75 4:37
	00:00	UH - WOOLSEY, Ikaika 2 yd run (SANCHEZ, R. kick), 5-40 0:51
3rd	00:01	NM - OWENS, Tyrone 72 yd run (SANDERS, Jason kick), 1-72 0:13
4th	12:49	UH - LAKALAKA, S. 4 yd run (SANCHEZ, R. kick), 8-56 2:11
	08-53	NM - CROSRY Lee 46 vd fumble recovery (SANDERS Jason kick)

	INIVI	UH
FIRST DOWNS	15	16
RUSHES-YARDS (NET)	40-237	40-125
PASSING YDS (NET)	84	173
Passes Att-Comp-Int	15-11-1	28-16-0
TOTAL OFFENSE PLAYS-YARDS	55-321	68-298
Fumble Returns-Yards	1-46	0-0
Punt Returns-Yards	4-16	4-36
Kickoff Returns-Yards	1-18	2-67
Interception Returns-Yards	0-0	1-3
Punts (Number-Avg)	6-47.2	6-44.8
Fumbles-Lost	1-0	2-1
Penalties-Yards	8-79	1-10
Possession Time	30:18	29:42
Third-Down Conversions	5 of 12	2 of 13
Fourth-Down Conversions	1 of 1	3 of 5
Red-Zone Scores-Chances	2-2	3-4
Sacks By: Number-Yards	2-10	0-0

RUSHING: New Mexico-OWENS, Tyrone 12-134; GIPSON, Teriyon 17-73; McQUARLEY, Richard 6-17; JORDAN, Lamar 2-12; WOODHOUSE, Diquon 1-5; TEAM 1-minus 2; CHESTNUT, Daryl 1-minus 2: Hawai'i-SAINT JUSTE, D. 17-77; LAKALAKA, S. 9-23; HARRIS, Paul 5-12; BROWN, Dru 8-11; WOOLSEY, Ikaika 1-2.

ш

PASSING: New Mexico-APODACA, Austin 7-9-0-26; JORDAN, Lamar 4-6-1-58. Hawai'i-BROWN, Dru 16-28-0-173.

RECEIVING: New Mexico-GAMBLIN, Dameon 4-41; GIPSON, Teriyon 2-15; OWENS, Tyrone 2-9; HARRIS, Emmanuel 1-10; McCUJARLEY, Richard 1-6; OUARLELS, Matt 1-3. Hawai'l-KEMP, Marcus 8-89; URSUA, John 5-44; EWALIKO, Kedlan 2-31; COLLIE, Dylan 1-9.

INTERCEPTIONS: New Mexico-None. Hawai'i-HENDERSON, T. 1-3.

FUMBLES: New Mexico-GIPSON, Teriyon 1-0. Hawai'i-URSUA, John 1-0; SAINT JUSTE, D. 1-1.

New Mexico (5-3,3-1) vs. Hawai'i (4-5,3-2) Date: Oct 29, 2016 • Site: Honolulu, HI • Stadium: Aloha Stadium Attendance: 23964

Kickoff time: 6:08 pm • End of Game: 9:17 • Total elapsed time: 3:09 Officials: Referee: David Alvarez: Umpire: Stuart Schake: Linesman: George Shoup Line judge: Steve Hoslett: Back judge: Mike Aaronian; Field judge: Allan Nicholson; Side judge: Richard Ockey; Center judge: Timothy Davis; Temperature: 76 deg. • Wind: NE 13 • Weather: Showers TURNSTILE ATTENDANCE: 19,158

EASON BOX SCORES



ALBUQUERQUE, N.M. --- It wasn't exactly "Easy Like Sunday Morning", but it sure finished on Sunday morning. Thanks to a hellacious thunder storm that knocked out power briefly at University Stadium and delayed the game at halftime nearly two hours, the University of New Mexico Lobos clinched bowl eligibility for a second straight season with a 35-26 win over the Nevada Wolf Pack, a team that soundly defeated UNM a year ago.

The win moved the Lobos to 6-3 overall and 4-1 in the Mountain Division of the Mountain West, keeping pace with Boise State for a tie for second place. The Lobos remained one game behind Wyoming for first place in the conference. It also gave UNM its first four -game winning streak since the 2004 season, when UNM won five straight.

The Lobos will now go bowling for a second consecutive year, only the fourth time that's happened and the first since the team went three straight times, in 2006 and 2007.

Play resumed after a one hour, 49-minute delay at 10:43 p.m., and UNM's defense immediately forced a three-and-out, setting up UNM's offense. Under Austin Apodaca, the Lobos moved the ball right down the field as Apodaca mixed the pass and run well. However, on a fumble at the 4-yard line, Apodaca got hurt on the recovery, and Lamar Jordan, who started, entered back into the game. He promptly dashed into the end zone from the four to give UNM the lead for good.

Apodaca returned on the next series and hit Emmanuel Harris for a 44-yard touchdown on a third-andsix play, giving UNM a 28-14 lead. Nevada however, would answer with the next two touchdowns, but Nevada's kicking game, once a major strength, proved its undoing. After a Brandon Scott 19-yard touchdown catch, Spencer Pettit's extra point was blocked by Ryan Santos, keeping the margin at eight, 28-20.

Nevada's next offensive play went for a 57-yard touchdown to Ahki Muhammad, this with 11:31 to go. Needing a two-pointer to tie, Tyler Gangi's pass was knocked away by Nias Martin, keeping UNM

After another punt, UNM's defense, as it did when needed against San José State and Air Force during this streak, came through. Down just two and starting at its own 20, Nevada went nowhere in three plays. First, Kimmie Carson blew up James Butler on an inside handoff, and then he got in Gangi's face and forced an incompletion. On third down, Jadon Boatright knocked away a pass intended for Jerico Richardson, forcing a punt.

That was all UNM needed. Apodaca led a brilliant eight play, 57 yard drive for a touchdown to ice it away. After a run for no gain on the first play, he scrambled around, buying time until he found Cole Gautsche for a short gain. Apodaca than hit Dameon Gamblin with a big completion for a first down to the Nevada 43-yard line. From there, Gipson, who finished with 121 yards on the ground, gained three, and then Apodaca went for 29, sliding at the end to stay in bounds. He would score to seal it three plays later.

Score by Quarters	1	2	3	4	Total
Nevada	0	14	0	12	26
New Mexico	7	7	14	7	35

- 1	INCA	aua			U 1	41	U	12	20			
New Mexico				7	7	14	7	35				
(2tr	Time	Scoring play	У								
7	lst	09:45	NM - McQUAI	RLEY,	Richard	3)	yd run	(SANDEI	RS, Jason I	kick),	11-75	5:15

09:45 MM - McQUARLEY, Richard 3 yd run (SANDERS, Jason kick), 11-75 5:15

13:36 NV - BUTLER, James 9 yd run (FETTIT, Spencer kick), 9:40 3:35

06:13 NV - DEMPS, Wyat1 12 yd pass from GANGI, Ty (PETTIT, Spencer kick), 8:91 2:28

02:17 NM - OWENS, Tyrone 25 yd run (SANDERS, Jason kick), 8-75 3:56

05:50 NM - JORDAN, Lamar 4 yd run (SANDERS, Jason kick), 14-63 7:41

10:16 NM - HARRIS, Emmanuel 44 yd pass from GANGI, Ty (PETTIT, Spencer kick blockd), 6-66 2:57

13:19 NV - SCOTT, Brandon 19 yd pass from GANGI, Ty (PETTIT, Spencer kick blockd), 6-75 2:57

10:13 NW - WIHAMMAD, Ahki 57 yd pass from GANGI, Ty (GANGI, Ty pass failed), 1-57 0:08

10:54 NM - APODACA, Austin 4 yd run (SANDERS, Jason kick), 8-57 4:49

	NV	NM
FIRST DOWNS	19	23
RUSHES-YARDS (NET)	23-108	64-373
PASSING YDS (NET)	301	100
Passes Att-Comp-Int	34-19-2	12-8-1
TOTAL OFFENSE PLAYS-YARDS	57-409	76-473
Fumble Returns-Yards	0-0	0-0
Punt Returns-Yards	0-0	1-6
Kickoff Returns-Yards	1-23	3-47
Interception Returns-Yards	1-0	2-9
Punts (Number-Avg)	4-41.2	4-52.8
Fumbles-Lost	0-0	2-1
Penalties-Yards	5-25	6-41
Possession Time	19:51	40:09
Third-Down Conversions	3 of 10	11 of 18
Fourth-Down Conversions	0 of 0	2 of 2
Red-Zone Scores-Chances	3-3	3-4
Sacks By: Number-Yards	0-0	1-10

RUSHING: Nevada-BUTLER, James 16-94; MUHAMMAD, Ahki 1-17; KINCAIDE, J. 3-0; GANGI, Ty 2-0; TEAM 1-minus 3. New Mexico-GIPSON, Teriyon 20-121; JORDAN, Lamar 9-88; OWENS, Tyrone 12-69; APODACA, Austin 5-43; McQUARLEY, Richard 14-43; CHESTNUT, Daryl 3-11; TEAM 1-minus 2.

PASSING: Nevada-GANGI, Ty 19-34-2-301. New Mexico-APODACA, Austin 7-9-0-96; JORDAN, Lamar 1-3-1-4

RECEIVING: Nevada-DEMPS, Wyatt 6-92; HENDERSON, H. 4-32; RICHARDSON, J. 3-45; MUHAMMAD, Ahki 2-57; GIPSON, Jarred 2-13; KINCAIDE, J. 1-43; SCOTT, Brandon 1-19. New Mexico-REED, Patrick 2-26; HARRIS, Emmanuel 1-44; GAMBLIN, Dameon 1-8; DAVIS, Chris 1-7; GAUTSCHE, Cole 1-6; McQUARLEY, Richard 1-5; OWENS, Tyrone 1-4.

INTERCEPTIONS: Nevada-MITCHELL, E. 1-0. New Mexico-SANTOS, Ryan 1-6; OCASIO, Austin 1-3

FUMBLES: Nevada-None. New Mexico-APODACA, Austin 1-0; JORDAN, Lamar 1-1.

Nevada (3-6,1-4) vs. New Mexico (6-3,4-1) Date: Nov 05, 2016 \bullet Site: Albuquerque, N.M. \bullet Stadium: University Stadium Attendance: 17290

Kickoff time: 8:26 pm • End of Game: 1:10 am • Total elapsed time: 2:55 Officials: Referee: Kevin Boltman; Umpire: Mike Henderson; Linesman: Gregory Downum; Line judge: Jay Bilbo: Back judge: Al Moore; Field judge: Scotter Asel; Side judge: Dave Curschman; Center judge: Darren Winkley; Temperature: 55 • Wind: 5 MPH • Weather: Overcast/Rain Game was delayed by lightning after halftime (1:49)



Game 10: 11-2-2016 Logan, Utah Att: 15,212

LOGAN, Utah --- There isn't a kicker in the FBS having a better season statistically than New Mexico's Jason Sanders. He proved that again on Saturday night. With the bright lights of ESPN2 on, Sanders hit a 40-yard field goal with 1:06 left in the game, giving UNM its fifth straight win, beating Utah State in Logan 24-21. The win moved the Lobos to 7-3 overall and 5-1 in the Mountain West, and into a first place tie with Boise State and Wyoming at 5-1 with two games to go.

Sanders' field goal was his third of the night and it capped a huge second half comeback as UNM was down 21-6 after the opening drive of the third guarter. The kick was set up after a beautiful drive that followed a goal line stand. With the game tied at 21-21, Utah State drove from its 37 to the Lobo 2-yard line, sitting at second and goal from the two. Three times the Aggies (3-7, 1-6 MW) handed the ball to short yardage back Tonny Lindsey, and three times he was rebuffed.

First Dakota Cox nailed him at the line for no gain., On third and goal, Lindsey got a yard before Daniel Henry brought him down. Facing fourth down and staring at an 18-yard field goal with just over 5 ½ minutes left, the Aggies went for the touchdown, and Nias Martin tripped Lindsey up, and Cox finished him off just in front of the goal line.

That gave UNM the ball 99 ½ yards away, and they eventually got 76, more than enough for Sanders. Facing a third and 4 from the seven, Teriyon Gipson took an option pitch for 11 yards and a first down, and then UNM methodically moved the ball down the field. The Lobos got a Gipson 15-yarder to give him 100 for the game and move into Aggie territory, and then a pass interference call put UNM in field goal range. Three plays later Sanders nailed his career-high third of the day to make it 24-21.

UNM then had to play defense, and they held. Utah State converted a fourth and 1 to midfield, and then got 33 yards on the next play, an 18-yard pass and a roughing penalty to put the Aggies in field goal range at the 19 with 22 seconds left. Utah State then saw Kent Myers complete a pass to Ron'Quavion Tarver for an apparent touchdown with 16 seconds left, but Tarver was called for offensive pass interference, moving the ball back to the Lobo 34.

Utah State then burned its last timeout, and that would haunt them. With 16 seconds left, Myers was forced the scramble and got 9 yards on first and 25, but instead of trying to spike the ball, Utah State sprinted its field goal unit on the field. However, with the ball on the hashmark away from the Aggie bench, they got the kick off after the whistle, but it was well short anyways.

UNM needed the comeback because it mustered just two Jason Sanders field goals in the first half, and that couldn't match Utah State which scored on a pair of short Lindsey runs on the opening two drives. The Aggies took the second half kickoff down the field and scored, again from Lindsey, making it 21-6 and setting up UNM's comeback.

The Lobos got back in it quickly. Apodaca led UNM 76 yards in 11 plays (the exact same as the winning field goal drive) and Gipson scored from five yards out. After a three-and-out, UNM again scored a touchdown with a 37-yard Apodaca to Q' Drennan pass starting the drive and Gipson ending it. That made it 21-19, and Richard McQuarley scored for a two-point conversion to make it 21-21.

Score by Quarters	1	2	3	4	Total
New Mexico	0	6	15	3	24
Utah State	14	0	7	0	21

Scoring play
US - LINDSEY, Tonny 13 yd run (WARREN, Brock kick), 8-62 3:12
US - TARVER, R. 22 yd pass from MYERS, Kent (WARREN, Brock kick), 6-71 1:34
NM - SANDERS, Jason 36 yd field goal, 7-56 2:36
NM - SANDERS, Jason 37 yd field goal, 9-57 2:21
US - LINDSEY, Tonny 4 yd run (WARREN, Brock kick), 6-85 2:17
NM - GIPSON, Teriyon 5 yd run (SANDERS, Jason kick), 11-76 5:46
NM - GIPSON, Teriyon 4 yd run (MCQUARLEY, Richard rush), 5-56 2:26
NM - SANDERS, Jason 40 yd field goal, 11-76 4:29 02:25

00:44 12:35

3rd

	NM	US
FIRST DOWNS	22	21
RUSHES-YARDS (NET)	57-249	28-128
PASSING YDS (NET)	154	263
Passes Att-Comp-Int	17-8-0	27-21-1
TOTAL OFFENSE PLAYS-YARDS	74-403	55-391
Fumble Returns-Yards	0-0	0-0
Punt Returns-Yards	0-0	0-0
Kickoff Returns-Yards	3-61	2-50
Interception Returns-Yards	1-0	0-0
Punts (Number-Avg)	3-41.7	4-33.5
Fumbles-Lost	0-0	0-0
Penalties-Yards	6-64	7-75
Possession Time	36:36	23:24
Third-Down Conversions	5 of 14	4 of 11
Fourth-Down Conversions	1 of 3	1 of 2
Red-Zone Scores-Chances	4-5	2-4
Sacks By: Number-Vards	1-5	0-0

RUSHING: New Mexico-GIPSON, Teriyon 18-107; McQUARLEY, Richard 14-44; OWENS, Tyrone 10-37; APODACA, Austin 2-26; JORDAN, Lamar 8-17; CHESTNUT, Daryl 3-12; GAMBLIN, Dameon 1-5; WOODHOUSE, Diquon 1-1. Utah State-HOBBS, Damion 5-42; LINDSEY, Tonny 12-26; HUNT, Lajuan 3-21; MYERS, Kent 4-18; WILLIAMS, K. 2-14; BRIGHT, Gerold 2-7.

PASSING: New Mexico-APODACA, Austin 6-13-0-109; JORDAN, Lamar 2-4-0-45. Utah State-MYERS, Kent

RECEIVING: New Mexico-REED, Patrick 3-32; DRENNAN, Q* 2-78; QUARELLS, Matt 1-34; HARRIS, Emman 1-6; GAMBLIN, Dameon 1-4. Utah State-TARVER, R. 6-84; RODRIGUEZ, A. 3-46; ROBERTS, B. 3-18; HUN Lajuan 2-30; BRIGHT, Gerold 2-13; COLSTON-GREEN 1-48; HOUSTON, Wyatt 1-10; LEWIS, Rayshad 1-8; LEEUWEN, Z. 1-6; WILLIAMS, K. 1-0.

INTERCEPTIONS: New Mexico-SANTOS, Ryan 1-0. Utah State-None

FUMBLES: New Mexico-None. Utah State-None

New Mexico (7-3,5-1) vs. Utah State (3-7,1-6) Date: Nov 12, 2016 • Site: Logan, Utah • Stadium: Maverik Stadium Attendance: 15212

Kickoff time: 8:21 pm • End of Game: 11:43 pm • Total elapsed time: 3:22 Officials: Referee: Kevin Mar; Umpire: Matt Salas: Linesman: John Braun; Line judge: Darren Deckard: Back judge: David Baldwin; Field judge: John Wisnewski; Side judge: Mario Seneca: Center judge: Corey Long: Temperature: 50 • Wind: 4 NE • Weather: Partly Cloudy



FT. COLLINS, Colo. — For the second straight year, New Mexico entered its 11th game of the season with a Mountain West title game shot firmly in play and Colorado State in the way. For the second straight year, Colorado State dashed UNM's dream. The Lobos, who could still tie for the Division title, allowed over 500 yards of offense for just the second time this season and the Rams ended their run in Hughes Stadium with a 49-24 win over the Lobos.

New Mexico, which dropped to 7-4 overall and 5-2 in the Mountain West, can still win a share of the Mountain Division title with a Boise State loss to Air Force on Friday night and then a win over Wyoming in the regular season finale. That game will kickoff at 8:15 p.m. in Albuquerque, and it has been selected for broadcast on ESPN2.

The Lobos for the second straight game found themselves down 14-0 after two possessions as Nick Stevens threw a 19-yard touchdown pass and then ran for a 14-yard score.

The Lobos answered with a solid drive of 51 yards on nine plays, including a key fourth down conversion. UNM got on the board when Austin Apodaca hit Dameon Gamblin in the back of the end zone to make it 14-7. UNM's defense then pitched a three and out, but UNM couldn't capitalize and CSU went down and scored again as Stevens scooted in from a yard out to make it 21-7. After UNM stalled again, Corey Bojorquez flipped the field, unleashing an 80-yard punt that was downed at the 2-yard line. However, after an incompletion (the only one of the game for CSU), a long run set up the Rams near midfield, and they eventually cashed in on a 14-yard Izzy Matthews run. UNM cut the lead to 28-10 at the break when Jason Sanders connected for a career-long 51 yard field goal.

UNM couldn't get the opening second half stop they needed, but the offense was sparked by Lamar Jordan, who came in for the field goal drive and then led UNM on a pair of long scoring drives, the first capped by a Richard McQuarley touchdown and the second on a perfect pass to Gamblin for his second score.

Down 49-24, UNM inched closer when Tyrone Owens bolted around the left end for a 79-yard touchdown. The Lobos tried a pooch kick that CSU fell on, and they ran out the final 5:10 from there.

Offensively, after a rough first 25 minutes, UNM found its groove, rushing for 285 yards on 48 attempts and had 366 overall, but Colorado State rushed for 412 on just 42 carries and had 576 overall. Owens however went over the 1,000-yard mark, the 19th player to do so in school history.

Score by Quarters	1	2	3	4	Total
New Mexico	7	3	7	14	31
Colorado State	14	14	21	0	49

Qtr	Time	Scoring play
1st	09:44	CS - PERALTA, Nolan 19 yd pass from STEVENS, Nick (BRYAN, Wyatt kick), 6-80 3:02
	05:09	CS - STEVENS, Nick 14 yd run (BRYAN, Wyatt kick), 6-80 2:55
		NM - GAMBLIN, Dameon 24 yd pass from APODACA, Austin (SANDERS, Jason kick), 9-51 4:4
2nd	09:48	CS - STEVENS, Nick 1 yd run (BRYAN, Wyatt kick), 6-46 2:49
	04:46	CS - MATTHEWS, Izzy 14 yd run (BRYAN, Wyatt kick), 9-98 4:03
	00:56	NM - SANDERS, Jason 51 yd field goal, 10-41 3:50
3rd		CS - GALLUP, Michael 65 yd pass from STEVENS, Nick (BRYAN, Wyatt kick), 3-75 1:06
	07:32	NM - McQUARLEY, Richard 1 yd run (SANDERS, Jason kick), 11-75 6:22
	06:14	CS - CLARK, Detrich 32 yd run (BRYAN, Wyatt kick), 3-46 1:17
		CS - KINSEY, Marvin 75 yd run (BRYAN, Wyatt kick), 2-78 0:50
4th	09:28	NM - GAMBLIN, Dameon 18 yd pass from JORDAN, Lamar (SANDERS, Jason kick), 14-92 7:0:
	05:10	NM - OWENS, Tyrone 79 vd run (SANDERS, Jason kick), 2-81 0:52

	NM	CS
FIRST DOWNS	19	23
RUSHES-YARDS (NET)	48-285	42-412
PASSING YDS (NET)	81	164
Passes Att-Comp-Int	16-6-0	10-9-0
TOTAL OFFENSE PLAYS-YARDS	64-366	52-576
Fumble Returns-Yards	0-0	0-0
Punt Returns-Yards	1-5	2-9
Kickoff Returns-Yards	4-77	0-0
Interception Returns-Yards	0-0	0-0
Punts (Number-Avg)	5-46.2	2-58.5
Fumbles-Lost	1-0	1-0
Penalties-Yards	8-68	8-70
Possession Time	33:59	26:01
Third-Down Conversions	4 of 12	1 of 4
Fourth-Down Conversions	2 of 2	0 of 0
Red-Zone Scores-Chances	2-2	4-4
Sacks By: Number-Yards	1-6	1-9

RUSHING: New Mexico-OWENS, Tyrone 12-157; GIPSON, Teriyon 15-68; JORDAN, Lamar 9-32; McQUARLEY, Richard 7-22; CHESTNUT, Daryl 2-14; WOODHOUSE, Diquon 1-4; APODACA, Austin 2-minus 12. Colorado State-KINSEY, Marvin 10-127; MATTHEWS, Izzy 14-107; DAWKINS, Dalyn 10-102; CLARK, Detrich 3-44; STEVENS, Mick 4-19; JOHNSON, Olabis 1-13.

PASSING: New Mexico-APODACA, Austin 4-11-0-51; JORDAN, Lamar 2-5-0-30. Colorado State-STEVENS, Nick 9-10-0-164.

RECEIVING: New Mexico-GAMBLIN, Dameon 5-76; HARRIS, Emmanuel 1-5. Colorado State-GALLUP, Michael 5-116; RUIZ, Robert 2-21; PERALTA, Nolan 1-19; JOHNSON, Olabis 1-8.

5-116; RUIZ, Robert 2-21; PERALTA, Nolan 1-19; JOHNSON, Olab INTERCEPTIONS: New Mexico-None. Colorado State-None.

FUMBLES: New Mexico-APODACA, Austin 1-0. Colorado State-RUIZ, Robert 1-0.

New Mexico (7-4,5-2) vs. Colorado State (6-5,4-3)
Date: Nov 19, 2016 • Site: Fort Collins, Colo. • Stadium: Hughes Stadium
Attendance: 29133

Kickoff time: 8:21 p.m • End of Game: 11:48 • Total elapsed time: 3:27 Officials: Referee: Daniel Romeo; Umpire: Scott Teifer; Linesman: Andy Warner; Line judge: Marc Bovos; Back Judge: Christopher Als; Field judge: Ed Vinzant; Side judge: James Murphy; Center judge: Kenneth Ray; Temperature: 30 • Wind: 3 MPH NE • Weather: Clear



ALBUQUERQUE, N.M. — In the end, the numbers were truly staggering, but it's three small numbers that probably mean most to those associated with the Lobo football program, and certainly with the fan base.

Eleven.

Fifteen.

Nineteen.

Eleven is the number of conference wins in the last two seasons, a school record. Fifteen is the number of overall wins in the last two seasons, the third-most in school history. And 19. That's the number of years since the Lobos could lay a claim to a title, which they rightfully earned with a historic 56-35 win over Wyoming, giving the Lobos a share of the Mountain West's Mountain Division title.

Perhaps another key number was 29. That was the number of seniors that UNM had, and they went out in style. The game was never in doubt, and the numbers racked up by UNM's offense were truly staggering. The offense put up the second-most rushing yards in school history with 568, and tied for the second-most yards in total offense in school history with 690. The Lobos run up, down, over, around and straight through Wyoming's defense, gashing the Cowboys for 10 runs of 20 or more yards. Even UNM's passing game with Lamar Jordan helming the triple was nearly unstoppable as he went 4-for-5 for 122 yards and a touchdown.

That touchdown pass was UNM's only one of the game, a 49-yarder off a flea-flicker to Q' Drennan. But this day was about the running attack. The Lobos posted three 100-yard rushers with Teriyon Gipson scoring twice among his 13 carries for 217 yards. Lamar Jordan also rushed 12 times for a career-high 176, and Richard McQuarley had a career-best 121 on 15 carries.

The Lobos jumped out to a 21-0 lead with a pair of McQuarley opening quarter touchdowns and a Gipson run. Down 14-0, Wyoming actually drove all the way to the Lobo 9-yard line, but on second-and-6, an offensive pass interference penalty negated a touchdown. Then Nik D'Avanzo and Donnie White had back-to-back sacks, both for 13 yards in losses, and what was once second-and-6 became fourth-and-47. After a punt, UNM made it 21-0 just three rushes later and that effectively ended the game drama.

The Lobos defense was solid, allowing just 150 yards in the first half. Overall the Lobo defense had three pass breakups and three sacks for 32 yards.

UNM's special teams chipped in as Corey Bojorquez had another outstanding day with a 50.0 net. His second punt was over return man Austin Conway's head, which he fumbled. Alex Hart recovered at the 1-yard line, leading to UNM's final touchdown of the day, that being McQuarley's third.

Score by Quarters	1	2	3	4	Total
Wyoming	0	7	14	14	35
New Mexico	21	14	7	14	56

Qtr	Time	Scoring play
1st	13:23	NM - McQUARLEY, Richard 1 yd run (SANDERS, Jason kick), 4-93 1:37
	08:48	NM - McQUARLEY, Richard 53 yd run (SANDERS, Jason kick), 5-90 2:41
	01:56	NM - GIPSON, Teriyon 1 yd run (SANDERS, Jason kick), 3-79 1:18
2nd	12:12	WY - ALLEN, Josh 4 yd run (ROTHE, Cooper kick), 10-75 4:44
	10:21	NM - WOODHOUSE, Diguon 39 yd run (SANDERS, Jason kick), 4-75 1:51
	07:22	NM - GIPSON, Teriyon 59 yd run (SANDERS, Jason kick), 2-79 0:43
3rd	11:40	NM - DRENNAN, Q 49 yd pass from JORDAN, Lamar (SANDERS, Jason kick), 4-57 1:58
	07:55	WY - HILL, Brian 7 yd run (ROTHE, Cooper kick), 8-75 3:45
	01:22	WY - CONWAY, Austin 10 yd run (ROTHE, Cooper kick), 9-75 3:56
4th	14:51	NM - JORDAN, Lamar 53 yd run (SANDERS, Jason kick), 4-75 1:31
	11:48	WY - HILL, Brian 1 yd run (ROTHE, Cooper kick), 8-68 2:57
	06:47	NM - McQUARLEY, Richard 1 yd run (SANDERS, Jason kick), 1-1 0:04
	03:12	WY - HILL, Brian 1 yd run (ROTHE, Cooper kick), 8-75 3:35

	WY	NM
FIRST DOWNS	25	21
RUSHES-YARDS (NET)	45-201	46-568
PASSING YDS (NET)	248	122
Passes Att-Comp-Int	28-18-0	5-4-0
TOTAL OFFENSE PLAYS-YARDS	73-449	51-690
Fumble Returns-Yards	0-0	0-0
Punt Returns-Yards	24	1-3
Kickoff Returns-Yards	2-56	3-55
Interception Returns-Yards	0-0	0-0
Punts (Number-Avg)	5-42.6	2-48.0
Fumbles-Lost	1-1	3-1
Penalties-Yards	4-44	6-52
Possession Time	33:33	26:27
Third-Down Conversions	7 of 13	7 of 9
Fourth-Down Conversions	0 of 0	0 of 0
Red-Zone Scores-Chances	5-6	3-3
Sacks By: Number-Yards	0-0	3-32

RUSHING: Wyoming-HILL, Brian 26-126; WICK, Shaun 7-63; CONWAY, Austin 1-10; ALLEN, Josh 11-2. New Mexico-GIPSON, Teriyon 13-217; JORDAN, Lamar 12-176; McQUARLEY, Richard 15-121; WOODHOUSE, Diquon 4-48; CHESTNUT, Daryl 2-6.

PASSING: Wyoming-ALLEN, Josh 18-28-0-248. New Mexico-JORDAN, Lamar 4-5-0-122.

RECEIVING: Wyoming-GENTRY, Tanner 5-112; MAULHARDT, J. 5-55; HOLLISTER, J. 2-20; PRICE, James 2-16; HARSHMAN, J. 1-22; CONWAY, Austin 1-11; WICK, Shaun 1-8; JOHNSON, C.J. 1-4. New Mexico-McQUARLEY, Richard 2-56; DRENNAN, 0°1-49; REED, Patrick 1-15.

INTERCEPTIONS: Wyoming-None. New Mexico-None.

FUMBLES: Wyoming-CONWAY, Austin 1-1. New Mexico-JORDAN, Lamar 2-0; CHESTNUT, Daryl 1-1.

Wyoming (8-4,6-2) vs. New Mexico (8-4,6-2)
Date: Nov 26, 2016 • Site: Albuquerque, N.M. • Stadium: University Stadium Attendance: 16698

Kickoff time: 8:26 pm • End of Game: 11:49 pm • Total elapsed time: 3:23 Officials: Referee: Eddy Shelton: Umpire: Rick Podraza; Linesman: Rick Smith; Line Judge: Scott Reilly: Back Judge: Terry White; Filed Judge: Nick Lave; Side Judge: Richard Corona; Center Judge: Mike Cuttone; Temperature: 50 • Wind: None • Weather: Overcast, Cool

<u>New Mexico Bowl History</u>

1939 SUN BOWL Jan. 2, 1939 • El Paso, Texas Utah 26, New Mexico 0

Playing in its first bowl game, the New Mexico Lobos were shut out by the Utah Utes 26-0 in the 4th Annual Sun Bowl at Kidd Field in El Paso.

(Note: The remainder of this story was written by Albuquerque Journal Sports Editor Paul Weeks and edited by UNM Media Relations.)

Like a kite that had flown too high, New Mexico's far-famed "dipsy-doo" football circus blew up and out of control before 13,000 disappointed Sun Bowl fans with a powerful tribe of Utah Indians (as they were called at the time) pouring on a humiliating 26-0 defeat.

The Utes matched their conservative style of the game as taught by Coach Ike Armstrong against the once-colorful attack of the Hilltoppers (as the Lobos were sometimes called) to claim gridiron superiority as Big Seven champions over the Lobos, co-champs of the Border

Never did New Mexico fall so miserably during the entire season as against the white-shirted tribe. Observers declared the team had conquered foes with power equal to the Utes, but there were no alibis for the Sun Bowl loss. It was on the same field that the Cherry and Silver met its first defeat of the season against Texas Mines (now UTEP).

Placed on equal ground before the fray, the two teams were as unevenly matched as a flyweight in the ring with a heavy. The Utes smashed across two touchdowns in the first quarter and followed it up with a 20-0 margin at the half. When New Mexico did not take advantage of breaks given them in the last periods, the Utes coasted in to another score, using two teams with equal results.

Though the bowl was not filled to capacity, more than 500 perched on the barren hills surrounding the field. The crowd stripped overcoats and concessionaires did a rush business in sun glasses because of the summery temperature. The tang of autumn football weather was entirely lacking.

STATISTICS						
	U	NM			UTAH	
First Downs		12			16	
Rushing Yards		179		379		
Passing Yards		59	18			
Passing	4-1	L1-4	1-4-1			
Total Offense		212	384			
Fumbles-Lost		3-1		1-1		
Penalties-Yards		5-35			9-55	
Punts-Avg.	9-40.8 8-3				8-30.5	
SCORING BY QUARTERS						
Utah	14	6	0	6	— 26	
New Mexico	0	0	0	0	- 0	

SCORING SUMMARY

Utah - Pace 15 run (McGarry kick) - 1st

Utah - Peterson 64 interception return (McGarry kick) - 1st

Utah - Peterson 9 run (kick failed) - 2nd

Utah - Gehrke 10 run (kick failed) - 4th

Weather: Clear, 70 degrees Attendance: 13,000

1944 SUN BOWL Jan. 1, 1944 • El Paso, Texas Southwestern 7, New Mexico 0

(Note: The following story was written by A.V. Gullette from the Associated Press and edited by UNM Media Relations.)

A final quarter forward pass, starring tailback R.W. MacGruder of San Marcos, gave Southwestern of Texas a 7-0 victory over the University of New Mexico in the 9th Annual Sun Bowl.

clicked after the underdog New Mexico Lobos had beaten back the highly-touted ground game of Southwestern's Pirates through three quarters and eight minutes of the final period. The Pirates took the ball at the start of the fourth guarter on the 13. A pass, MacGruder to Cooper, made 27 and the two backs hit the line for a first down and MacGruder broke loose for 22 yards to the New Mexico 19.

Here New Mexico held and taking the pigskin, punted to the 46. Cooper passed to Hollon, Pirate end, for a first down and then

The Lobos threatened only twice, in the second and third periods, but could not get beyond the Southwestern 16.

The game started under cloudy skies, but the sun broke through in the second half and playing conditions were nearly ideal.

the Lobos to just four first downs and 48 yards total offense.

The 37-yard toss from fullback R.L. Cooper

to MacGruder for the winning tally.

The vaunted Southwestern defense held

1946 SUN BOWL Jan. 1, 1946 • El Paso, Texas New Mexico 34, Denver 24

(Note: The following story was written by the Associated Press and Albuquerque Journal writer Clayton Byers. It was edited by UNM Media Relations.)

Don Rumley, a 19-year-old Navy reservist from Princeton, Ill., led New Mexico to a 34-24 victory over Denver University in the 11th Annual Sun Bowl. The 180-pound halfback passed for three touchdowns and rushed for another in the highest scoring game in the 11 years of this New Year's Day football event.

A crowd of 15,000 was on its feet throughout a 28-point fourth period in which New Mexico came from behind to capture its first bowl victory in three attempts. It was also the first victory for a Border Conference team in the El Paso game's history.

Denver, Big Seven champion, rolled up 10 points before New Mexico countered, and remained dangerous the last scoring its final touchdown with less than two minutes to play.

A 63-yard dash with an interception sent fullback Rudy Krall over with UNM's first score in the second period. Krall and Rumley engineered a 70-yard drive to set up the next score when Rumley scooted in from nine yards for a 13-10 Lobo lead.

Then, after a scoreless New Mexico third period, when Denver had regained the lead at 17-13, Rumley whipped out two aerials for touchdowns to sub end William Moseley and a third to Lavon McDonald.

One reason the Lobos were Sun Bowl champs is a story of gridiron heroism. It's about Fred Doar, UNM's star center, chief linebacker and kicker.

The 210-pound Navy trainee was on the bottom of a heap in the first play of the game. After that he played outstanding ball stopping Denver backs time after time. But teammates noticed their captain wasn't "talking it up" as usual. In fact, he was silent. X-rays after the game showed that Doar had broken his jaw in two places on the first play.

Blue skies and a blazing sun made it baseball weather for the game. Nearly 16,000 short-sleeved customers heard a minister intone a prayer dedicating this game to the nine members of the Lobos' 1939 Sun Bowl team who left the football field to die on the battle field during World War II.

STATISTICS							
	U	NM			sw		
First Downs		4			12		
Rushing Yards		38		214			
Passing Yards		10			65		
Passing	3-1	LO-0		7-10-1			
Total Offense		48	279				
Fumbles-Lost		1-0		1-1			
Penalties-Yards	4	1-20		4-20			
Punts-Avg.	11	L-38		5-35			
Punt Returns		2-7		4-66			
Kickoff Returns	1	L-17	1-30				
SCORING BY QUART	TERS						
Southwestern	0	0	0	7	7		
New Mexico	0	0	0	0	0		

SCORING SUMMARY

SW - MacGruder 34 pass from Cooper (Collins kick) - 4th

Weather: Partly Cloudy, 60 degrees Attendance: 18,000

STATISTICS							
	ι	JNM			ENVER		
First Downs		15			13		
Rushing Yards		171			238		
Passing Yards		207			39		
Passing	8-	12-1		3-16-1			
Total Offense		378		277			
Fumbles-Lost	1-1			1-0			
Penalty Yards		90		25			
Punt Avg.		40		33			
Punt Returns		18			94		
Kickoff Returns	5-111			7-113			
SCORING BY QUAR	TERS						
Denver	10	0	7	7	24		
New Mexico	0	13	0	21	34		

SCORING SUMMARY

DU - Karamigios 21 run (Redding kick) - 1st

DU - Miller 28 FG - 1st

UNM - Krall 65 interception return (kick failed) - 2nd

UNM - Rumley 9 run (Doar kick) - 2nd

DU - Adams 2 run (Redding kick) - 3rd

UNM - Moseley 37 pass from Rumley (Doar kick) - 4th UNM - Moseley 47 pass from Rumley (Doar kick) - 4th UNM - McDonald 28 pass from Rumley (Doar kick) - 4th

DU - Karamigios 35 pass from Cochran (Redding kick) - 4th

Weather: Sunny, 70 degrees Attendance: 15,000

new mexico bowl History

1947 HARBOR BOWL Jan. 1, 1947 -- San Diego, Calif. New Mexico 13, Montana State 13

(Note: The following story was written by the Associated Press and was edited by UNM Media Relations.)

The University of New Mexico Lobos came from behind to earn a 13-13 tie with Montana State College in the first San Diego Harbor Bowl before a crowd of 7,000.

Both teams displayed a flashy brand of football which kept the fans on edge throughout.

New Mexico opened the scoring soon after the game started when Hubert Hackett connected on a 26-yard pass to Lou Cullen. Hackett's place kick was wide.

Montana State surged back shortly after the second period started sparked by Neil Brooks 48-yard dash from scrimmage to paydirt. The placekick was blocked but Gene Bourdet picked up the ball and ran over for the extra point (allowed at this time).

Bill Nelson set the stage for the next score when he took Bourdet's short pass at midfield and streaked 42 yards down the sideline to the Lobo 8. After three plays netted just one yard, Bourdet passed to Ken Card on fourth down putting the Bobcats in front. The kick was again blocked.

The Lobos tied the count early in the fourth quarter as Cullen and quarterback Bryan Brock combined to engineer a 75-yard drive on the ground and through the air. Brock scored from two yards out cutting over tackle. Hackett's kick was good to knot the score.

The Lobos had a chance to win the game in the final minutes. UNM drove to the Montana State 12, however, Brock was thrown for a 12-yard loss. Hackett eventually tried a field goal from 35 yards out but failed.

STATISTICS							
	ι	JNM		MSU			
First Downs		12		12			
Rushing Yards		182		155			
Passing Yards		83		180			
Passing	4-	13-3			7-16-3		
Total Offense		265			335		
Punt Avg.		38.0		50.0			
SCORING BY QUAR	TERS						
Montana State	0	13	0	0	13		
New Mexico	6	0	0	7	13		

SCORING SUMMARY

UNM - Cullen 26 pass from Hackett (kick failed) - 1st MSU - Brooks 48 run (Bourdet run) - 2nd MSU - Card 7 pass from Bourdet (kick blocked) - 2nd UNM - Brock 2 run (Hackett kick) - 4th

> Weather: Clear, 60 degrees Attendance: 7,000

1961 AVIATION BOWL Dec. 9, 1961 -- Dayton, Ohio New Mexico 28, Western Michigan 12

(Note: The following story was written by Albuquerque Journal Sports Editor Dan Russell and was edited by UNM Media Relations.)

New Mexico struck for early touchdowns in both the first and third quarters to defeat Western Michigan, 28-12 in a chilled Aviation Bowl football game.

Freezing weather, including sleet and snow, nearly grounded the inaugural (and only) Aviation contest and limited the contest to approximately 4,000 fans even though advance sales had surpassed 5,000.

New Mexico drove for two touchdowns to open the game and to also open the second half. Then it capitalized on Western errors to add the two other touchdowns.

Two fumble recoveries in the first quarter helped set up the second touchdown of the game. Chuck Cummings intercepted a pass and streaked 43 yards for the final Lobo touchdown.

Quarterback Jim Cromartie plunged for three yards for New Mexico's first touchdown. Halfback Bobby Santiago picked up the second touchdown from 10 yards out, and Bobby Morgan also went over from the 10 for the third score.

Santiago, who suffered bruised ribs at the end of the first half and saw only limited action in the second half, was voted the top back of the game. Santiago gained a total of 86 yards and had a 60-yard touchdown run nullified by a clipping penalty. Cummings was voted the outstanding lineman.

"Our kids were really up," said UNM head coach Bill Weeks. "They came to play and they hit hard and executed well throughout. Santiago and Cummings were outstanding and I felt that Bobby Morgan had his best game of the year."

STATISTICS

	WMU	UNM				
First Downs	18	20				
Rushing Yards	36-96	51-339				
Passing Yards	207	0				
Passing	18-33-2	0-3-0				
Total Offense	69-303	54-339				
Fumbles-lost	4-3	2-0				
Punt Avg.	4-36	7-33.3				
Penalties	4-30	10-90				
SCORING BY QUARTERS						
SCORING BY OUR	RTFRS					

Western Michigan 6 0 0 6 12 New Mexico 14 0 14 0 28

SCORING SUMMARY

1st - 13:45 - UNM - Cromartie 3 run (kick blocked)
1st - 7:08 - UNM - Santiago 10 run (Morgan run)
1st - (0:28) - WMU - White 4 run (run failed)
3rd - (9:48) - UNM - Morgan 10 run (run failed)
3rd - (2:44) - UNM - Cummings 43 interception (Bradford run)
4th - (13:22) - WMU - Cooke 5 pass from Chlebek (pass failed)

INDIVIDUAL STATISTICS

Rushing: Morgan 13-98, 1 TD, Santiago 13-86, Cromartie 4-49, 1 TD, Ness 8-40, Ottman 6-36, Hancock 3-20, McNitt 3-5. Duke 2-5. Bradford 3-1.

Passing: Cromartie 0-2, Morgan 0-1. Punting: Fitzsimmons 7-33.3. Punt Returns: Bradford 2-1.

Kickoff Returns: Morgan 2-59, Bradford 1-35, Kosor 1-11. **Interceptions:** McNitt 1-32, Cummings 1-43, 1 TD.

Weather: Snow, Sleet, 33 degrees Attendance: 3,694

1997 INSIGHT.COM BOWL Dec. 27, 1997 -- Tucson, Ariz. Arizona 20, New Mexico 14

New Mexico would lose its first bowl game in 36 years, 20-14, on Arizona's home field. The Cats struck first, scoring on Kelvin Eafon's 15-yard touchdown run midway through the first quarter.

UNM took almost no time in the second stanza to knot the score. Graham Leigh ran 17 yards for a first down, then tossed a 15-yard TD pass to senior Milton Thomas. Colby Cason's PAT tied the score at 7-7 and completed the eight-play 69-yard scoring drive.

On Arizona's next possession, quarterback Brady Batten threw for 51 yards and Trung Canidate ran for 13 more, including a three-yard touchdown, which allowed the Wildcats to reclaim the lead, 13-7. UA missed the PAT.

The Lobos marched right back down the field, reeling off a 14-play, 45-yard drive. UNM could not cash in on its possession, however, as Colby Cason missed a 37-yard field goal.

The second half began in a disastrous fashion for the Lobo offense, as it went three-and-out on its first possession, then Leigh threw two consecutive interceptions. The resiliency of the UNM defense was the only thing preventing Arizona from increasing its lead, as the Lobos forced the Wildcats to punt on each of their first two series.

After Leigh's second interception of the quarter - his third of the game - UA capitalized. Canidate rushed for 30 yards, culminating with Eafon's 1-yard TD. The score upped Arizona's lead to 20-7 with 2:07 left in the third quarter.

Once again, UNM would not allow Arizona to keep its momentum. Leigh found Brian Messer for a 35-yard gain on the Lobos' first play from scrimmage. Two plays later, Leigh found Chris Shelton over the middle for an 18-yard gain to the Wildcat four. Leigh found paydirt on the next play, and with the five-play, 60-yard drive, New Mexico was right back in the game, trailing only 20-14.

New Mexico would get one more chance to stage a rally, taking over at the UA 48 with 5:31 remaining. On second-andnine, Leigh dropped back and spotted Pascal Volz flashing across the middle downfield. His pass sailed just a bit, however, landing right in the arms of Wildcat DB Kelly Malveaux to seal it for the Cats.

STATISTICS						
			UNM		UA	
First Downs			16		19	
Rushing			35-140		59-209	
Passing Yards			150		89	
Passing		1	2-32-4		7-22-2	
Total Offense		1	67-290		81-298	
Fumbles-Lost			0-0		0-0	
Penalties-Yards			9-60		5-39	
Interceptions-Yards			2-11		4-45	
Punts-Average			7-40.7		9-38.7	
Punt Returns-Yards			4-18		3-9	
Kickoff Returns-Yards			4-71		2-50	
Possession Time			24:15		35:45	
Third Down Conversions			5-15		2-12	
Sacks			0-0		2-12	
SCORING BY QUARTERS						
New Mexico	0	7	7	0	14	
Arizona	7	6	7	0	20	

SCORING SUMMARY

1st - (6:30) - UA - Eafon 15-yard run (McDonald kick) 2nd - (12:05) - UNM - Thomas 15-yard pass from Leigh (Cason kick) 2nd - (7:50) - UA - Canidate 3-yard run (kick failed) 3rd - (2:07) - UA - Eafon 1-yard run (McDonald kick) 3rd - (0:26) - UNM - Leigh 4-yard run (Cason kick)

INDIVIDUAL STATISTICS

Rushing: G. Leigh 17-79, 1 TD, Gordon 3-42, R. Johnson 6-23,

Shelton 3-3, Marion 6-(-7). **Passing:** G. Leigh 12-32-4, 150, 1 TD.

Receiving: Volz 5-51, Thomas 3-39, 1 TD, Messer 1-35, Shelton

1-18, Doran 1-15, R. Johnson 1-(-8).

Punting: Bloom 7-40.7. Punt Returns: Smith 4-18, White 1-10. Kickoff Returns: Oliver 3-61.

Kickoff Returns: Oliver 3-61.
Interceptions: McDonald 1-11, Stanton 1-0.

Weather: Clear, 47 degrees

NEW MEXICO BOWL HISTORY

2002 LAS VEGAS BOWL Dec. 25, 2002 -- Las Vegas, Nev. UCLA 27. New Mexico 13

The Lobo football team did more giving than receiving on Christmas Day, giving the UCLA Bruins three turnovers, which they turned into 17 points, as UCLA beat New Mexico 27-13 in the Sega Sports Las

Following a DonTrell Moore fumble, UCLA got on the board first with a Nate Fikse 49-yard field goal. UNM then took a 6-3 lead when senior cornerback Desmar Black picked off UCLA QB Drew Olson's pass in the flat and returned it 55 yards for a touchdown at the 8:20 mark of the first quarter. Junior kicker Katie Hnida then made her first career appearance, but had her extra point blocked. Already the first and only woman to dress for an NCAA Division I bowl game, Hnida became the first woman to make an appearance in an NCAA Div. I-A football game.

"I made the decision to let Katie (Hnida) kick the first extra point," head coach Rocky Long said. "She has been a vital part of this team all year, and I felt that she deserved the opportunity to make a play."

The Lobos' had a chance to increase their lead in the second quarter after driving to the UCLA 17, but Kenny Byrd's 34-yard FG attempt sailed wide right, ending a UNM streak of 19 straight scores in the red zone. Fikse connected on his second field goal from 39 yards out to knot the game at 6-6 with 6:21 remaining in the second quarter. The kick was set up by a questionable pass interference penalty on the Lobos in the end zone.

The UCLA special teams rose to the occasion when Craig Bragg took a punt back 74 yards early in the third to give the Bruins a 13-6 lead. More bad luck followed in the fourth quarter as QB Casey Kelly's throw bounced off the back of TE Zach Cresap into the waiting arms of Jarrad Page. Page returned it 29 yards for a touchdown to give UCLA a 20-6 advantage.

On the next Lobo possession, WR Joe Manning caught a pass from Kelly only to be stripped of the ball. New Mexico's third turnover of the game set up a 1-vard leap by freshman Tyler Ebell, handing the Bruins a 27-6 lead. Kelly found Manning in the back of the end zone for a touchdown that brought the Lobos to within 27-13, but New Mexico would get no closer.

Kelly finished with a season-high 237 yards. Moore, hobbled by a sprained right ankle late in the second quarter, was limited to 17 yards on 14 carries. The defense certainly did its part, holding the Bruins to a season-low 167 yards. UCLA only had to travel 76 yards for its three offensive scores, two field goals and a touchdown

	STATIS	STICS			
			UNM		UCLA
First Downs			15		9
Rushing			34-45		39-73
Passing Yards			237		94
Passing		1	.8-35-1	1	2-22-1
Total Offense			69-282	(51-167
Fumbles-Lost			4-2		1-0
Penalties-Yards			9-68		10-108
Interceptions-Yards			1-55		1-29
Punts-Average			6-38.5		8-44.9
Punt Returns-Yards			6-18		3-96
Kickoff Returns-Yards			5-100		2-50
Possession Time			28:47		31:13
Third Down Conversions			5-16		4-15
Sacks			0-0		2-12
SCORING BY QUARTERS					
New Mexico	6	0	0	7	13
UCLA	3	3	7	14	27

SCORING SUMMARY

1st - (10:24) - UCLA - Fikse 49 FG

1st - (8:20) - UNM Black 55 int. return (Hnida PAT blocked)

(4:53) - UCLA - Fikse 39 FG

3rd - (13:04) - UCLA - Bragg 74 punt return (Fiske kick)

4th - (14:07) - UCLA - Page 29 int. return (Fiske kick)

4th - (10:40) - UCLA - Ebell 1 run (Fikse kick)

4th - (5:31) - UNM - Manning 11 pass from Kelly (Byrd kick)

INDIVIDUAL STATISTICS

Rushing: Moore 14-17, Brody 4-17, Counter 1-9, Boyd 2-5, Millea 3-4, A. Byrd 1-1, Kelly 8-(-4).

Passing: Kelly 18-32-1, 237, 1 TD.

Receiving: Counter 5-78 , Farrell 4-78, Manning, 3-42, 1 TD,

Moore 3-13, Cresap 1-15, Thomas 1-7, Penley 1-4

Punting: Gaus 6-38.5.

Punt Returns: Counter 6-18. Kickoff Returns: Ratcliff 3-56, Gregory 1-23, Fulbright 1-21. Interceptions: Black 1-55, 1 TD.

Weather: Clear, 50 degress Attendance: 30,324

2003 LAS VEGAS BOWL Dec. 24, 2003 -- Las Vegas, Nev. Oregon State 55, New Mexico 14

Steven Jackson tied a bowl game record with five touchdowns, and Oregon State's defense overwhelmed mistake-plagued New Mexico in a 55-14 win. Jackson ran for 149 yards on 28 carries. He caught a 34-yard pass from Derek Anderson five minutes into the game and added touchdown runs of 3, 11, 6, and 1 yards.

Former NFL star Barry Sanders scored five touchdowns for Oklahoma State against Wyoming in the 1988 Holiday Bowl, and Sheldon Canley of San Jose State had five against Central Michigan in the 1990 California Bowl.

The Lobos' scores came on a 27-yard pass from Casey Kelly to Hank Baskett in the first quarter and Kole McKamey's 17-yard toss to Dwight

Unable to run or pass against OSU's defense, the Lobos had only one first down in the first half and 21 total yards through the first three quarters. The stats also included 6 yards rushing, seven first downs and 127 total

New Mexico got its second first down on a 46-yard pass from wide receiver Baskett to Counter with just more than 10 minutes left. DonTrell Moore, who led the Mountain West Conference with 1,438 yards this season, finished with 12 yards on 10 carries. His second-quarter fumble at the New Mexico 15 led to Jackson's third TD and second in a span of 1:39.

New Mexico had the fourth-best rushing defense in the country this season, but after gaining just 11 yards in the first quarter, Jackson found plenty of holes and scoring chances.

Oregon State scored on its first two possessions, with Jackson catching a 34-yard screen pass from Anderson on third-and-19 and Kirk Yliniem booting a 21-yard field goal.

New Mexico kept the Beavers' touchdown drive going with an unsportsmanlike conduct penalty for celebrating too long and too loudly after stopping Jackson for a 2-yard loss on third down at the OSU 40. The Lobos then sacked Anderson for a 10-yard loss, but the Lobos were offsides

Both teams entertained the Christmas Eve crowd of 25,437 with first-half trick plays that produced a touchdown for the Beavers and set up New Mexico's first score

The Beavers scored on the final play of the first quarter on a 42-yard flea flicker. Anderson handed off to Jackson, who tossed it back to the quarterback for a pass to Mike Hass, who had beaten cornerback Brandor

New Mexico used a pass from wide receiver Michael Brunker to backup quarterback McKamey to set up the Kelly-to-Baskett score

STATISTICS

			UNM		OSU
First Downs			7		29
Rushing			34-6		35-154
Passing Yards			121		386
Passing		10)-23-1		27-42-1
Total Offense		5	7-127		77-540
Fumbles-Lost			1-1		1-1
Penalties-Yards		1	3-103		10-94
Interceptions-Yards			1-20		1-0
Punts-Average		10)-39.1		3-37.3
Punt Returns-Yards			1-0		5-16
Kickoff Returns-Yards			8-175		3-65
Possession Time			30:19		29:41
Third Down Conversions			2-14		7-14
Sacks			1-3		6-48
SCORING BY QUARTERS					
Oregon State	17	14	10	14	55
Nam Marias	7	0	^	-	4.4

SCORING SUMMARY

1st - (9:59) - OSU - Jackson 34 pass from Anderson (Yliniemi kick)

1st - (6:38) - OSU - Yliniemi 21 FG

1st - (4:59) - UNM - Baskett 27 pass from Kelly (Zunker kick) 1st - (0:00) - OSU - Hass 42 pass from Anderson (Yliniemi kick)

2nd - (8:40) - OSU - Jackson 3 run (Yliniemi kick)

2nd - (7:01) - OSU - Jackson 11 run (Yliniemi kick)

3rd - (12:57) - OSU - Jackson 6 run (Yliniemi kick)

3rd - (2:41) - OSU - Yliniemi 31 FG

4th - (12:06) - OSU - Jackson 1 run (Yliniemi kick)

4th - (9:22) - UNM - Counter 17 pass from McKamey (Zunker kick)

4th - (4:40) - OSU - Whiten 19 pass from Rothenfluh (Yliniemi kick)

INDIVIDUAL STATISTICS

Rushing: A. Byrd 2-13, Moore 10-12, McKamey 5-7, Brody 1-3, Cox 4-(-1), Thomas 2-(-1), Kelly 10-(-27).

Passing: Kelly 4-12-0, 32, 1 TD, McKamey 4-9-1, 25, 1 TD, Brunke 1-1-0, 18, Baskett 1-1-0, 46.

Receiving: Counter 2-63, 1 TD, Augustyniak 2-11, Thomas Baskett 1-27, 1 TD, McKamey 1-18, Cresap 1-3, Moore 1-(-4).

Punting: Gaus 10-39.1. Punt Returns: Counter 1-0. Kickoff Returns: Counter 1-19, Fulbright 2-39, Walton 1-17, Ratcliff 4-100. Weather: Overcast, 58 degrees

Attendance: 25,437

2004 EMERALD BOWL Dec. 30, 2004 -- San Francisco Navy 34, New Mexico 19

Aaron Polanco ran for three touchdowns and passed for another, and Navy capped the academy's best season in 99 years with a 34-19 win over New Mexico in the Emerald Bowl

Polanco scored on runs of 14, 1 and 27 yards and completed a 61-yard touchdown pass to Corey Dryden, the longest of the season by Polanco and the first career score by Dryden. The Midshipmen's defense was impressive, too, despite the rain-soaked field at SBC Park.

The unit forced two first-half turnovers that led to TDs and staged a goal-line stand late in the third quarter. Then Navy kept the ball for the next 14 minutes, 26 seconds, and held New Mexico to only seven plays in the fourth quarter

The Midshipmen (10-2) tied for the most wins in school history, last accomplished when Navy went 10-1-1 in 1905. It was a fitting end for the Mids, some of whom will head off to war in the coming year. Only two months ago, Navy's players dealt with the death of former teammate JP Blecksmith in a military operation in Fallujah, Irag.

Polanco finished the season with 16 rushing touchdowns, a record by a quarterback this year. Temple's Walter Washington ran for 15. Polanco gained a Navy bowl record 133 yards on the ground for his fourth 100-yard rushing game and threw for 101 yards. He even caught a 17-yard pass from Frank Divis to set up his second TD - and his two receptions were the most

by any Navy player. New Mexico quarterback Kole McKamey had nearly as big a day after the Lobos (7-5) lost star tailback DonTrell Moore to a torn left ACL late in the first quarter.

McKamey threw for 207 yards and also rushed for 138, the first Lobos player to accomplish the feat since Graham Leigh in 1997. But McKamey threw two interceptions

Moore, who has rushed for more than 1,000 yards in each of the past three seasons and came in averaging 108.3 yards per game, was carted off the field after catching a shovel pass and taking a hard hit from cornerback Vaughn Kelley that caused Moore to fumble with 3:52 left in the first quarter.

Linebacker Lane Jackson pounced on the ball for his first fumble recovery this year, and Polanco scored five plays later. Jackson also made an interception as time expired in the first half.

Navy built a 21-7 lead eight seconds into the second quarter on nco's 61-yard touchdown pass to Dryden.

The Lobos couldn't stop Navy's impressive triple-option offense. The Midshipmen snapped New Mexico's five-game winning streak and kept the Lobos from their first bowl victory in 43 years.

New Mexico lost in the Las Vegas Bowl the past two years and hasn't won a postseason game since beating Western Michigan 28-12 in the 1961 Aviation Bowl. The Lobos had won 11 straight games when they scored

STATISTICS

			UNM		Navy
First Downs			23		22
Rushing		4	2-212		58-269
Passing Yards			207		124
Passing		1	5-24-2		5-8-0
Total Offense		ϵ	6-419		66-393
Fumbles-Lost			1-1		1-0
Penalties-Yards			9-85		6-53
Interceptions-Yards			0-0		2-0
Punts-Average			1-27		2-39.0
Punt Returns-Yards			1-2		0-0
Kickoff Returns-Yards			7-18.1		2-5.5
Possession Time			27:39		32:21
Third Down Conversions			8-11		8-14
Sacks			0-0		1-5
SCORING BY QUARTERS					
New Mexico	7	12	0	0	19
Navy	14	10	7	3	34

SCORING SUMMARY

1st - (7:31) - UNM - Hall 17 pass from McKamey (Zunker kick)

1st - (5:01) - Navy - Polanco 14 run (Blumenfeld kick)

1st - (2:01) - Navy - Polanco 1 run (Blumenfeld kick)

2nd - (14:52) - Navy - Dryden 61 pass from Polanco (Blumenfeld kick)

2nd - (13:13) - UNM - Ferguson 4 run (Zunker kick)

2nd - (9:19) - Navy - Blumenfeld 27 FG

2nd - (3:36) - UNM - McKamev 3 run (Zunker kick)

3rd - (7:01) - Navy - Polanco 27 run (Blumenfeld kick)

4th - (2:15) - Navy - Blumenfeld 22 FG

INDIVIDUAL STATISTICS

Rushing: McKamey 19-138,1 TD, Cox 11-32, Ferguson 4-19, 1 TD, Brody 3-15, Moore 5-8.

Passing: McKamey 15-24-2, 207, 1 TD.

Receiving: Baskett 5-115, Moore 3-21, Hall 2-23, 1 TD, Augustyniak 2-18, Brown 1-11, Ferguson 1-11, Ramirez 1-8.

Punting: Gaus 1-27. Punt Returns: Payne 1-2. Kickoff Returns: Walton 3-88, Smith 4-39,

> Weather: Overcast/Rain, 56 degrees Attendance: 30,563

2006 NEW MEXICO BOWL Dec. 23, 2006 -- Albuquerque San Jose State 20, New Mexico 12

San Jose State linebacker Matt Castelo saw New Mexico halfback Rodney

Saft Jose State illieudacter maid castero saw new measurement of the saft ferguson hit the hole near the goal line and prepared for a collision.

"I saw the running back get the ball and it was like in slow motion,"
Castelo said. "I got down low and I think he tried jumping over me. Tried to put the ball out for a touchdown."

Ferguson never made it to the end zone.

Castelo hit Ferguson and his helmet knocked the ball out and right into

fellow linebacker Damaia Jones' hands. In a season where San Jose State's defense carried the Spartans to their first bowl game in 16 years, Castelo and Jones teamed up for what may have been the biggest stop of the year. Adam Tafralis threw three touchdown passes and San Jose State beat

New Mexico 20-12 on Saturday in the inaugural New Mexico Bowl, extend-ing the Lobos' postseason drought to 45 years. One big pass play by Tafralis and that costly fumble by Ferguson — both

in the first half - set the tone for the Spartans' first bowl win outside of

Jones returned Ferguson's fumble 57 yards to the New Mexico 37. Although the Spartans didn't score on that drive, they had the momentum

"I saw Matt set him (Ferguson) up," Jones said. "He tried to jump over Matt and Matt put his helmet right on the ball. I was trying to get over the top and the ball fell right in my hands."

For the Spartans (9-4), the win provided a final highlight in a season in which they won more games than they had in the three previous seasons. Tafralis, who was 11-of-18 for 209 yards, threw scoring passes of 36 and 24 yards to James Jones and 76 yards to John Broussard. The pass to

Broussard on the first play of the second quarter—in which New Mexico's defense totally blew the coverage—got the Spartans' offense rolling. New Mexico's only touchdown came with 15 seconds left in the game on a 15-yard pass from Chris Nelson to Marcus Smith. The rest of the Lobos'

on a 15-yard pass from Chris Neison to Marcus Smith. The rest of the Lobos scoring consisted of a 40-yard field goal by Kenny Byrd with 1:11 left in the second quarter and a safety when San Jose State punter Waylon Prather stepped out of the end zone with 1:08 left.

Byrd's field goal was his 25th straight from 40 yards or closer and the first made field goal by New Mexico in 10 bowl appearances.

San Jose State struck first after the teams combined for seven punts in the first part of the property of the seven punts in the first part of the property o

the first quarter.

Tafralis found Broussard 20 yards behind the nearest Lobo. Broussard caught the pass at the 35 and easily scored.

New Mexico came right back with a drive that started with DeAndre Wright's kickoff return to the San Jose State 40. Fight plays later the Lobos wight s factor teached to the analyse state 40 right plays take the bodon had a first-and-goal at the 1. The Spartans' defense toughened and on third-and-goal from the 2, Ferguson fumbled. The Spartans made it 13-0 on Tafralis' 36-yard pass to James Jones with

3:59 left in the first half. James Jones caught the ball near the sideline at the New Mexico 16 and slipped out of the grasp of Wright. Matt Strubeck missed the extra point.

The Lobos' offense had 377 total yards but was stagnant most of the day. Neither freshman quarterback Donovan Porterie, who started, nor Nelson, who played in the second half, could sustain drives. What plays did work often were erased by holding penalties and three second-half fumbles, including one by wide receiver Travis Brown at the San Jose State

1 with just over 3 minutes left.
Ferguson, who led the Mountain West Conference in rushing this season,

had 102 yards on 22 carries.

James Jones and Broussard each had 106 yards receiving, Jones with six catches and Broussard with four.

STATISTICS UNM SJSU First Downs Rushing 31-146 28-87 Passing Yards 249 209 24-45-0 11-18-0 Passing Total Offense 76-377 46-280 Fumbles-Lost 0-0 6-4 5-44 Penalties-Yards 7-50 Interceptions-Yards 0-0 0-0 Punts-Average 7-33.4 8-44.6 Punt Returns-Avg 5-10.4 1-6.0 Kickoff Returns-Avg. 3-35.3 0-0 34:53 25:07 Possession Time Third Down Conversions 5-17 1-11 Sacks 1-8 1-7 SCORING BY QUARTERS 12 New Mexico 13 0 San Jose State 20

2nd - (14:51) - SJSU - Broussard 76 pass from Trafalis (Strubeck kick) 2nd - (3:59) - SJSU - Jones 36 pass from Trafalis (kick failed) 2nd - (1:11) - UNM - Byrd 40 FG

3rd - (4:33) - SJSU - Jones 24 pass from Trafalis (Strubeck kick)

4th - (1:08) - UNM - team safety

4th - (0:15) - UNM - Smith 15 pass from Nelson (Byrd kick)

INDIVIDUAL STATISTICS

Rushing: Ferguson 22-102, Baker 2-18, Bauman 2-17, Quillen 1-1, Nelson 2-0, Brown 1-(-3), Porterie 1-(-7).

Passing: Nelson 17-26-0, 188, 1 TD, Porterie 7-17-0, 61, Ferguson 0-1. Clark 0-1.

Receiving: Ferguson 8-78, Brown 7-83, Smith 6-72, 1 TD, Bauman

Punting: Scott 7-33.4. Punt Returns: Wilson 4-52, Ligon 1-0. Kickoff Returns: Wright 2-89, Smith 1-17.

> Weather: Sunny, 39 degrees Attendance: 34,111

2007 NEW MEXICO BOWL Dec. 22, 2007 -- Albuquerque New Mexico 23, Nevada 0

continue building his program. For delighted New Mexico fans, it marked the end of a 46-year skid.

Paul Baker ran for 167 yards in his first start, and Donovan Porterie threw for career-high 354 yards and two touchdowns to help New Mexico beat Nevada 23-0 in the New Mexico Bowl. The Lobos (9-4) ended a 46-year span without a postseason victory and gave Long, the team's 10th-year coach, his first bowl win in five tries.

"It gets it off our back. We don't have to listen to it anymore," Long said. "But this program was good before we won today."

John Sullivan made field goals from 53, 39 and 37 yards, but give credit to New Mexico's defense, which delivered just the second shutout loss for Nevada under Hall of Fame coach Chris Ault.

Nevada under Hali of Pame Coaci Cinis Auit.

The Wolf Pack (6-7) hadn't gone scoreless since losing 10-0 to Weber State on Sept. 27, 1980, a span of 329 games -- the longest current streak in college football and the second longest in history. It's the first time in college football and the second longest in history. It' Nevada was shut out since moving to Division I-A in 1992.

"It's certainly a compliment to their defense." Ault said, "They played a great game. At the other end of the spectrum, we played as poorly on offense as we've played in a long time."

It was New Mexico's first bowl victory since beating Western Michigan 28-12 in the 1961 Aviation Bowl at Dayton, Ohio. The Lobos also notched a nine-win season for just the fourth time in school history.

"I'm very proud of our team," Long said. "I thought they were as focused

as they've been all year long for any game." New Mexico's defenders pestered redshirt freshman quarterback Colin Kaepernick all afternoon and made Nevada's "Pistol" offense look more like a pop-gun. The Wolf Pack averaged 36.2 points and 488.9 yards during the season. Nevada had logged 23 scoring plays that covered at least 25 yards - second only to Oklahoma's 25 big-play TDs.

This time, Nevada had 210 total yards, with only 73 yards rushing. On a

chilly day, with the temperature at kickoff 34 degrees, Kaepernick finished 13-of-31 for 137 yards. He had 10 carries for 40 yards rushing. "Everybody was locked in," linebacker Brett Madsen said. "They have a

really explosive offense. The quarterback can really run. We knew we had to contain the quarterback, and he didn't do much with his legs."

Madsen, despite not starting, was selected the defensive player of the game after recording two sacks, two tackles for lost yardage and four total tackles. But he agreed the award could have gone to any New Mexico

Baker made the most of his chance. He moved into the starting lineup this week when Rodney Ferguson, New Mexico's leading rusher over the past two seasons, was ruled academically ineligible.

"My team believed in me and that was enough," Baker said. "I knew I could get it done."

The Wolf Pack blocked two field goals, Sullivan missed another 43-vard try and the Lobos failed to score after having first-and-goal at the 4 late in the third quarter. But Nevada just couldn't take advantage.

"We didn't do a good job with any consistency on the run game or the pass game," Ault said. "Colin Kaepernick didn't have a chance to get into type of rhythm. We just shot ourselves in the foot."

Despite the cool weather, Porterie had no trouble warming up. He threw

a short slant pass on the third play from scrimmage to Marcus Smith, who raced to the end zone for a 66-yard scoring play. Later in the period, Brown got behind the Nevada defense and Porterie found him on a 39-yard TD

STATISTICS

Nevada

12

30-73

137

UNM 40-194 354 20-37-1 77-548

13-31-0 Passin Total Offense 61-210 Fumbles-Lost 3-1 1-1 Penalties-Yards 8-59 Interceptions-Yards 0-0 1-3 Punts-Average 2-40.5 11-42.1 Punt Returns-Avg. 6-9.0 0-0 Kickoff Returns-Avg. 1-26.0 6-16.8 Possession Time 31:36 28:24 Third Down Conversions 3-12 3-14 3-16 2-17

SCORING BY QUARTERS

First Downs

Passing Yards

Rushing

0 0 Nevada New Mexico 23

SCORING SUMMARY

1st - (13:38) - UNM - Smith 66 pass from Porterie (Sullivan kick) 1st - (2:22) - UNM - Brown 39 pass from Porterie (Sullivan kick) 2nd - (6:07) - UNM - Sullivan 53 FG

2nd - (2:48) - UNM - Sullivan 45 FG 4th - (4:18) - UNM - Sullivan 37 FG

INDIVIDUAL STATISTICS

Rushing: Baker 22-167, Fussell 5-13, Clampitt 2-9, Porterie 6-7, Bruno 1-2, Quillen 2-2, Smith 1-0, Brown 1-(-6).

Passing: Porterie 20-36-1, 354, 2 TDs; Fussell 0-1.

Receiving: Brown 7-120, 1 TD, Smith 5-86, 1 TD, Bruno 5-86, Baker 2-42, Mark 1-20

Punting: Scott 2-40.5. Punt Returns: Swift 5-44, Solomon 1-10. Kickoff Returns: Smith 1-26

> Weather: Sunny, 34 degrees Attendance: 30,223

2015 GILDAN NEW MEXICO BOWL Dec. 19, 2015 -- Albuquerque Arizona 45, New Mexico 37

In the end, the Lobos whittled an 18-point second half deficit down to five, and then with a chance to go for the tie threw an interception as the Arizona Wildcats defeated New Mexico 45-37 in a highly entertaining 10th Annual Gildan New Mexico Bowl in front of a crowd of 30,289.

Both teams combined for 1,025 yards of offense, with UNM gaining 333 on the ground and 189 in the air. Arizona was about the opposite with 174 on the ground and 329 via the air. Things looked bleak when Lamar Jordan threw an interception on a play starting at his own 1-yard line that led to a short touchdown run and a 42-24 Wildcat lead with 7:35 left in the third quarter. Jordan, who played well with 135 yards rushing and a 110 yards passing, got UNM back in it with his third rushing touchdown to make it 42-31.

Jason Sanders then hit a perfect surprise onside kick that Donnie Duncan recovered for New Mexico. Jordan got hurt on the drive, leaving the game for good, and Austin Apodaca came in and scored his first career rushing touchdown on an option keeper to make it 42-37. The Lobos went for two and missed the conversion.

UNM got the break it needed on a missed field goal, but UNM turned the ball over on downs. On second-and-3 at the Wildcat 18, DaVonte' Neal broke up a pass intended for Carlos Wiggins, and then Chris Davis fumbled an option pitch for a loss of seven yards. On fourth-and-13 in no-man's land, UNM went for it but Apodaca was sacked. That led to a field goal and a 45-37 lead for Arizona, with one last chance for UNM.

Taking over at the 26 with 1:29 and no timeouts, UNM picked up two first downs to get to the Arizona 36, but there was just 35 seconds left. Looking for a gain hitter, Apodaca was pressured and his pass missed Dameon Gamblin and fell into the waiting arms of Cam Denson for a game ending interception.

UNM opened the scoring with a 37-yard Zack Rogers field goal, but Arizona used a couple of long passes to go up 14-3. Jordan had his first rushing touchdown of the day to cut into that lead, but Arizona answered on an Anu Solomon run

UNM scored an unlikely touchdown on a 92-yard pass from Jordan to Delane Hart-Johnson, the second-longest in UNM history and the fourth-longest in bowl history. Hart-Johnson outraced his brother Will Parks to the pylon for the score.

However, Arizona scored just before, and just after halftime to boost the lead to 18, setting the stage for UNM's near-comeback.

STATISTICS

		А	rizona		UNM
First Downs			19		25
Rushing		3	32-174		69-319
Passing Yards			329		189
Passing		1	3-24-1		10-22-3
Total Offense		5	6-503		91-508
Fumbles-Lost			2-1		2-0
Penalties-Yards			4-30		8-103
Interceptions-Yards			3-23		1-43
Punts-Average			3-53.3		4-43.5
Punt Returns-Avg.			0-0.0		1-3.0
Kickoff Returns-Avg.			2-36.0		5-23.2
Possession Time			19:38		40:22
Third Down Conversions			2-9		11-19
Sacks			2012		104
SCORING BY QUARTERS					
Arizona	7	21	14	3	45

SCORING SUMMARY

New Mexico

1st - (9:52) - UNM - Rogers 37 FG

1st - (7:26) - AZ - C. Jones 78 pass from Solomon (Skowron kick)

2nd - (14:51) - AZ - Baker 27 run (Skowron kick) 2nd - (8:50) - UNM - Jordan 31 run (Rogers kick)

2nd - (3:27) - AZ - Solomon 14 run (Skowron kick)

2nd - (2:19) - UNM - Hart-Johnson 92 pass from Jordan (Rogers kick)

14

14 6 37

2nd - (0:30) - AZ - Richards 1 pass from Solomon (Skowron kick) 3rd - (13:56) - AZ - Baker 32 run (Skowron kick)

3rd - (9:17) - UNM - Jordan 11 run (Rogers kick)

3rd - (7:35) - AZ - Baker 4 run (Skowron kick)

3rd - (2:02) - NM - Jordan 3 run (Rogers kick)

4th - (13:52) - NM - Apodaca 4 run (rush failed)

4th - (1:32) - AZ - Skowron 37 FG

INDIVIDUAL STATISTICS

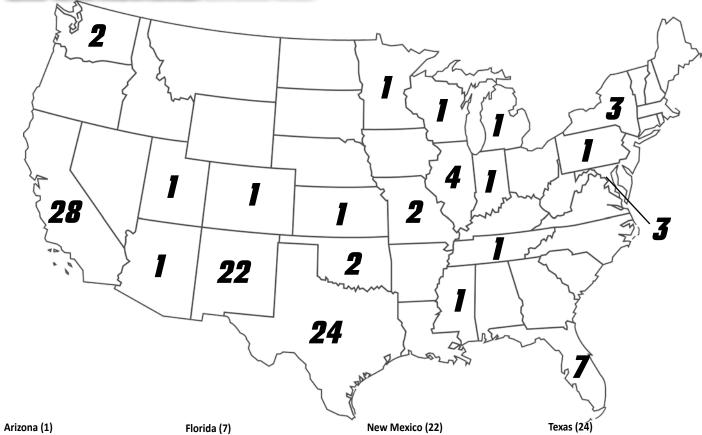
Rushing: L. Jordan 21-135, Gipson 15-84, Pressley 12-61, McQuarley 8-23, R. Jones 1-20, Chestnut 2-7, R. Jordan 1-3, Anaya 1-2, Rogers 1-0, Owens 3-(-2), Apodaca 3-(-4), Davis 1-(-10).

Passing: L. Jordan 3-9-2, 110, 1 TDs; Apodaca 7-12-1, 79

Receiving: Gipson 3-27, Gamblin 2-27, Hart-Johnson 1-92, R. White 1-16, Bundy 1-13, Davis 1-12, Pressley 1-2.

Punting: Rogers 4-43.5. Punt Returns: Wiggins 1-3. Kickoff Returns: Wiggins 5-116.

> Weather: Sunny, 38 degrees Attendance: 30,289



Evahelotu Tohi	Phoenix
California (28)	
	Bellflower
	Bellflower
	Bellflower
	Coalinga
	Compton
	Compton
	Corona
· ·	Corona
	Downey
	El Dorado
	Hemet
,	La Mirada
Tevaka Tuioti	La Mirada
Everett Powell	Livermore
Nahje Flowers	Los Angeles
Emmanuel Joseph	Los Angeles
Bijon Parker	Los Angeles
	Mission Viejo
Tevita Fonua	Oakland
Jason Sanders	Orange
JaJuan Lawson	Petaluma
Jacob Girgle	. Rancho Cucamonga
Elijah Lilly	San Bernardino
Daniel Henry	San Diego
Ewing Simmons	Stockton
Chris Davis, Jr	Westlake Village
Jake Rothschiller	Westlake Village
Kyle Rothschiller	Westlake Village
Colorado (1)	
Accetic Accedens	1

Austin Apodaca.....Longmont

Florida (7)	New Mexico (22)
Kenneth Maxwell Center Hill	David Brown Albuquerque
Matt French Crestview	Sam Gentry Albuquerque
Marquez MackeyGulfport	Jahvon Jones Albuquerque
Daryl ChestnutMiami	Jack Lamm Albuquerque
Reno HendersonOcala	Blair Manly Albuquerque
Stanley Barnwell, Jr Opa-Locka	Derek Martinez Albuquerque
Taylor Timmons Tampa	James McNeely Albuquerque
	Aaron Overacker Albuquerque
Illinois (4)	Steven Romero Albuquerque
Rhashaun Epting Berkeley	John Russo Albuquerque
Jack Ziltz Crete	Teton Saltes Albuquerque
Kentrail MoranO'Fallon	Jacob Smith Albuquerque
Matt NaranjoSkokie	Dorsett Valdez Albuquerque
	Thomas Vieira Albuquerque
Indiana (1)	Michael Walsh Albuquerque
Vincent AlerdingIndianapolis	Jacob WillcoxGrants
	Kameron Miller Las Cruces
Kansas (1)	Cole GautscheRio Rancho
Blaise Fountain Wichita	Romell JordanRio Rancho
	Gabe Ortega Rio Rancho
Maryland (3)	Steven SteeleRio Rancho
Lee Crosby Baltimore	Isaiah TaylorSanta Fe
Nik D'Avanzo Baltimore	
Nias Martin Baltimore	New York (3)
	Austin Ocasio Babylon
Michigan (1)	Rafael HidalgoBrooklyn
Jonathan BrysJackson	Nick lacovangeloRochester
Minnesota (1)	Oklahoma (2)
Alex Hart Prior Lake	Diquon WoodhouseAltus
	Kimmie CarsonTulsa
Mississippi (1)	
Richard McQuarleyMeridian	Pennsylvania (1)
	Delane Hart-Johnson Philadelphia
Missouri (2)	
Matt QuarellsSt. Louis	Tennessee (1)
Donnie WhiteSt. Louis	Kenya DonaldsonCollierville

New Mexico (22)		1
David Brown	Albuquerque	١
Sam Gentry	Albuquerque	(
Jahvon Jones	Albuquerque	
Jack Lamm	Albuquerque	٦
Blair Manly	Albuquerque	E
Derek Martinez		F
James McNeely		(
Aaron Overacker		(
Steven Romero		L
John Russo		F
Teton Saltes	Albuquerque	F
Jacob Smith		J
Dorsett Valdez		(
Thomas Vieira	Albuquerque	(
Michael Walsh		F
Jacob Willcox	Grants	J
Kameron Miller	Las Cruces	7
Cole Gautsche		
Romell Jordan		k
Gabe Ortega	Rio Rancho	F
Steven Steele	Rio Rancho	E
Isaiah Taylor		E
		1
New York (3)		F
Austin Ocasio	Babylon	
Rafael Hidalgo	Brooklyn	ι
Nick Iacovangelo		
Oklahoma (2)		١
Diquon Woodhouse	Altus	(
Kimmie Carson	Tulsa	k
Pennsylvania (1)		١
Pennsylvania (1) Delane Hart-Johnson	Dhiladalnhia	[
Detatie Half-Joillisoff	Fillaucipilla	_

Texas (24)	
William Udeh	Connell
Garrett Adcock	
Darian Allen	
Teriyon Gipson	
Emmanuel Harris	
Aaron Jenkins	Dallas
Q' Drennan	
Charlie Grammel	Frisco
Lamar Jordan	Frisco
Ray Baylor III	Houston
Anu Somoye	Houston
Jay Griffin IV	Huntsville
Corey Hightower	Huntsville
Cameron Thomas	
Ryan Santos	
Jadon Boatright	
Tyrone Owens	
Dameon Gamblin	•
Kene Okonkwo	•
Avery Jordan	
Beau Hott	
Erik Beilman	
Isaiah "I.B." Brown	
Patrick Reed	Silsbee
Utah (1)	_
Dakota Cox	Draper
144	
Washington (2)	Jana eu a la
Cody BakerKameron Smith	ssaquan
Name(On Simul	iacoma
Wisconsin (1)	
Dyson Chmura	Waukesha
- ,	

6 UPDAMED PLAKER BLOGRAPHLES



New Mexico: Only FBS player in his second year of law school ... a 2016 CoSIDA First Team Academic All-American ... was a 2016 Finalist for the Wuerffel Trophy, and was a 2015 semifinalist ... was named a candidate for the 2015 and 2016 Allstate AFCA GoodWorks team for his community service contributions, academics and athletics ... has spent time in the offseason building schools and working at make-shift hospitals in Africa, a project with his family ... actively participates in a spring after-school exercise program with a local elementary school ... a 2012, 2014 and 2015 Mountain West All-Academic selection ... a 2014-15 and 2015-16 Lobo Scholar-Athlete ... named a Mountain West Scholar-Athlete in 2013 ... earned a 2014-15 Director's Chair for graduating with a perfect 4.0 grade point average ... a 2014 Capital One/CoSIDA Academic All-District selection ... a 2015 preseason third team selection by Phil Steele and honorable mention by collegesportspreseason.com.

2016 (Redshirt Senior Season): Played in four games, all starts before a second concussion ended his season, and thus his playing career ... missed the opener against South Dakota, but returned for the next four games ... injured in the Boise State game, and announced his retirement 10 days later.

2015 (Redshirt Junior Season): Played in three games, with one start at right tackle for the Lobos ... missed the final 10 regular season games with a variety of injuries, but returned against Arizona to play left tackle ... in his opening game against Mississippi Valley State he graded out at 89 percent, and perfect on assignment ... earned a start against Tulsa but was limited to 25 plays ... recorded eight knockdowns on the season.

2014 (Redshirt Sophomore Season): Played in 11 games, with 10 starts at right tackle for the Lobos ... missed the opening game after hand surgery, but returned to get eight snaps against Arizona State ... despite being a bit undersized for right tackle, ended up with 10 starts at the position ... received an outstanding 99 percent assignment grade, and finished the season with 67 knockdown blocks ... recorded double-digit knockdown blocks in consecutive games against Fresno State and UTSA.

2013 (Sophomore Season): Redshirted.

2012 (Freshman Season): Participated in 12 games with eight starts as a true freshman ... played only eight snaps against Wyoming on Nov. 10 but was perfect on assignment and was credited with four knockdown blocks in his short time on the field ... received the highest grade on the offensive line for effort, 88 percent, against the Cowboys ... was perfect on assignment in 34 snaps against UNLV on Nov. 3 ... was credited with five knockdown blocks versus the Rebels, which tied for third on the team ... graded out at 100 percent assignment and 70 percent overall against Fresno State on Oct. 27 ... recorded four knockdown blocks against the Bulldogs as well ... played limited snaps at Air Force but graded out at 100 percent on assignments ... graded out at 100 percent assignment in limited playing time because of injury at Hawai'i on Oct. 13 ... tied for the team lead with 10 knockdown blocks against Texas State on Oct. 6 ... received a grade of 98 percent on assignments and an overall grade of 68 percent against the Bobcats ... graded out at 98 percent assignment as the Lobos rushed for 330 yards against No. 24 Boise State on Sept. 29 ... finished with an overall grade of 71 percent and four knockdown blocks against the Broncos ... recorded nine knockdown blocks against New Mexico State on Sept. 22 ... received a grade of 99 percent assignment against the Aggies ... graded out at 95 percent on assignment vs. Texas Tech on Sept. 15 ... recorded a 97 percent grade on assignments and had three knockdown blocks at Texas on Sept. 8 as the Lobos rushed for

University of New Mexico Football

over 200 yards against the stout Longhorn defense ... made his first career start as a true freshman against Southern on Sept. 1 and had a 98 percent assignment grade with six knockdown blocks.

High School: Four-year starter for Dallas Christian and coach Mike Wheeler, where Adcock was a Texas Association of Private and Parochial Schools firstteam All-State selection in 2010 and 2011 ... played guard, center, left tackle, defensive tackle, defensive end and deep snapper ... All-District selection all four years ... ranked as a Top-20 offensive lineman in the state of Texas by Dave Campbell's Texas Football Magazine in 2010 and '11 ... a Top-100 Texas recruit in '11, according to Friday Night Football Magazine ... selected to the National Underclassmen Combines Top 100 Camp in 2009, '10 and '11 ... Dallas Christian made the postseason all four years he started ... won TAPPS Division II state championship in 2008 ... he holds school weight-lifting records in the dead lift (675 pounds), squat (605), power clean (305) and bench press (385) ... also participated in basketball, track and field and golf ... has a personal best of 50 feet, 2 inches in the shot put ... a three-star Rivals.com recruit.

Personal: Born Aug. 5, 1993 in Garland, Texas ... full name is Garrett William Adcock ... parents are Jeff and Christina...one brother, Chris, who is a center at the University of California ... an academic All-State selection ... dad was an offensive lineman at UC Davis ... ranked as the top student in his class with a 4.0 grade point average...a member of the National Honor Society ... a state winner and national finalist (one of 12 - six boys and six girls) among some 48,000 applicants for the Wendy's High School Heisman Award, which is based on academic achievement, athletic accomplishment and community service ... helped start Mission Hospital in Ateiku, Ghana ... went on a mission trip to New Orleans to help Hurricane Katrina victims ... volunteers to help with the Special Olympics.



New Mexico: In his third year on offense after playing defense his first two seasons ... a 2015 Spring Camp Hard Hat winner.

2016 (Redshirt Senior Season): Saw action in two games, both in relief, playing tackle against ULM and Nevada.

2015 (Redshirt Junior Season): Saw his first game action against Mississippi Valley State, recording a pair of knockdowns ... also saw action against Tulsa ... overall for the season graded out at 70 percent, including a 95 percent mark on assignment.

2014 (Redshirt Sophomore Season): Did not see any game action.

2013 (Redshirt Freshman Season): Did not see any game action.

2012 (Freshman): Redshirted.

High School: One of Samuell's best defensive players over his junior and senior seasons ... first-team All-District 9-5A as a junior and second-team All-District as a senior ... his coach, Steve Pierce, said offenses ran away from Allen his senior year ... still finished with 60 tackles, five sacks and three tackles for loss ... played in the 2011 U.S. Army All-American Game ... had 67 tackles, two sacks and two forced fumbles his junior year ... a four-year letterman in football and a three-year letterman in basketball.

Personal: Born Nov. 16, 1993 in Mesquite, Texas ... son of Denise and Daniel Allen ... has four brothers, Daniel Jr., Anais, Brandon and William ... favorite food is his mom's jambalaya ... active in the Fellowship of Christian Athletes ... was a finalist for the FCA Scholar Athlete of the Year Award in Texas in 2011 ...

wants to study sports medicine ... a believer in fate, Darian said when he was seven-years old, he dreamed that he played college football in a uniform that was red and gray - a close approximation to UNM's cherry and silver.



O AUSTIN APODACA

OUARTERBACK

0:3°212°58°1UL

LONGMONT, COLO.

MESA COWASHINGTON ST.

SILVER CREEK HS

New Mexico: Strong armed quarterback with solid college experience ... had experience on Branch Field at University Stadium, as he served as a holder for Washington State in the 2013 Gildan New Mexico Bowl, a game WSU lost 48-45 ... a 2015 Academic All-Mountain West selection ... a 2015-16 Lobo Scholar-Athlete ... graduated in 2016.

2016 (Redshirt Senior Season): Has played in nine games, going 53-for-96 with two interceptions and five touchdowns, throwing for 654 yards ... has also rushed for 181 yards and two touchdowns on 31 carries ... started the opening three games of the season before suffering a shoulder injury late in the Rutgers game, which kept him out of action for several weeks ... threw for a season-high 172 yards and two touchdowns with 41 yards rushing against South Dakota ... added 115 in the air and 58 on the ground, including a touchdown, against New Mexico State ... came off the bench in back-to-back weeks to lead UNM to a pair of wins ... was 7-for-9 with 96 yards and a touchdown and 43 yards rushing and a touchdown in a 35-26 win over Nevada ... helped UNM come back from a 15-point third quarter deficit, throwing for 109 yards and rushing for 26 as UNM scored the final 18 points of a 24-21 win at Utah State.

2015 (Redshirt Junior Season): Has played in 11 games for New Mexico, starting one (San Jose State) ... went 57-for-109 passing with one touchdown and 723 yards ... had a long of 81 ... also rushed for 44 yards on 33 carries with a long of 15 ... started against San Jose State, going 8-for-20 for 130 yards ... came off the bench to lead UNM on an epic two minute drill against Hawai'i, going 6-for-10 for 70 yards, hitting Dameon Gamblin for the winning touchdown in the final minute from 28 yards out ... Came in for an injured Lamar Jordan against Boise State in the second quarter and went 8-for-12 passing for a career-high 172 yards, including an 81-yard pass to Delane Hart-Johnson ... went 8-for-18 against Arizona State for 89 yards ... went a near perfect 10-for-12 against Nevada for 82 yards ... entered the Gildan New Mexico Bowl in the third quarter and went 7-for-12 for 79 yards, and picked up his first career rushing touchdown.

Junior College - 2014 (Redshirt Sophomore Season): Lettered at Mesa Community College, where he played for Ryan Felker ... went 233-of-394 passing (59.1%) for 2,534 yards and 27 touchdowns with nine interceptions, a quarterback rating of 131.2 ... averaged 290.8 yards passing in four road games ... rushed 40 times for 133 yards with four touchdowns, with a long of 41 yards ... was at his best against New Mexico Military Institute, going 29-for-45 for 331 yards with six touchdown passes, and another one rushing as he ran five times for 39 yards ... was named the National NJCAA Offensive Player of the Week after that game.

Washington State - 2013 (Redshirt Freshman Season): Saw action in all 13 games for Washington State, but just three as a quarterback (the rest were as a holder on PATs and FGs) ... overall went 21-for-42 passing for 187 yards with two touchdowns and two interceptions ... had his most effective day against No. 5 Stanford in Seattle, going 15-for-29 for 138 yards and a pair of touchdowns ... rushed for 10 yards ... had his debut against Southern Utah, going 3-for-7 for 27 yards ... went 3-for-6 for 22 yards against Oregon State.

Washington State - 2012 (Freshman Season): Redshirted.

High School: Lettered in football at Silver Creek High School, playing for Mike Apodaca ... led the Raptors to the state title game and a 12-2 mark (5-0 in

University of New Mexico Football

league) as a senior, earning All-Colorado honors by the Denver Post ... was also named all-state by Prep Colorado.com ... was named the North Conference Offensive Player of the Year ... threw for 3,849 yards as a senior, leading the state ... added 44 touchdowns, 10 interceptions and nine rushing touchdowns on 203 yards on the ground ... after his senior season he was ranked the No. 12 quarterback prospect in the West by Scout.com, and was a three-star recruit from Scout.com ... he was also named one of the Denver Post's top 15 seniors to watch ... threw for 2,367 yards and 25 touchdowns as a junior, along with 256 rushing yards and three touchdowns as he won his first North Conference Offensive Player of the Year award ... Raptors went 8-4 during his junior season, 3-2 in the league ... was honorable mention All-Tri-Valley Conference as a sophomore.

Personal: His parents are Mike and Melissa Apodaca ... has a sister Amanda, and a brother Andre ... birthday is February 22, 1994 ... earned his liberal arts degree.

AUSTIN APODACA CAREER STATISTICS

<u>Year</u>	GP	C-A-I	Yds	TD	Long	.PCT	Eff.	Att	Yards	TD	Long
		7-109-6									
2016	9	53-96-2	654	5	62	55.2	125.5	31	181	2	29
Totals	201	10-205-8	1377	6	81	53.6	111.9	64	225	3	29

Career Highs: Completions - 12 vs. South Dakota 9/1/16 & at New Mexico State 9/10/16; Attempts - 23 at New Mexico State 9/10/16; Yards - 172 at Boise State 11/14/15 & vs. South Dakota 9/1/2016; Long - 81 at Boise State 11/14/15; TDs - 2 vs. South Dakota 9/1/16; Rushes - 12 at San Jose State 10/24/15; Yards - 59 at San Jose State 10/24/15; TDs - 1 vs. Arizona 12/19/15, at New Mexico State 9/10/16 & vs. Nevada 11/5/16; Long - 29 vs. Nevada 11/5/16



53 CODY BAKER
DEFENSIVE LINE
63*271*50*1VL
ISSAQUAH, WASH.
EASTSIDE CATHOLIC HS

New Mexico: Only true freshman to start a game in 2015 ... good defensive lineman who had a terrific career in the Northwest ... came from one of the top high school programs in Washington.

2016 (Sophomore Season): Played in all 12 games, starting one game, the regular season finale against Wyoming ... recorded 14 tackles, 0.5 tackles for loss and a pass breakup ... had a season-high of three tackles in the regular season finales against Wyoming ... had a pair of tackles against South Dakota ... registered a half-tackle for loss against Nevada and had a pass break-up against Hawai'i.

2015 (Freshman Season): Played in all 13 games, starting the last five games ... recorded 31 tackles, 30 tackles in the last seven games ... also has 1.0 sacks for eight yards and 1.5 tackles for loss ... came in for an injured Garrett Hughes against Hawai'i and recorded six tackles ... came off the bench against San Jose State and racked up a career-high seven tackles with four solos ... started his first career game against Utah State, recording a pair of tackles ... had six tackles and a sack against Boise State ... added five tackles in the regular season finale against Air Force ... had three tackles, one for loss in the Gildan New Mexico Bowl against Arizona.

High School: Lettered in football for four seasons at Eastside Catholic High School for head coach Jeremy Theilbahr ... played in 43 varsity games in his career with 133 total tackles ... recorded 7.5 sacks during his senior season and

5.0 in his sophomore season ... also forced three fumbles and broke up three passes as a senior ... helped Issaquah to a 13-2 record ... Issaquah won the 3A championship, defeating perennial power Bellvue High School ... also lettered in baseball as a first baseman, a designated hitter, and as a pitcher.

Personal: His parents are Ben and Pansy Baker ... birthday is June 20, 1997 ... majoring in biology.

CODY BAKER CAREER STATISTICS

<u>Year</u>	GP	UA	Asst	Tcks	TFLs-Yds	Sks-Yds	PBU	INT-Yds	FF	FR-Yds
2015	13	14	17	31	2.5-13	1.0-8	0	0-0	0	0-0
2016	12	2	12	14	0.5-1	0.0-0	1	0-0	0	0-0
Totals	25	16	29	45	3.0-14	1.0-8	1	0-0	0	0-0

Career Highs: Tackles - 7 at San Jose State 10/24/15; TFLs - 1.0 at Boise State 11/14/15 & 1.0 vs. Arizona 12/19/15; Sacks - 1.0 at Boise State 11/14/15; Passes Broken Up - 1 at Hawai'i 10/29/16



9 STANLEY BARNWELL, JR. SAFETY 6.2 * 190 * 50 * JG DPA:LOCKA, FLA. COFFEYVILLE GC MONSIGNOR PACE

New Mexico: Rangy safety who has three seasons of eligibility with UNM.

2016 (Sophomore Season): Played in all 12 games, mostly special teams, although he got into the safety rotation in the back half of the season ... registered eight tackles with one for a loss ... had his best game against ULM, registering a career-best six tackles, all solo ... also had tackles against South Dakota and Utah State.

Junior College: Lettered for one season at Coffeyville Community College, where he played for coach Aaron Flores ... as a freshman, he recorded 55 tackles, 2.5 for loss, with four passes broken up and two fumble recoveries ... had two pass break ups in a 49-48 win over Ellsworth Community College ... had seven tackles, including a 26-yard touchdown on a fumble recovery in a 79-21 win over Independence Community College ... recovered a fumble against Butler Community College ... had a career-high 11 tackles in a 41-34 loss to Highland Community College.

High School: Lettered in football at Monsignor Pace for coach Mario Smith ... played both receiver and cornerback ... sure tackler who had a pick six on defense as a senior with a pair of receiving touchdowns as well.

Personal: His parents are Stanley and Bobbie Barnwell ... has two sisters, Angelica and Annika ... birthday is April 25, 1996 ... plans on majoring in biology.

STANLEY BARNWELL, JR. CAREER STATISTICS

<u>Year</u>	GP	UA	Asst	Tcks	TFLs-Yds	Sks-Yds	PBU	INT-Yds	FF	FR-Yds
					1.0-1					
Totals	12	7	1	8	1.0-1	0.0-0	0	0-0	0	0-0

Career Highs: Tackles - 6 vs. ULM 10/22/16; TFLs - 1.0 vs. ULM 10/22/16.

79 RAY BAYLOR III OFFENSIVE LINE 6:1*303*JR*JC HOUSTON, TEXAS ASA COLLEGE: BROOKLYN HIGHTOWER HS

New Mexico: Early signee in December of 2015

2016 (Junior Season): Played in one game for UNM, against ULM.

Junior College: Lettered for two seasons at ASA College-Brooklyn, where he played for coach Chris Boden ... rated the No. 2 center in the country by 24/7 Sports ... Started for an Avengers team that averaged nearly 400 yards of offense per game.

High School: Lettered in football for three years at Hightower High School for coach Padriac McGinnis ... a two-time First Team All-District selection at offensive line.



84 ERIK BEILMAN TIGHT END 6-3*242*FR*R5 SAN ANTONIO, TEXAS BRANDEIS HS

New Mexico: Terrific blocking tight end with pass-catching ability that also excelled in basketball, he should be able to contribute to UNM's offense in a variety of ways ... a 2015-16 Lobo Scholar-Athlete.

2016 (Redshirt Freshman Season): Has played in 11 games ... saw most of his action on special teams, but worked his way into the tight end rotation by mid-season.

2015 (Freshman Season): Redshirted.

High School: Lettered in football for three seasons at Brandeis High School for the Broncos and head coach John Campbell ... helped his team to the semifinals in 2012, 2013 and 2014 ... Brandeis won the 2012 and 2013 district titles ... was named both first team all-district and first team all-region ... was a 2014 All-Academic selection and was also academic all-district ... is also an accomplished basketball player, earning top rebounding honors for his AAU squad the San Antonio Hustlers.

Personal: Full name is Erik Michaael Beilman ... his parents are Michael Beilman and Christine Cimino ... is related to Matt Cimino, who plays basketball at George Washington, and Ashley Cimino, who played basketball at Stanford ... birthday is February 10, 1997 ... majoring in biology.

ERIK BEILMAN CAREER STATISTICS

<u>Year</u>	GP	Rec	Yards	TD	Long	Att	Yards 0 0	TD	Long
2016	10	0	0	0	0	0	0	0	0
Totals	10	0	0	0	0	0	0	0	0



II JADON BOATRIGHT CORNERBACK 5-10*173*JR*2VL-R5 ISSAQUAH, WASH EASTSIDE CATHOLIC HS

New Mexico: Great instincts ... returns after a redshirt season as one of UNM's best coverage players.

2016 (Redshirt Junior Season): Saw action in eight games with five starts ... registered 25 tackles with 0.5 tackles for loss ... two passes broken up and an interception ... that interception came on the third play of the game against ULM, and he returned it 40 yards for his first career touchdown ... had a season-best five tackles in that game as well ... had a solid game against Nevada with two passes broken up and two tackles ... registered a season-high-tying five tackles against Wyoming ... had four tackles against both Air Force and Hawai'i ... that Air Force game was his first game back after missing four with a turf toe injury.

2015 (Junior Season): Redshirted.

2014 (Sophomore Season): Played in all 12 games, starting six of the first seven ... recorded 34 tackles, and 25 of those were solo ... also record 2.5 TFLs (6 yards) with two passes broken up ... twice set career-highs with six tackles, first in the opener against UTEP and then again against Colorado State ... had five tackles, one for a loss, in a win over New Mexico State ... broke up passes against UTSA and Air Force ... only tackle against San Diego State was for a five-yard loss.

2013 (Freshman Season): Played in all 12 games on special teams and became a bigger part of the defensive rotation as the year went on ... finished with eight tackles on the season ... career high three solo tackles against New Mexico State ... had highs of three total tackles vs. the Aggies and vs. Fresno State (one solo, two assists).

High School: A three-year starter, 2012 honorable mention All-State and first-team All-Central Texas honoree for the Panthers and coach Jerry Vance ... recorded 31 tackles (25 solos), two tackles for loss, five interceptions (two returned for touchdowns) and four pass breakups as a senior ... also had 23 carries for 331 yards and four TDs on offense, 17 kick returns for 673 yards (an average of 39.6 yards per return and four TDs), 12 punt returns for 151 yards (12.6 yards per return) and one TD ... played kicker with 17 extra points and one field goal ... earned first-team All-District 8-3A honors as a defensive back and as a special teams performer... also earned first-team All-District honors on defense and special teams as a junior in 2011 ... finished with 32 tackles (22 solos), two tackles for loss, two interceptions and six pass breakups ... kicked 32 PATs and three field goals, had seven kickoff returns for 248 yards (a 35.4-yard average) and two TDs and two punt returns for 43 yards (a 21.5-yard average) on special teams ... earned second-team All-District defensive honors as a sophomore in 2010 ... collected 29 tackles (23 solos) with three interceptions, one forced fumble, one fumble recovery and six pass breakups ... also competed in track and field for Liberty Hill ... finished third in the Texas State 3A championship meet in the triple jump as a junior with a 47-1 mark ... finished second in regionals in the triple jump and was district champion and regional qualifier in both the long jump and triple jump as a junior ... qualified for regionals in the triple jump as a sophomore ... holds the record at Liberty Hill in the long jump with a mark of 22.2 feet ... also holds the school record in the 100 meters with a time of 10.52 seconds ... a first-team All-District 8-3A center fielder in baseball in 2011 ... currently a starter for the No. 13-ranked boys basketball team, averaging five steals per game.

Personal: Full name is Jadon Wade Durity Boatright ... born April 21, 1995 in

University of New Mexico Football

Fort Hood, Texas ... is majoring in liberal arts ... parents are Melissa and Randy Boatright ... has one brother, Ty, and one sister, Dani ... likes to hunt and fish ... favorite movie is "The Express" ... favorite food is mom's green enchiladas and chicken alfredo ... favorite athlete is Darrelle Revis ... wants to major in Sports Medicine.

JADON BOATRIGHT CAREER STATISTICS

<u>Year</u>	GP	UA	Asst	Tcks	TFLs-Yds	Sks-Yds	PBU	INT-Yds	FF	FR-Yds
2013	12	5	3	8	0.0-0	0.0-0	1	0-0	0	0-0
2014	12	25	9	34	2.5-6	0.0-0	2	0-0	0	0-0
2016	8	20	5	25	051	0.0-0	2	1-40	0	0-0
Totals	24	30	12	42	2.5-6	0.0-0	3	0-0	0	0-0

Career Highs: Tackles - 6 at Colorado State 11/22/14, 6 vs. Fresno State 9/26/14 & 6 vs. UTEP 8/30/15; TFLs - 1.0 vs. San Diego State 10/10/14 & 1.0 at New Mexico State 9/20/14; Interceptions - 1 vs. ULM 10/22/16; Passes Broken Up - 2 vs. Nevada 11/5/16.



30 COREY BOJORQUEZ PUNTER 60*227*JR*JC BELLFLOWER, CALIF CERRITOS COLLEGE MAYFAIR HS

New Mexico: Junior college punter who won the job over returning back-up punter Sam Gentry ... is a left-footed punter (but is right-handed) ... an ordained minister

2016 (Junior Season): Punted in all 12 games, averaging 42.4 yards per punt with just three touchbacks and 13 inside the 20 ... forced 12 fair catches and has 12 punts of 50 or more yards ... has been on fire the last half of the season, averaging 48.6 yards per punt on 19 punts after opening the season averaging 38.0 on 27 punts ... unleashed the second-longest punt in UNM history, uncorking an 80-yard punt that was downed at the 2-yard line against Colorado State ... averaged 52.8 yards per punt on four kicks against Nevada with a long of 66, earning Mountain West Special Teams Player of the Week honors ... UNM has recovered three muffed punts from the foot of Bojorquez ... has averaged at least 43.5 yards per kick in seven games this season, including each of the last six regular season contests.

Junior College: Averaged 43.8 yards per punt (national leader) as a sophomore on 44 punts, with a long of 61 yards at Cerritos College ... forced eight fair catches and had 14 punts pinned inside the 20 with just two touchbacks ... named First Team All-America, First Team All-State and First Team All-Conference ... averaged 37.6 yards per punt as a freshman, with nine fair catches, eight pins and just one touchback on 37 punts.

High School: Lettered at Mayfair High School where he played football for coach Mike Fitch as well as soccer ... averaged 46.5 yards per punt as a senior with a long of 80 yards ... put nine of his 31 punts inside the 20-yard line ... averaged 48.2 yards per punt on 18 boots as a junior, with a long of 67 ... named Second Team All-Suburban League as a senior ... also named Second Team All-State *Also named to the All-League academic team.

Personal: His parents are Ivan and Brandy Bojorquez ... has three siblings: Levi, Moz and Bela ... birthday is September 13, 1996 ... majoring in liberal arts

COREY BOJORQUEZ CAREER STATISTICS

<u>Year</u>	GP	Punts	Yards	Avg.	Long	TB	FC	50+	120
2016	12	46	1950	42.4	80	3	12	12	13
Totals	12	46	1950	42.4	80	3	12	12	13

Career Highs: Punts - 8 at Rutgers 9/17/16; Average - 52.8 vs. Nevada 11/5/16; Long - 80 at Colorado State 11/19/16; 50+ - 3 vs. Air Force 10/15/16; I20 - 2 at Rutgers 9/17/16, vs. Air Force 10/15/16, Nevada 11/5/16 & Wyoming 11/26/16.



New Mexico: First name is Isaiah, but everyone in the program refers to him by the nickname "I.B." ... smart player who has battled through injuries the last two seasons.

2015 (Senior Season): Played in nine games, starting seven ... missed three games in the middle portion of the season ... recorded 11 tackles with 1.0 for loss and three passes broken up ... had a season-high three tackles with a tackle for loss and a pass break up against New Mexico State ... added two tackles each against San Jose State, Utah State and Colorado State.

2015 (Junior Season): Played in seven games, starting two (New Mexico State and Colorado State) ... struggled through injuries throughout the season ... recorded 14 tackles, 10 solos and three pass breakups ... had a career-high five tackles in UNM's 31-24 win at Boise State ... had three tackles against New Mexico State ... broke up passes against Tulsa, Boise State and Colorado State ... had two tackles against Arizona in the Gildan New Mexico Bowl.

2014 (Sophomore Season): Played in five games, starting three ... was on the field constantly until suffering a hamstring pull in a nationally televised game against Fresno State, forcing him to miss the remainder of the season, save for five plays against UNLV ... had four tackles on the season, a pass break-up and an interception ... in one of the seminal moments of the 2014 season, Brown, after missing three games, entered in the fourth quarter with UNM trailing UNLV 21-17 in the fourth quarter. On his fifth play, he intercepted a pass and returned the ball 43 yards to the UNLV 4-yard line, limping the entire way ... UNM took the lead the next play, keying a 31-28 win ... Brown would eventually miss the reminder of the season ... had a pass break-up against UTEP in the season opener ... had two tackles against both UTEP and Arizona State.

2013 (Freshman Season): Appeared in 10 games and settled in his role as first cornerback off the bench for the Lobos ... had seven tackles with a fumble recovery, a pass breakup and an assist on a tackle for loss ... finished with two tackles, a fumble recovery and 0.5 tackles for loss against Pittsburgh ... the fumble recovery led to a Lobo touchdown on offense four plays later.

High School: A Class 5A first-team All-State selection for the Tigers and coach Gary Joseph ... recorded 10 interceptions in 2012, one short of the school record ... had 213 yards on interception returns and took back four for touchdowns ... finished the season with 47 tackles (42 solos), 12 pass breakups, 10 interceptions and two fumble recovers ... also returned 13 punts for 209 yards (an average of 16.1 yards per return) ... had nine kickoff returns for 234 yards (a 26.0-yard average per return) ... also earned first-team All-District 19-5A honors ... Katy won the Class 5A Division II state championship with a 35-24 victory over Cedar Hill ... Katy coach Joseph was named the American Football Monthly's National High

University of New Mexico Football

School Coach of the Year ... Brown earned second-team All-District 19-5A honors as a junior in 2011 as Katy finished with a 12-1 record ... finished his high school career with 94 tackles (79 unassisted), four tackles for loss, 13 interceptions, 22 pass breakups, three fumble recoveries and one forced fumble ... rated the No. 191 recruit in the state of Texas by 247sports.com ... also participated in track and field for the Tigers.

Personal: Full name is Isaiah Khalil Brown ... born June 7, 1995 ... majoring in secondary education ... parents are Jennifer and Bobby Brown.

ISAIAH "I.B." BROWN CAREER STATISTICS

UA Asst Tcks TFLs-Yds Sks-Yds PBU INT-Yds FF FR-Yds <u>Year</u> 2013 10 3 7 0.5-1 0.0-00-0 1-0 0-0 2014 5 3 0.0-0 0.0-0 0 1 4 1 1-43 2015 7 11 3 14 0.0-0 0.0-03 0-0 0 0 - 02016 9 0 0.0-0 0 0-0 11 11 1.0-4 3 0-0

1.5-5

Career Highs: Tackles - 5 at Boise State 11/14/15; TFLs - 0.5 at Pittsburgh 9/14/13; Interceptions - 1 at UNLV 11/1/14; Passes Broken Up - 2 at Utah State 11/12/16.

0.0-0

0

1-43

1-0



Totals 31 27

2 KIMMIE CARSON LINEBACKER 6:1*213*JR*2L-RS TULSA, OKLA. EAST CENTRAL HS

New Mexico: Veteran presence in the linebacking corps that has started for all three of his playing seasons ... a punishing tackler.

2015 (Redshirt Junior Season): Started and played in 11 games, registering 51 tackles, 6.5 tackles for loss, 1.0 sacks and a pass break up ... recorded at least one tackle for loss in seven of his 11 games ... had a superb game with a season-high 10 tackles against New Mexico State, including a half-tackle for a loss ... had eight tackles in the regular season finale against Wyoming ... had seven with a quarterback hurry and a tackle for loss at Rutgers ... equaled that at Air Force with a season-high six solos ... only tackle vs. ULM was his only sack of the season ... had five tackles against both Nevada and Colorado State.

2015 (Redshirt Sophomore Season): Started 11 games and played all 13 in his sophomore year ... third on the team in tackles with 66, including a team leading 53 solos ... registered career-highs with 8.0 tackles for loss and 3.5 sacks ... registered a season-high 12 tackles, including 11 solos, against Tulsa ... came back with six tackles and a quarterback hurry against Arizona State ... had his best overall game of the season in a 38-28 win over Wyoming, with 10 tackles, 2.5 tackles for loss and a half-sack ... followed that up with seven tackles, including six solos, against New Mexico State had six tackles, two for loss and a sack against San Jose State ... had four tackles and a sack against Colorado State ... added three tackles against Arizona in the Gildan New Mexico Bowl.

2014 (Redshirt Freshman Season): Started eight games and played all 12 as a freshman ... started the opening three games of the season, the middle two and the final three ... became UNM's starting middle backer after an injury to Dakota Cox, prior to that he was starting outside ... finished tied for fourth on the team in tackles with 62 ... had 5.0 TFLs (for 17 yards), 1.0 sacks (for 1 yard), three passes broken up, a hurry, a forced fumble and a fumble recovery ... was named the Mountain West Player of the Week after UNM's 36-30 win over Wyoming in which he had a career-high 16 tackles, 2.0 TFLs, 1.0 sacks and a pass break-up that was eventually picked off and returned for a touchdown ... his final tackle

in that game prevented a Wyoming running back from scoring the winning touchdown on a screen pass, making the tackle at the UNM 4-yard line ... the 16 tackles topped his previous high of 10, set the week prior against Colorado State, a game that included 2.5 TFLs ... opened his career with a seven-tackle effort against UTEP ... also recorded five tackles against New Mexico State, Fresno State and Utah State ... was fantastic against nationally-ranked foes, forcing a fumble that UNM recovered against Arizona State and then recovering a fumble against Colorado State.

2013 (Freshman Season): Redshirted.

High School: A Tulsa World All-State first-team selection as a senior playing for the Cardinals and head coach Bobby Klinck ... named the co-Defensive Player of the Year in District 4-5A with 130 tackles, two sacks and two interceptions ... saw action at tight end as well ... East Central finished 2012 with a 9-5 record and advanced to the Class 5A state championship game ... made 108 tackles as a junior with two interceptions, a sack, and a fumble recovery ... the Cardinals went 10-2 in 2011 and advanced to the second round of the 5A state playoffs ... scored a touchdown and recovered two fumbles as a sophomore in 2010 as the Cardinals went 11-2 and advanced to the 5A state championship game ... rated as the No. 17 recruit in Oklahoma by 247sports.com.

Personal: Full name is Kimmie Keith Carson ... born April 25, 1994 ... has a daughter, Kileya Khara Carson ... mother is Karen Fletcher ... two brothers, Keith and Kris, and one sister, Kamal ... majoring in liberal arts.

KIMMIE CARSON CAREER STATISTICS

<u>Year</u>	GP	UA	Asst	Tcks	TFLs-Yds	Sks-Yds	PBU	INT-Yds	FF	FR-Yds
2014	12	27	35	62	5.0-17	1.0-1	3	0-0	1	1-0
2015	13	53	13	66	8.0-35	3.5-26	0	0-0	1	0-0
2016	11	22	29	51	6.5-22	1.0-4	1	0-0	0	0-0
Totals	36	102	77	179	19.5-74	5.5-31	4	0-0	2	1-0

Career Highs: Tackles - 16 vs. Wyoming 11/29/14; TFLs - 2.5 at Wyoming 9/26/15, at Colorado State 11/22/14; Sacks - 1.0 vs. ULM 10/22/16, 1.0 vs. Colorado State 11/21/15, 1.0 at San Jose State 10/24/15, 1.0 vs. Mississippi Valley State 9/5/15, 1.0 vs. Wyoming 11/29/14; Passes Broken Up - 1, 4 times, last at Utah State 11/12/16; Forced Fumbles - 1 vs. Colorado State 11/21/15, 1 vs. Arizona State 9/6/14; Fumble Recoveries - 1 at Colorado State 11/22/14



20 DARYL CHESTNUT RUNNING BACK 5:8*186*JR*1UL MIAMI, FLA. COFFEYVILLE JC CHRISTOPHER COLUMBUS HS

New Mexico: Gifted running back that shows power and speed ... showed great hands and great quickness ... originally signed out of high school with Indiana.

2015 (Junior Season): Fifth on the team in rushing with 255 yards on 57 carries ... scored two touchdowns on the season and had a long rush of 23 yards ... also returned eight kickoffs for an average of 19.6 yards per return ... had a season-high 48 yards rushing on a season-high 10 carries against ULM ... scored a touchdown in that game ... had 41 yards and a touchdown at Rutgers along with 114 yards on five kickoff returns ... had a good all-purpose game with 36 yards rushing on five carries and one catch for 14 yards against San Jose State ... ran for 32 with two kickoff returns for 32 yards against Boise State.

University of New Mexico Football

2015 (Sophomore Season): Fifth on the team in rushing with 129 yards on 16 carries, averaging 8.1 yards per carry ... scored a pair of touchdowns with a long run of 64 yards ... added two receptions for 32 yards ... had a career-high 108 yards rushing against Mississippi Valley State on just six carries ... scored touchdowns on his first two touches, a 37-yard run and then a 64-yard run ... carried twice against Boise State for 14 yards and then added a 30-yard catch that set up UNM's final score ... also had a pair of carries against Utah State ... added six kickoff returns for 109 yards ... had a career-long 30 yard return against Wyoming.

Junior College: Lettered for Coffeyville Junior College after earning three stars out of high school from ESPN.

High School: Lettered in football at Christopher Columbus High School ... rushed for 1,208 yards and 14 touchdowns during his senior campaign ... averaged 10.9 yards per carry and was named first team All-Dade County ... was rated the No. 8 all-purpose back in the country by rivals.com in 2013 ... as both a junior and a senior he helped Columbus to region championships in 2011 and 2012.

Personal: His parents are Daryl Chestnut and Alva Strachan ... is majoring in liberal arts.

DARYL CHESTNUT CAREER STATISTICS

Year	GP	Att	Yards	TD	Long	Rec	Yards 32 14 32	TD	Long
2015	13	16	129	2	64	2	32	0	30
2016	12	57	255	2	23	1	14	0	14
Totals	13	16	129	2	64	2	32	0	30

Career Highs: Rushes - 10 vs. ULM 10/22/16; Yards - 108 vs. Mississippi Valley State 9/5/15; TDs - 2 vs. Mississippi Valley State 9/5/15; Long - 64 vs. Mississippi Valley State 9/5/15; Receptions - 1 vs. San Jose State 10/1/16, 1 at Boise State 11/14/15, 1 at Arizona State 9/18/15; Yards - 30 at Boise State 11/14/15; Long - 30 at Boise State 11/14/15.



49 DAKOTA COK LINEBACKER 6:0*231*5R*3L DRAPER, UTAH

JUAN DIEGO CATHOLIC HS

New Mexico: One of the best pure football players on the squad, he successfully bounced back from a torn ACL suffered at the end of the 2014 season ... the first three-time team captain in the history of the program (118 seasons) ... a 2014, 2015 and 1016 Mountain West All-Academic selection ... a 2014-15 and 2015-16 Lobo Scholar-Athlete ... named to the first team All-Mountain West preseason team by collegefootballpreseason.com and second team by Phil Steele and Athlon Sports ... can become the first Lobo in school history to lead the team in tackles four straight seasons ... graduated in 2016 with a business administration degree.

2015 (Senior Season): Became the first player in school history to lead the team in tackles four straight seasons, leading with 81 ... earned Honorable Mention First Team All-Mountain West ... added 5.0 tackles for loss 2.0 sacks, a pass break up, an interception and a forced fumble ... opened the season with a bang, recording 14 tackles (nine solo), two for a loss, one sack, an interception and a forced fumble against South Dakota ... earned Mountain West Defensive Player of the Week for that effort ... tied a season-high in the regular season finale with 14 tackles against Wyoming ... had one other double-digit tackle game, scoring 10 at Utah State ... had three key stops in that game, including two on a goal line stand including a stop on 4th-and-goal from the 1, and he also stopped quarter-

<u> 2016 UPDATED PLAYER BIOGRAPHIES</u>

back Kent Myers from getting a first down that would have stopped the clock on what turned out to be the final play of the game ... had eight tackles at Air Force ... had six including one for a loss against Air Force ... broke up Air Force's fourth down pass that allowed UNM to take a knee and end the game.

2015 (Junior Season): Led the Lobos in total tackles for the third consecutive season, recording 97 along with a career-high 5.0 sacks and 11.0 tackles for loss ... also added a pass break up, two quarterback hurries and an interception ... earned honorable mention All-Mountain West honors ... recorded double-digit tackles in a game three times ... had a season-high 12 tackles against Tulsa with a half-tackle for loss and a pass break up ... had a stat-stuffing game at Wyoming, recording eight tackles, 3.5 tackles for loss, 1.5 sacks and an interception that led to the clinching field goal in a 38-28 win ... had a solid game with seven tackles against New Mexico State ... added 11 tackles with 1.5 tackles for loss against Hawai'i ... followed that up with nine tackles against San Jose State and another tackle for loss ... had his final double-digit tackle game in the regular season finale against Air Force with 10 tackles and a sack, one of only two allowed by Air Force all season ... recorded eight tackles in the Gildan New Mexico Bowl against Arizona.

2014 (Sophomore Season): Led the Lobos in total tackles with 116, as well as lead the NCAA in tackles per game ... averaged 12.9 tackles per game while participating in nine games during his sophomore season ... also had 2.0 tackles for loss (7 yards), two quarterback hurries, two passes broken up, an interception and a fumble recovery ... recorded double-digit tackles in seven of his nine games ... was a First Team All-Mountain West selection at middle linebacker, despite missing the final three games ... named MW Defensive Player of the Week following his 18 tackle, one interception performance against New Mexico State, helping the Lobos win the Rio Grande Rivalry ... his interception spoiled an NMSU red zone opportunity, and he broke up a long pass attempt on the final drive of the game ... he followed up that performance with a career-high 19 tackles the following week against Fresno State ... actually opened up the season with a then-career-high 17 tackles against UTEP ... had 10 tackles and a fumble recovery against SDSU ... recored 14 tackles, one for a loss against Boise State, but saw his season end late in the fourth quarter with a torn ACL ... was named First Team Capital One/CoSIDA Academic All-District VII in 2014.

2013 (Freshman Season): Earned Football Writers Association of America Freshman All-American honors ... became the first freshman in 20 seasons to lead the Lobos in tackles with 99 during 2013 -- linebacker Blake Irwin led UNM in tackles as a freshman in 1994 ... averaged 10.3 tackles per game when he became a starter in week four vs. UNLV. ... averaged 12.6 tackles per game during his last five games of the season ... career highs in tackles came in back-to-back games at San Diego State and at home vs. Air Force ... had a career-high nine solo tackles as part of a 13-tackle effort in the season finale at Boise State.


High School: Named first-team All-State as a senior by both the Deseret News and Salt Lake Tribune after compiling 147 tackles and four sacks on defense and 446 total yards and eight touchdowns in only 26 touches on offense for head coach John Colosimo ... team captain as a senior ... named Region 10 MVP and first team All-State after junior year ... had 92 tackles, two interceptions, one sack, and five offensive touchdowns as a junior ... two-time state champion, four-year letterman, and four-time region champion ... finished career with 286 tackles, five sacks, and three interceptions on defense, and 32 receptions for 605 yards and 10 TDs and 19 carries for 164 yards and two TDs on offense ... honor roll student every semester in high school, finishing with a 3.92 GPA ... also played varsity ice hockey (2009, 2010) and ran track (2011, 2012) ... member of the national honor society.

Personal: Full name is Dakota Mitchell Cox ... born Nov. 5, 1994 in Sandy, Utah ... son of Tom Cox and Sherri Anderson ... honor roll student every semester in high school, finishing with a 3.92 GPA ... also played varsity ice hockey (2009, 2010) and ran track (2011, 2012) ... father played football at USC from 1981-85 and was the starting center in both the '84 and '85 seasons ... member of the national honor society ... favorite athlete is former Lobo great Brian Urlacher, whom he got to meet when UNM retired Urlacher's number on Nov. 8, 2013 at University

Stadium ... earned his degree in business administration.

DAKOTA COX CAREER STATISTICS GP UA Asst Tcks TFLs-Yds Sks-Yds PBU INT-Yds FF FR-Yds <u>Year</u> 2013 12 50 49 0.0-0 99 1.0-1 1 0-0 0 0-0 9 77 2014 39 116 2.0-7 0.0-0 2 1-16 0 1-0 2015 13 49 48 97 11.0-29 5.0-17 1-8 0 0-0 1 2016 11 45 36 81 5.0-21 2.0-14 1 1-0 1 0-0 Totals 45 183 210 393 19.0-58 7.0-31 3-24 1 1-0

Career Highs: Tackles - 19 vs. Fresno State 9/26/14; TFLs - 3.5 at Wyoming 9/26/15; Sacks - 2.0 vs. New Mexico State 10/3/15; Interceptions - 1 vs. South Dakota 9/1/16, 1 at Wyoming 9/26/15, 1 at New Mexico State 9/20/14; Passes Broken Up - 1, 5 times, last vs. Air Force 10/15/16; Forced Fumbles - 1 vs. South Dakota 9/1/16; Fumble Recoveries - 1 vs. San Diego State 10/10/14.



New Mexico: Talented defensive back that was able to redshirt in 2014 ... found a home as one of two nickels in UNM's base 3-3-5.

2016 (Redshirt Senior): Played in all 12 games, starting six as the nickel, recording 31 tackles ... also added three pass break-ups, a half-tackle for loss and a fumble recovery ... one year after stopping Hawai'i twice with interceptions, he did it again against the Rainbow Warriors, recovering a fumble and returning it 46 yards for the winning touchdown in the fourth guarter of a 28-21 win ... had a season-high seven tackles against New Mexico State ... opened the season with six tackles against South Dakota ... had three including a half-tackle for a loss against Boise State ... recorded two tackles in a game on six occasions ... had pass break ups against Air Force, Hawai'i and Utah State.

2015 (Redshirt Junior): Tied for fourth on the team in tackles with 54, including 36 solos as he played in 12 games, starting nine ... also had three pass breakups, two interceptions, a forced fumble and a fumble recovery ... registered a career-high nine tackles with two tackles for a loss, a sack, a forced fumble and a fumble recovery against New Mexico State ... forced a fumble at the NMSU 2-yard line that he recovered in the end zone for a touchdown ... had a fantastic game against Hawai'i with six tackles, a pass breakup and two interceptions ... his final interception ended Hawai'i's last chance drive, clinching a 28-27 win for UNM ... had eight tackles against Tulsa in his second game ... had three tackles against Wyoming, but recorded two pass breakups ... had seven tackles with a half-tackle for a loss against Nevada \dots added five tackles and two for loss against Boise State in a 31-24 win ... had three tackles, including a sack, against Arizona in the Gildan New Mexico Bowl.

2014 (Junior): Redshirted.

Junior College: As a sophomore he totaled 30 tackles (including 23 solo stops and two for a loss) while forcing one fumble, recovering one fumble and breaking up three passes for the Badgers in 2013... made 12 tackles (11 solo), intercepted one pass and broke up five others in as a freshman in 2012 as the Badgers allowed just 13.4 points and 277.5 yards per game ... Snow went 11-1 in 2012, won the Western States Football League, defeated ASA College 47-21 in the Carrier Dome Bowl in Syracuse, N.Y., and finished No. 3 in the nation among junior colleges ... also offered scholarships by Fresno State and Wyoming.

High School: Played defensive back two seasons for Baltimore City College (Md.) High School ... the Black Knights finished 2010 with an 8-4 record and advanced to the quarterfinals of the Maryland State Class 2A playoffs.

Personal: Full name is Lee Crosby ... born on January 19, 1994 ... majoring in liberal arts.

LEE CROSBY CAREER STATISTICS

<u>Year</u>	GP	UA	Asst	Tcks	TFLs-Yds	Sks-Yds	PBU	INT-Yds	FF	FR-Yds
2015	12	36	18	54	6.0-21	2.0-11	3	2-29	1	1-0
2016	12	19	21	31	1.0-2	0.0-0	3	0-0	0	1-46
Totals	24	55	39	85	7.0-23	2.0-11	6	2-29	1	2-46

Career Highs: Tackles - 9 vs. New Mexico State 10/3/15; TFLs - 2.0 vs. New Mexico State 10/3/15; Sacks - 1.0 vs. New Mexico State 10/3/15 & 1.0 vs. Arizona 12/19/15; Interceptions - 2 vs. Hawai'i 10/17/15; Passes Broken Up - 2 at Wyoming 9/26/15; Forced Fumbles - 1 vs. New Mexico State 10/3/15; Fumble Recoveries - 1 at Hawai'i 10/29/16; 1 vs. New Mexico State 10/3/15.



New Mexico: Played as a true freshman in 2013 ... a three-year starter ... has a knack for being around the ball and making plays.

2016 (Senior Season): Played in 12 games, and is second on the team with 60 tackles ... leads the team with 9.0 tackles for loss and is second with 5.0 sacks ... also has a fumble recovery, three hurries and a blocked kick ... named Second Team All-Mountain West as he led all Mountain West defensive linemen with his 60 tackles ... had a season-best eight tackles three times ... first against New Mexico State, including a sack ... also had eight tackles, 2.5 for loss and a sack in a win over Air Force ... added eight tackles, 2.0 tackles for loss, a sack and a quarterback hurry against Wyoming ... had seven tackles against Rutgers ... blocked an extra point against San Jose State, part of a four-tackle effort ... had five tackles and recovered a fumble against South Dakota ... had a sack in three straight games, vs Air Force, ULM and at Hawai'i ... his 47 yards accumulated in his tackles for loss leads the team.

2015 (Junior Season): Played in 13 games, starting all 13 for the Lobos ... recorded 54 total tackles, with 8.5 tackles for loss and a half-sack ... credited with three hurries, two pass breakups, a fumble recovery and a blocked field goal ... tied his career-high with nine tackles in a 14-13 win against Utah State ... had two tackles for loss in that game ... that effort followed three straight games of five tackles against Nevada, Hawai'i and San Jose State ... had two tackles for loss against Nevada ... had four tackles, 1.5 for loss and a fumble recovery against Mississippi Valley State ... that fumble recovery ended Mississippi Valley State's only drive that got to the Lobo red zone ... blocked a field goal against Colorado State, UNM's first blocked field goal since 2013, when he blocked one against Fresno State ... had seven tackles in the regular season final against Air Force ... broke up passes against Hawai'i and Boise State ... had six tackles in the Gildan New Mexico Bowl against Arizona.

2014 (Sophomore Season): Played in 11 games, making 10 starts for the Lobos ... led the team with 4.5 sacks ... recorded 52 total tackles, seven of them were tackles for loss ... finished the season with two fumble recoveries, one each

University of New Mexico Football

against Arizona State and Colorado State ... set a career-high for tackles against New Mexico State with nine ... had seven tackles, six solos, and two for loss in a three-point win over UNLV ... had a pair of sacks among his three tackles against Utah State ... ended the season with five tackles, 1.5 of those sacks, against Wyoming in a 36-30 win.

2013 (Freshman Season): Played in all 12 games with one start for the Lobos ... finished the season with 31 tackles, three tackles for loss, one sack, one forced fumble and one blocked field-goal attempt ... he had a career-high seven tackles against UTEP ... his three solo tackles against Wyoming were a career high ... first career sack came at San Diego State ... blocked a field goal attempt at Fresno State.

High School: A 2012 consensus All-State selection on the defensive line for the Friars and coach Sean Murphy ... had 58 tackles, 14 sacks, four forced fumbles, three fumble recoveries, three pass breakups, one interception (returned for a touchdown) and one blocked punt for Curley in 2012 ... on offense, he played fullback and had 114 carries for 664 yards and 10 TDs, and he had two receptions for 38 yards ... also named a first-team Maryland Interscholastic Athletic Association All-Conference defensive line selection, a Baltimore Sun All-Metro selection ... selected to and started in the Crab Bowl (Maryland High School all-star football game) ... nominated to play in the Big 33 Game (featuring all-stars from Maryland against all-stars from Pennsylvania) in the summer of 2013.

Personal: Full name is Nikolaus Loren D'Avanzo ... majoring in liberal arts.

NIK D'AVANZO CAREER STATISTICS

Year	GP	UA	Asst	Tcks	TFLs-Yds	Sks-Yds	PBU	INT-Yds	FF	FR-Yds
2013	12	15	16	31	3.0-14	1.0-11	0	0-0	1	0-0
2014	11	19	33	52	7.0-28	4.5-23	0	0-0	0	2-0
2015	13	33	21	54	8.5-24	0.5-4	2	0-0	0	1-0
2016	12	31	29	60	9.0-47	5.0-25	0	0-0	0	1-0
Totals	48	98	99	197	27.5-103	11.0-63	2	0-0	1	4-0

Career Highs: Tackles - 9 vs. Utah State 11/7/15, 9 at New Mexico State 9/20/14; TFLs - 2.5 vs. Air Force 10/15/16; Sacks - 2.0 at Utah State 11/15/14; Forced Fumbles - 1 at Fresno State 11/23/13; Fumble Recoveries - 1 vs. South Dakota 9/1/16, 1 vs. Mississippi Valley State 9/5/15, 1 vs. Arizona State 9/6/14 & at Colorado State 11/22/14.



58 MAURICE DANIELS LINEBACKER 6:4*224*5R*1VL COALINGA, GALIF WEST HILLS COLLEGE

New Mexico: Talented linebacker who was a late signee that was highly recruited by several Mountain West and Pac-12 schools ... was a key reserve and third-down backer for UNM.

ROBESON HS

2015 (Senior Season): Played in 12 games with two starts ... recorded 27 tackles, 18 of which were solo ... also added 5.5 tackles for loss and 4.5 sacks along with five quarterback hurries and two passes broken up ... had a season-high five tackles in back-to-back games, against Air Force and ULM ... recorded a sack in five of his last six games ... had a sack against Hawai'i and then followed that up with a sack against Nevada ... had two tackles, one a sack, against Utah State ... had four tackles against Wyoming, including a sack ... broke up passes against San Jose State and ULM.

2015 (Junior Season): Played in 13 games with no starts, mostly as a pass rushing backer ... recorded 43 total tackles and leads team with 12.5 tackles for loss and 5.5 sacks ... credited with two hurries, four pass breakups and a forced fumble ... recorded a season-high seven tackles with a forced fumble in his first action against Mississippi Valley State ... had 1.5 sacks and 2.5 TFLs in that game ... recorded a TFL in nine of his 12 games, including eight games in a row ... had four tackles against Arizona State with an 11-yard sack ... had four solo stops and 2 TFLs against New Mexico State ... had five tackles in UNM's 14-13 win over Boise State ... broke up a career-high three passes with two tackles against Boise State ... only bowl game tackle was for a loss against Arizona.

Junior College: One of the nations top pass rushers in the JUCO ranks ... recorded 28.5 tackles for loss as a sophomore with 19.5 sacks ... overall he recorded 54 tackles and five forced fumbles.

High School: Prepped at Robeson High School in Chicago, Illinois ... talented enough to play receiver as well defensive line ... also returned kickoffs.

Personal: Majoring in liberal arts.

MAURICE DANIELS CAREER STATISTICS

<u>Year</u>	GP	UA	Asst	Tcks	TFLs-Yds	Sks-Yds	PBU	INT-Yds	FF	FR-Yds
2015	13	27	16	43	12.5-61	5.5-32	4	0-0	1	0-0
2016	12	18	9	27	5.5-32	4.5-28	2	0-0	0	0-0
Totals	25	45	25	70	18.0-93	10.0-60	6	0-0	1	0-0

Career Highs: Tackles - 7 vs. Mississippi Valley State 9/5/15; TFLs - 2.5 vs. Mississippi Valley State 9/5/15; Sacks - 1.5 vs. Mississippi Valley State 9/5/15; Forced Fumbles - 1 vs. Mississippi Valley State 9/5/15; Passes Broken Up - 3 at Boise State 11/14/15.



18 CHRIS DAVIS, JR.
WIDE RECEIVER
5-G*173*JR*2L
WESTLAKE VILLAGE, CALIF
DAKS CHRISTIAN HS

University of New Mexico Football

New Mexico: After playing mostly on special teams in 2014, saw plenty of reps at wideout in 2015 and 2016 ... a very steady and reliable punt returner ... a 2014 and 2015 Mountain West All-Academic selection ... a 2014-15 Lobo Scholar-Athlete.

2016 (Junior Season): Played in all 12 games, catching four passes for 53 yards ... has made his biggest contribution as a punt returner, returning 21 punts for 47 yards, a 7.0 average with a long of 34 ... nearly broke one for a touchdown against San Jose State, returning one 34 yards ... had a 31-yard punt return against South Dakota.

2015 (Sophomore Season): Played in nine games with no starts ... caught five passes for 53 yards on the season with a long of 18 ... had an 18-yard catch, one of two grabs, against Hawai'i ... also caught a pair of passes against Mississippi Valley State ... had a catch for 12 yards against both Arizona State and Arizona.

2014 (Freshman Season): Played in 10 games with no starts ... did not have a reception or a carry, mostly seeing time on special teams ... was UNM's primary punt returner, returning seven punts for 35 yards, a 5.0 average ... had a pair of 13-yard returns, one against UNLV and one against New Mexico State.

High School: The Marmonte League Wide Receiver of the Year and a MaxPreps first-team All-State selection in 2013 for Oaks Christian ... a dynamic all-around athlete who had a stellar career for the Lions ... had 199 receptions for 2,796 yards and 29 touchdowns during his three seasons ... also had 494 rushing yards and seven more TDs and finished with 4,264 all-purpose yards, 36 TDs and 222 total points scored ... caught 88 passes for 1,606 yards and 20 touchdowns as a senior for the Lions ... had five catches for 61 yards in the Los Angeles Daily News All- Star Game ... Oaks Christian was ranked No. 13 in California by MaxPreps in 2013, finishing with an 8-3 record and advancing to the California Interscholastic Federation Southern Section playoffs ... had 51 receptions for 592 yards and four TDs as a junior in 2012 ... named second-team All-Marmonte ... Oaks Christian advanced to the CIF Southern Section playoffs with an 8-3 record ... in 2011, recorded 60 catches for 598 yards and five scores for the Lions ... also recruited by UNLV.

Personal: Full name is Christopher Ian Davis ... Born on January 17, 1996 ... majoring in secondary education.

CHRIS DAVIS. JR. CAREER STATISTICS GP TD Year Rec Yards Long Att Yards TD Long 2014 0 0 0 0 10 0 0 0 0 2015 9 6 65 0 18 -10 0 1 0 2016 12 4 53 0 26 0 0 0 0 Totals 31 26 10 118 0 1 -10 0 0 PR Yards TD **KOR** Yards Long TD Long <u>Year</u> 2014 7 35 0 13 0 0 0 0 2015 1 0 0 0 0 0 0 0 2016 0 0 21 147 36 0 0 0 Totals 29 182 0 0 0 0

Career Highs: Receptions - 2 vs. Hawai'i 10/17/15, 2 vs. Mississippi Valley State 9/5/15; Long - 26 vs. ULM 10/22/16; Punt Returns - 4 at Hawai'i 10/29/16 & 4 vs. San Jose State 10/1/16; Yards - 44 vs. San Jose State 10/1/16; Long - 34 vs. San Jose State 10/1/16



New Mexico: Talented walk-on who found a home as a linebacker after switching from defensive back.

2016 (Redshirt Senior Season): Saw action in eight games on the season ... played mostly on special teams.

2015 (Redshirt Junior Season): Saw action in nine games on the season ... recorded five tackles ... had three tackles in the opener against Mississippi Valley State ... also had a tackle against Tulsa and against Arizona in the Gildan New Mexico Bowl.

2014 (Redshirt Sophomore Season): Saw action in the final three games of the season ... saw most of his action on special teams ... did not record a statistic on the season.

2013 (Redshirt Freshman Season): Did not see any action.

2012 (Freshman Season); Redshirted.

High School: Played for head coach Shawn Able and the Dragons at Collierville High School.

Personal: Born Oct. 28, 1993 to Terence and Andrea Donaldson in Albuquerque ... majoring in liberal arts ... has one brother, Martel, and one sister, Sierra ... his father played football for UNM from 1984-87.

KENYA DONALDSON CAREER STATISTICS

Year	GP	UA	Asst	Tcks	TFLs-Yds	Sks-Yds	PBU	INT-Yds	FF	FR-Yds
					0.0-0					
2014	1 3	0	0	0	0.0-0	0.0-0	0	0-0	0	0-0
2015	9	3	2	5	0.0-0	0.0-0	0	0-0	0	0-0
2016	8	0	0	0	0.0-0	0.0-0	0	0-0	0	0-0
Tota	ls 12	3	2	5	0.0-0	0.0-0	0	0-0	0	0-0

Career Highs: Tackles - 3 vs. Mississippi Valley State 9/5/15



New Mexico: A two-position player in high school, has was a receiver as a sophomore and junior ... was also a talented high school quarterback and has practiced some there ... a 2014-15 Lobo Scholar-Athlete.

2016 (Redshirt Freshman Season): Played in all 12 games, and caught 11 passes for a team leading 284 yards ... tied for the team lead with three touchdown receptions ... opened his career with a leaping 26-yard touchdown catch against South Dakota ... had a career-high three catches against Rutgers for 23 yards ... had two catches, including a 45-yard touchdown grab, against Air Force ... caught a pair of long balls against Utah State for 37 and 41 yards had a ca-

University of New Mexico Football

reer-long 49-yard touchdown reception against Wyoming ... recorded a 10-yard rush against San Jose State ... also has a special teams tackle.

2015 (Freshman Season); Redshirted.

High School: Lettered in football at Americas High School for head coach Patrick Melton ... caught 50 passes for 888 yards as a junior, his final full-season as a non-quarterback ... averaged 98.7 receiving yards per game, and had seven touchdowns through the air, including a long of 80 ... also rushed the ball 37 times for 292 yards with three more scores ... also managed to go 6-for-10 passing with two touchdowns ... during his senior season he was primarily a quarterback, going 84-for-169 for 1,561 yards and 12 touchdowns with just five interceptions ... rushed for 1,255 yards with 14 more touchdowns ... had seven 100-yard rushing games as a senior ... also caught two touchdowns on four receptions, giving him 28 touchdowns responsible for as a senior ... also served as his team's punter as a senior, averaging 36.3 yards per punt.

Personal: His parents are Chris and LaDonna Drennan ... birthday is March 18, 1997 ... majoring in nursing.

O' DRENNAN CAREER STATISTICS TD Yards <u>Year GP</u> Rec <u>Yards</u> Long Att Long 2016 12 11 284 3 49 1 10 0 10 284 49 Totals 12 11 3 1 10 0 10

Career Highs: Receptions - 3 at Rutgers 9/17/16; Long - 49 vs. Wyoming 11/26/16; Yards - 78 at Utah State 11/12/16; TDs - 1 vs. Wyoming 11/26/16, 1 vs. Air Force 10/15/16, vs. South Dakota vs. 9/1/16



New Mexico: Big physical lineman that will see action on the line and special teams.

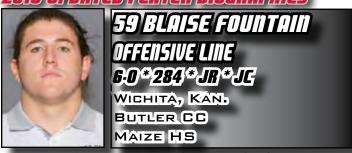
2016 (Senior Season): Played in 10 games, mostly as a back-up guard and also on UNM's field goal and PAT protect units.

2015 (Junior Season): Played in the opening game of the season as the starting center against Mississippi Valley State ... graded out at 62 percent, and added eight knockdowns ... also saw action against Tulsa.

Junior College: Lettered for two seasons at Laney College, where he played for John Beam ... helped anchor an offensive line that led the Eagles to the 2013 Bay Bowl title ... helped Laney score an average of 34.4 points per game last season ... helped Laney to a share of the CCCAA National – Valley title ... in 2012 as a freshman his Eagles went 8-3 and won the Golden Gate Conference ... in 2013 Laney averaged 410.5 yards per game, including 252.8 on the ground averaged 38.2 points per game.

High School: Lettered in football at John F. Kennedy High School.

Personal: His parents are Sisi and Mele Fonua ... has a brother Sonatane and a sister Ana ... will be majoring in liberal arts ... birthday is March 15, 1994.



New Mexico: Early signee in December of 2015 ... benefited from spring practice with UNM before the 2016 season.

2016 (Senior Season): Started and played in all 12 games, despite playing for part of the season with a cast on his snapping hand ... actually taught himself to snap left-handed in the preseason.

Junior College: Lettered for two seasons at Butler Community College, where he played for coach Troy Morrell ... named First Team All-Jayhawk Conference as a center in 2015 ... also named all-region as a center in 2015 ... Honorable Mention All-Jayhawk Conference as a freshman while playing guard.

High School: Lettered at Maize High School for Victor Mercado and J.J. Milanovich ... named First Team All-Conference as a senior in 2012 ... named honorable mention All-Conference as a junior in 2011.

Personal: Full name is Blaise Taylor Fountain ... his parents are Lance and Stephanie Fountain ... has a brother, Braden ... birthday is December 27, 1994 ... majoring in biology.



New Mexico: Receiver with terrific hands who has also doubled as a punt returner ... UNM's most experienced receiver.

2016 (Senior Season): Led UNM is receptions with 22 and tied for the team lead with three touchdowns ... was second on the team with 220 yards receiving ... also has run it five times for 22 yards ... had his best game of the season against Colorado State, catching a season-high five passes for 76 yards and a pair of touchdowns ... had four catches in three other games ... opening the season with back-to-back four-catch games, going for 20 yards against South Dakota and then 47 against New Mexico State ... also had four catches against Hawai'i ... his only catch against ULM was an over-the-shoulder diving grab in the end zone for a touchdown right before halftime.

2015 (Junior Season): Turned in a breakout season after playing in all 13 games with eight starts ... led the team with 35 catches, 424 yards and two touchdowns ... the receptions and yards were the most since the 2011 season for a Lobo receiver ... twice had career-highs of eight catches, against Nevada and against Tulsa ... Had a career-best 131 yards against Tulsa, including a 62-yard touchdown catch ... opened the season with three catches for 45 yards against Mississippi Valley State ... had four grabs for 54 yards with a long of 36 against Arizona State ... had one of the most important catches of the season against Hawai'i ... on UNM's final drive of the game, Gamblin caught three passes, including a 28-yard touchdown with 55 seconds left to give the Lobos a 28-27 win on Homecoming ... had a pair of catches against both Boise State and Colorado State ... also picked up 51 yards on nine rushes for the season, including 42 yards on four carries against Tulsa ... had two catches for 27 yards in the Gildan New Mexico Bowl against Arizona.

University of New Mexico Football

2014 (Sophomore Season): Played in 12 games with one start ... started the opener against UTEP ... caught three passes for 35 yards with a long of 25 ... returned five punts for 25 yards with a long of 13 ... caught a pass in each of the first two games ... also had a season-long 25-yard catch against Boise State ... also returned two punts for 23 yards with a long of 13 against Boise State.

2013 (Freshman Season): Played in 11 games with four starts ... finished with one reception and two carries for 30 yards ... ran for 19 yards on the first play from scrimmage against UNLV ... took an end-around handoff for 11 yards against New Mexico State.

High School: An honorable-mention All-District 11-5A for the Skeeters and coach Robbie Robinson ... had 48 receptions for 701 yards and seven touchdowns in 2012 ... Mesquite finished 11-1 and advanced to the Texas 5A Region II Area finals ... had career highs with nine receptions, 156 yards and two TDs against Arlington Bowie during the second week of the '12 season ... led the team in receptions in both its playoff games in 2012, finishing with five catches for 77 yards vs. Sachse High School in the Bi-District round and seven catches for 82 yards vs. Allen High School in the Area finals ... as a junior in 2011, recorded 35 receptions for 341 yards with two TDs ... had a season-high eight receptions for 79 yards and one TD vs. Belton on Nov. 11, 2011 ... named second-team All-District ... Mesquite finished 7-6 in 2011 ... clocked at a 4.48-second time in the 40-yard dash, according to Scout.com ... also a two-year letter winner on the Mesquite boys basketball team.

Personal: Full name is Dameon Cordell Gamblin ... born March 15, 1995 ... is majoring in exercise science ... mother is Tanya Berry.

		DAI	neon	GAM	BLII	I CAR	EER S	TATIS	<i>STIC!</i>	5
ı	.,		_							
ı	<u>Year</u>	GP	Rec	<u>Yards</u>	TD	Long	Att	<u>Yards</u>	<u>TD</u>	Long
ı	2013	12	1	-3	0	0	2	30	0	19
ı	2014	12	3	35	0	25	0	0	0	0
ı	2015	13	35	424	2	62	9	51	0	16
ı	2016	12	22	220	3	24	5	22	0	14
ı	Totals	49	61	676	5	62	16	103	0	19
ı										
ļ	<u>Year</u>		PR	Yards	TD	Long	KOR	Yards	TD	Long
	2013		7	34	0	28	0	0	0	0
	2014		5	25	0	13	0	0	0	0
	2015		0	0	0	0	0	0	0	0
	2016		0	0	0	0	0	0	0	0
	Totals	1	12	59	0	28	0	0	0	0

Career Highs: Receptions - 8 at Nevada 10/10/15, 8 vs. Tulsa 9/12/15; Receiving Yards - 131 vs. Tulsa 9/12/15; Long - 62 at Arizona State 9/18/15; TDs - 2 at Colorado State 11/19/16; Rushes - 4 vs. Tulsa 9/12/15; Long - 19 vs. UNLV 9/28/13; Punt Returns - 3 at Boise State 11/30/13; Yards - 28 vs. Colorado State 11/16/13; Long - 28 vs. Colorado State 11/16/13.



8 COLE GAUTSCHE
TIGHT END
6:4*252*SR*3LRS
RID RANGHO, N.M.
GLEYELAND HS

New Mexico: A three-year quarterback that redshirted in 2015 to transition to tight end ... missed spring camp with an injury in 2015, but worked with both

the tight ends learning plays and routes while helping the returning quarterbacks with the option game ... earned Academic All-Mountain West honors in the fall of 2012 ... graduated in 2016 with a degree in communications.

2016 (Redshirt Senior Season): Played in 11 games, starting eight ... caught two passes on the season, for 14 yards ... proved most valuable as a blocker, leading the way for numerous big play runs by UNM's backs ... caught one pass for eight yards against New Mexico State and one for six yards against Nevada.

2015 (Senior Season): Redshirted.

2014 (Junior Season): Started the season as the No. 1 quarterback, and had the most QB starts on the team with six ... was hampered by injuries much of the year ... rushed for 322 yards and two touchdowns in six games, and went 12-for-26 passing for 105 yards ... rushed for 184 yards and two touchdowns in the season opener against UTEP ... it was the second-most rushing yards by a quarterback in UNM history ... was 3-for-5 passing for 36 yards as well ... scored on runs of 68 and 51 yards ... was driving UNM for a fourth-quarter go-ahead score when he pulled a hamstring after a 33-yard run, missing the rest of the game ... returned three weeks later to start against New Mexico State, rushing for 53 yards and going 2-for-6 passing for 13 yards, but left at halftime after tweaking his hamstring again ... started against UTSA and San Diego State, but only played the opening couple of series before giving way to Lamar Jordan ... played almost the entire game against Air Force, rushing for 46 yards on 12 carries and going 2-for-7 passing for 27 yards ... started against UNLV but injured his foot on a rush up the middle and missed the remainder of the season.

2013 (Sophomore Season): Appeared in nine games with five starts ... had five 100-yard rushing games, the second most by a quarterback in a single season in Mountain West history ... according to ESPN stats, he finished second in the nation in yards per carry by a quarterback (to Oregon's Marcus Mariota) with 6.6 yards per carry (for players that averaged at least 6.25 attempts per game) ... No. 5 in the nation in rushing yards per game at 86.3 yards and No. 9 among quarterbacks in rushing yards with 777 ... led all MW quarterbacks in rushing touchdowns with eight ... he threw for a career-high 156 yards against Wyoming ... had a season-high 140 rushing yards and two touchdowns vs. Air Force ... added 127 rushing yards and one TD vs. New Mexico State ... collected 118 yards and two rushing touchdowns against UNLV ... started the season with a 118-yard effort against UTSA.

2012 (Freshman Season): A significant contributor to the UNM offense in its two-quarterback rotation ... played in 11 games with four starts near the end of the season ... broke the school record for rushing by a freshman quarterback with 760 rushing yards ... scored seven TDs and had a 7.0-yard rushing average ... rushed for 72 yards and two touchdowns on 16 carries against Nevada on Nov. 17 ... had a career game against Wyoming on Nov. 10, setting new career highs in completions, attempts, passing yards,, passing touchdowns, rushing yards, and rushing attempts ... finished the contest against the Cowboys with 155 passing yards and 149 rushing yards to become the first Lobo to have more than 100 yards passing and rushing in the same game since Kole McKamey pulled off that feat against BYU in 2005 ... the 149 rushing yards were the most by a Lobo QB since McKamey had 152 against New Mexico State in 2005 ... threw the first touchdown of his career to tight end Andrew Aho with 12:46 remaining in the second quarter ... his second TD pass came on a career-long throw of 52 yards to Ty Kirk with 10:04 remaining in the third quarter ... started his first career game against Fresno State on Oct. 27 and rushed for 50 yards on just three carries ... had a long rush of 41 yards against the Bulldogs but left the game in the first quarter with a neck injury ... had a career-long 76-yard touchdown run in the third quarter against Hawaii on Oct. 13 and finished with 104 yards on only five carries ... carried the ball seven times for 79 yards against Texas State on Oct. 6, including one run for 53 yards ... rushed for 71 yards and two TDs against No. 24 Boise State on Sept. 29 ... led the Lobos on four touchdown drives in the second half against the Broncos, including a 96-yard drive ... it was the second time this season he scored two touchdowns in one game ... also rushed for a two-point conversion against Boise, bringing the Lobos within three points midway through the fourth quarter ... made his first career appearance for the Lobos against

University of New Mexico Football

Southern ... carried the ball eight times for 88 yards and two TDs ... scored the first TD of his career on a 7-yard run with 8:24 left in the second quarter ... completed the first pass of his career to true freshman tight end Chris Edling with just less than two minutes left in the third quarter.

High School: Led the undefeated Cleveland Storm (13-0) to the 5A New Mexico state championship as a senior in 2011, throwing for 3,085 yards with 39 touchdowns and just four interceptions... also ran for 1,218 yards and 23 rushing TDs... played for coach Kirk Potter New Mexico Gatorade Player of the Year in 2011 ... first-team All-State and District 1-5A Player of the Year ... All-Metro Player of the Year ... nmpreps.com Mr. Football Player of the Year ... New Mexico North/South All-Star Game selection...as a junior, ran for 1,842 yards and 14 TDs ... threw for 1,300 yards with 14 TDs and five interceptions ... first-team All-District 1-5A ... Cleveland offensive coordinator Heath Ridenour said his work ethic on and off the field is unsurpassed ... a two-time member of the National Honor Society (2010-11) ... maintained above a 3.5 grade point average.

Personal: Full name is Nicholas Lawson Gautsche Jr. ... born Nov. 8, 1993 in Romeo, Mich. ... son of Nick and Carol Gautsche ... earned his degree in communications

	COL	LE G	AUTS	CHE	CARE	ER ST	ATIST	ICS	,
<u>Year</u>	GP	С	:-A-I	Yds	TD	Long	.PC	Т	Eff.
2012	11	13	-31-2	222	2	52	41.9	9	110.5
2013	9	35	-78-4	639	7	50	44.9	9	133.0
2014	6	12	-26-0	105	0	26	46.	2	80.1
Totals	26	60-	135-6	966	9	52	44.	4	117.7
<u>Year</u>	GP	Att	Yards	TD	Long	Rec	Yards	TD	Long
2013	11	109	760	7	76	0	0	0	0
2014	9	118	777	8	49	0	0	0	0
2015	6	41	322	2	68	0	0	0	0
2016	11	0	0	0	0	2	14	0	8
Totals	26	268	1859	17	76	2	14	0	8

Career Highs: Completions - 11 at Wyoming 10/12/14; Attempts - 21 at Wyoming 10/12/14; Yards - 156 at Wyoming 10/12/14; Long - 52 vs. Wyoming 11/10/12; TDs - 2 vs. Colorado State 11/16/13 & vs. Wyoming 11/10/12; Rushes - 20 vs. Air Force 11/8/13; Yards - 184 vs. UTEP 8/30/14; Long - 76 at Hawai'i 10/13/12; TDs -2, 7 times, last vs. UTEP 8/30/14; Receptions - 1 at New Mexico State 9/10/16 & 1 vs. Nevada 11/5/16; Yards - 8 at New Mexico State; Long - 8 at New Mexico State.



94 SAM GENTRY
PUNTER
6-6*229*SR*[L-250;RS
ALBUQUERQUE, N.M.
ELDORADO HS

New Mexico: Originally was a walk-on as both a quarterback and a punter, but is now a punter and holder ... was the only true punter in 2016 Spring Camp ... earned his first letter in 2015 ... a 2014-15 Lobo Scholar-Athlete.

2016 (Redshirt Senior Season): Missed the first four games, but played in the final eight as a holder and back-up punter ... saw action in three games as a punter, averaging 34.4 yards per kick ... had his longest career punt of 43 yards against Boise State.

2015 (Redshirt Junior Season): Served as the holder for point after attempts and field goals, his first collegiate action.

2014 (Redshirt Sophomore Season): Did not see any game action.

2013 (Redshirt Freshman Season): Did not see any game action.

2012 (Freshman Season): Redshirted.

High School: First-team All-State punter for Eldorado High School in 2010.

Personal: Full name is Samuel Thomas Gentry ... born on August 24, 1993 ... majoring in liberal arts ... brother Zack plays football at Michigan.

SAM GENTRY CAREER STATISTICS

Year	GP	Punts	Yards	Avg.	Long	TB	FC	50+	120
2016	8	5	172	34.4	43	1	1	0	0
Totals	8	5	172	34.4	43	1	1	0	0
C		Dta	2 0.	.: C+-	+- 10/7	/1 C. A.		20/0	114

Career Highs: Punts - 3 vs. Boise State 10/7/16; Average - 38/0 at Utah State 11/12/16; Long - 43 vs. Boise State 10/7/16.



7 TERIYON GIPSON
RUNNING BACK
5:8*182*58*3L
DALLAS, TEXAS
KIMBALL HS

New Mexico: Popular back who can do it all for the Lobos ... a 2015 Spring Camp Hard Hat winner ... currently seventh in career rushing at UNM and sixth on the single-season list.

2016 (Senior Season): Played in 10 games, and missed more than half of two others, and despite that he rushed for 1,209 yards to lead the team ... his 9.2 yards per carry leads the nation ... had six rushes of 60 or more yards, leading the nation ... also ran for 12 touchdowns and had a long of 84 yards ... also caught eight passes for 62 yards and returned five kickoffs for 127 yards ... had six 100-yard games ... opened the season with 181 yards on eight carries with two touchdowns .. .had 214 all-purpose yards in that game ... returned from an injury to run for 156 yards on 11 carries with a touchdown against San Jose State ... followed that up with 140 yards rushing on just nine carries against Air Force ... had 84 yards on eight carries, but scored a touchdown for his fifth straight game against ULM ... had 73 rushes on 17 carries against Hawai'i with another touchdown ... had 121 yards rushing with 20 carries against Nevada, and then had 107 on 18 carries with two rushing touchdowns against Utah State ... after a 68-yard effort against Colorado State, ended the season with a career-high 217 yards rushing and two touchdowns against Wyoming, becoming just the fourth Lobo with two 200-yard rushing games in a career.

2015 (Junior Season): Played in 12 games, starting nine, skipping only the opener ... second on the team in rushing for the second straight year with 848 yards ... added six touchdowns on 131 carries ... added 17 receptions out of the backfield for 185 yards ... had a catch in 11 of his 12 games ... opened the season with a solid effort against Tulsa going for 71 yards and two touchdowns on just nine carries ... had a season-high 142 yards and a touchdown on 19 carries in a 38-29 win over New Mexico State ... followed that up with 68 yards and a touchdown against Nevada on the ground with a career-high four catches for 29 yards as well ... had 80 yards rushing against Hawai'i nearly had a second 100-yard game, finishing with 99 against San Jose State ... scored on a career-long 79-yard run in that game, and added a 44-yard catch as well, also a career long ... had 86 yards against Utah State on the ground with 15 receiving yards on a pair

University of New Mexico Football

of catches ... had 31 rushing yards and a touchdown with a 42-yard reception against Boise State ... added 69 yards against Air Force in UNM's 47-35 regular season finale win ... rushed for 84 yards on 15 carries, and caught three passes for 27 against Arizona in the Gildan New Mexico Bowl.

2014 (Sophomore Season): Played in 11 games, starting nine ... only game that he missed was the Fresno State game, UNM's fourth ... was second on the team in rushing with 809 yards on 150 carries ... had eight rushing touchdowns on the season ... averaged 5.4 yards per carry, and had a long run of 57 yards ... also added 15 catches out of the backfield, the second-most receptions for a Lobo last season ... had 123 yards and a touchdown ... had his first career 100-yard game, actually rushing for 205 yards on 24 carries with a career-high three touchdowns against Boise State ... had a season-long 57-yard run in that game ... broke 70 yards rushing in five other games during the season ... had his best all-around game against Arizona State, rushing for 73 yards on 15 carries and catching four passes for 65 yards and a touchdown ... scored a rushing touchdown as part of a 71-yard day in the opener against UTEP ... also had his lone kickoff return of 22 yards in that contest ... had 87 yards and a rushing touchdown against Air Force, and then followed that up with an 80-yard rushing game with a touchdown at UNLV.

2013 (Freshman Season): Played in 10 games with three starts ... finished the season with 220 rushing yards on 38 carries with five rushing touchdowns and a 5.8-yard average per carry ... finished the season with his most productive day running the football in the season finale against Boise State ... had 10 carries for 76 yards and one touchdown on a 22-yard run in the fourth quarter ... carried the ball six times for 48 yards and a TD in the home finale against Colorado State ... had a breakout game at San Diego State with five carries for 45 yards and two touchdowns, scoring on runs of 20 yards and five yards ... also had one catch for minus-1 yard on the season.

High School: The Texas Class 11-4A Offensive Player of the Year in 2012 for the Knights and coach Carlton Nelson ... ran for 1,720 yards and 21 touchdowns on 207 attempts ... also had 246 receiving yards and two scores ... named honorable mention All-State in Texas ... Kimball went 9-3 in 2012 and advanced to the Texas Division I area round of the playoffs - the third straight season the Knights finished 9-3 and made it to the area round ... rushed for 933 yards and 13 TDs on 108 attempts as a junior in 2011 ... All-District 11-4A selection ... had 1,166 yards on a 141 carries with 14 TDs as a sophomore in 2010 ... also caught 14 passes for 189 yards and one TD that season ... an All-District selection ... finished with more than 3,700 rushing yards during his high school career ... ranked as the No. 98 Dallas area recruit by the Dallas Morning News.

PERSONAL: Full name is Teriyon Deoindre Gipson ... born Jan. 19, 1995 ... is majoring in liberal arts ... parents are Kimberly and Michael Gipson ... brother Tashaun Gipson was a four-year starter at the University of Wyoming (2008-11) and was a safety for the Cleveland Browns (2012-15) before signing with Jacksonville ... brother Marcell (2006-10) was a three-year starter at Wyoming and participated in the Minnesota Vikings training camp in the fall of 2012.

TERIYON GIPSON CAREER STATISTICS

Year	GP	Att	Yards	TD	Long	Rec	Yards	TD	Long
2013	10	38	220	5	22	1	-1	0	0
2014	11	150	809	8	57	15	123	1	32
2015	12	146	848	6	79	17	185	0	44
2016	10	131	1209	12	84	8	62	1	13
Totals	43	465	3086	31	84	41	370	2	44

Career Highs: Rushes - 24 vs. Boise State 11/8/14; Yards - 217 vs. Wyoming 11/26/16; TDs - 3 vs. Boise State 11/8/14; Long - 84 vs. South Dakota 9/1/16; Receptions - 4 at New Mexico State 9/10/16 & 4 at Nevada 10/10/15, 4 vs. Arizona State 9/6/14; Yards - 65 vs. Arizona State 9/6/14; TDs - 1 vs. Air Force 10/15/16, 1 vs. Arizona State 9/6/14; Long - 44 at Boise State 11/14/15.



16 JACOB GIRGLE SAFETY 6:0*189*JR*R5

Rancho Cucamonga, Calif. Santa Barbara CC Los Osos HS

New Mexico: Late signee who proved a valuable scout player as a redshirt in 2015 ... was UNM's primary back-up safety in 2016.

2016 (Redshirted Junior Season): Played in all 12 games, starting one ... registered 16 tackles on the season ... had a career-high five tackles in a win at Hawai'i ... had three tackles against Utah State and two each against Air Force and Colorado State.

2015 (Junior Season): Redshirted.

Junior College: Had a superb sophomore season at Santa Barbara Community College, registering 70 tackles, including 41 solos ... had 2.5 tackles for a loss ... had a forced fumble against San Bernardino ... also picked off three passes, returning them 22 yards total ... broke up six passes during the season ... had a career-best 17 tackles against Glendale Community College, one of two double-figure tackle games ... Played his freshman season at College of the Desert. High School: Lettered in football at Los Osos High School ... recorded 37 tackles in his junior and senior seasons ... had an interception as a senior as well as a fumble recovery ... broke up three passes as a senior and one as a junior.

Personal: Born on February 24, 1995 ... is majoring in communications.

JACOB GIRGLE CAREER STATISTICS

Year	GP	UA	Asst	Tcks	TFLs-Yds	Sks-Yds	PBU	INT-Yds	FF	FR-Yds
					0.0-0					
Totals	12	10	6	16	0.0-0	0.0-0	0	0-0	0	0-0

Career Highs: Tackles - 5 at Hawai'i 10/29/16



77 CHARLIE GRAMMEL
OFFENSIVELINE
6-2*304*FR*R5
FRISCO, TEXAS
LONE STAR HS

New Mexico: A strong offensive lineman who brings both run-blocking and pass blocking abilities to the line ... comes from a Texas hotbed of football.

2015 (Redshirt Freshman Season): Played in all 12 games, starting seven ... started six at left guard, and one at right guard ... also served on all of UNM's field goal and PAT protect teams.

2015 (Freshman Season): Redshirted.

High School: Lettered in football at Lone Star High School for coach Jeff Rayburn ... helped LSHS to a 7-3 record in 2014 and an 8-5 record in 2013, earning all-conference honors.

Personal: His parents are Michael and Mary Grammel ... birthday is December 21, 1996 ... is interested in psychology as a major.

University of New Mexico Football



15 EMMANUEL HARRIS WIDE RECEIVER 59°202°JR°JG

DALLAS, TEXAS
TRINITY VALLEY CC
SKYLINE HS

New Mexico: Quick receiver with speed but good size for a slot receiver.

2016 (Junior Season): Played in all 12 games, catching six passes for 82 yards and a touchdown ... also had one rush ... caught a pass in five consecutive games ... had a 44-yard touchdown in the second half against Utah State ... had a 13-yard catch against ULM and a 10-yarder against Hawai'i.

Junior College: Lettered at Trinity Valley Community College as a receiver for head coach Brad Smiley ... caught 32 passes as a sophomore for 509 yards and five TDs ... was third on the team in receiving yards for a team that averaged 57.7 points per game ... had a career-best 10 catches for 127 yards and two touchdowns against Nassau Community College ... was named honorable mention all-conference.

High School: Lettered at Skyline High School for coach Reginald Samples.

Personal: His mother is Stephanie Harris ... birthday is August 4, 1995 ... majoring in liberal arts.

EMMANUEL HARRIS CAREER STATISTICS

<u>Year</u>	GP	Rec	Yards	TD	Long	Att	Yards	TD	Long
							1		
Totals	12	6	82	1	44	1	1	0	1

Career Highs: Receptions - 1, six times, last at Colorado State 11/19/16; Yards - 44 vs. Nevada 11/5/16; TDs - 1 vs. Nevada 11/5/16; Long - 44 vs. Nevada 11/5/16. Rushes - 1 vs. San Jose State 10/1/16; Yards - 1 vs. San Jose State 10/1/16



33 ALEX HART
UNEBACKER
6:2*234*50*1L
PRIOR LAKE, MINNS
PRIOR LAKE HS

New Mexico: Physical linebacker who was rated the number one wrestler in Minnesota, and was ranked No. 8 in the nation ... attracted to UNM because of the history of linebackers at New Mexico, including his favorite player Brian Urlacher ... one of two true freshmen to see playing time in 2015 ... a 2015 Academic All-Mountain West selection ... a 2015-16 Lobo Scholar-Athlete and Mountain West Scholar-Athlete

2016 (Sophomore Season): Saw action in all 12 games, starting one at middle linebacker ... recorded 26 tackles, 4.0 for loss, with a sack, a forced fumble and a fumble recovery ... had a career-best four tackles in back-to-back games, against New Mexico State and Rutgers ... the Rutgers game was his one start at middle linebacker ... also had three tackles against ULM and Nevada ... forced a fumble against Colorado State ... recovered a fumbled punt against Wyoming that led to a short touchdown drive.

2015 (Freshman Season): Saw action in the final nine games, mostly on special teams ... recorded two tackles on the season, but was a key blocker on UNM's kickoff return unit ... had special teams tackles against Hawai'i and at Boise State.

High School: Lettered in football for three seasons at Prior Lake, Minnesota under head coach Matt Gegenheiner ... helped Prior Lake to the 2012 and 2014 section title and the 2012 and 2013 state playoffs ... served as a team captain and was named Associated Press First Team All-State as senior ... also earned Minnesota Vikings First Team All-State, Kare 11 All-Metro and Star/Tribune All-Metro ... was named all-conference all three seasons (2012, 2013 and 2014) ... was named Offensive Team MVP as a senior after being named the Defensive Team MVP in 2013 ... in wrestling he was the Minnesota state champion at the 220-pound class in 2014 ... he finished third in 2013 at the 195-pound class ... team captain as a junior and a senior and was team MVP as a junior ... a member of the Prior Lake Honor Roll with a 3.7 GPA.

Personal: Full name is Alexander Williams Hart ... his parents are Pat and Nancy Hart ... has two brothers, Nick and Sam ... birthday is May 23, 1997 ... majoring in business administration.

ALEX HART CAREER STATISTICS

<u>Year</u>	GP	UA	Asst	Tcks	TFLs-Yds	Sks-Yds	PBU	INT-Yds	FF	FR-Yds
2015	9	1	1	2	0.0-0	0.0-0	0	0-0	0	0-0
2016	12	17	9	26	4.0-8	1.0-1	1	0-0	1	1-0
Totals	21	18	10	28	4.0-8	1.0-1	1	0-0	1	1-0

Career Highs: Tackles - 4 at Rutgers 9/17/16, 4 at New Mexico State 9/10/16; Tackles for Loss - 1.0, 4 times, last at Utah State 11/12/16; Sacks - 1.0 at New Mexico State 9/10/16; Forced Fumbles - 1 at Colorado State 11/19/16; Fumbles Recovered - 1 vs. Wyoming 11/26/16.



New Mexico: Basically served an apprenticeship under former Lobo and NFLer Darryl Johnson (left tackle), which gave him a foundation for a work ethic ... has quick feet and moves well at the tackle position ... a 2015 Spring Camp Hard Hat winner ... named 2015 preseason third team by Phil Steele and honorable mention by collegefootballpreseason.com.

2016 (Redshirt Senior Season): Started all 12 games at left tackle for the Lobos ... helped anchor the nation's top offensive line in terms of rushing yards ... also helped UNM to allow just 11 sacks ... earned Second Team All-Mountain West as an offensive lineman.

2015 (Redshirt Junior Season): Started all 13 games at left tackle for the Lobos, playing 866 snaps ... finished the season with an overall grade of 80 percent and recorded 54 knockdown blocks ... recorded a season-high 12 knockdown blocks against Hawai'i ... statistically had his best game against New Mexico State, grading out overall at 92 percent ... became the first offensive lineman in at least 40 years to score an offensive touchdown when he recovered a fumble in the end zone for a rushing touchdown, his first career score ... helped anchor an offensive line ranked tied for seventh in the nation for fewest sacks allowed.

2014 (Redshirt Sophomore Season): Started all 12 games at left tackle for the Lobos, playing over 750 snaps ... finished the season with an assignment grade

University of New Mexico football

of 99 percent, and recorded 77 knockdown blocks ... recorded nine knockdown blocks in three consecutive weeks against NMSU, Fresno State, and UTSA ... averaged over six knockdown blocks per game ... helped anchor an offensive line ranked fifth in the nation for fewest sacks allowed.

2013 (Sophomore Season): Redshirted.

Junior College: A backup to start the season but became New Mexico Military Institute's starting left tackle after the 2012 season opener and remained there for the rest of the season ... helped the Broncos average 36.9 points and 386.8 yards per game ... NMMI finished with a 6-5 record in '12.

High School: A member of the Class 3A first-team All-State and first-team All-County as an offensive guard at Vanguard High School in Ocala, Fla. ... a member of the Orlando Sentinel's Top 100 high school recruits in 2011 and made Tom Lemming's Top 25 High School Guards and Centers in '11 as well.

Personal: Full name is Reno Terrelle Henderson ... born Sept. 12, 1992 ... mother is Trina Wiley ... majoring in liberal arts.



TA DANIEL HENRY

DEFENSIVE BACK

GT* 195* SR* TLRS

SAN DIEGO, CALIF

IOWA WESTERN CC/WEBER ST.

LA JOULA COUNTRY DAY

New Mexico: Medical redshirt in 2014 after getting injured in game two ... was an early arrival in Spring 2014, but sat out camp with an offseason injury ... one of the best tacklers on the squad ... a 2014-15 and 2015-16 Lobo Scholar-Athlete ... a 2015 Academic All-Mountain West selection ... graduated in 2016 with a degree in business administration.

2015 (Redshirt Senior Season): Played in all 12 games, starting all at safety ... is tied for second on the team with 60 tackles, including 39 solos ... also has 2.5 tackles for loss, two forced fumbles and six passes broken up ... his forced fumble against Hawai'i led to a defensive touchdown, the winning score in a 28-21 road win ... had a season-high eight tackles three times, in the opener against South Dakota, at Hawai'i and in the finale against Wyoming ... had a pair of pass break ups against San Jose State ... recorded seven tackles at Colorado State ... had six tackles in games at New Mexico State and at Rutgers ... also forced a fumble at Rutgers.

2015 (Redshirt Junior Season): Played in all 13 games, starting 12 at safety ... was second on the team with 72 tackles, and was tied for second with four passes broken up ... also recorded two fumble recoveries and two forced fumbles ... had a monster game at San Jose State with a career-high 12 tackles, a pass break up and a tackle for a loss ... had four tackles including his first career sack in UNM's win over New Mexico State ... registered nine tackles against Boise State ... recorded eight tackles with a forced fumble and a pass break up against Colorado State ... recovered a fumble to kill a go-ahead drive in the fourth quarter against Utah State ... added four tackles, one for loss and a quarterback hurry in that game ... had six tackles in a win over Wyoming ... recorded six tackles with a pass break up against Air Force ... had nine tackles in the Gildan New Mexico Bowl against Arizona, including a forced fumble and fumble recovery on the third play of the game.

2014 (Junior Season): Played in the opening two games of the season before suffering a torn labrum injury that ended his season ... earned a medical redshirt for the season ... registered 12 tackles before getting hurt ... had seven tackles in the opener against UTEP ... followed that up with five tackles against Arizona State before suffering a season-ending injury.

Junior College (Sophomore Season): A 2013 All-Midwest Football Conference

selection for Iowa Western ... finished with 46 tackles, 2.5 tackles for loss, one interception, two forced fumbles, one fumble recovery and nine pass breakups ... The Reivers went 11-1 in 2013 and beat Butler Community College in the Graphic Edge Bowl in Cedar Falls, Iowa ... was the MFC Defensive Player of the Week on Oct. 23 with six tackles (four solos), one interception, one fumble recovery, 1.5 tackles for loss and one pass breakup in IWCC's 63-6 win over Ellsworth Community College on Oct. 19.

2012 (Freshman Season): Played one season at Weber State University, appearing in 11 games as a true freshman ... played special teams, recording three tackles on the year.

High School: Earned All-Coastal League honors at cornerback for the Torreys in 2011 ... recorded 29 tackles (nine solos) with 13 pass breakups, one interception, three tackles for loss and two forced fumbles ... La Jolla went 7-5 and advanced to the second round of the CIF San Diego Sectional Playoffs in 2011 ... attended Horizon Christian Academy in 2010 where he was a teammate of former Lobo defensive back Markel Byrd.

Personal: Full name is Daniel Lamar Henry ... born Aug. 30, 1994 in San Diego ... also offered scholarships by Wyoming and UNLV ... graduated in 2016 with a degree in business administration ... at his graduation ceremony, Henry was asked to accept the honorary degree for Markel Byrd.

DANIEL HENRY CAREER STATISTICS

<u>Year</u>	GP	UA	Asst	Tcks	TFLs-Yds	Sks-Yds	PBU	INT-Yds	FF	FR-Yds
2014	2	3	9	12	0.0-0	0.0-0	0	0-0	0	0-0
2015	13	48	24	72	3.0-11	1.0-4	4	0-0	2	2-0
2016	12	39	21	60	2.5-6	0.0-0	6	0-0	2	0-0
Totals	27	90	54	144	5.5-17	1.0-4	10	0-0	4	2-0

Career Highs: Tackles - 12 at San Jose State 10/24/15; TFLs - 2.0 at Hawai'i 10/29/16; Sacks - 1.0 vs. New Mexico State 10/3/15; Passes Broken Up - 2 vs. San Jose State 10/1/16; Forced Fumbles - 1, 4 times, last at Hawai'i 10/29/16; Fumbles Recovered - 1 vs. Utah State 11/7/15; 1 vs. Arizona 12/19/15



New Mexico: Gifted lineman that Lobo coaches have recruited heavily ... talented, strong player with the ability to step in right away if needed.

2016 (Redshirt Freshman Season): Served as a back-up center and protector on field goals and PATs, playing in all 12 games for UNM.

2015 (Freshman Season): Redshirted.

High School: Lettered in football at Plano High School under coach Jaydon McCullough ... as a senior he was named First Team Texas District 6-6A ... rated a three-star recruit by ESPN.

Personal: His parents are John and Susie Hott ... birthday is May 20, 1996 ... majoring in business administration.

University of New Mexico Football



95 GARRETT HUGHES
DEFENSIVE LINE
6.2*262*JR*2L
CORONA, CALIE.
CENTENNIAL HS

New Mexico: An early enrollee in January 2014 who had the benefit of spring practice ... turned into an every down player in 2015.

2016 (Junior Season): Had a breakout season, playing all 12 games and starting 11 ... earned Second Team All-Mountain West honors after ranking third in the league, and leading the team with 6.5 sacks ... recorded 25 tackles overall with 7.5 tackles for loss ... had four tackles, including 2.5 sacks for 16 yards at New Mexico State ... had 1.5 sacks each against San Jose State and ULM ... had two tackles for loss and a sack against Colorado State.

2015 (Sophomore Season): Played in 12 games for the Lobos, starting the first seven ... missed the San Jose State game with an injury and has slowly worked himself back into the lineup ... recorded 14 tackles on the season 6.5 of those have been for loss ... has two sacks and a pass break up ... had a career-high four tackles with two for loss and a sack against Tulsa ... recorded three solo tackles, all for loss in a great effort against Boise State ... had a pair of tackles against Arizona State and Mississippi Valley State ... broke up a pass against Wyoming.

2014 (Freshman Season): Played in 11 games for the Lobos, and made one start against Colorado State ... finished the season with four total tackles, and one forced fumble ... also recorded two quarterback hurries and one pass breakup ...had a hurry and a pass break-up against Wyoming.

High School: Played at Centennial High School in Corona and was rated the No. 48 weakside defensive end in the nation by 247 Sports and the No. 74 defensive end overall nationally by ESPN in 2012 ... played in the 2013 Semper Fidelis All-American Bowl in Calif., featuring some of the best high school players across the nation ... recorded a sack and forced a fumble in the game ... also was named to the 2012 PrepStar All-West Region and was Scout.com's No. 9-rated defensive end in the West ... had 69 tackles, nine tackles for loss and three sacks for the Huskies during his senior season, earning first-team All-Big VIII League honors ... Centennial was the California State Open Division runner-up in 2012 and ranked 13th nationally by MaxPreps, finishing with a 14-2 record ... during his three years on the Huskies varsity, Centennial was state runner-up twice, won the SoCal Region Open Division crown (2012), and was two-time Southern Section Inland Division champion and three-time Big VIII League champion.

Personal: Full name is Garrett Anthony Hughes ... born on December 1, 1994 ... majoring in liberal arts.

GARRETT HUGHES CAREER STATISTICS

<u>Year</u>	GP	UA	Asst	Tcks	TFLs-Yds	Sks-Yds	PBU	INT-Yds	FF	FR-Yds
2014	11	2	2	4	0.0-0	0.0-0	1	0-0	1	0-0
2015	12	9	5	14	6.5-26	2.0-11	1	0-0	0	0-0
2016	12	11	14	25	7.5-45	6.5-43	0	0-0	0	0-0
Totals	23	11	7	18	6.5-26	0.0-0	2	0-0	1	0-0

Career Highs: Tackles - 4 vs. San Jose State 10/1/16, 4 vs. Tulsa 9/12/15; TFLs - 3.0 at Boise State 11/14/15; Sacks - 2.5 at New Mexico State 9/10/16; Forced Fumbles - 1 at Colorado State 11/22/14; Passes Broken Up - 1 at Wyoming 9/26/15; 1 vs. Wyoming 11/29/14.



55 AARON JENKINS
OFFENSIVE LINE
6-1*311*FR*RS
DALLAS, TEXAS
LINGOLN HS

New Mexico: Very intelligent lineman who quickly picked up the nuances of UNM's offense ... a 2014-15 Lobo Scholar-Athlete ... if he never misses a game in his career, can set the UNM record for games played due to his medical redshirt season ... a 2015 Academic All-Mountain West selection.

2016 (Redshirt Sophomore Season): Started and played in all 12 games, starting two games at right tackle and the other 10 at right guard ... was named Honorable Mention All-Mountain West.

2015 (Redshirt Freshman Season): Started and played in all 13 games, starting the opener at right tackle before moving to right guard for the final 12 games ... had an overall grade of 75 percent, and he led the team with 127 knockdown ... had six games of double-digit knockdown ... was at his best against New Mexico State, with 20 knockdowns and an overall grade of 78 percent ... registered 16 knockdowns against Colorado State ... had 14 knockdowns against Utah State ... was superb against Air Force with nine knockdowns and an overall grade of 83 percent against Air Force.

2014 (Freshman Season): Played in the first two games of the season before injuring his shoulder ... recorded one knockdown block while earning playing time at left guard ... received a medical hardship, and will return in 2015 as a redshirt freshman.

High School: A three-star Scout.com recruit who was a two-time All-District 12-4A performer on both sides of the ball for Lincoln High School ... rated a top-100 offensive guard in the nation by 247 Sports ... helped the Tigers reach the area round of the Texas State Class 4A playoffs with an 8-4 record in 2013 ... a first-team All-District 12-4A offensive guard and defensive tackle as a senior ... Lincoln averaged 34.4 points per game offensively and ranked eighth in Texas 4A in total defense, surrendering just 256.0 yards per game ... a first-team All-District 12-4A selection at offensive guard and defensive tackle as a junior in 2012 ... helped Lincoln advance to the area round of the state 4A playoffs with a 10-3 record ... the Tigers offense averaged 35.0 points per game, and their defense ranked second in 4A in yards allowed at 206.0 per game ... also received offers from Rice and Texas Tech.

Personal: Born on September 13, 1995 ... majoring in liberal arts ... mother is Lisa Jenkins.



33 JAVOHN JONES
RUNNING BACK
5:10*178*FR*R5
ALBUQUERQUE, N.M.
LAGUEYA HS

New Mexico: Walk-on running back who added depth to the position ... a 2014-15 Lobo Scholar-Athlete

2016 (Redshirt Freshman Season): Saw action in three games, but played well in limited action with 37 yards rushing on six carries, including a long of 11 \dots saw his most extensive action against ULM, rushing five times for 38 yards.

University of New Mexico Football

2015 (Freshman Season): Redshirted.

High School: Lettered in football and basketball at LaCueva High School ... rushed for 907 yards and eight touchdowns as a senior, including a career-best 92 yard run ... averaged 7.5 yards per carry and had three 100-yard games ... added 336 yards receiving with two TDs on 14 catches.

Personal: Full name is Javohn Ray Jones ... is majoring in biology.

JAHVON JONES CAREER STATISTICS Long Long Year 2016 3 6 37 0 0 0 11 0 0 Totals 3 6 37 0 0 n

Career Highs: Rushes -5 vs. ULM 10/22/16; Yards - 38 vs. ULM 10/22/16; Long - 11 vs. ULM 10/22/16.



72 AVERY JORDAN

OFFENSIVE LINE

6.4*288*JR*JG

PEARLAND, TEXAS
BLINN GC

PEARLAND HS

New Mexico: Early signee in December of 2015.

2016 (Junior Season): Played in 11 of 12 games, starting six of the final seven at right tackle ... team went 5-1 in his starts ... also serves on the field goal and PAT protect units.

Junior College: Lettered for two seasons at Blinn Community College, where he played on the offensive line ... Second Team All-Conference as a sophomore ...

High School: Lettered at Pearland High School for one season ... helped Pearland to the state title game as a senior ... named Second Team All-Conference.

Personal: Full name is Avery Anderson Jordan ... his mother is Stephanie Jordan ... birthday is October 7, 1994 ... his brother DeAndre currently plays in the NBA for the Los Angeles Clippers ... majoring in liberal arts.



13 LAMAR JORDAN

OUARTERBACK

5:10*178*JR*2L:R5

FRISCO, TEXAS

CENTENNIAL HS

New Mexico: Started out as the No. 3 quarterback and by the end of his rookie season he was the starter ... possesses outstanding athletic ability and good arm strength ... a 2015 Spring Camp Hard Hat winner.

2015 (Redshirt Junior Season): Played in 11 games, starting eight ... team went 7-1 in his eight starts ... was 37-for-71 passing with six touchdown passes and 604 yards throwing ... was third on the team in rushing with 658 yards on 101 carries with three touchdowns ... saw first extensive action against of the season against Rutgers, going 8-for-11 passing for 84 yards, and rushing for 101 and a touchdown on 14 carries ... had 45 rushing and 45 passing against San Jose State ... rushed for 139 yards against Boise State, and also threw a touchdown pass ... rushed for 51 and threw for 70 and two touchdowns against Air Force in a 45-40

win ... rushed for 88 yards and a touchdown against Nevada ... came on in relief and led UNM to three second half scores ... was masterful against Wyoming, going 4-for-5 passing for 122 yards and a touchdown and rushing for a career-high 176 yards and a touchdown on just 12 carries.

2015 (Redshirt Sophomore Season): Played in 12 games on the season, starting those 12 ... went 61-for-118 passing with 1045 yards and five touchdowns ... rushed 147 times for 807 yards, which was third on the team ... scored nine rushing touchdowns and had a long run of 70 yards ... opened the season with a flourish, going 7-for-7 passing for 103 yards, adding 62 yards on the ground on five carries with a touchdown ... threw for a season-high 141 yards and a touchdown, adding 35 yards on the ground against Tulsa ... had his best back-toback games against Wyoming and New Mexico State ... rushed for 147 yards and a 56-yard touchdown to go along with 107 yards passing and a touchdown in a 38-28 win at Wyoming ... followed that up with a career-high 157 yards and one touchdown, that from 70 yards, against New Mexico State ... was solid against Hawai'i, going 9-for-16 for 125 yards and a touchdown ... completed an 86-yard touchdown pass against Utah State ... completed his only pass against Boise State, for 46 yards, before missing the remainder of the game with an injury ... rushed for 97 yards and a touchdown against Colorado State ... rushed for 68 and a touchdown, and threw for 135 yards on just four completions against Air Force ... rushed for a career-high three touchdowns on 135 yards rushing with 110 yards passing and a touchdown in the 2015 Gildan New Mexico Bowl against Arizona.

2014 (Redshirt Freshman Season): Played in the final 11 games of the season, starting four ... led the Lobos with 895 yards passing and six touchdowns, going 59-for-112 ... had a 128.6 quarterback rating ... was also third on the team in rushing with 612 yards on 120 carries with three touchdowns ... had a season long run of 61 yards and a season long pass of 75 yards ... became the first freshman quarterback to lead the Lobos to a fourth quarter come-from-behind win with a touchdown since 2006, and he did it twice, both times with two separate fourth quarter drives ... saw his first action of his career against Arizona State, going 7-for-11 passing for 130 yards and a touchdown ... also ran for 32 yards ... entered the game down 22-0 and got UNM to within 32-21 at the half in that game ... entered the game against New Mexico State after injuries to both Cole Gautsche and Clayton Mitchem and led UNM of a pair of fourth guarter touchdown drives ... the final drive was capped by his 5-yard touchdown pass to Reece White for a 38-35 win ... was 4-for-7 for 97 yards against Fresno State with a touchdown passing and a touchdown rushing ... had his only 100-yard rushing game against UTSA, going for 106 yards on nine carries with a touchdown ... had a 61-yard run in that game that set up a 1-yard touchdown run that gave UNM the lead in the third quarter ... was also 7-for-11 passing for 72 yards ... was 8-for-18 passing for 97 yards and a touchdown against San Diego State ... entered in relief of Cole Gautsche at UNLV and led UNM on a another game-winning drive, leading a clock killing 15-play, 66-yard drive that consumed 6:57 of time as the Lobos won 31-28 ... had a career-high 159 yards passing on 8-of-18 throwing with another 80 yards rushing against Utah State ... was nearly perfect in UNM's win over Wyoming, going 6-of-7 for 141 yards and a career-long 75 yard touchdown pass ... also ran for 76 yards on nine carries.

2013 (Freshman Season): Redshirted.

High School: The 2012 Collin County Offensive Player of the Year and a first-team All-Collin County selection for the Titans and coach Mark Howard ... guided the Titans to a 24-3 record during his two years as a starting quarterback ... completed 205 of 351 passes (58.4 percent) for 2,697 yards with 31 touchdowns and 11 interceptions ... also ran the ball 137 times for 577 yards and nine TDs ... named the District 9-4A Offensive MVP, first-team All-District 9-4A and second-team All-Region ... Centennial was 12-2 in 2012 and advanced to the regional semifinals of the Class 4A state championship playoffs ... led Centennial to a 12-1 record in 2011 and a 4A regional semifinals berth ... completed 180 of 323 passes (55.7 percent) for 2,422 yards with 24 TDs and nine interceptions ... also had 131 carries for 920 yards and 11 TDs ... earned District 9-4A Offensive MVP and first-team All-District 9-4A honors ... a two-year member of the District 9-4A All-Academic Team (2011, 2012).

University of New Mexico Football

Personal: Full name is Lamar Jordan ... born Oct. 2, 1994 ... majoring in communications ... parents are Sharon and Lamar Jordan Sr.

LAMAR JORDAN CAREER STATISTICS

<u>Year</u>	GP	C-A-I	Yds	TD	Long	.PCT	Eff.	Att	Yards	TD	Long
2014	11 5	59-112-5	895	6	75	52.7	128.6	120	612	3	61
2015	12 (51-118-8	1045	5	92	51.7	126.5	147	807	6	70
2016	11	37-71-4	604	6	49	52.1	140.2	101	658	3	53
Totals	34 1	L57-301-17	2544	17	92	52.2	130.5	368	2077	12	70

Career Highs: Completions - 9 at Nevada 10/10/15, 9 vs. Hawai'i 10/17/15, 9 vs. Boise State 11/8/14; Attempts - 18 at Utah State 11/15/14, 18 vs. San Diego State 10/10/14; Yards - 154 at Utah State 11/15/14; Long - 92 vs. Arizona 12/19/15; TDs - 2 vs. Air Force 10/15/16; Rushes - 23 vs. Colorado State 11/21/15, 23 at Utah State 11/15/14; Yards - 176 vs. Wyoming 11/26/16; Long - 70 vs. New Mexico State 10/3/15; TDs - 3 vs. Arizona 12/19/15.



64 Jack Lamm

Offensive Line
6-3*-273*-58*-11-350-85

Albuquerque, N.M.
SANDIA HS

New Mexico: A walk-on who came to the program in the fall of 2012 ... would have been a factor in 2014 but missed the entire season with an injury ...earned a degree in business administration.

2016 (Redshirt Senior Season): Saw action against ULM.

2015 (Redshirt Junior Season): Saw action in the season opener against Mississippi Valley State.

2014 (Redshirt Sophomore Season): Missed season due to injury.

2013 (Redshirt Freshman): Played in the closing moments in the Lobos' victory over Rio Grande rival New Mexico State.

2012 (Freshman Season): Redshirted.

High School: Played both offensive and defensive line at Sandia High School.

Personal: Full name is Jack Nelson Lamm ... parents are Chris and Dianne ... born on July 23, 1994 ... graduated in 2016 with a business administration degree... is an Eagle Scout.



17 JRJUAN LAWSON QUARTERBACK 6:0*203*50*150;RS PETALUMA, CALIF. CASA GRANDE HS

New Mexico: Strong armed quarterback who earned plenty of reps in spring camp ... has shown an ability to move the offense when called upon.

2016 (Redshirt Sophomore Season): Saw action in three games, going 3-for-5 for 54 yards and rushing 12 times for 67 yards and a touchdown ... saw extensive action against Boise State, rushing 11 times for 62 yards and a touchdown ... was a perfect 2-for-2 passing against ULM for 39 yards, including a long of 26 yards.

2015 (Redshirt Freshman Season): Saw action in one game, coming in against Boise State and rushing the ball once on an option keeper.

2014 (Freshman Season): Redshirted but traveled as the emergency quarterback.

High School: A dual-threat and three-star Rivals recruit who was the North Bay League Player of the Year in 2013 for Casa Grande ... passed for 6,277 yards during his high school career with 62 touchdowns and 19 interceptions ... also finished with 2,189 career rushing yards and 30 touchdowns on 318 carries ... as a senior led the Gauchos to a 13-1 record and the North Bay League championship while completing 67.4 percent of his passes (145-of-215) for 2,203 yards and 23 touchdowns with just two interceptions ... he also carried the ball 107 times for 1,152 yards and 13 TDs ... also named t o the All-Nor- Cal Team by Max-Preps ... the Gauchos made it all the way to the Section II Division Championship game ... a first-team All-North Bay selection in 2012 who threw for 1,840 yards and 17 touchdowns as a junior ... added 581 rushing yards and nine TDs ... Casa Grande went 7-4 in 2012 and made the North Coast Section Division 2 playoffs ... burst onto the scene as a sophomore, earning second-team All-Sonoma County honors with 2,234 yards on 156-of-237 passing ... had 22 touchdowns and just eight interceptions ... added 456 rushing yards and nine touchdowns ... played linebacker and safety as well ... also offered by Arizona, Boston College, California and Fresno State.

Personal: Full name is Marcell JaJuan Lawson ... majoring in liberal arts ... birthday is April 1, 1996 ... parents are Marcell and Shayna Lawson.

JUJUAN LAWSON CAREER STATISTICS

<u>Year</u>	GP	C-A-I	Yds	TD	Long	.PCT	Eff.	Att	Yards	TD	Long
		0-0-0									
2016	3	3-5-0	54	0	26	60.0	150.7	12	67	1	16
Totals	4	3-5-0	54	0	26	60.0	150.7	13	65	1	16

Career Highs: Completions - 2 vs. ULM 10/22/16; Attempts - 2 vs. South Dakota 9/1/16, 2 vs. ULM 10/22/16; Yards - 39 vs. ULM 10/22/16; Long - 26 vs. ULM 10/22/16; Rushes - 11 vs. Boise State 10/7/16; Yards - 67 vs. Boise State 10/7/16; Long - 16 vs. Boise State 10/7/16; TDs - 1 vs. Boise State 10/7/16.



88 NICK LEHMAN
IIGHT END
63*232*5R*2L
BELLFLOWER, CALIF.
LONG BEACH CC
ST. JOHN BOSCO PREP

New Mexico: Has been an integral part of the Lobos running attack ... also has blocked on the placement units ... a 2015 Academic All-Mountain West selection.

2016 (Senior season): Played in 12 games for UNM ... served as one of three Lobo tight ends in the regular rotation ... one of the top blockers on the team.

2015 (Junior season): Played in 11 games for UNM ... is a key component of UNM's run game as a blocker ... also played as a blocker on all of UNM's placement kicks.

University of New Mexico Football

2014 (Sophomore season): Played in the first seven games of the season for the Lobos, and made his first start against Air Force ... contributed on special teams ... saw his season come to an end against Air Force due to an injury ... did not record a catch.

Junior College: Lehman is known as an excellent blocker who also caught six passes for 144 yards (24.0 yards per catch) last season in just seven games at Long Beach City College.

High School: He attended St. John Bosco High School in Bellflower and helped the Braves to a No. 23 national ranking as a senior in 2012. Lehman caught 12 passes for 174 yards and three touchdowns, earing first-team All-Trinity League recognition his senior year. He also played in the 605 All-Star Football Classic. In 2011, Lehman had six catches for 99 yards and had 25 tackles, three sacks and one pass breakup on defense for St. John Bosco, which went 8-4 that season. Lehman will have three years of eligibility.

Personal: Full name is Nicholas Lehman ... born on January 21, 1993 ... majoring in liberal arts.



New Mexico: Game-ready interior lineman who switched to offense right before the 2015 season, despite having never played on the offensive line.

2016 (Senior Season): Played in 11 games, starting seven at left guard ... returned to the starting lineup against Air Force, and UNM went on a five-game winning streak ... a key component on UNM's line that leads the nation in rushing.

2015 (Junior Season): Played in nine games with one start, mostly as a left guard ... graded out at 70 percent for the season with 11 knockdowns ... saw his most extensive action against Arizona State, with five knockdowns and a 70 percent grade ... played just five plays against San Jose State but graded out at 80 percent ... saw 20 plays in UNM's win over Utah State with two knockdowns ... also had two knockdowns against Boise State in just 11 plays.

Junior College: Lettered for a pair of seasons at Riverside Community College for Tom Craft ... as a sophomore he registered 40 tackles, including three sacks ... also broke up four passes ... had his biggest day against El Camino in a 31-7 win with eight tackles, 1.5 sacks and a pass break-up.

High School: Lettered in football at Compton High School ... also was an accomplished basketball player at Compton.

Personal: His parents are Vernon and Kim Lewis ... older brother Melvin Lewis plays football at Kentucky ... birthday is August 27, 1994 ... majoring in liberal arts.



19 ELIJAH LILLY CORNERBACK 5:11*160*FR*H5 SAN BERNARDINO, CALIF. CAJON HS

New Mexico: Only true freshman to break into the lineup in 2016 ... Coach Davie referred to him as "The Magic Man" in preseason camp for his kick returning ability.

2016 (Freshman Season): Was originally slated to redshirt, but due to injuries at corner, he was pressed into service against Boise State ... while he has played corner at times, biggest contribution has been as a kickoff returner ... opened his return career with four returns for 160 yards, including a long of 51 as he earned Mountain West Special Teams Player of the Week ... returned a kickoff 93 yards for a touchdown against ULM, giving UNM a kickoff return for a touchdown in seven straight seasons ... reeled off a 48-yard return against Colorado State.

High School: Lettered in football at Cajon High School ... recorded 64 career tackles on varsity over two seasons plus one game ... had 46 tackles as a junior with five interceptions ... overall had seven career interceptions ... also played on offense, rushing for 196 yards as a senior with three touchdowns ... had 13 catches as a senior for 269 yards and four touchdowns after 14 catches for 135 yards and a touchdown as a junior ... was unreal as a kickoff returner, returning 13 kickoffs for five touchdowns and a 60.5 yard average ... also returned 12 kickoffs for a 32.1 yard average with a touchdown as a junior ... averaged 20.9 yards per punt return as a senior.

Personal: Full name is Elijah Marcel Lilly ... is undecided on a major.

ELIJAH LILLY CAREER STATISTICS

<u>Year</u>	PR	Yards	Avg.	TD	Long	KOR	Yards	Avg.	TD	Long
2016	0	0	0.0	0	0	19	521	27.4	1	93
Totals	0	0	0.0	0	0	19	521	27.4	1	93

Career Highs: Kickoff Returns - 4 vs. Air Force 10/15/16; Yards - 160 vs. Air Force 10/15/16; Long - 93 vs. ULM 10/22/16; TDs - 1 vs. ULM 10/22/16.



26 MARQUEZ MACKEY
CORNERBACK
59*174*JR*JC
GULFPORT, FLA.
CONTRA COSTA COLLEGE
BOCA CIEGA HS

New Mexico: Talented junior college cornerback who showed a great knack for the ball in junior college.

2016 (Redshirt Junior Season): Saw action in six games, recording four tackles ... had a season-high two tackles against ULM ... had a tackle against both Boise State and Utah State.

2015 (Junior Season): Redshirted.

Junior College: Lettered in football at Contra Costa College for one season under Alonzo Carter ... had a solid rookie season with 19 tackles, eight passes broken

up and an interception.

High School: Lettered in football at Boca Ciega High School in Gulfport, Florida.

Personal: Birthday is November 3, 1992 ... is majoring in liberal arts.

MAROUEZ MACKEY CAREER STATISTICS

<u>Year</u>	GP	UA	Asst	Tcks	TFLs-Yds	Sks-Yds	PBU	INT-Yds	FF	FR-Yds
					0.0-0					
Totals	6	3	1	4	0.0-0	0.0-0	0	0-0	0	0-0

Career Highs: Tackles - 2 vs. ULM 10/22/16.



7 BLAIR MANLY CORNERBACK 6:1*190*FR*R5 ALBUQUERQUE, N.M. CIBOLA HS

New Mexico: One of the top New Mexico prep athletes in his class ... could also be a valuable special teams player as well ... a 2015-16 Lobo Scholar-Athlete.

2015 (Redshirt Freshman Season): Saw action in three games, recording a tackle against ULM.

2015 (Freshman Season): Redshirted.

High School: Lettered in football at Cibola High School in Albuquerque ... played for head coach Rod Williams ... earned all-state, all-district and all-metro honors ... was a dual threat at Cibola as both a defensive back and a receiver ... on defense as a senior, he helped Cibola to a 6-5 record, recording 35 tackles, picking off two passes (and returning them 67 total yards) and breaking up another nine ... that came on the heels of a junior season that saw him record 45 tackles and four takeaways (three interceptions and a fumble recovery) along with two pass break-ups ... as a senior he also caught 19 passes for 425 yards and seven touchdowns and rushed for 133 yards and a score ... all told as a senior he scored 56 points on seven touchdown catches, a touchdown run, an interception return for a touchdown, and a two-point conversion ... also returned kickoffs and punts as a junior and a senior ... was sometimes used on gadget plays to throw, going 3-for-4 in the last two seasons for 133 yards and a touchdown throwing ... also was outstanding in track, running in several relays along with the 400-meter.

Personal: His parents are John and Monica Manly ... has two sisters Bria and Brailee ... birthday is October 27, 1996 ... undecided on a major.

BLAIR MANLY CAREER STATISTICS

\	/ear	GP	UA	Asst	Tcks	TFLs-Yds	Sks-Yds	PBU	INT-Yds	FF	FR-Yds
2	2016	3	0	1	1	0.0-0	0.0-0	0	0-0	0	0-0
1	Totals	3	0	1	1	0.0-0	0.0-0	0	0-0	0	0-0

Career Highs: Tackles - 1 vs. ULM 10/22/16.



3 MAS MARTIN DEFENSIVE BACK 5-10*182*5R*1L BALTIMORE, MD. HARTNELL COLLEGE

New Mexico: Late signee in 2015 who played an important role in UNM's cornerback rotation ... became a starter midway through 2015 and has been UNM's most consistent defensive back in the lineup ever since.

DUNBAR HS

2016 (Senior Season): Played in all 12 games, all starts at cornerback ... recorded 48 tackles, with 39 of them as solos ... also has 2.5 tackles for a loss, and a team-leading 11 passes broken up ... is in the top 10 all time at UNM for passes broken up in a season ... had three pass break ups against New Mexico State ... twice broken up two passes in a game, against Wyoming and Hawai'i ... had a career-high nine tackles against Utah State ... that followed an eight-tackle game against Hawai'i ... had five tackles against San Jose State, Boise State and Nevada.

2015 (Junior Season): Played in all 13 games at cornerback and started seven of the final eight ... recorded 35 tackles, 32 of which were solos ... led the team with six pass breakups and added two tackles for loss and a fumble recovery ... his fumble recovery was a big one, picking up a red zone fumble against Nevada and racing 77 yards for a touchdown that brought the Lobos within a score in the fourth quarter ... really came on over the end of the season, recording pass break ups in each of the final three games ... had two break ups along with five tackles against Colorado State ... added five tackles and a break up against Boise State ... also broke up a long pass against Air Force ... recorded tackles for losses in back-to-back games, against New Mexico State and Nevada ... his tackle against New Mexico State came in the red zone on fourth-and-one ... had four tackles in his first Lobo action, against Mississippi Valley State ... had three tackles and a pass break up against Arizona in the Gildan New Mexico Bowl.

Junior College: Played at Hartnell College where he was named First Team All-CCCAA Conference as a cornerback after his sophomore year ... played in all 11 games as a sophomore, recording 32 tackles with a team-high 10 passes broken up and a team-high seven interceptions, totaling 48 yards in returns ... recorded two interceptions against Monterey for the second time in his career and had an interception in six of Hartnell's 11 games ... as a freshman he recorded 32 tackles in 10 games with four for losses of 33 yards ... also added a sack, nine passes broken up and four interceptions ... picked off two passes against Monterey ... scored a defensive two-point conversion when he intercepted a pass against Cabrillo and returned it 98 yards.

High School: Played at Dunbar High School in Baltimore.

Personal: Born on January 23, 1994 ... is majoring in liberal arts.

NIAS MARTIN CAREER STATISTICS

<u>Year</u>	GP	UA	Asst	Tcks	TFLs-Yds	Sks-Yds	PBU	INT-Yds	FF	FR-Yds
2015	13	32	3	35	0.0-0	0.0-0	6	0-0	0	1-77
2016	12	39	9	48	2.5-3	0.0-0	11	0-0	0	0-0
Totals	25	71	12	83	2.5-3	0.0-0	17	0-0	0	1-77
Career	High	ıs: Ta	ckles -	- 9 at	Utah Sta	te 11/12	/16;	Tackles f	or L	oss - 1.0
at Utal	h Sta	te 11	/12/1	6, 1.0	vs. San J	lose Stati	e 10/	1/16; PB	SUs -	- 3 at New
Mexico	Stat	te 9/:	10/16;	Fuml	bles Reco	vered - 1	l at N	levada 1	0/1	0/15.

University of New Mexico Football



3 RICHARD MCQUARLEY RUMMIG BACK 5-11*218*JR*1L MERIDIAN, MISS. ITAWAMBA CC MERIDIAN HS

New Mexico: Bruising running back who loves to initiate contact ... UNM's go-to short yardage back but has deceptive speed ... continuing the strong lineage of football players from ICC, a list that includes Duce Staley and Joe Horn.

2016 (Junior Season): Has played in 12 games, starting three ... is fourth on the team in rushing yards with 588 on 126 carries ... has 16 rushing touchdowns, the second-most in a single-season in school history ... averaging a rushing touchdown on every 7.8 carries, a mark which leads the nation ... also has four receptions for 69 yards ... had a career-best 121 yards rushing and three touchdowns against Wyoming ... included in that game was a career-long 53-yard touchdown ... also had two catches for 58 yards, including a career-long 30-yard-er ... also rushed for three touchdowns and 83 yards against San Jose State ... had a pair of rushing touchdowns against South Dakota and Air Force ... rushed for 44 yards against Air Force, and although that was one of only two games in which he didn't score a touchdown, he scored a key two-point conversion to tie the game at 21 in the second half ... also had rushing touchdowns against New Mexico State, Rutgers, ULM, Hawai'i, Nevada and Colorado State.

2015 (Sophomore Season): Played in 12 games on the season, only missing the San Jose State game ... rushed for 232 yards on 53 carries with seven touchdowns, the third-most on the team ... went 8-for-8 on fourth down conversion attempts ... saw plenty of action in the opener, rushing 11 times for 53 yards ... actually had his season-high of 57 yards in the finale against Air Force, scoring on runs of 44 and 18 yards ... also converted a fourth down attempt in that game ... had 55 yards on five carries with two touchdowns against Wyoming ... big play came on a fourth-and-1 in the third quarter when he bolted through for a 43-yard touchdown ... had short touchdown runs against New Mexico State, Utah State and Boise State ... his touchdown at Utah State turned into the game-winner ... rushed for 23 yards on eight carries against Arizona.

Junior College: Lettered for one season at Itawamba Community College in Fulton, Mississippi, playing for head coach Sean Cannon ... led the Indians in rushing with 1,243 yard on 213 carries over nine games ... averaged a solid 5.8 yards per carry ... scored eight touchdowns on the ground ... was second on the team in receptions with 26, going for 257 yards ... caught one touchdown pass ... his 1,500 all-purpose yards, and 166.7 all purpose yards per game were more than triple any other member of the team ... rushed for 100 yards in seven of his nine games, and he never rushed for less than 84 ... had his best game in a 38-19 win over Northeast Mississippi Community College, rushing 22 times for 258 yards and three touchdowns, with a long of 53 yards ... followed that up with three more TDs in his next game, and they were all needed in a 52-48 win over Mississippi Delta Community College ... had 138 yards on 30 carries in that matchup ... broke the 160-yard mark three times on the season in nine games.

High School: Lettered in football at Meridian High School ... helped Meridian to a 10-4 record as a senior ... rushed for 1,203 yards on 190 carries with 16 touchdowns during his senior season ... added 39 receptions out of the backfield for 498 yards and six more touchdowns ... added 473 kickoff return yards and 158 punt return yards, including one kickoff return for an 82-yard touchdown ... averaged 166.6 all-purpose yards per game ... led team in rushing as a junior with 887 yards and eight touchdowns on 135 carries in only nine games ... averaged 98.6 yards per game ... had one receiving touchdown, eight catches, and 131 yards receiving.

Personal: His mother is Sharon McQuarley ... will major in liberal arts with an emphasis in physical education ... birthday is January 17, 1995.

RICHARD McQUARLEY CAREER STATISTICS

<u>Year</u>	GP	Att	Yards	TD	Long	Rec	Yards	TD	Long
2015	12	53	232	7	44	0	Yards 0	0	0
2016	12	126	588	16	53	4	69	0	30
Totals	24	179	820	23	53	4	69	0	30

Career Highs: Rushes - 16 vs. San Jose State 10/1/16; Yards - 121 vs. Wyoming 11/26/16; TDs - 3 vs. Wyoming 11/26/16, 3 vs. San Jose State 10/1/16; Long - 53 vs. Wyoming 11/26/16; Receptions - 2 vs. Wyoming 11/26/16; Yards - 58 vs. Wyoming 11/26/16; Long - 30 vs. Wyoming 11/26/16.



47 AUSTIN OCASIO
LINEBACKER
6:1*223*JR*RS
BABYLON, NAY,
COLLEGE OF THE SISKIYOUS
SAINT CLOUD HS

New Mexico: Strong linebacker who was a top JC player ... immediately worked into the rotation and contributed in a big way.

2016 (Redshirt Junior): Played in all 12 games as a regular in the linebacker rotation ... led the team with a pair of interceptions ... also had 31 tackles and 3.0 tackles for loss ... added a pass break up ... had a 37-yard interception return for a touchdown against San Jose State ... recorded a career-high seven tackles against Hawai'i with a pass break up ... had five tackles against Wyoming ... had four tackles against both ULM and Nevada ... also had an interception against Nevada in that game.

2015 (Junior): Redshirted.

Junior College: Lettered in football for two seasons at the College of the Siskiyous ... was named All-CCCAA after both of his seasons ... led Siskiyous with 76 tackles last season ... added 13.5 tackles for losses totaling 42 yards, and had two sacks for 16 yards ... also picked off three passes (returning one for a touchdown), broke up another four, and forced three fumbles ... did have a punt return on the season, taking his lone shot back 49 yards ... as a freshman he was fourth on the team with 54 tackles, including a half sack ... had six tackles for loss, totaling 23 yards ... broke up three passes, forced a fumble, and recovered a fumble.

High School: Lettered in football at Saint Cloud High School ... battling through knee injuries for most of his three seasons (a knee that wouldn't be fully healed until junior college).

AUSTIN OCASIO CAREER STATISTICS

 Year
 GP
 UA
 Asst
 Tcks
 TFLs-Yds
 Sks-Yds
 PBU INT-Yds
 FF
 FR-Yds

 2016
 12
 18
 13
 31
 3.0-4
 0.0-0
 1
 2-40
 0
 0-0

 Totals
 12
 18
 13
 31
 3.0-4
 0.0-0
 1
 2-40
 0
 0-0

 Career Highs: Tackles - 7 at Hawai'i 10/29/16; Tackles for Loss - 1.0
 at Hawai'i 10/29/16, 1.0 vs. Air Force 10/15/16; at New Mexico State

 9/10/16; PBUs - 1 at Hawai'i 10/29/16; Interceptions - 1 vs. Nevada

 11/5/16, 1 vs. San Jose State 10/1/16.

University of New Mexico football



98 KENE OKONKWO
DEFENSIVE LINE
63*285*JR*2L
MESQUITE, TEXAS
HORN HS

New Mexico: Earned playing time as a true freshman ... struggled with injuries in 2015 ... a 2014 and 2015 Mountain West All-Academic selection ... a 2014-15 and 2015-16 Lobo Scholar-Athlete.

2016 (Junior Season): Played in 12 games recording 22 tackles with 0.5 sacks and tackles for loss ... had a career-high eight tackles in extended action against ULM ... had a half-sack in that game as well ... had a four-tackle game against Colorado State ... had two tackles against both Boise State and Air Force.

2015 (Sophomore Season): Played in six games for the Lobos, and recorded five total tackles with 1.5 tackles for loss ... recorded three tackles with a tackle for loss in the season opener against Mississippi Valley State ... had two tackles with a half-tackle for loss against Tulsa ... injured his foot against New Mexico State but returned for the finale against Air Force.

2014 (Freshman Season): Played in seven games this season for the Lobos, and recorded three total tackles ... also recorded one sack against Fresno State for an eight yard loss ... also recorded a tackle against Colorado State.

High School: Made 38 tackles (20 solo), including eight for a loss, two sacks, two quarterback hurries and recovered one fumble while helping coach Mike Overton's Jaguars to a 9-3 record in his first year of organized football ... had one of his best games against eventual state champion, and No. 2 team in the nation, Allen in the third round of the Texas 5A Division 1 playoffs ... made four solo stops, including two for a loss, and seven total tackles while helping keep Allen to its lowest scoring output of the state playoffs ... had another outstanding performance in Horn's first playoff game, coming against Garland on Nov. 15 ... totaled eight tackles (five solo) and two more tackles for a loss as the Jaguars held Garland to 14 points ... was a three-sports star who also plays basketball for Horn and competed in the long jump for the track and field team.

Personal: Born on November 23, 1995 ... majoring in business administration.

KENE OKONKWO CAREER STATISTICS

<u>Year</u>	GP	UA	Asst	Tcks	TFLs-Yds	Sks-Yds	PBU	INT-Yds	FF	FR-Yds
2014	7	3	0	3	1.0-8	1.0-8	0	0-0	0	0-0
2015	6	2	3	5	1.5-1	0.0-0	0	0-0	0	0-0
2016	12	5	17	22	0.5-2	0.5-2	0	0-0	0	0-0
Totals	25	10	20	30	3.0-11	1.5-10	0	0-0	0	0-0

Career Highs: Tackles - 8 vs. ULM 10/22/16; TFLs - 1.0 vs. Mississippi Valley State 9/5/15, 1.0 vs. Fresno State 9/26/14; Sacks - 1.0 vs. Fresno State 9/26/14.



25 TYRONE OWENS RUNNING BACK 5.9*187*50*1L-RS MANOR, TEXAS MANOR HS

New Mexico: Turned into a tremendous asset offensively and became a 1,000-yard rusher ... a 2015 Spring Camp Hard Hat winner.

2016 (Redshirt Sophomore Season): Played in 11 games with seven starts ... became the 19th player in school history to break the 1,000-yard mark ... rushed for 1,084 yards on 134 carries with a long of 83 and seven touchdowns ... has also caught seven passes for 54 yards ... has five 100-yard rushing games ... rushed for a career-high 171 yards on just nine carries against ULM, including an 83-yard run, a career-long run ... rushed for 157 yards on 12 carries against Colorado State with a 79-yard touchdown ... had 134 yards rushing, including a 72-yard touchdown run, including two receptions ... had 117 yards rushing with a touchdown on 16 carries along with two catches for 27 yards ... had a 126 yards and a touchdown against Air Force ... added a touchdown and 82 yards against Boise State.

2015 (Redshirt Freshman Season): Saw action in 12 games, rushing 24 times for 118 yards and three touchdowns ... got his career off to a nice start with two touchdowns against Mississippi Valley State, coming on his first two carries ... made his biggest impact of the season against Arizona State when he raced for a 65-yard touchdown ... had 15 yards on three carries against Nevada.

2014 (Freshman Season): Redshirted.

High School: A member of two All-State, two All-Central Texas and three All-District 17-4A teams, he rushed for 2,975 yards and had 688 receiving yards during his high school career at Manor ... an honorable mention All-State, a third-team All-Central Texas and a first-team All-District 17-4A selection his senior year for the Mustangs ... 122 carries for 1,146 yards and 22 touchdowns, and six receptions for 58 yards ... Manor went 9-2 in 2013 and advanced to the Texas 4A state playoffs ... enjoyed an outstanding year as a junior in 2012 in earning third-team All-State, third team All-Central Texas and first-team 17-4A honors ... rushed for 1,551 yards and 17 TDs on 171 carries, and added 37 receptions for 421 yards and five TDs ... the Mustangs finished 12-4 and advanced to the semifinals of the 4A playoffs ... in 2011, had 40 carries for 278 yards and eight touchdowns and 19 receptions for 209 yards ... a second-team All-District 17-4A selection ... the Mustangs finished 5-6 and advanced to the 4A state championship bracket ... is a power lifter and runs track for Manor.

Personal: Born on September 30, 1994 ... is majoring in liberal arts.

	TY	'ROM	E OWE	<i>:115</i>	CARE	ER 51	ATIS1	TCS	
<u>Year</u>	GP	Att	Yards	TD	Long	Rec	Yards	TD	Long
2015	12	24	118	3	65	0	Yards 0 54	0	0
2016	11	134	1084	7	83	7	54	0	23
Totals	23	158	1202	10	83	7	54	0	23

Career Highs: Rushes - 16 vs. Air Force 10/15/16, 16 vs. San Jose State 10/1/16, 16 vs. South Dakota 9/1/16; Yards - 171 vs. ULM 10/22/16; TDs - 2 vs. Mississippi Valley State 9/5/15; Long - 83 vs. ULM 10/22/16; Receptions - 2 at Hawai'i 10/29/16, 2 vs. San Jose State 10/1/16; Yards - 27 vs. San Jose State 10/1/16; Long - 23 vs. San Jose State 10/1/16

University of New Mexico Football



27 BIJON PARKER
DEFENSIVE BACK
6:1*188*50*1LRS
LOS ANGELES, CALIF.
FAIRFAX HS

New Mexico: Redshirted in 2014 but was in school and was able to participate in spring practice in 2014 ... one of UNM's top coverage players.

2016 (Redshirt Sophomore): Played in 12 games as a reserve corner and special teamer ... recorded six tackles on the season along with a fumble recovery ... had a tackle and a fumble recovery against Rutgers ... had a pair of tackles against San Jose State and Boise State.

2015 (Redshirt Freshman): Played in five games as a reserve corner before suffering a broken collarbone in practice, forcing him to miss the final eight games ... recorded two tackles, one against Mississippi Valley State and one against New Mexico State.

2014 (Freshman): Redshirted.

High School: Was an All-California Interscholastic Federation Division I All-City first-team selection and All-Western League first-teamer in 2012 at cornerback for Fairfax High School ... finished the season with 20 tackles and four interceptions ... also totaled 19 catches for 208 yards and three touchdowns as a wide receiver ... Fairfax finished 6-5 and advanced to the CIF Los Angeles City Section playoffs ... as a junior in 2011, he recorded 29 catches for 378 yards and three TDs, playing primarily on offense ... helped lead Fairfax to another 6-5 record and a spot in the CIF Los Angeles City Section playoffs ... was the Los Angeles Sentinel Student-Athlete of the Week on Oct. 24, 2012 and was named the overall camp most valuable player at the National Underclassmen Combine 5 Star Showcase in Los Angeles in August of 2012.

Personal: Full name is Bill-Bijon Parker ... birthday is March 1, 1996 ... is majoring in liberal arts.

BIJON PARKER CAREER STATISTICS

Year	GP	UA	Asst	Tcks	TFLs-Yds	Sks-Yds	PBU	INT-Yds	FF	FR-Yds
2015	5	2	0	0	0.0-0	0.0-0	0	0-0	0	0-0
2016	12	5	1	6	0.0-0	0.0-0	0	0-0	0	1-0
Totals	17	7	1	6	0.0-0	0.0-0	0	0-0	0	1-0

Career Highs: Tackles - 2 vs. Boise State 10/7/16, 2 vs. San Jose State 10/1/16; Fumble Recoveries - 1 at Rutgers 9/17/16.



57 EVERETT POWELL
DEFENSIVE LINE
64*230*50*R5
LIVERMORE, CALIF
LANEY COLLEGE
LIVERMORE HS

New Mexico: Strong, big defensive end that has speed and quickness ... adds to the experience in the defensive line with his JC background ... extremely strong in the weight room as well.

2016 (Redshirt Sophomore): Saw action in 12 games, recording two tackles, a

half-sack and two quarterback hurries ... had both of his tackles against ULM ... recorded both quarterback hurries against Nevada.

2015 (Sophomore): Redshirted

Junior College: Lettered at Laney College for one season ... played in eight games for Laney ... registered 19 tackles, including five for a loss ... had two sacks for 20 yards ... also added a fumble recovery.

High School: Played both defensive end and tight end at Livermore High School ... had 25 tackles as a senior, including a sack.

Personal: Majoring in exercise science ... father is Marcus Powell ... birthday is June 22, 1996.

EVERETT POWELL CAREER STATISTICS

<u>Year</u>	GP	UA	Asst	Tcks	TFLs-Yds	Sks-Yds	PBU	INT-Yds	FF	FR-Yds
						0.5-1				
Totals	12	1	1	2	0.5-1	0.5-1	2	0-0	0	0-0

Career Highs: Tackles - 2 vs. ULM 10/22/16; Passes Broken Up - 2 vs. Nevada 11/5/16.



19 MATT QUARELLS WIDE RECEIVER 6-1*195*50*1L-R5 FLORISSANT, MO. HAZELWOOD CENTRAL HS

New Mexico: After an injury plagued 2015 season, returned to full health and was a major contributor to the offense.

2016 (Redshirt Sophomore Season): Started all 12 games, catching 11 passes for 180 yards and a touchdown ... caught a season-high five passes for 49 yards ... had two catches in the season opener, including a career-long 62-yarder for a touchdown ... had one catch against Utah State, good for 34 yards.

2015 (Redshirt Freshman Season): Saw action in nine games with a pair of starts ... caught two passes for 23 yards ... had a catch for 17 yards against Mississippi Valley State ... caught a 6-yard pass against Boise State.

2014 (Freshman Season): Redshirted.

High School: A three-star recruit who played on both sides of the ball as a senior for the Hawks ... led the team with 27 catches for 697 yards and five touchdowns in 2013 ... Hazelwood Central went 12-1 and reached the Missouri State Class 6 semifinals ... also intercepted three passes, including two in the state semifinal game, and made 11 tackles ... scored a 22-yard touchdown with 17 seconds remaining in the opening game of the season for Hazelwood to give the Hawks a 33-28 win ... named the No. 12 recruit in the state, regardless of position, by 247 Sports ... hauled in a team-high 41 catches for 759 yards and six touchdowns as a junior, and added another touchdown on a kick return, as Hazelwood went 9-3 and advanced to the second round of the state playoffs ... also an excellent track athlete in the 200 meters who won three state titles with the Hazelwood track team ... also recruited by Illinois, Indiana and Missouri.

Personal: Full name Matthew Lonel Quarells ... birthday is October 8, 1995 ... is majoring in liberal arts.

University of New Mexico football

MATT QUARELLS CAREER STATISTICS

Year	GP	Rec	Yards	TD	Long	Att	Yards	TD	Long
2015	9	2	23	0	17	0	0	0	0
2016	12	11	180	1	62	0	0	0	0
Totals	9	2	23	0	17	0	0	0	0

Career Highs: Receptions - 5 at Rutgers 9/17/16; Yards - 72 vs. South Dakota 9/1/16; TDs - 1 vs. South Dakota 9/1/16 Long - 62 vs. South Dakota 9/1/16.



5 PATRICK REED
WIDE RECEIVER
6:2*191*50*1L-R5
SILSBEE, TEXAS
SILSBEE HS

New Mexico: Switched late in 2015 Spring Camp from quarterback to wide receiver ... redshirted as a quarterback in 2014.

2016 (Redshirt Sophomore Season): Played in all 12 games, catching 14 passes for 237 yards and a touchdown ... caught a season-high four passes for 47 yards in the opener against South Dakota ... had three catches against Utah State for 32 yards, including a key third down catch that set up UNM's tying score ... had two catches against Rutgers, including his first career touchdown on a 36-yard catch .. caught two passes for 26 yards against Nevada.

2015 (Redshirt Freshman Season): Played in the first six games before undergoing a medical procedure which forced him to miss the final seven games ... had one catch against Nevada.

2014 (Freshman Season): Redshirted.

High School: A three-year starter and two-time District 21-3A Most Valuable Player for the Tigers (junior and senior seasons) ... threw for 4,843 career yards with 46 TDs ... also rushed for 2,772 yards and 24 TDs ... was an honorable mention All-State and a finalist for the Willey Ray Award, which annually goes to the best player in Southeast Texas in 2013 ... the Beaumont Enterprise named him the 2013 Offensive MVP of its Super Gold Football Team ... completed 117 of 199 passes for 1,832 yards with 21 touchdowns and five interceptions during his senior season in 2013 ... also carried the ball 168 times for 1,258 yards and 15 touchdowns ... Silsbee advanced to the regional round of the Class 3A Division I playoffs ... in 2012, completed 132 of 242 passes for 2,159 yards with 18 TDs and eight interceptions ... also ran for 1,087 yards and seven TDs on 141 carries ... named second-team All-State and the Southeast Texas Junior of the Year by TheOldCoach.com ... the Tigers went 10-3 and advanced to the Class 3A quarterfinals ... as a sophomore in 2010, completed 59 of 123 passes for 852 yards with seven touchdowns and eight interceptions ... also ran for 427 yards and three scores on 93 carries ... the Tigers advanced to the 3A playoffs and finished with an 8-3 record.

Personal: Majoring in communications.

PATRICK REED CAREER STATISTICS

<u>Year</u>	GP	Rec	Yards	TD	Long	Att	Yards	TD	Long
							Yards 0	0	0
2016	12	14	237	1	45	0	0	0	0
Totals	18	15	238	1	45	0	0	0	0

Career Highs: Receptions - 4 vs. South Dakota 9/1/16; Yards - 55 at Rutgers 9/17/16; TDs - 1 at Rutgers 9/17/16; Long - 45 vs. Nevada 11/5/16.



97 STEVEN ROMERO LONG SNAPPER 61*204*SR*3L ALBUQUERQUE, NAMA LA CUEYA HS

New Mexico: Deep snapper who earned a starting role in 2013 ... studied under former four-year starter Evan Jacobsen ... considered the top snapper in the league due to his athleticism and versatility ... a 2013, 2014 and 2015 Academic All-Mountain West selection ... a 2015-16 Lobo Scholar-Athlete.

2016 (Redshirt Senior): Played in all 12 games for the Lobos as a long snapper ... record one tackle, and recovered a fumbled punt in the opener against South Dakota.

2015 (Redshirt Junior): Played in all 13 games for the Lobos as a long snapper ... recorded one tackle during punt coverage.

2014 (Redshirt Sophomore): Played in all 12 games for the Lobos as a long snapper ... recorded one tackle during punt coverage.

2013 (Redshirt Freshman): Played in all 12 games for the Lobos as a long snapper ... recorded a pair of tackles on punt coverage.

2012: Redshirted.

High School: A 2012 graduate of La Cueva HS ... played for Coaches Ed Lucero and Fred Romero ... three-time football letterwinner and two-time 1st team district 2-5A selection ... 2012 All-State Offensive Line selection ... was a member of the La Cueva team that won the state title in 2010, that team finished the season with an overall record of 12-1.

Personal: Full name is Steven Jeffrey Romero ... born June 30, 1994 in Albuquerque, N.M. ... son of Marissa and Jeffrey Romero ... his father played for the Lobos for one season (1985) ... has one brother ... favorite athlete is LaDanian Tomlinson ... majoring in psychology.



28 JAKE ROTHSCHILLER Defensive Back 5:8*189*JR*11-RS

WESTLAKE VILLAGE, CALIF. NEVADA/MOORPARK(COLL. WESTLAKE HS

New Mexico: Hard hitter despite his smaller frame ... a 2015 Academic All-Mountain West selection ... a 2015-16 Mountain West Scholar-Athlete and a 2015-16 Lobo Scholar-Athlete ... he and his brother Kyle are one of seven sets of

University of New Mexico Football

twins in the FBS that play the same position ... was a nominee for the Burlsworth Award

2016 (Redshirt Junior Season): Saw action in 12 games with six starts at UNM's nickel position ... recorded 24 tackles with 2.0 tackles for loss ... also recorded two pass break ups and an interception ... tied a career-high with six tackles against Air Force ... also had four tackles against ULM along with his first career interception ... recorded pass break ups against Nevada and Boise State.

2015 (Redshirt Sophomore Season): Saw action in 13 games with four starts at UNM's nickel position ... recorded 28 tackles on the season including 3.0 for loss ... had a pass break up as well ... had a career-high six tackles against San Jose State ... equaled that total with six against Colorado State including a tackle for a loss ... had a career-high 2.0 tackles for loss, part of five overall, against Boise State ... broke up a pass against Utah State.

2014 (Sophomore Season): Redshirted.

High School: Lettered at Westlake High School ... named All-Marmonte League Honorable Mention as a wide receiver ... received the Co-Defensive MVP Award as a junior and received the Outstanding Back Award while on the Freshman Team in 2009 ... had 26 catches for 407 yards and two touchdowns along with 31 tackles ...elevated to varsity for the CIF playoffs as a sophomore ... was a Scholar-Athlete at Westlake.

Personal: Born March 8, 1995 ... parents are Curt and Debbie Rothschiller ... majoring in liberal arts ... his father played at Porterville College ... his uncle Bob Kimball played football at Oklahoma and the Green Bay Packers while another uncle Scott Kimball played at Nebraska and with the Denver Broncos.

JAKE ROTHSCHILLER CAREER STATISTICS

<u>Year</u>	GP	UA	Asst	Tcks	TFLs-Yds	Sks-Yds	PBU	INT-Yds	FF	FR-Yds
2015	13	14	15	29	TFLs-Yds 3.0-6 2.0-6 3.0-6	0.0-0	1	0-0	0	0-0
2016	12	15	9	24	2.0-6	0.0-0	2	1-0	0	0-0
Totals	13	14	15	29	3.0-6	0.0-0	1	0-0	0	0-0

Career Highs: Tackles - 6 vs. Air Force 10/15/16, 6 vs. Colorado State 11/21/15, 6 at San Jose State 10/24/15; Tackles for Loss - 2.0 at Boise State 11/14/15; Interceptions - 1 vs. ULM 10/22/16; Passes Broken Up - 1 vs. Nevada 11/5/16, 1 vs. Boise State 10/7/16, 1 vs. Utah State 11/7/15.



32 KYLE ROTHSCHILLER Defensive Back 5:8°190°50°JG

WESTLAKE VILLAGE, CALIF. MOORPARK COLLEGE WESTLAKE HS

New Mexico: Joins his twin brother Jake on the team ... he and his brother Jake are one of seven sets of twins in the FBS that play the same position

2016 (Sophomore Season): Saw action in seven games almost exclusively on special teams.

Junior College: Lettered for one season at Moorpark College ... only saw action in three games last season, but had eight tackles, 1.5 for loss and two pass break ups ... earned his Associate's in Social Behavioral Science.

High School: Lettered at Westlake High School and coach Jim Bankert ... was

Westlake's team MVP ... named First Team All-County and First Team All-League

Personal: Born March 8, 1995 ... parents are Curt and Debbie Rothschiller ... majoring in liberal arts ... is 45 minutes older than Jake.



TO JOHN RUSSO

DEFENSIVE BACK

5:11*178*5R*3LRS

ALBUQUERQUE, N.M.
ELDORADO #18

New Mexico: Former walk-on defensive back who played receiver his first three seasons ... switched from receiver in Spring Camp 2015 ... awarded a scholarship during fall camp.

2016 (Redshirt Senior Season): Played in seven games, recording three special teams tackles before suffering a knee injury that ended his season ... had tackles against New Mexico State, Rutgers and San Jose State.

2015 (Redshirt Junior Season): Played in all 13 games, mostly on special teams ... recorded five tackles, including a pair against Arizona State ... also had tackles against Hawai'i, San Jose State and Air Force.

2014 (Redshirt Sophomore Season): Played in 12 games, mostly on special teams ... did spend time as a receiver ... recorded four tackles, all on special teams.

2013 (Redshirt Freshman Season): Played on special teams in four games ... also saw spot duty at wide receiver.

2012 (Freshman Season): Redshirted.

High School: Was an All-State wide receiver and cornerback for head coach Charley Dotson at Eldorado High School in Albuquerque ... lettered three years in football and four years in track.

PERSONAL: Full name is John Christopher Russo ... born April 5, 1993, in Albuquerque, N.M. ... parents are Frances and Chris Russo ... majoring in liberal arts ... has two sisters, Liz and Savanna ... Savanna played soccer for Eastern Carolina University.

JOHN RUSSO CAREER STATISTICS

<u>Year</u>	GP	UA	Asst	Tcks	TFLs-Yds	Sks-Yds	PBU	INT-Yds	FF	FR-Yds
2013	4	0	0	0	0.0-0	0.0-0	0	0-0	0	0-0
2014	12	2	2	4	0.0-0	0.0-0	0	0-0	0	0-0
2015	13	2	3	5	0.0-0	0.0-0	0	0-0	0	0-0
2016	7	2	1	3	0.0-0	0.0-0	0	0-0	0	0-0
Totals	33	6	6	12	0.0-0	0.0-0	0	0-0	0	0-0

Career Highs: Tackles - 2 at Arizona State 9/18/15, 2 vs. Fresno State 9/26/14.

University of New Mexico Football



95 JASON SANDERS KICKER 5:11*185*JR*2L DRANGE, CALIF. VILLA PARK HS

New Mexico: One of the nation's strongest kickers ... a 2014 and 2015 Mountain West All-Academic selection ... a 2014-15 Lobo Scholar-Athlete ... owns the UNM record for consecutive extra points with 81.

2015 (Sophomore Season): Has been perhaps the nation's best all-around kicker, going a perfect 59-for-59 on extra points and 11-fo-12 on field goals, hitting his last eight in a row ... leads the nation in touchback percentage at 83.8% ... his 59 extra points easily broke the former UNM record of 49 ... also recorded three tackles on the season ... a two-time Mountain West Special Teams Player of the Week ... won the award after the season opener going 6-for-6 on extra points, 2-for-2 on field goals and hitting eight of nine kickoffs for touchbacks ... also won the award after going 3-for-3 on field goals against Utah State, including a 40-yard with 1:06 left that was the difference in a 24-21 win ... against ULM hit all 10 of his kickoffs for touchbacks, and was 1-for-1 on field goals ... one of his eight extra points in that game was a 45-yarder after a couple of penalties ... hit his only field goal against Air Force, a 49-yarder ... despite sub-freezing temperatures, drilled a career-long 51-yard field goal against Colorado State.

2015 (Sophomore Season): Handled kickoff duties in all 13 games, and place-kicking in the first five ... went 22-for-22 on extra points including a Mountain West sophomore record 9-for-9 against Mississippi Valley State ... hit a 28-yard field goal in that game ... hit a 32-yard field goal against Arizona State and a 22-yarder against Wyoming ... was 7-for-7 on touchbacks against Wyoming ... had a stretch of the season where he had touchbacks on 25 of 29 kickoffs over a six-game stretch ... finished the year with eight touchbacks on nine kickoffs against Air Force, with the only non-touchback on a pooch kick ... his 63.9 yard average on kickoffs in eighth nationally, his 69.7 touchback percentage is seventh, and his total of 46 touchbacks is 12th.

2014 (Freshman Season): Handled kickoff duties for the Lobos in all 12 games this season ... finished the season with 62 kickoffs, while averaging 62.1 yards on kickoffs and recording 37 touchbacks ... also recorded four tackles during the season ... the average opponent starting yard-line was the defensive 24-yard line.

High School: The 2013 Century League Special Teams Player of the Year as a senior for Villa Park ... averaged 45.0 yards per punt on 26 attempts for the Spartans with a long of 74 yards and eight inside the 20 ... also converted 7 of 12 field goals with a long of 51 yards, and made 31 of 34 extra-point attempts ... kicked off 57 times and recorded 38 touchbacks ... Villa Park went 9-3 in 2013, earning a Century League co-championship and advancing to the quarterfinals of the California Interscholastic Federation Southern Section Southwest Division state championships ... was a first-team All-Century League and second-team All-State selection for the Spartans as a junior in 2012 ... that season, he punted 47 times for a 45.9-yard average, including one punt that went for a career-long 77-yards against Foothill on Oct. 5, 2012, and landed 20 inside the 20 yard-line ... made 8 of 15 field-goal attempts, including a long of 47 ... converted 43 of 46 extra-point attempts ... had 81 kickoff with 54 touchbacks ... Villa Park went 12-2 his junior year in high school, won the outright Century League championship and advanced to the CIFSS Southwest Division finals ... also played on the Villa Park boys soccer team in 2012, scoring 13 goals and adding six assists in 19 games...Recruited by Washington, Utah, Virginia Tech and Colorado.

Personal: Is majoring in liberal arts.

JASON SANDERS CAREER STATISTICS

<u>Year</u>	GP	XP-XPA	FG-FGA	Lg	Blk	KOs	Yards	Avg	TB TB%	<u>OB</u>
2014	12	0-0	0-0	0	0	62	3851	62.1	37 59.7	1
2015	13	22-22	3-7	32	0	66	4215	63.9	46 69.7	1
2016	12	59-59	11-12	51	0	80	5128	64.1	67 83.8	1
Totals	37	81-81	14-19	51	0	208	13,194	63.4	15072.1	3

Career Highs: Field Goals - 3 at Utah State 11/12/16; Attempts - 3 at Utah State 11/12/16; Long - 51 at Colorado State 11/19/16; Extra Points - 9 vs. Mississippi Valley State 9/5/15; Extra Point Attempts - 9 vs. Mississippi Valley State 9/5/15; Kickoffs - 10 vs. ULM 10/22/16, 10 vs. Mississippi Valley State 9/5/15; Touchbacks - 10 vs. ULM 10/22/16.



12 RYAN SANTOS

DEFENSIVE BACK
5:10*194*5R*3LRS

KLEIN, TEXAS

KLEIN COLLINS HS

New Mexico: Strong physical safety ... can play either the strong or free slots ... finds himself around the ball ... one of UNM's best tacklers.

2015 (Redshirt Senior Season): Played in 11 games, all starts, and turned in his strongest campaign ... recorded a career-high 55 tackles, of which 1.5 were for loss ... broke up two passes and recorded two interceptions, and also blocked an extra point ... had his interceptions in back-to-back games, against Nevada and at Utah State ... his blocked extra point changed the whole complexion of the 35-26 win over Nevada, as it kept UNM's lead at 28-20, forcing a two-point attempt later in the game, which Nevada missed ... had a season-high nine tackles at Colorado State ... had eight tackles with a tackle for loss against Boise State ... had seven tackles against Rutgers ... had six tackles in the regular season finale against Wyoming ... had five tackles, a pass break up and a quarterback hurry against Hawai'i.

2015 (Redshirt Junior Season): Played in 13 games with 12 starts at safety ... recorded 52 tackles with 29 of those solos ... had three break ups and one interception ... recorded his first career interception in the season finale against Air Force, adding five tackles in that game ... twice had season-highs of nine tackles, in back-to-back games against Hawai'i and San Jose State ... had a five tackle game against Tulsa ... had three tackles and a pass break up against Colorado State ... had three tackles and two pass break ups against Arizona in the Gildan New Mexico Bowl.

2014 (Redshirt Sophomore Season): Played in 11 games with one start for the second straight season ... recorded 39 tackles (18 solo) and 1.0 TFLs (5 yards) and one hurry ... saw plenty of action in the final two games of the season, recording a career-high tying seven tackles against Colorado State before besting that the next week with 10 in UNM's win over Wyoming 36-30 ... had a tackle for loss against Fresno State ... had five tackle games against Boise State and San Diego State.

2013 (Redshirt Freshman Season): Played in 11 games with one start ... finished with 20 tackles on the season with a tackle for loss and a forced fumble ... had a then-career-best seven tackles against Colorado State, including three solo tackles.

2012 (Freshman Season): Redshirted.

High School: Three-year varsity letterman who was the 2011 co-Defensive Most Valuable Player in District 13-5A for coach Drew Svoboda ... first-team all-district as a senior ... appeared on the 2011 5A Texas Super and the Vype 100 Texas

University of New Mexico Football

recruits lists ... second-team All-Greater Houston by the Houston Chronicle ... unanimous first-team all-district as a junior ... the 13-5A Defensive Newcomer of the Year as a sophomore ... finished his career with 282 tackles (202 solos) with nine interceptions ... team record was 31-5 during his three years on varsity ... Klein Collins was undefeated District 13-5A champions in 2010-11 ... Santos also participated in track and field for four years ... established personal bests of 45 feet, 6 inches in the triple jump and 20 feet, 9 inches in the long jump ... a three-star Rivals.com recruit.

Personal: Full name is Ryan James Santos... born March 2, 1994 in San Jose, Calif. ... majoring in communications ... son of Rosalind and David Santos ... one brother, David played linebacker at the University of Nebraska.

RYAN SANTOS CAREER STATISTICS

<u>Year</u>	GP	UA	Asst	Tcks	TFLs-Yds	Sks-Yds	PBU	INT-Yds	FF	FR-Yds
2013	11	14	6	20	1.0-1	0.0-0	0	0-0	0	0-0
2014	11	18	21	39	1.0-5	0.0-0	0	0-0	0	0-0
2015	13	29	23	49	0.0-0	0.0-0	3	1-(-1)	0	0-0
2016	11	32	23	55	1.5-2	0.0-0	2	2-6	0	0-0
Totals	46	93	73	163	3.5-8	0.0-0	5	3-5	0	0-0

Career Highs: Tackles - 10 vs. Wyoming 11/29/14; TFLs - 1.0 vs. Boise State 10/7/16, 1.0 vs. Fresno State 9/26/14; Interceptions - 1 at Utah State 11/12/16, 1 vs. Nevada 11/5/16, 1 vs. Air Force 11/28/15; Passes Broken Up - 3 vs. Arizona 12/19/15.



O EWING SIMMONS

DEFENSIVE LINE
6.2*262*JB*RS

STOCKTON, CALIF.

AMERICAN RIVER COLLEGE
ST. MARY'S HS

New Mexico: Strong defensive lineman who can play both end positions.

2015 (Redshirt Junior Season): Played in three games, recorded one tackle \dots had a tackle against South Dakota.

2015 (Junior Season): Redshirted.

Junior College: Lettered in football for two seasons at American River College for Jerry Haflich ... played in nine games in 2014 recording 25 tackles, four sacks for 29 yards, 8.5 tackles for losses of 59 yards ... also scored a touchdown on a 35-yard fumble recovery.

High School: Lettered in football at St. Mary's High School ... recorded 58 tackles as a senior ... also added two sacks for 26 yards ... had 67 tackles as a junior with 9.5 sacks, an interception and four forced fumbles ... recorded an interception, two fumble recoveries and eight passes defended.

Personal: Birthday is October 13, 1993 ... is majoring in liberal arts.

EWING SIMMONS CAREER STATISTICS

<u>Year</u>	GP	UA	Asst	Tcks	TFLs-Yds	Sks-Yds	PBU	INT-Yds	FF	FR-Yds
2016	3	1	0	1	0.0-0	0.0-0	0	0-0	0	0-0
Totals	3	1	0	1	0.0-0	0.0-0	0	0-0	0	0-0

Career Highs: Tackles - 1 vs. South Dakota 9/1/16.



87 ANU SOMOYE
WIDE RECEIVER
6.2*192*FR*RS
HOUSTON, TEXAS
ALIEF TAYLOR HS

New Mexico: Two-way player in high school, he brings great athleticism to the squad.

2016 (Redshirt Freshman Season): Played in all 12 games, catching two passes for 37 yards and a touchdown ... had his first career catch against Rutgers, for 25 yards ... caught a touchdown of 12 yards against Boise State.

2015 (Freshman Season): Redshirted.

High School: Lettered in football at Alief Taylor High School for coach Jody J.D. Jordan ... had a terrific senior campaign with a team leading 57 catches, over half of his teams' 102 completions ... those 57 catches went for 1,119 yards and 15 touchdowns ... had a long of 70 yards ... also rushed three times and scored a rushing touchdown ... caught 21 passes as a junior for 402 yards ... had a long of 65 yards and caught three touchdowns ... was a Houston Chronicle Top-100 selection ... named First Team All-Greater Houston.

Personal: His full name is Anuoluwapo Somoye ... his parents are Henry and Abigal ... birthday is December 22, 1996 ... majoring in business administration.

ANU SOMOYE CAREER STATISTICS

<u>Year</u>	GP	Rec	Yards	TD	Long	Att	Yards	TD	Long
2016	12	2	37	1	25	0	Yards 0	0	0
Totals	12	2	37	1	25	0	0	0	0

Career Highs: Receptions - 1 vs. Boise State 10/7/16; 1 at Rutgers 9/17/16; Yards - 25 at Rutgers 9/17/16; TDs - 1 vs. Boise State 10/7/16; Long - 25 at Rutgers 9/17/16.



31 STEVEN STEELE

SAFETY

5:10*192*50*R5

RID RANGHO, N.M.
EASTERN NEW MEXICO
CLEVELAND HS

New Mexico: Two-way player in high school, he brings great athleticism to the squad.

2015 (Redshirt Sophomore Season): Saw action on special teams in one game, against Utah State.

2015 (Sophomore Season): Redshirted as a transfer.

2014 (Freshman Season): Played in nine games for Eastern New Mexico in Portales, recording six tackles, five of which were solo.

High School: Lettered in football at Cleveland High School for coach Heath Ridenour ... was a two-time first team all-state free safety and made First Team All-District 5A at the position ... also was selected first team all-metro on two occasions ... led New Mexico in interceptions in 2010 and 2011 seasons.

Personal: Majoring in liberal arts.



99 TAYLOR TIMMONS
DEFENSIVE LINE
6.0*298*SR*[L-RS
TAMPA, FLA.
NEW MEXICO MILITARY INST.
TAMPA CATHOLIG HS

New Mexico: Talented late addition in 2014 that was able to redshirt to learn the defense ... fills space along the central line.

2016 (Redshirt Senior Season): Played in 12 games as a reserve lineman, recording five tackles, including one for loss and a half-sack ... had a season-best two tackles against Boise State ... had a half-tackle for loss in two separate games, against New Mexico State and against San Jose State.

2015 (Redshirt Junior Season): Played in 12 games at nose, starting a pair (New Mexico State and San Jose State) ... recorded 12 tackles on the season with 5.0 tackles for loss and 3.5 sacks for 27 yards ... had a season-high two tackles in four separate games; against Utah State, San Jose State, Wyoming and Mississippi Valley State ... recorded a 13-yard sack against Tulsa, his first career sack ... had a big sack late against Utah State ... had a career-high 1.5 tackles for loss against Mississippi Valley State.

2014 (Junior Season): Redshirted.

Junior College: Played on a New Mexico Military Institute team that finished 8-4 and defeated Arizona Western College 32-16 in the El Toro Bowl in 2013 ... amassed 29 tackles, 10.5 tackles for loss, 4.5 sacks, one forced fumble and one fumble recovery in nine games ... NMMI forced 26 turnovers on defense in 2013 ... had 18 tackles with four tackles for loss, 1.5 sacks and one fumble recovery in 2012 on a Broncos unit that forced 28 turnovers ... also recruited by Boise State, Miami (Fla.) and Troy.

High School: A 2012 graduate of Tampa Catholic High School ... earned honorable mention All-State and first team Florida Athletic Coaches Association All-District 15 honors as a senior in 2011 ... recorded 62 tackles with 13 tackles for loss, eight sacks, three quarterback hurries, one pass breakup and one fumble recovery ... had 14 tackles as a junior for the Crusaders ... finished with 26 tackles and two sacks as a sophomore in 2011 as Tampa Bay Catholic advanced to the Gator Bowl, the Class 3A championship game, with an 11-2 record.

Personal: Full name is Taylor Carl Timmons ... born September 27, 1993 ... majoring in liberal arts.

TAYLOR TIMMONS CAREER STATISTICS

<u>Year</u>	GP	UA	Asst	Tcks	TFLs-Yds	Sks-Yds	PBU	INT-Yds	FF	FR-Yds
					5.0-32					
2016	12	1	4	5	1.0-4	0.5-3	0	0-0	0	0-0
Totals	24	8	9	17	6.0-36	4.0-30	0	0-0	0	0-0

Career Highs: Tackles - 2 vs. Boise State 10/7/16, 2 vs. Utah State 11/7/15, 2 at San Jose State 10/24/15, 2 at Wyoming 9/26/15, 2 vs. Mississippi Valley State 9/5/15; Tackles for Loss - 1.5 vs. Mississippi Valley State 9/5/15; Sacks - 1.0 vs. Utah State 11/7/15, 1.0 at San Jose State 10/24/15, 10 vs. Tulsa 9/12/15.



92 WILLIAM UDEH
DEFENSIVE LINE
60*301*JR*2L
COPPELL, TEXAS
COPPELL HS

New Mexico: Earned playing time as a true freshman in 2013 ... size and athleticism allowed him to contribute right away ... moved from end to nose tackle in the spring of 2014 ... a 2013 and 2014 Mountain West All-Academic selection.

2016 (Senioe Season): Played in 11 games, starting 11 ... suffered an injury which knocked him out of the regular season finale ... recorded 12 tackles with a sack and 1.5 tackles for loss ... had a season-high two tackles three different times; against South Dakota, San Jose State and Air Force ... had a sack against San Jose State.

2015 (Junior Season): Played in 13 games, starting 12 ... recorded 17 tackles on the season with 2.0 tackles for loss ... both tackles for loss came in the same game, going for seven yards against San Jose State ... part of a season-high three tackles ... had a pair of tackles against Utah State, Wyoming, Tulsa and Mississippi Valley State.

2014 (Sophomore Season): Played in 10 games, making five starts for the Lobos ... finished the season with 18 total tackles, and 1.5 sacks ... also recorded one pass breakup ... set a career high in tackles with four against UTSA and Air Force ... had two tackles and a sack for seven yards against Utah State.

2013 (Freshman Season): Played in 10 games, recording seven tackles ... finished with a career-high three tackles against Fresno State.

High School: A three-year letter-winner who was a team captain for the Cowboys and coach Joe McBride ... a three-time all-district selection ... honorable mention All-State and runner-up Dallas Metroplex Defensive Player of the Year as a senior ... Coppell finished 11-1, won District 5-5A and advanced to the 5A Division I area round ... a second-team All-District 7-5A selection as a junior in 2011 as Coppell finished 6-4 ... a 7-5A first-team defensive selection for the Cowboys as a sophomore in 2010 ... Coppell finished 13-1 in 2010 and advanced to the 5A Division I quarterfinals ... finished his career with 192 total tackles (106 solo, 86 assist), including 30 tackles for loss and 16.5 sacks ... forced five fumbles, recovered three fumbles, and batted down four passes as well ... also a member of Coppell HS's Leadership Council ... the No. 221 rated prospect by 247sports.com.

Personal: First name is William Nnemeka Udeh ... born on Jan. 26, 1995 ... parents are Winston and Clara Udeh ... majoring in biology.

WILLIAM UDEH CAREER STATISTICS

<u>Year</u>	GP	UA	Asst	Tcks	TFLs-Yds	Sks-Yds	PBU	INT-Yds	FF	FR-Yds
2013	10	4	3	7	0.0-0	0.0-0	0	0-0	0	0-0
2014	10	9	9	18	2.5-12	1.5-11	1	0-0	0	0-0
2015	13	8	9	16	2.0-7	0.0-0	0	0-0	0	0-0
2016	11	5	7	12	1.5-2	1.0-1	0	0-0	0	0-0
Totals	44	26	28	54	6.0-21	2.5-12	1	0-0	0	0-0

Career Highs: Tackles - 4 at Air Force 10/18/14 & at UTSA 10/4/14; TFLs - 2.0 at San Jose State 10/24/15; Sacks - 1.0 vs. San Jose State 10/1/16, 1.0 at Utah State 11/15/14; PBUs - 1 UTSA at 1/4/14.

University of New Mexico Football



46 MICHAEL WALSH TIGHT END 6:2*208*58*11-250:RS ALBUQUERQUE, N.M. LA CUEVA HS

New Mexico: Switched from wide receiver to tight end ... was a quarterback in high school ... saw time in 2015 at both tight end and on special teams ... awarded a scholarship during fall camp.

2016 (Redshirt Senior Season): Saw action in 11 games, serving as a blocking tight end on offense and on UNM's special teams units ... has one catch for six yards and a tackle on special teams.

2015 (Redshirt Junior Season): Saw action in 13 games, serving as a blocking tight end on offense and on UNM's special teams units ... recorded five special teams tackles, including two each in games against Utah State and Boise State ... also had a tackle against Mississippi Valley State.

2014 (Redshirt Sophomore Season): Saw action in one game for the Lobos, in the season finale.

2013 (Sophomore Season): Redshirted.

Wayland Baptist: Started at safety for the Pioneers in 2012 and had 38 tackles, one pass breakup, one forced fumble and one fumble recovery for coach Butch Henderson ... Wayland Baptist is an NAIA school. ... earned the Pioneer Effort Award for 12 consecutive weeks.

High School: A second-team All-District 2-5A selection his senior season at quarterback for La Cueva High School and Bears coach Ed Lucero in 2011 ... earned Academic All-State honors in 2011 ... a second-team all-district safety in 2010 ... lettered three years in football ... also lettered four years in track and field and was a member of the 2011 state championship track and field team.

Personal: Born Sept. 20, 1993 in Albuquerque ... parents are Pam and Matt Walsh ... has two sisters, Steffani and Kessi Walsh ... grandfather James Johnson attended UNM from 1962-66 and played basketball ... likes snowboarding and skateboarding ... favorite food is spaghetti ... favorite movie is "Friday Night Lights" ... favorite athlete is Dez Bryant ... majoring in liberal arts.



54 DONNIE WHITE LINEBACKER 62*227*58*3L ST. LOUIS, MO. DE SMET HS

New Mexico: Strong linebacker who overcame great hardship in 2014 ... played as a true freshman in 2013 ... a 2013 and 2014 All-Academic Mountain West selection.

2015 (Senior Season): Played in all 12 games, starting nine at rush linebacker ... recorded 43 tackles, including 5.5 for loss with 3.5 sacks and two passes broken up ... recorded a career-high nine tackles against New Mexico State, adding a half-sack and a tackle for loss ... had a sack along with three tackles in the opener against South Dakota ... had three tackles against Air Force with a sack and 1.5 tackles for loss ... had four tackles each against Boise State and Nevada ... broke up passes against both San Jose State and ULM.

2015 (Junior Season): Started all 13 games as UNM's rush linebacker ... recorded 40 tackles on the season, 20 solos, along with two quarterback hurries, a pass break up, 4.5 tackles for loss and 3.0 sacks ... had a season-high six tackles against Boise State, including a 3-yard sack ... had five tackles in the opener against Mississippi Valley State, including 2.5 tackles for loss and 2.0 sacks totaling 17 yards ... very consistent in conference play, recording four tackles in four out of five games, against Hawai'i, San Jose State, Utah State and Colorado State ... had two tackles and a hurry against New Mexico State.

2014 (Sophomore Season): Played in 11 games for the Lobos, recording eight starts at outside linebacker ... finished the season with 20 total tackles, including 2.5 tackles for loss ... recorded his only sack of the year against UTSA, as well as two tackles for loss (-13 yards) and a forced fumble ... ended the season with a strong performance against Wyoming, setting a career-high with four tackles.

2013 (Freshman Season): Played in 10 games as a backup outside linebacker ... finished with 16 tackles, one pass breakup and one quarterback hurry ... had a career-high two solo tackles twice -- against Utah State and at Fresno State ... also had a career-high three tackles against San Diego State, Air Force and Boise State.

High School: A first-team Metro Catholic All-Conference and second-team Class 6 All-State selection in 2012 for the Spartans and coach Pat Mahoney ... finished the season with 62 tackles, 25 tackles for loss, three fumble recoveries and a Metro Catholic-leading 14 sacks ... also earned St. Louis Post-Dispatch All-Metro third-team honors and was a member of the Post-Dispatch Super 30 recruits (checking in at No. 13) ... rated the No. 18 prospect in the state of Missouri by 247sports.com ... De Smet finished with a 9-4 record and won three games in the Missouri Class 6 playoffs, advancing to the semifinals ... as a junior in 2011, he had 25 tackles, six sacks and three fumble recoveries ... earned second-team Metro Catholic All-Conference honors ... De Smet went 9-3 in 2011 and advanced to the quarterfinals of the Class 6 state championship playoff.

Personal: Born March 17, 1995 ... parents are Sonya Brooks-White and the late Donnie White, Sr. ... majoring in liberal arts.

DONNIE WHITE CAREER STATISTICS

<u>Year</u>	GP	UA	Asst	Tcks	TFLs-Yds	Sks-Yds	PBU	INT-Yds	FF	FR-Yds
2013	10	7	9	16	0.0-0	0.0-0	1	0-0	0	0-0
2014	11	8	12	20	2.5-14	1.0-6	0	0-0	0	0-0
2015	13	20	20	39	4.5-26	3.0-20	1	0-0	0	0-0
2016	12	18	25	43	5.5-29	3.5-23	2	0-0	0	0-0
Totals	46	53	66	118	12.5-69	7.5-49	4	0-0	0	0-0

Career Highs: Tackles - 9 at New Mexico State 9/10/16; TFLs - 2.5 vs. Mississippi Valley State 9/5/15; Sacks - 2.0 vs. Mississippi Valley State 9/5/15; Passes Broken Up - 1, 4 times, last vs. ULM 10/22/16.



96 Johnny Williams
DEFENSIVE LINE
6.2*292*JR*R5
HEMET, CALIF.
MT. SAN JACINTO JC
WEST VALLEY HS

New Mexico: Late 2015 signee who joined the team late in camp ... was a tremendous help on the scout team in 2015 ... worked his way into the regular rotation.

University of New Mexico Football

three for loss ... had a career-best two tackles against Colorado State ... had a tackle in six other games.

2015 (Junior Season): Redshirted.

High School: Lettered in football and basketball at West Valley High School ... graduated in 2010 ... had 75 tackles as a senior with two fumble recoveries, a forced fumble and a blocked field goal.

Personal: Born February 20, 1992 ... majoring in liberal arts ... is an accomplished cook ... fought MMA for three years before returning to football.

JOHNNY WILLIAMS CAREER STATISTICS

<u>Year</u>	GP	UA	Asst	Tcks	TFLs-Yds	Sks-Yds	PBU	INT-Yds	FF	FR-Yds
2016	11	7	1	8	3.0-4	Sks-Yds 0.0-0	0	0-0	0	0-0
Totals	11	7	1	8	3.0-4	0.0-0	0	0-0	0	0-0

Career Highs: Tackles - 2 at Colorado State 11/19/16; TFLs - 1.0 at Colorado State 11/19/16, 1.0 at Hawai'i 10/29/16, 1.0 vs. ULM 10/22/16.



G DIQUON WOODHOUSE RUNNING BACK 5:9*188*50*1LRS ALTUS, OKLA. ALTUS HS

New Mexico: Moved to defense during Spring Camp in 2016, but will just play running back this season ... went to a Naval Prep school for a year out of high school ... a 2015 Spring Camp Hard Hat winner, finishing in the top 10.

2016 (Redshirt Sophomore Season): Played in 11 games, rushed for 229 yards and two touchdowns on 26 carries ... has four special teams tackles ... recorded 68 yards on four carries in the opener against South Dakota with a long of 60 yards ... had 67 yards against ULM on four carries with a 36-yard touchdown run ... had 48 yards on just four carries against Wyoming, including a 39-yard touchdown.

2015 (Redshirt Freshman Season): Played in 11 games, and turned into a valuable member of UNM's special teams units ... had seven carries for 12 yards and a touchdown ... had five carries for five yards with a long of seven yards in the opener against Mississippi Valley State ... scored his first career touchdown against San Jose State on a 4-yard run.

2014 (Freshman Season): Redshirted.

High School: Lettered as a running back and a safety at Altus High School in Oklahoma ... was rated No. 27 overall in The Oklahoman Super 30 ... very fast, clocking a 4.46 40-yard dash before getting injured and missing most of his senior season ... originally committed to Navy out of high school, but went to the Naval Prep Academy instead before enrolling at New Mexico.

Personal: Full name is Diquon Turaee Woodhouse ... born April 30, 1994 ... parents are George and Lorraine Woodhouse ... his brother Trevor Sterling wrestled at Wyoming and his sister Tisay Woodhouse competes in the shot put and the hammer at Cowley College ... majoring in liberal arts.

University of New Mexico Football

DIQUON WOODHOUSE CAREER STATISTICS

Year	GP	Att	Yards	TD	Long	Rec	Yards	TD	Long
2015	11	7	12	1	7	0	Yards 0	0	0
2016	11	26	229	2	60	0	0	0	0
Totals	22	33	241	3	60	0	0	0	0

Career Highs: Rushes - 5 vs. Boise State 10/7/16, 5 vs. Mississippi Valley State 9/5/15; Yards - 68 vs. South Dakota 9/1/16; TDs - 1 vs. Wyoming 11/26/16, 1 vs. ULM 10/22/16, 1 at San Jose State 10/24/15; Long - 60 vs. South Dakota 9/1/16.



65 JACK ZILTZ DEFENSIVE LINE 6:2*295*JR*IL CRETE, ILL. COLLEGE OF DUPAGE MARIAN CATHOLIC HS

New Mexico: Junior College transfer who saw action in the second half of his first season with UNM in 2014 ... saw lots of action in Spring Camp ... moved to offense early in the season, and then saw action as well on defense ... moved back to defense in Spring Camp 2016 ... a 2014 Mountain West All-Academic selection ... a 2014-15 and 2015-16 Lobo Scholar-Athlete ... a member of the 2015-16 UNM Academic Squad.

2016 (Senior Season): Played in two games, seeing action on defense against South Dakota and ULM.

2015 (Junior Season): Played in three games, two on offense at guard, and one on defense ... played offense against Mississippi Valley State and Arizona State ... had five knockdowns against Mississippi Valley State ... played defense against San Jose State due to injuries along the line.

2014 (Sophomore Season): Played in six games for the Lobos this season, and recorded six total tackles ... also recorded a tackle for loss against Boise State ... had a pair of tackles against Colorado State and Wyoming.

Junior College: Played one year at College of DuPage, amassing 28 tackles, six tackles for loss and one sack ... DuPage went 7-4 in 2013, advancing to the Carrier Dome Bowl in Syracuse, N.Y. ... signed with Akron after the 2011 season ... current UNM defensive coordinator Kevin Cosgrove was the Zips' defensive coordinator at that time.

High School: Played three varsity seasons for coach Dave Mattio at Marion Catholic High School in Chicago Heights, Ill. ... Finished with 16 tackles, 2.5 tackles for loss and 1.5 sacks at defensive tackle in 2011 ... the Marion Catholic defense held opponents to 318.8 yards of offense per game ... played offensive guard his first two seasons with the Spartans ... Marion Catholic averaged 233.8 rushing yards per game in 2010, went 7-3 and advanced to the Illinois Class 7A playoffs ... helped the offense average 203 rushing yards per game as a sophomore in 2009 ... Marian went 7-4 and advanced to the second round of the 7A playoffs.

Personal: Born August 19, 1994 ... majoring in liberal arts.

MARKEL BYRD 1995-2015

Markel Byrd, a sophomore safety from San Diego, California, was tragically killed in a single car accident near Gallup, New Mexico on Tuesday, December 22, 2015. Byrd was driving home for the holidays with his girlfriend when their car suffered a blowout on I-40.

"This is an absolute tragedy. Markel Byrd was an outstanding person and student-athlete and we will miss him," said Head Coach Bob Davie. "I was with the family late Tuesday night and obviously they are devastated. Our thoughts and prayers go to them. Markel will forever be a member of our family."

Byrd redshirted in 2013 and played safety for two years, recording 91 career tackles, four interceptions, four passes broken up, two tackles for loss, a sack and a forced fumble. In 2015 he tied for the team lead in interceptions with three, and he was eighth on the team with 44 tackles.

At Byrd's memorial service, Coach Davie announced that both Byrd's number 22, as well as the number 1, would not be worn for the next two seasons, which would have been Markel's junior and senior season. In May of 2016, Byrd was awarded with his degree in liberal arts from UNM.



