2019-20 NEW MEXICO WOMEN'S BASKETBALL GAME NOTES

DANIEL GALLEGOS | ASSISTANT DIRECTOR OF ATHLETIC COMMUNICATIONS | DMGALLEGOS@UNM.EDU | CELL: 501-442-2930

» Eight NCAA Tournament Appearances | 1998, 2002, 2003, 2004, 2005, 2006, 2007, 2008 « » Five Mountain West Tournament Championships | 2003, 2004, 2005, 2007, 2008 «

<u>2019-20 | SCHEDULE AND RESULTS</u>

Overall Record:	6·3
MW RECORD:	0·2
Home Record:	
ROAD RECORD:	
NEUTRAL RECORD:	
Streak:	L3

Date	Opponent	Time
11/5	UC Riverside	W, 80-70
11/8	Northern Arizona	W, 83-76
11/12	Houston	W, 81-71
11/17	New Mexico State	W, 86-67
11/19	UTEP	W, 93-78
11/28	%Missouri	W, 71-68
11/29	%West Virginia (#23/RV)	L, 60-73
12/4	*Boise State	L, 82-83 (OT)
12/7	*Wyoming	L, 66-73
12/10	Northern New Mexico	7 p.m.
12/14	Arizona State	2 p.m.
12/16	New Mexico State	7 p.m.
12/18	+Providence	7 p.m.
12/19	+Loyola Marymount	7 p.m.
12/20	+Ball State	7 p.m.
1/1	*San José State	7 p.m.
1/8	*Fresno State	7 p.m.
1/11	*Air Force	2 p.m.
1/15	*Colorado State	7 p.m.
1/18	*UNLV	2 p.m.
1/22	*San José State	Noon
1/25	*Nevada	2 p.m.
1/29	*San Diego State	Noon
2/1	*Fresno State	2 p.m.
2/8	*Wyoming	2 p.m.
2/12	*San Diego State	7 p.m.
2/15	*UNLV	4 p.m.
2/19	*Nevada	7:30 p.m.
2/22	*Boise State	2 p.m.
2/24	*Air Force	7 p.m.
2/27	*Utah State	7 p.m.

Mountain West Tournament

3/1	First Round	3/5:30/8 pm
3/2	Quarterfinals	1/3:30/7/9:30 pm
3/3	Semifinals	7/9:30 pm
3/4	Championship	8 pm

* - Mountain West game % - Cancun Challenge

+ - Lobo Invitational

Bold - home game at Dreamstyle Arena (15,411)

Game dates & times are Mountain time and subject to change

	Dates: Location:Dre Series History Overall: At Home: First Meeting:	n Game 10 .12/10/19 Albuquerque, N.M. Pamstyle Arena - The Pit 	
NEW MEXICO	Play-By-Play: Analyst: Live Stream:	nation INML The Sports Animal Jeff Siembieda Nikki Lobato MW Network 	Northern NM Eagles
Record (MW) 6-3 (0-2 MW)		m	Record 1-13
Head CoachMik Alma Mater, YrChattar Record at UNM70-36 Career Record248-153	ooga, 1993 5 (4th year)	Alma Ma Record a	bachMario Caetano ater, YrNorthern NM, 2012 at NNMC1-13 (1st year) RecordSame

TIPPING OFF

After playing a pair of rare Mountain West games in December, the University of New Mexico women's basketball team is set to resume the non-conference portion of their 2019-20 slate on Tuesday night at home against Northern New Mexico College.

The Lobos, who are 6-3 overall, will also be looking to get back on the winning track in that game after recently playing through their toughest stretch of competition.

That stretch began with a southern road trip down I-25 to NMSU and UTEP where the Lobos went 2-0. The Lobos then traveled to Cancun to take part in the Cancun Challenge and played a pair of Power 5 schools in Missouri and West Virginia. The Lobos split those games in Cancun with a win against Missouri and a loss to West Virginia, who was nationally-ranked at the time.

Following that, the Lobos then had to jump into MW play and face arguably their toughest two opponents in Boise State and Wyoming. The Lobos came out of that stretch 0-2 with a heartbreaking overtime loss at Boise State and a close defeat at home against Wyoming.

The Lobos and Eagles have played twice before with the Lobos winning both games. The most-recent game came back on November 15, 2017 where the Lobos won convincingly 107-66.





UNIVERSITY OF NEW MEXICO

FACILITY INFORMATION

Facility	Dreamstyle Arena - The Pit
AgeBui	It in 1966 (Renovated in 2009-10)
All-Time Home Record	424-208 (.670)

PROGRAM HISTORY

First Season
Overall Record
Overall MW Record 188-132 (.580) in 20 seasons
Postseason Tournament Appearances
NCAA Tournament Appearances8
Last NCAA Postseason Appearance 2018-19 (WNIT)
Last NCAA Postseason OpponentDenver
Last NCAA Postseason ResultL, 75-83
MW Regular Season Championships2
MW Tournament Championships

TEAM INFORMATION

2018-19 Overall Record	
2018-19 Mountain West Record	
2018-19 Mountain West Season Finish	2nd
2018-19 MW Tournament Finish	Quarterfinals
Letterwinners Returning Lost	
Starters Returning Lost	



COACHING STAFF

Head Coach Mike Bradbury (Chattanooga, 1993) Record at UNM (Years)
Assistant Coach
Director of Operations

MISCELLANEOUS INFORMATION

2018-19 Total Attendance	
2018-19 Average Attendance	
2018-19 NCAA Attendance Rank	
2018-19 Mountain West Attendance Rank	1st

MULTIMEDIA INFORMATION

Athletics Website	www.GoLobos.com
Main University Web Site	
Conference Web Site	www.TheMW.com
Facebook www.faceboo	k.com/NewMexicoLobos
Twitter	@UNMLobos

MEDIA RELATIONS

Women's Basketball Contact Cell Phone (Preferred) Email Address:	501-442-2930 dmgallegos@unm.edu
Department of Colleen J. Maloof Admir MSCO4 26 1 University of Ne Albuquerque, NM	Athletics istration Building 580 ew Mexico

» Two Mountain West Regular-Season Championships
 » Five Mountain West Tournament Championships
 » Seven NCAA Tournament Appearances Since 2001-02
 » Mountain West Attendance Leader 20 Seasons in a Row
 » WBCA Academic Top 25 Eight Times Since 2004-05

www.golobos.com / @unmlobowbb



THE WEEK AHEAD



mw standings

2018-19 Standings	(as of 12-	-9-19)			
Team	MW	Pct.	Overall	Pct.	Streak
Fresno State	2-0	1.000	7-3	.700	W3
San José State	2-0	1.000	7-3	.700	W2
Wyoming	2-0	1.000	5-3	.625	W3
Boise State	2-0	1.000	6-4	.600	W2
San Diego State	1-1	.500	4-6	.400	L1
Air Force	1-1	.500	2-8	.200	W1
Nevada	0-1	.000	4-3	.571	L2
UNLV	O-1	.000	3-5	.375	W1
NEW MEXICO	0·2	.000	6·3	.667	L3
Colorado State	0-2	.000	5-5	.500	L2
Utah State	0-2	.000	3-6	.333	L2

The Conference Slate

Tuesday, December 10

Stanislaus State at Nevada | 11 a.m. (PT) NORTHERN NEW MEXICO AT NEW MEXICO | 7 P.M. (MT)

Wednesday, December 11

San Diego at San Diego State | 6:30 p.m. (PT) Colorado State at Tennessee | 7 p.m. (ET) BYU at Boise State | 7 p.m. (MT)

Thursday, December 12

La Verne at Fresno State | 11 a.m. (PT) Mississippi Valley State at Wyoming | 6:30 p.m. (MT)

Saturday, December 14 Nevada at Utah | 11:30 a.m. (MT)

NEW MEXICO AT ARIZONA STATE | 2 P.M. (MT)

La Verne at San José State | 1 p.m. (PT) Mississippi Valley State at Colorado State | 2 p.m. (MT) Utah State at Oregon State | 7:30 p.m. (MT) UNLV at USC | 2 p.m. (PT)

Sunday, December 15

Northern Colorado at Wyoming | 1 p.m. (MT) Boise State at Eastern Washington | 1:05 p.m. (PT)



HOW NM STACKS UP IN THE MW

Team R	ankings (as of 12-9-19))
Category		Rank
		2nd
Scoring Defense		10th
Scoring Margin	+4.8	5th
Free Throw %		2nd
Field Goal %	404 (258-of-639)	7th
Field Goal % Def		10th
3PT Field Goal %		5th
3PT Field Goal % Def		11th
Rebounding (Team)		3rd
Rebounding (Opp.)		9th
Rebounding Margin	-3.4	7th
Assists		5th
Steals		2nd
	+8.6	
Assist/Turnover Ratio		5th
Offensive Rebounds		3rd
Defensive Rebounding		9th
3PT Field Goals Made		3rd

Individual Rankings (as of 12-9-19)

Category	Player	Stat	Rank
	Ahlise Hurst		
	Jordan Hosey	55 (7.9/gm)	4th
Field Goal %			
Assists	Jayla Everett	34 (3.8/gm)	5th
Free Throw %	Najala Howell		8th
Steals	McGruder/Hurst	19 (2.1/gm)	T-3rd
	Ahlise Hurst		
3PT FG Made	Ahlise Hurst	32 (3.6/gm)	2nd
Blocked Shots	Antonia Anderson	11 (1.2/gm)	3rd
	Jayla Everett		
Off. Rebounds	Jordan Hosey	31 (4.4/gm)	2nd
Def. Rebounds			
Minutes Played.	Ahlise Hurst	326 (36.2/gm)	1st

2019·2	e me	U PLAYERS O	F THE WEEK
Week 1	11-11-19 NEV	Week 7	Week 13
Essence Booker			
Week 2 Avzhiana Basallo	11-18-19 SJSU	Week 8	<u>Week 14</u>
Week 3	11-25-19	Week 9	Week 15
Ayzhiana Basallo	SJSU	Week 5	Week IS
Week 4	12-2-19	Week 10	
Tereza Vitulova	WYO		
Week 5 Mallory McGwire	12-9-19 BSU	Week 11	
	830		
Week 6		Week 12	





LAST TIME IT HAPPENED (UNM)

As A Team	
Scored 100 Points:	
Scored 90 Points:	
Scored Fewer Than 50 Points:	
Scored Fewer Than 40 Points:	
Won by 40 Points:	
Won By 30 Points:	
Lost By 30 Points: Lost By 40 Points:	
Shot 60% or Better:	
Shot Less Than 30%:	. ,
Shot 60% 3FG or Better:	
Shot Less Than 20% 3FG:	79 (5-28) - vs. Northern Arizona (11-8-19)
Made 15 3-Pointers:	
Shot 90% on FTs (10 or more):	
Shot Less Than 40% On FTs:	
Had 50 Rebounds:	
Had 20 Offensive Rebounds:	
Had 25 Assists:	
Had 20 Turnovers:	. , ,
Had Less Than 10 Turnovers:	
Had 10 Steals: Had 10 Blocks:	
Had Two 20-Point Scorers:	
Jaedyr	De La Cerda (26) and Ablise Hurst (22)
Had Three 20-Point Scorers:	
Tesha Buck (30), J	Jaisa Nunn (22) and Cherise Beynon (22)
Had 6 Double-Digit Scorers:	
Had 5 Double-Digit Scorers:	
Had No Double-Digit Scorers:	
Had Two 10+ Rebounders:	
Scored 50 Points In 1st Half:	
Scored 50 Points In 2nd Half:	
Scored 60 Points in a 2nd Half:	
Scored 20 Or Fewer Points In 1st Half:	
Scored 20 Or Fewer Points In 2nd Half:	
Lowest Pts Scored in Quarter:	
Failed To Make a 3FG:	
Defeated a Ranked Team:	
Lost To a Ranked Team:L,	
Won an OT Game: Lost an OT Game:	
Won a 20T Game:	
Lost a 20T Game:	
As An Individual	
Had a Triple-Double:	
Had a Double-Double (Pts/Reb):	lordan Hosey (19 pts 13 reb)
	at UTEP (11-19-19)
Had a Double-Double (Pts/Asst):	
Had a Double-Double (Reb/Asst):	
Scored 20+ Pts with 10+ Rebs:	
Scored 30 Points: Jaedyn De	
Scored 40 Points:	
Scored 30 Points (MW Only):	Jaedyn De La Cerda (31)
Secred 40 points (MW Only)	
Scored 40 points (MW Only):	
Had 20+ Rebounds: Richelle va	an der Keill (20) vs. New Mexico St. (11-15-16)
Had 20+ Rebounds: Richelle va Had 15+ Rebounds:	
Had 15+ Rebounds:	Jaisa Nunn (19) vs. San Diego St. (3-11-19) a Robertson (16) vs. Oklahoma (11-28-18)
Had 15+ Rebounds:	Jaisa Nunn (19) vs. San Diego St. (3-11-19) a Robertson (16) vs. Oklahoma (11-28-18)
Had 15+ Rebounds:	Jaisa Nunn (19) vs. San Diego St. (3-11-19) a Robertson (16) vs. Oklahoma (11-28-18) der (8) vs. No. 23 West Virginia (11-29-19)

LOBOS ANSWER THE CALL IN CANCUN CHALLENGE

Under the leadership of head coach *MIKE BRADBURY*, the UNM women's basketball team have been returning to national prominence and with their performance against a pair of Power 5 teams in Cancun, the Lobos are proving that they are poised to compete with some of the top flight programs in the country. Overall, the Lobos went 1-1 in the Cancun Challenge as they grinded out a 71-68 win over Missouri and showed resiliency and competitiveness against then-ranked No. 23 West Virginia in a 73-60 defeat.

<u>not shai in cancun</u>

Early into her sophomore season with the Lobos, **SHAIQUEL INCGRUDER** is quickly developing into a reliable and versatile post player on both ends of the court. That emergence was on full display in Cancun as the McGruder earned All-Tournament Team honors for her play in the Lobos' two games. Against Missouri, McGruder hauled in 10 rebounds and came away with three steals. Against then nationally-ranked West Virginia, McGruder notched a remarkable eight steals and scored a career-best 16 points.

<u>CLEARED FOR TAKEOFF</u>

After having her redshirt junior season come to a premature end with an ACL injury in the Lobos' regular season finale a year ago, reining Mountain West Newcomer of the Year **AISIA ROBERTSON** has been fully medically cleared to play. Robertson made her return as the first sub off the bench mid-way through the first quarter in the Lobos' game against Missouri in Cancun. In 16 minutes of action in her season debut, Robertson scored five points and had four assists.

Downtown From Down Under

In her freshman year, **AHLISE HURST** showed flashes of being a weapon behind the arc, but lacked consistency as she shot 27% (49-of-183) from deep. This year, however, Hurst has got off to an incredibly efficient start as she has made 32 three-pointers and is knocking them down at a 46% clip (32-of-69). In three games this season, Hurst has made six three-pointers and has scored at least 20 points in those games as well. She is currently leading the team in scoring at 13.8 ppg and is tied for third in the NCAA in three-pointers made

<u>DE LA CERDA IS NEW MEXICO TRUE</u>

There is something about when the Lobos play in-state rival New Mexico State in Las Cruces that brings the best out of **JREDYN DE LA CERDA**. The Roswell, N.M. had another sensational scoring game against the Aggies in the Lobos' 86-67 win on November 17. In the game, De La Cerda led all scorers with 26 points. In last year's meeting at NMSU, De La Cerda scored what was a career-high 21 points. In her last two games on the road against the Aggies, De La Cerda is averaging 23.5 ppg.



CAREER EFFORT FOR EVERETT

A year ago in her true freshman campaign, **JAYLA EVERETT** established herself as one of the top scorers in the Mountain West and that led to MW Freshman of the Year honors. Just two games into her sophomore season, Everett posted a new career-high in scoring as she went for 29 points against Northern Arizona. Everett's previous career-high was 25 points, done against Auburn in the Lobos' second game of the season a year ago.

DOUBLE-DOUBLE TRACKER

1. Antonia Anderson 14 pts/11 rebs vs. NAU (11-	8-19
---	------

2. Jordan Hosey 19 pts/13 rebs at UTEP (11-19-19)

20.20 VISION FOR WINNING

After posting a 24-7 record last season, the Lobos have won over 20 games in consecutive seasons for the first time since the 2007-08 – 2008-09 campaigns. The 24 wins this past season were tied for the fifth-most in season in program history. Additionally, the 49 wins the past two seasons are the most since the 2003-04 and 2004-05 seasons.

BY THE NUMBERS

Here is what is returning and missing for the 2019-20 Lobos.

	Returning	Lost	% Returning
Points	1,542		
Rebounds	610		
Assists	404		
Blocks		98	
Steals	217		
3-Pointers	184		
Free Throws	248		

FRESHMAN F(PH)ENOM

JAYLA EVERETT burst onto the scene last season for the Lobos in her true freshman campaign. A native of St. Louis, Mo., Everett's rookie year at UNM was one for the record books as she set a new program freshman single-season scoring record with her 417 points scored. Her instant success on the court was also recognized by the Mountain West as she was named the league's Freshman of the Year. That plaudit was historic for Everett and the Lobos as she became the first player in program history to be named league Freshman of the Year.

FAMILIAR FACES

Lobo fans will be treated to several familiar faces returning to the court that they can cheer for this coming season. The Lobos return six letterwinners from a year ago and all six played at least 26 games last year. Among those returners are: **ANTONIA ANDERSON, JAEDYN DE LA CERDA, JAYLA EVERETT, AHLISE HURST, SHAIQUEL INCGRUDER**, and **AISIA ROBERTSON**.

LAST TIME IT HAPPENED (OPP)

As A Team	
	105 - at Oklahoma (12-16-17)
	52.7% (29-55) - vs. No. 23 West Virginia (11-29-19)
	19.3% (11-57) - vs. Stephen F. Austin (12-20-18)
Shot 50% 3FG Or Better:	
Shot Less Than 20% 3FG:	
Made 15 3-Pointers:	15 - at Oklahoma (12-16-17)
Shot 90% On FTs (10 or more)	:
Had 20 Offensive Rebounds:	
	at Fresno State (2-16-19)
Had Two 10+ Rebounders:	vs. San Diego St. (3-11-19)
	Mallory Adams (16), Baylee Vanderdoes (14)
	t Half:
Scored 20 Or Less In 2nd Half.	
Falled TO Make a SFG.	
As An Individual	
): Mallory McGwire (21 pts, 17 reb)
	at Boise State (12-4-19)
	als):
	ds:
	at Boise State (12-4-19)
	Erica Ogwumike (31) - vs. Rice (3-20-18)
	Candice White (32) - at Fresno State (3-2-18)
	Kaylee Johnson (22) - No. 1 Stanford (11-24-14)
	Mallory McGwire (17) - at Boise State (12-4-19)
	Jade Christopher (5) - at Boise St. (3-4-19)
Had 5+ Blocks:Za	ayn Dornstauder (5) - vs. San Diego State (1-16-19)





LOBOS RECORD WHEN...

	Overall	In MW
At home On the road		
At neutral sites		
After a win		
After a loss		
In overtime		
vs. ranked opponents		0-0
Games decided by 1-4 points	1-1	0-1
Games decided by 5-9 points		
Games decided by 10-19 points		
Games decided by 20+ points	0-0	0-0
Leading offer O1	0.1	0.0
Leading after Q1 Trailing after Q1		
Tied after Q1		
Leading at half		
Trailing at half	2-3	0-2
Tied at half		
Leading after Q3		
Trailing after Q3 Tied after Q3		
		0-0
Shooting 50% or better	0-0	0-0
Shooting between 40-49.9%	2-2	0-2
Shooting less than 40%		
Opponent shoots 50% or better		
Opponent shoots b/w 40-49.9% Opponent shoots b/w 30-39.9%		
Opponent shoots less than 30%		
UNM higher FG%	2-0	0-0
Opponent higher FG%		
FG% Tied		
UNM outrebounds Opponent outrebounds		
Rebounds tied		
UNM more made free throws		
Opponent more made free throws		0-0
Made free throws tied		
UNM 3FG% higher Opponent 3FG% higher		
3FG% tied		
UNM has more fouls		
Opponent has more fouls		
Fouls are tied		
UNM more turnovers		
Opponent more turnovers Turnovers tied		
rumovers tied		0-0
Scoring less than 50 points	0-0	0-0
Scoring 50-59 points		
Scoring 60-69 points		
Scoring 70-79 points		
Scoring 80-89 points Scoring 90-99 points		
Scoring 100+ points		
Allowing 40 points or less		
Allowing 41-49 points	0-0	0-0
Allowing 50-59 points		
Allowing 60-69 points		
Allowing 70-79 points Allowing 80-89 points		
Allowing 90+ points		
In November		
In December		
In January		
In February In March		

<u>NOTHING NEW WHEN IT COMES TO NEWCOMERS</u>

Transfer newcomers under head coach **IIIKE BRADBURY** have been on a run of remarkable success in his time at UNM. In all three seasons thus far at UNM, Bradbury and the Lobos have possessed the Mountain West Newcomer of the Year. The trend started in 2016-17 when **RICHELLE UAN DER KEIJL** won the award following her transfer from Wright State. The following season, **LATESHA BUCK** garnered the award after transferring from UW-Green Bay. This past season, Kansas transfer **AISIA ROBERTSON** took home the honor. Looking ahead, the trend very well may extend to a fourth-straight year with transfers **INAJALA HOWELL**, **BRIDE KEINEDY-HOPOATE** and **JORDAN HOSEY** all set to play significant minutes in 2019-20.

READY TO PLAY

After sitting out last season due to NCAA transfer rules, **INJALA HOWELL** and **BRIDE KEINEDY-HOPOATE** are set to make their official Lobo debuts in 2019-20. Both players with have one final season of eligibility and figure to play a significant role this coming season. Howell, a 5-10 guard transferred from UTEP where she was a threeyear starter and averaged 7.5 points per game in 86 career games. Kennedy-Hopoate is transferring from Iowa State where she played one season and averaged 6.7 points per game and hauled in 4.2 rebounds per game. Prior to becoming a cyclone, Kennedy-Hopoate was rated as the No. 1 junior college prospect.

<u>NEWCOMERS TO THE FOLD</u>

In addition to the six returning letterwinners from a year ago, the Lobos have bolstered their 2019-20 roster with the addition of eight newcomers. Five of the newcomers hail from the prep ranks and three via transfer. Of the transfers, two were in the program last year, but sat out due to NCAA transfer rules. Among the newcomers fresh to the program are: **ANDRIANA AVENT, CORINA CARTER, CELINE DUPONT, JORDAN HOSEY, AZARIA ROBINSON, AUTUMN WATTS**.

Lobos from near and far

The Lobo women's basketball roster has a mixture of athletes from near and far on its 2019-20 roster. The Lobos have players from seven different states and three by way of the international route. The Lobos feature players from Alaska, California, Colorado, Missouri, New Mexico, Ohio, and Texas. Additionally, the Lobos have a pair of players from "Down Under" in Australia and one hailing from The Netherlands.





<u>THERE'S NO PLACE LIKE HOME</u>

Dreamstyle Arena - The Pit is nationally recognized as one of the top basketball venues for college basketball. Need proof?! How about Sports Illustrated ranking it as one of the Top-20 sporting venues, of any sport, in the world for the 20th century!

Yes, The Pit is truly a special place, and it has created an unparalleled environment for the New Mexico women's basketball program over the years. The Lobos have led the Mountain West in attendance every year of the conference's existence since the 1999-00 season. Additionally, during that same span, the program has ranked in the Top-20 nationally in attendance in each of those years.

Wanna talk records?! The UNM women's basketball team is an impressive 421-207 at home all-time, a winning percentage of .670 heading into the 2019-20 season.

UNM STARTING LINEUPS (GAME)

Game	G	G	G	F	F
11/5 - UC Riverside	Howell	Hurst	Anderson	McGruder	K-Hopoate
11/8 - Northern Arizona	Howell	Hurst	De La Cerda	K-Hopoate	McGruder
11/12 - Houston	Everett	Hurst	Howell	Anderson	Hosey
11/17 - New Mexico St.	Everett	Hurst	Howell	Anderson	Hosey
11/19 - UTEP	Everett	Hurst	Howell	Anderson	Hosey
11/28 - Missouri	Everett	Hurst	Howell	Anderson	McGruder
11/29 - #23 West Virginia	Everett	Hurst	Howell	Anderson	McGruder
12/4 - Boise State	Everett	Hurst	Howell	Anderson	McGruder
12/7 - Wyoming	Robertson	Hurst	Everett	Anderson	McGruder
12/10 - Northern N.M.					
12/14 - Arizona State					
12/16 - New Mexico St.					
12/18 - Providence					
12/19 - LMU					
12/20 - Ball State					
1/1 - San José State					
1/8 - Fresno State					
1/11 - Air Force					
1/15 - Colorado State					
1/18 - UNLV					
1/22 - San José State					
1/25 - Nevada					
1/29 - San Diego State					
2/1 - Fresno State					
2/8 - Wyoming					
2/12 - San Diego State					
2/15 - UNLV					
2/19 - Nevada					
2/22 - Boise State					
2/24 - Air Force					
2/27 - Utah State					

UNM STARTING LINEUPS (RECORD)





WBCA TOP-25 (AS OF 12/3/19)

#	School (1st-place votes)	Rec.	LW
1	Stanford (24)	8-0	3
2	Louisville (5)	8-0	9
3	Oregon (1)	6-1	1
4	Connecticut (2)	6-0	4
5	Oregon State	7-0	5
6	Baylor	7-1	2
7	South Carolina	8-1	6
8	Mississippi State	8-1	8
9	Maryland	7-1	10
10	Florida State	7-0	13
11	UCLA	7-0	11
12	North Carolina State	8-0	12
13	Texas A&M	5-1	7
14	Kentucky	7-0	14
15	DePaul	6-1	17
16	Indiana	6-1	23
17	Gonzaga	6-1	21
18	Missouri State	7-1	19
19	Tennessee	7-0	25
19	Arizona	8-0	22
21	Michigan State	6-1	15
22	Miami (Fla.)	5-2	18
23	Arkansas	7-1	24
24	South Dakota	7-1	28
25	Michigan	6-1	26

Others receiving votes: Syracuse (4-3) 49; LSU (7-1) 42; Florida Gulf Coast (8-1) 26; Oklahoma State (6-2) 14; **Arizona State (5-2) 12; West Virginia (5-1) 8**; Minnesota (5-1) 8; South Florida (5-4) 6; Purdue (6-1) 5; Princeton (6-1) 4; Northwestern (6-1) 3; Notre Dame (5-4) 2; Marquette (6-2) 2; Green Bay (5-3) 2; *IEW INEXICO (6-1) 1*; Iowa State (5-1) 1; Creighton (6-1) 1.

AP TOP-25 (AS OF 12/2/19)

#	School (1st-place votes)	Rec.	LW
1	Stanford (23)	8-0	3
2	Louisville (5)	8-0	8
3	Oregon	6-1	1
4	UConn (2)	6-0	4
5	Oregon State	7-0	7
6	South Carolina	8-1	5
7	Baylor	7-1	2
8	Florida State	7-0	12
9	Maryland	7-1	9
10	Mississippi State	8-1	10
11	UCLA	7-0	11
12	Texas A&M	5-1	6
13	North Carolina State	8-0	12
14	Indiana	6-1	17
15	Kentucky	7-0	14
16	DePaul	6-1	16
17	Tennessee	7-0	20
18	Gonzaga	6-1	22
19	Michigan State	6-1	15
20	Arizona	7-0	24
21	Miami (Fla.)	5-2	19
22	Missouri State	7-1	NR
23	Arkansas	7-1	25
24	Michigan	6-1	NR
25	LSU	7-1	NR

Others receiving votes: Syracuse 29, Florida Gulf Coast 28, South Dakota 27, **West Virginia 24**, Minnesota 10, North Carolina 5, Notre Dame 5, Northwestern 3, Rutgers 3, Purdue 2, Colorado 1, Creighton 1, Drake 1, TCU 1.







PRONOUNCIATION GUIDE

0	ANDRIANA AVENT	On-Dre-On-Ah (A-Vont)
3	AHLISE Hurst	AH-lease
5	Jordan HOSEY	Hose - EE
10	Celine DUPONT	Dew - pont
12	BRIDE Kennedy-HOPOATE	Bride-EE (Ho-po-Ah-Tay)
13	SHAIQUEL McGruder	Shy-kwell
14	NAJALA Howell	Na-Juh-La
23	JAEDYN De La Cerda	JAY-den
25	AZARIA Robinson	Ah-Zar-Ree-Ah

BY ELIGIBILITY

Seniors (4)					
5	Jordan HoseyF				
12	Bride Kennedy-HopoateF				
14	Najala HowellG				
15	Aisia Robertson G				

Juniors (2)

23	Jaedyn De La Cerda
32	Antonia AndersonG/F

Sophomores (3)

3	Ahlise HurstG/F
4	Jayla EverettG
13	Shaiquel McGruderF

Freshmen (5)

0	Andriana AventG
1	Corina CarterPG
10	Celine DupontF/C
24	Autumn WattsF
25	Azaria RobinsonF

Home State

Alaska (1) 25 Azaria RobinsonF
California (2)15Aisia RobertsonG0Andriana AventG
Colorado (1) 24 Autumn WattsF
Missouri (1) 4 Jayla EverettG
New Mexico (1) 23 Jaedyn De La CerdaG
Ohio (1) 13 Shaiquel McGruderF
Texas (4)5Jordan Hosey6Jordan Hosey1Corina Carter14Najala Howell32Antonia Anderson6/F
INTERNATIONAL

3	Ahlise Hurst (Australia)	G/F
12	Bride Kennedy-Hopoate (Australia)	F

10 Celine Dupont (The Netherlands)......F/C

NUMERICAL ROSTER

name	POS	HT	YR	HOMETOWN / PREVIOUS SCHOOL
Andriana Avent	G	5-10	Fr.	Sacramento, Calif. /Sacramento HS
Corina Carter	PG	5-6	Fr.	San Antonio, Texas /Judson HS
Ahlise Hurst	G/F	5-9	So.	Bendigo, Australia /Bendigo Senior-Secondary
Jayla Everett	G	5-10	So.	St. Louis, Mo. /Kirkwood HS
Jordan Hosey	F	6-1	Sr.	Houston, Texas / Texas
Celine Dupont	F/C	6-4	Fr.	Almelo, The Netherlands / Parkendaal Lyceum
Bride Kennedy-Hopoate	F	6-4	R-Sr.	Brisbane, Australia /Iowa State
Shaiquel McGruder	F	6-0	So.	Trotwood, Ohio / Trotwood-Madison HS
Najala Howell	G	5-10	R-Sr.	DeSoto, Texas / UTEP
Aisia Robertson	G	5-8	R-Sr.	San Francisco, Calif. / Kansas
Jaedyn De La Cerda	G	5-6	Jr.	Roswell, N.M. / Roswell HS
Autumn Watts	F	6-1	Fr.	Centennial, Colo. / Highlands Ranch HS
Azaria Robinson	F	6-2	Fr.	Anchorage, Alaska / West HS
Antonia Anderson	G/F	6-2	Jr.	Cibolo, Texas / Byron P. Steele II HS
	Andriana Avent Corina Carter Ahlise Hurst Jayla Everett Jordan Hosey Celine Dupont Bride Kennedy-Hopoate Shaiquel McGruder Najala Howell Aisia Robertson Jaedyn De La Cerda Autumn Watts Azaria Robinson	Andriana AventGCorina CarterPGAhlise HurstG/FJayla EverettGJordan HoseyFCeline DupontF/CBride Kennedy-HopoateFShaiquel McGruderFNajala HowellGAisia RobertsonGJaedyn De La CerdaGAutumn WattsFAzaria RobinsonF	Andriana AventG5-10Corina CarterPG5-6Ahlise HurstG/F5-9Jayla EverettG5-10Jordan HoseyF6-1Celine DupontF/C6-4Bride Kennedy-HopoateF6-0Najala HowellG5-10Aisia RobertsonG5-8Jaedyn De La CerdaG5-6Autumn WattsF6-1	Andriana AventG5-10Fr.Corina CarterPG5-6Fr.Ahlise HurstG/F5-9So.Jayla EverettG5-10So.Jordan HoseyF6-1Sr.Celine DupontF/C6-4Fr.Bride Kennedy-HopoateF6-0So.Najala HowellG5-10R-Sr.Aisia RobertsonG5-8R-Sr.Jaedyn De La CerdaG5-6Jr.Autumn WattsF6-1Fr.Azaria RobinsonF6-2Fr.

ALPHABETICAL ROSTER

#	name	PO5	HT	YR	EXP.	HOMETOWN / PREVIOUS SCHOOL
32	Anderson, Antonia	G/F	6-2	Jr.		Cibolo, Texas / Byron P. Steele II HS
0	Avent, Andriana	G	5-10	Fr.		Sacramento, Calif. / Sacramento HS
1	Carter, Corina	PG	5-6	Fr.		San Antonio, Texas / Judson HS
23	De La Cerda, Jaedyn	G	5-6	Jr.		Roswell, N.M. / Roswell HS
10	Dupont, Celine	F/C	6-4	Fr.		Almelo, The Netherlands / Parkendaal Lyceum
4	Everett, Jayla	G	5-10	So.		St. Louis, Mo. / Kirkwood HS
5	Hosey, Jordan	F	6-1	Sr.		Houston, Texas / Texas
14	Howell, Najala	G	5-10	R-Sr.		DeSoto, Texas / UTEP
3	Hurst, Ahlise	G/F	5-9	So.		Bendigo, Australia / Bendigo Senior-Secondary
12	Kennedy-Hopoate, Bride	F	6-4	R-Sr.		Brisbane, Australia / Iowa State
13	McGruder, Shaiquel	F	6-0	So.		Trotwood, Ohio / Trotwood-Madison HS
15	Robertson, Aisia	G	5-8	R-Sr.		San Francisco, Calif. / Kansas
25	Robinson, Azaria	F	6-2	Fr.		Anchorage, Alaska / West HS
24	Watts, Autumn	F	6-1	Fr.		Centennial, Colo. / Highlands Ranch HS

COACHING STAFF

- Head Coach Assistant Coach Assistant Coach Assistant Coach Director of Operations Video Coordinator Athletic Trainer Strength & Conditioning
- Mike Bradbury Val King Bill Ferrara Symone Denham TBD Ryan Freeman Andrea Quintana Brett Nakashima

No.	Name	Pos.	Cls.		Pts.	Reb.	Ast.	FG	i%	FT%
15	Aisia Robertson	G	RsSr.		14.3	5.1	192	.38	36	.580
4	Jayla Everett	G	So.		13.5	3.5	114	.37	78	.802
3	Ahlise Hurst	G/F	So.		7.6	2.5	32	.32	29	.593
OTH	IER LETTERWINNE	RS RE	TURNING	(3)						
No.	Name	Pos.	Cls.		Pts.	Reb.	Ast.	FG	i%	FT%
23	Jaedyn De La Cerda	G	Jr.		7.6	2.9	44	.3	71	.781
32	Antonia Anderson	F	Jr.		5.6	3.8	19	.4	61	.739
13	Shaiquel McGruder	F	So.		2.8	2.7	3	.50	59	.389
STA	RTERS LOST (2)									
No.	Name	Pos.	Cls.		Pts	Reb.	Ast.	FG	i%	FT%
44	Jaisa Nunn	С	Sr.		17.5	9.6	22	.58	34	.778
21	Nike McClure	F	Sr.		3.2	6.8	35	.44	43	.316
	IER LETTERWINNE	RS LOS	5T (5)	neu	UCOMER:	5 (7)				
OTH								_		Exp.)
	Name	Pos.	Cls.	No.	Name			Pos.		
No.		Pos. G	Cls. So.	<u>No.</u> 0	Name Andriana	Avent		G G		HS)
No.	Name									HS)
<mark>No.</mark> 35 1	Name Madi Washington	G	So.		Andriana	arter		G	Fr. (Fr. (HS)
<mark>No.</mark> 35 1 2	Name Madi Washington Quincy Noble	G G	So. Fr.	0 1	Andriana Corina Ca Jordan H	arter	ate	G PG	Fr. (Fr. (Sr. (HS) HS)
<mark>No.</mark> 35 1 2 11	Name Madi Washington Quincy Noble Bre'Asiajah Mathews	G G G	So. Fr. Fr.	0 1 5	Andriana Corina Ca Jordan H	arter osey nnedy-Hopo	ate	G PG F	Fr. (Fr. (Sr. (HS) HS) TR) (TR)
DTK No. 35 1 2 11 24	Name Madi Washington Quincy Noble Bre'Asiajah Mathews Emily Lines	G G G	So. Fr. Fr. Sr.	0 1 5 12	Andriana Corina Ca Jordan H Bride Ker	arter osey nnedy-Hopo owell	ate	G PG F F	Fr. (Fr. (Sr. (RsSr. RsSr.	HS) HS) (TR) (TR)





MIKE BRADBURY | @COACHBRADBURY Record at UNM: 70-36 (4th Season) Career Record: 248-153 (13th Season)

NOTEWORTHY :

- Named the sixth head coach in program history on March 31, 2016
- Led UNM to 25 wins in 2017-18; tied for second-most wins in program history
- Spent six years at Wright State (2010-16) and went 128-73 for the Raiders
 - Most single-season wins in Wright State history (26)
 - Five 20-win seasons at Wright State with five postseason appearances

Mike Bradbury enters his fourth season as head coach for The University of New Mexico women's basketball team. In his previous three seasons at the helm, Bradbury has guided the Lobos to a 64-33 overall record. In each of the last two seasons, the Lobos have eclipsed the 20-win mark and totaled 49 victories over that time. The consecutive 20-plus win seasons under Bradbury are the first for the program since the 2007-08 – 2008-09 seasons.

In his third year at the helm, Bradbury continued to put his mark on the program while also continuing to bring Lobo women's basketball back to national prominence. Overall, Bradbury's 2018-19 team went 24-7 and earned a bid to the WNIT for a second-straight season. It marked the first time since the 2008-09 – 2009-10 seasons that the program made consecutive trips to the postseason.

After dropping a one-possession game to Auburn in the preseason WNIT, the 2018-19 Lobos ripped off 11-straight wins to tie the program record and were on the cusp of cracking the national top-25 rankings as well by receiving votes from the WBCA during that stretch.

Bradbury would also receive an individual plaudit from the WBCA last season as he was named as one of 13 finalists for the 2019 United States Marine Corps/WBCA National Coach of the Year Award. Impressively, Bradbury was the only coach from a non-Power 5 conference to be a finalist.

In his time at UNM, Bradbury has coached eight All-Mountain West performers with Cherise Beynon, Jayla Everett, Jaisa Nunn, Aisia Robertson and Richelle van der Keijl making the All-Mountain West Team. Tesha Buck, Mykiel Burleson and Nike McClure have also earned MW recognition with Buck being the 2017-18 Newcomer of the Year, Burleson being named to the All-Freshman team in 2016-17 and

McClure landing on the All-Defensive team in 2018-19.

In terms of major individual awards, Bradbury has coached the league's Newcomer of the Year each season in charge of the Lobos with van der Keijl earning the award in 2016-17, Buck in 2017-18 and Robertson in 2018-19. Additionally, Bradbury has coached the MW Player of the Year in Nunn (2018-19) and the Freshman of the Year in Everett (2018-19).

In year two under Bradbury the Lobos had a breakout season, especially offensively as they ended the 2017-18 season averaging 80.4 points per game while also posting an impressive +9.7 scoring margin. Both marks led the Mountain West and the point-per-game total was 16th-best in NCAA DI last season.

A significant reason for the jump in offensive production was the fact that the Lobos were one of the most potent three-point shooting threats in the country. For the season, the Lobos attempted the eighth-most overall trifectas in DI hoisting 932 long distance shots. Successful 34% of the time, the Lobos made the 11th most 3's burying 319.

> Prior to coming to Albuquerque, Bradbury built a successful nine year run as a Division-I head coach with stops at Morehead State (Morehead, Ky.) and Wright State (Dayton, Ohio). Most recently with the Raiders, Bradbury led his squad to five 20-win seasons, including each of his final three seasons. During that time, Wright State has amassed a 75-28 record, the best amongst the 13 Division I programs in the state of Ohio.

> Overall at Wright State, Bradbury had five winning seasons, all of which were 20-plus win seasons, in six years - a feat made all the more remarkable as Wright State had just one winning season in the previous 22 before his arrival. In the previous 37 seasons of women's basketball at Wright State, the Raider program had tallied 20 wins just

www.golobos.com | @unmlobowbb





once before Bradbury led the team to 20 wins in five of his six seasons.

His most prominent three-year run at Wright State started in 2013-14, when the Raiders won a school-record 26 games on the way to a 26-9 season and the program's first-ever appearance in the NCAA Tournament. That season saw the Raiders finish second in the Horizon League and win its first Horizon League Tournament. It also featured the program's first road win at perennial league power Wisconsin-Green Bay. Kim Demmings was named the Horizon League Player of the Year and Tournament MVP, and it marked the first time in school history the program had a pair of first team All-Conference selections.

He followed up that by earning Horizon League Coach of the Year in 2014-15 after a 25-9 season that saw his squad lose its Horizon League Preseason Player of the Year less than two minutes into the season opener. The Raiders just missed a second straight NCAA Tournament appearance, falling in overtime in the conference championship game. The team did make its first appearance in the Women's NIT as the league's automatic qualifier, and in 2015-16, the team made it back-to-back WNIT appearances after a 24-11 season, earning the program's first at-large bid. Those three seasons are the three winningest seasons in the history of Wright State women's basketball.

In his first two seasons at Wright State, he led the team to a 20-13 campaign and a 21-13 mark and berths in the Women's Basketball Invitational, the first NCAA Division I postseason berths for the program. Overall, Bradbury has coached three Horizon League Players of the Year (all in his last three seasons), six first-team All-Horizon League players, three second-team members and four All-Freshman team members.

Prior to his time at Wright State, Bradbury was the head coach at Morehead State where he led the Division I program to a 50-44 mark in three seasons, including a watershed 22-11 season, which was the second-most wins in Morehead State history and the most wins by the Eagles in the previous 38 years.

At Morehead State he coached one Ohio Valley Conference Player of the Year, along with one first-team All-OVC pick (two seasons) and three second-team All-OVC picks.

Bradbury also spent time as an assistant coach at Xavier (2002-06), Cincinnati (1996-02), VCU (1995-96), East Tennessee State (1994-95) and Chattanooga (1991-94). In his 28 seasons as an assistant and as a head coach, Bradbury has had 26 winning seasons.

THE BRADBURY FILE

EDUCATION

UT-Chattanooga - B.S. Recreation (1993)

COACHING EXPERIENCE

		a	2010
1991-93	Student Assistant	Chattanooga	2011
1993-94	Assistant Coach	Chattanooga	2012
1994-95	Assistant Coach	East Tennesse	2013
1995-96	Assistant Coach	VCU	2014
1996-02	Assistant Coach	Cincinnati	2015
2002-07	Assistant Coach	Xavier	2016
2007-10	Head Coach	Morehead State	2017
2010-16	Head Coach	Wright State	2018
2016-pres.	Head Coach	New Mexico	2019

HEAN CNOCHING RECORN

Morehead State	50-44 (.532)
Wright State	128-73 (.637)
New Mexico	70-36 (.660)
	248-153 (.619)
	Morehead State Wright State

CAREER HEAD COACHING YEAR-BY-YEAR

	2007-08	11-19 (9-11)	Morehead State
	2008-09	17-14 (11-7)	Morehead State
	2009-10	22-11 (14-4)	Morehead State
	2010-11	20-13 (11-7)	Wright State
à	2011-12	21-13 (12-6)	Wright State
à	2012-13	12-18 (6-10)	Wright State
è	2013-14	26-9 (12-4)	Wright State
J	2014-15	25-9 (12-4)	Wright State
i	2015-16	24-11 (12-6)	Wright State
^	2016-17	15-15 (10-8)	New Mexico
è	2017-18	25-11 (10-8)	New Mexico
è	2018-19	24-7 (14-4)	New Mexico
)	2019-20	6-3 (0-2)	New Mexico
	Total	248-153 (151-81)	







Andriana Avent G | 5-10 | Fr. McKinney, Texas



Corina Carter PG| 5-6 | Fr. San Antonio, Texas



Ahlise Hurst G/F | 5-9 | So. Bendigo, Australia



Jayla Everett G | 5-10 | So. Saint Louis, Mo.



Jordan Hosey F | 6-1 | Sr. Houston, Texas



Celine Dupont F/C | 6-4 | Fr. Almelo, The Netherlands



Bride Kennedy-Hopoate F | 6-4 | RsSr. Brisbane, Australia



Shaiquel McGruder F | 6-0 | So. Trotwood, Ohio



Najala Howell G | 5-10 | RsSr. DeSoto, Texas



Aisia Robertson G | 5-8 | Sr. San Francisco, Calif.



Jaedyn De La Cerda G | 5-6 | Jr. Roswell, N.M.



Autumn Watts F | 6-1 | Fr. Centennial, Colo.



Azaria Robinson F | 6-2 | Fr. Anchorage, Alaska



Antonia Anderson G/F | 6-2 | Jr. Cibolo, Texas



Mike Bradbury Head Coach Fourth Season



Valerie King Assistant Coach Fourth Season



Bill Ferrara Assistant Coach Third Season



Symone Denham Assistant Coach Second Season



Ryan Freeman Video Coordinator First Season

WWW.GOLOBOS.COM / @UNMLOBOWBB





	onn	RIOM	ia au	FNT						Ave	ent's To	op Performance
			Sacram			acramo	nto UC)		Points	<u>Season</u> Career	
	G 5-IC	JILKI	Saciali	iento, c	Jaiii. (Si	acranie)		FGM	Season	
	BBC	65 N/	787.0/	CT 0/	BBC	005	CDC	BBC	mag		Career	
	PPG	FG %	3PT %	FT %	RPG	APG	SPG	BPG	MPG	FGA	Season	1 at UTEP (11/19/19)
	0.0	.000	.000		0.0	0.0	0.0	0.0	1.0		Career	Same
L										3PT FGM	<u>Season</u> Career	
L				nnt	ЕШЛ	DTUL						
			1		EWU					3PT FGA	<u>Season</u> Career	<u>1 at UTEP (11/19/19)</u> Same
19	» Dlave	nd at Sr	acramer	to Cha	ortor UC	Lundor	hood c	oach M	licholle	FTM	Season	
	-		aciaiiiei			sunder	neau c	Uaci i i	IICHEIIE		Career	
											Career	
	Massar									FTA	Season	
			basketl	oall for	Cal Spa	arks Gc	ld EYB	L				
			basketl	oall for	Cal Spa	arks Gc	Id EYB	L			<u>Season</u> Career <u>Season</u>	
			basketl	oall for	Cal Spa	arks Gc	ld EYB	L		FTA Rebounds	<u>Season</u> Career <u>Season</u> Career	
			basketl	oall for	Cal Spa	arks Gc	Id EYB	L		FTA	<u>Season</u> Career <u>Season</u>	
			basketl	oall for	Cal Spa	arks Gc	Id EYB	L		FTA Rebounds Assists	Season Career Season Career Season Career	
			basketl	oall for	Cal Spa	arks Gc	Id EYB	L		FTA Rebounds	<u>Season</u> Career <u>Season</u> Career <u>Season</u>	
			basketl	oall for	Cal Spa	arks Gc	Id EYB	L		FTA Rebounds Assists	Season Career Season Career Season Career Season Career Season	
			basketl	oall for	Cal Spa	arks Gc	Id EYB	L		FTA Rebounds Assists Blocks	Season Career Season Career Season Career Season Career	
			basketl	oall for	Cal Spa	arks Gc	Id EYB	L		FTA Rebounds Assists Blocks	Season Career Season Career Season Career Season Career Season Career	
			basketl	oall for	Cal Spa	arks Gc	Id EYB	L		FTA Rebounds Assists Blocks Steals	Season Career Season Career Season Career Season Career Season Career Season Career	1 at UTEP (11/19/19)

GAME-BY-GAME STATISTICS

				Total		3-Point	ers	Free th	rows		Rebou	nds								
Opponent	Date	gs	min	fg-fga	pct	3fg-fga	pct	ft-fta	pct	off	def	tot	avg	pf	а	t/o	blk	stl	pts	avg
at UTEP	11/19/19	9	1	0-1	.000	0-1	.000	0-0	.000	0	0	0	0.0	0	0	0	0	0	0	0.0
Totals		0	1	0-1	.000	0-1	.000	0-0	.000	0	0	0	0.0	0	0	0	0	0	0	0.0

AVENT'S CAREER STATS AT UNM

			Total		3-Point		F-Throw	s		Rebo	unds								Scorii	ng
Season	gp-gs	min/avg	fg-fga	pct	fg-fga	pct	ft-fta	pct	off	def	tot	avg	pf	fo	ast	to	blk	stl	pts	avg
2019-20	1-0	1/1.0	0-1	.000	0-1	.000	0-0	.000	0	0	0	0.0	0	0	0	0	0	0	0	0.0
TOTAL	1-0	1/1.0	0-1	.000	0-1	.000	0-0	.000	0	0	0	0.0	0	0	0	0	0	0	0	0.0





Turnovers

Min. Played

Career

<u>Season</u> Career 3 - done twice

24 vs. NM State (11/17/19 Same

Same



	CNRI	no r	ART	FR						Car	rter's To	op Performances
										Points	Season	10 vs. NM State (11/17/19)
	F 5-6	FR S	San Anto	onio, Te	exas (Ju	udson H	IS)				Career	Same
										FGM	Season	5 vs. NM State (11/17/19)
	PPC			67 0/	BBC	0.05	686	DDC	mag		Career	Same
	PPG	FG %	3PT %	FT %	RPG	APG	SPG	BPG	<i>mpg</i>	FGA	Season	10 vs. NM State (11/17/19)
	2.7	.303	.100	.375	1.9	2.0	0.7		11.3		Career	Same
				1070							Season	1 at UTEP (11/19/19)
										-	Career	Same
				note	- /////	r II U				3PT FGA	Season	3 - done twice
8										SPIFGA	Career	Same
				Cforbe		ob Triv	in Carr			FTM	C	2 vs. Wyoming (12/7/19)
	5		idson H							FIM	<u>Season</u> Career	Same
	» 4-sta	r recru	it and ra	ated as	the #16	5 point	guard a	and #64	4			
	overall	nrosne	ect in th	a 2010	class by		\٨/			FTA	<u>Season</u> Career	2 - done four times Same
					-						Garcer	
	» lexa:	s Girls (Coaches	s Assoc	lation A	All-Star	and le	exas		Rebounds	<u>Season</u> Career	<u>5 vs. NM State (11/17/19)</u> Same
	Associa	ation of	f Basket	thall Co	aches /	All-Rea	ion play	/er			Career	Same
						0	1 3			Assists	Season	8 at UTEP (11/19/19)
	•		HS tea			State	Lnampi	ionsnip	as a		Career	Same
	senior:	was na	imed M'	VP of g	ame					Blocks	Season	
			ensive M	0			dictrict		ppior		Career	
		00.01.0					0.10 01 10 0	0.0 0.00		Steals	Season	2 - done twice
	» Also	played	club ba	asketba	II for SA	A Finest	t and A	D Elite			Career	Same

GAME-BY-GAME STATISTICS

			Tota		3-Point	ers	Free th	rows		Rebou	nds								
Opponent	Date gs	min	fg-fga	pct	3fg-fga	pct	ft-fta	pct	off	def	tot	avg	pf	а	t/o	blk	stl	pts	avg
UC RIVERSIDE	11/05/19	7	0-1	.000	0-0	.000	0-0	.000	0	1	1	1.0	1	0	0	0	0	0	0.0
NORTHERN ARIZ.	11/08/19	12	1-6	.167	0-3	.000	0-2	.000	2	1	3	2.0	3	2	1	0	2	2	1.0
HOUSTON	11/12/19	16	1-6	.167	0-1	.000	0-0	.000	0	2	2	2.0	0	2	3	0	1	2	1.3
at New Mexico St.	11/17/19	24	5-10	.500	0-2	.000	0-2	.000	1	4	5	2.8	2	1	2	0	2	10	3.5
at UTEP	11/19/19	19	2-6	.333	1-3	.333	0-0	.000	0	2	2	2.6	3	8	3	0	0	5	3.8
vs Missouri	11/28/19	3	0-0	.000	0-0	.000	0-0	.000	0	1	1	2.3	1	0	0	0	0	0	3.2
vs West Virginia	11/29/19	3	0-0	.000	0-0	.000	1-2	.500	0	0	0	2.0	0	0	1	0	0	1	2.9
at Boise St.	12/04/19	8	0-2	.000	0-0	.000	0-0	.000	0	2	2	2.0	1	4	0	0	1	0	2.5
WYOMING	12/07/19	10	1-2	.500	0-1	.000	2-2	1.000	0	1	1	1.9	0	1	2	0	0	4	2.7
Totals	0	102	10-33	.303	1-10	.100	3-8	.375	3	14	17	1.9	11	18	12	0	6	24	2.7

CARTER'S CAREER STATS AT UNM

			Total		3-Point		F-Throw	s		Rebo	unds								Scorii	ng
Season	gp-gs	min/avg	fg-fga	pct	fg-fga	pct	ft-fta	pct	off	def	tot	avg	pf	fo	ast	to	blk	stl	pts	avg
2019-20 TOTAL	9-0 9-0	102/11.3 102/11.3	10-33 10-33	.303 .303	1-10 1-10	.100 .100	3-8 3-8			14 14			11 11	0 0	18 18		0 0	6 6		2.7 2.7







AHLISE HURST

G | 5-9 | SO | Bendigo, Australia (Bendigo Senior-Secondary)

PPG	FG %	3PT %	FT %	RPG	APG	SPG	BPG	<i>MPG</i>
13.8	.436	.464	.833	2.3	1.9	2.1	0.3	36.4
			note	WO	RTHY			
-		games 6 ppg t						n the
	reshma	he tean n scorir			•			a with
» Interi	nationa	l playing	g exper	rience v	with Vic	: Count	ry and [•]	the

» International playing experience with Vic Country and the Bendigo Braves
» Played as a development player for the Bendigo Spirit of the

Australian Women's National Basketball League (WNBL)

Hurs	st's Top	o Performances
Points	<u>Season</u> Career	22 vs. NM State (11/17/19) 39 vs. Oklahoma (11/28/18)
FGM	Season Career	7 - done twice 14 vs. Oklahoma (11/28/18)
FGA	Season	15 vs. Northern Ariz. (11/8/19)
3PT FGM	Career	24 vs. Oklahoma (11/28/18) 7 vs. NM State (11/17/19)
SPTEGM	<u>Season</u> Career	9 vs. Oklahoma (11/28/18)
3PT FGA	<u>Season</u> Career	<u>11 - done twice</u> 17 vs. Oklahoma (11/28/18)
FTM	<u>Season</u> Career	4 vs. Wyoming (12/7/19) Same
FTA	<u>Season</u> Career	4 vs. Wyoming (12/7/19) 4 - done three times
Rebounds	<u>Season</u> Career	<u>5 at UTEP (11/19/19)</u> 7 - done twice
Assists	<u>Season</u> Career	<u>3 - done twice</u> 4 - done three times
Blocks	<u>Season</u> Career	<u>1 - done three times</u> 1 - done nine times
Steals	<u>Season</u> Career	<u>5 vs. Houston (11/12/19)</u> Same
Turnovers	<u>Season</u> Career	2 - done six times 5 at UNLV (1/9/19)
Min. Played	<u>Season</u> Career	
	Career	40 01 HOUSTON (1/ 24/ 10)

GAME-BY-GAME STATISTICS

				Tota		3-Point	ers	Free th	rows		Reboui	nds								
Opponent	Date	gs	min	fg-fga	pct	3fg-fga	pct	ft-fta	pct	off	def	tot	avg	pf	а	t/o	blk	stl	pts	avg
UC RIVERSIDE	11/05/19	*	32	7-9	.778	6-7	.857	1-2	.500	0	2	2	2.0	4	2	2	0	1	21	21.0
NORTHERN ARIZ.	11/08/19	*	37	3-15	.200	2-11	.182	0-0	.000	1	0	1	1.5	2	1	1	0	2	8	14.5
HOUSTON	11/12/19	*	34	6-11	.545	6-7	.857	2-2	1.000	0	2	2	1.7	2	2	2	1	5	20	16.3
at New Mexico St.	11/17/19	*	34	7-11	.636	7-11	.636	1-2	.500	0	2	2	1.8	3	3	2	0	2	22	17.8
at UTEP	11/19/19	*	38	5-11	.455	4-8	.500	2-2	1.000	0	5	5	2.4	3	1	2	0	2	16	17.4
vs Missouri	11/28/19	*	37	6-12	.500	3-7	.429	0-0	.000	0	1	1	2.2	3	1	0	0	1	15	17.0
vs West Virginia	11/29/19	*	38	3-10	.300	1-7	.143	0-0	.000	0	2	2	2.1	0	2	2	0	1	7	15.6
at Boise St.	12/04/19	*	41	2-10	.200	2-9	.222	0-0	.000	0	3	3	2.3	0	3	1	1	3	6	14.4
WYOMING	12/07/19	*	37	2-5	.400	1-2	.500	4-4	1.000	0	3	3	2.3	1	2	0	1	2	9	13.8
Totals		9	328	41-94	.436	32-69	.464	10-12	.833	1	20	21	2.3	18	17	12	3	19	124	13.8

HURST'S CAREER STATS AT UNM

			Total		3-Point		F-Throw	s		Rebo	unds								Scori	ng
Season	gp-gs	min/avg	fg-fga	pct	fg-fga	pct	ft-fta	pct	off	def	tot	avg	pf	fo	ast	to	blk	stl	pts	avg
2018-19	31-28	915/29.5	85-258	.329	49-183	.268	16-27	.593	13	64	77	2.5	47	0	32	46	6	34	235	7.6
2019-20	9-9	328/36.4	41-94	.436	32-69	.464	10-12	.833	1	20	21	2.3	18	0	17	12	3	19	124	13.8
TOTAL	40-37	1243/31.1	126-352	.358	81-252	.321	26-39	.667	14	84	98	2.5	65	0	49	58	9	53	359	9.0







	_104	0 F	VERE	TT						Ever	ett's T	op Performances
			St. Lou		Kirkwc	od HS)	1			Points	<u>Season</u> Career	29 vs. Northern Ariz. (11/8/19) Same
				- , - ,		,	r	1		FGM	<u>Season</u> Career	<u>10 vs. Northern Ariz. (11/8/19)</u> Same
	PPG	FG %	3PT %	FT %	RPG	APG	SPG	BPG	MPG	FGA	<u>Season</u> Career	24 vs. Northern Ariz. (11/8/19) Same
	12.2	.304	.250	.700	2.0	3.8	1.6	0.8	27.4	3PT FGM	<u>Season</u> Career	4 vs. Wyoming (12/7/19) 7 - done twice
				note	WO	RTHY				3PT FGA	<u>Season</u> Career	11 vs. Wyoming (12/7/19) 13 vs. UNLV (1/23/19)
1.5		• • • • • •	- reshmar Ionorabl			Freshma	an			FTM	<u>Season</u> Career	<u>8 vs. Northern Ariz. (11/8/19)</u> Same
19 N			arted in		,					FTA	<u>Season</u> Career	9 vs. Northern Ariz. (11/8/19) Same
	» Third- of 13.5 p	-	scorer o	on the te	am and	11th in t	he MW	with an	average	Rebounds	<u>Season</u> Career	<u>6 vs. Missouri (11/28/19)</u> 8 at Houston (11/24/18)
	» Totale	10	oints ov	erall to s	et a nev	w UNM F	- reshma	n Scorir	ng	Assists	<u>Season</u> Career	<u>9 vs. Houston (11/12/19)</u> Same
	record » Led tł	ne team	and ran	ked nint	h in the	MW in t	hree-pc	ointers m	nade	Blocks	<u>Season</u> Career	2 - done twice 3 - done twice
	with 58			C	ll	a a la NA a				Steals	<u>Season</u> Career	<u>6 vs. Northern Ariz. (11/8/19)</u> Same
	» 4-star	recruit	wood H ranked a						r in the	Turnovers	<u>Season</u> Career	<u>6 vs. West Virginia (11/29/19)</u> 7 - done twice
	2018 cla	ss by E	SPNW							Min. Played	<u>Season</u> Career	<u>34 vs. Missouri (11/28/19)</u> 45 at Houston (11/24/18)

GAME-BY-GAME STATISTICS

			Total		3-Point	ers	Free thr	OWS		Rebour	nds								
Opponent	Date gs	min	fg-fga	pct	3fg-fga	pct	ft-fta	pct	off	def	tot	avg	pf	а	t/o	blk	stl	pts	avg
UC RIVERSIDE	11/05/19	26	5-20	.250	3-8	.375	1-3	.333	1	0	1	1.0	2	3	2	0	0	14	14.0
NORTHERN ARIZ.	11/08/19	31	10-24	.417	1-8	.125	8-9	.889	1	1	2	1.5	1	3	4	2	6	29	21.5
HOUSTON	11/12/19 *	30	1-11	.091	1-4	.250	3-4	.750	0	0	0	1.0	2	9	3	1	3	6	16.3
at New Mexico St.	11/17/19 *	21	1-5	.200	0-2	.000	3-4	.750	1	2	3	1.5	4	1	3	0	1	5	13.5
at UTEP	11/19/19 *	22	1-6	.167	0-2	.000	0-0	.000	0	0	0	1.2	2	4	5	1	2	2	11.2
vs Missouri	11/28/19 *	34	6-19	.316	2-10	.200	3-4	.750	3	3	6	2.0	1	5	1	1	0	17	12.2
vs West Virginia	11/29/19 *	33	2-10	.200	0-3	.000	3-6	.500	1	1	2	2.0	1	2	6	0	1	7	11.4
at Boise St.	12/04/19 *	22	7-16	.438	2-4	.500	0-0	.000	0	1	1	1.9	2	1	2	0	0	16	12.0
WYOMING	12/07/19 *	28	5-14	.357	4-11	.364	0-0	.000	1	2	3	2.0	0	6	1	2	1	14	12.2
Totals	7	247	38-125	.304	13-52	.250	21-30	.700	8	10	18	2.0	15	34	27	7	14	110	12.2

EVERETT'S CAREER STATS AT UNM

			Total		3-Point		F-Throw	s		Rebo	unds								Scorin	ıg
Season	gp-gs	min/avg	fg-fga	pct	fg-fga	pct	ft-fta	pct	off	def	tot	avg	pf	fo	ast	to	blk	stl	pts	avg
2018-19	31-31	953/30.7	131-347	.378	58-173	.335	97-121	.802	28	82	110	3.5	55	0	114	95	31	37	417 1	13.5
2019-20	9-7	247/27.4	38-125	.304	13-52	.250	21-30	.700	8	10	18	2.0	15	0	34	27	7	14	110 1	12.2
TOTAL	40-38	1200/30.0	169-472	.358	71-225	.316	118-151	.781	36	92	128	3.2	70	0	148	122	38	51	527 1	13.2





Career

Same



ABOS

com.

7	-INR	non	HOSE	CŲ						Hos	ey's To	op Performances
						с т				Points	Season	19 at UTEP (11/19/19)
	F 6-1	SR H	louston,	, lexas	(Univ. d	of Lexa	S)				Career	Same
										FGM	Season	6 at UTEP (11/19/19)
	PPG	FG %	3PT %	FT %	RPG	APG	SPG	BPG	mpg		Career	Same
	rru	ru %0	JF1 %0	F1 %0	nru	HFU	Sru	DFU	mru	FGA	Season	14 at UTEP (11/19/19)
	10.6	.509	.000	.727	7.9	0.4	0.7	1.0	23.7		Career	Same
)	L					,				3PT FGM	Season	
							-				Career	
				note		rt H 4				3PT FGA	Season	1 - done three times
											Career	Same
	» Trans	sferring	to UNI	M from	the Uni	versitv	of Tex	as: will ł	26	FTM	Season	7 at UTEP (11/19/19)
ay)		0				voroncy	01 10/0		00		Career	Same
	0		y this se							FTA	Season	8 at UTEP (11/19/19)
5	🛛 » Playe	ed three	e seasoi	ns at Te	exas an	d last p	layed i	n 2017-1	8		Career	Same
	» At Te	xas pla	ayed in	96 care	er dam	les and	averac	red 31 r	oints	Rebounds	Season	13 at UTEP (11/19/19)
											Career	Same
	1 0		rebour	•	game a	and was	5 a 40%	Shoole	er	Assists	Season	1 - done three times
	overall	from tl	he floor								Career	Same
	» Hiahl	v-toute	ed recru	lit out c	of Many	el Hiah	Schoo	l' plave	d in the	Blocks	Season	2 vs. Northern Ariz. (11/8/19)
	0	5				0					Career	Same
	MCDON	iaid s A	ll Amer	ica Gan	ie and	the Jor	dan Br	and Cla	ssic as	Steals	<u>Season</u>	1 - done five times
	a senio	r									Career	Same
	» Rank	ed as t	he #5 w	ina no	sition n	laver a	nd #16	overall		Turnovers	Season	3 vs. Northern Ariz. (11/8/19)
				0.1		5					Career	Same
	prospe	cun un	ne recru	iting cla	355 01 2	012 900	Jording	LO ESP	INVV.	Min. Played	Season	28 vs. Houston (11/12/19)

GAME-BY-GAME STATISTICS

			Tota	l	3-Point	ers	Free th	rows		Reboui	nds								
Opponent	Date gs	min	fg-fga	pct	3fg-fga	pct	ft-fta	pct	off	def	tot	avg	pf	а	t/o	blk	stl	pts	avg
UC RIVERSIDE	11/05/19	19	5-6	.833	0-1	.000	2-2	1.000	2	3	5	5.0	2	0	1	0	1	12	12.0
NORTHERN ARIZ.	11/08/19	24	2-5	.400	0-0	.000	4-6	.667	3	5	8	6.5	5	1	3	2	0	8	10.0
HOUSTON	11/12/19 *	28	4-9	.444	0-0	.000	0-0	.000	2	3	5	6.0	3	0	0	1	1	8	9.3
at New Mexico St.	11/17/19 *	24	4-5	.800	0-1	.000	1-2	.500	4	3	7	6.3	1	1	1	0	0	9	9.3
at UTEP	11/19/19 *	22	6-14	.429	0-1	.000	7-8	.875	9	4	13	7.6	2	0	0	0	1	19	11.2
at Boise St.	12/04/19	23	5-10	.500	0-0	.000	2-4	.500	6	2	8	7.7	1	0	0	1	1	12	11.3
WYOMING	12/07/19	26	3-8	.375	0-0	.000	0-0	.000	5	4	9	7.9	1	1	2	3	1	6	10.6
Totals	3	166	29-57	.509	0-3	.000	16-22	.727	31	24	55	7.9	15	3	7	7	5	74	10.6

HOSEY'S CAREER STATS AT UNM

			Total		3-Point		F-Throw	s		Rebo	unds								Scoring
Season	gp-gs	min/avg	fg-fga	pct	fg-fga	pct	ft-fta	pct	off	def	tot	avg	pf	fo	ast	to	blk	stl	pts avg
2019-20 TOTAL	7-3 7-3	166/23.7 166/23.7	29-57 29-57	.509 .509	0-3 0-3	.000. .000	16-22 16-22	.727 .727		24 24	55 55	7.9 7.9		1 1			7 7	-	







2019.

Dupont's Top Performances Celine Dupont Points Season Career F | 6-4 | FR | Almelo, The Netherlands (Parkendaal Lyceum) FGM <u>Season</u> Career **3PT** % PPG FG % FT % RPG **APG** SPG BPG *mpg* FGA <u>Seasor</u> Career **3PT FGM** Season Career noteworthy 3PT FGA Season Career » Extensive club and international playing experience FTM Season Caree » Played in Dutch National Women's U20 Basketball League FTA Season Career where she averaged 14.6 points per game and 10.0 rebounds per game in 2019 Rebounds <u>Seasor</u> Career » Played in two FIBA European women's championships (U16 & Assists Seasor Career U18) » Helped team win the U20 national cup in 2017 as a member Blocks Season of the Royal Eagles Steals Season Career » Helped team win the national women's super-cup with her club team Binnenland in 2018 Turnover Seasor Caree » Helped Binnenland reach the national women's final four in Min. Plaved Seasor Career

GAME-BY-GAME STATISTICS

DUPONT'S CAREER STATS AT UNM

WWW.GOLOBOS.COM / @UNMLOBOWBB





Same

Same

Same

Same

Same

Season 4 vs. NM State (11/17/19

Season 26 vs. UC Riverside (11/5/19 Career Same

Career

Career

Turnover

Min. Played

2 - done twic



K-H's Top Performances BRIDE KENNEDY-HOPOATE Points Season 17 at UTEP (11/19/19) F | 6-4 | RsSR | Brisbane, Australia (Iowa State) Career FGM Season 4 at UTEP (11/19/19) Career BPG PPG FG % **3PT** % FT % RPG **APG** SPG mpg FGA Season 6 at UTEP (11/19/19) 4.4 .407 .385 1.000 3.1 0.6 0.4 0.3 16.6 **3PT FGM** Season 3 at UTEP (11/19/19) Career noteworthy **3PT FGA** Season 5 at UTEP (11/19/19) » Transfer from Iowa State - eligible to play in 2019-20 after FTM Season 6 at UTEP (11/19/19) Career sitting out the 2018-19 season due to NCAA transfer rules FTA Geason 6 at UTEP (11/19/19) » Played at two JUCOs prior to Iowa State and was ranked as Career the #1 JUCO prospect by All-Star Girls Report Rebounds Season 6 vs. Houston (11/12/19 Career Same » Named a NJCAA All-America Third Team player in 2016-17 Season Assists » Appeared in 21 games at Iowa State and started 10 » Averaged 6.7 ppg and 4.2 rpg at Iowa State - scored in Blocks Season 1 - done twice double figures in five games Steals Season 1 - done three time:

GAME-BY-GAME STATISTICS

			Tota		3-Point	ters	Free th	rows		Rebou	nds								
Opponent	Date gs	min	fg-fga	pct	3fg-fga	pct	ft-fta	pct	off	def	tot	avg	pf	а	t/o	blk	stl	pts	avg
UC RIVERSIDE	11/05/19 *	26	2-4	.500	1-2	.500	0-0	.000	1	4	5	5.0	2	2	2	0	1	5	5.0
NORTHERN ARIZ.	11/08/19 *	7	0-1	.000	0-0	.000	0-0	.000	0	1	1	3.0	4	0	1	0	0	0	2.5
HOUSTON	11/12/19	16	2-5	.400	0-1	.000	0-0	.000	3	3	6	4.0	3	1	2	1	0	4	3.0
at New Mexico St.	11/17/19	7	0-1	.000	0-0	.000	0-0	.000	3	0	3	3.8	0	0	4	0	0	0	2.3
at UTEP	11/19/19	25	4-6	.667	3-5	.600	6-6	1.000	0	2	2	3.4	3	2	0	0	1	17	5.2
vs Missouri	11/28/19	18	1-5	.200	1-4	.250	0-0	.000	0	2	2	3.2	5	0	2	1	0	3	4.8
vs West Virginia	11/29/19	18	1-3	.333	0-1	.000	0-0	.000	0	3	3	3.1	4	0	2	0	1	2	4.4
at Boise St.	12/04/19	16	1-2	.500	0-0	.000	2-2	1.000	1	2	3	3.1	2	0	1	0	0	4	4.4
Totals	2	133	11-27	.407	5-13	.385	8-8	1.000	8	17	25	3.1	23	5	14	2	3	35	4.4

Kennedy-Hopoate's career stats at unm

			Total		3-Point		F-Throv	VS		Rebo	unds								Scorii	ng
Season	gp-gs	min/avg	fg-fga	pct	fg-fga	pct	ft-fta	pct	off	def	tot	avg	pf	fo	ast	to	blk	stl	pts	avg
2019-20 TOTAL	8-2 8-2	133/16.6 133/16.6	11-27 11-27	.407 .407	5-13 5-13	.385 .385	8-8 8-8		-	17 17	25 25	3.1 3.1			5 5			-	35 35	4.4 4.4







SHAIQUEL McGRUDER F | 6-0 | SO | Trotwood, Ohio (Trotwood-Madison HS)

PPG	FG %	3PT %	FT %	RPG	APG	SPG	BPG	<i>MPG</i>
7. 9	.569	.000	.556	6.7	0.2	2.1	0.8	21.0
			ппт		RTUL			
» Appe	eared ir	26 gar	nes. all	off the	bench.	for the	Lobos	in her
		campa			,			-
		•	0	floor (7	7-of-59	8) and a	Norad	2 C b
				1001 (.	50150		iverage	5U Z.O
	per gar							
» Haule	ed in 71	total re	bound	s and a	verage	d 2.7 re	bounds	s per
game								
» Finis	hed her	· HS car	eer at ⁻	Trotwo	od-Mac	dison HS	S after	
nrevio	usly pla	ying at	Wayne	Memo	rial HS			
	5 1		5			in the t	h = 2010	

» 3-star recruit and ranked as the #19 forward in the 2018 class by ESPNW

Mag	al a sta	To a Doute manage
McGru	ider's	Top Performances
Points	Season	16 vs. West Virginia (11/29/19)
	Career	Same
FGM	Season	7 vs. West Virginia (11/29/19)
	Career	Same
FGA	<u>Season</u>	10 - done twice
	Career	Same
3PT FGM	<u>Season</u>	
	Career	
3PT FGA	<u>Season</u>	
	Career	Same
FTM	Season	2 vs. West Virginia (11/29/19)
	Career	Same
FTA	<u>Season</u>	4 vs. West Virginia (11/29/19)
	Career	Same
Rebounds	<u>Season</u>	10 vs. Missouri (11/28/19)
	Career	13 vs. Texas State (11/9/18)
Assists	Season	1 - done twice
	Career	1 - done five times
Blocks	Season	
	Career	3 - done twice
Steals		8 vs. West Virginia (11/29/19)
	Career	Same
Turnovers		2 - done twice
	Career	2 - done three times
Min. Played	Season	33 vs. Missouri (11/28/19)
	Career	Same

GAME-BY-GAME STATISTICS

			Tota	I	3-Point	ers	Free th	irows		Rebou	nds								
Opponent	Date gs	min	fg-fga	pct	3fg-fga	pct	ft-fta	pct	off	def	tot	avg	pf	а	t/o	blk	stl	pts	avg
UC RIVERSIDE	11/05/19 *	17	1-5	.200	0-0	.000	0-0	.000	6	2	8	8.0	4	0	2	0	2	2	2.0
NORTHERN ARIZ.	11/08/19 *	21	4-6	.667	0-0	.000	1-2	.500	2	3	5	6.5	3	0	1	0	1	9	5.5
HOUSTON	11/12/19	4	1-3	.333	0-0	.000	0-0	.000	2	1	3	5.3	0	0	0	1	0	2	4.3
at New Mexico St.	11/17/19	16	2-3	.667	0-1	.000	0-0	.000	0	8	8	6.0	2	0	0	3	0	4	4.3
at UTEP	11/19/19	16	6-7	.857	0-0	.000	1-1	1.000	5	3	8	6.4	0	0	1	1	2	13	6.0
vs Missouri	11/28/19 *	33	2-5	.400	0-0	.000	1-2	.500	5	5	10	7.0	3	1	0	1	3	5	5.8
vs West Virginia	11/29/19 *	31	7-10	.700	0-1	.000	2-4	.500	3	2	5	6.7	4	1	2	0	8	16	7.3
at Boise St.	12/04/19 *	24	6-9	.667	0-0	.000	0-0	.000	2	5	7	6.8	1	0	0	1	3	12	7.9
WYOMING	12/07/19 *	27	4-10	.400	0-1	.000	0-0	.000	1	5	6	6.7	1	0	0	0	0	8	7.9
Totals	6	189	33-58	.569	0-3	.000	5-9	.556	26	34	60	6.7	18	2	6	7	19	71	7.9

McGRUDER'S CAREER STATS AT UNM

			Total		3-Point		F-Throw	ſS		Rebo	unds								Scori	ng
Season	gp-gs	min/avg	fg-fga	pct	fg-fga	pct	ft-fta	pct	off	def	tot	avg	pf	fo	ast	to	blk	stl	pts	avg
2018-19	26-0	213/8.2	33-58	.569	0-0	.000	7-18	.389	32	39	71	2.7	17	0	3	7	14	24	73	2.8
2019-20	9-6	189/21.0	33-58	.569	0-3	.000	5-9	.556	26	34	60	6.7	18	0	2	6	7	19	71	7.9
TOTAL	35-6	402/11.5	66-116	.569	0-3	.000	12-27	.444	58	73	131	3.7	35	0	5	13	21	43	144	4.1





Career

Min. Played

Same

Season 33 vs. Houston (11/12/19) Career Same



Howell's Top Performances najala howell Points Season 26 vs. Houston (11/12/19) G | 5-10 | RsSR | DeSoto, Texas (UTEP) Career Same FGM Season 8 vs. Houston (11/12/19) Career Same FT % PPG FG % **3PT** % RPG **APG** SPG BPG *mpg* FGA Season 14 vs. UC Riverside (11/5/19) Career Same 8.6 .344 .077 .765 4.4 1.5 *0.9* 20.6 **3PT FGM** Season 1 vs. Houston (11/12/19) Career NOTEWORTHY **3PT FGA** Season 4 vs. Missouri (11/28/19) » Transferring from UTEP - eligible to play in 2019-20 after FTM Season 9 vs. Houston (11/12/19) Career sitting out the 2018-19 season due to NCAA transfer rules FTA eason 11 vs. Houston (11/12/19) » Started all 31 games in 2017-18 for UTEP and led the team in Career Same Season 8 vs. Houston (11/12/19 Career Same 3PT% (.359) Rebounds » Ranked second on team in scoring (11.9) and rebounding Assists Season 4 vs. Houston (11/12/19 (6.3 rpg) » In HS was named the MVP of the Texas Girls Coaches Blocks Season Association All-Star Game in summer of 2015 Steals Season <u>4 vs. Houston (11/12/19)</u> Career Same » Two-time Texas Association of Basketball Coaches All-State First Team Turnover Season 2 - done four times

GAME-BY-GAME STATISTICS

				Tota	I	3-Point	ers	Free th	rows		Rebou	nds								
Opponent	Date	gs	min	fg-fga	pct	3fg-fga	pct	ft-fta	pct	off	def	tot	avg	pf	а	t/o	blk	stl	pts	avg
UC RIVERSIDE	11/05/19	*	25	3-14	.214	0-2	.000	3-4	.750	3	2	5	5.0	0	3	2	0	1	9	9.0
NORTHERN ARIZ.	11/08/19	*	26	3-9	.333	0-1	.000	2-3	.667	3	2	5	5.0	0	2	2	0	1	8	8.5
HOUSTON	11/12/19	*	33	8-12	.667	1-2	.500	9-11	.818	4	4	8	6.0	1	4	2	0	4	26	14.3
at New Mexico St.	11/17/19	*	9	0-2	.000	0-1	.000	2-2	1.000	1	1	2	5.0	1	0	0	0	0	2	11.3
at UTEP	11/19/19	*	17	2-7	.286	0-2	.000	0-0	.000	2	4	6	5.2	4	2	2	0	0	4	9.8
vs Missouri	11/28/19	*	28	4-11	.364	0-4	.000	3-5	.600	1	3	4	5.0	4	1	1	0	1	11	10.0
vs West Virginia	11/29/19	*	19	1-6	.167	0-1	.000	7-9	.778	1	3	4	4.9	0	0	2	0	0	9	9.9
at Boise St.	12/04/19	*	8	0-0	.000	0-0	.000	0-0	.000	0	1	1	4.4	0	0	1	0	0	0	8.6
Totals		8	165	21-61	.344	1-13	.077	26-34	.765	15	20	35	4.4	10	12	12	0	7	69	8.6

HOWELL'S CAREER STATS AT UNM

			Total		3-Point		F-Throw	s		Rebo	unds								Scori	ng
Season	gp-gs	min/avg	fg-fga	pct	fg-fga	pct	ft-fta	pct	off	def	tot	avg	pf	fo	ast	to	blk	stl	pts	avg
2019-20	8-8	165/20.6	21-61	.344	1-13	.077	26-34	.765	15	20	35	4.4	10	0	12	12	0	7	69	8.6
TOTAL	8-8	165/20.6	21-61	.344	1-13	.077	26-34	.765	15	20	35	4.4	10	0	12	12	0	7	69	8.6







OBO!

ΟΙςι	O RA	BERT	rsnn	1					Robei	rtson's	Top Performances
									Points	Season	14 vs. Wyoming (12/7/19)
G 5-8	RsSR	San F	rancisc	o, Calif.	(Kans	as)				Career	28 at Houston (11/24/18)
									FGM	Season	6 vs. Wyoming (12/7/19)
										Career	11 - done twice
PPG	FG %	3PT %	FT %	RPG	APG	SPG	BPG	<i>mpg</i>	FGA	Season	11 vs. Wyoming (12/7/19)
6.5	.344	.500	.000	1.3	3.3	0.8	0.3	17.8		Career	25 at Houston (11/24/18)
		1.000							3PT FGM	Season	2 vs. Wyoming (12/7/19)
					-	Career	4 at Boise St. (3/4/19)				
			ппті		2 T U L				3PT FGA	Season	3 - done twice
										Career	9 at Fresno St. (2/16/19)
· 2∩10 ·		lewcom	or of the	Voor					FTM	Season	
										Career	7 - done twice
		W /All-D							FTA	Season	1 vs. Missouri (11/28/19)
Regist	tered tri	ple-doul	ole agaiı	nst Hous	ston; 7tł	n triple-o	double ir	n UNM		Career	10 - done twice
history									Rebounds	Season	3 vs. Wvoming (12/7/19)
Plave	d in the	first 29 d	names h	efore si	Ifferina		n-endinc	r knee		Career	11 at Houston (11/24/18)
5		iular sea:			incinig	a 500501		9 10100	Assists	Season	6 at Boise State (12/4/19)
, ,	0								A331313	Career	16 vs. Oklahoma (11/28/18)
	-	3 ppg, 6.				-			Blocks	Season	1 at Boise State (12/4/19)
All four	ur of thc	ose majo	r stat ca	itegories	s rankec	l in the ⁻	Top-15 ir	٦	BIOCKS	Career	3 vs. San Diego State (1/16/19
he MW	' (first in	assists	and stea	als, eiaht	h in sco	orina. an	d 14th ir	ו	Steals	Season	1 - done three times
rebound									Steals	Career	5 - done four times
	0,			- ایر المیرم		ALICI			Turneyers	Concer	2 - done three times
	-	uard and	a #82 0\	erall pla	iyer out	of HS b	у		Turnovers	<u>Season</u> Career	13 at Houston (11/24/18)
Prospec	ctNation	l								~	07 1 0 1 01 1 (10/4/00)
» Recei	ved a M	cDonald	's All-Ar	nerica N	ominat	ion in 20	015		Min. Played	<u>Season</u> Career	23 at Boise State (12/4/19) 43 at Houston (11/24/18)

GAME-BY-GAME STATISTICS

			Tota		3-Poin	ters	Free th	rows		Rebou	nds								
Opponent	Date gs	min	fg-fga	pct	3fg-fga	pct	ft-fta	pct	off	def	tot	avg	pf	а	t/o	blk	stl	pts	avg
vs Missouri	11/28/19	16	2-6	.333	1-3	.333	0-1	.000	0	0	0	0.0	1	4	2	0	1	5	5.0
vs West Virginia	11/29/19	12	1-5	.200	1-1	1.000	0-0	.000	0	0	0	0.0	2	1	2	0	1	3	4.0
at Boise St.	12/04/19	23	2-10	.200	0-1	.000	0-0	.000	0	2	2	0.7	0	6	2	1	1	4	4.0
WYOMING	12/07/19 *	20	6-11	.545	2-3	.667	0-0	.000	0	3	3	1.3	1	2	1	0	0	14	6.5
Totals	1	71	11-32	.344	4-8	.500	0-1	.000	0	5	5	1.3	4	13	7	1	3	26	6.5

ROBERTSON'S CAREER STATS AT UNM

			Total		3-Point		F-Throw	S		Rebo	ounds								Scoring
Season	gp-gs	min/avg	fg-fga	pct	fg-fga	pct	ft-fta	pct	off	def	tot	avg	pf	fo	ast	to	blk	stl	pts avg
2018-19 2019-20	29-29 4-1	861/29.7 71/17.8	159-412 11-32	.386 .344	27-95 4-8	.284 .500	69-119 0-1	.580 .000	24 0	124 5	148 5	5.1 1.3	81 4	2 0	192 13	158 7	13 1	68 3	414 14.3 26 6.5







JAEL	nyn	Ne I a	CFR	ΠΟ					De La (Cerda's	s Top Performances
G 5-6					HS)				Points	<u>Season</u> Career	26 vs. NM State (11/17/19) 31 vs. San Jose State (2/27/19)
							1		FGM	<u>Season</u> Career	8 vs. NM State (11/17/19) 12 vs. San Jose State (2/27/19)
PPG	FG %	3PT %	FT %	RPG	APG	SPG	BPG	<i>MPG</i>	FGA	Season	22 vs. NM State (11/17/19)
10.1	.392	.400	.810	2.8	1.6	1.0		21.8		Career	Same
	~	·				~	~	·	3PT FGM	<u>Season</u> Career	4 vs. NM State (11/17/19) 7 vs. San Jose State (2/27/19)
			пот		DTUL						
		1	note	JUU	1				3PT FGA	<u>Season</u> Career	9 vs. NM State (11/17/19) 13 - done twice
» Playe	d in 30		and m	ado fiv	oro	- FTM	Season	6 vs. NM State (11/17/19)			
-		-				Career	6 - Done twice				
	-	atalyst o			FTA	Season	6 vs. NM State (11/17/19)				
		bench a	as she s	scored	31 poin	ts vs. Sa	an Jose	State		Career	8 at New Mexico St. (12/15/18)
(2/27/1	9)								Rebounds	<u>Season</u> Career	5 - done twice 7 - done twice
» Tied a	as the t	team's f	ourth-l	eading	scorer	on the	season		Assists		8 vs. NM State (11/17/19)
averagi	ina 76	nna		0					ASSISTS	<u>Season</u> Career	Same
-	-	amed th	ng 2016	-17 Nov	Movic	o Gato	rado DI:	aver of	Blocks	Season	
					VINEAIC	O Oato		ayer or		Career	1 - done twice
		omen's							Steals	Season	3 vs. UC Riverside (11/5/19)
» Led F	Roswell	HS to t	the 2010	6 New I	Mexico	5A Sta	te			Career	4 vs. Air Force (1/2/19)
Champ	ionship)							Turnovers	<u>Season</u> Career	3 at Boise State (12/4/19) 3 - done six times
» Name	ed as a	2016 A	ll-State	honore	e as w	ell as ar	n Adida	is All-			
Americ	an								Min. Played	<u>Season</u> Career	<u>33 at Boise State (12/4/19)</u> 44 vs. San Diego St. (3/11/19)

GAME-BY-GAME STATISTICS

			Tota		3-Point	ers	Free th	rows		Rebou	nds								
Opponent	Date gs	min	fg-fga	pct	3fg-fga	pct	ft-fta	pct	off	def	tot	avg	pf	а	t/o	blk	stl	pts	avg
UC RIVERSIDE	11/05/19	24	5-12	.417	0-4	.000	3-4	.750	2	1	3	3.0	0	0	1	0	3	13	13.0
NORTHERN ARIZ.	11/08/19 *	15	2-4	.500	0-1	.000	1-1	1.000	1	4	5	4.0	2	1	0	0	1	5	9.0
HOUSTON	11/12/19	8	1-5	.200	0-0	.000	0-0	.000	2	1	3	3.7	1	0	1	0	1	2	6.7
at New Mexico St.	11/17/19	32	8-22	.364	4-9	.444	6-6	1.000	4	0	4	3.8	2	8	2	0	1	26	11.5
at UTEP	11/19/19	24	4-8	.500	3-5	.600	1-2	.500	0	1	1	3.2	4	1	2	0	0	12	11.6
vs Missouri	11/28/19	17	0-4	.000	0-1	.000	0-0	.000	1	0	1	2.8	1	0	0	0	1	0	9.7
vs West Virginia	11/29/19	15	2-6	.333	2-3	.667	3-4	.750	0	1	1	2.6	1	0	1	0	1	9	9.6
at Boise St.	12/04/19	33	7-13	.538	3-6	.500	2-2	1.000	0	2	2	2.5	0	3	3	0	1	19	10.8
WYOMING	12/07/19	28	2-5	.400	0-1	.000	1-2	.500	0	5	5	2.8	2	1	2	0	0	5	10.1
Totals	1	196	31-79	.392	12-30	.400	17-21	.810	10	15	25	2.8	13	14	12	0	9	91	10.1

De la Cerda's career stats at unm

			Total		3-Point		F-Throw	s		Rebo	unds								Scori	ng
Season	gp-gs	min/avg	fg-fga	pct	fg-fga	pct	ft-fta	pct	off	def	tot	avg	pf	fo	ast	to	blk	stl	pts	avg
2017-18 2018-19 2019-20	13-0 30-5 9-1	35/2.7 558/18.6 196/21.8	8-20 82-221 31-79	.400 .371 .392	2-10 40-135 12-30	.200 .296 .400	5-6 25-32 17-21	.833 .781 .810	2 12 10	5 75 15	7 87 25	0.5 2.9 2.8	3 25 13	0 0 0	2 44 14	4 30 12	1 1 0	5 30 9	23 229 91	1.8 7.6 10.1
TOTAL	52-6	789/15.2	121-320	.378	54-175	.309	47-59	.797	24	95	119	2.3	41	0	60	46	2	44	343	6.6

www.golobos.com | @unmlobowbb







	AUT	umn	UIA 1	TS						W	atts' To	p Performances
			entenni		(Hiah	lands P	anch H	S)		Points	<u>Season</u> Career	2 vs. Wyoming (12/7/19) Same
	1 0-1		entenni	ai, coic	. (High			5)		FGM	<u>Season</u> Career	1 vs. Wyoming (12/7/19) Same
Ш	PPG	FG %	3PT %	FT %	RPG	APG	SPG	BPG	<i>MPG</i>	FGA	Season	1 - done twice
	0.5	.500			0.3	0.0	0.0	0.0	2.5		Career	Same
		I	1			I	I	1		3PT FGM	<u>Season</u> Career	
				note	WO	RTHY				3PT FGA	<u>Season</u> Career	
	-		ghlands					-		FTM	<u>Season</u> Career	
	<mark>»</mark> 3-sta by ESF		t and ra	ated as	the #13	forwa	rd in th	e 2019	class	FTA	<u>Season</u> Career	
:	» Three	e-time r	recipien			-	ue Firs	t Team	honors	S Rebounds	<u>Season</u> Career	<u>1 vs. UC Riverside (11/5/19)</u> Same
			Co-MV 5.4 ppg		0	in HS				Assists	<u>Season</u> Career	
		0	club ba		10	olorado	Basket	tball Cl	ub	Blocks	<u>Season</u> Career	
										Steals	Career	

Turnover

Min. Played

Caree

Season 6 vs. Wyoming (12/7/19) Career Same

GAME-BY-GAME STATISTICS

			Tota	al	3-Point	ers	Free th	nrows		Rebou	nds	1							
Opponent	Date gs	min	fg-fga	pct	3fg-fga	pct	ft-fta	pct	off	def	tot	avg	pf	а	t/o	blk	stl	pts	avg
UC RIVERSIDE	11/05/19	3	0-1	.000	0-0	.000	0-0	.000	1	0	1	1.0	0	0	0	0	0	0	0.0
at New Mexico St.	11/17/19	0	0-0	.000	0-0	.000	0-0	.000	0	0	0	0.5	0	0	0	0	0	0	0.0
at UTEP	11/19/19	1	0-0	.000	0-0	.000	0-0	.000	0	0	0	0.3	1	0	0	0	0	0	0.0
WYOMING	12/07/19	6	1-1	1.000	0-0	.000	0-0	.000	0	0	0	0.3	0	0	0	0	0	2	0.5
Totals	0	10	1-2	.500	0-0	.000	0-0	.000	1	0	1	0.3	1	0	0	0	0	2	0.5

WATTS' CAREER STATS AT UNM

			Total		3-Point		F-Throw	s		Rebo	unds								Scorir	ng
Season	gp-gs	min/avg	fg-fga	pct	fg-fga	pct	ft-fta	pct	off	def	tot	avg	pf	fo	ast	to	blk	stl	pts	avg
2019-20	4-0	10/2.5	1-2	.500	0-0	.000	0-0	.000	1	0	1	0.3	1	0	0	0	0	0	2	0.5
TOTAL	4-0	10/2.5	1-2	.500	0-0	.000	0-0	.000	1	0	1	0.3	1	0	0	0	0	0	2	0.5







7	070	RIO A	SOBII	15011	1					Robi	nson's Top Performances
			Anchora			oct US				Points	<u>Season</u> Career
	F 0-2	F K F	ALICHOLA	ge, Ala	ska (vv	est hs)				FGM	
										FGM	<u>Season</u> Career
	PPG	FG %	3PT %	FT %	RPG	APG	SPG	BPG	<i>mpg</i>	FGA	Season
	0.0				0.0	0.0	0.0	0.0	1.0		Career
		1	1							3PT FGM	Season
				noti	-1110		-	Career			
				note	WU		3PT FGA	<u>Season</u> Career			
										-	Career
	» Playe	ed at W	'est And	horage	e HS tor	r head d	coach (Charlie I	ngle	FTM	Season Career
	» 4-sta	ar recru	it and ra	ated as	the #15	5 post a	ind #90) overa			
	nrosne	ect in th	e 2019	-lass hy		۰ ۱۸/				FTA	<u>Season</u> Career
	• •			5						Rebounds	
		ed all-s	tate thr	ee time	s with	inst tea	am non	ors com	ning in	Rebounds	<u>Season</u> Career
	2018									Assists	Season
	» Aver	aged 17	points,	18 rebo	ounds a	and 3 b	locks p	er gam	е	A331313	Career
		-	club ba					-		Blocks	Season
	** / (150	prayea		Shetbu			u stars				Career
										Steals	Season
											Career

Turnovers

Min. Played

Caree

<u>Season 1 at UTEP (11/19/19)</u> Career Same

GAME-BY-GAME STATISTICS

			Total		3-Point	ers	Free th	rows		Rebou	nds								
Opponent	Date gs	min	fg-fga	pct	3fg-fga	pct	ft-fta	pct	off	def	tot	avg	pf	а	t/o	blk	stl	pts	avg
at UTEP	11/19/19	1	0-0	.000	0-0	.000	0-0	.000	0	0	0	0.0	0	0	0	0	0	0	0.0
Totals	0	1	0-0	.000	0-0	.000	0-0	.000	0	0	0	0.0	0	0	0	0	0	0	0.0

ROBINSON'S CAREER STATS AT UNM

			Total		3-Point		F-Throw	s		Rebo	unds							- 1	Scorii	ng
Season	gp-gs	min/avg	fg-fga	pct	fg-fga	pct	ft-fta	pct	off	def	tot	avg	pf	fo	ast	to	blk	stl	pts	avg
2019-20 TOTAL	1-0 1-0	1/1.0 1/1.0	0-0 0-0	.000 .000	0-0 0-0	.000. .000.	0-0 0-0	.000 .000	0 0	0 0	0 0	0.0 0.0	0 0	0.0 0.0						





6 vs. NM State (11/17/19)

<u>33 vs. NM State (11/17/19)</u> Same

Same

Turnovers

Min. Played

Season Career

<u>Season</u> Career



OBOS

5	ONT	nnio	AND	FRSI	n					Ande	erson's	Top Performances
			Cibolc			n P. Ste	ele HS))		Points	<u>Season</u> Career	15 vs. Missouri (11/28/19) Same
	· · ·				、 J					FGM	<u>Season</u> Career	6 vs. Northern Ariz. (11/8/19) Same
	PPG	FG %	3PT %	FT %	RPG	APG	SPG	BPG	<i>MPG</i>			
	8.4	.457	.250	.625	4.6	1.0	0.8	1.2	24.0	FGA	<u>Season</u> Career	14 vs. Houston (11/12/19) Same
	0.7		.200	.020	7.0	1.0	0.0	1.2	27.0	3PT FGM	Season	3 vs. Missouri (11/28/19)
							-			-	Career	Same
				note		RTHY				3PT FGA	<u>Season</u>	5 vs. Wyoming (12/7/19)
										_	Career	Same
	» Plave	ed in all	31 gam	es for t	heloh	os as a	sonhoi	more		FTM	Season	2 - done twice
											Career	5 at Air Force (12/28/17)
1	» Aver	aged I/	'.9 minu	ites per	game,	and wa	as a 46	% shoo	ter	FTA	Season	4 at Boise State (12/4/19)
1	overall	from th	he floor	(65-of-	-141) an	d a 749	% shoot	er fron	n the		Career	6 vs. Saint Mary's (3/15/18)
	-		e (34-of		,					Rebounds	Season	11 vs. Northern Ariz. (11/8/19)
		-		- /							Career	Same
	» Also	averag	ed 5.6 p	points p	er gam	ne and 3	3.8 rebo	ounds p	ber	Assists	Season	3 vs. NM State (11/17/19)
	game									A331313	Career	3 - done three times
	0		f	av atavt	ام مند ما	ام م مم م ما	la a a l (+			Blocks	Season	6 vs. UC Riverside (11/5/19)
			four-ye			named	Dack-t	o-back		BIOCKS	Career	Same
	Defens	sive Pla	yer of th	he Year						Charles	C	2
		-	IS acco			· ///_C+:	ato All-	Distric	+ ∧II_	Steals	<u>Season</u> Career	2 vs. Missouri (11/28/19) 3 - done three times
	M AUUI	CIOIIdI I	15 0000	iades III	CIUCEU		ate, All	DISTINC	ι, ΜΠ-			

Area, and All-Region

GAME-BY-GAME STATISTICS

			Tota		3-Point	ters	Free th	irows		Rebou	nds								
Opponent	Date gs	s min	fg-fga	pct	3fg-fga	pct	ft-fta	pct	off	def	tot	avg	pf	а	t/o	blk	stl	pts	avg
UC RIVERSIDE	11/05/19 *	21	2-7	.286	0-4	.000	0-0	.000	1	2	3	3.0	1	1	0	6	1	4	4.0
NORTHERN ARIZ.	11/08/19	27	6-9	.667	2-4	.500	0-0	.000	3	8	11	7.0	3	2	2	1	1	14	9.0
HOUSTON	11/12/19 *	31	5-14	.357	0-3	.000	1-2	.500	1	4	5	6.3	3	1	3	1	1	11	9.7
at New Mexico St.	11/17/19 *	33	4-9	.444	0-2	.000	0-0	.000	2	6	8	6.8	1	3	6	1	0	8	9.3
at UTEP	11/19/19 *	14	2-3	.667	1-2	.500	0-0	.000	1	2	3	6.0	4	1	1	0	1	5	8.4
vs Missouri	11/28/19 *	14	5-8	.625	3-4	.750	2-2	1.000	1	1	2	5.3	5	0	0	0	2	15	9.5
vs West Virginia	11/29/19 *	31	3-5	.600	0-2	.000	0-0	.000	0	2	2	4.9	5	0	0	0	1	6	9.0
at Boise St.	12/04/19 *	27	3-7	.429	1-2	.500	2-4	.500	1	6	7	5.1	2	1	0	2	0	9	9.0
WYOMING	12/07/19 *	18	2-8	.250	0-5	.000	0-0	.000	0	0	0	4.6	1	0	1	0	0	4	8.4
Totals	8	216	32-70	.457	7-28	.250	5-8	.625	10	31	41	4.6	25	9	13	11	7	76	8.4

ANDERSON'S CAREER STATS AT UNM

			Total		3-Point		F-Throw	s		Rebo	unds								Scori	ng
Season	gp-gs	min/avg	fg-fga	pct	fg-fga	pct	ft-fta	pct	off	def	tot	avg	pf	fo	ast	to	blk	stl	pts	avg
2017-18	32-1	417/13.0	52-91	.571	2-10	.200	24-40	.600	31	65 72	96	3.0	50	0	5	17	34	13 24	130	4.1
2018-19 2019-20	31-0 9-8	556/17.9 216/24.0	65-141 32-70	.461 .457	10-33 7-28	.303 .250	34-46 5-8	.739 .625	45 10	72 31	117 41	3.8 4.6	64 25	2	19 9	36 13	27 11	24 7	174 76	5.6 8.4
TOTAL	72-9	1189/16.5	149-302	.493	19-71	.268	63-94	.670	86	168	254	3.5	139	4	33	66	72	44	380	5.3







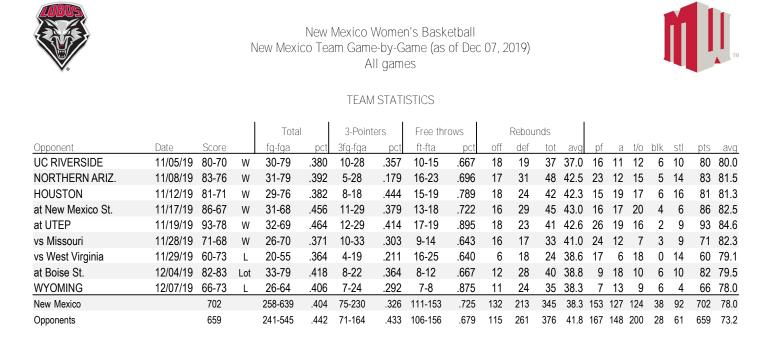
New Mexico Women's Basketball New Mexico Combined Team Statistics (as of Dec 07, 2019) All games



	RECOR				ov	'ERAL	.L	н	OME			WAY			NEU		L	_				
	ALL GA		_			6-3			3-1			2-1				-1						
	CONFE			-		0-2			0-1			0-1				-0						
	NON-C	UNFE	RENC	E		6-1			3-0			2-0			1.	-1						
					Total		3-Poi	nt	F-Thro	W		Rebou	inds									
##	Player	gp-gs	min	avg	fg-fga	fg%	3fg-fga	3fg%	ft-fta	ft%	off	def	tot	avg	pf	dq	а	to	blk		pts	avg
03	HURST, Ahlise	9-9	328	36.4	41-94	.436	32-69	.464	10-12	.833	1	20	21	2.3	18	0	17	12	3	19	124	13.8
04	EVERETT, Jayla	9-7			38-125	.304	13-52	.250	21-30	.700	8	10	18	2.0	15	0	34	27	7	14	110	12.2
05	HOSEY, Jordan	7-3		23.7	29-57	.509	0-3	.000	16-22	.727	31	24	55	7.9	15	1	3	7	7	5	74	10.6
23	DE LA CERDA, Jaedy	9-1		21.8	31-79	.392	12-30	.400	17-21	.810	10	15	25	2.8	13	0	14	12	0	9	91	10.1
14	HOWELL, Najala	8-8		20.6	21-61	.344	1-13	.077	26-34	.765	15	20	35	4.4	10	0	12	12	0	7	69	8.6
32	ANDERSON, Antonia	9-8		24.0	32-70	.457	7-28	.250	5-8	.625	10	31	41	4.6	25	2	9		11	7	76	8.4
13	MCGRUDER, Shaiquel	9-6		21.0	33-58	.569	0-3	.000	5-9	.556	26	34	60	6.7	18	0	2	6	7	19	71	7.9
15	ROBERTSON, Aisia	4-1		17.8	11-32	.344	4-8	.500	0-1	.000	0	5	5	1.3	4	0	13	7	1	3	26	6.5
12	KENNEDY-HOPOATE	8-2		16.6	11-27	.407	5-13	.385	8-8	1.000	8	17	25	3.1	23	1	5	14	2	3	35	4.4
01	CARTER, Corina	9-0		11.3	10-33	.303	1-10	.100	3-8	.375	3	14	17	1.9	11	0	18	12	0	6	24	2.7
24	WATTS, Autumn	4-0	10		1-2	.500	0-0	.000	0-0	.000	1	0	1	0.3	1	0	0	0	0	0	2	0.5
00	AVENT, Andriana	1-0	1		0-1	.000	0-1	.000	0-0	.000	0	0	0	0.0	0	0	0	0	0	0	0	0.0
25	ROBINSON, Azaria	1-0	1	1.0	0-0	.000	0-0	.000	0-0	.000	0	0	0	0.0	0	0	0	0	0	0	0	0.0
_	Team										19	23	42					2				
	Total	9	1825		258-639		75-230		111-153	.725	132	213	345		153		127	124	38		702	78.0
	Opponents	9	1825		241-545	.442	71-164	.433	106-156	.679	115	261	376	41.8	167	-	148	200	28	61	659	73.2
									5.	_									_			
	EAM STATISTICS			NM	OP				Date		ppone								Scor			Att.
	CORING Points per game			702 78.0	65 73				11/05/19								W		80-7			349 956
-	Scoring margin			-4.8	75.	-			11/08/19 11/12/19		ORTH OUST		ARIZ.				W W		83-7 81-7			856 825
	ELD GOALS-ATT		258-		241-54	15			11/17/19		New		o St.				W		86-6			944
F	ield goal pct			404	.44				11/19/19		UTEF		• •				W		93-7			352
	POINT FG-ATT		75-		71-16				11/28/19	VS	Miss	ouri					W		71-6	68		302
	-point FG pct			326	.43				11/29/19		West	•	nia				L		60-7			107
	-pt FG made per game REE THROWS-ATT		111-	8.3 153	106-15	.9			12/04/19		Boise						Lo		82-8			829 405
	Free throw pct			725	.67			-	12/07/19	vv	YOMI	ING					L		66-7	3	5	495
	-Throws made per game			2.3	11.			* =	Conferen	ce dan	ne											
RE	EBOUNDS			345	37					ee gan												
	Rebounds per game			38.3	41	.8																
	Rebounding margin SSISTS			-3.4	14	-																
	ssists per game			127 4.1	16																	
	JRNOVERS			124	20																	
Т	urnovers per game			13.8	22																	
	urnover margin		+	-8.4		-																
	ssist/turnover ratio			1.0	0.																	
	TEALS Steals per game		1	92 10.2		61 .8																
	OCKS			38		.0 28																
	Blocks per game			4.2	3.																	
	TENDANČE			525	353																	
	lome games-Avg/Game		4-4	881	3-104																	
N	leutral site-Avg/Game			-	2-20)4																
Sc	ore by Periods 1	st 2n	d 3rd	d 4t	h OT	Totals	5															
Ne	w Mexico 16					702	2															
Ор	ponents 18	37 13	84 178	8 15	4 6	659)															



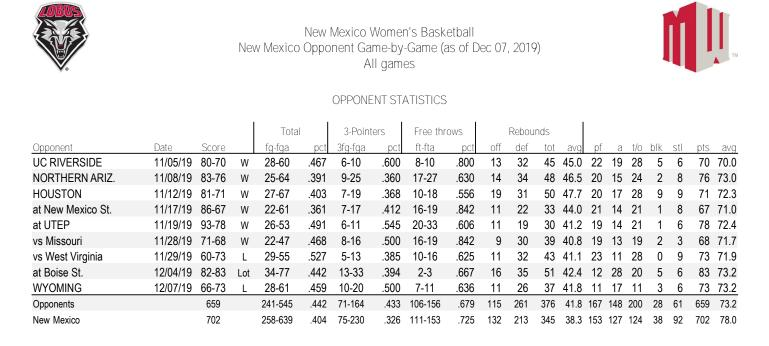




Games played: 9 Points/game: 78.0 FG Pct: 40.4 3FG Pct: 32.6 FT Pct: 72.5 Rebounds/game: 38.3 Assists/game: 14.1 Turnovers/game: 13.8 Assist/turnover ratio: 1.0 Steals/game: 10.2 Blocks/game: 4.2







Games played: 9 Points/game: 73.2 FG Pct: 44.2 3FG Pct: 43.3 FT Pct: 67.9 Rebounds/game: 41.8 Assists/game: 16.4 Turnovers/game: 22.2 Assist/turnover ratio: 0.7 Steals/game: 6.8 Blocks/game: 3.1







New Mexico Women's Basketball New Mexico Team High/Low Analysis (as of Dec 07, 2019) All games

New Mexico - TEAM GAME HIGHS

POINTS 93 at UTEP (11/19/19) 80 at New Mexico SL (11/17/19) 81 HOUSTON (11/12/19) FIELD GOALS MADE 33 at Boise St, (12/04/19) 32 at UTEP (11/19/19) FIELD GOALS MADE 33 at Boise St, (12/04/19) 32 at UTEP (11/19/19) FIELD GOAL ATTEMPTS 79 at Boise St, (12/04/19) 79 UC RIVERSIDE (11/05/19) 70 UC RIVERSIDE (11/05/19) 71 at UTEP (11/19/19) 72 at UTEP (11/19/19) 73 vs Missouri (11/28/19) 74 at UTEP (11/19/19) 75 at UTEP (11/19/19) 76 vs West Virginia (11/29/19) 77 at UTEP (11/19/19) 78 vs West Virginia (11/29/19) 79 vs West Virginia (11/29/19) 76 vs WestVirginia (11/29/19) 7				
83 NORTHERN ARIZ (11/08/19) 82 at Boise St. (12/04/19) 81 HOUSTON (11/12/19) FIELD GOALS MADE 33 at Boise St. (12/04/19) 32 at UTEP (11/19/19) FIELD GOAL ATTEMPTS 79 at Boise St. (12/04/19) 79 NORTHERN ARIZ. (11/08/19) NORTHERN ARIZ. (11/08/19) 79 NORTHERN ARIZ. (11/08/19) NORTHERN ARIZ. (11/08/19) 70 UC RIVERSIDE (11/05/19) NORTHERN ARIZ. (11/07/19) 30 31-88 at UTEP (11/19/19) 70 UC RIVERSIDE (11/05/19) NORTHERN ARIZ. (11/07/19) 30 91 FIELD GOALS MADE 12 at UTEP (11/19/19) 31 at New Mexico St. (11/17/19) At UTEP (11/19/19) 31 at New Mexico St. (11/17/19) At UTEP (11/19/19) 31 at UTEP (11/19/19) At UTEP (11/19/19) 70 at UTEP (11/19/19) At UTEP (11/19/19) 71 at UTEP (11/19/19) At UTEP (11/19/19) 72 vs West Virginia (11/29/19) NORTHERN ARIZ. (11/08/19) 72 vs West Virginia (11/29/19)	POINTS	93		at UTEP (11/19/19)
82 at Boise St. (12/04/19) 81 HOUSTON (11/12/19) FIELD GOALS MADE 33 at Boise St. (12/04/19) 32 at UTEP (11/19/19) FIELD GOAL ATTEMPTS 79 at Boise St. (12/04/19) 79 at OC RIVERSIDE (11/05/19) 79 79 UC RIVERSIDE (11/05/19) 79 UC RIVERSIDE (11/05/19) 79 UC RIVERSIDE (11/05/19) 3 PT FIELD GOALS MADE 12 at UTEP (11/19/19) 3 PT FIELD GOALS MADE 12 at UTEP (11/19/19) 3 PT FG ATTEMPTS 33 vs Missouri (11/28/19) 29 at UTEP (11/19/19) 29 3 PT FG PERCENTAGE 444 (8-18) 414 (12-29) at UTEP (11/19/19) 3 PT FG PERCENTAGE 444 (8-18) 414 (12-29) at UTEP (11/19/19) 6 vs West Virginia (11/29/19) 76 76 95 71 at UTEP (11/19/19) 76 77 at UTEP (11/19/19) 77 78 77.9				
81 HOUSTON (11/12/19) FIELD GOALS MADE 33 at Boise St. (12/04/19) 32 at UTEP (11/19/19) FIELD GOAL ATTEMPTS 79 at Boise St. (12/04/19) 79 NORTHERN ARIZ. (11/08/19) 79 UC RIVERDIDE (11/06/19) 79 UC RIVERDIDE (11/06/19) 79 UC RIVERDIDE (11/06/19) 79 UC RIVERDIDE (11/06/19) 70 At UTEP (11/19/19) 70 At UTEP (11/19/19) 70 At UTEP (11/19/19) 71 at UTEP (11/19/19) 72 At UTEP (11/19/19) 73 TI at New Mexico St. (11/17/19) 74 At UTEP (11/19/19) 75 3 vs Wissouri (11/28/19) 76 At UTEP (11/19/19) 77 at UTEP (11/19/19) 78 At UTEP (11/19/19) 78 At UTEP (11/19/19) 79 at UTEP (11/19/19) 79 at UTEP (11/19/19) 79 at UTEP (11/19/19) 79 st Veest Virginia (11/29/19)				
FIELD GOALS MADE 33 at Boise St. (12/04/19) 32 at UTEP (11/19/19) FIELD GOAL ATTEMPTS 79 at Boise St. (12/04/19) 79 UC RIVERSIDE (11/05/19) 70 UC RIVERSIDE (11/05/19) 70 THED GOALS MADE 11 at New Mexico St. (11/17/19) 3 PT FG ATTEMPTS 33 vs Missouri (11/28/19) 29 at UTEP (11/19/19) 3 PT FG PERCENTAGE .444 (8-18) .414 (12-29) at UTEP (11/19/19) 7 at UTEP (11/19/19)				
32 at UTEP (11/19/19) FIELD GOAL ATTEMPTS 79 at Boise St. (12/04/19) 79 NORTH-ERN ARIZ. (11/08/19) 79 UC RIVERSIDE (11/05/19) FIELD GOAL PERCENTAGE .464 (32-69) .456 (31-68) at New Mexico St. (11/17/19) 3 PT FIELD GOALS MADE 12 at UTEP (11/19/19) .3 PT FG ATTEMPTS 33 vs Missouri (11/28/19) .3 PT FG ATTEMPTS 33 vs Missouri (11/28/19) .29 at UTEP (11/19/19)				
FIELD GOAL ATTEMPTS 79 at Boise St. (12/04/19) 79 NORTHERN ARIZ. (11/08/19) 79 UC RIVERSIDE (11/05/19) FIELD GOAL PERCENTAGE .464 (32-69) at UTEP (11/19/19) 3 PT FIELD GOALS MADE 12 at UTEP (11/19/19)	FIELD GOALS MADE			
79 NORTHERN ARIZ. (11/08/19) 79 UC RIVERSIDE (11/05/19) FIELD GOAL PERCENTAGE .464 (32-69) at UTEP (11/19/19) 3 PT FIELD GOALS MADE 12 at UTEP (11/19/19) 3 PT FG ATTEMPTS 33 vs Missouri (11/28/19) 29 at VUTEP (11/19/19) 3 PT FG PERCENTAGE .444 (8-18) .444 (8-18) HOUSTON (11/12/19) 3 PT FG PERCENTAGE .444 (8-18) .414 (12-29) at UTEP (11/19/19) FREE THROWS MADE 17 at UTEP (11/19/19) FREE THROW ATTEMPTS 25 vs West Virginia (11/29/19) FREE THROW ATTEMPTS 25 vs West Virginia (11/29/19) FREE THROW PERCENTAGE .895 (17-19) .875 (7-8) WYOMING (12/07/19) FREE THROW PERCENTAGE .895 (17-19) .875 (7-8) WYOMING (12/07/19) FREE THROW PERCENTAGE .895 (17-19) .875 (7-8) WYOMING (12/07/19) FREE THROW PERCENTAGE .895 <td></td> <td></td> <td></td> <td></td>				
79 UC RIVERSIDE (11/05/19) FIELD GOAL PERCENTAGE 4.464 (32-69) at UTEP (11/19/19) 3 PT FIELD GOALS MADE 12 at UTEP (11/19/19) 3 PT FIELD GOALS MADE 12 at UTEP (11/19/19) 3 PT FIELD GOALS MADE 12 at UTEP (11/19/19) 3 PT FG ATTEMPTS 33 vs Missouri (11/28/19) 29 at UTEP (11/19/19) at UTEP (11/19/19) 3 PT FG PERCENTAGE 4.44 (8-18) HOUSTON (11/12/19) 3 PT FG PERCENTAGE 4.44 (8-18) HOUSTON (11/12/19) FREE THROWS MADE 17 at UTEP (11/19/19) FREE THROW ATTEMPTS 25 vs West Virginia (11/29/19) FREE THROW PERCENTAGE .875 (r-8) WYOMING (12/07/19) FREE THROW PERCENTAGE .875 (r-8) WYOMING (12/07/19) REBOUNDS 48 NORTHERN ARIZ. (11/08/19) At UTEP (11/19/19) ASSISTS 19 at UTEP (11/19/19) At UTEP (11/19/19) ASSISTS 19 at UTEP (11/19/19) At NORTHERN ARIZ. (11/08/19) ASSISTS 19	FIELD GOAL ATTEMPTS			
FIELD GOAL PERCENTAGE 464 (32-69) at UTEP (11/19/19) 3 PT FIELD GOALS MADE 12 at UTEP (11/19/19) 3 PT FG ATTEMPTS 33 vs Missouri (11/28/19) 29 at UTEP (11/19/19) 3 PT FG PERCENTAGE 444 (8-18) HOUSTON (11/12/19) 3 PT FG PERCENTAGE 444 (12-29) at UTEP (11/19/19) FREE THROWS MADE 17 16 vs West Virginia (11/29/19) 16 vs West Virginia (11/29/19) 17 at UTEP (11/19/19) 18 NORTHERN ARIZ. (11/08/19) FREE THROW ATTEMPTS 25 vs West Virginia (11/29/19) 19 at UTEP (11/19/19) 1				
.456 (31-68) at New Mexico St. (11/17/19) 3 PT FIELD GOALS MADE 12 at UTEP (11/19/19) 3 PT FG ATTEMPTS 11 at New Mexico St. (11/17/19) 3 PT FG ATTEMPTS 33 vs Missouri (11/28/19) 29 at UTEP (11/19/19) 29 at UTEP (11/19/19) 3 PT FG PERCENTAGE .444 (8-18) HOUSTON (11/12/19) 3 PT FG PERCENTAGE .414 (12-29) at UTEP (11/19/19) FREE THROWS MADE 17 16 vs West Virginia (11/29/19) 16 vs West Virginia (11/29/19) 17 at UTEP (11/19/19) 18 vs West Virginia (11/29/19) 19 at UTEP (11/19/19) 10 vs West Virginia (11/29/19) 11 at New Mexico St. (11/17/19) 110 at New Mexico St. (11/17/19) 111 vs West				
3 PT FIELD GOALS MADE 12 at UTEP (11/19/19) 11 at New Mexico St. (11/17/19) 3 PT FG ATTEMPTS 33 vs Missouri (11/28/19) 29 at UTEP (11/19/19) 29 at UTEP (11/19/19) 3 PT FG PERCENTAGE 444 (8-18) HOUSTON (11/12/19) 3 PT FG PERCENTAGE 444 (8-18) HOUSTON (11/12/19) 3 PT FG PERCENTAGE 444 (12-29) at UTEP (11/19/19) FREE THROWS MADE 17 16 vs West Virginia (11/29/19) 16 vs West Virginia (11/29/19) 17 23 NORTHERN ARIZ. (11/08/19) FREE THROW ATTEMPTS 25 vs West Virginia (11/29/19) 23 NORTHERN ARIZ. (11/08/19) 10 FREE THROW PERCENTAGE 895 (17-19) at UTEP (11/19/19) REBOUNDS 48 NORTHERN ARIZ. (11/08/19) 10 ASSISTS 19 at UTEP (11/19/19) 11 STEALS 16 HOUSTON (11/12/19) 14 14 vs	FIELD GOAL PERCENTAGE			
11 at New Mexico St. (11/17/19) 3 PT FG ATTEMPTS 33 vs Missouri (11/28/19) 29 at UTEP (11/19/19) 29 at New Mexico St. (11/17/19) 3 PT FG PERCENTAGE .444 (8-18) HOUSTON (11/12/19) 3 PT FG PERCENTAGE .444 (8-18) HOUSTON (11/12/19) FREE THROWS MADE 17 at UTEP (11/19/19) FREE THROW S MADE 16 vs West Virginia (11/29/19) 16 vs West Virginia (11/29/19) 16 17 at UTEP (11/19/19) 16 18 vs West Virginia (11/29/19) 16 19 NORTHERN ARIZ. (11/08/19) FREE THROW PERCENTAGE .895 (17-19) at UTEP (11/19/19) REBOUNDS 48 NORTHERN ARIZ. (11/08/19) REBOUNDS 48 NORTHERN ARIZ. (11/08/19) ASSISTS 19 at UTEP (11/19/19) ASSISTS 19 at UTEP (11/19/19) STEALS 16 HOUSTON (11/12/19) AUST 14 vs West Virginia (11/29/19)			(31-68)	
3 PT FG ATTEMPTS 33 vs Missouri (11/28/19) 29 at UTEP (11/19/19) 3 PT FG PERCENTAGE .444 (8-18) HOUSTON (11/12/19) 3 PT FG PERCENTAGE .414 .414 (12-29) at UTEP (11/19/19) FREE THROWS MADE 17 at UTEP (11/19/19) FREE THROW SMADE 16 vs West Virginia (11/29/19) FREE THROW ATTEMPTS 25 vs West Virginia (11/29/19) FREE THROW PERCENTAGE .895 (17-19) at UTEP (11/19/19) REBOUNDS 48 NORTHERN ARIZ. (11/08/19) ASSISTS 19 at New Mexico St. (11/17/19) ASSISTS 19 at UTEP (11/19/19) STEALS 16 HOUSTON (11/12/19) BLOCKED SHOTS 6 WYOMING (12/07/19) G at New Mexico St. (11/08/19)	3 PT FIELD GOALS MADE			
29 at UTEP (11/19/19) 29 at New Mexico St. (11/17/19) 3 PT FG PERCENTAGE .444 (8-18) HOUSTON (11/12/19) 3 At UTEP (11/19/19) at UTEP (11/19/19) FREE THROWS MADE 17 at UTEP (11/19/19) 16 vs West Virginia (11/29/19) 16 NORTHERN ARIZ. (11/08/19) FREE THROW ATTEMPTS 25 vs West Virginia (11/29/19) 17 at UTEP (11/19/19) 10 FREE THROW ATTEMPTS 25 vs West Virginia (11/29/19) FREE THROW PERCENTAGE .895 (17-19) at UTEP (11/19/19) FREE THROW PERCENTAGE .895 (17-19) at UTEP (11/19/19) REBOUNDS 48 NORTHERN ARIZ. (11/08/19) 14 ASSISTS 19 at UTEP (11/19/19) ASSISTS 19 at UTEP (11/19/19) STEALS 16 HOUSTON (11/12/19) BLOCKED SHOTS 6 WYOMING (12/07/19) 6 at Boise St. (12/04/19) 6 at Boise St. (12/04/19) 6 at Boise St				
29 at New Mexico St. (11/17/19) 3 PT FG PERCENTAGE .444 (8-18) HOUSTON (11/12/19) .414 (12-29) at UTEP (11/19/19) FREE THROWS MADE 17 at UTEP (11/19/19) 16 vs West Virginia (11/29/19) 16 NORTHERN ARIZ. (11/08/19) FREE THROW ATTEMPTS 25 vs West Virginia (11/29/19) 7 3 NORTHERN ARIZ. (11/08/19) FREE THROW PERCENTAGE .895 (17-19) .875 (7-8) WYOMING (12/07/19) REBOUNDS 48 NORTHERN ARIZ. (11/08/19) .875 (7-8) WYOMING (12/07/19) ASSISTS 19 at UTEP (11/19/19) ASSISTS 19 at UTEP (11/19/19) STEALS 16 HOUSTON (11/12/19) STEALS 16 HOUSTON (11/12/19) BLOCKED SHOTS 6 WYOMING (12/07/19) .6 at New Mexico St. (12/04/19) .6 HOUSTON (11/12/19) .7 .6 UC RIVERSIDE (11/05/19) .7 .6	3 PT FG ATTEMPTS			
3 PT FG PERCENTAGE 444 (8-18) HOUSTON (11/12/19) FREE THROWS MADE 17 at UTEP (11/19/19) FREE THROWS MADE 17 at UTEP (11/19/19) 16 vs West Virginia (11/29/19) 16 NORTHERN ARIZ. (11/08/19) FREE THROW ATTEMPTS 25 vs West Virginia (11/29/19) FREE THROW PERCENTAGE 895 (17-19) at UTEP (11/19/19) FREE THROW PERCENTAGE 895 (17-19) at UTEP (11/19/19) REBOUNDS 48 NORTHERN ARIZ. (11/08/19) REBOUNDS 48 NORTHERN ARIZ. (11/08/19) ASSISTS 19 at UTEP (11/19/19) ASSISTS 19 at UTEP (11/19/19) STEALS 16 HOUSTON (11/12/19) STEALS 16 HOUSTON (11/12/19) BLOCKED SHOTS 6 WYOMING (12/07/19) 6 at Boise St. (12/04/19) 6 HOUSTON (11/12/19) 7 6 UC RIVERSIDE (11/05/19) 7 6 UC RIVERSIDE (11/05/19) 7 20				
.414 (12-29) at UTEP (11/19/19) FREE THROWS MADE 17 at UTEP (11/19/19) 16 vs West Virginia (11/29/19) 16 NORTHERN ARIZ. (11/08/19) FREE THROW ATTEMPTS 25 vs West Virginia (11/29/19) 23 NORTHERN ARIZ. (11/08/19) FREE THROW PERCENTAGE 895 (17-19) 875 (7-8) WYOMING (12/07/19) REBOUNDS 48 NORTHERN ARIZ. (11/08/19) 45 at New Mexico St. (11/17/19) ASSISTS 19 at UTEP (11/19/19) STEALS 16 HOUSTON (11/12/19) STEALS 16 HOUSTON (11/12/19) STEALS 16 HOUSTON (11/12/19) BLOCKED SHOTS 6 WYOMING (12/07/19) 6 at Boise St. (12/04/19) 6 UC RIVERSIDE (11/05/19) 7 10 at New Mexico St. (11/17/19) 6 UC RIVERSIDE (11/05/19) 6 UC RIVERSIDE (11/05/19) 7 70 ws West Virginia (11/29/19) 6 UC				
FREE THROWS MADE 17 at UTEP (11/19/19) 16 vs West Virginia (11/29/19) 6 NORTHERN ARIZ. (11/08/19) FREE THROW ATTEMPTS 25 23 NORTHERN ARIZ. (11/08/19) FREE THROW PERCENTAGE 895 .875 (7-8) WYOMING (12/07/19) REBOUNDS 48 .875 (7-8) .875 (11/19/19) .875 (7-8) .875 (11/19/19) .875 (11/10/19) REBOUNDS 48 .875 at New Mexico St. (11/17/19) ASSISTS 19 at UTEP (11/19/19) .9 HOUSTON (11/12/19) STEALS 16 HOUSTON (11/12/19) STEALS 16 HOUSTON (11/12/19) BLOCKED SHOTS 6 WYOMING (12/07/19) .6 at Boise St. (12/04/19) .6 UC RIVERSIDE (11/05/19) TURNOVERS 20 at New Mexico St. (11/17/19) .7 0 at VEV Virginia (11/29/19)	3 PT FG PERCENTAGE		· · · ·	
16 vs West Virginia (11/29/19) 16 NORTHERN ARIZ. (11/08/19) FREE THROW ATTEMPTS 25 vs West Virginia (11/29/19) 23 NORTHERN ARIZ. (11/08/19) FREE THROW PERCENTAGE .895 (17-19) .875 (7-8) WYOMING (12/07/19) REBOUNDS 48 NORTHERN ARIZ. (11/08/19) ASSISTS 19 at UTEP (11/19/19) ASSISTS 19 at UTEP (11/19/19) STEALS 16 HOUSTON (11/12/19) STEALS 16 HOUSTON (11/12/19) BLOCKED SHOTS 6 WYOMING (12/07/19) 6 at Boise St. (12/04/19)		.414	(12-29)	at UTEP (11/19/19)
16 NORTHERN ARIZ. (11/08/19) FREE THROW ATTEMPTS 25 vs West Virginia (11/29/19) 23 NORTHERN ARIZ. (11/08/19) FREE THROW PERCENTAGE .895 (17-19) .875 (7-8) WYOMING (12/07/19) REBOUNDS 48 NORTHERN ARIZ. (11/08/19) ASSISTS 19 at UTEP (11/19/19) ASSISTS 19 at UTEP (11/19/19) STEALS 16 HOUSTON (11/12/19) STEALS 16 HOUSTON (11/12/19) BLOCKED SHOTS 6 WYOMING (12/07/19) 6 at Boise St. (12/04/19) 6 HOUSTON (11/12/19) 7 14 NORTHERN ARIZ. (11/08/19) 8LOCKED SHOTS 6 WYOMING (12/07/19) 6 at Boise St. (12/04/19) 6 UC RIVERSIDE (11/05/19) 7 11 7 0 8 vs West Virginia (11/29/19) 6 UC RIVERSIDE (11/05/19) 7 18 vs West Virginia (11/29/19) FOULS 26	FREE THROWS MADE			
FREE THROW ATTEMPTS 25 vs West Virginia (11/29/19) 23 NORTHERN ARIZ. (11/08/19) FREE THROW PERCENTAGE .895 (17-19) at UTEP (11/19/19) REBOUNDS .48 NORTHERN ARIZ. (11/08/19) REBOUNDS .48 NORTHERN ARIZ. (11/08/19) ASSISTS .19 at UTEP (11/19/19) ASSISTS .19 at UTEP (11/19/19) STEALS .16 HOUSTON (11/12/19) STEALS .16 HOUSTON (11/29/19) BLOCKED SHOTS .6 .44 .6 .12/07/19) BLOCKED SHOTS .6 .41 .6 .12/07/19) .7 .7 .25 .7 .7 .20 .7 .7 .20 .7 .7 .20 .7 .7 .20 .7 .7 .20 .7 .7 .20 .7 .7 .20 .7 .7 .20 .7 .20		16		
23 NORTHERN ARIZ. (11/08/19) FREE THROW PERCENTAGE .895 (17-19) at UTEP (11/19/19) .875 (7-8) WYOMING (12/07/19) REBOUNDS 48 NORTHERN ARIZ. (11/08/19) 45 at New Mexico St. (11/17/19) ASSISTS 19 at UTEP (11/19/19) STEALS 16 HOUSTON (11/12/19) STEALS 16 HOUSTON (11/12/19) BLOCKED SHOTS 6 WYOMING (12/07/19) 6 at Boise St. (12/04/19) 6 UC RIVERSIDE (11/05/19) TURNOVERS 20 at New Mexico St. (11/17/19) FOULS 26 at UTEP (11/19/19)		16		NORTHERN ARIZ. (11/08/19)
FREE THROW PERCENTAGE .895 (17.19) at UTEP (11/19/19) REBOUNDS 48 NORTHERN ARIZ. (11/08/19) ASSISTS 45 at New Mexico St. (11/17/19) ASSISTS 19 at UTEP (11/19/19) STEALS 16 HOUSTON (11/12/19) STEALS 16 HOUSTON (11/12/19) BLOCKED SHOTS 6 WYOMING (12/07/19) 6 at Boise St. (12/04/19) 6 UC RIVERSIDE (11/05/19) 7 18 vs West Virginia (11/29/19) FOULS 26 at New Mexico St. (11/17/19)	FREE THROW ATTEMPTS			vs West Virginia (11/29/19)
.875 (7-8) WYOMING (12/07/19) REBOUNDS 48 NORTHERN ARIZ. (11/08/19) 45 at New Mexico St. (11/17/19) ASSISTS 19 at UTEP (11/19/19) STEALS 16 HOUSTON (11/12/19) BLOCKED SHOTS 6 WYOMING (12/07/19) 6 at Boise St. (12/04/19) 6 UC RIVERSIDE (11/05/19) 7URNOVERS 20 at New Mexico St. (11/17/19) FOULS 26 at UTEP (11/19/19)		23		NORTHERN ARIZ. (11/08/19)
REBOUNDS 48 NORTHERN ARIZ. (11/08/19) ASSISTS 45 at New Mexico St. (11/17/19) ASSISTS 19 at UTEP (11/19/19) STEALS 16 HOUSTON (11/12/19) STEALS 16 HOUSTON (11/12/19) 14 vs West Virginia (11/29/19) 14 NORTHERN ARIZ. (11/08/19) BLOCKED SHOTS 6 6 at Boise St. (12/04/19) 6 UC RIVERSIDE (11/05/19) 10 RUUSTON (11/12/19) 11 VS West Virginia (11/29/19) 14 NORTHERN ARIZ. (11/08/19) 15 6 16 HOUSTON (11/12/19) 17 6 18 vs West Virginia (11/29/19) 18 vs West Virginia (11/29/19) 18 vs West Virginia (11/29/19) FOULS 26 at UTEP (11/19/19)	FREE THROW PERCENTAGE	.895	(17-19)	at UTEP (11/19/19)
45 at New Mexico St. (11/17/19) ASSISTS 19 at UTEP (11/19/19) 19 HOUSTON (11/12/19) STEALS 16 HOUSTON (11/12/19) 14 vs West Virginia (11/29/19) 14 NORTHERN ARIZ. (11/08/19) BLOCKED SHOTS 6 WYOMING (12/07/19) 6 at Boise St. (12/04/19) 6 UC RIVERSIDE (11/05/19) 10 RVERSIDE (11/05/19) 11 Now Mexico St. (11/17/19) 12 6 13 vs West Virginia (11/29/19) 14 VSTON (11/12/19) 15 6 16 HOUSTON (11/12/19) 17 11/05/19) 18 vs West Virginia (11/29/19) 19 11/15/19) 10 11/15/19) 11 11/19/19)		.875	(7-8)	WYOMING (12/07/19)
ASSISTS 19 at UTEP (11/19/19) 19 HOUSTON (11/12/19) STEALS 16 HOUSTON (11/12/19) 14 vs West Virginia (11/29/19) 14 NORTHERN ARIZ. (11/08/19) BLOCKED SHOTS 6 WYOMING (12/07/19) 6 at Boise St. (12/04/19) 6 HOUSTON (11/12/19) 6 UC RIVERSIDE (11/05/19) 7URNOVERS 20 at New Mexico St. (11/17/19) 18 vs West Virginia (11/29/19) FOULS 26 at UTEP (11/19/19)	REBOUNDS	48		NORTHERN ARIZ. (11/08/19)
19 HOUSTON (11/12/19) STEALS 16 HOUSTON (11/12/19) 14 vs West Virginia (11/29/19) 14 NORTHERN ARIZ. (11/08/19) BLOCKED SHOTS 6 WYOMING (12/07/19) 6 at Boise St. (12/04/19) 6 UC RIVERSIDE (11/05/19) 7URNOVERS 20 at New Mexico St. (11/17/19) 18 vs West Virginia (11/29/19) FOULS 26 at UTEP (11/19/19)		45		at New Mexico St. (11/17/19)
STEALS 16 HOUSTON (11/12/19) 14 vs West Virginia (11/29/19) 14 NORTHERN ARIZ. (11/08/19) BLOCKED SHOTS 6 6 at Boise St. (12/04/19) 6 HOUSTON (11/12/19) 6 UC RIVERSIDE (11/05/19) 7URNOVERS 20 18 vs West Virginia (11/29/19) FOULS 26	ASSISTS	19		at UTEP (11/19/19)
14 vs West Virginia (11/29/19) 14 NORTHERN ARIZ. (11/08/19) BLOCKED SHOTS 6 6 at Boise St. (12/07/19) 6 at Boise St. (12/04/19) 6 HOUSTON (11/12/19) 6 UC RIVERSIDE (11/05/19) 7URNOVERS 20 18 vs West Virginia (11/29/19) FOULS 26		19		HOUSTON (11/12/19)
14 NORTHERN ARIZ. (11/08/19) BLOCKED SHOTS 6 WYOMING (12/07/19) 6 at Boise St. (12/04/19) 6 HOUSTON (11/12/19) 6 UC RIVERSIDE (11/05/19) TURNOVERS 20 at New Mexico St. (11/17/19) 18 vs West Virginia (11/29/19) FOULS 26 at UTEP (11/19/19)	STEALS	16		HOUSTON (11/12/19)
BLOCKED SHOTS 6 WYOMING (12/07/19) 6 at Boise St. (12/04/19) 6 HOUSTON (11/12/19) 6 UC RIVERSIDE (11/05/19) TURNOVERS 20 at New Mexico St. (11/17/19) 18 vs West Virginia (11/29/19) FOULS 26 at UTEP (11/19/19)		14		vs West Virginia (11/29/19)
BLOCKED SHOTS 6 WYOMING (12/07/19) 6 at Boise St. (12/04/19) 6 HOUSTON (11/12/19) 6 UC RIVERSIDE (11/05/19) TURNOVERS 20 at New Mexico St. (11/17/19) 18 vs West Virginia (11/29/19) FOULS 26 at UTEP (11/19/19)		14		NORTHERN ARIZ. (11/08/19)
6 HOUSTON (11/12/19) 6 UC RIVERSIDE (11/05/19) TURNOVERS 20 at New Mexico St. (11/17/19) 18 vs West Virginia (11/29/19) FOULS 26 at UTEP (11/19/19)	BLOCKED SHOTS	6		
6 UC RIVERSIDE (11/05/19) TURNOVERS 20 at New Mexico St. (11/17/19) 18 vs West Virginia (11/29/19) FOULS 26 at UTEP (11/19/19)		6		at Boise St. (12/04/19)
TURNOVERS 20 at New Mexico St. (11/17/19) 18 vs West Virginia (11/29/19) FOULS 26 at UTEP (11/19/19)		6		HOUSTON (11/12/19)
18 vs West Virginia (11/29/19) FOULS 26 at UTEP (11/19/19)		6		UC RIVERSIDE (11/05/19)
18 vs West Virginia (11/29/19) FOULS 26 at UTEP (11/19/19)	TURNOVERS	20		at New Mexico St. (11/17/19)
FOULS 26 at UTEP (11/19/19)		18		
24 vs Missouri (11/28/19)	FOULS	26		
		24		vs Missouri (11/28/19)







New Mexico Women's Basketball New Mexico High/Low Analysis (as of Dec 07, 2019) All games



Opponent - GAME HIGHS

POINTS 83 at Boise St. (12/04/19) 78 at UTEP (11/19/19) 73 WYOMING (12/07/19) 73 ws West Virginia (11/29/19) FIELD GOALS MADE 34 at Boise St. (12/04/19) 77 ws West Virginia (11/29/19) FIELD GOAL ATTEMPTS 77 at Boise St. (12/04/19) FIELD GOAL ATTEMPTS 77 at Boise St. (12/04/19) FIELD GOAL PERCENTAGE .527 (29-55) vs West Virginia (11/29/19) .491 (26-55) vs West Virginia (11/29/19) .491 .491 (26-55) vs West Virginia (11/29/19) .491 .491 (26-53) at UTEP (11/19/19) .491 .491 (26-53) at UTEP (11/19/19) .491 .491 .453 at UTEP (11/19/19) .491 .491 .455 .401 .401 .401 .401 .401 .401 .401 .401 .411 .401 .401 .401 .401 .411 .401 .41108/19) .41108/19				
76 NORTHERN ARIZ. (11/08/19) 73 WYOMING (12/07/19) 73 vs West Virginia (11/29/19) FIELD GOALS MADE 34 at Boise St. (12/04/19) 29 vs West Virginia (11/29/19) FIELD GOAL ATTEMPTS 77 at Boise St. (12/04/19) 67 HOUSTON (11/12/19) FIELD GOAL PERCENTAGE 527 (29-55) 491 (26-53) at UTEP (11/19/19) 3 PT FIELD GOALS MADE 13 at Boise St. (12/04/19) 10 WYOMING (12/07/19) 3 PT FIELD GOALS MADE 13 3 PT FIELD GOALS MADE 13 at Boise St. (12/04/19) 3 PT FG ATTEMPTS 33 at Boise St. (12/04/19) 3 PT FG PERCENTAGE 600 (6-10) UC RVERSIDE (11/05/19) 5 NORTHERN ARIZ. (11/08/19) 17 NORTHERN ARIZ. (11/08/19) FREE THROW ATTEMPTS 33 at UTEP (11/19/19) FREE THROW PERCENTAGE 842 (16-19) at Weskow St. (11/08/19) FREE THROW PERCENTAGE 842 (16-19) at Boise St. (12/04/19) SSISTS	POINTS	83		at Boise St. (12/04/19)
73 WYOMING (12/07/19) 73 vs West Virginia (11/29/19) FIELD GOALS MADE 34 at Boises St. (12/04/19) 77 at Boises St. (12/04/19) FIELD GOAL ATTEMPTS 77 at Boises St. (12/04/19) FIELD GOAL PERCENTAGE 527 (29-55) vs West Virginia (11/29/19) FIELD GOAL PERCENTAGE 527 (29-55) vs West Virginia (11/29/19) 3 PT FIELD GOALS MADE 13 at Boise St. (12/04/19) 3 PT FIELD GOALS MADE 13 at Boise St. (12/04/19) 3 PT FG ATTEMPTS 33 at Boise St. (12/04/19) 3 PT FG PERCENTAGE 600 60-10) UC RIVERSIDE (11/05/19) 3 PT FG PERCENTAGE 600 60-10) UC RIVERSIDE (11/05/19) FREE THROWS MADE 20 at UTEP (11/19/19) FREE THROW ATTEMPTS 33 at UTEP (11/19/19) FREE THROW PERCENTAGE 842 (16-19) vs Mission (11/28/19) FREE THROW PERCENTAGE 842 (16-19) vs Mission (11/28/19) FREE THROW PERCENTAGE 842 (16-19) vs Mission (11/28/19)				
73 vs West Virginia (11/29/19) FIELD GOALS MADE 34 at Boise St. (12/04/19) 29 vs West Virginia (11/29/19) FIELD GOAL ATTEMPTS 77 at Boise St. (12/04/19) 67 HOUSTON (11/12/19) FIELD GOAL PERCENTAGE .527 (29-55) vs West Virginia (11/29/19) 3 PT FIELD GOALS MADE 13 at Boise St. (12/04/19) 3 PT FG ATTEMPTS 33 at Boise St. (12/04/19) 3 PT FG ATTEMPTS 33 at Boise St. (12/04/19) 3 PT FG PERCENTAGE .600 (6-10) UC RIVERSIDE (11/05/19) 3 PT FG PERCENTAGE .600 (6-11) at UTEP (11/19/19) FREE THROW SMADE 20 at UTEP (11/19/19) FREE THROW ATTEMPTS 33 at UTEP (11/19/19) FREE THROW PERCENTAGE .842 (16-19) vs Missouri (11/28/19) FREE THROW PERCENTAGE .842 (16-19) vs Missouri (11/28/19) FREE THROW PERCENTAGE .9 woRTHERN ARIZ. (11/08/19) STEALS .9 vs West Virginia (11/29/19) STEALS .9				
FIELD GOALS MADE 34 at Boise St. (12/04/19) 9 vs West Virginia (11/29/19) FIELD GOAL ATTEMPTS 77 at Boise St. (12/04/19) FIELD GOAL PERCENTAGE 527 (29-55) vs West Virginia (11/29/19) 3 PT FIELD GOALS MADE 13 at Boise St. (12/04/19) 3 PT FIELD GOALS MADE 13 at Boise St. (12/04/19) 3 PT FG ATTEMPTS 33 at Boise St. (12/04/19) 3 PT FG ATTEMPTS 33 at Boise St. (12/04/19) 3 PT FG PERCENTAGE .600 (6-10) UC RIVERSIDE (11/05/19) 55 NORTHERN ARZ. (11/08/19)				
29 vs West Virginia (11/29/19) FIELD GOAL ATTEMPTS 77 at Boise St. (12/04/19) 67 HOUSTON (11/12/19) FIELD GOAL PERCENTAGE 527 (29-55) 491 (26-53) at UTEP (11/19/19) 3 PT FIELD GOALS MADE 13 at Boise St. (12/04/19) 3 PT FG ATTEMPTS 33 at Boise St. (12/04/19) 3 PT FG ATTEMPTS 33 at Boise St. (12/04/19) 3 PT FG PERCENTAGE 600 (6-10) UC RIVERSIDE (11/05/19) 3 PT FG PERCENTAGE 600 (6-11) ut UTEP (11/19/19) FREE THROWS MADE 20 at UTEP (11/19/19) FREE THROW ATTEMPTS 33 at UTEP (11/19/19) FREE THROW ATTEMPTS 33 at UTEP (11/19/19) FREE THROW ATTEMPTS 33 at UTEP (11/19/19) FREE THROW PERCENTAGE 842 (16-19) vs Missouri (11/28/19) REBOUNDS 51 at Boise St. (12/04/19) 10 STSTS 28 at Boise St. (12/04/19) STEALS 9 vs West Virginia (11/29/19)				
FIELD GOAL ATTEMPTS 77 at Boise St. (12/04/19) 67 HOUSTON (11/12/19) FIELD GOAL PERCENTAGE 5.27 (29-55) vs. West Virginia (11/29/19) 3 PT FIELD GOALS MADE 13 at Boise St. (12/04/19) 3 PT FIELD GOALS MADE 13 at Boise St. (12/04/19) 3 PT FG ATTEMPTS 33 at Boise St. (12/04/19) 3 PT FG ATTEMPTS 25 NORTHERN ARIZ. (11/08/19) 3 PT FG PERCENTAGE 600 (6-10) UC RVERSIDE (11/05/19) 5 NORTHERN ARIZ. (11/08/19) 5 Korthern ARIZ. (11/08/19) FREE THROWS MADE 20 at UTEP (11/19/19) FREE THROW ATTEMPTS 33 at UTEP (11/19/19) FREE THROW ATTEMPTS 33 at UTEP (11/19/19) FREE THROW PERCENTAGE 842 (16-19) vs. Missouri (11/28/19) FREE THROW PERCENTAGE 842 (16-19) vs. Missouri (11/28/19) FREE THROW PERCENTAGE 842 (16-19) vs. Missouri (11/28/19) FREE THROW PERCENTAGE 842 (16-19) vs. Missouri (11/28/19) FREE THROW PERCENTAGE 842 (16-19) vs. Missouri (11/28/19) <td>FIELD GOALS MADE</td> <td></td> <td></td> <td></td>	FIELD GOALS MADE			
67 HOUSTON (11/12/19) FIELD GOAL PERCENTAGE 527 (29-55) vs West Virginia (11/29/19) .491 (26-53) at UTEP (11/19/19) 3 PT FIELD GOALS MADE 13 at Boise St. (12/04/19) 3 PT FG ATTEMPTS 33 at Boise St. (12/04/19) 3 PT FG ATTEMPTS 33 at Boise St. (12/04/19) 3 PT FG PERCENTAGE 600 (6-10) UC RIVERSIDE (11/05/19) .545 (6-11) at UTEP (11/19/19) FREE THROWS MADE 20 at UTEP (11/19/19) FREE THROW ATTEMPTS 33 at UTEP (11/19/19) FREE THROW ATTEMPTS 33 at UTEP (11/19/19) FREE THROW PERCENTAGE 842 (16-19) vs Missouri (11/28/19) FREE FREE THROW PERCENTAGE 842 (16-19) vs Mexico St. (11/17/19) FREE ASSISTS 51 at Boise St. (12/04/19) FREE <		29		• • •
FIELD GOAL PERCENTAGE .527 (29-55) vs West Virginia (11/29/19) .491 (26-53) at UTEP (11/19/19) 3 PT FIELD GOALS MADE 13 at Boise St. (12/04/19) .10 WYOMING (12/07/19) WYOMING (12/07/19) 3 PT FG ATTEMPTS 33 at Boise St. (12/04/19) .25 NORTHERN ARIZ. (11/05/19)	FIELD GOAL ATTEMPTS			
.491 (26-53) at UTEP (1/19/19) 3 PT FIELD GOALS MADE 13 at Boise St. (12/04/19) 10 WYOMING (12/07/19) 3 PT FG ATTEMPTS 33 at Boise St. (12/04/19) 3 PT FG PERCENTAGE 600 (6-10) UC RIVERSIDE (11/05/19) 545 (6-11) at UTEP (11/19/19) FREE THROWS MADE 20 at UTEP (11/19/19) FREE THROW ATTEMPTS 33 at UTEP (11/19/19) FREE THROW ATTEMPTS 33 at UTEP (11/19/19) FREE THROW PERCENTAGE 842 (16-19) vs Missouri (11/28/19) FREE THROW PERCENTAGE 842 (16-19) vs Missouri (11/28/19) REBOUNDS 51 at Boise St. (12/04/19) 41 New Mexico St. (11/17/19) REBOUNDS 51 at Boise St. (12/04/19) 41 New Mexico St. (11/17/19) REBOUNDS 51 at Boise St. (12/04/19) 41 New Mexico St. (11/17/19) REBOUNDS 51 at Boise St. (12/04/19) 41 New Mexico St. (11/17/19) BLOCKKED SHOTS 9 vs West Virginia (11/29/19) 5 10				
3 PT FIELD GOALS MADE 13 at Boise St. (12/04/19) 10 WYOMING (12/07/19) 3 PT FG ATTEMPTS 33 at Boise St. (12/04/19) 3 PT FG PERCENTAGE .600 (6-10) UC RIVERSIDE (11/05/19) 3 PT FG PERCENTAGE .600 (6-10) UC RIVERSIDE (11/05/19) FREE THROWS MADE 20 at UTEP (11/19/19) FREE THROW ANDE 17 NORTHERN ARIZ. (11/08/19) FREE THROW ATTEMPTS 33 at UTEP (11/19/19) FREE THROW PERCENTAGE .842 (16-19) vs Missouri (11/28/19) FREE THROW PERCENTAGE .842 (16-19) vs Missouri (11/28/19) REBOUNDS 51 at Boise St. (12/04/19) 10 REBOUNDS 51 at Boise St. (12/04/19) 10 STEALS 9 vs West Virginia (11/29/19) 11/29/19) BLOCKED SHOTS 9 HOUSTON (11/12/19) 5 at Boise St. (12/04/19) TURNOVERS 28 vs West Virginia (11/29/19) 11/29/19) 11/29/19) FULS 28 VS West Virginia (11/29/19) 11/21/19) 11/10/19 5 UC RIVERSIDE (11/05/19) </td <td>FIELD GOAL PERCENTAGE</td> <td>.527</td> <td>(29-55)</td> <td>vs West Virginia (11/29/19)</td>	FIELD GOAL PERCENTAGE	.527	(29-55)	vs West Virginia (11/29/19)
10 WYOMING (12/07/19) 3 PT FG ATTEMPTS 33 at Boise St. (12/04/19) 25 NORTHERN ARIZ. (11/08/19) 3 PT FG PERCENTAGE .600 (6-10) UC RIVERSIDE (11/05/19) .545 (6-11) at UTEP (11/19/19) FREE THROWS MADE 20 at UTEP (11/19/19) FREE THROW ATTEMPTS 33 at UTEP (11/19/19) FREE THROW PERCENTAGE .842 (16-19) vs Missouri (11/28/19) FREE THROW PERCENTAGE .842 (16-19) vs Missouri (11/28/19) REBOUNDS 51 at Boise St. (12/04/19) ASSISTS 28 at Boise St. (12/04/19) ASSISTS 28 at Boise St. (12/04/19) STEALS 9 vs West Virginia (11/29/19) BLOCKED SHOTS 9 HOUSTON (11/12/19) 5 at Boise St. (12/04/19) 5 UC RIVERSIDE (11/05/19) TURNOVERS 28 ws West Virginia (11/29/19) 6 UC RIVERSIDE (11/05/19) UC RIVERSIDE (11/05/19) TURNOVERS 28 vs West Virginia (11/29/19)			(26-53)	
3 PT FG ATTEMPTS 33 at Boise St. (12/04/19) 3 PT FG PERCENTAGE .600 (6-10) UC RIVERSIDE (11/05/19) .545 (6-11) at UTEP (11/19/19) FREE THROWS MADE 20 at UTEP (11/19/19) FREE THROW ATTEMPTS 33 at UTEP (11/19/19) FREE THROW ATTEMPTS 33 at UTEP (11/19/19) FREE THROW PERCENTAGE .842 (16-19) vs Missouri (11/28/19) FREE THROW PERCENTAGE .842 (16-19) vs Missouri (11/12/19) REBOUNDS 51 at Boise St. (12/04/19) REBOUNDS 51 at Boise St. (12/04/19) STEALS 9 vs West Virgina (11/29/19) STEALS 9 vs West Virgina (11/29/19) BLOCKED SHOTS 9 HOUSTON (11/12/19) TURNOVERS 28 vs West Virgina (11/29/19) TURNOVERS 28 vs West Virgina (11/29/19)<	3 PT FIELD GOALS MADE			at Boise St. (12/04/19)
25 NORTHERN ARIZ. (11/08/19) 3 PT FG PERCENTAGE .600 (6-10) UC RIVERSIDE (11/05/19) .545 (6-11) at UTEP (11/19/19) FREE THROWS MADE 20 at UTEP (11/19/19) FREE THROW ATTEMPTS 33 at UTEP (11/19/19) FREE THROW PERCENTAGE .842 (16-19) vs Missouri (11/28/19) FREE THROW PERCENTAGE .842 (16-19) at New Mexico St. (11/17/19) REBOUNDS .51 at Boise St. (12/04/19) ASSISTS .28 at Boise St. (12/04/19) STEALS .9 vs West Virgina (11/29/19) BLOCKED SHOTS .9 HOUSTON (11/12/19) BLOCKED SHOTS .9 HOUSTON (11/12/19) TURNOVERS .28 vs West Virgina (11/29/19) TURNOVERS .28 vs West Virgina (11/29/19) .50 .10 .11/12/19) .50 .11/12/19) .50 .50 .11/12/19) .50 .50 .12/10/11/12/19) .50 .50 .12/10/11/12/19) .50				WYOMING (12/07/19)
3 PT FG PERCENTAGE .600 (6-10) UC RIVERSIDE (11/05/19) FREE THROWS MADE 20 at UTEP (11/19/19) FREE THROW ATTEMPTS 33 at UTEP (11/19/19) FREE THROW ATTEMPTS 33 at UTEP (11/19/19) FREE THROW PERCENTAGE .842 (16-19) vs Missouri (11/28/19) FREE THROW PERCENTAGE .842 (16-19) vs Missouri (11/28/19) REBOUNDS 51 at Boise St. (12/04/19) ASSISTS 28 at Boise St. (12/04/19) ASSISTS 28 at Boise St. (12/04/19) BLOCKED SHOTS 9 Vs West Virginia (11/29/19) BLOCKED SHOTS 9 HOUSTON (11/12/19) TURNOVERS 28 vs West Virginia (11/29/19) 28 UC RIVERSIDE (11/05/19) 28 UC RIVERSIDE (11/05/19) 28	3 PT FG ATTEMPTS			at Boise St. (12/04/19)
.545 (6-11) at UTEP (11/19)19) FREE THROWS MADE 20 at UTEP (11/19)19) FREE THROW ATTEMPTS 33 at UTEP (11/19)19) FREE THROW PERCENTAGE .842 (16-19) vs Missouri (11/28/19) FREE THROW PERCENTAGE .842 (16-19) vs Missouri (11/28/19) REBOUNDS .51 at Boise St. (12/04/19) REBOUNDS .51 at Boise St. (12/04/19) ASSISTS 28 at Boise St. (12/04/19) STEALS 9 vs West Virginia (11/29/19) BLOCKED SHOTS 9 HOUSTON (11/12/19) BLOCKED SHOTS 9 HOUSTON (11/12/19) TURNOVERS 28 vs West Virginia (11/29/19) TURNOVERS 28 vs West Virginia (11/29/19) FURNOVERS 28 vs West Virginia (11/29/19) TURNOVERS 28 vs West Virginia (11/29/19) 28 UC RIVERSIDE (11/05/19) 28 40 UC RIVERSIDE (11/05/19) 5 UC RIVERSIDE (11/05/19) 5 Vs West Virginia (11/29/19)		25		NORTHERN ARIZ. (11/08/19)
FREE THROWS MADE 20 at UTEP (11/19/19) 17 NORTHERN ARIZ. (11/08/19) FREE THROW ATTEMPTS 33 at UTEP (11/19/19) 27 NORTHERN ARIZ. (11/08/19) FREE THROW PERCENTAGE .842 (16-19) .842 (16-19) at New Mexico St. (11/17/19) REBOUNDS .51 at Boise St. (12/04/19) ASSISTS .28 at Boise St. (12/04/19) STEALS .9 vs West Virginia (11/29/19) BLOCKED SHOTS .9 HOUSTON (11/12/19) BLOCKERS .9 HOUSTON (11/12/19) TURNOVERS .28 vs West Virginia (11/29/19) .5 .12 .12/04/19) .5 .12/04/19)	3 PT FG PERCENTAGE	.600	()	UC RIVERSIDE (11/05/19)
17 NORTHERN ARIZ. (11/08/19) FREE THROW ATTEMPTS 33 at UTEP (11/19/19) 27 NORTHERN ARIZ. (11/08/19) FREE THROW PERCENTAGE .842 (16-19) vs Missouri (11/28/19) REBOUNDS 51 at Boise St. (12/04/19) ASSISTS 28 at Boise St. (12/04/19) ASSISTS 28 at Boise St. (12/04/19) STEALS 9 vs West Virginia (11/29/19) STEALS 9 vs West Virginia (11/29/19) BLOCKED SHOTS 9 HOUSTON (11/12/19) 5 at Boise St. (12/04/19) 5 at Boise St. (12/04/19) 6 UC RIVERSIDE (11/05/19) 8 HOUSTON (11/12/19) 9 HOUSTON (11/12/19) 6 UC RIVERSIDE (11/05/19) 7 TURNOVERS 28 VS West Virginia (11/29/19) 28 UC RIVERSIDE (11/05/19) 28 UC RIVERSIDE (11/05/19) 28 UC RIVERSIDE (11/05/19) 28 UC RIVERSIDE (11/05/19) 28 UC RIVERSIDE ((6-11)	
FREE THROW ATTEMPTS 33 at UTEP (11/19/19) 27 NORTHERN ARIZ. (11/08/19) FREE THROW PERCENTAGE .842 (16-19) vs Missouri (11/28/19) .842 (16-19) at New Mexico St. (11/17/19) REBOUNDS 51 at Boise St. (12/04/19) .60 HOUSTON (11/12/19) ASSISTS 28 at Boise St. (12/04/19) .60 HOUSTON (11/12/19) ASSISTS 28 at Boise St. (12/04/19) .60 HOUSTON (11/12/19) STEALS 9 vs West Virginia (11/29/19) BLOCKED SHOTS 9 HOUSTON (11/12/19) BLOCKED SHOTS 9 HOUSTON (11/12/19) TURNOVERS 28 vs West Virginia (11/29/19) TURNOVERS 28 vs West Virginia (11/29/19) 28 HOUSTON (11/12/19) 28 UC RIVERSIDE (11/05/19) 28	FREE THROWS MADE	20		at UTEP (11/19/19)
27 NORTHERN ARIZ. (11/08/19) FREE THROW PERCENTAGE .842 (16-19) vs Missouri (11/28/19) .842 (16-19) at New Mexico St. (11/17/19) REBOUNDS 51 at Boise St. (12/04/19) .50 HOUSTON (11/12/19) ASSISTS 28 at Boise St. (12/04/19) .50 HOUSTON (11/12/19) ASSISTS 28 at Boise St. (12/04/19) .51 9 UC RIVERSIDE (11/05/19) STEALS 9 vs West Virginia (11/29/19) BLOCKED SHOTS 9 HOUSTON (11/12/19) 5 at Boise St. (12/04/19) 5 at Boise St. (12/04/19) TURNOVERS 28 vs West Virginia (11/29/19) 28 UC RIVERSIDE (11/05/19) 28 Vs West Virginia (11/29/19)		17		NORTHERN ARIZ. (11/08/19)
FREE THROW PERCENTAGE .842 (16-19) vs Missouri (11/28/19) .842 (16-19) at New Mexico St. (11/17/19) REBOUNDS 51 at Boise St. (12/04/19) 50 HOUSTON (11/12/19) ASSISTS 28 at Boise St. (12/04/19) STEALS 9 VS West Virginia (11/29/19) BLOCKED SHOTS 9 HOUSTON (11/12/19) BLOCKED SHOTS 9 HOUSTON (11/12/19) TURNOVERS 28 vs West Virginia (11/29/19) 28 UC RIVERSIDE (11/05/19) 29 HOUSTON (11/12/19) 20 28 vs West Virginia (11/29/19) 20 5 at Boise St. (12/04/19) 21 5 at Boise St. (12/04/19) 22 28 vs West Virginia (11/29/19) 23 VS West Virginia (11/29/19) 23 vs West Virginia (11/29/19)	FREE THROW ATTEMPTS			at UTEP (11/19/19)
.842 (16-19) at New Mexico St. (11/17/19) REBOUNDS 51 at Boise St. (12/04/19) 50 HOUSTON (11/12/19) ASSISTS 28 at Boise St. (12/04/19) 51 19 UC RIVERSIDE (11/05/19) STEALS 9 vs West Virginia (11/29/19) BLOCKED SHOTS 9 HOUSTON (11/12/19) 5 at Boise St. (12/04/19) 5 at Boise St. (12/04/19) CKED SHOTS 9 5 at Boise St. (12/04/19) 5 at Boise St. (12/04/19) 6 10 7 11/12/19) 8 UC RIVERSIDE (11/05/19) 7 28 7 28 7 28 8 HOUSTON (11/12/19) 28 UC RIVERSIDE (11/05/19) 28 UC RIVERSIDE (11/05/19) 28 UC RIVERSIDE (11/05/19) 28 UC RIVERSIDE (11/05/19) 28 Vs West Virginia (11/29/19) 28 UC RIVERSIDE (11/05/19) <		27		NORTHERN ARIZ. (11/08/19)
REBOUNDS 51 at Boise St. (12/04/19) 50 HOUSTON (11/12/19) ASSISTS 28 at Boise St. (12/04/19) 19 UC RIVERSIDE (11/05/19) STEALS 9 vs West Virginia (11/29/19) 9 HOUSTON (11/12/19) BLOCKED SHOTS 9 HOUSTON (11/12/19) 5 at Boise St. (12/04/19) 5 at Boise St. (12/04/19) 19 UC RIVERSIDE (11/05/19) 19 UC RIVERSIDE (11/05/19) 10 UC RIVERSIDE (11/05/19) 11 10 11 10 11 10 11 10 11 11/12/19) 11 11/12/19) 11 11/12/19) 11 11/12/19) 11 11/12/19) 11 11/12/19) 12 11/11/12/19 13 UC RIVERSIDE (11/05/19) 14 11/12/19 15 11/12/19 16 11/12/19 17 11/12/19 18 UC RIVERSIDE (11/05/19) <td>FREE THROW PERCENTAGE</td> <td>.842</td> <td>(16-19)</td> <td>vs Missouri (11/28/19)</td>	FREE THROW PERCENTAGE	.842	(16-19)	vs Missouri (11/28/19)
50 HOUSTON (11/12/19) ASSISTS 28 at Boise St. (12/04/19) 19 UC RIVERSIDE (11/05/19) STEALS 9 vs West Virginia (11/29/19) BLOCKED SHOTS 9 HOUSTON (11/12/19) BLOCKED SHOTS 9 HOUSTON (11/12/19) TURNOVERS 5 at Boise St. (12/04/19) TURNOVERS 28 vs West Virginia (11/29/19) 28 HOUSTON (11/12/19) 28 UC RIVERSIDE (11/05/19) 5 33 vs West Virginia (11/29/19)		.842	(16-19)	at New Mexico St. (11/17/19)
ASSISTS 28 at Boise St. (12/04/19) 19 UC RIVERSIDE (11/05/19) STEALS 9 vs West Virginia (11/29/19) 9 HOUSTON (11/12/19) BLOCKED SHOTS 9 HOUSTON (11/12/19) 5 at Boise St. (12/04/19) 5 at Boise St. (12/04/19) 10 UC RIVERSIDE (11/05/19) 11 10 11 10 11 10 11 10 11 10 11 10 11 10 11 10 11 10 11 10 11 10 11 10 11 10 11 10 11 10 11 10 12 10 13 10 14 11/10 15 11/10 16 11/10 17 11/10 18 10 10 11/10 10	REBOUNDS	51		at Boise St. (12/04/19)
19 UC RIVERSIDE (11/05/19) STEALS 9 vs West Virginia (11/29/19) 9 HOUSTON (11/12/19) BLOCKED SHOTS 9 HOUSTON (11/12/19) 5 at Boise St. (12/04/19) 5 UC RIVERSIDE (11/05/19) TURNOVERS 28 vs West Virginia (11/29/19) 28 HOUSTON (11/12/19) 28 UC RIVERSIDE (11/05/19) 28 VS West Virginia (11/29/19)		50		HOUSTON (11/12/19)
STEALS 9 vs West Virginia (11/29/19) 9 HOUSTON (11/12/19) BLOCKED SHOTS 9 5 at Boise St. (12/04/19) 5 UC RIVERSIDE (11/05/19) TURNOVERS 28 28 HOUSTON (11/12/19) 28 UC RIVERSIDE (11/05/19) 28 UC RIVERSIDE (11/05/19) 28 UC RIVERSIDE (11/05/19) 28 UC RIVERSIDE (11/05/19) 28 VS West Virginia (11/29/19) 28 UC RIVERSIDE (11/05/19) 29 VS West Virginia (11/29/19)	ASSISTS	28		at Boise St. (12/04/19)
9 HOUSTON (11/12/19) BLOCKED SHOTS 9 HOUSTON (11/12/19) 5 at Boise St. (12/04/19) 5 UC RIVERSIDE (11/05/19) TURNOVERS 28 vs West Virginia (11/29/19) 28 HOUSTON (11/12/19) 28 UC RIVERSIDE (11/05/19) 5 28 9 HOUSTON (11/12/19) 28 UC RIVERSIDE (11/05/19) 70ULS 23 vs West Virginia (11/29/19)		19		UC RIVERSIDE (11/05/19)
BLOCKED SHOTS 9 HOUSTON (11/12/19) 5 at Boise St. (12/04/19) 5 UC RIVERSIDE (11/05/19) TURNOVERS 28 vs West Virginia (11/29/19) 28 HOUSTON (11/12/19) 28 UC RIVERSIDE (11/05/19) 28 UC RIVERSIDE (11/05/19) FOULS 23 vs West Virginia (11/29/19)	STEALS	9		vs West Virginia (11/29/19)
5 at Boise St. (12/04/19) 5 UC RIVERSIDE (11/05/19) TURNOVERS 28 28 Vs West Virginia (11/29/19) 28 UC RIVERSIDE (11/05/19) 28 UC RIVERSIDE (11/05/19) 28 UC RIVERSIDE (11/05/19) FOULS 23 vs West Virginia (11/29/19)		9		HOUSTON (11/12/19)
5 UC RIVERSIDE (11/05/19) TURNOVERS 28 vs West Virginia (11/29/19) 28 HOUSTON (11/12/19) 28 UC RIVERSIDE (11/05/19) 28 UC RIVERSIDE (11/05/19) 28 Vs West Virginia (11/29/19) 28 Vs West Virginia (11/29/19)	BLOCKED SHOTS	9		HOUSTON (11/12/19)
TURNOVERS 28 vs West Virginia (11/29/19) 28 HOUSTON (11/12/19) 28 UC RIVERSIDE (11/05/19) FOULS 23 vs West Virginia (11/29/19)		5		at Boise St. (12/04/19)
28 HOUSTON (11/12/19) 28 UC RIVERSIDE (11/05/19) FOULS 23 vs West Virginia (11/29/19)		5		UC RIVERSIDE (11/05/19)
28 UC RIVERSIDE (11/05/19) FOULS 23 vs West Virginia (11/29/19)	TURNOVERS	28		vs West Virginia (11/29/19)
28 UC RIVERSIDE (11/05/19) FOULS 23 vs West Virginia (11/29/19)		28		• • •
FOULS 23 vs West Virginia (11/29/19)		28		UC RIVERSIDE (11/05/19)
22 UC RIVERSIDE (11/05/19)	FOULS	23		vs West Virginia (11/29/19)
		22		UC RIVERSIDE (11/05/19)







New Mexico Women's Basketball New Mexico High/Low Analysis (as of Dec 07, 2019) All games



New Mexico - GAME LOWS

DONITO			
POINTS	60		vs West Virginia (11/29/19)
	66		WYOMING (12/07/19)
	71		vs Missouri (11/28/19)
	80		UC RIVERSIDE (11/05/19)
	81		HOUSTON (11/12/19)
FIELD GOALS MADE	20		vs West Virginia (11/29/19)
	26		vs Missouri (11/28/19)
	26		WYOMING (12/07/19)
FIELD GOAL ATTEMPTS	55		vs West Virginia (11/29/19)
	64		WYOMING (12/07/19)
FIELD GOAL PERCENTAGE	.364	(20-55)	vs West Virginia (11/29/19)
	.371	(26-70)	vs Missouri (11/28/19)
3 PT FIELD GOALS MADE	4		vs West Virginia (11/29/19)
	5		NORTHERN ARIZ. (11/08/19)
3 PT FG ATTEMPTS	18		HOUSTON (11/12/19)
	19		vs West Virginia (11/29/19)
3 PT FG PERCENTAGE	.179	(5-28)	NORTHERN ARIZ. (11/08/19)
	.211	(4-19)	vs West Virginia (11/29/19)
FREE THROWS MADE	7	、	WYOMING (12/07/19)
	8		at Boise St. (12/04/19)
FREE THROW ATTEMPTS	8		WYOMING (12/07/19)
	12		at Boise St. (12/04/19)
FREE THROW PERCENTAGE	.640	(16-25)	vs West Virginia (11/29/19)
	.643	(9-14)	vs Missouri (11/28/19)
REBOUNDS	24	(••••)	vs West Virginia (11/29/19)
	33		vs Missouri (11/28/19)
ASSISTS	6		vs West Virginia (11/29/19)
	11		UC RIVERSIDE (11/05/19)
STEALS	4		WYOMING (12/07/19)
	6		at New Mexico St. (11/17/19)
BLOCKED SHOTS	0		vs West Virginia (11/29/19)
BECCINED CHOICE	2		at UTEP (11/19/19)
TURNOVERS	7		vs Missouri (11/28/19)
	9		WYOMING (12/07/19)
FOULS	7		WYOMING (12/07/19)
	9		at Boise St. (12/04/19)
	9		al D055 01. (12/04/13)







New Mexico Women's Basketball New Mexico High/Low Analysis (as of Dec 07, 2019) All games



Opponent - GAME LOWS

POINTS	67		at New Mexico St. (11/17/19)
	68		vs Missouri (11/28/19)
	70		UC RIVERSIDE (11/05/19)
	71		HOUSTON (11/12/19)
	73		vs West Virginia (11/29/19)
	73		WYOMING (12/07/19)
FIELD GOALS MADE	22		at New Mexico St. (11/17/19)
	22		vs Missouri (11/28/19)
FIELD GOAL ATTEMPTS	47		vs Missouri (11/28/19)
	53		at UTEP (11/19/19)
FIELD GOAL PERCENTAGE	.361	(22-61)	at New Mexico St. (11/17/19)
	.391	(25-64)	NORTHERN ARIZ. (11/08/19)
3 PT FIELD GOALS MADE	5		vs West Virginia (11/29/19)
	6		UC RIVERSIDE (11/05/19)
	6		at UTEP (11/19/19)
3 PT FG ATTEMPTS	10		UC RIVERSIDE (11/05/19)
	11		at UTEP (11/19/19)
3 PT FG PERCENTAGE	.360	(9-25)	NORTHERN ARIZ. (11/08/19)
	.368	(7-19)	HOUSTON (11/12/19)
FREE THROWS MADE	2		at Boise St. (12/04/19)
	7		WYOMING (12/07/19)
FREE THROW ATTEMPTS	3		at Boise St. (12/04/19)
	10		UC RIVERSIDE (11/05/19)
FREE THROW PERCENTAGE	.556	(10-18)	HOUSTON (11/12/19)
	.606	(20-33)	at UTEP (11/19/19)
REBOUNDS	30		at UTEP (11/19/19)
	33		at New Mexico St. (11/17/19)
ASSISTS	11		vs West Virginia (11/29/19)
	13		vs Missouri (11/28/19)
STEALS	3		vs Missouri (11/28/19)
	6		UC RIVERSIDE (11/05/19)
	6		at UTEP (11/19/19)
	6		at Boise St. (12/04/19)
	6		WYOMING (12/07/19)
BLOCKED SHOTS	0		vs West Virginia (11/29/19)
	1		at New Mexico St. (11/17/19)
	1		at UTEP (11/19/19)
TURNOVERS	11		WYOMING (12/07/19)
	19		vs Missouri (11/28/19)
FOULS	11		WYOMING (12/07/19)
	12		at Boise St. (12/04/19)
			· · · ·







New Mexico Women's Basketball New Mexico Player High/Low Analysis (as of Dec 07, 2019) All games

New Mexico - INDIVIDUAL GAME HIGHS

Points	29		EVERETT, Jayla vs Northern Ariz. (11/08/19)
Foints	29		DE LA CERDA, Jaedyn at New Mexico St. (11/17/19)
	26		HOWELL, Najala vs Houston (11/12/19)
	22		HURST, Ahlise at New Mexico St. (11/17/19)
	21		HURST, Ahlise vs UC Riverside (11/05/19)
Field Goals Made	10		EVERETT, Jayla vs Northern Ariz. (11/08/19)
	8		DE LA CERDA, Jaedyn at New Mexico St. (11/17/19)
	8		HOWELL, Najala vs Houston (11/12/19)
Field Goal Att.	24		EVERETT, Jayla vs Northern Ariz. (11/08/19)
	22		DE LA CERDA, Jaedyn at New Mexico St. (11/17/19)
FG Pct (min 5 made)	.857	(6-7)	MCGRUDER, Shaiquel at UTEP (11/19/19)
	.833	(5-6)	HOSEY, Jordan vs UC Riverside (11/05/19)
3-Point FG Made	7	. ,	HURST, Ahlise at New Mexico St. (11/17/19)
	6		HURST, Ahlise vs Houston (11/12/19)
	6		HURST, Ahlise vs UC Riverside (11/05/19)
3-Point FG Att.	11		EVERETT, Jayla vs Wyoming (12/07/19)
	11		HURST, Ahlise at New Mexico St. (11/17/19)
	11		HURST, Ahlise vs Northern Ariz. (11/08/19)
3-Pt FG Pct (min 2 made)	.857	(6-7)	HURST, Ahlise vs Houston (11/12/19)
	.857	(6-7)	HURST, Ahlise vs UC Riverside (11/05/19)
Free Throws Made	9		HOWELL, Najala vs Houston (11/12/19)
	8		EVERETT, Jayla vs Northern Ariz. (11/08/19)
Free Throw Att.	11		HOWELL, Najala vs Houston (11/12/19)
	9		HOWELL, Najala vs West Virginia (11/29/19)
	9		EVERETT, Jayla vs Northern Ariz. (11/08/19)
FT Pct (min 3 made)	1.000	(6-6)	KENNEDY-HOPOATE, Bri at UTEP (11/19/19)
	1.000	(6-6)	DE LA CERDA, Jaedyn at New Mexico St. (11/17/19)
	1.000	(4-4)	HURST, Ahlise vs Wyoming (12/07/19)
Rebounds	13		HOSEY, Jordan at UTEP (11/19/19)
	11		ANDERSON, Antonia vs Northern Ariz. (11/08/19)
Assists	9		EVERETT, Jayla vs Houston (11/12/19)
	8		CARTER, Corina at UTEP (11/19/19)
Charle	8		DE LA CERDA, Jaedyn at New Mexico St. (11/17/19)
Steals	8		MCGRUDER, Shaiquel vs West Virginia (11/29/19)
Disakad Chata	6		EVERETT, Jayla vs Northern Ariz. (11/08/19)
Blocked Shots	6 3		ANDERSON, Antonia vs UC Riverside (11/05/19) HOSEY, Jordan vs Wyoming (12/07/19)
	3		MCGRUDER, Shaiquel at New Mexico St. (11/17/19)
Turnovers	6		EVERETT, Jayla vs West Virginia (11/29/19)
Tumovers	6		ANDERSON, Antonia at New Mexico St. (11/17/19)
Fouls	5		ANDERSON, Antonia vs West Virginia (11/29/19)
	5		ANDERSON, Antonia vs Missouri (11/28/19)
	5		KENNEDY-HOPOATE, Bri vs Missouri (11/28/19)
	5		HOSEY, Jordan vs Northern Ariz. (11/08/19)
Minutes	41		HURST, Ahlise at Boise St. (12/04/19)
	38		HURST, Ahlise vs West Virginia (11/29/19)
	38		HURST, Ahlise at UTEP (11/19/19)
	37		HURST, Ahlise vs Wyoming (12/07/19)
	37		HURST, Ahlise vs Missouri (11/28/19)
	37		HURST, Ahlise vs Northern Ariz. (11/08/19)



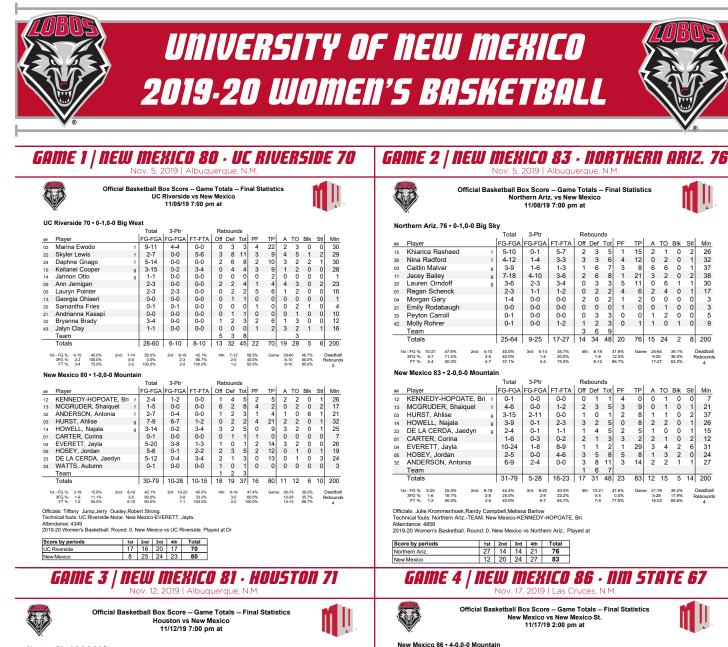




New Mexico Women's Basketball New Mexico Opponent High/Low Analysis (as of Dec 07, 2019) All games

OPPONENT INDIVIDUAL GAME HIGHS

Dainta	20		Haulay Frank va Miasavri (41/00/40)
Points	29 24		Hayley Frank vs Missouri (11/28/19) Dorian Branch vs Houston (11/12/19)
	24		Tereza Vitulova vs Wyoming (12/07/19)
	23		Marina Ewodo vs UC Riverside (11/05/19)
	22		Mallory McGwire at Boise St. (12/04/19)
	21		Jacey Bailey vs Northern Ariz. (11/08/19)
Field Goals Made	10		Tereza Vitulova vs Wyoming (12/07/19)
Tield Obais Made	9		Mallory McGwire at Boise St. (12/04/19)
	9		Hayley Frank vs Missouri (11/28/19)
	9		Marina Ewodo vs UC Riverside (11/05/19)
Field Goal Att.	18		Riley Lupfer at Boise St. (12/04/19)
	18		Jacey Bailey vs Northern Ariz. (11/08/19)
FG Pct (min 5 made)	.833	(5-6)	Rochelle Norris vs West Virginia (11/29/19)
	.818	(9-11)	Marina Ewodo vs UC Riverside (11/05/19)
3-Point FG Made	6	(011)	Riley Lupfer at Boise St. (12/04/19)
	4		Hayley Frank vs Missouri (11/28/19)
	4		Amanda Soderqvist at New Mexico St. (11/17/19)
	4		Jacey Bailey vs Northern Ariz. (11/08/19)
	4		Marina Ewodo vs UC Riverside (11/05/19)
3-Point FG Att.	15		Riley Lupfer at Boise St. (12/04/19)
	10		Jacey Bailey vs Northern Ariz. (11/08/19)
3-Pt FG Pct (min 2 made)	1.000	(4-4)	Marina Ewodo vs UC Riverside (11/05/19)
	.800	(4-5)	Hayley Frank vs Missouri (11/28/19)
Free Throws Made	8	(-)	Gia Pack at New Mexico St. (11/17/19)
	8		Dorian Branch vs Houston (11/12/19)
Free Throw Att.	9		Dorian Branch vs Houston (11/12/19)
	8		Gia Pack at New Mexico St. (11/17/19)
FT Pct (min 3 made)	1.000	(8-8)	Gia Pack at New Mexico St. (11/17/19)
	1.000	(7-7)	Hayley Frank vs Missouri (11/28/19)
	1.000	(5-5)	Aaliyah Prince at New Mexico St. (11/17/19)
	1.000	(4-4)	Tatyana Modawar at UTEP (11/19/19)
	1.000	(3-3)	Nina Radford vs Northern Ariz. (11/08/19)
Rebounds	17		Mallory McGwire at Boise St. (12/04/19)
	11		Maya Jones vs Houston (11/12/19)
	11		Skyler Lewis vs UC Riverside (11/05/19)
Assists	10		Jayde Christopher at Boise St. (12/04/19)
	8		Braydey Hodgins at Boise St. (12/04/19)
Steals	4		Quinn Weidemann vs Wyoming (12/07/19)
	3		Esmery Martinez vs West Virginia (11/29/19)
	3		Katia Gallegos at UTEP (11/19/19)
	3		Aaliyah Prince at New Mexico St. (11/17/19)
Blocked Shots	3		Maya Jones vs Houston (11/12/19)
	2		A'Shanti Coleman at Boise St. (12/04/19)
	2		Mallory McGwire at Boise St. (12/04/19)
	2		Keasja Peace vs Houston (11/12/19)
	2		Daphne Gnago vs UC Riverside (11/05/19)
Turnovers	8		Madisen Smith vs West Virginia (11/29/19)
	8		Jasmyne Harris vs Houston (11/12/19)
Fouls	5		Kari Niblack vs West Virginia (11/29/19)
	5		Lauren Orndoff vs Northern Ariz. (11/08/19)
	5		Lauryn Pointer vs UC Riverside (11/05/19)



Houston 71 • 1-2,0-0 AAC

##			Total	3-Ptr		Rel	ooun	ds							
	Player		FG-FGA	FG-FGA	FT-FTA	Off	Def	Tot	PF	TP	Α	то	Blk	Stl	Min
03	Dorian Branch	f	7-15	2-6	8-9	1	8	9	1	24	6	3	1	2	34
24	Maya Jones	f	2-8	1-2	0-0	5	6	11	3	5	2	3	3	0	28
30	Tatyana Hill	f	5-9	0-0	1-6	4	3	7	4	11	0	2	1	1	22
04	Jasmyne Harris	g	6-13	3-5	1-3	0	5	5	3	16	2	8	1	2	37
23	Julia Blackshell-Fai	g	3-9	0-0	0-0	3	3	6	1	6	5	4	1	1	33
01	Bria Patterson		1-6	1-4	0-0	1	1	2	2	3	0	2	0	0	15
05	Dymond Gladney		3-4	0-1	0-0	1	1	2	2	6	2	2	0	2	16
22	Keasja Peace		0-3	0-1	0-0	0	2	2	4	0	0	4	2	1	15
	Team					4	2	6							
	Totals		27-67	7-19	10-18	19	31	50	20	71	17	28	9	9	200
18	it - FG %: 5-15 33.3% 2nd: 4-	14	28.6%	3rd: 8-19	42 1%	4th	10-1		2.6%	Gam	e 27-	67	40.3%		Deadbal
	3FG %: 1-3 33.3% 1	-4	25.0%	2-4	50.0%		3-8		7.5%		7-1		36.8%	F	lebound
	FT %: 2-2 100.0% 4	-6	66.7%	1-4	25.0%		3-6	5	i0.0%		10-	18	55.6%		5
Nev	w Mexico 81 • 3-0,0-0 Moun	taiı	n												
			Total	3-Ptr		Rel	ooun	ds							
##	Player		FG-FGA	FG-FGA	FT-FTA	Off	Def	Tot	PF	TP	Α	то	Blk	Stl	Min
05	HOSEY, Jordan	f	4-9	0-0	0-0	2	3	5	3	8	0	0	1	1	28
32	ANDERSON, Antonia	f	5-14	0-3	1-2	1	4	5	3	11	1	3	1	1	31
03	HURST, Ahlise	g	6-11	6-7	2-2	0	2	2	2	20	2	2	1	5	34
04	EVERETT, Jayla	g	1-11	1-4	3-4	0	0	0	2	6	9	3	1	3	30
14	HOWELL, Najala	g	8-12	1-2	9-11	4	4	8	1	26	4	2	0	4	33
	CARTER, Corina		1-6	0-1	0-0	0	2	2	0	2	2	3	0	1	16
01	CARTER, COIIIa			0-1							2		0		
	KENNEDY-HOPOATE, Bri		2-5	0-1	0-0	3	3	6	3	4	1	2	1	0	16
12	KENNEDY-HOPOATE, Bri MCGRUDER, Shaiquel							6 3	3 0	4 2	1 0				4
12 13	KENNEDY-HOPOATE, Bri		2-5	0-1	0-0	3	3	6	3	4	1	2	1	0	
12 13	KENNEDY-HOPOATE, Bri MCGRUDER, Shaiquel		2-5 1-3 1-5	0-1 0-0	0-0 0-0 0-0	3 2 2 4	3 1 1 4	6 3 3 8	3 0	4 2	1 0	2 0 1	1	0	4
12 13	KENNEDY-HOPOATE, Bri MCGRUDER, Shaiquel DE LA CERDA, Jaedyn		2-5 1-3	0-1 0-0	0-0 0-0	3 2 2	3 1 1	6 3 3	3 0	4 2	1 0	2 0 1	1	0	4
12 13 23	KENNEDY-HOPOATE, Bri MCGRUDER, Shaiquel DE LA CERDA, Jaedyn Team Totals	20	2-5 1-3 1-5 29-76	0-1 0-0 0-0 8-18	0-0 0-0 0-0 15-19	3 2 2 4 18	3 1 1 4 24	6 3 3 8 42	3 0 1	4 2 2 81	1 0 0 19	2 0 1 1 17	1 1 0 6	0 0 1 16	4 8 200
12 13 23	KENNEDY-HOPOATE, Bri MCGRUDER, Shaiquel DE LA CERDA, Jaedyn Team Totals 4: F6 %: 9-27 33.3% 2nd: 5: 3: 5: 6: 16: 7: 5: 3: 3: 5: 6: 16: 7: 5: 3: 3: 5: 6: 16: 7: 5: 3: 3: 5: 6: 16: 7: 5: 3: 3: 5: 6: 16: 7: 5: 3: 3: 5: 6: 16: 7: 5: 3: 3: 5: 6: 16: 7: 5: 3: 3: 5: 6: 16: 7: 5: 3: 3: 5: 6: 16: 7: 7: 5: 3: 3: 7: 6: 16: 7: 7: 5: 3: 3: 7: 6: 16: 7: 7: 5: 3: 3: 7: 6: 16: 7: 7: 6: 16: 7: 7: 5: 3: 3: 7: 6: 16: 7: 7: 5: 3: 3: 7: 6: 16: 7: 7: 5: 3: 3: 7: 6: 16: 7: 7: 5: 3: 3: 7: 6: 16: 7: 7: 5: 3: 3: 7: 6: 16: 7: 7: 5: 3: 3: 7: 6: 16: 7: 7: 5: 3: 3: 7: 6: 16: 7: 7: 5: 3: 3: 7: 6: 16: 7: 7: 5: 3: 3: 7: 6: 16: 7: 7: 5: 3: 3: 7: 6: 16: 7: 7: 5: 3: 3: 7: 6: 16: 7: 7: 5: 3: 3: 7: 6: 10: 7: 7: 5: 3: 3: 7: 7: 7: 7: 7: 7: 7: 7: 7: 7: 7: 7: 7:	-20	2-5 1-3 1-5 29-76	0-1 0-0 0-0 8-18 3rd: 11-18 3-3	0-0 0-0 0-0 15-19	3 2 2 4	3 1 1 4 24 4-11 1-2	6 3 3 8 42	3 0 1 15 6.4%	4 2 2 81	1 0 0 19 e: 29- 8-1	2 0 1 17 17	1 1 0 6 38.2%	0 0 1 16	4 8 200 Deadbal Rebound
12 13 23	KENNEDY-HOPOATE, Bri MCGRUDER, Shaiquel DE LA CERDA, Jaedyn Team Totals 4: F6 %: 9-27 33.3% 2nd: 5: 3: 5: 6: 16: 7: 5: 3: 3: 5: 6: 16: 7: 5: 3: 3: 5: 6: 16: 7: 5: 3: 3: 5: 6: 16: 7: 5: 3: 3: 5: 6: 16: 7: 5: 3: 3: 5: 6: 16: 7: 5: 3: 3: 5: 6: 16: 7: 5: 3: 3: 5: 6: 16: 7: 5: 3: 3: 5: 6: 16: 7: 7: 5: 3: 3: 7: 6: 16: 7: 7: 5: 3: 3: 7: 6: 16: 7: 7: 5: 3: 3: 7: 6: 16: 7: 7: 6: 16: 7: 7: 5: 3: 3: 7: 6: 16: 7: 7: 5: 3: 3: 7: 6: 16: 7: 7: 5: 3: 3: 7: 6: 16: 7: 7: 5: 3: 3: 7: 6: 16: 7: 7: 5: 3: 3: 7: 6: 16: 7: 7: 5: 3: 3: 7: 6: 16: 7: 7: 5: 3: 3: 7: 6: 16: 7: 7: 5: 3: 3: 7: 6: 16: 7: 7: 5: 3: 3: 7: 6: 16: 7: 7: 5: 3: 3: 7: 6: 16: 7: 7: 5: 3: 3: 7: 6: 16: 7: 7: 5: 3: 3: 7: 6: 10: 7: 7: 5: 3: 3: 7: 7: 7: 7: 7: 7: 7: 7: 7: 7: 7: 7: 7:		2-5 1-3 1-5 29-76	0-1 0-0 0-0 8-18 3rd: 11-18	0-0 0-0 0-0 15-19 61.1%	3 2 2 4 18	3 1 1 4 24 4-11	6 3 3 8 42	3 0 1 15	4 2 2 81	1 0 0 19 e: 29-	2 0 1 17 17	1 1 0 6 38.2%	0 0 1 16	4
12 13 23 1s Offici	KENNEDY-HOPOATE, Bri MCGRUDER, Shaiquel DE LA CERDA, Jaedyn Team Totals 4: F6 %: 9-27 33.3% 2nd: 5: 3: 5: 6: 16: 7: 5: 3: 3: 5: 6: 16: 7: 5: 3: 3: 5: 6: 16: 7: 5: 3: 3: 5: 6: 16: 7: 5: 3: 3: 5: 6: 16: 7: 5: 3: 3: 5: 6: 16: 7: 5: 3: 3: 5: 6: 16: 7: 5: 3: 3: 5: 6: 16: 7: 5: 3: 3: 5: 6: 16: 7: 7: 5: 3: 3: 7: 6: 16: 7: 7: 5: 3: 3: 7: 6: 16: 7: 7: 5: 3: 3: 7: 6: 16: 7: 7: 6: 16: 7: 7: 5: 3: 3: 7: 6: 16: 7: 7: 5: 3: 3: 7: 6: 16: 7: 7: 5: 3: 3: 7: 6: 16: 7: 7: 5: 3: 3: 7: 6: 16: 7: 7: 5: 3: 3: 7: 6: 16: 7: 7: 5: 3: 3: 7: 6: 16: 7: 7: 5: 3: 3: 7: 6: 16: 7: 7: 5: 3: 3: 7: 6: 16: 7: 7: 5: 3: 3: 7: 6: 16: 7: 7: 5: 3: 3: 7: 6: 16: 7: 7: 5: 3: 3: 7: 6: 16: 7: 7: 5: 3: 3: 7: 6: 10: 7: 7: 5: 3: 3: 7: 7: 7: 7: 7: 7: 7: 7: 7: 7: 7: 7: 7:	-7 -8 ,Chi	2-5 1-3 1-5 29-76 25.0% 42.9% 87.5% uck Gonzal	0-1 0-0 0-0 8-18 3rd: 11-18 3-3 2-3 ez	0-0 0-0 0-0 15-19 61.1% 100.0% 66.7%	3 2 2 4 18	3 1 1 4 24 4-11 1-2	6 3 3 8 42	3 0 1 15 6.4%	4 2 2 81	1 0 0 19 e: 29- 8-1	2 0 1 17 17	1 1 0 6 38.2%	0 0 1 16	4 8 200 Deadbal Rebound
13 23	KENNEDY-HOPOATE, Bri MCGRUDER, Shaiquel DE LA CERDA, Jaedyn Team Totals 4: F6 %: 9-27 33.3% 2nd: 5: 3: 5: 6: 16: 7: 5: 3: 3: 5: 6: 16: 7: 5: 3: 3: 5: 6: 16: 7: 5: 3: 3: 5: 6: 16: 7: 5: 3: 3: 5: 6: 16: 7: 5: 3: 3: 5: 6: 16: 7: 5: 3: 3: 5: 6: 16: 7: 5: 3: 3: 5: 6: 16: 7: 5: 3: 3: 5: 6: 16: 7: 7: 5: 3: 3: 7: 6: 16: 7: 7: 5: 3: 3: 7: 6: 16: 7: 7: 5: 3: 3: 7: 6: 16: 7: 7: 6: 16: 7: 7: 5: 3: 3: 7: 6: 16: 7: 7: 5: 3: 3: 7: 6: 16: 7: 7: 5: 3: 3: 7: 6: 16: 7: 7: 5: 3: 3: 7: 6: 16: 7: 7: 5: 3: 3: 7: 6: 16: 7: 7: 5: 3: 3: 7: 6: 16: 7: 7: 5: 3: 3: 7: 6: 16: 7: 7: 5: 3: 3: 7: 6: 16: 7: 7: 5: 3: 3: 7: 6: 16: 7: 7: 5: 3: 3: 7: 6: 16: 7: 7: 5: 3: 3: 7: 6: 16: 7: 7: 5: 3: 3: 7: 6: 10: 7: 7: 5: 3: 3: 7: 7: 7: 7: 7: 7: 7: 7: 7: 7: 7: 7: 7:	-7	2-5 1-3 1-5 29-76	0-1 0-0 0-0 8-18 3rd: 11-18 3-3	0-0 0-0 0-0 15-19	3 2 2 4 18	3 1 1 4 24 4-11 1-2	6 3 3 8 42	3 0 1 15 6.4%	4 2 2 81	1 0 0 19 e: 29- 8-1	2 0 1 17 17	1 1 0 6 38.2%	0 0 1 16	De

. .

n's Basketball. Round: 0. Houston vs New Mexico. Played at Dreamst 2019-20 W

Score by periods	1st	2nd	3rd	4th	Total
Houston	13	13	19	26	71
New Mexico	23	20	27	11	81

Offic	ial Bask		ox Score Mexico v 11/17/19		lexic			nal Si	atistio	:5				ļ	
w Mexico 86 • 4-0,0-0 I	Mountai	n													
		Total	3-Ptr		Re	boun	ds								
Player		FG-FGA	FG-FGA	FT-FTA	Off	Def	Tot	PF	TP	А	то	Blk	Stl	Min	
HOSEY, Jordan	f	4-5	0-1	1-2	4	3	7	1	9	1	1	0	0	24	
ANDERCON Astasia		4.0	0.0	0.0	0	0	0	4	0	0	0	4	0	00	

Stl Min

2 1

26 32 37

38 30 17

8 200

Deadball Rebounds

26

15 12

31 24 27

14 200

Deadball Rebounds

32	ANDERSON, Antonia	f	4-9	0-2	0-0	2	6	8	1	8	3	6	1	0	33
03	HURST, Ahlise	g	7-11	7-11	1-2	0	2	2	3	22	3	2	0	2	34
04	EVERETT, Jayla	g	1-5	0-2	3-4	1	2	3	4	5	1	3	0	1	21
14	HOWELL, Najala	g	0-2	0-1	2-2	1	1	2	1	2	0	0	0	0	9
01	CARTER, Corina		5-10	0-2	0-2	1	4	5	2	10	1	2	0	2	24
12	KENNEDY-HOPOATE, Br	i	0-1	0-0	0-0	3	0	3	0	0	0	4	0	0	7
13	MCGRUDER, Shaiquel		2-3	0-1	0-0	0	8	8	2	4	0	0	3	0	16
23	DE LA CERDA, Jaedyn		8-22	4-9	6-6	4	0	4	2	26	8	2	0	1	32
24	WATTS, Autumn		0-0	0-0	0-0	0	0	0	0	0	0	0	0	0	0+
	Team					0	3	3							
	Totals		31-68	11-29	13-18	16	29	45	16	86	17	20	4	6	200
	3FG %: 0-7 0.0%	8-15 4-8 3-6 /AC		3rd: 9-14 1-4 3-4	64.3% 25.0% 75.0%	4th:	9-20 6-10 0-0	e	5.0% 0.0% 0.0%	Gam	e: 31- 11- 13-	-29	45.6% 37.9% 72.2%		Deadball tebounds 4
			Total	3-Ptr		Reb	ouno	ds .							
##	Player		EC ECA												
14			FG-FGA	FG-FGA	FT-FTA	Off		Tot	PF	TP	Α	то	Blk	Stl	Min
	Nana Sule	f	0-3	0-0	0-0	1	Def 3	Tot 4	PF 1	0	A 1	то 1	Blk 0	0	<u>Min</u> 17
24	Nana Sule Adenike Aderinto	f f				1 3		4	1 1	0 7	1 0	1			
24 11	Adenike Aderinto Soufia Inoussa		0-3 3-8 3-6	0-0 0-0 1-1	0-0 1-2 1-2	1 3 2	3 1 1	4 4 3	1 1 2	0 7 8	1 0 3	1 1 2	0 0 0	0 2 0	17 25 38
	Adenike Aderinto Soufia Inoussa Aaliyah Prince	f	0-3 3-8 3-6 6-10	0-0 0-0	0-0 1-2 1-2 5-5	1 3 2 1	3 1 1 5	4 4 3 6	1 1 2 3	0 7 8 17	1 0 3 3	1 1 2 5	0 0 0	0 2	17 25 38 22
11	Adenike Aderinto Soufia Inoussa Aaliyah Prince Gia Pack	f	0-3 3-8 3-6 6-10 4-15	0-0 0-0 1-1 0-0 2-7	0-0 1-2 1-2 5-5 8-8	1 3 2 1	3 1 1 5 5	4 4 3 6 6	1 1 2 3 4	0 7 8 17 18	1 0 3 3 6	1 1 2 5 3	0 0 0 0	0 2 0 3 1	17 25 38 22 30
11 23	Adenike Aderinto Soufia Inoussa Aaliyah Prince Gia Pack Shania Harper	f g g	0-3 3-8 3-6 6-10 4-15 0-3	0-0 0-0 1-1 0-0 2-7 0-0	0-0 1-2 1-2 5-5 8-8 1-2	1 3 2 1 1 3	3 1 1 5	4 4 3 6	1 1 2 3	0 7 8 17 18 1	1 0 3 3	1 1 2 5 3 4	0 0 0 0 0	0 2 0 3 1 2	17 25 38 22 30 15
11 23 30	Adenike Aderinto Soufia Inoussa Aaliyah Prince Gia Pack Shania Harper Adrianna Henderson	f g g	0-3 3-8 3-6 6-10 4-15 0-3 1-3	0-0 0-0 1-1 0-0 2-7 0-0 0-0	0-0 1-2 1-2 5-5 8-8 1-2 0-0	1 3 2 1 1 3 0	3 1 5 5 2 1	4 4 3 6 5 1	1 1 2 3 4	0 7 8 17 18 1 2	1 0 3 3 6 0	1 1 2 5 3 4 3	0 0 0 0 1	0 2 0 3 1 2 0	17 25 38 22 30 15 10
11 23 30 01	Adenike Aderinto Soufia Inoussa Aaliyah Prince Gia Pack Shania Harper	f g g	0-3 3-8 3-6 6-10 4-15 0-3	0-0 0-0 1-1 0-0 2-7 0-0	0-0 1-2 1-2 5-5 8-8 1-2	1 3 2 1 1 3	3 1 1 5 5	4 4 3 6 6	1 1 2 3 4	0 7 8 17 18 1	1 0 3 3 6	1 1 2 5 3 4	0 0 0 0 0	0 2 0 3 1 2	17 25 38 22 30 15

15	Rodre	a Ec	hols			0-3	0-	1	0-0	0	2	2	3	0	0	0	0	0	15
32	Micay	la Bu	ickner			0-0	0-	0	0-0	0	0	0	2	0	0	2	0	0	1
	Team									0	2	2							
	Totals					22-61	7-	17	16-19	11	22	33	21	67	14	21	1	8	200
1	st - FG %: 3FG %: FT %:		33.3% 50.0% 60.0%	2nd:	2-14 1-3 1-2	14.3% 33.3% 50.0%	3rd:	6-13 2-3 12-12	46.2% 66.7% 100.0%	4th:	7-13 2-7 0-0		53.8% 28.6% 0.0%	Gam	e: 22- 7- 16-	17	36.1% 41.2% 84.2%		Deadball Rebounds 2

Officials: Rochelle Bennett, Brian Woods, Michael Price Technical fouls: New Mexico-None. New Mexico St.-Micayla Buckner.

2019-20 Women's Basketball. Round: 0. New Mexico vs New Mexico St.. Played at

Score by periods	1st	2nd	3rd	4th	Total
New Mexico	17	23	22	24	86
New Mexico St.	19	6	26	16	67

05



GAME 5 / NEW MEXICO 93 - UTEP 78 Nov. 19, 2019 El Paso, Texas	GAME 6 NEW MEXICO 71 · MISSOURI 68 Nov. 28, 2019 Cancun, Mexico
Official Basketball Box Score Game Totals Final Statistics New Mexico vs UTEP 11/19/19 11 a.m. at El Paso, Texas (Don Haskins Center)	Official Basketball Box Score Game Totals Final Statistics Missouri vs New Mexico 11/28/19 3:00 pm at
v. New Mexico 93 • 5-0 Total 3-Ptr Rebounds	W. Missouri 68 • 2-5,0-0 SEC
## Player FO-F4 FT-F1 Off Def Tot PF TP A TO Bik Sti Min 06 HOSEY, Jordan t 6-14 0-1 7-8 9 4 13 2 19 0 0 1 22 03 HURST, Ahlise 9 1-14 4-8 2-2 0 5 3 16 1 2 0 0 0 1 2 2 2 4 5 1 2 2 2 4 5 1 2 2 2 1 2 2 0 0 1 1 2 2 2 1 1 1 0 1	#* Player FG-FGA FG-FGA FG-FGA FT-FA Off Def Tot No Nin 13 Hannah Schuchts f 1-4 1-3 2-2 1 7 8 3 5 4 2 1 0 35 10 Nadia Green g 2-5 0-0 1-1 1 1 2 3 5 4 2 1 0 35 20 Jordan Roundtree g 2-4 0-0 0-0 2 4 0 2 0 1 4 2 1 0 0 3 20 Jordan Chavis g 3-6 3-4 2-3 0 3 2 1 4 2 0 0 1 14 Haley Troup 0-0 0-0 0-0 0 0 0 0 0 0 0 0 2 2 1 1 6 1
# Player FG-FGA FT-FA Off Def Tol PF TP A TO Bik Stil Min 33 Michelle Pruitt f 1-3 0-0 2-4 0 1 1 3 4 0 5 0 2 13 38 Michelle Pruitt f 1-3 0-0 2-4 0 1 1 3 4 0 5 0 2 13 38 dia Gallegos g 3-6 1 1 3 7 10 3 8 2 2 0 0 24 44 Katarina Zec g 6-10 2-3 2-3 2 2 4 0 16 1 2 0 0 6 10 Tia Bradshaw 1-3 0-0 1-2 0 0 1 1 0 0 0 0 0 0 1 1 0	#* Player FG-FGA FG-FGA
Score by periods tat 2nd 1and th Total New Mexico 25 28 23 17 93 UTEP 19 20 20 19 78 GAME 7 / #23 WEST VIRGINIA 73 - UNM 60 Nov. 29, 2019 Cancun, Mexico	Missouri 19 17 25 7 68 New Mexico 18 13 24 16 71 GAME 8 / BOISE STATE 83 - NEW MEXICO 82 (OT Dec. 4, 2019 Boise, Idaho
Official Basketball Box Score Game Totals Final Statistics New Mexico vs West Virginia 11/29/19 2:00 pm at	Official Basketball Box Score Game Totals Final Statistics New Mexico vs Boise St. 12/04/19 7:00 pm at
New Mexico 60 • 6-1,0-0 Mountain Total 3-Ptr Rebounds	New Mexico 82 • 6-2,0-1 Mountain Total 3-Ptr Rebounds
## Player FG-FGA FG-FGA FF-TA Off Dut PF TP A TO Bik Stil Min 13 MCGRUDER, Shaiquel f 7-10 0-1 2-4 3 2 5 4 16 1 2 8 31 2 ANDERSON, Antonia f 3-5 0-2 0-0 0 2 2 6 0 0 0 1 31 03 HURST, Ahlise g 3-10 1-7 0-0 0 2 2 0 7 2 2 0 1 33 04 EVERETT, Jayla g 2-16 0-1 7-9 1 3 4 0 9 0 2 0 1 33 14 HOWELL, Najala g 1-6 0-1 7-9 1 3 4 0 9 2 0 1 31 12 KENNEDHOPOATE, Bri 1-3	## Player FG-FGA FG-FGA FT-FA Off Def Tot PF TP A TO Bik Stil Min 13 MCGRUDER, Shaiquel f 6-9 0-0 0-0 2 5 7 1 12 0 0 1 3 24 32 ANDERSON, Antonia f 3-7 1.2 2.44 1 6 7 2 9 1 0 0 1 3 2.4 04 EVERETT, Jayla g 2-16 7 1 12 0 0 1 3 1 1 3 41 04 EVERETT, Jayla g 7-16 2.4 0-0 0 1 1 0 0 1 0 0 1 1 0 0 1 1 0 0 1 1 23 14 HOWELL, Najala g 0-0 0-0 0
Total 3-Ptr Rebounds # Player FG-FGA FT-FTA Off Def Tot PF TP A TO Bik Sti Min	Boise St. 83 • 5-4,1-0 Mountain Total 3-Ptr Rebounds # Player FG-FGA FG-FGA FT-FTA Off Def Tot PF TP A TO Bik Sti Min
A Kari Niblack f 4.4 0.0 0.1 <t< td=""><td>m Player FG-FGA FG-FGA FG-FGA FI-FTA Off Def Tot FF TO Bik Still Min 42 A'Shanti Coleman f 6-10 0-1 1 5 6 1 12 1 4 2 0 34 44 Mallory McGwire c 9-14 2-5 1-2 4 13 17 3 21 0 3 2 1 39 21 Ridey Lupfer g 6-18 6-15 0-0 2 2 4 2 16 4 1 3 39 23 Jayde Christopher g 6-15 0-0 0 0 0 0 1 4 0 1 34 03 Maggie Freeman 0-0 0-0 0 0 0 0 0 0 1 4 0 1 4 24 Ellie Woemer 3-5 2-3 0-0 0 0</td></t<>	m Player FG-FGA FG-FGA FG-FGA FI-FTA Off Def Tot FF TO Bik Still Min 42 A'Shanti Coleman f 6-10 0-1 1 5 6 1 12 1 4 2 0 34 44 Mallory McGwire c 9-14 2-5 1-2 4 13 17 3 21 0 3 2 1 39 21 Ridey Lupfer g 6-18 6-15 0-0 2 2 4 2 16 4 1 3 39 23 Jayde Christopher g 6-15 0-0 0 0 0 0 1 4 0 1 34 03 Maggie Freeman 0-0 0-0 0 0 0 0 0 0 1 4 0 1 4 24 Ellie Woemer 3-5 2-3 0-0 0 0

 1st-FG %:
 10-16
 62.5%
 2nd:
 7-15
 46.7%
 3rd:
 7-12
 58.3%
 4th:
 5-12
 41.7%
 Game:
 29-55
 52.7%
 Deadball

 3FG %:
 2-5
 40.0%
 1-3
 33.3%
 2-4
 50.0%
 0-1
 0.0%
 5-13
 38.5%
 Rebounds

 FT %:
 3-4
 75.0%
 1-4
 25.0%
 1-2
 50.0%
 5-6
 83.3%
 10-16
 62.2%
 3

Officials: Kalei Enterline, Chris Sauceda, Brian Garland Technical fouls: New Mexico-None. West Virginia-None.

Attendance: 107 2019-20 Women's Basketball. Round: 0. New Mexico vs West Virginia. Played at

Score by periods	1st	2nd	3rd	4th	Total
New Mexico	18	9	17	16	60
West Virginia	25	16	17	15	73

Officials: Cheryl Flores, Brenda Pantoja, Lisa Jones Technical fouls: New Mexico-None. Boise St.-None.

Attendance: 829 2019-20 Women's Basketball. Round: 0. Boise St. vs New Mexico. Played at Extra
 Score by periods
 1st
 2nd
 3rd
 4th
 OT
 Total

 New Mexico
 21
 21
 22
 13
 5
 82

 Boise St.
 27
 17
 15
 18
 6
 83

 1st-FG%:
 11-21
 52.4%
 2nd:
 7-15
 46.7%
 3rd:
 6-14
 42.9%
 4th:
 8-16
 50.0%
 Game:
 34-77
 44.2%
 Deadball

 3FG%:
 51.2
 41.7%
 1-2
 50.0%
 3-7
 42.9%
 2-8
 33.3%
 13-33
 39.4%
 Rebounds

 FT%:
 0-0
 0.0%
 2-3
 66.7%
 0-4
 0.0%
 0-0
 66.7%
 0-4



GAME 9 / WYOMING 73 - NEW MEXICO 66 Dec. 7, 2019 | Albuquerque, N.M.

Official Basket		
	tball Box Score Game Totals Final Statistics Wyoming vs New Mexico 12/07/19 2:00 pm at	
Wyoming 73 • 5-3,2-0 Mountain		
1	Total 3-Ptr Rebounds	nu oul re
	10-14 1-1 2-3 4 3 7 0 23 1 0	Blk Stl Min 0 2 31
04 Taylor Rusk f	1-7 0-2 0-0 1 2 3 2 2 4 1	0 0 30
	7-15 3-6 0-0 2 6 8 0 17 6 2 3-7 3-4 0-0 0 9 9 0 9 2 1	
14 Quinn Weidemann g	6-8 2-4 1-2 0 0 0 3 15 2 5	1 4 34
	0-0 0-0 0-0 0 1 1 2 0 0 0 1-2 1-1 0-0 0 0 0 1 3 0 0	
12 McKinley Bradshaw	0-7 0-2 2-4 0 0 0 1 2 2 0	0 0 19
23 Jaeden Vaifanua	0-1 0-0 2-2 1 1 2 0 2 0 0	0 0 5
24 Tommi Olson Team	0-0 0-0 0-0 1 0 1 2 0 0 0 2 4 6 22	
Totals 2	28-61 10-20 7-11 11 26 37 11 73 17 11	3 6 200
1st - FG %: 8-16 50.0% 2nd: 6-13 4 3FG %: 4-7 57.1% 3-4 7 FT %: 1-2 50.0% 0-0	46.2% 3rd: 9-17 52.9% 4th: 5-15 33.3% Game: 28-61 75.0% 3-6 50.0% 0-3 0.0% 10-20 0.0% 1-2 50.0% 5-7 71.4% 7-11	45.9% Deadball 50.0% Rebounds
3FG %: 4-7 57.1% 3-4 7 FT %: 1-2 50.0% 0-0	75.0% 3-6 50.0% 0-3 0.0% 10-20 0.0% 1-2 50.0% 5-7 71.4% 7-11	50.0% Rebounds 63.6% 2,1
New Mexico 66 • 6-3,0-2 Mountain		
	Total 3-Ptr Rebounds G-FGA FG-FGA FT-FTA Off Def Tot PF TP A TO	Blk Stl Min
	4-10 0-1 0-0 1 5 6 1 8 0 0	
32 ANDERSON, Antonia f	2-8 0-5 0-0 0 0 0 1 4 0 1	0 0 18
03 HURST, Ahlise g 04 EVERETT, Jayla g 5	2-5 1-2 4-4 0 3 3 1 9 2 0 5-14 4-11 0-0 1 2 3 0 14 6 1	
15 ROBERTSON, Aisia g 6	6-11 2-3 0-0 0 3 3 1 14 2 1	0 0 20
	1-2 0-1 2-2 0 1 1 0 4 1 2 3-8 0-0 0-0 5 4 9 1 6 1 2	
23 DE LA CERDA, Jaedyn	2-5 0-1 1-2 0 5 5 2 5 1 2	0 0 28
24 WATTS, Autumn	1-1 0-0 0-0 0 0 0 0 2 0 0	
Team Totals 2	4 1 5 26-64 7-24 7-8 11 24 35 7 66 13 9	6 4 200
		40.6% Deadball
3FG %: 2-6 33.3% 1-7 1	31.6% 3rd: 8-16 50.0% 4th: 5-17 29.4% Game: 26-64 14.3% 2-3 66.7% 2-8 25.0% 7-24 0.0% 0-0 0.0% 2-2 100.0% 7-8	29.2% Rebounds 87.5% 1
Officials: Brian Woods, Jessica Fortner, Kyle E		
Technical fouls: Wyoming-None. New Mexico- Attendance: 5495		
2019-20 Women's Basketball. Round: 0. New	v Mexico vs Wyoming. Played at Dreamst	
Score by periods 1st 2nd	and 3rd 4th Total	
Wyoming 21 15 New Mexico 21 13	15 22 15 73 13 18 14 66	