## **NEVADA WOLF PACK** 2019 SOFTBALL GAME NOTES

#### 3 NCAA REGIONALS | 2 CONFERENCE TITLES 49 ALL-CONFERENCE HONOREES | 1 All-AMERICAN

DATE	OPPONIENIE	TIAAE (DT)
DATE NorCal Kiskoff (D	OPPONENT avis / Sacramento, (	TIME (PT)
Feb. 9	Santa Clara University	
Feb. 9	Sacramento State	Canceled
Feb. 10	UC Santa Barbara	Canceled
Feb. 10	UC Davis	Canceled
Feb. 10	Sacramento State	L, 0-9 (5)
Houston Classic (		-/ - · (-/
Feb. 15	Nicholls State	L, 0-3
Feb. 15	Houston	L, 0-4
Feb. 16	ULM	W, 3-2 (8)
Feb. 16	Nicholls State	W, 2-0
Feb. 17	Maryland	L, 3-6
Libby Matson (Ste		
	Oregon State	L, 5-1
Feb. 22	Cal Baptist	W, 6-2
Feb. 23	Cal Baptist	W, 10-4
Feb. 23	Pacific	W, 10-0 (5)
	Fayetteville, Arkansa	
	Northwestern State	W, 6-3
March 1	Arkansas	L, 9-6
March 2	Omaha	W, 8-0
March 2	Northwestern State	W, 4-3 (8)
March 3	Boston U ssic II (San Jose, Calif	Canceled
March 8	Cal State Fullerton	• <b>/</b> W, 5-0
March 8	CSUN	L, 1-3
March 9	Northern Kentucky	W, 12-0 (5)
March 9	UC Davis	L, 1-9 (5)
March 10	at St. Mary's (DH)	W, 2-0
March 10	at Saint Mary's	W, 9-0 (5)
		(()) = (0)
March 15	Utah State*	L, 4-5
March 15 March 16	Utah State* Utah State*	W, 6-4
March 16 March 17	Utah State* Utah State*	W, 6-4 W, 11-2 (6)
March 16 March 17 March 19	Utah State* Utah State* Marist College (DH)	W, 6-4 W, 11-2 (6) W, 8-2
March 16 March 17 March 19 March 19	Utah State* Utah State* Marist College (DH) Marist College	W, 6-4 W, 11-2 (6) W, 8-2 W, 4-2
March 16 March 17 March 19 March 19 March 21	Utah State* Utah State* Marist College (DH) Marist College at Montana	W, 6-4 W, 11-2 (6) W, 8-2 W, 4-2 L, 4-5
March 16 March 17 March 19 March 19 March 21 March 22	Utah State* Utah State* Marist College (DH) Marist College at Montana at Montana	W, 6-4 W, 11-2 (6) W, 8-2 W, 4-2 L, 4-5 L, 5-6
March 16 March 17 March 19 March 19 March 21 March 22 March 23	Utah State* Utah State* Marist College (DH) Marist College at Montana at Montana at Montana	W, 6-4 W, 11-2 (6) W, 8-2 W, 4-2 L, 4-5 L, 5-6 L, 3-4
March 16 March 17 March 19 March 19 March 21 March 22 March 23 March 29	Utah State* Utah State* Marist College (DH) Marist College at Montana at Montana at Montana at New Mexico*	W, 6-4 W, 11-2 (6) W, 8-2 W, 4-2 L, 4-5 L, 5-6 L, 3-4 5:00 p.m.
March 16 March 17 March 19 March 21 March 22 March 23 March 23 March 29 March 30	Utah State* Utah State* Marist College (DH) Marist College at Montana at Montana at Montana at New Mexico* at New Mexico*	W, 6-4 W, 11-2 (6) W, 8-2 W, 4-2 L, 4-5 L, 5-6 L, 3-4 5:00 p.m. 3:00 p.m.
March 16 March 17 March 19 March 19 March 21 March 22 March 23 March 23 March 30 March 31	Utah State* Utah State* Marist College (DH) Marist College at Montana at Montana at Montana at New Mexico* at New Mexico* at New Mexico*	W, 6-4 W, 11-2 (6) W, 8-2 W, 4-2 L, 4-5 L, 5-6 L, 3-4 5:00 p.m. 3:00 p.m. 11:00 a.m.
March 16 March 17 March 19 March 19 March 21 March 22 March 23 March 23 March 30 March 30 March 31 April 5	Utah State* Utah State* Marist College (DH) Marist College at Montana at Montana at Montana at New Mexico* at New Mexico* at New Mexico* San Diego State*	W, 6-4 W, 11-2 (6) W, 8-2 W, 4-2 L, 4-5 L, 5-6 L, 3-4 5:00 p.m. 3:00 p.m. 11:00 a.m. 4:00 p.m.
March 16 March 17 March 19 March 19 March 21 March 22 March 23 March 29 March 30 March 31 April 5 April 6	Utah State* Utah State* Marist College (DH) Marist College at Montana at Montana at Montana at New Mexico* at New Mexico* at New Mexico* at New Mexico* San Diego State* San Diego State*	W, 6-4 W, 11-2 (6) W, 8-2 W, 4-2 L, 4-5 L, 5-4 L, 3-4 5:00 p.m. 1:00 a.m. 4:00 p.m. 1:00 p.m.
March 16 March 17 March 19 March 19 March 21 March 22 March 23 March 29 March 30 March 31 April 5 April 6 April 7	Utah State* Utah State* Marist College (DH) Marist College at Montana at Montana at Montana at New Mexico* at New Mexico* at New Mexico* San Diego State*	W, 6-4 W, 11-2 (6) W, 8-2 W, 4-2 L, 4-5 L, 3-4 5:00 p.m. 1:00 p.m. 1:00 p.m. 1:00 p.m. 1:00 p.m.
March 16 March 17 March 19 March 19 March 21 March 22 March 23 March 23 March 29 March 30 March 31 April 5 April 6 April 7 April 12	Utah State* Utah State* Marist College (DH) Marist College at Montana at Montana at Montana at New Mexico* at New Mexico* at New Mexico* at New Mexico* San Diego State* San Diego State*	W, 6-4 W, 11-2 (6) W, 8-2 W, 4-2 L, 4-5 L, 5-6 L, 3-4 5:00 p.m. 1:00 p.m. 1:00 p.m. 1:00 p.m. 1:200 p.m. 6:00 p.m.
March 16 March 17 March 19 March 19 March 21 March 22 March 23 March 23 March 29 March 30 March 31 April 5 April 6 April 12 April 12 April 13	Utah State* Utah State* Marist College (DH) Marist College at Montana at Montana at Montana at New Mexico* at New Mexico* at New Mexico* San Diego State* San Diego State* San Diego State* at Fresno State*	W, 6-4 W, 11-2 (6) W, 8-2 W, 8-2 L, 4-5 L, 5-6 L, 3-4 5:00 p.m. 3:00 p.m. 1:00 a.m. 1:00 p.m. 1:00 p.m. 3:00 p.m. 3:00 p.m.
March 16 March 17 March 19 March 21 March 22 March 23 March 23 March 23 March 30 March 30 March 31 April 5 April 6 April 7 April 12 April 13 April 14	Utah State* Utah State* Marist College (DH) Marist College at Montana at Montana at Montana at New Mexico* at New Mexico* at New Mexico* at New Mexico* San Diego State* San Diego State* at Fresno State* at Fresno State*	W, 6-4 W, 11-2 (6) W, 8-2 W, 8-2 L, 4-5 L, 5-6 L, 3-4 5:00 p.m. 3:00 p.m. 1:00 a.m. 1:00 p.m. 1:00 p.m. 3:00 p.m. 3:00 p.m. 1:00 p.m.
March 16 March 17 March 19 March 19 March 21 March 22 March 23 March 23 March 29 March 30 March 31 April 5 April 6 April 12 April 12 April 13	Utah State* Utah State* Marist College (DH) Marist College at Montana at Montana at Montana at New Mexico* at New Mexico* at New Mexico* San Diego State* San Diego State* San Diego State* at Fresno State* at Fresno State* at Fresno State*	W, 6-4 W, 11-2 (6) W, 8-2 W, 8-2 L, 4-5 L, 5-6 L, 3-4 5:00 p.m. 3:00 p.m. 1:00 a.m. 1:00 p.m. 1:00 p.m. 3:00 p.m. 3:00 p.m.
March 16 March 17 March 19 March 19 March 21 March 22 March 23 March 23 March 23 March 30 March 30 March 30 March 31 April 5 April 5 April 12 April 13 April 14 April 14	Utah State* Utah State* Marist College (DH) Marist College at Montana at Montana at Montana at New Mexico* at New Mexico* at New Mexico* San Diego State* San Diego State* San Diego State* at Fresno State* at Fresno State* Colorado State*	W, 6-4 W, 11-2 (6) W, 8-2 W, 4-2 L, 4-5 L, 5-6 L, 3-4 5:00 p.m. 1:00 a.m. 4:00 p.m. 1:00 p.m. 1:00 p.m. 3:00 p.m. 1:00 p.m. 1:200 p.m. 1:200 p.m.
March 16 March 17 March 19 March 19 March 21 March 22 March 23 March 23 March 23 March 30 March 30 March 31 April 5 April 5 April 6 April 12 April 13 April 14 April 18 April 19	Utah State* Utah State* Marist College (DH) Marist College at Montana at Montana at Montana at New Mexico* at New Mexico* at New Mexico* San Diego State* San Diego State* San Diego State* at Fresno State* at Fresno State* Colorado State*	W, 6-4 W, 11-2 (6) W, 8-2 W, 4-2 L, 4-5 L, 5-6 L, 3-4 5:00 p.m. 11:00 q.m. 11:00 p.m. 12:00 p.m. 3:00 p.m. 12:00 p.m. 12:00 p.m. 12:00 p.m. 12:00 p.m.
March 16 March 17 March 19 March 19 March 21 March 22 March 23 March 29 March 30 March 30 March 31 April 5 April 5 April 6 April 7 April 12 April 14 April 14 April 18 April 19 April 20 April 23 April 23 April 26	Utah State* Utah State* Marist College (DH) Marist College at Montana at Montana at Montana at New Mexico* at N	W, 6-4 W, 11-2 (6) W, 8-2 W, 4-2 L, 4-5 L, 5-6 L, 3-4 5:00 p.m. 11:00 a.m. 12:00 p.m. 12:00 p.m. 12:00 p.m. 12:00 p.m. 12:00 p.m. 12:00 p.m. 12:00 p.m.
March 16 March 17 March 19 March 19 March 21 March 22 March 23 March 23 March 23 March 30 March 31 April 5 April 6 April 7 April 12 April 13 April 14 April 18 April 19 April 23 April 26 April 27	Utah State* Utah State* Marist College (DH) Marist College at Montana at Montana at Montana at New Mexico* at New Mexico* at New Mexico* San Diego State* San Diego State* San Diego State* at Fresno State* colorado State* Colorado State* at Cal (DH) at Boise State*	W, 6-4 W, 11-2 (6) W, 8-2 W, 4-2 L, 4-5 L, 5-6 L, 3-4 5:00 p.m. 11:00 a.m. 4:00 p.m. 12:00 p.m. 12:00 p.m. 12:00 p.m. 12:00 p.m. 1:00 p.m. 1:00 p.m. 1:00 p.m. 1:00 p.m.
March 16 March 17 March 19 March 19 March 21 March 22 March 23 March 23 March 29 March 30 March 31 April 5 April 6 April 7 April 12 April 12 April 14 April 14 April 18 April 20 April 23 April 26 April 27 April 28	Utah State* Utah State* Marist College (DH) Marist College at Montana at Montana at Montana at New Mexico* at New Mexico* at New Mexico* San Diego State* San Diego State* San Diego State* at Fresno State* at Fresno State* at Fresno State* Colorado State* Colorado State* at Cal (DH) at Boise State* at Boise State* at Boise State*	W, 6-4 W, 11-2 (6) W, 8-2 W, 4-2 L, 4-5 L, 5-6 L, 5-6 L, 3-4 5:00 p.m. 1:00 a.m. 1:00 p.m. 1:00 p.m.
March 16 March 17 March 19 March 19 March 21 March 22 March 23 March 23 March 23 March 30 March 31 April 5 April 5 April 7 April 12 April 12 April 13 April 14 April 18 April 20 April 23 April 26 April 27 April 28 May 3	Utah State* Utah State* Marist College (DH) Marist College at Montana at Montana at Montana at New Mexico* at New Mexico* at New Mexico* San Diego State* San Diego State* San Diego State* at Fresno State* at Fresno State* at Fresno State* at Fresno State* at Golorado State* Colorado State* Colorado State* at Cal (DH) at Boise State* at Boise State* at Boise State* at Boise State* at Boise State*	W, 6-4 W, 11-2 (6) W, 8-2 W, 8-2 L, 4-5 L, 5-6 L, 3-4 5:00 p.m. 1:00 a.m. 1:00 p.m. 1:00 p.m.
March 16 March 17 March 19 March 19 March 21 March 22 March 23 March 23 March 29 March 30 March 30 March 31 April 5 April 5 April 6 April 12 April 12 April 14 April 18 April 20 April 20 April 27 April 28 May 3 May 4	Utah State* Utah State* Marist College (DH) Marist College at Montana at Montana at Montana at New Mexico* at New Mexico* at New Mexico* San Diego State* San Diego State* San Diego State* at Fresno State* at Fresno State* Colorado State* Colorado State* Colorado State* Colorado State* at Colorado State* at Colorado State* at Colorado State* at Colorado State* at Colorado State* at Colorado State* colorado State* at Boise State* at Boise State* at Boise State* at Boise State* at Boise State*	W, 6-4 W, 11-2 (6) W, 8-2 W, 4-2 L, 4-5 L, 5-6 L, 5-6 L, 3-4 5:00 p.m. 1:00 p.m.
March 16 March 17 March 19 March 19 March 21 March 22 March 23 March 23 March 23 March 30 March 30 March 31 April 5 April 6 April 12 April 12 April 13 April 14 April 14 April 23 April 20 April 27 April 28 May 3 May 4 May 5	Utah State* Utah State* Marist College (DH) Marist College at Montana at Montana at Montana at New Mexico* at New Mexico* at New Mexico* San Diego State* San Diego State* San Diego State* at Fresno State* at Fresno State* Colorado State* Colorado State* Colorado State* Colorado State* Colorado State* at Cal (DH) at Boise State* at Boise State* at Boise State* at Boise State* at Boise State* at Boise State* at Boise State* UNLV* UNLV*	W, 6-4 W, 11-2 (6) W, 8-2 W, 4-2 L, 4-5 L, 5-6 L, 3-4 5:00 p.m. 1:00 q.m. 1:00 p.m. 1:00 p.m.
March 16 March 17 March 19 March 19 March 21 March 22 March 23 March 23 March 23 March 30 March 30 March 31 April 5 April 6 April 7 April 12 April 12 April 14 April 18 April 18 April 20 April 23 April 26 April 27 April 28 May 3 May 4 May 5 May 9	Utah State* Utah State* Marist College (DH) Marist College at Montana at Montana at Montana at New Mexico* at Fresno State* at Colorado State* at Boise State* at Boise State* at Boise State* at Boise State* at Boise State* at New Mexico* at San Jose State*	W, 6-4 W, 11-2 (6) W, 8-2 W, 4-2 L, 4-5 L, 5-6 L, 3-4 5:00 p.m. 3:00 p.m. 1:00 p.m.
March 16 March 17 March 19 March 19 March 21 March 22 March 23 March 23 March 23 March 30 March 30 March 31 April 5 April 6 April 12 April 12 April 13 April 14 April 14 April 23 April 20 April 27 April 28 May 3 May 4 May 5	Utah State* Utah State* Marist College (DH) Marist College at Montana at Montana at Montana at New Mexico* at New Mexico* at New Mexico* San Diego State* San Diego State* San Diego State* at Fresno State* at Fresno State* Colorado State* Colorado State* Colorado State* Colorado State* Colorado State* at Cal (DH) at Boise State* at Boise State* at Boise State* at Boise State* at Boise State* at Boise State* at Boise State* UNLV* UNLV*	W, 6-4 W, 11-2 (6) W, 8-2 W, 4-2 L, 4-5 L, 5-6 L, 3-4 5:00 p.m. 1:00 q.m. 1:00 p.m. 1:00 p.m.

All dates and times are subject to change.

BOLD=Home game

\* = Mountain West Game

٦	GAME NOTES		N	EW MEX	<b>KICO</b>		MA	RCH 2	8-30
	<u>W-L</u>	AVG	R	н	RBIs	BB	ERA	Ks	FLD%
	17-12	.294	140	229	134	81	3.00	191	.968
	11-21	.250	136	195	129	129	5.03	128	.950

#### SERIES HISTORY LAST SERIES

All time: Nevada,15-5

Mountain West: Nevada,13-5

- In Albuquerque: Nevada, 6-3
- In Reno, Nev.
  - Wolf Pack took it 2-1
- Friday: Nevada, 16-8
- Saturday: New Mexico, 6-7
- Sunday: Nevada, 21-7

#### WHATS ON THE AGENDA?

- Nevada returns to Mountain West play as the team travels to Albuquerque to match up against the New Mexico Lobos in a three game series. March 28-30 with a single game played on each day.
- The Pack takes to the diamond, 2-1 in MW play where the Lobos are currently 1-5 after dropping the series to San Diego State and being swept by (RV) Colorado State.

#### LAST TIME OUT

- The Pack went 2-3 on the week with a mid-week doubleheader against Marist going in the Nevada win column. However, the Montana series did not go as planned as the Pack was swept for the first time this season.
- Montana now has the series lead, 5-2 while the Pack hold the Marist series, 2-0.

#### **UP NEXT**

• Nevada continues conference play with a home series against San Diego State on Friday, Saturday and Sunday - April 6-8.

	PROBABLE STARTERS							
No.	Name	GP-GS	AVG	AB	R	Н	HR	<b>RBIs</b>
7	Sierra Mello	29-29	.370	100	24	37	1	12
14	Sadaria McAlister	29-29	.383	102	24	37	3	18
35	Dallas Millwood	25-23	.276	76	6	21	1	26
1	Kwynn Warner	25-25	.300	70	11	21	1	15
2	Kenzi Goins	26-26	.368	76	20	28	6	21
20	Ashley Salausa	29-29	.279	86	18	24	1	18
12	Danielle Lew	16-15	.244	41	3	10	3	13
27	Haley Burda	27-27	.271	70	6	19	0	8
8	Lauren Gutierrez	29-29	.292	65	14	19	0	6
		ERA	W-L	GS	AVG	BB	IP	Ks
26	Kali Sargent	2.89	4-6	9	.259	15	53.1	54

#### **ROSTER NOTES**

#### 

<b>KEY PLAYERS</b>					
Position Players	<b>GP-GS</b>	Avg	R	HR	<b>RBIs</b>
Sierra Mello	29-29	.370	24	1	12
Kenzi Goins	26-26	.368	20	6	21
Dallas Millwood	25-23	.276	6	3	26
Ashley Salausa	29-29	.279	18	1	18
Sadaria McAlister		.363	24	3	18
Lauren Gutierrez	29-29	.292	14	0	6
Haley Burda	27-27	.271	6	0	8
PITCHERS					
Pitchers	W-L	IP	ED	A K	(s BBs
Kendall Fritz	5-4	66.0			<u>(3 003</u> '9 29
Julia Jensen	7-2	61.1			i6 26
Kali Sargent	4-6	53.1			id 20
Kall Sargent	4-0	55.1	Ζ.0	נפכ	94 13
By Position		By Cla			
Pitchers (4)		enior			
Catchers (3)	J	unior	s (7	)	
Infielders (10)	S	opho	mo	res (	7)
Outfielders (6)	F	reshn	nen	(6)	
Utility (2)					
•					
By Batting	E	By Thi	ʻow	ing	
Left (10)		.eft (3			
Right (15)	F	(ight	(22)		
	122 06 7	/10/1	0)		
STAT LEADERS		0/10/1	9)		ader
Hitting	Stat		Cia		
Average	.358				Aello
Runs	20				Aello
Hits	29	٨			Mello
Doubles Triples	7				lausa
Triples	1	KV			arner
Home Runs	5	Del			Goins
RBIs	22	Dai			vood
Slugging %	.623				Goins
On-Base %	.462				errez
Stolen Bases	3	Sada	ria	NICA	lister
Pitching	Stat			Le	<u>ader</u>
Wins	7		Jul		nsen
ERA	2.89		Kal	i Sar	gent
Starts	11				Fritz
Strikeouts	79		Ker	ndall	Fritz
IP	66.0				Fritz
Saves	1				gent
					5

### **2019 NEVADA SOFTBALL ROSTER**

	20	I A NE	VAUA	1 201	TBALL KUSTER
Nu	merical				
	Name	Pos.	<u>Ht.</u>	<u>Cl.</u>	Hometown (Last School)
1	Kwynn Warner	2B	5-5		Norco, Calif. (Norco HS)
2 3	Kenzi Goins	UTL	5-10	Jr.	Sparks, Nev. (Reed HS)
3	Kendall Fritz	RHP	5-9	Fr.	Frisco, Texas (Wakeland HS)
5	Alyssa Mendez	3B	5-7	Sr.	Chino Hills, Calif. (Chino Hills HS)
7	Sierra Mello	INF	5-5	Jr.	Union City, Calif. (James Logan HS)
8	Lauren Gutierrez	SS	5-7	So.	Upland, Calif. (Upland HS)
12	Danielle Lew	INF	5-4	Fr.	Long Beach, Calif. (Los Alamitos HS)
13	Rylie Brooks	OF	5-7	Fr.	Lockeford, Calif. (Lodi HS)
14	Sadaria McAlister		5-4	Jr.	Reno, Nev. (McQueen HS)
15	Syrina Vasquez	UTL	5-8	Sr.	Roseville, Calif. (Sierra College)
17	Julia Jensen	RHP	5-6	So.	Sparks, Nev. (Reed HS)
18	Rachel Rodriguez		5-6	Sr.	Fresno, Calif. (Central HS)
19 20	Liz Cartwright	OF	5-3	So.	Glendale, Ariz. (Deer Valley HS)
20 21	Ashley Salausa	OF	5-9	So. So.	Wahiawa, Hawai'i (Leilehua (HS)
21	Rheanna Smith	C INF	5-3 5-7		Reno, Nev. (Reed HS)
22 24	Jyllian Ahart	INF	5-6	Jr. Jr.	Fresno, Calif. (York College)
24 26	Aubrey Slocum Kali Sargent	RHP	5-6	Sr.	Reno, Nev. (Galena HS) Mindon, Nov. (Sac City Collogo)
20 27	Haley Burda	C	5-7	Jr.	Minden, Nev. (Sac City College) Riverside, Calif. (Martin Luther HS)
28	Emma Covert	C/INF		So.	Reno, Nev. (Damonte Ranch HS)
35	Dallas Millwood	1B	5-9	50. Fr.	Mililani, Hawai'l (Kamehameha Kapalama HS
55	Jessica Sellers	OF	5-6	So.	Reno, Nev. (Reed HS)
55	Brianna Seek	OF	5-11	50. Fr.	Lake Stevens, Wash. (Snohomish HS)
62	Mele Tausinga	1B/3B		Jr.	Sacramento, Calif. (Luther Burbank HS)
88	Natalie Medina	INF	5-5	Fr.	San Bruno, Calif. (Capuchino HS)
	Nabetical	Pos.	Ht.	CI.	Hometown (Last School)
22	Jyllian Ahart	INF	5-7	Jr.	Fresno, Calif. (York College)
13	Rylie Brooks	OF	5-7	Fr.	Lockleford, Calif. (Lodi HŠ)
27	Haley Burda	С	5-7	Jr.	Riverside, Calif. (Martin Luther HS)
19	Liz Cartwright	OF	5-3	So.	
28	Emma Covert	C/INF	5-5	So.	
3	Kendall Fritz	RHP	5-9	Fr.	Frisco, Texas (Wakeland HS)
22	Kenzi Goins	UTL	5-10	Jr.	Sparks, Nev. (Reed HS)
8	Lauren Gutierrez	SS	5-7	So.	Upland, Calif. (Upland HS)
17	Julia Jensen	RHP	5-6	So.	
12	Danielle Lew	INF	5-4	Fr.	Long Beach, Calif. (Los Alamitos HS)
14	Sadaria McAlister		5-4	Jr.	Reno, Nev. (McQueen HS)
88	Natalie Medina	INF	5-5	Fr.	San Bruno, Calif. (Capuchino HS)
7	Sierra Mello	INF	5-5	Jr.	Union City, Calif. (James Logan HS)
5	Alyssa Mendez	3B	5-7	Sr.	Chino Hills, Calif. (Chino Hills HS)
35	Dallas Millwood	1B	5-9	Fr.	Mililani, Hawai'l (Kamehameha Kapalama l
18	Rachel Rodriguez		5-6	Sr.	Fresno, Calif. (Central HS)
20	Ashley Salausa	OF	5-9	So.	
26	Kali Sargent	RHP	5-6	Sr.	Minden, Nev. (Sacramento City College
55	Brianna Seek	OF	5-11	Fr.	Lake Stevens, Wash. (Snohomish HS)
51	Jessica Sellers	OF	5-6	So.	
24	Aubrey Slocum	INF	5-6	Jr.	Reno, Nev. (Galena HS)
21	Rheanna Smith	C	5-2	So.	
62	Mele Tausinga	1B/3E		Jr.	Sacramento, Calif. (Luther Burbank HS)
15	Syrina Vasquez	UTL	5-8	Sr.	Roseville, Calif. (Sierra College)

Head coach: Josh Taylor

Assistant Coaches: Brianne Durfee; Lisa McKinney

2B

UTL 5-8

5-5

#### Pronunciation neh-VA-duh (Not: neh-VAH-duh. NOT UNR or Nevada, Reno for athletics)

Syrina Vasquez Kwynn Warner

Nevada

15

1

Cal-EE Kali Sargent Mele Tausinga MAY-LAY Taw-SING-uh Kenzi Goins GO-ins Lauren Gutierrez GOO-tee-AIR-ez Sadaria McAlister Suh-dare-EE-ah

Syrina Vasquez Ashley Salausa Rheanna Smith Jyllian Ahart

@Nevada\_Softball

Sr.

Suh-REE-nah Vaz-kez Suh-LAW-sah REE-ah-nuh Jill-EE-an AA-heart

Roseville, Calif. (Sierra College)

RS Jr. Norco, Calif. (Norco HS)



@Nevada\_Softball





**KWYNN WARNER** RS JR. | INF | 5-5 NORCO, CALIF.



KENZI GOINS JR. | UTL | 5-10 SPARKS, NEV.



KENDALL FRITZ FR. | RHP | 5-9 FRISCO, TEXAS



TV / RADIO ROSTER

**ALYSSA MENDEZ** SR. | 3B | 5-8 CHINO HILLS, CALIF.



SIERRA MELLO JR. | INF | 5-5 UNION CITY, CALIF.



LAUREN GUTIERREZ SO. | SS | 5-7 UPLAND, CALIF.



DANIELLE LEW FR. | INF | 5-4 LONG BEACH, CALIF.



RYLIE BROOKS FR. | OF | 5-7 LOCKEFORD, CALIF.



SADARIA MCALISTER JR. | OF | 5-4 RENO, NEV.



SYRINA VASQUEZ SR. | UT | 5-8 ROSEVILLE, CALIF.



JULIA JENSEN SO. | RHP | 5-6 SPARKS, NEV.



RACHEL RODRIGUEZ SR. | RHP | 5-6 FRESNO, CALIF.



LIZ CARTWRIGHT SO. | OF | 5-3 GLENDALE, ARIZ.



ASHLEY SALAUSA SO. | OF | 5-9 WAHIAWA, HAWAI'I



**RHEANNA SMITH** SO. | C | 5-2 RENO, NEV.



JYLLIAN AHART





AUBREY SLOCUM JR. | INF | 5-6 RENO, NEV.



**KALI SARGENT** SR. | RHP | 5-6 MINDEN, NEV.



HALEY BURDA JR. | C | 5-7 RIVERSIDE, CALIF.



EMMA COVERT SO. | C | 5-5 RENO, NEV.



DALLAS MILLWOOD FR. |1B | 5-9 MILILANI, HAWAI'I



SO. |OF | 5-6 RENO, NEV.



**BRIANNA SEEK** FR. |OF | 5-11 LAKE STEVENS, WASH.



MELE TAUSINGA JR. | 1B/3B | 5-7 SACRAMENTO, CALIF.



NATALIE MEDINA FR. | INF | 5-5 SAN BRUNO, CALIF.









**BRIANNE DURFEE** 

ASSISTANT COACH



LISA McKINNEY ASSISTANT COACH SECOND YEAR







Josh Taylor enters his third year at the helm of the Nevada softball program, following back-to-back successful seasons with the Wolf Pack. In just his first two years, Taylor, a former baseball player and a member of the Nevada Hall of Fame, brought Nevada to the postseason for consecutive years.

During the 2018 season, Nevada clinched five Mountain West All-Conference honors with three of the five returning for the 2019 season. Taylor also marked a .500 record or better for the past three years after the Pack went 27-27 in 2018.

Along with its 27-27 overall season record, the Wolf Pack posted a 12-12 mark in league play, which is the second-most victories Nevada has had in conference play since joining the Mountain West.

Under his direction, Nevada saw four of its players receive Mountain West All-Conference honors in 2017, including two first-team selections. In 2017, Taylor also helped the Pack reach the 30-win plateau in back-to-back seasons, which is the first time such a task has been accomplished since the 2008 and 2009 seasons.

With a 13-11 record in conference play, Taylor guided Nevada to record the program's most wins in MW play since joining the league in 2012. Two of those wins came at Fresno State, who was the preseason favorite to win the conference in 2017.

In his first year as a Division I head coach, Taylor earned his first victory over a top 25 team as he led Nevada to a seventh inning, comeback win over No. 17 Utah. Taylor also earned two more wins over Power-5 schools in 2017, defeating lowa State and Kansas in the process.

Prior to moving back to Reno, Taylor serve a brief, two-month stint in charge of the



## /WolfPackSoftball



#### HEAD COACH JOSH TAYLOR

softball program at the College of Southern Nevada before being named the head coach at Nevada in August 2016. He joined a Wolf Pack softball program that he was very familiar with as Taylor has been part of the Wolf Pack coaching staff since the 2012 season.

Before accepting the position at the College of Southern Nevada, Taylor served as the assistant softball coach at Nevada for four seasons, where the team saw three winning seasons and over 100 wins. During his time under previous head coach Matt Meuchel, Taylor was responsible for all aspects of team and individual defense while also overseeing camps and clinics, recruiting visits and recruiting databases.

In 2016, Taylor helped lead the team to one of its most successful seasons since joining the Mountain West. The 32 wins Nevada collected marked a 19-win improvement from the 2015 campaign and earned Nevada a third place tie in the 2016 MW standings, which is the team's highest finish as a member of the conference.

His first season leading the defense was the Wolf Pack's best, setting a school record with a .965 fielding percentage that also ranked second in the Mountain West. Nevada also committed just 52 errors as a team that season, the second-lowest total in the conference.

Prior to joining the Wolf Pack, Taylor served as the head coach at Feather River College in Quincy, Calif. Taylor, who was an assistant coach and recruiting coordinator for the Feather River baseball team in his first stint from 2004-07, led the Golden Eagle softball program to three-consecutive Super Regional appearances from 2010 to 2012. His overall record in his four years at Feather River was 113-59.

The 2012 season was highlighted by Taylor's third-consecutive 30-win season and his 10th playoff victory in the regional playoff. In 2011, Feather River reached its second-straight Super Regional in a season that also saw Taylor receive the Gatorade Coach of the Year award.

In 2010, Taylor was named Golden Valley Conference Coach of the Year after leading the Golden Eagles to their first GVC title since 2006. The Taylor-led offense topped the GVC in team batting average, runs, RBI, doubles and triples.

While at Feather River, Taylor oversaw all major aspects of the program including travel and budget, academic progress of student-athletes, recruiting efforts, facility and maintenance upkeep and weight training. Taylor also developed and implemented fundraising efforts for the program. Feather River also put Taylor to the task of serving as the fitness center director and an advisor for the Associated Students of Feather River College.

Taylor previously served as associate head coach for the Marysville Gold Sox, a collegiate summer league team, from 2008-11. On top of running all aspects of hitting and fielding instruction, Taylor coached multiple players who went on to earn Division I scholarships and two big leaguers in Cody Anderson and Max Stassi. Prior to joining the Gold Sox, Taylor spent a season as associate head coach and recruiting coordinator at San Joaquin College in Stockton, Calif. from 2007-08.

A former Wolf Pack baseball player, Taylor had an impressive senior season in 1994 where he appeared in 41 games, starting in 25, hit .284 with a home run and 12 RBIs. That year, the Pack compiled a season record of 41-15 while going 16-5 in the Big West Conference en route to capturing its first Division I conference championship and appearing in the program's first NCAA Regional.

Nevada was ranked as high as No. 6 in the nation that season and finished the season ranked No. 17. Taylor was inducted into the Nevada Athletics Hall of Fame in 2015 as part of the 1994 baseball squad.

Taylor and his wife, Michelle, have one daughter, Madyson, who is a junior at Nevada.







@Nevada\_Softball

#### FAMILIARITY

Assistant coaches Lisa McKinny and Brianne Durfee both played for Oregon State. McKinney caught Durfee for the Beavers 2003-06 and was an All-Pac-10 catcher and qualified all four years for the NCAA regionals, including an appearance in the 2006 Women's College World Series. Durfee was named the Pac-10 Pitcher of the Year and advanced to the NCAA WCWS in 2006. Twice during her career she was selected as a National Fastpitch Coaches Association (NFCA) All-American. The Pack plays Oregon State in early non-conference

#### **PLAYERS TO WATCH**

- Kenzi Goins Mountain West accolades and All-Tournament recognition after the Puerto Vallarta College Challenge is just the beginning for the Reno native. Put together a four-week stretch during conference play having recorded eight multiple hit performances in 11 games, including five three-hit outings and found herself among the best in conference.
- Julia Jensen Had a standout rookie season posting six single season top 10 records and 13 wins in her 25 starts in the circle. Tossed a gem against receiving votes, Louisiana Tech, where she threw a complete game and only allowed one run in her debut. Her 14 strikeouts against Utah Valley marked the second-most in one game in school history.

#### LOCAL GIRLS STAY HOME

- The Wolf Pack has discovered it doesn't need to look far in order to find players that best fit its program as nearly 35 percent (8 players) of the 2019 roster is from the Northern Nevada region.
- Goins, along with sophomores Julia Jensen, Jessica Sellers and Rheanna Smith all played together at Reed HS, where the four of them have had success in years past, winning a state championship in 2015.
- Not all of the Pack's Northern Nevada players are from the Reno-Sparks area as Nevada's roster covers nearly 1,100 square miles of the Northern Nevada region.

#### **NEWCOMERS**

- The Pack brought on seven new faces to the 2019 roster, including six freshmen. Kendall Fritz, Dallas Millwood, Riley Brooks, Brianna Seek, Danielle Lew and Natalie Medina.
- Joining the team also is a junior walk-on Aubrey Slocum, who spent time as a manager last season

#### **NEVADA CHOSEN SIXTH IN PRESEASON POLL**

- The Wolf Pack was slated sixth in the Mountain West preseason poll, which was voted upon by the league's coaches and announced on Feb. 5. The Pack finished fifth in MW the past two years.
- With a total of 64 points and eight first place votes, Boise State was chosen to defend the conference. Following the Broncos is Fresno State who received 57 points and one first place vote.
- San Jose State (50) beat out UNLV (35) for third while San Diego State (31) edged out Nevada (29), Colorado State (26), Utah State (21) and New Mexico (9).

#### WHAT A RIDE IT WILL BE

- With 53 contests scheduled, including 24 prior to the first home game and conference play. The Pack squares up against a trio of Power-5 opponents and eight that participated in the 2018 NCAA Regionals.
- Nevada also will take on five opponents who were receiving votes in the USA Today preseason poll and one (Arkansas) who is ranked in the ESPN.com poll.
- 2019 is also highlighted by a three-game series with the reigning MW Champion Boise State Broncos and a trio of contests with UNLV, a intrastate rival.

#### **ROAD WARRIORS**

- Prior to its home-opener against Utah State (March 15), Nevada will play its first 23
- games away from Hixson Park, all non-conference contests to begin the season. Out of the 53 games that are on Nevada's schedule, 41 will be played outside of Reno, making this the third consecutive season the Pack will play more than 60 percent of its games away from Hixson Park.

#### YOU'RE OUT!

Freshman pitcher Kendall Fritz recorded 12 strikeouts against Houston in the Houston Classic. She went on to have her first collegiate one-hit shutout against Nicholls State on Feb. 16th the sweep the day in Houston.

#### **USA TODAY / NFCA COACHES POLL**

<u>Rank</u>	Team	Record	Prev.
1.	UCLA	27-1	1
2.	Oklahoma	29-2	2
3.	Florida State	32-3	4
4.	Alabama	33-1	3
5.	LSU	28-6	6
6.	Tennessee	26-5	5
7.	Florida	27-6	7
8.	Washington	24-6	8
9.	Arizona	24-7	10
10.	Texas	29-6	11
11.	Louisiana	26-4	9
12.	Auburn	28-5	13
13.	Arizona State	25-8	16
14.	Texas Tech	27-5	12
15.	Minnesota	22-9	19
16.	Oklahoma State	23-9	17
17.	Kentucky	21-10	14
18.	Georgia	25-9	15
19.	Virginia Tech	27-4	24
20.	Arkansas	22-9	18
21.	Jame Madison	19-6	21
22.	Ole Miss	22-8	23
23.	Michigan	19-10	25
24.	Stanford	21-4	RV
25.	South Carolina	23-8	RV

RV: Wisconsin, Northwestern, Illinois, Indiana. Tulsa, Houston, Missouri, Ohio State, Boise State, Colorado State, UCF, Florida Gulf Coast, UNLV **Bold** indicates a 2019 opponent

#### **ESPN.COM/USA SOFTBALL POLL**

Rank	Team	Record	Prev.
1.	UCLA	27-1	1
2.	Oklahoma	29-2	2
3.	Florida State	32-3	3
4.	Alabama	33-1	4
5.	Tennessee	26-5	5
6.	Florida	27-6	6
7.	Washington	24-6	7
8.	LSU	28-6	8
9.	Texas	29-6	10
10.	Louisiana	26-4	9
11.	Arizona	24-7	11
12.	Georgia	25-9	12
13.	Arkansas	22-9	15
14.	Auburn	28-5	17
15.	Texas Tech	27-5	14
16.	South Carolina	23-8	16
17.	Arizona State	25-8	18
18.	Kentucky	21-10	13
19.	Minnesota	22-9	20
20.	James Madison	19-6	19
21.	Oklahoma State	23-9	21
22.	Ole Miss	22-8	24
23.	Michigan	19-10	25
24.	Virginia Tech	27-4	RV
25.	Wisconsin	22-5	23

RV: Northwestern, Illinois, Stanford, Colorado State, Indiana. Missouri, Ohio State, Boise State, Notre Dame, Tulsa, Grand Canyon, Elon, Mississippi State









#### **2019 HOME RUN TRACKER**

Player	<b>Opponent (Date)</b>
1. Sadaria McAlister (1 RBI)	vs. ULM (2/16)
2. Jyllian Ahart (1 RBI)	vs. ULM (2/16)
3. Rachel Rodriquez (1 RBI)	vs. Nicholls (2/16)
4. Kenzi Goins (2 RBI) vs. Co	Ilifornia Baptist (2/23)
5. Dallas Millwood (3 RBI)	vs. Pacific (2/23)
6. Kenzi Goins (2 RBI)	vs. Omaha (3/2)
7. Kenzi Goins (2 RBI) vs. Co	al State Fullerton (3/8)
8. Kenzi Goins (2 RBI) vs. No	orthern Kentucky (3/9)
9. Dallas Millwood (1 RBI) v	s. Saint Mary's (3/10)
10.Kenzi Goins (1 RBI)	vs. Utah State (3/16)
11. Sadaria McAlister (1 RBI)	vs. Utah Staet (3/17)
12. Sadaria McAlister (2 RBI)	vs. Utah State (3/17)
13. Ashley Saluasa (2 RBI)	vs. Utah State (3/18)
14. Sierra Mello (2 RBI)	vs. Utah State (3/18)
15. Kwynn Warner (2 RBI)	vs. Utah State (3/18)
16. Dallas Millwood (2 RBI)	vs. Marist (3/19)
17. Kenzi Goins (2 RBI)	vs. Montana (3/22)

#### **MELLO YELLO**

Junior Sierra Mello tied the most hits in a single game dating back to 2006 when Brittany Lorenzen hit five against LA Tech. Mello went 5 for 5 against California Baptist in the double digit hitting fest for the Pack.

#### WALK IT OUT

Nevada was on a 36 game streak drawing at least a single walk dating back to the series opener against Utah State; March 31, 2018 until the game against CSUN on March 8, 2019 when the streak was snapped. Ending at 36 games.

#### MARCH MADNESS BEGINS

- The Pack played in its last tournament of the season and went 2-2 in the Silicon Valley Classic, with wins over (RV) Cal State Fullerton and Northern Kentucky.
- Nevada spent the afternoon in Moraga, Calif. where it won both games of the doubleheader, 2-0 and a run-rule 5-inning victory, 9-0.
- The team had three winning weekends in a row, 3-1 at the Libby Matson, 3-1 at the Wooo Pig Classic and  $\tilde{4}$ -2 at the Silicon Valley/Saint Mary's visit.

#### SID THE NOT SO SLOTH

Sadaria McAlister had a career game against the Utah State Aggies where she went 4-for-4 at the plate in the Saturday contest with two home runs and five RBI. The Reno native also had a career high 11 bases and helped the Pack win, 6-4.

#### **DRILL SARGENT**

- Senior Kali Sargent recorded a career weekend against the Aggies, going 2-0 with three appearances and one start. The Minden native tallied 20 K's on the weekend with a total of 14.0 innings pitched and only two runs (one earned) in all three games.
- Secured the win over Utah State in the Sunday game after a bases loaded, full count K looking ended the threat of the Aggies taking back over.

#### **DOWN GO THE AGGIES**

- Nevada and Utah State matched up in Reno for the Mountain West opener; the Pack is now 2-4 in conference opening series.
- Nevada went into the series with four consecutive seasons being .500 or better entering conference play.
- Nevada took two of the three games from the Aggies including a 6 inning, 11-2 win on Sunday to secure the series.





### WHERE THE PACK RANKS

Team Statistics	Value	MW N Rank	National <u>Rank</u>
Batting Average	.294	4	67
Fielding %	.968	3	60
Slugging %	.438	5	79
Runs Per Game	4.83	5	101
Home Runs Per Game	.59	6	135
Doubles Per Game	1.76	2	16
Earned Run Averaga	3.00	4	89
Strikeout-to-Walk	2.65	2	38
			lational
Individual Statistics	Value	Rank	Rank
Doubles Per Game ( <b>Dallas Millwood)</b>	.32	7	90
RBI Per Game ( <b>Dallas Millwood)</b>	1.04	2	58
Sacrifice Flies (Dallas Millwood)	2	4	86
Slugging % <b>(Kenzi Goins)</b>	.671	9	154
Strikeout-to-Walk Ratio <b>(Kali Sargent)</b>	3.60	1	86
Strikeouts <b>(Kendall Fritz)</b>	79	1	90
Strikeouts Per 7 innings (Kendall Fritz) (Kali Sargent)	8.4 7.1	1 3	44 109
Toughest to Strikeout <b>(Sierra Mello)</b>	16.7	10	140

<b>2019 MW STANDINGS</b> (AS OF 3/27)
---------------------------------------

School	MW	%	Overall	%
Colorado State (RV)	6-0	1.000	24-4	.857
Nevada	2-1	.667	17-12	.586
San Jose State	2-1	.667	22-10	.688
UNLV (RV)	3-2	.600	22-7	.759
Boise State (RV)	3-3	.500	23-5	.821
San Diego State	3-3	.500	15-16	.484
Fresno State	1-5	.167	16-11	.593
New Mexico	1-5	.167	10-21	.323

	2019 MW PRESEASON PC	DLL
<u>Place</u>	School (1st place votes)	Points
1	Boise State (8)	64
2	Fresno State (1)	57
3	San Jose State	50
4	UNLV	35
5	San Diego State	31
6	Nevada	29
7	Colorado State	26
8	Utah State	21
9	New Mexico	11

	Longest	Current	
Sierra Mello	11	-	
Dallas Millwood	7	1	
Ashley Salausa	9	-	
Sadaria McAlister	8	7	
Lauren Gutierrez	4	1	Hitting Streaks
Alyssa Mendez	2	1	•
Kenzi Goins	10	3	
Kwynn Warner	4	3	
Jyllian Ahart	2	-	
Rachel Rodriguez	2	-	
Danielle Lew	2	-	
Haley Burda	4	-	
Emma Covert	1	1	

		Longest	Current
	Sierra Mello	14	-
	Lauren Gutierrez	10	1
	Dallas Millwood	8	3
	Ashley Salausa	11	1
	Jyllian Ahart	3	-
	Sadaria McAlister	8	7
On Deep Ofreeles	Kenzi Goins	17	17
<b>On-Base Streaks</b>	Haley Burda	4	-
	Alyssa Mendez	2	1
	Danielle Lew	2	-
	Kwynn Warner	8	7
	Rachel Rodriguez	2	1
	Emma Covert	1	1
	Jessica Sellers	1	-
	Rheanna Smith	1	1

	2	3	4	5+	Total	
Sadaria McAlister	3	-	-	1	4	
Ashley Salausa	3	2	-	-	5	
Kenzi Goins	5	1	1	-	7	
Sierra Mello	3	-	-	-	3	Multi-RBI Games
Dallas Millwood	4	3	1	-	8	
Lauren Gutierrez	2	-	-	-	2	
Kwynn Warner	1	2	-	-	3	
Haley Burda	1	-	-	-	1	

		2	3	4	<u>5+</u>	<u>Total</u>
	Sadaria McAlister	7	2	2	-	11
	Sierra Mello	7	1	-	1	9
	Ashley Salausa	2	1	-	-	3
	Kenzi Goins	4	3	-	-	7
Multi-Hit Games	Alyssa Mendez	1	-	-	-	1
	Lauren Gutierrez	2	-	-	-	2
	Haley Burda	4	-	-	-	4
	Kwynn Warner	4	1	-	-	5
	Dallas Millwood	5	-	-	-	5
	Danielle Lew	1	-	-	-	1







JUNIOR INF 5-7 *B/T - R/R* FRESNO, CALIF. (YORK COLLEGE)

# SINGLE-GAME CAREER HIGHS

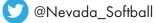
Hitting:		
Hits:	4	Bethany, 4/15/17*
		Mid-American Christian, 3/4/17*
Doubles:	2	Morningside, 3/9/17*
		Mid-American Christian, 3/4/17*
Home Runs:	1	vs. ULM (2/16/2019)
Total bases:	8	Great Falls, 2/18/17*
RBIs:	4	Great Falls, 2/8/17*
Runs scored:	3	Bethany, 4/15/17*
		Mid-American Christian, 3/4/17*
Walks:	2	Great Falls, 2/18/17*
Struck out:	2	Concordia, 4/3/17*
At bats:	4	12 times
Stolen bases:	0	Never
Fielding:		
Putouts:	10	Utah Valley, 5/5/18
Assists:	6	Friends (Kan.) 4/20/17*

## **Game by Game**

Date Opponent Feb 15 vs Nicholls	Pos ph/1	<b>AB</b> 1	<b>R</b> 0	н 0	rbi 0	<b>2B</b> 0	3B 0	hr O	<b>вв</b> 0	<b>SВ</b> 0	CSI 0	<b>нвр s</b> 0	<b>AC</b> 0	SFG 0	DP 0	<b>к</b> 0	<b>РО</b> 1	<b>A</b> 0	Е 0	Avg .000
Feb 15 at Houston	*1b	3	Ŏ	Ő	Ő	Ő	Õ	Ő	Ő	Õ	Ő	Ő	Ő	Õ	Ő	1	2	Õ	Õ	.000
Feb 16 vs ULM	*1b	3	1	1	1	0	0	1	0	0	0	0	0	0	0	1	10	0	0	.143
Feb 16 vs Nicholls	*1b	3	0	1	1	0	0	0	1	0	0	0	0	0	0	0	5	0	0	.200
Feb 17 vs Maryland	*1b	2	0	0	0	0	0	0	1	0	0	0	0	0	0	1	10	0	0	.167
Feb 22 vs Oregon State	*1b	2	0	0	0	0	0	0	0	0	0	0	0	0	0	2	4	0	0	.143
Feb 23 vs CBŬ	ph	1	1	1	0	1	0	0	0	0	0	0	0	0	0	0	0	0	0	.200
Feb 23 at Pacific	ph	1	0	0	0	0	0	0	0	0	0	0	0	0	0	0	0	0	0	.188
Mar08 vsCSUN	ph	1	0	0	0	0	0	0	0	0	0	0	0	0	0	1	0	0	0	.176
Mar 09 vs Northern Kentuc	ph	1	0	0	0	0	0	0	0	0	0	0	0	0	0	1	0	0	0	.167
<u>Mar 10 at Saint Mary's-2</u>	ph	1	0	0	0	0	0	0	0	0	0	0	0	0	0	1	0	0	0	<u>.158</u>
Totals	5gs	19	2	3	2	1	0	1	2	0	0	0	0	0	0	8	33	0	0	.158

On base pct. .238 • Slugging pct. .368

AHAR	T'S CA	REER	STAT	'S																		
YEAR	GP-GS	AVG.	AB	R	Н	2B	3B	HR	RBIs	TB	SLG%	BB	HBP	SO	GDP	OB%	SF	SH	SB-ATT	PO	A-E	FLD%
2017*	47-47	.350	143	28	50	15	0	5	30	80	.559	9	1	15	3	.390	1	8	0-0	38	100-12	.920
2018	29-17	.350	60	11	21	2	0	1	11	26	.433	8	0	11	1	.414	2	2	0-0	99	9-3	.973
TOTAL	76-64	.350	203	39	71	17	0	6	41	106	.522	17	1	26	4	.397	3	10	0-0	137	109-15	.943
*At York	College																					









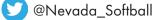
FRESHMAN OUTFIELD 5-7 *B/T - L/R* LOCKEFORD, CALIF. (LODI HS)

## **Game by Game**

Date	Opponent	Pos	AB	R	Н	RBI	2B	3B	HR	ΒB	SB	CS H	IBP SA	С	SF G	DP	Κ	PO	Α	Е	Avg
Feb 22	vs Oregon State	ph	1	0	0	0	0	0	0	0	0	0	0	0	0	0	0	0	0	0	.00Ŏ
	<u>vs Northern Kentuc</u>	ph	1	0	0	0	0	0	0	0	0	0	0	0	0	0	1	0	0	0	.000
Totals		Ogs	2	0	0	0	0	0	0	0	0	0	0	0	0	0	1	0	0	0	.000

On base pct. .000 • Slugging pct. .000











JUNIOR CATCHER 5-7 *B/T - R/R* RIVERSIDE, CALIF. (MARTIN LUTHER KING HS)

# SINGLE-GAME CAREER HIGHS

Hitting:		
Hits:	2	15 times
Doubles:	1	Eight times
Triple	1	at Montana (3/22/19)
Home Runs:	1	San Diego State, 5/11/17
		Southern Utah, 3/3/18
Total bases:	5	vs. San Diego State, 5/11/17
RBIs:	4	Southern Utah, 3/3/18
Runs scored:	2	vs. Saint Marry's, 3/11/17
		vs. San Diego State, 5/11/17
Walks:	2	Three times
Struck out:	2	Five times
At bats:	4	Nine times
Stolen bases:	0	N/A
Fielding:		
Putouts:	15	Utah Valley, 3/3/18
Assists:	4	Boise State, 4/21/18
Runners CS:	1	18 Times

## **Game by Game**

Date Opponent Feb 09 vs Santa C	Pos ara *c	AB	R 1	Н ()	RBI 0	<b>2B</b> ()	3B 0	HR 0	BB 1	<b>SB</b> ()	<b>с</b> s н 0	BP S/	A C	SF G	DP	K	<b>РО</b> 9	<b>A</b> 0	E	<b>Avg</b> .000
Feb 10 at Sacrame		2	0	ŏ	Ő	ŏ	Ő	ŏ	0	ŏ	ň	0	ň	ň	ň	1	8	1	ň	.000
Feb 15 vs Nicholls	*C	2	Ő	ŏ	Õ	ŏ	Ő	ŏ	Ő	ŏ	Ő	ň	Ň	Õ	ň	0	6	1	ň	.000
Feb 15 at Houston	*C	2	ň	1	ŏ	ŏ	ŏ	ŏ	1	ŏ	ň	ň	ň	ň	ŏ	ň	12	Ó	ň	.111
Feb 16 vs ULM	*c	3	ŏ	1	ŏ	ŏ	ŏ	ŏ	ó	ŏ	ŏ	ŏ	ŏ	ŏ	ŏ	ŏ	6	1	ŏ	.167
Feb 16 vs Nicholls	*c	3	ŏ	Ó	ŏ	ŏ	ŏ	ŏ	Ő	ŏ	ŏ	ŏ	Õ	ŏ	ŏ	ĭ	ő	Ó	ŏ	.133
Feb 17 vs Marylan	d *č	3	ŏ	Ĭ	ŏ	ŏ	ŏ	ŏ	ŏ	ŏ	ŏ	ŏ	ŏ	ŏ	ŏ	Ó	4	Ĭ	ŏ	.167
Feb 22 vs CBU	*č	Ž	Õ	1	Ĭ	Õ	Ŏ	Õ	Ŏ	Ŏ	Õ	Õ	1	Õ	Õ	Õ	8	1	ŏ	.200
Feb 22 vs Oregon		2	Õ	Ó	Ó	Õ	Ŏ	Õ	Ŏ	Ŏ	Ŏ	Õ	Ó	Õ	Õ	1	4	Ó	Õ	.182
Feb 23 vs CBU	*C	3	1	Ĭ	1	Ŏ	Ŏ	Ŏ	Ŏ	Ŏ	Ŏ	Õ	Õ	Ŏ	Õ	1	Ż	Ŏ	Ŏ	.200
Feb 23 at Pacific	*C	2	1	2	Ó	Õ	Ŏ	Õ	1	Õ	Ŏ	Õ	Õ	Õ	Õ	Ó	6	Ŏ	Ŏ	.259
Mar01 vs NSU	*C	3	Ó	0	Ő	Õ	Ő	Õ	Ó	Ő	Ő	Õ	Õ	Ŏ	Õ	1	11	Ő	Ő	.233
Mar 01 at Arkansa	s *c	2	0	2	0	0	0	0	0	0	0	0	0	0	0	0	5	0	0	.281
Mar02 vs Omaha	*с	2	0	1	0	0	0	0	0	0	0	0	1	0	0	0	9	0	0	.294
Mar02 vsNSU	*c	3	0	1	1	0	0	0	0	0	0	0	0	0	0	0	8	0	0	.297
Mar08 vsCalStat	e Fullert *c	3	0	1	1	0	0	0	0	0	0	0	0	0	0	0	6	2	0	.300
Mar08 vsCSUN	*C	2	0	0	0	0	0	0	0	0	0	0	0	0	0	1	7	0	0	.286
Mar10 at Saint Ma	ry's-1 *c	3	0	1	0	0	0	0	0	0	0	0	0	0	0	0	7	0	0	.289
Mar10 at Saint Ma		2	0	0	0	0	0	0	0	0	0	0	0	0	1	1	3	1	0	.277
Mar 15 UTAH STA		2	0	0	0	0	0	0	0	0	0	0	0	0	0	0	9	1	0	.265
Mar 16 UTAH STA		3	1	2	0	Q	0	0	0	0	0	Q	Q	Q	0	0	13	0	0	.288
Mar 17 UTAH STA		3	0	1	0	0	0	0	0	0	0	0	0	0	0	0	5	0	0	.291
Mar 19 MARIST-1	, č	3	0	0	0	0	0	0	0	0	0	0	0	0	0	0	5	0	0	.276
Mar 19 MARIST	*c	3	Q	0	1	Q	0	0	Q	0	0	0	0	0	0	Q	6	2	0	.262
Mar 21 at Montana	*c	3	1	2	2	1	Q	0	0	0	0	0	0	0	0	1	5	2	0	.281
Mar 22 at Montana	*c	4	1	1	Q	0	1	0	0	0	0	0	Q	Q	0	1	7	0	0	.279
<u>Mar 23 at Montana</u>	<u>*c</u>	- 2	<u> </u>	0	1	0	0	<u> </u>	0	0	0	0	0	1	0	1	6	0	0	.271
Totals	27gs	70	6	19	8	1	1	0	3	0	0	1	2	1	1	10 <sup>-</sup>	188	13	0	.271

On base pct. .307 • Slugging pct. .314

BURD	A'S CA	RFFR	стат	'S																		
YEAR	GP-GS	AVG.	AB	R	Н	2B	3B	HR	RBIs	ТΒ	SLG%	BB	HBP	SO	GDP	OB%	SF	SH	SB-ATT	PO	A-E	FLD%
2017	47-37	.188	85	11	16	2	0	1	8	21	.247	7	2	15	1	.263	1	2	0-0	199	17-2	.991
2018	49-48	.246	126	12	31	4	0	1	19	38	.302	9	3	14	3	.312	0	5	0-0	235	21-3	.988
TOTAL	96-85	.223	211	23	47	6	0	2	27	59	.280	16	5	29	4	.292	1	7	0-0	434	38-5	.990
												-	_									



🔘 @Nevada\_Softball






**SOPHOMORE** CATCHER / INFIELD 5-5 *B/T - R/R* RENO, NEV. (DAMONTE RANCH HS)

## **Game by Game**

Date Opponent	Pos	AB	R	н	RBI	2B	3 B	HR	BB	SB	CS H	BP SA	٩C	SF G	DP	к	ΡO	Α	Е	Avg
Feb 22 vs CBU	*dh	2	1	1	0	1	0	0	1	0	0	0	0	0	0	1	0	0	0	.50Ŭ
Feb 22 vs Oregon State	ph	1	0	0	0	0	0	0	0	0	0	0	0	0	0	0	0	0	0	.333
Feb 23 vs CBŬ	ph	1	0	0	0	0	0	0	0	0	0	0	0	0	0	0	0	0	0	.250
Mar 01 at Arkansas	ph	1	0	0	0	0	0	0	0	0	0	0	0	0	0	1	0	0	0	.200
<u>Mar 09 vs Northern Kentuc</u>	*C	2	1	1	1	0	0	0	1	0	0	0	0	0	0	0	8	1	0	.286
Totals	2as	7	2	2	1	1	0	0	2	0	0	0	0	0	0	2	8	1	0	.286

On base pct. .444 • Slugging pct. .429









KENDALL FRITZ

FRESHMAN **RIGHT-HANDED PITCHER** 5-9 B/T - PO FRISCO, TEXAS (WAKELAND HS)

## **Game by Game**

	Opponent /s Nicholls	Pos	AB	R	H	RBI	2B	3B	HR	BB	SB	CSH	IBP S	٩C	SFG	DP	K	PO	A	E	<b>Avg</b> .000
		_p	0	0	0	0	Ŭ	Ŭ	0	Ŭ	U O	Ŭ,	0	Ŭ,	0	0	Ŭ	0		Ŭ,	
Feb 22 \	vs Oregon State	ĵp	Ŭ	Ŭ	U	Ŭ	Ũ	Ŭ	Ŭ	Ŭ	Ŭ	Ŭ	Û	Ŭ	Ŭ	Ŭ	Ŭ	Ų	1	Ŭ	.000
	vs ÇBŬ	Ťр	0	0	0	0	Q	0	0	0	0	0	0	0	0	0	0	1	Q	0	.000
	vs Omaha	*p	0	0	0	0	0	0	0	0	0	0	0	0	0	0	0	0	1	0	.000
	vs Cal State Fullert	*р	0	0	0	0	0	0	0	0	0	0	0	0	0	0	0	0	1	0	.000
	MARIST	*p	0	0	0	0	0	0	0	0	0	0	0	0	0	0	0	0	1	0	.000
	at Montana	*p	0	0	0	0	0	0	0	0	0	0	0	0	0	0	0	2	1	0	.000
Totals		7gs	0	0	0	0	0	0	0	0	0	0	0	0	0	Ō	0	3	6	0	.000

On base pct. .000 • Slugging pct. .000

### #3 FRITZ,Kendall - 14 appearances (All games)

	oonent Santa Clara	GS	IP ⊿ 1	H 6	R ⊿	ER ⊿	ВВ 1	\$0 7	2B 1	3B	HR 2	W P	BKH	IBP 0	IBB 0	Score 6-4	<b>W-L</b> 0-0	Sv 0	ERA 6.46	N P 85
	Sacramento Stat		2.2	2	2	2	Ó	7	0	Ő	1	ŏ	ŏ	Ő	Ő	0-9	0-0	Ő	6.00	54
	Houston	*	6.0	6	4	3	3	12	1	Ŏ	Ż	Ŏ	Ŏ	1	Ŏ	0-4	0-1	Ŏ		151
	Nicholls	*	7.0	1	0	0	7	6	0	0	0	0	0	0	0	2-0	1-1	0	3.15	131
Feb 17 vs M	Maryland		1.0	1	0	0	0	2	0	0	0	0	0	0	0	3-6	1-1	0	3.00	26
Feb22 vs(	Oregon State	*	5.0	7	3	3	0	2	1	0	1	0	0	1	0	1-5	1-2	0	3.23	80
	CBŬ	*	3.2	4	4	4	3	3	0	0	1	0	0	1	0	10-4	1-2	0	3.78	85
	NSU	*	7.0	3	3	1	3	10	1	0	0	0	0	1	0	6-3	2-2	0	0.20	125
	Omaha	*	6.0	2	0	0	2	8	0	0	0	1	0	0	0	8-0	3-2	0	2.79	90
	Cal State Fullert	*	5.0	6	0	0	0	3	0	0	0	0	0	0	0	5-0	4-2	0	2.50	67
	AH STATE	*	4.0	5	5	5	2	4	1	0	2	0	0	1	0	4-5	4-3	0	2.98	80
	RIST	*	7.0	7	2	2	5	6	0	0	1	0	0	1	0	4-2	5-3	0		126
	Nontana		1.0	0	0	Q	0	2	0	0	Q	0	0	0	0	4-5	5-3	0	2.82	14
<u>Mar22 atN</u>	<u>Nontana</u>	*	<u>6.1</u>	<u>13</u>	6	4	3	7	3	0		0	0	1	0	<u>5-6</u>	5-4	0		<u>140</u>
Totals		11	66.0	63	33	28	29	79	8	0	11	1	0	7	0	58-53	5-4	0	2.97	-









JUNIOR UTILITY 5-10 *B/T - R/R* SPARKS, NEV. (REED HS)

# SINGLE-GAME CAREER HIGHS

3 2 1	14 times Three times
2	Three times
1	
	vs. Rhode Island, 2/24/17
1	15 times
7	San Jose State, 4/8/18
5	vs. UTEP, 2/16/18
3	vs. Southern Utah, 3/3/18
3	vs. Long Beach State, 2/9/18
2	12 times
7	vs. Colorado State, 4/29/17
1	Three times
14	vs. Colorado State, 4/29/17
	vs. UNLV, 4/15/17
5	Rhode Island, 2/25/17
	5 3 3 2 7 1 14

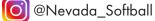
## **Game by Game**

On base pct. .461 • Slugging pct. .671

GOINS	S' CARI	EER S	TATS																			
YEAR	GP-GS	AVG.	AB	R	Н	2B	3B	HR	RBIs	ΤВ	SLG%	BB	HBP	SO	GDP	OB%	SF	SH	SB-ATT	PO	A-E	FLD%
2017	53-49	.314	169	23	53	12	1	3	31	76	.450	11	2	24	3	.357	3	0	2-2	262	26-10	.967
2018	48-47	.353	156	37	55	10	0	7	38	86	.551	19	3	29	2	.433	0	0	0-0	211	16-7	.970
TOTAL	101-96	.332	325	66	108	22	1	10	162	.498	30	5	53	5	.394	3	0	0	2-2	473	44-17	.968



 $\mathbf{N}$ 







SOPHOMORE SHORTSTOP 5-7 B/T - R/L UPLAND, CALIF. (UPLAND HS)

# SINGLE-GAME CAREER HIGHS

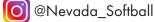
3	Three times
1	Eight times
1	New Mexico, 3/24/18
1	Four times
6	Boise State, 4/21/18
5	Fresno State, 5/12/18
2	vs. Louisiana Tech, 2/8/18
3	vs. Santa Clara, 2/9/19
2	Three times
4	Eight times
4	Four times
6	Utah Valley, 5/5/18
	1 1 1 6 5 2 3 2 4 4

## **Game by Game**

	<b>Opponent</b> vs Santa Clara	Pos *ss	<b>AB</b> 0	<b>R</b> 1	H	<b>rbi</b> 0	2B ∩	<b>3В</b> 0	hr 0	BB 3	<b>SВ</b> 0	CSH 0	HBP SA	AC	SFG 0	<b>D P</b> 0	K	РО 1	<b>A</b> 4	E 0	<b>Avg</b> .000
	at Sacramento Stat	*\$\$	ž	Ó	ŏ	ŏ	ŏ	ŏ	ŏ	ŏ	ŏ	ŏ	ŏ	ŏ	ŏ	ŏ	ĭ	Ó	Ö	ŏ	.000
	vs Nicholls	*\$\$	2	ŏ	ĭ	ŏ	ŏ	ŏ	ŏ	ĭ	ŏ	ŏ	ŏ	ŏ	ŏ	ŏ	ò	ŏ	ŏ	ŏ	.250
	at Houston	*\$\$	3	ŏ	Ó	ŏ	ŏ	ŏ	ŏ	Ó	ŏ	ŏ	ŏ	ŏ	ŏ	ŏ	ŏ	Ĭ	ŏ	ŏ	.143
	vsULM	*\$\$	ž	ĭ	ŏ	ŏ	ŏ	ŏ	ŏ	ŏ	ŏ	ŏ	ŏ	ŏ	ŏ	ŏ	ĭ	ò	4	ĭ	.111
	vs Nicholls	*\$\$	2	Ó	Ĭ	ŏ	ŏ	ŏ	ŏ	ŏ	ŏ	ŏ	ŏ	ŏ	ŏ	ŏ	Ó	Ĭ	Ó	Ó	.182
	vs Maryland	*\$\$	3	ŏ	- i	ŏ	ŏ	ŏ	ŏ	ŏ	ŏ	ŏ	ŏ	ŏ	ŏ	Ĭ	ŏ	- İ	3	ŏ	.214
	vs CBU	*\$\$	Ž	ŏ	1	Ž	Õ	Ŏ	Ŏ	Ĭ	Õ	Ŏ	Ŏ	Ŏ	Õ	Ó	ŏ	Ó	Ž	Ŏ	.250
	vs Oregon State	*\$\$	1	Ŏ	Ò	ō	Ŏ	Ŏ	Ŏ	Ż	Õ	Ŏ	Ŏ	Ŏ	Õ	Ŏ	1	Ž	2	Ŏ	.235
	vs CBU	*\$\$	4	Õ	1	Ő	Õ	Õ	Ő	0	Õ	Ő	Õ	Ŏ	Õ	Ő	Ó	Ō	2	Õ	.238
Feb 23 a	at Pacific	*SS	2	1	2	1	1	Ó	Ó	1	Ó	Ó	Ó	Ó	Ó	Ó	Ó	1	0	Ó	.304
	vs NSU	*SS	3	1	1	0	1	Ó	Ó	0	Ó	Ó	Ó	Ó	Ó	Ó	1	2	1	Ó	.308
Mar01 a	at Arkansas	*ss	3	1	1	0	0	0	0	0	0	0	0	0	0	0	2	1	4	0	.310
Mar02 v	vs Omaha	*ss	3	0	0	0	0	0	0	0	0	0	0	0	0	0	0	1	1	0	.281
	vs NSU	*ss	2	0	0	0	0	0	0	0	0	0	0	1	0	0	0	1	2	0	.265
Mar08 v	vs Cal State Fullert	*ss	3	1	2	0	1	0	0	0	0	0	0	0	0	0	0	4	2	0	.297
	vs CSUN	*ss	3	0	1	0	0	0	0	0	0	0	0	0	0	0	0	0	2	1	.300
	vs Northern Kentuc	*ss	1	1	0	1	0	0	0	1	0	0	0	0	0	0	0	0	1	0	.293
	vs UC Davis	*ss	2	0	1	0	0	0	0	0	0	0	0	0	0	0	0	3	1	1	.302
	at Saint Mary's-1	*SS	2	0	1	0	0	0	0	0	0	0	0	1	0	0	0	0	3	0	.311
	at Saint Mary's-2	*\$\$	1	1	1	2	1	0	0	2	0	0	0	0	0	0	0	0	1	0	.326
	UTAH STATE	*ss	2	1	1	0	1	0	0	1	0	0	0	Q	0	0	0	2	2	0	.333
	UTAH STATE	*ss	1	1	Q	0	0	0	0	1	0	0	0	1	0	0	0	1	1	0	.327
	UTAH STATE	*ss	3	1	1	Q	0	0	Q	0	0	0	0	0	Q	0	Q	4	2	0	.327
	MARIST-1	*ss	3	2	1	Q	Q	0	Q	0	0	0	0	0	Q	Q	Q	1	1	Q	.327
	MARIST	*ss	3	Q	0	0	0	0	Q	0	0	0	Q	0	0	0	Q	5	1	0	.310
	at Montana	*ss	2	1	0	0	0	0	0	0	0	0	1	0	0	0	1	2	3	Q	.300
	at Montana	*ss	3	0	Q	0	Q	0	0	Q	0	0	Q	0	Q	0	1	Q	1	1	.286
	<u>at Montana</u>	*ss	2	0	1	0	1	<u>    0</u>	<u> </u>	1	0	<u>    0</u>	0	0	0	0	0	1	4		.292
Totals		29gs	65	14	19	6	6	0	0	14	0	0	1	3	0	1	8	35	50	4	.292

On base pct. .425 • Slugging pct. .385

		<b>U</b>	IUIA	TS																	
YEAR GP-	-GS AV	VG. AB	R	Н	2B	3B	HR	RBIs	ΤB	SLG%	BB	HBP	SO	GDP	OB%	SF	SH	SB-ATT	PO	A-E	FLD%
2018 52-	-51 .2	295 132	17	39	4	1	4	31	57	.432	13	3	11	3	.362	4	6	0-0	67	94-16	.910
TOTAL 52-	-51 .2	295 132	17	39	4	1	4	31	57	.432	13	3	11	3	.362	4	6	0-0	67	94-16	.910



9.1

7

14

39

5

at Colorado State, 3/16/18/

at Colorado State, 3/16/18

New Mexico, 3/25/18

vs. Utah Valley, 3/3/18

Seven times San Jose State, 4/6/18

Six times

**SINGLE-GAME CAREER HIGHS** 

Pitching: Innings pitched:

Strikeouts:

Assists:

Runners CS:

Batters faced: Fielding: Putouts:

Walks allowed:





**SOPHOMORE RIGHT-HANDED PITCHER** 5-6 *B/T - R/R* SPARKS, NEV. (REED HS)

## **Game by Game**

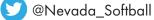
Date Opponen	Pos	AB	R	н	RBI	2 B	3B	HR	ΒB	SB	CSI	нвр ѕ	AC	SFG	DP	κ	ΡO	Α	Е	Avg
Feb 15 vs Nicho	lls p	0	0	0	0	0	0	0	0	0	0	0	0	0	0	0	0	2	0	.00Ō
Feb 16 vs ULM	*p	0	0	0	0	0	0	0	0	0	0	0	0	0	0	0	1	5	0	.000
Feb 17 vs Mary	and *p	0	0	0	0	0	0	0	0	0	0	0	0	0	0	0	0	3	0	.000
Feb 22 vs CBÚ	*p	0	0	0	0	0	0	0	0	0	0	0	0	0	0	0	0	1	0	.000
Feb 22 vs Oreg	on State p	0	0	0	0	0	0	0	0	0	0	0	0	0	0	0	0	2	0	.000
Feb 23 vs CBŬ	p	0	0	0	0	0	0	0	0	0	0	0	0	0	0	0	0	1	0	.000
	ern Kentuc *p	0	0	0	0	0	0	0	0	0	0	0	0	0	0	0	1	0	0	.000
Mar 19 MARIS		0	0	0	0	0	0	0	0	0	0	0	0	0	0	0	0	0	1	.000
<u>Mar 21 at Mont</u>	na p	0	0	0	0	0	0	0	0	0	0	0	0	0	0	0	0	1	0	.000
Totals	5gs	0	0	0	0	0	0	0	0	0	0	0	0	0	0	0	2	15	1	.000

On base pct. .000 • Slugging pct. .000


#### #17 JENSEN, Julia - 16 appearances (All games)

Date Opp Feb 15 vs	ponent Nicholls	GS	1P 3 2	Н 1	<b>R</b> 0	ER 0	вв 2	so 4	2B	3B 0	HR 0	<b>WР</b> 1	<b>вк н</b>	3P   0	IB B	Score 0-3	<b>W-L</b> 0-0	Sv 0	<b>ERA</b> 0.00	N P 68
	ULM	*	8.0	5	ž	ž	2	5	ŏ	ŏ	ŏ	ò	ŏ	ĭ	ŏ	3-2	1-0	ŏ		116
	Maryland	*	6.0	<u>9</u>	6	6	3	2	1	Ō	Õ	Õ	Ō	Ó	Õ	3-6	1-1	Õ	3.17	109
	CBÚ	*	7.0	6	2	2	0	8	0	0	2	0	0	1	0	6-2	2-1	0	2.84	87
	Oregon State		2.0	2	2	2	0	1	0	0	1	0	0	0	0	1-5	2-1	0	3.15	33
	CBŬ		3.1	1	0	0	1	2	0	0	0	0	0	0	0	10-4	3-1	0	2.80	48
	Arkansas	*	2.0	3	5	4	5	2	3	0	0	0	0	1	0	6-9	3-1	0	3.50	62
	NSU		1.0	1	0	0	0	0	0	0	0	0	0	0	0	4-3	4-1	0	3.39	8
	Cal State Fullert		2.0	1	0	0	1	3	0	0	0	0	0	0	0	5-0	4-1	0	3.20	42
	Northern Kentuc	*	5.0	3	0	0	1	8	0	0	0	0	0	1	0	12-0	5-1	0	2.80	88
	UC Davis		1.2	1	0	0	0	3	0	0	0	1	0	0	0	1-9	5-1	0	2.69	23
	Saint Mary's-1	*	7.0	4	0	0	2	7	0	0	0	0	0	0	0	2-0	6-1	0	2.30	88
	AH STATE	*	2.0	5	4	4	2	2	3	0	0	0	0	0	0	6-4	6-1	0	2.76	62
Mar19 MA	RIST-1	*	7.0	4	2	1	2	5	0	0	1	1	0	1	0	8-2	7-1	0	2.55	126
	Montana		2.0	4	3	3	2	3	2	0	0	0	0	0	0	4-5	7-2	0	2.82	51
	Montana	*	1.2	5	3	3	3	1	1	0	0	0	0	0	0	3-4	7-2	0	3.08	51
Totals		9	61.1	55	29	27	26	56	10	0	4	3	0	5	0	74-58	7-2	0	3.08	-

JENSE	N'S C	AREE	R ST/	ATS																			
YEAR	ERA	W-L	APP	GS	CG	SHO	SV	IP	Н	R	ER	BB	SO	2B	3B	HR	BF	BAVG	WP	HBP	BK	SFA	SHA
2018	4.27	13-12	35	25	15	1/0	2	175.1	185	135	107	81	150	27	4	22	815	.269	8	18	1	6	21
TOTAL	4.27	13-12	35	25	15	1/0	2	175.1	185	135	107	81	150	27	4	22	815	.269	8	18	1	6	21









FRESHMAN INFIELD 5-4 B/T - R/R LONG BEACH, CALIF. (LOS ALAMITOS HS)

## **Game by Game**

DateOpponentFeb 15at HoustonFeb 16vs ULMFeb 16vs NichollsFeb 17vs MarylandFeb 22vs Oregon StateFeb 23at PacificMar 02vs OmahaMar 02vs NSUMar 08vs Cal State FullertMar 10at Saint Mary's-1Mar 10at Saint Mary's-2Mar 15UTAH STATE	Pos *3b *3b *3b *3b *3b *3b *3b *3b *3b *3b	AB 32 33 1 1 32 32 33 33	<b>R</b> 0 0 0 0 0 0 0 0 0 0 0 0 0	H1011001100120	<b>RBI</b> 0 0 0 0 0 1 1 0 0 0 0 0	2B 0 0 0 0 0 0 1 1 0 0 0 0 0 0	3B 0 0 0 0 0 0 0 0 0 0 0 0 0 0 0	H R 0 0 0 0 0 0 0 0 0 0 0 0 0 0 0 0	<b>BB</b> 0 0 0 0 1 1 0 0 0 0 1	SB 0 0 0 0 0 0 0 0 0 0 0 0 0 0 0 0	CSH 0 0 0 0 0 0 0 0 0 0 0 0 0 0 0	BP SAC 0	SF G 0 0 0 0 0 0 0 0 0 0 0 0 0 0	D P 0 0 0 0 0 0 0 0 0 0 0 0 0 0 0	<b>K</b> 12101100200111	PO 2 1 2 1 0 0 2 0 0 3 0 1	A 1 4 3 0 0 5 4 2 1 1	E1000000000000000000000000000000000000	Avg .333 .200 .250 .273 .250 .250 .250 .231 .250 .231 .231 .276 .250
Mar 10 at Saint Mary's-2	*3b *3b	3 3 3 3 3 41	0 1 0 0 1 3	1 0 1 1 0 10	0 0 0 1 0 3	0 0 1 0 0 3	0 0 0 0 0 0	0 0 0 0 0 0	0 1 0 1 0 0 4	0 1 0 0 0 1	0 0 0 0 0	0 0 0 0 0 0 0 0 0 0 0 0 0 0	0 0 0 0 0 0	0 0 0 0 0 0	0 1 0 0 0 10	3 0 1 0 1 1 14	1 0 0 0 23	0 0 0 0 0	.231 .276

On base pct. .311 • Slugging pct. .317









JUNIOR OUTFIELD 5-4 *B/T - L/R* RENO, NEV. (McQUEEN HS)

# SINGLE-GAME CAREER HIGHS

Hitting:		
Hits:	4	vs. Saint Mary's, 3/10/19
Doubles:	2	vs. Santa Clara, 2/9/19
Triples:	1	vs. Marist (3/19/19)
Home runs:	2	vs. Utah State, 3/16/19
Total bases:	11	vs. Utah State, 3/16/19
RBIs:	5	vs. Utah State, 3/16/19
Runs scored:	3	New Mexico, 3/24/18
Walks:	3	San Jose State, 4/6/18
Struck out:	2	Three times
At bats:	6	vs. San Diego State, 4/13/18
Stolen bases:	2	Boise State, 4/21/18
Fielding:		
Putouts:	5	Boise State, 4/2//18
		vs. Marist (3/19/19)
Assists:	1	Seven times

## **Game by Game**

Date Feb09	<b>Opponent</b> vs Santa Clara	Pos *of	AB 3	<b>R</b> 2	н 2	rbi 2	2B 2	3B 0	HR 0	вв 1	<b>SB</b> ()	CS H	IBP SA	<b>د</b> 0	SF G	DP 0	<b>к</b> 1	РО 4	<b>A</b> 0	<b>E</b> 0	Avg .667
Feb 10	at Sacramento Stat	*of	Ž	ō	ō	ō	ō	Ŏ	Ŏ	Ó	Õ	Ŏ	Ŏ	Õ	Ŏ	Ŏ	Ó	1	Ŏ	1	.400
Feb 15	vs Nicholls	*of	4	Õ	2	Õ	Õ	Ŏ	Õ	Ŏ	Õ	Õ	Õ	Õ	Õ	Õ	1	1	Ŏ	Ó	.444
Feb 15	at Houston	*of	3	Õ	Ō	Õ	Õ	Ő	Õ	Ő	Õ	Õ	Õ	Õ	Ő	Õ	1	1	Ő	Ő	.333
Feb 16	vs ULM	*of	4	1	1	1	0	0	1	0	0	0	0	0	0	0	0	1	0	0	.312
Feb 16	vs Nicholls	*of	4	0	0	0	0	0	0	0	0	0	0	0	0	0	0	0	0	0	.250
Feb 17	vs Maryland	*of	3	1	0	0	0	0	0	1	0	0	0	0	0	0	1	0	0	0	.217
Feb 22	vs CBÚ	*of	3	0	0	0	0	0	0	0	0	1	0	1	0	0	0	2	0	0	.192
Feb 22	vs Oregon State	*of	3	1	1	0	0	0	0	0	0	0	0	0	0	0	0	2	0	0	.207
Feb 23	vsCBU	*of	4	1	1	0	0	0	0	1	0	0	0	0	0	0	0	0	0	0	.212
Feb 23	at Pacific	*of	3	1	1	1	Q	0	0	0	0	0	0	Q	0	0	0	0	0	0	.222
Mar 01	vs NSU	*of	4	Q	1	1	1	0	0	0	0	0	0	Q	0	0	2	2	0	0	.225
Mar 01	at Arkansas	*of	3	1	1	Q	Q	0	0	0	0	0	0	1	0	0	1	1	0	0	.233
Mar 02	vs Omaha	*of	4	2	2	1	1	0	0	0	0	0	0	0	0	0	0	0	0	0	.255
Mar 02	vs NSU	*of	4	0	2	1	1	0	0	0	0	0	0	0	0	0	Q	0	0	0	.275
Mar 08	vs Cal State Fullert	*of	4	Q	1	0	Q	Q	Q	Q	Q	0	0 0	Q	0	Q	1	3	Q	0	.273
Mar 08	vs CSUN	*of	3	0	0	0	Q	0	0 0	Q	Q	0	0	0	0	0	0	1	Q	0	.259
Mar 09	vs Northern Kentuc	*of	3	2	2	1	0	0	0	1	0	0	0	0	0	0	0	0	0	0	.279
Mar 09	vs UC Davis	*of	3	Q	0 0	Q	Q	Q	0 0	Q	Q	Ŭ 0	Q	Ŏ	0 0	Q	0	1	Q	0	.266
Mar 10	at Saint Mary's-1	*of	4	0	U U	Ŭ	0	Ŭ	0	Ŭ	0	Ŭ	Ŭ	Ŭ	Ŭ	0	1	2	0	0	.250
Mar 10	at Saint Mary's-2	*of	4	2	4	Ŭ	Ŭ	Ŭ	Ŭ	Ŭ	1	Ŭ 0	Ŭ	0 0	Ŭ O	Ŭ	Ŭ	2	Ŭ	0	.292
Mar 15	UTAH STATE	*of	3	Ŭ	U	Ŭ V	Ŭ	Ŭ	Ŭ	Ŭ	0	0	0	U 0	0	Ŭ	Ŭ	1	0	Ŭ	.280
Mar 16	UTAH STATE	*of	4	2	4	5	0	0	2	0	1	0	0	0	0	0	0	0	0	0	.316
Mar 17	UTAH STATE	*of	4	4	1	1	Ŭ	0	Ŭ	Ŭ	1	Ŭ	Ŭ	U U	Ŭ 0	Ŭ	1	U E	Ŭ	Ŭ	.313
Mar 19	MARIST-1 MARIST	*of	4	4	2	2	0		0	1	1	0	0	0	0	0		5	0	0	.333
Mar 19 Mar 21	at Montana	*of *of	3		2	9	0	Ŭ 0	Ŭ Ŭ			1	Ŭ	Ň	0	Ŭ Ŭ	Ŭ	1	0	Ŭ	.356 .362
Mar 22		*of	4	2	2	2	0	0	0	0	Ő		0	0	0	0	Ő	2	0	0	.367
Mar 22	at Montana	*of	4	2	2	0	1	0	0	0	0	0	0	0	0	0	1	2	0	0	.367
Totals	at Montana	29gs	102	24	37	18	6	1	3	5	4	2	Ň	2	<u> </u>	Ň	12	37	0	1	.363
10(013		2093	102	44	07	10	0		0	5	т	2	0	2	0	0	14	01	0		.000

On base pct. .393 • Slugging pct. .529

McAL	ISTER	'S CAI	REER	STAT	rs																	
YEAR	GP-GS	AVG.	AB	R	н	2B	3B	HR	RBIs	ΤВ	SLG%	BB	HBP	SO	GDP	OB%	SF	SH	SB-ATT	PO	A-E	FLD%
2017	27-7	.167	24	10	4	0	0	0	1	4	.167	0	0	8	0	.167	0	1	1-1	6	0	1.000
2018	54-52	.330	194	40	64	6	0	2	25	76	.392	18	1	10	0	.386	2	4	15-16	88	7-1	.990
TOTAL	81-59	.312	218	50	68	6	0	2	25	76	.392	18	1	18	0	,364	2	5	16-17	94	7-1	.990









JUNIOR INFIELD 5-5 *B/T - L/R* UNION CITY, CALIF. (JAMES LOGAN HS)

# SINGLE-GAME CAREER HIGHS

Hitting:		
Hits:	5	vs. CBU 2/23/19
Doubles:	1	16 times
Triples:	2	vs. Marist (3/19/19)
Home runs:	1	Three times
Total bases:	7	San Jose State, 5/8/18
RBIs:	3	vs. Southern Utah, 3/2/18
Runs scored:	3	Three times
Walks:	2	Seven times
Struck out:	2	vs. Cal-State Fullerton, 3/8/19
		vs. Marist (3/19/19)
At bats:	5	vs. Portland State, 2/25/17
		vs. CBU (2/23/19)
Stolen bases:	1	Three times
Fielding:		
Putouts:	6	vs. Nicholls, 2/16/19
Assists:	6	vs. UCSB, 3/4/17
		vs. Seattle U, 2/24/18

## **Game by Game**

	-		_																_	
Date Opponent	<b>Pos</b> *3b	AB	R	H	rbi 0	<b>2B</b> 0	3B 0	HR 0	<b>BB</b> ()	SB	0	IBP SA	٩C	SFG	•	K	PO	<b>A</b> 0	E	Avg .250
Feb 09 vs Santa Clara		4			0	0	0	0	0	0	0	0	0	0	0	0		0	0	
Feb 10 at Sacramento Stat	t *dh *2b	2	0	2	0	1	0	0	0	0	0	0	0	0	0	0	2	1	0	.167
Feb 15 vs Nicholls Feb 15 at Houston	*2b	4	0	2	0		0	0	1	0	0	0	0	0	0	0	2	1	0	.300
	20 *2b	2	0	0	0	0	0	N N	1	0	0	0	0	0	0	0	2	1	0	.250
Feb 16 vs ULM	*2b	2	1	1	0	0	0	0	2	0	0	0	0	0	0	0	3	3	0	.214
Feb 16 vs Nicholls	*2b	4	1	1	0	1	0	0	0	0	0	0	0	0	0	0	0	2	0	.222
Feb 17 vs Maryland	*2b	4	4	4	Ŭ		Ŭ	Ŭ	0	Ŭ	Ŭ	0 0	Ŭ 0	Ŭ	Ŭ	Ŭ	3	1	Ŭ	.273
Feb 22 vs CBU	*2b	3			0	0	0	0		0	0	0	0	0	0	0	4	3	0	.280
Feb 22 vs Oregon State	*2b	4	0	Ē	0	1	0	0	0	0	0	0	0	0	0	0	0	2	0	.276
Feb 23 vs CBŬ	*2b	5	4	D J			0	Ŭ,	Ŭ	0	0	0	Ŭ,	0	Ŭ	Ŭ		3	0	.382
Feb 23 at Pacific	*2b	2			2	0	Ŭ	0	2	Ŭ	0	0	Ŭ,	0	0	Ŭ	0	4	0	.389
Mar01 vs NSU	*2b	3	2		0	I	Ŭ	0	Ŭ	Ŭ	Ŭ		Ŭ	0	Ŭ	U	ļ	3		.385
Mar 01 at Arkansas	*2b	4			0	Ŭ	0	Ŭ	Ŭ	0	0	0	0 0	Ŭ	Ŭ	1	3	1	0	.372
Mar 02 vs Omaha	*2b	4	1	1	1	Ŭ	Ŭ	Ŭ	Ŭ	Ŭ	1	Ŭ	Ŭ	Ŭ	Ŭ	Ŭ	1	0	Ŭ	.362
Mar 02 vs NSU	*2b	4	1	1	0	Ŭ	0	Ŭ	Ŭ	0	Ŭ	0	0 0	Ŭ	Ŭ	0	1	4	0	.353
Mar 08 vs Cal State Fullert	*2b	4	Ŭ,	1	1	0	0	Ŭ	Ŭ	0 0	Ŭ	0	0 0	Ŭ	0	2	2	2	0	.345
Mar08 vsCSUN	*2b	4	0	Q	Ŭ	Q	Q	Ŭ	Ũ	Q	0	Û	Q	Ŭ	0	Q	3	1	Q	.322
Mar 09 vs Northern Kentuc		3	2	1	Q	0	0	0	0	0	0	0	0	0	0	0	1	1	0	.323
Mar 09 vs UC Davis	*2b	3	0	1	1	Q	0	0	0	0	0	Q	0	0	0	1	2	4	1	.323
Mar 10 at Saint Mary's-1	*2b	3	Q	2	1	1	0	0	0	0	0	1	0	0	0	0	1	2	0	.338
Mar 10 at Saint Mary's-2	*2b	4	1	2	1	Q	Q	Q	Q	Q	0	0	Q	0	Q	Q	2	1	Q	.347
Mar 15 UTAH STATE	*2b	3	1	1	0	0	0	0	Q	0	0	0	0	0	0	0	3	0	2	.347
Mar 16 UTAH STATE	*2b	3	1	1	0	Q	0	Q	1	0	0	0	0	0	0	0	1	0	Q	.346
Mar 17 UTAH STATE	*2b	3	2	2	2	1	0	1	1	0	0	0	0	0	0	0	2	2	1	.358
Mar19 MARIST-1	*2b	3	3	3	2	0	2	0	1	0	1	0	0	0	0	0	0	3	0	.381
Mar19 MARIST	*2b	4	1	2	0	0	0	0	0	0	0	0	0	0	0	2	2	2	0	.386
Mar 21 at Montana	*2b	4	0	1	0	0	0	0	0	0	0	0	0	0	0	0	0	1	0	.380
Mar 22 at Montana	*2b	4	0	2	0	0	0	0	0	0	0	0	0	0	0	0	3	0	0	.385
<u>Mar 23 at Montana</u>	*2b	4	0	0	0	0	0	0	0	0	0	0	0	0	0	0	3	4	1	.370
Totals	29gs	100	24	37	12	6	2	1	9	0	2	2	0	0	0	6	54	51	6	.370

On base pct. .432 • Slugging pct. .500

MELL	O'S CA	REER	STAT	'S																		
YEAR	GP-GS	AVG.	AB	R	Н	2B	3B	HR	RBIs	ΤВ	SLG%	BB	HBP	SO	GDP	OB%	SF	SH	SB-ATT	PO	A-E	FLD%
2017	35-35	.258	97	24	25	3	0	0	7	28	.289	14	5	9	1	.376	1	1	2-2	61	50-3	.974
2018	42-36	.379	103	27	39	7	0	3	15	55	.534	14	3	13	0	.467	0	1	1-1	90	58-10	.937
TOTAL	77-68	.320	200	51	64	10	0	3	22	83	.415	28	8	22	1	.422	1	2	3-3	151	108-13	.952



SINGLE	- GAME	CAREER HIGHS
Hitting:		
Hits:	3	Seven times
Doubles:	2	Four times
Home runs:	1	Six times
Total bases:	6	vs. San Diego State, 4/8/15
RBIs:	4	at Utah State, 3/20/18
Runs scored:	2	Ten times
Walks:	2	at Fresno State, 3/31/17
		vs. Oregon, 2/8/15
Hit by pitch:	1	23 times
Struck out:	2	Nine times
At bats:	6	vs. Colorado State, 4/29/17
Stolen bases:	2	at Sacramento State, 3/18/15
		vs. UTEP, 2/14/15
Fielding:		
Putouts:	6	vs. Syracuse, 2/22/15
Assists:	6	vs. Colorado State, 4/29/17
		vs. UNLV, 4/13/17



ALYSSA MENDEZ

SENIOR THIRD BASE 5-8 B/T - R/R CHINO HILLS, CALIF. (CHINO HILLS HS)

Date	Opponent	Pos	AB	R	н	RBI	2B	3B	HR	ΒB	SB	CS F	BP S	AC	SF G	DP	Κ	ΡO	Α	Е	Avg
Feb 09	vs Santa Clara	3b	0	0	0	0	0	0	0	0	0	0	0	0	0	0	0	1	0	0	.00Ŏ
Feb 10	at Sacramento Stat	*3b	2	0	0	0	0	0	0	0	0	0	0	0	0	0	1	1	1	0	.000
Feb 15	vs Nicholls	*3b	2	0	0	0	0	0	0	0	0	0	0	0	0	0	1	0	3	0	.000
Feb 22	vs CBU	*3b	3	1	2	1	0	0	0	0	0	0	0	0	0	0	1	0	1	1	.286
Feb 22	vs Oregon State	ph	1	0	1	1	0	0	0	0	0	0	0	0	0	0	0	0	0	0	.375
Feb 23	vs CBŬ	ph *3b	3	0	0	0	0	0	0	0	0	0	0	0	0	0	2	0	1	0	.273
Feb 23	at Pacific	*3b	3	2	1	0	0	0	0	0	1	0	0	0	0	0	1	3	0	0	.286
Mar 01	vs NSU	*3b	3	0	0	0	0	0	0	0	0	0	0	0	0	0	0	1	0	0	.235
Mar01	at Arkansas	*3b	2	0	0	0	0	0	0	0	0	0	0	0	0	0	0	1	0	1	.211
Mar 08	vs CSUN	*3b	2	0	0	0	0	0	0	0	0	0	0	0	0	0	1	1	4	0	.190
Mar 09	vs Northern Kentuc	*3b	2	0	0	0	0	0	0	0	0	0	0	0	0	0	0	0	2	0	.174
Mar 16	UTAH STATE	*3b	3	0	0	0	0	0	0	0	0	0	0	0	0	0	1	1	1	0	.154
Mar 17	UTAH STATE	*3b	3	1	0	0	0	0	0	0	0	0	0	0	0	0	1	1	0	0	.138
Mar 19	MARIST-1	*3b	3	0	0	0	0	0	0	0	0	0	0	0	0	0	0	0	4	0	.125
Mar 19	MARIST	*3b	3	0	0	0	0	0	0	0	0	0	0	0	0	0	1	1	0	0	.114
Mar 21	at Montana	*3b	2	1	1	0	1	0	0	0	0	0	1	0	0	0	0	0	2	0	.135
Mar 22	at Montana	*3b	3	0	0	1	0	0	0	0	1	0	0	0	1	0	0	0	0	1	.125
<u>Mar 23</u>	at Montana	*3b	2	0	1	0	0	0	0	0	0	0	0	1	0	0	0	0	0	0	.143
Totals		16gs	42	5	6	3	1	0	0	0	2	0	1	1	1	0	10	11	19	3	.143

On base pct. .159 • Slugging pct. .167

 $\mathbf{N}$ 

MEN	DEZ'S C	AREE	R ST	ATS																		
YEAR	GP-GS	AVG.	AB	R	Н	2B	3B	HR	RBIs	TB	SLG%	BB	HBP	SO	GDP	OB%	SF	SH	SB-ATT	PO	A-E	FLD%
2015	53-53	.304	148	23	45	6	0	3	15	60	.405	12	7	19	0	.374	4	6	9-11	64	78-13	.916
2016	REI	<u>DSHIRT</u>	ED																			
2017	40-39	.272	147	16	40	11	0	1	14	54	.367	7	7	25	0	.335	0	2	1-3	67	106-12	.935
2018	50-50	.297	155	23	46	11	0	2	25	63	.406	11	7	14	0	.364	3	0	0-1	49	95-11	.929
TOTA	153-152	.291	450	62	131	28	0	6	54	177	.393	30	21	58	0	.358	7	8	10-15	180	279-36	.927









FRESHMAN FIRST BASE 5-9 *B/T - L/R* MILILANI, HAWAI'I (KAMEHAMEHA KAPALAMA HS)

## **Game by Game**

Feb 09 Feb 15 Feb 12 Feb 22 Feb 23 Feb 23 Feb 23 Mar 01 Mar 01 Mar 02 Mar 02 Mar 08 Mar 08 Mar 09 Mar 09 Mar 10 Mar 10	Opponent vs Santa Clara vs Nicholls vs ULM vs CBU vs Oregon State vs CBU at Pacific vs NSU at Arkansas vs Omaha vs NSU vs Cal State Fullert vs CSUN vs Cal State Fullert vs CSUN vs Northern Kentuc vs UC Davis at Saint Mary's-1 at Saint Mary's-2 UTAH STATE	Pos *1b *1b ph *1b ph/1 *1b *1b *1b *1b *1b *1b *1b *1b *1b *1	<b>AB</b> 4213143443333322323	R 0 0 0 0 0 0 0 0 0 0 0 0 0 0 0 0 0 0 0	H0000111112100220111	<b>RBI</b> 0 0 1 0 1 3 1 3 2 0 0 1 2 0 1 3 2	2B 00 10 00 21 00 00 00 00 00 00 00 00	3B 0 0 0 0 0 0 0 0 0 0 0 0 0 0 0 0 0 0 0	HR 0 0 0 0 0 0 0 0 0 0 0 0 0 0 0 0 0 0 0	BB 0 0 0 0 0 0 0 0 0 0 0 0 0 0 0 0 0 0	SB 000000000000000000000000000000000000	CSH 000000000000000000000000000000000000	IBP SAC           0         0           0         0           0         0           0         0           0         0           0         0           0         0           0         0           0         0           0         0           0         0           0         0           0         0           0         0           0         0           0         0           0         0	SF         0	G D P 0 0 0 0 0 0 0 0 0 0 0 0 0 0 0 0 0 0 0	K100001111000001100001100	PO350630535816545571	A 0 0 0 0 0 0 0 0 0 0 0 0 0 0 0 0 0 0 0		Avg .000 .000 .100 .182 .200 .222 .227 .269 .276 .250 .229 .263 .293 .293 .293 .293 .293 .294
Mar 10	at Saint Mary's-1	*1b	3	1	1	1	0	0	1	0	0	0	0 0		0	1	5	0	0	.283
Mar 15		*1b *1b	23	0	1	2	1	0	0	0	0	0			0	0	1	0	0	.292
Mar 17 Mar 19	UTAH STATE MARIST-1	*1b *1b	4	0	22	24	1	Ő	0	Ö	Ö	Ö			0	1	3	Ö	1	.293
Mar 19 Mar 21	MARIST at Montana	*1b *1b	3 4	0 0	0	0 0	0 0	Ŭ 0	0 0	Ŭ 0	Ŭ 0	Ŭ 0	0 0	) Ö	Ŭ 0	2 0	4 8	Ŭ 0	0 0	.292 .290
	at Montana at Montana	*1b *1b 23gs	3 4 76	0 1 6	0 1 21	0 0 26	0 1 8	0 0 0	0 0 3	0 0 2	0 0 0	0 0 0	1 ( 0 ( 1 (	) 0 ) 0 ) 2	0 0 0	1 0 13	2 6 127	2 0 3	0 0 1	.278 . <u>276</u> .276

On base pct. .296 • Slugging pct. .500







RACHEL RODRIGUEZ SENIOR

**RIGHT-HANDED PITCHER** 5-6 *B/T - R/R* FRESNO, CALIF. (BOISE STATE, CENTRAL HS)

#### **SINGLE-GAME CAREER HIGHS**

#### \*At Boise State

Pitching:		
Innings pitched:	9.0	vs. Colorado State, 4/29/17
Walks allowed:	6	vs. San Diego State, 3/29/15*
Strikeouts:	4	vs. Colorado State, 4/29/17
		vs. Seattle University, 2/14/15*
Batters faced:	41	vs. Colorado State, 4/29/17
Putouts:	1	Five times
Assists:	5	vs. Colorado State, 4/26/15*
Hit Batters:	3	at CSU Bakersfield, 3/15/15*
Hits: Doubles:	2	at Arizona State, 2/20/15* vs. Seattle University, 2/14/15* Five times
Doubles:	1	Five times
Home Runs:	1	vs. Nicholls, 2/16/19
Total bases:	6	vs. Seattle University, 2/14/15*
RBIs:	2	San Jose State, 5/8/18
Runs scored:	2	at Grand Canyon, 2/26/17
Walks:	1	Four times
Struck out:	2	Three times
At bats:	4	at Arizona State, 2/20/15*

## **Game by Game**

Date	Opponent	Pos	AB	R	Н	RBI	2B	3B	HR	ΒB	SB	CS H	IBP S	AC	SF G	DP	к	ΡO	Α	Е	Avg
Feb 16	vsULM	*dh	3	0	1	0	0	0	0	0	0	0	0	0	0	0	0	0	0	0	.333
Feb 16	vs Nicholls	*dh	2	1	1	1	0	0	1	1	0	0	0	0	0	0	1	0	0	0	.400
Feb 17	vs Maryland	*dh	3	0	0	0	0	0	0	0	0	0	0	0	0	0	0	0	0	0	.250
Mar 08	vs CSÚN	ph	1	0	0	0	0	0	0	0	0	0	0	0	0	0	0	0	0	0	.222
Mar 21	at Montana	p	0	0	0	0	0	0	0	0	0	0	0	0	0	0	0	0	1	0	.222
<u>Mar 22</u>	at Montana	ph	0	0	0	0	0	0	0	1	0	0	0	0	0	0	0	0	0	0	.222
Totals		3ġs	9	1	2	1	0	0	1	2	0	0	0	0	0	0	1	0	1	0	.222

On base pct. .364 • Slugging pct. .556

#### #18 RODRIGUEZ, Rachel - 4 appearances (All games)

Date	Opponent	GS	IP	Н	R	ER	ΒB	SO	2B	3B	HR	WΡ	вк нв	P IE	ΒB	Score	W-L	Sv	ERA	ΝP
Feb 09	vs Santa Clara		2.0	3	0	0	1	1	0	0	0	0	0	1	0	6-4	1-0	0	0.00	41
Mar 02	vs Omaha		1.0	1	0	0	0	0	0	0	0	0	0	0	0	8-0	1-0	0	0.00	17
Mar 09	vs UC Davis		2.0	4	5	3	1	0	1	0	2	0	0	0	0	1-9	1-0	0	4.20	44
<u>Mar 21</u>	at Montana		1.0	1	0	0	0	1	0	0	0	1	0	1	0	4-5	1-0	0	3.50	16
Totals		0	6.0	9	5	3	2	2	1	0	2	1	0	2	0	19-18	1-0	0	3.50	-

RODR	IGUEZ	'S CA	REER	STA	TS																		
BATTIN	IG / FIEL	DING																					
YEAR	GP-GS	AVG.	AB	R	Н	2B	3B	HR	RBIs	TB	SLG%	BB	HBP	SO	GDP	OB	% S	F SH	SB-AT	T P	<u>с</u>	A-E	FLD%
2015*	21-19	.220	50	6	11	4	0	2	6	21	.420	2	0	11	1	.24	15	1 0	0-0	4	- 1	39-1	.977
2017	9-2	.362	11	2	4	1	0	0	3	5	.455	2	0	2	0	.46	52 (	0 0	0-0	1		6-0	1.000
2018	7-3	.231	13	1	3	0	0	0	3	3	.231	0	0	3	0	.34	6 (	0 0	0-0	2	-	9-0	1.000
TOTAL	37-24	.243	74	9	18	5	0	2	12	29	.392	4	0	16	1	.27	78	10	0-0	8	3 5	57-1	.983
<b>PITCHI</b>	NG																						
YEAR	ERA	W-L	APP	GS	CG	SHO	SV	IP	Н	R	ER	BB	SO	2B	3B	HR	BF	BAVG	WP	HBP	BK	SFA	<u>SHA</u>
2015*	6.41	5-20	38	18	8	0-0	2	137.2	212	146	126	69	34	32	6	29	729	.348	6	21	0	13	16
2017	5.97	2-1	15	0	0	0-0	0	34.0	51	34	29	13	12	9	0	6	170	.352	3	3	0	4	5
2018	12.78	0-1	4	1	0	0-0	0	41.2	24	18	14	4	4	3	0	7	51	.545	1	2	0	0	1
TOTAL	6.60	7-22	57	19	8	0-0	2	179.1	287	198	169	86	50	44	6	36	950	.359	10	26	0	17	22
*A+ Poic	a Ctata																						











SOPHOMORE OUTFIELD 5-9 B/T - L/L WAHIAWA, HAWAII (LEILEHUA HS)

# SINGLE-GAME CAREER HIGHS

Hitting:		
Hits:	3	vs. Marist, 3/19/19
Doubles:	1	Eight times
Home runs:	1	vs. FIU, 2/18/18
		vs. Utah State, 3/17/19
Total bases:	4	vs. FIU, 2/18/18
RBIs:	3	Three Times
Runs scored:	3	vs. CBU, 2/23/19
Walks:	2	Two times
Struck out:	3	vs. Saint Mary's, 3/10/19
At bats:	4	Five times
Stolen bases:	1	vs. Saint Mary's, 3/10/19
Fielding		
Fielding:		
Putouts:	2	Three times
Assists:	1	vs. Nicholls, 2/15/19

## **Game by Game**

Feb09 v	Opponent /s Santa Clara at Sacramento Stat	Pos *dh *of	<b>AB</b> 3	<b>R</b> 0	Н 1	rbi 3	2B 1	3B 0	HR 0	<b>вв</b> 0	<b>SB</b> 0	сѕн	BP SAC	<b>SFG</b> 1	DP 0	<b>K</b> 0	<b>РО</b> 0	<b>A</b> 0	Е 0	Avg .333 .400
	s Nicholls	*of	<u></u>	ő	1	0	1	ő	ő	ő	ő	ŏ		0	0	1	1	1	0	.400
	at Houston	*of	3	ŏ	Ó	ŏ	Ó	ŏ	ŏ	ŏ	ŏ	ŏ	ŏŏ	ŏ	ŏ	Ó	Ó	Ó	Ĭ	.273
	/s ULM	*of	- 3	Ŏ	1	1	Ŏ	Õ	Õ	1	Õ	Ō	ÕÕ	Õ	Ŏ	Ŏ	1	Õ	Ó	.286
	/s Nicholls	*of	2	0	1	0	0	0	0	2	0	0	0 0	0	0	0	2	0	0	.312
Feb 17 v	/s Maryland	*of	4	Q	2	1	Q	0	0	Q	0	0	0 0	0	Q	Q	1	0	0	.350
	/s CBU	*of	3	1	0	1	0	0	0	0	0	0	0 0	0	0	0	0	0	0	.304
	/s Oregon State	*of	3	0	1	0	0	0	0	0	0	0	0 0	0	0	0	1	0	0	.308
	/s CBŬ at Pacific	*of *of	2	3		2	1	0	0	2	0	0	0 0	0	0	1		0	U	.321
	is NSU	*of	2	2	1	1	1	0	0	1	0	0	1 0	Ő	0		1	0	0	.290 .303
	at Arkansas	*of	2	0	6	0	0	0	0	1	0	0		0	0	1	1	0	0	.278
	is Omaha	*of	3	2	1	ŏ	1	ŏ	ŏ	1	ŏ	ŏ	0 0	ŏ	ŏ	ó	1	ŏ	ŏ	.282
	/s NSU	*of	4	ō	1	ŏ	ò	ŏ	ŏ	ò	ŏ	ŏ	ŏŏ	ŏ	ŏ	ŏ	ò	ŏ	ŏ	.279
	s Cal State Fullert	*of	3	1	1	1	Ō	Õ	Õ	Õ	Õ	Ő	1 Ŭ	Õ	Ŏ	Ž	Õ	Õ	Ŏ	.283
	/s CSUN	*of	3	1	1	0	0	0	0	0	0	0	0 0	0	0	1	0	0	0	.286
	s Northern Kentuc	*of	2	2	1	3	1	0	0	0	0	0	1 0	0	1	Q	0	0	0	.294
	is UC Davis	*of	3	0	1	0	0	0	0	0	Q	0	0 0	0	0	1	2	0	0	.296
Mar10 a	at Saint Mary's-1	*of	4	0	1	0	0	Q	0	0	1	0	0 0	Q	0	3	1	0	0	.293
	at Saint Marý's-2	*of	3	2	1	0	1	0	0	1	0	0	0 0	0	0	0	0	0	0	.295
	JTAH STATE JTAH STATE	*of *of	3		2		0	0	0	0	0	0		0	0	1	0	0		.312 .299
	JTAH STATE	*of	1	2	1	2	0	Ň	1	Ň	Ň	0		Ő	0	0	6	Ň	0	.299
	MARIST-1	*of	4	0	ó	0	ŏ	ŏ	ó	ŏ	ŏ	ŏ		ŏ	õ	ŏ	1	ŏ	ő	.280
	MARIST	*of	3	Ĭ	3	Ž	Ĭ	ŏ	ŏ	ŏ	ŏ	ŏ	Ŭ Ŭ	ŏ	ŏ	ŏ	Ż	ŏ	ŏ	.308
	at Montana	*of	3	Ó	Ŏ	ō	Ó	Ŏ	Ŏ	ľ.	Ŏ	Ŏ	ÕÕ	ŏ	Ŏ	Ŏ	1	Ŏ	Ĩ	.296
Mar22 a	at Montana	*of	3	Ŏ	Ő	Ŏ	Ŏ	Õ	Õ	Ó	Õ	Ő	Õ Õ	Õ	Ŏ	1	1	Õ	Ó	.286
<u>Mar23</u> a	at Montana	*of	2	0	0	0	0	0	0	1	0	0	0 0	0	0	0	0	0	1	.279
Totals		29gs	86	18	24	18	8	0	1	11	1	0	3 0	1	1	14	20	1	4	.279

On base pct. .376 • Slugging pct. .407

SALAU	JSA'S	CAREE	R ST	ATS																		
YEAR	GP-GS	AVG.	AB	R	Н	2B	3B	HR	RBIs	TB	SLG%	BB	HBP	SO	GDP	OB%	SF	SH	SB-ATT	PO	A-E	FLD%
2018	13-3	.167	12	2	2	0	0	1	2	5	.417	6	0	8	0	.444	0	0	0-0	0	0	.000
TOTAL	13-3	.167	12	2	2	0	0	1	2	5	.417	6	0	8	0	.444	0	0	0-0	0	0	.000







10

1

at San Joaquin Delta, 4/26/16

at Sierra, 3/26/16\*

Three times

# KALI SARGENT

SENIOR **RIGHT-HANDED PITCHER** 5-6 *B/T - R/R* MINDEN, NEV. (SACRAMENTO CITY COLLEGE)

## **Game by Game**

Assists: Runners CS:

Date Feb 23	Opponent at Pacific	Pos *p	<b>АВ</b> 0	<b>R</b> 0	н 0	rbi 0	<b>2В</b> 0	<b>3В</b> 0	hr 0	<b>вв</b> 0	<b>SB</b> 0	CSH 0	ibp s/ 0	<b>۵</b>	sfg 0	<b>DP</b> 0	<b>к</b> 0	<b>РО</b> 0	<b>A</b> 1	Е 0	Avg .000
Mar 01	at Arkansas	p	0	0	0	0	0	0	0	0	0	0	0	0	0	0	0	0	1	1	.000
Mar 02	vs NSU	*p	0	0	0	0	0	0	0	0	0	0	0	0	0	0	0	0	2	0	.000
Mar 08	vs CSUN	*p	0	0	0	0	0	0	0	0	0	0	0	0	0	0	0	0	1	0	.000
Mar 10	at Saint Mary's-2	*p	0	0	0	0	0	0	0	0	0	0	0	0	0	0	0	0	2	0	.000
Mar 17	UTAH STATE	*p	0	0	0	0	0	0	0	0	0	0	0	0	0	0	0	0	1	0	.000
<u>Mar 23</u>	at Montana	p	0	0	0	0	0	0	0	0	0	0	0	0	0	0	0	0	2	0	.000
Totals		5gs	0	0	0	0	0	0	0	0	0	0	0	0	0	0	0	0	10	1	.000

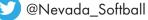
On base pct. .000 • Slugging pct. .000

#### #26 SARGENT,Kali - 14 appearances (All games)

Date Opponent Feb 09 vs Santa Clara	GS	IР 02	Н 0	<b>R</b> 0	ER 0	<b>BB</b> 0	<b>so</b> 1	2B 0	3B 0	HR 0	<b>W P</b>	<b>ВК НВР</b> 0 0	IB B 0	Score 6-4	<b>W-L</b> 0-0	Sv 1	<b>ERA</b> 0.00	N P 7
Feb 10 at Sacramento Stat	*	1.1	5	7	Ž	Ĭ	1	1	Ŏ	1	1	ŎŎ	Ŏ	0-9	0-1	1	7.00	39
Feb 15 vs Nicholls	*	2.1	4	3	3	1	2	0	0	0	0	0 0	0	0-3	0-2	1	8.08	29
Feb 23 at Pacific	*	5.0	2	0	0	0	6	0	0	0	0	0 0	0	10-0	1-2	1	3.75	46
Mar 01 at Arkansas		4.0	7	4	4	0	3	1	0	0	0	0 1	0	6-9	1-3	1	4.72	79
Mar02 vsNSU	*	7.0	8	3	3	0	7	2	0	0	0	0 0	0	4-3	1-3	1		
Mar08 vsCSUN	*	6.0	5	- 3	2	2	6	1	0	0	0	0 0	0	1-3	1-4	1	3.72	104
Mar 09 vs UC Davis	*	1.1	5	4	4	2	0	2	0	0	0	0 0	0	1-9	1-5	1	4.55	43
Mar 10 at Saint Mary's-2	*	5.0	2	0	0	1	3	0	0	0	0	0 0	0	9-0	2-5	1	3.86	68
Mar 15 UTAH STATE		3.0	2	0	0	2	5	0	0	0	0	0 0	0	4-5	2-5	1	3.53	59
Mar16 UTAH STATE		5.0	3	0	0	0	10	0	0	0	0	0 0	0	6-4	3-5	1	3.10	91
Mar 17 UTAH STATE	*	6.0	6	2	1	2	5	0	0	0	0	0 0	0	11-2	4-5	1	2.85	98
Mar 21 at Montana	*	2.0	3	2	2	3	1	1	0	0	0	0 0	0	4-5	4-5	1	3.02	48
<u>Mar 23 at Montana</u>		4.2	3	1	1	1	4	1	0	0	1	0 0	0	3-4	4-6	1	2.89	71
Totals	9	53.1	55	29	22	15	54	9	0	1	2	0 1	0	65-60	4-6	1	2.89	-

SARGE	ENT'S	CARE	ER S	TATS	S																		
YEAR	ERA	W-L	APP	GS	CG	SHO	SV	IP	Н	R	ER	BB	SO	2B	3B	HR	BF	BAVG	WP	HBP	BK	SFA	SHA
2016*	1.36	26-5	38	27	21	9-0	1	221.0	158	68	43	45	219	9	0	9	N/A	.349	4	5	2	0	8
2017	4.20	9-10	27	19	8	1-1	0	115.0	137	82	69	44	63	10	1	17	550	.289	6	15	0	5	12
2018	4.15	8-10	23	12	4	1-0	0	82.2	102	68	49	42	58	16	2	11	403	.303	3	5	0	3	16
TOTAL	4.18	17-20	50	31	12	2-1	0	197.2	239	150	118	86	121	26	3	28	953	.295	9	20	0	8	28
*A+ Sacre	amonto	City Call	000																				











**SOPHOMORE** OUTFIELD 5-6 B/T - L/L RENO, NEV. (REED HS)

# SINGLE-GAME CAREER HIGHS

littina	,

Hitting:		
Hits:	2	Five times
Doubles	1	Five times
Home runs:	1	Three times
Total bases:	4	Three times
RBIs:	4	vs. Iowa State, 2/17/18
Runs scored:	1	20 times
Walks:	2	vs. San Diego State, 4/13/18
Struck out:	3	vs. Seattle U, 2/17/18
At bats:	5	vs. Long Beach State, 2/9/18
Stolen Bases:	1	at San Diego State, 4/13/18
<b>Fielding:</b> Putouts:	3	San Jose State, 4/8/28
1 410415.	2	<u>San Jose State, 4/0/20</u>

## **Game by Game**

Date	Opponent	Pos	AB	R	н	RBI	2B	3B	HR	BB	SB	CSI	IBP SA	с	SF G	DP	к	ΡO	Α	Е	Avg
Feb 09	vs Santa Clara	*of	1	Ö	Ö	0	-0	Ō	0	-0	Ō	Õ.	0	2	0	0	Ö	Ō	0	ō	.000
Feb 10	at Sacramento Stat	*of	1	Ō	Ő	Ő	Ő	Õ	Ő	1	Õ	Õ	Õ	Ō	Õ	Õ	Ő	Õ	Õ	Õ	.000
Feb 15	vs Nicholls	ph	1	Ó	0	Ó	Ó	Ó	Ó	0	Ó	Ó	Ó	Ó	0	Ó	0	Ó	Ó	Ó	.000
Feb 16	vs ULM	ph	1	0	0	0	0	0	0	0	0	0	0	0	0	0	0	0	0	0	.000
Feb 22	vs CBU	pr	0	0	0	0	0	0	0	0	0	0	0	0	0	0	0	0	0	0	.000
Feb 22	vs Oregon State	ph/of	1	0	0	0	0	0	0	0	0	0	0	0	0	0	0	0	0	0	.000
Feb 23	at Pacific	ph	1	0	0	0	0	0	0	0	0	0	0	0	0	0	1	0	0	0	.000
Mar 01	vs NSU	ph	1	0	0	0	0	0	0	0	0	0	0	0	0	0	0	0	0	0	.000
Mar 01	at Arkansas	ph	1	0	0	0	0	0	0	0	0	0	0	0	0	0	1	0	0	0	.000
Mar 02	vs Omaha	pr	0	0	0	0	0	0	0	0	0	0	0	0	0	0	0	0	0	0	.000
Mar 02	vs NSU	pr	0	0	0	0	0	0	0	0	0	0	0	0	0	0	0	0	0	0	.000
Mar 08	vs Cal State Fullert	pr	0	1	0	0	0	0	0	0	0	0	0	0	0	0	0	0	0	0	.000
Mar 09	vs Northern Kentuc	ph	1	0	0	0	0	0	0	0	0	0	0	0	0	0	0	0	0	0	.000
Mar 10	at Saint Mary's-1	pr	0	1	0	0	0	0	0	0	0	0	0	0	0	0	0	0	0	0	.000
<u>Mar 15</u>	UTAH STATE	pr	0	0	0	0	0	0	0	0	0	0	0	0	0	0	0	0	0	0	.000
Totals		2as	9	2	0	0	0	0	0	1	0	0	0	2	0	0	2	0	0	0	.000

On base pct. .100 • Slugging pct. .000

SELLE	ERS' C	AREER	R STA	TS																		
YEAR	GP-GS	AVG.	AB	R	Н	2B	3B	HR	RBIS	ΤВ	SLG%	BB	HBP	SO	GDP	OB%	SF	SH	SB-ATT	PO	A-E	FLD%
2018	38-27	.241	83	20	20	5	0	3	18	34	.410	16	2	16	1	.358	5	1	1-2	27	0-1	.964
TOTAL	38-27	.241	83	20	20	5	0	3	18	34	.410	16	2	16	1	.358	5	1	1-2	27	0-1	.964

N





SINGLE-GAME CAREER HIGHS Hitting: Hits: Three times Total bases: Three times 1 vs. Long Beach State, 2/9/18 RBIs: 1 vs. Louisiana Tech, 2/8/18 Runs scored: 1 Walks: vs. Louisiana Tech, 2/8/18 1 Struck out: 1 vs. Long Beach State, 2/9/18 At bats: 3 vs. Louisiana Tech, 2/8/18 Fielding: Putouts: vs. UTEP, 2/16/18 Assists: vs. Long Beach State, 2/9/18 2 Runners CS: vs. James Madison, 2/8/18

RHEANNA **SMITH** 

**SOPHOMORE** CATCHER 5-2 *B/T - R/R* RENO, NEV. (REED HS)

## **Game by Game**

Date Opponent	Pos	AB	R	H	RBI	2B	3B	HŖ	BB	SB	CS H	IBP SAC	SF	GDP	Ķ	ΡQ	Α	Ę	Avg
Feb 16 vs Nicholls	ph	1	0	0	0	0	0	0	0	0	0	0 0	0	0	1	0	0	0	.00Ō
Feb 22 vs Oregon State	ph	1	0	0	0	0	0	0	0	0	0	0 0	0	0	1	0	0	0	.000
Mar 09 vs UC Ďavis	*ċ	1	1	0	0	0	0	0	1	0	0	0 0	0	0	1	2	1	0	.000
Totals	1gs	3	1	0	0	0	0	0	1	0	0	0 0	0	0	3	2	1	0	.000

On base pct. .250 • Slugging pct. .000

																		'S	STAT	REER	H'S CA	SMIT
-E FLD%	A-E	PO	SB-ATT	SH	SF	OB%	GDP	SO	HBP	BB	SLG%	TB	RBIS	HR	3B	2B	Н	R	AB	AVG.	GP-GS	YEAR
1.977	5-1	37	0-0	2	0	.400	0	2	0	1	.333	3	2	0	0	0	3	1	9	.333	9-6	<u>2018</u>
1.977	5-1	37	0-0	2	0	.400	0	2	0	1	.333	3	2	0	0	0	3	1	9	.333	9-6	TOTAL
l	5-	57	0-0		0	.400				-		<u> </u>		0		0	<u> </u>		9		9-0	TOTAL











REDSHIRT JUNIOR SECOND BASE 5-5 B/T - L/R NORCO, CALIF. (NORCO HS)

# SINGLE-GAME CAREER HIGHS

Hitting:		
Hits:	4	at UNLV, 4/15/16
Doubles:	2	Two times
Triples:	1	vs. Saint Mary's, 3/10/19
Home Runs:	2	Two times
Total bases:	9	Boise State, 3/24/16
RBI:	3	Four times
Runs scored:	4	at Santa Clara, 2/28/16
Walks:	2	times
Hit by pitch:	1	Six times
Struck out:	3	Boise State, 4/21/18
At bats:	5	Eight times
Stolen Bases:	1	Two times
Fielding:		
Putouts:	4	Four times
Assists:	5	vs. Wisconsin, 2/12/16
		vs. Wisconsin, 2/13/16

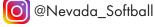
## **Game by Game**

DateOpponentFeb 09vs Santa ClaraFeb 10at Sacramento StaFeb 15vs NichollsFeb 15at HoustonFeb 22vs Oregon StateFeb 23at PacificMar 01vs NSUMar 01at ArkansasMar 02vs OmahaMar 02vs NSUMar 08vs Cal State FullertMar 09vs Northern KentuctMar 10at Saint Mary's-1Mar 10at Saint Mary's-2Mar 16UTAH STATEMar 17UTAH STATEMar 19MARIST-1Mar 19MARIST-1Mar 21at MontanaMar 22at Montana	*dh *dh *dh *dh *dh *dh *dh *dh *dh *dh	<b>AB</b> 2233224343223224332232243433223224343322322	0 0 0 0 0 0 0 0 0 0 0 0 0 0 0 0 0 0 0	RBI         1       1         0       0         0       0         0       0         1       1         1       1         0       0         1       1         1       3         1       1         1       3         1       1         1       1         1       0         0       0         1       0         0       0         1       0         0       0         1       0         0       0         1       0         0       0         1       0         0       0         1       0         1       0         1       0         1       1	<b>2B</b> 00 00 00 00 00 00 00 00 00 00 00 00 00	<b>3B</b> 00 00 00 00 00 00 00 00 00 00 00 00 00	HR 00 00 00 00 00 00 00 00 00 00 00 00 00	<b>BB</b> 200000000000000000000000000000000000	<b>SB</b> 000000000000000000000000000000000000	CSH 000000000000000000000000000000000000	BP SAC           0         0 <th>SF GDP 0 0 0 0 0 0 0</th> <th><b>K</b> 00002001100000000000000000000000000000</th> <th><b>PO</b> 1 1 0 0 0 0 0 0 0 0 0 0 0 0 0 0 0 0 0</th> <th><b>A</b>OOOOOOOOOOOOOOOOOOOOOOOOOOOOOOOOOOOO</th> <th></th> <th>Avg 500 286 200 167 133 176 286 292 321 2290 273 286 275 262 289 275 262 289 275 262 289 275 265 269 278 286 271 270 286</th>	SF GDP 0 0 0 0 0 0 0	<b>K</b> 00002001100000000000000000000000000000	<b>PO</b> 1 1 0 0 0 0 0 0 0 0 0 0 0 0 0 0 0 0 0	<b>A</b> OOOOOOOOOOOOOOOOOOOOOOOOOOOOOOOOOOOO		Avg 500 286 200 167 133 176 286 292 321 2290 273 286 275 262 289 275 262 289 275 262 289 275 265 269 278 286 271 270 286
		3 4 70 1	<u> </u>	<u> </u>	0 1 5	0 0 1	0 0 1	1 0 12	0 0 1	0 0 0	$ \begin{array}{cccc} 0 & 0 \\ 0 & 0 \\ 1 & 2 \end{array} $	0 0 0 0 1 1	0 1 9	0 0 2	0 0 0	0 0 1	

On base pct. .405 • Slugging pct. .443

WAR	IER'S (	CAREE	R ST	ATS																		
YEAR	GP-GS	AVG.	AB	R	Н	2B	3B	HR	RBIS	ΤВ	SLG%	BB	HBP	SO	GDP	OB%	SF	SH	SB-ATT	PO	A-E	FLD%
<u>2016</u>	42-42	.345	142	28	49	6	0	5	15	70	.493	18	3	18	1	.427	1	0	1-2	42	43-5	.944
2017	REI	DSHIRTI	Ð																			
2018	39-32	.301	113	24	34	4	0	3	20	47	.416	9	2	16	1	.360	1	0	0-0	34	21-3	.948
TOTAL	81-74	.325	255	52	83	10	0	8	35	117	.459	27	5	34	2	.398	2	0	1-2	76	64-8	.946





#### 2019 OVERALL STATS

Record: 17-12 Home: 4-1 Away: 3-6 Neutral: 10-5 MW: 2-1

Player	avg	gp-gs	ab	r	h	2b	3b	hr	rbi	tb	slg%	bb	hp	so g	gdp	ob%	sf	sh	sb-att	ро	а	е	fld%
MELLO,Sierra	.370	29-29	100	24	37	6	2	1	12	50	.500	9	2	6	0	.432	0	0	0-2	54	51	6	.946
GOINS,Kenzi	.368	26-26	76	20	28	5	0	6	21	51	.671	13	0	16	0	.461	0	0	1-1	24	1	2	.926
MCALISTER,Sadaria	.363	29-29	102	24	37	6	1	3	18	54	.529	5	0	12	0	.393	0	2	4-6	37	0	1	.974
WARNER,Kwynn	.300	25-25	70	11	21	5	1	1	15	31	.443	12	1	9	1	.405	1	2	1-1	2	0	1	.667
GUTIERREZ,Lauren	.292	29-29	65	14	19	6	0	0	6	25	.385	14	1	8	1	.425	0	3	0-0	35	50	4	.955
COVERT,Emma	.286	5-2	7	2	2	1	0	0	1	3	.429	2	0	2	0	.444	0	0	0-0	8	1	0	1.000
SALAUSA,Ashley	.279	29-29	86	18	24	8	0	1	18	35	.407	11	3	14	1	.376	1	0	1-1	20	1	4	.840
MILLWOOD, Dallas	.276	25-23	76	6	21	8	0	3	26	38	.500	2	1	13	0	.296	2	0	0-0	127	3	1	.992
BURDA, Haley	.271	27-27	70	6	19	1	1	0	8	22	.314	3	1	10	1	.307	1	2	0-0	188	13	0	1.000
LEW,Danielle	.244	16-15	41	3	10	3	0	0	3	13	.317	4	0	10	0	.311	0	0	1-1	14	23	1	.974
RODRIGUEZ,Rachel	.222	9-3	9	1	2	0	0	1	1	5	.556	2	0	1	0	.364	0	0	0-0	0	1	0	1.000
AHART,Jyllian	.158	12-5	19	2	3	1	0	1	2	7	.368	2	0	8	0	.238	0	0	0-0	33	0	0	1.000
MENDEZ,Alyssa	.143	18-16	42	5	6	1	0	0	3	7	.167	0	1	10	0	.159	1	1	2-2	11	19	3	.909
SELLERS, Jessica	.000	15-2	9	2	0	0	0	0	0	0	.000	1	0	2	0	.100	0	2	0-0	0	0	0	.000
SMITH,Rheanna	.000	3-1	3	1	0	0	0	0	0	0	.000	1	0	3	0	.250	0	0	0-0	2	1	0	1.000
BROOKS,Rylie	.000	2-0	2	0	0	0	0	0	0	0	.000	0	0	1	0	.000	0	0	0-0	0	0	0	.000
TAUSINGA,Mele	.000	1-0	1	0	0	0	0	0	0	0	.000	0	0	0	0	.000	0	0	0-0	0	0	0	.000
Totals	.294	29	778	140	229	51	5	17	134	341	.438	81	10	125	4	.366	6	12	10-14	560	195	25	.968
Opponents	.252	29	721	96	182	28	0	18	87	264	.366	72	15	191	4	.331	5	18	20-26	565	209	27	.966

LOB - Team (184), Opp (177). DPs turned - Team (7), Opp (8).

### (All games Sorted by Earned run avg)

Player	era	w-l	app gs	cg	sho	sv	ір	h	r	er	bb	so	2b	3b	hr	b/avg	wp	hp	bk s	fa s	sha
SARGENT,Kali	2.89	4-6	14 9	4	2/0	1	53.1	55	29	22	15	54	9	0	1	.259	2	1	0	1	9
FRITZ,Kendall	2.97	5-4	14 11	5	1/2	0	66.0	63	33	28	29	79	8	0	11	.251	1	7	0	2	6
JENSEN,Julia	3.08	7-2	16 9	5	2/1	0	61.1	55	29	27	26	56	10	0	4	.239	3	5	0	1	3
RODRIGUEZ,Rachel	3.50	1-0	4 0	0	0/1	0	6.0	9	5	3	2	2	1	0	2	.321	1	2	0	1	0
Totals	3.00	17-12	29 29	14	7/2	1	186.2	182	96	80	72	191	28	0	18	.252	7	15	0	5	18
Opponents	4.05	12-17	29 29	9	3/0	2	188.1	229	140	109	81	125	51	5	17	.294	15	10	0	6	12

PB - Team (1), BURDA,H 1. SBA/ATT - BURDA,H (20-26), FRITZ,K (7-10), JENSEN,J (8-10), SARGENT,K (5-6).



**M** 



			201	9 RESI	JLTS				
Date	Opponent		Score	Inns	Overall	мw	Pitcher of record	Attend	Time
Feb 09, 2019	vs Santa Clara	W	6-4	7	1-0-0	0-0-0	RODRIGUEZ,R (W 1-0)	131	2:10
Feb 10, 2019	at Sacramento State	L	0-9	5	1-1-0	0-0-0	SARGENT,K (L 0-1)	263	1:27
Feb 15, 2019	vs Nicholls	L	0-3	7	1-2-0	0-0-0	SARGENT,K (L 0-2)	0	1:45
Feb 15, 2019	at Houston	L	0-4	7	1-3-0	0-0-0	FRITZ,K (L 0-1)	669	2:07
Feb 16, 2019	vs ULM	W	3-2	(8)	2-3-0	0-0-0	JENSEN,J (W 2-0)	0	1:50
Feb 16, 2019	vs Nicholls	W	2-0	7	3-3-0	0-0-0	FRITZ,K (W 1-1)	0	2:13
Feb 17, 2019	vs Maryland	L	3-6	7	3-4-0	0-0-0	JENSEN,J (L 1-1)	0	2:03
Feb 22, 2019	vs CBU	W	6-2	7	4-4-0	0-0-0	JENSEN,J (W 2-1)	150	1:55
Feb 22, 2019	vs Oregon State	L	1-5	7	4-5-0	0-0-0	FRITZ,K (L 1-2)	188	1:45
Feb 23, 2019	vs CBU	W	10-4	7	5-5-0	0-0-0	JENSEN,J (W 3-1)	136	2:22
Feb 23, 2019	at Pacific	w	10-0	5	6-5-0	0-0-0	SARGENT,K (W 1-2)	274	1:19
Mar 01, 2019	vs NSU	W	6-3	7	7-5-0	0-0-0	FRITZ,K (W 2-2)	129	2:00
Mar 01, 2019	at #14 Arkansas	L	6-9	7	7-6-0	0-0-0	SARGENT,K (L 1-3)	231	2:20
Mar 02, 2019	vs Omaha	W	8-0	7	8-6-0	0-0-0	FRITZ,K (W 3-2)	103	1:50
Mar 02, 2019	vs NSU	w	4-3	(8)	9-6-0	0-0-0	JENSEN,J (W 4-1)	119	2:03
Mar 08, 2019	vs Cal State Fullerton	W	5-0	7	10-6-0	0-0-0	FRITZ,K (W 4-2)	0	1:53
Mar 08, 2019	vs CSUN	L	1-3	7	10-7-0	0-0-0	SARGENT,K (L 1-4)	152	1:14
Mar 09, 2019	vs Northern Kentucky	W	12-0	5	11-7-0	0-0-0	JENSEN,J (W 5-1)	100	1:31
Mar 09, 2019	vs UC Davis	L	1-9	5	11-8-0	0-0-0	SARGENT,K (L 1-5)	100	1:30
Mar 10, 2019	at Saint Mary's-1	W	2-0	7	12-8-0	0-0-0	JENSEN,J (W 6-1)	105	1:42
Mar 10, 2019	at Saint Mary's-2	w	9-0	5	13-8-0	0-0-0	SARGENT,K (W 2-5)	115	1:43
<sup>•</sup> Mar 15, 2019	UTAH STATE	L	4-5	7	13-9-0	0-1-0	FRITZ,K (L 4-3)	275	2:05
<sup>•</sup> Mar 16, 2019	UTAH STATE	W	6-4	7	14-9-0	1-1-0	SARGENT,K (W 3-5)	277	2:17
<sup>•</sup> Mar 17, 2019	UTAH STATE	W	11-2	6	15-9-0	2-1-0	SARGENT,K (W 4-5)	257	2:00
Mar 19, 2019	MARIST-1	W	8-2	7	16-9-0	2-1-0	JENSEN,J (W 7-1)	-	1:56
Mar 19, 2019	MARIST	w	4-2	7	17-9-0	2-1-0	FRITZ,K (W 5-3)	135	2:04
Mar 21, 2019	at Montana	L	4-5	7	17-10-0	2-1-0	JENSEN,J (L 7-2)	163	1:58
Mar 22, 2019	at Montana	L	5-6	7	17-11-0	2-1-0	FRITZ,K (L 5-4)	217	1:57
Mar 23, 2019	at Montana	L	3-4	7	17-12-0	2-1-0	SARGENT,K (L 4-6)	366	1:50

() extra inning game



