


### **ATHLETIC COMMUNICATIONS**

Frank Mercogliano, Asst. A.D. for Communications


Email: fmercog@unm.edu Cell Phone: 505-410-4844 Twitter: @fmmercogliano

www.GoLobos.com

1939 Sun Bowl \* 1944 Sun Bowl \* 1946 Sun Bowl \* 1947 Harbor Bowl \* 1961 Aviation Bowl \* 1997 Insight.com Bowl \* 2002 Las Vegas Bowl \* 2003 Las Vegas Bowl \* 2016 Gildan New Mexico Bowl \*







# 2019 Schedule



### Sam Houston St.

	Series Record	
ı	SiteDreamstyle Stadium (39,224)	)
l	TVTBA	١
l	SiteDreamstyle Stadium (39,224) TVTBA RadioLobo Radio Network	(

### at Liberty

	Series Record.	0-1
	Site	
١.	TV	ESPN+
Š	Radio	Lobo Radio Network

### at Wyoming

-	Series Record34	-37
	SiteWar Memorial Stadium (29,1	21)
	TV	ТВА
Ì	Series Record34 SiteWar Memorial Stadium (29,1 TV	ork

### Air Force

	Series Record
	SiteDreamstyle Stadium (39,224)
r	TVTBA
١	RadioLobo Radio Network

### at Notre Dame

6	Series	Necoru 0-0
	Site	Notre Dame Stadium (80,795)NBCLobo Radio Network
b	TV	NBC
Ę	Radio .	Lobo Radio Network

### at San Jose State

Series Record	5-12-1
Site	CEFCU Stadium (30,456)
TV	CBS Sports Network
Radio	Lobo Radio Network
	Series Record Site TV Radio

### Hawai'i

Series I	Record10-14
Site	Dreamstyle Stadium (39,224)
TV	TBA
Radio .	Lobo Radio Network

### at Boise State

Series Re	cora1-8
Site	Albertsons Stadium (36,387)
TV	ESPN Family
Radio	Lobo Radio Network

### New Mexico State

	Series Record	71-33-5
	SiteDre	71-33-5 amstyle Stadium (39,224 TBA
	TV	TBA
ĺ	Dadia	Laba Dadia Natural

### **Colorado State**

9	Series Record25-41
	SiteDreamstyle Stadium (39,224
١.	SiteDreamstyle Stadium (39,224 IVCBS Sports Networl
ũ	RadioLobo Radio Network

### at Nevada

Series Reco	ord3-3-1
Site	ord3-3-1 Mackay Stadium (29,993)
TV	ESPN Family
Radio	Lobo Radio Network

### **Utah State**

	Series Record 13-13
	SiteDreamstyle Stadium (39,224
k	TVTB/
Ì	Series Record         13-1:           Site

### What's Inside

### Must Haves for the Media Section

Schedule/Starr/At a Glance	
Media Schedule/Policies	2
Roster	
Two-Deep	
Where They Come From	
Making National Headlines	
•	

### Section That Will Make Any Broadcast Better

Notes 8	3-1	l
Jniform Tracker	. 1	l

# Game-by-Game and Career Individual Stats 16-24 2019 Opponent Schedules 25 About Head Coach Bob Davie 26

### 

Results and Team Statistics	28
Offensive Statistics	29-31
Defensive Statistics	32
Season and Career Statistics	33-36

### The Game-by-Game Section

UNM Game-by-Game Statistics	37
Opponent Game-by-Game Statistics	38
Game-by-Game Passing/Rushing/Receiving	39
Game-by-Game UNM Tackles	
The Last Time it Happened	
Game Recans	42-47

WWW.GOLOBOS.COM | @UNMLOBOFB



### GENERAL INFORMATION

Name of School	University of New Mexico
City/Zip	Albuquerque, N.M. 87106
Founded	1889 by Territorial Legislature
Enrollment	22,225
Nickname	Lobos
School Colors	Cherry and Silver
Stadium	Dreamstyle Stadium
Capacity	39,224
Conference	Mountain West
Affiliation	NCAA I
President	Dr. Garnett Stokes
Athletic Director	Eddie Nuñez
Athletic Dept. Phon	e505-925-5501
	505-925-LOBO

# Head Coach .......

Alexa Matter Version Version Chate 4077
Alma Mater, YearYoungstown State, 1977
Record at School (years)33-54, 8th season
Career Record (years)68-79, 13th season
Football Office Phone505-925-5700
Best Time of Day to Reach CoachContact SID
Assistant Coaches
Joe DaileyOff. Coord./QBs
Saga TuiteleRun Game Coord./OL
Apollo Wright Off. Pass Game Coord./RBs
Scott BaumgartnerWRs
Clay DavieTEs
Jacob Girgle Grad. Asst. (Offense)
Jordan Peterson
Perry Eliano Special Teams/CBs
Dan CarrelLBs
Stan EggenDL
Dillon SandersLBs
Jake Rothschiller Grad. Asst. (Defense)
Joe Montag Grad. Asst. (Defense)
Asst. A.D. for Football OpsBrian DeSpain
Dir. of RecruitingGreg Svarczkopf
Asst. Ops./RecruitingJacob Grant
Video Coordinator John Lintner
Athletic PerformanceScott Holsopple
Asst. Athletic Performance John McWilliams
ASSL. ALITIELIC PETTOTTIANCEJOHN MICWINIAMS

### TEAM INFORMATION

2018	Overall Record	3-9
2018	Mountain West Record/Finish	1-7/6th Mt.

### HISTORY

2
1
6
1
5

### **COMMUNICATIONS**

Press Box Phone	505-925-5805
SID Mailing Address	New Mexico Athletics
Colleen J. Maloo	f Administration Building
1 (	Jniversity of New Mexico
	MSC04 2680

Albuquerque, NM 87131-0001 Overnight Address...... New Mexico Athletics Colleen J. Maloof Administration Building 1414 University Boulevard SE Albuquerque, NM 87106

### SOGRILMEDIA

Website ...... www.golobos.com





### Typical Game Week Media Policies & Procedures

MONDAY	TUESDAY	WEDNESDAY	THURSDAY	FRIDAY	SATURDAY	SUNDAY
<u>Practice</u>	<u>Practice</u>	<u>Practice</u>	<u>Practice</u>	<u>Game</u>	<u>Game</u>	No Media
9:15 - 11:20 a.m.	9:15 - 11:20 a.m.	9:15 - 11:20 a.m.	9:15 - 11:20 a.m.	Walk Through/	Game Day	
				Travel		
<u>Media</u>	<u>Media</u>	<u>Media</u>	<u>Media</u>		<u>Media</u>	
Open first 30	Open first 30	Open first 30	Open first 30	<u>Media</u>	Coach Davie and	
minutes	minutes	minutes	minutes	No media	two players after	
Interviews after	Interviews after	Interviews after	Interviews after	availability	game	
practice (Coaches/	practice (Coaches/	practice (Coaches/	practice (Coaches			
Players)	Players) Press	Players)	only)			
	Conference at					
	12:30 p.m.					

# Game Week Media Schedule

#### Media At Practice

.... Bob Davie

Practice is only open for media for the first 30 minutes, and it is closed to the public. Contact Frank Mercogliano for more information about the class schedules for players needed for interviews (some players are not available due to class after practice, but we will make all efforts to get everyone the interviews they need).

#### **Bob Davie Interview Opportunities**

Coach Davie has several media availability times during the week. During game week, he is available after practices on Monday, Wednesday and Thursday. He also meets with the local media on Tuesday at noon as part of UNM's weekly fall sports media luncheon (other fall sport coaches meet with the media at noon prior to Davie speaking).

Schedules for the two short weeks (two Friday games) will be announced at a later date.

#### New Mexico Media Luncheon

The New Mexico Media Luncheons are Tuesdays from noon to 1:30 p.m. Coach Davie is available at approximately 12:30 pm. Audio and video clips from Davie are available at www.golobos.com. The press conferences are also streamed on GoLobos.com by LoboTV. Please note that the Mountain West no longer will conduct a football coaches teleconference. The luncheon is on the Zia II level of the West press box.

#### **New Mexico Player Interview Opportunities**

All player interviews must be arranged through the UNM athletics communications office. The main time for interviews is after practice. Wednesday is the last day for player interviews. For lengthier interviews, please call the communications office to arrange, which we are happy to do, working around class schedules. These will normally take place in the communications suite in the Maloof Center.

Postgame: The UNM locker room is closed. Requested players will be brought to an area to be determined after home games and outside the locker room for road games.

For road games, all interviews will be posted to UNM's Media Dropbox account, along with selected highlights. These are provided for your usage, but please credit LoboTV.

### Wireless in the Press Box

The press box at Dreamstyle Stadium is fully equipped for wireless connections. Access is free, but those wanting access need their own internal or external wireless cards. Phone lines are available.

#### www.collegepressbox.com

CollegePressBox.com gives the media one-stop access to updated contact information, media guides, game books, photos, quotes, links and more for each of the league's schools and the Mountain West office. Log-in information will be provided by the MW office to accredited media, or you can apply for a password by sending an e-mail to password@collegepressbox.com.

### Ticket Information

- online at unmtickets.com
- by calling 925-5858 or toll-free at 800-955-HOWL.
- Albertson's stores in Albuquerque, Rio Rancho, Los Lunas and Santa Fe
- Lobo Ticket Office inside Dreamstyle Arena at the NW corner of University & Cesar Chavez boulevards from 8:30-5 Monday-Friday
- UNM Bookstore (Bookstore Ticket Office is closed on Mondays) For more information call the New Mexico Athletics Ticket Office at (505) 925-5626 or 1-800-955-HOWL (4695). Call (505) 925-5500 for group tickets and ask to speak to a customer service representative.

On Game Day, the northeast box office at University Stadium opens four hours prior to kickoff, and the Lobo Ticket Office at Dreamstyle Arena opens three hours before game time. The northwest Dreamstyle Stadium box office opens 90 minutes before kickoff.

### Lobo Talk & The Lobo Coaches Show

Host Robert Portnoy and coach Bob Davie discuss UNM football at Lobo Talk primarily on Wednesdays. The show airs from 7-9 p.m. at Rio Bravo Brewing on Second Street. Fans can call 866-350-4309 to ask coach Davie a question. The Lobo Coaches Show will be on AT&T Sports.

#### Game Credentials

Regular UNM media will receive game credentials prior to the start of the season. For media members with season credentials, that pass also serves as a parking pass. This year media will park in the Baseball South lot only.

Visiting team media should request single-game credentials through their team's media relations office. Parking passes for the Baseball South and media lots will be needed.

Media members not associated directly with a team can email requests to fmercog@unm.edu. Please have these Wednesday of game week (Tuesday for Friday night home games).

For media members picking up credentials at will call without parking passes, it is located in the Northeast corner of the stadium by Gate 7 or 8. For media members picking up with parking passes, credentials will be located at the University Drive entrance to the Baseball South lots with the parking attendant. This should allow you to get your credential without having to wait in line or deal with parking on the north side of the stadium.



# 2019 Numerical Roster

No.	Name	Pos.	Ht.	Wt.	Cl-Exp.	Hometown (Last School)	Pronunciation
	Lawrence "L.O." Johnson	RB	5-11	205	Fr-RS	Waunakee, Wisc. (Waunakee HS)	
	A.J. Greeley	S	5-9	215	Jr-RS	Fresno, Calif. (College of the Sequoias/Fresno City/Edison HS)	
}	Elijah Lilly	WR	6-0	159	Sr-3L#	San Bernardino, Calif. (Cajon HS)	
3	Patrick Peek	S	5-11	205	Sr-1VL#	Ft. Worth, Texas (Trinity Valley JC/Aledo HS)	
4	Sheriron Jones	QB	6-3	200	Sr-1VL	Moreno Valley, Calif. (Mt. San Jacinto JC/Tennessee/Rancho Verde HS)	sher ON
1	Shaddrick Lowery	S	5-9	191	So-JC#	Dania Beach, Fla. (College of the Canyons/American Heritage HS)	
5	Daevon Vigilant	RB	5-9	190	So-1VL-2RS	Compton, Calif. (Downey HS)	DAY von
5	James Lewis	LB	6-0	220	Jr-JC	Tulsa, Okla. (Coffeyville JC/Oklahoma State/Tulsa Memorial HS)	
5	Bryson Carroll	RB	5-6	185	So-SQ-RS	San Antonio, Texas (Roosevelt HS)	
6	De'John Rogers	CB	5-9	170	Sr-1VL#	Paramus, N.J. (Monroe College/Paramus Catholic HS)	DAY zhahn
7	Anselem Umeh	WR	5-11	176	Jr-2L-RS	Bellflower, Calif. (St. John Bosco HS)	AN suh lem OO may
7	Blair Manly	CB	6-1	208	Sr-3L-RS	Albuquerque, N.M. (Cibola HS)	
3	Tevaka Tuioti	QB	6-2	210	So-1L-2RS	La Mirada, Calif. (La Mirada HS)	teh VAH KAH TOO ee OH tea
8	Donte Martin	CB	5-10	180	Fr-RS	Oxnard, Calif. (Rio Mesa HS)	
9	Jordan Kress	WR	6-0	197	Jr-JC#	Loveland, Colo. (Butte JC/Mountain View HS)	
9	Jerrick Reed II	S	5-10	193	So-JC#	Olive Branch, Miss. (NW Mississippi CC/Olive Branch HS)	
10	Trae Hall	QB	6-2	195	Fr-RS	Henderson, Texas (Henderson HS)	
10	Eric Cuffee	CB	6-0	190	Jr-JC	Waco, Texas/Trinity Valley CC/Texas/Waco HS)	
11	Cedric Patterson III	WR	5-11	168	Fr-RS	Crosby, Texas (Crosby HS)	
11	Kameron Miller	S	6-2	204	Jr-2L-RS	Las Cruces, N.M. (Las Cruces HS)	
12	Brandt Hughes	QB	6-2	226	Jr-JC#	Chico, Calif. (Butte JC/Pleasant Valley HS)	
12	Antonio Hunt	CB	5-10	164	So-JC	Lancaster, Calif. (College of the Canyons/Paraclete HS)	
13	Aaron Molina	WR	6-3	200	Sr-1L-RS	Albuquerque, N.M. (College of the Canyons/Valley HS)	
13	Nico Bolden	S	6-3	210	So-1VL-RS	St. Paul, Minn. (Woodbury HS)	
14	Tye Moore	WR	5-8	165	Fr-HS#	Las Vegas, Nev. (Desert Pines HS)	
15	Q' Drennan	WR	6-2	194	Sr-2L-2RS	El Paso, Texas (Americas HS)	QUE
15	Letayveon Beaton	S	5-9	200	Jr-JC	St. Petersburg, Fla. (Hutchinson CC/Boca Ciega HS)	le TAY VEE on
16	Emmanuel Logan-Greene	WR	5-8	160	Jr-JC#	Ft. Lauderdale, Fla./Iowa Central CC/UCF/American Heritage HS	
17	Connor Genal	QB	6-5	220	Fr-HS#	Santa Fe Springs, Calif. (St. Paul HS)	jen AL
17	Ben Bertram	DL	6-2	250	Fr-RS	Albuquerque, N.M. (Sandia HS/Fork Union Military Academy)	,
18	Jonah Leyva	WR	6-1	195	So-1SQ-RS	Carlsbad, N.M. (Carlsbad HS)	
18	Dylan Horton	LB	6-5	235	So-1VL#	Frisco, Texas (Frisco HS)	
19	Thomas Vieira	WR	5-10	182	Jr-2L-1SQ-RS	Albuquerque, N.M. (La Cueva HS)	vee YEAH ra
19	Devin Sanders	LB	6-3	240	Jr-JC	San Diego, Calif. (San Diego Mesa CC/Mira Mesa HS)	
20	Reece Wilkinson	WR	5-8	180	Fr-RS	Albuquerque, N.M. (La Cueva HS)	
20	Jacobi Hearn	LB	6-0	230	Jr-JC#	Jackson, Miss. (Mississippi Gulf Coast CC/Clinton HS)	
21	Chad Alexander	RB	5-6	164	Fr-HS#	New Orleans, La. (Landry-Walker HS)	
21	Brandon Burton	S	6-0	200	Jr-TR-RS	Los Angeles, Calif. (Junipero Serra HS)	
23	Jay Griffin IV	WR	5-10	159	Jr-2L-RS	Huntsville, Texas (Huntsville HS)	
23	Reco Hannah	LB	6-2	222	Jr-JC	Wedowee, Ala. (Highland CC/Randolph County HS)	
24	Kentrail Moran	RB	5-9	203	Jr-1L-1SQ-RS	O'Fallon, III. (O'Fallon HS)	ken TRAIL
24	Corey Hightower	S	5-11	176	Jr-2L-RS	Huntsville, Texas (Huntsville HS)	KCII TIVALE
25	Marquae Kirkendoll	S	6-0	171	Fr-HS#	Chicago, Ill. (Simeon HS)	mar KAY
26	Nic Wilson	СВ	5-10	182	So-RS	San Bernardino, Calif. (Cajon HS)	mar to tr
27	Nick Foster	WR	6-0	180	So-JC	Orinda, Calif. (Santa Barbara CC/Miramonte HS)	
28	Ahmari Davis	RB	5-10	210	Sr-1VL#	Oakland, Calif. (Laney College/James Logan HS)	aah MARR ee
29	Michael Lovett III	CB	6-1	180	Jr-JC	Long Beach, Calif. (Garden City CC/Cabrillo HS)	dan WARK CC
30	Alexander "Moana" Vainikolo		6-0	246	Sr-1VL	Kinei, Haw. (Mt. San Antonio JC/Maui HS)	VAIN ih KO lo
32	Micah Gray	RB	5-11	191	So-1VL-RS	Clovis, N.M. (Clovis HS)	VAIN III NO IO
32	Johnny Hernandez	S	5-10	187	Sr-1VL-RS	Temecula, Calif. (Saddleback JC/Great Oak HS)	
33	Javohn Jones		5-10 5-11	200	Sr-3L-RS		jah VON
	Alex Hart	RB	6-3	235	Sr-3L-RS	Albuquerque, N.M. (La Cueva HS)	Jan volv
33		LB				Prior Lake, Minn. (Prior Lake HS)	
34	Bobby Cole	RB	5-9	199	So-1SQ-RS	Chatsworth, Calif. (Sierra Canyon HS)	an DEF ask
34 25	Jared EnRico	LS	6-1	195	Jr-2L	La Mirada, Calif. (La Mirada HS)	on REE coh
35	Dequez Irving	LB	5-10	227	Sr-RS	Wichita, Kan. (Wichita East HS)	ver lan
36	Xavier Vigil	LB	5-11	231	So-1SQ-RS	Santa Fe, N.M. (St. Michael's HS)	VEE hill
38	Matthew French	LB	6-1	224	Jr-2SQ-RS	Crestview, Fla. (Crestview HS)	
39	Ryan Romero	S	6-2	185	Fr-HS#	Rancho Santa Margarita, Calif. (Tesoro HS)	
45	Josh Woisin	LB	5-10	215	So-1SQ-RS	Albuquerque, N.M. (La Cueva HS)	rhymes with "Poisin"
46	Brandon Shook	LB	6-2	231	Jr-1VL-RS	Simi Valley, Calif. (Westlake HS/College of the Canyons)	
47	Dylan Kelly-Romero	K	5-10	192	So-1SQ-RS	Los Lunas, N.M. (Los Lunas HS)	
48	Aiden Kneller	LS	6-1	206	Fr-HS#	Englewood, Colo. (Cherry Creek HS)	kuh NEL er
50	Teton Saltes	OL	6-6	284	Jr-2L-RS	Albuquerque, N.M. (Valley HS)	TEE taan SALT ess
52	Aaron Blackwell	DL	6-3	288	Sr-2L	Peoria, Ariz. (Mesa CC/Liberty HS)	
53	Emmanuel Malek	DL	6-2	230	Fr-HS#	Arlington, Texas (Sam Houston HS)	MAL (sounds like the name AL) ehk
						- · · · · · · · · · · · · · · · · · · ·	. , -



#### **2019 Numerical Roster** Hometown (Last School) Name Pos. Ht. Wt. Cl-Exp. **Pronunciation** No. So-1VL-RS Logansport, La. (Logansport HS) 54 Langston Murray DL 6-2 310 Radson Jang Honolulu, Hi. (Army Prep/Kamehameha HS) OL 270 So-1SQ-RS 55 6-1 56 **Austin Cook** OL 6-5 300 Sr-1VL Fort Scott, Kan. (Butler Community College/Fort Scott HS) 60 Colston Chacon OL 6-4 290 Fr-RS La Habra, Calif. (Corona Del Mar HS) sha CONE 64 **Kyle Stapley** OL 6-3 307 Jr-1VL Morgan, Utah (Snow College/Morgan HS) STAPE lee 65 **Justice Spates** 0L 6-5 280 So-JC# Pacioma, Calif. (College of the Canyons/Chaminade HS) 66 OL 6-2 285 Jr-JC# Corona, Calif. (Fullerton JC/Centennial HS) Jacob Jankoviak Rio Rancho, N.M. (Cleveland HS) 67 Hayden Wilson OL 6-5 295 So-1SQ-RS 69 Beau Hott LS/OL 6-4 268 Sr-3L-RS Plano, Texas (Plano HS) 70 **Brad Murphy** OL 6-3 295 So-RS Morgan Hill, Calif. (CC of San Francisco/Valley Christian HS) David Zavala Lakewood, Calif. (Cerritos College/Nevada/Lakewood HS) zah VAH lah 71 OL 6-2 305 Sr-1SQ-JC 73 Cade Briggs OL 6-3 275 Fr-HS# Las Vegas, Nev. (Bishop Gorman HS) 74 **Daniel Hammons** OL 290 Joshua, Texas (West Texas A&M/Godley HS) 6-4 So-TR 76 Jarred Sylvester OL 6-5 309 Sr-1VL Clayton, N.J. (Dodge City CC/Clayton HS) 78 Javon Mosley OL 6-7 317 Sr-1VL Fort Worth, Texas (Kilgore JC) 78 Louis Harden 6-1 290 DΙ Fr-RS San Juan Capistrano, Calif. (San Clemente HS) 79 Chris Estrella OL 6-4 294 Sr-2L# San Jacinto, Calif. (Mt. San Jacinto JC/San Jacinto HS) 80 Anu Somoye WR 6-2 195 Sr-3L-RS Houston, Texas (Alief Taylor HS) ah NEW sa MOY yea St. Louis, Mo. (Bakersfield College/Eastern Illinois/O'Fallon Township) 82 Jeffrey Jones, Jr. TE 6-3 212 Sr-1VL 84 Erik Beilman TE 6-4 276 Sr-3L-RS San Antonio, Texas (Brandeis HS) BEEL man Trent Sellers 84 DΙ 6-3 271 Sr-1SQ-JC Fayetteville, Ga. (Coffeyville CC/Georgia Tech/Sandy Creek HS) Gilbert, Ariz, (Highland HS) 85 Kyle Hester TE 6-4 230 Fr-HS# 250 86 **Kyle Jarvis** 6-3 Antioch, Calif. (Contra Costa College/Antioch HS) TE So-JC 87 Andrew Erickson WR 6-2 185 Fr-RS Albuquerque, N.M. (Manzano HS) 88 TE 6-3 215 Rio Rancho, N.M. (Cleveland HS) Marcus Williams Jr-2L# Sr-1VL# 90 Frin Austin DΙ 6-2 269 Vallejo, Calif. (Laney College/Heritage HS) 91 John Mitchell Р 6-1 194 So-1SQ-RS Great Falls, Va. (Our Lady of Good Counsel HS) 92 Omar Darame DL 6-3 243 Fr-HS# Arlington, Texas (Sam Houston HS) dah RAH mav Los Angeles, California (Dorsey HS) 93 Nahje Flowers DL 6-3 278 Jr-2L-RS NAH gee 94 Andrew Shelley K 6-1 183 So-1VL-RS Albuquerque, N.M. (Eldorado HS) 94 Harshan Sachdeva DL 6-4 245 Fr-HS# Bakersfield, Calif. (Stockdale HS) sack DEE vah 95 Adebayo Soremekun Los Angeles, Calif. (Long Beach City College/Dorsey HS) DL 6-2 298 Sr-1VL# add ah BUY yo sore IM ih kin 96 Tyson Dyer Ρ 6-2 198 Jr-1VL# Queensland, Australia (Palomar College/Palm Beach Currumbin State HS) 97 DL 6-6 251 So-JC Lutcher, Louisiana (Hutchinson CC/Baylor/East Ascension HS) Justin Harris 98 Lakewood, Calif. (Fullerton JC/Los Alamitos HS) Joey Noble DL 6-3 253 Jr-JC# 99 Donovan Murphree K 6-2 175 Fr-RS Ft. Collins, Colo. (Fossil Ridge HS) 99 Ben Gansallo DL 6-2 291 Jr-JC# Missouri City, Texas (Blinn JC/Dulles HS)

### **Coaching Staff**

Head Coach: Bob Davie (Youngstown State, 1976)

#denotes has redshirt year available

Offensive Coordinator/QBs: Joe Dailey (North Carolina, 2007)
Defensive Coordinator/Safeties: Jordan Peterson (Texas A&M, 2009)
Offensive Run Game Coordinator/OL: Saga Tuitele (Portland State, 2002)
Special Teams Coordinator/CBs: Perry Eliano (Stephen F. Austin, 2000)
Pass Game Coordinator/RBs: Apollo Wright (Cheyney [PA], 1998)

Wide Receivers: Scott Baumgartner (Pacific, 1989) Linebackers: Dan Carrel (West Liberty, 2011) Tight Ends: Clay Davie (Arizona State, 2007) Defensive Line: Stan Eggen (Moorhead State, 1977) Linebackers: Dillon Sanders (Northern Colorado, 2010)

Graduate Assistants: (Offense) Jacob Girgle (Defense) Jake Rothschiller

Assistant Athletic Director for Football: Brian DeSpain

Director of Recruiting: Greg Svarczkopf
Assistant Operations & Recruiting: Jacob Grant
Director of Athletic Performance: Scott Holsopple
Asst. Director of Athletic Performance: John McWilliams

Video Coordinator: John Lintner Head Equipment Manager: Chris Schieder

Assistant Athletic Director for Communications (Football): Frank Mercogliano





	Erin Austin Vallejo
Arizona (2)	
Kyle Hester Gilbert	Colorado (3)
Aaron BlackwellPeoria	Aiden Kneller Englewood
	Jordan KressLoveland
California (34)	Donovan MurpheeFossil Ridge
Kyle JarvisAntioch	•
Harshan SachdevaBakersfield	Florida (4)
Anselem UmehBellflower	Matthew French Crestview
Joey Noble Cerritos	Shaddrick Lowery Dania Beach
Jacob JankoviakCorona	Emmanuel Logan-Green. Ft. Lauderdale
Bobby ColeChatsworth	Letayveon BeatonSt. Petersburg
Brandt Hughes Chico	,
Daevon Vigilant Downey	Georgia (1)
A.J. Greeley Fresno	Trent SellersFayetteville
Colston ChaconLa Habra	
Jared EnRico La Mirada	Hawaii (2)
Tevaka TuiotiLa Mirada	Radson Jang Honolulu
David ZavalaLakewood	Alexander "Moana" Vainikolo Kihei
Antonio HuntLancaster	
Michael Lovett IIILong Beach	Illinois (2)
Brandon Burton Los Angeles	Marquae KirkendollChicago
Nahje Flowers Los Angeles	Kentrail MoranO'Fallon
Adebayo Soremekun Los Angeles	
Sheriron Jones Moreno Valley	Kansas (2)
Ahmari DavisOakland	Austin CookFort Scott
Nick FosterOrinda	Dequez IrvingWichita
Donte MartinOxnard	
Justice SpatesPacioma	Louisiana (3)
Micah GrayRancho Santa Margarita	Justin HarrisGonzalez
Elijah Lilly San Bernardino	Langston Murray Logansport
Nic Wilson San Bernardino	Chad Alexander New Orleans
Louis HardenSan Clemente	
Devin Sanders San Diego	Minnesota (2)
Chris Estrella San Jacinto	Alex Hart Prior Lake

Connor Genal ......Santa Fe Springs

Brad Murphy ...... San Jose Nico Bolden ...... Woodbury

Erin Austin Vallejo
Colorado (3) Aiden Kneller Englewood Iordan Kress. Loveland Donovan MurpheeFossil Ridge
Florida (4)  Matthew French Crestview Shaddrick Lowery Dania Beach Emmanuel Logan-Green . Ft. Lauderdale Letayveon Beaton St. Petersburg
Georgia (1) Trent SellersFayetteville
Hawaii (2) Radson Jang Honolulu Alexander "Moana" Vainikolo Kihei
Illinois (2) Marquae KirkendollChicago Kentrail MoranO'Fallon
Kansas (2) Austin CookFort Scott Dequez IrvingWichita
Louisiana (3)  Justin HarrisGonzalez  Langston MurrayLogansport  Chad AlexanderNew Orleans

Reco Hannah .......Wedowee Johnny Hernandez ......Temecula Jacobi Hearn ......Jackson

Missouri (1) Jeffrey Jones, JrSt. Louis
Nevada (2) Cade Briggs Las Vegas Tye Moore Las Vegas
New Jersey (2) Jarred Sylvester Clayton De'John Rogers Paramus
New Mexico (17)  Ben Bertram
Xavier VigilSanta Fe  Oklahoma (1)  James LewisTulsa

Jerrick Reed II .....Olive Branch

<i></i>	
Texas (17)	
Omar Darame	
Emmanuel Malek	Arlington
Cedric Patterson III	Crosby
Q' Drennan	El Paso
Javon Mosley	Ft. Worth
Patrick Peek	Ft. Worth
Dylan Horton	Frisco
Trae Hall	Henderson
Anu Somoye	Houston
Jay Griffin IV	Huntsville
Corey Hightower	Huntsville
Daniel Hammons	Joshua
Ben Gansallo	Missouri City
Beau Hott	Plano
Erik Beilman	
Bryson Carroll	San Antonio
Eric Cuffee	
Utah (1)	
Kyle Stapley	Morgan
	_
Virginia (1)	
John Mitchell	Great Falls
Wisconsin (1)	
Lawrence "L.O." Johnson	on Waunakee
Australia (1)	
Tyson Dyer	Queensland



# FINAL 2018 Primary Two-Deep & Flash Stats

OFFE115E
----------

Pos.	#	Player	Ht.	Wt.	ClEx.	Hometown (Last School)	2018 Stats
WR-X	2	Delane Hart-Johnso	n6-4	219	Sr-2L-RS	Philadelphia, Pa. (L.A. Valley College/Martin Luther King HS)	33 catches, 507 yards, 5 TD long of 44
	12	Anu Somoye	6-2	195	Jr-2L-RS	Houston, Texas (Alief Taylor HS)	6 catches, 85 yards, 1 TD, long of 31
LT	76	Jarred Sylvester	6-5	309	Jr-JC	Clayton, N.J. (Dodge City CC/Clayton HS)	Started in 5 games, played in 11 games
	66	Javon Mosley	6-7	335	Jr-JC	Fort Worth, Texas (Kilgore JC)	Played in 8 games
LG	79	Chris Estrella	6-4	294	Jr-1L	San Jacinto, Calif. (Mt. San Jacinto JC/San Jacinto HS)	Started 11 games 6 at LT, 5 at LG, played in 11 games
	77	Charlie Grammel	6-3	307	Jr-2VL	Frisco, Texas (Lone Star HS)	Started 6 games, played in 11 games
C	64	Kyle Stapley	6-3	307	So-JC	Morgan, Utah (Snow College/Morgan HS)	Started 11 games, played in 11 games
	69	Beau Hott	6-3	268	Jr-2VL-RS	Plano, Texas (Plano HS)	Played in 11 games
RG	55	Aaron Jenkins	6-2	293	Sr-3L-RS	Dallas, Texas (Lincoln HS)	Started in 11 games, played in 11 games
	71	David Zavala	6-4	297	Jr-JC	Lakewood, Calif. (Cerritos College/Nevada/Lakewood HS)	Played in 3 games
RT	50	Teton Saltes	6-6	284	So-1L-RS	Albuquerque, N.M. (Valley HS)	Started in 11 games, played in 11 games
	56	Austin Cook	6-5	295	Jr-JC	Fort Scott, Kan. (Butler Community College/Fort Scott HS)	Played in 11 games
TE	88	Marcus Williams	6-3	205	So-1L	Rio Rancho, N.M. (Cleveland HS)	13 catches, 138 yards, 3 TDs, long of 33
	84	Brayden Dickey	6-5	230	Sr-TR	North Vancouver, B.C. (Washington/Chaminade Prep)	6 catches, 39 yards, 1 TD, long of 13
WR-F	19	Elijah Lilly	6-0	159	Jr-2L	San Bernardino, Calif. (Cajon HS)	21 catches, 375 yards, 5 TDs, long of 74, 7 rushes 57 yards, long of 25
	6	Emmanuel Harris	5-9	202	Sr-1L-RS	Dallas, Texas (Trinity Valley JC/Aledo HS)	9 catches, 99 yards, 1 TD, long of 33, 3 rushes, 17 yards, long of 10
WR-Y	23	Jay Griffin IV	5-10	159	So-1L-RS	Huntsville, Texas (Huntsville HS)	21 catches, 168 yards, long of 34
	31	Thomas Vieria	5-10	182 .	Ir-1L-1SQ-RS	Albuquerque, N.M. (La Cueva HS)	No catches
	14	Rafael Hidalgo	5-10	173	Sr-1L-RS	Brooklyn, N.Y. (Hudson Valley JC/Lane HS)	No catches
WR-Z	_5_	Patrick Reed	6-2	190	Sr-3VL-RS	Silsbee, Texas (Silsbee HS)	5 catches, 176 yards, 2 TD, long of 79, 6 rushes, 9 yards, long of 7
	7	Anselem Umeh	5-11	176	So-1L-RS	Bellflower, Calif. (St. John Bosco HS)	16 catches, 316 yards, 2 TD, long of 56
	81	Aaron Molina	6-3	200	Sr-1L	Albuquerque, N.M. (College of the Canyons/Valley HS)	4 catches, 64 yards, long of 33
QB	4	Sheriron Jones	6-3	196	Jr-JC		erde HS) 101-184-12, 1414 yards, 13 TDs, long of 79, 73 rushes, 269 yards, long of 32
	11	Coltin Gerhart	5-11	214	Sr-1L	Murrieta, Calif. (Arizona State/Vista HS) 25-42-2, 2	235 yards, 2 TD, long of 38 yards, 1 TD, 27 rushes for 16 yards, 1 TD, long of 12 yards
	10	Trae Hall	6-2	181	Fr-HS	Henderson, Texas (Henderson HS)	1 rush for 6 yards, long of 6
RB	25	Tyrone Owens	5-9	188	Sr-3L-RS	Manor, Texas (Manor HS)	174 rushes 669 yards, 6 TD, long of 29, 6 catches, 42 yards, 1 TD, long of 31
	21	Daevon Vigilant	5-7	180	Fr-2RS	Downey, Calif. (Downey HS)	42 rushes, 182 yards, 1 TD, long of 24; 3 catches, 31 yds, long of 24
	28	Ahmari Davis	5-10	182	Jr-JC	Oakland, Calif. (Laney College/James Logan HS)	51 rushes, 185 yards, 4 TD, long o <u>f</u> 16
	3	Zahneer Shuler	6-1	232	Sr-1L	Woodbridge, N.J. (Lackawanna College/Woodbridge HS)	48 rushes, 224 yards, 3 TD, long of 67
nc		rr					

### DEFENSE

Pos.	#	Player	Ht.	Wt.	ClEx.	Hometown (Last School)	2018 Stats
LE	53	Cody Baker	6-3	293	Sr-3L	Issaquah, Wash. (Eastside Catholic HS)	21 tackles, 3.5 TFLs for 18 yards, 2.0 sacks for 14 yards, 1 PBU, 1 FF, 1 FR for 0 yards, 3 QBH
	95	Adebayo Soremekun	6-2	298	Jr-JC	Los Angeles, Calif. (Long Beach City College/Dorsey HS)	13 tackles, 4.5 TFLs for 17 yards, 2.0 sacks for 6 yards, 1 FF, 3 FR for 44 yards, 1 TD
	92	Jermane Conyers	6-3	334	Sr-1L	Rossville, Ga. (Dodge City CC/Ridgeland HS)	7 tackles, 1.0 TFLs for 6 yards, safety
NT	52	Aaron Blackwell	6-3	288	Jr-1L	Peoria, Ariz. (Mesa CC/Liberty HS)	27 tackles, 3.0 TFLs for 14 yards, 2.0 sacks for 11 yards, 1 QBH
	54	Langston Murray	6-2	318	Fr-RS	Logansport, La. (Logansport HS)	12 tackles
	92	Jermane Conyers	6-3	334	Sr-1L	Rossville, Ga. (Dodge City CC/Ridgeland HS)	7 tackles, 1.0 TFLs for 6 yards, safety
RE	93	Nahje Flowers	6-3	278	So-1L-RS	Los Angeles, Calif. (Dorsey HS)	23 tackles, 5.0 TFLs for 8 yards, 1.0 sacks for 2 yards
	90	Erin Austin	6-2	269	Jr-JC	Vallejo, Calif. (Laney College/Heritage HS)	13 tackles, 3.0 TFLs for 15 yards, 2.5 sacks for 15 yards
RUSH	29	Jordan Flack	6-3	215	Sr-1L	Newbury Park, Calif. (Moorpark JC/Newbury Park HS)	34 tackles, 3.0 TFLs for 12 yards, 1.0 sacks for 6 yards, 1 QBH
	11	Rhashaun Epting	6-2	218	So-1L-RS	Chicago, Ill. (Provisio West HS)	38 tackles, 7.5 TFLs for 46 yards, 5.5 sacks for 43 yards, 2 FR for 0 yards, 1 PBU, 3 QBH
	18	Dylan Horton	6-4	222	Fr-HS	Frisco, Texas (Frisco HS)	12 tackles, 0.5 TFLs for 1 yard, 1 FR for 0 yards, 1 QBH
MLB	46	Brandon Shook	6-2	231	So-RS	Simi Valley, Calif. (Westlake HS/College of the Canyons	35 tackles, 3.5 TFLs for 26 yards, 2.0 sacks for 17 yards, 2 FF
	10	DaQuan Baker	6-2	250 S	r-1L-1SQ-RS	Compton, Calif. (University of North Dakota/Dorsey HS)	6 tackles, 1.0 TFLs for 3 yards, 1 FF
WLB	26	Sitivena Tamaivena	6-0	231	Sr-1L	Renton, Wash. (Mt. San Antonio College/Palo Alto HS)	58 tackles, 1.5 TFLs for 4 yards, 0.5 sacks for 0 yards, 1 FR for 0 yards,
	30	Alexander "Moana" Vainikolo	5-11	246	Jr-JC	Kihea, Haw. (Mt. San Antonio JC/Maui HS)	40 tackles, 2.0 TFLs for 7 yards, 1.0 sacks for 5 yards, 1 FF, 1 QBH
LCB	3	D'Angelo Ross	5-9	180	Sr-1L	La Puente, Calif. (Fullerton JC/South Hills HS)	55 tackles, 2.0 TFLs for 8 yards, 1 INT for 17 yards, 5 PBU, 1 FF
	6	De'John Rogers	5-9	170	Jr-JC	Paramus, N.J. (Monroe College/Paramus Catholic HS)	26 tackles, 1 INT for 28 yards, 2 PBU
SS	23	Marcus Hayes	6-0	199	Fr-RS	Rockford, III. (Rockford HS)	44 tackles, 1.5 TFLs for 2 yards, 1 FF, 1 FR for 0 yards, 2 INT for 68 yards, 1 TD, 4 PBU
	9	Stanley Barnwell, Jr.	6-2	198	Jr-1L	Opa-Locka, Fla. (Coffeyville CC/Monsignor Pace)	68 tackles, 2.0 TFLs for 4 yards, 1 INT for 1 yard, 3 PBU
FS	4	Bijon Parker	6-1	190	Sr-3L-RS	Los Angeles, Calif. (Fairfax HS)	37 tackles, 2.0 TFLs for 8 yards, 1.0 sacks for 7 yards, 1 INT for 35 yards, 6 PBU
	12	Patrick Peek	5-10	199	Jr-JC	Ft. Worth, Texas (Trinity Valley JC/Aledo HS)	23 tackles, 1.0 TFLs for 3 yards, 1 FF
NICK	5	Michael Sewell, Jr.	6-1	201	Sr-1L	Palmdale, Calif. (L. A. Valley College/Highland HS)	50 tackles, 4.0 TFLs for 9 yards, 1,0 sacks for 3 yards, 1 FF, 1 PBU, 1 QBH
	15	Kameron Miller	6-2	204	So-1L-RS	Las Cruces, N.M. (Las Cruces HS)	12 tackles, 1.0 TFLs for 1 yard
RCB	13	Jalin Burrell	6-0	195	Sr-1L	Riverside, Calif. (Moorpark JC/Patriot HS)	51 tackles, 1 INT for 0 yards, 6 PBU, 2 FR for 0 yards, 1 TD
	8	Willie Hobdy, Jr.	6-2	181	Jr-1L	Garland, Texas (Coffeyville CC/North Garland HS)	10 tackles, 2 FF

### SPECIAL TEAMS

Pos.	#	Player	Ht.	Wt.	ClEx.	Hometown (Last School)	2018 Stats
FGs	94	Andrew Shelley	6-1	198	Fr-RS	Albuquerque, N.M. (Eldorado HS)	34-39 XP (2 blocked), 6-7 FG (38G, 44G, 29G, 53G, 41G, 21G, 37WL)
	98	Danny Sutton	6-0	195	Sr-TR	New Hope, Pa. (Maryland/Towson/New Hope Solebury HS)	Has not attempted a placekick
KOs	98	Danny Sutton	6-0	195	Sr-TR	New Hope, Pa. (Maryland/Towson/New Hope Solebury HS)	48 kickoffs, 2971 yards, 61.9 avg, 33 TB
	47	Dylan Kelly-Romero	5-10	192	Fr-RS	Los Lunas, N.M. (Los Lunas HS)	8 kickoffs, 485 yards, 60.6 avg, 3 TB, 1 OB
-or-	94	Andrew Shelley	6-1	198	Fr-RS	Albuquerque, N.M. (Eldorado HS)	Has not kicked off
P	96	Tyson Dyer	6-2	198	So-JC	Queensland, Australia (Palomar College/Palm Beach Currumbin State HS)	64 punts, 44.4 avg, 38.8 net, 17 50+, 8 FC, 17 I20
	98	Danny Sutton	6-0	195	Sr-TR	New Hope, Pa. (Maryland/Towson/New Hope Solebury HS)	Has not punted
DS-P	34	Jared EnRico	6-1	195	So-1L-RS	La Mirada, Calif. (La Mirada HS)	Started 11 games as long snapper on punts
DS-FO	97	Lon Hampton	6-1	221	Sr-1L-RS	Zena, Okla. (Northerast Okla. A&M College/Grove HS)	Started 11 games as long snapper on field goals
Hold	96	Tyson Dyer	6-2	198	So-JC	Queensland, Australia (Palomar College/Palm Beach Currumbin State HS)	Started 11 games as holder
	34	Jared EnRico	6-1	195	So-1L-RS	La Mirada, Calif. (La Mirada HS)	Has not held in a game
KOR	23	Jay Griffin IV	5-10	159	So-1L-RS	Huntsville, Texas (Huntsville HS)	1 return, 13 yards, long of 13
	6	Emmanuel Harris	5-9	202	Sr-1L-RS	Dallas, Texas (Trinity Valley JC/Aledo HS)	2 returns, 33 yards, 16.5 avg., long of 24
	23	Marcus Hayes	6-0	199	Fr-RS	Rockford, III. (Rockford HS)	No returns
	6	De'John Rogers	5-9	170	Jr-JC	Paramus, N.J. (Monroe College/Paramus Catholic HS)	2 returns, 33 yards, 16.5 avg., long of 19
P <b>R</b>	23	Marcus Hayes	6-0	199	Fr-RS	Rockford, Ill. (Rockford HS)	14 returns, 279 yards, 19.9 avg., long of 86, 1 TD
	13	Jalin Burrell	6-0	195	Sr-1L	Riverside, Calif. (Moorpark JC/Patriot HS)	2 returns, 12 yards, 6.0 avg, long of 8



# 



A study for 2016 showed New Mexico Football had over 10,000 articles in print and on the web in addition to seven games on ESPN, three on ROOT Sports and one on CBS Sports Network



### USA TODAY

Featured Lobo Football in its Bowl Preview Section

Gave Lobo Football an 'A' Rating in its 2016 Report Card

Listed Coach Davie among top 10 for best coaching jobs in 2016



1.39 million viewers for Gildan New Mexico Bowl

Seven games on ESPN, ESPN2 and ESPNU, four in primetime



Numerous articles, including, "New Mexico Football Using Unique Offense in Recent Rise"

The same study showed New Mexico Football's coverage intensity is highest not just in New Mexico, but in media hot spots of California, New York, Texas and Ohio





### Lobo Radio Network

Every New Mexico football game is broadcast over the Lobo Radio Network. 770 KKOB-AM in Albuquerque is the flagship. Robert Portnoy is in his seventh season of play-by-play broadcasting with The University of New Mexico. The Lobo Radio Network:

Albumungana	KKOB-AM	770 AM
Albuquerque		
Albuquerque	KKOB FM Simulcast	94.5 FM
Aztec	KLJH-FM	96.1 FM
Bloomfield	KLJH-2	107.1FM
Carlsbad	KATK-AM	740 AM
Farmington	KLJH-FM	107.1 FM
Farmington	KLJH-FM	96.1 FM
Farmington	KLJH-1	107.1 FM
Gallup	KYVA-AM	1230 AM
Gallup	KYVA-AM	94.9 FM
Grants	KMIN-AM	980 AM
Hobbs	KWMW-FM	105.1 FM
Las Vegas	KBQL-FM	92.7 FM
Mancos, CO	KLJH-FM	107.9 FM
Pagosa Springs, CO	KLJH-FM	98.3 FM
Santa Fe	KVSF-AM	1400 AM
Ruidoso	KWMW-FM	99.1 FM
Ruidoso	KRUI-AM	1490 AM
Socorro	KYRN-FM	102.1 FM
Window Rock, AZ	KLJH-FM	92.3 FM

### Roster Breakdown

#### 2019 LETTERMEN/SQUAD RETURNING (47)

Offense (28): QB (2) Sheriron Jones\*, Tevaka Tuioti\* RB (7) Bryson Carroll\*, Bobby Cole\*, Ahmari Davis\*, Micah Gray\* Jahvon Jones\*\*\*, Kentrail Moran\*, Daevon Vigilant\*; WR (7) Q' Drennan\*\*, Jay Griffin IV\*\*, Elijah Lilly\*\*\*, Aaron Molina\*, Anu Somoye\*\*\*, Anselem Umeh\*\*, Thomas Vieira\*\*\*; **TE (3)** Erik Beilman\*\*\*, Jeffrey Jones, Jr.\*, Marcus Williams\*\*; **OL (9)** Austin Cook\*, Chris Estrella\*\*, Radson Jang\*, Beau Hott\*\* Javon Mosley\*, Teton Saltes\*\*, Kyle Stapley\*, Jarred Sylvester\*, David Zavala\*

Defense (17): DL (5) Erin Austin\*, Aaron Blackwell\*\*, Nahje Flowers\*\*, Langston Murray\*, Adebayo Soremekun\*; LB (5) Matthew French\*, Alex Hart\*\*\*, Dylan Horton\*, Brandon Shook\*, Alexander "Moana" Vainikolo\*; **S (4)** Nico Bolden\*, Johnny Hernandez\*, Kameron Miller\*\*, Patrick Peek\*; **CB (3)** Corey Hightower\*\*, Blair Manly\*\*\*, De'John Rogers\*

Specialists (2): Tyson Dyer\*, Jared EnRico\*\*, Dylan Kelly-Romero\*, Andrew Shelley\*;

### STARTERS RETURNING (15)

Offense (7): QB Lamar Jordan, RB Tyrone Owens, OL Charlie Grammel, OL Aaron Jenkins, TE Marcus Williams TE, WR Q' Drennan, WR Patrick Reed

Defense (6): DL Cody Baker, LB, Rhashaun Epting, LB Alex Hart, CB Jalin Burrell, CB D'Angelo Ross, S Bijon Parker Specialists (2): LS Jared EnRico, LS Lon Hampton

### STARTERS LOST (14)

Offense (4): RB Tyrone Owens, WR Delane Hart-Johnson, WR Patrick Reed, OL Aaron Jenkins

Defense (9): DL Cody Baker, MLB Evah Tohi, LB Sitiveni Tamaivena, RUSH Rhashaun Epting, CB Jalin Burrell, CB D'Angelo Ross, S Stanley Barnwell, Jr., S Marcus Hayes, NICK Bijon Parker Specialists (1): LS Lon Hampton

### **REDSHIRTS/SQUAD RETURNING (20)**

Offense (9): QB (1) Trae Hall RB (1) Lawrence "L.O." Johnson WR (4) Andrew Erickson, Jonah Leyva, Cedric Patteron III, Reece Wilkinson OL (3) Colston Chacon, Brad Murphy, Hayden Wilson

Defense (9): DL (3) Ben Bertram, Louis Harden, Trent Sellers, LB (3) Dequez Irving, Xavier Vigil, Josh Woisin; S (1) A.J. Greeley; CB (2) Donte Martin, Nic Wilson

Specialists (2): John Mitchell, Donovan Murphree \*denotes played during the season and didn't redshirt italics denotes played in 2018 but earned medical redshirt

### The Opening List

As UNM starts its 120th season of college football, there is no more pertinent subject for the opening list, than the season openers. The Lobos all-time in season openers are 67-49-3, a .576 winning percentage. Under Bob Davie, the Lobos are 5-2 all-time in season openers, and the Lobos have won four straight, taking down Mississippi Valley State, South Dakota, Abilene Christian and Incarnate Word over the last four seasons. That four game streak is tied for the third-longest streak of consecutive season opening wins in school history (it's one of four times it has been accomplished.

A Lobo win over Sam Houston State would give UNM five straight season opening wins, which would tie for the second-longest streak in school history. The list of winning streaks of four or more are the subjects of a very appropriate season opening, Opening List.

### LONGEST WINNING STREAKS IN SEASON OPENERS

- 1971-77 (at Texas Tech 13-10, New Mexico State 55-20, New Mexico State 48-6, Colorado State 32-23, Fresno State 29-0, at UTEP 25-7, at Hawai'i 35-26)
- 1954-58 (at BYU 21-12, New Mexico State 14-7, at New Mexico State 14-6, New Mexico State 25-7, at New Mexico State 16-7)
- 2015-18 (Mississippi Valley State 66-0, South Dakota 48-21, Abilene Christian 38-14, Incarnate Word 62-30) 4 1995-98 (Northern Arizona 45-21, at New Mexico State 28-7, Northern Arizona 33-10, Idaho State 38-9)
- 1960-63 (Univ. of Mexico 77-6, New Mexico State 41-7, New Mexico State 28-17, UTEP 23-7)
- 1926-29 (New Mexico Mines 20-0, New Mexico Mines 35-0, New Mexico Mines 45-0, New Mexico Mines 46-0)

### Speaking of Openers...

UNM has had plenty of success in season openers, going 67-49-3 overall, which is a .576 winning percentage. When the season opener happens to be at home, UNM is even better, posting a 56-23-2 mark, which is a .704 winning percentage. The Lobos are 11-26-1 all-time when the season opener is on the road.

As for home openers, UNM is a robust 76-39-4 overall, a .655 mark. UNM has won four straight home openers, which was last accomplished 1995-98.

#### Ye Old Stadium Tour Continueth...

Looming for New Mexico in the second game of the season is a trip to South Bend, Indiana to take on the Fighting Irish of Notre Dame. While that will be a Homecoming for Lobo head coach Bob Davie, who served as head coach of the Fighting Irish from 1997-2001, becoming the first Irish head coach to lead Notre Dame into a BCS Bowl game (the Fiesta Bowl in 2001 for the 2000 season). However, it continues a trend of UNM playing in historic stadiums that were built before FDR became President in 1933.

Looking ahead to what UNM has scheduled out, and back to the first season of the Bob Davie era, UNM will have 10 such contests, including three in the oldest stadium in America still in use by an FBS team (Kyle Field, home of Texas A&M).

<u>Year</u>	Opponent	Stadium	Year Built	Age	Capacity	Attendance
2012	at Texas	Darrell K. Royal Memorial Stadium	1924	20th Oldest	100,119	100,990
2017	at Texas A&M	Kyle Field	1904	Oldest	102,733	99,051
2018	at Wisconsin	Camp Randall Stadium	1917	Sixth Oldest	80,321	77,003
2019	at Notre Dame	Notre Dame Stadium	1930	37th Oldest	77,622	
2020	at USC	Los Angeles Memorial Coliseum	1923	15th Oldest	77,500	
2020	at Mississippi State	Davis Wade Stadium at Scott Field	1914	Third Oldest	61,337	
2021	at Texas A&M	Kyle Field	1914	Oldest	102,733	
2022	at LSU	Tiger Stadium	1924	23rd Oldest	102,321	
2023	at Texas A&M	Kyle Field	1914	Oldest	102,733	
2025	at UCLA	Rose Bowl Stadium	1922	11th Oldest	90,888	

Should the game with Notre Dame draw a capacity crowd of 77,622, it would mark the fifth-largest crowd to see a Lobo game, barely topping the 77,003 that saw UNM and Wisconsin in 2018.

### **Dyer Continues UNM's Strong Punting Game**

Tyson Dyer was tasked in 2018 with having to follow Corey Bojorquez, who went from UNM to the NFL, punting for the Buffalo Bills. Dyer certainly held up his end of the bargain. Dyer averaged 44.3 yards per punt in 2018 on 74 punts, and that average was good for fifth all-time in Lobo history for a single season. Heading into his junior season, Dyer will look to continue adding to his stat profile as he is 26 punts away from having enough to qualify for the career list (he would currently be second).

What Dyer did against Air Force last year however takes the cake. He banged a punt of 84 yards, which tied for the longest punt in the nation last season. It was the longest punt in the history of The University of New Mexico, which has been playing football since 1892. It was also the longest punt in Mountain West history by a sophomore.

Since the start of the 2013 season, there have been 48,933 punts by FBS teams, including 7,989 punts in 2018. Over those 48,933 punts, there was just one punt longer than Tyson Dyer's 84-yarder, and that was a 92-yard punt last year by Marshall's Kaare Vedvik.

#### FBS Punts of More than 80 Yards since 2013

2017	Kaare Vedvik, Marshall (C-USA)	92
	Tyson Dyer, New Mexico (MWC)	84
2018	Jake Bailey, Stanford (Pac 12)	84
2013	Zac Murphy, Miami (OH) (Mid-American)	84
2018	Braden Mann, Texas A&M (SEC)	82
2016	Joe Davidson, Bowling Green (Mid-American)	82
2016	Cole Moos, Kansas (Big 12)	82
2014	Scott Arellano, BYU (FBS Independent)	81



### obos in the NCAA

	ш	L CAYA
Stat	Rank	Value
Total Offense	119	330.4
Rushing Offense	88	153.2
Passing Offense	108	177.3
Team Passing Efficiency	87	127.42
Scoring Offense	T-85	26.6
Total Defense	119	473.0
Rushing Defense	110	217.0
Passing Yards Allowed	104	256.0
Team Passing Efficiency Defense	103	145.01
Scoring Defense	T-113	36.2
Turnover Margin	T-90	-0.33
3rd Down Conversion Pct	84	0.373
4th Down Conversion Pct	T-123	0.333
3rd Down Conversion Pct Defense	104	0.433
4th Down Conversion Pct Defense	T-87	0.563
Red Zone Offense	75	0.825
Red Zone Defense	T-107	0.895
Net Punting	30	39.20
Punt Returns	4	19.41
Kickoff Returns	127	15.75
First Downs Offense	117	210
First Downs Defense	100	283
Fewest Penalties Per Game	20	4.75
Fewest Penalty Yards Per Game	40	47.83
Time of Possession	116	27:36

#### Individual Leaders

Stat	Player	Value
APY	Tyrone Owens	741
FGM	Andrew Shelley	7
Int	Evahelotu Tohi	2
Pass Eff	Tevaka Tuioti	170.64
Points	Andrew Shelley	55
Punt Avg	Tyson Dyer	524.4
Punt Ret Yds	Marcus Hayes	318
Rec	Delane Hart-Johnson	33
Receiving Yards	Delane Hart-Johnson	512
Rush Net Yards	Tyrone Owens	687
Sacks	Rhashaun Epting	5.5
Tackles	Stanley Barnwell, Jr.	76
Tot Off	Sheriron Jones	1,708

### **Season Honors**

<u>Aaron Blackwell - DT</u> Phil Steele Preseason Second Team Athlon Preseason Third Team

Tyson Dyer - P
Phil Steele Preseason Third Team
Athlon Preseason Third Team

Alex Hart - LB Athlon Preseason Fourth Team

Elijah Lilly - KR Athlon Preseason Fourth Team

<u>Teton Saltes - T</u> Phil Steele Preseason Third Team Athlon Preseason Third Team

Andrew Shelley - K Phil Steele Preseason Fourth Team Athlon Preseason Fourth Team

Kyle Stapley - C Athlon Preseason Fourth Team Rimington Preseason Watch List

Marcus Williams - TE Athlon Preseason Third Team

Lon	Longest Punts in New Mexico History				
84	Tyson Dyer at Air Force	11/10/2018			
81	Bob Crandall vs. Colorado St.	11/15/1958			
80	Corey Bojorquez at Colorado St.	11/19/2016			
79	Jim Haynes vs. BYU	10/3/1975			
79	A. L. Terpening vs. Wyoming	10/18/1952			
78	Corey Bojorquez vs. Colorado St.	10/20/2017			
78	Cort Moffitt vs. Texas Tech	8/26/2000			
77	Corey Bojorquez vs. New Mexico St.	9/9/2017			
75	Corey Bojorquez at Wyoming	10/27/2017			

### 2018 Lobos Set Program **Record for Scholar-Athletes**

The Lobo football team had an amazing year academically in 2018-19, and that bore out in several ways, but perhaps the most pertinent is with the Mountain West Scholar-Athlete Program.

The Lobos had 14 student-athletes named to the Mountain West 2018-19 Scholar-Athlete list, and the 14 is the most in program history, topping the previous record set a year ago as Davie's Lobos had eight in 2017-18.

In order to qualify for the Mountain West Scholar-Athlete a award, a student-athlete must play in at least one game in a season, and have a 3.50 cumulative grade point average. UNM's 14 scholar-athletes was the most not only for UNM, but it's the most scholar-athletes in football by any current team in the Mountain West. The last time a program had 14 or more scholar-athletes was in 2005-06, when the Brigham Young Cougars had 20 student-athletes honored.

Of the 14 Lobos that earned Mountain West Scholar-Athlete, nine return for the 2019 season

Kyle Stapley	3.88	<b>Business Administration</b>
Javohn Jones	3.89	<b>Business Administration</b>
Aaron Blackwell	3.68	<b>Business Administration</b>
Tyson Dyer	3.87	<b>Business Administration</b>
Matthew French	3.76	Exercise Science
David Zavala	3.89	Liberal Arts
Danny Sutton	3.63	Masters of Science
Coltin Gerhart	3.87	Masters of Science
Alex Hart	3.58	Master of B.A.
Aaron Overacker	3.98	Nuclear Engineering
Stephen Ruiz	4.00	Pre-Mathematics
Andrew Erickson	3.73	Pre-Mechanical Engineering
Gabe Ortega	3.63	Psychology
Cedric Patterson III	3.72	Psychology

Tu	irnove	er T	able	
<b>2018</b> UIW	Takeaways 2	Pts.	Giveaways 2	Pts.
at WIS	2	Ó	3	21
at NMSU	5	21	2	7
LIB	1	3	4	14
at UNLV	2	14	1	0
at CSU	0	0	1	7
FS	0	0	1	7
at USU	3	6	5	13
SDSU	3	16	1	7
at AFA	3	7	2	14
BSU	0	0	3	21
WYO	1	0	1	0
Total	22	74	26	114
UNM Turnover Margin: -4 UNM TO Scoring Margin: -40 (UNM 12-of-22, Opp 18-of-26)				
2010	Taleaguere	Dto	Cive	Dto

2019	Takeaways	Pts.	Giveaways	Pts.
SHSU	•		•	
at UND				
NMSU				
at LIB				
at SJSU				
CSU				
at WYO				
HAW				
at NEV				
AFA				
at BSU				
USU				
Total	0	0	0	0
UNM Turnover Margin: E				
UNM TO Scoring Margin: E (UNM 0-of-0, Opp 0-of-0)				

### Welcome Back Alex!!!

Last year Alex Hart entered the 2018 season as a senior ready to man the middle of the field as a senior captain. This year, Alex Hart enters the 2019 season a senior ready to man the middle of the field as a senior captain. How is that one possible? Hart started the first three

games of the 2018 season, and he was easily UNM's leading tackler through those three games, but he suffered a season-ending injury against New Mexico State in the waning moments of the opening half, and since he had never redshirted, and since he had only played in three games, he qualified for a medical redshirt, granting him a second straight senior season.

### Hart Wasn't the Only One

Alex Hart wasn't the only Lobo who was able to take advantage of the new rule that allows a student-athlete to play up to four games and still earn a redshirt. Seven Lobos were able to play in four or fewer games and still earn a redshirt for 2018:

Aaron Molina Cedric Patterson III 3 Donte Martin 3 Bryson Carroll 2 A.J. Greeley 1 Trae Hall 1 Andrew Erickson

### Stat of the Week



The number of spots UNM improved in kickoff coverage from 2017 to 2018. In the 2017 season, the Lobos ranked fourth in fewest average yards per return allowed, and in 2018 they improved three spots, finishing first in the nation in that category.



# Associated Press Poll (Final 2018)

1 Clemson (61) 15-0	1	
1 Clemson (61) 15-0 15-0	+	1525
2 Alabama14-1	1	1462
3 Ohio St13-1	2	1364
4 Oklahoma12-2	—	1356
5 Notre Dame12-1	2	1286
6 LSU10-3	5	1119
7 Florida10-3	3	1103
Georgia11-3	1	1103
9 Texas10-4	5	1076
10 Washington St11-2	2	959
11 UCF12-1	4	898
12 Kentucky10-3	4	820
13 Washington10-4	4	806
14 Michigan10-3	6	745
15 Syracuse10-3	2	683
16 Texas A&M9-4	5	552
17 Penn St9-4	4	492
18 Fresno St 12-2	1	466
19 Army11-2	3	418
20 West Virginia8-48	5	296
21 Northwestern9-59-5	5	284
22 Utah St11-2	5	188
23 Boise St10-3		184
24 Cincinnati11-2	5	171
25 Iowa9-4		

**Dropped from rankings:** Mississippi State 18, Utah 20, Missouri 24, Iowa State 25.

Others receiving votes: Appalachian State 96, Stanford 52, Mississippi State 45, Utah 43, UAB 32, Iowa State 26, Auburn 15, Oregon 11, Missouri 10, Troy 6, Georgia Southern 6, Oklahoma State 3, NC State 2, Wisconsin 2

### Amway/USA Today Coaches Poll (Final 2018)

Pl. Team (First-place votes)	Pocord	<b>1</b> /	Dtc
1 Clemson (64)			
2 Alabama			
3 Ohio St.			
4 Oklahoma			
5 Notre Dame			
6 Florida			
7 LSU			
8 Georgia			
9 Texas			
10 Washington St			
11 Kentucky			
12 UCF			
13 Washington			
14 Michigan			
15 Syracuse	10-3	2	720
16 Texas A&M	9-4	4	625
17 Penn St	9-4	5	581
18 Fresno St	12-2	3	497
19 Northwestern	9-5	3	375
20 Army	11-2	5	333
21 Utah St	11-2	2	252
22 West Virginia	8-4	6	235
23 Cincinnati	11-2	5	186
24 Boise St	10-3		165
25 Miss. State	8-5	7	107
Dropped from rankings: Utah 19			

Others receiving votes: Iowa 102, Utah 75, Appalachian State 56, Stanford 38, Iowa State 29, Auburn 27, Oregon 18, Missouri 14, UAB 9, Georgia Southern 7, Virginia 5, Wisconsin 2, NC State 2, Troy 2, Duke 1

# And You Thought the 80s were the Only Time Period Where You Could Wear Two Redshirts

Traditionally, you can only redshirt once. However, you can know redshirt twice, and three Lobos are now double redshirts. All three Lobos were able to utilize a rule that allows for an injury redshirt after redshirting as an academically eligible freshman. Daevon Vigilant earned his second redshirt for his 2017 season in which he was injured for the season in the opening game of the year.

Last year, both Q. Drennan and Tevaka Tuioti were able to get a second redshirt despite playing in 2018. Drennan was hurt on the season-opening drive after a 40-yard reception, and since he was redshirted in 2015 as an academically eligible freshman, he earned a second redshirt and will be in graduate school as a junior in eligiblity for 2019.

### Stat of the Week

2

The number of times UNM had a qurterback throw for 300 yards in a game, as Tevaka Tuioti did it in the season opener, and then Sheriron Jones did it in relief of Tuioti in just over a half against Liberty.

Tuioti, who was injured against Wisconsin, missed the New Mexico State game and then suffered a season-ending injury in the fourth game of the season (his third) against Liberty. Since he also redshirted as an academically eligible freshman in 2016, he earned a second redshirt and in 2019 he will be a sophomore.

#### **No Penalties? No Problem**

When UNM played San Diego State in 2018, the Lobos didn't commit a penalty until partway through the fourth quarter. One week later, the team followed through. The Lobos against Air Force did not commit a penalty. It marked the first time that UNM played a game without committing a penalty since November 17, 1984, when the Lobos did not commit a penalty in a 37-31 at San Diego State. That was a span of 408 games. Five members of the coaching staff hadn't been born yet when that feat last occurred.

### **Lobo Defense Ranks No. 2 in Fumble Return TDs**

In 2018, the Lobo defense turned in three touchdowns, with one each by Adebayo Soremekun, Evah Tohi and Jalin Burrell. The three fumble recoveries for a touchdown was tied for second nationally, behind only Temple. Of the top seven teams in the NCAA in fumble return touchdowns, the Lobos were one of three Mountain West teams in that top seven:

Rank	Team	G	W-L	Fum Ret TDs	Int Ret TDs	TDs
1	Temple (AAC)	13	8-5	4	4	8
2	TCU (Big 12)	13	7-6	3	0	3
2	Central Mich. (MAC)	12	1-11	3	0	3
2	Army West Point (FBS Independent)	13	11-2	3	0	3
2	New Mexico (MWC)	12	3-9	3	1	4
2	Ohio St. (Big Ten)	14	13-1	3	1	4
2	Boise St. (MWC)	13	10-3	3	1	4
2	Fresno St. (MWC)	14	12-2	3	4	7

Additionally, UNM had an interception return for a touchdown, giving the Lobos four defensive touchdowns, and was tied for the sixth-most in the NCAA, behind only Temple, Fresno State, Utah State, Alabama and Cal:

Rank	Team	G	W-L	Fum Ret TDs	Int Ret TDs	TDs
1	Temple (AAC)	13	8-5	4	4	8
2	Fresno St. (MWC)	14	12-2	3	4	7
3	Utah St. (MWC)	13	11-2	0	6	6
4	Alabama (SEC)	15	14-1	1	4	5
4	California (Pac-12)	13	7-6	0	5	5
6	New Mexico (MWC)	12	3-9	3	1	4
6	Akron (MAC)	12	4-8	2	2	4
6	Oregon (Pac-12)	13	9-4	1	3	4
6	Ohio St. (Big Ten)	14	13-1	3	1	4
6	New Mexico St. (FBS Independent)	12	3-9	2	2	4
6	Florida (SEC)	13	10-3	0	4	4
6	Middle Tenn. (C-USA)	14	8-6	0	4	4
6	Michigan (Big Ten)	13	10-3	0	4	4
6	Wake Forest (ACC)	13	7-6	2	2	4
6	Houston (AAC)	13	8-5	2	2	4
6	Boise St. (MWC)	13	10-3	3	1	4

### **And Now Officially There are Five**

In 2018, the Lobos were one of five teams in the FBS to have started three or more quarterbacks in multiple games this season, with Gerhart two, Tuioti three and Sheriron Jones seven. Here are the starting totals for the five teams that started three quarterbacks at least two games.

Western Kentucky: Steven Duncan 5, Davis Shanley 4, Drew Eckels 3, Air Force: Isaiah Sanders 5, DJ Hammond III 5, Arion Worthman 2 Coastal Carolina: Kilton Anderson 6, Fred Payton 4, Bryce Carpenter 2 New Mexico: Sheriron Jones 7, Tevaka Tuioti 3, Coltin Gerhart 2 Navy: Malcolm Perry 5, Zach Abey 5, Garret Lewis 3

2018 also marked the third time in five years that UNM started at least three different quarterbacks in a season. The last time UNM had the same quarterback start every game in a season was 2007 when Donovan Porterie started all 13 for the Lobos, which went 9-4 and won



### **Career Starts**

OFFENSE
QBs'14'15'16'17'18 Total
4 Sheriron Jones
8 Tevaka Tuioti
RBs'14'15'16'17'18 Total
None
TEs'14'15'16'17'18 Total
88 Marcus Williams 6 6 12
82 Jeffrey Jones, Jr 1
WRs'14'15'16'17'18 Total
23 Jay Griffin IV1014
8 Q' Drennan 12 12 12
7 Anselem Umeh
19 Elijah Lilly
OL'14'15'16'17'18 Total
79 Chris Estrella
50 Teton Saltes 14
64 Kyle Stapley 12 12
76 Jarred Sylvester 6 6
DEFENSE
DL'14'15'16'17'18 Total
52 Aaron Blackwell412 16
93 Nahje Flowers 11 11
LBs'14'15'16'17'18 Total
33 Alex Hart 012 16
46 Brandon Shook 4 4
DBs'14'15'16'17'18 Total
6 De'John Rogers 3 3
12 Patrick Peek

### Lobos in the NFL

Byron Bell Green Bay Packers Offensive Tackle
Bell was an undrafted free agent and is his eighth season in the NFL and
second with the Green Bay Packers after one with the Dallas, one with
Tennessee and four with the Panthers. He has started 83 games in his NFL
career, playing in 102 games.

Jason Sanders Miami Dolphins Kicker Sanders is in his second season with Miami after getting drafted in the seventh round by Miami. He is 35-for-36 on extra points in his career and 18-for-20 on field goals, with a long of 50. He has hit 55 of 70 kickoffs for touchbacks. He was named to the PFWA 2018 All-Rookie Team.

Corey Bojorquez Buffalo Bills Punter Bojorquez is in his second season with Buffalo. He spent the 2018 camp with New England after earning an invite to tryout camp and then getting signed to a free agent contract. He averaged 45.1 yards per punt in his first season, and 22 of 45 punts inside the 20 with a long of 60 yards

**D'Angelo Ross**New England Patriots

Defensive Back
Ross is in his first season after signing a free agent contract with the New
England Patriots.

the New Mexico Bowl 23-0 over the Colin Kaepernick-led Nevada Wolf Pack.

# You Get a Scholarship...and You Get a Scholarship!

On June 6, five Lobos, including three New Mexico natives, were awarded scholarships by head coach Bob Davie in a surprise announcement during Thursday meetings, bringing cheers from their teammates.

The five Lobos earning scholarships were Bobby Cole (a redshirt running back from Chatsworth, California), Andrew Erickson (a redshirt freshman receiver from Albuquerque's Manzano High School), Micah Gray (a redshirt sophomore running back from Clovis High School), Hayden Wilson (a redshirt sophomore offensive lineman from Rio Rancho's Cleveland High School) and Nic Wilson (a redshirt freshman cornerback from San Bernardino, California).

"I'm proud of the work that all five of these young men have done at UNM," said Davie. "Whether it's the hard work they have put in on the field, or in the classroom, or in the community, they have represented

Player	Total	КО	Punt
Patrick Peek	9	3	6
Jordan Flack	5	4	1
Nico Bolden	5	3	2
Johnny Hernandez	3	3	0
Willie Hobdy	3	0	3
Dylan Horton	3	2	1
Micah Gray	2	1	1
Blair Manly	2	2	0
Brandon Shook	2	0	2
Patrick Reed	1	0	1
Gabe Ortega	1	0	1
Dylan Horton	1	0	1
Alexander "Moana" Vainikolo	1	1	0
Jalin Burrell	1	1	0
Anu Somoye	1	0	1
Stanley Barnwell, Jr.	2	0	2
Kameron Miller	2	1	1
Nahje Flowers	1	0	1
Jared EnRico	3	0	3
Bijon Prker	1	0	1
Marcus Williams	1	0	1
Total	50	21	29

**Special Teams Tackles (2018)** 

themselves, this program and our institution in outstanding fashion. I'm excited for them and their families. They have earned this."

Gray and Cole saw playing time in 2018 as redshirt freshmen, mostly on special teams, but both had a solid spring camp and saw plenty of action toting the football at running back as well as participating on special teams. For Erickson, Hayden Wilson and Nic Wilson, all three were freshmen last year and all had terrific seasons on the scout team in 2018, and then turned in great spring camps in 2019.

Overall, the five bring the total of former walk-ons elevated to scholarship status under Bob Davie to 23, and Erickson, Gray and Wilson bring the total of New Mexico natives elevated to scholarship status to 15. Gray and Wilson both served as the New Mexico Man last season, with Gray earning the honor on September 29 against Liberty and Wilson on November 24 against Wyoming. Of the 28 New Mexico Men that started their careers as walk-ons at UNM, 12 have now earned scholarships.

The New Mexico Man tradition was started by Davie in 2012. In the program a walk-on, or former walk-on player is designated as the "New Mexico Man" each home week during the season. The selected player leads the team onto the field with the New Mexico state flag before home games as well as in Las Cruces at the Rio Grande Rivalry game between the Lobos and New Mexico State. During the game, the New Mexico Man wears a special uniform patch in the shape of the state of New Mexico on their jersey.

Of the previous 18 student-athletes put on scholarship by Davie, 12 were natives of New Mexico. Those names include David Anaya, Javohn Jones, Xavier Madrid, Jeric Magnant, Zack Rogers, Steven Romero, John Russo, Andrew Shelley, Thomas Vieira, Michael Walsh, Randy Williams and Reece White. Overall, UNM has 17 New Mexico natives on the preliminary 2019 roster, with more set to join when classes begin in August. The 17 New Mexico players is the most of any Division I team, with 11 on full scholarship.

### A Semester and Year to Remember

The Lobos turned in a pair of semesters in the classroom like no other, combining for the best academic year for the Lobo football team in the history of the program. For the Fall semester, the team turned in a 2.83 GPA for the Fall, which was the best Fall semester in the history of the program. The team than topped that in the Spring with a 2.92, which is the second-highest GPA in the program's history, behind only a 2.96 GPA in the Spring of 2003. The combined GPA of 2.88 is the best combined GPA for the two semesters in the history of the program.

#### **Welcome Back**

Bob Davie in game two of the season will lead his Lobos against the Notre Dame Fighting Irish, the team he formerly served as the head coach of from 1997-2001. However, that game isn't the only case in 2019 of a former head coach facing off against his former team.

Below are all of the instances in the FBS of a head coach facing off against his former team.

August 31	Southern Miss (Jay Hopson)	. hosting Alcorn State (2012-15)
*September 6	William & Mary (Mike London)	. at Virginia (2010-15)
September 7	Cincinnati (Luke Fickell)	. at Ohio State (2011)
September 14	New Mexico (Bob Davie)	. at Notre Dame (1997-2001)
September 28	Georgia Tech (Geoff Collins)	. at Temple (2017-18)
October 19	South Carolina (Will Muschamp)	. hosting Florida (2011-14)
November 9	Alabama (Nick Saban)	. hosting LSU (2000-04)
November 16	Kansas (Les Miles)	. at Oklahoma State (2001-04)
November 16	LSU (Ed Orgeron)	. at Mississippi State (2005-07)
*FCS Head Coach		

### White Lines by Duran Duran is an Amazing Cover Song

New Mexico's kickoff cover team was terrific in 2017, finishing fourth nationally in the FBS. It would be hard to improve on that, but the 2018 Lobos did just that. New Mexico allowed just 18 kickoff returns in 2018, and UNM allowed an average of just 14.89 yards per return. That total was the best in the nation, just ahead of Ohio State, which allowed 14.91 yards per return.



#### Record Watch CAREER RUSHING YARDS Player Yds. Years 1. 4,973 DonTrell Moore 2002-05 2. 3,862 Mike Williams 1975-78 3. 3,564 Rodney Ferguson 2004-08 4. 3.332 Winslow Oliver 1992-95 3.233 5. Kasev Carrier 2009-13 6. 3,146 Teriyon Gipson 2013-16 2,935 Fred Henry 1970-72 7. 8. 2.725 Ihurell Pressley 2012-15 9. 2.672 Tyrone Owens 2015-18 10. 2.520 Willie Turral 1982-85 Lamar Jordan 2014-17 11. 2.503 12. 2.364 Mike Carter 1978-82 Lennox Gordon 1995-98 13. 2.131 2,090 Jarrod Baxter 1998-01 14. 15. 1969-71 2.071 Rocky Long 16. 2.030 Jimmy Sayers 1977-80 17. 2,001 Don Perkins 1957-59 18. 1.971 Dave Bookert 1967-69 19. 1.937 **Bobby Santiago** 1960-62 20. 1.860 Cole Gautsche 2012-16 21. 1,840 Rich Diller 1971-73 1998-01 22. 1.833 Holmon Wiggins 23. David Osborn 1979-82 1.667 24. 1.663 Michael Johnson 1980-83 25. 1,603 Crusoe Gongbay 2011-14 26. 1,531 Sam Scarber 1968-70 1,471 27 Rudy Krall 1946-48 28. 1,466 Nate McCall 1970-71

### **Lobo Walk Ons**

Here are the Lobo Walk-ons by position that are on the active roster:

QB (1)	Connor Genal, Santa Fe Springs, Calif. (St. Paul HS)

TE (1) Kyle Hester, Gilbert, Ariz. (Highland HS)

RB (0) None

WR (3) Nick Foster, Orinda, Calif. (Santa Barbara CC/Miramonte HS)
Jonah Leyva, Carlsbad, N.M. (Carlsbad HS)
Reece Wilkinson, Albuquerque, N.M. (La Cueva HS)

OL (3) Colston Chacon, La Habra, Calif. (Corona Del Mar HS)

Daniel Hammons, Joshua, Texas (West Texas A&M/Godley HS)

Brad Murphy, Morgan Hill, Calif. (CC of San Francisco/Valley Christian HS)

P (1) John Mitchell III, Great Falls, Va. (OLOGC HS)

K (2) Dylan Kelly-Romero, Los Lunas, N.M. (Los Lunas HS)
Donovan Murphree, Ft. Collins, Colo. (Fossil Ridge HS)

LS (1) Aiden Kneller, Englewood, Colo. (Cherry Creek HS)
DL (4) Ben Bertram, Albuquerque, N.M. (Sandia HS)

Louis Harden, San Clemente, Calif. (San Clemente HS)
Emmanuel Malek, Arlington, Texas (Sam Houston HS)
Harshan Sachdeva, Bakersfield, Calif. (Stockdale HS)
S (1) Ryan Romero, Rancho Santa Margarita, Calif. (Tesoro HS)

S (1) Ryan Romero, Rancho Santa Margarita, Calif. (Tesor LB (4) Matt French, Crestview, Fla (Crestview HS)
Dequez Irving, Wichita, Kan. (Wichita East HS)
Xavier Vigil, Santa Fe, N.M. (St. Michael's HS)
Josh Woisin, Albuquerque, N.M. (La Cueva HS)

### **Lobo Captains**

New Mexico will select captains prior to the start of the season.

<u>Team</u>	Opp KO Ret	ко тв	W-L	G	Rank	Opp KO Ret Yds	Opp Kick Ret TDs	Avg
New Mexico (MWC)	1	12	3-9	18	38	268	0	14.89
Ohio St. (Big Ten)	2	14	13-1	33	33	492	0	14.91
Ohio (MAC)	3	13	9-4	56	20	845	0	15.09
Fla. Atlantic (C-USA)	4	12	5-7	38	5	599	0	15.76
Rice (C-USA)	5	13	2-11	17	34	274	0	16.12
Arkansas St. (Sun Belt)	6	13	8-5	49	12	803	0	16.39
Rutgers (Big Ten)	7	12	1-11	20	14	328	0	16.40
Iowa (Big Ten)	8	13	9-4	25	39	411	0	16.44
Texas A&M (SEC)	9	13	9-4	17	57	281	0	16.53
Kent St. (MAC)	10	12	2-10	34	15	580	0	17.06

### **Ch-Ch-Ch-Changes**

UNM made some changes to its coaching staff for the 2019 season.

The Lobos have a new offensive and defensive coordinator for the 2019 season. Joe Dailey is in his first season as the offensive coordinator and quarterbacks coach after coming to UNM from Liberty University. With Dailey handling the quarterbacks, Apollo Wright has moved over from quarterbacks to running backs. UNM's defensive coordinator is Jordan Peterson, who has served as the safeties coach for the past three seasons, and he takes over for Kevin Cosgrove, who is now with LSU.

UNM also has two new defensive coaches, both coaching linebackers. Dan Carrel and Dillon Sanders will coach linebackers, taking over for Cosgrove and Archie McDaniel. Carrel came to UNM from Houston, and Sanders came to UNM from Kentucky.

### **Davie Can Extend His Non-Conference Mark**

Bob Davie is the only Lobo coach to record two non-conference wins in each of his first seven seasons at the helm of the Lobos, and with games against Sam Houston State, Notre Dame, New Mexico State and Liberty, he has a chance to extend that streak to eight straight years. The only other Lobo coach to ever win at least two non-conference match-ups in his first five seasons was Ted Shipkey, who did it from 1937-41. Here are a few things that did not exist the last time before Davie that a Lobo coach won at least two non-conference games in his first five seasons:

\*World War I (World War II hadn't started yet, so World War I was referred to as the Great War.

\*Daylight Savings Time (started in 1942)

\*Anne Frank's Diary (she started writing it on her 13th birthday in 1942)

\*Stephen Hawking (he was born in 1942)

\*Color Film (Eastman Kodak invented it in 1942)

\*Chemotherapy (This was first tested in 1942 by Alfred Gilman, Louis S. Goodman and Frederick S. Philips)

### **Stat of Note**

**52** 

The career record for games played at UNM by Aaron Jenkins. That topped the previous record of 50, set by Steven Romero (2013-16), David Anaya, Marquis Bundy and Jhurell Pressley (all 2012-15) and Jason Sanders (2014-17). No Lobo is on pace to break Jenkins' record this season.

### **UNM Can Add to This List**

Of the top 10 teams that UNM has defeated the most, the Lobos face off with four of them this season. Below is the list:

Pl.	Wins	Opponent	This Year
1.	71	New Mexico State	September 21
2.	43	UTEP	
3.	34	Wyoming	October 26
4.	25	Colorado State	October 11
5.	24	Northern Arizona	
6.	20	Arizona	
7.	17	Utah	
8.	15	San Diego State	
9.	14	Air Force	November 9
	14	BYU	
	14	Albuquerque Indian School	

### **Davie Ties for Fourth**

Bob Davie will enter the 2019 season with 33 career wins, and that's tied for fourth among the winningest coaches in Lobo history. He needs seven more wins to move into third place.

Pl. Coach	. Years	W
1. Rocky Long	1998-08	65
2. Roy Johnson	1920-30	41
3. Bill Weeks	1960-67	40
4. Bob Davie	. 2012-present	33
Dennis Franchoine	1992-97	33
6. Bill Mondt	1974-79	31
7. Ted Shipkey	1937-41	30
8. Rudy Feldman	1968-73	24
9. Willis Barnes	1942-46	19
10. Joe Morrison	1980-82	18



# 100-yard Rushing Games Under Bob Davie (by Date)

	ЛЦЦ		avie (by	Date
<u>Pl.</u>	Total	Player	Opponent	Date
1.	103	Demarcus Rogers	Southern	9/1/2012
2.	129	Kasey Carrier	at New Mexico State	9/22/2012
3.	191	Kasey Carrier	Texas State	10/6/2012
4.	161	Kasey Carrier	at Hawai'i	10/13/2012
5.	104	Cole Gautsche	at Hawai'i	10/13/2012
6.	338	Kasey Carrier	at Air Force	10/20/2012
7.	136	Kasey Carrier	Fresno State	10/27/2012
8.	149	Cole Gautsche	at Wyoming	11/10/2012
9.	109	Kasey Carrier	at Wyoming	11/10/2012
10.	145	Kasey Carrier	Nevada	11/17/2012
11.	118	Cole Gautsche	UTSA	8/31/2013
12.	291	Kasey Carrier	at UTEP	9/7/2013
13.	191	Kasey Carrier	UNLV	9/28/2013
14.	119	Carlos Wiggins	UNLV	9/28/2013
15.	108	Cole Gautsche	UNLV	9/28/2013
16.	127	Cole Gautsche	New Mexico State	10/5/2013
17.	126	Kasey Carrier	New Mexico State	10/5/2013
	113	Cole Gautsche	at Wyoming	10/12/2013
	104	Kasey Carrier	at Wyoming	10/12/2013
-	179	Kasey Carrier	Air Force	11/8/2013
	140	Cole Gautsche	Air Force	11/8/2013
	184	Cole Gautsche	LITEP	8/30/2014
	139	Crusoe Gongbay	at New Mexico State	9/20/2014
	163	Crusoe Gongbay	Fresno State	9/26/2014
	106	Lamar Jordan	at UTSA	10/4/2014
	102	Jhurell Pressley	at UTSA	10/4/2014
	148	Jhurell Pressley	at Air Force	10/18/2014
	138	Jhurell Presslev	at UNLV	11/1/2014
	154	Jhurell Pressley	vs. Boise State	11/8/2014
	205	Teriyon Gipson	vs. Boise State	11/8/2014
	109	Jhurell Pressley	at Colorado State	11/22/2014
	101	Jhurell Pressley	Wyoming	11/29/2014
	101	Daryl Chestnut	Mississippi Valley St.	9/5/2015
	147	Lamar Jordan	at Wyoming	9/26/2015
	103	Jhurell Pressley	at Wyoming	9/26/2015
	157	Lamar Jordan	New Mexico State	10/3/2015
	142	Teriyon Gipson	New Mexico State	10/3/2015
	132	Jhurell Pressley	Boise State	11/14/2015
	170	Jhurell Pressley	Air Force	11/28/2015
	135	Lamar Jordan	Arizona	12/19/2015
	181	Teriyon Gipson	South Dakota	9/1/2016 9/17/2016
	101 156	Lamar Jordan	at Rutgers	
-	117	Teriyon Gipson	San Jose State	10/1/2016
	139	Tyrone Owens Lamar Jordan	San Jose State Boise State	10/1/2016 10/7/2016
	140	Teriyon Gipson	vs. Air Force	10/15/2016
	126	Tyrone Owens	vs. Air Force ULM	10/15/2016
	171	Tyrone Owens		10/22/2016
	134	Tyrone Owens	at Hawai'i	10/29/2016
	121	Teriyon Gipson	Nevada	11/5/2016
	107	Teriyon Gipson	at Utah State	11/12/2016
	157	Tyrone Owens	at Colorado State	11/19/2016
	217	Teriyon Gipson	Wyoming	11/26/2016
	176	Lamar Jordan	Wyoming	11/26/2016
	121	Richard McQuarley	Wyoming	11/26/2016
	156	Coltin Gerhart	at Tulsa	9/23/2017
	179	Richard McQuarley	Air Force	9/30/2017
	159	Tyrone Owens	Colorado State	10/20/2017
	164	Tyrone Owens	UNLV	11/17/2017
	145	Daryl Chestnut	UNLV	11/17/2017
	116	Lamar Jordan	UNLV	11/17/2017
62.	110	Tyrone Owens	at New Mexico State	9/15/2018

### **Just Another Classroom Record for Bob Davie's Lobos**

For a second straight year, the Lobos picked up a school record number of Mountain West All-Academic selections. When the league announced the Fall Mountain West All-Academic teams, New Mexico was honored with 27 awards, surpassing the record of 23, set just one season prior. The previous school record was under Coach Davie as well, in 2014 when the team picked up 20. Overall the 108 honorees over the last five years is the best five-year stretch in school history. The 50 over the last two years is the best over any two-year period in school history.

### Here is what is back

Here is what is returning and what isn't returning for the Lobos for the 2019 season.

Rushing Statistics	Total	Returning	Lost
Attempts	505	220 (43.5%)	285 (56.5%)
Yards	2,117	893 (42.2%)	1,224 (57.8%)
TDs	17	7 (41.4%)	10 (58.6%)
Passing Statistics	Total	Returning	Lost
Completions	153	126 (82.4%)	27 (17.6%)
Attempts	288	232 (80.6%)	56 (19.4%)
Yards	2,122	1,856 (87.5%)	266 (12.5%)
Touchdowns	21	18 (85.7%)	3 (14.3%)
Receiving Statistics	Total	Returning	Lost
Receptions	153	89 (58.2%)	64 (41.8%)
Yards	2,122	1,239 (58.4%)	883 (41.6%)
TD	21	11 (52.4%)	10 (47.6%)
Scoring	Total	Returning	Lost
Total Touchdowns	43	19 (44.2%)	24 (55.8%)
Total Points	319	171 (53.6%)	148 (46.4%)
Defensive Stats	Total	Returning	Lost
Sacks	26	12 (46.2%)	14 (53.8%)
Tackles For Loss	66	35.5 (53.8%)	30.5 (46.2%)
Pass Break Ups	35	4 (11.4%)	31 (88.6%)
Interceptions	9	1 (11.1%)	8 (88.9%)
Forced Fumbles	16	6 (37.5%)	10 (62.5%)
Fumble Recoveries	13	5 (38.5%)	8 (61.5%)

### 4 -

**Stat Tracker** 

**17** 

The number of players from New Mexico that are on the roster. Based on online rosters of all 130 FBS teams, UNM's 17 New Mexico players is more than double any other team save one.

### **Shelley's Big Leg Returns**

Andrew Shelley had a solid freshman campaign for the Lobos, including the big highlight, a Lobo freshman-record 53-yard field goal against Utah State. Shelley, who had a career-long of 44 before that kick, drilled the field goal well into the protective netting, giving UNM at the time a 3-0 lead.

Shelley's kick established several marks. It was the second-longest field goal in school history, it was the longest field goal by a freshman in school history and it tied for the longest road field goal in school history. Shelley is perfect this year on field goals, going 4-for-4 to open his career. In UNM history, there have only been 23 50-yard field goals, with the longest a 56-yarder by Rick Walsh in 1988. Shelley's long 50-yarder is way at the top of the long-distance field goal chart, which is the subject of a very long-range opening list.

### LONGEST FIELD GOALS

56	Rick Walsh vs. San Diego State	11/19/1988
r53	Andrew Shelley at Utah State	10/27/2018
*53	Jason Sanders at Tulsa	9/23/2017
53	John Sullivan vs. Nevada	12/22/2007
53	Rick Walsh at Colorado State	10/24/1987
52	Jason Sanders vs. UTSA	12/17/2016
52	Kenny Byrd vs. Missouri	9/16/2006
52	Jason Bloom vs. San Diego State	10/17/1998
52	Pete Parks vs. New Mexico State	10/23/1982
**52	Ray Guerette vs. Colorado State	11/13/1954
51	Jason Sanders vs. Colorado State	10/20/2017
51	Jason Sanders at Colorado State	11/17/2016
51	James Aho vs. Wyoming	11/6/2010
51	Wes Zunker vs. UTEP	9/1/2001
51	Jason Bloom vs. Hawai'i	10/24/1998
51	Jim Bibbo at Texas Tech	10/8/1983
50	Wes Zunker at Colorado State	10/30/2004
50	Jason Bloom at San Diego State	10/11/1997
50	Nathan Vail at Wyoming	11/12/1994
50	David Margolis at Texas Tech	9/16/1989
50	Rick Walsh at New Mexico State	9/10/1988
50	Alan Moore at UTEP	10/28/1978
50	Jack Abendschan at Kansas State	11/24/1964

### r-denotes longest field goal by a freshman

# Fun Fact

5

The number of seasons it has been since UNM opened the season against an opposing coach not coaching his first game. Sam Houston State's K.C. Keeler has been with SHSU for five years. In 2015 (Mississippi Valley SState), 2016 (South Dakota), 2017 (Abilene Christian) and 2018 (Incarnate Word), UNM's season oppening opponent was being coached by a someone making his collegiate head coaching debut

<sup>\*</sup>longest walk-off FG in UNM history

<sup>\*\*</sup>officially a 42-yard FG but in 1954 NCAA didn't count the 10 yards in the end zone in the official distance.



### 100-yard Rushing Games Under Bob Davie (by Yards)

	_	liue	FI BOD D	avie (by i	arus)
I	Pl.	Total	Player	Opponent	Date
ı	1.	338	Kasey Carrier	at Air Force	10/20/2012
ı	2.	291	Kasey Carrier	at UTEP	9/7/2013
ı	3.	217	Teriyon Gipson	Wyoming	11/26/2016
ı	4.	205	Teriyon Gipson	vs. Boise State	11/8/2014
ı	5.	191	Kasey Carrier	UNLV	9/28/2013
ı	٥.	191	Kasey Carrier	Texas State	10/6/2012
ı	7.	184	Cole Gautsche	UTEP	8/30/2014
ı	7. 8.	181	Teriyon Gipson	South Dakota	9/1/2016
ı					
ı	9.	179	Richard McQuarley		9/30/2017
ı		179	Kasey Carrier	Air Force	11/8/2013
ı		176	Lamar Jordan	Wyoming	11/26/2016
ı		171	Tyrone Owens	ULM	10/22/2016
ı		170	Jhurell Pressley	Air Force	11/28/2015
ı		164	Tyrone Owens	UNLV	11/17/2017
ı		163	Crusoe Gongbay	Fresno State	9/26/2014
ı	16.	161	Kasey Carrier	at Hawai'i	10/13/2012
ı	17.	159	Tyrone Owens	Colorado State	10/20/2017
ı	18.	157	Tyrone Owens	at Colorado State	11/19/2016
ı		157	Lamar Jordan	New Mexico State	10/3/2015
ı	20.	156	Coltin Gerhart	at Tulsa	9/23/2017
I		156	Teriyon Gipson	San Jose State	10/1/2016
ı	22.	154	Jhurell Pressley	vs. Boise State	11/8/2014
ı	23.	149	Cole Gautsche	at Wyoming	11/10/2012
ı	24.	148	Jhurell Pressley	at Air Force	10/18/2014
ı		147	Lamar Jordan	at Wyoming	9/26/2015
ı		145	Daryl Chestnut	UNLV	11/17/2017
ı		145	Kasey Carrier	Nevada	11/17/2012
ı	28.	142	Teriyon Gipson	New Mexico State	10/3/2015
ı		140	Teriyon Gipson	vs. Air Force	10/15/2016
ı		140	Cole Gautsche	Air Force	11/8/2013
ı		139	Lamar Jordan	Boise State	10/7/2016
ı	J1.	139	Crusoe Gongbay	at New Mexico State	9/20/2014
ı	33	138	Jhurell Pressley	at UNLV	11/1/2014
ı		136	Kasey Carrier	Fresno State	10/27/2012
ı		135	Lamar Jordan	Arizona	12/19/2015
ı		134	Tyrone Owens	at Hawai'i	10/29/2016
ı		132	Jhurell Pressley	Boise State	11/14/2015
ı		129	Kasey Carrier	at New Mexico State	9/22/2012
ı		127	Cole Gautsche	New Mexico State	10/5/2013
ı		126	Tyrone Owens	vs. Air Force	10/15/2016
ı		126	Kasey Carrier	New Mexico State	10/5/2013
ı		121	Richard McQuarley	Wyoming	11/26/2016
ı	٦٢.	121	Teriyon Gipson	Nevada	11/5/2016
ı	11	119	Carlos Wiggins	UNLV	9/28/2013
ı		118	Cole Gautsche	UTSA	8/31/2013
١		117	Tyrone Owens	San Jose State	10/1/2016
ı		116	Lamar Jordan	UNLV	11/17/2017
ı		113	Cole Gautsche	at Wyoming	10/12/2013
ı			Tyrone Owens	at New Mexico State	
ı		110 109	Kasey Carrier	at Wyoming	11/10/2012
ı	50.	109	Jhurell Pressley	at Colorado State	11/22/2014
ı	гэ		Darvl Chestnut	Mississippi Valley St.	
ı	52.	108 108	Cole Gautsche		9/5/2015
ı	г.			UNLV	9/28/2013
I		107	Teriyon Gipson Lamar Jordan	at Utah State	11/12/2016
١		106		at UTSA	10/4/2014
١	56.	104	Cole Gautsche	at Hawai'i	10/13/2012
١	F0	104	Kasey Carrier	at Wyoming	10/12/2013
١	58.	103	Jhurell Pressley	at Wyoming	9/26/2015
١		103	Demacrus Rogers	Southern	9/1/2012
١		102	Jhurell Pressley	at UTSA	10/4/2014
١	61.	101	Lamar Jordan	at Rutgers	9/17/2016
I		101	Jhurell Pressley	Wyoming	11/29/2014
١					

### The New Mexico Man

Ever since Bob Davie became head coach, UNM has designated a walk-on, or former walk-on player as the "New Mexico Man" each week during the season. The designated player leads the team onto the field with the New Mexico state flag before home games as well as in Las Cruces at the Rio Grande Rivalry game between the Lobos and New Mexico State. The player runs with the flag across the field to the north end zone, where he waves it for the home crowd.

Coach Davie and his staff will select the weekly player, based on dedication, work ethic, team spirit and unselfishness that exemplifies Lobo football and the state of New Mexico. "Walk-ons are critical to our success here at UNM," Davie said at the implementation of the program. "I have tremendous respect for all of them and want to have a way to recognize their importance and contributions to the program." The following is the complete list of New Mexico Men for the program since its inception in 2012.

#### 2012 New Mexico Men

Sept. 1	Jeric Magnant (Rio Rancho)	Southern
Sept. 22	David Anaya (Roswell)	at New Mexico State
Sept. 29	David Anaya (Roswell)	Boise State
Oct. 6	Reece White (Rio Rancho)	Texas State
Oct. 27	Tim Foley (Rio Rancho)	Fresno State
Nov. 10	Greg Rivara (Albuquerque)	Wyoming
Nov. 17	Matt Raymer (Albuquerque)	Nevada

### 2013 New Mexico Men

Aug. 31	Reece White (Rio Rancho)	UTSA
Sept. 28	Randy Williams (Albuquerque)	UNLV
Oct. 5	David Anaya (Roswell)	New Mexico State
Oct. 19	Steven Romero (Albuquerque)	Utah State
Nov. 8	Tim Foley (Rio Rancho)	Air Force
Nov. 16	Jack Lamm (Albuquerque)	Colorado State

### 2014 New Mexico Men

Aug. 30	Greg Wortman (Los Lunas)	UTEP
Sept. 6	Randy Williams (Albuquerque)	Arizona State
Sept. 20	David Anaya (Roswell)	at New Mexico State
Sept. 26	Geoff Smelser (Las Cruces)	Fresno State
Oct. 10	Zack Rogers (Rio Rancho)	San Diego State
Nov. 8	John Russo (Albuquerque)	Boise State
Nov. 29	Marcus Lopez (Santa Rosa)	Wyoming

### 2015 New Mexico Men

Sept 5	David Georges (Albuquerque)	Miss. Valley State
Sept. 12	Sam Gentry (Albuquerque)	Tulsa
Oct. 3	David Anaya (Roswell)	New Mexico State
Oct. 17	Jack Lamm (Albuquerque)	Hawai'i
Nov. 7	Geoff Smelser (Las Cruces)	Utah State
Nov. 21	David Anaya (Roswell)	Colorado State
Nov. 28	Reece White (Rio Rancho)	Air Force

### 2016 New Mexico Men

Sept. 1	Jack Lamm (Albuquerque)	South Dakota
Sept. 10	Cole Gautsche (Rio Rancho)	at New Mexico State
Oct. 1	John Russo (Albuquerque)	San Jose State
Oct. 7	Michael Walsh (Albuquerque)	Boise State
Oct. 22	Steven Steele (Rio Rancho)	ULM
Nov. 5	Javohn Jones (Albuquerque)	Nevada
Nov. 26	Steven Romero (Albuquerque)	Wyoming

### 2017 New Mexico Men

Sept. 2	Javohn Jones (Albuquerque)	Abilene Christian
Sept. 9	Steven Steele (Rio Rancho)	New Mexico State
Sept. 30	Derek Martinez (Albuquerque)	Air Force
Oct. 20	Jacob Smith (Albuquerque)	Colorado State
Nov. 4	Aaron Overacker (Albuquerque)	Utah State
Nov. 17	Thomas Vieira (Albuquerque)	UNLV

### 2018 New Mexico Men

Sept. 1	Thomas Vieira (Albuquerque)	Incarnate Word
Sept. 29	Micah Gray (Clovis)	Liberty
Oct. 20	Cade Hackey (Hatch)	Fresno State
Nov. 3	Dylan Kelly-Romero (Los Lunas)	San Diego State
Nov. 16	Ben Bertram (Albuquerque)	Boise State
Nov. 24	Hayden Wilson (Albuquerque)	Wyoming

### **Stat Tracker**

**53** 

The career-long field goal last season for Andrew Shelley, which was the longest ever by a Lobo freshman.

### **Stat Tracker**

18

The number of FBS coaches that have been at their schools longer than Bob Davie, who is entering his eighth season. There are 130 FBS coaches, and among Group of 5 coaches, Davie is eighth in longevity.

AUG. 31 SAM HOUSTON ST. SEPT. 14 AT NOTRE DAME SEPT. 21 NEW MEXICO STATE SEPT. 28 AT LIBERTY

OCT. 4 AT SAN JOSE STATE OCT. 11 COLORADO STATE OCT. 19 AT WYOMING OCT. 26 AIR FORCE

NOV. 2 AT NEVADA NOV. 9 HAWAI'I NOV. 16 AT BOISE STATE NOV. 30 UTAH STATE

OB - #4 9	עעעו	حلنك	Цi	ינון	LLD	Ш	Ш	علا	ועא	لثلكام			_	_			_	_	_		HE UNI	VE II	Ш	U	r III	EW	ШЕ	ňΙL	-1
018	Sheriron Jone	es									Trae Hall									2018 Data	Onnerer	D.v.e.L	- ۲۷	TD	10	n	. اد ۷	TO	
18 te	Opponent	C-A-I	Yds	TD	LG R	ush	Yds	TD	ıg	2018 Date	Opponent	C-A-I	Yds	TD	LG	Rush	Vds	TD	ıG	Date Sept 1	Opponent UIW	Rush 4	<u>Yds</u> 16	<b>TD</b> 0	<u>LG</u> 6	Rec 0	Yds 0	<b>TD</b> 0	
pt 1	UIW	1-3-0	22	1		4	18	0	8	Sept 1	UIW	CAI	103		l Not P					Sept 8	at WISC	2	14	0	13	0	0	0	
pt 8	at WISC	9-16-2	79	1	17	7	5	0	3	Sept 8	at WISC				Not P					Sept 15	at NMSU	1	0	0	0	0	0	0	
pt 15	at NMSU	12-19-1	127	0	22	7	7	0	16	Sept 15	at NMSU			Dic	Not P	lay				Sept 29	LIBERTY	0	0	0	0	0	0	0	
pt 29	LIBERTY	15-27-3	312	4		6	44	0	32		LIBERTY				Not P	,	_	_		Oct 6	at UNLV	4	18	0	12	. 0	0	0	
t 6	at UNLV	13-20-0	250	4		8	72	0	20	Oct 6	at UNLV	0-0-0	0	0		1	6	0	6	Oct 13	at CSU				d Not P	,			
t 13 t 20	at CSU FS	12-20-0 15-32-1	165 132	2 1		9 10	35 42	0	13 19	Oct 13 Oct 20	at CSU FS				d Not P d Not P					Oct 20 Oct 27	FS at USU	1	-1	0 0	d Not P 0	Piay 2	27	0	2
t 27	at USU	10-25-3	110	0		3	-4	0	5	Oct 27	at USU				Not P					Nov 3	SDSU	11	45	0	11	0	0	0	•
ov 3	SDSU				Not Play	-		•	-	Nov 3	SDSU				Not P					Nov 10	at AFA	12	67	1	24	1	4	0	
ov 10	at AFA	6-9-1	114	0	56	6	-6	0	8	Nov 10	at AFA				Not P	,				Nov 16	BSU	7	23	1	8	0	0	0	
ov 16	BSU	8-13-1	103	0		12	56	0	18	Nov 16	BSU				Not P	,				Nov 24	WYO	1	3	0	3	0	0	0	
ov 24 <b>OTAL</b>	WYO	1-3-0 <b>102-187-1</b> 2	3 2 <b>1417</b>	0 <b>13</b>		6 <b>78</b>	17 <b>286</b>	0 <b>0</b>	15 <b>32</b>	Nov 24 TOTAL	WY0	0-0-0	0	Dic <b>0</b>	Not P	1 <b>1</b>	6	0	6	TOTAL		43	185	2	24	3	31	0	2
)19										2019										2019 Date	Opponent	Rush	Yds	TD	LG	Rec	Yds	TD	!
ate	Opponent	C-A-I	Yds	TD	LG R	<u>ush</u>	Yds	TD	LG	Date	Opponent	C-A-I	Yds	TD	LG	Rush	Yds	TD	<u>LG</u>	Aug 31	SHSU								
•										· ·	SHSU									Sept 14	at ND								
	at ND									Sept 14										Sept 21	NMSU								
	NMSU at LIBERTY									Sept 21	at LIBERTY									Sept 28 Oct 4	at LIBERTY at SJSU								
ct 4	at SJSU									Oct 4	at SJSU									Oct 11	CSU								
ct 11	CSU									Oct 11	CSU									Oct 19	at WYO								
t 19	at WYO									Oct 19	at WYO									Oct 26	HAW								
t 26	HAW									Oct 26	HAW									Nov 2	at NEV								
ov 2	at NEV									Nov 2	at NEV									Nov 9	AFA								
ov 9	AFA									Nov 9	AFA									Nov 16	at BSU								
ov 16	at BSU										at BSU									Nov 30	USU	0	•	•		•		٥	
ov 30 OTAL	USU	0-0-0	0	0	-	0	0	0	0	Nov 30 TOTAL	USU	0-0-0	0	0	0	0	0	0	0	TOTAL CAREER		47	0 188	0 2	0 24	0 3	0 31	0	2
REER		102-187-1	2 1417	13	79 7	78	286	0	32	CAREER		0-0-0	0	0	0	1	6	0	6	RB - #6 B	ryson Carroll (s	pent 201	.7 seas	on as	a qua	ırterbac	:k)		
	Tevaka Tuioti	į									Brandt Hugh	es								2017						_			
17										2019										Date	Opponent	Rush	Yds				Yds	TD	
nte	Opponent	<b>C-A-I</b> 1-1-0	<b>Yds</b> 9	<b>TD</b> 0		ush O	Yds 0		<u>LG</u> 0	Date Aug 21	Opponent	C-A-I	Yas	טו	LG	Rush	Yas	טו	<u>LG</u>	Sept 2	ACU				d Not P	,			
pt 2 pt 9	ACU NMSU	10-19-0	151	2		2	8	0	5	Aug 31 Sept 14	SHSU at ND									Sept 9 Sept 14	NMSU at BSU				d Not P d Not P	,			
	at BSU	10 15 0	131		Not Play		Ü	U	,	Sept 21										Sept 23	at Tulsa	1	10		10	0	0	0	
	at Tulsa				Not Play						at LIBERTY									Sept 30	AFA	-			d Not P		-	-	
	AFA				Not Play					Oct 4	at SJSU									Oct 14	at FS				d Not P	,			
ct 14	at FS	13-24-1	200	0	44	5	14	0	10	Oct 11	CSU									Oct 20	CSU			Did	d Not P	Play			
ct 20	CSU	5-16-0	84	1		9	62	0	27	Oct 19	at WYO									Oct 28	at WYO				Not P				
ct 28	at WYO	8-17-3	47	0		3	3	0	2	Oct 26	HAW									Nov 4	USU				d Not P	,			
ov 4	USU TA&M	8-15-0	54 4	0		5 2	39 9	1	34 9	Nov 2 Nov 9	at NEV AFA									Nov 11	TA&M UNLV				d Not P	,			
ov 11 ov 17	UNLV	2-6-0	4		Not Play	2	9	U	9	Nov 16	at BSU									Nov 17 Nov 24	at SDSU			Dia	d Not P	riay			
ov 24	at SDSU	10-20-2	156	1	,	2	7	0	4	Nov 30	USU									TOTAL	at 3D30	1	10	0	10	0	0	0	
OTAL		57-118-6	705	4	62 2	28	142	1	34	TOTAL		0-0-0	0	0	0	0	0	0	0	2018									
				4																			V-I-	TD	LG	Rec	Yds	TD	I
018 ate	Onnonent	C-A-I	Vds		IG RI	ısh	Vds	TD	ıG		awrence "L.O	." Johnson	1							Date	Opponent	Rush	Yas		I Not P	Play			
ite	<b>Opponent</b> UIW		<u>Yds</u> 327	TD		<u>ush</u> 11	<b>Yds</b> 54		<u>LG</u> 20	2019				TD	LG	Rush	Yds	TD	LG	Date Sept 1	UIW	Rush	Yas	Did	d Not P	,			
te pt 1	Opponent UIW at WISC	<b>C-A-I</b> 13-21-1 5-8-0	<b>Yds</b> 327 55		69 1	<u>ush</u> 11 1	<b>Yds</b> 54 4	<b>TD</b> 1 0	<b>LG</b> 20 4		Opponent			TD	LG	Rush	Yds	TD	<u>LG</u>	Date Sept 1 Sept 8		Rush	Yas	Did Did	d Not P d Not P d Not P	Play			
pt 1 pt 8	UIW	13-21-1	327	TD 4 1	69 1	11 1	54	1	20	2019 Date	<b>Opponent</b> SHSU			TD	LG	Rush	Yds	TD	<u>LG</u>	Date Sept 1 Sept 8 Sept 15	UIW at WISC	Rush	Yas	Did Did Did	d Not P	Play Play			
pt 1 pt 8 pt 15	UIW at WISC	13-21-1	327	TD 4 1	69 1 13 Not Play	11 1	54	0	20	<b>2019 Date</b> Aug 31	Opponent SHSU at ND			TD	LG	Rush	Yds	TD	<u>LG</u>	Date Sept 1 Sept 8 Sept 15	UIW at WISC at NMSU	Rush	Yas	Did Did Did Did Did	d Not P d Not P d Not P d Not P	Play Play Play Play Play			
pt 1 pt 8 pt 15 pt 29 et 6	UIW at WISC at NMSU LIBERTY at UNLV	13-21-1 5-8-0	327 55	TD  4 1 Did 0 Did	69 1 13 Not Play 22 Not Play	11 1 3	54 4	0	20 4	2019 Date Aug 31 Sept 14 Sept 21 Sept 28	Opponent SHSU at ND NMSU at LIBERTY			TD	LG	Rush	Yds	TD	<u>LG</u>	Sept 1 Sept 8 Sept 15 Sept 29 Oct 6 Oct 13	UIW at WISC at NMSU LIBERTY at UNLV at CSU	Rush	Yas	Did Did Did Did Did Did	d Not P d Not P d Not P d Not P d Not P	Play Play Play Play Play Play			
te pt 1 pt 8 pt 15 pt 29 t 6 t 13	at WISC at NMSU LIBERTY at UNLV at CSU	13-21-1 5-8-0	327 55	TD  4 1 Did 0 Did Did	69 1 13 Not Play 22 Not Play Not Play	11 1 3	54 4	0	20 4	2019 Date Aug 31 Sept 14 Sept 21 Sept 28 Oct 4	Opponent SHSU at ND NMSU at LIBERTY at SJSU			TD	LG	Rush	Yds	TD	<u>LG</u>	Sept 1 Sept 8 Sept 15 Sept 29 Oct 6 Oct 13 Oct 20	UIW at WISC at NMSU LIBERTY at UNLV at CSU FS	Rush	Yas	Did Did Did Did Did Did	d Not P d Not P d Not P d Not P d Not P d Not P	Play Play Play Play Play Play Play			
pt 1 pt 8 pt 15 pt 29 ct 6 ct 13	UIW at WISC at NMSU LIBERTY at UNLV at CSU FS	13-21-1 5-8-0	327 55	TD  4 1 Did 0 Did Did Did	69 1 13 Not Play 22 Not Play Not Play Not Play	11 1 3	54 4	0	20 4	2019 Date Aug 31 Sept 14 Sept 21 Sept 28 Oct 4 Oct 11	Opponent SHSU at ND NMSU at LIBERTY at SJSU CSU			TD	LG	Rush	Yds	TD	<u>LG</u>	Date Sept 1 Sept 8 Sept 15 Sept 29 Oct 6 Oct 13 Oct 20 Oct 27	UIW at WISC at NMSU LIBERTY at UNLV at CSU FS at USU	Rush	Yas	Did Did Did Did Did Did Did	d Not P	Play Play Play Play Play Play Play			
pt 1 pt 8 pt 15 pt 29 ct 6 ct 13 ct 20	at WISC at NMSU LIBERTY at UNLV at CSU FS at USU	13-21-1 5-8-0	327 55	4 1 Did 0 Did Did Did Did	69 1 13 Not Play 22 Not Play Not Play Not Play Not Play	11 1 3	54 4	0	20 4	2019 Date Aug 31 Sept 14 Sept 21 Sept 28 Oct 4 Oct 11 Oct 19	Opponent SHSU at ND NMSU at LIBERTY at SJSU CSU at WYO			TD	LG	Rush	Yds	TD	<u>LG</u>	Sept 1 Sept 8 Sept 15 Sept 29 Oct 6 Oct 13 Oct 20 Oct 27 Nov 3	UIW at WISC at NMSU LIBERTY at UNLV at CSU FS at USU SDSU	Rush	Yas	Did Did Did Did Did Did Did Did	d Not P d Not P	Play Play Play Play Play Play Play Play			
ept 1 ept 8 ept 15 ept 29 ct 6 ct 13 ct 20 ct 27 ov 3	UIW at WISC at NMSU LIBERTY at UNLV at CSU FS at USU SDSU	13-21-1 5-8-0	327 55	4 1 Did 0 Did Did Did Did	69 1 13 Not Play 22 Not Play Not Play Not Play Not Play Not Play	11 1 3	54 4	0	20 4	2019 Date Aug 31 Sept 14 Sept 21 Sept 28 Oct 4 Oct 11 Oct 19 Oct 26	Opponent SHSU at ND NMSU at LIBERTY at SJSU CSU at WYO HAW			TD	LG	Rush	Yds	TD	<u>LG</u>	Sept 1 Sept 8 Sept 15 Sept 29 Oct 6 Oct 13 Oct 20 Oct 27 Nov 3 Nov 10	UIW at WISC at NMSU LIBERTY at UNLV at CSU FS at USU SDSU at AFA			Did Did Did Did Did Did Did Did	d Not P	Play Play Play Play Play Play Play Play	0	0	
ept 1 ept 8 ept 15 ept 29 et 6 et 13 et 20 et 27 ev 3 ev 10	at WISC at NMSU LIBERTY at UNLV at CSU FS at USU SDSU at AFA	13-21-1 5-8-0	327 55	TD  4 1 Did 0 Did Did Did Did Did Did Did	69 1 13 Not Play 22 Not Play Not Play Not Play Not Play	11 1 3	54 4	0	20 4	2019 Date Aug 31 Sept 14 Sept 21 Sept 28 Oct 4 Oct 11 Oct 19	Opponent SHSU at ND NMSU at LIBERTY at SJSU CSU at WYO			TD	LG	Rush	Yds	TD	<u>LG</u>	Date Sept 1 Sept 8 Sept 15 Sept 29 Oct 6 Oct 13 Oct 20 Oct 27 Nov 3 Nov 10 Nov 16	UIW at WISC at NMSU LIBERTY at UNLV at CSU FS at USU SDSU	9 3	35 4	Did Did Did Did Did Did Did Did	d Not P d Not P	Play Play Play Play Play Play Play Play	0 0	0 0	
pt 1 pt 8 pt 15 pt 29 ct 6 ct 13 ct 20 ct 27 ov 3 ov 10 ov 16	at WISC at NMSU LIBERTY at UNLV at CSU FS at USU SDSU at AFA BSU	13-21-1 5-8-0	327 55	TD  4 1 Did 0 Did Did Did Did Did Did Did Did	13 Not Play 22 Not Play Not Play Not Play Not Play Not Play Not Play	11 1 3	54 4	0	20 4	2019 Date Aug 31 Sept 14 Sept 21 Sept 28 Oct 4 Oct 11 Oct 19 Oct 26 Nov 2	Opponent SHSU at ND NMSU at LIBERTY at SJSU CSU at WYO HAW at NEV AFA			TD	LG	Rush	Yds	TD	<u>LG</u>	Sept 1 Sept 8 Sept 15 Sept 29 Oct 6 Oct 13 Oct 20 Oct 27 Nov 3 Nov 10	UIW at WISC at NMSU LIBERTY at UNLV at CSU FS at USU SDSU at AFA BSU	9	35	Did Did Did Did Did Did Did Did Did	d Not P	Play Play Play Play Play Play Play Play			
ept 1 ept 8 ept 15 ept 29 ct 6 ct 13 ct 20 ct 27 ov 3 ov 10 ov 16 ov 24	at WISC at NMSU LIBERTY at UNLV at CSU FS at USU SDSU at AFA BSU	13-21-1 5-8-0	327 55 57	TD  4 1 Did 0 Did	69 13 Not Play 22 Not Play	11 1 3	54 4	1 0	20 4	2019 Date Aug 31 Sept 14 Sept 21 Sept 28 Oct 4 Oct 11 Oct 19 Oct 26 Nov 2 Nov 9 Nov 16 Nov 30	Opponent SHSU at ND NMSU at LIBERTY at SJSU CSU at WYO HAW at NEV AFA	C-A-I		TD	LG					Date Sept 1 Sept 8 Sept 15 Sept 29 Oct 6 Oct 13 Oct 20 Oct 27 Nov 3 Nov 10 Nov 16 Nov 24	UIW at WISC at NMSU LIBERTY at UNLV at CSU FS at USU SDSU at AFA BSU	9 3	35 4	Did Did Did Did Did Did Did Did Did O	d Not P	Play Play Play Play Play Play Play Play	0	0	
ept 1 ept 8 ept 15 ept 29 ct 6 ct 13 ct 20 ct 27 ov 3 ov 10 ov 16 ov 24 OTAL	at WISC at NMSU LIBERTY at UNLV at CSU FS at USU SDSU at AFA BSU	13-21-1 5-8-0 6-14-1	327 55 57	TD  4 1 Did 0 Did	69 13 Not Play 22 Not Play	11 1 3	54 4 42	1 0	20 4 28	2019 Date Aug 31 Sept 14 Sept 21 Sept 28 Oct 4 Oct 11 Oct 19 Oct 26 Nov 2 Nov 9 Nov 16	Opponent SHSU at ND NMSU at LIBERTY at SJSU CSU at WYO HAW at NEV AFA at BSU			<u>TD</u>	LG O	Rush 0	Yds 0	<u>TD</u>		Sept 1 Sept 8 Sept 15 Sept 29 Oct 6 Oct 13 Oct 20 Oct 27 Nov 3 Nov 10 Nov 16 Nov 24 TOTAL	UIW at WISC at NMSU LIBERTY at UNLV at CSU FS at USU SDSU at AFA BSU	9 3 12	35 4 <b>39</b>	Did Did Did Did Did Did Did Did O O	d Not P 5 9	Play Play Play Play Play Play Play Play	0 <b>0</b>	0 <b>0</b>	
pt 1 pt 8 pt 15 pt 29 pt 16 pt 20 pt	UIW at WISC at NMSU LIBERTY at UNIV at CSU FS at USU SDSU at AFA BSU WYO	13-21-1 5-8-0 6-14-1 24-43-2	327 55 57 439	TD  4 1 Did 0 Did Did Did Did Did Did Did 5	69 13 Not Play 22 Not Play	11 1 3	54 4 42 <b>100</b>	1 0 0	20 4 28 <b>28</b>	2019 Date Aug 31 Sept 14 Sept 21 Sept 28 Oct 4 Oct 11 Oct 19 Oct 26 Nov 2 Nov 9 Nov 16 Nov 30 TOTAL  RB - #5 E	Opponent SHSU at ND NMSU at LIBERTY at SJSU CSU at WYO HAW at NEV AFA at BSU	C-A-I 0-0-0		<u>TD</u>	<u>LG</u>					Date Sept 1 Sept 8 Sept 15 Sept 29 Oct 6 Oct 13 Oct 20 Oct 27 Nov 3 Nov 10 Nov 16 Nov 24 TOTAL CAREER 2019 Date	UIW at WISC at NMSU LIBERTY at UNLV at CSU FS at USU SDSU at AFA BSU WYO	9 3 12 13	35 4 39 49	Did Did Did Did Did Did Did Did O O	d Not P 9 5 9 10	Play Play Play Play Play Play Play Play	0 <b>0</b>	0 0 0	
ppt 1 ppt 8 ppt 15 ppt 29 pt 6 pt 13 pt 20	UIW at WISC at NMSU LIBERTY at UNIV at CSU FS at USU SDSU at AFA BSU WYO  Opponent SHSU	13-21-1 5-8-0 6-14-1 24-43-2	327 55 57 439	TD  4 1 Did 0 Did Did Did Did Did Did Did 5	69 13 Not Play 22 Not Play	11 1 3	54 4 42 <b>100</b>	1 0 0	20 4 28 <b>28</b>	2019 Date Aug 31 Sept 14 Sept 21 Sept 28 Oct 4 Oct 11 Oct 19 Oct 26 Nov 2 Nov 9 Nov 16 Nov 30 TOTAL  RB - #5 E 2017	Opponent SHSU at ND NMSU at UBERTY at SISU CSU at WYO HAW at NEV AFA at BSU USU	0-0-0 nt	Yds	0	0	0	0	0	0	Date Sept 1 Sept 8 Sept 15 Sept 29 Oct 6 Oct 13 Oct 20 Oct 27 Nov 3 Nov 10 Nov 16 Nov 24 TOTAL CAREER  2019 Date Aug 31	UIW at WISC at NMSU LIBERTY at UNLV at CSU FS at USU SDSU at AFA BSU WYO  Opponent SHSU	9 3 12 13	35 4 39 49	Did Did Did Did Did Did Did Did O O O	d Not P 9 5 9 10	Play Play Play Play Play Play Play Play	0 0 0	0 0 0	
nate ppt 1 ppt 8 ppt 15 ppt 8 ppt 15 ppt 29 pt 6 pt 13 pt 29 pt 6 pt 13 pt 20	UIW at WISC at NMSU LIBERTY at UNIV at CSU FS at USU SDSU at AFA BSU WYO  Opponent SHSU at ND  Opponent SHSU at ND	13-21-1 5-8-0 6-14-1 24-43-2	327 55 57 439	TD  4 1 Did 0 Did Did Did Did Did Did Did 5	69 13 Not Play 22 Not Play	11 1 3	54 4 42 <b>100</b>	1 0 0	20 4 28 <b>28</b>	2019 Date Aug 31 Sept 14 Sept 21 Sept 28 Oct 4 Oct 11 Oct 19 Oct 26 Nov 9 Nov 16 Nov 30 TOTAL  RB - #5 D 2017 Date	Opponent SHSU at ND NMSU at UBERTY at SISU CSU at WYO HAW AFA at BSU USU  Opponent	C-A-I  0-0-0  Rush	Yds 0	O TD	0 LG	0 Rec	0 Yds	O TD	0	Date Sept 1 Sept 8 Sept 15 Sept 29 Oct 6 Oct 13 Oct 20 Nov 10 Nov 16 Nov 24 TOTAL CAREER  2019 Date Aug 31 Sept 14	UIW at WISC at NMSU LIBERTY at UNLV at CSU FS at USU SDSU at AFA BSU WYO  Opponent SHSU at ND	9 3 12 13	35 4 39 49	Did Did Did Did Did Did Did Did O O O	d Not P 9 5 9 10	Play Play Play Play Play Play Play Play	0 0 0	0 0 0	
pet 1 pept 1 pept 8 pept 15 pept 29 pet 6 pet 13 pet 20 pet 27 pet 20 pet 27 pet 29 pet 20 pet 20 pet 20 pet 21 pet 21 pet 21 pet 21	UIW at WISC at NMSU LIBERTY at UNIV at CSU FS at USU SDSU at AFA BSU WYO  Opponent SHSU at ND NMSU	13-21-1 5-8-0 6-14-1 24-43-2	327 55 57 439	TD  4 1 Did 0 Did Did Did Did Did Did Did 5	69 13 Not Play 22 Not Play	11 1 3	54 4 42 <b>100</b>	1 0 0	20 4 28 <b>28</b>	2019 Date Aug 31 Sept 14 Sept 21 Sept 28 Oct 4 Oct 11 Oct 19 Oct 26 Nov 2 Nov 9 Nov 16 Nov 30 TOTAL  RB - #5 D 2017 Date Sept 2	Opponent SHSU at ND NMSU at LIBERTY at SISU CSU att WYO HAW at NEV AFA at BSU USU Opponent ACU	0-0-0 nt	Yds	<b>0 TD</b> 0	0 LG 4	<b>0 Rec</b> 0	0	0	0	Date Sept 1 Sept 8 Sept 15 Sept 29 Oct 6 Oct 13 Oct 20 Nov 16 Nov 16 Nov 24 TOTAL CAREER  Aug 31 Sept 14 Sept 21	UIW at WISC at NMSU LIBERTY at UNLV at CSU FS at USU SDSU at AFA BSU WYO  Opponent SHSU at ND NMSU	9 3 12 13	35 4 39 49	Did Did Did Did Did Did Did Did O O O	d Not P 9 5 9 10	Play Play Play Play Play Play Play Play	0 0 0	0 0 0	
ppt 1 ppt 8 ppt 15 ppt 29 pt 6 pt 13 ppt 29 pt 6 pt 13 ppt 20 pt 2	UIW at WISC at NMSU LIBERTY at UNIV at CSU FS at USU SDSU at AFA BSU WYO  Opponent SHSU at ND NMSU at LIBERTY	13-21-1 5-8-0 6-14-1 24-43-2	327 55 57 439	TD  4 1 Did 0 Did Did Did Did Did Did Did 5	69 13 Not Play 22 Not Play	11 1 3	54 4 42 <b>100</b>	1 0 0	20 4 28 <b>28</b>	2019 Date Aug 31 Sept 14 Sept 21 Sept 28 Oct 4 Oct 11 Oct 19 Oct 26 Nov 2 Nov 9 Nov 16 Nov 30 TOTAL  RB - #5 D 2017 Date Sept 2 Sept 9	Opponent SHSU at ND NMSU at LIBERTY at SISU CSU at WYO HAW at NEV AFA at BSU USU  Opponent ACU NMSU	C-A-I  0-0-0  Rush	Yds 0	O TD O Dic	0 4 4 d Not P	<b>0</b> Rec  0  ay	0 Yds	O TD	0	Date Sept 1 Sept 8 Sept 15 Sept 29 Oct 6 Oct 13 Oct 20 Oct 27 Nov 3 Nov 10 Nov 16 Nov 24 TOTAL CAREER  2019 Date Aug 31 Sept 14 Sept 21 Sept 28	UIW at WISC at NMSU LIBERTY at UNLV at CSU FS at USU SDSU at AFA BSU WYO  Opponent SHSU at ND NMSU at LIBERTY	9 3 12 13	35 4 39 49	Did Did Did Did Did Did Did Did O O O	d Not P 9 5 9 10	Play Play Play Play Play Play Play Play	0 0 0	0 0 0	
pt te pt 1 pt 8 pt 15 pt 29 t 6 t 13 t 20 t 27 ov 3 ov 10 ov 16 ov 24 ov 17 ov 24 ov 17 pt 19 tte gg 31 pt 14 pt 21 pt 28 t 4	UIW at WISC at NMSU LIBERTY LIBERTY at UNIV at CSU FS at USU SDSU at AFA BSU WYO  Opponent SHSU at ND NMSU at LIBERTY at SISU	13-21-1 5-8-0 6-14-1 24-43-2	327 55 57 439	TD  4 1 Did 0 Did Did Did Did Did Did Did 5	69 13 Not Play 22 Not Play	11 1 3	54 4 42 <b>100</b>	1 0 0	20 4 28 <b>28</b>	2019 Date Aug 31 Sept 14 Sept 21 Sept 28 Oct 4 Oct 11 Oct 19 Oct 26 Nov 2 Nov 9 Nov 16 Nov 30 TOTAL  RB - #5 D 2017 Date Sept 2 Sept 9 Sept 14	Opponent SHSU at ND NMSU at IBERTY at SISU CSU at WYO HAW at NEV AFA at BSU USU  Opponent ACU NMSU at BSU	C-A-I  0-0-0  Rush	Yds 0	O O Dic	0 4 4 d Not Pi	O Rec O Olay	0 Yds	O TD	0	Date Sept 1 Sept 8 Sept 15 Sept 29 Oct 6 Oct 13 Oct 20 Oct 27 Nov 3 Nov 10 Nov 16 Nov 24 TOTAL CAREER  2019 Date Aug 31 Sept 14 Sept 14 Sept 28 Oct 4	UIW at WISC at NMSU LIBERTY at UNLV at CSU FS at USU SDSU at AFA BSU WYO  Opponent SHSU at ND NMSU at LIBERTY at LIBERTY at SJSU	9 3 12 13	35 4 39 49	Did Did Did Did Did Did Did Did O O O	d Not P 9 5 9 10	Play Play Play Play Play Play Play Play	0 0 0	0 0 0	
pt te pt 1 pt 8 pt 15 pt 29 t 6 t 13 t 20 t 27 ov 3 ov 10 ov 16 ov 24 ov 14 ov 14 ov 15 pt 19 tte pt 28 t 4 t 11	UIW at WISC at NMSU LIBERTY LIBERTY at UNIV at CSU FS at USU SDSU at AFA BSU WYO  Opponent SHSU at ND NMSU at LIBERTY at SISU	13-21-1 5-8-0 6-14-1 24-43-2	327 55 57 439	TD  4 1 Did 0 Did Did Did Did Did Did Did 5	69 13 Not Play 22 Not Play	11 1 3	54 4 42 <b>100</b>	1 0 0	20 4 28 <b>28</b>	2019 Date Aug 31 Sept 14 Sept 21 Sept 28 Oct 4 Oct 11 Oct 19 Oct 26 Nov 2 Nov 9 Nov 16 Nov 30 TOTAL  RB - #5 L 2017 Date Sept 2 Sept 9 Sept 14 Sept 23	Opponent SHSU at ND NMSU at NB SISU CSU at WYO HAW at NEV AFA at BSU USU  Opponent ACU NMSU at BSU at RSU at RSU at RSU AGE AGU	C-A-I  0-0-0  Rush	Yds 0	O O Dic Dic	0 4 4 d Not P	O Rec Olay lay lay lay lay	0 Yds	O TD	0	Date Sept 1 Sept 8 Sept 15 Sept 29 Oct 6 Oct 13 Oct 20 Oct 27 Nov 3 Nov 10 Nov 16 Nov 24 TOTAL CAREER  2019 Date Aug 31 Sept 14 Sept 21 Sept 28	UIW at WISC at NMSU LIBERTY at UNLV at CSU FS at USU SDSU at AFA BSU WYO  Opponent SHSU at ND NMSU at LIBERTY	9 3 12 13	35 4 39 49	Did Did Did Did Did Did Did Did O O O	d Not P 9 5 9 10	Play Play Play Play Play Play Play Play	0 0 0	0 0 0	
pet 1 pet 8 pet 15 pet 29 pet 6 pet 15 pet 29 pet 6 pet 13 pet 29 pet 6 pet 13 pet 29 pet 6 pet 13 pet 20 pet 20 pet 20 pet 20 pet 21 pet 22 pet 21 p	UIW at WISC at NMSU LIBERTY at UNIV at CSU FS at USU SDSU at AFA BSU WYO  Opponent SHSU at ND NMSU at LIBERTY at SISU CSU	13-21-1 5-8-0 6-14-1 24-43-2	327 55 57 439	TD  4 1 Did 0 Did Did Did Did Did Did Did 5	69 13 Not Play 22 Not Play	11 1 3	54 4 42 <b>100</b>	1 0 0	20 4 28 <b>28</b>	2019 Date Aug 31 Sept 14 Sept 21 Sept 28 Oct 4 Oct 11 Oct 19 Oct 26 Nov 2 Nov 9 Nov 16 Nov 30 TOTAL  RB - #5 D 2017 Date Sept 2 Sept 9 Sept 14	Opponent SHSU at ND NMSU at NB SISU CSU at WYO HAW at NEV AFA at BSU USU  Opponent ACU NMSU at BSU at RSU at RSU at RSU AGE AGU	C-A-I  0-0-0  Rush	Yds 0	O O Dic Dic Dic	0 4 4 d Not Pi d Not Pi d Not Pi	O Rec O O O O O O O O O O O O O O O O O O O	0 Yds	O TD	0	Date Sept 1 Sept 8 Sept 15 Sept 29 Oct 6 Oct 13 Oct 20 Oct 27 Nov 3 Nov 10 Nov 16 Nov 24 TOTAL CAREER  2019 Date Aug 31 Sept 14 Sept 24 Sept 24 Oct 4 Oct 11	UIW at WISC at NMSU LIBERTY at UNLV at CSU FS at USU SDSU at AFA BSU WYO  Opponent SHSU at ND NMSU at LIBERTY at LIBERTY at SJSU CSU	9 3 12 13	35 4 39 49	Did Did Did Did Did Did Did Did O O O	d Not P 9 5 9 10	Play Play Play Play Play Play Play Play	0 0 0	0 0 0	
pt 1 pt 8 pt 15 pt 29 t 6 t 13 t 20 t 15 pt 29 t 6 t 13 t 20 pt 10 pt 16 pt 24 pt 17 pt 19 tte g 31 pt 14 pt 21 pt 28 t 4 t 11 t 19 t 26	UIW at WISC at NMSU LIBERTY at UNIV at CSU FS at USU SDSU at AFA BSU WYO   Opponent SHSU at ND NMSU at LIBERTY at LSIV CSU at WYO	13-21-1 5-8-0 6-14-1 24-43-2	327 55 57 439	TD  4 1 Did 0 Did Did Did Did Did Did Did 5	69 13 Not Play 22 Not Play	11 1 3	54 4 42 <b>100</b>	1 0 0	20 4 28 <b>28</b>	2019 Date Aug 31 Sept 14 Sept 21 Sept 28 Oct 4 Oct 11 Oct 19 Oct 26 Nov 2 Nov 9 Nov 16 Nov 30 TOTAL  RB - #5 D 2017 Date Sept 2 Sept 9 Sept 14 Sept 23 Sept 30	Opponent SHSU at ND NMSU at NB AT UBERTY at SISU CSU at WYO HAW at NEV AFA at BSU USU  Opponent ACU NMSU at Tulsa AFA AFA	C-A-I  0-0-0  Rush	Yds 0	O O Dic Dic Dic Dic Dic	0 4 4 Not Pi d Not Pi	O Rec O Salay Sala	0 Yds	O TD	0	Date Sept 1 Sept 8 Sept 15 Sept 29 Oct 6 Oct 13 Oct 20 Nov 10 Nov 16 Nov 24 TOTAL CAREER  2019 Date Aug 31 Sept 14 Sept 21 Sept 28 Oct 4 Oct 11 Oct 19	UIW at WISC at NMSU LIBERTY at UNLV at CSU FS at USU SDSU at AFA BSU WYO  Opponent SHSU at ND NMSU at LIBERTY at SISU CSU at WYO  at WYO	9 3 12 13	35 4 39 49	Did Did Did Did Did Did Did Did O O	d Not P 9 5 9 10	Play Play Play Play Play Play Play Play	0 0 0	0 0 0	
pt 1 pt 8 pt 15 pt 29 t 6 tt 13 tt 20 tt 27 pv 3 pv 10 pv 16 pv 24 pt 19 pt 14 pt 21 pt 28 tt 4 tt 11 tt 19 tt 20 pt 14 pt 21 pt 28 pt 14 pt 21 pt 28 pt 14 pt 21 pt 28 pt 29	UIW at WISC at NMSU LIBERTY LIBERTY at UNIV at CSU FS at USU SDSU at AFA BSU WYO  Opponent SHSU at NID NMSU at LIBERTY at SISU CSU at WYO HAW at NEV AFA	13-21-1 5-8-0 6-14-1 24-43-2	327 55 57 439	TD  4 1 Did 0 Did Did Did Did Did Did Did 5	69 13 Not Play 22 Not Play	11 1 3	54 4 42 <b>100</b>	1 0 0	20 4 28 <b>28</b>	2019 Date Aug 31 Sept 14 Sept 23 Oct 4 Oct 11 Oct 19 Oct 26 Nov 2 Nov 9 Nov 16 Nov 30 TOTAL  RB - #5 D 2017 Date Sept 2 Sept 9 Sept 14 Sept 23 Sept 30 Oct 14 Oct 20 Oct 28	Opponent SHSU at ND NMSU at IBERTY at SISU CSU at WYO HAW at NEV AFA at BSU USU  Opponent ACU NMSU at BSU at Tulsa AFA at FS CSU at WYO	C-A-I  0-0-0  Rush	Yds 0	O Dic Dic Dic Dic Dic Dic	0  LG 4 4 il Not P	O  Rec Olay lay lay lay lay lay lay lay lay lay	0 Yds	O TD	0	Date Sept 1 Sept 8 Sept 15 Sept 29 Oct 6 Oct 13 Oct 20 Oct 27 Nov 3 Nov 10 Nov 16 Nov 24 TOTAL CAREER  2019 Date Aug 31 Sept 14 Sept 12 Sept 28 Oct 4 Oct 11 Oct 19 Oct 26 Nov 2 Nov 9	UIW at WISC at NMSU LIBERTY at UNLV at CSU FS at USU SDSU at AFA BSU WYO  Opponent SHSU at ND NMSU at LIBERTY at SJSU CSU at WYO HAW AFA	9 3 12 13	35 4 39 49	Did Did Did Did Did Did Did Did O O	d Not P 9 5 9 10	Play Play Play Play Play Play Play Play	0 0 0	0 0 0	
pt 1 pt 8 pt 15 pt 29 t 6 tt 27 tt 20 tt 27 pt 29 t 6 tt 27 pt 29 t 6 tt 27 pt 29 tt 6 tt 27 pt 29 tt 6 tt 27 pt 28 tt 4 tt 11 pt 28 tt 4 tt 19 tt 29 tt	UIW at WISC at NMSU LIBERTY at UNIV at CSU FS at USU SDSU at AFA BSU WYO  Opponent SHSU at NID NMSU at LIBERTY at SISU CSU at WYO HAW at NEV AFA at BSU	13-21-1 5-8-0 6-14-1 24-43-2	327 55 57 439	TD  4 1 Did 0 Did Did Did Did Did Did Did 5	69 13 Not Play 22 Not Play	11 1 3	54 4 42 <b>100</b>	1 0 0	20 4 28 <b>28</b>	2019 Date Aug 31 Sept 14 Sept 21 Sept 28 Oct 4 Oct 11 Oct 19 Oct 26 Nov 2 Nov 9 Nov 16 Nov 30 TOTAL  RB - #5 L 2017 Date Sept 2 Sept 9 Sept 14 Sept 23 Sept 30 Oct 14 Oct 28 Nov 4	Opponent SHSU at ND NMSU at IBERTY at SISU CSU at WYO HAW at NEV AFA at BSU USU  Opponent ACU NMSU at BSU at Tulsa AFA at FS at FS at FS at WO USU	C-A-I  0-0-0  Rush	Yds 0	O Dicc Dicc Dicc Dicc Dicc Dicc Dicc Dic	0 4 4 di Not Pi di Not Pi	O  Rec O lay	0 Yds	O TD	0	Date Sept 1 Sept 8 Sept 15 Sept 29 Oct 6 Oct 13 Oct 20 Oct 27 Nov 3 Nov 10 Nov 16 Nov 24 TOTAL CAREER  2019 Date Aug 31 Sept 14 Sept 21 Sept 28 Oct 4 Oct 11 Oct 19 Oct 26 Nov 9 Nov 16	UIW at WISC at NMSU LIBERTY at UNLV at CSU FS at USU SDSU at AFA BSU WYO  Opponent SHSU at ND NMSU at LIBERTY at SISU CSU at WYO HAW at NEV AFA at BSU	9 3 12 13	35 4 39 49	Did Did Did Did Did Did Did Did O O	d Not P 9 5 9 10	Play Play Play Play Play Play Play Play	0 0 0	0 0 0	
pet 1 ppt 8 ppt 15 ppt 8 ppt 15 ppt 29 pt 29 pt 27 pt 20 pt 27 pt 20 pt 27 pt 27 pt 27 pt 28 pt 14 pt 12 pt 28 pt 14 ppt 14 ppt 21 ppt 28 pt 14 ppt 21 ppt 28 pt 14 ppt 21 ppt 28 pt 29 pt 29 pt 16 pt 20 pt 29 pt 20 pt	UIW at WISC at NMSU LIBERTY at UNIV at CSU FS at USU SDSU at AFA BSU WYO  Opponent SHSU at NID NMSU at LIBERTY at SISU CSU at WYO HAW at NEV AFA at BSU	13-21-1 5-8-0 6-14-1 24-43-2 C-A-I	327 55 57 439 Yds	TD  4 1 Did 0 Did Did Did Did Did Did Did 5 TD	69 13 Not Play 22 Not Play LG Rt	11 1 3	100 Yds	1 0 0	20 4 28 28	2019 Date Aug 31 Sept 14 Sept 21 Sept 28 Oct 4 Oct 11 Oct 19 Oct 26 Nov 2 Nov 9 Nov 16 Nov 30 TOTAL  RB - #5 D 2017 Date Sept 2 Sept 9 Sept 14 Sept 30 Oct 14 Oct 20 Oct 28 Nov 4 Nov 11	Opponent SHSU at ND NMSU at LIBERTY at SISU CSU at NPO HAW at NEV AFA at BSU USU  Opponent ACU NMSU at BSU AFA at FS CSU at Tilsa AFA at FS CSU USU TA&M	C-A-I  0-0-0  Rush	Yds 0	O Dicc Dicc Dicc Dicc Dicc Dicc Dicc Dic	0 4 4 il Not Pid Not P	O O lay	0 Yds	O TD	0	Date Sept 1 Sept 8 Sept 15 Sept 29 Oct 6 Oct 13 Oct 20 Nov 10 Nov 16 Nov 2 TOTAL CAREER  2019 Date Aug 31 Sept 14 Sept 21 Sept 28 Oct 4 Oct 11 Oct 19 Oct 26 Nov 2 Nov 9 Nov 16 Nov 30	UIW at WISC at NMSU LIBERTY at UNLV at CSU FS at USU SDSU at AFA BSU WYO  Opponent SHSU at ND NMSU at LIBERTY at SISU CSU at WYO HAW AT NEV AFA	9 3 12 13	35 4 39 49 Yds	Did	1 d Not P d No	Play Play Play Play Play Play Play Play	0 0 0	0 0 0	1
pt 1 pt 8 pt 15 pt 15 pt 18 pt 15 pt 16 ct 13 ct 20 ct 27 pv 10 pv 16 pv 24 pt 14 pt 21 pt 18 pt 14 pt 21 pt 28 ct 11 ct 19 pt 29 pv 10 pv	UIW at WISC at NMSU LIBERTY at UNIV at CSU FS at USU SDSU at AFA BSU WYO  Opponent SHSU at NID NMSU at LIBERTY at SISU CSU at WYO HAW at NEV AFA at BSU	13-21-1 5-8-0 6-14-1 24-43-2 C-A-I	327 55 57 439 Yds	TD 4 1 Did 0 Did Did Did Did Did Did Did TD TD TD	69 13 Not Play 22 Not Play Not	11 1 3 15 ush	54 4 42 100 Yds	1 0 0	20 4 28 28 28 LG	2019 Date Aug 31 Sept 14 Sept 21 Sept 28 Oct 4 Oct 11 Oct 19 Oct 26 Nov 2 Nov 9 Nov 16 Nov 30 TOTAL  RB - #5 D 2017 Date Sept 2 Sept 9 Sept 14 Sept 23 Sept 30 Oct 14 Oct 20 Oct 28 Nov 11 Nov 17	Opponent SHSU at ND NMSU at LIBERTY at SISU CSU at WYO HAW at NEV AFA at BSU USU  Opponent ACU NMSU at BSU at Tulsa AFA at FS CSU at WYO USU USU	C-A-I  0-0-0  Rush	Yds 0	O Dicc Dicc Dicc Dicc Dicc Dicc Dicc Dic	0 4 4 di Not Pi di Not Pi	O O lay	0 Yds	O TD	0	Date Sept 1 Sept 8 Sept 15 Sept 29 Oct 6 Oct 13 Oct 20 Oct 27 Nov 3 Nov 10 Nov 16 Nov 24 TOTAL CAREER  2019 Date Aug 31 Sept 14 Sept 21 Sept 28 Oct 4 Oct 11 Oct 19 Oct 26 Nov 9 Nov 16	UIW at WISC at NMSU LIBERTY at UNLV at CSU FS at USU SDSU at AFA BSU WYO  Opponent SHSU at ND NMSU at LIBERTY at SISU CSU at WYO HAW at NEV AFA at BSU	9 3 12 13	35 4 39 49	Did Did Did Did Did Did Did Did O O	d Not P 9 5 9 10	Play Play Play Play Play Play Play Play	0 0 0	0 0 0	1
ept 1 ept 8 ept 15 ept 8 ept 15 ept 29 ct 6 ct 13 ct 20 ct 27 ov 3 ov 16 ev 24 ept 15 ept 29 ct 27 ev 29 et 27 ev 20 ev 20 ev 21 ev 20 ev	UIW at WISC at NMSU LIBERTY at UNIV at CSU FS at USU SDSU at AFA BSU WYO  Opponent SHSU at NID NMSU at LIBERTY at SISU CSU at WYO HAW at NEV AFA at BSU	13-21-1 5-8-0 6-14-1 24-43-2 C-A-I	327 55 57 439 Yds	TD 4 1 Did 0 Did Did Did Did Did Did Did TD TD TD	69 13 Not Play 22 Not Play Not	11 1 3 15 ush	100 Yds	1 0 0	20 4 28 28	2019 Date Aug 31 Sept 14 Sept 21 Sept 28 Oct 4 Oct 11 Oct 19 Oct 26 Nov 2 Nov 9 Nov 16 Nov 30 TOTAL  RB - #5 D 2017 Date Sept 2 Sept 9 Sept 14 Sept 23 Sept 30 Oct 14 Oct 20 Oct 28 Nov 11 Nov 17	Opponent SHSU at ND NMSU at LIBERTY at SISU CSU at NPO HAW at NEV AFA at BSU USU  Opponent ACU NMSU at BSU AFA at FS CSU at Tilsa AFA at FS CSU USU TA&M	C-A-I  0-0-0  Rush	Yds 0	O Dicc Dicc Dicc Dicc Dicc Dicc Dicc Dic	0 4 4 il Not Pid Not P	O O lay	0 Yds	O TD	<b>०</b>	Date Sept 1 Sept 8 Sept 15 Sept 29 Oct 6 Oct 13 Oct 20 Nov 10 Nov 16 Nov 2 TOTAL CAREER  2019 Date Aug 31 Sept 14 Sept 21 Sept 28 Oct 4 Oct 11 Oct 19 Oct 26 Nov 2 Nov 9 Nov 16 Nov 30	UIW at WISC at NMSU LIBERTY at UNLV at CSU FS at USU SDSU at AFA BSU WYO  Opponent SHSU at ND NMSU at LIBERTY at SISU CSU at WYO HAW at NEV AFA at BSU	9 3 12 13	35 4 39 49 Yds	Did	1 d Not P d No	Play Play Play Play Play Play Play Play	0 0 0	0 0 0	1

INDIVIDU	ПL	G!	R	Œ	RI	<u> </u>	ME	HR	'HF	nm <sub>z</sub>										THE UN	IVER	511	Ψ (	IF I	EII	m	<b>4</b> ;;[]	<b>C</b> 0
RB - #24 Kentrail Moran	_	<u>ш</u>							RB - #32	Micah Gray									2019									
2017           Date         Opponent           Sept 2         ACU           Sept 9         NMSU	Rush 3	<b>Yds</b> 13		10 id Not		<b>Yds</b> 0	<b>TD</b>	<b>LG</b> 0	2018 Date Sept 1 Sept 8	Opponent UIW at WISC	7 0	<b>Yds</b> 23 0	0 0	6 0	0 0	<b>Yds</b> 0 0	<b>TD</b> 0 0	0	Date Aug 31 Sept 14 Sept 21	NMSU	Rush	Yds	TD	LG	Rec	Yds	TD	<u>LG</u>
Sept 14 at BSU Sept 23 at Tulsa Sept 30 AFA Oct 14 at FS	1	-1	D D O	id Not id Not id Not 0	Play Play 0	0	0	0	Sept 15 Sept 29 Oct 6 Oct 13	at NMSU LIBERTY at UNLV at CSU	0 0 0	0 0 0		0 0 0 id Not	,	0 0 0	0 0 0	0 0 0	Sept 28 Oct 4 Oct 11 Oct 19	at SJSU CSU at WYO								
Oct 20 CSU Oct 28 at WYO Nov 4 USU Nov 11 TA&M	4 1 1	6 1 3	0 0 0	id Not 2 1 3	0 0 0	0 0 0	0 0 0	0 0 0	Oct 20 Oct 27 Nov 3 Nov 10	FS at USU SDSU at AFA	0 0 0	0 0 0 0	0 0 0	0 0 0	0 0 0	0 0 0	0 0 0 0	0 0 0	Oct 26 Nov 2 Nov 9 Nov 16	HAW at NEV AFA at BSU								
Nov 17 UNLV Nov 24 at SDSU TOTAL	4 <b>14</b>	10 <b>32</b>	0 <b>0</b>	id Not 4 <b>10</b>	0 <b>0</b>	0 <b>0</b>	0 <b>0</b>	0 <b>0</b>	Nov 16 Nov 24 TOTAL	WYO	0 <b>7</b>	0 <b>23</b>	0 D <b>0</b>	0 id Not <b>6</b>	0 Play <b>0</b>	0 <b>0</b>	0 <b>0</b>	0 <b>0</b>	Nov 30 TOTAL CAREER		0 9	0 41	0	0 11	0 0	0 0	0	0
Date         Opponent           Sept 1         UIW           Sept 8         at WISC           Sept 15         at NMSU           Sept 29         LIBERTY           Oct 6         at UNLV           Oct 13         at CSU	Rush	Yds	D D D D	LG id Not id Not id Not id Not id Not id Not	Play Play Play Play Play Play	Yds	TD	<u>LG</u>	2019 Date Aug 31 Sept 14 Sept 21 Sept 28 Oct 4 Oct 11	NMSU at LIBERTY at SJSU CSU	Rush	Yds	TD	LG	Rec	Yds	TD	<u>LG</u>	RB - #34 2018 Date Sept 1 Sept 8 Sept 15 Sept 29 Oct 6	Opponent UIW at WISC at NMSU LIBERTY at UNLV	<b>Rush</b> 0 0	<b>Yds</b> 0 0	Die	LG 0 0 d Not P d Not P d Not P	lay	<b>Yds</b> 0 0	<b>TD</b> 0 0	<b>LG</b> 0 0
Oct 20 FS Oct 27 at USU Nov 3 SDSU Nov 10 at AFA Nov 16 BSU Nov 24 WYO TOTAL	0	0	D D D	id Not id Not id Not id Not id Not id Not O	Play Play Play Play Play	0	0	0	Oct 19 Oct 26 Nov 2 Nov 9 Nov 16 Nov 30 TOTAL CAREER	at WYO HAW at NEV AFA at BSU USU	0 7	0 23	0	0	0	0	0	0	Oct 13 Oct 20 Oct 27 Nov 3 Nov 10 Nov 16 Nov 24 TOTAL	at CSU FS at USU SDSU at AFA BSU WYO	0	0	Die Die Die Die	d Not P	lay lay lay lay lay	0	0	0
2019 Date Opponent	Rush	Yds	TD	LG	Rec	Yds	TD	<u>LG</u>	RB - #33	Javohn Jones	•		·	·	·	·	Ĭ		2019		Ü	U	U	U	U	U	U	U
Aug 31 SHSU Sept 14 at ND Sept 21 NMSU Sept 28 at LIBERTY Oct 41 at SISU Oct 11 CSU Oct 19 at WYO Oct 26 HAW									2016 Date Sept 1 Sept 10 Sept 17 Oct 1 Oct 7 Oct 15	Opponent USD at NMSU at RU SJSU BSU vs. AFA	Rush 1	Yds -1	D D D		Play Play Play	Yds 0	<b>TD</b> 0	<b>LG</b> 0	Aug 31 Sept 14 Sept 21 Sept 28 Oct 4 Oct 11 Oct 19		Rush	Yds	TD	LG	Rec	Yds	TD	<u>LG</u>
Nov 2 at NEV Nov 9 AFA Nov 16 at BSU Nov 30 USU TOTAL CAREER	0 14	0 32	0	0 10	0	0	0	0	Oct 22 Oct 29 Nov 5 Nov 12 Nov 19 Nov 26	ULM at UH NEV at USU at CSU WYO	5	38	0 D D	11 id Not id Not id Not id Not id Not	0 Play Play Play Play	0	0	0	Oct 26 Nov 2 Nov 9 Nov 16 Nov 30 TOTAL	HAW at NEV AFA at BSU USU	0	0	0	0	0	0	0	0
RB - #28 Ahmari Davis									Dec 17 <b>TOTAL</b>	UTSA	6	37	D <b>0</b>	id Not <b>11</b>	Play <b>0</b>	0	0	0	CAREER		0	0	0	0	0	0	0	0
2018 Date Opponent	Rush	Yds	TD		Rec	Yds		LG	2017										WR - #3 2018	Elijah Lilly (Spe	ent 2016 a	and 20	17 sea	asons o	n defe	nse)		
Sept 1 UIW Sept 8 at WISC	7 1	39 3	0	15 3	1 0	-2 0	0	0 0	Date Sept 2	<b>Opponent</b> ACU	Rush 0	Yds 0	<b>TD</b> 0		<b>Rec</b> 0	Yds 0	<b>TD</b> 0	<b>LG</b> 0	Date Sept 1	Opponent UIW	Rush 1	<b>Yds</b> 14	<b>TD</b> 0	<b>LG</b> 14	Rec 2	<b>Yds</b> 61	<b>TD</b>	<b>LG</b> 51
Sept 15 at NMSU Sept 29 LIBERTY	21 9	74 18	4 0	16 5	0	0	0	0	Sept 9 Sept 14	NMSU at BSU				id Not id Not					Sept 8 Sept 15	at WISC at NMSU	1 0	-3 0	0	0	2 4	22 53	1	17 22
Oct 6 at UNLV Oct 13 at CSU	9 0	20 0	0	10 0	0	0	0	0	Sept 23 Sept 30	at Tulsa AFA				id Not id Not						LIBERTY at UNLV	2 1	22 19	0	25 19	3 1	57 74	0 1	24 74
Oct 20 FS	2	20	0	10	0	0	0	0	Oct 14	at FS			D	id Not	Play				Oct 13	at CSU	0	0	0	0	3	50	1	23
Oct 27 at USU Nov 3 SDSU	2	11	0 D	9 id Not	0 Play	0	0	0	Oct 20 Oct 28	CSU at WYO				id Not id Not					Oct 20 Oct 27	FS at USU	0 1	0 2	0	0 2	1	14 31	1	16 28
Nov 10 at AFA			D	id Not	Play				Nov 4	USU	•	•	D	id Not	Play		•	•	Nov 3	SDSU	0	0	0	0	1	12	0	12
Nov 16 BSU Nov 24 WYO				id Not id Not					Nov 11 Nov 17	TA&M UNLV	0	0		0 id Not	0 Play	0	0	0	Nov 10 Nov 16	at AFA BSU	1 0	3 0	0	3 0	1 0	1 0	0	1 0
TOTAL	51	185	4	16	1	-2	0	0	Nov 24 TOTAL	at SDSU	0 <b>0</b>	0 <b>0</b>	0 <b>0</b>	0 <b>0</b>	0 <b>0</b>	0 <b>0</b>	0 <b>0</b>	0 <b>0</b>	Nov 24 TOTAL	WYO	1	-1 <b>56</b>	0 <b>0</b>	0 <b>25</b>	0 <b>21</b>	0 <b>335</b>	0	0 <b>74</b>
2019 Date Opponent	Rush	Yds	TD	LG	Rec	Yds	TD	LG	2018										2019									
Aug 31 SHSU Sept 14 at ND Sept 21 NMSU Sept 28 at LIBERTY Oct 4 at SJSU Oct 11 CSU									Date Sept 1 Sept 8 Sept 15 Sept 29 Oct 6		0 3	<b>Yds</b> 0 4	D D	id Not id Not id Not id Not 0 4	Play	<b>Yds</b> 0 0	0 0	<b>LG</b> 0 0	Date Aug 31 Sept 14 Sept 21 Sept 28 Oct 4	at ND	Rush	Yds	TD	LG	Rec	Yds	TD	<u>LG</u>
Oct 19 at WYO Oct 26 HAW Nov 2 at NEV Nov 9 AFA Nov 16 at BSU Nov 30 USU									Oct 13 Oct 20 Oct 27 Nov 3 Nov 10 Nov 16	at CSU FS at USU SDSU at AFA BSU	0 0 0	0 0 0 0 0	0 0 0	0 0 0 0 id Not 0	0 0 0	0 0 0	0 0 0	0 0 0 0	Oct 11 Oct 19 Oct 26 Nov 2 Nov 9	CSU at WYO HAW at NEV AFA								
TOTAL CAREER	0 51	0 185	0 4	0 16	0 1	0 -2	0	0	Nov 24 TOTAL	MAO R20	0 <b>3</b>	0 <b>4</b>	0 <b>0</b>	0 <b>4</b>	0 <b>0</b>	0 <b>0</b>	0 <b>0</b>	0 <b>0</b>	Nov 16 Nov 30 TOTAL CAREER	at BSU USU	0 8	0 56	0	0 25	0 21	0 335	0 5	0 74

	וועוני		?][	<b>(</b> 4!	R	<b>=</b>	Bu	<u>P</u>	ηE	B	准何;	lii[=										THE UN	IVER.	5/1	Y O	F I	EW	me	<del> </del>	<b>CO</b>
	7 Anselem L	_	_		_		_			_	2019										2017									
2017 Date	Opponei	nt	Rush	Yds	TD	LG	Rec	Yds	TD	LG	Date Aug 31	Opponent SHSU	Rush	Yds	TD	LG	Rec	Yds	TD	LG	Date Sept 2	Opponent ACU	Rush 0	Yds 0	<b>TD</b> 0	<b>LG</b> 0	Rec 1	<b>Yds</b> 42	<b>TD</b> 0	<u>LG</u> 42
Sept 2	ACU	iit.	0	0	0	0	0	0	0	0	Sept 14	at ND									Sept 9	NMSU	0	0	0	0	0	0	0	0
Sept 9	NMSU		0	0	0	0	0	0	0	0	Sept 21	NMSU									Sept 14	at BSU	0	0	0	0	0	0	0	0
Sept 14 Sept 23			0	0	0	0	1	14 0	1	14 0	Sept 28 Oct 4	at LIBERTY at SJSU									Sept 23 Sept 30	at Tulsa AFA	0	0	0	0	1 0	6 0	0	6 0
Sept 30			0	0	0	0	0	0	0	0	Oct 11	CSU									Oct 14	at FS	0	0	0	0	2	49	0	36
Oct 14	at FS		0	0	0	0	. 2	45	0	23	Oct 19	at WYO									Oct 20	CSU	0	0	0	0	2	63	0	47
Oct 20 Oct 28	CSU at WYO					d Not F d Not F					Oct 26 Nov 2	HAW at NEV									Oct 28 Nov 4	at WYO USU	0	0	0	0	1	4 19	0	4 19
Nov 4	USU		0	0	0	0	0	0	0	0	Nov 9	AFA									Nov 11	TA&M	0	0	0	0	0	0	0	0
Nov 11			0	0	0	0	0	0	0	0	Nov 16	at BSU									Nov 17	UNLV	0	0	0	0	0	0	0	0
Nov 17 Nov 24	UNLV at SDSU		0	0	0	0	0	0	0	0	Nov 30 TOTAL	USU	0	0	0	0	0	0	0	0	Nov 24 TOTAL	at SDSU	0 <b>0</b>	0 <b>0</b>	0 <b>0</b>	0 <b>0</b>	1 9	-1 <b>185</b>	0 <b>0</b>	0 <b>47</b>
TOTAL	at 3D30		0	0	0	0	3	59	1	23	CAREER		0	0	0	0	0	0	0	0	2018		•	Ĭ	•	•			·	
2018												Aaron Molina									<u>Date</u>	Opponent	Rush	Yds	TD	LG	Rec	Yds	TD	
Date Sont 1	Opponer UIW	nt	Rush 0	Yds 0	<b>TD</b> 0	<b>LG</b> 0	Rec 2	<u>Yds</u> 37	<b>TD</b> 0	<u>LG</u> 37	2017 Data	Onnonont	Duch	Yds	TD	LG	Rec	Vdc	TD	ıc	Sept 1 Sept 8	UIW at WISC	0	0	0 Did	0 Not P	1 lav	40	0	40
Sept 1 Sept 8	at WISC		0	0	0	0	2	20	0	11	Date Sept 2	Opponent ACU	Rush 0	0	0	0	0	Yds 0	0	0	Sept 15	at NMSU				Not P	,			
Sept 15	at NMSU	J	0	0	0	0	2	28	0	22	Sept 9	NMSU	0	0	0	0	0	0	0	0	Sept 29	LIBERTY				Not P	,			
Sept 29			0	0	0	0	1	6	0	6	Sept 14	at BSU				d Not F	,				Oct 6 Oct 13	at UNLV at CSU				Not P Not P				
Oct 6 Oct 13	at UNLV at CSU		0	0	0	0	2	26 66	1	26 52	Sept 23 Sept 30	at Tulsa AFA				d Not F d Not F	,				Oct 20	FS				Not P				
Oct 20	FS		0	0	0	0	2	44	0	26	Oct 14	at FS	0	0	0	0	1	8	0	8	Oct 27	at USU				Not P				
Oct 27	at USU		•	٥		Not P		12		12	Oct 20	CSU	0	0	0	0	1	12	1	12	Nov 3 Nov 10	SDSU at AFA				Not P Not P	. *			
Nov 3 Nov 10	SDSU at AFA		0	0	0	0	1	12 77	1 0	12 56	Oct 28 Nov 4	at WYO USU	0	0	0	0	0	0	0	0	Nov 16	BSU				Not P				
Nov 16			0	0	0	0	0	0	0	0	Nov 11	TA&M	0	0	0	0	0	0	0	0	Nov 24	WYO				Not P	lay			
Nov 24	WYO		0	0	0	0	0	0	0	0	Nov 17	UNLV	0	0	0	0	0	0	0	0	TOTAL		0	0	0	0	1	40	0	40
TOTAL			0	0	0	0	16	316	2	56	Nov 24 TOTAL	at SDSU	0 <b>0</b>	0 <b>0</b>	0 <b>0</b>	0 <b>0</b>	0 <b>2</b>	0 <b>20</b>	0 <b>1</b>	0 <b>12</b>	2019									
2019 Date	Opponei	nt	Rush	Vds	TD	ıg	Rec	Yds	TD	ıG	2018										Date Aug 31	Opponent SHSU	Rush	Yds	TD	LG	Rec	Yds	TD	LG
Aug 31			Itusii	ius			nec	103	10		Date	Opponent	Rush	Yds	TD	LG	Rec	Yds	TD	LG	Sept 14	at ND								
Sept 14	at ND NMSU										Sept 1 Sept 8	UIW at WISC	0	0	Di 0	d Not P O	lay 0	0	0	0	Sept 21 Sept 28	NMSU at LIBERTY								
Sept 21		ТΥ									Sept 15	at NMSU	0	0	0	0	0	0	0	0	Oct 4	at SJSU								
Oct 4	at SJSU										Sept 29	LIBERTY				d Not P					Oct 11	CSU								
Oct 11 Oct 19	CSU at WYO										Oct 6 Oct 13	at UNLV at CSU				d Not F d Not F					Oct 19 Oct 26	at WYO HAW								
Oct 26	HAW										Oct 20	FS				d Not P	,				Nov 2	at NEV								
Nov 2	at NEV										Oct 27	at USU	0	0	0	0	3	49	0	31	Nov 9	AFA								
Nov 9	AFA										Nov 3	SDSU				d Not F	,				Nov 16 Nov 30	at BSU USU								
Nov 16 Nov 30											Nov 10 Nov 16	at AFA BSU	0	0	0	d Not F 0	1ay	15	0	15	TOTAL	030	0	0	0	0	0	0	0	0
TOTAL			0	0	0	0	0	0	0	0	Nov 24	WYO									CAREER		1	10	0	10	21	506	3	49
CAREER			0	0	0	0	19	375	3	56	TOTAL		0	0	0	0	4	64	0	31	1	Emmanuel Lo	gan-Gree	ne						
WR - #9 2019	) Jordan Kre	ess									2019 Date	Opponent	Rush	Yds	TD	LG	Rec	Yds	TD	LG	2019 <u>Date</u>	Opponent	Rush	Yds	TD	LG	Rec	Yds	TD	LG
Date	Opponer	nt	Rush	Yds	TD	LG	Rec	Yds	TD	LG	Aug 31										Aug 31									
Aug 31	SHSU at ND										Sept 14 Sept 21										Sept 14 Sept 21									
	NMSU											at LIBERTY										at LIBERTY								
	at LIBERT	ΤY									Oct 4	at SJSU									Oct 4	at SJSU								
Oct 4 Oct 11	at SJSU CSU										Oct 11 Oct 19	CSU at WYO									Oct 11 Oct 19	CSU at WYO								
Oct 11											Oct 26	HAW									Oct 26	HAW								
Oct 26											Nov 2	at NEV									Nov 2	at NEV								
Nov 2 Nov 9	at NEV AFA										Nov 9 Nov 16	AFA at RSII									Nov 9 Nov 16	AFA at BSU								
	at BSU										Nov 30	USU									Nov 30									
Nov 30											TOTAL		0	0	0	0	0	0	0	0	TOTAL		0	0	0	0	0	0	0	0
	USU			0	0	0	0	0	U	0	CAREER		0	0	0	0	6	84	1	31	1	3 Jonah Leyva								
TOTAL			0																											
TOTAL	USU L1 Cedric Pa	atterson									WR - #1:	GQ' Drennan									2019 Date	Opponent	Rush	Yds	TD	LG	Rec	Yds	TD	LG
TOTAL WR - #1				Yds	TD	LG	Rec	Yds	TD	<u>LG</u>		Opponent	Rush	Yds	TD	LG	Rec	Yds	TD	LG	Date Aug 31	SHSU	Rush	Yds	TD	LG	Rec	Yds	TD	<u>LG</u>
TOTAL  WR - #1 2018  Date  Sept 1	11 Cedric Pa Opponei UIW		ı III	Yds	Dio	l Not P	lay	Yds	TD	LG	<b>2016 Date</b> Sept 1	<b>Opponent</b> USD	0	0	0	0	1	26	1	26	Date Aug 31 Sept 14	SHSU at ND	Rush	Yds	TD	LG	Rec	Yds	TD	<u>LG</u>
WR - #1 2018 Date Sept 1 Sept 8	11 Cedric Pa Opponei UIW at WISC	nt	ı III	Yds	Dio Dio	d Not F d Not F	Play Play	Yds	TD	<u>LG</u>	2016 Date Sept 1 Sept 10	Opponent USD at NMSU	0 0	0	0	0	1 0	26 0	1 0	26 0	Date Aug 31 Sept 14 Sept 21	SHSU at ND NMSU	Rush	Yds	TD	LG	Rec	Yds	TU	<u>LG</u>
WR - #1 2018 Date Sept 1 Sept 8 Sept 15	11 Cedric Pa Opponei UIW	nt	ı III	Yds	Dic Dic Dic	l Not P	Play Play Play	Yds	TD	LG	<b>2016 Date</b> Sept 1	<b>Opponent</b> USD	0	0	0	0	1	26	1	26	Date Aug 31 Sept 14 Sept 21 Sept 28 Oct 4	SHSU at ND NMSU at LIBERTY at SJSU	Rush	Yds	TD	LG	Rec	Yds	TD	<u>LG</u>
WR - #1 2018 Date Sept 1 Sept 8 Sept 15 Sept 29 Oct 6	Opponer UIW at WISC at NMSU LIBERTY at UNLV	nt	ı III	Yds	Did Did Did Did Did	d Not F d Not F d Not F d Not F d Not F	Play Play Play Play Play	Yds	TD	<u>LG</u>	2016 Date Sept 1 Sept 10 Sept 17 Oct 1 Oct 7	Opponent USD at NMSU at RU SJSU BSU	0 0 0 1	0 0 0 10 0	0 0 0 0	0 0 0 10 0	1 0 3 0 1	26 0 23 0 11	1 0 0 0	26 0 11 0 11	Date Aug 31 Sept 14 Sept 21 Sept 28 Oct 4 Oct 11	SHSU at ND NMSU at LIBERTY at SJSU CSU	Rush	Yds	TD	LG	Rec	Yds	טד	<u>lg</u>
WR - #1 2018 Date Sept 1 Sept 8 Sept 15 Sept 29 Oct 6 Oct 13	Opponer UIW at WISC at NMSU LIBERTY at UNLV at CSU	nt	ı III	Yds	Did Did Did Did Did	d Not F d Not F d Not F d Not F d Not F d Not F	Play Play Play Play Play	Yds	TD	LG	2016 <u>Date</u> Sept 1 Sept 10 Sept 17 Oct 1 Oct 7 Oct 15	Opponent USD at NMSU at RU SJSU BSU vs. AFA	0 0 0 1 0	0 0 0 10 0	0 0 0 0 0	0 0 0 10 0	1 0 3 0 1 2	26 0 23 0 11 58	1 0 0 0 0 1	26 0 11 0 11 45	Date Aug 31 Sept 14 Sept 21 Sept 28 Oct 4 Oct 11 Oct 19	SHSU at ND NMSU at LIBERTY at SJSU CSU at WYO	Rush	Yds	TD	LG	Rec	Yds	TU	<u>LG</u>
WR - #1 2018 Date Sept 1 Sept 8 Sept 15 Sept 29 Oct 6	Opponer UIW at WISC at NMSU LIBERTY at UNLV at CSU FS	nt	ı III	Yds 0	Dio Dio Dio Dio Dio Dio	d Not F d Not F d Not F d Not F d Not F	Play Play Play Play Play	Yds 0	<b>TD</b>	<b>LG</b> 0	2016 Date Sept 1 Sept 10 Sept 17 Oct 1 Oct 7	Opponent USD at NMSU at RU SJSU BSU	0 0 0 1	0 0 0 10 0	0 0 0 0	0 0 0 10 0	1 0 3 0 1	26 0 23 0 11	1 0 0 0	26 0 11 0 11	Date Aug 31 Sept 14 Sept 21 Sept 28 Oct 4 Oct 11 Oct 19 Oct 26 Nov 2	SHSU at ND NMSU at LIBERTY at SJSU CSU at WYO HAW at NEV	Rush	Yds	TD	LG	Rec	Yds	TD	<u>LG</u>
TOTAL  WR - #1 2018  Date Sept 1 Sept 8 Sept 15 Sept 29 Oct 6 Oct 13 Oct 20 Oct 27 Nov 3	Opponer UIW at WISC at NMSU LIBERTY at UNLV at CSU FS at USU SDSU	nt	n III Rush	0	Dio Dio Dio Dio Dio Dio O	d Not F d Not F d Not F d Not F d Not F d Not F d Not F O	Play Play Play Play Play Play O	0	0	0	2016 <u>Date</u> Sept 1 Sept 10 Sept 17 Oct 1 Oct 7 Oct 15 Oct 22 Oct 29 Nov 5	Opponent USD at NMSU at RU SJSU BSU VS. AFA ULM at UH NEV	0 0 0 1 0 0 0	0 0 0 10 0 0 0	0 0 0 0 0 0	0 0 0 10 0 0 0 0	1 0 3 0 1 2 1 0	26 0 23 0 11 58 39 0	1 0 0 0 0 1 0 0	26 0 11 0 11 45 39 0	Aug 31 Sept 14 Sept 21 Sept 28 Oct 4 Oct 11 Oct 19 Oct 26 Nov 2 Nov 9	SHSU at ND NMSU at LIBERTY at SJSU CSU at WYO HAW at NEV AFA	Rush	Yds	TD	LG	Rec	Yds	TD	<u>LG</u>
TOTAL  WR - #1 2018  Date Sept 1 Sept 8 Sept 15 Sept 29 Oct 6 Oct 13 Oct 20 Oct 27 Nov 3 Nov 10	Oppones UIW at WISC at NMSU LIBERTY at UNLV at CSU FS at USU SDSU at AFA	nt	n III <u>Rush</u>		Did Did Did Did Did O Did O	d Not F d Not F d Not F d Not F d Not F d Not F O d Not F O	Play Play Play Play Play O Play O				2016 Date Sept 1 Sept 10 Sept 17 Oct 1 Oct 7 Oct 15 Oct 22 Oct 29 Nov 5 Nov 12	Opponent USD at NMSU at RU SJSU BSU VS. AFA ULIM at UH NEV at USU	0 0 0 1 0 0 0 0 0	0 0 0 10 0 0 0 0	0 0 0 0 0 0 0	0 0 0 10 0 0 0 0	1 0 3 0 1 2 1 0 0	26 0 23 0 11 58 39 0 0	1 0 0 0 0 1 0 0 0	26 0 11 0 11 45 39 0 0 41	Aug 31 Sept 14 Sept 21 Sept 28 Oct 4 Oct 11 Oct 19 Oct 26 Nov 2 Nov 9 Nov 16	SHSU at ND NMSU at LIBERTY at SJSU CSU at WYO HAW at NEV AFA at BSU	Rush	Yds	TD	LG	Rec	Yds	TD	<u>LG</u>
TOTAL  WR - #1 2018  Date Sept 1 Sept 8 Sept 15 Sept 29 Oct 6 Oct 13 Oct 20 Oct 27 Nov 3	Opponer UIW at WISC at NMSU LIBERTY at UNLV at CSU FS at USU SDSU at AFA BSU	nt	n III Rush	0	Did Did Did Did Did O Did O	d Not F d Not F d Not F d Not F d Not F d Not F d Not F O	Play Play Play Play Play O Play O	0	0	0	2016 <u>Date</u> Sept 1 Sept 10 Sept 17 Oct 1 Oct 7 Oct 15 Oct 22 Oct 29 Nov 5	Opponent USD at NMSU at RU SJSU BSU VS. AFA ULM at UH NEV	0 0 0 1 0 0 0	0 0 0 10 0 0 0	0 0 0 0 0 0	0 0 0 10 0 0 0 0	1 0 3 0 1 2 1 0	26 0 23 0 11 58 39 0	1 0 0 0 0 1 0 0	26 0 11 0 11 45 39 0	Aug 31 Sept 14 Sept 21 Sept 28 Oct 4 Oct 11 Oct 19 Oct 26 Nov 2 Nov 9	SHSU at ND NMSU at LIBERTY at SJSU CSU at WYO HAW at NEV AFA	Rush	Yds 0	TD 0	<u>LG</u>	Rec	Yds 0	0	LG
TOTAL  WR - #1 2018  Date Sept 1 Sept 8 Sept 15 Sept 29 Oct 6 Oct 13 Oct 20 Oct 27 Nov 3 Nov 10 Nov 16	Opponer UIW at WISC at NMSU LIBERTY at UNLV at CSU FS at USU SDSU at AFA BSU	nt	Rush  0 0	0	Did Did Did Did Did O Did O Did O	d Not F O d Not F	Play Play Play Play Play O Play O	0	0	0	2016 Date Sept 1 Sept 10 Sept 17 Oct 1 Oct 7 Oct 15 Oct 22 Oct 29 Nov 5 Nov 12 Nov 19 Nov 26 Dec 17	Opponent USD at NMSU at RU SJSU BSU vs. AFA ULM at UH NEV at USU at CSU	0 0 0 1 0 0 0 0 0 0 0	0 0 0 10 0 0 0 0 0 0	0 0 0 0 0 0 0 0	0 0 0 10 0 0 0 0 0 0	1 0 3 0 1 2 1 0 0 2 0 1	26 0 23 0 11 58 39 0 0 78 0 49	1 0 0 0 0 1 0 0 0 0 0	26 0 11 0 11 45 39 0 0 41 0 49	Aug 31 Sept 14 Sept 21 Sept 28 Oct 4 Oct 11 Oct 19 Oct 26 Nov 2 Nov 9 Nov 16 Nov 30	SHSU at ND NMSU at LIBERTY at SJSU CSU at WYO HAW at NEV AFA at BSU								
TOTAL  WR - #1 2018  Date Sept 1 Sept 8 Sept 15 Sept 29 Oct 6 Oct 13 Oct 20 Oct 27 Nov 3 Nov 10 Nov 16 Nov 24	Opponer UIW at WISC at NMSU LIBERTY at UNLV at CSU FS at USU SDSU at AFA BSU	nt	0 0 0	0 0	Did Did Did Did Did O Did O Did O	d Not F O d Not F O d Not F	Play Play Play Play Play O Play O Play	0 0	0 0	0 0	2016 Date Sept 1 Sept 10 Sept 17 Oct 1 Oct 7 Oct 15 Oct 22 Oct 29 Nov 5 Nov 12 Nov 19 Nov 26	Opponent USD at NMSU at RU SJSU BSU vs. AFA ULM at UH NEV at USU at CSU WYO	0 0 0 1 0 0 0 0 0 0	0 0 0 10 0 0 0 0 0	0 0 0 0 0 0 0 0	0 0 0 10 0 0 0 0 0	1 0 3 0 1 2 1 0 0 2 0	26 0 23 0 11 58 39 0 0 78 0	1 0 0 0 0 1 0 0 0 0	26 0 11 0 11 45 39 0 0 41 0 49	Aug 31 Sept 14 Sept 21 Sept 28 Oct 4 Oct 11 Oct 19 Oct 26 Nov 2 Nov 9 Nov 16 Nov 30	SHSU at ND NMSU at LIBERTY at SJSU CSU at WYO HAW at NEV AFA at BSU								
TOTAL  WR - #1 2018  Date Sept 1 Sept 8 Sept 15 Sept 29 Oct 6 Oct 13 Oct 20 Oct 27 Nov 3 Nov 10 Nov 16 Nov 24	Opponer UIW at WISC at NMSU LIBERTY at UNLV at CSU FS at USU SDSU at AFA BSU	nt	0 0 0	0 0	Did Did Did Did Did O Did O Did O	d Not F O d Not F O d Not F	Play Play Play Play Play O Play O Play	0 0	0 0	0 0	2016 Date Sept 1 Sept 10 Sept 17 Oct 1 Oct 7 Oct 15 Oct 22 Oct 29 Nov 5 Nov 12 Nov 19 Nov 26 Dec 17	Opponent USD at NMSU at RU SJSU BSU vs. AFA ULM at UH NEV at USU at CSU WYO	0 0 0 1 0 0 0 0 0 0 0	0 0 0 10 0 0 0 0 0 0	0 0 0 0 0 0 0 0	0 0 0 10 0 0 0 0 0 0	1 0 3 0 1 2 1 0 0 2 0 1	26 0 23 0 11 58 39 0 0 78 0 49	1 0 0 0 0 1 0 0 0 0 0	26 0 11 0 11 45 39 0 0 41 0 49	Aug 31 Sept 14 Sept 21 Sept 28 Oct 4 Oct 11 Oct 19 Oct 26 Nov 2 Nov 9 Nov 16 Nov 30	SHSU at ND NMSU at LIBERTY at SJSU CSU at WYO HAW at NEV AFA at BSU								

		R	$G_{i}$	R		B(t)	<u> </u>		B	<b>!!!f</b> !	nne -										THE UNI	VER	SIT	Y O	F II	EW	me	XICO	4
		_								2018											Andrew Ericks	n							
WK - #15	Thomas Vieir	a								Date	Opponent	Rush	Yds	TD	LG	Rec	Yds	TD	LG	2019			w.I			_		<b>-</b>	
Date	Opponent	Rush	Yds	TD	LG	Rec	Yds	TD	LG	Sept 1	UIW	0	0	0	0	2	43	0	34	Date Aug 31	Opponent SHSU	Rush	Yds	TD	LG	Rec	Yds	TD LG	Ĺ
Sept 2	ACU				d Not	,				Sept 8	at WISC	0	0	0	0	3	34	0	15	Sept 14	at ND								
Sept 9	NMSU				d Not					Sept 15 Sept 29	at NMSU LIBERTY	0	0	0	0	1	3 13	0	3 13	Sept 21	NMSU								
Sept 14					d Not	,				Oct 6	at UNLV	1	9	0	9	3	30	0	13	Sept 28	at LIBERTY								
Sept 30	at Tulsa AFA				d Not d Not	,				Oct 13	at CSU	0	0	0	0	1	-1	0	0	Oct 4	at SJSU								
Oct 14	at FS				d Not	. *				Oct 20	FS	0	0	0	0	2	-1	0	3	Oct 11	CSU								
Oct 20	CSU				d Not					Oct 27	at USU	0	0	0	0	3	30	0	20	Oct 19 Oct 26	at WYO HAW								
Oct 28	at WYO				d Not					Nov 3	SDSU	0	0	0	0	2	10	0	12	Nov 2	at NEV								
Nov 4	USU	0	0	0	0	0	0	0	0	Nov 10 Nov 16	at AFA BSU	0	0	0	0	2 1	8 -1	0	8	Nov 9	AFA								
Nov 11	TA&M UNLV	0	0	0	0	0	0	0	0	Nov 24	WYO	0	0	0	0	0	0	0	0	Nov 16	at BSU								
Nov 17 Nov 24	at SDSU	0	0	0	0	0	0	0	0	TOTAL		1	9	0	9	19	168	0	34	Nov 30	USU								
TOTAL	at 3D30	0	Ö	0	Ö	Ö	Ö	0	Ö											TOTAL		0	0	0	0	0	0	0 0	
										2019										TF - #82	Jeffrey Jones, Jr.								
2018										Date Ava 21	Opponent	Rush	Yds	TD	LG	Rec	Yds	TD	LG	2018	Jenney Jones, Ji.								
Date	Opponent	Rush	Yds		LG_	Rec	<u>Yds</u>	TD		Aug 31 Sept 14	SHSU at ND									Date	Opponent	Rush	Yds	TD	LG	Rec	Yds	TD LG	į
Sept 1	UIW at WISC	0	0	0	0	0	0	0	0	Sept 14										Sept 1	UIW	0	0	0	0	0	0	0 0	
Sept 8 Sept 15	at WISC at NMSU	0	0	0	0	0	0	0	0	Sept 28	at LIBERTY									Sept 8	at WISC				Not Pl				
Sept 29	LIBERTY	0	0	0	0	0	0	0	0	Oct 4	at SJSU										at NMSU	0	0	0	0	0	0	0 0	
Oct 6	at UNLV	0	0	0	0	0	0	0	0	Oct 11	CSU									Sept 29	LIBERTY	0	0	0	0	0	0	0 0	
Oct 13	at CSU	0	0	0	0	0	0	0	0	Oct 19	at WYO									Oct 6 Oct 13	at UNLV at CSU	0	0	0	0	1	0 3	0 0	
Oct 20	FS	0	0	0	0	0	0	0	0	Oct 26	HAW									Oct 20	FS	0	0	0	0	0	0	0 0	
Oct 27	at USU	0	0	0	0	0	0	0	0	Nov 2	at NEV AFA									Oct 27	at USU	0	0	0	0	0	0	0 0	
Nov 3	SDSU at AFA	0	0	0	0	0	0	0	0	Nov 9 Nov 16	at BSU									Nov 3	SDSU			Dic	Not Pl	lay			
Nov 10 Nov 16	BSU	0	0	0	0	0	0	0	0	Nov 30	USU									Nov 10	at AFA				Not Pl				
Nov 24	WYO	0	0	0	0	0	0	0	0	TOTAL		0	0	0	0	0	0	0	0	Nov 16	BSU				Not Pl	. *			
TOTAL		0	0	0	0	0	0	0	0	CAREER		14	135	1	61	48	561	4	71	Nov 24 TOTAL	WYO	0	0	<b>0</b>	Not PI 0	1 <b>1</b>	3	0 3	
										VA/D #0	0 A C									IOIAL		U	U	U	U		3	0 3	
2019	0	Dk	V-I-			D	V-I-	TO		2016	O Anu Somoye									2019									
Date Aug 21	Opponent	Rush	Yds	TD	LG	Rec	Yds	TD	LG	Date	Opponent	Rush	Yds	TD	LG	Rec	Yds	TD	LG	<u>Date</u>	Opponent	Rush	Yds	TD	LG	Rec	Yds	TD LG	ì
Aug 31 Sept 14	SHSU at ND									Sept 1	USD	0	0	0	0	0	0	0	0	Aug 31	SHSU								
Sept 21	NMSU									Sept 10	at NMSU	0	0	0	0	0	0	0	0	Sept 14									
	at LIBERTY									Sept 17	at RU	0	0	0	0	1	25	0	25	Sept 21	NMSU								
Oct 4	at SJSU									Oct 1	SJSU	0	0	0	0	0	0	0	0	Sept 28 Oct 4	at LIBERTY at SJSU								
Oct 11	CSU									Oct 7	BSU	0	0	0	0	1	12	1	12	Oct 11	CSU								
Oct 19	at WYO									Oct 15 Oct 22	vs. AFA ULM	0	0	0	0	0	0	0	0	Oct 19	at WYO								
Oct 26	HAW at NEV									Oct 29	at UH	0	0	. 0	0	0	0	0	0	Oct 26	HAW								
Nov 2													-		-	-													
										Nov 5	NEV	0	0	0	0	0	0	0	0	Nov 2	at NEV								
Nov 9	AFA									1		0 0	0	0	0	0	0	0	0	Nov 9	AFA								
										Nov 5	NEV	-	-			-				Nov 9 Nov 16	AFA at BSU								
Nov 9 Nov 16	AFA at BSU	0	0	0	0	0	0	0	0	Nov 5 Nov 12 Nov 19 Nov 26	NEV at USU at CSU WYO	0 0	0 0	0 0	0 0	0 0	0 0 0	0 0 0	0 0	Nov 9 Nov 16 Nov 30	AFA	0	0	0	0	0	0	0 0	
Nov 9 Nov 16 Nov 30	AFA at BSU	0	0	0	0	0	0	0	0	Nov 5 Nov 12 Nov 19 Nov 26 Dec 17	NEV at USU at CSU	0 0 0 0	0 0 0	0 0 0	0 0 0	0 0 0 0	0 0 0	0 0 0 0	0 0 0	Nov 9 Nov 16 Nov 30 TOTAL	AFA at BSU	0	0	0	0	0	0 3	0 0 0 0 3	
Nov 9 Nov 16 Nov 30 TOTAL CAREER	AFA at BSU USU	0	-	-	-	-				Nov 5 Nov 12 Nov 19 Nov 26	NEV at USU at CSU WYO	0 0	0 0	0 0	0 0	0 0	0 0 0	0 0 0	0 0	Nov 9 Nov 16 Nov 30	AFA at BSU								
Nov 9 Nov 16 Nov 30 TOTAL CAREER WR - #20	AFA at BSU	0	-	-	-	-				Nov 5 Nov 12 Nov 19 Nov 26 Dec 17	NEV at USU at CSU WYO	0 0 0 0	0 0 0	0 0 0	0 0 0	0 0 0 0	0 0 0	0 0 0 0	0 0 0	Nov 9 Nov 16 Nov 30 TOTAL CAREER	AFA at BSU								
Nov 9 Nov 16 Nov 30 TOTAL CAREER WR - #20 2019	AFA at BSU USU	0 son	0	0	0	0	0	0	0	Nov 5 Nov 12 Nov 19 Nov 26 Dec 17 TOTAL	NEV at USU at CSU WYO	0 0 0 0	0 0 0	0 0 0	0 0 0	0 0 0 0	0 0 0	0 0 0 0	0 0 0	Nov 9 Nov 16 Nov 30 TOTAL CAREER TE - #83 2016	AFA at BSU USU Erik Beilman	0	0	0	0	1	3	0 3	
Nov 9 Nov 16 Nov 30 TOTAL CAREER WR - #20	AFA at BSU USU  Reece Wilkins	0	0	0	-	0	0	0		Nov 5 Nov 12 Nov 19 Nov 26 Dec 17 TOTAL 2017 Date Sept 2	NEV at USU at CSU WYO UTSA Opponent	0 0 0 0 0 <b>0</b> <b>Rush</b>	0 0 0 0 <b>0</b> <b>v</b> <b>yds</b>	0 0 0 0 <b>0</b> <b>TD</b>	0 0 0 0 <b>0</b> <b>0</b>	0 0 0 0 0 <b>2</b> <b>Rec</b>	0 0 0 0 <b>37</b> <b>Yds</b>	0 0 0 0 1 TD	0 0 0 0 25	Nov 9 Nov 16 Nov 30 TOTAL CAREER TE - #83 2016 Date	AFA at BSU USU Erik Beilman Opponent	0 Rush	0 Yds	0 TD	0 LG	1 Rec	3 Yds	0 3	ì
Nov 9 Nov 16 Nov 30 TOTAL CAREER WR - #20 2019 Date Aug 31 Sept 14	AFA at BSU USU  D Reece Wilkins Opponent SHSU at ND	0 son	0	0	0	0	0	0	0	Nov 5 Nov 12 Nov 19 Nov 26 Dec 17 TOTAL 2017 Date Sept 2 Sept 9	NEV at USU at CSU WYO UTSA Opponent ACU NMSU	0 0 0 0 <b>0</b> <b>0</b> <b>Rush</b>	0 0 0 0 <b>0</b> <b>Yds</b>	0 0 0 0 0 <b>TD</b>	0 0 0 0 <b>0</b> <b>0</b>	0 0 0 0 0 2 <b>Rec</b>	0 0 0 0 <b>37</b> <b>Yds</b> 0	0 0 0 1 1 TD	0 0 0 0 25 LG 0	Nov 9 Nov 16 Nov 30 TOTAL CAREER TE - #83 2016 Date Sept 1	AFA at BSU USU  Erik Beilman  Opponent USD	<b>Rush</b> 0	<b>0 Yds</b> 0	0 TD 0	0 LG 0	1 Rec 0	3 Yds 0	0 3 TD LG	ì
Nov 9 Nov 16 Nov 30 TOTAL CAREER WR - #20 2019 Date Aug 31 Sept 14 Sept 21	AFA at BSU USU  D Reece Wilkins  Opponent SHSU at ND NMSU	0 son	0	0	0	0	0	0	0	Nov 5 Nov 12 Nov 19 Nov 26 Dec 17 TOTAL 2017 Date Sept 2 Sept 9 Sept 14	NEV at USU at CSU WYO UTSA Opponent ACU NMSU at BSU	0 0 0 0 0 <b>0</b> <b>Rush</b>	0 0 0 0 <b>0</b> <b>v</b> <b>yds</b>	0 0 0 0 <b>0</b> <b>TD</b> 0	0 0 0 0 <b>0</b> <b>0</b> <b>LG</b>	0 0 0 0 0 <b>2</b> <b>Rec</b> 0 0	0 0 0 0 <b>37</b> <b>Yds</b>	0 0 0 0 1 TD	0 0 0 0 25	Nov 9 Nov 16 Nov 30 TOTAL CAREER TE - #83 2016 Date Sept 1 Sept 10	AFA at BSU USU Erik Beilman Opponent	0 Rush	0 Yds	0 TD	0 LG	1 Rec	3 Yds	0 3	ì
Nov 9 Nov 16 Nov 30 TOTAL CAREER WR - #2019 Date Aug 31 Sept 14 Sept 21 Sept 28	AFA at BSU USU	0 son	0	0	0	0	0	0	0	Nov 5 Nov 12 Nov 19 Nov 26 Dec 17 TOTAL 2017 Date Sept 2 Sept 9 Sept 14 Sept 23	NEV at USU at CSU WYO UTSA Opponent ACU NMSU at BSU at Tulsa	0 0 0 0 <b>0</b> <b>0</b> <b>0</b> <b>0</b>	0 0 0 0 0 <b>0</b> <b>Yds</b> 0	0 0 0 0 0 0 TD 0 0	0 0 0 0 <b>0</b> <b>LG</b> 0 0	0 0 0 0 0 <b>2</b> <b>Rec</b> 0 0	0 0 0 0 <b>37</b> <b>Yds</b> 0 0	0 0 0 1 1 TD 0 0	0 0 0 0 25 25	Nov 9 Nov 16 Nov 30 TOTAL CAREER TE - #83 2016 Date Sept 1	AFA at BSU USU  Erik Beilman  Opponent USD at NMSU	0 Rush 0 0	<b>Yds</b> 0 0 0 0	0 TD 0 0	0 LG 0 0	1 Rec 0 0	<b>Yds</b> 0 0	0 3 TD LG 0 0 0 0	ì
Nov 9 Nov 16 Nov 30 TOTAL CAREER WR - #20 2019 Date Aug 31 Sept 14 Sept 21 Sept 28 Oct 4	AFA at BSU USU   Reece Wilkins  Opponent SHSU at ND NMSU at LIBERTY at SJSU	0 son	0	0	0	0	0	0	0	Nov 5 Nov 12 Nov 19 Nov 26 Dec 17 TOTAL 2017 Date Sept 2 Sept 9 Sept 14 Sept 23 Sept 30	NEV at USU at CSU WYO UTSA Opponent ACU NMSU at BSU at Tulsa AFA	0 0 0 0 <b>0</b> <b>0</b> <b>Rush</b>	0 0 0 0 <b>0</b> <b>Yds</b>	0 0 0 0 <b>0</b> <b>TD</b> 0	0 0 0 0 <b>0</b> <b>0</b> <b>LG</b>	0 0 0 0 0 <b>2</b> <b>Rec</b> 0 0	0 0 0 0 37 Yds 0 0	0 0 0 0 1 1 TD 0 0 0	0 0 0 0 25 LG 0	Nov 9 Nov 16 Nov 30 TOTAL CAREER TE - #83 2016 Date Sept 1 Sept 10 Sept 17 Oct 1 Oct 7	AFA at BSU USU  Erik Beilman  Opponent USD at NMSU at RU SJSU BSU	0 Rush 0 0 0 0	Yds 0 0 0 0	<b>TD</b> 0 0 0 0 0 0 0	0 LG 0 0 0 0	Rec 0 0 0 0 0 0 0	Yds 0 0 0 0 0	TD LG 0 0 0 0 0 0 0 0 0 0 0 0 0 0	ì
Nov 9 Nov 16 Nov 30 TOTAL CAREER WR - #21 2019 Date Aug 31 Sept 14 Sept 21 Sept 28 Oct 4 Oct 11	AFA at BSU USU  D Reece Wilkins  Opponent SHSU at ND NMSU at LIBERTY at SJSU CSU	0 son	0	0	0	0	0	0	0	Nov 5 Nov 12 Nov 19 Nov 26 Dec 17 TOTAL 2017 Date Sept 2 Sept 9 Sept 14 Sept 23	NEV at USU at CSU WYO UTSA Opponent ACU NMSU at BSU at Tulsa	0 0 0 0 0 <b>Rush</b> 0 0	0 0 0 0 <b>0</b> <b>0</b> <b>Yds</b> 0 0	0 0 0 0 0 0 0 0 0 0	0 0 0 0 0 0 0 0 0 0 0 0 0	0 0 0 0 0 <b>2</b> <b>Rec</b> 0 0 0	0 0 0 0 <b>37</b> <b>Yds</b> 0 0	0 0 0 1 1 TD 0 0	0 0 0 0 25 25	Nov 9 Nov 16 Nov 30 TOTAL CAREER TE - #83 2016 Date Sept 1 Sept 10 Sept 17 Oct 1 Oct 7 Oct 15	AFA at BSU USU  Erik Beilman  Opponent USD at NMSU at RU SJSU BSU vs. AFA	Rush 0 0 0 0 0 0 0 0	<b>Yds</b> 0 0 0 0 0 0 0 0	0 TD 0 0 0 0	0 LG 0 0 0 0	Rec 0 0 0 0 0 0 0 0 0 0 0	<b>Yds</b> 0 0 0 0 0 0	TD LG 0 0 0 0 0 0 0 0 0 0 0 0 0 0 0 0 0 0	ì
Nov 9 Nov 16 Nov 30 TOTAL CAREER WR - #20 2019 Date Aug 31 Sept 14 Sept 21 Sept 28 Oct 4	AFA at BSU USU   Reece Wilkins  Opponent SHSU at ND NMSU at LIBERTY at SJSU	0 son	0	0	0	0	0	0	0	Nov 5 Nov 12 Nov 19 Nov 26 Dec 17 TOTAL 2017 Date Sept 2 Sept 9 Sept 14 Sept 23 Sept 30 Oct 14	NEV at USU at CSU WYO UTSA Opponent ACU NMSU at BSU at Tulsa AFA at FS CSU at WYO	0 0 0 0 0 0 <b>Rush</b> 0 0	0 0 0 0 0 <b>0</b> <b>Yds</b> 0 0	0 0 0 0 0 0 0 0 0 0	0 0 0 0 0 0 0 0 0 0 0 0 0 0	0 0 0 0 0 2 <b>Rec</b> 0 0 0 0	0 0 0 0 37 Yds 0 0 0	0 0 0 0 1 1 TD 0 0 0	0 0 0 0 25 LG 0 0 0	Nov 9 Nov 16 Nov 30 TOTAL CAREER TE - #83 2016 Date Sept 1 Sept 10 Sept 17 Oct 1 Oct 7 Oct 15 Oct 22	AFA at BSU USU  Erik Beilman  Opponent USD at NMSU at RU SJSU BSU VS. AFA ULM	Rush 0 0 0 0 0 0 0 0 0 0	Yds 0 0 0 0 0 0	0 0 0 0 0 0 0	0 0 0 0 0 0 0	Rec 0 0 0 0 0 0 0 0 0 0 0 0 0 0 0 0 0 0 0	<b>Yds</b> 0 0 0 0 0 0 0 0	TD LG 0 0 0 0 0 0 0 0 0 0 0 0 0 0 0 0 0 0	ì
Nov 9 Nov 16 Nov 30 TOTAL CAREER WR - #2( 2019 Date Aug 31 Sept 14 Sept 21 Sept 28 Oct 4 Oct 11 Oct 19	AFA at BSU USU  D Reece Wilkins  Opponent SHSU at ND NMSU at LIBERTY at SJSU CSU at WYO	0 son	0	0	0	0	0	0	0	Nov 5 Nov 12 Nov 19 Nov 26 Dec 17 TOTAL 2017 Date Sept 2 Sept 9 Sept 14 Sept 23 Sept 30 Oct 14 Oct 20 Oct 28 Nov 4	NEV at USU at CSU WYO UTSA  Opponent  ACU NMSU at BSU at Tulsa AFA at FS CSU at WYO USU	0 0 0 0 0 0 0 0 0 0 0	0 0 0 0 0 0 0	0 0 0 0 0 0 0 0 0 0 0 0 0 0 0 0 0 0 0	0 0 0 0 0 0 0 0 0 0 0 0 0 0 0	0 0 0 0 2 2 Rec 0 0 0 0 0 1ay 0 0	0 0 0 0 377 Yds 0 0 0 0 0	0 0 0 0 1 1 TD 0 0 0 0	0 0 0 0 0 255 LG 0 0 0 0	Nov 9 Nov 16 Nov 30 TOTAL CAREER TE - #83 2016 Date Sept 1 Sept 10 Sept 17 Oct 1 Oct 1 Oct 22 Oct 29	AFA at BSU USU  Erik Beilman  Opponent USD at NMSU at RU SJSU BSU VS. AFA ULM at UH	Rush 0 0 0 0 0 0 0 0 0 0 0	Yds 0 0 0 0 0 0 0	0 0 0 0 0 0 0 0	0 0 0 0 0 0 0	Rec 0 0 0 0 0 0 0 0 0 0 0 0 0 0 0 0 0 0 0	Yds 0 0 0 0 0 0 0 0 0	TD LG 0 0 0 0 0 0 0 0 0 0 0 0 0 0 0 0 0 0 0	ì
Nov 9 Nov 16 Nov 30 TOTAL CAREER  WR - #24 2019 Date Aug 31 Sept 14 Sept 21 Sept 28 Oct 4 Oct 11 Oct 19 Oct 26 Nov 2 Nov 9	AFA at BSU USU  Proposed Wilkins  Opponent  SHSU at ND NMSU at LIBERTY at SJSU CSU at WYO HAW at NEV AFA	0 son	0	0	0	0	0	0	0	Nov 5 Nov 12 Nov 19 Nov 26 Dec 17 TOTAL  2017  Date Sept 2 Sept 9 Sept 14 Sept 23 Sept 30 Oct 14 Oct 20 Oct 28 Nov 4 Nov 11	NEV at USU at CSU WYO UTSA  Opponent ACU NMSU at BSU at Tulsa AFA at FS CSU USU TA&M	0 0 0 0 0 0 0 0 0 0 0 0	0 0 0 0 0 0 0 0 0	0 0 0 0 0 0 0 0 0 0 0 0 0 0 0 0 0 0 0	0 0 0 0 0 0 0 0 0 0 0 0 0 0 0 0 0 0 0	Rec 0 0 0 0 0 0 0 0 0 0 0 0 0 0 0 0 0 0 0	0 0 0 0 0 37 7 Yds 0 0 0 0 0 0 0	0 0 0 0 1 TD 0 0 0 0	0 0 0 0 0 25 25 0 0 0 0 0	Nov 9 Nov 16 Nov 30 TOTAL CAREER TE - #83 2016 Date Sept 1 Sept 10 Sept 17 Oct 1 Oct 7 Oct 15 Oct 22 Oct 29 Nov 5	AFA at BSU USU  Erik Beilman  Opponent USD at NMSU at RU SJSU BSU vs. AFA ULM at UH NEV	Rush 0 0 0 0 0 0 0 0 0 0 0 0 0	Yds 0 0 0 0 0 0 0 0 0 0 0 0	0 0 0 0 0 0 0 0	0 0 0 0 0 0 0 0	Rec 0 0 0 0 0 0 0 0 0 0 0 0 0 0 0 0 0 0 0	Yds 0 0 0 0 0 0 0 0 0 0 0	TD LG 0 0 0 0 0 0 0 0 0 0 0 0 0 0 0 0 0 0 0	
Nov 9 Nov 16 Nov 30 TOTAL CAREER WR - #2( 2019 Date Aug 31 Sept 14 Sept 21 Sept 28 Oct 4 Oct 11 Oct 19 Oct 26 Nov 2 Nov 9 Nov 16	AFA at BSU USU  D Reece Wilkins  Opponent  SHSU at ND NMSU at LIBERTY at SJSU CSU at WYO HAW at NEV AFA at BSU	0 son	0	0	0	0	0	0	0	Nov 5 Nov 12 Nov 19 Nov 26 Dec 17 TOTAL 2017 Date Sept 2 Sept 9 Sept 14 Sept 23 Sept 30 Oct 14 Oct 20 Oct 28 Nov 4 Nov 11 Nov 17	NEV at USU at CSU WYO UTSA  Opponent ACU NMSU at BSU at Tulsa AFA at FS CSU at WYO USU USU TA&M UNLV	0 0 0 0 0 0 0 0 0 0 0 0 0	0 0 0 0 0 0 0 0 0 0 0 0 0 0 0 0 0 0 0	0 0 0 0 0 0 0 0 0 0 0 0 0 0 0	0 0 0 0 0 0 0 0 0 0 0 0 0 0 0 0 0 0 0	Rec 0 0 0 0 0 0 0 0 0 0 0 0 0 0 0 0 0 0 0	0 0 0 0 0 37 2 7 8 9 0 0 0 0 0 0 0 0 0 0 0 0 0 0 0 0 0 0	0 0 0 0 1 1 TD 0 0 0 0 0	0 0 0 0 0 25 1 6 0 0 0 0 0 0 0 0 0 0 0 0 0 0 0 0 0 0	Nov 9 Nov 16 Nov 30 TOTAL CAREER  TE - #83 2016 Date Sept 17 Oct 1 Oct 7 Oct 17 Oct 12 Oct 22 Oct 29 Nov 5 Nov 12	AFA at BSU USU  Erik Beilman  Opponent USD at NMSU at RU SJSU BSU vs. AFA ULM NEV at USU	Rush 0 0 0 0 0 0 0 0 0 0 0	Yds 0 0 0 0 0 0 0	0 0 0 0 0 0 0 0	0 0 0 0 0 0 0	Rec 0 0 0 0 0 0 0 0 0 0 0 0 0 0 0 0 0 0 0	Yds 0 0 0 0 0 0 0 0 0	TD LG 0 0 0 0 0 0 0 0 0 0 0 0 0 0 0 0 0 0 0	
Nov 9 Nov 16 Nov 30 TOTAL CAREER  WR - #20 2019 Date Aug 31 Sept 14 Sept 21 Sept 28 Oct 4 Oct 11 Oct 19 Oct 26 Nov 2 Nov 9 Nov 16 Nov 30	AFA at BSU USU  Proposed Wilkins  Opponent  SHSU at ND NMSU at LIBERTY at SJSU CSU at WYO HAW at NEV AFA	o son <u>Rush</u>	Yds	TD	LG_	Rec	O Yds	TD	LG	Nov 5 Nov 12 Nov 19 Nov 26 Dec 17 TOTAL  2017  Date Sept 2 Sept 9 Sept 14 Sept 23 Sept 30 Oct 14 Oct 20 Oct 28 Nov 4 Nov 11 Nov 17 Nov 24	NEV at USU at CSU WYO UTSA  Opponent ACU NMSU at BSU at Tulsa AFA at FS CSU USU TA&M	0 0 0 0 0 0 0 0 0 0 0 0 0	0 0 0 0 0 0 0 0 0	0 0 0 0 0 0 0 0 0 0 0 0 0 0 0 0 0 0 0	0 0 0 0 0 0 0 0 0 0 0 0 0 0 0 0 0 0 0	Rec 0 0 0 0 0 0 0 0 0 0 0 0 0 0 0 0 0 0 0	0 0 0 0 37 7 7 4 0 0 0 0 0 0 0 0 0 0 0 0 0 0 0 0	0 0 0 0 1 1 TD 0 0 0 0 0 0 0 0 0	0 0 0 0 0 0 25 0 0 0 0 0 0 0	Nov 9 Nov 16 Nov 30 TOTAL CAREER TE - #83 2016 Date Sept 1 Sept 10 Sept 17 Oct 1 Oct 7 Oct 15 Oct 22 Oct 29 Nov 5	AFA at BSU USU  Erik Beilman  Opponent USD at NMSU at RU SJSU BSU vs. AFA ULM at UH NEV	Rush 0 0 0 0 0 0 0 0 0 0 0 0 0 0 0 0	Yds 0 0 0 0 0 0 0 0 0 0 0 0 0 0	TD 0 0 0 0 0 0 0 0 0 0 0 0 0 0 0 0 0 0 0	0 0 0 0 0 0 0 0 0	Rec 0 0 0 0 0 0 0 0 0 0 0 0 0 0 0 0 0 0 0	Yds 0 0 0 0 0 0 0 0 0 0 0 0 0	TD LG 0 0 0 0 0 0 0 0 0 0 0 0 0 0 0 0 0 0 0	<u>i</u>
Nov 9 Nov 16 Nov 30 TOTAL CAREER WR - #2( 2019 Date Aug 31 Sept 14 Sept 21 Sept 28 Oct 4 Oct 11 Oct 19 Oct 26 Nov 2 Nov 9 Nov 16	AFA at BSU USU  D Reece Wilkins  Opponent  SHSU at ND NMSU at LIBERTY at SJSU CSU at WYO HAW at NEV AFA at BSU	0 son	0	0	0	0	0	0	0	Nov 5 Nov 12 Nov 19 Nov 26 Dec 17 TOTAL 2017 Date Sept 2 Sept 9 Sept 14 Sept 23 Sept 30 Oct 14 Oct 20 Oct 28 Nov 4 Nov 11 Nov 17	NEV at USU at CSU WYO UTSA  Opponent ACU NMSU at BSU at Tulsa AFA at FS CSU at WYO USU USU TA&M UNLV	0 0 0 0 0 0 0 0 0 0 0 0 0	0 0 0 0 0 0 0 0 0 0 0 0 0 0 0 0 0 0 0	0 0 0 0 0 0 0 0 0 0 0 0 0 0 0	0 0 0 0 0 0 0 0 0 0 0 0 0 0 0 0 0 0 0	Rec 0 0 0 0 0 0 0 0 0 0 0 0 0 0 0 0 0 0 0	0 0 0 0 0 37 2 7 8 9 0 0 0 0 0 0 0 0 0 0 0 0 0 0 0 0 0 0	0 0 0 0 1 1 TD 0 0 0 0 0	0 0 0 0 0 25 1 6 0 0 0 0 0 0 0 0 0 0 0 0 0 0 0 0 0 0	Nov 9 Nov 16 Nov 30 TOTAL CAREER TE - #83 2016 Date Sept 1 Sept 10 Sept 17 Oct 1 Oct 2 Oct 29 Nov 5 Nov 12 Nov 12 Nov 19 Doc 17	AFA at BSU USU  Erik Beilman  Opponent USD at NMSU at RU SJSU BSU vs. AFA ULM at UH NEV at USU at USU at CSU	Rush 0 0 0 0 0 0 0 0 0 0 0 0 0 0 0 0 0 0 0	Yds 0 0 0 0 0 0 0 0 0 0 0 0 0 0 0 0 0 0 0	TD 0 0 0 0 0 0 0 0 0 0 0 0 0 0 0 0 0 0 0	LG 0 0 0 0 0 0 0 0 0 0 0 0 0 0 0 0 0 0 0	Rec 0 0 0 0 0 0 0 0 0 0 0 0 0 0 0 0 0 0 0	Yds 0 0 0 0 0 0 0 0 0 0 0 0 0 0 0 0 0 0 0	TD LG 0	
Nov 9 Nov 16 Nov 30 TOTAL CAREER WR - #2(2019 Date Aug 31 Sept 14 Sept 21 Sept 28 Oct 4 Oct 11 Oct 19 Oct 26 Nov 9 Nov 16 Nov 30 TOTAL WR - #2:	AFA at BSU USU  D Reece Wilkins  Opponent  SHSU at ND NMSU at LIBERTY at SJSU CSU at WYO HAW at NEV AFA at BSU	o son <u>Rush</u>	Yds	TD	LG_	Rec	O Yds	TD	LG	Nov 5 Nov 12 Nov 19 Nov 26 Dec 17 TOTAL  2017  Date Sept 2 Sept 9 Sept 14 Sept 23 Sept 30 Oct 14 Oct 20 Oct 28 Nov 4 Nov 11 Nov 17 Nov 24 TOTAL  2018	NEV at USU at CSU WYO UTSA  Opponent  ACU NMSU at BSU at Tulsa AFA at FS CSU at WYO USU TA&M UNLV at SDSU	0 0 0 0 0 0 0 0 0 0 0 0 0 0 0 0 0 0 0	7ds 0 0 0 0 0 0 0 0 0 0 0 0 0 0 0 0 0 0 0	0 0 0 0 0 0 0 0 0 0 0 0 0 0 0 0 0 0 0	0 0 0 0 0 0 0 0 0 0 0 0 0 0 0 0 0 0 0	Rec 0 0 0 0 0 0 0 0 0 0 0 0 0 0 0 0 0 0 0	0 0 0 0 37 7 7ds 0 0 0 0 0 0 0 0 0 0 0 0 0 0 0 0 0 0 0	0 0 0 0 1 1 0 0 0 0 0 0 0 0 0 0 0 0 0 0	0 0 0 0 0 25 5 6 0 0 0 0 0 0 0 0 0 0 0 0 0 0 0 0 0	Nov 9 Nov 16 Nov 30 TOTAL CAREER TE - #83 2016 Date Sept 1 Sept 10 Sept 17 Oct 1 Oct 7 Oct 20 Oct 29 Nov 5 Nov 12 Nov 19 Nov 26	AFA at BSU USU  Erik Beilman  Opponent USD at NMSU at RU SJSU BSU VS. AFA ULM at UH NEV at USU at USU at USU at USU at USU WYO	Rush 0 0 0 0 0 0 0 0 0 0 0 0 0 0 0 0 0 0 0	Yds 0 0 0 0 0 0 0 0 0 0 0 0 0 0 0 0 0 0 0	TD 0 0 0 0 0 0 0 0 0 0 0 0 0 0 0 0 0 0 0	LG 0 0 0 0 0 0 0 0 0 0 0 0 0 0 0 0 0 0 0	Rec 0 0 0 0 0 0 0 0 0 0 0 0 0 0 0 0 0 0 0	Yds 0 0 0 0 0 0 0 0 0 0 0 0 0 0 0 0 0 0 0	TD LG 0	
Nov 9 Nov 16 Nov 30 TOTAL CAREER  WR - #20 2019 Date Aug 31 Sept 14 Sept 21 Sept 28 Oct 4 Oct 11 Oct 19 Oct 26 Nov 2 Nov 9 Nov 16 Nov 30 TOTAL  WR - #22 2017	AFA at BSU USU  D Reece Wilkins  Opponent  SHSU at ND NMSU at LIBERTY at SJSU CSU at WYO HAW at NEV AFA at BSU USU  B Jay Griffin IV	0 Rush	Yds O	0 TD	LG 0	Rec 0	O Yds	0 TD	O LG	Nov 5 Nov 12 Nov 19 Nov 26 Dec 17 TOTAL  2017 Date Sept 2 Sept 9 Sept 14 Sept 23 Sept 30 Oct 14 Oct 20 Oct 28 Nov 4 Nov 11 Nov 17 Nov 24 TOTAL  2018 Date	NEV at USU at CSU WYO UTSA  Opponent  ACU NMSU at BSU at Tulsa AFA at FS CSU at WYO USU USU USU USU TA&M UNLV at SDSU	0 0 0 0 0 0 0 0 0 0 0 0 0 0 0 0 0 0 0	0 0 0 0 0 0 0 0 0 0 0 0 0 0 0 0 0 0 0	0 0 0 0 0 0 0 0 0 0 0 0 0 0 0 0 0 0 0	0 0 0 0 0 0 0 0 0 0 0 0 0 0 0 0 0 0 0	Name	0 0 0 0 377 Yds 0 0 0 0 0 0 0 0 0 0 0 0 0 0 0 0 0 0 0	0 0 0 0 1 1 0 0 0 0 0 0 0 0 0 0 0 0 0 0	0 0 0 0 0 25 25 0 0 0 0 0 0 0 0 0 0 0 0	Nov 9 Nov 16 Nov 30 TOTAL CAREER TE - #83 2016 Date Sept 1 Sept 10 Sept 17 Oct 1 Oct 7 Oct 15 Oct 22 Oct 29 Nov 12 Nov 19 Nov 26 Dec 17 TOTAL	AFA at BSU USU  Erik Beilman  Opponent USD at NMSU at RU SJSU BSU VS. AFA ULM at UH NEV at USU at USU at USU at USU at USU WYO	Rush 0 0 0 0 0 0 0 0 0 0 0 0 0 0 0 0 0 0 0	Yds 0 0 0 0 0 0 0 0 0 0 0 0 0 0 0 0 0 0 0	TD 0 0 0 0 0 0 0 0 0 0 0 0 0 0 0 0 0 0 0	LG 0 0 0 0 0 0 0 0 0 0 0 0 0 0 0 0 0 0 0	Rec 0 0 0 0 0 0 0 0 0 0 0 0 0 0 0 0 0 0 0	Yds 0 0 0 0 0 0 0 0 0 0 0 0 0 0 0 0 0 0 0	TD LG 0	
Nov 9 Nov 16 Nov 30 TOTAL CAREER  WR - #20 2019 Date Aug 31 Sept 14 Sept 21 Sept 28 Oct 4 Oct 11 Oct 19 Oct 26 Nov 2 Nov 9 Nov 16 Nov 30 TOTAL  WR - #20 2017 Date	AFA at BSU USU  D Reece Wilkins  Opponent  SHSU at ND NMSU at LIBERTY at SJSU CSU at WYO HAW at NEV AFA at BSU USU  B Jay Griffin IV Opponent	0 Rush  Rush	O Yds	0 TD	0 0 0	0 Rec	O Yds	0 TD	O LG	Nov 5 Nov 12 Nov 19 Nov 26 Dec 17 TOTAL  2017  Date Sept 2 Sept 9 Sept 14 Sept 23 Sept 30 Oct 14 Oct 20 Oct 28 Nov 4 Nov 11 Nov 17 Nov 24 TOTAL  2018  Date Sept 1	NEV at USU at CSU WYO UTSA  Opponent ACU NMSU at BSU at Tulsa AFA at FS CSU at WYO USU TA&M UNILV at SDSU  Opponent UIW	0 0 0 0 0 0 0 0 0 0 0 0 0 0 0 0 0 0 0	0 0 0 0 0 0 0 0 0 0 0 0 0 0 0 0 0 0 0	0 0 0 0 0 0 0 0 0 0 0 0 0 0 0 0 0 0 0	0 0 0 0 0 0 0 0 0 0 0 0 0 0 0 0 0 0 0	Next   Next	0 0 0 0 37 7 7 8 9 0 0 0 0 0 0 0 0 0 0 0 0 0 0 0 0 0 0	0 0 0 0 1 1 0 0 0 0 0 0 0 0 0 0 0 0 0 0	0 0 0 0 0 25 1 6 0 0 0 0 0 0 0 0 0 0 0 0 0 0 0 0 0 0	Nov 9 Nov 16 Nov 30 TOTAL CAREER TE - #83 2016 Date Sept 1 Sept 10 Sept 17 Oct 1 Oct 2 Oct 29 Nov 5 Nov 12 Nov 19 Nov 26 Dec 17 TOTAL	AFA at BSU USU  Erik Beilman  Opponent USD at NMSU at RU SJSU BSU vs. AFA ULM at UH NEV at USU at CSU WYO UTSA	Rush 0 0 0 0 0 0 0 0 0 0 0 0 0 0 0 0 0 0 0	Yds 0 0 0 0 0 0 0 0 0 0 0 0 0 0 0 0 0 0 0	TD 0 0 0 0 0 0 0 0 0 0 0 0 0 0 0 0 0 0 0	0 0 0 0 0 0 0 0 0 0 0 0 0 0 0 0 0 0 0	Rec 0 0 0 0 0 0 0 0 0 0 0 0 0 0 0 0 0 0 0	Yds 0 0 0 0 0 0 0 0 0 0 0 0 0 0 0 0 0 0 0	TD LG 0	
Nov 9 Nov 16 Nov 30 TOTAL CAREER  WR - #20 2019 Date Aug 31 Sept 14 Sept 21 Sept 28 Oct 4 Oct 11 Oct 19 Oct 26 Nov 2 Nov 9 Nov 16 Nov 30 TOTAL  WR - #22 2017 Date Sept 2	AFA at BSU USU  D Reece Wilkins  Opponent SHSU at ND NMSU at LIBERTY at SJSU CSU at WYO HAW at NEV AFA at BSU USU  B Jay Griffin IV Opponent ACU	0 Rush 0	O Yds	0 TD 0	0 <u>re</u>	0 Rec 2	0 Yds 0 Yds 36	0 TD 0	0 LG 0	Nov 5 Nov 12 Nov 19 Nov 26 Dec 17 TOTAL  2017 Date Sept 2 Sept 9 Sept 14 Sept 23 Sept 30 Oct 14 Oct 20 Oct 28 Nov 4 Nov 11 Nov 17 Nov 24 TOTAL  2018 Date Sept 1 Sept 8	NEV at USU at CSU WYO UTSA  Opponent ACU NMSU at BSU at Tulsa AFA at FS CSU at WYO USU TA&M UNLV at SDSU  Opponent UIW at WISC	0 0 0 0 0 0 0 0 0 0 0 0 0 0 0 0 0 0 0	7ds 0 0 0 0 0 0 0 0 0 0 0 0 0 0 0 0 0 0 0	0 0 0 0 0 0 0 0 0 0 0 0 0 0 0 0 0 0 0	0 0 0 0 0 0 0 0 0 0 0 0 0 0 0 0 0 0 0	Rec 0 0 0 0 0 0 0 0 0 0 0 0 0 0 0 0 0 0 0	0 0 0 0 377 Yds 0 0 0 0 0 0 0 0 0 0 0 0 0 0 0 0 0 0 0	0 0 0 0 1 1 TD 0 0 0 0 0 0 0 0 0 0 0 0 0 0 0 0 0 0	0 0 0 0 0 25 1 6 0 0 0 0 0 0 0 0 0 0 0 0 0 0 0 0 0 0	Nov 9 Nov 16 Nov 30 TOTAL CAREER TE - #83 2016 Date Sept 1 Sept 10 Sept 17 Oct 1 Oct 7 Oct 15 Oct 22 Oct 29 Nov 12 Nov 19 Nov 26 Dec 17 TOTAL	AFA at BSU USU  Erik Beilman  Opponent USD at NMSU at RU SJSU BSU VS. AFA ULM at UH NEV at USU at USU at USU at USU at USU WYO	Rush 0 0 0 0 0 0 0 0 0 0 0 0 0 0 0 0 0 0 0	Yds 0 0 0 0 0 0 0 0 0 0 0 0 0 0 0 0 0 0 0	TD 0 0 0 0 0 0 0 0 0 0 0 0 0 0 0 0 0 0 0	LG 0 0 0 0 0 0 0 0 0 0 0 0 0 0 0 0 0 0 0	Rec 0 0 0 0 0 0 0 0 0 0 0 0 0 0 0 0 0 0 0	Yds 0 0 0 0 0 0 0 0 0 0 0 0 0 0 0 0 0 0 0	TD LG 0	
Nov 9 Nov 16 Nov 30 TOTAL CAREER  WR - #20 2019 Date Aug 31 Sept 14 Sept 21 Sept 28 Oct 4 Oct 11 Oct 19 Oct 26 Nov 2 Nov 9 Nov 16 Nov 30 TOTAL  WR - #2: 2017 Date Sept 2 Sept 9	AFA at BSU USU  Proposed Wilkins  Opponent  SHSU at ND NMSU at LIBERTY at SJSU CSU at WYO HAW at NEV AFA at BSU USU  AFA AT BSU USU  Opponent  ACU NMSU	0 Rush 0 1	0 Yds 0 61	0 0 TD 0 1	0	0 0 Rec 2 5	0 Yds 0 Yds 36 95	0 TD 0 1 1 1	0 LG 0	Nov 5 Nov 12 Nov 19 Nov 26 Dec 17 TOTAL  2017  Date Sept 2 Sept 9 Sept 14 Sept 23 Sept 30 Oct 14 Oct 20 Oct 28 Nov 4 Nov 11 Nov 17 Nov 24 TOTAL  2018  Date Sept 1	NEV at USU at CSU WYO UTSA  Opponent ACU NMSU at BSU at Tulsa AFA at FS CSU at WYO USU TA&M UNILV at SDSU  Opponent UIW	0 0 0 0 0 0 0 0 0 0 0 0 0 0 0 0 0 0 0	0 0 0 0 0 0 0 0 0 0 0 0 0 0 0 0 0 0 0	0 0 0 0 0 0 0 0 0 0 0 0 0 0 0 0 0 0 0	0 0 0 0 0 0 0 0 0 0 0 0 0 0 0 0 0 0 0	Next   Next	0 0 0 0 37 7 7 8 9 0 0 0 0 0 0 0 0 0 0 0 0 0 0 0 0 0 0	0 0 0 0 1 1 0 0 0 0 0 0 0 0 0 0 0 0 0 0	0 0 0 0 0 25 1 6 0 0 0 0 0 0 0 0 0 0 0 0 0 0 0 0 0 0	Nov 9 Nov 16 Nov 30 TOTAL CAREER  TE - #83 2016 Date Sept 10 Sept 17 Oct 1 Oct 20 Oct 29 Nov 5 Nov 12 Nov 19 Nov 26 Dec 17 TOTAL  2017 Date Sept 2 Sept 9	AFA at BSU USU  Erik Beilman  Opponent USD at NMSU at RU SJSU BSU USM at UH NEV at USH ACU UTSA  Opponent  ACU NMSU	Rush 0 0 0 0 0 0 0 0 0 0 0 0 0 0 0 0 0 0 0	Yds 0 0 0 0 0 0 0 0 0 0 0 0 0 0 0 0 7ds	TD 0 0 0 0 0 0 0 0 0 0 0 0 0 0 0 0 0 0 0	LG 0 0 0 0 0 0 0 0 0 0 0 0 0 0 0 0 0 0 0	Rec 0 0 0 0 0 0 0 0 0 0 0 0 0 0 0 0 0 0 0	Yds 0 0 0 0 0 0 0 0 0 0 0 0 0 0 0 7ds	TD LG 0 0 0 0 0 0 0 0 0 0 0 0 0 0 0 0 0 0 0	
Nov 9 Nov 16 Nov 30 TOTAL CAREER WR - #2(2019 Date Aug 31 Sept 14 Sept 21 Sept 28 Oct 4 Oct 11 Oct 19 Oct 26 Nov 9 Nov 16 Nov 30 TOTAL WR - #2: 2017 Date Sept 2 Sept 9 Sept 14	AFA at BSU USU  D Reece Wilkins  Opponent  SHSU at ND NMSU at LIBERTY at SJSU CSU at WYO HAW at NEV AFA at BSU USU  B Jay Griffin IV  Opponent  ACU NMSU at BSU at BSU at BSU	0  Rush  0  1 1	0 Vds 0 0 61 7	0 0 0 0 1 0	0 LG 0 61 7	0 0 Rec 2 5 0	0 Yds 0 Vds 36 95 0	0 0 TD 1 1 0	0 LG 0 137 20 0	Nov 5 Nov 12 Nov 19 Nov 26 Dec 17 TOTAL  2017  Date  Sept 2 Sept 9 Sept 14 Sept 23 Sept 30 Oct 14 Oct 20 Oct 28 Nov 4 Nov 11 Nov 17 Nov 24 TOTAL  2018  Date Sept 1 Sept 8 Sept 15	NEV at USU at CSU WYO UTSA  Opponent ACU NMSU at BSU at Tulsa AFA at FS CSU at WYO USU TA&M UNLV at SDSU  Opponent UIW at WISC at NMSU	0 0 0 0 0 0 0 0 0 0 0 0 0 0 0 0 0 0 0	Yds 0 0 0 0 0 0 0 0 0 0 0 0 0 0 0 0 0 0 0	0 0 0 0 0 0 0 0 0 0 0 0 0 0 0 0 0 0 0	0 0 0 0 0 0 0 0 0 0 0 0 0 0 0 0 0 0 0	Rec 0 0 0 0 0 0 0 0 0 0 0 0 0 0 0 0 0 0 0	0 0 0 0 37 0 0 0 0 0 0 0 0 0 0 0 0 0 0 0	0 0 0 0 1 1 0 0 0 0 0 0 0 0 0 0 0 0 0 0	0 0 0 0 0 25 LG 0 0 0 0 0 0 0 0 0 0 0 0 0 0 0 0 0 0	Nov 9 Nov 16 Nov 30 TOTAL CAREER TE - #83 2016 Date Sept 17 Oct 1 Oct 15 Oct 22 Oct 29 Nov 5 Nov 12 Nov 19 Nov 26 Dec 17 TOTAL 2017 Date Sept 2 Sept 9 Sept 14	AFA at BSU USU  Erik Beilman  Opponent USD at NMSU at RU SJISU BSU vs. AFA ULM at UH NEV at USU at CSU WYO UTSA  Opponent  ACU NMSU at BSU at BSU	Rush 0 0 0 0 0 0 0 0 0 0 0 0 0 0 0 0 0 0 0	Yds 0 0 0 0 0 0 0 0 0 0 0 0 0 0 0 0 0 0 0	TD 0 0 0 0 0 0 0 0 0 0 0 0 0 0 0 0 0 0 0	LG 0 0 0 0 0 0 0 0 0 0 0 0 0 0 0 0 0 0 0	Rec	Yds 0 0 0 0 0 0 0 0 0 0 0 0 0 0 0 0 0 0 0	TD LG 0 0 0 0 0 0 0 0 0 0 0 0 0 0 0 0 0 0 0	
Nov 9 Nov 16 Nov 30 TOTAL CAREER WR - #2(2019 Date Aug 31 Sept 14 Sept 21 Sept 28 Oct 4 Oct 11 Oct 19 Oct 26 Nov 9 Nov 16 Nov 30 TOTAL WR - #2: 2017 Date Sept 2 Sept 9 Sept 14	AFA at BSU USU  Reece Wilkins  Opponent  SHSU at ND NMSU at LIBERTY at SJSU CSU at WYO HAW at NEV AFA at BSU USU  B Jay Griffin IV  Opponent  ACU NMSU at BSU at USU at BSU at Tulsa	0 Rush 0 1	0 Yds 0 61	0 0 TD 0 1	0	0 0 Rec 2 5	0 Yds 0 Yds 36 95	0 TD 0 1 1 1	0 LG 0	Nov 5 Nov 12 Nov 19 Nov 26 Dec 17 TOTAL  2017 Date Sept 2 Sept 9 Sept 14 Sept 23 Sept 30 Oct 14 Oct 20 Oct 28 Nov 4 Nov 11 Nov 17 Nov 24 TOTAL  2018 Date Sept 1 Sept 3 Sept 1 Sept 3	NEV at USU at CSU WYO UTSA  Opponent  ACU NMSU at BSU at Tulsa AFA at FS CSU at WYO USU TA&M UNILV at SDSU  Opponent  UIW at WISC at MMSU LIBERTY at UNILV at CSU	0 0 0 0 0 0 0 0 0 0 0 0 0 0 0 0 0 0 0	Yds 0 0 0 0 0 0 0 0 0 0 0 0 0 0 0 0 0 0 0	0 0 0 0 0 0 0 0 0 0 0 0 0 0 0 0 0 0 0	0 0 0 0 0 0 0 0 0 0 0 0 0 0 0 0 0 0 0	Rec   0   0   0   2	0 0 0 0 377 Vds 0 0 0 0 0 0 0 0 0 0 0 0 0 0 0 0 0 0 0	0 0 0 0 1 1 0 0 0 0 0 0 0 0 0 0 0 0 0 0	0 0 0 0 25 0 0 0 0 0 0 0 0 0 0 0 0 0 0 0	Nov 9 Nov 16 Nov 30 TOTAL CAREER  TE - #83 2016 Date Sept 1 Sept 10 Sept 17 Oct 1 Oct 2 Oct 29 Nov 5 Nov 12 Nov 12 Nov 19 Nov 26 Dec 17 TOTAL  2017 Date Sept 2 Sept 9 Sept 14 Sept 23	AFA at BSU USU  Erik Beilman  Opponent USD at NMSU at RU SISU BSU VS. AFA ULM at UH NEV at USU at CSU WYO UTSA  Opponent  ACU Opponent ACU NMSU at BSU at Tulsa	Rush 0 0 0 0 0 0 0 0 0 0 0 0 0 0 0 0 0 0 0	Yds 0 0 0 0 0 0 0 0 0 0 0 0 0 0 0 0 0 0 0	TD 0 0 0 0 0 0 0 0 0 0 0 0 0 0 0 0 0 0 0	LG 0 0 0 0 0 0 0 0 0 0 0 0 0 0 0 0 0 0 0	Rec	Yds 0 0 0 0 0 0 0 0 0 0 0 0 0 0 0 0 0 0 0	TD LG 0 0 0 0 0 0 0 0 0 0 0 0 0 0 0 0 0 0 0	
Nov 9 Nov 16 Nov 30 TOTAL CAREER  WR - #20 2019 Date Aug 31 Sept 14 Sept 21 Sept 28 Oct 4 Oct 11 Oct 19 Oct 26 Nov 2 Nov 9 Nov 16 Nov 30 TOTAL  WR - #2: 2017 Date Sept 2 Sept 2 Sept 2 Sept 14 Sept 23	AFA at BSU USU  Reece Wilkins  Opponent  SHSU at ND NMSU at LIBERTY at SJSU CSU at WYO HAW at NEV AFA at BSU USU  B Jay Griffin IV  Opponent  ACU NMSU at BSU at USU at BSU at Tulsa	0  Rush  0  1 1 1	0 Vds 0 61 7 20	0 TD 0 1 0 0	0 0 0 61 7 20	0 0 Rec 2 5 0 1 1	0 Vds 0 Vds 36 95 0 3	0 TD 1 1 1 0 0	0 0 0 1 1 20 0 3 7 20 0 3	Nov 5 Nov 12 Nov 19 Nov 26 Dec 17 TOTAL  2017 Date Sept 2 Sept 9 Sept 14 Sept 23 Sept 30 Oct 14 Oct 20 Oct 28 Nov 4 Nov 11 Nov 17 Nov 24 TOTAL  2018 Date Sept 1 Sept 8 Sept 15 Sept 29 Oct 6 Oct 13 Oct 20	NEV at USU at CSU WYO UTSA  Opponent  ACU NMSU at BSU at Tulsa AFA at FS CSU at WYO USU TA&M UNLV at SDSU  Opponent  UIW at WISC at NMSU LIBERTY at UNLV st CSU FS	0 0 0 0 0 0 0 0 0 0 0 0 0 0 0 0 0 0 0	7ds 0 0 0 0 0 0 0 0 0 0 0 0 0 0 0 0 0 0 0	0 0 0 0 0 0 0 0 0 0 0 0 0 0 0 0 0 0 0	0 0 0 0 0 0 0 0 0 0 0 0 0 0 0 0 0 0 0	Rec 0 0 0 0 0 0 0 0 0 0 0 0 0 0 0 0 0 0 0	0 0 0 0 0 377  Yds 0 0 0 0 0 0 0 0 0 0 0 0 0 0 0 0 0 0 0	0 0 0 0 1 1 0 0 0 0 0 0 0 0 0 0 0 0 0 0	0 0 0 0 0 25 0 0 0 0 0 0 0 0 0 0 0 0 0 0	Nov 9 Nov 16 Nov 30 TOTAL CAREER  TE - #83 2016 Date Sept 1 Sept 10 Sept 17 Oct 1 Oct 7 Oct 15 Oct 22 Oct 29 Nov 5 Nov 12 Nov 19 Nov 26 Dec 17 TOTAL 2017 Date Sept 2 Sept 9 Sept 14 Sept 23 Sept 30	AFA at BSU USU  Erik Beilman  Opponent USD at NMSU at RU SJSU BSU VS. AFA ULM at UH NEV at USU at CSU WYO UTSA  Opponent  ACU NMSU at BSU at Tulsa AFA	Rush 0 0 0 0 0 0 0 0 0 0 0 0 0 0 0 0 0 0 0	Yds 0 0 0 0 0 0 0 0 0 0 0 0 0 0 0 0 0 0 0	TD 0 0 0 0 0 0 0 0 0 0 0 0 0 0 0 0 0 0 0	LG 0 0 0 0 0 0 0 0 0 0 0 0 0 0 0 0 0 0 0	Rec 0 0 0 0 0 0 0 0 0 0 0 0 0 0 0 0 0 0 0	Yds  0 0 0 0 0 0 0 0 0 0 0 0 0 0 0 0 0 0	TD LG 0 0 0 0 0 0 0 0 0 0 0 0 0 0 0 0 0 0 0	
Nov 9 Nov 16 Nov 30 TOTAL CAREER  WR - #20 2019 Date Aug 31 Sept 14 Sept 21 Sept 28 Oct 4 Oct 11 Oct 19 Oct 26 Nov 2 Nov 9 Nov 16 Nov 30 TOTAL  WR - #22 2017 Date Sept 2 Sept 9 Sept 14 Sept 23 Sept 30 Oct 14 Oct 20	AFA at BSU USU  Proposed Wilkins Opponent SHSU at ND NMSU at LIBERTY at SJSU CSU at WYO HAW at NEV AFA at BSU USU  Proponent ACU NMSU at BSU at USU AFA ACU NMSU AFA ACU AFA AFA AFA AFA AFA AFA AFS CSU	0	0 Yds 0 61 7 20 4 7 3	0 TD 0 1 0 0 0 0 0 0	0 0 0 61 7 20 4 3 6	0	0 Vds 0 Vds 36 95 0 3 75 13 0	0 0 0 1 1 0 0 1 0 0	0 0 0 16 37 20 0 3 71 5 0	Nov 5 Nov 12 Nov 19 Nov 26 Dec 17 TOTAL  2017 Date Sept 2 Sept 9 Sept 14 Sept 23 Sept 30 Oct 14 Oct 20 Oct 28 Nov 4 Nov 11 Nov 17 Nov 24 TOTAL  2018 Date Sept 15 Sept 29 Oct 6 Oct 13 Oct 20 Oct 27	NEV at USU at CSU WYO UTSA  Opponent  ACU NMSU at BSU at Tulsa AFA at FS CSU at WYO USU TA&M UNLV at SDSU  Opponent  UIW at WISC at NMSU LIBERTY at UNLV at CSU st UNLV at CSU st NMSU LIBERTY at UNLV at USU	0 0 0 0 0 0 0 0 0 0 0 0 0 0 0 0 0 0 0	Vds 0 0 0 0 0 0 0 0 0 0 0 0 0 0 0 0 0 0 0	0 0 0 0 0 0 0 0 0 0 0 0 0 0 0 0 0 0 0	0 0 0 0 0 0 0 0 0 0 0 0 0 0 0 0 0 0 0	Rec   0   0   0   2	0 0 0 0 377 Vds 0 0 0 0 0 0 0 0 0 0 0 0 0 0 0 0 0 0 0	0 0 0 0 1 1 0 0 0 0 0 0 0 0 0 0 0 0 0 0	0 0 0 0 0 25 0 0 0 0 0 0 0 0 0 0 0 0 0 0	Nov 9 Nov 16 Nov 30 TOTAL CAREER  TE - #83 2016 Date Sept 1 Sept 10 Sept 17 Oct 1 Oct 2 Oct 29 Nov 5 Nov 12 Nov 19 Nov 26 Dec 17 TOTAL  2017 Date Sept 2 Sept 9 Sept 14 Sept 30 Oct 14	AFA at BSU USU  Erik Beilman  Opponent USD at NMSU at RU SJSU BSU VS. AFA ULM at UH NEV at USU at CSU WYO UTSA  Opponent  ACU NMSU at BSU at BSU at SSU at SSU AFA at FS	Rush 0 0 0 0 0 0 0 0 0 0 0 0 0 0 0 0 0 0 0	Yds 0 0 0 0 0 0 0 0 0 0 0 0 0 0 0 0 0 0 0	TD 0 0 0 0 0 0 0 0 0 0 0 0 0 0 0 0 0 0 0	LG 0 0 0 0 0 0 0 0 0 0 0 0 0 0 0 Not Pl 0 0 0 0 0 0 0 0 0 0 0 0 0 0 0 0 0 0	Rec	Yds 0 0 0 0 0 0 0 0 0 0 0 0 0 0 0 0 0 0 0	TD LG 0 0 0 0 0 0 0 0 0 0 0 0 0 0 0 0 0 0 0	
Nov 9 Nov 16 Nov 30 TOTAL CAREER  WR - #2t 2019 Date Aug 31 Sept 14 Sept 23 Sept 24 Oct 21 Oct 29 Nov 9 Nov 16 Nov 30 TOTAL  WR - #2t 2017 Date Sept 23 Sept 30 Oct 14 Oct 20 Oct 28	AFA at BSU USU  D Reece Wilkins  Opponent  SHSU at ND NMSU at LIBERTY at SJSU CSU at WYO HAW at NEV AFA at BSU USU  S Jay Griffin IV  Opponent  ACU NMSU at BSU at Tulsa AFA at FS CSU at WYO at WYO at NEV  Opponent	0 Rush 0 1 1 1 1 3 2 0	0 Yds 0 61 7 20 4 7 3 0	0 TD 0 1 0 0 0 0 0 0 0 0	0 0 0 61 7 20 4 3 6 0	0 Rec 2 5 0 1 1 2 2 2 0 0 2 2	0 Yds 0 Yds 36 95 0 3 75 13 0 11	0 TD 0 1 1 0 0 0 0 0	0 LG 37 20 0 3 71 5 0 6	Nov 5 Nov 12 Nov 19 Nov 26 Dec 17 TOTAL  2017 Date Sept 2 Sept 9 Sept 14 Sept 23 Sept 30 Oct 14 Oct 20 Oct 28 Nov 4 Nov 11 Nov 17 Nov 24 TOTAL  2018 Date Sept 1 Sept 8 Sept 15 Sept 29 Oct 6 Oct 13 Oct 27 Nov 3	NEV at USU at CSU WYO UTSA  Opponent  ACU NMSU at BSU at TUISa AFA at FS CSU at WYO USU TA&M UNLV at SDSU  Opponent UIW at WISC at NMSU LIBERTY at UNLV at USU FS at USU SDSU	Rush	Yds 0 0 0 0 0 0 0 0 0 0 0 0 0 0 0 0 0 0 0	0 0 0 0 0 0 0 0 0 0 0 0 0 0 0 0 0 0 0	0 0 0 0 0 0 0 0 0 0 0 0 0 0 0 0 0 0 0	Rec   0   0   0   2   2   0   0   0   0   0	0 0 0 0 0 0 0 0 0 0 0 0 0 0 0 0 0 0 0	TD 0 0 0 0 0 0 0 0 0 0 0 0 0 0 0 0 0 0 0	0 0 0 0 0 25 0 0 0 0 0 0 0 0 0 0 0 0 0 0	Nov 9 Nov 16 Nov 30 TOTAL CAREER  TE - #83 2016 Date Sept 1 Sept 10 Sept 17 Oct 1 Oct 7 Oct 15 Oct 22 Oct 29 Nov 5 Nov 12 Nov 19 Nov 26 Dec 17 TOTAL 2017 Date Sept 2 Sept 9 Sept 14 Sept 23 Sept 30	AFA at BSU USU  Erik Beilman  Opponent USD at NMSU at RU SJSU BSU VS. AFA ULM at UH NEV at USU at CSU WYO UTSA  Opponent  ACU NMSU at BSU at Tulsa AFA	Rush 0 0 0 0 0 0 0 0 0 0 0 0 0 0 0 0 0 0 0	Yds 0 0 0 0 0 0 0 0 0 0 0 0 0 0 0 0 0 0 0	TD 0 0 0 0 0 0 0 0 0 0 0 0 0 0 0 0 0 0 0	LG 0 0 0 0 0 0 0 0 0 0 0 0 0 0 0 0 0 0 0	Rec	Yds  0 0 0 0 0 0 0 0 0 0 0 0 0 0 0 0 0 0	TD LG 0 0 0 0 0 0 0 0 0 0 0 0 0 0 0 0 0 0 0	
Nov 9 Nov 16 Nov 30 TOTAL CAREER  WR - #20 2019 Date Aug 31 Sept 14 Sept 21 Sept 28 Oct 4 Oct 11 Oct 19 Oct 26 Nov 2 Nov 9 Nov 16 Nov 30 TOTAL  WR - #2: 2017 Date Sept 2 Sept 9 Sept 14 Sept 23 Sept 30 Oct 14 Oct 28 Nov 4	AFA at BSU USU  Reece Wilkins  Opponent  SHSU at ND NMSU at LIBERTY at SJSU CSU at WYO HAW at NEV AFA at BSU USU  B Jay Griffin IV  Opponent  ACU NMSU at BSU at Tulsa AFA at FS CSU at WYO USU	0 Rush 0 1 1 1 1 1 3 2 0 0	0 Vds 0 0 61 7 20 4 7 3 0 0	0 TD 0 1 0 0 0 0 0 0 0 0	0 0 0 61 7 20 4 3 6 0 0	0 0 Rec 2 5 0 1 2 2 2 0 2 5 5	0 Vds 0 Vds 36 95 0 3 75 13 0 11 35	0 TD 1 1 0 0 1 0 0 0 0 0	0 0 0 0 15 20 0 37 71 5 0 6 10	Nov 5 Nov 12 Nov 19 Nov 26 Dec 17 TOTAL  2017 Date Sept 2 Sept 9 Sept 14 Sept 23 Sept 30 Oct 14 Oct 20 Oct 28 Nov 4 Nov 11 Nov 17 Nov 24 TOTAL  2018 Date Sept 1 Sept 8 Sept 15 Sept 29 Oct 6 Oct 13 Oct 27 Nov 3 Nov 10	NEV at USU at CSU WYO UTSA  Opponent  ACU NMSU at BSU at Tulsa AFA at FS CSU at WYO USU at SDSU  Opponent  UIW at WISC at NMSU LIBERTY at UNLV at CSU FS at USU SDSU at AFA	0 0 0 0 0 0 0 0 0 0 0 0 0 0 0 0 0 0 0	Yds 0 0 0 0 0 0 0 0 0 0 0 0 0 0 0 0 0 0 0	0 0 0 0 0 0 0 0 0 0 0 0 0 0 0 0 0 0 0	0 0 0 0 0 0 0 0 0 0 0 0 0 0 0 0 0 0 0	Rec   0   0   0   2   2   0   0   0   0   0	0 0 0 0 0 0 0 0 0 0 0 0 0 0 0 0 0 0 0	TD 0 0 0 0 0 0 0 0 0 0 0 0 0 0 0 0 0 0 0	0 0 0 0 0 25 0 0 0 0 0 0 0 0 0 0 0 0 0 0	Nov 9 Nov 16 Nov 30 TOTAL CAREER  TE - #83 2016 Date Sept 1 Sept 10 Sept 17 Oct 1 Oct 2 Oct 29 Nov 5 Nov 12 Nov 19 Nov 26 Dec 17 TOTAL  2017 Date Sept 2 Sept 9 Sept 14 Sept 23 Sept 30 Oct 14 Oct 20	AFA at BSU USU  Erik Beilman  Opponent USD at NMSU at RU SJSU BSU VS. AFA ULIM at UH NEV at USU at CSU WYO UTSA  Opponent  ACU NMSU at BSU at BSU at CSU WYO ACU ACU ACU ACU ACU ACU AFA ATFA ATFS CSU	Rush 0 0 0 0 0 0 0 0 0 0 0 0 0 0 0 0 0 0 0	Yds 0 0 0 0 0 0 0 0 0 0 0 0 0 0 0 0 0 0 0	TD 0 0 0 0 0 0 0 0 0 0 0 0 0 0 0 0 0 0 0	0 0 0 0 0 0 0 0 0 0 0 0 0 0 0 0 0 0 0	Rec	Yds 0 0 0 0 0 0 0 0 0 0 0 0 0 0 0 0 0 0 0	TD LG 0	
Nov 9 Nov 16 Nov 30 TOTAL CAREER  WR - #20 2019 Date Aug 31 Sept 14 Sept 21 Sept 28 Oct 44 Oct 11 Oct 19 Oct 26 Nov 9 Nov 16 Nov 30 TOTAL  WR - #20 2017 Date Sept 2 Sept 9 Sept 14 Sept 23 Sept 30 Oct 14 Oct 20 Oct 28 Nov 4 Nov 11	AFA at BSU USU  D Reece Wilkins  Opponent  SHSU at ND NMSU at LIBERTY at SJSU CSU at WYO HAW at NEV AFA at BSU USU  Doponent  ACU NMSU at BSU at Tulsa AFA at FS CSU at WYO USU TA&M	0 Rush 0 1 1 1 3 2 0 0 0	0 Vds 0 61 7 20 4 7 3 0 0 0	0 TD 0 1 0 0 0 0 0 0 0 0 0	0 0 0 61 7 20 4 3 6 0 0 0	0 Rec 2 5 0 1 2 2 0 2 5 4	0 Vds 36 95 0 3 75 13 0 11 35 15	0 TD 0 1 1 0 0 0 1 0 0 0 0 0 0 0	0 0 0 0 16 37 20 0 3 71 5 0 6 10 7	Nov 5 Nov 12 Nov 19 Nov 26 Dec 17 TOTAL  2017 Date Sept 2 Sept 9 Sept 14 Sept 23 Sept 30 Oct 14 Oct 20 Oct 28 Nov 4 Nov 11 Nov 17 Nov 24 TOTAL  2018 Date Sept 1 Sept 8 Sept 15 Sept 29 Oct 6 Oct 13 Oct 20 Oct 27 Nov 3 Nov 10 Nov 16	NEV at USU at CSU WYO UTSA  Opponent  ACU NMSU at BSU at Tulsa AFA at FS CSU at WYO USU TA&M UNILV at SDSU  Opponent  UIW at WISC at NMSU LIBERTY at USU SDSU at USU SDSU at USU SDSU	Rush	Yds 0 0 0 0 0 0 0 0 0 0 0 0 0 0 0 0 0 0 0	0 0 0 0 0 0 0 0 0 0 0 0 0 0 0 0 0 0 0	0 0 0 0 0 0 0 0 0 0 0 0 0 0 0 0 0 0 0	Rec   0   0   0   2   2	0 0 0 0 377  Yds 0 0 0 0 0 0 0 0 0 0 0 0 0 0 0 0 0 15 0 0 0 0	0 0 0 0 1 1 TD 0 0 0 0 0 0 0 0 0 0 0 0 0 0 0 0 0 0	0 0 0 0 0 25 25 25 0 0 0 0 0 0 0 0 0 0 0	Nov 9 Nov 16 Nov 30 TOTAL CAREER TE - #83 2016 Date Sept 10 Sept 10 Sept 17 Oct 1 Oct 20 Oct 29 Nov 5 Nov 12 Nov 19 Nov 26 Dec 17 TOTAL 2017 Date Sept 23 Sept 30 Oct 14 Oct 20 Oct 28	AFA at BSU USU  Erik Beilman  Opponent USD at NMSU at RU SJSU BSU VS. AFA ULM at UH NEV at USU WYO UTSA  Opponent  ACU NMSU at BSU at Tulsa AFA at FS CSU at WYO USU TA&M	Rush 0 0 0 0 0 0 0 0 0 0 0 0 0 0 0 0 0 0 0	Yds 0 0 0 0 0 0 0 0 0 0 0 0 0 0 0 0 0 0 0	TD 0 0 0 0 0 0 0 0 0 0 0 0 0 0 0 0 0 0 0	0 0 0 0 0 0 0 0 0 0 0 0 0 0 0 0 0 0 0	Rec 0 0 0 0 0 0 0 0 0 0 0 0 0 0 0 0 0 0 0	Yds 0 0 0 0 0 0 0 0 0 0 0 0 0 0 0 0 0 0 0	TD LG 0 0 0 0 0 0 0 0 0 0 0 0 0 0 0 0 0 0 0	
Nov 9 Nov 16 Nov 30 TOTAL CAREER  WR - #20 2019 Date Aug 31 Sept 14 Sept 21 Sept 28 Oct 4 Oct 11 Oct 19 Oct 26 Nov 2 Nov 9 Nov 16 Nov 30 TOTAL  WR - #20 2017 Date Sept 2 Sept 9 Sept 14 Sept 23 Sept 30 Oct 14 Oct 20 Oct 28 Nov 4 Nov 11 Nov 17	AFA at BSU USU  D Reece Wilkins  Opponent  SHSU at ND NMSU at LIBERTY at SJSU CSU at WYO HAW at NEV AFA at BSU USU  Doponent  ACU NMSU at BSU at BSU at Tulsa AFA at FS CSU at WYO USU TA&M UNLV	0 Rush 0 1 1 1 1 3 2 0 0 0 3	0 Yds 0 61 7 20 4 7 3 0 0 0 14	0 TD 0 1 0 0 0 0 0 0 0 0 0 0	0 0 0 61 7 20 4 3 6 0 0 0 7	0 Rec 2 5 0 1 2 2 0 2 5 4 0	0 Vds 0 36 95 0 3 75 13 0 11 35 15 0	0 TD 1 1 1 0 0 0 1 0 0 0 0 0 0 0 0 0 0	0 0 0 16 37 20 0 3 71 5 0 6 10 7 0	Nov 5 Nov 12 Nov 19 Nov 26 Dec 17 TOTAL  2017 Date Sept 2 Sept 9 Sept 14 Sept 23 Sept 30 Oct 14 Oct 20 Oct 28 Nov 4 Nov 11 Nov 17 Nov 24 TOTAL  2018 Date Sept 1 Sept 8 Sept 15 Sept 29 Oct 6 Oct 13 Oct 27 Nov 3 Nov 10	NEV at USU at CSU WYO UTSA  Opponent  ACU NMSU at BSU at Tulsa AFA at FS CSU at WYO USU at SDSU  Opponent  UIW at WISC at NMSU LIBERTY at UNLV at CSU FS at USU SDSU at AFA	Rush	Yds 0 0 0 0 0 0 0 0 0 0 0 0 0 0 0 0 0 0 0	0 0 0 0 0 0 0 0 0 0 0 0 0 0 0 0 0 0 0	0 0 0 0 0 0 0 0 0 0 0 0 0 0 0 0 0 0 0	Rec   0   0   0   2   2   0   0   0   0   0	0 0 0 0 0 0 0 0 0 0 0 0 0 0 0 0 0 0 0	TD 0 0 0 0 0 0 0 0 0 0 0 0 0 0 0 0 0 0 0	0 0 0 0 0 25 0 0 0 0 0 0 0 0 0 0 0 0 0 0	Nov 9 Nov 16 Nov 30 TOTAL CAREER  TE - #83 2016 Date Sept 1 Sept 10 Sept 17 Oct 1 Oct 7 Oct 15 Oct 22 Oct 29 Nov 19 Nov 26 Dec 17 TOTAL  2017 Date Sept 2 Sept 9 Sept 14 Sept 23 Sept 30 Oct 14 Oct 20 Oct 28 Nov 11 Nov 17	AFA at BSU USU  Erik Beilman  Opponent USD at NMSU at RU SJSU BSU VS. AFA ULM at UH NEV at USU at CSU WYO UTSA  Opponent  ACU NMSU at BSU at SSU at TUIsa AFA at FS CSU at WYO USU TA&M UNILV	Rush 0 0 0 0 0 0 0 0 0 0 0 0 0 0 0 0 0 0 0	Yds 0 0 0 0 0 0 0 0 0 0 0 0 0 0 0 0 0 0 0	TD 0 0 0 0 0 0 0 0 0 0 0 0 0 0 0 0 0 0 0	LG 0 0 0 0 0 0 0 0 0 0 0 0 0 0 0 0 0 0 0	Rec 0 0 0 0 0 0 0 0 0 0 0 0 0 0 0 0 0 0 0	Yds 0 0 0 0 0 0 0 0 0 0 0 0 0 0 0 0 0 0 0	TD LG 0 0 0 0 0 0 0 0 0 0 0 0 0 0 0 0 0 0 0	
Nov 9 Nov 16 Nov 30 TOTAL CAREER  WR - #20 2019 Date Aug 31 Sept 14 Sept 21 Sept 28 Oct 44 Oct 11 Oct 19 Oct 26 Nov 9 Nov 16 Nov 30 TOTAL  WR - #20 2017 Date Sept 2 Sept 9 Sept 14 Sept 23 Sept 30 Oct 14 Oct 20 Oct 28 Nov 4 Nov 11	AFA at BSU USU  D Reece Wilkins  Opponent  SHSU at ND NMSU at LIBERTY at SJSU CSU at WYO HAW at NEV AFA at BSU USU  Doponent  ACU NMSU at BSU at Tulsa AFA at FS CSU at WYO USU TA&M	0 Rush 0 1 1 1 3 2 0 0 0	0 Vds 0 61 7 20 4 7 3 0 0 0	0 TD 0 1 0 0 0 0 0 0 0 0 0 0	0 0 0 61 7 20 4 3 6 0 0 0	0 Rec 2 5 0 1 2 2 0 2 5 4	0 Vds 36 95 0 3 75 13 0 11 35 15	0 TD 0 1 1 0 0 0 1 0 0 0 0 0 0 0	0 0 0 16 37 20 0 3 71 5 0 6 10 7 0	Nov 5 Nov 12 Nov 19 Nov 26 Dec 17 TOTAL  2017 Date Sept 2 Sept 9 Sept 14 Sept 23 Sept 30 Oct 14 Oct 20 Oct 28 Nov 4 Nov 11 Nov 17 Nov 24 TOTAL  2018 Date Sept 1 Sept 8 Sept 15 Sept 29 Oct 6 Oct 13 Oct 20 Oct 27 Nov 3 Nov 10 Nov 16 Nov 24	NEV at USU at CSU WYO UTSA  Opponent  ACU NMSU at BSU at Tulsa AFA at FS CSU at WYO USU TA&M UNILV at SDSU  Opponent  UIW at WISC at NMSU LIBERTY at USU SDSU at USU SDSU at USU SDSU	Rush	Yds 0 0 0 0 0 0 0 0 0 0 0 0 0 0 0 0 0 0 0	0 0 0 0 0 0 0 0 0 0 0 0 0 0 0 0 0 0 0	0 0 0 0 0 0 0 0 0 0 0 0 0 0 0 0 0 0 0	Rec   0   0   0   2   2	0 0 0 0 0 0 0 0 0 0 0 0 0 0 0 0 0 15 0 0 0 19	0 0 0 0 1 TD 0 0 0 0 0 0 0 0 0 0 0 0 0 0 0 0 0 0	0 0 0 0 0 25 25 0 0 0 0 0 0 0 0 0 0 0 0	Nov 9 Nov 16 Nov 30 TOTAL CAREER TE - #83 2016 Date Sept 10 Sept 17 Oct 1 Oct 20 Oct 29 Nov 12 Nov 19 Nov 26 Dec 17 TOTAL 2017 Date Sept 2 Sept 9 Sept 14 Sept 23 Sept 30 Oct 14 Oct 20 Oct 28 Nov 4 Nov 11 Nov 17 Nov 24	AFA at BSU USU  Erik Beilman  Opponent USD at NMSU at RU SJSU BSU VS. AFA ULM at UH NEV at USU WYO UTSA  Opponent  ACU NMSU at BSU at Tulsa AFA at FS CSU at WYO USU TA&M	Rush 0 0 0 0 0 0 0 0 0 0 0 0 0 0 0 0 0 0 0	Yds 0 0 0 0 0 0 0 0 0 0 0 0 0 0 0 0 0 0 0	TD 0 0 0 0 0 0 0 0 0 0 0 0 0 0 0 0 0 0 0	LG 0 0 0 0 0 0 0 0 0 0 0 0 0 0 0 0 0 0 0	Rec	Yds 0 0 0 0 0 0 0 0 0 0 0 0 0 0 0 0 0 0 0	TD LG 0 0 0 0 0 0 0 0 0 0 0 0 0 0 0 0 0 0 0	
Nov 9 Nov 16 Nov 30 TOTAL CAREER WR - #2(2019 Date Aug 31 Sept 14 Sept 21 Sept 28 Oct 4 Oct 11 Oct 19 Oct 26 Nov 9 Nov 16 Nov 30 TOTAL WR - #2: 2017 Date Sept 2 Sept 14 Sept 23 Sept 30 Oct 14 Oct 20 Oct 28 Nov 4 Nov 11 Nov 17 Nov 24	AFA at BSU USU  D Reece Wilkins  Opponent  SHSU at ND NMSU at LIBERTY at SJSU CSU at WYO HAW at NEV AFA at BSU USU  Doponent  ACU NMSU at BSU at BSU at Tulsa AFA at FS CSU at WYO USU TA&M UNLV	0 Rush 0 1 1 1 1 3 2 0 0 0 3 1	0 Yds 0 Yds 0 61 7 20 4 7 3 0 0 0 14 0	0 TD 0 1 0 0 0 0 0 0 0 0 0 0	0 0 0 0 61 7 20 4 3 6 0 0 0 0 7 0	0 Rec 2 5 0 1 2 2 0 2 5 4 0 6	0 Yds 0 Yds 36 95 0 3 75 13 0 11 35 15 0 110	0 TD 1 1 1 0 0 0 1 0 0 0 0 0 0 1 1	0 0 0 0 37 20 0 3 71 5 0 6 10 7 0 6 20	Nov 5 Nov 12 Nov 19 Nov 26 Dec 17 TOTAL  2017 Date Sept 2 Sept 9 Sept 14 Sept 23 Sept 30 Oct 14 Oct 20 Oct 28 Nov 41 Nov 17 Nov 24 TOTAL  2018 Date Sept 1 Sept 1 Sept 2 Oct 6 Oct 13 Oct 20 Oct 27 Nov 3 Nov 10 Nov 16 Nov 16 Nov 24 TOTAL	NEV at USU at CSU WYO UTSA  Opponent  ACU NMSU at BSU at Tulsa AFA at FS CSU at WYO USU TA&M UNILV at SDSU  Opponent  UIW at WISC at NMSU LIBERTY at USU SDSU at USU SDSU at USU SDSU	Rush   O   O   O   O   O   O   O   O   O	Yds 0 0 0 0 0 0 0 0 0 0 0 0 0 0 0 0 0 0 0	0 0 0 0 0 0 0 0 0 0 0 0 0 0 0 0 0 0 0	0 0 0 0 0 0 0 0 0 0 0 0 0 0 0 0 0 0 0	Rec   0   0   0   2   2   0   0   0   0   0	0 0 0 0 0 0 0 0 0 0 0 0 0 0 0 0 0 15 0 0 0 19 104	TD 0 0 0 0 0 0 0 0 0 0 0 0 0 0 0 0 0 0 0	0 0 0 0 0 25 25 0 0 0 0 0 0 0 0 0 0 0 0	Nov 9 Nov 16 Nov 30 TOTAL CAREER  TE - #83 2016 Date Sept 1 Sept 10 Sept 17 Oct 1 Oct 7 Oct 15 Oct 22 Oct 29 Nov 19 Nov 26 Dec 17 TOTAL  2017 Date Sept 2 Sept 9 Sept 14 Sept 23 Sept 30 Oct 14 Oct 20 Oct 28 Nov 11 Nov 17	AFA at BSU USU  Erik Beilman  Opponent USD at NMSU at RU SJSU BSU VS. AFA ULM at UH NEV at USU at CSU WYO UTSA  Opponent  ACU NMSU at BSU at SSU at TUIsa AFA at FS CSU at WYO USU TA&M UNILV	Rush 0 0 0 0 0 0 0 0 0 0 0 0 0 0 0 0 0 0 0	Yds 0 0 0 0 0 0 0 0 0 0 0 0 0 0 0 0 0 0 0	TD 0 0 0 0 0 0 0 0 0 0 0 0 0 0 0 0 0 0 0	LG 0 0 0 0 0 0 0 0 0 0 0 0 0 0 0 0 0 0 0	Rec 0 0 0 0 0 0 0 0 0 0 0 0 0 0 0 0 0 0 0	Yds 0 0 0 0 0 0 0 0 0 0 0 0 0 0 0 0 0 0 0	TD LG 0 0 0 0 0 0 0 0 0 0 0 0 0 0 0 0 0 0 0	
Nov 9 Nov 16 Nov 30 TOTAL CAREER WR - #2(2019 Date Aug 31 Sept 14 Sept 21 Sept 28 Oct 4 Oct 11 Oct 19 Oct 26 Nov 9 Nov 16 Nov 30 TOTAL WR - #2: 2017 Date Sept 2 Sept 14 Sept 23 Sept 30 Oct 14 Oct 20 Oct 28 Nov 4 Nov 11 Nov 17 Nov 24	AFA at BSU USU  D Reece Wilkins  Opponent  SHSU at ND NMSU at LIBERTY at SJSU CSU at WYO HAW at NEV AFA at BSU USU  Doponent  ACU NMSU at BSU at BSU at Tulsa AFA at FS CSU at WYO USU TA&M UNLV	0 Rush 0 1 1 1 1 3 2 0 0 0 3 1	0 Yds 0 Yds 0 61 7 20 4 7 3 0 0 0 14 0	0 TD 0 1 0 0 0 0 0 0 0 0 0 0	0 0 0 0 61 7 20 4 3 6 0 0 0 0 7 0	0 Rec 2 5 0 1 2 2 0 2 5 4 0 6	0 Yds 0 Yds 36 95 0 3 75 13 0 11 35 15 0 110	0 TD 1 1 1 0 0 0 1 0 0 0 0 0 0 1 1	0 0 0 0 37 20 0 3 71 5 0 6 10 7 0 6 20	Nov 5 Nov 12 Nov 19 Nov 26 Dec 17 TOTAL  2017 Date Sept 2 Sept 9 Sept 14 Sept 23 Sept 30 Oct 14 Oct 20 Oct 28 Nov 41 Nov 17 Nov 24 TOTAL  2018 Date Sept 1 Sept 1 Sept 2 Oct 6 Oct 13 Oct 20 Oct 27 Nov 3 Nov 10 Nov 16 Nov 16 Nov 24 TOTAL	NEV at USU at CSU WYO UTSA  Opponent  ACU NMSU at BSU at Tulsa AFA at FS CSU at WYO USU TA&M UNILV at SDSU  Opponent  UIW at WISC at NMSU LIBERTY at USU SDSU at USU SDSU at USU SDSU	Rush	Yds 0 0 0 0 0 0 0 0 0 0 0 0 0 0 0 0 0 0 0	0 0 0 0 0 0 0 0 0 0 0 0 0 0 0 0 0 0 0	0 0 0 0 0 0 0 0 0 0 0 0 0 0 0 0 0 0 0	Rec   0   0   0   2   2   0   0   0   0   0	0 0 0 0 0 0 0 0 0 0 0 0 0 0 0 0 0 15 0 0 0 19 104	TD 0 0 0 0 0 0 0 0 0 0 0 0 0 0 0 0 0 0 0	0 0 0 0 0 25 25 0 0 0 0 0 0 0 0 0 0 0 0	Nov 9 Nov 16 Nov 30 TOTAL CAREER TE - #83 2016 Date Sept 10 Sept 17 Oct 1 Oct 20 Oct 29 Nov 12 Nov 19 Nov 26 Dec 17 TOTAL 2017 Date Sept 2 Sept 9 Sept 14 Sept 23 Sept 30 Oct 14 Oct 20 Oct 28 Nov 4 Nov 11 Nov 17 Nov 24	AFA at BSU USU  Erik Beilman  Opponent USD at NMSU at RU SJSU BSU VS. AFA ULM at UH NEV at USU at CSU WYO UTSA  Opponent  ACU NMSU at BSU at SSU at TUIsa AFA at FS CSU at WYO USU TA&M UNILV	Rush 0 0 0 0 0 0 0 0 0 0 0 0 0 0 0 0 0 0 0	Yds 0 0 0 0 0 0 0 0 0 0 0 0 0 0 0 0 0 0 0	TD 0 0 0 0 0 0 0 0 0 0 0 0 0 0 0 0 0 0 0	LG 0 0 0 0 0 0 0 0 0 0 0 0 0 0 0 0 0 0 0	Rec	Yds 0 0 0 0 0 0 0 0 0 0 0 0 0 0 0 0 0 0 0	TD LG 0 0 0 0 0 0 0 0 0 0 0 0 0 0 0 0 0 0 0	
Nov 9 Nov 16 Nov 30 TOTAL CAREER  WR - #2( 2019 Date Aug 31 Sept 14 Sept 21 Sept 28 Oct 4 Oct 11 Oct 19 Oct 26 Nov 9 Nov 16 Nov 30 TOTAL  WR - #2: 2017 Date Sept 2 Sept 14 Sept 23 Sept 30 Oct 14 Oct 20 Oct 28 Nov 4 Nov 11 Nov 17 Nov 24	AFA at BSU USU  D Reece Wilkins  Opponent  SHSU at ND NMSU at LIBERTY at SJSU CSU at WYO HAW at NEV AFA at BSU USU  Doponent  ACU NMSU at BSU at BSU at Tulsa AFA at FS CSU at WYO USU TA&M UNLV	0 Rush 0 1 1 1 1 3 2 0 0 0 3 1	0 Yds 0 Yds 0 61 7 20 4 7 3 0 0 0 14 0	0 TD 0 1 0 0 0 0 0 0 0 0 0 0	0 0 0 0 61 7 20 4 3 6 0 0 0 0 7 0	0 Rec 2 5 0 1 2 2 0 2 5 4 0 6	0 Yds 0 Yds 36 95 0 3 75 13 0 11 35 15 0 110	0 TD 1 1 1 0 0 0 1 0 0 0 0 0 0 1 1	0 0 0 0 37 20 0 3 71 5 0 6 10 7 0 6 20	Nov 5 Nov 12 Nov 19 Nov 26 Dec 17 TOTAL  2017 Date Sept 2 Sept 9 Sept 14 Sept 23 Sept 30 Oct 14 Oct 20 Oct 28 Nov 4 Nov 11 Nov 17 Nov 24 TOTAL  2018 Date Sept 1 Sept 3 Oct 6 Oct 13 Oct 20 Oct 27 Nov 3 Nov 10 Nov 16 Nov 16 Nov 24 TOTAL	NEV at USU at CSU WYO UTSA  Opponent  ACU NMSU at BSU at Tulsa AFA at FS CSU at WYO USU TA&M UNILV at SDSU  Opponent  UIW at WISC at NMSU LIBERTY at USU SDSU at USU SDSU at USU SDSU	Rush	Yds 0 0 0 0 0 0 0 0 0 0 0 0 0 0 0 0 0 0 0	0 0 0 0 0 0 0 0 0 0 0 0 0 0 0 0 0 0 0	0 0 0 0 0 0 0 0 0 0 0 0 0 0 0 0 0 0 0	Rec   0   0   0   2   2   0   0   0   0   0	0 0 0 0 0 0 0 0 0 0 0 0 0 0 0 0 0 15 0 0 0 19 104	TD 0 0 0 0 0 0 0 0 0 0 0 0 0 0 0 0 0 0 0	0 0 0 0 0 25 25 0 0 0 0 0 0 0 0 0 0 0 0	Nov 9 Nov 16 Nov 30 TOTAL CAREER TE - #83 2016 Date Sept 10 Sept 17 Oct 1 Oct 20 Oct 29 Nov 12 Nov 19 Nov 26 Dec 17 TOTAL 2017 Date Sept 2 Sept 9 Sept 14 Sept 23 Sept 30 Oct 14 Oct 20 Oct 28 Nov 4 Nov 11 Nov 17 Nov 24	AFA at BSU USU  Erik Beilman  Opponent USD at NMSU at RU SJSU BSU VS. AFA ULM at UH NEV at USU at CSU WYO UTSA  Opponent  ACU NMSU at BSU at SSU at TUIsa AFA at FS CSU at WYO USU TA&M UNILV	Rush 0 0 0 0 0 0 0 0 0 0 0 0 0 0 0 0 0 0 0	Yds 0 0 0 0 0 0 0 0 0 0 0 0 0 0 0 0 0 0 0	TD 0 0 0 0 0 0 0 0 0 0 0 0 0 0 0 0 0 0 0	LG 0 0 0 0 0 0 0 0 0 0 0 0 0 0 0 0 0 0 0	Rec	Yds 0 0 0 0 0 0 0 0 0 0 0 0 0 0 0 0 0 0 0	TD LG 0 0 0 0 0 0 0 0 0 0 0 0 0 0 0 0 0 0 0	

Ш	ששעו		<u>(4;</u>	lil	44	ВŒ	$ \cdot $		B	况后:	ME										THE UI	IV	EK5	TY O	)F I	IEW	me	KIC	<i>O</i>
2018 Date	Onnonent	Duck	Vala	TD	10	Doo	Vala	TD	10	2019											haddrick Lov	very							
Date Sept 1	Opponent UIW	Rush 0	Yds 0	<b>TD</b> 0	<b>LG</b> 0	Rec 0	Yds 0	0	<u>LG</u> 0	Date	Opponent	R	ush Y	ls TD	LG	Rec	Yds	TD	<u>LG</u>	2019			v l			50 V.I			
Sept 8	at WISC	0	0	0	0	0	0	0	0	Aug 31	SHSU									Date Aug 31	Opponent SHSU	IKL	IFL-Yas	Sack-yas	S FF	FK-Yas	PBU	IN I-yas	<u>טו</u>
Sept 15	at NMSU			Die	d Not F	Play				Sept 14 Sept 21	at ND NMSH									Sept 14									
Sept 29		0	0	0	0	0	0	0	0	Sept 28										Sept 21									
Oct 6	at UNLV	0	0	0	0	0	0	0	0	Oct 4	at SJSU										at LIBERTY								
Oct 13 Oct 20	at CSU FS	0	0	0	0	0	0	0	0	Oct 11	CSU									Oct 4	at SJSU								
Oct 27	at USU	0	0	0	0	0	0	0	0	Oct 19	at WYO									Oct 11	CSU								
Nov 3	SDSU	0	0	0	0	0	0	0	0	Oct 26	HAW									Oct 19 Oct 26	at WYO HAW								
Nov 10	at AFA	0	0	0	0	0	0	0	0	Nov 2 Nov 9	at NEV AFA									Nov 2	at NEV								
Nov 16	BSU	0	0	0	0	0	0	0	0	Nov 16	at BSU									Nov 9	AFA								
Nov 24	WYO	0	0	0	0	0	0	0	0	Nov 30	USU									Nov 16	at BSU								
TOTAL		0	0	0	0	0	0	0	0	TOTAL			0 (	0	0	0	0	0	0	Nov 30	USU								
2019										CAREER			0 (	0	0	14	165	3	33	TOTAL		0	0.0-0	0.0-0	0	0-0	0	0-0	0
Date	Opponent	Rush	Yds	TD	LG	Rec	Yds	TD	LG											CB - #6 F	e'John Roger								
Aug 31	SHSU										A.J. Greeley									2018	e John Roger	3							
Sept 14	at ND									2018 Date	Opponent	TKI	TFI -Yds	Sack-Vds	FF	FR-Vds	PRIII	NT-vds	TD	Date	Opponent	TKL	TFL-Yds	Sack-Yds	s FF	FR-Yds	PBU	NT-yds	TD
Sept 21										Sept 1	UIW		112 103		Not F			ivi yus		Sept 1	UIW	4	0.0-0	0.0-0	0	0-0	0	0-0	0
Sept 28 Oct 4	at LIBERTY at SJSU									Sept 8	at WISC				Not F	,				Sept 8	at WISC	1	0.0-0	0.0-0	0	0-0	0	0-0	0
Oct 4	CSU									Sept 15	at NMSU			Dio	Not F	Play					at NMSU	5	0.0-0	0.0-0	0	0-0	1	1-28	0
Oct 19	at WYO									Sept 29	LIBERTY				Not F	,				Sept 29 Oct 6	LIBERTY at UNLV	2	0.0-0	0.0-0 0.0-0	0	0-0 0-0	0	0-0 0-0	0
Oct 26	HAW									Oct 6	at UNLV				Not F					Oct 13	at CSU	1	0.0-0	0.0-0	0	0-0	1	0-0	0
Nov 2	at NEV									Oct 13 Oct 20	at CSU FS				l Not f l Not f	,				Oct 20	FS	2	0.0-0	0.0-0	0	0-0	0	0-0	0
Nov 9	AFA									Oct 27	at USU				Not F	,				Oct 27	at USU	2	0.0-0	0.0-0	0	0-0	0	0-0	0
										Nov 3	SDSU	0	0.0-0	0.0-0		0-0	0	0-0	0	Nov 3	SDSU	3	0.0-0	0.0-0	0	0-0	0	0-0	0
Nov 30 TOTAL	USU	0	0	^	0	0	0	0	0	Nov 10	at AFA			Dio	Not F	Play				Nov 10	at USU				d Not F	,			
CAREER		0	0	0	0	0	0	0	0	Nov 16	BSU			Dio	Not F	Play				Nov 16	BSU	4	0.0-0	0.0-0	0	0-0	0	0-0	0
CANLLIN		·	٠	٠	٠	·	٠	·	٠	Nov 24	WYO				Not F					Nov 24 TOTAL	WYO	0 <b>26</b>	0.0-0 <b>0.0-0</b>	0.0-0 <b>0.0-0</b>	0 <b>0</b>	0-0 <b>0-0</b>	0 <b>2</b>	0-0 <b>1-28</b>	0
TE - #86	Kyle Jarvis									TOTAL		0	0.0-0	0.0-0	0	0-0	0	0-0	0	IOIAL		20	0.0-0	0.0-0	U	0-0	2	1-20	U
2019										2019										2019									
Date	Opponent	Rush	Yds	TD	LG	Rec	Yds	TD	LG	Date	Opponent	TKL	TFL-Yds	Sack-Yds	FF	FR-Yds	PBU I	NT-vds	TD	Date	Opponent	TKL	TFL-Yds	Sack-Yds	s FF	FR-Yds	PBU	NT-yds	TD
Aug 31	SHSU									Aug 31	SHSU							,		Aug 31	SHSU								
Sept 14 Sept 21										Sept 14										Sept 14									
	at LIBERTY									Sept 21										Sept 21									
Oct 4	at SJSU										at LIBERTY									Oct 4	at LIBERTY at SJSU								
Oct 11	CSU									Oct 4	at SJSU									Oct 4	CSU								
Oct 19	at WYO									Oct 11 Oct 19	CSU at WYO									Oct 19	at WYO								
Oct 26	HAW									Oct 26	HAW			•						Oct 26	HAW								
Nov 2	at NEV									Nov 2	at NEV									Nov 2	at NEV								
Nov 9 Nov 16	AFA at BSU																												
Nov 30	USU									Nov 9	AFA									Nov 9	AFA								
TOTAL	030	0								Nov 16	at BSU									Nov 9 Nov 16	at BSU								
			0	0	0	0	0	0	0	Nov 16 Nov 30										Nov 9 Nov 16 Nov 30		٥	0.0.0	000	0	0.0	0	0.0	0
		·	0	0	0	0	0	0	0	Nov 16	at BSU	0	0.0-0	0.0-0	0	0-0	0	0-0	0	Nov 9 Nov 16 Nov 30 TOTAL	at BSU	0 26	0.0-0 0.0-0	0.0-0 0.0-0	0	0-0 0-0	0 2	0-0 1-28	0
2017	Marcus Willian	ns	0	0	0	0	0	0	0	Nov 16 Nov 30 TOTAL	at BSU USU	0	0.0-0	0.0-0	0	0-0	0	0-0	0	Nov 9 Nov 16 Nov 30	at BSU	0 26	0.0-0 0.0-0	0.0-0 0.0-0	0	0-0 0-0	0 2	0-0 1-28	-
Date			0	0	0	·	·		·	Nov 16 Nov 30 TOTAL DB - #3 I	at BSU	0	0.0-0	0.0-0	0	0-0	0	0-0	0	Nov 9 Nov 16 Nov 30 TOTAL CAREER	at BSU	0 26			-		-		-
	Opponent	Rush	O Yds	0 TD	0 LG	Rec	Yds	TD	<u>LG</u>	Nov 16 Nov 30 TOTAL	at BSU USU				-					Nov 9 Nov 16 Nov 30 TOTAL CAREER CB - #7 I 2016	at BSU USU Blair Manly		0.0-0	0.0-0	0	0-0	2	1-28	0
Sept 2 Sept 9	<b>Opponent</b> ACU	Rush 0	0	0	0	<b>Rec</b> 0	Yds 0	<b>TD</b> 0	<u>LG</u> 0	Nov 16 Nov 30 TOTAL DB - #3 I 2018	at BSU USU Patrick Peek		<b>TFL-Yds</b> 0.0-0		-			<b>NT-yds</b> 0-0		Nov 9 Nov 16 Nov 30 TOTAL CAREER CB - #7 I 2016 Date	at BSU USU  Blair Manly Opponent		0.0-0	0.0-0 Sack-Yds	0 s FF	0-0 FR-Yds	2	1-28	0
Sept 9	<b>Opponent</b> ACU NMSU	<b>Rush</b> 0 0	0	0	0 0	<b>Rec</b> 0 0	<b>Yds</b> 0 0	0 0	<u>LG</u>	Nov 16 Nov 30 TOTAL DB - #3 I 2018 Date Sept 1 Sept 8	at BSU USU  Patrick Peek  Opponent UIW at WISC	TKL 2 2	<b>TFL-Yds</b> 0.0-0 0.0-0	Sack-Yds 0.0-0 0.0-0	<b>FF</b> 0 0	FR-Yds 0-0 0-0	<b>PBU</b> 1	0-0 0-0	TD 0 0	Nov 9 Nov 16 Nov 30 TOTAL CAREER CB - #7 I 2016 Date Sept 1	at BSU USU Blair Manly Opponent USD	TKL	0.0-0	0.0-0 Sack-Yds	0 s FF d Not F	0-0 FR-Yds Play	2 PBU	1-28 NT-yds	0 ; <u>TD</u>
Sept 9 Sept 14	Opponent ACU NMSU at BSU	Rush 0	0	0	0	<b>Rec</b> 0	Yds 0	<b>TD</b> 0	<b>LG</b> 0 0	Nov 16 Nov 30 TOTAL DB - #3 I 2018 Date Sept 1 Sept 8 Sept 15	at BSU USU  Patrick Peek  Opponent UIW at WISC at NMSU	TKL 2 2 0	<b>TFL-Yds</b> 0.0-0 0.0-0 0.0-0	Sack-Yds 0.0-0 0.0-0 0.0-0	<b>FF</b> 0 0 0 0	0-0 0-0 0-0	<b>PBU</b> 1 0 0 0 0	0-0 0-0 0-0 0-0	TD 0 0 0 0	Nov 9 Nov 16 Nov 30 TOTAL CAREER CB - #7 I 2016 Date Sept 1 Sept 10	at BSU USU Blair Manly Opponent USD at NMSU	<b>TKL</b>	0.0-0 TFL-Yds 0.0-0	0.0-0 Sack-Yds Dir 0.0-0	0 s FF d Not F	<b>FR-Yds</b> Play 0-0	<b>PBU</b> 0	1-28 NT-yds 0-0	0 5 TD 0
Sept 9 Sept 14 Sept 23	Opponent ACU NMSU at BSU at Tulsa	0 0 0	0 0 0	0 0 0	0 0 0	0 0 0	Yds 0 0 0	TD 0 0 0 0	LG 0 0	Nov 16 Nov 30 TOTAL DB - #3 I 2018 Date Sept 1 Sept 8 Sept 15 Sept 29	at BSU USU Patrick Peek Opponent UIW at WISC at NMSU LIBERTY	TKL 2 2 0 0	0.0-0 0.0-0 0.0-0 0.0-0	Sack-Yds 0.0-0 0.0-0 0.0-0 0.0-0	0 0 0	0-0 0-0 0-0 0-0	PBU   0 0 0	0-0 0-0 0-0 0-0 0-0	TD 0 0 0 0 0	Nov 9 Nov 16 Nov 30 TOTAL CAREER CB - #7 I 2016 Date Sept 1 Sept 10 Sept 17	at BSU USU Blair Manly Opponent USD at NMSU at RU	TKL	0.0-0	0.0-0 Sack-Yds Dir 0.0-0 0.0-0	0 s FF d Not F 0	FR-Yds Play 0-0 0-0	2 PBU	1-28 NT-yds	0 ; <u>TD</u>
Sept 9 Sept 14 Sept 23 Sept 30 Oct 14	Opponent ACU NMSU at BSU at Tulsa AFA at FS	Rush 0 0 0 0 0 0 0	0 0 0 0 0	0 0 0 0 0	0 0 0 0 0	Rec 0 0 0 0 0 0 0 0 0 0	Yds 0 0 0 0 0 0 0 0 0	TD 0 0 0 0 0 0 0 0	LG 0 0 0 0	Nov 16 Nov 30 TOTAL DB - #3 I 2018 Date Sept 1 Sept 8 Sept 15 Sept 29 Oct 6	at BSU USU Patrick Peek Opponent UIW at WISC at NMSU LIBERTY at UNLV	TKL 2 2 0 0 4	TFL-Yds 0.0-0 0.0-0 0.0-0 0.0-0 0.0-0	Sack-Yds 0.0-0 0.0-0 0.0-0 0.0-0 0.0-0	FF 0 0 0 0 0 0 0	FR-Yds 0-0 0-0 0-0 0-0 0-0	<b>PBU</b> 1 0 0 0 0 0 0 0 0 0	0-0 0-0 0-0 0-0 0-0	TD 0 0 0 0 0 0 0	Nov 9 Nov 16 Nov 30 TOTAL CAREER CB - #7 I 2016 Date Sept 1 Sept 10	at BSU USU Blair Manly Opponent USD at NMSU	<b>TKL</b>	0.0-0 TFL-Yds 0.0-0	0.0-0 Sack-Yds Dir 0.0-0 0.0-0	o o o o o o o o o o o o o o o o o o o	FR-Yds Play 0-0 0-0	<b>PBU</b> 0	1-28 NT-yds 0-0	0 5 TD 0
Sept 9 Sept 14 Sept 23 Sept 30 Oct 14 Oct 20	Opponent  ACU NMSU at BSU at Tulsa AFA at FS CSU	Rush 0 0 0 0 0 0 0 0 0	0 0 0 0 0	0 0 0 0 0	0 0 0 0 0 0	Rec 0 0 0 0 0 0 0 1	Yds 0 0 0 0 0 0 27	0 0 0 0 0 0	LG 0 0 0 0 0 0 0	Nov 16 Nov 30 TOTAL DB - #3 I 2018 Date Sept 1 Sept 8 Sept 15 Sept 29 Oct 6 Oct 13	at BSU USU Patrick Peek Opponent UIW at WISC at NMSU LIBERTY at UNLV at CSU	TKL 2 2 0 0	0.0-0 0.0-0 0.0-0 0.0-0	Sack-Yds 0.0-0 0.0-0 0.0-0 0.0-0 0.0-0 0.0-0	FF 0 0 0 0 0 0 0 0 0	0-0 0-0 0-0 0-0	PBU   0 0 0	0-0 0-0 0-0 0-0 0-0 0-0 0-0	TD 0 0 0 0 0	Nov 9 Nov 16 Nov 30 TOTAL CAREER CB - #7 I 2016 Date Sept 1 Sept 10 Sept 17 Oct 1 Oct 7 Oct 15	at BSU USU Blair Manly Opponent USD at NMSU at RU SJSU BSU vs. AFA	0 0 0	0.0-0 TFL-Yds 0.0-0 0.0-0 0.0-0	Sack-Yds Dir 0.0-0 0.0-0 Dir 0.0-0	o s FF O O O O O O O O O O O O O O O O O	FR-Yds Play 0-0 0-0 Play 0-0 Play	<b>PBU</b> 0 0 0	0-0 0-0 0-0	0 5 TD 0 0
Sept 9 Sept 14 Sept 23 Sept 30 Oct 14 Oct 20 Oct 28	Opponent  ACU NMSU at BSU at Tulsa AFA at FS CSU at WYO	Rush 0 0 0 0 0 0 0 0 0 0	0 0 0 0 0 0	0 0 0 0 0 0	0 0 0 0 0 0	Rec 0 0 0 0 0 0 1 0 0 0 0	Yds 0 0 0 0 0 0 27 0	0 0 0 0 0 0 0	LG 0 0 0 0 0 0 0 27	Nov 16 Nov 30 TOTAL DB - #3 I 2018 Date Sept 1 Sept 8 Sept 15 Sept 29 Oct 6	at BSU USU Patrick Peek Opponent UIW at WISC at NMSU LIBERTY at UNLV	TKL 2 2 0 0 4 0	TFL-Yds 0.0-0 0.0-0 0.0-0 0.0-0 0.0-0 0.0-0	Sack-Yds 0.0-0 0.0-0 0.0-0 0.0-0 0.0-0	FF 0 0 0 0 0 0 0	FR-Yds 0-0 0-0 0-0 0-0 0-0 0-0	PBU I 0 0 0 0 0 0 0	0-0 0-0 0-0 0-0 0-0	TD 0 0 0 0 0 0 0 0	Nov 9 Nov 16 Nov 30 TOTAL CAREER CB - #7 I 2016 Date Sept 1 Sept 10 Sept 17 Oct 1 Oct 7 Oct 15 Oct 22	at BSU USU  Blair Manly  Opponent USD at NMSU at RU SJSU BSU vs. AFA ULM	0 0	0.0-0 TFL-Yds 0.0-0 0.0-0	0.0-0  Sack-Yds  Div  0.0-0  0.0-0  Div  0.0-0  Div  0.0-0	o o o o o o o o o o o o o o o o o o o	<b>FR-Yds</b> Play 0-0 0-0 Play 0-0 Play 0-0	<b>PBU</b> 0 0	1-28 NT-yds 0-0 0-0	0 5 TD 0 0
Sept 9 Sept 14 Sept 23 Sept 30 Oct 14 Oct 20 Oct 28 Nov 4	Opponent  ACU  NMSU  at BSU  at Tulsa  AFA  at FS  CSU  at WYO  USU	Rush 0 0 0 0 0 0 0 0 0 0 0 0 0	0 0 0 0 0 0	0 0 0 0 0 0	0 0 0 0 0 0 0	Rec 0 0 0 0 0 0 1 0 0 0 0 0 0 0 0 0 0 0 0	Yds 0 0 0 0 0 0 27 0 0	TD 0 0 0 0 0 0 0 0 0 0 0 0 0 0 0	LG 0 0 0 0 0 0 0 0 27 0	Nov 16 Nov 30 TOTAL DB - #3 I 2018 Date Sept 1 Sept 8 Sept 15 Sept 29 Oct 6 Oct 13 Oct 20	at BSU USU Patrick Peek Opponent UIW at WISC at NMSU LIBERTY at UNLV at CSU FS	TKL 2 2 0 0 4 0 1	0.0-0 0.0-0 0.0-0 0.0-0 0.0-0 0.0-0 0.0-0	Sack-Yds 0.0-0 0.0-0 0.0-0 0.0-0 0.0-0 0.0-0 0.0-0	0 0 0 0 0 0	FR-Yds 0-0 0-0 0-0 0-0 0-0 0-0 0-0 0-0	PBU 1 0 0 0 0 0	0-0 0-0 0-0 0-0 0-0 0-0 0-0 0-0	TD 0 0 0 0 0 0 0 0 0 0	Nov 9 Nov 16 Nov 30 TOTAL CAREER CB - #7 I 2016 Date Sept 1 Sept 10 Sept 17 Oct 1 Oct 7 Oct 15 Oct 22 Oct 29	at BSU USU  Blair Manly  Opponent USD at NMSU at RU SISU BSU vs. AFA ULM at UH	0 0 0	0.0-0 TFL-Yds 0.0-0 0.0-0 0.0-0	Div 0.0-0 0.0-0 0.0-0 Div 0.0-0 Div 0.0-0	o FF O O O O O O O O O O O O O O O O O O	Play 0-0 0-0 Play 0-0 Play 0-0 Play 0-0 Play	<b>PBU</b> 0 0 0	0-0 0-0 0-0	0 5 TD 0 0
Sept 9 Sept 14 Sept 23 Sept 30 Oct 14 Oct 20 Oct 28 Nov 4 Nov 11	Opponent  ACU NMSU at BSU at Tulsa AFA at FS CSU at WYO USU TA&M	Rush 0 0 0 0 0 0 0 0 0 0 0 0 0 0 0	0 0 0 0 0 0 0	0 0 0 0 0 0 0	0 0 0 0 0 0 0	Rec 0 0 0 0 0 0 1 0 0 0 0 0 0 0 0 0 0 0 0	Yds 0 0 0 0 0 0 27 0 0 0 0	TD 0 0 0 0 0 0 0 0 0 0 0 0 0 0 0 0 0 0 0	LG 0 0 0 0 0 0 0 0 0 0 0 0 0	Nov 16 Nov 30 TOTAL  DB - #3 I 2018  Date  Sept 1 Sept 8 Sept 15 Sept 29 Oct 6 Oct 13 Oct 20 Oct 27	at BSU USU  Patrick Peek  Opponent UIW at WISC at NMSU LIBERTY at UNIV at CSU FS at USU	7 TKL 2 2 0 0 4 0 1 7	0.0-0 0.0-0 0.0-0 0.0-0 0.0-0 0.0-0 0.0-0 0.0-0 1.0-3	Sack-Yds 0.0-0 0.0-0 0.0-0 0.0-0 0.0-0 0.0-0 0.0-0	0 0 0 0 0 0 0	FR-Yds 0-0 0-0 0-0 0-0 0-0 0-0 0-0 0-0 0-0	PBU I 0 0 0 0 0 0 0 0 0 0	0-0 0-0 0-0 0-0 0-0 0-0 0-0 0-0	TD 0 0 0 0 0 0 0 0 0 0 0	Nov 9 Nov 16 Nov 30 TOTAL CAREER CB - #7 I 2016 Date Sept 1 Sept 10 Sept 17 Oct 1 Oct 7 Oct 15 Oct 22 Oct 29 Nov 5	at BSU USU  Blair Manly  Opponent USD at NMSU at RU SJSU BSU vs. AFA ULM at UH NEV	0 0 0	0.0-0 TFL-Yds 0.0-0 0.0-0 0.0-0	Sack-Yds Diu 0.0-0 0.0-0 Diu 0.0-0 Diu 0.0-0	o o o o o o o o o o o o o o o o o o o	FR-Yds Play 0-0 0-0 Play 0-0 Play 0-0 Play Play	<b>PBU</b> 0 0 0	0-0 0-0 0-0	0 5 TD 0 0
Sept 9 Sept 14 Sept 23 Sept 30 Oct 14 Oct 20 Oct 28 Nov 4 Nov 11 Nov 17	Opponent ACU NMSU at BSU at Tulsa AFA at FS CSU at WYO USU TA&M UNLV	Rush 0 0 0 0 0 0 0 0 0 0 0 0 0 0 0 0 0 0	0 0 0 0 0 0 0	0 0 0 0 0 0 0	0 0 0 0 0 0 0 0	Rec 0 0 0 0 0 0 1 0 0 0 0 0 0 0 0 0 0 0 0	Yds 0 0 0 0 0 0 27 0 0 0 0 0	TD 0 0 0 0 0 0 0 0 0 0 0 0 0 0 0 0 0 0 0	LG 0 0 0 0 0 0 0 27 0 0 0	Nov 16 Nov 30 TOTAL DB - #3 I 2018 Date Sept 1 Sept 15 Sept 29 Oct 6 Oct 13 Oct 20 Oct 27 Nov 3	at BSU USU  Patrick Peek  Opponent UIW at WISC at NMSU at UNIV at CSU FS at USU SDSU at AFA BSU	TKL 2 2 0 0 4 0 1 7 5 1 1 1	0.0-0 0.0-0 0.0-0 0.0-0 0.0-0 0.0-0 0.0-0 1.0-3 0.0-0	Sack-Yds 0.0-0 0.0-0 0.0-0 0.0-0 0.0-0 0.0-0 0.0-0 0.0-0	FF 0 0 0 0 0 0 0 0 1 0 0	FR-Yds 0-0 0-0 0-0 0-0 0-0 0-0 0-0 0-0 0-0 0-	PBU I 0 0 0 0 0 0 0 0 0 0 0 0 0 0 0 0 0 0	0-0 0-0 0-0 0-0 0-0 0-0 0-0 0-0 0-0 0-0	TD 0 0 0 0 0 0 0 0 0 0 0 0 0 0 0 0 0 0 0	Nov 9 Nov 16 Nov 30 TOTAL CAREER CB - #7 I 2016 Date Sept 10 Sept 17 Oct 1 Oct 7 Oct 15 Oct 25 Oct 29 Nov 5 Nov 12	at BSU USU  Blair Manly  Opponent USD at NMSU at RU SJSU BSU vs. AFA ULM att UH NEV at USU	0 0 0	0.0-0 TFL-Yds 0.0-0 0.0-0 0.0-0	Sack-Yds  Diu 0.0-0 0.0-0 Diu 0.0-0 Diu 0.0-0 Diu 0.0-0 Diu 0.0-0 Diu Diu	o FF d Not F 0 0 d Not F 0 d Not F 0 d Not F d Not F d Not F	FR-Yds Play 0-0 0-0 Play 0-0 Play 0-0 Play Play Play Play	<b>PBU</b> 0 0 0	0-0 0-0 0-0	0 5 TD 0 0
Sept 9 Sept 14 Sept 23 Sept 30 Oct 14 Oct 20 Oct 28 Nov 4 Nov 11 Nov 17	Opponent  ACU NMSU at BSU at Tulsa AFA at FS CSU at WYO USU TA&M	Rush 0 0 0 0 0 0 0 0 0 0 0 0 0 0 0	0 0 0 0 0 0 0	0 0 0 0 0 0 0	0 0 0 0 0 0 0	Rec 0 0 0 0 0 0 1 0 0 0 0 0 0 0 0 0 0 0 0	Yds 0 0 0 0 0 0 27 0 0 0 0	TD 0 0 0 0 0 0 0 0 0 0 0 0 0 0 0 0 0 0 0	LG 0 0 0 0 0 0 0 0 0 0 0 0 0	Nov 16 Nov 30 TOTAL DB - #31 2018 Date Sept 1 Sept 8 Sept 15 Sept 29 Oct 6 Oct 13 Oct 20 Oct 27 Nov 3 Nov 10 Nov 16 Nov 24	at BSU USU  Patrick Peek  Opponent UIW at WISC at NMSU LIBERTY at UNIV at CSU FS at USU SDSU at AFA	TKL 2 2 0 0 4 0 1 7 7 5 1 1 2 2	TFL-Yds 0.0-0 0.0-0 0.0-0 0.0-0 0.0-0 0.0-0 1.0-3 0.0-0 0.0-0 0.0-0	Sack-Yds 0.0-0 0.0-0 0.0-0 0.0-0 0.0-0 0.0-0 0.0-0 0.0-0 0.0-0 0.0-0 0.0-0 0.0-0 0.0-0	FF 0 0 0 0 0 0 0 0 0 0 0 0 0 0 0 0 0 0	FR-Yds 0-0 0-0 0-0 0-0 0-0 0-0 0-0 0-0 0-0 0-	PBU I 0 0 0 0 0 0 0 0 0 0 0 0 0 0 0 0 0 0 0	0-0 0-0 0-0 0-0 0-0 0-0 0-0 0-0 0-0 0-0	TD 0 0 0 0 0 0 0 0 0 0 0 0 0 0 0 0 0 0 0	Nov 9 Nov 16 Nov 30 TOTAL CAREER CB - #7 I 2016 Date Sept 1 Sept 10 Sept 17 Oct 1 Oct 7 Oct 15 Oct 22 Oct 29 Nov 5	at BSU USU  Blair Manly  Opponent USD at NMSU at RU SJSU BSU vs. AFA ULM at UH NEV	0 0 0	0.0-0 TFL-Yds 0.0-0 0.0-0 0.0-0	0.0-0  Sack-Yds  Dir  0.0-0  0.0-0  Dir  0.0-0  Dir  0.0-0  Dir  0.0-0  Dir  Dir  Dir  Dir  Dir  Dir	o o o o o o o o o o o o o o o o o o o	Play 0-0 Play 0-0 Play 0-0 Play 0-0 Play Play Play Play Play	<b>PBU</b> 0 0 0	0-0 0-0 0-0	0 5 TD 0 0
Sept 9 Sept 14 Sept 23 Sept 30 Oct 14 Oct 20 Oct 28 Nov 4 Nov 11 Nov 17 Nov 24	Opponent ACU NMSU at BSU at Tulsa AFA at FS CSU at WYO USU TA&M UNLV	Rush 0 0 0 0 0 0 0 0 0 0 0 0 0 0 0 0 0 0 0	0 0 0 0 0 0 0 0	0 0 0 0 0 0 0 0	0 0 0 0 0 0 0 0 0	Rec 0 0 0 0 0 0 1 0 0 0 0 0 0 0 0 0 0 0 0	Yds 0 0 0 0 0 0 27 0 0 0 0 0 0 0 0 0 0 0 0	TD 0 0 0 0 0 0 0 0 0 0 0 0 0 0 0 0 0 0 0	LG 0 0 0 0 0 0 0 27 0 0 0	Nov 16 Nov 30 TOTAL DB - #3 I 2018 Date Sept 1 Sept 8 Sept 15 Sept 29 Oct 6 Oct 13 Oct 20 Oct 27 Nov 3 Nov 10 Nov 16	at BSU USU  Patrick Peek  Opponent UIW at WISC at NMSU at UNIV at CSU FS at USU SDSU at AFA BSU	TKL 2 2 0 0 4 0 1 7 5 1 1 1	TFL-Yds 0.0-0 0.0-0 0.0-0 0.0-0 0.0-0 0.0-0 1.0-3 0.0-0 0.0-0	Sack-Yds 0.0-0 0.0-0 0.0-0 0.0-0 0.0-0 0.0-0 0.0-0 0.0-0 0.0-0 0.0-0 0.0-0 0.0-0 0.0-0	FF 0 0 0 0 0 0 0 0 1 0 0 0 0 0 0 0 0 0 0	FR-Yds 0-0 0-0 0-0 0-0 0-0 0-0 0-0 0-0 0-0 0-	PBU I 0 0 0 0 0 0 0 0 0 0 0 0 0 0 0 0 0 0	0-0 0-0 0-0 0-0 0-0 0-0 0-0 0-0 0-0 0-0	TD 0 0 0 0 0 0 0 0 0 0 0 0 0 0 0 0 0 0 0	Nov 9 Nov 16 Nov 30 TOTAL CAREER CB - #7 I 2016 Date Sept 10 Sept 17 Oct 1 Oct 7 Oct 15 Oct 22 Oct 22 Oct 22 Nov 5 Nov 12 Nov 19	at BSU USU  Deponent USD at NMSU at RU SJSU VS. AFA ULM at UH NEV at USU at USU at USU at USU at USU at USU	0 0 0	0.0-0 TFL-Yds 0.0-0 0.0-0 0.0-0	0.0-0  Sack-Yds  Div 0.0-0 0.0-0 Div 0.0-0 Div 0.0-0 Div 0.0-0 Div 0.0-0 Div Div Div	o o o o o o o o o o o o o o o o o o o	Play 0-0 Play 0-0 Play 0-0 Play Play Play Play Play Play Play Play	<b>PBU</b> 0 0 0	0-0 0-0 0-0	0 5 TD 0 0
Sept 9 Sept 14 Sept 23 Sept 30 Oct 14 Oct 20 Oct 28 Nov 4 Nov 11 Nov 17 Nov 24 TOTAL	Opponent ACU NMSU at BSU at Tulsa AFA at FS CSU at WYO USU TA&M UNLV at SDSU	Rush 0 0 0 0 0 0 0 0 0 0 0 0 0 0 0 0 0 0 0	0 0 0 0 0 0 0 0	0 0 0 0 0 0 0 0 0 0	0 0 0 0 0 0 0 0 0	Rec 0 0 0 0 0 0 0 0 0 0 0 0 0 0 0 0 0 0 0	Yds 0 0 0 0 0 0 27 0 0 0 27 7 0 0 0 27	TD 0 0 0 0 0 0 0 0 0 0 0 0 0 0 0 0 0 0 0	LG 0 0 0 0 0 0 0 0 0 0 0 0 0 0 0 0 0 0 0	Nov 16 Nov 30 TOTAL DB - #3 I 2018 Date Sept 1 Sept 8 Sept 15 Sept 29 Oct 6 Oct 13 Oct 20 Oct 27 Nov 3 Nov 10 Nov 16 Nov 24 TOTAL	at BSU USU  Patrick Peek  Opponent UIW at WISC at NMSU at UNIV at CSU FS at USU SDSU at AFA BSU	TKL 2 2 0 0 4 0 1 7 7 5 1 1 2 2	TFL-Yds 0.0-0 0.0-0 0.0-0 0.0-0 0.0-0 0.0-0 1.0-3 0.0-0 0.0-0 0.0-0	Sack-Yds 0.0-0 0.0-0 0.0-0 0.0-0 0.0-0 0.0-0 0.0-0 0.0-0 0.0-0 0.0-0 0.0-0 0.0-0 0.0-0	FF 0 0 0 0 0 0 0 0 0 0 0 0 0 0 0 0 0 0	FR-Yds 0-0 0-0 0-0 0-0 0-0 0-0 0-0 0-0 0-0 0-	PBU I 0 0 0 0 0 0 0 0 0 0 0 0 0 0 0 0 0 0 0	0-0 0-0 0-0 0-0 0-0 0-0 0-0 0-0 0-0 0-0	TD 0 0 0 0 0 0 0 0 0 0 0 0 0 0 0 0 0 0 0	Nov 9 Nov 16 Nov 30 TOTAL CAREER CB - #7 I 2016 Date Sept 1 Sept 10 Sept 17 Oct 1 Oct 7 Oct 1 Oct 2 Oct 29 Nov 5 Nov 12 Nov 19 Nov 26	at BSU USU  Blair Manly  Opponent USD at NMSU at RU SISU BSU VS. AFA ULM at UH NEV at USU at CSU WYO	0 0 0	0.0-0 TFL-Yds 0.0-0 0.0-0 0.0-0	0.0-0  Sack-Yds  Div 0.0-0 0.0-0 Div 0.0-0 Div 0.0-0 Div 0.0-0 Div 0.0-0 Div Div Div	0 S FF O O O O O O O O O O O O O O O O O	Play 0-0 Play 0-0 Play 0-0 Play Play Play Play Play Play Play Play	<b>PBU</b> 0 0 0	0-0 0-0 0-0	0 5 TD 0 0
Sept 9 Sept 14 Sept 23 Sept 30 Oct 14 Oct 20 Oct 28 Nov 4 Nov 11 Nov 17 Nov 24 TOTAL  2018 Date	Opponent ACU NMSU at BSU at Tulsa AFA at FS CSU at WYO USU TA&M UNLV at SDSU	Rush 0 0 0 0 0 0 0 0 0 0 0 0 0 0 0 0 Rush	0 0 0 0 0 0 0 0 0 0 0	0 0 0 0 0 0 0 0 0 0 0 0	0 0 0 0 0 0 0 0 0 0 0 0 0	Rec 0 0 0 0 0 0 0 0 0 0 0 0 0 0 0 1 1 0 0 0 0 0 0 1 1 0 0 0 0 0 0 0 1 1 0 0 0 0 0 0 0 1 1 0	Yds 0 0 0 0 0 0 0 0 0 0 0 0 0 0 0 0 0 0 0	TD 0 0 0 0 0 0 0 0 0 0 0 0 0 0 TD	LG 0 0 0 0 0 0 0 0 0 0 0 0 0 0 0 0 0 0 0	Nov 16 Nov 30 TOTAL DB - #31 2018 Date Sept 1 Sept 8 Sept 15 Sept 29 Oct 6 Oct 13 Oct 20 Oct 27 Nov 3 Nov 10 Nov 16 Nov 24	at BSU USU  Patrick Peek  Opponent UIW at WISC at NMSU at UNIV at CSU FS at USU SDSU at AFA BSU	TKL 2 2 0 0 4 0 1 7 5 1 1 2 255	0.0-0 0.0-0 0.0-0 0.0-0 0.0-0 0.0-0 0.0-0 1.0-3 0.0-0 0.0-0 0.0-0 1.0-3	Sack-Yds 0.0-0 0.0-0 0.0-0 0.0-0 0.0-0 0.0-0 0.0-0 0.0-0 0.0-0 0.0-0 0.0-0 0.0-0 0.0-0	FF 0 0 0 0 0 0 0 0 0 0 0 0 0 0 1 1 0 0 0 0 1 1	FR-Yds  0-0 0-0 0-0 0-0 0-0 0-0 0-0 0-0 0-0 0	PBU I 0 0 0 0 0 0 0 0 0 0 0 0 0 0 0 0 0 0 0	NT-yds 0-0 0-0 0-0 0-0 0-0 0-0 0-0 0-0 0-0 0-	TD 0 0 0 0 0 0 0 0 0 0 0 0 0 0 0 0 0 0 0	Nov 9 Nov 16 Nov 30 TOTAL CAREER CB - #7 I 2016 Sept 1 Sept 10 Sept 17 Oct 1 Oct 7 Oct 15 Oct 22 Oct 29 Nov 5 Nov 12 Nov 12 Nov 12 Nov 26 Dec 17 TOTAL	at BSU USU  Blair Manly  Opponent USD at NMSU at RU SISU BSU VS. AFA ULM at UH NEV at USU at CSU WYO	0 0 0 1	0.0-0 TFL-Yds 0.0-0 0.0-0 0.0-0 0.0-0	0.0-0  Sack-Yds  Dio 0.0-0 0.0-0 Dio 0.0-0 Dio 0.0-0 Dio 0.0-0 Dio	0 S FF O O O O O O O O O O O O O O O O O	PR-Yds Play 0-0 0-0 Play 0-0 Play 0-0 Play Play Play Play Play Play Play	2 PBU 0 0 0 0 0 0	1-28 NT-yds 0-0 0-0 0-0 0-0	0 5 TD 0 0 0
Sept 9 Sept 14 Sept 23 Sept 30 Oct 14 Oct 20 Oct 28 Nov 4 Nov 17 Nov 17 Nov 24 TOTAL  2018 Date Sept 1	Opponent ACU NMSU at BSU at Tulsa AFA at FS CSU at WYO USU TA&M UNLV at SDSU	Rush 0 0 0 0 0 0 0 0 0 0 0 0 0 0 0 0 0 0 Rush	0 0 0 0 0 0 0 0 0 0 0 0 0 0 0 0 0 0 0	0 0 0 0 0 0 0 0 0 0 0 0 0 0 0	0 0 0 0 0 0 0 0 0 0 0 0 0 0 0	Rec 0 0 0 0 0 0 0 0 0 0 0 0 0 0 1 1 0 0 0 0 0 1 1 CRec 2	Yds 0 0 0 0 0 0 0 0 0 0 0 0 0 0 0 0 0 0 0	TD 0 0 0 0 0 0 0 0 0 0 0 0 0 0 0 0 0 0 0	LG 0 0 0 0 0 0 0 0 0 0 0 0 0 0 0 0 0 0 0	Nov 16 Nov 30 TOTAL  DB - #3 1 2018  Date Sept 1 Sept 8 Sept 15 Sept 29 Oct 6 Oct 13 Oct 27 Nov 3 Nov 10 Nov 16 Nov 24 TOTAL 2019	at BSU USU  Patrick Peek  Opponent UIW at WISC at NMSU LIBERTY at UNIV at CSU FS at USU SDSU at AFA BSU WYO	TKL 2 2 0 0 4 0 1 7 5 1 1 2 255	0.0-0 0.0-0 0.0-0 0.0-0 0.0-0 0.0-0 0.0-0 1.0-3 0.0-0 0.0-0 0.0-0 1.0-3	Sack-Yds 0.0-0 0.0-0 0.0-0 0.0-0 0.0-0 0.0-0 0.0-0 0.0-0 0.0-0 0.0-0 0.0-0 0.0-0 0.0-0	FF 0 0 0 0 0 0 0 0 0 0 0 0 0 0 1 1 0 0 0 0 1 1	FR-Yds  0-0 0-0 0-0 0-0 0-0 0-0 0-0 0-0 0-0 0	PBU I 0 0 0 0 0 0 0 0 0 0 0 0 0 0 0 0 0 0 0	NT-yds 0-0 0-0 0-0 0-0 0-0 0-0 0-0 0-0 0-0 0-	TD 0 0 0 0 0 0 0 0 0 0 0 0 0 0 0 0 0 0 0	Nov 9 Nov 16 Nov 30 TOTAL CAREER CB - #7 I 2016 Date Sept 1 Sept 10 Sept 17 Oct 1 Oct 7 Oct 2 Oct 29 Nov 5 Nov 12 Nov 19 Nov 26 Dec 17 TOTAL	at BSU USU  Opponent USD at NMSU at RU SJSU BSU VS. AFA ULM at UH NEV at USU at CSU WYO UTSA	1 TKL	0.0-0  TFL-Yds  0.0-0 0.0-0 0.0-0  0.0-0	0.0-0  Sack-Ydd:  Did  0.0-0  0.0-0  Did  0.0-0  Did  Did  Did  Did  Did  Did  Did  Di	0  5 FF 0 Not F 0 0 d Not F 0 0 d Not F 0 d Not F 0 d Not F	FR-Yds Play 0-0 Play 0-0 Play 0-0 Play Play Play Play Play Play Play Play	2 PBU   0 0 0 0 0 0 0 0 0 0	1-28 NT-yds 0-0 0-0 0-0 0-0	0 0 0 0 0
Sept 9 Sept 14 Sept 23 Sept 30 Oct 14 Oct 20 Oct 28 Nov 4 Nov 11 Nov 17 Nov 24 TOTAL  2018 Date Sept 1 Sept 8	Opponent ACU NMSU at BSU at Tulsa AFA at FS CSU at WYO USU TA&M UNLV at SDSU  Opponent UIW at WISC	Rush 0 0 0 0 0 0 0 0 0 0 0 0 0 0 0 0 0 0 0	0 0 0 0 0 0 0 0 0 0 0 0 0 0 0 0 0 0 0	0 0 0 0 0 0 0 0 0 0 0 0 0 0 0 0 0 0	0 0 0 0 0 0 0 0 0 0 0 0 0 0 0 0 0 0 0	Rec 0 0 0 0 0 0 0 0 0 0 0 0 1 1 Rec 2 2 2	Yds 0 0 0 0 0 0 27 0 0 0 0 27 7 7 7 8 43 16	TD 0 0 0 0 0 0 0 0 0 0 0 TD 2 0 0	LG 0 0 0 0 0 0 0 0 0 0 0 0 0 0 0 0 0 0 0	Nov 16 Nov 30 TOTAL  DB - #3 1 2018 Date Sept 1 Sept 8 Sept 15 Sept 29 Oct 6 Oct 13 Oct 27 Nov 3 Nov 10 Nov 16 Nov 24 TOTAL 2019 Date	at BSU USU  Patrick Peek  Opponent  UIW at WISC at NMSU LIBERTY at UNLV at CSU FS at USU SDSU at AFA BSU WYO  Opponent  SHSU	TKL 2 2 0 0 4 0 1 7 5 1 1 2 255	0.0-0 0.0-0 0.0-0 0.0-0 0.0-0 0.0-0 0.0-0 1.0-3 0.0-0 0.0-0 0.0-0 1.0-3	Sack-Yds 0.0-0 0.0-0 0.0-0 0.0-0 0.0-0 0.0-0 0.0-0 0.0-0 0.0-0 0.0-0 0.0-0 0.0-0 0.0-0	FF 0 0 0 0 0 0 0 0 0 0 0 0 0 0 1 1 0 0 0 0 1 1	FR-Yds  0-0 0-0 0-0 0-0 0-0 0-0 0-0 0-0 0-0 0	PBU I 0 0 0 0 0 0 0 0 0 0 0 0 0 0 0 0 0 0 0	NT-yds 0-0 0-0 0-0 0-0 0-0 0-0 0-0 0-0 0-0 0-	TD 0 0 0 0 0 0 0 0 0 0 0 0 0 0 0 0 0 0 0	Nov 9 Nov 16 Nov 30 TOTAL CAREER  CB - #7 I 2016 Date Sept 1 Sept 10 Sept 17 Oct 1 Oct 2 Oct 29 Nov 5 Nov 12 Nov 19 Nov 26 Dec 17 TOTAL 2017 Date	at BSU USU  Deponent USD at NMSU at RU SISU BSU VS. AFA ULM at UH NEV at USU at CSU WYO UTSA	1 TKL	0.0-0  TFL-Yds  0.0-0 0.0-0  0.0-0  0.0-0  TFL-Yds	Sack-Ydd:	0  s FF 0 0 0 d Not F 0 0 d Not F 0 d Not F s FF	PR-Yds Play 0-0 0-0 Play 0-0 0-0 Play Play Play Play Play Play Play Play	2 PBU 0 0 0 0 0 0 0 PBU	1-28  NT-yds  0-0 0-0 0-0 0-0 0-0	0 0 0 0 0 0 0
Sept 9 Sept 14 Sept 23 Sept 30 Oct 14 Oct 20 Oct 28 Nov 4 Nov 11 Nov 17 Nov 24 TOTAL  2018 Date Sept 1 Sept 8 Sept 15	Opponent  ACU NMSU at BSU at Tulsa AFA at FS CSU at WYO USU TA&M UNLV at SDSU  Opponent UIW at WISC at NMSU	Rush 0 0 0 0 0 0 0 0 0 0 0 0 0 0 0 0 0 0 Rush	0 0 0 0 0 0 0 0 0 0 0 0 0 0 0 0 0 0 0	0 0 0 0 0 0 0 0 0 0 0 0 0 0 0	0 0 0 0 0 0 0 0 0 0 0 0 0 0 0	Rec 0 0 0 0 0 0 0 0 0 0 0 0 0 0 1 1 0 0 0 0 0 1 1 CRec 2	Yds 0 0 0 0 0 0 0 0 0 0 0 0 0 0 0 0 0 0 0	TD 0 0 0 0 0 0 0 0 0 0 0 0 0 0 0 0 0 0 0	LG 0 0 0 0 0 0 0 0 0 0 0 0 0 0 0 0 0 0 0	Nov 16 Nov 30 TOTAL  DB - #3 I 2018  Date Sept 1 Sept 8 Sept 15 Sept 29 Oct 6 Oct 13 Oct 20 Oct 27 Nov 3 Nov 10 Nov 16 Nov 24 TOTAL 2019 Date Aug 31 Sept 14 Sept 21	at BSU USU  Patrick Peek Opponent UIW at WISC at NMSU LIBERTY at UNIV at CSU FS at USU SDSU at AFA BSU WYO  Opponent SHSU at ND NMSU	TKL 2 2 0 0 4 0 1 7 5 1 1 2 255	0.0-0 0.0-0 0.0-0 0.0-0 0.0-0 0.0-0 0.0-0 1.0-3 0.0-0 0.0-0 0.0-0 1.0-3	Sack-Yds 0.0-0 0.0-0 0.0-0 0.0-0 0.0-0 0.0-0 0.0-0 0.0-0 0.0-0 0.0-0 0.0-0 0.0-0 0.0-0	FF 0 0 0 0 0 0 0 0 0 0 0 0 0 0 1 1 0 0 0 0 1 1	FR-Yds  0-0 0-0 0-0 0-0 0-0 0-0 0-0 0-0 0-0 0	PBU I 0 0 0 0 0 0 0 0 0 0 0 0 0 0 0 0 0 0 0	NT-yds 0-0 0-0 0-0 0-0 0-0 0-0 0-0 0-0 0-0 0-	TD 0 0 0 0 0 0 0 0 0 0 0 0 0 0 0 0 0 0 0	Nov 9 Nov 16 Nov 30 TOTAL CAREER  CB - #7 I 2016 Date Sept 1 Sept 10 Sept 17 Oct 1 Oct 2 Oct 29 Nov 5 Nov 12 Nov 19 Nov 26 Dec 17 TOTAL  2017 Date Sept 2	at BSU USU  Deponent USD at NMSU at RU SISU BSU VS. AFA ULM at UH NEV at USU wYO UTSA  Opponent ACU	1 TKL	0.0-0  TFL-Yds  0.0-0 0.0-0 0.0-0  0.0-0	Sack-Ydd	0  s FF 0 0 0 d Not F 0 0 d Not F 0 d Not F 0 0 s FF 0	FR-Yds Play 0-0 Play 0-0 Play 0-0 Play Play Play Play Play Play Play Play	2 PBU   0 0 0 0 0 0 0 0 0 0	1-28 NT-yds 0-0 0-0 0-0 0-0	0 0 0 0 0
Sept 9 Sept 14 Sept 23 Sept 30 Oct 14 Oct 20 Oct 28 Nov 4 Nov 11 Nov 17 Nov 24 TOTAL  2018 Date Sept 1 Sept 8 Sept 15	Opponent ACU NMSU at BSU at Tulsa AFA at FS CSU USU TA&M UNLV at SDSU  Opponent UIW at WISC at NMSU	Rush 0 0 0 0 0 0 0 0 0 0 0 0 0 0 0 0 0 0 0	0 0 0 0 0 0 0 0 0 0 0 0 0 0 0 0 0 0 0	0 0 0 0 0 0 0 0 0 0 0 0 0 0 0 0	0 0 0 0 0 0 0 0 0 0 0 0 0 0 0 0 0 0 0	Rec 0 0 0 0 0 0 0 0 0 0 0 0 1 1 Rec 2 2 2 0 0	Yds 0 0 0 0 0 0 0 27 0 0 0 0 27 7 7 43 16 0	TD 0 0 0 0 0 0 0 0 0 0 0 TD 2 0 0	LG 0 0 0 0 0 0 0 0 0 0 0 0 0 0 0 0 0 0 0	Nov 16 Nov 30 TOTAL  DB - #3 I 2018  Date Sept 1 Sept 8 Sept 15 Sept 29 Oct 6 Oct 13 Oct 27 Nov 3 Nov 10 Nov 16 Nov 24 TOTAL  2019 Date Aug 31 Sept 31 Sept 32 Sept 32 Sept 33 Sept 34 Sept 31 Sept 32 Sept 34 Sept 31 Sept 38	at BSU USU  Patrick Peek  Opponent UIW at WISC at NMSU LIBERTY at UNIV at CSU FS at USU SDSU at AFA BSU WYO  Opponent SHSU at ND MMSU at LIBERTY	TKL 2 2 0 0 4 0 1 7 5 1 1 2 255	0.0-0 0.0-0 0.0-0 0.0-0 0.0-0 0.0-0 0.0-0 1.0-3 0.0-0 0.0-0 0.0-0 1.0-3	Sack-Yds 0.0-0 0.0-0 0.0-0 0.0-0 0.0-0 0.0-0 0.0-0 0.0-0 0.0-0 0.0-0 0.0-0 0.0-0 0.0-0	FF 0 0 0 0 0 0 0 0 0 0 0 0 0 0 1 1 0 0 0 0 1 1	FR-Yds  0-0 0-0 0-0 0-0 0-0 0-0 0-0 0-0 0-0 0	PBU I 0 0 0 0 0 0 0 0 0 0 0 0 0 0 0 0 0 0 0	NT-yds 0-0 0-0 0-0 0-0 0-0 0-0 0-0 0-0 0-0 0-	TD 0 0 0 0 0 0 0 0 0 0 0 0 0 0 0 0 0 0 0	Nov 9 Nov 16 Nov 30 TOTAL CAREER  CB - #7 I 2016 Date Sept 1 Sept 10 Sept 17 Oct 1 Oct 2 Oct 29 Nov 5 Nov 12 Nov 19 Nov 26 Dec 17 TOTAL 2017 Date	at BSU USU  Blair Manly  Opponent USD at NMSU at RU SJSU BSU vs. AFA ULM AEUH NEV at USU at CSU WYO UTSA  Opponent  ACU NMSU	1 TKL 0	0.0-0 TFL-Yds 0.0-0 0.0-0 0.0-0 0.0-0 TFL-Yds	Sack-Ydd:	0  s FF 0 0 0 d Not F 0 0 d Not F 0 d Not F s FF	PR-Yds Play 0-0 0-0 Play 0-0 0-0 Play Play Play Play Play Play Play Play	2 PBU   0 0 0 0 0 0 PBU   0 0 0 0 0 0 0 0 0 0 0 0 0 0 0 0 0 0	1-28  NT-yds  0-0 0-0 0-0 0-0 0-0	0 0 0 0 0 0
Sept 9 Sept 14 Sept 23 Sept 30 Oct 14 Oct 20 Oct 28 Nov 4 Nov 11 Nov 17 Nov 24 TOTAL  2018 Date Sept 1 Sept 8 Sept 15 Sept 29	Opponent ACU NMSU at BSU at Tulsa AFA at FS CSU USU TA&M UNLV at SDSU  Opponent UIW at WISC at NMSU LIBERTY	Rush   0   0   0   0   0   0   0   0   0	0 0 0 0 0 0 0 0 0 0 0 0 0 0 0 0 0 0 0	0 0 0 0 0 0 0 0 0 0 0 0 0 0 0 0 0 0 0	0 0 0 0 0 0 0 0 0 0 0 0 0 0 0 0 0 0 0	Rec   0   0   0   0   0   0   0   0   0	Yds 0 0 0 0 0 0 0 0 0 0 0 0 0 27 0 0 0 0 27 43 16 0 0 32	TD 0 0 0 0 0 0 0 0 0 0 0 0 0 0 0 0 0 0 0	LG 0 0 0 0 0 0 0 0 0 0 0 0 0 0 0 0 0 0 0	Nov 16 Nov 30 TOTAL  DB - #3 1 2018 Date Sept 1 Sept 8 Sept 15 Sept 29 Oct 6 Oct 13 Oct 27 Nov 3 Nov 10 Nov 16 Nov 24 TOTAL  2019 Date Aug 31 Sept 14 Sept 14 Sept 28 Oct 4	at BSU USU  Patrick Peek  Opponent UIW at WISC at NMSU LIBERTY at UNIV at CSU FS at USU SDSU at AFA BSU WYO  Opponent SHSU at ND NMSU at LIBERTY at UIR SHSU at ND NMSU at LIBERTY at UIR SHSU at ND NMSU at LIBERTY	TKL 2 2 0 0 4 0 1 7 5 1 1 2 255	0.0-0 0.0-0 0.0-0 0.0-0 0.0-0 0.0-0 0.0-0 1.0-3 0.0-0 0.0-0 0.0-0 1.0-3	Sack-Yds 0.0-0 0.0-0 0.0-0 0.0-0 0.0-0 0.0-0 0.0-0 0.0-0 0.0-0 0.0-0 0.0-0 0.0-0 0.0-0	FF 0 0 0 0 0 0 0 0 0 0 0 0 0 0 1 1 0 0 0 0 1 1	FR-Yds  0-0 0-0 0-0 0-0 0-0 0-0 0-0 0-0 0-0 0	PBU I 0 0 0 0 0 0 0 0 0 0 0 0 0 0 0 0 0 0 0	NT-yds 0-0 0-0 0-0 0-0 0-0 0-0 0-0 0-0 0-0 0-	TD 0 0 0 0 0 0 0 0 0 0 0 0 0 0 0 0 0 0 0	Nov 9 Nov 16 Nov 30 TOTAL CAREER  CB - #7 I 2016 Date Sept 1 Sept 10 Sept 17 Oct 1 Oct 2 Oct 29 Nov 5 Nov 12 Nov 19 Nov 26 Dec 17 TOTAL  2017 Date Sept 2 Sept 2 Sept 14 Sept 23	at BSU USU  Opponent USD at NMSU at RU SISU BSU VS. AFA ULM at UH NEV at USU at CSU WYO UTSA  Opponent ACU NMSU at BSU at Tulsa	1 1 TKL 0 0 0	0.0-0  TFL-Yds  0.0-0 0.0-0 0.0-0  0.0-0  TFL-Yds  0.0-0 0.0-0 0.0-0	Sack-Ydd O.0-0  Sack-Ydd O.0-0  Dio O.0-0  Dio O.0-0  Dio	0  s FF 0 0 0 d Not F 0 0 d Not F 0	FR-Yds Play 0-0 0-0 Play 0-0 Play 0-0 Play Play Play Play Play Play Play Play	2 PBU   0 0 0 0 0 0 PBU   0 0 0 0 0 0 0 0 0 0 0 0 0 0 0 0 0 0	1-28  NT-yds  0-0 0-0 0-0 0-0 0-0  NT-yds	0 0 0 0 0 0 0 0
Sept 9 Sept 14 Sept 23 Sept 30 Oct 14 Oct 20 Oct 28 Nov 4 Nov 17 Nov 24 TOTAL  2018 Date Sept 1 Sept 8 Sept 15 Sept 29 Oct 6 Oct 13 Oct 20	Opponent  ACU NMSU at BSU at Tulsa AFA at FS CSU at WYO USU TA&M UNLV at SDSU  Opponent UIW at WISC at NMSU LIBERTY at UNLV at CSU FS	Rush   0   0   0   0   0   0   0   0   0	0 0 0 0 0 0 0 0 0 0 0 0 0 0 0 0 0 0 0	0 0 0 0 0 0 0 0 0 0 0 0 0 0 0 0 0 0 0	0 0 0 0 0 0 0 0 0 0 0 0 0 0 0 0 0 0 0	Rec   0   0   0   0   0   0   1   0   0   0	Yds 0 0 0 0 0 0 0 0 0 0 0 0 0 0 0 0 0 0 0	TD 0 0 0 0 0 0 0 0 0 0 0 0 0 0 0 0 0 0 0	LG 0 0 0 0 0 0 0 0 0 0 0 0 0 0 0 0 0 0 0	Nov 16 Nov 30 TOTAL  DB - #3 I 2018 Date Sept 15 Sept 8 Sept 15 Sept 29 Oct 6 Oct 13 Oct 20 Oct 27 Nov 3 Nov 10 Nov 16 Nov 24 TOTAL  2019 Date Aug 31 Sept 14 Sept 21 Sept 28 Oct 4 Oct 11	at BSU USU  Patrick Peek  Opponent UIW at WISC at NMSU LIBERTY at UNIV at CSU FS at USU SDSU at AFA BSU WYO  Opponent SHSU at ND NMSU at IBERTY at ISSU CSU CSU	TKL 2 2 0 0 4 0 1 7 5 1 1 2 255	0.0-0 0.0-0 0.0-0 0.0-0 0.0-0 0.0-0 0.0-0 1.0-3 0.0-0 0.0-0 0.0-0 1.0-3	Sack-Yds 0.0-0 0.0-0 0.0-0 0.0-0 0.0-0 0.0-0 0.0-0 0.0-0 0.0-0 0.0-0 0.0-0 0.0-0 0.0-0	FF 0 0 0 0 0 0 0 0 0 0 0 0 0 0 1 1 0 0 0 0 1 1	FR-Yds  0-0 0-0 0-0 0-0 0-0 0-0 0-0 0-0 0-0 0	PBU I 0 0 0 0 0 0 0 0 0 0 0 0 0 0 0 0 0 0 0	NT-yds 0-0 0-0 0-0 0-0 0-0 0-0 0-0 0-0 0-0 0-	TD 0 0 0 0 0 0 0 0 0 0 0 0 0 0 0 0 0 0 0	Nov 9 Nov 16 Nov 30 TOTAL CAREER  CB - #7 I 2016 Date Sept 1 Sept 10 Sept 17 Oct 1 Oct 2 Oct 29 Nov 5 Nov 12 Nov 19 Nov 26 Dec 17 TOTAL  2017 Date Sept 2 Sept 9 Sept 14 Sept 23 Sept 30	at BSU USU  Blair Manly  Opponent USD at NMSU at RU SISU BSU VS. AFA ULM at UH NEV at USU AT USD AT USD AT USD AT USD AT USD AT USU AT ACU NMSU AT TUISA AFA	1 1 TKL 0 0 0 0	0.0-0 TFL-Yds 0.0-0 0.0-0 0.0-0 0.0-0  TFL-Yds 0.0-0 0.0-0	Sack-Ydd  Sack-Ydd  Sack-Ydd  Sack-Ydd  O.0-0  Diri  O.0-0  Diri  Diri  O.0-0  Sack-Ydd  O.0-0  O.0-0  Diri	0  s FF 0 0 0 d Not F 0 0 d Not F	FR-Yds Play O-0 O-0 Play O-0 Play O-0 Play Play Play Play Play Play Play Play	2 PBU 0 0 0 0 0 0 PBU 0 0 0 0 0 0 0 0 0 0 0 0 0 0 0 0 0 0 0	1-28  NT-yds  0-0 0-0 0-0 0-0 0-0  NT-yds 0-0 0-0 0-0	0 0 0 0 0 0 0 0 0 0 0 0 0 0 0 0 0 0 0
Sept 9 Sept 14 Sept 23 Sept 30 Oct 14 Oct 20 Oct 28 Nov 4 Nov 17 Nov 24 TOTAL  2018 Date Sept 15 Sept 8 Sept 15 Sept 29 Oct 6 Oct 13 Oct 20 Oct 27	Opponent  ACU NMSU at BSU at Tulsa AFA at FS CSU at WYO USU TA&M UNLV at SDSU  Opponent UIW at WISC at NMSU LIBERTY at UNLV at CSU FS at USU	Rush   0   0   0   0   0   0   0   0   0	0 0 0 0 0 0 0 0 0 0 0 0 0 0 0 0 0 0 0	0 0 0 0 0 0 0 0 0 0 0 0 0 0 0 0 0 0 0	0 0 0 0 0 0 0 0 0 0 0 0 0 0 0 0 0 0 0	Rec   0   0   0   0   0   0   0   1   0   0	Yds 0 0 0 0 0 0 0 0 0 0 0 0 0 0 0 0 0 0 0	TD 0 0 0 0 0 0 0 0 0 0 0 0 0 0 0 0 0 0 0	LG 0 0 0 0 0 0 0 0 0 0 0 0 0 0 0 0 0 0 0	Nov 16 Nov 30 TOTAL  DB - #3 I 2018 Date Sept 1 Sept 8 Sept 15 Sept 29 Oct 6 Oct 13 Oct 27 Nov 3 Nov 10 Nov 16 Nov 24 TOTAL  2019 Date Aug 31 Sept 14 Sept 21 Sept 28 Oct 4 Oct 11 Oct 19	at BSU USU  Patrick Peek  Opponent UIW at WISC at NMSU LIBERTY at UNIV at CSU FS at USU SDSU at AFA BSU WYO  Opponent SHSU at ND NMSU at LIBERTY at UIR SHSU at ND NMSU at LIBERTY at UIR SHSU at ND NMSU at LIBERTY	TKL 2 2 0 0 4 0 1 7 5 1 1 2 255	0.0-0 0.0-0 0.0-0 0.0-0 0.0-0 0.0-0 0.0-0 1.0-3 0.0-0 0.0-0 0.0-0 1.0-3	Sack-Yds 0.0-0 0.0-0 0.0-0 0.0-0 0.0-0 0.0-0 0.0-0 0.0-0 0.0-0 0.0-0 0.0-0 0.0-0 0.0-0	FF 0 0 0 0 0 0 0 0 0 0 0 0 0 0 1 1 0 0 0 0 1 1	FR-Yds  0-0 0-0 0-0 0-0 0-0 0-0 0-0 0-0 0-0 0	PBU I 0 0 0 0 0 0 0 0 0 0 0 0 0 0 0 0 0 0 0	NT-yds 0-0 0-0 0-0 0-0 0-0 0-0 0-0 0-0 0-0 0-	TD 0 0 0 0 0 0 0 0 0 0 0 0 0 0 0 0 0 0 0	Nov 9 Nov 16 Nov 30 TOTAL CAREER  CB - #7 I 2016 Sept 1 Sept 10 Sept 17 Oct 1 Oct 7 Oct 15 Oct 22 Oct 22 Oct 22 Nov 5 Nov 12 Nov 19 Nov 26 Dec 17 TOTAL  2017 Date Sept 2 Sept 14 Sept 23 Sept 33 Oct 14	at BSU USU  Blair Manly  Opponent USD at NMSU at RU SISU BSU VS. AFA ULM at UH NEV at USU at CSU WYO UTSA  Opponent  ACU NMSU at Tulsa AFA at FS	TKL 0 0 1 1 1 TKL 0 0 0 0 0	0.0-0  TFL-Yds  0.0-0 0.0-0 0.0-0  0.0-0  TFL-Yds 0.0-0 0.0-0 0.0-0 0.0-0 0.0-0	Sack-Ydd Did 0.0-0 Did 0.0-0 Did 0.0-0 Did 0.0-0 Did Did Did Did Did Did Did 0.0-0 Did	0  s FF 0 0 0 d Not F 0 0 d Not F 0 0 d Not F 0 0 d Not F 0 0 0 0 d Not F 0 0 0 0 0 0 0 0 0 0 0 0 0 0 0 0 0 0 0	FR-Yds Play 0-0 0-0 Play 0-0 Play 0-0 Play 0-0 Play 0-0 Play Play Play Play Play Play Play Play	2 PBU 0 0 0 0 0 PBU 0 0 0 0 0 0 0 0 0 0 0 0 0 0 0 0 0 0 0	1-28  NT-yds 0-0 0-0 0-0 0-0 0-0 0-0 0-0 0-0 0-0 0-	0 0 0 0 0 0
Sept 9 Sept 14 Sept 23 Sept 30 Oct 14 Oct 20 Oct 28 Nov 4 Nov 17 Nov 24 TOTAL  2018 Date Sept 1 Sept 8 Sept 15 Sept 29 Oct 6 Oct 13 Oct 27 Nov 3	Opponent ACU NMSU at BSU at Tulsa AFA at FS CSU at WYO USU TA&M UNLV at SDSU  Opponent UIW at WISC at NMSU LIBERTY at UNLV at USU SSDSU	Rush   0   0   0   0   0   0   0   0   0	0 0 0 0 0 0 0 0 0 0 0 0 0 0 0 0 0 0 0	0 0 0 0 0 0 0 0 0 0 0 0 0 0 0 0 0 0 0	0 0 0 0 0 0 0 0 0 0 0 0 0 0 0 0 0 0 0	Rec   0   0   0   0   0   0   0   0   0	Yds 0 0 0 0 0 0 0 0 0 0 0 27 0 0 0 0 27 7 17	TD 0 0 0 0 0 0 0 0 0 0 0 0 1 0 0 0 0 0 0	LG 0 0 0 0 0 0 0 0 0 0 0 0 0 0 0 0 0 0 0	Nov 16 Nov 30 TOTAL  DB - #3 I 2018 Date Sept 15 Sept 8 Sept 15 Sept 29 Oct 6 Oct 13 Oct 20 Oct 27 Nov 3 Nov 10 Nov 16 Nov 24 TOTAL  2019 Date Aug 31 Sept 14 Sept 21 Sept 28 Oct 4 Oct 11	at BSU USU  Patrick Peek  Opponent UIW at WISC at NMSU LIBERTY at UNIV at CSU FS at USU SDSU at AFA BSU WYO  Opponent SHSU at ND NMSU at IBERTY at SISU CSU at IND NMSU at IBERTY at IND NMSU at IBERTY at IND NMSU at IBERTY	TKL 2 2 0 0 4 0 1 7 5 1 1 2 255	0.0-0 0.0-0 0.0-0 0.0-0 0.0-0 0.0-0 0.0-0 1.0-3 0.0-0 0.0-0 0.0-0 1.0-3	Sack-Yds 0.0-0 0.0-0 0.0-0 0.0-0 0.0-0 0.0-0 0.0-0 0.0-0 0.0-0 0.0-0 0.0-0 0.0-0 0.0-0	FF 0 0 0 0 0 0 0 0 0 0 0 0 0 0 1 1 0 0 0 0 1 1	FR-Yds  0-0 0-0 0-0 0-0 0-0 0-0 0-0 0-0 0-0 0	PBU I 0 0 0 0 0 0 0 0 0 0 0 0 0 0 0 0 0 0 0	NT-yds 0-0 0-0 0-0 0-0 0-0 0-0 0-0 0-0 0-0 0-	TD 0 0 0 0 0 0 0 0 0 0 0 0 0 0 0 0 0 0 0	Nov 9 Nov 16 Nov 30 TOTAL CAREER  CB - #7 I 2016 Date Sept 10 Sept 17 Oct 15 Oct 22 Oct 29 Nov 5 Nov 12 Nov 19 Nov 26 Dec 17 TOTAL  2017 Date Sept 2 Sept 9 Sept 14 Sept 23 Sept 30 Oct 14 Oct 20	at BSU USU  Opponent USD at NMSU at RU SJSU VS. AFA ULM at UH NEV at USU ut CSU WYO UTSA  Opponent ACU NMSU at BSU at Tulsa AFA AFA CSU	1 1 1 TKL 0 0 0 0 0 0 0 0 0 0 0 0 0 0 0 0 0 0 0	0.0-0  TFL-Yds  0.0-0 0.0-0 0.0-0  0.0-0  TFL-Yds  0.0-0 0.0-0 0.0-0 0.0-0 0.0-0 0.0-0 0.0-0	Sack-Ydd  Diri 0.0-0 Diri 0.0-0 Diri 0.0-0 Diri Diri Diri 0.0-0 Diri 0.0-0 Diri 0.0-0 Diri 0.0-0	0	PR-Yds Play 0-0 0-0 Play 0-0 Play 0-0 Play 0-0 Play 0-0 Play Play Play Play Play Play Play Play	2 PBU 0 0 0 0 PBU 0 0 0 0 0 0 0 0 0 0 0 0 0 0 0 0 0 0 0	1-28  NT-yds  0-0 0-0 0-0 0-0 0-0 0-0 0-0 0-0 0-0 0	0 0 0 0 0 0 0 0 0 0 0 0 0 0 0 0 0 0 0
Sept 9 Sept 14 Sept 23 Sept 30 Oct 14 Oct 20 Oct 28 Nov 4 Nov 17 Nov 24 TOTAL  2018 Date Sept 15 Sept 15 Sept 29 Oct 6 Oct 13 Oct 20 Oct 27 Nov 3 Nov 10	Opponent ACU NMSU at BSU at Tulsa AFA at FS CSU USU TA&M UNLV at SDSU  Opponent UIW at WISC at NMSU LIBERTY at UNLV at CSU FS at USU SDSU at AFA	Rush   0   0   0   0   0   0   0   0   0	0 0 0 0 0 0 0 0 0 0 0 0 0 0 0 0 0 0 0	0 0 0 0 0 0 0 0 0 0 0 0 0 0 0 0 0 0 0	0 0 0 0 0 0 0 0 0 0 0 0 0 0 0 0 0 0 0	Rec   0   0   0   0   0   0   1   0   0   0	Yds 0 0 0 0 0 0 0 0 0 0 27 0 0 0 27 7 17 7	TD 0 0 0 0 0 0 0 0 0 0 0 0 0 0 0 0 0 0 0	LG 0 0 0 0 0 0 0 0 0 0 0 0 0 0 0 0 0 0 0	Nov 16 Nov 30 TOTAL  DB - #3 ! 2018 Date Sept 1 Sept 8 Sept 15 Sept 29 Oct 6 Oct 13 Oct 20 Oct 27 Nov 3 Nov 10 Nov 16 Nov 24 TOTAL  2019 Date Aug 31 Sept 14 Sept 21 Sept 28 Oct 4 Oct 11 Oct 19 Oct 26	at BSU USU  Patrick Peek Opponent UIW at WISC at NMSU LIBERTY at UNIU at CSU FS at USU SDSU at AFA BSU WYO  Opponent SHSU at ND NMSU at LIBERTY at SISU CSU AT AFA BSU WYO  Opponent HAW	TKL 2 2 0 0 4 0 1 7 5 1 1 2 255	0.0-0 0.0-0 0.0-0 0.0-0 0.0-0 0.0-0 0.0-0 1.0-3 0.0-0 0.0-0 0.0-0 1.0-3	Sack-Yds 0.0-0 0.0-0 0.0-0 0.0-0 0.0-0 0.0-0 0.0-0 0.0-0 0.0-0 0.0-0 0.0-0 0.0-0 0.0-0	FF 0 0 0 0 0 0 0 0 0 0 0 0 0 0 1 1 0 0 0 0 1 1	FR-Yds  0-0 0-0 0-0 0-0 0-0 0-0 0-0 0-0 0-0 0	PBU I 0 0 0 0 0 0 0 0 0 0 0 0 0 0 0 0 0 0 0	NT-yds 0-0 0-0 0-0 0-0 0-0 0-0 0-0 0-0 0-0 0-	TD 0 0 0 0 0 0 0 0 0 0 0 0 0 0 0 0 0 0 0	Nov 9 Nov 16 Nov 30 TOTAL CAREER  CB - #7 I 2016 Date Sept 1 Sept 10 Sept 17 Oct 1 Oct 7 Oct 15 Oct 22 Oct 29 Nov 5 Nov 12 Nov 19 Nov 26 Dec 17 TOTAL  2017 Date Sept 2 Sept 9 Sept 14 Sept 23 Sept 30 Oct 14 Oct 24 Oct 28	at BSU USU  Opponent USD at NMSU at RU SJSU BSU VS. AFA ULM at UH NEV at USU at CSU WYO UTSA  Opponent ACU NMSU at BSU at FS CSU at WYO at WYO	TKL 0 0 0 1 1 TKL 0 0 0 0 0 0 0 0 0 0 0 0 0 0 0 0 0 0 0	0.0-0  TFL-Yds  0.0-0 0.0-0 0.0-0  0.0-0  TFL-Yds  0.0-0 0.0-0 0.0-0 0.0-0 0.0-0 0.0-0 0.0-0 0.0-0	Sack-Ydd  Dir  0.0-0  Dir  0.0-0  Dir  Dir  Dir  Dir  Dir  Dir  Dir  Di	0	FR-Yds Play 0-0 0-0 Play 0-0 Play 0-0 Play 0-0 Play 0-0 Play Play Play Play Play Play Play Play	2 PBU 0 0 0 0 0 0 0 0 0 0 0 0 0 0 0 0 0 0 0	1-28  NT-yds 0-0 0-0 0-0 0-0 0-0 0-0 0-0 0-0 0-0 0-	0 0 0 0 0 0
Sept 9 Sept 14 Sept 23 Sept 30 Oct 14 Oct 20 Oct 28 Nov 4 Nov 17 Nov 24 TOTAL  2018 Date Sept 15 Sept 29 Oct 6 Oct 13 Oct 20 Oct 27 Nov 3 Nov 10 Nov 16	Opponent  ACU NMSU at BSU at Tulsa AFA at FS CSU at WYO USU TA&M UNIV at SDSU  Opponent UIW at WISC at NMSU LIBERTY at USU SDSU at USU SDSU at AFA BSU	Rush   0   0   0   0   0   0   0   0   0	0 0 0 0 0 0 0 0 0 0 0 0 0 0 0 0 0 0 0	0 0 0 0 0 0 0 0 0 0 0 0 0 0 0 0 0 0 0	0 0 0 0 0 0 0 0 0 0 0 0 0 0 0 0 0 0 0	Rec   0   0   0   0   0   0   1   0   0   0	Yds 0 0 0 0 0 0 0 27 0 0 0 0 27 7 7 17 7 9	TD 0 0 0 0 0 0 0 0 0 0 0 0 0 0 0 0 0 0 0	LG 0 0 0 0 0 0 0 0 0 0 0 0 0 0 0 0 0 0 0	Nov 16 Nov 30 TOTAL  DB - #3 I 2018 Date Sept 15 Sept 29 Oct 6 Oct 13 Oct 20 Oct 27 Nov 3 Nov 10 Nov 16 Nov 24 TOTAL  2019 Date Aug 31 Sept 14 Sept 21 Sept 28 Oct 4 Oct 11 Oct 19 Oct 26 Nov 2 Nov 9 Nov 16	at BSU USU  Patrick Peek  Opponent UIW at WISC at NMSU LIBERTY at UNLV at CSU FS at USU SDSU at AFA BSU WYO  Opponent  SHSU at ND NMSU at LIBERTY at IND NMSU at LIBERTY at WYO HAW AFA at BSU	TKL 2 2 0 0 4 0 1 7 5 1 1 2 255	0.0-0 0.0-0 0.0-0 0.0-0 0.0-0 0.0-0 0.0-0 1.0-3 0.0-0 0.0-0 0.0-0 1.0-3	Sack-Yds 0.0-0 0.0-0 0.0-0 0.0-0 0.0-0 0.0-0 0.0-0 0.0-0 0.0-0 0.0-0 0.0-0 0.0-0 0.0-0	FF 0 0 0 0 0 0 0 0 0 0 0 0 0 0 1 1 0 0 0 0 1 1	FR-Yds  0-0 0-0 0-0 0-0 0-0 0-0 0-0 0-0 0-0 0	PBU I 0 0 0 0 0 0 0 0 0 0 0 0 0 0 0 0 0 0 0	NT-yds 0-0 0-0 0-0 0-0 0-0 0-0 0-0 0-0 0-0 0-	TD 0 0 0 0 0 0 0 0 0 0 0 0 0 0 0 0 0 0 0	Nov 9 Nov 16 Nov 30 TOTAL CAREER  CB - #7 I 2016 Date Sept 10 Sept 17 Oct 15 Oct 22 Oct 29 Nov 5 Nov 12 Nov 19 Nov 26 Dec 17 TOTAL  2017 Date Sept 2 Sept 9 Sept 14 Sept 23 Sept 30 Oct 14 Oct 20	at BSU USU  Opponent USD at NMSU at RU SJSU VS. AFA ULM at UH NEV at USU ut CSU WYO UTSA  Opponent ACU NMSU at BSU at Tulsa AFA AFA CSU	1 1 1 TKL 0 0 0 0 0 0 0 0 0 0 0 0 0 0 0 0 0 0 0	0.0-0  TFL-Yds  0.0-0 0.0-0 0.0-0  0.0-0  TFL-Yds  0.0-0 0.0-0 0.0-0 0.0-0 0.0-0 0.0-0 0.0-0	Sack-Ydd  Diri 0.0-0 Diri 0.0-0 Diri 0.0-0 Diri Diri Diri 0.0-0 Diri 0.0-0 Diri 0.0-0 Diri 0.0-0	0	PR-Yds Play 0-0 0-0 Play 0-0 Play 0-0 Play 0-0 Play 0-0 Play Play Play Play Play Play Play Play	2 PBU 0 0 0 0 PBU 0 0 0 0 0 0 0 0 0 0 0 0 0 0 0 0 0 0 0	1-28  NT-yds  0-0 0-0 0-0 0-0 0-0 0-0 0-0 0-0 0-0 0	0 0 0 0 0 0 0 0 0 0 0 0 0 0 0 0 0 0 0
Sept 9 Sept 14 Sept 23 Sept 30 Oct 14 Oct 20 Oct 28 Nov 4 Nov 17 Nov 24 TOTAL  2018 Date Sept 15 Sept 15 Sept 29 Oct 6 Oct 13 Oct 20 Oct 27 Nov 3 Nov 10	Opponent ACU NMSU at BSU at Tulsa AFA at FS CSU USU TA&M UNLV at SDSU  Opponent UIW at WISC at NMSU LIBERTY at UNLV at CSU FS at USU SDSU at AFA	Rush   0   0   0   0   0   0   0   0   0	0 0 0 0 0 0 0 0 0 0 0 0 0 0 0 0 0 0 0	0 0 0 0 0 0 0 0 0 0 0 0 0 0 0 0 0 0 0	0 0 0 0 0 0 0 0 0 0 0 0 0 0 0 0 0 0 0	Rec   0   0   0   0   0   0   1   0   0   0	Yds 0 0 0 0 0 0 0 0 0 0 27 0 0 0 27 7 17 7	TD 0 0 0 0 0 0 0 0 0 0 0 0 0 0 0 0 0 0 0	LG 0 0 0 0 0 0 0 0 0 0 0 0 0 0 0 0 0 0 0	Nov 16 Nov 30 TOTAL  DB - #3 I 2018 Date Sept 1 Sept 8 Sept 15 Sept 29 Oct 6 Oct 13 Oct 27 Nov 3 Nov 10 Nov 16 Nov 24 TOTAL  2019 Date Aug 31 Sept 14 Sept 21 Sept 28 Oct 4 Oct 11 Oct 19 Oct 26 Nov 2 Nov 9 Nov 16 Nov 30	at BSU USU  Patrick Peek  Opponent UIW at WISC at NMSU LIBERTY at UNIV at CSU FS at USU SDSU at AFA BSU WYO  Opponent SHSU at ND NMSU at LIBERTY at SISU CSU at AFA BSU WYO  AT ND A	TKL 2 2 0 0 4 0 1 1 7 5 1 1 2 2 25 TKL	TFL-Yds 0.0-0 0.0-0 0.0-0 0.0-0 0.0-0 0.0-0 0.0-0 0.0-0 0.0-0 1.0-3 0.0-0 0.0-0 1.0-3	Sack-Yds Sack-Yds Sack-Yds	FF 0 0 0 0 0 0 0 0 0 0 0 0 1 1 FF	FR-Yds	PBU I 0 0 0 0 0 0 0 0 0 0 0 0 0 PBU I	NT-yds 0-0 0-0 0-0 0-0 0-0 0-0 0-0 0-0 0-0 0-	TD 0 0 0 0 0 0 0 0 0 0 0 0 0 TD	Nov 9 Nov 16 Nov 30 TOTAL CAREER  CB - #7 I 2016 Date Sept 1 Sept 10 Sept 17 Oct 1 Oct 2 Oct 29 Nov 5 Nov 12 Nov 19 Nov 26 Dec 17 TOTAL  2017 Date Sept 2 Sept 9 Sept 14 Sept 23 Sept 30 Oct 14 Oct 23 Nov 4	at BSU USU  Deponent USD at NMSU at RU SISU BSU VS. AFA ULM at UH NEV at USD at USU at CSU WYO UTSA	TKL 0 0 0 1 1 1 TKL 0 0 0 0 0 0 0 0 0 0 0 0 0 0 0 0 0 0 0	0.0-0  TFL-Yds  0.0-0  0.0-0  0.0-0  TFL-Yds  0.0-0  0.0-0  0.0-0  0.0-0  0.0-0  0.0-0  0.0-0  0.0-0  0.0-0	Sack-Ydd O.0-0 Diric O.0-0 Diric O.0-0 Diric O.0-0 Diric O.0-0 Diric Dir	0	FR-Yds Play 0-0 0-0 Play 0-0 Play 0-0 Play Play Play Play Play Play Play Play	2 PBU 0 0 0 0 0 0 0 0 0 0 0 0 0 0 0 0 0 0 0	1-28  NT-yds 0-0 0-0 0-0 0-0 0-0 0-0 0-0 0-0 0-0 0-	0 0 0 0 0 0 0 0 0 0 0 0 0 0 0 0 0 0 0
Sept 9 Sept 14 Sept 23 Sept 30 Oct 14 Oct 20 Oct 28 Nov 4 Nov 11 Nov 17 Nov 24 TOTAL  2018 Date Sept 15 Sept 29 Oct 6 Oct 13 Oct 20 Oct 27 Nov 3 Nov 10 Nov 16 Nov 24	Opponent  ACU NMSU at BSU at Tulsa AFA at FS CSU at WYO USU TA&M UNIV at SDSU  Opponent UIW at WISC at NMSU LIBERTY at USU SDSU at USU SDSU at AFA BSU	Rush   0   0   0   0   0   0   0   0   0	0 0 0 0 0 0 0 0 0 0 0 0 0 0 0 0 0 0 0	0 0 0 0 0 0 0 0 0 0 0 0 0 0 0 0 0 0 0	0 0 0 0 0 0 0 0 0 0 0 0 0 0 0 0 0 0 0	Rec   0   0   0   0   0   0   1   0   0   0	Yds 0 0 0 0 0 0 0 0 27 0 0 0 0 27 7 7 17 7 9 0	TD 0 0 0 0 0 0 0 0 0 0 0 0 0 0 0 0 0 0 0	LG 0 0 0 0 0 0 0 0 0 0 0 0 0 0 0 0 0 0 0	Nov 16 Nov 30 TOTAL  DB - #3 I 2018 Date Sept 1 Sept 8 Sept 15 Sept 29 Oct 6 Oct 13 Oct 20 Oct 27 Nov 3 Nov 10 Nov 16 Nov 24 TOTAL  2019 Date Aug 31 Sept 14 Sept 21 Sept 28 Oct 4 Oct 11 Oct 19 Oct 26 Nov 2 Nov 9 Nov 16 Nov 30 TOTAL	at BSU USU  Patrick Peek  Opponent UIW at WISC at NMSU LIBERTY at UNLV at CSU FS at USU SDSU at AFA BSU WYO  Opponent  SHSU at ND NMSU at LIBERTY at IND NMSU at LIBERTY at WYO HAW AFA at BSU	TKL 2 2 0 0 4 4 0 1 1 7 7 5 1 1 2 2 2 5 TKL	TFL-Yds  TFL-Yds  TFL-Yds  TFL-Yds	Sack-Yds  Sack-Yds  Sack-Yds  Sack-Yds	FF 0 0 0 0 0 0 0 0 0 0 0 0 0 0 0 0 0 0	FR-Yds 0-0 0-0 0-0 0-0 0-0 0-0 0-0 0-0 0-0 0-	PBU   0	NT-yds 0-0 0-0 0-0 0-0 0-0 0-0 0-0 0-0 0-0 0-	TD 0 0 0 0 0 0 0 0 0 0 0 0 0 0 0 0 0 0 0	Nov 9 Nov 16 Nov 30 TOTAL CAREER  CB - #7 I 2016 Date Sept 1 Sept 10 Sept 17 Oct 1 Oct 7 Oct 15 Oct 22 Oct 29 Nov 5 Nov 12 Nov 19 Nov 26 Dec 17 TOTAL  2017 Date Sept 2 Sept 9 Sept 14 Sept 23 Sept 30 Oct 14 Oct 20 Oct 28 Nov 4 Nov 11 Nov 17 Nov 24	at BSU USU  Blair Manly  Opponent USD at NMSU at RU SISU BSU VS. AFA ULM at UH NEV at USU at CSU WYO UTSA  Opponent ACU NMSU at TUIsa AFA at FS CSU at TUIsa AFA at FS CSU USU TA&M	TKL 0 0 0 1 1 1 TKL 0 0 0 0 0 0 0 0 0 0 0 1 0 0 0 0 0 0 0	0.0-0  TFL-Yds  0.0-0  0.0-0  0.0-0  0.0-0  1.0-0  0.0-0  0.0-0  0.0-0  0.0-0  0.0-0  0.0-0  0.0-0  0.0-0  0.0-0  0.0-0  0.0-0  0.0-0  0.0-0  0.0-0  0.0-0  0.0-0	Sack-Ydd  Did  0.0-0  Did  0.0-0  Did  Did  Did  Did  Did  Did  Did  Di	0	PR-Yds Play 0-0 0-0 Play 0-0 Play 0-0 Play 0-0 Play 0-0 Play Play Play Play Play Play 0-0 0-0 0-0 0-0 0-0 0-0 0-0 0-0 0-0 0-	2 PBU 0 0 0 0 0 0 0 0 0 0 0 0 0 0 0 0 0 0 0	1-28  NT-yds 0-0 0-0 0-0 0-0 0-0 0-0 0-0 0-0 0-0 0-	0 0 0 0 0 0 0 0 0 0 0 0 0 0 0 0 0 0 0
Sept 9 Sept 14 Sept 23 Sept 30 Oct 14 Oct 20 Oct 28 Nov 4 Nov 11 Nov 17 Nov 24 TOTAL  2018 Date Sept 15 Sept 29 Oct 6 Oct 13 Oct 20 Oct 27 Nov 3 Nov 10 Nov 16 Nov 24	Opponent  ACU NMSU at BSU at Tulsa AFA at FS CSU at WYO USU TA&M UNIV at SDSU  Opponent UIW at WISC at NMSU LIBERTY at USU SDSU at USU SDSU at AFA BSU	Rush   0   0   0   0   0   0   0   0   0	0 0 0 0 0 0 0 0 0 0 0 0 0 0 0 0 0 0 0	0 0 0 0 0 0 0 0 0 0 0 0 0 0 0 0 0 0 0	0 0 0 0 0 0 0 0 0 0 0 0 0 0 0 0 0 0 0	Rec   0   0   0   0   0   0   1   0   0   0	Yds 0 0 0 0 0 0 0 0 27 0 0 0 0 27 7 7 17 7 9 0	TD 0 0 0 0 0 0 0 0 0 0 0 0 0 0 0 0 0 0 0	LG 0 0 0 0 0 0 0 0 0 0 0 0 0 0 0 0 0 0 0	Nov 16 Nov 30 TOTAL  DB - #3 I 2018 Date Sept 1 Sept 8 Sept 15 Sept 29 Oct 6 Oct 13 Oct 27 Nov 3 Nov 10 Nov 16 Nov 24 TOTAL  2019 Date Aug 31 Sept 14 Sept 21 Sept 28 Oct 4 Oct 11 Oct 19 Oct 26 Nov 2 Nov 9 Nov 16 Nov 30	at BSU USU  Patrick Peek  Opponent UIW at WISC at NMSU LIBERTY at UNLV at CSU FS at USU SDSU at AFA BSU WYO  Opponent  SHSU at ND NMSU at LIBERTY at IND NMSU at LIBERTY at WYO HAW AFA at BSU	TKL 2 2 0 0 4 0 1 1 7 5 1 1 2 2 25 TKL	TFL-Yds 0.0-0 0.0-0 0.0-0 0.0-0 0.0-0 0.0-0 0.0-0 0.0-0 0.0-0 1.0-3 0.0-0 0.0-0 1.0-3	Sack-Yds Sack-Yds Sack-Yds	FF 0 0 0 0 0 0 0 0 0 0 0 0 1 1 FF	FR-Yds	PBU I 0 0 0 0 0 0 0 0 0 0 0 0 0 PBU I	NT-yds 0-0 0-0 0-0 0-0 0-0 0-0 0-0 0-0 0-0 0-	TD 0 0 0 0 0 0 0 0 0 0 0 0 0 TD	Nov 9 Nov 16 Nov 30 TOTAL CAREER  CB - #7 I 2016 Date Sept 10 Sept 17 Oct 15 Oct 22 Oct 29 Nov 5 Nov 12 Nov 19 Nov 26 Dec 17 TOTAL  2017 Date Sept 2 Sept 9 Sept 14 Sept 23 Sept 30 Oct 14 Oct 20 Oct 28 Nov 4 Nov 17	at BSU USU  Deponent USD at NMSU at RU SISU BSU USLM at UH NEV at USU at CSU WYO UTSA  Opponent  ACU NMSU at Tulsa AFA at FS CSU at WO USU USU USU USU USU USU USU USU USU US	TKL 0 0 0 1 1 1 TKL 0 0 0 0 0 0 0 0 0 0 1 1	0.0-0  TFL-Yds  0.0-0  0.0-0  0.0-0  0.0-0  0.0-0  0.0-0  0.0-0  0.0-0  0.0-0  0.0-0  0.0-0  0.0-0  0.0-0  0.0-0  0.0-0	Sack-Yds  Did 0.0-0 Did 0.0-0 Did 0.0-0 Did 0.0-0 Did	0	PR-Yds Play 0-0 0-0 Play 0-0 Play 0-0 Play 0-0 Play Play Play Play Play Play Play 0-0 0-0 0-0 0-0 0-0 0-0 0-0 0-0 0-0 0-	2 PBU 0 0 0 0 0 0 0 0 0 0 0 0 0 0 0 0 0 0 0	1-28   NT-yds   0-0   0-0   0-0   0-0     O-0   0-0	0 0 0 0 0 0 0 0 0 0 0 0 0 0 0 0 0 0 0
Sept 9 Sept 14 Sept 23 Sept 30 Oct 14 Oct 20 Oct 28 Nov 4 Nov 11 Nov 17 Nov 24 TOTAL  2018 Date Sept 15 Sept 29 Oct 6 Oct 13 Oct 20 Oct 27 Nov 3 Nov 10 Nov 16 Nov 24	Opponent  ACU NMSU at BSU at Tulsa AFA at FS CSU at WYO USU TA&M UNIV at SDSU  Opponent UIW at WISC at NMSU LIBERTY at USU SDSU at USU SDSU at AFA BSU	Rush   0   0   0   0   0   0   0   0   0	0 0 0 0 0 0 0 0 0 0 0 0 0 0 0 0 0 0 0	0 0 0 0 0 0 0 0 0 0 0 0 0 0 0 0 0 0 0	0 0 0 0 0 0 0 0 0 0 0 0 0 0 0 0 0 0 0	Rec   0   0   0   0   0   0   1   0   0   0	Yds 0 0 0 0 0 0 0 0 27 0 0 0 0 27 7 7 17 7 9 0	TD 0 0 0 0 0 0 0 0 0 0 0 0 0 0 0 0 0 0 0	LG 0 0 0 0 0 0 0 0 0 0 0 0 0 0 0 0 0 0 0	Nov 16 Nov 30 TOTAL  DB - #3 I 2018 Date Sept 1 Sept 8 Sept 15 Sept 29 Oct 6 Oct 13 Oct 20 Oct 27 Nov 3 Nov 10 Nov 16 Nov 24 TOTAL  2019 Date Aug 31 Sept 14 Sept 21 Sept 28 Oct 4 Oct 11 Oct 19 Oct 26 Nov 2 Nov 9 Nov 16 Nov 30 TOTAL	at BSU USU  Patrick Peek  Opponent UIW at WISC at NMSU LIBERTY at UNLV at CSU FS at USU SDSU at AFA BSU WYO  Opponent  SHSU at ND NMSU at LIBERTY at IND NMSU at LIBERTY at WYO HAW AFA at BSU	TKL 2 2 0 0 4 4 0 1 1 7 7 5 1 1 2 2 2 5 TKL	TFL-Yds  TFL-Yds  TFL-Yds  TFL-Yds	Sack-Yds  Sack-Yds  Sack-Yds  Sack-Yds	FF 0 0 0 0 0 0 0 0 0 0 0 0 0 0 0 0 0 0	FR-Yds 0-0 0-0 0-0 0-0 0-0 0-0 0-0 0-0 0-0 0-	PBU   0	NT-yds 0-0 0-0 0-0 0-0 0-0 0-0 0-0 0-0 0-0 0-	TD 0 0 0 0 0 0 0 0 0 0 0 0 0 0 0 0 0 0 0	Nov 9 Nov 16 Nov 30 TOTAL CAREER  CB - #7 I 2016 Date Sept 1 Sept 10 Sept 17 Oct 1 Oct 7 Oct 15 Oct 22 Oct 29 Nov 5 Nov 12 Nov 19 Nov 26 Dec 17 TOTAL  2017 Date Sept 2 Sept 9 Sept 14 Sept 23 Sept 30 Oct 14 Oct 20 Oct 28 Nov 4 Nov 11 Nov 17 Nov 24	at BSU USU  Deponent USD at NMSU at RU SISU BSU USLM at UH NEV at USU at CSU WYO UTSA  Opponent  ACU NMSU at Tulsa AFA at FS CSU at WO USU USU USU USU USU USU USU USU USU US	TKL 0 0 0 1 1 1 TKL 0 0 0 0 0 0 0 0 0 0 0 1 0 0 0 0 0 0 0	0.0-0  TFL-Yds  0.0-0  0.0-0  0.0-0  0.0-0  1.0-0  0.0-0  0.0-0  0.0-0  0.0-0  0.0-0  0.0-0  0.0-0  0.0-0  0.0-0  0.0-0  0.0-0  0.0-0  0.0-0  0.0-0  0.0-0  0.0-0	Sack-Ydd  Did  0.0-0  Did  0.0-0  Did  Did  Did  Did  Did  Did  Did  Di	0	PR-Yds Play 0-0 0-0 Play 0-0 Play 0-0 Play 0-0 Play 0-0 Play Play Play Play Play Play 0-0 0-0 0-0 0-0 0-0 0-0 0-0 0-0 0-0 0-	2 PBU 0 0 0 0 0 0 0 0 0 0 0 0 0 0 0 0 0 0 0	1-28  NT-yds 0-0 0-0 0-0 0-0 0-0 0-0 0-0 0-0 0-0 0-	0 0 0 0 0 0 0 0 0 0 0 0 0 0 0 0 0 0 0

	עועון	   <u> </u>	<u> </u>	ARL	<b>4</b>	RŒ	<u> </u>	NE	R	<b>'H</b> f!	lill =										THE UI	ilV	ERS	TY O	F I	<i>EW</i>	m	EKIL	<b>Ε</b> 0
2018										2018										2019									_
Date Count 1	Opponent								_	Date Sept 1	Opponent UIW	<b>TKL</b> 0	0.0-0	Sack-Yds 0.0-0	<b>FF</b> 0	FR-Yds 0-0	<b>PBU</b> 0	INT-yds 0-0	<b>TD</b> 0	Date Aug 31	Opponent SHSU	TKL	TFL-Yds	Sack-Yds	FF	FR-Yds	PBU	INT-yd	s TD
Sept 1 Sept 8	UIW at WISC	2 0	0.0-0	0.0-0 0.0-0	0	0-0 0-0	0	0-0 0-0	0	Sept 8	at WISC	0	0.0-0	0.0-0	0	0-0	0	0-0	0	Sept 14	at ND								
	at NMSU	0	0.0-0	0.0-0	0	0-0	0	0-0	0	Sept 15	at NMSU	0	0.0-0	0.0-0	0	0-0	0	0-0	0	Sept 21 Sept 28	NMSU at LIBERTY								
Sept 29 Oct 6	LIBERTY at UNLV	1	0.0-0	0.0-0 0.0-0	0	0-0 0-0	0	0-0 0-0	0	Sept 29 Oct 6	LIBERTY at UNLV	0	0.0-0	0.0-0 0.0-0	0	0-0 0-0	0	0-0 0-0	0	Oct 4	at SJSU								
Oct 13	at CSU	0	0.0-0	0.0-0	0	0-0	0	0-0	0	Oct 13	at CSU	0	0.0-0	0.0-0	0	0-0	0	0-0	0	Oct 11	CSU								
Oct 20	FS	0	0.0-0	0.0-0	0	0-0	0	0-0	0	Oct 20 Oct 27	FS at USU	0 5	0.0-0	0.0-0 0.0-0	0	0-0 0-0	0	0-0 0-0	0	Oct 19 Oct 26	at WYO HAW								
Oct 27 Nov 3	at USU SDSU	0	0.0-0	0.0-0	d Not 0	0-0	0	0-0	0	Nov 3	SDSU	0	0.0-0	0.0-0	0	0-0	0	0-0	0	Nov 2	at NEV								
Nov 10	at USU				d Not					Nov 10	at AFA	0	0.0-0	0.0-0	0	0-0	0	0-0	0	Nov 9 Nov 16	AFA at BSU								
Nov 16 Nov 24	BSU WYO				d Not d Not					Nov 16 Nov 24	BSU WYO	5 2	1.0-1 0.0-0	0.0-0 0.0-0	0	0-0 0-0	0	0-0 0-0	0	Nov 30	USU								
TOTAL	****	3	0.0-0	0.0-0	0	0-0	0	0-0	0	TOTAL		14	1.0-1	0.0-0	0	0-0	0	0-0	0	TOTAL CAREER		0	0.0-0 0.0-0	0.0-0 0.0-0	0	0-0 0-0	0	0-0 0-0	0
2019 Data	Onnonent	TVI	TEI Vde	Cack Vde		ED Vdc	DDII	INT vds	TD	2019 Date	Opponent	TKI	TFI -Yds	Sack-Yds	FF	FR-Yds	PRU	INT-vds	TD	DB - #21	. Brandon Bu	rton							
Date Aug 31	Opponent SHSU	INL	IFL-TUS	Sack-tus	s FF	rk-tus	PBU	IIV I-yus	עו	Aug 31	SHSU		II L IU	Juck 145	•	TIC TOS	100	, 443		2019	_								
Sept 14										Sept 14	at ND NMSU									Date Aug 31	Opponent SHSU	TKL	TFL-Yds	Sack-Yds	FF	FR-Yds	PBU	INT-yd	s TD
Sept 21 Sept 28	at LIBERTY									Sept 21 Sept 28	at LIBERTY									Sept 14									
Oct 4	at SJSU									Oct 4	at SJSU									Sept 21	NMSU at LIBERTY								
Oct 11 Oct 19	CSU at WYO									Oct 11 Oct 19	CSU at WYO									Oct 4	at SJSU								
Oct 26	HAW									Oct 26	HAW									Oct 11	CSU								
Nov 2 Nov 9	at NEV AFA									Nov 2 Nov 9	at NEV AFA									Oct 19 Oct 26	at WYO HAW								
Nov 16	at BSU									Nov 16	at BSU									Nov 2	at NEV								
Nov 30	USU	_								Nov 30 TOTAL	USU	•	0.0-0	0.0-0	0	0-0	0	0-0	0	Nov 9 Nov 16	AFA at BSU								
TOTAL CAREER		0 5	0.0-0 0.0-0	0.0-0 0.0-0	0	0-0 0-0	0	0-0 0-0	0	CAREER		14	1.0-1	0.0-0	0	0-0	0	0-0	0	Nov 30	USU								_
DB - #9 J	Jerrick Reed II									DB - #13	Nico Bolden									TOTAL		U	0.0-0	0.0-0	0	0-0	0	0-0	0
2019 Date	0	TVI	TEL V4.	Cook Velo		ED Vda	DDII	INITda	TD	2018 Date	Opponent	TKI	TFI -Vds	Sack-Yds	FF	FR-Vds	PRII	INT-vds	TD	DB - #24 2017	Corey Hight	ower							
Date Aug 31	Opponent SHSU	IKL	IFL-TUS	Sack-tus	s FF	rk-tus	PBU	IIV I-yus	עו	Sept 1	UIW	0	0.0-0	0.0-0	0	0-0	0	0-0	0	Date	Opponent			Sack-Yds		FR-Yds		INT-yd	
Sept 14										Sept 8	at WISC	0	0.0-0	0.0-0	0	0-0	0	0-0	0	Sept 2 Sept 9	ACU NMSU	0	0.0-0	0.0-0 0.0-0	0	0-0 0-0	0	0-0 0-0	0
Sept 21 Sept 28	NMSU at LIBERTY									Sept 15 Sept 29	at NMSU LIBERTY	0	0.0-0	0.0-0 0.0-0	0	0-0 0-0	0	0-0 0-0	0	Sept 14	at BSU	0	0.0-0	0.0-0	0	0-0	0	0-0	0
Oct 4	at SJSU									Oct 6	at UNLV	0	0.0-0	0.0-0	0	0-0	0	0-0	0	Sept 23	at Tulsa	0	0.0-0	0.0-0	0	0-0	0	0-0	0
Oct 11	CSU at MAYO									Oct 13 Oct 20	at CSU FS	1	0.0-0	0.0-0 0.0-0	0	0-0 0-0	0	0-0 0-0	0	Sept 30 Oct 14	AFA at FS	0	0.0-0	0.0-0 0.0-0	0	0-0 0-0	0	0-0 0-0	0
Oct 19 Oct 26	at WYO HAW									Oct 27	at USU	3	0.0-0	0.0-0	0	0-0	0	0-0	0	Oct 20	CSU	0	0.0-0	0.0-0	0	0-0	0	0-0	0
Nov 2	at NEV									Nov 3	SDSU	2	0.0-0	0.0-0	0	0-0	0	0-0	0	Oct 28 Nov 4	at WYO USU	0	0.0-0	0.0-0 0.0-0	0	0-0 0-0	0	0-0 0-0	0
Nov 9 Nov 16	AFA at BSU									Nov 10 Nov 16	at AFA BSU	0	0.0-0	0.0-0 Dic	0 l Not l	0-0 Plav	0	0-0	0	Nov 11	TA&M	0	0.0-0	0.0-0	0	0-0	0	0-0	0
Nov 30	USU									Nov 24	WYO				Not					Nov 17	UNLV	0	0.0-0	0.0-0	0	0-0	0	0-0	0
TOTAL		0	0.0-0	0.0-0	0	0-0	0	0-0	0	TOTAL		6	0.0-0	0.0-0	0	0-0	0	0-0	0	Nov 24 TOTAL	at SDSU	0 <b>0</b>	0.0-0 <b>0.0-0</b>	0.0-0 <b>0.0-0</b>	0 <b>0</b>	0-0 <b>0-0</b>	0 <b>0</b>	0-0 <b>0-0</b>	0 <b>0</b>
	Eric Cuffee									2019 Date	Opponent	TKI	TEL Vde	Sack Vds		ED.Vdc	DRII	INT.vdc	TD	2018									
2019 Date	Opponent	TKL	TFL-Yds	Sack-Yds	s FF	FR-Yds	PBU	INT-yds	TD	Aug 31		IKL	TFL-1U3	Jack-1us	- FF	riv-ius	FBO	iiv i-yus	טו	Date	Opponent								s TD
Aug 31										Sept 14										Sept 1 Sept 8	UIW at WISC	0	0.0-0 0.0-0	0.0-0 0.0-0	0	0-0 0-0	0	0-0 0-0	0
Sept 14 Sept 21										Sept 21 Sept 28	at LIBERTY										at NMSU	U	0.0 0		l Not I		U	0 0	U
	at LIBERTY									Oct 4	at SJSU										LIBERTY				Not I				
Oct 4	at SJSU									Oct 11 Oct 19	CSU at WYO									Oct 6 Oct 13	at UNLV at CSU				l Not I l Not I	,			
Oct 11 Oct 19	CSU at WYO									Oct 26	HAW									Oct 20	FS	0	0.0-0	0.0-0	0	0-0	0	0-0	0
Oct 26	HAW									Nov 2	at NEV AFA									Oct 27 Nov 3	at USU SDSU	0	0.0-0	0.0-0 Did	0 l Not I	0-0 Play	0	0-0	0
Nov 2 Nov 9	at NEV AFA									Nov 9 Nov 16										Nov 10	at USU				Not I				
Nov 16										Nov 30	USU	_					_		_	Nov 16	BSU				Not				
Nov 30 TOTAL	USU	0	0.0-0	0.0-0	0	0-0	0	0-0	0	TOTAL CAREER		0 6	0.0-0 0.0-0	0.0-0 0.0-0	0	0-0 0-0	0 0	0-0 0-0	0	Nov 24 TOTAL	WY0	0	0.0-0	0.0-0	1 Not I <b>0</b>	0-0	0	0-0	0
DB - #11	. Kameron Mil	ller								DB - #16	Donte Marti	n								2019	_		_						
2017 Date	Opponent		TEI -Vd-	Sack Vd-		EB-A4-	PRII	INT.vda	חד	2018 Date	Opponent	TKI	TFL-Yds	Sack-Yds	FF	FR-Yds	PBU	INT-vds	TD	Date Aug 31	Opponent SHSU	TKL	TFL-Yds	Sack-Yds	FF	FR-Yds	PBU	INT-yd	s TD
Sept 2	ACU	0	0.0-0	0.0-0	0	0-0	0	0-0	0	Sept 1	UIW		103	Dic	Not	Play	. 50	143		Sept 14	at ND								
Sept 9	NMSU	^		Dio	d Not		^		_	Sept 8	at WISC at NMSU				Not					Sept 21 Sept 28	NMSU at LIBERTY								
Sept 14 Sept 23	at BSU at Tulsa	0	0.0-0	0.0-0 0.0-0	0	0-0 0-0	0	0-0 0-0	0	Sept 15 Sept 29	LIBERTY				Not					Oct 4	at SJSU								
Sept 30	AFA	0	0.0-0	0.0-0	0	0-0	0	0-0	0	Oct 6	at UNLV			Dic	Not	Play				Oct 11 Oct 19	CSU at WYO								
Oct 14 Oct 20	at FS CSU	0	0.0-0	0.0-0 0.0-0	0	0-0 0-0	0	0-0 0-0	0	Oct 13 Oct 20	at CSU FS				Not   Not					Oct 19	HAW								
Oct 28	at WYO	0	0.0-0	0.0-0	0	0-0	0	0-0	0	Oct 27	at USU			Dic	Not	Play				Nov 2	at NEV								
Nov 4	USU	0	0.0-0	0.0-0	0	0-0	0	0-0	0	Nov 3 Nov 10	SDSU at AFA	0	0.0-0	Dic 0.0-0	l Not I	Play 0-0	0	0-0	0	Nov 9 Nov 16	AFA at BSU								
Nov 11 Nov 17	TA&M UNLV	0	0.0-0	0.0-0 0.0-0	0	0-0 0-0	0	0-0 0-0	0 0	Nov 16	BSU	0	0.0-0	0.0-0	0	0-0	0	0-0	0	Nov 30	USU								
Nov 24	at SDSU	0	0.0-0	0.0-0	0	0-0	0	0-0	0	Nov 24	WYO	0	0.0-0	0.0-0	0	0-0	0	0-0	0	TOTAL CAREER		0	0.0-0 0.0-0	0.0-0 0.0-0	0	0-0 0-0	0	0-0 0-0	0
TOTAL		0	0.0-0	0.0-0	0	0-0	0	0-0	0	TOTAL		0	0.0-0	0.0-0	0	0-0	0	0-0	0	CANLLIN		U	0.0-0	0.0-0	U	0-0	U	J-U	J
										l																			

		<i>l]</i> ;	4	<i>PRE</i>	a	BŒ	$\Omega$		$B_{\mathbf{l}}$	<b>/</b>	ME										THE UI	IIV	ER5	TY O	FI	IEW	m	EXIC	0
DB - #26	Nic Wilson									2019						en	<b>n</b>				Alexander "I	Moana	" Vainik	olo					
2019	THE WILSON									Date Aug 31	Opponent SHSU	TKL	TFL-Yds	Sack-Yds	FF	FR-Yds	PBU	INT-yds	TD	2018 Date	Opponent	TKL	TFL-Yds	Sack-Yds	FF	FR-Yds	PBU	INT-yds	т
Date	Opponent	TKL	TFL-Yds	Sack-Yds	FF	FR-Yds	PBU	INT-yds	TD	Sept 14	at ND									Sept 1	UIW	1	0.0-0	0.0-0	0	0-0	0	0-0	(
ug 31 ept 14	SHSU at ND									Sept 21	NMSU									Sept 8	at WISC	1	0.0-0	0.0-0	0	0-0	0	0-0	(
	NMSU									Sept 28	at LIBERTY									Sept 15		9	0.0-0	0.0-0	0	0-0	0	0-0	(
	at LIBERTY									Oct 4 Oct 11	at SJSU CSU									Sept 29 Oct 6	LIBERTY at UNLV	1	0.0-0 0.0-0	0.0-0 0.0-0	0	0-0 0-0	0	0-0 0-0	(
ct 4	at SJSU									Oct 11	at WYO									Oct 13	at CSU	0	0.0-0	0.0-0	0	0-0	0	0-0	(
ct 11	CSU									Oct 26	HAW									Oct 20	FS	7	0.0-0	0.0-0	0	0-0	0	0-0	(
ct 19 ct 26	at WYO HAW									Nov 2	at NEV									Oct 27	at USU	4	0.0-0	0.0-0	0	0-0	0	0-0	(
lov 2	at NEV									Nov 9	AFA									Nov 3 Nov 10	SDSU at AFA	1	1.0-5 0.0-0	0.0-0 0.0-0	1	0-0 0-0	0	0-0 0-0	(
lov 9	AFA									Nov 16 Nov 30	at BSU USU									Nov 16	BSU	3	1.0-2	0.0-0	0	0-0	0	0-0	(
	at BSU									TOTAL	030	0	0.0-0	0.0-0	0	0-0	0	0-0	0	Nov 24	WYO	5	0.0-0	0.0-0	0	0-0	0	0-0	(
Nov 30 T <b>OTAL</b>	USU	0	0.0-0	0.0-0	0	0-0	0	0-0	0	CAREER		12	0.5-1	0.0-0	0	1-0	0	0-0	0	TOTAL		35	2.0-7	0.0-0	1	0-0	0	0-0	0
OB - #39	Johnny Hern	andez									Devin Sande	rs								2019 Date	Opponent	TKI	TFI -Vds	Sack-Vds	. FF	FR-Vds	PRII	INT-vds	т
.018 Date	Opponent	TKI	TFI -Yds	Sack-Yds	FF	FR-Yds	PRU	INT-vds	TD	2019 Date	Opponent	TKL	TFL-Yds	Sack-Yds	FF	FR-Yds	PBU	INT-yds	TD	Aug 31	SHSU		112 103	Suck rus	,	110		ner yus	
ept 1	UIW	1	0.0-0	0.0-0	0	0-0	0	0-0	0	Aug 31	SHSU									Sept 14 Sept 21									
ept 8	at WISC	0	0.0-0	0.0-0	0	0-0	0	0-0	0	Sept 14 Sept 21	at ND NMSU									Sept 21									
	at NMSU	1	0.0-0	0.0-0	0	0-0	0	0-0	0	Sept 28	at LIBERTY									Oct 4	at SJSU								
	LIBERTY	0	0.0-0	0.0-0	0	0-0	0	0-0	0	Oct 4	at SJSU									Oct 11	CSU								
oct 6 Oct 13	at UNLV at CSU	1 0	0.0-0 0.0-0	0.0-0 0.0-0	0	0-0 0-0	0	0-0 0-0	0	Oct 11	CSU									Oct 19	at WYO								
ct 20	FS	0	0.0-0	0.0-0	0	0-0	0	0-0	0	Oct 19	at WYO									Oct 26 Nov 2	HAW at NEV								
ct 27	at USU	0	0.0-0	0.0-0	0	0-0	0	0-0	0	Oct 26 Nov 2	HAW at NEV									Nov 2 Nov 9	AFA								
lov 3	SDSU	0	0.0-0	0.0-0	0	0-0	0	0-0	0	Nov 9	AFA									Nov 16	at BSU								
lov 10	at AFA	0	0.0-0	0.0-0	0	0-0	0	0-0	0	Nov 16	at BSU									Nov 30	USU								
lov 16 lov 24	BSU WYO	0	0.0-0 0.0-0	0.0-0 0.0-0	0	0-0 0-0	0	0-0 0-0	0	Nov 30	USU									TOTAL		0	0.0-0	0.0-0	0	0-0	0	0-0	(
OTAL	WIO	3	0.0-0	0.0-0	0	0-0	0	0-0	0	TOTAL		0	0.0-0	0.0-0	0	0-0	0	0-0	0	CAREER		35	2.0-7	0.0-0	1	0-0	0	0-0	(
019											Jacobi Hearn										Alex Hart								
ate	Opponent	TKL	TFL-Yds	Sack-Yds	FF	FR-Yds	PBU	INT-yds	TD	2019 Date	Opponent	TKI	TFI -Vds	Sack-Vds	FF	FR-Vds	PRII	INT-vds	TD	2015 Date	Opponent	TKL	TFL-Yds	Sack-Yds	FF	FR-Yds	PBU	INT-yds	Т
-	SHSU									Aug 31	SHSU	TINE	II L-IU3	Jack-103		TIN-TUS	100	iivi-yus	10	Sept 5	MVSU				Not			•	_
ept 14 ept 21	at ND									Sept 14	at ND									Sept 12					Not				
	at LIBERTY									Sept 21	NMSU									Sept 18 Sept 26					l Not	. *			
Oct 4	at SJSU									Sept 28	at LIBERTY at SJSU									Oct 3	NMSU	0	0.0-0	0.0-0	0	0-0	0	0-0	C
Oct 11	CSU									Oct 4 Oct 11	CSU									Oct 10	at UNR	0	0.0-0	0.0-0	0	0-0	0	0-0	C
Oct 19	at WYO									Oct 19	at WYO			•						Oct 17	HAW	1	0.0-0	0.0-0	0	0-0	0	0-0	C
Oct 26 Nov 2	HAW at NEV									Oct 26	HAW									Oct 24	at SJSU	0	0.0-0	0.0-0	0	0-0	0	0-0	0
Nov 9	AFA									Nov 2	at NEV									Nov 7 Nov 14	USU at BSU	0 1	0.0-0 0.0-0	0.0-0 0.0-0	0	0-0 0-0	0	0-0 0-0	(
Nov 16	at BSU									Nov 9 Nov 16	AFA at BSU									Nov 21	CSU	0	0.0-0	0.0-0	0	0-0	0	0-0	(
Nov 30	USU	_			_		_		_	Nov 30	USU									Nov 28	AFA	0	0.0-0	0.0-0	0	0-0	0	0-0	(
OTAL AREER		0 3	0.0-0 0.0-0	0.0-0 0.0-0	0	0-0 0-0	0	0-0 0-0	0	TOTAL		0	0.0-0	0.0-0	0	0-0	0	0-0	0	Dec. 19 TOTAL	ARIZ	0 <b>2</b>	0.0-0 <b>0.0-0</b>	0.0-0 <b>0.0-0</b>	0 <b>0</b>	0-0 <b>0-0</b>	0 <b>0</b>	0-0 <b>0-0</b>	0
	mes Lewis									LB - #23 2019	Reco Hannal	1								2016									
.019 Date	Opponent	TKL	TFL-Yds	Sack-Yds	FF	FR-Yds	PBU	INT-vds	TD	Date	Opponent	TKL	TFL-Yds	Sack-Yds	FF	FR-Yds	PBU	INT-yds	TD	Date Sept 1	Opponent USD	<b>TKL</b> 3	<b>TFL-Yds</b> 0.0-0	Sack-Yds 0.0-0	0 <b>FF</b>	FR-Yds 0-0	<b>PBU</b> 0	INT-yds 0-0	TI
Aug 31	SHSU			ouen rus				,		Aug 31	SHSU									Sept 10		4	1.0-1	1.0-1	0	0-0	0	0-0	0
Sept 14										Sept 14 Sept 21	at ND NMSU									Sept 17	at RU	4	1.0-1	0.0-0	0	0-0	1	0-0	(
ept 21										Sept 21	at LIBERTY									Oct 1	SJSU	0	0.0-0	0.0-0	0	0-0	0	0-0	(
	at LIBERTY									Oct 4	at SJSU									Oct 7	BSU VS. AEA	2	0.0-0	0.0-0	0	0-0	0	0-0	(
ot 4 ot 11	at SJSU CSU									Oct 11	CSU									Oct 15 Oct 22	vs. AFA ULM	1	0.0-0 0.0-0	0.0-0 0.0-0	0	0-0 0-0	0	0-0 0-0	(
ct 19	at WYO									Oct 19	at WYO									Oct 29	at UH	1	0.0-0	0.0-0	0	0-0	0	0-0	(
ct 26	HAW									Oct 26 Nov 2	HAW at NEV									Nov 5	NEV	3	1.0-4	0.0-0	0	0-0	0	0-0	(
lov 2	at NEV									Nov 2 Nov 9	AFA									Nov 12	at USU	1	1.0-2	0.0-0	0	0-0	0	0-0	(
Nov 9	AFA									Nov 16	at BSU									Nov 19	at CSU	3	0.0-0	0.0-0	1	0-0	0	0-0	0
	at BSU USU									Nov 30	USU									Nov 26 Dec 17	WYO UTSA	1 0	0.0-0 0.0-0	0.0-0 0.0-0	0	1-0 0-0	0	0-0 0-0	(
ov 30 <b>OTAL</b>	UJU	0	0.0-0	0.0-0	0	0-0	0	0-0	0	TOTAL		0	0.0-0	0.0-0	0	0-0	0	0-0	0	TOTAL	OIJA	26	4.0-8	1.0-1	1	1-0	1	0-0	C
B - #18 I	Oylan Horton	ı									Josh Woisin									2017									
2018										2019 Date	Opponent	TKI	TFL-Yds	Sack-Yds	FF	FR-Yds	PBU	INT-vds	TD	Date	Opponent			Sack-Yds				INT-yds	
ate	Opponent			Sack-Yds		FR-Yds				Aug 31	SHSU		= 103	, 1W3				,		Sept 2	ACU	3	0.0-0	0.0-0	0	1-0	0	0-0	(
ept 1	UIW at WISC	2	0.0-0 0.0-0	0.0-0 0.0-0	0	0-0 0-0	0	0-0 0-0	0	Sept 14	at ND									Sept 9 Sept 14	NMSU at BSU	6 6	1.0-1 1.0-3	0.0-0 0.0-0	0	0-0 0-0	2	0-0 0-0	0
ept 8 ept 15	at WISC	2	0.0-0	0.0-0	0	0-0	0	0-0	0	Sept 21	NMSU									Sept 14	at Tulsa	6	0.0-0	0.0-0	0	0-0	0	0-0	(
ept 29	LIBERTY	0	0.0-0	0.0-0	0	0-0	0	0-0	0	Sept 28	at LIBERTY									Sept 30		9	1.5-10	1.0-8	1	0-0	0	0-0	(
ct 6	at UNLV	0	0.0-0	0.0-0	0	1-0	0	0-0	0	Oct 4 Oct 11	at SJSU CSU									Oct 14	at FS	2	0.0-0	0.0-0	0	0-0	0	0-0	(
ct 13	at CSU	2	0.0-0	0.0-0	0	0-0	0	0-0	0	Oct 11	at WYO									Oct 20	CSU	5	1.0-1	0.0-0	0	0-0	0	0-0	(
ct 20	FS	0	0.0-0	0.0-0	0	0-0	0	0-0	0	Oct 26	HAW									Oct 28	at WYO USU	2	0.0-0	0.0-0	0	0-0	0	0-0	
oct 27 lov 3	at USU SDSU	1	0.0-0	0.0-0 0.0-0	0	0-0 0-0	0	0-0 0-0	0	Nov 2	at NEV									Nov 4 Nov 11	TA&M	2	1.0-4 0.0-0	0.0-0 0.0-0	0	0-0 0-0	0	0-0 0-0	
lov 3	at AFA	1	0.0-0	0.0-0	0	0-0	0	0-0	0	Nov 9	AFA									Nov 17	UNLV	9	0.0-0	0.0-0	0	0-0	1	0-0	(
lov 16	BSU	1	0.0-0	0.0-0	0	0-0	0	0-0	0	Nov 16	at BSU									Nov 24	at SDSU	4	0.0-0	0.0-0	0	0-0	0	0-0	(
lov 24	WYO									Nov 30 TOTAL	USU	0	0.0-0	0.0-0	0	0-0	0	0-0	0	TOTAL		58	5.5-19	1.0-8	1	1-0	3	0-0	(
OTAL		12	0.5-1	0.0-0	0	1-0	0	0-0	0			•	2.00		•		•		•										
22											W.GOL	ΠR	NS.C	nm ı	m	Піті		IRNE	R										Į

	עועון	<i> </i>  [!	14/9	<u> </u>	[4]	26	<u>n</u>	MZ	B	<b>'</b> H f :	ning										THE UI	ווו	ERS.	TY O	FI	TEW)	m	<b>=</b> }}[	
2018				,,,,,,						2019										2019									
Date	Opponent									Date	Opponent	TKL	TFL-Yds	Sack-Yds	FF	FR-Yds	PBU	INT-yds	TD.	Date Ave 21	Opponent	TKL	TFL-Yds	Sack-Yd:	s FF	FR-Yds	PBU	INT-yd	ls TD
Sept 1 Sept 8	UIW at WISC	4 13	0.0-0 0.0-0	0.0-0 0.0-0	0	0-0 0-0	0	0-0 0-0	0	Aug 31 Sept 14	SHSU at ND									Aug 31 Sept 14	SHSU at ND								
Sept 15		2	0.0-0	0.0-0	0	0-0	0	0-0	0	Sept 21										Sept 21	NMSU								
Sept 29					Not P					Sept 28 Oct 4	at LIBERTY at SJSU									Sept 28 Oct 4	at LIBERTY at SJSU								
Oct 6 Oct 13	at UNLV at CSU				Not P					Oct 11	CSU									Oct 4	CSU								
Oct 20	FS				Not P					Oct 19	at WYO									Oct 19	at WYO								
Oct 27	at USU SDSU				Not P					Oct 26 Nov 2	HAW at NEV									Oct 26 Nov 2	HAW at NEV								
Nov 3 Nov 10	at AFA				Not P					Nov 9	AFA									Nov 9	AFA								
Nov 16	BSU				Not P					Nov 16	at BSU USU									Nov 16	at BSU USU								
Nov 24 TOTAL	WYO	19	0.0-0	0.0-0	Not P	'lay <b>0-0</b>	0	0-0	0	Nov 30 TOTAL	030	0	0.0-0	0.0-0	0	0-0	0	0-0	0	Nov 30 TOTAL	030	0	0.0-0	0.0-0	0	0-0	0	0-0	0
									•	CAREER		40	3.5-26	2.0-17	2	0-0	0	0-0	0	CAREER		35	7.5-26	2.0-11	0	0-0	2	0-0	0
2019 Date	Opponent	TKL	TFL-Yds	Sack-Yds	FF	FR-Yds	PBU	INT-yds	TD	LB - #51	Austin Shull									DL - #54	Langston Mu	ırray							
Aug 31										2019 Date	Opponent	TVI	TEL Vde	Cack Vdc	cc	ED Vdc	DDII	INIT vede	. TD	2018 Data	0	TVI	TEL V4.	Cool: Vel		ED V4.	DDII	INITd	la TD
Sept 14 Sept 21										Aug 31	SHSU	IKL	IFL-1US	Sack-Tus		rn-ius	PDU	iiv i-yu:	טו פ	Date Sept 1	Opponent UIW	1	0.0-0	0.0-0	0	0-0	0	0-0	0
Sept 28										Sept 14										Sept 8	at WISC				d Not				
Oct 4 Oct 11	at SJSU CSU									Sept 21 Sept 28	at LIBERTY									Sept 15 Sept 29	at NMSU LIBERTY	3	0.0-0	0.0-0	d Not I 0	Play 0-0	0	0-0	0
Oct 11	at WYO									Oct 4	at SJSU									Oct 6	at UNLV	2	1.0-1	0.0-0	0	0-0	0	0-0	0
Oct 26	HAW									Oct 11 Oct 19	CSU at WYO									Oct 13	at CSU FS	2	0.0-0	0.0-0	0	0-0	0	0-0	0
Nov 2 Nov 9	at NEV AFA									Oct 26	HAW									Oct 20 Oct 27	at USU	2	0.0-0 0.0-0	0.0-0	0	0-0 0-0	0	0-0 0-0	0
Nov 16	at BSU									Nov 2	at NEV									Nov 3	SDSU	0	0.0-0	0.0-0	0	0-0	0	0-0	0
Nov 30 TOTAL	USU	0	0.0-0	0.0-0	0	0-0	0	0-0	0	Nov 9 Nov 16	AFA at BSU									Nov 10 Nov 16	at AFA BSU	0	0.0-0	0.0-0	0	0-0 0-0	0	0-0 0-0	0
CAREER			9.5-27	2.0-9	2	2-0	4	0-0	0	Nov 30	USU									Nov 24	WYO	0	0.0-0	0.0-0	0	0-0	0	0-0	0
IB - #35	Dequez Irving	,								TOTAL		0	0.0-0	0.0-0	0	0-0	0	0-0	0	TOTAL		13	1.0-1	0.0-0	0	0-0	0	0-0	0
2019	, ,										Ben Bertram									2019	0	<b>T</b> 1/1	TEL V-1-	CI-V-I		ED V-I-	DDII	INIT d	- TD
Date Aug 31	Opponent SHSU	TKL	TFL-Yds	Sack-Yds	FF	FR-Yds	PBU	INT-yds	TD	2019 Date	Opponent	TKL	TFL-Yds	Sack-Yds	FF	FR-Yds	PBU	INT-yds	TD:	Date Aug 31	Opponent SHSU	IKL	IFL-Yas	Sack-Yo	5 FF	FK-Yas	PBU	IIV I-ya	IS ID
Sept 14										Aug 31	SHSU									Sept 14	at ND								
	NMSU at LIBERTY									Sept 14 Sept 21										Sept 21 Sept 28	NMSU at LIBERTY								
Oct 4	at SJSU										at LIBERTY									Oct 4	at SJSU								
Oct 11	CSU									Oct 4 Oct 11	at SJSU CSU									Oct 11 Oct 19	CSU at WYO								
Oct 19 Oct 26	at WYO HAW									Oct 11	at WYO									Oct 26	HAW								
Nov 2	at NEV									Oct 26	HAW									Nov 2	at NEV								
Nov 9 Nov 16	AFA at BSU									Nov 2 Nov 9	at NEV AFA									Nov 9 Nov 16	AFA at BSU								
Nov 30	USU									Nov 16	at BSU									Nov 30	USU								
TOTAL		0	0.0-0	0.0-0	0	0-0	0	0-0	0	Nov 30 TOTAL	USU	0	0.0	0-0 0.0-0	0	0-0	0	0-0	0	TOTAL CAREER		0 13	0.0-0 1.0-1	0.0-0 0.0-0	0	0-0 0-0	0	0-0 0-0	0
	Matt French										A Dll-																		
2019 Date	Opponent	TKL	TFL-Yds	Sack-Yds	FF	FR-Yds	PBU	INT-yds	TD	DL - #52 2017	Aaron Black	well								DL - #/8 2019	Louis Harder	1							
Aug 31	SHSU									Date	Opponent			Sack-Yds						Date	Opponent	TKL	TFL-Yds	Sack-Yd:	FF.	FR-Yds	PBU	INT-yd	ls TD
Sept 14 Sept 21	at ND NMSU									Sept 2 Sept 9	ACU NMSU	1	0.0-0	0.0-0 Did	0   Not I	0-0 Play	0	0-0	0	Aug 31 Sept 14	SHSU at ND								
Sept 28	at LIBERTY									Sept 14		0	0.0-0	0.0-0	0	0-0	0	0-0	0	Sept 21									
Oct 4 Oct 11	at SJSU CSU									Sept 23 Sept 30	at Tulsa AFA	1	0.5-1 0.0-0	0.0-0 0.0-0	0	0-0 0-0	0	0-0 0-0	0 0	Sept 28 Oct 4	at LIBERTY at SJSU								
Oct 11	at WYO									Oct 14	at FS	1	0.0-0	0.0-0	0	0-0	0	0-0	0	Oct 11	CSU								
Oct 26	HAW at NEV									Oct 20	CSU at MVO	2	0.0-0	0.0-0	0	0-0	0	0-0	0	Oct 19	at WYO								
Nov 2 Nov 9	at NEV AFA									Oct 28 Nov 4	at WYO USU	2 0	2.0-6 0.0-0	0.0-0 0.0-0	0	0-0 0-0	0	0-0 0-0	0	Oct 26 Nov 2	HAW at NEV								
Nov 16	at BSU									Nov 11	TA&M	1	1.0-2	0.0-0	0	0-0	1	0-0	0	Nov 9	AFA								
Nov 30 TOTAL	USU	0	0.0-0	0.0-0	0	0-0	0	0-0	0	Nov 17 Nov 24	UNLV at SDSU	1 1	0.0-0	0.0-0 0.0-0	0	0-0 0-0	0	0-0 0-0	0 0	Nov 16 Nov 30	at BSU USU								
									•	TOTAL		10	3.5-9	0.0-0	0	0-0	1	0-0	0	TOTAL		0	0.0-0	0.0-0	0	0-0	0	0-0	0
LB - #46 2018	Brandon Sho	DK								2018										DL - #84	Trent Sellers								
Date	Opponent							INT-yds		Date	Opponent			Sack-Yds		FR-Yds				2018			TEI VA	Cook V.I		ED N1	יימם	INIT 1	le TO
Sept 1 Sept 8	UIW at WISC	3 0	1.0-8 0.0-0	0.0-0 0.0-0	1 0	0-0 0-0	0	0-0 0-0	0	Sept 1 Sept 8	UIW at WISC	2 0	0.0-0 0.0-0	0.0-0 0.0-0	0	0-0 0-0	0	0-0 0-0	0	Date Sept 1	Opponent UIW	IKL	IFL-Yds		d Not		<b>LR</b> O	ını I-yd	is ID
Sept 15	at NMSU	1	0.0-0	0.0-0	0	0-0	0	0-0	0	Sept 15	at NMSU	4	0.0-0	0.0-0	0	0-0	0	0-0	0	Sept 8	at WISC			Di	d Not	Play			
Sept 29		0	0.0-0	0.0-0	0	0-0 0-0	0	0-0	0	Sept 29 Oct 6	LIBERTY at UNLV	3	0.0-0	0.0-0 0.0-0	0	0-0 0-0	0	0-0 0-0	0	Sept 15 Sept 29	at NMSU LIBERTY				d Not I d Not I				
Oct 6 Oct 13	at UNLV at CSU	2 0	1.0-9 0.0-0	1.0-9 0.0-0	1 0	0-0	0	0-0 0-0	0	Oct 13	at CSU	5	3.0-14	2.0-11	0	0-0	0	0-0	0	Oct 6	at UNLV				d Not				
Oct 20	FS	3	0.0-0	0.0-0	0	0-0	0	0-0	0	Oct 20	FS at USU	2	0.0-0	0.0-0	0	0-0	0	0-0	0	Oct 13	at CSU				d Not				
Oct 27 Nov 3	at USU SDSU	3 2	0.0-0 0.0-0	0.0-0 0.0-0	0	0-0 0-0	0	0-0 0-0	0	Oct 27 Nov 3	at USU SDSU	2	0.0-0	0.0-0 0.0-0	0	0-0 0-0	0 1	0-0 0-0	0	Oct 20 Oct 27	FS at USU				d Not I d Not I				
Nov 10	at AFA	7	0.5-1	0.0-0	0	0-0	0	0-0	0	Nov 10	at AFA	2	0.0-0	0.0-0	0	0-0	0	0-0	0	Nov 3	SDSU			Di	d Not	Play			
Nov 16 Nov 24	BSU WYO	14 5	1.0-8 0.0-0	1.0-8 0.0-0	0	0-0 0-0	0	0-0 0-0	0	Nov 16 Nov 24	BSU WYO	1 2	0.0-0 1.0-3	0.0-0 0.0-0	0	0-0 0-0	0	0-0 0-0	0	Nov 10 Nov 16	at AFA BSU				d Not I d Not I				
TOTAL	VV I U		3.5-26	0.0-0 <b>2.0-17</b>	2 2	0-0 <b>0-0</b>	0	0-0 <b>0-0</b>	0	TOTAL	0	29	4.0-17	2.0-11	0	0-0 <b>0-0</b>	1	0-0	0	Nov 24	WYO				d Not				
															٠		-												
															٠		•			TOTAL		0	0.0-0	0.0-0		0-0	0	0-0	0

	עשעו	<i>l[</i> ;	L	ARE	4	RC	!]	NE	B	ÆG.	ME										THE U	'nυ	ER	51	ΤΨ	0F	ΪE	<i>W</i>	ne.	l CO
2019										2019 Date	0	TIVI	TEL VJ	Cool: V:		בת עם	DDI	INIT	TO	K - #47 D	ylan Kelly-R									
Oct 4 Oct 11 Oct 19 Oct 26 Nov 2 Nov 9		0 0	0.0-0 0.0-0	0.0-0 0.0-0	0 0	0-0 0-0	0 0	0-0 0-0	<u>TD</u> 0 0	Date Aug 31 Sept 14 Sept 21 Sept 28 Oct 4 Oct 11 Oct 19 Oct 26 Nov 2 Nov 9 Nov 16 Nov 30 TOTAL CAREER		0 28	0.0-0 4.5-9	0.0-0 0.5-3	0	0-0 0-0	0 0	0-0 0-0	0 0		Opponent UIW at WISC at NMSU LIBERTY at UNLV at CSU FS at USU SDSU at AFA BSU WYO	<b>FGM</b> 0	0 0	Die Die Die Die Die Die Die Die	0 d Not	O Play Play Play Play Play Play Play Play	0 8	48	5 60.1	
#90 - Erii	n Austin									DL - #95 2018	Adebayo Sor	emek	um							2019 Date	Opponent			10	VD84	VD# ·	TC 1/2	/-	C 41/	TD 00
	Opponent UIW at WISC at NMSU LIBERTY at UNLV at CSU FS at USU SDSU at AFA BSU WYO	2 1 1 2 2 1 0 5 4	1.0-10 0.0-0 0.5-5 0.0-0 0.0-0 1.0-10 0.0-0 1.5-5 0.0-0 3.0-15	0.0-0 0.0-0 0.0-0 0.0-0 0.0-0 Did	0 0 0 0 0 0 0 0 0 0 0 0 0 0 0 0 0 0 0	Play	PBU 0 0 0 0 0 0 0 0 0 0 0	0-0 0-0 0-0 0-0 0-0 0-0 0-0 0-0 0-0 0-0	0 0 0 0 0 0 0	Date Sept 1 Sept 8 Sept 15 Sept 29 Oct 6 Oct 13 Oct 20 Oct 27 Nov 3 Nov 10 Nov 16 Nov 24 TOTAL	Opponent UIW at WISC at NMSU LIBERTY at UNLV at CSU FS at USU SDSU at AFA BSU WYO	1 0 0 3 1 3 1 4 0 0 0 13	0.0-0 0.0-0 0.5-2 1.0-7 2.0-7 1.0-1 0.0-0 0.0-0 4.5-17		0 1 Not 0 0 0 0 0 0 1 0 0 0 1	0-0 Play	0 0 0 0 0 0 0 0 0 0	0-0 0-0 0-0 0-0 0-0 0-0 0-0 0-0 0-0 0-0	0 0 0 0 0 0 0 0 0 0 0 0	Aug 31	SHSU at ND	0 0	0 0		0 0	0	0 0 0 8	0	0.0	
2019										2019 Date	Opponent	TVI	TEL VAL	Cook Velo		rn va.	DDII	INIT da	TD	K - #94 A	andrew Shell	ey								
Oct 4 Oct 11 Oct 19 Oct 26 Nov 2 Nov 9 Nov 16 Nov 30 TOTAL		0	0.0-0	0.0-0	0	0-0	0	0-0	0	Aug 31 Sept 14 Sept 21 Sept 28 Oct 4 Oct 11 Oct 19 Oct 26 Nov 2 Nov 9 Nov 16 Nov 30 TOTAL CAREER	SHSU at ND NMSU at LIBERTY at SJSU CSU at WYO HAW at NEV AFA at BSU USU	0 13	0.0-0 4.5-17	0.0-0 2.0-6	0 1	0-0 3-44	0	0-0 0-0	0	Date Sept 1 Sept 8 Sept 15 Sept 29 Oct 6 Oct 13 Oct 20 Oct 27 Nov 3 Nov 10 Nov 16 Nov 24 TOTAL	Opponent UIW at WISC at NMSU LIBERTY at UNLV at CSU FS at USU SDSU at AFA BSU WYO	FGM 0 0 1 1 1 0 1 1 7	FGA 0 0 0 1 1 1 1 1 1 1 1 1 1 1 1 1	- 38 44 29 - 53 41 21 - 25	8 2 6 4 5 1 1 0 2 3 2	9 2 6 5 7 1 0 3 3 2	PTS KC 8 0 2 0 6 0 7 0 8 0 4 0 1 0 3 0 5 0 6 0 2 0 3 0 53 0	0 0 0 0 0 0 0 0 0 0 0 0	S AVG	6 TB OB 0 0 0 0 0 0 0 0 0 0 0 0 0 0 0 0 0 0 0
CAREER #03	Nabia Flanca		3.0-15	2.5-15	0	0-0	0	0-0	0		Joey Noble	13	4.5-17	2.0-0	•	3-4-4	Ü	0-0	Ů	2019		,	•	33	34	33	JJ 0	Ū	0.0	0 0
DL - #93 2017 Date Sept 2 Sept 9 Sept 14 Sept 23 Sept 30 Oct 14 Oct 20 Oct 28 Nov 4 Nov 11 Nov 17 Nov 24 TOTAL	at Tulsa		TFL-Yds 0.0-0 0.0-0 0.0-0 0.0-0 0.0-0 0.0-0 0.0-0 0.0-0 0.0-0 0.0-0 0.0-0 0.0-0 0.0-0 0.0-0	Sack-Yds 0.0-0 0.0-0 0.0-0 0.0-0 0.0-0 0.0-0 0.0-0 0.0-0 0.0-0 0.0-0 0.0-0 0.0-0 0.0-0 0.0-0	0 0 0 0 0 0 0 0 0 0 0 0 0 0 0 0 0 0 0	FR-Yds 0-0 0-0 0-0 0-0 0-0 0-0 0-0 0-0 0-0 0-	PBU 0 0 0 0 0 0 0 0 0 0 0 0 0 0 0 0 0 0 0	0-0 0-0 0-0 0-0 0-0 0-0 0-0 0-0 0-0 0-0	TD 0 0 0 0 0 0 0 0 0 0 0 0 0 0 0 0 0 0 0	2019 Date Aug 31 Sept 14 Sept 21 Sept 28 Oct 4 Oct 11 Oct 19 Oct 26 Nov 2 Nov 9 Nov 16 Nov 30 TOTAL	Opponent SHSU at ND NMSU at LIBERTY at SJSU CSU att WYO HAW at NEV AFA at BSU USU	TKL 0	TFL-Yds	Sack-Yds	0	FR-Yds	PBU 0	INT-yds	0	Date Aug 31 Sept 14 Sept 21 Sept 28 Oct 4 Oct 11 Oct 19 Oct 26 Nov 2 Nov 9		0 7	0 8	. LG	0	0	0 0 53 0	0 0	0.0 0.0	0 0
2018 Date	Opponent	TKL	TFL-Yds	Sack-Yds	FF	FR-Yds	PBU	INT-yds	TD	2018	yson Dyer		w.i			II.J ===		FC:	:20											
	UIW at WISC at NMSU LIBERTY at UNIV at CSU FS at USU SDSU at AFA BSU WYO	0 3 0 5 1 4 1 3 1 3 1 3 25	0.0-0 0.0-0 1.0-2 0.0-0 0.0-0 1.0-2 0.0-0 2.0-2 0.0-0 0.5-3 4.5-9	0.0-0 0.0-0 0.0-0 0.0-0 0.0-0 0.0-0 0.0-0 0.0-0 0.0-0 0.0-0 0.0-3 0.5-3	0 0 0 0 0 0 0 0 0 0 0	0-0 0-0 0-0 0-0 0-0 0-0 0-0 0-0 0-0 0-0	0 0 0 0 0 0 0 0 0 0 0 0 0 0	0-0 0-0 0-0 0-0 0-0 0-0 0-0 0-0 0-0 0-0	0 0 0 0 0 0 0 0 0 0 0 0 0 0 0	Date Sept 1 Sept 8 Sept 15 Sept 29 Oct 6 Oct 13 Oct 20 Oct 27 Nov 3 Nov 10 Nov 16 Nov 24 TOTAL	Opponent UIW at WISC at NMSU LIBERTY at UNIV at CSU FS at USU SDSU at AFA BSU WYO	No. 3 3 5 8 4 4 6 6 8 8 8 7 3 100 744	146 195 355 199 116 267 377 373 348 351 114	48.7 5 44.4 6 49.8 5 29.0 4 4.5 5 47.1 5 50.1 8 38.0 4 43.7 6	52 50 52 54 42 56 59 56 34 49		1 0 0 1 0 1 1 2 0 2 0 4 12	50+ 2 1 2 2 0 1 2 3 1 3 0 2 19	1 1 2 2 2 2 2 1 2 1 3 0 2 19											

المالك الم			
Sam	<b>Houston State (0-0, 0-0)</b>	San Jose State (0-0, 0-0)	Nevada (0-0, 0-0)
8/31	at New Mexico	8/29 Northern Colorado	8/30 Purdue 7:30 pm
9/7	Oklahoma Panhandle State	9/7Tulsa	9/7 at Oregon
9/14	at North Dakota2 pm	9/21 at Arkansas	9/14 Weber State
9/21	*Incarnate Word	9/27 *at Air Force6 pm	9/21 at UTEP
9/28	*at McNeese State	10/4 *New Mexico8 pm	9/28 *at Hawai'i
10/5	*Stephen F. Austin	10/12 *at Nevada	10/12 *San Jose State
	*Lamar	10/19 *San Diego State	10/19 *at Utah State
10/19	*Nicholls State	10/26 at Army	10/26 *at Wyoming
10/26	*at Central Arkansas	11/2 *Boise State 8:30 pm	11/2 *New Mexico
11/9	*at Abilene Christian	11/9 *at Hawai'i	11/9 *at San Diego State
11/16	*Northwestern State	11/23 *at UNLV	11/23 *at Fresno State
11/23	*Houston Baptist	11/30 *Fresno State	11/30 *UNLV
	Notre Dame (0-0)	Colorado State (0-0, 0-0)	Air Force (0-0, 0-0)
0./2			
•	at Louisville	8/30 vs. Colorado (Mile High Stadium)	8/31 Colgate
	New Mexico	9/7 Western Illinois	9/14 at Colorado
	at Georgia	9/14 at Arkansas 9/21 Toledo	9/20 *at Boise State
	Virginia 1:30 pm	9/28 *at Utah State	9/27*San Jose State6 pm
	Bowling Green 1:30 pm	10/5*San Diego State	10/5 at Navy
	USC 5:30 pm	10/11 *at New Mexico	10/12 *Fresno State5 pm
	at Michigan	10/26 *at Fresno State	10/19 *at Hawai'i9 pm
	Virginia Tech 12:30 pm	11/2 *UNLV	10/26 *Utah State
	at Duke	11/16 *Air Force	11/2 1:30 pm
	Navy 12:30 pm	11/22 *at Wyoming 7:30 pm	11/9*at New Mexico
11/23	Boston College 12:30 pm	11/29 *Boise State 1:30 pm	11/16 *at Colorado State
11/30	at Stanford		11/30 *Wyoming
Ne	ew Mexico State (0-0)	Wyoming (0-0, 0-0)	Boise State (0-0, 0-0)
8/31	at Washington State	8/31 Missouri 5:30 pm	8/31vs. Florida State
8/31 9/7	at Washington Stateat Alabama	8/31 Missouri	8/31 vs. Florida State
8/31 9/7 9/14	at Washington Stateat Alabama	8/31 Missouri	8/31 vs. Florida State
8/31 9/7 9/14 9/21	at Washington State	8/31 Missouri	8/31       vs. Florida State         9/6       Marshall       7 pm         9/14       Portland State       7 pm         9/20       *Air Force       7 pm
8/31 9/7 9/14 9/21 9/28	at Washington State	8/31 Missouri	8/31       vs. Florida State         9/6       Marshall       7 pm         9/14       Portland State       7 pm         9/20       *Air Force       7 pm         10/5       *at UNLV       8:30 pm
8/31 9/7 9/14 9/21 9/28 10/5	at Washington State	8/31 Missouri	8/31       vs. Florida State         9/6       Marshall       7 pm         9/14       Portland State       7 pm         9/20       *Air Force       7 pm         10/5       *at UNLV       8:30 pm
8/31 9/7 9/14 9/21 9/28 10/5	at Washington State at Alabama San Diego State at New Mexico Fresno State Liberty at Central Michigan	8/31 Missouri	8/31       vs. Florida State         9/6       Marshall       7 pm         9/14       Portland State       7 pm         9/20       *Air Force       7 pm         10/5       *at UNLV       8:30 pm
8/31 9/7 9/14 9/21 9/28 10/5 10/12	at Washington State	8/31       Missouri       5:30 pm         9/7       at Texas State       9/14         9/14       Idaho       9/21         9/21       at Tulsa       9/28         *UNLV       10/12       *at San Diego State       8:30 pm	8/31       vs. Florida State         9/6       Marshall       7 pm         9/14       Portland State       7 pm         9/20       *Air Force       7 pm         10/5       *at UNLV       8:30 pm         10/12       *Hawai'i       ***
8/31 9/7 9/14 9/21 9/28 10/12 10/12 10/26	at Washington State at Alabama	8/31       Missouri       5:30 pm         9/7       at Texas State       9/14         9/14       Idaho       9/21         9/21       at Tulsa       9/28         10/12       *at San Diego State       8:30 pm         10/19       *New Mexico	8/31       vs. Florida State         9/6       Marshall       7 pm         9/14       Portland State       7 pm         9/20       *Air Force       7 pm         10/5       *at UNLV       8:30 pm         10/12       *Hawai'i       10/19         at BYU       10/19       10/19
8/31 9/7 9/14 9/21 9/28 10/12 10/26 11/9	at Washington State	8/31       Missouri       5:30 pm         9/7       at Texas State       9/14         9/14       Idaho       9/21         9/21       at Tulsa       9/28         *UNLV       10/12       *at San Diego State       8:30 pm         10/19       *New Mexico       10/26         *Nevada       *Nevada	8/31       vs. Florida State         9/6       Marshall       7 pm         9/14       Portland State       9/20         *Air Force       7 pm         10/5       *at UNLV       8:30 pm         10/12       *Hawai'i       10/19         10/19       at BYU       11/2         *at San Jose State       8:30 pm
8/31 9/7 9/14 9/21 9/28 10/5 10/12 10/26 11/9 11/16	at Washington State at Alabama	8/31 Missouri	8/31       vs. Florida State         9/6       Marshall       7 pm         9/14       Portland State       9/20         *Air Force       7 pm         10/5       *at UNLV       8:30 pm         10/12       *Hawai'i       10/19         10/19       at BYU       11/2         *at San Jose State       8:30 pm         11/9       *Wyoming
8/31 9/7 9/14 9/21 9/28 10/5 10/12 10/26 11/9 11/16	at Washington State	8/31 Missouri 5:30 pm 9/7 at Texas State 9/14 Idaho 9/21 at Tulsa 9/28 *UNLV 8:30 pm 10/12 *at San Diego State 8:30 pm 10/19 *New Mexico 10/26 *Nevada 11/9 *at Boise State 11/16 *at Utah State	8/31       vs. Florida State         9/6       Marshall       7 pm         9/14       Portland State       7 pm         9/20       *Air Force       7 pm         10/5       *at UNLV       8:30 pm         10/12       *Hawai'i       10/19         10/19       at BYU       11/2       *at San Jose State       8:30 pm         11/9       *Wyoming       11/16       *New Mexico
8/31 9/7 9/14 9/21 9/28 10/5 10/12 10/26 11/9 11/16	at Washington State at Alabama	8/31 Missouri	8/31       vs. Florida State         9/6       Marshall       7 pm         9/14       Portland State       9/20         *Air Force       7 pm         10/5       *at UNLV       8:30 pm         10/12       *Hawai'i       10/19         11/2       *at San Jose State       8:30 pm         11/9       *Wyoming       11/16         11/16       *New Mexico       11/23         11/23       *at Utah State       8:30 pm         11/29       *at Colorado State       1:30 pm
8/31 9/7 9/14 9/28 10/5 10/26 11/9 11/16 11/23	at Washington State at Alabama	8/31 Missouri 5:30 pm 9/7 at Texas State 9/14 Idaho 9/21 at Tulsa 9/28 *UNLV 8:30 pm 10/12 *at San Diego State 8:30 pm 10/19 *New Mexico 10/26 *Nevada 11/9 *at Boise State 11/16 *at Utah State 11/12 *Colorado State 7:30 pm 11/30 *at Air Force 7:30 pm	8/31       vs. Florida State         9/6       Marshall       7 pm         9/14       Portland State       9/20         *Air Force       7 pm         10/5       *at UNLV       8:30 pm         10/12       *Hawai'i       10/19         11/2       *at San Jose State       8:30 pm         11/9       *Wyoming       11/16         11/16       *New Mexico       11/23         11/23       *at Utah State       8:30 pm         11/29       *at Colorado State       1:30 pm
8/31 9/7 9/14 9/28 10/5 10/12 11/9 11/16 11/23 11/30	at Washington State at Alabama	8/31	8/31
8/31 9/7 9/14 9/21 10/5 10/12 10/26 11/9 11/16 11/30 8/31 9/7	at Washington State at Alabama	8/31	8/31       vs. Florida State         9/6       Marshall       7 pm         9/14       Portland State       9/20       *Air Force       7 pm         10/5       *at UNLV       8:30 pm       10/12       *BYU       10/19       at BYU       11/2       *at San Jose State       8:30 pm       11/9       *Wyoming       11/16       *New Mexico       11/23       *at Utah State       8:30 pm       11/29       *at Colorado State       1:30 pm         Utah State (O-O, O-O)         8/30       at Wake Forest       9/7       Stony Brook
8/31 9/7 9/14 9/21 10/5 10/26 11/9 11/16 11/30 8/31 9/7 9/14	at Washington State at Alabama	8/31	8/31
8/31 9/7 9/14 9/21 10/5 10/26 11/9 11/16 11/30 8/31 9/7 9/14	at Washington State at Alabama	8/31	8/31
8/31 9/7 9/14 9/21 10/5 10/26 11/9 11/16 11/30 8/31 9/7 9/14 9/21	at Washington State at Alabama	8/31	8/31
8/31 9/7 9/14 9/28 10/5 10/26 11/9 11/16 11/30 8/31 9/7 9/14 9/21 9/28 10/5	at Washington State at Alabama	8/31	8/31
8/31 9/7 9/14 9/28 10/5 10/26 11/9 11/16 11/30 8/31 9/7 9/14 9/21 9/28 10/5	at Washington State at Alabama	8/31 Missouri 5:30 pm 9/7 at Texas State 9/14 Idaho. 9/21 at Tulsa. 9/28 *UNLV. 10/12 *at San Diego State 8:30 pm 10/19 *New Mexico. 11/9 *at Boise State 11/16 *at Utah State. 11/22 *Colorado State 7:30 pm 11/30 *at Air Force  Hawai'i (O-O, O-O) 8/24 Arizona 8:30 pm 9/7 Oregon State. 9/14 at Washington 9/21 Central Arkansas 9/28 *at Nevada. 10/12 *at Boise State 10/19 *Air Force 9 pm	8/31
8/31 9/7 9/14 9/28 10/5 10/26 11/16 11/13 11/30 8/31 9/7 9/14 9/28 10/5 10/19 10/19	at Washington State at Alabama	8/31	8/31
8/31 9/7 9/14 9/28 10/5 10/26 11/16 11/23 11/30 8/31 9/7 9/14 9/21 10/19 10/19 10/26 10/19	at Washington State at Alabama	8/31	8/31       vs. Florida State         9/6       Marshall       7 pm         9/14       Portland State       7 pm         9/20       *Air Force       7 pm         10/5       *at UNLV       8:30 pm         10/12       *Hawai'i       10/19         11/2       *at San Jose State       8:30 pm         11/9       *Wyoming       11/16         11/23       *at Utah State       8:30 pm         11/29       *at Colorado State       1:30 pm         11/29       *at Colorado State       8:30 pm         9/7       Stony Brook       9/21       8:30 pm         9/28       *Colorado State       5:30 pm         10/5       at LSU       10/19       *Nevada         10/26       *at Air Force       11/2       BYU         11/9       *at Fresno State       5 pm
8/31 9/7 9/14 9/28 10/5 10/26 11/9 11/16 11/30 8/31 9/7 9/14 9/21 10/19 10/19 10/26 11/2 11/2 11/2 11/2 11/2 11/2 11/2 11/2 11/2 11/2 11/2 11/2	at Washington State at Alabama	8/31	8/31       vs. Florida State         9/6       Marshall       7 pm         9/14       Portland State       7 pm         9/20       *Air Force       7 pm         10/5       *at UNLV       8:30 pm         10/12       *Hawai'i       10/19         10/19       at BYU       11/2         11/2       *at San Jose State       8:30 pm         11/9       *Wyoming       11/16         11/23       *at Utah State       8:30 pm         11/29       *at Colorado State       1:30 pm         11/29       *at Colorado State       8:30 pm         9/7       Stony Brook       9/21       8:30 pm         9/28       *Colorado State       5:30 pm         10/5       at LSU       5:30 pm         10/19       *Nevada       10/26       *at Air Force         11/2       BYU       11/9       *at Fresno State       5 pm         11/16       *Wyoming       5 pm       11/16       *Wyoming
8/31 9/7 9/14 9/28 10/5 10/26 11/9 11/16 11/30 8/31 9/7 9/14 9/21 10/19 10/26 10/19 10/26	at Washington State at Alabama	8/31	8/31       vs. Florida State         9/6       Marshall       7 pm         9/14       Portland State       9/20         *Air Force       7 pm         10/5       *at UNLV       8:30 pm         10/12       *Hawai'i       10/19         10/19       at BYU       11/2         11/2       *at San Jose State       8:30 pm         11/9       *Wyoming       11/16         11/23       *at Utah State       8:30 pm         11/29       *at Colorado State       1:30 pm         Work       11/29       *at Colorado State       5:30 pm         9/7       Stony Brook       5:30 pm         9/28       *Colorado State       5:30 pm         10/5       at LSU       5:30 pm         10/19       *Nevada       10/26       *at Air Force         11/2       BYU       11/9       *at Fresno State       5 pm         11/16       *Wyoming       11/16       *BYU         11/23       *Boise State       8:30 pm
8/31 9/7 9/14 9/21 10/5 10/26 11/9 11/16 11/30 8/31 9/7 9/14 9/21 10/26 10/19 10/19 11/23 11/23	at Washington State at Alabama	8/31	8/31
8/31 9/7 9/14 9/21 10/5 10/26 11/9 11/130 8/31 9/7 9/14 9/21 10/26 10/19 10/19 10/19 11/23	at Washington State at Alabama	8/31	8/31       vs. Florida State         9/6       Marshall       7 pm         9/14       Portland State       9/20         *Air Force       7 pm         10/5       *at UNLV       8:30 pm         10/12       *Hawai'i       10/19         10/19       at BYU       11/2         11/2       *at San Jose State       8:30 pm         11/9       *Wyoming       11/16         11/23       *at Utah State       8:30 pm         11/29       *at Colorado State       1:30 pm         Work       11/29       *at Colorado State       5:30 pm         9/7       Stony Brook       5:30 pm         9/28       *Colorado State       5:30 pm         10/5       at LSU       5:30 pm         10/19       *Nevada       10/26       *at Air Force         11/2       BYU       11/9       *at Fresno State       5 pm         11/16       *Wyoming       11/16       *BYU         11/23       *Boise State       8:30 pm

### THE UNIVERSITY OF NEW MEXICO

### THE DAVIE FILE

Born: Sept. 30, 1954 Birthplace: Sewickley, Pa.

Alma Mater: Youngstown State, 1977 Playing Experience: Youngstown

State, 1975-76

Family: Wife, Joanne; daughter Audra,

son, Clay

### **Bowl Games Coached:**

(corresponding to the season, not the actual year

of the bowl game) 2016 Gildan New Mexico 2015 Gildan New Mexico 2000 Fiesta Bowl 1998 Gator Bowl

1997 Independence Bowl

1995 Orange Bowl 1994 Fiesta Bowl 1993 Cotton Bowl 1992 Cotton Bowl

1991 Cotton Bowl

1990 Holiday Bowl

1989 Sun Bowl

1987 Cotton Bowl 1986 Cotton Bowl

1985 Cotton Bowl

1982 Cotton Bowl

1981 Sugar Bowl

1980 Gator Bowl 1979 Fiesta Bowl


1977 Gator Bowl

**Head Coaching Experience** 

<u>Year</u>	School	Reco	<u>rd Bowl</u>
2018	New Mexico	3-9	-
2017	New Mexico	3-9	-
2016	New Mexico	9-4 G	ildan New Mexico Bowl
2015	New Mexico	7-6 G	ildan New Mexico Bowl
2014	New Mexico	4-8	-
2013	New Mexico	3-9	-
2012	New Mexico	4-9	-
2001	Notre Dame	5-6	-
2000	Notre Dame	9-3	Fiesta Bowl
1999	Notre Dame	5-7	-
1998	Notre Dame	9-3	Gator Bowl
1997	Notre Dame	7-6	Independence Bowl
	Career record	: 68-79	•

### **Assistant Coaching Experience**

<u>rear</u>	School	Position
1996	Notre Dame	Defensive Coordinator
1995	Notre Dame	Defensive Coordinator
1994	Notre Dame	Defensive Coordinator
1993	Texas A&M	Defensive Coordinator
1992	Texas A&M	Defensive Coordinator
1991	Texas A&M	Defensive Coordinator
1990	Texas A&M	Defensive Coordinator
1989	Texas A&M	Defensive Coordinator
1988	Texas A&M	Outside Linebackers
1987	Texas A&M	Outside Linebackers
1986	Texas A&M	Outside Linebackers
1985	Texas A&M	Outside Linebackers
1984	Tulane	DC./Asst. Head Coach
1983	Tulane	DC./Asst. Head Coach
1982	Pittsburgh	Linebackers
1981	Pittsburgh	Linebackers
1980	Pittsburgh	Linebackers
1979	Arizona	Linebackers
1978	Arizona	Linebackers
1977	Pittsburgh	Graduate Assistant



Bob Davie enters his eighth season at The University of New Mexico, where he has led the program to back-to-back bowl games, a 2016 Gildan New Mexico Bowl title, and increased respect in the form of nationally televised games and increased media attention.

The 2018 season saw him complete his 32nd season as a collegiate football coach, and it marked his 42nd season overall in the sport, including 10 years as a broadcaster at ESPN.

The 2018 season saw UNM put a scare into the nation's No. 5 team in Wisconsin, and pick up a record breaking win over UNLV, winning with the largest road margin of victory for the Lobos in the Mountain West. The Lobos also had a win in the Rio Grande Rivalry, winning 42-25 over New Mexico State, giving Davie a 5-2 record against UNM's rivals to the south.

UNM also led the nation in kickoff coverage and had the top punt returner in the nation, continuing the hallmark of tremendous special teams play under Davie.

UNM was also strong off the field, with a program record 27 Mountain West All-Academic selections and a 2.83 GPA in the Fall semester, the highest Fall semester GPA in the history of the program, and the third-highest all-time. Two of the top three GPAs have now happened under Davie's watch.

The 27 Academic All-Mountain West selections topped the previous record of 23, set during the 2017 season. In fact, the top six Academic All-Mountain West totals have all come in the Davie

It's safe to say that his first five years at New Mexico has seen him orchestrate one of the best rebuilding jobs in the history of the sport. When he arrived on campus in 2012, he inherited a program that had gone just 3-37 in the previous 40 games and had the lowest number of scholar-

ship players in Division I. Knowing that back story makes UNM's recent stretch all the more remarkable.

After a big season in 2015 which saw UNM go 7-5 and tie for second place in the Mountain Division of the Mountain West, his team not only met that mark but surpassed it in 2016 as New Mexico went 8-4 overall and 6-2 in the Mountain Division, tying for first place and delivering UNM's first division title since 1997. The Lobos defeated four 2016 bowl teams in Air Force (45-40), Hawai'i (28-21), Wyoming (56-35) and UTSA (23-20), giving the program seven wins over bowl teams in the last two years after going seven straight seasons without a win over a bowl team. The 2016 Lobos feature the nation's best rushing attack, as UNM leads the nation in rushing yards, yards per game, yards per rush, and runs of 10, 20, 30, 40, 50, 60 and 70 yards. The 2016 squad has also set school records for total points scored, points per game, and total offense, nearly hitting the 6,000-yard mark.

The Lobos also tied for the most conference wins in a single season, going 6-2, a mark that was also accomplished in 1982 and 1997. In addition, the Lobos have excelled on national television, winning four games on ESPN's various networks, including a pair of games in November on ESPN2 with a 24-21 win at Utah State and 56-35 over Wyoming, a game in which UNM totaled 690 yards of total offense and 568 yards on the ground.

Defensively, UNM showed vast improvement in its rushing defense, going from 98th nationally to top 40. Dakota Cox led the team in tackles, marking the first time that a Lobo has ever led the team in tackles four straight seasons. Once again, New Mexico got three defensive scores, making UNM one of eight teams in the last two years to register three defensive touchdowns in 2015 and 2016. UNM's defense also had a stretch in 2016 where it allowed 350 yards or less in three straight game, the first time since 2007 it accomplished that feat. The Lobos had eight players earn All-MW honors, including four on the second team.

under Davie									
NEW MEXICO RECORD WHEN	2012	2013	2014	2015 .	2016	2017	.2018	2019	OVERALL
Lobos lead after 1st quarter	4-3	3-2	3-2	4-2	7-2	2-1	1-2	0-0	24-14
Lobos trail after 1st quarter	0-5	0-7	0-4	2-2	1-2	0-8	1-7	0-0	4-35
Score tied after 1st quarter	0-1	0-0	1-2	1-2	1-0	1-0	1-0	0-0	5-5
Lobos lead after halftime	4-1	2-1	3-2	5-0	6-1	2-0	3-1	0-0	25-6
Lobos trail after halftime	0-8	0-7	1-5	2-6	1-3	1-9	0-8	0-0	5-46
Score tied after halftime									
Lobos lead after 3rd quarter									
Lobos trail after 3rd quarter									
Score tied after 3rd quarter									
SCHEDULE BREAKDOWN									
Overall									
August									
September									
October									
November									
December									
CONFERENCE GAMES									
Home									
Road									
Neutral									
non-conference games									
Home									
Road									
MISCELLANEOUS									
Games Decided by a TD or less (8 pts)									
Games Decided by a FG or less (3 p									
Games Played on Grass Games Played on Turf	1-0	0-1	0-0	0-1	1-0	0-2	0-0	0-0	2-4
Day Games (start before 6 pm) Night Games (start 6 pm or later)									
vs. Ranked									
Overtime									
Overtime	0-0	1-0	0-0	0-0	0-0	U-U	0-0	0-0	1-0

New Mexico Inside Opponent Red-Zone

				Times	Times	Total		Rush	Pass	FGs	Failed to score inside RZ					
Date	Opponent		Score	In RZ	Scored	Pts	TDs	TDs	TDs	Made	FGA	Down	Int	Fumb	Half	Game
Sep 01, 2018	INCARNATE WORD	W	62-30	6	5	34	5	4	1	0	0	0	0	1	0	0
Sep 08, 2018	at Wisconsin	L	14-45	2	2	14	2	0	2	0	0	0	0	0	0	0
Sep 15, 2018	at New Mexico State	W	42-25	5	5	35	5	5	0	0	0	0	0	0	0	0
Sep 29, 2018	LIBERTY	L	43-52	6	5	30	4	2	2	1	0	1	0	0	0	0
Oct 06, 2018	at UNLV	W	50-14	6	5	29	4	3	1	1	0	0	0	0	1	0
Oct 13, 2018	at Colorado State	L	18-20	3	2	10	1	0	1	1	0	1	0	0	0	0
Oct 20, 2018	FRESNO STATE	L	7-38	2	1	7	1	0	1	0	0	1	0	0	0	0
Oct 27, 2018	at Utah State	L	19-61	2	1	8	1	0	1	0	0	0	1	0	0	0
Nov 03, 2018	SAN DIEGO STATE	L	23-31	2	2	13	2	0	2	0	0	0	0	0	0	0
Nov 10, 2018	at Air Force	L	24-42	3	3	17	2	2	0	1	0	0	0	0	0	0
Nov 16, 2018	BOISE STATE	L	14-45	2	1	7	1	1	0	0	1	0	0	0	0	0
Nov 24, 2018	WYOMING	L	3-31	1	1	3	0	0	0	1	0	0	0	0	0	0
	Totals			40	33	207	28	17	11	5	1	3	1	1	1	0
	33 of 40 (82 5%)															

Opponents Inside New Mexico Red-Zone

			- 1	Times	Times	Total		Rush	Pass	FGs	Failed to score inside RZ					
Date	Opponent		Score	In RZ	Scored	Pts	TDs	TDs	TDs	Made	FGA	Down	Int	Fumb	Half	Game
Sep 01, 2018	INCARNATE WORD	W	62-30	4	4	24	3	2	1	1	0	0	0	0	0	0
Sep 08, 2018	at Wisconsin	L	14-45	8	7	45	6	4	2	1	0	0	0	1	0	0
Sep 15, 2018	at New Mexico State	W	42-25	3	1	7	1	1	0	0	1	0	1	0	0	0
Sep 29, 2018	LIBERTY	L	43-52	7	7	45	6	4	2	1	0	0	0	0	0	0
Oct 06, 2018	at UNLV	W	50-14	2	2	14	2	0	2	0	0	0	0	0	0	0
Oct 13, 2018	at Colorado State	L	18-20	5	4	20	2	1	1	2	1	0	0	0	0	0
Oct 20, 2018	FRESNO STATE	L	7-38	4	4	24	3	2	1	1	0	0	0	0	0	0
Oct 27, 2018	at Utah State	L	19-61	8	8	40	4	2	2	4	0	0	0	0	0	0
Nov 03, 2018	SAN DIEGO STATE	L	23-31	3	3	17	2	1	1	1	0	0	0	0	0	0
Nov 10, 2018	at Air Force	L	24-42	3	3	21	3	2	1	0	0	0	0	0	0	0
Nov 16, 2018	BOISE STATE	L	14-45	6	5	31	4	1	3	1	1	0	0	0	0	0
Nov 24, 2018	WYOMING	L	3-31	4	3	17	2	2	0	1	0	0	0	1	0	0
	Totals			57	51	305	38	22	16	13	3	0	1	2	0	0
	51 of 57 (89.5%)							•								

<b>2018 ST</b>	ARTING L	.INEUPS									
OPPONENT	QB	WR	WR	WR/RB	RB	TE/WR*/RB#	LT	LG	C	RG	RT
UIW	Tuioti	Hart-Johnson	Griffin	Lilly	Owens	Williams	Estrella	Grammel	Stapley	Jenkins	Saltes
@WISC	Tuioti	Hart-Johnson	Griffin	Umeh	Owens	Williams	Estrella	Grammel	Stapley	Jenkins	Saltes
@NMSU	S. Jones	Hart-Johnson	Griffin	Umeh	Owens	Lilly*	Estrella	Grammel	Stapley	Jenkins	Saltes
LIB	Tuioti	Hart-Johnson	Griffin	Umeh	Owens	Lilly*	Estrella	Grammel	Stapley	Jenkins	Saltes
@UNLV	S. Jones	Lilly	Griffin	Umeh	Owens	Williams	Estrella	Grammel	Stapley	Jenkins	Saltes
@CSU	S. Jones	Hart-Johnson	Griffin	Umeh	Owens	Je. Jones, Jr.	Estrella	Grammel	Stapley	Jenkins	Saltes
FS	S. Jones	Hart-Johnson	Griffin	Umeh	Owens	Lilly*	Sylvester	Estrella	Stapley	Jenkins	Saltes
@USU	S. Jones	Hart-Johnson	Griffin	Reed	Owens	Lilly*	Sylvester	Estrella	Stapley	Jenkins	Saltes
SDSU	Gerhart	Hart-Johnson	Griffin	Reed	Owens	Dickey	Sylvester	Estrella	Stapley	Jenkins	Saltes
@AFA	Gerhart	Hart-Johnson	Griffin	Umeh	Owens	Williams	Sylvester	Estrella	Stapley	Jenkins	Saltes
BSU	S. Jones	Hart-Johnson	Harris	Umeh	Owens	Williams	Sylvester	Estrella	Stapley	Jenkins	Saltes
WYO	S. Jones	Hart-Johnson	Harris	Umeh	Owens	Williams	Sylvester	Estrella	Stapley	Jenkins	Saltes
DEFENSE											
OPPONENT	DE	NT	RE/RUSH 2*	RUSH	MLB	WLB	LCB	<i>55</i>	F5	RCB	nick/rush 2*
UIW	C. Baker	Blackwell	Flowers	Flack	Hart	Tohi	Ross	Hayes	Parker	Burrell	Sewell
@WISC	C. Baker	Blackwell	Flowers	Flack	Hart	Tohi	Ross	Hayes	Parker	Burrell	Epting*
@NMSU	C. Baker	Blackwell	Epting*	Flack	Hart	Tohi	Rogers	Hayes	Barnwell	Burrell	Ross
LIB	C. Baker	Blackwell	Flowers	Flack	Tohi	Tamaivena	Rogers	Hayes	Barnwell	Burrell	Ross
@UNLV	C. Baker	Blackwell	Flowers	Flack	Tohi	Tamaivena	Ross	Hayes	Barnwell	Burrell	Sewell
@CSU	C. Baker	Blackwell	Flowers	Flack	Tohi	Tamaivena	Ross	Hayes	Barnwell	Burrell	Sewell
FS	C. Baker	Blackwell	Flowers	Flack	Tohi	Tamaivena	Ross	Hayes	Barnwell	Burrell	Sewell
@USU	C. Baker	Blackwell	Flowers	Flack	Tohi	Tamaivena	Ross	Hayes	Parker	Burrell	Sewell
SDSU	C. Baker	Blackwell	Flowers	Flack	Shook	Tamaivena	Ross	Peek	Parker	Burrell	Sewell
@AFA	C. Baker	Blackwell	Flowers	Flack	Shook	Tamaivena	Ross	Hayes	Parker	Burrell	Sewell
BSU	C. Baker	Blackwell	Flowers	Flack	Shook	Tamaivena	Ross	Barnwell	Parker	Burrell	Rogers
WYO	C. Baker	Blackwell	Flowers	Flack	Shook	Tamaivena	Ross	Barnwell	Parker	Burrell	Sewell

Date	Opponent		Score	Overall	Conference	Time	Attend
Sep 01, 2018	INCARNATE WORD	W	62-30	1-0	0-0	3:35	18213
Sep 08, 2018	at #5 Wisconsin	L	14-45	1-1	0-0	2:56	77003
Sep 15, 2018	at New Mexico State	W	42-25	2-1	0-0	3:33	20673
Sep 29, 2018	LIBERTY	L	43-52	2-2	0-0	3:38	18804
* Oct 06, 2018	at UNLV	W	50-14	3-2	1-0	3:01	18949
* Oct 13, 2018	at Colorado State	L	18-20	3-3	1-1	3:16	36514
*Oct 20, 2018	FRESNO STATE	L	7-38	3-4	1-2	3:13	16708
* Oct 27, 2018	at Utah State	L	19-61	3-5	1-3	3:27	16119
* Nov 03, 2018	SAN DIEGO STATE	L	23-31	3-6	1-4	3:15	14646
* Nov 10, 2018	at Air Force	L	24-42	3-7	1-5	3:08	23723
* Nov 16, 2018	#23 BOISE STATE	L	14-45	3-8	1-6	3:18	16883
* Nov 24, 2018	WYOMING	L	3-31	3-9	1-7	2:41	14269

Team Statistics	NM	OPP
SCORING	319	434
Points Per Game	26.6	36.2
Points Off Turnovers	73	114
FIRST DOWNS	210	283
Rushing	110	134
Passing	85	128
Penalty	15	21
RUSHING YARDAGE	1838	2604
Yards gained rushing	2117	2876
Yards lost rushing	279	272
Rushing Attempts	505	536
Average Per Rush	3.6	4.9
Average Per Game	153.2	217.0
TDs Rushing	17	30
PASSING YARDAGE	2122	3072
Comp-Att-Int	153-288-17	209-363-9
Average Per Pass	7.4	8.5
Average Per Catch	13.9	14.7
Average Per Game	176.8	256.0
TDs Passing	21	23
TOTAL OFFENSE	3960	5676
Total Plays	793	899
Average Per Play	5.0	6.3
Average Per Game	330.0	473.0
KICK RETURNS: #-Yards	24-378	18-268
PUNT RETURNS: #-Yards	17-330	29-218
INT RETURNS: #-Yards	9-213	17-213
KICK RETURN AVERAGE	15.8	14.9
PUNT RETURN AVERAGE	19.4	7.5
INT RETURN AVERAGE	23.7	13.3
FUMBLES-LOST	19-9	23-13
PENALTIES-Yards	56-569	76-588
Average Per Game	47.4	49.0
PUNTS-Yards	75-3278	58-2500
Average Per Punt	43.7	43.1
Net punt average	39.2	34.3
KICKOFFS-Yards	60-3715	80-4833
Average Per Kick	61.9	60.4
Net kick average	41.6	39.8
TIME OF POSSESSION/Game	27:36	32:24
3RD-DOWN Conversions	60/161	78/180
3rd-Down Pct	37%	43%
4TH-DOWN Conversions	4/12	9/16
4th-Down Pct	33%	56%
SACKS BY-Yards	26-152	27-163
MISC YARDS	8	0
TOUCHDOWNS SCORED	43	56
FIELD GOALS-ATTEMPTS	7-8	14-18
ON-SIDE KICKS	0-1	1-1
RED-ZONE SCORES	(33-40) 82%	(51-57) 89%
RED-ZONE TOUCHDOWNS	(28-40) 70%	(38-57) 67%
PAT-ATTEMPTS	(34-39) 87%	(54-54) 100%
ATTENDANCE	99523	192981
Games/Avg Per Game	6/16587	6/32164
Neutral Site Games		0/0

 Score by Quarters
 1st
 2nd
 3rd
 4th
 0T
 Total

 New Mexico
 59
 95
 75
 90
 0
 319

 Opponents
 128
 113
 71
 122
 0
 434

Duching	an	att	goin	locc	not	01/0	+d	la	ova la	
Rushing OWENS, Tyrone	gp <b>12</b>	att 186	gain <b>726</b>	loss 39	net <b>687</b>	3.7	td 6	1g <b>29</b>	avg/g 57.2	
JONES, Sheriron	11	79	368	82	286	3.6	0	32	26.0	
SHULER, Zahneer	12	51	240	12	228	4.5	3	67	19.0	
VIGILANT, Daevon	10	43	187	2	185	4.3	2	24	18.5	
DAVIS, Ahmari	8	51	201	16	185	3.6	4	16	23.1	
TUIOTI, Tevaka	3	15	117	17	100	6.7	1	28	33.3	
LILLY, Elijah	12	8	63	7	56	7.0	0	25	4.7	
CARROLL, Bryson	2	12	42	3	39	3.2	0	9	19.5	
GRAY, Micah	10	7	23	0	23	3.3	0	8	2.3	
GERHART, Coltin	5	35	100	80	20	0.6	1	12	4.0	
HARRIS, Emmanuel	11	3	17	0	17	5.7	0	10	1.5	
REED, Patrick	11	6	13	4	9	1.5	0	7	8.0	
GRIFFIN IV, Jay	12	1	9	0	9	9.0	0	9	8.0	
HALL, Trae	1	1	6	0	6	6.0	0	6	6.0	
JONES, Javohn	9	3	5	1	4	1.3	0	4	0.4	
TEAM	11	4	0	16	-16	-4.0	0	0	-1.5	
Total	12	505	2117	279	1838	3.6	17	67	153.2	
Opponents	12	536	2876	272	2604	4.9	30	90	217.0	
Passing	gp		ic com				<u>yds</u>	td	lg avg/g	
JONES, Sheriron	11	128.3		-187-1			417	13	79 128.8	
GERHART, Coltin	5	95.0		7-56-3	48		266	3	38 53.2	
TUIOTI, Tevaka	3	170.6		4-43-2	55		439	5	69 146.3	
TEAM	11	0.0		0-1-0		.0	0	0	0 0.0	
CARROLL, Bryson	2	0.0		0-1-0		.0	0	0	0 0.0	
Total	12 12	127.2		-288-1			122	21 23	79 176.8	
Opponents	12	144.6	01 20	9-363-9	9 57	.o s	072	23	58 256.0	!
Receiving	gp	no.	yds	avg	td	lg	avg	/q	٠	
HART-JÖHNSON, Dela		33	507	15.4		44	42			
LILLY, Elijah	12	21	375	17.9	5	74	31	.2		
GRIFFIN IV, Jay	12	21	168	8.0	0	34	14	.0		
UMEH, Anselem	11	16	316	19.8	2	56	28	.7		
WILLIAMS, Marcus	10	13	138	10.6	3	33	13	.8		
HARRIS, Emmanuel	11	10	102	10.2	1	33	9	.3		
SOMOYE, Anu	11	7	104	14.9	1	31	9	.5		
OWENS, Tyrone	12	7	54	7.7	1	31	4	.5		
DICKEY, Brayden	11	6	39	6.5	1	13	3	.5		
REED, Patrick	11	5	176	35.2	2	79	16	.0		
MOLINA, Aaron	4	4	64	16.0	0	33	16	.0		
VIGILANT, Daevon	10	3	31	10.3		24		.1		
SHULER, Zahneer	12	3	5	1.7		5		.4		
DAVIS, Ahmari	8	2	0	0.0		2		.0		
DRENNAN, Q'	1	1	40	40.0		40	40			
JONES, Jeffrey	6	1	3	3.0		3		.5		
Total	12	153	2122	13.9		79	176			
Opponents	12	209	3072	14.7	23	58	256	.0		

Punt Returns	no.	yds	avg	td	lg
HAYES, Marcus	15	318	21.2	1	86
BURRELL, Jalin	2	12	6.0	0	8
Total	17	330	19.4	1	86
Opponents	29	218	7.5	0	34
Interceptions	no.	yds	avg	td	lg
HAYES, Marcus	2	68	34.0	1	60
TOHI, Evahelotu	2	64	32.0	0	35
BARNWELL Jr, Stanley	1	1	1.0	0	1
ROGERS, De'John	1	28	28.0	0	28
ROSS, D'Angelo	1	17	17.0	0	17
BURRELL, Jalin	1	0	0.0	0	0
PARKER, Bijon	1	35	35.0	0	39
Total	9	213	23.7	1	60
Opponents	17	213	12.5	2	100
Kick Returns	no.	yds	avg	td	lg
LILLY, Elijah	14	247	17.6	0	40
GRIFFIN IV, Jay	3	47	15.7	0	19
DICKEY, Brayden	3	18	6.0	0	9
ROGERS, De'John	2	33	16.5	0	19
HARRIS, Emmanuel	2	33	16.5	0	24
Total	24	378	15.8	0	40
Opponents	18	268	14.9	0	28
Fumble Returns	no.	yds	avg	td	lg
SOREMEKUN, Adebay	1	44	44.0	1	44
TOHI, Evahelotu	1	18	18.0	1	18
BURRELL, Jalin	0	0	0.0	1	0
Total	2	62	31.0	3	44
Opponents	2	29	14.5	1	20

-																
Offensive St	<i>  : </i>		43								TH	E UNI	VERS	ITY O	F NEU	u mexi
				PA <sup>-</sup>	Т											
Scoring	td	fg	kick	rush	rcv	pass	dxp sa	af pt	ts	Total Offense	g	plays	rush	pass	total	avg/g
SHELLEY, Andrew	-	7-8	34-39	-	-	-	-		55	JONES, Sheriron	11	266	286	1417	1703	154.8
OWENS, Tyrone	7	-	-	-	1	-	-	- 4	4	OWENS, Tyrone	12	186	687	0	687	57.2
LILLY, Elijah	5	-	-	-	-	-	-	- 3	0	TUIOTI, Tevaka	3	58	100	439	539	179.7
HART-JOHNSON, Dela	a 5	-	-	-	-	-	-	- 3	0	GERHART, Coltin	5	91	20	266	286	57.2
DAVIS, Ahmari	4	-	-	-	-	-	-	- 2	4	SHULER, Zahneer	12	51	228	0	228	19.0
SHULER, Zahneer	3	-	-	-	-	-	-	- 1	8	DAVIS, Ahmari	8	51	185	0	185	23.1
WILLIAMS, Marcus	3	-	-	-	-	-	-	- 1	8	VIGILANT, Daevon	10	43	185	0	185	18.5
HAYES, Marcus	2	-	-	-	-	-	-	- 1	2	LILLY, Elijah	12	8	56	0	56	4.7
VIGILANT, Daevon	2	-	-	-	-	-	-	- 1	2	CARROLL, Bryson	2	13	39	0	39	19.5
REED, Patrick	2	-	-	-	-	-	-	- 1	2	GRAY, Micah	10	7	23	0	23	2.3
UMEH, Anselem	2	-	-	-	-	-	-	- 1	2	HARRIS, Emmanuel	11	3	17	0	17	1.5
TUIOTI, Tevaka	1	-	-	-	-	-	-	-	6	GRIFFIN IV, Jay	12	1	9	0	9	0.8
GERHART, Coltin	1	-	-	-	-	1-2	-	-	6	REED, Patrick	11	6	9	0	9	8.0
SOMOYE, Anu	1	-	-	-	-	-	-	-	6	HALL, Trae	1	1	6	0	6	6.0
BURRELL, Jalin	1	-	-	-	-	-	-	-	6	JONES, Javohn	9	3	4	0	4	0.4
HARRIS, Emmanuel	1	-	-	-	-	-	-	-	6	TEAM	11	5	-16	0	-16	-1.5
DICKEY, Brayden	1	-	-	-	-	-	-	-	6	Total	12	793	1838	2122	3960	330.0
TOHI, Evahelotu	1	-	-	-	-	-	-	-	6	Opponents	12	899	2604	3072	5676	473.0
SOREMEKUN, Adebay	/ 1	-	-	-	-	-	-	-	6							
CONYERS, Jermane	-	-	-	-	-	-	-	1	2							
JONES, Sheriron		-	-	1-1		0-1	-		2							
Total	43	7-8	34-39	1-1	1	1-3	-	1 31	9							
Opponents	56	14-18	54-54	1-2	-	-	-	- 43	4							
Field Goals	fg	pct.		20-29	30-39	40-49			blk	Punting	no.		avg Iç			50+ blk
SHELLEY, Andrew	7-8	87.5	0-0	3-3	1-2	2-2	1-1	53	0	DYER, Tyson	74 3		4.3 84		12 19	19 0
										TEAM	1		0.0		0 0	0 1
FG Sequence	New N	Mexico			Oppor	nents				Total		3278 4			12 19	19 1
Incarnate Word	-				(29)				•	Opponents	58 2	2500 4	3.1 68	3 9 2	20 18	12 0
Wisconsin	-				(26)	_										
New Mexico State	-				(42),3	5				Kickoffs	no.		avg tb		retn n	et ydIn
Liberty	(38)				(22)					SUTTON, Daniel			2.0 35			
UNLV	(43)				-	_ ,				KELLY-ROMERO, Dyla		485 6				
Colorado State	(29)				(22),1	8,(26)	)			RUIZ, Stephen		129 6				
Fresno State	-				42,(30		a) ((a)			Total			1.9 38		4.9 41	
Utah State	(53)					27),(2	8),(18)			Opponents	80 4	1833 6	0.4 51	1 1 1	5.8 39	.8 25
San Diego State	(41)				(32)											
Air Force	(21)				-	_										
Boise State	37				(34),4	3										
Wyoming	(25)				(37)											

Numbers in (parentheses) indicate field goal was made.

All Purpose	g	rush	rcv	pr	kr	ir	total	avg/g
OWENS, Tyrone	12	687	54	0	0	0	741	61.8
LILLY, Elijah	12	56	375	0	247	0	678	56.5
HART-JOHNSO	12	0	507	0	0	0	507	42.2
HAYES, Marcus	11	0	0	318	0	68	386	35.1
UMEH, Anselem	11	0	316	0	0	0	316	28.7
JONES, Sheriro	11	286	0	0	0	0	286	26.0
SHULER, Zahne	12	228	5	0	0	0	233	19.4
GRIFFIN IV, Jay	12	9	168	0	47	0	224	18.7
VIGILANT, Daev	10	185	31	0	0	0	216	21.6
REED, Patrick	11	9	176	0	0	0	185	16.8
DAVIS, Ahmari	8	185	0	0	0	0	185	23.1
HARRIS, Emma	11	17	102	0	33	0	152	13.8
WILLIAMS, Mar	10	0	138	0	0	0	138	13.8
SOMOYE, Anu	11	0	104	0	0	0	104	9.5
TUIOTI, Tevaka	3	100	0	0	0	0	100	33.3
TOHI, Evahelotu	8	0	0	0	0	64	64	8.0
MOLINA, Aaron	4	0	64	0	0	0	64	16.0
ROGERS, De'Jo	11	0	0	0	33	28	61	5.5
DICKEY, Brayde	11	0	39	0	18	0	57	5.2
DRENNAN, Q'	1	0	40	0	0	0	40	40.0
CARROLL, Brys	2	39	0	0	0	0	39	19.5
PARKER, Bijon	12	0	0	0	0	35	35	2.9
GRAY, Micah	10	23	0	0	0	0	23	2.3
GERHART, Colti	5	20	0	0	0	0	20	4.0
ROSS, D'Angelo	12	0	0	0	0	17	17	1.4
BURRELL, Jalin	12	0	0	12	0	0	12	1.0
HALL, Trae	1	6	0	0	0	0	6	6.0
JONES, Javohn	9	4	0	0	0	0	4	0.4
JONES, Jeffrey	6	0	3	0	0	0	3	0.5
BARNWELL Jr,	11	0	0	0	0	1	1	0.1
TEAM	11	-16	0	0	0	0	-16	-1. <u>5</u>
Total	12	1838	2122	330	378	213	4881	406.8
Opponents	12	2604	3072	218	268	213	6375	531.2

				Т	ackles		Sacks	Pass d	lefense		Fumbles		blkd	
##	Defensive Leaders	gp	ua	а	tot	tfl/yds	no-yds	int-yds	brup	qbh	rcv-yds	ff	kick	saf
9Z	BARNWELL Jr, Stanley	11	40	36	76	2.0-4		1-1	4				1	
2F	TAMAIVENA, Sitivena	11	32	26	58	1.5-4	0.5-0				1-0			
5Z	SEWELL, Jr., Michael	11	34	23	57	4.0-9	1.0-3		1	1		1		
3Z	ROSS, D'Angelo	12	36	21	57	2.0-8		1-17	6	1		1		
45	TOHI, Evahelotu	8	26	31	57	6.0-15	1.0-4	2-64	2		2-18	2		
1C	BURRELL, Jalin	12	36	16	52			1-0	6		2-0			
2C	HAYES, Marcus	11	31	20	51	1.5-2		2-68	5		1-0	1		
1A	EPTING, Rhashaun	12	23	20	43	8.5-48	5.5-43		1	3	2-0	1		
46	SHOOK, Brandon	12	24	16	40	3.5-26	2.0-17					2		
4Z	PARKER, Bijon	12	22	17	39	2.0-8	1.0-7	1-35	6		•		·	
29	FLACK, Jordan	12	23	14	37	3.5-15	1.5-9	1 00	V	2	•			
30	VAINIKOLO, Alexander	12	15	20	35	2.0-7	1.0-5	•	•	1	•	1	·	
52	BLACKWELL, Aaron	12	12	17	29	4.0-17	2.0-11	•	1	2	•	'		•
93	FLOWERS, Nahje	12	12	14	26	5.5-11	1.5-5	•	'		•	1		
6Z	ROGERS, De'John	11	19	7	26	0.0 11	1.0 0	1-28	2	-	•	•		•
1B	PEEK, Patrick	12	16	9	25	1.0-3		1-20		•	•	1		
53	BAKER, Cody	12	14	9	23	3.5-19	2.0-14	•	1	3	1-0		•	
	HART, Alex	3	8	11	19	3.5-19	2.0-14		ļ	3	1-0	!		
3C	AUSTIN, Erin	9	10	7	17	3.0-15	2.5-15	•	•	1	•	-		
90		9				2.0-11	1.0-8	•		- 1	•			
1J	BAKER, Daquan		5	10	15		1.0-0	•		•	•	2		
1E	MILLER, Kameron	12	9	5	14	1.0-1						- 1		
5D	MURRAY, Langston	10	7	6	13	1.0-1		•		<u> </u>	•			•
1H	HORTON, Dylan	12	7	6	13	1.5-6	1.0-5			1				
9E	SOREMEKUN, Adebayo	11	8	5	13	4.5-17	2.0-6				3-44	1		
8Z	HOBDY, Jr., Willie	6	6	4	10			•			•	2		
92	CONYERS, Jermane	12	5	2	7	1.0-6		•						1
57	POWELL, Everett	7	3	3	6	0.5-0	0.5-0	•			1-0	- 1		
2A	BOLDEN, Nico	10	4	2	6									
1D	ORTEGA, Gabe	11	2	1	3	1.0-4								
7Z	MANLY, Blair	8	3	•	3		•	•			•			
39	HERNANDEZ, Johnny	11	1	2	3									
3D	EnRICO, Jared	11	3		3									
23	GRIFFIN IV, Jay	12	2		2									
32	GRAY, Micah	10		2	2									
5	REED, Patrick	11	2		2									
64	STAPLEY, Kyle	12	1		1									
41	PORTILLA, James	1		1	1									
84	DICKEY, Brayden	11	1		1									
81	MOLINA, Aaron	4	1		1									
12	SOMOYE, Anu	11		1	1									
88	WILLIAMS, Marcus	10	1		1									
7	UMEH, Anselem	11	1		1									
19	LILLY, Elijah	12	1		1									
25	OWENS, Tyrone	12	1		1									
	Total	12	507	384	891	66-257	26-152	9-213	35	15	13-62	16	1	1
	Opponents	12	434	386	820	87-280	27-163	17-213	34	17	9-29	13	3	

	_	SEA	SON									CAI	REER						
Rushing	qp	att	gain	loss	net	avg	td	lg	avg/	′q	gp	att	gain	loss	net	avg	td	lg	avg/g
OWENS, Tyrone	12	186	726	39	687	3.7	6	29	57.	2	48	486	2766	94	2672	5.5	20	83	55.7
JONES, Sheriron	11	79	368	82	286	3.6	0	32	26.	0	11	79	368	82	286	3.6	0	32	26.0
SHULER, Zahneer	12	51	240	12	228	4.5	3	67	19.	0	24	53	240	15	225	4.2	3	67	9.4
VIGILANT, Daevon	10	43	187	2	185	4.3	2	24	18.	5	11	47	194	6	188	4.0	2	24	17.1
DAVIS, Ahmari	8	51	201	16	185	3.6	4	16	23.	1	8	51	201	16	185	3.6	4	16	23.1
TUIOTI, Tevaka	3	15	117	17	100	6.7	1	28	33.	3	11	43	289	47	242	5.6	2	34	22.0
LILLY, Elijah	12	8	63	7	56	7.0	0	25	4.	7	33	8	63	7	56	7.0	0	25	1.7
CARROLL, Bryson	2	12	42	3	39	3.2	0	9	19.	5	3	13	52	3	49	3.8	0	10	16.3
GRAY, Micah	10	7	23	0	23	3.3	0	8	2.	3	10	7	23	0	23	3.3	0	8	2.3
GERHART, Coltin	5	35	100	80	20	0.6	1	12	4.	0	15	70	333	95	238	3.4	2	40	15.9
HARRIS, Emmanuel	11	3	17	0	17	5.7	0	10	1.	5	24	4	18	0	18	4.5	0	10	0.8
REED, Patrick	11	6	13	4	9	1.5	0	7	0.	8	42	6	13	4	9	1.5	0	7	0.2
GRIFFIN IV, Jay	12	1	9	0	9	9.0	0	9	0.	8	24	14	135	10	125	8.9	1	61	5.2
HALL, Trae	1	1	6	0	6	6.0	0	6	6.	0	1	1	6	0	6	6.0	0	6	6.0
JONES, Javohn	9	3	5	1	4	1.3	0	4	0.	4	9	3	5	1	4	1.3	0	4	0.4
TEAM	11	4	0	16	-16	-4.0	0	0	-1.	5									
Total	12	505	2117	279	1838	3.6	17	67	153.	2									
Opponents	12	536	2876		2604	4.9	30	90											
.,																			
Passing	qp	eff	ic com	p-att-in	it p	ct	yds	td	lg	avg/g	gp	effic	comp	-att-int	pct	yds	s td	lg	avg/g
JONES, Sheriron	11	128.3		-187-12			417	13		128.8	11	128.30		87-12	54.5	1417		79	
GERHART, Coltin	5	95.0		7-56-3	48		266	3	38	53.2	15	99.60		85-5	51.8	446		38	
TUIOTI, Tevaka	3	170.6	64 24	1-43-2	55	.8	439	5	69	146.3	11	118.51	81-1	61-8	50.3	1144		69	104.0
TEAM	11	0.0	0 (	0-1-0	0	.0	0	0	0	0.0									
CARROLL, Bryson	2	0.0	0 (	0-1-0	0	.0	0	0	0	0.0	3	0.00	0-	1-0	0.0	C	0	0	0.0
Total	12	127.2	7 153	-288-17	7 53	.1 2	122	21	79	176.8									
Opponents	12			9-363-9		.6 30	072	23	58	256.0									
Receiving	ap	no.	yds	avq	td	lg	avc	a/a			qp	no.	vds	avq	td	la	avg/g		
HART-JOHNSON, Dela	12	33	507	15.4	5	44	42	2.2			37	59	1144	19.4	8	92	30.9		
LILLY, Elijah	12	21	375	17.9	5	74	31	.2			33	21	375	17.9	5	74	11.4		
GRIFFIN IV, Jay	12	21	168	8.0	0	34	14	1.0			24	50	561	11.2	4	71	23.4		
UMEH, Anselem	11	16	316	19.8	2	56	28	3.7			21	19	375	19.7	3	56	17.9		
WILLIAMS, Marcus	10	13	138	10.6	3	33	13				22	14	165	11.8	3	33	7.5		
HARRIS, Emmanuel	11	10	102	10.2	1	33		9.3			24	16	184	11.5	2	44	7.7		
SOMOYE, Anu	11	7	104	14.9	1	31	g	9.5			36	9	141	15.7	2	31	3.9		
OWENS, Tyrone	12	7	54	7.7	1	31		1.5			48	21	128	6.1	1	31	2.7		
DICKEY, Brayden	11	6	39	6.5	1	13		3.5			11	6	39	6.5	1	13	3.5		
REED, Patrick	11	5	176	35.2	2	79	16				42	26	466	17.9	3	79	11.1		
MOLINA, Aaron	4	4	64	16.0	0	33	16				16	6	84	14.0	1	33	5.2		
VIGILANT, Daevon	10	3	31	10.3	0	24		3.1			11	3	31	10.3	0	24	2.8		
SHULER, Zahneer	12	3	5	1.7	0	5		).4			24	8	65	8.1	0	27	2.7		
DAVIS, Ahmari	8	2	0	0.0	0	2		).0			8	2	0	0.0	0	2	0.0		
DRENNAN, Q'	1	1	40	40.0	0	40	40				26	21	506	24.1	3	49	19.5		
JONES, Jeffrey	6	1	3	3.0	0	3		).5			6	1	3	3.0	0	3	0.5		
Total	12	153	2122	13.9	21	<u></u>	176				U		J	5.0	U	J	0.5		
Opponents		209	3072	14.7	23		256												
Орропень	12	203	3012	14.7	23	50	200	J.U											

SEASON CAREER

Total Offense	g	plays	rush	pass	total	avg/g				g	plays	rush		ass		otal	avg/		
JONES, Sheriron	11	266	286	1417	1703	154.8				11	266	286	14	17		703	154.		
OWENS, Tyrone	12	186	687	0	687	57.2				48	486	2672		0		372	55.		
TUIOTI, Tevaka	3	58	100	439	539	179.7				11	204	242		44		386	126.		
GERHART, Coltin	5	91	20	266	286	57.2				15	155	238	4	46		384	45.		
SHULER, Zahneer	12	51	228	0	228	19.0				24	53	225		0		225	9.		
DAVIS, Ahmari	8	51	185	0	185	23.1				8	51	185		0		185	23.		
VIGILANT, Daevon	10	43	185	0	185	18.5				11	47	188		0		188	17.		
LILLY, Elijah	12	8	56	0	56	4.7				33	8	56		0		56	1.		
CARROLL, Bryson	2	13	39	0	39	19.5				3	14	49		0		49	16.		
GRAY, Micah	10	7	23	0	23	2.3				10	7	23		0		23	2.		
HARRIS, Emmanuel	11	3	17	0	17	1.5				24	4	18		0		18	0.		
REED, Patrick	11	6	9	0	9	0.8				42	6	9		0		9	0.		
GRIFFIN IV, Jay	12	1	9	0	9	0.8				24	14	125		0	•	125	5.		
HALL, Trae	1	1	6	0	6	6.0				1	1	6		0		6	6.	0	
JONES, Javohn	9	3	4	0	4	0.4				9	3	4		0		4	0.	4	
TEAM	11	5	-16	0	-16	-1.5													
Total	12	793	1838	2122	3960	330.0													
Opponents	12	899	2604	3072	5676	473.0													
				PA	ΛT								F	PAT					
Scoring	td	fg	kick	rush	rcv r	pass	dxp sa	af	pts	td	fg	kick	ΓL	ısh	rcv	pass	dxp :	saf	pts
SHELLEY, Andrew	-	7-8	34-39	-	-	-	-	-	55	-	7-8	34-39		-	-	-	-	-	55
OWENS, Tyrone	7	-	-	-	1	-	-	-	44	21	-	-		-	1	-	-	-	128
HART-JOHNSON, Dela	5	-	-	-	-	-	-	-	30	8	-	-		-	-	-	-	-	48
LILLY, Elijah	5	-	-	-	-	-	-	-	30	7	-	-		-	-	-	-	-	42
DAVIS, Ahmari	4	-	-	-	-	-	-	-	24	4	-	-		-	-	-	-	-	24
SHULER, Zahneer	3	-	-	-	-	-	-	-	18	3	-	-		-	-	-	-	-	18
WILLIAMS, Marcus	3	-	-	-	-	-	-	-	18	3	-	-		-	-	-	-	-	18
HAYES, Marcus	2	-	-	-	-	-	-	-	12	2	-	-		-	-	-	-	-	12
REED, Patrick	2	-	-	-	-	-	-	-	12	3	-	-		-	-	-	-	-	18
UMEH, Anselem	2	-	-	-	-	-	-	-	12	3	-	-		-	-	-	-	-	18
VIGILANT, Daevon	2	-	-	-	-	-	-	-	12	2	-	-		-	-	-	-	-	12
TUIOTI, Tevaka	1	-	-	-	-	-	-	-	6	2	-	-		-	-	1-3	-	-	12
TOHI, Evahelotu	1	-	-	-	-	-	-	-	6	1	-	-		-	-	-	-	-	6
HARRIS, Emmanuel	1	-	-	-	-	-	-	-	6	2	-	-		-	-	-	-	-	12
GERHART, Coltin	1	-	-	-	-	1-2	-	-	6	2	-	-		-	-	1-2	-	-	12
BURRELL, Jalin	1	-	-	-	-	-	-	-	6	1	-	-		-	-	-	1	-	8
SOREMEKUN, Adebayo	1	-	-	-	-	-	-	-	6	1	-	-		-	-	-	-	-	6
DICKEY, Brayden	1	-	-	-	-		-	_	6	1	-	-		-	-	-	-	-	6
SOMOYE, Anu	1	-	-	-			-	-	6	2	-	-		-	-	-	-	-	12
JONES, Sheriron	-	-	-	1-1	-	0-1	-	_	2	-	-	-	1	-1	-	0-1	-	-	2
CONYERS, Jermane	-	-	-	-			-	1	2	-	-	-		-	-	-		1	2
Total	43	7-8	34-39	1-1	1	1-3	-	1	319										
Opponents		14-18				-	-		434										
- pp			1																
Punt Returns	no	. yds	avg	td	lg					no.	yds	avg	td	I	g				
HAYES, Marcus	15	318	3 21.2	1 8	36					15	318	21.2	1	8	6				
BURRELL, Jalin	2				8					2	12	6.0	0		3				
Total	17			1 8	36														
Opponents	29				34														
Kick Returns	no	. yds	avg	td	lg					no.	yds	avg	td	I	а				
LILLY, Elijah	14				10					64	1499	23.4	2	100	j				
DICKEY, Brayden	3				9					3	18	6.0	0		9				
GRIFFIN IV, Jay	3		15.7		19					3	47	15.7	0	19					
ROGERS, De'John	2		16.5		19					2	33	16.5	0	19					
HARRIS, Emmanuel	2		16.5		24					4	65	16.2	0	2					
Total	24		15.8	0 4	10					•			•	_					
Opponents	18		14.9		28														
- l- l · · · · · · · ·					-														

		SEA	SON							CAREE	ĒR				
Interceptions	no.	yds	avg	td l				no.	yds	avg	td l	1			
HAYES, Marcus	2			1 60				2	68	34.0	1 6				
TOHI, Evahelotu	2	64	32.0	0 3				2	64	32.0	0 3	5			
ROGERS, De'John	1	28	28.0	0 28	3			1	28	28.0	0 2	3			
ROSS, D'Angelo	1	17	17.0	0 17	7			1	17	17.0	0 1	7			
BARNWELL Jr, Stanley	/ 1	1	1.0	0 .				2	9	4.5	0	3			
BURRELL, Jalin	1	0		0 (	)			1	0	0.0	0	)			
PARKER, Bijon	1		35.0	0 39	)			2	35	17.5	0 3				
Total	9			1 60											
Opponents	17		12.5	2 100											
Fumble Returns	no.	yds	avg	td lo				no.	yds	avg	td l	2			
SOREMEKUN, Adebay	o 1	44	44.0	1 4	1			1	44	44.0	1 4	4			
TOHI, Evahelotu	1	18	18.0	1 18	3			1	18	18.0	1 1	3			
BURRELL, Jalin	0			1 (	)			0	0	0.0		)			
Total	2	62	31.0	3 44	Ī										
Opponents	2		14.5	1 20											
- pp															
All Purpose g	rush	rcv	pr	kr	ir	total	avg/g	g	rush	rcv	pr	kr	ir	total	avg/g
OWENS, Tyrone 12	687	54	0	0	0	741	61.8	48	2672	128	0	0	0	2800	58.3
LILLY, Elijah 12	56	375	0	247	0	678	56.5	33	56	375	0	1499	0	1930	58.5
HART-JOHNSO 12	0	507	0	0	0	507	42.2	37	0	1144	0	18	0	1162	31.4
HAYES, Marcus 11	0	0	318	0	68	386	35.1	11	0	0	318	0	68	386	35.1
UMEH, Anselem 11	0	316	0	0	0	316	28.7	21	0	375	0	0	0	375	17.9
JONES, Sheriron 11	286	0	0	0	0	286	26.0	11	286	0	0	0	0	286	26.0
SHULER, Zahne 12	228	5	0	0	0	233	19.4	24	225	65	0	0	0	290	12.1
GRIFFIN IV, Jay 12	9	168	0	47	0	224	18.7	24	125	561	0	47	0	733	30.5
VIGILANT, Daev 10	185	31	Ö	0	Õ	216	21.6	11	188	31	Ö	0	0	219	19.9
DAVIS, Ahmari 8	185	0	0	0	0	185	23.1	8	185	0	0	0	0	185	23.1
REED, Patrick 11	9	176	0	0	0	185	16.8	42	9	466	0	0	0	475	11.3
HARRIS, Emman 11	17	102	0	33	0	152	13.8	24	18	184	0	65	0	267	11.1
WILLIAMS, Marc 10	0	138	0	0	0	138	13.8	22	0	165	0	45	0	210	9.5
SOMOYE, Anu 11	0	104	0	0	0	104	9.5	36	0	141	0	3	0	144	4.0
TUIOTI, Tevaka 3	100	0	0	0	0	100	33.3	11	242	0	0	0	0	242	22.0
MOLINA, Aaron 4	0	64	0	0	0	64	16.0	16	0	84	0	0	0	84	5.2
TOHI, Evahelotu 8	0	0	0	0	64	64	8.0	21	0	0	0	0	64	64	3.0
ROGERS, De'Jo 11	0	0	0	33	28	61	5.5	11	0	0	0	33	28	61	5.5
DICKEY, Brayde 11	0	39	0	18	0	57	5.2	11	0	39	0	18	0	57	5.2
DRENNAN, Q' 1	0	40	0	0	0	40	40.0	26	10	506	0	0	0	516	19.8
CARROLL, Bryso 2	39	0	0	0	0	39	19.5	3	49	0	0	0	0	49	16.3
PARKER, Bijon 12	0	0	0	0	35	35	2.9	38	0	0	0	0	35	35	0.9
				0	0							0			2.3
GRAY, Micah 10	23 20	0	0			23 20	2.3	10 15	23 238	0	0	0	0	23 238	
GERHART, Colti 5		0	0	0	0		4.0				0				15.9
ROSS, D'Angelo 12	0	0	0	0	17	17	1.4	24	0	0	0	0	17	17	0.7
BURRELL, Jalin 12	0	0	12	0	0	12	1.0	24	0	0	12	0	0	12	0.5
HALL, Trae 1	6	0	0	0	0	6	6.0	1	6	0	0	0	0	6	6.0
JONES, Javohn 9	4	0	0	0	0	4	0.4	9	4	0	0	0	0	4	0.4
JONES, Jeffrey 6	0	3	0	0	0	3	0.5	6	0	3	0	0	0	3	0.5
BARNWELL Jr, S 11	0	0	0	0	1	1	0.1	32	0	0	0	0	9	9	0.3
TEAM 11	-16	0	0	0	0	-16	-1.5								
Total 12	1838	2122	330	378	213	4881	406.8								
Opponents 12	2604	3072	218	268	213	6375	531.2								
Field Goals	а	tt goo	d Ion	g blko	d			att	good	long	blkd				
SHELLEY, Andrew			7 5					8	7	53	0				
Total			7 5												
Opponents		8 1													
	-		-												

DYER, Tyson  74 3278 44.3 84 0  75 2778 337 84 1  Total  75 2778 34.3 84 1  Total  77 3278 34 1  Total  77 3278 34.3 84 1  Total  77 3278 34.3 84 1  Total  77 3278 34 1  Total  78 378	Punting		no			lg b	lk					no.		avg		olk_					
Total	DYER, Tyson		74	4 3278	44.3	84	0					74	3278 4	14.3	84	0					
Components   S8 2500 43.1 68   O   Components   S8 2500 43.1 68   O   Components   S8 2500 43.1 68   O   Components   S8 2500 63 1   Components   Compone							<u>1</u>														
SUTTON, Daniel   SO 3101   SC 980   10   ab							1														
SUTTON, Daniel   50 3101 62.0 35 0   SURELLY, ROMERO, Dylan   8 485 66.0 3 1   8 485 66.0 3 1   1 8 485 66	Opponents		58	8 2500	43.1	68	0														
SUTTON, Daniel   50 3101 62.0 35 0   SURELLY, ROMERO, Dylan   8 485 66.0 3 1   8 485 66.0 3 1   1 8 485 66	Viakoffa	udo	0.10	th ob									udo	0.10	+la	o b					
KELLY-ROMERO, Dylan   8   485   60.6   3   1   1   1   1   1   2   2   64.5   0   0   1   1   2   2   2   2   2   2   2   2																					
RUIZ, Stephen 2 129 64.5 0 0 Total 60 3716 619 38 1 Opponents 80 4833 60.4 51 1  8th Defensive Leveless																					
Total 60 3715 619 38 1 Opponents 80 4833 604 51 1  *** Defensive Leaders**																					
Propose												_	120	71.0	Ü	Ü					
9Z BARNWELLJ, Stanley 11 40 36 76 20 1 4 4 1 32 63 51 114 40 2 5 1 1 5   ET TAMANENA, Sitwens 11 32 26 58 1.5 0.5 1 1 23 34 33 57 40 10 1 1 1 1 17 41 27 68 40 10 0 1 1 1 1   5Z SEWELL, Jr. Michael 11 34 23 57 40 10 1 1 1 1 17 41 27 68 40 10 0 1 1 1 1   5Z ROSS, D'Angelo 12 36 21 57 20 1 6 1 24 57 28 8 50 1 1 17 1 1   5Z SEWELL, Jr. Michael 11 34 23 57 40 10 0 1 6 1 24 57 28 8 50 1 1 17 1 1   5Z SEWELL, Jr. Michael 11 32 36 15 76 0 10 2 2 2 2 2 2 2 2 1   5Z CHAYES, Marcus 11 31 20 51 1.5 2 5 1 1 1 11 31 20 51 1.5 2 5 1 1 1   5Z CHAYES, Marcus 11 31 20 51 1.5 2 5 1 1 1 11 31 20 51 1.5 2 5 1 1   5Z CHAYES, Marcus 11 31 20 51 1.5 2 5 1 1 1 11 31 20 51 1.5 2 5 1 1   5Z CHAYES, Marcus 11 31 20 51 1.5 2 2 5 1 1 1 11 31 20 51 1.5 2 5 1 1   5Z CHAYES, Marcus 11 31 20 51 1.5 2 2 5 1 1 1 11 31 20 51 1.5 2 5 1 1   5Z CHAYES, Marcus 11 31 31 20 51 1.5 2 2 5 1 1 1 11 31 20 51 1.5 2 2 5 1 1   5Z CHAYES, Marcus 11 31 31 20 51 1.5 2 2 5 1 1 1 11 31 20 51 1.5 2 2 5 1 1   5Z CHAYES, Marcus 11 31 31 20 51 1.5 2 2 5 1 1 1 11 31 20 51 1.5 2 2 5 1 1   5Z CHAYES, Marcus 11 31 31 20 51 1.5 2 2 3 20 43 8.5 5.5 1 2 1 2 22 42 16 40 3.5 20 2 2 12 24 16 40 3.5 20 2 2 12 24 16 40 3.5 20 2 2 12 24 16 40 3.5 20 2 2 12 24 16 40 3.5 20 2 2 12 24 16 40 3.5 20 2 2 12 24 16 40 3.5 20 2 2 12 24 16 40 3.5 20 2 2 12 24 16 40 3.5 20 2 2 12 24 16 40 3.5 20 2 1 2 14 24 26 5.5 1.5 2 4 37 22 59 7.5 3.5 1 1 1 1 1 1 1 1 1 1 1 1 1 1 1 1 1 1 1																					
9Z BARNWELLJ, Stanley 11 40 36 76 20 1 1 4 1 32 63 51 114 40 2 5 1 1 1 2	11																				
2F TAMANVENA, Sitivena							sack			fr	ff	blk	gp					sack		fr	ff blk
5Z SEWELL, Jr., Michael 11 34 23 57 4.0 1.0 . 1 . 1 . 17 41 27 68 4.0 1.0 . 1 . 1 . 1 . 1 . 1 . 1 . 1 . 1 .							٠.	1	4			1						4 5	2 5	÷	1 1
3Z ROSS, D'Angelo         12         36         21         57         2.0         1         6         1         24         57         28         85         3.0         1         17         1         4         TOHI Everhelotu         4         41         41         41         51         52         2         2         2         1         44         41         85         10.5         2         2         2         1         44         41         85         10.5         2         2         1         1         1         16         2         2         2         1         1         1         1         2         2         2         1         1         1         1         6         2         2         1         4         4         4         1         1         1         1         1         1         6         2         2         2         1 <td></td> <td></td> <td></td> <td></td> <td></td> <td></td> <td>0.5</td> <td>•</td> <td>÷</td> <td>1</td> <td>÷</td> <td></td> <td></td> <td></td> <td></td> <td></td> <td></td> <td></td> <td></td> <td>1</td> <td></td>							0.5	•	÷	1	÷									1	
45 TOHI, Evahelotu 8 26 31 57 6.0 1.0 2 2 2 2 2 . 21 44 41 85 10.5 2.5 2 2 2 2 2 C C HAYES, Marcus 11 31 20 51 1.5							1.0				1							1.0	. 1		1 .
C BURRELL, Jalin									б		-							٠.			1 .
2C HAYES, Marcus 11 31 20 51 1.5 2 5 1 1 11 31 20 51 1.5 2 5 1 1 14 EPTING, Rhashaun 12 23 20 43 8.5 55 1 2 1 22 42 38 80 11.0 6.5 1 2 1 46 SHOOK, Brandon 12 24 16 40 3.5 20 2 12 12 42 16 40 3.5 2.0 2 2 12 24 16 40 3.5 2.0 2 2 12 24 16 40 3.5 2.0 2 2 12 24 16 40 3.5 2.0 2 2 12 24 16 40 3.5 2.0 2 2 12 24 16 40 3.5 2.0 2 2 12 24 16 40 3.5 2.0 2 2 12 24 16 40 3.5 2.0 2 2 12 24 17 42 16 28 1 14 14 14 15 14 14 14 14 15 14							1.0				2							2.5		2	۷.
AB EPTING, Rhashaun																		•			
46 SHOOK, Brandon 12 24 16 40 3.5 2.0							E E	2			1							G E			1 .
AZ PARKER, Bijon 12 22 17 39 2.0 1.0 1 6 38 42 28 70 4.0 3.0 2 9 2 9 FLACK, Jordan 12 23 14 37 3.5 1.5 24 37 22 59 7.5 3.5 1								•	ı	2	1	•							. 1	2	1 .
29 FLACK, Jordan 12 23 14 37 3.5 1.5								1	6		_	•							2 0	2	۷.
30 VAINIKOLO, Alexander   12   15   20   35   20   1.0     1     12   15   20   35   2.0   1.0     1       1     1     1     1     1     1       1       1       1     1     1     1       1     1								- 1	U	•	•	•									1 .
52 BLACKWELL Aaron       12       12       17       29       4.0       2.0       1       23       18       21       39       7.5       2.0       2       9         93 FLOWERS, Nehjen       12       12       14       26       5.5       1.5       .        .       .       .       .       .       .       .       .       .       .       . <td< td=""><td></td><td></td><td></td><td></td><td></td><td></td><td></td><td>•</td><td>•</td><td>•</td><td>1</td><td>•</td><td></td><td></td><td></td><td></td><td></td><td></td><td>٠.</td><td></td><td>1 .</td></td<>								•	•	•	1	•							٠.		1 .
93 FLOWERS, Nahje 12 12 14 26 5.5 1.5								•	1	•	ı	•								•	Ι.
EZ ROGERS, Del John 11 19 7 26 0.0 1 2 11 19 7 26 0.0 1 2 11 19 7 26 0.0 1 2 15 B PEEK, Patrick 12 16 9 25 1.0 1 1 12 16 9 25 1.0 1								•	- '	•	•								. 2	•	
B PEEK, Patrick   12   16   9   25   1.0					26		1.5	1	2	•	•	•						1.5	1 2		
53       BAKER, Cody       12       14       9       23       3.5       2.0       1       1       1       50       42       52       94       9.0       4.5       3       1       1         3C HART, Alex       3       8       11       19       0.0       .       .       .       37       56       49       105       9.5       2.0       4       2       2         1J BAKER, Daquan       9       5       10       15       2.0       1.0       .       2       15       8       10       18       3.0       2.0       .       3       .         1H HORTON, Dylan       12       7       6       13       1.5       1.0       .       .       24       9       5       14       1.0       .       .       .       .       .       12       7       6       13       1.5       1.0       .								- 1	_	•	1							•	1 4	•	1 .
3C HART, Alex							2 0	•	1	1	1	•						45		1	1 .
90 AUSTIN, Erin 9 10 7 17 30 2.5					19		2.0		•				37								2
SAKER, Daquan							2.5	•	•	•	•	•								_	
TE MILLER, Kameron   12								·		•	2	•									3 .
1H HORTON, Dylan       12       7       6       13       1.5       1.0         12       7       6       13       1.5       1.0																					
9E SOREMEKUN, Adebay 11 8 5 13 4.5 2.0 3 1 11 8 5 13 4.5 2.0 3 1 5							1.0		·			i						1.0			
5D MURRAY, Langston       10       7       6       13       1.0        10       7       6       13       1.0   <										3	1									3	1 .
8Z HOBDY, Jr., Willie 6 6 6 4 10 0.0 2 17 12 7 19 0.0 2 92 CONYERS, Jermane 12 5 2 7 1.0																					
92 CONYERS, Jermane 12 5 2 7 1.0		6	6								2										2 .
2A BOLDEN, Nico 10 4 2 6 0.0		12	5	2		1.0							12		2		1.0				
39 HERNANDEZ, Johnny 11 1 2 3 0.0 11 1 2 3 0.0			3	3	6	0.5	0.5			1			32	9		14	1.0	1.0		1	
1D ORTEGA, Gabe 11 2 1 3 1.0	2A BOLDEN, Nico	10	4	2	6	0.0							10	4	2	6	0.0				
3D EnRICO, Jared 11 3 3 0.0 23 3 3 0.0 23 3 0.0 25 MANLY, Blair 8 3 3 0.0 23 4 1 5 0.0 25 REED, Patrick 11 2 2 2 0.0 10 2 2 0.0 24 2 5 5 0.0 23 GRIFFIN IV, Jay 12 2 2 0.0 24 2 2 0.0 24 2 0.0 24 2 0.0 25 OWENS, Tyrone 12 1 1 0.0 2 0.0 25 OWENS, Tyrone 12 1 1 0.0 33 14 1 15 1.0 12 SOMOYE, Anu 11 1 1 0.0 33 14 1 15 1.0 11 2 SOMOYE, Anu 11 1 1 1 0.0 36 2 4 6 0.0 12 SOMOYE, Brayden 11 1 1 1 0.0 36 2 4 6 0.0 36 2 4 6 0.0 37 APLEY, Kyle 12 1 1 0.0 36 2 4 6 0.0 37 APLEY, Kyle 12 1 1 0.0 36 2 4 6 0.0 37 APLEY, Kyle 12 1 1 0.0 36 2 4 6 0.0 37 APLEY, Kyle 12 1 1 0.0 36 2 4 6 0.0 37 APLEY, Kyle 12 1 1 0.0 36 2 4 6 0.0 37 APLEY, Kyle 12 1 1 0.0 37 APSELEM 11 1 0.0 38 3 0.0 38 WILLIAMS, Marcus 10 1 1 0.0 38 3 0.0 38 WILLIAMS, Marcus 10 1 1 0.0 38 20 2 2 2 2 0.0 38 WILLIAMS, Marcus 10 1 1 0.0 38 20 2 2 2 2 0.0 38 WILLIAMS, Marcus 10 1 1 0.0 38 20 2 2 2 2 0.0 38 WILLIAMS, Marcus 10 1 1 0.0 38 30 0 38 WILLIAMS, Marcus 10 1 1 0.0 38 30 0 38 30 0 38 30 0 38 WILLIAMS, Marcus 10 1 1 0.0 38 30 0 3	39 HERNANDEZ, Johnny	11	1	2	3	0.0								1		3	0.0				
7Z MANLY, Blair       8       3       3       0.0       23       4       1       5       0.0       1         5 REED, Patrick       11       2       2       0.0       42       5       5       0.0       1         32 GRAY, Micah       10       2       2       0.0       10       2       2       0.0         23 GRIFFIN IV, Jay       12       2       2       0.0       24       2       2       0.0         41 PORTILLA, James       1       1       1       0.0       2       1       1       0.0         25 OWENS, Tyrone       12       1       1       0.0       48       2       2       0.0         19 LILLY, Elijah       12       1       1       0.0       33       14       1       15       1.0       1         12 SOMOYE, Anu       11       1       1       0.0       36       2       4       6       0.0          84 DICKEY, Brayden       11       1       1       0.0       11       1       1       0.0          7 UMEH, Anselem       11       1       1       0.0       1       1       1 </td <td>1D ORTEGA, Gabe</td> <td>11</td> <td></td> <td>1</td> <td>3</td> <td></td> <td></td> <td></td> <td></td> <td></td> <td></td> <td></td> <td></td> <td></td> <td>2</td> <td>8</td> <td>1.0</td> <td></td> <td></td> <td></td> <td></td>	1D ORTEGA, Gabe	11		1	3										2	8	1.0				
5         REED, Patrick         11         2         2         0.0         42         5         5         0.0         1           32         GRAY, Micah         10         2         2         0.0            23         GRIFFIN IV, Jay         12         2         2         0.0            41         PORTILLA, James         1         1         1         0.0          2         1         1         0.0            25         OWENS, Tyrone         12         1         1         0.0          48         2         2         0.0            19         LILLY, Elijah         12         1         1         0.0          33         14         1         15         1.0         1           12         SOMOYE, Anu         11         1         1         0.0          36         2         4         6         0.0            84         DICKEY, Brayden         11         1         1         0.0          11         1         1         0.0            7         UMEH, Anselem <td< td=""><td></td><td></td><td></td><td></td><td></td><td></td><td></td><td></td><td></td><td></td><td></td><td></td><td></td><td>3</td><td></td><td></td><td></td><td></td><td></td><td></td><td></td></td<>														3							
32 GRAY, Micah 10 2 2 0.0															1						
23 GRIFFIN IV, Jay 12 2 2 0.0			2		2									5						1	
41 PORTILLA, James       1       1       1       0.0       2       1       1       0.0          25 OWENS, Tyrone       12       1       1       0.0        48       2       2       0.0          19 LILLY, Elijah       12       1       1       0.0        33       14       1       15       1.0       1         12 SOMOYE, Anu       11       1       1       0.0        36       2       4       6       0.0          84 DICKEY, Brayden       11       1       1       0.0        11       1       1       0.0          64 STAPLEY, Kyle       12       1       1       0.0        12       1       1       0.0          7 UMEH, Anselem       11       1       1       0.0        21       1       1       0.0          81 MOLINA, Aaron       4       1       1       0.0        22       2       2       0.0          7 Total       12       507       384       891       66       26       9       35<				2											2	2					
25 OWENS, Tyrone 12 1 1 0.0			2											2		2					
19 LILLY, Elijah       12 1 1 0.0 33 14 1 15 1.0 1         12 SOMOYE, Anu       11 1 0.0 36 2 4 6 0.0         84 DICKEY, Brayden       11 1 1 0.0 11 1 0.0         64 STAPLEY, Kyle       12 1 1 0.0 10.0         7 UMEH, Anselem       11 1 1 0.0 10.0         81 MOLINA, Aaron       4 1 1 0.0 10.0         88 WILLIAMS, Marcus       10 1 1 0.0 10.0         10 Total       12 507 384 891 66 26 9 35 13 16 1				1	-										1						
12 SOMOYÉ, Anu       11 . 1 . 1 . 0.0			1																		
84 DICKEY, Brayden 11 1 1 0.0			1		- 1														. 1		
64 STAPLEY, Kýle 12 1 1 0.0 1 1 0.0 1 1 0.0 1 1 0.0 1 1 0.0 1 1 1 1				1	•										4						
7 UMEH, Anselem 11 1 1 0.0			1		1									- 1		1					
81 MOLINA, Aaron 4 1 . 1 0.0			1		1											1					
88 WILLIAMS, Marcus 10 1 . 1 0.0			1											-							
Total 12 507 384 891 66 26 9 35 13 16 1			1		1																
			1		1				٠.			<u>.</u>	22	2		2	0.0				
Opponents 12 434 386 820 87 27 17 34 9 13 3												-									
	Opponents	12	434	386	820	8/	21	17	34	9	13	3									

### TEAM STATISTICS

			Rushin	g	- 1	F	Receivir	ng	- 1	Pas	ssing			Kic	k Retu	ırns	- 1	Pui	nt Retu	ırns	1	tot
Date	Opponent	no.	yds	td	Ig	no.	yds	td	lg	cmp-att-int	yds	td	lg	no.	yds	td	Ig	no.	yds	td	lg	off
Sep 01	INCARNATE WORD	66	319	4	67	15	361	5	69	15-25-1	361	5	69	3	49	0	40	1	9	0	9	680
Sep 08	at Wisconsin	30	77	0	16	14	134	2	17	14-24-2	134	2	17	2	48	0	28	1	8	0	8	211
Sep 15	at New Mexico State	62	198	5	20	12	127	0	22	12-19-1	127	0	22	0	0	0	0	2	52	0	27	325
Sep 29	LIBERTY	37	211	2	32	21	369	4	79	21-41-4	369	4	79	5	68	0	26	3	26	0	14	580
Oct 06	at UNLV	60	252	3	35	13	250	4	74	13-21-0	250	4	74	0	0	0	0	3	39	0	28	502
Oct 13	at Colorado State	35	134	0	18	12	165	2	52	12-20-0	165	2	52	3	60	0	26	2	56	0	53	299
Oct 20	FRESNO STATE	33	148	0	19	15	132	1	26	15-32-1	132	1	26	3	25	0	24	1	3	0	3	280
Oct 27	at Utah State	30	71	0	11	18	220	1	33	18-37-4	220	1	33	2	33	0	19	0	0	0	0	291
Nov 03	SAN DIEGO STATE	37	101	0	12	9	41	2	12	9-20-1	41	2	12	0	0	0	0	2	12	0	8	142
Nov 10	at Air Force	36	119	2	29	13	186	0	56	13-18-1	186	0	56	3	48	0	25	0	0	0	0	305
Nov 16	BOISE STATE	45	159	1	18	8	103	0	29	8-14-1	103	0	29	1	13	0	13	1	86	1	86	262
Nov 24	WYOMING	34	49	0	15	3	34	0	19	3-17-1	34	0	19	2	34	0	19	1	39	0	39	83
New Mexic	co	505	1838	17	67	153	2122	21	79	153-288-17	2122	21	79	24	378	0	40	17	330	1	86	3960
		536	2604	30	90	209	3072	23	58	209-363-9	3072	23	58	18	268	0	28	29	218	0	34	5676

Games: 12 • Avg/rush: 3.6 • Avg/catch: 13.9 • Pass effic: 127.27 • KR avg: 15.8 • PR avg: 19.4 • All purpose avg/game: 406.8 • Total offense avg/gm: 330.0

			Та	ckles		Sacks	Fur	nble	Pass [	Defens	e	blkd	PAT A	\ttempt	S		off	
Date	Opponent	ua	а	total	tfl-yds	no-yds	ff	fr-yds	int-yds	qbh	brup	kick	kick	rush	rcv	saf	t/o	pts
Sep 01	INCARNATE WORD	48	14	62	6.0-30	3.0-16	3	1-0	1-0	1	1	0	8-9	0	0	0	7	62
Sep 08	at Wisconsin	40	50	90	2.0-9	1.0-7	2	1-0	1-29	0	1	0	2-2	0	0	0	0	14
Sep 15	at New Mexico State	38	40	78	9.0-35	3.0-19	0	0-0	5-148	3	4	0	6-6	0	0	0	21	42
Sep 29	LIBERTY	52	26	78	5.0-15	1.0-8	0	0-0	1-1	2	7	0	4-5	0	0	0	3	43
Oct 06	at UNLV	29	20	49	7.0-39	5.0-34	1	1-0	1-35	0	3	0	5-7	0	0	0	13	50
Oct 13	at Colorado State	33	56	89	5.0-17	2.0-11	0	0-0	0-0	6	7	0	1-1	1	0	0	0	18
Oct 20	FRESNO STATE	46	22	68	3.0-14	1.0-4	0	0-0	0-0	0	3	0	1-1	0	0	0	0	7
Oct 27	at Utah State	58	34	92	7.0-24	1.0-5	3	3-18	0-0	0	2	0	0-0	0	1	1	6	19
Nov 03	SAN DIEGO STATE	45	14	59	5.0-20	3.0-16	3	3-44	0-0	1	3	0	2-3	0	0	0	16	23
Nov 10	at Air Force	42	44	86	5.0-8	0.0-0	2	3-0	0-0	0	0	0	3-3	0	0	0	7	24
Nov 16	BOISE STATE	37	28	65	7.0-22	3.0-13	0	0-0	0-0	0	1	1	2-2	0	0	0	0	14
Nov 24	WYOMING	39	36	75	5.0-24	3.0-19	2	1-0	0-0	2	3	0	0-0	0	0	0	0	3
New Me	exico	507	384	891	66.0-257	26.0-152	16	13-62	9-213	15	35	1	34-39	1	1	1	73	319
		434	386	820	87.0-280	27.0-163	13	9-29	17-213	17	34	3	54-54	1	0	0	114	434

					Pun	ting					Field	Goals			Ki	ckoffs		
Date Oppo	onent	no.	yds	avg	long	blkd	tb	fc	50+	i20	md-att	long blk	.d	no.	yds	avg	tb	ob
Sep 01 INCA	ARNATE WORD	3	146	48.7	52	0	0	0	2	1	0-0	0	0	10	614	61.4	3	1
Sep 08 at W	'isconsin	5	195	39.0	50	0	0	0	1	1	0-0	0	0	3	195	65.0	1	0
Sep 15 at Ne	ew Mexico State	8	355	44.4	62	0	1	0	1	2	0-0	0	0	7	402	57.4	4	0
Sep 29 LIBE	RTY	5	199	39.8	54	1	0	1	2	2	1-1	38	0	8	481	60.1	5	0
Oct 06 at UI	NLV	4	116	29.0	42	0	0	1	0	2	1-1	43	0	9	571	63.4	7	0
Oct 13 at Co	olorado State	6	267	44.5	56	0	0	1	1	2	1-1	29	0	4	245	61.2	3	0
Oct 20 FRE	SNO STATE	8	377	47.1	61	0	1	1	3	1	0-0	0	0	2	130	65.0	2	0
Oct 27 at Ut	tah State	8	373	46.6	69	0	1	2	3	2	1-1	53	0	4	260	65.0	2	0
Nov 03 SAN	DIEGO STATE	8	348	43.5	56	0	1	0	1	1	1-1	41	0	5	325	65.0	5	0
Nov 10 at Air	r Force	7	351	50.1	84	0	2	2	3	3	1-1	21	0	4	232	58.0	2	0
Nov 16 BOIS	SE STATE	3	114	38.0	49	0	0	0	0	0	0-1	0	0	2	130	65.0	2	0
Nov 24 WYC	OMING	10	437	43.7	64	0	0	4	2	2	1-1	25	0	2	130	65.0	2	0
New Mexico		75	3278	43.7	84	1	6	12	19	19	7-8	53	0	60	3715	61.9	38	1
		58	2500	43.1	68	0	9	20	12	18	14-18	42	1	80	4833	60.4	51	1

			Rushin	g		ı	Receivir	ng		Pas	ssing			Kic	k Retu	ırns	- 1	Pui	nt Reti	urns	1	tot
Date	Opponent	no.	yds	td	lg	no.	yds	td	lg	cmp-att-int	yds	td	lg	no.	yds	td	Ig	no.	yds	td	lg	off
Sep 01	INCARNATE WORD	34	244	3	90	19	322	1	44	19-39-1	322	1	44	5	93	0	21	2	11	0	12	566
Sep 08	at Wisconsin	59	417	4	43	9	151	2	44	9-13-1	151	2	44	2	32	0	16	1	10	0	10	568
Sep 15	at New Mexico State	36	119	1	14	22	249	1	58	22-40-5	249	1	58	3	20	0	13	4	27	0	14	368
Sep 29	LIBERTY	43	96	4	9	27	472	3	50	27-47-1	472	3	50	2	28	0	28	3	54	0	25	568
Oct 06	at UNLV	27	43	0	26	15	123	2	19	15-35-1	123	2	19	2	27	0	16	1	2	0	0	166
Oct 13	at Colorado State	41	112	1	13	24	311	1	45	24-42-0	311	1	45	1	23	0	23	1	15	0	15	423
Oct 20	FRESNO STATE	44	153	2	16	20	280	3	34	20-30-0	280	3	34	0	0	0	0	3	28	0	15	433
Oct 27	at Utah State	49	188	2	23	30	516	4	55	30-42-0	516	4	55	2	35	0	22	2	4	0	2	704
Nov 03	SAN DIEGO STATE	40	161	3	50	17	240	1	29	17-25-0	240	1	29	0	0	0	0	4	54	0	34	401
Nov 10	at Air Force	67	478	4	54	5	145	2	54	5-6-0	145	2	54	1	10	0	10	1	-5	0	0	623
Nov 16	BOISE STATE	41	227	2	41	17	222	3	23	17-27-0	222	3	23	0	0	0	0	2	-1	0	0	449
Nov 24	WYOMING	55	366	4	45	4	41	0	15	4-17-0	41	0	15	0	0	0	0	5	19	0	12	407
Opponent	S	536	2604	30	90	209	3072	23	58	209-363-9	3072	23	58	18	268	0	28	29	218	0	34	5676
		505	1838	17	67	153	2122	21	79	153-288-17	2122	21	79	24	378	0	40	17	330	1	86	3960

Games: 12 • Avg/rush: 4.9 • Avg/catch: 14.7 • Pass effic: 144.61 • KR avg: 14.9 • PR avg: 7.5 • All purpose avg/game: 531.2 • Total offense avg/gm: 473.0

			Та	ckles	- 1	Sacks	Fur	nble	Pass [	Defens	e	blkd	PAT A	Attempt	S		off	
Date	Opponent	ua	а	total	tfl-yds	no-yds	ff	fr-yds	int-yds	qbh	brup	kick	kick	rush	rcv	saf	t/o	pts
Sep 01	INCARNATE WORD	59	20	79	9.0-19	0.0-0	0	1-0	1-6	0	2	0	3-3	0	0	0	3	30
Sep 08	at Wisconsin	30	20	50	6.0-12	1.0-3	0	1-0	2-24	5	3	0	6-6	0	0	0	21	45
Sep 15	at New Mexico State	24	96	120	6.0-31	3.0-25	2	1-0	1-28	2	4	0	2-2	1	0	0	7	25
Sep 29	LIBERTY	43	20	63	7.0-22	2.0-12	0	0-0	4-20	0	3	1	7-7	0	0	0	14	52
Oct 06	at UNLV	45	50	95	9.0-16	0.0-0	3	1-0	0-0	0	0	1	2-2	0	0	0	0	14
Oct 13	at Colorado State	28	42	70	8.0-28	3.0-12	1	1-0	0-0	2	2	0	2-2	0	0	0	7	20
Oct 20	FRESNO STATE	41	12	53	2.0-7	0.0-0	0	0-0	1-0	1	3	0	5-5	0	0	0	7	38
Oct 27	at Utah State	32	28	60	8.0-17	1.0-8	1	1-20	4-107	3	4	0	7-7	0	0	0	13	61
Nov 03	SAN DIEGO STATE	34	22	56	10.0-40	6.0-28	0	0-0	1-2	0	3	1	4-4	0	0	0	7	31
Nov 10	at Air Force	31	34	65	7.0-44	5.0-42	2	1-0	1-0	1	2	0	6-6	0	0	0	14	42
Nov 16	BOISE STATE	37	22	59	6.0-12	2.0-8	2	2-9	1-0	2	1	0	6-6	0	0	0	21	45
Nov 24	WYOMING	30	20	50	9.0-32	4.0-25	2	0-0	1-26	1	7	0	4-4	0	0	0	0	31
Oppone	ents	434	386	820	87.0-280	27.0-163	13	9-29	17-213	17	34	3	54-54	1	0	0	114	434
• •		507	384	891	66.0-257	26.0-152	16	13-62	9-213	15	35	1	34-39	1	1	1	73	319

				Pun	ting					Field	Goals			Ki	ckoffs		
Date Opponent	no.	yds	avg	long	blkd	tb	fc	50+	i20	md-att	long b	lkd	no.	yds	avg	tb	ob
Sep 01 INCARNATE WORD	6	198	33.0	46	0	0	3	0	1	1-1	29	0	6	286	47.7	0	<u> </u>
Sep 08 at Wisconsin	1	54	54.0	54	0	0	0	1	0	1-1	26	0	8	517	64.6	6	0
Sep 15 at New Mexico State	6	258	43.0	49	0	1	3	0	1	1-2	42	0	5	325	65.0	5	0
Sep 29 LIBERTY	7	292	41.7	60	0	2	1	2	3	1-1	22	0	9	482	53.6	4	0
Oct 06 at UNLV	9	378	42.0	66	0	1	3	2	2	0-0	0	0	2	130	65.0	2	0
Oct 13 at Colorado State	6	329	54.8	62	0	3	0	4	1	2-3	26	0	4	251	62.8	1	0
Oct 20 FRESNO STATE	4	173	43.2	61	0	0	2	1	2	1-2	30	0	7	388	55.4	3	0
Oct 27 at Utah State	2	85	42.5	48	0	1	1	0	0	4-4	34	0	12	762	63.5	10	0
Nov 03 SAN DIEGO STATE	6	256	42.7	48	0	0	2	0	2	1-1	32	0	6	354	59.0	5	0
Nov 10 at Air Force	2	86	43.0	48	0	0	2	0	1	0-0	0	0	7	448	64.0	4	0
Nov 16 BOISE STATE	3	120	40.0	44	0	1	1	0	1	1-2	34	1	8	522	65.2	7	0
Nov 24 WYOMING	6	271	45.2	68	0	0	2	2	4	1-1	37	0	6	368	61.3	4	0
Opponents	58	2500	43.1	68	0	9	20	12	18	14-18	42	1	80	4833	60.4	51	1
	75	3278	43.7	84	1	6	12	19	19	7-8	53	0	60	3715	61.9	38	1

### **PASSING**

#4 JONES, Sheriron	Comp	Att	Int	Pct	Yards	TD	Long	Sacked	Effic
Incarnate Word	1	3	0	33.3	22	1	22	0-0	204.93
Wisconsin	9	16	2	56.2	79	1	17	1-3	93.35
New Mexico State	12	19	1	63.2	127	0	22	3-25	108.78
Liberty	15	27	3	55.6	312	4	79	1-2	179.29
UNLV	13	20	0	65.0	250	4	74	0-0	236.00
Colorado State	12	20	0	60.0	165	2	52	3-12	162.30
Fresno State	15	32	1	46.9	132	1	26	0-0	85.59
Utah State	10	25	3	40.0	110	0	30	1-8	52.96
Air Force	6	9	1	66.7	114	0	56	2-17	150.84
Boise State	8	13	1	61.5	103	0	29	2-8	112.71
Wyoming	1	3	0	33.3	3	0	3	1-5	41.73
TOTALS	102	187	12	54.5	1417	13	79	14-80	128.30
#11 GERHART, Coltin	Comp	Att	Int	Pct	Yards	TD	Long	Sacked	Effic
Incarnate Word	1	1	0	100.0	12	0	12	0-0	200.80
Utah State	8	12	1	66.7	110	1	33	0-0	154.50
San Diego State	9	20	1	45.0	41	2	12	6-28	85.22
Air Force	7	9	0	77.8	72	0	38	3-25	144.98
Wyoming	2	14	1	14.3	31	0	19	3-20	18.60
TOTALS	27	56	3	48.2	266	3	38	12-73	95.08
#16 TUIOTI, Tevaka	Comp	Att	Int	Pct	Yards	TD	Long	Sacked	Effic
Incarnate Word	13	21	1	61.9	327	4	69	0-0	246.04
Wisconsin	5	8	0	62.5	55	1	13	0-0	161.50
Liberty	6	14	1	42.9	57	0	22	1-10	62.77
TOTALS	24	43	2	55.8	439	5	69	1-10	170.64
#TM TEAM	Comp	Att	Int	Pct	Yards	TD	Long	Sacked	Effic
UNLV	0	1	0	0.0	0	0	0	0-0	0.00
TOTALS	0	1	0	0.0	0	0	0	0-0	0.00
#9 CARROLL, Bryson	Comp	Att	Int	Pct	Yards	TD	Long	Sacked	Effic
Boise State	0	1	0	0.0	0	0	0	0-0	0.00
TOTALS	0	1	0	0.0	0	0	0	0-0	0.00

## Rushing & Receiving

RUSHING	No-Yds/TD	UIW	WIS	NMS	LIBERTY	UNLV	CS	FS	USU	SDSU	AF	BSU	WY
OWENS, Tyrone	186-687/6	20-58/2	13-57/0	30-110/1	15-93/2	17-41/1	18-65/0	19-83/0	12-38/0	8-36/0	8-47/0	14-41/0	12-18/0
JONES, Sheriron	79-286/0	4-18/0	7-5/0	7-7/0	6-44/0	9-72/0	9-35/0	10-42/0	34/0	DNP	66/0	12-56/0	6-17/0
SHULER, Zahneer	51-228/3	5-90/0	4-5/0	3-7/0	14/0	10-53/2	5-20/0	1-1/0	9-27/0	4-2/0	3-19/1	3-4/0	3-4/0
VIGILANT, D.	43-185/2	4-16/0	2-14/0	1-0/0	-	4-18/0	DNP	DNP	11/0	11-45/0	12-67/1	7-23/1	1-3/0
DAVIS, Ahmari	51-185/4	7-39/0	1-3/0	21-74/4	9-18/0	9-20/0	-	2-20/0	2-11/0	DNP	DNP	DNP	DNP
TUIOTI, Tevaka	15-100/1	11-54/1	1-4/0	DNP	3-42/0	DNP	DNP	DNP	DNP	DNP	DNP	DNP	DNP
LILLY, Elijah	8-56/0	1-14/0	13/0	-	2-22/0	1-19/0	-	-	1-2/0	-	1-3/0	-	11/0
CARROLL, Bryson	12-39/0	DNP	DNP	DNP	DNP	DNP	DNP	DNP	DNP	DNP	DNP	9-35/0	3-4/0
GRAY, Micah	7-23/0	7-23/0	-	-	-	-	DNP	-	-	-	-	-	DNP
GERHART, Coltin	35-20/1	5-11/1	DNP	DNP	DNP	DNP	DNP	DNP	22/0	14-18/0	611/0	DNP	8-4/0
HARRIS, Emman.	3-17/0	-	-	-	-	-	2-15/0	1-2/0	DNP	-	-	-	-
GRIFFIN IV, Jay	1-9/0	-	-	-	-	1-9/0	-	-	-	-	-	-	-
REED, Patrick	6-9/0	-	DNP	-	-	5-10/0	11/0	-	-	-	-	-	-
HALL, Trae	1-6/0	DNP	DNP	DNP	DNP	1-6/0	DNP	DNP	DNP	DNP	DNP	DNP	DNP
JONES, Javohn	3-4/0	DNP	DNP	DNP	-	3-4/0	-	-	-	-	-	-	-
TEAM	416/0	24/0	18/0	-	14/0	-	-	-	-	-	-	DNP	-
RECEIVING	No-Yds/TD	UIW	WIS	NMS	LIBERTY	UNLV	CS	FS	USU	SDSU	AF	BSU	WY
RECEIVING HART-JOHNSON, D	No-Yds/TD 33-507/5	UIW 1-32/0	WIS 3-33/1	NMS 1-6/0	LIBERTY 5-83/1	UNLV 6-80/1	CS <b>3-36/1</b>	FS <b>3-25/0</b>	USU <b>2-42/0</b>	SDSU 2-10/1	AF 3-83/0	BSU 4-77/0	WY_
	33-507/5 21-375/5	1-32/0 2-61/1	3-33/1 2-22/1	1-6/0 4-53/0	5-83/1 3-57/0		3-36/1 3-50/1	3-25/0 1-14/1	2-42/0 3-31/0		3-83/0 1-1/0		
HART-JOHNSON, D	33-507/5 21-375/5 16-316/2	1-32/0 2-61/1 2-37/0	3-33/1 2-22/1 2-20/0	1-6/0	5-83/1	6-80/1	3-36/1	3-25/0 1-14/1 2-44/0	2-42/0	2-10/1	3-83/0	4-77/0	-
HART-JOHNSON, D LILLY, Elijah UMEH, Anselem REED, Patrick	33-507/5 21-375/5 16-316/2 5-176/2	1-32/0 2-61/1 2-37/0 1-69/1	3-33/1 2-22/1 2-20/0 DNP	1-6/0 4-53/0 2-28/0	5-83/1 3-57/0 1-6/0 1-79/1	6-80/1 1-74/1 1-26/1	3-36/1 3-50/1 2-66/0	3-25/0 1-14/1 2-44/0 3-28/0	2-42/0 3-31/0 DNP	2-10/1 1-12/0 1-12/1	3-83/0 1-1/0 3-77/0	4-77/0 - - -	-
HART-JOHNSON, D LILLY, Elijah UMEH, Anselem REED, Patrick GRIFFIN IV, Jay	33-507/5 21-375/5 16-316/2 5-176/2 21-168/0	1-32/0 2-61/1 2-37/0 1-69/1 2-43/0	3-33/1 2-22/1 2-20/0 DNP 3-34/0	1-6/0 4-53/0 2-28/0	5-83/1 3-57/0 1-6/0 1-79/1 1-13/0	6-80/1 1-74/1 1-26/1 - 3-30/0	3-36/1 3-50/1 2-66/0 - 11/0	3-25/0 1-14/1 2-44/0 3-28/0 21/0	2-42/0 3-31/0 DNP - 3-30/0	2-10/1 1-12/0 1-12/1 - 2-10/0	3-83/0 1-1/0 3-77/0 - 2-8/0	4-77/0 - - - 11/0	- - -
HART-JOHNSON, D LILLY, Elijah UMEH, Anselem REED, Patrick GRIFFIN IV, Jay WILLIAMS, Mar.	33-507/5 21-375/5 16-316/2 5-176/2 21-168/0 13-138/3	1-32/0 2-61/1 2-37/0 1-69/1 2-43/0 2-43/2	3-33/1 2-22/1 2-20/0 DNP	1-6/0 4-53/0 2-28/0	5-83/1 3-57/0 1-6/0 1-79/1 1-13/0 3-32/1	6-80/1 1-74/1 1-26/1	3-36/1 3-50/1 2-66/0	3-25/0 1-14/1 2-44/0 3-28/0	2-42/0 3-31/0 DNP - 3-30/0 2-17/0	2-10/1 1-12/0 1-12/1	3-83/0 1-1/0 3-77/0	4-77/0 - - - 11/0 1-9/0	- - - - -
HART-JOHNSON, D LILLY, Elijah UMEH, Anselem REED, Patrick GRIFFIN IV, Jay WILLIAMS, Mar. SOMOYE, Anu	33-507/5 21-375/5 16-316/2 5-176/2 21-168/0 13-138/3 7-104/1	1-32/0 2-61/1 2-37/0 1-69/1 2-43/0	3-33/1 2-22/1 2-20/0 DNP 3-34/0 2-16/0	1-6/0 4-53/0 2-28/0 - 1-3/0 -	5-83/1 3-57/0 1-6/0 1-79/1 1-13/0 3-32/1 2-36/0	6-80/1 1-74/1 1-26/1 - 3-30/0 1-7/0	3-36/1 3-50/1 2-66/0 - 11/0 DNP	3-25/0 1-14/1 2-44/0 3-28/0 21/0 1-7/0	2-42/0 3-31/0 DNP - 3-30/0 2-17/0 2-15/0	2-10/1 1-12/0 1-12/1 - 2-10/0 DNP	3-83/0 1-1/0 3-77/0 - 2-8/0 1-7/0	4-77/0 - - - - 11/0 1-9/0 DNP	- - - - - 1-19/0
HART-JOHNSON, D LILLY, Elijah UMEH, Anselem REED, Patrick GRIFFIN IV, Jay WILLIAMS, Mar. SOMOYE, Anu HARRIS, Emman.	33-507/5 21-375/5 16-316/2 5-176/2 21-168/0 13-138/3 7-104/1 10-102/1	1-32/0 2-61/1 2-37/0 1-69/1 2-43/0 2-43/2 2-34/1	3-33/1 2-22/1 2-20/0 DNP 3-34/0 2-16/0	1-6/0 4-53/0 2-28/0 - 1-3/0	5-83/1 3-57/0 1-6/0 1-79/1 1-13/0 3-32/1 2-36/0 2-27/0	6-80/1 1-74/1 1-26/1 - 3-30/0 1-7/0 - 1-33/1	3-36/1 3-50/1 2-66/0 - 11/0 DNP -	3-25/0 1-14/1 2-44/0 3-28/0 21/0 1-7/0 - 2-15/0	2-42/0 3-31/0 DNP - 3-30/0 2-17/0 2-15/0 DNP	2-10/1 1-12/0 1-12/1 - 2-10/0 DNP -	3-83/0 1-1/0 3-77/0 - 2-8/0 1-7/0 - 1-4/0	4-77/0 - - - 11/0 1-9/0 DNP 1-3/0	- - - - - 1-19/0 1-3/0
HART-JOHNSON, D LILLY, Elijah UMEH, Anselem REED, Patrick GRIFFIN IV, Jay WILLIAMS, Mar. SOMOYE, Anu HARRIS, Emman. MOLINA, Aaron	33-507/5 21-375/5 16-316/2 5-176/2 21-168/0 13-138/3 7-104/1 10-102/1 4-64/0	1-32/0 2-61/1 2-37/0 1-69/1 2-43/0 2-43/2 2-34/1	3-33/1 2-22/1 2-20/0 DNP 3-34/0 2-16/0	1-6/0 4-53/0 2-28/0 - 1-3/0 - 1-9/0	5-83/1 3-57/0 1-6/0 1-79/1 1-13/0 3-32/1 2-36/0 2-27/0 DNP	6-80/1 1-74/1 1-26/1 - 3-30/0 1-7/0	3-36/1 3-50/1 2-66/0 - 11/0 DNP - DNP	3-25/0 1-14/1 2-44/0 3-28/0 21/0 1-7/0	2-42/0 3-31/0 DNP - 3-30/0 2-17/0 2-15/0	2-10/1 1-12/0 1-12/1 - 2-10/0 DNP - DNP	3-83/0 1-1/0 3-77/0 - 2-8/0 1-7/0 - 1-4/0 DNP	4-77/0 - - - - 11/0 1-9/0 DNP	- - - - - 1-19/0 1-3/0 DNP
HART-JOHNSON, D LILLY, Elijah UMEH, Anselem REED, Patrick GRIFFIN IV, Jay WILLIAMS, Mar. SOMOYE, Anu HARRIS, Emman. MOLINA, Aaron OWENS, Tyrone	33-507/5 21-375/5 16-316/2 5-176/2 21-168/0 13-138/3 7-104/1 10-102/1 4-64/0 7-54/1	1-32/0 2-61/1 2-37/0 1-69/1 2-43/0 2-43/2 2-34/1 - DNP	3-33/1 2-22/1 2-20/0 DNP 3-34/0 2-16/0 - 1-8/0	1-6/0 4-53/0 2-28/0 - 1-3/0 - 1-9/0 -	5-83/1 3-57/0 1-6/0 1-79/1 1-13/0 3-32/1 2-36/0 2-27/0 DNP 2-34/1	6-80/1 1-74/1 1-26/1 - 3-30/0 1-7/0 - 1-33/1 DNP	3-36/1 3-50/1 2-66/0 - 11/0 DNP - - DNP 2-11/0	3-25/0 1-14/1 2-44/0 3-28/0 21/0 1-7/0 - 2-15/0 DNP	2-42/0 3-31/0 DNP - 3-30/0 2-17/0 2-15/0 DNP 3-49/0	2-10/1 1-12/0 1-12/1 - 2-10/0 DNP - - DNP 15/0	3-83/0 1-1/0 3-77/0 - 2-8/0 1-7/0 - 1-4/0 DNP 1-2/0	4-77/0 - 11/0 1-9/0 DNP 1-3/0 1-15/0	- - - - 1-19/0 1-3/0 DNP 1-12/0
HART-JOHNSON, D LILLY, Elijah UMEH, Anselem REED, Patrick GRIFFIN IV, Jay WILLIAMS, Mar. SOMOYE, Anu HARRIS, Emman. MOLINA, Aaron OWENS, Tyrone DRENNAN, Q'	33-507/5 21-375/5 16-316/2 5-176/2 21-168/0 13-138/3 7-104/1 10-102/1 4-64/0 7-54/1 1-40/0	1-32/0 2-61/1 2-37/0 1-69/1 2-43/0 2-43/2 2-34/1 - DNP - 1-40/0	3-33/1 2-22/1 2-20/0 DNP 3-34/0 2-16/0 - 1-8/0 - DNP	1-6/0 4-53/0 2-28/0 - 1-3/0 - - 1-9/0 - DNP	5-83/1 3-57/0 1-6/0 1-79/1 1-13/0 3-32/1 2-36/0 2-27/0 DNP	6-80/1 1-74/1 1-26/1 - 3-30/0 1-7/0 - 1-33/1 DNP	3-36/1 3-50/1 2-66/0 - 11/0 DNP - - DNP 2-11/0 DNP	3-25/0 1-14/1 2-44/0 3-28/0 21/0 1-7/0 - 2-15/0 DNP - DNP	2-42/0 3-31/0 DNP - 3-30/0 2-17/0 2-15/0 DNP 3-49/0 - DNP	2-10/1 1-12/0 1-12/1 - 2-10/0 DNP - DNP	3-83/0 1-1/0 3-77/0 - 2-8/0 1-7/0 - 1-4/0 DNP	4-77/0 - - 11/0 1-9/0 DNP 1-3/0 1-15/0	- - - - - 1-19/0 1-3/0 DNP
HART-JOHNSON, D LILLY, Elijah UMEH, Anselem REED, Patrick GRIFFIN IV, Jay WILLIAMS, Mar. SOMOYE, Anu HARRIS, Emman. MOLINA, Aaron OWENS, Tyrone DRENNAN, Q' DICKEY, Brayden	33-507/5 21-375/5 16-316/2 5-176/2 21-168/0 13-138/3 7-104/1 10-102/1 4-64/0 7-54/1 1-40/0 6-39/1	1-32/0 2-61/1 2-37/0 1-69/1 2-43/0 2-43/2 2-34/1 - DNP	3-33/1 2-22/1 2-20/0 DNP 3-34/0 2-16/0 - 1-8/0	1-6/0 4-53/0 2-28/0 - 1-3/0 - 1-9/0 -	5-83/1 3-57/0 1-6/0 1-79/1 1-13/0 3-32/1 2-36/0 2-27/0 DNP 2-34/1	6-80/1 1-74/1 1-26/1 - 3-30/0 1-7/0 - 1-33/1 DNP	3-36/1 3-50/1 2-66/0 - 11/0 DNP - - DNP 2-11/0 DNP	3-25/0 1-14/1 2-44/0 3-28/0 21/0 1-7/0 - 2-15/0 DNP - DNP 1-0/0	2-42/0 3-31/0 DNP - 3-30/0 2-17/0 2-15/0 DNP 3-49/0 - DNP 1-9/1	2-10/1 1-12/0 1-12/1 - 2-10/0 DNP - - DNP 15/0	3-83/0 1-1/0 3-77/0 - 2-8/0 1-7/0 - 1-4/0 DNP 1-2/0 DNP	4-77/0 - 11/0 1-9/0 DNP 1-3/0 1-15/0	- - - - 1-19/0 1-3/0 DNP 1-12/0
HART-JOHNSON, D LILLY, Elijah UMEH, Anselem REED, Patrick GRIFFIN IV, Jay WILLIAMS, Mar. SOMOYE, Anu HARRIS, Emman. MOLINA, Aaron OWENS, Tyrone DRENNAN, Q' DICKEY, Brayden VIGILANT, D.	33-507/5 21-375/5 16-316/2 5-176/2 21-168/0 13-138/3 7-104/1 10-102/1 4-64/0 7-54/1 1-40/0 6-39/1 3-31/0	1-32/0 2-61/1 2-37/0 1-69/1 2-43/0 2-43/2 2-34/1 - DNP - 1-40/0	3-33/1 2-22/1 2-20/0 DNP 3-34/0 2-16/0 - 1-8/0 - DNP	1-6/0 4-53/0 2-28/0 - 1-3/0 - - 1-9/0 - DNP 2-25/0	5-83/1 3-57/0 1-6/0 1-79/1 1-13/0 3-32/1 2-36/0 2-27/0 DNP 2-34/1 DNP	6-80/1 1-74/1 1-26/1 - 3-30/0 1-7/0 - 1-33/1 DNP - DNP	3-36/1 3-50/1 2-66/0 - 11/0 DNP - - DNP 2-11/0 DNP	3-25/0 1-14/1 2-44/0 3-28/0 21/0 1-7/0 - 2-15/0 DNP - DNP	2-42/0 3-31/0 DNP - 3-30/0 2-17/0 2-15/0 DNP 3-49/0 - DNP	2-10/1 1-12/0 1-12/1 - 2-10/0 DNP - - DNP 15/0 DNP	3-83/0 1-1/0 3-77/0 - 2-8/0 1-7/0 - 1-4/0 DNP 1-2/0 DNP	4-77/0 - - 11/0 1-9/0 DNP 1-3/0 1-15/0 - DNP	- - - - - 1-19/0 1-3/0 DNP 1-12/0 DNP
HART-JOHNSON, D LILLY, Elijah UMEH, Anselem REED, Patrick GRIFFIN IV, Jay WILLIAMS, Mar. SOMOYE, Anu HARRIS, Emman. MOLINA, Aaron OWENS, Tyrone DRENNAN, Q' DICKEY, Brayden VIGILANT, D. SHULER, Zahneer	33-507/5 21-375/5 16-316/2 5-176/2 21-168/0 13-138/3 7-104/1 10-102/1 4-64/0 7-54/1 1-40/0 6-39/1 3-31/0 3-5/0	1-32/0 2-61/1 2-37/0 1-69/1 2-43/0 2-43/2 2-34/1 - DNP - 1-40/0 1-4/0	3-33/1 2-22/1 2-20/0 DNP 3-34/0 2-16/0 - 1-8/0 - DNP 1-1/0 -	1-6/0 4-53/0 2-28/0 - 1-3/0 - 1-9/0 - DNP 2-25/0	5-83/1 3-57/0 1-6/0 1-79/1 1-13/0 3-32/1 2-36/0 2-27/0 DNP 2-34/1 DNP	6-80/1 1-74/1 1-26/1 - 3-30/0 1-7/0 - 1-33/1 DNP - DNP	3-36/1 3-50/1 2-66/0 - 11/0 DNP - - DNP 2-11/0 DNP DNP DNP DNP	3-25/0 1-14/1 2-44/0 3-28/0 21/0 1-7/0 - 2-15/0 DNP - DNP 1-0/0 DNP	2-42/0 3-31/0 DNP - 3-30/0 2-17/0 2-15/0 DNP 3-49/0 - DNP 1-9/1	2-10/1 1-12/0 1-12/1 - 2-10/0 DNP - - DNP 15/0 DNP - - 2-2/0	3-83/0 1-1/0 3-77/0 - 2-8/0 1-7/0 - 1-4/0 DNP 1-2/0 DNP - 1-4/0	4-77/0  11/0 1-9/0 DNP 1-3/0 1-15/0 - DNP	- - - - - 1-19/0 1-3/0 DNP 1-12/0 DNP - -
HART-JOHNSON, D LILLY, Elijah UMEH, Anselem REED, Patrick GRIFFIN IV, Jay WILLIAMS, Mar. SOMOYE, Anu HARRIS, Emman. MOLINA, Aaron OWENS, Tyrone DRENNAN, Q' DICKEY, Brayden VIGILANT, D. SHULER, Zahneer JONES, Jeffrey	33-507/5 21-375/5 16-316/2 5-176/2 21-168/0 13-138/3 7-104/1 10-102/1 4-64/0 7-54/1 1-40/0 6-39/1 3-31/0 3-5/0 1-3/0	1-32/0 2-61/1 2-37/0 1-69/1 2-43/0 2-43/2 2-34/1 - DNP - 1-40/0 1-4/0	3-33/1 2-22/1 2-20/0 DNP 3-34/0 2-16/0 - 1-8/0 - DNP 1-1/0	1-6/0 4-53/0 2-28/0 - 1-3/0 - - 1-9/0 - DNP 2-25/0	5-83/1 3-57/0 1-6/0 1-79/1 1-13/0 3-32/1 2-36/0 2-27/0 DNP 2-34/1 DNP - -	6-80/1 1-74/1 1-26/1 - 3-30/0 1-7/0 - 1-33/1 DNP - DNP	3-36/1 3-50/1 2-66/0 - 11/0 DNP - - DNP 2-11/0 DNP DNP DNP	3-25/0 1-14/1 2-44/0 3-28/0 21/0 1-7/0 - 2-15/0 DNP - DNP 1-0/0 DNP	2-42/0 3-31/0 DNP - 3-30/0 2-17/0 2-15/0 DNP 3-49/0 - DNP 1-9/1 2-27/0	2-10/1 1-12/0 1-12/1 - 2-10/0 DNP - - DNP 15/0 DNP - - 2-2/0 DNP	3-83/0 1-1/0 3-77/0 - 2-8/0 1-7/0 - 1-4/0 DNP 1-2/0 DNP - 1-4/0 - DNP	4-77/0  11/0 1-9/0 DNP 1-3/0 1-15/0 - DNP DNP DNP	- - - - 1-19/0 1-3/0 DNP 1-12/0 DNP - - -
HART-JOHNSON, D LILLY, Elijah UMEH, Anselem REED, Patrick GRIFFIN IV, Jay WILLIAMS, Mar. SOMOYE, Anu HARRIS, Emman. MOLINA, Aaron OWENS, Tyrone DRENNAN, Q' DICKEY, Brayden VIGILANT, D. SHULER, Zahneer	33-507/5 21-375/5 16-316/2 5-176/2 21-168/0 13-138/3 7-104/1 10-102/1 4-64/0 7-54/1 1-40/0 6-39/1 3-31/0 3-5/0	1-32/0 2-61/1 2-37/0 1-69/1 2-43/0 2-43/2 2-34/1 - DNP - 1-40/0 1-4/0	3-33/1 2-22/1 2-20/0 DNP 3-34/0 2-16/0 - 1-8/0 - DNP 1-1/0 -	1-6/0 4-53/0 2-28/0 - 1-3/0 - 1-9/0 - DNP 2-25/0 - 1-3/0	5-83/1 3-57/0 1-6/0 1-79/1 1-13/0 3-32/1 2-36/0 2-27/0 DNP 2-34/1 DNP -	6-80/1 1-74/1 1-26/1 - 3-30/0 1-7/0 - 1-33/1 DNP - DNP - -	3-36/1 3-50/1 2-66/0 - 11/0 DNP - - DNP 2-11/0 DNP DNP DNP DNP	3-25/0 1-14/1 2-44/0 3-28/0 21/0 1-7/0 - 2-15/0 DNP - DNP 1-0/0 DNP	2-42/0 3-31/0 DNP - 3-30/0 2-17/0 2-15/0 DNP 3-49/0 - DNP 1-9/1 2-27/0	2-10/1 1-12/0 1-12/1 - 2-10/0 DNP - - DNP 15/0 DNP - - 2-2/0	3-83/0 1-1/0 3-77/0 - 2-8/0 1-7/0 - 1-4/0 DNP 1-2/0 DNP - 1-4/0	4-77/0  11/0 1-9/0 DNP 1-3/0 1-15/0 - DNP	- - - - - 1-19/0 1-3/0 DNP 1-12/0 DNP - -

Total Tackles	UA-A	Total	UIW	WIS	NMS	LIBERTY	UNLV	CS	FS	USU	SDSU	AF	BSU
BARNWELL	40-36	76	2-0	4-8	5-3	1-1	1-4	2-4	6-0	DNP	5-1	6-9	5-1
TAMAIVENA, Siti	32-26	58	1-0	2-4	DNP	1-1	-	5-6	5-1	2-3	6-2	7-5	3-4
TOHI, Evahelotu	26-31	57	3-0	1-1	4-5	7-6	1-2	2-11	4-1	4-5	DNP	DNP	DNP
SEWELL, Jr., M.	34-23	57	2-0		0-1	8-1	2-2	6-5	4-3	2-1	3-1	3-6	DNP
ROSS, D'Angelo	36-21	57	4-0	6-3	3-1	4-2	3-0	3-3	0-2	5-1	4-2	1-7	1-0
BURRELL. Jalin	36-16	52	2-1	3-5	3-0	9-1	1-2	3-2	5-0	0-3	4-0	4-2	1-0
HAYES, Marcus	31-20	51	2-0	5-5	3-1	0-2	2-0	5-3	5-2	1-3	DNP	-	2-3
EPTING, Rhashau	23-20	43	4-1	2-2	2-5	2-1	1-0	1-2	2-3	3-2	2-0	0-1	1-1
SHOOK, Brandon	24-16	40	2-1	-	0-1	<b>Z</b> -1	2-0	-	2-1	3-0	2-0	3-4	8-6
PARKER, Bijon	22-17	39	0-1	1-2	1-2	1-0	1-1	1-1	1-1	7-2	3-0	4-3	1-3
FLACK, Jordan	23-14	37	4-1	2-1	2-2	4-1	1-1	0-2	1-0	2-1	1-2	2-2	2-0
VAINIKOLO, Alex	15-20	35	1-0	1-0	4-5	0-1	0-1	0-2	3-4	2-1	1-0	2-2	1-2
BLACKWELL, Aa.	12-17	29	0-2	1-0	2-2	1-2	1-2	2-3	1-1	0-2	2-1	2-0	0-1
FLOWERS, Nahje	12-17	26	1-0	- 1-2	Z-Z -	3-2	0-1	1-3	1-0	1-2	1-0	2-0	0-1
		26	4-0		3-2		2-0		1-0	2-0	2-1		
ROGERS, De'John	19-7	26 25		0-1		2-0	2-0	0-1				DNP	3-1
PEEK, Patrick	16-9		1-1	1-1	-				1-0	4-3	4-1	1-0	0-1
BAKER, Cody	14-9	23	1-0	0-1	2-1	1-3	2-0	1-2	1-1	2-0	- DND	2-1	- DND
HART, Alex	8-11	19	1-3	5-8	2-0	DNP	DNP	DNP	DNP	DNP	DNP	DNP	DNP
AUSTIN, Erin	10-7	17	1-1	0-1	0-1	1-0	2-0	DNP	DNP	DNP	1-0	-	3-2
BAKER, Daquan	5-10	15	1-0	-	0-1	-	1-0	-	DNP	DNP	1-1	0-1	DNP
MILLER, Kameron	9-5	14	-	-		-	2-0	-	-	3-2	-	-	4-1
SOREMEKUN, Adeb	8-5	13	0-1		DNP		-	1-2	1-0	3-0	1-0	2-2	
MURRAY, Langsto	7-6	13	0-1	DNP	DNP	1-2	2-0	0-2	2-0	2-0	-	-	0-1
HORTON, Dylan	7-6	13	2-0	1-1	1-1			0-2	-	0-1	0-1	1-0	1-0
HOBDY, Jr., W.	6-4	10	2-0	2-2	1-1	1-0	0-1	-	DNP	DNP	DNP	DNP	DNP
CONYERS, Jerman	5-2	7	-	-	-	2-0	-	0-1	0-1	3-0	-	-	-
POWELL, Everett	3-3	6	-	1-2	0-1	DNP	-	DNP	-	2-0	DNP	DNP	DNP
BOLDEN, Nico	4-2	6	-	-	-	-	-	0-1	-	2-1	2-0	-	DNP
ORTEGA, Gabe	2-1	3	2-0	-	-	-	-	-	-	-	0-1	-	DNP
MANLY, Blair	3-0	3	2-0	-	-	1-0	-	-	-	DNP	-	DNP	DNP
EnRICO, Jared	3-0	3	DNP	-	-	-	-	-	-	1-0	-	-	-
HERNANDEZ, John	1-2	3	1-0	-	0-1	-	0-1	-	-	-	-	-	DNP
REED, Patrick	2-0	2	1-0	DNP	-	-	-	-	-	-	-	-	-
GRIFFIN IV, Jay	2-0	2	1-0	-	-	-	-	-	-	-	-	-	1-0
GRAY, Micah	0-2	2	-	-	0-2	-	-	DNP	-	-	-	-	-
STAPLEY, Kyle	1-0	1	-	1-0	-	-	-	-	-	-	-	-	-
OWENS, Tyrone	1-0	1	-	1-0	-	-	-	-	-	-	-	-	-
DICKEY, Brayden	1-0	1	-	-	-	-	-	DNP	-	1-0	-	-	-
MOLINA, Aaron	1-0	1	DNP	-	-	DNP	DNP	DNP	DNP	1-0	DNP	DNP	-
PORTILLA, James	0-1	1	DNP	DNP	DNP	DNP	DNP	DNP	DNP	DNP	DNP	DNP	DNP
SOMOYE, Anu	0-1	1	-	-	0-1	-	-	-	-	-	-	-	DNP
UMEH, Anselem	1-0	1	-	-	-	1-0	-	-	-	DNP	-	-	-
WILLIAMS. Mar.	1-0	1	-	-	-	-	-	DNP	-	-	DNP	-	-
LILLY, Elijah	1-0	i 1	-	-	_	1-0	_		-	-		-	-
,, w	. 0					. 0							

### 

### INDIVIDUAL

**50-YARD TOUCHDOWN RUN** 

New Mexico: 65, Richard McQuarley vs. Air Force (9/30/2017) Opponent: 54, Kadin Remsberg, Air Force (11/10/2018)

New Mexico: 73, Teriyon Gipson vs. Wyoming (11/26/2016) Opponent: 90, Ra'Quanne Dickens, Incarnate Word (9/1/2018) 70-YARD RECEPTION

New Mexico: 74, Elijah Lilly from Sheriron Jones at UNLV (10/6/2018) Opponent: 75, Keesean Johnson from Marcus McMariyon, Fresno State (10/14/2017)

**30 RUSHING ATTEMPTS** 

New Mexico: 30, Tyrone Owens at New Mexico State (9/15/2018)

Opponent: 33, Jonathan Taylor, Wisconsin (9/8/2018)

150 YARDS RUSHING

New Mexico: 164, Tyrone Owens vs. UNLV (11/17/2017) Opponent: 192, Xavier Valladay, Wyoming (11/24/2018)

200 YARDS RUSHING

New Mexico: 217, Teriyon Gipson vs. Wyoming (11/26/2016) Opponent: 253, Jonathan Taylor, Wisconsin (9/8/2018)

TWO PLAYERS, 100 + YARDS RUSHING

New Mexico: Tyrone Owens (164), Daryl Chestnut (145) & Lamar Jordan (116) vs. UNLV (11/17/2017)

Opponent: Xavier Valladay (192) & Nico Evans (142) Wyoming

(11/24/2018)

THREE PLAYERS, 100 + YARDS RUSHING

New Mexico: Tyrone Owens (164), Daryl Chestnut (145) & Lamar

Jordan (116) vs. UNLV (11/17/2017)

Opponent: Marvin Kinsey (127), Izzy Matthews (107) & Dalyn Dawkins

(102), Colorado State (11/19/2016)

30 PASS COMPLETIONS

New Mexico: 30, B.R. Holbrook vs. Texas Tech (2010) Opponent: 34, Tyler Rogers, New Mexico State (9/9/2017)

**50 PASS ATTEMPTS** 

New Mexico: 50, B.R. Holbrook vs. Texas Tech (2010) **Opponent:** 57, Tyler Rogers, New Mexico State (9/9/2017)

**400 YARDS PASSING** 

New Mexico: 408, Casey Kelly vs. UNLV (2003) Opponent: 448, Jordan Love, Utah State (10/27/2018)

100 YARDS RUSHING & PASSING

New Mexico: Coltin Gerhart (156 rushing, 108 passing) at Tulsa

(9/23/2017)

Opponent: D.J. Hammond (136 rushing, 145 passing), Air Force

(11/10/2018)

**500 YARDS TOTAL OFFENSE** 

New Mexico: 594, Jeremy Leach vs. Utah (1989) Opponent: 527, Derek Carr, Fresno State (2013)

10 PASS RECEPTIONS

New Mexico: 11, Ty Kirk vs. New Mexico State (2011) Opponent: 11, Antonio Gandy-Golden (9/29/2018)

150 YARDS RECEIVING

New Mexico: 209, Deon Long vs. Sam Houston State (2011) Opponent: 245, Antonio Gandy-Golden (9/29/2018)

2+ PLAYERS, 100 + YARDS RECEIVING

New Mexico: Deon Long (209) & Ty Kirk (127) vs. Sam Houston State (2011)

Opponent: Ron'Quavion Tarver (112) & Jalen Greene (108), Utah

State (10/27/2018)

**SCORED THREE TOUCHDOWNS** 

New Mexico: 3, Tyrone Owens vs. Liberty (9/29/2018) Opponent: 3, Sean Modster, Boise State (11/16/2018)

FOUR TOUCHDOWN PASSES

New Mexico: 4, Sheriron Jones at UNLV (10/6/2018) Opponent: 4, Jordan Love, Utah State (10/27/2018)

FOUR RUSHING TOUCHDOWNS

New Mexico: 4, Ahmari Davis at New Mexico State (9/15/2018)

Opponent: 5, Dee Hart, Colorado State (11/22/2014)

THREE TOUCHDOWN RECEPTIONS

New Mexico: 3, Deon Long vs. Sam Houston State (2011) Opponent: 3, Sean Modster, Boise State (11/16/2018)

**FIVE FIELD GOALS** 

New Mexico: 5, James Aho vs. Arizona (2008) Opponent: 5, Drew Dunning, Washington St. (2003)

50-YARD FIELD GOAL

New Mexico: 53, Andrew Shelley vs. Utah State (10/27/2018) Opponent: 52, Wyatt Bryan, Colorado State (10/20/2017)

TWO INTERCEPTIONS

New Mexico: 2, Marcus Hayes at New Mexico State (9/15/2018) Opponent: 2, Tariq Thompson, San Diego State (11/24/2017)

TWO FUMBLE RECOVERIES

New Mexico: Adebayo Soremekun vs. San Diego St. (11/3/2018)

PUNT RETURN FOR TOUCHDOWN (no block)

New Mexico: 86 yards, Marcus Hayes vs. Boise State (11/16/2018) Opponent: 90 yards, Christian Kirk, Texas A&M (11/11/2017)

TWO PUNT RETURNS FOR TOUCHDOWN (no block) New Mexico: Has not occurred

Opponent: 64 yards, 61 yards Cliff Harris, Oregon (2010)

KICKOFF RETURN FOR A TOUCHDOWN

New Mexico: 100 yards, Elijah Lilly vs. Texas A&M (11/11/2017) Opponent: 100 yards, Mike Edwards, Hawai'i (10/13/2012)

INTERCEPTION RETURN FOR TOUCHDOWN

New Mexico: 60 yards, Marcus Hayes at New Mexico State (9/15/2018) Opponent: 100 yards, Shaq Bond, Utah State (10/27/2018)

BLOCKED PAT

New Mexico: Ryan Santos vs. Nevada (11/5/2016) Opponent: Noble Hall, San Diego State (11/3/2018)

**BLOCKED FIELD GOAL** 

New Mexico: Stanley Barnwell vs. Boise State (11/16/2018) Opponent: DeAndre Elliott, Colorado State (11/21/2015)

**BLOCKED FIELD GOAL RETURN** 

New Mexico: 45 yards, Anthony Hooks vs. UTEP (2010)

Opponent: Has not occurred

BLOCKED PUNT

New Mexico: Victor James at San Diego State (2009) Opponent: Corbin Jackson, Liberty (9/29/2018)

**FUMBLE RETURN FOR A TOUCHDOWN** 

New Mexico: 0 yards, Jalin Burrell at Air Force (11/10/2018) Opponent: 9 yards, Desmond Williams, Boise State (11/16/2018)

**DEFENSIVE TWO-POINT CONVERSION** 

New Mexico: Jalin Burrell vs. New Mexico State (9/9/2017)

Opponent: Has not occurred TEAM

**OVERTIME GAME** 

Won 42-35 (OT) at UTEP (2013)

**SHUTOUT** 

New Mexico: 66-0 vs. Mississippi Valley State (9/5/2015); FBS: 24-0

vs. Wyoming (2008)

Opponent: 38-0, Fresno State (10/14/2017) 50 POINTS

New Mexico: 50 at UNLV (10/6/2018) **Opponent:** 61, Utah State (10/27/2018)

**60 RUSHING ATTEMPTS** New Mexico: 60 at UNLV (10/6/2018) **Opponent:** 67, Air Force (11/10/2017)

**300 YARDS RUSHING** 

New Mexico: 319 vs. Incarnate Word (9/1/2018) Opponent: 366, Wyoming (11/24/2018)

**400 YARDS RUSHING** 

New Mexico: 482, UNLV (11/17/2017) Opponent: 478, Air Force (11/10/2018)

FOUR RUSHING TDS

New Mexico: 5 at New Mexico State (9/15/2018)

THE UNIVERSITY OF NEW MEXICO

Opponent: 4, Wyoming (11/24/2018)

400 YARDS PASSING

New Mexico: 434 vs. Sam Houston State (2011) Opponent: 516, Utah State (10/27/2018) FOUR PASSING TDS

New Mexico: 4 at UNLV (10/6/2018) **Opponent:** 4, Utah State (10/27/2018)

**500 YARDS TOTAL OFFENSE** New Mexico: 680 vs. Incarnate Word (9/1/2018)

Opponent: 623, Air Force (11/10/2018) 30 FIRST DOWNS New Mexico: 32, Incarnate Word (9/1/2018)

Opponent: 30, Boise State (11/16/2018) INTERCEPTED FIVE PASSES

New Mexico: 5 at New Mexico State (9/15/2018)

**Opponent:** 5, Wyoming (10/28/2017)

**100 YARDS IN PENALTIES** 

New Mexico: 120 Fresno State (10/20/2018) Opponent: 114, at New Mexico State (9/15/2018)

**NO PENALTIES** 

New Mexico: Air Force (11/10/2018)

Opponent: Researching

LOST FIVE FUMBLES

New Mexico: 5 vs. Brigham Young (1984) Opponent: 5, Air Force (2007) FAILED TO GAIN 100 YARDS RUSHING

New Mexico: 49 vs. Wyoming (11/24/2018) Opponent: 43. UNLV (10/6/2018) FAILED TO GAIN 100 YARDS PASSING New Mexico: 34 vs. Wyoming (11/24/2018) Opponent: 48 vs. Mississippi Valley State (9/5/2015)

**FAILED TO GAIN 200 YARDS TOTAL OFFENSE** New Mexico: 83 vs. Wyoming (11/24/2018)

**Opponent:** 166, UNLV (10/6/2018) **RECORDED A SAFETY** 

**New Mexico:** Jermane Conyers tackled Utah State's Derrick Thompson

in the end zone after a fumbled handoff (10/27/2018)

Opponent: Team safety, TCU (2009)

**NO PUNTS** 

New Mexico: vs. Colorado State (2013) Opponent: Colorado State (11/21/2015)

SCORED TDS ON OFFENSE, DEFENSE AND SPECIAL TEAMS

New Mexico: vs. ULM (10/22/2016) Opponent: Utah (2010)

# TOP MARIS BY WIM ORPONENTS VS. LOBOS

		INDIVIDUAL TEAM	<u>1</u>	INDIVIDUAL	TEAM
	First Downs	40, Boise State (11/14/2015	) INTs	3, Gerald Campbell, UTEP (1950)	
	Rushing Att.	47, Steve Bartalo, CSU (1985)		3, Gene Franz, BYU (1962)	
		82, Air Force (1987	)	3, Derwin Gray, BYU (1990)	
	Rushing Yards	325, Andre Davis, TCU (1994)			7, UTEP (1950)
		646, Air Force (1987	)	7, V	Vest Texas (1950)
	Long TD	94, Alvester Alexander, Wyoming (2010)			7, Arizona (1953)
	Rushing TDs	6, Kapri Bibbs, Colorado State (2013)	Rec. Yards	281, Thomas Sperbeck, Boise State (	11/14/2015)
		10, Air Force (1987	) Receptions	22, Jay Miller, BYU (1973)	
	Pass Att.	75, Brett Rypien, Boise State (11/14/2015)	TD Rec.	4, Kirk Pendleton, BYU (1983)	
		75, Boise State (11/14/2015	)	4, Roger Garidel, Utah (1971)	
	Pass Comp.	47, Chase Holbrook, New Mexico St. (2007)	INT Return	100, Larry Durham, UTEP (1962)	
		47, New Mexico St. (2007	) Field Goals	5, Hawai'i (1981)	
	Passing Yards	585, Robbie Bosco, BYU (1985)		5, Washington St. (2003)	
		585, BYU (1985	) Long FG	56, Owen Pochman, BYU (2000)	
	Long Pass	98, Jack Steptoe from Dan Hagemann, Utah (1976)	Punts	13, Lonnie Crittenden, UTEP (1962)	
	Total Plays	84, Brad Smith, Missouri (2005)			13, UTEP (1962)
		105, Missouri (2005	)		13, UTEP (1983)
	Total Off.	592, Robbie Bosco, BYU (1985)	Long Punt	89, Jeff Babcock, Colorado St. (2004)	1
		822, Fresno State (2013	) Punt Return	95, Morris Owens, Arizona St. (1972)	)
	TD Passes	7, Derek Carr, Fresno State (2013)	KO Return	100, Cedric Johnson, UTEP (1996)	
		7, Fresno State (2013 7, UTEP (1967	•	100, Ivory McCann, Texas Tech (2001	L)
ı		7, 0.2. (250)	,		



**ALBUQUERQUE, N.M.** — New Mexico racked up 680 yards of total offense and Tevaka Tuioti accounted for five touchdowns including four passing as the Lobos blitzed Incarnate Word 62-30 in the season opener for both teams. The Lobos now prepare to head to Camp Randall to take on a top-10 team in Wisconsin next Saturday at 11 a.m. Central Time.

Tuioti was brilliant in just his second career start. He led UNM to touchdowns on his first four drives. After Incarnate Word opened the game with a touchdown to go up 7-0, Tuioti went to work. He tied the game up with a 10-yard strike to Marcus Williams, and then he gave UNM the lead for good with a 12-yard run, which capped off a 66 yard drive. On the next drive, Tyrone Owens went over from 6 yards out for a 21-7 lead and then Tuioti on 3rd-and-12 hit Patrick Reed for a 69-yard touchdown pass for a 28-7 first quarter lead.

Incarnate Word eventually answered with a 90-yard run by Ra'Quanne Dickens to make it 28-13, but even that didn't work out for the Cardinals and Dickens was hit with an unsportsmanlike conduct penalty, his second of the game, earning an ejection.

After a field goal made it 28-16 with 1:01 to go, a wild sequence led to UNM scoring a back-breaking touchdown. Tuioti threw a deep interception, giving the ball back to Incarnate Word, but Willie Hobdy forced a fumble and UNM recovered with 14 seconds to go in the half. Tuioti took over and immediately hit Elijah Lilly with a 51-yard touchdown strike and UNM took a 35-16 lead into the break.

UNM tacked on 13 more points in the third quarter with another Owens touchdown run, this from two yards, and another Williams touchdown catch, this from 33 yards. That made it 48-16. While UNM's offense was scoring seven touchdowns on 12 drives, UNM's defense allowed just one over that same stretch.

In the fourth quarter, both offenses kept rolling as both teams subbed liberally. Coltin Gerhart scored on a 1-yard run, and Sheriron Jones threw a 22-yard touchdown on third down to Anu Somoye for UNM to finish off a big offensive day.

#### Box Score (Final) 2018 New Mexico Lobo Football Incarnate Word vs New Mexico (Sep 01, 2018 at Albuquerque, N.M.)

Score by Quarters	1	2	3	4	Total
Incarnate Word	7	9	0	14	30
New Mexico	28	7	13	14	62

		Scoring play
1st	11:00	UIW - Copeland, Jon 1 yd run (Seidel, Cody kick), 13-75 4:00
	08:54	NM - WILLIAMS, Marcus 10 yd pass from TUIOTI, Tevaka (SHELLEY, Andrew kick), 6-60 1:57
	04:30	NM - TUIOTI, Tevaka 12 yd run (SHELLEY, Andrew kick), 9-66 3:42
	01:36	NM - OWENS, Tyrone 6 yd run (SHELLEY, Andrew kick), 5-60 1:13
	00:00	NM - REED, Patrick 69 yd pass from TUIOTI, Tevaka (SHELLEY, Andrew kick), 3-67 0:51
2nd	07:58	UIW - Dickens, Ra'Quanne 90 yd run (Seidel, Cody rush failed), 1-90 0:15
	01:01	UIW - Seidel, Cody 29 yd field goal, 8-85 2:45
	00:05	NM - LILLY, Elijah 51 yd pass from TUIOTI, Tevaka (SHELLEY, Andrew kick), 1-51 0:09
3rd	13:10	NM - OWENS, Tyrone 2 yd run (SHELLEY, Andrew kick failed), 5-85 1:43
	02:32	NM - WILLIAMS, Marcus 33 yd pass from TUIOTI, Tevaka (SHELLEY, Andrew kick), 12-74 5:29
4th	12:36	NM - GERHART, Coltin 1 yd run (SHELLEY, Andrew kick), 8-39 3:39
	10:10	UIW - Baptiste, Phillip 16 yd pass from Copeland, Jon (Seidel, Cody kick), 6-78 2:20
	02:58	NM - SOMOYE, Anu 22 yd pass from JONES, Sheriron (SHELLEY, Andrew kick), 6-40 3:21
	00:58	UIW - McDuffie, Brandon 4 yd run (Seidel, Cody kick), 5-83 1:55

	UIW	NM
FIRST DOWNS	19	32
RUSHES-YARDS (NET)	34-244	66-319
PASSING YDS (NET)	322	361
Passes Att-Comp-Int	39-19-1	25-15-1
TOTAL OFFENSE PLAYS-YARDS	73-566	91-680
Fumble Returns-Yards	0-0	0-0
Punt Returns-Yards	2-11	1-9
Kickoff Returns-Yards	5-93	3-49
Interception Returns-Yards	1-6	1-0
Punts (Number-Avg)	6-33.0	3-48.7
Fumbles-Lost	3-1	1-1
Penalties-Yards	8-69	7-48
Possession Time	24:10	35:50
Third-Down Conversions	5 of 15	5 of 11
Fourth-Down Conversions	0 of 2	2 of 3
Red-Zone Scores-Chances	4-4	5-6
Sacks By: Number-Yards	0-0	3-16

RUSHING: Incarnate Word-Dickens, Ra'Quanne 7-110; King, Ameer 7-81; Fields, Dorland 6-31; Copeland, Jon 9-8; Phillio, Keyondrick 2-7; Baptiste, Phillip 1-5; Williams, Kam 1-2; Henderson, Gunnar 1-minus 4; McDuffle, Brandon 0-4. New Mexico-SHULER, Zahneer 5-90; OWENS, Tyrone 20-58; TUIOTI, Tevaka 11-54; DAVIS, Ahmari 7-39; GRAY, Micah 7-23; JONES, Sheriron 4-18; VIGILANT, Daevon 4-16; LILLY, Elijah 1-14; GERHART, Colitis 5-11; TEAM 2-minus 4.

PASSING: Incarnate Word-Copeland, Jon 17-36-1-328; Brophy, Sean 2-3-0-minus 6. New Mexico-TUIOTI, Tevaka 13-21-1-327; JONES, Sheriron 1-3-0-22; GERHART, Coltin 1-1-0-12.

RECEIVING: Incarnate Word-Baptiste, Phillip 6-112; Johnson, Lamont 4-103; Edwards, Kody 4-61; Dickens, Ra'Quanne 2-38; Williams, Kam 1-14; Campbell, Jaelin 1-2; Phillo, Keyondrick 1-minus 8. New Mexico-LILLY, Elijah 2-61; WILLIAMS, Marcus 2-43; GRIFFIN IV, Jay 2-43; UMEH, Anselem 2-37; SOMOYE, Anu 2-34; REED, Patrick 1-69; DRENNAN, Q' 1-40; HART-JOHNSON, Delane 1-32; DICKEY, Brayden 1-4; DAVIS, Ahmari 1-minus 2.

INTERCEPTIONS: Incarnate Word-Tolds, Ce'Cori 1-6. New Mexico-BURRELL, Jalin 1-0.

FUMBLES: Incarnate Word-Dickens, Ra'Quanne 1-0; King, Ameer 1-0; Baptiste, Phillip 1-1. New Mexico-TUIOTI, Tevaka 1-1.

Incarnate Word (0-1) vs. New Mexico (1-0)
Date: Sep 01, 2018 • Site: Albuquerque, N.M. • Stadium: Dreamstyle Stadium
Attendance: 18213

Kickoff time: 6:05 pm • End of Game: 9:38 • Total elapsed time: 3:35 Officialsi: Referee: Vidal Jones; Umpire: Chris Booker; Linesman: Bill Scott; Line judge: Jeffrey Milkus; Back judge: MichaelAaronian; Field judge: Gabriel DeLeon;



**MADISON, Wisc.** --- New Mexico was in it for much of the game, but the paced by three All-Americans on the offensive line, the No. 5 Wisconsin Badgers rushed for 417 yards and pulled away in the second half to win 45-14 over the Lobos, dropping UNM to 1-1 on the season.

UNM took the opening kickoff and drove 87 yards in 17 plays with Tevaka Tuioti playing brilliantly, helping UNM convert four third downs on the drive. UNM rushed for 33 on the drive and passed for 44, and the final play was an 11-yard strike to Delane Hart-Johnson on third down for a 7-0 lead.

That lead held for most of the half, with UNM's defense bending but never breaking. On Wisconsin's first drive, the Badgers drove inside the Lobo 10 but could only come up with a field goal. Later in the second quarter on a second-and-goal play, freshman Marcus Hayes, playing close to his hometown in Illinois, forced and recovered a Jonathan Taylor fumble at the 5-yard line.

"We lost our rhythm offensively when Tevaka went out in the second quarter," said Bob Davie. 
"We needed to play really well, and we needed to get some breaks, and we got a few. I would have 
liked to have seen what Tevaka could have done playing the whole game, but that's not how football 
goes."

Wisconsin eventually took a 10-7 lead at the break and on its first drive of the second half, the Lobos got a big stop when Evahelotu Tohi picked off a pass as Alex Hornibrook got hit by Jordan Flack, and Tohi returned it to the Badger 26. UNM couldn't score however when Sheriron Jones, in for an injured Tuioti, went for the lead. He was looking for Elijah Lilly, who had a step, but safety Scott Nelson picked it off at the 2-yard line. That lead to the first of two third quarter touchdowns for Wisconsin, the first an A.J. Taylor 10-yard catch, the second a Jonathan Taylor 5-yard rush.

Wisconsin made it 31-7 on the opening play of the third quarter, but Jones led a nice 75-yard drive that saw Tyrone Owens rush for over 30 yards on it. Jones capped it with a third-down toss of five yards to Elijah Lilly to make it 31-14. The Badgers' Taylor tacked on a third rushing touchdown in the fourth to make it 38-14, and then with just 22 seconds left and the game well in hand, Wisconsin threw a 3-yard touchdown pass to account for the final margin.

UNM threw for 134 yards and went 14-for-24 combined with two TDs and two interceptions. Alex Hart led the way with 13 tackles, Stanley Barnwell added 12 and freshman Marcus Hayes had 10 with a fumble recovery. Tyrone Owens led the way with 57 yards on just 13 carries.

#### Box Score (Final) 2018 New Mexico Lobo Football New Mexico vs #5 Wisconsin (Sep 08, 2018 at Madison, Wis)

Qtr	Time	Scoring play
1st	07:22	NM - HART-JOHNSON, Delane 11 yd pass from TUIOTI, Tevaka (SHELLEY, Andrew kick), 17-87 7:38
	01:13	WIS - Gaglianone, R. 26 yd field goal, 12-76 6:04
2nd	02:20	WIS - Taylor, J. 16 yd run (Gaglianone, R. kick), 7-44 3:30
3rd	07:46	WIS - Taylor, A.J. 10 yd pass from Hornibrook, A. (Gaglianone, R. kick), 6-76 3:03
	02:52	WIS - Taylor, J. 5 yd run (Gaglianone, R. kick), 7-34 3:54
4th	14:56	WIS - Ingold, Alec 1 yd run (Gaglianone, R. kick), 4-69 1:57
	11:00	NM - LILLY, Elijah 5 yd pass from JONES, Sheriron (SHELLEY, Andrew kick), 9-75 3:56
	06:36	WIS - Taylor, J. 4 yd run (Gaglianone, R. kick), 7-75 4:24
	00:22	WIS - Mustapha, Taj 3 yd pass from Vanden Boom, D. (Gaglianone, R. kick), 10-45 5:40
	00.22	115 Tradapira, 14, 5 ,4 pass 115.11 Variation South, D. (Gagilatione, N. Rick), 10 43 5.40

	NM	WIS
FIRST DOWNS	14	29
RUSHES-YARDS (NET)	30-77	59-417
PASSING YDS (NET)	134	151
Passes Att-Comp-Int	24-14-2	13-9-1
TOTAL OFFENSE PLAYS-YARDS	54-211	72-568
Fumble Returns-Yards	0-0	0-0
Punt Returns-Yards	1-8	1-10
Kickoff Returns-Yards	2-48	2-32
Interception Returns-Yards	1-29	2-24
Punts (Number-Avg)	5-39.0	1-54.0
Fumbles-Lost	1-1	2-1
Penalties-Yards	1-10	4-39
Possession Time	23:26	36:34
Third-Down Conversions	6 of 13	6 of 9
Fourth-Down Conversions	0 of 0	1 of 1
Red-Zone Scores-Chances	2-2	7-8
Sacks By: Number-Yards	1-7	1-3

Score by Quarters
New Mexico
Wisconsin

RUSHING: New Mexico-OWENS, Tyrone 13-57; VIGILANT, Daevon 2-14; JONES, Sheriron 7-5; SHULER, Zahneer 4-5; TUIOTI, Tevaka 1-4; DAVIS, Ahmari 1-3; LILLY, Elijah 1-minus 3; TEAM 1-minus 8. Wisconsin-Taylor, J. 33-253; Deal, Taiwan 9-57; Ingold, Alec 4-47; James, Chris 6-29; Groshek, G. 3-21; Cruickshank, A. 1-11; Stokke, Mason 2-6; Hornibrook, A. 1-minus 7.

PASSING: New Mexico-JONES, Sheriron 9-16-2-79; TUIOTI, Tevaka 5-8-0-55. Wisconsin-Hornibrook, A. 8-11-1-148; Vanden Boom, D. 1-1-0-3; TEAM 0-1-0-0.

RECEIVING: New Mexico-GRIFFIN IV, Jay 3-34; HART-JOHNSON, Delane 3-33; LILLY, Elijah 2-22; UMEH, Anselm 2-20; WILLIAMS, Marcus 2-16; HARRIS, Emmanuel 1-8; DICKEY, Brayden 1-1. Wisconsin-Taylor, A.J. 5-134; Groshek, G. 1-7; Ferguson, Jake 1-4; Mustapha, Taj 1-3; Neuville, Z. 1-3.

INTERCEPTIONS: New Mexico-TOHI, Evahelotu 1-29. Wisconsin-Nelson, Scott 1-22; Cone, Madison 1-2

FUMBLES: New Mexico-JONES, Sheriron 1-1. Wisconsin-Taylor, J. 1-1; Groshek, G. 1-0.

New Mexico (1-1) vs. Wisconsin (2-0) Date: Sep 08, 2018 • Site: Madison, Wis • Stadium: Camp Randall Attendance: 77003

Kickoff time: 11:01 • End of Game: 1:57 • Total elapsed time: 2:56 Officials: Referee: L. Smith; Umprie: R. Colosimo; Linesman: B. Matthew; Line judge: P. Holt; Back judge: K. Schwarzel; Field judge: T. Maguire; Side judge: D. Swanson; Center judge: M. Stumberg; Temperature: 64 • Wind: NE 15 • Weather: Partly Cloudy



LAS CRUCES, N.M. --- Down 14-0 in the first quarter, down to a third-string quarterback in Sheriron Jones, UNM's defense needed to make a stand. Boy did it ever. The Lobos picked three New Mexico State quarterbacks a total of five times, tying a school record, and the defense led the way in a thriller in Las Cruces, winning 42-25 to end a two-game losing streak in the Rio Grande Rivalry.

The win pushed New Mexico to 2-1 for the first time in 11 years, and it kept a hungry New Mexico State squad winless at 0-4 on the season. UNM heads into its bye week with some momentum before hosting Liberty at 4 p.m. on Saturday, September 29 at Dreamstyle Arena.

New Mexico found itself down 14-0 just 4:10 into the contest. On the game's third play, and Jones' first pass, Terrill Hanks picked off a screen and went 28 yards for a 7-0 lead. After a punt, the Aggies behind Matt Romero went 57 yards, the last 2 by calling his own number and just 4:10 into the

New Mexico State had the ball again with a chance to go up more, but UNM forced a punt, and freshman Marcus Hayes returned it 27 yards to the Aggie 30-yard line. That field position allowed for UNM to go the distance in five plays, the last a 1-yard run by Ahmari Davis, his first career touchdown. It was the first of four on the night for Davis, whose four were tied for the third most in school history.

NMSU's Dylan Brown tacked on a 42-yard field goal and after one quarter it was 17-7, but that would be the last real salvo for the Aggie offense. On 3rd-and-8, Romero threw the first of his five interceptions as D'Angelo Ross picked it off and returned the ball to the Aggie 27. With that field position, UNM got a second straight 1-yard touchdown run and it was 17-14.

After each team punted, Romero was picked off again as De'Jean Rogers did the honors, returning the ball to the 6-yard line. Tyrone Owens, who led UNM with 110 yards rushing, scored to give the Lobos

the lead for good, and make it 21-17 at the break after Nick Jeanty was picked off to end the half.

UNM got two more Davis touchdown runs to make it 35-17. The first was the capper of a brilliant 16-play, 80-yard drive that thrice saw Jones convert third downs. One was a 16-yard Jones run on thirdand-13, the second was a 12-yard pass to Brayden Dickey and the third was a Davis 1-yard run. Davis' 3-yard TD capped it.

In the fourth, Davis' fourth TD made it 35-17 after Jones led a 12-play, 77-yard drive and Davis scored from 16 yards out. That looked like it was it, but the Aggies made one last push. They went to third string quarterback Josh Adkins, and his wheeler pass to Jason Huntley went for 58 yards, and after a two-point conversion it was 35-25 with 11:06 to go.

After both teams punted NMSU got the ball back and marched to a first and goal at the Lobo nine, and then somehow ran seven plays, recording two first downs, but not scoring. After getting to the Lobo three, a pass interference penalty moved the ball to the 2-yard line. Jason Huntley then scored, but a hold on NMSU moved the ball back to the 12. UNM held and it looked like the Aggies would have to settle for a field goal, but a personal foul on UNM made it first and goal at the 4-yard line. After an incompletion, Adkins tried to hit Huntley in the flat, but Marcus Hayes read it and turned in UNM's fourth interception of the night.

UNM couldn't get a first down and Tyson Dyer unloaded a 62-yard punt into the wind and pinned NMSU after a penalty at its own 19. On third-and-12, Hayes stepped in front of an Adkins pass for a record-tying fifth Lobo interception, and he housed it from 60 yards out for the final score.

# Box Score (Final) 2018 New Mexico Lobo Football New Mexico vs New Mexico State (Sep 15, 2018 at Las Cruces, N.M.)

Score by Quarters	1	2	3	4	Total
New Mexico	7	14	7	14	42
New Mexico State	17	0	0	8	25

Score by Quarters	1	2	3	4	Total
New Mexico	7	14	7	14	42
New Mexico State	17	0	0	8	25
Qtr Time Scoring play	,				

1st		NMS - Hanks, Terrill 28 yd interception return (Brown, Dylan kick)
		NMS - Romero, Matt 2 yd run (Brown, Dylan kick), 6-57 1:28
	04:48	NM - DAVIS, Ahmari 1 yd run (SHELLEY, Andrew kick), 5-30 1:38
	00:53	NMS - Brown, Dylan 42 yd field goal, 9-58 3:42
2nd	10:40	NM - DAVIS, Ahmari 1 yd run (SHELLEY, Andrew kick), 4-27 0:56
	03:34	NM - OWENS, Tyrone 6 yd run (SHELLEY, Andrew kick), 2-6 0:42
3rd	04:19	NM - DAVIS, Ahmari 3 yd run (SHELLEY, Andrew kick), 16-80 6:07

12:20 MN – DAVIS, Animari 16 yd run (SHELLEY, Andrew kick), 12-77 5:18 11:06 MMS – Huntley, Jason 58 yd pass from Adkins, Josh (Adkins, Josh rush), 4-86 1:09 00:28 MN – HAYES, Marcus 60 yd interception return (SHELLEY, Andrew kick)

	NM	NMS
FIRST DOWNS	22	22
RUSHES-YARDS (NET)	62-198	36-119
PASSING YDS (NET)	127	249
Passes Att-Comp-Int	19-12-1	40-22-5
TOTAL OFFENSE PLAYS-YARDS	81-325	76-368
Fumble Returns-Yards	0-0	0-0
Punt Returns-Yards	2-32	4-27
Kickoff Returns-Yards	0-0	2-20
Interception Returns-Yards	5-148	1-28
Punts (Number-Avg)	8-44.4	6-43.0
Fumbles-Lost	2-1	0-0
Penalties-Yards	15-113	15-114
Possession Time	33:39	26:21
Third-Down Conversions	7 of 16	4 of 15
Fourth-Down Conversions	0 of 0	0 of 0
Red-Zone Scores-Chances	5-5	1-3
Sacks By: Number-Yards	3_10	3-25

RUSHING: New Mexico-OWENS, Tyrone 30-110; DAVIS, Ahmari 21-74; JONES, Sheriron 7-7; SHULER, Zahneer 3-7; VIGILANT, Daevon 1-0. New Mexico State-Huntley, Jason 15-67; Adkins, Josh 9-20; Caldwell, Royce 4-13; Gibson, C. 3-10; Romero, Matt 5-9.

PASSING: New Mexico-JONES, Sheriron 12-19-1-127. New Mexico State-Adkins, Josh 12-21-2-168; Romero, Matt 9-13-2-75; Jeanty, Nick 1-6-1-6.

RECEIVING: New Mexico-LILLY, Elijah 4-53; UMEH, Anselem 2-28; DICKEY, Brayden 2-25; HARRIS, Emmanuel 1-9; HART-JOHNSON, Delane 1-6; GRIFFIN IV, Jay 1-3; SHULER, Zahneer 1-3. New Mexico State-Huntley, Jason 4-87; Boone, J. 4-71; Clark, OJ 4-27; Muse, Anthony 3-39; Lottie, Izaiah 3-17; Abraham, Tevis 2-1; Dan, Drew 1-6; Caldwell, Royce 1-1.

INTERCEPTIONS: New Mexico-HAYES, Marcus 2-68; PARKER, Bijon 1-35; ROGERS, De'Jean 1-28; ROSS, D'Angelo 1-17. New Mexico State-Hanks, Terrill 1-28.

FUMBLES: New Mexico-OWENS, Tyrone 1-1; PARKER, Bijon 1-0. New Mexico State-None.

New Mexico (2-1) vs. New Mexico State (0-4)
Date: Sep 15, 2018 • Site: Las Cruces, N.M. • Stadium: Aggie Memorial Attendance: 20673

Kickoff time: 6:07p.m. • End of Game: 9:40p.m. • Total elapsed time: 3:33 Officials: Referee: David Alvarez; Umpire: Scott Teifer; Linesman: Andy Warner; Line judge: Darren Deckard; Back judge: Chris Alston; Field judge: Gabriel DeLeon; Side judge: Jim Murphy; Center judge: Ken Ray;



ALBUQUERQUE, N.M. --- The largest deficit UNM has ever come back from in football was 21 points. The largest fourth quarter deficit was 15. Both of those marks nearly came down on a resplendent Homecoming evening, but UNM's epic comeback bid from 32 points down fell just short, as Liberty defeated the Lobos 52-43.

The game was significant for another key injury as Tevaka Tuioti was lost potentially for the remainder of the season. The quarterback broke his left clavicle (non-throwing shoulder) after getting tackled after a long run. It was a part of a frustrating first half for UNM that saw it jump to a 7-0 lead in just four plays, and then struggle afterwards.

Liberty posted 42 points in the opening half, 21 in each quarter as it bolted to a 42-10 halftime lead. Liberty threw for 303 yards in the opening half with three passing touchdowns from Stephen Calvert. The Flames (2-2) also blocked a punt by Tyson Dyer that Dyer was able to recover, but instead of a safety, the ball was ruled to be recovered outside the end zone at the 1-yard line, allowing for a short score to make it 2:34.

That made it 35-10, and Liberty than converted an interception by Sheriron Jones into a touchdown with a quick 3-play, 63-yard drive for a 42-10 lead with 22 seconds left.

UNM's defense held on the opening drive, forcing a punt, and Jones needed two plays to bring UNM 80 yards. After a 1-yard run, Jones lofted a pass to a wide-open Patrick Reed for a career-long 79-yard score, making it 42-16, but the extra point was missed. After the teams traded punts, the offense went to work again. Tyrone Owens gained 31 yards on three carries, and after converting a 3rd-and-3, he hit Anu Somoye for 31 yards to the Liberty 8-yard line. Jones two plays later hit Delane Hart-Johnson on a perfect fade in the end zone to make it 42-23.

Hart-Johnson then had a highlight-reel 44-yard catch on the next drive, setting UNM up for a 3rd-and-goal to start the fourth quarter. Jones hit Marcus Williams for a 7-yard TD, but UNM's attempt at a 2-pt conversion failed, leaving the game 42-29.

The Flames finally answered with a touchdown with 12:26 to go to make it 49-29, and UNM turned the ball right back to Liberty on an interception, it all looked done. Liberty drove to the UNM 24, but on 4th-and-1, it eschewed a field goal for the first down attempt, and Michael Sewell timed it perfectly for a four-yard loss, giving UNM the ball with 8:48 to go.

UNM then went 73 yards in three plays, the final a tip-toe down the sidelines on a pass from Jones by Tyrone Owens to make it 49-36. After a punt, UNM scored again as Owens rushed for his second touchdown of the game and third overall, making it 49-43 with 5:07 to go.

UNM needed a stop but couldn't get it. Frank Hickson rushed four straight times, the last setting up a 3rd-and-4. Calvert hit Antonio Gandy-Golden on a 10-yard hitch route that he converted into a 50-yard gain. It was the last of his career-high 11 catches for 245 yards.

UNM held to force a field goal attempt, with Aaron Peart hit from 22 yards to ice the game at 52-43 with 1:02 to go. UNM drove to the Liberty 26 in the dying moments before Jones was intercepted with 38 seconds left at the 2-yard line.

Jones threw for a career-high 312 yards and threw for four touchdowns in the loss, doing so in just over two quarters of play.

# Box Score (Final) 2018 New Mexico Lobo Football Liberty vs New Mexico (Sep 29, 2018 at Albuquerque, N.M.)

INCW PICKICO		7 3 13 20 43				
Qtr	Time	Scoring play				
1st	13:39	NM - OWENS, Tyrone 19 yd run (SHELLEY, Andrew kick), 4-75 1:21				
	11:27	LIBERTY - HICKSON, Frankie 2 yd run (PEART, Aaron kick), 7-75 2:12				
	03:03	LIBERTY - PICKETT, Peytton 1 yd run (PEART, Aaron kick), 9-65 2:22				
		LIBERTY - KING, Damian 10 yd pass from CALVERT, Stephen (PEART, Aaron kick), 5-35 1:36				
2nd		NM - SHELLEY, Andrew 38 yd field goal, 43 1:23				
	08:08	LIBERTY - GANDY-GOLDEN, Antonio 20 yd pass from CALVERT, Stephen (PEART, Aaron kick), 5-75 1:				
		LIBERTY - HICKSON, Frankie 1 yd run (PEART, Aaron kick), 1-1 0:02				
	00:22	LIBERTY - FARROW, B.J. 24 yd pass from CALVERT, Stephen (PEART, Aaron kick), 3-63 0:21				
3rd	10:21	NM - REED, Patrick 79 yd pass from JONES, Sheriron (SHELLEY, Andrew kick failed), 2-80 1:01				
		NM - HART-JOHNSON, Delane 4 yd pass from JONES, Sheriron (SHELLEY, Andrew kick), 9-80 3:20				
4th		NM - WILLIAMS, Marcus 7 yd pass from JONES, Sheriron (JONES, Sheriron pass failed), 5-72 1:47				
		LIBERTY - PICKETT, Peytton 4 yd run (PEART, Aaron kick), 5-75 1:47				
		NM - OWENS, Tyrone 31 yd pass from JONES, Sheriron (SHELLEY, Andrew kick), 3-73 0:45				
		NM - OWENS, Tyrone 3 yd run (SHELLEY, Andrew kick), 5-45 1:06				
	01:02	LIBERTY - PEART, Aaron 22 yd field goal, 9-75 4:05				

	LIBERTY	NM
FIRST DOWNS	23	24
RUSHES-YARDS (NET)	43-96	37-211
PASSING YDS (NET)	472	369
Passes Att-Comp-Int	47-27-1	41-21-4
TOTAL OFFENSE PLAYS-YARDS	90-568	78-580
Fumble Returns-Yards	0-0	0-0
Punt Returns-Yards	3-54	3-26
Kickoff Returns-Yards	2-28	5-68
Interception Returns-Yards	4-20	1-1
Punts (Number-Avg)	7-41.7	5-39.8
Fumbles-Lost	0-0	1-0
Penalties-Yards	3-30	6-57
Possession Time	33:56	26:04
Third-Down Conversions	10 of 23	6 of 15
Fourth-Down Conversions	2 of 3	0 of 1
Red-Zone Scores-Chances	7-7	5-6
Sacks By: Number-Yards	2-12	1-8

RUSHING: Liberty-HICKSON, Frankie 27-65; PICKETT, Peytton 12-39; FOUTZ, Zac 1-1; KING, Damian 1-minus 2; CALVERT, Stephen 2-minus 7. New Mexico-OWENS, Tyrone 15-93; JONES, Sheriron 6-44; TUIOTI, Tevaka 3-42; LILLY, Elijah 7-22; DAVIS, Ahmari 9-18; TEAN 1-minus 4; SHULER, Zahaheer 1-minus 4.

PASSING: Liberty-CALVERT, Stephen 24-41-1-417; CUNNINGHAM, Mason 2-5-0-16; STUBBS, DJ 1-1-0-39. New Mexico-JONES, Sheriron 15-27-3-312; TUIOTI, Tevaka 6-14-1-57.

RECEIVING: Liberty-GANDY-GOLDEN,Antonio 11-245; FARROW, B.J. 7-122; STUBBS, DJ 3-20; FOUTZ, Zac 2-53; KING, Damian 2-23; HICKSON, Frankie 1-5; SHAA, Kevin 1-4. New Mexico-HART-JOHNSON, Delane 5-83; LILLY, Elijah 3-57; WILLIAMS, Marcus 3-32; SOMOYE, Anu 2-36; OWENS, Tyrone 2-34; HARRIS, Emmanuel 2-27; REED, Patrick 1-79; GRIFFIN IV, Jay 1-13; UMEH, Anselem 1-6; DAVIS, Ahmari 1-2.

INTERCEPTIONS: Liberty-STEELE, Isaac 2-20; WILSON, Bejour 1-0; BENTON, Elijah 1-0. New Mexico-BARNWELL Jr, Stanley 1-1.

FUMBLES: Liberty-None. New Mexico-TEAM 1-0.

Liberty (2-2) vs. New Mexico (2-2) Date: Sep 29, 2018 • Site: Albuquerque, N.M. • Stadium: Dreamstyle Stadium Attendance: 18804

Score by Quarters Liberty New Mexico



Game 5: 10/6/2018 Las Vegas, Nev. Att: 18,949

LAS VEGAS, Nev. --- The New Mexico Lobos poured on the juice in the second quarter, exploding for 29 points as the Lobos raced past UNLV in Las Vegas 50-14. The win moved UNM to 3-2 on the season and to 1-0 in the league as the Lobos will now head for another conference road tilt, this at Colorado State.

Both teams were missing its opening day quarterbacks, but UNM's Sheriron Jones, who has played in every game this season, was stellar while UNM's defense made life miserable for UNLV's Max Gilliam. After a feeling out process in the opening quarter, UNM went to work, taking advantage of an Evahelotu Tohi interception of Gilliam that gave UNM the ball at the Rebel 14. On the first play of the second quarter, Zahneer Shuler scored from the 1-yard line to give UNM a 6-0 lead after the extra point was blocked.

That TD opened the floodgates as UNM's defense forced three-and-outs and Jones made the Rebels pay. Tyrone Owens made it 12-0 with a 1-yard run, and Andrew Shelley made it 15-0 with a career-long 44-yard field goal. From then on it was all Sheriron Jones. First, he hit Elijah Lilly over the top for a 74-yard touchdown with 2:56 to go in the opening half, making it 22-0. UNM got the ball back with just 1:14 left, but Jones led a quick drive, gaining 25 yards with his feet and then hitting Anselem Umeh with a perfect pass in the end zone to make it 29-0 with just 17 seconds left in the half.

It was more Jones in the third quarter as on third down he found Emmanuel Harris for a 33-yard touchdown, and then in the fourth quarter after a punt, Jones recorded a fourth touchdown pass with a fade to Delane Hart-Johnson in the end zone. That followed a special teams miscue by UNLV as Tyson Dyer's hit a Rebel in the back, and Dylan Horton fell on the ball for a fumble recovery.

The only blemishes were a pair of fourth quarter touchdowns on drives that were both extended by fourth down pass interference penalties. However, those were it for UNLV highlights as UNM's defense was lights out.

The team recorded eight three-and-outs and UNLV didn't cross the 100-yard mark until there was just 7:02 left in the fourth quarter. UNM's defense recorded a season-high five sacks, including two by Cody Baker and a one by Rhashaun Epting, giving him 5.5 on the season.

Jones became the first quarterback in school history to throw for four touchdown passes in back-to-back games, and he raised his season total to 10 overall. He totaled 322 yards of total offense with 250 passing and 72 rushing.

The win was the largest road conference win for the Lobos in 46 years, and it moved UNM into an early first place tie in the league standings.

. UNM achieved near perfect balance offensively, with the Lobos rushing for 252 yards and passing for 250. UNM won the turnover battle 2-1, and converted both into touchdowns while UNLV couldn't turn its one takeaway into points.

# Box Score (Final) 2018 New Mexico Lobo Football New Mexico vs UNLV (Oct 06, 2018 at Las Vegas, NV)

Qtr	Time	Scoring play
2nd	14:57	NM - SHULER, Zahneer 1 yd run (SHELLEY, Andrew kick blockd), 5-14 2:16
	09:34	NM - OWENS, Tyrone 1 yd run (SHELLEY, Andrew kick failed), 8-56 3:44
	04:37	NM - SHELLEY, Andrew 43 yd field goal, 7-13 3:26
	02:56	NM - LILLY, Elijah 74 yd pass from JONES, Sheriron (SHELLEY, Andrew kick), 2-65 0:40
	00:17	NM - UMEH, Anselem 26 yd pass from JONES, Sheriron (SHELLEY, Andrew kick), 5-60 0:56
3rd	02:25	NM - HARRIS, Emmanuel 33 yd pass from JONES, Sheriron (SHELLEY, Andrew kick), 10-89 5:11
4th		UNLV - PRESLEY, Brandon 19 yd pass from GILLIAM, Max (PANTELS, Evan kick), 9-75 2:39
	11:07	NM - HART-JOHNSON, Delane 11 yd pass from JONES, Sheriron (SHELLEY, Andrew kick), 1-11 0:06

07:57 NM - SHULER, Zahneer 2 vd run (SHELLEY, Andrew kick), 7-35 2:33 04:43 UNLV - WOODS JR.,D. 11 yd pass from GILLIAM,Max (PANTELS,Evan kick), 11-80 3:07

	NM	UNLV
FIRST DOWNS	25	13
RUSHES-YARDS (NET)	60-252	27-43
PASSING YDS (NET)	250	123
Passes Att-Comp-Int	21-13-0	35-15-1
TOTAL OFFENSE PLAYS-YARDS	81-502	62-166
Fumble Returns-Yards	0-0	0-0
Punt Returns-Yards	3-39	0-0
Kickoff Returns-Yards	0-0	2-27
Interception Returns-Yards	1-35	0-0
Punts (Number-Avg)	4-29.0	9-42.0
Fumbles-Lost	3-1	4-1
Penalties-Yards	3-40	3-25
Possession Time	36:48	23:12
Third-Down Conversions	10 of 17	3 of 15
Fourth-Down Conversions	1 of 1	1 of 2
Red-Zone Scores-Chances	5-6	2-2
Sacks By: Number-Yards	5-34	0-0

Score by Quarters

UNIV

RUSHING: New Mexico-JONES, Sheriron 9-72; SHULER, Zahneer 10-53; OWENS, Tyrone 17-41; DAVIS, Ahmari 9-20; LILLY, Elijah 1-19; VIGILANT, Daevon 4-18; REED, Patrick 5-10; GRIFFIN IV, Jay 1-9; HALL, Trae 1-6; JONES, Jayohn 3-4. UNLY-THOMAS, L. 6-36; WILLIAMS, C. 9-31; HICKEN, Hayes 1-14; COLLINS, Tyleek 1-3; CAMPBELL, X. 1-2; GILLIAM, Max 9-minus 43.

PASSING: New Mexico-JONES, Sheriron 13-20-0-250; TEAM 0-1-0-0. UNLV-GILLIAM, Max 15-35-1-123

RECEIVING: New Mexico-HART-JOHNSON, Delane 6-80; GRIFFIN IV, Jay 3-30; LILLY, Elijah 1-74; HARRIS, Emmanuel 1-33; UMEH, Anselem 1-26; WILLIAMS, Marcus 1-7. UNILY-PRESLEY, Brandon 4-53; WOODS JR., D. 3-37; THOMAS, L. 3-1; STEVENSON, Mekhi 2-15; KEYS, Kendal 1-11; FAUOLO, Giovanni 1-4; COLLINS, Tyleek 1-2.

INTERCEPTIONS: New Mexico-TOHI, Evahelotu 1-35. UNLV-None.

FUMBLES: New Mexico-REED, Patrick 2-0; GRIFFIN IV, Jay 1-1. UNLV-GILLIAM, Max 3-0.

New Mexico (3-2,1-0) vs. UNLV (2-3,0-1) Date: Oct 06, 2018 • Site: Las Vegas, NV • Stadium: Sam Boyd Stadium Attendance: 18949

Kickoff time: 1:08 pm • End of Game: 4:02 • Total elapsed time: 2:54
Officials: Referee: M. VanderVelde; Umpire: Rico Orsot; Linesman: Bill Scott;
Line judge: Mark Estermyer; Back judge: Robert Lewis; Field judge: Gabriel DeLeon;
Side judge: Steve Meiman; Center judge: Gret Reid;
Temperature: 77 • Wind: N 8MPH • Weather: Cloudy



### Game 6: 10/13/2018 Fort Collins, Colo. Att: 36,514

FORT COLLINS, Colo. --- Wyatt Bryan of Colorado State atoned for a shocking 18-yard missed field goal by just squeaking in a 26-yarder with no time remaining as Colorado State nipped New Mexico 20-18 at the wire at Canvas Stadium in front of a sell-out crowd. The field goal extended Colorado State's winning streak over UNM to nine straight, and this might have been the toughest of those to take.

New Mexico bounced back from a 14-3 halftime deficit on the arm of quarterback Sheriron Jones, who was masterful again, going 12-for-20 for 165 yards and two touchdowns without a turnover.

After forcing CSU to punt twice to open the second half, Jones led UNM on an 80-yard drive. Tyrone Owens opened it with an 18-yard run, and then Elijah Lilly went 20 yards on a short pass from Jones. Two more rushes put the ball at the 23, where Jones hit Lilly on a swing pass and Lilly turned on the jets for a 23-yard touchdown. UNM hit the extra point, but an offside penalty moved the ball closer, and head coach Bob Davie went for two and got it when Jones dove in to make it 14-11.

Colorado State answered with a 22-yard field goal from Bryan. After both teams punted, Marcus Hayes set up UNM's next drive with a 53-yard punt return to the Ram 12-yard line. Three plays later Jones hit Delane Hart-Johnson, who leapt over two defenders for a 5-yard score, and Andrew Shelley's extra point made it 18-17 UNM.

After a punt with 8:37 to go, CSU drove 59 plays in 6:08 to set up a chip shot field goal of 18 yards. Sitting at second and goal, Michael Sewell, Jr. made a stop inches from the goal line, and then Nahje Flowers and Evahelotu Tohi made a stop on Izzy Matthews at the goal line. That forced an 18-yard field goal that was missed.

UNM then couldn't get a first down to seal the game. UNM ran it twice to make CSU use timeouts, and on third and five, Jones looked for Jeffrey Jones, Jr., but the connection couldn't be made under tight coverage. CSU then moved down the field, getting a key 12-yard run on second down to get into field goal range. Bryan came on with three seconds left, and his kick started wide but sliced back in for

Things looked bad early as on the second play from scrimmage, Tyrone Owens was hit in the backfield and lost the ball with Tre Thomas sliding on it just before the ball went out of bounds, giving the Rams the ball at the Lobo 12. CSU converted that turnover into points two plays later when K.J. Carta-Samuels hit Preston Williams for a 5-yard score just 1:10 into the game.

New Mexico and CSU both didn't get much going offensively in the opening half, but UNM twice got the ball inside the 6-yard line and could only come away with three points. Down 7-0 in the second quarter, UNM had 3rd-and-2 at the 5-yard line, but Tyrone Owens picked up just a yard on third down, and then Zahneer Shuler was short on the fourth-and-1 attempt, giving the ball back to CSU.

The Rams then went on their only sustained drive of the first half, covering 96 yards on 16 plays. On the drive, CSU twice converted third downs, and on a near identical fourth-and-1 at the Lobo 4, Izzy Matthews just did get the first down up the middle. Two plays later K.J. Carta-Samuels faked a hand-off and fooled everyone for a 1-yard naked bootleg touchdown to make it 14-0.

UNM did respond, getting a 52-yard pass from Jones to Anselem Umeh to the CSU 6-yard line, but UNM could go no further, and Andrew Shelley got UNM on the board with a 29-yard field goal.

# Box Score (Final) 2018 New Mexico Lobo Football New Mexico vs Colorado State (Oct 13, 2018 at Fort Collins, Colo.)

Cold	orado S	tate / / / 3 3 20
Otr	Time	Scoring play
		CS - WILLIAMS, P. 5 yd pass from CARTA-SAMUELS (BRYAN, W. kick), 2-12 0:27
		CS - CARTA-SAMUELS 1 yd run (BRYAN, W. kick), 16-96 7:31
	01:12	NM - SHELLEY, Andrew 29 yd field goal, 7-65 3:02
3rd	07:07	NM - LILLY, Elijah 23 yd pass from JONES, Sheriron (JONES, Sheriron rush), 5-80 1:42
		CS - BRYAN, W. 22 yd field goal, 8-71 4:32
4th	13:01	NM - HART-JOHNSON, Delane 5 yd pass from JONES, Sheriron (SHELLEY, Andrew kick), 3-12 1:13
	00:00	CS - BRYAN, W. 26 yd field goal, 11-65 2:01

	NM	CS
FIRST DOWNS	15	24
RUSHES-YARDS (NET)	35-134	41-112
PASSING YDS (NET)	165	311
Passes Att-Comp-Int	20-12-0	42-24-0
TOTAL OFFENSE PLAYS-YARDS	55-299	83-423
Fumble Returns-Yards	0-0	0-0
Punt Returns-Yards	2-56	1-15
Kickoff Returns-Yards	3-60	1-23
Interception Returns-Yards	0-0	0-0
Punts (Number-Avg)	6-44.5	6-54.8
Fumbles-Lost	2-1	0-0
Penalties-Yards	5-45	10-65
Possession Time	23:23	36:37
Third-Down Conversions	3 of 11	7 of 18
Fourth-Down Conversions	0 of 1	1 of 1
Red-Zone Scores-Chances	2-3	4-5
Sacks By: Number-Yards	2-11	3-12

Score by Quarters

RUSHING: New Mexico-OWENS, Tyrone 18-65; JONES, Sheriron 9-35; SHULER, Zahneer 5-20; HARRIS Emmanuel 2-15; REED, Patrick 1-minus 1. Colorado State-MATTHEWS, 1. 26-92; KINSEY JR., M. 7-19; MCELRDY, M. 1-4; MCBRIDE, T. 2-3; CARTA-SAMUELS 4-minus 2; TEAM 1-minus 4.

PASSING: New Mexico-JONES, Sheriron 12-20-0-165. Colorado State-CARTA-SAMUELS 24-42-0-311.

RECEIVING: New Mexico-LILLY, Elijah 3-50; HART-JOHNSON, Delane 3-36; UMEH, Anselem 2-66; OWENS, Tyrone 2-11; JONES, Jeffrey 1-3; GRIFFIN IV, Jay 1-minus 1. Colorado State-WILLIAMS, P. 9-93; JOHNSON, O. 5-81; JACKSON, W. 4-69; BUTLER, C. 4-42; HALL, N. 1-16; MATTHEWS, I. 1-10.

INTERCEPTIONS: New Mexico-None, Colorado State-None

FUMBLES: New Mexico-OWENS, Tyrone 2-1. Colorado State-None

New Mexico (3-3,1-1) vs. Colorado State (3-4,2-1)
Date: Oct 13, 2018 • Site: Fort Collins, Colo. • Stadium: Canvas Stadium
Attendance: 36514

Kickoff time: 2 p.m. • End of Game: 5:19 pm • Total elapsed time: 3:16 Officials: Referee: C. Castleberry; Umpire: Mark Warner; Linesman: John Brat Line judge: K. Deterding; Back judge: D. Aultman; Field judge: Scott Gaines; Side judge: A. Flemming; Center judge: Chris Tallent; Temperature: • Wind: • Weather:



### Game 7: 10/20/2018 Albuquerque, N.M. Att: 16,708

ALBUQUERQUE, N.M. --- Fresno State was able to handle UNM's offense, and several drives that started in great field position paved the way for the Bulldogs to win their seventh straight game against New Mexico, taking a 38-7 decision over the Lobos. The loss dropped UNM to 1-2 in the Mountain West and 3-4 overall while Fresno State stayed undefeated in league play at 3-0 and 6-1 overall, earning bowl eligibility for the second straight year.

Fresno State twice started drives in UNM territory, and consistently had UNM starting far away from the goal line. UNM's best starting position was its own 29-yard line, and seven of its first eight drives started at the 25 or in.

UNM looked to be in business on its first drive, but Delane Hart-Johnson's 43-yard catch to the Fresno State 16 was wiped out on an offensive pass interference call, and it was a sign of things to come. The defense held on Fresno State's opening drive, forcing a missed field goal, but the Lobos only mustered one first down in the opening quarter.

After the Bulldogs opened the scoring with a 30-yard field goal, UNM was forced to start at its own 4-yard line after a bizarre call in which Elijah Lilly attempted to return a kickoff off, but the play was whistled dead when Emmanuel Harris signaled to his blockers that the ball would be returned and it was interpreted as a fair catch. That was really the sign of things to come.

Ronnie Rivers scored on a 16-yard run with 18 seconds left in the opening quarter to make it 10-0, and he did it again from the 1-yard line to make it 17-0 in the second. UNM got on the board with 57 seconds left when Elijah Lilly caught a pass from Sheriron Jones and cruised it in to make it 17-7. However, UNM couldn't keep it there before halftime. After a short pass, UNM was whistled for two personal fouls on the same play, moving the ball 30 yards and well into UNM territory. Marcus McMaryion then hit Keesan Johsnon for a 34-yard touchdown, answering with a touchdown in just 21 seconds, making it 24-7 at the break.

The Bulldogs put it away in the second half, scoring on both third quarter drives, the first a 15-yard pass from McMaryion to Johnson and the second a 23-yard pass from McMaryion to Ronnie Rivers.

The Lobos were bit by the penalty bug. UNM was whistled for nine personal fouls before finally getting a 5-yard false start. Twice UNM picked up two personal fouls on the same play, and a targeting ejection.

In what portended to a fitting end, the Lobos drove from their own 17 all the way down to the Fresno State 3-yard line, facing fourth and goal with 14 seconds left. On fourth, Jones threw over the middle to a wide-open Hart-Johnson. Hart-Johnson shook his defender, but as he was catching the pass, the umpire couldn't avoid the play, in effect breaking the pass up and denying UNM a touchdown.

The Lobos will face a second straight one-loss team as UNM travels to Logan, Utah to face the first-place team in the Mountain Division in 6-1 Utah State. That game will be on Stadium/Facebook and it will take place at 2 p.m. at Maverik Stadium.

# Game 8: 10/27/2018 Logan, Utah Att: 16,119

LOGAN, Utah --- New Mexico had a chance to take a 10-7 lead on a pass to Elijah Lilly in the end zone, but Utah State's Shaq Bond picked it off and then went 100-yards for a score to give Utah State a 14-3 lead, and that opened the floodgates as the Aggies rolled to a 61-19 win at Maverik Stadium. The loss was New Mexico's third straight and drops UNM to 3-5 overall and 1-3 in the Mountain West. The win was Utah State's seventh straight.

The Lobos opened the game up by pitching a three-and-out with a pair of pass break-ups, from Jalin Burrell and Marcus Hayes. UNM then stalled at the Aggie 36-yard line, but rookie kicker Andrew Shelley hammered home a 53-yard field goal, the second-longest in school history. That gave UNM a 3-0 lead.

The Aggies went down the field, covering 82 yards for a 7-3 lead, but UNM drove right back. UNM got a key third-down conversion on a 30-yard pass from Sheriron Jones to Delane Hart-Johnson, and then UNM got runs by Ahmari Davis, Tyrone Owens and Zahneer Shuler to put the ball on the 10-yard line. From there, Jones went for Lilly, who had a step on Bond, but Jones' pass was a little behind, and then Bond zigged and zagged his way to a touchdown.

From there, the wheels fell off as Utah State scored on five straight drives with quarterback Jordan Love throwing for four TDs and running for another. Three of those touchdown drives took less than a minute. The final touchdown was Love's 1-yard run on fourth-and-goal and made it 49-3.

The Lobo defense did get a score of their own as Jermane Convers recorded UNM's first safety in three years when he tackled Darwin Thompson in the end zone after a fumble.

Jones went 10-for-25 passing for 110 yards but three costly interceptions. He was replaced in the third quarter by Coltin Gerhart, who entered the season as UNM's No. 2 quarterback but got hurt on his lone series in the season opener. This was his first game back and he played well. He threw his first touchdown pass of the season, hitting Brayden Dickey for nine yards. UNM also scored a touchdown when Evahelotu Tohi recovered a fumble and scored from 18 yards out. Both Gerhart and Jones threw for 110 yards.

# Box Score (Final) 2018 New Mexico Lobo Football Fresno State vs New Mexico (Oct 20, 2018 at Albuquerque, N.M.)

Score by Quarters				4	Iotai	
Fresno State	10	14	14	0	38	
New Mexico	0	7	0	0	7	

Fre	sno Sta	te	10	14	14	0	38	
New Mexico			0	7	0	0	7	
Qtr	Time	Scoring pla	y					
1st		FS - FULLER, FS - RIVERS						6 1:04

2nd 03:29	FS - RIVERS, Ronnie 1 yd run (FULLER, Asa kick), 8-26 4:38
00:57	NM - LILLY, Elijah 16 yd pass from JONES, Sheriron (SHELLEY, Andrew kick), 7-71 2:24

Wh - LILLY, Elijan Lo y pass from JONES, Shefrion (SHELLEY, Andrew Inck), 7-12:24
 OldhSol, KeeSean 34 yd pass from MCHARYION, Marcus (FULLER, Asa ickc), 3-75 0:21
 OB:32 FS - JOHNSON, KeeSean 13 yd pass from MCHARYION, Marcus (FULLER, Asa ickc), 14-75 6:28
 OS:358 FS - RIVERS, Ronnie 32 yd pass from MCHARYION, Marcus (FULLER, Asa ickc), 4-80 2:00

	FS	NM
FIRST DOWNS	29	19
RUSHES-YARDS (NET)	44-153	33-148
PASSING YDS (NET)	280	132
Passes Att-Comp-Int	30-20-0	32-15-1
TOTAL OFFENSE PLAYS-YARDS	74-433	65-280
Fumble Returns-Yards	0-0	0-0
Punt Returns-Yards	3-28	1-3
Kickoff Returns-Yards	0-0	3-25
Interception Returns-Yards	1-0	0-0
Punts (Number-Avg)	4-43.2	8-47.1
Fumbles-Lost	0-0	1-0
Penalties-Yards	6-35	8-110
Possession Time	37:42	22:18
Third-Down Conversions	9 of 16	5 of 14

RUSHING: Fresno State-RIVERS, Ronnie 11-48; MIMS, Jordan 11-41; HOKIT, Josh 12-35; O'NEAL, Dejonte 4-13; MCMARYION, Marcus 4-12; GKIM, Derion 1-4; TEAM 1-0. New Mexico-OWENS, Tyrone 19-83; JONES, Sheriron 10-42; DAVIS, Ahmari 2-20; HARRIS, Emmanuel 1-2; SHUER, Schneer 1-1.

PASSING: Fresno State-MCMARYION, Marcus 20-30-0-280. New Mexico-JONES, Sheriron 15-32-1-132

RECEIVING: Fresno State-JOHNSON, KeeSean 8-149; RIVERS, Ronnie 4-69; RICE, Jared 3-22; JORDAN, Jamire 2-26; HOKIT, Josh 2-9; COLEMAN, Chris 1-5. New Mexico-REED, Patrick 3-28; HART-JOHNSON, Delane 3-25; UMEH, Anselme 2-44; HARRIS, Emmanuel 2-15; GRIFFIN IV, Jay 2-minus 1; LILLY, Elijah 1-14; WILLIAMS, Marcus 1-7; DICKEY, Brayden 1-0.

INTERCEPTIONS: Fresno State-BELL, Mike 1-0. New Mexico-None

FUMBLES: Fresno State-None. New Mexico-JONES, Sheriron 1-0

Fresno State (6-1,3-0) vs. New Mexico (3-4,1-2)
Date: Oct 20, 2018 • Site: Albuquerque, N.M. • Stadium: Dreamstyle Stadium
Attendance: 16708

Kickoff time: 5:32 pm • End of Game: 8:45 pm • Total elapsed time: 3:13 Officials: Referee: Reggie Smith; Umpire: M. Fitzgerald; Linesman: Rick Smil Line judge: Scott Reilly; Back judge: Joel Wetzel; Field judge: Randy Smith; Side judge: Richard Corona; Center judge: Daniel Scanlan; Temperature: 67F • Wind: 13 MPH • Weather: Nice but breezy

# Box Score (Final) 2018 New Mexico Lobo Football New Mexico vs Utah State (Oct 27, 2018 at Logan, Utah)

Score by Quarters	1	2	3	4	Total
New Mexico	3	2	14	0	19
Utah State	28	24	9	0	61

	NM	USU
FIRST DOWNS	13	30
RUSHES-YARDS (NET)	30-71	49-188
PASSING YDS (NET)	220	516
Passes Att-Comp-Int	37-18-4	42-30-0
TOTAL OFFENSE PLAYS-YARDS	67-291	91-704
Fumble Returns-Yards	1-18	1-20
Punt Returns-Yards	0-0	2-4
Kickoff Returns-Yards	2-33	2-35
Interception Returns-Yards	0-0	4-107
Punts (Number-Avg)	8-46.6	2-42.5
Fumbles-Lost	1-1	4-3
Penalties-Yards	3-35	6-43
Possession Time	23:42	36:18
Third-Down Conversions	5 of 15	11 of 18
Fourth-Down Conversions	0 of 1	1 of 1
Red-Zone Scores-Chances	1-2	8-8
Cacke Bur Number Varde	1 5	1 0

RUSHING: New Mexico-OWENS, Tyrone 12-38; SHULER, Zahneer 9-27; DAVIS, Ahmari 2-11; LILLY, Elijah 1-2; VIGILANT, Daevon 1-minus 1; GERHART, Coltin 2-minus 2; JONES, Sheriron 3-minus 4. Utah State-RRIGHT, Gerold 8-57; HERVEY, Justen 9-29; THOMPSON, D. 7-26; WALKER JR, M. 6-18; ALLEN, Eltoro 9-18; COLOMBI, Henry 4-18; LOVE, Jordan 4-15; VAUGHNS, Aaren 1-9; Team 1-minus 2.

PASSING: New Mexico-JONES, Sheriron 10-25-3-110; GERHART, Coltin 8-12-1-110. Utah State-LOVE, Jordan 23-34-0-448; COLOMBI, Henry 7-8-0-68.

RECEIVING: New Mexico-MOLINA, Aaron 3-49; LILLY, Elijah 3-31; GRIFFIN IV, Jay 3-30; HART-JOHNSON, Delane 2-42; VIGILANT, Daevon 2-27; WILLIAMS, Marcus 2-17; SOMOVE, Anu 2-15; DICKEY, Brayden 1-9; LURIS State-TAXVER, R. 7-112; GREENE, Jaien 4-108; VAUGHNS, Aaren 3-63; THOMPSON, D. 2-71; NATHAN, Jordan 2-39; SCARVER, Savon 2-16; NELSON, DJ 2-15; COMPTON, Taylor 2-11; TERRELL, Carson 1-29; RAYMOND, Dax 1-19; HERVEY, Justen 1-13; BRICHTI, Gerold 1-9; THOMRINK, D. 1-7; ALLEN, Eltoro 1-4.

INTERCEPTIONS: New Mexico-None. Utah State-BOND, Shaq 1-100; LEE, Logan 1-7; WILLIAMS, D.J. 1-0.

FUMBLES: New Mexico-ROGERS, De'John 1-1, Utah State-ALLEN, Eltoro 2-2: THOMPSON, D. 1-0: COLOMBI.

New Mexico (3-5,1-3) vs. Utah State (7-1,4-0)



### Game 9: 11/3/2018 Albuquerque, N.M. Att: 14,646

ALBUQUERQUE, N.M. --- San Diego State scored 17 points over the final 7:29, getting a beneficial replay reversal that wiped out a Lobo first down, and the Aztecs snatched a 31-23 win against the Lobos, sending UNM to a fourth-straight loss. UNM must now win its final three games, at Air Force, and at home against Boise State and Wyoming, to become bowl eligible.

UNM struggled throughout the game on offense, recording a season-low 142 yards, including just 41 yards passing. Yet, UNM led nearly the whole game, thanks to three fumble recoveries for the second straight week.

UNM's Adebayo Soremekun had a huge game with two fumble recoveries, a sack and a touchdown. That touchdown opened the scoring as he recovered a fumble by quarterback Ryan Agnew and raced untouched 44 yards for a touchdown to make it 7-0. The Aztecs answered quickly with an extended 14-play, 75-yard drive with Chase Jasmin scoring from 5 yards out.

The only other first half score was set up by Soremekun again, who recovered a Juwan Washington fumble in Aztec territory, and that was eventually converted into an Andrew Shelley field goal of 41 yards, and UNM led 10-7 at the break.

SDSU retook the lead in the third guarter when Washington took a pitch and raced 34 yards to make it 14-10. A third fumble recovery, this by Rhashaun Epting, set UNM to retake the lead. D'Angelo Ross stripped Jordan Byrd and Epting recovered at the Aztec 13-yard line. Coltin Gerhart converted that into a 12-yard touchdown pass to Anselem Umeh. The extra point was blocked, which turned into a big deal later, making it 16-14. It stayed that way into the fourth quarter, when UNM went on its longest drive of the game, culminating in a ridiculous one-handed touchdown catch by Delane Hart-Johnson, making it 23-14 with 10:07 to go.

However, SDSU had answers. The Aztecs, behind Christian Chapman, who returned from injury along with Washington, led a 5-play drive to get SDSU right back in it, including a key completion after a 10-yard sack by Erin Austin. Kahale Warring scored from 19 yards out to make it 23-21 with 7:29 to

UNM took over on it's 25, and was still there on third down when Gerhart hit a sliding Delane Hart-Johnson for an apparent first down, but the play was reviewed, and the play was overruled, forcing UNM to punt instead of a first down at midfield. That was compounded when Tyson Dyer's punt was returned 34 yards to a Lobo 41.

That set up a short drive and John Baron II, who drilled a 32-yard field goal with 2:56 left for a 24-23 lead. Garhart was then picked off, and it looked like SDSU would just run the clock out, but Washington ended up scoring with 1:52 left in the game on a 50-yard touchdown, leaving UNM within eight points.

However, the Lobos couldn't get a first down, and from there SDSU ran out the clock.

# Game 10: 11/10/2018 Colorado Springs, Col. Att: 23,723

COLORADO SPRINGS, Colo. --- Air Force rushed for 478 yards, the most allowed by UNM all season, and the Falcons took advantage of two big third quarter turnovers to turn a four-point game into a big lead as the Falcons kept their bowl hopes alive with a 42-24 win at Falcon Stadium. The Lobos will officially not qualify for a bowl for a second straight season.

The Lobos once again recovered three fumbles, and once again returned one for a touchdown, but it just wasn't enough of an answer to an Air Force offense that only punted twice in the game.

The Falcons opened up a 14-0 lead on the strength of a pair of touchdowns on the ground, one to open the game from Christian Mallard and then a second quarter score from DJ Hammond III. The Lobos answered behind Sheriron Jones, who entered in relief of Coltin Gerhart. Zahneer Shuler tumbled over from three yards out for cut the lead in half, and then Dawvon Vigilant scored his first career touchdown, tying the game at 14 apiece with 2:40 left in the half.

Air Force responded with a touchdown just 70 seconds later, as Kadin Remsberg scored from 54 yards out with just 1:30 to go, but Jones led UNM right back with Andrew Shelley kicking a 21-yard field goal before the half to make it 21-17 Falcons, but UNM getting the ball to start the third quarter.

That proved problematic as UNM suffered two turnovers over a three-play stretch, both turning into Air Force touchdowns to give the Falcons a commanding 35-17 lead. UNM got back in it on the strength of the leg of Tyson Dyer. Dyer blasted a school-record 84-yard punt, the longest in the FBS this season. That kick was downed at the one-yard line, and then on the next play, Adebayo Soremekun forced a fumble back into the end zone, and Jalin Burrell picked it up for his first career touchdown to make it 35-24 after three.

UNM than got another fumble recovery when Michael Sewell, Jr. stripped out a ball and Rhashaun Epting recovered, but the Lobos went three-and-out. Air Force then clinched the game with a 3-yard touchdown by Cole Fagan. UNM got just one possession after that.

Gerhart and Jones combined to go 13-for-18 passing for 186 yards. Delane Hart-Johnson had

three catches, two highlight-reel variety, for 83 yards. Vigilant led the way with a career-best 67 yards.

# Box Score (Final) 2018 New Mexico Lobo Football San Diego State vs New Mexico (Nov 03, 2018 at Albuquerque, N.M.)

Score by Quarters	1	2	3	4	Total
San Diego State	7	0	7	17	31
New Mexico	7	3	6	7	23

San Diego State	7	0	7	17	31
New Mexico	7	3	6	7	23

Qtr	Time	Scoring play		
1ct	10.28	NM - SOPEMEKLIN	Adebayo 44 vd fumble recovery (SHELLEY	Andrew

10:28 MM - SÖREMEKUN, Adebayo 44 yd fumble recovery (SHELLEY, Andrew kick)
03:35 DSDU - JASMIN, Chaes 5 yd run (BARON, John kick), 14-75 6:53
03:45 NM - SHELLEY, Andrew 41 yd field goal, 4-8 0:37
08:9 DSDU - WASHINGTON, 1.3 4yd run (BARON, John kick), 2-43 0:33
02:15 NM - UMEH, Anselem 12 yd pass from GERHART, Coltin (SHELLEY, Andrew kick blockd), 2-13 0:42
10:70 NM - HART-JOHNSON, Delane 4 yd pass from GERHART, Coltin (SHELLEY, Andrew kick), 11-57 6:14
07:29 SDSU - WARRING, Kahale 19 yd pass from GERHART, Coltin (SHELLEY, Andrew kick), 11-57 6:14
07:29 SDSU - WARRING, Kahale 19 yd pass from CHAPMAN, C. (BARON, John kick), 5-75 2:38
01:52 SDSU - WARRING, Kahale 19 yd pass from CHAPMAN, C. (BARON, John kick), 5-75 2:38

	SDSU	NM
FIRST DOWNS	17	11
RUSHES-YARDS (NET)	40-161	37-101
PASSING YDS (NET)	240	41
Passes Att-Comp-Int	25-17-0	20-9-1
TOTAL OFFENSE PLAYS-YARDS	65-401	57-142
Fumble Returns-Yards	0-0	1-44
Punt Returns-Yards	4-54	2-12
Kickoff Returns-Yards	0-0	0-0
Interception Returns-Yards	1-2	0-0
Punts (Number-Avg)	6-42.7	8-43.5
Fumbles-Lost	3-3	1-0
Penalties-Yards	9-80	2-30
Possession Time	32:21	27:39
Third-Down Conversions	7 of 16	4 of 14
Fourth-Down Conversions	1 of 1	0 of 1
Red-Zone Scores-Chances	3-3	2-2
Sacks By: Number-Yards	6-28	3-16

RUSHING: San Diego State-WASHINGTON, J. 11-95; JASMIN, Chase 12-40; BELL, Chance 7-23; BYRD, Jorda 4-10; AGNEW, Ryan 3-6; TEAM 2-minus 3; CHAPMAN, C. 1-minus 10. New Mexico-VIGILANT, Daevon 11-45; OWENS, Tyrone 3-6; GERMART, Coltin 4-18; SHULER, Zahneer 4-2.

PASSING: San Diego State-CHAPMAN, C. 13-19-0-182; AGNEW, Ryan 4-6-0-58. New Mexico-GERHART, Coltin 9-20-1-41

RECEIVING: San Diego State-WARRING, Kahale 5-61; WILSON, Tim 3-63; DEDEAUX, Ethan 2-38; MACKLIN, Isiah 2-27; HOUSTON, Parker 2-17; KOTHE, Elijah 1-24; WASHINGTON, J. 1-6; BUSBEE, BJ 1-4. New Mexico-HART-JOHNSON, Delane 2-10; GRIFFIN IV, Jay 2-10; SHULER, Zahneer 2-2; UMEH, Anselem 1-12; LILLY, Elijah 1-12; OWENS, Tyrone 1-minus 5.

INTERCEPTIONS: San Diego State-BARCOO, Luq 1-2. New Mexico-None.

FUMBLES: San Diego State-BYRD, Jordan 1-1; WASHINGTON, J. 1-1; AGNEW, Ryan 1-1. New Mexico-SHULER, Zahneer 1-0.

San Diego State (7-2,4-1) vs. New Mexico (3-6,1-4) Date: Nov 03, 2018 • Site: Albuquerque, N.M. • Stadium: Dreamstyle Stadium Attendance: 14646

Kickoff time: 8:17 pm • End of Game: 11:32 • Total elapsed time: 3:15 Officials: Referee: Cal McNelli; Umpire: Michael Henders; Linesman: Tim Crowley; Line judge: Steve Hoslett; Back judge: Alvim Moore; Field judge: Robert Asel; Side judge: Mario Seneca; Center judge: Tim Davis; Temperature: 50 • Wind: 4 MPH • Weather: Cool

### Box Score (Final) Gildan New Mexico Bowl New Mexico vs Air Force (Nov 10, 2018 at USAF Academy, Colo.)

Score by Quarters	1	2	3	4	Total
New Mexico	0	17	7	0	24
Air Force	7	14	14	7	42

Scoring play

3 AF - MALLARD, Christ 16 yd run (KOEHNKE, Jake kick), 10-75 4:26

3 AF - HAMMOND III, DJ 37 yd run (KOEHNKE, Jake kick), 4-68 1:24

NM - SHULER, Zahneer 3 yd run (SHELLEY, Andrew kick), 5-71 2:00

NM - VIGILANT, Daevon 11 yd run (SHELLEY, Andrew kick), 5-71 1:00

NM - VIGILANT, Daevon 11 yd run (SHELLEY, Andrew kick), 5-45 1:52

AF - REMSBERG, Kadin 54 yd run (KOEHNKE, Jake kick), 4-75 0:50

NM - SHELLEY, Andrew 21 yd field goal, 6-71 1:40

AF - WAGQUESPACK, Kad 43 yd pass from HAMMOND III, DJ (KOEHNKE, Jake kick), 9-94 4:57

AF - WAGQUESPACK, Kad 9 yd pass from HAMMOND III, DJ (KOEHNKE, Jake kick), 4-21 1:55

NM - BURRELL, Jalin 0 yd fumble recovery (SHELLEY, Andrew kick)

AF - FAGAIN, Cole 3 yd run (KOEHNKE, Jake kick), 6-75 2:59

	NM	AF
FIRST DOWNS	14	27
RUSHES-YARDS (NET)	36-119	67-478
PASSING YDS (NET)	186	145
Passes Att-Comp-Int	18-13-1	6-5-0
TOTAL OFFENSE PLAYS-YARDS	54-305	73-623
Fumble Returns-Yards	0-0	0-0
Punt Returns-Yards	0-0	15
Kickoff Returns-Yards	3-48	1-10
Interception Returns-Yards	0-0	1-0
Punts (Number-Avg)	7-50.1	2-43.0
Fumbles-Lost	2-1	4-3
Penalties-Yards	0-0	2-11
Possession Time	23:52	36:08
Third-Down Conversions	4 of 12	5 of 10
Fourth-Down Conversions	0 of 0	1 of 3
Red-Zone Scores-Chances	3-3	3-3
Cacke By: Number Varde	0.0	E 42

RUSHING: New Mexico-VIGILANT, Daevon 12-67; OWENS, Tyrone 8-47; SHULER, Zahneer 3-19; LILLY, Elijah 1-3; JONES, Sheriron 6-minus 6; GERHART, Coltin 6-minus 11. Air Force-HAMMOND III, D1 19-136; REMSERG, Kadin 6-99; FAGAN, Cole 17-98; BIRDOW, Taven 13-85; SMITH, Andrew 2-26; MALLARD, Christ 2-18; SAUCIER, Joseph 2-8; PARTON, Colton 3-7; AMY, Garrett 1-3; STONER, Joshua 1-1; SANDERS, Geraud

PASSING: New Mexico-JONES, Sheriron 6-9-1-114; GERHART, Coltin 7-9-0-72. Air Force-HAMMOND III, DJ

RECEIVING: New Mexico-HART-JOHNSON, Delane 3-83; UMEH, Anselem 3-77; GRIFFIN IV, Jay 2-8; WILLIAMS, Marcus 1-7; HARRIS, Emmanuel 1-4; VIGILAMT, Daevon 1-4; OWENS, Tyrone 1-2; LILLY, Elijah 1-1. Air Force-WAGUESPACK, Kad 3-51; BENNETI, Marcus 1-54; LEWIS, Brandon 1-40.

INTERCEPTIONS: New Mexico-None Air Force-THEIL Grant 1-0

FUMBLES: New Mexico-OWENS, Tyrone 1-1; GERHART, Coltin 1-0. Air Force-HAMMOND III, DJ 2-2; FAGAN, Cole 1-1; MALLARD, Christ 1-0.

New Mexico (3-7,1-5) vs. Air Force (4-6,2-4)
Date: Nov 10, 2018 • Site: USAF Academy, Colo. • Stadium: Falcon Stadium Attendance: 23723

Kickoff time: 1:32 PM • End of Game: 4:40 • Total elapsed time: 3:08 Officials: Referee: Kevin Boitmann; Umpire: Mark Warner; Linesman: Greg Do Line judge: Carlos Owens; Back judge: M. Aaronian; Field judge: S. Meloncon; Side judge: Dave Curshman; Center judge: Tyree Walton;



### Game 11: 11/16/2018 Albuquerque, N.M. Att: 16,883

ALBUQUERQUE, N.M. --- A key second quarter turnover when UNM had the ball with a chance to tie turned into a critical defensive score for Boise State as the No. 23/24 Broncos seemingly turned every small Lobo mistake into points as they defeated New Mexico 45-14 at Dreamstyle Stadium. The loss spoiled the record-breaking night of Aaron Jenkins, who set the UNM games played and games started.

The Lobos played well, but every mistake the team made seemingly was magnified by the Broncos, who forced three turnovers in Lobo territory, turning all into points. The Broncos also took advantage of a roughing the kicker penalty to score another touchdown, and UNM missed a field goal. The three turnovers led to 21 points.

The Broncos scored on their first two possessions of the game as Sean Modster, who had a career-night with nine catches for 129 yards and three touchdowns, caught a pair of scoring tosses from Brett Rypien. The first was from 15 yards out at the 12:38 mark and the second was at the 2:21 mark of the opening quarter.

UNM was able to answer with an inventive drive that covered 75 yards. In it, UNM used both Sheriron Jones at quarterback, along with sophomore Bryson Carroll, who will redshirt the season, but was able to play due to the new rule allowing players to play up to four games. Carroll rushed twice to open the drive before Jones came in and completed it. The key play was a perfect pass to Delane Hart-Johnson that was ruled down just inches short of the goal line. Daevon Vigilant finished it off by crashing over from a yard out to make it 14-7.

UNM then got a defensive stop and set up shop at its 5-yard line after a Bronco punt, but on the second play, Zahneer Shuler was stripped of the ball by Desmond Williams, and he picked it up on the fly and scored from nine yards out to make it 21-7 Boise State.

UNM had a chance to cut into the lead, but missed its first field goal of the season, and Boise State responded with a field goal of their own just before halftime for a 24-7 lead. The Lobos, who had recovered three fumbles in three straight games, fumbled for a second time to open to second half, and BSU's Modster caught his third touchdown to cap that and make it 31-7.

The Lobos were able to cut into the lead when Marcus Hayes dazzled everyone with an electrifying 86-yard punt return for a touchdown, UNM's first punt return for a touchdown in 16 years. Hayes caught it at the 14-yard line, moved left, reversed field and was able to stay on his feet. He then cut up field and outraced everyone to the end zone.

UNM attempted an onside kick, but despite not getting it, the defense held. UNM's third turnover of the night, and first interception, led to an Alexander Mattison 41-yard touchdown run. The Broncos scored on an Andrew Van Buren 8-yard touchdown run with 1:14 left to cap the scoring.

# Game 12: 11/24/2018 Albuquerque, N.M. Att: 14,269

ALBUQUERQUE, N.M. --- Wyoming's defense turned in a stifling effort, limiting New Mexico to just 83 yards of total offense, and the Cowboys rolled up 366 yards on the ground as the visitors from Laramie achieved bowl eligibility with a 31-3 win at Dreamstyle Stadium. The loss dropped UNM to 3-9 for the second straight season.

The Lobos couldn't muster anything on offense for most of the day, with UNM going just 3-for-17 passing between Sheriron Jones, who played the first half, and Coltin Gerhart, who played the second half. UNM had just 49 yards rushing and 34 passing and only six first downs, three in the opening quarter.

After Wyoming got out to a 7-0 lead on its opening drive, UNM finally got into a rhythm offensively on its third drive, which started at the Lobo 10 after a punt. UNM got a third down conversion from Zahneer Shuler and a 15-yard run from Jones, and the Lobos moved the ball to the Wyoming 40-yard line, but a pass to Dalene Hart-Johnson went incomplete on third-and-six and UNM punted the football

Wyoming pushed its lead to 14-0 on a Nico Evans 30-yard run, and the Cowboys got the ball back before an error gave UNM great field position. On a punt, Wyoming punter Dontae Crow dropped a snap, recovered and was tackled after a gain of five yards, giving the Lobos the ball at the Wyoming 31. A pass interference penalty set up UNM at the Wyoming 11-yard line, but the Lobos couldn't get it much closer than that. Andrew Shelley hit a 25-yard field goal to make it 14-3, and that's where it stood at the break.

UNM switched from Jones to Gerhart at quarterback, but things on offense didn't improve as UNM, which picked up 42 yards on 23 plays in the opening half, amassed just 41 yards on 28 plays in the second half. Wyoming put the game away with a 38-yard field goal by Cooper Rothe in the third guarter and then a pair of rushing touchdowns in the fourth. The first was from Austin Conway from 11 yards out, and the second was just 3:08 later on a Xazavian Holliday 20-yard run, his second score

Holliday ended the day with a career-best 192 yards rushing, and he was joined by Nico Evans, who had 142. Andrew Wingard finished the game with five tackles for Wyoming, and that gave him 454 for his career, tying the Mountain West career record for tackles, tying him with New Mexico linebacker Carmen Messina, who did it from 2008-11.

The game was Senior Day for the Lobos, who said good-bye to 22 seniors prior to kickoff.

# Box Score (Final) New Mexico Football #23 Boise State vs New Mexico (Nov 16, 2018 at Albuquerque, N.M.)

Qtr		Scoring play										
1st		BSU - MODS										
	02:21	BSU - MODS	ΓER, Sea	in 16 yd	pass fr	om RYP	IEN, E	Brett (H	OGGARTI	i, Hadei	n kick),	13-80 6:26
2nc		NM - VIGILAI										
		BSU - WILLIA							Haden kid	k)		
		BSU - HOGG										
3rd		BSU - MODS								Haden	kick), 7	-29 3:13
4th		NM - HAYES,										
	08:18	BSU - MATTI	SON, Ale	x 41 yd	run (H	OGGAR*	тн, на	den kid	k), 1-41	0:09		
	01:14	BSU - VAN B	JREN, A	. 8 yd rı	ın (HÖC	GARTH	, Hade	en kick)	, 7-51 4:	01		

FIRST DOWNS	30	15
RUSHES-YARDS (NET)	41-227	45-159
PASSING YDS (NET)	222	103
Passes Att-Comp-Int	27-17-0	14-8-1
TOTAL OFFENSE PLAYS-YARDS	68-449	59-262
Fumble Returns-Yards	1-9	0-0
Punt Returns-Yards	21	1-86
Kickoff Returns-Yards	0-0	1-13
Interception Returns-Yards	1-0	0-0
Punts (Number-Avg)	3-40.0	3-38.0
Fumbles-Lost	0-0	2-2
Penalties-Yards	5-30	4-41
Possession Time	30:56	29:04
Third-Down Conversions	4 of 10	4 of 10
Fourth-Down Conversions	0 of 0	1 of 2
Red-Zone Scores-Chances	5-6	1-2
Sacks By: Number-Yards	2-8	3-13

Score by Quarters

RUSHING: Boise State-MATTISON, Alex 20-145; HENDERSON, J. 3-25; VAN BUREN, A. 5-23; MAHONE, Robert 4-14; BOWENS, Billy 1-11; RYPIEN, Brett 7-6; SEIBOLD, Skyler 1-3. New Mexico-JONES, Sheriron 12-56; OWENS, Tyrone 14-41; CARROLL, Bryson 9-35; VIGILANT, Daevon 7-23; SHULER, Zahneer 3-4.

PASSING: Boise State-RYPIEN, Brett 17-27-0-222. New Mexico-JONES, Sheriron 8-13-1-103; CARROLL, Bryson 0-1-0-0.

RECEIVING: Boise State-MODSTER, Sean 9-129; MATTISON, Alex 3-40; THOMAS, CT 2-23; BLAKLEY, Chase 2-22; RICHARDSON, AI 1-8. New Mexico-HART-JOHNSON, Delane 4-77; MOLINA, Aaron 1-15; WILLIAMS, Marcus 1-9; HARRIS, Emmanuel 1-3; GRIFFIN IV, Jay 1-minus 1.

INTERCEPTIONS: Boise State-KANIHO, Kekaula 1-0, New Mexico-None

FUMBLES: Boise State-None. New Mexico-VIGILANT, Daevon 1-1; SHULER, Zahneer 1-1.

Boise State (9-2,6-1) vs. New Mexico (3-8,1-6)
Date: Nov 16, 2018 • Site: Albuquerque, N.M. • Stadium: Dreamstyle Stadium
Attendance: 16883

Kickoff time: 7:08 pm • End of Game: 10:26 • Total elapsed time: 3:18 Officials: Referee: Kevin Hassell; Umpire: Apollo Martin; Linesman: Jeff Hutcheon; Line judge: David Young; Back judge: Bobby Lynn; Field judge: Matt Binford; Side judge: Mark Graves; Center judge: Abram Anaya; Temperature: 48 • Wind: SW@2 • Weather: Clear

# Box Score (Final) New Mexico Football Wyoming vs New Mexico (Nov 24, 2018 at Albuquerque, N.M.)

Score by Quarters	1	2	3	4	Total
Wyoming	7	7	3	14	31
New Mexico	0	3	0	0	3

Qtr	Time	Scoring play
1st	12:44	WY - VALLADAY, X. 21 yd run (ROTHE, Cooper kick), 6-75 2:16
2nd	08:51	WY - EVANS, Nico 30 yd run (ROTHE, Cooper kick), 13-90 6:48
	03:08	NM - SHELLEY, Andrew 25 yd field goal, 4-23 2:02
3rd	05:00	WY - ROTHE, Cooper 37 yd field goal, 11-70 4:58
4th	12:32	WY - CONWAY, Austin 11 yd run (ROTHE, Cooper kick), 6-46 2:5
	09:24	WY - VALLADAY, X, 20 vd run (ROTHE, Cooper kick), 4-65 2:06

	WY	NM
FIRST DOWNS	20	6
RUSHES-YARDS (NET)	55-366	34-49
PASSING YDS (NET)	41	34
Passes Att-Comp-Int	17-4-0	17-3-1
TOTAL OFFENSE PLAYS-YARDS	72-407	51-83
Fumble Returns-Yards	0-0	0-0
Punt Returns-Yards	5-19	1-39
Kickoff Returns-Yards	0-0	2-34
Interception Returns-Yards	1-26	0-0
Punts (Number-Avg)	6-45.2	10-43.7
Fumbles-Lost	3-1	2-0
Penalties-Yards	5-47	2-20
Possession Time	34:33	25:27
Third-Down Conversions	7 of 15	1 of 13
Fourth-Down Conversions	0 of 1	0 of 1
Red-Zone Scores-Chances	3-4	1-1
Sacks By: Number-Yards	4-25	3-19

RUSHING: Wyoming-VALLADAY, X. 22-192; EVANS, Nico 19-142; VANDER WAAL, T. 9-16; CONWAY, Austin 1-11; CROW, Dontae 1-5; EBERHARDT, A. 1-1; BRENTON, Brett 1-0; TEAM 1-minus 1. New Mexico-OWENS, Tyrone 12-18; JONES, Sheriron 6-17; CARROLL, Bryson 3-4; SHULER, Zahneer 3-4; GERHART, Coltin 8-4; VIGILANT, Daevon 1-3; LILLY, Elijah 1-minus 1.

PASSING: Wyoming-VANDER WAAL, T. 4-17-0-41. New Mexico-GERHART, Coltin 2-14-1-31; JONES, Sheriron 1-3-0-3.

RECEIVING: Wyoming-ISMAIL JR, R. 1-15; CONWAY, Austin 1-12; MAYFIELD, Tyree 1-8; PRICE, James 1-6. New Mexico-SOMOYE, Anu 1-19; OWENS, Tyrone 1-12; HARRIS, Emmanuel 1-3.

INTERCEPTIONS: Wyoming-HALL, Tyler 1-26. New Mexico-None.

FUMBLES: Wyoming-VANDER WAAL, T. 2-1; VALLADAY, X. 1-0. New Mexico-GERHART, Coltin 2-0.

Wyoming (6-6,4-4) vs. New Mexico (3-9,1-7)
Date: Nov 24, 2018 • Site: Albuquerque, N.M. • Stadium: Dreamstyle Arena Attendance: 14269

Kickoff time: 12:38 pm • End of Game: 3:19 • Total elapsed time: 2:41 Officials: Referee: Steve Baron; Umpire: Bill Bishop; Linesman: George Kline judge: Dohn Klimer; Back judge: Dave Baldwin; Field judge: Kirk Wisr Side judge: Rock Ockey; Center judge: Corey Long; Temperature: 61 • Wind: 8 MPH • Weather: Sunny