THE UNICERSITY OF NEU MEXICO2017-18 MEN'S BASKETBALLWAC Champions: 1964, 1968, 1974, 1978, 1993, 1994, 1996
Six Mountain West Tournament Championships:
2005, 2009, 2010, 2012, 2013, 2014

			_		1				w Novice State
D	2017-18 SC	-		Ga	me 1	D: New M	iexico v	'S NE	w Mexico State
DATE Oct. 27	OPPONENT BYU (Exhibition)	TV ·	<u>Тіме (МТ)</u> L, 79-73		🚺 Ne	w Mexic	0		Media Information
Nov. 11 Nov. 14	Northern N.M.	MWN	W, 147-76 W, 102-71			bos		Loca	Off:
Nov. 21	Tennessee Tech	MWN	L, 104-96	Conferenc	e:	M Paul W	lountain West	Live	acity:15,411 TV:ESPN3
2017 Em <i>Nov. 24</i>	erald Coast Classic, N vs. TCU	Niceville, Fla. CBSSN	L, 69-67	Record at	JNM:		(First Season)	Play	-By-Play Trey Bender yst Richie Schueler
Nov. 25 2017 Mt Nov. 29 Dec. 2 Dec. 6 Dec. 19 Dec. 16 Dec. 22 Dec. 27 Dec. 30 Jan. 3 Jan. 6 Jan. 10 Jan. 13 Jan. 17 Jan. 20 Jan. 27	vs. Maryland Nest/Missouri Vall Evansville at UTEP at Colorado New Mexico State Arizona Rice Prairie View Air Force* at Nevada* at Boise State* San José State* Wyoming* at Fresno State* at UNLV* San Diego State*	ECC Web ey Challenge AT&TSN/RO CUSA.tv Pac-12 Net. ESPN3 CBSSN AT&TSN/RO AT&TSN/RO AT&TSN/RO	L, 80-65 OT W, 78-59 L, 88-76 L, 75-57 7 p.m. 6 p.m. OT 7 9.m. OT 7 p.m. 7 p.m. 7 p.m. 7 p.m. 5 p.m. 8 p.m. 8 p.m. 7 p.m.	Record: Conference Head Coar Record at Career Re • The Lo 49-48 • NMSU Diego, • While home	bos enter bo defens with 10:5 is coming 65-60. NMSU is 6 court adv	Western Athlet Western Athlet Chris Jans (Lou 	6-2 (0-0 WAC ic Conference ras College '91 (First Season 27-14 BOUT THE M me coming of e first 30 min but the Buffs st home loss Aggies have	Radi Play Anal Live Anal Live Anal Control	io:
Feb. 6 Feb. 10 Feb. 14 Feb. 20 Feb. 25 Feb. 28 Mar. 3 20 Mar. 7 Mar. 8	Boise State* at Air Forice* Utah State* at Wyoming*	ESPNU ESPN3 MWN AT&TSN/RC CBSSN AT&TSN/RC ESPN3 ip (Hosted by TBA	8 p.m. 2 p.m. 7 p.m. 00T 7 p.m. 12 p.m. 00T 7 p.m. 7 p.m. 7 p.m.	all rec Last ti Cente The Lo home The fin 21-9 v The Lo (14.9) The Ag	ord that ir ne the tw in Las Cru bos lead t The Lobo st meetin ctory for bos are le Chris Mc gies are a	ncludes five gar to teams met, t uces, N.M. the series betw s are 38-14 ove g between the the Lobos in La d by three play Neal (14.3) and	mes on the ro the Aggies each veen the team er the Aggies two squads v as Cruces. yers scoring in d Anthony Ma e players ave	ad. rned a 7 in The F vas on E n double this (11 raging d	December 22, 1904 and yielded a efigures including Sam Logwood
	MW Championshi		TBA	Proba	BLE ST	ARTERS (BASED ON LAS	T GAME)
(15,411 <i>italics</i> d *denote	enotes tournamen es Mountain West mes listed are Mou	it game	, 	Pos. No. G 1 G/F 2 G 3 F 5 G 31 OFF TH Pos. No. G/F 10 G/F 11 G/F 14 F/C 15	Name Chris McNe Sam Logwo Antino Jack Joe Furstin Troy Simon HE BEN Name Makuach M Jachai Simu Dane Kuipe Vladimir Pi	eal (Jr., 6-1) bod (Sr., 6-8) cson (Sr., 6-0) ger (Sr. 6-9) is (Jr., 6-3) ICH Maluach (Fr., 6-5) mons (Jr., 6-7) er (Jr., 6-7) nchuk (So., 6-10	PPG F 14.3 2 14.9 5 8.2 2 5.0 5 8.8 2 PPG F 6.8 2 3.6 1 5.3 3) 4.8 3	PG Al .4 3. .1 1. .2 3. .0 1. .9 1. .3 0. .3 0. .8 0. .6 1. .6 0.	PG Notable 4 42.6% FG, 76.5% FT, 31 asts. 7 48% FG, 79.6% FT, 6 steals 2 34.3% FG, 66.7% FT, 29 assists 9 81.0% FT, 45 rebs, 17 asts., 16 blks. 7 34.0% 3FG, 73.3% FT, 21 steals
					Connor Ma		9) N/A N		/A Iletic Communications

<u>BY THE NUMBERS (MW)</u>

2017-18	Stats through 12/7/	/17
Statistic	All Games - MW	MW Games
Scoring:	82.8 ppg - 3rd	N/A
Scoring Defense:	77.4 ppg - 11th	N/A
Scoring Margin:	+5.3 - 6th	N/A
Field Goal %:	.421 - 9th	N/A
Def. Field Goal %:	.452 - 10th	N/A
3-Point FG %:	.361 - 5th	N/A
Def. 3-Point FG %:	.374 - 10th	N/A
Free Throw %:	.747 - 2nd	N/A
Off. Rebounding%:	34.4 - 10th	N/A
Def. Rebounding%:	41.1 - 10th	N/A
Reb. Margin:	-6.7 rpg - 11th	N/A
Assists:	16.6 apg - 3rd	N/A
Turnover Margin:	+7.2 - 1st	N/A
Asst/TO Ratio:	1.2 A/TO - 3rd	N/A
Steals:	8.8 spg - T-1st	N/A
Blocks:	3.2 bpg - T-7th	N/A

Kenpom.com

Category	Offense	Defense	D-I Avg
Adj. Efficiency	101.4 212	102.6 150	103.4
Adj. Tempo	74.	0 37	70.2
Avg. Poss. Length	15.9 64	16.3 72	17.0
Fo	ur Factors		
Effective FG%:	46.6 285	53.1 243	50.8
Turnover %:	17.1 69	25.4 16	19.3
Off. Reb. %:	27.0 226	34.5 311	29.1
FTA/FGA:	31.0 252	45.6 324	34.5
Miscellan	eous Compo	onents	
3P%:	34.6 179	38.6 284	34.9
2P%:	41.9 333	50.7 197	49.9
FT%:	73.1 105	72.9 254	70.5
Block%:	11.5 281	7.9 216	9.4
Steal%:	8.0 123	9.4 116	8.7
Style	Componen	ts	
3PA/FGA:	47.7 17	34.4 83	37.5
A/FGM:	55 .1 112	53.1 195	52.7
Defensive Fingerprint:	Mostl	y Man	
Point Distribut	tion (% of to	otal points)	
3-Pointers:	42.6 17	28.5 243	31.1
2-Pointers:	37.8 345	47.7 231	49.6
Free Throws:	19.6 166	23.8 42	19.3
Streng	th of Sched	ule	
Components:	105.3 93	100.9 62	103.4
Overall:	+4.4	7 75	0.00
Non-conference:	+4.47 73		0.00
P	ersonnel		
Bench Minutes:	40.7	% 20	31.9%
Experience:	2.03	yrs 78	1.70
Minutes Continuity:	26.3	% 323	48.6%
Average Height:	77.1	" 131	76.8"

SCOUTING NMSU

The Aggies are 6-2 heading into Saturday's game coming off of their first home loss of the season, a 65-60 final to San Diego.

Last time the two teams met resulted in UNM's first loss of the season in game three. Three Aggies scored in double figures against the Lobo offense in Las Cruces including Zach Lofton (28), Sidy N'Dir (14) and Eli Chuha (13). The Aggies outrebounded UNM 50-25.

Big rebounder to watch for NMSU is Jemerrio Jones who averages 11.8 boards per game, helping NMSU's 41.2 rebounds per game average compared to just 34.4 for the Lobos.

NMSU is ranked ninth in the nation with an 11.5 rebounding margin. Individually, Jones is averaging 4.63 offensive boards which is ranked fourth in the country.

STATS STACK UP		
STATISTIC	UNM	NMSU
Scoring Offense	82.8	75.0
Scoring Defense	77.4	65.5
Scoring Margin	+5.3	+9.5
Field Goal Pct.	.421	.467
Field Goal Pct. Defense	.452	.416
<u>3-Point FG Pct.</u>	.361	.308
<u>3-Point FC Pct. Defense</u>	.374	.330
Free Throw Pct.	.747	.638
Rebounds per Game	34.4	41.2
Rebound Margin	-6.7	+11.5
Steals per game	8.8	4.8
Blocks per game	3.2	1.9
Assists per game	16.6	13.8
Turnovers per game	13.4	14.1
Turnover Margin	+7.2	+0.3
Assist/Turnover Ratio	1.2	1.0

SERIES HISTORY

The heat between the Lobos and the Aggies has been ongoing since the early 1900s with the first meeting between the two squads occurring on December 22, 1904. It was a 21-9 victory for UNM and was followed by seven consecutive victories for the Lobos. NMSU earned its first win over New Mexico on Feb. 11, 1916 and went on a 10-win streak before UNM reclaimed the crown with 19 straight. The squads have continued to battle it out.

Until last season, when UNM fell on December 10, the Lobos had won their last five straight meetings with the the Aggies. The Lobos also dropped their opener against the Aggies this season on the road in November.

<u>New Mexico Leads 121-98</u> Home 74-38, Road 46-60, Neutral 1-0

Date	Winner	Score	Location
11/17/17	NMSU	75-56	Las Cruces, N.M.
12/10/16	NMSU	84-71	Las Cruces, N.M.
11/18/16	UNM	72-59	Albuquerque, N.M.
12/16/15	UNM	79-61	Albuquerque, N.M.
11/15/15	UNM	83-74	Las Cruces, N.M.
12/20/14	UNM	69-67	Las Cruces, N.M.
12/3/14	UNM	62-47	Albuquerque, N.M.
12/17/13	NMSU	67-61	Albuquerque, N.M.
12/4/13	UNM	79-70	Las Cruces, N.M.
12/19/12	UNM	68-63	Las Cruces, N.M.
12/15/12	UNM	73-58	Albuquerque, N.M.
12/28/11	UNM	89-69	Las Cruces, N.M.
11/16/11	NMSU	62-53	Albugergue, N.M.
12/11/10	UNM	78-62	Albuquerque, N.M.

IT'S LIT IN THE PIT

The Lobos are performing considerably better at home this season than on the road. In Dreamstyle Arena, UNM is 3-1 with six players averaging in double figures including Chris McNeal (18.8), Sam Logwood (16.8), Troy Simons (15.0), Anthony Mathis (11.5),

• NEW MEXICO MEN'S BASKETBALL | WWW.GOLOBOS.COM | @UNMLOBOMBB •

NEW MEXICO NOTES

Antino Jackson (10.3) and Makuach Maluach (10.3).

As a team, UNM outscores its opponents at home by a 28.5 margin, shoots 50.3 percent from the floor and posts a 43.1 percentage from 3-point range.

Lobos in the nation

The Lobos are performing well in many categories in comparison to the rest of the nation's teams. Here is a look at where the Lobos stack up nationally in key categories:

- 4th turnover margin (7.2)
- 6th turnovers forced (20.67)
- 9th 3-point field goals per game (11.4)
- 24th steals per game (8.8)

Individuals:

- 23rd Anthony Mathis 3-point field goal percentage (50.0)
- 26th Troy Simons steals per game (2.33)

ABOUT THE 2017-18 LOBOS

The 2017-18 Lobos have just five returning student-athletes from the 2016-17 squad and feature an outstanding nine newcomers. Under first-year head coach Paul Weir, the Lobos look to improve on their 17-14 overall record last season, 10-8 in Mountain West play.

Top returners for the Lobos include lone regular starter Sam Logwood who averaged 7.3 points per game for a .449 field goal percentage and a .671 percentage from the free throw line. All four other Lobos to return to UNM this season played in at least 10 games, including junior Dane Kuiper who started 13 games, averging 6.0 points per game.

NEW COACH, NEW ERA

At the helm of the Lobos in the 2016-17 season will be head coach Paul Weir, officially named the 21st head coach in UNM men's basketball history on April 11, 2017. Weir spent the last season with New Mexico State where he finished 28-6 and led NMSU to a WAC Tournament Championship and an NCAA appearance. Weir is the first basketball coach to serve as the head coach for both New Mexico DI institutions.

BY THE NUMBERS

Here is what is returning and missing for the 2017-18 Lobos.					
Stat	. Returning	Lost	% Returning		
Points	598	1,685	26%		
Rebounds	312	759	29%		
Assists	93	327	22%		
Blocks	37	72	34%		
Steals	54	135	29%		
3-Pointers	39	106	27%		
Free Throws	145	437	25%		

LOBO TRANSFERS

Of the nine fresh faces to the UNM squad, the Lobos welcome in six new transfers, four of which will be eligible to compete in the 2017-18 season. Those that are eligible

			AIN WEST As of 12/8/		ī 5	
Place	School	MW	MW Pct.	Overall	Overall Pct.	Streak
	Boise State	0-0	0.000	8-1	0.889	W4
	Nevada	0-0	0.000	8-1	0.889	L1
	Fresno State	0-0	0.000	7-2	0.778	W5
	San Diego State	0-0	0.000	7-2	0.778	W2
	UNLV	0-0	0.000	7-2	0.778	W1
	Wyoming	0-0	0.000	6-3	0.667	L1
	Air Force	0-0	0.000	5-4	0.556	L1
	Utah State	0-0	0.000	5-5	0.500	W1
	Colorado State	0-0	0.000	4-5	0.444	L1
	New Mexico	0-0	0.000	3-5	0.375	L1
	San José State	0-0	0.000	2-6	0.250	L3

USA TODAY COACHES POLL

		Week 4	: As of :	12-4-2	017		
No.	School	Record	Pts.	1st	Prev.	Chg.	H/L
<u>No.</u> 1 2 3 4 5 6 7 8 9	Duke	10-0	798	30	1	0	1/1
2	Kansas	7-0	756	1 1	2 3	0	2/3
3	Michigan S	t 7-1	730		3	0	2/5
4	Villanova	8-0	710	0	4	0	3/6
5	Florida	5-1	629	0	6	1	6/7
6	Wichita St.	6-1	565	0	8 7	1 2 0	6/8
7	Kentucky	7-1	560	0	7		4/8
8	Notre Dam		552	0	5	-3	5/14
9	Texas A&M		537	0	10	1 1	10/NR
10	North Caro		516	0	11	1	9/11
11	Miami-Flor		483	0	13	2 3	11/13
12	Virginia	8-0	438	0	15	3	15/NR
13	Gonzaga	7-1	435	0	14	1	14/19
14	Xavier	7-1	381	0	20	6	14/20
15	Minnesota	8-1	335	0	12	-3	12/15
16	West Virgir		285	0	19	3	10/20
17	Arizona Sta		251	0	21	4	21/NR
17	Cincinnati	7-1	251	0	9	-8	9/13
19	Seton Hall	7-1	213	0	24	5 7 5	22/24
20	Texas Chris		153	0	27	7	
21	Purdue	8-2	143	0	26		16/NR
22	Baylor	5-2	123	0	16	-6	16/24
23	UCLA	7-1	80	0	25	2	18/25
24	Nevada	8-0	65	0	34	10	
25	So. Califorr	nia 4-2	62	0	18	-7	10/18

Others receiving votes: Texas Tech 61; Louisville 40; Creighton 36; Tennessee 24; Arizona 23; Oklahoma 19; Virginia Tech 19; Texas 18; Rhode Island 18; Texas-Arlingtor 15; Syracuse 13; Florida State 13; Saint Mary's 10; Butler 8; Michigan 7; Alabama 6; Georgia 4; Kansas State 4; Vermont 3; Missouri 2; Providence 2; San Diego State 1; Southern Methodist 1; Boise State 1; Washington State 1.

<u>ASSOCIATED PRESS POLL</u>

	As of	12-4-201	7	
No.	School	Record	Pts.	Prev. Rk.
1 2 3 4 5 6 7 8 9	Duke (65)	10-0	1625	1
2	Kansas	7-0	1525	2
3	Michigan State	7-1	1500	3
4	Villanova	8-0	1434	4
5	Florida	5-1 6-1	1301 1197	6
	Wichita State Texas A&M	7-0	1197	2 3 4 6 8 9 7 5
6	Kentucky	7-0	1174	9
ğ	Notre Dame	7-1	1156	5
10	Miami (FL)	7-0	1122	10
11	North Carolina	8-1	999	13
12	Gonzaga	7-1	856	15
13	Xavier	7-1	768	21
14	Minnesota	8-1	758	12
15	Virginia	8-0	728	18
16	Arizona State	7-0	609	20
17	Cincinnati	7-1	583	11
18 19	West Virginia	7-1 7-1	557 405	19 NR
20	Seton Hall TCU	8-0	405 311	23
20	Purdue	8-2	266	NR
22	Nevada	8-0	199	NR
23	Baylor	5-2	182	16
24	Tennessee	6-1	96	ŇŘ
25	Southern California	4-2	90	14

<u>mw preseason poll</u>

<u>Place</u>	School (1st Place Votes)	Points
1.	Nevada (19)	257
2.	San Diego State (2)	229
3.	Boise State (2)	211
4.	Fresno State	188
5.	Colorado State	154
6.	UNLV (1)	138
7.	Wyoming	133
8.	Utah State	102
9.	New Mexico	93
10.	San José State	41
11.	Air Force	38

I ADAC DECADD IIIUCH	מווכסמו ו	mm
LOBOS RECORD WHEN Overall	UVENHLL	<u> </u>
At home	3-1	0-0
On the road At neutral sites		
After a win	1-2	0-0
After a loss In overtime		
vs. ranked opponents		
In Cherry jerseys	0-4	0-0
In Silver jerseys In White jerseys	0-0	0-0
In Turquoise jerseys		0-0
Games decided by 1-4 points.	0-1	0-0
Games decided by 5-9 points . Games decided by 10-19 poin	0-1	0-0
Games decided by 10-19 points		0-0
Leading at half	3-1	0-0
Trailing at half	0-5	0-0
Tied at half	0-0	0-0
Shooting 50% or better	1-0	0-0
Shooting between 40-49.9% Shooting less than 40%		0-0
Opponent shoots 50% or bette	er0-4	0-0
Opponent shoots b/w 40-49.9 Opponent shoots b/w 30-39.9	9% 0-1 9%	0-0
Opponent shoots less than 30		
UNM higher FG%	3-0	0-0
Opponent higher FG%	0-6	0-0
FG% Tied UNM outrebounds	0-0 2-1	0-0
Opponent outrebounds	1-5	0-0
Rebounds tied UNM more made free throws		0-0
Opponent more made free thro	ows 1-3	0-0
Made free throws tied UNM 3FG% higher		
Opponent 3FG% higher	0-5	0-0
3FG% tied UNM has more fouls	0-0	0-0
Opponent has more fouls	1-0	0-0
Fouls are tied UNM more turnovers	0-1	0-0
Opponent more turnovers Turnovers tied	3-4	0-0
Turnovers tied	0-1	0-0
Scoring less than 50 points Scoring 50-59 points		
Scoring 60-69 points	0-2	0-0
Scoring 70-79 points Scoring 80-89 points		
Scoring 90-99 points	0-1	0-0
Scoring 100+ points Allowing 40 points or less		
Allowing 41-49 points	0-0	0-0
Allowing 50-59 points Allowing 60-69 points		
Allowing 70-79 points	2-2	0-0
Allowing 80-89 points	0-2	0-0
0 1		
On Monday On Tuesday	0-0	0-0
On Wednesday	1-1	0-0
On Thursday On Friday	0-2	0-0
On Saturday On Sunday	1-2	0-0
In November In December		
In January	0-0	0-0
In February In March	0-0 0-0	0-0

and will don the Lobo Cherry & Silver this season include junior Chris McNeal (Indian Hills), senior Antino Jackson (Akron), junior Jachai Simmons (Midland College) and junior Troy Simons (Polk State). The pair of transfers that will not see action this season is JaQuan Lyle (Ohio State) and Vance Jackson (UCONN) due to NCAA transfer rules.

Lobos on tu

The 2017-18 schedule includes many national and regional broadcasts of New Mexico basketball. The Lobos are currently slated for TV 22 times, including 13 of 16 Mountain West games. UNM had 22 of 26 UNM and MW controlled games selected for TV while three non-conference road games, at New Mexico State, at UTEP and at Colorado are expected to be broadcast as well. The Lobos will be on ATT SportsNet/ ROOT eight times, on CBS Sports Network five times, ESPN3 five times, and ESPNU and the Mountain West Network on Stadium once. Additionally, two games (at UNLV on January 17 and January 27 at home against Colorado State) are flex games that will be either on ESPNU or ESPN3.

THERE'S NO PLACE LIKE HOME

After two years as WisePies Arena - The Pit, the famous home of Lobo basketball has been given a new name. While it will still be referred to as "The Pit," this season will be the first that the Lobos will compete in "Dreamstyle Arena" as part of an exciting \$10 million agreement for naming rights by Dreamstyle Remodeling of both of UNM's largest-capacity athletic venues. In addition to the official renaming of the Lobo basketball arena, the UNM football stadium, formerly referred to as "University Stadium" is now officially named "Dreamstyle Stadium."

In conjunction with the new name, The Pit was given a new floor this season, featuring both "New Mexico" and "The Pit" on the baselines, the new university interlocking UNM logo, fresh Mountain West logos customized in the Lobo cherry and silver, cherry free throw lines and dual Dreamstyle Arena logos on both sides of center court.

"The Pit" is nationally recognized as one of the top basketball venues. Need more evidence? How about Sports Illustrated ranking it as one of the top 20 sporting venues, of any sport, in the world for the 20th century. The Pit is truly a special place, and it has created an unparalleled environment for the New Mexico men's basketball program. Since the Mountain West conference began in 1999-2000, New Mexico has ranked in the top two in home attendance among MW teams in every year except one, including 12 seasons as the top-ranked MW team in overall attendance.

Lobos from near and far

Just one Lobo on the 2017-18 roster hails from near as a New Mexico native, freshman Matt Vail. Of the remaining 13 players on the roster, two are from California (Joe Furstinger and Vance Jackson) and two more are from Indiana (Sam Logwood and JaQuan Lyle). That leaves nine players all from different states or countries.

The Lobo melting pot includes players from as close as Arizona (Connor McDougall) and Texas (Antino Jackson) and as far as Alaska (Dane Kuiper), New Jersey (Jachai Simmons), Oregon (Anthony Mathis), Pennsylvania (Troy Simons) and Tennessee (Chris McNeal).

Not only are the Lobos' home towns spread across the United States, but two come from overseas including freshmen Makuach Maluach from Sydney, Australia, and Vladimir Pinchuk from Schwelm, Germany.

STARTERS AND RECORDS (in order of appearance)

McNeal, Logwood, A. Jackson, Furstinger, Kuiper	2-2
McNeal, Logwood, Furstinger, Kuiper, Simons	1-2
McNeal, Logwood, Furstinger, Kuiper, Simmons	0-1
McNeal, Logwood, Furstinger, A. Jackson, Simons	0-1

THE 2017-18 NEW MEXICO LOBOS

NUMERICAL ROSTER

#	name	HT	POS	YR	EXP.	Hometown (Last School/Team)
0	Matt Vail	5-10	G	Fr.	HS	Grants, N.M. (Grants HS)
1	Chris McNeal	6-1	G	Jr.	TR	Jackson, Tenn. (Indian Hills)
2	Sam Logwood	6-8	G/F	Sr.	3L	Indianapolis, Ind. (La Lumiere HS)
3	Antino Jackson	6-0	G	Sr.	TR	Houston, Texas (Akron)
4	Mike Mondragon	6-3	G	R-Jr.	HS	Taos, N.M. (Highland HS)
5	Joe Furstinger	6-9	F	Sr.	3L Ra	ncho Santa Margarita, Calif. (Santa Margarita Cath. HS)
10	Makuach Maluach	6-5	G/F	Fr.	HS	Sydney, Australia (Newington College)
11	Jachai Simmons	6-7	G/F	Jr.	TR	Plainfield, N.J. (Midland College)
13	JaQuan Lyle	6-5	G	Jr.	TR	Evansville, Ind. (Ohio State)
14	Dane Kuiper	6-7	G/F	Jr.	2L	Wasilla, Alaska (Corona del Sol HS (Ariz.))
15	Vladimir Pinchuk	6-10	F/C	Fr.	HS So	hwelm, Germany (Maerkischies Gym. Schwelm)
22	Vance Jackson	6-9	F	So.	TR	Los Angeles, Calif. (UConn)
31	Troy Simons	6-3	G	Jr.	TR	Pittsburgh, Penn. (Polk State)
32	Anthony Mathis	6-3	G	Jr.	2L	West Linn, Ore. (West Linn HS)
55	Connor MacDougall	6-9	F	Sr.	1L	Tempe, Ariz. (South Mountain CC)

ALPHABETICAL ROSTER

#	name	HT	<i>P05</i>	YR	EXP.	<u>Hometown (Last School/Team)</u>
5	Joe Furstinger	6-9	F	Sr.	3L Ra	ncho Santa Margarita, Calif. (Santa Margarita Cath. HS)
3	Antino Jackson	6-0	G	Sr.	TR	Houston, Texas (Akron)
22	Vance Jackson	6-9	F	So.	TR	Los Angeles, Calif. (UConn)
14	Dane Kuiper	6-7	G/F	Jr.	2L	Wasilla, Alaska (Corona del Sol HS (Ariz.))
2	Sam Logwood	6-8	G/F	Sr.	3L	Indianapolis, Ind. (La Lumiere HS)
13	JaQuan Lyle	6-5	G	Jr.	TR	Evansville, Ind. (Ohio State)
55	Connor MacDougall	6-9	F	Sr.	1L	Tempe, Ariz. (South Mountain CC)
10	Makuach Maluach	6-5	G/F	Fr.	HS	Sydney, Australia (Newington College)
32	Anthony Mathis	6-3	G	Jr.	2L	West Linn, Ore. (West Linn HS)
1	Chris McNeal	6-1	G	Jr.	TR	Jackson, Tenn. (Indian Hills)
4	Mike Mondragon	6-3	G	R-Jr.	HS	Taos, N.M. (Highland HS)
15	Vladimir Pinchuk	6-10	F/C	Fr.	HS Sc	hwelm, Germany (Maerkischies Gym. Schwelm)
11	Jachai Simmons	6-7	G/F	Jr.	TR	Plainfield, N.J. (Midland College)
31	Troy Simons	6-3	G	Jr.	TR	Pittsburgh, Penn. (Polk State)
0	Matt Vail	5-10	G	Fr.	HS	Grants, N.M. (Grants HS)

<u>Star</u>	<u> (1) TERS RETURNING (1</u>	2													
No.	Name	Pos.	GP-GS	Pts.	Reb.	Ast.	FG%	FT%							
2	Sam Logwood	G/F	30-18	7.3	3.5	1.1	.449	.671							
OTHE	R LETTERWINNERS	RETUR	ning (4)												
No.															
5	Joe Furstinger	F	26-5	3.3	2.9	0.6	.528	.721							
14	Dane Kuiper	G/F	26-13	6.0	2.7	1.3	.435	.783							
32	Anthony Mathis	G	10-0	2.9	1.0	0.8	.400	1.000							
55	Connor MacDougall	F	27-0	4.0	1.9	0.1	.471	.815							
STAR	TERS LOST (4)														
No.	Name		GP-GS	Pts.	Reb.	Ast.	FG%	FT%							
4	Elijah Brown		31-27	18.8	5.2	3.1	.379	.827							
5	Jalen Harris		31-18	4.5	1.8	2.3	.439	.745							
11	Obij Aget		31-28	5.9	4.1	0.4	.609	.700							
32	Tim Williams		22-21	17.4	6.9	1.5	.562	.692							
отис	D I CTTCDIIIINNCDC		c) ncilica	mene (a)										

OTHER LETTERWINNERS LOST (5) NEWCOMERS (9) No. Name No. Name

1	Aher Uguak	0	Matt Vail	G	HS	
3	Jordan Hunter	1	Chris McNeal	G	TR	
21	Xavier Adams	3	Antino Jackson	G	TR	
24	Damien Jefferson	10	Makuach Malauch	G/F	HS	
30	Adam Cumber	11	Jachai Simmons	G/F	TR	
		13	JaQuan Lyle	G	TR	
		15	Vladimir Pinchuk	F/C	HS	
		22	Vance Jackson	F	TR	
		31	Troy Simons	G	TR	

PRONOUNCIATION GUIDE

3	ANTINO Jackson ANT-uh-no
4	Mike MONDRAGON mahn-dra-GONE (like cone)
5	Joe FURSTINGER FUR-sting-er
10	MAKUACH MALUACH muh-KWATCH mal-WATCH
11	JACHAI Simmons juh-KIE SIMM-uns
13	JAQUAN Lyle JAY-qwan
14	Dane KUIPER KIE-pur
31	Troy SIMONS SIGH-muns
55	Connor MACDOUGALL MACK-doo-gull

<u>BY ELIGIBILITY</u>

Sen	iors (4)
2	Sam Logwood G/F
3	Antino JacksonG
5	Joe Furstinger F
55	Connor MacDougall F
Juni	iors (6)
1	Chris McNealG
11	Jachai Simmons G/F
13	JaQuan LyleG
14	Dane Kuiper G/F
31	Troy SimonsJr.
32	Anthony Mathis Jr.
Sop	homores (1)
22	Vance Jackson F
Free	shmen (3)
0	Matt VailG
10	Makuach Maluach G/F
15	Vladimir PinchukF/C

Home State/Country

Ala	ska (1)
14	Dane Kuiper G/F
Aria	zona (1)
55	Connor MacDougall F
Cal	ifornia (2)
5	Joe Furstinger F
22	Vance Jackson F
Ind	iana (2)
2	Sam Logwood G/F
13	JaQuan LyleG
Nev	w Jersey (1)
11	Jachai Simmons G/F
Nev	w Mexico (2)
0	Matt VailG
4	Mike MondragonG
	egon (1)
32	Anthony MathisG
Per	insylvania (1)
31	Troy SimonsG
Ten	nessee (1)
1	Chris McNealG
Тех	as (1)
3	Antino JacksonG
	stralia (1)
10	Makuach Maluach G/F
Ger	many (1)
15	Vladimir PinchukF/C

Pos.

Exp.

HEAD COACH PAUL WEIR



Paul Weir 21st Head Coach in UNM Program History Career Record: 31-12

NOTEWORTHY :

- Named the 21st head coach in program history on April 11, 2017
- Spent last season at New Mexico State, finishing 28-6
- First basketball coach to serve as head coach for both New Mexico DI Insitutions
- Led NMSU to WAC Tournament Championship and NCAA Appearance
 - Married to Alma Weir and has one son, Theodore

COACHING EXPERIENCE Head Coach:

MORE NOTES ON COACH WEIR

New Mexico (2017-present) (3-6) New Mexico State (2016-17) (28-6)

Associate Head Coach:

New Mexico State (2007-16)

Director of Basketball Operations:

University of Iowa (2005-07)

Assistant Coach:

Northwestern State (La.) (2004-05)

ALMA MATER

York (2004)

TWITTER

Follow @Paul_Weir1

- Weir's 28 wins in 2016-17 were the most in Division I for first-year head coaches
- His 28-6 record as a first-year head coach tied for the 10th-most wins by a Division I head coach in NCAA history
- Among those 28 wins was a NMSU school record 20game winning streak that was at the time the longest in the nation
- Has three master's degrees in health and human performance, sports psychology and business administration. Currently working on his doctorate
- Played at York University and became starting pointguard for the Lions as a freshman
- Weir came to NM State in 2007 after two seasons as the director of basketball operations at Iowa, where he served under former Lobo head coach Steve Alford

WHAT THEY ARE SAYING ABOUT PAUL WEIR

"New Mexico got a guy in Paul Weir that has paid his dues, and immediately showed he can get things done as the head coach. This hire makes sense because Weir knows the landscape and the expectations at UNM. He's a guy who can coach, recruit and connect with players. That's rare these days." - Jeff Goodman, ESPN

"Paul Weir handled the transition from assistant coach to head coach about as smoothly as it can be handled -- winning 28 games in his first year after being promoted at New Mexico State. It was similar to what Brad Stevens did immediately after being promoted at Butler. So the Lobos have hired an accomplished coach with a great reputation." - Gary Parrish, CBS Sports

RECORD: ALL GAMES				OVERALL								AWAY NE				٩L	_					
			_			3-6			3-1			0-3				-2						
	CONFE			-		0-0			0-0			0-0				-0						
	NON-C	ONFE	RENC	,E		3-6			3-1			0-3			0	-2						
					Total		3-Poi	nt	F-Thro	W		Rebou	inds									
	layer	gp-gs	min		fg-fga	fg%		3fg%	ft-fta	ft%	off	def	tot	avg	pf	dq	а		blk	stl	pts	avg
	OGWOOD, Sam	9-9		25.1	47-98	.480	1-3	.333	39-49	.796	18	28	46	5.1	25	0	15	25	0	6	134	14.9
01 N	IcNEAL, Chris	9-9		28.3	40-94	.426	23-58	.397	26-34	.765	3	19	22	2.4	16	0	31	19	0	9	129	14.3
	IATHIS, Anthony	9-0		18.3	32-63	.508	26-52	.500	10-13	.769	2	10	12	1.3	24	2	11	6	1	6	100	11.1
	IMONS, Troy	9-4		20.3		.305	18-53	.340	11-15	.733	13	13	26	2.9	20	2	15	11	2	21	79	8.8
	ACKSON, Antino	9-5		20.9	24-70	.343	16-48	.333	10-15	.667	1	19	20	2.2	17	0	29	16	0	9	74	8.2
	IALUACH, Makuach	9-0		15.0		.632	4-8	.500	9-12	.750	11	10	21	2.3	14	0	8	13	3	4	61	6.8
	UIPER, Dane	9-8		19.3	15-50	.300	11-35	.314	7-8	.875	9	23	32	3.6	21	1	15	5	1	10	48	5.3
05 F	URSTINGER, Joe	9-9		21.9	14-42	.333	0-12	.000	17-21	.810	7	38	45	5.0	32	1	17	11	16	4	45	5.0
	INCHUK, Vladimir	9-0		17.8	18-28	.643	0-0	.000	7-15	.467	10	22	32	3.6	21	1	1	6	2	2	43	4.8
	IMMONS, Jachai	9-1	114	12.7	14-36	.389	4-16	.250	0-0	.000	7	9	16	1.8	10	0	7	8	4	8	32	3.6
	IONDRAGON, Mike	2-0	3	1.5	0-0	.000	0-0	.000	0-0	.000	0	0	0	0.0	0	0	0	0	0	0	0	0.0
T	eam										24	14	38					1				
Т	otal	9	1800		253-601	.421	103-285	.361	136-182	.747	105	205	310	34.4	200	7	149	121	29	79	745	82.8
С	pponents	9	1800		233-515	.452	65-174	.374	166-227	.731	104	266	370	41.1	185	-	126	186	31	61	697	77.4
				NINA		חר			Data	0	0000	opt							C			Λ ++
SCO	<u>A STATISTICS</u>			NM 745	OF ۵	97		_	Date 11/11/17		opon€ ∩otu				0		14/		Scor 147-7			<u>Att.</u> 695
	its per game			32.8	77				11/14/17	NORTHERN NEW MEXICO NEBRASKA-OMAHA				.0		W W		147-1			695 601	
	ring margin			+5.3		-			11/17/17			Mexico					L		56-7			839
FIEL	D ĞOALŠ-ATT		253-	601	233-5	15			11/21/17			SSEE					L		96-1(703
	d goal pct			421	.45				11/24/17	VS	TCU						L		67-6	9		000
	INT FG-ATT		103-		65-17				11/25/17		Mary						L		65-8			250
	bint FG pct			361	.37				11/29/17			VILLE					W		78-5			943
	FG made per game THROWS-ATT		136-	11.4 182	7 166-22	.2 77			12/2/17		UTEF						L		76-8			394
	e throw pct			747	.73				12/6/17 12/09/17			ado EXICO	ר א	тс			L	o.m.	57-7	5	6	610
	nrows made per game			15.1	18				12/16/17				531A					5.m. 5.m.				
	DUNDS			310	37				12/19/17		ICE							30 p.n	۱.			
	ounds per game			34.4	41	.1			12/22/17			E VIE\	N A&N	Ν				o.m.				
	ounding margin			-6.7		-			12/27/17	Al	R FOI	RCE					7 p	o.m.				
ASSI				149		26			12/30/17		Neva							o.m.				
	sts per game NOVERS			16.6 121	14 18	0 36			01/03/18			State						o.m.				
	novers per game			13.4	20				01/06/18 01/10/18	-	YOMI	Sé ST	AIE					o.m. o.m.				
Turr	nover margin			+7.2		-			01/13/18			no Stat	e					o.m.				
Assi	st/turnover ratio			1.2	0	.7			01/17/18		UNL\		.0					o.m.				
STEA	LS			79		51			01/20/18			EGO S	STATE	Ξ				o.m.				
	als per game			8.8		.8			01/27/18	C	OLOR	ADO	STATE	Ε			8 p	o.m.				
BLOO				29		31			01/31/18		Utah							o.m.				
	ks per game NDANCE		20	3.2 942	3 2209	.4			02/03/18			losé S						o.m.				
	ne games-Avg/Game			942 736	3-66				02/06/18 02/10/18		Air Fo	STATE	=					o.m. o.m.				
	tral site-Avg/Game		10	-	2-112				02/10/18			STATE						5.m. 5.m.				
						-			02/20/18		Wyor							o.m.				
		st 2nd		otals					02/25/18		NLV	3						p.m.				
		52 393		745					02/28/18			ado S					7 p	o.m.				
Орро	nents 34	14 353	5	697				*	03/03/18	FF	RESN	O STA	ΤE				7 p	o.m.				

* - Conference game

2017-18 Extended Season Statistics

RECORD: ALL GAMES CONFERENCE NON-CONFERENCE		<u>ov</u>	ERA 3-6 0-0 3-6			HOMI 3-1 0-0 3-1	Ε		AW 0- 0-	3 0			C)-2)-0)-2	<u>L</u>										
				Total		3-Poin	t	F-Thro	W		Rebo	unds													
## Player	gp-gs	min	avg	fg-fga	fg%	3fg-fga	3fg%	ft-fta	ft%	off	def	tot	avg	pf	dq	а	a/g	to	to/g	a/to	blk	blk/g	stl stl/g	pts	avg
02 LOGWOOD, Sam	9-9	226	25.1	47-98	.480	1-3	.333	39-49	.796	18	28	46	5.1	25	0	15	1.67	25	2.78	0.60	0	0.00	6 0.67	134	14.9
01 McNEAL, Chris	9-9	255	28.3	40-94	.426	23-58	.397	26-34	.765	3	19	22	2.4	16	0	31	3.44	19	2.11	1.63	0	0.00	9 1.00	129	14.3
32 MATHIS, Anthony	9-0	165	18.3	32-63	.508	26-52	.500	10-13	.769	2	10	12	1.3	24	2	11	1.22	6	0.67	1.83	1	0.11	6 0.67	100	11.1
31 SIMONS, Troy	9-4	183	20.3	25-82	.305	18-53	.340	11-15	.733	13	13	26	2.9	20	2	15	1.67	11	1.22	1.36	2	0.22	21 2.33	79	8.8
03 JACKSON, Antino	9-5	188	20.9	24-70	.343	16-48	.333	10-15	.667	1	19	20	2.2	17	0	29	3.22	16	1.78	1.81	0	0.00	9 1.00	74	8.2
10 MALUACH, Makuach	9-0	135	15.0	24-38	.632	4-8	.500	9-12	.750	11	10	21	2.3	14	0	8	0.89	13	1.44	0.62	3	0.33	4 0.44	61	6.8
14 KUIPER, Dane	9-8	174	19.3	15-50	.300	11-35	.314	7-8	.875	9	23	32	3.6	21	1	15	1.67	5	0.56	3.00	1	0.11	10 1.11	48	5.3
05 FURSTINGER, Joe	9-9	197	21.9	14-42	.333	0-12	.000	17-21	.810	7	38	45	5.0	32	1	17	1.89	11	1.22	1.55	16	1.78	4 0.44	45	5.0
15 PINCHUK, Vladimir	9-0	160	17.8	18-28	.643	0-0	.000	7-15	.467	10	22	32	3.6	21	1	1	0.11	6	0.67	0.17	2	0.22	2 0.22	43	4.8
11 SIMMONS, Jachai	9-1	114	12.7	14-36	.389	4-16	.250	0-0	.000	7	9	16	1.8	10	0	7	0.78	8	0.89	0.88	4	0.44	8 0.89	32	3.6
04 MONDRAGON, Mike	2-0	3	1.5	0-0	.000	0-0	.000	0-0	.000	0	0	0	0.0	0	0	0	0.00	0	0.00	0.00	0	0.00	0 0.00	0	0.0
Total	9	1800		253-601	.421	103-285	.361	136-182	.747	105	205	310	34.4	200	7	149	16.56	121	13.44	1.23	29	3.22	79 8.78	745	82.8
Opponents	9	1800		233-515	.452	65-174	.374	166-227	.731	104	266	370	41.1	185	-	126	14.00	186	20.67	0.68	31	3.44	61 6.78	697	77.4

2017-18 Season	Metrics
----------------	----------------

745

Score by Periods 1st 2nd Totals
 New Mexico
 352
 393
 745

 Opponents
 344
 353
 697

Opponents

##	Player	Min	AST%	EFG%	TS%	Usg%	DRB%	ORB%	TRB%
05	FURSTINGER, Joe	197	13.7	.333	.439	14.2	22.5	3.4	12.1
03	JACKSON, Antino	188	26.8	.457	.483	22.1	11.8	0.5	5.6
14	KUIPER, Dane	174	14.0	.410	.448	15.1	15.4	5.0	9.7
02	LOGWOOD, Sam	226	13.4	.485	.560	28.7	14.4	7.7	10.8
10	MALUACH, Makuach	135	11.3	.684	.705	18.7	8.6	7.9	8.2
32	MATHIS, Anthony	165	13.1	.714	.728	20.3	7.1	1.2	3.9
01	McNEAL, Chris	255	22.3	.548	.592	22.5	8.7	1.1	4.6
04	MONDRAGON, Mike	3	0.0	.000	.000	0.0	0.0	0.0	0.0
15	PINCHUK, Vladimir	160	1.1	.643	.621	11.4	16.0	6.1	10.6
11	SIMMONS, Jachai	114	10.6	.444	.444	17.3	9.2	6.0	7.4
31	SIMONS, Troy	183	14.5	.415	.446	24.4	8.3	6.9	7.5

Estimated possessions: 705.2 Team offensive rating (ORtg): 105.6 Team defensive rating (DRtg): 98.8

AST% - An estimate of the pct of teammate field goals assisted while on the floor

EFG% - Effective FG% (adjusts to include additional points from 3FGs)

TS% - True Shooting% (takes into account field goals, 3-point field goals, and free throws

Usg% - An estimate of the pct of team plays used while on the floor

DRB% - An estimate of the pct of available defensive rebounds grabbed while on the floor

ORB% - An estimate of the pct of available offensive rebounds grabbed while on the floor

TRB% - An estimate of the pct of all available rebounds grabbed while on the floor

2017-18 Team Game-by-Game

				Total		3-Point	ers	Free th	rows		Rebou	nds	[
Opponent	Date	Score		fg-fga	pct	3fg-fga	pct	ft-fta	pct	off	def	tot	avg	pf	а	t/o	blk	stl	pts	avg
NORTHERN NEW MEXIC	11/11/17	147-76	W	55-85	.647	18-39	.462	19-22	.864	13	32	45	45.0	21	40	18	6	22	147	147.0
NEBRASKA-OMAHA	11/14/17	103-71	W	34-77	.442	17-39	.436	18-24	.750	19	29	48	46.5	19	21	18	5	11	103	125.0
at New Mexico State	11/17/17	56-75	L	20-52	.385	6-20	.300	10-15	.667	9	16	25	39.3	22	5	17	1	2	56	102.0
TENNESSEE TECH	11/21/17	96-104	L	28-69	.406	16-39	.410	24-29	.828	11	21	32	37.5	26	19	14	6	7	96	100.5
vs TCU	11/24/17	67-69	L	23-67	.343	6-30	.200	15-18	.833	12	23	35	37.0	19	8	9	3	7	67	93.8
vs Maryland	11/25/17	65-80	L	21-63	.333	9-29	.310	14-14	1.000	13	15	28	35.5	26	12	13	2	7	65	89.0
EVANSVILLE	11/29/17	78-59	W	30-61	.492	11-27	.407	7-9	.778	9	21	30	34.7	21	23	11	4	9	78	87.4
at UTEP	12/2/17	76-88	L	21-56	.375	11-31	.355	23-35	.657	10	27	37	35.0	25	11	14	0	4	76	86.0
at Colorado	12/6/17	57-75	L	21-71	.296	9-31	.290	6-16	.375	9	21	30	34.4	21	10	7	2	10	57	82.8
New Mexico		745		253-601	.421	103-285	.361	136-182	.747	105	205	310	34.4	200	149	121	29	79	745	82.8
Opponents		697		233-515	.452	65-174	.374	166-227	.731	104	266	370	41.1	185	126	186	31	61	697	77.4

Games played: 9 Points/game: 82.8 FG Pct: 42.1 3FG Pct: 36.1 FT Pct: 74.7 Rebounds/game: 34.4 Assists/game: 16.6 Turnovers/game: 13.4 Assist/turnover ratio: 1.2 Steals/game: 8.8 Blocks/game: 3.2

2017-18 Opponent Game-by-Game

				Total		3-Point	ers	Free thr	ows		Rebou	nds								
Opponent	Date	Score		fg-fga	pct	3fg-fga	pct	ft-fta	pct	off	def	tot	avg	pf	а	t/o	blk	stl	pts	avg
NORTHERN NEW MEXIC	11/11/17	147-76	W	26-70	.371	6-21	.286	18-24	.750	13	17	30	30.0	20	16	33	0	13	76	76.0
NEBRASKA-OMAHA	11/14/17	103-71	W	22-57	.386	10-30	.333	17-26	.654	9	28	37	33.5	21	12	26	2	9	71	73.5
at New Mexico State	11/17/17	56-75	L	25-64	.391	4-20	.200	21-29	.724	25	25	50	39.0	19	14	14	2	6	75	74.0
TENNESSEE TECH	11/21/17	96-104	L	34-61	.557	12-22	.545	24-32	.750	9	30	39	39.0	25	23	17	4	13	104	81.5
vs TCU	11/24/17	67-69	L	28-59	.475	4-14	.286	9-17	.529	13	33	46	40.4	19	14	16	9	4	69	79.0
vs Maryland	11/25/17	65-80	L	24-46	.522	8-15	.533	24-27	.889	9	29	38	40.0	18	15	22	6	3	80	79.2
EVANSVILLE	11/29/17	78-59	W	19-52	.365	3-13	.231	18-23	.783	15	24	39	39.9	17	8	21	3	6	59	76.3
at UTEP	12/2/17	76-88	L	29-54	.537	9-24	.375	21-27	.778	2	31	33	39.0	25	10	14	0	4	88	77.8
at Colorado	12/6/17	57-75	L	26-52	.500	9-15	.600	14-22	.636	9	49	58	41.1	21	14	23	5	3	75	77.4
Opponents		697		233-515	.452	65-174	.374	166-227	.731	104	266	370	41.1	185	126	186	31	61	697	77.4
New Mexico		745		253-601	.421	103-285	.361	136-182	.747	105	205	310	34.4	200	149	121	29	79	745	82.8

Games played: 9 Points/game: 77.4 FG Pct: 45.2 3FG Pct: 37.4 FT Pct: 73.1 Rebounds/game: 41.1 Assists/game: 14.0 Turnovers/game: 20.7 Assist/turnover ratio: 0.7 Steals/game: 6.8 Blocks/game: 3.4

2017-18 Game-by-Game Highs

Opponent	Date	Score	Points	Rebounds	Assists	Steals	Blocked shots
NORTHERN NEW MEXICO	11/11/17	147-76	24-McNEAL, Chris	7-PINCHUK, Vladimir SIMONS, Troy	10-McNEAL, Chris	5-SIMONS, Troy	3-FURSTINGER, Joe
NEBRASKA-OMAHA	11/14/17	103-71	24-SIMONS, Troy	8-FURSTINGER, Joe	5-JACKSON, Antino	4-SIMONS, Troy	4-FURSTINGER, Joe
at New Mexico State	11/17/17	56-75	14-MATHIS, Anthony	7-LOGWOOD, Sam	2-LOGWOOD, Sam	1-SIMONS, Troy KUIPER, Dane	1-SIMONS, Troy
TENNESSEE TECH	11/21/17	96-104	29-McNEAL, Chris	9-FURSTINGER, Joe	6-McNEAL, Chris	2-KUIPER, Dane	4-FURSTINGER, Joe
vs TCU	11/24/17	67-69	27-LOGWOOD, Sam	7-FURSTINGER, Joe	2-FURSTINGER, Joe McNEAL, Chris	3-SIMONS, Troy	3-FURSTINGER, Joe
vs Maryland	11/25/17	65-80	19-McNEAL, Chris	8-KUIPER, Dane	3-JACKSON, Antino	2-SIMMONS, Jachai	1-SIMONS, Troy SIMMONS, Jachai
EVANSVILLE	11/29/17	78-59	14-LOGWOOD, Sam SIMONS, Troy	5-LOGWOOD, Sam FURSTINGER, Joe	10-JACKSON, Antino	3-SIMONS, Troy	2-FURSTINGER, Joe
at UTEP	12/2/17	76-88	22-LOGWOOD, Sam	8-SIMONS, Troy	4-LOGWOOD, Sam	2-JACKSON, Antino	None
at Colorado	12/6/17	57-75	15-MATHIS, Anthony	7-FURSTINGER, Joe	3-McNEAL, Chris	3-SIMONS, Troy	1-MALUACH, Makua KUIPER, Dane

LAST TIME OUT

DEC. 6 2017 · NEW MEXICO 57, COLORADO 75 · Boulder, Colo.

Lobos Defeated at Colorado in Second Half

BOULDER, COLO. --- Despite a strong first-half performance, The University of New Mexico men's basketball team suffered a 75-57 loss on the road at Colorado on Wednesday night, letting a two-point halftime margin slip away over the final 10 minutes of the game.

Junior Anthony Mathis led the Lobos (3-6) with 15 points, just one shy of his career-high, as the only Lobo to score in double figures. Mathis went for 5-for-9 from the field including 3-for-6 from three and 2-for-3 from the free throw line.

The Lobos started out strong, turning the Buffalos (7-1) over three times in just the first three minutes, exhibiting an outstanding defense that burst on the scene with arguably the most energy and intensity it has had all season. UNM held the Buffs scoreless for the first two minutes of the game and eventually forced 23 turnovers.

"I think defensively, it was a little bit of a step forward for us tonight, particularly the first 28-29, actually 31-32 minutes," head coach Paul Weir said. "I thought our defensive energy was really good and man if we could just find a way to convert some layups and some free throws I really think it would put us over the top."

The Lobos struggled from the floor going 21-for-71 for a season-low 29.6 percent field-goal percentage while shooting 29.0 percent from three (9-31) on the night.

"We got a lot of really good looks I thought around the rim, (Colorado) just did a really good job of protecting the glass," Weir said. "When you get 20 more shots than your opponent, you usually feel really good about what you did, but we just weren't able to convert a lot of shots around the rim."

The Buffalos shot 50 percent from the floor (26-52) and 60 percent (9-15)

from three, taking advantage of their opportunities. CU slowly gained an 11-point lead midway through the first half, but the resilient Lobos went on an 11-2 run to erase the advantage, cutting the Buffalo lead to one, 29-28 with 1:58 left in the first half. The run was capped by a Mathis three and a dunk by freshman Makuach Maluach.

A 3-pointer from junior Troy Simons tied it up at 33 apiece with 43 seconds on the clock and the Buffs put in one more to make it 35-33 at the half.

Maluach nearly tied it up again, attempting to toss in a layup just before the buzzer, but the clock expired just before the shot went in.

The Lobos kept the game close early in the second half, continuing the momentum from the first. A dunk by senior Joe Furstinger tied it up at 35-35 and UNM held the Buffs within six points until the 9:29 mark when Colorado's McKinley Wright hit a jumper to extend the CU lead to eight, 56-48.

Despite a follow-up three from Mathis to cut it back to five, the Buffs took off from there and finished 19-9 for the 18-point victory that included a last-second three from Dominique Collier.

Despite the loss, the Lobos led in several statistical categories including points in the paint (31-30), points off of turnovers (28-7), second-chance points (9-8), fast-break points (11-6) and bench points (36-35).

The Lobos, previously ranked 17th in the nation in free throw percentage, shot a season-low 37.5 percent from the stripe (6-16).

"I think we played with a lot of energy in both halves," Mathis said. "I just think it was a matter of shots going in (in the first half) and then shots not going in (in the second half). Overall I think we played really hard, we're taking steps, it's just one step at a time."

The Lobos look to rebound when they take on New Mexico State in the in-state rivalry rematch at Dreamstyle Arena - The Pit on Saturday night. Tip off is scheduled for 7:02 p.m. on ESPN3.

	ALC:	C C	fficial E			e Game ' o vs Co			al S	tatistic	S				ĬI.	
.			12/6			, Colo. (Co			Cer	iter)						
-		**														
	Ne	w Mexico 57 • 3-6														
1				Total	3-Ptr			ound								
1	##	Player		FG-FGA	FG-FGA	FT-FTA	Off I	Def 1		PF	TP		TO	Blk	Stl	Min
1	01	McNEAL, Chris	*	1-6	0-3	2-3	0	2	2	1	4	3	2	0	0	25
1	02	LOGWOOD, Sam	*	1-7	0-0	0-2	0	3	3	3	2	1	1	0	0	18
1	03	JACKSON, Antino	*	2-8	2-7	0-0	0	1	1	3	6	1	1	0	2	23
1		FURSTINGER, Joe	*	2-7	0-1	2-5	1	6	7	4	6	0	0	0	1	32
1	31		*	1-14	1-9	0-2	0	1	1	1	3	2	0	0	3	23
	10			3-8	0-0	0-1	3	2	5	2	6	2	1	1	1	19
1	11	SIMMONS, Jachai		3-7	1-3	0-0	2	1	3	1	7	0	0	0	1	12
e	14	KUIPER, Dane		2-3	2-2	0-0	1	2	3	5	6	1	0	1	1	13
1	15	PINCHUK, Vladimir		1-2	0-0	0-0	0	0	0	1	2	0	0	0	0	14
	32	MATHIS, Anthony		5-9	3-6	2-3	1	1	2	0	15	0	2	0	1	21
		Team					1	2	3							
1		Totals		21-71	9-31	6-16	9	21	30	21	57	10	7	2	10	200
		6 % 1st Half: 12-37 32.4%			34 26.5		ne: 2									Deadball
		6 % 1st Half: 6-16 37.5% 7 % 1st Half: 3-6 50.0%		I half: 3- I half: 3-	15 20.0 10 30.0		ne: 9 ne: 6	9-31 5-16		.0% .5%					R	ebounds 2
		70 ISCHAIL 3-0 30.07	0 2110	i iiaii. 5	10 50.0	Gan	ie. (-10	57	. 5 70						-
	Co	lorado 75 • 7-1														
1				Total	3-Ptr			ound								
1	##	Player		FG-FGA	FG-FGA	FT-FTA	Off I	Def 1	Γot	PF	TP		TO	Blk	Stl	Min
1	05	Brown, Deleon	*	3-4	2-2	1-2	0	0	0	1	9	3	5	1	0	23
1	11	Nikolic, Lazar	*	3-5	1-2	0-2	1	7	8	2	7	2	2	0	0	27
1	24	King, George	*	3-6	1-2	3-3	2		11	5	10	1	4	1	0	21
-	25	Wright, McKinley	*	5-10	0-1	2-2	3		10	0	12	4	5	1	0	35
	35	Walton, Dallas	*	1-3	0-0	0-0	2	6	8	5	2	2	2	1	1	15
	00			2-5	1-2	1-2	0	6	6	1	6	0	0	0	1	15
1	01			0-2	0-0	1-2	1	1	2	0	1	0	1	0	0	13
· 1				4-7	1-1	0-1	0	5	5	0	9	0	3	0	0	17
		Collier, Dominique		4-8	2-3	6-8	0	2	2	3	16	2	0	0	0	18
	23			1-2	1-2	0-0	0	3	3	4	3	0	1	1	1	16
		Team					0	3	3							
		Totals		26-52	9-15	14-22	9	49	58	21	75	14	23	5	3	200
	FG	6 % 1st Half: 12-26 46.29	6 2nd	half: 14	-26 53.8	% Gan	ne: 2	6-52	50	.0%					C	eadball
	3FG	6 % 1st Half: 4-8 50.0%	6 2nd		-7 71.4		ne: 9								R	ebounds 4
	FT	% 1st Half: 7-12 58.3%	6 2nd	half: 7-	10 70.0	1% Gan	ne: 1	4-22	63	.6%						4
	Offic	ials: Verne Harris, Gregory	Nixon	Michael (Greenstei	n										
	Tech	nical fouls: New Mexico-No														
	Atte	ndance: 6610														
	Sco	re by periods	1st	2nd To	otal					In	Of	f	2nd	Fa	et	
		/ Mexico	1st 33		57			Points	5	Paint	0r T/0		2nd Chance			Bench
t	-		35		75			NM		31	28	3	9	1	1	36
		orado	55	40 1				COLO		30	7		8	e	,	35
	Last	FG - NM 2nd-02:08, COLO 2nd	1-00:01							S	ore ti	ed - 3	2 time	s.		
, I	Large	est lead - NM None, COLO by 1	8 2nd-	00:01.									d - 0 t			
1	NM le	ed for 00:00. COLO led for 37:	30. Gar	me was tie	d for 02:3	0.										
1																

LAST TIME THEY MET ...

NOV. 17, 2017 · NEW MEXICO 56, NMSU 75 · Las Cruces, N.M.

Lobos Suffer First Loss in Defeat at NMSU

LAS CRUCES, N.M. --- In an arena full of palpable tension and in front of a crowd of angry Aggie fans, The University of New Mexico Lobos suffered their first loss of the season on the road at New Mexico State Friday night. While the Lobos kept the score in reach for the first two-thirds of the game, the Aggies pulled away, doubling their lead in the last five minutes and eventually dominating with a final score of 75-56.

Junior Anthony Mathis led the Lobos with 14 points on the night, just two shy of his career high of 16. He went 4-for-5 from the field including 3-for-4 from behind the arc and 3-for-4 at the free throw line.

As a team, the Lobos (2-1) shot slightly under NMSU (2-1) at 38.5 percent to 39.1 percent while the Aggies dominated the boards, collecting 50 rebounds split evenly between offensive and defensive. In comparison, UNM collected a total of 25, including nine offensive rebounds.

"Their dominance of the offensive glass set a tone, gave them a lot of energy, and we just couldn't overcome it," head coach Paul Weir said. "You've got to give New Mexico State a lot of credit, they just never allowed us to ever implement and do what we wanted to do, it just took the wind out of our sails.

"I think your first road game of the season is always a good measuring stick, to see where you're at, and now we have to learn and grow from it and just get better."

The Lobos dominated the first five minutes of play, getting out to a 8-1 lead before allowing NMSU its first bucket from the floor at the 15:49 mark. At that point, the Lobos led 8-3 with senior Sam Logwood accounting for six points.

	1	New Me	xico vs	re Game 5 New M 1t Pan A	lexio	o St	tate	Э]	Í	
New Mexico 56 • 2-1,	0-0 N	IWC												
· · · · · · ,		Total	3-Ptr		Ret	ound	ds .							
## Player		FG-FGA	FG-FGA	FT-FTA	Off	Def '	Tot	PF	TP	Α	TO	Blk	Stl	Min
02 LOGWOOD, Sam	f	4-13	0-1	0-2	3	4	7	3	8	2	5	0	0	33
05 FURSTINGER, Joe	f	1-3	0-1	2-2	0	1	1	4	4	0	0	0	0	21
01 McNEAL, Chris	g	3-8	1-4	3-3	1	3	4	2	10	1	3	0	0	29
 JACKSON, Antino KUIPER, Dane 	g	1-6 1-6	1-4	0-0	0	0	4	1	3	0	1	0	0	20 21
10 MALUACH, Makuach	g	1-0	1-1	0-0	0	0	0	2	3	0	2	0	0	9
11 SIMMONS, Jachai		1-1	0-0	0-0	0	0	0	1	2	0	0	0	0	15
15 PINCHUK, Vladimir		4-5	0-0	1-2	1	1	2	1	9	0	1	0	0	16
31 SIMONS, Troy		0-4	0-1	0-0	1	1	2	4	0	0	1	1	1	17
32 MATHIS, Anthony		4-5	3-4	3-4	0	1	1	3	14	1	2	0	0	19
Team					3	1	4							
Totals		20-52	6-20	10-15	9	16	25	22	56	5	17	1	2	200
FG % 1st Half: 12-24 50.09 3FG % 1st Half: 2-9 22.29 FT % 1st Half: 2-2 100.	% 2n	d half: 4	-28 28.6 -11 36.4 -13 61.5	4% Gar	ne: 2 ne: 1 ne: 1	6-20	30	.5% .0% .7%						Deadball ebounds 3
New Mexico State 75 •	2-1,													
		Total	3-Ptr			oouno								
## Player				FT-FTA			Tot	PF	TP	Α	TO		Stl	Min
10 Jones, Jemerrio	f	3-6	0-1	1-2	6		16	2	7	2	2	0	1	30
11 Wilkins, Johnathon	f	1-2	0-0	2-2	2	3	5	1	4	2	1	0	1	27
12 Harris, AJ 13 N'Dir, Sidy	g	0-8	0-3	0-0	1	3	4	4	0 14	2	2	0	1	21 30
23 Lofton, Zach	g	9-18	2-3	8-9	1	2	3	3	28	2	2	0	1	28
01 Buchanan, Shunn	9	0-1	0-1	1-2	0	0	0	1	1	2	1	0	1	15
02 Stewart, Wayne		0-0	0-0	0-0	0	0	0	0	0	0	0	Ō	0	1
03 Hadley, Gabe		0-0	0-0	0-0	0	0	0	0	0	0	0	0	0	1
05 Miles, Kortrijk		0-0	0-0	0-0	0	0	0	0	0	0	0	0	0	1
15 Garza, Joe		0-3	0-2	0-0	0	0	0	1	0	1	0	0	0	10
22 Chuha, Eli		4-9	0-1	5-8	5	2	7	4	13	0	2	0	0	16
24 Gordon, Leston		0-2	0-0	0-0	2	0	2	0	0	0	0	0	0	1
35 McCants, Johnny Team		4-5	0-0	0-0	2	3	5	1	8	1	1	0	0	19
Totals		25-64	4-20	21-29	25	-	50	19	75	14	14	2	6	200
FG % 1st Half: 12-34 35.39 3FG % 1st Half: 1-9 11.19 FT % 1st Half: 6-10 60.09	% 2n	d half: 13	3-30 43.3 -11 27.3	3% Gar 3% Gar	ne: 2 ne: 7 ne: 2	25-64 4-20	39 20	.1% .0% .4%	, 91			-		Deadball ebounds 6
Officials: Larry Spaulding, Mike Technical fouls: New Mexico-SI Jemerrio; Buchanan, Shunn. Attendance: 6839 1st half - 2:31: Technical Foul 2nd half - 6:07: Technical Foul 2nd half - 2:04: Technical Foul	MONS, #1(NM #10 (1	SU), #310 NMSU), #310	(UNM) 31 (UNM)											
Score by periods	1st		otal			Point	_	In	01		2nd		st	Derek
New Mexico	28		56			NM		Paint 24	T/ 1		hanc 5		0	Bench 28
New Mexico State	31	44	75			NMSU	J	38	16	5	23	:	2	22
Last FG - NM 2nd-04:29, NMSU 2n Largest lead - NM by 8 1st-15:01, NM led for 10:27 NMSU led for 28	NMSU I	oy 19 2nd-0	00:21. ed for 01·1	13					core ti ead ch					

Junior Chris McNeal followed with a three to continue to build the Lobo lead to eight (11-3). A 2:10 scoring drought ensued, interrupted by an Aggie free throw.

A 3-pointer by Sidy N'Dir at the 12:51 mark sparked an NMSU comeback that included two jumpers and two dunks within 2:18 to make it just a one-point lead for the Lobos, 16-15 - and that was when the momentum turned. Another dunk 20 seconds later began a 6-0 run for NMSU.

The Lobos battled back and a layup by freshman Vladimir Pinchuk made it a three-point game headed into halftime.

The Aggies opened the second half with a pair of threes to take a nine-point lead, the largest of the game and began to run away but the Lobos battled. UNM chipped away at a 12-point deficit with back-to-back threes in less than a minute from Mathis and freshman Makuach Maluach but NMSU pushed the lead back out to 10.

With just six minutes left and the Lobos down by just seven, 54-47, junior Troy Simons was ejected due to technical foul accumulation (two). A Lobo bench technical followed four minutes later and the Aggies put the game out of reach for the win.

UNM entered the game averaging 17.5 3-pointers and 44.5 field goals per game but managed just six and 20, respectively, on the night.

The Lobos will return home to Dreamstyle Arena - The Pit on Tuesday, Nov. 21 when they take on Tennessee Tech in non-conference action at 7 p.m. The game will be available to watch live on the Mountain West Network and will be broadcast on 770 KKOB-AM.

2017-18 OPPONENT NUMERICAL ROSTER/STATS

NEW MEXICO STATE 2017-18 ROSTER

1 Sh 2 W 3 Ga 5 Kc 10 Je 11 Jo 12 AJ 13 Sia 15 Jo 22 Eli	eyon Jones hunn Buchanan /ayne Stewart abe Hadley ortrijk Miles emerrio Jones hnathon Wilkins J Harris dy N'Dir e Garza i Chuha	Роз. 9	Ht. 6-1 6-0 6-3 6-3 6-4 6-5 6-10 5-9 6-2 6-2 6-7	Ht. 200 175 200 195 175 200 235 170 185 185 225	Yr. Jr. So. Jr. Fr. Fr. Sr. RSr. RSr. RJr. Sr. RJr.	Hometown (High School/Previous School(s) Dorchester, Mass. (Odessa College) Durant, Miss. (Northeast Mississippi CC) Philadelphia, Pa. (Lamar CC) Melbourne, Australia/Templestowe College Dallas, Texas (Lincoln HS) Memphis, Tenn. (Hill Junior College) Lille, France (La Lumiere HS) Dayton, Ohio (Ohio State) Cosne, Burgundy, France (West Oaks Academy) Las Cruces, N.M. (Las Cruces HS) Redlands, Calif. (Redlands East Valley HS)
		G				
		F				
		F				
12 AJ	J Harris	G	5-9	170	RSo.	Dayton, Ohio (Ohio State)
		G				
15 Jo	be Garza	G	6-0	185	Sr.	Las Cruces, N.M. (Las Cruces HS)
22 El	i Chuha	F	6-7	225	RJr.	
	ach Lofton	G	6-4	205	Gr.	St. Paul, Minn. (Texas Southern)
24 Le	eston Gordon	С	6-8	220	Jr.	Tunapuna, Trinidad and Tobago (Lee College)
35 Jo	hnny McCants	F	6-7	220	RFr.	Las Cruces, Ň.M. (Oñate HS)
Jo	Jo Zamora	G	6-2	175	Sr.	Oakland, Calif. (Utah)
С.	.J. Bobbitt	F	6-7	225	Jr.	Killeen, Texas (Denver)
Rc	obert Brown	F	6-9	238	Fr.	Dallas, Texas (Advanced Preparatory International)
Ja	ibari Rice	G	6-4	160	Fr.	Houston, Texas (Thurgood Marshall HS)

UPDATED NMSU 2017-18 STATISTICS

RECORD:	OVERALL	HOME	AWAY	NEUTRAL
ALL GAMES	6-2	5-1	1-1	0-0
CONFERENCE	0-0	0-0	0-0	0-0
NON-CONFERENCE	6-2	5-1	1-1	0-0

					Total		3-Poi	nt	F-Thro	W		Rebou	inds									
##	Player	gp-gs	min	avg	fg-fga	fg%	3fg-fga	3fg%	ft-fta	ft%	off	def	tot	avg	pf	dq	а	to	blk	stl	pts	avg
23	Lofton, Zach	8-7	232	29.0	48-93	.516	15-41	.366	30-40	.750	7	32	39	4.9	23	0	11	13	1	4	141	17.6
10	Jones, Jemerrio	8-8	214	26.8	39-80	.488	2-15	.133	9-20	.450	37	57	94	11.8	19	1	20	22	3	6	89	11.1
13	N'Dir, Sidy	8-8	235	29.4	29-59	.492	12-32	.375	10-16	.625	9	20	29	3.6	19	0	12	18	4	6	80	10.0
12	Harris, AJ	8-8	212	26.5	30-64	.469	12-34	.353	6-10	.600	2	10	12	1.5	17	0	29	12	0	7	78	9.8
22	Chuha, Eli	8-1	155	19.4	23-56	.411	4-12	.333	23-36	.639	19	24	43	5.4	21	1	4	12	2	3	73	9.1
11	Wilkins, Johnathon	8-7	146	18.3	21-37	.568	4-9	.444	4-5	.800	9	15	24	3.0	18	0	13	9	3	1	50	6.3
35	McCants, Johnny	8-0	125	15.6	17-23	.739	0-0	.000	3-7	.429	11	22	33	4.1	12	0	5	9	1	3	37	4.6
00	Jones, Keyon	5-0	71	14.2	7-19	.368	4-16	.250	2-2	1.000	1	14	15	3.0	8	0	4	3	1	7	20	4.0
01	Buchanan, Shunn	8-1	112	14.0	4-22	.182	2-7	.286	6-11	.545	1	13	14	1.8	8	0	8	7	0	1	16	2.0
03	Hadley, Gabe	6-0	35	5.8	3-11	.273	2-10	.200	0-0	.000	0	2	2	0.3	0	0	2	1	0	0	8	1.3
05	Miles, Kortrijk	5-0	12	2.4	2-2	1.000	0-0	.000	2-2	1.000	1	0	1	0.2	1	0	0	2	0	0	6	1.2
24	Gordon, Leston	5-0	8	1.6	1-4	.250	0-0	.000	0-0	.000	2	1	3	0.6	2	0	0	1	0	0	2	0.4
15	Garza, Joe	5-0	43	8.6	0-10	.000	0-9	.000	0-0	.000	0	2	2	0.4	8	0	2	2	0	0	0	0.0
	Team										6	13	19					2				
	Total	8	1600		224-480	.467	57-185	.308	95-149	.638	105	225	330	41.2	156	2	110	113	15	38	600	75.0
	Opponents	8	1600		182-437	.416	58-176	.330	102-152	.671	58	180	238	29.8	149	-	70	115	7	32	524	65.5

TEAM STATISTICS	NMSU	OPP	Date	Opponent		Score	Att.
SCORING	600	524	11/10/17	EAST CENTRAL UNIVERSITY	W	81-55	3920
Points per game	75.0	65.5	11/13/17	at Saint Mary's (CA)	L	74-92	2811
Scoring margin	+9.5	-	11/17/17	NEW MEXICO	W	75-56	6839
FIELD GOALS-ATT	224-480	182-437	11/22/17	COLORADO STATE	W	89-76	3883
Field goal pct	.467	.416	11/25/17	UTEP	W	72-63	6069
3 POINT FG-ATT	57-185	58-176	11/30/17	at UTEP	W	80-60	7078
3-point FG pct	.308	.330	12/03/17	PRAIRIE VIEW A&M	W	69-57	3591
3-pt FG made per game	7.1	7.3	12/6/17	SAN DIEGO	L	60-65	3798
FREE THROWS-ATT	95-149	102-152					
Free throw pct	.638	.671	* - WAC game				
F-Throws made per game	11.9	12.8	thito game				
REBOUNDS	330	238					

J FOINT I G-ATT	57-105	30-170
3-point FG pct	.308	.330
3-pt FG made per game	7.1	7.3
FREE THROWS-ATT	95-149	102-152
Free throw pct	.638	.671
F-Throws made per game	11.9	12.8
REBOUNDS	330	238
Rebounds per game	41.2	29.8
Rebounding margin	+11.5	-
ASSISTS	110	70
Assists per game	13.8	8.8
TURNOVERS	113	115
Turnovers per game	14.1	14.4
Turnover margin	+0.3	-
Assist/turnover ratio	1.0	0.6
STEALS	38	32
Steals per game	4.8	4.0
BLOCKS	15	7
Blocks per game	1.9	0.9
ATTENDANCE	28100	9889
Home games-Avg/Game	6-4683	2-4944
Neutral site-Avg/Game	-	0-0
Score by Periods 1st	2nd Totals	
New Mexico State 274	326 600	
Opponents 238	286 524	

OPPONENT'S LAST TIME OUT

DEC. 6, 2017 · NMSU 60, SAN DIEGO 65 · Las Cruces, N.M.

Aggies Suffer First Loss at Home

LAS CRUCES, N.M. – The New Mexico State men's basketball team saw its five-game win-streak snapped on Wednesday at the hands of West Coast Conference foe San Diego 65-60 inside the Pan American Center.

NM State was slow to start the game and trailed San Diego by a point in each of the first three media timeouts. The Aggies finally took the 23-20 lead at the final TV break with 3:52 left in the first half.

The back-and-forth continued the remainder of the first-half with neither team able to find their rhythm. The Aggies shot just 34.5-percent from the floor while the Toreros were just 38.5-percent from the field as both teams headed into the locker room tied at 29-29.

As sluggish as both teams were in the first half, they were both just as hot in the second half. The Aggies (6-2) and Toreros each went 4-of-5 from the floor in the opening 4:15 minutes of action. After a pair of free-throws from Johnathon Wilkins, three-straight buckets from San Diego gave the visitors a 45-40 lead – which forced Aggie head coach Chris Jans to call a timeout – and never relinquished its lead.

After cutting the USD lead to 46-45, a pair 3-pointers by the Toreros (6-2) pushed their lead to 52-45 with 10:58 left to play in the game. New Mexico State slowly, but surely, clawed its way back into the game and tied things up for the 11th time, 56-56, with 4:23 left on the clock after AJ Harris went coast-to-coast on a steal and completed the and-1.

	6/17 7:00 p.m. at Pa			n Cente	er										
Sa	n Diego 65 • 6-2														
			Total	3-Ptr		Rel	ooun	ds							
##	Player		FG-FGA	FG-FGA	FT-FTA	Off	Def	Tot	PF	TP	Α	то	Blk	Stl	Min
00	PINEIRO, Isaiah	f	7-10	2-4	7-9	0	6	6	4	23	3	4	0	2	34
20	NEUBAUER, Cameron	f	0-2	0-2	0-0	1	2	3	4	0	2	1	0	0	28
25	MASSALSKI, Yauhen	f	0-0	0-0	0-0	1	2	3	3	0	0	3	0	1	7
03		g	4-9	1-4	0-0	1	1	2	2	9	1	2	0	1	36
22	WRIGHT, Isaiah	g	6-14	4-9	1-1	0	8	8	3	17	3	6	0	0	37
01	WILLIAMS, Tyler		4-6	3-3	2-2	1	5	6	1	13	0	0	0	2	29
12	GRAY, Juwan		1-4	1-4	0-0	0	1	1	1	3	0	0	0	0	15
13	MARTINEZ, Jose		0-1	0-1	0-0	0	0	0	0	0	0	0	0	0	1
15	FLORESCA, Alex		0-0	0-0	0-0	1	0	1	3	0	3	0	0	0	13
	Team					1	0	1							
	Totals		22-46	11-27	10-12	6	25	31	21	65	12	16	0	6	200
3FG	% 1st Half: 10-26 38.5% % 1st Half: 6-16 37.5% % 1st Half: 3-5 60.0%	2nd	i half: 5	-20 60.0 -11 45.5 -7 100	6% Gan	ne: 2 ne: 1 ne: 1	1-27	40	.7%						Deadball ebounds 1
Ne	w Mexico State 60 •	6-2													
			Total	3-Ptr			ooun								
##	Player		FG-FGA	FG-FGA	FT-FTA	Off	Def	Tot	PF	TP	Α		Blk	Stl	Min
10	Jones, Jemerrio	f	5-13	1-4	3-6	4	7	11	0	14	3	3	0	1	31
11	Wilkins, Johnathon	f	2-5	0-1	2-2	1	0	1	1	6	1	0	0	0	16
12	Harris, AJ	g	1-5	0-4	1-3	0	0	0	3	3	3	1	0	1	29
13	N'Dir, Sidy	g	6-8	3-5	1-2	1	2	3	4	16	0	0	0	1	32
23	Lofton, Zach	g	2-12	0-6	4-4	2	4	6	1	8	2	2	0	0	38
00	Jones, Keyon		0-2	0-2	0-0	1	0	1	0	0	0	0	0	0	9
01	Buchanan, Shunn		0-1	0-0	0-0	0	1	1	1	0	1	0	0	0	11
22	Chuha, Eli		2-8	0-1	1-3	4	5	9	2	5	1	2	0	1	17
35	McCants, Johnny		4-4	0-0	0-0	3	0	3	3	8	0	2	0	1	17
	Team					0	0	0							
	Totals		22-58	4-23	12-20	16	19	35	15	60	11	10	0	5	200
3FG FT Offic Tech	W 1st Half: 10-29 34.5% W 1st Half: 3-17 17.6% W 1st Half: 6-8 75.0% ials: Brent Meaux, Roderick Noderick	2nd 2nd Dixor	i half: 1 i half: 6 n, Ryan M	cDaniel	% Gan % Gan	ne: 2 ne: 1	4-23	17	.4%						Deadball ebounds 3
	ndance: 3798														
	re by periods	1st		otal											
	Diego	29		55											
New	Mexico State	29	31	50											

Official Basketball Box Score -- Game Totals -- Final Statistics

However, a third triple from USD's Tyler Williams gave the Toreros momentum once again. Three missed baskets followed by an untimely turnover put San Diego ahead by 61-56. A 15-footer from Sidy N'Dir, who finished with a team-high 16 points on 6-of-8 shooting, brought the Aggies within 61-58 with 1:46 left to play.

An offensive board by Eli Chuha saw the redshirt junior get the put-back and cut it within 61-60 with 28 seconds remaining. A foul on the other end of the floor saw Isaiah Pineiro knock both free-throws down and handed NM State its first home loss this season.

Jemerrio Jones was the only other Aggie to reach double-figures, scoring 14 points while pulling down 11 rebounds with three assists. The senior now has five double-doubles on the season.

"We had a couple chances to get the crowd behind us and get a little bit of a lead," Jans said postgame. "And we weren't able to do that. We switched our defense up there midway through the second half and I thought it helped us get back in the game. But, we were never able to get over that hump. The crowd was trying to get us over that hump. We couldn't make the critical play to get the lead."

BY THE NUMBERS

The loss also snapped a 17-game home non-conference win-streak...the last time NM State lost a home non-conference game was to Wyoming on Dec. 13, 2015, 62-59...this was the first time this season NM State lost a game where its opponents had more turnovers, it was 3-0 on the year prior to Wednesday's loss.

UP NEXT

The Aggies now turn their focus on Battle of I-25 rival New Mexico. The two rivals are slated to square off in Dreamstyle Arena this Saturday, Dec. 9, at 7 p.m. on ESPN3. UNM is 3-6 on the year after its 75-57 loss at Colorado Wednesday night.

INSIDE THE NUMBERS

1 (0-1) 1 (1-0) 10 (3-7) 3 (3-0) 3 (1-2) 1 (0-1) 4 (1-3) 3 (2-1)
1 (1-0) 10 (3-7) 3 (3-0) 3 (1-2) 1 (0-1) 4 (1-3)
1 (1-0) 10 (3-7) 3 (3-0) 3 (1-2) 1 (0-1) 4 (1-3)
10 (3-7) 3 (3-0) 3 (1-2) 1 (0-1) 4 (1-3)
3 (3-0) 3 (1-2) 1 (0-1) 4 (1-3)
3 (3-0) 3 (1-2) 1 (0-1) 4 (1-3)
3 (3-0) 3 (1-2) 1 (0-1) 4 (1-3)
3 (1-2) 1 (0-1) 4 (1-3)
1 (0-1) 4 (1-3)
4 (1-3)
3 (2-1)
~ (~ /

		50	IJ'n	Π'n	٦	<i>]]</i> !	l¦{ľ	11 1	B	RE	akdi		
Total	1	2	3	4	5	6	7	8	9	10	11-15	16- 20	21+
Win	0	0	0	0	0	0	0	0	0	0	0	1	2
Loss	0	1	0	0	0	0	0	1	0	0	2	2	0

New Mexico - INDIVIDUAL GAME HIGHS

Points	29		McNEAL, Chris vs Tennessee Tech (11/21/17)
	27		LOGWOOD, Sam vs TCU (11/24/17)
	24		SIMONS, Troy vs Nebraska-Omaha (11/14/17)
	24		McNEAL, Chris vs Northern New Mexico (11/11/17)
	22		LOGWOOD, Sam at UTEP (12/2/17)
Field Goals Made	10		LOGWOOD, Sam vs TCU (11/24/17)
	8		LOGWOOD, Sam at UTEP (12/2/17)
	8		McNEAL, Chris vs Tennessee Tech (11/21/17)
	8		SIMONS, Troy vs Nebraska-Omaha (11/14/17)
	8		McNEAL, Chris vs Northern New Mexico (11/11/17)
Field Goal Att.	21		LOGWOOD, Sam vs TCU (11/24/17)
	16		McNEAL, Chris vs TCU (11/24/17)
	16		McNEAL, Chris vs Tennessee Tech (11/21/17)
	16		SIMONS, Troy vs Nebraska-Omaha (11/14/17)
FG Pct (min 5 made)	1.000	(7-7)	MALUACH, Makuach vs Northern New Mexico (11/11/17)
FG FCC (min 5 made)	1.000	(6-6)	PINCHUK, Vladimir vs Northern New Mexico (11/11/17)
3-Point FG Made		(0-0)	
S-POINT FG Made	7 6		McNEAL, Chris vs Tennessee Tech (11/21/17)
			SIMONS, Troy vs Nebraska-Omaha (11/14/17)
2 Deint FC Att	6		McNEAL, Chris vs Northern New Mexico (11/11/17)
3-Point FG Att.	11		McNEAL, Chris vs Tennessee Tech (11/21/17)
	11	(2, 2)	SIMONS, Troy vs Nebraska-Omaha (11/14/17)
3-Pt FG Pct (min 2 made)	1.000	(2-2)	KUIPER, Dane at Colorado (12/6/17)
	.800	(4-5)	MATHIS, Anthony vs Maryland (11/25/17)
Free Throws Made	10		LOGWOOD, Sam vs Nebraska-Omaha (11/14/17)
	9		LOGWOOD, Sam vs Tennessee Tech (11/21/17)
Free Throw Att.	11		LOGWOOD, Sam vs Tennessee Tech (11/21/17)
	11	()	LOGWOOD, Sam vs Nebraska-Omaha (11/14/17)
FT Pct (min 3 made)	1.000	(6-6)	McNEAL, Chris at UTEP (12/2/17)
	1.000	(5-5)	McNEAL, Chris vs Maryland (11/25/17)
	1.000	(5-5)	FURSTINGER, Joe vs Nebraska-Omaha (11/14/17)
	1.000	(4-4)	MATHIS, Anthony at UTEP (12/2/17)
	1.000	(4-4)	LOGWOOD, Sam vs Maryland (11/25/17)
	1.000	(4-4)	KUIPER, Dane vs Northern New Mexico (11/11/17)
	1.000	(3-3)	McNEAL, Chris at New Mexico State (11/17/17)
	1.000	(3-3)	JACKSON, Antino vs Northern New Mexico (11/11/17)
Rebounds	9		FURSTINGER, Joe vs Tennessee Tech (11/21/17)
	8		SIMONS, Troy at UTEP (12/2/17)
	8		KUIPER, Dane vs Maryland (11/25/17)
	8		FURSTINGER, Joe vs Nebraska-Omaha (11/14/17)
Assists	10		JACKSON, Antino vs Evansville (11/29/17)
	10		McNEAL, Chris vs Northern New Mexico (11/11/17)
Steals	5		SIMONS, Troy vs Northern New Mexico (11/11/17)
	4		SIMONS, Troy vs Nebraska-Omaha (11/14/17)
	4		MATHIS, Anthony vs Northern New Mexico (11/11/17)
Blocked Shots	4		FURSTINGER, Joe vs Tennessee Tech (11/21/17)
	4		FURSTINGER, Joe vs Nebraska-Omaha (11/14/17)
Turnovers	5		LOGWOOD, Sam vs Maryland (11/25/17)
	5		LOGWOOD, Sam at New Mexico State (11/17/17)
	5		FURSTINGER, Joe vs Nebraska-Omaha (11/14/17)
	5		JACKSON, Antino vs Northern New Mexico (11/11/17)
Fouls	5		KUIPER, Dane at Colorado (12/6/17)
	5		FURSTINGER, Joe at UTEP (12/2/17)
	5		MATHIS, Anthony vs Maryland (11/25/17)

UNM AND OPPONENTS TEAM HIGHS/LOWS

New Mexico - Team Game Highs

OPPONENT - TEAM GAME HIGHS

POINTS	147		NORTHERN NEW MEXICO (11/11/17)	POI
	103		NEBRASKA-OMAHA (11/14/17)	
	96		TENNESSEE TECH (11/21/17)	
	78		EVANSVILLE (11/29/17)	
	76		at UTEP (12/2/17)	
FIELD GOALS MADE	55		NORTHERN NEW MEXICO (11/11/17)	
	34		NEBRASKA-OMAHA (11/14/17)	FIE
FIELD GOAL ATTEMPTS	85		NORTHERN NEW MEXICO (11/11/17)	
	77		NEBRASKA-OMAHA (11/14/17)	FIE
FIELD GOAL PERCENTAGE	.647	(55-85)	NORTHERN NEW MEXICO (11/11/17)	
	.492	(30-61)	EVANSVILLE (11/29/17)	FIE
3 PT FIELD GOALS MADE	18		NORTHERN NEW MEXICO (11/11/17)	
	17		NEBRASKA-OMAHA (11/14/17)	3 P
3 PT FG ATTEMPTS	39		TENNESSEE TECH (11/21/17)	
	39		NEBRASKA-OMAHA (11/14/17)	3 P
	39		NORTHERN NEW MEXICO (11/11/17)	
3 PT FG PERCENTAGE	.462	(18-39)	NORTHERN NEW MEXICO (11/11/17)	3 P
	.436	(17-39)	NEBRASKA-OMAHA (11/14/17)	
FREE THROWS MADE	24		TENNESSEE TECH (11/21/17)	FRE
	23		at UTEP (12/2/17)	
FREE THROW ATTEMPTS	35		at UTEP (12/2/17)	FRE
	29		TENNESSEE TECH (11/21/17)	
FREE THROW PERCENTAGE	1.000	(14-14)	vs Maryland (11/25/17)	FRE
	.864	(19-22)	NORTHERN NEW MEXICO (11/11/17)	
REBOUNDS	48		NEBRASKA-OMAHA (11/14/17)	REE
	45		NORTHERN NEW MEXICO (11/11/17)	
ASSISTS	40		NORTHERN NEW MEXICO (11/11/17)	ASS
	23		EVANSVILLE (11/29/17)	
STEALS	22		NORTHERN NEW MEXICO (11/11/17)	STE
	11		NEBRASKA-OMAHA (11/14/17)	
BLOCKED SHOTS	6		TENNESSEE TECH (11/21/17)	BLC
	6		NORTHERN NEW MEXICO (11/11/17)	
TURNOVERS	18		NEBRASKA-OMAHA (11/14/17)	TUF
	18		NORTHERN NEW MEXICO (11/11/17)	
FOULS	26		vs Maryland (11/25/17)	FOL
	26		TENNESSEE TECH (11/21/17)	
				I

New Mexico - GAME Lows

POINTS	104		TENNESSEE TECH (11/21/17)
	88		at UTEP (12/2/17)
	80		vs Maryland (11/25/17)
	76		NORTHERN NEW MEXICO (11/11/17)
	75		at Colorado (12/6/17)
	75		at New Mexico State (11/17/17)
FIELD GOALS MADE	34		TENNESSEE TECH (11/21/17)
	29		at UTEP (12/2/17)
FIELD GOAL ATTEMPTS	70		NORTHERN NEW MEXICO (11/11/17)
	64		at New Mexico State (11/17/17)
FIELD GOAL PERCENTAGE	.557	(34-61)	TENNESSEE TECH (11/21/17)
	.537	(29-54)	at UTEP (12/2/17)
3 PT FIELD GOALS MADE	12		TENNESSEE TECH (11/21/17)
	10		NEBRASKA-OMAHA (11/14/17)
3 PT FG ATTEMPTS	30		NEBRASKA-OMAHA (11/14/17)
	24		at UTEP (12/2/17)
3 PT FG PERCENTAGE	.600	(9-15)	at Colorado (12/6/17)
	.545	(12-22)	TENNESSEE TECH (11/21/17)
FREE THROWS MADE	24		vs Maryland (11/25/17)
	24		TENNESSEE TECH (11/21/17)
FREE THROW ATTEMPTS	32		TENNESSEE TECH (11/21/17)
	29		at New Mexico State (11/17/17)
FREE THROW PERCENTAGE	.889	(24-27)	vs Maryland (11/25/17)
	.783	(18-23)	EVANSVILLE (11/29/17)
REBOUNDS	58		at Colorado (12/6/17)
	50		at New Mexico State (11/17/17)
ASSISTS	23		TENNESSEE TECH (11/21/17)
	16		NORTHERN NEW MEXICO (11/11/17)
STEALS	13		TENNESSEE TECH (11/21/17)
	13		NORTHERN NEW MEXICO (11/11/17)
BLOCKED SHOTS	9		vs TCU (11/24/17)
	6		vs Maryland (11/25/17)
TURNOVERS	33		NORTHERN NEW MEXICO (11/11/17)
	26		NEBRASKA-OMAHA (11/14/17)
FOULS	25		at UTEP (12/2/17)
	25		TENNESSEE TECH (11/21/17)

OPPONENT - GAME LOWS

POINTS	56		at New Mexico State (11/17/17)	POINTS	59		EVANSVILLE (11/29/17)
	57		at Colorado (12/6/17)		69		vs TCU (11/24/17)
	65		vs Maryland (11/25/17)		71		NEBRASKA-OMAHA (11/14/17)
	67		vs TCU (11/24/17)		75		at New Mexico State (11/17/17)
	76		at UTEP (12/2/17)		75		at Colorado (12/6/17)
FIELD GOALS MADE	20		at New Mexico State (11/17/17)	FIELD GOALS MADE	19		EVANSVILLE (11/29/17)
	21		vs Maryland (11/25/17)		22		NEBRASKA-OMAHA (11/14/17)
	21		at UTEP (12/2/17)	FIELD GOAL ATTEMPTS	46		vs Maryland (11/25/17)
	21		at Colorado (12/6/17)		52		EVANSVILLE (11/29/17)
FIELD GOAL ATTEMPTS	52		at New Mexico State (11/17/17)		52		at Colorado (12/6/17)
	56		at UTEP (12/2/17)	FIELD GOAL PERCENTAGE	.365	(19-52)	EVANSVILLE (11/29/17)
FIELD GOAL PERCENTAGE	.296	(21-71)	at Colorado (12/6/17)		.371	(26-70)	NORTHERN NEW MEXICO (11/11/17)
	.333	(21-63)	vs Maryland (11/25/17)	3 PT FIELD GOALS MADE	3		EVANSVILLE (11/29/17)
3 PT FIELD GOALS MADE	6	. ,	at New Mexico State (11/17/17)		4		at New Mexico State (11/17/17)
	6		vs TCU (11/24/17)		4		vs TCU (11/24/17)
3 PT FG ATTEMPTS	20		at New Mexico State (11/17/17)	3 PT FG ATTEMPTS	13		EVANSVILLE (11/29/17)
	27		EVANSVILLE (11/29/17)		14		vs TCU (11/24/17)
3 PT FG PERCENTAGE	.200	(6-30)	vs TCU (11/24/17)	3 PT FG PERCENTAGE	.200	(4-20)	at New Mexico State (11/17/17)
	.290	(9-31)	at Colorado (12/6/17)		.231	(3-13)	EVANSVILLE (11/29/17)
FREE THROWS MADE	6	. ,	at Colorado (12/6/17)	FREE THROWS MADE	9		vs TCU (11/24/17)
	7		EVANSVILLE (11/29/17)		14		at Colorado (12/6/17)
FREE THROW ATTEMPTS	9		EVANSVILLE (11/29/17)	FREE THROW ATTEMPTS	17		vs TCU (11/24/17)
	14		vs Maryland (11/25/17)		22		at Colorado (12/6/17)
FREE THROW PERCENTAGE	.375	(6-16)	at Colorado (12/6/17)	FREE THROW PERCENTAGE	.529	(9-17)	vs TCU (11/24/17)
	.657	(23-35)	at UTEP (12/2/17)		.636	(14-22)	at Colorado (12/6/17)
REBOUNDS	25	. ,	at New Mexico State (11/17/17)	REBOUNDS	30		NORTHERN NEW MEXICO (11/11/17)
	28		vs Maryland (11/25/17)		33		at UTEP (12/2/17)
ASSISTS	5		at New Mexico State (11/17/17)	ASSISTS	8		EVANSVILLE (11/29/17)
	8		vs TCU (11/24/17)		10		at UTEP (12/2/17)
STEALS	2		at New Mexico State (11/17/17)	STEALS	3		vs Maryland (11/25/17)
	4		at UTEP (12/2/17)		3		at Colorado (12/6/17)
BLOCKED SHOTS	0		at UTEP (12/2/17)	BLOCKED SHOTS	0		NORTHERN NEW MEXICO (11/11/17)
	1		at New Mexico State (11/17/17)		0		at UTEP (12/2/17)
TURNOVERS	7		at Colorado (12/6/17)	TURNOVERS	14		at New Mexico State (11/17/17)
	9		vs TCU (11/24/17)		14		at UTEP (12/2/17)
FOULS	19		NEBRASKA-OMAHA (11/14/17)	FOULS	17		EVANSVILLE (11/29/17)
	19		vs TCU (11/24/17)		18		vs Maryland (11/25/17)
							· ·
				1			

THE LAST TIME IT HAPPENED

new mexico

As A Team: Scored 100 Points: Scored 90-99 Points: Scored 80-89 Points: Scored Less Than 50 Points: Scored Less Than 40 Points: Won By 40 Points: Won By 30 Points: Won By 20 Points: Lost By 20-29 Points: Lost By 30 Points: Shot 65% Or Better: Shot 60% Or Better: Shot Less Than 35%: Shot Less Than 30%: Shot 60% 3FG Or Better: Shot Less Than 30% 3FG: Made 10 Three-Pointers: Shot 100% on Free Throws: Shot 95% On Free Throws: Shot 85% On Free Throws: Shot Less Than 50% On FTs: Had 50 Rebounds: Had 20 Offensive Rebounds: Had 40 Assists: Had 20 Assists: Had 20 Turnovers: Had Less Than 10 Turnovers: Had 10 Steals: Had 10 Blocks: Had Two or More 20-Point Scorers:

Had 6 Double-Digit Scorers: Had 5 Double-Digit Scorers: Had No Double-Digit Scorers: Had Two 10+ Rebounders:

Scored 50 Points In 1st Half: Scored 50 Points In 2nd Half: Scored 20 Or Fewer Points In 1st Half: Failed To Make a 3FG: Defeated a Ranked Team: Lost To a Ranked Team: Won an OT Game: Lost an OT Game: Won a 2OT Game: Lost a 2OT Game: Won a 3OT Game: Lost a 3OT Game: As An Individual: Had a Triple-Double:

Had a Double-Double (Pts/Reb):Sam Logwood (12/11) - at Wyoming (2-25-17) Had a Double-Double (Pts/Asst):

Scored 20+ Pts with 10+ Rebs:

Scored 30 Points: Scored 30 Points (MW Only): Scored 20 Points: Scored 20 Points (MW Only): Had 20 Rebounds: Had 15 Rebounds: Had 10 Assists: Had 5 Steals: Had 5 Blocks:

103 - Omaha (11-14-17) 96 - vs. Tennessee Tech (11-21-17) 80 - at UNLV (2-1-17) 46 - at Arizo na (12-20-16) 34 - at #25 San Diego State (1-26-13) W, 147-76 - Northern N.M. (11-11-17) W, 103-71 - Omaha (11-14-17) W, 85-55 - Air Force (1-27-16) L, 92-72 - Virginia Tech (11-24-16) L, 77-46 - at Arizona (12-20-16) 69.2% (27-39) - at Air Force (1-15-05) 64.7% (55-85) - Northern N.M. (11-11-17) 33.3% (21-63) - vs. Maryland (11-25-17) 29.6% (21-71) - at Colorado (12-6-17) 66.7% (6-9) - at CSU (1-14-17) 29.0% (9-31) - at Colorado (12-6-17) 11 (of 31) - at UTEP (12-2-17) 100% (14-14) - vs. Maryland (11-25-17) 95.5% (21-22) - at Boise State (1-17-17) 86.4% (19-22) - Northern N.M. (11-11-17) 37.5% (6-16) - at Colorado (12-6-17) 58 - vs. UAB (11-21-13) 23 - at USC (11-21-15) 40 - Northern N.M. (11-11-17) 23 - vs. Evansville (11-29-17) 22 - UAPB (12-17-16) 7 - at Colorado (12-6-17) 10 - at Colorado (12-6-17) 12 - vs. UMass (11-22-13) vs. Tennessee Tech (11-21-17) Chris McNeal (29) & Sam Logwood (21) (8) - Northern N.M. (11-11-17) vs. Evansville (11-29-17) at San Diego State (1-6-15) vs. Wyoming (1-21-15) Tim Williams (11) & Elijah Brown (10) 55 - vs. Tennessee Tech (11-21-17) 68 - Omaha (11-14-17) 16 - at Arizona (12-20-16) Scored 20 Or Fewer Points In 2nd Half: 15 - at #25 San Diego State (1-26-13) (0-10) - vs. Washington State (12-25-15) W, 66-53 vs. #24/#24 Colorado State (1-3-15) L, 77-46 - at No. 18/18 Arizona (12-20-16) W, 52-49 vs. Wyoming (3-7-15) L, 105-104 vs. Nevada (1-7-17) W, 97-94 vs. UAB (11-21-13) L, 73-76 at Dayton (1-1-10) W, 104-99, Fresno State (3-8-96) Never Luc Longley (17 pts, 14 rebs, 10 assts) vs. Penn State (3-28-90) Chris McNeal (24 pts & 10 asts) Northern N.M. (11-11-17) Tim Williams (31 pts & 11 rebs) Houston Baptist (11-14-16) Elijah Brown (30) vs. Wyoming (1-21-17) Elijah Brown vs. Wyoming (1-21-17) Sam Logwood (22) - at UTEP (12-2-17) Elijah Brown (29) - vs. SDSU (3-4-17) Drew Gordon (20) UNLV (2-18-12)

Tim Williams (15) at USC (11-21-15)

Antino Jackson (10) - vs. Evansville (11-29-17)

Troy Simons (5) - Northern N.M. (11-11-17)

Obij Aget (5) - vs. Fresno State (2-18-17)

VERSUS NEW MEXICO

As A Team: Scored 100 Points: 104 - vs. Tennessee Tech (11-21-17) 92 - Virginia Tech (11-24-16) Scored 90 Points: Scored 80-89 Points: 88 - at UTEP (12-2-17) Scored Less Than 50 Points: 49 - Wyoming (3-7-15) Scored Less Than 40 Points: 38 - Wyoming (2-11-12) Shot 50% Or Better: 50.0% (26-52) - at Colorado (12-6-17) Shot Less Than 35%: 31.5% (17-54) - vs. SDSU (3-4-17) Shot Less Than 30%: 26.3% (15-57) - UAPB (12-17-16) Shot 50% 3FG Or Better: 60.0% (9-15) - at Colorado (12-6-17) Shot Less Than 20% 3FG: 19% (4-21) - vs. SDSU (3-4-17) Made 10 Three-Pointers: 12 (of 22) - vs. Tennessee Tech (11-21-17) Shot 75% On Free Throws: 77.8% (21-27) - at UTEP (12-2-17) Shot Less Than 50% On FTs: 43.8% (7-16) - Boise State (2-17-16) Had 50 Rebounds: 58 - at Colorado (12-6-17) Had 20 Offensive Rebounds: 25 - at New Mexico State (11-17-17) Had 20 Assists: 23 - vs. Tennessee Tech (11-21-17) Had 20 Turnovers: 23 - at Colorado (12-6-17) Had Less Than 10 Turnovers: 5 - vs. CSU (2-21-17) Had 10 Steals: 13 - vs. Tennessee Tech (11-21-17) Had 10 Blocks: 11 - at USC (11-21-15) Had 40-Point and 20-Point Scorers: Nevada (1-7-17) Jordan Caroline (45) & Marcus Marshall (26) Had 30-Point and 20-Point Scorers: vs. Tennessee Tech (11-21-17) Aleksa Jugovic (31) & Curtis Phillips (23) Had Two or More 20-Point Scorers: UNLV (2-1-17) Tyrell Green (25) & Jovan Mooring (23) Had 6 Double-Digit Scorers: TCU (2-25-12) Had 5 Double-Digit Scorers: at UTEP (12-2-17) Had No Double-Digit Scorers: ULM (12-13-14) Had Two 10+ Rebounders: at Colorado (12-6-17) George King (11) & McKinley Wright (10) Scored 50+ Points In 1st Half: 51 - vs. Tennessee Tech (11-21-17) Scored 50+ Points In 2nd Half: 53 -vs. Tennessee Tech (11-21-17) Scored 20 Or Less Points In 1st Half: 18 - Utah State (1-9-16) Scored 20 Or Less In 2nd Half 19 - New Mexico State (12-3-14) Scored 15 Or Less Points In 1st Half: 11 - UAPB (12-17-16) Failed To Make a 3FG: (0-7) - New Mexico State (12-16-15) As An Individual: Had a Triple-Double: Ethan Telfair (25 pts, 12 rebs, 10 assts) Idaho State (11-11-16) Had a Double-Double (Pts/Reb): at Colorado (12-6-17) George King (10 pts, 11 rebs) & McKinley Wright (12 pts, 10 rebs) Had a Double-Double (Pts/Asst): Dominic Artis (13 pts & 12 Assists) UTEP (12-7-16) Had 20+ Points & 10+ Rebounds: Kenrich WIlliams - (23 pts, 17 rebs) vs. TCU (11-24-17) Scored 30+ Points in Back-to-Back Games Vs. UNM: Derrick Marks **Boise State** 31 points (1-18-15) & 30 points (2-24-15) Scored 40 Points: Jordan Caroline (45) - Nevada (1-7-17) Jordan Caroline (45) - Nevada (1-7-17) Scored 40 Points (MW Only): Aleksa Jugovic (31) - vs. Tennessee Tech (11-21-17) Scored 30 Points: Scored 30 Points (MW Only): Chandler Hutchison (31) - Boise State (2-14-17) Scored 20 Points: Omega Harris (28) - at UTEP (12-2-17) Scored 20 Points (MW Only): Sam Bittner (21) - Fresno State (3-9-17) Had 20 Rebounds: Ryan Watkins (22) - Boise State (1-21-14) Had 15 Rebounds: Kenrich Williams (17) - vs. TCU (11-24-17) Had 10 Assists: Dominic Artis (12) - UTEP (12-7-16) Had 5 Steals: Curtis Phillips (8) - vs. Tennessee Tech (11-21-17) Had 5 Blocks: JD Miller (5) - vs. TCU (11-24-17)

Welcome to the Pit. A mile high and louder than...





WHAT THEY ARE SAYING ABOUT THE PIT

"What a terrific atmosphere for college basketball. Great building... Great history... 18,000 screaming fans. It's big time college hoops, baby!" - Dick Vitale, ESPN

"I consider the game we played in Albuquerque in 1978 one of the most exiciting of my career. The Pit is the toughest place to play because of their tremendous atmosphere."

-Jim Boeheim, Syracuse head coach

"When you go into a place like The Pit, there will be challenge different from a regular road game. The crowd can dictate the tempo and momentum. The Pit crowd forces you to be patient." -Lute Olsen, former Arizona head coach

"A mile high but 37 feet underground, the Pit in Albuquerque has been the site of many mind-blowing college basketball games, including North Carolina State's upset of Houston in '83 and just about any New Mexico home game. The noise created by fans, which has been measured at 125 decibels -- the pain threshold for the human ear is 130 -- is a palpable force."

-Sports Illustrated

- Voted one of "The Top Five Loudest, Most Intimidating Places to Play" by NCAA.com
- Ranked in the top 20 sporting venues of the 20th century by Sports Illustrated
- USA Today ranked The Pit in its "Ten Great Places to Get Pumped for NCAA Action"
- According to Fox Sports, it's one of the top ten "old school" college basketball arenas in the country

THE GREATEST GAME EVER PLAYED

The Pit was the site of one of the greatest college basketball games ever played. It hosted the 1983 national championship game that saw the NC State Wolfpack upset Hakeem Olajuwon, Clyde Drexler and the Houston Cougars. Coach Jimmy Valvano and the Wolfpack downed the Cougars on a last second put back by Lorenzo Charles. The iconic shot of the late Valvano running onto the court looking for a hug is one of the lasting images in college basketball history.

- Built in 1966 (\$1.4 million)
- Capacity of 15,411 (previously 18,018)
- \$60 million renovation was completed in 2010
- New floor installed before the 2017-18 season
- Seating includes 40 suites and a club area
- Officially named Dreamstyle Arena in 2017 after a \$10 million agreement for naming rights by the local New Mexico business. It is the still referred to as The Pit, its officially-recognized nickname. As part of the exciting Dreamstyle changes, University Stadium, UNM's football stadium, officially became Dreamstyle Arena on the same date.
- Less than 30 of 345 NCAA Division I basketball programs play in a college-only arena named after a business or organization founded or headquartered in its home state.
- The Lobos have averaged an astounding 15,410 fans the past 49 years, an amazing 95% of capacity
- The Pit has ranked in the top 25 in attendance nationally nearly every season since the 1966-67 season with 35 seasons in the top ten in the NCAA in attendance
- Led the Mountain West in attendance in 10 of the conference's 15 years of existence
- The floor is named Bob King Court in honor of the former head coach who led the Lobos from 1963 to 1972.

THE 2017-18 LOBO MEN'S BASKETBALL RADIO/TU CHART



G| 5-10 | Fr. Grants, N.M.



Makuach Maluach G/F | 6-5 | Fr. Sydney, Australia



Jackson, Tenn.



Jachai Simmons G/F| 6-7 | Jr. Plainfield, N.J.



PLAYERS

Sam Logwood G/F| 6-8 | Sr. Indianapolis, Ind.



JaQuan Lyle G | 6-5 | Jr. Evansville, Ind.



Antino Jackson G 6-0 Sr. Houston, Texas

Dane Kuiper

G/F| 6-7 | Jr.



Joe Furstinger F| 6-9 | Sr. Rancho Santa Margarita, Calif.



Vladimir Pinchuk F/C| 6-10 | Fr. Schwelm, Germany



11

Vance Jackson F | 6-9 | So. Los Angeles, Calif.



Troy Simons G | 6-3 | Jr. Pittsburgh, Pa.



14

Anthony Mathis G | 6-3 | Jr. West Linn, Ore.



Connor MacDougall F | 6-9 | Sr.



Tempe, Ariz.





Paul Weir Head Coach



David Chiotti Dir. of Player Development Video Coordinator



Chris Harriman Assoc. Head Coach



Evan Orzolek



STAFF

Jerome Robinson Assistant Coach



Tyler Stuart Dir. of Strength/Cond.



Assistant Coach



Estevan Sandoval Graduate Assistant



Ryan Berryman Dir. of Operations



Corey DeBarbrie Athletic Trainer



Matt Vail 5'10" - Freshman - Guard Grants, N.M. (Grants HS)

NOTEWORTHY :

- Set record for most points ever scored by a Pirate at Grants High School
- Averaged 25.0 points per game, 5.0 assists and 4.5 steals per game in HS
- District Player of the Year, First Team All-State, Second Team All-State, Academic All-District, First-Team All-District in HS
- MVP for New Mexico vs. Arizona matchup

<u>GAME-BY-GAME STATISTICS</u>

SEASON HIGHS	CAREER HIGHS AT UNM
Points: N/A	Points: N/A
FG: N/A	FG: N/A
FGA: N/A	FGA: N/A
3FG: N/A	3FG: N/A
3FGA: N/A	3FGA: N/A
FT: N/A	FT: N/A
FTA: N/A	FTA: N/A
Rebounds: N/A	Rebounds: N/A
Assists: N/A	Assists: N/A
Blocks: N/A	Blocks: N/A
Steals: N/A	Steals: N/A
Minutes Played: N/A	Minutes Played: N/A
	REER STATISTICS



Chris McNeal 6'1" - Junior - Guard Jackson, Tennessee (Indian Hills CC)

NOTEWORTHY :

- JUCO All-American
- Led the Indian Hills Warriors to 29-5 record, Region XI regular-season and . post-season championships, distric title game and helped the squad qualify for the national tournament

Led team with 13.1 ppg, field goals (135), fg attempts (327), 3-pointers (83), 3-pt attempts (222), ft (94), assists (179) and points (447).

			<u>7</u> !]	Î]E-L	34-1	r !][ÌΕ	5T.		11										
Opponent	Date	gs	min	fg-fga	pct	3fg-fga	pct	ft-fta	pct	off	def	tot	avg	pf	а	t/o	blk	stl	pts	avg
NORTHERN NEW MEXIC	11/11/17	*	23	8-14	.571	6-10	.600	2-3	.667	0	1	1	1.0	1	10	3	0	1	24	24.0
NEBRASKA-OMAHA	11/14/17	*	27	3-7	.429	2-6	.333	1-5	.200	0	2	2	1.5	0	3	2	0	2	9	16.5
at New Mexico State	11/17/17	*	29	3-8	.375	1-4	.250	3-3	1.000	1	3	4	2.3	2	1	3	0	0	10	14.3
TENNESSEE TECH	11/21/17	*	34	8-16	.500	7-11	.636	6-8	.750	1	3	4	2.8	3	6	4	0	1	29	18.0
vs TCU	11/24/17	*	26	5-16	.313	2-10	.200	0-0	.000	1	3	4	3.0	3	2	2	0	1	12	16.8
vs Maryland	11/25/17	*	28	6-14	.429	2-6	.333	5-5	1.000	0	0	0	2.5	3	2	2	0	1	19	17.2
EVANSVILLE	11/29/17	*	29	5-8	.625	2-4	.500	1-1	1.000	0	2	2	2.4	2	1	1	0	2	13	16.6
at UTEP	12/2/17	*	34	1-5	.200	1-4	.250	6-6	1.000	0	3	3	2.5	1	3	0	0	1	9	15.6
at Colorado	12/6/17	*	25	1-6	.167	0-3	.000	2-3	.667	0	2	2	2.4	1	3	2	0	0	4	14.3
NEW MEXICO STATE	12/09/17		dnp	-	-	-	-	-	-	-	-	-	-	-	-	-	-	-	-	-
ARIZONA	12/16/17		dnp	-	-	-	-	-	-	-	-	-	-	-	-	-	-	-	-	-
RICE	12/19/17		dnp	-	-	-	-	-	-	-	-	-	-	-	-	-	-	-	-	-
PRAIRIE VIEW A&M	12/22/17		dnp	-	-	-	-	-	-	-	-	-	-	-	-	-	-	-	-	-
AIR FORCE	12/27/17		dnp	-	-	-	-	-	-	-	-	-	-	-	-	-	-	-	-	-
at Nevada	12/30/17		dnp	-	-	-	-	-	-	-	-	-	-	-	-	-	-	-	-	-
at Boise State	01/03/18		dnp	-	-	-	-	-	-	-	-	-	-	-	-	-	-	-	-	-
SAN JOSÉ STATE	01/06/18		dnp	-	-	-	-	-	-	-	-	-	-	-	-	-	-	-	-	-
WYOMING	01/10/18		dnp	-	-	-	-	-	-	-	-	-	-	-	-	-	-	-	-	-
at Fresno State	01/13/18		dnp	-	-	-	-	-	-	-	-	-	-	-	-	-	-	-	-	-
at UNLV	01/17/18		dnp	-	-	-	-	-	-	-	-	-	-	-	-	-	-	-	-	-
SAN DIEGO STATE	01/20/18		dnp	-	-	-	-	-	-	-	-	-	-	-	-	-	-	-	-	-
COLORADO STATE	01/27/18		dnp	-	-	-	-	-	-	-	-	-	-	-	-	-	-	-	-	-
at Utah State	01/31/18		dnp	-	-	-	-	-	-	-	-	-	-	-	-	-	-	-	-	-
at San José State	02/03/18		dnp	-	-	-	-	-	-	-	-	-	-	-	-	-	-	-	-	-
BOISE STATE	02/06/18		dnp	-	-	-	-	-	-	-	-	-	-	-	-	-	-	-	-	-
at Air Force	02/10/18		dnp	-	-	-	-	-	-	-	-	-	-	-	-	-	-	-	-	-
UTAH STATE	02/14/18		dnp	-	-	-	-	-	-	-	-	-	-	-	-	-	-	-	-	-
at Wyoming	02/20/18		dnp	-	-	-	-	-	-	-	-	-	-	-	-	-	-	-	-	-
UNLV	02/25/18		dnp	-	-	-	-	-	-	-	-	-	-	-	-	-	-	-	-	-
at Colorado State	02/28/18		dnp	-	-	-	-	-	-	-	-	-	-	-	-	-	-	-	-	-
FRESNO STATE	03/03/18		dnp	-	-	-	-	-	-	-	-	-	-	-	-	-	-	-	-	-
Totals		9	255	40-94	.426	23-58	.397	26-34	.765	3	19	22	2.4	16	31	19	0	9	129	14.3


SEASON HIGHS

Points: 29 vs. Tennessee Tech (11-21-17) FG: 8 (2x) Last time vs. Tennessee Tech (11-21-17) FGA: 16 (2x) Last time vs. TCU (11-24-17) 3FG: 7 vs. Tennessee Tech (11-21-17) 3FGA: 11 vs. Tennessee Tech (11-21-17) FT: 6 (2x) Last time at UTEP (12-2-17) FTA: 8 vs. Tennessee Tech (11-21-17) Rebounds: 4 (3x) Last time vs. TCU (11-24-17) Assists: 10 vs. Northern N.M. (11-11-17) Blocks: N/A Steals: 2 (2x) Last time vs. Evansville (11-29-17) Minutes Played: 34 (2x) Last time at UTEP (12-2-17)

CAREER HIGHS AT UNM

Points: 29 vs. Tennessee Tech (11-21-17) FG: 8 (2x) Last time vs. Tennessee Tech (11-21-17) FGA: 16 (2x) Last time vs. TCU (11-24-17) 3FG: 7 vs. Tennessee Tech (11-21-17) 3FGA: 11 vs. Tennessee Tech (11-21-17) FT: 6 (2x) Last time at UTEP (12-2-17) FTA: 8 vs. Tennessee Tech (11-21-17) Rebounds: 4 (3x) Last time vs. TCU (11-24-17) Assists: 10 vs. Northern N.M. (11-11-17) Blocks: N/A Steals: 2 (2x) Last time vs. Evansville (11-29-17) Minutes Played: 34 (2x) Last time at UTEP (12-2-17)

			Total		3-Point		F-Throw	s		Rebo	unds								Scoring	<u>j</u>
Season	gp-gs	min/avg	fg-fga	pct	fg-fga	pct	ft-fta	pct	off	def	tot	avg	pf	fo	ast	to	blk	stl	pts a	avg
2017-18 TOTAL	9-9 9-9	255/28.3 255/28.3	40-94 40-94	.426 .426	23-58 23-58	.397 .397	26-34 26-34	.765 .765		19 19	22 22	2.4 2.4		0 0	31 31	19 19	0 0	9 9	129 1 129 1	



Sam Logwood 6'8" - Senior - Guard/Forward Indianapolis, Ind. (La Lumiere HS)

NOTEWORTHY :

- Had career high 20 points in 2016-17 season opener against Idaho State
- Had first career double-double of 12 pts, 11 reb at Wyoming (2-25-17)
- Career highs of three blocks, four steals at San Diego State in 2015-16
- Career highs of seven boards, five assists against Wyoming in 2015-16
- Academic All-MW selection in 2015

COME DU COME STATISTICS

			Чi		1	ויתי	///		<i>\ </i>	21										
Opponent	Date	gs	min	fg-fga	pct	3fg-fga	pct	ft-fta	pct	off	def	tot	avg	pf	а	t/o	blk	stl	pts	avg
NORTHERN NEW MEXIC	11/11/17	*	17	6-8	.750	0-0	.000	2-2	1.000	1	5	6	6.0	2	2	0	0	3	14	14.0
NEBRASKA-OMAHA	11/14/17	*	23	4-11	.364	0-0	.000	10-11	.909	5	0	5	5.5	3	2	2	0	1	18	16.0
at New Mexico State	11/17/17	*	33	4-13	.308	0-1	.000	0-2	.000	3	4	7	6.0	3	2	5	0	0	8	13.3
TENNESSEE TECH	11/21/17	*	29	6-12	.500	0-0	.000	9-11	.818	3	2	5	5.8	1	0	3	0	1	21	15.3
vs TCU	1 1/2 1/11	*	31	10-21	.476	0-1	.000	7-8	.875	2	4	6	5.8	3	1	2	0	0	27	17.6
vs Maryland	11/25/17	*	23	2-5	.400	0-0	.000	4-4	1.000	0	2	2	5.2	4	2	5	0	1	8	16.0
EVANSVILLE	11/29/17	*	22	6-9	.667	0-0	.000	2-2	1.000	1	4	5	5.1	3	1	4	0	0	14	15.7
at UTEP	12/2/17	*	30	8-12	.667	1-1	1.000	5-7	.714	3	4	7	5.4	3	4	3	0	0	22	16.5
at Colorado	12/6/17	*	18	1-7	.143	0-0	.000	0-2	.000	0	3	3	5.1	3	1	1	0	0	2	14.9
NEW MEXICO STATE	12/09/17		dnp	-	-	-	-	-	-	-	-	-	-	-	-	-	-	-	-	-
ARIZONA	12/16/17		dnp	-	-	-	-	-	-	-	-	-	-	-	-	-	-	-	-	-
RICE	12/19/17		dnp	-	-	-	-	-	-	-	-	-	-	-	-	-	-	-	-	-
PRAIRIE VIEW A&M	12/22/17		dnp	-	-	-	-	-	-	-	-	-	-	-	-	-	-	-	-	-
AIR FORCE	12/27/17		dnp	-	-	-	-	-	-	-	-	-	-	-	-	-	-	-	-	-
at Nevada	12/30/17		dnp	-	-	-	-	-	-	-	-	-	-	-	-	-	-	-	-	-
at Boise State	01/03/18		dnp	-	-	-	-	-	-	-	-	-	-	-	-	-	-	-	-	-
SAN JOSé STATE	01/06/18		dnp	-	-	-	-	-	-		-	-	-	-	-	-	-	-	-	-
WYOMING	01/10/18		dnp	-	-	-	-	-	-	-	-	-	-	-	-	-	-	-	-	-
at Fresno State	01/13/18		dnp	-	-	-	-	-	-	-	-	-	-	-	-	-	-	-	-	-
at UNLV	01/17/18		dnp	-	-	-	-	-	-	-	-	-	-	-	-	-	-	-	-	-
SAN DIEGO STATE	01/20/18		dnp	-	-	-	-	-	-	-	-	-	-	-	-	-	-	-	-	-
COLORADO STATE	01/27/18		dnp	-	-	-	-	-	-	-	-	-	-	-	-	-	-	-	-	-
at Utah State	01/31/18		dnp	-	-	-	-	-	-	-	-	-	-	-	-	-	-	-	-	-
at San José State	02/03/18		dnp	-	-	-	-	-	-	-	-	-	-	-	-	-	-	-	-	-
BOISE STATE	02/06/18		dnp	-	-	-	-	-	-	-	-	-	-	-	-	-	-	-	-	-
at Air Force	02/10/18		dnp	-	-	-	-	-	-	-	-	-	-	-	-	-	-	-	-	-
UTAH STATE	02/14/18		dnp	-	-	-	-	-	-	-	-	-	-	-	-	-	-	-	-	-
at Wyoming	02/20/18		dnp	-	-	-	-	-	-	-	-	-	-	-	-	-	-	-	-	-
UNLV	02/25/18		dnp	-	-	-	-	-	-	-	-	-	-	-	-	-	-	-	-	-
at Colorado State	02/28/18		dnp	-	-	-	-	-	-	-	-	-	-	-	-	-	-	-	-	-
FRESNO STATE	03/03/18		dnp	-	-	-	-	-	-	-	-	-	-	-	-	-	-	-	-	-
Totals		9	226	47-98	.480	1-3	.333	39-49	.796	18	28	46	5.1	25	15	25	0	6	134	14.9

SEASON HIGHS

Points: 27 vs. TCU (11-24-17) FG: 10 vs. TCU (11-24-17) FGA: 21 vs. TCU (11-24-17) 3FGA: 1 at UTEP (12-2-17) 3FGA: 1 (3x) Last time at UTEP (12-2-17) FT: 10 vs Omaha (11-14-17) FTA: 11 (2x) Last time vs. Tennessee Tech (11-21-17) Rebounds: 7 (2x) Last time at UTEP (12-2-17) Assists: 4 at UTEP (12-2-17) Blocks: N/A Steals: 3 vs. Northern N.M. (11-11-17) Minutes Played: 33 at New Mexico State (11-17-17)

CAREER HIGHS AT UNM

Points: 27 vs. TCU (11-24-17) FG: 10 vs. TCU (11-24-17) FGA: 21 vs. TCU (11-24-17) 3FG2 (7x) Last time vs. SJSU (2-4-17) 3FG3: 6 vs. Air Force (3-11-15) FT: 10 vs Omaha (11-14-17) FTA: 11 (2x) Last time vs. Tennessee Tech (11-21-17) Rebounds: 11 vs. Wyoming (2-25-17) Assists: 6 vs. UTEP (12-7-16) Blocks: 3 at San Diego State (2-6-16) Steals: 4 (2x) Last time vs. UAPB (12-17-16) Minutes Played: 41 at San Diego State (2-6-16)

CAREER STATISTICS

Season	gp-gs	min/avg	rg-rga	pct	rg-rga	pct	п-па	pct	OTT	aer	IOI	avg	рт	TO	ast	ΙO	DIK	STI	pts	avg	
2014-15	28-16	572/20.4	57-145	.393	17-55	.309	40-55	.727	24	52	76	2.7	46	0	31	29	3	9	171	6.1	
2015-16	32-32	836/26.1	75-171	.439	17-43	.395	35-60	.583	37	93	130	4.1	78	2	58	49	14	24	202	6.3	
2016-17	30-18	672/22.4	80-178	.449	10-25	.400	49-73	.671	20	84	104	3.5	50	1	33	41	4	22	219	7.3	
2017-18	9-9	226/25.1	47-98	.480	1-3	.333	39-49	.796	18	28	46	5.1	25	0	15	25	0	6	134	14.9	
TOTAL	99-75	2306/23.3	259-592	.438	45-126	.357	163-237	.688	99	257	356	3.6	199	3	137	144	21	61	726	7.3	



Antino Jackson 6'0" - Senior - Guard Houston, Texas (Akron)

NOTEWORTHY :

- Earned All-MAC Honorable Mention at Akron in 2015-16.
- Was the Zips second-leading scorer as a sophomore, averaging 11.8 ppg, 3.5 apg and 3.1 rpg. Finished his sophomore season with 25 double-digit performances. Set career-highs in points (23), assists (8) and rebounds (8) as a sophomore.

- Ranked among MAC leaders in six categories in 2015-16.

			ſſ!	IME	Rť	-6	lí)]:	5	П	5		5								
Opponent	Date	gs	min	fg-fga	pct	3fg-fga	pct	ft-fta	pct	off	def	tot	avg	pf	а	t/o	blk	stl	pts	avg
NORTHERN NEW MEXIC	11/11/17	*	21	4-7	.571	1-4	.250	3-3	1.000	0	1	1	1.0	3	6	5	0	1	12	12.0
NEBRASKA-OMAHA	11/14/17	*	24	7-11	.636	5-7	.714	0-0	.000	0	4	4	2.5	2	5	3	0	3	19	15.5
at New Mexico State	11/17/17	*	20	1-6	.167	1-4	.250	0-0	.000	0	0	0	1.7	1	0	1	0	0	3	11.3
TENNESSEE TECH	11/21/17	*	18	3-9	.333	2-6	.333	0-0	.000	0	2	2	1.8	1	2	2	0	0	8	10.5
vs TCU	11/24/17		24	4-9	.444	3-7	.429	1-2	.500	0	4	4	2.2	1	1	1	0	0	12	10.8
vs Maryland	11/25/17		17	0-10	.000	0-7	.000	2-2	1.000	0	0	0	1.8	0	3	0	0	1	2	9.3
EVANSVILLE	11/29/17		18	0-4	.000	0-2	.000	2-3	.667	1	3	4	2.1	2	10	1	0	0	2	8.3
at UTEP	12/2/17		23	3-6	.500	2-4	.500	2-5	.400	0	4	4	2.4	4	1	2	0	2	10	8.5
at Colorado	12/6/17	*	23	2-8	.250	2-7	.286	0-0	.000	0	1	1	2.2	3	1	1	0	2	6	8.2
NEW MEXICO STATE	12/09/17		dnp	-	-	-	-	-	-	-	-	-	-	-	-	-	-	-	-	-
ARIZONA	12/16/17		dnp	-	-	-	-	-	-	-	-	-	-	-	-	-	-	-	-	-
RICE	12/19/17		dnp	-	-	-	-	-	-	-	-	-	-	-	-	-	-	-	-	-
PRAIRIE VIEW A&M	12/22/17		dnp	-	-	-	-	-	-	-	-	-	-	-	-	-	-	-	-	-
AIR FORCE	12/27/17		dnp	-	-	-	-	-	-	-	-	-	-	-	-	-	-	-	-	-
at Nevada	12/30/17		dnp	-	-	-	-	-	-	-	-	-	-	-	-	-	-	-	-	-
at Boise State	01/03/18		dnp	-	-	-	-	-	-	-	-	-	-	-	-	-	-	-	-	-
SAN JOSé STATE	01/06/18		dnp	-	-	-	-	-	-	-	-	-	-	-	-	-	-	-	-	-
WYOMING	01/10/18		dnp	-	-	-	-	-	-	-	-	-	-	-	-	-	-	-	-	-
at Fresno State	01/13/18		dnp	-	-	-		-	-	-	-	-	-	-	-	-	-	-	-	-
at UNLV	01/17/18		dnp	-	-	-	-	-	-	-	-	-	-	-	-	-	-	-	-	-
SAN DIEGO STATE	01/20/18		dnp	-	-	-	-	-	-	-	-	-	-	-	-	-	-	-	-	-
COLORADO STATE	01/27/18		dnp	-	-	-	-	-	-	-	-	-	-	-	-	-	-	-	-	-
at Utah State	01/31/18		dnp	-	-	-		-	-	-	-	-	-	-	-	-	-	-	-	-
at San José State	02/03/18		dnp	-	-	-	-	-	-	-	-	-	-	-	-	-	-	-	-	-
BOISE STATE	02/06/18		dnp	-	-	-	-	-	-	-	-	-	-	-	-	-	-	-	-	-
at Air Force	02/10/18		dnp	-	-	-	-	-	-	-	-	-	-	-	-	-	-	-	-	-
UTAH STATE	02/14/18		dnp	-	-	-	-	-	-	-	-	-	-	-	-	-	-	-	-	-
at Wyoming	02/20/18		dnp	-	-	-	-	-	-	-	-	-	-	-	-	-	-	-	-	-
UNLV	02/25/18		dnp	-	-	-		-	-	-	-	-	-	-	-	-	-	-	-	-
at Colorado State	02/28/18		dnp	-	-	-	-	-	-	-	-	-	-	-	-	-	-	-	-	-
FRESNO STATE	03/03/18		dnp	-	-	-	-	-	-	-	-	-	-	-	-	-	-	-	-	-
Totals		5	188	24-70	.343	16-48	.333	10-15	.667	1	19	20	2.2	17	29	16	0	9	74	8.2

SEASON HIGHS

24-70 .343

CAREER HIGHS AT IIAM

2.2 17

29 16

0 9

0

74 8.2

2017-18	9-5	188/20.9	24-70	.343	16-48	.333	10-15	.667	1	19	20	2.2	17	0	29	16	0	9	74	8.2
Season	gp-gs	min/avg	fg-fga	pct	fg-fga	pct	ft-fta	pct	off	def	tot	avg	pf	fo	ast	to	blk	stl	pts	avg
			Total		3-Point		F-Throw	s		Rebou	unds								Scorii	ng
					E	lil	ER ST	!!]]	5	165)									
Minutes Pla	yed: 24 (2x) Last tin	ne vs. TCU	(11-24						d: 24 (-	st time	e vs. T	CU (1	11-24	-17)				_
Steals: 3 vs										naha (:			_							
Blocks: N/A								cks: N	'											
Assists: 10 v	vs. Evansv	ville (11-29-	-17)				Ass	sists: 1	LO vs.	Évansv	/ille (1	1-29-1	L7) `							
Rebounds: 4			TEP (12-2-	17)						4x) Las		at UT	EP (12	2-2-17	7)					
FTA: 5 at UT			,							(12-2-			,							
FT: 3 vs. Nor				,						ern N.					,					
3FGA: 7 (4x)			do (12-6-1	7)						ast tim			o (12-	-6-17)					
3FG: 5 vs Or										ha (11										
FGA: 11 vs C	•	,								aha (1										
FG: 7 vs Om			·							a (11-1										
Points: 19 vs	s Omaha	(11 - 14 - 17)					Poi	nts: 1	9 vs ())maha	(11 - 14)	4-17)								

• NEW MEXICO MEN'S BASKETBALL | WWW.GOLOBOS.COM | @UNMLOBOMBB •

10-15 .667

1 19

20

16-48 .333

TOTAL

9-5 188/20.9



Joe Furstinger

6'9" - Senior - Forward

Rancho Santa Margarita, Calif. (Santa Margarita Catholic HS)

NOTEWORTHY :

- Scored career-high nine points and had career-high 11 rebounds against Illinois State on 12-3-16.
- Had a career-high three field goals made in CSUN win on 11-25-16.
- Led all UNM bigs in assists by a wide margin in 2015-16.
- Played at the same high school as the Warrior's Klay Thompson.

			יתי	1111	-64	-6	liil	5		5		5								
Opponent	Date	gs	min	fg-fga	pct	3fg-fga	pct	ft-fta	pct	off	def	tot	avg	pf	а	t/o	blk	stl	pts	avg
NORTHERN NEW MEXIC	11/11/17	*	18	4-8	.500	0-2	.000	1-1	1.000	1	5	6	6.0	4	5	0	3	1	9	9.0
NEBRASKA-OMAHA	11/14/17	*	24	3-6	.500	0-2	.000	5-5	1.000	2	6	8	7.0	3	2	5	4	1	11	10.0
at New Mexico State	11/17/17	*	21	1-3	.333	0-1	.000	2-2	1.000	0	1	1	5.0	4	0	0	0	0	4	8.0
TENNESSEE TECH	11/21/17	*	28	1-5	.200	0-1	.000	5-6	.833	2	7	9	6.0	1	2	1	4	0	7	7.8
vs TCU	11/24/17	*	25	2-6	.333	0-2	.000	2-2	1.000	1	6	7	6.2	4	2	0	3	0	6	7.4
vs Maryland	11/25/17	*	15	0-0	.000	0-0	.000	0-0	.000	0	1	1	5.3	4	0	1	0	0	0	6.2
EVANSVILLE	11/29/17	*	22	1-5	.200	0-2	.000	0-0	.000	0	5	5	5.3	3	6	1	2	1	2	5.6
at UTEP	12/2/17	*	12	0-2	.000	0-1	.000	0-0	.000	0	1	1	4.8	5	0	3	0	0	0	4.9
at Colorado	12/6/17	*	32	2-7	.286	0-1	.000	2-5	.400	1	6	7	5.0	4	0	0	0	1	6	5.0
NEW MEXICO STATE	12/09/17		dnp	-	-	-	-	-	-	-	-	-	-	-	-	-	-	-	-	-
ARIZONA	12/16/17		dnp	-	-	-	-	-	-	-	-	-	-	-	-	-	-	-	-	-
RICE	12/19/17		dnp	-	-	-	-	-	-	-	-	-	-	-	-	-	-	-	-	-
PRAIRIE VIEW A&M	12/22/17		dnp	-	-	-	-	-	-	-	-	-	-	-	-	-	-	-	-	-
AIR FORCE	12/27/17		dnp	-	-	-	-	-	-	-	-	-	-	-	-	-	-	-	-	-
at Nevada	12/30/17		dnp	-	-	-	-	-	-	-	-	-	-	-	-	-	-	-	-	-
at Boise State	01/03/18		dnp	-	-	-	-	-	-	-	-	-	-	-	-	-	-	-	-	-
SAN JOSé STATE	01/06/18		dnp	-	-	-	-	-	-	-	-	-	-	-	-	-	-	-	-	-
WYOMING	01/10/18		dnp	-	-	-	-	-	-	-	-	-	-	-	-	-	-	-	-	-
at Fresno State	01/13/18		dnp	-	-	-	-	-	-	-	-	-	-	-	-	-	-	-	-	-
at UNLV	01/17/18		dnp	-	-	-	-	-	-	-	-	-	-	-	-	-	-	-	-	-
SAN DIEGO STATE	01/20/18		dnp	-	-	-	-	-	-	-	-	-	-	-	-	-	-	-	-	-
COLORADO STATE	01/27/18		dnp	-	-	-	-	-	-	-	-	-	-	-	-	-	-	-	-	-
at Utah State	01/31/18		dnp	-	-	-	-	-	-	-	-	-	-	-	-	-	-	-	-	-
at San José State	02/03/18		dnp	-	-	-	-	-	-	-	-	-	-	-	-	-	-	-	-	-
BOISE STATE	02/06/18		dnp	-	-	-	-	-	-	-	-	-	-	-	-	-	-	-	-	-
at Air Force	02/10/18		dnp	-	-	-	-	-	-	-	-	-	-	-	-	-	-	-	-	-
UTAH STATE	02/14/18		dnp	-	-	-	-	-	-	-	-	-	-	-	-	-	-	-	-	-
at Wyoming	02/20/18		dnp	-	-	-	-	-	-	-	-	-	-	-	-	-	-	-	-	-
UNLV	02/25/18		dnp	-	-	-	-	-	-	-	-	-	-	-	-	-	-	-	-	-
at Colorado State	02/28/18		dnp	-	-	-	-	-	-	-	-	-	-	-	-	-	-	-	-	-
FRESNO STATE	03/03/18		dnp	-	-	-	-	-	-	-	-	-	-	-	-	-	-	-	-	-
Totals		9	197	14-42	.333	0-12	.000	17-21	.810	7	38	45	5.0	32	17	11	16	4	45	5.0

SEASON HIGHS

			TT	П		- 1	Ta	
CAR	1 3 3	i I	ill	Πi				

Points: 11 vs. Omaha (11-14-17) Points: 11 vs. Omaha (11-14-1 FG: 4 vs. Northern N.M. (11-11-17) FG: 4 vs. Northern N.M. (11-11-17)	,
FGA: 8 vs. Northern N.M. (11-11-17) FGA: 8 vs. Northern N.M. (11-1	11-17)
3FG: 0 3FG: 1 vs. New Mexico State (2)	12-3-14)
3FGA: 2 (4x) Last time vs. Evansville (11-29-17) 3FGA: 2 (5x) Last time vs. Evan	nsville (11-29-17)
FT: 5 (2x) Last time vs. Tennessee Tech (11-21-17) FT: 5 (4x) Last time vs. Tenness	see Tech (11-21-17)
FTA: 6 vs. Tennessee Tech (11-21-17) FTA: 6 (3x) Last time vs. Tenne	ssee Tech (11-21-17)
Rebounds: 9 vs. Tennessee Tech (11-21-17) Rebounds: 11 vs. Illinois State	(12-3-16)
Assists: 6 vs. Evansville (11-29-17) Assists: 6 vs. Evansville (11-29-	-17)
Blocks: 4 (2x) Last time vs. Tennessee Tech (11-21-17) Blocks: 4 (4x) Last time vs. Ten	nessee Tech (11-21-17)
Steals: 1 (4x) Last time at Colorado (12-6-17) Steals: 2 (4x) Last time vs. Wyo	oming (1-21-17)
Minutes Played: 32 at Colorado (12-6-17) Minutes Played: 32 at Colorado	lo (12-6-17)
CAREER STATISTICS	

Season	gp-gs	min/avg	fg-fga	pct	fg-fga	pct	ft-fta	pct	off	def	tot	avg	pf	fo	ast	to	blk	stl	pts	avg
2014-15	29-0	360/12.4	24-67	.358	1-10	.100	20-35	.571	20	37	57	2.0	53	1	22	16	15	4	69	2.4
2015-16	29-0	334/11.5	14-43	.326	0-1	.000	18-29	.621	15	41	56	1.9	55	0	13	16	19	15	46	1.6
2016-17	26-5	341/13.1	28-53	.528	0-0	.000	31-43	.721	32	44	76	2.9	59	1	15	19	20	9	87	3.3
2017-18	9-9	197/21.9	14-42	.333	0-12	.000	17-21	.810	7	38	45	5.0	32	1	17	11	16	4	45	5.0
TOTAL	93-14	1232/13.2	80-205	.390	1-23	.043	86-128	.672	74	160	234	2.5	199	3	67	62	70	32	247	2.7



Makuach Maluach 6'5" - Freshman - Guard/Forward Sydney, Australia (Newington College)

NOTEWORTHY :

- Played prep ball at Newington College in Stanmore, NSW, Australia
- Graduated in 2017
- Member of Australian Junior National Team in the FIBA U18 Oceania Championships.

GAME-BY-GAME STATISTICS

			CL										í	6						
Opponent	Date	gs	min	fg-fga	pct	3fg-fga	pct	ft-fta	pct	off	def	tot	avg	pf	a		blk	stl	pts	avg
NORTHERN NEW MEXIC			21	7-7	1.000	0-0	.000	4-5	.800	2	2	4	4.0	0	1	0	1	1	18	18.0
NEBRASKA-OMAHA	11/14/17		18	4-7	.571	1-2	.500	0-0	.000	0	5	5	4.5	2	1	1	0	0	9	13.5
at New Mexico State	11/17/17		9	1-1	1.000	1-1	1.000	0-0	.000	0	0	0	3.0	1	0	2	0	0	3	10.0
TENNESSEE TECH	11/21/17		12	1-3	.333	0-1	.000	2-2	1.000	0	0	0	2.3	1	0	0	0	1	4	8.5
vs TCU	11/24/17		11	0-1	.000	0-1	.000	0-0	.000	1	0	1	2.0	1	1	2	0	0	0	6.8
vs Maryland	11/25/17		17	2-4	.500	1-1	1.000	1-1	1.000	3	0	3	2.2	2	0	3	0	0	6	6.7
EVANSVILLE	11/29/17		17	5-6	.833	0-1	.000	0-1	.000	2	1	3	2.3	3	3	2	1	0	10	7.1
at UTEP	12/2/17		11	1-1	1.000	1-1	1.000	2-2	1.000	0	0	0	2.0	2	0	2	0	1	5	6.9
at Colorado	12/6/17		19	3-8	.375	0-0	.000	0-1	.000	3	2	5	2.3	2	2	1	1	1	6	6.8
NEW MEXICO STATE	12/09/17		dnp	-	-	-	-	-	-	-	-	-	-	-	-	-	-	-	-	-
ARIZONA	12/16/17		dnp	-	-	-	-	-	-	-	-	-	-	-	-	-	-	-	-	-
RICE	12/19/17		dnp	-	-	-	-	-	-	-	-	-	-	-	-	-	-	-	-	-
PRAIRIE VIEW A&M	12/22/17		dnp	-	-	-	-	-	-	-	-	-	-	-	-	-	-	-	-	-
AIR FORCE	12/27/17		dnp	-	-	-	-	-	-	-	-	-	-	-	-	-	-	-	-	-
at Nevada	12/30/17		dnp	-	-	-	-	-	-	-	-	-	-	-	-	-	-	-	-	-
at Boise State	01/03/18		dnp	-	-	-	-	-	-	-	-	-	-	-	-	-	-	-	-	-
SAN JOSé STATE	01/06/18		dnp	-	-	-	-	-	-	-	-	-	-	-	-	-	-	-	-	-
WYOMING	01/10/18		dnp	-	-	-	-	-	-	-	-	-	-	-	-	-	-	-	-	-
at Fresno State	01/13/18		dnp	-	-	-	-	-	-	-	-	-	-	-	-	-	-	-	-	-
at UNLV	01/17/18		dnp	-	-	-	-	-	-	-	-	-	-	-	-	-	-	-	-	-
SAN DIEGO STATE	01/20/18		dnp	-	-	-	-	-	-	-	-	-	-	-	-	-	-	-	-	-
COLORADO STATE	01/27/18		dnp	-	-	-	-	-	-	-	-	-	-	-	-	-	-	-	-	-
at Utah State	01/31/18		dnp	-	-	-	-	-	-	-	-	-	-	-	-		-	-	-	-
at San José State	02/03/18		dnp	-	-	-	-	-	-	-	-	-	-	-	-	-	-	-	-	-
BOISE STATE	02/06/18		dnp	-	-	-	-	-	-	-	-	-	-	-	-				-	-
at Air Force	02/10/18		dnp	-	-	-	-	-	-	-	-	-	-	-	-	-	-	-	-	-
UTAH STATE	02/14/18		dnp	-	-	-	-	-	-	-	-	-	-	-	-				-	-
at Wyoming	02/20/18		dnp	-	-	-	-	-	-	-	-	-	-	-	-	-	-		-	-
UNLV	02/25/18		dnp	-	-	-	-	-	-	-		-	-						-	-
at Colorado State	02/28/18		dnp	-	-	-	-	-	-	-	-	-	-	-	-	-	-		-	-
FRESNO STATE	03/03/18		dnp	-	_	-	_	_	_	_		_	_						_	_
Totals	00/00/10	0	135	24-38	.632	4-8	.500	9-12	.750	11	10	21	2.3	14	8	13	3	4	61	6.8
10(0)3		v	100	27-00	.052	0	.500	0-1Z	.750	11	10	41	2.0	14	0	10	5	4	01	0.0

SEASON HIGHS

Points: 18 vs. Northern N.M. (11-11-17) FG: 7 vs. Northern N.M. (11-11-17) FGA: 8 at Colorado (12-6-17) 3FG: 1 (4x) Last time at UTEP (12-2-17) 3FGA: 2 vs. Omaha (11-14-17) FT: 4 vs. Northern N.M. (11-11-17) FTA: 5 vs. Northern N.M. (11-11-17) Rebounds: 5 (2x) at Colorado (12-6-17) Assists: 3 vs. Evansville (11-29-17) Blocks: 1 (3x) Last time at Colorado (12-6-17) Steals: 1 (4x) Last time at Colorado (12-6-17) Minutes Played: 21 vs. Northern N.M. (11-11-17)

CAREER HIGHS AT UNM

Points: 18 vs. Northern N.M. (11-11-17) FG: 7 vs. Northern N.M. (11-11-17) FGA: 8 at Colorado (12-6-17) 3FG: 1 (4x) Last time at UTEP (12-2-17) 3FGA: 2 vs. Omaha (11-14-17) FT: 4 vs. Northern N.M. (11-11-17) FTA: 5 vs. Northern N.M. (11-11-17) Rebounds: 5 (2x) at Colorado (12-6-17) Assists: 3 vs. Evansville (11-29-17) Blocks: 1 (3x) Last time at Colorado (12-6-17) Steals: 1 (4x) Last time at Colorado (12-6-17) Minutes Played: 21 vs. Northern N.M. (11-11-17)

CAREER STATISTICS

			Total		3-Point	:	F-Throw	s		Rebo	unds								Scori	ng
Season	gp-gs	min/avg	fg-fga	pct	fg-fga	pct	ft-fta	pct	off	def	tot	avg	pf	fo	ast	to	blk	stl	pts	avg
2017-18 TOTAL	9-0 9-0	135/15.0 135/15.0	24-38 24-38	.632 .632		.500 .500	9-12 9-12	.750 .750	11 11	10 10	21 21	2.3 2.3	14 14	0 0	8 8	13 13	3 3	4 4	61 61	6.8 6.8



Jachai Simmons 6'7" - Junior - Guard/Forward Plainfield, N.J. (Midland College)

NOTEWORTHY :

- Averaged 14.4 ppg and 6.6 rpg at Midland Junior College as a freshman, earning him All-Conference honors
- Named All-Conference Honorable Mention in 2016-17 averaging 11.7 ppg, 3.5 rpg while shooting 41.2 percent from the floor.
- Received his associates degree in May
- Has a twin sister, Janela, also lettered in football in high school

			Π	IN	-84	. []	I Î Î Î	5	Π	4		5								
Opponent	Date	gs	min	fg-fga	pct	3fg-fga	pct	ft-fta	pct	off	def	tot	avg	pf	а	t/o	olk	stl	pts	avg
NORTHERN NEW MEXIC	11/11/17		18	3-7	.429	0-3	.000	0-0	.000	1	2	3	3.0	0	4	4	2	3	6	6.0
NEBRASKA-OMAHA	11/14/17		12	1-4	.250	0-1	.000	0-0	.000	2	2	4	3.5	0	0	1	1	0	2	4.0
at New Mexico State	11/17/17		15	1-1	1.000	0-0	.000	0-0	.000	0	0	0	2.3	1	0	0	0	0	2	3.3
TENNESSEE TECH	11/21/17		8	2-3	.667	1-2	.500	0-0	.000	0	0	0	1.8	4	0	1	0	0	5	3.8
vs TCU	11/24/17		15	0-0	.000	0-0	.000	0-0	.000	1	0	1	1.6	1	0	1	0	2	0	3.0
vs Maryland	11/25/17		15	3-6	.500	1-2	.500	0-0	.000	1	3	4	2.0	2	0	1	1	2	7	3.7
EVANSVILLE	11/29/17		12	1-5	.200	1-3	.333	0-0	.000	0	0	0	1.7	0	2	0	0	0	3	3.6
at UTEP	12/2/17	*	7	0-3	.000	0-2	.000	0-0	.000	0	1	1	1.6	1	1	0	0	0	0	3.1
at Colorado	12/6/17		12	3-7	.429	1-3	.333	0-0	.000	2	1	3	1.8	1	0	0	0	1	7	3.6
NEW MEXICO STATE	12/09/17		dnp	-	-	-	-	-	-	-	-	-	-	-	-	-	-	-	-	-
ARIZONA	12/16/17		dnp	-	-	-	-	-	-	-	-	-	-	-	-	-	-	-	-	-
RICE	12/19/17		dnp	-	-	-	-	-	-	-	-	-	-	-	-	-	-	-	-	-
PRAIRIE VIEW A&M	12/22/17		dnp	-	-	-	-	-	-	-	-	-	-	-	-	-	-	-	-	-
AIR FORCE	12/27/17		dnp	-	-	-	-	-	-	-	-	-	-	-	-	-	-	-	-	-
at Nevada	12/30/17		dnp	-	-	-	-	-	-	-	-	-	-	-	-	-	-	-	-	-
at Boise State	01/03/18		dnp	-	-	-	-	-	-	-	-	-	-	-	-	-	-	-	-	-
SAN JOSé STATE	01/06/18		dnp	-	-	-	-	-	-	-	-	-	-	-	-	-	-	-	-	-
WYOMING	01/10/18		dnp	-	-	-	-	-	-	-	-	-	-	-	-	-	-	-	-	-
at Fresno State	01/13/18		dnp	-	-	-	-	-	-	-	-	-	-	-	-	-	-	-	-	-
at UNLV	01/17/18		dnp	-	-	-	-	-	-	-	-	-	-	-	-	-	-	-	-	-
SAN DIEGO STATE	01/20/18		dnp	-	-	-	-	-	-	-	-	-	-	-	-	-	-	-	-	-
COLORADO STATE	01/27/18		dnp	-	-	-	-	-	-	-	-	-	-	-	-	-	-	-	-	-
at Utah State	01/31/18		dnp	-	-	-	-	-	-	-	-	-	-	-	-	-	-	-	-	-
at San José State	02/03/18		dnp	-	-	-	-	-	-	-	-	-	-	-	-	-	-	-	-	-
BOISE STATE	02/06/18		dnp	-	-	-	-	-	-	-	-	-	-	-	-	-	-	-	-	-
at Air Force	02/10/18		dnp	-	-	-	-	-	-	-	-	-	-	-	-	-	-	-	-	-
UTAH STATE	02/14/18		dnp	-	-	-	-	-	-	-	-	-	-	-	-	-	-	-	-	-
at Wyoming	02/20/18		dnp	-	-	-	-	-	-	-	-	-	-	-	-	-	-	-	-	-
UNLV	02/25/18		dnp	-	-	-	-	-	-	-	-	-	-	-	-	-	-	-	-	-
at Colorado State	02/28/18		dnp	-	-	-	-	-	-	-	-	-	-	-	-	-	-	-	-	-
FRESNO STATE	03/03/18		dnp	-	-	-	-	-	-	-	-	-	-	-	-	-	-	-	-	-
Totals		1	114	14-36	.389	4-16	.250	0-0	.000	7	9	16	1.8	10	7	8	4	8	32	3.6

SEASON HIGHS

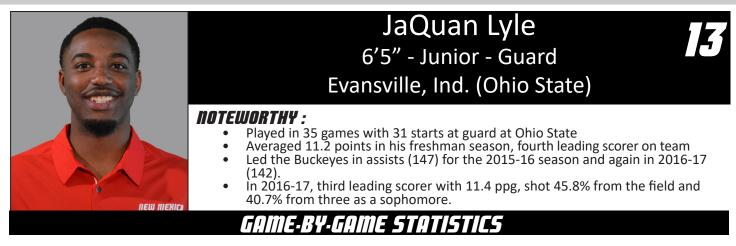
Points: 7 (2x) at Colorado (12-6-17)
FG: 3 (3x) Last time at Colorado (12-6-17)
FGA: 7 (2x) Last time at Colorado (12-6-17)
3FG: 1 (4x) Last time at Colorado (12-6-17)
3FGA: 3 (3x) Last time at Colorado (12-6-17)
FT: N/A
FTA: N/A
Rebounds: 4 (2x) vs. Maryland (11-25-17)
Assists: 4 vs. Northern N.M. (11-11-17)
Blocks: 2 vs. Northern N.M. (11-11-17)
Steals: 3 vs. Northern N.M. (11-11-17)
Minutes Played: 18 vs. Northern N.M. (11-11-17)

Season 2017-18 TOTAL

CAREER HIGHS AT UNM

at Colorado (12-6-17)							e at C										
e at Colorado (12-6-17)					3x) L	ast tii	me at	Color	ado (12-6	5-17)						
			FT: [· .													
				: N/A													
Maryland (11-25-17)			Reb	ound	s: 4 (2x) vs	s. Mar	yland	(11-)	25-1	7)						
n N.M. (11-11-17)							ern N.										
n N.M. (11-11-17)			Bloc	: ks: 2	vs. N	lorthe	ern N.	M. (1	1-11-	17)							
n N.M. (11-11-17)			Stea	Is: 3	vs N	orthe	rn N.I	И. (11	1-11-1	17)							
· · · · · · · · · · · · · · · · · / /						01 1110		••• (•									
rs. Northern N.M. (11-11-17)							8 vs. N	•			11-11	1-17))				
()	COL		Min	utes	Playe	ed: 18	8 vs. N	•			11-11	1-17))				
()	CAR	EEK	Min	utes	Playe	ed: 18	8 vs. N	•			11-11	1-17))				
()			Min 51	utes	Playe	ed: 18	8 vs. N	•			11-11	1-17))				
()	CAR: 3-Point		Min	utes	Playe	ed: 18	3 vs. N 5	•			11-1:	1-17))		Scori	ng	
s. Northern N.M. (11-11-17)			Min 51	utes	Playe	ed: 18	3 vs. N 5	•			11-1 : ast	1-17) to) blk	stl		ng avg	
s. Northern N.M. (11-11-17)	3-Point fg-fga		Min 577 F-Throw	utes !!!! s	Playe	ed: 18	s vs. N 5 unds	orthe	rn N.	М. (stl 8		0	

Points: 7 (2x) at Colorado (12-6-17) FG: 3 (3x) Last time at Colorado (12-6-17) FGA: 7 (2x) Last time at Colorado (12-6-17)



Will not play in 2017-18 due to NCAA transfer rules.

Points: N/A
FG: N/A
FGA: N/A
3FG: N/A
3FGA: N/A
FT: N/A
FTA: N/A
Rebounds: N/A
Assists: N/A
Blocks: N/A
Steals: N/A
Minutes Played: N/A

2



Dane Kuiper 6'7" - Junior - Guard/Forward Wasilla, Alaska (Corona del Sol HS (Ariz.))

Noteworthy :

- Set career-highs of 17 points, field goals attempted (10) and minutes (37) against UNLV on 1-10-17
- Academic All-MW selection
- Rated as the top player in Arizona for the 2015 recruiting class Helped guide Tempe Corona del Sol to a pair of state championships
- One of five NCAA Division I players from the 2014-15 Corona del Sol Aztecs

			ſſ!	INE	Bł		líit	5	П	5		5								
Opponent	Date	gs	min	fg-fga	pct	3fg-fga	pct	ft-fta	pct	off	def	tot	avg	pf	а	t/o	blk	stl	pts	avg
NORTHERN NEW MEXIC	11/11/17	*	19	5-9	.556	3-5	.600	4-4	1.000	2	2	4	4.0	3	4	0	0	2	17	17.0
NEBRASKA-OMAHA	11/14/17	*	19	0-3	.000	0-3	.000	0-0	.000	0	1	1	2.5	1	2	0	0	0	0	8.5
at New Mexico State	11/17/17	*	21	1-6	.167	0-4	.000	1-2	.500	0	4	4	3.0	2	1	2	0	1	3	6.7
TENNESSEE TECH	11/21/17	*	25	2-9	.222	2-8	.250	0-0	.000	0	2	2	2.8	3	5	2	0	2	6	6.5
vs TCU	11/24/17	*	16	0-1	.000	0-1	.000	2-2	1.000	0	2	2	2.6	3	0	0	0	1	2	5.6
vs Maryland	11/25/17	*	19	1-7	.143	0-3	.000	0-0	.000	4	4	8	3.5	0	2	0	0	1	2	5.0
EVANSVILLE	11/29/17	*	23	2-6	.333	2-4	.500	0-0	.000	1	3	4	3.6	1	0	1	0	2	6	5.1
at UTEP	12/2/17	*	19	2-6	.333	2-5	.400	0-0	.000	1	3	4	3.6	3	0	0	0	0	6	5.3
at Colorado	12/6/17		13	2-3	.667	2-2	1.000	0-0	.000	1	2	3	3.6	5	1	0	1	1	6	5.3
NEW MEXICO STATE	12/09/17		dnp	-	-	-	-	-	-	-	-	-	-	-	-	-	-	-	-	-
ARIZONA	12/16/17		dnp	-	-	-	-	-	-	-	-	-	-	-	-	-	-	-	-	-
RICE	12/19/17		dnp	-	-	-	-	-	-	-	-	-	-	-	-	-	-	-	-	-
PRAIRIE VIEW A&M	12/22/17		dnp	-	-	-	-	-	-	-	-	-	-	-	-	-	-	-	-	-
AIR FORCE	12/27/17		dnp	-	-	-	-	-	-	-	-	-	-	-	-	-	-	-	-	-
at Nevada	12/30/17		dnp	-	-	-	-	-	-	-	-	-	-	-	-	-	-	-	-	-
at Boise State	01/03/18		dnp	-	-	-	-	-	-	-	-	-	-	-	-	-	-	-	-	-
SAN JOSé STATE	01/06/18		dnp	-	-	-	-	-	-	-	-	-	-	-	-	-	-	-	-	-
WYOMING	01/10/18		dnp	-	-	-	-	-	-	-	-	-	-	-	-	-	-	-	-	-
at Fresno State	01/13/18		dnp	-	-	-	-	-	-	-	-	-	-	-	-	-	-	-	-	-
at UNLV	01/17/18		dnp	-	-	-	-	-	-	-	-	-	-	-	-	-	-	-	-	-
SAN DIEGO STATE	01/20/18		dnp	-	-	-	-	-	-	-	-	-	-	-	-	-	-	-	-	-
COLORADO STATE	01/27/18		dnp	-	-	-	-	-	-	-	-	-	-	-	-	-	-	-	-	-
at Utah State	01/31/18		dnp	-		-	-	-	-	-	-	-	-	-	-	-	-	-	-	-
at San José State	02/03/18		dnp	-	-	-	-	-	-	-	-	-	-	-	-	-	-	-	-	-
BOISE STATE	02/06/18		dnp	-	-	-	-	-	-	-	-	-	-	-	-	-	-	-	-	-
at Air Force	02/10/18		dnp	-	-	-	-	-	-	-	-	-	-	-	-	-	-	-	-	-
UTAH STATE	02/14/18		dnp	-	-	-	-	-	-	-	-	-	-	-	-	-	-	-	-	-
at Wyoming	02/20/18		dnp	-	-	-	-	-	-	-	-	-	-	-	-	-	-	-	-	-
UNLV	02/25/18		dnp	-	-	-	-	-	-	-	-	-	-	-	-	-	-	-	-	-
at Colorado State	02/28/18		dnp	-	-	-	-	-	-	-	-	-	-	-	-	-	-	-	-	-
FRESNO STATE	03/03/18		dnp	-	-	-	-	-	-	-	-	-	-	-	-	-	-	-	-	-
Totals		8	174	15-50	.300	11-35	.314	7-8	.875	9	23	32	3.6	21	15	5	1	10	48	5.3

SEASON HIGHS

Points: 17 vs. Northern N.M. (11-11-17)
FG: 5 vs. Northern N.M. (11-11-17)
FGA: 9 (2x) Last time vs. Tennessee Tech (11-21-17)
3FG: 3 vs. Northern N.M. (11-11-17)
3FGA: 8 vs. Tennessee Tech (11-21-17)
FT: 4 vs. Northern N.M. (11-11-17)
FTA: 4 vs. Northern N.M. (11-11-17)
Rebounds: 8 vs. Maryland (11-25-17)
Assists: 5 vs. Tennessee Tech (11-21-17)
Blocks: 1 at Colorado (12-6-17)
Steals: 2 (3x) Last time vs. Evansville (11-29-17)
Minutes Played: 25 vs. Tennessee Tech (11-21-17)

CAREER HIGHS AT UNM

Points: 17 (2x) Last time vs. Northern N.M. (11-11-17)
FG: 6 (2x) Last time vs. UNLV (1-10-17)
FGA: 10 vs. UNLV (1-10-17)
3FG: 4 vs. Air Force (2-8-17)
3FGA: 8 vs. Tennessee Tech (11-21-17)
FT: 4 (2x) Last time vs. Northern N.M. (11-11-17)
FTA: 4 (3x) Last time vs. Northern N.M. (11-11-17)
Rebounds: 8 (2x) vs. Maryland (11-25-17)
Assists: 5 (2x) Last time vs. Tennessee Tech (11-21-17)
Blocks: 2, Twice
Steals: 2 (5x) Last time vs. Evansville (11-29-17)
Minutes Played: 37 vs. UNLV (1-10-17)

<u>CAREER STATISTICS</u>

Season	gp-gs	min/avg	fg-fga	pct	fg-fga	pct	ft-fta	pct	off	def	tot	avg	pf	fo	ast	to	blk	stl	pts	avg
2015-16	25-0	207/8.3	12-37	.324	6-18	.333	7-9	.778	3	23	26	1.0	22	1	20	9	8	6	37	1.5
2016-17	26-13	560/21.5	57-131	.435	23-61	.377	18-23	.783	15	55	70	2.7	69	4	35	22	7	20	155	6.0
2017-18	9-8	174/19.3	15-50	.300	11-35	.314	7-8	.875	9	23	32	3.6	21	1	15	5	1	10	48	5.3
TOTAL	60-21	941/15.7	84-218	.385	40-114	.351	32-40	.800	27	101	128	2.1	112	6	70	36	16	36	240	4.0



Vladimir Pinchuk 6'10" - Freshman - Forward/Center Schwelm, Germany (Maerkischies Gym. Schwelm)

NOTEWORTHY :

Graduated from Maerkischies Gym. Schwelm in 2017

COME DU COME STATISTICS

- Played club for EU Baskets Schwelm Juniors and Phoenix Hagen Youngstars
- Father played professionally in Europe and has a World-Championship silver medal with the UdSSR
 - Speaks four different languages: German, English, Russian and French

		ירי		דני	וירים					<u> </u>									
Opponent	Date gs	min	fg-fga	pct	3fg-fga	pct	ft-fta	pct	off	def	tot	avg	pf	а	t/o	blk	stl	pts	avg
NORTHERN NEW MEXIC	11/11/17	23	6-6	1.000	0-0	.000	0-0	.000	1	6	7	7.0	3	0	1	0	1	12	12.0
NEBRASKA-OMAHA	11/14/17	13	1-3	.333	0-0	.000	0-1	.000	3	2	5	6.0	4	1	2	0	0	2	7.0
at New Mexico State	11/17/17	16	4-5	.800	0-0	.000	1-2	.500	1	1	2	4.7	1	0	1	0	0	9	7.7
TENNESSEE TECH	11/21/17	11	0-0	.000	0-0	.000	2-2	1.000	2	2	4	4.5	5	0	0	1	0	2	6.3
vs TCU	11/24/17	15	0-1	.000	0-0	.000	3-4	.750	1	0	1	3.8	0	0	1	0	0	3	5.6
vs Maryland	11/25/17	25	2-4	.500	0-0	.000	0-0	.000	1	2	3	3.7	1	0	1	0	0	4	5.3
EVANSVILLE	11/29/17	18	2-4	.500	0-0	.000	0-0	.000	0	3	3	3.6	3	0	0	1	1	4	5.1
at UTEP	12/2/17	25	2-3	.667	0-0	.000	1-6	.167	1	6	7	4.0	3	0	0	0	0	5	5.1
at Colorado	12/6/17	14	1-2	.500	0-0	.000	0-0	.000	0	0	0	3.6	1	0	0	0	0	2	4.8
NEW MEXICO STATE	12/09/17	dnp	-	-	-	-	-	-	-	-	-	-	-	-	-	-	-	-	-
ARIZONA	12/16/17	dnp	-	-	-	-	-	-	-	-	-	-	-	-	-	-	-	-	-
RICE	12/19/17	dnp	-	-	-	-	-	-	-	-	-	-	-	-	-	-	-	-	-
PRAIRIE VIEW A&M	12/22/17	dnp	-	-	-	-	-	-	-	-	-	-	-	-	-	-	-	-	-
AIR FORCE	12/27/17	dnp	-	-	-	-	-	-	-	-	-	-	-	-	-	-	-	-	-
at Nevada	12/30/17	dnp	-	-	-	-	-	-	-	-	-	-	-	-	-	-	-	-	-
at Boise State	01/03/18	dnp	-	-	-	-	-	-	-	-	-	-	-	-	-	-	-	-	-
SAN JOSÉ STATE	01/06/18	dnp	-	-	-	-	-	-	-	-	-	-	-	-	-	-	-	-	-
WYOMING	01/10/18	dnp	-	-	-	-	-	-	-	-	-	-	-	-	-	-	-	-	-
at Fresno State	01/13/18	dnp	-	-	-	-		-	-	-	-	-	-	-	-	-	-	-	-
at UNLV	01/17/18	dnp	-	-	-	-	-	-	-	-	-	-	-	-	-	-	-	-	-
SAN DIEGO STATE	01/20/18	dnp	-	-	-	-	-	-	-	-	-	-	-	-	-	-	-	-	-
COLORADO STATE	01/27/18	dnp	-	-	-	-	-	-	-	-	-	-	-	-	-	-	-	-	-
at Utah State	01/31/18	dnp	-	-	-	-	-	-	-	-	-	-	-	-	-	-	-	-	-
at San José State	02/03/18	dnp	-	-	-	-	-	-	-	-	-	-	-	-	-	-	-	-	-
BOISE STATE	02/06/18	dnp	-	-	-	-		-	-	-	-	-	-	-	-	-	-	-	-
at Air Force	02/10/18	dnp	-	-	-	-	-	-	-	-	-	-	-	-	-	-	-	-	-
UTAH STATE	02/14/18	dnp	-	-	-	-	-	-	-	-	-	-	-	-	-	-	-	-	-
at Wyoming	02/20/18	dnp	-	-	-	-	-	-	-	-	-	-	-	-	-	-	-	-	-
UNLV	02/25/18	dnp	-	-	-	-	-	-	-	-	-	-	-	-	-	-	-	-	-
at Colorado State	02/28/18	dnp	-	-	-	-	-	-	-	-	-	-	-	-	-	-	-	-	-
FRESNO STATE	03/03/18	dnp	-	-	-	-		-	-	-	-	-	-	-	-	-	-	-	-
Totals	0	160	18-28	.643	0-0	.000	7-15	.467	10	22	32	3.6	21	1	6	2	2	43	4.8
													77	77					

SEASON HIGHS

Points: 12 vs. Northern N.M. (11-11-17) FG: 6 vs. Northern N.M. (11-11-17) FGA: 6 vs. Northern N.M. (11-11-17) 3FG: N/A 3FGA: N/A FT: 3 vs. TCU (11-24-17) FTA: 6 at UTEP (12-2-17) Rebounds: 7 (2x) Last time at UTEP (12-2-17) Assists: 1 vs. Omaha (11-14-17) Blocks: 1 (2x) Last time vs. Evansville (11-29-17) Steals: 1 (2x) Last time vs. Evansville (11-29-17) Minutes Played: 25 (2x) Last time at UTEP (12-2-17)

CAREER HIGHS AT UNM

Points: 12 vs. Northern N.M. (11-11-17) FG: 6 vs. Northern N.M. (11-11-17) FGA: 6 vs. Northern N.M. (11-11-17) 3FG: N/A 3FGA: N/A FT: 3 vs. TCU (11-24-17) FTA: 6 at UTEP (12-2-17) Rebounds: 7 (2x) Last time at UTEP (12-2-17) Assists: 1 vs. Omaha (11-14-17) Blocks: 1 (2x) Last time vs. Evansville (11-29-17) Steals: 1 (2x) Last time vs. Evansville (11-29-17) Minutes Played: 25 (2x) Last time at UTEP (12-2-17)

CAREER STATISTICS

			Total	- 1	3-Point		F-Throw	/S		Rebo	unds								Scori	ng
Season	gp-gs	min/avg	fg-fga	pct	fg-fga	pct	ft-fta	pct	off	def	tot	avg	pf	fo	ast	to	blk	stl	pts	avg
2017-18 TOTAL	9-0 9-0	160/17.8 160/17.8	18-28 18-28	.643 .643	0-0 0-0	.000 .000	7-15 7-15	.467 .467			32 32		21 21						43 43	4.8 4.8



Will not play in 2017-18 due to NCAA transfer rules.

SEASON HIGHS	CAREER HIGHS AT UNM
Points: N/A	Points: N/A
FG: N/A	FG: N/A
FGA: N/A	FGA: N/A
3FG: N/A	3FG: N/A
3FGA: N/A	3FGA: N/A
FT: N/A	FT: N/A
FTA: N/A	FTA: N/A
Rebounds: N/A	Rebounds: N/A
Assists: N/A	Assists: N/A
Blocks: N/A	Blocks: N/A
Steals: N/A	Steals: N/A
Minutes Played: N/A	Minutes Played: N/A
	AREER STATISTICS



Troy Simons 6'3" - Junior - Guard Pittsburgh, Penn. (Polk State)

NOTEWORTHY :

- National Junior College Scoring Champion in 2016-17, shot 40.6% from the floor
- Averaged 26.3 points per game over 26 games, shot 40.9% from 3-pt range
- First Team All-Suncoast Conference and earned a spot on the FCSAA/NJCAA Region VIII All-State Team
- Played in the 2017 NJCAA Men's Basketball Coaches Association Al-Star Game on 4/29/17 in Las Vegas

			Π'	[]	64	-6		5		5		5								
Opponent	Date	gs	min	fg-fga	pct	3fg-fga	pct	ft-fta	pct	off	def	tot	avg	pf	а	t/o	blk	stl	pts	avg
NORTHERN NEW MEXIC	11/11/17		20	7-10	.700	3-6	.500	2-2	1.000	3	4	7	7.0	2	3	3	0	5	19	19.0
NEBRASKA-OMAHA	11/14/17		22	8-16	.500	6-11	.545	2-2	1.000	3	2	5	6.0	1	4	2	0	4	24	21.5
at New Mexico State	11/17/17		17	0-4	.000	0-1	.000	0-0	.000	1	1	2	4.7	4	0	1	1	1	0	14.3
TENNESSEE TECH	11/21/17		12	1-5	.200	1-4	.250	0-0	.000	0	1	1	3.8	2	2	1	0	1	3	11.5
vs TCU	11/24/17	*	21	2-9	.222	1-5	.200	0-0	.000	1	0	1	3.2	2	1	0	0	3	5	10.2
vs Maryland	11/25/17	*	24	1-7	.143	1-5	.200	2-2	1.000	1	0	1	2.8	5	2	0	1	1	5	9.3
EVANSVILLE	11/29/17	*	21	4-8	.500	4-7	.571	2-2	1.000	0	0	0	2.4	1	0	0	0	3	14	10.0
at UTEP	12/2/17		23	1-9	.111	1-5	.200	3-5	.600	4	4	8	3.1	2	1	4	0	0	6	9.5
at Colorado	12/6/17	*	23	1-14	.071	1-9	.111	0-2	.000	0	1	1	2.9	1	2	0	0	3	3	8.8
NEW MEXICO STATE	12/09/17		dnp	-	-	-	-	-	-	-	-	-	-	-	-	-	-	-	-	-
ARIZONA	12/16/17		dnp	-	-	-	-	-	-	-	-	-	-	-	-	-	-	-	-	-
RICE	12/19/17		dnp	-	-	-	-	-	-	-	-	-	-	-	-	-	-	-	-	-
PRAIRIE VIEW A&M	12/22/17		dnp	-	-	-	-	-	-	-	-	-	-	-	-	-	-	-	-	-
AIR FORCE	12/27/17		dnp	-	-	-	-	-	-	-	-	-	-	-	-	-	-	-	-	-
at Nevada	12/30/17		dnp	-	-	-	-	-	-	-	-	-	-	-	-	-	-	-	-	-
at Boise State	01/03/18		dnp	-	-	-	-	-	-	-	-	-	-	-	-	-	-	-	-	-
SAN JOSé STATE	01/06/18		dnp	-	-	-	-	-	-	-	-	-	-	-	-	-	-	-	-	-
WYOMING	01/10/18		dnp	-	-	-	-	-	-	-	-	-	-	-	-	-	-	-	-	-
at Fresno State	01/13/18		dnp	-	-	-	-	-	-	-	-	-	-	-	-	-	-	-	-	-
at UNLV	01/17/18		dnp	-	-	-	-	-	-	-	-	-	-	-	-	-	-	-	-	-
SAN DIEGO STATE	01/20/18		dnp	-	-	-	-	-	-	-	-	-	-	-	-	-	-	-	-	-
COLORADO STATE	01/27/18		dnp	-	-	-	-	-	-	-	-	-	-	-	-	-	-	-	-	-
at Utah State	01/31/18		dnp	-	-	-	-	-	-	-	-	-	-	-	-	-	-	-	-	-
at San José State	02/03/18		dnp	-	-	-	-	-	-	-	-	-	-	-	-	-	-	-	-	-
BOISE STATE	02/06/18		dnp	-	-	-	-	-	-	-	-	-	-	-	-	-	-	-	-	-
at Air Force	02/10/18		dnp	-	-	-	-	-	-	-	-	-	-	-	-	-	-	-	-	-
UTAH STATE	02/14/18		dnp	-	-	-	-	-	-	-	-	-	-	-	-	-	-	-	-	-
at Wyoming	02/20/18		dnp	-	-	-	-	-	-	-	-	-	-	-	-	-	-	-	-	-
UNLV	02/25/18		dnp	-	-	-	-	-	-	-	-	-	-	-	-	-	-	-	-	-
at Colorado State	02/28/18		dnp	-	-	-	-	-	-	-	-	-	-	-	-	-	-	-	-	-
FRESNO STATE	03/03/18		dnp	-	-	-	-	-	-	-	-	-	-	-	-	-	-	-	-	-
Totals		4	183	25-82	.305	18-53	.340	11-15	.733	13	13	26	2.9	20	15	11	2	21	79	8.8

SEASON HIGHS

Points: 24 vs. Omaha (11-14-17) FG: 8 vs. Omaha (11-14-17) FGA: 16 vs. Omaha (11-14-17) 3FG: 6 vs. Omaha (11-14-17) 3FGA: 11 vs. Omaha (11-14-17) FT: 3 at UTEP (12-2-17) FTA: 5 at UTEP (12-2-17) Rebounds: 8 at UTEP (12-2-17) Assists: 4 vs. Omaha (11-14-17) Blocks: 1 (2x) Last time vs. Maryland (11-25-17) Steals: 5 vs. Northern N.M. (11-11-17) Minutes Played: 24 vs. Maryland (11-25-17)

CAREER HIGHS AT UNM

Points: 24 vs. Omaha (11-14-17) FG: 8 vs. Omaha (11-14-17) FGA: 16 vs. Omaha (11-14-17) 3FG: 6 vs. Omaha (11-14-17) 3FGA: 11 vs. Omaha (11-14-17) FT: 3 at UTEP (12-2-17) FTA: 5 at UTEP (12-2-17) Rebounds: 8 at UTEP (12-2-17) Assists: 4 vs. Omaha (11-14-17) Blocks: 1 (2x) Last time vs. Maryland (11-25-17) Steals: 5 vs. Northern N.M. (11-11-17) Minutes Played: 24 vs. Maryland (11-25-17)

CAREER STATISTICS

			Total	Í	3-Point		F-Throw	F-Throws			unds								Scorii	ng
Season	gp-gs	min/avg	fg-fga	pct	fg-fga	pct			off	def	tot	avg	pf	fo	ast	to	blk	stl	pts	avg
2017-18 TOTAL	9-4 9-4	183/20.3 183/20.3	25-82 25-82	.305 .305		.340 .340	11-15 11-15	.733 .733		13 13	26 26	-	20 20		15 15		2 2	21 21		8.8 8.8



Anthony Mathis 6'3" - Junior - Guard West Linn, Ore. (West Linn HS)

NOTEWORTHY :

- Scored 16 points in 15 minutes, both career bests, against Air Force in 2015-16
- Part of back-to-back-to-back 6A Oregon state championships
- 6A Second Team All-State as a senior
- First Team All-State selection as a junior

'AME BU CAME ETATICTICE

			ירי	[E-	Ľч	4 7'.		5		Ы		2								
Opponent	Date	gs	min	fg-fga	pct	3fg-fga	pct	ft-fta	pct	off	def	tot	avg	pf	а	t/o	blk	stl	pts	avg
NORTHERN NEW MEXIC	11/11/17		19	5-9	.556	5-9	.556	1-2	.500	0	2	2	2.0	3	5	2	0	4	16	16.0
NEBRASKA-OMAHA	11/14/17		16	3-9	.333	3-7	.429	0-0	.000	0	2	2	2.0	3	1	0	0	0	9	12.5
at New Mexico State	11/17/17		19	4-5	.800	3-4	.750	3-4	.750	0	1	1	1.7	3	1	2	0	0	14	13.0
TENNESSEE TECH	11/21/17		23	4-7	.571	3-6	.500	0-0	.000	1	2	3	2.0	5	2	0	1	1	11	12.5
vs TCU	11/24/17		16	0-3	.000	0-3	.000	0-0	.000	0	1	1	1.8	1	0	0	0	0	0	10.0
vs Maryland	11/25/17		17	4-6	.667	4-5	.800	0-0	.000	0	0	0	1.5	5	1	0	0	0	12	10.3
EVANSVILLE	11/29/17		18	4-6	.667	2-4	.500	0-0	.000	0	0	0	1.3	3	0	0	0	0	10	10.3
at UTEP	12/2/17		16	3-9	.333	3-8	.375	4-4	1.000	0	1	1	1.3	1	1	0	0	0	13	10.6
at Colorado	12/6/17		21	5-9	.556	3-6	.500	2-3	.667	1	1	2	1.3	0	0	2	0	1	15	11.1
NEW MEXICO STATE	12/09/17		dnp	-	-	-	-	-	-	-	-	-	-	-	-	-	-	-	-	-
ARIZONA	12/16/17		dnp	-	-	-	-	-	-	-	-	-	-	-	-	-	-	-	-	-
RICE	12/19/17		dnp	-	-	-	-	-	-	-	-	-	-	-	-	-	-	-	-	-
PRAIRIE VIEW A&M	12/22/17		dnp	-	-	-	-	-	-	-	-	-	-	-	-	-	-	-	-	-
AIR FORCE	12/27/17		dnp	-	-	-	-	-	-	-	-	-	-	-	-	-	-	-	-	-
at Nevada	12/30/17		dnp	-	-	-	-	-	-	-	-	-	-	-	-	-	-	-	-	-
at Boise State	01/03/18		dnp	-	-	-	-	-	-	-	-	-	-	-	-	-	-	-	-	-
SAN JOSé STATE	01/06/18		dnp	-	-	-	-	-	-	-	-	-	-	-	-	-	-	-	-	-
WYOMING	01/10/18		dnp	-	-	-	-	-	-	-	-	-	-	-	-	-	-	-	-	-
at Fresno State	01/13/18		dnp	-	-	-	-	-	-	-	-	-	-	-	-	-	-	-	-	-
at UNLV	01/17/18		dnp	-	-	-	-	-	-	-	-	-	-	-	-	-	-	-	-	-
SAN DIEGO STATE	01/20/18		dnp	-	-	-	-	-	-	-	-	-	-	-	-	-	-	-	-	-
COLORADO STATE	01/27/18		dnp	-	-	-	-	-	-	-	-	-	-	-	-	-	-	-	-	-
at Utah State	01/31/18		dnp	-	-	-	-	-	-	-	-	-	-	-	-	-	-	-	-	-
at San José State	02/03/18		dnp	-	-	-	-	-	-	-	-	-	-	-	-	-	-	-	-	-
BOISE STATE	02/06/18		dnp	-	-	-	-	-	-	-	-	-	-	-	-	-	-	-	-	-
at Air Force	02/10/18		dnp	-	-	-	-	-	-	-	-	-	-	-	-	-	-	-	-	-
UTAH STATE	02/14/18		dnp	-	-	-	-	-	-	-	-	-	-	-	-	-	-	-	-	-
at Wyoming	02/20/18		dnp	-	-	-	-	-	-	-	-	-	-	-	-	-	-	-	-	-
UNLV	02/25/18		dnp	-	-	-	-	-	-	-	-	-	-	-	-	-	-	-	-	-
at Colorado State	02/28/18		dnp	-	-	-	-	-	-	-	-	-	-	-	-	-	-	-	-	-
FRESNO STATE	03/03/18		dnp	-	-	-	-	-	-	-	-	-	-	-	-	-	-	-	-	-
Totals		0	165	32-63	.508	26-52	.500	10-13	.769	2	10	12	1.3	24	11	6	1	6	100	11.1
														77						_

SEASON HIGHS

Points: 16 vs. Northern N.M. (11-11-17) FG: 5 (2x) at Colorado (12-6-17) FGA: 9 (4x) at Colorado (12-6-17) 3FG: 5 vs. Northern N.M. (11-11-17) 3FGA: 9 vs. Northern N.M. (11-11-17) FT: 4 at UTEP (12-2-17) FTA: 4 (2x) at UTEP (12-2-17) Rebounds: 3 vs. Tennessee Tech (11-21-17) Assists: 5 vs. Northern N.M. (11-11-17) Blocks: 1 vs. Tennessee Tech (11-21-17) Steals: 4 vs. Northern N.M. (11-11-17) Minutes Played: 23 vs. Tennessee Tech (11-21-17)

CAREER HIGHS AT UNM

 Points: 16 (2x) Last time vs. Northern N.M. (11-11-17)

 FG: 5 (3x) Last time at Colorado (12-6-17)

 FGA: 9 (4x) Last time at Colorado (12-6-17)

 3FG: 5 vs. Northern N.M. (11-11-17)

 3FGA: 9 vs. Northern N.M. (11-11-17)

 FT: 5 vs. Air Force (1-27-16)

 FTA: 5 vs. Air Force (1-27-16)

 Rebounds: 3 vs. Tennessee Tech (11-21-17)

 Assists: 5 vs. Northern N.M. (11-11-17)


 Blocks: 1 vs. Tennessee Tech (11-21-17)

 Steals: 4 vs. Northern N.M. (11-11-17)

 Minutes Played: 23 vs. Tennessee Tech (11-21-17)

CAREER STATISTICS

Season	gp-gs	min/avg	fg-fga	pct	fg-fga	pct	ft-fta	pct	off	def	tot	avg	pf	fo	ast	to	blk	stl	pts	avg
2015-16	25-0	164/6.6	17-44	.386	12-34	.353	11-12	.917	2	11	13	0.5	25	0	9	12	0	7	57	2.3
2016-17	10-0	64/6.4	10-25	.400	6-19	.316	3-3	1.000	1	9	10	1.0	4	0	8	2	0	2	29	2.9
2017-18	9-0	165/18.3	32-63	.508	26-52	.500	10-13	.769	2	10	12	1.3	24	2	11	6	1	6	100	11.1
TOTAL	44-0	393/8.9	59-132	.447	44-105	.419	24-28	.857	5	30	35	0.8	53	2	28	20	1	15	186	4.2



Connor MacDougall 6'9" - Senior - Forward Tempe, Ariz. (South Mountain CC)

NOTEWORTHY :

- •
- Scored career-high 17 points against Wyoming (2-25-17) NJCAA All-American at South Mountain CC Helped South Mountain finish eighth among 16 teams at NJCAA Natonal Tournament
- Played six games for Arizona State in 2014-15
- Ranked by Fox Sports Next as the 12th best center in 2014 recruiting class

6 1175

SEASU	DN HIGHS	CAREER HIGHS AT UNM
Points: N/A FG: N/A FGA: N/A 3FGA: N/A FT: N/A FT: N/A FTA: N/A Rebounds: N/A Assists: N/A Blocks: N/A Steals: N/A Minutes Played: N/A		Points: 17 vs. Wyoming (2-25-17) FG: 4 vs. Wyoming (2-25-17) FGA: 6 vs. Wyoming (2-25-17) 3FG: N/A 3FGA: N/A FT: 10 vs. UAPB (12-17-16) FTA: 12 vs. Wyoming (2-25-17) Rebounds: 6 (3x) Last time vs. Wyoming (2-25-17) Assists: 1 vs. Abilene Christian (11-30-16) Blocks: 2 vs. Utah State (1-24-17) Steals: N/A Minutes Played: 17 vs. Houston Baptist (11-14-16)
	CAREER	STATISTICS
<u>Season gp-gs min/avg</u> 2016-17 27-0 269/10.0 TOTAL 27-0 269/10.0		

2017-18 BOX SCORES AND RECAPS

Game 1 - New Mexico 147, Northern N.M. 76 Nov. 11, 2017 | Dreamstyle Arena Lobos Break Records in Season Opener, Win 147-76

ALBUQUERQUE, N.M. --- The University of New Mexico men's basketball team shocked a crowd of over 10,500 fans in Dreamstyle Arena - The Pit in its first regular-season outing under first-year head coach Paul Weir on Saturday night. The Lobos shattered the UNM record for points scored in a game (136), claiming a 147-76 victory over Northern New Mexico.

The 71-point victory margin also ties the nearly 45-year-old record for largest victory margin, which occurred on December 29, 1972 against Dartmouth at The Pit.

Northern New Mexico is now 2-8 on the season while the Lobos start out 1-0 for the 15th straight season.

"I am extremely thankful to every fan that came through the door tonight and hopefully they'll continue to come out and support us as we try and earn their trust and their respect as a basketball program," Coach Weir said. "Obviously (this was) the kind of offensive game we've been looking for. Our last scrimmage was a very similar outcome, so we're thankful that we're shooting the ball the way we are."

The fiery Lobo offense dominated early and refused to let up. UNM got out to a 15-point lead less than five minutes into the first half, taking a 22-7 advantage with 15:38 still remaining in the first half. The Eagles went on an ensuing 7-0 run, testing the Lobo defense and cutting the home lead to eight, but UNM quickly pushed back ahead and extended the lead to 20 on a three from junior Troy Simons with 9:43 left.

The Lobos concluded the first-half performance with a trio of back-toback-to-back 3-pointers, two from junior Anthony Mathis and a third from junior transfer Chris McNeal. McNeal collected four threes in the first half alone and helped pace UNM to a 74-point first-half showing, just two points shy of the UNM record for most points in a single half. The record is 76, which occurred on November 23, 1990 against Texas-Arlington.

The Lobos shot 61 percent from the field in the first half (2-41) and 50 percent from 3-point range (10-20). Three players had reached double digits including McNeal (13), senior Sam Logwood (12) and freshman Makuach Maluach (11).

Junior Dane Kuiper opened the second half with a pair of free throws to put the Lobos up 40, 75-35.

Simons and freshman Vladimir Pinchuk shined in the second half, putting up 11 and 10 points, respectively en route to the victory.

McNeal burst on the scene in his first regular-season game as a Lobo with the first UNM double-double in points and assists since March 2, 2014. He posted a team-best 24 points on the night to go along with 10 assists.

Led by McNeal, eight of the 11 Lobos to hit the floor scored in double digits including Simons (19), Maluach (18), Kuiper (17), Mathis (16), Logwood (14), Pinchuk (12) and senior Antino Jackson (12).

As a team, the Lobos collected 40 assists and 22 steals, both ranking high in Lobo history. Forty assists ties the record for most in a game, which the Lobos had done twice previously, the first on December 16, 1978 against Central Florida and again on November 23, 1990 against Texas-Arlington. Twenty-two steals is the second-most in a game in team history (25 is the record).

On the night, UNM shot 64.7 percent (55-85) from the floor including 46.2 percent from three and 86.4 percent from the free-throw line. The Lobos' 55 field goals is just four shy of the record for most in a game. The Lobos posted 59 in the November 23, 1990 game against Texas-Arlington.

The Lobos also posted an outstanding 18 3-pointers on the night, just two short of the record 20 set on November 13, 2004 against Santa Clara, while defensively UNM posted six blocks and collected 32 defensive rebounds (45 overall). Senior Joe Furstinger led the way with three blocks.

Game 2 - New Mexico 103, Omaha 71 Nov. 14, 2017 | Dreamstyle Arena Lobos Top Omaha with Second Straight 100+ Game

ALBUQUERQUE, N.M. --- The University of New Mexico men's basketball team posted its first back-to-back 100+ point games since December 1998 on Tuesday night as the Lobos routed the visiting Omaha Mavericks 103-71 in their Nike N7 game. Junior transfer Troy Simons paced the Lobos with 24 points that included six 3-pointers on the night.

The Nike N7 jersey auction in Dreamstyle Arena raised over \$2,500 for the NB3 Foundation and American Indian Student Services (AISS).

Four Lobos scored in double figures including Simons and seniors Antino Jackson (19), Sam Logwood (18) and Joe Furstinger (11). Furstinger's 11 points marks a new career-best for the senior, who has tallied a previous high of nine points twice in his career, including Saturday's game against Northern New Mexico. He also tied his career best in free throws (5) and blocks (4).

Coach Weir earned his 30th career victory on the night as the Lobos improve to 2-0. Omaha falls to 0-3 on the season.

The Lobos opened the game with an 8-0 run over the first 2:30, half which came from Furstinger. Omaha followed with a 7-0 run as the Lobos struggled to find a consistent offensive flow, closing the gap to make it 19-16 UNM midway through the first half.

Alternating scoring droughts for both teams caused the score to remain close through the remainder of the first half, sending UNM into the locker room up by just one, 35-34. The Lobos shot an unimpressive 34.1 percent from the field and 20 percent from 3-point range compared to 37 percent from the floor and 35.7 percent from the arc for the Mavericks.

The second half was another story as the Lobos stormed past Omaha and didn't look back. In the second half, the Lobos shot 55.6 percent from the field and an outstanding 68.4 percent from 3-point range, hitting 13 triples en route to a 68-point second-half performance while limiting Omaha to just 37 points.

"I thought in the second half, we kept our defensive energy up and our offensive energy ended up coming around," head coach Paul Weir said. "I was much more pleased with our defensive energy in the second half.

"As far as our style of play, it's how we want to play and it went the way we wanted to. We were able to shoot the way we wanted to and hopefully we continue playing this way moving forward."

Simons's six 3-pointers combined with five from Jackson, three from junior Anthony Mathis, two from junior Chris McNeal and another from freshman Makuach Maluach - his first as a Lobo.

The UNM advantage was held within single digits until midway through the second half when the Lobos pulled away - fast. Sparked by a pair of Furstinger free throws and a three from McNeal, the Lobos took off on a 9-0 run in just one minute, taking a reachable 63-57 game to a 72-57 contest. McNeal's three was set up after he snagged a steal and, just 10 seconds later, Simons grabbed another steal in the Lobos' full-court press and posted the layup.

The 15-point lead was stretched to a 30-point blowout with four minutes left, 92-62 on a pair of Logwood free throws. Logwood went 10-for-11 from the stripe on the night, doubling his previous career-best five free throws in a single game.

It was a Jackson three that put the Lobos over 100 with 1:09 left. With seven seconds left on the clock, Omaha's Alex Allbery hit a three to cut the 35-point Lobo lead to 32 to close the game.

The Lobos are averaging 29.5 turnovers forced per game to start the season to go along with 44.5 field goals and 58.5 bench points. In the last two games, UNM has hit 35 3-pointers, at least 17 per game. Last season, it took nine games to reach that mark.

UNM outrebounded the Mavericks 48-37 including 19-9 offensive boards and forced 26 turnovers on the night.

Game 3 - New Mexico 56, NMSU 75 Nov. 17, 2017 | Pan American Center Lobos Suffer First Loss in Defeat at NMSU

LAS CRUCES, N.M. --- In an arena full of palpable tension and in front of a crowd of angry Aggie fans, The University of New Mexico Lobos suffered their first loss of the season on the road at New Mexico State Friday night. While the Lobos kept the score in reach for the first two-thirds of the game, the Aggies pulled away, doubling their lead in the last five minutes and eventually dominating with a final score of 75-56.

Junior Anthony Mathis led the Lobos with 14 points on the night, just two shy of his career high of 16. He went 4-for-5 from the field including 3-for-4 from behind the arc and 3-for-4 at the free throw line.

As a team, the Lobos (2-1) shot slightly under NMSU (2-1) at 38.5 percent to 39.1 percent while the Aggies dominated the boards, collecting 50 rebounds split evenly between offensive and defensive. In comparison, UNM collected a total of 25, including nine offensive rebounds.

"Their dominance of the offensive glass set a tone, gave them a lot of energy, and we just couldn't overcome it," head coach Paul Weir said. "You've got to give New Mexico State a lot of credit, they just never allowed us to ever implement and do what we wanted to do, it just took the wind out of our sails.

"I think your first road game of the season is always a good measuring stick, to see where you're at, and now we have to learn and grow from it and just get better."

The Lobos dominated the first five minutes of play, getting out to a 8-1 lead before allowing NMSU its first bucket from the floor at the 15:49 mark. At that point, the Lobos led 8-3 with senior Sam Logwood accounting for six points.

Junior Chris McNeal followed with a three to continue to build the Lobo lead to eight (11-3). A 2:10 scoring drought ensued, interrupted by an Aggie free throw.

A 3-pointer by Sidy N'Dir at the 12:51 mark sparked an NMSU comeback that included two jumpers and two dunks within 2:18 to make it just a onepoint lead for the Lobos, 16-15 - and that was when the momentum turned. Another dunk 20 seconds later began a 6-0 run for NMSU.

The Lobos battled back and a layup by freshman Vladimir Pinchuk made it a three-point game headed into halftime.

The Aggies opened the second half with a pair of threes to take a nine-point lead, the largest of the game and began to run away but the Lobos battled. UNM chipped away at a 12-point deficit with back-to-back threes in less than a minute from Mathis and freshman Makuach Maluach but NMSU pushed the lead back out to 10.

With just six minutes left and the Lobos down by just seven, 54-47, junior Troy Simons was ejected due to technical foul accumulation (two). A Lobo bench technical followed four minutes later and the Aggies put the game out of reach for the win.

UNM entered the game averaging 17.5 3-pointers and 44.5 field goals per game but managed just six and 20, respectively, on the night.

The Lobos will return home to Dreamstyle Arena - The Pit on Tuesday, Nov. 21 when they take on Tennessee Tech in non-conference action at 7 p.m. The game will be available to watch live on the Mountain West Network and will be broadcast on 770 KKOB-AM.

Game #1	Game #2	Game #3
Northern New Mexico 76 • 2-8	Nebraska-Omaha 71 • 0-3	New Mexico 56 • 2-1, 0-0 MWC
Total 3-Ptr Rebounds	Total 3-Ptr Rebounds	Total 3-Ptr Rebounds
## Player FG-FGA FG-FGA FT-FTA Off Def Tot PF TP A TO Blk Stl Mit 11 WEAVER, Tyrique f 2-8 1-2 1-4 1 3 4 1 6 2 3 0 0 2		
11 WEAVER, Tyrique f 2-8 1-2 1-4 1 3 4 1 6 2 3 0 0 2 33 JOSEPHS, Dominique f 4-7 0-0 3-3 0 5 5 2 11 1 2 0 1 2		
02 SIMMONS, Bryce g 7-17 3-3 3-3 0 1 1 3 20 3 7 0 2 2		
04 ALY, Walid g 3-4 0-0 1-2 0 1 1 1 7 3 5 0 1 1	13 Daniel Norl 0 3-11 1-5 3-4 0 7 7 1 10 2 4 0 1 3	
22 COCA, Eric g 1-6 1-5 0-0 1 1 2 1 3 2 4 0 1 1	21 Zach Jackson 4-9 3-6 5-8 1 6 7 0 16 1 4 1 1 2	
01 HILL, Marcus 0-2 0-0 2-2 2 2 4 3 2 3 4 0 2 1 03 MOORE, Kevin 2-4 0-1 0-0 0 0 0 2 4 0 4 0 0 1	00 JT Gibson 4-9 1-5 3-3 0 5 5 2 12 4 2 0 0 24	
03 MOORE, Revin 2-4 0-1 0-0 0 0 0 2 4 0 4 0 0 1 05 UGBISIEN, Ezini 1-5 0-1 1-2 2 2 4 2 3 1 0 0 1 1	03 Lamar Wofford-Humph. 0-1 0-1 0-0 0 0 0 4 0 1 2 0 0 1	
14 FARIA, Victor 0-0 0-0 0-0 0 0 0 0 0 0 0 1	10 Ayo Akinwole 0-2 0-1 0-2 0 0 0 1 0 1 1 0 3 1	
20 CUCH, Augustus 0-2 0-2 0-0 0 0 0 0 0 0 0 0 0	11 Alex Allbery 1-3 1-2 2-2 1 0 1 3 5 1 4 0 1 1	
21 SAIZ, Brandon 0-1 0-1 0-0 0 0 0 0 1 0 0 0		
23 MARTINEZ, Estevan 5-8 0-2 4-4 2 1 1 4 0 1 0 24 BOUYER, Braxton 0-0 0-0 0-0 0 0 0 0 1 0 1 1		Team 3 1 4
25 BURGARD, Nicho 1-4 1-2 3-4 1 0 1 2 6 0 0 0 2 1		Totals 20-52 6-20 10-15 9 16 25 22 56 5 17 1 2 200
30 DARNELL, Austin 0-2 0-2 0-0 0 0 0 2 0 0 2 0 1	FG % 1st Half: 10-27 37.0% 2nd half: 12-30 40.0% Game: 22-57 38.6% Deadt	
Team 4 1 5	3FG % 1st Half: 5-14 35.7% 2nd half: 5-16 31.3% Game: 10-30 33.3% Rebou FT % 1st Half: 9-12 75.0% 2nd half: 8-14 57.1% Game: 17-26 65.4% 6	M 3FG % 1st Half: 2-9 22.2% 2nd half: 4-11 36.4% Game: 6-20 30.0% Rebounds FT % 1st Half: 2-2 100.0 2nd half: 8-13 61.5% Game: 10-15 66.7% 3
Totals 26-70 6-21 18-24 13 17 30 20 76 16 33 0 13 20		F1 % 15L Hall: 2-2 100.0 2H0 Hall: 8-13 61.5% Game: 10-15 66.7%
FG % 1st Half: 13-36 36.1% 2nd half: 13-34 38.2% Game: 26-70 37.1% Dead 3FG % 1st Half: 3-10 30.0% 2nd half: 3-11 27.3% Game: 6-21 28.6% Rebou		New Mexico State 75 • 2-1, 0-0 WAC
FT % 1st Half: 6-11 54.5% 2nd half: 12-13 92.3% Game: 18-24 75.0%	Total 3-Pti Rebounds	Total 3-Ptr Rebounds
	## Player FG-FGA FG-FGA FT-FTA Off Def Tot PF TP A TO Blk Stl Mil 02 LOGWOOD, Sam f 4-11 0-0 10-11 5 0 5 3 18 2 2 0 1 2	
New Mexico 147 • 1-0	os FURSTINGER, Joe f 3-6 0-2 5-5 2 6 8 3 11 2 5 4 1 24	
Total 3-Ptr Rebounds	01 MCNEAL Chris 0 3-7 2-6 1-5 0 2 2 0 9 3 2 0 2 2	
## Player FG-FGA FG-FGA FT-FTA Off Def Tot PF TP A TO Blk Stl Mil 02 LOGWOOD, Sam f 6-8 0-0 2-2 1 5 6 2 14 2 0 0 1	T 11 E 7 0 0 0 4 4 2 10 E 3 0 3 2	
02 LOGWOOD, Sam f 6-8 0-0 2-2 1 5 6 2 14 2 0 0 3 1 05 FURSTINGER, Joe f 4-8 0-2 1-1 1 5 6 4 9 5 0 3 1		
14 KUIPER, Dane f 5-9 3-5 4-4 2 2 4 3 17 4 0 0 2 1	04 MONDRAGON, Mike 0-0 0-0 0-0 0 0 0 0 0 0 0 0 0 0 0 0 0	
01 McNEAL, Chris g 8-14 6-10 2-3 0 1 1 1 24 10 3 0 1 2	10 MALUACH, Makuach 4-7 1-2 0-0 0 5 5 2 9 1 1 0 0 1	
03 JACKSON, Antino g 4-7 1-4 3-3 0 1 1 3 12 6 5 0 1 2		
04 MONDRAGON, Mike 0-0 0-0 0-0 0 0 0 0 0 0 0 0 0 0 0 0 0		
10 MALUACH, Makuach 7-7 0-0 4-5 2 2 4 0 18 1 0 1 1 2 11 SIMMONS, Jachai 3-7 0-3 0-0 1 2 3 0 6 4 4 2 3 1		
15 PINCHUK, Vladimir 6-6 0-0 0-0 1 6 7 3 12 0 1 0 1 2	32 MATH25, Androny 55 57 66 6 2 2 5 5 1 6 6 6 1	
31 SIMONS, Troy 7-10 3-6 2-2 3 4 7 2 19 3 3 0 5 2	Tetale 24 77 17 20 19 24 10 20 49 10 102 21 19 5 11 20	
32 MATHIS, Anthony 5-9 5-9 1-2 0 2 2 3 16 5 2 0 4 1		35 McCants, Johnny 4-5 0-0 0-0 2 3 5 1 8 1 1 0 19 Team 3 0 3 0 3 1 1 0 19
Team 2 2 4 Totals 55-85 18-39 19-22 13 32 45 21 147 40 18 6 22 20	FG % 1st Half: 14-41 34.1% 2nd half: 20-36 55.6% Game: 34-77 44.2% Deadt 3FG % 1st Half: 4-20 20.0% 2nd half: 13-19 68.4% Game: 17-39 43.6% Rebou	
FG % 1st Half: 25-41 61.0% 2nd half: 30-44 68.2% Game: 55-85 64.7% Dead	FT % 1st Half: 3-7 42.9% 2nd half: 15-17 88.2% Game: 18-24 75.0% 2	FG % 1st Half: 12-34 35.3% 2nd half: 13-30 43.3% Game: 25-64 39.1% Deadball
3FG % 1st Half: 10-20 50.0% 2nd half: 8-19 42.1% Game: 18-39 46.2% Rebou	ds Officials: Rick Hartzell, Jim Schipper, Rvan McDaniel	3FG % 1st Half: 1-9 11.1% 2nd half: 3-11 27.3% Game: 4-20 20.0% Rebounds
FT % 1st Half: 14-16 87.5% 2nd half: 5-6 83.3% Game: 19-22 86.4% 2,1	Technical fouls: Nebraska-Omaha-Daniel Meyer; TEAM. New Mexico-LOGWOOD, Sam.	FT % 1st Half: 6-10 60.0% 2nd half: 15-19 78.9% Game: 21-29 72.4% 6
Officials: Chris Rastatter, Michael Greenstein, Eric Anderson	Attendance: 9601	Officials: Larry Spaulding, Mike Reed, Tommy Nunez
Technical fouls: Northern New Mexico-None. New Mexico-None.	Score by periods 1st 2nd Total In Off 2nd Fast	Technical fouls: New Mexico-SIMONS, Troy 2; TEAM. New Mexico State-Jones,
Attendance: 10695	Nobracka Omaha 34 37 71 Points Paint T/O Chance Break Benc	Jemerrio; Buchanan, Shunn. Attendance: 6839
Score by periods 1st 2nd Total In Off 2nd Fast	New Mexico 35 68 103 OMAHA 20 13 7 25 21 New Mexico 35 68 103 NM 28 39 16 22 46	Attendance: 6839 1st half - 2:31: Technical Foul #1(NMSU). #31(UNM)
Northern New Meyico 35 41 76 Points Paint T/O Chance Break Bend		2nd half - 6:07: Technical Foul #10 (NMSU), #31 (UNM) - #31 for UNM ejected.
New Mexico 74 73 147 NMMC 34 13 5 31 29 New Mexico 74 54 21 55 71	Last FG - OMAHA 2nd-00:07, NM 2nd-01:09. Score tied - 3 times. Largest lead - OMAHA by 2 1st-05:08, NM by 35 2nd-01:09. Lead changed - 2 times.	2nd half - 2:04: Technical Foul UNM Head Coach
	DMAHA led for 00:16. NM led for 37:36. Game was tied for 02:08.	Score by periods 1st 2nd Total In Off 2nd Fast
Last FG - NNMC 2nd-00:58, NM 2nd-00:40. Score tied - 1 time. Largest lead - NNMC by 3 1st-19:23, NM by 73 2nd-01:49. Lead changed - 1 time.		New Maxico 28 28 56 Points Paint T/O Chance Break Bench
Largest lead - NNMC, by 3 1st-19:23, NM by 73 2nd-01:49. Lead changed - 1 time. NNMC led for 00:51. NM led for 38:08. Game was tied for 01:01.		New Mexico State 31 44 75 NM 24 11 5 0 28 New Mexico State 31 44 75 NMSU 38 16 23 2 22

2017-18 BOX SCORES AND RECAPS

Game 6 - New Mexico 65, Maryland 80

Early Deficit Determines Lobo Loss vs Maryland

Nov. 25, 2017 | Niceville, Fla. (The Arena)

NICEVILLE, FLA. --- The University of New Mexico men's basketball team fell 80-65 to Maryland (6-1) in the consolation game of the Emerald Coast Classic on Saturday afternoon, unable to overcome an early 24-point deficit. Senior Sam Log-wood was named to the Emerald Coast Classic All-Tournament

Team for his efforts in the tournament while the Lobos claimed fourth place in the tournament.

Chris McNeal led the Lobos (2-4) with 19 points in his fifth game registering double figures, followed by Anthony Mathis with 12 points on four 3-pointers. The Lobos shot 33.3 percent

from the field on the day after opening the game a dismal 1-12 (8.3 percent) over the first nine minutes.

The loss is the fourth consecutive for New Mexico, as the

Game 4 - New Mexico 96, Tennessee Tech 104 Nov. 21, 2017 | Dreamstyle Arena Men's Basketball Upended by TTU in Final Minute

ALBUQUERQUE, N.M. --- For the first time since 2006-07, the Lobos have opened their first four games with three scoring over 90 points, but it wasn't enough on Tuesday night as Tennessee Tech pulled abread for good in the final minute for a 103-96 win over New Mexico in Dreamstyle Arena - The Pit.

Junior Chris McNeal led UNM with 29 points on the night marking the third time this sea son he has scored in double digits, the second over 20 points. McNeal went 8-for-16 from the field and 7-for-11 from behind the arc to go along with 6-of-8 from the free throw line

Tennessee Tech (4-1) started the game going 0-for-10 from the field over the first 5:31, allowing the Lobos (2-2) to go on an 8-0 run and claim a nine-point advantage (10-1) with 14:29 left to play in the first half. The Lobos extended their lead to 14 over the next four minutes (24-13, 10:10) until TTU's Aleksa Jugovic scored a trio of 3-pointers in the next three Golden Eagle possessions to cut the UNM lead to eight.

TTU closed the final 10:40 of the first half shooting 15-of-19 from the field. In the first half, Jugovic couldn't miss, going 8-for-8 from the field including 6-for-6 from 3-point range and 2-for-2 from the charity stripe. His efforts helped make it a one-point game with 10 seconds left in the half until a Dane Kuiper three with two seconds on the clock stretched the Lobo lead to four at the half.

"You have to tip your cap to them," head coach Paul Weir said. "They shot the heck out of the ball tonight and made a lot of shots at the back of it. Some of them were tough and some of them were probably on us. They were good, and they were better than us tonight."

McNeal got hot toward the end of the first half, drilling three-straight threes in under a minute and picked up where he left off. He opened the second half with a three 17 seconds in to give the Lobos what would be their largest lead of the second half, seven (58-81), before the teams battled throughout the remainder of the context.

With the Lobos trailing by one point with 1:06 left to play, 94.93, the Golden Eagles took off on an 8-0 run over 35 seconds to get out to a nine-point lead, 102-93 with 21 seconds left. Kuiper drained another three with 12 seconds left to give the Lobos hope, 102-96, but the six-point margin was too much for the final second

McNeal paced the Lobos with 29 points and was followed by senior Sam Logwood with 21. The last time UNM had a pair of 20-point scorers was almost a year ago on January against Nevada

The third Lobo to score in double figures on the night was junior Anthony Mathis who notched 11, going 4-for-7 from the field and 3-for-6 from three. The outing marked the third time this season that he registered double digits.

Senior Joe Furstinger neared a double-double on the night, scoring seven points and bring-ing down nine rebounds. He also tied his career-high in blocks with four.

As a team, the Lobos shot 40.6 percent from the field compared to 55.7 percent for TTU. Similarly, UNM went 41 percent from three compared to 54.5 percent to the Golden Eagles, but the Lobos did have the advantage in free throws, shooting 82.8 percent (24-29) from the line compared to just 75 percent (24-32) for TTU.

After suffering drastically on the glass against New Mexico State, the Lobos stepped up their rebound game but were still outrebounded 39-32.

TTU registered 42 points in the paint to 20 for UNM and held a 49-9 fast-break point advantage. The Lobos edged the Golden Eagles in second-chance points, 13-9, and in points off of turnovers, 24-22.

"We looked like the ninth-place team in the Mountain West tonight," Weir said. Which I never thought we were going to be and we just have to do everything in our power to make sure that this is not going to be our final destination. All I can tell you is that we are going to do whatever we can to work our way out of whatever were in right now."

"We're not discouraged," McNeal said. "We're just going to try and bounce back, come back tomorrow and work even harder. Try to turn this around."

UNM will return to action on Friday, Nov. 24 when the Lobos compete in the third round of the Emerald Coast Classic against TCU at 5 p.m. MT. TCU is currently receiving votes in the USA Today Coaches Poll. Both Friday and Saturday's games will be available to watch on CBS Sports Network.

Game 5 - New Mexico 67, TCU 69

Nov. 24, 2017 | Niceville, Fla. (The Arena) Lobo Comeback Falls Short vs (RV) TCU

NICEVILLE, FLA, --- The University of New Mexico men's basketball team lost a heartbreaker on Friday night after nearly pulling off an upset over (RV) TCU at the Emerald Coast Classic in Niceville, Fla. The Lobos a game-winning 3-point deficit and looked to junior Chris McNeal for a game-winning 3-pointer with 1.9 seconds left in regulation, but it went wide and UNM fell 69-67.

Senior Sam Logwood led New Mexico with a career-high 27 points, leading a trio of Lobos who scored in double figures including McNeal and junior Antino Jackson (12 apiece).

The Lobos will face either St. Bonaventure or Maryland Saturday at 2 p.m. MT (3 p.m. CT).

As a team, despite being outshot and out-rebounded, the Lobos (2-3) forced 16 turnovers on TCU (5-0) and committed just nine to keep them The paint of the Court of the C

"You have to tip your cap to TCU, it's a big team, a good rebounding team that just kind of continued to punish us inside and they did a really good job," head coach Paul Weir said.

"We're going to play teams very similar to TCU this year, they're going to be bigger than us, stronger than us, they're going to be more experienced than us," Weir said. "They have a lot of things we don't, so we're trying to accentuate the things we have, which to me would be speed, shooting, depth and conditioning and trying to bring those into the game as much we can

The Lobos shot a season-low 34.3 percent from the field and 20 percent from 3-point a season-now 3-3, percent from the network and 20 percent from 3-point range to hang in with the national vote recipient TCU. The Horned Frogs went 47.5 percent from the field and 28.6 percent from three while the Lobos dominated at the charity stripe, going 15-for-18 for 8.3, percent while TCU was just 9-for-17 (52.9 percent).

The victory marked TCU's ninth straight dating back to last season when the squad captured the NIT Championship.

New Mexico jumped out on top early, getting out to a 9-2 lead with 17:46 left in the first half before TCU chipped away and cut the lead to one.

The Horned Frogs followed with an 11-1 run over three minutes to take a seven-point advantage, 31-24 with 4:08 left in the half. TCU got up by as much a nine before a layup with eight seconds on the clock from senior Joe Furstinger made it seven, 40-33 at the half.

In the second half, TCU pushed the lead out to 13 before the Lobos roared back on a 12-3 run sparked by a jumper and a three from McNeal to get back within four, 61-57 with 8:31 left to play. The run was full of TCU turnovers and Lobo buckets to shift the momentum in favor of UNM.

McNeal hit a big three with the Lobos down five with 12 seconds left to bring the game within two, 69-67. Weir called his only full timeout to draft a play, but McNeal called the Lobos' final timeout on the inbound before the final shot went wide.

Saturday's UNM game will be streamed live on www.EmeraldCoastTV. com/ccc17 and live stats will be available on EmeraldCoastClassic.com. In addition, Jeff Siembieda and Hunter Green will call the game on 770 KKOB-AM

Game #5

Tennessee Tech 104 • 4-1	New Mexico 67 • 2-3	New Mexico 65 • 2-4
Total 3-Ptr Rebounds	Total 3-Ptr Rebounds	Total 3-Ptr Rebounds
## Player FG-FGA FG-FGA FT-FTA Off Def Tot PF TP A TO Blk Stl Min	## Player FG-FGA FG-FGA FT-FTA Off Def Tot PF TP A TO Blk Stil Min	## Player FG-FGA FG-FGA FT-FTA Off Def Tot PF TP A TO Blk Stl Min
15 PHILLIPS, Curtis f 6-11 3-6 8-9 0 5 5 2 23 3 2 0 8 35	01 McNEAL Chris * 5-16 2-10 0-0 1 3 4 3 12 2 2 0 1 26	01 McNEAL, Chris * 6-14 2-6 5-5 0 0 0 3 19 2 2 0 1 28
22 ALEXANDER, Courtney f 3-4 0-0 3-6 3 7 10 4 9 3 2 0 1 24	02 LOGWOOD, Sam + 10-21 0-1 7-8 2 4 6 3 27 1 2 0 0 31	02 LOGWOOD, Sam * 2-5 0-0 4-4 0 2 2 4 8 2 5 0 1 23
25 RAMSEY, Mason f 0-3 0-0 2-2 2 6 8 5 2 6 1 2 1 28	05 FURSTINGER, Joe + 2-6 0-2 2-2 1 6 7 4 6 2 0 3 0 25	os FURSTINGER, Joe * 0-0 0-0 0-0 1 1 4 0 0 1 0 0 1
04 JUGOVIC, Aleksa g 11-12 7-7 2-2 0 3 3 2 31 6 3 0 0 37	14 KUIPER, Dane * 0-1 0-1 2-2 0 2 2 3 2 0 0 0 1 16	14 KUIPER, Dane * 1-7 0-3 0-0 4 4 8 0 2 2 0 0 1 19
10 MACK, Kajon g 3-9 2-5 6-6 1 2 3 4 14 4 4 1 0 34	31 SIMONS, Troy + 2-9 1-5 0-0 1 0 1 2 5 1 0 0 3 21	31 SIMONS, Troy * 1-7 1-5 2-2 1 0 1 5 5 2 0 1 1 24
00 CALHOUN, Shaq 6-15 0-4 2-3 0 2 2 3 14 0 0 0 2 18	03 JACKSON, Antino 4-9 3-7 1-2 0 4 4 1 12 1 1 0 0 24	03 JACKSON, Antino 0-10 0-7 2-2 0 0 0 0 2 3 0 0 1 17
11 HENRY, Micaiah 3-5 0-0 1-4 0 2 2 4 7 1 3 1 0 19	10 MALUACH, Makuach 0-1 0-1 0-0 1 0 1 1 0 1 2 0 0 11	10 MALUACH, Makuach 2-4 1-1 1-1 3 0 3 2 6 0 3 0 0 1
21 CROSLAND, Cade 1-1 0-0 0-0 0 0 0 2 0 0 0 3	11 SIMMONS, Jachai 0-0 0-0 0-0 1 0 1 1 0 0 1 0 2 15	11 SIMMONS, Jachai 3-6 1-2 0-0 1 3 4 2 7 0 1 1 2 15
30 OMLADIC, Domen 1-1 0-0 0-0 0 0 0 1 2 0 0 0 1 2	15 PINCHUK, Vladimir 0-1 0-0 3-4 1 0 1 0 3 0 1 0 0 15	15 PINCHUK, Vladimir 2-4 0-0 0-0 1 2 3 1 4 0 1 0 0 25
Team 3 3 6 2	32 MATHIS, Anthony 0-3 0-3 0-0 0 1 1 1 0 0 0 0 0 16	32 MATHIS, Anthony 4-6 4-5 0-0 0 0 0 5 12 1 0 0 0 1
Totals 34-61 12-22 24-32 9 30 39 25 104 23 17 4 13 200	Team 4 3 7	Team 3 3 6
FG % 1st Half: 17-34 50.0% 2nd half: 17-27 63.0% Game: 34-61 55.7% Deadbal	Totals 23-67 6-30 15-18 12 23 35 19 67 8 9 3 7 200	Totals 21-63 9-29 14-14 13 15 28 26 65 12 13 2 7 200
3FG % 1st Half: 7-13 53.8% 2nd half: 5-9 55.6% Game: 12-22 54.5% Rebound	FG % 1st Half: 13-36 36.1% 2nd half: 10-31 32.3% Game: 23-67 34.3% Deadball	FG % 1st Half: 9-31 29.0% 2nd half: 12-32 37.5% Game: 21-63 33.3% Deadb
FT % 1st Half: 10-14 71.4% 2nd half: 14-18 77.8% Game: 24-32 75.0% 5,2	3FG % 1st Half: 3-16 18.8% 2nd half: 3-14 21.4% Game: 6-30 20.0% Rebound	3FG % 1st Half: 4-12 33.3% 2nd half: 5-17 29.4% Game: 9-29 31.0% Rebout
New Mexico 96 • 2-2	FT % 1st Half: 4-6 66.7% 2nd half: 11-12 91.7% Game: 15-18 83.3% 2	FT % 1st Half: 6-6 100.0 2nd half: 8-8 100.0 Game: 14-14 100.0 0
Total 3-Ptr Rebounds	TCU 69 • 5-0	Maryland 80 • 6-1
## Player FG-FGA FG-FGA FT-FTA Off Def Tot PF TP A TO Blk Sti Min	Total 3-Ptr Rebounds	Total 3-Ptr Rebounds
05 FURSTINGER, Joe f 1-5 0-1 5-6 2 7 9 1 7 2 1 4 0 28	## Player FGAFGAFGAFGAFT-FTA Off Def Tot PF TP A TO BIK Stil Min	## Player FG-FGA FG-FGA FT-FTA Off Def Tot PF TP A TO Blk Sti Mir
14 KUIPER, Dane f 2-9 2-8 0-0 0 2 2 3 6 5 2 0 2 25	00 Fisher Javlen * 5-11 0-2 0-0 0 3 3 2 10 5 3 0 3 32	21 Jackson, Justin f 4-12 0-1 8-8 4 3 7 1 16 1 4 0 1 28
01 McNEAL, Chris g 8-16 7-11 6-8 1 3 4 3 29 6 4 0 1 34	01 Bane.Desmond * 5-8 1-2 0-2 0 2 2 4 11 1 1 1 0 24	15 Cekovsky,Michal c 3-5 0-0 2-2 0 5 5 3 8 0 1 2 0 18
02 LOGWOOD, Sam 0 6-12 0-0 9-11 3 2 5 1 21 0 3 0 1 29	10 Brodziansky,Vlad * 3-4 1-2 1-2 2 1 3 1 8 0 4 1 0 27	01 Cowan, Anthony 9 6-8 2-3 7-8 0 0 0 4 21 2 8 0 0 35
03 JACKSON, Antino 9 3-9 2-6 0-0 0 2 2 1 8 2 2 0 0 18	15 Miller.Jd * 3-7 0-2 1-4 2 4 6 3 7 1 2 5 0 26	04 Huerter,Kevin 9 3-7 2-4 0-0 2 8 10 3 8 6 4 1 0 28
10 MALUACH, Makuach 1-3 0-1 2-2 0 0 0 1 4 0 0 0 1 12	34 Williams,Kenrich * 9-16 2-3 3-3 5 12 17 1 23 2 1 2 1 36	os Wiley,Dion g 3-3 2-2 1-2 0 3 3 0 9 4 1 0 1 24
11 SIMMONS, Jachai 2-3 1-2 0-0 0 0 0 4 5 0 1 0 0 8	02 Olden.Shawn 0-1 0-1 0-0 0 0 0 0 0 0 0 0 0 5	00 Obi,Sean 0-0 0-0 0-1 1 0 0 0 0 0 4
15 PINCHUK, Vladimir 0-0 0-0 2-2 2 2 4 5 2 0 0 1 0 11	12 Noi Kouat 0-2 0-0 0-0 1 2 3 4 0 1 0 0 0 14	10 Morsell,Darryl 0-0 0-0 0-0 0 0 0 0 0 0 0 0 0 0 0
31 SIMONS, Troy 1-5 1-4 0-0 0 1 1 2 3 2 1 0 1 12	23 Hamdy,Ahmed 3-4 0-0 2-3 2 2 4 2 8 0 2 0 0 13	11 Nickens,Jared 2-5 2-5 1-2 0 1 1 2 7 1 0 0 1 2
32 MATHIS, Anthony 4-7 3-6 0-0 1 2 3 5 11 2 0 1 1 23	25 Robinson,Alex 0-6 0-2 2-3 1 2 3 2 2 4 3 0 0 23	12 Mona,Reese 0-0 0-0 0-0 0 0 0 1 0 0 0 0 0
Team 2 0 2	Team 0 5 5	13 Bender,Ivan 1-1 0-0 0-0 0 0 0 2 2 1 0 0 0 10
Totals 28-69 16-39 24-29 11 21 32 26 96 19 14 6 7 200	Totals 28-59 4-14 9-17 13 33 46 19 69 14 16 9 4 200	20 Valmon,Travis 0-0 0-0 0-0 0 0 0 0 0 1 0 0 2
FG % 1st Half: 15-35 42.9% 2nd half: 13-34 38.2% Game: 28-69 40.6% Deadbal	FG % 1st Half: 18-34 52.9% 2nd half: 10-25 40.0% Game: 28-59 47.5% Deadball	23 Fernando,Bruno 2-5 0-0 5-5 1 8 9 1 9 0 2 3 0 19
3FG % 1st Half: 8-22 36.4% 2nd half: 8-17 47.1% Game: 16-39 41.0% Rebound	3FG % 1st Half, 2-7 28.6% 2nd half, 2-7 28.6% Game: 4-14 28.6% Rebound	24 Terrell,Andrew 0-0 0-0 0-0 0 0 0 0 0 0 0 0 0 0 0
FT % 1st Half: 17-21 81.0% 2nd half: 7-8 87.5% Game: 24-29 82.8% 3	FT % 1st Half: 2-2 100.0 2nd half: 7-15 46.7% Game: 9-17 52.9% 3	33 Tomaic, Joshua 0-0 0-0 0-0 0 0 0 1 0 0 1 0 0 1 Team 2 0 2 0 2
Officials: David Hall, Keith Kimble, Bob Staffen	Officials: John Higgins, Pat Adams, John Gaffney	Team 2 0 2 Totals 24-46 8-15 24-27 9 29 38 18 80 15 22 6 3 200
Technical fouls: Tennessee Tech-ALEXANDER, Courtney. New Mexico-None.	Technicals. Joint ruggins, Fac Values, Joint Gamey	10tais 24-40 8-15 24-27 9 29 38 18 80 15 22 0 3 20
Attendance: 9703	Attendance: 1000	FG % 1st Half: 15-27 55.6% 2nd half: 9-19 47.4% Game: 24-46 52.2% Deadb
Score by periods 1st 2nd Total In Off 2nd Fast	Score by periods 1st 2nd Total	3FG % 1st Half: 7-12 58.3% 2nd half: 1-3 33.3% Game: 8-15 53.3% Rebou FT % 1st Half: 9-10 90.0% 2nd half: 15-17 88.2% Game: 24-27 88.9% 1
Points Paint T/O Chance Break Bench	New Mexico 33 34 67	
Termessee recht 51 53 104 TTU 42 22 9 49 25 New Mexico 55 41 96 NM 20 24 13 9 25	TCU 40 29 69	Officials: Steve Olson, Doug Shows, Pat Adams
		Technical fouls: New Mexico-None. Maryland-None. Attendance: 1250
Last FG - TTU 2nd-00:36, NM 2nd-00:12. Score tied - 10 times. Largest lead - TTU by 9 2nd-00:21, NM by 14 1st-11:34. Lead changed - 15 times.		Attendance: 1250
Largest tead - 110 by 9 zho-00221, Wh by 14 1st-11234. Lead changed - 15 times. TTU led for 08:03. NM led for 26:24. Game was tied for 05:33.		Score by periods 1st 2nd Total
	1	New Mexico 28 37 65
		Maryland 46 34 80
	1	

• NEW MEXICO MEN'S BASKETBALL | WWW.GOLOBOS.COM | @UNMLOBOMBB •

Game #4

Lobos have struggled since opening the season with two large victories. One day after falling to TCU at the buzzer, the Lobos never led against Maryland despite outscoring the Terps 62-53 after the opening 8:42 of the game.

The Terrapins jumped out to an 8-0 lead as the Lobos missed their first four shots of the night. Makuach Maluach put New Mexico on the board with a three to make the score 8-3 with 16 minutes on the clock, but Maryland went on a 19-0 run to take a 27-3 lead.

The Lobos didn't score again until the 11:18 mark on a Troy Simons free throw to make the score 27-4. UNM went on a 16-7 run to cut the lead to 34-19 on a Mathis 3-pointer with 6:25 left in the half, and the Lobos maintained a similar margin for the rest of the half, trailing 46-28 at the break.

The Lobos shot 29 percent in the first half, led by Mathis, who shot 3-for-3 from behind the arc. Joe Furstinger and Troy Simons were each whistled for three fouls of UNM's 13 total in the half.

New Mexico opened the second half with a quick Logwood steal and McNeal three-pointer to cut the lead to 15 at 46-31, but a 9-0 Maryland run made the score 55-31 to tie the Lobos' largest deficit of the game to that point.

Furstinger and Logwood were both called for their fourth per-sonal fouls early in the second half, and the seventh team foul sonal rouse carly in the second han, and the seventh team rous of the half was whistled at the 13:12 mark, putting Maryland in the bonus early. Simons and Mathis fouled out at the 5:13 and 4:24 marks respectively. The Lobos were called for 26 fouls on the night compared to 18 for Maryland,

Despite the Lobos' foul trouble, they held the margin at about 20 points for the remainder of the game, never allowing a lead larger than 26 points after falling behind by 24 early. New Mexico forced 22 turnovers on the day, converted for 19 points while only committing 13.

The Lobos return home to face Evansville on Wednesday, Nov. 29 at 7 p.m. MT.

Game #6

2017-18 BOX SCORES AND RECAPS

Game 9 - New Mexico 57, Colorado 75

BOULDER, COLO. --- Despite a strong first-half performance, The University of New Mexico men's basketball team suffered a 75-57 loss on the road at Colorado on Wednesday night, letting a two-point halftime margin slip away over the final

Junior Anthony Mathis led the Lobos (3-6) with 15 points, just one shy of his career-high, as the only Lobo to score in double figures. Mathis went for 5-for-9 from the field including 3-for-6 from three and 2-for-3 from the free throw line.

The Lobos started out strong, turning the Buffalos (7-1) over three times in just the first three minutes, exhibiting an outstanding defense that burst on the scene with arguably the most energy and intensity it has had all season. UNM held the Buffs scoreless for the first two minutes of the game and eventually forced 23

"I think defensively, it was a little bit of a step forward for us tonight, particularly the first 28-29, actually 31-32 minutes," head coach Paul Weir said. "I thought our defensive energy was really good and man fi we could just find a way to convert some layups and some free throws I really think it would put us over the top."

The Lobos struggled from the floor going 21-for-71 for a season-low 29.6 percent field-goal percentage while shooting 29.0 percent from three (9-31) on the night.

"We got a lot of really good looks I thought around the rim, (Colorado) just did a really good job of protecting the glass," Weir said. "When you get 20 more shots than your opponent, you usually feel really good about what you did, but we just

The Buffalos shot 50 percent from the floor (26-52) and 60 percent (9-15) from three, taking advantage of their opportunities. CU slowly gained an 11-point lead midway through the first half, but the resilient Lobos went on an 11-2 run to erase the advantage, cutting the Buffalo lead to one, 29-28 with 1:58 left in the first half. The run was capped by a Mathis three and a dunk by freshman

A 3-pointer from junior Troy Simons tied it up at 33 apiece with 43 seconds on the clock and the Buffs put in one more to make it 35-33 at the half.

The Lobos kept the game close early in the second half, continuing the momen-tum from the first. A dunk by senior Joe Furstinger tied it up at 35-35 and UNM held the Buffs within six points until the 9:29 mark when Colorado's McKinley

Despite a follow-up three from Mathis to cut it back to five, the Buffs took off from there and finished 19-9 for the 18-point victory that included a last-second

Despite the loss, the Lobos led in several statistical categories including points in the paint (31-30), points off of turnovers (28-7), second-chance points (9-8), fast-break points (11-6) and bench points (36-35).

The Lobos, previously ranked 17th in the nation in free throw percentage, shot a season-low 37.5 percent from the stripe (6-16).

"I think we played with a lot of energy in both halves," Mathis said. "I just think it was a matter of shots going in (in the first half) and then shots not going in (in the second half). Overall I think we played really hard, we're taking steps, it's just one step at a time."

The Lobos look to rebound when they take on New Mexico State in the in-state

rivalry rematch at Dreamstyle Arena - The Pit on Saturday night. Tip off is scheduled for 7:02 p.m. on ESPN3.

Maluach nearly tied it up again, attempting to toss in a layup just before the buzzer, but the clock expired just before the shot went in.

Wright hit a jumper to extend the CU lead to eight, 56-48.

weren't able to convert a lot of shots around the rim?

Dec. 6, 2017 | Coors Events Center

Lobos Defeated at Colorado in Second Half

10 minutes of the game.

turnovers

Makuach Maluach.

three from Dominique Collier.

Game #9

Game 7 - New Mexico 78, Evansville 59 Nov. 29, 2017 | Dreamstyle Arena Five score in double figures, Lobos claim 78-56 win

ALBUQUERQUE, N.M. --- Paced by five Lobos in double figures, The University of New Mexico men's basketball team rebounded from a four-game losing skid on Wednesday night in Dreamstyle Arena - The Pit, topping Evansville by a score of 78-59 while shooting 49 percent from the floor (30-61).

Senior Sam Logwood and junior Troy Simons led the Lobos (3-4) with 14 points each, with Logwood adding five rebounds. Junior Chris McNeal add-ed 13 points while junior Anthony Mathis and freshman Makuach Maluach Chipped in 10 points apiece. The Lobos also posted 23 assists on 30 made baskets, 10 of which came from senior Antino Jackson.

"Obviously it was really good to get a win," head coach Paul Weir said. "I thought we played a lot better tonight. We had a little lull there in the mid-dle of the second half... but you're got to give Evansville credit. I've coached against and scouted against a lot of teams, and Marty Simmons is as good of a basketball coach as I've ever had to scout against. He eats basketball for breakfast. The guy is just awesome."

Jackson's 10 assists marks the second time this season that a Lobo has posted 10 or more assists, despite scoring just two points on the night compared to his usual 9.3 average.

"We've talked about it all week: your shots can't dictate your effect on the game," Weir said. "Antino's ability to push the ball and transition in the second half really helped us win the game."

After entering Wednesday's game ranked fourth in the nation in forced turnovers (21.33) and eighth in turnover margin (6.5), New Mexico forced over 20 turnovers (21) for the fourth time this season while only committing 11, including just three in the second half.

Evansville (5-2) entered the matchup second in the country in three-point percentage (47.8) and the Lobos held the Purple Aces to just 3-of-13 from behind the arc, including 0-for-6 in the first half. Wednesday marked the first time this season that Evansville has been completely denied from the arc in a half.

In addition, the Purple Aces entered the game ranked eighth nationally in scoring defense, allowing just 58.2 points per game. Prior to the Lobos' 78 points, the most Evansville had allowed in a game this season was 63.

The Lobos got off to a quick start as Simons opened the game with an early three-pointer, and UNM followed with an 11-0 run four minutes into the game to take a 16-5 lead, highlighted by back-to-back threes from junior Dane Kuiper. Evansville answered with a 9-0 run to close the gap to 16-14 with six minutes left in the first half.

The Lobos extended the lead back to nine at 25-16 on a pair of Logwood free throws three minutes later, and held a similar margin the rest of the half to enter the break leading 35-27.

New Mexico shot 40 percent from the floor, including 6-of-15 from behind the arc and a perfect 5-for-5 from the charity stripe, compared to Evansville's 33.3 field goal percentage, no three-pointers and 77.8 from the free throw line.

The Lobos opened up a 52-40 lead eight minutes into the second half with threes from McNeal, Simons and Mathis to fire up the crowd and claim the momentum. Four minutes later, another three from Mathis extended the Lobo lead to 19, 62-43.

Senior Joe Furstinger followed with a dunk 30 seconds later and the Lobos continued to run away with the game. An eight-point run fueled by a pair of Logwood layups, a McNeal jumper and a swift jumper from freshman Vladimir Pinchuk increased the lead to 24 with 1:43 left before the final 78-59 score.

The Lobos were able to capitalize on Evansville turnovers, scoring 20 points, while also outscoring the Purple Aces 20-2 on the fast break.

"It feels great (to get the win)," Maluach said. "There's not a better feeling than winning in front of your home crowd. We're a resilient group and we like each other a lot. When we win, we win together, and when we lose, we lose together. Hopefully we win more games than we lose."

New Mexico travels to face UTEP in El Paso, Texas on Saturday, Dec. 2 at 7 p.m.

Game #7

Game 8 - New Mexico 76, UTEP 88 Dec. 2, 2017 | Don Haskins Center Logwood Scores 22, Lobos Falter at UTEP

EL PASO, TEXAS --- Senior Sam Logwood of The University of New Mexico men's basketball team led the Lobos with 22 points on Saturday night for his third game this season registering 20+, but it wasn't enough to earn UNM the win as the Lobos fell to UTEP 88-76 in Don Haskins Center.

Midway through the second half, the Lobos (3-5) got a 14-point Miner lead down to five (61-56) on a 13-4 run before UTEP (2-6) rallied back with an 8-0 run of its own to reclaim the double-digit lead, push it to 15 (71-56) and hold out for the win.

The Lobos knocked down a pair of 3-pointers from juniors Dane Kuiper and Anthony Mathis in the final 45 seconds to reduce the Miner lead to nine (84-75), but UNM was forced to foul and UTEP's free throws sealed the Lobos' fate.

After discussing the Lobos' lackluster play in the first half, head coach Paul Weir spoke about the second-half spark that led UNM to outscore the Miners 45-43 over the final 20 minutes.

"Unfortunately, it was a halftime speech that got us to where we needed to be," coach Weir said. "But just like the Maryland game, it was just too late to come back from 15 on the road, it just doesn't happen every time. We'd like it to, but it just doesn't.

"I don't think I'll think offense was the problem... I think our inability to play defense is getting very troubling. Tonight we just couldn't stop those guys, it's concerning and we just need to improve?

As a team, UNM shot 37.5 percent from the floor compared to 53.7 percent for the Miners however, despite the lopsided overall percentages both teams fired at nearly the same rate from three. UNM went 11-of-31 from behind the arc (35.5 percent) while UTEP was 9-of-24 (37.5 percent). UNM has registered at least 10 3-pointers in five of its seven games.

The Lobos entered the game ranked third in the nation in free throw percentage, but had their lowest performance of the season from the stripe, going 23-for-35 (65.7 percent).

Defensively, the Lobos outrebounded UTEP 37-33 and turned them over 14 times, while committing 14 turnovers of their own. The Miners tallied 16 points off of UNM's turnovers compared to 11 for the Lobos.

Not only did Logwood register his fifth game scoring in double figures this season, but Mathis tallied 13 points for his sixth double-digit game and senior Antino Jackson scored 10 points for his third.

Logwood also added seven rebounds to go along with junior Troy Simons' eight and freshman Vladimir Pinchuk's seven.

The Lobos will return to action on Wednesday, Dec. 6 when they travel to take on Colorado at 7 p.m. MT on the Pac-12 Network Game #8

Evansville 59 • 5-2									New Mexico 76 • 3-5									Ne	w Mexico 57 • 3-6								
	Total	3-Ptr		Rebounds						Total	3-Ptr		Rebound	s						Total	3-Ptr		Rebounds				
## Player	FG-FGA	FG-FGA	FT-FTA	Off Def To	t PF	тр ат	O BIK Sti	Min	## Player	FG-FGA	FG-FGA	FT-FTA	Off Def T	ot PF	TP A	TO BIK S	tl Min	**	Player	FG-FGA	FG-FGA	FT-FTA	Off Def To	t PF	TP A	TO Blk	Stl Min
14 Chatkevicius, Dainiu f	1-3	0-0	1-2	4 4	8 2	3 0	0 2 1	23	02 LOGWOOD, Sam f	8-12	1-1	5-7	3 4	7 3	22 4	3 0	0 30	01	McNEAL, Chris +	1-6	0-3	2-3	0 2	2 1	4 3	2 0	
50 Simmons, Blake f	3-12	2-6	1-2	0 3	3 1	9 1			05 FURSTINGER, Joe f	0-2	0-1	0-0	0 1	1 5		3 0	0 12	02	LOGWOOD, Sam +	1-7	0-0	0-2		3 3	2 1		
12 Smith, Dru g	2-3	1-1	5-5	1 3		10 1			01 McNEAL, Chris g	1-5	1-4	6-6	0 3	3 1		0 0			JACKSON, Antino +	2-8	2-7	0-0	0 1	1 3	6 1	1 0	
25 Gibson, Duane g	3-6	0-0	0-0	0 2	2 4		7 1 3	27	11 SIMMONS, Jachai g	0-3	0-2	0-0	0 1	1 1		0 0	0 7	05	FURSTINGER, Joe *	2-7	0-1	2-5	1 6	7 4	6 0	0 0	
30 Frederking, Noah 9	2-8	0-5	3-3	1 1	2 1		1 0 0	32	14 KUIPER, Dane g	2-6	2-5	0-0	1 3	4 3					SIMONS, Troy +	1-14	1-9	0-2	0 1	1 1	3 2	0 0	
01 Hill, Marty	2-4	0-0	0-0	2 5	7 1		2 0 0		03 JACKSON, Antino	3-6	2-4	2-5	0 4	4 4		2 0		10		3-8	0-0	0-1	3 2	5 2	6 2	1 1	1 19
10 Kuhlman, Evan	1-2	0-0	0-0	1 0	1 0		0 0 0	6	10 MALUACH, Makuach	1-1	1-1	2-2	0 0	0 2			1 11	11	SIMMONS, Jachai	3-7	1-3	0-0		3 1	7 0	0 0	
15 Traore, Dalen	2-4	0-0	1-1		4 1		0 0 0		15 PINCHUK, Vladimir	2-3	0-0	1-6	1 6	7 3					KUIPER, Dane	2-3	2-2	0-0	1 2	3 5	6 1	0 1	1 13
33 Riley, K.J.	3-7	0-1	7-10	0 1		13 1			31 SIMONS, Troy	1-9	1-5	3-5	4 4	8 2		4 0	0 23		PINCHUK, Vladimir	1-2 5-9	0-0 3-6	0-0		0 1	2 0	0 0	
35 Hall, John	0-3	0-0	0-0		2 0	0 0	1 0 0	6	32 MATHIS, Anthony	3-9	3-8	4-4	0 1	1 1	13 1	0 0	0 16	32	MATHIS, Anthony	5-9	3-6	2-3	1 1	2 0	15 0	2 0	1 21
Team	40.50	2.42	40.00				2	200	Team	24.56	44.04	22.25	1 0	1	76 44		4 200	—	Team Totals	21-71	9-31	6.16	9 21 3	5	57 10	7 2	10 200
Totals	19-52	3-13	18-23	15 24 3	al 1 / :	59 8 2	1 3 6	200	Totals	21-56	11-31	23-35	10 27 3	57 25	/6 11	14 0	4 200								5/ 10	72	10 200
FG % 1st Half: 10-30 33.3% 2nd				ne: 19-52				eadball	FG % 1st Half: 9-25 36.0% 2n	d half: 12	2-31 38.7	% Gan	ne: 21-56	37.5%			Deadball	FC	G % 1st Half: 12-37 32.4% 2nd	half: 9-	34 26.5	% Game	: 21-71				Deadball Rebound:
3FG % 1st Half: 0-6 0.0% 2nd FT % 1st Half: 7-9 77.8% 2nd				ne: 3-13				bounds 2	3FG % 1st Half: 4-16 25.0% 2n FT % 1st Half: 9-13 69.2% 2n				ne: 11-31 ne: 23-35				Rebound:		G % 1st Half: 6-16 37.5% 2nd T % 1st Half: 3-6 50.0% 2nd				9-31 6-16				2 Rebounds
F1 % 15t Hall: 7-9 77.8% 200	1 Hall: 11	-14 /0.0	76 Gdff	le: 10-25	0.3%			-	FI % 15t Hall: 9-13 69.2% 20	3 Hall: 14	1-22 03.0	70 Gan	ne: 23-35	05.7%			0			i liali. 5-	10 50.0	vo Game	. 0-10 .	37.370			
New Mexico 78 • 3-4									UTEP 88 • 2-6									Co	lorado 75 • 7-1								
	Total	3-Ptr		Rebounds						Total	3-Ptr		Rebound	s .							3-Ptr		Rebounds				
## Player	FG-FGA	FG-FGA	FT-FTA	Off Def To	t PF	TP A T	O Blk Stl	Min	## Player	FG-FGA	FG-FGA	FT-FTA	Off Def T	ot PF	TP A	TO BIK S	tl Min		Player				Off Def To				Stl Min
02 LOGWOOD, Sam f	6-9	0-0	2-2	1 4		14 1	4 0 0	22	01 THOMAS, Paul f	3-5	0-0	4-5	0 5	5 4	10 3	1 0	0 24	05		3-4	2-2	1-2		0 1	9 3	5 1	0 23
05 FURSTINGER, Joe f	1-5	0-2	0-0	0 5	5 3	2 6	1 2 1	22	02 HARRIS, Omega g	9-11	4-4	6-6	0 3	3 3	28 2	1 0	1 34	11	Nikolic, Lazar *	3-5	1-2	0-2		8 2	7 2	2 0	
01 McNEAL, Chris 9	5-8	2-4	1-1		2 2 3	13 1	1 0 2		03 GILYARD, Evan g	1-2	1-1	0-0	0 1	1 1	3 1	3 0	0 9		King, George +	3-6	1-2	3-3	2 9 1		10 1	4 1	0 21
14 KUIPER, Dane g	2-6	2-4	0-0	1 3	4 1	6 0	1 0 2	23	13 OSBORNE, Isiah g	3-11	0-6	4-6	0 8	8 3	10 1	1 0			Wright, McKinley +	5-10	0-1	2-2	3 7 1		12 4	5 1	0 35
31 SIMONS, Troy g	4-8	4-7	2-2	0 0			0 0 3	21	25 FRAZIER, Keith g	6-11	2-7	2-2	0 7	7 4		2 0				1-3	0-0	0-0		8 5	2 2	2 1	1 15
03 JACKSON, Antino	0-4	0-2	2-3	1 3	4 2		1 0 0		04 SMITH, Tirus	0-0	0-0	1-2	1 1	2 3			0 15			2-5	1-2	1-2	0 6	6 1	6 0	0 0	
10 MALUACH, Makuach	5-6	0-1	0-1	2 1	3 3 3		2 1 0	17	11 FLAGGERT, Jake	1-5	1-3	1-2	1 1	2 5		0 0	0 21			0-2	0-0	1-2	1 1	2 0	1 0	1 0	
11 SIMMONS, Jachai	1-5	1-3	0-0	0 0	0 0	3 2			15 MAGEE, Kobe	6-9	1-3	3-4	0 2			3 0			Wright, Namon	4-7	1-1	0-1		5 0	9 0	3 0	
15 PINCHUK, Vladimir	2-4	0-0	0-0	0 3	3 3	4 0		18	21 TOUCHET, Trey	0-0	0-0	0-0	0 1	1 1	0 0	0 0	0 9		Collier, Dominique	4-8	2-3	6-8			16 2	0 0	
32 MATHIS, Anthony	4-6	2-4	0-0	0 0	0 3 3	10 0	0 0 0	18	Team				0 2	2		1		23	Siewert, Lucas	1-2	1-2	0-0	0 3	3 4	3 0	1 1	1 16
Team Totals	20.01	11-27	7.0	4 0 9 21 3	4	78 23 1	1	200	Totals	29-54	9-24	21-27	2 31 3	33 25	88 10	14 0	4 200	-	Team Totals	26-52	9-15	14-22	9 49 5	5	75 14	23 5	3 200
TOLAIS	1 20-01	11-2/	7-9	9 21 3	0 21 .	/6 23 1	1 4 9	200	FG % 1st Half: 16-28 57.1% 2n	d half: 13	3-26 50.0	% Gan	ne: 29-54				Deadball						9 49 5	9 21	/ 5 14	23 3	5 200
FG % 1st Half: 12-30 40.0% 2nd				ne: 30-61				eadball	3FG % 1st Half: 5-13 38.5% 2n FT % 1st Half: 8-10 80.0% 2n				ne: 9-24				Rebound:		G % 1st Half: 12-26 46.2% 2nd				: 26-52				Deadbal
3FG % 1st Half: 6-15 40.0% 2nd FT % 1st Half: 5-5 100.0 2nd	d half: 5-	12 41.7	% Gan	ne: 11-27 ·			Re	bounds 0	FI % 1st Half: 8-10 80.0% 2n	a nair: 13	5-17 76.5	% Gan	ne: 21-27	77.8%			2		G % 1st Half: 4-8 50.0% 2nd T % 1st Half: 7-12 58.3% 2nd				: 9-15 (: 14-22 (Rebound 4
11 % Ischall. 5-5 100.0 200	J 11dii . 2	-10.0	No Gali	ie. 7-9	7.070				Officials: Rick Randall, Rick O'Neill, R															33.0 %			
Officials: Gerry Pollard, Kipp Kissinger	, Randy H	eimermar	1						Technical fouls: New Mexico-LOGWO Attendance: 6394	JD, Sam. I	UTEP-Non	e.							cials: Verne Harris, Gregory Nixon								
Technical fouls: Evansville-None. New Attendance: 8943	Mexico-T	EAM.							Attendance: 6394										hnical fouls: New Mexico-None. Co endance: 6610	lorado-No	ne.						
Accendance: 0545										2nd Te				In	Off	2nd Fast			indunce: 0010								
	2nd To				In	Off 2r					76		Points	Paint		hance Breal 8 0	Bench 39			2nd To				In	Off T/O C	2nd Fi	ast
Evansville 27	32 5	9		Points UE	Paint 30		ance Break B	3ench 24	UTEP 45	43 8	88		UTEP	18 30	16	1 8	21		w Mexico 33		57		Points	Paint 31	28	nance Br 9 1	eak Bench
New Mexico 35	43 7	8		NM	30	20 8	8 20	29										Col	orado 35	40 7	'5		COLO	30	7		11 36 6 35
Last FG - UE 2nd-00:00, NM 2nd-00:52.						re tied - 1 t			Last FG - NM 2nd-00:37, UTEP 2nd-01:14 Largest lead - NM by 2 1st-19:51, UTEP I		15-33				core tied - 1 ad changed			Last	FG - NM 2nd-02:08, COLO 2nd-00:01					5.	ore tied - :	timos	
Largest lead - UE by 1 1st-17:28. NM by 2	4 2nd-01:4	13.			Lea	d changed - 1 t	- 2 times.		NM led for 01:00. UTEP led for 38:30. Ga	me was tie	d for 00:30	۱.						Larg	est lead - NM None, COLO by 18 2nd-	00:01.						d - 0 times.	L.
UE led for 00:43. NM led for 38:49. Game	was tied f	or 00:28.																NM	led for 00:00. COLO led for 37:30. Ga	me was tie	d for 02:30				-		