Date UNM Rk	Opponent (Rank) Time/Result Broadcas	t
11/3 (RV/RV)		
11/6 (RV/RV)		
11/13 (RV/RV)		
11/16 (/RV)	ARIZONA STATE W 76-62 VERSUS	S
11/20 (/RV)	at California L 64-89	
11/24 (/RV)	NORTHWOOD W 78-56	
11/28 (/RV)	SAN DIEGO W 75-46 My50-T\	1
12/1 (/RV)	#at Southern Illinois W 74-59	
12/4 (/RV)	at New Mexico State W-ot 84-78 AggieVision	n
12/11 (/RV)	NEW MEXICO STATE W 78-62 The mtn	١.
12/17 (/RV)	%LONGWOOD W 91-54 My50-T\	1
12/19 (/RV)	%THE CITADEL W 84-58 My50-T\	1
12/22 (/RV)	%vs. Colorado W 89-76 CBS (
12/23 (/RV)	%vs Northern Iowa L 60-66 CBS 0)
12/29 (RV/)	at Texas Tech W 61-60 My50-T\	/
1/1 (RV/)	at Dayton L-2ot 73-76 CBS ()
1/5 (/)	CAL STBAKERSFIELD W 102-62 My50-T\	1
1/8 (/)	*at Wyoming L 66-67 CBS ()
1/12 (/)	*COLORADO STATE W 68-61 The mtn	١.
1/15 (/)	*6/6 SAN DIEGO ST. L 77-87 CBS (;
1/19 (/)	*at Utah L 72-82 The mtn	١.
1/22 (/)	*at UNLV L 62-63 VERSUS	3
1/26 (/)	*TCU W 71-46 The mtn	١.
1/29 (/)	*9/9 BYU W 86-77 VERSUS	3
2/1 (/)	*at Air Force W 75-61 The mtn	i.
2/9 (/)	*WYOMING W 68-57 The mtn	
2/12 (/)	*at Colorado State L 62-68 The mtn	
2/16 (/)	*at 6/6 San Diego St. L 62-68 The mtn	
2/19 (/)	*UTAH L 60-62 The mtn	
2/23 (/)	*UNLV L-ot 74-77 CBS (
2/26 (/)	*at TCU W 80-70 CBS (
3/2 (/)	*at #3/3 BYU W 82-64 The mtn	i.
3/5 (/)	*AIR FORCE W 66-61 The mtn	
3/10 (/)	&vs. (4) Colorado State W 67-61 The mtn/CBS (
3/11 (/)	&vs. (1) #8/8 BYU L 76-87 CBS (
3/15 (/)	!(5)UTEP W 69-57 ESPN2	
3/21 (/)	!(1)at Alabama L 67-74 ESPN	١
ALL CAPS & Bold I	Denotes Home Game	

*Denotes Mountain West Conference Game

#Denotes Mountain West/Missouri Valley Challenge

%Denotes Las Vegas Classic

&Denotes Mountain West Conference Tournament

!Denotes National Invitation Tournament



2011 NATIONAL INVITATION TOURNAMENT®



All Games Eastern Time // HOME TEAM IN BOLD AND CAPS



					_	_	_				— -
No.	Player	Ht	Wt	Pos	CI	Exp	PPG	RPG	APG	Hometown	Last School
00	A.J. Hardeman	6-8	225	F	Jr	2VL	7.6	4.4	0.6	Del Valle, Texas	Del Valle HS
1	Emmanuel Negedu	6-7	220	F	So	Tr	4.7	5.4	0.5	Kaduna, Nigeria	Tennessee/Brewster (N.H.) Academy
2	Chris Perez	6-0	170	G	Fr	HS	0.4	0.2	0.2	Corona, Calif.	Centennial HS
4	Chad Adams	6-6	190	F	So	1L	3.1	1.6	0.5	Albuquerque, N.M.	Highland HS
5	Dairese Gary	6-1	205	G	Sr	3L	14.1	3.2	5.5	Elkhart, Ind.	Concord HS
10	Kendall Williams	6-3	170	G	Fr	HS	11.6	3.0	4.0	Rancho Cucamonga, Calif.	Los Osos HS
13	Jamal Fenton	5-9	170	G	So	1L	5.4	1.5	1.9	Houston, Texas	Cesar E. Chavez HS
21	Tony Snell	6-7	195	G	Fr	HS	4.4	1.9	0.9	Riverside, Calif.	King HS
23	Phillip McDonald	6-5	200	G	Jr	2L	10.9	4.3	1.1	Cypress, Texas	Cypress Springs HS
32	Drew Gordon	6-9	245	F	Jr	Tr	13.0	10.5	0.6	San Jose, Calif.	UCLA/Archbishop Mitty HS
40	#Demetrius Walker	6-2	195	G	So	Tr				Fontana, Calif.	Arizona State/St. Mary's HS
41	Cameron Bairstow	6-9	230	F	Fr	HS	2.6	1.8	0.2	Brisbane, Australia	Australian Institute of Sport
53	Alex Kirk	6-11	230	Ρ	Fr	HS	4.7	3.7	0.4	Los Alamos, N.M.	Los Alamos HS

#Will sit the year out due to NCAA transfer rules

Head Coach: Steve Alford (Indiana '87); 406-222 in 20 years overall, 98-39 in four years at UNM Assistant Coaches: Ryan Miller (Northern State '00), Wyking Jones (Loyola Marymount '95)

Video Coordinator: Chris Monette (UNLV '04)

Communications Contact: Frank Mercogliano (UNC Pembroke '92)

Associate Head Coach: Craig Neal (Georgia Tech '88) **Dir. of Operations**: Duane Broussard (Bradley '93) Administrative Asst: Yolanda Rodriguez

Name of School University of New Mexico
City/ZipAlbuquerque, N.M. 87106
Founded1889 by Territorial Legislature
Enrollment28,800
NicknameLobos
School Colors Cherry and Silver
Arong (Canacity) The Dit/Dah King Court (17 126)
Arena (Capacity)The Pit/Bob King Court (17,126) ConferenceMountain West
A ### NO A A
AffiliationNCAA I
President Dr. David Schmidly
Vice President for AthleticsPaul Krebs
Athletic Dept. Phone
Ticket Office Phone 505-925-LOBO
Head Coach Steve Alford
Alasa Matan Vana 4007
Alma Mater, YearIndiana, 1987
Record at School (years)98-39, 4th season
Career Record (yrs)406-222, 20th season
Basketball Office Phone 505-925-5750
Best Time of Day to Reach Coach Contact SID
Associate Head Coach
Craig Neal Assistant Coaches
Ryan Miller
Wyking Jones
Dir. of B'ball OpsDuane Broussard
Video Coordinator
Wistory — Only workers
First Year of Basketball1900-01
Overall All-Time Record
No. Years in NCAA Tournament/last12/2010
No. Years in NIT/last
Last Post-Season Opponent
ResultL 64-82
1 10001
Communications
Asst. A.D./Communications Frank Mercogliano
Asst. A.D./Communications Frank Mercogliano Asst A.D. Office Phone
Asst A.D. Office Phone 505-925-5525
Asst A.D. Office Phone
Asst A.D. Office Phone 505-925-5525 Home Phone 505-410-4844 Cell Phone 505-410-4844 email fmercog@unm.edu Secondary Contact Greg Remington Office Phone 505-925-5526 Cell Phone 505-796-2998
Asst A.D. Office Phone 505-925-5525 Home Phone 505-410-4844 Cell Phone 505-410-4844 email fmercog@unm.edu Secondary Contact Greg Remington Office Phone 505-925-5526 Cell Phone 505-796-2998 email gregrem@unm.edu
Asst A.D. Office Phone 505-925-5525 Home Phone 505-410-4844 Cell Phone 505-410-4844 email fmercog@unm.edu Secondary Contact Greg Remington Office Phone 505-925-5526 Cell Phone 505-796-2998 email gregrem@unm.edu Press Row Phone 505-925-5598
Asst A.D. Office Phone 505-925-5525 Home Phone 505-410-4844 Cell Phone 505-410-4844 email fmercog@unm.edu Secondary Contact Greg Remington Office Phone 505-925-5526 Cell Phone 505-796-2998 email gregrem@unm.edu Press Row Phone 505-925-5598 SID Mailing Address New Mexico Athletics
Asst A.D. Office Phone 505-925-5525 Home Phone 505-410-4844 Cell Phone 505-410-4844 email fmercog@unm.edu Secondary Contact Greg Remington Office Phone 505-925-5526 Cell Phone 505-796-2998 email gregrem@unm.edu Press Row Phone 505-925-5598 SID Mailing Address New Mexico Athletics Colleen J. Maloof Administration Building
Asst A.D. Office Phone

specific practices with media availability

Season recap (by richard stevens - senior writer, golobos com)

The magic of the 2009-10 season might not have been repeated in dramatic and show-stopping fashion, but it's impossible to say Coach Steve Alford and his staff didn't pull a few rabbits -- and a lot of wins -- out of their hat this past season.

The Lobos of 2010-11 simply were too young, too inexperienced, to throw out another 20-win season, but they did it anyway. As Alford said once during New Mexico's 22-13 run: "That's the good thing about youth. Sometimes they just don't know."

The Lobos did know two things this past season. They knew they had the talent to play with anyone, if they could just play consistent at both ends of the court and make a few shots.

The young Lobos also knew they had one of the best Lobos ever to lean on in during crunch time and that leadership, that will to win, had few equals coast-to-coast.

One of the obvious highlights of the 2010-11 season was the play of Dairese Gary in his final season at the University of New Mexico. This young man was tremendous. He willingly placed a team on his broad shoulders and tried to carry them to a third straight Mountain West title in a league that featured two of the top teams in the nation.

One of the saddest moments in Lobo history was the day Gary went down and didn't get back up. It was really an impossible, unbelievable sight. Gary had been splashed across courts for years. He had been hammered to the floor numerous by the huge behemoths of the paint in their futile efforts to stop this Lobos' power drives to the hoop.

Heck, a runaway train couldn't stop Gary, but on a cruel court in Las Vegas, Nev., a pop in Gary's right knee sent him crashing to the floor and you knew that something was really wrong. Gary didn't get back up.

"All Dairese kept saying on the bench was, `I'm sorry,'" said Craig Neal, UNM's associate head coach.

It was a cruel ending to Gary's career as a Lobo and it also doomed UNM's shot at a third consecutive win over Brigham Young and Jimmer Fredette, the National Player of The Year. Gary went down two minutes into the second half and UNM was eliminated from the 2011 Mountain West Conference Tournament by the loss to BYU.

For sure, any reflections back on the 2010-11 season have to linger on what Gary gave his Lobos this past season and in the previous three. The senior point guard led one of the youngest teams in the nation to 22 wins, back into postseason play, and was named to the All-MWC First Team and the MWC All-Defense Team. Gary also ended his career at UNM as the Mountain West's career assist leader with 564.

Had Gary not hurt his knee, he would have ended his career tied for the most games played (137) as a Lobo. His run stopped at 135.

The Lobos failed in their bid to defend their two-year reign on the MWC throne, but in a season of youth and reloading, the Lobos did post another 20-win season and did return to postseason play.

The Lobos opened National Invitation Tournament play against a very good UTEP team and posted a solid 69-57 Pit win. The NIT rewarded the Lobos with a trip to Alabama where the Crimson Tide was riding a 17-game home win streak in Tuscaloosa. Alabama, the eventual NIT runners-up and a team that probably should have been included in the NCAA bracket, ended UNM's season 74-67 by holding off a Gary-less Lobo rally.

The end of the season did give Lobo fans a glimpse of what's to come in 2011-12 and there were really no surprises. If 2010-11 could be called a "reloading" year, then the ammunition the Lobos carry forward is potent and exciting.

The Lobos return 6-foot-9 Drew Gordon, who was named to the 2011 All-MWC Second Team and also named the league's Newcomer of The Year. UNM also brings back Kendall Williams, the 2011 MWC Freshman of The Year and All-MWC honorable mention.

These first-year Lobos had dynamic seasons in 2010-11. Gordon, a transfer from UCLA, had to sit out UNM's first seven games due to NCAA transfer rules, but Williams was a rookie sensation from the opening tip.

The 6-foot-3 off-guard didn't wait long to show his D-I talent as he scored 15 points against Arizona State and had 12 points at Cal-Berkeley. He ended the season as UNM's No. 3 scorer with an 11.6 average while shooting .454 from the field. His assist-to-turnover ratio was No. 4 in the MWC and 63rd in the nation. He scored 18 at Alabama, nine points in the final 40 seconds.

Gordon gave UNM an immediate go-to player in the paint, as he became one of the more consistent inside threats in the MWC. He ended up as UNM's No. 2 scorer at 13.0, just behind Gary's 14.1 average. Gordon was one of the top board men in the league and UNM's No. 1 rebounder with a 10.5 average, to give him a double-double average for the season.

The combination of Gordon and A.J. Hardeman inside often was too much for the opposing defenses to handle. Those two juniors had solid years and UNM had streaks of brilliance from these other Lobos, too: Emmanuel Negedu, Chad Adams, Jamal Fenton,

<u>2010-111111551111111165</u> 111111611161161161161161

	MWC	ALL
San Diego State (5/6)	14-2	34-3
BYU (10/12)	14-2	32-5
UNLV (RV/RV)	11-5	24-9
Colorado State	9-7	19-13
New Mexico	8-8	22-13
Air Force	6-10	16-16
Utah	6-10	13-18
Wyoming	3-13	10-21
TĆU	1-15	11-22

TEAM STATISTICS (THROUGH CONFERENCE TOURNAMENT)

	Over	all		Conference		
Stat	.Avg/Pct	Rk.	NCAA	Avg/Pct	Rk	
Scoring Offense	73.2	2	61	70.7	2	
Scoring Defense	65.9	4	112	66.9	4	
Scoring Margin	+7.3	4	47	+3.8	4	
FG Pct	457	5	68	440	4	
FG Pct. Defense	423	6	121	439	7	
3-Pt. FGs / Game	6.46	4	131	6.44	T-3	
3-Pt. FG Pct	346	5	159	341	4	
3-Pt. FG Pct. Def.	331	5	110	372	8	
FT Pct	712	2	101	738	2	
Off. Rebounds	11.64	2		11.75	2	
Def. Rebounds	25.55	2		24.94	4	
Rebound Margin						
Assists						
Steals	6.03	8	209	5.38	8	
Blocks	3.31	6	173	3.13	6	
TO Margin	0.29	8	194	1.38	8	
Assist / TO Ratio						

INDIVIDUAL STATISTICS

	Over	all		Conferen	ice
Dairese Gary	Avg/Pct	Rk	NCAA	Avg/Pct	Rk
Scoring	14.1	7		15.6	3
Assists	5.52	2	25	5.69	2
FT%	780	4	218	838	4
Steals	1.30	8		1.31	T-7
A/TO Ratio	1.98	5	91	1.98	4
Minutes	33.85	4		36.19	4
Drew Gordon	Avg/Pct	Rk	NCAA	Avg/Pct	Rk
Scoring					
Rebounding				11.8	2
Def. Rebounds				7.88	2
Off. Rebounds				3.94	1
FG%					
Blocks					
Phillip McDonald	.Ava/Pct	Rk	NCAA	Ava/Pct	Rk
Scoring					
Rebounding				4.5	20
FT%				870	2
3FG Per Game					
J. J. J. Oumo		🗸			

Kendall Williams					
Scoring	11.6	15			
Assists	4.03	4	131	3.69	6
Steals	1.40	5	226		
A/TO Ratio	1.99	4	85	1.90	6
FT%	718	8		724	8
3FG%					
3FG/Game					

Follow the Lobos all over the web! www.facebook.com......search New Mexico Lobos www.twitter.com/UNMLobos www.twitter.com/LoboBasketball





PR	PRESSURE FREE THROW STATS										
#	PLAYER	FT IN LAST FIVE MIN.	FT IN LAST TWO MIN.	3. PT PLAYS	FRONT · END CONV . (1+1)						
00	A.J. Hardeman	7-10	5-6	7-11	1-3						
1	Emmanuel Negedu	1-2	0-0	3-4	1-3						
2	Chris Perez	0-0	0-0	0-0	0-0						
3	Curtis Dennis	2-2	0-0	0-0	0-0						
4	Chad Adams	4-4	4-4	1-1	2-3						
5	Dairese Gary	56-69	35-43	11-18	25-33						
10	Kendall Williams	37-52	27-38	*3-5	3-3						
13	Jamal Fenton	8-11	4-4	0-3	8-10						
21	Tony Snell	7-10	6-7	0-1	0-0						
23	Phillip McDonald	20-28	10-17	4-4	4-5						
32	Drew Gordon	21-26	10-13	6-8	4-5						
41	Cameron Bairstow	3-4	3-4	2-3	1-2						
53	Alex Kirk	0-0	0-0	4-5	3-3						
	SEASON TOTALS	<i>166-217</i>	104-136	41.62	<i>52-70</i>						
	PERCENTAGES	(.765)	(.765)	(.661)	(.743)						
*de	*denotes a four-point play										

Tony Snell, Phillip McDonald, Cameron Bairstow and Alex Kirk.

The Lobos took a major blow inside when Negedu was lost for the season due to a heart issue. The muscular, 6-7 forward showed his inside potential by leading UNM in rebounds in back-to-back games (18 total), but played in only 10 games this season and missed the entire MWC season.

That slack was picked up nicely by 6-11 freshman Alex Kirk and 6-9 freshman Cameron Bairstow. Bairstow came up with several key baskets for UNM during the season with his fundamentally sound post moves. Kirk's potential was dramatically displayed on Jan. 6 when he set a Lobo freshman record with 31 points in a 102-62 beat down of Cal State Bakersfield.

"I'm not the easiest guy to impress, but that was impressive," said Alford after Kirk's performance.

Tony Snell, another freshman, reached double figures four times during the season, including 16 against BYU, 19 against Wyoming and 14 against San Diego State.

Sophomore Jamal Fenton got invaluable playing time at the point after Gary went down and Fenton's immediate impact off the bench sparked several key UNM runs during the season. Fenton reached double figures in two of UNM's final three games against MWC opponents including 14 in the MWC tourney loss vs. BYU. UNM got similar spark off the bench from sophomore Chad Adams, who scored 15 vs. Longwood and had 10 points in a crucial UNM win at Air Force.

The Lobos two returning juniors -- A.J. Hardeman and Phillip McDonald -- had critical baskets and huge games throughout the season. Hardeman's intensity under the glass was a nice complement to Gordon's smoothness. Hardman had 14 points and 10 boards at TCU and 10 points and nine boards at Colorado State. He scored 11 points in UNM's MWC tourney loss to BYU.

McDonald averaged 10.9 points for the Lobos. His best game probably was the 26 points he scored in UNM's 82-64 romp at Brigham Young. He also had 18 points at NMSU, 27 points vs. Colorado State, and 20 vs. TCU. This quiet Lobo probably has to step up as a leader in 2011-12 when UNM actually will take to the court with three seniors -- McDonald, Hardeman and Gordon.

That will be a big change for the Lobos, who went into the 2010-11 season as a question mark because of all that youth. It turned out to be a big year for UNM's freshmen, sophomore and first-year Lobos. "I can't thank these young players enough for what they did for us this year," said Coach Alford.

The season of 2010-11 will be remember for Gary, for postseason play, for two wins over Brigham Young, and for the unveiling of the renovated Pit which gives UNM one of the finest basketball facilities in the nation. The Lobos drew an average of 14,570 fans for 17 Pit games.

However, it also is a season that should be marked for revealing the deep consistency of Steve Alford's program at UNM. This was a season that could have easily gone sour because of the youth. Instead, Alford threw out his fourth consecutive 20-win season as a Lobo after inheriting a program that had lost the previous year in the MWC tourney's play-in game.

In his fourth season as a Lobo, Alford has more wins, a higher winning percentage and more regular-season league titles than any previous Lobo coach during a four-year span. UNM also continues to show toughness on the road as Alford's program picked up its 30th road win at Brigham Young. UNM won 28 road games in the 10 seasons prior to Alford's arrival.

First Game:	Dec. 1, 1966
Total Games:	793
All-Time Record:	645-148 (.813)
Longest Win Streak:	41 (2/10/96 - 2/19/98)
Non-conference games:	380-67
Conference/Conference T	ournament: 264-80
80 or more points:	339-26
90 or more points:	179-8
100 or more points:	77-1
Overtime:	20-13
Under Steve Alford:	63-8
Since 2004-05 season:	108-16 (.871)

MATERIAL PROPERTY OF THE PROPE

Year	Total	G	Average	Natl. Rank	Rec.	
1966-67	191,669	15	12,778	2nd	14-1	
1967-68	214,563	18	11,920	5th	16-2	
1968-69	191,309	14	13,665	3rd	12-2	
1969-70	191,207	14	13,673	3rd	10-4	
1970-71	212,168	15	14,144	2nd	10-5	
1971-72	186,660	14	13,333	6th	12-2	
1972-73	200,923	14	14,352	6th	13-1	
1973-74	217,913	15	14,528	4th	15-0	
1974-75	210,381	15	14,025	4th	11-4	
1975-76	247,021	16	15,439	2nd	12-4	
1976-77	283,865	18	15,770	2nd	15-3	
1977-78	292,995	17	17,235	2nd	16-1	
1978-79	276,941	17	16,291	3rd	15-2	
1979-80	267,087	18	14,838	7th	6-12	
1980-81	272,525	16	17,033	3rd	9-7	
1981-82	264,404	16	16,525	4th	13-3	
1982-83	277,677	17	16,334	4th	13-4	
1983-84	314,029	20	15,701	7th	16-4	
1984-85	324,941	20	16,248	4th	14-6	
1985-86	306,908	18	17,050	4th	14-4	
1986-87	360,988	23	15,695	8th	19-4	
1987-88	333,369	21	15,875	9th	19-2	
1988-89	344,023	20	17,201	8th	15-5	
1989-90	332,580	20	16,629	8th	17-3	
1990-91	295,042	17	17,355	7th	15-2	
1991-92	312,091	20	15,605	11th	15-5	
1992-93	258,308	16	16,144	7th	15-1	
1993-94	286,419	17	16,648	8th	16-1	
1994-95	321,691	20	16,085	9th	12-8	
1995-96	320,517	20	16,026	9th	19-1	
1996-97	309,122	18	17,173	6th	18-0	
1997-98	282,002	16	17,625	7th	15-1	
1998-99	347,721	20	17,386	6th	19-1	
1999-00	328,867	20	16,443	8th	13-7	
2000-01	311,940	19	16,418	8th	15-4	
2001-02	312,090	19	16,426	7th	14-5	
2002-03	258,161	17	15,186	12th	10-7	
2003-04	264,227	18	14,679	15th	14-4	
2004-05	271,864	19	14,309	14th	18-1	
2005-06	227,575	17	13,387	21st	15-2	
2006-07	231,346	18	12,853	23rd	13-5	
2007-08	258,493	18	14,361	18th	16-2	
2008-09	251,883	18	13,994	17th	16-2	
2009-10	244,718	18	13,595	22nd	17-1	
2010-11	247,689	17	14,570		14-3	
Totals	12,257,338	793	15,456		645-148	

The Lobos picked up wins away from The Pit this season vs. Southern Illinois, New Mexico State, Colorado (neutral court), Texas Tech, Air Force, TCU, BYU and Colorado State (MWC tourney).

"I think it's critical with a program that you don't have a season of slippage," said Alford. "We avoided that this season, got 22 wins and returned to the postseason."

For that, you thank Dairese Gary and you thank a lot of young and first-year Lobos, who stepped it up big time. You also thank Alford, who went to the court in 2010-11 with not only a team -- but with a program.

I GUESS TAKES SHOULD BE ENDING *NOW , ALONG WITH DEATH*

On November 21, 2007 against Hawai'i, head coach Steve Alford had one of his assistants circle the #5 in the official scorebook, signifying that Dairese Gary would make his first career start. The Lobo guard was a mainstay through the rest of his career, until he suffered ! 14U**51U**4130930

Hustle points are figured out by adding the good stuff (assists, blocks, and steals), subtracting the bad stuff (turnovers), and dividing by games played. Here's how the Lobos stack up for the 2010-11 season.

PLAYER	G	HUSTLE PTS	S. PER GAME
Gary	33	134	4.06
Williams	35	125	3.57
Fenton	32	48	1.50
McDonald	32	18	0.56
Kirk	34	17	0.50
Negedu	10	5	0.50
Snell	34	13	0.38
Dennis	9	6	0.33
Hardeman	34	12	0.35
Adams	34	10	0.29
Bairstow	32	7	0.22
Perez	5	0	0.00
Gordon	26	0	0.00
TEAM	35	391	11.17

a torn ACL in his right knee against BYU in the Mountain West Conference semifinals.

Gary had started 130 consecutive games for the Lobos, and that mark the longest current active streak in the nation. Richmond's Kevin Anderson eventually went on to start 131 consecutive games before his team lost in the Sweet 16 of the NCAA Tournament.

Gary adds all-defense and first team honors to his resume

Dairese Gary will go down as one of the greatest players in Lobo history, and certainly one of the most respected by opponents as well. A 3.0 student, an all-conference performer, and a nationally recognized player, Gary's career is winding down at New Mexico, but he's not done yet.

The senior point guard, leading the youngest team in the Mountain West, added to his Mountain West all-time career lead in assists, moving up to 564 after a seven-assist night at BYU. Gary is the top assist man in conference history, the game with BYU on February 2 marked the first meeting between the top two set-up men in the history of the Mountain West Conference since 2009. With the season over, Gary held off Jimmer for the title of Mountain West assist king, as here is the list:

AST Players, School, Years 564 Dairese Gary, UNM, 2007-present 515 Jimmer Fredette, BYU, 2007-present 479 Richie Williams, SDSU, 2005-09 471 Brandon Ewing, Wyoming, 2005-09 453 Jay Straight, Wyoming, 2001-05

Gary was honored by the league as a First Team All-MWC member, as well as one of five players on the league All-Defense team. It's the second straight year he has earned both honors, and he is the first Lobo since Danny Granger in 2004 and 2005 to earn backto-back First Team accolades. Gary also earned back-to-back All-Defensive Team honors, joining Kenny Thomas, David Gibson, Khari Jaxon, and Willie Banks as other back-to-back Lobo honorees for All-Defense. Gary was also to the U.S. Basketball Writers Association First Team All-District 8 squad, and he was also named Second Team All-District 17.

Dairese owns the career assist record, and he has a few others. He is the Mountain West Conference career leader is games started with 130. On February 26th he surpassed Wyoming's Brandon Heath, who started 125 from 2005-09.

Gary also is the all-time assist leader in conference games only with 256. Brandon Heath had 227 for Wyoming in conference play.

Gary also finished third in Mountain West history in games played with 135, behind D.J. Gay (140) and Jimmer Fredette (139). Dairese finished second in games started at UNM with 130. Rob Robbins started 133 for the Lobos. Gary also finished second in games played at UNM with 135 games. He finished two short of catching Darrell McGee for most games played (137) at UNM.

Rk	School	Rec.	Points	LW
1.	Ohio State Buckeyes (51)	32-2	1611	1
2.	Kansas Jayhawks (14)	32-2	1574	2
3.	Duke Blue Devils	30-4	1472	5
4.	Pittsburgh Panthers	27-5	1406	3
5.	Notre Dame Fighting Irish	26-6	1332	4
6.	San Diego State Aztecs	32-2	1322	7
7.	North Carolina Tar Heels	26-7	1189	6
8.	Texas Longhorns	27-7	1069	21
9.	Connecticut Huskies	26-9	1019	21
10.	B-Y-U Cougars	30-4	977	8
11.	Kentucky Wildcats	25-8	928	15
12.	Syracuse Orange	26-7	922	11
13.	Purdue Boilermakers	25-7	903	9
14.	Louisville Cardinals	25-9	874	14
15.	Florida Gators	26-7	840	12
16.	Wisconsin Badgers	23-8	619	13
17.	Arizona Wildcats	27-6	516	16
18.	St. John's Red Storm	21-11	433	17
19.	Utah State Aggies	30-3	333	23
20.	Xavier Musketeers	24-7	270	18
21.	Kansas State Wildcats	22-10	240	19
22.	West Virginia Mountaineers	20-11	178	20
23.	Washington Huskies	22-10	176	NR
24.	Texas A&M Aggies	24-8	152	NR
25.	Vanderbilt Commodores	23-10	130	27

Others receiving votes: Georgetown 129, Temple 124, Cincinnati 115, Old Dominion 65, Richmond 47, U-N-L-V 38, Gonzaga 30, Butler 18, Villanova 17, Belmont 13, Missouri 13, George Mason 10, Memphis 7, Clemson 4, Colorado 3, Marquette 3, U-C-L-A 3, Long Island 1.

Rk	School	Rec.	Points	LW
1.	Ohio State Buckeyes (26)	32-2	770	1
2.	Kansas Jayhawks (5)	32-2	749	2
3.	Duke Blue Devils	30-4	703	5
4.	Pittsburgh Panthers	27-5	665	3
5.	San Diego State Aztecs	32-2	619	6
6.	Notre Dame Fighting Irish	26-6	607	4
7.	North Carolina Tar Heels	26-7	580	7
8.	Connecticut Huskies	26-9	501	19
9.	Texas Longhorns	27-7	472	10
10.	Kentucky Wildcats	25-8	468	16
11.	Louisville Cardinals	25-9	450	14
12.	B-Y-U Cougars	30-4	440	8
13.	Florida Gators	26-7	405	12
14.	Syracuse Orange	26-7	402	11
15.	Purdue Boilermakers	25-7	392	9
16.	Wisconsin Badgers	23-8	301	13
17.	Utah State Aggies	30-3	273	17
18.	Arizona Wildcats	27-7	270	15
19.	St. John's Red Storm	21-11	204	18
20.	Texas A&M Aggies	24-8	143	21
21.	Vanderbilt Commodores	23-10	116	24
22.	Xavier Musketeers	24-7	107	20
23.	Washington Huskies	23-10	71	NR
24.	Kansas State Wildcats	22-10	61	23
25.	Georgetown Hoyas	21-10	59	. 22

Others receiving votes: Temple 46, West Virginia 42, Richmond 35, Cincinnati 25, Old Dominion 18, Gonzaga 17, Missouri 16, George Mason 14, U-C-L-A 10, U- N-L-V 9, Butler 5, Penn State 3, Princeton 3, Memphis 2, Saint Mary's-CA 2.

TWO STRAIGHT NEWCOMER OF THE YEAR AWARDS

Last year it was Darington Hobson winning the Mountain West Newcomer of the Year Award. Make it two-fortwo, as Drew Gordon has picked up the honor this year. Gordon was also honored by the league as a Second Team All-MWC member as well as Second Team All-District 17.

Gordon finished second in the conference in rebounding with an 11.8 average (one board behind the leader, Kawhi Leonard. He also finished ninth in scoring (13.9), first in offensive rebounding (3.94), second in defensive rebounding (7.88), second in field goal percentage (.556) and fourth in blocks (1.38).

Gordon's 189 rebounds was the second-most ever by a Lobo in conference play, one behind the 190 pulled down by Lewis LaMar in 1993-94, but he had the benefit of an 18-game conference season. His 189 is one behind new single-season record-holder Kawhi Leonard, as the old record was held by Andrew Bogut, who had 175 for Utah in 2005. Gordon owns the MWC junior class record with his 189, as Marcus Slaughter of San Diego State had 174 in 2006. Also, his 11.8 scoring average is good for the class record.

Oh, and lest anyone think Drew is doing it against inferior competition, Gordon has faced a top 10 team five times, and his stat line is awesome. He is averaging 16.8 points

per game and 13.2 rebounds per game, both numbers above his overall and conference averages. He also is shooting .535 from the field, .714 from the free throw line, and he has

Gordon's 10.5 rebounds per game would have been good for second in the Mountain West had he played one more game, which would have given him the requisite 75% needed to be ranked. That rebounding average would have also been good for a tie for 12th place nationally.

*4334411U4G1440G00*44 *For the Lobos* RERGENTAGE

Effective field goal percentage (eFG%) measures the importance of the three-point shot in a shooting percentage, leading truth to the adage that hitting a third of your three-pointers is as good as half your two-pointers, and it uses this formula: eFG% = (FGM + (0.5))

-

see. We compare him to kenny thomas all year. And he pulls a kenny THOMAS AS WILLIAMS GETS FRESHMAN OF THE YEAR HONORS

Of all the great players in the New Mexico Lobo men's basketball program that have come and gone, Kenny Thomas was always able to say that he was the only player in school history to earn a conference Freshman of the Year honor. Kenny, please make room for one more. Kendall Williams capped off a fabulous freshman year by earning the conference's Freshman of the Year Award, the first in the Mountain West era for the Lobos. Williams also earned Honorable Mention honors as well.

Williams was one of the top freshmen in the nation, let alone the league. Williams finished third on the team in scoring at 11.6 points per game, he shot .454 from the field and he was fourth in the league in assist-to-turnover ratio at 1.99-to-1, and 63rd in the nation. Earlier this season, Williams was honored by being named the #7 freshman in the country according to www.basketballprospectus.com. Williams was the top ranking freshman in the west (Texas is NOT the western United States) as behind him was UCLA's Joshua Smith at #10, Here is what Basketball Prospectus had to say about the rookie.

"Williams has teamed with senior Dairese Gary in Albuquerque to form a backcourt that has two of everything: two point guards, two penetrators, and two proven scorers inside the arc. The 6-3 Williams is making half his twos and 57 percent of his threes. He draws almost six fouls for every 40 minutes he plays, yet takes very good care of the ball. Basically Williams is a junior point guard trapped in a freshman's body."

Williams poured in 18 points against Alabama, nine in the final 40 seconds, to give him 406 points on the season, and he finished second on the Lobo freshmen scoring list, ahead of John Robinson II. He was only behind Kenny Thomas, who scored 484 points as a rookie

Williams also became the sixth Mountain West rookie to break 400 points, and he finished sixth on the all-time rookie scoring chart. Here is the MWC top 10 list for rookie scoring...

Points	Players	Year
454	Afam Muojeke, Wyoming	2008-09
433	Kawhi Leonard, San Diego State	2009-10

First Team Jimmer Fredette Andy Ogide Dairese Gary Kawhi Leonard D.J. Gay	Class Sr. Sr. Sr. So. Sr.	Pos. G F G F G	Institution BYU Colorado State New Mexico San Diego St. San Diego St.
Second Team Jackson Emery <i>Drew Gordon</i> Malcolm Thomas Tre'Von Willis Will Clyburn	Class Sr. Jr. Sr. Sr. Jr.	Pos. G F G F	Institution BYU New Mexico San Diego St. UNLV Utah
Third Team Michael Lyons Brandon Davies Hank Thorns Oscar Bellfield Chase Stanback	Class So So. Jr Jr Jr	Pos. G C G G G/F	Institution Air Force BYU TCU UNLV UNLV
All Defense Jackson Emery Dairese Gary Kawhi Leonard Malcolm Thomas David Foster	Class Sr. Sr. So. Sr. Sr.	Pos. G G F C	Institution BYU New Mexico San Diego St. San Diego St. Utah

Honorable Mention

Tom Fow, Air Force; Evan Washington, Air Force; Noah Hartsock, BYU; Travis Franklin, Colorado State Kendall Williams, New Mexico; Billy White, San Diego State; Josh Watkins, Utah; Desmar Jackson, Wyoming; Amath M'Baye, Wyoming

Player of the Year

Jimmer Fredette, Sr., G, BYU Newcomer of the Year
Drew Gordon, Jr., F, New Mexico
Freshman of the Year
Kendall Williams, Fr., G, UNM Defensive Player of the Year

Jackson Emery, Sr., G, BYU

6th Man of the Year

Pierce Hornung, So., F, Colorado State

Co-Coach of the Year

Steve Fisher, San Diego State & Dave Rose, BYU

MEWIMERIC		ATTOMAL RANKINGS
Preseason	AP RV (1 pt)	ESPN/USA TODAY RV (4 pts)
Nov. 15	NR	RV (4 pts)
Nov. 22	NR	RV (4 pts)
Nov. 29	NR	RV (9 pts)
Dec. 6	NR	RV (7 pts)
Dec. 13	NR	RV (5 pts)
Dec. 20	NR	RV (13 pts)
Dec. 27	RV (1 pt)	NR
Jan. 3	NR	NR
Jan. 10	NR	NR
Jan. 17	NR	NR
Jan. 24	NR	NR
Jan. 31	NR	NR
Feb. 7	NR	NR
Feb. 14	NR	NR
Feb. 21	NR	NR
Feb. 28	NR	NR
March 7	NR	NR
March 14	NR	NR
March 21	NR	NR

2010:11/11/UGRR	FSEASU	MAL	LEONIFERENCE
Name	Class	Pos.	Institution
Jimmer Fredette	Sr.	G	BYU
Dairese Gary	Sr.	G	New Mexico
Kawhi Leonard	So.	F	San Diego St.
Malcolm Thomas	Sr.	F	San Diego St.
Tre'Von Willis	Sr.	G	UNLV

Preseason Player of the Year Jimmer Fredette, Sr., G, BYU

Preseason Newcomer of the Year Drew Gordon, Jr., F, New Mexico

Preseason Freshman of the Year Kyle Collinsworth, Fr., G, BYU

423	Brandon Ewing, Wyoming	2005-06
413	Brandon Heath, San Diego State	2003-04
411	Andrew Bogut, Utah	2003-04
406	Kendall Williams, New Mexico	2010-11
397	Tyler Haws, BYU	2009-10
394	Trent Plaisted, BYU	2005-06
376	Dorian Green, Colorado State	2009-10
366	Desmar Jackson, Wyoming	2009-10

SATURDAY MIGHT ALL RIGHT FOR FIGHTING...

The Lobos were 6-7 on Saturdays in 2010-11, and 15-6 on the other six days of the week.

A GOOD FOUR YEAR STRETCH ... NOW ONTO A FIFTH!

The Lobos won 98 games over the last four years, the second-most wins over any four-year period in Lobo history. Here are the best four-year spans, and where the current four-year span sits, based on wins:

Years	Record	.Pct
1995-99	102-30	.772
2007-present	98-39	.715
1994-98	92-36	.719
1996-00	92-39	.697
2006-07	91-43	.679
1993-97	91-36	.717
1992-96	90-35	.720
1986-90	89-49	.645

Dairese Gary has 98 wins in his career, and he needs four more to equal Marcos White, who won 102 in his career from 1995-99. White was a walk-on who played in just 38 career games, dressing for all of them. Gary would tie the record with a run through the NIT and a championship, as he would get credit for the wins despite being injured.

Gary did however top the great Kenny Thomas, who formerly held the record for scholarship players at New Mexico. Kenny Thomas played the same four seasons and was a part of 96 career wins. He was credited as such because he was mandated by the NCAA to sit out the first six games of his senior year, and those were all wins.

Of course, now we get to look ahead to the best five-year stretches and what the Lobos need to do to land amongst that company.

Years	Record	.Pct
1995-00	120-44	.732
1994-99	117-45	.722
1992-97	115-43	.729
1993-98	115-44	.723
1996-01	113-52	.685
1991-96	110-48	.696
1986-91	109-59	.649
2005-10	108-56	.679
1989-94	107-52	.673
1983-88	107-62	.633
1988-93	106-55	.658
1985-90	106-63	.627
1984-89	105-62	.629
2004-09	104-58	.642
1997-02	104-58	.642
1987-92	104-62	.627
1990-95	102-53	.658
2007-present	98-39	.721

we got freshmen yes we do we got freshmen how 'bout you? (Part I)

When someone goes to the Mountain West Conference web site and hits the little button that showcases the conference statistics that are compiled, there is a major shortage in the 13 individual categories that are listed...freshmen. If you can find any freshmen on the list however, they are almost assuredly going to be Lobos.

Of the 13 categories, here are all the freshmen listed in the rankings:

UMMKOMEUMMASIREAKS

41 Feb. 10, 1996 (UTEP) to Feb. 26, 1998 (BYU)
24 Dec. 3, 1973 (Oregon St.) to Jan. 25, 1975 (BYU)
21 Dec. 28, 2004 (Miss. Valley St.) to Feb. 1, 2006 (BYU)
21 Dec. 21, 1991 (Tenn. St.) to Jan. 21, 1993 (CSU)
19 Jan. 10, 2009 (Air Force) to Jan. 9, 2010 (UNLV)
17 Feb. 15, 1990 (BYU) to Jan. 5, 1991 (Wyoming)
17 Jan. 4, 1978 (Puget Sound) to Dec. 30, 1978 (Idaho St.)
16 Jan. 13, 2010 (Utah) to Jan. 15, 2011 (San Diego St.)
16 Mar. 3, 1966 (Arizona) to Mar 4, 1967 (Wyoming)
16 Dec. 16, 1967 (Pepperdine) to Mar. 15, 1968 (Santa Clara)
16 Nov. 13, 1998 (DePaul) to Feb. 1, 1999 (Utah)

IIIIEK	1411	911	743	17	FF?	7

Record	Postseason
24-11	NIT (0-1)
19-13	NIT (1-1)
17-14	NIT (0-1)
25-10	NIT (0-1)
22-14	NIT (2-1)
22-11	NIT (2-1)
20-14	NIT (3-2)
20-10	NCAA (0-1)
20-13	NIT (2-1)
24-7	NCAA (0-1)
23-8	NCAA (0-1)
15-15	
28-5	NCAA (1-1)
25-8	NCAA (1-1)
24-8	NCAA (1-1)
25-9	NCAA (1-1)
18-14	NIT (1-1)
21-13	NIT (2-1)
16-14	NIT (0-1)
10-18	
14-14	
26-7	NCAA (0-1)
17-13	
15-17	
24-9	NIT (0-1)
22-12	NIT (1-1)
30-5	NCAA (1-1)
22-13	
	Record 24-11 19-13 17-14 25-10 22-14 20-14 20-10 20-13 24-7 23-8 15-15 28-5 25-8 24-8 25-9 18-14 21-13 16-14 10-18 14-14 26-7 17-13 15-17 24-9 22-12 30-5

3201111/5112913111111991

UNM has made at least one 3-pointer in 658 straight games...the last time it didn't was Jan. 3, 1991, missing on eight attempts against Colorado State...since the 3-point shot became part of college basketball in 1986-87, the Lobos have made 10 or more 125 times....the record in those games is 98-27:

	no roccia in those games is so 21.	
Season	3FG-A	Pct.
1992-93	238-611	.390
1993-94	300-782	.384
1994-95	199-579	.344
1995-96	220-578	.381
1996-97	245-656	.373
1997-98	301-748	.402
1998-99	247-667	.370
1999-00	155-459	.338
2000-01	183-534	.343
2001-02	180-477	.377
2002-03	222-613	.362
2003-04	237-631	.376
2004-05	269-688	.391
2005-06	193-558	.346
2006-07	299-797	.375
2007-08	271-646	.420
2008-09	238-627	.380
2009-10	273-739	.369
2010-11.	226-654	.346

Scoring: Kendall Williams, NM (11.6 - 15th) Rebounding: Kyle Collinsworth, BYU (5.1 - 12th) Kendall Williams, NM (4.03 - 4th) Assists: FT%: Kendall Williams, NM (.718 - 8th) Steals: Kendall Williams, NM (1.40 - 5th) 3FG PCT: Kendall Williams, NM (.426 - 2nd) 3FG/game: Kendall Williams, NM (1.57 - 9th) Blocks: Carlos Lopez, LV (0.76 - 8th) Asst-TO: Kendall Williams, NM (1.99 - 4th)

SHOW ME THE TWENTY!

When the Lobos swept their final three games (two on the road) of the regular season, it gave head coach Steve Alford his fourth consecutive 20-win season at New Mexico. He is the first coach to accomplish that feat in his first four seasons at the helm since Dave Bliss, who did it in each of his first six seasons, completing an 8-year run of 20 win seasons. It should be noted that while Bliss inherited a back-to-back 20-win program, Alford inherited a team that went just 15-17 and lost in the MWC play-in game that year before.

In Alford's 20 years of coaching, he now has coached 12 20-game winners, three at Manchester (in his only three full seasons), two at Missouri State (out of four), three at Iowa (out of eight), and now a perfect four-for-four at UNM.

It is also his sixth 20-win season in the last seven years, and he is now averaging 24.5 wins per year at New Mexico.

Kirk nearing among top io in freshman rebounding

Alex Kirk, who set a UNM freshman scoring record with 31 points in a game earlier in the year, was one of two freshmen ranked in the conference rebounding charts throughout the season. The Lobo rookie from Los Alamos ended up cracking the top 10 in rebounding all-time among freshman in school history. He finished in seventh place in the list with 126 rebounds, nine boards away from Lamont Long, who sits in sixth place.

SOME FINAL TREMOS

Trends are trends, and there are some trends associated with the Lobos.

*The Lobos went 16-3 when outshooting their opponent and 6-10 when getting outshot.

*In New Mexico's 22 wins, they shot 50% or better 10 times.

*UNM has gone 7-0 when grabbing nine or more steals.

*When New Mexico held their opponents to five or less three-pointers, they went 16-1, but they were just 6-12 when their opponent hits six or more.

*UNM shot 70% or more from the line in 19 of the last 26 games after doing so just twice in the first eight, but five of the seven under 70% in that season-ending streak were losses.

*Three times in Steve Alford's tenure at New Mexico, the Lobos have allowed an opponent to take 74 shots, and both times it happened this year it came in overtime games where the opponent didn't shoot better than 34%.

*New Mexico is 46-10 in the last 56 when outrebounding their opponents.

*The Lobos went 15-4 this season when Phillip McDonald scores in double-figures, and 7-9 when he either didn't score 10 or doesn't play.

*The Lobos went 13-3 this season and are 41-7 in three years when McDonald hits two threes in a game.

*New Mexico went a perfect 9-0 when it holds opponents to 20 field goals or less

*The Lobos went a perfect 5-0 when Kendall Williams records seven or more assists.

*When A.J. Hardeman scores in double-figures in his career the Lobos are now 21-4.

*New Mexico's 38 made field goals against Cal State Bakersfield was the most since 11/14/08 against Southeast Missouri State, when they went 39-for-71.

Boredom? No... Board Dom...

New Mexico had outrebounded each of its last 15 opponents until Alabama finally outrebounded New Mexico.

OUCH!

The injury bug was a running storyline throughout the 2010-11 season. When it was determined that Dairese Gary would miss the rest of the season with a torn ACL, and it really goes to show how special the 2009-10 season was. In that year, the Lobos used the same starting lineup in every game and had no missed games due to injury. This year? Not quite the same case.

Steve Alford has trotted out nine different starting lineups and the Lobos saw countless

REGORD WANGE

Career Scoring

Rk.	Player	Years	Games	Points	Avg.
1.	Charles Smith	1993-97	126	1,993	15.8
2.	Kenny Thomas	1995-99	123	1,931	15.7
3.	Lamont Long	1996-00	124	1,840	14.8
4.	Clayton Shields	1994-98	128	1,837	14.4
5.	Ruben Douglas	2000-03	86	1,782	20.7
6.	Luc Longley	1987-91	132	1,769	13.4
7.	Hunter Greene	1983-88	127	1,745	13.7
8.	Rob Robbins	1987-91	133	1,739	13.1
9.	Willie Long	1968-71	78	1,542	19.8
10.	Mel Daniels	1964-67	77	1,537	19.9
11.	Phil Smith	1980-84	105	1,477	14.1
12.	Kelvin Scarborough	1983-87	130	1,469	11.3
13.	Dairese Gary	2007-11	135	1,458	10.8
14.	Willie Banks	1988-92	126	1,394	11.1
15.	Kenny Page	1979-81	53	1,387	26.2
16.	Francis Grant	1959-62	74	1,283	17.3
17.	Tony Danridge	2004-09	129	1,260	9.8
18.	Marvin Johnson	1976-78	57	1,246	21.9
19.	Mark Walters	2002-06	116	1,200	10.3
20.	Roman Martinez	2006-10	133	1,159	8.7
21.	Charlie Thomas	1987-89	69	1,158	16.8
22.	Johnny Brown	1984-86	58	1,157	19.9
23.	David Chiotti	2002-06	118	1,145	9.7
24.	Ike Williams	1990-93	94	1,086	11.6
25.	Chad Toppert	2005-09	127	1,067	8.4
26.	Ira Harge	1962-64	54	1,016	18.8
27.	Rob Loeffel	1985-89	128	1,011	7.9
28.	Ron Becker	1966-69	80	1,010	12.6
	Phillip McDonald 200	8-present	100	954	9.5

CAREER FREE THROWS MADE

Rk.	Player	Years	No.
1.	Phil Smith	1980-84	547
2.	Dairese Gary	2007-11	537
3.	Kenny Thomas	1995-99	534
4.	Ruben Douglas	2000-03	488
5.	Kelvin Scarborough	1983-87	441
6.	Willie Long	1968-71	422
7.	Lamont Long	1996-00	399
8.	Luc Longley	1987-91	377
9.	Hunter Greene	1983-88	359
10.	Mel Daniels	1964-67	349

CAREER FREE THROW ATTO

Rk.	Player	Years	No.
1.	Phil Smith	1980-84	730
2.	Kenny Thomas	1995-99	722
3.	Dairese Gary	2007-11	715
4.	Willie Long	1968-71	618
5.	Kelvin Scarborough	1983-87	606
6.	Ruben Douglas	2000-03	588
7.	Mel Daniels	1964-67	518
8.	Luc Longley	1987-91	513
9.	Lamont Long	1996-00	507
10.	Hunter Greene	1983-88	453

CAREER ASSISTS

Rk.	Player	Years	No.
1.	Darrell McGee	1986-90	684
2.	Phil Smith	1980-84	630
3.	Kelvin Scarborough	1983-87	574
4.	Dairese Gary	2007-11	564
5.	Petie Gibson	1968-71	560
6.	David Gibson	1994-98	460
7.	Willie Banks	1988-92	419
8.	Marlon Parmer	1999-02	384
9.	Charles Smith	1993-97	358
10.	Hunter Greene	1983-88	354

games missed due to injury, as the list below shows:

PLAYER	GMS	REASON
Emmanuel Negedu	25	Cardiac Issues
Jamal Fenton	3	Calf/Concussion
Phillip McDonald	3	Elbow Injury
Dairese Gary	2	ACL
A.J. Hardeman	1	Flu
Tony Snell	1	Ankle
Cameron Bairstow	1	Flu
Total Games Missed	36	

Not only did all the injuries wreak havoc with the starting lineups, but only one player managed to play in every single on of New Mexico's 35 games. That player was Kendall Williams, who started 34 and played in 35. Williams started the final 22 games of the season after entering the Texas Tech game after the second media timeout after missing the team bus prior to the trip to Lubbock.

FAILS FLOCKED TO THE PIT

This season the Lobos averaged 14,570 fans for their 17 games in The Pit this season, and that is the best attendance since the Lobos averaged 15,186 during the 2002-03 season. The Lobos have had two full sellouts of 15,411 (BYU and San Diego State), and six lower bowl sellouts (Detroit, Arizona State, New Mexico State, Utah, UNLV, and Air Force).

The Lobos, who have been in the top 25 nationally in attendance for the past 44 seasons, will be making it 45 as they rank 16th unofficially after scouring every single conference website. Here are the current top attendance averages in the nation as of Monday, March 7, 2011.

1.	Kentucky	23,603
2.	Syracuse	22,313
3.	Louisville	21,832
4.	North Carolina	19,144
5.	Tennessee	18,952
6.	BYU	18.714
7.	Wisconsin	17,230
8.	Memphis	16,768
9.	Kansas	16,300
10.	Illinois	15,851
11.	Marquette	15,586
12.	Indiana	15,259
13.	Ohio State	15,125
14.	Maryland	14,910
15.	Michigan State	14,797
16.	New Mexico	14,570

STATS FOR MERDS

Last season, the Lobos excelled in some of the more esoteric stats that you can use to judge a team. While of course the whole 30-5 thing shows how great UNM played last year, some other stats show it wasn't a fluke.

Perhaps the best stat is the turnover percentage, in which UNM had a turnover percentage of 16.2%, the 10th best mark in the NCAA last season.

For the 2010-11 season UNM's adjusted offensive efficiency score was a 111.8, currently 43rd in the nation. For comparison's sake, last year the team clocked in at 113.1, good for 27th in the nation. Basically adjusted offensive efficiency takes in a variety of factors and figures the amount of points a team would score in 100 possessions. Ohio State this year led the nation with a 125.6 mark, and Southern was last at 79.8. UNM's defensive efficiency score is currently a 95.9, 66th in the nation.

The Lobos have assisted on 60.8% of their baskets, placing them 30th nationally. While last year the UNM turnover percentage with 16.2%, this year it ballooned a bit to 20.0%, which ranks 165th in the nation, as opposed to 10th last year.

New Mexico finished the year as the 289th youngest team in the nation, and easily the youngest in the Mountain West Conference.

ALFORD THE BEST LOBO COACH AFTER FOUR SEASONS

After four seasons, Steve Alford accrued more wins, a higher winning percentage

		\sim	
∴'A\F	REER	Shirt 2/3	N4=1

Rk.	Player	Years	No.
1.	Kelvin Scarborough	1983-87	235
2.	Hunter Greene	1983-88	203
3.	Phil Smith	1980-84	197
4.	Lamont Long	1996-00	184
5.	Willie Banks	1988-92	182
6.	Charles Smith	1994-97	178
7.	Darrell McGee	1986-90	168
8.	Dairese Gary	2007-11	162
9.	Mark Walters	2002-06	153
10.	David Gibson	1994-98	145

CAREER THREE POINTERS MADE

_			
Rk.	Player	Years	No.
1.	Clayton Shields	1994-98	285
2.	Chad Toppert	2005-09	266
3.	Rob Robbins	1987-91	264
4.	Ruben Douglas	2000-03	218
5.	Charles Smith	1993-97	207
6.	Roman Martinez	2006-10	205
7.	Kevin Henry	1997-00	197
8.	Royce Olney	1994-98	174
9.	Marlow White	1993-95	171
10.	Phillip McDonald	2008-pre.	160
11.	Troy DeVries	2003-05	147
	Lamont Long	1996-00	147

PAREER THREE POINTERS ATTEMPTED

Rk.	Player	Years	No.
1.	Clayton Shields	1994-98	699
2.	Chad Toppert	2005-09	636
3.	Rob Robbins	1987-91	606
4.	Charles Smith	1993-97	605
5.	Ruben Douglas	2000-03	528
6.	Kevin Henry	1997-00	515
7.	Roman Martinez	2006-10	507
8.	Marlow White	1993-95	448
9.	Phillip McDonald	2008-pre.	441
10.	Lamont Long	1996-00	410
11.	Royce Olney	1994-98	408

Career Personal Fouls

Rk.	Player	Years	No.
1.	Kenny Thomas	1995-99	383
2.	David Gibson	1994-98	332
3.	Luc Longley	1987-91	329
4.	Clayton Shields	1994-98	328
5.	Daniel Faris	2005-09	325
6.	Alan Dolensky	1980-84	323
7.	Dairese Gary	2007-pre.	321
8.	Roman Martinez	2006-10	307
9.	Phil Smith	1980-84	305
10.	Kelvin Scorborough	1983-87	303

Points by a Freshman

	reinie et a rriebinian			
Rk.	Player	Years	No.	
1.	Kenny Thomas	1995-96	484	
2.	Kendall Williams	2010-11	406	
3.	John Robinson II	1998-99	346	
4.	Phil Smith	1980-81	321	
5.	Rob Robbins	1987-88	320	
6.	Clayton Shields	1994-95	314	
7.	Charles Smith	1993-94	313	
8.	Willie Banks	1988-89	307	
9.	Lamont Long	1996-97	268	
10.	Mark Walters	2002-03	265	

(among coaches who coached more than 15 games) and more regular-season conference titles than any previous Lobo coach in four years. Most of the year was gravy as his win over New Mexico State on Dec. 11th gave him 83 wins, surpassing Dave Bliss:

Coach (Years)	Pct.	Record	Conf. Titles
*Ralph Hutchinson (1910-14)	.733	11-4	0
Steve Alford (2007-current)	.721	98-38	2 (Titles thru three seasons)
Bob King (1962-66)	.705	74-31	1
Norm Ellenberger (1972-76)	.661	72-37	1
Dave Bliss (1988-92)	.631	82-48	0
Woody Clements (1944-48)	.618	55-34	1
Ritchie McKay (2002-06)	.563	67-52	1
Gary Colson (1980-84)	.534	63-55	0
Roy Johnson (1919-24)	.318	7-15	0
Bob Sweeney (1958-62)	.219	21-75	0
*Only coached 15 games in fou	ır seaso	ns	

*Only coached 15 games in four seasons.

What does the five-year list look like? Glad you asked:

Coach (Years)	Pct.	Record	Conf. Titles
*Ralph Hutchinson (1910-15)	.792	19-5	0
Steve Alford (2007-current)	.721	98-38	2 (Titles thru three seasons)
Bob King (1962-67)	.705	93-39	1
Norm Ellenberger (1972-77)	.655	91-48	1
Dave Bliss (1988-93)	.658	106-55	1
Woody Clements (1944-49)	.647	66-46	1
Ritchie McKay (2002-07)	.543	82-69	1
Gary Colson (1980-85)	.546	82-68	0
Roy Johnson (1919-25)	.543	19-16	0
Bob Sweeney (1958-62)	.221	27-95	0

^{*}Only coached 24 games in four seasons.

Road Warriors

The Lobos are 30-23 in true road games under Alford with the win against #3 BYU being No. 30. To put his road success in perspective, UNM won just 28 road games in the previous 10 season prior to Alford's arrival (105 games). The comparison:

1997-98	6-5	Steve Alford's To	eams
1998-99	3-6	2007-08	8-6
1999-00	5-6	2008-09	6-7
2000-01	4-8	2009-10	10-2
2001-02	2-9	2010-11	6-8
2002-03	0-10	Total	30-23
2003-04	0-9		
2004-05	5-5		
2005-06	2-9		
2006-07	1-10		
Total	28-77 (10 seaso	ns)	

In his first two seasons at New Mexico, Alford's teams set a school record for road wins in consecutive seasons (14), and then they trumped that with 16 over the last two. The previous mark before the two set by Alford's teams was 13 in 1972-73 and 1973-74, and this year's squad also had 16 road wins, equaling the school record set last year.

However, the road stuff is better than just that...as you can't do anything about the conference road games, but in four seasons, Alford has proven he will go play tough road games, and he tends to win those as well.

The following chart covers the entire conference era, and breaks down the overall road record, conference road record, non-conference road record, total non-conference road games, and the average non-conference road games played by a coach each season ... it's a very telling little chart.

	FRESHMAN	REBOUNING	
Rk.	Player	Years	No.
1.	Kenny Thomas	1995-96	256
2.	Mark Walters	2002-03	157
3.	Clayton Shields	1994-95	142
	Jamaal Williams	2001-02	142
5.	Patrick Dennehy	2000-01	138
6.	Lamont Long	1996-97	135
7.	Alex Kirk	2010-11	126
8.	Michael Johnson	1980-81	116
9.	Rob Robbins	1987-88	114
	Charles Smith	1993-94	113
11.	David Chiotti	2002-03	112

D	ISQUALIFICATION	19 IN A 8E	ASON
Rk.	Player	Years	No.
1.	Fred Sims	1958-59	10
	Howard Grimes	1969-70	10
	Mike Faulkner	1970-71	10
	Andre Logan	1978-79	10
5.	A.J. Hardeman	2010-11	9
	Ross Black	1952-53	9
	Marv Spallina	1952-53	9
8.	Darryl Minniefield	1971-72	8
	Everette Jefferson	1979-80	8
	Jimmy Williams	1979-80	8
	Patrick Dennehy	2001-02	8
	Daniel Faris	2008-09	8

SE	ason Scoring <i>i</i>	AVG - FRE	SHMEN
Rk.	Player	Season	Avg.
1.	Kenny Thomas	1995-96	14.7
2.	Phil Smith	1980-81	12.3
3.	Kendall Williams	2010-11	11.6
4.	Clayton Shields	1994-95	10.5
5.	John Robinson II	1998-99	10.2
6.	Charles Smith	1993-94	10.1
7	Mark Walters	2002-03	9.5
8.	Willie Banks	1988-89	9.3
9.	Lamont Long	1996-97	9.2
10.	Rob Robbins	1987-88	8.9

	Season Assists - Freshmen					
Rk.	Player	Season	No.			
1	Phil Smith	1980-81	176			
2.	John Robinson II	1998-99	162			
3.	Kendall Williams	2010-11	141			
4.	Marlon Parmer	1999-00	115			
5.	David Gibson	1994-95	113			
6.	Dairese Gary	2007-08	105			

8	EASON THREE	POINT P	ERCENT	AGE
Rk.	Player	Season	Fg-Att	.PCT
1.	Royce Olney	1997-98	80-156	.513
2.	Rob Robbins	1988-89	83-169	.491
3.	Tim Lightfoot	2001-02	39-80	.488
4.	Jamaal Smith	2007-08	38-78	.487
5.	Chad Toppert	2007-08	85-177	.480
6.	Chad Toppert	2006-07	85-183	.464
7.	Ike WIlliams	1992-93	71-155	.458
8.	Troy DeVries	2004-05	93-206	.451
9.	Ruben Douglas	2001-02	66-147	.449
10.	Troy DeVries	2003-04	54-121	.446
	Kendall Williams	2010-11	51-120	.426

Coach	Overall	.PCT	Conf	.PCT	Non-Conf	.PCT	Total	Avg/Season
Steve Alford (4)	30-23	.566	19-13	.594	11-10	.524	21	5.25
Ritchie McKay (5)	8-43	.157	6-31	.162	2-12	.143	14	2.80
Fran Fraschilla (3)	11-23	.324	7-14	.333	4-9	.308	13	4.33
Dave Bliss (11)	54-65	.454	45-45	.500	9-20	.310	29	2.63
Gary Colson (8)	24-65	.270	18-45	.286	6-20	.231	26	3.25
Charlie Harrison (1)	0-10	.000	0-7	.000	0-3	.000	3	3.00
Norm Ellenberger (7)	33-44	.429	22-27	.449	11-17	.393	28	4.00
Bob King (10)	45-60	.429	13-43	.283	32-17	.653	49	4.90
TOTAL (49)	205-333	.381	130-225	.366	75-107	.412	182	3.71
					l		l	

The 11 non-conference road wins under Alford equals the number of non-conference road wins over the previous 14 years (11-29).

60/80 = WIII

The New Mexico Lobos are 43-0 under Steve Alford when holding opponents to under 60 points. For New Mexico, they are now 49-0 in their last 49 games when holding opponents under 60 points. The last loss was on February 22, 2006 when the Lobos lost to Air Force 51-46.

The Lobos also are 41-1 under Steve Alford when scoring 80 points or more, including 13-0 in MWC play.

New Mexico has allowed fewer than 60 points nine times this season. The season prior to Alford, the Lobos held opponents under 60 just five times, as opposed to the nearly 11 times per season average under the current regime.

Neal Loses in Semifinals of Skip Prosser Shots from the Heart

CollegeInsider.com is a leading web site dedicated to college basketball, and they sponsor one of the postseason tournaments. The site also actively promotes for various causes, including a new contest for collegiate coaches this season, entitled "Shots From the Heart." The contest is being held in Skip Prosser's name and is being done to raise awareness for heart disease, and the premise is simple. Sixty-four college head coaches will compete against each other shooting 25 free throws over the course of the season in an NCAA-style bracket. Assistant coaches will also have a bracket as well.

Craig Neal lost in the Final Four to eventual champion Brooks Jennings, formerly of Texas Tech, 31-30, as Neal missed one shot. Amazingly, Alford shot .993 for the tournament and didn't make the semifinals, as he ended up in a death-match of sorts with Fred Hoiberg. Both coaches entered their Elite 8 match a perfect 75-for-75, and then both tied in their matchup, going 25-for-25 each. The tiebreaker called for coaches to shoot until they miss, and Alford hit 52 straight before a miss, and Hoiberg hit 102 in a row to advance.

That both Alford and Neal have done well isn't a big surprise. Craig Neal was a. 763 free throw shooter at Georgia Tech, twice shooting better than 82% for the season. Steve Alford of course is one of the greatest shooters in NCAA history, and his 89.9% career free throw percentage ranks ninth in NCAA history.

For Neal, the Sweet Sixteen matchup was tougher, as he and Konkol each went 23-for-25, and each scored 29 points. The tiebreaker was consecutive free throws in the round, and Neal hit his first 12 shots, while Konkol only strung together 11. Neal defeated Creighton's Steve Merfield 30-27 in the opening round and Stephen F. Austin's Kellen Sampson 31-30 in the second round. Neal will now face off with a Lobo name from the past, as he will battle former Lobo head coach Ritchie McKay, who is an assistant at Virginia.

Each of the first 20 free throws were worth one point, free throws 21-24 worth two, and the 25th is worth three points. There were tiebreakers in place for the event as well.

SEASON NOTES

SEASON NO.108 IN THE BOOKS

The University of New Mexico men's basketball program completed in their 108th season in 2010-11. The Lobos first laced up the hightops on Feb. 2, 1900, when they lost 8-6 to the Albuquerque Guards. While this season was actually the 111th anniversary of that inaugural year, UNM did not field a team for various reasons in 1900-01, 1903-04, 1917-18 and 1920-21.

The Lobos have been playing continuously since 1921-22 and have compiled an all-time record of 1,359-1,034 (.567).

New Mexico was 418-495 (.458) from 1900-62, but has gone 941-539 (.636) over the

Team	Won	Lost	Pct.
Kansas	60	11	.845
Duke	65	12	.844
Butler	59	11	.843
Utah St.	57	13	.814
St. Mary's (CA)	56	13	.812
Gonzaga	55	13	.809
Memphis	57	14	.803
Pittsburgh	56	14	.800
BYU	55	14	.797
Syracuse	58	15	.795
Michigan St.	59	16	.787
Siena	54	15	.783
Purdue	56	16	.778
Villanova	55	16	.775
Kentucky	57	17	.770
Cornell	50	15	.769
UNI	53	16	.768
Xavier	53	17	.757
New Mexico	52	17	.754
Missouri	54	18	.750
Murray St.	50	17	.746
West Virginia	54	19	.740
Temple	51	18	.739
Stephen F. Austir	า 47	17	.734
Old Dominion	52	19	.732
	Kansas Duke Butler Utah St. St. Mary's (CA) Gonzaga Memphis Pittsburgh BYU Syracuse Michigan St. Siena Purdue Villanova Kentucky Cornell UNI Xavier New Mexico Missouri Murray St. West Virginia Temple Stephen F. Austin	Kansas 60 Duke 65 Butler 59 Utah St. 57 St. Mary's (CA) 56 Gonzaga 55 Memphis 57 Pittsburgh 56 BYU 55 Syracuse 58 Michigan St. 59 Siena 54 Purdue 56 Villanova 55 Kentucky 57 Cornell 50 UNI 53 Xavier 53 New Mexico 52 Missouri 54 Murray St. 50 West Virginia 54 Temple 51 Stephen F. Austin 47	Kansas 60 11 Duke 65 12 Butler 59 11 Utah St. 57 13 St. Mary's (CA) 56 13 Gonzaga 55 13 Memphis 57 14 Pittsburgh 56 14 BYU 55 14 Syracuse 58 15 Michigan St. 59 16 Siena 54 15 Purdue 56 16 Villanova 55 16 Kentucky 57 17 Cornell 50 15 UNI 53 16 Xavier 53 17 New Mexico 52 17 Missouri 54 18 Murray St. 50 17 West Virginia 54 19 Temple 51 18 Stephen F. Austin 47 17

Rk.	Team	Won	Lost	Pct.
1.	Kansas	97	14	.874
2.	Butler	89	15	.856
3.	Duke	93	18	.838
4.	St. Mary's (CA)	81	20	.802
5.	Gonzaga	80	21	.792
6.	Memphis	57	15	.792
7.	North Carolina	90	24	.789
8.	BYU	82	22	.788
9.	Pittsburgh	83	24	.776
10.	Xavier	83	24	.776
11.	Michigan St.	86	25	.775
12.	Cornell	72	21	.774
13.	Utah St.	81	24	.771
14.	Purdue	81	25	.764
15.	Stephen F. Austir	า 73	23	.760
16.	Tennessee	80	27	.748
17.	Siena	77	26	.748
18.	New Mexico	76	26	.745
19.	Louisville	78	28	.736
20.	VCU	75	27	.735
21.	Wisconsin	75	27	.735
22.	Syracuse	79	29	.731
23.	Texas	78	29	.729
24.	West Virginia	80	30	.727
25.	Villanova	77	29	.726

past 48+ seasons, an average of more than 19 wins per year. The Lobos have made 30 trips to the postseason during that span, including 11 appearances in the NCAA Tournament and 19 showings in the NIT.

Lobos Predicted for Third Place Finish in mountain west

The University of New Mexico Lobos, the back-to-back defending Mountain West Conference champions, were selected third in the preseason media poll released by the league on Oct. 12. Along with the poll, the conference released its preseason all-conference teams and honorees. Dairese Gary was named to the preseason all-conference team, along with Drew Gordon who picked up Newcomer of the Year honors.

The Lobos garnered three first-place votes and 214 points from a panel of 30 media members. Last year, despite being picked fifth in the preseason poll, the Lobos won their second consecutive Mountain West title with a 14-2 league record, winning their final 14 conference games. The team went on to post a school record 30 wins, going 30-5 for the season and winning an NCAA Tournament game for the first time in 11 years.

2010-II PRESEASON POLL

	Team (1st Place)	Pts
1.	San Diego State (21)	261
2.	BYU (5)	220
3.	New Mexico (3)	214
4.	UNLV (1)	203
5.	Colorado State	132
6.	Utah	105
7.	TCU	92
8.	Wyoming	88
9.	Air Force	35

DID DISNEY EUER HAUE A TURKEY FOR A CHARACTER?

The answer to that is no, although Pluto did star in a short called Cold Turkey in 1951. However, Turkey, Mickey, Disney, and a whole lot of hoops will be the order of the day next Thanksgiving, as the field for The 76 Classic has been mostly set, with seven of eight teams confirmed.

The tournament will be held over Thanksgiving weekend, Thursday, Friday and Sunday, Nov. 24, 25 & 27, at the Anaheim (Calif.) Convention Center adjacent to Disneyland. The eighth team will be announced at a later date.

The fifth annual early season multi-team 76 Classic includes Boston College, Oklahoma, New Mexico, Saint Louis, Santa Clara, Washington State and Villanova, currently ranked No. 6 in the preseason ESPN/USA Today Coaches Poll.

Three of the seven teams reached the 2010 postseason: New Mexico and Villanova earned berths into NCAA Championship, while Saint Louis reached the finals of the College Basketball Invitational.

The 2011 76 Classic, a bracket-format tournament, will feature 12 games over the three days. Each team will compete in one game per day, advancing through a bracket-tournament format. The two teams that remain undefeated throughout will face off in a championship match Sunday, Nov. 27.

The Big West Conference will again serve as the host conference for the 76 Classic at the 7,500-seat Anaheim Convention Center, which has been the home of the conference's postseason tournament for the past 10 years.

West Virginia won the 76 Classic last season, part of the Mountaineers' run to the NCAA Final Four. Wake Forest was crowned the 2008 champion of the 76 Classic.

The family-friendly tournament hosts the teams for three days of tournament play, practices, events and Disneyland park experiences. Additional information, including travel packages, can be found on the 76 Classic Web site at www.76classic.com.

The 76 Classic is owned and operated by ESPN Regional Television, Inc (ERT), a subsidiary of ESPN.

New Mexico Conference Tournament History

UNIM HEAD COACHES' RECORDS III POSTSEASON PLAY

Steve Alford	
	NIT – 2-3
Dave Bliss	NCAA – 4-7
	NIT – 7-4
Gary Colson	NIT – 3-5
Norm Ellenberger	NCAA – 2-2
	NIT – 0-2
Fran Fraschilla	NIT – 3-3
Bob King	NCAA- 0-2
	NIT – 3-3
Ritchie McKay	NCAA- 0-1

NEW MEXICO IN THE NIT (18-20)

1964 (Bob King) UNM 65, Drake 60 UNM 72, NYU 65	Site New York New York	Attendance
Bradley 86, UNM 54 (final)	New York	15,137
1965 (Bob King) St. John's 61, UNM 54	New York	17,045
1967 (Bob King) UNM 66, Syracuse 64 Rutgers 65, UNM 60	New York New York	11,578
1973 (Norm Ellenberger) Virginia Tech 65, UNM 63	New York	
1979 (Norm Ellenberger) Texas A&M 79, UNM 68	Albuquerque	18,038
1984 (Gary Colson) Lamar 64, UNM 61	Albuquerque	12,971
1985 (Gary Colson) UNM 80, Texas A&M 67 Fresno State 66, UNM 55	Albuquerque Fresno, Calif.	10,295 10,132
1986 (Gary Colson) Texas 69, UNM 66	Albuquerque	14,687
1987 (Gary Colson) Oregon State 85, UNM 82	Albuquerque	11,983
1988 (Gary Colson) UNM 86, Pepperdine 75 UNM 78, Oregon 59 Ohio State 68, UNM 65	Albuquerque Albuquerque Albuquerque	7,241 11,137 14,022
1989 (Dave Bliss) UNM 91, Santa Clara 76 UNM 86, Pepperdine 69 St. Louis 66, UNM 65	Albuquerque Albuquerque Albuquerque	10,547 14,040 15,993
1990 (Dave Bliss) UNM 87, Oregon 78 UNM 90, Oklahoma State 88 UNM 80, Hawaii 58 St. Louis 80, UNM 73 Penn State 83, UNM 81 (OT)	Albuquerque Albuquerque Albuquerque New York New York	10,007 11,203 15,534 9,204 12,198
1992 (Dave Bliss) UNM 90, Louisiana Tech 84 UNM 79, Washington State 71 Virginia 76, UNM 71	Albuquerque Albuquerque Richmond, Va.	8,669 11,184 11,092
2000 (Fran Fraschilla) UNM 64, South Florida 58 Wake Forest 72, UNM 65	Albuquerque Winston-Salem, N.C.	4,639 10,146
2001 (Fran Fraschilla) UNM 83, Baylor 73 UNM 81, Pepperdine 78 Memphis 81, UNM 63	Albuquerque Albuquerque Memphis, Tenn.	11,451 16,278 15,238
2002 (Fran Fraschilla) Minnesota 96, UNM 62	Minneapolis, Minn.	4,097
2008 (Steve Alford) Cal 68, UNM 66	Berkeley, Calif.	1,906
2009 (Steve Alford) UNM 83, Nebraska 71 Notre Dame 70, UNM 68	Albuquerque, N.M. Notre Dame, Ind.	7,974 3,013
2010 (Steve Alford) UNM 69, UTEP 57 ALabama 74, New Mexico 67	Albuquerque, N.M. Tuscaloosa, Ala.	9,626 6,821

Mew Mexico Conference Tournament History

CONFERENCE TOURNAMENT RECORD BREAKDOWN

Overall:	
First Round:	
Quarterfinals:	17-10 / 4-7 MWC
	8-9 / 2-2 MWC
Championship:	3-5 / 1-1 MWC
vs. Air Force	
vs. Brigham Young	
vs. Colorado State	
vs. UNLV	
vs. San Diego State	
vs. TCU	
vs. Utah	4-4 / 2-1 MWC
vs. Wyoming	2-3 / 0-1 MWC
vs. Fresno State	2-0
vs. Hawai`i	1-2
vs. Rice	
vs. San Jose State	1-0
vs. SMU	1-0
vs. UTEP	1-5
vs. Tulsa	1-0
at Albuquerque	8-2
at Denver	3-2 / 3-2 MWC
at El Paso	1-3
at Fort Collins	1-1
at Laramie	1-2
at Las Vegas	10-12 / 4-9 MWC
at Provo	
at Salt Lake City	

Western Athletic Conference

1984 (No. 3 seed) Site: Albuquerque New Mexico 56, Utah 45 Site: El Paso New Mexico 64, BYU 55

UTEP 44, New Mexico 38 (championship)

1985 (No. 3 seed) Site: Albuquerque

New Mexico 62, Colorado State 56

Site: El Paso

San Diego State 98, New Mexico 84

1986 (No. 5 seed at Laramie, Wyo.)

New Mexico 79, BYU 68 Wyoming 56, New Mexico 54

1987 (No. 3 seed at Albuquerque)

New Mexico 92, Colorado State 77

New Mexico 93, BYU 86

Wyoming 64, New Mexico 62 (championship)

1988 (No. 5 seed at Provo, Utah)

UTEP 74, New Mexico 61

1989 (No. 3 seed at Salt Lake City)

New Mexico 74, Air Force 60 UTEP 89, New Mexico 57

1990 (No. 5 seed at El Paso)

UTEP 78, New Mexico 61

1991 (No. 3 seed at Laramie, Wyo.)

Hawai'i 68, New Mexico 67

1992 (No. 3 seed at Fort Collins, Colo.)

New Mexico 89, Wyoming 83 UTEP 83, New Mexico 72

1993 (No. 3 seed at Delta Center / Salt Lake City)

New Mexico 72, Fresno State 48

New Mexico 68, BYU 59

New Mexico 76, UTEP 65 (championship)

1994 (No. 1 seed at Delta Center / Salt Lake City)

New Mexico 61, San Diego State 46

Hawai'i 61, New Mexico 58

1995 (No. 5 seed at Albuquerque)

New Mexico 63, Wyoming 56 Utah 86, New Mexico 50

1996 (No. 2 seed at Albuquerque)

New Mexico 94, San Diego State 75 New Mexico 104, Fresno State 99 (3OT)

New Mexico 64, Utah 60 (championship)

1997 (No. 3 seed - Mountain Division - Las Vegas)

New Mexico 103, San Jose State 70 New Mexico 65. Hawai'i 57

Utah 72, New Mexico 70

1998 (No. 2 seed - Mountain Division - Las Vegas)

New Mexico 60, Tulsa 59

New Mexico 80, TCU 73

UNLV 56, New Mexico 51 (championship)

1999 (No. 2 seed - Pacific Division - Las Vegas)

New Mexico 51, Rice 49 New Mexico 57, SMU 56

Utah 60, New Mexico 45 (championship)

Mountain West Conference

2000 (No. 3 seed at Las Vegas)

BYU 55, UNM 43

2001 (No. 4 seed at Las Vegas)

UNM 76, Colorado State 65

UNM 56, Utah 53

BYU 69, UNM 65 (championship)

2002 (No. 6 seed at Las Vegas) UNLV 120, UNM 117 (2OT)

2003 (No. 7 seed at Las Vegas)

BYU 71, UNM 56

2004 (No. 5 seed at Denver)

UNLV 55, UNM 53

2005 (No. 2 seed at Denver)

UNM 85, BYU 71

UNM 77, San Diego State 67

UNM 60, Utah 56 (championship)

2006 (No. 5 seed at Denver)

UNLV 65, UNM 64

2007 (No. 9 seed at Las Vegas)

TCU 62, UNM 54

2008 (No. 3 seed at Las Vegas)

Utah 82, UNM 80 (OT)

2009 (No. 3 seed at Las Vegas)

Wyoming 75, UNM 67

2010 (No. 1 seed at Las Vegas)

UNM 75, Air Force 69

San Diego State 72, UNM 69

2011 (No. 5 seed at Las Vegas)

UNM 67, Colorado State 61

BYU 87, UNM 76

NEW MEXICO'S RECORD UNDER STEVE ALFORD WHEN...

	MWC	All
leading at the half:	35-5	80-12
trailing at the half:	8-14	15-26
tied at the half:	2-0	3-1
outshoot opponent:	35-4	74-9
outshot by opponent:	9-14	23-29
shooting tied:	1-1	1-1
outrebound opponent:	31-11	73-15
outrebounded by opponent:	9-6	19-21
rebounds tied:	5-2	6-3
commit fewer turnovers:	30-7	67-17
commit more turnovers:	9-12	19-19
turnovers tied:	6-0	12-3
commit 10 turnovers or less:	23-5	37-8
commit more than 10 turnovers:	21-15	61-31
UNM shoots 50% or better:	14-2	33-2
UNM shoots below 50%:	31-17	62-36
opponent shoots 50% or better:	5-5	10-12
opponent shoots less than 50%:	40-14	87-27
UNM out-scores opponent in 2nd half:	33-7	69-11
opponent out-scores UNM in 2nd half:	10-10	24-25
scoring tied in the second half:	2-2	4-2
Overtime	6-2	8-4
Bench outscores opponent bench	22-9	60-22
Playing in The Pit	26-6	63-8
Playing on the Road	19-13	30-23
Playing on a neutral floor	0-0	5-8
vs. ranked teams	5-2	8-3

UNM scores in the:

	30s	40s	50s	60s	70s	80s	90s	100
All	0-0	0-0	7-2	20-25	30-11	29-1	8-0	4-0
MWC	0-0	0-0	3-1	8-13	21-5	10-0	2-0	1-0

Opponent scores in the:

	30s	40s	50s	60s	70s	80s	90s	100+
All	1-0	9-0	33-0	33-11	70s 16-17	5-11	1-0	0-0
MWC	0-0	5-0	13-0	17-7	7-8	2-4	1-0	0-0

HEAD COACH STEVE ALFORD



Steve Alford has completed four seasons as the head coach at the University of New Mexico. He was named UNM's 19th head coach on March 23, 2007, after spending the previous eight seasons as the head coach at the University of Iowa.

Alford, 46, has a 406-222 (65%) career record in 20 seasons as a collegiate head coach. His teams have qualified for postseason play 15 times, produced 17 winning seasons and reached 20 wins on 12 occasions.

In eight seasons at Iowa, Alford compiled a 152-106 record with a school-record seven consecutive winning seasons, and six postseason appearances. The Hawkeyes won two Big Ten Conference tournament titles (2001 and '06). Iowa was 17-14 in 2006-07. It was 9-7 in the Big Ten, tied with NCAA teams Illinois and Purdue for fourth place.

Prior to Iowa, Alford posted a 78-29 record in four seasons (1992-95) at NCAA Division III Manchester (Ind.) College and a four-year (1996-99) record of 78-48 at Southwest Missouri State (now Missouri State). The Bears defeated Wisconsin and Tennessee to advance to the Sweet 16 of the 1999 NCAA Tournament before losing to top-ranked Duke in the regional semifinals. In 1997 Alford led the Bears to a 24-9 record (second in the Missouri Valley Conference) and a trip to the National Invitation Tournament.

The Bears were 16-12 in Alford's first season at the Division I level in 1995-96. In 1997-98 Southwest Missouri won 12 of its final 18 games, posting a final record of 16-16 while advancing to the title game of the MVC postseason tournament for the second straight season. Alford joined the collegiate coaching ranks at Manchester College in 1992, taking over a team that had lost its first eight games. After winning four of 20 games that season, Alford led Manchester to a 20-8 mark in his first full year of 1992-93.

The following season Manchester was 23-4 followed by a 31-1 mark in his fourth and final season. Manchester won three straight conference tournament titles from 1993-95, advancing to the NCAA Division III Tournament all three seasons

Manchester advanced to the 1995 NCAA Division III championship game before suffering its first defeat in 32 games to place second in the nation. Alford was named Indiana Collegiate Conference coach of the year in 1993, 1994 and 1995 and his record was 74-13 over his final three seasons.

A native of New Castle, Ind., Alford was a prep standout for his father, Sam Alford, at New Castle Chrysler High School. He earned Indiana's Mr. Basketball Award in 1983 after averaging 37.7 points per game as a senior.

During his collegiate career at Indiana, Alford started all but five of 125 games, helping the Hoosiers post a four-year mark of 92-35. Alford served as head coach Bob Knight's team captain in 1987 when Indiana posted a 30-4 overall record and won the national championship.

Alford concluded his college career as Indiana's all-time scoring leader with 2,438 points and he became the first player to win the Indiana MVP award four times. He is also Indiana's career leader in steals and three-point field goal percentage. Alford was a consensus first team all-America selection and the Big Ten MVP as a senior.

Alford earned first team all-Big Ten honors in each of his final three seasons and also earned all-America honors as a junior. He was named to the NIT all-tourney team as a sophomore when the Hoosiers finished second to UCLA. His career free throw percentage of .897 (535-596) ranked fourth best in NCAA history and he led the nation in free throw percentage as a freshman.

Alford was named to the all-tournament team at the 1987 NCAA Final Four and to the NCAA tournament all-decade team for the 1980s. He set an NCAA Final Four record when he made 7 of 10 3-point baskets in the 1987 championship game victory over Syracuse. In 1997, Alford was inducted into the Indiana University Athletics Hall of Fame and in 2001 he was one of 15 players selected to Indiana's all-Century team. He was one of five players named to ESPN's Big Ten Conference Silver Anniversary team in 2004. The Sporting News recently published Legends of College Basketball, a publication that recalled the careers of the 100 greatest Division I college basketball players. Alford was No. 35 on the list.

Following his freshman season at Indiana, Alford was selected to play for the United States basketball team at the 1984 Olympic Games in Los Angeles. Alford shot 64.4% percent from the field, averaged 10.3 points per game and was second on the team in assists as the U.S. collegians won the gold medal.

Alford was inducted into the Indiana Basketball Hall of Fame in 2009. If you are wondering what took so long for Alford's induction, there is a 26-year waiting period after high school graduation so he was a first ballot selection. In fact, Alford was just the eighth honoree to be selected in his first year of eligibility. Joining Alford in the 2009 class were NBA coaches Gregg Popovich (Merrillville) and Scott Skiles (Plymouth).

Alford was born Nov. 23, 1964, in Franklin, Ind. He holds a bachelor's degree in business from Indiana University. Alford is married to the former Tanya Frost, whom he has known since the two were schoolmates in grade school in New Castle. The Alfords have three children: Kory, Bryce and Kayla.

STEVE ALFORD: 2009-10 ACCOLADES

MWC Coach of the Year (2nd year in a row)
USBWA District 8 Coach of the Year
1 of 4 finalists for Naismith National Coach of the Year
Jim Phelan National Coach of the Year
NABC District 17 Coach of the Year

IICAA CAREER FT% LEADERS

	Last		
	Season	FTM-FTA	Pct.
Blake Ahearn, Missouri State	2007	435-460	94.6
Derek Raivio, Gonzaga	2007	343-370	92.7
Gary Buchanan, Villanova	2003	324-355	91.3
J.J. Redick, Duke	2006	662-726	91.2
Greg Starrick, Kentucky/ Southern III	1972	341-375	90.9
Jack Moore, Nebraska	1982	446-496	90.1
A.J. Graves, Butler	2008	362-402	90.0
Steve Henson, Kansas State	1990	361-401	90.0
Steve Alford, Indiana	1987	535-596	. 89.9
Bob Lloyd, Rutgers	1967	543-605	89.8

STEVE ALFORD PROFILE

Coaching Experience

1991-95	Head Coach, Manchester College
1995-99	Head Coach, Southwest Missouri State
1999-07	Head Coach, University of Iowa
2007-Present	Head Coach, University of New Mexico

Year-By-Year Coaching Record

		Overall		Confer	ence		
Year	School	W-L	Pct.	W-L	Pct.	PI.	Postseason
1991-92	Manchester	4-16	.200	3-11	.214	8th	
1992-93	Manchester	20-8	.714	7-5	.583	T3rd	NCAA
1993-94	Manchester	23-4	.852	10-2	.833	1st	NCAA
1994-95	Manchester	31-1	.969	12-0	1.000	1st	NCAA
4-year to	otal	78-29	.729	32-18	.640		
1995-96	Southwest Missouri	16-12	.571	11-7	.611	4th	
1996-97	Southwest Missouri	24-9	.727	12-6	.667	T2nd	NIT
1997-98	Southwest Missouri	16-16	.500	11-7	.611	T3rd	
1998-99	Southwest Missouri	22-11	.667	11-7	.611	T2nd	NCAA
4-year to	otal	78-48	.619	45-27	.625		
1999-00	Iowa	14-16	.467	6-10	.375	T7th	
2000-01	Iowa	23-12	.657	7-9	.438	T6th	NCAA
2001-02	Iowa	19-16	.543	5-11	.313	T8th	NIT
2002-03	Iowa	17-14	.548	7-9	.438	T8th	NIT
2003-04	Iowa	16-13	.552	9-7	.563	4th	NIT
2004-05	Iowa	21-12	.636	7-9	.438	7th	NCAA
2005-06	Iowa	25-9	.735	11-5	.688	T2nd	NCAA
2006-07	Iowa	17-14	.548	9-7	.563	T4th	
8-year to	tal	152-106	.589	61-67	.477		
2007-08	New Mexico	24-9	.728	11-5	.688	3rd	NIT
2008-09	New Mexico	22-12	.647	12-4	.750	T1st	NIT
2009-10	New Mexico	30-5	.857	14-2	.875	1st	NCAA
2010-11	New Mexico	22-13	.629	8-8	.500	5th	NIT
4-year to	tal	98-39	.715	45-19	.703		
20-year	career total	406-222	.646	183-131	.583		
1							

Coaching Honors

Indiana Collegiate Conference Coach of the Year - 1993, '94, '95 Mountain West Conference Coach of the Year, 2008-09 and 2009-10

Playing Experience

1984-87 Indiana University

1984 USA Olympic Basketball Team

1987-88 Dallas (NBA)

1988-89 Dallas/Golden State (NBA)

1989-91 Dallas (NBA)

Playing Honors

All-America, 1986, 1987

Big Ten Most Valuable Player, 1987

All-Big Ten, 1985, 1986, 1987

Olympic Gold Medal, 1984

NCAA Final Four All-Tournament, 1987

NCAA Tournament All-Decade Team, 1980's

NIT All-Tournament, 1985

Indiana MVP, 1984, 1985, 1986, 1987

Indiana team captain, 1987

Indiana's all-time leading scorer, 2,438 points

Indiana University all-Century team, 2001

Indiana University Hall of Fame, 1997

Nation's free throw percentage leader (89.7%), 1984

Indiana's Mr. Basketball, 1983

Education

New Castle Chrysler High School, 1983 Business degree, Indiana University, 1987

Date of Birth: Nov. 23, 1964, Franklin, Ind. Wife: The former Tanya Frost

Children: Kory (18), Bryce (15) and Kayla (13)

THE ALFORD RECORD BREAKDOWN

	All Games	
All Games	406-222	98-39
home		
away	106-130	30-23
neutral		
Non-Conference Gan	nes 221-91	53-20
home	138-12	37-2
away		
neutral	46-37	5-8
Conference Games	183-131	45-19
home	116-43	26-6
away	67-87	19-13
Tournament Games	98-47	12-12
NCAA	9-8	1-1
NIT (pre-and postse	eason)5-8	2-3
Conference		2-4
In-season	56-17	
In-season Miscellaneous	56-17	
		7-4
Miscellaneous	21-16	7-4
Miscellaneous Overtime games	21-16 61-57	7-4 8-4 14-14
Miscellaneous Overtime games Decided by ≤3 pts	21-16 61-57 66-22	
Miscellaneous Overtime games Decided by ≤3 pts November December	21-16 61-57 66-22 109-31	
Miscellaneous Overtime games Decided by ≤3 pts November	21-16 61-57 66-22 109-31 92-73	

ALFORD'S CAREER HIGHLIGHTS

- Had more wins (98), a higher winning percentage (.721) and more regular-season conference titles (2) than any previous Lobo coach after four seasons
- In 2010-11, Lobos won 22 games for the fourth consecutive season, and tied the school record for road wins in back-to-back years with 16, the third time in three years his squad either tied or broke that record.
- In 2009-10, the Lobos set school records for wins (30), road wins (10), wins away from home (13), consecutive conference wins (14), conference road wins (7), consecutive conference road wins (7) and wins over top-25 opponents (6)
- In 2009-10, UNM broke into the national rankings for the first time in 11 seasons...the Lobos finished the season No. 8 in the AP poll and 16th in the coaches rankings
- In 2009-10, UNM won its first NCAA Tournament game since 1999
- UNM has finished 3rd (2008), tied for a conference title (2009) and won an outright league championship (2010), and fifth (2011).
- Two-time Mountain West Conference Coach of the Year (2008-09 and 2009-10)
- Overall road record of 30-23 at UNM, 19-13 in MWC games...the Lobos won 22 road games in nine seasons before Alford arrived
- Has taken 15 teams to postseason play in 20 seasons, including an appearance in the NCAA Sweet 16 in 1999
- Led Iowa to the 2001 Big Ten Tournament title...lowa became just the seventh Division I team to win a conference postseason tournament with four wins in four days
- In 2006, Alford led lowa to its second Big Ten Conference tournament championship with three straight wins over Minnesota, Michigan State and Ohio State

YEAH, WE WILL KEEP HIM .. AND YEAH, FOR NINE MORE YEARS TOO!

On April 3, 2010, University of New Mexico Vice President for Athletics Paul Krebs announced the University and head coach Steve Alford had agreed on a two-year contract extension that will keep him through the 2019-20 season.

Alford has guided the Lobos to postseason play every year. Alford had more wins, a higher winning percentage and more regular-season conference titles (two) than any previous Lobo coach after three seasons.

"In three years, Steve has not only raised the profile of the New Mexico basketball program within the Mountain West Conference, but also on the national stage," said Krebs. "Lobo basketball has made dramatic improvement competitively and academically under Steve's watch. Steve has been a tremendous ambassador for the University of New Mexico, the city of Albuquerque and the state of New Mexico. We hope he and his family will be here a long time."

Despite having just one senior in 2009-10, New Mexico finished 30-5 while setting a school record for wins and playing in the NCAA Tournament for the first time in five years. UNM was a No. 3 seed in the East Region and advanced to the second round of the tournament for the first time since 1999. The Lobos were ranked in the top-25 for 12 weeks and finished No. 8 in the final AP poll, the second-highest in school history.

"I feel very blessed that the administration wanted to sign me to an extension," said Alford. "I couldn't be more pleased with being with the Lobos for a long time. I think we are building something very special. For the administration to show loyalty to our program and what we are trying to accomplish both in the classroom and on the basketball floor means a great deal to me, my staff and our families. I am very appreciative that this team and this relationship will continue for a long time."

"The success of this year's team brought an unprecedented amount of national coverage and positive attention to our University," said Krebs. "While it's nearly impossible to calculate the financial impact of all the articles and interviews that were conducted on New Mexico basketball, I think it is fair to say it would be in the millions of dollars. All that publicity places the University of New Mexico in a very positive light."

ALFORD 8-4 IN OT AT NEW MEXICO

The Lobos are 8-4 in overtime games under current head coach Steve Alford, 5-1 on the road:

Jan. 2, 2008	W, 86-85 at UTEP
Jan. 5, 2008	W, 99-92 at Wyoming (2 OT)
Jan. 22, 2008	W, 77-67 vs. Utah
Feb. 26, 2008	L, 69-70 vs. BYU
March 13, 2008	L, 80-82 vs. Utah
	(at Las Vegas)
Feb. 7, 2009	W, 73-69 vs. UNLV
Feb. 28, 2009	W, 81-79 at Colo. St. (2 OT)
Feb. 6, 2010	W, 88-86 vs. San Diego St.
Feb. 13, 2010	W, 68-65 at Utah
Dec. 4, 2010	W, 84-78 at New Mexico St.
Jan. 1, 2011	L, 73-76 at Dayton (2 OT)
Feb. 23, 2011	L 74-77 vs. UNLV

Steve Alford Coaching Record In Postseason

MANCHESTER (IND.) COLLEGE (NCAA DIV. III)

Year 1992-93	Opponent Wisconsin-Whitewater	Result L, 84-68	Site Whitewater, Wis.
1993-94	Illinois Wesleyan	L, 79-77	Bloomington, III.
1994-95	Ripon Hanover Kenyon Illinois Wesleyan Rowan Wisconsin-Platteville	W, 93-70 W, 84-79 W, 84-65 W, 89-82 W, 79-66 L, 69-55	North Manchester, Ind. North Manchester, Ind. Bloomington, Ill. Bloomington, Ill. Buffalo, N.Y. Buffalo, N.Y. (National Championship)

SOUTHWE	ST MISSOURI STA	TE (NOW	MISSOURI STATE)
Year	Opponent	Result	Site
1996-97 NIT	North Carolina State	L, 77-66	Raleigh, N.C.
1998-99 NCAA	(5) Wisconsin	W, 43-32	Charlotte, N.C.
(12 seed)	Tennessee	W, 81-51	Charlotte, N.C.
	Duke	L, 78-61	East Rutherford, N.J.
			(Sweet 16)

	<u>lov</u>	<u>/A</u>	
Year 2000-01 NCAA (7 seed)	Opponent (10) Creighton Kentucky	Result W, 69-56 L, 92-79	Site Uniondale, N.Y. Uniondale, N.Y.
2001-02 NIT	LSU	L, 63-61	Iowa City
2002-03 NIT	Valparaiso Iowa State Georgia Tech	W, 62-60 W, 54-53 L, 79-78	lowa City Ames, lowa lowa City
2003-04 NIT	St. Louis	L, 70-69	St. Charles, Mo.
2004-05 NCAA (10 seed)	(7) Cincinnati	L, 76-64	Indianapolis, Ind.
2005-06 NCAA (3 seed)	(14) Northwestern (La.) State	L, 64-63	Auburn Hills, Mich.

NEW MEXICO

Year	Opponent	Result	Site
2007-08 NIT	California	L, 68-66	Berkeley, Calif.
2008-09 NIT	Nebraska	W, 83-71	Albuquerque
	Notre Dame	L, 70-68	Notre Dame, Ind.
2009-10 NCAA	(14) Montana	W, 62-57	San Jose, Calif.
(3 seed)	(11) Washington	L, 82-64	San Jose, Calif.
2010-11 NIT	UTEP	W, 69-57	Albuquerque
	Alabama	L, 67-74	Tuscaloosa, Ala.

NCAA Div. I Breakdown (8-12 in 12 appearances)

NCAA I: 4-5 in 5 appearances NIT: 4-7 in 7 appearances NCAA III: 5-3 in 3 appearances

STEVE ALFORD RECORD US. ALL OPPONENTS

TEAM W	L TEAM	w	L	TEAM	W	TEAM	W	T
Air Force	Franklin	6	3	Missouri-Kansas City	1 0	Southwestern Louisiana	1	1
Alabama0 2	Fresno State			Montana		Stanford		
Alabama State10	Georgia State	1 (0	Montana State	1 0	Stephen F. Austin		0
Anderson U6 2	Georgia Tech	1 '	1	Morehead State	1 0	Taylor University		2
Arizona State1	Goshen	1 '	1	Nebraska	1 0	Tennessee		
Ball State 0 1	Grace	2(0	New Mexico State	7 1	Tennessee-Chattanooga		
Bethel 1 0	Grambling State	1 (0	Nicholls State	10	Tennessee-Martin		0
Bluffton 4 0	Graceland	3 (0	North Carolina	0 1	Tennessee State		0
Boston U1 0	Hanover	6 4	4	North Carolina State	1 1	Texas	1	1
Bowling Green 2 0	Hawai'i	3 (0	North Carolina-Asheville	1 0	TCU	7	3
Bradley 6 5	Huntington	3 (0	North Carolina-Charlotte	01	Texas A&M	1	0
Bridgewater State 1 0	Idaho	1 '	1	North Carolina-Greensboro	1 0	Texas Southern	3	0
Butler 1 1	Illinois	4 10	0	North Carolina-Wilmington	10	Texas-Pan American	2	0
BYU54	Illinois State	4 (6	Northern Arizona	1 0	Texas-San Antonio	2	0
California1 2	Illinois Wesleyan	2	1	Northern Illinois	1 0	Texas Tech	4	4
Cal State Bakersfield2 0	Indiana-Northwest	1 (0	Northern Iowa1	1 6	Thomas More	2	0
Cal State Northridge 1 0	Indiana	8	7	Northwestern	7 6	Toledo	1	0
Centenary2	Indiana State	7	2	Northwestern (La.) State	2 1	Troy State	1	0
Central Florida0 1	Indiana Tech	0 2	2	Northwood	1 0	Tulsa		
Cincinnati0 2	Iowa State	5 4	4	Notre Dame	0 1	UC Riverside	1	0
Citadel 2 0	Kalamazoo	1 '	1	Oglethorpe	01	UNLV	3	5
Clemson 0 1	Kansas	1 (0	Ohio State	88	Utah	5	4
Colgate 1 0	Kansas State	1 '	1	Ohio	10	UTEP	2	1
Colorado 2 0	Kentucky	1 '	1	Olivet	1 1	Valparaiso	2	0
Colorado State 1	Kenyon	1 (0	Oral Roberts	11	Villanova		
Connecticut1 0	LaGrange	0 '	1	Penn State1	1 4	Virginia Commonwealth	0	1
Coppin State1 0	Liberty	1 (0	Presbyterian	1 0	Virginia Tech	0	1
Cornell 1 0	Long Beach State	2 (0	Purdue	9 6	Wabash	8	2
Creighton87	Longwood	1 (0	Purdue-Calumet	3 0	Warner Southern	1	0
Dayton1	Louisiana State	0 '	1	Ripon	1 0	Washington	0	1
Denison 1 0	Louisiana Tech	3 (0	Robert Morris	1 0	Weber State	1	0
DePauw73	Louisville			Rockford	2 0	Western Carolina	1	0
Detroit 2 0	Loyola Marymount	1 (0	Rose-Hulman Tech	81	Western Illinois	1	0
Drake14 2	Maryland			Rowan	1 0	Wichita State	5	3
Duke 0 2	Maryland-Eastern Shore	2 (0	St. Bonaventure	1 0	Wisconsin-Green Bay	1	0
Duquesne 1 0	Memphis	1 (0	St. Francis	1 1	Wisconsin-Madison	5	. 12
Earlham 3 0	Mercer	1 (0	Saint Louis	5 2	Wisconsin-Milwaukee	1	0
East Carolina 1	Miami (Ohio)	1 (0	San Diego	4 0	Wisconsin-Parkside	1	0
Eastern Illinois 2 0	Michigan	6	7	San Diego State	3 6	Wisconsin-Platteville	0	1
Eastern Washington 2 0	Michigan State	6 9	9	SMU	1 0	Wisconsin-Whitewater		
Evansville 3 6	Minnesota	11 !	5	Southeast Missouri State	2 0	Wyoming		
Fairfield1 0	Mississippi	1 '	1	Southern Illinois		Totals		
Florida Atlantic 1 0	Mississippi State	0	1	Southern Miss	2 0			
Florida State 1	Missouri	3 4	4	Southern Utah				

Top Single-Game Performances

NEW MEXICO

 Points:
 36 - J.R. Giddens vs. Wyoming (2-9-08)

 FG Made:
 15 - J.R. Giddens vs. Wyoming (2-9-08)

 FG Att:
 26 - J.R. Giddens vs. BYU (2-26-08)

FG% (5 att. min): 1.000 (7-7) - Roman Martinez at Mississippi (12-1-07)

3-Pt. FG Made: 8 - Roman Martinez at San Diego, (12-9-09)

3-Pt. FG Att: 12 - Phillip McDonald vs. Cal (12-2-09) **FT Made:** 14 - Dairese Gary vs. Air Force (3-11-10) **FT Att:** 17 - Dairese Gary vs. BYU (1-27-10)

FT% (10 att): 1.000% (12-12) - Daniel Faris vs. TCU (2-24-09)

1.000% (10-10) - Dairese Gary vs. Colorado State (1-23-10)

1.000% (10-10) - Dairese Gary vs. Colorado (12-22-10)

Rebounds: 23 - Drew Gordon vs. Utah (2-19-11)
Assists: 11 - Dairese Gary vs. Ole Miss (12-13-08)

11 - Darington Hobson vs. Utah (2-13-10)

11 - Kendall Williams vs. Colorado (12-22-10)

6 - J.R. Giddens vs. Wyoming (2-9-08)

Blocks: 6 - Daniel Faris at San Diego (12-10-08)

Steals:

OPPONENT

52 - Jimmer Fredette, BYU (3-11-11)

22 - Jimmer Fredette, BYU (3-11-11)

37 - Jimmer Fredette, BYU (3-11-11)

1.000 (5-5) - Gavin MacGregor, BYU (1-17-09)

7 - Kendall Wallace, UNLV (1-9-10)

7 - D.J. Gay, San Diego State (1-15-11

7 - Jimmer Fredette, BYU (3-11-11)

14 - Jimmer Fredette, BYU (3-11-11)

13 - three times (last by Troy Gillenwater, New Mexico State (12-4-10)

15 - twice (last by Troy Gillenwater, New Mexico State (12-4-10)

1.000% (12-12) - Stefon Jackon, UTEP (1-6-09)

1.000% (12-12) - Jimmer Fredette, BYU (3-2-11)

17 - Hamidu Rahman, New Mexico State (12-11-10)

12 - Hank Thorns, TCU, 2-26-11

5 - Josh Dotzler, Creighton (11-16-08)

5 - Jackson Emery, BYU (3-11-11)

7 - David Foster, Utah (2-13-10)

NEW MEXICO SUPERLATIVES UNDER STEVE ALFORD

	NEV	v MEX	ICC)	OF	PO	NENT
Points 1st Half	High Low	52 20		New Mexico State (11-17-09) UNLV (2-20-08)	48 12	by by	Wyoming (1-5-08) Weber State (12-23-07)
Points 2nd Half	High Low	60 23		Northern Arizona (12-16-09) VCU / San Diego (2008-09)	55 16	by by	Creighton (11-16-08) Air Force (2-20-08)
Total Points	High	103	VS.	Ole Miss (12-13-08)	92 89	by by	Wyoming (1-5-08, 2OT) California (11-20-10)
	Low	54	at	Colorado (11-9-07; won 54-47)	32	by	Weber State (12-23-07)
Field Goals Made	High Low	40 15		Wyoming (2-9-08) UTEP (1-6-09)	34 11	by by	BYU (3-11-11) Weber State (12-23-07)
Field Goals Att.	High	71	VS.	BYU (2-26-08) / SE Missouri (11-14-08)	74 74 74		Wyoming (1-5-08) New Mexico State (12-4-10, OT) Dayton (1-1-11, 2OT)
	Low	40	at	Air Force (2-11-09) / vs. Dayton (1-1-10)	35	by	Colorado State (1-28-09)
Field Goal Pct.	High Low	. 625 .288	VS.	. Colorado (12-22-10) UTEP (1-6-09)	.564 .229	by by	Utah (3-3-09) Weber State (12-23-07)
3-Point FGs Made	High	16	VS.	Northern Arizona (12-16-09)	13 13 13	by by by	BYU (1-26-08) Dayton (1-1-11) (13-of-29) San Diego State (1-15-11) (13 of 25)
	Low	2	at	Hawai'i (12-27-07) / Oral Roberts (12-17-08)	2	by	TCU (1-24-09) / Northern Arizona (12-16-09)
3-Point FGs Att.	High Low	31 6	at vs.	Wyoming (1-5-08) / vs. Wyoming (2/17/10) Dayton (1-1-10)	36 7	by by	Wyoming (1-5-08) So. Utah (11-28-07) / So. Miss (12-6-08)
3-Point FG Pct.	High Low	.818 .118	VS. VS.	Texas Tech (9-11; 12-15-07) UNLV (2-17; 2-7-09)	.813 .125	by by	BYU (13-16; 1-26-08) Air Force (3-24; 1-20-10)
Free Throws Made	High Low	37 3		UTEP (1-2-08) UC Riverside (11-14-09)	29 3		UTEP (1-2-08) San Diego (11-28-10)
Free Throws Att.	High Low	52 5		UTEP (1-2-08) UC Riverside (11-14-09)	42 6 6	by by by	UTEP (1-2-08) UNLV (3-4-08) San Diego (11-28-10)
Free Throw Pct.	High Low	1.000 .412		. TCU (7-7; 1-26-11) Washington (7-17; 3-20-10)	.897 .278	by by	UTEP (26-29; 1-6-09) Loyola Marymount (5-18; 11-18-07)
Offensive Rebounds	High Low	23 4		Hawai'i (11-27-09) r times (last vs. Air Force 1-10-09)	20 1	by by	Wyoming (1-5-08) / San Diego (12-10-08) Utah (3-3-09)
Defensive Rebounds	High Low	41 17		UTEP (1-2-08) r times (last at Air Force 2-11-09)	33 14	by by	Creighton (12-19-09) TCU (1-24-09)
Total Rebounds	High Low	56 22		UTEP (1-2-08) ce (last at Air Force 2-11-09)	51 19	by at	Wyoming (1-5-08) TCU (1-15-08)
Assists	High Low	29 7		Ole Miss (12-13-08) Ir times (last at UNLV, 1-22-11)	25 4	by by	BYU (1-26-08) Weber State (12-23-07)
Blocked Shots	High Low	9 0		. Colorado State (1-12-11) veral times last at Wyoming (1-8-11)	11 0		Utah (2-13-10) eral times
Turnovers	High Low	22 4		UNLV (2-2-08) UC Riverside (11-14-09) / NAU (12-16-09)	31 8 8	by by by	New Mexico State (12-5-09) UTEP (2-2-08) San Diego State (1-15-11)
Steals	High Low	16 1		Wyoming (2-9-08) San Diego (12-8-07)	12 1	by by	New Mexico State (12-30-08) three times (last at Texas Tech, 12-29-10)
Personal Fouls	High Low	33 9	VS	San Diego State (1-21-09) . TCU (1-26-11) • LOBO MEN 'S BASKETBALL GA	35 5	by by	,

STEVE ALFORD ILCAM & IIBA STATISTICS

Indiana University

Year	G-GS	FGM-A	Pct.	3PM-A	Pct.	FTM-A	Pct.	Reb.	Ast.	Stl.	Blk.	TO	Pts.	Avg.
1983-84	31-27	171-289	.592			137-150	.913	82	98	45	3	63	479	15.5
1984-85	32-31	232-431	.538			116-126	.921	101	85	44	0	49	580	18.1
1985-86	28-28	254-457	.556			122-140	.871	75	79	50	1	50	630	22.5
<u>1986-87</u>	34-34	241-508	.474	102-202	.530	160-180	.889	87	123	39	3	64	749	22.0
Totals	125-120	898-1685	533	107-202	530	535-596	898	345	385	178	7	226	2438	19.5

NCAA Tournament

1984 (No. 4 seed) Richmond North Carolina Virginia Totals	FGs 6-12 9-13 2-7 17-32	FTs 10-10 9-10 2-2 21-22	Reb. 3 6 1	Pts. 22 27 6 55	Score W, 75-67 W, 72-68 L, 50-48	Atlanta	on tte (East 2nd Rd.) (East Regional Semifinal) (East Regional Final)
Pct./Avg.	53.1	95. <i>4</i>	3.3	18.3			
1986 (No. 3 seed) Cleveland State	FGs : 10-20	FTs 4-4	Reb. 2	Pts . 24	Score L, 83-79	Locati Syracu	on se (East 1st Rd.)
1987 (No. 1 seed)	FGs	3FGs	FTs	Reb.	Pts.	Score	Location
Fairfield	4-5	2-2	3-3	2	13	W, 92-58	Indianapolis (Midwest 1st Rd.)
Auburn	10-17	7-11	4-5	3	31	W, 107-90	Indianapolis (Midwest 2nd Rd.)
Duke	6-16	1-3	5-7	2	18	W, 88-82	Cincinnati (Midwest Regional Semifinal)
LSU	4-9	2-4	10-10	0	20	W, 77-76	Cincinnati (Midwest Regional Final)
UNLV	10-19	2-4	11-13	4	33	W, 97-93	New Orleans (National Semifinal)
Syracuse	8-15	7-10	0-0	3	23	W, 74-73	New Orleans (National Championship)
Totals	42-81	21-34	33-38	14	138		
Pct./Avg.	51.9	61.8	86.8	2.3	23.0		
Career (10 g.)	69-133	21-34	58-64	26	217		
Pct./Avg.	51.9	61.8	90.6	2.6	21.7		

National Basketball Association

Year	Team	G-GS	Min.	FGM-A	3PM-A	FTM-A	O-D-Reb	Ast.	Stl.	Blk.	TO	F	Pts.
1987-88	Dallas	28-0	197	21-55	1-8	16-17	3-20-23	23	17	3	12	23	59
1988-89	Dallas	9-0	38	3-11	0-2	1-2	0-3-3	9	1	0	1	3	7
	Golden State	57-3	868	145-313	20-53	49-59	10-59-69	83	44	3	44	54	359
1989-90	Dallas	41-0	302	63-138	7-22	35-37	2-23-25	39	15	3	16	22	168
1990-91	Dallas	34-0	236	59-117	7-23	26-31	10-14-24	22	8	1	16	11	151
Career		169-3	1.641	291-634	35-108	127-146	25-119-144	176	85	10	89	113	744

2010-11 The Lobos Inside the Numbers

Starting Lineups (G, G, G/F, F, C)	W-L	Games
Gary, Williams, Dennis, Hardeman, Kirk	2-1	1-3
Gary, Williams, McDonald, Hardeman, Kirk	9-3	4-12, 14-16
Gary, Snell, McDonald, Hardeman, Kirk	1-0	13
Gary, Williams, Adams, Gordon, Kirk	1-0	17
Gary, Williams, McDonald, Gordon, Kirk	2-2	18, 20-22
Gary, Williams, McDonald, Gordon, Hardeman	4-2	19, 29-33
Gary, Williams, McDonald, Snell, Gordon	2-3	23-25, 27-28
Gary, Williams, Snell, Gordon, Bairstow	0-1	26
Fenton, Williams, McDonald, Gordon, Hardeman	1-1	34-35

Season Honors

Adams (StatSheet.com MWC 6th Man of the Week 12-20-10), Fenton (StatSheet.com MWC 6th Man of the Week 3-14-10), Gary (Preseason All-MWC, Lowe's Senior CLASS Semifinalist; StatSheet.com MWC Player of the Week, 12-6-10; IBN Las Vegas Classic All-Tournament, 12-23-10; All-Mountain West 1st Team, All-MWC Defense, 2nd Team All-NABC District 17), Gordon (Preseason MWC Newcomer of the Year; StatSheet.com MWC 6th Man of the Week 1-10-11; Mountain West Conference Co-Player of the Week, 1-31-11, Mountain West Conference Player of the Week, 3-7-11; All-Mountain West 2nd Team, Newcomer of the Year, 2nd Team All-NABC District 17) Kirk (StatSheet.com MWC Freshman of the Week 12-20-10), Williams (StatSheet.com MWC Freshman of the Week 11-22-10; StatSheet.com MWC Freshman of the Week 12-6-10, IBN Las Vegas Classic All-Tournament, 12-23-10, StatSheet.com MWC Freshman of the Week 12-27-10, StatSheet.com MWC Freshman of the Week 1-31-11; StatSheet.com MWC Freshman of the Week 1-31-11; All-Mountain West Honorable Mention; Mountain West Freshman of the Year); Snell (StatSheet.com MWC Freshman of the Week 2-14-11), McDonald (StatSheet.com MWC Player of the Week 3-7-11)

Miscellaneous Statistics

Double Scoring Games:

Gary 22 (0 consecutive) (18 vs. Arizona State, 11-16-10; 16 at California, 11-20-10, 12 vs. Northwood, 11-24-10; 15 at Southern Illinois, 12-1-10; 19 at New Mexico State, 12-4-10; 16 vs. New Mexico State, 12-11-10; 18 vs. Colorado, 12-22-10, 14 vs. Northern Iowa, 12-23-10; 19 at Dayton, 1-1-11; 15 vs. Cal State Bakersfield, 1-5-11; 24 at Wyoming, 1-8-11; 23 vs. San Diego State, 1-15-11; 15 at Utah, 1-19-11; 15 at UNLV, 1-22-11; 14 vs. BYU, 1-29-11; 16 at Colorado State, 2-12-11; 18 at San Diego State, 2-14-11; 21 vs. Utah, 2-19-11; 26 vs. UNLV, 2-23-11; 32 at TCU, 2-26-11; 11 at BYU, 3-2-11; 17 vs. Air Force, 3-5-11); Gordon 22 (6 consecutive) (11 vs. The Citadel, 12-19-10; 10 vs. Colorado, 12-22-10; 10 at Dayton, 1-1-11; 14 vs. Cal State Bakersfield, 1-5-11; 15 vs. Colorado State, 1-12-11; 23 vs. San Diego State, 1-15-11; 12 at Utah, 1-19-11, 10 at UNLV, 1-22-11; 12 vs. TCU, 1-26-11; 15 vs. BYU, 1-29-11; 17 at Air Force, 2-1-11; 16 vs. Wyoming, 2-9-11; 12 at Colorado State, 2-12-11; 13 at San Diego State, 2-16-11, 17 vs. Utah, 2-19-11; 15 vs. UNLV, 2-23-11; 15 at BYU, 3-2-11; 13 vs. Air Force, 3-5-11; 13 vs. Colorado State, 3-10-11; 17 vs. BYU, 3-11-11; 18 vs. UTEP, 3-15-11, 11 at Alabama, 3-21-11); Williams 21 {4 consecutive} (15 vs. Arizona State, 11-16-10; 12 at California, 11-20-10: 18 at New Mexico State, 12-4-10; 15 vs. New Mexico State, 12-11-10; 20 vs. Longwood, 12-17-10; 18 vs. Colorado, 12-22-10; 11 vs. Northern Iowa, 12-23-10; 14 at Dayton, 1-1-11; 10 vs. Colorado State, 1-12-11; 11 vs. San Diego State, 1-15-11; 18 at Utah, 1-19-11; 11 at UNLV, 1-22-11; 16 vs. BYU, 1-29-11; 16 at Air Force, 2-1-11; 16 at Colorado State, 2-12-11; 12 vs. Utah, 2-19-11; 15 at BYU, 3-2-11; 16 vs. Colorado State, 3-10-11; 13 vs. BYU, 3-11-11; 18 vs. UTEP, 3-15-11; 18 at Alabama, 3-21-11); McDonald 19 (2 consecutive) (13 vs. Northwood, 11-24-10; 11 vs. San Diego, 11-28-10; 11 at Southern Illinois, 12-1-10; 18 at New Mexico State, 12-4-10; 10 vs. New Mexico State, 12-11-10; 12 vs. Longwood, 12-17-10; 17 vs. The Citadel, 12-19-10; 14 vs. Colorado, 12-22-10; 12 at Texas Tech, 12-29-10; 27 vs. Colorado State, 1-12-11; 11 at Utah, 1-19-11, 10 at UNLV, 1-22-11; 20 vs. TCU, 1-26-11; 11 vs. BYU, 1-29-11; 11 vs. UNLV, 2-23-11; 12 at TCU, 2-26-11; 26 at BYU, 3-2-11; 12 vs. UTEP, 3-15-11; 12 at Alabama, 3-21-11); Hardeman 13 {0 consecutive} (12 vs. Arizona State, 11-16-10, 10 vs. Northwood, 11-24-10; 10 vs. San Diego, 11-28-10; 10 at New Mexico State, 12-4-10; 10 vs. New Mexico State, 12-11-10; 10 vs. Longwood, 12-17-10; 12 vs. The Citadel, 12-19-10; 16 vs. Northern Iowa, 12-23-10; 12 at Air Force, 2-1-11; vs. UNLV, 2-23-11; 14 at TCU, 2-26-11; vs. Colorado State, 3-10-11; 11 vs. BYU, 3-11-11); Fenton 6 (0 consecutive) (14 at California, 11-20-10; 16 vs. San Diego, 11-28-10; 10 at Southern Illinois, 12-1-10; 11 vs. Longwood, 12-17-10; 14 vs. BYU, 3-11-11); Kirk 4 (0 consecutive) (10 vs. Detroit, 11-13-10; 10 vs. Northwood, 11-24-10; 10 at Texas Tech, 12-29-10; 31 vs. Cal State Bakersfield, 1-5-11); Snell 4 (0 consecutive) (10 at UNLV, 1-22-11; 16 vs. BYU, 1-29-11; 19 vs. Wyoming, 2-9-11; 14 at San Diego State, 2-16-11; vs. Air Force, 3-5-11); Adams 3 (0 consecutive) (15 vs. Longwood, 12-17-10; 11 vs. The Citadel, 12-19-10; 10 at Air Force, 2-1-11); Negedu 1 (0 consecutive} (11 at Southern Illinois, 12-1-10); Dennis 1 (0 consecutive) (12 vs. Detroit, 11-13-10)

Double Figure Rebounding Games:

Gordon 15 {0 consecutive} (11 at Texas Tech, 12-29-10; 11 vs. Cal State Bakersfield, 1-5-11, 16 vs. Colorado State, 1-12-11; 14 vs. San Diego State, 1-15-11; 13 at UNLV, 1-22-11; 11 vs. TCU, 1-26-11; 12 vs. BYU, 1-29-11; 18 vs. Wyoming, 2-9-11; 23 vs. Utah, 2-19-11; 14 vs. UNLV, 2-23-11; 11 at TCU. 2-26-11; 16 at BYU, 3-2-11; 10 vs. Air Force, 3-5-11; 13 vs. Colorado State, 3-10-11; 15 vs. BYU, 3-11-11), Kirk 2 {0 consecutive} (10 vs. Detroit, 11-13-10; 10 vs. Colorado, 12-22-10), Hardeman 1 {0 consecutive} (10 at TCU, 2-26-11), McDonald 1 {0 consecutive} (10 at New Mexico State, 12-4-10); Negedu 1 {0 consecutive} (10 vs. New Mexico State, 12-11-10)

Double Figure Assist Games:

Williams 2 (0 consecutive) (11 vs. Colorado, 12-22-10; 10 vs. Cal State Bakersfield, 1-5-11); Gary 1 (0 consecutive) (10 vs. BYU, 1-29-11)

Double-Doubles:

Gordon 13 {0 consecutive} (14 pts, 11 reb vs. Cal State Bakersfield, 1-5-11; 15 pts, 16 reb vs. Colorado State, 1-12-11; 23 pts, 14 reb vs. San Diego State, 1-15-11; 10 pts, 13 reb at UNLV, 1-22-11; 12 pts, 11 reb vs. TCU, 1-26-11; 15 pts, 12 reb vs. BYU, 1-29-11; 16 pts, 18 reb vs. Wyoming, 2-9-11, 17 pts, 23 rbd vs. Utah, 2-19-11; 15 pts, 14 rbd vs. UNLV, 2-23-11; 15 pts, 16 reb at BYU, 3-2-11; 13 pts, 10 reb vs. Air Force, 3-5-11; 13 pts, 13 rbd vs. Colorado State, 3-10-11; 17 pts, 15 rbd vs. BYU, 3-11-11), Hardeman 1 {0 consecutive} (14 pts, 10 rbd at TCU, 2-26-11); Kirk 1 {0 consecutive} (10 pts, 10 rbd vs. Detroit, 11-13-10); McDonald 1 {0 consecutive} (18 pts, 10 rbd at New Mexico State, 12-4-10); Williams 1 {0 consecutive} (18 pts, 11 ast vs. Colorado, 12-22-10)

20-Point Games:

Gary 5 (0 consecutive) (24 at Wyoming, 1-8-11; 23 vs. San Diego State, 1-15-11; 21 vs. Utah, 2-19-11; 26 vs. UNLV, 2-23-11; 32 at TCU, 2-26-11); McDonald 3 (0 consecutive) (27 vs. Colorado State, 1-12-11; 20 vs. TCU, 1-26-11; 26 at BYU, 3-2-11); Gordon 1 (0 consecutive) (23 vs. San Diego State, 1-15-11); Williams 1 (0 consecutive) (20 vs. Longwood, 12-17-10); Kirk 1 (0 consecutive) (31 vs. Cal State Bakersfield, 1-5-11)

30-Point Games:

Kirk 1 (0 consecutive) (31 vs. Cal State Bakersfield, 1-5-11); Gary 1 (0 consecutive) (32 at TCU, 2-26-11)

<u>underline</u> denotes career-high *italics* denotes tied career-high

2010-11 The Lobos Inside the Mumbers

TOP SINGLE GAME INDIVIDUAL PERFORMANCES...

	NEW MEXICO
Points:	32 - Dairese Gary at TCU (2-26-11)
FG Made:	11 (of 14) - Dairese Gary at TCU (2-26-11)
	11 (of 13) - Alex Kirk vs. Cal State Bakersfield (
EC Att.	18 Dhillín McDonald ve Colorado State (1.12)

18 - Phillip McDonald vs. Colorado State (1-12-11) 18 - Drew Gordon vs. Utah (2-19-11) .875 (7-8) - Kendall Williams vs. Longwood (12-17-10)

FG% (8 att. min):

3-Pt. FG Made: 6 - Phillip McDonald vs. TCU (1-26-11)

3-Pt. FG Att: FT Made:

10 - Phillip McDonald vs. Northwood (11-24-10)
10 - Phillip McDonald vs. Colorado State (3-10-11)
11 - (of 14) Dairese Gary at New Mexico State (12-4-10)
11 - (of 14) at BYU (3-2-11)
11 - (of 13) vs. Air Force (3-5-11)
14 - Dairese Gary at New Mexico State (12-4-10), at BYU (3-2-11)
1.000 - (10-10) Dairese Gary vs. Colorado (12-22-10)
23 - Drew Gordon vs. Utah (2-19-11)
11 - Kendall Williams vs. Colorado (12-22-10)
5 - Dairese Gary vs. Northwood (11-24-10)
4 - Alex Kirk vs. Colorado State (1-12-11) FT Att: FT% (8 att): Rebounds: Assists: Steals:

Blocks:

MWC

LOSS

0

0

0

0

WIN

OPPONENT 52 - Jimmer Fred

52 - Jimmer Fredette, vs. BYU (3-11-11) 22 - Jimmer Fredette, vs. BYU (3-11-11)

37 - Jimmer Fredette, vs. BYU (3-11-11)

.750 (9-12) - Trent Lockett, Arizona State (11-16-10) .750 (6-8) - Robert Hayes, Cal State Bakersfield (1-5-11) 7 - D.J. Gay, San Diego State (1-15-11) 7 - Jimmer Fredette, vs. BYU (3-11-11) 14 - Jimmer Fredette, vs. BYU (3-11-11)

13 - Troy Gillenwater, New Mexico State (12-4-10)

15 - Troy Gillenwater, New Mexico State (12-4-10) 1.000 - (12-12) Jimmer Fredette, at BYU (3-2-11) 17 - Hamidu Rahman, New Mexico State (12-11-10) 12 - Hank Thorns, TCU (2-26-11) 5 - Jimmer Fredette, vs. BYU (3-11-11) 5 - David Foster, Utah (2-19-11)

RECORD

MWC

SCORING DOUBLE FIGURES

	nc	· / / / / / / / / / / / / / / / / / / /	9611	ıca '	c nci	-ann	WHEN	79		_	D	UNKS (U	NM 85, C	pp 56)	
	IIE	ווו ש	EXI	<i>LU 1</i>	MEL	ו עמט									
							MV		All						
leading	•							6-1	19-2						
trailing	at the	half:					2	2-7	3-11						
tied at	the ha	lf:													
outsho	ot opp	onen	t:				5	5-2	16-3						
outsho	t by op	pone	nt:				3	3-6	6-10		Bairsto	W			1
shootin	ng tied	:													
outreb	ound c	ppon	ent:				8	3-6	19-8		CHAR	GES DRA	WN (UNM	60, Opp	34)
outreb	ounde	d by c	рро	nent:			C)-1	3-4						
reboun	nds tied	d:					C)-1	0-1						
commi	it fewe	r turno	overs	s:			2	2-3	11-4						
commi	it more	turno	vers	:			5	5-5	8-9						
turnove	ers tied	d:					1	I - 0	3-0						
commi	it 10 tu	rnove	ers or	less:			1	1-2	3-2						-
commi					ers.		7	- 7-6	19-11						
UNM s							-	3-0	10-0						
UNM s								5-8	12-13		Negedi	J			1
oppone					ter		_	l-2	2-5						
oppone								- 7-6	20-8			WIN-LC	OSS BY D	DAY	
Overtin)Olo 10		ilaii o	0 70.)-1	1-2		Monda				0-1
Bench		nrae c	nno	aent h	ench		_	5-3	15-6						
In The		103 0	ppo	icit b	CHOH		_	5-3	14-3			•			
On the							_	3-5 3-5	6-8						
On a n		floor					~	o-o 	2-2						
vs. Rai		11001						 2-2	2-2			,			
UNM s		h -4					4	2-2	2-3						
UNIVIS					co co	70 70	00.00	00.0	0400.			WIN-I OS	SBYMO	NTH	
							80-89								4-1
All	0-0	_	-	0-0	7-8	7-5	6-0	1-0							
MWC	0-0	0-	-0	0-0	3-5	2-3	3-0	0-0	0-0	'		,			
Oppor											war cri.				J-Z
							80-89						S BY JEI		
All	0-0			7-0	9-6	4-3	0-4	0-0							
MWC	0-0	1-	-0	1-0	4-5	2-1	0-2	0-0	0-0						
			IIEL		SKILO	MAR		IF UI	CTOR	74	/DEFL				-
All	1	2	3	4	5	6				9	10	11-15	16-20	21+	
WIN	_	0	0	0	<u></u>	1	1			2	1	7	0	6	
LOSS	2	1	2	0	0	3	1		-	0	2	1	Ö	1	
MAG		•	•		_	•	_		•	_	40	44.45	40.00		

	Gary	G	RECORD	MWC
2	Gary	22	11-11	4-8
ŝ	Gordon	22	12-10	/-/
4	Williams			
3	McDonald			
	Hardeman			
ŝ	Fenton			
3	Snell	4	2-2	2-2
1	KirkAdams	4	4-0	
1	Adams	3	3-0	1-0
	Negedu			
	Dennis	1	1-0	
4)				
34 3				
)	LEADING UNM IN SCORING Gary	G	RECORD	MWC
	Gary	17	8-9	2-7
9	Williams			
7	McDonald			
4	Gordon			
3	Snell	2	2-0	2-0
3	Kirk	1	1-0	
2	Fenton	1	1-0	
1	Dennis			
٠.	Hardeman	1	0-1	
1				
1		_		
	SCORING 20+ POINTS Gary	G	RECORD	MWC
	McDonald			
1	Gordon			
5	Williams	1	1-0	
	Kirk	1	1-0	
3	Kirk	1	1-0	
3				
3 1				
3 1 1	DOUBLE-DOUBLES Gordon	G 13	RECORD 8-5	<u>MWC</u> 6-4
3 1	DOUBLE-DOUBLES GordonHardeman	G 13 1	RECORD 8-5 1-0	<u>MWC</u> 6-4 1-0
3 1 1	DOUBLE-DOUBLES Gordon	G 13 1 1	RECORD 8-51-01-0	MWC 6-4 1-0
3 1 1	DOUBLE-DOUBLES GordonHardeman McDonaldKirk	G 13 1 1 1	RECORD 8-5 1-0 1-0 1-0	MWC 6-4 1-0
3 1 1	DOUBLE-DOUBLES Gordon	G 13 1 1 1	RECORD 8-5 1-0 1-0 1-0	<u>MWC</u> 6-4 1-0
3 1 1 7 7 0	DOUBLE-DOUBLES GordonHardeman McDonaldKirk	G 13 1 1 1	RECORD 8-5 1-0 1-0 1-0	<u>MWC</u> 6-4 1-0
3 1 1 7 0 1	DOUBLE-DOUBLES Gordon	G 13 1 1 1	RECORD 8-5 1-0 1-0 1-0	<u>MWC</u> 6-4 1-0
3 1 1 7 7 7 1 1 1	DOUBLE-DOUBLES Gordon	G 13 1 1 1 1 1	RECORD 8-5	<u>MWC</u> 6-4 1-0 1-0
3 1 1 7 7 7 1 1 1 5	DOUBLE-DOUBLES Gordon	G 13 1 1 1 1 1	RECORD 8-5	<u>MWC</u> 6-4 1-0 1-0
3 1 1 7 7 7 1 1 1 5 4	DOUBLE-DOUBLES Gordon	G131111	RECORD 8-5. 1-0. 1-0. 1-0. 1-0. 1-0. 1-0. 1-0. 1-0	<u>MWC</u> 6-4 1-0 1-0 1-0
3 1 1 7 7 7 1 1 1 5	DOUBLE-DOUBLES Gordon	G13	RECORD 8-5 1-0 1-0 1-0 1-0 1-0 1-0 1-0 2-0 8-5 1-0 1-0 1-0 2-0	<u>MWC</u> 1-0 1-0 1-0
3 1 1 7 7 7 1 1 1 5 4	DOUBLE-DOUBLES Gordon	G13	RECORD 8-5	<u>MWC</u> 1-01-0
3 1 1 7 7 7 1 1 1 5 4	DOUBLE-DOUBLES Gordon	G13	RECORD 8-5	<u>MWC</u> 1-01-0
3 1 1 1 1 1 5 4 2	DOUBLE-DOUBLES Gordon	G13	RECORD 8-5 1-0 1-0 1-0 1-0 1-0 7-0 1-0 1-0	MWC1-01-0
3 1 1 1 5 4 2	DOUBLE-DOUBLES Gordon	G13	RECORD 8-5 1-0 1-0 1-0 1-0 1-0 7-0 1-0 1-0	MWC1-01-0
11542	DOUBLE-DOUBLES Gordon	G	RECORD 8-5. 1-0. 1-0. 1-0. 1-0. 2-0. 10-5. 1-0. 1-0. RECORD 10-5. 1-0. 1-0. RECORD 12-9.	
3 1 1 1 1 1 5 4 2	DOUBLE-DOUBLES Gordon	G13	RECORD 8-5. 1-0. 1-0. 1-0. 1-0. 1-0. 1-0. RECORD 10-5. 2-0. 1-0. 1-0. RECORD RECORD 4-1.	
11542	DOUBLE-DOUBLES Gordon	G 13	RECORD 8-5 1-0 1-0 1-0 1-0 1-0 1-0 RECORD 10-5 2-0 1-0 1-0 RECORD 12-9 4-1 3-0	
11542	DOUBLE-DOUBLES Gordon	G 13	RECORD	
11542	DOUBLE-DOUBLES Gordon	G 13	RECORD 8-5 1-0 1-0 1-0 1-0 1-0 1-0 10-5 2-0 1-0 1-0 1-0 RECORD 12-9 4-1 3-0 2-1 1-1	<u>MWC</u> 1-01-0
11542	DOUBLE-DOUBLES Gordon	G 13	RECORD 8-5 1-0 1-0 1-0 1-0 1-0 1-0 10-5 2-0 1-0 1-0 1-0 RECORD 12-9 4-1 3-0 2-1 1-1	<u>MWC</u> 1-01-0
11542	DOUBLE-DOUBLES Gordon	G 13	RECORD	MWC1-01-01-01-01-01-0
11542	DOUBLE-DOUBLES Gordon	G 13	RECORD	MWC1-01-01-01-01-01-0
11542	DOUBLE-DOUBLES Gordon	G 13	RECORD 8-5. 1-0. 1-0. 1-0. 1-0. 1-0. 1-0. 10-5. 2-0. 1-0. 1-0. 1-0. 1-0. 1-0. 1-1. 1-1. 1-1. RECORD 13-9.	
11542	DOUBLE-DOUBLES Gordon	G 13	RECORD	MWC 6-41-0
11542	DOUBLE-DOUBLES Gordon	G 13	RECORD	MWC 6-41-0
11542	DOUBLE-DOUBLES Gordon	G 13	RECORD 8-5 1-0 1-0 1-0 1-0 1-0 10-5 2-0 1-0 1-0 1-0 1-0 2-0 1-0 1-0 2-1 1-1 1-1 RECORD 1-1 1-1 1-1 RECORD 3-0 2-1 1-1 7-1 3-1	
11542	DOUBLE-DOUBLES Gordon	G 13	RECORD 8-5 1-0 1-0 1-0 1-0 1-0 10-5 2-0 1-0 1-0 1-0 1-0 2-0 1-0 1-0 2-1 1-1 1-1 RECORD 1-1 1-1 1-1 RECORD 3-0 2-1 1-1 7-1 3-1	

2010-11 LOBO MEN 'S BASKETBALL GAME NOTES 21

16-20

0

0

21+

0

11-15

2010-11 New Mexico Specialty Stats Game-By-Game

(New Mexico listed first) Opponent	Paint	Off TO	2nd Chance	Bench	Largest Lead	Largest Deficit	Lead Changes	Times Tied	UNM Leading	UNM Trailing	UNM Tied
(EX)EASTERN N.M.	52/22	23/7	9/12	42/14	23	12	2	4	23:54	13:13	2:53
(EX)MANCHESTER	48/16	33/11	14/7	60/20	45	2	2	2	37:04	0:31	2:25
DETROIT	30/26	20/11	10/12	21/10	21	0	0	0	38:25	0:00	1:35
ARIZONA STATE	32/32	22/14	10/18	21/17	20	7	3	1	32:05	6:08	1:47
at California	22/38	19/21	7/17	26/22	0	28	0	2	0:00	38:26	1:34
NORTHWOOD	50/26	19/14	12/13	25/15	24	0	Ö	0	39:41	0:00	0:19
SAN DIEGO	26/28	25/8	3/4	32/10	34	5	3	1	31:09	5:49	3:02
#at Southern Illinois	28/16	21/10	9/13	30/40	18	2	5	5	34:52	1:40	3:28
at New Mexico State	26/20	17/24	8/23	12/21	17	1	4	4	41:43	0:55	2:22
NEW MEXICO STATE	48/20	20/10	21/2	25/13	21	4	6	4	32:33	5:08	2:19
%LONGWOOD	44/14	31/1	10/3	37/18	40	7	4	2	25:19	12:41	2:00
%THE CITADEL	38/24	23/3	5/7	35/16	33	3	2	5	33:33	3:10	3:17
%vs. Colorado	42/34	8/15	11/9	24/24	13	0	0	0	39:15	0:00	0:45
%vs. Northern Iowa	30/8	4/21	12/6	13/13	2	13	3	3	2:28	36:23	1:09
at Texas Tech	26/26	13/12	8/2	17/2	8	15	1	1	15:14	24:10	0:36
at Dayton	32/20	12/8	6/15	17/21	12	6	5	7	28:56	16:07	4:57
CAL STBAKERSFIELD	46/18	23/5	17/7	37/30	48	3	8	5	33:46	3:07	2:57
*at Wyoming	20/24	15/16	9/5	21/36	4	7	15	4	10:28	25:54	3:38
*COLORADO STATE	24/28	12/8	14/8	30/10	12	0	0	1	38:21	0:00	1:39
*SAN DIEGO STATE	28/16	4/5	10/12	13/12	7	18	2	1	8:39	29:36	1:45
*at Utah	42/32	17/11	6/6	9/15	2	20	3	3	1:25	37:18	1:17
*at UNLV	34/18	18/21	12/4	14/20	5	10	6	7	9:24	25:08	5:28
*TCU	32/26	13/10	10/5	25/15	27	0	0	1	37:13	0:00	2:47
*BYU	38/32	16/19	11/6	30/9	11	13	8	6	10:09	27:35	2:16
*at Air Force	28/30	25/9	14/4	28/32	23	0	0	0	38:57	0:00	1:03
*WYOMING	28/22	19/12	12/4	12/7	13	6	14	12	20:44	12:49	6:27
*at Colorado State`	26/20	17/11	10/5	5/9	0	18	0	1	0:00	39:11	0:49
*at San Diego State	30/30	11/14	14/18	17/8	4	14	3	2	6:13	33:01	0:46
*UTAH	26/20	9/2	13/9	2/14	13	3	7	8	31:30	4:19	4:11
*UNLV	32/34	16/21	10/14	15/10	2	15	9	9	4:12	36:59	3:49
*at TCU	34/40	10/21	15/17	6/36	15	5	12	7	31:00	7:08	2:52
*at BYU	26/26	12/12	15/9	11/8	24	0	0	0	39:46	0:00	0:16
*AIR FORCE	20/28	6/12	7/8	13/28	9	7	2	2	22:51	15:26	1:43
vs. Colorado State (MWCQ)	26/30	22/10	14/11	10/9	8	5	11	10	26:05	8:36	5:17
vs. BYU (MWCS)	36/28	5/24	14/15	18/1	4	11	14	8	4:31	29:58	5:31
UTEP (NIT)	22/28	15/11	9/4	10/6	13	4	1	2	26:39	10:23	1:58
at Alabama (NIT)	24/38	17/23	20/13	10/7	6	18	5	4	6:31	28:11	5:18

RPI Rk	Mountain West	Conf	All	RPI	SOS Rk	SOS
3	San Diego St.	17-2	30-2	0.6671	23	0.5770
5	Brigham Young	16-3	29-4	0.6526	21	0.5782
25	UNLV	12-6	24-8	0.6073	32	0.5692
50	Colorado St.	9-8	18-12	0.5758	35	0.5678
66	New Mexico	9-9	20-12	0.5631	80	0.5412
110	Air Force	6-11	14-14	0.5339	62	0.5482
118	Utah	6-11	12-18	0.5269	26	0.5750
208	TCU	2-16	11-22	0.4729	89	0.5363
264	Wyoming	3-14	8-21	0.4415	112	0.5225

THE LAST TIME...

TEAM

INDIVIDUAL

Scored 100 Points New Mexico102, vs Cal State Bakersfield, 1-5-11 Opponent103, New Mexico State, 12-5-06	Scored 35 Points New Mexico
65 Percent Shooting New Mexico	Scored 40 Points New Mexico43, Ruben Douglas at San Diego State, 2-24-03 Opponent49, Maurice Alexander, Wyoming, 2-9-91
60 Percent Shooting New Mexico	Scored 50 Points New Mexico50, Marvin Johnson vs. Colorado State, 3-2-78 Opponent
Less Than 35 Percent Shooting New Mexico	Made 6 3-Pointers New Mexico 6 (of 9), Phillip McDonald vs. TCU, 1-26-11 Opponent7 (of 14), Jimmer Fredette, BYU, 3-11-11
Less Than 30 Percent Shooting New Mexico	15 Rebounds New Mexico15, Drew Gordon vs #8/8 BYU, 3-11-11 Opponent15, Kawhi Leonard, San Diego St., 1-15-11
12 3-Point Field Goals Made New Mexico	20 Rebounds New Mexico23, Drew Gordon vs. Utah, 2-19-11 Opponent20, Andrew Bogut, Utah, 1-15-05
60 Percent Shooting From 3-Point (min. 7 made) New Mexico	10 Assists New Mexico10, Dairese Gary vs. BYU, 1-29-11 Opponent10, Tre'Von Willis, UNLV, 2-10-10
Failed to Make a 3-Pointer	5 Steals
New Mexico	New Mexico 5, Dairese Gary vs. Northwood, 11-24-10 Opponent 5, Jackson Emery, BYU, 3-11-10
Opponent	Opponent
Opponent	Opponent
Opponent	Opponent

2010-11 Season Results

RECORD:	OVERALL	HOME	AWAY	NEUTRAL
ALL GAMES	22-13	14-3	6-8	2-2
CONFERENCE	8-8	5-3	3-5	0-0
NON-CONFERENCE	14-5	9-0	3-3	2-2

Date	Opponent		Score		Att.	High Points	High Rebounds
11-13-10	DETROIT	W	63-54		15145	(12)DENNIS, Curtis	(10)KIRK, Alex
11-16-10	ARIZONA STATE	W	76-62		15239	(18)GARY, Dairese	(5)KIRK, Alex
							(5)HARDEMAN, A.J.
11-20-10	at California		64-89	L	7158	(16)GARY, Dairese	(7)KIRK, Alex
11-24-10	NORTHWOOD	W	78-56		14542	(13)McDONALD, Phillip	(6)McDONALD, Phillip
11-28-10	SAN DIEGO	W	75-46		14661	(16)FENTON, Jamal	(7)NEGEDU, Emmanuel
12-01-10	at Southern Illinois	W	74-59		4531	(15)GARY, Dairese	(9)McDONALD, Phillip
12-04-10	at New Mexico State	Wot	84-78		8205	(19)GARY, Dairese	(10)McDONALD, Phillip
12-11-10	NEW MEXICO STATE	W	78-62			(16)GARY, Dairese	(10)NEGEDU, Emmanuel
12-17-10	%LONGWOOD	W	91-54		14144	(20)WILLIAMS, Kendall	(8)NEGEDU, Emmanuel
12-19-10	%THE CITADEL	W	84-58		14640	(17)McDONALD, Phillip	(6)McDONALD, Phillip
12-22-10	%vs Colorado	W	89-76		2867	(18)WILLIAMS, Kendall	(10)KIRK, Alex
						(18)GARY, Dairese	
12-23-10	%vs Northern Iowa		60-66	L	3725	(16)HARDEMAN, A.J.	(7)HARDEMAN, A.J.
12-29-10	at Texas Tech	W	61-60		9585	(12)McDONALD, Phillip	(11)Gordon, Drew
01-01-11	at Dayton		73-76	Lo2	12804	(19)GARY, Dairese	(9)GORDON, Drew
01-05-11	CAL STATE BAKERSFIELD	W	102-62			(31)KIRK, Alex	(11)GORDON, Drew
01-08-11	*at Wyoming		66-67	L	4404	(24)GARY, Dairese	(6)GORDON, Drew
01-12-11	*COLORADO STATE	W	68-61			(27)McDONALD, Phillip	(16)GORDON, Drew
01-15-11	*SAN DIEGO STATE		77-87	L	15411	(23)GORDON, Drew	(14)GORDON, Drew
						(23)GARY, Dairese	
01-19-11	*at Utah			L		(18)WILLIAMS, Kendall	(7)GORDON, Drew
01-22-11	*at UNLV		62-63	L		(15)GARY, Dairese	(13)GORDON, Drew
01-26-11	*TCU	W	71-46			(20)McDONALD, Phillip	(11)GORDON, Drew
01-29-11	*BYU	W	86-77		15411	(16)SNELL, Tony	(12)GORDON, Drew
						(16)WILLIAMS, Kendall	
02-01-11	*at Air Force	W	75-61		2296	(17)GORDON, Drew	(6)GORDON, Drew
							(6)WILLIAMS, Kendall
02-09-11	*WYOMING	W	68-57			(19)SNELL, Tony	(18)GORDON, Drew
02-12-11	*at Colorado State		62-68	L	6425	(16)GARY, Dairese	(7)McDONALD, Phillip
						(16)WILLIAMS, Kendall	
02-16-11	*at San Diego State		62-68	L		(18)GARY, Dairese	(9)GORDON, Drew
02-19-11	*UTAH		60-62	L		(21)GARY, Dairese	(23)GORDON, Drew
02-23-11	*UNLV		74-77	Lot		(26)GARY, Dairese	(14)GORDON, Drew
02-26-11	*at TCU	W	80-70			(32)GARY, Dairese	(11)GORDON, Drew
03-02-11	*at BYU	W	82-64			(26)McDONALD, Phillip	(16)GORDON, Drew
03-05-11	*AIR FORCE	W	66-61			(17)GARY, Dairese	(10)GORDON, Drew
03-10-11	+vs Colorado State	W	67-61		14697	(16)WILLIAMS, Kendall	(13)GORDON, Drew
03-11-11	+vs BYU		76-87	L		(17)GORDON, Drew	(15)GORDON, Drew
03-15-11	!UTEP	W	69-57		9626	(18)GORDON, Drew	(9)GORDON, Drew
						(18)WILLIAMS, Kendall	
03-21-11	!at Alabama		67-74	L	6821	(18)WILLIAMS, Kendall	(6)WILLIAMS, Kendall

% = Las Vegas Classic

^{! =} National Invitation Tournament

Attendance Summary	Games	Attend	Avg/Game
Home	17	247689	14570
Away	14	125935	8995
Neutral	4	21289	5322
∓ 1	25	204042	11202

^{* =} Mountain West Conference game

^{+ =} Mountain West Tournament

2010-11 Overall Season Statistics

Overall record: 22-13 Conf: 8-8 Home: 14-3 Away: 6-8 Neutral: 2-2

					Total		3-Point		F-Throw			Rebounds										
##	Player	gp-gs	min	avg	fg-fga	fg%	3fg-fga	3fg%	ft-fta	ft%	off	def	tot	avg	pf	dq	а	to	blk	stl	pts	avg
05	GARY, Dairese	33-33	1117	33.8	134-278	.482	35-104	.337	163-209	.780	21	84	105	3.2	76	0	182	92	1	43	466	14.1
32	GORDON, Drew	26-19	729	28.0	138-262	.527	0-0	.000	61-90	.678	89	184	273	10.5	86	4	16	61	34	14	337	13.0
10	WILLIAMS, Kendall	35-34	1066	30.5	122-269	.454	55-129	.426	107-149	.718	19	87	106	3.0	59	0	141	71	6	49	406	11.6
23	McDONALD, Phillip	32-30	890	27.8	118-292	.404	54-166	.325	59-77	.766	50	87	137	4.3	80	2	36	45	10	16	349	10.9
00	HARDEMAN, A.J.	34-24	765	22.5	102-198	.515	0-0	.000	53-84	.631	60	88	148	4.4	101	9	20	52	21	19	257	7.6
13	FENTON, Jamal	32-2	541	16.9	53-155	.342	27-87	.310	40-55	.727	13	35	48	1.5	42	0	62	44	0	32	173	5.4
53	KIRK, Alex	34-21	509	15.0	64-136	.471	10-36	.278	23-37	.622	34	92	126	3.7	70	2	12	24	20	9	161	4.7
01	NEGEDU, Emmanuel	10-0	144	14.4	15-29	.517	0-2	.000	17-30	.567	15	39	54	5.4	19	0	5	12	8	4	47	4.7
21	SNELL, Tony	34-7	595	17.5	47-129	.364	29-84	.345	25-34	.735	16	49	65	1.9	37	0	30	29	6	6	148	4.4
04	ADAMS, Chad	34-1	340	10.0	40-84	.476	12-29	.414	15-22	.682	14	40	54	1.6	41	0	16	17	2	10	107	3.1
03	DENNIS, Curtis	10-3	94	9.4	10-27	.370	3-15	.200	6-8	.750	2	4	6	0.6	11	0	7	4	0	3	29	2.9
41	BAIRSTOW, Cameron	31-1	301	9.7	33-55	.600	1-2	.500	13-22	.591	25	30	55	1.8	46	0	7	14	8	6	80	2.6
02	PEREZ, Chris	5-0	9	1.8	1-3	.333	0-0	.000	0-0	.000	0	1	1	0.2	0	0	1	1	0	0	2	0.4
	Team										52	70	122		3			5				
	Total	35	7100		877-1917	.457	226-654	.346	582-817	.712	410	890	1300	37.1	671	17	535	471	116	211	2562	73.2
	Opponents	35	7100		813-1923	.423	226-682	.331	456-688	.663	342	749	1091	31.2	738	25	445	461	104	212	2308	65.9

TEAM STATISTICS	NM	OPP
SCORING	2562	2308
Points per game	73.2	65.9
Scoring margin	+7.3	-
FIELD GOALS-ATT	877-1917	813-1923
Field goal pct	.457	.423
3 POINT FG-ATT	226-654	226-682
3-point FG pct	.346	.331
3-pt FG made per game	6.5	6.5
FREE THROWS-ATT	582-817	456-688
Free throw pct	.712	.663
F-Throws made per game	16.6	13.0
REBOUNDS	1300	1091
Rebounds per game	37.1	31.2
Rebounding margin	+6.0	-
ASSISTS	535	445
Assists per game	15.3	12.7
TURNOVERS	471	461
Turnovers per game	13.5	13.2
Turnover margin	-0.3	-
Assist/turnover ratio	1.1	1.0
STEALS	211	212
Steals per game	6.0	6.1
BLOCKS	116	104
Blocks per game	3.3	3.0
ATTENDANCE	247689	147224
Home games-Avg/Game	17-14570	14-8995
Neutral site-Avg/Game	-	4-5322
-		

Score by Periods	1st 2nd	OT	OT2	Totals
New Mexico	1213 1322	25	2	2562
Opponents	1100 1181	22	5	2308

Date	Opponent		Score	Att
11-13-10	DETROIT	W	63-54	15145
11-16-10	ARIZONA STATE	W	76-62	15239
11-20-10	at California	L	64-89	7158
11-24-10	NORTHWOOD	W	78-56	14542
11-28-10	SAN DIEGO	W	75-46	14661
12-01-10	at Southern Illinois	W	74-59	453
12-04-10	at New Mexico State	Wot	84-78	820
12-11-10	NEW MEXICO STATE	W	78-62	15330
6 12-17-10	LONGWOOD	W	91-54	1414
6 12-19-10	THE CITADEL	W	84-58	14640
6 12-22-10	vs Colorado	W	89-76	286
6 12-23-10	vs Northern Iowa	L	60-66	3725
12-29-10	at Texas Tech	W	61-60	958
01-01-11	at Dayton	Lo2	73-76	12804
01-05-11	CAL ŠTATE BAKERSFIELD	W	102-62	1404
01-08-11	at Wyoming	L	66-67	440
01-12-11	COLORADO STATE	W	68-61	1430
01-15-11	SAN DIEGO STATE	L	77-87	1541
01-19-11	at Utah	L	72-82	871
01-22-11	at UNLV	L	62-63	1384
01-26-11	TCU	W	71-46	1441
01-29-11	BYU	W	86-77	1541
02-01-11	at Air Force	W	75-61	2296
02-09-11	WYOMING	W	68-57	14758
02-12-11	at Colorado State	L	62-68	642
02-16-11	at San Diego State	L	62-68	1241
02-19-11	UTAH	L	60-62	1533
02-23-11	UNLV	Lot	74-77	1534
02-26-11	at TCU	W	80-70	603
03-02-11	at BYU	W	82-64	2270
03-05-11	AIR FORCE	W	66-61	1534
03-10-11	vs Colorado State	W	67-61	1469
03-11-11	vs BYU	L	76-87	
03-15-11	UTEP	W	69-57	962
03-21-11	at Alabama	 L	67-74	682

^{% =} Las Vegas Classic
* = Mountain West Conference game

^{+ =} Mountain West Tournament

^{! =} National Invitation Tournament

2010-11 MOUNTAIN WEST CONFERENCE STATISTICS

RECORD:	OVERALL	HOME	AWAY	NEUTRAL
ALL GAMES	8-8	5-3	3-5	0-0
CONFERENCE	8-8	5-3	3-5	0-0
NON-CONFERENCE	0-0	0-0	0-0	0-0

					Total		3-Poir	nt	F-Thro	W		Rebou	nds									
##	Player	gp-gs	min	avg	fg-fga	fg%	3fg-fga	3fg%	ft-fta	ft%	off	def	tot	avg	pf	dq	а	to	blk	stl	pts	avg
05	GARY, Dairese	16-16	579	36.2	70-147	.476	21-60	.350	88-105	.838	11	39	50	3.1	42	0	91	46	0	21	249	15.6
32	GORDON, Drew	16-15	457	28.6	95-171	.556	0-0	.000	32-51	.627	63	126	189	11.8	51	2	7	41	22	12	222	13.9
23	McDONALD, Phillip	16-14	459	28.7	55-137	.401	24-74	.324	40-46	.870	24	45	69	4.3	40	1	23	22	4	8	174	10.9
10	WILLIAMS, Kendall	16-16	499	31.2	51-126	.405	23-64	.359	37-54	.685	11	33	44	2.8	29	0	59	31	2	18	162	10.1
00	HARDEMAN, A.J.	15-5	284	18.9	34-79	.430	0-0	.000	29-42	.690	21	36	57	3.8	41	4	6	26	7	7	97	6.5
21	SNELL, Tony	15-6	348	23.2	27-71	.380	20-49	.408	16-22	.727	5	32	37	2.5	21	0	20	18	3	5	90	6.0
13	FENTON, Jamal	13-0	168	12.9	13-39	.333	6-24	.250	8-12	.667	4	13	17	1.3	18	0	14	13	0	9	40	3.1
04	ADAMS, Chad	16-1	163	10.2	16-43	.372	6-18	.333	6-9	.667	8	15	23	1.4	15	0	7	3	1	3	44	2.8
53	KIRK, Alex	16-6	184	11.5	14-44	.318	2-11	.182	6-10	.600	12	25	37	2.3	19	0	3	6	7	1	36	2.3
41	BAIRSTOW, Cameron	12-1	83	6.9	8-13	.615	1-2	.500	0-4	.000	3	9	12	1.0	15	0	4	4	4	2	17	1.4
02	PEREZ, Chris	1-0	1	1.0	0-0	.000	0-0	.000	0-0	.000	0	0	0	0.0	0	0	0	0	0	0	0	0.0
	Team										26	26	52		2			3				
	Total	16	3225		383-870	.440	103-302	.341	262-355	.738	188	399	587	36.7	293	7	234	213	50	86	1131	70.7
	Opponents	16	3225		377-859	.439	110-296	.372	207-307	.674	136	349	485	30.3	333	11	215	191	57	106	1071	66.9

NM	OPP
1131	1071
70.7	66.9
+3.8	-
383-870	377-859
.440	.439
103-302	110-296
.341	.372
6.4	6.9
262-355	207-307
.738	.674
16.4	12.9
587	485
36.7	30.3
+6.4	-
234	215
14.6	13.4
213	191
13.3	11.9
-1.4	-
1.1	1.1
86	106
5.4	6.6
50	57
3.1	3.6
120317	76831
8-15040	8-9604
-	0-0
	1131 70.7 +3.8 383-870 .440 103-302 .341 .6.4 262-355 .738 .16.4 587 36.7 +6.4 234 14.6 213 13.3 -1.4 1.1 86 5.4 50 3.1

Score by Periods	1st	2nd	OT	Totals
New Mexico	516	608	7	1131
Opponents	511	550	10	1071

	Date	Opponent		Score	Att.
*	01-08-11	at Wyoming	L	66-67	4404
*	01-12-11	COLORADO STATE	W	68-61	14303
*	01-15-11	SAN DIEGO STATE	L	77-87	15411
*	01-19-11	at Utah	L	72-82	8717
*	01-22-11	at UNLV	L	62-63	13843
*	01-26-11	TCU	W	71-46	14411
*	01-29-11	BYU	W	86-77	15411
*	02-01-11	at Air Force	W	75-61	2296
*	02-09-11	WYOMING	W	68-57	14758
*	02-12-11	at Colorado State	L	62-68	6425
*	02-16-11	at San Diego State	L	62-68	12414
*	02-19-11	UTAH	L	60-62	15333
*	02-23-11	UNLV	Lot	74-77	15346
*	02-26-11	at TCU	W	80-70	6032
*	03-02-11	at BYU	W	82-64	22700
*	03-05-11	AIR FORCE	W	66-61	15344

^{* =} Conference game

2010-11 Points-Rebounds-Assists

			00	01	02	03	04	05	10
Opponent	Date	Score	HARDEMAN,A	NEGEDU,EMM	PEREZ,CHRI	DENNIS,CUR	ADAMS,CHAD	GARY,DAIRE	WILLIAMS,K
DETROIT	11-13-10		w 4-9-0	8-6-0	DNP	12-0-0	0-3-0	9-3-6	7-1-4
ARIZONA STATE	11-16-10	76-62 64-89	W 12-5-1	0-2-1	DNP	7-2-3	4-4-1	18-2-5	15-4-4 12-2-2
at California NORTHWOOD	11-20-10 11-24-10		L 0-6-1 w 10-2-1	2-3-1 6-4-1	DNP DNP	2-1-0 6-1-2	2-3-1 2-4-0	16-4-3 12-3-6	8-4-3
SAN DIEGO	11-28-10		w 10-3-1	1-7-0	2-0-0	2-1-2	2-1-0	8-2-5	7-4-5
at Southern Illinois	12-01-10	74-59	w 4-6-1	11-8-0	DNP	0-1-0	4-0-0	15-4-5	9-2-4
at New Mexico State	12-04-10		W 10-1-1	1-6-0	DNP	0-0-0	2-2-1	19-5-5	18-6-4
NEW MEXICO STATE LONGWOOD	12-11-10 12-17-10		w 10-4-1 w 10-0-0	9-10-1 6-8-0	DNP 0-1-1	0-0-0 0-0-0	2-1-0 15-2-1	16-4-8 7-2-8	15-4-3 20-1-6
THE CITADEL	12-17-10		w 12-5-1	3-0-1	0-0-0	0-0-0	11-3-2	5-2-7	9-2-8
vs Colorado	12-22-10	89-76	w 9-3-0	DNP	DNP	DNP	2-0-0	18-3-4	18-3-11
vs Northern Iowa	12-23-10	60-66	L 16-7-1	DNP	DNP	DNP	2-3-0	14-6-3	11-4-3
at Texas Tech at Dayton	12-29-10 01-01-11	61-60 73-76	W 7-3-0 L 8-5-0	DNP DNP	DNP DNP	DNP DNP	0-0-0 5-1-1	8-3-1 19-5-8	8-2-3 14-5-2
CAL STATE BAKERSFIELD	01-05-11	102-62	w 5-5-2	DNP	0-0-0	DNP	7-2-1	15-1-5	8-3-10
at Wyoming	01-08-11	66-67	L 6-2-1	DNP	DNP	DNP	9-4-1	24-1-6	2-4-3
COLORADO STATE	01-12-11	68-61	w 3-4-0	DNP	DNP	DNP	4-2-2	0-1-4	10-4-6
SAN DIEGO STATE at Utah	01-15-11 01-19-11	77-87 72-82	L 7-5-1 L 7-3-0	DNP DNP	DNP DNP	DNP DNP	0-1-0 2-1-0	23-3-7 15-2-5	11-1-4 18-2-3
at UNLV	01-22-11	62-63	L 4-2-0	DNP	DNP	DNP	0-0-1	15-4-2	11-0-3
TCU	01-26-11	71-46	w 8-5-0	DNP	0-0-0	DNP	3-2-1	4-2-8	7-2-6
BYU	01-29-11		w 3-0-0	DNP	DNP	DNP	7-3-1	14-4-10	16-3-2
at Air Force WYOMING	02-01-11 02-09-11		w 12-5-0 w DNP	DNP DNP	DNP DNP	DNP DNP	10-1-0 5-3-0	5-2-8 8-4-2	16-6-2 6-4-7
at Colorado State	02-03-11	62-68	L 0-0-1	DNP	DNP	DNP	0-0-0	16-2-5	16-4-4
at San Diego State	02-16-11	62-68	L 9-3-1	DNP	DNP	DNP	0-0-0	18-7-4	0-3-3
UTAH	02-19-11	60-62	L 0-2-0	DNP	DNP	DNP	0-0-0	21-3-5	12-1-4
UNLV at TCU	02-23-11 02-26-11	74-77 80-70	L 11-3-0 W 14-10-0	DNP DNP	DNP DNP	DNP DNP	0-0-0 2-1-0	26-3-6 32-3-9	6-1-3 8-2-0
at BYU	03-02-11		w 4-8-1	DNP	DNP	DNP	0-0-0	11-5-3	15-3-7
AIR FORCE	03-05-11	66-61	w 9-5-1	DNP	DNP	DNP	2-5-1	17-4-7	8-4-2
vs Colorado State	03-10-11 03-11-11		w 10-9-3	DNP DNP	DNP DNP	DNP DNP	DNP	9-4-5	16-0-0
vs BYU UTEP	03-11-11	76-87 69-57	L 11-5-0 w 3-8-0	DNP	DNP	DNP	0-0-0 3-1-1	9-2-7 DNP	13-4-4 18-5-4
at Alabama	03-21-11	67-74	L 9-5-0	DNP	DNP	DNP	0-1-0	DNP	18-6-2
			13	21	23	32	41	53	
Opponent	Date	Score	FENTON,JAM	SNELL,TONY	MCDONALD,P	GORDON,DRE	BAIRSTOW,C	KIRK,ALEX	
DETROIT	11-13-10		w 9-2-4	4-2-0	DNP	DNP	0-0-0	10-10-0	
ARIZONA STATE at California	11-16-10 11-20-10	76-62 64-89	W 8-2-1 L 14-3-1	5-4-1 5-1-1	DNP DNP	DNP DNP	4-1-0 3-2-0	3-5-0 8-7-0	
NORTHWOOD	11-24-10		L 14-3-1 W 2-0-2	0-1-1	13-6-1	DNP	9-2-1	10-4-3	
SAN DIEGO	11-28-10	75-46	w 16-1-4	0-1-0	11-3-1	DNP	9-3-0	7-6-0	
at Southern Illinois	12-01-10		w 10-0-5	3-0-0	11-9-1	DNP	2-2-0	5-2-0	
at New Mexico State NEW MEXICO STATE	12-04-10 12-11-10		w 0-0-2 w 5-2-1	7-2-1 3-1-0	18-10-1 10-6-1	DNP DNP	2-1-0 6-7-0	7-6-3 2-2-0	
LONGWOOD	12-11-10		w 11-3-2	3-5-1	12-5-0	DNP	2-6-0	5-6-0	
THE CITADEL	12-19-10	84-58	w 2-2-3	4-0-2	17-6-0	11-3-0	4-2-0	6-4-0	
vs Colorado	12-22-10	89-76	w 5-1-2	7-0-0	14-2-2	10-7-0	0-2-0	6-10-0	
vs Northern Iowa at Texas Tech	12-23-10 12-29-10		L 5-2-4 W 4-3-2	0-1-0 7-1-0	2-3-0 12-3-0	6-2-0 5-11-0	0-0-0 0-0-0	4-3-0 10-2-1	
at Dayton	01-01-11	73-76	L 0-1-0	2-1-0	8-5-0	10-9-1	0-0-0	7-8-1	
CAL ŚTATE BAKERSFIELD	01-05-11	102-62	w 7-1-1	3-2-2	6-3-3	14-11-1	6-4-0	31-6-1	
at Wyoming	01-08-11	66-67	L 3-1-0	0-0-0	5-4-1	9-6-0	0-1-1	8-4-0	
COLORADO STATE SAN DIEGO STATE	01-12-11 01-15-11	68-61 77-87	W DNP L DNP	0-2-2 6-1-0	27-5-2 6-4-1	15-16-0 23-14-1	0-2-0 0-0-1	9-3-0 1-4-0	
at Utah	01-19-11	72-82	L DNP	5-2-0	11-5-0	12-7-0	2-5-1	0-5-0	
at UNLV	01-22-11	62-63	L 0-0-0	10-6-1	10-6-0	10-13-0	DNP	2-0-0	
TCU	01-26-11		w 5-2-1	3-2-3	20-6-1	12-11-0	6-1-1	3-1-0	
BYU at Air Force	01-29-11 02-01-11		w 2-3-1 w 6-2-2	16-3-1 4-1-3	11-3-2 5-3-1	15-12-0 17-6-0	2-0-0 DNP	0-2-0 0-0-0	
WYOMING	02-09-11		w 2-0-2	19-3-2	7-2-1	16-18-2	0-0-0	5-2-0	
at Colorado State	02-12-11	62-68	L 0-1-0	7-5-1	6-7-1	12-3-1	5-2-0	0-5-1	
at San Diego State	02-16-11 02-19-11	62-68 60-62	L 0-0-0 L 0-0-1	14-5-2 3-5-4	6-4-3 5-4-1	13-9-0 17-23-1	0-0-0 DNP	2-2-0 2-1-0	
UTAH UNLV	02-19-11	74-77	L 0-0-1 L 4-0-0	3-5- 4 1-1-0	5-4-1 11-8-1	17-23-1 15-14-2	0-1-0	2-1-0 0-3-1	
at TCU	02-26-11	80-70	w 2-2-5	0-1-0	12-4-2	8-11-0	2-0-0	0-4-0	
at BYU	03-02-11	82-64	w 5-1-0	2-0-1	26-2-3	15-16-0	0-0-0	4-1-1	
AIR FORCE vs Colorado State	03-05-11 03-10-11		w 11-5-2 w 6-2-0	DNP 0-0-0	6-2-3 9-4-0	13-10-0 13-13-4	DNP 4-1-0	0-0-0 0-0-0	
vs BYU	03-10-11	76-87	L 14-3-2	0-0-0	9- 4 -0 8-0-0	13-13 -4 17-15-1	4-1-0 4-4-0	DNP	
					-	•	-		

NEW MEXICO LOBOS 2010-11 GAME-BY-GAME

TEAM STATISTICS

				Total	- 1	3-Pointers		Free throws		Rebounds										
Opponent	Date	Score		fg-fga	pct	3fg-fga	pct	ft-fta	pct	off	def	tot	avg	pf	а	t/o	blk	stl	pts	avg
DETROIT	11-13-10	63-54	W	21-53	.396	3-20	.150	18-25	.720	12	26	38	38.0	23	14	18	4	9	63	63.0
ARIZONA STATE	11-16-10		W	26-56	.464	9-24	.375	15-21	.714	9	24	33	35.5	21	17	11	5	8	76	69.5
at California	11-20-10	64-89	L	19-49	.388	8-18	.444	18-30	.600	9	26	35	35.3	26	10	18	4	5	64	67.7
NORTHWOOD	11-24-10	78-56	W	31-52	.596	4-17	.235	12-23	.522	7	26	33	34.8	18	21	15	4	9	78	70.2
SAN DIEGO	11-28-10	75-46	W	25-50	.500	8-17	.471	17-24	.708	9	28	37	35.2	14	18	14	3	12	75	71.2
at Southern Illinois	12-01-10	74-59	W	25-54	.463	7-16	.438	17-25	.680	13	24	37	35.5	22	16	13	1	7	74	71.7
at New Mexico State	12-04-10	84-78	Wot	25-50	.500	9-24	.375	25-37	.676	10	30	40	36.1	25	18	20	8	7	84	73.4
NEW MEXICO STATE	12-11-10	78-62	W	30-63	.476	5-21	.238	13-24	.542	18	30	48	37.6	21	15	12	2	9	78	74.0
LONGWOOD	12-17-10	91-54	W	32-64	.500	7-16	.438	20-29	.690	16	26	42	38.1	17	19	6	1	10	91	75.9
THE CITADEL	12-19-10	84-58	W	29-57	.509	6-18	.333	20-26	.769	12	23	35	37.8	14	24	8	6	5	84	76.7
vs Colorado	12-22-10	89-76	W	30-48	.625	5-12	.417	24-28	.857	9	26	35	37.5	21	19	18	0	6	89	77.8
vs Northern Iowa	12-23-10	60-66	L	24-55	.436	4-11	.364	8-11	.727	11	22	33	37.2	20	11	14	2	4	60	76.3
at Texas Tech	12-29-10	61-60	W	19-45	.422	4-8	.500	19-27	.704	10	22	32	36.8	23	7	12	2	3	61	75.2
at Dayton	01-01-11	73-76	Lot	24-54	.444	4-16	.250	21-33	.636	7	37	44	37.3	22	13	14	4	3	73	75.0
CAL STATE BAKERSFIEL	01-05-11	102-62	W	38-67	.567	8-18	.444	18-24	.750	13	28	41	37.5	19	26	11	7	9	102	76.8
at Wyoming	01-08-11	66-67	L	23-48	.479	10-19	.526	10-19	.526	10	19	29	37.0	22	13	18	0	7	66	76.1
COLORADO STATE	01-12-11	68-61	W	22-53	.415	4-15	.267	20-25	.800	13	33	46	37.5	18	16	15	9	3	68	75.6
SAN DIEGO STATE	01-15-11	77-87	L	22-58	.379	7-16	.438	26-35	.743	12	23	35	37.4	23	15	5	5	5	77	75.7
at Utah	01-19-11	72-82	L	27-63	.429	5-17	.294	13-21	.619	13	23	36	37.3	26	9	12	4	8	72	75.5
at UNLV	01-22-11	62-63	L	22-46	.478	3-12	.250	15-21	.714	10	23	33	37.1	18	7	20	0	4	62	74.8
TCU	01-26-11	71-46	W	27-56	.482	10-28	.357	7-7	1.000	10	26	36	37.0	9	21	12	3	5	71	74.7
BYU	01-29-11	86-77	W	31-61	.508	8-20	.400	16-19	.842	8	29	37	37.0	19	17	11	3	6	86	75.2
at Air Force	02-01-11	75-61	W	24-47	.511	8-20	.400	19-21	.905	9	17	26	36.6	16	16	11	2	12	75	75.2
WYOMING	02-09-11	68-57	W	23-61	.377	5-20	.250	17-26	.654	13	26	39	36.7	19	16	12	0	7	68	74.9
at Colorado State	02-12-11	62-68	L	24-60	.400	6-25	.240	8-9	.889	13	23	36	36.6	20	14	15	3	2	62	74.4
at San Diego State	02-16-11	62-68	L	22-53	.415	5-12	.417	13-17	.765	14	23	37	36.7	22	13	17	8	5	62	73.9
UTAH	02-19-11	60-62	L	19-53	.358	4-16	.250	18-24	.750	15	26	41	36.8	13	16	9	4	4	60	73.4
UNLV	02-23-11	74-77	Lot	23-54	.426	5-18	.278	23-37	.622	13	25	38	36.9	18	13	15	2	6	74	73.4
at TCU	02-26-11	80-70	W	29-53	.547	6-19	.316	16-22	.727	12	26	38	36.9	15	16	13	1	3	80	73.6
at BYU	03-02-11	82-64	W	27-58	.466	9-20	.450	19-23	.826	12	33	45	37.2	20	16	18	3	6	82	73.9
AIR FORCE	03-05-11	66-61	W	18-46	.391	8-25	.320	22-29	.759	11	24	35	37.1	15	16	10	3	3	66	73.6
vs Colorado State	03-10-11	67-61	W	22-56	.393	6-19	.316	17-25	.680	19	22	41	37.2	13	12	13	6	8	67	73.4
vs BYU	03-11-11	76-87	L	30-62	.484	9-25	.360	7-11	.636	12	24	36	37.2	20	15	15	1	2	76	73.5
UTEP	03-15-11	69-57	W	22-54	.407	8-24	.333	17-22	.773	12	29	41	37.3	15	16	14	3	3	69	73.4
at Alabama	03-21-11	67-74	L	22-58	.379	9-28	.321	14-17	.824	14	18	32	37.1	24	10	12	3	6	67	73.2
New Mexico		2562		877-1917	.457	226-654	.346	582-817	.712	410	890	1300	37.1	671	535	471	116	211	2562	73.2
Opponents		2308		813-1923	.423	226-682	.331	456-688	.663	342	749	1091	31.2	738	445	461	104	212	2308	65.9

Games played: 35 Points/game: 73.2 FG Pct: 45.7 3FG Pct: 34.6 FT Pct: 71.2 Rebounds/game: 37.1 Assists/game: 15.3 Turnovers/game: 13.5 Assist/turnover ratio: 1.1 Steals/name: 6.0

UIIIII OPPONENTS 2010-11 GAME-BY-GAME

OPPONENT STATISTICS

				Total	- 1	3-Pointe	ers	Free throws		Free throws Rebounds										
Opponent	Date	Score		fg-fga	pct	3fg-fga	pct	ft-fta	pct	off	def	tot	avg	pf	а	t/o	blk	stl	pts	avg
DETROIT	11-13-10	63-54	W	17-55	.309	4-22	.182	16-25	.640	17	24	41	41.0	25	11	22	1	9	54	54.0
ARIZONA STATE	11-16-10	76-62	W	22-54	.407	5-21	.238	13-23	.565	12	23	35	38.0	18	10	13	5	4	62	58.0
at California	11-20-10	64-89	L	32-61	.525	7-20	.350	18-30	.600	12	25	37	37.7	23	18	11	4	7	89	68.3
NORTHWOOD	11-24-10	78-56	W	20-53	.377	5-25	.200	11-16	.688	9	20	29	35.5	22	10	20	0	6	56	65.2
SAN DIEGO	11-28-10	75-46	W	20-54	.370	3-18	.167	3-6	.500	6	20	26	33.6	19	10	17	1	4	46	61.4
at Southern Illinois	12-01-10	74-59	W	20-54	.370	6-22	.273	13-20	.650	13	19	32	33.3	21	15	15	2	5	59	61.0
at New Mexico State	12-04-10	84-78	Wot	23-74	.311	5-26	.192	27-35	.771	25	20	45	35.0	28	7	13	3	8	78	63.4
NEW MEXICO STATE	12-11-10	78-62	W	18-50	.360	5-20	.250	21-30	.700	7	24	31	34.5	17	12	12	3	8	62	63.2
LONGWOOD	12-17-10	91-54	W	19-46	.413	8-18	.444	8-12	.667	4	19	23	33.2	22	14	20	0	3	54	62.2
THE CITADEL	12-19-10	84-58	W	20-47	.426	5-11	.455	13-18	.722	6	20	26	32.5	21	13	13	1	2	58	61.8
vs Colorado	12-22-10	89-76	W	27-58	.466	5-22	.227	17-22	.773	10	13	23	31.6	25	9	12	2	6	76	63.1
vs Northern Iowa	12-23-10	60-66	L	21-47	.447	9-22	.409	15-21	.714	6	22	28	31.3	17	12	10	1	5	66	63.3
at Texas Tech	12-29-10	61-60	W	24-47	.511	5-13	.385	7-16	.438	5	17	22	30.6	22	10	14	6	1	60	63.1
at Dayton	01-01-11	73-76	Lot	25-74	.338	13-29	.448	13-20	.650	18	30	48	31.9	26	18	12	3	6	76	64.0
CAL STATE BAKERSFIEL	01-05-11	102-62	W	21-65	.323	9-29	.310	11-18	.611	19	17	36	32.1	24	12	22	2	3	62	63.9
at Wyoming	01-08-11	66-67	L	22-42	.524	7-15	.467	16-22	.727	6	20	26	31.8	19	13	19	5	4	67	64.1
COLORADO STATE	01-12-11	68-61	W	21-56	.375	5-20	.250	14-25	.560	10	19	29	31.6	21	7	11	2	8	61	63.9
SAN DIEGO STATE	01-15-11	77-87	L	27-55	.491	13-25	.520	20-29	.690	10	30	40	32.1	23	19	8	7	3	87	65.2
at Utah	01-19-11	72-82	L	27-53	.509	10-19	.526	18-26	.692	7	29	36	32.3	18	14	13	5	4	82	66.1
at UNLV	01-22-11	62-63	L	22-47	.468	6-13	.462	13-18	.722	4	18	22	31.8	19	17	14	4	11	63	65.9
TCU	01-26-11	71-46	W	19-56	.339	4-18	.222	4-7	.571	10	19	29	31.6	15	12	12	0	6	46	65.0
BYU	01-29-11	86-77	W	28-67	.418	8-20	.400	13-20	.650	13	23	36	31.8	17	14	10	1	10	77	65.5
at Air Force	02-01-11	75-61	W	24-43	.558	6-14	.429	7-11	.636	5	14	19	31.3	21	18	16	2	4	61	65.3
WYOMING	02-09-11	68-57	W	22-55	.400	2-16	.125	11-14	.786	7	29	36	31.5	27	7	19	5	6	57	65.0
at Colorado State	02-12-11	62-68	L	22-48	.458	9-21	.429	15-23	.652	7	23	30	31.4	18	14	11	0	8	68	65.1
at San Diego State	02-16-11	62-68	L	21-52	.404	5-8	.625	21-31	.677	14	19	33	31.5	16	10	9	9	6	68	65.2
UTAH	02-19-11	60-62	L	22-56	.393	9-21	.429	9-11	.818	8	22	30	31.4	22	10	6	6	2	62	65.1
UNLV	02-23-11	74-77	Lot	29-59	.492	8-17	.471	11-21	.524	9	27	36	31.6	31	16	13	2	10	77	65.5
at TCU	02-26-11	80-70	W	27-59	.458	4-17	.235	12-20	.600	13	16	29	31.5	20	17	10	1	7	70	65.7
at BYU	03-02-11	82-64	W	20-59	.339	5-26	.192	19-22	.864	7	22	29	31.4	21	12	11	7	11	64	65.6
AIR FORCE	03-05-11	66-61	W	24-52	.462	9-26	.346	4-7	.571	6	19	25	31.2	25	15	9	1	6	61	65.5
vs Colorado State	03-10-11	67-61	W	24-53	.453	5-13	.385	8-12	.667	9	19	28	31.1	18	12	13	5	9	61	65.3
vs BYU	03-11-11	76-87	L	34-68	.500	8-25	.320	11-16	.688	12	21	33	31.2	14	11	6	3	9	87	66.0
UTEP	03-15-11	69-57	W	23-55	.418	3-16	.188	8-11	.727	4	22	26	31.0	22	13	12	2	4	57	65.7
at Alabama	03-21-11	67-74	L	26-49	.531	6-14	.429	16-30	.533	12	25	37	31.2	21	13	13	3	7	74	65.9
Opponents		2308		813-1923	.423	226-682	.331	456-688	.663	342	749	1091	31.2	738	445	461	104	212	2308	65.9
New Mexico		2562		877-1917	.457	226-654	.346	582-817	.712	410	890	1300	37.1	671	535	471	116	211	2562	73.2

Games played: 35 Points/game: 65.9 FG Pct: 42.3 3FG Pct: 33.1 Rebounds/game: 31.2 Assists/game: 12.7 Turnovers/game: 13.2 Assist/turnover ratio: 1.0 Steals/game: 6.1

UNIN TEAM AND OPPONENT SEASON HIGHS/LOWS

Day May Day Sand May S

Orman Samus Mais



2010-11 New Mexico Men's Basketball New Mexico Team High/Low Analysis (as of Mar 25, 2011) All games

2010-11 New Mexico Men's Basketball New Mexico High/Low Analysis (as of Mar 25, 2011) All games



New Mexico - TEAM GAME HIGHS

POINTS	102		CAL STATE BAKERSFIELD (01-05-11)
	91		LONGWOOD (12-17-10)
	89		vs Colorado (12-22-10)
	86		BYU (01-29-11)
	84		THE CITADEL (12-19-10)
	84		at New Mexico State (12-04-10)
FIELD GOALS MADE	38		CAL STATE BAKERSFIELD (01-05-11)
	32		LONGWOOD (12-17-10)
FIELD GOAL ATTEMPTS	67		CAL STATE BAKERSFIELD (01-05-11)
	64		LONGWOOD (12-17-10)
FIELD GOAL PERCENTAGE		(30-48)	
		(31-52)	NORTHWOOD (11-24-10)
3 PT FIELD GOALS MADE	10		TCU (01-26-11)
	10		at Wyoming (01-08-11)
3 PT FG ATTEMPTS	28		at Alabama (03-21-11)
	28		TCU (01-26-11)
3 PT FG PERCENTAGE		(10-19)	
	.500	(4-8)	
FREE THROWS MADE	26		SAN DIEGO STATE (01-15-11)
	25		at New Mexico State (12-04-10)
FREE THROW ATTEMPTS	37		UNLV (02-23-11)
	37		at New Mexico State (12-04-10)
FREE THROW PERCENTAGE	1.000		TCU (01-26-11)
	.905	(19-21)	
REBOUNDS	48		NEW MEXICO STATE (12-11-10)
	46		COLORADO STATE (01-12-11)
ASSISTS	26		CAL STATE BAKERSFIELD (01-05-11)
075110	24		THE CITADEL (12-19-10)
STEALS	12		at Air Force (02-01-11)
D. COVED OLICE	12		SAN DIEGO (11-28-10)
BLOCKED SHOTS	9		COLORADO STATE (01-12-11)
	8		at San Diego State (02-16-11)
TURNOVERC	8		at New Mexico State (12-04-10)
TURNOVERS	20		at UNLV (01-22-11)
FOULC	20		at New Mexico State (12-04-10)
FOULS	26 26		at Utah (01-19-11) at California (11-20-10)
	26		at California (11-20-10)

Opponent - GAME HIGHS

POINTS	89		at California (11-20-10)
	87		vs BYU (03-11-11)
	87		SAN DIEGO STATE (01-15-11)
	82		at Utah (01-19-11)
	78		at New Mexico State (12-04-10)
FIFLD GOALS MADE	34		vs BYU (03-11-11)
11225 00/125 1 1/152	32		at California (11-20-10)
FIELD GOAL ATTEMPTS	74		at Dayton (01-01-11)
11225 00/12/11/21/11/5	74		at New Mexico State (12-04-10)
FIFLD GOAL PERCENTAGE	.558	(24-43)	at Air Force (02-01-11)
TIELD GOAL TERCEIVIAGE	.531		at Alabama (03-21-11)
3 PT FIFLD GOALS MADE	13	(20 45)	SAN DIEGO STATE (01-15-11)
STITIEED GOAES MADE	13		at Dayton (01-01-11)
3 PT FG ATTEMPTS	29		CAL STATE BAKERSFIELD (01-05-11)
31110 ATTEM 13	29		at Dayton (01-01-11)
3 PT FG PERCENTAGE	.625	(5-8)	at San Diego State (02-16-11)
STITOTERCENTAGE	.526	(10-19)	
FREE THROWS MADE	27	(10 15)	at New Mexico State (12-04-10)
TREE THROWS HADE	21		at San Diego State (02-16-11)
	21		NEW MEXICO STATE (12-11-10)
FREE THROW ATTEMPTS	35		at New Mexico State (12-04-10)
TREE THROW ATTEMPTS	31		at San Diego State (02-16-11)
FREE THROW PERCENTAGE	.864	(19-22)	
TREE THROW TERCENTAGE	.818	(9-11)	
REBOUNDS	48	(3-11)	at Dayton (01-01-11)
REDOUNDS	45		at New Mexico State (12-04-10)
ASSISTS	19		SAN DIEGO STATE (01-15-11)
A331313	18		at Air Force (02-01-11)
	18		at Dayton (01-01-11)
	18		at California (11-20-10)
STEALS	11		at BYU (03-02-11)
STEALS	11		at UNLV (01-22-11)
BLOCKED SHOTS	9		at San Diego State (02-16-11)
BEOCKED SHOTS	7		at BYU (03-02-11)
	7		SAN DIEGO STATE (01-15-11)
TURNOVERS	22		CAL STATE BAKERSFIELD (01-05-11)
TORNOVERS	22		DETROIT (11-13-10)
FOULS	31		UNLV (02-23-11)
10013	28		at New Mexico State (12-04-10)
	20		at New Mexico State (12-04-10)

Day Mayor Sanding Louis





2010-11 New Mexico Men's Basketball New Mexico High/Low Analysis (as of Mar 25, 2011) All games





2010-11 New Mexico Men's Basketball New Mexico High/Low Analysis (as of Mar 25, 2011) All games



New Mexico - GAME LOWS

POINTS	60		vs Northern Iowa (12-23-10)
	60		UTAH (02-19-11)
	61		at Texas Tech (12-29-10)
	62		at UNLV (01-22-11)
	62		at Colorado State (02-12-11)
	62		at San Diego State (02-16-11)
FIELD GOALS MADE	18		AIR FORCE (03-05-11)
	19		at California (11-20-10)
	19		at Texas Tech (12-29-10)
	19		UTAH (02-19-11)
FIELD GOAL ATTEMPTS	45		at Texas Tech (12-29-10)
	46		at UNLV (01-22-11)
	46		AIR FORCE (03-05-11)
FIELD GOAL PERCENTAGE	.358	(19-53)	UTAH (02-19-11)
	.377	(23-61)	WYOMÌNG (02-09-11)
3 PT FIELD GOALS MADE	3		DETROIT (11-13-10)
	3		at UNLV (01-22-11)
3 PT FG ATTEMPTS	8		at Texas Tech (12-29-10)
	11		vs Northern Iowa (12-23-10)
3 PT FG PERCENTAGE	.150	(3-20)	DETROIT (11-13-10)
	.235	(4-17)	NORTHWOOD (11-24-10)
FREE THROWS MADE	7		TCU (01-26-11)
	7		vs BYU (03-11-11)
FREE THROW ATTEMPTS	7		TCU (01-26-11)
	9		at Colorado State (02-12-11)
FREE THROW PERCENTAGE	.522	(12-23)	NORTHWOOD (11-24-10)
	.526	(10-19)	at Wyoming (01-08-11)
REBOUNDS	26		at Air Force (02-01-11)
	29		at Wyoming (01-08-11)
ASSISTS	7		at Texas Tech (12-29-10)
	7		at UNLV (01-22-11)
STEALS	2		at Colorado State (02-12-11)
	2		vs BYU (03-11-11)
BLOCKED SHOTS	0		vs Colorado (12-22-10)
	0		at Wyoming (01-08-11)
	0		at UNLV (01-22-11)
	0		WYOMING (02-09-11)
TURNOVERS	5		SAN DIEGO STATE (01-15-11)
	6		LONGWOOD (12-17-10)
FOULS	9		TCU (01-26-11)

Opponent - GAME LOWS

Opponent - GAME LOWS													
POINTS	46		SAN DIEGO (11-28-10)										
	46		TCU (01-26-11)										
	54		DETROIT (11-13-10)										
	54		LONGWOOD (12-17-10)										
	56		NORTHWOOD (11-24-10)										
FIELD GOALS MADE	17		DETROIT (11-13-10)										
	18		NEW MEXICO STATE (12-11-10)										
FIELD GOAL ATTEMPTS	42		at Wyoming (01-08-11)										
	43		at Air Force (02-01-11)										
FIELD GOAL PERCENTAGE			DETROIT (11-13-10)										
		(23-74)											
3 PT FIELD GOALS MADE	2		WYOMING (02-09-11)										
	3		SAN DIEGO (11-28-10)										
	3		UTEP (03-15-11)										
3 PT FG ATTEMPTS	8		at San Diego State (02-16-11)										
	11		THE CITADEL (12-19-10)										
3 PT FG PERCENTAGE	.125	(2-16)	WYOMING (02-09-11)										
	.167	(3-18)	SAN DIEGO (11-28-10)										
FREE THROWS MADE	3		SAN DIEGO (11-28-10)										
	4		TCU (01-26-11)										
	4		AIR FORCE (03-05-11)										
FREE THROW ATTEMPTS	6		SAN DIEGO (11-28-10)										
	7		TCU (01-26-11)										
	7	(7.46)	AIR FORCE (03-05-11)										
FREE THROW PERCENTAGE	.438	(7-16)	at Texas Tech (12-29-10)										
	.500	(3-6)	SAN DIEGO (11-28-10)										
REBOUNDS	19		at Air Force (02-01-11)										
	22		at Texas Tech (12-29-10)										
ACCICIC	22		at UNLV (01-22-11)										
ASSISTS	7 7		at New Mexico State (12-04-10)										
	7		COLORADO STATE (01-12-11)										
STEALS	1		WYOMING (02-09-11) at Texas Tech (12-29-10)										
STEALS	2		THE CITADEL (12-19-10)										
	2		UTAH (02-19-11)										
BLOCKED SHOTS	0		NORTHWOOD (11-24-10)										
BLOCKED SHOTS	0		LONGWOOD (12-17-10)										
	0		TCU (01-26-11)										
	0		at Colorado State (02-12-11)										
TURNOVERS	6		UTAH (02-19-11)										
	2		0.00 (02 13 11)										

2010-11 Overall/Conference Averages

				Ovo	rall Sta	tietice								Confo	ranca C	Statistics				
SUMMARY	an ac r	nin/g	fg% 3	fg%	ft%		ala	stl	blk	pts/g	an ac	min/a	fg%	3fg%	ft%		ala	stl	blk	ا pts/g
GARY, Dairese	gp-gs r 33-33			.337	.780	r/g 3.2	a/g 5.5	43	1	14.1	gp-gs 16-16	36.2	.476	.350	.838	r/g 3.1	a/g 5.7	21	0	15.6
GORDON, Drew	26-19			.000	.678	10.5	0.6	14	34	13.0	16-15	28.6	.556	.000	.627	11.8	0.4	12	22	13.9
WILLIAMS, Kendall	35-34			.426	.718	3.0	4.0	49	6	11.6	16-16	31.2	.405	.359	.685	2.8	3.7	18	2	10.1
McDONALD, Phillip	32-30			.325	.766	4.3	1.1	16	10	10.9	16-14	28.7	.401	.324	.870	4.3	1.4	8	4	10.1
HARDEMAN, A.J.	34-24			.000	.631	4.4	0.6	19	21	7.6	15-5	18.9	.430	.000	.690	3.8	0.4	7	7	6.5
FENTON, Jamal	32-2			.310	.727	1.5	1.9	32	0	5.4	13-0	12.9	.333	.250	.667	1.3	1.1	9	0	3.1
KIRK, Alex	34-21			.278	.622	3.7	0.4	9	20	4.7	16-6	11.5	.318	.182	.600	2.3	0.2	1	7	2.3
NEGEDU, Emmanuel	10-0			.000	.567	5.4	0.5	4	8	4.7	10-0	11.0	.510	.102	.000	2.0	0.2		,	2.0
SNELL. Tony	34-7			.345	.735	1.9	0.9	6	6	4.4	15-6	23.2	.380	.408	.727	2.5	1.3	5	3	6.0
ADAMS, Chad	34-1			.414	.682	1.6	0.5	10	2	3.1	16-1	10.2	.372	.333	.667	1.4	0.4	3	1	2.8
DENNIS, Curtis	10-3			.200	.750	0.6	0.7	3	0	2.9	10 1	10.2	.012	.000	.001	1.7	0.4	Ū		2.0
BAIRSTOW, Cameron	31-1			.500	.591	1.8	0.2	6	8	2.6	12-1	6.9	.615	.500	.000	1.0	0.3	2	4	1.4
PEREZ, Chris	5-0			.000	.000	0.2	0.2	0	0	0.4	1-0	1.0	.000	.000	.000	0.0	0.0	0	0	0.0
Totals	35			.346	.712		15.3	211	116	73.2	16	1.0	.440	.341	.738	36.7	14.6	86	50	70.7
Opponent	35			.331	.663			212	104	65.9	16		.439	.372	.674	30.3	13.4	106	57	66.9
Орропені	33	•	425 .	.551	.003	31.2	12.7	212	104	05.5	10		.433	.312	.074	30.3	13.4	100	31	00.9
					rall Sta	tistics										Statistics				
SCORING	fg-fga	fg%			3fg%	ft-fta	ft%		pts	pts/g	fg-fg:			3fg-fga	3fg%	ft-fta			pts	pts/g
GARY, Dairese	134-278		2 35-	-104	.337	163-209	.78		466	14.1	70-14		.476	21-60	.350	88-105			249	15.6
GORDON, Drew	138-262			0-0	.000	61-90	.678		337	13.0	95-17	1	.556	0-0	.000	32-51	.62		222	13.9
WILLIAMS, Kendall	122-269			-129	.426	107-149	.71	8	406	11.6	51-12		.405	23-64	.359	37-54			162	10.1
McDONALD, Phillip	118-292		1 54-	-166	.325	59-77	.76	6	349	10.9	55-13		.401	24-74	.324	40-46	.87	0	174	10.9
HARDEMAN, A.J.	102-198	.515	5	0-0	.000	53-84	.63	1	257	7.6	34-79)	.430	0-0	.000	29-42		0	97	6.5
FENTON, Jamal	53-155	.342	2 27	7-87	.310	40-55	.72	7	173	5.4	13-39)	.333	6-24	.250	8-12	.66	7	40	3.1
KIRK, Alex	64-136	.47′	1 10	0-36	.278	23-37	.62		161	4.7	14-44	ļ	.318	2-11	.182	6-10	.60	0	36	2.3
NEGEDU, Emmanuel	15-29	.517	7	0-2	.000	17-30	.56	7	47	4.7										
SNELL, Tony	47-129	.364		9-84	.345	25-34	.73		148	4.4	27-71		.380	20-49	.408	16-22			90	6.0
ADAMS, Chad	40-84	.476		2-29	.414	15-22	.68		107	3.1	16-43	}	.372	6-18	.333	6-9	.66	7	44	2.8
DENNIS, Curtis	10-27	.370		3-15	.200	6-8	.75		29	2.9										
BAIRSTOW, Cameron	33-55	.600		1-2	.500	13-22	.59	1	80	2.6	8-13		.615	1-2	.500	0-4	.00	0	17	1.4
PEREZ, Chris	1-3	.333		0-0	.000	0-0	.00		2	0.4	0-0		.000	0-0	.000	0-0			0	0.0
Totals	877-191				.346	582-817	.71		2562	73.2	383-87			03-302	.341	262-355			131	70.7
Opponent	813-192	3 .423	3 226-	-682	.331	456-688	.66	3 2	2308	65.9	377-85	59	.439 1	10-296	.372	207-307	.67	4 1	071	66.9
				Ove	rall Sta	tistics								Confe	rence S	Statistics				
TOTALS	o-reb	d-reb	total	pf	fo		to		a/to	hi pts	o-reb	d-rel	b tota				to	í	a/to	hi pts
GARY, Dairese	21	84	105	76	0	182	92		2.0	32	11	3	9 50) 42	0	91	46		2.0	32
GORDON, Drew	89	184	273	86	4	16	61		0.3	23	63	12	6 189	9 51	2	. 7	41		0.2	23
WILLIAMS, Kendall	19	87	106	59	0	141	71		2.0	20	11	3	3 4	4 29	0	59	31		1.9	18
McDONALD, Phillip	50	87	137	80	2	36	45		8.0	27	24	4	5 69	9 40	1	23	22		1.0	27
HARDEMAN, A.J.	60	88	148	101	9	20	52		0.4	16	21	3	6 5	7 41	4	6	26		0.2	14
FENTON, Jamal	13	35	48	42	0	62	44		1.4	16	4	- 1	3 17	7 18	0	14	13		1.1	11
KIRK, Alex	34	92	126	70	2	12	24		0.5	31	12		5 3	7 19	0		6		0.5	9
NEGEDU, Emmanuel	15	39	54	19	0	5	12		0.4	11										
SNELL, Tony	16	49	65	37	0	30	29		1.0	19	5	3:	2 3	7 21	0	20	18		1.1	19
ADAMS, Chad	14	40	54	41	0	16	17		0.9	15	8			3 15	0	7	3		2.3	10
DENNIS, Curtis	2	4	6	11	0	7	4		1.8	12										
BAIRSTOW, Cameron	25	30	55	46	0	7	14		0.5	9	3		9 12	2 15	0	4	4		1.0	6
PEREZ, Chris	0	1	1	0	0	1	1		1.0	2	0			0 0			0		0.0	0
Totals	410	890	1300	671	17	535	471		1.1	102	188	39	9 58	7 293	7	234	213		1.1	86
Opponent	342		1091	738	25		461		1.0	89	136						191		1.1	87
• •																				

2010-11 Season/Career Shapshot

SEASON STATISTICS

CAREER STATISTICS

SUMMARY		min/g fo	g% 3fg%	ft%	r/g		l blk	pts/g	gp-gs	min/g	fg%	3fg%	ft%	r/g	a/g	stl	blk	pts/g
GARY, Dairese			82 .337	.780	3.2	5.5 43		14.1	135-130		456	.362	.751	2.6		162	3	10.8
GORDON, Drew			27 .000	.678	10.5	0.6 14		13.0	26-19		.527	.000	.678	10.5	0.6	14	34	13.0
WILLIAMS, Kendall			54 .426	.718	3.0	4.0 49		11.6	35-34		454	.426	.718	3.0	4.0	49	6	11.6
McDONALD, Phillip			04 .325	.766	4.3	1.1 16		10.9	100-98		424	.363	.711	3.5	1.0	55	23	9.5
HARDEMAN, A.J.			15 .000	.631	4.4		9 21	7.6	102-61		.523	.000	.512	4.0	0.3	50	81	5.6
FENTON, Jamal			42 .310	.727	1.5	1.9 32		5.4	66-2		.357	.315	.688	1.4	1.5	52	0	4.4
KIRK, Alex			71 .278	.622	3.7		9 20	4.7	34-21		.471	.278	.622	3.7	0.4	9	20	4.7
NEGEDU, Emmanuel	10-0	14.4 .5	17 .000	.567	5.4	0.5	4 8	4.7	10-0		517	.000	.567	5.4	0.5	4	8	4.7
SNELL, Tony		17.5 .3	64 .345	.735	1.9		6	4.4	34-7		364	.345	.735	1.9	0.9	6	6	4.4
ADAMS, Chad	34-1	10.0 .4	76 .414	.682	1.6	0.5 10	2	3.1	65-1	7.8	475	.389	.689	1.4	0.3	13	2	2.4
DENNIS, Curtis	10-3	9.4 .3	70 .200	.750	0.6	0.7	3 0	2.9	41-3		353	.206	.667	1.0	0.4	15	1	2.8
BAIRSTOW, Cameron	31-1	9.7 .6	00 .500	.591	1.8		8	2.6	31-1	9.7	.600	.500	.591	1.8	0.2	6	8	2.6
PEREZ, Chris	5-0	1.8 .3	.000	.000	0.2	0.2	0 0	0.4	5-0	1.8	.333	.000	.000	0.2	0.2	0	0	0.4
SCORING	fg-fga		3fg-fga	3fg%	ft-fta	ft%	pts	pts/g	fg-fga			g-fga	3fg%	ft-fta		t%	pts	pts/g
GARY, Dairese	134-278			.337		.780	466	14.1	412-903			7-268	.362	537-715			1458	10.8
GORDON, Drew	138-262		0-0	.000		.678	337	13.0	138-262			0-0	.000	61-90		78	337	13.0
WILLIAMS, Kendall	122-269		55-129		107-149	.718	406	11.6	122-269			5-129	.426	107-149	.7	18	406	11.6
McDONALD, Phillip	118-292	.404	54-166	.325	59-77	.766	349	10.9	328-774	4 .42	4 16	0-441	.363	138-194	.7	11	954	9.5
HARDEMAN, A.J.	102-198	.515	0-0	.000	53-84	.631	257	7.6	235-449			0-2	.000	106-207		12	576	5.6
FENTON, Jamal	53-155	.342	27-87	.310	40-55	.727	173	5.4	90-252	.35	7 45	5-143	.315	66-96	.6	88	291	4.4
KIRK, Alex	64-136	.471	10-36	.278	23-37	.622	161	4.7	64-136	.47	1 1	0-36	.278	23-37	.6	22	161	4.7
NEGEDU, Emmanuel	15-29	.517	0-2	.000	17-30	.567	47	4.7	15-29	.51		0-2	.000	17-30		67	47	4.7
SNELL, Tony	47-129	.364	29-84	.345	25-34	.735	148	4.4	47-129	.36	4 2	9-84	.345	25-34	.7	35	148	4.4
ADAMS, Chad	40-84	.476	12-29	.414	15-22	.682	107	3.1	56-118	.47	5 1	4-36	.389	31-45	.6	89	157	2.4
DENNIS, Curtis	10-27	.370	3-15	.200	6-8	.750	29	2.9	41-116	.35	3 1	3-63	.206	18-27	.6	67	113	2.8
BAIRSTOW, Cameron	33-55	.600	1-2	.500	13-22	.591	80	2.6	33-55	.60	0	1-2	.500	13-22	.5	91	80	2.6
PEREZ, Chris	1-3	.333	0-0	.000	0-0	.000	2	0.4	1-3	.33	3	0-0	.000	0-0	.0	00	2	0.4
									•									
TOTALS	o-reb	d-reb	t-reb	pf	fo	ast	to	a/to	o-re		eb	t-reb	pf		as		to	a/to
GARY, Dairese	21	84	105	76	0	182	92	2.0	7		81	351	321		56		303	1.9
GORDON, Drew	89	184	273	86	4	16	61	0.3	8		84	273	86		1		61	0.3
WILLIAMS, Kendall	19		106	59	0	141	71	2.0	1		87	106	59		14		71	2.0
McDONALD, Phillip	50		137	80	2	36	45	8.0	12		26	350	200		9		112	0.8
HARDEMAN, A.J.	60	88	148	101	9	20	52	0.4	17	7 2	32	409	261	11	3	5	102	0.3
FENTON, Jamal	13	35	48	42	0	62	44	1.4	2		66	90	86	0	9	9	78	1.3
KIRK, Alex	34	92	126	70	2	12	24	0.5	3.		92	126	70	2	1:		24	0.5
NEGEDU, Emmanuel	15	39	54	19	0	5	12	0.4	1:	5	39	54	19	0	;	5	12	0.4
SNELL, Tony	16	49	65	37	0	30	29	1.0	1	6	49	65	37	0	3	0	29	1.0
ADAMS, Chad	14	40	54	41	0	16	17	0.9	2	4	65	89	69	0	1	9	27	0.7
DENNIS, Curtis	2	4	6	11	0	7	4	1.8	1	7	26	43	26	0	1	8	14	1.3
BAIRSTOW, Cameron	25	30	55	46	0	7	14	0.5	2	5	30	55	46	0		7	14	0.5
PEREZ, Chris	0	1	1	0	0	1	1	1.0		0	1	1	C	0		1	1	1.0
									•									

2010-11 Lobo METRICS REPORT

##	Player	Min	AST%	EFG%	TS%	Usg%	DRB%	ORB%	TRB%
04	ADAMS, Chad	340	9.4	.548	.571	16.8	13.6	5.0	9.4
41	BAIRSTOW, Cameron	301	4.6	.609	.618	13.5	11.5	10.2	10.9
03	DENNIS, Curtis	94	14.6	.426	.475	19.0	4.9	2.6	3.8
13	FENTON, Jamal	541	22.1	.429	.483	21.3	7.5	2.9	5.3
05	GARY, Dairese	1117	32.7	.545	.630	21.4	8.7	2.3	5.6
32	GORDON, Drew	729	5.1	.527	.559	25.7	29.1	15.0	22.2
00	HARDEMAN, A.J.	765	5.4	.515	.547	19.4	13.3	9.6	11.5
53	KIRK, Alex	509	4.8	.507	.529	17.9	20.8	8.2	14.7
23	McDONALD, Phillip	890	8.3	.497	.535	21.5	11.3	6.9	9.1
01	NEGEDU, Emmanuel	144	6.8	.517	.557	19.5	31.2	12.8	22.3
02	PEREZ, Chris	9	21.9	.333	.333	23.0	12.8	0.0	6.6
21	SNELL, Tony	595	9.4	.477	.514	15.0	9.5	3.3	6.5
10	WILLIAMS, Kendall	1066	26.3	.556	.607	19.7	9.4	2.2	5.9

Estimated possessions: 2381.8 Team offensive rating (ORtg): 107.6 Team defensive rating (DRtg): 96.9

AST% - An estimate of the pct of teammate field goals assisted while on the floor

EFG% - Effective FG% (adjusts to include additional points from 3FGs)

TS% - True Shooting% (takes into account field goals, 3-point field goals, and free throws

Usg% - An estimate of the pct of team plays used while on the floor

DRB% - An estimate of the pct of available defensive rebounds grabbed while on the floor

ORB% - An estimate of the pct of available offensive rebounds grabbed while on the floor

TRB% - An estimate of the pct of all available rebounds grabbed while on the floor

ORtg - Offensive rating - points scored per 100 possessions

DRtg - Defensive rating - points allowed per 100 possessions



En #1:New Menico 80 , Eastean New Menico 58 Weo ., Nov. 3 , 2010 * Albuquenque , N.M. * 13 , 921



Eastern New Mexico 58 • 0-2 Ex.

		Total	3-Ptr		Rel	ooun	ıds į							
##	Player	FG-FGA	FG-FGA	FT-FTA	Off	Def	Tot	PF	TP	Α	TO	Blk	Stl	Min
11	CARRIER, Max f	3-6	0-1	1-2	2	6	8	3	7	0	2	1	0	28
30	JEFFERSON, Tyler f	4-7	0-1	1-2	1	4	5	5	9	0	2	0	0	18
45	REID, Victor f	2-7	1-4	0-1	1	4	5	2	5	0	0	0	1	28
03	MIRABAL, Stefan g	7-11	5-6	0-2	1	2	3	0	19	3	2	0	2	31
32	MAYA, Michael g	0-5	0-4	4-4	0	1	1	2	4	3	1	0	0	24
00	HODGES, Versia	0-2	0-2	0-0	0	0	0	1	0	0	1	0	0	7
01	BLISS, Nick	0-0	0-0	0-0	0	0	0	1	0	0	1	0	0	2
02	BROWN, Gerald	0-2	0-1	0-0	2	0	2	0	0	0	0	0	0	5
10	LANTZ, Kyle	1-2	1-2	0-0	0	0	0	2	3	0	1	0	0	9
20	TURNBOW, Logan	0-0	0-0	0-0	0	0	0	2	0	0	0	0	0	3
22	ROMERO, Jordan	0-2	0-2	0-2	0	0	0	0	0	0	1	0	0	5
23	HARDDEN, Tralyn	0-3	0-3	0-0	0	3	3	1	0	3	2	0	0	6
24	TEMPLIN, Johari	0-0	0-0	1-2	0	0	0	0	1	0	0	0	0	2
34	EDWARDS, Aaron	4-11	1-5	1-2	1	3	4	4	10	2	2	0	0	27
40	STRONG, Daniel	0-0	0-0	0-0	0	0	0	1	0	0	0	0	0	5
	Team				3	3	6							
	Totals	21-58	8-31	8-17	11	26	37	24	58	11	15	1	3	200

FG % 1st Half: 12-34 35.3% 2nd half: 9-24 37.5% Game: 21-58 36.2% Deadba 3FG % 1st Half: 4-17 23.5% 2nd half: 4-14 28.6% Game: 8-31 25.8% Rebount FT% 1st Half: 0-1 0.0% 2nd half: 8-16 50.0% Game: 8-31 25.8% 6

New Mexico 80 ● 1-0 Ex.

		TOLAI	3-PU											
##	Player	FG-FGA	FG-FGA	FT-FTA	Off	Def	Tot	PF	TP	Α	TO	Blk	Stl	Min
00	HARDEMAN, A.J. f	3-7	0-0	1-2	3	1	4	3	7	0	0	2	0	23
23	McDONALD, Phillip f	2-8	1-4	0-0	0	4	4	0	5	0	1	0	0	18
53	KIRK, Alex	4-10	0-0	0-0	3	3	6	0	8	0	0	1	1	22
05	GARY, Dairese g	6-10	1-5	3-3	0	0	0	1	16	4	1	0	0	24
21	SNELL, Tony g	1-3	0-0	0-2	0	3	3	1	2	1	1	1	0	17
01	NEGEDU, Emmanuel	3-4	0-0	2-7	2	5	7	0	8	3	0	0	1	19
02	PEREZ, Chris	0-0	0-0	0-0	0	1	1	0	0	0	1	0	0	2
03	DENNIS, Curtis	5-8	1-2	6-7	1	1	2	0	17	0	0	0	1	14
04	ADAMS, Chad	3-3	1-1	0-0	0	2	2	1	7	0	0	1	3	14
10	WILLIAMS, Kendall	3-6	0-1	0-1	0	1	1	2	6	6	1	0	0	17
13	FENTON, Jamal	1-3	0-0	1-2	1	3	4	2	3	4	3	0	2	17
41	BAIRSTOW, Cameron	0-2	0-0	1-2	3	1	4	2	1	2	1	0	0	13
	Team				0	4	4							
	Totals	31-64	4-13	14-26	13	29	42	12	80	20	9	5	8	200

FG % 1st Half: 15-35 42.9% 2nd half: 16-29 55.2% Game: 31-64 48.4% Deadball 3FG % 1st Half: 1-7 14.3% 2nd half: 3-6 50.0% Game: 4-13 30.8% Rebounds FT % 1st Half: 4-9 44.4% 2nd half: 10-17 58.8% Game: 14-26 53.8% G

Officials: Bill Gracey, Doran Gotschall, Wilson Holland Technical fouls: Eastern New Mexico-None. New Mexico-None. Attendance: 13921

Score by periods	1st	2nd	Total
Eastern New Mexico	28	30	58
New Mexico	35	45	80

Last FG - ENMU 2nd-06:03, NM 2nd-02:28. Largest lead - ENMU by 12 1st-12:22, NM by 23 2nd-01:03.

| In Off 2nd Fast | Points | Paint T/O | Chance Break | Bench | ENMU | 22 | 7 | 12 | 7 | 14 | NM | 52 | 23 | 9 | 14 | 42 |

Score tied - 4 times. Lead changed - 2 times

Gm #1: New Mexico 63, Detroit 54 Sat., Nov. 13, 2010 * Alouquerque, N.M. * 15, 145



Detroit 54 • 0-1

		Total												
##	Player	FG-FGA	FG-FGA	FT-FTA	Off	Def	Tot	PF	TP	Α	TO	Blk	Stl	Min
10	CALLISTE, Jason	1-9	1-7	4-6	2	1	3	4	7	0	3	0	3	32
34	MINNERATH, Nick	3-7	3-6	2-2	2	2	4	5	11	2	6	0	0	25
32	HOLMAN, Eli	7-14	0-0	1-2	7	6	13	2	15	0	3	0	1	37
01	SIMON, Chase	0-10	0-4	5-6	0	5	5	2	5	2	3	0	1	36
03	McCALLUM, Ray	2-7	0-3	2-5	3	1	4	4	6	4	4	0	2	22
05	FOSTER, Donavan	2-6	0-2	0-0	0	4	4	4	4	3	2	0	2	29
20	LOWE, LaMarcus	2-2	0-0	2-2	0	2	2	4	6	0	1	1	0	8
24	HOSKINS, John	0-0	0-0	0-2	1	1	2	0	0	0	0	0	0	9
33	BRUINSMA, Evan	0-0	0-0	0-0	0	0	0	0	0	0	0	0	0	2
	Team				2	2	4							
	Totals	17-55	4-22	16-25	17	24	41	25	54	11	22	1	9	200

FG % 1st Half: 6-21 28.6% 2nd half: 11-34 32.4% Game: 17-55 30.9% Dea 3FG % 1st Half: 1-9 11.1% 2nd half: 3-13 23.1% Game: 4-22 18.2% Rebo

New Mexico 63 ● 1-0

		Total 3-Ptr Rebounds													
##	Player		FG-FGA	FG-FGA	FT-FTA	Off	Def	Tot	PF	TP	Α	TO	Blk	Stl	Min
00	HARDEMAN, A.J.	f	2-7	0-0	0-0	3	6	9	2	4	0	1	2	1	30
53	KIRK, Alex	С	5-8	0-1	0-2	3	7	10	4	10	0	3	1	2	28
03	DENNIS, Curtis	g	3-8	2-6	4-4	0	0	0	4	12	0	0	0	1	23
05	GARY, Dairese	g	1-4	0-3	7-11	0	3	3	2	9	6	5	0	0	31
10	WILLIAMS, Kendall	g	2-5	0-1	3-4	1	0	1	2	7	4	1	0	2	20
01	NEGEDU, Emmanuel		4-7	0-1	0-0	2	4	6	2	8	0	3	1	1	16
04	ADAMS, Chad		0-1	0-0	0-0	0	3	3	1	0	0	1	0	0	7
13	FENTON, Jamal		2-9	1-6	4-4	2	0	2	1	9	4	2	0	2	25
21	SNELL, Tony		2-4	0-2	0-0	1	1	2	2	4	0	1	0	0	14
41	BAIRSTOW, Cameron		0-0	0-0	0-0	0	0	0	3	0	0	1	0	0	6
	Team					0	2	2							
	Totals		21-53	3_20	18-25	12	26	38	23	63	1/1	1 2	1	۵	200

Totals 21-53 3-20 18-25 12 26 38 23 63 14 18 4 9 200 FG % 1st Half: 12-34 35.3% 2nd half: 9-19 47.4% Game: 21-53 36.6% 2nd half: 1-9 11.1% Game: 3-20 15.0% Deadba Rebounce FT % 1st Half: 6-9 66.7% 2nd half: 12-16 75.0% Game: 18-25 72.0% 3

Officials: Ruben Ramos, Derron George, Glen Mayberry Technical fouls: Detroit-None. New Mexico-None. Attendance: 15145

Score by periods	1st	2nd	Total
Detroit	21	33	54
New Mexico	32	31	63

Last FG - DETROIT 2nd-00:16, NM 2nd-04:37. Largest lead - DETROIT None, NM by 21 2nd-08:06. | In Off 2nd Fast | Points | Paint | T/O | Chance | Break | Bench | DETROIT | 26 | 11 | 12 | 6 | 10 | 10 | MM | 30 | 20 | 10 | 8 | 21 |

Score tied - 0 times. Lead changed - 0 times.



En #2:New Menico 107, Manchester 62 Sat., Nov. 6, 2010 * Albuquenque, N.M. * 14, 093



Manchester 62 • 0-1 Ex.

		local	. <i>3</i> -PU		. Kei	Jouri	ius							
##	Player	FG-FGA	FG-FGA	FT-FTA	Off	Def	Tot	PF	TP	Α	TO	Blk	Stl	Min
15	Henn, Tyler f	3-6	1-2	0-0	1	0	1	2	7	1	2	0	3	28
44	Spindler, Jason	3-10	1-1	2-2	1	4	5	1	9	0	2	1	1	27
04	Moss, Jordan	2-5	0-1	0-0	0	3	3	3	4	7	6	0	0	25
24	Ferch, Nathan	3-9	1-3	2-4	0	4	4	4	9	2	2	0	2	28
31	Schaefer, Mitch	4-12	3-11	2-2	0	2	2	2	13	2	1	0	0	27
01	Richie, Matt	0-1	0-1	0-0	0	0	0	0	0	0	0	0	0	2
03	Witte, Colin	0-3	0-2	0-0	0	0	0	1	0	1	0	0	0	7
05	Sirk, Jake	0-0	0-0	0-0	0	1	1	1	0	0	2	0	0	2
10	Krill, Peter	0-0	0-0	0-0	0	0	0	0	0	0	0	0	0	1
14	Sovine, Joel	1-5	1-3	0-0	1	2	3	4	3	1	1	1	1	16
23	Delauder, Tyler	6-13	5-10	0-0	3	1	4	3	17	4	3	0	1	21
30	Spence, Patrick	0-1	0-1	0-0	0	0	0	3	0	0	0	0	0	8
33	Balentine, Robbie	0-1	0-1	0-0	0	1	1	0	0	0	0	0	0	4
34	Hartsel, Andrew	0-2	0-0	0-0	1	0	1	0	0	1	0	0	0	4
	Team				2	2	4							
	Totals	22-68	12-36	6-8	a	20	29	24	62	10	10	2	8	200

FG % 1st Half: 8-30 26.7% 2nd half: 14-38 36.8% Game: 22-68 32.4% Deadball 3FG % 1st Half: 5-16 31.3% 2nd half: 7-20 35.0% Game: 12-36 33.3% Rebounds FT% 1st Half: 6-6 10.00 2nd half: 0-2 0.0% Game: 6-8 75.0% 2,1

New Mexico 107 ● 2-0 Ex.

		Total	3-Ptr											
##	Player	FG-FG	A FG-FGA	FT-FTA	Off	Def	Tot	PF	TP	Α	TO	Blk	Stl	Min
00	HARDEMAN, A.J.	4-9	0-0	3-4	4	3	7	0	11	2	0	2	1	26
53	KIRK, Alex	2-3	0-0	0-1	2	3	5	1	4	0	3	1	2	15
03	DENNIS, Curtis	5-9	3-6	0-1	0	1	1	2	13	2	1	0	0	20
05	GARY, Dairese	4-5	2-2	5-9	1	5	6	1	15	4	1	0	4	21
23	McDONALD, Phillip	1-6	0-5	2-2	1	4	5	1	4	1	1	0	1	11
01	NEGEDU, Emmanuel	3-5	0-0	0-0	2	6	8	2	6	0	1	1	0	20
02	PEREZ, Chris	0-0	0-0	0-0	0	0	0	0	0	0	0	0	0	1
04	ADAMS, Chad	4-7	1-2	3-4	1	2	3	1	12	1	1	0	2	16
10	WILLIAMS, Kendall	2-6	0-1	4-4	0	4	4	0	8	3	0	0	0	21
13	FENTON, Jamal	7-9	1-3	8-8	0	0	0	1	23	4	3	0	5	19
21	SNELL, Tony	2-6	0-2	2-2	2	5	7	0	6	1	1	2	0	16
41	BAIRSTOW, Cameron	2-3	0-0	1-2	2	1	3	0	5	0	0	1	0	14
	Team				0	3	3							
	Totals	36-68	7-21	28-37	15	37	52	9	107	18	12	7	15	200

FG % 1st Half: 20-38 52.6% 2nd half: 16-30 53.3% Game: 36-68 52.9% Deadball 3FG % 1st Half: 4-11 36.4% 2nd half: 3-10 30.0% Game: 7-21 33.3% Rebounds FT% 1st Half: 3-17 75.5% 2nd half: 15-20 75.0% Game: 28-37 75.7% 5

Officials: David Hall, Larry Spaulding, Ronnie Hernandez Technical fouls: Manchester-None. New Mexico-None. Attendance: 14093

Score by periods	1st	2nd	Total		In	Off	2nd
Manchester	27	35	62	Points	Paint	T/O	Chano
New Mexico	57	50	107	MAN NM	16 48	33	14

Last FG - MAN 2nd-04:26, NM 2nd-04:01. Largest lead - MAN by 2 1st-18:04, NM by 45 2nd-00:49. Score tied - 2 times.

Score tied - 2 times. 5 2nd-00:49. Lead changed - 2 time

Gm,#2:New Menico 76 , Arizona State 62 Tues., Nov. 16 , 2010 * Alauquerque, N.M. * 15 , 239



Arizona State 62 • 0-1

			Total	3-Ptr	1 1 1 1 1 1 1 1 1 1 1 1 1 1 1 1 1 1 1 1			as .							
##	Player		FG-FGA	FG-FGA	FT-FTA	Off	Def	Tot	PF	TP	Α	TO	Blk	Stl	Min
30	Kuksiks, Rihards	f	2-6	1-5	0-0	1	1	2	1	5	1	3	0	1	19
23	Pateev, Ruslan	С	1-5	0-0	0-0	1	1	2	4	2	0	0	1	0	16
03	Abbott, Ty	g	2-9	1-5	3-4	0	2	2	2	8	3	5	2	0	32
10	McMillan, Jamelle	g	2-7	2-6	2-4	2	6	8	2	8	3	2	0	0	28
24	Lockett, Trent	g	9-12	0-0	4-7	5	3	8	3	22	1	2	1	0	34
00	Felix, Carrick		1-3	1-2	1-2	0	1	1	3	4	1	1	0	0	13
01	Hawkins, Corey		0-0	0-0	0-0	0	0	0	0	0	0	0	0	0	4
05	Cain, Kyle		4-8	0-0	0-0	2	5	7	1	8	1	0	0	1	24
15	Creekmur, Chanse		0-3	0-3	0-0	1	1	2	1	0	0	0	0	0	14
21	King, Keala		1-1	0-0	3-6	0	2	2	1	5	0	0	1	2	16
	Team					0	1	1							
	Totals		22-54	5-21	13-23	12	23	35	18	62	10	13	5	4	200

FG % 1st Half: 12-29 41.4% 2nd half: 10-25 40.0% Game: 22-54 40.7% 3FG % 1st Half: 1-9 11.1% 2nd half: 4-12 33.3% Game: 5-21 23.8% FT % 1st Half: 4-8 50.0% 2nd half: 9-15 60.0% Game: 13-23 56.5%

Deadball Rebounds 6.1

New Mexico 76 ● 2-0

			Total	3-Ptr		ooun	ds								
##	Player		FG-FGA	FG-FGA	FT-FTA	Off	Def	Tot	PF	TP	Α	TO	Blk	Stl	Min
00	HARDEMAN, A.J.	f	6-12	0-0	0-1	3	2	5	3	12	1	0	1	0	27
53	KIRK, Alex	С	1-2	1-2	0-0	1	4	5	3	3	0	0	2	0	16
03	DENNIS, Curtis	g	3-7	1-4	0-0	0	2	2	2	7	3	0	0	0	18
05	GARY, Dairese	g	6-8	1-3	5-6	0	2	2	4	18	5	6	0	1	33
10	WILLIAMS, Kendall	g	4-6	4-5	3-6	1	3	4	2	15	4	2	0	3	29
01	NEGEDU, Emmanuel		0-2	0-0	0-0	0	2	2	1	0	1	1	1	0	13
04	ADAMS, Chad		1-2	0-1	2-2	0	4	4	3	4	1	0	0	1	14
13	FENTON, Jamal		2-10	1-5	3-4	1	1	2	2	8	1	1	0	3	25
21	SNELL, Tony		2-5	1-4	0-0	2	2	4	1	5	1	1	1	0	19
41	BAIRSTOW, Cameron		1-2	0-0	2-2	1	0	1	0	4	0	0	0	0	6
	Team					0	2	2							
	Totals		26-56	9-24	15-21	9	24	33	21	76	17	11	5	8	200

FG % 1st Half: 12-28 42.9% 2nd half: 14-28 50.0% Game: 26-56 46.4% Deadba 3FG % 1st Half: 2-9 22.2% 2nd half: 7-15 46.7% Game: 9-24 37.5% Rebount FT% 1st Half: 9-10 90.0% 2nd half: 6-11 54.5% Game: 15-21 71.4% 3

Officials: Randy McCall, Bob Staffen, Larry Spaulding Technical fouls: Arizona State-Abbott, Ty. New Mexico-None. Attendance: 15239

Score by periods	1st	2nd	Total
Arizona State	29	33	62
New Mexico	35	41	76

Last FG - ASU 2nd-00:16, NM 2nd-01:26. Largest lead - ASU by 7 1st-15:20, NM by 20 2nd-02:07. | In Off 2nd Fast Points | Points | Points | Point | T/O | Chance Break Bench | ASU | 32 | 14 | 18 | 4 | 17 | NM | 32 | 22 | 10 | 8 | 21 |

Score tied - 1 time. Lead changed - 3 times.



Gm #3: California 89, New Mexico 64 Sat., Nov. 20, 2010 * Berneley, Calif. * 7, 158



New Mexico 64 ● 2-1

			Total	3-Ptr		Rel	ooun	ıds .							
##	Player		FG-FGA	FG-FGA	FT-FTA	Off	Def	Tot	PF	TP	Α	TO	Blk	Stl	Min
00	HARDEMAN, A.J.	f	0-4	0-0	0-0	3	3	6	5	0	1	1	0	0	17
53	KIRK, Alex	С	2-8	1-4	3-4	0	7	7	4	8	0	1	2	1	31
03	DENNIS, Curtis	g	0-1	0-1	2-2	0	1	1	3	2	0	1	0	1	13
05	GARY, Dairese	g	4-8	1-2	7-12	0	4	4	3	16	3	5	0	1	32
10	WILLIAMS, Kendall	g	4-9	2-4	2-2	1	1	2	0	12	2	4	0	0	23
01	NEGEDU, Emmanuel		1-3	0-1	0-0	1	2	3	4	2	1	3	1	2	15
04	ADAMS, Chad		0-2	0-0	2-4	1	2	3	3	2	1	0	0	0	12
13	FENTON, Jamal		5-8	3-4	1-2	0	3	3	0	14	1	2	0	0	29
21	SNELL, Tony		2-4	1-2	0-0	0	1	1	0	5	1	1	1	0	17
41	BAIRSTOW, Cameron		1-2	0-0	1-4	2	0	2	4	3	0	0	0	0	11
	Team					1	2	3							
	Totals		19-49	8-18	18-30	9	26	35	26	64	10	18	4	5	200

FG % 1st Half: 12-25 48.0% 2nd half: 7-24 29.2% Game: 19-49 38.8% Deadb 3FG % 1st Half: 6-11 54.5% 2nd half: 2-7 28.6% Game: 8-18 44.4% Rebour FT % 1st Half: 6-8 75.0% 2nd half: 12-22 54.5% Game: 18-30 60.0% 8

California 89 • 2-0

			Total	3-Ptr		Rel	ooun	ds							
##	Player		FG-FGA	FG-FGA	FT-FTA	Off	Def	Tot	PF	TP	Α	TO	Blk	Stl	Min
22	KAMP, Harper	f	9-17	1-2	6-6	4	2	6	3	25	1	2	0	0	33
10	SANDERS-FRISON, Mar	С	0-3	0-0	2-4	0	9	9	3	2	1	2	1	2	17
02	GUTIERREZ, Jorge	g	6-9	1-3	7-11	2	4	6	3	20	3	2	0	3	25
04	FRANKLIN, Gary	g	6-14	4-10	0-1	0	0	0	2	16	4	0	0	0	26
23	CRABBE, Allen	g	2-4	0-1	0-0	1	4	5	3	4	0	0	2	1	30
00	CARTER, Nigel		1-2	1-2	0-0	0	0	0	1	3	0	0	0	0	6
12	SMITH, Brandon		4-6	0-0	1-1	2	0	2	4	9	7	3	0	1	25
15	BAK, Bak		0-1	0-1	0-0	0	2	2	0	0	0	2	0	0	9
25	SOLOMON, Richard		4-4	0-0	0-3	1	3	4	3	8	2	0	1	0	19
31	MURRAY, Emerson		0-1	0-1	2-4	1	0	1	0	2	0	0	0	0	8
34	THURMAN, Robert		0-0	0-0	0-0	0	0	0	1	0	0	0	0	0	2
	Team					1	1	2							
	Totals		32-61	7-20	18-30	12	25	37	23	89	18	11	4	7	200

FG % 1st Half: 17-29 58.6% 2nd half: 15-32 46.9% Game: 32-61 52.5% Deadba 3FG % 1st Half: 2-7 28.6% 2nd half: 5-13 38.5% Game: 7-20 35.0% Rebount FT% 1st Half: 2-6 33.3% 2nd half: 16-24 66.7% Game: 18-30 60.0% 3

Officials: Mike Littlewood, Michael Irving, Scott Twardoski Technical fouls: New Mexico-None. California-None. Attendance: 7158

Score by periods	1st	2nd	Total
New Mexico	36	28	64
California	38	51	89

Last FG - NM 2nd-04:02, CAL 2nd-02:13. Largest lead - NM None, CAL by 28 2nd-02:13.

Points	In Paint	Off T/O	2nd Chance	Fast Break	Bench
			Chance	ьгеак	
NM	22	19	7	10	26
CAL	38	21	17	14	22

Score tied - 2 times. Lead changed - 0 times.



Gm #5:New Mexico 75, San Diego 48 Sun., Nov. 28, 2010 * Alguque que , N M. * 14, 681



San Diego 46 • 1-4

		lotal	3-Ptr		. Rei	ooun	ids							
##	Player	FG-FGA	FG-FGA	FT-FTA	Off	Def	Tot	PF	TP	Α	TO	Blk	Stl	Min
21	FULLER, Trevor f	1-6	0-0	1-2	1	2	3	1	3	0	2	1	0	25
32	RANCIFER, Ken f	7-13	3-6	2-2	3	4	7	2	19	1	1	0	0	27
34	MANRESA, Chris f	2-4	0-1	0-0	0	2	2	2	4	0	2	0	1	18
00	NORRIS, Darian	4-9	0-3	0-0	0	0	0	1	8	4	1	0	2	28
03	GINTY, Devin	1-6	0-5	0-0	0	3	3	4	2	1	2	0	0	31
02	WOOLPERT, Mitch	0-0	0-0	0-0	0	0	0	0	0	0	0	0	0	1
04	MILES, Cameron	0-4	0-1	0-0	0	3	3	1	0	1	3	0	0	17
10	MACKIE, Jordan	1-3	0-1	0-2	0	1	1	2	2	1	2	0	1	20
15	HARBOUR, Ryan	1-1	0-0	0-0	0	0	0	2	2	1	1	0	0	8
40	KRAMER, Dennis	0-3	0-1	0-0	1	3	4	0	0	1	1	0	0	15
42	GABRIEL, Chris	3-5	0-0	0-0	0	1	1	4	6	0	2	0	0	10
	Team				1	1	2							
	Totals	20-54	3-18	3-6	6	20	26	19	46	10	17	1	4	200

T-4-1 2 Dt-

FG % 1st Half: 8-26 30.8% 2nd half: 12-28 42.9% Game: 20-54 37.0% Dear 3FG % 1st Half: 2-10 20.0% 2nd half: 1-8 12.5% Game: 3-18 16.7% Rebox 6.7% 15 16.7% 15 16.7% Game: 3-18 16.7% Carbox 6.7% 15 16.7%

New Mexico 75 ● 4-1

		lotai	3-Ptr		. ĸe	ooun	ıas							
##	Player	FG-FGA	FG-FGA	FT-FTA	Off	Def	Tot	PF	TP	Α	TO	Blk	Stl	Min
00	HARDEMAN, A.J. f	4-6	0-0	2-5	1	2	3	1	10	1	3	2	2	25
53	KIRK, Alex	3-7	1-3	0-0	1	5	6	4	7	0	1	0	2	25
05	GARY, Dairese	2-4	2-3	2-2	0	2	2	1	8	5	0	0	1	28
10	WILLIAMS, Kendall	1-3	0-0	5-5	0	4	4	0	7	5	1	0	1	21
23	McDONALD, Phillip	3-7	1-3	4-5	1	2	3	1	11	1	1	0	2	21
01	NEGEDU, Emmanuel	0-3	0-0	1-2	2	5	7	2	1	0	2	0	0	12
02	PEREZ, Chris	1-1	0-0	0-0	0	0	0	0	2	0	0	0	0	1
03	DENNIS, Curtis	1-4	0-1	0-0	0	1	1	1	2	2	1	0	0	12
04	ADAMS, Chad	1-3	0-0	0-2	1	0	1	3	2	0	2	0	1	11
13	FENTON, Jamal	5-8	4-7	2-2	1	0	1	1	16	4	1	0	2	21
21	SNELL, Tony	0-0	0-0	0-0	0	1	1	0	0	0	0	0	0	8
41	BAIRSTOW, Cameron	4-4	0-0	1-1	1	2	3	0	9	0	2	1	1	15
	Team				1	4	5							
	Totals	25-50	8-17	17-24	9	28	37	14	75	18	14	3	12	200

FG % 1st Half: 11-21 52.4% 2nd half: 14-29 48.3% Game: 25-50 50.0% Dead 3FG % 1st Half: 2-7 28.6% 2nd half: 6-10 60.0% Game: 81.7 47.1% Rebox 6.00 (14.1%) Rebox 6.00

Officials: Scott Thornley, Kelly Self, Eric Curry Technical fouls: San Diego-None. New Mexico-None. Attendance: 14661

Score by periods	1st	2nd	Total
San Diego	18	28	46
New Mexico	32	43	75

Last FG - USD 2nd-00:33, NM 2nd-00:40. Largest lead - USD by 5 1st-18:48, NM by 34 2nd-03:11. | In Off 2nd Fast | Points | Paint T/O | Chance Break | Bench | USD | 28 | 8 | 4 | 8 | 10 | NM | 26 | 25 | 3 | 11 | 32 |

Score tied - 1 time. Lead changed - 3 times.



Gm #4: New Menico 78 , Northwood 56 Wed., Nov. 24 , 2010 * Albuquerque, N.M. * 14 ,542

Northwood 56 • 1-5

		Total	3-Ptr		Re	boun	ds							
##	Player	FG-FG	A FG-FGA	FT-FTA	Off	Def	Tot	PF	TP	Α	TO	Blk	Stl	Min
04	Bobby Lewis f	5-12	3-7	1-4	2	5	7	3	14	0	4	0	1	35
05	Darvin Ham f	3-7	0-3	0-0	2	4	6	5	6	0	3	0	0	23
01	Cameron Joyce	2-5	1-3	0-0	0	1	1	1	5	3	2	0	1	32
02	Booker Stoudmire	1-8	0-4	7-8	2	1	3	2	9	3	3	0	1	33
03	A. VanDierenDonck	2-8	1-6	2-2	0	2	2	5	7	0	4	0	0	22
10	T.J. McCutcheon	1-1	0-0	0-0	0	0	0	1	2	1	0	0	0	1
12	Joe Ruhlman	0-0	0-0	0-0	0	0	0	0	0	0	0	0	0	1
14	Matt Wittbrodt	0-2	0-1	0-0	0	1	1	0	0	1	1	0	0	7
20	Brandon Gouch	0-0	0-0	0-0	0	0	0	0	0	0	1	0	0	2
22	Will Bowles	1-2	0-0	0-0	0	0	0	2	2	1	2	0	2	10
24	Evan Walker	1-1	0-0	0-0	1	1	2	0	2	0	0	0	0	6
33	Bobby Gibson	2-3	0-0	1-2	1	1	2	1	5	0	0	0	1	13
44	Joe Powers	2-4	0-1	0-0	0	2	2	2	4	1	0	0	0	15
	Team				1	2	3							
	Totals	20 5	E 2E	11 16	0	20	20	22	56	10	20	_	6	200

FG % 1st Half: 8-27 29.6% 2nd half: 12-26 46.2% Game: 20-53 37.7% Deadball 3FG % 1st Half: 2-14 14.3% 2nd half: 3-11 27.3% Game: 5-25 20.0% Rebounds FT% 1st Half: 4-5 80.0% 2nd half: 3-11 67.1% Game: 11-16 68.8% 2

New Mexico 78 ● 3-1

			Total	3-Ptr		Reb	oun	ds							
##	Player		FG-FGA	FG-FGA	FT-FTA	Off	Def	Tot	PF	TP	Α	TO	Blk	Stl	Min
00	HARDEMAN, A.J.	f	4-5	0-0	2-2	1	1	2	1	10	1	3	0	0	18
53	KIRK, Alex	С	5-6	0-0	0-1	1	3	4	3	10	3	2	1	0	20
05	GARY, Dairese	g	4-6	1-3	3-5	0	3	3	1	12	6	2	0	5	32
10	WILLIAMS, Kendall	g	3-6	0-2	2-4	1	3	4	3	8	3	3	0	0	26
23	McDONALD, Phillip	g	5-15	3-10	0-0	1	5	6	3	13	1	0	1	1	20
01	NEGEDU, Emmanuel		2-2	0-0	2-7	1	3	4	2	6	1	0	0	0	12
03	DENNIS, Curtis		3-4	0-1	0-0	1	0	1	0	6	2	1	0	0	17
04	ADAMS, Chad		1-3	0-1	0-0	0	4	4	2	2	0	1	0	0	19
13	FENTON, Jamal		0-0	0-0	2-2	0	0	0	0	2	2	2	0	1	11
21	SNELL, Tony		0-1	0-0	0-0	0	1	1	2	0	1	1	0	1	15
41	BAIRSTOW, Cameron		4-4	0-0	1-2	1	1	2	1	9	1	0	2	1	10
	Team					0	2	2							
	Totals		31-52	4-17	12-23	7	26	33	18	78	21	15	4	9	200

FG % 1st Half: 16-28 57.1% 2nd half: 15-24 62.5% Game: 31-52 59.6% Deadball 3FG % 1st Half: 2-10 20.0% 2nd half: 2-7 28.6% Game: 4-17 23.5% Rebounds FT% 1st Half: 6-10 60.0% 2nd half: 6-13 46.2% Game: 12-23 52.2% 5,1

Officials: Winston Stith, Duane Allen, John Paul Guerrero Technical fouls: Northwood-None. New Mexico-None. Attendance: 14542

Score by periods	1st	2nd	Total
Northwood	22	34	56
	40	20	70
New Mexico	40	38	78

Last FG - NWC 2nd-00:15, NM 2nd-01:50. Largest lead - NWC None, NM by 24 2nd-18:07. Score tied - 0 times. Lead changed - 0 times.



Gm#6:New Mexico 74, Southern Illinois 59 Weo., Dec. 1, 2010 * Carbonoale, Ill. * 4, 531



New Mexico 74 ● 5-1

			Total	3-Ptr		Rel	ooun	ıds į							
##	Player		FG-FGA	FG-FGA	FT-FTA	Off	Def	Tot	PF	TP	Α	то	Blk	Stl	Min
00	HARDEMAN, A.J.	f	2-3	0-0	0-1	1	5	6	5	4	1	1	1	2	30
53	KIRK, Alex	С	2-3	1-1	0-0	1	1	2	5	5	0	0	0	0	15
05	GARY, Dairese	g	4-11	2-6	5-6	0	4	4	1	15	5	3	0	0	34
10	WILLIAMS, Kendall	g	3-6	2-2	1-2	0	2	2	2	9	4	3	0	3	22
23	McDONALD, Phillip	g	4-10	1-3	2-2	3	6	9	1	11	1	1	0	1	30
01	NEGEDU, Emmanuel		3-5	0-0	5-6	4	4	8	3	11	0	1	0	0	9
03	DENNIS, Curtis		0-1	0-0	0-2	1	0	1	0	0	0	0	0	0	3
04	ADAMS, Chad		2-3	0-0	0-0	0	0	0	1	4	0	0	0	0	10
13	FENTON, Jamal		3-9	1-4	3-4	0	0	0	1	10	5	4	0	1	23
21	SNELL, Tony		1-1	0-0	1-2	0	0	0	0	3	0	0	0	0	4
41	BAIRSTOW, Cameron		1-2	0-0	0-0	1	1	2	3	2	0	0	0	0	20
	Team					2	1	3							
	Totals		25-54	7-16	17-25	13	24	37	22	74	16	13	1	7	200

FG % 1st Half: 11-23 47.8% 2nd half: 14-31 45.2% Game: 25-54 46.3% Deadba 3FG % 1st Half: 3-9 33.3% 2nd half: 4-7 57.1% Game: 7-16 43.8% Rebound FT % 1st Half: 8-12 66.7% 2nd half: 9-13 69.2% Game: 17-25 68.0%

Southern Illinois 59 • 3-4

			Total	3-Ptr		Rel	ooun	ds							
##	Player		FG-FGA	FG-FGA	FT-FTA	Off	Def	Tot	PF	TP	Α	TO	Blk	Stl	Min
30	Carlton Fay	f	4-14	0-7	2-2	1	1	2	2	10	0	3	0	0	29
21	Gene Teague	С	1-4	0-0	1-4	1	5	6	2	3	1	2	1	0	28
03	Mykel Cleveland	g	0-0	0-0	0-0	0	0	0	4	0	0	1	0	0	1
23	Justin Bocot	g	1-4	0-2	0-0	1	0	1	1	2	1	2	0	2	15
34	John Freeman	g	2-3	0-1	0-0	3	2	5	1	4	5	1	0	1	26
00	Mamadou Seck		1-5	0-0	8-12	2	2	4	1	10	0	0	0	1	25
02	Kendal Brown-Surles		4-9	2-4	0-0	1	4	5	3	10	8	1	0	1	32
11	Troy Long		4-10	3-6	2-2	1	2	3	2	13	0	2	0	0	21
15	Jack Crowder		2-4	1-2	0-0	1	1	2	2	5	0	3	1	0	19
44	Davante Drinkard		1-1	0-0	0-0	0	0	0	3	2	0	0	0	0	4
	Team					2	2	4							
	Totals		20-54	6-22	13-20	13	19	32	21	59	15	15	2	5	200

FG % 1st Half: 11-28 39.3% 2nd half: 9-26 34.6% Game: 20-54 37.0% Deadball 3FG % 1st Half: 3-11 27.3% 2nd half: 3-11 27.3% Game: 6-22 7.3% Rebound: Ff % 1st Half: 5-6 83.3% 2nd half: 8-14 57.1% Game: 13-20 65.0% 4

Officials: David Hall, John Higgins, Tom O'Neill Technical fouls: New Mexico-None. Southern Illinois-None. Attendance: 4531

Score by periods	1st	2nd	Total
New Mexico	33	41	74
Southern Illinois	30	29	59

Last FG - NM 2nd-03:57, SIU 2nd-07:34. Largest lead - NM by 18 2nd-09:15, SIU by 2 1st-19:07.
 Points
 Paint
 T/O
 Chance
 Break
 Bench

 NM
 28
 21
 9
 0
 30

 SIU
 16
 10
 13
 4
 40

Score tied - 5 times. Lead changed - 5 times.





New Mexico 84 ● 6-1

			Total	3-Ptr		Reb	our	ıds							
##	Player		FG-FGA	FG-FGA	FT-FTA	Off	Def	Tot	PF	TP	Α	TO	Blk	Stl	Min
00	HARDEMAN, A.J.	f	4-5	0-0	2-2	1	0	1	5	10	1	2	1	0	29
53	KIRK, Alex	С	3-6	0-2	1-2	1	5	6	2	7	3	3	1	0	22
05	GARY, Dairese	g	4-9	0-2	11-14	1	4	5	3	19	5	4	0	4	40
10	WILLIAMS, Kendall	g	4-8	3-5	7-8	1	5	6	2	18	4	2	1	2	40
23	McDONALD, Phillip	g	6-12	4-9	2-6	3	7	10	4	18	1	3	2	1	37
01	NEGEDU, Emmanuel		0-0	0-0	1-3	1	5	6	3	1	0	2	3	0	23
03	DENNIS, Curtis		0-0	0-0	0-0	0	0	0	0	0	0	0	0	0	1
04	ADAMS, Chad		1-1	0-0	0-0	0	2	2	2	2	1	2	0	0	9
13	FENTON, Jamal		0-2	0-2	0-0	0	0	0	0	0	2	0	0	0	7
21	SNELL, Tony		2-5	2-4	1-2	2	0	2	2	7	1	0	0	0	10
41	BAIRSTOW, Cameron		1-2	0-0	0-0	0	1	1	2	2	0	2	0	0	7
	Team					0	1	1							
	Totals		25-50	9-24	25-37	10	30	40	25	84	18	20	8	7	225

FG % 1st Half: 16-32 50.0% 2nd half: 7-16 43.8% OT: 2-2 100.0 Game: 25-50 50.0% Deadball 3FG % 1st Half: 5-15 33.3% 2nd half: 2-7 28.6% OT: 2-2 100.0 Game: 9-24 37.5% Rebounds FT % 1st Half: 5-8 62.5% 2nd half: 15-19 78.9% OT: 5-10 50.0% Game: 25-37 67.6% 7

New Mexico State 78 ● 2-6

Ne	w mexico state 76 • 2-0													
		Total	3-Ptr		Reb	our	ds .							
##	Player	FG-FGA	FG-FGA	FT-FTA	Off	Def	Tot	PF	TP	Α	TO	Blk	Stl	Min
33	Gillenwater, Troy f	8-29	3-11	13-15	4	2	6	3	32	0	4	0	0	38
45	Watson, Tyrone f	1-2	0-1	4-6	7	7	14	3	6	2	2	0	2	34
15	Nephawe, Tshilidzi	0-3	0-0	0-0	2	1	3	5	0	0	0	0	0	9
01	Kabongo, Christian	2-12	0-2	2-4	1	0	1	5	6	2	3	0	2	26
13	Laroche, Hernst	5-12	1-4	2-2	1	2	3	5	13	2	3	0	2	27
10	Sy, Bandja	1-2	0-1	3-4	1	2	3	2	5	0	0	1	0	14
25	Dixon, Renaldo	2-4	0-0	0-0	5	1	6	3	4	1	0	1	1	29
34	Castillo, Gordo	4-10	1-7	2-2	2	1	3	1	11	0	1	0	1	35
35	West, B.J.	0-0	0-0	1-2	0	3	3	1	1	0	0	1	0	13
	Team				2	1	3							
	Totals	23-74	5-26	27-35	25	20	45	28	78	7	13	3	8	225

FG % 1st Half: 10-27 37.0% 2nd half: 12-37 32.4% OT: 1-10 10.0% Game: 23-74 31.1% Deadball 3FG % 1st Half: 2-9 22.2% 2nd half: 3-10 30.0% OT: 0-7 0.0% Game: 5-26 19.2% Rebounds FT % 1st Half: 15-17 88.2% 2nd half: 9-14 64.3% OT: 3-4 75.0% Game: 27-35 77.1% 4

Officials: Mike Reed, Larry Spaulding, Mike Scyphers Technical fouls: New Mexico-None. New Mexico State-None. Attendance: 8205

Score by periods	1st	2nd	ОТ	Total
New Mexico	42	31	11	84
New Mexico State	37	36	5	78

Last FG - NM OT-01:53, NMSTATE OT-02:26. Largest lead - NM by 17 1st-09:26, NMSTATE by 1 2nd-03:48.

	In	Off	2nd	Fast	
Points	Paint	T/O	Chance	Break	Bench
NM	26	17	8	0	12
NMSTAT	20	24	23	4	21

New Mexico State 62 • 2-7

		lotai	3-Ptr		Ret	ooun	ıas							
##	Player	FG-FGA	FG-FGA	FT-FTA	Off	Def	Tot	PF	TP	Α	TO	Blk	Stl	Min
33	Gillenwater, Troy f	1-4	1-3	0-0	0	0	0	0	3	0	0	0	0	8
45	Watson, Tyrone f	0-3	0-1	0-0	0	2	2	2	0	0	0	0	2	29
32	Rahman, Hamidu c	4-8	0-0	6-10	6	11	17	2	14	0	5	2	0	32
01	Kabongo, Christian g	7-15	1-5	6-9	0	3	3	2	21	3	2	1	1	31
13	Laroche, Hernst g	3-8	1-2	4-5	1	1	2	2	11	6	2	0	2	34
10	Sy, Bandja	0-2	0-1	0-0	0	0	0	1	0	1	1	0	1	8
15	Nephawe, Tshilidzi	0-0	0-0	2-2	0	0	0	5	2	0	1	0	1	8
25	Dixon, Renaldo	1-1	0-0	0-0	0	2	2	1	2	0	0	0	1	17
34	Castillo, Gordo	2-9	2-8	3-4	0	2	2	2	9	2	1	0	0	33
	Team				0	3	3							
	Totals	18-50	5-20	21-30	7	24	31	17	62	12	12	3	8	200

FG % 1st Half: 12-26 46.2% 2nd half: 6-24 25.0% Game: 18-50 36.0% 3FG % 1st Half: 3-9 33.3% 2nd half: 2-11 18.2% Game: 5-20 25.0% FT % 1st Half: 9-14 64.3% 2nd half: 12-16 75.0% Game: 21-30 70.0%

T-1-1 2 Dt-

New Mexico 78 • 7-1

			Total	3-PLF		Rei	Dour	ius							
##	Player		FG-FGA	FG-FGA	FT-FTA	Off	Def	Tot	PF	TP	Α	TO	Blk	Stl	Min
00	HARDEMAN, A.J.	f	5-10	0-0	0-0	2	2	4	3	10	1	0	1	0	24
53	KIRK, Alex	С	1-3	0-1	0-2	1	1	2	4	2	0	1	0	2	9
05	GARY, Dairese	g	6-11	1-4	3-6	0	4	4	1	16	8	2	0	2	33
10	WILLIAMS, Kendall	g	5-10	2-4	3-4	0	4	4	2	15	3	2	0	1	26
23	McDONALD, Phillip	g	4-9	0-5	2-2	5	1	6	3	10	1	3	1	0	28
01	NEGEDU, Emmanuel		2-3	0-0	5-9	1	9	10	0	9	1	0	0	1	18
03	DENNIS, Curtis		0-0	0-0	0-0	0	0	0	0	0	0	1	0	0	1
04	ADAMS, Chad		1-1	0-0	0-0	0	1	1	0	2	0	0	0	0	3
13	FENTON, Jamal		2-6	1-4	0-1	1	1	2	4	5	1	2	0	2	19
21	SNELL, Tony		1-3	1-3	0-0	0	1	1	0	3	0	0	0	0	12
41	BAIRSTOW, Cameron		3-7	0-0	0-0	4	3	7	3	6	0	1	0	1	27
	Team					4	3	7	1						
	Totals		30-63	5-21	13-24	18	30	48	21	78	15	12	2	9	200

FG % 1st Half: 16-34 47.1% 2nd half: 14-29 48.3% Game: 30-63 47.6% 3FG % 1st Half: 3-11 27.3% 2nd half: 2-10 20.0% Game: 5-21 23.8% FT % 1st Half: 6-11 54.5% 2nd half: 7-13 53.8% Game: 13-24 54.5% Deadball

Officials: Randy McCall, Bob Staffen, Mike Littlewood Technical fouls: New Mexico State-None. New Mexico-TEAM. Attendance: 15330

Score by periods	1:	st	2nd	Total
New Mexico State	3	6	26	62
New Mexico	4	1	37	78

Last FG - NMSTATE 2nd-03:15, NM 2nd-02:29. Largest lead - NMSTATE by 4 1st-15:23, NM by 21 2nd-03:36.

Score tied - 4 times. Lead changed - 6 times.



Gm#9:New Mexico 91, Longwood 54 FRI., DEC. 17, 2010 * ALBUQUERQUE, N.M. * 14, 144



Total 3-Ptr

Gm#10:New Mexico 84., The Ciraner 58 Sun., Dec. 19, 2010 * Albuquerque, 11.111. * 14, 640



The Citadel 58 • 3-7 Longwood 54 ● 3-9

		iotai	3=PU		Ker	ouii	ius .							
##	Player	FG-FGA	FG-FGA	FT-FTA	Off	Def	Tot	PF	TP	Α	TO	Blk	Stl	Min
33	van der Kooij, Jan f	2-3	2-3	0-0	1	3	4	3	6	0	2	0	0	25
04	Carter, Antwan c	6-12	0-0	5-7	2	6	8	4	17	0	3	0	0	36
02	Washington, Martiz g	3-8	3-7	2-2	0	0	0	1	11	2	1	0	1	30
20	Mitchell, Aaron g	1-6	0-2	0-0	0	1	1	2	2	6	5	0	0	34
25	Neil, Durann g	0-5	0-1	0-1	0	1	1	2	0	3	1	0	1	22
01	Bowman, Jeremiah	4-6	1-1	1-2	0	1	1	3	10	2	3	0	0	25
10	Shockley, Stephen	1-1	1-1	0-0	0	2	2	0	3	0	0	0	0	2
11	Gee II, Earl	0-0	0-0	0-0	0	0	0	1	0	0	2	0	0	3
13	Robinson, David	0-1	0-1	0-0	0	0	0	1	0	1	1	0	0	4
21	Parker, Mark	1-2	1-2	0-0	1	1	2	0	3	0	2	0	1	10
22	Dublin, Jeylani	1-2	0-0	0-0	0	0	0	5	2	0	0	0	0	4
44	Havenstein, Jeff	0-0	0-0	0-0	0	0	0	0	0	0	0	0	0	5
	Team				0	4	4							
	Totals	19-46	8-18	8-12	4	19	23	22	54	14	20	0	3	200

New Mexico 91 • 8-1

			Total	3-Ptr		Reb	ooun	ıds							
##	Player		FG-FGA	FG-FGA	FT-FTA	Off	Def	Tot	PF	TP	Α	TO	Blk	Stl	Min
00	HARDEMAN, A.J.	f	2-4	0-0	6-11	0	0	0	2	10	0	2	0	0	20
53	KIRK, Alex	С	2-6	0-0	1-2	2	4	6	3	5	0	1	0	0	14
05	GARY, Dairese	g	3-6	1-2	0-0	0	2	2	4	7	8	1	0	1	28
10	WILLIAMS, Kendall	g	7-8	3-3	3-5	0	1	1	0	20	6	0	0	3	28
23	McDONALD, Phillip	g	4-11	2-7	2-2	1	4	5	1	12	0	0	0	1	19
01	NEGEDU, Emmanuel		2-3	0-0	2-2	3	5	8	2	6	0	0	1	0	20
02	PEREZ, Chris		0-2	0-0	0-0	0	1	1	0	0	1	0	0	0	4
03	DENNIS, Curtis		0-1	0-1	0-0	0	0	0	1	0	0	0	0	1	4
04	ADAMS, Chad		7-9	0-0	1-1	2	0	2	0	15	1	1	0	2	16
13	FENTON, Jamal		3-7	1-1	4-4	0	3	3	2	11	2	0	0	2	19
21	SNELL, Tony		1-5	0-2	1-2	3	2	5	0	3	1	0	0	0	13
41	BAIRSTOW, Cameron		1-2	0-0	0-0	4	2	6	2	2	0	1	0	0	15
	Team					1	2	3							
	Totals		32-64	7-16	20-29	16	26	42	17	91	19	6	1	10	200

FG % 1st Half: 13-28 46.4% 2nd half: 19-36 52.8% Game: 32-64 50.0% 3FG % 1st Half: 3-9 33.3% 2nd half: 4-7 57.1% Game: 7-16 43.8% FT % 1st Half: 10-17 58.8% 2nd half: 10-12 83.3% Game: 20-29 69.0% Deadball Rebounds

Officials: David Hall, Eric Curry, Brad Ferrie Technical fouls: Longwood-None. New Mexico-None. Attendance: 14144

Score by periods	1st	2nd	Total
Longwood	29	25	54
New Mexico	39	52	91

		Total	3-Ptr		Rel	ooun	ds							
##	Player	FG-FGA	FG-FGA	FT-FTA	Off	Def	Tot	PF	TP	Α	TO	Blk	Stl	Min
21	STREETER, Bryan f	0-3	0-1	0-2	0	3	3	3	0	1	0	0	0	20
24	DAHN, Austin f	4-8	3-6	4-4	0	1	1	1	15	0	1	1	0	25
31	GROSELLE, Mike c	5-10	0-0	4-6	2	3	5	4	14	1	1	0	0	26
15	URBANUS, Zach g	2-5	1-1	0-0	0	1	1	2	5	0	2	0	1	27
22	WELLS, Cameron g	3-10	0-0	2-2	0	1	1	2	8	3	4	0	0	26
03	MORABBI, Cosmo	1-4	0-1	0-0	0	1	1	1	2	4	1	0	0	13
04	REYNOLDS, John	0-0	0-0	0-0	0	0	0	0	0	0	0	0	0	1
11	WRIGHT, DeVontae	1-1	0-0	0-0	1	2	3	1	2	2	2	0	0	13
12	DEJWOREK, Mike	1-2	0-1	1-2	0	2	2	1	3	0	0	0	0	11
20	SMITH, Barry	0-0	0-0	0-0	0	1	1	1	0	0	1	0	0	2
30	PANDAK, Philip	0-0	0-0	0-0	0	0	0	0	0	1	0	0	0	2
33	EYKYN, Daniel	1-1	1-1	0-0	1	1	2	0	3	1	0	0	1	10
34	HOLSTON, Bo	1-1	0-0	0-0	0	0	0	2	2	0	1	0	0	8
45	CLARK, Matt	1-2	0-0	2-2	0	1	1	3	4	0	0	0	0	16
	Team				2	3	5							
	Totals	20-47	5-11	13-18	6	20	26	21	58	13	13	1	2	200

FG % 1st Half: 9-25 36.0% 2nd half: 11-22 50.0% Game: 20-47 42.6% 3FG % 1st Half: 4-8 50.0% 2nd half: 1-3 33.3% Game: 5-11 45.5% FT% 1st Half: 10-14 71.4% 2nd half: 3-4 75.0% Game: 13-18 72.6%

New Mexico 84 ● 9-1

			Total	3-Ptr		Rel	oun	ds							
##	Player		FG-FGA	FG-FGA	FT-FTA	Off	Def	Tot	PF	TP	Α	TO	Blk	Stl	Min
00	HARDEMAN, A.J.	f	6-7	0-0	0-0	1	4	5	2	12	1	1	0	0	23
53	KIRK, Alex	С	3-4	0-1	0-0	1	3	4	2	6	0	1	3	0	18
05	GARY, Dairese	g	1-6	0-2	3-4	1	1	2	2	5	7	0	0	0	21
10	WILLIAMS, Kendall	g	1-2	0-0	7-10	0	2	2	0	9	8	1	0	3	29
23	McDONALD, Phillip	g	7-14	3-8	0-0	4	2	6	2	17	0	0	0	1	21
01	NEGEDU, Emmanuel		1-1	0-0	1-1	0	0	0	0	3	1	0	1	0	6
02	PEREZ, Chris		0-0	0-0	0-0	0	0	0	0	0	0	0	0	0	1
03	DENNIS, Curtis		0-1	0-1	0-0	0	0	0	0	0	0	0	0	0	2
04	ADAMS, Chad		3-3	3-3	2-2	0	3	3	0	11	2	1	1	0	15
13	FENTON, Jamal		1-6	0-1	0-1	0	2	2	1	2	3	1	0	0	18
21	SNELL, Tony		2-5	0-2	0-0	0	0	0	1	4	2	2	0	0	14
32	GORDON, Drew		3-7	0-0	5-6	2	1	3	3	11	0	1	1	1	20
41	BAIRSTOW, Cameron		1-1	0-0	2-2	2	0	2	1	4	0	0	0	0	12
	Team					1	5	6							
	Totals		29-57	6-18	20-26	12	23	35	14	84	24	8	6	5	200

FG % 1st Half: 16-33 48.5% 2nd half: 13-24 54.2% Game: 29-57 50.9% 3FG % 1st Half: 2-7 28.6% 2nd half: 4-11 36.4% Game: 6-18 33.3% FT % 1st Half: 8-12 66.7% 2nd half: 12-14 85.7% Game: 20-26 76.9%

Officials: Gerry Pollard, Rick Randall, Ruben Ramos Technical fouls: The Citadel-None. New Mexico-None. Attendance: 14640

Score by periods	1st	2nd	Total
The Citadel	32	26	58
New Mexico	42	42	84

Last FG - CIT 2nd-01:00, NM 2nd-02:19. Largest lead - CIT by 3 1st-09:30. NM by 33 2nd-02:19.



Gm #11: New Mexico 89 , Colonado 76 Wed., Dec. 22 , 2010 * Las Vegas, Nev. * 2 , 867







Colorado 76 • 7-4

-	101au0 / 0 ¥ /-4														
			Total	3-Ptr		Rel	ooun	ds							
##	Player		FG-FGA	FG-FGA	FT-FTA	Off	Def	Tot	PF	TP	Α	TO	Blk	Stl	Min
05	Relphorde, Marcus	f	4-10	1-5	4-7	1	1	2	4	13	3	3	0	0	28
33	Dufault, Austin	С	1-1	0-0	0-0	0	1	1	4	2	0	0	0	1	20
01	Tomlinson, Nate	g	1-4	0-3	0-0	0	2	2	5	2	3	1	0	0	15
10	Burks, Alec	g	7-14	0-2	11-13	0	1	1	1	25	1	2	0	1	35
11	Higgins, Cory	g	4-13	0-4	2-2	1	2	3	4	10	0	2	1	0	33
02	Sharpe, Shannon		3-3	1-1	0-0	0	0	0	0	7	2	0	0	0	11
21	Roberson, Andre		3-5	1-3	0-0	4	4	8	3	7	0	3	1	2	26
24	Knutson, Levi		4-8	2-4	0-0	1	1	2	4	10	0	1	0	2	30
32	Mills, Ben		0-0	0-0	0-0	0	0	0	0	0	0	0	0	0	2
	Team					4	0	4							
	Totals		27-58	5-22	17-22	11	12	23	25	76	9	12	2	6	200

FG % 1st Half: 11-27 40.7% 2nd half: 16-31 51.6% Game: 27-58 46.6% Deadbi 3FG % 1st Half: 3-10 30.0% 2nd half: 2-12 16.7% Game: 5-22 22.7% Rebount FT % 1st Half: 8-10 80.0% 2nd half: 9-12 75.0% Game: 17-22 77.3% 0

New Mexico 89 • 10-1

			Total	J-FU		. IVE	Jour	ius .							
##	Player		FG-FGA	FG-FGA	FT-FTA	Off	Def	Tot	PF	TP	Α	TO	Blk	Stl	Min
00	HARDEMAN, A.J.	f	3-4	0-0	3-3	1	2	3	4	9	0	3	0	0	16
53	KIRK, Alex	С	2-4	1-1	1-2	2	8	10	1	6	0	1	0	0	22
05	GARY, Dairese	g	4-7	0-0	10-10	1	2	3	2	18	4	2	0	2	33
10	WILLIAMS, Kendall	g	5-7	1-3	7-8	0	3	3	3	18	11	3	0	3	30
23	McDONALD, Phillip	g	6-10	2-5	0-0	1	1	2	2	14	2	2	0	0	30
04	ADAMS, Chad		1-1	0-0	0-0	0	0	0	2	2	0	0	0	1	8
13	FENTON, Jamal		2-3	0-1	1-3	0	1	1	0	5	2	1	0	0	15
21	SNELL, Tony		3-5	1-2	0-0	0	0	0	1	7	0	1	0	0	15
32	GORDON, Drew		4-8	0-0	2-2	1	6	7	4	10	0	5	0	0	20
41	BAIRSTOW, Cameron		0-0	0-0	0-0	0	2	2	2	0	0	0	0	0	11
	Team					3	1	4							
	Totals		30-49	5-12	24-28	9	26	35	21	89	19	18	0	6	200

FG % 1st Half: 15-23 65.2% 2nd half: 15-26 57.7% Game: 30-49 61.2% Deadba 3FG % 1st Half: 5-10 50.0% 2nd half: 0-2 0.0% Game: 5-12 41.7% Rebount FT % 1st Half: 6-7 85.7% 2nd half: 18-21 85.7% Game: 24-28 85.7% 0

Officials: T. Nester, W. Humes, L. Andrakakos Technical fouls: Colorado-None. New Mexico-None. Attendance: 2867

Score by periods	1s	t 2nd	Total
Colorado	33	3 43	76
New Mexico	41	48	89

Last FG - COL 2nd-00:29, NM 2nd-02:18. Largest lead - COL None, NM by 13 2nd-00:40.



Score tied - 0 times. Lead changed - 0 times.

Gm#13:New Menico 61, Tenas Tech 60 Web., Dec. 29, 2010* Lubboch, Tenas* 9, 585



Official Basketball Box Score -- Game Totals -- Final Statistics New Mexico vs Texas Tech 12-29-10 7:00 p.m. at Lubbock, Texas (United Spirit Arena)



New Mexico 61 ● 11-2

			Total	3-Ptr		Rel	ooun	ids							
##	Player		FG-FGA	FG-FGA	FT-FTA	Off	Def	Tot	PF	TP	Α	TO	Blk	Stl	Min
00	HARDEMAN, A.J.	f	3-6	0-0	1-2	2	1	3	2	7	0	1	2	1	24
53	KIRK, Alex	С	3-5	0-0	4-4	2	0	2	5	10	1	0	0	0	24
05	GARY, Dairese	g	2-5	1-2	3-6	1	2	3	4	8	1	5	0	1	27
21	SNELL, Tony	g	1-3	1-1	4-4	0	1	1	0	7	0	0	0	0	20
23	McDONALD, Phillip	g	5-8	2-3	0-0	1	2	3	3	12	0	2	0	0	24
04	ADAMS, Chad		0-0	0-0	0-0	0	0	0	1	0	0	1	0	0	4
10	WILLIAMS, Kendall		2-6	0-0	4-6	0	2	2	1	8	3	0	0	1	29
13	FENTON, Jamal		1-3	0-2	2-2	0	3	3	2	4	2	2	0	0	17
32	Gordon, Drew		2-8	0-0	1-3	3	8	11	3	5	0	1	0	0	23
41	BAIRSTOW, Cameron		0-1	0-0	0-0	0	0	0	2	0	0	0	0	0	8
	Team					1	3	4							
	Totals		19-45	4-8	19-27	10	22	32	23	61	7	12	2	3	200

FG % 1st Half: 7-25 28.0% 2nd half: 12-20 60.0% Game: 19-45 42.2% De 3FG % 1st Half: 2-4 50.0% Cand half: 2-4 50.0% Game: 4-8 50.0% Ret FT % 1st Half: 11-15 73.3% 2nd half: 8-12 66.7% Game: 19-27 70.4%

Texas Tech 60 ● 6-7

			Total	3-Ptr		Reb	ooun	ids .							
##	Player		FG-FGA	FG-FGA	FT-FTA	Off	Def	Tot	PF	TP	Α	TO	Blk	Stl	Min
05	Roberts, D'walyn	f	2-5	0-0	0-0	3	3	6	2	4	1	1	3	0	36
32	Singletary, Mike	f	6-12	1-3	5-9	0	4	4	4	18	4	5	0	0	37
31	Cooper, Paul	С	5-5	0-0	2-5	0	3	3	3	12	1	0	1	0	24
01	Reese, Brad	g	5-9	1-2	0-0	1	2	3	3	11	2	4	0	1	36
25	Tairu, David	g	5-12	3-7	0-2	0	1	1	4	13	2	0	0	0	38
03	Willis, Javarez		0-0	0-0	0-0	0	1	1	0	0	0	2	0	0	3
10	Dunn, Wally		0-1	0-1	0-0	0	0	0	1	0	0	0	0	0	4
13	Outler, Jamel		0-1	0-0	0-0	0	0	0	1	0	0	0	0	0	2
15	Lewandowski, Robert		1-2	0-0	0-0	0	0	0	4	2	0	1	1	0	14
30	Crockett, Jaye		0-0	0-0	0-0	0	1	1	0	0	0	1	1	0	6
	Team					1	2	3							
	Totals		24-47	5-13	7-16	5	17	22	22	60	10	14	6	1	200

FG % 1st Half: 14-24 58.3% 2nd half: 10-23 43.5% Game: 24-47 51.1% Deadball 3FG % 1st Half: 4-7 57.1% 2nd half: 1-6 16.7% Game: 51.3 88.5% Rebounds FT % 1st Half: 1-3 33.3% 2nd half: 6-13 46.5% Game: 5-13 68.5% S

Officials: Rick Hartzell, Brad Ferrie, K.C. Ely Technical fouls: New Mexico-None. Texas Tech-None. Attendance: 9585

Score by periods	1st	2nd	Total
New Mexico	27	34	61
Texas Tech	33	27	60

Last FG - NM 2nd-01:45, TT 2nd-00:41.

Score tied - 1 time.



Gm #12:Normenn Iowa 66, New Menico 60 Tuuns., Dec. 23, 2010 * Los Vegas, Nev. * 3, 725



Official Basketball Box Score -- Game Totals -- Final Statistics New Mexico vs Northern Iowa 12-23-10 7:00 pm at Orleans Arena Las Vegas, Nv

New Mexico 60 ● 10-2

			Total	3-PLF		Rei	oouri	us							
##	Player		FG-FGA	FG-FGA	FT-FTA	Off	Def	Tot	PF	TP	Α	TO	Blk	Stl	Min
00	HARDEMAN, A.J.	f	8-15	0-0	0-0	5	2	7	5	16	1	0	0	0	25
53	KIRK, Alex	С	2-2	0-0	0-0	0	3	3	2	4	0	2	1	0	18
05	GARY, Dairese	g	4-11	0-1	6-7	1	5	6	1	14	3	6	0	1	39
10	WILLIAMS, Kendall	g	4-7	3-4	0-0	0	4	4	1	11	3	3	1	1	37
23	McDONALD, Phillip	g	0-3	0-3	2-4	2	1	3	3	2	0	1	0	0	19
04	ADAMS, Chad		1-2	0-0	0-0	1	2	3		2	0	1	0	0	11
13	FENTON, Jamal		2-4	1-3	0-0	1	1	2	0	5	4	1	0	1	19
21	SNELL, Tony		0-1	0-0	0-0	0	1	1	1	0	0	0	0	0	8
32	GORDON, Drew		3-10	0-0	0-0	0	2	2	5	6	0	0	0	1	23
41	BAIRSTOW, Cameron		0-0	0-0	0-0	0	0	0	0	0	0	0	0	0	1
	Team					1	1	2							
	Totals		24-55	4-11	8-11	11	22	33	20	60	11	14	2	4	200

FG % 1st Half: 13-31 41.9% 2nd half: 11-24 45.8% Game: 24-55 43.6% Deadball 3FG % 1st Half: 3-6 50.0% 2nd half: 1-5 20.0% Game: 411 36.4% Rebounds FT% 1st Half: 2-2 10.00 2nd half: 6-9 66.7% Game: 8-11 72.7% 1

Northern Iowa 66 • 9-3

		Lotal	3-Ptr		Re	bour	ıds							
##	Player	FG-FGA	FG-FGA	FT-FTA	Off	Def	Tot	PF	TP	Α	TO	Blk	Stl	Min
11	Ahelegbe, Kwadzo f	2-13	0-3	0-0	1	2	3	2	4	4	2	0	0	30
32	O'Rear, Lucas c	0-0	0-0	2-6	0	4	4	3	2	1	1	0	1	25
13	Moran, Johnny g	3-8	2-5	0-0	1	2	3	1	8	3	2	0	0	34
20	Koch, Jake g	3-6	1-4	9-9	1	6	7	2	16	2	2	1	1	29
52	James, Anthony g	8-11	3-4	4-6	1	3	4	2	23	0	1	0	3	30
04	Rank, Chip	2-3	2-2	0-0	2	3	5	2	6	0	0	0	0	18
21	Morrison, Matt	0-2	0-2	0-0	0	0	0	0	0	1	0	0	0	4
23	Sonnen, Marc	2-3	1-2	0-0	0	0	0	3	5	1	1	0	0	23
33	Pehl, Austin	1-1	0-0	0-0	0	0	0	2	2	0	1	0	0	7
	Team				0	2	2							
	Totals	21-47	9-22	15-21	6	22	28	17	66	12	10	1	5	200

FG % 1st Half: 12-28 42.9% 2nd half: 9-19 47.4% Game: 21-47 44.7% Deadball 3FG % 1st Half: 4-14 28.6% 2nd half: 5-8 62.5% Game: 9-22 40.9% Rebounds FT % 1st Half: 6-7 85.7% 2nd half: 9-14 64.3% Game: 15-21 71.4% 4

Officials: Tim Nestor, William Humes, Tim Comer Technical fouls: New Mexico-None. Northern Iowa-None. Attendance: 3725

Score by periods	1st	2nd	Total
New Mexico	31	29	60
Northern Iowa	34	32	66

Last FG - NM 2nd-01:26, UNI 2nd-04:14. Laroest lead - NM by 2 1st-19:42, UNI by 13 1st-05:12. | In Off 2nd Fast | Points | Paint T/O | Chance | Break | Benn NM | 30 | 4 | 12 | 0 | 13 | UNI | 8 | 21 | 6 | 2 | 13 |

Score tied - 3 times.

Gm#14:Davron 76, New Menico (73 (2 01) Sar., Jan. 1,2011* Davron, Onio * Arr.



Official Basketball Box Score - Game Totals -- Final Statistics

New Mexico vs Dayton
01/01/11 2:00 PM ET at UD Arena (Dayton, OH)



New Mexico 73 • 11-3

	W MCXICO 75 TIL 5															
			Total	3-Ptr		Rel	ooun	ds .								
##	Player		FG-FGA	FG-FGA	FT-FTA	Off	Def	Tot	PF	TP	Α	TO	Blk	Stl	Min	
00	HARDEMAN, A.J.	f	3-4	0-0	2-2	0	5	5	4	8	0	3	0	0	32	
53	KIRK, Alex	f	3-7	1-3	0-0	1	7	8	4	7	1	0	0	0	23	
05	GARY, Dairese	g	6-10	0-1	7-8	1	4	5	2	19	8	1	1	2	47	
10	WILLIAMS, Kendall	g	4-10	1-4	5-11	1	4	5	3	14	2	2	0	1	41	
23	McDONALD, Phillip	g	2-8	1-3	3-6	1	4	5	4	8	0	0	0	0	34	
04	ADAMS, Chad		2-3	1-2	0-0	0	1	1	0	5	1	1	0	0	12	
13	FENTON, Jamal		0-3	0-1	0-0	0	1	1	0	0	0	1	0	0	13	
21	SNELL, Tony		0-2	0-2	2-2	0	1	1	1	2	0	2	0	0	10	
32	GORDON, Drew		4-7	0-0	2-4	0	9	9	4	10	1	3	3	0	34	
41	BAIRSTOW, Cameron		0-0	0-0	0-0	0	0	0	0	0	0	0	0	0	4	
	Team					3	1	4				1				
	Totals		24-54	4-16	21-33	7	37	44	22	73	13	14	4	3	250	

FG % 1st Half: 11-24 45.8% 2nd half: 10-22 45.5% OT: 3-8 37.5% Game: 24-54 44.4% Deadball 3FG % 1st Half: 3-6 50.0% 2nd half: 1-8 12.5% OT: 0-2 0.0% Game: 4-16 25.0% Rebounds FT % 1st Half: 13-16 81.3% 2nd half: 5-9 55.6% OT: 3-8 37.5% Game: 21-33 63.6% 5

Davton 76 • 12-3

			Total	3-Ptr		Rel	ooun	ıds .							
##	Player		FG-FGA	FG-FGA	FT-FTA	Off	Def	Tot	PF	TP	Α	TO	Blk	Stl	Min
04	JOHNSON, Chris	f	4-12	4-7	3-4	3	4	7	4	15	3	1	0	0	41
33	WRIGHT, Chris	f	6-16	1-2	4-8	5	9	14	4	17	2	5	3	3	43
34	SEARCY, Devin	f	0-0	0-0	0-0	1	2	3	1	0	0	0	0	0	12
03	STATEN, Juwan	g	3-12	0-1	1-3	0	1	1	4	7	6	3	0	0	34
22	WILLIAMS, Paul	g	6-10	4-6	0-0	1	4	5	2	16	4	1	0	0	41
05	OLIVER, Devin		0-0	0-0	0-0	0	1	1	2	0	0	0	0	1	7
12	PARKER, Josh		5-13	4-10	2-2	1	2	3	1	16	1	0	0	2	22
23	FABRIZIUS, Luke		0-2	0-2	0-0	0	1	1	0	0	0	0	0	0	6
32	SPEARMAN, Brandon		0-2	0-1	0-0	0	1	1	3	0	1	0	0	0	7
35	KAVANAUGH, Matt		1-4	0-0	1-1	4	1	5	5	3	1	1	0	0	17
44	BENSON, Josh		0-3	0-0	2-2	0	3	3	0	2	0	0	0	0	20
	Team					3	1	4				1			
	Totals		25-74	13-29	13-20	18	30	48	26	76	18	12	3	6	250

FG % 1st Half: 10-33 30.3% 2nd half: 12-30 40.0% OT: 3-11 27.3% Game: 25-74 33.8% Deadball 3FG % 1st Half: 7-15 46.7% 2nd half: 4-9 57.1% OT: 4-5 66.7% Game: 13-29 44.8% Rebounds FT% 1st Half: 5-7 71.4% 2nd half: 4-7 57.1% OT: 4-6 66.7% Game: 13-20 65.0% 1

Officials: Mike Kitts, D.J. Carstensen, John Gaffney Technical fouls: New Mexico-None. Dayton-None. Attendance: 12804

Score by periods	1st	2nd	ОТ	OT2	Total
New Mexico	38	26	7	2	73
Dayton	32	32	7	5	76

Points Paint T/O Chance Break Benc NM 32 12 6 12 17 UD 20 8 15 7 21



Gm #15: New Mexico 102, Cal State Bakersfield 62 Wed., Jan. 5, 2011 * Albuquerque, N.M. * 14, 045









Official Basketball Box Score -- Game Totals -- Final Statistics Cal State Bakersfield vs New Mexico 01-05-11 7:05 p.m. at The Pit/Bob King Court



Cal State Bakersfield 62 ● 8-7

			Total	3-Ptr		Rel	bour	ıds							
##	Player		FG-FGA	FG-FGA	FT-FTA	Off	Def	Tot	PF	TP	Α	TO	Blk	Stl	Min
33	Savage, Rashad	f	1-3	0-0	0-0	5	2	7	3	2	1	2	0	1	28
52	Brown, Cory	f	0-2	0-0	2-2	1	2	3	5	2	0	0	0	1	13
03	Johnson, Alex	g	4-11	3-10	1-1	1	1	2	2	12	2	2	0	0	29
11	Bragg, Donavan	g	3-10	2-6	2-2	1	4	5	0	10	1	5	0	0	28
44	Carter, Stephon	g	3-11	0-1	0-0	1	0	1	1	6	2	5	0	1	19
10	Matip, Ivan		0-1	0-1	1-2	0	0	0	0	1	1	1	0	0	8
15	Jones, Kregg		2-3	0-0	1-1	1	3	4	4	5	0	2	1	0	11
21	Hayes, Robert		6-8	4-5	0-1	0	0	0	1	16	1	2	0	0	9
23	Johnson, Donald		1-8	0-5	2-2	2	1	3	2	4	1	2	1	0	25
24	Baker, Reynaul		1-5	0-0	2-5	2	1	3	2	4	3	1	0	0	22
45	Albright, James		0-3	0-1	0-2	0	0	0	4	0	0	0	0	0	8
	Team					5	3	8							
	Totals		21-65	9-29	11-18	19	17	36	24	62	12	22	2	'n	200

 6 % 1st Half:
 11-31
 35.5%
 2nd half:
 10-34
 29.4%
 Game:
 21-65
 32.3%

 6 % 1st Half:
 6-15
 40.0%
 2nd half:
 3-14
 21.4%
 Game:
 9-29
 31.0%

 6 % 1st Half:
 1-2
 50.0%
 2nd half:
 10-16
 62.5%
 Game:
 11-18
 61.1%

New Mexico 102 • 12-3

			Total	3-Ptr		Rel	bour	ıds							
##	Player		FG-FGA	FG-FGA	FT-FTA	Off	Def	Tot	PF	TP	Α	TO	Blk	Stl	Min
00	HARDEMAN, A.J.	f	2-4	0-0	1-3	2	3	5	2	5	2	2	1	1	17
53	KIRK, Alex	С	11-13	2-3	7-8	3	3	6	2	31	1	1	2	1	21
05	GARY, Dairese	g	6-7	3-3	0-0	0	1	1	1	15	5	0	0	0	22
10	WILLIAMS, Kendall	g	4-8	0-2	0-0	0	3	3	1	8	10	1	0	4	28
23	McDONALD, Phillip	g	3-7	0-3	0-0	0	3	3	2	6	3	1	0	0	22
02	PEREZ, Chris		0-0	0-0	0-0	0	0	0	0	0	0	1	0	0	2
04	ADAMS, Chad		2-4	1-2	2-2	1	1	2	4	7	1	1	0	2	13
13	FENTON, Jamal		3-8	1-3	0-0	0	1	1	2	7	1	2	0	1	16
21	SNELL, Tony		1-3	1-2	0-0	0	2	2	2	3	2	0	0	0	18
32	GORDON, Drew		4-8	0-0	6-8	5	6	11	1	14	1	1	3	0	23
41	BAIRSTOW, Cameron		2-5	0-0	2-3	1	3	4	2	6	0	1	1	0	18
	Team					1	2	3							
	Totals		38-67	8-18	18-24	13	28	41	19	102	26	11	7	9	200

FG % 1st Half: 19-36 52.8% 2nd half: 19-31 61.3% Game: 38-67 56.7% 3FG % 1st Half: 6-13 46.2% 2nd half: 2-5 40.0% Game: 8-18 44.4% FT % 1st Half: 6-10 60.0% 2nd half: 12-14 85.7% Game: 18-24 75.0%

Officials: Larry Spaulding, Darron George, Rick O'Neill Technical fouls: Cal State Bakersfield-Jones, Kregg. New Mexico-None.

Attendance: 14045 Ejection: #15 K.Jones 14:46 2nd Half

Score by periods	1st	2nd	Total
Cal State Bakersfield	29	33	62
New Mexico	50	52	102

Last FG - CSUB 2nd-00:29, NM 2nd-03:03. Largest lead - CSUB by 3 1st-17:32, NM by 48 2nd-01:55.

Score tied - 5 times. Lead changed - 8 times.



Gm#17:New Mexico 68, Colorado State 61 Weo., Jan. 12, 2011 * Albuquerque, N.M. * 14, 313







Colorado State 61 • 11-5 (1-1 MWC)

		. 1	Total	3-Ptr		Ret	oun	ds .							
##	Player	FC	G-FGA	FG-FGA	FT-FTA	Off	Def	Tot	PF	TP	Α	TO	Blk	Stl	Min
01	FRANKLIN, Travis	•	3-7	0-0	3-5	1	2	3	3	9	0	1	0	2	27
32	OGIDE, Andy	1	3-11	0-0	4-11	2	3	5	4	10	0	0	0	1	33
02	EIKMEIER, Wes	3	3-9	1-4	2-2	0	0	0	2	9	1	1	0	0	31
12	NIGON, Adam	3	1-4	1-4	0-0	0	1	1	1	3	0	3	1	1	31
22	GREEN, Dorian] 7	7-14	2-8	4-5	0	5	5	2	20	3	3	0	2	33
04	HORNUNG, Pierce		1-3	0-0	0-0	1	4	5	5	2	1	1	1	1	20
05	WILTZ, Moe		0-1	0-0	0-0	0	1	1	1	0	1	0	0	0	2
11	CARR, Jesse		0-1	0-1	0-0	0	0	0	0	0	0	0	0	0	4
13	McFARLAND, Andre		1-1	1-1	1-2	1	0	1	0	4	0	0	0	0	6
23	BELL, Will		0-0	0-0	0-0	0	0	0	1	0	0	1	0	0	3
44	SMITH, Greg		2-5	0-2	0-0	0	2	2	2	4	1	1	0	1	10
	Team					5	1	6							
	Totals	2	1-56	5-20	14-25	10	19	29	21	61	7	11	2	8	200

FG % 1st Half: 6-25 24.0% 2nd half: 15-31 48.4% Game: 21-56 37.5% 3FG % 1st Half: 2-9 22.2% 2nd half: 3-11 27.3% Game: 5-20 25.0% FT % 1st Half: 8-16 50.0% 2nd half: 6-9 66.7% Game: 14-25 56.0%

New Mexico 68 • 13-4 (1-1 MWC)

			Total	3-Ptr		Rel	ooun	ds							
##	Player		FG-FGA	FG-FGA	FT-FTA	Off	Def	Tot	PF	TP	Α	TO	Blk	Stl	Min
04	ADAMS, Chad	f	1-4	0-1	2-2	0	2	2	1	4	2	2	0	0	13
32	GORDON, Drew	f	5-10	0-0	5-6	1	15	16	2	15	0	4	2	2	32
53	KIRK, Alex	С	3-5	1-3	2-3	2	1	3	2	9	0	2	4	1	23
05	GARY, Dairese	g	0-5	0-3	0-0	0	1	1	2	0	4	3	0	0	34
10	WILLIAMS, Kendall	g	4-6	1-2	1-2	1	3	4	1	10	6	0	1	0	32
00	HARDEMAN, A.J.		0-3	0-0	3-4	1	3	4	5	3	0	2	1	0	22
21	SNELL, Tony		0-2	0-0	0-0	0	2	2	2	0	2	2	0	0	13
23	McDONALD, Phillip		9-18	2-6	7-8	3	2	5	2	27	2	0	1	0	28
41	BAIRSTOW, Cameron		0-0	0-0	0-0	1	1	2	1	0	0	0	0	0	3
	Team					4	3	7							
	Totals		22-53	4-15	20-25	13	33	46	18	68	16	15	9	3	200

FG % 1st Half: 14-27 51.9% 2nd half: 8-26 30.8% Game: 22-53 41.5% 3FG % 1st Half: 3-7 42.9% 2nd half: 1-8 12.5% Game: 4-15 26.7% FT % 1st Half: 1-2 50.0% 2nd half: 19-23 82.6% Game: 20-25 80.0% Deadball Rebounds 4

Officials: Mike Littlewood, Rick Batsell, Gerry Pollard Technical fouls: Colorado State-None. New Mexico-TEAM. Attendance: 14303

Score by periods	1st	2nd	Total
Colorado State	22	39	61
New Mexico	32	36	68

Last FG - CS 2nd-00:22, NM 2nd-00:49.



Official Basketball Box Score - Game Totals - Final Statistics New Mexico vs Wyoming 1-8-11 4:05 p.m. at Laramie, Wyo. (Arena-Auditorium)



New Mexico 66 ● 12-4 (0-1 MWC)

			Total	3-Ptr		Rel	ooun	ıds							
##	Player		FG-FGA	FG-FGA	FT-FTA	Off	Def	Tot	PF	TP	Α	TO	Blk	Stl	Min
00	HARDEMAN, A.J.	f	3-8	0-0	0-2	1	1	2	5	6	1	3	0	1	25
23	McDONALD, Phillip	f	1-4	1-2	2-2	3	1	4	1	5	1	2	0	1	22
53	KIRK, Alex	С	3-3	1-1	1-2	0	4	4	2	8	0	1	0	0	21
05	GARY, Dairese	g	7-11	4-7	6-7	1	0	1	4	24	6	3	0	2	38
10	WILLIAMS, Kendall	g	1-6	0-2	0-2	1	3	4	1	2	3	3	0	1	30
04	ADAMS, Chad		3-4	3-3	0-0	0	4	4	2	9	1	0	0	1	25
13	FENTON, Jamal		1-6	1-4	0-0	0	1	1	0	3	0	2	0	0	14
21	SNELL, Tony		0-0	0-0	0-0	0	0	0	0	0	0	1	0	0	4
32	GORDON, Drew		4-5	0-0	1-4	2	4	6	5	9	0	1	0	0	16
41	BAIRSTOW, Cameron		0-1	0-0	0-0	0	1	1	2	0	1	1	0	1	5
	Team					2	0	2				1			
	Totals		23-48	10-19	10-19	10	19	29	22	66	13	18	0	7	200

FG % 1st Half: 13-27 48.1% 2nd half: 10-21 47.6% Game: 23-48 47.9% 3FG % 1st Half: 5-10 50.0% 2nd half: 5-9 55.6% Game: 10-19 52.6% FT % 1st Half: 3-7 42.9% 2nd half: 7-12 58.3% Game: 10-19 52.6% Deadball Rebounds

Wyoming 67 • 8-8 (1-1 MWC)

				Total	3-Ptr		Re	boun	ıds							
#	##	Player		FG-FGA	FG-FGA	FT-FTA	Off	Def	Tot	PF	TP	Α	TO	Blk	Stl	Min
-)4	CRUZ, Francisco	f	3-8	1-5	0-0	1	1	2	2	7	1	3	0	2	40
2	2	M'BAYE, Amath	f	1-3	0-1	0-0	0	4	4	2	2	0	1	0	0	18
2	23	THIAM, Djibril	С	2-3	0-1	3-4	0	1	1	1	7	1	3	1	0	18
C	1	LUSTER, JayDee	g	0-0	0-0	0-0	0	0	0	5	0	3	3	0	1	21
0	13	JACKSON, Desmar	g	4-10	2-2	5-7	1	3	4	3	15	3	5	1	0	34
C	12	BOUEDO, Arthur		1-4	1-3	0-0	0	1	1	2	3	3	1	0	0	22
1	.5	WADDELL, Adam		5-7	0-0	6-9	2	6	8	3	16	0	2	2	1	23
3	5	HARRISON, Daylen		6-7	3-3	2-2	1	3	4	1	17	2	1	1	0	24
		Team					1	1	2							
		Totals		22-42	7-15	16-22	6	20	26	19	67	13	19	5	4	200

FG % 1st Half: 13-20 65.0% 2nd half: 9-22 40.9% Game: 22-42 52.4% 3FG % 1st Half: 6-9 66.7% 2nd half: 1-16 16.7% Game: 7-15 46.7% FT % 1st Half: 3-4 75.0% 2nd half: 13-18 72.2% Game: 16-22 72.7% Deadball

Officials: Mark Reischling, Shawn Lehigh, Bobby Vetkoetter Technical fouls: New Mexico-None. Wyoming-None. Attendance: 4404

Score by periods	1st 2nd	Total
New Mexico	34 32	66
Wyoming	35 32	67

Last FG - NM 2nd-00:57, WY 2nd-00:00. Largest lead - NM by 4 1st-02:01, WY by 7 1st-08:27.

Score tied - 4 times. Lead changed - 15 times.

Gm#18:#6/6 San Diego State 87, New Mexico 77 Sat., Jan. 15, 2011 * Albuquerque, 11.111. * 15, 411





Official Basketball Box Score -- Game Totals -- Final Statistics San Diego State vs New Mexico 01-15-11 4:05 p.m. at The Pit/Bob King Court



San Diego State 87 ● 19-0 (4-0 MWC)

34	ii Diego State o/ • 15-t	' (7-0 111	••,											
			Total	3-Ptr		Rel	ooun	ds							
##	Player		FG-FGA	FG-FGA	FT-FTA	Off	Def	Tot	PF	TP	Α	TO	Blk	Stl	Min
04	THOMAS, Malcolm	f	2-7	0-1	2-2	2	5	7	4	6	3	3	4	0	26
15	LEONARD, Kawhi	f	7-13	1-1	4-6	5	10	15	5	19	4	1	0	1	33
32	WHITE, Billy	f	1-4	1-2	2-2	1	2	3	3	5	2	1	3	1	21
22	TAPLEY, Chase	g	5-8	2-4	3-4	0	5	5	2	15	3	1	0	1	28
23	GAY, D.J.	g	7-14	7-11	9-14	0	3	3	1	30	4	1	0	0	39
05	CARLWELL, Brian		1-1	0-0	0-0	0	1	1	2	2	0	0	0	0	10
10	SHELTON, Tim		2-3	0-1	0-1	0	3	3	2	4	2	0	0	0	19
11	RAHON, James		2-5	2-5	0-0	0	0	0	3	6	1	1	0	0	20
42	CHERIET, Mehdi		0-0	0-0	0-0	0	0	0	1	0	0	0	0	0	4
	Team					2	1	3							
	Totals		27-55	13-25	20-29	10	30	40	23	87	19	8	7	3	200

FG % 1st Half: 15-31 48.4% 2nd half: 12-24 50.0% Game: 27-55 49.1% 3FG % 1st Half: 6-16 37.5% 2nd half: 7-9 77.8% Game: 13-25 52.0% FT % 1st Half: 1-5 20.0% 2nd half: 19-24 79.2% Game: 20-29 69.0%

New Mexico 77 • 13-5 (1-2 MWC)

			i Ottai				Jour	ius .							
##	Player		FG-FGA	FG-FGA	FT-FTA	Off	Def	Tot	PF	TP	Α	TO	Blk	Stl	Min
23	McDONALD, Phillip	f	0-5	0-2	6-6	3	1	4	5	6	1	1	0	1	27
32	GORDON, Drew	f	10-17	0-0	3-5	5	9	14	4	23	1	1	3	2	33
53	KIRK, Alex	c	0-2	0-0	1-2	0	4	4	4	1	0	0	0	0	16
05	GARY, Dairese	g	6-13	4-7	7-8	1	2	3	2	23	7	1	0	1	39
10	WILLIAMS, Kendall	g	1-5	1-3	8-11	0	1	1	3	11	4	1	0	1	33
00	HARDEMAN, A.J.		3-11	0-0	1-3	2	3	5	2	7	1	1	1	0	18
04	ADAMS, Chad		0-1	0-1	0-0	0	1	1	1	0	0	0	1	0	8
21	SNELL, Tony		2-4	2-3	0-0	0	1	1	1	6	0	0	0	0	16
41	BAIRSTOW, Cameron		0-0	0-0	0-0	0	0	0	1	0	1	0	0	0	10
	Team					1	1	2							
	Totals	П	22-58	7-16	26-35	12	23	35	23	77	15	5	5	5	200

FG % 1st Half: 8-27 29.6% 2nd half: 14-31 45.2% Game: 22-58 37.9% 3FG % 1st Half: 1-6 16.7% 2nd half: 6-10 60.0% Game: 7-16 43.8% FT % 1st Half: 12-19 63.2% 2nd half: 14-16 87.5% Game: 26-35 74.8%

Officials: David Hall, Larry Spaulding, Jimmy Casas Technical fouls: San Diego State-None. New Mexico-None Attendance: 15411

Score by periods	1st	2nd	Total
San Diego State	37	50	87
New Mexico	29	48	77

Last FG - SDSU 2nd-03:32, NM 2nd-00:45. Largest lead - SDSU by 18 2nd-10:58, NM by 7 1st-11:52.



Gm #19: Uran 82, New Mexico 72 Wed., Jan. 19, 2011 * Salt Lane City, Utan* 8,717



04



Official Basketball Box Score -- Game Totals -- Final Statistics New Mexico vs UNLV



9

31

4 200

0

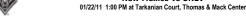
62 7 20



Official Basketball Box Score -- Game Totals -- Final Statistics

New Mexico vs Utah

01/19/11 6:02 p.m. at Salt Lake City, Utah (Huntsman Center)



13 FENTON, Jamal

SNELL, Tony

Team__



0-1 2-3

0-3

22-46 3-12 15-21 10 23 33 18 FG % 1st Half: 12-25 48.0% 2nd half: 10-21 47.6% Game: 22-46 47.8% 3FG % 1st Half: 1-5 20.0% 2nd half: 2-7 28.6% Game: 3-12 25.0% FT % 1st Half: 5-8 62.5% 2nd half: 10-13 76.9% Game: 15-21 71.4% Deadball Rebounds

0-0

0 0 0 1 5 6

New Mexico 72 • 13-6, 1-3 MWC

			lotal	3-Ptr		. Re	boun	ds .							
##	Player		FG-FGA	FG-FGA	FT-FTA	Off	Def	Tot	PF	TP	Α	TO	Blk	Stl	Min
00	HARDEMAN, A.J.	f	2-6	0-0	3-6	1	2	3	5	7	0	1	0	0	21
32	GORDON, Drew	f	6-12	0-0	0-0	3	4	7	4	12	0	2	2	0	25
05	GARY, Dairese	g	4-10	1-4	6-6	1	1	2	4	15	5	3	0	3	35
10	WILLIAMS, Kendall	g	6-12	3-6	3-4	0	2	2	2	18	3	2	0	3	33
23	McDONALD, Phillip	g	5-9	0-2	1-1	3	2	5	4	11	0	2	0	0	29
04	ADAMS, Chad		1-3	0-0	0-0	1	0	1	1	2	0	0	0	0	11
21	SNELL, Tony		2-5	1-4	0-1	1	1	2	3	5	0	1	0	2	18
41	BAIRSTOW, Cameron		1-1	0-0	0-3	0	5	5	3	2	1	1	0	0	11
53	KIRK, Alex		0-5	0-1	0-0	0	5	5	0	0	0	0	2	0	17
	Team					3	1	4							
	Totals		27-63	5-17	13-21	13	23	36	26	72	9	12	4	8	200

FG % 1st Half: 12-31 38.7% 2nd half: 15-32 46.9% Game: 27-63 42.9% 3FG % 1st Half: 1-7 14.3% 2nd half: 4-10 40.0% Game: 57-7 29.4% FT % 1st Half: 6-9 66.7% 2nd half: 7-12 58.3% Game: 13-21 61.9%

Utah 82 • 9-10, 2-3 MWC

			Lotal	3-Ptr		Rei	ooun	ds							
##	Player		FG-FGA	FG-FGA	FT-FTA	Off	Def	Tot	PF	TP	Α	ТО	Blk	Stl	Min
20	O'BRIEN, J.J.	f	7-13	1-1	3-5	4	6	10	1	18	2	1	0	1	33
21	CLYBURN, Will	f	2-4	1-2	3-4	0	6	6	4	8	1	1	0	0	27
51	FOSTER, David	С	2-3	0-0	3-5	2	6	8	5	7	1	1	3	0	26
15	WATKINS, Josh	g	6-12	2-4	8-10	0	2	2	4	22	2	3	0	0	31
32	GLOVER, Shawn	g	4-8	4-7	0-0	0	0	0	2	12	3	1	0	1	38
00	HINES, Chris		2-4	0-2	1-2	0	2	2	0	5	2	1	0	0	11
02	KUPETS, Chris		2-4	2-2	0-0	0	1	1	0	6	2	4	0	1	12
10	DIMARIA, Antonio		0-1	0-1	0-0	0	1	1	0	0	0	0	0	0	7
42	WASHBURN, Jason		2-4	0-0	0-0	1	4	5	2	4	1	0	2	1	15
	Team					0	1	1				1			
	Totals		27-53	10-19	18-26	7	29	36	18	82	14	13	5	4	200

FG % 1st Half: 17-31 54.8% 2nd half: 10-22 45.5% Game: 27-53 50.9% 3FG % 1st Half: 7-13 53.8% 2nd half: 3-6 50.0% Game: 10-19 52.6% FT % 1st Half: 4-5 80.0% 2nd half: 14-21 66.7% Game: 18-26 69.2%

Deadball Rebounds

Officials: Verne Harris, Kelly Self, Dan Chrisman Technical fouls: New Mexico-GORDON, Drew. Utah-None. Attendance: 8717

Score by periods	1st	2nd	Total
New Mexico	31	41	72
Utah	45	37	82

Last FG - NM 2nd-00:29, UU 2nd-04:24. Largest lead - NM by 2 1st-19:19, UU by 20 2nd-06:00.

Points	In Paint	Off T/O	2nd Chance	Fast Break	Bench
NM	42	17	6	8	9
UU	32	11	6	6	15

Score tied - 3 times. Lead changed - 3 times.

UN	LV 63 • 15-5, 3-3 MW	:													
			Total	3-Ptr		Rel	ooun	ds							
##	Player		FG-FGA	FG-FGA	FT-FTA	Off	Def	Tot	PF	TP	Α	TO	Blk	Stl	Min
22	STANBACK, Chace	f	8-15	3-3	1-3	3	6	9	0	20	2	1	1	0	33
12	MASSAMBA, Brice	С	1-2	0-0	0-0	1	1	2	2	2	0	1	0	0	16
00	BELLFIELD, Oscar	g	4-7	2-5	3-4	0	1	1	4	13	5	3	0	1	32
03	MARSHALL, Anthony	g	2-7	0-0	4-6	0	0	0	3	8	2	2	0	2	24
05	JASPER, Derrick	g	0-0	0-0	0-0	0	1	1	4	0	4	2	2	0	25
01	THOMAS, Quintrell		0-1	0-0	2-2	0	4	4	1	2	0	1	0	2	12
11	LOPEZ, Carlos		4-6	0-0	1-1	0	2	2	2	9	1	0	1	3	12
20	MASHOUR, Karam		0-0	0-0	0-0	0	0	0	0	0	0	0	0	0	4
31	HAWKINS, Justin		0-1	0-1	0-0	0	1	1	2	0	1	0	0	0	17
33	WILLIS, Tre'Von		3-8	1-4	2-2	0	2	2	1	9	2	4	0	3	25
	Team					0	0	0							
	Totals		22-47	6-13	13-18	4	18	22	19	63	17	14	4	11	200

FG % 1st Half: 14-23 60.9% 2nd half: 8-24 33.3% Game: 22-47 46.8% BFG % 1st Half: 5-10 50.0% 2nd half: 1-3 33.3% Game: 6-13 46.2% FT % 1st Half: 1-2 50.0% 2nd half: 12-16 75.0% Game: 13-18 72.2%

Officials: Tom O'Neill, Eric Curry, Mark Reischling Technical fouls: New Mexico-GORDON, Drew. UNLV-None. Attendance: 13843

Score by periods	1st	2nd	Total	
New Mexico	30	32	62	Poir
UNLV	34	29	63	NM LV

Last FG - NM 2nd-01:52, LV 2nd-01:10. Largest lead - NM by 5 1st-12:31, LV by 10 1st-03:08.

Score tied - 7 times. Lead changed - 6 times



Gm#21:New Mexico 71, TCU 46 Wed., Jan. 26, 2011 * Albuquerque, N.M. * 14, 411

Official Basketball Box Score -- Game Totals -- Final Statistics

TCU vs New Mexico 01-26-11 8:02 p.m. at The Pit/Bob King Court







			Total	3-Ptr		Reb	oun	ds							
##	Player		FG-FGA	FG-FGA	FT-FTA	Off	Def	Tot	PF	TP	Α	TO	Blk	Stl	Min
12	CERINA, Nikola	f	2-4	0-0	0-0	1	3	4	3	4	0	1	0	2	25
15	GACESA, Nikola	f	0-1	0-0	0-0	3	1	4	1	0	0	0	0	1	23
33	GREEN, Garlon	f	4-8	1-4	1-2	2	3	5	3	10	1	3	0	0	28
10	THORNS, Hank	g	5-17	1-6	0-0	1	3	4	1	11	9	0	0	1	36
25	HILL, Greg	g	2-9	2-6	0-0	0	2	2	2	6	2	1	0	0	26
01	RAY, Jarvis		0-2	0-0	3-4	1	0	1	1	3	0	1	0	1	14
04	FIELDS, Amric		3-10	0-2	0-0	0	3	3	2	6	0	2	0	0	22
23	CADOT, J.R.		3-5	0-0	0-1	1	3	4	1	6	0	1	0	1	22
31	BAVCEVIC, Marin		0-0	0-0	0-0	1	0	1	1	0	0	2	0	0	4
	Team					0	1	1				1			
	Totals		19-56	4-18	4-7	10	19	29	15	46	12	12	0	6	200

New Mexico 71 • 14-7 (2-4 MWC)

			rotai	3-Ptr		Ket	ooun	us							
##	Player		FG-FGA	FG-FGA	FT-FTA	Off	Def	Tot	PF	TP	Α	TO	Blk	Stl	Min
32	GORDON, Drew	f	6-9	0-0	0-0	3	8	11	2	12	0	4	2	0	24
53	KIRK, Alex	С	1-4	0-2	1-1	0	1	1	1	3	0	0	0	0	16
05	GARY, Dairese	g	1-4	0-3	2-2	1	1	2	0	4	8	1	0	0	27
10	WILLIAMS, Kendall	g	3-8	1-4	0-0	1	1	2	2	7	6	1	0	0	27
23	McDONALD, Phillip	g	6-9	6-9	2-2	2	4	6	0	20	1	1	0	0	26
00	HARDEMAN, A.J.		3-5	0-0	2-2	2	3	5	0	8	0	1	0	0	14
02	PEREZ, Chris		0-0	0-0	0-0	0	0	0	0	0	0	0	0	0	1
04	ADAMS, Chad		1-5	1-4	0-0	0	2	2	1	3	1	0	0	1	14
13	FENTON, Jamal		2-3	1-2	0-0	0	2	2	2	5	1	3	0	1	15
21	SNELL, Tony		1-4	1-3	0-0	0	2	2	0	3	3	1	0	2	19
41	BAIRSTOW, Cameron		3-5	0-1	0-0	0	1	1	1	6	1	0	1	1	17
	Team					1	1	2							
	Totals		27-56	10-28	7-7	10	26	36	9	71	21	12	3	- 5	200

FG % 1st Half: 13-27 48.1% 2nd half: 14-29 48.3% Game: 27-56 48.2% 3FG % 1st Half: 6-18 33.3% 2nd half: 4-10 40.0% Game: 10-28 35.7% FT % 1st Half: 2-2 10.00 2nd half: 5-5 100.0 Game: 7-7 100.0

Officials: Scott Thornley, Tony Padilla, Ruben Ramos Technical fouls: TCU-None. New Mexico-None. Technical rouis. 10. Attendance: 14411

Score by periods	1st	2nd	Total
TCU	25	21	46
New Mexico	34	37	71

Last FG - TC 2nd-00:03, NM 2nd-01:18. Largest lead - TC None, NM by 27 2nd-01:18.

Score tied - 1 time. Lead changed - 0 times.

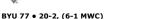


Gm#22:New Mexico 86, #9/9 BYU 77 Sat., Jan. 29, 2011 * Albuquerque, N.M. * 15, 411





Official Basketball Box Score -- Game Totals -- Final Statistics BYU vs New Mexico 01-29-11 2:06 p.m. at The Pit/Bob King Court



			Total	3-Ptr		Rel	bour	ds .							
##	Player		FG-FGA	FG-FGA	FT-FTA	Off	Def	Tot	PF	TP	Α	TO	Blk	Stl	Min
00	DAVIES, Brandon	f	6-14	0-0	3-3	4	4	8	2	15	2	1	0	1	38
34	HARTSOCK, Noah	f	2-7	0-2	6-8	2	6	8	1	10	1	1	0	1	36
04	EMERY, Jackson	g	2-8	2-7	0-0	1	3	4	4	6	3	2	0	3	26
31	COLLINSWORTH, Kyle	g	2-4	0-0	1-2	2	4	6	4	5	1	0	1	1	29
32	FREDETTE, Jimmer	g	12-26	6-9	2-5	1	4	5	2	32	7	4	0	3	36
01	ABOUO, Charles		4-8	0-2	1-2	0	2	2	2	9	0	1	0	1	24
12	MAGNUSSON, Logan		0-0	0-0	0-0	0	0	0	0	0	0	0	0	0	0+
13	ZYLSTRA, Brock		0-0	0-0	0-0	0	0	0	0	0	0	0	0	0	0+
15	ANDERSON, James		0-0	0-0	0-0	0	0	0	2	0	0	1	0	0	7
21	ROGERS, Stephen		0-0	0-0	0-0	0	0	0	0	0	0	0	0	0	4
	Team					3	0	3							
	Totals		28-67	8-20	13-20	13	23	36	17	77	14	10	1	10	200

FG % 1st Half: 14-34 42.4% 2nd half: 14-34 41.2% Game: 28-67 41.8% 3FG % 1st Half: 2-7 28.6% 2nd half: 6-13 46.2% Game: 8-20 40.0% FT % 1st Half: 6-9 66.7% 2nd half: 7-11 63.6% Game: 13-20 65.0% Deadball Rebounds

New Mexico 86 • 15-7, (3-4 MWC)

		_	,												
			Total	3-Ptr		Rel	oour	ds .							
##	Player		FG-FGA	FG-FGA	FT-FTA	Off	Def	Tot	PF	TP	Α	TO	Blk	Stl	Min
32	GORDON, Drew	f	7-11	0-0	1-2	4	8	12	2	15	0	3	2	0	32
53	KIRK, Alex	С	0-2	0-0	0-0	0	2	2	1	0	0	0	0	0	8
05	GARY, Dairese	g	4-11	1-3	5-5	1	3	4	3	14	10	3	0	2	40-
10	WILLIAMS, Kendall	g	6-8	2-3	2-2	0	3	3	4	16	2	1	0	0	25
23	McDONALD, Phillip	g	4-9	1-5	2-2	0	3	3	4	11	2	1	0	0	28
00	HARDEMAN, A.J.		1-3	0-0	1-2	0	0	0	2	3	0	1	0	3	17
04	ADAMS, Chad		2-5	0-2	3-4	1	2	3	0	7	1	0	0	0	11
13	FENTON, Jamal		1-2	0-1	0-0	1	2	3	1	2	1	0	0	0	8
21	SNELL, Tony		5-9	4-6	2-2	0	3	3	1	16	1	1	0	1	25
41	BAIRSTOW, Cameron		1-1	0-0	0-0	0	0	0	1	2	0	1	1	0	6
	Team					1	3	4							
	Totals		31-61	8-20	16-19	8	29	37	19	86	17	11	3	6	200

FG % 1st Half: 14-31 45.2% 2nd half: 17-30 56.7% Game: 31-61 50.8% 3FG % 1st Half: 1-5 20.0% 2nd half: 7-15 46.7% Game: 8-20 40.0% FT % 1st Half: 3-5 60.0% 2nd half: 13-14 9.9% Game i6-19 84.2%

Officials: Bob Staffen, Kevin Brill, Shawn Lehigh Technical fouls: BYU-None. New Mexico-None. Attendance: 15411

Score by periods	1st	2nd	Total
BYU	36	41	77
New Mexico	32	54	86

Last FG - BY 2nd-01:15, NM 2nd-01:25. Largest lead - BY by 13 2nd-14:37, NM by 11 2nd-00:49

2nd Chance 6 11 Points BY NM



Gm#23: New Mexico 75 . Air Force 61 Tues., Feb. 1, 2011 * Ft. Collins, Colo. * 2, 296



Gm #24: New Mexico 68, Wroming 57 Wen., Jan. 9, 2011 * Albuquerque, N.M. * 14, 758



Official Basketball Box Score - Game Totals - Final Statistics
New Mexico vs Air Force
02-01-11 6:00 p.m. at USAFA, Colo. (Clune Arena)

New Mexico 75 • 16-7, 4-4 MWC

		Total	3-Ptr		Rel	ooun	ids							
##	Player	FG-FGA	FG-FGA	FT-FTA	Off	Def	Tot	PF	TP	Α	TO	Blk	Stl	Min
32	GORDON, Drew f	6-10	0-0	5-5	3	3	6	2	17	0	0	1	1	19
05	GARY, Dairese g	1-4	0-2	3-4	1	1	2	2	5	8	3	0	1	37
10	WILLIAMS, Kendall g	6-12	4-7	0-0	1	5	6	1	16	2	1	0	2	36
21	SNELL, Tony g	1-5	1-4	1-2	1	0	1	3	4	3	1	0	0	35
23	McDONALD, Phillip g	1-5	1-4	2-2	1	2	3	4	5	1	3	0	2	26
00	HARDEMAN, A.J.	4-4	0-0	4-4	1	4	5	1	12	0	2	1	1	18
04	ADAMS, Chad	4-5	2-2	0-0	1	0	1	1	10	0	0	0	1	12
13	FENTON, Jamal	1-2	0-1	4-4	0	2	2	2	6	2	0	0	4	16
53	KIRK, Alex	0-0	0-0	0-0	0	0	0	0	0	0	0	0	0	1
	Team				0	0	0				1			
	Totals	24-47	8-20	19-21	9	17	26	16	75	16	11	2	12	200

FG % 1st Half: 15-27 55.6% 2nd half: 9-20 45.0% Game: 24-47 51.1% 3FG % 1st Half: 7-14 50.0% 2nd half: 1-6 16.7% Game: 8-20 40.0% FT % 1st Half: 6-7 85.7% 2nd half: 13-14 92.9% Game: 19-21 90.5%

Air Force 61 • 12-9, 3-5 MWC

			Total	3-Ptr		Ret	ooun	ıds							
##	Player		FG-FGA	FG-FGA	FT-FTA	Off	Def	Tot	PF	TP	Α	TO	Blk	Stl	Min
20	FOW, Tom	f	5-6	2-3	0-1	0	1	1	2	12	1	1	0	0	22
34	BROEKHUIS, Taylor	С	4-6	0-2	0-0	0	2	2	4	8	4	1	1	1	22
10	FLETCHER, Todd	g	1-2	0-0	0-0	0	2	2	2	2	1	2	0	0	16
14	LYONS, Michael	q	2-7	1-3	0-0	1	1	2	3	5	1	3	0	2	34
35	WASHINGTON, Evan	g	1-3	0-0	0-0	0	1	1	3	2	6	2	0	0	25
05	FITZGERALD, Mike		4-4	1-1	4-4	0	1	1	1	13	0	0	0	0	17
13	BOHANNON, Zach		2-5	0-1	0-0	0	2	2	3	4	1	1	0	1	11
15	STEWART, Taylor		3-3	0-0	1-4	2	0	2	0	7	0	3	0	0	23
24	BROOKS, Derek		2-5	2-3	2-2	0	4	4	3	8	4	2	1	0	23
32	HEMPSEY, Shawn		0-2	0-1	0-0	1	0	1	0	0	0	1	0	0	7
	Team					1	0	1							
	Totals		24-43	6-14	7-11	5	14	19	21	61	18	16	2	4	200

FG % 1st Half: 11-23 47.8% 2nd half: 13-20 65.0% Game: 24-43 55.8% 3FG % 1st Half: 2-8 25.0% 2nd half: 4-6 66.7% Game: 6-14 42.9% FT% 1st Half: 0-0 0.0% 2nd half: 7-11 63.6% Game: 7-11 63.6%

Officials: Randy McCall, Rick Batsell, Hal Lusk Technical fouls: New Mexico-None. Air Force-None. Attendance: 2296

Score by periods	1st	2nd	Total
New Mexico	43	32	75
Air Force	24	37	61

Last FG - NM 2nd-03:50, AF 2nd-00:26. Largest lead - NM by 23 2nd-16:43, AF None.



Official Basketball Box Score - Game Totals - Final Statistics Wyoming vs New Mexico 02-09-11 6:02 p.m. at The Pit/Bob King Court

Wyoming 57 • 8-16 (1-9 MWC)

			Total	3-Ptr		Rel	oour	ıds							
##	Player		FG-FGA	FG-FGA	FT-FTA	Off	Def	Tot	PF	TP	Α	TO	Blk	Stl	Min
22	M'BAYE, Amath	f	9-18	0-3	1-1	2	4	6	2	19	1	3	1	0	33
23	THIAM, Djibril	f	2-7	0-0	1-1	2	4	6	3	5	1	2	2	2	24
01	LUSTER, JayDee	g	3-6	0-2	3-3	1	4	5	4	9	0	3	0	1	23
03	JACKSON, Desmar	g	2-3	0-0	1-2	0	3	3	5	5	1	2	0	2	16
04	CRUZ, Francisco	g	4-7	2-4	2-2	0	3	3	3	12	0	2	0	0	33
00	GIBSON, Brian		0-0	0-0	0-0	1	1	2	2	0	0	0	0	0	3
02	BOUEDO, Arthur		1-3	0-2	0-1	0	3	3	3	2	2	4	0	0	12
15	WADDELL, Adam		0-3	0-0	1-2	1	1	2	2	1	0	2	2	0	18
21	HUDSON, Joe		0-3	0-3	0-0	0	2	2	2	0	1	0	0	0	17
35	HARRISON, Daylen		1-5	0-2	2-2	0	1	1	1	4	1	1	0	1	21
	Team					0	3	3							
	Totals		22-55	2-16	11-14	7	29	36	27	57	7	19	5	6	200

FG % 1st Half: 13-28 46.4% 2nd half: 9-27 33.3% Game: 22-55 40.0% 3FG % 1st Half: 1-7 14.3% 2nd half: 1-9 11.1% Game: 2-16 12.5% FT % 1st Half: 5-6 83.3% 2nd half: 6-8 75.0% Game: 11-14 76.5%

New Mexico 68 • 17-7 (5-4 MWC

			IULai	J-FU		LCI	Jour	ius							
##	Player		FG-FGA	FG-FGA	FT-FTA	Off	Def	Tot	PF	TP	Α	TO	Blk	Stl	Min
32	GORDON, Drew	=	7-16	0-0	2-3	9	9	18	3	16	2	2	0	0	30
05	GARY, Dairese	3 l	2-6	0-1	4-7	0	4	4	0	8	2	4	0	3	34
10	WILLIAMS, Kendall		2-9	0-3	2-2	1	3	4	1	6	7	2	0	2	32
21	SNELL, Tony g	1	5-11	5-9	4-6	0	3	3	4	19	2	1	0	0	35
23	McDONALD, Phillip	3 l	3-8	0-3	1-1	0	2	2	2	7	1	2	0	0	26
04	ADAMS, Chad		2-4	0-1	1-3	0	3	3	1	5	0	0	0	0	16
13	FENTON, Jamal		0-2	0-2	2-2	0	0	0	4	2	2	0	0	2	10
41	BAIRSTOW, Cameron		0-0	0-0	0-0	0	0	0	1	0	0	0	0	0	4
53	KIRK, Alex		2-5	0-1	1-2	2	0	2	3	5	0	1	0	0	13
	Team					1	2	3							
	Totals	T	23-61	5-20	17-26	13	26	39	19	68	16	12	0	7	200

FG % 1st Half: 11-27 40.7% 2nd half: 12-34 35.3% Game: 23-61 37.7% 3FG % 1st Half: 3-11 27.3% 2nd half: 2-9 22.2% Game: 5-20 25.0% FT % 1st Half: 9-13 69.2% 2nd half: 8-13 61.5% Game: 17-26 65.4%

Officials: Darron George, Mike Littlewood, Mike Guratano Technical fouls: Wyoming-None. New Mexico-None. Attendance: 14758

Score by periods	1st	2nd	Total
Wyoming	32	25	57
New Mexico	34	34	68

Last FG - WY 2nd-03:28, NM 2nd-00:40. Largest lead - WY by 6 1st-15:38, NM by 13 2nd-04:26.

 In
 Off
 2nd
 Fast

 Paint
 T/O
 Chance
 Break
 Bench

 22
 12
 4
 6
 7

 28
 19
 12
 12
 12

Score tied - 12 times. Lead changed - 14 times.



Gm#25:Colorado State 68, New Mexico 62 Sat., Feb. 12, 2011 * Fort Collins, Colo. * 6, 425



Official Basketball Box Score -- Game Totals -- Final Statistics New Mexico vs Colorado State 02/12/11 7:02 p.m. at Fort Collins, Colo. (Moby Arena)



New Mexico 62 • 17-8 (5-5 MWC)

			Total	3-Ptr		Rel	ooun	ds							
##	Player		FG-FGA	FG-FGA	FT-FTA	Off	Def	Tot	PF	TP	Α	TO	Blk	Stl	Min
32	GORDON, Drew	f	6-7	0-0	0-0	2	1	3	5	12	1	6	2	0	25
05	GARY, Dairese	g	6-17	0-6	4-4	1	1	2	3	16	5	4	0	0	39
10	WILLIAMS, Kendall	g	6-13	4-8	0-1	2	2	4	2	16	4	4	0	2	35
21	SNELL, Tony	g	2-3	1-2	2-2	0	5	5	1	7	1	0	0	0	26
23	McDONALD, Phillip	g	2-8	0-5	2-2	1	6	7	3	6	1	1	0	0	28
00	HARDEMAN, A.J.		0-2	0-0	0-0	0	0	0	1	0	1	0	0	0	9
04	ADAMS, Chad		0-2	0-1	0-0	0	0	0	0	0	0	0	0	0	7
13	FENTON, Jamal		0-3	0-2	0-0	1	0	1	1	0	0	0	0	0	12
41	BAIRSTOW, Cameron		2-3	1-1	0-0	2	0	2	3	5	0	0	0	0	8
53	KIRK, Alex		0-2	0-0	0-0	2	3	5	1	0	1	0	1	0	11
	Team					2	5	7							
	Totals		24-60	6-25	8-9	13	23	36	20	62	14	15	3	2	200

Colorado State 68 • 17-7 (7-3 MWC)

			Total	3-Ptr		Reb	our	ids							
##	Player		FG-FGA	FG-FGA	FT-FTA	Off	Def	Tot	PF	TP	Α	TO	Blk	Stl	Min
01	FRANKLIN, Travis	f	3-9	0-0	1-4	1	3	4	2	7	3	0	0	2	23
32	OGIDE, Andy	f	7-11	2-2	1-3	0	4	4	2	17	0	1	0	0	34
44	SMITH, Greg	f	4-7	2-3	4-4	0	0	0	3	14	2	3	0	1	32
12	NIGON, Adam	g	4-8	4-8	1-2	0	3	3	1	13	3	1	0	1	29
22	GREEN, Dorian	g	1-4	0-3	6-6	0	7	7	2	8	5	3	0	2	37
02	EIKMEIER, Wes		1-2	0-1	0-0	0	0	0	0	2	0	0	0	0	6
04	HORNUNG, Pierce		1-3	0-0	0-0	4	1	5	4	2	1	1	0	2	21
11	CARR, Jesse		1-3	1-3	1-2	0	2	2	2	4	0	1	0	0	11
13	McFARLAND, Andre		0-0	0-0	0-0	0	0	0	0	0	0	0	0	0	1
23	BELL, Will		0-0	0-0	1-2	1	1	2	2	1	0	1	0	0	6
33	SMITH, Dwight		0-1	0-1	0-0	0	0	0	0	0	0	0	0	0	0+
	Team					1	2	3							
	Totals		22-48	9-21	15-23	7	23	30	18	68	14	11	0	8	200

FG % 1st Half: 13-27 48.1% 2nd half: 9-21 42.9% Game: 22-48 45.8% FG % 1st Half: 4-11 36.4% 2nd half: 5-10 50.0% Game: 9-21 42.9% FT % 1st Half: 6-10 60.0% 2nd half: 9-13 69.2% Game: 15-23 65.2%

Officials: Mark Reischling, Tony Padilla, Kevin Brill Technical fouls: New Mexico-None. Colorado State-None Attendance: 6425

Score by periods	1st	2nd	Total
New Mexico	22	40	62
Colorado State	36	32	68

Last FG - NM 2nd-00:47, CS 2nd-03:58. Largest lead - NM None, CS by 18 2nd-16:24.

In Off 2nd Fast Paint T/O Chance Break Bench 26 17 10 4 5 20 11 5 4 9

Score tied - 1 time. Lead changed - 0 times

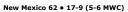


Gm#26:#6 San Diego 68, New Mexico62 Wed., Feb. 16, 2011 * San Diego, Calif. * 12, 414





Official Basketball Box Score - Game Totals - Final Statistics New Mexico vs San Diego State 02-16-11 7:32 pm PT at Viejas Arena at Aztec Bowl (San Diego)



			Total	3-Ptr		Rel	oour	ıds .							
##	Player		FG-FGA	FG-FGA	FT-FTA	Off	Def	Tot	PF	TP	Α	TO	Blk	Stl	Min
32	GORDON, Drew	f	6-12	0-0	1-1	4	5	9	4	13	0	4	3	1	33
41	BAIRSTOW, Cameron	f	0-1	0-0	0-0	0	0	0	2	0	0	1	2	0	11
05	GARY, Dairese	g	6-11	1-2	5-7	2	5	7	4	18	4	1	0	3	38
10	WILLIAMS, Kendall	g	0-6	0-3	0-0	1	2	3	1	0	3	5	1	0	25
21	SNELL, Tony	g	4-8	3-4	3-3	2	3	5	2	14	2	3	0	0	34
00	HARDEMAN, A.J.		4-8	0-0	1-2	2	1	3	3	9	1	1	1	0	21
04	ADAMS, Chad		0-0	0-0	0-0	0	0	0	1	0	0	0	0	0	2
13	FENTON, Jamal		0-1	0-1	0-0	0	0	0	0	0	0	0	0	0	5
23	McDONALD, Phillip		1-4	1-2	3-4	0	4	4	4	6	3	2	1	1	24
53	KIRK, Alex		1-2	0-0	0-0	1	1	2	1	2	0	0	0	0	7
	Team					2	2	4							
	Totals		22-53	5-12	13-17	14	23	37	22	62	13	17	8	5	200

FG % 1st Half: 9-25 36.0% 2nd half: 13-28 46.4% Game: 22-53 41.5% 3FG % 1st Half: 1-6 16.7% 2nd half: 4-6 66.7% Game: 5-12 41.7% FT % 1st Half: 5-8 62.5% 2nd half: 8-9 88.9% Game: 13-17 76.5%

San Diego State 68 • 26-1 (11-1 MWC)

##	Player	FG-FGA	FG-FGA	FT-FTA	Off	Def	Tot	PF	TP	Α	TO	Blk	Stl	Min
04	THOMAS, Malcolm f	6-12	0-0	10-12	1	5	6	1	22	1	2	4	0	37
15	LEONARD, Kawhi f	7-19	0-0	8-10	3	6	9	5	22	3	1	1	2	38
32	WHITE, Billy f	0-0	0-0	0-0	2	0	2	2	0	0	2	2	0	25
11	RAHON, James g	2-5	1-2	0-2	0	2	2	1	5	2	1	0	0	22
23	GAY, D.J. g	3-9	3-4	2-4	0	2	2	1	11	3	2	0	3	40
05	CARLWELL, Brian	1-3	0-0	1-3	5	1	6	4	3	0	1	2	1	14
10	SHELTON, Tim	0-0	0-0	0-0	0	0	0	0	0	0	0	0	0	4
22	TAPLEY, Chase	2-4	1-2	0-0	1	1	2	2	5	1	0	0	0	20
	Team				2	2	4							
	Totals	21-52	5-8	21-31	14	19	33	16	68	10	9	9	6	200

FG % 1st Half: 13-30 43.3% 2nd half: 8-22 36.4% Game: 21-52 40.4% 3FG % 1st Half: 4-5 80.0% 2nd half: 1-3 33.3% Game: 5-8 62.5% FT% 1st Half: 1-2 50.0% 2nd half: 20-29 69.0% Game: 21-31 67.5% Deadball Rebounds

Officials: Scott Thornley, Randall McCall, Brad Ferrie Technical fouls: New Mexico-None. San Diego State-None. Attendance: 12414

Score by periods	1st	2nd	Total		In
New Mexico	24	38	62	Points	Pair
San Diego State	31	37	68	NM SD	30 30

Last FG - NM 2nd-00:11, SD 2nd-00:50. Largest lead - NM by 4 1st-18:43, SD by 14 2nd-12:10.

Score tied - 2 times. Lead changed - 3 times



Gm#27: Uran 62, New Mexico 60 Sat., Feb. 19, 2011 * Albuquerque, N.M* 15, 333



Gm#28:UNLV 77, New Mexico 74 (OT) Wed., Jan. 23, 2011 * Albuquerque, N.M. * 15, 346





Utah 62 • 12-15 (5-8 MWC)

			Total	3-Ptr		Rel	bour	ıds							
#1	⊧ Player		FG-FGA	FG-FGA	FT-FTA	Off	Def	Tot	PF	TP	Α	TO	Blk	Stl	Min
20	O'BRIEN, J.J.	f	1-5	0-1	2-2	1	10	11	2	4	2	1	0	0	38
32	GLOVER, Shawn	f	4-16	4-10	0-0	1	2	3	4	12	2	2	1	1	40
51	FOSTER, David	С	1-2	0-0	0-0	1	2	3	4	2	0	1	5	0	22
00	HINES, Chris	g	5-10	5-8	0-0	1	1	2	3	15	0	0	0	0	32
15	WATKINS, Josh	g	6-9	0-1	3-3	1	2	3	4	15	4	2	0	1	25
02	KUPETS, Chris		2-8	0-1	4-6	0	2	2	3	8	2	0	0	0	18
10	DIMARIA, Antonio		0-0	0-0	0-0	0	0	0	0	0	0	0	0	0	1
42	WASHBURN, Jason		3-6	0-0	0-0	1	2	3	2	6	0	0	0	0	24
	Team					2	1	3							
	Totals		22-56	9-21	9-11	8	22	30	22	62	10	6	6	2	200

New Mexico 60 • 17-10 (5-7 MWC) Total 3-Ptr

		lotai	3-Ptr		. Kei	oour	ıas							
##	Player	FG-FGA	FG-FGA	FT-FTA	Off	Def	Tot	PF	TP	Α	TO	Blk	Stl	Min
32	GORDON, Drew	8-18	0-0	1-1	9	14	23	4	17	1	3	2	1	33
05	GARY, Dairese	5-9	3-5	8-8	1	2	3	3	21	5	1	0	1	38
10	WILLIAMS, Kendall	3-6	1-2	5-8	1	0	1	1	12	4	2	0	2	34
21	SNELL, Tony	1-6	0-4	1-2	0	5	5	1	3	4	2	1	0	35
23	McDONALD, Phillip	1-7	0-2	3-5	1	3	4	0	5	1	0	1	0	35
00	HARDEMAN, A.J.	0-1	0-0	0-0	1	1	2	0	0	0	0	0	0	5
04	ADAMS, Chad	0-0	0-0	0-0	0	0	0	2	0	0	1	0	0	4
13	FENTON, Jamal	0-3	0-2	0-0	0	0	0	1	0	1	0	0	0	8
53	KIRK, Alex	1-3	0-1	0-0	1	0	1	0	2	0	0	0	0	8
	Team				1	1	2	1						
	Totals	19-53	4-16	18-24	15	26	41	13	60	16	9	4	4	200

Officials: Winston Stith, Michael Irving, Jimmy Casas Technical fouls: Utah-None. New Mexico-TEAM. Attendance: 15333

Score by periods	1st	2nd	Total
Utah	31	31	62
New Mexico	33	27	60

Last FG - UU 2nd-00:01, NM 2nd-00:42. Largest lead - UU by 3 1st-09:31, NM by 13 2nd-13:35.



Official Basketball Box Score -- Game Totals -- Final Statistics UNLV vs New Mexico 02-23-11 7:15 p.m. at The Pit/Bob King Court



UNLV 77 • 21-7 (9-5 MWC) Total 3-Ptr

		lotai	3-Ptr		. Kei	oour	ıas							
##	Player	FG-FGA	FG-FGA	FT-FTA	Off	Def	Tot	PF	TP	Α	TO	Blk	Stl	Min
01	THOMAS, Quintrell f	7-12	0-0	5-7	6	7	13	4	19	0	3	1	0	27
22	STANBACK, Chace f	1-4	0-1	0-0	1	1	2	5	2	1	2	0	0	9
00	BELLFIELD, Oscar g	5-16	3-9	2-4	1	4	5	2	15	4	2	0	3	44
03	MARSHALL, Anthony g	3-9	0-1	0-0	1	3	4	5	6	3	0	0	2	36
33	WILLIS, Tre'Von g	9-13	5-6	2-2	0	0	0	4	25	4	3	0	4	40-
05	JASPER, Derrick	1-2	0-0	1-2	0	5	5	4	3	3	0	0	0	32
11	LOPEZ, Carlos	0-0	0-0	0-0	0	0	0	3	0	0	1	0	1	5
12	MASSAMBA, Brice	3-3	0-0	1-6	0	0	0	4	7	1	1	0	0	20
31	HAWKINS, Justin	0-0	0-0	0-0	0	2	2	0	0	0	1	1	0	12
	Team				0	5	5							
	Totals	29-59	8-17	11-21	9	27	36	31	77	16	13	2	10	225

FG % 1st Half: 13-23 56.5% 2nd half: 12-30 40.0% OT: 4-6 66.7% Game: 29-59 49.2% Deadball 3/FG % Ist Half: 5-10 50.0% 2nd half: 3-7 42.9% OT: 0-0 0.0% Game: 8-17 47.1% Rebounds FT % 1st Half: 4-6 66.7% 2nd half: 5-11 45.5% 0T: 2-4 50.0% Game: 11-21 52.4% 6

			,	,											
			Total	3-Ptr		Rel	ooun	ds							
##	Player		FG-FGA	FG-FGA	FT-FTA	Off	Def	Tot	PF	TP	Α	TO	Blk	Stl	Min
32	GORDON, Drew	С	6-10	0-0	3-8	5	9	14	3	15	2	1	0	1	38
05	GARY, Dairese	g	10-15	2-4	4-7	0	3	3	2	26	6	4	0	3	45
10	WILLIAMS, Kendall	g	1-5	0-4	4-6	1	0	1	2	6	3	2	0	1	34
21	SNELL, Tony	g	0-5	0-4	1-2	0	1	1	1	1	0	1	0	0	25
23	McDONALD, Phillip	g	3-9	2-5	3-4	3	5	8	3	11	1	2	1	1	40
00	HARDEMAN, A.J.		2-5	0-0	7-7	1	2	3	5	11	0	3	1	0	18
04	ADAMS, Chad		0-1	0-0	0-0	0	0	0	0	0	0	0	0	0	3
13	FENTON, Jamal		1-1	1-1	1-2	0	0	0	0	4	0	2	0	0	11
41	BAIRSTOW, Cameron		0-0	0-0	0-1	0	1	1	0	0	0	0	0	0	3
53	KIRK, Alex		0-3	0-0	0-0	2	1	3	1	0	1	0	0	0	8
	Team					1	3	4	1						
	Totals		23-54	5-18	23-37	13	25	38	18	74	13	15	2	6	225

FG % Ist Half: 10-24 41.7% 2nd half: 12-24 50.0% OT: 1-6 16.7% Game: 23-54 42.6% Deadball 3FG % Ist Half: 3-9 33.3% 2nd half: 2-6 33.3% OT: 0-3 0.0% Game: 5-18 27.8% Rebounds FT % Ist Half: 6-11 54.5% 2nd half: 12-18 66.7% OT: 5-8 6.25% Game: 23-37 62.2% 5

Officials: Bob Staffen, Mike Littlewood, Tony Padilla Technical fouls: UNLV-None. New Mexico-TEAM. Attendance: 15346

Score by periods	1st	2nd	ОТ	Total
UNLV	35	32	10	77
New Mexico	29	38	7	74

Last FG - LV OT-01:06, NM OT-04:46. Largest lead - LV by 15 2nd-14:08, NM by 2 1st-19:47.



Gm#29:New Mexico 80, TCU 70 Sat., Feb. 26, 2011 * Ft. Worth, Texas * 6, 032





Official Basketball Box Score -- Game Totals -- Final Statistics New Mexico vs TCU 02/26/11 7:05 p.m. at Fort Worth, TX (Daniel-Meyer Coliseum)



New Mexico 80 • 18-11 (6-8 MWC)

			Total	3-Ptr		Rel	bour	ıds							
##	Player		FG-FGA	FG-FGA	FT-FTA	Off	Def	Tot	PF	TP	Α	TO	Blk	Stl	Min
00	HARDEMAN, A.J.	f	5-7	0-0	4-5	4	6	10	3	14	0	3	1	1	28
32	GORDON, Drew	f	4-7	0-0	0-0	2	9	11	4	8	0	0	0	0	24
05	GARY, Dairese	g	11-14	3-4	7-8	1	2	3	2	32	9	3	0	1	40-
10	WILLIAMS, Kendall	g	2-6	1-4	3-6	1	1	2	0	8	0	1	0	0	26
23	McDONALD, Phillip	g	4-13	2-9	2-2	1	3	4	1	12	2	2	0	0	31
04	ADAMS, Chad		1-1	0-0	0-0	1	0	1	1	2	0	0	0	0	9
13	FENTON, Jamal		1-2	0-1	0-1	1	1	2	3	2	5	1	0	1	18
21	SNELL, Tony		0-0	0-0	0-0	0	1	1	0	0	0	2	0	0	11
41	BAIRSTOW, Cameron		1-1	0-0	0-0	0	0	0	0	2	0	0	0	0	3
53	KIRK, Alex		0-2	0-1	0-0	1	3	4	1	0	0	0	0	0	10
	Team					0	0	0				1			
	Totals		29-53	6-19	16-22	12	26	38	15	80	16	13	1	J	200

FG % 1st Half: 15-29 51.7% 2nd half: 14-24 58.3% Game: 29-53 54.7% 3FG % 1st Half: 3-11 27.3% 2nd half: 3-8 37.5% Game: 6-19 31.6% FT % 1st Half: 3-4 75.0% 2nd half: 13-18 72.2% Game: 16-22 72.7%

TCU 70 • 10-20 (1-14 MWC)

		lotai	3-Ptr		Ret	oour	ıas							
##	Player	FG-FGA	FG-FGA	FT-FTA	Off	Def	Tot	PF	TP	Α	TO	Blk	Stl	Min
15	GACESA, Nikola f	1-1	0-0	0-0	0	0	0	0	2	0	1	0	0	11
33	GREEN, Garlon f	3-9	1-3	3-4	1	1	2	4	10	1	0	0	0	28
10	THORNS, Hank g	3-10	0-3	5-7	1	2	3	1	11	12	2	0	0	39
23	CADOT, J.R. g	0-2	0-1	1-2	3	2	5	3	1	1	1	0	3	24
25	HILL, Greg g	4-11	2-7	0-1	0	2	2	5	10	2	1	0	1	29
01	RAY, Jarvis	1-4	0-1	0-0	1	1	2	1	2	1	0	0	1	13
04	FIELDS, Amric	8-11	1-2	0-0	2	3	5	3	17	0	2	1	0	27
12	CERINA, Nikola	7-11	0-0	3-6	4	5	9	3	17	0	3	0	2	29
	Team				1	0	1							
	Totals	27-59	4-17	12-20	13	16	S	20	70	17	10	1	7	200

Officials: Chris Rastatter, Shawn Lehigh, Martin Cota Technical fouls: New Mexico-None. TCU-None. Attendance: 6032

Score by periods	1st	2nd	Total
New Mexico	36	44	80
TCU	29	41	70

Last FG - NM 2nd-02:40, TC 2nd-00:14. Largest lead - NM by 15 2nd-02:40, TC by 5 2nd-12:27.

Score tied - 7 times. Lead changed - 12 times.



Gm#30:New Mexico 82,#3/3 BYU 64 Wed., March 2,2011 * Provo, Utan * 22,700





Official Basketball Box Score – Game Totals – Final Statistics New Mexico vs BYU 03-02-11 8:02 pm at Provo, Utah, Marriott Center



New Mexico 82 • 19-11, 7-8 MWC Total 3-Ptr

			TULAT	3-FU		Nei	Douil	us							
##	Player		FG-FGA	FG-FGA	FT-FTA	Off	Def	Tot	PF	TP	Α	TO	Blk	Stl	Min
00	HARDEMAN, A.J.	f	2-6	0-0	0-0	2	6	8	4	4	1	4	1	1	31
32	GORDON, Drew	f	5-13	0-0	5-6	3	13	16	1	15	0	3	0	2	34
05	GARY, Dairese	g	0-3	0-2	11-14	0	5	5	4	11	3	5	0	1	24
10	WILLIAMS, Kendall	g	6-11	3-5	0-0	0	3	3	4	15	7	1	0	1	29
23	McDONALD, Phillip	g	9-14	5-8	3-3	0	2	2	1	26	3	2	0	1	34
04	ADAMS, Chad		0-0	0-0	0-0	0	0	0	0	0	0	0	0	0	1
13	FENTON, Jamal		2-4	1-2	0-0	0	1	1	2	5	0	2	0	0	16
21	SNELL, Tony		1-5	0-3	0-0	0	0	0	2	2	1	0	2	0	21
41	BAIRSTOW, Cameron		0-0	0-0	0-0	0	0	0	0	0	0	0	0	0	2
53	KIRK, Alex		2-2	0-0	0-0	1	0	1	2	4	1	1	0	0	8
	Team					6	3	9							
	Totals		27-58	9-20	19-23	12	33	45	20	82	16	18	3	6	200

FG % 1st Half: 15-32 46.9% 2nd half: 12-26 46.2% Game: 27-58 46.6% 3FG % 1st Half: 5-10 50.0% 2nd half: 4-10 40.0% Game: 9-20 45.0% FT % 1st Half: 7-7 100.0 2nd half: 12-16 75.0% Game: 19-23 82.6%

BYU 64 • 27-3, 13-2 MWC

			Total	3-Ptr		Rel	ooun	ds							
##	Player		FG-FGA	FG-FGA	FT-FTA	Off	Def	Tot	PF	TP	Α	TO	Blk	Stl	Min
01	ABOUO, Charles	f	1-6	0-3	6-7	0	3	3	3	8	1	1	1	1	26
34	HARTSOCK, Noah	f	0-4	0-2	0-0	2	4	6	2	0	1	1	3	0	30
15	ANDERSON, James	С	2-3	0-0	0-1	1	0	1	3	4	0	0	3	0	11
04	EMERY, Jackson	g	4-12	3-9	0-0	0	3	3	4	11	2	2	0	4	30
32	FREDETTE, Jimmer	g	10-26	1-9	12-12	1	4	5	2	33	6	3	0	4	34
12	MAGNUSSON, Logan		1-1	0-0	0-0	1	1	2	3	2	0	1	0	0	21
13	ZYLSTRA, Brock		1-1	0-0	1-2	1	0	1	2	3	0	0	0	1	11
14	MARTINEAU, Nick		0-0	0-0	0-0	0	0	0	0	0	0	0	0	0	2
21	ROGERS, Stephen		1-4	1-3	0-0	0	3	3	1	3	0	1	0	1	16
31	COLLINSWORTH, Kyle		0-2	0-0	0-0	0	1	1	1	0	2	2	0	0	19
	Team					1	3	4							
	Totals		20-50	5-26	10-22	7	22	20	21	64	12	11	7	11	200

FG % 1st Half: 8-30 26.7% 2nd half: 12-29 41.4% Game: 20-59 33.9% 37G % 1st Half: 3-16 18.8% 2nd half: 2-10 20.0% Game: 5-26 19.2% FT % 1st Half: 7-8 87.5% 2nd half: 12-14 85.7% Game: 19-22 86.4%

Officials: Verne Harris, Randy McCall, Dick Cartmell Technical fouls: New Mexico-None. BYU-MAGNUSSON, Logan. Attendance: 22700 Marriott Center sold out. 5th consecutive sellout; 8th for season.

Score by periods	1st	2nd	Total
New Mexico	42	40	82
BYU	26	38	64

Last FG - NM 2nd-01:44, BY 2nd-02:21. Largest lead - NM by 24 2nd-11:19, BY None.

Score tied - 0 times. Lead changed - 0 times.

Official Basketball Box Score -- Game Totals -- Final Statistics Air Force vs New Mexico 03-05-11 4:02 p.m. at The Pit/Bob King Court

Air Force 61 • 15-14 (6-10 MWC)

			Total	3-Ptr		Ret	oour	ıds							
##	Player		FG-FGA	FG-FGA	FT-FTA	Off	Def	Tot	PF	TP	Α	TO	Blk	Stl	Min
20	FOW, Tom	f	5-12	4-9	0-0	0	1	1	2	14	0	0	0	2	22
34	BROEKHUIS, Taylor	С	2-5	0-3	0-0	0	1	1	5	4	1	0	0	0	15
10	FLETCHER, Todd	g	1-3	0-1	0-0	1	2	3	5	2	6	0	0	0	36
14	LYONS, Michael	g	3-9	1-3	2-3	2	1	3	3	9	2	3	0	2	23
35	WASHINGTON, Evan	g	2-3	0-0	0-0	1	3	4	0	4	0	1	1	0	35
05	FITZGERALD, Mike		3-3	1-1	0-0	0	1	1	2	7	1	1	0	1	14
13	BOHANNON, Zach		1-2	0-1	2-3	0	2	2	4	4	1	2	0	1	12
15	STEWART, Taylor		0-3	0-0	0-0	0	0	0	0	0	1	0	0	0	11
24	BROOKS, Derek		7-12	3-8	0-1	0	6	6	4	17	3	2	0	0	29
30	BRAKEVILLE, Adam		0-0	0-0	0-0	0	0	0	0	0	0	0	0	0	3
	Team					2	2	4							
	Totals		24-52	9-26	4-7	6	19	25	25	61	15	9	1	6	200

FG % 1st Half: 13-24 54.2% 2nd half: 11-28 39.3% Game: 24-52 46.2% 3FG % 1st Half: 5-12 41.7% 2nd half: 4-14 28.6% Game: 9-26 34.6% FT% 1st Half: 2-2 10.00 2nd half: 2-5 40.0% Game: 4-7 57.1%

New Mexico 66 • 20-11 (8-8 MWC)

			Total	3-Ptr		Rel	oour	ıds							
##	Player		FG-FGA	FG-FGA	FT-FTA	Off	Def	Tot	PF	TP	Α	TO	Blk	Stl	Min
32	GORDON, Drew	f	4-5	0-0	5-8	4	6	10	3	13	0	3	3	1	30
00	HARDEMAN, A.J.	۱۵	3-6	0-0	3-3	2	3	5	3	9	1	0	0	0	24
05	GARY, Dairese	9	2-8	2-7	11-13	0	4	4	4	17	7	3	0	0	37
10	WILLIAMS, Kendall	9	2-8	2-7	2-2	0	4	4	0	8	2	2	0	1	38
23	McDONALD, Phillip	9	2-4	2-4	0-0	0	2	2	3	6	3	0	0	1	23
04	ADAMS, Chad	-	1-7	0-3	0-0	4	1	5	2	2	1	0	0	0	18
13	FENTON, Jamal	-	4-7	2-4	1-3	1	4	5	0	11	2	2	0	0	26
53	KIRK, Alex	-	0-1	0-0	0-0	0	0	0	0	0	0	0	0	0	4
	Team					0	0	0							
	Totals		18-46	8-25	22-29	11	24	35	15	66	16	10	3	3	200

FG % 1st Half: 10-28 55.7% 2nd half: 8-18 44.4% Game: 18-46 39.1% 3FG % 1st Half: 7-17 41.2% 2nd half: 1-8 12.5% Game: 8-25 32.0% FT % 1st Half: 4-7 57.1% 2nd half: 18-22 81.8% Game: 22-29 75.9% Officials: Dan Chrisman, Rick Batsell, Winston Stith Technical fouls: Air Force-None. New Mexico-None. Attendance: 15344

Score by periods	1st	2nd	Total
Air Force	33	28	61
New Mexico	31	35	66

Last FG - AF 2nd-00:34, NM 2nd-02:08. Larqest lead - AF by 7 1st-09:55, NM by 9 2nd-08:54.





New Mexico vs Colorado State 03-10-11 2:30 pm at Las Vegas, Nev. (Thomas & Mack Center)



New Mexico 67 • 21-11

			Total	3-Ptr		Rel	oour	ıds							
##	Player		FG-FGA	FG-FGA	FT-FTA	Off	Def	Tot	PF	TP	Α	TO	Blk	Stl	Min
00	HARDEMAN, A.J.	f	5-7	0-0	0-2	6	3	9	5	10	3	3	2	4	32
32	GORDON, Drew	f	3-8	0-0	7-8	4	9	13	2	13	4	3	3	0	34
05	GARY, Dairese	9	3-11	0-4	3-7	4	0	4	1	9	5	3	0	1	37
10	WILLIAMS, Kendall	g	4-5	2-2	6-6	0	0	0	1	16	0	2	1	1	31
23	McDONALD, Phillip	9	3-13	2-10	1-2	2	2	4	1	9	0	2	0	0	33
13	FENTON, Jamal		2-7	2-3	0-0	0	2	2	2	6	0	0	0	2	13
21	SNELL, Tony		0-1	0-0	0-0	0	0	0	0	0	0	0	0	0	6
41	BAIRSTOW, Cameron		2-3	0-0	0-0	1	0	1	1	4	0	0	0	0	12
53	KIRK, Alex		0-1	0-0	0-0	0	0	0	0	0	0	0	0	0	2
	Team					2	6	8							
	Totals	П	22-56	6-19	17-25	19	22	41	13	67	12	13	6	8	200

FG % 1st Half: 13-29 44.8% 2nd half: 9-27 33.3% Game: 22-56 39.3% 3FG % 1st Half: 4-10 40.0% 2nd half: 2-9 22.2% Game: 6-19 31.6% FT% 1st Half: 6-6 100.0 2nd half: 11-19 57.9% Game: 17-25 68.0% Total 3-Ptr

Colorado State 61 • 19-12

##	Player	FG-FGA	FG-FGA	FT-FTA	Off	Def	Tot	PF	TP	Α	TΩ	Blk	Stil	Min
01	FRANKLIN, Travis f	0-1	0-0	0-0	0	0	0			2	2	1	1	12
01					-	U	-		U			1	-1	
32	OGIDE, Andy f	11-17	0-1	3-5	4	7	11	2	25	0	4	1	3	37
44	SMITH, Greg f	0-6	0-1	0-0	0	3	3	0	0	1	1	1	0	17
02	EIKMEIER, Wes g	4-9	2-3	4-5	1	2	3	1	14	1	2	0	1	33
22	GREEN, Dorian g	5-9	3-5	0-0	0	1	1	4	13	4	1	1	2	33
04	HORNUNG, Pierce	3-4	0-0	0-0	2	3	5	3	6	1	2	0	1	29
11	CARR, Jesse	1-6	0-2	0-0	0	2	2	1	2	3	1	0	0	20
13	McFARLAND, Andre	0-1	0-1	0-0	0	0	0	1	0	0	0	0	0	3
23	BELL, Will	0-0	0-0	1-2	0	1	1	3	1	0	0	1	1	16
33	SMITH, Dwight	0-0	0-0	0-0	0	0	0	0	0	0	0	0	0	0+
	Team				2	0	2							
	Totals	24-53	5-13	8-12	9	19	28	18	61	12	13	5	9	200

FG % 1st Half: 13-24 54.2% 2nd half: 11-29 37.9% Game: 24-53 45.3% 3FG % 1st Half: 2-5 40.0% 2nd half: 3-8 37.5% Game: 5-13 38.5% FT % 1st Half: 1-1 10.00 2nd half: 7-11 63.6% Game: 8-12 65.7%

Officials: Scott Thornley, Shawn Lehigh, Doran Gotschall Technical fouls: New Mexico-None. Colorado State-None. Attendance: 14697

Attendance: 14697 2011 Conoco Mountain West Conference Men's Championships Quarterfinal #2 No. 5 seed New Mexico Advances to Friday's Men's Semifinal

Score by periods	1st	2nd	Total
New Mexico	36	31	67
Colorado State	29	32	61

Last FG - NM 2nd-00:57, CS 2nd-00:10. Largest lead - NM by 8 2nd-19:17, CS by 5 1st-18:39.

Gm#34: (4) New Mexico 69, (5) UTEP 67

Tues:, March 15, 2011 * Albuquerque, N.M.* 9, 62



Player

32

13

New Mexico 76 ● 21-12

HARDEMAN, A.J.

GORDON, Drew

GARY, Dairese WILLIAMS, Kendall

McDONALD, Phillip

SNELL, Tony BAIRSTOW, Cameron

ADAMS, Chad

FENTON, Jamal

Gm#33: #8/8 (1) BYU 87, (5) New Mexico 76 Fri., March 11, 2011 * Las Vegas, Nev. * 18,500

FG-FGA FG-FGA FT-FTA Off Def Tot PF

3-5 1-2

0-0 0-0

0-0 0-0 3-4

0-0

0-0

1-3 3-9

0-1

30-62 9-25 7-11 12 24

f 4-6 f 8-14

4-8 5-14

3-6 0-1 4-9 2-5 0-1 3-6

0-1 2-3





3 2 5 5 10 15

0 0 2 2

0

36 20

4 11 4 17

9 13

14



32 4 24

2 200

Deadball Rebounds 3.1

TP A TO Blk Stl Min

0 5 0

0 0 1 2

0

1

UTEP 57 • 25-10

			Total	3-Ptr		Rel	oour	ıds							
##	Player		FG-FGA	FG-FGA	FT-FTA	Off	Def	Tot	PF	TP	Α	TO	Blk	Stl	Min
23	McCULLEY, Gabriel	f	4-7	0-0	1-1	3	7	10	5	9	1	0	0	1	31
34	WILLIAMS, Jeremy	f	4-8	1-3	1-4	1	6	7	4	10	2	2	0	0	33
03	CULPEPPER, Randy	g	8-19	1-5	6-6	0	2	2	3	23	4	3	0	3	37
05	STONE, Julyan	g	0-2	0-1	0-0	0	3	3	1	0	1	2	1	0	36
41	POLK, Christian	g	4-12	1-6	0-0	0	0	0	2	9	3	4	0	0	33
13	PORTALATIN, Wayne		0-0	0-0	0-0	0	0	0	2	0	0	0	1	0	2
20	GORDON, Isaac		1-2	0-1	0-0	0	0	0	1	2	2	0	0	0	13
21	BOHANNON, John		0-1	0-0	0-0	0	1	1	0	0	0	0	0	0	6
24	PEREZ, Michael		0-0	0-0	0-0	0	0	0	0	0	0	0	0	0	1
32	BRITTEN, Claude		2-4	0-0	0-0	0	2	2	4	4	0	1	0	0	8
	Team					0	1	1							
	Totals		23-55	3-16	8-11	4	22	26	22	57	13	12	2	4	200

Official Basketball Box Score -- Game Totals -- Final Statistics
UTEP vs New Mexico

03-15-11 7:05 p.m. at The Pit/Bob King Court

FG % 1st Half: 14-29 48.3% 2nd half: 9-26 34.6% Game: 23-55 41.8% 3FG % 1st Half: 1-7 14.3% 2nd half: 2-9 22.2% Game: 3-16 18.8% FT% 1st Half: 1-3 33.3% 2nd half: 7-8 87.5% Game: 8-11 72.7%

FG % 1st Half: 17-32 53.1% 2nd half: 13-30 43.3% 3FG % 1st Half: 5-13 38.5% 2nd half: 4-12 33.3% FT % 1st Half: 3-4 75.0% 2nd half: 4-7 57.1% BYU 87 • 30-3

Team Totals

			Total	3-Ptr		Rel	ooun	ds							
##	Player		FG-FGA	FG-FGA	FT-FTA	Off	Def	Tot	PF	TP	Α	TO	Blk	Stl	Min
01	ABOUO, Charles	f	1-5	0-3	0-0	3	4	7	5	2	0	1	0	2	33
31	COLLINSWORTH, Kyle	f	5-6	0-0	1-3	5	4	9	1	11	0	1	0	1	34
34	HARTSOCK, Noah	f	3-8	0-0	1-2	2	4	6	2	7	2	1	3	0	34
04	EMERY, Jackson	g	3-11	1-7	7-8	0	5	5	2	14	5	0	0	5	39
32	FREDETTE, Jimmer	g	22-37	7-14	1-1	0	2	2	2	52	4	2	0	1	40-
12	MAGNUSSON, Logan		0-1	0-1	1-2	1	1	2	2	1	0	1	0	0	16
14	MARTINEAU, Nick		0-0	0-0	0-0	0	0	0	0	0	0	0	0	0	0+
21	ROGERS, Stephen		0-0	0-0	0-0	0	0	0	0	0	0	0	0	0	4
	Team					1	1	2							
	Totals		34-68	8-25	11-16	12	21	33	14	87	11	6	3	9	200

FG % 1st Half: 20-39 51.3% 2nd half: 14-29 48.3% Game: 34-68 50.0% 3FG % 1st Half: 5-15 33.3% 2nd half: 3-10 30.0% Game: 8-25 32.0% FT % 1st Half: 2-3 66.7% 2nd half: 9-13 69.2% Game: 11-16 68.8% Deadball Rebounds 2

Officials: Randy McCall, Larry Spaulding, Eric Curry Technical fouls: New Mexico-GORDON, Drew. BYU-HARTSOCK, Noah. Attendance: 2011 Mountain West Conference Men's Championships Semifinal #1 No. 1 seed BYU Advances to Saturday's Men's Final

Score by periods	1st	2nd	Total
New Mexico	42	34	76
BYU	47	40	87

Last FG - NM 2nd-00:39, BY 2nd-00:54. Largest lead - NM by 4 1st-11:02, BY by 11 2nd-04:07.

Off 2nd Fast T/O Chance Break Bench 5 14 3 18 24 15 14 1

Score tied - 8 times. Lead changed - 14 times.

Ne	w Mexico 69 • 22-12														
			Total	3-Ptr		Rel	boun	ds							
##	Player		FG-FGA	FG-FGA	FT-FTA	Off	Def	Tot	PF	TP	Α	TO	Blk	Stl	Min
00	HARDEMAN, A.J.	f	1-3	0-0	1-2	1	7	8	1	3	0	0	1	0	30
23	McDONALD, Phillip	f	4-10	3-6	1-2	0	1	1	3	12	2	3	1	1	29
32	GORDON, Drew	f	8-13	0-0	2-2	4	5	9	4	18	1	2	0	0	33
10	WILLIAMS, Kendall	g	4-10	2-6	8-10	1	4	5	2	18	4	3	1	0	36
13	FENTON, Jamal	g	1-7	1-5	5-6	1	1	2	3	8	6	2	0	2	26
04	ADAMS, Chad		1-1	1-1	0-0	0	1	1	1	3	1	2	0	0	7
21	SNELL, Tony		1-5	1-5	0-0	2	1	3	0	3	0	1	0	0	22
41	BAIRSTOW, Cameron		1-2	0-0	0-0	0	3	3	0	2	2	0	0	0	8
53	KIRK, Alex		1-3	0-1	0-0	1	4	5	1	2	0	1	0	0	9
	Team					2	2	4							
	Totals		22-54	8-24	17-22	12	29	41	15	69	16	14	3	3	200

FG % 1st Half: 13-28 46.4% 2nd half: 9-26 34.6% Game: 22-54 40.7% 3FG % 1st Half: 4-1 36.4% 2nd half: 4-13 30.8% Game: 8-24 33.3% FT % 1st Half: 4-6 66.7% 2nd half: 1-31-6 81.36 Game: 17-22 77.3%

Officials: Darron George, Rick Hartzell, Brad Gaston Technical fouls: UTEP-None. New Mexico-None. Attendance: 9626

Score by periods	1st	2nd	Total
UTEP	30	27	57
New Mexico	34	35	69

Last FG - UTEP 2nd-01:11, NM 2nd-02:48. Largest lead - UTEP by 4 1st-08:44, NM by 13 2nd-02:48.

Score tied - 2 times. Lead changed - 1 time





Official Basketball Box Score – Game Totals – Final Statistics **New Mexico vs Alabama** 03-21-11 8:05 p.m. at Tuscaloosa, Ala. (Coleman Coliseum)



New Mexico 67 • 22-13

			Total	3-Ptr		Rel	bour	ds							
##	Player		FG-FGA	FG-FGA	FT-FTA	Off	Def	Tot	PF	TP	Α	TO	Blk	Stl	Min
00	HARDEMAN, A.J.	f	4-7	0-0	1-1	3	2	5	4	9	0	0	0	1	31
32	GORDON, Drew	f	4-8	0-0	3-4	2	2	4	5	11	1	2	1	0	29
10	WILLIAMS, Kendall	g	5-13	4-9	4-4	1	5	6	3	18	2	4	0	2	37
13	FENTON, Jamal	g	2-7	1-5	2-4	1	0	1	2	7	6	2	0	2	33
23	McDONALD, Phillip	g	4-12	4-9	0-0	1	1	2	2	12	1	1	1	0	32
04	ADAMS, Chad		0-1	0-0	0-0	0	1	1	0	0	0	0	0	0	2
21	SNELL, Tony		1-4	0-3	0-0	1	2	3	3	2	0	1	1	0	18
41	BAIRSTOW, Cameron		1-2	0-0	4-4	2	1	3	3	6	0	2	0	1	10
53	KIRK, Alex		1-4	0-2	0-0	1	2	3	2	2	0	0	0	0	8
	Team					2	2	4							
	Totals		22-58	9-28	14-17	14	18	32	24	67	10	12	3	6	200

FG % 1st Half: 10-26 38.5% 2nd half: 12-32 37.5% Game: 22-58 37.9% 3FG % 1st Half: 3-8 37.5% 2nd half: 6-20 30.0% Game: 9-28 32.1% FT% 1st Half: 3-4 75.0% 2nd half: 11-13 84.6% Game: 14-17 82.4%

Deadba Reboun

Alabama 74 • 23-11

		lotai	3-Ptr		Rebounds									
##	Player	FG-FGA	FG-FGA	FT-FTA	Off	Def	Tot	PF	TP	Α	TO	Blk	Stl	Min
01	Green, JaMychal f	2-4	0-0	2-4	1	6	7	4	6	2	3	1	1	20
05	Mitchell, Tony f	8-11	2-4	5-11	1	5	6	4	23	2	2	1	3	35
44	Hines, Chris f	2-4	0-0	0-1	3	2	5	5	4	0	3	1	0	32
12	Releford, Trevor g	7-14	1-2	5-8	2	4	6	0	20	6	2	0	1	33
24	Davis, Charvez g	4-9	3-7	3-4	0	1	1	3	14	2	2	0	1	37
02	Hankerson, Charles	0-0	0-0	0-0	0	1	1	1	0	1	0	0	0	10
04	Engstrom, Carl	0-0	0-0	0-0	0	1	1	0	0	0	0	0	0	0+
10	Eblen, Ben	1-1	0-0	0-0	0	2	2	3	2	0	0	0	0	7
21	Hillman, Senario	2-6	0-1	1-2	3	2	5	1	5	0	1	0	1	26
	Team				2	1	3							
	Totals	26-49	6-14	16-30	12	25	37	21	74	13	13	3	7	200

FG % 1st Half: 11-29 37.9% 2nd half: 15-20 75.0% Game: 26-49 53.1% 3FG % 1st Half: 3-8 37.5% 2nd half: 3-6 50.0% Game: 6-14 42.9% FT % 1st Half: 5-7 71.4% 2nd half: 11-23 47.8% Game: 16-30 53.3%

Deadba

Officials: Ray Natili, Sean Corbin, Raymond Styons Technical fouls: New Mexico-None. Alabama-None. Attendance: 6821

 Score by periods
 1st
 2nd
 Total

 New Mexico
 26
 41
 67

 Alabama
 30
 44
 74

Last FG - NM 2nd-00:24, UA 2nd-02:52. Largest lead - NM by 6 1st-18:06, UA by 18 2nd-05:19. Score tied - 4 times. Lead changed - 5 times.



Jr-2L • Forward $6 - 8 \cdot 225$



Del Valle, Texas (Del Valle HS)

GENERAL INFO/CAREER

Returning starter who moved to power forward after spending his first two seasons in the post • Originally signed with Texas Tech out of high school in 2007 • did not play basketball during the 2007-08 academic year • UNM is 20-4 in Hardeman's career when he scores in double figures

2010-11 • JUNIOR

- · Has played in 101 career games at UNM
- · Started the past 6 games UNM is 5-1 - after starting just 2 of his first 12 MWC affairs
- Averaging 9.8 ppg the past 7 games, making a surprising 18-24 FTs (he shoots around 50%), and 7.5 rebounds the past 6 games...encouraging numbers since he averaged only 5.4 ppg and 2.8 rpg his first 11 MWC games
- · Fouled out 9 times this season, 1 short of the school season record held by 4 players, the last being Andre Logan in 1979
- · Combined 21 points (9-13 FGs) and 14 rebounds against Colorado State and BYU in the MWC Tournament... big game vs. CSU with 10 points and 9 boards, plus he had a career-high 4 steals and tied a career mark with 3 assists in 31 minutes
- First start in 10 games Feb. 26 at TCU and he responded with his 2nd career double-double: 14 points and a season-high 10 rebounds... made 5-7 FGs and 4-5 FTs
- · A career FT shooter at less than 50%, he was a perfect 7-7 at the line against UNLV Feb. 23, and finished with 11 points
- 12 points and 5 rebounds at Air Force Feb. 1...made 4-4 FGs and 4-4 FTs in 18 minutes
- · Started 51 straight games before coming off the bench against Colorado State Jan. 12

- · Season-high 16 points vs. Northern Iowa, setting career-highs with 8 FGs made and 15 FG attempts...added 7 rebounds, 5 coming on the offensive glass
- 12 points and five rebounds vs. Arizona State...had 10 points and three rebounds in the second half

2009-10 · SOPHOMORE

Arguably the most improved player on the team • Averaged 7.0 ppg, 5.5 rpg and 23 minutes compared to 2.1 ppg, 2.2 rpg and nine minutes/game in 2008-09 • 12 points, nine rebounds and three blocks vs. San Diego State in the MWC Tournament • His thunderous one-handed dunk against Dayton on Jan. 1 made ESPN's Top-10 plays • MWC Player of the Week Jan. 18 after leading UNM to wins over Utah and Wyoming...averaged 14.5 ppg and six rebounds in the two games . Best game of Lobo career at Wyoming with a career-high 18 points on 7-10 FGs... also seven rebounds, two blocks, two steals and he drew two charges • Five points and seven rebounds in the win vs. #16/18 Texas A&M...hit two crucial FTs with 16.9 seconds remaining to push the Lobo lead to four points • 12 points, eight rebounds, two blocks and two steals vs. New Mexico State Dec. 5 • Notched first career double-double with 10 points and 10 rebounds (6 offensive) at Hawai'i

2008-09 • FRESHMAN

Reserve who played the four or five spot, subbing for Daniel Faris or Roman Martinez • Averaged 2.2 points, 2.1 rebounds and 9 minutes in 33 games with two starts (Cal State Northridge and VCU) • 13 points and five boards against Southeast Missouri

HIGH SCHOOL

A 2007 graduate of Del Valle (Texas) HS • Three-star recruit by Scout.com · Rated 26th best recruit out of Texas in 2007 by Rivals.com • Averaged 24 points, 10 rebounds and five blocks at Del Valle his senior season

SEASON/CAREER HIGHS

Free Throws

Assists

Steals

Career... same

Career... same

Career 3 twice

Career... same

Season...2 four times

Season...32 twice

Blocked Shots

Minutes Played

Free Throw Attempts

Points

Season...16 vs. No. Iowa (12-23-10) Career... 18 at Wyoming (1-16-10)

Rebounds

Season...10 at TCU (2-26-11) Career...12 at Utah (2-13-10)

Field Goals

Season...8 vs. No. Iowa (12-23-10)

Career same

Field Goal Attempts Season...15 vs. No. Iowa (12-23-10)

Career... same

Three-Point Field Goals

Season...None

Career...None

Three-Point Field Goal Attempts

Season...None

Career...2 vs. Ole Miss (12-13-08)

_			,
3	MISCELLANEOUS	SEA.	CAR.
27	Double Figure Scoring	13	25
0.6	Led UNM in Scoring	1	2
0.5	Led UNM in Rebounds	2	10
0.6	Double-Double	1	2
	2+ blocks	4	18
1.6	Charges Taken	18	40

Season...7 vs. UNLV (2-23-11)

Season...11 vs. Longwood (12-17-10)

Season...3 vs. Colorado St. (3-10-11)

Season...4 vs. Colorado St. (3-10-11)

Career... 4 vs. No. Arizona (12-16-09)

Career...36 vs. San Diego State (2-6-10)

SEASON AVERAGES

GP33	FT%627
GS23	APG0.6
PPG7.5	SPG0.5
RPG4.3	BPG0.6
FG%513	TO/G1.6
3FG%000	MPG22.2

1	Double-Double	1
1	2+ blocks	4
ı		•
1	Charges Taken	18
1	Dunks	13

52

PERSONAL

Born Nov. 10, 1988, in Austin, Texas • Full name is Clinton Anthony Hardeman Jr. • Son of Clinton and Carrie Hardeman • Has one brother. Trevor, and one sister, Shaunea • Majoring in University Studies

O---- b.. O---- Otatistics

Game-by-Game Statistics												
Opponent	GS	MP	FG-A	3P-A	FT-A	O-D-T	PF	Α	TO	BS	ST	TP
Detroit	*	30	2-7	0-0	0-0	3-6-9	2	0	1	2	1	4
Arizona State	*	27	6-12	0-0	0-1	3-2-5	3	1	0	1	0	12
at Cal	*	17	0-4	0-0	0-0	3-3-6	5	1	1	0	0	0
Northwood	*	18	4-5	0-0	2-2	1-1-2	1	1	3	0	0	10
San Diego	*	25	4-6	0-0	2-5	1-2-3	1	1	3	2	2	10
at Southern Illinois	*	30	2-3	0-0	0-1	1-5-6	5	1	1	1	2	4
at New Mexico State	*	29	4-5	0-0	2-2	1-0-1	5	1	2	1	0	10
New Mexico State	*	24	5-10	0-0	0-0	2-2-4	3	1	0	1	0	10
Longwood	*	20	2-4	0-0	6-11	0-0-0	2	0	2	0	0	10
The Citadel	*	23	6-7	0-0	0-0	1-4-5	2	1	1	0	0	12
vs. Colorado	*	16	3-4	0-0	3-3	1-2-3	4	0	3	0	0	9
vs. Northern lowa	*	25	8-15	0-0	0-0	5-2-7	5	1	0	0	0	16
at Texas Tech	*	24	3-6	0-0	1-2	2-1-3	2	0	1	2	1	7
at Dayton	*	32	3-4	0-0	2-2	0-5-5	4	0	3	0	0	8
Cal St Bakersfield	*	17	2-4	0-0	1-3	2-3-5	2	2	2	1	1	5
at Wyoming	*	25	3-8	0-0	0-2	1-1-2	5	1	3	0	1	6
Colorado State		22	0-3	0-0	3-4	1-3-4	5	0	2	1	0	3
San Diego State		18	3-11	0-0	1-3	2-3-5	2	1	1	1	0	7
at Utah	*	21	2-6	0-0	3-6	1-2-3	5	0	1	0	0	7
at UNLV		13	2-4	0-0	0-2	1-1-2	2	0	4	0	0	4
TCU		14	3-5	0-0	2-2	2-3-5	0	0	1	0	0	8
BYU		17	1-3	0-0	1-2	0-0-0	2	0	1	0	3	3
at Air Force		18	4-4	0-0	4-4	1-4-5	1	0	2	1	1	12
Wyoming		D	NP - illne	SS								
at Colorado State		9	0-2	0-0	0-0	0-0-0	1	1	0	0	0	0
at San Diego State	:	21	4-8	0-0	1-2	2-1-3	3	1	1	1	0	9
Utah		5	0-1	0-0	0-0	1-1-2	0	0	0	0	0	0
UNLV		18	2-5	0-0	7-7	1-2-3	5	0	3	1	0	11
at TCU	*	28	5-7	0-0	4-5	4-6-10	3	0	3	1	1	14
at BYU	*	31	2-6	0-0	0-0	2-6-8	4	1	4	1	1	4

0-0

0-0

0-0

0-0

3-3

0-2

3-5

1-2

6-3-9

3-2-5

1-7-8

5 3 3 2

4 0 0 0 0

> 0 0 1 0

0 0

4 10

CAREER STATS Off Def Tot G GS FG FGA Avg Avg Year Pct. 3FG 3FGA Pct. FT FTA Pct. Pts. Reb Reb Reb PF DQ TO В S Min. 2008-09 33 2 33 63 524 0 2 .000 8 28 .286 74 2.2 19 51 70 2.1 62 1 3 19 16 8 296 2009-10 35 35 100 188 532 0 0 000 45 95 474 245 7.0 98 93 191 98 12 31 44 23 804 5.5 1 **2010-11** 33 23 98 .513 0 .000 52 83 .627 248 57 87 143 97 9 52 21 18 734 191 0 7.5 4.3 20 101 61 231 442 .523 0 .000 105 206 .510 567 5.6 174 230 404 4.0 257 11 35 102 81 49 1.834 Totals

Air Force

vs. BYU

UTEP

vs. Colorado State *

32

31

5-7

4-6

1-3



EMMANUE NEGEDU

Soph-Tr • Forward $6 - 7 \cdot 220$

Kaduna, Nigeria (Tennessee)

GENERAL INFO/CAREER

Power forward who transferred from the University of Tennessee · Received a waiver from the NCAA during the summer, granting his immediate eligibility · Last name is pronounced na-GAY-do • Was inactive during the 2009-10 season at Tennessee after suffering a sudden cardiac arrest (9/28/09) and having a sub-pectoral internal cardiac defibrillator (ICD) implanted in his chest (10/6/09) • Remained on full scholarship, attended practices and traveled with the team Did not begin playing organized basketball until he was 15 · Left Kaduna, where he lived with his father in the Nigerian army barracks, in 2005 · Can dribble a basketball soccer-style · Has a 40-inch standing vertical leap

2010-11 • SOPHOMORE

Reserve in the post who is out for the season...was first sidelined before the Colorado game on Dec. 22 · He is currently on medication and doctors are monitoring his heart defribillator · Last action was a season-low six minutes against The Citadel on Dec. 19, scoring three points Averaged 14.4 minutes off the bench the first 10 games, but was 2nd on the team in rebounding at 5.4 rpg • Six points and a teamhigh eight boards in 20 minutes vs. Longwood • Nine points and a career-best 10 rebounds in only 18 minutes vs. New Mexico State • Career-high-tying 11 points and eight rebounds in just nine minutes off the bench at Southern Illinois...logged nine points and five rebounds in the second half • Eight points (three

minutes against Detroit...that was his first collegiate competition since March 20, 2009, when he was a freshman at Tennessee playing against Oklahoma State in the NCAA Tournament

2008-09 (FRESHMAN/TENNESSEE) Named to the SEC Freshmen Academic Honor Roll • Saw action in 33 of 34 games, providing depth in the post • Shot 80 percent from the FT line (28-35) • Averaged 7.2 minutes, 1.9 points and 1.7 rebounds per game • Recorded 3 points, 3 rebounds and 1 assist before fouling out vs. Chattanooga (11/15/08) in his collegiate debut • Pulled down a season-high 7 rebounds in the win over UT Martin (11/18/08) • 6 rebounds, 5 points, 1 steal and 1 block in UT's victory over Georgetown in the Old Spice Classic semifinals (11/28/08) • Season-high 11 points in 15 minutes against LSU (1/28/09) while sinking his lone 3-point attempt and going 6-6 from the FT line • 6 points and 3 rebounds in 6 minutes against Oklahoma State in the NCAA Tournament

HIGH SCHOOL

A 2008 graduate of Brewster Academy in Wolfeboro, N.H. · Coached by Jason Smith · Rated the No. 40 player overall and the No. 13 power forward in the Class of 2008 by Rivals. com • Rated No. 2 player in New England by the New England Recruiting Report • 2008 New Hampshire Gatorade Player of the Year when he averaged 18 points. 12 rebounds and almost 4 blocks • Led the Bobcats to a dunks), plus six rebounds in 16 | 31-4 record including the NEP-

SEASON/CAREER HIGHS

Points

Season...11 vs. Southern Illinois

Career...11 twice

Rebounds

Season...10 vs. New Mexico State

Career...same

Field Goals

Season...4 vs. Detroit

Career...same

Field Goal Attempts

Season...7 vs. Detroit Career...same

Three-Point Field Goals

Season...none

Career...1 vs. LSU (1-28-09) Three-Point Field Goal Attempts

Season...1 vs. Detroit/Cal

Career...1 five times

Free Throws

Season...5 twice Career...6 vs. LSU (1-28-09)

Free Throw Attempts

Season...9 vs. New Mexico State

Career...same

Assists

Season...1 three times

Career...1 nine times

Steals

Season...2 at Cal Career...2 twice

Blocked Shots

Season...3 at New Mexico State

Career...same

Minutes Played

Season...23 at New Mexico State

Career...same

SEASON A		MISCELLANEOUS S	SEA.	CAR.
GP10	FT%567	Double Figure Scoring	1	2
GS0	APG0.5	Led UNM in Rebounding	3	-
PPG 4.7	SPG0.4	Led UNM in Steals	1	-
		Led UNM in Blocks	1	-
RPG5.4	BPG0.8	Dunks	6	12
FG%517	TO/G1.2	Charges Taken	1	-
3FG%000	MPG14.4			

SAC Class A title and a trip to the semifinals of the National Prep Championships • Invited to the 2008 adidas Derby Classic and was a McDonald's All-America nominee • A member of the Nigerian Junior National Team where he participated in the 2005 World Championships...2004 Basketball Without Borders All Star selection

PERSONAL

Born Oct. 23, 1988 • Majoring in Communication with a minor in African Studies

Game-by-Game Statistics												
Opponent	GS MP	FG-A	3P-A	FT-A	O-D-T	PF	Α	то	BS	ST	TP	
Detroit	16	4-7	0-1	0-0	2-4-6	2	0	3	1	1	8	
Arizona State	13	0-2	0-0	0-0	0-2-2	1	1	1	1	0	0	
at Cal	15	1-3	0-1	0-0	1-2-3	4	1	3	1	2	2	
Northwood	12	2-2	0-0	2-7	1-3-4	2	1	0	0	0	6	
San Diego	12	0-3	0-0	1-2	2-5-7	2	0	2	0	0	1	
at Southern Illinoi	s 9	3-5	0-0	5-6	4-4-8	3	0	1	0	0	11	
at New Mexico Stat	e 23	0-0	0-0	1-3	1-5-6	3	0	2	3	0	1	
New Mexico State	18	2-3	0-0	5-9	1-9-10	0	1	0	0	1	9	
Longwood	20	2-3	0-0	2-2	3-5-8	2	0	0	1	0	6	
The Citadel	6	1-1	0-0	1-1	0-0-0	0	1	0	1	0	3	

,·· i						017	10001	u iiic	nuu	mg t	110 14	_'												
	CAREER STATS (2009 from Tennessee)																							
														Off	Def	Tot								
Year	G	GS	FG	FGA	Pct.	3FG	3FGA	Pct.	FT	FTA	Pct.	Pts.	Avg	Reb	Reb	Reb	Avg	PF	DQ	Α	TO	В	S	Min.
2008-09	33	0	17	36	.472	1	3	.333	28	35	.800	63	1.9	19	37	56	1.7	30	1	8	9	11	8	236
2009-10			Re	edshirt	- Tenne	ssee																		
2010-11	10	0	15	29	.517	0	2	.000	17	30	.567	47	4.7	15	39	54	5.4	19	0	5	12	8	4	144
Totals	43	0	32	65	.492	1	5	.200	45	65	.692	110	2.6	34	76	110	2.6	49	1	13	21	19	12	380



PEREZ
Fr-HS • Guard
6-0 • 170

Corona, Calif. (Centennial HS)

GENERAL INFORMATION

Walk-on guard who comes to UNM from the same high school as former Lobo Jamaal Williams

2010-11 • FRESHMAN

Played 3 minutes in the two exhibition games...grabbed one rebound • Made Lobo debut against San Diego and scored a bucket in one minute • Scoreless in four minutes vs. Longwood • Played one minute against The Citadel, two minutes against Cal State Bakersfield and one against TCU

HIGH SCHOOL

A 2010 graduate of Centennial High School in Corona, Calif.
• Helped Centennial to a 25-5 season as a senior, including a 13-1 league mark • Averaged 4.1 points, 2.9 rebounds and 2.2 assists per game as a senior • Also picked up 25 steals on the year • Shot 29.6% from three-point • Had a season-best 11 points in a 91-78 win over Upland • Had a season-high six assists twice and a season-high three steals twice

PERSONAL

Born on January 16, 1992 • The son of Chris and Lora Perez • Is undecided on a major.

SEASON HIGHS

Points

Season...2 vs. San Diego

Free Throws
Season...none

Free Throw Attempts

Season...none

Rebounds

Season...1 vs. Longwood

Assists

ssists Season...1 vs. Longwood

Field Goals

Season... 1 vs. San Diego

Steals

Season...none

Field Goal Attempts

Season... 2 vs. Longwood

Blocked Shots

Three-Point Field Goals

Season...none

Season...none

Three-Point Field Goal Attempts

Season...none

Minutes Played

Season... 4 vs. Longwood

SEASON A GP5	VERAGES FT%000	MISCELLANEOUS Charges Taken	SEASON 1
GS0	APG0.2		
PPG0.4	SPG0.0		
RPG0.2	BPG0.0		
FG%333	TO/G0.2		
3FG%000	MPG1.8		

Game-by-Game Statistics												
Opponent	GS MP	FG-FGA	3P-3PA	FT-FTA	O-D-T	PF	Α	то	ВS	ST	TP	
San Diego	1	1-1	0-0	0-0	0-0-0	0	0	0	0	0	2	
Longwood	4	0-2	0-0	0-0	0-1-1	0	1	0	0	0	0	
The Citadel	1	0-0	0-0	0-0	0-0-0	0	0	0	0	0	0	
Cal St Bakersfield	2	0-0	0-0	0-0	0-0-0	0	0	1	0	0	0	
TCU	1	0-0	0-0	0-0	0-0-0	0	0	0	0	0	0	

CAREER STATS

Off Def Tot

G GS FG FGA 3FGA Pct. FT FTA Pct. Pts. Avg s Min. Year Pct. 3FG Reb Reb Reb Avg PF DQ то в .000 0 0 .000 2 2010-11 .333 0 0 0 1 0.2 0 0 1 1 0 0 1







Albuquerque, N.M. (Highland HS)

GENERAL INFO/CAREER

Sophomore who provides UNM with several options • Can play the wing or down low • Very good leaper and excellent speed

2010-11 • SOPHOMORE

- Averaging 3.3 ppg, 1.6 rpg and 10.2 minutes...a 3-pointer and 1 rebound in 7 minutes against UTEP...had just 4 points and 6 rebounds in 48 minutes his previous 8 games
- 2 points and a career-high 5 rebounds in 18 minutes March 5 against Air Force
- 10 points in 12 minutes at Air Force Feb. 1, drilling 4-5 FGs and both of his 3s
- Great second half in the win over No. 9 BYU Jan. 29 with 7 points and 3 rebounds in just 8 minutes
- · Made his first career start Jan. 12 against Colorado State...had 4 points, 2 rebounds and 2 assists in 13 minutes
- 9 points on 3-3 FGs from 3-point in a career-best 25 minutes at Wyoming Jan. 8...the three 3s tied a career-high
- · A combined 26 points in consecutive games against Longwood and The Citadel on 10-12 FGs, 3-3 from 3 and 3-3 FTs in 31 minutes... scored 23 of the 26 points in the second half
- 11 points on a career-best 3-3 FGs from 3-point against The Citadel...also three rebounds, two assists and a block
- A career-high 15 points all in the 2nd half - against Longwood...

made 7-9 FGs and 1-1 FTs plus two steals in just 16 minutes of ac-

· 4 points, 4 rebounds, an assist and a steal vs. Arizona State

2009-10 • FRESHMAN

Reserve who played the 3 or 4... averaged 5.5 minutes in 31 games • Five points vs. Wyoming in The Pit, the most since five at Air Force... went 2-2 from the floor in nine minutes against the Cowboys . Five points and a season-high four rebounds in eight minutes vs. Colorado State on Jan. 23 • Three points and two rebounds in five minutes vs. Creighton • Season-high 13 points vs. Miami (Ohio)...made 4-4 FGs and 4-4 FTs in a season-high 14 minutes • Played three minutes at New Mexico State, scoring two points in his Lobo debut

HIGH SCHOOL

A 2009 graduate of Albuquerque Highland HS • Rated a three-star recruit by Scout.com and Rivals. com entering his senior season Ranked as the No. 54 shooting guard in the class of 2009 by ESPN.com · Albuquerque Player of the Year and second team allstate as a senior after averaging more than 20 points, 10 rebounds and 2 assists a game • Led the Hornets to a second-place finish in the state Class 5A tournament · Played for head coach Danny Brown • Averaged 17.1 ppg and 11.3 rpg as a junior, earning second team all-state honors

PERSONAL

Full name is Chad Rishard Adams • Born September 24, 1990, in Fairfield, Calif., which is near Oakland • Son of Stephen and LaConva • Father is still active in

SEASON/CAREER HIGHS

Points Free Throws

Season...15 vs. Longwood (12-17-10) Career... same

Rebounds

Season... 5 vs. Air Force (3-5-11)

Career... same

Field Goals

Season...7 vs. Longwood (12-17-10)

Career... same

Field Goal Attempts

Season... 9 vs. Longwood (12-17-10)

Career... same Three-Point Field Goals

Season...3 vs. The Citadel/at Wyoming

Career... same

Three-Point Field Goal Attempts

Season...4 vs. TCU (1-26-11)

Career... same

Season...3 vs. BYU (1-29-11)

Career...4 (twice) last vs. Miami-Ohio (11-22-09)

Free Throw Attempts

Season...4 twice Career... 4 five times

Assists

Season...2 twice

Career... same

Steals

Season... 2 twice Career... same

Blocked Shots

Season... 1 twice Career... same

Minutes Played

Season...25 at Wyoming (1-8-11)

Career...same

SEASON A	VERAGES	MISCELLANEOUS	SEA.	CAR.
GP33	FT%682	Double Figure Scoring	3	4
GS 1	APG0.5	Dunks	1	1
PPG3.2	SPG0.3	Charges Taken	7	7
RPG1.6	BPG0.1			
FG%482	TO/G0.5			
3FG%414	MPG10.2			

the Air Force, operating the Mental Health Flight at Kirtland AFB in Albuquerque • Mother is in the Air Force Reserves • Has two brothers, Stephen and Christopher, and a sister, Jasmine • Undecided on a major

			-by-Gam								
Opponent	GS MP	FG-A	3P-A	FT-A	O-D-T	PF		то			
Detroit	7	0-1	0-0	0-0	0-3-3	1	0	1	0	0	0
Arizona State	14	1-2	0-1	2-2	0-4-4	3	1	0	0	1	4
at Cal	12	0-2	0-0	2-4	1-2-3	3	1	0	0	0	2
Northwood	19	1-3	0-1	0-0	0-4-4	2	0	1	0	0	2
San Diego	11	1-3	0-0	0-2	1-0-1	3	0	2	0	1	2
at Southern Illinoi	is 10	2-3	0-0	0-0	0-0-0	1	0	0	0	0	4
at New Mexico Stat		1-1	0-0	0-0	0-2-2	2	1	2	0	0	2
New Mexico State	e 3	1-1	0-0	0-0	0-1-1	0	0	0	0	0	2
Longwood	16	7-9	0-0	1-1	2-0-2	0	1	1	0	2	15
The Citadel	15	3-3	3-3	2-2	0-3-3	0	2	1	1	0	11
vs. Colorado	8	1-1	0-0	0-0	0-0-0	2	0	0	0	1	2
vs. Northern Iowa		1-2	0-0	0-0	1-2-3	2	0	1	0	0	2
at Texas Tech	4	0-0	0-0	0-0	0-0-0	1	0	1	0	0	0
at Dayton	12	2-3	1-2	0-0	0-1-1	0	1	1	0	0	5
Cal St Bakersfield		2-4	1-2	2-2	1-1-2	4	1	1	0	2	7
at Wyoming	25	3-4	3-3	0-0	0-4-4	2	1	0	0	1	9
Colorado State	* 13	1-4	0-1	2-2	0-2-2	1	2	2	0	0	4
San Diego State	8	0-1	0-1	0-0	0-1-1	1	0	0	1	0	0
at Utah	11	1-3	0-0	0-0	1-0-1	1	0	0	0	0	2
at UNLV	9	0-1	0-0	0-0	0-0-0	1	1	0	0	0	0
TCU	14	1-5	1-4	0-0	0-2-2	1	1	0	0	1	3
BYU	11	2-5	0-2	3-4	1-2-3	0	1	0	0	0	7
at Air Force	12	4-5	2-2	0-0	1-0-1	1	0	0	0	1	10
Wyoming	16	2-4	0-1	1-3	0-3-3	1	0	0	0	0	5
at Colorado State		0-2	0-1	0-0	0-0-0	0	0	0	0	0	0
at San Diego Stat		0-0	0-0	0-0	0-0-0	1	0	0	0	0	0
Utah	4	0-0	0-0	0-0	0-0-0	2	0	1	0	0	0
UNLV	3	0-1	0-0	0-0	0-0-0	0	0	0	0	0	0
at TCU	9	1-1	0-0	0-0	1-0-1	1	0	0	0	0	2
at BYU	1	0-0	0-0	0-0	0-0-0	0	0	0	0	0	0
Air Force	18	1-7	0-3	0-0	4-1-5	2	1	0	0	0	2
vs. Colorado Stat			DNP-CD								
vs. BYU	4	0-1	0-1	0-0	0-0-0	1	0	0	0	0	0
UTEP	7	1-1	1-1	0-0	0-1-1	1	1	2	0	0	3

	CAREER STATS																							
														Off	Def	Tot								
Year	G	GS	FG	FGA	Pct.	3FG	3FGA	Pct.	FT	FTA	Pct.	Pts.	Avg	Reb	Reb	Reb	Avg	PF	DQ	Α	TO	В	S	Min.
2009-10	31	0	16	34	.471	2	7	.286	16	23	.696	50	1.6	10	25	35	1.1	28	0	3	10	0	3	169
2010-11	33	1	40	83	.482	12	29	.414	15	22	.682	107	3.2	14	39	53	1.6	41	0	16	17	2	10	338
Totals	64	1	56	117	.479	14	36	.389	31	45	.689	157	2.5	24	64	88	1.4	69	0	19	27	2	13	507



DAIRESE

BARY

Sr-3L • Guard 6-1 • 205



Elkhart, Ind. (Concord HS)

GARY CAPSULE

- A brilliant collegiate career for UNM's lone senior came to a devastating end on the floor of the Thomas & Mack Arena in Las Vegas on Friday, March 11...tore his right ACL on a drive to the basket in the MWC Tournament semifinals against BYU...the injury occurred at the 18:32 mark of the 2nd half and UNM trailing 47-44...the Lobos lost 87-76
- Has never missed a game in his 135-game Lobo career...a streak of 130 consecutive starts, the longest in the nation, comes to an end
- 1st team All-Mountain West and All-MWC Defensive Team the past 2 seasons...first Lobo named 1st team all-conference in consecutive seasons since Danny Granger in 2004-05...last Lobo to be recognized defensively in consecutive seasons was Kenny Thomas in 1998-99
- · On track to graduate in May
- First player to sign with UNM head coach Steve Alford in the spring of 2007
- Passed Kenny Thomas (1996-99) for most victories (97) by a scholarship Lobo...UNM was 97-38 in games he played in and 92-38 in his starts
- MWC career leader for games started (130) and assists (564)

• Final Career Rankings at UNM

Games started	130	2nd
Games played	135	2nd
FTs made	537	2nd
FTs attempted	715	3rd
Assists	564	4th
Steals	162	8th
Scoring	1,458	13th

 Third Lobo to reach 1,000 points and 500 assists, joining Phil Smith (1981-84) and Kelvin Scarborough (1984-87)

2010-11 • SENIOR

- Leading UNM in scoring (14.1 ppg), assists (182) and minutes played (33.8 mpg)
- In MWC games, Gary ranked 2nd in assists (5.7 apg), 4th in minutes played (36.2), 3rd in scoring (15.6 ppg), 4th in FT% (83.8%), 4th in assist/turnover ratio (2.0) and tied for 7th in steals (1.3 spg)
- Made a career-best 22 straight FTs before a miss in his first try at Air Force Feb. 1
- Game-high 17 points and 7 assists in win against Air Force on Senior Night...12 points in the 2nd half and was 11-13 from the line
- Career scoring high for the second straight game with 32 points at TCU Feb. 26: 11-14 FGs, 3-4 3s and 7-8 FTs...also 9 assists in all 40 minutes... scored 23 in the 2nd half and 20 of UNM's final 29 in the last 9:33 of the game
- A then career-high 26 points, plus 6 assists and 3 steals in the OT loss to UNLV on Feb. 23... played all 45 minutes despite being under the weather and suffering a slight left ankle sprain late in the 1st half
- 1st career double-double with 14 points and 10 assists in the win over No. 9 BYU Jan. 29... had 9 points and 6 assists in the final 13:28 as UNM rallied from 13 points down...played all but the final 7 seconds of the game

SEASON/CAREER HIGHS

Points

Season...32 at TCU (2-26-11)

Career... same

Rebounds

Season...7 at San Diego St. (2-16-11)

Career...9 at UTEP (1-2-08)

Field Goals

Season... 11 at TCU (2-26-11)

Career...11 twice

Field Goal Attempts

Season...17 at Colorado St. (2-12-11) Career...20 vs. Washington (3-20-10)

Three-Point Field Goals

Season... 4 twice

Career...4 three times

Three-Point Field Goal Attempts

Season... 7 three times

Career...same

Free Throws

Season...11 three times

Career...14 vs. Air Force (3-11-10)

Free Throw Attempts

Season...14 twice Career...17 vs. BYU (1-27-10)

Assists

Season... 10 vs. BYU (1-29-11) Career...11 vs. Ole Miss (12-13-08)

Steals

Season... 5 vs. Northwood (11-24-10)

Career...5 twice

Blocked Shots Season...1 at Dayton (1-1-11)

Career... 1 three times

Minutes Played

Conser 47 at Davitar (4.44.44

Season...47 at Dayton (1-11-11) Career...same

SEASON A	VERAGES	MISCELLANEOUS	SEA.	CAR.
GP33	FT%780	Double Figure Scoring	22	64
GS33	APG5.5	Double-Double (assists)	1	1
DDC 44.4	SPG1.3	Led UNM in Scoring	16	32
PPG14.1	SPG1.3	20+ Points	5	13
RPG3.2	BPG0.1	Led UNM in Assists	24	64
EC9/ 492	TO/G2.9	Led UNM in Steals	10	17
		Charges Taken	10	37
3FG%337	MPG33.8	Dunks	0	2

ı													
I				Game-	by-Gam	e Statist	ics						
I	Opponent	GS	MP	FG-A	3P-A	FT-A	O-D-T	PF	Α	то	BS	ST	TP
I	Detroit	*	31	1-4	0-3	7-11	0-3-3	2	6	5	0	0	9
I	Arizona State	*	33	6-8	1-3	5-6	0-2-2	4	5	6	0	1	18
I	at Cal	*	32	4-8	1-2	7-12	0-4-4	3	3	5	0	1	16
I	Northwood	*	32	4-6	1-3	3-5	0-3-3	1	6	2	0	5	12
I	San Diego	*	28	2-4	2-3	2-2	0-2-2	1	5	0	0	1	8
I	at Southern Illinois	*	34	4-11	2-6	5-6	0-4-4	1	5	3	0	0	15
I	at New Mexico State	*	40	4-9	0-2	11-14	1-4-5	3	5	4	0	4	19
I	New Mexico State	*	33	6-11	1-4	3-6	0-4-4	1	8	2	0	2	16
I	Longwood	*	28	3-6	1-2	0-0	0-2-2	4	8	1	0	1	7
I	The Citadel	*	21	1-6	0-2	3-4	1-1-2	2	7	0	0	0	5
I	vs. Colorado	*	33	4-7	0-0	10-10	1-2-3	2	4	2	0	2	18
I	vs. Northern Iowa	*	39	4-11	0-1	6-7	1-5-6	1	3	6	0	1	14
I	at Texas Tech	*	27	2-5	1-2	3-6	1-2-3	4	1	5	0	1	8
I	at Dayton	*	47	6-10	0-1	7-8	1-4-5	2	8	1	1	2	19
I	Cal St Bakersfield	*	22	6-7	3-3	0-0	0-1-1	1	5	0	0	0	15
I	at Wyoming	*	38	7-11	4-7	6-7	1-0-1	4	6	3	0	2	24
I	Colorado State	*	34	0-5	0-3	0-0	0-1-1	2	4	3	0	0	0
I	San Diego State	*	39	6-13	4-7	7-8	1-2-3	2	7	1	0	1	23
I	at Utah	*	35	4-10	1-4	6-6	1-1-2	4	5	3	0	3	15
I	at UNLV	*	34	5-6	0-0	5-5	0-4-4	3	2	4	0	0	15
I	TCU	*	27	1-4	0-3	2-2	1-1-2	0	8	1	0	0	4
I	BYU	*	40	4-11	1-3	5-5	1-3-4	3	10	3	0	2	14
I	at Air Force	*	37	1-4	0-2	3-4	1-1-2	2	8	3	0	1	5
I	Wyoming	*	34	2-6	0-1	4-7	0-4-4	0	2	4	0	3	8
I	at Colorado State	*	39	6-17	0-6	4-4	1-1-2	3	5	4	0	0	16
I	at San Diego State	*	38	6-11	1-2	5-7	2-5-7	4	4	1	0	3	18
I	Utah	*	38	5-9	3-5	8-8	1-2-3	3	5	1	0	1	21
I	UNLV	*	45	10-15	2-4	4-7	0-3-3	2	6	4	0	3	26
I	at TCU	*	40	11-14	3-4	7-8	1-2-3	2	9	3	1	0	32
I	at BYU	*	24	0-3	0-2	11-14	0-5-5	4	3	5	0	1	11
I	Air Force	*	37	2-8	2-7	11-13	0-4-4	4	7	3	0	0	17
I	vs. Colorado State		37	3-11	0-4	3-7	4-0-4	1	5	3	0	1	9
I	vs. BYU	*	21	4-8	1-3	0-0	0-2-2	1	7	1	0	0	9
I													

CAREER STATS Off Def Tot Year G GS FG FGA Pct. 3FG 3FGA Pct. FT FTA Pct. Pts. Avg Reb Reb Reb Avg PF DQ Α TO В S Min. 2007-08 33 28 81 182 445 27 69 .391 68 92 .739 257 7.8 19 56 75 2.3 76 2 105 71 1 44 777 .721 275 2.2 0 39 811 **2008-09** 34 34 72 165 .436 20 .392 111 154 8.1 14 60 74 140 77 2009-10 35 35 125 278 450 15 341 195 260 .750 460 16 81 97 28 70 137 63 36 1 002 44 13 1 1 1 **2010-11** 33 33 134 278 .482 35 104 .337 163 209 .780 466 14.1 21 84 105 3.2 76 0 182 92 1 43 1,117 Totals 135 130 412 903 .456 .362 537 715 .751 1,458 10.8 70 281 351 2.6 564 303 3 162 3,707

LOBO/MWC RECORD BOOK

1. Charles Smith 1994-97 1,993 10. Mel Daniels 1965-67 1,537 11. Phil Smith 1981-84 1,477 12. Kelvin Scarborough 1984-87 1,469 13. Dairese Gary 2008-11 1,458 UNM GAMES PLAYED / CAREER 1. Darrell McGee 1987-90 137 2. Dairese Gary 2008-11 133 Roman Martinez 2007-10 133 Rob Robbins 1988-91 133 Mike Winters 1984-87 133 UNM GAMES STARTED / CAREER 1. Rob Robbins 1988-91 133 2. Dairese Gary 2008-11 130 3. Charles Smith 1994-97 126 4. David Gibson 1995-98 125 UNM ASSISTS / SEASON 1. Darrell McGee 1989 243 5. Petie Gibson 1971 198 6. Petie Gibson 1969 183 7. Dairese Gary 2011 182 Marlon Parmer 2001 182 Darrell McGee 1988 182 10. Petie Gibson 1970 179 UNM ASSISTS / CAREER 1. Darrell McGee 1987-90 684 2. Phil Smith 1981-84 630 3. Kelvin Scarborough 1984-87 574 4. Dairese Gary 2008-11 560 UNM FREE THROWS MADE / CAREER 1. Phil Smith 1981-84 547 2. Dairese Gary 2008-11 537 3. Kenny Thomas 1996-99 534 UNM FREE THROWS ATTEMPTED / CAREER 1. Phil Smith 1981-84 730 2. Kenny Thomas 1996-99 722 3. Dairese Gary 2008-11 575 UNM STEALS / CAREER 1. Relvin Scarborough 1984-87 235 7. Dairese Gary 2008-11 715 UNM STEALS / CAREER 1. Kelvin Scarborough 1984-87 235 7. Darrell McGee 1987-90 168 8. Dairese Gary 2008-11 162	UNM	SCORING / CAREER	•		
10. Mel Daniels 1965-67 1,537 11. Phil Smith 1981-84 1,477 12. Kelvin Scarborough 1984-87 1,469 13. Dairese Gary 2008-11 1,458 UNM GAMES PLAYED / CAREER 1. Darrell McGee 1987-90 137 2. Dairese Gary 2008-11 135 3. Roman Martinez 2007-10 133 Rob Robbins 1988-91 133 Mike Winters 1984-87 133 UNM GAMES STARTED / CAREER 1. Rob Robbins 1988-91 133 2. Dairese Gary 2008-11 130 3. Charles Smith 1994-97 126 4. David Gibson 1995-98 125 UNM ASSISTS / SEASON 1. Darrell McGee 1989 243 5. Petie Gibson 1971 198 6. Petie Gibson 1969 183 7. Dairese Gary 2011 182 Marlon Parmer 2001 182 Darrell McGee 1988 182 10. Petie Gibson 1970 179 UNM ASSISTS / CAREER 1. Darrell McGee 1987-90 684 2. Phil Smith 1981-84 630 3. Kelvin Scarborough 1984-87 574 4. Dairese Gary 2008-11 564 5. Petie Gibson 1969-71 560 UNM FREE THROWS MADE / CAREER 1. Phil Smith 1981-84 547 2. Dairese Gary 2008-11 537 3. Kenny Thomas 1996-99 534 UNM FREE THROWS ATTEMPTED / CAREER 1. Phil Smith 1981-84 730 2. Kenny Thomas 1996-99 722 3. Dairese Gary 2008-11 715 UNM STEALS / CAREER 1. Kelvin Scarborough 1984-87 235 7. Darrell McGee 1987-90 168				1.993	
11. Phil Smith 1981-84 1,477 12. Kelvin Scarborough 1984-87 1,469 13. Dairese Gary 2008-11 1,458 UNM GAMES PLAYED / CAREER 1. Darrell McGee 1987-90 137 2. Dairese Gary 2008-11 135 3. Roman Martinez 2007-10 133 Rob Robbins 1988-91 133 Mike Winters 1988-91 133 2. Dairese Gary 2008-11 130 3. Charles Smith 1994-97 126 4. David Gibson 1995-98 125 UNM ASSISTS / SEASON 1. Darrell McGee 1989 243 5. Petie Gibson 1971 198 6. Petie Gibson 1969 183 7. Dairese Gary 2011 182 Marlon Parmer 2001 182 Darrell McGee 1988 182 10. Petie Gibson 1970 179 UNM ASSISTS					
12. Kelvin Scarborough 1984-87 1,469 13. Dairese Gary 2008-11 1,458 UNM GAMES PLAYED / CAREER 1. Darrell McGee 1987-90 137 2. Dairese Gary 2008-11 135 3. Roman Martinez 2007-10 133 Rob Robbins 1988-91 133 Mike Winters 1984-87 133 UNM GAMES STARTED / CAREER 1. Rob Robbins 1988-91 133 2. Dairese Gary 2008-11 130 3. Charles Smith 1994-97 126 4. David Gibson 1995-98 125 UNM ASSISTS / SEASON 1. Darrell McGee 1989 243 5. Petie Gibson 1971 198 6. Petie Gibson 1969 183 7. Dairese Gary 2011 182 Marlon Parmer 2001 182 Darrell McGee 1987-90 684 2. Phil Smith 1981-84 <td></td> <td></td> <td></td> <td></td>					
UNM GAMES PLAYED / CAREER 1. Darrell McGee 1987-90 137 2. Dairese Gary 2008-11 135 3. Roman Martinez 2007-10 133 Rob Robbins 1988-91 133 Mike Winters 1984-87 133 UNM GAMES STARTED / CAREER 1. Rob Robbins 1988-91 133 2. Dairese Gary 2008-11 130 3. Charles Smith 1994-97 126 4. David Gibson 1995-98 125 UNM ASSISTS / SEASON 1. Darrell McGee 1989 243 5. Petie Gibson 1971 198 6. Petie Gibson 1969 183 7. Dairese Gary 2011 182 Marlon Parmer 2001 182 Darrell McGee 1988 182 10. Petie Gibson 1970 179 UNM ASSISTS / CAREER 1. Darrell McGee 1987-90 684 2. Phil Smith 1981-84 630 3. Kelvin Sc					
UNM GAMES PLAYED / CAREER 1. Darrell McGee 1987-90 137 2. Dairese Gary 2008-11 135 3. Roman Martinez 2007-10 133 Rob Robbins 1988-91 133 Mike Winters 1984-87 133 UNM GAMES STARTED / CAREER 1. Rob Robbins 1988-91 133 2. Dairese Gary 2008-11 130 3. Charles Smith 1994-97 126 4. David Gibson 1995-98 125 UNM ASSISTS / SEASON 1. Darrell McGee 1989 243 5. Petie Gibson 1971 198 6. Petie Gibson 1969 183 7. Dairese Gary 2011 182 Marlon Parmer 2001 182 Darrell McGee 1988 182 10. Petie Gibson 1970 179 UNM ASSISTS / CAREER 1. Darrell McGee 1987-90 684 2. Phil Smith 1981-84 630 3. Kelvin Scarborough 1984-87 574 4. Dairese		•		· ·	
1. Darrell McGee 1987-90 137 2. Dairese Gary 2008-11 135 3. Roman Martinez 2007-10 133 Rob Robbins 1988-91 133 Mike Winters 1984-87 133 UNM GAMES STARTED / CAREER 1. Rob Robbins 1988-91 133 2. Dairese Gary 2008-11 130 3. Charles Smith 1994-97 126 4. David Gibson 1995-98 125 UNM ASSISTS / SEASON 1. Darrell McGee 1989 243 5. Petie Gibson 1971 198 6. Petie Gibson 1969 183 7. Dairese Gary 2011 182 Marlon Parmer 2001 182 Darrell McGee 1988 182 10. Petie Gibson 1970 179 UNM ASSISTS / CAREER 1. Dairese Gary 2008-11 564 5. Petie Gibson 1987-90 684 <th></th> <th></th> <th></th> <th>.,</th>				.,	
2. Dairese Gary 2008-11 135 3. Roman Martinez 2007-10 133 Rob Robbins 1988-91 133 Mike Winters 1984-87 133 UNM GAMES STARTED / CAREER 1. Rob Robbins 1988-91 133 2. Dairese Gary 2008-11 130 3. Charles Smith 1994-97 126 4. David Gibson 1995-98 125 UNM ASSISTS / SEASON 1. Darrell McGee 1989 243 5. Petie Gibson 1971 198 6. Petie Gibson 1969 183 7. Dairese Gary 2011 182 Marlon Parmer 2001 182 Darrell McGee 1988 182 10. Petie Gibson 1970 179 UNM ASSISTS / CAREER 1. Darrell McGee 1987-90 684 2. Phil Smith 1981-84 630 3. Kelvin Scarborough 1984-87 574 4. Dairese Gary 2008-11 564 5. Petie Gibson 1969-71 560 UNM FREE THROWS MADE / CAREER 1. Phil Smith 1981-84 547 2. Dairese Gary 2008-11 537 3. Kenny Thomas 1996-99 534 UNM FREE THROWS ATTEMPTED / CAREER 1. Phil Smith 1981-84 730 2. Kenny Thomas 1996-99 722 3. Dairese Gary 2008-11 715 UNM STEALS / CAREER 1. Kelvin Scarborough 1984-87 235 7. Darrell McGee 1987-90 168					
3. Roman Martinez 2007-10 133 Rob Robbins 1988-91 133 Mike Winters 1984-87 133 **UNM GAMES STARTED / CAREER** 1. Rob Robbins 1988-91 133 2. Dairese Gary 2008-11 130 3. Charles Smith 1994-97 126 4. David Gibson 1995-98 125 **UNM ASSISTS / SEASON** 1. Darrell McGee 1989 243 5. Petie Gibson 1971 198 6. Petie Gibson 1969 183 7. Dairese Gary 2011 182 Marlon Parmer 2001 182 Darrell McGee 1988 182 10. Petie Gibson 1970 179 **UNM ASSISTS / CAREER** 1. Darrell McGee 1987-90 684 2. Phil Smith 1981-84 630 3. Kelvin Scarborough 1984-87 574 4. Dairese Gary 2008-11 564 5. Petie Gibson 1969-71 560 **UNM FREE THROWS MADE / CAREER** 1. Phil Smith 1981-84 547 2. Dairese Gary 2008-11 537 3. Kenny Thomas 1996-99 534 **UNM FREE THROWS ATTEMPTED / CAREER** 1. Phil Smith 1981-84 730 2. Kenny Thomas 1996-99 722 3. Dairese Gary 2008-11 715 **UNM STEALS / CAREER** 1. Kelvin Scarborough 1984-87 235 7. Darrell McGee 1987-90 168					
Rob Robbins		•			
Mike Winters 1984-87 133 UNM GAMES STARTED / CAREER 1. Rob Robbins 1988-91 133 2. Dairese Gary 2008-11 130 3. Charles Smith 1994-97 126 4. David Gibson 1995-98 125 UNM ASSISTS / SEASON 1. Darrell McGee 1989 243 5. Petie Gibson 1971 198 6. Petie Gibson 1969 183 7. Dairese Gary 2011 182 Marlon Parmer 2001 182 Darrell McGee 1988 182 10. Petie Gibson 1970 179 UNM ASSISTS / CAREER 1 Darrell McGee 1987-90 684 2. Phil Smith 1981-84 630 3 Kelvin Scarborough 1984-87 574 4. Dairese Gary 2008-11 564 564 564 5. Petie Gibson 1969-71 560 UNM FREE THROWS MADE / CAREER 1 Phil Smith 1981-84 547 2. Dairese Gary 2008-11 <td>3.</td> <td></td> <td></td> <td></td>	3.				
UNM GAMES STARTED / CAREER 1. Rob Robbins 1988-91 133 2. Dairese Gary 2008-11 130 3. Charles Smith 1994-97 126 4. David Gibson 1995-98 125 UNM ASSISTS / SEASON 1. Darrell McGee 1989 243 5. Petie Gibson 1971 198 6. Petie Gibson 1969 183 7. Dairese Gary 2011 182 Marlon Parmer 2001 182 Darrell McGee 1988 182 10. Petie Gibson 1970 179 UNM ASSISTS / CAREER 1. Darrell McGee 1987-90 684 2. Phil Smith 1981-84 630 3. Kelvin Scarborough 1984-87 574 4. Dairese Gary 2008-11 564 5. Petie Gibson 1969-71 560 UNM FREE THROWS MADE / CAREER 1. Phil Smith 1981-84 547 2. Dairese Gary 2008-11 537 3. Kenny Thomas 1996-99 534 <td cols<="" td=""><td></td><td></td><td></td><td></td></td>	<td></td> <td></td> <td></td> <td></td>				
1. Rob Robbins 1988-91 133 2. Dairese Gary 2008-11 130 3. Charles Smith 1994-97 126 4. David Gibson 1995-98 125 UNM ASSISTS / SEASON 1. Darrell McGee 1989 243 5. Petie Gibson 1969 183 7. Dairese Gary 2011 182 Marlon Parmer 2001 182 Darrell McGee 1988 182 10. Petie Gibson 1970 179 UNM ASSISTS / CAREER 1. Darrell McGee 1987-90 684 2. Phil Smith 1981-84 630 3. Kelvin Scarborough 1984-87 574 4. Dairese Gary 2008-11 564 5. Petie Gibson 1969-71 560 UNM FREE THROWS MADE / CAREER 1. Phil Smith 1981-84 547 2. Dairese Gary 2008-11 537 3. Kenny Thomas 1996-99 534 UNM FREE THROWS ATTEMPTED / CAREER 1. Phil Smith 1981-84 730		Mike Winters	1984-87	133	
2. Dairese Gary 2008-11 130 3. Charles Smith 1994-97 126 4. David Gibson 1995-98 125 UNM ASSISTS / SEASON 1. Darrell McGee 1989 243 5. Petie Gibson 1971 198 6. Petie Gibson 1969 183 7. Dairese Gary 2011 182 Marlon Parmer 2001 182 Darrell McGee 1988 182 10. Petie Gibson 1970 179 UNM ASSISTS / CAREER 1. Darrell McGee 1987-90 684 2. Phil Smith 1981-84 630 3. Kelvin Scarborough 1984-87 574 4. Dairese Gary 2008-11 564 5. Petie Gibson 1969-71 560 UNM FREE THROWS MADE / CAREER 1. Phil Smith 1981-84 547 2. Dairese Gary 2008-11 537 3. Kenny Thomas	UNM	GAMES STARTED /	CAREER		
3. Charles Smith 1994-97 126 4. David Gibson 1995-98 125 UNM ASSISTS / SEASON 1. Darrell McGee 1989 243 5. Petie Gibson 1971 198 6. Petie Gibson 1969 183 7. Dairese Gary 2011 182 Marlon Parmer 2001 182 Darrell McGee 1988 182 10. Petie Gibson 1970 179 UNM ASSISTS / CAREER 1. Darrell McGee 1987-90 684 2. Phil Smith 1981-84 630 3. Kelvin Scarborough 1984-87 574 4. Dairese Gary 2008-11 564 5. Petie Gibson 1969-71 560 UNM FREE THROWS MADE / CAREER 1. Phil Smith 1981-84 547 2. Dairese Gary 2008-11 537 3. Kenny Thomas 1996-99 534 UNM FREE THROWS ATTEMPTED / CAREER 1. Phil Smith 1981-84 730 2. Kenny Thomas 1996-99 722 3. Dairese Gary 2008-11 715 UNM STEALS / CAREER 1. Kelvin Scarborough 1984-87 235 7. Darrell McGee 1987-90 168	1.	Rob Robbins	1988-91	133	
3. Charles Smith 1994-97 126 4. David Gibson 1995-98 125 UNM ASSISTS / SEASON 1. Darrell McGee 1989 243 5. Petie Gibson 1971 198 6. Petie Gibson 1969 183 7. Dairese Gary 2011 182 Marlon Parmer 2001 182 Darrell McGee 1988 182 10. Petie Gibson 1970 179 UNM ASSISTS / CAREER 1. Darrell McGee 1987-90 684 2. Phil Smith 1981-84 630 3. Kelvin Scarborough 1984-87 574 4. Dairese Gary 2008-11 564 5. Petie Gibson 1969-71 560 UNM FREE THROWS MADE / CAREER 1. Phil Smith 1981-84 547 2. Dairese Gary 2008-11 537 3. Kenny Thomas 1996-99 534 UNM FREE THROWS ATTEMPTED / CAREER 1. Phil Smith 1981-84 730 2. Kenny Thomas 1996-99 722 <	2.	Dairese Gary	2008-11	130	
UNM ASSISTS / SEASON 1. Darrell McGee 1989 243 5. Petie Gibson 1971 198 6. Petie Gibson 1969 183 7. Dairese Gary 2011 182 Marlon Parmer 2001 182 Darrell McGee 1988 182 10. Petie Gibson 1970 179 UNM ASSISTS / CAREER 1. Darrell McGee 1987-90 684 2. Phil Smith 1981-84 630 3. Kelvin Scarborough 1984-87 574 4. Dairese Gary 2008-11 564 5. Petie Gibson 1969-71 560 UNM FREE THROWS MADE / CAREER 1. Phil Smith 1981-84 547 2. Dairese Gary 2008-11 537 3. Kenny Thomas 1996-99 534 UNM FREE THROWS ATTEMPTED / CAREER 1. Phil Smith 1981-84 730 2. Kenny Thomas 1996-99 722 3. Dairese Gary 2008-11 715 UNM STEALS / CAREER 1. Kelvin Scarborough <td>3.</td> <td></td> <td>1994-97</td> <td>126</td>	3.		1994-97	126	
1. Darrell McGee 1989 243 5. Petie Gibson 1971 198 6. Petie Gibson 1969 183 7. Dairese Gary 2011 182 Marlon Parmer 2001 182 Darrell McGee 1988 182 10. Petie Gibson 1970 179 UNM ASSISTS / CAREER 1. Darrell McGee 1987-90 684 2. Phil Smith 1981-84 630 3. Kelvin Scarborough 1984-87 574 4. Dairese Gary 2008-11 564 5. Petie Gibson 1969-71 560 UNM FREE THROWS MADE / CAREER 1. Phil Smith 1981-84 547 2. Dairese Gary 2008-11 537 3. Kenny Thomas 1996-99 534 UNM FREE THROWS ATTEMPTED / CAREER 1. Phil Smith 1981-84 730 2. Kenny Thomas 1996-99 722 3. Daires	4.	David Gibson	1995-98	125	
1. Darrell McGee 1989 243 5. Petie Gibson 1971 198 6. Petie Gibson 1969 183 7. Dairese Gary 2011 182 Marlon Parmer 2001 182 Darrell McGee 1988 182 10. Petie Gibson 1970 179 UNM ASSISTS / CAREER 1. Darrell McGee 1987-90 684 2. Phil Smith 1981-84 630 3. Kelvin Scarborough 1984-87 574 4. Dairese Gary 2008-11 564 5. Petie Gibson 1969-71 560 UNM FREE THROWS MADE / CAREER 1. Phil Smith 1981-84 547 2. Dairese Gary 2008-11 537 3. Kenny Thomas 1996-99 534 UNM FREE THROWS ATTEMPTED / CAREER 1. Phil Smith 1981-84 730 2. Kenny Thomas 1996-99 722 3. Daires					
5. Petie Gibson 1971 198 6. Petie Gibson 1969 183 7. Dairese Gary 2011 182 Marlon Parmer 2001 182 Darrell McGee 1988 182 10. Petie Gibson 1970 179 UNM ASSISTS / CAREER 1. Darrell McGee 1987-90 684 2. Phil Smith 1981-84 630 3. Kelvin Scarborough 1984-87 574 4. Dairese Gary 2008-11 564 5. Petie Gibson 1969-71 560 UNM FREE THROWS MADE / CAREER 1. Phil Smith 1981-84 547 2. Dairese Gary 2008-11 537 3. Kenny Thomas 1996-99 534 UNM FREE THROWS ATTEMPTED / CAREER 1. Phil Smith 1981-84 730 2. Kenny Thomas 1996-99 722 3. Dairese Gary 2008-11 715 UNM STEALS			1000	0:-	
6. Petie Gibson 1969 183 7. Dairese Gary 2011 182 Marlon Parmer 2001 182 Darrell McGee 1988 182 10. Petie Gibson 1970 179 UNM ASSISTS / CAREER 1. Darrell McGee 1987-90 684 2. Phil Smith 1981-84 630 3. Kelvin Scarborough 1984-87 574 4. Dairese Gary 2008-11 564 5. Petie Gibson 1969-71 560 UNM FREE THROWS MADE / CAREER 1. Phil Smith 1981-84 547 2. Dairese Gary 2008-11 537 3. Kenny Thomas 1996-99 534 UNM FREE THROWS ATTEMPTED / CAREER 1. Phil Smith 1981-84 730 2. Kenny Thomas 1996-99 722 3. Dairese Gary 2008-11 715 UNM STEALS / CAREER 1. Kelvin Scarborough 1984-87<					
7. Dairese Gary Marlon Parmer 2011 182 (2001) 182 (2001) 182 (2001) 182 (2001) 182 (2001) 182 (2001) 182 (2001) 182 (2001) 182 (2001) 182 (2001) 182 (2001) 182 (2001) 182 (2001) 182 (2001) 182 (2001) 182 (2001) 182 (2001) 182 (2001) 182 (2001) 183 (2001) 184 (
Marlon Parmer 2001 182 Darrell McGee 1988 182 10. Petie Gibson 1970 179 UNM ASSISTS / CAREER 1. Darrell McGee 1987-90 684 2. Phil Smith 1981-84 630 3. Kelvin Scarborough 1984-87 574 4. Dairese Gary 2008-11 564 5. Petie Gibson 1969-71 560 UNM FREE THROWS MADE / CAREER 1. Phil Smith 1981-84 547 2. Dairese Gary 2008-11 537 3. Kenny Thomas 1996-99 534 UNM FREE THROWS ATTEMPTED / CAREER 1. Phil Smith 1981-84 730 2. Kenny Thomas 1996-99 722 3. Dairese Gary 2008-11 715 UNM STEALS / CAREER 1. Kelvin Scarborough 1984-87 235 7. Darrell McGee 1987-90 168					
Darrell McGee 1988 182 10. Petie Gibson 1970 179 UNM ASSISTS / CAREER 1. Darrell McGee 1987-90 684 2. Phil Smith 1981-84 630 3. Kelvin Scarborough 1984-87 574 4. Dairese Gary 2008-11 564 5. Petie Gibson 1969-71 560 UNM FREE THROWS MADE / CAREER 1. Phil Smith 1981-84 547 2. Dairese Gary 2008-11 537 3. Kenny Thomas 1996-99 534 UNM FREE THROWS ATTEMPTED / CAREER 1. Phil Smith 1981-84 730 2. Kenny Thomas 1996-99 722 3. Dairese Gary 2008-11 715 UNM STEALS / CAREER 1. Kelvin Scarborough 1984-87 235 7. Darrell McGee 1987-90 168	7.				
10. Petie Gibson 1970 179 UNM ASSISTS / CAREER 1. Darrell McGee 1987-90 684 2. Phil Smith 1981-84 630 3. Kelvin Scarborough 1984-87 574 4. Dairese Gary 2008-11 564 5. Petie Gibson 1969-71 560 UNM FREE THROWS MADE / CAREER 1. Phil Smith 1981-84 547 2. Dairese Gary 2008-11 537 3. Kenny Thomas 1996-99 534 UNM FREE THROWS ATTEMPTED / CAREER 1. Phil Smith 1981-84 730 2. Kenny Thomas 1996-99 722 3. Dairese Gary 2008-11 715 UNM STEALS / CAREER 1. Kelvin Scarborough 1984-87 235 7. Darrell McGee 1987-90 168					
UNM ASSISTS / CAREER 1. Darrell McGee 1987-90 684 2. Phil Smith 1981-84 630 3. Kelvin Scarborough 1984-87 574 4. Dairese Gary 2008-11 564 5. Petie Gibson 1969-71 560 UNM FREE THROWS MADE / CAREER 1. Phil Smith 1981-84 547 2. Dairese Gary 2008-11 537 3. Kenny Thomas 1996-99 534 UNM FREE THROWS ATTEMPTED / CAREER 1. Phil Smith 1981-84 730 2. Kenny Thomas 1996-99 722 3. Dairese Gary 2008-11 715 UNM STEALS / CAREER 1. Kelvin Scarborough 1984-87 235 7. Darrell McGee 1987-90 168	40				
1. Darrell McGee 1987-90 684 2. Phil Smith 1981-84 630 3. Kelvin Scarborough 1984-87 574 4. Dairese Gary 2008-11 564 5. Petie Gibson 1969-71 560 UNM FREE THROWS MADE / CAREER 1. Phil Smith 1981-84 547 2. Dairese Gary 2008-11 537 3. Kenny Thomas 1996-99 534 UNM FREE THROWS ATTEMPTED / CAREER 1. Phil Smith 1981-84 730 2. Kenny Thomas 1996-99 722 3. Dairese Gary 2008-11 715 UNM STEALS / CAREER 1. Kelvin Scarborough 1984-87 235 7. Darrell McGee 1987-90 168	10.	Petie Gibson	1970	179	
2. Phil Smith 1981-84 630 3. Kelvin Scarborough 1984-87 574 4. Dairese Gary 2008-11 564 5. Petie Gibson 1969-71 560 UNM FREE THROWS MADE / CAREER 1. Phil Smith 1981-84 547 2. Dairese Gary 2008-11 537 3. Kenny Thomas 1996-99 534 UNM FREE THROWS ATTEMPTED / CAREER 1. Phil Smith 1981-84 730 2. Kenny Thomas 1996-99 722 3. Dairese Gary 2008-11 715 UNM STEALS / CAREER 1. Kelvin Scarborough 1984-87 235 7. Darrell McGee 1987-90 168	UNM	ASSISTS / CAREER			
3. Kelvin Scarborough 1984-87 574 4. Dairese Gary 2008-11 564 5. Petie Gibson 1969-71 560 UNM FREE THROWS MADE / CAREER 1. Phil Smith 1981-84 547 2. Dairese Gary 2008-11 537 3. Kenny Thomas 1996-99 534 UNM FREE THROWS ATTEMPTED / CAREER 1. Phil Smith 1981-84 730 2. Kenny Thomas 1996-99 722 3. Dairese Gary 2008-11 715 UNM STEALS / CAREER 1. Kelvin Scarborough 1984-87 235 7. Darrell McGee 1987-90 168	1.	Darrell McGee	1987-90	684	
4. Dairese Gary 2008-11 564 5. Petie Gibson 1969-71 560 UNM FREE THROWS MADE / CAREER 1. Phil Smith 1981-84 547 2. Dairese Gary 2008-11 537 3. Kenny Thomas 1996-99 534 UNM FREE THROWS ATTEMPTED / CAREER 1. Phil Smith 1981-84 730 2. Kenny Thomas 1996-99 722 3. Dairese Gary 2008-11 715 UNM STEALS / CAREER 1. Kelvin Scarborough 1984-87 235 7. Darrell McGee 1987-90 168	2.	Phil Smith	1981-84	630	
5. Petie Gibson 1969-71 560 UNM FREE THROWS MADE / CAREER 1. Phil Smith 1981-84 547 2. Dairese Gary 2008-11 537 3. Kenny Thomas 1996-99 534 UNM FREE THROWS ATTEMPTED / CAREER 1. Phil Smith 1981-84 730 2. Kenny Thomas 1996-99 722 3. Dairese Gary 2008-11 715 UNM STEALS / CAREER 1. Kelvin Scarborough 1984-87 235 7. Darrell McGee 1987-90 168	3.	Kelvin Scarborough	1984-87	574	
UNM FREE THROWS MADE / CAREER 1. Phil Smith 1981-84 547 2. Dairese Gary 2008-11 537 3. Kenny Thomas 1996-99 534 UNM FREE THROWS ATTEMPTED / CAREER 1. Phil Smith 1981-84 730 2. Kenny Thomas 1996-99 722 3. Dairese Gary 2008-11 715 UNM STEALS / CAREER 1. Kelvin Scarborough 1984-87 235 7. Darrell McGee 1987-90 168	4.	Dairese Gary	2008-11	564	
1. Phil Smith 1981-84 547 2. Dairese Gary 2008-11 537 3. Kenny Thomas 1996-99 534 UNM FREE THROWS ATTEMPTED / CAREER 1. Phil Smith 1981-84 730 2. Kenny Thomas 1996-99 722 3. Dairese Gary 2008-11 715 UNM STEALS / CAREER 1. Kelvin Scarborough 1984-87 235 7. Darrell McGee 1987-90 168	5.	Petie Gibson	1969-71	560	
1. Phil Smith 1981-84 547 2. Dairese Gary 2008-11 537 3. Kenny Thomas 1996-99 534 UNM FREE THROWS ATTEMPTED / CAREER 1. Phil Smith 1981-84 730 2. Kenny Thomas 1996-99 722 3. Dairese Gary 2008-11 715 UNM STEALS / CAREER 1. Kelvin Scarborough 1984-87 235 7. Darrell McGee 1987-90 168	HINIM	FREE THROWS MAI	DE / CAREE	·P	
2. Dairese Gary 2008-11 537 3. Kenny Thomas 1996-99 534 UNM FREE THROWS ATTEMPTED / CAREER 1. Phil Smith 1981-84 730 2. Kenny Thomas 1996-99 722 3. Dairese Gary 2008-11 715 UNM STEALS / CAREER 1. Kelvin Scarborough 1984-87 235 7. Darrell McGee 1987-90 168					
3. Kenny Thomas 1996-99 534 UNM FREE THROWS ATTEMPTED / CAREER 1. Phil Smith 1981-84 730 2. Kenny Thomas 1996-99 722 3. Dairese Gary 2008-11 715 UNM STEALS / CAREER 1. Kelvin Scarborough 1984-87 235 7. Darrell McGee 1987-90 168					
UNM FREE THROWS ATTEMPTED / CAREER 1. Phil Smith 1981-84 730 2. Kenny Thomas 1996-99 722 3. Dairese Gary 2008-11 715 UNM STEALS / CAREER 1. Kelvin Scarborough 1984-87 235 7. Darrell McGee 1987-90 168					
1. Phil Smith 1981-84 730 2. Kenny Thomas 1996-99 722 3. Dairese Gary 2008-11 715 UNM STEALS / CAREER 1. Kelvin Scarborough 1984-87 235 7. Darrell McGee 1987-90 168		,			
2. Kenny Thomas 1996-99 722 3. Dairese Gary 2008-11 715 UNM STEALS / CAREER 1. Kelvin Scarborough 1984-87 235 7. Darrell McGee 1987-90 168					
3. Dairese Gary 2008-11 715 UNM STEALS / CAREER 1. Kelvin Scarborough 1984-87 235 7. Darrell McGee 1987-90 168					
UNM STEALS / CAREER 1. Kelvin Scarborough 1984-87 235 7. Darrell McGee 1987-90 168		•			
1. Kelvin Scarborough 1984-87 235 7. Darrell McGee 1987-90 168	3.	Dairese Gary	2008-11	715	
7. Darrell McGee 1987-90 168	UNM	STEALS / CAREER			
7. Darrell McGee 1987-90 168	1.	Kelvin Scarborough	1984-87	235	
8. Dairese Gary 2008-11 162	7.		1987-90	168	
	8.	Dairese Gary	2008-11	162	
MWC FREE THROWS MADE / CAREER	MIMC	FREE THEOMS MA	DE / CADE	-P	
1. Brandon Ewing, Wyo. 2006-09 697					
2. Dairese Gary, UNM 2008-11 537					
3. Luke Nevill, Utah 2006-09 520		• •			
MWC FREE THROWS ATTEMPTED / CAREER					
1. Brandon Ewing, Wyo. 2006-09 855		• •			
2. Dairese Gary, UNM 2008-11 715		•			
3. Luke Nevill, Utah 2006-09 708	3.	Luke Nevill, Utah	2006-09	708	

- Team-high 21 points, on 3-5 3s and 8-8 FTs, plus 5 assists and just 1 turnover against Utah Feb. 19
- 18 points, a season-high 7 rebounds, 4 assists and 3 steals at San Diego State Feb. 16
- Team-high 15 points (5-6 FGs, 5-5 FTs) at UNLV Jan. 22
- 2nd assist at Utah Jan. 19 made him the MWC's career leader...despite having the flu, he finished with 15 points, 5 assists and 3 steals in 35 minutes
- 23 points, 7 assists and one turnover against San Diego State Jan. 15...tied a career-high with 4 3s
- 24 points at Wyoming Jan. 8, tying a career-high with four 3s...added 6 assists
- 19 points and 8 assists in the double-OT loss at Dayton...added 5 rebounds, 1 block, 1 steal and just 1 turnover in a career-high 47 minutes...it's the most minutes by a Lobo since Greg Brown (48) and Canonchet Neves (49) against New Mexico State on Dec. 11, 1993
- All-tournament team at the Las Vegas Classic with 32 points (16-17 FTs) and 9 rebounds against Colorado and Northern Iowa
- Seven assists and no turnovers in 21 minutes against The Citadel
- 16 points, four rebounds and eight assists in the win over New Mexico State in The Pit
 19 points, five rebounds, five assists and four steals in 40 minutes in the OT victory at New Mexico State...was 11-14 from the FT line
- Tied a career-high against Northwood with five steals, plus 12 points and six assists • Team-high 18 points and five assists against Arizona State

2009-10 • JUNIOR

1st team all-MWC • Arguably played the best basketball of his UNM career the last month of the season • Averaged 13.3 points and 3.9 assists in all games, but 14.3 ppg in MWC games, which was sixth-best in the MWC...averaged a team-high 19.8 ppg the last seven games and 16.6 over the final 12 • 260 FTs attempted is 3rd-most in a season at UNM while 195 FTs made ranks fourth...108 (of 145) FTs in 16 MWC games, more than any other player in the league • Second in MWC in assist/TO ratio

at 2.2, but 39 assists and just 15 TOs the last 10 games • At the NCAA Tournament, he averaged 20 ppg in two games, making 10-15 FTs...15 points vs. Montana, going 7-10 from the line • Tied a career-high with 25 points against Washington...set career-best with 11 FGs made and 20 FGs attempted... most shots were on powerful drives to the basket...had 15 of the Lobos' 32 points in the first half...also four rebounds and four assists in 32 minutes • Averaged 18.5 ppg in two MWC Tournament games, making 19-20 FTs...scored 20 points, making 14-15 FTs vs. Air Force...also four rebounds and four assists in 33 minutes...led the team with 17 points vs. San Diego State...went 2-4 from behind the arc, including one with 48 seconds left to get the Lobos within one • 23 points for the second straight game in the win at #13/11 BYU...also six assists and just one turnover • 23 points, including 7-7 FTs in the second half and 4-4 in the final 29 seconds to seal the win at Colorado State • 2 FTs with 2.5 seconds remaining that secured the 59-56 final vs. Air Force Team-high 19 points at Utah, 14 coming in the second half • Scored nine of UNM's 12 points during one stretch in the second half • 15 points at (23/25) UNLV with 12 coming in the second half...was 9-9 at the FT line with six assists • 15 points, 11 coming in the second half, vs. San Diego State...11-14 from the line • Set then career-high 25 points in the win over #12/10 BYU in The Pit, making 6-10 FGs and 12-17 FTs...scored UNM's last nine points in the final 1:30 to ice the 76-72 win...17 FT attempts were the most by a Lobo since Danny Granger had 18 at Colorado State on March 6, 2004 • Game-high 17 points on 3-5 FGs and 10-10 FTs vs. Colorado State in The Pit...also five assists and his second career dunk • 13 points, 4 rebounds and 6 assists vs. Utah despite coming out of the game in the first half with a slightly hyperextended left elbow • 17 points vs. UNLV in The Pit, going 13-15 at the line • 18 points vs. Dayton, making 12-15 FTs • 13 points, six assists, four rebounds and four steals at Oral Roberts • 14 points, four rebounds and six assists in the win over #16/18 Texas A&M • 21 points, four rebounds, four assists and just one turnover at San Diego...had 16 points in the second half • 14 points, five assists and four rebounds at New Mexico State

2008-09 • SOPHOMORE

Only Lobo to start every game • Averaged 8.1 points and a team-high 4.1 assists (140 total), good for second in the MWC • Also fifth in the league in assist/TO ratio (1.82) and ninth in steals (39, 1.15 pg) • Lobos were 12-1 when he had five or more assists in a games • Tied a season-high with

20 points against Wyoming in the MWC Tournament • Last nine games: 11.1 ppg on 24-53 FGs, 7-13 from 3-point and 45-62 FTs, 36 assists and 12 steals • 50 assists and just 18 turnovers in the last 12 games • Had a three-game stretch from Feb. 3-11 with 14 assists and zero turnovers in 66 minutes • A real warrior at Colorado State, scoring all 18 of his points in the second half/overtime before fouling out with nine seconds left in the second OT ... added eight assists in a season-high 39 minutes despite playing with a sore back • 15 points, four assists and two steals in NIT game at Notre Dame, which is 30 minutes from his hometown • Career-high 20 points on 4-7 FGs, 2-4 from 3-pt. and 10-13 FT's vs. Central Florida...also had seven assists • Careerhigh 11 assists vs. Ole Miss • Career-high five steals vs. Oral Roberts, notching his final pick on the last play of the game to preserve the Lobo victory...added 9 assists • 15 points at BYU, 3-3 from 3-point • Eight points and a game-high seven assists at Air Force

2007-08 • FRESHMAN

CollegeHoops.net honorable mention High-Major All-Freshman • Started last 28 games at the point...most starts by a freshman point guard since John Robinson II started 30 of 34 games in 1998-99 • Averaged 7.8 ppg and 3.18 apg • Led the team and was eighth in the MWC with 3.18 apg...led all MWC newcomers in assists...105 assists are the most by a Lobo since Marlon Parmer had 182 in 2001 • Fifth Lobo freshman with 100 assists • Second on the team with 44 steals...1.33 spg was 10th in the MWC...26 steals in 16 MWC games tied for third in the league and led all newcomers • averaged 7.8 ppg...second among MWC freshmen...257 points is 10th all-time among Lobo freshmen • Shared the Outstanding Defensive Player award with J.R. Giddens at the postseason banquet

HIGH SCHOOL

A 2007 graduate of Concord High School in Elkhart, Ind. • Two-time first team all-area selection and a three-star recruit who was rated the No. 28 point guard in the nation by Scout.com • Led Concord to a 13-7 record as a senior, scoring 21.8 ppg • Also averaged 4.3 rebounds, 3.9 assists and 1.8 steals • Shot 56.3% from the floor • Led the Northern Lakes Conference in scoring, posting 19.6 points per game in league action • Scored 1,330 points in his high school career, ranking 9th all-time at Concord, the same high school that produced Shawn Kemp • Led Concord to the sectional title as a junior with a 22-2 record, averaging 22.3 ppg, four rebounds and four assists · Played running back and safety on the football team

PERSONAL

Born Oct. 21, 1988, in Elkhart • Full name is Dairese Layton Gary • Son of Gregory and Dennise Gary • Has two older brothers, Martes and Shawntes • Shawntes was a senior on the Western Michigan basketball team in 2008-09 • Majoring in University Studies



Fr-HS • Guard $6 - 3 \cdot 170$

Rancho Cucamonga, Calif. (Los Osos HS)

WILLIAMS CAPSULE

- · MWC Freshman of the Year, the first Lobo to be so honored since 1996 (Kenny Thomas in the Western Athletic Conference)
- Also All-MWC honorable mention
- · Only Lobo to play in all 34 games and he has started all but one (Texas Tech because he was late for the bus going to the Albuquerque airport)... having one of the most productive seasons by a Lobo freshman
- · The MWC's top-scoring freshman at 11.4 ppg and he owns the league's freshman season assist mark with 139
- · 388 points rank as the 2nd-most ever by a Lobo freshman and is No. 8 in MWC history
- · 1st on the team with 47 steals, tying Phil Smith's UNM freshman record set in 1980-81
- · Williams in the MWC Rankings Assist/TO Mgn. 2.13rd Assists4.14th Steals.......5th FT Pct......8th Scoring 11.4 17th

2010-11 • FRESHMAN

- Averaging 15.7 ppg the past 3 games on 7-17 from 3-point and 14-16 FTs
- Double figures in assists twice, and 139 for the season, the 3rdmost by a Lobo freshman
- Team-high 18 points, plus 5 rebounds and 4 assists in a teambest 36 minutes against UTEP... tied a career-high with 8 FTs (in 10 attempts)...6-6 from the line in the final 1:20 to seal the win
- · UNM's 2nd-leading scorer at the MWC Tournament with 29

points in the 2 games, including a game-high 16 against Colorado State when he made 4-5 FGs. 2-2 3s and 6-6 FTs

- Snapped out of a 4-game shooting slump in the win at No. 3 BYU on March 2 with 15 points (6-11 FGs, 3-5 3s), 7 assists and just 1 turnover
- 16 points at Colorado State Feb. 12 when he tied a career high for the third time with 4 3s... also 4 rebounds, 4 assists and 2 steals
- · Team-high 16 points in the win over No. 9 BYU Jan. 29; had a huge 2nd half with 12 points on 4-5 FGs, 2-3 from 3, 2-2 FTs, 2 rebounds and 2 assists while playing all 20 minutes...10 of those points came in a span of 5:02 during the Lobos' furious comeback
- 16 points at Air Force Feb. 1, tying a career high with 4 3s, all coming in the 1st half...also equaled a career best with 6 rebounds
- 11 points at UNLV Jan. 22, going 7-8 at the FT line...only miss in the 63-62 loss came with 1.1 seconds left after he stole the inbounds pass and was fouled
- · Team-high 18 points, 3 assists and 3 steals at Utah Jan. 19... nailed a half-court 3 at the end of the 1st half
- · Eight points, 10 assists and 4 steals against Cal State Bakersfield

Season...20 vs. Longwood (12-17-10)

Rebounds

Season... 6 twice

Field Goals

Season... 7 vs. Longwood (12-17-10)

Field Goal Attempts

Season... 14 vs. BYU (3-11-11)

Three-Point Field Goals

Season...4 three times

Three-Point Field Goal Attempts

Season... 9 vs. BYU (3-11-11)

SEASON HIGHS

Free Throws

Season...8 twice

Free Throw Attempts

Season...11 twice

Season...11 vs. Colorado (12-22-10)

Steals

Season...4 vs. CS Bakersfield (1-5-11)

Blocked Shots

Season...1 four times

Minutes Played

Season... 41 at Dayton (1-1-11)

SEASON A	VERAGE	ES
P34	FT%	.710

GF34	F170110
GS33	APG4.1
PPG11.4	SPG1.4
RPG2.9	BPG0.1
FG%457	TO/G1.9
3FG%425	MPG30.3

MISCELLANEOUS SEASON

Double Figure Scoring	20
Led UNM in Scoring	7
Double-Double	1
Charges Taken	4
Dunks	6
Led UNM in Assists	8
Led UNM in Steals	11

Game-by-Game Statistics

,													
	Opponent	GS	MP	FG-A	3P-A	FT-A	O-D-T	PF		то			ΤP
	Detroit	*	20	2-5	0-1	3-4	1-0-1	2	4	1	0	2	7
•	Arizona State	*	29	4-6	4-5	3-6	1-3-4	2	4	2	0	3	15
,	at Cal	*	23	4-9	2-4	2-2	1-1-2	0	2	4	0	0	12
	Northwood	*	26	3-6	0-2	2-4	1-3-4	3	3	3	0	0	8
	San Diego	*	21	1-3	0-0	5-5	0-4-4	0	5	1	0	1	7
	at Southern Illinois		22	3-6	2-2	1-2	0-2-2	2	4	3	0	3	9
	at New Mexico State	*	40	4-8	3-5	7-8	1-5-6	2	4	2	1	2	18
•	New Mexico State	*	26	5-10	2-4	3-4	0-4-4	2	3	2	0	1	15
	Longwood	*	28	7-8	3-3	3-5	0-1-1	0	6	0	0	3	20
	The Citadel	*	29	1-2	0-0	7-10	0-2-2	0	8	1	0	3	9
	vs. Colorado	*	30	5-7	1-3	7-8	0-3-3	3	11	3	0	3	18
'	vs. Northern Iowa	*	37	4-7	3-4	0-0	0-4-4	1	3	3	1	1	11
'	at Texas Tech		29	2-6	0-0	4-6	0-2-2	1	3	0	0	1	8
'	at Dayton	*	41	4-10	1-4	5-11	1-4-5	3	2	2	0	1	14
•	Cal St Bakersfield	*	28	4-8	0-2	0-0	0-3-3	1	10	1	0	4	8
	at Wyoming	*	30	1-6	0-2	0-2	1-3-4	1	3	3	0	1	2
	Colorado State	*	32	4-6	1-2	1-2	1-3-4	1	6	0	1	0	10
	San Diego State	*	33	1-5	1-3	8-11	0-1-1	3	4	1	0	1	11
	at Utah	*	33	6-12	3-6	3-4	0-2-2	2	3	2	0	3	18
•	at UNLV	*	30	2-5	0-1	7-8	0-0-0	4	3	3	0	2	11
	TCU	*	27	3-8	1-4	0-0	1-1-2	2	6	1	0	0	7
	BYU	*	25	6-8	2-3	2-2	0-3-3	4	2	1	0	0	16
	at Air Force	*	36	6-12	4-7	0-0	1-5-6	1	2	1	0	2	16
	Wyoming	*	32	2-9	0-3	2-2	1-3-4	1	7	2	0	2	8
	at Colorado State	*	35	6-13	4-8	0-1	2-2-4	2	4	4	0	2	16
•	at San Diego State		25	0-6	0-3	0-0	1-2-3	1	3	5	1	0	0
	Utah	*	34	3-6	1-2	5-8	1-0-1	1	4	2	0	2	12
F	UNLV	*	34	1-5	0-4	4-6	1-0-1	2	3	2	0	1	6
	at TCU	*	26	2-6	1-4	3-6	1-1-2	0	0	1	0	0	8
	at BYU	*	29	6-11	3-5	0-0	0-3-3	4	7	1	0	1	15
	Air Force	*	38	2-8	2-7	2-2	0-4-4	0	2	2	0	1	8
•	vs. Colorado State	*	31	4-5	2-2	6-6	0-0-0	1	0	2	1	1	16
•	vs. BYU	*	34	5-14	3-9	0-0	0-4-4	2	4	3	0	0	13
	UTEP	*	36	4-10	2-6	8-10	1-4-5	2	4	3	1	0	18
	I												

CAREER STATS

Def Off Tot G GS FG FGA 3FGA Pct. FT FTA Pct. Pts. Avg Year Pct. 3FG Reb Reb Reb Avg DQ TO В S Min. 2010-11 34 33 117 256 .457 51 120 .425 103 145 .710 388 11.4 82 100 2.9 139 47 1,029 18

- 14 points and 5 rebounds at Dayton... scored six of the UNM's final eight points in regulation on three extremely difficult shots
- All-tournament team at the Las Vegas Classic with 29 points, 14 assists, 7 rebounds and 4 steals against Colorado and Northern Iowa
- First career double-double with 18 points and a career-high 11 assists against Colorado in Las Vegas...it's the most assists by a UNM freshman since John Robinson II had 11 at Fresno State on Jan. 4, 1999
- Nine points (7-10 FTs), three steals and eight assists against The Citadel
- Career-high 20 points and 6 assists against Longwood...made 7-8 FGs, including 3-3 from 3-point, and 3 steals
- 15 points, four rebounds and three assists vs. New Mexico State on Dec. 11
- 18 points on 4-8 FGs, 3-5 3s and 7-8 FTs in the OT win at New Mexico State... added a career-best 6 rebounds, 4 assists and 2 steals in 40 minutes...had a key steal in the closing seconds to preserve the victory
- 15 points (4-6 FGs, 4-5 3s, 3-6 FTs) against Arizona State...made his first four 3s, and added four assists and a teambest three steals

HIGH SCHOOL

A 2010 graduate of Los Osos HS in Rancho Cucamonga where he was first team all-state and a two-time all-CIF selection · Los Osos is Spanish for "The Bears" · A three-year starter who averaged more than 21 points a game in his final three seasons · Led the Grizzlies in scoring (22.5 ppg), assists (4.7 apg) and steals (2.9 spg) as a senior • Also averaged 7.7 rebounds a game • Played for head coach Dave Smith • Top scoring game was 40 points against Upland when he was 14 of 26 from the floor and 11 of 13 from the line • 10 games with double-figure rebounds, including a high of 13 against Vista Murrieta and Arcadia • Had 4 or more steals 10 times • Los Osos was 20-9 last season Excellent in the classroom with a 3.7 cumulative GPA

PERSONAL

Born July 3, 1991, in Upland, Calif • Full name is Kendall T. Williams...the "T" is just an initial • Son of Robert and Debbie • Father is a private investigator and mother is a math professor at Mt. San Antonio College in Walnut, Calif • Oldest sister Chelsea attends UC Irvine while another sister, Britni, was a goalkeeper for the University of Arkansas soccer team from 2007-10, setting school career records with 27 shutouts and 30 wins • Kendall is an avid chess player • Interested in journalism or broadcasting after playing days are over

LOBO/MWC RECORD BOOK

ми	C SEASON SCORING / FRE	SHMAN	
1.	Afam Muojeke, Wyoming	2008-09	454
2.	Kawhi Leonard, San Diego St.	2009-10	433
3.	Brandon Ewing, Wyoming	2005-06	423
4.	Brandon Heath, San Diego St.	2003-04	413
5.	Andrew Bogut, Utah	2003-04	411
6.	Tyler Haws, BYU	2009-10	397
7.	Trent Plaisted, BYU	2005-06	394
8.	Kendall Williams, UNM	2010-11	388
9.	Dorian Green, Colorado State	2009-10	376
10.	Desmar Jackson, Wyoming	2009-10	366

UNM SEASON SCORING / FRESHMAN

1.	Kenny Thomas	1995-96	484
2.	Kendall Williams	2010-11	388
3.	John Robinson II	1998-99	346
4.	Phil Smith	1980-81	321
5.	Rob Robbins	1987-88	315
6.	Clayton Shields	1994-95	314
7.	Charles Smith	1993-94	313
8.	Willie Banks	1988-89	307
9.	Lamont Long	1996-97	268
10.	Mark Walters	2002-03	265

UNM SEASON SCORING AVERAGE / FRESHMAN

1.	Kenny Thomas	1995-96	14.7
2.	Phil Smith	1980-81	12.3
3.	Kendall Williams	2010-11	11.4
4.	Clayton Shields	1994-95	10.5
5.	John Robinson II	1998-99	10.2
6.	Charles Smith	1993-94	10.1
7.	Mark Walters	2002-03	9.5
8.	Willie Banks	1988-89	9.3
9.	Lamont Long	1996-97	9.2
10.	Rob Robbins	1987-88	8.9

UNM SEASON ASSISTS / FRESHMAM

1.	Phil Smith	1980-81	176
2.	John Robinson II	1998-99	162
3.	Kendall Williams	2010-11	139
4.	Marlon Parmer	1999-00	115
5.	David Gibson	1994-95	113
6	Dairese Gary	2007-08	105

UNM SINGLE GAME ASSISTS / FRESHMAN

1.	Phil Smith at Hawai'i, 3-5-81	13
2.	Phil Smith vs. Arizona State, 12-13-80	12
	Phil Smith at Colorado State, 1-9-81	12
	Phil Smith vs. San Diego State, 1-30-81	12

Kendall Williams vs. Colorado, 12-22-10
 John Robinson II vs. Fresno State, 1-4-99
 Phil Smith vs. East Texas, 12-6-80
 Phil Smith vs. Boston U., 12-30-80

Kendall Williams vs. CS Bakersfield, 1-5-11
 Marlon Parmer at Wyoming, 1-13-00
 John Robinson II vs. UT Pan American, 12-8-98
 John Robinson II vs. McNeese State, 12-21-98
 Phil Smith vs. Colorado State, 2-14-81

UNM SEASON STEALS / FRESHMAN

1.	Kendall Williams	2010-11	47
	Phil Smith	1980-81	47
3.	Dairese Gary	2007-08	44
4.	John Robinson II	1998-99	35
-	,		



Soph-1L • Guard

 $5 - 9 \cdot 170$ Houston, Texas (Cesar E. Chavez HS)

GENERAL INFO/CAREER

Diminuitive guard who can play the point or on the wing...solid defender who brings a ton of energy to the floor

2010-11 • SOPHOMORE

- · Made his 1st career start (in his 66th career game), subbing for injured Dairese Gary Tuesday against UTEP...responded with 8 points, a career-high-tying 6 assists and 2 steals in 26 minutes... also tied career highs with 5 FTs made at 6 FTs attempted
- Played in 31 games, missing 3 (Colorado State, San Diego State. Utah) in mid-January with a deep right calf bruise suffered in practice Jan. 11
- 39 points the past 4 games (9.8 ppg) on 8-18 shooting from 3-point...also 50 points the past 7 games (7.1 ppg) on 10-22 from 3-point...those numbers are sig nificant based on what he did in his first 9 MWC games: 18 points (2 ppg) on 5-25 FGs and 2-16 from 3-point
- 20 points in 2 MWC Tournament games, including 14 against BYU last Friday when he was 3-6 from 3 and 3-4 from the FT line
- · Best MWC game of the season March 5 vs. Air Force with 11 points (a team-leading 10 in the 1st half) and 26 minutes... also pulled down a career-high 5 rebounds and made a number of key plays at both ends of the floor
- 5 assists in 18 minutes Feb. 26 | Five points and two rebounds at TCU

- · Only 2 points against Wyoming Feb. 9, but he had a huge steal and assist that led to a Dairese Gary lavup, then 2 FTs to increase UNM's lead to 7 at 52-45 midway through the 2nd half... had 2 assists and 2 steals in only 10 minutes
- 6 points (4-4 FTs) in 16 minutes at Air Force Feb. 1...also had a season-high 4 steals
- · 11 points, 3 rebounds, 3 assists and 3 steals in 19 minutes against Longwoood
- · Career-high 16 points coming on a career-best four 3s in just 21 minutes against San Diego...scored 14 points in the second half, including 11 straight during one stretch... added 4 assists and 2 steals
- 14 points on three 3s in a career-high 29 minutes at Cal
- · A 23-point, 4-assist, 5-steal performance in 19 minutes off the bench against Manchester College in an exhibition...made 7-9 FGs and 8-8 FTs

2009-10 • FRESHMAN

Played in every game except San Diego State in the MWC Tournament • Averaged 3.5 points and 11.6 minutes a game • Shot 38% from the field and 32% from three-point • Just three points the last five games and 13 the final 12 • Six points, three rebounds and a career-high six assists against Wyoming, including two passes that led to dunks for Will Brown and Darington Hobson

SEASON/CAREER HIGHS

Season...16 vs. San Diego (11-28-10)

Career same

Rebounds

Season...5 vs. Air Force (3-5-11)

Career... same

Field Goals

Season...5 twice Career same

Field Goal Attempts

Season...10 vs. Arizona St. (11-16-10)

Career...same

Three-Point Field Goals Season...4 vs. San Diego (11-28-10)

Career...same

Three-Point Field Goal Attempts

Season...7 vs. San Diego (11-28-10)

FG%1.3

3FG%16.4

Career same

Free Throws

Season... 5 vs. UTEP (3-15-11)

Career... same

Free Throw Attempts

Season... 6 vs. UTEP (3-15-11)

Career...6 twice

Assists

Season...6 vs. UTEP (3-15-11)

Career twice

Steals

Season... 4 at Air Force (2-1-11) Career...5 vs. La. Tech (11-21-09)

Blocked Shots

Season...none

Career...none

Minutes Played

Season...29 at Cal (11-20-10)

Career...same

SEASON A	VERAGES	MISCELLANEOUS	SEA. CAR.		
GP31	FT%745	Double Figure Scoring	6	7	
GS1	APG1.8	Led UNM in Steals	8	10	
DDG 5.4	SPG 0.0	Led UNM in Assists Charges Taken	3	4	
FFG	3F G	Charges Taken	10	14	
RPG1.5	BPG0.0	·			

			Game	-by-Gam	e Statist	ics						
Opponent	GS	MP	FG-A	3P-A	FT-A	O-D-T	PF	Α	то	BS	ST	ΤP
Detroit		25	2-9	1-6	4-4	2-0-2	1	4	2	0	2	9
Arizona State		25	2-10	1-5	3-4	1-1-2	2	1	1	0	3	8
at Cal		29	5-8	3-4	1-2	0-3-3	0	1	2	0	0	14
Northwood		11	0-0	0-0	2-2	0-0-0	0	2	2	0	1	2
San Diego		21	5-8	4-7	2-2	1-0-1	1	4	1	0	2	16
at Southern Illinois		23	3-9	1-4	3-4	0-0-0	1	5	4	0	1	10
at New Mexico State		7	0-2	0-2	0-0	0-0-0	0	2	0	0	0	0
New Mexico State		19	2-6	1-4	0-1	1-1-2	4	1	2	0	2	5
Longwood		19	3-7	1-1	4-4	0-3-3	2	2	0	0	2	11
The Citadel		15	1-6	0-1	0-1	0-2-2	1	3	1	0	0	2
vs. Colorado		15	2-3	0-1	1-3	0-1-1	0	2	1	0	0	5
vs. Northern Iowa		19	2-4	1-3	0-0	1-1-2	0	4	1	0	1	5
at Texas Tech		17	1-3	0-2	2-2	0-3-3	2	2	2	0	0	4
at Dayton		13	0-3	0-1	0-0	0-1-1	0	0	1	0	0	0
Cal St Bakersfield		16	3-8	1-3	0-0	0-1-1	2	1	2	0	1	7
at Wyoming		14	1-6	1-4	0-0	0-1-1	0	0	2	0	0	3
Colorado State		DN	IP - injur	ed calf								
San Diego State		DN	IP - injur	ed calf								
at Utah		DN	IP - injur	ed calf								
at UNLV		9	0-3	0-1	0-0	0-0-0	2	0	1	0	1	0
TCU		15	2-3	1-2	0-0	0-2-2	2	1	3	0	1	5
BYU		8	1-2	0-1	0-0	1-2-3	1	1	0	0	0	2
at Air Force		16	1-2	0-1	4-4	0-2-2	2	2	0	0	4	6
Wyoming		10	0-2	0-2	2-2	0-0-0	4	2	0	0	2	2
at Colorado State		12	0-3	0-2	0-0	1-0-1	1	0	0	0	0	0
at San Diego State	;	5	0-1	0-1	0-0	0-0-0	0	0	0	0	0	0
Utah		8	0-3	0-2	0-0	0-0-0	1	1	0	0	0	0
UNLV		11	1-1	1-1	1-2	0-0-0	0	0	2	0	0	4
at TCU		18	1-2	0-1	0-1	1-1-2	3	5	1	0	1	2
at BYU		16	2-4	1-2	0-0	0-1-1	2	0	2	0	0	5
Air Force		26	4-7	2-4	1-3	1-4-5	0	2	2	0	0	11
vs. Colorado State		13	2-7	2-3	0-0	0-2-2	2	0	0	0	2	6
vs. BYU		24	4-9	3-6	3-4	1-2-3	1	2	5	0	2	14
UTEP	*	26	1-7	1-5	5-6	1-1-2	3	6	2	0	2	8

	CAREER STATS																							
	Off Def Tot																							
Year	G	GS	FG	FGA	Pct.	3FG	3FGA	Pct.	FT	FTA	Pct.	Pts.	Avg	Reb	Reb	Reb	Avg	PF	DQ	Α	то	В	S	Min.
2009-1	0 34	0	37	97	.381	18	56	.321	26	41	.634	118	3.5	11	31	42	1.2	44	0	37	34	0	20	394
2009-1	0 31	1	51	148	.345	26	82	.317	38	51	.745	166	5.4	12	35	47	1.5	40	0	56	42	0	30	508
Totals	65	1	88	245	.359	44	138	.319	64	92	.696	283	4.4	23	66	89	1.4	84	0	93	76	0	50	902

vs. Colorado State...all of his points came in the second half . Six points and two rebounds at Wyoming...all of his scoring came in eight first-half minutes when starter Dairese Gary was in foul trouble • Six points, three rebounds and a steal vs. Utah • Seven points at San Diego State • Hit a crucial three-pointer six minutes into the second half to cut the Creighton lead to one, a game the Lobos trailed 31-15, but eventually won 66-61 • Season-high 11 points in 18 minutes vs. Northern Arizona that included an acrobatic left-handed lay-in in traffic • Team-high four assists, plus three steals, in the win over New Mexico State in The Pit • Nine points, three assists and 5 steals in 24 minutes vs. Louisiana Tech · Solid game in collegiate debut vs. UC Riverside with seven points (3-5 FGs), four rebounds, two assists and no turnovers in 18 minutes

HIGH SCHOOL

A 2009 graduate of Houston Cesar Chavez HS • High-scoring point guard who was rated a three-star recruit by Scout.com and Rivals.com entering his senior season · Scout.com listed him as the 25th best point guard in the class, while ESPN.com tagged Fenton as the No. 20 point guard in the class of 2009 • Chavez's nickname is the Lobos, just like UNM • Played for head coach Kevin Pullum • Averaged 21.7 points and 5.2 assists his senior season for a Chavez team that won the 5A Region III District 20 title • Shot 59% from the floor, 44% (73-165) from 3-point and 78% from the line • Led the Lobos to a 27-10 record • Posted five 30-point games with a high of 36 against Jones HS when he knocked down seven 3s • Had 12 assists in consecutive games against Westside and Lamar • Averaged 20.2 ppg and 4.6 apg as a junior when the Lobos finished 28-6 • Ranked in the top-10 in the Houston area by RCSSports.com and in the top-20 in Texas by TexasHoops.com

PERSONAL

Born April 17, 1991, in Houston • Full name is Jamal Shawn Fenton • Son of Hyron and Gail • Parents are natives of Trinidad and Tobago, where his father played professional soccer • Has an older brother, Hyron Jr. • Undecided on a major



Fr-HS • Guard

 $6 - 7 \cdot 195$ Riverside, Calif. (King HS)

GENERAL INFORMATION

Versatile wing who can handle the ball, shoot from the outside and run the floor • Signed with UNM in November of 2009 • Averaged 19.5 points, 10 rebounds and 8.8 assists in 2009-10 at Westwind Prep Academy in Phoenix, Ariz • Played for Bobby Bossman • Also had 71 steals and 48 blocks • ESPN. com called Snell "one of the top sleepers on the West Coast" and a "diamond in the rough" • High school teammate of San Diego State's Kawhi Leonard who was the Los Angeles Times' Player of the Year at Riverside (Calif.) King HS in 2009

2010-11 • FRESHMAN

- · Averaging 17.5 minutes for the season, but just 32 the past 3 games after suffering a sprained ankle at BYU on March 2
- · 22 minutes against UTEP, going 1-5 from 3-point...also 3 rebounds
- · Started 6 straight games from Feb. 1-23 before coming off the bench Feb. 26 at TCU
- · Just 9 points in his past 7 games, going 3-23 from the floor and 1-17 from 3...that followed a 7-game stretch from Jan. 22-Feb. 16 where he averaged 10.3 ppg on 17-31 3s
- Still 6.0 ppg, 2.5 rpg, 41% (20-49) from 3-point and 23.2 minutes in MWC games versus regular-season non-conference numbers of 3.5 ppg, 1.5 rpg, 31% (8-26) from 3-point and 13.1 minutes
- Made a 3 in a team-high 9 straight games before going 0-4 against Utah Feb. 19
- 14 points on 3-4 3s, 3-3 FTs and 5 rebounds in 34 minutes at San

Diego State Feb. 16

- · Career-high 19 points against Wyoming Feb. 9 when he made a career-best 5 treys
- · Breakout performance in the win over No. 9 BYU Jan. 29 with 16 points off the bench - all in the 2nd half - to rally the Lobos from 13 points down...scoring outburst came in a span of 13:28 and he made his last four 3-point tries
- 10 points and 6 rebounds in 31 minutes at UNLV Jan. 22...made 3-4 FGs, 2-3 on 3s and 2-2 FTs... his clutch 3-pointer gave UNM a 61-58 lead with 1:52 left
- · First career start at Texas Tech and he tallied 7 points, making 4-4 FTs
- 7 points (3-5 FGs) in 15 minutes against Colorado in Las Vegas
- All 7 of his points at New Mexico State came in the first half on two 3s and a FT...also had two offensive rebounds and an assist in just 10 minutes
- · Came off the bench to tally 5 points, 4 rebounds, an assist and a steal in 19 minutes against Arizona State...made his first collegiate 3pointer during UNM's 20-0 run in the first half

HIGH SCHOOL

A 2009 graduate of King HS in Riverside, Calif. • Averaged 14 points, 7 rebounds, 4 blocks and 3 assists as a senior in 2008-09 • The Wolves were 30-3 that season, and finished seventh nationally in the MaxPreps/National Guard computer rankings · Played for head coach Tim Sweeney

SEASON HIGHS

Points

Season...19 vs. Wyoming (2-9-11)

Rebounds

Season... 6 at UNLV (1-22-11)

Season... 5 vs. BYU / Wyoming

Field Goal Attempts

Season... 11 vs. Wyoming (2-9-11)

Three-Point Field Goals

Season... 5 vs. Wyoming (2-9-11)

Three-Point Field Goal Attempts

Season... 9 vs. Wyoming (2-9-11)

Free Throws

Season... 4 at Texas Tech/Wyoming

Free Throw Attempts

Season... 6 vs. Wyoming (2-9-11)

Season... 4 vs. Utah (2-19-11)

Steals

Season... 2 twice

Blocked Shots

Season... 2 at BYU (3-2-11)

Minutes Played

Season... 35 three times

SEASON AVERAGES

FT%735
APG0.9
SPG0.2
BPG0.2
TO/G0.9
MPG17.5

MISCELLANEOUS SEASON

Double Figure Scoring	4
Led UNM in Scoring	2
Dunks	3
Led UNM in Steals	1
Charges Taken	1

PERSONAL

Born Nov. 10, 1991 • Favorite color is red • Undecided on a major

Game-by-Game Statistics

Game-by-Game Statistics												
Opponent	GS		FG-A	3P-A	FT-A	O-D-T			то			ΤP
Detroit		14	2-4	0-2	0-0	1-1-2	2	0	1	0	0	4
Arizona State		19	2-5	1-4	0-0	2-2-4	1	1	1	1	0	5
at Cal		17	2-4	1-2	0-0	0-1-1	0	1	1	1	0	5
Northwood		15	0-1	0-0	0-0	0-1-1	2	1	1	0	1	0
San Diego		8	0-0	0-0	0-0	0-1-1	0	0	0	0	0	0
at Southern Illinois		4	1-1	0-0	1-2	0-0-0	0	0	0	0	0	3
at New Mexico State	:	10	2-5	2-4	1-2	2-0-2	2	1	0	0	0	7
New Mexico State		12	1-3	1-3	0-0	0-1-1	0	0	0	0	0	3
Longwood		13	1-5	0-2	1-2	3-2-5	0	1	0	0	0	3
The Citadel		14	2-5	0-2	0-0	0-0-0	1	2	2	0	0	4
vs. Colorado		15	3-5	1-2	0-0	0-0-0	1	0	1	0	0	7
vs. Northern Iowa		8	0-1	0-0	0-0	0-1-1	1	0	0	0	0	0
at Texas Tech	*	20	1-3	1-1	4-4	0-1-1	0	0	0	0	0	7
at Dayton		10	0-2	0-2	2-2	0-1-1	1	0	2	0	0	2
Cal St Bakersfield		18	1-3	1-2	0-0	0-2-2	2	2	0	0	0	3
at Wyoming		4	0-0	0-0	0-0	0-0-0	0	0	1	0	0	0
Colorado State		13	0-2	0-0	0-0	0-2-2	2	2	2	0	0	0
San Diego State		16	2-4	2-3	0-0	0-1-1	1	0	0	0	0	6
at Utah		18	2-5	1-4	0-1	1-1-2	3	0	1	0	2	5
at UNLV		31	3-4	2-3	2-2	1-5-6	0	1	2	0	0	10
TCU		19	1-4	1-3	0-0	0-2-2	0	3	1	0	2	3
BYU		25	5-9	4-6	2-2	0-3-3	1	1	1	0	1	16
at Air Force	*	35	1-5	1-4	1-2	1-0-1	3	3	1	0	0	4
Wyoming	*	35	5-11	5-9	4-6	0-3-3	4	2	1	0	0	19
at Colorado State	*	26	2-3	1-2	2-2	0-5-5	1	1	0	0	0	7
at San Diego State	* •	34	4-8	3-4	3-3	2-3-5	2	2	3	0	0	14
Utah	*	35	1-6	0-4	1-2	0-5-5	1	4	2	1	0	3
UNLV	*	25	0-5	0-4	1-2	0-1-1	1	0	1	0	0	1
at TCU		11	0-0	0-0	0-0	0-1-1	0	0	2	0	0	0
at BYU		21	1-5	0-3	0-0	0-0-0	2	1	0	2	0	2
Air Force			NP - ank	le								
vs. Colorado State		6	0-1	0-0	0-0	0-0-0	0	0	0	0	0	0
vs. BYU		4	0-1	0-1	0-0	0-0-0	0	1	0	0	0	0
UTEP		22	1-5	1-5	0-0	2-1-3	0	0	1	0	0	3
1												

CAREER STATS

Def Tot

G GS FG FGA 3FG 3FGA Pct. FT FTA Pct. Pts. Avg DQ то s Min. Pct. Reb Reb Avg В Year Reb 2010-11 33 46 125 .368 .358 25 34 .735 146 4.4 15 47 62 30 28 5 6 577



Jr-2L • Guard $6 - 5 \cdot 200$

Cypress, Texas (Cypress Springs HS)

MCDONALD CAPSULE

- · Athletic shooting guard asked to be more assertive at both ends of the floor, especially to fill the scoring and rebounding void left by Darington Hobson and Roman Martinez • Started his first 81 games, and 97 of 99 overall
- 10th all-time at UNM with 156 career 3s made and 9th with 432 career 3s atempted
- UNM is 13-2 this season (and 41-6 in career) when he makes at least 2 3-pointers in a game; loss this year are at home to UNLV in OT and to BYU in Las Vegas
- McDonald in the MWC Rankings FT% (MWC games). 87.02nd 3-pt FGs / game...... 1.78th 3-pt FG Pct......318......10th Rebounding 4.4 19th

2010-11 • JUNIOR

- · The Alabama game will be his 100th at New Mexico
- · Missed the first 3 games of the season with a right elbow injury suffered in the exhibition against Manchester on Nov. 6, and it still bothers him
- 12 points aganst UTEP, making all 3 of his 3-pointers in the 2nd half...the treys came consecutively during a 9-2 UNM run as the lead grew from 45-41 to 54-43...also had a very impressive block, rejecting a Miner layup from behind
- · Had three 20-point games (CSU, TCU, at BYU) in MWC
- UNM is 15-3 when he scores in double figures and 6-0 when he leads the team in scoring

- Led UNM in rebounding 4 times in the first 5 games after doing so just three times in 68 games his first two seasons
- No. 2 in the league in FT% (87%) in MWC games
- Brilliant 26-point effort March 2 in the win at No. 3 BYU with 9-14 FGs and 5-8 from 3-point
- · Did not start for the first time in his career Jan. 12 against Colorado State, but came off the bench to tie a career-high with 27 points on 9-18 FGs and 7-8 FTs...hit a huge 3 with 49 seconds left that gave UNM a 63-59 lead then had a big rebound and a pair of FTs to increase the margin to 65-59 with 29 ticks left...the 27 points ties for the 4th-highest singlegame total by a Lobo reserve
- 11 points and 8 rebounds in a career-high 40 minutes in the OT loss to UNLV Feb. 23
- · Team-high 20 points vs. TCU Jan. 26 on 6-9 from 3, and 6 rebounds
- A team-high 12 points at Texas Tech with 10 coming in the second half...nailed consecutive 3s that gave UNM a 52-45 lead
- · Game-highs for points (17) and rebounds (6) against The Citadel
- · Second career double-double in the win at New Mexico State Dec. 4 with 18 points and a career-high-tying 10 rebounds... scored 8 of UNM's 11 points

SEASON/CAREER HIGHS

Points

Season...27 vs. Colorado St. (1-12-11)

Career 27 twice

Rebounds

Season...10 at New Mexico St. (12-4-10)

Career...10 twice Field Goals

Season... 9 twice

Career same Field Goal Attempts

Season...18 vs. Colorado St. (1-12-11)

Career... same

Three-Point Field Goals Season...6 vs. TCU (1-26-11)

Career...7 at Air Force (1-20-10)

Three-Point Field Goal Attempts Season..10 twice

Opponent

Career...12 vs. Cal (12-2-09)

Free Throws

Season...7 vs. Colorado St. (1-12-11)

Career... same

Free Throw Attempts

Season... 8 vs. Colorado St. (1-12-11)

Career... 8 twice

Assists Season...3 four times

Career...4 vs. Cal St Northridge (11-24-08)

Steals

Season...2 vs. San Diego/at Air Force Career...3 at Texas Tech (12-20-08)

Blocked Shots

Season...2 at New Mexico St. (12-4-10)

Career...2 five times

Minutes Played Season...40 vs. UNLV (2-23-11)

Career... same

SEASON	A	VER	AGE	S
3P 3	31 I	FT%		766

GP31	FT%766
GS29	APG1.1
PPG10.9	SPG0.5
RPG4.4	BPG0.3
FG%407	TO/G1.3
3FG%318	MPG27.7

1	MISCELLANEOUS	SEA	CAR.
ı	Double Figure Scoring	18	48
ı	20+ Points	3	5
ı	Led UNM in Scoring	6	11
ı	Double Figure Rebound	s 1	2
ı	Led UNM in Rebounds	5	8
ı	Double-Doubles	1	2
ı	Charges Taken	3	7
ı	Dunks	16	27
1			

Game-by-Game Statistics

GS MP FG-FGA 3P-3PA FT-FTA O/D/T PF A TO BS ST TP

I	Detroit		DNF	- right e	lbow injui	´y							
I	Arizona State		DNP - right elbow injury										
I	at Cal		DNF	- right e	lbow injui	´y							
I	Northwood	*	20	5-15	3-10	0-0	1-5-6	3	1	0	1	1	13
I	San Diego	*	21	3-7	1-3	4-5	1-2-3	1	1	1	0	2	11
I	at Southern Illinois	*	30	4-10	1-3	2-2	3-6-9	1	1	1	0	1	11
I	at New Mexico State	*	37	6-12	4-9	2-6	3-7-10	4	1	3	2	1	18
I	New Mexico State	*	28	4-9	0-5	2-2	5-1-6	3	1	3	1	0	10
I	Longwood	*	19	4-11	2-7	2-2	1-4-5	1	0	0	0	1	12
I	The Citadel	*	21	7-14	3-8	0-0	4-2-6	2	0	0	0	1	17
I	vs. Colorado	*	30	6-10	2-5	0-0	1-1-2	2	2	2	0	0	14
I	vs. Northern Iowa	*	19	0-3	0-3	2-4	2-1-3	3	0	1	0	0	2
I	at Texas Tech	*	24	5-8	2-3	0-0	1-2-3	3	0	2	0	0	12
I	at Dayton	*	34	2-8	1-3	3-6	1-4-5	4	0	0	0	0	8
I	Cal St Bakersfield	*	22	3-7	0-3	0-0	0-3-3	2	3	1	0	0	6
I	at Wyoming	*	22	1-4	1-2	2-2	3-1-4	1	1	2	0	1	5
I	Colorado State		28	9-18	2-6	7-8	3-2-5	2	2	0	1	0	27
I	San Diego State	*	27	0-5	0-2	6-6	3-1-4	5	1	1	0	1	6
I	at Utah	*	29	5-9	0-2	1-1	3-2-5	4	0	2	0	0	11
I	at UNLV	*	32	4-11	1-6	1-2	3-3-6	3	0	1	0	0	10
I	TCU	*	26	6-9	6-9	2-2	2-4-6	0	1	1	0	0	20
I	BYU	*	28	4-9	1-5	2-2	0-3-3	4	2	1	0	0	11
I	at Air Force	*	26	1-5	1-4	2-2	1-2-3	4	1	3	0	2	5
I	Wyoming	*	26	3-8	0-3	1-1	0-2-2	2	1	2	0	0	7
I	at Colorado State	*	28	2-8	0-5	2-2	1-6-7	3	1	1	0	0	6
I	at San Diego State		24	1-4	1-2	3-4	0-4-4	4	3	2	1	1	6
I	Utah	*	35	1-7	0-2	3-5	1-3-4	0	1	0	1	0	5
I	UNLV	*	40	3-9	2-5	3-4	3-5-8	3	1	2	1	1	11
I	at TCU	*	31	4-13	2-9	2-2	1-3-4	1	2	2	0	0	12
I	at BYU	*	34	9-14	5-8	3-3	0-2-2	1	3	2	0	1	26
I	Air Force	*	23	2-4	2-4	0-0	0-2-2	3	3	0	0	1	6
I	vs. Colorado State	*	33	3-13	2-10	1-2	2-2-4	1	0	2	0	0	9
I	vs. BYU	*	32	3-6	2-5	0-0	0-0-0	5	0	3	0	0	8
I	UTEP	*	29	4-10	3-6	1-2	0-1-1	3	2	3	1	1	12

CAREER STATS

														Off	Def	Tot								
Year	G	GS	FG	FGA	Pct.	3FG	3FGA	Pct.	FT	FTA	Pct.	Pts.	Avg	Reb	Reb	Reb	Avg	PF	DQ	Α	TO	В	S	Min.
2008-09	33	33	88	198	.444	34	93	.366	32	49	.653	242	7.3	34	69	103	3.1	52	0	34	27	7	23	672
2009-10	35	35	122	284	.430	72	182	.396	47	68	.691	363	10.4	40	70	110	3.1	68	1	25	40	6	16	961
2010-11	31	29	114	280	.407	50	157	.318	59	77	.766	337	10.9	49	86	135	4.4	78	2	35	44	9	16	858
Totale	aa	97	224	762	125	156	432	261	120	10/	711	0/12	9.5	122	225	3/18	3.5	100	2	94	111	22	55	2 /01

in overtime, including a pair of 3s...45 points on nine 3s in his past two games vs. New Mexico State in Las Cruces

- 11 points and a game-high nine rebounds at Southern Illinois
- Team-highs with 13 points and 6 rebounds in his season debut against Northwood

2009-10 • SOPHOMORE

Honorable mention All-MWC • Averaged 10.4 points and 27.5 minutes • 43% (37-86) from 3-point in MWC games ranked 4th in the league...also 4th in 3-point FGs made (2.3) in MWC games • 13 points (3-6 3s) and a season-high 8 rebounds in the win at No. 23/25 UNLV • Game-high 25 points at Air Force with a career-best seven 3s (7-10) • 4-7 FGs, 2-3 3s for 10 points in win vs. No. 16/18 Texas A&M • 15 points in the win over No. 25 Cal • At Hawai'i, scored all 10 of his points in the decisive second half when UNM opened with a 19-1 run • Big-time game in the win at New Mexico State, setting a career-high with 27 points...was 5-11 from three-point

2008-09 • FRESHMAN

Played the 2-guard and had the most starts (33) by a Lobo freshman since Rob Robbins started 36 in 1987-88 • Averaged 7.3 points, 3.1 rebounds and 20.4 minutes a game • Double-digit scoring 11 times, including 17 at Texas Tech and at San Diego State • Double-double with 10 points and 10 boards against Grambling State...first double-double by a Lobo freshman since Mark Walters had 23-14 at Air Force in 2003 • 17 points at San Diego State on 7-10 shooting, plus a team-high six re-

bounds • Set season-highs with 17 points, three steals, seven FGs made, 17 FG attempts and 30 minutes played at Texas Tech

HIGH SCHOOL

A 2008 graduate of Cypress Springs (Texas) HS, a Houston suburb • rated one of the top players in the state of Texas • 4-star recruit listed among the top-100 players in the country by Rivals.com and Scout.com • named top shooting guard signee in the Mountain West Conference by Rivals.com • rated in the top-10 in Texas by TexasHoops.com • district MVP and 1st team all-state after averaging 19 points as a senior while leading the team to a 32-7 record

PERSONAL

Born July 25, 1989, in Houston, Texas • Full name is Phillip Michael McDonald • Son of Bruce and Ann McDonald • Has two brothers, Terrance Hatton and Brandon McDonald, and one sister, Jessica McDonald • Terrance played football and participated in track and field at Texas State from 1994-97 • Majoring in University Studies



Jr-Tr • Forward $6 - 9 \cdot 245$ San Jose, Calif. (UCLA)

GORDON CAPSULE

- · MWC Newcomer of the Year and 2nd team all-MWC...Darington Hobson was Newcomer of the Year in 2010
- · Doesn't appear in MWC or NCAA all-games stats because he has not played in the required 75% of the team's games...UNM would have to play 36 games for him to reach 75%...would be leading the MWC in rebounding at 10.8 - and 8th nationally - if he qualified
- 13 double-doubles in 25 games, including 6 of the past 8, and 10 in 16 MWC contests
- At 13.0 ppg and 10.8 rpg, he is attempting to become the 1st Lobo in 35 years to average a double-double for a season...the last to do so was Larry Gray in 1975-76: 14.3 ppg and 10.4 rpg
- · Current rebound avg., of 10.8 is the highest by a Lobo in 36 years, since Bill Hagins averaged 11.6 in 1975
- MWC record 23 rebounds Feb. 19 vs. Utah...the total tied a Pit mark first set by UCLA's Lew Alcindor in an NCAA Tournament game against New Mexico State on March 15, 1968...it ties for most by an NCAA Div. I player in 2010-11, for 4th by a Lobo, and is the most by a UNM player in 39 years...also 17 points and 2 blocks against the Utes
- · 1 rebound short of equaling a UNM record for rebounds in a conference season...the mark is 190 by Lewis LaMar in 18 games in 1993-94...Gordon had 189, but in 16 games

Gordon in the MWC Rankings (MWC games only)

Off. Rebounds	3.9	1st
Rebounding	11.8	2nd
Def. Rebounds	7.9	2nd
FG Pct	55.6	2nd
Blocks	1.38	4th
Scoring	13.9	9th

GENERAL INFO/CAREER

Transfer from UCLA who enrolled at UNM prior to the 2010 spring semester • Per NCAA transfer rules, Gordon had to sit out two full semesters) so he became eligible to play Dec. 19 when UNM hosted The Citadel • Eligibile through the 2011-12 season • Had successful surgery Oct. 25 to repair a torn meniscus (cartilage) in his right knee

2010-11 • JUNIOR

- · Started the past 18 games after coming off the bench the first 7
- Averaging 13.9 rebounds a game the past 8 games
- · Scored in double figures 21 times, including 12 in a row from Jan. 12-Feb. 23
- · Averaging 13.0 points and a team-high 10.8 rebounds overall, and 13.9 ppg and 11.8 rpg in MWC contests
- · 18 points and 9 rebounds both team highs - in the win over **UTEP**
- Team-high 30 points and 28 rebounds in 2 MWC Tournament games, including 17 and 13 in the semifinals against BYU...set career highs with 7 FTs made and 4 assists, and tied a career mark with 3 blocks, against Colorado State
- In MWC games only, Gordon had 1 less rebound than San Diego State's Kawhi Leonard: 189 for Gordon, 190 for Leonard

SEASON/CAREER HIGHS

Points

Season... 23 vs. San Diego St. (1-15-11)

Career... same Rebounds

Season... 23 vs. Utah (2-19-11)

Career... same

Field Goals

Season... 10 vs. San Diego St. (1-15-11)

Career... same

Field Goal Attempts

Season... 18 vs. Utah (2-19-11)

Career... same

Three-Point Field Goals

Season...none

Career none

Three-Point Field Goal Attempts

Season...none Career...1 twice

Free Throws

Season...7 vs. Colorado State (3-10-11)

Career... same

Free Throw Attempts Season...8 twice Career... same

Assists

Season...4 vs. Colorado State (3-10-11)

Career... same

Steals

Season...2 three times

Career...3 twice

Blocked Shots

Season...3 four times Career...3 seven times

Minutes Played

Season...38 vs. UNLV (2-23-11)

Career... twice

SEASON A	VERAGES
SP25	FT%674

GP25	F1%0/4
GS18	APG0.6
PPG13.0	SPG0.6
RPG10.8	BPG1.3
FG%528	TO/G2.4
3FG% 000	MPG 28.0

٦	MISCELLANEOUS	SEA	CAR.
4	Double Figure Scoring	21	27
3 l	Led Team in Scoring	4	6
	Double Figure Rebound	s 15	16
3	Double-Double	13	14
3 I	Led Team in Rebounds	21	26
	Led Team in Steals	3	4
4	Dunks	30	49
o	2+ Blocks	12	17
1	Charges Taken	3	

Game-by-Game Statistics

				-, -u								
Opponent	GS	MP	FG-A	3P-A	FT-A	O-D-T	PF	Α	то	BS	ST	TP
The Citadel		20	3-7	0-0	5-6	2-1-3	3	0	1	1	1	11
vs. Colorado		20	4-8	0-0	2-2	1-6-7	4	0	5	0	0	10
vs. Northern Iowa		23	3-10	0-0	0-0	0-2-2	5	0	0	0	1	6
at Texas Tech		23	2-8	0-0	1-3	3-8-11	3	0	1	0	0	5
at Dayton		34	4-7	0-0	2-4	0-9-9	4	1	3	3	0	10
Cal State Bakersfi	eld	23	4-8	0-0	6-8	5-6-11	1	1	1	3	0	14
at Wyoming		16	4-5	0-0	1-4	2-4-6	5	0	1	0	0	9
Colorado State	*	32	5-10	0-0	5-6	1-15-16	2	0	4	2	2	15
San Diego State	*	33	10-17	0-0	3-5	5-9-14	4	1	1	3	2	23
at Utah	*	25	6-12	0-0	0-0	3-4-7	4	0	2	2	0	12
at UNLV	*	29	5-9	0-0	0-2	4-9-13	3	0	4	0	1	10
TCU	*	24	6-9	0-0	0-0	3-8-11	2	0	4	2	0	12
BYU	*	32	7-11	0-0	1-2	4-8-12	2	0	3	2	0	15
at Air Force	*	19	6-10	0-0	5-5	3-3-6	2	0	0	1	1	17
Wyoming	*	30	7-16	0-0	2-3	9-9-18	3	2	2	0	0	16
at Colorado State	*	25	6-7	0-0	0-0	2-1-3	5	1	6	2	0	12
at San Diego State	e *	33	6-12	0-0	1-1	4-5-9	4	0	4	3	1	13
Utah	*	33	8-18	0-0	1-1	9-14-23	4	1	3	2	1	17
UNLV	*	38	6-10	0-0	3-8	5-9-14	3	2	1	0	1	15
at TCU	*	24	4-7	0-0	0-0	2-9-11	4	0	0	0	0	8
at BYU	*	34	5-13	0-0	5-6	3-13-16	1	0	3	0	2	15
Air Force	*	30	4-5	0-0	5-8	4-6-10	3	0	3	3	1	13
vs. Colorado State	*	34	3-8	0-0	7-8	4-9-13	2	4	3	3	0	13
vs. BYU	*	33	8-14	0-0	1-2	5-10-15	4	1	2	1	0	17
UTEP	*	33	8-13	0-0	2-2	4-5-9	4	1	2	0	0	18

CAREER STATS (2009-10 from UCLA)

														OII	Dei	101								
Year	G	GS	FG	FGA	Pct.	3FG	3FGA	Pct.	FT	FTA	Pct.	Pts.	Avg	Reb	Reb	Reb	Avg	PF	DQ	Α	TO	В	S	Min.
2008-09	34	0	52	92	.565	0	0	.000	18	36	.500	122	3.6	45	71	116	3.4	56	1	7	24	15	18	369
2009-10	6	6	29	51	.569	0	2	.000	9	14	.643	67	11.2	16	16	32	5.3	21	1	5	6	12	3	147
2010-11	25	18	134	254	.528	0	0	.000	58	86	.674	326	13.0	87	182	269	10.8	81	3	15	59	33	14	700
Totals	65	24	215	397	.542	0	2	.000	85	136	.625	515	7.9	148	269	417	6.4	158	5	27	89	60	35	1.216

- Twice named MWC Player of the Week: co-player Jan. 31 after 27 points and 23 rebounds in wins over TCU and No. 9 BYU: then won it outright March 7 following 28 points and 26 rebounds after victories at No. 3 BYU and to Air **Force**
- Not surprising that he has led UNM in rebounding 21 times in 25 games
- 15 points and 16 rebounds in the win at No. 3 BYU March 2
- 16 points and 18 rebounds against Wyoming Feb. 9
- 15 points and 12 rebounds in the win over No. 9 BYU Jan. 29...had 11 points and 8 boards in the 1st
- 12 points and 11 rebounds against TCU
- 10 points and 13 rebounds at UNLV Jan. 22 and all 5 of his FGs were dunks
- · A career-high 23 points, 14 rebounds, 3 blocks and 2 steals in 33 minutes against San Diego State Jan. 15
- · Made his first Lobo start against Colorado State Jan. 12, logging 15 points and 16 rebounds
- 1st UNM double-double vs. Cal State Bakersfield with 14 points, 11 rebounds and 3 blocks in 23 minutes...all of his points came after halftime
- 10 points, 9 boards and 3 blocks in a season-high 34 minutes at Dayton
- 11 points and three rebounds in 20 minutes against The Citadel, his first collegiate action since Nov. 29, 2009, against Long Beach State

2009-10 (SOPHOMORE / UCLA)

Played and started 6 games • Averaged 11.2 points and 5.3 rebounds... half of his rebounds (16 of 32) were on the offensive end • 19 points and six rebounds in 21 minutes against Cal State Bakersfield • 18 points and 9 boards against Pepperdine

2008-09 (FRESHMAN / UCLA)

Played in 34 of 35 games, miss-

ing UCLA's NCAA Tournament 1st round game against VCU due to a concussion • Averaged 10.9 minutes off the bench . Third in offensive rebounds with 45 • Made a team-high 56.5% of his shots (52-for-92) • First career double-double with 14 points and 11 rebounds in home win over Wyoming • Scored Pac-10 high of 11 points at Oregon State • Second on the team with 19 dunks and third with 15 blocks • Four points, two rebounds and a block while going 2for-2 from the FT line and making his only FG try in the Bruins' secondround loss to Villanova in the NCAA Tournament

HIGH SCHOOL

A 2008 graduate of Archbishop Mitty HS in San Jose, Calif. • A four-year varsity letterwinner • Registered career highs of 29 points, 21 rebounds, 11 blocks shots (three times) and seven assists . Listed as the N o. 15 power forward and the No. 42 overall prospect in the Class of 2008 by Rivals.com • Invited to play in the 2008 Jordan Brand Classic on April 19 at Madison Square Garden in New York • Named to the 2008 Long Beach Press-Telegram's Best in the West first team . Three-time (2005-07) all-West Catholic Athletic League first team selection • played in 11 games as a senior (2007-08). averaging 17.5 ppg and 10.5 rpg before being sidelined by an ankle injury...Archbishop Mitty lost in the state championship game • As a junior, averaged 15.1 ppg, 10.4 rpg, 2.4 apg, 2.3 spg and 4.1 bpg, shooting 63.8 percent from the floor, 50.0 percent from three-point range and 70.2 percent from the line • helped Archbishop Mitty to a 29-6 record, a No. 9 ranking in the West Region by USA Today and to the state championship game • named the 2007 San Jose Mercury News Player of the Year • earned 2007 EA Sports second-team All-America honors • Also threw the discus and shot put for the track team

PERSONAL

Born July 12, 1990, in San Jose . Full name is Drew Edward Gordon • Son of Ed Gordon and Shelly Davis His father played basketball at San Diego State, while mother attended UCLA • Has a younger brother, Aaron and a younger sister, Elisabeth • Majoring in University Studies

LOBO / MWC RECORD BOOK

LOBOS AVERAGING DOUBLE-DOUBLE / SEASON

		PPG	RPG
John Teel	1957	15.8	10.5
Tom King	1960	12.9	14.9
Tom King	1961	11.1	16.3
Ira Harge			
Ira Harge	1964	16.8	10.5
Mel Daniels	1965	17.0	11.2
Mel Daniels	1966	21.2	10.3
Mel Daniels	1967	21.5	11.6
Willie Long	1970	23.9	12.9
Willie Long	1971	23.9	10.6
Bill Hagins	1975	14.0	11.6
Larry Gray			
Drew Gordon			

UNM REBOUND AVERAGE / SEASON

	1.	16.3	Iom King	1961
	2.	14.9	Tom King	1960
	3.	13.2	Ira Harge	1963
	4.	12.9	Willie Long	1970
	5.	11.59	Mel Daniels	1967
	6.	11.57	Bill Hagins	1975
	7.	11.2	Mel Daniels	1965
	8.	10.8	Drew Gordon	2011
!	9.	10.7	Willie Long	1971
	10.	10.5	Ira Harge	1964
	11	10.3	Lewis LaMar	1994

UNM TOTAL REBOUNDS / SEASON

1.	375	Tom King	1961
5.	330	Luc Longley	1990
10.	302	Mel Daniels	1965
11.	301	Bill Hagins	1975
12.	297	Kenny Thomas	1998
13.	290	J.R. Giddens	2008
14.	277	Willie Long	1971
15.	275	Luc Longley	1991
16.	269	Drew Gordon	2011

MOST REBOUNDS, UNM, SINGLE GAME

- 1. 26 Tom King vs. Wyoming, Feb. 13, 1960
- 2. 24 Tom King vs. Denver, Feb. 27, 1960
 - 24 Tom King at Wyoming, Feb. 11, 1961
- 4. 23 Drew Gordon vs. Utah, Feb. 19, 2011 23 Darryl Minniefield vs. Utah, March 3, 1972

MOST REBOUNDS IN THE PIT

23 Drew Gordon (UNM) vs. Utah, Feb. 19, 2011

23 Steve Malcovic (San Diego State) vs. UNM, Feb. 24, 1979 23 Darryl Minniefield (UNM) vs. Utah, March 3, 1972

23 Lew Alcindor (UCLA) vs. New Mexico State, March 15, 1968

MOST REBOUNDS, MWC, SINGLE GAME

23 Drew Gordon (UNM) vs. Utah, Feb. 19, 2011

22 Adam Waddell (Wyoming) vs. Utah, Jan. 27, 2010 22 Jason Smith (Colorado State) vs. Wyoming, Feb. 24, 2007 22 Louis Amundson (UNLV) at Auburn, Dec. 12, 2004

MOST REBOUNDS, SINGLE GAME, 2010-11 SEASON (thru games of March 13)

23 Drew Gordon, New Mexico, vs. Utah, Feb. 19, 2011

23 Kenneth Faried, Morehead State, vs. Tennessee State, Jan. 27, 2011

22 Brian Benson, New Hampshire, vs. Stony Brook, Jan. 15, 2011

22 Keith Benson, Oakland, vs. Austin Peay, Nov. 27, 2010

22 Rick Jackson, Syracuse, vs. Detroit, Nov. 16, 2010



CAMERON DE BAIRSTOW

Fr-HS • Forward 6-9 • 230

Brisbane, Australia (Australian Institute of Sport)

GENERAL INFO/CAREER

Power forward playing in the post
• Last name is pronounced BAREstow • The third Australian to play at UNM, following Luc Longley (1987-91) from Perth and Ryan Kersten (2005-07) from Modbury Heights

2010-11 • FRESHMAN

Averaging 9.7 minutes in 30 games, but just 6.9 in 12 MWC contests

- 10 points and 8 rebounds in 37 minutes the past 3 games after just 9 points and 3 boards in 37 minutes the previous 10 games
- Solid off the bench again with 2 points, 3 rebounds and a career-high 2 assists in 8 minutes against UTEP
- 29 very meaningful minutes in the MWC Tournament against Colorado State and BYU...4 points and a rebound against CSU, and he made arguably the biggest shot of the game, a 15-footer at the end of the shot clock that gave UNM a 63-59 advantage with 57 seconds left...04 points and 4 rebounds vs. BYU
- Earned his first UNM start Feb. 16 at San Diego State, becoming the fourth Lobo true freshman to draw a start...picked up 2 early fouls and had no points or rebounds in 11 minutes
- 5 points and 2 rebounds in 8 minutes at Colorado State Feb. 12... nailed his first career 3 that got UNM to within 63-60 with 47 seconds left
- 6 points (3-5 FGs), 1 board, 1 assist, 1 block and 1 steal in an MWC-high 17 minutes vs. TCU Jan. 26... had scored just 8 points in his previous 9 games before TCU
- 32-53 FGs (60%) on the season and he made 9 straight over a 3game span before a second-half tip missed at Southern Illinois on Dec. 1
- 2 points and 5 rebounds in 11 minutes at Utah...most boards in 11

games

- 6 points and 4 rebounds in 18 minutes against Cal State Bakersfield
- Set career-highs vs. New Mexico State in The Pit with 7 rebounds and 27 minutes, while adding 6 points
- 18 points on 8-8 FGs and 2-3 FTs in consecutive games against Northwood and San Diego...9 points, making 4-4 FGs in each game
- Four points in just six minutes against Arizona State...all of his points started a 20-0 first-half run as the Lobos went from trailing 13-7 to leading 27-13

AUSTRALIAN INSTITUTE

Attended the well-know Australian Institute of Sport (AIS) in Canberra starting in January of 2009 • The AIS is the country's national center of sports excellence designed for the training and development of elite athletes and teams . The AIS has churned out numerous standout collegiate players, including Andrew Bogut (Utah) and Patrick Mills (St. Mary's) . Bairstow was a member of the Queensland team that won the 2009 Under 20 Australian national championship and he played on the Australian Under 19 team that took the 2009 FIBA Oceania title • Played for head coach Marty Clarke at the AIS . Seen a lot of the world, traveling with AIS to Italy and to the Basketball Without Borders Camp Asia in 2009 • Also a member of the 2010 South East Australian Basketball League (SEABL) Select Team that visited Qatar

PERSONAL

Born Dec. 7, 1990, in Brisbane, Australia • Full name is Cameron David Bairstow...son of Ian and Penny • Has four brothers (Kieran, Jarred, Daniel and Sean) and two sisters (Melissa and Stephanie • Undecided on a major, but is interested in physiotherapy

SEASON HIGHS

Points

Season...9 vs. Northwood/San Diego

Rebounds

Season...7 vs. New Mexico St. (12-11-10)

Field Goals

Season... 4 vs. Northwood/San Diego

Field Goal Attempts

Season...7 vs. New Mexico St. (12-11-10)

Three-Point Field Goals

Season... 1 at Colorado St. (2-12-11)

Three-Point Field Goal Attempts

Season...1 vs. TCU / at Colorado State

Free Throws

Season...2 three times

Free Throw Attempts

Season...4 at Cal (11-16-11)

Assists

Season... 2 vs. UTEP (3-15-11)

Steals

Season... 1 five times

Blocked Shots

Season... 2 vs. Northwood (11-24-10)

Minutes Played

Season...27 vs. New Mexico St. (12-11-10)

SEASON AVERAGES								
GP30	FT%500							
GS1	APG0.2							
PPG2.5	SPG0.2							
RPG1.7	BPG0.3							
FG%604	TO/G0.4							
3FG%500	MPG9.7							

MISCELLANEOUS	SEASON
Led UNM in Blocks	1
Charges Taken	3
Dunks	1

Game-by-Game Statistics											
Opponent	GS MP	FG-A	3P-A	FT-A	O-D-T	PF	Α	то	BS	ST	ΤP
Detroit	6	0-0	0-0	0-0	0-0-0	3	0	1	0	0	0
Arizona State	6	1-2	0-0	2-2	1-0-1	0	0	0	0	0	4
at Cal	11	1-2	0-0	1-4	2-0-2	3	0	0	0	0	4
Northwood	10	4-4	0-0	1-2	1-1-2	1	1	0	2	1	9
San Diego	15	4-4	0-0	1-1	1-2-3	0	0	2	1	1	9
at Southern Illinois	20	1-2	0-0	0-0	1-1-2	3	0	0	0	0	2
at New Mexico State	7	1-2	0-0	0-0	0-1-1	2	0	2	0	0	2
New Mexico State	27	3-7	0-0	0-0	4-3-7	3	0	1	0	1	6
Longwood	15	1-2	0-0	0-0	4-2-6	2	0	1	0	0	2
The Citadel	12	1-1	0-0	2-2	2-0-2	1	0	0	0	0	4
vs. Colorado	11	0-0	0-0	0-0	0-2-2	2	0	0	0	0	0
vs. Northern Iowa	1	0-0	0-0	0-0	0-0-0	0	0	0	0	0	0
at Texas Tech	8	0-1	0-0	0-0	0-0-0	2	0	0	0	0	0
at Dayton	4	0-0	0-0	0-0	0-0-0	0	0	0	0	0	0
Cal St Bakersfield	18	2-5	0-0	2-3	1-3-4	2	0	1	1	0	6
at Wyoming	5	0-1	0-0	0-0	0-1-1	2	1	1	0	1	0
Colorado State	3	0-0	0-0	0-0	1-1-2	1	0	0	0	0	0
San Diego State	10	0-0	0-0	0-0	0-0-0	1	1	0	0	0	0
at Utah	11	1-1	0-0	0-3	0-5-5	3	1	1	0	0	2
at UNLV DNP - CD											
TCU	17	3-5	0-1	0-0	0-1-1	1	1	0	1	1	6
BYU	6	1-1	0-0	0-0	0-0-0	1	0	1	1	0	2
at Air Force DNP - CD											
Wyoming	4	0-0	0-0	0-0	0-0-0	1	0	0	0	0	0
at Colorado State	8	2-3	1-1	0-0	2-0-2	3	0	0	0	0	5
at San Diego State		0-1	0-0	0-0	0-0-0	2	0	1	2	0	0
Utah		NP - sic									
UNLV	3	0-0	0-0	0-1	0-1-1	0	0	0	0	0	0
at TCU	3	1-1	0-0	0-0	0-0-0	0	0	0	0	0	2
at BYU	2	0-0	0-0	0-0	0-0-0	0	0	0	0	0	0
Air Force		ONP - CE									
vs. Colorado State		2-3	0-0	0-0	1-0-1	1	0	0	0	0	4
vs. BYU	17	2-3	0-0	0-0	2-2-4	2	0	0	0	0	4
UTEP	8	1-2	0-0	0-0	0-3-3	0	2	0	0	0	2
I											

CAREER STATS

Off Def Tot

3FGA Pct. FT FTA Pct. Pts. Avg G GS FG FGA Pct. Reb PF DQ TO В s Min. 3FG Reb Reb Year Avg .500 9 18 .500 74 2.5 12 5 291 32 23 29



KIRK Fr-HS • Post 6-11 • 230



Los Alamos, N.M. (Los Alamos HS)

GENERAL INFO/CAREER

In-state product who plays in the post • For a big man, he is a very good passer and can make shots from 15-20 feet • Signed with UNM in November of 2009 • Has a wingspan of 7-foot-2 • High school head coach was his father, Alan

2010-11 • FRESHMAN

- Started the first 18 games and 21 of the first 22 in the post, but has been a reserve the past 12 games
- 2 points and 5 rebounds in 9 minutes against UTEP...it's his most rebounds in 10 games, since 5 at Colorado State on Feb. 12
- MWC's top freshman rebounder at 3.7 rpg...123 total boards is 7th-most in a season by a Lobo freshman...2nd on the team with 20 blocks while averaging 15.2 minutes a game
- 8.1 ppg and 5.4 rpg in 15 regular season non-conference games, but 2.3 ppg, 2.3 rpg and 11.5 minutes in MWC contests
- Just 19 points his past 16 games, and scoreless in 9 of them
- 9 points and a career-high 4 blocks against Colorado State Jan. 12
- Scintillating performance against Cal State Bakersfield with a UNM freshman record 31 points on 11-13 FGs, 2-3 3s and 7-8 FTs in just 21 minutes...the previous mark was 30 points by Kenny Thomas against Utah in the 1996 WAC Tournament championship game...tied an MWC freshman record (SDSU's Evan Burns vs. UNM in 2003 and Wyoming's Desmar Jackson vs. Utah in 2010)
- Seven points and eight rebounds in 23 minutes at Dayton
- 10 points in 24 minutes at Texas Tech...scored 8 in the second half and was 4-4 from the FT line

- Six points and a career-high-tying 10 rebounds against Colorado in Las Vegas...had nine boards in the first half
- Six points, four rebounds and a career-high three blocks in 18 minutes vs. The Citadel
- Eight points and a team-high seven rebounds at Cal
- Got off to an historic beginning in the opener against Detroit, becoming the first UNM freshman to register a double-double (10-10) in his Lobo debut

HIGH SCHOOL

A 2010 graduate of Los Alamos Opponent (N.M.) HS • Rated No. 97 overall prospect and the 7th-best center in the ESPNU 100 entering his senior season • Three-time first team all-state pick with three-year averages of 23.8 points, 12.7 rebounds and 6.7 blocks • Played in the Jack Jones Shootout in Memphis, Tenn., the Academic All-American Classic in Los Angeles and the New Mexico North/South game in July of 2010 • New Mexico Gatorade player of the year and district 2AAAA Player of the Year as a senior when he averaged 25.2 points, 13.7 rebounds and an astounding 8.1 blocks per game for the Hilltoppers • Shot 61% from the floor and 76% from the line • Averaged 27.6 points, 14.2 rebounds, 7 blocks and 3 assists as a junior

PERSONAL

Born Nov. 14, 1991, in Los Alamos • Full name is Alex Ryan Kirk • Son of Alan and Pat Kirk • Interested in business as a major but is currently undecided

SEASON HIGHS

Points

Season...31 vs. Cal State Bakersfield

Rebounds

Season... 10 vs. Detroit/Colorado

Field Goals

Season... 11 vs. Cal State Bakersfield

Field Goal Attempts

Season... 13 vs. Cal State Bakersfield

Three-Point Field Goals

Season... 2 vs. Cal State Bakersfield

Three-Point Field Goal Attempts

Season... 4 at Cal

Free Throws

Season... 7 vs. Cal State Bakersfield

Free Throw Attempts

Season... 8 vs. Cal State Bakersfield

Assists

Season... 3 twice

Steals

Season... 2 three times

Blocked Shots

Season... 4 vs. Colorado State

Minutes Played

Season... 31 at Cal

SEASC	N AVERA	AGES
_	00 ET0/	004

GP33	FT%622
GS21	APG0.4
PPG4.8	SPG0.3
RPG3.7	BPG0.6
FG%477	TO/G0.7
3FG%294	MPG15.2

GS MD

FG-A

MISCELLANEOUS SEASON

Double Figure Scoring	4
Led UNM in Scoring	1
Led UNM in Rebounds	3
Led UNM in Steals	1
Double-Double	1
2+ blocks	6
Dunks	6
Charges Taken	1

FT_A O_D_T DE A TO BS ST TD

Game-by-Game Statistics

3D_A

Opponent	GS	MP	FG-A	3P-A	FI-A	O-D-1	PF	Α	10	BS	SI	۱P
Detroit	*	28	5-8	0-1	0-2	3-7-10	4	0	3	1	2	10
Arizona State	*	16	1-2	1-2	0-0	1-4-5	3	0	0	2	0	3
at Cal	*	31	2-8	1-4	3-4	0-7-7	4	0	1	2	1	8
Northwood	*	20	5-6	0-0	0-1	1-3-4	3	3	2	1	0	10
San Diego	*	25	3-7	1-3	0-0	1-5-6	4	0	1	0	2	7
at Southern Illinois	*	15	2-3	1-1	0-0	1-1-2	5	0	0	0	0	5
at New Mexico State	*	22	3-6	0-2	1-2	1-5-6	2	3	3	1	0	7
New Mexico State	*	9	1-3	0-1	0-2	1-1-2	4	0	1	0	2	2
Longwood	*	14	2-6	0-0	1-2	2-4-6	3	0	1	0	0	5
The Citadel	*	18	3-4	0-1	0-0	1-3-4	2	0	1	3	0	6
vs. Colorado	*	22	2-4	1-1	1-2	2-8-10	1	0	1	0	0	6
vs. Northern Iowa	*	18	2-2	0-0	0-0	0-3-3	2	0	2	1	0	4
at Texas Tech	*	24	3-5	0-0	4-4	2-0-2	5	1	0	0	0	10
at Dayton	*	23	3-7	1-3	0-0	1-7-8	4	1	0	0	0	7
Cal St Bakersfield	*	21	11-13	2-3	7-8	3-3-6	2	1	1	2	1	31
at Wyoming	*	21	3-3	1-1	1-2	0-4-4	2	0	1	0	0	8
Colorado State	*	23	3-5	1-3	2-3	2-1-3	2	0	2	4	0	9
San Diego State	*	16	0-2	0-0	1-2	0-4-4	4	0	0	0	0	1
at Utah		17	0-5	0-1	0-0	0-5-5	0	0	0	2	0	0
at UNLV	*	13	1-3	0-1	0-0	0-0-0	0	0	1	0	0	0
TCU	*	16	1-4	0-2	1-1	0-1-1	1	0	0	0	0	3
BYU	*	8	0-2	0-0	0-0	0-2-2	1	0	0	0	0	0
at Air Force		1	0-0	0-0	0-0	0-0-0	0	0	0	0	0	0
Wyoming		13	2-5	0-1	1-2	2-0-2	3	0	1	0	0	5
at Colorado State		11	0-2	0-0	0-0	2-3-5	1	1	0	1	0	0
at San Diego State	Э	7	1-2	0-0	0-0	1-1-2	1	0	0	0	0	2
Utah		8	1-3	0-1	0-0	1-0-1	0	0	0	0	0	2
UNLV		8	0-3	0-0	0-0	2-1-3	1	1	0	0	0	0
at TCU		10	0-2	0-1	0-0	1-3-4	1	0	0	0	0	0
at BYU		8	2-2	0-0	0-0	1-0-1	2	1	1	0	0	4
Air Force		4	0-1	0-0	0-0	0-0-0	0	0	0	0	0	0
vs.Colorado State		2	0-1	0-0	0-0	0-0-0	0	0	0	0	0	0
vs. BYU				DNP - CD								
UTEP		9	1-3	0-1	0-0	1-4-5	1	0	1	0	0	2

CAREER STATS

Off Def Tot

G GS FG FGA Pct. 3FG 3FGA Pct. FT FTA Pct. Pts. Avg Reb Reb Reb Avg PF DQ TO В S Min. 2010-11 33 21 63 132 .477 10 .294 23 37 .622 159 4.8 33 90 123 3.7 68 12 24 20 501