

	UNM Rk	Opponent (Rank)		Chan./Res.
10/31	RV/RV	(Ex.)VICTORY	7 p.m.	W 105-64
11/5	RV/RV	(Ex.)N.M. HIGHLANDS		W 92-70
11/13	RV/RV		12:05 a.m.	W 86-81
11/16	RV/RV	#vs. UIC	2 p.m.	W 66-59
11/18	RV/RV	#vs. George Mason	4 p.m.	W 70-69
11/19	RV/RV	#vs. (21/23)Connectic	ut 8 p.m.	W 66-60
11/23	RV/RV	IDAHO	8:30 p.m.	W 73-58
11/25	RV/RV	PORTLAND	6 p.m.	W 69-54
11/28	25/23	MERCER	7 p.m.	W 76-58
12/1	25/23	\$at Indiana State	Noon	W-ot 77-68
12/5	18/20	USC	8:15 p.m.	W 75-67
12/8	18/20	VALPARAISO	7 p.m.	W 65-52
12/15	17/20	%NEW MEXICO STATE	•	W 73-58
12/19	16/17	%at New Mexico State	-	W 68-63
12/22	16/17	SOUTH DAKOTA ST.	12:30 p.m.	L 65-70
12/27	RV/RV	at (8/8) Cincinnati	7 p.m.	W 55-54
12/31	20/23	at Saint Louis	5:30 p.m.	L 44-60
1/9	25/RV	*(24/20) UNLV	8 p.m.	W 65-60
1/12	25/RV	*FRESNO STATE	1 p.m.	W 72-45
1/16	19/21	*at (RV/RV) Boise Stat		
1/23	15/17	*(RV/RV) COLORADO		W 66-61
1/26	15/17	*at (RV/25) San Diego		L 34-55
1/30	20/22	*at Wyoming	7 p.m.	W 63-59
2/2	20/22	*NEVADA	6 p.m.	W 03-59 W 75-62
2/2	15/16	*AIR FORCE	7 p.m.	W 81-58
2/9	15/16	*at (RV/RV) UNLV	7 p.m. 7 p.m.	L 55-64
2/9 2/13	19/18	*at Fresno State	7 p.m. 8 p.m.	W 54-48
2/15 2/16	19/18 19/18	*BOISE STATE		W 54-48 W 60-50
2/23	16/16	*at (22/21) Colorado S	7 p.m.	
		*(/RV)SAN DIEGO ST		W 91-82
2/27	14/14		•	W 70-60
3/2	14/14	*WYOMING	3 p.m.	W 53-42
3/6	12/11	*at Nevada	8:15 p.m.	W 75-62
3/9	12/11	*at Air Force	4 p.m.	L 88-89
3/13	15/14	&vs. Wyoming	7:30 p.m.	W 59-46
3/15	15/14	&vs. San Diego State	7 p.m.	W 60-50
3/16	15/14	&at UNLV	4:10 p.m.	W 63-56
3/21	10/10	>vs. Harvard	7:50 p.m.	L 62-68
		enotes Home Game		
		n West Game		
		Hours of College Basketba		
		n West/Missouri Valley Cha	llenge	
		de Rivalry Game		
		dise Jam (St. Thomas, Virgi	,	
		n West Tournament (Las Ve		
		cond and Third Rounds (Sal	t Lake City, U	tah)
Rank is	always (AP/	Coaches)		



# LOBO BASKETBALL

Final Record: New Mexico Lobos 29-6 (13-3 Mountain West) \* No. 10 AP, No. 19 ESPN/Coaches Poll

Second straight NCAA Appearance, third in last four years Back-to-Back Mountain West Regular Season and Tournament Titles

School record-tying No. 3 seed in NCAA Tournament



#### NEW MEXICO COACHING

Head Coach Steve Alford
Alma Mater, YearIndiana, 1987
Career Record/Seasons 463-235/22nd
Record at New Mexico/Seasons 155-52/6th
2012-13 RECORD BREAKDOWN
Overall Record 29-6
Home Record15-1
Road Record9-4
Neutral Record 5-1
CONTACT INFORMATION
Asst. A.D/Communications Frank Mercogliano
Emailfmercog@unm.edu
Phone505-925-5520
Cell505-410-4844

2012-13 LOBO ROSTER

<u>No.</u>	Player	Pos	Ht	Wt	Cl	Ехр	PPG	RPG	APG	Hometown	Last School
1	Cleveland Thomas	G	6-3	190	Fr	HS	1.1	0.8	0.5	Baton Rouge, La.	Scotlandville Magnet HS
2	Chris Perez	G	6-0	185	Jr	2SQ	1.0	0.0	0.0	Corona, Calif.	Centennial HS
3	Hugh Greenwood	G	6-3	205	So	1VL	7.1	5.0	2.3	Hobart, Australia	Australian Institute of Sport
4	Chad Adams	F/G	6-6	190	Sr	3VL	4.7	3.2	0.7	Albuquerque, N.M.	Highland HS
10	Kendall Williams	G	6-4	185	Jr	1VL	13.5	3.7	5.0	Rancho Cucamonga, Calif.	Los Osos HS
12	^Devon Williams	G/F	6-7	205	Fr	HS				Dallas, Texas	Woodrow Wilson HS
13	Jamal Fenton	G	5-9	170	Sr	3VL	3.7	1.3	1.4	Houston, Texas	Cesar E. Chavez HS
21	Tony Snell	G	6-7	200	Jr	2VL	12.4	2.7	2.9	Riverside, Calif.	King HS
22	%Merv Lindsay	F	6-7	205	So	TR				Moreno Valley, Calif.	Kansas/Canyon Springs HS
23	Nick Banyard	F	6-8	205	Fr	HS	0.9	1.4	0.2	Flower Mound, Texas	Marcus HS
24	Kory Alford	G	6-4	185	Fr	RS	0.1	0.1	0.1	Albuquerque, N.M.	La Cueva HS
40	Demetrius Walker	G	6-2	190	Jr	1VL-RS	5.0	1.2	0.7	Fontana, Calif.	Arizona State/St. Mary's HS
41	Cameron Bairstow	F	6-9	250	Jr	2VL	9.6	5.8	0.9	Brisbane, Australia	Australian Institute of Sport
53	Alex Kirk	С	7-0	250	So	1VL-RS	12.1	8.0	0.5	Los Alamos, N.M.	Los Alamos HS

Head Coach: Steve Alford (Indiana '87); 462-234 in 22nd overall, 154-51 in 6th year at UNM Assistant Coaches: Duane Broussard (Bradley '93), Drew Adams (Tennessee, '09) Video Administrator: Brandon Mason (New Mexico State, '09)

Communications Contact: Frank Mercogliano (UNC Pembroke '92)

%Must sit out 2012-13 season due to NCAA transfer regulations ^slated to redshirt the 2012-13 season

Associate Head Coach: Craig Neal (Georgia Tech '88) Dir. of Operations: Craig Snow (Evansville, '01) Administrative Asst: Yolanda Rodriguez

2012-13 LOBO MEN'S BASKETBALL GAME NOTES



#### NEW MEXICO

Category	Offense	Defense	D-I Avg
Adj. Efficiency	108.4 56	89.7 18	100.4
Adj. Tempo	4.8 222		65.9
Four Factors			
Effective FG%:	48.4 178	45.9 66	48.6
Turnover %:	17.6 46	19.5 197	20.0
Off. Reb. %:	29.3 248	27.6 33	31.8
FTA/FGA:	45.7 9	25.7 9	35.9
Miscellaneous Compone	ents		
3P%:	35.1 104	34.6 215	33.9
2P%:	46.1 232	42.1 9	47.5
FT%:	72.1 87	67.4 65	69.4
Block%:	8.5 118	11.3 76	9.3
Steal%:	8.3 34	9.7 189	9.9
Style Components			
3PA/FGA:	34.7 133	39.1 328	33.0
A/FGM:	65.8 5	57.8 283	53.6
Defensive Fingerprint:	Some Zone		
Point Distribution (% of t	total points)		
3-Pointers:	28.2 154	37.2 2	27.5
2-Pointers:	46.5 315	46.9 319	52.1
Free Throws:	25.4 5	15.9 333	20.4
Strength of Schedule			
Components:	104.5 43	96.7 32	100.4
Overall:	.6890 32		.5000
Non-conference:	.6233 56		.5000
Personnel			
Bench Minutes:	27.0% 253		30.6%
Experience:	1.76 yrs 169	9	1.70
Effective Height:	+3.1 21		0.0
Average Height:	77.8" 33		76.6"

Note: Number after statistic is the national ranking.

# TU/RADIO CIART (DETIVE PLAYERS)



CLEVELAND THOMAS 6-3 \* 190 \* G Fr \* HS Baton Rouge, La. Scotlandville Magnet HS



**CHRIS PEREZ** 6-0 \* 185 \* G Jr \* 2SQ Corona, Calif. **Centennial HS** 



HUGH GREENWOOD 6-3 \* 205 \* G So \* 1VL Hobart, Australia Aus. Inst. of Sport



CHAD ADAMS 6-6 \* 190 \* F/G Sr \* 3VL Albuquerque, N.M. **Highland HS** 



Kendall Williams 6-4 \* 185 \* G Jr \* 2VL Rancho Cucamonga, Calif. Los Osos HS



JAMAL FENTON 5-9 \* 170 \* G Sr \* 3VL Houston, Tex. Cesar E. Chavez HS



TONY SNELL 6-7 \* 200 \* G Jr \* 2VL Riverside, Calif. King HS



nick banyard 6-8 \* 205 \* F Fr \* HS Flower Mound, Texas Marcus HS



KORY ALFORD 6-4 \* 185 \* G Fr \* HS Albuquerque, N.M. La Cueva HS





**STEVE ALFORD** Head Coach Indiana, 1987 6th year at UNM 22nd Overall



CRAIG NEAL Assoc. Head Coach Georgia Tech, 1988 6th year at UNM



6-9 \* 250 \* F Jr \* 2VL Brisbane, Australia Aus. Inst. of Sport



DUANE BROUSSARD Assistant Coach Bradley, 1993 10th year at UNM





DREW ADAMS Assistant Coach Tennessee, 2009 2nd year at UNM

2012-13 Lobo men's Basketball game notes 2



# NEW MEXICO CONFERENCE TOURNAMENT HISTORY

#### Western Athletic Conference

1984 (No. 3 seed) Site: Albuquerque New Mexico 56, Utah 45 Site: El Paso New Mexico 64, BYU 55 UTEP 44, New Mexico 38 (championship)

1985 (No. 3 seed) Site: Albuquerque New Mexico 62, Colorado State 56 Site: El Paso San Diego State 98, New Mexico 84

**1986 (No. 5 seed at Laramie, Wyo.)** New Mexico 79, BYU 68 Wyoming 56, New Mexico 54

**1987 (No. 3 seed at Albuquerque)** New Mexico 92, Colorado State 77 New Mexico 93, BYU 86 Wyoming 64, New Mexico 62 (championship)

**1988 (No. 5 seed at Provo, Utah)** UTEP 74, New Mexico 61

**1989 (No. 3 seed at Salt Lake City)** New Mexico 74, Air Force 60 UTEP 89, New Mexico 57

**1990 (No. 5 seed at El Paso)** UTEP 78, New Mexico 61

**1991 (No. 3 seed at Laramie, Wyo.)** Hawai`i 68, New Mexico 67

**1992 (No. 3 seed at Fort Collins, Colo.)** New Mexico 89, Wyoming 83 UTEP 83, New Mexico 72

1993 (No. 3 seed at Delta Center / Salt Lake City) New Mexico 72, Fresno State 48 New Mexico 68, BYU 59 New Mexico 76, UTEP 65 (championship)

1994 (No. 1 seed at Delta Center / Salt Lake City) New Mexico 61, San Diego State 46 Hawai'i 61, New Mexico 58

**1995 (No. 5 seed at Albuquerque)** New Mexico 63, Wyoming 56 Utah 86, New Mexico 50

1996 (No. 2 seed at Albuquerque) New Mexico 94, San Diego State 75 New Mexico 104, Fresno State 99 (30T) New Mexico 64, Utah 60 (championship)

**1997 (No. 3 seed - Mountain Division - Las Vegas)** New Mexico 103, San Jose State 70 New Mexico 65, Hawai`i 57 Utah 72, New Mexico 70

**1998 (No. 2 seed - Mountain Division - Las Vegas)** New Mexico 60, Tulsa 59 New Mexico 80, TCU 73 UNLV 56, New Mexico 51 (championship)

**1999 (No. 2 seed - Pacific Division - Las Vegas)** New Mexico 51, Rice 49 New Mexico 57, SMU 56 Utah 60, New Mexico 45 (championship) Mountain West Conference

2000 (No. 3 seed at Las Vegas) BYU 55, New Mexico 43

2001 (No. 4 seed at Las Vegas) New Mexico 76, Colorado State 65 New Mexico 56, Utah 53 BYU 69, New Mexico 65 (championship)

**2002 (No. 6 seed at Las Vegas)** UNLV 120, New Mexico 117 (20T)

**2003 (No. 7 seed at Las Vegas)** BYU 71, New Mexico 56

**2004 (No. 5 seed at Denver)** UNLV 55, New Mexico 53

2005 (No. 2 seed at Denver) New Mexico 85, BYU 71 New Mexico 77, San Diego State 67 New Mexico 60, Utah 56 (championship)

**2006 (No. 5 seed at Denver)** UNLV 65, New Mexico 64

**2007 (No. 9 seed at Las Vegas)** TCU 62, New Mexico 54

2008 (No. 3 seed at Las Vegas) Utah 82, New Mexico 80 (OT)

2009 (No. 3 seed at Las Vegas) Wyoming 75, New Mexico 67

**2010 (No. 1 seed at Las Vegas)** New Mexico 75, Air Force 69 San Diego State 72, New Mexico 69

2011 (No. 5 seed at Las Vegas) New Mexico 67, Colorado State 61 BYU 87, New Mexico 76

**2012 (No. 2 seed at Las Vegas)** New Mexico 79, Air Force 64 New Mexico 72, UNLV 67 New Mexico 68, San Diego State 59 (championship)


2013 (No. 1 seed at Las Vegas) New Mexico 59, Wyoming 46 New Mexico 60, San Diego State 50 New Mexico 63, UNLV 56

# CONFERENCE TOURNAMENT RECORD BREAKDOWN


Overall: First Round: Quarterfinals: Semifinals: Championship:	1-1 / 0-1 MW 19-10 / 6-7 MW 10-9 / 4-2 MW
vs. Air Force	3-0 / 2-0 MW
vs. BYU	5-4 / 1-4 MW
vs. Colorado State	
vs. UNLV	2-4 / 2-3 MW
vs. San Diego State	
vs. TCU	
vs. Utah	
vs. Wyoming	
vs. Fresno State	
vs. Hawai`i	
vs. Rice	
vs. San Jose State	
vs. SMU	
vs. UTEP	
vs. Tulsa	1-0
at Albuquerque	
at Denver	3-2 / 3-2 MW
at El Paso	1-3
at Fort Collins	1-1
at Laramie	
at Las Vegas	
at Provo	
at Salt Lake City	5-2

# **CONFERENCE TOURNAMENT RECORDS**

Points33, Clayton Shields vs. San Diego State, March 7, 1996FGM12, Tim Garrett vs. Brigham Young, March 9, 198412, Ike Williams vs. Brigham Young, March 12, 199312, Ruben Douglas vs. UNLV, March 7, 2002FGA26, Hunter Greene vs. San Diego State, March 8, 1985FG% (5 made)85.7 (6-7), Will Scott vs. Texas-El Paso, March 13, 199285.7 (12-14), Ike Williams vs. Bigham Young, March 12, 199385.7 (6-7), Royce Olney vs. Fresno State, March 8, 19963-Pt. FGM5, Rob Robbins vs. Air Force, March 9, 19895, Rob Robbins vs. Texas-El Paso, March 8, 19905, Robr Colney vs. San Diego State, March 7, 19965, Royce Olney vs. San Diego State, March 7, 19965, Royce Olney vs. San Jose State, March 7, 19965, Royce State, March 7, 19975, Tony Snell vs. San Diego State, March 15, 2013
12, Ike Williams vs. Brigham Young, March 12, 199312, Ruben Douglas vs. UNLV, March 7, 2002FGA
12, Ike Williams vs. Brigham Young, March 12, 199312, Ruben Douglas vs. UNLV, March 7, 2002FGA
FGA26, Hunter Greene vs. San Diego State, March 8, 1985FG% (5 made)85.7 (6-7), Will Scott vs. Texas-El Paso, March 13, 199285.7 (12-14), Ike Williams vs. Bigham Young, March 12, 199385.7 (6-7), Royce Olney vs. Fresno State, March 8, 19963-Pt. FGM5, Rob Robbins vs. Air Force, March 9, 19895, Rob Robbins vs. Air Force, March 9, 19895, Rob Robbins vs. Texas-El Paso, March 8, 19905, Clayton Shields vs. San Diego State, March 7, 19965, Royce Olney vs. San Jose State, March 4, 1997
FG% (5 made)       85.7 (6-7), Will Scott vs. Texas-El Paso, March 13, 1992         85.7 (12-14), Ike Williams vs. Bigham Young, March 12, 1993       85.7 (12-14), Ike Williams vs. Bigham Young, March 12, 1993         85.7 (6-7), Royce Olney vs. Fresno State, March 8, 1996       5, Rob Robbins vs. Air Force, March 9, 1989         5, Rob Robbins vs. Air Force, March 9, 1989       5, Rob Robbins vs. Texas-El Paso, March 8, 1990         5, Clayton Shields vs. San Diego State, March 7, 1996       5, Royce Olney vs. San Jose State, March 4, 1997
85.7 (12-14), Ike Williams vs. Bigham Young, March 12, 1993 85.7 (6-7), Royce Olney vs. Fresno State, March 8, 1996 3-Pt. FGM 5, Rob Robbins vs. Air Force, March 9, 1989 5, Rob Robbins vs. Texas-El Paso, March 8, 1990 5, Clayton Shields vs. San Diego State, March 7, 1996 5, Royce Olney vs. San Jose State, March 4, 1997
85.7 (6-7), Royce Olney vs. Fresno State, March 8, 1996 3-Pt. FGM
3-Pt. FGM
5, Rob Robbins vs. Texas-El Paso, March 8, 1990 5, Clayton Shields vs. San Diego State, March 7, 1996 5, Royce Olney vs. San Jose State, March 4, 1997
5, Clayton Shields vs. San Diego State, March 7, 1996 5, Royce Olney vs. San Jose State, March 4, 1997
5, Royce Olney vs. San Jose State, March 4, 1997
5, Tony Snell vs. San Diego State, March 15, 2013
5, Tony Snell at UNLV, March 16, 2013
3-Pt. FGA
3-Pt. FG %
FTM       14, Hunter Greene vs. Colorado State, March 5, 1987         FTA       16, Hunter Greene vs. Colorado State, March 5, 1987
16, Hunter Greene vs. Colorado State, March 5, 1987 16, Kelvin Scarborough vs. Brigham Young, March 6, 1987
<b>FT% (8 made)</b>
100.0 (10-10), steve Logan vs. Texas-El Paso, March 13, 1995 100.0 (8-8), Charles Smith vs. Fresno State, March 8, 1996
100.0 (8-8), Charles Shifti VS. Fresho State, March 8, 1990 100.0 (8-8), Ruben Douglas vs. Colorado State, March 8, 2001
Rebounds
Assists
Blocks
Steals
6. David Gibson vs. TCU, March 6, 1998
TEAM
Points
<i>FGM</i>
FGA
FG%
3-Pt. FGM
12 vs. Fresno State, March 8, 1996
3-Pt. FGA
3-Pt. FG%
FTM
FTA         38 vs. Utah, March 13, 2008           FT% (10 made)         92.9 (13-14) vs. UNLV, March 11, 2004
<i>Rebounds</i>
Assists
Blocks
6, vs. Fresno State, March 8, 1996
Steals
15 vs. TCU, March 6, 1998
Largest Winning Margin




Kenny Thomas 1996 & 1998 WAC Tournament MVP



Danny Granger 2005 MWC Tournament MVP



**Drew Gordon** 2012 MWC Tournament MVP



Tony Snell 2013 MWC Tournament MVP

# new mexico ncaa tournament history

**1968** -- New Mexico's first exposure in the NCAA Tournament came under head coach Bob King in 1968. King was named WAC Coach of the Year after capturing the WAC crown with an impressive 23-5 overall record. The Lobos were 7th in the national rankings and also had the advantage of playing on their home floor in the West Regional. UNM lost the first night to Santa Clara, 86-73, as its star center Greg (Stretch) Howard was ineligible to play due to the NCAA rule that did not allow transfers to play in postseason games. In the consolation game, UNM fell to intrastate rival New Mexico State, 68-62, a team it had beaten twice during the regular season. The Aggies had lost the night before to Lew Alcindor-led UCLA, which went on to win the national title.

**1974** -- The 1974 WAC championship team finished 22-7 and 18th in the polls. The Lobos traveled to Pocatello, Idaho, and defeated Idaho State, 73-65 in the first round. From there it was on to Tucson for the West Regional where the Lobos lost a heartbreaker to San Francisco in the last 22 seconds, 64-61. UNM redeemed itself the following night by winning the consolation game over Dayton, 66-61. The Flyers had taken UCLA into triple overtime the previous night.

**1978** -- A 13-1 conference mark (24-3 overall) earned the Lobos a Western Athletic Conference title and a trip to Tempe, Arizona. UNM's first-round opponent was Cal State Fullerton, which became that year's Cinderella team. Had the Lobos defeated the Titans, they would have returned home to Albuquerque for the West Regional and 18,000 hometown fans. But in one of the biggest upsets of the year, unranked Fullerton dumped 4th-ranked New Mexico 90-85. The Titans advanced to Albuquerque where they upset San Francisco then lost to Final Four participant Arkansas by three points in the regional final.

**1991** -- New Mexico made its first appearance in 13 years by receiving an at-large bid with a 20-9 record. Seeded 14th in the East Region, New Mexico faced No. 3 seed Oklahoma State in the first round at College Park, Md. The game was tied at halftime, 26-26, however, the Cowboys' second-half defense was too much for the Lobos in the 67-54 loss. Luc Longley had 16 points and 9 rebounds in his final collegiate game. OSU advanced to the Sweet 16 before falling to Temple.

**1993** -- The Lobos received an automatic bid to the tournament by winning the WAC Tournament in Salt Lake City. Entering the tournament with a 23-7 record, UNM was ranked 21st by the Associated Press and received a No. five seed. The Lobos drew 12th-seeded George Washington as its first-round opponent in the West Region at Tucson, Ariz. New Mexico was in trouble before the team bus ever got to the McKale Center. Several Lobos, including starters Khari Jaxon and Steve Logan, were afflicted by food poisoning from a meal eaten the night before. That malady and the Colonials' brawn proved to be the difference in the 82-68 defeat. George Washington eventually lost to national runnerup Michigan in the Sweet 16.

**1994** -- UNM advanced to the NCAA West Regional in Sacramento, Calif., on the strength of its regular-season WAC title. The 23-6 Lobos were a No. 10 seed and faced the 16-11 Virginia Cavaliers, the No. 7 seed. Five minutes into the second half, New Mexico appeared primed to snap its three-game NCAA Tournamnt victory drought and advance in the tourney for the first time since 1974. Outplaying the stronger Cavaliers, UNM forged a 41-26 lead five minutes into the second half on the strength of freshman Charles Smith. That's when the 3-pointers stopped falling. After making 6 of its first 15, UNM missed its last 10. The Lobos still led 54-49 with 2:46 remaining. However, in the last two minutes UNM turned it over once and missed its last five shots, including three game-tying 3-pointers in the final 12 seconds. The result was a tough 57-54 loss and an early exit. Smith led UNM with 20 points.

**1996** -- The Lobos' four-game, 22-year victory drought in the NCAA Tournament came to a resounding halt in the East Regional in Richmond, Va. UNM won the WAC Tournament in Albuquerque and took a gaudy 27-4 record and an AP ranking of No. 23 into the tourney. New Mexico was a No. 7 seed and faced 10th-seeded Kansas State in the first round. UNM trailed early but rallied for a 31-30 halftime lead. It was still close at 43-41 when the Lobo defense took over. K-State was held to just one field goal the final 13:34 of the game as UNM closed with a 26-7 run and a convincing 69-48 victory. Sophomore forward Clayton Shields had 25 points and 10 rebounds. KSU shot just 29% (15-52) from the floor.

The Lobos' were rewarded by playing No. 2 seed and fourth-ranked Georgetown in the second round. New Mexico's magic continued in the first half against the Hoyas as it was a 35-32 ballgame in the Lobos' favor at intermission. Georgetown All-America Allen Iverson, the Hoyas' superior strength and foul trouble to UNM freshman center Kenny Thomas crippled the Lobos' chances in the second half. Iverson scored 19 of his 25 points in the final 20 minutes and Thomas picked up two personals in the first three minutes as the lead slipped away. Georgetown prevailed 73-62 to advance to the Sweet Sixteen. Shields led the Lobos again with 19 points. Due to foul trouble, Thomas was limited to only 37 minutes in the two tournament games. UNM finished with a 28-5 ledger, setting a school-record for

victories.

**1997** -- The Lobos were sent to the East Region for the second straight year, playing at the Civic Arena in Pittsburgh, Pa. UNM received an at-large berth as a No. 3 seed, the highest for the Lobos since the NCAA began the seeding process in 1979. New Mexico got past No. 14 seed Old Dominion in the first round, 59-55. Kenny Thomas' rebound and two free throws with two seconds remaining sealed the victory. Thomas had 15 points and 8 rebounds while freshman Lamont Long added 14 points and 9 boards.

UNM met No. 6 seed Louisville in the second round and came within a basket of advancing to the Sweet Sixteen for only the second time in school history. Trailing 64-63, the Lobos forced a Louisville turnover with 16 seconds remaining. UNM's set play coming out of the timeout broke down, and point guard David Gibson was forced to take an awkward shot driving to the basket, which missed. It marked the first time in 23 games that UNM led at halftime and lost. It was also the first time in 20 contests that New Mexico fell while holding an opponent to less than 70 points. Thomas, who fouled out with three personals in the second half, his third and fourth in a span of 22 seconds, and his fifth occurring during a Louisville free throw, had just 8 points and 3 rebounds. Senior Charles Smith had 16 points and 7 rebounds in his final game as a Lobo. Long again led UNM in rebounds with 8.

**1998** -- The Lobos took a 23-7 record into their fifth NCAA Tournament in the past six seasons. UNM was sent to the South Region in Lexington, Ky., where it was a No. 4 seed, and faced Butler University in the first round.

UNM won 79-62, however, all did not look good early in the second half. Kenny Thomas, who finished with just three points and five rebounds, was on the bench with three fouls. Senior point guard David Gibson had to leave the game with 18:16 left after suffering a concussion and a broken right middle finger on a drive to the basket. The score was tied at 40-40 when the Lobos went on a 12-0 run to salt the game away. Some unlikely heroes stepped up. Senior post Ben Baum scored a season-high 14 points, making all three of his 3-point attempts, and tied a career-high with six rebounds. Freshman guard Tom Starkey, who had played just 35 minutes in nine games before the tournament, scored five points and grabbed a career-high seven rebounds in a career-best 13 minutes. Freshman guard Kevin Henry, normally the 2-guard, was forced to the point in the second half when Gibson went out. Henry responded with 14 points, while setting career-highs for FTs made (9), FT attempts (10) and assists (5). Sophomore Lamont Long led UNM with 22 points.

The Lobos advanced to the second round for the third straight season where they met Syracuse. UNM could never crack the Orangemen's 2-3 zone in the 56-46 setback. New Mexico converted just 14 of 55 shots (25.5%) overall and 6 of 25 from 3-point. Thomas had 12 points and 12 rebounds. Long added 11 points and 11 caroms.

**1999** - The Lobos advanced to their fourth straight NCAA Tournament and seventh in the decade of the '90s. That streak was in serious jeopardy earlier in the season. Following a road loss at Hawai'i, the Lobos were 17-6 and had dropped four of five decisions. An upswing ensued, however, as UNM closed the regular season by winning five of its last six. Add an improbable run to the championship game of the WAC Tournament, and UNM locked up its 10th tournament berth.

Advancing as an at-large selection, New Mexico took a 24-8 record in the tournament. Surprisingly, the Lobos were kept in the West Region where they faced Missouri in the first round in Denver. Lamont Long's 8-foot jumper with six seconds left provided the margin in the 61-59 victory. Long paced UNM with 17 points and a season-high 12 rebounds. Senior Kenny Thomas had his finest showing in the NCAA Tournament with 20 points, 10 rebounds and four blocks before fouling out with 1:31 to go. New Mexico joined Cincinnati, Kansas, Kentucky, Purdue, Stanford and Utah as the only schools to win at least one NCAA Tournament game every year since 1996.

UNM fell to eventual national champ Connecticut 78-56, in a second-round matchup. UConn raced to a 17-0 lead and never looked back. The Huskies were ranked third in the polls and came in as the West's No. 1 seed. The Lobos shot a season-low 26.3% (15-57) from the floor and only 19% (4-21) from 3-point. After a stellar performance in the first round, Thomas was held without a field goal for the only time in his 123-game collegiate career. He finished with one point and 11 rebounds. Damion Walker came off the bench to lead the Lobos with 21 points.

**2005** - After a six-year absence, New Mexico returned to the NCAA Tournament for the 11th time in school history off a strong run through the Mountain West Conference Tournament. This was also the first appearance in the NCAAs for head coach Ritchie McKay, either as a player, an assistant, or a head coach. Despite posting a 26-7 record, the second most wins in school history, the Lobos were given a No. 12 seed in the Syracuse Regional.

UNM traveled to Nashville where it took on fifth-seeded Villanova. The Wildcats came in with a 22-7 record and were the 22nd-ranked team in the country. The Lobos managed just 11 points on 18% shooting in the first half and trailed by

# new mexico ncaa tournament history

as much as 24, but they made a furious second half comeback attempt. The Lobos pulled to within 52-47 with 29 seconds left, but they couldn't overcome their dismal start, falling to the Wildcats, 55-47. Danny Granger led New Mexico with 15 points and Mark Walters had 14 - all in the second half.

**2010** - UNM returned to the Big Dance for the first time in five seasons after winning its second consecutive Mountain West Conference regular-season title. Despite losing in the semifinals of the MWC Tournament, the Lobos earned a No. 3 seed as an at-large team based on their 29-4 overall record and strong schedule that included a 6-0 mark against top-25 teams.

UNM drew a stubborn Montana team in an East Region first round game at San Jose, Calif. Roman Martinez had 19 points, six rebounds and four assists and the Lobos overcame a shaky start to beat the 14th-seeded Grizzlies 62-57. Darington Hobson added 11 points, 11 rebounds and six assists while playing with a sprained left wrist for the Lobos, who used a 17-0 run after halftime to briefly break open the game after trailing by a point at the break.

Martinez made three 3-pointers, including one with 7:44 to play, and Dairese Gary converted seven free throws over the final 3:36 as New Mexico staved off an upset. The Lobos won despite shooting 41.5% from the floor (22-53), 25% (5-20) from 3-point, 56.5% (13-23) from the FT line and being outrebounded 37-31. UNM, however, did commit just 6 turnovers and held Montana's Anthony Johnson to 6 points on 1-12 FGs. Johnson came into the game averaging almost 20 a game. UNM did hold the Grizzlies to 37% shooting in the 2nd half (10-27) and 29% (4-14) from beyond the arc.

In the second round, Quincy Pondexter scored 18 points, Isaiah Thomas added 15 and 11th-seeded Washington won 82-64. The Lobos simply couldn't keep up with the breakneck offensive pace, falling behind by 23 points midway through the second half.

Dairese Gary matched his career high with 25 points and Darington Hobson had 11 points and nine rebounds for New Mexico. Hobson led the Lobos in points, rebounds and assists, but the junior hurt his left wrist and back on a first-round tumble to the court. He insisted he could play through the pain, but appeared to be favoring the wrist in pregame warmups - and he went 1 of 3 in the first half, failing to score after a 3-pointer in the opening minutes.

Roman Martinez was badly cut over his left eye with 12 minutes left in a collision with a teammate. He returned in a different jersey, finishing with 10 points.

**2012** - New Mexico rode a conference regular season and tournament title into the 2012 NCAA Tournament, and the hot streak earned UNM a No. 5 seed into the West Regional, where UNM would face a tough 5-12 matchup with Long Beach State at the Rose Garden in Portland.

In one of the best second round games of the tournament, the Lobos used a closing 16-7 run over the final five minutes to come from behind and pull out a 75-68 win. Down 61-59 at the five-minute mark, Kendall Williams drained a three out of a timeout and right in front of the UNM bench to give UNM a 62-61 lead, one they would not relinquish. Casper Ware had a rare free throw miss on a one-and-one and UNM made Long Beach State pay with a Drew Gordon layup for a three-point lead. UNM would make five free throws in the final 39 seconds to keep the 49ers at bay.

Drew Gordon had another spectacular game with 18 points and 13 rebounds, and Kendall Williams added 16 points for UNM, which went .500 from the field at 25-for-50. Hugh Greenwood had 12 and Demetrius Walker had 11.

In the third round, New Mexico matched-up with No. 4 Louisville, and the Cardinals nipped the Lobos 59-56 to end UNM's season. The Lobos held an 11-6 lead early, but Louisville got a big day from Russ Smith off the bench with 17 points and three steals.

Louisville eventually took a 15-point lead at 44-29 before UNM came storming back. Jamal Fenton scored twice in 11 seconds to ignite the Lobos, who would eventually cut the lead all the way down to two on a three-pointer by Demetrius Walker with 1:43 left. Down six again with under 10 seconds left, Gordon got a rebound and hit a fadeaway three-pointer with 4.3 left to make it 59-56. Louisville then missed a one-and-one, but Gordon could only get off a halfcourt heave, which was off the mark.

Gordon had 21 points and 14 rebounds, coming back after hyperextending his knee in the first half. Kendall Williams added 11 for the Lobos, who went just 5-for-23 from the three-point line.

**2013** - New Mexico entered the NCAA Tournament as one of the hottest teams in the land, holding back-to-back Mountain West regular season and tournament victories, along with a No. 3 seed, but the No. 14 Harvard Crimson had one of those days that sometimes gets conjured up in the NCAA Tournament as Harvard stunned the Lobos 68-62.

New Mexico struggled from the field the whole night, opening the game 1-for-11, and Harvard drained eight three-pointers in the game. Despite the struggles, UNM took a lead three times in the second half, but Harvard answered each time

# UNM IN THE NCAA TOURNAMENT (8-14)

SITE 1968 (West - Albuquerque) Santa Clara 86, UNM 73 New Mexico State 62, UNM 58	HEAD COACH Bob King
<b>1974 (West - Pocatello, Idaho)</b> UNM 73, Idaho State 65 <b>(West - Tucson, Ariz.)</b> San Francisco 64, UNM 61 UNM 66, Dayton 61	Norm Ellenberger
<b>1978 (West - Tempe, Ariz.)</b> Cal State Fullerton 90, UNM 85	Norm Ellenberger
<b>1991 (No. 14 seed, East - College Park, Md.)</b> (3) Oklahoma State 67, (14) UNM 54	Dave Bliss
<b>1993 (No. 5 seed, West - Tucson, Ariz.)</b> (12) George Washington 82, (5) UNM 68	Dave Bliss
<b>1994 (No. 10 seed, West - Sacramento, Calif.)</b> Day (7) Virginia 57, (10) UNM 54	ve Bliss
<b>1996 (No. 7 seed, East - Richmond, Va.)</b> (7) UNM 69, (10) Kansas State 48 (2) Georgetown 73, (7) UNM 62	Dave Bliss
<b>1997 (No. 3 seed, East - Pittsburgh, Pa.)</b> (3) UNM 59, (14) Old Dominion 55 (6) Louisville 64, (3) UNM 63	Dave Bliss
<b>1998 (No. 4 seed, South - Lexington, Ky.)</b> (4) UNM 79, (13) Butler 62 (5) Syracuse 56, (4) UNM 46	Dave Bliss
<b>1999 (No. 9 seed, West - Denver, Colo.)</b> (9) UNM 61, (8) Missouri 59 (1) Connecticut 78, (9) UNM 56	Dave Bliss
<b>2005 (No. 12 seed, Syracuse Regional - Nashville, Tenn.)</b> (5) Villanova 55, (12) UNM 47	Ritchie McKay
<b>2010 (No. 3 seed, East Regional - San Jose, Calif.)</b> (3) UNM 62, (14) Montana 57 (11) Washington 82, (3) UNM 64	Steve Alford
<b>2012 (No. 5 seed, West Regional - Portland, Ore.)</b> (5) UNM 75, (12) Long Beach State 68 (4) Louisville 59, (5) UNM 56	Steve Alford
<b>2013 (No. 3 seed, West Regional - Salt Lake City, Utah)</b> (14) Harvard, 68, (3) UNM 62	Steve Alford

to regain the lead. Alex Kirk and Cameron Bairstow combined for 37 points and 21 rebounds, but the Lobos couldn't overcome Harvard shooting .524 from the field. UNM force 13 turnovers to keep themselves in the game along with 16 offensive rebounds, but UNM's lack of touch outside proved to be its undoing.

# NEW MEXICO NCAA TOURNAMENT BOX SCORES

NCAA WEST REGION 1ST ROUND Santa Clara 86											
Nev	м Ма	exico							7	3	
-										3	
Ma	rch 1	15, 19	68 /	Albu	que	rqu	e, I	N.IV			
Santa Clara	MP	FG-A	3P-A	FT-A	REB	PF	Α	то	в	s	ΤР
O'Brien	-	7-7	-	4-5	10	3	-	-	-	-	18
Eagleson	-	0-2	-	0-2	1	4	-	-	-	-	0
Ogden	-	5-9	-	1-3	7	3	-	-	-	-	11
Hearney	-	3-7	-	1-1	6	1	-	-	-	-	7
Ogden	-	9-13	-	4-7	7	4	-	-	-	-	22
Diffley	-	1-2	-	5-9	5	2	-	-	-	-	7
Awtrey	-	5-11	-	3-5	5	5	-	-	-	-	13
Team					6						
TOTALS	200	34-56	-	18-32	43	24	-	-	-	-	86
FG% (60.7)	FT	r% <b>(</b> 56.3	3)								
New Mexico	МР	FG-A	3P-A	FT-A	REB	PF	А	то	в	s	тр
Culver	-	1-2	-	5-7	6	3	-	-	-	-	7
Nelson	-	9-19	-	2-3	1	5	-	-	-	-	20
Sanford	-	3-9	-	2-3	3	5	-	-	-	-	8
Shropshire	-	0-2	-	1-2	0	0	-	-	-	-	1
Griffith	-	1-4	-	-	1	1	-	-	-	-	2
Maes	-	1-1	-	-	0	1	-	-	-	-	2
Schaafsma	-	0-2	-	-	0	1	-	-	-	-	0
Jones	-	1-3	-	0-1	3	1	-	-	-	-	2
Lopez	-	2-4	-	3-5	4	3	-	-	-	-	7
Grimes	-	3-7	-	0-3	7	4	-	-	-	-	6
Team					10						
TOTALS	200	28-68	-	17-29	29	29	-	-	-	-	73
FG% (41.2)	FT	r% (58.e	5)								
Attendance: 1	15,345	Те	chnica	I Fouls	: Non	e					
Officials: Over	rby, Dr	eith									

Santa Clara	45	41	-	86
New Mexico	34	39	-	73

NCAA WEST REGIONAL SEMIFINAL												
New Mexico												
San Francisco												
March 14, 1974 / Tucson, Ariz.												
	lanc	.11 14,	, 197	4/1	ucsu	, 11	AI	12.				
New Mexico	MP	FG-A	3P-A	FT-A	REB	PF		то	в	S	ΤР	
Nava	30	2-8	-	-	2	3	1	3	1	2	4	
Taylor	25	4-8	-	2-2	2	0	1	3	1	3	10	
Hardin	33	7-14	-	2-3	7	3	1	7	2	3	16	
King	16	3-3	-	4-4	1	2	2	1	0	0	10	
Toppert	9	0-1	-	-	0	0	1	2	0	0	0	
Battle	6	0-1	-	-	1	0	0	0	0	0	0	
Saiers	35	6-7	-	-	5	3	0	3	0	0	12	
Pokorski	7	0-1	-	-	0	0	0	1	1	0	0	
Patterson	3	-	-	-	1	1	0	0	0	0	0	
Hagins	36	4-6	-	1-2	4	0	1	6	0	0	9	
Team					5							
TOTALS	200	26-49	-	9-11	23	12	7	26	5	8	61	
FG% (53.1)	FT	r% (81.8	3)									
San Francisco	МР	FG-A	3P-A	FT-A	REB	PF	А	то	в	s	тр	
Boro	16	1-1	-	2-2	3	2	0	4	0	1	4	
Smith	34	3-13	-	1-2	1	2	2	4	0	1	7	
Randell	33	3-9	-	2-2	6	3	0	2	0	0	8	
Coleman	28	2-3	-	-	1	5	2	4	0	0	4	
Quanitrom	6	1-1	-	-	1	1	0	1	0	0	2	
Smith	30	8-12	-	2-2	3	0	1	0	0	2	18	
Fernsten	17	3-5	-	1-1	3	3	0	4	1	0	7	
Restani	36	7-12	-		4	2	2	2	0	1	14	
Team					4							
TOTALS	200	28-56	-	8-9	26	18	7	21	1	5	64	
FG% (50.0)		r% (88.9		0.5	_0	10			-	Ĵ	•.	
Attendance: 1	3.314	Те	chnica	l Fouls	: Non	e						
Officials: Wor						-						
New Mexico		24	37	-		61						
San Francisco		28	36	-		64						
		-										

NCAA WEST REGION CONSOLATION New Mexico State New Mexico March 16, 1968 / Albuquerque, N.M.											
NMSU	MP	FG-A	3P-A	FT-A	REB	PF	Α	то	в	S	ΤР
Evans	-	4-10	-	2-2	5	3	-	-	-	-	10
Murphy	-	0-2	-	1-1	1	1	-	-	-	-	1
Landis	-	5-7	-	2-4	2	1	-	-	-	-	12
Collins	-	6-11	-	5-6	1	2	-	-	-	-	17
Burgess	-	3-3	-	5-6	1	2	-	-	-	-	11
Collins	-	2-7	-	2-2	7	2	-	-	-	-	6
Lacey	-	1-9	-	3-3	7	5	-	-	-	-	5
Team					11						
TOTALS	200		-	20-24	24	16	-	-	-	-	62
FG% (42.9)	F1	7% (83.3	:)								
New Mexico	МР	FG-A	3P-A	FT-A	REB	PF	A	то	в	s	тр
Nelson	-	9-23	-	8-8	2	0	-	-	-	-	26
Sanford	-	11-17	-	1-4	8	3	-	-	-	-	23
Shropshire	-	1-1	-	0-1	1	4	-	-	-	-	2
Griffith	-	-	-	-	0	1	-	-	-	-	0
Becker	-	1-2	-	1-2	3	4	-	-	-	-	3
Jones	-	0-3	-	-	1	2	-	-	-	-	0
Lopez	-	0-4	-	-	4	2	-	-	-	-	0
Grimes	-	1-4	-	2-5	9	5	-	-	-	-	4
Team					8						
TOTALS		23-54	-	12-20	28	21	-	-	-	-	58
FG% (42.6)	FT	r% (60.0	))								
Attendance: 15,010 Technical Fouls: None Officials: Smith, Dreith											
Attendance: 1 Technical Fouls	: No	ne									
Attendance: 1 Technical Fouls	h, Dre	ne	33			62					

NCAA WEST REGIONAL CONSOLATION											
	Day	ton								6	1
	Nev	v Me	xico							6	6
	10.00	h 16	107	A / T			۸	-			
	viaro	:h 16,	197	4/1	ucso	JN,	Aľ	12.			
Dayton	МР	FG-A	3P-A	FT-A	REB	PF	Α	то	в	s	тр
Smith	40	10-20	-	2-2	4	4	1	6	0	2	22
Elijah	30	6-10	-	-	9	4	0	1	1	1	12
Davis	40	3-10	-	2-2	2	4	0	2	1	1	8
Sylvester	40	4-18	-	2-5	6	4	3	6	1	2	10
Von Lehman	26	0-1	-	-	4	5	0	3	0	2	0
Fisher	11	1-5	-	3-4	3	1	1	2	0	0	5
Testerman	6	-	-	-	0	1	0	0	1	0	0
Holland	7	2-2	-	-	1	0	0	0	0	1	4
Team					4						
TOTALS	200	26-65	-	9-13	33	23	5	20	4	9	61
FG% (40.0)	FI	r% (69.2	2)								
New Mexico	МР	FG-A	3P-A	FT-A	REB	PF	Α	то	в	s	тр
Nava	23	5-7	-	0-1	3	0	0	1	0	0	10
Taylor	28	6-14	-	2-3	3	3	2	3	1	5	14
Hardin	31	7-14	-	0-2	12	3	3	11	1	3	14
King	11	0-3	-	-	2	0	0	1	0	1	0
Davis	4	0-1	-	-	3	0	0	0	0	0	0
Toppert	12	0-6	-	1-2	2	0	0	0	0	0	1
Battle	7	-	-	-	2	0	0	4	0	0	0
Saiers	35	4-7	-	3-4	6	1	0	2	1	2	11
Pokorski	23	2-3	-	3-7	1	3	0	1	0	0	7
Patterson	13	2-4	-	2-3	6	3	0	1	2	0	6
Hagins	13	1-2	-	1-2	4	2	1	0	0	0	3
Team					2						
TOTALS	200	27-61	-	12-24	46	15	6	24	5	11	66
FG% (44.2)	F	Г% (50.C	))								
Attendance: 1 Technical Foul Officials: Wor	s: No	ne; Ejec	tion: J	im Test	ermar	ı (Day	/tor	1)			
Dayton		22	39	-		61					
New Mexico		26	40	-		66					

	Nev Idal	WES v Me ho St n 9, 1	xico ate								'3 55
New Mexico	MP	FG-A	3P-A	FT-A	REB	PF	Α	то	в	S	ΤР
Nava	36	3-12	-	-	2	2	0	3	2	0	6
Taylor	16	1-4	-	-	2	4	2	3	0	0	2
Hardin	34	8-22	-	3-3	6	2	0	1	1	0	19
King	26	2-5	-	0-1	1	1	3	0	0	0	4
Davis	1	1-1	-	-	0	0	0	0	0	0	2
Toppert	4	0-1	-	-	0	2	1	0	0	0	0
Battle	14	2-6	-	-	3	0	1	3	0	0	4
Saiers	34	8-15	-	2-2	14	1	6	2	0	0	18
Pokorski	6	1-1	-	-	4	3	0	1	0	0	2
Patterson	1	-	-	-	0	0	0	0	0	0	0
Hagins	31	6-8	-	2-2	10	3	0	3	0	0	14
Kruse	3	1-1	-	-	3	1	0	2	1	0	2
Team					5					_	
TOTALS	200		-	7-8	45	19	13	18	4	0	73
FG% (43.4)	FI	r% (87.5	<b>)</b> )								
Idaho State	MP	FG-A	3P-A	FT-A	REB	PF	А	то	в	s	ΤР
Hoyt	39	7-18	-	-	5	0	3	3	0	11	14
Strannigan	11	1-5	-	2-2	0	3	0	2	0	0	4
Green	4	0-1	-	1-2	1	0	0	0	0	0	1
Gibbons	28	3-7	-	-	10	4	3	1	3	0	6
Krahn	4	-	-	-	0	1	0	0	0	0	0
Anderson	32	6-14	-	1-1	9	2	1	3	0	1	13
Rodriguez	26	0-3	-	2-2	2	4	6	7	0	2	2
Spindler	25	6-9	-	2-3	5	1	0	0	0	0	14
Kruidhof	6	0-2	-	-	1	0	0	1	0	0	0
Hayes	16	3-5	-	3-4	1	2	0	2	0	0	9
Doos	9	1-2	-	-	2	0	0	0	0	0	2
Team					2						
TOTALS		27-66	-	11-14	34	17	13	19	3	4	65
FG% (40.9)	FT	r% (78.6	5)								
Attendance: 9 Technical Foul	s: Ne	w Mexio	:0								

Te Officials: Solomon, Harrold

New Mexico	39	34	-	73
Idaho State	34	31	-	65

	Cal Nev	WEST State w Me ch 11,	Full xico	erto	n				D		)0 15
CSF	MP	FG-A	3P-A	FT-A	REB	PF	А	то	в	s	ΤР
Anderson	38	9-14	-	5-7	1	1	8	4	0	4	23
Linden	40	1-3	-	4-4	5	2	12	6	0	6	6
Bunch	37	8-10	-	2-4	5	5	1	3	1	1	18
Shaw	26	1-1	-	0-1	1	2	1	2	1	0	2
Niles	24	7-13	-	5-6	6	3	1	0	0	1	19
Heenan	35	10-17	-	2-3	5	2	1	0	0	0	22
Team					1						
TOTALS	200	36-58	-	18-25	24	15	24	15	2	12	90
FG% (62.1)	F	r% (72.0	))								
New Mexico	МР	FG-A	3P-A	FT-A	REB	PF	А	то	в	s	ΤР
Smiley	13	3-5	-	3-3	3	2	0	0	0	0	9
Abney	33	7-9	-	2-3	7	4	2	5	0	0	16
Saunders	27	5-11	-	3-3	2	2	4	3	0	2	13
Johnson	35	7-15	-	1-2	1	3	2	1	1	1	15
Cooper	33	6-15	-	0-1	4	2	3	0	0	4	12
Howard	25	5-9	-	0-1	5	4	0	6	0	3	10
Felix	14	1-3	-	2-2	1	2	2	1	0	0	4
Stewart	4	-	-	-	0	0	0	0	0	0	0
Allen	16	3-5	-	-	10	2	0	3	1	0	6
Team					2						
TOTALS		37-72	-	11-15	35	21	13	19	2	10	85
FG% (51.2)	F	<b>F% (73.</b> 3	3)								
Attendance: 2 Technical Fou Officials: Sava	Is: No	ne	1								
Cal State Fulle	rton	38	52			90					
New Mexico	1011	44	41	-		85					

# NEW MEXICO NCAA TOURNAMENT BOX SCORES

Okla	v Mo ahoi	EAST exico ma St 14, 1	tate						54 67		Geo Nev	orge v Me	WES Wasl exico h 19	hing	on				8 6		Nev Virg	w M ginia	WES exico 1 18, 1							54 57
New Mexico Williams Longley McBurrows Miller Taylor Banks Jaxon McCrary Robbins Milford Milford FG% (39.3)		5-7 6-13 1-1 1-6 1-2 5-11 - 1-6	1-1 0-1 1-1 0-2 -9 0-2 - - 1-5 - <b>3-12</b>		REB 3 9 1 0 3 4 0 6 5 0 <b>34</b> 5 (70.0)	PF 2 3 2 3 2 0 5 4 1 0 23 )	1 0 0 4 0 1 2	TO     E       7     0       3     3       0     0       2     0       1     0       3     1       0     0       1     0       0     0	D     0       3     2       D     0       D     0       D     1       D     0       1     0       D     0       0     0       0     0	12 16 3 4 2 10 0 2 5 0	G. Washington Surles Pearsall Evans Kah Hart Ford Jones Brigham Dare Withers Hammons Holland Moses Wise Team	MP 23 25 1 3 1 6 23 27 1 21 25 19 1	FG-A 5-10 3-4 6-8 - 2-6 7-13 1-3 1-6 5-10 0-1 -	3P-A 1-2 5-5 - - - 0-2 - 1-5 - - - -	FT-A 6-6 2-2 - - 2-4 3-5 - 1-3 1-2 -	REB 5 3 0 0 0 0 6 10 1 3 1 2 0 1	1 1 2 0 1 0 0 2 2 0 2 3 0	A TO 1 0 1 2 0 1 0 0 0 0 0 2 0 2 0 1 0 0 1 0 1 0 1 0 0 0 0 2 0 1 0 0 0 0 0 0 0 0 0 0 0 0 0 0	0 0 0 0 1 0 0 0 0 0 0 0 0 0 0 0	S         TP           0         11           0         12           1         19           0         0           0         0           0         0           0         0           0         0           0         0           0         0           0         17           0         2           1         3           1         11           1         1           0         0	New Mexico Smith Brown White Pritchett LaMar Neves Griego Hayden Schornstein Willis Team TOTALS FG% (35.0)		7-12 5-15 5-15 0-12 2-4 2-10 0-1	2-3 2-7 1-9 - 1-6 - - - -		5 5 0 8 7 1 1 0		2 4 1 0 1 0 0 0	TO       B         1       0         2       0         3       0         2       0         2       2         1       0         0       0         0       0         0       0         11       2	1 20 1 12 1 12 1 12 1 0 1 0 1 0 1 0 0 0
Oklahoma St. Williams Alexander Sahlstrom Sutton Hatcher Potter Houston Pittman <b>TOTALS</b> FG% (33.9)		2-3 1-7 1-4 2-6 1-2 4-9 7-19 3-12 <b>21-62</b> Pt% (50	.0)	0-1 6-6 - 3-3 5-6 - 7-9 1-4 <b>22-29</b> FT%	2 1 2 3 5 17 13 6 (75.9)		1 2 1 1 2 1 2 0	FO       E         0       0         4       0         0       1         0       1         3       0         5       2         3       1         1       1         4       1         5       2         3       1         1       1         4       1         4       1         5       2         3       1         1       1	D     0       D     0       1     1       D     0       D     3       D     1       2     0       1     0       1     0	5 8 7 9 21 7	TOTALS FG% (49.2) New Mexico Logan Williams Brown Thomas LaMar Neves Jaxon Griego Milford Heffner Team TOTALS	MP 40 30 37 1 4 34 27 12 1 14	<b>30-61</b> Pt% (50 <b>FG-A</b> 5-15 4-11 3-9 - 2-7 5-9 2-4 1-2 2-3 <b>24-60</b>	.0) <b>3P-A</b> 1-4 2-5 2-6 - 0-4 - 1-2 -		<b>35</b> (50.0) <b>REB</b> 4 6 4 0 1 6 3 3 0 2 4	PF 3 5 1 0 2 3 3 1 0 4	12     9       A     T(       3     2       0     4       1     2       0     0       0     1       2     1       0     1       0     1       0     1       0     1       0     1       0     1       0     1       0     1       0     2       0     1       0     2	D     B       0     0       0     0       0     0       0     0       0     0       0     0       0     0       1     0       2     0		Virginia Burrough Parker Robinson Havlicek Deane Willford Barnes Alexander Powell Davis Team <b>TOTALS</b> FG% (40.4)		9-19 1-5 2-8 - 6-12 2-7 2-5 - 1-1	0-1 0-1 - 3-6 0-2 - - - - 3-10		8 6 0 3 8 4 2 1 2 4		2 1 0 2 1 0 0 0 0	2 1 2 1 1 1 0 0 1 1 1 0 2 1 0 0 1 0 0 2	0 20 0 2 3 6 0 0 2 18 0 2 0 2 0 2 0 2 0 2 0 2 0 2 0 2 0 2 0 2
Attendance: Officials: Crov	wley, F		e <b>chnica</b> ood	al Fouls	s: Non	ie					FG% (40.0) Attendance:	31	Pt% (28	.6)		(93.3)		51	5 5	5 08	Attendance: Technical Fou									
New Mexico Oklahoma Stat	te	26 26	28 41			54 67					Officials: Mor George Washi	eau, P			in rouis	. NOR	82				Officials: Vale	entine,	, Rodeh 28	effer, S 26		r	54			
											New Mexico	-Bron	34	34	-		68				Virginia		24	33	-		57			
Kan New	sas	EAS1 State exico		GIOI	N 15	T R	00	ND	48				EAST exico		SION	2N	D R(	וטכ	ND 6	<b>,</b>			EAS		GIOI	N 1S	T R	οu		
	larc	h 15,		6 / R	ichm	non	d, V	′a.	69		Geo		own 17,		5 / Ri	ichm	ond	l, Va	7		Nev	νM	minic exico h 14,		7 / P	ittsb	urg	;h, F		55 59
Kansas St. Young Davis Eaker Hatcher May Goriffin Swartzendrubo Gavin Hill Marsh Rhodes Dies Williams	MP 37 23 22 36 26 1	FG-A 1-6 3-10 3-6 2-14 3-6 - 0-1 - - - 3-9			REB 1 8 3 5 4 0 2 0 0 0 0 0 8 0	PF 2 2 3 2 3 0 1 0 0 0 0 0 0 0 0 0	A 7 0 2 0 2 0 0 2 0 0 0 0 0 0 0 0 0	FO E 6 (0 1 1 2 2 1 (0 1 (0	B         S           0         0           1         0           2         0           1         0           0         1           0         0           0         0           0         0           0         0           0         0           0         0           0         0           0         0           0         0           0         0           0         0           0         0           0         1	<b>TP</b> 4 7 6 14 7 0	Geo	MP 39 40 27 35 34 11 13 1 200		<b>3P-A</b> 2-7 1-3 - 1-7 - - - - - - 4-17	FT-A 5-8 - 3-5 2-2 1-2 3-3 - - 14-20	REB 5 7 3 4 0 1 0 8	PF 3 3 5 3 3 2 4 0	A TO 0 1 6 2 1 2 3 2 1 7 1 0 0 2 0 0	<b>7 8 9 8 9 9 9 1 1 1 1 1 1 1 1 1 1</b>	<b>S TP</b> 0 19 2 5 1 9 4 13 3 9 0 7 1 0 0 0	Nev	W M larc MP 28 34 22 40 34 0+ 23 13 6 <b>200</b>	<b>FG-A</b> 4-16 3-10 1-3 1-3 3-7 0-0 4-10 1-1	<b>3P-A</b> 2-11 0-0 0-0 1-3 0-0 0-1 0-0 0-0 <b>3-15</b>	FT-A 5-5 1-2 0-0 3-4 0-0 0-0 0-0 4-4 1-2 14-17	REB 2 3 6 2 3 0 3 3 1	PF 1 4 3 1 2 0 2 1 1 1 5	A - 2 1 0 4 0 0 1 0 0	Pa. <b>TO B</b> 1 0 2 0 2 1 3 0 1 0 0 0 0 0 0 0 0 0	<b>59</b> <b>51</b> <b>5</b> <b>5</b> <b>5</b> <b>5</b> <b>5</b> <b>5</b> <b>5</b> <b>5</b> <b>5</b> <b>5</b>
Kansas St. Young Davis Eaker Hatcher May Goriffin Swartzendrube Gavin Hill Marsh Rhodes Dies Williams Team TOTALS FG% (28.8) New Mexico Shields Schornstein Thomas Smith Gibson Franklin White Carruthers Olney Paddock Santiago Cotwright Team	MP 37 23 26 26 1 2 2 3 1 1 1 2 2 200 3 3 7 10 34 37 10 34 37 10 34 37 10 34 37 10 11 11 11 12 12 2 2 2 200 3 3 3 3 2 2 2 2 2 2 2 2 2 2 2 2 2	FG-A 1-6 3-10 3-6 2-14 3-6 - - - - - - - - - - - - - - - - - -	<b>1990</b> <b>3P-A</b> 0-1 - - 2-4 - - - - - - - - - - - - - - - -	FT-A 2-2 3-3 0-2 8-10 1-1 - - - - - - - - - - - - - - - -	REB 1 8 3 5 4 0 0 0 0 0 0 0 0 0 0 0 0 0	PF 2 2 3 3 2 3 3 0 1 0 0 0 0 0 0 0 0 0 0 0 0 0 0 0 0	A 1 2 0 2 0 0 0 0 0 0 0 0 0 0 0 0 0 0 0 0	TO       E         6       C         1       1         2       2         1       C         3       C         0       C	B         S           01         0           1         0           02         0           03         0           04         0           05         0           06         0           07         0           08         S           2         2           2         2           3         2           1         1           1         2           1         1           1         2           1         1           1         2           1         1           1         2           1         1           1         1           1         1           1         1           1         1           1         1           1         1           1         1           1         1           1         1           1         1           1         1           1         1           1         1           1         1	<b>TP</b> 4 7 6 14 7 0 0 0 0 0 0 9 1 <b>48 TP</b> 25 14 4 15 5 0 0 0 0 0 0 2 4	Gec New Mexico Shields Schornstein Thomas Smith Gibson Olney Cotwright Santiago Team ToTALS	MP 39 40 27 35 34 11 13 1 200 31 30 31 32 35 34 10 6 5 17 200 31 11,859	<b>FG-A</b> 6-14 2-4 3-5 5-21 4-7 2-2 0-2 - <b>22-55</b> (23 6-8 1-6 9-20 9-20 5-14 - 4-6 <b>28-59</b> 20th (26	<b>3P-A</b> 2-7 1-3 - 1-7 - - - <b>4-17</b> - - - <b>4-17</b> - - - - - - - - - - - - - - - - - - -	FT-A 5-8 - 3-5 2-2 1-2 1-2 3-3 - - 14-20 FT% FT-A 1-6 1-4 3-6 4-6 - - 1-3 13-31	REB 5 7 7 3 4 0 1 0 8 35 (70.0) REB 6 111 7 4 4 0 1 0 1 0 1 2 0 12 0	PF 3 5 3 2 4 0 23 PF 2 1 1 3 3 1 2 1 5	A T( 0 1 6 2 1 2 3 2 1 7 1 0 0 2 0 0 0 0 0 0 12 1 1 1 2 2 3 2 5 0 2 1 0 0 2 3 2 5 0 2 1 0 0 0 0 0 0 0 0 0 0 0 0 0 0 0 0 0 0 0	<b>7 8 9 9 9 9 9 9 9 9 9 9</b>	S         TP           0         19           2         5           1         9           4         13           3         9           7         0           0         7           1         0           0         7           1         0           0         7           1         2           2         14           0         2           1         25           2         14           0         0           2         10           2         10           2         14           0         2           0         0           2         14           0         0           2         14	Old Dominion Poag Hodge Bowdler Dunlap Byers Bryant Sherod Bassette Youngblood TOTALS FG% (35.8) New Mexico Smith Shields Thomas Long Gibson Olney Schornstein Baum Santiago TOTALS FG% (48.8) Attendance: Technical Four	MP M 28 34 22 40 34 22 40 34 22 40 3 13 6 200 3 12 200 3 17,509 Is: Not	exico FG-A 4-16 3-10 1-3 1-3 3-7 0-0 0-4-10 1-1 2-3 19-53 19-53 19-53 19-53 7-0 0-4-10 1-1 2-3 FG-A 4-10 (2-7 7-0 0-2 2-3 1-2 2-3 2-1 0-0 0-0 2-7 2-3 2-1 0-0 0-2-7 2-3 2-1 0-0 0-2-7 2-3 2-1 0-0 0-2-7 2-3 2-1 0-0 0-2-7 2-3 2-1 0-0 0-2-7 2-3 2-1 0-0 0-2-7 2-1 0-0 0-2-7 2-1 0-0 0-2-2 2-1 2-1 0-0 0-2-2 2-1 2-1 0-0 0-2-2 2-1 2-1 0-0 0-2-2 2-1 2-1 0-0 0-2-2 2-1 2-1 0-0 0-2-2 2-1 2-1 0-0 0-2-2 2-1 2-1 0-0 0-2-2 2-1 2-1 0-0 0-2-2 2-1 2-1 0-0 0-2-2 2-1 2-1 0-0 0-2-2 2-1 2-1 0-0 0-2-2 2-1 2-1 0-0 0-2-2 2-1 0-0 0-2-2 2-1 0-0 0-2-2 2-1 0-0 0-2-2 2-1 0-0 0-2-2 2-1 0-0 0-1 0-1 0-1 0-1 0-1 0-1 0	<b>3P-A</b> 2-11 0-0 0-0 0-0 1-3 0-0 0-1 0-0 <b>3-15</b> 3 <b>P-A</b> 0-3 0-3 0-3 0-3 0-3 0-3 0-3 0-3 0-3 0-3	FT-A 5-5 1-2 0-0 0-0 0-0 4-4 1-2 14-17 FT% FT-A 0-0 0-0 1-3 0-0 0-1-3 0-0 0-1-3 0-0 0-1 16-23 FT%	REB 2 3 6 2 3 0 3 3 1 2 8 6 (82.4 8 9 1 2 2 8 9 1 2 2 1 0	PF 1 4 3 1 2 0 2 1 1 5 3 1 1 5 3 1 1 2 0 0 1 1 4	A · · 2 1 0 4 0 0 1 0 0 8 A · · 1 0 1 2 1 1 1 0 0 0 8 - · · · · · · · · · · · · · · · · · · ·	<b>FO B</b> 1 0 2 0 2 1 3 0 0 0 0 0 0 0 0 0 0 0 0 0 0 0	<b>S T I</b> <b>1 1</b> <b>1 1 1 1</b> <b>1 1 1 1</b> <b>1 1 1 1 1</b> <b>1 1 1 1 1 1</b> <b>1 1 1 1 1 1 1 1 1 1</b>
Kansas St. Young Davis Eaker Hatcher May Goriffin Swartzendrube Gavin Hill Marsh Rhodes Dies Williams Team TOTALS FG% (28.8) New Mexico Shields Schornstein Thomas Smith Gibson Franklin White Carruthers Olney Paddock Santiago Cotwright Team	MP 37 23 36 26 1 1 1 29 200 3 1 1 1 2 200 3 3 7 10 3 4 37 10 3 4 37 11 1 1 2 2 2 2 0 0 3 3 7 2 2 2 2 2 2 0 0 3 3 7 2 2 2 2 2 2 2 0 0 3 3 7 2 2 2 2 2 2 2 2 0 0 3 3 7 7 2 2 2 2 2 2 0 0 3 3 7 7 1 1 1 1 1 2 2 2 2 2 2 0 0 3 3 7 7 1 1 1 1 1 2 2 2 2 0 0 3 3 7 7 1 1 1 1 1 2 2 2 2 0 0 3 3 7 7 1 1 1 1 1 1 1 1 1 1 1 1 1	FG-A 1-6 3-10 3-6 2-14 3-6 - - - - - - - - - - - - - - - - - -	<b>1990</b> <b>3P-A</b> 0-1 - - 2-4 - - - - - - - - - - - - - - - -	FT-A 2-2 3-3 0-2 8-10 1-1 - - - - - - - - - - - - - - - -	REB 1 8 3 5 4 0 0 0 0 0 0 0 0 0 0 0 0 0	PF 2 2 3 3 0 1 0 0 0 0 0 0 1 3 2 4 1 3 0 0 2 1 1 4 2 1 )	A 0 2 0 0 0 0 0 0 0 0 0 0 0 0 0	TO       E         6       C         1       1         2       2         1       C         3       C         0       C	B         S           01         0           1         0           02         0           03         0           04         0           05         0           06         0           07         0           08         S           2         2           2         2           3         2           1         1           1         2           1         1           1         2           1         1           1         2           1         1           1         2           1         1           1         1           1         1           1         1           1         1           1         1           1         1           1         1           1         1           1         1           1         1           1         1           1         1           1         1           1         1	<b>TP</b> 4 7 6 14 7 0 0 0 0 0 0 9 1 <b>48 TP</b> 25 14 4 15 5 0 0 0 0 0 0 2 4	New Mexico Shields Schornstein Thomas Smith Gibson Olney Cotwright Santiago Team TOTALS FG% (40.0) Georgetown Boubacar Williams Harrington Iverson Page Touomou Ya-Ya Dia Nichols White Team TOTALS FG% (47.5) Attendance: :	MP 39 40 27 35 34 11 13 1 1 200 31 32 35 34 10 6 5 17 200 31 11,859 is: Noi	<b>17</b> , <b>FG-A</b> 6-14 2-4 3-5 5-21 4-7 2-2 0-2 - <b>22-55</b> (23 <b>FG-A</b> 9-20 5-14 - 1-2 - 4-6 <b>28-59</b> <b>28-59</b> <b>28-59</b> <b>20</b> th (26	<b>3P-A</b> 2-7 1-3 - - - - - - - - - - - - - - - - - -	FT-A 5-8 - 3-5 2-2 1-2 3-3 - 1-2 3-3 - 1-2 FT% FT-A 1-6 1-4 3-6 3-6 3-6 3-6 - 1-3 1-3 1-3 1-3 1-3 1-3 FT%	REB 5 7 3 4 0 1 0 8 <b>35</b> (70.0) <b>REB</b> 6 11 7 4 4 0 11 7 4 4 0 12 0 <b>45</b>	PF 3 5 3 2 4 0 23 PF 2 1 1 3 3 1 2 1 5	A T( 0 1 6 2 1 2 3 2 1 7 1 0 0 2 0 0 0 0 0 0 12 1 1 1 2 2 3 2 5 0 2 1 0 0 2 3 2 5 0 2 1 0 0 0 0 0 0 0 0 0 0 0 0 0 0 0 0 0 0 0	<b>7 8 9 9 9 9 9 9 9 9 9 9</b>	S         TP           0         19           2         5           1         9           4         13           90         7           1         0           0         7           1         0           0         7           1         0           0         5           3         13           4         5           1         25           1         2           0         0           0         2           0         0           0         2           1         5           2         14           0         0           0         2           1         0           1         2           1         2           1         3	Old Dominion Poag Hodge Bowdler Dunlap Byers Bryant Sherod Bassette Youngblod TOTALS FG% (35.8) New Mexico Smith Shields Thomas Long Gibson Olney Schornstein Baum Santiago TOTALS FG% (48.8)	W M larci MP 28 34 22 40 34 22 40 3 13 13 3 13 200 3 3 12 200 3 3 12 200 3 3 12 22 13 200 3 3 12 22 200 3 3 13 27 24 25 20 20 3 3 12 22 20 20 3 4 22 24 20 34 20 20 20 20 34 20 20 34 20 20 20 34 20 20 20 20 34 20 20 20 34 20 20 20 34 20 20 20 34 20 20 20 34 20 20 20 33 3 3 3 3 20 20 20 33 3 3 3 3	exico FG-A 4-16 3-10 1-3 1-3 3-7 0-0 0-4-10 1-1 2-3 19-53 19-53 19-53 19-53 7-0 0-4-10 1-1 2-3 FG-A 4-10 (2-7 7-0 0-2 2-3 1-2 2-3 2-1 0-0 0-0 2-7 2-3 2-1 0-0 0-2-7 2-3 2-1 0-0 0-2-7 2-3 2-1 0-0 0-2-7 2-3 2-1 0-0 0-2-7 2-3 2-1 0-0 0-2-7 2-3 2-1 0-0 0-2-7 2-1 0-0 0-2-7 2-1 0-0 0-2-2 2-1 2-1 0-0 0-2-2 2-1 2-1 0-0 0-2-2 2-1 2-1 0-0 0-2-2 2-1 2-1 0-0 0-2-2 2-1 2-1 0-0 0-2-2 2-1 2-1 0-0 0-2-2 2-1 2-1 0-0 0-2-2 2-1 2-1 0-0 0-2-2 2-1 2-1 0-0 0-2-2 2-1 2-1 0-0 0-2-2 2-1 2-1 0-0 0-2-2 2-1 2-1 0-0 0-2-2 2-1 0-0 0-2-2 2-1 0-0 0-2-2 2-1 0-0 0-2-2 2-1 0-0 0-2-2 2-1 0-0 0-1 0-1 0-1 0-1 0-1 0-1 0	<b>3P-A</b> 2-11 0-0 0-0 0-0 1-3 0-0 0-1 0-0 <b>3-15</b> 3 <b>P-A</b> 0-3 0-3 0-3 0-3 0-3 0-3 0-3 0-3 0-3 0-3	FT-A 5-5 1-2 0-0 3-4 4-0 1-2 14-17 FT% FT-A 0-0 0-0 7-10 4-4 4-6 0-0 0-1-3 0-0 0-0 16-23 FT%	REB 2 3 6 2 3 3 1 7 28 8 9 1 2 8 9 1 2 2 8 9 1 2 2 1 0 0 3 3 1 2 3 3 3 3 3 3 3 1 2 8 8 9 1 3 3 3 3 3 3 3 3 3 3 3 3 3 3 3 3 3 3	PF 1 4 3 1 2 0 2 1 1 5 3 1 1 5 3 1 1 2 0 0 1 1 4	A · · 2 1 0 4 0 0 1 0 0 8 A · · 1 0 1 2 1 1 1 0 0 0 8 - · · · · · · · · · · · · · · · · · · ·	<b>FO B</b> 1 0 2 0 2 1 3 0 0 0 0 0 0 0 0 0 0 0 0 0 0 0	<b>S T H</b> 0 19 1 1 1 0 2 1 2 3 3 1 2 4 0 0 4 1 4 2 4 0 4 1 4 1 4 0 14 1 1 4 0 14 1 1 4 0 19 2 4 0 0 4 1 4 1 4 1 4 1 4 1 4 1 4 1 4 1 4 1 4 1

# NEW MEXICO NCAA TOURNAMENT BOX SCORES

	AA EAST REG Louisville New Mexico Iarch 16, 199					64 63		ICAA EAST RE Butler No. 18 New March 13, 199	Mexico	)			62 79		AA TOURNAN No. 21 Syrac No. 18 New I Narch 15, 199	use Mexico			5 4
Louisville Dantzler Johnson Sanders Sims Wheat Williams Johnson, J. Flynn Johnson, E. Smith TOTALS FG% (38.8) New Mexico Smith Shields Thomas Long Gibson Olney Schornstein Baum Santiago TOTALS FG% (40) Attendance: 3	33         2-8         0-0           28         3-10         0-2           33         4-7         0-1           22         1-2         0-0           36         7-16         5-10           0+         0-0         0-0           4         0-0         0-0           28         1-4         0-3           7         1-2         0-1           9         0-0         0-0           20         19-49         5-17           3Pt% (29.4)         5-15         3-4           29         5-15         1-5           34         4-10         3-8           32         2-4         0-1           38         3-5         1-2           40         0-4         0-0           14         3-7         2-6           6         1-2         0-1           1         0-0         0-0           6         1-1         0-0           6         1-1         0-0           6         1-1         0-0           6         1-1         0-0           6         1-1         0-0	0-0 0 0-0 0 7-8 7 0-0 0 0-0 1 <b>21-25 37</b> FT% (84.0	2 3 4 3 0 1 1 1 1 3 2 2 3 5 1 2 3 5 1 2 3 2 0 1	2 2 1 0 2 1 2 2 2 3 0 0 0 0 2 3 0 0 1 1 12 12 12 12 1 1 12 12 1 3 2 1 3 1 2 1 1 0 0 0 0 0 0 0 0 0 0 0 0 0 0	0 1 0 0 0 0 0 0 0 0 0 0 0 0 0 0	<pre>TP 8 9 8 6 22 0 9 2 0 64 TP 16 11 8 9 2 10 2 0 5 63</pre>	Butler Neuhouser Dudukovich van Rijn Rogers Frazier Graves, M. Marshall Gleseck Jordan Graves, A. Hirschy Pflugner Hicks Myers TOTALS FG% (42.9) New Mexico Long Thomas Davis Henry Shields Gibson Baum Starkey Andrews White Noce TOTALS FG% (42.4)	MP         FG-A         3P-J           20         1-6         0-0           35         4-12         0-0           34         5-8         1-3           29         5-11         0-1           30         7-14         3-10           18         2-5         0-0           3         0-0         0-0           5         1-2         1-2           2         0-2         0-0         0-0           1         0-0         0-0           1         0-0         0-0           20         2-7-63         5-14           3Pt% (26.3)         3Pt%         22           24         0-0         0-0           35         2-4         1-3           40         9-21         0-4           25         1-4         1-3           0+         0-0         0-0           35         2-4         1-3           40         5-14         1-3           0+         5-14         1-3           22         2-4         0-0           25         5-8         3-3           13         1-3	1-4 2-4 0-0 0-0 0-0 0-0 0-0 0-0 0-0 0-0 0-0 0	7.5)       EB     PF       5     1       5     5       0     0       2     2       9     2       3     1       6     0       0     0       0     0       0     0       0     0       0     0       0     0       0     0	A         TO           1         1         1           1         3         3           0         2         2         8           4         0         0         0           0         1         1         0           0         0         0         0           0         0         0         0           0         0         0         0           1         1         0         0           2         2         2         3           1         1         1         1           0         0         0         0           1         1         1         1           0         0         0         0           1         1         1         1           0         0         0         0           0         0         0         0	$\begin{array}{cccccccccccccccccccccccccccccccccccc$	3 10 4 11 10 17 4 0 0 0 0 0 0 0 0 0 0 0 0 62 TP 22 3 0 14 17 4 17 4 17 5 0 0 0 0 0 0 0 0 0 0 0 0 0 0 0 0 0 0	Syracuse Blackwell Burgan Thomas Hart Janulis Ovcina Griffin TOTALS FG% (33.9) New Mexico Shields Baum Thomas Gibson Long Henry Starkey TOTALS FG% (25.5) Attendance: Technical Fou Officials: Ran Syracuse New Mexico	3Pt% (21.1) MP FG-A 3P-A 40 3-11 2-9 6 0-2 0-1 39 4-16 0-0 35 2-4 1-1 40 3-12 1-6 5 0-1 0-0 200 14-55 6-25 3Pt% (24.0) 13,220	2-2 10 6-7 10 2-2 11 0-1 7 0-1 8 0-0 2 0-0 1 10-13 49 FT% (76-9) FT-A REB 2-3 5 0-0 2 4-5 12 2-2 2 4-4 11 0-0 3 0-0 0 12-14 36 FT% (85.7)	1       3         2       2         4       0         2       4         3       4         0       0         12       13         PF A         1       2         0       0         2       2         4       2         2       1         3       1         11       0	1 0 2 1 2 4 2 0 1 0 0 0 0 0 8 5 TO B 8 5 TO 2 0 2 0 2 0 2 0 0 0 9 3	<b>S</b> 1 0 2 0 0 1 <b>S</b> 0 0 2 1 2 0 0 <b>S</b> 0 0 <b>S</b>
Technical Foul Officials: Ran; Louisville New Mexico	ls: None ge, Harrington, Sanz 31 33 32 31	-	<b>'s Reco</b> 64 63	ord: 25	-8		Attendance: Technical Fou	15,622	ws UN	M's Reco 62	ord: 24-	7							
	CAA WEST RE Missouri No. 25 New Aarch 11, 199	Mexico				59 61		AA WEST RE No. 3 Conn No. 25 New March 13, 19	ecticut Mexico	)			78 56		A SYRACUSE New Mexico No. 22 Villan arch 18, 2005	iova			D 4 5
New Mexico	MP FG-A 3P-A	FT-A REB	PF	а то	вs	ТР	New Mexico	MP FG-A 3P-A	AFT-AR	EB PF	а то	B S	ТР	New Mexico	MP FG-A 3P-A	FT-A REB	PF A	то в	s
Davis*	35 3-4 0-0	1-3 7		2 0	2 0	7	Davis*	21 0-1 0-0		4 2	0 1	0 0		Chiotti*	31 2-8 0-0	1-2 5-4-9		22	3
Thomas*	39 5-14 1-6 40 7-17 2-4	9-11 10 1-2 12		1 3 2 1	4 0 0 1	20 17	Thomas* Long*	30 0-6 0-3 40 4-18 2-5		11 4 6 1	1 2 1 1	2 2 0 2		Neale*	31 3-8 3-7 40 5-16 1-5	0-0 0-4-4 4-6 3-9-12			1 1
Long* Henry*	40 7-17 2-4 36 4-15 3-10				0 0	17	Henry*	34 3-7 2-6		2 3	0 3			Granger* DeVries*	40 5-16 1-5 26 1-8 0-7	4-6 3-9-12 0-0 0-1-1			
Robinson II*	32 3-6 0-1	0-0 3	4	4 3	0 2	6	Robinson II*	39 1-13 0-6		1 3		0 0		Walters*	31 6-11 0-3	2-2 3-3-6	4 2	2 0	1
Walker	5 0-0 0-0	0-0 2	0	0 1	0 0	0	Lightfoot	3 0-1 0-1	0-0	0 1	0 0	0 0	0	Walter	2 0-0 0-0	0-0 0-0-0	0 0	0 0	0
Hannah	13 0-5 0-0	0-0 4	0	3 2	0 1	0	Walker	29 7-11 0-0		6 2	0 1	0 0	21	Wall	14 0-0 0-0	2-2 0-1-1	0 0	4 0	1
TOTALS		11-16 45	12	14 12	64	61	Hannah	4 0-0 0-0		0 0	0 0	0 0		Hart	6 0-2 0-2	0-0 0-0-0	2 0	0 0	0
FG% (36.1)	3Pt% (28.6)	FT% (68.8)					TOTALS		L 22-25		8 10	24	56	Harden	2 0-0 0-0	0-0 0-0-0		0 0	0
	MP FG-A 3P-A	FT-A REB			вѕ	-	FG% (26.3)	3Pt% (19.0)	FT% (88	5.0)				Danridge	12 0-3 0-0 2 0-1 0-1	0-0 1-0-1		2 1	
Missouri White*	MP FG-A 3P-A 27 6-19 1-3	FT-A REB 3-4 12		2 2		16	Connecticut	MP FG-A 3P-A	A FT-A R	EB PF	а то	вs	ТР	Phaler TOTALS	2 0-1 0-1 200 17-57 4-25	0-0 0-1-1 9-12 12-23-35		00 174	
Hardge*	30 4-11 0-0	2-3 8			0 0	10	Freeman*	29 4-6 0-0		5 2	0 1	0 0		FG% (29.8)	3Pt% (16.0)	FT% (75.0		-/ 4	2
Dooling*	27 1-8 0-0	2-2 5			1 2	4	Hamilton*	33 7-18 1-5	6-6	5 1	1 2	2 1					,		
Grawer*	39 2-6 2-6	0-0 3		3 0		6	Voskuhl*	20 1-4 0-0		93	1 1	0 0		Villanova	MP FG-A 3P-A	FT-A REB	PF A	то в	s
Woods*	32 5-12 1-5			1 1		11	Moore*	29 2-5 1-3	1-2	4 2	2 2	0 0	6	Foye*	36 4-12 4-10	2-2 3-6-9			2
	52 512 15	0-0 2	1	1 1	1 1		1	30 8-16 3-7	2-2	71	2 4	1 0	21	Sumpter*	37 1-10 0-1	0-2 4-8-12	3 0	4 0	2
Gilbert	15 2-5 0-3	0-0 2		0 0		4	El-Amin*				2 1					02 .012			
Hafer	15 2-5 0-3 9 0-4 0-0	0-0 1 0-0 2	1 5	0 0 3 1	2 0 0 0	4 0	Jones	13 1-3 0-1	2-4	2 0	1 0	0 0	4	Sheridan*	28 2-4 0-0	4-4 5-3-8	2 1	1 2	3
Hafer Parker	15         2-5         0-3           9         0-4         0-0           3         0-1         0-0	0-0 1 0-0 2 0-0 1	1 5 0	0 0 3 1 0 0	2 0 0 0 0 0	4 0 0	Jones Klaiber	13 1-3 0-1 2 0-0 0-0	2-4 0-0	2 0 0 0	1 0 0 0	0 0 0 0	4 0	Sheridan* Nardi*	28 2-4 0-0 35 4-8 3-7	4-4 5-3-8 4-6 0-3-3	2 1 1 2	3 0	3 2
Hafer Parker Schumacher	15         2-5         0-3           9         0-4         0-0           3         0-1         0-0           18         4-6         0-0	0-0 1 0-0 2 0-0 1 0-0 6	1 5 0 2	0 0 3 1 0 0 0 0	2 0 0 0 0 0 2 0	4 0 0 8	Jones Klaiber Mouring	13       1-3       0-1         2       0-0       0-0         2       0-1       0-0	2-4 0-0 0-0	2 0 0 0 0 0	1 0 0 0 0 0	0 0 0 0 0 0	4 0 0	Sheridan* Nardi* Ray*	282-40-0354-83-7271-121-9	<ul><li>4-4 5-3-8</li><li>4-6 0-3-3</li><li>1-2 1-2-3</li></ul>	2 1 1 2 3 0	3 0 4 0	3 2 0
Hafer Parker Schumacher <b>TOTALS</b>	15       2-5       0-3         9       0-4       0-0         3       0-1       0-0         18       4-6       0-0         200       24-72       4-17	0-0 1 0-0 2 0-0 1 0-0 6 <b>7-9 45</b>	1 5 0 2	0 0 3 1 0 0 0 0	2 0 0 0 0 0	4 0 0 8	Jones Klaiber Mouring Harrison	13       1-3       0-1         2       0-0       0-0         2       0-1       0-0         14       1-2       1-1	2-4 0-0 0-0 0-0	2 0 0 0 0 0 0 1	1 0 0 0 0 0 3 1	0 0 0 0 0 0 0 0	4 0 0 3	Sheridan* Nardi* Ray* Lowry	28         2-4         0-0           35         4-8         3-7           27         1-12         1-9           20         2-6         0-2	<ul> <li>4-4 5-3-8</li> <li>4-6 0-3-3</li> <li>1-2 1-2-3</li> <li>4-6 2-3-5</li> </ul>	2 1 1 2 3 0 2 1	3 0 4 0 0 0	3 2 0 3
Hafer Parker Schumacher <b>TOTALS</b>	15         2-5         0-3           9         0-4         0-0           3         0-1         0-0           18         4-6         0-0	0-0 1 0-0 2 0-0 1 0-0 6	1 5 0 2	0 0 3 1 0 0 0 0	2 0 0 0 0 0 2 0	4 0 0 8	Jones Klaiber Mouring Harrison Wane	13         1-3         0-1           2         0-0         0-0           2         0-1         0-0           14         1-2         1-1           9         0-1         0-0	2-4 0-0 0-0 0-0 0-0	2 0 0 0 0 0 0 1 2 3	1 0 0 0 0 0 3 1 2 1	0 0 0 0 0 0 0 0 0 1	4 0 0 3 0	Sheridan* Nardi* Ray* Lowry Fraser	28         2-4         0-0           35         4-8         3-7           27         1-12         1-9           20         2-6         0-2           14         0-0         0-0	<ul> <li>4-4 5-3-8</li> <li>4-6 0-3-3</li> <li>1-2 1-2-3</li> <li>4-6 2-3-5</li> <li>2-2 2-2-4</li> </ul>	2 1 1 2 3 0 2 1 2 1	3 0 4 0 0 0 1 1	3 2 0 3 0
Hafer Parker Schumacher <b>TOTALS</b> FG% (33.3)	15       2-5       0-3         9       0-4       0-0         3       0-1       0-0         18       4-6       0-0         200       24-72       4-17         3Pt% (23.5)	0-0 1 0-0 2 0-0 1 0-0 6 <b>7-9 45</b>	1 5 0 2	0 0 3 1 0 0 0 0	2 0 0 0 0 0 2 0	4 0 0 8	Jones Klaiber Mouring Harrison Wane Saunders	13         1-3         0-1           2         0-0         0-0           2         0-1         0-0           14         1-2         1-1           9         0-1         0-0           19         4-6         0-0	2-4 0-0 0-0 0-0 2-2	2 0 0 0 0 0 0 1 2 3 10 3	1 0 0 0 3 1 2 1 0 1	0 0 0 0 0 0 0 0 0 1 0 0	4 0 3 0 10	Sheridan* Nardi* Ray* Lowry Fraser Austin	28         2-4         0-0           35         4-8         3-7           27         1-12         1-9           20         2-6         0-2	<ul> <li>4-4 5-3-8</li> <li>4-6 0-3-3</li> <li>1-2 1-2-3</li> <li>4-6 2-3-5</li> <li>2-2 2-2-4</li> <li>0-0 0-1-1</li> </ul>	2 1 1 2 3 0 2 1 2 1	3 0 4 0 0 0	3 2 0 3 0
Hafer Parker Schumacher <b>TOTALS</b> FG% (33.3) Attendance: 16	15 2-5 0-3 9 0-4 0-0 3 0-1 0-0 18 4-6 0-0 200 24-72 4-17 3Pt% (23.5)	0-0 1 0-0 2 0-0 1 0-0 6 <b>7-9 45</b>	1 5 0 2	0 0 3 1 0 0 0 0	2 0 0 0 0 0 2 0	4 0 0 8	Jones Klaiber Mouring Harrison Wane Saunders TOTALS	13         1-3         0-1           2         0-0         0-0           2         0-1         0-0           14         1-2         1-1           9         0-1         0-0           19         4-6         0-0           200         28-62         6-17	2-4 0-0 0-0 0-0 0-0 2-2 7 16-20	2 0 0 0 0 1 2 3 10 3 <b>15 16</b>	1 0 0 0 0 0 3 1 2 1	0 0 0 0 0 0 0 0 0 1 0 0	4 0 3 0 10	Sheridan* Nardi* Ray* Lowry Fraser Austin Team	28         2-4         0-0           35         4-8         3-7           27         1-12         1-9           20         2-6         0-2           14         0-0         0-0           3         1-1         0-0	4-4         5-3-8           4-6         0-3-3           1-2         1-2-3           4-6         2-3-5           2-2         2-2-4           0-0         0-1-1           1-1-2	2 1 1 2 3 0 2 1 2 1 0 0	3 0 4 0 0 0 1 1 0 0	3 2 0 3 0 0
Hafer Parker Schumacher TOTALS FG% (33.3) Attendance: 16 Technical Fouls	15 2-5 0-3 9 0-4 0-0 3 0-1 0-0 18 4-6 0-0 200 24-72 4-17 3Pt% (23.5) €6,237 :: None	0-0 1 0-0 2 0-0 1 0-0 6 <b>7-9 45</b> FT% (77.8)	1 5 0 2 <b>17</b>	0 0 3 1 0 0 0 0 <b>13 8</b>	2 0 0 0 2 0 7 7	4 0 0 8	Jones Klaiber Mouring Harrison Wane Saunders	13         1-3         0-1           2         0-0         0-0           2         0-1         0-0           14         1-2         1-1           9         0-1         0-0           19         4-6         0-0	2-4 0-0 0-0 0-0 2-2	2 0 0 0 0 1 2 3 10 3 <b>15 16</b>	1 0 0 0 3 1 2 1 0 1	0 0 0 0 0 0 0 0 0 1 0 0	4 0 3 0 10	Sheridan* Nardi* Ray* Lowry Fraser Austin Team TOTALS	28         2-4         0-0           35         4-8         3-7           27         1-12         1-9           20         2-6         0-2           14         0-0         0-0           3         1-1         0-0           200         15-53         8-29	<ul> <li>4-4 5-3-8</li> <li>4-6 0-3-3</li> <li>1-2 1-2-3</li> <li>4-6 2-3-5</li> <li>2-2 2-2-4</li> <li>0-0 0-1-1</li> <li>1-1-2</li> <li>17-24</li> <li>18-29-47</li> </ul>	2 1 1 2 3 0 2 1 2 1 0 0 <b>15 9</b>	3 0 4 0 0 0 1 1	3 2 0 3 0 0
Hafer Parker Schumacher TOTALS FG% (33.3) Attendance: 16 Technical Fouls	15 2-5 0-3 9 0-4 0-0 3 0-1 0-0 18 4-6 0-0 200 24-72 4-17 3Pt% (23.5)	0-0 1 0-0 2 0-0 1 0-0 6 <b>7-9 45</b> FT% (77.8)	1 5 0 2	0 0 3 1 0 0 0 0 <b>13 8</b>	2 0 0 0 2 0 7 7	4 0 0 8	Jones Klaiber Mouring Harrison Wane Saunders TOTALS	13         1-3         0-1           2         0-0         0-0           2         0-1         0-0           14         1-2         1-1           9         0-1         0-0           19         4-6         0-0           200         28-62         6-17           3Pt% (35.3)         3Pt%	2-4 0-0 0-0 0-0 0-0 2-2 7 16-20	2 0 0 0 0 1 2 3 10 3 <b>15 16</b>	1 0 0 0 3 1 2 1 0 1	0 0 0 0 0 0 0 0 0 1 0 0	4 0 3 0 10	Sheridan* Nardi* Ray* Lowry Fraser Austin Team	28         2-4         0-0           35         4-8         3-7           27         1-12         1-9           20         2-6         0-2           14         0-0         0-0           3         1-1         0-0	4-4         5-3-8           4-6         0-3-3           1-2         1-2-3           4-6         2-3-5           2-2         2-2-4           0-0         0-1-1           1-1-2	2 1 1 2 3 0 2 1 2 1 0 0 <b>15 9</b>	3 0 4 0 0 0 1 1 0 0	3 2 0 3 0 0
Hafer Parker Schumacher TOTALS FG% (33.3) Attendance: 16 Technical Fouls Officials: Scagli	15 2-5 0-3 9 0-4 0-0 3 0-1 0-0 18 4-6 0-0 200 24-72 4-17 3Pt% (23.5) €6,237 :: None	0-0 1 0-0 2 0-0 1 0-0 6 <b>7-9 45</b> FT% (77.8)	1 5 0 2 <b>17</b>	0 0 3 1 0 0 0 0 <b>13 8</b>	2 0 0 0 2 0 7 7	4 0 0 8	Jones Klaiber Mouring Harrison Wane Saunders TOTALS FG% (45.2) Attendance: 1 Technical Foul	13 1-3 0-1 2 0-0 0-0 2 0-1 0-0 14 1-2 1-1 9 0-1 0-0 19 4-6 0-0 200 28-62 6-12 3PU% (35.3) s: None	2-4 0-0 0-0 0-0 2-2 7 16-20 FT% (80	2 0 0 0 0 1 2 3 10 3 <b>15 16</b>	1 0 0 0 3 1 2 1 0 1	0 0 0 0 0 0 0 0 0 1 0 0	4 0 3 0 10	Sheridan* Nardi* Ray* Lowry Fraser Austin Team TOTALS	28 2-4 0-0 35 4-8 3-7 27 1-12 1-9 20 2-6 0-2 14 0-0 0-0 3 1-1 0-0 200 15-53 8-29 3Pt% (27.6)	<ul> <li>4-4</li> <li>5-3-8</li> <li>4-6</li> <li>2-3-5</li> <li>2-2</li> <li>2-2-4</li> <li>0-0</li> <li>0-1-1</li> <li>1-1-2</li> <li>17-24</li> <li>18-29-47</li> </ul>	2 1 1 2 3 0 2 1 2 1 0 0 <b>15 9</b>	3 0 4 0 0 0 1 1 0 0	3 2 0 3 0 0
Hafer Parker Schumacher <b>TOTALS</b> FG% (33.3) Attendance: 16 <b>Technical Fouls</b> <b>Officials</b> : Scagli New Mexico	15 2-5 0-3 9 0-4 0-0 3 0-1 0-0 18 4-6 0-0 00 24-72 4-17 3Pt∀ (23.5) 6,237 ≈ None iotta, Bova, Jones	0-0 1 0-0 2 0-0 1 0-0 6 <b>7-9 45</b> FT% (77.8)	1 5 0 2 17	0 0 3 1 0 0 0 0 <b>13 8</b>	2 0 0 0 2 0 7 7	4 0 0 8	Jones Klaiber Mouring Harrison Wane Saunders TOTALS FG% (45.2) Attendance: 1 Technical Foul	13         1-3         0-1           2         0-1         0-0           2         0-1         0-0           14         1-2         1-1           9         0-1         0-0           19         4-6         0-0           200         28-62         6-17           3Pt% (35.3)         5	2-4 0-0 0-0 0-0 2-2 7 16-20 FT% (80	2 0 0 0 0 1 2 3 10 3 <b>15 16</b>	1 0 0 0 3 1 2 1 0 1 12 10	0 0 0 0 0 0 0 0 0 1 0 0	4 0 3 0 10	Sheridan* Nardi* Ray* Lowry Fraser Austin Team <b>TOTALS</b> FG% (28.3)	28 2-4 0-0 35 4-8 3-7 27 1-12 1-9 20 2-6 0-2 14 0-0 0-0 3 1-1 0-0 200 15-53 8-29 3P1% (27) 7,081	<ul> <li>4-4</li> <li>5-3-8</li> <li>4-6</li> <li>2-3-5</li> <li>2-2</li> <li>2-2-4</li> <li>0-0</li> <li>0-1-1</li> <li>1-1-2</li> <li>17-24</li> <li>18-29-47</li> </ul>	2 1 1 2 3 0 2 1 2 1 0 0 <b>15 9</b>	3 0 4 0 0 0 1 1 0 0	3 2 0 3 0 0
Hafer Parker Schumacher <b>TOTALS</b> FG% (33.3) Attendance: 16 <b>Technical Fouls</b> <b>Officials</b> : Scagli New Mexico	15 2-5 0-3 9 0-4 0-0 3 0-1 0-0 18 4-6 0-0 200 24-72 4-17 3Pt∀ (23.5) 6,237 :: None iotta, Bova, Jones	0-0 1 0-0 2 0-0 1 0-0 6 <b>7-9 45</b> FT% (77.8)	1 5 0 2 <b>17</b> 61	0 0 3 1 0 0 0 0 <b>13 8</b>	2 0 0 0 2 0 7 7	4 0 0 8	Jones Klaiber Mouring Harrison Wane Saunders TOTALS FG% (45.2) Attendance: 1 Technical Foul Officials: Scag	13 1-3 0-1 2 0-0 0-0 2 0-1 0-0 14 1-2 1-1 9 0-1 0-0 19 4-6 0-0 200 28-62 6-17 3Pt% (35.3) 6,237 s: None liotta, Boudreaux, Bou	2-4 0-0 0-0 0-0 2-2 7 16-20 FT% (80	2 0 0 0 0 1 2 3 10 3 15 16 0.0)	1 0 0 0 3 1 2 1 0 1 12 10	0 0 0 0 0 0 0 0 0 1 0 0	4 0 3 0 10	Sheridan* Nardi* Ray* Lowry Fraser Austin Team TOTALS FG% (28.3) Attendance: 1 Technical Fouls	28 2-4 0-0 35 4-8 3-7 27 1-12 1-9 20 2-6 0-2 14 0-0 0-0 3 1-1 0-0 200 15-53 8-29 3P1% (27) 7,081	4-4 5-3-8 4-6 0-3-3 1-2 1-2-3 4-6 2-3-5 2-2 2-2-4 0-0 0-1-1 1-1-2 <b>17-24 18-29-47</b> FT% (70.8	2 1 1 2 3 0 2 1 2 1 0 0 <b>15 9</b>	3 0 4 0 0 0 1 1 0 0 <b>20</b> 4	3 2 0 3 0 0
Parker Schumacher TOTALS FG% (33.3) Attendance: 16 Technical Fouls	15 2-5 0-3 9 0-4 0-0 3 0-1 0-0 18 4-6 0-0 200 24-72 4-17 3Pt∀ (23.5) 6,237 :: None iotta, Bova, Jones	0-0 1 0-0 2 0-0 1 0-0 6 <b>7-9 45</b> FT% (77.8)	1 5 0 2 <b>17</b> 61	0 0 3 1 0 0 0 0 <b>13 8</b>	2 0 0 0 2 0 7 7	4 0 0 8	Jones Klaiber Mouring Harrison Wane Saunders TOTALS FG% (45.2) Attendance: 1 Technical Foul	13 1-3 0-1 2 0-0 0-0 2 0-1 0-0 14 1-2 1-1 9 0-1 0-0 19 4-6 0-0 200 28-62 6-12 3PU% (35.3) s: None	2-4 0-0 0-0 0-0 2-2 7 <b>16-20</b> FT% (80 74 UN	2 0 0 0 0 1 2 3 10 3 <b>35 16</b> 0.0)	1 0 0 0 3 1 2 1 0 1 12 10	0 0 0 0 0 0 0 0 0 1 0 0	4 0 3 0 10	Sheridan* Nardi* Ray* Lowry Fraser Austin Team TOTALS FG% (28.3) Attendance: 1 Technical Fouls	28 2-4 0-0 35 4-8 3-7 27 1-12 1-9 20 2-6 0-2 14 0-0 0-0 3 1-1 0-0 20 15-53 8-29 3P1% (27.6) 7,081 ∷ none	4-4 5-3-8 4-6 0-3-3 1-2 1-2-3 4-6 2-3-5 2-2 2-2-4 0-0 0-1-1 1-1-2 <b>17-24 18-29-47</b> FT% (70.8	2 1 1 2 3 0 2 1 2 1 0 0 15 9 3)	3 0 4 0 0 0 1 1 0 0 <b>20</b> 4	3 2 0 3 0 0

New Mexico	11	36	-	47
Villanova	34	21	-	55

56 46

> 47 55

# new mexico ncaa tournament box score

NC Moi			TR	GIO	ON 1ST	RC	0	NC		7	
No	8/1	.0 Ne	w N	levid	0				6	2	
									0	~	
Mai	rch :	18, 2	010	/ Sa	n Jose	, Ca	alif				
Montana	MP	FG-A	3P-A	FT-A	REB	PF	Α	то	в	s	ТР
McGillis*	7	0-1	0-1	0-0	0-0-0	1	2	1	0	õ	0
Qvale*	37	12-16	0-0	2-4	3-10-13	4	2	1	2	0	26
Staudacher*	31	2-7	2-7	0-0	0-1-1	3	1	0	0	0	6
Cherry*	27	3-9	2-3	0-0	0-2-2	4	4	1	0	3	8
Johnson*	35	1-12	0-4	4-6	1-0-1	3	2	4	0	0	6
Young	10	0-1	0-1	0-0	0-1-1	1	0	0	0	0	0
Taylor	15	1-3	0-2	0-0	0-0-0	1	0	1 0	0	0	2
Stockton Selvig	3 32	0-0 3-4	0-0 2-3	0-0 1-2	0-2-2 3-6-9	2	2	0	0	0	0
Banny	2	0-1	2-5	0-0	1-0-1	1	0	0	0	1	0
Ward	1	0-0	0-0	0-0	0-0-0	Ô	0	0	0	0	0
Team	-	00		00	3-4-7	0	0	0	Ŭ	Ŭ	Ŭ
TOTALS	200	22-54	6-21	7-12	11-26-37	21	17	12	2	5	57
FG% (40.7)		3Pt% (28	3.6)		FT% (58.3	)					
New Mexico	МР	FG-A	3P-A	FT-A	REB	PF	Α	то	в	s	тр
Hardeman*	25	3-6	0-0	1-3	1-1-2	4	Ô	0	1	1	7
Martinez*	40	7-17	3-10	2-3	2-4-6	2	4	ō	2	1	19
Hobson*	38	4-8	0-3	3-6	2-9-11	2	6	2	0	2	11
Gary*	32	4-9	0-0	7-10	1-1-2	1	3	3	0	1	15
McDonald*	36	3-6	2-5	0-1	1-1-2	2	0	0	0	1	8
Adams	2	0-1	0-0	0-0	1-1-2	0	0	0	0	0	2
Garth	10	0-2	0-1	0-0	1-0-1	0	1	1	0	1	0
Fenton	2	0-1	0-1	0-0	0-0-0	1	0	0	0	0	0
Brown	15	1-3	0-0	0-0	0-3-3	2	0	0	0	1	2
Team TOTALS	200	22-53	5-20	12 22	1-1-2 10-21-31	14	14	6	3	8	62
FG% (41.5)		22-53 3Pt% (25		13-23	FT% (56.5		14	0	3	ð	62
					(50.5	,					
Attendance: 15	5,427	1	Technic	al Foul	s: None						
Officials: White	ehead	, Padilla	, Lusk		UNM's F	Recor	<b>d:</b> 3	0-4			
Montana New Mexico		29		8 4	-	57					
		28			-	62					
New Mexico		20	5	-		02					

• There were 11 lead changes and 6 ties in the game

. Lobos used a 17-0 run early in the second half to take a 14-point lead

Gary started his 96th straight game

Hobson recorded 14th double-double of the season

Lobos advance to second round of NCAA Tournament for first time since 1999

. Lobos set school records for wins (30) and road wins (13)

• The 30

0 wins ties an MWC record set by UNLV in 2006-07	
NCAA WEST REGION 3RD ROU	JND
No. 21/22 New Mexico	56
No. 17/18 Louisville	59
March 17, 2012 / Portland, O	re.

New Mexico	MP	FG-A	3P-A	FT-A	REB	PF	A	то	в	s	ТР
Hardeman*	29	4-7	0-0	0-1	3-3-6	1	0	2	0	0	8
Gordon*	35	8-15	1-1	4-5	9-5-14	2	2	1	0	1	21
Greenwood*	27	0-4	0-3	0-0	0-3-3	2	1	2	1	0	0
Williams*	37	5-11	1-5	0-0	2-1-3	3	5	2	0	2	11
Snell*	21	1-5	1-5	0-0	0-2-2	0	2	2	0	0	3
Adams	4	0-0	0-0	0-0	0-0-0	0	0	0	0	1	0
Fenton	11	2-6	0-3	0-0	0-1-1	0	1	0	0	1	4
McDonald	11	1-3	1-3	0-0	0-0-0	1	1	0	0	0	3
Walker	14	2-7	1-3	0-0	0-2-2	1	1	3	0	0	5
Bairstow	11	0-0	0-0	1-2	1-2-3	2	0	1	1	0	1
Team					2-0-2						
TOTALS	200	23-58	5-23	5-8	17-19-36	12	13	13	2	5	56
FG% (39.7)		3Pt% (21	L.7)		FT% (62.5)	)					
Louisville	MP	FG-A	3P-A	FT-A	REB	PF	Α	то	В	S	TP
Kuric*	33	3-7	2-5	2-2	0-0-0	2	0	1	2	1	10
Behanan*	34	5-7	0-0	0-2	2-2-4	0	1	3	0	1	10
Dieng*	39	3-7	0-1	0-0	2-8-10	1	2	1	3	2	6
Siva*	31	2-6	0-0	2-2	0-1-1	3	5	2	0	1	6
Smith, C.	25	3-6	2-5	0-0	0-2-2	2	0	1	0	0	8
Smith, R.	23	5-12	3-3	4-5	1-1-2	4	0	3	0	3	17
Price	1	0-1	0-0	0-0	0-0-0	0	0	0	0	0	0
Swopshire	6	0-0	0-0	0-0	0-1-1	1	1	0	0	0	0
Justice	0+	0-0	0-0	0-1	0-0-0	0	0	0	0	0	0
Blackshear	8	1-2	0-1	0-0	1-2-3	1	0	0	0	1	2
Team					1-1-2						
TOTALS	200	22-48	7-15	8-12	7-18-25	14	9	11	5	9	59
FG% (45.8)		3Pt% (46	5.7)		FT% (66.7)	)					
Attendance: 1	8,167	-	Technic	al Fou	ls: None						
Officials: Adar	ns, Rob	perts, Ca	artmell		UNM's R	lecor	<b>d:</b> 2	8-7			
New Mexico		25	3	1	-	56					
Louisville		26	3	3	-	59					

#### GAME NOTES

• UNM trailed 44-29 early in the second half but cut it to 53-51 with 1:36 left Lobos had won 64 straight games since 2006 when holding opponents to less than 60 points

Gordon has 19th double-double and sets UNM season record with 388 rebounds

Was No.	shin 8/1	igton 10 Ne	ew N	lexio	N 2ND co San Jos				8	2	
Washington	МР	FG-A	3P-A	FT-A	REB	PF	Α	то	в	s	тр
Bryan-Amaning*	26	7-10	0-0	1-4	3-6-9	1	1	1	2	ō	15
Holidav*	27	2-7	1-2	0-0	1-6-7	4	4	0	3	3	
Thomas*	28	5-14	4-7	1-2	0-2-2	2	7	2	0	2	15
Gaddy*	21	2-3	0-0	1-1	0-0-0	1	3	1	0	0	5
Pondexter*	30	7-12	0-0	4-4	3-2-5	3	1	1	0	0	18
Overton	21	3-6	0-2	0-0	1-2-3	2	1	0	0	0	6
Trent	3	1-1	0-0	0-0	0-3-3	0	0	0	0	0	2
Suggs	10	2-2	1-1	0-0	0-0-0	0	1	0	0	0	5
Turner	19	3-8	2-5	2-3	0-2-2	1	1	0	0	1	10
Breshers	3	0-0	0-0	0-1	0-0-0	2	1	0	0	0	0
Sherrer	1	0-0	0-0	0-2	0-0-0	0	0	0	0	0	0
Gant	11	0-3	0-0	1-2	2-2-4	2	1	0	2	0	1
Team					2-3-5						
TOTALS	200	32-66	8-17	10-20	12-28-40	18	21	5	7	6	82
FG% (48.5)		3Pt% (47	7.1)		FT% (50.0)						
New Mexico	MP	FG-A	3P-A	FT-A	REB	PF	Α	то	В	s	ΤР
Hardeman*	31	2-6	0-0	0-3	3-2-5	3	0	0	0	0	4
Martinez*	30	3-10	2-7	2-3	0-3-3	3	0	1	0	0	10
Hobson*	33	5-11	1-2	0-2	2-7-9	4	2	4	0	0	11
Gary*	32	11-20	0-1	3-5	2-2-4	1	4	2	0	1	25
McDonald*	24	1-4	1-3	0-0	1-2-3	2	0	2	0	0	3
Dennis	2	0-1	0-1	0-0	0-0-0	0	0	0	0	0	0
Adams	5	0-0	0-0	0-0	0-1-1	2	0	1	0	0	0
Garth	18	2-7	0-2	1-2	0-1-1	1	1	0	0	0	5

#### 18 8 17 2-7 1-2 1-5 0-2 1-1 0-0 1-2 0-0 1-2 1 1 1 Garth Fenton 0-1-1 0-1-1 3-3-6 Brown Team 2-3-5 TOTALS 200 26-66 5-17 7-17 13-25-38 18 7 11 1 1 64 3Pt% (29.4) FG% (39.4) FT% (41.2) Attendance: 16 044 Technical Fouls: None

Allenuance. 10,044	10	cinincal Fu	Juis. NO	ie	
Officials: Eades, Dris	coll, Sanz	ere	UNN	//'s Record: 30-5	
Washington	44	38	-	82	

wasnington	44	38	-	82
New Mexico	32	32	-	64

GAME NOTES

Gary started his 97th straight game; tied career-high with 25 points

Score was tied six times and the lead changed three times

• UW's 44 1st half points were most allowed in the first half this season

The 18-point loss is UNM's largest since Feb. 2, 2008, a 79-60 loss at UNLV

UNM used the same starting lineup for all 35 games in 2009-10

NCAA WEST REGION 2ND ROUND Harvard 68 No. 10/10 New Mexico 62 March 21, 2012 / Salt Lake City, Utah											
Harvard	МР	FG-A	3P-A	FT-A	REB	PF	А	то	в	s	тр
Rivard*	40	5-9	5-9	2-3	0-5-5	2	0	1	0	2	17
Smith*	19	4-7	0-0	2-2	0-7-7	5	õ	2	2	0	10
Chambers*	40	2-5	0-3	1-2	0-2-2	0	7	5	0	0	5
Webster*	34	4-6	3-5	0-0	0-1-1	3	1	ō	Ō	ō	11
Saunders*	39	5-8	0-1	8-9	1-3-4	1	3	2	0	1	18
Moundou-Missi	20	2-5	0-0	1-2	1-3-4	5	0	3	1	0	5
Travis	8	0-2	0-0	2-2	1-1-2	4	0	0	0	0	2
Team					0-1-1						
TOTALS	200	22-42	8-18	16-20	3-23-26	20	11	13	3	3	68
FG% (52.4)		3Pt% (44	1.4)		FT% (80.0	)					
New Mexico	MP	FG-A	3P-A	FT-A	REB	PF	А	то	в	s	ΤР
Bairstow*	29	4-10	0-0	7-11	4-5-9	2	1	4	0	2	15
Kirk*	35	9-18	0-2	4-5	6-6-12	4	0	2	1	0	22
Greenwood*	32	0-3	0-0	0-0	1-2-3	0	2	1	0	2	0
Williams*	30	1-6	0-3	6-6	1-0-1	4	0	2	0	1	8
Snell*	35	4-12	1-6	0-0	0-1-1	3	2	1	0	3	9
Thomas	6	1-1	0-0	0-0	0-2-2	0	2	0	0	0	2
Adams	15	0-1	0-0	0-0	1-2-3	2	2	0	0	1	0
Fenton	18	2-5	2-3	0-2	0-0-0	2	1	0	0	3	6
Team					3-0-3						
TOTALS	200	21-56	3-14	17-24	16-18-34	17	8	11	1	12	62
FG% (37.5)		3Pt% (21			FT% (70.8	)					
Attendance: 14				Fouls:							
Officials: Padill	a, Cas	ady, Ha	rtness		UNM's F	lecor	d: 2	9-6			
Harvard		31	З	7	-	68					
New Mexico		27	3	5	-	62					

GAME NOTES

 UNM never possessed the ball and the lead at the same time during the game Kendall Williams' streak of consecutive games with an assist ended at 55 Kirk recorded his ninth double-double of the season

#### NCAA WEST REGION 2ND ROUND Long Beach State 68 No. 21/22 New Mexico 75 March 15, 2012 / Portland, Ore.

Long Beach St.	MP	FG-A	3P-A	FT-A	REB	PF	Α	то	В	S	TP
Phelps*	25	3-8	0-0	0-2	3-2-5	2	0	3	1	1	6
Ennis*	37	6-10	0-1	1-1	2-5-7	4	5	2	1	2	13
Robinson*	37	6-15	0-0	0-1	8-6-14	1	1	3	0	1	12
Anderson*	17	2-5	1-3	0-0	0-1-1	2	0	1	0	1	5
Ware*	36	5-19	2-9	5-7	0-3-3	3	6	2	0	0	17
Pappageorge	5	0-1	0-1	0-0	0-0-0	2	0	0	0	0	0
Caffey	25	5-6	1-2	0-0	1-0-1	1	0	1	0	1	11
Dervisevic	18	1-1	0-0	2-3	0-3-3	4	1	3	0	0	4
Shepherd	0+	0-0	0-0	0-0	0-0-0	0	0	0	0	0	0
Team					2-0-2						
TOTALS	200	28-65	4-16	8-14	16-20-36	19	13	15	2	6	68
FG% (43.1)		3Pt% (25	5.0)		FT% (57.1)						
New Mexico	MP	FG-A	3P-A	FT-A	REB	PF	А	то	в	s	ΤР
Hardeman*	15	1-2	0-0	1-2	0-0-0	3	0	2	0	1	3
Gordon*	36	7-10	0-0	4-6	5-8-13	2	1	1	1	0	18
Greenwood*	27	3-6	2-5	4-4	0-4-4	1	4	2	2	1	12
Williams*	35	6-11	2-5	2-2	1-2-3	3	5	2	1	2	16
Snell*	18	0-4	0-3	0-0	0-0-0	0	2	0	0	1	0
Fenton	13	2-4	1-3	0-0	1-2-3	1	3	4	0	0	5
McDonald	10	1-2	1-2	0-0	0-0-0	1	2	0	0	0	3
Walker	20	2-7	1-3	6-8	0-4-4	2	1	2	1	0	11
Bairstow	26	3-4	0-0	1-2	0-3-3	3	1	1	2	1	7
Team					0-1-1						
TOTALS	200	25-50	7-21	18-24	7-24-31	16	19	14	7	6	75
FG% (50.0)		3Pt% (33	3.3)		FT% (75.0)						
Attendance: 17.050 Technical Fouls: None											

Officials: Eades, George, Nester UNM's Record: 28-6

Long Beach State	29	39	-	68
New Mexico	33	42	-	75

GAME NOTES

5 3 3

Gordon records 18th double-double

28th win ties for second-most in program history
Williams' 3-pointer put the Lobos up 62-61 and he also scored on a drive to put UNM up 70-66

# UNM HEAD COACHES IN POSTSEASON

Steve Alford (4-6)	NCAA – 2-3
	NIT – 2-3
Dave Bliss (11-11)	NCAA – 4-7
	NIT – 7-4
Gary Colson (3-5)	NIT – 3-5
Norm Ellenberger (2-4)	NCAA – 2-2
	NIT – 0-2
Fran Fraschilla (3-3)	NIT – 3-3
Bob King (3-5)	NCAA- 0-2
	NIT – 3-3
Ritchie McKay (0-1)	NCAA- 0-1

#### Points

- New Mexico 26 - Ron Nelson vs. New Mexico State (1968)
- 25 Clayton Shields vs. Kansas State (1996)
- 25 Dairese Gary vs. Washington (2010)
- 23 Ron Sanford vs. New Mexico State (1968)
- 22 Alex Kirk vs. Harvard (2013)
- 22 Lamont Long vs. Butler (1998)
- 21 Damion Walker vs. Connecticut (1999)
- 21 Drew Gordon vs. Long Beach State (2012)
- 20 Charles Smith vs. Virginia (1994)
- 20 Kenny Thomas vs. Missouri (2009)

#### Opponent

- 25 Allen Iverson, Georgetown (1996)
- 23 Keith Anderson, Cal State Fullerton (1978)
- 22 DeJuan Wheat, Louisville (1997)
- 21 Richard Hamilton, Connecticut (1999)

#### FG Made

New Mexico 11 - Ron Sanford vs. New Mexico State (1968) 1 - Dairese Gary vs. Washington (2010)

Opponent

10 - Don Smith, Dayton (1974)

10 - Kevin Heenan, Cal State Fullerton (1978)

#### FG Attempts

New Mexico 23 - Ron Nelson vs. New Mexico State (1968) Opponent

20 - Don Smith, Dayton (1974)

#### FG% (5 made)

New Mexico 85.7 (6-7) - Mark Saiers vs. San Francisco (1974) Opponent 100.0 (7-7) - Terry O'Brien, Santa Clara (1968)

#### Points

New Mexico 85 vs. Cal State Fullerton (1978) Opponent 90 - Cal State Fullerton (1978)

#### FG Made

New Mexico 37 vs. Cal State Fullerton (1978) Opponent 36 - Cal State Fullerton (1978)

#### FG Attempts

New Mexico 76 vs. Idaho State (1974) 72 vs. Cal State Fullerton (1978) Opponent 72 - Missouri (1999) 66 - Idaho State (1974) / Washington (2010)

#### FG Pct.

New Mexico 53.1 (26-49) vs. San Francsico (1974) Opponent 62.1 (36-58) - Cal State Fullerton (1978)

#### 3FG Made

New Mexico 9 vs. Butler (1998) Opponent 8 - Harvard (2013)

#### . .. .

- New Mexico
- 3 Greg Schornstein vs. Kansas State (1996)3 Clayton Shields vs. Kansas State (1996)

3FG Made

- 3 Clayton Shields vs. Louisville (1997)
- 3 Clayton Shields vs. Butler (1998)
- 3 Ben Baum vs. Butler (1998)
- 3 Kevin Henry vs. Missouri (1999)
- 3 Alfred Neale vs. Villanova (2005)

#### Opponent

- 5 Kwame Evans, George Washington (1993)
- 5 DeJuan Wheat, Louisville (1997)
- 5 Laurent Rivard, Harvard (2013)

#### 3FG Attempts

New Mexico 10 - Kevin Henry vs. Missouri (1999) Opponent

11 - Allen Iverson, Georgetown (1996)

#### FT Made

New Mexico 9 - Kevin Henry vs. Butler (1998)

9 - Kenny Thomas vs. Missouri (1999)

#### Opponent

8 - Wesley Saunders vs. Harvard (2013) 8 - Elliot Hatcher, Kansas State (1996)

#### FT Attempts

#### New Mexico

- 11 Cameron Bairstow vs. Harvard (2013)
- 11 Kenny Thomas vs. Missouri (1999) 10 - Kenny Thomas vs. Old Dominion (1997)
- 10 Kevin Henry vs. Butler (1998)

#### Opponent

10 - Elliot Hatcher, Kansas State (1996)

#### FT% (6 made)

New Mexico 1.000 (8-8) - Ron Nelson vs. NMSU (1968) Opponent 1.000 (6-6) - Alvin Pearsall, George Washington (1993)

# TEAM

8 - Washington (2010) **3FG Attempts** 

 New Mexico

 25 vs. Virginia (1994)

 25 vs. Syracuse (1998)

 25 vs. Villanova (2005)

 Opponent

 29 - Villanova (2005)

#### 3FG Pct.

New Mexico 40.9 (9-22) vs. Butler (1998) Opponent 50.0 (7-14) - George Washington (1993)

#### FT Made

New Mexico 22 vs. Connecticut (1999) 20 vs. Butler (1998) Opponent 22 - Oklahoma State (1991)

#### FT Attempts

New Mexico 29 vs. Santa Clara (1968) Opponent 32 - Santa Clara (1968)

#### FT% (10 made)

New Mexico 93.3 (14-15) vs. Geo. Washington (1993) Opponent

#### Rebounds

- New Mexico
- 14 Drew Gordon vs. Louisville (2012)
- 14 Mark Saiers vs. Idaho State (1974)
- 13 Drew Gordon vs. Long Beach State (2012)
- 12 Alex Kirk vs. Harvard (2013) 12 - Bernard Hardin vs. Dayton (1974)
- 12 Bernard Hardin Vs. Dayton (1974) 12 - Kenny Thomas vs. Syracuse (1998)
- 12 Lamont Long vs. Missouri (1999)
- 12 Danny Granger vs. Villanova (2005)
- 11 Lamont Long vs. Syracuse (1998)
- 11 Kenny Thomas vs. Connecticut (1999)
- 11 Darington Hobson vs. Montana (2010)

#### Opponent

New Mexico

New Mexico

Opponent

New Mexico

New Mexico

Opponent

New Mexico

Opponent

New Mexico

Opponent

New Mexico

Opponent

7 - Missouri (1999)

7 - Washington (2010)

12 vs. Harvard (2013)

13 - Georgetown (1996)

45 vs. Missouri (1999)

49 - Santa Clara (1968)

19 vs. Long Beach State (2012)

24 - Cal State Fullerton (1978)

7 vs. Old Dominion (1997)

7 vs. Long Beach State (2012)

7 - George Washington (1993)

49 - Syracuse (1998)

47 vs. Dayton (1974)

Opponent

- 17 Byron Houston, Oklahoma State (1991)
- 14 T.J. Robinson, Long Beach State (2012)
- 12 Albert White, Missouri (1999)
- 12 Edmund Saunders, Connecticut (1999)
- 12 Curtis Sumpter, Villanova (2005)
  - Assists

- 6 Mark Saiers vs. Idaho State (1974)
- 6 Greg Schornstein vs. Georgetown (1996)
- 6 Darington Hobson vs. Montana (2010) Opponent
- 12 Mark Linden, Cal State Fullerton (1978)

4 - Khari Jaxon vs. George Washington (1993)

4 - Kenny Thomas vs. Missouri (1999)

4 - Jahidi White, Georgetown (1996)

5 - Wendell Taylor vs. Dayton (1974)

84.0 (21-25) - Louisville (1997)

6 - Mike Linden, Cal State Fullerton (1978)

4 - Etan Thomas, Syracuse (1998)

Blocks

Steals

Rebounds

Assists

Blocks

Steals

General Information
Name of School University of New Mexico
City/ZipAlbuquerque, N.M. 87106
Founded 1889 by Territorial Legislature
Enrollment
NicknameLobos
School ColorsCherry and Silver
Arena (Capacity) The Pit/Bob King Court (15,411)
Arena (Capacity) The Pit/Bob King Court (15,411)
Conference Mountain West
Affiliation NCAA I
President Dr. Robert Frank
Vice President for Athletics Paul Krebs
Athletic Dept. Phone505-925-5501
Ticket Office Phone505-925-LOBO
COACHING STAFF
Head CoachSteve Alford
Alma Mater, Year Indiana, 1987
Record at School (years)
Career Record (yrs)
Basketball Office Phone
Best Time of Day to Reach CoachContact SID
Associate Head Coach
Craig Neal
Assistant Coaches
Duane Broussard
Drew Adams
Dir. of Basketball Ops Craig Snow
Video AdministratorBrandon Mason
Video AdministratorBrandon Mason
Video AdministratorBrandon Mason
Video AdministratorBrandon Mason First Year of Basketball
Video AdministratorBrandon Mason First Year of Basketball
Video AdministratorBrandon Mason First Year of BasketballBrandon Mason Overall All-Time Record
Video AdministratorBrandon Mason First Year of Basketball
Video AdministratorBrandon Mason First Year of BasketballBrandon Mason Overall All-Time Record
Video AdministratorBrandon Mason First Year of BasketballBrandon Mason Overall All-Time Record
Video AdministratorBrandon Mason First Year of BasketballBrandon Mason Overall All-Time Record
Video AdministratorBrandon Mason First Year of BasketballBrandon Mason Overall All-Time Record
Video AdministratorBrandon Mason First Year of BasketballBrandon Mason Overall All-Time Record
Video AdministratorBrandon Mason First Year of BasketballBrandon Mason Overall All-Time Record
Video AdministratorBrandon Mason First Year of BasketballBrandon Mason Overall All-Time Record
Video AdministratorBrandon Mason First Year of BasketballBrandon Mason Overall All-Time Record
Video AdministratorBrandon Mason First Year of BasketballBrandon Mason Overall All-Time Record
Video AdministratorBrandon Mason First Year of BasketballBrandon Mason Overall All-Time Record
Video AdministratorBrandon Mason First Year of BasketballBrandon Mason Overall All-Time Record1900-01 Overall All-Time Record1412-013 No. Years in NCAA Tournament/last14/2013 No. Years in NIT/last19/2010 Last Post-Season Opponent
Video AdministratorBrandon Mason First Year of BasketballBrandon Mason Overall All-Time Record
Video AdministratorBrandon Mason First Year of BasketballBrandon Mason Overall All-Time Record
Video Administrator       Brandon Mason         First Year of Basketball       1900-01         Overall All-Time Record       1,418-1,049         No. Years in NCAA Tournament/last       14/2013         No. Years in NIT/last       19/2010         Last Post-Season Opponent       Harvard         Result       L 62-68         Output       Asst. A.D./Communications         Asst. A.D./Communications       Frank Mercogliano         Asst. A.D./Communications       S05-925-5520         Home Phone       505-410-4844         Cell Phone       505-410-4844         Green Remington       Green Remington         Office Phone       505-925-5520         Home Phone       505-925-5520         Home Phone       505-925-5520         Cell Phone       505-925-5520
Video Administrator       Brandon Mason         First Year of Basketball       1900-01         Overall All-Time Record       1,418-1,049         No. Years in NCAA Tournament/last       14/2013         No. Years in NIT/last       19/2010         Last Post-Season Opponent       Harvard         Result       L 62-68         Communications       Frank Mercogliano         Asst. A.D./Communications       Frank Mercogliano         Asst A.D. Office Phone       505-925-5520         Home Phone       505-410-4844         Cell Phone       505-410-4844         Cell Phone       505-925-5520         Home Phone       505-925-5520         Home Phone       505-925-5520         Home Phone       505-925-5520         Cell Phone       505-925-5520         Signed Phone       505-925-5520         Cell Phone       505-925-5520         Cell Phone       505-925-5520         Signed Phone       505-925-5520         Signed Phone       505-925-5520         Cell Phone
Video Administrator       Brandon Mason         First Year of Basketball       1900-01         Overall All-Time Record       1,418-1,049         No. Years in NCAA Tournament/last       14/2013         No. Years in NIT/last       19/2010         Last Post-Season Opponent       Harvard         Result       L 62-68         Output       Asst. A.D./Communications         Asst. A.D./Communications       Frank Mercogliano         Asst. A.D./Communications       S05-925-5520         Home Phone       505-410-4844         Cell Phone       505-410-4844         Green Remington       Green Remington         Office Phone       505-925-5520         Home Phone       505-925-5520         Home Phone       505-925-5520         Cell Phone       505-925-5520

COOL INCODMOTIO

Albuquerque, NM 87131-0001 Overnight Address...... New Mexico Athletics Colleen J. Maloof Administration Building 1414 University Boulevard SE Albuquerque, NM 87106

MEDIA INFORMATION
Flagship Radio StationKKOB 770 AM
Lobo Sports Properties
Play-by-Play AnnouncerScott Galetti
Color Announcer Scott Didrickson
MEDIA SERVICES
Website www.golobos.com
Alford Media Availability Announced during the
week
Practice TimesAfternoons, times vary
Practices are closed, coach Alford will open
specific practices with media availability

# QUICKLY ON THE 2012-13 LOBOS

New Mexico returned eight lettermen and three starters from the 2011-12 season in which the Lobos went 28-7 and advanced to the NCAA Tournament's third round. The Lobos won their third regular season championship in the last four years, and then won the conference tournament defeating San Diego State 68-59 in Las Vegas at the Thomas & Mack Center.

The three starters that UNM returned were Hugh Greenwood, Kendall Williams, and Tony Snell. Williams was a Second Team All-Mountain West pick last season, and Tony Snell was both Honorable Mention All-Mountain West and Mountain West All-Tournament.

UNM did return a fourth starter in Alex Kirk, who started 19 games as a freshman in 2010-11 before sitting out the 2011-12 season with a back injury that he eventually had surgery for.

Other letter winners that returned to the squad include seniors Chad Adams and Jamal Fenton, and junior Cameron Bairstow and Demetrius Walker. Also returning to the squad is Chris Perez.

UNM also has four freshmen in redshirt Kory Alford, Cleveland Thomas, Nick Banyard, and Devon Williams. One other newcomer, Merv Lindsay, is a sophomore transfer from Kansas, but he will sit out the 2012-13 season due to NCAA transfer regulations.

UNM returned 66.1% of the scoring (1,683 points out of 2,545), 56.4% of the rebounding (744 of 1,320), and 84.1% of the assists from last year (482 of 573). UNM returns five of its top six scorers, but missing was leading scorer and rebounder Drew Gordon from a year ago.

# POLL POSITION

The Lobos finished the season in both national polls for the third time in the last four seasons, as the team was ranked tied for 10th in the final AP Poll (pre-tournament) and No. 19 in the final *Today*/Coaches Poll (post tournament). In the AP Poll, the Lobos were ranked for the 16th time in the last 17 weeks (and 12 straight).

No other MW team was ranked in the polls. Other UNM opponents in the AP Poll or receiving votes include Saint Louis at 16, UNLV at 28 and Colorado State at 34. In the USA Today/Coaches Poll, Saint Louis finished at 16 and Colorado State at 35.

The Lobos were ranked for 16 weeks this season, and have now been ranked in the AP poll for 30 weeks this decade, which was tied with Arizona, BYU, and UNLV for the 25th most weeks in the country. In the western U.S., only two programs have spent more weeks ranked than the Lobos this decade (San Diego State and Gonzaga).

The Lobos have been ranked in three of the last four seasons. Prior to this run, the last time UNM had been ranked was at the end of the 1999 season, when the Lobos were ranked 25th and lost to eventual national champion Connecticut 78-56 in Denver. Ironically, UConn's first game after winning that title the next season was a loss to Iowa 70-68 in New York City in the first game of Steve Alford's Iowa coaching stint.

The Lobos are 180-73 as a ranked team, and they went 36-14 under Steve Alford as a ranked team. New Mexico is 121-8 at home when ranked, 42-51 on the road when ranked, and 17-14 neutral. Under Alford, those splits are 20-2 at home, 11-8 on the road, and 5-4 neutral.

# CHA·CHA·CHA·CHA·CHANGES

The biggest change in the offseason occurred when Steve Alford announced his resignation on March 29 to take over the reigns at UCLA. After what seemed like an eternity but in reality was just 80 hours, including 24 of those happening on Easter Sunday, Vice President of Athletics Paul Krebs announced that long-time associate head coach Craig Neal was the new head men for the program.

Krebs made the announcement of all things on Twitter, with one simple word..."Noodles". That factoid led most of the ensuing coverage of Neal's announcement, and his hire has been lauded throughout college basketball by the likes of ESPN's Dick Vitale and Andy Katz, CBS's Doug Gottlieb, Matt Norlander and Jon Rothstein, as well as coaches throughout the NCAA.

Along with Alford, Duane Broussard also headed to Westwood. Craig Snow was promoted from Director of Operations to take his spot (joining Drew Adams), and Lamont Smith, formerly of Washington and Arizona State, was slotted to replace Neal as Associate Head Coach.

# OUT WITH THE OLD, IN WITH THE NEW

New Mexico will say goodbye to five players in seniors Chad Adams and Jamal Fenton, juniors Demetrius Walker (who will graduate) and Tony Snell, and freshman Kory Alford, and in their stead welcome Obij Aget, Tim Myles, Cullen Neal, and Arthur Edwards. Aget originally signed for this past season but tore his ACL in the summer and didn't enroll. Myles was an early fall signee that should impress with his 6-7 frame. Neal is ranked No. 87 on the 2013 ESPN Hot 100 Recruiting list, and Edwards is the 60th ranked JC recruit for the 2013 season. The Lobo under new head coach Craig Neal have one scholarship remaining.

The chart below showcases some various statistics, and what percentage is returning, and what is lost for next season in which the Lobos do return four starters.

<u>Stat</u>	Returning	Pct.	Lost	Pct.
Starts	121	69.1%	54	30.9%
Minutes	4439	63.0%	2611	37.0%
Scoring	1527	64.8%	828	35.2%
3-pt FGs	102	46.2%	119	53.8%
Rebounding	856	76.2%	267	23.8%
Assists	321	63.6%	184	36.4%
Blocks	107	79.9%	27	20.1%
Steals	132	60.0%	88	40.0%

# 2012=13 11111 57,11111165 ជាលានមេឆ

	MWC	ALL
New Mexico (15/14)	13-3	29-6
Colorado State (RV/RV)		
UNLV (RV/RV)		
San Diego State (/RV)		22-10
Boise State		
Air Force		17-13
Fresno State	5-11	11-19
Wyoming	4-12	19-13
Nevada	3-13	12-19

#### TEAM STATISTICS (THRU 3-18-13 - NCAA THRU 3-18-13)

Stat				Conference Avg/Pct Rk
Scoring Offense				
Scoring Defense				
Scoring Margin				
FG Pct.	425	6	217	435 4
FG Pct. Defense	388	3	22	390 1
3-Pt. FGs / Game	6.41	5	136	6.503
3-Pt. FG Pct	354	3	94	356 3
3-Pt. FG Pct. Def	343	8	205	350 6
FT Pct	722	3	82	694 6
Off. Rebounds	9.38	7		8.887
Def. Rebounds	25.85	4		26.002
Rebound Margin	+2.1	5	113	+1.15
Assists	14.62	3	61	15.253
Steals	6.12	7	238	6.383
Blocks				
TO Margin				
Assist / TO Ratio	1.27	2	30	1.44 1

#### INDIVIDUAL STATISTICS

	All Games					
Bairstow	Avg/Pct	Conf.Rk	NCAA	Avg/Pct	Rk	
Rebounding	5.9	11		6.0	. 10	
Off. Rebounds	2.12	8		2.07	8	
FT%	745	9				
Blocks				0.56	T-9	

Greenwood	Avg/Pct	Conf.Rk	NCAA	Avg/Pct Rk	
Rebounding	5.1	16		4.917	
Def. Rebounds					
Assists				2.5610	
Steals					
Kirk	Avg/Pct	Conf.Rk	NCAA	Avg/Pct Rk	
Scoring	11.9	17		12.913	
Rebounding	7.9	6	102		
Blocks	1.82	1	78	2.25 2	
FT%				705 10	
Off. Rebounds	2.29	7			
Def. Rebounds	5.65	4		6.194	
Snell	Avg/Pct	Conf.Rk	NCAA	Avg/Pct Rk	
Scoring	12.6	14		13.112	
Assists	2.91	8		2.81 T-8	
3FG per game	1.85	6		1.888	
FT%	843	2	55		
Williams					
Scoring	13.5	10		13.1 T-10	
	=				

Assists	2.91	8		2.81 T-8
3FG per game	1.85	6		1.888
FT%				
Williams	Avg/Pct	. Conf.Rk	NCAA	Avg/Pct Rk
Scoring	13.5	10		13.1 T-10
Assists	5.03	2	65	5.272
FT%	758	8		706 9
3FG per game				1.6710
Steals				1.208
Assist/TO	2.37	2	32	2.132
Minutes Per Game				



Follow the Lobos all over the web! www.facebook.com/NewMexicoLobos www.twitter.com/UNMLobos

# PRESSURE FREE THROW STATS (ONLY WHEN FT OCCURS IN SINGLE DIGITS)

		•			
#	PLAYER	FT IN LAST FIVE MIN.	FT IN LAST TWO MIN.	3. PT PLAYS	FRONT: END CONV. (1+1)
1	<b>Cleveland Thomas</b>	0-0	0-0	0-0	2-2
2	Chris Perez	0-0	0-0	0-0	0-0
3	Hugh Greenwood	9-14	9-14	3-4	8-8
4	Chad Adams	7-10	5-8	1-2	4-5
10	Kendall Williams	46-58	37-48	4-5	13-15
13	Jamal Fenton	5-7	5-7	3-3	1-3
21	Tony Snell	23-28	23-28	8-10*	6-7
23	Nick Banyard	0-0	0-0	0-0	0-0
24	Kory Alford	0-0	0-0	0-0	0-0
40	Demetrius Walker	3-4	1-2	2-3*	2-3
41	<b>Cameron Bairstow</b>	7-14	4-5	8-10	9-10
53	Alex Kirk	16-20	8-8	8-13	7-8
	SEASON TOTALS	5 <i>117.157</i>	90·118	37.50	52.61
	PERCENTAGES	(.745)	(. <b>763</b> )	<i>(.740)</i>	(.853)
*dei	notes a four-point pla				. ,

# THE RARE DOUBLE DOUBLE.DOUBLE (NON IN NOUT BURGER DIVISION)

The Lobos turned a neat trick in that they have won a regular season title and a conference tournament title in back-to-back years, a double double-double if you will. How many teams can lay claim to sweeping the regular season and conference tournament titles in both 2012 and 2013? Five.

Along with New Mexico, Montana of the Big Sky, Memphis of Conference USA, and Davidson of the Southern Conference have pulled off the feat. Also doing so was Belmont, who was a potential third round opponent, however they did it in two different conferences, sweeping the Ohio Valley this year after sweeping the Atlantic Sun in 2012.

# new mexico in the ncaa tournament

The Lobos earned a five-seed or higher for the third time in the last four seasons, and the program tied its record for the highest seed when it was announced as a No. 3 seed for this year's tournament. The Lobos were also a 3-seed in 2010 as a part of the East Regional, and in 1997 as a part of the East Regional. This is UNM's first time as a 3-seed in the West Regional.

The Lobos are now 8-15 all-time in the NCAA Tournament in 14 appearances, having actually lost twice in the 1968 tournament back when there were consolation games.

New Mexico's best showing was in the 1974 tournament when the Lobos traveled up to frigid Pocatello, Idaho and defeated Idaho State 73-65 to qualify what today is known as the Sweet Sixteen, but back then was the West Regional Semifinals. The Lobos then lost 64-61 to San Francisco in Tucson, Arizona.

The Lobos have never won two games in a single NCAA Tournament, although the team is 6-8 in its last seven trips to the Big Dance.

The Lobos are 2-3 as a No. 3 seed, defeating Old Dominion 59-55 in 1997 before losing to No. 6 Louisville 64-63 in Pittsburgh. In 2010, the Lobos as the 3-seed defeated 14th-seeded Montana in San Jose, Calif., 62-57, and then lost to No. 11 Washington 82-64.

Since seeding began, the Lobos are 5-4 when the higher seed in the tournament. As the three-seed, UNM was the highest seed in the pod for the opening weekend of the tournament.

The Lobos have qualified for the tournament in back-to-back years, also doing so in 1993 and 1994, and then again for a four-year run from 1996-99. New Mexico has qualified for the tournament in three of the past four seasons after making it just once in the previous 11 seasons.

# CHANGING OF THE GUARD

Tony Snell made national headlines with his play in Las Vegas at the Mountain West Tournament, and he will now ride that wave towards the NBA Draft, as he declared himself eligible in early April, foregoing his senior year. The last Lobo to leave early for the draft was Darington Hobson, who was selected in the second round by the Milwaukee Bucks.

Snell averaged 17.7 points per game in the three-game run to the title, accounting for 29.2 percent of UNM's offensive scoring. Snell shot .515 from the field, going 17-for-33 from the field and 12-for-20 (.600) from three-point range. The Lobo guard twice set the Lobo record for threes in a conference tournament game with five, hitting five against both San Diego State and UNLV.

Snell starred in tournaments this season, earning All-Tournament honors in the beginning of the season at the Paradise Jam. He came to national attention in that tournament with a 27-point performance, including a game-winning three-pointer with 1.8 seconds left that capped off a crazy comeback in which UNM hit two three-pointers in the final 11.1 seconds to turn a five-point deficit into a one-point win.

# VICTOR GO THE SPOILS

UNM has had a great run over the last four weeks or so. The Lobos had won nine of their last 10 entering the national tournament, but even better, New Mexico received two National Player of the Week nods from ESPN. The first was after Kendall Williams struck for 46 points against Colorado State, ending the Rams' 27-game home winning streak and putting UNM in the driver's seat of what would become UNM's fourth regular season title in the last five years. This past Sunday, Tony Snell was named ESPN National Player of the Week after his performance at the Mountain West Tournament where he earned MVP honors.

# 2012-13 Lobo men's Basketball game notes 13

# NEW MEXICO IN THE PIT

First Game:	Dec. 1, 1966
Total Games:	
All-Time Record:	674-151 (.817)
Longest Win Streak: 42	l (2/10/96 - 2/19/98)
Non-conference games:	396-69
Conference/Conference Tournamer	nt:278-82
80 or more points:	
90 or more points:	182-8
100 or more points:	77-1
Overtime:	20-13
Under Steve Alford:	
Since 2004-05 season:	137-19 (.878)

# ०णिवाण्णावडणा ज्याडराज

	سك لا لاس		استحد	ىرى ب جىيرى	_
Year	Total		Average	Natl. Rank	Rec.
1966-67	191,669	15	12,778	2nd	14-1
1967-68	214,563	18	11,920	5th	16-2
1968-69	191,309	14	13,665	3rd	12-2
1969-70	191,207	14	13,673	3rd	10-4
1970-71	212,168	15	14,144	2nd	10-5
1971-72	186,660	14	13,333	6th	12-2
1972-73	200,923	14	14,352	6th	13-1
1973-74	217,913	15	14,528	4th	15-0
1974-75	210,381	15	14,025	4th	11-4
1975-76	247,021	16	15,439	2nd	12-4
1976-77	283,865	18	15,770	2nd	15-3
1977-78	292,995	17	17,235	2nd	16-1
1978-79	276,941	17	16,291	3rd	15-2
1979-80	267,087	18	14,838	7th	6-12
1980-81	272,525	16	17,033	3rd	9-7
1981-82	264,404	16	16,525	4th	13-3
1982-83	277,677	17	16,334	4th	13-4
1983-84	314,029	20	15,701	7th	16-4
1984-85	324,941	20	16,248	4th	14-6
1985-86	306,908	18	17,050	4th	14-4
1986-87	360,988	23	15,695	8th	19-4
1987-88	333,369	21	15,875	9th	19-2
1988-89	344,023	20	17,201	8th	15-5
1989-90	332,580	20	16,629	8th	17-3
1990-91	295,042	17	17,355	7th	15-2
1991-92	312,091	20	15,605	11th	15-5
1991-92	258,308	16	16,144	7th	15-1
1993-94	238,308	10	16,648		16-1
1993-94 1994-95	321,691	20		8th 9th	12-8
1994-95	320,517	20	16,085 16,026	9th	12-8
1996-97	309,122	18	17,173	6th 7th	18-0
1997-98	282,002	16	17,625	7th	15-1
1998-99	347,721	20	17,386	6th	19-1
1999-00	328,867	20	16,443	8th	13-7
2000-01	311,940	19	16,418	8th	15-4
2001-02	312,090	19	16,426	7th	14-5
2002-03	258,161	17	15,186	12th	10-7
2003-04	264,227	18	14,679	15th	14-4
2004-05	271,864	19	14,309	14th	18-1
2005-06	227,575	17	13,387	21st	15-2
2006-07	231,346	18	12,853	23rd	13-5
2007-08	258,493	18	14,361	18th	16-2
2008-09	251,883	18	13,994	17th	16-2
2009-10	244,718	18	13,595	22nd	17-1
2010-11	247,689	17	14,570	16th	14-3
2011-12	231,282	16	14,455	16th	14-2
2012-13	240,351	16	15,021		15-1
Totals 1	2,728,951	825	15,429		674-151
	Пата	m	तात्रम	IIIIIII	

#### LOBO RADIO MEDWORK

Scott Galetti and Scott Didrickson bring Lobo fans all the action of every single Lobo men's basketball game as part of the statewide Lobo Radio Network, which covers the state and parts of Texas, Utah, Colorado and Arizona through nine stations:

			1
Albuquerque	KKOB-AM	770	
Carlsbad	KATK-AM	740	
Farmington	KLJH-FM	107.1	3
Gallup	KYVA-AM	1230	4
Grants	KMIN-AM	980	
Hobbs	KWMW-FM	105.1	
Las Vegas	KBQL-FM	92.7	
Santa Fe	KSVF-AM	1400	8
Ruidoso	KRUI-AM	1490	Ŭ

# WILLIAMS NAMED MOUNTAIN WEST PLAYER OF THE YEAR

Whether UNM was in need of scoring, dishing, or defending, Kendall Williams has been New Mexico's go to guy all year long, and that effort has been rewarded as he was named the Mountain West Player of the Year in a vote of the league's coaches and media members. Williams becomes the fourth Lobo to earn Mountain West Player of the Year honors after Ruben Douglas in 2003, J.R. Giddens in 2008 (Co-Player that year with Lee Cummard of BYU), and Darington Hobson in 2010.

Williams also is the second Mountain West Player of the Year to have earlier in his career win Freshman Player of the Year, with Andrew Bogut of Utah being the other.

Williams set a host of records with a 46-point afternoon at Colorado State in a game that basically decided the regular season championship of the Mountain West, a game UNM won 89-82. Williams hit a conference and UNM record 10 three-pointers in the effort, on just 13 attempts, and was the toast of the national scene, doing interviews with ESPN, Yahoo, CBS, NBC, and Fox afterwards.

Williams led the Lobos in scoring in conference games at 13.1 points per game, and also in assists with 79, to just 32 turnovers. He was also second in steals with 18 and with 25 three-pointers.

# ALFORD NAMED MOUNTAIN WEST COACH OF THE YEAR FOR THE THIRD TIME

Joining Williams in the honors category is head coach Steve Alford, who was named the Mountain West Coach of the Year for a third time, tying BYU coach Dave Rose for the most MW Coach of the Year honors won. Alford is the first to win three Coach of the Year distinctions in a five-year span.

Alford led the Lobos to a wire-to-wire conference title, UNM's fourth regular season title in the last five years. The Lobos sport a 26-5 overall record, and a 13-3 mark, and carry the longest active regular season win streak over the AP Top 25, winning six straight. The Lobos have done all this despite no seniors in the starting lineup and after losing two starters and a 1,000-point scorer off last year's 28-7, 10-4 conference championship team.

The honor is the sixth conference coach of the year honor in his 22 seasons, as Alford was a three-time Indiana Collegiate Conference Coach of the Year.

# UNM'S STARTING FIVE HONORED ON ALL-CONFERENCE TEAM

New Mexico's starting five have been terrific for the Lobos. Apparently everyone else agrees as all five were honored in some fashion as the league announced the All-Conference teams on Monday. Kendall Williams, who was named Player of the Year, was a First Team selection, leading the way for the Lobos.

Alex Kirk was named Second Team All-Mountain West, and he was also on the All-Defensive Team. Tony Snell was named Third Team All-Mountain West, and Hugh Greenwood and Cameron Bairstow were named Honorable Mention.

It marked the first time in school history that UNM has a representative on the first, second, and third teams, and it tied for the most with the 2010 and 2005 squads. Counting the honorable mention selections, the five honorees ties with the 2005 team, which also had all five starters on the various teams.

It marked the sixth straight season under head coach Steve Alford that the Lobos have had at least one first team selection, and the fifth straight year with at least a second team pick.

Kirk's selection to the All-Defensive Team is the first since 2011, when Dairese Gary made it for the second straight season. It's also the first for a Lobo big man since Kenny Thomas in 1999 for the Western Athletic Conference.

# LOBOS NET USBWA ALL-DISTRICT HONORS

The Lobos earned a few honors from the U.S. Basketball Writers Association, as for the second time in four year, Steve Alford earned USBWA District VIII Coach of the Year honors. Along with Alford's honor, Kendall Williams and Alex Kirk both were named All-District. It marked the sixth straight year under Steve Alford that the Lobos have had a player make USBWA All-District, and it was the second time in four years that a pair of Lobos were so honored. In 2010, both Roman Martinez and Darington Hobson were named All-District.

# MORE WINS AWAY FROM THE PIT

The last two years have seen some amazing things away from The Pit, not like anything anyone has ever seen at the University of New Mexico.

The win over UNLV in the MW Championship game gave UNM its 14th win away from The Pit this year, with nine road wins and five neutral. The Lobos were the only team in the Mountain West to obtain a winning road record in conference play.

Overall, UNM went 14-5 away from The Pit, tying the record set last year for the most wins away from The Pit in school history. The Lobos have double-digit wins away from The Pit for the third time in school history, with the other two both also coming under Steve Alford.

Pl.         Year         Record           1.         2012-13         14-5           2011-12         14-5           3.         2009-10         13-4           4.         1997-98         9-7           1995-96         9-4         1992-93           1963-64         9-5           8.         2010-11         8-10           2007-08         8-7         2004-05			
2011-12         14-5           3.         2009-10         13-4           4.         1997-98         9-7           1995-96         9-4           1992-93         9-6           1963-64         9-5           8.         2010-11         8-10           2007-08         8-7	PI.	Year	Record
3.         2009-10         13-4           4.         1997-98         9-7           1995-96         9-4           1992-93         9-6           1963-64         9-5           8.         2010-11         8-10           2007-08         8-7	1.	2012-13	14-5
4. 1997-98 9-7 1995-96 9-4 1992-93 9-6 1963-64 9-5 8. 2010-11 8-10 2007-08 8-7		2011-12	14-5
1995-96         9-4           1992-93         9-6           1963-64         9-5           8.         2010-11         8-10           2007-08         8-7	3.	2009-10	13-4
1992-93 9-6 1963-64 9-5 8. 2010-11 8-10 2007-08 8-7	4.	1997-98	9-7
1963-64 9-5 8. 2010-11 8-10 2007-08 8-7		1995-96	9-4
8. 2010-11 8-10 2007-08 8-7		1992-93	9-6
2007-08 8-7		1963-64	9-5
	8.	2010-11	8-10
2004-05 8-6		2007-08	8-7
		2004-05	8-6

### ASSOCIATED RRESS POLL (MONDAY, MARCH 19, 2013)

Rk	School	Rec.	Points	LW
1.	Gonzaga Bulldogs (45)	31-2	1604	1
2.	Louisville Cardinals (20)	29-5	1579	4
3.	Kansas Jayhawks	29-5	1459	7
4.	Indiana Hoosiers	27-6	1410	3
5.	Miami-Florida Hurricanes	27-6	1353	9
6.	Duke Blue Devils	27-5	1297	2
7.	Ohio State Buckeyes	26-7	1243	10
8.	Georgetown Hoyas	25-6	1204	5
9.	Michigan State Spartans	25-8	1038	8
10.	New Mexico Lobos	29-5	989	15
	Michigan Wolverines	26-7	989	6
12.	Kansas State Wildcats	27-7	903	11
13.	Saint Louis Billikens	27-6	810	16
14.	Florida Gators	26-7	768	13
15.	Marquette Golden Eagles	23-8	646	12
16.	Syracuse Orange	26-9	626	19
17.	Oklahoma State Cowboys	24-8	595	14
18.	Wisconsin Badgers	23-11	528	22
19.	Memphis Tigers	30-4	424	20
20.	Pittsburgh Panthers	24-8	293	17
21.	Arizona Wildcats	25-7	259	18
22.	Creighton Bluejays	27-7	215	23
23.	Notre Dame Fighting Irish	25-9	198	24
24.	UCLA Bruins	25-9	189	21
25.	Oregon Ducks	26-8	172	NR
		-		

Others receiving votes: Virginia Commonwealth 63, North Carolina 51, UNLV 38, Butler 17, Florida State 14, Ole Mmiss 13, Belmont 11, Saint Mary's 11, Colorado State 10, Wichita State 5, Montana 1.

### USA TODAY CDACHES POUL (FINAL)

RkSchoolRec.PointsL1.Louisville Cardinals (31)35-57752.Michigan Wolverines31-87443.Syracuse Orange30-106964.Wichita State Shockers30-96435.P.L. PL,
2.Michigan Wolverines31-87443.Syracuse Orange30-106964.Wichita State Shockers30-96431
3.         Syracuse Orange         30-10         696           4.         Wichita State Shockers         30-9         643         1
4. Wichita State Shockers 30-9 643
5. Duke Blue Devils 30-6 607
6. Ohio State Buckeyes 29-8 594
7. Indiana Hoosiers 29-7 568
8. Kansas Jayhawks 31-6 533
9. Florida Gators 29-8 530
10. Miami-Florida Hurricanes 29-7 487
11. Marquette Golden Eagles 26-9 475
12. Gonzaga Bulldogs 32-3 444
13. Michigan State Spartans 27-9 440
14. Arizona Wildcats 27-8 359
15. Oregon Ducks 28-9 320
16. Saint Louis Billikens 28-7 265
17. Georgetown Hoyas 25-7 253
18. Memphis Tigers 31-5 185
19. New Mexico Lobos 29-6 165
20. Kansas State Wildcats 27-8 147
21. Creighton Bluejays 28-8 134
22. Wisconsin Badgers 23-12 101
23. Virginia Commonwealth Rams 27-9 99
24. La Salle Explorers 24-10 97
25. Florida Gulf Coast Eagles 26-11 91

Others receiving votes: Butler (27-9) 76, Oklahoma State (24-9) 63, Ole Miss (27-9) 27, North Carolina (25-11) 26, Baylor (23-14) 23, California (21-12) 23, Iowa State (23-12) 16, Saint Marys (28-7) 15, Illinois (23-13) 13, Colorado State (26-9) 11, Pittsburgh (24-9) 8, Temple (24-10) 8, Iowa (25-13) 7, UCLA (25-10) 3, Belmont (26-7) 1, Minnesota (21-13) 1, Notre Dame (25-10) 1, Weber State (30-7) 1.

1977-78	8-3
1972-73	8-5

The Lobos went 9-4 on the road this season after going 8-3 last season.

With UNM winning the conference title, it continued a streak for the Mountain West in that the team with the best road record has won the title every year except the first season in 2000.

The 5-3 mark is the fifth time in the last six seasons the UNM has been at least .500 on the road in conference play (the team went 3-5 in 2010-11). The only other New Mexico team with a winning road record? That very first Mountain West season of 1999-2000, under Fran Fraschilla.

Now, while you can win some road games in a season, consistency is doing it year after year. In terms of the most road wins in back-to-back years, Alford's charges take the cake.

UNM now has 17 road wins in the last two years, besting the previous record of 16 set by the 2008-09/2009-10 Lobos and the 2009-10/2010-11 Lobos. Ironically, the fourth and fifth place marks are 14 road wins in back-to-back seasons, and those all have occurred under Alford as well.

UNM's 14 wins away from home were the second most in the NCAA this year entering the postseason tournaments, behind only Gonzaga's 16.

# CUTTING DOWN NETS, IT'S WHAT WE DO

The team's theme this year is "Drive for Five" UNM now has won conference titles in 2005, 2009, 2010, 2012, and 2013, with 2012 and 2013 representing two titles. The win over Wyoming March 2 gave UNM four regular season titles in the last five years, and the only other team in the Mountain West to turn that trick was BYU. No team has ever won five of six.

# ALONG WITH THE NATIONAL ATTENTION...

Lobo basketball was featured in Sports Illustrated for three straight weeks in March. Kendall Williams was in two weeks ago for his performance against Colorado State, the same issue that Hugh Greenwood was featured on the collage cover for the March Madness two weeks early preview. The next week, Steve Alford was featured in a spread on the greatest players in NCAA Tournament history. This following week UNM was mentioned as a darkhorse Final Four team.

# THIS IS PRETTY GOOD COMPANY TO KEEP

With four conference titles in the last five years, UNM joined some elite company. The only teams in Division I that have won four titles in the last five years are Kansas (nine in nine for the Jayhawks), who has won the last five Big 12 titles and Gonzaga, which has won four of the last five West Coast Conference titles. Ohio State and Michigan State each had a chance to join this list, but Indiana came through with a win at Michigan, giving the Hoosiers the outright Big Ten title.

# LOBOS VS. THE NATIONALLY RANKED

The Lobos are 16-7 all-time under Steve Alford in the last six years against nationally-ranked teams, including a 4-1 mark this season as UNM beat No. 21 Connecticut 66-60 in the Paradise Jam championship game, No. 8 Cincinnati 55-54 on the road, No. 19 UNLV 65-60, and No. 21 Colorado State 91-82 on the road. UNM lost to No. 25 (Coaches Poll) San Diego State 55-34. The Lobos have actually won eight of their last 10 against nationally ranked teams. UNM is 41-52 at home against nationally-ranked teams, 16-55 on the road, and 9-12 on neutral floors, going 66-119 all-time against nationally ranked teams.

The Lobos in the last six years are 3-3 against top 10 teams. In 2010-11, UNM went 0-2 against San Diego State (No. 9 and No. 6), and 2-1 against BYU, beating the Cougars when they were ranked No. 9 and No. 3, and losing when they were ranked No. 8, losing 87-76 in the Mountain West Tournament semifinals. UNM this year defeated Cincinnati 55-54 when Cincy was ranked No. 8.

When UNM lost to San Diego State earlier this year, the Aztecs were No. 25 in the Coaches Poll, but unranked in the AP Poll, an important distinction. The Lobos have won six consecutive regular season games (not counting conference or postseason tournament games) against the AP Top 25. That streak is now the longest current streak in the nation, as Indiana, who was leading with seven straight, lost to No. 14 Ohio State.

# FOLLOW·UPS

New Mexico went 5-0 this season when following a loss. Over the last two seasons, UNM is 9-2 following a loss. The Lobos have no back-to-back losses this year, and of teams in the Top 25, the only other teams without any back-to-back losses are Indiana, Gonzaga, Florida, Duke, and Marquette.

# Top 10 Baby...

The Lobos went 29-6, a winning percentage this year of .829, and that winning percentage ended up as the seventh-best winning percentage in the NCAA. The 29 wins tied for the 10th-most in the NCAA.

# FANS FLOCKED TO THE PIT ONCE AGAIN

The University of New Mexico has finished in the national top 25 in attendance for each of the 46 seasons that The Pit has been around, and 2012-13 was no different. The Lobos finished the season averaging 15,021 for the season as UNM sold out the final three games.

With the current capacity of The Pit at 15,411, the Lobos played to 97.5% capacity this season. The average attendance of 15,021 was the best attendance since the 2002-03 season, which saw UNM average 15,168 for 17 games. The capacity of The Pit that season was 18,018.

The Lobos had six complete sellouts for the year, including the final three games. Also, the Lobos had 12 consecutive lower bowl sellouts to end the season, and over the final 12 games, UNM played to a capacity of

2012 <del>:</del> 13 mW A		IER	ENCE TEAMS
First Team	Class		
Kendall Williams	Jr	G	New Mexico
Anthony Bennett	Fr	F	UNLV
Jamaal Franklin	Jr	G	San Diego State
Colton Iverson	Sr	C	Colorado State
Michael Lyons	Sr	G	Air Force
Second Team	Class	Pos.	Institution
Alex Kirk	So	C	New Mexico
Anthony Drmic	So	Ğ	Boise State
Dorian Green	Sr	Ğ	Colorado State
Derrick Marks	So	Ğ	Boise State
Anthony Marshall	Sr	Ğ	UNLV
	0.	Ũ	0.121
Third Team	Class	Pos.	Institution
Tony Snell	Jr	G	New Mexico
Deonte Burton	Jr	G	Nevada
Pierce Hornung	Sr	F	Colorado State
Chase Tapley	Sr	G	San Diego State
Leonard Washington	Sr	F	Wyoming
	~		
All Defense	Class	Pos.	Institution
Alex Kirk	So	ç	New Mexico
Khem Birch	So	F	UNLV Calanada Stata
Pierce Hornung	Sr	F	Colorado State
Anthony Marshall	Sr	G	UNLV
Leonard Washington	Sr	F	Wyoming
Hon	orable N	/lentic	on
Hugh Greenwood (L			
Wes Eikmeier (CSU), Ty			
	m Birch		
	yer of th		
Kendall \			
	<u>omer of</u>		
	lverson,		
	nman of		
Anthony			
<u>Defensiv</u> Khem	<i>ie Player</i> Birch, Sc		
	Man of t		
	ejarano,		
	ach of th		
	Alford, N		
		ew w	
		ew w	
MEWIMEKIGO IN	THEM	ATIO	MALRANKINGS
		ATIO	MALRANKINGS
Preseason RV (	<mark>тне</mark> АрЦ 9 pts)	ATIO	RV (10 pts)
Preseason RV ( Nov. 12 RV (	<b>7 HE</b> AP U 9 pts) 7 pts)	97/0 5A	RV (10 pts) RV (11 pts)
<b>1111111111111111111111111111111111111</b>	<b>7 pts</b> ) 7 pts) 11 pts)	<b>97/0</b> 5A	<b>IDDL/RAIIKIIIG5</b> FODAY/COACHES RV (10 pts) RV (11 pts) RV (16 pts)
Image: Nov. 12         RV (           Nov. 12         RV (           Nov. 19         RV (           Nov. 26         25 (1)	<b>AP U</b> 9 pts) 7 pts) 11 pts) 41 pts)	<b>9710</b> 54 -	TODAY/CDACHES RV (10 pts) RV (11 pts) RV (16 pts) 23 (68 pts)
Image: Nov. 12         RV (           Nov. 12         RV (           Nov. 19         RV (           Nov. 26         25 (1           Dec. 3         18 (4	7 pts) 7 pts) 11 pts) 41 pts) 02 pts)	ATIO SA T	TODAY/CDACHES RV (10 pts) RV (11 pts) RV (16 pts) 23 (68 pts) 20 (182 pts)
Preseason RV ( Nov. 12 RV ( Nov. 19 RV ( Nov. 26 25 (1 Dec. 3 18 (4 Dec. 10 17 (5	7 pts) 7 pts) 11 pts) 41 pts) 02 pts) 12 pts)	ATIO SA T	TODAY/CDACHES RV (10 pts) RV (11 pts) RV (16 pts) 23 (68 pts)
Preseason RV ( Nov. 12 RV ( Nov. 19 RV ( Nov. 26 25 (1 Dec. 3 18 (4 Dec. 10 17 (5	7 pts) 7 pts) 11 pts) 41 pts) 02 pts) 12 pts)	ATIO SA T	TODAY/CDACHES RV (10 pts) RV (11 pts) RV (16 pts) 23 (68 pts) 20 (182 pts)
Preseason         RV (           Nov. 12         RV (           Nov. 26         25 (1)           Dec. 3         18 (4)           Dec. 10         17 (5)           Dec. 24         RV (           Dec. 31         20 (3)	<b>7773</b> <b>AP</b> <b>1</b> <b>9</b> pts) <b>7</b> pts) <b>11</b> pts) <b>41</b> pts) <b>02</b> pts) <b>12</b> pts) <b>12</b> pts) <b>56</b> pts) <b>82</b> pts)	<b>ATIO</b> SA <sup>-</sup>	<b>FDDAY/CDACHES</b> RV (10 pts) RV (11 pts) RV (16 pts) 23 (68 pts) 20 (182 pts) 20 (207 pts)
Preseason         RV (           Nov. 12         RV (           Nov. 26         25 (1)           Dec. 3         18 (4)           Dec. 10         17 (5)           Dec. 24         RV (           Dec. 31         20 (3)	<b>7773</b> <b>AP</b> <b>1</b> <b>9</b> pts) <b>7</b> pts) <b>11</b> pts) <b>41</b> pts) <b>02</b> pts) <b>12</b> pts) <b>12</b> pts) <b>56</b> pts) <b>82</b> pts)	<b>ATIO</b> SA <sup>-</sup>	RV (10 pts) RV (10 pts) RV (11 pts) RV (16 pts) 23 (68 pts) 20 (182 pts) 20 (207 pts) RV (62 pts) 23 (109 pts)
Preseason         RV (           Nov. 12         RV (           Nov. 12         RV (           Dec. 3         18 (4           Dec. 10         17 (5           Dec. 24         RV (           Dec. 31         20 (3           Jan. 7         25 (1	<b>11/12 (1)</b> 9 pts) 9 pts) 11 pts) 11 pts) 02 pts) 12 pts) 56 pts) 82 pts) 02 pts)	<b>ATIO</b> SA <sup>-</sup>	<b>RV</b> (10 pts) RV (11 pts) RV (11 pts) RV (16 pts) 23 (68 pts) 20 (182 pts) 20 (182 pts) 20 (207 pts) RV (62 pts) 23 (109 pts) RV (48 pts)
Image: Nov. 12         RV (           Nov. 12         RV (           Nov. 19         RV (           Nov. 26         25 (1           Dec. 3         18 (4           Dec. 10         17 (5           Dec. 24         RV (           Dec. 31         20 (3)           Jan. 7         25 (1)	<b>7</b> pts) 7 pts) 11 pts) 11 pts) 02 pts) 02 pts) 56 pts) 02 pts) 02 pts) 68 pts)	<b>ATIO</b> SA <sup>-</sup>	RV (10 pts) RV (10 pts) RV (11 pts) RV (16 pts) 23 (68 pts) 20 (182 pts) 20 (207 pts) RV (62 pts) 23 (109 pts) RV (48 pts) 21 (147 pts)
Image: Normal State         Normal State           Preseason         RV (           Nov. 12         RV (           Nov. 19         RV (           Nov. 26         25 (1           Dec. 3         18 (4           Dec. 10         17 (5           Dec. 24         RV (           Dec. 31         20 (3)           Jan. 7         25 (1)           Jan. 14         19 (3)           Jan. 21         15 (6)	<b>11.13</b> <b>AP U</b> 9 pts) 7 pts) 11 pts) 41 pts) 41 pts) 02 pts) 12 pts) 56 pts) 56 pts) 02 pts) 68 pts) 59 pts)	<b>ATIO</b> SA <sup>-</sup>	<b>RV (10 pts)</b> <b>RV (10 pts)</b> <b>RV (11 pts)</b> <b>RV (16 pts)</b> <b>23 (68 pts)</b> <b>20 (182 pts)</b> <b>20 (207 pts)</b> <b>RV (62 pts)</b> <b>23 (109 pts)</b> <b>RV (68 pts)</b> <b>21 (147 pts)</b> <b>17 (304 pts)</b>
Preseason         RV (           Nov. 12         RV (           Nov. 19         RV (           Nov. 26         25 (1)           Dec. 3         18 (4)           Dec. 10         17 (5)           Dec. 31         20 (3)           Jan. 7         25 (1)           Jan. 14         19 (3)           Jan. 21         15 (6)           Jan. 28         20 (3)	<b>11.75</b> <b>11.75</b> <b>11.75</b> <b>11.75</b> <b>11.75</b> <b>11.75</b> <b>12.75</b> <b>12.75</b> <b>12.75</b> <b>12.75</b> <b>12.75</b> <b>12.75</b> <b>12.75</b> <b>13.75</b> <b>13.75</b> <b>13.75</b> <b>13.75</b> <b>13.75</b> <b>13.75</b> <b>13.75</b> <b>13.75</b> <b>13.75</b> <b>13.75</b> <b>13.75</b> <b>13.75</b> <b>13.75</b> <b>13.75</b> <b>13.75</b> <b>13.75</b> <b>13.75</b> <b>14.75</b> <b>14.75</b> <b>15.75</b> <b>15.75</b> <b>15.75</b> <b>17.75</b> <b>17.75</b> <b>17.75</b> <b>17.75</b> <b>17.75</b> <b>17.75</b> <b>17.75</b> <b>17.75</b> <b>17.75</b> <b>17.75</b> <b>17.75</b> <b>17.75</b> <b>17.75</b> <b>17.75</b> <b>17.75</b> <b>17.75</b> <b>17.75</b> <b>17.75</b> <b>17.75</b> <b>17.75</b> <b>17.75</b> <b>17.75</b> <b>17.75</b> <b>17.75</b> <b>17.75</b> <b>17.75</b> <b>17.75</b> <b>17.75</b> <b>17.75</b> <b>17.75</b> <b>17.75</b> <b>17.75</b> <b>17.75</b> <b>17.75</b> <b>17.75</b> <b>17.75</b> <b>17.75</b> <b>17.75</b> <b>17.75</b> <b>17.75</b> <b>17.75</b> <b>17.75</b> <b>17.75</b> <b>17.75</b> <b>17.75</b> <b>17.75</b> <b>17.75</b> <b>17.75</b> <b>17.75</b> <b>17.75</b> <b>17.75</b> <b>17.75</b> <b>17.75</b> <b>17.75</b> <b>17.75</b> <b>17.75</b> <b>17.75</b> <b>17.75</b> <b>17.75</b> <b>17.75</b> <b>17.75</b> <b>17.75</b> <b>17.75</b> <b>17.75</b> <b>17.75</b> <b>17.75</b> <b>17.75</b> <b>17.75</b> <b>17.75</b> <b>17.75</b> <b>17.75</b> <b>17.75</b> <b>17.75</b> <b>17.75</b> <b>17.75</b> <b>17.75</b> <b>17.75</b> <b>17.75</b> <b>17.75</b> <b>17.75</b> <b>17.75</b> <b>17.75</b> <b>17.75</b> <b>17.75</b> <b>17.75</b> <b>17.75</b> <b>17.75</b> <b>17.75</b> <b>17.75</b> <b>17.75</b> <b>17.75</b> <b>17.75</b> <b>17.75</b> <b>17.75</b> <b>17.75</b> <b>17.75</b> <b>17.75</b> <b>17.75</b> <b>17.75</b> <b>17.75</b> <b>17.75</b> <b>17.75</b> <b>17.75</b> <b>17.75</b> <b>17.75</b> <b>17.75</b> <b>17.75</b> <b>17.75</b> <b>17.75</b> <b>17.75</b> <b>17.75</b> <b>17.75</b> <b>17.75</b> <b>17.75</b> <b>17.75</b> <b>17.75</b> <b>17.75</b> <b>17.75</b> <b>17.75</b> <b>17.75</b> <b>17.75</b> <b>17.75</b> <b>17.75</b> <b>17.75</b> <b>17.75</b> <b>17.75</b> <b>17.75</b> <b>17.75</b> <b>17.75</b> <b>17.75</b> <b>17.75</b> <b>17.75</b> <b>17.75</b> <b>17.75</b> <b>17.75</b> <b>17.75</b> <b>17.75</b> <b>17.75</b> <b>17.75</b> <b>17.75</b> <b>17.75</b> <b>17.75</b> <b>17.75</b> <b>17.75</b> <b>17.75</b> <b>17.75</b> <b>17.75</b> <b>17.75</b> <b>17.75</b> <b>17.75</b> <b>17.75</b> <b>17.75</b> <b>17.75</b> <b>17.75</b> <b>17.75</b> <b>17.75</b> <b>17.75</b> <b>17.75</b> <b>17.75</b> <b>17.75</b> <b>17.75</b> <b>17.75</b> <b>17.75</b> <b>17.75</b> <b>17.75</b> <b>17.75</b> <b>17.75</b> <b>17.75</b> <b>17.75</b> <b>17.75</b> <b>17.75</b> <b>17.75</b> <b>17.75</b> <b>17.75</b> <b>17.75</b> <b>17.75</b> <b>17.75</b> <b>17.75</b> <b>17.75</b> <b>17.75</b> <b>17.75</b> <b>17.75</b> <b>17.75</b> <b>17.75</b> <b>17.75</b> <b>17.75</b> <b>17.75</b> <b>17.75</b> <b>17.75</b> <b>17.75</b> <b>17.75</b> <b>17.75</b> <b>17.75</b> <b>17.75</b> <b>17.75</b> <b>17.75</b> <b>17.75</b> <b>17.75</b> <b>17.75</b> <b>17.75</b> <b>17.75</b> <b>17.75</b> <b>17.75</b> <b>17.75</b> <b>17.75</b> <b>17.75</b> <b>17.75</b> <b>17.75</b> <b>17.75</b> <b>17.75</b> <b>17.75</b> <b>17.75</b> <b>17.75</b> <b>17.75</b> <b>17.75</b> <b>17.75</b> <b>17.75</b> <b>17.75</b> <b>17.75</b> <b>17.75</b> <b>17.75</b>	<b>ATIO</b> SA <sup>-</sup>	TODAY/COACHES RV (10 pts) RV (11 pts) RV (16 pts) 23 (68 pts) 20 (182 pts) 20 (207 pts) RV (62 pts) 23 (109 pts) RV (62 pts) 23 (109 pts) RV (48 pts) 21 (147 pts) 17 (304 pts) 22 (159 pts)
Preseason         RV (           Nov. 12         RV (           Nov. 12         RV (           Dec. 3         18 (4           Dec. 10         17 (5           Dec. 31         20 (3           Jan. 7         25 (1           Jan. 21         15 (6           Jan. 28         20 (3           Feb. 4         15 (6	9 pts) 7 pts) 7 pts) 11 pts) 41 pts) 02 pts) 12 pts) 66 pts) 82 pts) 02 pts) 68 pts) 59 pts) 33 pts) 60 pts)	<b>ATIO</b> SA <sup>-</sup>	RV (10 pts) RV (11 pts) RV (11 pts) RV (16 pts) 23 (68 pts) 20 (182 pts) 20 (207 pts) RV (62 pts) 23 (109 pts) RV (48 pts) 21 (147 pts) 17 (304 pts) 22 (159 pts) 16 (295 pts)
Preseason         RV (           Nov. 12         RV (           Nov. 12         RV (           Dec. 3         18 (4           Dec. 10         17 (5           Dec. 24         RV (           Dec. 31         20 (3           Jan. 7         25 (1           Jan. 14         19 (3           Jan. 21         15 (6           Jan. 28         20 (3           Feb. 4         15 (6           Feb. 11         19 (4	<b>7</b> (1) <b>4 P 1</b> <b>9</b> pts) <b>7</b> pts) <b>11</b> pts) <b>41</b> pts) <b>02</b> pts) <b>41</b> pts) <b>02</b> pts) <b>50</b> pts) <b>33</b> pts) <b>60</b> pts) <b>33</b> pts)	<b>ATIO</b> SA <sup>-</sup>	RV (10 pts) RV (11 pts) RV (11 pts) RV (11 pts) RV (16 pts) 23 (68 pts) 20 (182 pts) 20 (207 pts) RV (62 pts) 23 (109 pts) RV (48 pts) 21 (147 pts) 17 (304 pts) 22 (159 pts) 16 (295 pts) 18 (203 pts)
Preseason         RV (           Nov. 12         RV (           Nov. 12         RV (           Nov. 12         RV (           Dec. 3         18 (4           Dec. 10         17 (5           Dec. 24         RV (           Dec. 31         20 (3           Jan. 21         15 (6           Jan. 28         20 (3           Feb. 4         15 (6           Feb. 11         19 (4	7 pts) 7 pts) 7 pts) 11 pts) 02 pts) 12 pts) 12 pts) 56 pts) 82 pts) 59 pts) 33 pts) 60 pts) 33 pts) 50 pts) 33 pts) 54 pts)	<b>ATIO</b> SA <sup>-</sup>	<b>RV</b> (10 pts) <b>RV</b> (10 pts) <b>RV</b> (11 pts) <b>RV</b> (16 pts) 23 (68 pts) 20 (182 pts) 20 (182 pts) 20 (207 pts) <b>RV</b> (62 pts) 23 (109 pts) <b>RV</b> (48 pts) 21 (147 pts) 17 (304 pts) 12 (159 pts) 16 (295 pts) 16 (295 pts) 16 (299 pts)
Image: Nov. 12         RV (i           Nov. 12         RV (i           Nov. 19         RV (i           Nov. 26         25 (1           Dec. 3         18 (4           Dec. 10         17 (5           Dec. 31         20 (3           Jan. 7         25 (1           Jan. 14         19 (3           Jan. 21         15 (6           Feb. 4         15 (6           Feb. 18         16 (6           Feb. 18         16 (6           Feb. 25         14 (7	<b>177.6</b> <b>17 1</b> <b>19 pts</b> ) <b>7 pts</b> ) <b>11 pts</b> ) <b>11 pts</b> ) <b>12 pts</b> ) <b>12 pts</b> ) <b>12 pts</b> ) <b>13 pts</b> ) <b>13 pts</b> ) <b>14 pts</b> ) <b>15 4 pts</b> ) <b>15 4 pts</b> )	<b>ATIO</b> SA <sup>-</sup>	RV (10 pts) RV (10 pts) RV (16 pts) 23 (68 pts) 20 (182 pts) 20 (207 pts) RV (62 pts) 23 (109 pts) RV (62 pts) 23 (109 pts) RV (64 pts) 21 (147 pts) 17 (304 pts) 22 (159 pts) 16 (295 pts) 16 (299 pts) 14 (369 pts)
Preseason         RV (           Nov. 12         RV (           Nov. 12         RV (           Nov. 19         RV (           Dec. 3         18 (4           Dec. 10         17 (5           Dec. 31         20 (3           Jan. 7         25 (1           Jan. 14         19 (3           Jan. 21         15 (6           Feb. 4         15 (6           Feb. 11         19 (4           Feb. 18         16 (6           Feb. 18         16 (2           March 4         12 (9	<b>17</b> , 7 pts) <b>17</b> pts) <b>11</b> pts) <b>11</b> pts) <b>12</b> pts) <b>12</b> pts) <b>12</b> pts) <b>12</b> pts) <b>12</b> pts) <b>12</b> pts) <b>12</b> pts) <b>12</b> pts) <b>13</b> pts) <b>13</b> pts) <b>14</b> pts) <b>15</b> pts) <b>15</b> pts) <b>15</b> pts) <b>16</b> pts) <b>17</b> pts) <b>17</b> pts) <b>18</b> pts) <b>19</b> pts] <b>19</b> pts	<b>ATIO</b> SA <sup>-</sup>	RV (10 pts) RV (10 pts) RV (11 pts) RV (16 pts) 23 (68 pts) 20 (182 pts) 20 (182 pts) 20 (207 pts) RV (62 pts) 23 (109 pts) RV (48 pts) 21 (147 pts) 17 (304 pts) 22 (159 pts) 16 (295 pts) 18 (203 pts) 16 (299 pts) 14 (369 pts) 11 (453 pts)
Preseason         RV (           Nov. 12         RV (           Nov. 12         RV (           Nov. 26         25 (1           Dec. 3         18 (4           Dec. 10         17 (5           Dec. 31         20 (3           Jan. 7         25 (1           Jan. 21         15 (6           Feb. 4         15 (6           Feb. 11         19 (4           Feb. 18         16 (6           Feb. 25         14 (7           March 11         15 (7	Image         Image           9 pts)         7 pts)           11 pts)         02 pts)           11 pts)         02 pts)           12 pts)         56 pts)           56 pts)         32 pts)           02 pts)         68 pts)           59 pts)         33 pts)           33 pts)         54 pts)           50 pts)         350 pts)           350 pts)         71 pts)	9110 54 -	RV (10 pts) RV (10 pts) RV (11 pts) RV (16 pts) 23 (68 pts) 20 (182 pts) 20 (207 pts) RV (62 pts) 23 (109 pts) RV (62 pts) 23 (109 pts) RV (48 pts) 21 (147 pts) 17 (304 pts) 22 (159 pts) 16 (295 pts) 18 (203 pts) 16 (299 pts) 14 (369 pts) 11 (453 pts) 14 (345 pts)
Preseason         RV (           Nov. 12         RV (           Nov. 12         RV (           Nov. 26         25 (1           Dec. 3         18 (4           Dec. 10         17 (5           Dec. 24         RV (           Dec. 31         20 (3           Jan. 7         25 (1           Jan. 28         20 (3           Feb. 4         15 (6           Feb. 11         19 (4           Feb. 18         16 (6           Feb. 25         14 (7           March 4         12 (9           March 11         15 (7           March 11         15 (7	<b>17</b> , 7 pts) <b>17</b> pts) <b>11</b> pts) <b>11</b> pts) <b>12</b> pts) <b>12</b> pts) <b>12</b> pts) <b>12</b> pts) <b>12</b> pts) <b>12</b> pts) <b>12</b> pts) <b>12</b> pts) <b>13</b> pts) <b>13</b> pts) <b>14</b> pts) <b>15</b> pts) <b>15</b> pts) <b>15</b> pts) <b>16</b> pts) <b>17</b> pts) <b>17</b> pts) <b>18</b> pts) <b>19</b> pts] <b>19</b> pts	9110 54 -	RV (10 pts) RV (10 pts) RV (11 pts) RV (16 pts) 23 (68 pts) 20 (182 pts) 20 (182 pts) 20 (207 pts) RV (62 pts) 23 (109 pts) RV (48 pts) 21 (147 pts) 17 (304 pts) 22 (159 pts) 16 (295 pts) 18 (203 pts) 16 (299 pts) 14 (369 pts) 11 (453 pts)
Preseason         RV (           Nov. 12         RV (           Nov. 12         RV (           Nov. 26         25 (1           Dec. 3         18 (4           Dec. 10         17 (5           Dec. 31         20 (3           Jan. 7         25 (1           Jan. 14         19 (3           Jan. 21         15 (6           Feb. 4         15 (6           Feb. 18         16 (6           Feb. 18         16 (6           Feb. 25         14 (7           March 4         12 (9           March 11         15 (7	Image         Image           9 pts)         7 pts)           11 pts)         02 pts)           11 pts)         02 pts)           12 pts)         56 pts)           56 pts)         32 pts)           02 pts)         68 pts)           59 pts)         33 pts)           33 pts)         54 pts)           50 pts)         350 pts)           350 pts)         71 pts)	9110 54 -	RV (10 pts) RV (10 pts) RV (11 pts) RV (16 pts) 23 (68 pts) 20 (182 pts) 20 (207 pts) RV (62 pts) 23 (109 pts) RV (62 pts) 23 (109 pts) RV (48 pts) 21 (147 pts) 17 (304 pts) 22 (159 pts) 16 (295 pts) 18 (203 pts) 16 (299 pts) 14 (369 pts) 11 (453 pts) 14 (345 pts)
Preseason         RV (           Nov. 12         RV (           Nov. 12         RV (           Nov. 13         RV (           Dec. 3         18 (4           Dec. 10         17 (5           Dec. 24         RV (           Dec. 31         20 (3           Jan. 7         25 (1           Jan. 21         15 (6           Feb. 4         15 (6           Feb. 11         19 (4           Feb. 18         16 (6           Feb. 25         14 (7           March 4         12 (9)           March 11         15 (7           March 13         T-10 (9)	Image         Image           9 pts)         7 pts)           11 pts)         02 pts)           11 pts)         02 pts)           12 pts)         56 pts)           56 pts)         32 pts)           02 pts)         68 pts)           59 pts)         33 pts)           33 pts)         54 pts)           50 pts)         350 pts)           350 pts)         71 pts)	9110 54 -	RV (10 pts) RV (10 pts) RV (11 pts) RV (16 pts) 23 (68 pts) 20 (182 pts) 20 (207 pts) RV (62 pts) 23 (109 pts) RV (62 pts) 23 (109 pts) RV (48 pts) 21 (147 pts) 17 (304 pts) 22 (159 pts) 16 (295 pts) 18 (203 pts) 16 (299 pts) 14 (369 pts) 11 (453 pts) 14 (345 pts)
Preseason         RV (           Nov. 12         RV (           Nov. 19         RV (           Nov. 26         25 (1           Dec. 3         18 (4           Dec. 10         17 (5           Dec. 31         20 (3           Jan. 7         25 (1           Jan. 14         19 (3           Jan. 28         20 (3           Feb. 4         15 (6           Feb. 11         19 (4           Feb. 18         16 (6           Feb. 18         16 (7           March 4         12 (9)           March 11         15 (7           March 13         T-10 (9)           Final         10 (11)	9 pts)           7 pts)           11 pts)           11 pts)           12 pts)           56 pts)           82 pts)           92 pts)           93 pts)           956 pts)           93 pts)           94 pts)           95 pts)           95 pts)           93 pts)           94 pts)           95 pts)           95 pts)           96 pts)           97 pts)           98 pts)           989 pts)	9 <b>11</b> 0 5 A <sup>-</sup>	RV (10 pts) RV (10 pts) RV (11 pts) RV (16 pts) 23 (68 pts) 20 (182 pts) 20 (207 pts) RV (62 pts) 23 (109 pts) RV (48 pts) 21 (147 pts) 17 (304 pts) 22 (159 pts) 16 (295 pts) 16 (295 pts) 16 (299 pts) 14 (369 pts) 11 (453 pts) 10 (465 pts)
Preseason         RV (           Nov. 12         RV (           Nov. 12         RV (           Nov. 13         RV (           Dec. 3         18 (4           Dec. 10         17 (5           Dec. 24         RV (           Dec. 31         20 (3           Jan. 7         25 (1           Jan. 21         15 (6           Feb. 4         15 (6           Feb. 11         19 (4           Feb. 18         16 (6           Feb. 25         14 (7           March 4         12 (9)           March 11         15 (7           March 13         T-10 (9)	9 pts)           7 pts)           11 pts)           11 pts)           12 pts)           56 pts)           82 pts)           92 pts)           93 pts)           956 pts)           93 pts)           94 pts)           95 pts)           95 pts)           93 pts)           94 pts)           95 pts)           95 pts)           96 pts)           97 pts)           98 pts)           989 pts)	9 <b>11</b> 0 5 A <sup>-</sup>	RV (10 pts) RV (10 pts) RV (11 pts) RV (16 pts) 23 (68 pts) 20 (182 pts) 20 (207 pts) RV (62 pts) 23 (109 pts) RV (48 pts) 21 (147 pts) 17 (304 pts) 22 (159 pts) 16 (295 pts) 16 (295 pts) 16 (299 pts) 14 (369 pts) 11 (453 pts) 10 (465 pts)
Preseason         RV (           Nov. 12         RV (           Nov. 19         RV (           Nov. 26         25 (1           Dec. 3         18 (4           Dec. 10         17 (5           Dec. 31         20 (3           Jan. 7         25 (1           Jan. 14         19 (3           Jan. 28         20 (3           Feb. 4         15 (6           Feb. 11         19 (4           Feb. 18         16 (6           Feb. 18         16 (7           March 4         12 (9)           March 11         15 (7           March 13         T-10 (9)           Final         10 (11)	9 pts)           7 pts)           11 pts)           11 pts)           12 pts)           56 pts)           82 pts)           92 pts)           93 pts)           956 pts)           93 pts)           94 pts)           95 pts)           95 pts)           93 pts)           94 pts)           95 pts)           95 pts)           96 pts)           97 pts)           98 pts)           989 pts)	9770 5 A -	RV (10 pts) RV (10 pts) RV (16 pts) 23 (68 pts) 20 (182 pts) 20 (207 pts) RV (62 pts) 23 (109 pts) RV (62 pts) 21 (147 pts) 21 (147 pts) 22 (159 pts) 16 (295 pts) 16 (295 pts) 16 (299 pts) 14 (369 pts) 11 (453 pts) 14 (345 pts) 10 (465 pts)
Preseason         RV (           Nov. 12         RV (           Nov. 12         RV (           Nov. 13         RV (           Nov. 26         25 (1           Dec. 3         18 (4           Dec. 10         17 (5           Dec. 31         20 (3           Jan. 7         25 (1           Jan. 14         19 (3           Jan. 21         15 (6           Feb. 4         15 (6           Feb. 18         16 (6           Feb. 18         16 (7           March 11         15 (7           March 11         15 (7           March 13         T-10 (9           Final         10	9 pts)           7 pts)           11 pts)           11 pts)           12 pts)           12 pts)           56 pts)           82 pts)           92 pts)           12 pts)           56 pts)           93 pts)           33 pts)           54 pts)           54 pts)           50 pts)           50 pts)           989 pts)           989 pts           989 pts           989 pts           989 pts           989 pts	BA -	RV (10 pts) RV (10 pts) RV (16 pts) RV (16 pts) 23 (68 pts) 20 (182 pts) 20 (207 pts) RV (62 pts) 23 (109 pts) RV (62 pts) 21 (147 pts) 21 (147 pts) 22 (159 pts) 16 (295 pts) 16 (295 pts) 16 (295 pts) 16 (299 pts) 14 (369 pts) 11 (453 pts) 10 (465 pts)
Preseason         RV (           Nov. 12         RV (           Nov. 12         RV (           Nov. 19         RV (           Nov. 26         25 (1           Dec. 3         18 (4           Dec. 10         17 (5           Dec. 31         20 (3           Jan. 7         25 (1           Jan. 7         25 (1           Jan. 14         19 (3           Jan. 21         15 (6           Feb. 4         15 (6           Feb. 18         16 (6           Feb. 18         16 (6           Feb. 18         16 (7           March 11         15 (7           March 11         15 (7           March 13         T-10 (9           Final         10	9 pts)           7 pts)           11 pts)           11 pts)           12 pts)           56 pts)           22 pts)           02 pts)           12 pts)           56 pts)           93 pts)           94 pts)           95 pts)           95 pts)           93 pts)           60 pts)           95 pts)           95 pts)           96 pts)           97 pts)           98 pts)           98 pts)           989 pts)           989 pts           Class           Jr.	9770 5 A - 5 A - 5 A - 7	RV (10 pts) RV (10 pts) RV (16 pts) 23 (68 pts) 20 (182 pts) 20 (182 pts) 20 (207 pts) RV (62 pts) 23 (109 pts) RV (48 pts) 21 (147 pts) 17 (304 pts) 22 (159 pts) 16 (295 pts) 16 (295 pts) 16 (295 pts) 16 (299 pts) 14 (369 pts) 14 (369 pts) 14 (345 pts) 10 (465 pts) UCCONCENTION New Mexico
Preseason         RV (           Nov. 12         RV (           Nov. 12         RV (           Nov. 19         RV (           Dec. 3         18 (4           Dec. 10         17 (5           Dec. 31         20 (3           Jan. 7         25 (1           Jan. 7         25 (1           Jan. 7         25 (1           Jan. 7         25 (1           Jan. 8         20 (3           Feb. 4         15 (6           Feb. 11         19 (4           Feb. 18         16 (6           Feb. 18         16 (6           Feb. 25         14 (7)           March 11         15 (7)           March 13         T-10 (9)           Final         9           March 11         15 (7)           March 18         T-10 (9)           Final         9           March 18         T-10 (9)           Final         9           March 18         T-10 (9)           Final         9	2 P L 9 pts) 7 pts) 11 pts) 11 pts) 12 pts) 56 pts) 12 pts) 56 pts) 12 pts) 56 pts) 12 pts) 59 pts) 33 pts) 50 pts) 33 pts) 50 pts) 50 pts) 50 pts) 50 pts) 51 pts) 52 pts] 54 pts) 55 pts] 54 pts) 55 pts] 55 pts] 57 pts] 58 pts]	Pos. G	RV (10 pts) RV (10 pts) RV (11 pts) RV (16 pts) 23 (68 pts) 20 (182 pts) 20 (207 pts) RV (62 pts) 23 (109 pts) RV (62 pts) 23 (109 pts) RV (48 pts) 21 (147 pts) 17 (304 pts) 22 (159 pts) 16 (295 pts) 16 (295 pts) 16 (299 pts) 14 (369 pts) 14 (369 pts) 14 (354 pts) 10 (465 pts) 10 (465 pts)
Preseason         RV (           Nov. 12         RV (           Nov. 19         RV (           Nov. 26         25 (1           Dec. 3         18 (4           Dec. 10         17 (5           Dec. 31         20 (3           Jan. 7         25 (1           Jan. 21         15 (6           Jan. 21         15 (6           Feb. 11         19 (4           Feb. 18         16 (6           Feb. 25         14 (7           March 11         15 (7           March 13         T-10 (5           Final         10           Parch 18         T-10 (5           Final         10           Stanal         Franklin           March 18         T-10 (5           Final         10	9 pts)           7 pts)           11 pts)           11 pts)           12 pts)           56 pts)           32 pts)           56 pts)           59 pts)           33 pts)           54 pts)           60 pts)           33 pts)           54 pts)           60 pts)           33 pts)           54 pts)           64 pts)           59 pts)           71 pts)           989 pts           Class           Jr.	9770 5 A - 5 A - 7	RV (10 pts) RV (10 pts) RV (16 pts) 23 (68 pts) 20 (182 pts) 20 (182 pts) 20 (207 pts) RV (62 pts) 23 (109 pts) RV (48 pts) 21 (147 pts) 17 (304 pts) 22 (159 pts) 16 (295 pts) 16 (295 pts) 16 (295 pts) 16 (299 pts) 14 (369 pts) 14 (369 pts) 14 (345 pts) 10 (465 pts) UCCONCENTION New Mexico
Preseason         RV (           Nov. 12         RV (           Nov. 12         RV (           Nov. 19         RV (           Dec. 3         18 (4           Dec. 10         17 (5           Dec. 31         20 (3           Jan. 7         25 (1           Jan. 7         25 (1           Jan. 7         25 (1           Jan. 7         25 (1           Jan. 8         20 (3           Feb. 4         15 (6           Feb. 11         19 (4           Feb. 18         16 (6           Feb. 18         16 (6           Feb. 25         14 (7)           March 11         15 (7)           March 13         T-10 (9)           Final         9           March 11         15 (7)           March 18         T-10 (9)           Final         9           March 18         T-10 (9)           Final         9           March 18         T-10 (9)           Final         9	2 P L 9 pts) 7 pts) 11 pts) 11 pts) 12 pts) 56 pts) 12 pts) 56 pts) 12 pts) 56 pts) 12 pts) 59 pts) 33 pts) 50 pts) 33 pts) 50 pts) 50 pts) 50 pts) 50 pts) 51 pts) 52 pts] 54 pts) 55 pts] 54 pts) 55 pts] 55 pts] 57 pts] 58 pts]	Pos. G	RV (10 pts) RV (10 pts) RV (11 pts) RV (16 pts) 23 (68 pts) 20 (182 pts) 20 (207 pts) RV (62 pts) 23 (109 pts) RV (62 pts) 23 (109 pts) RV (48 pts) 21 (147 pts) 17 (304 pts) 22 (159 pts) 16 (295 pts) 16 (295 pts) 16 (299 pts) 14 (369 pts) 14 (369 pts) 14 (354 pts) 10 (465 pts) 10 (465 pts)
Preseason         RV (           Nov. 12         RV (           Nov. 19         RV (           Nov. 26         25 (1           Dec. 3         18 (4           Dec. 10         17 (5           Dec. 24         RV (           Dec. 31         20 (3           Jan. 7         25 (1           Jan. 21         15 (6           Feb. 11         19 (3           Jan. 21         15 (6           Feb. 13         16 (6           Feb. 14         19 (4           March 4         12 (9           March 13         15 (7           March 14         15 (6           Feb. 25         14 (7           March 4         12 (9           March 13         15 (7           March 14         15 (7           March 18         T-10 (9           Final         16 (10)           Pinal         10 (10)           Name         Kendall Williams           Jamaal Franklin         Mike Moser           DecAndre Burton         10 (10)	AP U 9 pts) 7 pts) 11 pts) 41 pts) 02 pts) 12 pts) 56 pts) 59 pts) 33 pts) 66 pts) 33 pts) 66 pts) 33 pts) 64 pts) 50 pts) 51 pts) 989 pts] 68 pts] 54 pts) 54 pts) 54 pts) 54 pts) 54 pts) 55 pts] 57 pts] 58 pts] 57 pts] 57 pts] 58 pts] 57 pts] 57 pts] 58 pts] 57 pts] 57 pts] 57 pts] 57 pts] 57 pts] 57 pts] 57 pts] 57 pts] 58 pts] 57 pts] 57 pts] 57 pts] 58 pts] 57 pts] 57 pts] 58 pts] 58 pts] 57 pts] 57 pts] 57 pts] 57 pts] 58 pts] 57 pts] 57 pts] 57 pts] 58 pts] 57 pts] 57 pts] 57 pts] 57 pts] 57 pts] 57 pts] 57 pts] 57 pts] 58 pts] 57 pts] 57 pts] 57 pts] 57 pts] 58 pts] 57 pts] 58 pts] 57 pts] 58 pts] 58 pts] 58 pts] 57	Pos. G F	RV (10 pts) RV (10 pts) RV (11 pts) RV (16 pts) 23 (68 pts) 20 (182 pts) 20 (207 pts) RV (62 pts) 23 (109 pts) RV (62 pts) 23 (109 pts) RV (62 pts) 21 (147 pts) 17 (304 pts) 22 (159 pts) 16 (295 pts) 16 (295 pts) 16 (295 pts) 14 (369 pts) 11 (453 pts) 10 (465 pts) 10 (465 pts) INSTITUTION New Mexico San Diego St. UNLV Nevada
Preseason         RV (           Nov. 12         RV (           Nov. 19         RV (           Nov. 26         25 (1           Dec. 3         18 (4           Dec. 10         17 (5           Dec. 31         20 (3           Jan. 7         25 (1           Jan. 21         15 (6           Jan. 21         15 (6           Feb. 11         19 (4           Feb. 18         16 (6           Feb. 25         14 (7           March 11         15 (7           March 13         T-10 (5           Final         10           Parch 18         T-10 (5           Final         10           Stanal         Franklin           March 18         T-10 (5           Final         10	9 pts)           9 pts)           7 pts)           11 pts)           41 pts)           02 pts)           12 pts)           56 pts)           82 pts)           55 pts)           55 pts)           33 pts)           60 pts)           33 pts)           64 pts)           50 pts)           54 pts)           54 pts)           54 pts)           54 pts)           54 pts)           50 pts)           64 pts)           50 pts)           71 pts)           989 pts           Class           Jr.           Jr.           Jr.           Jr.           Jr.	Pos. G F G	RV (10 pts) RV (10 pts) RV (11 pts) RV (16 pts) 23 (68 pts) 20 (182 pts) 20 (207 pts) RV (62 pts) 23 (109 pts) RV (62 pts) 23 (109 pts) RV (48 pts) 21 (147 pts) 17 (304 pts) 22 (159 pts) 16 (299 pts) 14 (369 pts) 14 (369 pts) 14 (345 pts) 10 (465 pts) 0 (465 pts) Institution New Mexico San Diego St. UNLV
Image: Constraint of the second sec	9 pts)           9 pts)           7 pts)           11 pts)           11 pts)           11 pts)           12 pts)           56 pts)           56 pts)           59 pts)           33 pts)           60 pts)           33 pts)           54 pts)           50 pts)           50 pts)           54 pts)           50 pts)           50 pts)           60 pts)           33 pts)           54 pts)           50 pts)           50 pts)           71 pts)           989 pts           Class           Jr.           Jr.           Jr.           Jr.           Sr	Pos. G G G G	RV (10 pts) RV (10 pts) RV (11 pts) RV (16 pts) 23 (68 pts) 20 (182 pts) 20 (207 pts) RV (62 pts) 23 (109 pts) RV (48 pts) 21 (147 pts) 17 (304 pts) 22 (159 pts) 16 (295 pts) 16 (295 pts) 16 (295 pts) 16 (299 pts) 14 (369 pts) 11 (453 pts) 10 (465 pts) 10 (465 pts)
Preseason RV ( Nov. 12 RV ( Nov. 19 RV ( Nov. 26 25 (1 Dec. 3 18 (4 Dec. 10 17 (5 Dec. 24 RV (1 Dec. 31 20 (3 Jan. 7 25 (1 Jan. 14 19 (3 Jan. 7 25 (1 Jan. 14 19 (3 Jan. 28 20 (3 Feb. 4 15 (6 Feb. 11 19 (4 Feb. 18 16 (6 Feb. 11 19 (4 Feb. 18 16 (6 Feb. 12 14 (7 March 4 12 (9 March 11 15 (7 March 18 T-10 (9 Final <b>Name</b> Kendall Williams Jamaal Franklin Mike Moser DeAndre Burton Chase Tapley	AP U 9 pts) 7 pts) 11 pts) 11 pts) 12 pts) 12 pts) 56 pts) 82 pts) 82 pts) 82 pts) 83 pts) 54 pts) 54 pts) 54 pts) 54 pts) 54 pts) 54 pts) 54 pts) 54 pts) 55 pts) 55 pts) 57 pts) 58 pts] 58 pts] 58 pts] 58 pts] 59 pts] 59 pts] 50 pts] 50 pts] 50 pts] 50 pts] 50 pts] 50 pts] 51 pts] 52 pts] 53 pts] 53 pts] 55 pts] 55 pts] 55 pts] 55 pts] 55 pts] 55 pts] 56 pts] 57 pts] 57 pts] 58 pts] 58 pts] 58 pts] 59 pts] 50	Pos. G G G T r of t	RV (10 pts) RV (10 pts) RV (16 pts) RV (16 pts) 23 (68 pts) 20 (207 pts) RV (207 pts) RV (207 pts) RV (48 pts) 21 (147 pts) 17 (304 pts) 22 (159 pts) 16 (295 pts) 16 (295 pts) 16 (299 pts) 14 (369 pts) 11 (453 pts) 10 (465
Preseason RV ( Nov. 12 RV ( Nov. 19 RV ( Nov. 26 25 (1 Dec. 3 18 (4 Dec. 10 17 (5 Dec. 24 RV (1 Dec. 31 20 (3 Jan. 7 25 (1 Jan. 14 19 (3 Jan. 28 20 (3 Feb. 4 15 (6 Feb. 11 19 (4 Feb. 18 16 (6 Feb. 11 19 (4 Feb. 18 16 (6 Feb. 25 14 (7 March 4 12 (9 March 11 15 (7 March 18 T-10 (9 Final <b>2012</b> <b>10</b> <b>10</b> <b>10</b> <b>10</b> <b>10</b> <b>10</b> <b>10</b> <b>11</b> <b>15</b> <b>17</b> <b>10</b> <b>11</b> <b>15</b> <b>17</b> <b>10</b> <b>11</b> <b>15</b> <b>17</b> <b>11</b> <b>15</b> <b>17</b> <b>17</b> <b>17</b> <b>17</b> <b>17</b> <b>17</b> <b>17</b> <b>17</b>	AP U 9 pts) 7 pts) 11 pts) 11 pts) 12 pts) 12 pts) 56 pts) 82 pts) 82 pts) 82 pts) 83 pts) 54 pts) 54 pts) 54 pts) 54 pts) 54 pts) 54 pts) 54 pts) 54 pts) 55 pts) 55 pts) 57 pts) 58 pts] 58 pts] 58 pts] 58 pts] 59 pts] 59 pts] 50 pts] 50 pts] 50 pts] 50 pts] 50 pts] 50 pts] 51 pts] 52 pts] 53 pts] 53 pts] 55 pts] 55 pts] 55 pts] 55 pts] 55 pts] 55 pts] 56 pts] 57 pts] 57 pts] 58 pts] 58 pts] 58 pts] 59 pts] 50	Pos. G G G T r of t	RV (10 pts) RV (10 pts) RV (16 pts) RV (16 pts) 23 (68 pts) 20 (207 pts) RV (207 pts) RV (207 pts) RV (48 pts) 21 (147 pts) 17 (304 pts) 22 (159 pts) 16 (295 pts) 16 (295 pts) 16 (299 pts) 14 (369 pts) 11 (453 pts) 10 (465
Preseason RV ( Nov. 12 RV ( Nov. 12 RV ( Nov. 26 25 (1 Dec. 3 18 (4 Dec. 10 17 (5 Dec. 24 RV (0 Dec. 31 20 (3 Jan. 7 25 (1 Jan. 14 19 (3 Jan. 21 15 (6 Feb. 11 15 (7 March 12 15 (6 Feb. 13 16 (6 Feb. 14 15 (6 Feb. 14 15 (6 Feb. 14 15 (7 March 14 12 (9 March 11 15 (7 March 18 T-10 (9 Final <b>2012</b> <b>1</b> <b>1</b> <b>1</b> <b>1</b> <b>1</b> <b>1</b> <b>1</b> <b>1</b> <b>1</b> <b>1</b>	AP U 9 pts) 7 pts) 11 pts) 11 pts) 12 pts) 56 pts) 82 pts) 82 pts) 82 pts) 82 pts) 83 pts) 59 pts) 33 pts) 50 pts) 33 pts) 50 pts) 50 pts) 71 pts) 989 pts] Class Jr. Jr. Jr. Sr en Playee lin, Jr, G	<b>Pos</b> . G G G S r of t	RV (10 pts) RV (10 pts) RV (16 pts) RV (16 pts) 23 (68 pts) 20 (182 pts) 20 (207 pts) RV (62 pts) 23 (109 pts) RV (48 pts) 21 (147 pts) 17 (304 pts) 22 (159 pts) 16 (295 pts) 16 (295 pts) 16 (295 pts) 16 (295 pts) 11 (453 pts) 11 (453 pts) 10 (465 pts) 10 (465 pts) <b>UNLV</b> Nevada San Diego St. <b>he Year</b> Diego State
Preseason         RV (           Nov. 12         RV (           Nov. 19         RV (           Nov. 26         25 (1           Dec. 3         18 (4           Dec. 10         17 (5           Dec. 31         20 (3           Jan. 7         25 (1           Jan. 7         25 (1           Jan. 1         19 (3)           Jan. 21         15 (6           Feb. 11         19 (4           Feb. 18         16 (6           Feb. 18         16 (6           Feb. 25         14 (7           March 4         12 (9           March 11         15 (7           March 13         T-10 (9           Final         Final           Preseason         Preseason           Preseason         Jamaal Franklin           Mike Moser         DeAndre Burton           Chase Tapley         Jamaal Franklin           March Franklin         March Franklin	AP U 9 pts) 7 pts) 11 pts) 41 pts) 02 pts) 56 pts) 59 pts) 59 pts) 59 pts) 59 pts) 59 pts) 53 pts) 54 pts) 54 pts) 50 pts] 50	<b>Pos.</b> G G F G G S ar of t S an <b>mer o</b>	RV (10 pts) RV (10 pts) RV (11 pts) RV (16 pts) 23 (68 pts) 20 (182 pts) 20 (207 pts) RV (62 pts) 23 (109 pts) RV (62 pts) 23 (109 pts) RV (62 pts) 21 (147 pts) 17 (304 pts) 22 (159 pts) 16 (299 pts) 16 (299 pts) 14 (369 pts) 11 (453 pts) 10 (465 pts) 10 (465 pts) I0 (465 pts) I0 (465 pts) I0 (465 pts) I0 (465 pts) I0 (80 pts) I
Image: Constraint of the second sec	AP U 9 pts) 7 pts) 11 pts) 41 pts) 02 pts) 12 pts) 56 pts) 59 pts) 59 pts) 59 pts) 59 pts) 54 pts) 57 pts) 989 pts] <b>Class</b> Jr. Jr. Jr. Jr. Sr <b>Mewcor</b> e II, Jr, F	<b>Pos</b> . G G F G G S ar of t S S an <b>mer o</b> S S an	RV (10 pts) RV (10 pts) RV (11 pts) RV (16 pts) 23 (68 pts) 20 (182 pts) 20 (207 pts) RV (62 pts) 23 (109 pts) RV (62 pts) 23 (109 pts) RV (62 pts) 21 (147 pts) 17 (304 pts) 22 (159 pts) 16 (299 pts) 18 (203 pts) 16 (299 pts) 14 (369 pts) 11 (453 pts) 10 (465 pts) 10 (465 pts) IO (465 pts) RV (10 pts) IO (465 pts
Preseason         RV (           Nov. 12         RV (           Nov. 19         RV (           Nov. 26         25 (1           Dec. 3         18 (4           Dec. 10         17 (5           Dec. 31         20 (3           Jan. 7         25 (1           Jan. 7         25 (1           Jan. 1         19 (3)           Jan. 21         15 (6           Feb. 11         19 (4           Feb. 18         16 (6           Feb. 18         16 (6           Feb. 25         14 (7           March 11         15 (7           March 13         T-10 (9           Final         14           Prosection         11           Name         Kendall Williams           Jamaal Franklin         Mike Moser           DeAndre Burton         Chase Tapley           Preseason         Jamaal Franklin	AP U 9 pts) 7 pts) 11 pts) 41 pts) 02 pts) 12 pts) 56 pts) 59 pts) 59 pts) 59 pts) 59 pts) 54 pts) 57 pts) 989 pts] <b>Class</b> Jr. Jr. Jr. Jr. Sr <b>Mewcor</b> e II, Jr, F	<b>Pos</b> . G G F G G S ar of t S S an <b>mer o</b> S S an	RV (10 pts) RV (10 pts) RV (11 pts) RV (16 pts) 23 (68 pts) 20 (182 pts) 20 (207 pts) RV (62 pts) 23 (109 pts) RV (62 pts) 23 (109 pts) RV (62 pts) 21 (147 pts) 17 (304 pts) 22 (159 pts) 16 (299 pts) 18 (203 pts) 16 (299 pts) 14 (369 pts) 11 (453 pts) 10 (465 pts) 10 (465 pts) IO (465 pts) RV (10 pts) IO (465 pts
Image: Constraint of the second sec	AP U 9 pts) 7 pts) 11 pts) 41 pts) 02 pts) 12 pts) 56 pts) 59 pts) 59 pts) 59 pts) 59 pts) 54 pts) 57 pts) 989 pts] <b>Class</b> Jr. Jr. Jr. Jr. Sr <b>Mewcor</b> e II, Jr, F	<b>Pos</b> . G G F G G S ar of t S S an <b>mer o</b> S S an	RV (10 pts) RV (10 pts) RV (11 pts) RV (16 pts) 23 (68 pts) 20 (182 pts) 20 (207 pts) RV (62 pts) 23 (109 pts) RV (62 pts) 23 (109 pts) RV (62 pts) 21 (147 pts) 17 (304 pts) 22 (159 pts) 16 (299 pts) 18 (203 pts) 16 (299 pts) 14 (369 pts) 11 (453 pts) 10 (465 pts) 10 (465 pts) IO (465 pts) RV (10 pts) IO (465 pts
Image: Constraint of the second sec	9 pts)           9 pts)           7 pts)           11 pts)           11 pts)           12 pts)           56 pts)           56 pts)           59 pts)           33 pts)           60 pts)           33 pts)           60 pts)           33 pts)           54 pts)           50 pts)           50 pts)           989 pts           Class           Jr.           Sr           ellin, Jr, G           Newcord           ell, Jr, Fean-Jon	<b>Pos.</b> G G G G F G G S ar of t ; San es, Jr	RV (10 pts) RV (10 pts) RV (16 pts) 23 (68 pts) 20 (182 pts) 20 (182 pts) 20 (27 pts) RV (62 pts) 23 (109 pts) RV (62 pts) 23 (109 pts) RV (62 pts) 21 (147 pts) 17 (304 pts) 22 (159 pts) 16 (295 pts) 16 (295 pts) 16 (295 pts) 16 (295 pts) 11 (453 pts) 14 (369 pts) 11 (453 pts) 10 (465 pts)
Preseason RV ( Nov. 12 RV ( Nov. 19 RV ( Nov. 26 25 (1 Dec. 3 18 (4 Dec. 10 17 (5 Dec. 24 RV (6 Dec. 31 20 (3 Jan. 7 25 (1 Jan. 14 19 (3 Jan. 21 15 (6 Jan. 28 20 (3 Feb. 4 15 (6 Feb. 11 19 (4 Feb. 18 16 (6 Feb. 25 14 (7 March 4 12 (9 March 11 15 (7 March 18 T-10 (9 Final POTPLET March 18 T-10 (9 Final Preseason Chase Tapley Preseason Dwayne Pole Bryce Deju	9 pts)           9 pts)           7 pts)           11 pts)           11 pts)           11 pts)           12 pts)           56 pts)           32 pts)           60 pts)           33 pts)           60 pts)           33 pts)           60 pts)           33 pts)           50 pts)           51 pts)           50 pts)           50 pts)           71 pts)           989 pts           Class           Jr.           Sr           ean-Jon           Freshm	<b>Pos.</b> G G F G G G F S an or S an Or S an Or S an Or S an Or S an Or S an Or S an Or S an Or S An O Or S A O O A O O A O O O O O O O O O O O O	RV (10 pts) RV (10 pts) RV (16 pts) 23 (68 pts) 20 (182 pts) 20 (207 pts) RV (62 pts) 23 (109 pts) RV (62 pts) 23 (109 pts) RV (48 pts) 21 (147 pts) 17 (304 pts) 22 (159 pts) 16 (295 pts) 16 (295 pts) 16 (299 pts) 14 (369 pts) 11 (453 pts) 14 (345 pts) 10 (465 pts) <b>IDENTIFY OF CONTRACTORS</b> <b>IDENTIFY OF CONTRACTORS</b> <b>IDE</b>

99.7% of The Pit. The NCAA's official attendance figures are not announced until June.

### AND THOSE FANS FLOCKING TO THE PIT USUALLY LEAVE HAPPY

The last home win over Wyoming was the 15th home win of the season, putting UNM at 15-1 for the season. New Mexico has now won at least 15 home games in 19 of the last 27 years, and UNM has won at least 14 home games in all six of Steve Alford's seasons. It is the 45th time in 47 seasons that the Lobos have won double-figure games at home.

# THREE OUT OF FOUR AIN'T BAD

The University of New Mexico picked up win number 29 on Saturday, and the Lobos now have eight seasons of 25 wins of more, and 26 seasons of 20 or more, with all 20-win seasons having happened after the 1963-64 season. The Lobos have won 20 or more in six straight seasons, and Steve Alford and Dave Bliss are the only Lobo coaches to have done that.

Here are the top seasons in terms of wins and winning percentage at UNM. Of the top four season in terms of wins, three have come in the last four years under Steve Alford.

WIN	IS		
1.	30-5	2009-10	
2.	29-6	2012-13	
3.	28-5	1995-96	
	28-7	2011-12	
5.	26-7	2004-05	
6.	25-8	1996-97	
	25-9	1998-99	
	25-10	1986-87	
9.	24-4	1977-78	
	24-7	1992-93	
	24-8	1997-98	
	24-9	2007-08	
	24-11	1983-84	
<u>win</u>	INING PEF	RCENTAGE	
1.	.857	30-5	2009-10
	.857	24-4	1977-78
3.	.848	28-5	1995-96
4.	.829	29-6	2012-13
5.	.821	23-5	1967-68
6.	.800	28-7	2011-12
	.800	16-4	1929-30
	.800	16-4	1933-34
9.	.793	23-6	1963-64
10.	.788	26-7	2004-05
11.	.778	21-6	1972-73

More importantly, after the close of play on Saturday, the Lobos are one of 10 teams that have won 22 or more in six straight seasons. Here are the 10 schools with 22 in each of the last six years.

Team	2007-08	2008-09	2009-10	2010-11	2011-12	2012-13
New Mexico	24-9	22-12	30-5	22-13	28-7	29-6
Duke	28-6	30-7	35-5	32-5	27-7	30-6
Memphis	38-2	33-4	24-10	25-10	26-9	31-5
Gonzaga	25-8	28-6	27-7	25-10	26-7	32-3
Saint Mary's	28-7	28-7	27-6	25-9	27-6	28-7
Kansas	37-3	27-8	33-3	35-3	32-7	31-6
VCU	24-8	24-10	27-9	28-12	29-7	27-9
Akron	24-11	23-13	24-11	23-13	22-12	26-7
Pittsburgh	27-10	31-5	25-9	28-6	22-17	24-9
Ohio State	24-13	22-10	29-8	34-3	31-8	29-8
BYU	27-8	25-8	30-6	32-5	26-9	24-12

# SEE, WHEN YOU PLAY THE #2 SCHEDULE, THIS IS WHAT HAPPENS...

New Mexico's schedule was rated as the 2nd toughest in the nation by realtimerpi.com, which replicates the NCAA RPI formula. Why is it rated so high? Well, here are the records for UNM's non-conference opponents.

Davidson	26-8
UIC	18-16
George Mason	22-16
Connecticut	20-10
Idaho	12-18
Portland	11-21
Mercer	24-12

(Conference Champion, NCAA Tournament Automatic qualifier)
(CIT participant)
(CBI participant)

(Conference Champion, NIT Automatic qualifier)

### 2012-13 LOBO MEN'S BASKETBALL GAME NOTES 16

#### UNM HOME WINNING STREAKS

41 Feb. 10, 1996 (UTEP) to Feb. 26, 1998 (BYU) 24 Dec. 3, 1973 (Oregon St.) to Jan. 25, 1975 (BYU) 21 Dec. 28, 2004 (Miss. Valley St.) to Feb. 1, 2006 (BYU) 21 Dec. 21, 1991 (Tenn. St.) to Jan. 21, 1993 (CSU) 19 Jan. 10, 2009 (Air Force) to Jan. 9, 2010 (UNLV) 17 Feb. 15, 1990 (BYU) to Jan. 5, 1991 (Wyoming) 17 Jan. 4, 1978 (Puget Sound) to Dec. 30, 1978 (Idaho St.) 16 Jan. 13, 2010 (Utah) to Jan. 15, 2011 (San Diego St.) 16 Mar. 3, 1966 (Arizona) to Mar 4, 1967 (Wyoming) 16 Dec. 16, 1967 (Pepperdine) to Mar. 15, 1968 (Santa Clara) 16 Nov. 13, 1998 (DePaul) to Feb. 1, 1999 (Utah)

new|mexico|since|1983-84 Year Record Postseason 1983-84 ......NIT (0-1) 1984-85 .....NIT (1-1)

1985-86	17-14	NIT (0-1)
1986-87	25-10	NIT (0-1)
1987-88	22-14	NIT (2-1)
1988-89	22-11	NIT (2-1)
1989-90	20-14	NIT (3-2)
1990-91	20-10	NCAA (0-1)
1991-92	20-13	NIT (2-1)
1992-93		NCAA (0-1)
1993-94	23-8	NCAA (0-1)
1994-95	15-15	
1995-96		NCAA (1-1)
1996-97		NCAA (1-1)
1997-98		NCAA (1-1)
1998-99		NCAA (1-1)
1999-00	18-14	NIT (1-1)
2000-01	21-13	NIT (2-1)
2001-02	16-14	NIT (0-1)
2002-03	10-18	
2003-04	14-14	
2004-05		NCAA (0-1)
2005-06	17-13	
2006-07	15-17	
2007-08		NIT (0-1)
2008-09	22-12	NIT (1-1)
2009-10	30-5	NCAA (1-1)
2010-12	22-13	NIT (1-1)
2011-12		NCAA (1-1)
2012-13		NCAA (0-1)

#### 3 ROINT STREAKINTAGT

UNM has made at least one 3-pointer in 728 straight games...the last time it didn't was Jan. 3, 1991, missing on eight attempts against Colorado State...since the 3-point shot became part of college basketball in 1986-87, the Lobos have made 10 or more 138 times....the record in those games is 109-29:

0		
Season	3FG-A	Pct.
1992-93		390
1993-94		
1994-95		
1995-96		
1996-97		373
1997-98		
1998-99		370
1999-00		
2000-01		
2001-02		377
2002-03		362
2003-04		
2004-05		391
2005-06		
2006-07		
2007-08		
2008-09		
2009-10		
2010-11		
2011-12		378
2012-13		351

Indiana St.	18-15	(NIT participant)
USC	14-18	
Valparaiso	26-8	(Conference Champion, NCAA Tournament Automatic qualifier)
New Mexico St.	24-11	(Conference Champion, NCAA Tournament Automatic qualifier)
New Mexico St.	24-11	(Conference Champion, NCAA Tournament Automatic qualifier)
South Dakota St	.25-10	(Conference Champion, NCAA Tournament Automatic qualifier)
Cincinnati	22-12	(NCAA Tournament At-Large Participant)
St. Louis	28-7	(Conference Champion, NCAA Tournament Automatic qualifier)
OVERALL	314-193 (.0	619)

Of those teams, six won the their conference races: Davidson, Mercer, Valparaiso, South Dakota State, New Mexico State and Saint Louis, and five of those played in The Pit. Ten of UNM's 15 non-conference opponents won at least 20 games, and of UNM's 15 non-conference games, 11 qualified for the postseason, and a 12th, UConn would have if not for NCAA APR penalties.

# LOBOS US. THE FIELD

New Mexico went 13-5 against opponents that made it to the NCAA Tournament, which means UNM played half of its games against the NCAA Tournament field. UNM went 2-0 vs. Boise State, New Mexico State and Colorado State, 2-1 against both UNLV and San Diego State, 1-0 vs. Davidson, 1-0 vs. Valparaiso and 1-0 vs. Cincinnati, and 0-1 vs. Saint Louis, South Dakota State, and Harvard.

Two opponents made the NIT in Mercer and Indiana State, who UNM each went 1-0 against. In the CIT, UIC and Air Force made the field, with the Lobos 1-0 vs. the Flames and 1-1 against the Falcons. In the CBI, Wyoming is in the field, as is George Mason. UNM went 3-0 against the Cowboys and 1-0 against George Mason. Overall, the Lobos went 21-5 against NCAA postseason teams, as just eight games were played against non-postseason teams.

# THIS NOTE WAS WORTH EVERY NICKELL

Boise State was the first team in the country to post two road wins over AP Top 25 teams on the road. UNM had two as well (Cincinnati and Colorado State), SID Joe Nickell of Boise State forwarded this nugget of information. The only schools with more than one: Kansas and Indiana each have three, and Boise State, California, Georgetown, Illinois, Notre Dame, Oregon, Pittsburgh, and New Mexico each have two.

# COACH KNIGHT WOULD APPROVE

One of the many things Steve Alford learned from Coach Knight is that it is always a good thing to have made more free throws than your opponents attempt. Coach Knight would heartily approve, because this season, the Lobos have made 598 free throws (out of 829, a .721 clip), while their opponents have shot 500 for the year (making 337, a .674 clip).

Overall, the Lobos have made more free throws than their opponents have attempted in 24 of their 35 games.

# WILLIAMS MOVES INTO CAREER TOP 10 IN ANOTHER SET OF LISTS

Kendall Williams is already in the top 20 in career scoring and top 10 in career assists, but Williams is also in the top 10 in career free throws made and career free throws attempted.

# **OFF COURT SUCCESS AS WELL!**

The University of New Mexico has certainly had a solid season. However, the on the court success is one thing. The off the court success is quite another. The men's basketball team earned a cumulative fall GPA of 2.89, equalling the best fall semester grade point average for the basketball team in the last 19 fall semesters. The 2.89 also was a .15 jump from last fall, the third-highest jump in the department among all UNM male sports

The team under Alford has had 10 straight semesters all told of at least a 2.7 grade point average. This spring semester with Coach Neal should make it 11 straight.

# THERE AREN'T MANY LIKE ALFORD/ALFORD

Pretty much every time UNM travels on the road, a visiting media member, or public address announcer, or someone looks at the roster and asks if Kory Alford is Steve Alford's son, and the general comment after learning he is in fact the son of the head coach is to wonder how rare it is. After some research by USA Today's Erik Brady, we now know...it's pretty rare. Steve Alford was one of only seven Division I head coaches who has a son one the team as well. Here is the complete list, and remember, Craig and Cullen Neal join this list next vear.

Team	Head Coach	Player
New Mexico	Steve Alford	Kory Alford
Creighton	Greg McDermott	Doug McDermott
Canisius	Jim Baron	Billy Baron
Detroit	Ray McCallum	Ray McCallum, Jr.
Georgia State	Ron Hunter	R.J. Hunter
Morgan State	Todd Bozeman	Blake Bozeman
Kansas	Bill Self	Tyler Self

# 2012-13 LOBO MEN'S BASKETBALL GAME NOTES 17

#### RECORD WATCH

	MEEU		Ш		
		r Scor			
Rk.	Player	Years	Games	Points	Avg.
1.	Charles Smith	1993-97	126	1,993	15.8
2.	Kenny Thomas	1995-99	123	1,931	15.7
3.	Lamont Long	1996-00	124	1,840	14.8
4.	Clayton Shields	1994-98	128	1,837	14.4
5.	Ruben Douglas	2000-03	86	1,782	20.7
6.	Luc Longley	1987-91	132	1,769	13.4
7.	Hunter Greene	1983-88	127	1,745	13.7
8.	Rob Robbins	1987-91	133	1,739	13.1
9.	Willie Long	1968-71	78	1,542	19.8
10.	Mel Daniels	1964-67	77	1,537	19.9
11.	Phil Smith	1980-84	105	1,477	14.1
12.	Kelvin Scarborough	1983-87	130	1,469	11.3
13.	Dairese Gary	2007-11	135	1,458	10.8
14.	Willie Banks	1988-92	126	1,394	11.1
15.	Kenny Page	1979-81	53	1,387	26.2
16.	Francis Grant	1959-62	74	1,283	17.3
17.	Kendall Williams	2010-pre.	103	1,269	12.3
18.	Tony Danridge	2004-09	129	1,260	9.8
19.	Marvin Johnson	1976-78	57	1,246	21.9
20.	Mark Walters	2002-06	116	1,200	10.3
21.	Roman Martinez	2006-10	133	1,159	8.7
22.	Charlie Thomas	1987-89	69	1,158	16.8
23.	Johnny Brown	1984-86	58	1,157	19.9
24.	Phillip McDonald	2008-12	133	1,146	8.6
25.	David Chiotti	2002-06	118	1,145	9.7
26.	Ike Williams	1990-93	94	1,086	11.6
27.	Chad Toppert	2005-09	127	1,067	8.4
28.	Ira Harge	1962-64	54	1,016	18.8
29.	Rob Loeffel	1985-89	128	1,011	7.9
30.	Ron Becker	1966-69	80	1,010	12.6

Career Thires-Pointers Made					
Rk.	Player	Years	No.		
1.	Clayton Shields	1994-98	285		
2.	Chad Toppert	2005-09	266		
3.	Rob Robbins	1987-91	264		
4.	Ruben Douglas	2000-03	218		
5.	Phillip McDonald	2008-12	207		
	Charles Smith	1993-97	207		
7.	Roman Martinez	2006-10	205		
8.	Kevin Henry	1997-00	197		
9.	Royce Olney	1994-98	174		
10.	Marlow White	1993-95	171		
	Tony Snell	2010-pre.	164		
	Kendall Williams	2010-pre.	142		

Ca	REER THREE PO	INTERS ATT	EMPTED
Rk.	Player	Years	No.
1.	Clayton Shields	1994-98	699
2.	Chad Toppert	2005-09	636
3.	Rob Robbins	1987-91	606
4.	Charles Smith	1993-97	605
5.	Phillip McDonald	2008-12	548
6.	Ruben Douglas	2000-03	528
7.	Kevin Henry	1997-00	515
8.	Roman Martinez	2006-10	507
9.	Marlow White	1993-95	448
10.	Tony Snell	2010-pre.	434
11.	Lamont Long	1996-00	410
	Kendall Williams	2010-pre.	377

Career Assists	3
----------------	---

Rk.	Player	Years	No.
1.	Darrell McGee	1986-90	684
2.	Phil Smith	1980-84	630
3.	Kelvin Scarborough	1983-87	574
4.	Dairese Gary	2007-11	564
5.	Petie Gibson	1968-71	560
6.	David Gibson	1994-98	460
7.	Kendall Williams	2010-pre.	449
8.	Willie Banks	1988-92	419
9.	Marlon Parmer	1999-02	384
10.	Charles Smith	1993-97	358

# FINAL FOUR? NOT THAT FINAL FOUR...

According to CBS Sports Network's research department there were four coaches in the NCAA Tournament that also won a title as a player. Here is the list.

Head Coach	Current School	Won Title as Player at
Steve Alford	New Mexico	Indiana
Dave Rice	UNLV	UNLV
Josh Pastner	Memphis	Arizona
Jim Crews	Saint Louis	Indiana

### JUST ANOTHER YEAR OF NON-CONFERENCE SUCCESS

When you are 155-52, as the Lobos have gone in the last six year, it only stands to reason that the nonconference records for the teams would be pretty good, and that certainly held true again this year.

The Lobos finished non-conference play 13-2, and that record is tied for the third-best non-conference record in the Steve Alford era. Last year UNM went 14-2 in non-conference play, equalling the most non-conference wins in the Alford, or the Mountain West era as the 2009-10 team that started out 14-1 (UNM plays 15 non-conference games this season). The 13 wins tied for the third-most non-conference wins in the Mountain West era.

With the win over New Mexico State earlier in December, UNM was guaranteed at least 12 non-conference games, and clinched at least a winning percentage of .800 for the fifth time in six seasons. Below are the six non-conference seasons under Steve Alford, and an Alford coached team at UNM has won at least nine non-conference games every season.

YEAR	W-L	.PCT
2007-08	13-2	.867
2008-09	9-6	.600
2009-10	14-1	.933
2010-11	12-3	.800
2011-12	14-2	.875
2012-13	13-2	.867

# A COUPLE OF FIRST TIME SINCE STUFF...

New Mexico's 55-54 win over the Cincinnati Bearcats with Cincy sitting at No. 8 in both polls marked a couple of firsts in a little while, and at least one first in a long while. To recap:

\*The win over Cincinnati was UNM's first over a top 10 team since UNM's 82-64 defeat of No. 3 BYU on March 2, 2011.

\*The win was the first win over a top 10 non-conference team away from The Pit since December 22, 2006, when UNM defeated No. 8 Wichita State 71-68 in the final game of the Las Vegas Classic.

\*The win was the first win over a top 10 non-conference team in a true road game since December 21, 1999 when UNM defeated Arizona, ranked No. 2, 70-68 in Tucson.

\*The win over Cincinnati gave the Lobos a pair of wins over ranked teams for the fourth consecutive season. UNM defeated six ranked teams in 2009-10, two in 2010-11, four last year, and now three this year after beating UNLV.

\*The 16 wins over ranked teams in the last five years is three more wins than the amount of wins over ranked teams in the previous 16 years, when UNM totalled 13 wins over ranked teams.

\*Against Air Force, UNM had 29 assists to just eight turnovers. The 29 assists (on 34 baskets) tied an Alford era mark.

\*New Mexico became the first team to sweep the regular season and conference tournaments in backto-back years in Mountain West history.

# KENDALL NOW IN SOME VERY ELITE COMPANY

Kendall Williams became the 30th Lobo in school history break the 1,000-point barrier when he scored 21 against South Dakota State on December 22. He also became just the ninth Lobo in school history to record point number 1,000 during his junior year.

He is one of five Lobos to have 1,000 points, 400 assists, and 100 steals in a career. Here is the complete list (all the players played four seasons except for Williams):

Player	Years	Points	Assists	Steals
Phil Smith	1980-84	1,477	630	197
Kelvin Scarborough	1983-87	1,469	574	235
Dairese Gary	2007-11	1,458	564	162
Willie Banks	1988-92	1,394	419	182
*Kendall Williams	2010-pre.	1,269	449	133
*All others on the list played four seasons.				

# CONSIDERING THE STRUGGLES IN SHOOTING....

The Lobos are 29-6 despite shooting just .351 from the three-point line. The lowest three-point percentage ever posted by a Lobo squad is .327, when New Mexico was 110-of-336 back in 1987-88.

# 2012-13 Lobo men's Basketball game notes 18

-		ir. Ste			
<b>Rk.</b> 1.	<b>Player</b> Kelvin Scarborou	σh 10	<b>Years</b> 983-87		<b>No.</b> 235
2.	Hunter Greene	•	983-88		203
3.	Phil Smith	19	980-84		197
4.	Lamont Long		96-00		184
5.	Willie Banks		988-92		182
6. 7.	Charles Smith Darrell McGee		993-97 986-90		178 168
7. 8.	Dairese Gary		007-11		162
9.	Mark Walters	20	002-06		153
10.	David Gibson		94-98		145
	Kendall Williams	5 201	0-pre.		133
	SEASC	n Ble	cks		
Rk.	Player		Year		No.
1. 2.	Luc Longley Khari Jaxon		989-90		117 109
2. 3.	Luc Longley		91-92 90-91		109 95
4.	Luc Longley		988-89		90
5.	Khari Jaxon		92-93		88
6.	Kenny Thomas		97-98		79
7.	Wayland White		999-00		70
8. <b>9.</b>	Wayland White Alex Kirk		)00-01 ) <b>12-13</b>		67 <b>63</b>
10.	Kenny Thomas		98-99		62
Rk.	Player	R BLO	Years		No.
1.	Luc Longley	19	987-91		336
2.	Kenny Thomas		995-99		239
3.	Khari Jaxon		990-93		220
4. 5.	Wayland White Rob Loeffel		999-01 986-89		137 126
5. 6.	A.J. Hardeman		008-12		120
7.	Daniel Faris		005-09		98
8.	Charles Smith		993-97		95
9.	Danny Granger		03-05		91 92
10.	Wil Smiley <b>Alex Kirk</b>	2010-p	976-78 resent		86 <b>83</b>
		•			
Rk.	SEASON Player	Year		Rebs.	Avg.
1.	Drew Gordon	2011-12		388	11.1
2.	Tom King	1960-61	23	375	16.3
3.	Tom King	1959-60		374	14.9
4.	Willie Long	1969-70 1962-63	26	335	12.9
5. 6.	Ira Harge Luc Longley	1962-63	25 34	331 330	13.2 9.7
7.	Darington Hobson		35	325	
8.	Lewis LaMar	1993-94	31	319	10.3
9.	Mel Daniels	1966-67		313	11.6
10.	Ira Harge	1963-64		305	10.5
11. 12.	Mel Daniels Bill Hagins	1964-65 1974-75		302 301	11.2 11.6
13.	Kenny Thomas	1997-98		297	9.3
14.	J.R. Giddens	2007-08		290	8.8
15.	Alex Kirk	2012-13		280	8.0
16.	Willie Long	1970-71	26	277	10.7
17. 18.	Luc Longley Drew Gordon	1990-91 2010-11	30 26	275 273	9.2 10.5
10. 19.	Charlie Thomas	1987-88	36	273	7.5
20.	Danny Granger	2004-05	30	266	8.9
	CAREER C			ED	
Rk.	Player		Years	كك	GP
1.	Darrell McGee		1986		137
2. 3	Dairese Gary Jamal Fenton	204	2007 29-pres		135 133

137 135 <b>133</b>
122
122
133
133
133
132
130
129
128

	CAREER FRE	e Throws Mai	ĐE
Rk.	Player	Years	No.

# IMPOSSIBLE TO KNOW FOR SURE....

But the Lobos must have led the nation in this statistic. New Mexico won nine games this season when shooting under 40% for the game. The team went 9-5 this year when that happens. They were only 2-6 last year when it happened.

# **CONSECUTIVE START STUFF**

Entering the 2013-14 season, Hugh Greenwood will have the longest starting streak for the Lobos at 42 straight games. Greenwood and Tony Snell were the only players on the squad to start all 35 games. Greenwood has started 42 straight dating back to last season, but Snell actually had the longest active streak on the team with 70 straight starts. Greenwood is also 53-10 as a starter for the Lobos.

# Someone IS Going to make it six for six...

Kendall Williams led the team in scoring, making him the anchor of this note. Dating back to 1946-47, which is the first year full statistics were accurately kept, UNM had never had six different people lead the team in scoring in six straight years, but that will happen this year. In the last six years, all under Steve Alford, UNM has been led by, in order, J.R. Giddens, Tony Danridge, Darington Hobson, Dairese Gary, Drew Gordon and now Kendall Williams. The five different leading scorers from 1990-91 through 1994-95 were Luc Longley, Willie Banks, Ike Williams, Greg Brown and Charles Smith.

# DEFENSIVE MINDED LOBOS

New Mexico forced opponents to shoot just .391 on the season, which is the second-best mark in the last 46 years, behind only last year's .384 clip. Its the first time holding opponents under 40% in back-to-back years since holding opponents to .386 and .372 ... in the 1956-57 and 1957-58 seasons. No member of the staff, support staff, or anyone associated with the travel party, was alive when that happened.

# IT WAS A GREAT START

UNM's 12-0 start was the second 12-0 start in the last four years, and it marked the third time under Alford that UNM has started at least 7-0 in his six seasons. In 2007, his first year, the Lobos opened up 7-0, and in 2009, the Lobos tied the second-best start in school history at 12-0. Here are all of UNM's 7-0 or better starts in school history, listed by length:

Season	Start	Finish	Head Coach	Conf. Title	Postseason
1967-68	17-0	23-5	Bob King	Yes	NCAA
2012-13	12-0	29-6	Steve Alford	Yes	NCAA
2009-10	12-0	30-5	Steve Alford	Yes	NCAA
1973-74	12-0	22-7	Norm Ellenberger	Yes	NCAA
1995-96	10-0	28-5	Dave Bliss	No	NCAA
1924-25	10-0	12-1	Roy Johnson		
1972-73	9-0	21-6	Norm Ellenberger	No	NIT
1932-33	9-0	13-6	Tom Churchill		
1998-99	8-0	25-9	Fran Fraschilla	No	NIT
1915-16	8-0	9-2	Ralph Hutchinson		
2007-08	7-0	24-9	Steve Alford	No	NIT
1970-71	7-0	14-12	Bob King	No	None
1963-64	7-0	23-6	Bob King	Yes	NIT

With his third 7-0 start, Steve Alford has joined Bob King as the only coaches to have three starts of at least 7-0 or better. UNM has started 7-0 nine times in the postseason championship tournament era, and UNM has advanced to either the NCAAs or the NIT all nine of those seasons.

Alford is the only coach in the history of the university with two double-digit win streaks to start the season. The Lobos' 12-game streak to start the season is tied for the second-best start in school history.

# IT'S A GREAT STREAK

The Lobos have won 14 consecutive home conference games, and in the Mountain West era, that is a school record. In the last 25 years, UNM has won 19 in a row at home twice, both times as members of the WAC, back in 1991-93, and 1996-98.

1996-98 (WAC)	19
1992-93 (WAC)	19
2012-present	14
1991-93 (WAC)	11
2005-06	10
2008-09	9
2009-10	8

# SPEAKING OF STREAKS

New Mexico's 12-game winning streak tied for the eighth-longest in school history, and it's the 16th double-digit win streak in school history. Steve Alford was at the helm of four of the top eight longest streaks in school history, and two of the top four.

# 2012-13 LOBO MEN'S BASKETBALL GAME NOTES 19

1.	Phil Smith	1980-84	547
2.	Dairese Gary	2007-11	537
3.	Kenny Thomas	1995-99	534
4.	Ruben Douglas	2000-03	488
5.	Kelvin Scarborough	1983-87	441
6.	Willie Long	1968-71	422
7.	Lamont Long	1996-00	399
8.	Kendall Williams	2010-present	377
	Luc Longley	1987-91	377
10.	Hunter Greene	1983-88	359
C/	REER FREE TH	irows After	PTED
Rk.	Player	Years	No.
1.	Phil Smith	1980-84	730
2.	Kenny Thomas	1995-99	722
-			

10.	Kendall Williams	2010-present	499
9.	Lamont Long	1996-00	507
8.	Luc Longley	1987-91	513
7.	Mel Daniels	1964-67	518
6.	Ruben Douglas	2000-03	588
5.	Kelvin Scarborough	1983-87	606
4.	Willie Long	1968-71	618
3.	Dairese Gary	2007-11	715
۷.	Kenny momas	1993-99	122

#### LONGEST WINNING STREAKS

LONG	IEST WINNING STREA	N3
Rk.	No.	Year(s)
1.	17	
2.	15	2009-10
3.	14	
4.	13	2011-12
5.	12	
	12	2009-10
	12	
	12	
9.	11	
	11	
	11	
	11	
13.	10	
	10	
	10	
	10	
	In his six years with	New Mexico, Alford's diffe

In his six years with New Mexico, Alford's different squads have now had eight different winning streaks of at least seven games.

#### LONGEST WINNING STREAKS UNDER ALFORD

	No.	Year(s)
1.	15	2009-10
2.	13	2011-12
3.	12	
	12	
5.	8	2010-11
6.	7	2011-12
	7	
	7	

### **GETTING UP THERE**

In Steve Alford's six seasons at UNM, he had four 24-win seasons. No other Lobo coach had more than one 24-win season in his first six seasons with the Lobos. Ritchie McKay (26 in his third, only coached five), Gary Colson (24 in his fourth), Dave Bliss (24 in his fifth) and Norm Ellenberger (24 in his sixth) are the only Lobo coaches to ever win as many as 24 games in any of their first six seasons at the helm.

Alford joined Dave Bliss as the only Lobo coach with six straight 20-win seasons to open his Lobo career. Alford is the first and only Lobo coach with six consecutive 22-win seasons to open his UNM career as well. Here is the number of 25-win seasons at UNM by coach

Steve Alford	3	30, 29, 28	(2009-10, 2012-13, 2011-12)
Dave Bliss	3	28, 25, 25	(1995-96, 1996-97, 1998-99)
Ritchie McKay	1	26	(2004-05)
Gary Colson	1	25	(1986-87)

### FOR THE THIRD YEAR IN A ROW...A CHANGING OF THE GUARD...

In 2011, Dairese Gary became the winningest scholarship Lobo player of all-time, winning 98 career games, besting Kenny Thomas, who won 96 (Kenny's teams won 102, but he was declared ineligible by the NCAA, so he can not be credited with the six games won while he was ineligible).

In 2012, A.J. Hardeman and Phillip McDonald surged past Gary, winning 102 games to best his scholarship record, and tie the record of former walk-on Marcos White, who won 102 games, although he only played in 38 in his career.

Chad Adams and Jamal Fenton have now overtaken that mantle, as Adams and Fenton each had 109 wins for the most by a player, scholarship or otherwise, in Lobo history.

#### MOST WINS IN SCHOOL HISTORY

1.	Chad Adams	109
	Jamal Fenton	109
3.	A.J. Hardeman	102
	Phillip McDonald	102
	Marcos White	102
6.	Dairese Gary	98
7.	Kenny Thomas	96

#### 14 OUT OF 22 IS PRETTY SPIFFY

New Mexico had a ridiculous 19-5 record against the RPI top 100, and a 10-3 record vs. the top 50. The 19 wins over the RPI top 100 was the most in the NCAA entering the NCAA Tournament, easily so. The only other teams close to the Lobos entering the tournament were Louisville, Miami and Kansas at 15 and Duke, Florida and UNLV at 14.

# 2012-13 Lobo men's Basketball game notes 20

# IT'S TOUGH TO DO...

For most of this season, the Lobos had allowed more field goals then they had scored, but the Lobos finished plus-8, scoring 768 and allowing 760. Of course, UNM has a +261 point differential at the free throw line, just behind of Indiana's +274 in the Top 25.

### WHY KEEP SCORE?

In Mountain West play plus the tournament, UNM went 15-0 when committing less or equal turnovers than its opponent, and 1-3 when committing more.

# ALFORD ENDS LOBOS CAREER SECOND ON THE MOUNTAIN WEST CHARTS

Steve Alford ends his MW and Lobo career tied for second on the MW charts in winning percentage with a .723 mark. Alford also ranked fourth in all-time Mountain West wins with 68, and he is fifth in overall wins (Mountain West era) with 154.

	CONFERENCE WINNING PERCENTAGE		
	Coach (Years)	W-L	.PCT
1.	Dave Rose BYU (2005-11)	78-18	.813
2.	Steve Alford UNM (2007-Present)	68-26	.723
	Rick Majerus Utah (1999-04)	34-13	.723
4.	Bill Bayno UNLV (1999-01)	10-4	.714
	Dick Hunsaker Utah (2000-01)	10-4	.714
6.	Jeff Bzdelik AFA (2005-07)	22-10	.688
	Larry Eustachy CSU (present)	11-5	.688
8.	Kerry Rupp Utah (2004)	6-3	.667
	Jay Spoonhour UNLV (2004)	4-2	.667
10.	Lon Kruger UNLV (2004-11)	72-38	.655

#### MOST CONFERENCE WINS

#### MOST OVERALL WINS (MW ERA)

	Coach, School	Wins		Coach, School	Wins
1.	Steve Fisher, San Diego State	113	1.	Steve Fisher, San Diego State	280
2.	Dave Rose, BYU	78	2.	Lon Kruger, UNLV	161
3.	Lon Kruger, UNLV	72	3.	Dave Rose, BYU	159
4.	Steve Alford, New Mexico	68	4.	Steve McClain, Wyoming	157
5.	Steve McClain, Wyoming	60	5.	Steve Alford, New Mexico	155
6.	Steve Cleveland, BYU	48	6.	Steve Cleveland, BYU	117
7.	Ritchie McKay, CSU/UNM	39	7.	Dale Layer, Colorado State	103
8.	Rick Majerus, Utah	34	8.	Rick Majerus, Utah	85
9.	Jim Boylen, Utah	32	9.	Ritchie McKay, CSU/UNM	74
10.	Dale Layer, Colorado State	31	10.	Tim Miles, CSU	71

### 2012-13 TRENDS

\*The last two teams to open up a 10-0 lead in The Pit have gone on to lose the game, and lose the game by exactly five points. On January 18, 2012, the Lobos blitzed the San Diego State Aztecs with a 10-0 opening run, but lost 75-70. On November 13, the Davidson Wildcats opened on a 10-0 run, but lost 86-81.

\*The Lobos have 14 wins by single digits this year, after recording six such wins in the 28-7 season of a year ago.

\*UNM went 14-4 in games decided by single digits. UNM was 6-5 last year. The last time UNM had as many as 13 wins by single digits in a season was in 2009-10, when UNM started 14-1 in single-digit games, eventually going 15-2. UNM went 12-3 in games decided by eight or less.

\*Alex Kirk has more than sextupled the number of double-figure scoring games in his career. He had four in his freshman year (three games of 10, and a freshman record 31), and this year he has scored in double-figures 27 times in 35 games (scoring eight and nine in two others).

\*Chad Adams through 102 career games never led UNM in scoring or rebounding. In game 103 of his career, he led UNM in scoring, and in game 104, he led in rebounding. He has led UNM in rebounding three times in his career now.

\*Kendall Williams has six games of 20 points or more this season, which is three more than the amount of 20-point games that he had in his first two seasons.

# IT'S YOUNG, BUT IT'S GOOOOOOOOOD

The Lobos have only had three seasons in the decade of the 2010s, but it's already started out pretty good. As of right now, New Mexico is 79-26 in the decade, and the .760 is the best winning percentage of any decade in Lobo basketball history.

		Lobo Record by Decade
Decade	Record	Pct.
1900-10		
1910-20		
1920-30		
1930-40		
1940-50		
1950-60	71-160	
1960-70		
1970-80		
1980-90		
1990-00		
2000-10		
2010	79-26	

### ...AND REMEMBER THE MOUNTAIN WEST IS NO. 1 OR 2 AS A CONFERENCE IN RPI WHEN YOU READ THIS...

New Mexico was ranked No. 1 in the Mountain West all 14 times that ESPN did its weekly conference Power Rankings.

#### UNM IN THE MIDST OF BEST SIX-YEAR STRETCH IN SCHOOL HISTORY.

The Lobos have won 155 games in the last six seasons, and UNM now has the most wins ever in any six-year stretch in school history. UNM has already posted the school's best three-year, four-year, and five-year stretches in school history. Here is the six-year list:

Pl.	Years	Record	.Pct
1.	2007-present	155-51	.752
2.	1995-01	141-57	.712
3.	1993-99	140-53	.725
4.	1992-97	139-51	.732
5.	1991-97	135-56	.707
	1994-00	135-59	.696
7.	2005-11	130-69	.653
8.	1996-01	129-66	.662
	1986-92	129-72	.642
	1983-89	129-73	.639
	1988-94	129-63	.672

### AND HERE WE GO AGAIN....

Last year the Lobos went 24-1 when shooting 40% or better from the field. They are 20-1 this season, and dating back to the 2010-11 season, UNM is 47-3 in its last 50 when shooting 40% or better from the field.

#### ROAD WARRIORS

The Lobos are 47-30 in true road games in the last six year with the win at UNLV being No. 47. To put that road success in perspective, UNM won 43 road games in the 13 seasons previous (136 games) The comparison:

1994-95	3-7	Last Six Years	
1995-96	8-3	2007-08	8-6
1996-97	4-6	2008-09	6-7
1997-98	6-5	2009-10	10-2
1998-99	3-6	2010-11	6-8
1999-00	5-6	2011-12	8-3
2000-01	4-8	2012-13	9-4
2001-02	2-9	Total	47-30
2002-03	0-10		
2003-04	0-9		
2004-05	5-5		
2005-06	2-9		
2006-07	1-10		
Total	43-93 (13 seasons)		

However, the road stuff is better than just that...as you can't do anything about the conference road games, but in six seasons, Steve Alford proved he will go play tough road games, and he tends to win those as well.

The following chart covers the entire conference era, and breaks down the overall road record, conference road record, non-conference road record, total nonconference road games, and the average non-conference road games played by a coach each season.

Coach Steve Alford (6)	Overall 47-30	.PCT .610	Conf 28-19	.PCT .596	Non-Conf 19-11	.PCT .633	NC Total 30	Avg/Season 5.00
Ritchie McKay (5)	8-43	.157	6-31	.162	2-12	.143	14	2.80
Fran Fraschilla (3)	11-23	.324	7-14	.333	4-9	.308	13	4.33
Dave Bliss (11)	54-65	.454	45-45	.500	9-20	.310	29	2.63
Gary Colson (8)	24-65	.270	18-45	.286	6-20	.231	26	3.25
Charlie Harrison (1)	0-10	.000	0-7	.000	0-3	.000	3	3.00
Norm Ellenberger (7)	33-44	.429	22-27	.449	11-17	.393	28	4.00
Bob King (10)	45-60	.429	13-43	.283	32-17	.653	49	4.90
TOTAL (51)	222-340	.395	139-231	.376	83-109	.432	192	3.76

The best perspective on this stat is as follows: In his first six years, UNM has 18 non-conference road wins under Alford. From 1978-07, UNM had 21 non-conference road wins in 29 seasons).

### SEASON NOTES

### SEASON NO. 110 IN THE BOOKS

The University of New Mexico men's basketball program is playing its 110th season in 2012-13. The Lobos first laced up the high tops on Feb. 2, 1900, when they lost 8-6 to the Albuquerque Guards. This season is actually the 113th anniversary of that inaugural year, UNM did not field a team for various reasons in 1900-01, 1903-04, 1917-18 and 1920-21.

The Lobos have been playing continuously since 1921-22 and have compiled an all-time record of 1,418-1,048 (.574).

### 2012-13 LOBO MEN'S BASKETBALL GAME NOTES 22

# PROVED THEM WRONG AGAIN

The University of New Mexico has now won four regular season titles in five years, twice from the No. 5 position in the preseason poll, once from the No. 3 position, and once as the No. 1. The Lobos were selected third in the Mountain West preseason poll, behind San Diego State and UNLV. Many publications had UNM pegged fourth or fifth.

The Aztecs, who tied with New Mexico for the regular season crown last year, nipped UNLV in the poll by two first place votes (10-8) and two points (153-151). Colorado State was fourth, followed in order by Nevada, Wyoming, Fresno State, Boise State, and Air Force.

#### 2012-13 PRESEASON POLL

	Team (1st Place)	Pts
1.	San Diego State (10)	153
2.	UNLV (8)	151
3.	New Mexico	122
4.	Colorado State	106
5.	Nevada	89
6.	Wyoming	70
7.	Fresno State	49
8.	Boise State	43
9.	Air Force	27

### YEAR 13 IN THE BOOKS

New Mexico has an 120-90 overall record in Mountain West play, but is 68-26 under current head coach Steve Alford.

The Lobos are 81-26 in The Pit and 41-64 on the road. UNM was 7-37 in league road games in six seasons before Steve Alford became New Mexico's head coach, but has gone 28-19 the past six seasons. A look at UNM in MW play:

	MW	All	MW R	oad		
YEAR	w	L	w	L	COACH	PLACE
2000	9	5	4	3	Fran Fraschilla	3rd
2001	6	8	2	5	Fran Fraschilla	T5th
2002	6	8	1	6	Fran Fraschilla	6th
2003	4	10	0	7	Ritchie McKay	7th
2004	5	9	0	7	Ritchie McKay	T5th
2005	10	4	3	4	Ritchie McKay	2nd
2006	8	8	2	6	Ritchie McKay	5th
2007	4	12	1	7	Ritchie McKay	<u>T8th</u>
Totals	52	64	13	45	(8 seasons)	
2008	11	5	5	3	Steve Alford	3rd
2009	12	4	4	4	Steve Alford	T1st
2010	14	2	7	1	Steve Alford	1st
2011	8	8	3	5	Steve Alford	5th
2012	10	4	4	3	Steve Alford	T1st
2013	13	3	5	3	Steve Alford	<u>1st</u>
Totals	68	26	28	19	(6 seasons)	

# 2012-13 THE LOBOS INSIDE THE NUMBERS

# TOP SINGLE GAME INDIVIDUAL PERFORMANCES...

DUNKS (UNM 71, Opp 49)

Points: FG Made: FG Att: FG% (8 att. min): 3-Pt. FG Made:	NEW MEXICO 46 - Kendall Williams at Colorado State (2-23-13) 12 (of 16) - Kendall Williams at Colorado State (2-23-13) 22 (made 7) - Tony Snell vs. Davidson (11-13-12) .750 (6 of 8) - Alex Kirk vs. Mercer (11-28-12) .750 (6 of 8) - Alex Kirk vs. Mercer (11-28-12) .750 (6 of 8) - Alex Kirk vs. Air Force (2-6-13) .750 (12 of 16) - Alex Kirk vs. Air Force (2-6-13) .750 (12 of 16) - Kendall Williams at Colorado State (2-23-13) 10 (of 13) - Kendall Williams at Colorado State (2-23-13)
3-Pt. FG Att: FT Made:	13 (made 10) - Kendall Williams at Colorado State (2-23-13) 13 (made 7) -Tony Snell at Air Force (3-9-13) 13 (of 14) - Kendall Williams vs. Davidson (11-13-12)
FT Att: FT% (8 att): Rebounds: Assists:	17 (made 12) - Kendall Williams at Colorado State (2-23-13) 1.000 (8-8) - Kendall Williams at New Mexico State (12-19-12) 1.000 (8-8) - Alex Kirk at Boise State (1-16-13) 16 - Alex Kirk at UNLV (2-9-13) 10 - Kendall Williams at Air Force (3-9-13)
Steals: Blocks:	4 - Kendall Williams vs. Air Force (2-6-13) 6 - Alex Kirk at Fresno State (2-13-13)

 
 OPPONENT

 30 - Michael Lyons, Air Force (3-9-13)

 11 (of 21) - Michael Lyons, Air Force (3-9-13)

 22 (made 5) - Sean Kilpatrick, Cincinnati (12-27-12)

 .778 (7-9) - Cory Remekun, Saint Louis (12-31-12)

 .788 (7-9) - Todd Fletcher, Air Force (3-9-13)
 6 (of 12) - Connor Hill, Idaho (11-23-12) 6 (of 11) - Malik Story, Nevada (3-6-13) 6 (of 8) - Todd Fletcher, Air Force (3-9-13) 12 (made 6) - Connor Hill, Idaho (11-23-12) 9 (of 11) - Nate Wolters, South Dakota State (12-22-12) 9 (of 11) - Jamaal Franklin, San Diego State (2-27-13) 12 (made 7) - Jake Odum, Indiana State (12-1-12) .875 (7-8) - De'Mon Brooks, Davidson (11-13-12) .875 (7-8) - Kevin Bailey, Portland (11-25-12) 15 - Colton Iverson, Colorado State (2-23-13) 9 - JP Kuhiman, Davidson (11-13-12) 9 - Anthony Marshall, UNLV (1-9-13) 4 - Korey Thieleke, Portland (11-25-12) 4 - Korey Thieleke, Portland (11-25-12)

nci	u me	1100%			n	0 17	me		DUNKS (UNM 71, Opp 49)
EL	U MEX	ILU'S	o KELI	UKU I	II 201	2.13	WHEI	I	Alex Kirk23
						MV	VC	All	Cameron Bairstow
leading	at the ha	alf:				g	9-0	21-0	Kendall Williams 15 Tony Snell
trailing	at the ha	lf:				З	8-2	5-5	Nick Banyard2
tied at t	he half:					1	L-1	3-1	Cleveland Thomas1
outshoo	ot oppon	ent:				g	9-1	20-1	Chad Adams1
outshot	by oppo	onent:				З	8-2	9-5	CHARGES DRAWN (UNM 38, Opp 33)
shooting	g tied:					C	)-0	0-0	Jamal Fenton13
outrebo	ound opp	onent:				8	8-1	19-3	Cameron Bairstow 13 Chad Adams
outrebo	unded b	y oppo	nent:			5	5-1	9-2	Demetrius Walker
rebound	ds tied:					C	)-1	1-1	Hugh Greenwood3
commit	fewer tu	Irnover	s:			12	2-0	21-2	WIN-LOSS BY DAY
commit	more tu	rnovers	:			C	)-3	7-4	Monday1-1
turnove	rs tied:					1	L-0	1-0	Tuesday1-0
commit	10 turno	overs or	less:			8	8-1	14-3	Wednesday12-0 Thursday1-1
commit	more th	an 10 ti	urnover	s:		5	5-2	15-3	Friday
UNM sh	oots 509	% or bet	tter:			3	8-1	5-1	Saturday9-4
UNM sh	oots bel	ow 50%	6:			10	)-2	25-5	Sunday2-0
oppone	nt shoot	s 50% o	r better	r:		C	)-1	1-2	WIN-LOSS BY MONTH
oppone	nt shoot	s less th	nan 50%	5:		13	8-2	28-4	November:7-0 December6-2
Overtim	ie					1	L-0	2-0	January5-1
Bench o	outscores	oppon	ent ben	nch		e	5-1	16-4	February6-1
In The P	lit					8	8-0	15-1	March5-2
On the r	road					5	5-3	9-4	WIN-LOSS BY JERSEY
On a ne	utral floo	or				C	)-0	5-1	White:
vs. Rank	ked					2	2-1	4-1	Cherry9-4 Silver11-1
UNM sc	ores bet	ween:							Cherry Blazer for Alford
	30-39	40-49	50-59	60-69	70-79	80-89	90-99	100+	(11 straight in Cherry Blazer)
All	0-1	0-1	4-1	11-2	11-0	2-1	1-0	0-0	
MWC	0-1	0-0	2-1	4-0	5-0	1-1	1-0	0-0	

#### **Opponent scores between:**

	30-39	40-49	50-59	60-69	70-79	80-89	90-99	100+
All	0-0	4-0	12-2	10-2	1-1	2-1	0-0	0-0
MWC	0-0	3-0	3-2	5-0	1-0	1-1	0-0	0-0

### NEW MEXICO MARGIN OF VICTORY/DEFEAT

All	1	2	3	4	5	6	7	8	9	10	11-15	16-20	<u>21</u> +
WIN	2	0	0	1	5	2	2	1	2	3	7	2	1
LOSS	0	0	0	0	1	1	0	0	1	0	0	1	1
MW	1	2	3	4	5	6	7	8	9	10	11-15	16-20	21+
MW WIN	1 0	<b>2</b> 0	<b>3</b> 0	<b>4</b> 1	<b>5</b> 3	<b>6</b> 1	<b>7</b>	<b>8</b> 0	<b>9</b> 0	<b>10</b> 2	<b>11-15</b> 3	<b>16-20</b> 2	<b>21+</b> 0

SCORING DOUBLE FIGURES	G	RECORD	мис
Alex Kirk	26		10-2
Kendall Williams			
Tony Snell			
Cameron Bairstow			
Hugh Greenwood			
Demetrius Walker			
Chad Adams Jamal Fenton			
Jamai Fenton	Z		1-0
LEADING UNM IN SCORING Kendall Williams	G	RECORD	мwс
Alex Kirk			
Tony Snell			
Cameron Bairstow	4		3-0
Demetrius Walker	2		0-0
Hugh Greenwood			
Chad Adams	1	1-0	0-0
SCORING 20+ POINTS	G	RECORD	мwс
SCORING 20+ POINTS Tony Snell	7		
Kendall Williams	6		1-1
Alex Kirk			
	~	BECORE	MANAC
DOUBLE-DOUBLES Alex Kirk	<u> </u>	<u>RECORD</u>	<u></u>
Chad Adams			
Cameron Bairstow			
Hugh Greenwood			
Kendall Williams			
DOUBLE FIGURE REBOUNDS	G	RECORD	MWC
DOUBLE FIGURE REBOUNDS	<u> </u>	<u>RECORD</u>	<u>MWC</u>
Cameron Bairstow			2-0
Cameron Bairstow Chad Adams	5 3	5-0 	2-0 1-0
Cameron Bairstow	5 3	5-0 	2-0 1-0
Cameron Bairstow Chad Adams Hugh Greenwood	5 3 1	5-0 3-0 1-0	2-0 1-0 1-0
Cameron Bairstow Chad Adams	5 3 1	5-0 3-0 1-0	2-0 1-0 1-0
Cameron Bairstow Chad Adams Hugh Greenwood  Alex Kirk	5 3 1 <u>G</u> 20 10		2-0 1-0 1-0 <u>MWC</u> 8-3 4-0
Cameron Bairstow Chad Adams Hugh Greenwood LEADING UNM IN REBOUNDS Alex Kirk Cameron Bairstow	5 3 1 <b>G</b> 20 10 8		2-0 1-0 1-0 <u>MWC</u> 
Cameron Bairstow Chad Adams Hugh Greenwood  Alex Kirk	5 3 1 <b>G</b> 20 10 8		2-0 1-0 1-0 <u>MWC</u> 
Cameron Bairstow Chad Adams	5 3 1 <u>6</u>  20 10 8 3.	5-0 3-0 1-0 <b>RECORD</b> 14-6 10-0 7-1 3-0	
Cameron Bairstow Chad Adams	5 3 1 <u>6</u>  20 10 8 3.	5-0 3-0 1-0 <b>RECORD</b> 14-6 10-0 7-1 3-0	
Cameron Bairstow Chad Adams	5 3 1 <u>G</u>  20 10 8 3 <u>G</u>  27	5-0 3-0 1-0 14-6 10-0 7-1 3-0 <b>RECORD</b> 22-5.	2-0 1-0 1-0 <u>MWC</u> 8-3 4-0 3-1 1-0 <u>MWC</u> 
Cameron Bairstow Chad Adams	5	5-0	
Cameron Bairstow	5 3	5-0 3-0 1-0. <b>RECORD</b> 	
Cameron Bairstow Chad Adams	5 3 <b>G</b> 20 10 8 3 <b>G</b> 27 8 5 1	5-0	
Cameron Bairstow Chad Adams	5 3 20 10 3 6 27 8 5 1 1	5-0	2-0 1-0 1-0 <i>MWC</i> 8-3 8-3 3-1 1-0 <i>MWC</i> 9-3 5-0 1-0 0-0 0-0
Cameron Bairstow Chad Adams	5 3 1 20 10 8 5 1 1 1	5-0	2-0 1-0 1-0 <i>MWC</i> 8-3 8-3 3-1 1-0 <i>MWC</i> 9-3 5-0 1-0 0-0 0-0
Cameron Bairstow Chad Adams	5	5-0. 3-0. 1-0. <b>RECORD</b> 14-6. 10-0. 7-1. 3-0. <b>RECORD</b> 22-5. 7-1. 5-0. 1-0. 0-1. <b>RECORD</b> 16-2.	2-0 1-0 1-0 MWC 
Cameron Bairstow Chad Adams	5	5-0	2-0 1-0 1-0 <b>MWC</b> <b>8-3</b> 4-0 3-1 1-0 <b>MWC</b> 9-3 5-0 5-0 0-0 0-0 <b>0</b> <b>0</b> <b>0</b> <b>0</b> <b>0</b> <b>0</b> <b>0</b> <b>0</b>
Cameron Bairstow Chad Adams	53 31 2010 108 83 	5-0	2-0 1-0 1-0 MWC 3-1 -0 
Cameron Bairstow Chad Adams	53	5-0.           3-0.           1-0. <b>RECORD</b>	2-0 1-0 1-0 <b>MWC</b> 8-3 8-3 -1-0 <b>MWC</b> -0 -0 0-0 0-0 0-0 <b>MWC</b> -2 -2-1 4-0 -1-0 -2 -2-1 -0 -0 -0 -0 -0 -0 -0 -0 -0 -0
Cameron Bairstow	53	5-0	2-0 1-0 1-0 <b>MWC</b> 8-3 -4-0 -3-1 1-0 <b>MWC</b> -0-0 0-0 0-0 <b>MWC</b> -2-1 4-0 -1-0
Cameron Bairstow Chad Adams	53	5-0.           3-0.           1-0. <b>RECORD</b>	2-0 1-0 1-0 <b>MWC</b> 8-3 8-3 -1-0 <b>MWC</b> -0 -0 0-0 0-0 0-0 <b>MWC</b> -2 -2-1 4-0 -1-0 -2 -2-1 -0 -0 -0 -0 -0 -0 -0 -0 -0 -0
Cameron Bairstow Chad Adams	53	5-0. 3-0. 3-0. 1-0. <b>RECORD</b> <b>RECORD</b> <b>RECORD</b> <b>RECORD</b> 10-1. 0-1. <b>RECORD</b> 1-0. 1-0. 1-0. 1-0. <b>RECORD</b> 1-0. <b>RECORD</b> <b>RECORD</b>	2-0 1-0 1-0 <b>MWC</b> 8-3 
Cameron Bairstow Chad Adams	5	5-0 3-0 3-0 1-0 <b>RECORD</b> 14-6 10-0 7-1 3-0 <b>RECORD</b> 10-0 10-1 <b>RECORD</b> 16-2 4-1 1-0 <b>RECORD</b> <b>RECORD</b> <b>RECORD</b> <b>RECORD</b> 2 2 2	2-0 
Cameron Bairstow	5	5-0	2-0 1-0 1-0 <b>MWC</b> 8-3 

Greenwood, Williams, Snell, Walker, Bairstow (1-2)	2	2-0	0-0
Greenwood, Williams, Snell, Walker, Kirk (3-4)	2	2-0	0-0
Greenwood, Williams, Snell, Adams, Kirk (5, 7-12, 14-16, 18-20)		11-2	3-1
Fenton, Greenwood, Snell, Adams, Kirk (6)			
Greenwood, Thomas, Snell, Bairstow, Kirk (13, 17)			
Greenwood, Williams, Snell, Bairstow, Kirk (21-35)			

# 2012-13 NEW MEXICO SPECIALTY STATS GAME-BY-GAME

Opponent         Paint         Off TO         2nd Chance         Bench         Lead         Deficit         Changes         Tied         Leading         Trailing         Tieding           DAVIDSON         28/28         9/16         19/10         20/28         6         16         3         5         33:53         32:18         3:470           vs. UC         20/22         13/15         9/9         11/7         14         2         4         3         3:4:40         11.1         4:0           vs. UC         20/22         13/15         9/9         11/2         3         8         11         8         7:27         25:42         5:51           vs. Connecticut         18/22         6/9         11/10         18/17         10         6         5         4         21:04         17:05           DAND         30/24         16/17         10/17         19         5         5         1         32:08         11:36         11:60         31:35         4:18         2:07           VALPARAISO         22/16         12/3         13/16         17/10         17         10         1         3:35         4:18         2:07         1:37:3         1:37 <t< th=""><th></th><th></th><th></th><th></th><th></th><th></th><th></th><th></th><th></th><th></th><th></th><th></th></t<>												
DAVIDSON         28/28         9/16         19/10         20/28         6         16         3         5         355         32:18         3:47           vs. U/C         20/22         13/13         9/9         11/7         14         2         4         3         3:4:40         1:11         4:09           vs. George Mason         16/24         13/13         9/9         13/28         3         8         11         8         7:27         25:24         5:51           IDAHO         26/24         14/17         5/2         34/7         17         6         8         5         25:26         11:22         31:2           PORTLAND         30/24         16/17         10/7         21/14         19         0         0         39:46         0         0:34:4         16         13:208         11:36         11:6           USC         20/32         15/15         13/6         17/10         17         10         1         3         24:00         14/09         1:51         13         1         2         3:33:5         4:18         2:07           NEW MEXICO STATE         20/20         11/9         15/18         18         2         1	(New Mexico listed first)					•	0			-	-	-
vs. UIC       20/22       13/15       9/9       11/7       14       2       4       3       34:40       1:11       4:09         vs. George Mason       16/24       13/13       9/9       13/28       3       8       11       8       7:27       25:42       5:51       1:00         IDAHO       26/24       14/17       5/2       34/7       17       6       8       5       25:26       11:22       3:12         PORTLAND       30/24       16/17       10/7       21/14       19       0       0       0       39:46       0:00       0:14         MERCER       38/22       23/24       8/5       1       32:08       11:36       1:16         USC       20/32       15/15       13/6       17/10       17       10       1       3       24:00       14:09       15         VALPARISO       22/16       2/3       4/2       23/12       15       3       1       2       33:32       1:31       13:42       6:35         SOUTH DAKOTA STATE       20/24       17/9       11/9       15/18       18       2       1       1       3:6:02       3:6:02       3:22	Opponent	Paint	Off TO	2nd Chance		Lead	Deficit	Changes	Tied	Leading	Trailing	Tied
vs. George Mason       16/24       13/13       9/9       13/28       3       8       11       8       7:27       25:42       5:51         vs. Connecticut       18/22       6/9       11/10       18/4       10       6       5       4       21:04       17:51       1:05         DORHO       26/24       14/17       5/2       34/7       17       6       8       5       25:26       1:122       3:12         PORTLAND       30/24       16/17       10/7       21/14       19       0       0       39:46       0:00       0:14         MERCER       38/22       23/24       8/5       32/24       30       1       2       0       39:07       0:19       0:3         VLPARAISO       22/16       22/3       4/2       23/12       15       3       1       2       33:35       4:18       2:0       11:36       1:4       0       1:37       1:37       0:56         at New Mexico State       14/12       13/5       12/12       13/25       8       11       9       9       20:39       1:4       0:52       1:77       1:37       0:56       1:12       21:08       7:27       1	DAVIDSON	28/28	9/16		20/28	6	16	3	5	3:55	32:18	3:47
vs. Connecticut       18/2       6/9       11/10       18/4       10       6       5       4       21/04       17:51       1:05         IDAHO       26/24       14/17       5/2       34/7       17       6       8       5       25:26       11:22       3:12         DPRTLAND       30/24       16/17       10/7       10       0       0       0       39:07       0:19       0:34         dt Indiana State       24/30       17/9       11/9       10/17       19       5       5       1       32:08       11:36       1:16         VALPARAISO       22/16       22/3       4/2       23/12       15       3       1       2       33:35       4:18       2:07         NEW MEXICO STATE       20/24       17/9       11/9       15/18       18       2       1       1       37:27       1:37       0:56         At New Mexico State       14/12       13/5       12/12       13/17       7       8       6       21:29       3:35       4:38         SOUTH DAKOTA STATE       22/20       11/9       8/9       32/3       3       12       1       0       1:10       37:54       0:56	vs. UIC	20/22	13/15	9/9	11/7	14	2	4	3	34:40	1:11	4:09
IDAHO       26/24       14/17       5/2       34/7       17       6       8       5       25:26       11:22       3:12         PORTLAND       30/24       16/17       10/7       21/14       19       0       0       0       39:46       0:00       0:14         MERCER       38/22       23/24       8/5       32/24       30       1       2       0       39:07       0:19       0:34         at Indiana State       24/30       17/9       11/9       10/17       10       1       3       24:00       14:09       15:15         VALPARAISO       22/16       22/3       4/2       23/12       15       3       1       2       33:35       4:18       2:07         NEW MEXICO STATE       20/24       17/9       11/9       8/9       32/3       3       12       1       0       13:32       6:18       2:03         SOUTH DAKOTA STATE       22/20       11/9       8/9       32/3       3       12       1       1       0:36       36:02       3:22         at Saint Louis       16/32       12/30       6/7       9/17       3       21       1       1       0:36       36:02<	vs. George Mason	16/24	13/13	9/9	13/28	3	8	11	8	7:27	25:42	5:51
PORTLAND       30/24       16/17       10/7       21/14       19       0       0       0       39:46       0:00       0:14         MERCER       38/20       23/24       8/5       32/24       30       1       2       0       39:07       0:19       0:34         at Indiana State       24/30       17/9       11/9       10/17       19       5       5       1       32:08       11:36       1:16         USC       20/32       15/15       13/6       17/10       17       10       1       3       24:00       14:09       1:51         VALPARISO       22/16       22/3       4/2       23/12       15       3       1       2       33:35       4:18       2:07         NEW MEXICO STATE       20/24       17/9       11/9       15/18       18       2       1       1       1:03       7:54       0:56         at Cincinnati       22/14       11/9       14/7       12/9       6       6       7       6       11:25       21:38       4:38         SOUTH DAKOTA STATE       22/10       11/4       11/5       9/13       7       7       8       6       21:29       1:33	vs. Connecticut		6/9			10	6	5	4	21:04	17:51	1:05
MERCER       38/22       23/24       8/5       32/24       30       1       2       0       39:07       0:19       0:34         at Indiana State       24/30       17/9       11/9       10/17       19       5       5       1       32:08       11:36       1:16       1:16       1:16       1:12       1:13       1:12       1:12       1:13       1:12       1:13       1:12       1:13       1:12       1:13       1:12       1:13       1:12       1:13       1:12       1:13       1:12       1:13       1:12       1:13       1:12       1:13       1:12       1:13       1:12       1:13       1:12       1:13       1:12       1:13       1:13       <	IDAHO	26/24	14/17	5/2	34/7	17	6	8	5	25:26	11:22	3:12
at Indiana State       24/30       17/9       11/9       10/17       19       5       5       1       32:08       11:36       1:16         USC       20/32       15/15       13/6       17/10       17       10       1       3       24:00       14:09       1:51         VALPARAISO       22/6       22/3       4/2       23/12       15       3       1       2       33:35       4:18       2:07         NEW MEXICO STATE       20/24       17/9       11/9       15/18       18       2       1       1       37:27       1:37       0:56         at New Mexico State       14/12       13/5       12/12       13/25       8       11       9       9       20:39       13:42       6:39         SOUTH DAKOTA STATE       22/20       11/9       8/9       32/3       3       12       1       1       0:36       36:02       3:22         UNV       26/20       21/14       11/5       9/13       7       7       8       6       21:29       13:53       4:38         DINV       26/20       21/14       11/5       7/16       2/1       0       0       0:00       3:304       0:2	PORTLAND	30/24	16/17	10/7	21/14	19	0	0	0	39:46	0:00	0:14
USC       20/32       15/15       13/6       17/10       17       10       1       3       24:00       14:09       1:51         VALPARISO       22/16       22/3       4/2       23/12       15       3       1       2       33:35       4:18       2:07         NEW MEXICO STATE       20/24       17/9       11/9       15/18       18       2       1       1       37:27       1:37       0:56         at New Mexico State       14/12       13/5       12/12       13/25       8       11       9       9       20:39       13:42       6:39         SOUTH DAKOTA STATE       22/20       11/9       8/9       32/3       3       12       1       0       1:10       37:54       0:56         at Saint Louis       16/32       12/30       6/7       9/17       3       21       1       1       0:36       36:02       3:22         UNLV       26/20       21/14       11/5       9/13       7       7       8       6       21:29       13:53       4:38         COLORADO STATE       18/24       12/17       7/16       21/14       0       0       0:00       39:29       0:31	MERCER	38/22	23/24	8/5	32/24	30	1	2	0	39:07	0:19	0:34
VALPARAISO         22/16         22/3         4/2         23/12         15         3         1         2         33:35         4:18         2:07           NEW MEXICO STATE         20/24         17/9         11/9         15/18         18         2         1         1         37:27         1:37         0:56           at New Mexico State         14/12         13/5         12/12         13/25         8         11         9         9         20:39         13:42         6:39           SOUTH DAKOTA STATE         22/20         11/9         8/9         32/3         3         12         1         0         1:10         37:54         0:56           at Cincinnati         22/14         11/9         14/7         12/9         6         6         7         6         11:25         21:08         7:27           at Saint Louis         16/32         12/30         6/7         9/17         3         21         1         1         0:36         36:02         3:22           UNLV         26/20         21/14         11/5         7         7         8         6         21:29         13:33         16:21         24         1         36:33         3:04	at Indiana State	24/30	17/9	11/9	10/17	19	5	5	1	32:08	11:36	1:16
NEW MEXICO STATE       20/24       17/9       11/9       15/18       18       2       1       1       37:27       1:37       0:56         at New Mexico State       14/12       13/5       12/12       13/25       8       11       9       9       20:39       13:42       6:39         SOUTH DAKOTA STATE       22/20       11/9       8/9       32/3       3       12       1       0       11:00       37:54       0:56         at Cincinnati       22/14       11/9       14/7       12/9       6       6       7       6       11:25       21:08       7:27         usint Louis       16/32       12/30       6/7       9/13       7       7       8       6       21:29       13:53       4:38         At Saint Louis       16/22       22/10       9/13       13/3       22       2       4       1       36:33       3:04       0:23         at Boise State       18/24       12/15       7/16       21/14       0       21       0       0:000       39:29       0:31         at San Diego State       8/32       13/15       2/11       4/14       0       21       0       0:000       39:29 <td>USC</td> <td>20/32</td> <td>15/15</td> <td>13/6</td> <td>17/10</td> <td>17</td> <td>10</td> <td>1</td> <td>3</td> <td>24:00</td> <td>14:09</td> <td>1:51</td>	USC	20/32	15/15	13/6	17/10	17	10	1	3	24:00	14:09	1:51
at New Mexico State       14/12       13/5       12/12       13/25       8       11       9       9       20:39       13:42       6:39         SOUTH DAKOTA STATE       22/20       11/9       8/9       32/3       3       12       1       0       11:0       37:54       0:56         at Cincinnati       22/14       11/9       14/7       12/9       6       6       7       6       11:25       21:08       7:27         at Saint Louis       16/32       12/30       6/7       9/17       3       21       1       1       0:36       36:02       3:23       4:38         UNLV       26/20       21/14       11/5       9/13       7       7       8       6       21:29       13:53       4:38         COLORADO STATE       18/24       12/15       7/16       21/14       6       9       13       13       11:12       24:41       8:58         COLORADO STATE       16/22       22/10       9/13       13/3       22       2       4       1       36:33       3:04       0:23         at San Diego State       8/32       13/15       2/11       4/14       0       21       0       0<	VALPARAISO	22/16	22/3	4/2	23/12	15	3	1	2	33:35	4:18	2:07
SOUTH DAKOTA STATE22/2011/98/932/3312101:1037:540:56at Cincinnati22/1411/914/712/9667611:2521:087:27at Saint Louis16/3212/306/79/17321110.3636:023:22UNLV26/2021/1411/59/13778621:2913:334:38RESNO STATE42/1422/2223/513/77778621:2913:334:38at Boise State18/2412/157/1621/1469131311:2124:418:58COLORADO STATE16/2222/109/1313/32224136:333:040:23at Myoming28/1212/168/85/5955431:325:562:32NEVADA24/148/113/332/61328435:352:341:51AIR FORCE30/1614/1114/215/102321138:040:231:34at Colorado State22/1214/78/88/26713539:1931:191:34BOISE STATE18/2017/145/412/81043132:493:523:19at Colorado State20/3616/135/26 </td <td>NEW MEXICO STATE</td> <td>20/24</td> <td>17/9</td> <td>11/9</td> <td>15/18</td> <td>18</td> <td>2</td> <td>1</td> <td>1</td> <td>37:27</td> <td>1:37</td> <td>0:56</td>	NEW MEXICO STATE	20/24	17/9	11/9	15/18	18	2	1	1	37:27	1:37	0:56
at Cincinnati       22/14       11/9       14/7       12/9       6       6       7       6       11:25       21:08       7:27         at Saint Louis       16/32       12/30       6/7       9/17       3       21       1       1       0:36       36:02       3:22         UNLV       26/20       21/14       11/5       9/13       7       7       8       6       21:29       13:53       4:38         FRESNO STATE       42/14       22/22       23/5       13/7       27       1       2       0       38:28       0:34       0:58         at Boise State       18/24       12/15       7/16       21/14       6       9       13       13       11:21       24:41       8:58         COLORADO STATE       16/22       22/10       9/13       13/3       22       2       4       1       36:33       3:04       0:23         at San Diego State       8/32       13/15       2/11       4/14       0       21       0       0       0:00       39:29       0:31         at Wyoming       28/12       12/16       8/8       5/5       9       5       5       4       35:35       2:	at New Mexico State	14/12	13/5	12/12	13/25	8	11	9	9	20:39	13:42	6:39
at Saint Louis       16/32       12/30       6/7       9/17       3       21       1       1       0:36       36:02       3:22         UNLV       26/20       21/14       11/5       9/13       7       7       8       6       21:29       13:53       4:38         FRESNO STATE       42/14       22/22       23/5       13/7       27       1       2       0       38:28       0:34       0:58         at Boise State       18/24       12/15       7/16       21/14       6       9       13       13       11:21       24:41       8:58         COLORADO STATE       16/22       22/10       9/13       13/3       22       2       4       1       36:33       3:04       0:23         at San Diego State       8/32       13/15       2/11       4/14       0       21       0       0       0:00       39:29       0:31         at Worning       28/12       12/16       8/8       5/5       9       5       5       4       31:32       5:56       2:32         NEVADA       24/14       8/11       3/3       32/6       13       2       8       4       35:35       2:34	SOUTH DAKOTA STATE	22/20	11/9	8/9	32/3	3	12	1	0	1:10	37:54	0:56
UNLV26/2021/1411/59/13778621:2913:534:38FRESNO STATE42/1422/2223/513/72712038:280:340:58at Boise State18/2412/157/1621/1469131311:2124:418:58COLORADO STATE16/2222/109/1313/32224136:333:040:23at San Diego State8/3213/152/114/14021000:0039:290:31at Wyoming28/1212/168/85/5955431:325:562:32NEVADA24/148/113/332/61328435:352:321:33at RFORCE30/1614/1114/215/102321138:040:231:33at VIV32/247/1311/57/2016000:0039:170:43at Fresno State22/1214/78/88/26713539:1931:191:34BOISE STATE18/2017/145/412/81043132:493:523:19at Colorado State20/3616/135/264/679121010:5124:174:52SAN DIEGO STATE22/2612/114/17 <td< td=""><td>at Cincinnati</td><td>22/14</td><td>11/9</td><td>14/7</td><td>12/9</td><td>6</td><td>6</td><td>7</td><td>6</td><td>11:25</td><td>21:08</td><td>7:27</td></td<>	at Cincinnati	22/14	11/9	14/7	12/9	6	6	7	6	11:25	21:08	7:27
FRESNO STATE42/1422/2223/513/72712038:280:340:58at Boise State18/2412/157/1621/1469131311:2124:418:58COLORADO STATE16/2222/109/1313/32224136:333:040:23at San Diego State8/3213/152/114/14021000:0039:290:31at Wyoming28/1212/168/85/5955431:325:562:32NEVADA24/148/113/332/61328435:352:3415:15AIR FORCE30/1614/1114/215/102321138:040:231:33at Fresno State22/1214/78/88/26713539:1931:191:34BOISE STATE18/2017/145/412/81043132:493:523:19at Colorado State20/3616/135/264/679121010:5124:174:52SAN DIEGO STATE22/2612/114/174/131526534:031:583:59VYOMING20/145/129/98/111212435:422:391:39at Air Force34/2613/1010	at Saint Louis	16/32	12/30	6/7	9/17	3	21	1	1	0:36	36:02	3:22
at Boise State18/2412/157/1621/1469131311:2124:418:58COLORADO STATE16/2222/109/1313/32224136:333:040:23at San Diego State8/3213/152/114/14021000:0039:290:31at Wyoming28/1212/168/85/595431:325:562:32NEVADA24/148/113/332/61328435:352:341:51AIR FORCE30/1614/1114/215/102321138:040:231:33at UNLV32/247/1311/57/2016000:0039:170:43at Fresno State22/1214/78/88/26713539:1931:191:34BOISE STATE18/2017/145/264/679121010:5124:174:52SAN DIEGO STATE20/3616/135/264/679121010:5124:174:52SAN DIEGO STATE20/3616/135/264/679121010:5124:174:52SAN DIEGO STATE20/3616/135/2612/1816512828:354:127:13at Nevada30/2214/510/6 <t< td=""><td>UNLV</td><td>26/20</td><td>21/14</td><td>11/5</td><td>9/13</td><td>7</td><td>7</td><td>8</td><td>6</td><td>21:29</td><td>13:53</td><td>4:38</td></t<>	UNLV	26/20	21/14	11/5	9/13	7	7	8	6	21:29	13:53	4:38
COLORADO STATE16/2222/109/1313/32224136:333:040:23at San Diego State8/3213/152/114/14021000:0039:290:31at Wyoming28/1212/168/85/5955431:325:562:32NEVADA24/148/113/332/61328435:352:341:51AIR FORCE30/1614/1114/215/102321138:040:231:33at UNLV32/247/1311/57/2016000:0039:170:43at Fresno State22/1214/78/88/26713539:1931:191:49BOISE STATE18/2017/145/412/81043132:493:523:19at Colorado State20/3616/135/264/679121010:5124:174:52SAN DIEGO STATE22/2612/114/174/131526534:031:583:59wYOMING20/145/129/98/111212435:422:391:39at Air Force34/2613/1010/69/299571029:015:245:35vs. Wyoming (MWQ)18/1811/77/6 <td< td=""><td>FRESNO STATE</td><td>42/14</td><td>22/22</td><td>23/5</td><td>13/7</td><td>27</td><td>1</td><td>2</td><td>0</td><td>38:28</td><td>0:34</td><td>0:58</td></td<>	FRESNO STATE	42/14	22/22	23/5	13/7	27	1	2	0	38:28	0:34	0:58
at San Diego State8/3213/152/114/14021000:0039:290:31at Wyoming28/1212/168/85/5955431:325:562:32NEVADA24/148/113/332/61328435:352:341:51AIR FORCE30/1614/1114/215/102321138:040:231:33at UNLV32/247/1311/57/2016000:0039:170:43at Fresno State22/1214/78/88/26713539:1931:191:34BOISE STATE18/2017/145/412/81043132:493:523:19at Colorado State20/3616/135/264/679121010:5124:174:52SAN DIEGO STATE22/2612/114/174/131526534:031:583:59WYOMING20/145/129/98/111212435:422:391:31at Air Force34/2613/1010/69/299571029:015:245:35vs. Wyoming (MWQ)18/1811/77/612/01500039:320:000:28vs. UNLV (MWC)24/1610/64/57	at Boise State	18/24	12/15	7/16	21/14	6	9	13	13	11:21	24:41	8:58
at Wyoming28/1212/168/85/5955431:325:562:32NEVADA24/148/113/332/61328435:352:341:51AIR FORCE30/1614/1114/215/102321138:040:231:33at UNLV32/247/1311/57/2016000:0039:170:43at Fresno State22/1214/78/88/26713539:1931:191:34BOISE STATE18/2017/145/412/81043132:493:523:19at Colorado State20/3616/135/264/679121010:5124:174:52SAN DIEGO STATE22/2612/114/174/131526534:031:583:59WYOMING20/145/129/98/111212435:422:391:39at Air Force34/2613/1010/69/299571029:015:245:35vs. Wyoming (MWQ)18/1811/77/612/01500039:320:000:28vs. UNLV (MWC)24/1610/64/57/31045530:414:185:01	COLORADO STATE	16/22	22/10	9/13	13/3	22	2	4	1	36:33	3:04	0:23
NEVADA24/148/113/332/61328435:352:341:51AIR FORCE30/1614/1114/215/102321138:040:231:33at UNLV32/247/1311/57/2016000:0039:170:43at Fresno State22/1214/78/88/26713539:1931:191:34BOISE STATE18/2017/145/412/81043132:493:523:19at Colorado State20/3616/135/264/679121010:5124:174:52SAN DIEGO STATE22/2612/114/174/131526534:031:583:59WYOMING20/145/129/98/111212435:422:391:39at Air Force34/2613/1010/69/299571029:015:245:35vs. Wyoming (MWQ)18/1811/77/612/01500039:320:000:28vs. UNLV (MWC)24/1610/64/57/31045530:414:185:01	at San Diego State	8/32	13/15	2/11	4/14	0	21	0	0	0:00	39:29	0:31
AIR FORCE30/1614/1114/215/102321138:040:231:33at UNLV32/247/1311/57/2016000:0039:170:43at Fresno State22/1214/78/88/26713539:1931:191:34BOISE STATE18/2017/145/412/81043132:493:523:19at Colorado State20/3616/135/264/679121010:5124:174:52SAN DIEGO STATE22/2612/114/174/131526534:031:583:59WYOMING20/145/129/98/111212435:422:391:33at Air Force34/2613/1010/69/299571029:015:245:35vs. Wyoming (MWQ)18/1811/77/612/01500039:320:000:28vs. UNLV (MWC)24/1610/64/57/31045530:414:185:01	at Wyoming	28/12	12/16	8/8	5/5	9	5	5	4	31:32	5:56	2:32
at UNLV32/247/1311/57/2016000:0039:170:43at Fresno State22/1214/78/88/26713539:1931:191:34BOISE STATE18/2017/145/412/81043132:493:523:19at Colorado State20/3616/135/264/679121010:5124:174:52SAN DIEGO STATE22/2612/114/174/131526534:031:583:59WYOMING20/145/129/98/111212435:422:391:39at Nevada30/2214/510/612/1816512828:354:127:13at Air Force34/2613/1010/69/299571029:015:245:35vs. Wyoming (MWQ)18/1811/77/612/01500039:320:000:28vs. San Diego State (MWS)24/225/1716/92/102100237:130:002:47vs. UNLV (MWC)24/1610/64/57/31045530:414:185:01	NEVADA	24/14	8/11	3/3	32/6	13	2	8	4	35:35	2:34	1:51
at Fresno State22/1214/78/88/26713539:1931:191:34BOISE STATE18/2017/145/412/81043132:493:523:19at Colorado State20/3616/135/264/679121010:5124:174:52SAN DIEGO STATE22/2612/114/174/131526534:031:583:59WYOMING20/145/129/98/111212435:422:391:39at Nevada30/2214/510/612/1816512828:354:127:13at Air Force34/2613/1010/69/299571029:015:245:35vs. Wyoming (MWQ)18/1811/77/612/0150039:320:000:28vs. San Diego State (MWS)24/225/1716/92/102100237:130:002:47vs. UNLV (MWC)24/1610/64/57/31045530:414:185:01	AIR FORCE	30/16	14/11	14/2	15/10	23	2	1	1	38:04	0:23	1:33
BOISE STATE18/2017/145/412/81043132:493:523:19at Colorado State20/3616/135/264/679121010:5124:174:52SAN DIEGO STATE22/2612/114/174/131526534:031:583:59WYOMING20/145/129/98/111212435:422:391:39at Nevada30/2214/510/612/1816512828:354:127:13at Air Force34/2613/1010/69/299571029:015:245:35vs. Wyoming (MWQ)18/1811/77/612/01500039:320:000:28vs. San Diego State (MWS)24/225/1716/92/102100237:130:002:47vs. UNLV (MWC)24/1610/64/57/31045530:414:185:01	at UNLV	32/24	7/13	11/5	7/2	0	16	0	0	0:00	39:17	0:43
at Colorado State20/3616/135/264/679121010:5124:174:52SAN DIEGO STATE22/2612/114/174/131526534:031:583:59WYOMING20/145/129/98/111212435:422:391:39at Nevada30/2214/510/612/1816512828:354:127:13at Air Force34/2613/1010/69/299571029:015:245:35vs. Wyoming (MWQ)18/1811/77/612/01500039:320:000:28vs. San Diego State (MWS)24/225/1716/92/102100237:130:002:47vs. UNLV (MWC)24/1610/64/57/31045530:414:185:01	at Fresno State	22/12	14/7	8/8	8/26	7	13	5	3	9:19	31:19	1:34
SAN DIEGO STATE22/2612/114/174/131526534:031:583:59WYOMING20/145/129/98/111212435:422:391:39at Nevada30/2214/510/612/1816512828:354:127:13at Air Force34/2613/1010/69/299571029:015:245:35vs. Wyoming (MWQ)18/1811/77/612/01500039:320:000:28vs. San Diego State (MWS)24/225/1716/92/102100237:130:002:47vs. UNLV (MWC)24/1610/64/57/31045530:414:185:01	BOISE STATE	18/20	17/14	5/4	12/8	10	4	3	1	32:49	3:52	3:19
WYOMING20/145/129/98/111212435:422:391:39at Nevada30/2214/510/612/1816512828:354:127:13at Air Force34/2613/1010/69/299571029:015:245:35vs. Wyoming (MWQ)18/1811/77/612/01500039:320:000:28vs. San Diego State (MWS)24/225/1716/92/102100237:130:002:47vs. UNLV (MWC)24/1610/64/57/31045530:414:185:01	at Colorado State	20/36	16/13	5/26	4/6	7	9	12	10	10:51	24:17	4:52
at Nevada30/2214/510/612/1816512828:354:127:13at Air Force34/2613/1010/69/299571029:015:245:35vs. Wyoming (MWQ)18/1811/77/612/01500039:320:000:28vs. San Diego State (MWS)24/225/1716/92/102100237:130:002:47vs. UNLV (MWC)24/1610/64/57/31045530:414:185:01	SAN DIEGO STATE	22/26	12/11	4/17	4/13	15	2	6	5	34:03	1:58	3:59
at Air Force34/2613/1010/69/299571029:015:245:35vs. Wyoming (MWQ)18/1811/77/612/01500039:320:000:28vs. San Diego State (MWS)24/225/1716/92/102100237:130:002:47vs. UNLV (MWC)24/1610/64/57/31045530:414:185:01	WYOMING	20/14	5/12	9/9	8/11	12	1	2	4	35:42	2:39	1:39
vs. Wyoming (MWQ)18/1811/77/612/01500039:320:000:28vs. San Diego State (MWS)24/225/1716/92/102100237:130:002:47vs. UNLV (MWC)24/1610/64/57/31045530:414:185:01	at Nevada	30/22	14/5	10/6	12/18	16	5	12	8	28:35	4:12	7:13
vs. San Diego State (MWS)24/225/1716/92/102100237:130:002:47vs. UNLV (MWC)24/1610/64/57/31045530:414:185:01	at Air Force	34/26	13/10	10/6	9/29	9	5	7	10	29:01	5:24	5:35
vs. San Diego State (MWS)24/225/1716/92/102100237:130:002:47vs. UNLV (MWC)24/1610/64/57/31045530:414:185:01	vs. Wyoming (MWQ)	18/18	11/7	7/6	12/0	15	0	0	0	39:32	0:00	0:28
	vs. San Diego State (MWS)	24/22	5/17	16/9	2/10	21	0	0	2	37:13	0:00	2:47
	vs. UNLV (MWC)	24/16	10/6	4/5	7/3	10	4	5	5	30:41	4:18	5:01
	vs. Harvard (NCAA 2nd Round)	30/20	20/13			2	8	6	5	1:18	35:24	3:18

Points in the Paint:	Most: 42 vs. Fresno State	Fewest: 8 at San Diego State
	Most Allowed: 36 Colorado State	Fewest Allowed: 12 at New Mexico State; at Wyoming, at Fresno State
Points of Turnovers:	Most: 23 vs. Mercer	Fewest: 6 vs. Connecticut
	Most Allowed: 30 at Saint Louis	Fewest Allowed: 3 Valparaiso
Second Chance Pts:	Most: 23 Fresno State	Fewest: 2 at San Diego State
	Most Allowed: 26 at Colorado State	Fewest Allowed: 2 Valparaiso; vs. Harvard
Bench Points:	Most: 34 Idaho	Fewest: 0 vs. Wyoming
	Most Allowed: 28 Davidson, vs. George Mason	Fewest Allowed: 2 at UNLV
Largest Deficit Overcom	ne: 16 (47-31) Davidson	

Largest Lead Lost: 9 (15-6) at Air Force

Most Minutes Leading in a win: 39:46 Portland Most minutes leading in a loss: 29:01 at Air Force Fewest Minutes Leading in a win: 3:55 Davidson Fewest minutes leading in a loss: 0:00 at UNLV, at San Diego State

RAMINES PERCENTALE MDER (MIROUEL 3-13-13)						
RPI Rk	Mountain West	Conf	All	RPI	SOS Rk	SOS
2	New Mexico	16-3	29-5	0.6711	2	0.6031
18	Colorado St.	12-6	23-8	0.6182	36	0.5644
23	UNLV	12-7	24-9	0.6127	15	0.5799
33	San Diego St.	10-8	20-10	0.6042	16	0.5798
44	Boise St.	9-8	19-10	0.5904	52	0.5564
74	Wyoming	5-13	17-13	0.5565	55	0.5560
79	Air Force	8-9	15-13	0.5537	53	0.5561
133	Fresno St.	5-12	9-19	0.5192	18	0.5787
172	Nevada	3-14	11-19	0.4980	50	0.557

2012-13 LOBO MEN'S BASKETBALL GAME NOTES 25

# THE LAST TIME....

# TEAM

# Individual

#### **Scored 100 Points**

New Mexico	102, vs Cal State Bakersfield, 1-5-11
Opponent	103, New Mexico State, 12-5-06

#### **65 Percent Shooting**

New Mexico	
Opponent	. 66.7 (38-57), New Mexico State, 12-5-06

#### **60 Percent Shooting**

New Mexico	63.8 (37-58) vs.	. Houston B	aptist, 1-3-12
Opponent	63.3 (31-49	), Colorado	State, 1-6-07

#### Less Than 35 Percent Shooting

New Mexico	34.7 (17-49), Boise State, 2-16-13
Opponent	

#### Less Than 30 Percent Shooting

New Mexico	25.0 (11-44) at San Diego State, 1-26-13
Opponent	

#### 12 3-Point Field Goals Made

New Mexico	15 (of 33) at Air Force, 3-9-13
Opponent	15 (of 31), at Air Force, 3-9-13

#### 60 Percent Shooting From 3-Point (min. 5 made)

#### Failed to Make a 3-Pointer

New Mexico	0-8 vs. Colorado State, 1-3-91
Opponent	0-8, San Francisco State, 11-22-03

#### **Overtime Game**

New Mexico Win	
New Mexico Loss	76-79 vs. Santa Clara, 11-24-11

#### **Double Overtime Game**

New Mexico Win	81-79 at Colorado State, 2-28-09
New Mexico Loss	

#### **Triple Overtime**

New Mexico Win	104-99 vs. Fresno State, 3-8-96
New Mexico Loss	never

#### Won Game at the Buzzer

New Mexico	Damion Walker
	layin to defeat Arizona 79-78
	1-16-99 in Albuquerque
Opponent	Chris Hines (Utah)
	25-foot banked off-balance three to defeat UNM 62-60
	2-19-11 at The Pit, second buzzer beater of the season

# Coach Received a Technical Foul

New Mexico	Craig Neal vs. South Dakota State, 12-22-12
	Steve Alford at Fresno State, 2-13-12
Opponent	Larry Eustachy, Colorado State, 1-23-13

Scored 40 Points
New Mexico46, Kendall Williams at Colorado State, 2-23-13
Opponent 49, Maurice Alexander, Wyoming, 2-9-91
Scored 50 Points
New Mexico 50, Marvin Johnson vs. Colorado State, 3-2-78
Opponent52, Jimmer Fredette, BYU, 3-11-11

#### Made 6 3-Pointers

Scored 35 Points

#### 15 Rebounds

New Mexico	16, Alex Kirk at UNLV, 2-9-13
Opponent	15, Colton Iverson, Colorado State, 2-23-13

#### 20 Rebounds

New Mexico	. 20, Drew Gordon vs. UNLV, 2-18-12
Opponent	20, Andrew Bogut, Utah, 1-15-05

#### 10 Assists

New Mexico	10, Kendall Williams at Air Force, 3-9-13
Opponent	

#### 5 Steals

New Mexico 5, D	emetrius Walker vs. Montana State, 12-20-11
Opponent	

#### 5 Blocks

New Mexico	6, Alex Kirk at Fresno State, 2-13-13
Opponent	5, David Foster, Utah, 2-19-11

#### Triple-Double

New Mexico	Luc Longley vs. Penn State, 3-28-90
	17 points, 14 rebounds, 10 assists

### Two Players Scoring 25 Points New Mexico ......Ruben Douglas (32) & Eric Chatfield (25)

### vs. UNLV, 3-7-02

#### Two Players with a Double-Double

New Mexico...... Alex Kirk (16 pts., 11 rbds.) at Air Force (3-9-13)

#### **Three Players Scoring 20+ Points**

New Mexico	Ruben Douglas (32), Eric Chatfield (25) &
	Patrick Dennehy (24) vs. UNLV, 3-7-02
Opponent	Colton Iverson (26), Wes Eikmeier (22),
	Dorian Green (20), Colorado State, 2-23-13

# 2012-13 LOBO MEN'S BASKETBALL GAME NOTES 26

# 2012-13 SEASON STATISTICS & RESULTS

RECO				-	'ERA	LL		ЮМЕ			WAY	,		NEU <sup>.</sup>		4L					
ALL G	-	_			29-6			15-1			9-4				-1						
	ERENC		-		13-3			8-0			5-3				-0						
NON-0	CONFE	REINC	.⊏		16-3			7-1			4-1			2.	-1						
				Total		3-Poir	nt	F-Thro	W		Rebou	inds									
## Player	gp-gs	min	avg	fg-fga	fg%	3fg-fga	3fg%	ft-fta	ft%	off	def	tot	avg	pf	dq	а		blk	stl	pts	avg
10 WILLIAMS, Kendall	34-32	1170	34.4	126-310	.406	48-138	.348	153-200	.765	17	103	120	3.5	48	0	166	72	3	38	453	13.3
21 SNELL, Tony	35-35	1093	31.2	144-341	.422	64-164	.390	86-102	.843	14	78	92	2.6	46	0	101	72	17	29	438	12.5
53 KIRK, Alex	35-33	1018	29.1	157-318	.494	13-47	.277	98-137	.715	84	198	282	8.1	77	3	17	51	63	15	425	12.1
41 BAIRSTOW, Cameron	35-19	844	24.1	108-237	.456	0-0	.000	124-168	.738	76	132	208	5.9	84	4	31	43	21	24	340	9.7
03 GREENWOOD, Hugh	35-35	998	28.5	85-206	.413	40-112	.357	34-56	.607	36	139	175	5.0	80	3	83	44	16	47	244	7.0
40 WALKER, Demetrius	23-4	354	15.4	36-102	.353	20-50	.400	23-36	.639	2	25	27	1.2	39	1	15	30	4	12	115	5.0
04 ADAMS, Chad	34-14	669	19.7	52-114	.456	16-35	.457	33-46	.717	23	85	108	3.2	72	1	25	25	3	19	153	4.5
13 FENTON, Jamal	32-1	464	14.5	40-119	.336	19-70	.271	22-42	.524	6	33	39	1.2	36	0	42	23	0	28	121	3.8
01 THOMAS, Cleveland	34-2	217	6.4	12-31	.387	0-3	.000	14-18	.778	8	20	28	0.8	23	0	17	11	0	4	38	1.1
02 PEREZ, Chris	1-0	1	1.0	0-0	.000	0-0	.000	1-2	.500	0	0	0	0.0	0	0	0	1	0	0	1	1.0
23 BANYARD, Nick	30-0	191	6.4	8-33	.242	1-7	.143	9-20	.450	15	28	43	1.4	32	0	7	18	4	4	26	0.9
24 ALFORD, Kory	10-0	31	3.1	0-4	.000	0-3	.000	1-2	.500	1	0	1	0.1	1	0	1	1	3	0	1	0.1
Team										53	56	109		4			11				
Total	35	7050		768-1815	.423	221-629	.351	598-829	.721	335	897	1232	35.2	542	12	505	402	134	220	2355	67.3
Opponents	35	7050		760-1944	.391	263-761	.346	337-500	.674	342	809	1151	32.9	693	-	440	445	101	189	2122	60.6
TEAM STATISTICS			NM	OF				Date	0	ppone	ent							Scor	e		Att.
SCORING			355	212				11-13-12		AVIDS	SON					W		86-8			277
Points per game			6.7 6.7	60	.6			11-16-12		UIC						W		66-5			673
Scoring margin FIELD GOALS-ATT		768-1		760-194	-			11-18-12		Geor	•					W		70-6			875
Field goal pct			423	.39			#	11-19-12 11-23-12		Conn AHO	IECTICL	It				W W		66-6 73-5			022 741
3 POINT FG-ATT		221-		263-76				11-25-12		ORTL/						W		69-5			487
3-point FG pct			351	.34	46			11-28-12		ERCE						W		76-5			561
3-pt FG made per game			6.3		.5		\$	12-01-12	at	Indiar	na Sta	te				Wo	ot	77-6	8	6	080
FREE THROWS-ATT		598-		337-50				12-05-12		SC						W		75-6			241
Free throw pct F-Throws made per game			721 7.1	.67	.6			12-08-12					<b>-</b> -			W		65-5			244
REBOUNDS	;		232	9 11:				12-15-12 12-19-12		EW M New I						W		73-5 68-6			411 177
Rebounds per game			5.2	32				12-19-12								W		65-7			278
Rebounding margin			2.3		-			12-27-12		Cincir		51770	,,,,,,	•		Ŵ		55-5			627
ASSISTS			505		40			12-31-12		Saint						L		46-6			782
Assists per game			4.4	12			*	01-09-13		NLV						W		65-6			411
TURNOVERS			402	44			*	01-12-13		RESN	-					W		72-4			337
Turnovers per game Turnover margin			1.5 -1.2	12	./		*	01-16-13		Boise			-			Wo		79-7			420
Assist/turnover ratio			1.3	1	.0			01-23-13 01-26-13		OLOR San E			E			W		66-6 34-5			411 414
STEALS			220		39			01-20-13		Wyon	•	State				W		63-5			376
Steals per game			6.3		.4			02-02-13		EVAD						W		75-6			346
BLOCKS			134	10			*	02-06-13	Al	R FOI	RCE					W		81-5	8		373
Blocks per game			3.8		.9		*	02-09-13		UNLV						L		55-6			738
ATTENDANCE		240		18033			*	02-13-13		Fresn						W		54-4			241
Home games-Avg/Game Neutral site-Avg/Game		16-15	- 22	13-966 6-91				02-16-13		DISE S						W		60-5			411
Neutral Sile-Avy/Gaille			-	0-31	1.5			02-23-13 02-27-13		Color AN DI			=			W W		91-8 70-6			745 411
Score by Periods	1st 2n	d O	Γ Το	otals				03-02-13		YOMI			-			W		70-0 53-4			411
New Mexico 11	07 121	9 29	9 2	2355				03-06-13		Neva						w		75-6			401
Opponents 10	46 106	1 1	52	2122			*	03-09-13	at	Air Fo	orce					L		88-8	9	6	117
								03-13-13		Wyor	•	<i></i>				W		59-4			297
								03-15-13		San I		State				W		60-5			500
								03-16-13 03-21-13		UNLV Harva						W		63-5 62-6			500 345
							-	50 21-10	va		aru					L		52-0	0	14	0 10

\* = Mountain West game

^ = ESPN's 24 Hours of College Basketball (Albuquerque, N.M.)

# = Paradise Jam (St. Thomas, V.I.)

\$ = Mountain West/Missouri Valley Challenge (Terre Haute, Ind.)

# 2012-13 MOUNTAIN WEST STATISTICS & RESULTS

RECO	RD:			ov	'ERA	LL	н	оме		A	WAY	,		NEUT	rr/	٩L					
ALL GA					13-3			8-0			5-3			0-			_				
CONFE					13-3			8-0			5-3			0-							
NON-C	CONFE	RENC	Έ		0-0			0-0			0-0			0-	0						
				Total		3-Poir		F-Thro			Rebou										
## Player	gp-gs	min		fg-fga	fg%		3fg%		ft%	off	def	tot	avg		dq	а		blk		pts	avg
10 WILLIAMS, Kendall	15-15			56-132	.424		.373		.706	3	52	55	3.7	23	0	79	32	0		197	13.1
21 SNELL, Tony	16-16			72-164	.439		.390	36-43	.837	8	41	49	3.1	17	0	45	34	8		210	13.1
53 KIRK, Alex	16-16			78-156	.500	7-22	.318	43-61	.705	42	99	141	8.8	36	2	11	25	36	7	206	12.9
41 BAIRSTOW, Cameron	16-12			61-126	.484	0-0	.000	47-70	.671	33	63	96	6.0	46	3	22	21		11	169	10.6
03 GREENWOOD, Hugh	16-16		29.0		.432	20-55	.364	14-21	.667	19	60	79	4.9	33	2	41	19		25	116	7.3
13 FENTON, Jamal	16-0		15.8	19-58	.328	11-40	.275	14-23	.609	5	21	26	1.6	20	0	23	12	0	12	63	3.9
04 ADAMS, Chad	16-4	279	17.4	23-56	.411	6-14	.429	9-18	.500	8	30	38	2.4	34	0	10	9	0	11	61	3.8
40 WALKER, Demetrius	8-0	81	10.1	8-24	.333	5-10	.500	7-8	.875	0	4	4	0.5	9	0	5	3	2	2	28	3.5
01 THOMAS, Cleveland	15-1	89	5.9	6-15	.400	0-2	.000	10-10	1.000	2	6	8	0.5	10	0	6	3	0	1	22	1.5
23 BANYARD, Nick	15-0	75	5.0	2-11	.182	0-2	.000	4-12	.333	4	12	16	1.1	13	0	1	8	3	1	8	0.5
24 ALFORD, Kory	5-0	22	4.4	0-4	.000	0-3	.000	1-2	.500	0	0	0	0.0	1	0	1	1	1	0	1	0.2
Team										18	28	46		1			2				
Total	16	3225		366-841	.435	104-292	.356	245-353	.694	142	416	558	34.9	243	7	244	169	63	102	1081	67.6
Opponents	16	3225		351-899	.390	125-357	.350	142-218	.651	156	385	541	33.8	302	-	207	200	48	87	971	60.7
			N IN A	05				Data	0									<b>C</b>			A ++
TEAM STATISTICS SCORING			NM 081	OF 97				Date		ppone	ent							Scor			Att.
Points per game			67.6	60				01-09-13 01-12-13		NLV RESN	о от <i>и</i>	TE				W		65-6 72-4			411 337
Scoring margin			-6.9	00				01-12-13		Boise						W Wo		72-4 79-7			420
FIELD GOALS-ATT		366-		351-89	99			01-23-13		OLOR			F			W		66-6			420 411
Field goal pct			435	.39				01-26-13		San E			-			L		34-5			414
3 POINT FG-ATT		104-		125-3				01-30-13		Wyon						W		63-5			376
3-point FG pct			356	.3			*	02-02-13	N	EVAD	ΑŬ					W		75-6	2	15	346
3-pt FG made per game			6.5		.8			02-06-13		R FOI						W		81-5			373
FREE THROWS-ATT		245-		142-2				02-09-13		UNL						L		55-6			738
Free throw pct F-Throws made per game			694  5.3	.65 8	.9			02-13-13		Fresh						W		54-4			241
REBOUNDS			558	54				02-16-13 02-23-13		DISE : Color						W		60-5 91-8			411 745
Rebounds per game			34.9	33				02-23-13		AN DI			=			W		70-6			411
Rebounding margin			-1.1		-			03-02-13		YOMI		517(11	-			Ŵ		53-4			411
ASSISTS			244	20	)7			03-06-13		Neva						W		75-6			401
Assists per game			5.3	12			*	03-09-13	at	Air Fo	orce					L		88-8	9	6	117
TURNOVERS			169	20																	
Turnovers per game			10.6 -1.9	12	.5		*=	Mountain	West	game		<b>_</b>									
Turnover margin Assist/turnover ratio		-	1.4	1	.0			ESPN's 2					ketball	(Albuc	quer	que, l	N.M.)				
STEALS			102		.0 37			· Paradise · Mountair					hallon	ao (To	rro I	Hauta	Ind )				
Steals per game			6.4		.4			= Mountai								laute	, mu.)				
BLOCKS			63		18		70	Wountai	1 1100	Touri	amo		, voge	0, 1101	•,						
Blocks per game			3.9		.0																
		8-15	389																		
Neutral site-Avg/Game			-	0	-0																
	st 2nd			otals																	
	92 468			971																	
Blocks per game ATTENDANCE Home games-Avg/Game Neutral site-Avg/Game	13 552	2 10	3.9 111 389 - T To 6	3 754 8-94 0 0 0 0	.0 52																

# 2012-13 HOME STATISTICS

-				_	Total		3-Poir	nt	F-Thro	W		Rebou	unds									_
##	Player	gp-gs	min	avg	fg-fga	fg%	3fg-fga	3fg%	ft-fta	ft%	off	def	tot	avg	pf	dq	а	to	blk	stl	pts	avg
53	KIRK, Alex	16-15	458	28.6	78-146	.534	8-20	.400	48-69	.696	37	97	134	8.4	28	0	8	21	30	8	212	13.3
21	SNELL, Tony	16-16	488	30.5	63-155	.406	26-73	.356	39-47	.830	7	41	48	3.0	18	0	52	35	10	10	191	11.9
10	WILLIAMS, Kendall	15-13	494	32.9	41-119	.345	14-54	.259	61-85	.718	7	52	59	3.9	16	0	86	25	1	22	157	10.5
41	BAIRSTOW, Cameron	16-8	363	22.7	47-97	.485	0-0	.000	66-91	.725	29	55	84	5.3	37	2	14	18	12	12	160	10.0
03	GREENWOOD, Hugh	16-16	418	26.1	36-88	.409	18-46	.391	23-38	.605	16	58	74	4.6	45	2	36	20	6	19	113	7.1
40	WALKER, Demetrius	12-1	175	14.6	23-58	.397	13-28	.464	17-24	.708	1	7	8	0.7	18	0	12	11	2	8	76	6.3
04	ADAMS, Chad	16-8	333	20.8	31-58	.534	10-16	.625	20-26	.769	13	48	61	3.8	33	0	14	13	2	8	92	5.8
13	FENTON, Jamal	15-1	245	16.3	25-70	.357	10-37	.270	19-31	.613	3	15	18	1.2	16	0	25	10	0	18	79	5.3
01	THOMAS, Cleveland	16-2	108	6.8	7-17	.412	0-1	.000	12-14	.857	6	9	15	0.9	10	0	6	5	0	2	26	1.6
23	BANYARD, Nick	15-0	101	6.7	6-18	.333	1-5	.200	3-8	.375	7	17	24	1.6	16	0	2	14	3	2	16	1.1
02	PEREZ, Chris	1-0	1	1.0	0-0	.000	0-0	.000	1-2	.500	0	0	0	0.0	0	0	0	1	0	0	1	1.0
24	ALFORD, Kory	6-0	16	2.7	0-1	.000	0-1	.000	1-2	.500	1	0	1	0.2	0	0	0	0	1	0	1	0.2
	Team										22	22	44		1			2				
	Total	16	3200		357-827	.432	100-281	.356	310-437	.709	149	421	570	35.6	238	4	255	175	67	109	1124	70.2
	Opponents	16	3200		339-872	.389	105-338	.311	151-223	.677	137	368	505	31.6	349	-	206	231	48	86	936	58.5

2012-13 ROAD STATISTICS

-					Total		3-Poir	nt	F-Thro	W		Rebou	inds									_
##	Player	gp-gs	min	avg	fg-fga	fg%	3fg-fga	3fg%	ft-fta	ft%	off	def	tot	avg	pf	dq	а	to	blk	stl	pts	avg
10	WILLIAMS, Kendall	13-13	462	35.5	67-143	.469	27-64	.422	62-79	.785	3	36	39	3.0	19	0	59	28	0	10	223	17.2
21	SNELL, Tony	13-13	396	30.5	55-121	.455	23-55	.418	28-33	.848	7	26	33	2.5	21	0	33	30	5	11	161	12.4
53	KIRK, Alex	13-13	402	30.9	54-118	.458	3-18	.167	31-43	.721	30	72	102	7.8	33	3	7	18	28	7	142	10.9
41	BAIRSTOW, Cameron	13-7	327	25.2	43-94	.457	0-0	.000	28-41	.683	29	56	85	6.5	33	1	12	18	5	10	114	8.8
03	GREENWOOD, Hugh	13-13	394	30.3	37-85	.435	17-49	.347	8-13	.615	15	54	69	5.3	24	0	37	15	6	21	99	7.6
04	ADAMS, Chad	13-6	260	20.0	17-48	.354	6-18	.333	9-15	.600	6	23	29	2.2	31	1	6	8	0	8	49	3.8
40	WALKER, Demetrius	8-0	96	12.0	6-27	.222	4-14	.286	5-7	.714	0	9	9	1.1	16	1	2	10	2	2	21	2.6
13	FENTON, Jamal	13-0	164	12.6	9-36	.250	6-27	.222	3-9	.333	3	15	18	1.4	15	0	12	11	0	7	27	2.1
23	BANYARD, Nick	12-0	67	5.6	2-10	.200	0-1	.000	3-8	.375	5	7	12	1.0	11	0	3	2	1	1	7	0.6
01	THOMAS, Cleveland	12-0	67	5.6	2-9	.222	0-2	.000	1-2	.500	1	6	7	0.6	8	0	7	3	0	1	5	0.4
24	ALFORD, Kory	4-0	15	3.8	0-3	.000	0-2	.000	0-0	.000	0	0	0	0.0	1	0	1	1	2	0	0	0.0
	Team										19	30	49		3			4				
	Total	13	2650		292-694	.421	86-250	.344	178-250	.712	118	334	452	34.8	215	6	179	148	49	78	848	65.2
	Opponents	13	2650		295-746	.395	112-294	.381	132-200	.660	143	324	467	35.9	226	-	169	147	42	68	834	64.2

# 2012-13 NEUTRAL STATISTICS

_					Total		3-Poir	nt	F-Thro	W		Rebou	Inds			_	_	_				_
##	Player	gp-gs	min	avg	fg-fga	fg%	3fg-fga	3fg%	ft-fta	ft%	off	def	tot	avg	pf	dq	а	to	blk	stl	pts	avg
21	SNELL, Tony	6-6	209	34.8	26-65	.400	15-36	.417	19-22	.864	0	11	11	1.8	7	0	16	7	2	8	86	14.3
10	WILLIAMS, Kendall	6-6	214	35.7	18-48	.375	7-20	.350	30-36	.833	7	15	22	3.7	13	0	21	19	2	6	73	12.2
53	KIRK, Alex	6-5	158	26.3	25-54	.463	2-9	.222	19-25	.760	17	29	46	7.7	16	0	2	12	5	0	71	11.8
41	BAIRSTOW, Cameron	6-4	154	25.7	18-46	.391	0-0	.000	30-36	.833	18	21	39	6.5	14	1	5	7	4	2	66	11.0
40	WALKER, Demetrius	3-3	83	27.7	7-17	.412	3-8	.375	1-5	.200	1	9	10	3.3	5	0	1	9	0	2	18	6.0
03	GREENWOOD, Hugh	6-6	186	31.0	12-33	.364	5-17	.294	3-5	.600	5	27	32	5.3	11	1	10	9	4	7	32	5.3
13	FENTON, Jamal	4-0	55	13.8	6-13	.462	3-6	.500	0-2	.000	0	3	3	0.8	5	0	5	2	0	3	15	3.8
04	ADAMS, Chad	5-0	76	15.2	4-8	.500	0-1	.000	4-5	.800	4	14	18	3.6	8	0	5	4	1	3	12	2.4
01	THOMAS, Cleveland	6-0	42	7.0	3-5	.600	0-0	.000	1-2	.500	1	5	6	1.0	5	0	4	3	0	1	7	1.2
23	BANYARD, Nick	3-0	23	7.7	0-5	.000	0-1	.000	3-4	.750	3	4	7	2.3	5	0	2	2	0	1	3	1.0
	Team										12	4	16					5				
	Total	6	1200		119-294	.405	35-98	.357	110-142	.775	68	142	210	35.0	89	2	71	79	18	33	383	63.8
	Opponents	6	1200		126-326	.387	46-129	.357	54-77	.701	62	117	179	29.8	118	-	65	67	11	35	352	58.7

# 2012-13 POINTS-REBOUNDS-ASSISTS

		_	(	01	02	03	04	10	13	21
Opponent	Date	Score	THOM	AS,CLE	PEREZ,CHRI	GREENWOOD,	ADAMS,CHAD	WILLIAMS,K	FENTON, JAM	SNELL, TONY
DAVIDSON	11-13-12			-3-1	DNP	5-5-1	0-0-0	17-6-7	DNP	25-5-3
vsUIC	11-16-12			-2-1	DNP	9-9-4	0-2-0	23-4-2	DNP	7-1-2
vs George Mason	11-18-12		w 0-	-0-2	DNP	3-3-3	DNP	14-3-4	DNP	27-1-4
vs Connecticut	11-19-12			-0-1	DNP	12-7-0	6-4-0	15-5-5	4-0-1	11-0-2
	11-23-12 11-25-12		w 0-	-2-1 -1-0	DNP DNP	3-2-4 10-6-1	9-5-1 5-2-3	10-2-7 9-0-3	6-1-0 12-1-1	6-1-7 7-4-4
PORTLAND MERCER	11-25-12			-1-0 -0-0	1-0-0	7-8-1	5-2-3 6-5-1	9-0-3 2-4-6	5-0-2	13-5-5
at Indiana State	12-01-12		w 0-	-2-3	DNP	14-9-1	12-10-1	24-2-3	0-0-2	7-2-0
USC	12-05-12		w 3-	-2-1	DNP	17-2-3	8-4-0	13-3-9	1-0-0	7-1-4
VALPARAISO	12-08-12		w 1-	-0-0	DNP	6-6-3	12-1-1	5-4-6	0-1-1	7-1-3
NEW MEXICO STATE	12-15-12		w 0-	-0-0	DNP	5-2-0	13-10-1	15-8-7	6-1-1	10-1-4
at New Mexico State SOUTH DAKOTA STATE	12-19-12 12-22-12	68-63 65-70		-1-0 -1-1	DNP DNP	10-6-1 8-4-2	6-3-1 3-3-1	24-5-2 21-3-4	2-1-1 6-1-2	11-2-3 13-3-1
at Cincinnati	12-27-12		w 0-	-0-0	DNP	0-3-8	2-4-0	16-3-1	0-1-2	10-3-1
at Saint Louis	12-31-12	46-60	L 1.	-0-0	DNP	2-4-2	2-3-0	15-2-4	0-2-0	5-3-2
UNLV	01-09-13			-0-0	DNP	3-5-4	6-10-0	11-4-3	3-1-1	13-2-3
FRESNO STATE	01-12-13			-2-1	DNP	4-4-6	2-3-0	DNP	9-6-3	16-5-2
at Boise State COLORADO STATE	01-16-13 01-23-13			-0-0 -0-1	DNP DNP	15-7-1 5-4-2	0-1-1 13-6-3	11-3-6 9-4-4	9-2-1 9-1-0	22-3-2 23-3-1
at San Diego State	01-23-13	34-55		-0-1 -0-1	DNP	5-4-2 5-6-0	2-0-0	9-4-4 14-4-3	9-1-0 2-1-0	7-2-1
at Wyoming	01-20-13			-1-0	DNP	13-10-4	2-0-0	12-6-4	3-4-0	6-0-1
NEVÁDA	02-02-13			-1-0	DNP	15-7-6	10-4-2	9-2-5	4-1-2	6-3-5
AIR FORCE	02-06-13			-0-0	DNP	13-5-0	3-3-0	11-6-7	5-2-6	14-1-2
at UNLV	02-09-13	55-64		NP	DNP	7-3-2	0-1-0	5-2-5	0-1-2	6-6-1
at Fresno State BOISE STATE	02-13-13 02-16-13			-0-0 -0-0	DNP DNP	7-5-3 4-3-0	3-1-0 0-3-1	13-3-5 10-2-4	0-2-0 11-0-2	10-2-3 12-6-4
at Colorado State	02-16-13			-0-0 -1-0	DNP	4-3-0 6-3-6	4-3-0	46-5-4	0-1-1	12-0-4 10-4-5
SAN DIEGO STATE	02-27-13			-2-0	DNP	7-6-3	2-0-0	8-6-8	0-0-2	10-3-2
WYOMING	03-02-13	53-42	w 6-	-1-0	DNP	1-5-0	0-2-0	7-5-6	2-2-2	9-4-2
at Nevada	03-06-13			-0-1	DNP	2-2-2	5-0-0	10-1-5	6-2-1	25-4-4
at Air Force	03-09-13		L 0-	-0-2	DNP	9-4-2	9-1-2	21-2-10	0-0-0	21-1-7
vs Wyoming vs San Diego State	03-13-13 03-15-13			-1-0 -1-0	DNP DNP	5-6-1 3-4-0	4-3-2 2-6-1	6-4-4 7-5-6	5-2-2 0-1-1	15-3-2 17-5-4
at UNLV	03-16-13			-2-0	DNP	9-7-5	2-0-1	12-1-7	5-1-0	21-1-3
vs Harvard	03-21-13	62-68		-2-0	DNP	0-3-2	0-3-2	8-1-0	6-0-1	9-1-2
				23	24	40	41	53		
Opponent	Date	Score			ALFORD,KOR	WALKER, DEM	BAIRSTOW,C	KIRK,ALEX	-	
DAVIDSON				60						
	11-13-12		w 2-	-6-2	DNP	10-0-0	9-4-1	14-7-0		
vs UIC	11-16-12	66-59	w 0-	-2-0	DNP	13-5-1	3-0-0	9-9-0		
vs UIC vs George Mason	11-16-12 11-18-12	66-59 70-69	w 0- w 3-	-2-0 -5-2	DNP DNP	13-5-1 5-1-0	3-0-0 10-5-0	9-9-0 8-9-0		
vs UIC vs George Mason vs Connecticut	11-16-12 11-18-12 11-19-12	66-59 70-69 66-60	w 0- w 3- w 0-	-2-0 -5-2 -0-0	DNP DNP DNP	13-5-1 5-1-0 0-4-0	3-0-0 10-5-0 8-6-1	9-9-0 8-9-0 10-4-1		
vs UIC vs George Mason	11-16-12 11-18-12	66-59 70-69 66-60 73-58	w 0- w 3- w 0- w 1-	-2-0 -5-2	DNP DNP	13-5-1 5-1-0 0-4-0 19-2-1 3-1-2	3-0-0 10-5-0	9-9-0 8-9-0 10-4-1 11-9-0		
vs UIC vs George Mason vs Connecticut IDAHO PORTLAND MERCER	11-16-12 11-18-12 11-19-12 11-23-12 11-25-12 11-28-12	66-59 70-69 66-60 73-58 69-54 76-58	w 0- w 3- w 0- w 1- w 0- w 2-	-2-0 -5-2 -0-0 -2-0 -0-0 -0-0	DNP DNP 0-0-0 0-1-0 0-0-0	13-5-1 5-1-0 0-4-0 19-2-1 3-1-2 8-0-2	3-0-0 10-5-0 8-6-1 8-3-0 9-11-0 16-5-1	9-9-0 8-9-0 10-4-1 11-9-0 14-11-0 16-13-1		
vs UIC vs George Mason vs Connecticut IDAHO PORTLAND MERCER at Indiana State	11-16-12 11-18-12 11-19-12 11-23-12 11-25-12 11-28-12 12-01-12	66-59 70-69 66-60 73-58 69-54 76-58 77-68	w 0- w 3- w 0- w 1- w 0- w 2- w 2- w 2-	-2-0 -5-2 -0-0 -2-0 -0-0 -0-0 -0-0	DNP DNP 0-0-0 0-1-0 0-0-0 DNP	13-5-1 5-1-0 0-4-0 19-2-1 3-1-2 8-0-2 0-3-0	3-0-0 10-5-0 8-6-1 8-3-0 9-11-0 16-5-1 8-11-1	9-9-0 8-9-0 10-4-1 11-9-0 14-11-0 16-13-1 10-4-0		
vs UIC vs George Mason vs Connecticut IDAHO PORTLAND MERCER at Indiana State USC	11-16-12 11-18-12 11-19-12 11-23-12 11-25-12 11-28-12 12-01-12 12-05-12	66-59 70-69 66-60 73-58 69-54 76-58 77-68 75-67	w         0-           w         3-           w         0-           w         1-           w         0-           w         2-           w         2-           w         2-           w         2-           w         2-	-2-0 -5-2 -0-0 -2-0 -0-0 -0-0 -0-0 -0-0	DNP DNP 0-0-0 0-1-0 0-0-0 DNP DNP	13-5-1 5-1-0 0-4-0 19-2-1 3-1-2 8-0-2 0-3-0 5-0-0	3-0-0 10-5-0 8-6-1 8-3-0 9-11-0 16-5-1 8-11-1 6-2-0	9-9-0 8-9-0 10-4-1 11-9-0 14-11-0 16-13-1 10-4-0 13-13-0		
vs UIC vs George Mason vs Connecticut IDAHO PORTLAND MERCER at Indiana State USC VALPARAISO	11-16-12 11-18-12 11-19-12 11-23-12 11-25-12 11-28-12 12-01-12 12-05-12 12-08-12	66-59 70-69 66-60 73-58 69-54 76-58 77-68 75-67 65-52	W         0-           W         3-           W         0-           W         1-           W         0-           W         2-           W         2-           W         2-           W         2-           W         2-           W         2-           W         3-	-2-0 -5-2 -0-0 -2-0 -0-0 -0-0 -0-0 -2-0 -1-0	DNP DNP 0-0-0 0-1-0 0-0-0 DNP DNP DNP	13-5-1 5-1-0 0-4-0 19-2-1 3-1-2 8-0-2 0-3-0 5-0-0 12-1-1	3-0-0 10-5-0 8-6-1 8-3-0 9-11-0 16-5-1 8-11-1 6-2-0 7-5-1	9-9-0 8-9-0 10-4-1 11-9-0 14-11-0 16-13-1 10-4-0 13-13-0 12-3-0		
vs UIC vs George Mason vs Connecticut IDAHO PORTLAND MERCER at Indiana State USC	11-16-12 11-18-12 11-19-12 11-23-12 11-25-12 11-28-12 12-01-12 12-05-12 12-08-12 12-08-12 12-15-12	66-59 70-69 66-60 73-58 69-54 76-58 77-68 75-67 65-52 73-58	W         O·           W         3.           W         0.           W         1.           W         0.           W         2.           W         2.           W         2.           W         2.           W         2.           W         2.           W         3.           W         0.	-2-0 -5-2 -0-0 -2-0 -0-0 -0-0 -0-0 -0-0	DNP DNP 0-0-0 0-1-0 0-0-0 DNP DNP	13-5-1 5-1-0 0-4-0 19-2-1 3-1-2 8-0-2 0-3-0 5-0-0	3-0-0 10-5-0 8-6-1 8-3-0 9-11-0 16-5-1 8-11-1 6-2-0	9-9-0 8-9-0 10-4-1 11-9-0 14-11-0 16-13-1 10-4-0 13-13-0		
vs UIC vs George Mason vs Connecticut IDAHO PORTLAND MERCER at Indiana State USC VALPARAISO NEW MEXICO STATE at New Mexico State SOUTH DAKOTA STATE	11-16-12 11-18-12 11-19-12 11-23-12 11-25-12 11-28-12 12-01-12 12-08-12 12-08-12 12-15-12 12-19-12 12-22-12	66-59 70-69 66-60 73-58 69-54 76-58 77-68 75-67 65-52 73-58 68-63 65-70	W         0.           W         3.           W         0.           W         1.           W         0.           W         2.           W         2.           W         2.           W         2.           W         3.           W         0.           W         2.           L         0.	-2-0 -5-2 -0-0 -2-0 -0-0 -0-0 -0-0 -2-0 -1-0 -2-0 -3-1 -2-0	DNP DNP 0-0-0 0-1-0 0-0-0 DNP DNP DNP 0-0-0 DNP DNP	13-5-1 5-1-0 0-4-0 19-2-1 3-1-2 8-0-2 0-3-0 5-0-0 12-1-1 2-2-0 0-0-0 2-0-2	3-0-0 10-5-0 8-6-1 8-3-0 9-11-0 16-5-1 8-11-1 6-2-0 7-5-1 7-5-1 7-5-0 9-7-0 6-4-0	9-9-0 8-9-0 10-4-1 11-9-0 14-11-0 16-13-1 10-4-0 13-13-0 12-3-0 15-6-2 4-3-0 6-6-0		
vs UIC vs George Mason vs Connecticut IDAHO PORTLAND MERCER at Indiana State USC VALPARAISO NEW MEXICO STATE at New Mexico State SOUTH DAKOTA STATE at Cincinnati	11-16-12 11-18-12 11-19-12 11-23-12 11-25-12 11-28-12 12-01-12 12-05-12 12-08-12 12-15-12 12-19-12 12-22-12 12-27-12	66-59 70-69 66-60 73-58 69-54 76-58 77-68 75-67 65-52 73-58 68-63 65-70 55-54	W         0.           W         3.           W         0.           W         1.           W         0.           W         2.           W         2.           W         2.           W         2.           W         3.           W         0.           W         2.           W         2.           W         2.           W         2.           W         2.           W         2.           W         0.           W         0.           W         0.	2-0 5-2 -0-0 -2-0 -0-0 -0-0 -0-0 -2-0 -1-0 -2-0 -3-1 -2-0 -0-0	DNP DNP 0-0-0 0-1-0 0-0-0 DNP DNP DNP 0-0-0 DNP DNP DNP DNP DNP	13-5-1 5-1-0 0-4-0 19-2-1 3-1-2 8-0-2 0-3-0 5-0-0 12-1-1 2-2-0 0-0-0 2-0-2 5-2-1	3-0-0 10-5-0 8-6-1 8-3-0 9-11-0 16-5-1 8-11-1 6-2-0 7-5-1 7-5-1 7-2-0 9-7-0 6-4-0 7-6-0	9-9-0 8-9-0 10-4-1 11-9-0 14-11-0 16-13-1 10-4-0 13-13-0 13-6-2 4-3-0 6-6-0 15-7-0		
vs UIC vs George Mason vs Connecticut IDAHO PORTLAND MERCER at Indiana State USC VALPARAISO NEW MEXICO STATE at New Mexico State SOUTH DAKOTA STATE at Cincinnati at Saint Louis	11-16-12 11-18-12 11-19-12 11-23-12 11-28-12 11-28-12 12-01-12 12-05-12 12-08-12 12-15-12 12-19-12 12-22-12 12-22-12 12-22-12 12-231-12	66-59 70-69 66-60 73-58 69-54 76-58 75-67 65-52 73-58 68-63 65-70 55-54 46-60	W         0.0           W         3.0           W         0.0           W         1           W         0.0           W         2.0           W         0.0           W         2.0           W         2.0           W         0.1           W         0.1           W         0.1           W         0.1	2-0 5-2 -0-0 2-0 0-0 -0-0 -0-0 -2-0 2-0 2-0 2	DNP DNP 0-0-0 0-1-0 0-0-0 DNP DNP 0-0-0 DNP DNP DNP DNP DNP DNP 0-0-0	13-5-1 5-1-0 0-4-0 19-2-1 3-1-2 8-0-2 0-3-0 5-0-0 12-1-1 2-2-0 0-0-0 2-0-2 5-2-1 3-2-0	3-0-0 10-5-0 8-6-1 8-3-0 9-11-0 16-5-1 8-11-1 6-2-0 7-5-1 7-5-1 7-2-0 9-7-0 6-4-0 7-6-0 4-6-0	9-9-0 8-9-0 10-4-1 11-9-0 14-11-0 16-13-1 10-4-0 13-13-0 12-3-0 15-6-2 4-3-0 6-6-0 15-7-0 13-8-0		
vs UIC vs George Mason vs Connecticut IDAHO PORTLAND MERCER at Indiana State USC VALPARAISO NEW MEXICO STATE at New MeXiCO STATE at New MeXiCO STATE at New MeXiCO STATE at Sint Louis UNLV	11-16-12 11-18-12 11-19-12 11-23-12 11-28-12 11-28-12 12-01-12 12-05-12 12-08-12 12-15-12 12-19-12 12-22-12 12-22-12 12-27-12 12-31-12 01-09-13	66-59 70-69 66-60 73-58 69-54 76-58 75-67 65-52 73-58 68-63 65-70 55-54 46-60 65-60	W         0.0           W         3           W         0.0           W         1.0           W         0.2           W         2.2           W         0.0           W         0.0           W         0.1           W         0.1           W         0.1	2-0 5-2 0-0 2-0 0-0 0-0 0-0 0-0 2-0 3-1 2-0 3-1 2-0 0-0 2-1 2-0	DNP DNP D-0-0 0-1-0 0-0-0 DNP DNP 0-0-0 DNP DNP DNP DNP DNP DNP DNP DNP DNP DNP	13-5-1 5-1-0 0-4-0 19-2-1 3-1-2 8-0-2 0-3-0 5-0-0 12-1-1 2-2-0 0-0-0 2-0-2 5-2-1 3-2-0 0-0-0	3-0-0 10-5-0 8-6-1 8-3-0 9-11-0 16-5-1 8-11-1 6-2-0 7-5-1 7-2-0 9-7-0 6-4-0 7-6-0 4-6-0 6-6-3	9-9-0 8-9-0 10-4-1 11-9-0 14-11-0 16-13-1 10-4-0 13-13-0 12-3-0 15-6-2 4-3-0 6-6-0 15-7-0 13-8-0 23-9-1		
vs UIC vs George Mason vs Connecticut IDAHO PORTLAND MERCER at Indiana State USC VALPARAISO NEW MEXICO STATE at New MeXICO STATE at New MeXico State SOUTH DAKOTA STATE at Cincinnati at Saint Louis UNLV FRESNO STATE	11-16-12 11-18-12 11-19-12 11-23-12 11-25-12 11-28-12 12-05-12 12-05-12 12-08-12 12-15-12 12-19-12 12-22-12 12-27-12 12-31-12 01-09-13 01-12-13	66-59 70-69 66-60 73-58 69-54 76-58 77-68 75-67 65-52 73-58 68-63 65-70 55-54 46-60 65-60 72-45	W         0.0           W         3.           W         0.           W         1.           W         0.0           W         2.           W         0.           L         0.           W         0.           L         1.           W         0.           W         1.	2-0 5-2 0-0 2-0 0-0 0-0 0-0 2-0 2-0 3-1 2-0 3-1 2-0 0-0 2-1 2-0 3-0 3-0	DNP DNP D-0-0 0-1-0 0-0-0 DNP DNP 0-0-0 DNP DNP DNP DNP 0-0-0 DNP 1-0-0	13-5-1 5-1-0 0-4-0 19-2-1 3-1-2 8-0-2 0-3-0 5-0-0 12-1-1 2-2-0 0-0-0 2-0-2 5-2-1 3-2-0 0-0-0 DNP	3-0-0 10-5-0 8-6-1 8-3-0 9-11-0 16-5-1 8-11-1 6-2-0 7-5-1 7-2-0 9-7-0 6-4-0 7-6-0 4-6-0 6-6-3 16-5-0	9-9-0 8-9-0 10-4-1 11-9-0 14-11-0 16-13-1 10-4-0 13-13-0 12-3-0 15-6-2 4-3-0 6-6-0 15-7-0 13-8-0 23-9-1 19-14-0		
vs UIC vs George Mason vs Connecticut IDAHO PORTLAND MERCER at Indiana State USC VALPARAISO NEW MEXICO STATE at New MeXiCO STATE at New MeXiCO STATE at New MeXiCO STATE at Sint Louis UNLV	11-16-12 11-18-12 11-19-12 11-23-12 11-25-12 11-28-12 12-05-12 12-05-12 12-08-12 12-15-12 12-19-12 12-22-12 12-27-12 12-27-12 12-31-12 01-109-13 01-12-13 01-16-13 01-23-13	66-59 70-69 66-60 73-58 69-54 76-58 77-68 75-67 65-52 73-58 68-63 65-70 55-54 46-60 65-60 72-45 79-74 66-61	W         0.0           W         3.0           W         0.0           W         1.1           W         2.2           W         0.1	2-0 5-2 0-0 2-0 0-0 0-0 0-0 2-0 1-0 2-0 3-1 2-0 0-0 2-1 2-1 2-0 3-0 1-0 1-0 0-0 2-1 1-0 0-0 0-0 0-0 0-0 0-0 0-0 0	DNP DNP 0-0-0 0-1-0 0-0-0 DNP DNP 0-0-0 DNP DNP 0-0-0 DNP 0-0-0 DNP 1-0-0 DNP	13-5-1 5-1-0 0-4-0 19-2-1 3-1-2 8-0-2 0-3-0 5-0-0 12-1-1 2-2-0 0-0-0 2-0-2 5-2-1 3-2-0 0-0-0 DNP 2-0-0 DNP 2-0-0 0-0-1	3-0-0 10-5-0 8-6-1 8-3-0 9-11-0 16-5-1 8-11-1 6-2-0 7-5-1 7-2-0 9-7-0 6-4-0 7-6-0 4-6-0 6-6-3 16-5-0 8-4-0 4-2-1	9-9-0 8-9-0 10-4-1 11-9-0 14-11-0 16-13-1 10-4-0 13-13-0 12-3-0 15-6-2 4-3-0 6-6-0 15-7-0 13-8-0 23-9-1 19-14-0 10-7-0 3-3-0		
vs UIC vs George Mason vs Connecticut IDAHO PORTLAND MERCER at Indiana State USC VALPARAISO NEW MEXICO STATE at New Mexico State SOUTH DAKOTA STATE at Cincinnati at Saint Louis UNLV FRESNO STATE at Boise State COLORADO STATE at San Diego State	11-16-12 11-18-12 11-19-12 11-23-12 11-25-12 11-28-12 12-01-12 12-05-12 12-05-12 12-08-12 12-15-12 12-19-12 12-22-12 12-27-12 12-31-12 01-09-13 01-12-13 01-12-13 01-26-13	66-59 70-69 66-60 73-58 69-54 76-58 77-68 75-67 65-52 73-58 68-63 65-70 55-54 46-60 65-60 72-45 79-74 66-61 34-55	W         0.0           W         3.3           W         0.0           W         1.1           W         2.2           W         0.1           W         0.2           L         0.1           W         0.1	2-0 5-2 0-0 2-0 0-0 0-0 -2-0 1-0 2-0 3-1 2-0 0-0 2-1 2-0 -2-1 2-0 -1-0 -2-0 -1-1 -2-0 -1-0 -2-0 -1-0 -2-1 -2-0 -2-1 -2-0 -2-1 -2-0 -2-1 -2-0 -2-0 -2-1 -2-0 -2-0 -2-1 -2-0 -2-1 -2-0 -2-0 -2-1 -2-0 -2-0 -2-1 -2-0 -2-0 -2-1 -2-0 -2-0 -2-0 -2-1 -2-0 -2	DNP DNP 0-0-0 0-1-0 0-0-0 DNP DNP DNP 0-0-0 DNP DNP 0-0-0 DNP 1-0-0 DNP 1-0-0 DNP	13-5-1 5-1-0 0-4-0 19-2-1 3-1-2 8-0-2 0-3-0 5-0-0 12-1-1 2-2-0 0-0-0 2-0-2 5-2-1 3-2-0 0-0-0 DNP 2-0-0 DNP 2-0-0 0-0-1 0-0-1	3-0-0 10-5-0 8-6-1 8-3-0 9-11-0 16-5-1 8-11-1 6-2-0 7-5-1 7-2-0 9-7-0 6-4-0 7-6-0 4-6-0 6-6-3 16-5-0 8-4-0 4-2-1 0-3-2	9-9-0 8-9-0 10-4-1 11-9-0 14-11-0 16-13-1 10-4-0 13-13-0 12-3-0 15-6-2 4-3-0 6-6-0 15-7-0 13-8-0 23-9-1 19-14-0 10-7-0 3-3-0 2-6-0		
vs UIC vs George Mason vs Connecticut IDAHO PORTLAND MERCER at Indiana State USC VALPARAISO NEW MEXICO STATE at New Mexico State SOUTH DAKOTA STATE at Cincinnati at Saint Louis UNLV FRESNO STATE at Boise State COLORADO STATE at San Diego State at Wyoming	11-16-12 11-18-12 11-23-12 11-25-12 11-28-12 12-05-12 12-05-12 12-08-12 12-08-12 12-15-12 12-19-12 12-22-12 12-27-12 12-27-12 12-27-12 12-27-12 01-09-13 01-12-13 01-16-13 01-26-13 01-30-13	66-59 70-69 66-60 73-58 69-54 76-58 75-67 65-52 73-58 68-63 65-70 55-54 46-60 65-60 72-45 79-74 66-61 34-55 63-59	W         O·W           W         3           W         0           W         1           W         0           W         2           W         2           W         2           W         2           U         0           W         2           L         0           W         0           W         0           W         0           W         0           W         0           W         0           W         0           W         0           W         0           W         0           W         0           W         0           W         0           W         0           W         0	2-0 5-2 0-0 2-0 0-0 0-0 0-0 2-0 1-0 2-0 3-1 2-0 0-0 2-1 2-0 3-0 1-0 2-1 1-0 1-0 1-0 1-0 1-0 1-0 1-0 1	DNP DNP 0-0-0 0-1-0 0-0-0 DNP DNP 0-0-0 DNP DNP DNP 0-0-0 DNP 1-0-0 DNP 1-0-0 DNP 0-0-0 DNP	13-5-1 5-1-0 0-4-0 19-2-1 3-1-2 8-0-2 0-3-0 5-0-0 12-1-1 2-2-0 0-0-0 2-0-2 5-2-1 3-2-0 0-0-0 DNP 2-0-0 DNP 2-0-0 0-0-1 0-0-1 DNP	3-0-0 10-5-0 8-6-1 8-3-0 9-11-0 16-5-1 8-11-1 6-2-0 7-5-1 7-2-0 9-7-0 6-4-0 7-6-0 4-6-0 6-6-3 16-5-0 8-4-0 4-2-1 0-3-2 17-2-0	9-9-0 8-9-0 10-4-1 11-9-0 14-11-0 16-13-1 10-4-0 13-13-0 12-3-0 15-6-2 4-3-0 6-6-0 15-7-0 13-8-0 23-9-1 19-14-0 10-7-0 3-3-0 2-6-0 10-6-2		
vs UIC vs George Mason vs Connecticut IDAHO PORTLAND MERCER at Indiana State USC VALPARAISO NEW MEXICO STATE at New Mexico State SOUTH DAKOTA STATE at Cincinnati at Saint Louis UNLV FRESNO STATE at Boise State COLORADO STATE at San Diego State at Wyoming NEVADA	11-16-12 11-18-12 11-19-12 11-23-12 11-28-12 11-28-12 12-05-12 12-05-12 12-08-12 12-08-12 12-15-12 12-19-12 12-27-12 12-27-12 12-27-12 12-27-12 12-31-12 01-09-13 01-12-13 01-12-13 01-26-13 01-30-13 02-02-13	$\begin{array}{c} 66-59\\ 70-69\\ 66-60\\ 73-58\\ 69-54\\ 76-58\\ 77-68\\ 75-67\\ 65-52\\ 73-58\\ 68-63\\ 65-70\\ 55-54\\ 46-60\\ 65-60\\ 72-45\\ 79-74\\ 66-61\\ 34-55\\ 63-59\\ 75-62\\ \end{array}$	W         0.0           W         3           W         0           W         1           W         0.0           W         2           W         2           W         2           W         2           W         2           W         2           W         2           U         0           W         0      W         0  <	2-0 5-2 0-0 2-0 0-0 0-0 0-0 2-0 1-0 2-0 3-1 2-0 0-0 2-1 2-0 3-0 1-0 1-0 1-0 1-0 1-0 1-0 1-0 1	DNP DNP DNP 0-0-0 DNP DNP DNP DNP DNP DNP DNP 0-0-0 DNP 1-0-0 DNP 1-0-0 DNP 0-0-0 DNP 0-0-0 DNP 0-0-0 DNP	13-5-1 5-1-0 0-4-0 19-2-1 3-1-2 8-0-2 0-3-0 5-0-0 12-1-1 2-2-0 0-0-0 2-0-2 5-2-1 3-2-0 0-0-0 DNP 2-0-0 0-0-1 0-0-1 DNP 12-1-0	3-0-0 10-5-0 8-6-1 8-3-0 9-11-0 16-5-1 8-11-1 6-2-0 7-5-1 7-2-0 9-7-0 6-4-0 7-6-0 4-6-0 6-6-3 16-5-0 8-4-0 4-2-1 0-3-2 17-2-0 7-5-1	9-9-0 8-9-0 10-4-1 11-9-0 14-11-0 16-13-1 10-4-0 13-13-0 12-3-0 15-6-2 4-3-0 6-6-0 15-7-0 13-8-0 23-9-1 19-14-0 10-7-0 3-3-0 2-6-0 10-6-2 6-4-1		
vs UIC vs George Mason vs Connecticut IDAHO PORTLAND MERCER at Indiana State USC VALPARAISO NEW MEXICO STATE at New Mexico State SOUTH DAKOTA STATE at Cincinnati at Saint Louis UNLV FRESNO STATE at Boise State COLORADO STATE at San Diego State at Wyoming NEVADA AIR FORCE	11-16-12 11-18-12 11-23-12 11-23-12 11-28-12 12-01-12 12-05-12 12-08-12 12-08-12 12-15-12 12-19-12 12-22-12 12-27-12 12-31-12 01-09-13 01-12-13 01-16-13 01-26-13 01-20-13 02-06-13	66-59 70-69 66-60 73-58 69-54 76-58 75-67 65-52 73-58 68-63 65-70 55-54 46-60 65-60 72-45 79-74 66-61 34-55 63-59 75-62 81-58	W         0.0           W         3           W         0           W         1           W         0.0           W         1           W         0.0           W         2           W         2           W         2           W         2           W         2           W         2           L         0           W         0           W         0           W         0           W         0           W         0           W         0           W         0           W         0           W         0           W         0           W         0           W         0           W         0	2-0 5-2 0-0 2-0 0-0 0-0 0-0 2-0 1-0 2-0 3-1 2-0 0-0 2-1 2-0 3-0 1-0 0-0 1-0 1-0 1-0 2-0 2-1 2-0 2-1 2-0 2-1 2-0 2-1 2-0 2-1 2-0 2-1 2-1 2-1 2-1 2-1 2-1 2-1 2-1	DNP DNP DNP 0-0-0 DNP DNP DNP 0-0-0 DNP DNP DNP 0-0-0 DNP 1-0-0 DNP 1-0-0 DNP 0-0-0 DNP 0-0-0 DNP 0-0-0 DNP	13-5-1 5-1-0 0-4-0 19-2-1 3-1-2 8-0-2 0-3-0 5-0-0 12-1-1 2-2-0 0-0-0 2-0-2 5-2-1 3-2-0 0-0-0 DNP 2-0-0 DNP 2-0-0 0-0-1 DNP 12-1-0 3-1-3	3-0-0 10-5-0 8-6-1 8-3-0 9-11-0 16-5-1 8-11-1 6-2-0 7-5-1 7-2-0 9-7-0 6-4-0 7-6-0 4-6-0 6-6-3 16-5-0 8-4-0 4-2-1 0-3-2 17-2-0 7-5-1 14-9-3	9-9-0 8-9-0 10-4-1 11-9-0 14-11-0 16-13-1 10-4-0 13-13-0 12-3-0 15-6-2 4-3-0 6-6-0 15-7-0 13-8-0 23-9-1 19-14-0 10-7-0 3-3-0 2-6-0 10-6-2 6-4-1 14-8-0		
vs UIC vs George Mason vs Connecticut IDAHO PORTLAND MERCER at Indiana State USC VALPARAISO NEW MEXICO STATE at New Mexico State SOUTH DAKOTA STATE at Cincinnati at Saint Louis UNLV FRESNO STATE at Boise State COLORADO STATE at San Diego State at Wyoming NEVADA	11-16-12 11-18-12 11-19-12 11-23-12 11-25-12 11-28-12 12-05-12 12-05-12 12-08-12 12-15-12 12-19-12 12-22-12 12-27-12 12-27-12 12-31-12 01-09-13 01-12-13 01-26-13 01-20-13 02-02-13 02-09-13 02-13-13	$\begin{array}{c} 66-59\\ 70-69\\ 66-60\\ 73-58\\ 69-54\\ 76-58\\ 77-68\\ 75-67\\ 65-52\\ 73-58\\ 68-63\\ 65-70\\ 55-54\\ 46-60\\ 65-60\\ 72-45\\ 79-74\\ 66-61\\ 34-55\\ 63-59\\ 75-62\\ 81-58\\ 55-64\\ \end{array}$	W         0.0           W         3.0           W         0.0           W         1.0           W         0.0           W         2.0           W         2.0           W         2.0           W         2.0           W         2.0           W         2.0           W         0.0           W         0.0           L         1.1           W         0.0	2-0 5-2 0-0 2-0 0-0 0-0 0-0 2-0 2-0 2	DNP DNP 0-0-0 0-1-0 0-0-0 DNP DNP 0-0-0 DNP 0-0-0 DNP 1-0-0 DNP 0-0-0 DNP 0-0-0 DNP 0-0-0 DNP 0-0-0 DNP 0-0-0 DNP 0-0-0 DNP	13-5-1 5-1-0 0-4-0 19-2-1 3-1-2 8-0-2 0-3-0 5-0-0 12-1-1 2-2-0 0-0-0 2-0-2 5-2-1 3-2-0 0-0-0 DNP 2-0-0 0-0-1 0-0-1 DNP 12-1-0 3-1-3 6-2-0 5-0-0	3-0-0 10-5-0 8-6-1 8-3-0 9-11-0 16-5-1 8-11-1 6-2-0 7-5-1 7-2-0 9-7-0 6-4-0 7-6-0 4-6-0 6-6-3 16-5-0 8-4-0 4-2-1 0-3-2 17-2-0 7-5-1 14-9-3 13-6-2 6-10-2	9-9-0 8-9-0 10-4-1 11-9-0 14-11-0 16-13-1 10-4-0 13-13-0 12-3-0 15-6-2 4-3-0 6-6-0 15-7-0 13-8-0 23-9-1 19-14-0 10-7-0 3-3-0 2-6-0 10-6-2 6-4-1 14-8-0 17-16-0 10-9-0		
vs UIC vs George Mason vs Connecticut IDAHO PORTLAND MERCER at Indiana State USC VALPARAISO NEW MEXICO STATE at New Mexico State SOUTH DAKOTA STATE at Cincinnati at Saint Louis UNLV FRESNO STATE at Boise State COLORADO STATE at Boise State at Wyoming NEVADA AIR FORCE at UNLV at Fresno State BOISE STATE	11-16-12 11-18-12 11-19-12 11-23-12 11-25-12 11-26-12 12-05-12 12-05-12 12-08-12 12-15-12 12-19-12 12-27-12 12-27-12 12-27-12 12-31-12 01-09-13 01-12-13 01-26-13 02-02-13 02-013 02-10-13 02-16-13	66-59 70-69 66-60 73-58 69-54 75-67 65-52 73-58 68-63 65-70 55-54 46-60 65-60 72-45 79-74 66-61 34-55 63-59 75-62 81-58 55-64 54-48 60-50	W         0.0           W         3.0           W         0.0           W         1.0           W         0.0           W         2.0           W         2.2           W         0.0           W         0.1           W         0.0           W         0.1           W         0.0           W <t< td=""><td>2-0 5-2 0-0 2-0 0-0 0-0 0-0 2-0 2-0 2</td><td>DNP DNP 0-0-0 0-1-0 0-0-0 DNP DNP 0-0-0 DNP 0-0-0 DNP 1-0-0 DNP 1-0-0 DNP 0-0-0 DNP 0-0-0 DNP 0-0-0 DNP 0-0-0 DNP 0-0-0 DNP 0-0-0 DNP</td><td>13-5-1 5-1-0 0-4-0 19-2-1 3-1-2 8-0-2 0-3-0 5-0-0 12-1-1 2-2-0 0-0-0 2-0-2 5-2-1 3-2-0 0-0-0 DNP 2-0-0 DNP 2-0-0 0-0-1 DNP 12-1-0 3-1-3 6-2-0 5-0-0 DNP</td><td>3-0-0 10-5-0 8-6-1 8-3-0 9-11-0 16-5-1 8-11-1 6-2-0 7-5-1 7-2-0 9-7-0 6-4-0 7-6-0 4-6-0 6-6-3 16-5-0 8-4-0 4-6-3 16-5-0 8-4-0 7-6-0 4-6-3 16-5-0 8-4-0 7-6-0 16-5-0 8-4-0 7-6-0 16-5-0 8-4-0 7-6-0 16-5-0 8-4-0 7-6-0 16-5-0 8-4-0 7-6-0 16-5-0 8-4-0 7-6-0 16-5-0 8-4-0 7-6-0 16-5-0 8-4-0 7-6-0 16-5-0 8-4-0 16-5-0 8-4-0 16-5-0 8-4-0 16-5-0 8-4-0 16-5-0 8-4-0 16-5-0 8-4-0 16-5-0 8-4-0 16-5-0 8-4-0 16-5-0 8-4-0 16-5-0 8-4-0 16-5-0 8-4-0 16-5-0 8-4-0 16-5-0 8-4-0 16-5-0 8-4-0 16-5-0 8-4-0 16-5-0 8-4-0 16-5-0 16</td><td>9-9-0 8-9-0 10-4-1 11-9-0 14-11-0 16-13-1 10-4-0 13-13-0 12-3-0 15-6-2 4-3-0 6-6-0 15-7-0 13-8-0 23-9-1 19-14-0 10-7-0 3-3-0 2-6-0 10-6-2 6-4-1 14-8-0 17-16-0 10-9-0 6-12-0</td><td></td><td></td></t<>	2-0 5-2 0-0 2-0 0-0 0-0 0-0 2-0 2-0 2	DNP DNP 0-0-0 0-1-0 0-0-0 DNP DNP 0-0-0 DNP 0-0-0 DNP 1-0-0 DNP 1-0-0 DNP 0-0-0 DNP 0-0-0 DNP 0-0-0 DNP 0-0-0 DNP 0-0-0 DNP 0-0-0 DNP	13-5-1 5-1-0 0-4-0 19-2-1 3-1-2 8-0-2 0-3-0 5-0-0 12-1-1 2-2-0 0-0-0 2-0-2 5-2-1 3-2-0 0-0-0 DNP 2-0-0 DNP 2-0-0 0-0-1 DNP 12-1-0 3-1-3 6-2-0 5-0-0 DNP	3-0-0 10-5-0 8-6-1 8-3-0 9-11-0 16-5-1 8-11-1 6-2-0 7-5-1 7-2-0 9-7-0 6-4-0 7-6-0 4-6-0 6-6-3 16-5-0 8-4-0 4-6-3 16-5-0 8-4-0 7-6-0 4-6-3 16-5-0 8-4-0 7-6-0 16-5-0 8-4-0 7-6-0 16-5-0 8-4-0 7-6-0 16-5-0 8-4-0 7-6-0 16-5-0 8-4-0 7-6-0 16-5-0 8-4-0 7-6-0 16-5-0 8-4-0 7-6-0 16-5-0 8-4-0 7-6-0 16-5-0 8-4-0 16-5-0 8-4-0 16-5-0 8-4-0 16-5-0 8-4-0 16-5-0 8-4-0 16-5-0 8-4-0 16-5-0 8-4-0 16-5-0 8-4-0 16-5-0 8-4-0 16-5-0 8-4-0 16-5-0 8-4-0 16-5-0 8-4-0 16-5-0 8-4-0 16-5-0 8-4-0 16-5-0 8-4-0 16-5-0 8-4-0 16-5-0 16	9-9-0 8-9-0 10-4-1 11-9-0 14-11-0 16-13-1 10-4-0 13-13-0 12-3-0 15-6-2 4-3-0 6-6-0 15-7-0 13-8-0 23-9-1 19-14-0 10-7-0 3-3-0 2-6-0 10-6-2 6-4-1 14-8-0 17-16-0 10-9-0 6-12-0		
vs UIC vs George Mason vs Connecticut IDAHO PORTLAND MERCER at Indiana State USC VALPARAISO NEW MEXICO STATE at New Mexico State SOUTH DAKOTA STATE at New Mexico State SOUTH DAKOTA STATE at Saint Louis UNLV FRESNO STATE at Boise State COLORADO STATE at San Diego State at Wyoming NEVADA AIR FORCE at UNLV at Fresno State BOISE STATE at Colorado State	11-16-12 11-18-12 11-23-12 11-25-12 11-25-12 12-05-12 12-05-12 12-05-12 12-08-12 12-08-12 12-15-12 12-19-12 12-22-12 12-27-13 01-09-13 01-26-13 02-02-13 02-02-13 02-09-13 02-13-13 02-23-13	66-59 70-69 66-60 73-58 69-54 76-58 77-68 75-67 65-52 73-58 68-63 65-70 55-54 46-60 65-60 72-45 79-74 66-61 34-55 63-59 75-62 81-58 55-64 54-48 60-50 91-82	W         0.0           W         3.0           W         0.0           W         1.0           W         0.0           W         2.0           W         2.2           W         0.2           W         0.1	2-0 5-2 0-0 2-0 0-0 0-0 0-0 2-0 1-0 2-0 3-1 2-0 0-0 2-1 2-0 0-0 2-1 1-0 2-0 1-0 1-0 1-0 0-0 1-0 0-0 1-0 0-0 0	DNP DNP DNP 0-0-0 DNP DNP DNP 0-0-0 DNP DNP 0-0-0 DNP 1-0-0 DNP 0-0-0 DNP 0-0-0 DNP 0-0-0 DNP 0-0-0 DNP 0-0-0 DNP 0-0-0 DNP 0-0-0 DNP 0-0-0 DNP 0-0-0 DNP 0-0-0 DNP 0-0-0 DNP DNP 0-0-0 DNP DNP 0-0-0 DNP DNP	13-5-1 5-1-0 0-4-0 19-2-1 3-1-2 8-0-2 0-3-0 5-0-0 12-1-1 2-2-0 0-0-0 2-0-2 5-2-1 3-2-0 0-0-0 DNP 2-0-0 DNP 2-0-0 0-0-1 DNP 12-1-0 3-1-3 6-2-0 5-0-0 DNP DNP	3-0-0 10-5-0 8-6-1 8-3-0 9-11-0 16-5-1 8-11-1 6-2-0 7-5-1 7-5-1 7-2-0 9-7-0 6-4-0 7-6-0 4-6-0 6-6-3 16-5-0 8-4-0 4-6-0 6-6-3 16-5-0 8-4-0 7-5-1 10-5-1 1	9-9-0 8-9-0 10-4-1 11-9-0 14-11-0 16-13-1 10-4-0 13-13-0 12-3-0 15-6-2 4-3-0 6-6-0 15-7-0 13-8-0 23-9-1 19-14-0 10-7-0 3-3-0 2-6-0 10-6-2 6-4-1 14-8-0 17-16-0 10-9-0 6-12-0 19-10-0		
vs UIC vs George Mason vs Connecticut IDAHO PORTLAND MERCER at Indiana State USC VALPARAISO NEW MEXICO STATE at New Mexico State SOUTH DAKOTA STATE at Cincinnati at Saint Louis UNLV FRESNO STATE at Boise State COLORADO STATE at Boise State at Wyoming NEVADA AIR FORCE at UNLV at Fresno State BOISE STATE at Colorado State SAN DIEGO STATE	11-16-12 11-18-12 11-23-12 11-25-12 11-28-12 12-05-12 12-05-12 12-08-12 12-08-12 12-15-12 12-19-12 12-22-12 12-27-12 12-27-12 12-27-12 12-27-12 01-09-13 01-16-13 01-26-13 02-02-13 02-09-13 02-09-13 02-13-13 02-13-13 02-13-13 02-27-13	66-59 70-69 66-60 73-58 69-54 76-58 75-67 65-52 73-58 68-63 65-70 55-54 46-60 65-60 72-45 79-74 66-61 34-55 63-59 75-62 81-58 55-64 54-48 60-50 91-82 70-60	W         O·W           W         3           W         0           W         1           W         0           W         1           W         0           W         2           W         2           W         2           W         2           L         0           L         1           W         0           W         0           W         0           W         0           W         0           W         0           W         0           W         0           W         0           W         0           W         0           W         0           W         0           W         0           W         1           W         0           W         0           W         0           W         0           W         0	2-0 5-2 0-0 2-0 0-0 0-0 2-0 1-0 2-0 3-1 2-0 3-1 2-0 3-1 2-0 3-0 1-0 1-0 1-0 1-0 1-0 1-0 1-0 1	DNP DNP DNP 0-0-0 DNP DNP DNP DNP DNP DNP DNP 0-0-0 DNP 1-0-0 DNP 0-0 DNP DNP 0-00 DNP 0-00 DNP 0-00 DNP DNP DNP DNP DNP DNP	13-5-1 5-1-0 0-4-0 19-2-1 3-1-2 8-0-2 0-3-0 5-0-0 12-1-1 2-2-0 0-0-0 2-0-2 5-2-1 3-2-0 0-0-0 DNP 2-0-0 0-0-1 0-0-1 DNP 12-1-0 3-1-3 6-2-0 5-0-0 DNP DNP DNP	3-0-0 10-5-0 8-6-1 8-3-0 9-11-0 16-5-1 8-11-1 6-2-0 7-5-1 7-2-0 9-7-0 6-4-0 7-6-0 4-6-0 6-6-3 16-5-0 8-4-0 4-2-1 0-3-2 17-2-0 7-5-1 14-9-3 13-6-2 6-10-2 16-7-1 6-6-2 16-5-0	9-9-0 8-9-0 10-4-1 11-9-0 14-11-0 16-13-1 10-4-0 13-13-0 12-3-0 15-6-2 4-3-0 6-6-0 15-7-0 13-8-0 23-9-1 19-14-0 10-7-0 3-3-0 2-6-0 10-6-2 6-4-1 14-8-0 17-16-0 10-9-0 6-12-0 19-10-0 25-7-3		
vs UIC vs George Mason vs Connecticut IDAHO PORTLAND MERCER at Indiana State USC VALPARAISO NEW MEXICO STATE at New Mexico State SOUTH DAKOTA STATE at Cincinnati at Saint Louis UNLV FRESNO STATE at Boise State COLORADO STATE at Boise State COLORADO STATE at San Diego State at Wyoming NEVADA AIR FORCE at UNLV at Fresno State BOISE STATE at Colorado State SAN DIEGO STATE WYOMING	11-16-12 11-18-12 11-23-12 11-23-12 11-28-12 12-05-12 12-05-12 12-08-12 12-08-12 12-15-12 12-19-12 12-22-12 12-27-12 12-27-12 12-31-12 01-09-13 01-12-13 01-16-13 01-26-13 02-02-13 02-09-13 02-09-13 02-013-13 02-02-13 02-13-13 02-23-13 02-23-13 03-02-13	66-59 70-69 66-60 73-58 69-54 76-58 75-67 65-52 73-58 68-63 65-70 55-54 46-60 65-60 72-45 79-74 66-61 34-55 63-59 75-62 81-58 55-64 54-48 60-50 91-82 77-60 53-42	W         O·W           W         3           W         0           W         1           W         0           W         1           W         0           W         2           W         2           W         2           W         2           W         2           W         0      W         0	2-0 5-2 0-0 2-0 0-0 0-0 2-0 1-0 2-0 3-1 2-0 0-0 2-1 2-0 3-0 1-0 2-1 2-0 3-0 1-0 2-0 1-0 2-0 0-0 0-0 0-0 0-0 0-0 0-0 0	DNP DNP DNP 0-0-0 0-1-0 DNP DNP DNP 0-0-0 DNP DNP 0-0-0 DNP 1-0-0 DNP 0-0 DNP DNP DNP 0-0 DNP DNP DNP	13-5-1 5-1-0 0-4-0 19-2-1 3-1-2 8-0-2 0-3-0 5-0-0 12-1-1 2-2-0 0-0-0 2-0-2 5-2-1 3-2-0 0-0-0 DNP 2-0-0 0-0-1 0-0-1 DNP 12-1-0 3-1-3 6-2-0 5-0-0 DNP DNP DNP DNP	3-0-0 10-5-0 8-6-1 8-3-0 9-11-0 16-5-1 8-11-1 6-2-0 7-5-1 7-2-0 9-7-0 6-4-0 7-6-0 4-6-0 6-6-3 16-5-0 8-4-0 4-2-1 0-3-2 17-2-0 7-5-1 14-9-3 13-6-2 6-10-2 16-7-1 6-6-2 16-5-0 13-9-2	9-9-0 8-9-0 10-4-1 11-9-0 14-11-0 16-13-1 10-4-0 13-13-0 12-3-0 15-6-2 4-3-0 6-6-0 15-7-0 13-8-0 23-9-1 19-14-0 10-7-0 3-3-0 2-6-0 10-6-2 6-4-1 14-8-0 17-16-0 10-9-0 6-12-0 19-10-0 25-7-3 15-9-0		
vs UIC vs George Mason vs Connecticut IDAHO PORTLAND MERCER at Indiana State USC VALPARAISO NEW MEXICO STATE at New Mexico State SOUTH DAKOTA STATE at Cincinnati at Saint Louis UNLV FRESNO STATE at Boise State COLORADO STATE at Boise State at Wyoming NEVADA AIR FORCE at UNLV at Fresno State BOISE STATE at Colorado State SAN DIEGO STATE WYOMING at Nevada	11-16-12 11-18-12 11-19-12 11-23-12 11-25-12 11-28-12 12-05-12 12-05-12 12-08-12 12-15-12 12-19-12 12-22-12 12-21-12 12-21-12 12-231-12 01-09-13 01-12-13 01-12-13 01-26-13 02-02-13 02-06-13 02-09-13 02-16-13 02-23-13 02-21-13 03-02-13 03-02-13 03-02-13	66-59 70-69 66-60 73-58 69-54 76-58 75-67 65-52 73-58 68-63 65-70 55-54 46-60 65-60 72-45 79-74 66-61 34-55 63-59 75-62 81-58 55-64 55-64 55-64 55-64 55-64 55-64 55-64 53-42 70-60 53-42 75-62	W         0.0           W         3           W         0.           W         1.           W         0.           W         2.           W         0.           W         0.      W         0.      W	2-0 5-2 0-0 2-0 0-0 0-0 2-0 1-0 2-0 3-1 2-0 3-1 2-0 3-1 2-0 3-0 1-0 1-0 1-0 1-0 1-0 1-0 1-0 1	DNP DNP DNP 0-0-0 DNP DNP DNP DNP DNP DNP DNP 0-0-0 DNP 1-0-0 DNP 0-0 DNP DNP 0-00 DNP 0-00 DNP 0-00 DNP DNP DNP DNP DNP DNP	13-5-1 5-1-0 0-4-0 19-2-1 3-1-2 8-0-2 0-3-0 5-0-0 12-1-1 2-2-0 0-0-0 2-0-2 5-2-1 3-2-0 0-0-0 DNP 2-0-0 0-0-1 0-0-1 DNP 12-1-0 3-1-3 6-2-0 5-0-0 DNP DNP DNP	3-0-0 10-5-0 8-6-1 8-3-0 9-11-0 16-5-1 8-11-1 6-2-0 7-5-1 7-2-0 9-7-0 6-4-0 7-6-0 4-6-0 6-6-3 16-5-0 8-4-0 4-2-1 0-3-2 17-2-0 7-5-1 14-9-3 13-6-2 6-10-2 16-7-1 6-6-2 16-5-0 13-9-2 15-10-1	9-9-0 8-9-0 10-4-1 11-9-0 14-11-0 16-13-1 10-4-0 13-13-0 12-3-0 15-6-2 4-3-0 6-6-0 15-7-0 13-8-0 23-9-1 19-14-0 10-7-0 3-3-0 2-6-0 10-6-2 6-4-1 14-8-0 17-16-0 10-9-0 6-12-0 19-10-0 25-7-3 15-9-0 11-10-1		
vs UIC vs George Mason vs Connecticut IDAHO PORTLAND MERCER at Indiana State USC VALPARAISO NEW MEXICO STATE at New Mexico State SOUTH DAKOTA STATE at New Mexico State SOUTH DAKOTA STATE at Cincinnati at Saint Louis UNLV FRESNO STATE at Boise State COLORADO STATE at San Diego State at Wyoming NEVADA AIR FORCE at UNLV at Fresno State BOISE STATE at Colorado State SAN DIEGO STATE at Colorado State SAN DIEGO STATE WYOMING at Nevada at Air Force vs Wyoming	11-16-12 11-18-12 11-19-12 11-23-12 11-25-12 11-28-12 12-05-12 12-05-12 12-05-12 12-08-12 12-15-12 12-15-12 12-27-12 12-27-12 12-27-12 12-31-12 01-09-13 01-12-13 01-26-13 01-26-13 02-02-13 02-06-13 02-09-13 02-13-13 02-13-13 02-27-13 03-02-13 03-02-13 03-09-13 03-13-13	66-59 70-69 66-60 73-58 69-54 76-58 75-67 65-52 73-58 68-63 65-70 55-54 46-60 65-60 72-45 79-74 66-61 34-55 63-59 75-62 81-58 55-64 55-64 54-48 60-50 91-82 70-60 53-42 70-60 53-42 75-62 88-89 59-46	W         0.0           W         3.3           W         0.4           W         0.4           W         2.2           W         0.4           W <t< td=""><td>2-0 5-2 0-0 2-0 0-0 0-0 2-0 1-0 2-0 3-1 2-0 3-1 2-0 3-1 2-0 3-0 1-0 0-0 2-1 2-0 3-0 1-0 0-0 0-0 0-0 0-0 0-0 0-0 0</td><td>DNP DNP DNP 0-0-0 0-1-0 DNP DNP 0-0-0 DNP</td><td>13-5-1 5-1-0 0-4-0 19-2-1 3-1-2 8-0-2 0-3-0 5-0-0 12-1-1 2-2-0 0-0-0 2-0-2 5-2-1 3-2-0 0-0-0 DNP 2-0-0 0-0-1 0-0-1 DNP 12-1-0 3-1-3 6-2-0 5-0-0 DNP DNP DNP DNP DNP DNP DNP DNP DNP</td><td>3-0-0 10-5-0 8-6-1 8-3-0 9-11-0 16-5-1 8-11-1 6-2-0 7-5-1 7-2-0 9-7-0 6-4-0 7-6-0 4-6-0 6-6-3 16-5-0 8-4-0 4-2-1 0-3-2 17-2-0 7-5-1 14-9-3 13-6-2 6-10-2 16-7-1 6-6-2 16-5-0 13-9-2 15-10-1 12-7-2 14-8-1</td><td>9-9-0 8-9-0 10-4-1 11-9-0 14-11-0 16-13-1 10-4-0 13-13-0 12-3-0 15-6-2 4-3-0 6-6-0 15-7-0 13-8-0 23-9-1 19-14-0 10-7-0 3-3-0 2-6-0 10-6-2 6-4-1 14-8-0 17-16-0 10-9-0 6-12-0 19-10-0 25-7-3 15-9-0 11-10-1 16-11-3 7-5-0</td><td></td><td></td></t<>	2-0 5-2 0-0 2-0 0-0 0-0 2-0 1-0 2-0 3-1 2-0 3-1 2-0 3-1 2-0 3-0 1-0 0-0 2-1 2-0 3-0 1-0 0-0 0-0 0-0 0-0 0-0 0-0 0	DNP DNP DNP 0-0-0 0-1-0 DNP DNP 0-0-0 DNP	13-5-1 5-1-0 0-4-0 19-2-1 3-1-2 8-0-2 0-3-0 5-0-0 12-1-1 2-2-0 0-0-0 2-0-2 5-2-1 3-2-0 0-0-0 DNP 2-0-0 0-0-1 0-0-1 DNP 12-1-0 3-1-3 6-2-0 5-0-0 DNP DNP DNP DNP DNP DNP DNP DNP DNP	3-0-0 10-5-0 8-6-1 8-3-0 9-11-0 16-5-1 8-11-1 6-2-0 7-5-1 7-2-0 9-7-0 6-4-0 7-6-0 4-6-0 6-6-3 16-5-0 8-4-0 4-2-1 0-3-2 17-2-0 7-5-1 14-9-3 13-6-2 6-10-2 16-7-1 6-6-2 16-5-0 13-9-2 15-10-1 12-7-2 14-8-1	9-9-0 8-9-0 10-4-1 11-9-0 14-11-0 16-13-1 10-4-0 13-13-0 12-3-0 15-6-2 4-3-0 6-6-0 15-7-0 13-8-0 23-9-1 19-14-0 10-7-0 3-3-0 2-6-0 10-6-2 6-4-1 14-8-0 17-16-0 10-9-0 6-12-0 19-10-0 25-7-3 15-9-0 11-10-1 16-11-3 7-5-0		
vs UIC vs George Mason vs Connecticut IDAHO PORTLAND MERCER at Indiana State USC VALPARAISO NEW MEXICO STATE at New Mexico State SOUTH DAKOTA STATE at New Mexico State SOUTH DAKOTA STATE at Cincinnati at Saint Louis UNLV FRESNO STATE at Boise State COLORADO STATE at San Diego State at Wyoming NEVADA AIR FORCE at UNLV at Fresno State BOISE STATE at Colorado State SAN DIEGO STATE at Colorado State SAN DIEGO STATE wYOMING at Nevada at Air Force vs Wyoming vs San Diego State	11-16-12 11-18-12 11-19-12 11-23-12 11-25-12 11-28-12 12-05-12 12-05-12 12-08-12 12-15-12 12-19-12 12-27-12 12-27-12 12-27-12 12-31-12 01-09-13 01-12-13 01-26-13 01-26-13 02-02-13 02-06-13 02-09-13 02-13-13 02-13-13 02-27-13 03-02-13 03-03-13 03-03-13 03-03-13 03-03-13 03-03-13 03-03-13 03-03-13 03-03-13 03-03-13 03-03-13 03-03-13 03-03-13 03-03-13 03-03-13 03-03-13 03-13-13 03-03-	$\begin{array}{c} 66-59\\ 70-69\\ 66-60\\ 73-58\\ 69-54\\ 76-58\\ 77-68\\ 75-67\\ 65-52\\ 73-58\\ 68-63\\ 65-70\\ 55-54\\ 46-60\\ 72-45\\ 79-74\\ 66-61\\ 34-55\\ 63-59\\ 75-62\\ 81-58\\ 55-64\\ 54-48\\ 60-50\\ 91-82\\ 70-60\\ 53-42\\ 75-62\\ 88-9\\ 59-46\\ 60-50\\ \end{array}$	W         0.0           W         3.3           W         0.4           W         0.4           W         2.2           W         0.4           W <t< td=""><td>2-0 5-2 0-0 2-0 0-0 0-0 2-0 1-0 2-0 3-1 2-0 3-1 2-0 3-1 2-0 3-0 1-0 2-1 2-2-0 3-0 1-0 0-0 1-0 2-0 0-0 0-0 0-0 0-0 0-0 0-0 0</td><td>DNP DNP 0-0-0 0-1-0 0-0-0 DNP DNP 0-0-0 DNP DNP 0-0-0 DNP DNP 0-0-0 DNP DNP DNP DNP DNP DNP DNP DNP DNP DNP</td><td>13-5-1 5-1-0 0-4-0 19-2-1 3-1-2 8-0-2 0-3-0 5-0-0 12-1-1 2-2-0 0-0-0 2-0-2 5-2-1 3-2-0 0-0-0 DNP 2-0-0 0-0-1 0-0-1 DNP 12-1-0 3-1-3 6-2-0 5-0-0 DNP DNP DNP DNP DNP DNP DNP DNP</td><td>3-0-0 10-5-0 8-6-1 8-3-0 9-11-0 16-5-1 8-11-1 6-2-0 7-5-1 7-2-0 9-7-0 6-4-0 7-6-0 4-6-0 6-6-3 16-5-0 8-4-0 4-6-3 16-5-0 8-4-0 4-2-1 0-3-2 17-2-0 7-5-1 14-9-3 13-6-2 6-10-2 16-7-1 6-6-2 16-5-0 13-9-2 15-10-1 12-7-2 14-8-1 16-11-2</td><td>9-9-0 8-9-0 10-4-1 11-9-0 14-11-0 16-13-1 10-4-0 13-13-0 12-3-0 15-6-2 4-3-0 6-6-0 15-7-0 13-8-0 23-9-1 19-14-0 10-7-0 3-3-0 2-6-0 10-6-2 6-4-1 14-8-0 17-16-0 10-9-0 6-12-0 19-10-0 25-7-3 15-9-0 11-10-1 16-11-3 7-5-0 15-7-1</td><td></td><td></td></t<>	2-0 5-2 0-0 2-0 0-0 0-0 2-0 1-0 2-0 3-1 2-0 3-1 2-0 3-1 2-0 3-0 1-0 2-1 2-2-0 3-0 1-0 0-0 1-0 2-0 0-0 0-0 0-0 0-0 0-0 0-0 0	DNP DNP 0-0-0 0-1-0 0-0-0 DNP DNP 0-0-0 DNP DNP 0-0-0 DNP DNP 0-0-0 DNP DNP DNP DNP DNP DNP DNP DNP DNP DNP	13-5-1 5-1-0 0-4-0 19-2-1 3-1-2 8-0-2 0-3-0 5-0-0 12-1-1 2-2-0 0-0-0 2-0-2 5-2-1 3-2-0 0-0-0 DNP 2-0-0 0-0-1 0-0-1 DNP 12-1-0 3-1-3 6-2-0 5-0-0 DNP DNP DNP DNP DNP DNP DNP DNP	3-0-0 10-5-0 8-6-1 8-3-0 9-11-0 16-5-1 8-11-1 6-2-0 7-5-1 7-2-0 9-7-0 6-4-0 7-6-0 4-6-0 6-6-3 16-5-0 8-4-0 4-6-3 16-5-0 8-4-0 4-2-1 0-3-2 17-2-0 7-5-1 14-9-3 13-6-2 6-10-2 16-7-1 6-6-2 16-5-0 13-9-2 15-10-1 12-7-2 14-8-1 16-11-2	9-9-0 8-9-0 10-4-1 11-9-0 14-11-0 16-13-1 10-4-0 13-13-0 12-3-0 15-6-2 4-3-0 6-6-0 15-7-0 13-8-0 23-9-1 19-14-0 10-7-0 3-3-0 2-6-0 10-6-2 6-4-1 14-8-0 17-16-0 10-9-0 6-12-0 19-10-0 25-7-3 15-9-0 11-10-1 16-11-3 7-5-0 15-7-1		
vs UIC vs George Mason vs Connecticut IDAHO PORTLAND MERCER at Indiana State USC VALPARAISO NEW MEXICO STATE at New Mexico State SOUTH DAKOTA STATE at Cincinnati at Saint Louis UNLV FRESNO STATE at Boise State COLORADO STATE at Boise State at Wyoming NEVADA AIR FORCE at UNLV at Fresno State BOISE STATE at Colorado State SAN DIEGO STATE WYOMING at Nevada at Air Force vs Wyoming vs San Diego State at UNLV	11-16-12 11-18-12 11-23-12 11-25-12 11-25-12 12-05-12 12-05-12 12-05-12 12-08-12 12-15-12 12-15-12 12-22-12 12-27-12 12-27-12 12-27-12 12-27-12 12-27-12 12-27-12 12-27-12 12-27-13 01-16-13 01-26-13 01-26-13 02-02-13 02-02-13 02-02-13 02-02-13 02-02-13 02-03-13 02-03-13 02-03-13 02-03-13 02-23-13 02-23-13 03-06-13 03-06-13 03-05-13 03-15-13 03-16-13	$\begin{array}{c} 66-59\\ 70-69\\ 66-60\\ 73-58\\ 69-54\\ 76-58\\ 77-68\\ 75-67\\ 65-52\\ 73-58\\ 68-63\\ 65-70\\ 55-54\\ 46-60\\ 65-60\\ 72-45\\ 79-74\\ 66-61\\ 34-55\\ 63-59\\ 75-62\\ 81-58\\ 55-64\\ 54-48\\ 60-50\\ 91-82\\ 70-60\\ 53-42\\ 75-62\\ 88-89\\ 59-46\\ 60-50\\ 63-56\\ \end{array}$	W         O·W           W         3           W         0           W         1           W         0           W         0           W         2           W         2           W         2           W         2           L         0           W         0	2-0 5-2 0-0 2-0 0-0 0-0 2-0 1-0 2-0 3-1 2-0 3-1 2-0 2-1 2-0 3-0 2-1 2-0 3-0 1-0 2-1 2-0 0-0 0-0 0-0 0-0 1-0 2-0 0-0 0-0 0-0 0-0 0-0 0-0 0	DNP DNP DNP 0-0-0 DNP DNP DNP DNP DNP DNP 0-0-0 DNP 1-0-0 DNP 0-0-0 DNP DNP 0-0-0 DNP DNP 0-0-0 DNP DNP 0-0-0 DNP DNP DNP DNP DNP DNP DNP DNP DNP DNP	13-5-1 5-1-0 0-4-0 19-2-1 3-1-2 8-0-2 0-3-0 5-0-0 12-1-1 2-2-0 0-0-0 2-0-2 5-2-1 3-2-0 0-0-0 DNP 2-0-0 DNP 2-0-0 0-0-1 0-0-1 DNP 12-1-0 3-1-3 6-2-0 5-0-0 DNP DNP DNP DNP DNP DNP DNP DNP	3-0-0 10-5-0 8-6-1 8-3-0 9-11-0 16-5-1 8-11-1 6-2-0 7-5-1 7-2-0 9-7-0 6-4-0 7-6-0 4-6-0 6-6-3 16-5-0 8-4-0 4-2-1 0-3-2 17-2-0 7-5-1 14-9-3 13-6-2 6-7-1 16-7-1 16-7-1 16-7-1 16-7-1 16-7-1 16-7-2 16-7-1 16-7-2 16-7-1 16-7-2 16-7-1 16-7-2 16-7-1 16-7-2 16-7-1 16-7-2 16-7-1 12-7-2 14-8-1 12-7-2 14-8-1 12-7-2 14-8-1 12-7-2 9-7-0	9-9-0 8-9-0 10-4-1 11-9-0 14-11-0 16-13-1 10-4-0 13-13-0 12-3-0 15-6-2 4-3-0 6-6-0 15-7-0 13-8-0 23-9-1 19-14-0 10-7-0 3-3-0 2-6-0 10-6-2 6-4-1 14-8-0 17-16-0 10-9-0 6-12-0 19-10-0 25-7-3 15-9-0 11-10-1 16-11-3 7-5-0 15-7-1 5-5-1		
vs UIC vs George Mason vs Connecticut IDAHO PORTLAND MERCER at Indiana State USC VALPARAISO NEW MEXICO STATE at New Mexico State SOUTH DAKOTA STATE at New Mexico State SOUTH DAKOTA STATE at Cincinnati at Saint Louis UNLV FRESNO STATE at Boise State COLORADO STATE at San Diego State at Wyoming NEVADA AIR FORCE at UNLV at Fresno State BOISE STATE at Colorado State SAN DIEGO STATE at Colorado State SAN DIEGO STATE wYOMING at Nevada at Air Force vs Wyoming vs San Diego State	11-16-12 11-18-12 11-19-12 11-23-12 11-25-12 11-28-12 12-05-12 12-05-12 12-08-12 12-15-12 12-19-12 12-27-12 12-27-12 12-27-12 12-31-12 01-09-13 01-12-13 01-26-13 01-26-13 02-02-13 02-06-13 02-09-13 02-13-13 02-13-13 02-27-13 03-02-13 03-03-13 03-03-13 03-03-13 03-03-13 03-03-13 03-03-13 03-03-13 03-03-13 03-03-13 03-03-13 03-03-13 03-03-13 03-03-13 03-03-13 03-03-13 03-13-13 03-03-	66-59 70-69 66-60 73-58 69-54 76-58 77-68 75-67 65-52 73-58 68-63 65-70 55-54 46-60 65-60 72-45 79-74 66-61 34-55 63-59 75-62 81-58 55-64 5	W         0.0           W         3           W         0           W         1.0           W         0.0           W         2.0           W         2.0           W         2.0           W         2.0           W         2.0           L         0.0           L         0.0           V         0.0           W         0.0      W         0.0	2-0 5-2 0-0 2-0 0-0 0-0 2-0 1-0 2-0 3-1 2-0 2-1 2-0 3-0 2-1 2-0 3-0 1-0 2-1 2-0 3-0 1-0 2-1 2-0 0-0 0-0 0-0 1-0 2-0 NP NP NP NP	DNP DNP DNP 0-0-0 DNP DNP DNP 0-0-0 DNP DNP 0-0-0 DNP 1-0-0 DNP 0-0-0 DNP DNP 0-0-0 DNP DNP 0-0-0 DNP DNP 0-0-0 DNP DNP DNP DNP DNP DNP DNP DNP DNP DNP	13-5-1 5-1-0 0-4-0 19-2-1 3-1-2 8-0-2 0-3-0 5-0-0 12-1-1 2-2-0 0-0-0 2-0-2 5-2-1 3-2-0 0-0-0 DNP 2-0-0 0-0-1 0-0-1 DNP 12-1-0 3-1-3 6-2-0 5-0-0 DNP DNP DNP DNP DNP DNP DNP DNP	3-0-0 10-5-0 8-6-1 8-3-0 9-11-0 16-5-1 8-11-1 6-2-0 7-5-1 7-2-0 9-7-0 6-4-0 7-6-0 4-6-0 6-6-3 16-5-0 8-4-0 4-2-1 0-3-2 17-2-0 7-5-1 14-9-3 13-6-2 6-7-1 16-7-1 16-7-1 16-7-1 16-7-1 16-7-1 16-7-2 16-7-1 16-7-2 15-9-2 15-10-1 12-7-2 14-8-1 16-7-0 13-9-2 15-10-1 12-7-2 14-8-1 16-11-2 9-7-0 15-9-1	9-9-0 8-9-0 10-4-1 11-9-0 14-11-0 16-13-1 10-4-0 13-13-0 12-3-0 15-6-2 4-3-0 6-6-0 15-7-0 13-8-0 23-9-1 19-14-0 10-7-0 3-3-0 2-6-0 10-6-2 6-4-1 14-8-0 17-16-0 10-9-0 6-12-0 19-10-0 25-7-3 15-9-0 11-10-1 16-11-3 7-5-0 15-7-1 5-5-1 22-12-0		

# NEW MEXICO LOBOS 2012-13 GAME-BY-GAME

				Total		3-Point	ers	Free th	ows		Rebou	inds								
Opponent	Date	Score		fg-fga	pct	3fg-fga	pct	ft-fta	pct	off	def	tot	avg	pf	а	t/o	blk	stl	pts	avg
DAVIDSON	11-13-12	86-81	W	22-54	.407	4-17	.235	38-44	.864	14	31	45	45.0	19	15	11	3	4	86	86.0
vs UIC	11-16-12	66-59	W	19-47	.404	5-16	.313	23-30	.767	11	28	39	42.0	20	10	18	4	6	66	76.0
vs George Mason	11-18-12	70-69	W	22-50	.440	9-18	.500	17-22	.773	10	20	30	38.0	13	15	18	2	3	70	74.0
vs Connecticut	11-19-12	66-60	W	19-48	.396	7-22	.318	21-21	1.000	12	21	33	36.8	13	11	13	1	5	66	72.0
IDAHO	11-23-12	73-58	W	24-47	.511	10-20	.500	15-22	.682	6	26	32	35.8	8	21	12	4	9	73	72.2
PORTLAND	11-25-12	69-54	W	19-57	.333	2-19	.105	29-38	.763	16	28	44	37.2	16	14	14	5	8	69	71.7
MERCER	11-28-12	76-58	W	27-60	.450	5-19	.263	17-26	.654	12	31	43	38.0	16	19	15	6	6	76	72.3
at Indiana State	12-01-12	77-68	Wot	22-57	.386	5-20	.250	28-34	.824	10	34	44	38.8	26	11	13	1	5	77	72.9
USC	12-05-12	75-67	W	28-54	.519	11-24	.458	8-14	.571	9	22	31	37.9	13	17	13	3	10	75	73.1
VALPARAISO	12-08-12	65-52	W	20-47	.426	5-13	.385	20-31	.645	6	19	25	36.6	15	16	10	2	9	65	72.3
NEW MEXICO STATE	12-15-12	73-58	W	20-47	.426	7-13	.538	26-35	.743	8	29	37	36.6	17	15	6	11	4	73	72.4
at New Mexico State	12-19-12	68-63	W	23-55	.418	6-20	.300	16-22	.727	13	22	35	36.5	17	9	9	6	5	68	72.0
SOUTH DAKOTA STATE	12-22-12	65-70	L	20-54	.370	8-24	.333	17-24	.708	8	20	28	35.8	16	13	9	1	10	65	71.5
at Cincinnati	12-27-12	55-54	W	21-54	.389	7-19	.368	6-11	.545	10	25	35	35.8	12	15	14	4	2	55	70.3
at Saint Louis	12-31-12	46-60	L	14-44	.318	3-12	.250	15-20	.750	9	27	36	35.8	22	9	21	5	7	46	68.7
UNLV	01-09-13	65-60	W	22-57	.386	6-19	.316	15-29	.517	11	30	41	36.1	11	15	12	2	9	65	68.4
FRESNO STATE	01-12-13	72-45	W	29-59	.492	2-12	.167	12-19	.632	17	26	43	36.5	14	12	16	8	7	72	68.6
at Boise State	01-16-13	79-74	Wot	23-57	.404	9-21	.429	24-31	.774	6	27	33	36.3	21	11	14	4	9	79	69.2
COLORADO STATE	01-23-13	66-61	W	19-52	.365	7-16	.438	21-26	.808.	7	21	28	35.9	20	13	10	3	7	66	69.1
at San Diego State	01-26-13	34-55	L	11-44	.250	3-15	.200	9-11	.818	6	20	26	35.4	10	8	17	5	7	34	67.3
at Wyoming	01-30-13	63-59	W	25-52	.481	2-10	.200	11-14	.786	9	26	35	35.4	12	12	10	1	5	63	67.1
NEVADA	02-02-13	75-62	W	28-50	.560	11-21	.524	8-14	.571	2	27	29	35.1	11	22	7	7	6	75	67.5
AIR FORCE	02-06-13	81-58	W	26-54	.481	9-20	.450	20-31	.645	13	26	39	35.3	15	21	11	2	8	81	68.0
at UNLV	02-09-13	55-64	L	21-62	.339	4-22	.182	9-18	.500	11	33	44	35.6	17	12	13	2	7	55	67.5
at Fresno State	02-13-13	54-48	W	21-56	.375	5-19	.263	7-11	.636	14	25	39	35.8	12	13	7	7	6	54	67.0
BOISE STATE	02-16-13	60-50	W	17-49	.347	7-17	.412	19-25	.760	8	29	37	35.8	15	12	14	4	6	60	66.7
at Colorado State	02-23-13	91-82	W	27-51	.529	12-23	.522	25-33	.758	8	25	33	35.7	22	18	9	5	6	91	67.6
SAN DIEGO STATE	02-27-13	70-60	W	21-44	.477	4-13	.308	24-32	.750	6	24	30	35.5	20	18	9	3	1	70	67.7
WYOMING	03-02-13	53-42	W	15-42	.357	2-14	.143	21-27	.778	6	32	38	35.6	12	12	6	3	5	53	67.2
at Nevada	03-06-13	75-62	W	27-54	.500	6-17	.353	15-21	.714	10	23	33	35.5	15	16	6	4	8	75	67.4
at Air Force	03-09-13	88-89	L	34-58	.586	15-33	.455	5-11	.455	8	22	30	35.3	16	29	8	3	5	88	68.1
vs Wyoming	03-13-13	59-46	W	17-42	.405	4-9	.444	21-29	.724	10	23	33	35.2	14	12	9	5	6	59	67.8
vs San Diego State	03-15-13	60-50	W	21-51	.412	7-19	.368	11-16	.688	9	32	41	35.4	12	15	10	5	1	60	67.6
at UNLV	03-16-13	63-56	W	23-50	.460	9-19	.474	8-13	.615	4	25	29	35.2	13	16	7	2	6	63	67.4
vs Harvard	03-21-13	62-68	L	21-56	.375	3-14	.214	17-24	.708	16	18	34	35.2	17	8	11	1	12	62	67.3
New Mexico		2355		768-1815	.423	221-629	.351	598-829	.721	335	897	1232	35.2	542	505	402	134	220	2355	67.3
Opponents		2122		760-1944	.391	263-761	.346	337-500	.674	342	809	1151	32.9	693	440	445	101	189	2122	60.6

Games played: 35 Points/game: 67.3 FG Pct: 42.3 3FG Pct: 35.1 FT Pct: 72.1 Rebounds/game: 35.2 Assists/game: 14.4 Turnovers/game: 11.5 Assist/turnover ratio: 1.3 Steals/game: 6.3 Blocks/game: 3.8

# UNM OPPONENTS 2012-13 GAME-BY-GAME

				Total		3-Point	ers	Free thr	ows		Rebou	unds								
Opponent	Date	Score		fg-fga	pct	3fg-fga	pct	ft-fta	pct	off	def	tot	avg	pf	а	t/o	blk	stl	pts	avg
DAVIDSON	11-13-12	86-81	W	27-64	.422	12-30	.400	15-20	.750	9	19	28	28.0	27	18	8	2	4	81	81.0
vs UIC	11-16-12	66-59	W	21-58	.362	9-26	.346	8-14	.571	12	20	32	30.0	23	11	12	1	8	59	70.0
vs George Mason	11-18-12	70-69	W	24-58	.414	11-23	.478	10-13	.769	15	20	35	31.7	17	12	16	2	6	69	69.7
vs Connecticut	11-19-12	66-60	W	23-54	.426	7-18	.389	7-9	.778	8	17	25	30.0	21	10	12	3	6	60	67.2
IDAHO	11-23-12	73-58	W	23-56	.411	8-24	.333	4-8	.500	10	22	32	30.4	17	19	14	2	6	58	65.4
PORTLAND	11-25-12	69-54	W	18-56	.321	1-10	.100	17-21	.810	11	24	35	31.2	26	10	16	6	8	54	63.5
MERCER	11-28-12	76-58	W	22-58	.379	7-21	.333	7-13	.538	9	24	33	31.4	25	14	17	4	9	58	62.7
at Indiana State	12-01-12	77-68	Wot	23-59	.390	4-23	.174	18-30	.600	9	28	37	32.1	26	7	11	0	2	68	63.4
USC	12-05-12	75-67	W	27-51	.529	4-13	.308	9-12	.750	3	20	23	31.1	16	16	14	4	8	67	63.8
VALPARAISO	12-08-12	65-52	W	18-37	.486	8-18	.444	8-13	.615	1	21	22	30.2	23	12	23	1	4	52	62.6
NEW MEXICO STATE	12-15-12	73-58	W	19-58	.328	4-16	.250	16-19	.842	11	22	33	30.5	23	12	8	4	4	58	62.2
at New Mexico State	12-19-12	68-63	W	21-55	.382	10-17	.588	11-20	.550	17	22	39	31.2	22	13	14	4	2	63	62.2
SOUTH DAKOTA STATE	12-22-12	65-70	L	24-50	.480	9-25	.360	13-15	.867	7	29	36	31.5	23	13	18	1	2	70	62.8
at Cincinnati	12-27-12	55-54	W	20-64	.313	11-26	.423	3-4	.750	16	24	40	32.1	13	11	11	4	7	54	62.2
at Saint Louis	12-31-12	46-60	L	21-52	.404	5-21	.238	13-19	.684	7	25	32	32.1	19	14	13	4	8	60	62.1
UNLV	01-09-13	65-60	W	23-59	.390	8-23	.348	4-5	.800	6	31	37	32.4	22	19	17	5	3	60	61.9
FRESNO STATE	01-12-13	72-45	W	16-48	.333	5-20	.250	8-15	.533	9	16	25	32.0	18	10	19	7	7	45	60.9
at Boise State	01-16-13	79-74	Wot	25-58	.431	9-20	.450	15-21	.714	8	30	38	32.3	22	12	16	1	6	74	61.7
COLORADO STATE	01-23-13	66-61	W	21-57	.368	6-21	.286	13-23	.565	15	27	42	32.8	25	10	16	3	2	61	61.6
at San Diego State	01-26-13	34-55	L	23-57	.404	3-15	.200	6-10	.600	13	28	41	33.2	14	9	12	5	10	55	61.3
at Wyoming	01-30-13	63-59	W	20-49	.408	12-22	.545	7-10	.700	4	19	23	32.8	13	14	11	4	6	59	61.2
NEVADA	02-02-13	75-62	W	24-59	.407	10-26	.385	4-6	.667	10	23	33	32.8	17	17	11	1	3	62	61.2
AIR FORCE	02-06-13	81-58	W	20-50	.400	7-24	.292	11-15	.733	4	20	24	32.4	21	13	15	2	7	58	61.1
at UNLV	02-09-13	55-64	L	23-62	.371	9-22	.409	9-15	.600	9	35	44	32.9	18	16	11	7	8	64	61.2
at Fresno State	02-13-13	54-48	W	18-55	.327	9-24	.375	3-4	.750	12	24	36	33.0	13	13	11	2	4	48	60.7
BOISE STATE	02-16-13	60-50	W	20-54	.370	5-20	.250	5-10	.500	6	26	32	33.0	21	7	17	2	7	50	60.3
at Colorado State	02-23-13	91-82	W	29-70	.414	8-21	.381	16-23	.696	20	22	42	33.3	22	15	9	1	4	82	61.1
SAN DIEGO STATE	02-27-13	70-60	W	21-58	.362	4-23	.174	14-21	.667	15	21	36	33.4	23	7	11	1	7	60	61.0
WYOMING	03-02-13	53-42	W	16-57	.281	7-24	.292	3-7	.429	11	23	34	33.4	22	9	7	3	5	42	60.4
at Nevada	03-06-13	75-62	W	21-51	.412	8-21	.381	12-16	.750	8	20	28	33.2	17	13	11	3	3	62	60.4
at Air Force	03-09-13	88-89	L	31-55	.564	15-31	.484	12-17	.706	6	20	26	33.0	14	23	6	1	5	89	61.4
vs Wyoming	03-13-13	59-46	W	16-50	.320	6-23	.261	8-13	.615	12	16	28	32.8	22	11	10	0	5	46	60.9
vs San Diego State	03-15-13	60-50	W	20-64	.313	5-21	.238	5-8	.625	12	21	33	32.8	15	10	4	2	7	50	60.5
at UNLV	03-16-13	63-56	W	20-59	.339	9-31	.290	7-11	.636	14	27	41	33.1	13	9	11	6	3	56	60.4
vs Harvard	03-21-13	62-68	L	22-42	.524	8-18	.444	16-20	.800	3	23	26	32.9	20	11	13	3	3	68	60.6
Opponents		2122		760-1944	.391	263-761	.346	337-500	.674	342	809	1151	32.9	693	440	445	101	189	2122	60.6
New Mexico		2355		768-1815	.423	221-629	.351	598-829	.721	335	897	1232	35.2	542	505	402	134	220	2355	67.3

Games played: 35 Points/game: 60.6 FG Pct: 39.1 3FG Pct: 34.6 FT Pct: 67.4 Rebounds/game: 32.9 Assists/game: 12.6 Turnovers/game: 12.7 Assist/turnover ratio: 1.0 Steals/game: 5.4 Blocks/game: 2.9

# UNM TEAM AND OPPONENT SEASON HIGHS/LOWS

# णबण लाबसका डब्ल्डमाड लाबाड

POINTS	91		at Colorado State (02-23-13)
	88		at Air Force (03-09-13)
	86		DAVIDSON (11-13-12)
	81		AIR FORCE (02-06-13)
	79		at Boise State (01-16-13)
FIELD GOALS MADE	34		at Air Force (03-09-13)
	29		FRESNO STATE (01-12-13)
FIELD GOAL ATTEMPTS	62		at UNLV (02-09-13)
	60		MERCER (11-28-12)
FIELD GOAL PERCENTAGE	.586	(34-58)	
	.560	(28-50)	
3 PT FIELD GOALS MADE	15		at Air Force (03-09-13)
	12		at Colorado State (02-23-13)
3 PT FG ATTEMPTS	33		at Air Force (03-09-13)
	24		SOUTH DAKOTA STATE (12-22-12)
	24		USC (12-05-12)
3 PT FG PERCENTAGE	.538	(7-13)	
	.524	(11-21)	NEVADA (02-02-13)
FREE THROWS MADE	38		DAVIDSON (11-13-12)
	29		PORTLAND (11-25-12)
FREE THROW ATTEMPTS	44		DAVIDSON (11-13-12)
	38		PORTLAND (11-25-12)
FREE THROW PERCENTAGE	1.000	(21-21)	
	.864	(38-44)	DAVIDSON (11-13-12)
REBOUNDS	45		DAVIDSON (11-13-12)
	44		at UNLV (02-09-13)
	44		at Indiana State (12-01-12)
	44		PORTLAND (11-25-12)
ASSISTS	29		at Air Force (03-09-13)
	22		NEVADA (02-02-13)
STEALS	12		vs Harvard (03-21-13)
	10		SOUTH DAKOTA STATE (12-22-12)
	10		USC (12-05-12)
BLOCKED SHOTS	11		NEW MEXICO STATE (12-15-12)
	8		FRESNO STATE (01-12-13)
TURNOVERS	21		at Saint Louis (12-31-12)
	18		vs George Mason (11-18-12)
	18		vs UIC (11-16-12)
FOULS	26		at Indiana State (12-01-12)
	22		at Colorado State (02-23-13)
	22		at Saint Louis (12-31-12)

# OPPONENT SERSONS III. III. IS

POINTS	89		at Air Force (03-09-13)	
	82		at Colorado State (02-23-13)	
	81		DAVIDSON (11-13-12)	
	74		at Boise State (01-16-13)	
	70		SOUTH DAKOTA STATE (12-22-12)	
FIELD GOALS MADE	31		at Air Force (03-09-13)	
	29		at Colorado State (02-23-13)	
FIELD GOAL ATTEMPTS	70		at Colorado State (02-23-13)	
	64		vs San Diego State (03-15-13)	
	64		at Cincinnati (12-27-12)	
	64		DAVIDSON (11-13-12)	
FIELD GOAL PERCENTAGE	.564	(31-55)		
	.529	(27-51)		
3 PT FIELD GOALS MADE	15		at Air Force (03-09-13)	
	12		at Wyoming (01-30-13)	
	12		DAVIDSON (11-13-12)	
3 PT FG ATTEMPTS	31		at UNLV (03-16-13)	
	31		at Air Force (03-09-13)	
3 PT FG PERCENTAGE	.588	(10-17)		
	.545	(12-22)		
FREE THROWS MADE	18		at Indiana State (12-01-12)	
	17		PORTLAND (11-25-12)	
FREE THROW ATTEMPTS	30		at Indiana State (12-01-12)	
	23		at Colorado State (02-23-13)	
	23		COLORADO STATE (01-23-13)	
FREE THROW PERCENTAGE	.867		SOUTH DAKOTA STATE (12-22-12)	
	.842	(16-19)		
REBOUNDS	44		at UNLV (02-09-13)	
	42		at Colorado State (02-23-13)	
	42		COLORADO STATE (01-23-13)	
ASSISTS	23		at Air Force (03-09-13)	
	19		UNLV (01-09-13)	
	19		IDAHO (11-23-12)	
STEALS	10		at San Diego State (01-26-13)	
	9		MERCER (11-28-12)	
BLOCKED SHOTS	7		at UNLV (02-09-13)	
	7		FRESNO STATE (01-12-13)	
TURNOVERS	23		VALPARAISO (12-08-12)	
	19		FRESNO STATE (01-12-13)	
FOULS	27		DAVIDSON (11-13-12)	
	26		at Indiana State (12-01-12)	
	26		PORTLAND (11-25-12)	

# MEII MERICO SENSONS LOUIS

POINTS	34		at San Diego State (01-26-13)	POIN
	46		at Saint Louis (12-31-12)	
	53		WYOMING (03-02-13)	
	54		at Fresno State (02-13-13)	
	55		at Cincinnati (12-27-12)	
	55		at UNLV (02-09-13)	
FIELD GOALS MADE	11		at San Diego State (01-26-13)	FIELI
	14		at Saint Louis (12-31-12)	
FIELD GOAL ATTEMPTS	42		WYOMING (03-02-13)	
	42		vs Wyoming (03-13-13)	FIELI
FIELD GOAL PERCENTAGE	.250			
	.318	(14-44)	at Saint Louis (12-31-12)	FIELI
3 PT FIELD GOALS MADE	2		PORTLAND (11-25-12)	
	2		FRESNO STATE (01-12-13)	
	2		at Wyoming (01-30-13)	3 PT
	2		WYOMING (03-02-13)	
3 PT FG ATTEMPTS	9		vs Wyoming (03-13-13)	3 PT
	10		at Wyoming (01-30-13)	
3 PT FG PERCENTAGE	.105	(2-19)		3 PT
	.143	(2-14)	WYOMING (03-02-13)	
FREE THROWS MADE	5		at Air Force (03-09-13)	
	6		at Cincinnati (12-27-12)	FREE
FREE THROW ATTEMPTS	11		at Cincinnati (12-27-12)	
	11		at San Diego State (01-26-13)	
	11		at Fresno State (02-13-13)	FREE
	11		at Air Force (03-09-13)	
FREE THROW PERCENTAGE	.455	(5-11)	at Air Force (03-09-13)	FREE
	.500	(9-18)		
REBOUNDS	25		VALPARAISO (12-08-12)	
	26		at San Diego State (01-26-13)	REBO
ASSISTS	8		at San Diego State (01-26-13)	
	8		vs Harvard (03-21-13)	
STEALS	1		SAN DIEGO STATE (02-27-13)	ASSI
	1		vs San Diego State (03-15-13)	
BLOCKED SHOTS	1		vs Connecticut (11-19-12)	0754
	1		at Indiana State (12-01-12)	STEA
	1		SOUTH DAKOTA STATE (12-22-12)	
	1		at Wyoming (01-30-13)	
	1		vs Harvard (03-21-13)	
TURNOVERS	6		NEW MEXICO STATE (12-15-12)	BLOC
	6		WYOMING (03-02-13)	TUDA
50111.0	6		at Nevada (03-06-13)	TURM
FOULS	8		IDAHO (11-23-12)	FOU
	10		at San Diego State (01-26-13)	FOUL

# ORPONENT SEREONS LOUIS

POINTS	42		WYOMING (03-02-13)
FOINTS	42		FRESNO STATE (01-12-13)
	46		vs Wyoming (03-13-13)
	48		at Fresno State (02-13-13)
	50		BOISE STATE (02-16-13)
	50		vs San Diego State (03-15-13)
FIELD GOALS MADE	16		FRESNO STATE (01-12-13)
	16		WYOMING (03-02-13)
	16		vs Wyoming (03-13-13)
FIELD GOAL ATTEMPTS	37		VALPARAISO (12-08-12)
	42		vs Harvard (03-21-13)
FIELD GOAL PERCENTAGE		(16-57)	WYOMING (03-02-13)
	.313	(20-64)	at Cincinnati (12-27-12)
	.313	(20-64)	vs San Diego State (03-15-13)
3 PT FIELD GOALS MADE	1	( , , , ,	PORTLAND (11-25-12)
	3		at San Diego State (01-26-13)
3 PT FG ATTEMPTS	10		PORTLAND (11-25-12)
	13		USC (12-05-12)
3 PT FG PERCENTAGE	.100	(1-10)	PORTLAND (11-25-12)
	.174	(4-23)	at Indiana State (12-01-12)
	.174	(4-23)	SAN DIEGO STATE (02-27-13)
FREE THROWS MADE	3		at Cincinnati (12-27-12)
	3		at Fresno State (02-13-13)
	3		WYOMING (03-02-13)
FREE THROW ATTEMPTS	4		at Cincinnati (12-27-12)
	4		at Fresno State (02-13-13)
FREE THROW PERCENTAGE	.429	(3-7)	WYOMING (03-02-13)
	.500	(4-8)	IDAHO (11-23-12)
	.500	(5-10)	BOISE STATE (02-16-13)
REBOUNDS	22		VALPARAISO (12-08-12)
	23		USC (12-05-12)
	23		at Wyoming (01-30-13)
ASSISTS	7		at Indiana State (12-01-12)
	7		BOISE STATE (02-16-13)
	7		SAN DIEGO STATE (02-27-13)
STEALS	2		at Indiana State (12-01-12)
	2		at New Mexico State (12-19-12)
	2		SOUTH DAKOTA STATE (12-22-12)
	2		COLORADO STATE (01-23-13)
BLOCKED SHOTS	0		at Indiana State (12-01-12)
TURNOV (FRO	0		vs Wyoming (03-13-13)
TURNOVERS	4		vs San Diego State (03-15-13)
50111.0	6		at Air Force (03-09-13)
FOULS	13		at Cincinnati (12-27-12)
	13 13		at Wyoming (01-30-13)
	13		at Fresno State (02-13-13) at UNLV (03-16-13)
	15		ar DIALA (02-10-12)

# 2012-13 COMPARISON REPORT

Opponent	1st 2nd	Score	Mar	Total FG	FG Pct	3-Pointers	3FG Pct	Free Throws	FT Pct	Rebo	unds	Assist	T/Over	Block	Steal	Fouls
DAVIDSON	31/45 55/36	86-81	+5	22-54/27-64	.407/.422	4-17/12-30	.235/.400	38-44/15-20	.864/.750	45/28	+17	15/18	11/8	3/2	4/4	19/27
UIC	37/23 29/36	66-59	+7	19-47/21-58	.404/.362	5-16/9-26	.313/.346	23-30/8-14	.767/.571	39/32	+7	10/11	18/12	4/1	6/8	20/23
George Mason	28/28 42/41	70-69	+1	22-50/24-58	.440/.414	9-18/11-23	.500/.478	17-22/10-13	.773/.769	30/35	(5)	15/12	18/16	2/2	3/6	13/17
Connecticut	30/27 36/33	66-60	+6	19-48/23-54	.396/.426	7-22/7-18	.318/.389	21-21/7-9	1000/.778	33/25	+8	11/10	13/12	1/3	5/6	13/21
IDAHO	36/36 37/22	73-58	+15	24-47/23-56	.511/.411	10-20/8-24	.500/.333	15-22/4-8	.682/.500	32/32	-	21/19	12/14	4/2	9/6	8/17
PORTLAND	30/27 39/27	69-54	+15	19-57/18-56	.333/.321	2-19/1-10	.105/.100	29-38/17-21	.763/.810	44/35	+9	14/10	14/16	5/6	8/8	16/26
MERCER	31/22 45/36	76-58	+18	27-60/22-58	.450/.379	5-19/7-21	.263/.333	17-26/7-13	.654/.538	43/33	+10	19/14	15/17	6/4	6/9	16/25
Indiana State	33/19 31/45	77-68	+9	22-57/23-59	.386/.390	5-20/4-23	.250/.174	28-34/18-30	.824/.600	44/37	+7	11/7	13/11	1/0	5/2	26/26
USC	43/34 32/33	75-67	+8	28-54/27-51	.519/.529	11-24/4-13	.458/.308	8-14/9-12	.571/.750	31/23	+8	17/16	13/14	3/4	10/8	13/16
VALPARAISO	29/25 36/27	65-52	+13	20-47/18-37	.426/.486	5-13/8-18	.385/.444	20-31/8-13	.645/.615	25/22	+3	16/12	10/23	2/1	9/4	15/23
NEW MEXICO STATE	39/32 34/26	73-58	+15	20-47/19-58	.426/.328	7-13/4-16	.538/.250	26-35/16-19	.743/.842	37/33	+4	15/12	6/8	11/4	4/4	17/23
New Mexico State	34/32 34/31	68-63	+5	23-55/21-55	.418/.382	6-20/10-17	.300/.588	16-22/11-20	.727/.550	35/39	(4)	9/13	9/14	6/4	5/2	17/22
SOUTH DAKOTA STATE	34/38 31/32	65-70	(5)	20-54/24-50	.370/.480	8-24/9-25	.333/.360	17-24/13-15	.708/.867	28/36	(8)	13/13	9/18	1/1	10/2	16/23
Cincinnati	22/26 33/28	55-54	+1	21-54/20-64	.389/.313	7-19/11-26	.368/.423	6-11/3-4	.545/.750	35/40	(5)	15/11	14/11	4/4	2/7	12/13
Saint Louis	13/33 33/27	46-60	(14)	14-44/21-52	.318/.404	3-12/5-21	.250/.238	15-20/13-19	.750/.684	36/32	+4	9/14	21/13	5/4	7/8	22/19
UNLV	34/30 31/30	65-60	+5	22-57/23-59	.386/.390	6-19/8-23	.316/.348	15-29/4-5	.517/.800	41/37	+4	15/19	12/17	2/5	9/3	11/22
FRESNO STATE	39/22 33/23	72-45	+27	29-59/16-48	.492/.333	2-12/5-20	.167/.250	12-19/8-15	.632/.533	43/25	+18	12/10	16/19	8/7	7/7	14/18
Boise State	37/37 26/26	79-74	+5	23-57/25-58	.404/.431	9-21/9-20	.429/.450	24-31/15-21	.774/.714	33/38	(5)	11/12	14/16	4/1	9/6	21/22
COLORADO STATE	35/25 31/36	66-61	+5	19-52/21-57	.365/.368	7-16/6-21	.438/.286	21-26/13-23	.808/.565	28/42	(14)	13/10	10/16	3/3	7/2	20/25
San Diego State	19/33 15/22	34-55	(21)	11-44/23-57	.250/.404	3-15/3-15	.200/.200	9-11/6-10	.818/.600	26/41	(15)	8/9	17/12	5/5	7/10	10/14
Wyoming	27/28 36/31	63-59	+4	25-52/20-49	.481/.408	2-10/12-22	.200/.545	11-14/7-10	.786/.700	35/23	+12	12/14	10/11	1/4	5/6	12/13
NEVADA	34/32 41/30	75-62	+13	28-50/24-59	.560/.407	11-21/10-26	.524/.385	8-14/4-6	.571/.667	29/33	(4)	22/17	7/11	7/1	6/3	11/17
AIR FORCE	42/29 39/29	81-58	+23	26-54/20-50	.481/.400	9-20/7-24	.450/.292	20-31/11-15	.645/.733	39/24	+15	21/13	11/15	2/2	8/7	15/21
UNLV	23/37 32/27	55-64	(9)	21-62/23-62	.339/.371	4-22/9-22	.182/.409	9-18/9-15	.500/.600	44/44	-	12/16	13/11	2/7	7/8	17/18
Fresno State	20/31 34/17	54-48	+6	21-56/18-55	.375/.327	5-19/9-24	.263/.375	7-11/3-4	.636/.750	39/36	+3	13/13	7/11	7/2	6/4	12/13
BOISE STATE	29/23 31/27	60-50	+10	17-49/20-54	.347/.370	7-17/5-20	.412/.250	19-25/5-10	.760/.500	37/32	+5	12/7	14/17	4/2	6/7	15/21
Colorado State	38/41 53/41	91-82	+9	27-51/29-70	.529/.414	12-23/8-21	.522/.381	25-33/16-23	.758/.696	33/42	(9)	18/15	9/9	5/1	6/4	22/22
SAN DIEGO STATE	28/26 42/34	70-60	+10	21-44/21-58	.477/.362	4-13/4-23	.308/.174	24-32/14-21	.750/.667	30/36	(6)	18/7	9/11	3/1	1/7	20/23
WYOMING	25/19 28/23	53-42	+11	15-42/16-57	.357/.281	2-14/7-24	.143/.292	21-27/3-7	.778/.429	38/34	+4	12/9	6/7	3/3	5/5	12/22
Nevada	36/32 39/30	75-62	+13	27-54/21-51	.500/.412	6-17/8-21	.353/.381	15-21/12-16	.714/.750	33/28	+5	16/13	6/11	4/3	8/3	15/17
Air Force	47/47 41/42	88-89	(1)	34-58/31-55	.586/.564	15-33/15-31	.455/.484	5-11/12-17	.455/.706	30/26	+4	29/23	8/6	3/1	5/5	16/14
Wyoming	34/24 25/22	59-46	+13	17-42/16-50	.405/.320	4-9/6-23	.444/.261	21-29/8-13	.724/.615	33/28	+5	12/11	9/10	5/0	6/5	14/22
San Diego State	29/20 31/30	60-50	+10	21-51/20-64	.412/.313	7-19/5-21	.368/.238	11-16/5-8	.688/.625	41/33	+8	15/10	10/4	5/2	1/7	12/15
UNLV	34/32 29/24	63-56	+7	23-50/20-59	.460/.339	9-19/9-31	.474/.290	8-13/7-11	.615/.636	29/41	(12)	16/9	7/11	2/6	6/3	13/13
Harvard	27/31 35/37	62-68	(6)	21-56/22-42	.375/.524	3-14/8-18	.214/.444	17-24/16-20	.708/.800	34/26	+8	8/11	11/13	1/3	12/3	17/20

Note: Game totals are displayed in the format TEAM/OPPONENT for each category

# EX #1: (RV/RV) NEW MEXICO 105, VICTORY 64 WED., OCT. 31, 2012 \* ALBUQUERQUE, N.M. \* 12,440

#### Victory 64 • 0-2 ex.

VIC	tory 64 • 0-2 ex.														
			Total	3-Ptr		Reb	ooun	ids							
##	Player		FG-FGA	FG-FGA	FT-FTA	Off	Def	Tot	PF	TP	Α	то	Blk	Stl	Min
10	MILES, Jordan	f	3-5	0-0	1-4	1	6	7	4	7	0	0	0	1	28
35	HURSEY, Tyrell	f	10-23	5-16	3-3	3	5	8	0	28	2	0	0	0	39
25	JACKSON, Keron	с	6-17	3-7	0-0	3	7	10	3	15	0	1	0	0	30
01	DOWNEY, Chris	g	2-8	0-1	1-2	1	2	3	5	5	3	7	0	1	24
02	BANAL, Raphael	g	2-4	1-3	0-0	0	1	1	0	5	2	6	0	0	21
20	GUESS, Nathan		0-3	0-3	2-2	0	0	0	0	2	0	1	0	0	12
24	TURNER, Seth		0-4	0-0	0-0	3	1	4	4	0	0	2	0	0	23
32	CASTON, Jaron		1-4	0-1	0-0	1	0	1	4	2	3	2	0	1	23
_	Team					1	0	1							
	Totals		24-68	9-31	7-11	13	22	35	20	64	10	19	0	3	200
3FG	i % 1st Half: 13-33 39.4% i % 1st Half: 6-16 37.5% i % 1st Half: 1-2 50.0%	2nd		-35 31.4 -15 20.0	0% Gan		4-68 9-31 7-11	29	.3% .0% .6%						Deadball ebounds 2

#### New Mexico 105 • 1-0 ex.

Ne	w Mexico 105 • 1-0 ex.														
			Total	3-Ptr		Rel	bour	nds							
##	Player		FG-FGA	FG-FGA	FT-FTA	Off	Def	Tot	PF	TP	Α	то	Blk	Stl	Min
41	BAIRSTOW, Cameron	f	8-10	0-0	6-6	3	5	8	3	22	2	2	0	0	23
03	GREENWOOD, Hugh	g	0-4	0-4	0-2	1	11	12	1	0	3	2	0	2	26
10	WILLIAMS, Kendall	g	5-8	1-3	6-8	0	3	3	2	17	6	2	0	1	27
21		g	6-11	1-3	2-3	1	2	3	0	15	3	0	1	2	20
40	WALKER, Demetrius	g	8-10	3-4	3-3	1	3	4	2	22	1	1	0	3	29
01	THOMAS, Cleveland		2-4	0-1	1-2	2	0	2	0	5	5	1	0	0	19
02	PEREZ, Chris		1-1	0-0	0-0	0	0	0	0	2	0	0	0	0	1
04	ADAMS, Chad		3-6	0-2	0-0	0	4	4	2	6	1	0	1	1	11
13	FENTON, Jamal		1-1	0-0	1-2	0	0	0	0	3	0	0	0	3	8
23	BANYARD, Nick		1-6	1-4	2-2	0	2	2	2	5	1	0	1	0	17
24	ALFORD, Kory		3-5	2-4	0-0	0	1	1	2	8	1	0	0	0	19
	Team					0	1	1							
	Totals		38-66	8-25	21-28	8	32	40	14	105	23	8	3	12	200
3FG	% 1st Half: 4-11 36.4% 2	nd		-32 53.1 -14 28.6 -14 78.6	5% Gan		38-66 8-25 21-28	32	.6% .0%						Deadball ebounds 5,1

Officials: David Hall, Bill Gracey, Wilson Holland Technical fouls: Victory-DOWNEY, Chris. New Mexico-None. Attendance: 12440

ore by periods	1st	2nd	Total		In	Off	2nd	Fast	
ctory	33	31	64	Points	Paint	T/O	Chance	Break	В
ew Mexico	56	49	105	VIC	24 56	10 26	11 14	20	

# Gáme #1: (RV/RV) NEW MEXICO 86, (RV/...) DAVIDSON 81 TUES., NOV. 13, 2012 \* ALBUQUERQUE, N.M. \* 14,277

#### Davidson 81 • 1-1

υa	viason 81 • 1-1														
			Total	3-Ptr		Reb	ooun	ds							
##	Player		FG-FGA	FG-FGA	FT-FTA	Off	Def	Tot	PF	TP	Α	то	Blk	Stl	Min
15	COHEN, Jake	f	2-12	1-7	4-4	1	7	8	1	9	1	3	1	0	29
24	BROOKS, De'Mon	f	7-14	1-3	7-8	2	2	4	4	22	1	3	1	2	28
05	KUHLMAN, JP	g	3-7	2-5	2-3	0	3	3	2	10	9	2	0	0	31
12	COCHRAN, Nik	g	0-4	0-2	0-0	1	1	2	4	0	2	0	0	1	20
35	CZERAPOWICZ, Chris	g	4-6	4-5	0-0	0	1	1	4	12	3	0	0	0	21
04	KALINOSKI, Tyler		5-10	2-4	0-0	2	1	3	3	12	1	0	0	0	27
20	BARHAM, Jordan		1-1	0-0	0-2	2	0	2	1	2	0	0	0	1	3
23	DRONEY, Tom		1-3	0-1	0-0	1	2	3	3	2	0	0	0	0	24
40	MANN, Clint		4-7	2-3	2-3	0	0	0	5	12	1	0	0	0	17
	Team					0	2	2							
	Totals		27-64	12-30	15-20	9	19	28	27	81	18	8	2	4	200
3FG	i % 1st Half: 17-38 44.7% i % 1st Half: 8-17 47.1% % 1st Half: 3-4 75.0%	2nd	i half: 10 i half: 4 i half: 12	13 30.8	% Gan	ne: 2 ne: 1 ne: 1	2-30	40	.2% .0%						Deadba ebound 2

New Mexico 86 • 1-0

			Total	3-Ptr		Reb	ooun	ds							
#	Player		FG-FGA	FG-FGA	FT-FTA	Off	Def	Tot	PF	TP	А	то	Blk	Stl	Mir
1	BAIRSTOW, Cameron	f	1-5	0-0	7-8	1	3	4	3	9	1	2	0	1	21
3	GREENWOOD, Hugh	g	0-3	0-2	5-6	2	3	5	4	5	1	1	1	1	30
0	WILLIAMS, Kendall	g	2-6	0-2	13-14	1	5	6	1	17	7	0	0	0	34
1	SNELL, Tony	g	7-22	2-8	9-10	0	5	5	1	25	3	2	2	2	40
0	WALKER, Demetrius	g	3-4	2-2	2-4	0	0	0	3	10	0	2	0	0	14
1	THOMAS, Cleveland		2-3	0-1	0-0	1	2	3	2	4	1	0	0	0	16
4	ADAMS, Chad		0-0	0-0	0-0	0	0	0	0	0	0	0	0	0	8
3	BANYARD, Nick		1-1	0-0	0-0	2	4	6	2	2	2	2	0	0	12
3	KIRK, Alex		6-10	0-2	2-2	3	4	7	3	14	0	2	0	0	25
	Team					4	5	9							
	Totals		22-54	4-17	38-44	14	31	45	19	86	15	11	3	4	200
BFC	6 % 1st Half: 1-9 11.1%	2nd	half: 13 half: 3 half: 26	-8 37.5	% Gan	ne: 2 ne: 4 ne: 3	4-17	23	.7% .5% .4%						Deadba ebour 5

Officials: David Hall, Mark Whitehead, Jerry Pollard Technical fouls: Davidson-None, New Mexico-None,

Attendance:	142//				

Score by periods	1st	2nd	Total
Davidson	45	36	81
New Mexico	31	55	86



#### New Mexico Highlands 70 • 2-1 ex.

			Total	3-Ptr		Reb	ooun	ds							
##	Player		FG-FGA	FG-FGA	FT-FTA	Off	Def	Tot	PF	TP	Α	то	Blk	Stl	Min
02	CASS, Mannie	f	4-11	2-6	0-0	0	2	2	5	10	0	2	0	0	19
33	FITCH, Roland	f	3-8	0-2	1-4	2	5	7	5	7	0	1	0	1	20
01	McDADE, Lavell	g	4-11	2-9	0-0	0	2	2	1	10	3	4	0	1	26
03	LOVE, Stargell	g	2-6	1-2	0-1	0	4	4	4	5	4	2	0	1	18
04	SULLIVAN, Stuart	g	7-13	5-10	0-0	2	3	5	4	19	1	1	0	1	24
00	RILEY, Ray		3-5	2-4	0-0	0	2	2	3	8	4	3	0	2	25
05	MONROY, Josh		2-7	0-1	0-1	5	1	6	5	4	2	0	1	0	14
12	VEGA, Erick		2-7	0-1	3-3	1	1	2	4	7	0	2	1	1	17
15	BUSTOS, Justin		0-1	0-1	0-0	0	0	0	0	0	0	0	0	0	2
21	COLEMAN, Lionel		0-4	0-1	0-0	1	2	3	2	0	1	1	0	0	15
24	MARTIN, Drew		0-2	0-0	0-0	0	0	0	0	0	1	0	0	0	7
31	QUINTANA, Luis		0-0	0-0	0-0	0	0	0	0	0	0	0	0	0	2
32	BACA, Dominick		0-0	0-0	0-0	0	0	0	0	0	0	0	0	0	4
44	FRENCH, Augustus		0-1	0-0	0-0	0	1	1	0	0	1	0	0	1	7
	Team					0	2	2							
	Totals		27-76	12-37	4-9	11	25	36	33	70	17	16	2	8	200
3FC	G % 1st Half: 7-22 31.8%	2nc		-35 42.9 -15 33.3 -7 42.9	% Gan	ne: 2 ne: 1 ne:		32	.5% .4% .4%						eadball ebounds 3,3

#### New Mexico 92 • 2-0 ex.

			Total	3-Ptr		Rel	ooun	ıds							
##	Player		FG-FGA	FG-FGA	FT-FTA	Off	Def	Tot	PF	TP	А	то	Blk	Stl	Min
41	BAIRSTOW, Cameron	f	4-12	0-0	6-8	4	3	7	1	14	1	1	2	1	19
03	GREENWOOD, Hugh	g	3-6	1-3	3-4	2	4	6	3	10	5	3	0	5	24
10	WILLIAMS, Kendall	g	2-6	0-1	8-11	4	1	5	0	12	2	0	0	2	28
21	SNELL, Tony	g	4-7	1-3	2-4	1	4	5	1	11	0	3	0	0	29
40	WALKER, Demetrius	g	2-10	0-1	3-4	0	4	4	3	7	2	2	0	0	17
01	THOMAS, Cleveland		2-4	0-0	1-4	3	3	6	1	5	2	1	0	1	19
02	PEREZ, Chris		0-0	0-0	0-0	0	0	0	0	0	0	0	0	0	1
04	ADAMS, Chad		3-3	1-1	4-4	0	4	4	2	11	0	0	1	0	12
13	FENTON, Jamal		1-2	0-1	0-0	0	1	1	0	2	2	0	0	0	6
23	BANYARD, Nick		2-4	0-1	0-1	1	4	5	1	4	2	1	1	0	13
24	ALFORD, Kory		0-2	0-2	0-0	0	1	1	2	0	0	0	0	0	11
53	KIRK, Alex		4-10	0-0	8-8	3	5	8	2	16	0	2	2	3	21
	Team					0	3	3							
	Totals		27-66	3-13	35-48	18	37	55	16	92	16	13	6	12	200
FG	6 % 1st Half: 16-34 47.1% 2	nd	half: 11	-32 34.4	% Gan	ne: 2	7-66	5 40	.9%					г	eadball
				-5 0.0			3-13		.1%						ebounds
F1	Г % 1st Half: 23-26 88.5% 2	nd	half: 12	-22 54.5	% Gan	ne: 3	85-48	3 72	.9%						6,3
Offic	cials: Larry Spaulding, Kevin Bril	Ē.	Tim Maric	'n											

Officials: Larry Spaulding, Kevin Brill, Tim Marion Technical fouls: New Mexico Highlands-FITCH, Roland. New Mexico-ADAMS, Chad. Attendance: 13055

1st	2nd	Total
32	38	70
58	34	92
	32	32 38



#### UIC 59 • 1-1

			Total	3-Ptr		Reb	oun	ds .							
##	Player		FG-FGA	FG-FGA	FT-FTA	Off	Def	Tot	PF	TP	Α	то	Blk	Stl	Min
13	HUMES, Hayden	f	6-11	2-5	2-2	0	3	3	3	16	0	0	0	2	35
34	CRITTLE, Josh	f	4-11	0-2	0-1	3	2	5	4	8	1	4	1	2	26
01	BARNES, Daniel	g	4-12	3-8	0-2	1	4	5	4	11	0	1	0	1	33
04	TALTON, Gary	g	3-14	2-7	6-8	1	5	6	3	14	4	2	0	1	38
10	BROWN, Marc	g	1-4	1-2	0-0	1	2	3	5	3	3	0	0	1	29
03	MILLER, Joey		1-3	1-2	0-1	0	0	0	1	3	0	2	0	1	17
15	FELLS, Ahman		0-0	0-0	0-0	0	0	0	0	0	2	0	0	0	3
23	PARKER, Jay		0-0	0-0	0-0	0	0	0	1	0	1	1	0	0	5
40	WIEGAND, Jake		1-2	0-0	0-0	1	0	1	0	2	0	0	0	0	6
44	SIMONTON, Will		1-1	0-0	0-0	1	2	3	2	2	0	1	0	0	8
	Team					4	2	6				1			
	Totals		21-58	9-26	8-14	12	20	32	23	59	11	12	1	8	200
3FG	5 % 1st Half: 9-31 29.0% 5 % 1st Half: 5-14 35.7% 7 % 1st Half: 0-0 0.0%	2nd		-27 44.4 -12 33.3 -14 57.1	3% Gan		1-58 9-26 3-14	34	.2% .6% .1%						Deadball ebounds 2

#### New Mexico 66 • 2-0

			Total	3-Ptr		Rel	ooun	ds							
##	Player		FG-FGA	FG-FGA	FT-FTA	Off	Def	Tot	PF	TP	Α	то	Blk	Stl	Min
41	BAIRSTOW, Cameron	f	0-3	0-0	3-4	0	0	0	5	3	0	2	0	0	14
03	GREENWOOD, Hugh	g	4-6	0-2	1-1	1	8	9	5	9	4	2	2	1	35
10	WILLIAMS, Kendall	g	5-12	1-3	12-13	1	3	4	1	23	2	3	1	1	35
21	SNELL, Tony	g	2-9	2-6	1-2	0	1	1	1	7	2	0	1	2	33
40	WALKER, Demetrius	g	5-10	2-4	1-2	0	5	5	1	13	1	4	0	2	36
01	THOMAS, Cleveland		1-1	0-0	0-0	0	2	2	1	2	1	1	0	0	8
04	ADAMS, Chad		0-0	0-0	0-0	0	2	2	1	0	0	1	0	0	8
23	BANYARD, Nick		0-0	0-0	0-0	0	2	2	2	0	0	1	0	0	8
53	KIRK, Alex		2-6	0-1	5-8	5	4	9	3	9	0	3	0	0	23
	Team					4	1	5				1			
	Totals		19-47	5-16	23-30	11	28	39	20	66	10	18	4	6	200
3FG	6 % 1st Half:         14-29         48.3%           6 % 1st Half:         5-12         41.7%           7 % 1st Half:         4-6         66.7%	2nd	half: 0	-18 27.8 -4 0.0 -24 79.2	% Gan	ne: 1 ne: ne: 2	5-16	31	.4% .3% .7%						Deadball ebounds 4,1

Officials: Raymond Sterns, Jacyn Goble, Peter Juzenas Technical fouls: UIC-None. New Mexico-None. Attendance: 2673 2012 Ezybonds Global Payments Paradise Jam Men's Basketball

Score by periods	1st	2nd	Total
UIC	23	36	59
New Mexico	37	29	66

66	NM	22 20	15 13	9 14
		Sco	ore tied	3 ti

Last FG - UIC 2nd-00:12, NM 2nd-01:16. Largest lead - UIC by 2 1st-17:00, NM by 14 1st-00:42.



# Gáme #3: (RV/RV) NEW MEXICO 70, GEORGE MASON 69 SUN., NOV. 18, 2012 \* ST. THOMAS, V.I. \* 2,875 🚺

George Mason 69 • 2-2														
-		Total	3-Ptr		Reb	oun	ds							
## Player		FG-FGA	FG-FGA	FT-FTA	Off I	Def	Tot	PF	TP	А	то	Blk	Stl	Min
02 WILLIAMS, Johnny	f	5-12	0-1	2-3	5	3	8	2	12	1	0	0	3	29
14 OKOLOJI, Anali	f	0-1	0-1	0-0	0	3	3	0	0	0	1	1	0	8
04 COPES, Erik	с	0-5	0-0	0-0	1	3	4	3	0	2	1	1	0	18
00 ALLEN, Byron	q	3-8	0-3	1-3	0	1	1	2	7	2	2	0	1	24
10 WRIGHT, Sherrod	q	6-12	5-7	5-5	4	1	5	2	22	1	1	0	0	31
01 BENNETT, Paris		1-1	0-0	0-0	0	2	2	1	2	0	1	0	0	6
03 HOLLOWAY, Patrick		4-7	3-5	0-0	0	0	0	0	11	0	1	0	0	15
05 ARLEDGE, Jonathan		0-2	0-0	0-0	1	0	1	0	0	0	1	0	0	5
11 VAUGHNS, Vertrail		3-7	1-4	2-2	1	0	1	2	9	0	2	0	0	26
13 EDWARDS, Corey		1-1	1-1	0-0	0	0	0	2	3	4	4	0	1	16
40 GUJANICIC, Marko		1-2	1-1	0-0	0	6	6	3	3	2	1	0	1	22
Team					3	1	4				1			
Totals		24-58	11-23	10-13	15	20	35	17	69	12	16	2	6	200
3FG % 1st Half: 6-13 46.2%	2nd	half: 15 half: 5- half: 6		% Gan	ne: 2 ne: 1 ne: 1	1-23	47	.8%						eadball ebounds 1
3FG % 1st Half: 6-13 46.2%	2nd	half: 5- half: 6	-10 50.0 -8 75.0	% Gan	ne: 1 ne: 1	1-23 0-13	47 76	.8%						ebounds
3FG % 1st Half:         6-13         46.2%           FT % 1st Half:         4-5         80.0%           New Mexico 70 • 3-0	2nd	half: 5- half: 6	10 50.0 -8 75.0 3-Ptr	1% Gan 1% Gan	ne: 1 ne: 1 Reb	1-23 0-13	47 76 ds	.8% .9%	тр	А	то	Blk	R	ebounds 1
3FG % 1st Half: 6-13 46.2% FT % 1st Half: 4-5 80.0% New Mexico 70 ● 3-0 ## Player	2nd 2nd	half: 5- half: 6 Total FG-FGA	-10 50.0 -8 75.0 3-Ptr FG-FGA	% Gan % Gan FT-FTA	ne: 1 ne: 1 Reb	1-23 0-13 ioun Def	47 76 ds Tot	.8% .9% PF	TP			Blk 0	R	ebounds 1 <u>Min</u>
3FG % 1st Half: 6-13 46.2% FT % 1st Half: 4-5 80.0% New Mexico 70 ● 3-0 ## Player 40 WALKER, Demetrius	2nd	half: 5- half: 6	10 50.0 -8 75.0 3-Ptr	1% Gan 1% Gan	ne: 1 ne: 1 Reb	1-23 0-13	47 76 ds Tot 1	.8% .9%	TP 5 8	A 0 0	TO 4 2	Blk 0	R	ebounds 1
3FG % 1st Half: 6-13         46.2%           FT % 1st Half: 4-5         80.0%           New Mexico 70 • 3-0           ## Player           40         WALKER, Demetrius           53         KIRK, Alex	2nd 2nd f f	half: 5- half: 6 Total FG-FGA 2-4	10 50.0 -8 75.0 3-Ptr FG-FGA 1-2	% Gan % Gan FT-FTA 0-3	Reb Off	1-23 0-13 ioun <u>Def</u>	47 76 ds Tot	.8% .9% PF 2	5	0	4	0	R Stl	Min 25
3F6 % 1st Half:         6-13         46.2%           FT % 1st Half:         4-5         80.0%           New Mexico 70 • 3-0         ##         Player           40         WALKER, Demetrius         53           Si KIRK, Alex         03         GREENWOOD, Hugh	2nd 2nd f f g	Total FG-FGA 2-4 3-9	10 50.0 -8 75.0 3-Ptr FG-FGA 1-2 1-2	% Gan % Gan FT-FTA 0-3 1-2	Reb 0ff 0 2	1-23 0-13 ioun <u>Def</u> 1 7	47 76 ds Tot 1 9	.8% .9% PF 2 1	5 8	0	4 2	0	R Stl 0 0	Min 25 27
3FG % 1st Half:         6-13         46.2%           FT % 1st Half:         4-5         80.0%           New Mexico 70 • 3-0	2nd 2nd f f	Total FG-FGA 2-4 3-9 1-5	10 50.0 -8 75.0 3-Ptr FG-FGA 1-2 1-2 1-4	%         Gan           I%         Gan           I%         Gan           I         I           I         I           I         I           I         I           I         I	Reb Off 0 2 0	1-23 0-13 oun <u>Def</u> 1 7 3	47 76 ds Tot 1 9 3	.8% .9% PF 2 1 2	5 8 3	0 0 3	4 2 4	0 0 0	R Stl 0 0 0	Min 25 27 25
3FG %0 1st Half: 6-13         46.2%           FT % 1st Half: 4-5         80.0%           New Mexico 70 ◆ 3-0           ## Player           40         WALKER, Demetrius           53         KIRK, Alex           03         GREENWOOD, Hugh           04         WILLIAMS, Kendall	2nd 2nd f f g g	half: 5- half: 6 FG-FGA 2-4 3-9 1-5 5-8	10 50.0 -8 75.0 FG-FGA 1-2 1-2 1-4 2-3	M         Gan           Image: Model         Gan           Imag	Reb Off 0 2 0 1	1-23 0-13 0oun <u>Def</u> 1 7 3 2	47 76 ds Tot 1 9 3 3	.8% .9% PF 2 1 2 2	5 8 3 14	0 0 3 4	4 2 4 5	0 0 0	R Stl 0 0 0	Min 25 27 25 40
3FG % 1st Half: 6-13         46.2%           FT % 1st Half: 4-5         80.0%           New Mexico 70 • 3-0           ## Player           40         WALKER, Demetrius           35         KIRK, Alex           03         GREENWOOD, Hugh           10         WILLIAMS, Kendall           21         SNELL, Tony	2nd 2nd f f g g	half: 5- half: 6 FG-FGA 2-4 3-9 1-5 5-8 8-12	10 50.0 -8 75.0 3-Ptr FG-FGA 1-2 1-2 1-4 2-3 4-6	6 Gan 6 Gan 7 - 7 7 - 7	Reb 0ff 0 2 0 1 0	1-23 0-13 00un Def 1 7 3 2 1 0 2	47 76 ds Tot 1 9 3 3 1 0 5	.8% .9% PF 2 1 2 2 1 0 2	5 8 3 14 27	0 0 3 4 4	4 2 4 5 1	0 0 0 0	R Stl 0 0 0 1 1	Min 25 27 25 40 38
3F6 % 1st Half: 6-13         46.2%           FT % 1st Half: 4-5         80.0%           New Mexico 70 • 3-0           ## Player           40         WALKER, Demetrius           53         KIRK, Alex           03         GREENWOOD, Hugh           10         WILLIAMS, Kendall           21         SNELL, Tony           01         THOMAS, Cleveland	2nd 2nd f f g g	Total FG-FGA 2-4 3-9 1-5 5-8 8-12 0-1	10 50.0 -8 75.0 FG-FGA 1-2 1-2 1-4 2-3 4-6 0-0	6 Gan 6 Gan 7 - 2 0 - 0 2 - 2 7 - 7 0 - 0 0 - 0 - 2 - 7 - 7 0 - 0 - 0 - 0 - 7 - 7 - 7 - 7 - 7 - 7 - 7 - 7	Reb Off 0 2 0 1 0 0	1-23 0-13 ioun Def 1 7 3 2 1 0	47 76 ds Tot 1 9 3 3 1 0	.8% .9% PF 2 1 2 2 1 0	5 8 3 14 27 0	0 0 3 4 4 2	4 2 4 5 1	0 0 0 0 0	R Stl 0 0 1 1 1	Min 25 27 25 40 38 12
3FG % 1st Half: 6-13         46.2%           FT % 1st Half: 4-5         80.0%           New Mexico 70 • 3-0           ## Player           40         WALKER, Demetrius           53         KIRK, Alex           03         GREENWOOD, Hugh           10         WILLIAMS, Kendall           21         SNELL, Tony           03         BAIYARD, Nick	2nd 2nd f f g g	half: 5- half: 6 FG-FGA 2-4 3-9 1-5 5-8 8-12 0-1 0-5	10 50.0 -8 75.0 FG-FGA 1-2 1-4 2-3 4-6 0-0 0-1	FT-FTA           0-3           1-2           0-0           2-2           7-7           0-0           3-4	Reb Off 0 2 0 1 0 3	1-23 0-13 00un Def 1 7 3 2 1 0 2	47 76 ds Tot 1 9 3 3 1 0 5	.8% .9% PF 2 1 2 2 1 0 2	5 8 3 14 27 0 3	0 3 4 4 2 2	4 2 4 5 1 1 0	0 0 0 0 0 0	R Stl 0 0 1 1 1 0	Min 25 27 25 40 38 12 12
3FG % 1st Half: 6-13       46.2%         FT % 1st Half: 4-5       80.0%         New Mexico 70 • 3-0         ## Player         40       WALKER, Demetrius         35       KIRK, Alex         03       GREENWOOD, Hugh         10       WILLIAMS, Kendall         21       SNELL, Tony         01       THOMAS, Cleveland         23       BANYARD, Nick         41       BAIRSTOW, Cameron	2nd 2nd f f g g	half: 5- half: 6 FG-FGA 2-4 3-9 1-5 5-8 8-12 0-1 0-5	10 50.0 -8 75.0 FG-FGA 1-2 1-4 2-3 4-6 0-0 0-1	FT-FTA           0-3           1-2           0-0           2-2           7-7           0-0           3-4	Reb Off 0 2 0 1 0 3 2 2 2	1-23 0-13 0oun Def 1 7 3 2 1 0 2 3	47 76 ds <u>Tot</u> 1 9 3 3 1 0 5 5	.8% .9% PF 2 1 2 1 0 2 3	5 8 3 14 27 0 3	0 3 4 4 2 2	4 2 4 5 1 1 0 0	0 0 0 0 0 0	R Stl 0 0 1 1 1 0	Min 25 27 25 40 38 12 12 21

Attendance: 2875 2012 Ezybonds Global Payments Paradise Jam Men's Basketball Tournament. Presented by Basketball Travelers New Mexico closes game on a 6-0 run over last 0:11 seconds to win.

Score by periods	1st	2nd	Total		In	Off	2nd	Fast	
George Mason	28	41	69	Points	Paint	T/O	Chance	Break	Ber
New Mexico	28	42	70	GMU NM	24 16	13 13	9	10	2

GAME #5: (RV/RV) NEW MEXICO 73, IDAHO 58 FRI., NOV. 23, 2012 \* ALBUQUERQUE, N.M. \* 14,741, nda

Idaho	58 •	1-3
-------	------	-----

Tue	110 50 • 1-5														
			Total	3-Ptr		Rel	ooun	ıds							
##	Player		FG-FGA	FG-FGA	FT-FTA	Off	Def	Tot	PF	TP	А	то	Blk	Stl	Min
45	Faines, Wendell	f	3-6	0-0	0-2	1	2	3	4	6	0	2	1	1	22
33	Barone, Kyle	с	6-11	0-0	4-6	2	4	6	2	16	2	0	1	2	34
05	Hill, Connor	g	7-15	6-12	0-0	0	3	3	1	20	2	2	0	0	31
12	McChristian, Mike	g	0-5	0-4	0-0	1	3	4	2	0	8	1	0	1	29
34	Madison, Stephen	g	4-12	1-5	0-0	2	4	6	3	9	4	4	0	1	28
01	Douglas, Denzel		2-3	1-2	0-0	1	1	2	0	5	1	1	0	1	11
03	Habeeb, Mansa		1-1	0-0	0-0	0	1	1	0	2	1	2	0	0	11
20	Borton, Matt		0-1	0-1	0-0	0	1	1	1	0	1	1	0	0	12
24	Bell, Marcus		0-2	0-0	0-0	1	3	4	3	0	0	0	0	0	12
42	Kammerer, Joe		0-0	0-0	0-0	0	0	0	1	0	0	1	0	0	10
_	Team					2	0	2							
	Totals		23-56	8-24	4-8	10	22	32	17	58	19	14	2	6	200
3FG	6 % 1st Half: 14-27 51.9% 6 % 1st Half: 6-10 60.0% 7 % 1st Half: 2-4 50.0%	2nd	half: 2-	29 31.0 14 14.3 -4 50.0	3% Gan		23-56 8-24 4-8	33	.1% .3% .0%						Deadball ebounds
	70 ISLIIGII. Z-4 SU.U%	<11U	a: Z	-4 50.0	70 Gdi	ie.	<b>₩</b> -0	- 50	.0.70						-

New Mexico 73 • 5-0

ne	W Mexico 73 • 5-0													
		Total	3-Ptr		Reb	oun	ds							
##	Player	FG-FGA	FG-FGA	FT-FTA	Off I	Def	Tot	PF	TP	Α	то	Blk	Stl	Min
04	ADAMS, Chad	4-6	1-1	0-0	1	4	5	1	9	1	3	0	0	26
53	KIRK, Alex	4-7	0-0	3-4	0	9	9	2	11	0	1	3	0	28
03	GREENWOOD, Hugh	1-5	1-4	0-0	1	1	2	0	3	4	0	0	0	23
10	WILLIAMS, Kendall	4-6	1-2	1-2	1	1	2	0	10	7	4	0	1	32
21	SNELL, Tony	2-4	1-3	1-1	0	1	1	1	6	7	1	0	0	23
01	THOMAS, Cleveland	0-1	0-0	0-0	1	1	2	1	0	1	0	0	0	4
13	FENTON, Jamal	2-5	1-4	1-2	0	1	1	0	6	0	0	0	3	16
23	BANYARD, Nick	0-2	0-1	1-2	0	2	2	1	1	0	2	1	1	8
24	ALFORD, Kory	0-0	0-0	0-0	0	0	0	0	0	0	0	0	0	1
40	WALKER, Demetrius	5-7	5-5	4-5	1	1	2	2	19	1	1	0	2	23
41	BAIRSTOW, Cameron	2-4	0-0	4-6	0	3	3	0	8	0	0	0	2	16
	Team				1	2	3							
	Totals	24-47	10-20	15-22	6	26	32	8	73	21	12	4	9	200
3FG FT Offic Tech	% 1st Half: 6-13 46.2% 2	nd half: 9 ng, Doran (	I-7 57.1 -14 64.3 Gotschall	% Gan	ne: 2 ne: 1 ne: 1	0-20	50	.1% .0% .2%						Deadball ebounds 2

Points				
	Paint 24	T/O 17	Chance	Break 10
NM	24	17	5	4
	ID NM	NM 26	NM 26 14	

# GAME,#4: (RV/RV) NEW MEXICO 66, (21/23) CONNECTICUT60 🔀 mon., nov. 19, 2012 \* ST. Thomas, v.I. \* 3,022

#### New Mexico 66 • 4-0

			Total	3-Ptr		Rel	ooun	ds							
##	Player		FG-FGA	FG-FGA	FT-FTA	Off	Def	Tot	PF	TP	А	то	Blk	Stl	Min
21	SNELL, Tony	f	3-10	1-5	4-4	0	0	0	1	11	2	3	0	0	32
40	WALKER, Demetrius	f	0-3	0-2	0-0	1	3	4	2	0	0	1	0	0	22
53	KIRK, Alex	f	3-5	1-2	3-3	2	2	4	2	10	1	2	0	0	21
03	GREENWOOD, Hugh	g	4-9	2-5	2-2	1	6	7	0	12	0	0	1	1	30
10	WILLIAMS, Kendall	g	4-12	3-7	4-4	4	1	5	3	15	5	5	0	2	38
01	THOMAS, Cleveland		0-0	0-0	0-0	0	0	0	3	0	1	1	0	0	6
04	ADAMS, Chad		1-1	0-0	4-4	1	3	4	1	6	0	0	0	1	15
13	FENTON, Jamal		2-4	0-1	0-0	0	0	0	0	4	1	0	0	0	14
23	BANYARD, Nick		0-0	0-0	0-0	0	0	0	1	0	0	1	0	1	3
41	BAIRSTOW, Cameron		2-4	0-0	4-4	1	5	6	0	8	1	0	0	0	19
	Team					2	1	3							
	Totals		19-48	7-22	21-21	12	21	33	13	66	11	13	1	5	200
FC	% 1st Half: 8-24 33.3%	) nd	half: 11	-24 45 9	0/ Car	ne: 1	0.40	20	60/-						eadball
			half: 4-			ne:			.8%						ebounds
			half: 10			ne: 2			00.0						0,1
CO	necticut 60 • 4-1														
CO			Total	3-Ptr			ooun								
##	Player		FG-FGA	FG-FGA			Def	Tot		ТР	А		Blk		Min
	Player DANIELS, DeAndre	f	FG-FGA 4-10	FG-FGA 1-5	0-0	Off 1	Def 4	Tot 5	2	9	0	2	2	1	28
##	Player DANIELS, DeAndre OLANDER, Tyler	f f	FG-FGA 4-10 1-4	FG-FGA 1-5 0-1	0-0 0-0	Off 1 0	Def 4 0	Tot 5 0	2 5	9 2	0 0	2 2	2 0	1 0	28 12
## 02	Player DANIELS, DeAndre OLANDER, Tyler BOATRIGHT, Ryan		FG-FGA 4-10 1-4 4-7	FG-FGA 1-5 0-1 1-1	0-0 0-0 3-3	Off 1 0 1	Def 4 0 1	Tot 5 0 2	2 5 3	9 2 12	0 0 3	2 2 2	2 0 0	1 0 0	28 12 35
## 02 10	Player DANIELS, DeAndre OLANDER, Tyler BOATRIGHT, Ryan NAPIER, Shabazz	f	FG-FGA 4-10 1-4 4-7 9-16	FG-FGA 1-5 0-1	0-0 0-0 3-3 1-2	Off 1 0 1	Def 4 0 1 2	Tot 5 0 2 3	2 5 3 4	9 2 12 23	0 0 3 4	2 2 2 0	2 0 0	1 0 0 3	28 12 35 35
## 02 10 11	Player DANIELS, DeAndre OLANDER, Tyler BOATRIGHT, Ryan NAPIER, Shabazz CALHOUN, Omar	f g	FG-FGA 4-10 1-4 4-7 9-16 3-6	FG-FGA 1-5 0-1 1-1 4-7 1-3	0-0 0-0 3-3 1-2 3-4	Off 1 0 1 1 2	Def 4 0 1 2 3	Tot 5 0 2 3 5	2 5 3 4 2	9 2 12 23 10	0 0 3 4 1	2 2 2 0 4	2 0 0 0	1 0 0 3 0	28 12 35 35 34
## 02 10 11 13	Player DANIELS, DeAndre OLANDER, Tyler BOATRIGHT, Ryan NAPIER, Shabazz CALHOUN, Omar NOLAN, Phillip	f g g	FG-FGA 4-10 1-4 4-7 9-16 3-6 0-3	FG-FGA 1-5 0-1 1-1 4-7 1-3 0-0	0-0 0-0 3-3 1-2 3-4 0-0	Off 1 0 1 1 2 1	Def 4 0 1 2 3 0	Tot 5 0 2 3 5 1	2 5 3 4 2 1	9 22 23 10 0	0 0 3 4 1 0	2 2 0 4 0	2 0 0 0 0	1 0 3 0 0	28 12 35 35 34 13
## 02 10 11 13 21	Player DANIELS, DeAndre OLANDER, Tyler BOATRIGHT, Ryan NAPIER, Shabazz CALHOUN, Omar NOLAN, Phillip WOLF, Enosch	f g g	FG-FGA 4-10 1-4 4-7 9-16 3-6 0-3 2-5	FG-FGA 1-5 0-1 1-1 4-7 1-3 0-0 0-0	0-0 0-0 3-3 1-2 3-4 0-0 0-0	Off 1 1 1 2 1 0	Def 4 0 1 2 3 0 1	Tot 5 0 2 3 5 1 1	2 5 3 4 2 1 2	9 12 23 10 0 4	0 3 4 1 0	2 2 0 4 0	2 0 0 0 1	1 0 3 0 0 0	28 12 35 35 34 13 14
## 02 10 11 13 21 00	Player DANIELS, DeAndre OLANDER, Tyler BOATRIGHT, Ryan NAPIER, Shabazz CALHOUN, Omar NOLAN, Phillip WOLF, Enosch GIFFEY, Niels	f g g	FG-FGA 4-10 1-4 4-7 9-16 3-6 0-3 2-5 0-2	FG-FGA 1-5 0-1 1-1 4-7 1-3 0-0 0-0 0-1	0-0 0-0 3-3 1-2 3-4 0-0 0-0 0-0	Off 1 1 1 2 1 0 2	Def 4 0 1 2 3 0 1 3	Tot 5 0 2 3 5 1 1 5	2 5 3 4 2 1 2 1	9 22 23 10 0 4 0	0 3 4 1 0 1	2 2 2 0 4 0 0 1	2 0 0 0 1 0 0	1 0 3 0 0 0 0	28 12 35 35 34 13 14 14
## 02 10 11 13 21 00 01	Player DANIELS, DeAndre OLANDER, Tyler BOATRIGHT, Ryan NAPIER, Shabazz CALHOUN, Omar NOLAN, Phillip WOLF, Enosch	f g g	FG-FGA 4-10 1-4 4-7 9-16 3-6 0-3 2-5	FG-FGA 1-5 0-1 1-1 4-7 1-3 0-0 0-0	0-0 0-0 3-3 1-2 3-4 0-0 0-0	Off 1 1 1 2 1 0 2 0	Def 4 0 1 2 3 0 1	Tot 5 0 2 3 5 1 1	2 5 3 4 2 1 2	9 12 23 10 0 4	0 3 4 1 0	2 2 0 4 0	2 0 0 0 1	1 0 3 0 0 0	28 12 35 35 34 13 14
## 02 10 11 13 21 00 01 05	Player DANIELS, DeAndre OLANDER, Tyler BOATRIGHT, Ryan NAPIER, Shabazz CALHOUN, Omar NOLAN, Phillip WOLF, Enosch GIFFEY, Niels EVANS, R.J. Team	f g g	FG-FGA 4-10 1-4 4-7 9-16 3-6 0-3 2-5 0-2 0-1	FG-FGA 1-5 0-1 1-1 4-7 1-3 0-0 0-0 0-1 0-0	0-0 0-0 3-3 1-2 3-4 0-0 0-0 0-0 0-0	Off 1 0 1 1 2 1 0 2 0 0 0	Def 4 0 1 2 3 0 1 3 2 1	Tot 5 0 2 3 5 1 1 5 2 2 1	2 5 3 4 2 1 2 1 1	9 2 23 10 0 4 0 0	0 0 3 4 1 0 1 1 0	2 2 0 4 0 1 1	2 0 0 1 0 0 0	1 0 3 0 0 0 0 2	28 12 35 35 34 13 14 14 14
## 02 10 11 13 21 00 01 05	Player DANIELS, DeAndre OLANDER, Tyler BOATRIGHT, Ryan NAPIER, Shabazz CALHOUN, Omar NOLAN, Phillip WOLF, Enosch GIFFEY, Niels EVANS, R.J.	f g g	FG-FGA 4-10 1-4 4-7 9-16 3-6 0-3 2-5 0-2	FG-FGA 1-5 0-1 1-1 4-7 1-3 0-0 0-0 0-1	0-0 0-0 3-3 1-2 3-4 0-0 0-0 0-0	Off 1 1 1 2 1 0 2 0	Def 4 0 1 2 3 0 1 3 2	Tot 5 0 2 3 5 1 1 5 2	2 5 3 4 2 1 2 1	9 22 23 10 0 4 0	0 3 4 1 0 1	2 2 2 0 4 0 0 1	2 0 0 0 1 0 0	1 0 3 0 0 0 0	28 12 35 35 34 13 14 14
## 02 10 11 13 21 00 01 05 12	Player DANIELS, DeAndre OLANDER, Tyler BOATRIGHT, Ryan NAPIER, Shabazz CALHOUN, Omar NOLAN, Phillip WOLF, Enosch GIFFEY, Niels EVANS, R.J. Team Totals	f g g	FG-FGA 4-10 1-4 4-7 9-16 3-6 0-3 2-5 0-2 0-1 23-54	FG-FGA 1-5 0-1 1-1 4-7 1-3 0-0 0-0 0-1 0-0 7-18	0-0 0-0 3-3 1-2 3-4 0-0 0-0 0-0 0-0 0-0 7-9	Off 1 0 1 2 1 0 2 0 0 0 8	Def 4 0 1 2 3 0 1 3 2 1 17	Tot 5 0 2 3 5 1 1 5 2 1 25	2 5 3 4 2 1 2 1 1 2 2 1	9 2 23 10 0 4 0 0	0 0 3 4 1 0 1 1 0	2 2 0 4 0 1 1	2 0 0 1 0 0 0	1 0 3 0 0 0 0 2 6	28 12 35 35 34 13 14 14 15 200
## 02 10 11 13 21 00 01 05 12 FG	Player DANIELS, DeAndre OLANDER, Tyler BOATRIGHT, Ryan NAPIER, Shabazz CALHOUN, Omar NOLAN, Phillip WOLF, Enosch GIFFEY, Niels EVANS, R.J. Team Totals % 1st Half: 11-27 40.7% 2	f g g g	FG-FGA 4-10 1-4 4-7 9-16 3-6 0-3 2-5 0-2 0-1 23-54 half: 12	FG-FGA 1-5 0-1 1-1 4-7 1-3 0-0 0-0 0-1 0-0 7-18	0-0 0-0 3-3 1-2 3-4 0-0 0-0 0-0 0-0 0-0 7-9 % Gar	Off 1 0 1 1 2 1 0 2 0 0 0 8 me: 2	Def 4 0 1 2 3 0 1 3 2 1 17	Tot 5 0 2 3 5 1 1 5 2 1 25 42	2 5 3 4 2 1 2 1 1 2 2 1	9 2 23 10 0 4 0 0	0 0 3 4 1 0 1 1 0	2 2 0 4 0 1 1	2 0 0 1 0 0 0	1 0 3 0 0 0 0 2 6	28 12 35 35 34 13 14 14 15 200
## 02 10 11 13 21 00 01 05 12 FG 3FG	Player DANIELS, DeAndre OLANDER, Tyler BOATRIGHT, Ryan NAPIER, Shabazz CALHOUN, Omar NOLAN, Phillip WOLF, Enosch GIFFEY, Niels EVANS, R.J. Team Totals % 1st Half: 11-27 40.7% : % 1st Half: 2-8 25.0% :	f g g g 2nd 2nd	FG-FGA 4-10 1-4 4-7 9-16 3-6 0-3 2-5 0-2 0-1 23-54 half: 12 half: 5-	FG-FGA 1-5 0-1 1-1 4-7 1-3 0-0 0-0 0-1 0-0 7-18 -27 44.4	0-0 0-0 3-3 1-2 3-4 0-0 0-0 0-0 0-0 0-0 7-9 % Gar	Off 1 0 1 1 2 1 0 2 0 0 0 8 ne: 2 ne: 2	Def 4 0 1 2 3 0 1 3 2 1 17 23-54	Tot 5 0 2 3 5 1 1 5 2 1 25 42 38	2 5 3 4 2 1 2 1 1 2 1 .6%	9 2 23 10 0 4 0 0	0 0 3 4 1 0 1 1 0	2 2 0 4 0 1 1	2 0 0 1 0 0 0	1 0 3 0 0 0 0 2 6	28 12 35 35 34 13 14 14 15 200

Technical fouls: New Mexico-None. Connecticut-None.

Attendance: 3022 2012 Ezybonds Global Payments Paradise Jam Championship Game. Presented by Basketball Travelers

Score by period	1st	2nd	Total
New Mexico	30	36	66
Connecticut	27	33	60
	59, UCONN 2nd-00: 10 2nd-16:35, UCON		6 1st-03::



#### Portland 54 • 2-3

			Total	3-Ptr		Rel	boun	ds							
##	Player		FG-FGA	FG-FGA	FT-FTA	Off	Def	Tot	PF	TP	Α	то	Blk	Stl	Min
32	NICHOLAS, Ryan	f	2-10	0-1	4-5	3	6	9	5	8	0	1	0	2	25
12	VAN DER MARS, Thoma	с	3-6	0-0	1-2	1	4	5	3	7	0	3	0	0	17
00	BAILEY, Kevin	g	2-10	0-3	7-8	1	2	3	5	11	3	2	1	0	21
21	THIELEKE, Korey	g	4-10	0-2	3-4	2	4	6	0	11	3	2	4	4	37
35	CARR, David	g	1-5	0-2	1-1	0	1	1	2	3	1	0	0	1	15
01	PRESSLEY, Bryce		1-2	0-0	0-0	0	1	1	2	2	1	1	0	0	12
03	RILEY, Tanner		1-3	0-1	0-0	1	0	1	4	2	0	1	0	0	13
05	BAILEY, John		0-0	0-0	0-0	0	0	0	0	0	0	0	1	0	2
11	EHLERS, Jake		0-0	0-0	0-0	0	0	0	0	0	0	0	0	0	1
14	BARKER, Riley		1-2	0-0	0-0	1	5	6	1	2	0	1	0	1	23
15	RODGERS, Derrick		3-7	1-1	1-1	0	0	0	1	8	2	3	0	0	25
45	REINFELDS, Oskars		0-1	0-0	0-0	0	0	0	3	0	0	1	0	0	9
_	Team					2	1	3				1			
	Totals		18-56	1-10	17-21	11	24	35	26	54	10	16	6	8	200
3FG	6 % 1st Half: 0-8 0.0%	2nc	half: 1	-29 31.0 -2 50.0 -9 88.9	0% Gan		L8-56 1-10 L7-21	10	.1% .0% .0%						Deadball ebounds 2,1

#### New Mexico 69 • 6-0

			Total	3-Ptr			ooun								
##	Player		FG-FGA	FG-FGA	FT-FTA	Off	Def			TP	Α		Blk	Stl	
04	ADAMS, Chad	f	1-2	0-1	3-4	0	2	2	3	5	3	2	0	1	21
53	KIRK, Alex	с	6-10	0-0	2-4	0	11	11	1	14	0	3	1	1	26
03	GREENWOOD, Hugh	g	3-8	0-5	4-7	2	4	6	3	10	1	2	0	2	20
13	FENTON, Jamal	g	4-13	1-5	3-4	0	1	1	1	12	1	2	0	3	27
21	SNELL, Tony	g	1-4	1-4	4-4	1	3	4	2	7	4	1	0	0	23
01	THOMAS, Cleveland		0-3	0-0	0-0	1	0	1	0	0	0	0	0	0	7
10	WILLIAMS, Kendall		3-8	0-2	3-3	0	0	0	1	9	3	0	0	0	25
23	BANYARD, Nick		0-1	0-0	0-0	0	0	0	2	0	0	0	0	0	9
24	ALFORD, Kory		0-0	0-0	0-0	1	0	1	0	0	0	0	1	0	4
40	WALKER, Demetrius		1-3	0-2	1-2	0	1	1	2	3	2	3	1	1	15
41	BAIRSTOW, Cameron		0-5	0-0	9-10	5	6	11	1	9	0	0	2	0	23
	Team					6	0	6				1			
	Totals		19-57	2-19	29-38	16	28	44	16	69	14	14	5	8	200
FG %         1st Half:         8-33         24.2%         2nd half:         11-24         45.8%         Game:         19-57         33.3%         Deadball           3FG %         Ist Half:         1-12         8.3%         2nd half:         1-7         14.3%         Game:         2-19         10.5%         Rebounds           FT%         Ist Half:         1-12         8.3%         Znd half:         1-7         14.3%         Game:         2-19         10.5%         Rebounds         6.1           Officials:         Scott         Thornley, Mark Whitehead, Larry Spaulding         Technical fouls:         76.3%         6.1           Attendance:         13487         Takendance:         13487         1347         76.3%         6.1															
		1st		otal			Dele		In	0		2nd		st	Derek
		27		54			Poin	ts	Paint 24	T/ 1		Chanco 7	e Bri	eak S	Bench 14
New	/ Mexico	30	39 <b>6</b>	59			NM		30	1		10			21

New Mexico Last FG - POR 2nd-00:44, NM 2nd-04:24. Largest lead - POR None, NM by 19 2nd-13:26.

	Points	Paint	1/0	Chance	вгеак	Bend				
	POR	24	17	7	6	14				
	NM	30	16	10	8	21				
	Score tied - 0 times. Lead changed - 0 times.									
		Lea	iu chan	yeu - o u	mes.					

2012-13 Lobo men's Basketball game notes 36



### Mercer 58 • 3-4

Me	rcer 58 • 3-4														
			Total	3-Ptr		Reb	oun	ds							
##	Player		FG-FGA	FG-FGA	FT-FTA	Off	Def	Tot	PF	TP	Α	то	Blk	Stl	Min
05	THOMAS, Bud	f	0-4	0-3	0-2	1	1	2	4	0	3	1	0	0	27
20	GOLLON, Jakob	f	3-10	2-4	2-2	1	5	6	3	10	2	2	0	2	27
52	COURSEY, Daniel	f	1-4	0-0	1-2	0	3	3	3	3	0	2	3	0	14
02	SMITH, Travis	g	6-14	1-6	3-3	1	5	6	2	16	1	4	0	1	32
21	HALL, Langston	g	2-10	1-5	0-1	0	0	0	3	5	3	4	0	2	25
01	POSTON, Dylan		2-2	1-1	0-0	0	0	0	0	5	1	0	0	0	3
03	CANEVARI, Kevin		2-2	1-1	0-0	0	1	1	1	5	0	1	0	0	9
14	HALLICE, T.J.		3-4	0-0	1-2	1	2	3	1	7	0	0	0	1	15
15	WHITE, Anthony Jr.		0-0	0-0	0-0	0	0	0	0	0	0	1	0	0	7
22	MOTEN, Darious		0-0	0-0	0-0	0	0	0	1	0	0	0	0	0	5
23	SMITH, Chris		0-0	0-0	0-0	0	0	0	1	0	1	1	0	0	8
25	BROWN, Lawrence		0-0	0-0	0-0	0	1	1	0	0	2	0	0	1	2
34	BRYAN, Jibri		1-1	1-1	0-0	0	0	0	1	3	1	0	0	1	10
45	BROWN, Monty		2-7	0-0	0-1	3	2	5	5	4	0	1	1	1	16
	Team					2	4	6							
	Totals		22-58	7-21	7-13	9	24	33	25	58	14	17	4	9	200
3FG	% 1st Half: 2-8 25.0% 2	2nd		-30 43.3 -13 38.5 -6 83.3	% Gan	ne: 2 ne: 1 ne: 1		33	.9% .3% .8%						Deadball ebounds 2,1
Ne	w Mexico 76 • 7-0														
			Total	3-Ptr			oun								
##	Player		FG-FGA	FG-FGA	FT-FTA	Off	Def	Tot	PF	TP	A	TO	Blk	Stl	Min
04	ADAMS, Chad	f	3-7	0-1	0-0	2	3	5		6	1	2	1	0	24

0.	nor and		5,	01	00	-	9		-	v	-	-	-	~	- ·
53	KIRK, Alex	С	6-8	0-0	4-5	4	9	13	1	16	1	1	3	2	31
03	GREENWOOD, Hugh	g	3-9	1-3	0-0	0	8	8	3	7	1	1	0	1	23
10	WILLIAMS, Kendall	g	0-5	0-3	2-6	0	4	4	1	2	6	2	1	0	28
21	SNELL, Tony	g	4-13	3-7	2-3	1	4	5	3	13	5	1	0	1	30
01	THOMAS, Cleveland		0-0	0-0	0-0	0	0	0	0	0	0	2	0	0	2
02	PEREZ, Chris		0-0	0-0	1-2	0	0	0	0	1	0	1	0	0	1
13	FENTON, Jamal		2-5	0-1	1-3	0	0	0	1	5	2	1	0	1	20
23	BANYARD, Nick		1-1	0-0	0-0	0	0	0	0	2	0	0	0	0	5
24	ALFORD, Kory		0-0	0-0	0-0	0	0	0	0	0	0	0	0	0	2
40	WALKER, Demetrius		3-6	1-4	1-1	0	0	0	2	8	2	3	0	0	14
41	BAIRSTOW, Cameron		5-6	0-0	6-6	3	2	5	3	16	1	1	1	1	20
	Team					2	1	3							
	Totals		27-60	5-19	17-26	12	31	43	16	76	19	15	6	6	200
3FG FT	6 % 1st Half: 3-12 25.0%	2nc 2nc	half: 11	-7 28.6 -16 68.8	5% Gan	ne: 2 ne: 5 ne: 1	-19	26	.0% .3% .4%						Deadball ebounds 5
	lais: Shawn Lenigh, Kelly Sell,														

Technical fouls: Mercer-TEAM, New Mexico-None, Attendance: 13561

y periods	1st	2nd	Total		In	Off	2nd	Fast	
er	22	36	58	Points	Paint 22	T/O 24	Chance	Break 14	E
v Mexico	31	45	76	MER NM	38	24	8	14	
st FG - MER 2nd-00:01, NM rgest lead - MER by 1 1st-1	1 2nd-01:02.				Sci	ore tied	- 0 times	i.	

### Largest lead - MER by 1 1st-18:46, NM by 30 2nd-01:25.

## GAME #9: (18/20) NEW MEXICO 75, USC 67 WED., DEC. 5, 2012 \* ALBUQUERQUE, N.M. \* 15,241

US	C 67 • 3-5														
			Total	3-Ptr		Reb	oun	ds							
##	Player		FG-FGA	FG-FGA	FT-FTA	Off I	Def	Tot	PF	TP	Α	то	Blk	Stl	Min
14	Dedmon, Dewayne	f	6-7	0-0	0-0	3	6	9	1	12	0	3	1	2	29
34	Wise, Eric	f	6-9	0-1	2-2	0	2	2	3	14	2	1	0	2	29
01	Fontan, Jio	g	4-11	1-4	2-2	0	0	0	2	11	3	3	0	1	33
20	Terrell, J.T.	g	4-9	3-5	0-0	0	2	2	3	11	2	1	0	0	23
22	Wesley, Byron	g	4-8	0-1	4-5	0	4	4	1	12	4	1	0	2	37
02	Allen, Greg		0-2	0-1	0-0	0	0	0	1	0	0	0	0	0	8
05	Stewart, Ari		0-1	0-1	0-0	0	1	1	0	0	0	1	0	0	2
13	Bryan, Chass		2-2	0-0	0-1	0	3	3	2	4	4	1	0	0	15
15	Taylor, Brendyn		0-1	0-0	0-0	0	0	0	0	0	1	0	1	0	2
21	Fuller, Aaron		0-0	0-0	0-0	0	2	2	1	0	0	0	1	1	11
41	Gavrilovic, Strahinj		0-0	0-0	0-0	0	0	0	0	0	0	1	0	0	0
55	Oraby, Omar		1-1	0-0	1-2	0	0	0	2	3	0	2	1	0	11
	Team					0	0	0							
	Totals		27-51	4-13	9-12	3	20	23	16	67	16	14	4	8	200
3FC	i % 1st Half: 14-24 58.3% i % 1st Half: 2-6 33.3% i % 1st Half: 4-5 80.0%	2nc	half: 2	-27 48.1	5% Gan		7-51 4-13 9-12	30	.9% .8% .0%						Deadball ebounds 2
F	70 ISCHON. 4-3 60.0%	2110	i nan: 3	-/ /1.4	170 Gdl	ie. 3	9-1Z	/3	.0 %						-

### New Mexico 75 • 9-0

		Total	3-Ptr		Rel	bour	ds							
##	Player	FG-FGA	FG-FGA	FT-FTA	Off	Def	Tot	PF	TP	Α	то	Blk	Stl	Min
04	ADAMS, Chad	f 3-6	2-4	0-0	0	4	4	3	8	0	1	0	1	27
53	KIRK, Alex	f 5-9	1-2	2-2	3	10	13	3	13	0	0	1	1	36
03	GREENWOOD, Hugh	g 6-11	5-9	0-2	0	2	2	0	17	3	1	1	2	30
10	WILLIAMS, Kendall	3 5-11	2-4	1-2	1	2	3	0	13	9	2	0	3	35
21	SNELL, Tony	3-5	0-2	1-1	0	1	1	0	7	4	5	1	0	25
01	THOMAS, Cleveland	1-1	0-0	1-2	2	0	2	1	3	1	1	0	1	12
13	FENTON, Jamal	0-1	0-0	1-3	0	0	0	0	1	0	0	0	0	5
23	BANYARD, Nick	1-1	0-0	0-0	2	0	2	2	2	0	2	0	0	6
40	WALKER, Demetrius	2-7	1-3	0-0	0	0	0	1	5	0	0	0	2	13
41	BAIRSTOW, Cameron	2-2	0-0	2-2	1	1	2	3	6	0	1	0	0	11
	Team				0	2	2							
	Totals	28-54	11-24	8-14	9	22	31	13	75	17	13	3	10	200
3FC FT	6 % 1st Half: 7-13 53.8% 2	nd half: 4	-11 36.4 I-4 100	1% Gan	ne: 2 ne: 1 ne:		45							Deadball ebounds 3

Officials: David Hall, Randy McCall, Kipp Kippinger Technical fouls: USC-None. New Mexico-None. Attendance: 15241

Score by periods	1st	2nd	Total		In	Off	2nd	Fast	
USC	34	33	67	Points	Paint	T/O	Chance	Break	Be
New Mexico	43	32	75	USC NM	32 20	15 15	6 13	4	1

GAME #8: (25/23) NEW MEXICO 77, INDIANA STATE SAT., DEC. 1, 2012 \* TERRE HAUTE, IND. \* 6,080

### New Mexico 77 • 8-0

Ne	w Mexico // • 8-0														
			Total	3-Ptr			oun								
##	Player		FG-FGA	FG-FGA	FT-FTA	Off	Def	Tot	PF	TP	Α		Blk	Stl	Min
04	ADAMS, Chad	f	2-3	1-2	7-8	1	9	10	2	12	1	2	0	0	32
53	KIRK, Alex	С	3-8	0-1	4-4	1	3	4	2	10	0	0	1	0	32
03	GREENWOOD, Hugh	g	5-9	2-4	2-4	2	7	9	4	14	1	1	0	1	35
10	WILLIAMS, Kendall	g	7-16	2-6	8-11	1	1	2	1	24	3	1	0	1	43
21	SNELL, Tony	g	2-5	0-1	3-3	1	1	2	4	7	0	2	0	0	20
01	THOMAS, Cleveland		0-1	0-0	0-0	0	2	2	1	0	3	0	0	0	8
13	FENTON, Jamal		0-3	0-3	0-0	0	0	0	3	0	2	1	0	2	12
23	BANYARD, Nick		1-1	0-0	0-0	0	0	0	1	2	0	1	0	0	4
40	WALKER, Demetrius		0-6	0-3	0-0	0	3	3	5	0	0	2	0	0	17
41	BAIRSTOW, Cameron		2-5	0-0	4-4	3	8	11	3	8	1	2	0	1	22
	Team					1	0	1				1			
	Totals		22-57	5-20	28-34	10	34	44	26	77	11	13	1	5	225
FC	i % 1st Half: 13-26 50.0%	200	half: 5	-25 20.0	% OT:	4-6	6	6.79		ame:	22	57	38.69	~ 1	Deadball
	i % 1st Half: 2-9 22.2%			-7 14.3		2-4		0.0%		ame:			25.09		lebounds
	% 1st Half: 5-6 83.3%			-24 83.3		3-4		5.0%		ame:					3
<b>.</b>															
IUC	liana State 68 • 4-2														
			Total	3-Ptr			oun			1					
##	Player			FG-FGA						TP			Blk		Min
05	Gant, Justin	f	2-5	1-1	0-1	0	4	4	5	5	0	0	0	0	26
00	Kitchell, Jake	С	0-0	0-0	0-0	1	0	1	3	0	1	3	0	0	11
02	Eitel, Lucas	g	1-6	1-5	1-3	0	2	2	3	4	1	0		0	34
03	Arop, Manny	g	6-11	1-4	4-6	4	6	10	2	17	1	4		0	35
13	Odum, Jake	g	9-16	0-1	7-12	2	5	7	3	25	4	1	0	1	33
11	Brown, Devonte		0-0	0-0	1-2	0	1	1	3	1	0	0	0	0	12
12	Cummings, Dawon		4-8	1-5	1-1	0	1	1	3	10	0	1	0	1	23
31	Mahurin, R.J.		0-7	0-6	2-2	0	3	3	2	2	0	1	0	0	24
32	Smith, Khristian		1-6	0-1	2-3	1	2	3	2	4	0	1	0	0	27
	Team					1	4	5							
	Totals		23-59	4-23	18-30	9	28	37	26	68	7	11	0	2	225
FG	% 1st Half: 8-27 29.6%	2nd	half: 13	-25 52.0	% OT:	2-7	2	8.6%	6 G	ame:	23-	59	39.09	6	Deadball
3FG	% 1st Half: 1-10 10.0%		half: 3			0-3		0.0%		ame:			17.49		lebounds
FT	% 1st Half: 2-7 28.6%	2nc	half: 16	-23 69.6	% OT:	0-0		0.0%	6 G	ame:	18-	30	60.09	6	5
Offic	ials: Verne Harris, Tom O'N	eill Fr	ic Curry												
	nical fouls: New Mexico-Nor			te-None.											
Atte	ndance: 6080														
Fco	re by periods	1st	2nd OT	Total	-				In	of	FF .	2nd	E -	ast	
	/ Mexico	1st 33	31 13		-		Point	ts	Paint				e Bre		Bench
	ana State	19	45 4	68	-		NM		24	17	7	11		5	10
TUG	ana sidit	12	-5 4	00			INS		30	9		9		5	17

Last FG - NM OT-00:47, INS OT-01:12. Largest lead - NM by 19 2nd-18:33, INS by 5 1st-16:51.

Score tied - 1 time. Lead changed - 5 times.



### Valparaiso 52 • 6-3

Va	lparaiso 52 • 6-3														
			Total	3-Ptr		Reb	oun	ds							
##	Player		FG-FGA	FG-FGA	FT-FTA	Off [	Def	Tot	PF	TP	Α	то	Blk	Stl	Min
45	BROEKHOFF, Ryan	f	8-14	5-10	3-3	0	7	7	1	24	2	1	0	2	35
55	VAN WIJK, Kevin	f	3-5	0-0	1-2	0	2	2	5	7	0	3	0	0	22
03	BOGAN, Will	g	2-5	2-4	0-0	0	2	2	1	6	2	1	0	0	26
12	BOGGS, Ben	g	0-3	0-1	0-0	0	1	1	3	0	0	2	0	0	17
15	BUGGS, Erik	g	1-3	0-0	1-2	0	3	3	3	3	6	6	1	1	35
02	COLEMAN, Jordan		1-1	0-0	2-4	0	2	2	1	4	0	0	0	0	21
05	CAPOBIANCO, Bobby		2-2	0-0	0-0	1	3	4	5	4	1	3	0	1	14
10	ROSSI, Alex		0-0	0-0	0-0	0	0	0	0	0	0	0	0	0	0+
14	FERNANDEZ, Vashil		0-0	0-0	0-0	0	0	0	2	0	0	2	0	0	9
23	KENNEY, Matt		1-4	1-3	1-2	0	1	1	2	4	1	4	0	0	21
	Team					0	0	0				1			
	Totals		18-37	8-18	8-13	1	21	22	23	52	12	23	1	4	200
3FC	G % 1st Half: 9-20 45.0% G % 1st Half: 4-11 36.4% T % 1st Half: 3-3 100.0	2nd	half: 4	-17 52.9 -7 57.1 -10 50.0	% Gan		8-37 3-18 3-13	44	.6% .4% .5%						Deadball tebounds 4,2

### New Mexico 65 • 10-0

			Total	3-Ptr		Reb	oun	ds							
##	Player		FG-FGA	FG-FGA	FT-FTA	Off	Def	Tot	PF	TP	Α	то	Blk	Stl	Min
04	ADAMS, Chad	f	4-8	1-1	3-3	1	0	1	4	12	1	0	0	0	26
53	KIRK, Alex	С	4-7	0-1	4-7	2	1	3	1	12	0	0	0	1	24
03	GREENWOOD, Hugh	g	2-4	0-1	2-2	1	5	6	4	6	3	1	0	2	28
10	WILLIAMS, Kendall	g	0-5	0-3	5-6	0	4	4	1	5	6	2	0	3	36
21	SNELL, Tony	g	3-7	1-2	0-1	1	0	1	2	7	3	4	1	1	29
01	THOMAS, Cleveland		0-0	0-0	1-2	0	0	0	0	1	0	0	0	0	1
13	FENTON, Jamal		0-2	0-1	0-0	0	1	1	2	0	1	1	0	1	10
23	BANYARD, Nick		1-2	1-1	0-0	0	1	1	0	3	0	0	0	0	8
40	WALKER, Demetrius		4-8	2-3	2-4	0	1	1	0	12	1	0	0	0	21
41	BAIRSTOW, Cameron		2-4	0-0	3-6	1	4	5	1	7	1	2	1	1	17
	Team					0	2	2							
	Totals		20-47	5-13	20-31	6	19	25	15	65	16	10	2	9	200
3FG	6 % 1st Half:         8-25         32.0%           6 % 1st Half:         2-8         25.0%           7 % 1st Half:         11-16         68.8%	2nd	half: 3	-22 54.5 -5 60.0 -15 60.0	% Gan	ne: 2 ne: 1 ne: 2	5-13	38	.6% .5% .5%						Deadball ebounds 9

Officials: Scott Thornley, Bob Staffen, Darron George Technical fouls: Valparaiso-None. New Mexico-None. Attendance: 15244

Score by periods	1st	2nd	Total
Valparaiso	25	27	52
New Mexico	29	36	65

Last FG - VAL 2nd-00:24, NM 2nd-00:41. Largest lead - VAL by 3 1st-18:58, NM by 15 2nd-04:03.

In Off 2nd Fast Points Paint T/O Chance Break Bench VAL 16 3 2 5 12 NM 22 22 4 5 23 Score tied - 2 times. Lead changed - 1 time.

## GAME #11: (17/20) NEW MEXICO 73, NEW MEXICO STATE SAT., DEC. 15, 2012 \* ALBUQUERQUE, N.M. \* 15,411

### New Mexico State 58 • 5-5

	w Mexico State 58 • 5														
			Total	3-Ptr		Reb	oun	ds							
##	Player		FG-FGA	FG-FGA	FT-FTA	Off	Def	Tot	PF	TP	Α	то	Blk	Stl	Min
10	Sy, Bandja	f	2-14	1-5	0-0	1	2	3	2	5	2	2	1	0	33
45	Watson, Tyrone	f	0-5	0-3	4-4	5	6	11	1	4	2	0	0	1	39
02	Bhullar, Sim	С	4-7	0-0	1-1	1	1	2	2	9	0	0	2	0	24
12	Ross-Miller, K.C.	g	2-7	0-1	4-4	0	1	1	3	8	4	1	0	1	25
23	Mullings, Daniel	g	5-10	0-1	4-5	2	0	2	3	14	2	3	0	0	30
03	Barry, Remi		1-2	1-2	1-2	0	2	2	1	4	0	1	0	0	8
05	Aronis, Kevin		0-2	0-2	0-0	0	0	0	3	0	1	0	0	0	9
14	de Rouen, Terrel		3-5	2-2	1-2	0	3	3	4	9	1	0	0	2	15
25	Dixon, Renaldo		2-6	0-0	1-1	1	6	7	4	5	0	1	1	0	17
							1								
	Totals		19-58	4-16	16-19	11	22	33	23	58	12	8	4	4	200
FC	25         Dixon, Renaldo Team         2-6         0-0         1-1         1         6         7         4         5         0         1         1         0         17           Team         19-58         4-16         16-19         11         2         33         23         58         12         8         4         4         200           FG % 1st Half:         12-23         33         23         58         12         8         4         4         200           FG % 1st Half:         26-3%         Came:         19-58         32.8%         Game:         10-58         Rebounds           FG % 1st Half:         2-6         88.9%         2/10 half:         8-10         80.0%         Game:         16-19         84.2%         Team         Rebounds														
3FC F1	6 % 1st Half: 2-6 33.3%	2nc	half: 2-	10 20.0	0% Gar	ne: 4	4-16	25	.0%						
3FC F1	6 % 1st Half: 2-6 33.3% 7 % 1st Half: 8-9 88.9%	2nc	half: 2-	10 20.0	0% Gar	ne: 4 ne: 1	4-16	25 84	.0%						
3FC F1	6 % 1st Half: 2-6 33.3% 7 % 1st Half: 8-9 88.9%	2nc	half: 2- half: 8- Total	-10 20.0 -10 80.0	1% Gar 1% Gar	ne: 4 ne: 1	4-16 .6-19	25 84 ds	.0% .2%	TP	A	то	Blk	R	
3F0 F1 Ne	5 % 1st Half: 2-6 33.3% 6 % 1st Half: 8-9 88.9% W Mexico 73 • 11-0	2nc	half: 2- half: 8- Total	-10 20.0 -10 80.0 3-Ptr	1% Gar 1% Gar	ne: 4 ne: 1 Ret	4-16 .6-19	25 84 ds	.0% .2%	TP 13	<u>A</u>	<u>T0</u>	Blk 1	R	ebounds 1
3F0 F1 Ne	i % 1st Half: 2-6 33.3% i % 1st Half: 8-9 88.9% w Mexico 73 ● 11-0 Player	2nc 2nc	Total	-10 20.0 -10 80.0 3-Ptr FG-FGA	9% Gar 9% Gar FT-FTA	ne: 4 ne: 1 Reb	4-16 6-19 Doun	25 84 ds Tot	.0% .2% PF					R	ebounds 1 Min
3F0 F1 Ne ## 04	% 1st Half:         2-6         33.3%           % 1st Half:         8-9         88.9%           w Mexico 73 • 11-0         Player           ADAMS, Chad         1	2nd 2nd	Total FG-FGA 2-4 5-11 2-4	-10 20.0 -10 80.0 FG-FGA 2-2 0-2 1-1	0% Gar 0% Gar FT-FTA 7-8	ne: 4 ne: 1 Reb Off 2 2 0	4-16 6-19 00un Def 8 4 2	25 84 ds Tot 10 6 2	.0% .2% PF 2 1 4	13 15 5	1 2 0	0 0 0	1 5 4	R Stl 0 1	Min 34 26 20
3FG FT <b>Ne</b> ## 04 53	3 % 1st Half: 2-6 33.3% % 1st Half: 8-9 88.9% w Mexico 73 ● 11-0 Player ADAMS, Chad KIRK, Alex	2nc 2nc f C	Total FG-FGA 2-4 5-11	-10 20.0 -10 80.0 FG-FGA 2-2 0-2	% Gar % Gar FT-FTA 7-8 5-9	ne: 4 ne: 1 Reb Off 2 2	4-16 6-19 00un <u>Def</u> 8 4	25 84 ds Tot 10 6	.0% .2% PF 2 1	13 15	1 2	0 0 0 0	1 5	R Stl 0 0	Min 34 26
3FG FT <b>Ne</b> ## 04 53 03	% 1st Half:         2-6         33.3%           % 1st Half:         8-9         88.9%           w Mexico 73 • 11-0           Player           ADAMS, Chad           KIRK, Alex           GREENWOOD, Hugh	2nc 2nc f c g	Total FG-FGA 2-4 5-11 2-4	-10 20.0 -10 80.0 FG-FGA 2-2 0-2 1-1	6 Gar Gar FT-FTA 7-8 5-9 0-0	ne: 4 ne: 1 Reb Off 2 2 0	4-16 6-19 00un Def 8 4 2	25 84 ds Tot 10 6 2	.0% .2% PF 2 1 4	13 15 5	1 2 0	0 0 0	1 5 4	R Stl 0 1	Min 34 26 20
3FG FT <b>Ne</b> ## 04 53 03 10	3 % 1st Half: 2-6 33.3% 7% 1st Half: 8-9 88.9% w Mexico 73 • 11-0 Player ADAMS, Chad KIRK, Alex GREENWOOD, Hugh WILLIAMS, Kendall	2nc 2nc f c g g	Total FG-FGA 2-4 5-11 2-4 4-10	-10 20.0 -10 80.0 FG-FGA 2-2 0-2 1-1 1-2	FT-FTA 7-8 5-9 0-0 6-6	Reb 0ff 2 0 1	4-16 6-19 00un <u>Def</u> 8 4 2 7	25 84 ds Tot 10 6 2 8	.0% .2% PF 2 1 4 0	13 15 5 15	1 2 0 7	0 0 0 0	1 5 4 0	R Stl 0 1 2	Min 34 26 20 34

13 I LINTON, Jamai	2 3	T T	1 2	0	-	-	~	0	-	-	0	0	14
23 BANYARD, Nick	0-1	0-1	0-0	0	2	2	3	0	0	0	0	0	6
24 ALFORD, Kory	0-0	0-0	0-0	0	0	0	0	0	0	0	0	0	1
40 WALKER, Demetrius	0-4	0-2	2-2	0	2	2	4	2	0	1	0	1	18
41 BAIRSTOW, Cameron	1-3	0-0	5-8	1	1	2	0	7	0	1	0	0	14
Team				2	1	3							
Totals	20-47	7-13	26-35	8	29	37	17	73	15	6	11	4	200
FG % 1st Half: 12-24 50.0% 2nd 3FG % 1st Half: 4-7 57.1% 2nd FT % 1st Half: 11-13 84.6% 2nd Officials: David Hall, Randy McCall, Sh Technical fouls: New Mexico State-Nor Attendance: 15411	l half: 3 l half: 15 awn Lehig	-6 50.0 -22 68.2 gh	9% Gan 2% Gan	ne: 2 ne: 1 ne: 2	7-13	53	.6% .8% .3%						Deadball ebounds 6,1

core by periods	1st	2nd	Total		In	Off	2nd	Fast	
New Mexico State	32	26	58	Points	Paint 24	T/O	Chance	Break	E
New Mexico	39	34	73	NMS NM	24	17	11	9	
Last FG - NMS 2nd-00:35, N Largest lead - NMS by 2 1st-			nd-06:14.				l - 1 time. Iqed - 1 ti		

## GAMÉ,#13: SOUTH DAKOTA STATE 70, (16/17) NEW MEXICO65 **SAT., DEC. 22, 2012 \* ALBUQUERQUE, N.M. \* 15,287**

# South Dakota State 70 • 10-4 Total 3-Ptr

50	uth Dakota State 70 •	10	-4												
			Total	3-Ptr		Re	boun	nds							
##	Player		FG-FGA	FG-FGA	FT-FTA	Off	Def	Tot	PF	TP	Α	то	Blk	Stl	Min
34	FIEGEN, Tony	f	3-7	0-0	0-0	1	6	7	3	6	1	2	0	0	32
42	DYKSTRA, Jordan	f	4-8	2-6	0-0	0	10	10	4	10	1	4	1	0	33
03	WOLTERS, Nate	g	9-15	1-5	9-11	0	5	5	3	28	7	5	0	0	35
12	CARLSON, Brayden	g	4-6	2-4	0-0	0	4	4	5	10	3	0	0	0	33
25	WHITE, Chad	g	3-7	3-7	4-4	2	2	4	2	13	0	3	0	0	31
04	BITTLE, Jake		1-4	1-3	0-0	1	0	1	3	3	0	2	0	1	13
05	PRINCE, Taevaunn		0-1	0-0	0-0	1	0	1	3	0	0	1	0	1	8
32	HEEMSTRA, Marcus		0-2	0-0	0-0	1	1	2	0	0	1	1	0	0	15
	Team					1	1	2							
	Totals		24-50	9-25	13-15	7	29	36	23	70	13	18	1	2	200
3FG	6 % 1st Half: 14-27 51.9% 6 % 1st Half: 7-14 50.0% 7 % 1st Half: 3-4 75.0%	2nc	l half: 10 l half: 2- l half: 10	-11 18.2	% Gan	ne: 2 ne: ne: 2	9-25	36	.0% .0% .7%						Deadball Bebounds 1,1

### New Mexico 65 • 12-1

NC	W MEXICO 05 V 12-1														
			Total	3-Ptr		Reb	oun	ds							
##	Player		FG-FGA	FG-FGA	FT-FTA	Off	Def	Tot	PF	TP	Α	то	Blk	Stl	Min
41	BAIRSTOW, Cameron	f	3-4	0-0	0-0	1	3	4	2	6	0	2	1	1	20
53	KIRK, Alex	С	2-7	0-0	2-2	4	2	6	1	6	0	1	0	0	26
01	THOMAS, Cleveland	g	0-1	0-0	0-0	0	1	1	1	0	1	0	0	1	6
03	GREENWOOD, Hugh	g	2-4	1-2	3-6	1	3	4	4	8	2	1	0	2	26
21	SNELL, Tony	g	3-9	2-7	5-6	0	3	3	2	13	1	2	0	1	28
04	ADAMS, Chad		1-1	1-1	0-0	0	3	3	3	3	1	0	0	1	25
10	WILLIAMS, Kendall		6-15	2-7	7-10	1	2	3	2	21	4	1	0	2	34
13	FENTON, Jamal		2-7	2-4	0-0	0	1	1	0	6	2	0	0	1	14
23	BANYARD, Nick		0-2	0-1	0-0	1	1	2	0	0	0	1	0	1	9
40	WALKER, Demetrius		1-4	0-2	0-0	0	0	0	0	2	2	0	0	0	12
	Team					0	1	1	1			1			
	Totals		20-54	8-24	17-24	8	20	28	16	65	13	9	1	10	200
3FG	6 % 1st Half:         12-32         37.5%           6 % 1st Half:         4-14         28.6%           7 % 1st Half:         6-8         75.0%	2nc	half: 4-	22 36.4 10 40.0 -16 68.8	9% Gan	ne: 8	0-54 3-24 7-24	33	'.0% 1.3% 1.8%						Deadball Lebounds 3

Officials: Kelly Self, Brad Ferrie, Duane Lusk Technical fouls: South Dakota State-None. New Mexico-TEAM. Attendance: 15278

Score by periods	1st	2nd	Total
South Dakota State	38	32	70
New Mexico	34	31	65
ast FG - SDSU 2nd-01:56, NM argest lead - SDSU by 12 1st-0			st-18:27

lead - SDSU by 12 1st-04:50, NM by 3 1st-18

# GAME #12: (16/17) NEW MEXICO 68, NEW MEXICO STATE WED., DEC. 19, 2012 \*LAS CRUCES, N.M. \*8,177

### New Mexico 68 • 12-0

Ne	w Mexico 68 • 12-0														
			Total	3-Ptr		Reb	oun	ds							
##	Player		FG-FGA	FG-FGA	FT-FTA	Off	Def	Tot	PF	TP	Α	то	Blk	Stl	Min
04	ADAMS, Chad	f	2-5	2-5	0-0	0	3	3	5	6	1	1	0	0	22
53	KIRK, Álex	С	1-5	0-1	2-2	0	3	3	5	4	0	0	2	1	20
03	GREENWOOD, Hugh	g	4-11	1-3	1-2	2	4	6	1	10	1	1	2	0	28
10	WILLIAMS, Kendall	g	7-12	2-5	8-8	1	4	5	0	24	2	1	0	1	35
21	SNELL, Tony	g	4-6	1-3	2-3	1	1	2	2	11	3	3	1	0	32
01	THOMAS, Cleveland		0-0	0-0	0-0	0	1	1	0	0	0	0	0	0	7
13	FENTON, Jamal		1-4	0-2	0-2	1	0	1	1	2	1	0	0	1	11
23	BANYARD, Nick		1-3	0-0	0-0	1	2	3	1	2	1	0	0	0	15
40	WALKER, Demetrius		0-1	0-1	0-0	0	0	0	0	0	0	2	0	0	6
41	BAIRSTOW, Cameron		3-8	0-0	3-5	4	3	7	2	9	0	1	1	2	24
	Team					3	1	4							
	Totals		23-55	6-20	16-22	13	22	35	17	68	9	9	6	5	200
FG	i % 1st Half: 13-30 43.3%	6 200	t half 10	-25 40.0	1% Gar	ne: 2	3-55	41	.8%						Deadball
	% 1st Half: 3-12 25.0%			3-8 37.5		ne: (			.0%						ebounds
FT	% 1st Half: 5-7 71.4%	6 2nd	d half: 11	-15 73.3	3% Gar	ne: 1	6-22	72	.7%						3
	w Mexico State 63 •														
Ne	w Mexico State 63 •	5-0	<b>T</b>	2.0											
			Total	3-Ptr	I		oun			1					
##	Player			FG-FGA						TP	A		Blk		
10	Sy, Bandja	f	2-9	1-5	0-1	3	7	10	0	5	1	3	0	0	40
45	Watson, Tyrone	f	3-7	1-1	4-7	4	4	8	5	11	3	4	0	0	30
02	Bhullar, Sim	С	3-6	0-0	0-4	1	1	2	1	6	1	0	1	0	17
12	Ross-Miller, K.C.	g	1-5	1-2	0-0	1	2	3	3	3	2	1	0	1	31
23	Mullings, Daniel	g	4-11	0-1	5-6	4	1	5	2	13	5	1	2	1	32
03	Barry, Remi		2-4	1-1	0-0	1	1	2	4	5	0	2	0	0	10
05	Aronis, Kevin		4-5	4-5	0-0	0	0	0	1	12	0	0	0	0	9
14	de Rouen, Terrel		1-1	1-1	0-0	0	1	1	1	3	1	1	0	0	10
25	Dixon, Renaldo		1-7	1-1	2-2	2	2	4	4	5	0	1	1	0	21
	Team		24.55	10.17	11.00	1	3	4	1	60	10	1		-	200
	Totals		21-55	10-17	11-20	17	22	39	22	63	13	14	4	2	200
FG	% 1st Half: 11-27 40.7%	6 2nd	d half: 10	-28 35.7	% Gar	ne: 2	1-55	38	.2%						Deadball
	i % 1st Half: 6-7 85.7%			-10 40.0		ne: 1								F	ebounds
FT	% 1st Half: 4-6 66.7%	6 2no	d half: 7	-14 50.0	)% Gar	ne: 1	1-20	55	.0%						4
Offic	ials: Verne Harris, Tom O'N	leill. F	ric Curry												
	inical fouls: New Mexico-No			State-TE	AM.										
Atte	ndance: 8177														
Sco	re by periods	1st	2nd T	otal					In	Of	f	2nd	Fa	st	
	/ Mexico	34		58			Point	s	Paint	T/0	o c	Chanc	e Bre	eak	Bench
-	/ Mexico State	32		53			NM NMS		14 12	13		12 12		2	13 25
							14115		12	5		12		2	20

Last FG - NM 2nd-00:08, NMS 2nd-00:16. Largest lead - NM by 8 2nd-12:04, NMS by 11 1st-08:56.

Gáme #14: (RV/RV) new mexico 55, (8/8) cincinnati/54 MTHURS., DEC. 27, 2012 \* ALBUQUERQUE, n.m. \* 10,627

Ne	w Mexico 55 • 13-1														
			Total	3-Ptr			boun								
##	Player		FG-FGA	FG-FGA	FT-FTA	Off	Def	Tot	PF	TP	Α	TO	Blk	Stl	Min
04	ADAMS, Chad	f	1-3	0-1	0-0	2	2	4	1	2	0	0	0	1	30
53	KIRK, Alex	с	6-8	1-1	2-5	3	4	7	1	15	0	1	3	1	29
03	GREENWOOD, Hugh	g	0-3	0-1	0-0	1	2	3	2	0	8	3	0	0	27
10	WILLIAMS, Kendall	g	5-11	4-7	2-2	0	3	3	1	16	1	5	0	0	37
21	SNELL, Tony	g	4-15	1-5	1-1	0	3	3	1	10	1	1	0	0	27
01	THOMAS, Cleveland		0-0	0-0	0-0	0	0	0	0	0	0	0	0	0	4
13	FENTON, Jamal		0-1	0-1	0-0	0	1	1	0	0	4	1	0	0	11
23	BANYARD, Nick		0-1	0-0	0-0	0	0	0	1	0	0	0	0	0	4
40	WALKER, Demetrius		2-5	1-3	0-1	0	2	2	2	5	1	2	0	0	17
41	BAIRSTOW, Cameron		3-7	0-0	1-2	2	4	6	3	7	0	1	1	0	14
	Team					2	4	6							
	Totals		21-54	7-19	6-11	10	25	35	12	55	15	14	4	2	200
3FG	% 1st Half: 1-8 12.5%	2nd		-28 42.9 11 54.5 -8 37.5	% Gan	ne:	21-54 7-19 6-11	36	.9% .8% .5%						Deadball ebounds 4,2

### Cincinnati 54 • 12-1

			Total	3-Ptr		Reb	our	ds							
##	Player		FG-FGA	FG-FGA	FT-FTA	Off I	Def	Tot	PF	TP	А	то	Blk	Stl	Min
05	JACKSON, Justin	f	0-6	0-0	0-0	3	5	8	0	0	1	0	1	3	21
13	MBODJ, Cheikh	с	2-3	0-0	0-0	6	4	10	3	4	1	1	3	0	31
01	WRIGHT, Cashmere	g	4-6	3-5	1-1	0	3	3	3	12	4	2	0	1	27
23	KILPATRICK, Sean	g	5-22	4-13	1-2	2	2	4	1	15	2	0	0	1	34
44	PARKER, JaQuon	g	5-14	3-5	1-1	2	4	6	3	14	2	4	0	0	36
02	RUBLES, Titus		1-6	0-1	0-0	0	2	2	0	2	1	3	0	0	15
03	THOMAS, Shaquille		2-5	1-1	0-0	1	0	1	0	5	0	1	0	2	18
14	GUYN, Ge'Lawn		0-0	0-0	0-0	0	0	0	0	0	0	0	0	0	4
15	SANDERS, Jermaine		0-1	0-1	0-0	0	1	1	2	0	0	0	0	0	5
33	NYARSUK, David		1-1	0-0	0-0	0	0	0	1	2	0	0	0	0	9
	Team					2	3	5							
	Totals		20-64	11-26	3-4	16	24	40	13	54	11	11	4	7	200
3FC	6 % 1st Half:         10-39         25.6%           6 % 1st Half:         5-13         38.5%           7 % 1st Half:         1-1         100.0	2nc		-25 40.0 13 46.2 -3 66.7	% Gan	ne: 2 ne: 1 ne:		5 42	.3% .3% .0%						eadball ebounds 2

Officials: David Hall, Randy McCall, Scott Thornley Technical fouls: New Mexico-None. Cincinnati-None. Attendance: 10627

Score by periods	1st	2nd	Total
New Mexico	22	33	55
Cincinnati	26	28	54

Last FG - NM 2nd-02:28, CIN 2nd-02:47. Largest lead - NM by 6 2nd-11:31, CIN by 6 1st-16:23.

Points NM CIN	In Paint 22 14	Off T/O 11 9	2nd Chance 14 7	Fast Break 2 7	Bench 12 9
			- 6 times ged - 7 tir		

Score tied - 9 times. Lead changed - 9 times.



## GAME #15: SAINT LOUIS 60, (20/23) NEW MEXICO 46 MON., DEC. 31, 2012 \* ST. LOUIS, MO. \* 6,782

### New Mexico 46 • 13-2

Ne	w Mexico 46 • 13-2														
			Total	3-Ptr		Reb	oun	ds							
##	Player		FG-FGA	FG-FGA	FT-FTA	Off	Def	Tot	PF	TP	Α	то	Blk	Stl	Min
04	ADAMS, Chad	f	1-3	0-0	0-0	1	2	3	3	2	0	1	0	1	22
53	KIRK, Alex	с	4-9	2-4	3-3	3	5	8	3	13	0	5	1	0	26
03	GREENWOOD, Hugh	g	1-3	0-2	0-1	0	4	4	4	2	2	4	0	2	28
10	WILLIAMS, Kendall	g	5-14	1-4	4-4	0	2	2	3	15	4	3	0	0	38
21	SNELL, Tony	g	1-4	0-0	3-4	1	2	3	2	5	2	4	1	1	24
01	THOMAS, Cleveland		0-1	0-0	1-2	0	0	0	0	1	0	0	0	0	6
13	FENTON, Jamal		0-0	0-0	0-0	0	2	2	0	0	0	2	0	0	6
23	BANYARD, Nick		0-1	0-0	1-2	2	0	2	1	1	1	0	0	0	7
24	ALFORD, Kory		0-0	0-0	0-0	0	0	0	0	0	0	0	1	0	1
40	WALKER, Demetrius		0-6	0-2	3-4	0	2	2	4	3	0	2	1	2	20
41	BAIRSTOW, Cameron		2-3	0-0	0-0	1	5	6	0	4	0	0	1	1	22
	Team					1	3	4	2						
	Totals		14-44	3-12	15-20	9	27	36	22	46	9	21	5	7	200
3FG	6 % 1st Half: 1-4 25.0% 2	2nd		-25 36.0 -8 25.0 -16 81.3	0% Gan	ne: 1 ne: 3 ne: 1	3-12	25	.8% .0% .0%						Deadball ebounds 1
Sa	int Louis 60 • 10-3														
##	Plaver		Total	3-Ptr FG-FGA	FT-FTA		oun Def		PF	тр	Δ	то	Blk	Sti	Min

##	Player		FG-FGA	FG-FGA	FT-FTA	Off	Def	Tot	PF	TP	Α	TO	Blk	Stl	Min
21	EVANS, Dwayne	f	2-6	0-0	0-0	1	7	8	1	4	0	2	1	2	34
32	REMEKUN, Cory	f	7-9	0-0	1-2	2	1	3	2	15	1	1	3	1	33
51	LOE, Rob	с	3-7	1-5	0-1	0	1	1	5	7	1	1	0	0	21
03	MITCHELL, Kwamain	g	2-9	0-4	1-2	1	5	6	2	5	4	3	0	1	29
11	MCCALL JR, Mike	g	3-7	1-4	5-6	0	1	1	5	12	2	1	0	3	26
05	JETT, Jordair		1-5	0-0	2-4	1	3	4	0	4	5	3	0	0	26
24	ELLIS, Cody		3-7	3-6	4-4	0	4	4	4	13	1	1	0	1	24
30	BARNETT, Jake		0-2	0-2	0-0	1	2	3	0	0	0	1	0	0	7
	Team					1	1	2							
	Totals		21-52	5-21	13-19	7	25	32	19	60	14	13	4	8	200
3FC	5 % 1st Half: 14-31 45.2% 5 % 1st Half: 3-14 21.4% 7 % 1st Half: 2-3 66.7%	2nd	i half: 7- i half: 2 i half: 11	-7 28.6	6% Gan	ne: 2 ne: 1 ne: 1	5-21	23	.4% .8% .4%						Deadball ebounds 3

Officials: Paul Faia, Tracy Woodson, Bo Boroski Technical fouls: New Mexico-TEAM 2. Saint Louis-None. Attendance: 6782 New Mexico head coach Steve Alford ejected on a double technical at 9:26 in the 2nd half.

1st	2nd	Total		In	Off	2nd	Fast	
13	33	46	Points	Paint	T/O		Break	Be
33	27	60	SLU	16 32	12 30	7	4	1
	1st 13 33		13 33 <b>46</b>	13 33 46 Points	13 33 46 Points Paint 22 27 60 NM 16	13 33 46 Points Paint T/O NM 16 12	13 33 46 Points Paint T/O Chance NM 16 12 6	13 33 46 Points Paint T/O Chance Break NM 16 12 6 2

### (GAME #17: (25/...) NEW MEXICO 72, FRESNO STATE 45 SAT., JAN. 12, 2013 \* ALBUQUERQUE, N.M. \* 15,337

### Fresno State 45 • 6-9, 0-2 MW

	sino state $45 \bullet 0^{-5}$ , 0														
			Total	3-Ptr		Rel	boun	ıds							
##	Player		FG-FGA	FG-FGA	FT-FTA	Off	Def	Tot	PF	TP	Α	то	Blk	Stl	Min
30	UPSHAW, Robert	с	4-7	0-0	1-2	1	2	3	5	9	0	3	3	1	24
00	BROWN, Jerry	g	3-4	0-0	0-0	2	7	9	3	6	0	1	1	0	32
03	OLEKAIBE, Kevin	g	2-11	1-8	0-0	1	1	2	1	5	2	2	2	2	33
11	ANDERSON, Aaron	g	2-7	1-4	2-3	1	3	4	2	7	3	6	0	1	32
23	HARRIS, Marvelle	g	3-11	2-4	3-4	1	0	1	2	11	2	4	0	2	30
05	GIDDINGS, Tanner		0-1	0-0	1-2	1	0	1	5	1	0	0	1	0	21
20	JOHNSON, Garrett		0-1	0-0	0-0	0	0	0	0	0	0	1	0	0	9
21	HUDDLESTON, Allen		2-6	1-4	1-4	0	1	1	0	6	3	1	0	1	19
	Team					2	2	4				1			
	Totals		16-48	5-20	8-15	9	16	25	18	45	10	19	7	7	200
3FG	i % 1st Half: 8-23 34.8% i % 1st Half: 4-13 30.8% i % 1st Half: 2-2 100.0	2nd	half: 1	-25 32.0 7 14.3 -13 46.2	3% Gan	ne:	L6-48 5-20 8-15	25	.3% .0% .3%						Deadball ebounds 3

### New Mexico 72 • 15-2, 2-0 MW

ne	w Mexico 72 • 15-2, 2	-0	I*I VV												
			Total	3-Ptr		Reb	ooun	ids _							
##	Player		FG-FGA	FG-FGA	FT-FTA	Off	Def	Tot	PF	TP	Α	то	Blk	Stl	Min
41	BAIRSTOW, Cameron	f	6-11	0-0	4-5	1	4	5	5	16	0	2	2	0	24
53	KIRK, Alex	С	8-13	0-0	3-3	8	6	14	1	19	0	2	2	2	32
01	THOMAS, Cleveland	g	2-2	0-0	0-0	0	2	2	1	4	1	1	0	0	23
03	GREENWOOD, Hugh	g	2-5	0-1	0-0	2	2	4	2	4	6	2	0	1	30
21	SNELL, Tony	g	6-15	1-6	3-5	1	4	5	1	16	2	4	3	2	38
04	ADAMS, Chad		1-2	0-0	0-0	1	2	3	0	2	0	0	0	0	14
13	FENTON, Jamal		4-8	1-3	0-2	3	3	6	3	9	3	2	0	2	25
23	BANYARD, Nick		0-2	0-1	1-2	0	3	3	1	1	0	3	1	0	8
24	ALFORD, Kory		0-1	0-1	1-2	0	0	0	0	1	0	0	0	0	6
	Team					1	0	1							
	Totals		29-59	2-12	12-19	17	26	43	14	72	12	16	8	7	200
3FC	6 % 1st Half:         17-28         60.7%           6 % 1st Half:         1-5         20.0%           6 % 1st Half:         4-4         100.0	2nc		-31 38.7 -7 14.3 -15 53.3	3% Gan	ne: 2 ne: 3 ne: 1	2-12	16	.2% .7% .2%						Deadball ebounds 4,1

Officials: David Hall, Mike Giarratano, Casey McClellan Technical fouls: Fresno State-None. New Mexico-None.

by periods	1st	2nd	Total		In	Off	2nd
State	22	23	45	Points	Paint	T/O	Chance
xico	39	33	72	FS NM	14 42	22 22	23



### UNLV 60

UN	LV 60														
			Total	3-Ptr		Reb	ooun	ds							
##	Player		FG-FGA	FG-FGA	FT-FTA	Off	Def	Tot	PF	TP	Α	то	Blk	Stl	Min
02	BIRCH, Khem	f	4-7	0-0	2-2	2	2	4	5	10	0	2	2	0	29
15	BENNETT, Anthony	f	5-10	2-4	0-0	1	5	6	4	12	0	2	1	0	26
03	MARSHALL, Anthony	g	3-11	1-6	0-0	0	7	7	5	7	9	5	0	0	36
05	REINHARDT, Katin	g	2-8	2-5	1-2	0	3	3	0	7	4	2	1	0	28
13	DEJEAN-JONES, Bryce	g	4-8	0-2	1-1	0	2	2	3	9	4	4	0	1	24
01	THOMAS, Quintrell		0-1	0-0	0-0	0	2	2	1	0	1	0	1	0	10
10	COOK, Daquan		0-0	0-0	0-0	0	1	1	1	0	0	0	0	0	2
11	LOPEZ-SOSA, Carlos		1-1	0-0	0-0	0	0	0	0	2	0	0	0	0	6
31	HAWKINS, Justin		3-7	2-3	0-0	1	3	4	2	8	1	0	0	1	25
43	MOSER, Mike		1-6	1-3	0-0	0	2	2	1	3	0	2	0	1	14
	Team					2	4	6		*2					
	Totals		23-59	8-23	4-5	6	31	37	22	60	19	17	5	3	200
FG	% 1st Half: 11-30 36.7%	2nd	half: 12	-29 41.4	% Gan	ne: 2	3-59	39	.0%					г	Deadball
				12 33.3			B-23		.8%						ebounds
FT	% 1st Half: 4-5 80.0%	2nd	half: 0	-0 0.0	% Gan	ne:	4-5	80	.0%						1
No	w Mexico 65														
Ne	W MEXICO 65		<b>T</b>	2.5											
			Total	3-Ptr	i i		ooun								
							0.0					TO	0.11	0.11	
##	Player	6		FG-FGA						TP			Blk		Min
04	ADAMS, Chad	f	3-6	0-2	0-2	4	6	10	2	6	0	2	0	1	20
04 53	ADAMS, Chad KIRK, Alex	f	3-6 7-13	0-2 2-4	0-2 7-10	4	6 8	10 9	2 2	6 23	0 1	2 2	0	1 1	20 31
04 53 03	ADAMS, Chad KIRK, Alex GREENWOOD, Hugh	f g	3-6 7-13 1-5	0-2 2-4 0-2	0-2 7-10 1-3	4 1 1	6 8 4	10 9 5	2 2 1	6 23 3	0 1 4	2 2 0	0 1 0	1 1 1	20 31 28
04 53 03 10	ADAMS, Chad KIRK, Alex GREENWOOD, Hugh WILLIAMS, Kendall	f g g	3-6 7-13 1-5 3-9	0-2 2-4 0-2 2-5	0-2 7-10 1-3 3-6	4 1 1 1	6 8 4 3	10 9 5 4	2 2 1 3	6 23 3 11	0 1 4 3	2 2 0 3	0 1 0 0	1 1 1 3	20 31 28 35
04 53 03 10 21	ADAMS, Chad KIRK, Alex GREENWOOD, Hugh WILLIAMS, Kendall SNELL, Tony	f g	3-6 7-13 1-5 3-9 4-10	0-2 2-4 0-2 2-5 2-5	0-2 7-10 1-3 3-6 3-4	4 1 1 1 1	6 8 4 3 1	10 9 5 4 2	2 2 1 3 1	6 23 3 11 13	0 1 4 3 3	2 2 0 3 3	0 1 0 0	1 1 3 1	20 31 28 35 37
04 53 03 10 21 01	ADAMS, Chad KIRK, Alex GREENWOOD, Hugh WILLIAMS, Kendall SNELL, Tony THOMAS, Cleveland	f g g	3-6 7-13 1-5 3-9 4-10 0-0	0-2 2-4 0-2 2-5 2-5 0-0	0-2 7-10 1-3 3-6 3-4 0-0	4 1 1 1 1 0	6 8 4 3 1 0	10 9 5 4 2 0	2 2 1 3 1 0	6 23 3 11 13 0	0 1 4 3 3 0	2 2 0 3 3 0	0 1 0 0 0	1 1 3 1 0	20 31 28 35 37 37
04 53 03 10 21 01 13	ADAMS, Chad KIRK, Alex GREENWOOD, Hugh WILLIAMS, Kendall SNELL, Tony THOMAS, Cleveland FENTON, Jamal	f g g	3-6 7-13 1-5 3-9 4-10 0-0 1-2	0-2 2-4 0-2 2-5 2-5 0-0 0-1	0-2 7-10 1-3 3-6 3-4 0-0 1-2	4 1 1 1 1 0 0	6 8 4 3 1 0	10 9 5 4 2 0 1	2 2 1 3 1 0 0	6 23 3 11 13 0 3	0 1 4 3 3 0 1	2 0 3 3 0 0	0 1 0 0 0 0 0	1 1 3 1 0 2	20 31 28 35 37 3 12
04 53 03 10 21 01 13 23	ADAMS, Chad KIRK, Alex GREENWOOD, Hugh WILLIAMS, Kendall SNELL, Tony THOMAS, Cleveland FENTON, Jamal BANYARD, Nick	f g g	3-6 7-13 1-5 3-9 4-10 0-0 1-2 0-0	0-2 2-4 0-2 2-5 2-5 0-0 0-1 0-0	0-2 7-10 1-3 3-6 3-4 0-0 1-2 0-0	4 1 1 1 1 0 0 0	6 8 4 3 1 0 1 2	10 9 5 4 2 0 1 2	2 2 1 3 1 0 0 0	6 23 3 11 13 0 3 0	0 1 4 3 0 1 0	2 0 3 0 0 1	0 1 0 0 0 0 0 0	1 1 3 1 0 2 0	20 31 28 35 37 3 12 4
04 53 03 10 21 01 13 23 40	ADAMS, Chad KIRK, Alex GREENWOOD, Hugh WILLIAMS, Kendall SNELL, Tony THOMAS, Cleveland FENTON, Jamal BANYARD, Nick WALKER, Demetrius	f g g	3-6 7-13 1-5 3-9 4-10 0-0 1-2 0-0 0-3	0-2 2-4 0-2 2-5 2-5 0-0 0-1 0-0 0-0	0-2 7-10 1-3 3-6 3-4 0-0 1-2 0-0 0-0	4 1 1 1 0 0 0 0	6 8 4 3 1 0 1 2 0	10 9 5 4 2 0 1 2 0	2 2 1 3 1 0 0 0 0 1	6 23 3 11 13 0 3 0 0 0	0 1 3 3 0 1 0 0	2 2 0 3 3 0 0 1 1	0 1 0 0 0 0 0 0 1	1 1 3 1 0 2 0 0	20 31 28 35 37 3 12 4 6
04 53 03 10 21 01 13 23	ADAMS, Chad KIRK, Alex GREENWOOD, Hugh WILLIAMS, Kendall SNELL, Tony THOMAS, Cleveland FENTON, Jamal BANYARD, Nick WALKER, Demetrius BAIRSTOW, Cameron	f g g	3-6 7-13 1-5 3-9 4-10 0-0 1-2 0-0	0-2 2-4 0-2 2-5 2-5 0-0 0-1 0-0	0-2 7-10 1-3 3-6 3-4 0-0 1-2 0-0	4 1 1 1 0 0 0 0 0 2	6 8 4 3 1 0 1 2 0 4	10 9 5 4 2 0 1 2 0 6	2 2 1 3 1 0 0 0	6 23 3 11 13 0 3 0	0 1 4 3 0 1 0	2 0 3 0 0 1	0 1 0 0 0 0 0 0	1 1 3 1 0 2 0	20 31 28 35 37 3 12 4
04 53 03 10 21 01 13 23 40	ADAMS, Chad KIRK, Alex GREENWOOD, Hugh WILLIAMS, Kendall SNELL, Tony THOMAS, Cleveland FENTON, Jamal BANYARD, Nick WALKER, Demetrius BAIRSTOW, Cameron Team	f g g	3-6 7-13 1-5 3-9 4-10 0-0 1-2 0-0 0-3 3-9	0-2 2-4 0-2 2-5 2-5 0-0 0-1 0-0 0-0 0-0	0-2 7-10 1-3 3-6 3-4 0-0 1-2 0-0 0-0 0-0 0-2	4 1 1 1 0 0 0 0 0 2 1	6 8 4 3 1 0 1 2 0 4 1	10 9 5 4 2 0 1 2 0 6 2	2 2 1 3 1 0 0 0 1 1	6 23 3 11 13 0 3 0 0 0 6	0 1 3 0 1 0 0 3	2 2 0 3 3 0 0 1 1 0	0 1 0 0 0 0 0 1 0	1 1 3 1 0 2 0 0 0	20 31 28 35 37 3 12 4 6 24
04 53 03 10 21 01 13 23 40 41	ADAMS, Chad KIRK, Alex GREENWOOD, Hugh WILLIAMS, Kendall SNELL, Tony THOMAS, Cleveland FENTON, Jamal BANYARD, Nick WALKER, Demetrius BAIRSTOW, Cameron Team Totals	f g g	3-6 7-13 1-5 3-9 4-10 0-0 1-2 0-0 0-3	0-2 2-4 0-2 2-5 2-5 0-0 0-1 0-0 0-0 0-0 0-0 0-0	0-2 7-10 1-3 3-6 3-4 0-0 1-2 0-0 0-0 0-0 0-2 15-29	4 1 1 1 0 0 0 0 0 2 1	6 8 4 3 1 0 1 2 0 4	10 9 5 4 2 0 1 2 0 6	2 2 1 3 1 0 0 0 1 1	6 23 3 11 13 0 3 0 0 0	0 1 3 0 1 0 0 3	2 2 0 3 3 0 0 1 1	0 1 0 0 0 0 0 0 1	1 1 3 1 0 2 0 0 0	20 31 28 35 37 3 12 4 6
04 53 03 10 21 01 13 23 40 41	ADAMS, Chad KIRK, Alex GREENWOOD, Hugh WILLIAMS, Kendall SNELL, Tony THOMAS, Cleveland FENTON, Jamal BANYARD, Nick BANYARD, Nick WALKER, Demetrius BAIRSTOW, Cameron Team Totals % 1st Half: 13-32 40.6%	f g g g 2nd	3-6 7-13 1-5 3-9 4-10 0-0 1-2 0-0 0-3 3-9 22-57 half: 9-	0-2 2-4 0-2 2-5 2-5 0-0 0-1 0-0 0-0 0-0 0-0 0-0 6-19	0-2 7-10 1-3 3-6 3-4 0-0 1-2 0-0 0-0 0-0 0-2 15-29 % Gan	4 1 1 1 0 0 0 2 1 11 ne: 2	6 8 4 3 1 0 1 2 0 4 1 30 22-57	10 9 5 4 2 0 1 2 0 6 2 41 38	2 2 1 3 1 0 0 0 1 1 1 1 1 1 .6%	6 23 3 11 13 0 3 0 0 0 6	0 1 3 0 1 0 0 3	2 2 0 3 3 0 0 1 1 0	0 1 0 0 0 0 0 1 0	1 1 3 1 0 2 0 0 0 0 9	20 31 28 35 37 3 12 4 6 24 200
04 53 03 10 21 01 13 23 40 41 FG 3FG	ADAMS, Chad KIRK, Alex GREENWOOD, Hugh WILLIAMS, Kendall SNELL, Tony THOMAS, Cleveland FENTON, Jamal BANYARD, Nick WALKER, Demetrius BAIRSTOW, Cameron Team Totals % 1st Half: 13-32 40.6% % 1st Half: 3-11 27.3%	f 9 9 9	3-6 7-13 1-5 3-9 4-10 0-0 1-2 0-0 0-3 3-9 22-57 half: 9- half: 3	0-2 2-4 0-2 2-5 2-5 0-0 0-1 0-0 0-0 0-0 0-0 0-0 0-0 0-0 25 36.0 -8 37.5	0-2 7-10 1-3 3-6 3-4 0-0 1-2 0-0 0-0 0-0 0-2 15-29 % Gan	4 1 1 1 0 0 0 2 1 11 ne: 2 ne: 0	6 8 4 3 1 0 1 2 0 4 1 30 22-57 6-19	10 9 5 4 2 0 1 2 0 6 2 41 7 38 31	2 2 1 3 1 0 0 0 1 1 1 1 1 1 .6%	6 23 3 11 13 0 3 0 0 0 6	0 1 3 0 1 0 0 3	2 2 0 3 3 0 0 1 1 0	0 1 0 0 0 0 0 1 0	1 1 3 1 0 2 0 0 0 0 9	20 31 28 35 37 3 12 4 6 24 200 Deadball ebounds
04 53 03 10 21 01 13 23 40 41 FG 3FG	ADAMS, Chad KIRK, Alex GREENWOOD, Hugh WILLIAMS, Kendall SNELL, Tony THOMAS, Cleveland FENTON, Jamal BANYARD, Nick WALKER, Demetrius BAIRSTOW, Cameron Team Totals % 1st Half: 13-32 40.6% % 1st Half: 3-11 27.3%	f 9 9 9	3-6 7-13 1-5 3-9 4-10 0-0 1-2 0-0 0-3 3-9 22-57 half: 9-	0-2 2-4 0-2 2-5 2-5 0-0 0-1 0-0 0-0 0-0 0-0 0-0 0-0 0-0 25 36.0 -8 37.5	0-2 7-10 1-3 3-6 3-4 0-0 1-2 0-0 0-0 0-0 0-2 15-29 % Gan	4 1 1 1 0 0 0 2 1 11 ne: 2	6 8 4 3 1 0 1 2 0 4 1 30 22-57 6-19	10 9 5 4 2 0 1 2 0 6 2 41 7 38 31	2 2 1 3 1 0 0 0 1 1 1 1 1 1 .6%	6 23 3 11 13 0 3 0 0 0 6	0 1 3 0 1 0 0 3	2 2 0 3 3 0 0 1 1 0	0 1 0 0 0 0 0 1 0	1 1 3 1 0 2 0 0 0 0 9	20 31 28 35 37 3 12 4 6 24 200
04 53 03 10 21 01 13 23 40 41 FC 3FC FT	ADAMS, Chad KIRK, Alex GREENWOOD, Hugh WILLIAMS, Kendall SNELL, Tony THOMAS, Cleveland FENTON, Jamal BANYARD, Nick WALKER, Demetrius BAIRSTOW, Cameron Team Totals % 1st Half: 13-32 40.6% % 1st Half: 3-11 27.3% % 1st Half: 5-7 71.4%	f g g g 2nd 2nd 2nd K.C	3-6 7-13 1-5 3-9 4-10 0-0 1-2 0-0 0-3 3-9 22-57 half: 9- half: 3 half: 10 . Ely	0-2 2-4 0-2 2-5 2-5 0-0 0-1 0-0 0-0 0-0 6-19 -25 36.0 -8 37.5 -22 45.5	0-2 7-10 1-3 3-6 3-4 0-0 1-2 0-0 0-0 0-0 0-2 15-29 % Gan	4 1 1 1 0 0 0 2 1 11 ne: 2 ne: 0	6 8 4 3 1 0 1 2 0 4 1 30 22-57 6-19	10 9 5 4 2 0 1 2 0 6 2 41 7 38 31	2 2 1 3 1 0 0 0 1 1 1 1 1 1 .6%	6 23 3 11 13 0 3 0 0 0 6	0 1 3 0 1 0 0 3	2 2 0 3 3 0 0 1 1 0	0 1 0 0 0 0 0 1 0	1 1 3 1 0 2 0 0 0 0 9	20 31 28 35 37 3 12 4 6 24 200 Deadball ebounds
04 53 03 10 21 01 13 23 40 41 41 FG 57 FT Offic Tech	ADAMS, Chad KIRK, Alex GREENWOOD, Hugh WILLIAMS, Kendall SNELL, Tony THOMAS, Cleveland FENTON, Jamal BANYARD, Nick WALKER, Demetrius BAIRSTOW, Cameron Team Totals % 1st Half: 13-32 40.6% % 1st Half: 5-7 71.4% % 1st Half: 5-7 71.4%	f g g g 2nd 2nd 2nd K.C	3-6 7-13 1-5 3-9 4-10 0-0 1-2 0-0 0-3 3-9 22-57 half: 9- half: 3 half: 10 . Ely	0-2 2-4 0-2 2-5 2-5 0-0 0-1 0-0 0-0 0-0 6-19 -25 36.0 -8 37.5 -22 45.5	0-2 7-10 1-3 3-6 3-4 0-0 1-2 0-0 0-0 0-0 0-2 15-29 % Gan	4 1 1 1 0 0 0 2 1 11 ne: 2 ne: 0	6 8 4 3 1 0 1 2 0 4 1 30 22-57 6-19	10 9 5 4 2 0 1 2 0 6 2 41 7 38 31	2 2 1 3 1 0 0 0 1 1 1 1 1 1 .6%	6 23 3 11 13 0 3 0 0 0 6	0 1 3 0 1 0 0 3	2 2 0 3 3 0 0 1 1 0	0 1 0 0 0 0 0 1 0	1 1 3 1 0 2 0 0 0 0 9	20 31 28 35 37 3 12 4 6 24 200 Deadball ebounds
04 53 03 10 21 01 13 23 40 41 50 50 FT Offic Tech Atte	ADAMS, Chad KIRK, Alex GREENWOOD, Hugh WILLIAMS, Kendall SNELL, Tony THOMAS, Cleveland FENTON, Jamal BANYARD, Nick WALKER, Demetrius BAIRSTOW, Cameron Team Totals % 1st Half: 13-32 40.6% % 1st Half: 3-11 27.3% % 1st Half: 5-7 71.4%	f g g g g 2nd 2nd 2nd 2nd k.C	3-6 7-13 1-5 3-9 4-10 0-0 1-2 0-0 0-3 3-9 22-57 half: 9- half: 3 half: 10 . Ely ico-KIRK,	0-2 2-4 0-2 2-5 0-0 0-1 0-0 0-0 0-0 6-19 25 36.0 -8 37.5 -22 45.5 Alex.	0-2 7-10 1-3 3-6 3-4 0-0 1-2 0-0 0-0 0-0 0-2 15-29 % Gan	4 1 1 1 0 0 0 2 1 11 ne: 2 ne: 0	6 8 4 3 1 0 1 2 0 4 1 30 22-57 6-19	10 9 5 4 2 0 1 2 0 6 2 41 7 38 31	2 2 1 3 1 0 0 0 1 1 1 1 1 1 .6%	6 23 3 11 13 0 3 0 0 0 6	0 1 3 0 1 0 0 3	2 2 0 3 3 0 0 1 1 0	0 1 0 0 0 0 0 1 0	1 1 3 1 0 2 0 0 0 0 9	20 31 28 35 37 3 12 4 6 24 200 Deadball ebounds

Score by periods 1st 2nd Total

UNLV	30	30	60
New Mexico	34	31	65

Last FG - LV 2nd-00:28, NM 2nd-02:15. Largest lead - LV by 7 1st-09:50, NM by 7 1st-01:09.

In Off 2nd Fast Points Paint T/O Chance Break Bench LV 20 14 5 6 13 NM 26 21 11 2 9 Score tied - 6 times. Lead changed - 8 times.

GAME#18: (19/21) NEW MEXICO 79, (RV/RV) BOISE STATE 74 (01) WED., JAN. 16, 2013 \* BOISE, IDAHO \* 10,420 ÖISE

# New Mexico 79 • 16-2, 3-0

			Total	3-Ptr		Reb	our	ids .							
##	Player		FG-FGA	FG-FGA	FT-FTA	Off	Def	Tot	PF	TP	Α	то	Blk	Stl	Min
04	ADAMS, Chad	f	0-6	0-1	0-0	0	1	1	3		1	1	0	2	34
53	KIRK, Alex	с	1-4	0-1	8-8	1	6	7	5	10	0	3	1	0	32
03	GREENWOOD, Hugh	g	6-12	3-6	0-0	2	5	7	0	15	1	1	0	2	30
10	WILLIAMS, Kendall	g	3-7	0-2	5-8	0	3	3	1	11	6	1	0	0	35
21	SNELL, Tony	g	7-12	3-5	5-7	0	3	3	3		2	3	1	1	38
01	THOMAS, Cleveland		1-2	0-1	0-0	0	0	0	4	2	0	1	0	0	6
13	FENTON, Jamal		3-4	3-4	0-2	0	2	2	1	9	1	1	0	2	15
23	BANYARD, Nick		0-0	0-0	0-0	1	0	1	0	0	0	0	1	0	5
40	WALKER, Demetrius		0-2	0-1	2-2	0	0	0	2	2	0	2	1	0	11
41	BAIRSTOW, Cameron		2-8	0-0	4-4	2	2	4	2	8	0	1	0	2	19
	Team					0	5	5							
	Totals		23-57	9-21	24-31	6	27	33	21	79	11	14	4	9	225
3FC	5 % 1st Half: 11-26 42.3% 5 % 1st Half: 5-11 45.5%	2nd	half: 3	-26 34.6 -9 33.3	3% OT:	3-5 1-1		0.0%	5	Game: Game:	9-2	21 4	40.4% 42.9%	6 F	Deadball ebounds
FT	Γ % 1st Half: 10-15 66.7%	2nd	I half: 5	-6 83.3	3% OT:	9-10	) 9	0.0%	ò '	Game:	24-	31 3	77.49	6	5,2

### Boise State 74 • 13-3, 1-1

			Total	3-Ptr		Rel	ooun	ds							
##	Player		FG-FGA	FG-FGA	FT-FTA	Off	Def	Tot	PF	TP	Α	то	Blk	Stl	Min
00	WATKINS, Ryan	f	6-8	0-0	0-2	4	6	10	5	12	2	1	0	1	32
02	MARKS, Derrick	g	10-20	2-2	5-8	2	4	6	2	27	2	6	1	1	43
03	DRMIC, Anthony	g	3-10	2-5	2-3	0	6	6	3	10	2	3	0	1	45
11	ELORRIAGA, Jeff	g	3-7	3-7	2-2	0	3	3	4	11	0	2	0	1	37
12	HADZIOMEROVIC, Igor	g	0-2	0-2	0-0	1	4	5	3	0	4	3	0	2	19
01	THOMPSON, Mikey		3-9	2-3	4-4	0	3	3	0	12	2	1	0	0	34
15	BROPLEH, Thomas		0-1	0-1	0-0	0	1	1	1	0	0	0	0	0	5
24	HAMILTON, Darrious		0-0	0-0	0-0	0	1	1	3	0	0	0	0	0	3
34	NESS, Jake		0-1	0-0	2-2	1	0	1	1	2	0	0	0	0	7
	Team					0	2	2							
	Totals		25-58	9-20	15-21	8	30	38	22	74	12	16	1	6	225

 FG %
 1st Half:
 13-30
 43.3%
 2nd half:
 10-21
 47.6%
 OT:
 2-7
 28.6%
 Game:
 25-58
 43.1%
 Deadball

 3FG %
 1st Half:
 4-11
 36.4%
 2nd half:
 3-6
 50.0%
 OT:
 2-3
 66.7%
 Game:
 25-58
 43.1%
 Deadball

 3FG %
 1st Half:
 4-11
 36.4%
 2nd half:
 3-6
 50.0%
 OT:
 2-3
 66.7%
 Game:
 25-58
 43.1%
 Deadball

 3FG %
 1st Half:
 3-7
 42.9%
 OT:
 5-6
 83.3%
 Game:
 15-21
 71.4%
 2

Officials: Larry Spaulding, Winston Stith, Doran Gotschall Technical fouls: New Mexico-None. Boise State-None.

Attendance: 10420				
Score by periods	1st	2nd	OT	Total
New Mexico	37	26	16	79
Boise State	37	26	11	74

Points NM BS	In Paint 18 24	Off T/O 12 15	2nd Chance 7 16	Fast Break 2 2	Bench 21 14
			- 13 time ged - 13 f		

Last FG - NM OT-00:35, BS OT-00:04. Largest lead - NM by 6 OT-00:09, BS by 9 1st-04:15.

2012-13 Lobo men's Basketball game notes 39

Bench 7 13

## GAME,#19: (15/17 NEW MEXICO 66, (RV/RV) COLORADO STATE(61 WED., JAN. 23, 2013 \* ALBUQUERQUE, N.M. \* 15,411

### Colorado State 61 • 15-4, 2-2 MW

			Total	3-Ptr		Rel	bour	ds							
##	Player		FG-FGA	FG-FGA	FT-FTA	Off	Def	Tot	PF	TP	Α	то	Blk	Stl	Min
04	HORNUNG, Pierce	f	1-1	0-0	0-2	2	5	7	4	2	1	0	0	0	32
44	SMITH, Greg	f	3-6	0-2	1-2	2	4	6	5	7	1	2	0	0	18
45	IVERSON, Colton	С	4-10	0-0	7-11	6	8	14	4	15	2	4	2	0	37
10	EIKMEIER, Wes	g	8-16	4-6	0-0	1	0	1	3	20	2	3	0	2	39
22	GREEN, Dorian	g	4-14	2-8	4-6	0	2	2	4	14	3	2	0	0	29
02	BEJARANO, Daniel		1-6	0-4	0-0	2	5	7	0	2	1	2	1	0	21
05	OCTEUS, Jon		0-3	0-1	0-0	0	2	2	2	0	0	1	0	0	14
12	DE CIMAN, Joe		0-1	0-0	0-0	0	0	0	2	0	0	2	0	0	7
15	SANTO, Gerson		0-0	0-0	1-2	1	1	2	0	1	0	0	0	0	3
	Team					1	0	1	1						
	Totals		21-57	6-21	13-23	15	27	42	25	61	10	16	3	2	200
3FG	i % 1st Half: 10-31 32.3% i % 1st Half: 1-6 16.7% i % 1st Half: 4-10 40.0%	2nc		-26 42.3 -15 33.3 -13 69.2	3% Gan	ne: 2 ne: 1 ne: 1	6-21	28	.8% .6% .5%						eadball ebounds 7,1
Ne	w Mexico 66 • 17-2, 4	-0	мw												
			Total	3-Ptr		Rel	bour	ds							

##	Player		FG-FGA	FG-FGA	FT-FTA	Off	Def	Tot	PF	TP	Α	то	Blk	Stl	Min
04	ADAMS, Chad	f	3-5	1-1	6-6	2	4	6	2	13	3	2	0	1	31
53	KIRK, Alex	с	1-5	0-1	1-2	1	2	3	3	3	0	1	0	0	21
03	GREENWOOD, Hugh	g	2-7	1-2	0-0	1	3	4	5	5	2	1	0	0	23
10	WILLIAMS, Kendall	g	2-7	1-4	4-6	0	4	4	2	9	4	0	0	0	36
21	SNELL, Tony	g	8-19	3-5	4-4	0	3	3	0	23	1	2	0	0	31
01	THOMAS, Cleveland		0-1	0-0	0-0	0	0	0	1	0	1	0	0	0	4
13	FENTON, Jamal		1-3	1-3	6-6	0	1	1	1	9	0	0	0	3	17
23	BANYARD, Nick		0-1	0-0	0-0	0	0	0	1	0	0	1	0	0	5
40	WALKER, Demetrius		0-2	0-0	0-0	0	0	0	1	0	1	0	0	0	9
41	BAIRSTOW, Cameron		2-2	0-0	0-2	1	1	2	4	4	1	3	3	3	23
	Team					2	3	5							
	Totals		19-52	7-16	21-26	7	21	28	20	66	13	10	3	7	200
3FC F	6 % 1st Half: 4-7 57.1%	2nd 2nd	l half: 3 l half: 10	-27 33.3 -9 33.3 -14 71.4	% Gan	ne:	19-52 7-16 21-26	43	.5% .8% .8%						eadball ebounds 3,3

Officials: Tom O'Neill, Mike Reed, Rick Randall Technical fouls: Colorado State-TEAM. New Mexico-None. Attendance: 15411

by periods	1st	2nd	Total		In	Off	2nd	Fast	
ado State	25	36	61	Points	Paint	T/O	Chance		В
v Mexico	35	31	66	CS NM	22 16	10 22	13	9	

## GAME #21: (20/22) NEW MEXICO 63, WYOMING 59 WED., JAN. 30, 2013 \* LARAMIE, WYO. \* 5,376

Ne	w Mexico 63 • 18-3, 5	-1	Total	3-Ptr		Pol	ooun	de							
##	Plaver				FT-FTA			Tot	PF	ТР	А	то	Blk	Stl	Min
41	BAIRSTOW, Cameron	f	5-8	0-0	7-10	1	1	2	3	17	0	1	0	0	32
53	KIRK, Alex	f	5-10	0-1	0-0	2	4	6	2	10	2	2	0	1	33
03	GREENWOOD, Hugh	g	5-6	1-1	2-2	2	8	10	1	13	4	0	1	2	35
10	WILLIAMS, Kendall	g	5-10	0-1	2-2	0	6	6	2	12	4	2	0	0	37
21	SNELL, Tony	g	3-10	0-3	0-0	0	0	0	0	6	1	2	0	2	29
01	THOMAS, Cleveland		0-1	0-1	0-0	0	1	1	0	0	0	1	0	0	4
04	ADAMS, Chad		1-5	0-2	0-0	0	0	0	2	2	1	0	0	0	11
13	FENTON, Jamal		1-2	1-1	0-0	2	2	4	2	3	0	2	0	0	15
23	BANYARD, Nick		0-0	0-0	0-0	0	1	1	0	0	0	0	0	0	4
	Team					2	3	5							
	Totals		25-52	2-10	11-14	9	26	35	12	63	12	10	1	5	200
3FG	Totals         25-52         2-10         11-14         9         26         35         12         63         12         10         1         5         200           FG % 1st Half:         11-26         42.3%         2nd half:         14-26         53.8%         Game:         25-52         48.1%         Deadball           FG % 1st Half:         11-4         25.0%         2nd half:         1-6         7.6%         Game:         2-10         20.0%         Rebounds         Rebounds         2           FT % 1st Half:         1-4         25.1%         And half:         7-7         100.0         Game:         1-14         7.8%         2														

Wyoming 59 • 15-5, 2-5

,	······································														
			Total	3-Ptr		Reb	oun	ds							
##	Player		FG-FGA	FG-FGA	FT-FTA	Off I	Def	Tot	PF	TP	А	то	Blk	Stl	Min
00	WASHINGTON, Leonard	f	4-10	1-3	2-2	0	6	6	2	11	1	3	2	0	28
22	NANCE JR, Larry	f	3-11	1-3	2-2	3	5	8	3	9	3	2	0	3	35
01	GILMORE, Derrious	g	5-10	5-7	0-0	0	1	1	0	15	1	3	0	1	37
02	GRABAU, Riley	g	4-7	3-5	0-0	0	1	1	4	11	3	2	0	1	37
14	ADAMS, Josh	g	3-8	2-3	0-0	1	2	3	1	8	2	0	1	0	32
11	COOKE JR, Derek		1-2	0-0	0-0	0	3	3	1	2	3	0	1	1	16
20	SOBEY, Nathan		0-1	0-1	1-4	0	0	0	0	1	0	0	0	0	10
21	HALDORSON, Austin		0-0	0-0	0-0	0	0	0	2	0	1	0	0	0	1
23	McMANAMEN, Jason		0-0	0-0	2-2	0	0	0	0	2	0	0	0	0	4
	Team					0	1	1				1			
	Totals		20-49	12-22	7-10	4	19	23	13	59	14	11	4	6	200
3FG	6 % 1st Half: 7-10 70.0%	2nc		-27 40.7 -12 41.7 -6 66.7	% Gan	ne: 2 ne: 1 ne: 7	2-22	54	.8% .5% .0%						Deadball ebounds 2
Offic	ials: Randy McCall, Larry Spau	ldir	ng and Da	rron Geor	ae										

### Utticials: Randy McCall, Larry Spaulding and Darron George Technical fouls: New Mexico-None. Wyoming-None.

e by periods	1st	2nd	Total		In	Off	2nd	Fast	
w Mexico	27	36	63	Points	Paint	T/O	Chance	Break	E
oming	28	31	59	NM WY	28 12	12 16	8	2	

## GAME;#20: (RV/25) SAN DIEGO STATE 55, (15/17) NEW MEKICO 34 **5AT., JAN. 26, 2013 \* SAN DIEGO, CALIF. \* 12,414**

### New Mexico 34 • 17-3 (4-1 MW)

			Total	3-Ptr		Reb	oun	ds							
##	Player		FG-FGA	FG-FGA	FT-FTA	Off	Def	Tot	PF	TP	А	то	Blk	Stl	Min
04	ADAMS, Chad	f	1-2	0-0	0-0	0	0	0	2	2	0	0	0	2	23
53		c	1-8	0-2	0-1	1	5	6	1	2	0	2	3	0	30
03		g	1-5	1-4	2-2	3	3	6	1	5	0	1	1	1	29
10		g	5-9	1-2	3-4	0	4	4	1	14	3	5	0	1	35
21		a	2-7	1-2	2-2	1	1	2	2	7	1	6	0	2	29
01	THOMAS, Cleveland	1	1-3	0-0	0-0	0	0	0	1	2	1	0	0	0	7
13	FENTON, Jamal	П	0-4	0-4	2-2	0	1	1	0	2	0	1	0	0	16
23	BANYARD, Nick		0-0	0-0	0-0	0	1	1	1	0	0	0	0	0	4
24	ALFORD, Kory	П	0-1	0-0	0-0	0	0	0	0	0	0	0	0	0	2
10	WALKER, Demetrius		0-1	0-1	0-0	0	0	0	1	0	1	0	0	0	1
11	BAIRSTOW, Cameron	П	0-4	0-0	0-0	0	3	3	0	0	2	2	1	1	24
	Team					1	2	3							
	Totals		11-44	3-15	9-11	6	20	26	10	34	8	17	5	7	200
FT	% 1st Half: 3-4 75.0% 2	nd	half: 6	-7 85.7	% Gan	ne: 9	9-11	81	.8%						1,1
	n Diego State 55 • 16-4	• (•				Dak									
Sa	-		Total	3-Ptr	<b>FT FTA</b>	Reb			DE	тр	•	то	DII.	cul	M:-
Sa ##	Player		Total FG-FGA	3-Ptr FG-FGA		Off	Def	Tot		TP			Blk		Min
5a ## 20	Player O'BRIEN, JJ	f	Total FG-FGA 6-10	3-Ptr FG-FGA 0-0	0-0	Off 7	Def 3	Tot 10	2	12	2	1	2	1	31
5a ## 20 23	Player O'BRIEN, JJ STEPHENS, DeShawn	f f	Total FG-FGA 6-10 2-4	3-Ptr FG-FGA 0-0 0-0	0-0 1-4	Off 7 3	Def 3 3	Tot 10 6	2 1	12 5	2 0	1 1	2 1	1 1	31 20
5a) ## 20 23	Player O'BRIEN, JJ STEPHENS, DeShawn RAHON, James	f f g	Total FG-FGA 6-10 2-4 3-8	3-Ptr FG-FGA 0-0 0-0 0-3	0-0 1-4 0-0	Off 7 3 0	Def 3 3 4	Tot 10 6 4	2 1 3	12 5 6	2 0 0	1 1 0	2 1 0	1 1 0	31 20 32
<b>5a</b> # # 20 23 11 21	Player O'BRIEN, JJ STEPHENS, DeShawn RAHON, James FRANKLIN, Jamaal	f f g g	Total FG-FGA 6-10 2-4 3-8 4-16	3-Ptr FG-FGA 0-0 0-0 0-3 2-4	0-0 1-4 0-0 0-0	Off 7 3 0 1	Def 3 3 4 6	Tot 10 6 4 7	2 1 3 4	12 5 6 10	2 0 0 3	1 1 0 5	2 1 0	1 1 0 2	31 20 32 38
<b>Sa</b> ## 20 23 11 21 22	Player O'BRIEN, JJ STEPHENS, DeShawn RAHON, James FRANKLIN, Jamaal TAPLEY, Chase	f f g	Total FG-FGA 6-10 2-4 3-8 4-16 4-7	3-Ptr FG-FGA 0-0 0-0 0-3 2-4 0-3	0-0 1-4 0-0 0-0 0-0	Off 7 3 0 1	Def 3 3 4 6 2	Tot 10 6 4 7 2	2 1 3 4 3	12 5 6 10 8	2 0 0 3 2	1 1 0 5 2	2 1 0 0	1 1 0 2 2	31 20 32 38 20
<b>Sa</b> 20 23 11 21 22 00	Player O'BRIEN, JJ STEPHENS, DeShawn RAHON, James FRANKLIN, Jameal TAPLEY, Chase SPENCER, Skylar	f f g g	Total FG-FGA 6-10 2-4 3-8 4-16 4-7 2-2	3-Ptr FG-FGA 0-0 0-0 0-3 2-4 0-3 0-0	0-0 1-4 0-0 0-0 0-0 0-0	Off 7 3 0 1 0 1	Def 3 3 4 6 2 2	Tot 10 6 4 7 2 3	2 1 3 4 3 1	12 5 6 10 8 4	2 0 3 2 0	1 1 0 5 2 1	2 1 0 0 0 2	1 1 0 2 2 3	31 20 32 38 20 20
<b>Sa</b> ## 20 23 11 21 22 00 02	Player O'BRIEN, JJ STEPHENS, DeShawn RAHON, James FRANKLIN, Jamaal TAPLEY, Chase SPENCER, Skylar THAMES, Xavier	f f g g	Total FG-FGA 6-10 2-4 3-8 4-16 4-7 2-2 1-7	3-Ptr FG-FGA 0-0 0-0 0-3 2-4 0-3 0-0 1-4	0-0 1-4 0-0 0-0 0-0 0-0 2-2	Off 7 3 0 1 0 1 0	Def 3 3 4 6 2 2 2	Tot 10 6 4 7 2 3 2	2 1 3 4 3 1 0	12 5 6 10 8 4 5	2 0 3 2 0 1	1 0 5 2 1 0	2 1 0 0 2 0	1 1 2 2 3 1	31 20 32 38 20 20 23
<b>Sa</b> ## 20 23 11 21 22 20 00 02 05	Player O'BRIEN, JJ STEPHENS, DeShawn RAHON, James FRANKLIN, Jamaal TAPLEY, Chase SPENCER, Skylar THAMES, Xavier POLEE II, Dwayne	f f g g	Total FG-FGA 6-10 2-4 3-8 4-16 4-7 2-2 1-7 0-0	3-Ptr FG-FGA 0-0 0-0 0-3 2-4 0-3 0-0 1-4 0-0	0-0 1-4 0-0 0-0 0-0 0-0 2-2 0-0	Off 7 3 0 1 0 1 0 0 0	Def 3 3 4 6 2 2 2 2 0	Tot 10 6 4 7 2 3 2 0	2 1 3 4 3 1 0 0	12 5 6 10 8 4 5 0	2 0 3 2 0 1	1 0 5 2 1 0 0	2 1 0 0 2 0 0	1 1 2 2 3 1 0	31 20 32 38 20 20 20 23 3
<b>Sa</b> ## 20 23 11 21 22 20 23 11 22 20 25 12	Player O'BRIEN, JJ STEPHENS, DeShawn RAHON, James FRANKLIN, Jamaal TAPLEY, Chase SPENCER, Skylar THAMES, Xavier POLEE II, Dwayne JOHNSON, James	f f g g	Total FG-FGA 6-10 2-4 3-8 4-16 4-7 2-2 1-7 0-0 0-1	3-Ptr FG-FGA 0-0 0-3 2-4 0-3 0-0 1-4 0-0 0-0	0-0 1-4 0-0 0-0 0-0 0-0 2-2 0-0 0-0	Off 7 3 0 1 0 1 0 0 0 0 0	Def 3 3 4 6 2 2 2 0 0	Tot 10 6 4 7 2 3 2 0 0 0	2 1 3 4 3 1 0 0 0	12 5 6 10 8 4 5 0 0	2 0 3 2 0 1 0 0	1 0 5 2 1 0 0 0	2 1 0 0 2 0 0 0 0	1 0 2 2 3 1 0 0	31 20 32 38 20 20 20 23 3 1
<b>Sa</b> ## 20 23 11 21 22 20 23 11 22 20 25 12	Player O'BRIEN, JJ STEPHENS, DeShawn RAHON, James FRANKLIN, Jamaal TAPLEY, Chase SPENCER, Skylar THAMES, Xavier POLEE II, Dwayne JOHNSON, James SHEPARD, Winston	f f g g	Total FG-FGA 6-10 2-4 3-8 4-16 4-7 2-2 1-7 0-0	3-Ptr FG-FGA 0-0 0-0 0-3 2-4 0-3 0-0 1-4 0-0	0-0 1-4 0-0 0-0 0-0 0-0 2-2 0-0	Off 7 3 0 1 0 1 0 0 0 0 0 0	Def 3 3 4 6 2 2 2 0 0 3	Tot 10 6 4 7 2 3 2 0 0 0 3	2 1 3 4 3 1 0 0	12 5 6 10 8 4 5 0	2 0 3 2 0 1	1 0 5 2 1 0 0 0 1	2 1 0 0 2 0 0	1 1 2 2 3 1 0	31 20 32 38 20 20 20 23 3
	Player O'BRIEN, JJ STEPHENS, DeShawn RAHON, James FRANKLIN, Jamaal TAPLEY, Chase SPENCER, Skylar THAMES, Xavier POLEE II, Dwayne JOHNSON, James	f f g g	Total FG-FGA 6-10 2-4 3-8 4-16 4-7 2-2 1-7 0-0 0-1	3-Ptr FG-FGA 0-0 0-3 2-4 0-3 0-0 1-4 0-0 0-0	0-0 1-4 0-0 0-0 0-0 0-0 2-2 0-0 0-0	Off 7 3 0 1 0 1 0 0 0 0 0 0 1	Def 3 3 4 6 2 2 2 0 0	Tot 10 6 4 7 2 3 2 0 0 0	2 1 3 4 3 1 0 0 0	12 5 6 10 8 4 5 0 0	2 0 3 2 0 1 0 0	1 0 5 2 1 0 0 0	2 1 0 0 2 0 0 0 0	1 0 2 3 1 0 0 0	31 20 32 38 20 20 20 23 3 1

 
 1st
 2nd
 Total

 19
 15
 34

 33
 22
 55
 Score by periods New Mexico San Diego State

Last FG - NM 2nd-06:36, SD 2nd-02:09. Largest lead - NM None, SD by 21 2nd-02:09.

In Off 2nd Fast Points Paint T/O Chance Break Bench M 8 13 2 9 4 SD 32 15 11 13 14 Score tied - 0 times. Lead changed - 0 times.



### Nevada 62 • 11-10, 2-5 MW

			Total	3-Ptr		Ret	ooun	ds							
##	Player		FG-FGA	FG-FGA	FT-FTA	Off	Def	Tot	PF	TP	Α	то	Blk	Stl	Min
33	PANZER, Kevin	f	2-4	2-2	0-0	0	4	4	2	6	2	0	0	0	20
02	EVANS, Jerry, Jr.	g	3-7	1-4	0-0	3	6	9	4	7	0	2	0	0	32
20	BURRIS, Jordan	g	4-8	2-4	0-0	1	5	6	2	10	5	1	0	1	32
24	BURTON, Deonte	g	4-13	2-6	3-4	1	1	2	2	13	7	1	1	0	38
34	STORY, Malik	g	8-17	3-8	1-2	0	4	4	3	20	3	3	0	1	39
00	COLEMAN, Marqueze		0-1	0-1	0-0	0	0	0	1	0	0	1	0	0	7
04	ELLIOTT, Devonte		3-8	0-1	0-0	2	1	3	1	6	0	2	0	1	25
13	HUFF, Cole		0-1	0-0	0-0	2	2	4	2	0	0	1	0	0	7
	Team					1	0	1							
	Totals		24-59	10-26	4-6	10	23	33	17	62	17	11	1	3	200
3FC	6 % 1st Half:         13-27         48.1%           6 % 1st Half:         5-12         41.7%           7 % 1st Half:         1-2         50.0%	2nd		-32 34.4 -14 35.7 -4 75.0	% Gan	ne: 2 ne: 1 ne:		38	.7% .5% .7%						Deadball ebounds 0

### New Mexico 75 • 19-3, 6-1 MW

			Total	3-Ptr		Reb	ooun	ds							
##	Player		FG-FGA	FG-FGA	FT-FTA	Off	Def	Tot	PF	TP	Α	то	Blk	Stl	Min
41	BAIRSTOW, Cameron	f	3-5	0-0	1-4	1	4	5	2	7	1	1	0	1	24
53	KIRK, Alex	С	3-6	0-1	0-0	0	4	4	0	6	1	2	5	0	29
03	GREENWOOD, Hugh	g	5-7	4-5	1-2	0	7	7	1	15	6	1	0	1	29
10	WILLIAMS, Kendall	g	3-9	1-5	2-2	0	2	2	0	9	5	1	0	0	28
21	SNELL, Tony	g	2-3	2-2	0-0	0	3	3	1	6	5	2	1	0	21
01	THOMAS, Cleveland		1-3	0-0	0-0	1	0	1	0	2	0	0	0	0	6
04	ADAMS, Chad		4-5	2-2	0-0	0	4	4	3	10	2	0	0	1	21
13	FENTON, Jamal		2-4	0-2	0-0	0	1	1	3	4	2	0	0	1	17
23	BANYARD, Nick		2-2	0-0	0-2	0	1	1	1	4	0	0	1	0	7
40	WALKER, Demetrius		3-6	2-4	4-4	0	1	1	0	12	0	0	0	2	18
	Team					0	0	0							
	Totals		28-50	11-21	8-14	2	27	29	11	75	22	7	7	6	200
3FC FT	6 % 1st Half: 14-27 51.9% 6 % 1st Half: 5-11 45.5% 7 % 1st Half: 1-4 25.0%	2nc 2nc	half: 7	10 60.0 10 70.0	% Gan	ne: 2 ne: 1 ne: 1		52	.0% .4% .1%						Deadball ebounds 3
Offic	cials: Chris Rastatter, Rick Bat	sell,	Michael I	rving											

Technical fouls: Nevada-None. New Mexico-None. Attendance: 15346

Score by periods	1st	2nd	Total
Nevada	32	30	62
New Mexico	34	41	75

Last FG - NV 2nd-03:39, NM 2nd-01:04. Largest lead - NV by 2 2nd-17:00, NM by 13 2nd-00:38.

Points NV NM	In Paint 14 24	Off T/O 11 8	2nd Chance 3 3	Fast Break 9 7	Bench 6 32
			- 4 times ged - 8 tii		



### Air Force 58 • 14-7, 5-3 MW

			Total	3-Ptr		Rel	ooun	ds							
##	Player		FG-FGA	FG-FGA	FT-FTA	Off	Def	Tot	PF	TP	Α	то	Blk	Stl	Min
05	FITZGERALD, Mike	f	4-10	2-5	6-7	0	3	3	3	16	1	1	0	1	33
21	EARLS, DeLovell	f	2-3	1-2	0-0	0	3	3	2	5	1	1	1	0	14
34	BROEKHUIS, Taylor	С	2-5	1-2	0-0	1	3	4	2	5	2	0	1	0	20
10	FLETCHER, Todd	g	2-9	1-6	1-2	1	1	2	5	6	6	1	0	3	29
14	LYONS, Michael	g	8-17	0-4	0-0	1	3	4	2	16	1	4	0	0	33
00	OLESINSKI, Marek		1-2	1-2	0-0	0	0	0	1	3	2	3	0	1	20
01	COGGINS, Tre'		0-0	0-0	2-2	0	3	3	3	2	0	1	0	0	14
03	HAMMONDS, Justin		0-0	0-0	2-4	0	3	3	1	2	0	0	0	1	11
04	WILLIAMS, Kamryn		0-0	0-0	0-0	0	0	0	0	0	0	2	0	0	5
15	MICHAEL, Cameron		0-0	0-0	0-0	0	0	0	1	0	0	0	0	0	2
22	YON, Max		0-0	0-0	0-0	0	0	0	0	0	0	0	0	0	5
25	GREEN, Kyle		1-4	1-3	0-0	0	1	1	1	3	0	1	0	1	14
	Team					1	0	1				1			
	Totals		20-50	7-24	11-15	4	20	24	21	58	13	15	2	7	200
3FG	6 % 1st Half: 11-27 40.7% 6 % 1st Half: 5-15 33.3% 7 % 1st Half: 2-4 50.0%	2nc	half: 2	-23 39.1 -9 22.2 -11 81.8	% Gan		0-50 7-24 1-15	29	.0% .2% .3%						Deadball ebounds 3,2

### New Mexico 81 • 20-3, 7-1 MW

	· · · · · · · · · · · · · · · · · · ·		Total	3-Ptr		Rot	ooun	de							
##	Player				FT-FTA				PF	TP	۸	то	Blk	C+1	Min
41	BAIRSTOW, Cameron	f	4-10	0-0	6-8	4	5	9	3	14	3	0	1	1	30
53	KIRK, Alex	c	6-8	1-1	1-5	3	5	8	4	14	0	3	1	0	24
03	GREENWOOD, Hugh	g	4-7	3-5	2-2	3	2	5	1	13	0	2	0	2	28
10	WILLIAMS, Kendall	g	3-7	2-5	3-4	0	6	6	2	11	7	3		4	33
21	SNELL, Tony	a	5-9	3-7	1-2	Ő	1	1	0	14	2	0	Ő	0	26
01	THOMAS, Cleveland	9	0-1	0-0	4-4	0	0	0	0	4	0	0	0	0	1
04	ADAMS, Chad		1-2	0-0	1-2	0	3	3	1	3	Ō	1	0	1	19
13	FENTON, Jamal		2-4	0-1	1-2	0	2	2	1	5	6	1	0	0	17
23	BANYARD, Nick		0-2	0-0	0-0	2	0	2	1	0	0	1	0	0	8
24	ALFORD, Kory		0-0	0-0	0-0	0	0	0	0	0	0	0	0	0	2
40	WALKER, Demetrius		1-4	0-1	1-2	0	1	1	2	3	3	0	0	0	12
	Team					1	1	2							
	Totals		26-54	9-20	20-31	13	26	39	15	81	21	11	2	8	200
3FC FT Offic Tech FEN	% 1st Half:         15-28         53.6%           % 1st Half:         6-11         54.5%           % 1st Half:         6-11         54.5%           ials:         Shawn Lehigh, Hal Lusk,           nical fouls:         Air Force-GREEN,           rON, Jamal.         ndance:         15373	2nd 2nd Bra	l half: 14 d Gaston	-9 33.3 -20 70.0	% Gan 1% Gan	ne: 2 ne: 9 ne: 2 endall;	9-20 0-31	45	.1% .0% .5%						Deadball tebounds 4,1

## WED., FEB. 13, 2013 \* FRESNO, CALIF. \* 8,241

### New Mexico 54 • 21-4 (8-2 MW)

			Total	3-Ptr		Reb	oun	ds .							
##	Player		FG-FGA	FG-FGA	FT-FTA	Off	Def	Tot	PF	TP	Α	то	Blk	Stl	Min
41	BAIRSTOW, Cameron	f	3-7	0-0	0-0	3	7	10	3	6	2	1	0	0	31
53	KIRK, Alex	с	4-13	0-0	2-5	5	4	9	1	10	0	1	6	0	32
03	GREENWOOD, Hugh	g	3-8	0-5	1-2	1	4	5	2	7	3	1	0	3	31
10	WILLIAMS, Kendall	g	4-12	1-6	4-4	0	3	3	1	13	5	1	0	1	35
21	SNELL, Tony	g	4-8	2-4	0-0	1	1	2	0	10	3	3	1	1	29
01	THOMAS, Cleveland		0-0	0-0	0-0	0	0	0	0	0	0	0	0	0	1
04	ADAMS, Chad		1-4	1-1	0-0	0	1	1	1	3	0	0	0	0	17
13	FENTON, Jamal		0-2	0-2	0-0	0	2	2	2	0	0	0	0	1	16
23	BANYARD, Nick		0-0	0-0	0-0	0	0	0	0	0	0	0	0	0	1
40	WALKER, Demetrius		2-2	1-1	0-0	0	0	0	1	5	0	0	0	0	7
	Team					4	3	7	1						
	Totals		21-56	5-19	7-11	14	25	39	12	54	13	7	7	6	200
3FC	FG % 1st Half:         7-27         25.9%         2nd half:         14-29         48.3%         Game:         21-56         37.5%         Deadbail           3FG % 1st Half:         2-8         25.0%         2nd half:         3-11         27.3%         Game:         5-19         26.3%         Rebounds           FT % 1st Half:         4-6         66.7%         2nd half:         3-5         60.0%         Game:         7-11         63.6%         1														

### Fresno State 48 • 8-15 (2-8 MW)

			Total 3-Ptr Rebounds												
##	Player		FG-FGA	FG-FGA	FT-FTA	Off	Def	Tot	PF	TP	Α	то	Blk	Stl	Min
00	BROWN, Jerry	f	0-2	0-0	0-0	1	2	3	2	0	0	1	0	0	18
02	ANDERSON, Braeden	f	1-8	0-0	0-0	1	1	2	0	2	0	0	0	0	16
01	JOHNSON, Tyler	g	2-8	1-4	1-2	0	7	7	2	6	5	2	0	0	31
03	OLEKAIBE, Kevin	g	4-10	3-7	0-0	1	1	2	1	11	1	0	0	0	25
11	ANDERSON, Aaron	g	1-2	1-2	0-0	1	0	1	3	3	3	1	0	2	25
05	GIDDINGS, Tanner		1-5	0-0	0-0	1	0	1	1	2	1	1	1	0	22
21	HUDDLESTON, Allen		2-3	1-2	2-2	0	2	2	0	7	1	2	0	0	15
23	HARRIS, Marvelle		3-5	1-2	0-0	1	2	3	0	7	2	2	0	0	24
24	FOSTER, Kevin		4-12	2-7	0-0	2	8	10	4	10	0	1	1	2	24
	Team					4	1	5				1			
	Totals		18-55	9-24	3-4	12	24	36	13	48	13	11	2	4	200
3FC FT	i % 1st Half: 11-29 37.9% i % 1st Half: 6-13 46.2% % 1st Half: 3-4 75.0%	2nd 2nd	I half: 3- I half: 0	26 26.9 11 27.3 -0 0.0	% Gan		.8-55 9-24 3-4	37	.7% .5% .0%						eadball ebounds 1
Tech	cials: Scott Thornley, Mike Ree nnical fouls: New Mexico-TEAM ndance: 8241														

	in Un	In Off 2nd	In Off 2nd Fast
	Points Paint T/O		
22			
	1/0		





### New Mexico 55 • 20-4, 7-2 Total 3-Ptr

New Mexico 55 • 20-4	, 7-2													
		Total	3-Ptr			bour	ids _							
## Player		FG-FGA	FG-FGA	FT-FTA	Off	Def	Tot	PF	TP	Α	то	Blk	Stl	Min
41 BAIRSTOW, Cameror	n f	5-11	0-0	3-6	2	4	6	1	13	2	1	0	2	28
53 KIRK, Alex	С	7-11	0-3	3-6	6	10	16	2	17	0	3	2	1	31
03 GREENWOOD, Hugh	g	3-7	1-5	0-0	0	3	3	3	7	2	1	0	3	27
10 WILLIAMS, Kendall	g	1-9	1-5	2-2	0	2	2	3	5	5	5	0	0	35
21 SNELL, Tony	g	3-10	0-3	0-0	1	5	6	2	6	1	0	0	1	29
04 ADAMS, Chad		0-4	0-1	0-0	0	1	1	4	0	0	2	0	0	11
13 FENTON, Jamal		0-4	0-2	0-0	0	1	1	1	0	2	0	0	0	13
23 BANYARD, Nick		0-2	0-1	1-4	1	3	4	0	1	0	1	0	0	9
40 WALKER, Demetrius		2-4	2-2	0-0	0	2	2	1	6	0	0	0	0	17
Team					1	2	3							
Totals		21-62	4-22	9-18	11	33	44	17	55	12	13	2	7	200
FG % 1st Half: 9-30 30.0	% 2nd	half: 1	2-32 37.5	5% Gar	ne: 2	21-62	> 33	.9%					r	Deadball
3FG % 1st Half: 2-12 16.7% 2nd half: 2-10 20.0% Game: 4-22 18.2% Rebox FT % 1st Half: 3-5 60.0% 2nd half: 6-13 46.2% Game: 9-18 50.0% 4														
FT % 1st Half: 3-5 60.0% 2nd half: 6-13 46.2% Game: 9-18 50.0%														4
UNLV 64 • 18-6, 5-4														
01120 04 0 18-0, 5-4		Total	3-Ptr		D -1	bour								
Diaman				·									-	
## Player			FG-FGA				Tot		TP			Blk		
02 BIRCH, Khem	f	1-6	0-0	0-2	2	3	5	4	2	1	2	2	1	29
15 BENNETT, Anthony	f	8-14	1-3	0-1	3	9	12	4	17	2	2	3	2	31
03 MARSHALL, Anthony	g	2-7	1-4	6-8	0	4	4	2	11	6	2	0	3	35
05 REINHARDT, Katin	g	6-15	4-7	0-0	0	4	4	1	16	3	3	0	0	34
13 DEJEAN-JONES, Bryc	e g	6-13	3-6	1-2	3	6 0	9 0	1	16	2	1	2	0	37
01 THOMAS, Quintrell		0-1	0-0						0					3
10 COOK, Daquan		0-2	0-1	0-0	0	0	0	2	0	0	0		0	8
11 LOPEZ-SOSA, Carlos		0-1	0-0	2-2	0					2		0		15
31 HAWKINS, Justin		0-2	0-1	0-0	0	1	1	0	0	0	0	0	0	6
43 MOSER, Mike		0-1	0-0	0-0		3		1	0	0	-	0	0	2
Team Totals		23-62	9-22	9-15	1	35	4	18	64	16	11	7	8	200
Totals		23-62	9-22	9-15	9	35	44	18	64	10	11	/	8	200
FG % 1st Half: 14-35 40.0			-27 33.3		ne: 2									Deadball
3FG % 1st Half: 7-16 43.8			2-6 33.3		ne:			.9%					R	tebounds 3
FT % 1st Half: 2-3 66.7	% 2nc	i half: 7	-12 58.3	3% Gar	ne:	9-15	60	.0%						2
Officials: Randy McCall, David	Hall, To	m O'Neil												
Technical fouls: New Mexico-N	one. UN	ILV-None												
Attendance: 17738														
Score by periods	1st	2nd T	otal					In	0	ff	2nd	F	ast	
New Mexico	23		55			Poin	ts	Paint	Τ/	ο o	Chanc	e Br	eak	Bench
UNLV	37		64			NM LV		32 24	7		11		7	7
						LV		24	1	2	5	1	. 1	2

Last FG - NM 2nd-00:04, LV 2nd-00:19. Largest lead - NM None, LV by 16 2nd-15:34.

Score tied - 0 times. Lead changed - 0 times.



### New Mexico 79 • 16-2, 3-0

		Total 3-Ptr Rebounds													
##	Player		FG-FGA	FG-FGA	FT-FTA	Off I	Def	Tot	PF	TP	Α	то	Blk	Stl	Min
04	ADAMS, Chad	f	0-6	0-1	0-0	0	1	1	3	0	1	1	0	2	34
53	KIRK, Alex	С	1-4	0-1	8-8	1	6	7	5	10	0	3	1	0	32
03	GREENWOOD, Hugh	g	6-12	3-6	0-0	2	5	7	0	15	1	1	0	2	30
10	WILLIAMS, Kendall	g	3-7	0-2	5-8	0	3	3	1	11	6	1	0	0	35
21	SNELL, Tony	g	7-12	3-5	5-7	0	3	3	3	22	2	3	1	1	38
01	THOMAS, Cleveland		1-2	0-1	0-0	0	0	0	4	2	0	1	0	0	6
13	FENTON, Jamal		3-4	3-4	0-2	0	2	2	1	9	1	1	0	2	15
23	BANYARD, Nick		0-0	0-0	0-0	1	0	1	0	0	0	0	1	0	5
40	WALKER, Demetrius		0-2	0-1	2-2	0	0	0	2	2	0	2	1	0	11
41	BAIRSTOW, Cameron		2-8	0-0	4-4	2	2	4	2	8	0	1	0	2	19
	Team					0	5	5							
	Totals		23-57	9-21	24-31	6	27	33	21	79	11	14	4	9	225
3FG	6 % 1st Half:         11-26         42.3%           6 % 1st Half:         5-11         45.5%           7 % 1st Half:         10-15         66.7%	2nd	half: 3	-26 34.6 -9 33.3 -6 83.3	% OT:	3-5 1-1 9-10		0.0% 100.0 0.0%	ō i	Game: Game: Game:	9-2	21 4	40.4% 42.9% 77.4%	6 R	Deadball ebounds 5,2

### Boise State 74 • 13-3, 1-1

			Total	3-Ptr		Reb	our	ıds							
##	Player		FG-FGA	FG-FGA	FT-FTA	Off I	Def	Tot	PF	TP	Α	то	Blk	Stl	Min
00	WATKINS, Ryan	f	6-8	0-0	0-2	4	6	10	5	12	2	1	0	1	32
02	MARKS, Derrick	g	10-20	2-2	5-8	2	4	6	2	27	2	6	1	1	43
03	DRMIC, Anthony	g	3-10	2-5	2-3	0	6	6	3	10	2	3	0	1	45
11	ELORRIAGA, Jeff	g	3-7	3-7	2-2	0	3	3	4	11	0	2	0	1	37
12	HADZIOMEROVIC, Igor	g	0-2	0-2	0-0	1	4	5	3	0	4	3	0	2	19
01	THOMPSON, Mikey		3-9	2-3	4-4	0	3	3	0	12	2	1	0	0	34
15	BROPLEH, Thomas		0-1	0-1	0-0	0	1	1	1	0	0	0	0	0	5
24	HAMILTON, Darrious		0-0	0-0	0-0	0	1	1	3	0	0	0	0	0	3
34	NESS, Jake		0-1	0-0	2-2	1	0	1	1	2	0	0	0	0	7
	Team					0	2	2							
	Totals		25-58	9-20	15-21	8	30	38	22	74	12	16	1	6	225
3FG	6 % 1st Half: 4-11 36.4%	2nc	half: 3	-21 47.6 -6 50.0 -7 42.9	% OT:	2-7 2-3 5-6	6	8.6% 6.7% 3.3%	6 G	iame: iame: iame:	9-2	20	43.1% 45.0% 71.4%	6 R	Deadball tebounds 2
	cials: Larry Spaulding, Winston nnical fouls: New Mexico-None.														

Technical fouls: New Mexico-None. Boise State-None. Attendance: 10420

by periods	1st	2nd	ОТ	Total		In	Off	2nd	Fast	
v Mexico	37	26	16	79	Points	Paint	T/O	Chance	Break	Be
se State	37	26	11	74	NM BS	18 24	12 15	16	2	-

Last FG - NM OT-00:35, BS OT-00:04. Largest lead - NM by 6 OT-00:09, BS by 9 1st-04:15.

Score tied - 13 times. Lead changed - 13 times.

# GAME(#27: (16/16) NEW MEXICO 91, (22/21) COLORADO STATE/82

### New Mexico 91 • 23-4, 10-2 MW

		Total 3-Ptr Rebounds													
##	Player		FG-FGA	FG-FGA	FT-FTA	Off	Def	Tot	PF	TP	Α	то	Blk	Stl	Min
41	BAIRSTOW, Cameron	f	2-5	0-0	2-2	3	3	6	4	6	2	2	1	0	35
53	KIRK, Alex	С	8-12	0-0	3-3	2	8	10	5	19	0	1	3	2	32
03	GREENWOOD, Hugh	g	2-5	2-5	0-0	0	3	3	2	6	6	0	1	2	35
10	WILLIAMS, Kendall	g	12-16	10-13	12-17	1	4	5	4	46	4	1	0	0	33
21	SNELL, Tony	g	2-9	0-3	6-6	0	4	4	2	10	5	3	0	1	34
01	THOMAS, Cleveland		0-0	0-0	0-0	1	0	1	0	0	0	0	0	0	4
04	ADAMS, Chad		1-1	0-0	2-5	1	2	3	3	4	0	1	0	1	9
13	FENTON, Jamal		0-3	0-2	0-0	0	1	1	1	0	1	1	0	0	14
23	BANYARD, Nick		0-0	0-0	0-0	0	0	0	1	0	0	0	0	0	4
	Team					0	0	0							
	Totals		27-51	12-23	25-33	8	25	33	22	91	18	9	5	6	200
	G % 1st Half: 14-26 53.8%		half: 13			ne: 2									Deadball
	3 % 1st Half: 5-11 45.5%		half: 7-			ne: 1			.2%					R	ebounds
F	FT % 1st Half: 5-9 55.6% 2nd half: 20-24 83.3% Game: 25-33 75.8% 2														
Co	lorado State 82 • 21-6	5, 8	-4 MW												
			Total	3-Ptr			oour								
	Playor		EC ECA	EC ECA	ET ETA	Off	D-4	Tat	DE	TD	^	TO	DIL	C+I	Min

##	Player		FG-FGA	FG-FGA	FT-FTA	Off	Def	Tot	PF	TP	Α	то	Blk	Stl	Min
04	HORNUNG, Pierce	f	1-5	0-2	0-0	7	3	10	5	2	3	1	0	2	24
44	SMITH, Greg	f	1-6	0-2	4-4	0	3	3	1	6	2	2	0	0	24
45	IVERSON, Colton	с	10-18	0-0	6-11	10	5	15	3	26	1	4	1	1	32
10	EIKMEIER, Wes	g	8-17	3-5	3-3	0	1	1	2	22	3	1	0	0	37
22	GREEN, Dorian	g	7-15	4-8	2-3	0	4	4	4	20	5	0	0	0	40-
02	BEJARANO, Daniel		1-6	1-3	0-0	1	3	4	5	3	0	0	0	0	22
05	OCTEUS, Jon		1-3	0-1	1-2	0	3	3	2	3	1	1	0	1	21
15	SANTO, Gerson		0-0	0-0	0-0	0	0	0	0	0	0	0	0	0	0+
	Team					2	0	2							
	Totals		29-70	8-21	16-23	20	22	42	22	82	15	9	1	4	200
3FG	i % 1st Half: 15-29 51.7% i % 1st Half: 4-6 66.7% i % 1st Half: 7-8 87.5%	2nd		-41 34.1 15 26.7 15 60.0	% Gan	ne:	29-70 8-21 16-23	38	.4% .1% .6%						Deadball ebounds 3

Officials: Verne Harris, Tony Padilla, Kipp Kissinger Technical fouls: New Mexico-None. Colorado State-None. Attendance: 8745

Came #29: (14/14) NEW MEXICO 53, WYOMING 42	-
GAME #29: (14/14) NEW MEXICO 53, WYOMING 42 SAT., MARCH 2, 2013 * ALBUQUERQUE, N.M. * 15,411	1

### Wyoming 42 • 18-11, 4-11 MW

Total 3-Ptr Rebounds														
		Total	3-Ptr		Rel	ooun	ds							
# Player		FG-FGA	FG-FGA	FT-FTA	Off	Def	Tot	PF	TP	Α	то	Blk	Stl	Min
WASHINGTON, Leonard	f	0-4	0-2	0-0	0	2	2	1	0	0	1	0	0	10
2 NANCE JR, Larry	f	2-9	0-2	0-0	3	7	10	4	4	2	0	2	1	35
1 GILMORE, Derrious	g	2-13	2-7	0-0	0	1	1	4	6	3	4	0	2	28
2 GRABAU, Riley	g	4-9	4-8	2-2	2	3	5	1	14	1	1	0	0	37
4 ADAMS, Josh	g	3-7	1-3	0-0	0	0	0	5	7	2	0	0	0	29
1 COOKE JR, Derek		4-5	0-0	1-3	4	3	7	3	9	1	0	0	1	23
3 BENTZ, Jack		1-3	0-0	0-2	2	0	2	1	2	0	1	0	1	9
SOBEY, Nathan		0-4	0-2	0-0	0	4	4	2	0	0	0	0	0	17
1 HALDORSON, Austin		0-0	0-0	0-0	0	0	0	0	0	0	0	0	0	3
3 SELLERS, Matt		0-3	0-0	0-0	0	2	2	1	0	0	0	1	0	9
Team					0	1	1							
Totals		16-57	7-24	3-7	11	23	34	22	42	9	7	3	5	200
FG % 1st Half:         7-27         25.9%         2nd half:         9-30         30.0%         Game:         16-57         28.1%         Deadball           3FG % 1st Half:         5-13         38.5%         2nd half:         2-11         18.2%         Game:         7-24         29.2%         Rebounds           FT % 1st Half:         0-0.0%         2nd half:         3-7         42.9%         Game:         7-24.29%         1,1														
	2nc	half: 3												1

New Mexico 53 • 25-4, 12-2 MW

			Total	3-Ptr		Rel	boun	ds							
##	Player		FG-FGA	FG-FGA	FT-FTA	Off	Def	Tot	PF	TP	Α	то	Blk	Stl	Min
41	BAIRSTOW, Cameron	f	3-9	0-0	7-8	4	5	9	1	13	2	0	1	0	33
53	KIRK, Alex	С	6-13	1-3	2-2	0	9	9	0	15	0	0	2	0	36
03	GREENWOOD, Hugh	g	0-2	0-2	1-2	0	5	5	4	1	0	3	0	2	31
10	WILLIAMS, Kendall	g	2-5	0-2	3-6	0	5	5	0	7	6	1	0	2	31
21	SNELL, Tony	g	4-10	1-6	0-0	1	3	4	2	9	2	2	0	1	35
01	THOMAS, Cleveland		0-0	0-0	6-6	0	1	1	2	6	0	0	0	0	10
04	ADAMS, Chad		0-2	0-0	0-1	0	2	2	2	0	0	0	0	0	11
13	FENTON, Jamal		0-1	0-1	2-2	0	2	2	1	2	2	0	0	0	13
	Team					1	0	1							
	Totals		15-42	2-14	21-27	6	32	38	12	53	12	6	3	5	200
3FG	5 % 1st Half: 8-24 33.3% 5 % 1st Half: 1-7 14.3% 7 % 1st Half: 8-10 80.0%	2nc		-18 38.9 -7 14.3 -17 76.5	3% Gan	ne: 1 ne: ne: 2	2-14	14	.7% .3% .8%						Deadball ebounds 3,1

Officials: Kelly Self, Ruben Ramos, Glen Mayberry Technical fouls: Wyoming-None. New Mexico-None. Attendance: 15411

ore by periods	1st	2nd	Total		In	Off	2nd	Fast	
yoming	19	23	42	Points	Paint	T/O	Chance		
New Mexico	25	28	53	WY NM	14 20	12	9	4	

## GAME(#28: (14/14) NEW MEXICO 70, (--/RV) SAN DIEGO STATE 60 WED., FEB. 27, 2013 \* ALBUQUERQUE, N.M. \* 15,411

### San Diego State 60 • 20-8, 8-6 MW

D	2 32 1 23 2 28 1 35 0 30 1 11 0 1 0 22 0 18
0 2 0 1 0 2 0 1 0 0 0 1 0 0 1 0 1 0 1 7	2 32 1 23 2 28 1 35 0 30 1 11 0 22 0 18 7 200 Deadb
0 1 0 2 0 1 0 0 0 1 0 0 0 0 1 0 1 0 1 7	1 22 2 28 1 35 0 30 1 11 0 22 0 18 7 200 Deadb
0 2 0 1 0 0 0 1 0 0 0 0 1 0 1 7	2 28 1 39 0 30 1 11 0 22 0 18 7 200 Deadb Rebour
0 1 0 0 0 1 0 0 0 0 1 0 1 7	1 39 0 30 1 11 0 22 0 18 7 200 Deadb
0 0 0 1 0 0 0 0 1 0 1 7	0 30 1 11 0 22 0 22 0 18 7 200 Deadb Rebour
0 1 0 0 0 0 1 0 1 7	1 11 0 12 0 22 0 18 7 200
0 0 0 0 1 0 1 7	0 22 0 22 0 18 7 200
0 0 1 0 1 7	0 22 0 18 7 200 Deadb
1 0 1 7	0 18 7 200 Deadb Rebour
1 7 D	7 200 Deadb Rebour
D	Deadb Rebour
D	Deadb Rebour
	Rebour
	Rebour
Re	5
3lk Stl	Stl Mir
0 0	0 31
3 0	0 33
0 0	0 30
0 0	0 37
0 0	0 37
0 0	0 3
0 0	0 13
0 1	1 15
0 0	0 1
3 1	1 200
	Deadb Rebour
i ke	4
	at
Fast	

Last FG - SD 2nd-00:38, NM 2nd-01:32. Largest lead - SD by 2 1st-10:47, NM by 15 2nd-12:06.

Fast Break Bench 2 4 4 6

Score tied - 5 times. Lead changed - 6 times.



### New Mexico 75 • 26-4 (13-2 MW)

			Total	3-Ptr		Reb	oun	ds							
##	Player		FG-FGA	FG-FGA	FT-FTA	Off I	Def	Tot	PF	TP	Α	то	Blk	Stl	Min
41	BAIRSTOW, Cameron	f	7-13	0-0	1-2	4	6	10	5	15	1	1	0	0	28
53	KIRK, Alex	с	4-10	0-2	3-4	3	7	10	2	11	1	0	3	0	36
03	GREENWOOD, Hugh	g	1-4	0-2	0-0	1	1	2	0	2	2	1	1	3	28
10	WILLIAMS, Kendall	g	3-6	0-2	4-6	0	1	1	0	10	5	2	0	3	32
21	SNELL, Tony	g	8-11	3-6	6-7	1	3	4	0	25	4	0	0	1	33
01	THOMAS, Cleveland		0-1	0-0	0-0	0	0	0	1	0	1	0	0	1	7
04	ADAMS, Chad		2-4	1-3	0-0	0	0	0	2	5	0	0	0	0	10
13	FENTON, Jamal		2-3	2-2	0-0	0	2	2	2	6	1	2	0	0	15
23	BANYARD, Nick		0-2	0-0	1-2	0	0	0	3	1	0	0	0	0	5
24	ALFORD, Kory		0-0	0-0	0-0	0	0	0	0	0	1	0	0	0	6
_	Team					1	3	4							
	Totals		27-54	6-17	15-21	10	23	33	15	75	16	6	4	8	200
3FG	6 % 1st Half:         13-26         50.0%           6 % 1st Half:         4-11         36.4%           7 % 1st Half:         6-8         75.0%	2nd		-28 50.0 -6 33.3 -13 69.2	% Gan	ne: 2 ne: 6 ne: 1	5-17	35	.0% .3% .4%						eadball ebounds 2,1

.....

## Nevada 62 • 12-17 (3-12 MW)

			Total	3-Ptr		Ret	ooun	ds .							
##	Player		FG-FGA	FG-FGA	FT-FTA	Off	Def	Tot	PF	TP	Α	то	Blk	Stl	Min
33	PANZER, Kevin	f	4-6	1-3	0-0	0	3	3	1	9	1	0	1	1	29
02	EVANS, Jerry, Jr.	g	0-1	0-0	0-0	1	2	3	1	0	2	1	0	0	11
12	FUETSCH, Keith	g	1-2	0-1	0-1	1	0	1	0	2	0	0	0	0	5
24	BURTON, Deonte	g	3-10	0-2	2-3	1	2	3	1	8	8	4	0	1	35
34	STORY, Malik	g	7-15	6-11	5-6	0	4	4	4	25	1	3	0	0	34
00	COLEMAN, Marqueze		1-3	0-0	5-6	0	1	1	3	7	1	1	0	1	29
04	ELLIOTT, Devonte		1-4	0-0	0-0	0	3	3	3	2	0	2	2	0	22
13	HUFF, Cole		4-9	1-4	0-0	3	0	3	4	9	0	0	0	0	26
20	BURRIS, Jordan		0-1	0-0	0-0	1	0	1	0	0	0	0	0	0	9
	Team					1	5	6							
	Totals		21-51	8-21	12-16	8	20	28	17	62	13	11	3	3	200
3FG FT Offic Tech	6 % 1st Half: 5-11 45.5%	2nc 2nc	l half: 7 C. Ely	10 30.0 -9 77.8	% Gan	ne: 2 ne: 3 ne: 1	8-21	38	.2% .1% .0%						Deadball ebounds 2,1

		In	In Off	In Off 2nd	In Off 2nd Fast
	Points				
	NM				NM 30 14 10 6 NV 22 5 6 10

Last FG - NM 2nd-02:42, NV 2nd-00:34. Largest lead - NM by 16 2nd-03:12, NV by 5 1st-07:16.

Score tied - 8 times. Lead changed - 12 times.

2012-13 Lobo men's Basketball game notes 42



### New Mexico 88 • 26-5, 13-3 MW

		Total	3-Ptr		Reb									
##	Player	FG-FGA	FG-FGA	FT-FTA	Off [	Def	Tot	PF	TP	Α	TO	Blk	Stl	Min
41	BAIRSTOW, Cameron	6-6	0-0	0-1	2	5	7	4	12	2	3	0	0	19
53	KIRK, Alex	8-11	0-0	0-0	3	8	11	3	16	3	0	1	0	35
03	GREENWOOD, Hugh	3-8	3-8	0-0	1	3	4	1	9	2	1	0	1	31
10	WILLIAMS, Kendall	6-10	4-7	5-6	0	2	2	1	21	10	1	0	2	31
21	SNELL, Tony	7-13	7-13	0-0	0	1	1	1	21	7	0	1	0	35
01	THOMAS, Cleveland	0-0	0-0	0-0	0	0	0	0	0	2	0	0	0	7
04	ADAMS, Chad	4-6	1-1	0-2	0	1	1	2	9	2	0	0	1	22
13	FENTON, Jamal	0-2	0-2	0-2	0	0	0	1	0	0	0	0	0	9
23	BANYARD, Nick	0-0	0-0	0-0	0	0	0	2	0	1	0	0	1	5
24	ALFORD, Kory	0-2	0-2	0-0	0	0	0	1	0	0	1	1	0	6
	Team				2	2	4				2			
	Totals	34-58	15-33	5-11	8	22	30	16	88	29	8	3	5	200
	% 1st Half: 2-5 40.0% 2r		-15 40.0 -6 50.0		ne: 1! ne: 5									2
Air	Force 89 • 17-12, 8-8													
		Total	3-Ptr	1	Reb									
##	Player	Total FG-FGA	FG-FGA		Off [	Def	Tot		ТР			Blk		Min
## 05	Player FITZGERALD, Mike 1	Total FG-FGA	FG-FGA 0-2	1-1	Off I	Def 1	Tot 1	1	5	3	1	0	0	35
## 05 34	Player FITZGERALD, Mike f BROEKHUIS, Taylor	Total FG-FGA 2-8 2-2	FG-FGA 0-2 0-0	1-1 0-0	0 Off [	Def 1 6	Tot 1 7	1 0	5 4	3 2	1 0	0	0	35 23
## 05 34 10	Player FITZGERALD, Mike 1 BROEKHUIS, Taylor 0 FLETCHER, Todd 0	Total FG-FGA 2-8 2-2 7-9	FG-FGA 0-2 0-0 6-8	1-1 0-0 1-2	0ff [ 0 1 0	Def 1 6 4	Tot 1 7 4	1 0 3	5 4 21	3 2 3	1 0 1	0 1 0	0 0 0	35 23 37
## 05 34 10 14	Player FITZGERALD, Mike fi BROEKHUIS, Taylor fi FLETCHER, Todd fi LYONS, Michael fi	Total FG-FGA 2-8 2-2 7-9 11-21	FG-FGA 0-2 0-0 6-8 4-13	1-1 0-0 1-2 4-6	0 0 1 0 2	Def 1 6 4 2	Tot 1 7 4 4	1 0 3 2	5 4 21 30	3 2 3 5	1 0 1	0 1 0 0	0 0 0 2	35 23 37 35
## 05 34 10 14 25	Player FITZGERALD, Mike 11 BROEKHUIS, Taylor 02 FLETCHER, Todd 02 LYONS, Michael 02 GREEN, Kyle 02	Total FG-FGA 2-8 2-2 7-9 11-21 0-2	FG-FGA 0-2 0-0 6-8 4-13 0-1	1-1 0-0 1-2 4-6 0-0	Off [ 0 1 0 2 0	Def 1 6 4 2 0	Tot 1 7 4 4 0	1 0 3 2 1	5 4 21 30 0	3 2 3 5 4	1 0 1 1 2	0 1 0 0	0 0 2 0	35 23 37 35 18
## 05 34 10 14 25 00	Player FITZGERALD, Mike ff BROEKHUIS, Taylor ( FLETCHER, Todd ( LYONS, Michael ( GREEN, Kyle ( OLESINSKI, Marek	Total FG-FGA 2-8 2-2 7-9 11-21 0-2 5-5	FG-FGA 0-2 0-0 6-8 4-13 0-1 4-4	1-1 0-0 1-2 4-6 0-0 1-2	Off [ 0 1 0 2 0 0	Def 1 6 4 2 0 0	Tot 1 7 4 4 0 0	1 0 3 2 1	5 4 21 30 0 15	3 2 3 5 4 1	1 0 1 1 2 0	0 1 0 0 0	0 0 2 0 1	35 23 37 35 18 16
## 05 34 10 14 25 00 01	Player FITZGERALD, Mike 1 BROEKHUIS, Taylor 0 FLETCHER, Todd 0 GREEN, Kyle 0 OLESINSKI, Marek COGGINS, Tre'	Total FG-FGA 2-8 2-2 7-9 11-21 0-2 5-5 0-0	FG-FGA 0-2 0-0 6-8 4-13 0-1 4-4 0-0	1-1 0-0 1-2 4-6 0-0 1-2 0-0	Off [ 0 1 0 2 0 0 0 0	Def 1 6 4 2 0 0 0	Tot 1 7 4 4 0 0 0	1 0 3 2 1 1 0	5 4 21 30 0 15 0	3 2 3 5 4 1 0	1 0 1 2 0 0	0 1 0 0 0 0 0	0 0 2 0 1	35 23 37 35 18 16 3
## 05 34 10 14 25 00 01 03	Player FITZGERALD, Mike fi BROEKHUIS, Taylor of FLETCHER, Todd of LYONS, Michael of GREEN, Kyle of OLESINSKI, Marek COGGINS, Tre' HAMMONDS, Justin	Total FG-FGA 2-8 2-2 7-9 11-21 0-2 5-5 0-0 0-0	FG-FGA 0-2 0-0 6-8 4-13 0-1 4-4 0-0 0-0	1-1 0-0 1-2 4-6 0-0 1-2 0-0 3-4	Off I 0 1 0 2 0 0 0 0 0 0	Def 1 6 4 2 0 0 0 0 2	Tot 1 7 4 4 0 0 0 0 2	1 0 3 2 1 1 0 0	5 4 21 30 0 15 0 3	3 2 3 5 4 1 0 1	1 0 1 2 0 0 0	0 1 0 0 0 0 0 0	0 0 2 0 1 0 1	35 23 37 35 18 16 3 4
## 05 34 10 14 25 00 01 03 04	Player FITZGERALD, Mike I BROEKHUIS, Taylor ( FLETCHER, Todd ( UYONS, Michael ( GREEN, Kyle ( OLESINSKI, Marek COGGINS, Tre' HAMMONDS, Justin WILLIAMS, Kamryn	Total FG-FGA 2-8 2-2 7-9 11-21 0-2 5-5 0-0 0-0 1-3	FG-FGA 0-2 0-0 6-8 4-13 0-1 4-4 0-0 0-0 0-0	1-1 0-0 1-2 4-6 0-0 1-2 0-0 3-4 2-2	Off I 0 1 0 2 0 0 0 0 0 0 0 2	Def 1 6 4 2 0 0 0 2 2	Tot 1 7 4 4 0 0 0 0 2 4	1 0 3 2 1 1 0 0 2	5 4 21 30 0 15 0 3 4	3 2 3 5 4 1 0 1 2	1 0 1 2 0 0 0 0 0	0 1 0 0 0 0 0 0 0	0 0 2 0 1 0 1 1	35 23 37 35 18 16 3 4 13
## 05 34 10 14 25 00 01 03 04 15	Player FITZGERALD, Mike II BROEKHUIS, Taylor C FLETCHER, Todd C UYONS, Michael C GREEN, Kyle C OLESINSKI, Marek COGGINS, Tre' HAMMONDS, Justin WILLIAMS, Kamryn MICHAEL, Cameron	Total FG-FGA 2-8 2-2 7-9 11-21 0-2 5-5 0-0 0-0 1-3 2-4	FG-FGA 0-2 0-0 6-8 4-13 0-1 4-4 0-0 0-0 0-0 0-1 1-2	1-1 0-0 1-2 4-6 0-0 1-2 0-0 3-4 2-2 0-0	Off I 0 1 0 2 0 0 0 0 0 2 1	Def 1 6 4 2 0 0 0 0 2 2 0	Tot 1 7 4 0 0 0 0 2 4 1	1 0 3 2 1 1 0 0 2 1	5 4 21 30 0 15 0 3 4 5	3 2 3 5 4 1 0 1 2 1	1 1 2 0 0 0 0 0 0	0 1 0 0 0 0 0 0 0 0 0	0 0 2 0 1 0 1 1 0	35 23 37 35 18 16 3 4 13 9
## 05 34 10 14 25 00 01 03 04 15	Player FITZGERALD, Mike fi BROEKHUIS, Taylor of FLETCHER, Todd of LYONS, Michael of GREEN, Kyle of OLESINSKI, Marek COGGINS, Tre' HAMMONDS, Justin WILLIAMS, Kamryn MICHAEL, Cameron EARLS, DeLovell	Total FG-FGA 2-8 2-2 7-9 11-21 0-2 5-5 0-0 0-0 1-3	FG-FGA 0-2 0-0 6-8 4-13 0-1 4-4 0-0 0-0 0-0	1-1 0-0 1-2 4-6 0-0 1-2 0-0 3-4 2-2	Off I 0 1 0 2 0 0 0 0 0 0 2 1 0	Def 1 6 4 2 0 0 0 2 2 0 1	Tot 1 7 4 4 0 0 0 0 2 4 1 1	1 0 3 2 1 1 0 0 2	5 4 21 30 0 15 0 3 4	3 2 3 5 4 1 0 1 2	1 0 1 2 0 0 0 0 0	0 1 0 0 0 0 0 0 0	0 0 2 0 1 0 1 1	35 23 37 35 18 16 3 4 13
## 05 34 10 14 25 00 01 03 04 15	Player FITZGERALD, Mike 11 BROEKHUIS, Taylor 02 FLETCHER, Todd 02 LYONS, Michael 02 GREEN, Kyle 02 OLESINSKI, Marek COGGINS, Tre' HAMMONDS, Justin WILLIARS, Kamryn MICHAEL, Cameron EARLS, DeLovell Team	Total FG-FGA 2-8 2-2 7-9 11-21 0-2 5-5 0-0 0-0 0-0 1-3 2-4 1-1	FG-FGA           0-2           0-0           6-8           4-13           0-1           4-4           0-0           0-1           1-2           0-0	1-1 0-0 1-2 4-6 0-0 1-2 0-0 3-4 2-2 0-0 0-0	Off I 0 1 0 2 0 0 0 0 0 0 2 1 0 0 0	Def 1 6 4 2 0 0 0 0 2 2 0 1 2 0 1 2 0 1 2 0 1 2 0 0 0 2 2 0 1 2 0 0 0 0 0 0 0 0 0 0 0 0 0	Tot 1 7 4 4 0 0 0 0 2 4 1 1 2	1 0 3 2 1 1 0 0 2 1 3	5 4 21 30 0 15 0 3 4 5 2	3 2 3 5 4 1 0 1 2 1 1	1 0 1 2 0 0 0 0 0 1	0 1 0 0 0 0 0 0 0 0 0 0	0 0 2 0 1 0 1 1 0 0	35 23 37 35 18 16 3 4 13 9 7
## 05 34 10 14 25 00 01 03 04 15 21	Player FITZGERALD, Mike fi BROEKHUIS, Taylor of FLETCHER, Todd of LYONS, Michael of GREEN, Kyle of OLESINSKI, Marek COGGINS, Tre' HAMMONDS, Justin WILLIAMS, Kamryn MICHAEL, Cameron EARLS, DeLovell	Total FG-FGA 2-8 2-2 7-9 11-21 0-2 5-5 0-0 0-0 1-3 2-4	FG-FGA 0-2 0-0 6-8 4-13 0-1 4-4 0-0 0-0 0-0 0-1 1-2	1-1 0-0 1-2 4-6 0-0 1-2 0-0 3-4 2-2 0-0 0-0	Off I 0 1 0 2 0 0 0 0 0 0 2 1 0 0 0	Def 1 6 4 2 0 0 0 2 2 0 1	Tot 1 7 4 4 0 0 0 0 2 4 1 1	1 0 3 2 1 1 0 0 2 1 3	5 4 21 30 0 15 0 3 4 5 2	3 2 3 5 4 1 0 1 2 1	1 0 1 2 0 0 0 0 0 0	0 1 0 0 0 0 0 0 0 0 0	0 0 2 0 1 0 1 1 0	35 23 37 35 18 16 3 4 13 9 7

Officials: Eric Curry, Dan Chrisman, Martin Cota Technical fouls: New Mexico-None. Air Force-None. Attendance: 6117

core by periods	1st	2nd	Total		In	Off	2nd	Fast	
New Mexico	47	41	88	Points	Paint	T/O 13	Chance 10	Break	E
Air Force	47	42	89	NM AF	34 26	10	10	2	

GAME(#33: (15/14) NEW MEXICO 60, (--/RV) SAN DIEGO STATE 50 ) FRI., MARCH 15, 2013 \* ALBUQUERQUE, N.M. \* 18,500

### San Diego State 50 • 22-10

ou	Diego State So + LL														
			Total	3-Ptr		Reb	oun	ds							
##	Player		FG-FGA	FG-FGA	FT-FTA	Off [	Def	Tot	PF	TP	Α	то	Blk	Stl	Min
20	O'BRIEN, JJ	f	0-6	0-1	0-0	0	0	0	3	0	0	0	0	0	28
23	STEPHENS, DeShawn	f	2-3	0-0	0-0	1	4	5	1	4	0	0	0	0	21
02	THAMES, Xavier	g	5-10	0-3	4-6	3	3	6	1	14	0	2	0	2	32
21	FRANKLIN, Jamaal	g	3-12	2-6	0-0	4	8	12	4	8	5	2	0	1	33
22	TAPLEY, Chase	g	6-16	2-6	0-0	0	2	2	3	14	3	0	0	2	28
00	SPENCER, Skylar		0-1	0-0	0-0	1	1	2	1	0	0	0	1	0	10
05	POLEE II, Dwayne		0-0	0-0	0-0	0	0	0	0	0	0	0	0	0	0+
11	RAHON, James		3-10	1-4	0-0	0	2	2	1	7	1	0	0	1	22
12	JOHNSON, James		0-0	0-0	0-0	0	0	0	0	0	0	0	0	0	2
13	SHEPARD, Winston		1-6	0-1	1-2	1	1	2	1	3	1	0	1	1	24
	Team					2	0	2							
	Totals		20-64	5-21	5-8	12	21	33	15	50	10	4	2	7	200
3FG	% 1st Half: 8-30 26.7% % 1st Half: 2-10 20.0% % 1st Half: 2-4 50.0%	2nc	half: 3	-34 35.3 -11 27.3 -4 75.0	3% Gar	ne: 5	0-64 i-21 5-8	23	.3% .8% .5%						Deadball ebounds 3

### New Mexico 60 • 28-5

NC	W MEXICO 00 V 20-5														
			Total	3-Ptr		Reb	ooun	nds							
##	Player		FG-FGA	FG-FGA	FT-FTA	Off	Def	Tot	PF	TP	Α	то	Blk	Stl	Min
41	BAIRSTOW, Cameron	f	6-15	0-0	4-4	6	5	11	1	16	2	0	0	0	34
53	KIRK, Alex	С	6-11	0-2	3-4	1	6	7	2	15	1	1	4	0	33
03	GREENWOOD, Hugh	g	1-5	1-4	0-0	0	4	4	2	3	0	0	0	0	33
10	WILLIAMS, Kendall	g	2-6	1-4	2-5	0	5	5	1	7	6	2	0	1	36
21	SNELL, Tony	g	5-11	5-8	2-3	0	5	5	1	17	4	1	1	0	36
01	THOMAS, Cleveland		0-0	0-0	0-0	0	1	1	1	0	0	0	0	0	5
04	ADAMS, Chad		1-2	0-0	0-0	1	5	6	3	2	1	2	0	0	13
13	FENTON, Jamal		0-1	0-1	0-0	0	1	1	1	0	1	2	0	0	10
	Team					1	0	1				2			
	Totals		21-51	7-19	11-16	9	32	41	12	60	15	10	5	1	200
3FG	6 % 1st Half: 9-26 34.6% 6 % 1st Half: 3-8 37.5% 7 % 1st Half: 8-9 88.9%	2nd	half: 4	-25 48.0 -11 36.4 -7 42.9	% Gan		1-51 7-19 1-16	36	.2% .8% .8%						Deadball Bebounds 5

Officials: David Hall, Randy McCall, Dick Cartmell Technical fouls: San Diego State-None. New Mexico-None. Attendance: 2013 Reese's MW Men's Basketball Championship Semifinal #1 No. 1 seed New Mexico vs. No. 4 San Diego State Winner advances to Saturday's championship vs. No. 2 Colorado State/No. 3 UNLV

iel davances to Satarday s	chan	promor		, state, no. 5 of					
ore by periods	1st	2nd	Total		In	Off	2nd	Fast	
an Diego State	20	30	50	Points	Paint	T/O	Chance		B
New Mexico	29	31	60	SD NM	22 24	17 5	16	8	
ast FG - SD 2nd-00:37, NM 2nd-0 argest lead - SD None, NM by 21	2:33.			NM	Sci		- 2 times		



### Wyoming 46 • 19-13

	/oming 46 • 19-13														
			Total	3-Ptr		Reb	oun	ds .							
##	Player		FG-FGA	FG-FGA	FT-FTA	Off	Def	Tot	PF	TP	Α	то	Blk	Stl	Min
00	WASHINGTON, Leonard	f	3-7	0-1	0-0	1	5	6	5	6	1	3	0	2	23
22	NANCE JR, Larry	f	4-9	0-2	6-9	3	3	6	4	14	0	0	0	3	36
01	GILMORE, Derrious	g	4-17	4-10	2-2	1	2	3	3	14	3	4	0	0	40
02	GRABAU, Riley	g	0-5	0-5	0-0	0	1	1	4	0	4	1	0	0	37
14	ADAMS, Josh	g	5-10	2-5	0-0	0	1	1	2	12	2	2	0	0	34
11	COOKE JR, Derek		0-2	0-0	0-2	4	2	6	1	0	1	0	0	0	19
13	BENTZ, Jack		0-0	0-0	0-0	0	1	1	0	0	0	0	0	0	1
20	SOBEY, Nathan		0-0	0-0	0-0	0	0	0	2	0	0	0	0	0	8
21	HALDORSON, Austin		0-0	0-0	0-0	0	0	0	0	0	0	0	0	0	0+
23	McMANAMEN, Jason		0-0	0-0	0-0	0	0	0	1	0	0	0	0	0	2
	Team					3	1	4							
	Totals		16-50	6-23	8-13	12	16	28	22	46	11	10	0	5	200
		nd	half: 4	-6 66.7	'% Gan	ne: 8	3-13	61	.5%						3,3
	w Mexico 59 • 27-5		Total	3-Ptr		Rot	oun	de							
##		I	Total	3-Ptr FG-FGA	FT-FTA		ooun Def		PF	тр	Δ	то	Blk	Sti	Min
##	Player		FG-FGA	FG-FGA		Off	Def	Tot		TP 14			Blk 2		Min 37
41	Player BAIRSTOW, Cameron	f		FG-FGA 0-0	FT-FTA 8-9 3-3	Off 5	Def 3	Tot 8	3	14	1	1	2	0	37
	Player BAIRSTOW, Cameron KIRK, Alex	f c	FG-FGA 3-8	FG-FGA	8-9	Off	Def	Tot							
41 53	Player BAIRSTOW, Cameron KIRK, Alex GREENWOOD, Hugh	f c g	FG-FGA 3-8 2-5	FG-FGA 0-0 0-0	8-9 3-3	Off 5	Def 3 4	Tot 8 5	3 4	14 7	1 0	1	2 0 1	0	37 19
41 53 03	Player BAIRSTOW, Cameron KIRK, Alex GREENWOOD, Hugh WILLIAMS, Kendall	f c	FG-FGA 3-8 2-5 2-5	FG-FGA 0-0 0-0 1-2	8-9 3-3 0-2	Off 5 1 2	Def 3 4 4	Tot 8 5 6	3 4 2	14 7 5	1 0 1	1 2 2	2 0 1	0 0 3	37 19 31
41 53 03 10	Player BAIRSTOW, Cameron KIRK, Alex GREENWOOD, Hugh WILLIAMS, Kendall	f c g g	FG-FGA 3-8 2-5 2-5 1-4	FG-FGA 0-0 0-0 1-2 0-0	8-9 3-3 0-2 4-6	Off 5 1 2 0	Def 3 4 4 4	Tot 8 5 6 4	3 4 2 2	14 7 5 6	1 0 1 4	1 2 2 2	2 0 1	0 0 3 0	37 19 31 35
41 53 03 10 21	Player BAIRSTOW, Cameron KIRK, Alex GREENWOOD, Hugh WILLIAMS, Kendall SNELL, Tony	f c g g	FG-FGA 3-8 2-5 2-5 1-4 4-11	FG-FGA 0-0 0-0 1-2 0-0 2-5	8-9 3-3 0-2 4-6 5-6	Off 5 1 2 0 0	Def 3 4 4 4 3	Tot 8 5 6 4 3	3 4 2 2 0	14 7 5 6 15	1 0 1 4 2	1 2 2 2 1	2 0 1 1 0	0 0 3 0 2	37 19 31 35 35
41 53 03 10 21 01	Player BAIRSTOW, Cameron KIRK, Alex GREENWOOD, Hugh WILLIAMS, Kendall SNELL, Tony THOMAS, Cleveland	f c g g	FG-FGA 3-8 2-5 2-5 1-4 4-11 1-2	FG-FGA 0-0 0-0 1-2 0-0 2-5 0-0	8-9 3-3 0-2 4-6 5-6 1-2	Off 5 1 2 0 0 1	Def 3 4 4 4 3 0	Tot 8 5 6 4 3 1	3 4 2 2 0 0	14 7 5 6 15 3	1 0 1 4 2 0	1 2 2 2 1 0	2 0 1 1 0 0	0 0 3 0 2 0	37 19 31 35 35 5
41 53 03 10 21 01 04	Player BAIRSTOW, Cameron KIRK, Alex GREENWOOD, Hugh WILLIAMS, Kendall SNELL, Tony THOMAS, Cleveland ADAMS, Chad	f c g g	FG-FGA 3-8 2-5 2-5 1-4 4-11 1-2 2-4	FG-FGA 0-0 0-0 1-2 0-0 2-5 0-0 0-1	8-9 3-3 0-2 4-6 5-6 1-2 0-1	Off 5 1 2 0 0 1 1	Def 3 4 4 4 3 0 2	Tot 8 5 6 4 3 1 3	3 4 2 0 0 1	14 7 5 6 15 3 4	1 0 1 4 2 0 2	1 2 2 1 0	2 0 1 1 0 0 1	0 0 3 0 2 0 1	37 19 31 35 35 5 25
41 53 03 10 21 01 04	Player BAIRSTOW, Cameron KIRK, Alex GREENWOOD, Hugh WILLIAMS, Kendall SNELL, Tony THOMAS, Cleveland ADAMS, Chad FENTON, Jamal	f c g g	FG-FGA 3-8 2-5 2-5 1-4 4-11 1-2 2-4	FG-FGA 0-0 0-0 1-2 0-0 2-5 0-0 0-1	8-9 3-3 0-2 4-6 5-6 1-2 0-1	Off 5 1 2 0 0 1 1 1 0 0 0	Def 3 4 4 4 3 0 2 2	Tot 8 5 6 4 3 1 3 2	3 4 2 0 0 1	14 7 5 6 15 3 4 5	1 0 1 4 2 0 2	1 2 2 1 0	2 0 1 1 0 0 1	0 0 3 0 2 0 1	37 19 31 35 35 5 25

Officials: Verne Harris, Larry Spaulding, K.C. Ely Technical fouls: Wyoming-None. New Mexico-None. Attendance: 13297

2013 Reese's MW Men's Basketball Championship Quarterfinal #3

No. 1 seed New Mexico vs. No. 8 seed Wyoming Winner advances to Friday's semifinal vs. No. 4 San Diego St/No. 5 Boise St

		In	In Off		
	Points				
]	NM NM				
	NM				Score tied - 0 times.
	WY	Points Paint WY 18 NM 18	Points Paint T/O WY 18 7 NM 18 11	Points Paint T/O Chance WY 18 7 6 NM 18 11 7	Points Paint T/O Chance Break WY 18 7 6 2 NM 18 11 7 5



### UNLV 56 • 25-9

014	23-9														
			Total	3-Ptr		Re	boun	ds							
##	Player		FG-FGA	FG-FGA	FT-FTA	Off	Def	Tot	PF	TP	Α	TO	Blk	Stl	Min
15	BENNETT, Anthony	f	6-12	1-7	2-3	1	10	11	1	15	0	2	2	0	36
43	MOSER, Mike	f	0-4	0-2	0-0	0	5	5	2	0	1	1	0	0	16
03	MARSHALL, Anthony	g	3-6	0-1	2-2	1	2	3	2	8	6	3	0	2	35
05	REINHARDT, Katin	g	4-16	2-8	1-2	1	0	1	1	11	0	1	0	0	37
13	DEJEAN-JONES, Bryce	g	6-16	5-11	2-2	2	5	7	3	19	1	2	0	0	30
00	GOODMAN, Savon		0-1	0-0	0-0	0	1	1	0	0	0	0	0	0	1
01	THOMAS, Quintrell		0-0	0-0	0-0	4	1	5	3	0	0	2	3	0	20
02	BIRCH, Khem		0-2	0-0	0-2	2	1	3	1	0	0	0	1	1	9
10	COOK, Daquan		0-0	0-0	0-0	0	0	0	0	0	0	0	0	0	0+
31	HAWKINS, Justin		1-2	1-2	0-0	0	1	1	0	3	1	0	0	0	16
	Team					3	1	4							
	Totals		20-59	9-31	7-11	14	27	41	13	56	9	11	6	3	200
3FG	6 % 1st Half:         11-30         36.7%           6 % 1st Half:         4-14         28.6%           7 % 1st Half:         6-9         66.7%	2nd	half: 5	-29 31.0 -17 29.4 -2 50.0	1% Gan	ne:	20-59 9-31 7-11	29	.9% .0% .6%						Deadball ebounds 2

### New Mexico 63 • 29-5

	iew Mexico 05 • 29-5														
			Total	3-Ptr		Reb	oun	ds							
#	# Player		FG-FGA	FG-FGA	FT-FTA	Off	Def	Tot	PF	TP	Α	то	Blk	Stl	Min
4	1 BAIRSTOW, Cameron	f	3-9	0-0	3-5	2	5	7	3	9	0	2	0	1	29
5	3 KIRK, Alex	c	2-9	0-2	1-2	0	5	5	1	5	1	0	2	1	34
0	3 GREENWOOD, Hugh	g	3-4	3-3	0-0	0	7	7	3	9	5	0	0	1	30
1	<ul> <li>WILLIAMS, Kendall</li> </ul>	g	4-11	1-4	3-5	0	1	1	1	12	7	0	0	1	36
2	1 SNELL, Tony	g	8-11	5-7	0-0	0	1	1	2	21	3	3	0	1	37
0	1 THOMAS, Cleveland		0-0	0-0	0-0	0	2	2	1	0	0	1	0	0	6
0	4 ADAMS, Chad		1-2	0-1	0-0	1	1	2	1	2	0	0	0	0	17
1	3 FENTON, Jamal		2-4	0-2	1-1	0	1	1	1	5	0	0	0	1	11
	Team					1	2	3				1			
	Totals		23-50	9-19	8-13	4	25	29	13	63	16	7	2	6	200
	FG % 1st Half: 5-12 41.7% 2	nd		-21 47.6 -7 57.1 -9 55.6	% Gan		3-50 9-19 3-13	47	.0% .4% .5%						Deadball ebounds 1,2

Officials: Scott Thornley, Verne Harris, Randy McCall Technical fouls: UNLV-None. New Mexico-None. Attendance: 18500 2013 Reese's MW Men's Basketball Championship Final No. 1 seed New Mexico vs. No. 3 seed UNLV Winner receives the Mountain West's automatic bid to the NCAA Tournament

 Score by periods
 1st
 2nd
 Total

 UNLV
 32
 24
 56

 New Mexico
 34
 29
 63

Last FG - LV 2nd-00:08, NM 2nd-00:12. Largest lead - LV by 4 1st-19:16, NM by 10 2nd-00:12.

# CÁME #35: #14 HARVARD 68, #3 (10/10) NEW MEXICO 62 Thurs., March 21, 2013 \* Salt Lake City, Ut. \* 14,345

### Harvard 68 • 20-9

			Total	3-Ptr		Reb	oun	ds							
##	Player		FG-FGA	FG-FGA	FT-FTA	Off I	Def	Tot	PF	TP	Α	то	Blk	Stl	Min
00	Rivard, Laurent	f	5-9	5-9	2-3	0	5	5	2	17	0	1	0	2	40
25	Smith, Kenyatta	С	4-7	0-0	2-2	0	7	7	5	10	0	2	2	0	19
01	Chambers, Siyani	g	2-5	0-3	1-2	0	2	2	0	5	7	5	0	0	40
15	Webster, Christian	g	4-6	3-5	0-0	0	1	1	3	11	1	0	0	0	34
23	Saunders, Wesley	g	5-8	0-1	8-9	1	3	4	1	18	3	2	0	1	39
14	Moundou-Missi, Steve		2-5	0-0	1-2	1	3	4	5	5	0	3	1	0	20
24	Travis, Jonah		0-2	0-0	2-2	1	1	2	4	2	0	0	0	0	8
	Team					0	1	1							
	Totals		22-42	8-18	16-20	3	23	26	20	68	11	13	3	3	200
3FC	5 % 1st Half: 13-23 56.5% 5 % 1st Half: 5-10 50.0% 7 % 1st Half: 0-0 0.0%	2nd		-19 47.4 -8 37.5 -20 80.0	% Gan	ne: 2 ne: 8 ne: 1	3-18	44	.4% .4% .0%						Deadball ebounds 3

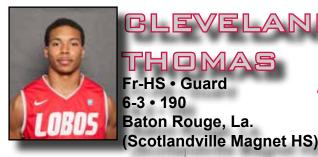
### New Mexico 62 • 29-6

			Total	3-Ptr		Reb	oun	ds							
##	Player		FG-FGA	FG-FGA	FT-FTA	Off [	Def	Tot	PF	TP	Α	то	Blk	Stl	Min
41	BAIRSTOW, Cameron	f	4-10	0-0	7-11	4	5	9	2	15	1	4	0	2	29
53	KIRK, Alex	С	9-18	0-2	4-5	6	6	12	4	22	0	2	1	0	35
03	GREENWOOD, Hugh	g	0-3	0-0	0-0	1	2	3	0	0	2	1	0	2	32
10	WILLIAMS, Kendall	g	1-6	0-3	6-6	1	0	1	4	8	0	2	0	1	30
21	SNELL, Tony	g	4-12	1-6	0-0	0	1	1	3	9	2	1	0	3	35
01	THOMAS, Cleveland		1-1	0-0	0-0	0	2	2	0	2	0	0	0	0	6
04	ADAMS, Chad		0-1	0-0	0-0	1	2	3	2	0	2	0	0	1	15
13	FENTON, Jamal		2-5	2-3	0-2	0	0	0	2	6	1	0	0	3	18
_	Team					3	0	3				1			
	Totals		21-56	3-14	17-24	16	18	34	17	62	8	11	1	12	200
FT % 1st Half: 6-11 54.5% 2nd half: 11-13 84.6% Game: 17-24 70								.4%						Deadball ebounds 3	
Offic	ials: Tony Padilla, Sean Casa	зу, J	eb Hartne	SS											

### Technical fouls: Harvard-None. New Mexico-None.

|--|

Score by periods	1st	2nd	Total
Harvard	31	37	68
New Mexico	27	35	62
ast FG - HARV 2nd-02:17 argest lead - HARV by 8 2			nd-18:47



# Fr-HS • Guard 6-3 · 190 Baton Rouge, La.

### GENERAL INFORMATION

Quick strong guard who is very physical on the court • brings a championship pedigree from hig h school to the Lobos • nickname is Pancake, which came from his grandmother, who fed him pancakes as a child

### 2012-13 • FRESHMAN

• Branch Law Firm Men's Basketball Awards • Newxomer of the Year

True freshman who played in 33 of 35 games with two starts against South Dakota State and Fresno State in The Pit... averaged 1.1 points, 0.8 rebounds and 6.4 minutes, but just 58 minutes his last 12 games (4.8 mpg)...shot 78% (14-18) from thr FT line

### **Single Game Highlights**

Four points, three rebounds and one assist in 16 minutes vs. Davidson in his UNM debut...his layup with 9:17 remaining tied the game for the first time at 61-all...all four points and two rebounds came in 10 second-half minutes • scoreless in 12 minutes against George Mason, but his strong baseline drive and pass over two GMU players to Tony Snell led to Snell's game-winning 3 with 1.8 seconds left • no points in eight minutes at Indiana State, but he pulled two rebounds and tied for team high honors with three assists • three points, two rebounds, an assist and a steal in 12 minutes against USC • first start as a Lobo came against South Dakota State...had a rebound, assist and a steal in six minutes of action • one point in six minutes at St. Louis • second career start vs. Fresno State in The Pit, and he equaled a career best with four points, plus two rebounds and an assist in a career-high 23 minutes...had his first collegiate dunk • a basket in six minutes at Boise State • two points and an assist in seven minutes at San Diego State • one FG attempt and a rebound in four minutes at Wyoming • a basket and a rebound in six minutes against Nevada • tied a season high against Air Force with four points in the final minute...his scoring came on a career-best 4-4 from the FT line • no action at UNLV, the first time this year he did not play productive three minutes against San Diego State with a FG and two rebounds • career-high six points on 6-6 FTs in 10 minutes against Wyoming...the FTs were crucial with four coming in the first half...two more came in the second half when he converted a 1-and- Oppo 1 with UNM leading just 36-33...most David playing time in 13 games, since 23 min- vs. Illi utes at home against Fresno State • vs. Ge two assists in seven minutes at Air Force vs. (2) three points and an offensive rebound Idaho in five minutes against Wyoming in the Portla MW Tournament guarterfinals...1-2 FGs Merce and 1-2 FTs • one rebound in five min- at Ind utes vs. San Diego State in the semifi- South nals • two rebounds in six minutes vs. Valpa UNLV in the MW championship • two New points on a driving layup and two re-at Net bounds in six minutes against Harvard South at (8) in the NCAA Tournament

### **HIGH SCHOOL**

PERSONAL

Fresn Lettered for four years in basketball at at Bo Color Scotlandville Magnet in Baton Rouge, at (25 starting all four years • helped the Hornets win the 2012 Louisiana state title. at Wy at the Hornets went 36-2 • averaged a Nevad career-best 20.1 points per game as a Air Fo senior, earning District 5A MVP honors at UN along with being named 5A All-State at Fre Boise and MVP • averaged 17.5 points as a at (22/ junior as Scotlandville finished as the state runner-up • averaged 19.8 points San D Wyor as a sophomore and 10.2 points as a at Ne freshman at Air

vs. Sa His parents are Cleveland, Sr. and Nicole at UN Thomas • has a brother J-Jay who plays basketball at Cal State Northridge • his vs. Ha birthday is December 2, 1993 • is majoring in university college

### SEASON HIGHS

Points Season... 6 Wyoming (3-2-13)

Rebounds Season... 3 Davidson (11-13-12)

**Field Goals** Season... 2 Davidson (11-13-12) 2 Fresno State (1-12-13) Field Goal Attempts

Season... 3 Davidson / Portland / at San Diego State **Three-Point Field Goals** 

Season... none

**Three-Point Field Goal Attempts** 

Season... 1, 3x last at Wyoming (1-30-13)

Free Throws

Season... 6 Wyoming (3-2-13)

Free Throw Attempts Season... 6 Wyoming (3-2-13)

### Assists

Season... 3 at Indiana State (12-1-12)

### Steals

Season... 1, 4x last at Nevada (3-6-13)

**Blocked Shots** 

Season... none

### **Minutes Played**

Season... 23 Fresno State (1-12-13)

### MISCELLANEOUS SEASON Led UNM in Steals 1 Led UNM in Assists 1 Dunks 1

		_	Game	e-by-Gam	e Statistic	s	_		_			
Opponent	GS	MP	FG-FGA	3P-3PA	FT-FTA	O-D-T	PF	Α	то	BS	ST	ΤР
Davidson		16	2-3	0-1	0-0	1-2-3	2	1	0	0	0	4
vs. Illinois-Chicago		9	1-1	0-0	0-0	0-2-2	1	1	1	0	0	2
vs. George Mason		12	0-1	0-0	0-0	0-0-0	0	2	1	0	1	0
vs. (21) UConn		6	0-0	0-0	0-0	0-0-0	3	1	1	0	0	0
Idaho		4	0-1	0-0	0-0	1-1-2	1	1	0	0	0	0
Portland		7	0-3	0-0	0-0	0-0-0	1	0	0	0	0	0
Mercer		2	0-0	0-0	0-0	0-0-0	0	0	2	0	0	0
at Indiana State		8	0-1	0-0	0-0	0-2-2	1	3	0	0	0	0
Southern Cal		12	1-1	0-0	1-2	2-0-2	1	1	1	0	1	3
Valparaiso		1	0-0	0-0	1-2	0-0-0	0	0	0	0	0	1
New Mexico State		7	0-0	0-0	0-0	0-0-0	1	0	1	0	0	0
at New Mexico State	2	7	0-0	0-0	0-0	0-1-1	0	0	0	0	0	0
South Dakota State	*	6	0-1	0-0	0-0	0-1-1	1	1	0	0	1	0
at (8) Cincinnati		4	0-0	0-0	0-0	0-0-0	0	0	0	0	0	0
at St. Louis		6	0-1	0-0	1-2	0-0-0	0	0	0	0	0	1
(24/19) UNLV		3	0-0	0-0	0-0	0-0-0	0	0	0	0	0	0
Fresno State	*	23	2-2	0-0	0-0	0-2-2	1	1	1	0	0	4
at Boise State		6	1-2	0-1	0-0	0-0-0	4	0	1	0	0	2
Colorado State		4	0-1	0-0	0-0	0-0-0	1	1	0	0	0	0
at (25) San Diego Sta	ite	7	1-3	0-0	0-0	0-0-0	1	1	0	0	0	2
at Wyoming		4	0-1	0-1	0-0	0-1-1	0	0	1	0	0	0
Nevada		6	1-3	0-0	0-0	1-0-1	0	0	0	0	0	2
Air Force		1	0-1	0-0	4-4	0-0-0	0	0	0	0	0	4
at UNLV			D	id Not Pla	iy							
at Fresno State		1	0-0	0-0	0-0	0-0-0	0	0	0	0	0	0
Boise State		3	0-0	0-0	0-0	0-0-0	0	0	0	0	0	0
at (22/21) Colorado State	•	4	0-0	0-0	0-0	1-0-1	0	0	0	0	0	0
San Diego State		3	1-1	0-0	0-0	0-2-2	0	0	0	0	0	2
Wyoming		10	0-0	0-0	6-6	0-1-1	2	0	0	0	0	6
at Nevada		7	0-1	0-0	0-0	0-0-0	1	1	0	0	1	0
at Air Force		7	0-0	0-0	0-0	0-0-0	0	2	0	0	0	0
			MW To	urnamen	t - Las Ve	gas						
vs. Wyoming		5	1-2	0-0	1-2	1-0-1	0	0	0	0	0	3
vs. San Diego State		5	0-0	0-0	0-0	0-1-1	1	0	0	0	0	0
at UNLV		6	0-0	0-0	0-0	0-2-2	1	0	1	0	0	0
			NCAA Tou	irnament	- Salt Lak	e City						
vs. Harvard		6	1-1	0-0	0-0	0-2-2	0	0	0	0	0	2

						Tŀ	HOMAS, C	levela	nd											
			Total		3-Point		F-Throw	s		Rebo	unds								Scorir	ng
Season	gp-gs	min/avg	fg-fga	pct	fg-fga	pct	ft-fta	pct	off	def	tot	avg	pf	fo	ast	to	blk	stl	pts	avg
2012-13	34-2	217/6.4	12-31	.387	0-3	.000	14-18	.778	8	20	28	0.8	23	0	17	11	0	4	38	1.1
TOTAL	34-2	217/6.4	12-31	.387	0-3	.000	14-18	.778	8	20	28	0.8	23	0	17	11	0	4	38	1.1





### **GENERAL INFORMATION**

Walk-on guard who comes to UNM from the same high school as former Lobo and Washington Huskie Jamaal Williams (2002-03)

### 2012-13 • JUNIOR

Played in both exhibition games, scoring two points on his only shot, which came against Victory • 1-2 FTs in one mnute in the win over Mercer...that was his only action during the season

### 2011-12 • SOPHOMORE

Played in both exhibition games, hitting a three-pointer against Western New Mexico • Saw a minute of action in the season opener against New Orleans, missing his only shot • recovered from having his appendix removed to get a minute's worth of action against Montana State, scoring on his only shot • saw action against UMKC • played two minutes against Houston Baptist, hitting his first career free throw • saw one minute of action against North Dakota • saw two minutes of action against Air Force.

### 2010-11 • FRESHMAN

Played three minutes in the two exhibition games, grabbing one rebound • Made Lobo debut against San Diego and scored a bucket in one minute • Scoreless in four minutes vs. Longwood • Played one minute against The Citadel, two minutes against Cal State Bakersfield and one against TCU.

### HIGH SCHOOL

A 2010 graduate of Centennial High School in Corona, Calif. • Helped Centennial to a 25-5 season as a senior, including a 13-1 league mark • Averaged 4.1 points, 2.9 rebounds and 2.2 assists per game as a senior • Also picked up 25 steals on the year • Shot 29.6% from three-point • Had a season-best 11 points in a 91-78 win over Upland • Had a season-high six assists twice and a season-high three steals twice

### PERSONAL

Born on January 16, 1992 • The son of Chris and Lora Perez • Major is University Studies

SEASON / C	AREER HIGHS
Points	Free Throws
Season 1 Mercer (11-28-12)	Season 1 Mercer (11-28-12)
Career2 2x last vs. Montana State (12-20-11)	) Career 1, 3x last Mercer
Rebounds	Free Throw Attempts
Season none	Season 2 Mercer (11-28-12)
Career1 Longwood (12-17-10)	Career same
Field Goals	Assists
Season none	Season none
Career 2 2x last vs. Montana State (12-20-11)	Career 1 vs. Longwood (12-17-10)
Field Goal Attempts	Steals
Season none	Season none
Career 2 vs. Longwood (12-17-10)	Career none
Three-Point Field Goals	Blocked Shots
Season none	Season none
Career none	Career none
Three-Point Field Goal Attempts	Minutes Played
Season none	Season 1 Mercer (11-28-12)
Career 1 vs. New Orleans (11-11-11)	Career 4 vs. Longwood (12-17-10)
MISCELLANEOUS SEA. CAR.	
Charges Taken 0 1	
-	

	Game-by-Game Statistics	
Opponent GS M		Т
Davidson	Did Not Play	
vs. Illinois-Chicago	Did Not Play	
vs. George Mason	Did Not Play	
vs. (21) UConn	Did Not Play	
Idaho	Did Not Play	
Portland	Did Not Play	
Mercer 1	0-0 0-0 1-2 0-0-0 0 0 1 0 0	)
at Indiana State	Did Not Play	
Southern Cal	Did Not Play	
Valparaiso	Did Not Play	
New Mexico State	Did Not Play	
at New Mexico State	Did Not Play	
South Dakota State	Did Not Play	
at (8) Cincinnati	Did Not Play	
at St. Louis	Did Not Play	
(24/19) UNLV	Did Not Play	
Fresno State	Did Not Play	
at Boise State	Did Not Play	
Colorado State	Did Not Play	
at (25) San Diego State	Did Not Play	
at Wyoming	Did Not Play	
Nevada	Did Not Play	
Air Force	Did Not Play	
at UNLV	Did Not Play	
at Fresno State	Did Not Play	
Boise State	Did Not Play	
at (22/21) Colorado State	Did Not Play	
San Diego State	Did Not Play	
Wyoming	Did Not Play	
at Nevada	Did Not Play	
at Air Force	Did Not Play	
	MW Tournament - Las Vegas	
vs. Wyoming	Did Not Play	
vs. San Diego State	Did Not Play	
at UNLV	Did Not Play	
	NCAA Tournament - Salt Lake City	
vs. Harvard	Did Not Play	

							PEREZ,	Chris												
			Total		3-Point	1	F-Throw	s		Rebou	unds							1	Scori	ng
Season	gp-gs	min/avg	fg-fga	pct	fg-fga	pct	ft-fta	pct	off	def	tot	avg	pf	fo	ast	to	blk	stl	pts	avg
2010-11	5-0	9/1.8	1-3	.333	0-0	.000	0-0	.000	0	1	1	0.2	0	0	1	1	0	0	2	0.4
2011-12	7-0	9/1.3	1-3	.333	0-1	.000	2-4	.500	0	0	0	0.0	0	0	0	1	0	0	4	0.6
2012-13	1-0	1/1.0	0-0	.000	0-0	.000	1-2	.500	0	0	0	0.0	0	0	0	1	0	0	1	1.0
TOTAL	13-0	19/1.5	2-6	.333	0-1	.000	3-6	.500	0	1	1	0.1	0	0	1	3	0	0	7	0.5



# HUGH GREENWOQP So-1VL • Guard 6-3 • 205 Hobart, Australia

**GENERAL CAREER/INFO** 

Greenwood came to New Mexico as the fourth Aussie to sign with the program, and the second straight out of the Australian Institute of Sport • Greenwood follows in the footsteps of Aussies Luc Longley (1987-91) from Perth, Ryan Kersten (2005-07) from Modbury Heights, and Cameron Bairstow of Brisbane, who is a current teammate • was the youngest player to attend, and is the longest serving athlete in the history of the Australian Institute of Sport • served as the AIS captain • one of three freshman point guards for top 25 programs in 2011-12 • survived until the final cut for making the 2012 Australian Olympic team • younger sister, Josie, signed with the UNM's women's basketball team in November...she will attend UNM in the fall of 2013...the 5-foot-11-inch guard played for the Australian Institute of Sport from 2009-11 • Lobos are 55-9 in his 64 career starts • UNM coaches think he is one of the best defensive guards in the league . Mr. Composed would describe his on-court demeanor

### 2012 NCAA TOURNAMENT

Started both games vs. Long Beach State and Louisville in Portland • scored all 12 of his points against Long Beach State, making 3-6 FGs, 2-5 3s and 4-for-4 FTs in the final three minutes of a 75-68 victory...also four assists, two blocks and a steal in 27 minutes • scoreless (0-4 FGs) in 27 minutes vs. Louisville

### 2013 MW TOURNAMENT

Averaged 5.7 ppg and 5.7 rpg in the three games...5-9 from 3-point and had four steals • best performance came in the title win vs. UNLV when he had nine points (3-3 from 3 in the 1st half), a team-high seven rebounds, five assists and no turnovers in 30 minutes • five points, six rebounds, one assist, one block and a career-high tying three steals against Wyoming in the quarterfinals • three points and four rebounds vs. San Diego State

### 2012-13 • SOPHOMORE

(Australian Institute of Sport)

 Branch Law Firm Men's Basketball Awards • Lobo Award (All-Around Student-Athlete)

Honorable mention All-Mountain West

• Bob Cousy Collegiate Point Guard of the Year Award Watch List

### Stats & Trends

Point guard who was one of two Lobos (Tony Snell) to start every game, averaged 7.0 points and 28.5 minutes • led the team with 47 steals...averaged 5.0 rebounds (3rd on the team) and he led the team in boards eight times • slight sprained ankle in practice Feb. 8 - and the emergence of Cameron Bairstow may explain diminished offensive numbers the last 12 games: 5.0 ppg on 21-58 FGs and 12-38 from 3 • before the ankle sprain, an outstanding three-game stretch from Jan. 30-Feb. 6 (Wyoming, Nevada, Air Force), leading UNM in points (41) and rebounds (22)...made 14-20 FGs (70%), 8-11 (73%) from 3-point, 5-6 FTs, plus five steals, a block and just three turnovers in 92 minutes has hit some clutch baskets and made some big plays late in games...scored 13 of UNM's 29 points in two OT wins

### Single Game Highlights

Nine points and team-high-tying nine rebounds in a career-high 35 minutes against Illinois-Chicago...also team-high four assists and two blocks...fouled out for the first time in his career • tremendous performance in the 66-60 victory over No. 21 UConn in the Virgin Islands...12 points and a team-high seven rebounds against the Huskies... hit a huge 3 with 2:13 left that halted a 11-0 UConn run, gave UNM a 56-55 lead and ignited a 9-0 Lobo burst that led to the win • 10 points and six rebounds in 20 minutes against Portland • seven points and eight boards in 23 minutes vs. Mercer • at Indiana State, eight of his 14 points came in overtime on a pair of 3s and a fall-away base-

### Free Throws Points Season... 5 Davidson (11-13-12) Season... 17 USC (12-5-12) Career... 22 Air Force (2-29-12) Career... 5. 2x last vs. Davidson Rebounds Free Throw Attempts Season... 10 at Wyoming (1-30-13) Season... 7 Portland (11-25-12) Career... 10, 3x last at Wyoming Career... same Field Goals Assists Season... 6 USC / at Boise State Season... 8 at Cincinnati (12-27-12)

**SEASON / CAREER HIGHS** 

Career... 7 Air Force (2-29-12) Field Goal Attempts Season... 12 at Boise State (1-16-13) Career... same Three-Point Field Goals Season... 5 USC (12-5-12)

Career... 5, 2x last vs. USC Three-Point Field Goal Attempts Season... 9 USC (12-5-12) Career... same

Steals Season... 3, 4x last vs. Wyoming (3-13-13) Career... 3, 6x last vs. Wyoming Blocked Shots Season... 4 New Mexico State (12-15-12) Career... same Minutes Played Season... 35, 5x last at Colo. St. (2-23-13)

Career... same

Career... same

MISCELLANEOUS	SEA.	CAR.	WIISCELLANEOUS	JEA.	CAR.
Double Figure Scoring	9	17	Led UNM in Rebounds	8	10
Double-Double	1	2	Led UNM in Blocks	5	7
Led UNM in Scoring	2	3	Dunks	0	3
Led UNM in Assists	8	14	Charges Drawn	3	6
Led UNM in Steals	11	16			

### Game-by-Game Statistics Opponent GS MP FG-FGA 3P-3PA FT-FTA O-D-T PF A TO BS ST TP 30 5-6 2-3-5 4 1 1 1 1 5 Davidson 0-3 0-2 vs. Illinois-Chicago \* 35 4-6 0-2 1-1 1-8-9 5 4 2 2 1 9 \* 0 vs. George Mason 25 1-5 1-4 0-0 0-3-3 2 3 Δ 0 3 vs. (21) UConn 30 4-9 2-5 2-2 1-6-7 0 0 0 1 1 12 Idaho 23 1-5 0-0 1-1-2 Λ 0 0 0 3 1-4 0 20 4-7 0 2 10 Portland 3-8 0-5 2-4-6 3 1 2 \* Mercer 23 3-9 1-3 0-0 0-8-8 3 1 1 0 1 7 \* at Indiana State 35 5-9 2-4 2-4 2-7-9 4 1 1 0 1 14 Southern Cal \* 30 6-11 5-9 0-2 0-2-2 0 3 1 2 17 1 Valparaiso 28 2-4 0-1 2-2 1-5-6 4 3 1 0 2 6 \* New Mexico State 20 2-4 1-1 0-0 0-2-2 4 0 0 4 1 5 at New Mexico State \* 28 4-11 1-3 1-2 2-4-6 1 1 1 2 0 10 South Dakota State \* 26 2-4 1-2 3-6 1-3-4 4 2 1 0 2 8 at (8) Cincinnati 27 0-3 0-1 0-0 1-2-3 2 8 3 0 0 0 at St. Louis 28 1 - 30-2 0-1 0-4-4 4 2 4 0 2 2 \* (24/19) UNLV 28 0-2 1-3 1-4-5 4 0 0 1-5 1 1 3 Fresno State \* 30 2-5 0-1 0-0 2-2-4 6 2 0 1 4 \* 30 at Boise State 6-12 3-6 0-0 2-5-7 0 1 1 0 2 15 Colorado State \* 23 2-7 1-2 0-0 1-3-4 5 2 1 0 0 5 \* at (25) San Diego St. 29 1-5 1-4 2-2 3-3-6 0 1 1 1 5 1 35 2-8-10 4 0 2 13 at Wyoming 5-6 1-1 2-2 1 1 \* Nevada 29 5-7 4-5 1-2 0-7-7 1 6 1 0 1 15 Air Force 28 4-7 3-5 2-2 3-2-5 1 0 2 0 2 13 at UNLV \* 27 3-7 1-5 0-0 0-3-3 3 2 0 3 7 1 at Fresno State 31 3-8 0-5 1-2 1-4-5 2 3 1 0 3 7 Boise State 19 1-5 0-1 2-2 1-2-3 5 0 3 0 1 4 \* at (22/21) Colorado State 35 2-5 2-5 0-0 0-3-3 2 6 0 1 2 6 San Diego State 30 2-2 1-1 2-4 1-5-6 4 3 1 0 0 7 Wyoming \* 31 0-2 0-2 1-2 0-5-5 4 0 3 0 2 1 at Nevada 28 1-4 0-2 0-0 1-1-2 0 2 1 1 3 2 \* 31 3-8 0-0 2 1 0 1 9 at Air Force 3-8 1-3-4 1 MW Tournament Las Vegas \* vs. Wyoming 31 2-5 1-2 0-2 2-4-6 2 1 2 1 3 5 vs. San Diego State \* 33 1-5 1-4 0-0 0-4-4 2 0 0 0 0 3 at UNLV 30 3-4 3-3 0-0 0-7-7 3 5 0 0 1 9

NCAA Tournament

0-0

0-3

\* 32

Salt Lake City

1-2-3

0-0

0 2 1 0 2 0

### GREENWOOD, Hugh 3-Point Total **F**-Throws Rebounds Scoring Season min/avg fg-fga fg-fga ft-fta pct off def tot avg fo ast to blk avg ap-as pct DC st pts 2011-12 33-29 765/23.2 69-166 .416 36-106 .340 34-49 .694 15 123 3.7 68 0 83 34 15 28 208 6.3 108 2012-13 35-35 998/28.5 85-206 .413 40-112 .357 34-56 .607 36 139 5.0 80 3 83 44 16 47 244 7.0 175 TOTAL 68-64 1763/25.9 154-372 .414 76-218 .349 68-105 .648 51 247 298 4.4 148 3 166 78 31 75 452 6.6

vs. Harvard

line jumper...UNM outscored ISU 13-4 in OT after losing all of a 19-point 2nd-half lead...he also tied a season high with nine rebounds and equaled a career best with 35 minutes played • season-high 17 points vs. USC, equaling a career best with five 3s...also three assists, two steals and a block • six points, a team-high six rebounds, three assists and two steals against Valparaiso • career-high four blocks and five points against New Mexico State • eight points, four rebounds, two assists and two steals against South Dakota State • scoreless for the first time this season in the win at No. 8 Cincinnati, but he dished out a career-high eight assists and had three rebounds • four points, four rebounds and a team-high six assists against Fresno State • a real heroic effort in the win at Boise State...flu symptons meant no sleep the night before, he was unable to attend the game-day shootaround and he required a pregame IV...rallied for 15 points, a team-high seven rebounds and two steals in 30 minutes...his driving lay-in tied the game at 63 and forced overtime...then scored five points in OT, including a huge 3 with 35 seconds left that provided a 74-69 cushion...he came into the game having scored just nine points (4-16 FGs, 0-6 3-point) the previous four games • had five points and four rebounds with two assists in 23 minutes against Colorado State...drew his first two charges of the season • five points and a team-high six rebounds in 29 minutes at (25) San Diego State • one of his best overall games as a Lobo in the win at Wyoming...scored the game's last four points in the closing seconds for a 63-59 win...hit a 15-footer to make it 61-59 with 7.4 ticks left then a pair of FTs to seal it...finished with 13 points (5-6 FGs, 2-2 FTs) and a career-high tying 10 rebounds for his second career double-double... also four assists, two steals, a block and no turnovers in 35 minutes, which tied a career best • paced UNM against Nevada with 15 points (5-7 FGs, 4-5 3s), seven rebounds and six assists in 29 minutes • scored in double figures a career-best three straight games with 13 points against Air Force, drilling 4-7 FGs and 3-5 from 3-point...also five rebounds and two steals • slowed by a slightly sprained ankle suffered in practice the day before the game at UNLV, he had seven points (1-5 3s), three rebounds, two assists and a career-high tying three steals vs. the Runnin' Rebels • big second half as UNM rallied from 13 points down to win at Fresno State ... after no points, one rebound and one steal in the first half, he had seven points. four rebounds, three assists and two steals in 16 second-half minutes...1-2 FTs, two assists, a steal and an offensive rebound in the decisive final 95 seconds • foul trouble led to a season-low 19 minutes vs. Boise State...just four points (1-5 FGs), three rebounds and three turnovers before fouling out • six points, three rebounds and a team-high six assists in a career-high tying 35 minutes in the win at (22/21) Colorado State • seven points (2-2 FGs), six rebounds and three assists in 30 minutes against San Diego State • just one point against Wyoming, but five rebounds and two steals in 31 minutes • two assists and career-high tying three steals at Nevada on his 21st birthday (March 6) • nine points and four rebounds at Air Force (3-8 3s) is his best output in nine games, since scoring 13 against the Falcons in The Pit • scoreless for only the second game this season against Harvard in the NCAA Tournament...was 0-3 from the floor with two assists and two steals

### 2011-12 • FRESHMAN

• Branch Law Firm Men's Basketball Awards • Lobo Award (All-Around Student-Athlete), Lobo Scholar-

### Athlete Award

Played in both exhibition games, averaging three points • had 10 assists in the two exhibitions with just one turnover • recorded six assists in his first career game against New Orleans in the opener • had a five assist no turnover game in his first career start, at Arizona State. Also hit his first two career threes in that game • scored 14, with three assists and no turnovers in an OT loss to Santa Clara • had another five assist, no turnover game, this against Washington State • had no turnovers and three assists with seven points against Boston College • had his first collegiate dunk against Idaho State, but his streak of 120 consecutive minutes without a turnover came to an end • hit a then-career-high three three-pointers, part of an 11-point effort against Missouri State • led the team with five assists at USC • had no assists against Oklahoma State, but had 12 points, including eight straight to help UNM pull away in the second half • scored five points including a dunk and added four assists against Montana State • scored seven points with four boards and two assists against UMKC • had five points and two assists against New Mexico State • had two points, two points, two assists and a block against Saint Louis • scored 10 points on 4-of-6 shooting against Houston Baptist before leaving after spraining his ankle on the basketball support pad • did not play against North Dakota or Wyoming • returned to action against San Diego State in a reserve role, dishing out three assists • returned to the starting lineup against UNLV, dishing out a team-high four assists • scored first MW points of his career, netting nine with a pair of assists against Colorado State • scored five points with two assists and three boards against TCU • scored five points against Air Force, including a one-handed breakaway dunk • recorded his first double-double with 10 points and a career-high 10 rebounds at Boise State • had seven more boards and eight points against Wyoming, including four clutch free throws and a key loose ball recovery in the final minutes • hit one basket vs. SDSU, but it was a key late three to quell an SDSU run, and he grabbed four defensive boards as well • had a team-high three steals against UNLV • had three boards against Colorado State • scored six points against TCU, coming in off the bench • had a career-high 22 points on five three-pointers, also grabbing six rebounds against Air Force. He hit his first five shots of the second half, four from three, scoring UNM's first 14 points of the second half • exploded again, this time with 15 points with five rebounds and three assists against Boise State • scored seven points with seven rebounds against Air Force • had four points but five assists against UNLV in the semifinals • had a season-high tying 10 rebounds with six points, including an opening three in the second half against SDSU in the  $\ensuremath{\mathsf{MW}}$ championship game • scored 12 points in his NCAA Tournament debut against Long Beach State, including going 4-for-4 from the line in the final three minutes • had three blocks in two NCAA Tournament games

### HIGH SCHOOL

In the summer of 2011, Greenwood made a huge splash internationally, leading the Australian U-19 squad in the FIBA U-19 World Championships in Latvia • helped the Aussies to a sixth-place finish, averaging 17.1 points, 2.6 assists, and 4.0 rebounds per game • Was one of five players named First Team All-U-19 Worlds • he shot .439 for the tournament, and .377 from the three, going 23-of-61, including 16-for-35 in the final three games, a .457 clip • scored in doublefigures in all eight games he played, and he had at least 21 in each of his final three games, including a tournament-best 26-point effort against the United States • Against the U.S., he also led the Emus with six rebounds and five assists (to just one turnover) • Australia won its group with a 5-1 record, and finished 6-3 in the tournament overall, taking sixth place. They lost a chance at the gold medal with a 93-74 loss to Serbia...Australia then routed Croatia 90-63 before losing in the final minute to the U.S. 78-77 • along with his 24.0 point average in the final three-game phase, he also hit 16 threes, added 5.0 rebounds, 3.0 assists, and added five steals • has played over 50 international games for Australia including winning five gold and two bronze medals • along with the U-19 Worlds, he has traveled and played in the United States, Italy, France, Taiwan, China, Germany, Guam and New Zealand • In 2010-11, he played for the Australian Under 19 Team, where he served as captain during the Albert Schweitzer Tournament • served as the Aussie captain and was an all-tournament selection as the Australian's won the gold medal, defeating a pair of German squads in the semifinals and finals in front of heavy pro-German crowds in Mannheim, Germany • helped his squad to the gold medal as the only undefeated squad in the 16-team event • also played for the Australian Senior National Team in a three-game series vs. Argentina, and he averaged 16.0 points, 5.3 rebounds, and 1.7 assists in Australia's FIBA Oceania qualifying series against New Zealand • in 2009 he played for the Australian Under 17 team, serving as captain and helping his squad to the gold medal of the Youth Olympic Festival in Sydney, averaging 14.0 points, 6.3 rebounds, and 3.5 assists. At age 17, he was one of the youngest players ever picked for the Australian Senior Team. He also played for the Australian Under 19 team in several tournament, including a Tour of France, the 4 Nations Tournament in Melbourne, and the Under 19 FIBA World Championships (New Zealand) • earned the Basketball Australia Junior Player of the Year Award and competed with AIS on a tour of Italy • was the youngest player to ever debut for the Boomers, Australia's Senior Team squad that won the Stankovic Cup in China in 2009 • in that tournament the Boomers defeated Turkey, China and Angola on three straight days in round robin play, and then again defeated Turkey in the title match 69-52 • has been named Basketball Australia's junior Male Player of the Year and was captain of the national team that won gold at the Australian Youth Olympic Festival.

### PERSONAL

Born March 6, 1992, in Hobart, Australia • father played water polo, and his mother played basketball • undecided on a major





### **GENERAL INFO/CAREER**

Four-year letterman who provided UNM with several options • could play the wing or down low • good leaper and excellent speed • Adams and teammate Jamal Fenton were part of a school-record 109 wins while at UNM...former teammates A.J. Hardeman and Phillip McDonald won 102 from 2009-12 • played in 128 career games, ranking 10th at UNM

### UNM CAREER GAMES PLAYED

1.	Darrell McGee	1986-90	137
2.	Dairese Gary	2007-11	135
3.	Jamal Fenton	2009-13	133
	Roman Martinez	2006-10	133
	Rob Robbins	1987-91	133
	Mike Winters	1983-87	133
7.	Luc Longley	1987-91	132
8.	Kelvin Scarborough	1983-87	130
9.	Tony Danridge	2005-09	129
10.	Chad Adams	2009-13	128

### **NCAA TOURNAMENT HISTORY**

Played 26 minutes in four games in 2010, '12 and '13 • three rebounds, two assists and a steal in 15 minutes against Harvard in 2013...one steal in four minutes vs. Louisville in 2012 • scoreless with three rebounds in seven minutes against Montana and Washington in 2010

### 2013 MW TOURNAMENT

Solid with eight points, 11 rebounds and high energy on defense in the three games • productive against Wyoming with four points, three rebounds, two assists, a steal and a block in 25 minutes, which was his most playing time in 14 games, since 31 minutes vs. Colorado State on Jan. 23 • two points and six rebounds in 13 minutes vs. San Diego State, his most boards in 15 games,

since six vs. Colorado State on Jan. 23 • two points and two rebounds against UNLV in the title game, but outstanding defense on All-MW freshman Anthony Bennett

### 2012-13 • SENIOR

• Branch Law Firm Men's Basketball Awards • Co-Comeback Player of the Year

**First 97 games of career (1 start)** 2.6 ppg, 1.4 rpg, 8.3 minutes/game

### Last 31 games (14 starts)

4.7 ppg, 3.4 rpg, 20.7 minutes/game

### Stats & Trends

34 games played and he started 14 between Nov. 23-Jan. 23...came off the bench the last 15 games after Cameron Bairstow was inserted into the starting lineup permanently at Wyoming on Jan. 30...averaged 4.5 points, 3.2 rebounds and 19.7 minutes in all games, 3.8 ppg, 2.4 rpg and 17.4 minutes in MW contests... had two double-doubles

### Single Game Highlights

After not even playing against at Ν George Mason in the Paradise Jam Ai semifinals, he came up big against (21) UConn in the 66-60 championship game victory...logged six points Bo (1-1 FGs, 4-4 FTs), four rebounds and a steal in just 15 minutes against Sa the Huskies...got a garbage basket to make it 58-55 UNM, then drew a charge on the ensuing possession • made his second career start in his 98th career game against Idaho... vs responded with nine points (4-6 FGs, 1-1 3s) and five rebounds • five points, two rebounds and a career-

JEA	301		KEEK HIGHS		
Points Season 13, 2x last Colorado Career 15 Longwood (12- Rebounds Season 10 at Indiana St /	17-10)	·	Free Throws Season 7 at Indiana Sta Career same Free Throw Attempts Season 8 at Indiana Sta	·	
Career same Field Goals	,		Career same Assists	,	
Season 4, 4x last at Air Fo Career 7 Longwood (12-1 Field Goal Attempts	•	9-13)	Season 3, 2x last Colorad Career same Steals	do State (1-	23-13)
Season 8 Valparaiso (12-8 Career 9 Longwood (12-1			Season 2 at Boise St. / a Career 3 North Dakota		go St.
Three-Point Field Goals Season 2 USC / New Mex Career 3 The Citadel/at W Three-Point Field Goal Attemp Season 5 at New Mexico S Career same	yoming ots		Blocked Shots Season 1 Mercer / vs. V Career 1, 8x last vs. Wy Minutes Played Season 34 New Mexico Career same	oming	oise St.
MISCELLANEOUS	SEA.	CAR.	MISCELLANEOUS	SEA.	CAR
Double Figure Scoring	5	11	Lead UNM in Assists	1	1
Double-Double	2	2	Lead UNM in Steals	2	e
Lead UNM in Scoring	1	1	Charges Taken	5	14
Lead UNM in Rebounding	3	3	Dunks	1	2
Organization of MD		•	ame Statistics		<b>CT T</b>
Opponent GS MP	FG-A	3P-/	A FT-A O-D-T PF	A TO BS	- SI   H

SEASON/CAREER HIGHS

			Game	e-by-Gam	e Statisti	cs							
Opponent	GS	MP	FG-A	3P-A	FT-A	O-D-T	PF	Α	то	BS	ST	ΤР	
Davidson		8	0-0	0-0	0-0	0-0-0	0	0	0	0	0	0	
vs. Illinois-Chicago		8	0-0	0-0	0-0	0-2-2	1	0	1	0	0	0	
vs. George Mason			D	id Not Pla	ау								
vs. (21) UConn		15	1-1	0-0	4-4	1-3-4	1	0	0	0	1	6	
Idaho	*	26	4-6	1-1	0-0	1-4-5	1	1	3	0	0	9	
Portland	*	21	1-2	0-1	3-4	0-2-2	3	3	2	0	1	5	
Mercer	*	24	3-7	0-1	0-0	2-3-5	2	1	2	1	0	6	
at Indiana State	*	32	2-3	1-2	7-8	1-9-10	2	1	2	0	0	12	
Souhern Cal	*	27	3-6	2-4	0-0	0-4-4	3	0	1	0	1	8	
Valparaiso	*	26	4-8	1-1	3-3	1-0-1	4	1	0	0	0	12	
New Mexico State	*	34	2-4	2-2	7-8	2-8-10	2	1	0	1	0	13	
at New Mexico State	*	22	2-5	2-5	0-0	0-3-3	5	1	1	0	0	6	
South Dakota State		25	1-1	1-1	0-0	0-3-3	3	1	0	0	1	3	
at (8) Cincinnati	*	30	1-3	0-1	0-0	2-2-4	1	0	0	0	1	2	
at St. Louis	*	22	1-3	0-0	0-0	1-2-3	3	0	1	0	1	2	
(24/19) UNLV	*	20	3-6	0-2	0-2	4-6-10	2	0	2	0	1	6	
Fresno State		14	1-2	0-0	0-0	1-2-3	0	0	0	0	0	2	
at Boise State	*	34	0-6	0-1	0-0	0-1-1	3	1	1	0	2	0	
Colorado State	*	31	3-5	1-1	6-6	2-4-6	2	3	2	0	1	13	
at (25) San Diego St.	*	23	1-2	0-0	0-0	0-0-0	2	0	0	0	2	2	
at Wyoming		11	1-5	0-2	0-0	0-0-0	2	1	0	0	0	2	
Nevada		21	4-5	2-2	0-0	0-4-4	3	2	0	0	1	10	
Air Force		19	1-2	0-0	1-2	0-3-3	1	0	1	0	1	3	
at UNLV		11	0-4	0-1	0-0	0-1-1	4	0	2	0	0	0	
at Fresno State		17	1-4	1-1	0-0	0-1-1	1	0	0	0	0	3	
Boise State		13	0-1	0-0	0-0	0-3-3	2	1	0	0	1	0	
at (22/21) Colorado State	2	9	1-1	0-0	2-5	1-2-3	3	0	1	0	1	4	
San Diego State		13	1-1	0-0	0-0	0-0-0	3	0	0	0	0	2	
Wyoming		11	0-2	0-0	0-1	0-2-2	2	0	0	0	0	0	
at Nevada		10	2-4	1-3	0-0	0-0-0	2	0	0	0	0	5	
at Air Force		22	4-6	1-1	0-2	0-1-1	2	2	0	0	1	9	
			MW To	urnamen	t - Las Ve	gas							
vs. Wyoming		25	2-4	0-1	0-1	1-2-3	1	2	1	1	1	4	
vs. San Diego State		13	1-2	0-0	0-0	1-5-6	3	1	2	0	0	2	
at Nevada		17	1-2	0-1	0-0	1-1-2	1	0	0	0	0	2	
			NCAA Tou	rnament	- Salt Lal	ce City							
vs. Harvard		15	0-1	0-0	0-0	1-2-3	2	2	0	0	1	0	

					L		ADAMS,	Chad												
			Total		3-Point		F-Throw	s		Rebo	ounds							1	Scori	ng
Season	gp-gs	min/avg	fg-fga	pct	fg-fga	pct	ft-fta	pct	off	def	tot	avg	pf	fo	ast	to	blk	stl	pts	avg
2009-10	31-0	169/5.5	16-34	.471	2-7	.286	16-23	.696	10	25	35	1.1	28	0	3	10	0	3	50	1.6
2010-11	34-1	340/10.0	40-84	.476	12-29	.414	15-22	.682	14	40	54	1.6	41	0	16	17	2	10	107	3.′
2011-12	29-0	269/9.3	30-63	.476	7-16	.438	19-22	.864	17	28	45	1.6	30	1	18	12	3	13	86	3.0
2012-13	34-14	669/19.7	52-114	.456	16-35	.457	33-46	.717	23	85	108	3.2	72	1	25	25	3	19	153	4.5
TOTAL	128-15	1447/11.3	138-295	.468	37-87	.425	83-113	.735	64	178	242	1.9	171	2	62	64	8	45	396	3.1

high three assists in 21 minutes against Portland • first career double-double in the OT win at Indiana State with 12 points and a career-high 10 rebounds in 32 minutes...also a career-high 7 FTs made and 8 FTs attempted • eight points and four rebounds against USC...scored UNM's first six points on a pair of 3-pointers • 12 points against Valparaiso, leading UNM in scoring for the first time in his career • one game after leading the team in scoring for the first time in his career, he led UNM in rebounding for the first time with a season-high 13 points and 10 rebounds in a career-best 34 minutes against New Mexico State in The Pit...equaled career bests with 7-8 FTs • did not start against South Dakota State because he was late arriving for the game... finished with three points and three rebounds • after just 13 points and 13 rebounds the previous four games, he logged six points and a career-high-tying 10 rebounds in only 20 minutes against UNLV...accomplished this despite being helped from the floor with 3:05 left in the first half with a hyperextended right knee...also did veoman's work in defending UNLV star Anthony Bennett, limiting him to 12 points and six rebounds • did not start against Fresno State due to the tender knee, but contributed two points and three rebounds in 14 minutes • tied a career high with 34 minutes played at Boise State, but scoreless (0-6 FGs) for the first time since the second game of the season • led the team in rebounding with six, and scored 13 points on 3-5 FGs and a perfect 6-6 from the line against **Colorado State** • came into the Nevada game having scored just four points (2-7 FGs) with no rebounds the previous two games, but came off the bench to log 10 points (4-5 FGs, 2-2 3s), four rebounds, two assists and a steal in 21 minutes... his eight second-half points came in a span of 2:47 as UNM turned a 51-50 deficit into a 60-53 lead • four points and three rebounds in nine minutes at (22/21) Colorado State • two points on a fast-break dunk in 13 minutes against San Diego State • five points at Nevada • nine points, two assists, one rebound and one steal in 22 minutes at Air Force, making 4-6 FGs...it's his best output in 10 games, since 10 points against Nevada in The Pit

### 2011-12 • JUNIOR

### • Branch Law Firm Men's Basketball Awards • Comeback Player of the Year •

Missed the exhibition season and the opening first two games of the season due to a suspension • saw his first action in the final minute of the first half against Arizona State • saw first significant action of the season against Santa Clara, scoring five points in 13 minutes • had 11 points in 20 minutes, filling in for an ill Cameron Bairstow, going 4-for-8 against Washington State • had four points in 10 minutes against Boston College • was superb against Montana State, going for 11 points, hitting a pair of threes • had two points and four rebounds against UMKC • solid against New Mexico State with seven points on 3-of-5 shooting as UNM's bigs got into foul trouble • scored two points on free throws in 11 minutes against Houston Baptist • scored six points with two assists and a career-high three steals against North Dakota • was again big in Laramie, going 2-for-2 with a team-best two steals in a 10-point road win • chipped in five points against Colorado State • had three rebounds against Air Force

### 2010-11 • SOPHOMORE

• Averaged 3.1 ppg, 1.6 rpg and 10 minutes a game...a three-pointer and one rebound in seven minutes against UTEP in the NIT opener • had just four points and six rebounds in 48 minutes his previous eight games • two points and a then-career-high five rebounds in 18 minutes March 5 against Air Force • 10 points in 12 minutes at Air Force Feb. 1, drilling 4-5 FGs and both of his threes • great second half in the win over No. 9 BYU Jan. 29 with seven points and three rebounds in just eight minutes • made his first career start Jan. 12 against Colorado State • had four points, two rebounds and two assists in 13 minutes • nine points on 3-3 FGs from threepoint in a season-best 25 minutes at Wyoming Jan. 8 • the three threes tied a career-high • a combined 26 points in consecutive games against Longwood and The Citadel on 10-12 FGs, 3-3 from three and 3-3 FTs in 31 minutes • scored 23 of the 26 points in the second half • 11 points on a career-best 3-3 FGs from three-point against The Citadel • also three rebounds, two assists and a block • career-high 15 points - all in the second half - against Longwood • made 7-9 FGs and 1-1 FTs plus two steals in just 16 minutes of action • four points, four rebounds, an assist and a steal vs. Arizona State • played just five minutes against San Diego State, scoring two points • recorded four points on 2-of-3 shooting at Air Force • scored eight points in just seven minutes against SDSU, including a season-best two three-pointers • scored five first half points against Colorado State • hit two free throws in five minutes against TCU • scored four points in three minutes against Boise State • saw action in two conference tournament games, logging five minutes and a rebound • recorded a steal in his only action of the NCAA Tournament against Louisville

### 2009-10 • FRESHMAN

Reserve who played the 3 or 4 • averaged 5.5 minutes in 31 games • five points vs. Wyoming in The Pit, the most since five at Air Force • went 2-2 from the floor in nine minutes against the Cowboys • five points and a season-high four rebounds in eight minutes vs. Colorado State on Jan. 23 • Three points and two rebounds in five minutes vs. Creighton • Season-high 13 points vs. Miami (Ohio)...made 4-4 FGs and 4-4 FTs in a season-high 14 minutes • Played three minutes at New Mexico State, scoring two points in his Lobo debut

### HIGH SCHOOL

A 2009 graduate of Albuquerque Highland HS • Rated a three-star recruit by Scout.com and Rivals.com entering his senior season • Ranked as the No. 54 shooting guard in the class of 2009 by ESPN.com • Albuquerque Player of the Year and second team all-state as a senior after averaging more than 20 points, 10 rebounds and two assists a game • Led the Hornets to a secondplace finish in the state Class 5A tournament • Played for head coach Danny Brown • Averaged 17.1 ppg and 11.3 rpg as a junior, earning second team all-state honors

### PERSONAL

Full name is Chad Rishard Adams • Born September 24, 1990, in Fairfield, Calif., which is near Oakland • Son of Stephen and LaConya • father is still active in the Air Force, operating the Mental Health Flight at Kirtland AFB in Albuquerque • Mother is in the Air Force Reserves • has two brothers, Stephen and Christopher, and a sister, Jasmine • Majoring in University Studies



# WILLIAMS

6-4 • 185 Rancho Cucamonga, Calif. (Los Osos HS)

### **GENERAL INFO/CAREER**

Easily the quickest player on the squad, Williams was one of the nation's top freshmen in 2010-11, and he has developed into one of the top upperclassmen • can play multiple positions • originally committed to UCLA • is an avid chess player and soccer player • one of UNM's vocal leaders • on pace to become the first Lobo to finish in the top 10 in scoring and top five in assists in a career • 103 games played and 98 starts • 17th all-time at UNM with 1,269 career points and 7th with 449 assists... the 5th Lobo with 1.000 points. 400 assists and 100 steals...UNM is 38-5 in Williams' career when he has 5+ assists

### NCAA TOURNAMENT HISTORY

Started all three games in 2012 and '13 • averaged 11.7 ppg on 12-28 FGs, 3-13 3s and 8-8 FTs...also 10 assists and five steals • just eight points (1-6 FGs, 0-3 3s, 6-6 FTs) vs. Harvard in 2013...did not have an assist for the first time in 57 games • in 2012, 16 points (6-11 FGs, 2-5 3s, 2-2 FTs), five assists and two steals in 35 minutes vs. Long Beach State... gave UNM the lead for good with a 3-pointer with under five minutes to go • 11 points (5-11 FGs, 1-5 3s), five assists and two steals vs. Louisville

### 2013 MW TOURNAMENT

Averaged just 8.3 points in the three games on 7-21 FGs, 2-8 3s and 9-16 FTs, but did have 10 rebounds, 17 assists, great defense and only four turnovers • 12 points, seven assists and no turnovers in the title game win vs. UNLV • six points, four rebounds and four assists against Wyoming in the quarterfinals...did not attempt a **3-pointer for the first time this sea**-

son and for only the 4th time in his career • seven points, five rebounds and six assists against San Diego State 1,000 POINTS & 400 ASSISTS AT UNM

 Phil Smith (1980-84)
 1,477
 630

 Kelvin Scarborough (1983-87)
 1,469
 574

 Willie Banks (1988-92)
 1,394
 419

 Dairese Gary (2007-11)
 1,458
 564

 Kendall Williams (2010-13)
 1,269
 449

### 2012-13 • JUNIOR

• Branch Law Firm Men's Basketball Awards • Co-Most Valuable Player

• Mountain West Player of the Year and 1st Team All-Mountain West (4th Lobo to earn MW P.O.Y. recognition, joining Ruben Douglas (2003), J.R. Giddens (2008) and Darington Hobson (2010)

• Mountain West Player of the Year, Jay Bilas (ESPN)

• U.S. Basketball Writers Association All-District VIII team

• MW Player of the Week (Feb. 25 after 46-point game at Colorado State)

• *MVP of the Paradise Jam* (52 pts. and 11 assists in 3 games)

• <u>1 of 20 finalists for the Bob Cousy</u> <u>Collegiate Point Guard of the Year</u> <u>Award</u>

• Preseason All-Mountain West

### Stats & Trends

Played in 34 games with 32 starts... did not start against Portland and South Dakota State and did not play against Fresno State in The Pit; all of those decisions were made by Coach Alford as the result of Williams being

Points			Free Throws		
Season 46 at Colorado S	state (2-2	23-13)	Season 13 Davidsor	n (11-13-12)	)
Career same			Career same		
Rebounds			Free Throw Attempts		
Season 8 New Mexico S	tate (12-	-15-12)	Season17 at Colora	do State (2-	23-13)
Career same			Career same		
Field Goals			Assists		
Season 12 at Colorado S	state (2-2	23-13)	Season 10 at Air Fo	rce (3-9-13)	
Career same			Career11 vs. Colora	do (12-22-1	.0)
Field Goal Attempts			Steals		
Season 16, 2x last at Co	lo. St. (2	-23-13)	Season 4 Air Force	(2-6-13)	
Career same			Career 4 3x last Air	Force	
Three-Point Field Goals			Blocked Shots		
Season 10 at Colorado S	State (2-2	23-13)	Season 1, 3x last vs	Wyoming	(3-13-13)
Career same			Career 2 Colorado	State (1-25-	12)
<b>Three-Point Field Goal Atten</b>	npts		Minutes Played		
Season 13 at Colorado S	state (2-2	23-13)	Season43 at Indiana	a State (12-	1-12)
Career same			Career same		· ·
	SEA.	CAR		654	64.0
MISCELLANEOUS			MISCELLANEOUS	SEA.	
Double Figure Scoring	23	66	Dunks	15	32
Led UNM in Scoring	12	32	Led UNM in Assists	26	54
Double-Double	1	2	Led UNM in Steals	13	38
Charges Taken	0	7			

**SEASON / CAREER HIGHS** 

	-	-	Game	-bv-Gam	e Statistio	s	-		-	-		
Opponent	GS	MP	FG-A	3P-A	FT-A	O-D-T	PF	А	то	BS	ST	ΤР
Davidson	*	34	2-6	0-2	13-14	1-5-6	1	7	0	0	0	17
vs. Illinois-Chicago	*	35	5-12	1-3	12-13	1-3-4	1	2	3	1	1	23
vs. George Mason	*	40	5-8	2-3	2-2	1-2-3	2	4	5	0	1	14
vs. (21) UConn	*	38	4-12	3-7	4-4	4-1-5	3	5	5	0	2	15
Idaho	*	32	4-6	1-2	1-2	1-1-2	0	7	4	0	1	10
Portland		25	3-8	0-2	3-3	0-0-0	1	3	0	0	0	9
Mercer	*	28	0-5	0-3	2-6	0-4-4	1	6	2	1	0	2
at Indiana State	*	43	7-16	2-6	8-11	1-1-2	1	3	1	0	1	24
Southern Cal	*	35	5-11	2-4	1-2	1-2-3	0	9	2	0	3	13
Valparaiso	*	36	0-5	0-3	5-6	0-4-4	1	6	2	0	3	5
New Mexico State	*	34	4-10	1-2	6-6	1-7-8	0	7	0	0	2	15
at New Mexico State	*	35	7-12	2-5	8-8	1-4-5	0	2	1	0	1	24
South Dakota State		34	6-15	2-7	7-10	1-2-3	2	4	1	0	2	21
at (8) Cincinnati	*	37	5-11	4-7	2-2	0-3-3	1	1	5	0	0	16
at St. Louis	*	38	5-14	1-4	4-4	0-2-2	3	4	3	0	0	15
(24/19) UNLV	*	35	3-9	2-5	3-6	1-3-4	3	3	3	0	3	11
Fresno State				Did I	Not Play -	Coach's D	ecisio	on				
at Boise State	*	35	3-7	0-2	5-8	0-3-3	1	6	1	0	0	11
Colorado State	*	36	2-7	1-4	4-6	0-4-4	2	4	0	0	0	9
at (25) San Diego St.	*	35	5-9	1-2	3-4	0-4-4	1	3	5	0	1	14
at Wyoming	*	37	5-10	0-1	2-2	0-6-6	2	4	2	0	0	12
Nevada	*	28	3-9	1-5	2-2	0-2-2	0	5	1	0	0	9
Air Force	*	33	3-7	2-5	3-4	0-6-6	2	7	3	0	4	11
at UNLV	*	35	1-9	1-5	2-2	0-2-2	3	5	5	0	0	5
at Fresno State	*	35	4-12	1-6	4-4	0-3-3	1	5	1	0	1	13
Boise State	*	36	3-10	2-4	2-2	0-2-2	2	4	4	0	2	10
at (22/21) Colorado State	*	33	12-16	10-13	12-17	1-4-5	4	4	1	0	0	46
San Diego State	*	37	1-6	0-4	6-10	1-5-6	1	8	2	0	0	8
Wyoming	*	31	2-5	0-2	3-6	0-5-5	0	6	1	0	2	7
at Nevada	*	32	3-6	0-2	4-6	0-1-1	0	5	2	0	3	10
at Air Force	*	31	6-10	4-7	5-6	0-2-2	1	10	1	0	2	21
			MW To	urnamen	t - Las Ve	gas						
vs. Wyoming	*	35	1-4	0-0	4-6	0-4-4	2	4	2	1	0	6
vs. San Diego State	*	36	2-6	1-4	2-5	0-5-5	1	6	2	0	1	7
at UNLV	*	36	4-11	1-4	3-5	0-1-1	1	7	0	0	1	12
			NCAA Tou	rnament	- Salt Lak	e City						
vs. Harvard	*	30	1-6	0-3	6-6	1-0-1	4	0	2	0	1	8

						V	VILLIAMS,	Kend	all											
			Total		3-Point		F-Throw	S		Rebo	ounds								Scor	ing
Season	gp-gs	min/avg	fg-fga	pct	fg-fga	pct	ft-fta	pct	off	def	tot	avg	pf	fo	ast	to	blk	stl	pts	avg
2010-11	35-34	1066/30.5	122-269	.454	55-129	.426	107-149	.718	19	87	106	3.0	59	0	141	71	6	49	406	11.6
2011-12	34-32	1014/29.8	127-286	.444	39-110	.355	117-150	.780	26	86	112	3.3	60	0	142	75	5	46	410	12.1
2012-13	34-32	1170/34.4	126-310	.406	48-138	.348	153-200	.765	17	103	120	3.5	48	0	166	72	3	38	453	13.3
TOTAL	103-98	3250/31.6	375-865	.434	142-377	.377	377-499	.756	62	276	338	3.3	167	0	449	218	14	133	1269	12.3

## FEB. 23, 2013: THE 46-POINT OUTBURST

In the Lobos' 91-82 victory at (22/21) Colorado State - halting the Rams' 27-game home win streak - Williams ripped the Moby Arena nets for a career-high 46 points. A few notes about his performance: • made 12-16 FGs, 10-13 3-pointers and 12-17 FTs, plus 5 rebounds and 4 assists in 33 minutes

• UNM and MW record 10 3-pointers (13 attempts)

• tied for the 3rd most points in UNM history and was the 5th-best in the Mountain West record book...Lobo record is 50 by Marvin Johnson - also against Colorado State - in The Pit on March 2, 1978

• most points by a Lobo since Kenny Page had 47 vs. Illinois Tech on Dec. 21, 1979

• most points by a UNM player in a road game

scoring record at Moby Arena (opened in 1966)

• 26 points in 14 second-half minutes on 6-7 FGs, 5-5 3s and 9-11 FTs...scored 18 of the Lobos' final 22 points over the final 4:45 as UNM erased a 70-64 deficit

• MW season 3-point accuracy increased to 40.4% from 28.2%

late for team functions...averaged a team-high 13.3 points and 4.9 assists, plus 38 steals, while shooting 76.5% from the FT line...led the Mountain West in minutes at 34.4/game, and was 2nd in assists and assist/TO ratio (2.31) • 89 points in his last four true road games (22.3 ppg) on 15-26 accuracy (58%) from 3-point • after his 46-point performance at Colorado State on Feb. 23 when he made 10 3s, he scored just 79 points in the final eight games (9.9 ppg) on 23% (6-26) shooting from 3-point

### Single Game Highlights

17 points, seven assists, six rebounds and no turnovers against Davidson...set career highs with 13 FTs made and 14 FT attempts • 23 points against Illinois-Chicago, draining 12-13 FTs...scored 11 of UNM's final 19 points over the last 8:07 • 14 points in the dramatic win over George Mason... his 3-pointer from 33 feet with 11.9 seconds left brought UNM to within 69-67...he then stole the ensuing in-bounds pass that eventually led to Tony Snell's game-winning 3 with 1.8 seconds remaining • scored 13 of his 15 points in the second half vs. No. 21 UConn as UNM won the Paradise Jam tournament...added five rebounds, five assists and two steals in 38 minutes • 10 points and seven assists in 32 minutes against Idaho • after just two points on 2-6 FTs against Mercer, Williams responded with 24 points and 43 minutes played in the OT win at Indiana State • 13 points and season highs for assists (9) and steals (3) against USC...nailed a huge 3 with 1:53 remaining after the Trojans had scored 10 straight to trim the Lobo lead to 70-65 • close to the 3rd triple-double in school history with 15 points, a career-high eight rebounds and seven assists against New Mexico State • 24 points at New Mexico State...

• previous career highs were 24 points and 5 3s

• the 3rd-highest scoring total in NCAA Div. I in 2012-13...South Dakota State's Nate Wolters had 53 vs. IPFW ...Oakland's Travis Bader scored 47 vs. IUPUI

• entered the game with averages of 13.1 points and 1.28 3s made...MW numbers were 10.5 ppg and 1.1 3s made...was 11-39 from 3 in his first 10 MW games

• 8th career game scoring 20+ points with 5 of those coming away from The Pit

• if you take away four made dunks, he came into the CSU game having missed 23 of his last 26 shots the previous three games

• moved from 25th to 20th place on UNM's career scoring chart with 1,190 points

• after the game, Williams posed for photos with several young ladies wearing green Colorado State shirts and was praised by an arena custodian

• in attendance were 15 members of Williams' family, including his grandmother

• surpassed head coach Steve Alford's collegiate bests of 42 points and 8 3-pointers

all of his points came in the final 27:19 of the game ... rolled his right ankle a minute into the game and needed assistance to the bench, but came back with a vengeance...scored nine points during a 11-0 run that erased a 25-14 NMSU lead didn't start in the loss to South Dakota State because he was late arriving for the game, but finished with a team-high 21 points, four assists and two turnovers in 34 minutes...the first Lobo since Dairese Gary in 2011 to score 20+ points in consecutive games • 14 of his game-high 16 points came in the second half in the win at No. 8 Cincinnati when he made all of his four 3-pointers (5 attempts) • team-high 15 points at St. Louis, but just 5-14 from the floor in 38 minutes • nine of his 11 points in the win over UNLV came in the final 7:01 of the game when he drained a pair of 3-pointers...the final trey with 2:15 to go gave UNM its decisive lead at 60-58...added four rebounds, three assists and three steals • 11 points and a game-high six assists at Boise State • scored nine points but led UNM with four assists against Colorado State...the nine points ended his streak of double-figure scoring games at seven • teamhigh 14 points, four rebounds and three assists in 35 minutes at (25) San Diego State • 12 points, six rebounds and four assists in 37 minutes at Wyoming • 11 points, six rebounds, seven assists and a career-high tying four steals against Air Force • team-high 13 points (4-12 FGs, 3 dunks) and five assists at Fresno State • 10 points (2-4 3s), four assists and two steals against Boise State • just eight points (1-6 FGs, 0-4 3s) against San Diego State, but eight assists and six rebounds in 37 minutes • seven points, five rebounds, six assists and two steals against Wyoming • 10 points, five assists and three steals at Nevada • second career double-double with 21 points and a season-high LOBO RECORD BOOK

### SINGLE GAME SCORING

- 1. 50 Marvin Johnson vs. Colorado State, March 2, 1978
- 2. 47 Kenny Page vs. Illinois Tech, Dec. 21, 1979
- 3. 46 Kendall Williams at Colorado State, Feb. 23, 2013
- 46 Marvin Johnson vs. Kentucky State, Dec. 5, 1977 45 Toby Roybal vs. Montana, Jan. 11, 1956
- 5.

### SINGLE GAME 3-POINT FGs MADE

- 1. 10 Kendall Williams at Colorado State, Feb. 23, 2013
- 2. 9 Ruben Douglas vs. Pacific, Nov,. 23, 2001 9 Javin Tindall at UNLV, Jan. 31, 2004
- 4. 8 Marlow White vs. Simon Fraser, Nov. 21, 1993
- Clayton Shields vs. TCU, Jan. 5, 1998 8
- Royce Olney vs. UTEP, Feb. 19, 1998 8
- Ruben Douglas vs. UNLV, Jan. 27, 2003 8
- Roman Martinez at San Diego, Dec. 9, 2009 8
- 7 12 times, last Tony Snell at Air Force, March 9, 2013 9.

### CAREER SCORING

CARE	ER SCORING		
1.	Charles Smith	1993-97	1,993
10.	Mel Daniels	1964-67	1,537
15.	Kenny Page	1979-81	1,387
16.	Francis Grant	1960-62	1,283
17.	Kendall Williams	2010-present	1,269
18.	Tony Danridge	2005-09	1,260
19.	Marvin Johnson	1976-78	1,246
20.	Mark Walters	2002-06	1,200
CARE	ER ASSISTS		
1.	Darrell McGee	1986-90	684
2.	Phil Smith	1980-84	630
3.	Kelvin Scarborough	1983-87	574
4.	Dairese Gary	2007-11	564
5.	Petie Gibson	1968-71	560
6.	David Gibson	1994-98	460
7.	Kendall Williams	2010-present	449
8.	Willie Banks	1988-92	419
CARE	ER STEALS		
1.	Kelvin Scarborough	1983-87	235
6.	Charles Smith	1993-97	178
7.	Darrell McGee	1986-90	168
8.	Dairese Gary	2007-11	162
9.	Mark Walters	2002-06	153
10.	David Gibson	1994-98	145
	Kendall Williams	2010-pre.	133
	ER FREE THROWS M	ADE	
1.	Phil Smith	1980-84	547
5.	Kelvin Scarborough		441
6.	Willie Long	1968-71	422
7.	Lamont Long	1996-00	399
8.	Luc Longley	1987-91	377
	Kendall Williams	2010-pre.	377
	ER FREE THROWS AT		
1.	Phil Smith	1980-84	730
5.	Kelvin Scarborough		606
6.	Ruben Douglas	2000-03	588
7.	Mel Daniels	1964-67	518
8.	Luc Longley	1987-91	513
9.	Lamont Long	1996-00	507
10.	Kendall Williams	2010-pre.	499

10 assists at Air Force...made 6-10 FGs, 4-7 from 3 and 5-6 FTs...scored UNM's last eight points of the game • eight points against Harvard in the NCAA Tournament, but just 1-6 FGs (6-6 FTs) and no assists for the first time in 57 games

### 2011-12 • SOPHOMORE

Preseason All-Mountain West 
 Midseason
Cousy Award Watch List 
 Second Team All-Mountain West

• Branch Law Firm Men's Basketball Awards • Outstanding Defensive Player • Most Assists

Averaged 16.5 points per game in the exhibition season, hitting 19-of-20 free throws • Led UNM with seven assists and added 12 points in the opener against New Orleans • came off the bench with a team-high 16 points against Arizona State • rebounded from a zero field goal game with 17 points, including a team-leading seven rebounds • had a 10-point night, including several late free throws, against Boston College • had six assists and seven points versus Idaho State • scored a then-season-high 19 points, going 10-for-12 from the line against Missouri State • scored seven points against USC • led UNM in scoring against Oklahoma State with 16 points, including going 6-for-6 from the line in the second half • filled up the stat sheet against Montana State with eight points, seven assists, and four steals • did not play against UMKC, as coach Alford sat him for the game for "having a poor first semester academically" • rebounded from the benching with 12 points and four assists against New Mexico State • had nine points, including a steal and breakaway dunk with under two minutes left, against Saint Louis • scored nine points on his best shooting night of the season, going 4-for-6, against Houston Baptist • scored a career-high 21 points with a career-high tying four three-pointers against North Dakota, adding six assists • led UNM with 14 points including 2-of-3 from three and a perfect 6-for-6 from the line at Wyoming • scored 16 points with five assists against San Diego State, hitting four three-pointers, a career-high at the time • tied for team leading in scoring against UNLV with 15 points, including a pair of threes and three assists with two steals • scored seven points but dished out four assists and blocked two shots against Colorado State • netted 14 points with a team-high five rebounds against TCU, adding a team-high three steals • had a perfect night from the field, going 5-for-5 from the field with a three, and 2-for-2 from the line against Air Force, adding four assists • led UNM with 18 points, 14 in the second half, at Boise State • led UNM with 10 points and five assists against Wyoming • tied his career-high with 21 points, including a career-best five threes, in leading UNM to a win over SDSU in San Diego • scored seven against UNLV, with two steals • led UNM with 16 points against the CSU Rams, including 9-for-10 from the line • scored 10 points off the bench against TCU, adding three assists • scored six points against Air Force but added seven assists with no turnovers • had seven assists for the fifth time this season, to go with nine points against Boise State • scored 13 points on 5-of-9 shooting against Air Force in the guarterfinals of the MW Tournament • was plagued by foul trouble but scored seven points with four rebounds against UNLV • led UNM with 14 points, including eight free throws, and six assists in the title game against SDSU • averaged 11.3 points and 4.0 assists during the conference tournament • scored 16 points against Long Beach State, and gave UNM the lead for good with a three-pointer with under five minutes to go • scored in doublefigures with 11 against Louisville

### 2010-11 • FRESHMAN

• UNM's leading scorer in four postseason games (MWC Tournament and NIT) at 16.3 ppg • was 11-26 from 3-pt. and 18-20 FTs • Led UNM with 55 3-pointers, which is highest total ever by a Lobo freshman, and he was second in the MWC in three-point accuracy at 42.6% • Double figures in assists twice, and 141 for the season, the thirdmost by a Lobo freshman • Team-high 18 points in 37 minutes at Alabama in the NIT, tying career highs with four treys and six rebounds • Team-high 18 points, plus five rebounds and four assists in a team-best 36 minutes against UTEP in the NIT ... tied a career-high with eight FTs (in 10 attempts • 6-6 from the line in the final 1:20 to seal the win • UNM's second-leading scorer at the MWC Tournament with 29 points in the two games, including a game-high 16 against Colorado State when he made 4-5 FGs, 2-2 threes and 6-6 FTs • Snapped out of a four-game shooting slump in the win at No. 3 BYU on March 2 with 15 points (6-11 FGs, 3-5 3s), seven assists and just one turnover • 16 points at Colorado State Feb. 12 when he tied a career-high for the third time with four threes • also four rebounds, four assists and two steals • Team-high 16 points in the win over No. 9 BYU Jan. 29; had a huge second half with 12 points on 4-5 FGs, 2-3 from 3, 2-2 FTs, two rebounds and two assists while playing all 20 minutes • 10 of those points came in a span of 5:02 during the Lobos' furious comeback • 16 points at Air Force Feb. 1, tying a career high with four threes, all coming in the first half • also equaled a career best with six rebounds • 11 points at UNLV Jan. 22, going 7-8 at the FT line • only miss in the 63-62 loss came with 1.1 seconds left after he stole the in-bounds pass and was fouled • Team-high 18 points, three assists and three steals at Utah Jan. 19 • nailed a half-court three at the end of the first half • Eight points, 10 assists and four steals against Cal State Bakersfield • 14 points and five rebounds at Dayton • scored six of the UNM's final eight points in regulation on three extremely difficult shots • Alltournament team at the Las Vegas Classic with 29 points, 14 assists, seven rebounds and four steals against Colorado and Northern Iowa • First career double-double with 18 points and a career-high 11 assists against Colorado in Las Vegas • it's the most assists by a UNM freshman since John Robinson II had 11 at Fresno State on Jan. 4, 1999 • Nine points (7-10 FTs), three steals and eight assists against The Citadel • Career-high 20 points and six assists against Longwood • made 7-8 FGs, including 3-3 from three-point, and three steals • 15 points, four rebounds and three assists vs. New Mexico State on Dec. 11 • 18 points on 4-8 FGs, 3-5 threes and 7-8 FTs in the OT win at New Mexico State • added a career-best six rebounds, four

assists and two steals in 40 minutes • had a key steal in the closing seconds to preserve the victory • 15 points (4-6 FGs, 4-5 threes, 3-6 FTs) against Arizona State • made his first four threes, and added four assists and a team-best three steals **HIGH SCHOOL** 

A 2010 graduate of Los Osos HS in Rancho Cucamonga where he was first team all-state and a two-time All-CIF selection • Los Osos is Spanish for "The Bears" • A three-year starter who averaged more than 21 points a game in his final three seasons • Led the Grizzlies in scoring (22.5 ppg), assists (4.7 apg) and steals (2.9 spg) as a senior • Also averaged 7.7 rebounds a game • Played for head coach Dave Smith • Top scoring game was 40 points against Upland when he was 14 of 26 from the floor and 11 of 13 from the line • Ten games with double-figure rebounds, including a high of 13 against Vista Murrieta and Arcadia • Had four or more steals 10 times • Los Osos was 20-9 in his last season • Excellent in the classroom with a 3.7 cumulative GPA

### PERSONAL

Born July 3, 1991, in Upland, Calif • full name is Kendall T. Williams • the "T" is just an initial • son of Robert and Debbie • father is a private investigator and mother is a math professor at Mt. San Antonio College in Walnut, Calif • oldest sister Chelsea attends UC Irvine while another sister, Britni, was a goalkeeper for the University of Arkansas soccer team from 2007-10, setting school career records with 27 shutouts and 30 wins • Kendall is an avid chess player • interested in journalism or broadcasting after playing days are over • majoring in University Studies



WILLIAMS Fr-HS • Guard/Forward 6-7 • 205 Dallas, Texas

(Woodrow Wilson HS)

### **GENERAL INFO**

Tall rangy guard who has tremendous athleticism • another in a growing stable of tall guards at UNM

### 2012-13 • FRESHMAN

Did not play in either exhibition game as he redshirted the season.

### HIGH SCHOOL

Lettered in basketball for four years at Woodrow Wilson High School in Dallas • helped his team to a 28-4 record as a senior, leading the Wildcats to the district championship • averaged 12 points, nine rebounds and two blocks as a senior • his team went 27-7 during his junior year

### PERSONAL

His parents are Dennis and Debra Williams • has a sister Lashaina that played basketball at Southern Nazarene • his birthday is January 10, 1994 • is majoring at university college. Points Season...

Rebounds Season...

Field Goals Season...

Field Goal Attempts Season...

Three-Point Field Goals Season...

Three-Point Field Goal Attempts Season...

MISCELLANEOUS SEASON

Free Throws Season...

Free Throw Attempts Season...

Assists Season..

Steals Season...

Blocked Shots Season...

Minutes Played Season...



Sr-3VL • Guard 5-9 • 170 Houston, Texas

**GENERAL INFO/CAREER** 

Four-year lettermen who brought a ton of energy to the floor . Fenton and teammate Chad Adams were part of a school-record 109 career wins (109-31) while at UNM...former teammates A.J. Hardeman and Phillip McDonald won 102 from 2009-12 • Fenton played in 133 career games with nine starts... he ranks tied for 3rd all-time at UNM in games played

### UNM CAREER GAMES PLAYED

1.	Darrell McGee	1986-90	137
2.	Dairese Gary	2007-11	135
3.	Jamal Fenton	2009-13	133
	Roman Martinez	2006-10	133
	Rob Robbins	1987-91	133
	Mike Winters	1983-87	133
7.	Luc Longley	1987-91	132
8.	Kelvin Scarborough	1983-87	130
9.	Tony Danridge	2005-09	129
10.	Chad Adams	2009-13	128

### NCAA TOURNAMENT HISTORY

Played in five tournament games in 2010 '12 and '13...scored 18 points in 52 minutes on 7-18 FGs and 4-11 from 3-point • scoreless in two minutes against Montana in 2010...hit a 3-pointer in eight minutes vs. Washington • in 2012, five points, three rebounds, three assists, but four turnovers, in 13 minutes against Long Beach State • four points and a steal in 11 minutes vs. Louisville • six points on a pair of 3s, plus three steals and an assist in 18 minutes vs. Harvard in 2013

### 2013 MW TOURNAMENT

Played 34 minutes in the three games, logging 10 points, four rebounds, three assists and a steal • five timely points on athletic drives to the basket in the title game at UNLV...also a rebound and a steal in 11 minutes • five points in 13 minutes vs. Wyoming in the quarterfinals on 2-3 FGs and 1-1 from 3...also two rebounds and two assists • scoreless in 10 minutes vs. San Diego State



sion for an extra benefit • averagrd 3.8 points and 14.5 minutes in 32 games and one start (Portland) • just a 52% FT shooter • tied Cameron Bairstow for the team lead by drawing 13 charges

### Single Game Highlights

Made his senior debut against UConn in the championship game of the Paradise Jam...four points and an assist in 14 minutes...his two FGs were actually UNM's first two baskets of the game as the starters combined to miss their first nine shots • made his ninth career start against Portland, logging a season-high 12 points (4-13 FGs) and 3 steals in a season-best 27 minutes...also drew a charge • six points vs. New Mexico State in The Pit after just one point the previous three games • six points vs. South Dakota State on a season-high two 3-pointers, plus two assists and a steal scoreless in the win at No. 8 Cincinnati, but he did dish out a season-high four assists in 11 minutes • converted a conventional 3-point play, had an assist and a steal in six second-half minutes in the win against (24/19) UNLV • with Kendall Williams out, he logged nine points, a career-high six rebounds, three assists and two steals in 25 minutes against Fresno State • another nine points at Boise State on 3-4 shooting from 3-point and two steals in 15 minutes...was 0-7 from 3 in road games and 6-22 overall before Boise • scored nine for a third straight game vs. Colorado State, including a perfect 6-6 FTs with a team-high tying three steals... had been 4-15 FT in his previous 12 games • a 3-pointer and four rebounds in 15 minutes at Wyoming • four points, two assists and a steal in 17 minutes vs. Nevada • after Air Force trimmed a double-digit Lobo lead to 57-51, Fenton

	SE	A	SON	/ C/	AREEF	R HIGH	IS					
Points Season 12 Port Career 16 2x, la Rebounds Season 6 Fresn Career same Field Goals Season 4 Portla Career 7 UMKC Field Goal Attempts Season 13 Port Career 14 San (17) Three-Point Field G Season 3 at Bo Career 4 vs. Saa Three-Point Field G Season 7 Boise Career 7, 2x las	ast UN and / (12-2 cland Diego oals ise St oal A cland	MKC te (1 Fress 22-1: (11-2 Stat ate / go (1 ttem e (2-1	(12-22-1 -12-13) no State 1) 25-12) e (1-18-1 vs. Bois 1-28-10) <b>pts</b> L6-13)	12) e State	Career. Free Throw Season. Career. Assists Season. Career. Blocked SH Season. Career. Blocked SH Season. Career. Minutes P Season.	6 Colorad same <b>w Attempts</b> 6 Colorad 6, 3x last 6 Air Ford 8 UMKC (1 3, 4x last 5 vs. La. T <b>nots</b> none 1 at Boise	do St. vs. C ce (2- 12-22 vs. H ech ( Stat nd (1	ate SU ( -6-1 2-11 larva 11- e (2 11-2	(1-2 (1-23 3) 1) ard ( 21-0	3-13 3-13) 3-21 9) 2)	;)	
MISCELLANEOU	s		SEA.	CAR.	MISCELLA				SEA	. (	CAF	
Double Figure Sco	oring		2	18	Charges Ta				13		3	8
Led UNM in Steal	s		9	33	Led UNM	in Blocks			0			1
Led UNM in Assist	ts		0	14								
_	-	-	_	_	_	_	-	-	-	-	-	
					Game Statisti	ics						
Opponent	GS	MP	FG-A			O-D-T	PF	Α	то	BS	ST	ΤР
Davidson				Did No	,							
vs. Illinois-Chicago				Did No	,							
vs. George Mason				Did No	•							
vs. (21) UConn		14	2-4	0-:		0-0-0	0	1	0	0	0	4
Idaho		16	2-5	1-4	4 1-2	0-1-1	0	0	0	0	3	6
Portland	*	27	4-13			0-1-1	1	1	2	0	3	12
Mercer		20	2-5	0-:		0-0-0	1	2	1	0	1	5
at Indiana State		12	0-3	0-3		0-0-0	3	2	1	0	2	0
Southern Cal		5	0-1	0-0		0-0-0	0	0	0	0	0	1
Valparaiso		10	0-2	0-1	1 0-0	0-1-1	2	1	1	0	1	0

vs. (21) UConn	14	2-4	0-1	0-0	0-0-0	0	1	0	0	0	4
Idaho	16	2-5	1-4	1-2	0-1-1	0	0	0	0	3	6
Portland *	27	4-13	1-5	3-4	0-1-1	1	1	2	0	3	12
Mercer	20	2-5	0-1	1-3	0-0-0	1	2	1	0	1	5
at Indiana State	12	0-3	0-3	0-0	0-0-0	3	2	1	0	2	0
Southern Cal	5	0-1	0-0	1-3	0-0-0	0	0	0	0	0	1
Valparaiso	10	0-2	0-1	0-0	0-1-1	2	1	1	0	1	0
New Mexico State	14	2-3	1-1	1-2	0-1-1	2	1	1	0	0	6
at New Mexico State	11	1-5	0-2	0-1	1-0-1	1	1	0	0	1	2
South Dakota State	14	2-7	2-4	0-0	0-1-1	0	2	0	0	1	6
at (8) Cincinnati	11	0-1	0-1	0-0	0-1-1	0	4	1	0	0	0
at St. Louis	6	0-0	0-0	0-0	0-2-2	0	0	2	0	0	0
(24/19) UNLV	12	1-2	0-1	1-2	0-1-1	0	1	0	0	2	3
Fresno State	25	4-8	1-3	0-2	3-3-6	3	3	2	0	2	9
at Boise State	15	3-4	3-4	0-2	0-2-2	1	1	1	0	2	9
Colorado State	17	1-3	1-3	6-6	0-1-1	1	0	0	0	3	9
at (25) San Diego State	16	0-4	0-4	2-2	0-1-1	0	0	1	0	0	2
at Wyoming	15	1-2	1-1	0-0	2-2-4	2	0	2	0	0	3
Nevada	17	2-4	0-2	0-0	0-1-1	3	2	0	0	1	4
Air Force	17	2-4	0-1	1-2	0-2-2	1	6	1	0	0	5
at UNLV	13	0-4	0-2	0-0	0-1-1	1	2	0	0	0	0
at Fresno State	16	0-2	0-2	0-0	0-2-2	2	0	0	0	1	0
Boise State	23	3-8	3-7	2-3	0-0-0	0	2	2	0	0	11
at (22/21) Colorado State	14	0-3	0-2	0-0	0-1-1	1	1	1	0	0	0
San Diego State	15	0-4	0-3	0-0	0-0-0	1	2	0	0	1	0
Wyoming	13	0-1	0-1	2-2	0-2-2	1	2	0	0	0	2
at Nevada	15	2-3	2-2	0-0	0-2-2	2	1	2	0	0	6
at Air Force	9	0-2	0-2	0-2	0-0-0	1	0	0	0	0	0
				nt - Las Ve	gas						
vs. Wyoming	13	2-3	1-1	0-0	0-2-2	2	2	0	0	0	5
vs. San Diego State	10	0-1	0-1	0-0	0-1-1	1	1	2	0	0	0
at UNLV	11	2-4	0-2	1-1	0-1-1	1	0	0	0	1	5
		NCAA Tou			•						
vs. Harvard	18	2-5	2-3	0-2	0-0-0	2	1	0	0	3	6

							FENTON,	Jama												
		1	Total		3-Point	1	F-Throw	s		Rebo	ounds							- 1	Scorir	ng
Season	gp-gs	min/avg	fg-fga	pct	fg-fga	pct	ft-fta	pct	off	def	tot	avg	pf	fo	ast	to	blk	stl	pts	avg
2009-10	34-0	394/11.6	37-97	.381	18-56	.321	26-41	.634	11	31	42	1.2	44	0	37	34	0	20	118	3.5
2010-11	32-2	541/16.9	53-155	.342	27-87	.310	40-55	.727	13	35	48	1.5	42	0	62	44	0	32	173	5.4
2011-12	35-6	586/16.7	83-172	.483	32-84	.381	28-42	.667	12	34	46	1.3	47	0	84	43	1	37	226	6.5
2012-13	32-1	464/14.5	40-119	.336	19-70	.271	22-42	.524	6	33	39	1.2	36	0	42	23	0	28	121	3.8
TOTAL	133-9	1985/14.9	213-543	.392	96-297	.323	116-180	.644	42	133	175	1.3	169	0	225	144	1	117	638	4.8

hit a fallaway jumper in the lane then delivered two straight assists to push the Lobo lead to 63-51...finished with five points and a season-high six assists in 17 minutes • scoreless for the first time in 10 games at UNLV (0-4 FGs, 0-2 3s) • scored all 11 of his points against Boise State in the second half, making three straight 3-pointers and all of UNM's nine points in a span of 3:34...had missed 10 straight 3s before the burst...his three FGs were half of UNM's total baskets in the second half...20 points in two games vs. Boise State this year on 6-11 from 3-point • six points at Nevada, making 2-2 from 3-point...had scored just two points the previous three games on 0-8 FGs and 0-6 from 3

### 2011-12 • JUNIOR

• Branch Law Firm Men's Basketball Awards • Lobo Award for Best All-Around Student-Athete • Most Charges Drawn

Started both exhibition games, averaging 7.0 points per game with four assists and two steals • Started his first season opener, scoring three points with a pair of assists and steals against New Orleans • scored a then-season-high seven points against New Mexico State • was perfect from the field and the line, going 2-for-2 from the field and 4-4 from the line • had no points but a team-best three steals against Washington State • had nine points on 4-of-6 shooting against Boston College • was solid against Idaho State, with eight points and two steals, and several hustle plays that harassed the Bengals into turnovers • had a solid five-point, three-assist night with no turnovers against Missouri State • didn't attempt a shot, but had three steals in 14 minutes • had 10 points off the bench against Oklahoma State, on 4-of-7 shooting • had 11 against Montana State, hitting 5-of-7 from the field • had another great game with a third straight season-high in points, scoring a career-high tying 16 on 7-of-8 shooting with a career-best eight assists and no steals • went 3-for-3 from downtown for nine points with six assists and one turnover against New Mexico State • was superb again with 10 points on 4-of-6 shooting, adding two assists • had four points and a season-high four steals against Houston Baptist • made a spot start for the injured Hugh Greenwood and scored 11 points with six assists and no turnovers against North Dakota • started his first career Mountain West game, scoring 13 points with three threes at Wyoming • did not score against UNLV in 13 minutes of action • came off the bench for 10 points and six assists with no turnovers against Colorado State • scored nine points and drew a charge vs. TCU • dished out five assists to go along with seven points against Air Force • had three points, three boards, and his first career blocked shot, at Boise State • hit a big three to cap UNM's 13-2 lead-changing run against Wyoming • scored 15 points on 5-of-7 shooting with a teamhigh three assists in a win at San Diego State • had four points vs. UNLV • hit his only field goal, a three to beat the halftime buzzer, at Colorado State • had three points and three assists against TCU • scored eight points with three assists against Air Force • hit a three for his only basket against Boise State • hit all four of his free throws against Air Force • was superb against UNLV with seven points and suffocating defense in the semifinals • scored five points with three assists against Long Beach State • scored four points against Louisville

### 2010-11 • SOPHOMORE

· Started the two NIT games after Dairese Gary's season-ending injury in the MWC Tournament • scored 15 points against UTEP and Alabama, and tied a career high with six assists in each game • played a career-high 33 minutes at Alabama • tied career highs with five FTs made at six FTs attempted against UTEP • Played in 32 games, missing three (Colorado State, San Diego State, Utah) in mid-January with a deep right calf bruise suffered in practice Jan. 11 • 46 points the last five games (9.2 ppg) on 9-23 shooting from 3-point • also 57 points the last 8 games (7.1 ppg) on 11-27 from 3-point  ${\mbox{ \bullet }}$  those numbers were significant based on what he did in his first nine MWC games: 18 points (2.0 ppg) on 5-25 FGs and 2-16 from 3-point • 20 points in two MWC Tournament games, including 14 against BYU when he was 3-6 from three and 3-4 from the FT line • Best MWC game of the season March 5 vs. Air Force with 11 points (a team-leading 10 in the 1st half) and 26 minutes • also pulled down a careerhigh five rebounds and made a number of key plays at both ends of the floor • five assists in 18 minutes Feb. 26 at TCU • Only 2 points against Wyoming Feb. 9, but he had a huge steal and assist that led to a Dairese Gary layup, then two FTs to increase UNM's lead to seven at 52-45 midway through the 2nd half had two assists and two steals in only 10 minutes • 6 points (4-4 FTs) in 16 minutes at Air Force Feb. 1 • also had a season-high four steals • 11 points, three rebounds, three assists and three steals in 19 minutes against Longwoood • Career-high 16 points coming on a career-best four 3s in just 21 minutes against San Diego • scored 14 points in the second half, including 11 straight during one stretch added four assists and two steals
 14 points on three threes in a career-high 29 minutes at Cal • A 23-point, four-assist, five-steal performance in 19 minutes off the bench against Manchester College in an exhibition...made 7-9 FGs and 8-8 FTs

### 2009-10 • FRESHMAN

Played in every game except San Diego State in the MWC Tournament • Averaged 3.5 points and 11.6 minutes a game • Shot 38% from the field and 32% from three-point • Just three points the last five games and 13 the final 12 • Six points, three rebounds and a career-high six assists against Wyoming, including two passes that led to dunks for Will Brown and Darington Hobson • Five points and two rebounds vs. Colorado State • all of his points came in the second half • Six points and two rebounds at Wyoming • all of his scoring came in eight first-half minutes when starter Dairese Gary was in foul trouble • Six points. three rebounds and a steal vs. Utah • Seven points at San Diego State • Hit a crucial three-pointer six minutes into the second half to cut the Creighton lead to one, a game the Lobos trailed 31-15, but eventually won 66-61 • Season-high 11 points in 18 minutes vs. Northern Arizona that included an acrobatic left-handed lay-in in traffic • Team-high four assists, plus three steals, in the win over New Mexico State in The Pit • Nine points, three assists and 5 steals in 24 minutes vs. Louisiana Tech • Solid game in collegiate debut vs. UC Riverside with seven points (3-5 FGs), four rebounds, two assists and no turnovers in 18 minutes

### HIGH SCHOOL

A 2009 graduate of Houston Cesar Chavez HS • Highscoring point guard who was rated a three-star recruit by Scout.com and Rivals.com entering his senior season • Scout.com listed him as the 25th best point guard in the class, while ESPN.com tagged Fenton as the No. 20 point guard in the class of 2009 • Chavez's nickname is the Lobos, just like UNM • Played for head coach Kevin Pullum • Averaged 21.7 points and 5.2 assists his senior season for a Chavez team that won the 5A Region III District 20 title • Shot 59% from the floor, 44% (73-165) from three-point and 78% from the line • Led the Lobos to a 27-10 record • Posted five 30-point games with a high of 36 against Jones HS when he knocked down seven threes • Had 12 assists in consecutive games against Westside and Lamar • Averaged 20.2 ppg and 4.6 apg as a junior when the Lobos finished 28-6 • Ranked in the top-10 in the Houston area by RCSSports.com and in the top-20 in Texas by TexasHoops.com

### PERSONAL

Born April 17, 1991, in Houston • full name is Jamal Shawn Fenton • son of Hyron and Gail • parents are natives of Trinidad and Tobago, where his father played professional soccer • has an older brother, Hyron Jr. • majoring in University Studies





GENERAL INFORMATION

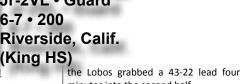
Versatile wing who can handle the ball, shoot from the outside and run the floor • improved his scoring average more than six points from freshman to sophomore year • signed with UNM in November of 2009 • high school teammate of NBA/San Diego State standout Kawhi Leonard, who was the Los Angeles Times' Player of the Year at Riverside (Calif.) King HS in 2009 • prep school teammate of San Diego State standout Jamaal Franklin • played in 104 games with 77 starts...started every game since his sophomore year (70 straight) • begins his senior season with 952 career points

### NCAA TOURNAMENT HISTORY

Started all three games in 2012 and '13 • scored just 12 total points in 69 minutes, hitting 5-21 FGs and 2-14 from 3-point • nine points (4-12 FGs, 1-6 3s), a career-high three steals and two assists vs. Harvard in 2013 • scoreless (0-4) in 18 minutes vs. Long Beach State in 2012 • three points on 1-5 from 3-point, two rebounds and two assists in 21 minutes against Louisville

### 2013 MW TOURNAMENT

Most Valuable Player after scoring 53 points (17.7 ppg) while making 17-33 FGs (52%) and a steamy 60% (12-20) from 3-point...also 7-9 FTs, nine rebounds, nine assists and three steals... made five 3s against San Diego State and UNLV, tying a UNM record in a postseason conference tournament • led UNM in scoring in all three games • 21 points and three assists in the title game win at UNLV, nailing 8-11 FGs and 5-7 3s... scored 13 straight points (3 3s and 2 2s) for UNM in the final eight minutes of the game as the Lobos pulled away • 15 points, three rebounds, two assists and two steals against Wyoming in the quarterfinals • 17 points (5-8 3s), five rebounds and four assists against San Diego State in the semifinals...three of the 3s came in a span of 55 seconds as



minutes into the second half

### 2012-13 • JUNIOR

- MVP of Mountain West Tournament
- 3rd Team All-Mountain West

• MW co-Player of the Week (Nov. 19 after games against Davidson, Illinois-Chicago and George Mason)

• Paradise Jam All-Tournament Team (45 points, seven 3s, 12-13 FTs, eight assists in three games)

### Stats & Trends

Started every game, averaging 12.5 points...made a team-high 64 3-pointers and shot a team-best 84.3% (86-102) from the FT line, which ranked No. 2 in the MW • MW co-Player of the Week Nov. 19 when he averaged 19.7 points, hit eight 3s and 17-19 FTs in three games...included was the game-winning shot against George Mason • made 32 of his past 36 FT tries • scored 108 points the last six games (18.0 ppg) on 36-69 (52%) FGs and 23-45 (51%) from 3-point...Lobos were 16-3 when he attempted at least 10 FGs in a game

### Single Game Highlights

Tremendous junior season debut with 25 points, plus five rebounds, three assists, two blocks and two steals in a career-best 40 minutes against Davidson... did take a career-high 22 shots, the most by a Lobo in a non-OT game since Ruben Douglas took 26 at San Diego State on Feb. 24, 2003 • swished a contested 3 with 1.8 seconds left for an improbable 70-69 victory over George Mason, a game UNM trailed by five with 11.9 seconds left...it was the Lobos' only lead of the second half and it capped a career-high 27-point output, 18 of those coming after halftime...made 8-12 FGs, 4-6 from 3, 7-7 FTs and he led UNM with four assists • 11 points (4-4 FTs) and two assists in the win over No. 21 UConn • tied a career high with sev-

### Points Free Throws Season... 27 George Mason (11-18-12) Season...9 Davidson (11-12-12) Career... same Career... 9. 2x last Davidson Rebounds Free Throw Attempts Season... 6 at UNLV (2-9-13) / Boise State Season... 10 Davidson (11-12-12) Career... 7 at Wyoming (1-14-12) Career... same Field Goals Assists Season... 8, 4x last at UNLV (3-16-13) Season... 7 Idaho / at Air Force Career... 7. 3x last at Air Force (3-9-13) Career 8 6x last at UNIV Field Goal Attempts Steals Season... 22 Davidson (11-12-12) Season...3 vs. Harvard (3-21-13) Career... same Career... same Three-Point Field Goals Blocked Shots Season...3 Fresno State (1-12-13) Season... 7 at Air Force (3-9-13) Career... same Career... same **Three-Point Field Goal Attempts** Minutes Played Season... 40 Davidson (11-13-12) Season... 13 at Air Force (3-9-13) Career... same Career... same MISCELLANEOUS SEA. CAR. MISCELLANEOUS SEA. CAR. **Double Figure Scoring** 22 47 Led UNM in Steals 7 Led UNM in Scoring Led UNM in Assists 21 5 10 Dunks 8 23 **Charges Taken** 0 Led UNM in Blocks 6 6

13

5

2

**SEASON / CAREER HIGHS** 

		_	Gam	e-by-Gam	e Statisti	cs	_					
Opponent	GS	MP	FG-A	3P-A	FT-A	O-D-T	PF	Α	то	BS	SТ	ТР
Davidson	*	40	7-22	2-8	9-10	0-5-5	1	3	2	2	2	25
vs. Illinois-Chicago	*	35	2-9	2-6	1-2	0-1-1	1	2	0	1	2	7
vs. George Mason	*	38	8-12	4-6	7-7	0-1-1	1	4	1	0	1	27
vs. UConn	*	32	3-10	1-5	4-4	0-0-0	1	2	3	0	0	11
Idaho	*	23	2-4	1-3	1-1	0-1-1	1	7	1	0	0	6
Portland	*	23	1-4	1-4	4-4	1-3-4	2	4	1	0	0	7
Mercer	*	30	4-13	3-7	2-3	1-4-5	3	5	1	0	1	13
at Indiana State	*	20	2-5	0-1	3-3	1-1-2	4	0	2	0	0	7
Southern Cal	*	25	3-5	0-2	1-1	0-1-1	0	4	5	1	0	7
Valparaiso	*	29	3-7	1-2	0-1	1-0-1	2	3	4	1	1	7
New Mexico State	*	26	4-7	2-2	0-0	0-1-1	0	4	2	1	0	10
at New Mexico State	*	32	4-6	1-3	2-3	1-1-2	2	3	3	1	0	11
South Dakota State	*	28	3-9	2-7	5-6	0-3-3	2	1	2	0	1	13
at (8) Cincinnati	*	27	4-15	1-5	1-1	0-3-3	1	1	1	0	0	10
at St. Louis	*	24	1-4	0-0	3-4	1-2-3	2	2	4	1	1	5
(24/19) UNLV	*	37	4-10	2-5	3-4	1-1-2	1	3	3	0	1	13
Fresno State	*	38	6-15	1-6	3-5	1-4-5	1	2	4	3	2	16
at Boise State	*	38	7-12	3-5	5-7	0-3-3	3	2	3	1	1	22
Colorado State	*	31	8-19	3-5	4-4	0-3-3	0	1	2	0	0	23
at (25) San Diego St.	*	29	2-7	1-2	2-2	1-1-2	2	1	6	0	2	7
at Wyoming	*	29	3-10	0-3	0-0	0-0-0	0	1	2	0	2	6
Nevada	*	21	2-3	2-2	0-0	0-3-3	1	5	2	1	0	6
Air Force	*	26	5-9	3-7	1-2	0-1-1	0	2	0	0	0	14
at UNLV	*	29	3-10	0-3	0-0	1-5-6	2	1	0	0	1	6
at Fresno State	*	29	4-8	2-4	0-0	1-1-2	0	3	3	1	1	10
Boise State	*	39	4-10	2-5	2-2	1-5-6	0	4	3	1	1	12
at (22/21) Colorado State	*	34	2-9	0-3	6-6	0-4-4	2	5	3	0	1	10
San Diego State	*	37	3-8	0-2	4-4	0-3-3	2	2	1	0	0	10
Wyoming	*	35	4-10	1-6	0-0	1-3-4	2	2	2	0	1	9
at Nevada	*	33	8-11	3-6	6-7	1-3-4	0	4	0	0	1	25
at Air Force	*	31	7-13	7-13	0-0	0-1-1	1	7	0	1	0	21
			MW To	ournamer	nt - Las Ve	egas						
vs. Wyoming	*	35	4-11	2-5	5-6	0-3-3	0	2	1	0	2	15
vs. San Diego State	*	36	5-11	5-8	2-3	0-5-5	1	4	1	1	0	17
at UNLV	*	37	8-11	5-7	0-0	0-1-1	2	3	3	0	1	21
			NCAA To	urnament	- Salt La	ke City						
vs. Harvard	*	35	4-12	1-6	0-0	0-1-1	3	2	1	0	3	9

							SNELL,	Tony												
			Total		3-Point		F-Throw	s		Rebo	unds							1	Scori	ng
Season	gp-gs	min/avg	fg-fga	pct	fg-fga	pct	ft-fta	pct	off	def	tot	avg	pf	fo	ast	to	blk	stl	pts	avg
2010-11	34-7	595/17.5	47-129	.364	29-84	.345	25-34	.735	16	49	65	1.9	37	0	30	29	6	6	148	4.4
2011-12	35-35	895/25.6	120-268	.448	72-186	.387	54-65	.831	11	83	94	2.7	39	1	82	53	13	18	366	10.5
2012-13	35-35	1093/31.2	144-341	.422	64-164	.390	86-102	.843	14	78	92	2.6	46	0	101	72	17	29	438	12.5
TOTAL	104-77	2583/24.8	311-738	.421	165-434	.380	165-201	.821	41	210	251	2.4	122	1	213	154	36	53	952	9.2

en assists in just 23 minutes against Idaho • 13 points, five rebounds, five assists and a steal against Mercer 10 points and four assists against New Mexico State on 4-7 FGs and 2-2 from 3 • 9 of his 11 points at New Mexico State came in the second half, including a short jumper in the final minute that provided UNM with a decisive 64-58 advantage • 13 points vs. South Dakota State, but just 3-9 FGs and 2-7 from 3 • 10 points in the win at No. 8 Cincinnati and his baseline jumper with 2:28 remaining were the final and decisive points in the 55-54 victory • 13 points and three assists against (24/19) UNLV...scored eight in the second half • 16 points, five rebounds, two assists, two steals and a career-high three blocks against Fresno State • 22 points at Boise State on 7-12 FGs, 3-5 3s and 5-7 FTs...hit 3 3s in a game for the first time in 12 games • bettered his MW career-high with 23 points, including two critical free throws with 7.7 seconds left, against Colorado State...it marked the first back-to-back 20-point games of his career...hit three 3s for the second straight game as well • limited to seven points (2-7 FGs) in 29 minutes at (25) San Diego State...also guilty of a career-high six turnovers...playing time and effectiveness were somewhat limited after doing the splits with about seven minutes left in the first half • a little under the weather against Nevada, but six points, five assists and three rebounds in 21 minutes • team-high 14 points against Air Force on 5-9 FGs and 3-7 from 3-point • just six points at UNLV on 3-10 FGs and 0-3 from 3-point...did have a season-high six rebounds • 10 points, two rebounds and three assists at Fresno State...his jumper with 20 seconds left and the shot clock near zero gave UNM a 52-48 advantage • solid all-around game against Boise State with 12 points (2-5 3s), six rebounds, four assists, a block and a steal in 39 minutes vs. the Broncos • 10 points in the win at (22/21) Colorado State, but just 2-9 FGs...was 6-6 from the FT line and added five assists and four rebounds • 10 points, three rebounds and two assists in 37 minutes against San Diego State...stellar defense on Aztecs' Jamaal Franklin, who was just 3-13 on FGs • nine points (1-6 3s) and four rebounds in 35 minutes against Wyoming • MW career-high 25 points at Nevada on 8-11 FGs, 3-6 from 3 and 6-7 FTs...also four rebounds, four assists and no turnovers...2nd-most points in his career after 27 against George Mason on Nov. 18...scored UNM's final 10 points of the first half in a little more than three minutes • sank a career-high seven 3s at Air Force en route to 21 points...tried 13 3s, tying for the fifth-most in UNM history...added seven assists to tie a career best

### 2011-12 • SOPHOMORE

 Honorable Mention All-Mountain West • All-Mountain West Tournament Team

### • Branch Law Firm Men's Basketball Awards • Highest Free Throw Percentage

Led UNM with an 18-point scoring average in exhibition play, shooting .667 from the field and .636 from the three • added three blocks, three steals and five assists • scored nine points with three assists in his season debut against New Orleans • led with 18 points, including three threes against New Mexico State • scored 12 points with a career-high five dimes against Arizona State • led the Lobos with 18 points against Santa Clara, including four threes • set a then-career-high with 21 points, including four threes, against Washington State • had to that point a career-best six assists against Boston College, adding 13 points....his four threes gave him 12 for the 76 Classic, setting a new record for threes in a tournament (later tied) • had a streak of five straight games in double-figures ended with a five point night against Idaho State • scored 12 against Missouri State, including two early threes • hit for double-figures with 10 points, including a pair of threes, at USC • limited to just 20 minutes against Oklahoma State due to getting poked in the eye, and then suffering a cut, forcing him to switch jerseys • lit up Montana State, hitting five threes in the opening minutes of the game on the way to a season-high 24 points, including a career-best six three-pointers, on just eight attempts had a solid night with 12 points, three assists, and two steals against UMKC • tied a career-high with 24 points against NMSU, hitting five threes and going 9-for-9 from the line • had eight points on 3-of-4 shooting, and five boards against Saint Louis • scored 18 points to lead UNM against Houston Baptist, going 7-for-11 from the field with four assists • scored 12 points with two blocks against North Dakota • scored seven at Wyoming, including 5-for-5 from the line • was held scoreless until the final 40 seconds against San Diego State • rebounded nicely at UNLV, scoring 15 points and grabbing three rebounds, hitting four three-pointers • scored 12 vs. Colorado State with three assists • led UNM with 18 points and four three-pointers against TCU • hit a pair of threes at Air Force • scored 13 points, including two dunks, at Boise State • didn't attempt a shot against Wyoming didn't score a point for the second straight game scored 12 points with a team-high five assists and no turnovers against UNLV • scored six points on a pair of threes against TCU • recorded a career-high two blocks along with five assists and six points against Air Force • had a career-high seven assists against Boise State • was named all-tournament after averaging 13 points per game in the MW Tournament, hitting nine three-pointers • had 10 points against Air Force, and then followed that with 15 points, six boards, and six assists against UNLV • scored 14 points in the first half of the title game against San Diego State • struggled in his first NCAA Tournament, scoring three points, but he did dish out four assists

### 2010-11 • FRESHMAN

• Averaged 4.4 ppg, 1.9 rpg and 17.5 minutes while playing in 34 of 35 games • DNP against Air Force March 5 due to an ankle sprain suffered three days before at BYU • Started six straight games from Feb. 1-23 before coming off the bench the final seven games • Just 11 points in his last eight games, going 4-27 from the floor and 1-20 from three • that followed a seven-game stretch from Jan. 22-Feb. 16 where he averaged 10.3 ppg on 17-31 threes • 6.0 ppg, 2.5 rpg, 41% (20-49) from three-point and 23.2 minutes in 15 MWC games versus regular-season non-conference numbers of 3.5 ppg, 1.5 rpg, 31% (8-26) from three-point and 13.1 minutes • Made a three in a team-high nine straight games before going 0-4 against Utah Feb. 19 • 14 points on 3-4 3s, 3-3 FTs and five rebounds in 34 minutes at San Diego State Feb. 16 • Career-high 19 points against Wyoming Feb. 9 when he made a career-best 5 treys • Breakout performance in the win over No. 9 BYU Jan. 29 with 16 points off the bench - all in the second half - to rally the Lobos from 13 points down • scoring outburst came in a span of 13:28 and he made his last four 3-point tries • 10 points and six rebounds in 31 minutes at UNLV Jan. 22 • made 3-4 FGs, 2-3 on threes and 2-2 FTs • his clutch three-pointer gave UNM a 61-58 lead with 1:52 left • First career start at

### LOBO RECORD BOOK

### SINGLE GAME 3-POINT FGs ATTEMPTED

- 1. 15 Rob Robbins vs. Wyoming, Jan. 5, 1991
- 15 Ruben Douglas vs. UNLV, Jan. 27, 2003
- 3. 14 Kevin Henry vs. Fresno State, Feb. 13, 1999
- 14 Ruben Douglas vs. Pacific, Nov. 23, 2001
- 5. 13 7 times, last Tony Snell at Air Force, March 9, 2013 13 also Kendall Williams at Colorado State, Feb. 23, 2013

### CAREER THREE-POINTERS MADE

CANE	ER INREE-POINTERS		
1.	Clayton Shields	1994-98	285
2.	Chad Toppert	2005-09	266
3.	Rob Robbins	1987-91	264
4.	Ruben Douglas	2000-03	218
5.	Phillip McDonald	2008-12	207
	Charles Smith	1993-97	207
7.	Roman Martinez	2006-10	205
8.	Kevin Henry	1997-00	197
9.	Royce Olney	1994-98	174
10.	Marlow White	1993-95	171
	Tony Snell	2010-pre.	165
	Kendall Williams	2010-pre.	142
CARE	ER THREE-POINTERS	ATTEMPTED	
<b>CARE</b> 1.	ER THREE-POINTERS Clayton Shields	5 <b>ATTEMPTED</b> 1994-98	699
			699 636
1.	Clayton Shields	1994-98	
1. 2.	Clayton Shields Chad Toppert	1994-98 2005-09	636
1. 2. 3.	Clayton Shields Chad Toppert Rob Robbins	1994-98 2005-09 1987-91	636 606
1. 2. 3. 4.	Clayton Shields Chad Toppert Rob Robbins Charles Smith	1994-98 2005-09 1987-91 1993-97	636 606 605
1. 2. 3. 4. 5.	Clayton Shields Chad Toppert Rob Robbins Charles Smith Phillip McDonald	1994-98 2005-09 1987-91 1993-97 2008-12	636 606 605 548
1. 2. 3. 4. 5. 6.	Clayton Shields Chad Toppert Rob Robbins Charles Smith Phillip McDonald Ruben Douglas	1994-98 2005-09 1987-91 1993-97 2008-12 2000-03	636 606 605 548 528
1. 2. 3. 4. 5. 6. 7.	Clayton Shields Chad Toppert Rob Robbins Charles Smith Phillip McDonald Ruben Douglas Kevin Henry	1994-98 2005-09 1987-91 1993-97 2008-12 2000-03 1997-00	636 606 605 548 528 515
1. 2. 3. 4. 5. 6. 7. 8.	Clayton Shields Chad Toppert Rob Robbins Charles Smith Phillip McDonald Ruben Douglas Kevin Henry Roman Martinez	1994-98 2005-09 1987-91 1993-97 2008-12 2000-03 1997-00 2006-10	636 606 605 548 528 515 507
1. 2. 3. 4. 5. 6. 7. 8. 9.	Clayton Shields Chad Toppert Rob Robbins Charles Smith Phillip McDonald Ruben Douglas Kevin Henry Roman Martinez Marlow White	1994-98 2005-09 1987-91 1993-97 2008-12 2000-03 1997-00 2006-10 1993-95	636 606 605 548 528 515 507 448

Texas Tech and he scored 7 points on 4-4 FTs • seven points (3-5 FGs) in 15 minutes against Colorado in Las Vegas • All seven of his points at New Mexico State came in the first half on two threes and a FT • also had two offensive rebounds and an assist in just 10 minutes • Came off the bench to tally five points, four rebounds, an assist and a steal in 19 minutes against Arizona State...made his first collegiate three-pointer during UNM's 20-0 run in the first half

### HIGH SCHOOL

A 2009 graduate of King HS in Riverside, Calif. • Averaged 14 points, 7 rebounds, 4 blocks and 3 assists as a senior in 2008-09 • The Wolves were 30-3 that season, and finished seventh nationally in the MaxPreps/ National Guard computer rankings • Played for head coach Tim Sweeney

### PERSONAL

Born Nov. 10, 1991 in Los Angeles • son of Tony and Sherika • favorite color is red • major is University Studies



lindsay –

So-TR • Forward 6-7 • 205 Moreno Valley, Calif. Kansas/Canyon Springs HS

### **GENERAL INFO**

A transfer from the University of Kansas that will sit out the 2012-13 season due to NCAA transfer regulations.

### 2012-13 • SOPHOMORE

Sitting out the season as a redshirt

### **KANSAS**

Played in 12 games for Kansas last year, averaging 0.9 points per game • shot well from the field, going 5-for-9 • had a season-high of nine points against Howard

### HIGH SCHOOL

Lettered for four years at Canyon Springs High School in Moreno Valley • Averaged 15.0 points, 10.2 rebounds and 4.4 assists per game in 2010-11 during his senior year • The Cougars, coached by Jeff Stovall, went 17-12 in 2010-11 and won the Inland Valley League championship . Was named to the all-league basketball first team his sophomore, junior and senior seasons • Was an all-county second team selection in 2009-10 • Earned the Varsity Basketball Coaches Award his senior season • Also played football his freshman year in high school • Four-year member of the academic honor roll at Canyon Springs HS and had a 4.0 grade point average his senior year • A member of the National Honor Society his senior year.

### **PERSONAL**

His parents are Mervyn and Tyra Lindsay • has a sister Ashley, who played basketball at the University of Albany • his birthday is August 7, 1993 • is majoring in business. Points Season...

Rebounds Season...

Field Goals Season...

Field Goal Attempts Season...

Three-Point Field Goals Season...

Three-Point Field Goal Attempts Season...

### MISCELLANEOUS SEASON

Free Throws Season...

**SEASON HIGHS** 

Free Throw Attempts Season...

Assists Season...

Steals Season...

Blocked Shots Season...

Minutes Played Season...





Two-time state champion in high school who brings tremendous athleticism to the UNM frontcourt • has excellent range and should see minutes as a freshman • high school teammate of Oklahoma State standout Marcus Smart

### 2012-13 • FRESHMAN

Averaged 6.4 minutes while playing in 30 of 35 games as a backup in the front court • no action the last four games of the season • just eight points in 15 MW games, averaging 5.0 minutes

### Single Game Highlights

Active Lobo debut against Davidson with two points, six rebounds and two assists in just 12 minutes • three points (3-4 FTs), five rebounds and two assists in 12 minutes against George Mason • made one FG against Mercer, Indiana State, USC and Valparaiso...also two rebounds against the Trojans • first career 3-pointer came against Valparaiso • two points on his first career dunk, and three rebounds in a career-high 15 minutes at New Mexico State • one point, two rebounds and an assist in seven minutes at St. Louis • two rebounds in four minutes against (24/19) UNLV • one point, three rebounds and a block in eight minutes against Fresno State • one rebound and a block in five minutes at Boise State • one rebound in four minutes at (25) San Diego State • one rebound in four minutes at Wyoming • season-high four points (2-2 FGs), a rebound and a block in seven minutes against Nevada · two offensive rebounds in eight minutes against Air Force • one point (1-4 FTs) and four rebounds in nine minutes at UNLV • one FT and a rebound in five minutes vs. Boise State • did not play against Wyoming, the first game with no action this season • one FT in five minutes at Nevada • an assist and a steal in five minutes at Air Force

Flower Mound, Texas (Marcus HS) **HIGH SCHOOL** 

> Lettered four years in basketball at Marcus High School • led Marcus to records of 40-1 and 39-2 as a junior and a senior, winning back-to-back Texas 5A state titles • was named All-District and Second Team All-State after his senior season in which Marcus was ranked No. 1 in the nation according to MaxPreps.com • Banyard was a Second Team All-District 8-5A pick as a junior.

### PFRSONAL

His mother is Holly Banyard • his brother Joseph played football at UTEP and is with the New Orleans Saints • his birthday is February 16, 1994 • is majoring in University College

Points

Season... 4 Nevada (2-2-13) Rebounds

Season... 6 Davidson (11-13-12)

Field Goals Season... 2 Nevada (2-2-13)

Field Goal Attempts Season... 5 George Mason (11-18-12)

Three-Point Field Goals Season... 1 Valparaiso (1-8-12)

**Three-Point Field Goal Attempts** Season... 1 5x, last at UNLV (2-9-13)

### **SEASON HIGHS**

Free Throws

Season... 3 George Mason (11-18-12)

### Free Throw Attempts

Season... 4 George Mason (11-18-12) 4 at UNLV (2-9-13)

Assists Season... 2 Davidson / George Mason

### Steals

Season... 1 UConn / Idaho / at Air Force

**Blocked Shots** Season... 1, 4x last Nevada (2-2-13)

**Minutes Played** Season... 15 at New Mexico St. (12-19-12)

### MISCELLANEOUS SEASON

2

1

Dunks Led Team in Blocks

			Gam	e-by-Gan	ne Statisti	cs						
Opponent	GS	MP	FG-A	3P-A	FT-A	O-D-T	PF	А	то	BS	ST	ΤР
Davidson		12	1-1	0-0	0-0	2-4-6	2	2	2	0	0	2
vs. Illinois-Chicago		8	0-0	0-0	0-0	0-2-2	2	0	1	0	0	0
vs. George Mason		12	0-5	0-1	3-4	3-2-5	2	2	0	0	0	3
vs. (21) UConn		3	0-0	0-0	0-0	0-0-0	1	0	1	0	1	0
Idaho		8	0-2	0-1	1-2	0-2-2	1	0	2	1	1	1
Portland		9	0-1	0-0	0-0	0-0-0	2	0	0	0	0	0
Mercer		5	1-1	0-0	0-0	0-0-0	0	0	0	0	0	2
at Indiana State		4	1-1	0-0	0-0	0-0-0	1	0	1	0	0	2
Southern Cal		6	1-1	0-0	0-0	2-0-2	2	0	2	0	0	2
Valparaiso		8	1-2	1-1	0-0	0-1-1	0	0	0	0	0	3
New Mexico State		6	0-1	0-1	0-0	0-2-2	3	0	0	0	0	0
at New Mexico State		15	1-3	0-0	0-0	1-2-3	1	1	0	0	0	2
South Dakota State		9	0-2	0-1	0-0	1-1-2	0	0	1	0	1	0
at (8) Cincinnati		4	0-1	0-0	0-0	0-0-0	1	0	0	0	0	0
at St. Louis		7	0-1	0-0	1-2	2-0-2	1	1	0	0	0	1
(24/19) UNLV		4	0-0	0-0	0-0	0-2-2	0	0	1	0	0	0
Fresno State		8	0-2	0-1	1-2	0-3-3	1	0	3	1	0	1
at Boise State		5	0-0	0-0	0-0	1-0-1	0	0	0	1	0	0
Colorado State		5	0-1	0-0	0-0	0-0-0	1	0	1	0	0	0
at (25) San Diego Sta	te	4	0-0	0-0	0-0	0-1-1	1	0	0	0	0	0
at Wyoming		4	0-0	0-0	0-0	0-1-1	0	0	0	0	0	0
Nevada		7	2-2	0-0	0-2	0-1-1	1	0	0	1	0	4
Air Force		8	0-2	0-0	0-0	2-0-2	1	0	1	0	0	0
at UNLV		9	0-2	0-1	1-4	1-3-4	0	0	1	0	0	1
at Fresno State		1	0-0	0-0	0-0	0-0-0	0	0	0	0	0	0
Boise State		5	0-0	0-0	1-2	0-1-1	0	0	0	0	0	1
at (22/21) Colorado State		4	0-0	0-0	0-0	0-0-0	1	0	0	0	0	0
San Diego State		1	0-0	0-0	0-0	0-0-0	2	0	1	0	0	0
Wyoming				D	id Not Pla	ау						
at Nevada		5	0-2	0-0	1-2	0-0-0	3	0	0	0	0	1
at Air Force		5	0-0	0-0	0-0	0-0-0	2	1	0	0	1	0
			MW To	ournamer	nt - Las Ve	egas						
vs. Wyoming				C	id Not Pla	ау						
vs. San Diego State				D	id Not Pla	ау						
at UNLV					id Not Pla	,						
			NCAA To	urnament	t - Salt La	ke City						
vs. Harvard				D	id Not Pla	ау						

BANYARD, Nick 3-Point Total E-Throws Rebounds Scoring min/avo ft-fta fg-fga fg-fga def Season gp-gs pci рс рс off tot avo to blk pts avg 2012-13 30-0 191/6.4 8-33 .242 1-7 .143 9-20 .450 15 28 43 1.4 0 7 18 4 26 0.9 32 TOTAL 191/6.4 .242 1-7 .143 9-20 .450 15 28 43 1.4 32 0 7 18 Δ 26 0.9 30-0 8-33



attend UNM next year

2012-13 • RS-FRESHMAN

LFORD Fr-RS • Guard 6-4 • 185 Albuquerque, N.M. (La Cueva HS)



PERSONAL

His parents are Steve and Tanya Alford • has a brother Bryce and a sister Kayla • his birthday is May 15, 1992 • is majoring in business

### **SEASON HIGHS**

Points Season... 1 Fresno State (1-12-13)

Rebounds Season... 1 Portland (11-25-12)

Field Goals Season... none

Field Goal Attempts Season... 2 at Air Force (3-9-13)

Three-Point Field Goals Season... none

Opponent Davidson

vs. Illinois-Chicago

vs. George Mason

vs. (21) UConn

**Three-Point Field Goal Attempts** Season... 2 at Air Force (3-9-13)

MISCELLANEOUS SEASON Lead UNM in Blocks 3

GS MP

FG-A

Free Throws Season... 1 Fresno State (1-12-13)

Free Throw Attempts Season... 2 Fresno State (1-12-13)

Assists Season... 1 at Nevada (3-6-13)

Steals

**Game-by-Game Statistics** 

FT-A

3P-A

Did Not Play

Did Not Play

Did Not Play

Did Not Play

Season... none

**Blocked Shots** Season... 1 Portland / at St. Louis / at Air Force Minutes Played Season... 6 Fresno State / at Nevada /

at Air Force

O-D-T

PF A TO BS ST TP

0 0

0 0

• Branch Law Firm Men's Basketball Awards • Lobo Scholar-Athlete Award

Redshirted last season, but played dur-

ing the exhibition season • was one of

the top players in Albuquerque as a se-

nior • the son of head coach Steve Al-

ford and older brother of Bryce, who will

Averaged 4.0 points in two exhibitions games, hitting a pair of threes • played 31 minutes in 10 games • a rebound and a blocked shot in four minutes against Portland • scoreless in two minutes against Mercer • played one minute against New Mexico State • one minute in the first half at St. Louis • first collegiate point came in the win over Fresno State in The Pit...made 1-2 FTs in six minutes • one field goal attempt in two minutes at (25) San Diego State • scoreless in two minutes against Air Force • first career assist in six minutes at Nevada • tied a career-high with six minutes at Air Force...0-2 from 3, but he had a block

### 2011-12 • FRESHMAN

Averaged 2.0 points and 2.5 rebounds in two exhibition games • Slated to redshirt the season

### **HIGH SCHOOL**

Lettered for four years in basketball at La Cueva in Albuquerque • helped his team to a 17-10 record as a senior, leading the Bears to the second round of the New Mexico state playoffs • was named All-District, and he was also named to several All-Tournament teams during the season • averaged 15 points and 3.4 assists per game as a senior • as a junior and a sophomore he helped La Cueva to back-to-back New Mexico state championships, winning both titles on The Pit floor • was the starting two-guard for the 2009 state championship La Cueva squad

Idaho 1 0-0 0-0 0-0 0-0-0 0 0 0 0 0 0 Portland 4 0-0 0-0 1-0-1 0 0 1 0-0 0 2 0-0 0-0 0-0 0-0-0 0 0 0 0 0 0 Mercer at Indiana State Did Not Play Southern Cal Did Not Play Valparaiso Did Not Play 0-0 0 0 0 0 0 New Mexico State 1 0-0 0-0 0-0-0 0 Did Not Play at New Mexico State South Dakota State Did Not Play at (8) Cincinnati Did Not Play 0-0 0 0 1 0 0 at St. Louis 0-0 0-0 0-0-0 1 0 (24/19) UNLV Did Not Play 0 0 0 0 0 1 Fresno State 6 0-1 0-1 1-2 0-0-0 at Boise State Did Not Play Colorado State Did Not Play at (25) San Diego State 2 0-1 0-0 0-0 0-0-0 0 0 0 0 0 0 at Wyoming Did Not Play Nevada Did Not Play Air Force 2 0-0 0-0 0-0 0-0-0 0 0 0 0 0 0 at UNLV Did Not Play at Fresno State Did Not Play Did Not Play **Boise State** at (22/21) Colorado State Did Not Play San Diego State Did Not Play Did Not Play Wyoming 0-0 0-0 0-0-0 0 1 0 0 0 0 at Nevada 6 0-0 at Air Force 6 0-2 0-2 0-0 0-0-0 1 0 1 1 MW Tournament - Las Vegas vs. Wyoming Did Not Play

Did Not Play

Did Not Play

Did Not Play

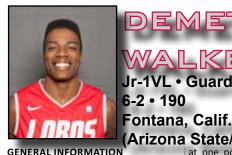
NCAA Tournament - Salt Lake City

vs. Harvard

vs. San Diego State

at UNLV

ALFORD, Kory 3-Point Rebounds Total E-Throws Scoring min/avo ft-fta off fg-fga fg-fga def pts Season qp-qs рс avo avg pc pc 2012-13 10-0 31/3.1 .000 .000 1-2 .500 0.1 ٥ 1 3 0.1 0-40-3 1 0 1 1 1 0 1 1-2 .500 0 TOTAL 10-0 31/3.1 0-4 .000 0-3 .000 0 0.1 0 3 0.1 1 1 1 1 1



Transfer from Arizona State who was required to sit out the 2010-11 season per NCAA guidelines • turned into a solid scorer and a very good defender • was UNM's top scorer off the bench in 2011-12

r-1VL • Guard

### NCAA TOURNAMENT HISTORY

16 points off the bench vs. Long Beach State and Louisville in Portland in 2012 • 11 points (2-7 FGs, 6-8 FTs) and four rebounds in 20 minutes vs. Long Beach State • five points in 11 minutes vs. Louisville on 2-7 FGs...hit a key 3-pointer to bring UNM within two late in the game

### 2012-13 • RS-JUNIOR

### Stats & Trends

Head coach Steve Alford announced March 4 his indefinite suspension from the team for violation of team rules • played in 23 games and he started the first four...missed four games from Feb. 16-March 2 due to a slight knee injury suffered in the first half at Fresno State on Feb. 13...also did not play against Fresno State on Jan. 12 due to illness and at Wyoming on Jan. 30 • averaging 5.0 points and 15.4 minutes • was really stuggling before a solid performance (12 points) against Nevada on Feb. 2...had missed 15 straight FGs since a make in the second half at Cincinnati on Dec. 27, and was a dreadful 3-28 FGs and 1-12 from 3-point in his previous nine games averaged 6.5 points his past four games on 8-16 FGs, 5-8 from 3-point and 5-6 FTs

### Single Game Highlights

Scored a team-high-tying 22 points on 8-of-10 shooting in the exhibition opener against Victory, and averaged 14.5 points in the exhibition season, with three assists and three steals • just 14 minutes against Davidson, but he finished with 10 points on 2-of-2 from 3-point • 13 points - all in the final 6:01 of the first half against Illinois-Chicago...scored 11 in a row for UNM

Arizona State/St. Mary's HS) at one point ... made 5-5 FGs during 20-7 UNM run as the Lobos opened a 37-23 halftime lead • did not start fo the first time this year against Idaho but made 5-of-5 3s on his way to tying a career high with 19 points (5-7 FGs 4-5 FTs) in 23 minutes • snapped out of a mini-slump against Valparaiso with a team-high 12 points on 4-8 FGs and 2-3 from 3...scored eight of the Lobos' fina nine points • assertive at both ends of the floor in the win at No. 8 Cincinnati finishing with five points, two rebounds and an assist in 17 minutes • had ar assist in nine minutes of action against Colorado State • off the bench for 12 points on 3-6 FGs, 2-4 3s and 4-4 FTs vs Nevada...had scored just 14 in his previous nine games...added a team-high two steals and he drew a charge in 18 minutes • three points, a rebound and a season-high three assists in 12 minutes against Air Force • six points (2-2 3s) and two rebounds in 17 minutes at UNLV five points (2-2 FGs, 1-1 3s) in sever minutes at Fresno State before leaving at the 3:40 mark of the first half with a slight knee injury

### 2011-12 • RS-SOPHOMORE

Averaged 11.0 points and 6.5 rebounds in two exhibition games off the bench Scored 12 points with three assists in his first action in 19 months in the opene against New Orleans • had eight points against New Mexico State • in a return to the start of his college career, he scored seven points with three assist against his old team Arizona State • had eight points in 17 minutes against Santa Clara • had three points and three assists against Washington State • had a career-best five assists and eight points against Boston College • scored nine of the bench in 16 minutes against Idaho State • scored a career-best 16 points with a career-best five boards against Missouri State • was a perfect 3-for-3 from the line, scoring seven points at USC • only scored two points, but was vs. Harvard active against Oklahoma State, espe-

		EA	SON			R HIG	HS	•				
	Points		(2)		Throws	Idaho / Ne	vada					
	Season 19 Idaho (: Career 19, 2x last v		•			an Diego S			0-12	2)		
	Rebounds	/s. iuai	10		Throw At					<i>`</i>		
	Season 5 Illinois-C	hicago	(11-16-12	) Se	ason 5	Idaho (11-2	23-12	2)				
	Career 8 at Air For	ce (1-3	31-12)			ix, last vs. L	ong B	eac	h St.	(3-1	5-12	2)
	Field Goals			Assis		Air Force (	0 6 1	21				
,	Season 5 Illinois-C	-				Air Force (2 louston Baj			.12)			
	Career 5, 3x last vs. Field Goal Attempts	AIF FOR	ce (3-8-12)	Steal		iouston bu			,			
	Season 10 Illinois-	Chicag	o (11-16-1	.2) Se	ason 2,	5x last Ne	vada	(2-2	2-13)	)		
а	Career 11 at Colora	-		Ca		Montana St	ate (	12-2	20-1	1)		
a	Three-Point Field Goals				ed Shots	4		C+-	+ - 14	10	1-23	
or	Season 5 Idaho (12	1-23-1	2)		reer sar	4x last at I	soise	Sta	te (J	-10	-13)	
),	Career same Three-Point Field Goal	Attom	nte		tes Playe							
g	Season 5 Idaho (12		•		-	5 Illinois-Ch	icago	o (1	1-16	-12)		
5,	Career 5, 2x last vs			Ca	reer sar	ne						
of					_	_		-				
a	MISCELLANEOUS				ISCELLA			:	SEA	. (	CAR	
3	Double Figure Scorin	g	5			in Assists			0			1
al	Dunks		0			in Rebou	nds		0			1
of ;	Charges Taken		4			in Steals			2			2
i, Ic	Lead UNM in Scoring		2	4 Le	ad UNM	in Blocks			3			3
ls n			Game	e-by-Gam	e Statisti	cs						
n st	Opponent GS	MP	FG-FGA	3P-3PA	FT-FTA	O-D-T	PF	Α	то	BS	ST	ΤР
2	Davidson *	14	3-4	2-2	2-4	0-0-0	3	0	2	0	0	10
2 5.	vs. Illinois-Chicago *	36	5-10	2-4	1-2	0-5-5	1	1	4	0	2	13
). )-	vs. George Mason *	25	2-4	1-2	0-3	0-1-1	2	0	4	0	0	5
h	vs. (21) UConn *	22	0-3	0-2	0-0	1-3-4	2	0	1	0	0	0
8	Idaho	23	5-7	5-5	4-5	1-1-2	2	1	1	0	2	19
a	Portland	15	1-3	0-2	1-2	0-1-1	2	2	3	1	1	3
es	Mercer	14	3-6	1-4	1-1	0-0-0	2	2	3	0	0	8
d	at Indiana State	17	0-6	0-3	0-0	0-3-3	5	0	2	0	0	0
V	Southern Cal	13	2-7	1-3	0-0	0-0-0	1	0	0	0	2	5
n	Valparaiso	21	4-8	2-3	2-4	0-1-1	0	1	0	0	0	12
g	New Mexico State at New Mexico State	18 6	0-4 0-1	0-2 0-1	2-2	0-2-2 0-0-0	4 0	0 0	1 2	0 0	1 0	2 0
а	South Dakota State	12	1-4	0-1	0-0 0-0	0-0-0	0	2	2	0	0	2
	at (8) Cincinnati	12	2-5	1-3	0-0	0-0-0	2	1	2	0	0	5
	at St. Louis	20	2-3 0-6	0-2	3-4	0-2-2	4	0	2	1	2	3
	(24/19) UNLV	6	0-3	0-0	0-0	0-0-0	1	0	1	1	0	0
	Fresno State				Not Play -					Ċ	-	-
s	at Boise State	11	0-2	0-1	2-2	0-0-0	2	0	2	1	0	2
•	Colorado State	9	0-2	0-0	0-0	0-0-0	0	1	0	0	0	0
is	at (25) San Diego State	1	0-1	0-1	0-0	0-0-0	1	1	0	0	0	0
er	at Wyoming			0	id Not Pla	ау						
:s n	Nevada	18	3-6	2-4	4-4	0-1-1	0	0	0	0	2	12
e	Air Force	12	1-4	0-1	1-2	0-1-1	2	3	0	0	0	3
e S	at UNLV	17	2-4	2-2	0-0	0-2-2	1	0	0	0	0	6
d.s	at Fresno State	7	2-2	1-1	0-0	0-0-0	1	0	0	0	0	5
a	Boise State				Not Play -							
5-	at (22/21) Colorado State				Not Play -							
а	San Diego State Wyoming				Not Play -							
S	wyoming at Nevada				Not Play -	Suspende	ч					
ff	at Air Force					Suspende						
о			MW To	urnamen								
S	vs. Wyoming					Suspende	d					
st	vs. San Diego State					Suspende						
3	at UNLV					Suspende						
it			NCAA Tou			•						
ic	l											

Did Not Play - Suspended

						W	ALKER, D	emetr	ius											
Season	qp-qs	min/avg	Total fg-fga	pct	3-Point fg-fga	pct	F-Throw ft-fta	rs pct	off	Rebo def	unds tot	avg	nf	fo	ast	to	blk	stl	Scori pts	ng avg
2011-12 2012-13 TOTAL	35-1 23-4 58-5	588/16.8 354/15.4	75-193 36-102 111-295	.389 .353 .376	28-81 20-50 48-131	.346 .400 .366	80-106 23-36 103-142	.755 .639 .725	8 2	89 25 114	97 27 124	2.8 1.2 2.1	67 39 106	1 1 2	62 15 77	54 30 84	2 4 6	12 12 24	258 115 373	7.4 5.0

cially defensively • after garnering just three steals in the first 10 games, had a career-high five against Montana State, along with seven points • earned his first UNM start, scoring six points with seven assists against UMKC • had six points including a 4-of-5 effort from the line against Saint Louis • established a season-high with eight assists to go along with 14 points against Houston Baptist • scored 12 points off the bench against North Dakota • scored seven off the bench in a career-high 23 minutes at Wyoming • didn't score in three minutes of action against UNLV • provided a big spark with solid defense against Colorado State, with nine points, three boards, and three steals • had a career-high eight rebounds, adding 11 points, at Air Force • scored six points and added seven rebounds against Boise State • played very well at San Diego State with six points, filling in at the four-spot due to injuries and foul trouble with UNM's other post players • was fantastic with nine points against UNLV with a key three-pointer to ignite a 16-1 clinching run • scored 14 points in a season-high 25 minutes against Colorado State • scored seven points against TCU • played just 10 minutes after missing most of the week of practice following an illness in his family, but still scored three points with three assists against Air Force • scored five points on 2-of-2 shooting against Boise State • scored a career-high 19 points in the MW quarterfinals against Air Force on 5-of-6 shooting with four rebounds • another solid game against UNLV with 12 points and three rebounds • helped finish off San Diego State with seven points, all at the line • for the conference tournament, he shot 19-of-22 from the line • scored 11 points against Long Beach State, including nine in the first half • had five points including a key three-pointer to bring UNM within two late in the game against Louisville

### 2010-11 • SOPHOMORE

Redshirted after transferring from Arizona State

### 2009-10 • FRESHMAN (AT ARIZONA STATE)

Played in 23 games with one start for the Sun Devils • lone start came against Stanford (1-30-10 • averaged 4.0 points, 1.0 rebound and 10.5 minutes • led ASU in scoring three times with a high of 14 points at Washington (2-6-10 • also 12 points against Western Illinois (11-13-09) and 11 at Southern Cal (1-2-10).

### HIGH SCHOOL

A 2009 graduate of Phoenix St. Mary's • moved to Phoenix from Fontana, Calif., in the fall of 2008 • led St. Mary's to the 5A state championship, scoring 27 points in the title game against Gilbert Highland • it was St. Mary's first title since 2001 • coached by Dave Lopez • was ranked No. 115 in Rivals.com final recruiting list and was the No. 25 shooting guard • led Team California to a national title in 2004 and earned All-Citrus Belt League as a freshman at Fontana High School





**GENERAL INFORMATION** 

Power forward playing in the post • Last name is pronounced BARE-stow • The third Australian to play at UNM, following Luc Longley (1987-91) from Perth and Ryan Kersten (2005-07) from Modbury Heights • played in 100 career games with 21 starts

### **NCAA TOURNAMENT HISTORY**

Played in all three games with one start the past two seasons • averaged 7.7 points and five rebounds in 2012 and '13 • 15 points and nine rebounds against Harvard in 2013...attempted a careerhigh 11 FTs, making seven • in 2012, seven points (3-4 FGs, 1-2 FTs), three rebounds and two blocks in a season-high 26 minutes vs. Long Beach State • one point and three rebonds in 11 minutes vs. Louisville

### 2013 MW TOURNAMENT

Member of the all-tournament team after averaging 13.0 points and 8.7 rebounds in the three games ... half of his 26 rebounds were on the offensive end...made 15-18 FTs • nine points and seven rebounds in 29 minutes in the title game win at UNLV • 14 points (3-8 FGs, 8-9 FTs), eight rebounds, two blocks and an assist in a career-high 37 minutes against Wyoming in the quarterfinals • second career double-double with 16 points and 11 rebounds (6 offensive) in 34 minutes against San Diego State in the semifinals...had 10 points and eight boards in the first half...the 11 rebounds tied a career high...also attempted a career-high 15 FGs

### 2012-13 • JUNIOR

• Branch Law Firm Men's Basketball Awards • Most Charges • Co-Most Improved Player

Mountain West all-tournament team

Honorable mention All-Mountain West

# Stats & Trends

Played in all 35 games with 19 starts... started the last 15 games (UNM was 12-3), averaging 12.6 points, 7.4 rebounds and 30.1 minutes...even better the last seven games, averaging 13.8 ppg and 8.3 rpg...overall numbers increased to 9.7 ppg and 5.9 rpg in just 24.1 minutes...averaged 10.6 ppg, 6.0 rpg and 27.3 minutes in MW affairs • shot 73.8% (124-168) from the FT line...started the season making 43-48 (90%)...only 62% (58-93) in 65 games his first two years • started the first two games this season, but managed just 12 points and four rebounds

### Single Game Highlights

Scored a team-high tying 22 points on 8-of-10 FGs in the exhibition opener against Victory, and led UNM with an 18.0 average, adding 7.5 rebounds and hitting 12-of-14 FTs in two exhibitions • nine points and four rebounds in 21 minutes against Davidson...just 1-of-5 FGs, but made 7-8 FTs • came off the bench against George Mason to contribute 10 points (3-6 FGs, 4-4 FTs), five rebounds and two blocks in 21 minutes • eight points (4-4 FTs), six rebounds and an assist in 19 minutes in the win over No. 21 UConn • eight points, three rebounds and two steals in 16 minutes against Idaho • nine points (0-5 FGs, 9-10 FTs), a career-high 11 rebounds, two blocks and he drew two charges in a season-high 23 minutes against Portland • 16 points (5-6 FGs, 6-6 FTs) and five rebounds in only 20 minutes against Mercer...scored 10 of UNM's first 21 points in a span of 5:38 on 3-3 FGs and 4-4 FTs • eight points (4-4 FTs) and a career-high-tying 11 rebounds at Indiana State • seven points, five rebounds. an assist, a block and a steal against Valparaiso • nine points - all in the 1st half - seven rebounds and a career-high tying two steals in a season-high 24 minutes at New Mexico State • made third start of the season against South Dakota State...finished with six points and four rebounds in 20 minutes...did not attempt a FT for the first time this

### Free Throws Points Season... 9 Portland (11-25-12) Season... 17 at Wyoming (1-30-13) Career .... same Career... same Free Throw Attempts Rebounds Season... 11, 3x last vs. San Diego State (3-15-13) Season... 11 vs. Harvard (3-21-13) Career... same Career... same Field Goals Assists Season... 6. 3x last vs. San Diego State (3-15-13) Season... 3 UNLV / Air Force Career... same Career... same **Field Goal Attempts** Steals Season... 15 vs. San Diego State (3-15-13) Season... 3 Colorado State (1-23-13) Career... same Career... same Blocked Shots Three-Point Field Goals Season... 3 Colorado State (1-23-13) Season... none Career... same Career... 1 at Colorado State (2-12-11) **Three-Point Field Goal Attempts** Minutes Played Season... 37 vs. Wyoming (3-13-13) Season... none Career... 1 vs. TCU / at Colorado State Career... same MISCELLANEOUS SFA. CAR. MISCELLANEOUS SEA. CAR. Led UNM in Blocks 7 11 **Double Figure Scoring** 14 16 Led UNM in Steals Led UNM in Scoring 4 Δ 4 4 Charges Taken 14 22 Led UNM in Rebounds 10 10 Dunks 21 27 Double-Double 2 2

**SEASON / CAREER HIGHS** 

			Gam	e-by-Gam	e Statisti	ics						-
Opponent	GS	MP	FG-A	3P-A	FT-A	O-D-T	PF	Α	то	BS	SТ	ΤР
Davidson	*	21	1-5	0-0	7-8	1-3-4	3	1	2	0	1	9
vs. Illinois-Chicago	*	14	0-3	0-0	3-4	0-0-0	5	0	2	0	0	3
vs. George Mason		21	3-6	0-0	4-4	2-3-5	3	0	0	2	0	10
vs. (21) UConn		19	2-4	0-0	4-4	1-5-6	0	1	0	0	0	8
Idaho		16	2-4	0-0	4-6	0-3-3	0	0	0	0	2	8
Portland		23	0-5	0-0	9-10	5-6-11	1	0	0	2	0	9
Mercer		20	5-6	0-0	6-6	3-2-5	3	1	1	1	1	16
at Indiana State		22	2-4	0-0	4-4	3-8-11	3	1	2	0	1	8
Southern Cal		11	2-2	0-0	2-2	1-1-2	3	0	1	0	0	6
Valparaiso		17	2-4	0-0	3-6	1-4-5	1	1	2	1	1	7
New Mexico State		14	1-3	0-0	5-8	1-1-2	0	0	1	0	0	7
at New Mexico State		24	3-8	0-0	3-5	4-3-7	2	0	1	1	2	9
South Dakota State	*	20	3-4	0-0	0-0	1-3-4	2	0	2	1	1	6
at (8) Cincinnati		14	3-7	0-0	1-2	2-4-6	3	0	1	1	0	7
at St. Louis		22	2-3	0-0	0-0	1-5-6	0	0	0	1	1	4
(24/19) UNLV		24	3-9	0-0	0-2	2-4-6	1	3	0	0	0	6
Fresno State	*	24	6-11	0-0	4-5	1-4-5	5	0	2	2	0	16
at Boise State		19	2-8	0-0	4-4	2-2-4	2	0	1	0	2	8
Colorado State		23	2-2	0-0	0-2	1-1-2	4	1	3	3	3	4
at (25) San Diego Sta	ite	24	0-4	0-0	0-0	0-3-3	0	2	2	1	1	0
at Wyoming	*	32	5-8	0-0	7-10	1-1-2	3	0	1	0	0	17
Nevada	*	24	3-5	0-0	1-4	1-4-5	2	1	1	0	1	7
Air Force	*	30	4-10	0-0	6-8	4-5-9	3	3	0	1	1	14
at UNLV	*	28	5-11	0-0	3-6	2-4-6	1	2	1	0	2	13
at Fresno State	*	31	3-7	0-0	0-0	3-7-10	3	2	1	0	0	6
Boise State	*	32	5-8	0-0	6-8	2-5-7	3	1	1	0	1	16
at (22/21) Colorado State	*	35	2-5	0-0	2-2	3-3-6	4	2	2	1	0	6
San Diego State	*	31	5-10	0-0	6-8	1-4-5	5	0	2	0	0	16
Wyoming	*	33	3-9	0-0	7-8	4-5-9	1	2	0	1	0	13
at Nevada	*	28	7-13	0-0	1-2	4-6-10	5	1	1	0	0	15
at Air Force	*	19	6-6	0-0	0-1	2-5-7	4	2	3	0	0	12
			MW To	ournamer	nt - Las Ve	egas						
vs. Wyoming	*	37	3-8	0-0	8-9	5-3-8	3	1	1	2	0	14
vs. San Diego State	*	34	6-15	0-0	4-4	6-5-11	1	2	0	0	0	16
at UNLV	*	29	3-9	0-0	3-5	2-5-7	3	0	2	0	1	9
			NCAA To	urnament	- Salt La	ke City						
vs. Harvard	*	29	4-10	0-0	7-11	4-5-9	2	1	4	0	2	15

						BA	IRSTOW,	Came	eron											
		I	Total	1	3-Point		F-Throw	'S		Rebo	ounds							1	Scorii	ng
Season	gp-gs	min/avg	fg-fga	pct	fg-fga	pct	ft-fta	pct	off	def	tot	avg	pf	fo	ast	to	blk	stl	pts	avg
2010-11	31-1	301/9.7	33-55	.600	1-2	.500	13-22	.591	25	30	55	1.8	46	0	7	14	8	6	80	2.6
2011-12	34-1	523/15.4	40-90	.444	0-1	.000	45-71	.634	57	66	123	3.6	80	0	11	32	19	13	125	3.7
2012-13	35-19	844/24.1	108-237	.456	0-0	.000	124-168	.738	76	132	208	5.9	84	4	31	43	21	24	340	9.7
TOTAL	100-21	1668/16.7	181-382	.474	1-3	.333	182-261	.697	158	228	386	2 0	210	4	49	89	48	43	545	5.5

season • usual steady self in the win at No. 8 Cincinnati with seven points, six rebounds and a block in 14 minutes • six points, six rebounds and a career-high three assists in the win over (24/19) UNLV...also tied a season-high with 24 minutes played • scored 15 of his 16 points against Fresno State in the first half on 6-6 FGs and 3-3 FTs...set career highs with six FGs made and 11 FG attempts...also tied a career best with two blocks before fouling out in 24 minutes • eight points on 4-4 FTs, four rebounds and a careerhigh-tying two steals at Boise State • had four points. three blocks and three steals against Colorado State as he played 23 minutes, manning the five-spot with fellow post Alex Kirk slowed by an illness • scoreless (0-4 FGs) for the first time this season in 24 minutes at (25) San Diego State...did have three rebounds, two assists and a block • making his fifth start of the season at Wyoming, he posted a career-high 17 points (5-8 FGs, 7-10 FTs) in a career-best 32 minutes...had scored just 12 points on 4-14 FGs the previous three games • seven points, five rebounds, an assist and a steal in 24 minutes against Nevada • tied for teamhigh honors with 14 points and nine rebounds in a start against Air Force...also tied a career high with three assists, plus a block and a steal in 30 minutes • 13 points (5-11 FGs, 3-6 FTs), six rebounds, two assists and two steals in 28 minutes at UNLV • six points, a team-high 10 rebounds and two assists in 31 minutes at Fresno State • team-high 16 points (5-8 FGs, 6-8 FTs) and seven rebounds in 32 minutes vs. Boise State • six points - all in the second half - six rebounds and two assists in a career-high 35 minutes at (22/21) Colorado State • 16 points and five rebounds before fouling out after 31 minutes against San Diego State... scored nine straight points for UNM in the last eight minutes of the second half • 13 points, nine rebounds and two assists in 33 minutes vs. Wyoming...just 3-9 FGs and all three baskets were dunks, but made 7-8 FTs...30 points and 11 rebounds in two games against the Cowboys this year, making 14-18 FTs • first career double-double at Nevada with 15 points and 10 rebounds...had 11 points and eight boards in the second half • foul trouble at Air Force limited him to 19 minutes, but he still managed 12 points on 6-6 FGs, seven rebounds and two assists

### 2011-12 • SOPHOMORE

Averaged 8.5 points and 6.5 rebounds in two exhibition games, shooting .846 from the line • set then career-highs in the opener for points and field goals against New Orleans with 13 and five • scored 10 points, including the first six, against Arizona State • played just five minutes against Santa Clara and Washington State due to food poisoning • had four points and five rebounds, including a dunk, against Idaho State • had three points and four rebounds at USC • scored four points and had three rebounds against Oklahoma State • had a season-high nine rebounds against Montana State • scored two points with four boards against UMKC • scored five points against Houston Baptist • recorded three rebounds against North Dakota • had three points at Wyoming • grabbed five rebounds against the Aztecs • had four points and four boards at UNLV • had four points and five boards against Colorado State • tied his MW career-high with six points, and went 4-for-4 from the line against TCU • set a MW career-high with seven points on a perfect 3-for-3 night at Air Force, including going 1-for-1 from the line, with four boards • had five boards at Boise State • had four points and three boards against Wyoming, hitting those four early to keep UNM in it early against Wyoming • scored four points and tied his career-high with two blocks despite missing a good chunk on the SDSU game after landing awkwardly after going up for a rebound . had two points and two rebounds with great defense against UNLV • scored six points with three rebounds against TCU • went 3-for-4 from the line and had seven rebounds and five points against Air Force • scored one point in nine minutes against Boise State • shot 9-for-12 from the line for the MW Tournament, and was big in the first half of the championship game, scoring six straight points • had seven points in a season-high 26 minutes against Long Beach State • hit a free throw against Louisville

### 2010-11 • FRESHMAN

• Averaged 9.7 minutes in 31 games, but just 6.9 in 12 MWC contests • Showed a lot of potential with his play in four postseason games • 16 points and 11 rebounds in 47 minutes after just nine points and three boards in 37 minutes the previous 10 games • six points on a season-best 4-4 FTs, and three rebounds in 10 minutes at Alabama in the second round of the NIT • two points, three rebounds and a career-high two assists in eight minutes against UTEP in the NIT first round • 29 very meaningful minutes in the MWC Tournament against Colorado State and BYU • four points and a rebound against CSU, and he made arguably the biggest shot of the game, a 15-footer at the end of the shot clock that gave UNM a 63-59 advantage with 57 seconds left • four points and four rebounds in 17 minutes vs. BYU • Earned his first UNM start Feb. 16 at San Diego State, becoming the fourth true UNM freshman to draw a start • picked up two early fouls and had no points or rebounds in 11 minutes • five points and two rebounds in eight minutes at Colorado State Feb. 12 • nailed his first career three that got UNM to within 63-60 with 47 seconds left • six points (3-5 FGs), one board, one assist, one block and one steal in an MWC-high 17 minutes vs. TCU Jan. 26...had scored just eight points in his previous nine games before TCU • 33-55 FGs (60%) on the season and he made nine straight over a three-game span before a second-half tip missed at Southern Illinois on Dec. 1 • two points and five rebounds in 11 minutes at Utah • six points and four rebounds in 18 minutes against Cal State Bakersfield • Set career-highs vs. New Mexico State in The Pit with seven rebounds and 27 minutes, while adding six points • 18 points on 8-8 FGs and 2-3 FTs in consecutive games against Northwood and San Diego • nine points, making 4-4 FGs in each game • Four points in just six minutes against Arizona State • all of his points started a 20-0 first-half run as the Lobos went from trailing 13-7 to leading 27-13

### AUSTRALIAN INSTITUTE

Attended the well-know Australian Institute of Sport (AIS) in Canberra starting in January of 2009 • The AIS is the country's national center of sports excellence designed for the training and development of elite athletes and teams • The AIS has churned out numerous standout collegiate players, including Andrew Bogut (Utah) and Patrick Mills (St. Mary's) • Bairstow was a member of the Queensland team that won the 2009 Under 20 Australian national championship and he played on the Australian Under 19 team that took the 2009 FIBA Oceania title • Played for head coach Marty Clarke at the AIS • Seen a lot of the world, traveling with AIS to Italy and to the Basketball Without Borders Camp Asia in 2009 • Also a member of the 2010 South East Australian Basketball League (SEABL) Select Team that visited Qatar

### PERSONAL

Born Dec. 7, 1990, in Brisbane, Australia • full name is Cameron David Bairstow • son of Ian and Penny • has four brothers (Kieran, Jarred, Daniel and Sean) and two sisters (Melissa and Stephanie) • undecided on a major, but is interested in physiotherapy





**GENERAL INFORMATION** 

In-state product who plays in the post and could very well be the most improved player in the league considering he did not play last year • for a big man, he is a very good passer and can make shots out to 20 feet • signed with UNM in November of 2009 • has a wingspan of 7-foot-2 • high school head coach was his father, Alan • had back surgery in the summer of 2011 and redshirted the 2011-12 season • three blocks from moving into UNM's career top-10...he has 83

### 2013 MW TOURNAMENT

• Branch Law Firm Men's Basketball Awards • Co-Most Valuable Player • Co-Comeback Player of the Year

Averaged 9.0 ppg and 5.7 rpg and had six blocks • foul trouble limited him to a season-low 19 minutes against Wyoming in the quarterfinals...seven points and five rebounds, and no blocks for the first time in 12 games • 15 points, seven rebounds, four blocks and he altered countless other shots vs. San Diego State in the semifinals • five points, five rebounds and two blocks at UNLV in the title game...fewest points in 15 games, since two at San Diego State on Jan. 26

### 2012-13 • RS-SOPHOMORE

• 2nd All-Mountain West and Mountain West All-Defensive Team (last Lobo big man to earn all-defensive team honors was Kenny Thomas in the Western Athletic Conference in 1999)

• U.S. Basketball Writers Association All-District VIII team

• MW Player of the Week (Dec. 31 after Cincinnati game...15 points, 7 rebounds, 3 blocks)

• MW Co-Player of the Week (Jan. 14 after UNLV and Fresno State ... 42 points, 23 rebounds, 15-26 FGs, 2-4 3s, 10-13

• MW Co-Player of the Week (March 4 after San Diego State and Wyoming...40 points, 16 rebounds, 14-25 FGs, 4-6 3s, 8-8 FTs, 5 blocks)

### Stats & Trends

Led UNM in Steals

MW Player of the Week three times... averaged 12.1 points and a team-high 8.1 rebounds, plus 63 blocks, in 29.1 minutes a game...12.7 points, 8.8 rebounds and 2.3 blocks in MW games • started all but the first two games • averaged nearly a double-double the last 12 games at 14.0 ppg and 9.3 rpg... even better the last nine games with four double-doubles and averages of 15.0 points and 8.4 boards...overcame a 4-game, flu-hampered stretch from Jan. 23-Feb. 2 when he was limited to 21 points and 19 boards • led UNM with nine double-doubles, and he was within a point or a rebound of having another six • made 25 of his last 29 FTs to reach 71.5% for the season • 63 blocks ranks No. 9 for a single season at UNM while 282 rebounds is 15th best

### **Single Game Highlights**

Played in the final exhibition game against New Mexico Highlands (missed the opener with a sprained ankle), scoring 16 points with eight rebounds, going 8-8 from the line, also blocking two shots • 14 points (6-10 FGs) and a teamhigh seven rebounds in 25 minutes off the bench against Davidson...it was his first competition since UNM's secondround NIT game at Alabama on March 21. 2011. a span of 603 days • nine points and nine boards (five offensive) off the bench against Illinois-Chicago... seven of his points came in the final 2:58 of the game, including 5-6 FTs • first start of the season came against George Mason, and he logged eight points and a team-high nine rebounds in 27 minutes...nailed his first 3-pointer of the season with 2:23 to go that kept UNM within striking distance • 10 points and four rebounds in the win over No. 21 UConn...made his second 3 of the

	SEA	102/	N HIGHS		
Points Season 25 San Diego Stai Career 31 Cal State Baker Rebounds Season 16 at UNLV (2-9-1 Career same Field Goals Season 9 vs. Harvard (3-2 Career 11 Cal State Baker Field Goal Attempts Season 18 vs. Harvard (3 Career same Three-Point Field Goals Season 3 San Diego State Career same Three-Point Field Goal Attem Season 4 at St. Louis / U	te (2-27- rsfield (1 13) 21-13) rsfield (1 -21-13) e (2-27-1 pts	13) -5-11) -5-11)	Free Throws Season 8 at Boise State Career same Free Throw Attempts Season 10 UNLV (1-9-1 Career same Assists Season 3 San Diego Sta Career 3, 4x last at Air I Steals Season 2 Mercer / Fres Career 2, 6x last at Colo Blocked Shots Season 6 at Fresno Stat Career same Minutes Played Season 36 USC / Wyom	3) Force (3- Force (3- For	ir Force 9-13) at CSU ate 13)
Career 4, 3x last UNLV			Career same	0,	
MISCELLANEOUS	SEA.	CAR.	MISCELLANEOUS	SEA.	CAR.
Double Figure Scoring	25	29	Double-Double	9	10
Led UNM in Scoring	11	12	2+ blocks	16	22
Led UNM in Rebounds	21	24	Dunks	23	28

6 Charges Taken

0

5

	Game-by-Game Statistics													
			Game	-by-Game	Statisti	cs								
Opponent	GS	MP	FG-A	3P-A	FT-A	O-D-T	PF	Α	то	BS	ST	TP		
Davidson		25	6-10	0-2	2-2	3-4-7	3	0	2	0	0	14		
vs. Illinois-Chicago		23	2-6	0-1	5-8	5-4-9	3	0	3	0	0	9		
vs. George Mason	*	25	3-9	1-2	1-2	2-7-9	1	0	2	0	0	8		
vs. UConn	*	21	3-5	1-2	3-3	2-2-4	2	1	2	0	0	10		
Idaho	*	28	4-7	0-0	3-4	0-9-9	2	0	1	3	0	11		
Portland	*	26	6-10	0-0	2-4	0-11-11	1	0	3	1	1	14		
Mercer	*	31	6-8	0-0	4-5	4-9-13	1	1	1	3	2	16		
at Indiana State	*	32	3-8	0-1	4-4	1-3-4	2	0	0	1	0	10		
Southern Cal	*	36	5-9	1-2	2-2	3-10-13	3	0	0	1	1	13		
Valparaiso	*	24	4-7	0-1	4-7	2-1-3	1	0	0	0	1	12		
New Mexico State	*	26	5-11	0-2	5-9	2-4-6	1	2	0	5	0	15		
at New Mexico State	*	20	1-5	0-1	2-2	0-3-3	5	0	0	2	1	4		
South Dakota State	*	26	2-7	0-0	2-2	4-2-6	1	0	1	0	0	6		
at (8) Cincinnati	*	29	6-8	1-1	2-5	3-4-7	1	0	1	3	1	15		
at St. Louis	*	26	4-9	2-4	3-3	3-5-8	3	0	5	1	0	13		
(24/19) UNLV	*	31	7-13	2-4	7-10	1-8-9	2	1	2	1	1	23		
Fresno State	*	32	8-13	0-0	3-3	8-6-14	1	0	2	2	2	19		
at Boise State	*	32	1-4	0-1	8-8	1-6-7	5	0	3	1	0	10		
Colorado State	*	21	1-5	0-1	1-2	1-2-3	3	0	1	0	0	3		
at (25) San Diego St.	*	30	1-8	0-2	0-1	1-5-6	1	0	2	3	0	2		
at Wyoming	*	33	5-10	0-1	0-0	2-4-6	2	2	2	0	1	10		
Nevada	*	29	3-6	0-1	0-0	0-4-4	0	1	2	5	0	6		
Air Force	*	24	6-8	1-1	1-5	3-5-8	4	0	3	1	0	14		
at UNLV	*	31	7-11	0-3	3-6	6-10-16	2	0	3	2	1	17		
at Fresno State	*	32	4-13	0-0	2-5	5-4-9	1	0	1	6	0	10		
Boise State	*	30	1-7	0-0	4-6	3-9-12	3	0	1	3	0	6		
at (22/21) Colorado State	*	32	8-12	0-0	3-3	2-8-10	5	0	1	3	2	19		
San Diego State	*	33	8-12	3-3	6-6	3-4-7	2	3	2	3	0	25		
Wyoming	*	36	6-13	1-3	2-2	0-9-9	0	0	0	2	0	15		
at Nevada	*	36	4-10	0-2	3-4	3-7-10	2	1	0	3	0	11		
at Air Force	*	35	8-11	0-0	0-0	3-8-11	3	3	0	1	0	16		
			MW Tou	urnament	- Las Ve	gas								
vs. Wyoming	*	19	2-5	0-0	3-3	1-4-5	4	0	2	0	0	7		
vs. San Diego State	*	33	6-11	0-2	3-4	1-6-7	2	1	1	4	0	15		
at UNLV	*	34	2-9	0-2	1-2	0-5-5	1	1	0	2	1	5		
			NCAA Toui	rnament -	Salt Lak	e City								
vs. Harvard	*	35	9-18	0-2	4-5	6-6-12	4	0	2	1	0	22		

							KIRK, A	Alex											
			Total		3-Point	- 1	F-Throw	s		Rebo	unds								Scoring
Season	gp-gs	min/avg	fg-fga	pct	fg-fga	pct	ft-fta	pct	off	def	tot	avg	pf	fo	ast	to	blk	stl	pts avg
	34-21 35-33	509/15.0 1018/29.1	64-136 157-318	.471 .494	10-36 13-47	.278 .277	23-37 98-137	.622 .715	34 84	92 198	126 282	3.7 8.1	70 77	2 3	12 17	24 51	20 63	9 15	161 4.7 425 12.1

season and was 3-3 at the FT line • 11 points, nine rebounds and three blocks against Idaho • second career double-double with team-high 14 points (6-10 FGs, three dunks) and a career-best 11 rebounds vs. Portland • second straight double-double with 16 points and 13 rebounds vs. Mercer...had 12 points and seven rebounds after halftime...tied a career high with two steals and had three blocks • 13 points and a career-high-tying 13 rebounds in a career-high 36 minutes vs. USC...played more minutes than any other Lobo against the Trojans • team-high 12 points against Valparaiso • 15 points, six rebounds, two assists and five blocks against New Mexico State • foul trouble at New Mexico State limited him to season lows for points (4), rebounds (3) and minutes (20)... eventually fouled out • after scoring just 10 points on 3-12 FGs the previous two games, he broke out with 15 points (6-8 FGs, 1-1 3s), seven rebounds, three blocks and a steal in the 55-54 triumph at No. 8 Cincinnati...his final rejection came on a 3-point try in the closing seconds, thwarting a potential Bearcats' victory...all nine of his second-half points came in a span of less than four minutes as UNM took its first lead of the game at 34-32 • 13 points and a teamhigh eight rebounds at St. Louis...hit two 3s for the first time this season, and it tied a career best • 23 points - with a pair of 3-pointers for the second straight game - and nine rebounds in 31 minutes in the win over (24/19) UNLV...his seven FGs came from five different spots on the floor...scored 16 in the first half...set a career high with 10 FT attempts and tied a career best with seven FTs made • fourth double-double of the season with 19 points and 14 rebounds against Fresno State...also two blocks and two steals • 10 points and seven rebounds before fouling out in OT at Boise State...season-lows with one FG made and four FG attempts, but he made all eight of his FTs, setting a career high...eight points and five rebounds in the second half and 4-4 from the line in OT • despite battling an illness and not practicing, he played 21 minutes against Colorado State, scoring three points with three rebounds • only one FG (1-8) for the third straight game, plus six rebounds and three blocks in 30 minutes at (25) San Diego State • 10 points, six rebounds, two assists and a steal in 33 minutes at Wyoming • six points, four rebounds and five blocks in 29 minutes vs. Nevada • tied for team honors with 14 points (6-8 FGs, 1-1 3s) against Air Force, plus eight rebounds and a block in 24 minutes • fifth double-double of the season with 17 points (7-11 FGs), a career-high 16 rebounds and two blocks in 31 minutes at UNLV...40 points and 25 boards in two games vs. the Runnin' Rebels this season • 10 points (4-13 FGs, 2-5 FTs), nine rebounds and a career-high six blocks in 32 minutes at Fresno State • six points (1-7 FGs), a game-high 12 boards and three blocks against Boise State • sixth doubledouble of the season with 19 points (8-12 FGs, 3-3 FTs), 10 rebounds, three blocks and two steals in 32 minutes in the win at (22/21) Colorado State • season-high 25 points, highlighted by making all of his career-best 3 3-pointers and 6-6 FTs, plus against San Diego State...added seven rebounds, equaled a career high with three assists and had three blocks in 33 minutes • team-high 15 points, nine rebounds and two blocks in the win over Wyoming in The Pit • seventh double-double of the season with 11 points, 10 rebounds and three blocks at Nevada...had seven points and six rebounds after halftime...tied a career high for the second straight game with 36 minutes played • 16 points and 11 rebounds at Air Force for his eighth double-double of the year...made 8-11 FGs, and added a career-high tying three assists in a team-high 35 minutes • ninth double-double of the season with 22 points and 12 rebounds in the NCAA Tournament against Harvard...attempted a careerhigh 18 shots from the floor

### 2011-12 • SOPHOMORE

Redshirted after surgery for a herniated disc in his back

### 2010-11 • FRESHMAN

• Started the first 18 games - and 21 of the first 22 - in the post, but was a reserve the final 13 games • MWC's No. 2 freshman rebounder at 3.7 rpg • 126 total boards is seventh-most in a season by a Lobo freshman • second on the team with 20 blocks while averaging 15 minutes a game • 8.1 ppg and 5.4 rpg in 15 regular season non-conference games, but 2.3 ppg, 2.3 rpg and 11.5 minutes in MWC contests • Just 21 points his final 16 games, and scoreless in nine of them • two points and five rebounds in nine minutes against UTEP in the NIT first round • it was his most rebounds in 10 games, since five at Colorado State on Feb. 12 • two points and three boards in eight minutes at Alabama in the NIT • nine points and a career-high four blocks against Colorado State Jan. 12 • scintillating performance against Cal State Bakersfield with a UNM freshman record 31 points on 11-13 FGs, 2-3 3s and 7-8 FTs in just 21 minutes • the previous mark was 30 points by Kenny Thomas against Utah in the 1996 WAC Tournament championship game • tied an MWC freshman record (SDSU's Evan Burns vs. UNM in 2003 and Wyoming's Desmar Jackson vs. Utah in 2010) • Seven points and eight rebounds in 23 minutes at Dayton • 10 points in 24 minutes at Texas Tech • scored eight in the second half and was 4-4 from the FT line • Six points and a career-hightying 10 rebounds against Colorado in Las Vegas... had nine boards in the first half • Six points, four rebounds and a career-high three blocks in 18 minutes vs. The Citadel • Eight points and a team-high seven rebounds at Cal • Got off to an historic beginning in the opener against Detroit, becoming the first UNM freshman to register a double-double (10-10) in his Lobo debut

### **HIGH SCHOOL**

A 2010 graduate of Los Alamos (N.M.) HS • Rated No. 97 overall prospect and the seventh-best center in the ESPNU 100 entering his senior season • Threetime first team all-state pick with three-year averages of 23.8 points, 12.7 rebounds and 6.7 blocks • Played in the Jack Jones Shootout in Memphis, Tenn., the Academic All-American Classic in Los Angeles and the New Mexico North/South game in July of 2010 • New Mexico Gatorade player of the year and district 2AAAA Player of the Year as a senior when he averaged 25.2 points, 13.7 rebounds and an astounding 8.1 blocks per game for the Hilltoppers • Shot 61% from the floor and 76% from the line • Averaged 27.6 points, 14.2 rebounds, 7 blocks and 3 assists as a junior

### PERSONAL

Born Nov. 14, 1991, in Los Alamos • Full name is Alex Ryan Kirk • Son of Alan and Pat Kirk • Interested in business as a major but is currently undecided

### LOBO RECORD BOOK

### SEASON BLOCKS

1. 2. 3. 4.	Luc Longley Khari Jaxon	1989-90	)	117	
3.	Khari Jayon				
	KIIdi I JdXUII	1991-92	2	109	
4	Luc Longley	1990-91	1	95	
4.	Luc Longley	1988-89	Э	90	
5.	Khari Jaxon	1992-93	3	88	
6.	Kenny Thomas	1997-98	3	79	
7.	Wayland White	1999-00	)	70	
8.	Wayland White	2000-01	1	67	
9.	Alex Kirk	2012-13	3	63	
10.	Kenny Thomas	1998-99	Ð	62	
CAREI	R BLOCKS				
1.	Luc Longley	1987-91	1	336	
2.	Kenny Thomas	1995-99		239	
3.	Khari Jaxon	1990-93		220	
4.	Wayland White	1999-01		137	
5.	Rob Loeffel	1986-89	Э	126	
6.	A.J. Hardeman	2008-12	2	100	
7.	Daniel Faris	2005-09	Э	98	
8.	Charles Smith	1993-97		95	
9.	Danny Granger	2003-05	5	91	
10.	Wil Smiley	1976-78	3	86	
	Alex Kirk	2010-presen	t	83	
SEASO	N REBOUNDS	Year	No.	Avg.	
	Drew Gordon	2011-12	388	11.1	
2. 1	Fom King	1960-61	375	16.3	
3. 1	fom King	1959-60	374	14.9	
4. ۱	Willie Long	1969-70	335	12.9	
5. I	ra Harge	1962-63	331	13.2	
6. L	uc Longley	1989-90	330	9.7	
	Darington Hobson	2009-10	325	9.3	
8. L	ewis LaMar	1993-94	319	10.3	
9. I	Vel Daniels	1966-67	313	11.6	
10. I	ra Harge	1963-64	305	10.5	
11. ľ	Mel Daniels	1964-65	302	10.2	
12. E	Bill Hagins	1974-75	301	11.6	
13. I	Kenny Thomas	1997-98	297	9.3	
14. J	I.R. Giddens	2007-08	290	8.8	
15. /	Alex Kirk	2012-13	282	8.1	
16. \	Willie Long	1970-71	277	10.7	
17. I	Luc Longley	1990-91	275	9.2	
18. I	Drew Gordon	2010-11	273	10.5	
19. (	Charlie Thomas	1987-88	271	7.5	
20. [	Danny Granger	2004-05	266	8.9	
4. \ 5.   6.   7. [ 8.	Willie Long ra Harge .uc Longley Darington Hobson .ewis LaMar	1969-70 1962-63 1989-90 2009-10 1993-94	335 331 330 325 319	12.9 13.2 9.7 9.3 10.3	