

S BASKETBALL

1815 Wells St. | Stan Fulton Center | Las Cruces, New Mexico 88003 @NMStateMBB | Facebook.com/NMStateMBB | NMStateSports.com

ATHLETIC MEDIA RELATIONS

Men's Basketball Contact - John Vu 0: 575-646-4120 | C: 714-728-9163 Email: jvu@nmsu.edu | @JohnVuNMSU

2018-19 SCHEDULE

Date	Opponent	TV	Time (MT)
Nov. 6	North Dakota State	AggieVision	W, 73-56
Nov. 9	UTEP		W, 96-69
Nov. 14	Saint Mary's	AggieVision	L, 73-58
Nov. 17	at New Mexico	AT&T Sports Network	<u>4 p.m.</u>
Nov. 21	Eastern New Mexico	WACDN	6 p.m.
Nov. 28	at UTEP		7 p.m.
Dec. 1	Washington State		7 p.m.
Dec. 4	New Mexico	AggieVision	7 p.m.
Dec. 8	vs. Kansas	ESPN2	6:30 p.m.
Dec. 17	Northern Colorado%	AggieVision	7 p.m.
Dec. 19	CSUN%	WACDN	7 p.m.
Dec. 22	Drake^	FS2	5:30 p.m.
Dec. 23	Washington St/San E	Diego^FS1_5	5:30/7 p.m.
Dec. 30	at Colorado State	AT&T Sports Network	<u> 2 p.m.</u>
Jan. 3	at California Baptist*	WACDN	8 p.m.
Jan. 10	Grand Canyon*	AggieVision	7 p.m.
Jan. 12	CSU Bakersfield*	WACDN	4 p.m.
Jan. 17	at Seattle U*	WACDN	8 p.m.
Jan. 19	at Utah Valley*	WACDN	7 p.m.
Jan. 26	at UTRGV*	WACDN	6 p.m.
Jan. 31	Kansas City*	AggieVision	7 p.m.
Feb. 2	Chicago State*	AggieVision	4 p.m.
Feb. 7	at CSU Bakersfield*	WACDN	8 p.m.
Feb. 9	at Grand Canyon*	WACDN	7 p.m.
Feb. 14	Utah Valley*	AggieVision	7 p.m.
Feb. 16	Seattle U*	AggieVision	7 p.m.
Feb. 19	Texas A&M Internati	ional WACDN	7 p.m.
Feb. 23	UTRGV*	WACDN	4 p.m.
Feb. 28	at Kansas City*	WACDN	5 p.m.
March 2	at Chicago State*	WACDN	1 p.m.
March 9	California Baptist*	WACDN	7 p.m.

WAC Tournament

March 14	WAC Quarterfinals	ESPN3	TBD
March 15	WAC Semifinals	ESPN3	TBD
March 16	WAC Championships	ESPNU	<u>8 p.m.</u>
March 17	Selection Sunday	CBS	4-5 PM
	NCAA Tou	<u>irnament</u>	
21-24	1st & 2nd Round	TBD	TBD
28-31	Regional Rounds	TBD	TBD
April 6	Final Four	TBD	TBD

TBD

.....

All times **MOUNTAIN** & subject to change All home games in listed in **BOLD**

Championships

% Continental Tires Las Vegas Classic (Las Cruces, N.M.)

^ Continental Tires Las Vegas Classic (Las Vegas, Nev.)

*Denotes WAC Game

April 8

Follow Along With the Aggies on...



GAME #4

at New Mexico • Battle of I-25 Nov. 17, 2018 • 4 p.m. (MT) • Las Cruces, N.M. Dreamstyle Arena | Capacity: 15,411 Talent: Jenny Cavnar (PxP) | Joe Cravens (Analyst) TV: AT&T Sports Network Radio: 99.5 FM | Adam Young (PxP)

Adam Young (PxP) THE MATCH-UP

2018-19 NM STATE GAME NOTES



	NM State	New Mexico			
2018-19 Record	2-1, 0-0 WAC	2-0, 0-0 MWC			
<u>Coach</u>	Chris Jans	Paul Weir			
Career Record (Season)	51-19 (2nd)	49-21 (3rd)			
Record at School (Season)	30-7 (2nd)	21-15 (2nd)			
Leader in Scoring	Ivan Aurrecoechea (10.7)	Corey Manigault (18.0)			
Leader in FG Percentage (min. 15)	Ivan Aurrecoechea (.619)	Corey Manigault (.667)			
Leader in 3FG Made	Terrell Brown (5)	Anthony Mathis (8)			
Leader in FT Percentage (min. 5)	T. Brown/Chuha (.800)	Corey Manigault (.800)			
Leader in Rebounds	Eli Chuha (17)	Vance Jackson (20)			
Leader in Assists	AJ Harris (6)	Multiple (4)			
Leader in Blocks	C.J. Bobbitt (2)	Karim Ezzeddine (3)			
Leader in Steals	Multiple (2)	Multiple (3)			

AGGIE ROSTER

PROJECTED STARTERS

No.	Player	Pos.	PPG	RPG	APG	Notable
12	AJ Harris	G	9.3	1.3	2.0	Posted 15pts on 6-of-14 vs. Saint Mary's
4	JoJo Zamora	G	8.3	2.7	0.3	Had 6pts, 1rebs, 1asts in win over UTEP
22	Eli Chuha	F	8.7	5.7	1.3	Tallied 9pts, 6rebs against Saint Mary's
5	Clayton Henry	G	7.7	4.7	1.3	Game-high 14pts, 5rebs at home vs. UTEP
13	C.J. Bobbitt	F	4.3	3.7	0.3	Scored 13pts on 3-6 (3FG) & 4rebs vs UTEP

OFF THE BENCH

TBD

	HE BENCH					
No.	Player	Pos.	PPG	RPG	APG	Notable
15	Ivan Aurrecoechea	a F	10.7	4.0	0.3	Scored 12pts with 6rebs vs. Saint Mary's
3	Terrell Brown	G	10.3	4.0	1.3	Had 7pts (5-5 FT), 4rebs vs. Saint Mary's
23	Mohamed Thiam	F	6.0	2.0	0.0	Posted 7pts, 3rebs against UTEP
10	Jabari Rice	G	4.0	3.7	0.7	Scored 6pts with 6rebs in win over UTEP
1	Shunn Buchanan	G	3.3	1.7	1.0	Had 8pts, 2rebs, 2asts against UTEP
11	Keyon Jones	G	2.3	4.0	1.3	Scored 3pts with 3rebs against UTEP
0	Berrick JeanLouis	G	1.0	3.5	0.5	Had 3rebs, 1ast in reserve role vs. UTEP
25	Robert Brown	F	0.0	0.0	0.0	Collegiate debut in the 2nd half vs. NDSU
35	Johnny McCants	F				Sitting out due to injury
	-					

BY THE NUMBERS...

		な
Category (Rank)	TASTA	
Scoring Offense	75.7	
Scoring Defense	66.0	
Scoring Margin	+9.7	+5.0
Field Goal Pct	438	
Field Goal Pct. Defense		
3-Point FG Pct		411
3-Point FG Pct. Defense	403	
Free Throw Pct	655	
Rebounds per game	40.0	
Rebound Margin	+9.0	+1.0
Steals per game	4.3	
Blocks per Game	1.7	4.5
Assists per game		
Turnover per game	7.0	
Turnover margin		
Assist/turnover ratio	1.5	0.7

STATISTICAL LEADERS

Points Per Game	G	Pts	PPG
Ivan Aurrecoechea	3	32	10.7
Terrell Brown	3	31	10.3
AJ Harris	3	28	9.3
FG Pct. (min. 10)	Made	Att	FG%
Ivan Aurrecoechea	13	21	.619
Eli Chuha	11	19	.579
Clayton Henry	9	17	.529
FT Pct. (min. 5)	Made	Att	FT%
Terrell Brown	12	15	.800
Eli Chuha	4	5	.800
Ivan Aurrecoechea	6	8	.750
	-	D - L -	DDO
Rebounds Per Game	G	Rebs	RPG
<u>Rebounds Per Game</u> Eli Chuha	3	<u>reds</u> 17	5.7
	3 3		
Eli Chuha	3	17	5.7
Eli Chuha Clayton Henry Multiple	3 3 3	17 14 12	5.7 4.7 4.0
Eli Chuha Clayton Henry	3 3 3 G	17 14	5.7 4.7 4.0 APG
Eli Chuha Clayton Henry Multiple	3 3 3 G 3	17 14 12	5.7 4.7 4.0
Eli Chuha Clayton Henry Multiple Assists Per Game	3 3 3 G	17 14 12 Asts	5.7 4.7 4.0 APG
Eli Chuha Clayton Henry Multiple Assists Per Game AJ Harris	3 3 3 G 3	17 14 12 Asts 6	5.7 4.7 4.0 APG 2.0
Eli Chuha Clayton Henry Multiple Assists Per Game AJ Harris	3 3 3 G 3 3 G	17 14 12 Asts 6	5.7 4.7 4.0 APG 2.0 1.3 SPG
Eli Chuha Clayton Henry Multiple Assists Per Game AJ Harris Multiple Steals Per Game Shunn Buchanan	3 3 3 3 3 3 3 G 3	17 14 12 Asts 6 4 Steals 2	5.7 4.7 4.0 APG 2.0 1.3
Eli Chuha Clayton Henry Multiple Assists Per Game AJ Harris Multiple Steals Per Game	3 3 3 3 3 3 3 G 3 2	17 14 12 Asts 6 4 Steals 2 2	5.7 4.7 4.0 APG 2.0 1.3 SPG
Eli Chuha Clayton Henry Multiple Assists Per Game AJ Harris Multiple Steals Per Game Shunn Buchanan	3 3 3 3 3 3 3 3 3 2 3 3	17 14 12 Asts 6 4 Steals 2 2 2 2	5.7 4.7 4.0 APG 2.0 1.3 SPG 0.7
Eli Chuha Clayton Henry Multiple Assists Per Game AJ Harris Multiple Steals Per Game Shunn Buchanan Mohamed Thiam	3 3 3 3 3 3 3 G 3 2	17 14 12 Asts 6 4 Steals 2 2	5.7 4.7 4.0 APG 2.0 1.3 SPG 0.7 0.7

PAN AMERICAN CENTER TEAM RECORDS

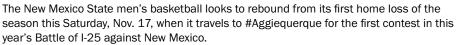
	VENTER TEAM REVORDS
Most Points133, vs	s. New Mexico Highlands (12/11/82)
Most FG Attempts	122, vs. UT-Arlington (12/1/70)
Most 3FGs Made	
Most 3FG Attempts	39, vs. CSU Bakersfield (2/8/18)
Most FTs Made35,vs	s. New Mexico Highlands (11/25/78)
Most FT Attempts	
Most Rebounds	
Most Fouls	38, vs. West Texas State (2/15/74)
Fewest Fouls 8, 6	6x, Last vs. Chicago State (3/7/15)
Most Turnovers	. 47, by San José State (12/19/70)
Fewest Turnovers	
Margin of Victory	
Highest FG %	
Highest FT % (Min. 20)955 vs. South Alabama (2/8/03)

PAN AMERICAN CENTER INDIVIDUAL RECORDS

Most Points	43, Willie Humes
	. Idaho State vs. San Jose State (12/27/69)
Rebounds	25, Sam Lacey vs. Idaho State (1/4/69)
FGs Made	19, Jimmy Collins vs. Air Force (1/14/70)
3FG Made	10, Jaycee Carroll
	Utah State vs. NM State (2/2/06)
FTs Made	
	vs. Arkansas State (2/28/04)
Assists	
	vs. Sam Houston State (12/21/92)
FG Percenta	ge (Min. 10)1.000 (13-13), Reggie Ramey
	West Texas A&M vs. NM State (2/13/75)
FT Percenta	ge 1.000 - Many



TIP-OFF



Jenny Cavnar will have the call alongside Joe Cravens serving as the analyst inside Dreamstyle Arena when the Aggies and Lobos tip-off at 4 p.m. (MT) on AT&T Sports Network (*DirecTV*: 674).

To find AT&T Sports Network, go to https://southwest-attsn.att.com/channel-finder/.

Cavnar made waves throughout the sports broadcasting world on April 23 of this year when she became the first woman since 1993 to do play-by-play on an MLB telecast when she had the call between the Colorado Rockies and the San Diego Padres.

GET CONNECTED

Get up to the minute information and news about the NM State men's basketball team all season long on <u>Twitter</u> and <u>Instagram</u> by following @NMStateMBB and on Facebook at <u>FB.com/NMStateMBB</u>.

LISTEN UP!

Aggie fans that can't make it to Saturday's rivalry can catch the game by listening to Adam Young (@youngpbp) on 99.5 Zia Country and affiliate stations on the Aggie Sports Network listed below or via TuneIn.

Alamogordo	103.7 FM KNMZ
Albuquerque	1150 AM KNMM
Carlsbad	1240 AM KAMQ
El Paso	1380 AM KHEY
Gallup	1230 AM, 94.9 FM KYVA
Las Vegas	107.1 FM KMDS

ROUND I

NM State won't have too much time to dwell on Wednesday night's loss, turning its focus towards Battle of I-25 rival New Mexico with just two days to prepare. The Lobos enter the first of two meetings 2-0 after wins over CSUN on the road and Iona at home. The 221st meeting between the two programs could see NM State walk away with its 100th win against its rivals while the host Lobos could tally their 122nd win against the Aggies.

New Mexico currently has a whopping six players averaging in double-figures and is paced by Corey Manigault – who is posting 18.0 points per game and 7.5 rebounds per game heading into Saturday's match-up. He's followed by Anthony Mathis with 13.0 points per game while Vance Jackson checks in with 12.5 points per game. Makuach Maluach checks in averaging 10.5 points while Dane Kuiper and Keith McGee are averaging 10 points apiece to round out the double-digit scorers.

Of the bunch, Jackson is averaging a double-double as well – averaging 10 rebounds in addition to his 12.5 points per game. Manigault is also big on the boards through two games, averaging 7.5 rebounds while Vladimir Pinchuk is scoring 9.5 points to go with 6.0 rebounds.

As a team, the Lobos are shooting 51-percent from the floor and 41-percent from downtown. UNM's length has helped the team on defense, averaging 4.5 blocks so far on the year and have swiped the ball 15 times two games into the season.

DEEPER DIVE INTO THE RIVALRY

Heading into Saturday's contest, the Aggies have won three-straight against the Lobos and look to make it four by the end of Saturday night. The last time the Aggies won four-straight games against the UNM came during the 1993-94 seasons – coincidentally also the last time NM State swept New Mexico in back-to-back seasons. Below is a list of instances the Aggies have swept the Lobos in back-to-back season with a few notations.

1916 and 1917 (1 game each) 1922 and 1923 (4 games in 1 year, unknown dates for 2 games) 1937 and 1938 (4 games each year) 1939 and 1940 (4 in '39 and 6 in '40)

2018-19 NM STATE MEN'S BASKETBALL GAME NOTES





RIVALRY REWIND

Head coach Chris Jans became the only first-year head coach in New Mexico State basketball history to sweep both New Mexico and UTEP last season. The win also gave NM State its first victory in Albuquerque since 2013. The last time NM State swept both the Lobos and Miners was during the 2002-03 season under legendary head coach Lou Henson. That was also the last time the Aggies claimed three-straight wins against UNM. The last NM State first-year head coach to sweep the Lobos was Weldon Drew (1979-80).

A LEAGUE OF THEIR OWN

Heading into the 2018-19 season, the Aggies are one of 21 basketball programs in the country that have won at least 20 games in the last six seasons. Of those 21, only New Mexico State, Arizona, Boise State, BYU, Gonzaga, Oregon and Saint Mary's hail from the western states.

Through games on Tuesday, Nov. 12, New Mexico State is just 1-of-8 schools in the west to have won at least 100 or more games at home since the 2011-12 season. The other seven? Arizona, Gonzaga, Oregon, San Diego State, Saint Mary's, UCLA and Wyoming.

Oregon	119	Virginia	108	UCLA	104
Kentucky	118	Cincinnati	107	Michigan State	103
Saint Mary's (CA)	117	Duke	107	Michigan	102
Ohio State	115	Maryland	107	San Diego State	102
Arkansas	114	Notre Dame	106	Purdue	101
Louisville	113	Gonzaga	105	Stephen F. Austin	101
Arizona	112	Memphis	105	Dayton	100
Kansas	111	Wichita State	105	Iowa State	100
Syracuse	111	Baylor	104	Valparaiso	100
Indiana	109	New Mexico State	104	Wyoming	100

LAST TIME OUT

New Mexico State kept its pace Saint Mary's early on in the first half, but a big run by the Gaels heading into the break was too much for the Aggies to overcome. Despite a comeback effort in the second stanza by NM State, the veteran Saint Mary's team weathered the storm and handed the Aggies their first loss of the year 73-58.

AJ Harris led the Aggies with 15 points while Ivan Aurrecoechea posted 12 points on six rebounds. Eli Chuha chipped in with nine points and six boards of his own while Terrell Brown added seven points with four boards.

UP NEXT

The Aggies return home the following week and plays host to Eastern New Mexico on Wednesday, Nov. 21, in a 6 p.m. contest on the WAC Digital Network. NM State won't have to travel very far after that as it heads east to face Battle of I-10 rival UTEP on Wednesday, Nov. 28, at the Don Haskins Center.

THE BIG 5-0

The 2017-18 campaign serves as the 50th anniversary since the Pan American Center was built in 1968-69 and has since been home to the NM State men's basketball team. To celebrate, the NM State marketing department created a special edition posters that includes an image from the construction of the building.

PROECT THIS HOUSE

New Mexico State is 621-154 (.801) all-time inside the Pan American Center and has gone 140-24 the last 10 years at home (including the 2018-19 season [2-1]). NM State has not lost more than two games on its home floor, since 2011-12 when it dropped three games on Lou Henson Court.

New Mexico State begins the 2018-19 campaign with a dominant 102-11 (.903) record on Lou Henson Court dating back to the 2011-12 season. After this past Wednesday's loss at home to Saint Mary's, the Aggies are now 104-12 (.897) at home since the 2011-12 season.

@NMSTATEMBB Game Notes 🎻



2018-19 WAC Standings

<u>Rk.</u>	Team (NCAA RPI)	WAC	Overall
1.	California Baptist	0-0	2-0
2.	Seattle U	0-0	3-1
3.	UT Rio Grande Valley	0-0	3-1
4.	Grand Canyon	0-0	2-1
5.	NM State	0-0	2-1
6.	CSU Bakersfield	0-0	1-1
7.	Utah Valley	0-0	1-2
8.	Kansas City	0-0	0-3
9.	Chicago State	0-0	0-4
	0040 40 1/40		

2018-19 WAC Team Stats (Thru games on 11/14)

(Thru games on 11/14)					
SCOR	ING OFFENSE				
Rk.	Team	G	W/L	Pts.	PPG
<u>1.</u>	CSU Bakersfield	2	1-1	172	86.0
1. 2.	Seattle U	4	3-1	329	82.2
			2-1		
3.	Grand Canyon	3		239	79.7
4.	California Baptist	2	2-0	157	78.5
5.	UT Rio Grande Valle	-	3-1	313	78.2
6.	Utah Valley	3	1-2	224	74.7
7.	NM State	3	2-1	222	74.0
8.	Chicago State	4	0-4	248	62.0
9.	Kansas City	3	0-3	174	58.0
	ING DEFENSE				
<u>Rk.</u>	Team		G	Pts.	PPG
1.	Grand Canyon		3	185	61.7
2.	NM State		3	195	65.0
3.	California Baptist		2	140	70.0
4.	CSU Bakersfield		2	141	70.5
5.	Seattle U		4	291	72.8
6.	UT Rio Grande Valle	ev.	4	301	75.2
7.	Utah Valley	.,	3	238	79.3
8.	Kansas City		3	247	82.3
9.	Chicago State		4	369	92.2
5.	Chicago State		4	303	52.2
FIELD	GOAL PERCENTAGE				
<u>Rk.</u>	Team	G	FGM	FGA	Pct.
<u>1.</u>	Seattle U	4	121	247	.490
2.	CSU Bakersfield	2	58	120	.483
3.	NM State	3	83	190	.437
4.	Utah Valley	3	83	194	.428
 5.	Grand Canyon	3	87	204	.426
5. 6.	California Baptist	2	57	134	.425
7.	UT Rio Grande Valley		107	256	.418
8.	Chicago State	4	82	223	.368
9.	Kansas City	3	61	171	.357
0.	rianouo orej	0			
FREE	THROW PERCENTAGE				
Rk.	Team	G	FTM	FTA	Pct.
1.	California Baptist	2	22	28	.786
2.	CSU Bakersfield	2	34	45	.756
3.	Grand Canyon	3	45	64	.703
4.	UT Rio Grande Valley		77	112	.688
5.	Chicago State	4	70	103	.680
6.	NM State	3	38	58	.655
7.	Seattle U	4	62	96	.646
7. 8.	Utah Valley	4 3	32	90 52	.646
o. 9.	-	з З	32 31	52 58	
9.	Kansas City	3	31	58	.534
ASSIS	STS				
Rk.	Team		G A	ssists	APG
<u> </u>	CSU Bakersfield	_	2 A	36	18.0
1. 2.	Utah Valley		2	36 51	
					17.0
3.	UT Rio Grande Valle	ey.	4	54	13.5
4.	Grand Canyon		3	39	13.0
5.	California Baptist		2	24	12.0
6.	Seattle U		4	44	11.0
7.	Chicago State		4	37	9.3
8.	Kansas City		3	27	9.0
	NM State		3	27	9.0

COLLEGE INSIDER MID-MAJOR Nov. 12, 2018

RK.	TEAM	RECORD	PTS	PREV.
1.	Gonzaga (30)	2-0	774	1
2.	Buffalo (1)	2-0	719	2
3.	South Dakota State	3-0	675	5
4.	BYU	1-1	625	4
5.	Wofford	1-1	600	8
6.	Northeastern	1-1	543	6
7.	Saint Mary's	2-0	534	9
8.	Loyola Chicago	1-1	486	3
9.	Southern Illinois	0-1	469	10
10.	Belmont	1-0	442	17
11.	Harvard	1-1	417	7
12.	Louisiana	1-1	381	11
13.	Toledo	2-0	374	13
14.	Montana	1-0	305	16
15.	Georgia State	1-1	290	12
16.	Murray State	1-0	285	18
17.	Illinois State	1-1	233	14
18.	Penn	2-0	218	21
19.	UNC Greensboro	1-1	216	20
20.	Furman	2-0	181	NR
21.	Stephen F. Austin	2-0	180	19
22.	Lipscomb	2-0	172	22
23.	UC Irvine	2-0	107	24
24.	Charleston	2-0	101	NR
25.	Yale	1-0	93	25

Others Receiving Votes: Rider 85, Vermont 83, Eastern Michigan 75, New Mexico State 62, Wright State 39, Bucknell 37, Stony Brook 36, Ball State 35, Northern Kentucky 31, Bradley 18, San Diego 16, ETSU 15, San Francisco 14, Boston University 10, Iona 10, UT Arlington 10, Jacksonville State 9, UC Santa Barbara 9, Hawaii 8, Cal State Fullerton 7, Grand Canyon 7, Canisius 6, Missouri State 6, South Dakota 6, UC Davis 6, UMBC 6, Appalachian State 4, Longwood 2, Prairie View A&M 2, Georgia Southern 1.

WAC PLAYER OF THE WEEK

Nov. 12 Myles Carter (Seat	ttle U)
Nov. 19	
Nov. 26	
Dec. 3	
Dec. 10	
Dec. 17	
Dec. 24	
Dec. 31	
Jan. 7	
Jan. 14	
Jan. 21	
Jan. 28	
Feb. 4	
Feb. 11	
Feb. 18	
Feb. 25	
March 4	
March 11	



MINER RUSHED

After a slow start, the NM State men's basketball team's engine began to rev and it sure went fast, outscoring Battle of I-10 rival 84-48 after going doing 21-12 at the 14:48 mark in the first half for the 96-69 victory. The Aggies were paced by five players in double-figures while the bench erupted for 52 points to UTEP's three. As a team, New Mexico State also held a 42-26 advantage in the paint against the Miners.

The Last time NM State had five players score in double-figures against a Division I team was against Long Beach State on Dec. 3, 2016, a 93-85 battle in favor of the Aggies. NM State did have five players score in double-figures against Eastern New Mexico last season, however, the Greyhounds are a Division II team.

Clayton Henry led the Aggies with 14 points and five boards on 5-of-9 shooting while C.J. Bobbitt added 13 points and four rebounds on 3-of-6 shooting from beyond the arc. Meanwhile, Eli Chuha, Terrell Brown and Ivan Aurrecoechea chipped in with 11 points apiece in the rout of UTEP. Redshirt freshman Jabari Rice had a nice showing off the bench, scoring six points with six rebounds four other Aggies tallying six or more points.

#FLASHBACKFRIDAY

Last Friday's Battle of I-10 rivalry game against UTEP, the New Mexico State men's basketball wore throwback jerseys that paid homage to its teams from the past. The throwback jerseys will be auctioned off later in the year. Further details will be forthcoming regarding the auction.



FIRST THINGS FIRST

After Tuesday's home and season-opener, here's how the Aggies have fared throughout the years in their first game...

Season-Openers: 68-42-1 Home-Openers: 82-27-1 Season/Home Opener was the Same Game: 56-18-1

The Aggie men have now won ive-straight home-openers and eight of their last nine. Only loss during that stretch came against Western Michigan in 2013. The only year NM State didn't have a home-opener was during the 1907-08 campaign.

TOP OF HIS CLASS

Head coach Chris Jans' 28-6 overall mark and .824 winning-percentage was best among first-year head coaches and first-year head coaches at a new school last season.

50 MARKS THE SPOT

NM State head men's basketball coach Chris Jans picked up his 50th career victory at the Division I level on opening night of the 2018-19 campaign when the Aggies dispatched North Dakota State 73-56 at home as part of the Summit League/WAC Challenge.



MEET THE NEWCOMERS

With just five players returning from last year's historic run, Coach Jans and his staff scoured the country once again and finished with 10 new players. In addition, the Aggies had two new members join them on staff with James Miller and Sean McClurg taking over duties for Lou Gudino and Jordan Sperber, respectively.

Of the 10, four will redshirt during the 2018-19 season and of the four, one is sitting out due to NCAA transfer rules. The Aggies will also get the services of JoJo Zamora, Jabari Rice, C.J. Bobbitt and Robert Brown, who redshirted last season.

Freshman Berrick JeanLouis comes to NM State as a three-star recruit according to 247Sports. com after spending his last two prep seasons at Canterbury School. There, he led the Cougars to the Florida High School Athletic Association Class 3A finals as a senior after an undefeated run in District 6 play (14-0) before finishing with a 21-6 overall record. He was also named The News-Press Male Athlete of the Year at the Annual Southwest Florida Sports Award after averaging 17.7 points, 7.1 rebounds, 4.3 assists, 2.0 steals and 1.3 blocks.

JUCO transfer Terrell Brown is set to make his Aggie debut this season after leading City College of San Francisco to its second California Community College Athletic Association championship in three years. The junior was named the Coast Conference-North MVP and also earned CCCAA All-State Championship Tournament Team honors after leading CCSF to a 33-1 overall record and undefeated mark in conference play (12-0). The 6-1 guard averaged 15.9 points, 4.3 rebounds and 3.0 assists while shooting 50.3-percent from the floor and 47.3-percent from beyond the arc.

The Canadian pipeline continues for NM State with Clayton Henry. The JUCO transfer from Palm Beach State College averaged 10.3 points, 6.4 rebounds and 2.6 assists as a sophomore with the Panthers. Henry tallied seven double-doubles that year, including a triple-double against Miami Dade with 22 points, 10 rebounds and 10 assists on 10-of-19 shooting. As a freshman, the Calgary, Canada, product heled guide Palm Beach State College to a 25-6 overall record and participated in the Southeastern JUCO Jamboree and All-American Jamboree.

Ivan Aurrecoechea, a top-10 ranked JUCO player when he signed with the Aggies, led Indian Hills Community College to its fifth-consecutive National Junior College Athletic Associational National Championship appearance and finished 33-1 on the year - which was a program best in wins. The 6-8 forward earned Iowa Community College Athletic Conference All-Region First-Team for the second-straight year after averaging a double-double with 13.1 points and 11.5 rebounds with a .592 shooting clip. Aurrecoechea tallied 17 double-doubles while pulling down 10-plus boards in 19 games.

Addison Wallace was highly touted coming out of Cleburne High School where he guided the team's resurgence into relevancy with its first playoff appearance in eight years as a junior. The 6-3 guard wrapped up his high school career leading CHS to a 22-12 overall mark while averaging 24.0 points, 10.4 rebounds, 4.0 assists, 2.4 steals and 1.3 blocks as a senior. Wallace named District 9-5A MVP as a junior and senior while garnering all-district honors his @NMSTATEMBB Game Notes 🚀 🖹

WAC PRESEASON COACHES POLL

<u> </u>	Team (First-Place Votes)	Points		
1.	NM State (7)	63		
2.	Grand Canyon (2)	58		
3.	Seattle U	45		
4.	Utah Valley	43		
5.	CSU Bakersfield	35		
6.	UT Rio Grande Valley	28		
7.	Kansas City	24		
8.	California Baptist	20		
9.	Chicago State	8		
irst 1	leam			
Osca	r Frayer, Grand Canyon			
AJ H	arris, NM State			
Matej Kavas, Seattle U				
Alessandro Lever, Grand Canyon (POY)				
Connor Toolson, Utah Valley				
ecor	econd Team			

Xavier Bishop, Kansas City Eli Chuha, NM State Damiyne Durhman, CSU Bakersfield Jake Toolson, Utah Valley

Terry Winn III, UT Rio Grande Valley

WAC PRESEASON MEDIA POLL

Rk.	Team (First-Place Votes)	Points	
1.	NM State (22)	214	
2.	Grand Canyon (2)	180	
3.	Utah Valley	162	
4.	Seattle U	150	
5.	CSU Bakersfield	117	
6.	UT Rio Grande Valley	89	
7.	Kansas City	73	
8.	California Baptist	63	
9.	Chicago State	32	
rst Team			

Damiyne Durham, CSU Bakersfield **AJ Harris, NM State** Matej Kavas, Seattle U Alessandro Lever, Grand Canyon Connor Toolson, Utah Valley **Second Team** Xavier Bishop, Kansas City

Eli Chuha, NM State Oscar Frayer, Grand Canyon Jake Toolson, Utah Valley Terry Winn III, UT Rio Grande Valley

entire prep career - including Johnson County MVP honors as a junior. The Cleburne, Texas, native also excelled in the classroom, owning the third-highest GPA in his graduating class and is a member of the National Honor Society as well as the Beta Club.

Last, but not least, is Mohamed Thiam, who is a JUCO transfer from Marshalltown Community College. The 6-9 forward had a breakout sophomore campaign, averaging 19.7 points, 9.6 rebounds and 1.8 assists while leading Marshalltown CC to another National Junior College Athletic Association Tournament appearance. The sixth-ranked JUCO player according to JucoRecruiting.com garnered NJCAA Third-Team All-American accolades for his efforts as well as First-team All-Region XI honors this past season. He opened last season with 13-straight games with double-digit scoring and finished the season with 16-straight contests in double-figures.

Redshirting this season for NM State will be Junub Chuol, William McNair, Tennessee Owens and Trevelin Queen.

#WACVEGAS

For the ninth-consecutive year, the Western Athletic Conference Tournament returns to Orleans Arena (March 14-16). Fans interested in catching all the action in #WACvegas can book their hotel rooms in advance via phone by calling 1-800-675-3267 or book online at www. orleanscasino.com/groups and using the code A9WAC03.

Since joining the Western Athletic Conference, New Mexico State has enjoyed great success, winning eight of the 13 conference tournaments it has played in - including four-straight from 2012-15.

The Aggies are 29-5 all-time at the WAC Tournament, good the most victories in conference tournament history. Its .853 winning-percentage is the best amongst WAC Tournament teams with a winning record.



LOFTON SIGNS TWO-WAY CONTRACT WITH PISTONS

Former Aggie guard Zach Lofton signed a two-way contract with the Detroit Pistons after a impressing the front office at the NBA Summer League and training camp. Lofton averaged 10.8 points, 2.5 rebounds, 1.0 steals and 1.0 assists in six games for the Pistons, including a 21 point performance against the Los Angeles Lakers in the quarterfinals of NBA Summer League Playoffs.

A couple days after signing his two-way contract, Lofton saw action in the Detroit Piston's opening-night roster. The 6-4 guard made his NBA debut that night and started the second quarter for Detroit and registered a steal.

Lofton had a tremendous debut with the Grand Rapids Drive, the G League affiliate for the Detroit Pistons, on opening night. The St. Paul, Minn., native was an assist shy of a triple-double in his G League debut, posting 26 points on 10-of-23 shooting with 11 rebounds and nine assists along with four steals.

#SUPERJJ SIGNS WITH SOUTH BAY LAKERS

Former NM State All-American Jemerrio Jones was selected No. 18 overall by the Santa Cruz Warriors in the 2018 G League Draft before being traded to the South Bay Lakers. The 6-5 forward made his pro debut with the South Bay Lakers on Saturday, Nov. 3, posting five points, nine rebounds, three assists and two steals.

#PROAGGIES

New Mexico State men's basketball has 16 former players who are currently playing professional basketball around the world. The list is highlighted by 2016 NBA first rounder Pascal Siakam and 2018 undrafted free-agent Zach Lofton. When Lofton entered the game on opening night in the second quarter, he and Pascal became the first pair of Aggies to play on opening-night of the NBA since Randy Brown (CHI) and Reggie Jordan (MIN) did so in 1997. For a complete list of Aggies playing professional around the world, fans can visit www. nmstatesports.com/proaggies.

SUMMIT LEAGUE/WAC CHALLENGE

The first season of a two-year deal between the WAC and Summit League that'll pit teams from each conference against another begins this season. The Challenge features head-to-head competition between all nine teams. Matchups were set based upon factors including the previous year's achievements, records and RPI rankings, as well as projected rankings in the upcoming season. Those teams with home games in 2018 will play on the road in 2019 and vice versa. In addition, teams won't face the same opponent in back-toback years.

2018-19 Matchups

- Nov. 6 South Dakota State 79 Grand Canyon 74
- Nov. 6 NM State 73 North Dakota State 56
- Nov. 13 California Baptist at Oral Roberts
- Dec. 1 Kansas City at Purdue Fort Wayne
- Dec. 1 CSU Bakersfield at South Dakota
- Dec. 1 Denver at Utah Valley
- Dec. 5 North Dakota at UT Rio Grande Valley
- Dec. 6 Omaha at Seattle U
- Dec. 20 Chicago State at Western Illinois

2019-20 Matchups

South Dakota at California Baptist South Dakota State at CSU Bakersfield Oral Roberts at Chicago State Purdue Fort Wayne at Grand Canyon Western Illinois at Kansas City NM State at Denver Seattle U at North Dakota UT Rio Grande Valley at Omaha Utah Valley at North Dakota State

ATHLETIC PROWESS

At the end of last season, New Mexico State was one of 13 schools with 28 wins in 2017-18, joining Virginia, Cincinnati, Gonzaga, Villanova, Michigan State, Loyola Chicago, Saint Mary's, Xavier, Purdue, Stephen F. Austin, South Dakota State and Michigan.

Of those 13 teams, ONLY New Mexico State (Arizona Bowl), Michigan State (Holiday) and Purdue (Foster Farms Bowl) had their football program win a bowl game while their men's basketball team posted 28 wins on the season.

WAC BLUE BLOODS

Since joining the Western Athletic Conference, New Mexico State has enjoyed great success, winning eight of the 13 conference tournaments it has played in – including four-straight from 2012-15.

The Aggies are 29-5 all-time at the WAC Tournament, giving them the most victories in conference tournament history and passed Battle of I-10 rival UTEP (27-15). Its .853 winning-percentage is the best amongst WAC Tournament teams with a winning record.

VIVA LAS VEGAS!

New Mexico State is now 18-2 all-time when playing at Orleans Arena after last season and 29-5 all-time in the WAC Tournament – including an 11-0 stretch where the aggies won four-straight WAC Tournament titles (2012-15). The two losses for NM State in Las Vegas came in the first year the tournament was moved to Sin City when it lost to the second-seeded Broncos of Boise State in the semifinals while playing as the No. 3 seed. NM State's other loss came in 2016 to CSU Bakersfield in the championships game on a buzzer beater.

ONE TIME FOR THE ONE TIME

With its resounding 82-58 win over UMKC in the Pan American Center on senior day last year coupled with a Utah Valley loss, New Mexico State clinched the Western Athletic Conference regular-season title for the third time in four years. Other than the three the Aggies had won since the 2014-15 season, the last time NM State won a regularseason title outright was when it captured the Big West Conference back-to-back years from 1992-94.

Chris Jans also became the only first-year head coach in program history to win a regular-season conference title outright last season. Former Aggie head coach Marvin Menzies shared the WAC regularseason title his first year at the helm.

TITLETOWN USA

New Mexico State wrapped up its 10th WAC Tournament Championship appearance since joining the conference in the 2005-06 season with a 72-58 victory over Grand Canyon this past March. The Aggies moved 8-2 when playing in tournament title games, losing only in 2008 and 2016. NM State also played in its seventh-straight championship game, it last missed out on the title match in 2011. Counting last season's championship game, NM State has played in the title match 10-of-13 years since joining the league. In addition, the WAC Tournament MVP has come from NM State eight of the last 13 seasons after Jemerrio Jones was crowned the tournament MVP in 2018.



6

@NMSTATEMBB Game Notes

WAC DOMINANCE CONTINUES

After a successful 2017-18 regular-season campaign, New Mexico State head coach Chris Jans was named the Western Athletic Conference Don Haskins Coach of the Year. He became the first WAC men's head coach since Nevada's Mark Fox (2004-05) to win coach of the year honors in his first season at the helm. Jemerrio Jones' WAC Player of the Year honor made it three-straight for New Mexico State. It was also the fourth time an Aggie has been named the league's top player in five years.

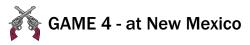
The Aggies posted a 25-5 overall mark in the regular-season and 12-2 record in conference play under his direction. The 12-2 record in the WAC gave NM Sate its third regular-season title in four years outright and is the second-best record in conference play since joining the WAC. In addition, Jans guided the Aggies to their first win over an AP top-10 ranked opponent since 1990 when NM State defeated then-No. 6/7 Miami 63-54 in the semifinal game of the 2017 Hawaii Airlines Diamond Head Classic.

CONFERENCE POWERHOUSE

Heading into the 2018-19 season, New Mexico State has finished in the top-three in conference play for 13-straight years, which ranks them fifth in the nation and trails only Gonzaga (22), Kansas (19), Belmont (17) and BYU (14).

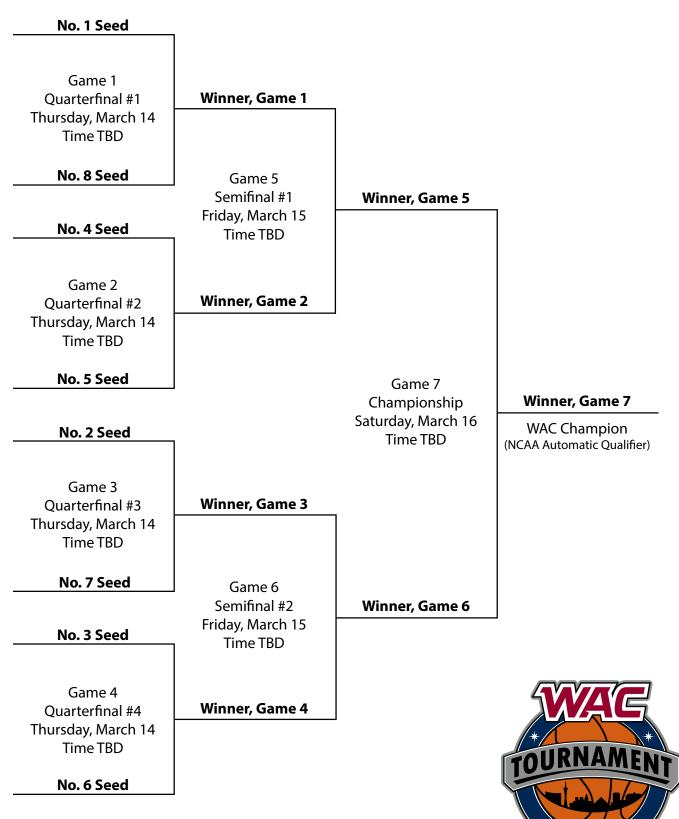
<u>Rk.</u>	School	Last Non Top-3 Conference Finish	Consecutive Top-3 Conference Finishes
1.	Gonzaga	1996-97	22
2.	Kansas	1999-2000	19
3.	Belmont	2001-02	17
4.	BYU	2004-05	14
5.	New Mexico State	2005-06	13
6.	Vermont	2007-08	11
7.	Wichita State	2008-09	10
8.	Texas Southern	2009-10	9
9.	Stephen F. Austin	2010-11	7

**Does not include top 3 division finishes. In case of divisions, moves to top 3 overall conference records among both divisions. Includes ties in league standings.



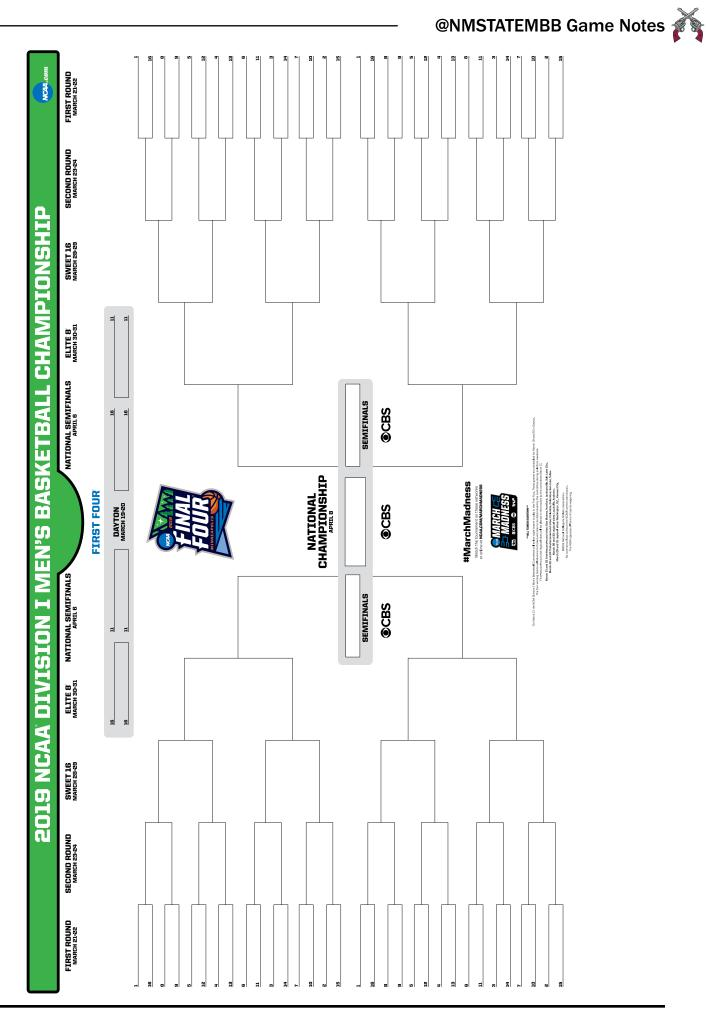
2019 WAC Men's Basketball Tournament

March 14-16 • Orleans Arena • Las Vegas



Note: The No. 1 seed may choose the time of its first game and the bracket will be adjusted accordingly. All Times Local/Subject to Change

MASIN



P

NMSIATE

RECORD BREAKDOWN

<u>RECORD BREAKDOWN</u>		
Rec.	<u>Streak</u>	
Overall 2-1	2-1	
Home2-1	2-1	
Away 0-0		
Neutral 0-0		
Conference 0-0		
Home 0-0		
Away 0-0		
Non-Conference2-1	2-1	
Home2-1	2-1	
Away 0-0		
Neutral 0-0		
November 2-1	2-1	
Home2-1	2-1	
Away 0-0		
Neutral 0-0		
December 0-0		
Home 0-0		
Away 0-0		
Neutral 0-0		
January 0-0		
Home0-0		
Away 0-0		
Neutral 0-0		
February 0-0		
Home0-0		
Away 0-0		
Neutral 0-0		
March		
Home0-0		
Away 0-0		
Neutral 0-0	-	
Overtime games 0-0		
vs. Top-25 teams 0-0		
Playing on TV 1-1	1-1	
Playing on Live Streams 1-0	1-0	
Playing with no TV/Live Stream0-0	-	

Leading at the half	2-0 0-1
Tied at the half 0-0	
When NM State wins the tip 1-1	1-1
When NM State loses the tip 1-0	1-0
When NM State scores first 2-1	2-1
When opponent scores first 0-0	-
Games decided by 1-4 points 0-0	
Games decided by 5-9 points 0-0	
Games decided by 10-14 points 0-0	-
Games decided by 15-19 points 1-1	1-1
Games decided by 20+ points 1-0	1-0
Opponent scores 80+ points 0-0	
Opponent scores 70-79 points 0-1	0-1
Opponent scores 60-69 points 1-0	1-0
Opponent scores 50-59 points 1-0	1-0
Opponents scores under 50 points 0-0	-
NM State has more rebounds 2-0	2-0
Opponent has more rebounds 0-1	0-1
Rebound totals are tied 0-0	
NM State has more assists 1-0	1-0
Opponent has more assists 0-1	0-1
Assist totals are tied 1-0	1-0
NM State has more steals 2-0	2-0
Opponent has more steals 0-1	0-1
Steal totals are tied0-0	
NM State has more blocks 0-1	0-1
Opponent has more blocks 0-0	-
Block totals are tied 2-0	2-0
NM State has more fouls0-0	
Opponent has more fouls 1-1	1-1
Foul totals are tied 1-0	1-0
NM State has more Turnovers 0-0	
Opponent has more Turnovers 2-1	2-1
Turnovers total is tied 0-0	
NM State has a better FG% 2-0	2-0
Opponent has a better FG% 0-1	0-1
Field Goal % is tied 0-0	-
NM State shoots > 40% in FGs 2-0	2-0
NM State shoots < 40% in FGs 0-1	0-1
NM State shoots 40% in FGs 0-0	
Opponent shoots > 40% in FGs 1-1	1-1
Opponent shoots < 40% in FGs 1-0	1-0
Opponent shoots 40% in FGs 0-0	
NM State wears black 1-0	1-0
NM State wears crimson 0-0	
NM State wears white 0-1	0-1
NM State wears throwbacks 1-0	1-0
Playing on Sundays 0-0	
Playing on Mondays 0-0	
Playing on Tuesdays 1-0	1-0
Playing on Wednesdays 0-1	0-1
Playing on Thursdays	
Playing on Fridays	1-0
Playing on Saturdays0-0	
Playing Day Games	
Playing Afternoon Games (12-4pm) 0-0	-
Playing Night Games (5pm or later) 2-1	2-1

NM STATE WHEN...

	12
THE LAST TIME NM STATE	
Won at home11/9/18 vs. UTE	P (96-69)
Lost at home 11/14/18 vs. Saint Mary'	s (73-58)
Won away	V (86-71)
Lost away 2/17/18 at Seattle U (7	
Won neutral	
Lost neutral	
Won in OT12/19/16 vs. UC Irvine (8	
Lost in OT	
Won vs. ranked opp12/23/17 vs. #6/7 Miam	
Lost vs. ranked opp 11/13/17 at #21/22 Saint Mar	ys(92-74)
7 players with 10+ points 11/11/16 vs. Arizon	
6 players with 10+ points1/12/17 vs. Gran	
5 players with 10+ points 11/9/18	
4 players with 10+ points 3/9/18 vs. S	eattle U^
3 players with 10+ points3/10/18 vs. Grand	Canyon^
Player with 20+ points3/16/18 vs. #20/18 C	lemson*
Zach Lo	ofton (29)
2 players with 20+ points3/10/18 vs. Grand	
Zach Lofton (21) & AJ H	
	(-)
Won by 20-29 points11/9/18 vs. UTE	P (96-69)
Won by 30-39 points 1/6/18 at Chicago State	
Won by 40-49 points 11/11/16 vs. Arizona Christia	
Won by 50+ points 11/27/00 vs. Arkansas-Pine Blu	
worr by 50 + points 11/21/00 vs. Aindridds fine blu	11 (110 - 0)
Lost by 20-29 points	(71.18)
Lost by 30-39 points	
Lost by 40-49 points12/17/04 at UL-Lafayette	
Lost by 50+ points 2/22/66 - at Hardin Simmons	(105-49)
Coursed 00,00 preints 2/0/48 up 1	
Scored 90-99 points	
Scored 100+ points3/4/17 vs UT Rio Grande Va	alley (107)
Made 30+ field goals	DCV (21)
Made 35+ field goals	
Made 40+ field goals	
Shot 55%+ in FGs 2/24/18 vs. UMI	
Shot 60%+ in FGs 11/22/16 vs. Nicholls Sta	ite (.620)
Made 10 - 2 aciatera 11/0/18 va -	
Made 10+ 3-pointers	
Made 15+ 3-pointers 12/20/18 vs. Utah V	
Made 25+ free throws 3/11/17 vs. CSU Bakersfi	
Had 50+ rebounds 3/8/18 vs. Chicago St	
Had 15+ assists11/9/18 vs. L	
Had 20+ assists	alley (23)
Had 25+ assists	RGV (27)
Had 15+ steals 1/10/13 at Seat	tle U (15)
Had less than 10 TOs 11/9/18 vs	
Had 20+ TOs 3/8/18 vs. Chicago St	ate^ (20)
Forced 20+ TOs 1/30/18 vs. Northern New Me	exico (20)
Had 10+ blocked shots 1/16/16 vs. Chicago S	
THE LAST TIME AN AGGIE	
Scored 30-34 points 31, Zach Lofton vs. Seattle U	^ (3/9/18)
Scored 35-39 points 36, Ian Baker at UTRGV (2/18/17)
Had 20+ rebounds 22, Jemerrio Jones vs. Seattle U	
Had 25+ rebounds 27, Sam Lacey at Hardin Simmons	
Had 10+ assists 11, Jemerrio Jones vs. ENMU (1	
Had 5+ steals 5, Daniel Mullings at #10/11 Kansas*	
Had 10+ steals11, Jemerrio Jones vs. ENMU (12	
Had 5+ blocks 7, Pascal Siakam vs. CSU Bakersfield	
Had 10+ blocks 10, Sim Bhullar vs. Prairie View A&M (11/27/13)
Made 10+ FGs 10, Zach Lofton at Seattle U (2	2/17/18)
Made 10+ FTs 11, Zach Lofton vs. Seattle U^	
Made 5+ 3FGs6, Zach Lofton vs. Seattle U^	
Had a triple-doublevs. Eastern New Mexico (12	
Jemerrio Jones (10 Points, 11 Rebounds, 11	
Had a double-double vs. #20/18 Clemson* (3	
2+ players with a double-double2x, Last at UTRGV	

...... Zach Lofton (17 Points, 10 Rebounds) ^Denotes WAC Tournament game (Las Vegas, Nev.)

*Denotes NCAA Tournament game

\$Game played at the Stan Sheriff Center (Honolulu, Hawaii)



2018–19 PRESEASON QUICK FACTS

UNIVERSITY INFORMATION		
Name	New Mexico State University	
Location	Las Cruces, N.M.	
Founded		
Nickname	Aggies	
Colors	Crimson & White	
Enrollment		
Chancellor	Dr. Dan Arvizu	
Athletics DirectorM	ario Moccia (@MarioMocciaNMSU)	
Senior Women's Adm	inistrator Dr. Renay Scott	
Faculty Athletics Repr	esentative Dr. Kevin Melendrez	
Arena	Pan American Center	
Press Row Phone		
Radio	KXPZ 99.5 FM (Flagship Station)	
	TuneIn (New Mexico St. Aggies)	
	KNMZ 103.7 FM (Alamogordo)	
	KNMM 1150 AM (Albuquerque)	
	KAMQ 1240 AM (Carlsbad)	
	KHEY 1380 AM (El Paso)	
	KYVA 1230 AM, 94.9 FM (Gallup)	
	KMDS 107.1 FM (Las Vegas)	
Website	www.NMStateSports.com	

COACHING STAFF

Illead Occesh	Ohrie Jane (Cessed Cesser)
Head Coach	Chris Jans (Second Season)
E-Mail	<u>beckv@nmsu.edu</u>
Office Phone	
NM State Career	2nd Season (28-6)
Collegiate Career	3rd Season (49-18)
Assistant Coach	James Miller (First Season)
E-Mail	jmill@nmsu.edu
Office Phone	
Assistant Coach	David Anwar (Second Season)
E-Mail	anward@nmsu.edu
Office Phone	
Assistant Coach	Jeff Mailhot (Second Season)
E-Mail	jmailhot@nmsu.edu
Office Phone	

SUPPORT STAFF

Director of Basketball Operations	TBD
Video Coordinator	Sean McClurg
Program Coordinator	Becky Veitch
Graduate Assistants	Keith Roberts
	Jovan Austin
Athletic Trainer	Nina Parsons
Strength & Conditioning	Zach Witherspoon
Team Managers Devin Bermu	dez, Paul Bernstein,
Rylee DeGroat, Andrew	Gallagher, Matt Hill
Marcus Holgui	n, Kameron Kennon

ATHLETIC MEDIA RELATIONS

Men's Basketball Contact	John Vu
Office Phone	
Cell Phone	714-728-9163
E-Mail	jvu@nmsu.edu
Twitter	<u>@JohnVuNMSU</u>
Assistant AD - Media Relations	John Vu
Assistant Director	Chris Kennedy
	Christina Anderson
Intern	Ty Stevers
Fax	
Mailing Address	Athletic Media Relations
	Street, Stan Fulton Center
	Las Cruces. NM 88003

ALL-TIME SERIES RECORD (2018-19 OPPONENTS ONLY)

Opponent	Home	Away	Neau	Overall	Last
Bakersfield	8-0	4-1	3-1	15-2	2018
California Baptist					
Chicago State	7-0	5-1	3-0	15-1	2018
Colorado State	2-1	0-4	0-0	2-5	2017
CSUN	1-0	0-0	0-0	1-0	1990
Drake	12-2	5-7	1-0	18-9	2013
Eastern New Mexico	17-2	5-2	0-0	22-4	2017
Grand Canyon	6-0	3-2	1-0	10-2	2018
Kansas	0-0	0-2	0-1	0-3	2015
New Mexico	60-46	39-73	0-2	99-121	2017
North Dakota State	1-0				
Northern Colorado	3-3	1-0	0-0	4-3	2014

First Season	
First Season at Pan American Center	
Pan American Center Record	605-152 (.799)
WAC Record at Pan American Center	173-31 (.848)
All-Time Record1	L989-939 (.679)
All-Time WAC Record	147-53 (.735)
WAC Championships (Last)	4 (2017-18)
WAC Tournament Championships (Last)	8 (2017-18)
WAC Tournament Record	29-5 (.853)
Overall Postseason Record	17-34 (.333)
NCAA Appearances (Record)	21 (7-23)*
NIT Apperances (Record)	6, (5-6)
NAIA Appearances (Record)	4 (5-4)

TEAM INFORMATION

2017-18 Overall Record	
2017-18 Home Record	
2017-18 Road Record	8-3
2017-18 Neutral Site Record	6-2
2017-18 WAC Record/Finish	12-2/First
2017-18 Postseason	NCAA First Round
2017-18 Final Ranking	NR
Starters Returning/Lost	
Letterwinners Returning/Lost	
Redshirts Returning/Lost	
Newcomers	6

SOCIAL MEDIA

Twitter	<u>@NMStateMBB</u>
Chris Jans	@coachchrisjans
James Miller	@JMiller Coach
Dave Anwar	@AnwarDave
Jeff Mailhot	<u>@coachmailhot</u>
Sean McClurg	@Sean_McClurg
Keith Roberts	@Keethus J
Jovan Austin	@JovanAustin_
Instagram	
Facebook	

STADTEDS DETUDNING

<u>OTARTERO REFORMINO</u>						
Name	Pos.	MPG	PPG	RPG	APG	
AJ Harris	G	27.7	9.4	1.9	1.7	

LETTERWINNERS RETURNING

Name	Pos.	MPG	PPG	RPG	APG	- 1
Shunn Buchan	anG	4.4	2.1	1.7	1.6	_
Keyon Jones	G	14.1	5.2	1.7	0.5	-
Johnny McCant	ts F	15.3	4.0	4.3	0.4	

LETTERWINNERS LOST						
Name	Pos.	MPG	PPG	RPG	APG	_
Jemerrio Jones	F	28.4	11.0	13.2	3.1	
Sidy N'Dir	G	26.0	7.8	3.0	1.4	_
Johnathon Wilki	ns F	17.7	6.3	4.3	1.3	_
Zach Lofton	G	31.9	20.1	5.0	1.7	_
Gabe Hadley	G	6.3	2.5	0.5	0.2	
Joe Garza	G	8.1	1.6	0.4	0.2	
Leston Gordon	С	2.0	0.5	0.6	0.1	

2017-18 TEAM STATISTICS

2017-18 ILAM STATISTICS	14
Points/Per Game2,572/75.65	1.5
Field Goal Percentage	10
3-point Field Goal Percentage	1-
Points/Per Game 2,572/75.65 Field Goal Percentage 458 3-point Field Goal Percentage 334 Rebounds Per Game 1,402/41.2 Assists Per Game 481/14.1 Steals Per Game 189/5.6 Blocks Per Game 103/3.0	10
Assists Per Game	10
Steals Per Game	1
Blocks Per Game	20
*NCAA vacated 3 appearances from 1991-94 (3-3).	22

ľ

Opponent	Home	Away	Neau	Overall	Last
Saint Mary's	1-2	0-3	0-1	1-6	2017
San Diego	0-1	1-0	0-0	1-1	2017
Seattle U	7-0	4-3	3-0	14-3	2018
Texas A&M-Int'l					
UMKC	5-0	4-1	2-0	11-1	2018
Utah Valley	4-1	3-2	0-0	7-3	2018
UTEP	60-42	52-59	1-0	113-101	2018
UTRGV	9-1	6-2	1-0	16-3	2018
Washington State					
TOTAL	203-101	132-162	15-5	350-268	
-2018-19 games i	ncluded				

AP POLL

@NMSTATEMBB Game Notes 🎻

Week 2 (Nov. 12)

RK.	TEAM	RECORD	PTS
1.	Duke (48)	2-0	1,606
2.	Kansas (14)	1-0	1,571
3.	Gonzaga	2-0	1,478
4.	Virginia (2)	2-0	1,326
5.	Tennessee (1)	2-0	1,306
6.	Nevada	2-0	1,277
7.	North Carolina	2-0	1,260
8.	Villanova	2-0	1,139
9.	Auburn	2-0	1,132
10.	Kentucky	1-1	1,054
11.	Michigan State	1-1	919
12.	Kansas State	1-0	892
13.	Oregon	2-0	739
14.	Florida State	2-0	731
15.	Syracuse	2-0	673
16.	Virginia Tech	1-0	664
17.	Mississippi State	2-0	549
18.	Michigan	2-0	486
19.	Clemson	2-0	350
20.	UCLA	2-0	340
21.	TCU	2-0	323
22.	LSU	2-0	248
23.	Purdue	2-0	218
24.	Marquette	2-0	155
25.	Buffalo	2-0	154

Others receiving votes: West Virginia 145, Indiana 131, Nebraska 41, Wisconsin 32, Washington 29, Maryland 28, Notre Dame 24, Miami 16, Ohio State 14, Alabama 11, Florida 9, Iowa State 9, Louisville 8, Texas 6, Texas Tech 5, Butler 4, Vanderbilt 4, Arizona State 4, Loyola-Chicago 3, Xavier 2, St. John's 2, Arizona 2, Marshall 2, Southern Illinois 1, Pennsylvania 1, Furman 1, Davidson 1

Dropped from rankings: West Virginia 13, Washington 25

USA TODAY COACHES POLL

Preseason (Oct. 21)

RK.	TEAM	RECORD	PTS
1	Kansas (14)	0-0	771
2	Kentucky (12)	0-0	761
3	Duke (4)	0-0	743
1	Gonzaga (1)	0-0	699
1 5 5 7	Virginia (1)	0-0	656
5	Tennessee	0-0	613
	North Carolina	0-0	610
3	Villanova	0-0	543
)	Nevada	0-0	521
10	Michigan St	0-0	486
11	Kansas St	0-0	469
12	Auburn	0-0	432
13	West Virginia	0-0	343
14	Syracuse	0-0	297
15	Florida St	0-0	287
16	Oregon	0-0	280
L7	Virginia Tech	0-0	272
18	Michigan	0-0	265
19	Mississippi St	0-0	213
20	UCLA	0-0	202
21	TCU	0-0	153
22	Purdue	0-0	107
23	Clemson	0-0	106
24	Washington	0-0	75
25	Nebraska	0-0	67

Others receiving votes: LSU 65, Loyola (Chi) 61, Florida 52, Indiana 34, Marquette 34, NC State 30, Cincinnati 30, Alabama 28, Maryland 26, Louisville 10, Providence 10, Buffalo 7, USC 6, Arizona 5, Butler 5, UCF 5, Wisconsin 4, Notre Dame 4, Texas 4, Missouri 3, Baylor 2, Miami 2, St. John's 1, Vanderbilt 1

Dropped from rankings:





CHRIS JANS

EXPERIENCE	
NM State Experience	2nd Season
NM State Record	30-7
NM State WAC Record	12-2
Collegiate Experience (3rd as HC)	27 Seasons
Collegiate Record	51-19
Alma Mater	Loras College '91

New Mexico State Director of Athletics Mario Moccia handed the reigns to the coveted Aggie men's basketball program to Chris Jans on Monday, April 17, naming the Fairbank, Iowa, native the 26th head men's basketball coach at NM State.

The 25-year veteran took the helm of an Aggie team that won a program record 28 games and won 28 games himself in his first year. Since his arrival, New Mexico State has beaten its first AP top-10 opponent in 17 season as well as take down a pair of Power 5 teams in Illinois and then #6/7 Miami. His tenure started off with a bang, sweeping both UNM and UTEP before winning 11-straight.

Jans was named the WAC Coach the Year after leading the Aggies to a 12-2 conference finish to claim the regular-season title and added a WAC Tournament title to his name when the Aggies defeated Grand Canyon 72-58. Under his direction, Jemerrio Jones was named the WAC Player of Year while Zach Lofton was named First-Team All-WAC. Jones was also named to the all-defensive team while AJ Harris joined Lofton on the allnewcomer list. In addition, Jones and Lofton were named to the U.S. Basketball Writers Association's All-District VIII team.

He recently began his second-stint at Wichita State prior to the start of the 2016-17 season under head coach Greg Marshall. At the conclusion of this past season, Jans was elevated to associate head coach before taking the NM State head coaching job.

Prior to returning to WSU, Jans coordinated one of the nation's best turnarounds in 2014-15 in his first year as the head coach at Bowling Green. In just one season, he took a BGSU team that lost 20 games in 2013-14 and guided it to a record-setting 21-12 overall mark in 2014-15 – which was the most wins in a single-season for Bowling Green since 2001-02 (24).

With the 21 wins, Jans became the first head coach in Falcons history to lead the team to 20 wins or more in his first year at the helm. His record-setting 21 wins eclipsed the 18 wins set previously by hall of famers Harold Anderson and Bill Fitch.

The 2014-15 campaign also saw Jans lead BGSU to its first national postseason

tournament victory since 1975 when the Falcons defeated Saint Francis (Pa.) in the 2015 Collegeinsider.com Tournament (CIT).

In that same year, Bowling Green finished Mid-American Conference play 11-7 – which was the most wins in MAC play for BGSU since going 11-5 during the 2008-09 season. In addition, the Falcons also reeled off 11 road victories for the first time since the 1947-48 season. With the historic year for Falcon men's basketball, Jans was chosen by his peers as the National Association of Basketball Coaches' top first-year head coach with the 2015 Joe B. Hall National Coach of the Year award.

Before taking the helm at BGSU, Jans spent seven years alongside Marshall at Wichita State (2007-14). He was a member of the inaugural staff with Marshall at WSU and turned the program around to become the staple of the NCAA Tournament it is now. After just one season, the Shockers earned a CBI bid in 2009 followed by an NIT bid at home in 2010 with the help of future NBA guard Toure' Murry and center Garrett Stutz.

The Shockers began to break through in the 2010-11 campaign when they recorded 24 wins and a runner-up finish in conference play. Despite missing the Big Dance, WSU gave Shocker fans some hope when it reeled off five-consecutive wins and won the program's first NIT Championship.

Wichita State claimed the Missouri Valley Conference title the following year and made its first appearance in the NCAA Tournament since 2006 as the No. 5 seed before falling to the 12th-seeded Cinderella VCU Rams.

Jans was instrumental in landing Ron Baker, a future All-American and NBA player, who helped guide WSU to its deep run in the NCAA Tournament in 2013. The Shockers broke a lot of brackets that season, taking down Pittsburgh and the overall No. 1 seed Gonzaga to reach the Sweet 16 before taking down a hot La Salle and Ohio State team to earn Wichita State its first Final Four appearance since 1965.

In the final season of his first stint with the Shockers, Jans helped Wichita State set an NCAA record with a 35-0 start to the season. During that stretch, WSU ran the gamut in the Valley and became the first program to go undefeated in nearly 30 years. That season also saw Fred VanVleet, Cleanthony Early and Baker earn first-team all-conference selections while Early and VanVleet notched All-America honors on top of VanVleet adding MVC Player of the Year to his mantle of awards.

He began his coaching career as an assistant coach at NCAA Division III Elmhurst College in 1992 before taking a similar role at NAIA Grande View College in 1994. Jans earned his first head coaching opportunity when he took over at NJCAA Division II Kirkwood Community College in 1996.





Jans was named the Region XI Coach of the Year after guiding the Eagles to a 25-10 season, which included a conference title and the program's first-ever national tournament appearance. He followed up his rookie season with a 31-6 campaign highlighted by Kirkwood capturing the NJCAA Division II National Championship and Jans being named the National Coach of the Year.

Sandwiched in between his time at Independence Community College (1998-99) and Howard College (2001-03), Jans got his first taste of the Division I level as an assistant coach at Idaho (1999-01) under David Farrar.

After Howard, he took over at Chipola Junior College and joined forces with Greg Heiar - who played for Jans in his rookie season as a head coach at Kirkwood CC and was a fellow assistant coach at WSU. Success continued to follow Jans as he led Chipola JC to its first conference title in a decade while finishing sixth at the NJCAA Division I National Tournament and finished 32-5 overall.

Jans then made his second appearance at the Division I level, this time as an assistant coach at Illinois State (2004-07) on Porter Moser's staff before joining Marshall at Wichita State.

Jans was a three-year starter at Loras College (1987-91) and was named a captain as a senior. During his time in Dubuque, Iowa, he helped the Duhawks break 16 scoring records and two NCAA Division III records for three-point shooting.

A graduate of Loras College in 1991, Jans earned his bachelor degrees in marketing and finance. He and his wife Sheri have two kids, Nick and Maddie Gazda.

Jans' All-Time Re	cord		Opponent
Opponent	W	L	Miami (OH)
Akron	0	2	New Mexico
Alabama A&M	1	0	North Dakota State
Ball State	3	0	Northern Colorado
Buffalo	0	2	Northern Illinois
California Baptist			Northern New Mexico
Canisius	0	1	Ohio
Central Michigan	1	0	Prairie View A&M
Chicago State	4	0	Saint Francis (Pa.)
Clemson	0	1	Saint Mary's (CA)
Cleveland State	1	0	San Diego
Colorado State	1	0	Seattle U
CSU Bakersfield	2	0	South Florida
CSUN			Southeast Missouri Stat
Dayton	0	1	Texas A&M - Int'l
Davidson	1	0	Toledo
Detroit	1	0	UC Irvine
Drake	1	0	UMKC
East Central Universit	y 1	0	USC
Eastern Michigan	1	1	Utah Valley
Eastern New Mexico	1	0	UTEP
Ferris State	0	1	UT Rio Grande Valley
Grand Canyon	3	0	Washington State
Illinois	1	0	Western Kentucky
Kansas			Western Michigan
Kent State	1	1	Wright State
Miami (FL)	1	0	Total

-

THE JANS FILE

							Conference	
<u>Year</u>	School	Position	Overall	Pct.	Conf.	Pct.	Tournament	Postseason
<u>1991-92</u>	Elmhurst	Assistant Coach						
<u>1992-93</u>	Elmhurst	Assistant Coach						
<u>1993-94</u>	Elmhurst	Assistant Coach						
<u>1994-95</u>	Grand View College	Assistant Coach						
<u>1995-96</u>	Grand View College	Assistant Coach						
<u>1996-97</u>	Kirkwood CC	Head Coach						
<u>1997-98</u>	Kirkwood CC	Head Coach						
<u>1998-99</u>	Independence CC	Head Coach						
<u>1999-00</u>	Idaho	Assistant Coach						
<u>2000-01</u>	Idaho	Assistant Coach						
2001-02	Howard JC	Head Coach						
<u>2002-03</u>	Howard JC	Head Coach						
<u>2003-04</u>	Chipola	Head Coach						
<u>2004-05</u>	Illinois State	Assistant Coach						
<u>2005-06</u>	Illinois State	Assistant Coach						
2006-07	Illinois State	Assistant Coach						
<u>2007-08</u>	Wichita State	Assistant Coach						
<u>2008-09</u>	Wichita State	Assistant Coach						
<u>2009-10</u>	Wichita State	Assistant Coach						
<u>2010-11</u>	Wichita State	Assistant Coach						
2011-12	Wichita State	Associate Head Coach						
<u>2012-13</u>	Wichita State	Associate Head Coach						
<u>2013-14</u>	Wichita State	Associate Head Coach						
<u>2014-15</u>	Bowling Green	Head Coach	21-12	.636	11-7	.611	1-1	<u>1-1 (CIT)</u>
<u>2015-16</u>	Wichita State	Consultant						
<u>2016-17</u>	Wichita State	Special Assistant						
<u>2017-18</u>	New Mexico State	Head Coach	28-6	.824	12-2	.857	3-0	0-1 (NCAA)
<u>2018-19</u>	New Mexico State	Head Coach	2-1					
Total	-	-	51-19	.729	23-9	.719	4-1	2 Appearances



@NMSTATEMBB Game Notes

0

0

0

0

0

0

0

0

0

0

0

0

1

0 0

19

2

e 1

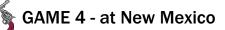
0

2

0

1

51



2018-19 NUMERICAL ROSTER

No.	Name	Pos.	Ht.	Wt.	Yr.	Hometown (Previous School)	l.
0	Berrick JeanLouis	F	6-4	185	Fr.	Lehigh Acres, Fla. (Canterbury School)	
1	Shunn Buchanan	G	6-0	175	Jr.	Durant, Miss. (Madison Central HS)	
3	Terrell Brown	G	6-1	165	Jr.	Hayward, Calif. (City College of San Francisco)	ł
4	JoJo Zamora	G	6-2	180	RSr.	Oakland, Calif. (Newark Memorial HS)	
5	Clayton Henry	G	6-4	195	Jr.	Calgary, Canada (Palm Beach State)	-
10	Jabari Rice	G	6-4	165	RFr.	Houston, Texas (Thurgood Marshall HS)	
<u>11</u>	Keyon Jones	G	6-1	195	Sr.	Dorchester, Mass. (Milton HS)	-
<u>12</u>	AJ Harris	G	5-9	175	RJr.	Dayton, Ohio (Ohio State)	
<u>13</u>	C.J. Bobbitt	F	6-7	225	RJr.	Killeen, Texas (Denver)	
<u>15</u>	Ivan Aurrecoechea	F	6-8	240	Jr.	Madrid, Spain (Indian Hills CC)	
21	Addison Wallace	G	6-3	195	Fr.	Cleburne, Texas (Cleburne HS)	-
22	Eli Chuha	F	6-7	235	RSr.	Redlands, Calif. (Redlands East Valley HS)	l
<u>23</u>	Mohamed Thiam	F	6-9	210	Jr.	Dakar, Senegal (Marshalltown CC)	
25	Robert Brown	F	6-9	235	RFr.	Dallas, Texas (Advanced Preparatory International)	
<u>35</u>	Johnny McCants	F	6-7	230	RSo.	Las Cruces, N.M. (Oñate HS)	ĺ
	Junub Chuol	G	6-3	166	Fr.	Omaha, Neb. (Blackburn HS)	I
	William McNair	F	6-10	265	Fr.	Philadelphia, Pa (Martin Luther King HS)	
	Tennessee Owens	G	5-11	165	RFr.	Las Cruces, N.M. (Alabama-Huntsville)	
	Trevelin Queen	G	6-6	190	Jr.	Glen Burnie, Md. (NMMI)	l

2018-19 ALPHABETICAL ROSTER

No.	Name	Pos.	Ht.	Wt.	Yr.	Hometown (Previous School)
15	Ivan Aurrecoechea	F	6-8	240	Jr.	Madrid, Spain (Indian Hills CC)
13	C.J. Bobbitt	F	6-7	225	RJr.	Killeen, Texas (Denver)
25	Robert Brown	F	6-9	235	RFr.	Dallas, Texas (Advanced Preparatory International)
3	Terrell Brown	G	6-1	165	Jr.	Hayward, Calif. (City College of San Francisco)
1	Shunn Buchanan	G	6-0	175	Jr.	Durant, Miss. (Madison Central HS)
22	Eli Chuha	F	6-7	235	RSr.	Redlands, Calif. (Redlands East Valley HS)
	Junub Chuol	G	6-3	166	Fr.	Omaha, Neb. (Blackburn HS)
<u>12</u>	AJ Harris	G	5-9	175	RJr.	Dayton, Ohio (Ohio State)
5	Clayton Henry	G	6-4	195	Jr.	Calgary, Canada (Palm Beach State)
0	Berrick JeanLouis	F	6-4	185	Fr.	Lehigh Acres, Fla. (Canterbury School)
<u>11</u>	Keyon Jones	G	6-1	195	Sr.	Dorchester, Mass. (Milton HS)
<u>35</u>	Johnny McCants	F	6-7	230	RSo.	Las Cruces, N.M. (Oñate HS)
	William McNair	F	6-10	265	Fr.	Philadelphia, Pa. (Martin Luther King HS)
	Tennessee Owens	G	5-11	165	RFr.	Las Cruces, N.M. (Alabama-Huntsville)
	Trevelin Queen	G	6-6	190	Jr.	Glen Burnie, Md. (NMMI)
<u>10</u>	Jabari Rice	G	6-4	165	RFr.	Houston, Texas (Thurgood Marshall HS)
<u>23</u>	Mohamed Thiam	F	6-9	210	Jr.	Dakar, Senegal (Marshalltown CC)
<u>21</u>	Addison Wallace	G	6-3	195	Fr.	Cleburne, Texas (Cleburne HS)
4	JoJo Zamora	G	6-2	180	RSr.	Oakland, Calif. (Newark Memorial HS)

COACHING AND SUPPORT STAFF

Name	Position	Experience	Alma Mater
Chris Jans	Head Coach	Second Season	Loras College (1991)
James Miller	Assistant Coach	First Season	Colorado State (2005)
David Anwar	Assistant Coach	Second Season	Fitchburg State (1998)
Jeff Mailhot	Assistant Coach	Second Season	Cal Baptist (2005)
Sean McClurg	Video Coordinator	First Season	Virginia Tech (2017)
Becky Veitch	Program Coordinator	Seventh Season	
John Vu	Sports Information	Third Season	Humboldt State (2010)
Nina Parsons	Athletic Trainer	First Season	Fort Lewis College (2015)
Zach Witherspoon	Strength & Conditioning	Third Season	Carson-Newman (2014)
Keith Roberts	Graduate Assistant	Third Season	NM State (2016)
Jovan Austin	Graduate Assistant	Second Season	Texas A&M-Commerce (2017)

ROSTER BREAKDOWN

By Class Seniors (3)

Eli Chuha (RSr.), Keyon Jones, JoJo Zamora (RSr.)

Juniors (8)

Shunn Buchanan, AJ Harris (RJr.), C.J. Bobbitt (RJr.), Ivan Aurrecoechea, Clayton Henry, Trevelin Queen, Mohamed Thiam, Terrell Brown

Sophomores (1)

Johnny McCants (RSo.)

Freshmen (4)

Robert Brown, Berrick JeanLouis, Jabari Rice, Addison Wallace

Redshirts (3)

Junub Chuol, William McNair, Tennessee Owens

By Position

Guards (10)

Terrell Brown, Shunn Buchanan, AJ Harris, Clayton Henry, Keyon Jones, Jabari Rice, JoJo Zamora, Addison Wallace,Junub Chuol, Tennessee Owens, Trevelin Queen

Forwards (8)

C.J. Bobbitt, Robert Brown, Eli Chuha, Ivan Aurrecoechea, Berrick JeanLouis, Johnny McCants, William McNair, Mohamed Thiam

By Home Country

USA (16) Canada (1) Spain (1) Senegal (1)

Pronunciation Guide

David Anwar	ann-waar
Ivan Aurrecoechea ee	e-von ow-ooh-rray-coe-uh-chay-uu
Terrell Brown	TUH-rell
Shunn Buchanan	Shawn
Eli Chuha	chew-uh
Junub Chuol	juh-noob chool
Berrick JeanLouis	zhawn-loo-ee
Keyon Jones	key-ahn
Jeff Mailhot	MY-it
Jabari Rice	juh-bar-ree
Mohamed Thiam	moe-hom-med chahm
JoJo Zamora	zuh-more-ruh



2018-19 Results

RECORD:		OVERALL	HOME		AWAY	NEUTRAL	
ALL GAMES		2-1	2-1		0-0	0-0	
CONFERENCE		0-0	0-0		0-0	0-0	
NON-CONFER	RENCE	2-1	2-1		0-0	0-0	
Date	Oppon	ent		Score	Att.	High Points	High Rebounds
11/06/18	NORTH	DAKOTA ST.	W	73-56	4358	(16)JoJo Zamora	(7)Clayton Henry
11/09/18	UTEP		W	96-69	6125	(14)Clayton Henry	(6)Chuha, Eli
							(6)Rice, Jabari
11/14/18	SAINT	MARY'S (CA)		58-73	L 6660	(15)Harris, AJ	(6)Aurrecoechea, Ivan
							(6)Chuha, Eli

* - Conference game

Attendance Summary	Games	Attend	Avg/Game
Home	3	17143	5714
Away	0	0	0
Neutral	0	0	0
Total	3	17143	5714







2018-19 STATISTICS NEUTRAL **RECORD:** OVERALL HOME AWAY ALL GAMES 2-1 0-0 2-1 0-0 0-0 0-0 0-0 CONFERENCE 0-0 2-1 2-1 0-0 NON-CONFERENCE 0-0

					Tota	I	3-Poir	nt	F-Thro	WC	F	Rebou	nds									
##	Player	gp-gs	min	avg	fg-fga	fg%	3fg-fga	3fg%	ft-fta	ft%	off	def	tot	avg	pf	dq	а	to	blk	stl	pts	avg
15	Aurrecoechea, Ivan	3-1	47	15.7	13-21	.619	0-0	.000	6-8	.750	4	8	12	4.0	4	0	1	1	0	0	32	10.7
03	Brown, Terrell	3-0	72	24.0	7-17	.412	5-12	.417	12-15	.800	2	10	12	4.0	3	0	4	1	0	2	31	10.3
12	Harris, AJ	3-3	73	24.3	12-30	.400	1-10	.100	3-5	.600	1	3	4	1.3	3	0	6	3	0	1	28	9.3
22	Chuha, Eli	3-2	60	20.0	11-19	.579	0-2	.000	4-5	.800	7	10	17	5.7	4	0	4	4	1	2	26	8.7
04	Zamora, JoJo	3-3	55	18.3	11-29	.379	1-10	.100	2-3	.667	3	5	8	2.7	5	0	1	3	0	0	25	8.3
05	Henry, Clayton	3-3	60	20.0	9-17	.529	4-10	.400	1-2	.500	5	9	14	4.7	4	0	4	0	0	1	23	7.7
23	Thiam, Mohamed	3-1	38	12.7	6-13	.462	3-10	.300	3-7	.429	1	5	6	2.0	2	0	0	1	1	2	18	6.0
13	Bobbitt, C.J.	3-2	54	18.0	4-11	.364	3-6	.500	2-4	.500	4	7	11	3.7	3	0	1	0	2	0	13	4.3
10	Rice, Jabari	3-0	48	16.0	4-14	.286	1-7	.143	3-6	.500	5	6	11	3.7	7	0	2	2	1	2	12	4.0
01	Buchanan, Shunn	3-0	47	15.7	4-9	.444	0-2	.000	2-2	1.000	0	5	5	1.7	7	0	3	1	0	2	10	3.3
11	Jones, Keyon	3-0	31	10.3	3-10	.300	1-5	.200	0-1	.000	3	9	12	4.0	4	0	4	2	0	1	7	2.3
00	JeanLouis, Berrick	2-0	14	7.0	1-3	.333	0-2	.000	0-0	.000	2	5	7	3.5	1	0	1	3	0	0	2	1.0
25	Brown, Robert	1-0	5	5.0	0-1	.000	0-0	.000	0-0	.000	0	0	0	0.0	2	0	0	0	0	0	0	0.0
	Team										0	1	1									
	Total	3	604		85-194	.438	19-76	.250	38-58	.655	37	83	120	40.0	49	0	31	21	5	13	227	75.7
	Opponents	3	600		70-168	.417	27-67	.403	31-44	.705	15	78	93	31.0	59	-	23	32	4	10	198	66.0

TEAM STATISTICS	NMSU	OPP
SCORING	227	198
Points per game	75.7	66.0
Scoring margin	+9.7	-
FIELD GOALS-ATT	85-194	70-168
Field goal pct	.438	.417
3 POINT FG-ATT	19-76	27-67
3-point FG pct	.250	.403
3-pt FG made per game	6.3	9.0
FREE THROWS-ATT	38-58	31-44
Free throw pct	.655	.705
F-Throws made per game	12.7	10.3
REBOUNDS	120	93
Rebounds per game	40.0	31.0
Rebounding margin	+9.0	-
ASSISTS	31	23
Assists per game	10.3	7.7
TURNOVERS	21	32
Turnovers per game	7.0	10.7
Turnover margin	+3.7	-
Assist/turnover ratio	1.5	0.7
STEALS	13	10
Steals per game	4.3	3.3
BLOCKS	5	4
Blocks per game	1.7	1.3
ATTENDANCE	17143	0
Home games-Avg/Game	3-5714	0-0
Neutral site-Avg/Game	-	0-0
Score by Periods 1st	2nd Totals	
New Mexico State 102		
Opponents 91	107 198	

Date	Opponent		Score	Att.
11/06/18	NORTH DAKOTA ST.	W	73-56	4358
11/09/18		W	96-69	6125
11/14/18	SAINT MARY'S (CA)	L	58-73	6660

* - Conference game



@NMSTATEMBB Game Notes

2017-18 WAC STATISTICS

RECORD:	OVERALL	НОМЕ	AWAY	NEUTRAL
ALL GAMES	12-2	7-0	5-2	0-0
CONFERENCE	12-2	7-0	5-2	0-0
NON-CONFERENCE	0-0	0-0	0-0	0-0

					Total		3-Poir	nt	F-Thro	W		Rebou	nds									
##	Player	gp-gs	min	avg	fg-fga	fg%	3fg-fga	3fg%	ft-fta	ft%	off	def	tot	avg	pf	dq	а	to	blk	stl	pts	avg
23	Lofton, Zach	14-13	447	31.9	88-202	.436	40-104	.385	60-73	.822	20	50	70	5.0	30	0	29	34	2	14	276	19.7
10	Jones, Jemerrio	14-13	413	29.5	73-134	.545	1-13	.077	11-25	.440	50	148	198	14.1	24	0	45	32	6	15	158	11.3
22	Chuha, Eli	14-0	263	18.8	54-88	.614	0-7	.000	20-37	.541	22	50	72	5.1	20	1	14	20	1	5	128	9.1
12	Harris, AJ	14-14	385	27.5	44-130	.338	15-58	.259	14-24	.583	6	30	36	2.6	33	0	46	27	3	12	117	8.4
13	N'Dir, Sidy	14-14	368	26.3	32-85	.376	14-42	.333	33-44	.750	15	32	47	3.4	24	0	23	7	9	4	111	7.9
11	Wilkins, Johnathon	14-14	242	17.3	39-65	.600	6-15	.400	5-12	.417	20	18	38	2.7	35	1	19	10	5	2	89	6.4
35	McCants, Johnny	14-1	201	14.4	29-50	.580	0-2	.000	3-13	.231	22	36	58	4.1	19	0	6	5	12	4	61	4.4
00	Jones, Keyon	14-0	162	11.6	20-44	.455	13-33	.394	5-8	.625	5	13	18	1.3	24	0	6	9	0	5	58	4.1
03	Hadley, Gabe	12-0	69	5.8	12-28	.429	11-22	.500	1-2	.500	0	7	7	0.6	1	0	2	1	1	1	36	3.0
15	Garza, Joe	9-0	53	5.9	6-14	.429	6-13	.462	4-5	.800	0	2	2	0.2	5	0	1	2	0	0	22	2.4
01	Buchanan, Shunn	14-1	199	14.2	10-35	.286	2-12	.167	1-1	1.000	1	23	24	1.7	22	0	25	11	1	7	23	1.6
05	Miles, Kortrijk	7-0	10	1.4	2-2	1.000	0-0	.000	1-3	.333	1	1	2	0.3	3	0	1	1	0	0	5	0.7
24	Gordon, Leston	9-0	13	1.4	2-2	1.000	0-0	.000	0-0	.000	2	4	6	0.7	3	0	1	3	0	0	4	0.4
	Team										15	13	28					4				
	Total	14	2825		411-879	.468	108-321	.336	158-247	.640	179	427	606	43.3	243	2	218	166	40	69	1088	77.7
	Opponents	14	2825		299-800	.374	88-305	.289	190-270	.704	123	339	462	33.0	247	-	132	180	33	68	876	62.6

TEAM STATISTICS		NMSU	OPP	
SCORING		1088	876	
Points per game		77.7	62.6	
Scoring margin		+15.1	-	
FIELD GOALS-ATT		411-879	299-800	
Field goal pct		.468		
3 POINT FG-ATT		108-321	88-305	
3-point FG pct		.336	.289	
3-pt FG made per game		7.7	6.3	
FREE THROWS-ATT		158-247	190-270	
Free throw pct		.640	.704	
F-Throws made per game		11.3	13.6	
REBOUNDS		606	462	
Rebounds per game		43.3	33.0	
Rebounding margin		+10.3	-	
ASSISTS		218	132	
Assists per game		15.6	9.4	
TURNOVERS		166	180	
Turnovers per game		11.9	12.9	
Turnover margin		+1.0	-	
Assist/turnover ratio		1.3	0.7	
STEALS		69	68	
Steals per game		4.9	4.9	
BLOCKS		40	33	
Blocks per game		2.9		
ATTENDANCE		43784	20564	
Home games-Avg/Game		7-6255	7-2938	
Neutral site-Avg/Game		-	0-0	
Score by Periods 1s	t 2no	t OT	Totals	
New Mexico State 512			1088	
Opponents 42			876	
	0.		510	

Date	Opponent		Score	Att.
1/6/18	at Chicago State	W	97-60	563
1/11/18	at Grand Canyon	W	70-59	7521
1/13/18	at CSU Bakersfield	W	66-53	3326
01/18/18	SEATTLE U	W	75-62	5035
01/20/18	UTAH VALLEY	W	86-59	6046
01/27/18	at UMKC	W	73-48	1410
02/03/18	UT RIO GRANDE VALLEY	W	90-67	5115
02/08/18	CSU BAKERSFIELD	W	69-43	4206
02/10/18	GRAND CANYON	W	74-70	12989
02/15/18	at Utah Valley	L	79-86	4271
02/17/18	at Seattle U	Lot	63-73	2270
02/22/18	CHICAGO STATE	W	78-67	4404
02/24/18	UMKC	W	82-58	5989
3/3/18	at UT Rio Grande Valley	W	86-71	1203

^ = Diamond Head Classic (Honolulu, Hawaii) % = WAC Tournament (Las Vegas, Nev.)

* = Conference game

* *



2018-19 TEAM GAME-BY-GAME

				Total		3-Point	ers	Free th	rows		Rebou	inds								
Opponent	Date	Score		fg-fga	pct	3fg-fga	pct	ft-fta	pct	off	def	tot	avg	pf	а	t/o	blk	stl	pts	avg
NORTH DAKOTA ST.	11/06/18	73-56	W	29-66	.439	5-26	.192	10-16	.625	15	32	47	47.0	14	8	8	3	5	73	73.0
UTEP	11/09/18	96-69	W	36-73	.493	12-32	.375	12-19	.632	12	29	41	44.0	21	17	7	1	5	96	84.5
SAINT MARY'S (CA)	11/14/18	58-73	L	20-55	.364	2-18	.111	16-23	.696	10	22	32	40.0	14	6	6	1	3	58	75.7
New Mexico State		227		85-194	.438	19-76	.250	38-58	.655	37	83	120	40.0	49	31	21	5	13	227	75.7
Opponents		198		70-168	.417	27-67	.403	31-44	.705	15	78	93	31.0	59	23	32	4	10	198	66.0

Games played: 3 Points/game: 75.7 FG Pct: 43.8 3FG Pct: 25.0 FT Pct: 65.5 Rebounds/game: 40.0 Assists/game: 10.3 Turnovers/game: 7.0 Assist/turnover ratio: 1.5 Steals/game: 4.3 Blocks/game: 1.7





2018-19 TEAM-BY-TEAM COMPARISON

Opponent	1st	2nd	Score	Mar	Total FG	FG Pct	3-Pointers	3FG Pct	Free Throws	FT Pct	Rebounds	Assist	T/Over	Block	Steal	Fouls
NORTH DAKOTA ST.	36/20	37/36	73-56	+17	29-66/20-56	.439/.357	5-26/10-27	.192/.370	10-16/6-9	.625/.667	47/31 +16	8/8	8/11	3/3	5/3	14/14
UTEP	43/39	53/30	96-69	+27	36-73/25-58	.493/.431	12-32/8-18	.375/.444	12-19/11-19	.632/.579	41/28 +13	17/6	7/13	1/1	5/2	21/24
SAINT MARY'S (CA)	23/32	35/41	58-73	(15)	20-55/25-54	.364/.463	2-18/9-22	.111/.409	16-23/14-16	.696/.875	32/34 (2)	6/9	6/8	1/0	3/5	14/21

Note: Game totals are displayed in the format TEAM/OPPONENT for each category







2018-19 POINTS-REBOUNDS-ASSISTS										
				00	01	03	04	05	10	11
Opponent	Date	Score		JEANLOUIS,	BUCHANAN,S	BROWN, TERR	ZAMORA, JOJ	HENRY,CLAY	RICE, JABAR	JONES,KEYO
NORTH DAKOTA ST.	11/06/18	73-56	W	2-4-0	0-2-1	13-3-0	16-5-0	8-7-1	1-4-0	4-6-2
UTEP	11/09/18	96-69	W	0-3-1	8-2-2	11-5-2	6-1-1	14-5-2	6-6-1	3-3-2
SAINT MARY'S (CA)	11/14/18	58-73	L	DNP	2-1-0	7-4-2	3-2-0	1-2-1	5-1-1	0-3-0
				12	13	15	22	23	25	
Opponent	Date	Score		HARRIS,AJ	BOBBITT,CJ	AURRECOECH	CHUHA,ELI	THIAM,MOHA	BROWN, ROBE	
NORTH DAKOTA ST.	11/06/18	73-56	W	7-1-2	0-4-1	9-4-0	6-5-1	7-1-0	0-0-0	
UTEP	11/09/18	96-69	W	6-1-3	13-4-0	11-2-1	11-6-2	7-3-0	DNP	
SAINT MARY'S (CA)	11/14/18	58-73	L	15-2-1	0-3-0	12-6-0	9-6-1	4-2-0	DNP	



2018-19 HIGH/LOW ANALYSIS

New Mexico State - TEAM GAME HIGHS

POINTS	96		UTEP (11/09/18)
	73		NORTH DAKOTA ST. (11/06/18)
	58		SAINT MARY'S (CA) (11/14/18)
FIELD GOALS MADE	36		UTEP (11/09/18)
	29		NORTH DAKOTA ST. (11/06/18)
FIELD GOAL ATTEMPTS	73		UTEP (11/09/18)
	66		NORTH DAKOTA ST. (11/06/18)
FIELD GOAL PERCENTAGE	.493	(36-73)	UTEP (11/09/18)
	.439	(29-66)	NORTH DAKOTA ST. (11/06/18)
3 PT FIELD GOALS MADE	12		UTEP (11/09/18)
	5		NORTH DAKOTA ST. (11/06/18)
3 PT FG ATTEMPTS	32		UTEP (11/09/18)
	26		NORTH DAKOTA ST. (11/06/18)
3 PT FG PERCENTAGE	.375	(12-32)	
	.192	(5-26)	NORTH DAKOTA ST. (11/06/18)
FREE THROWS MADE	16		SAINT MARY'S (CA) (11/14/18)
	12		UTEP (11/09/18)
FREE THROW ATTEMPTS	23		SAINT MARY'S (CA) (11/14/18)
	19		UTEP (11/09/18)
FREE THROW PERCENTAGE	.696	(16-23)	SAINT MARY'S (CA) (11/14/18)
	.632	(12-19)	UTEP (11/09/18)
REBOUNDS	47		NORTH DAKOTA ST. (11/06/18)
	41		UTEP (11/09/18)
ASSISTS	17		UTEP (11/09/18)
	8		NORTH DAKOTA ST. (11/06/18)
STEALS	5		UTEP (11/09/18)
	5		NORTH DAKOTA ST. (11/06/18)
BLOCKED SHOTS	3		NORTH DAKOTA ST. (11/06/18)
	1		SAINT MARY'S (CA) (11/14/18)
	1		UTEP (11/09/18)
TURNOVERS	8		NORTH DAKOTA ST. (11/06/18)
50111.0	7		UTEP (11/09/18)
FOULS	21		UTEP (11/09/18)
	14		SAINT MARY'S (CA) (11/14/18)
	14		NORTH DAKOTA ST. (11/06/18)

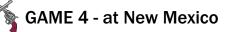
F

E

F

		Орро	nent - GAME HIGHS
POINTS	73		SAINT MARY'S (CA) (11/14/18)
	69		UTEP (11/09/18)
	56		NORTH DAKOTA ST. (11/06/18)
FIELD GOALS MADE	25		SAINT MARY'S (CA) (11/14/18)
	25		UTEP (11/09/18)
FIELD GOAL ATTEMPTS	58		UTEP (11/09/18)
	56		NORTH DAKOTA ST. (11/06/18)
FIELD GOAL PERCENTAGE	.463	(25-54)	SAINT MARY'S (CA) (11/14/18)
	.431	(25-58)	UTEP (11/09/18)
3 PT FIELD GOALS MADE	10		NORTH DAKOTA ST. (11/06/18)
	9		SAINT MARY'S (CA) (11/14/18)
3 PT FG ATTEMPTS	27		NORTH DAKOTA ST. (11/06/18)
	22		SAINT MARY'S (CA) (11/14/18)
3 PT FG PERCENTAGE	.444	(8-18)	UTEP (11/09/18)
	.409	(9-22)	SAINT MARY'S (CA) (11/14/18)
FREE THROWS MADE	14		SAINT MARY'S (CA) (11/14/18)
	11		UTEP (11/09/18)
FREE THROW ATTEMPTS	19		UTEP (11/09/18)
	16		SAINT MARY'S (CA) (11/14/18)
FREE THROW PERCENTAGE	.875	(14-16)	
	.667	(6-9)	NORTH DAKOTA ST. (11/06/18)
REBOUNDS	34		SAINT MARY'S (CA) (11/14/18)
	31		NORTH DAKOTA ST. (11/06/18)
ASSISTS	9		SAINT MARY'S (CA) (11/14/18)
	8		NORTH DAKOTA ST. (11/06/18)
STEALS	5		SAINT MARY'S (CA) (11/14/18)
	3		NORTH DAKOTA ST. (11/06/18)
BLOCKED SHOTS	3		NORTH DAKOTA ST. (11/06/18)
	1		UTEP (11/09/18)
TURNOVERS	13		UTEP (11/09/18)
	11		NORTH DAKOTA ST. (11/06/18)
FOULS	24		UTEP (11/09/18)
	21		SAINT MARY'S (CA) (11/14/18)

		New Mex	rico State - GAME LOWS	Opponent - GAME LOWS						
POINTS	58		SAINT MARY'S (CA) (11/14/18)	POINTS	56		NORTH DAKOTA ST. (11/06/18)			
TOINTS	73		NORTH DAKOTA ST. (11/06/18)		69		UTEP (11/09/18)			
	96		UTEP (11/09/18)		73		SAINT MARY'S (CA) (11/14/18)			
FIELD GOALS MADE	20		SAINT MARY'S (CA) (11/14/18)	FIELD GOALS MADE	20		NORTH DAKOTA ST. (11/06/18)			
FIELD GOALS MADE	20				25		UTEP (11/09/18)			
	55		NORTH DAKOTA ST. (11/06/18)		25		SAINT MARY'S (CA) (11/14/18)			
FIELD GOAL ATTEMPTS	55		SAINT MARY'S (CA) (11/14/18)	FIELD GOAL ATTEMPTS	54		SAINT MARY'S (CA) (11/14/18)			
		(20 55)	NORTH DAKOTA ST. (11/06/18)		56		NORTH DAKOTA ST. (11/06/18)			
FIELD GOAL PERCENTAGE	.364	(20-55)		FIELD GOAL PERCENTAGE	.357	(20-56)				
	.439	(29-66)			.431	(25-58)	UTEP (11/09/18)			
3 PT FIELD GOALS MADE	2		SAINT MARY'S (CA) (11/14/18)	3 PT FIELD GOALS MADE	8		UTEP (11/09/18)			
	5		NORTH DAKOTA ST. (11/06/18)		9		SAINT MARY'S (CA) (11/14/18)			
3 PT FG ATTEMPTS	18		SAINT MARY'S (CA) (11/14/18)	3 PT FG ATTEMPTS	18		UTEP (11/09/18)			
	26		NORTH DAKOTA ST. (11/06/18)		22		SAINT MARY'S (CA) (11/14/18)			
3 PT FG PERCENTAGE	.111	(2-18)	SAINT MARY'S (CA) (11/14/18)	3 PT FG PERCENTAGE	.370	(10-27)				
	.192	(5-26)	NORTH DAKOTA ST. (11/06/18)		.409	(9-22)				
FREE THROWS MADE	10		NORTH DAKOTA ST. (11/06/18)	FREE THROWS MADE	6		NORTH DAKOTA ST. (11/06/18)			
	12		UTEP (11/09/18)		11		UTEP (11/09/18)			
FREE THROW ATTEMPTS	16		NORTH DAKOTA ST. (11/06/18)	FREE THROW ATTEMPTS	9		NORTH DAKOTA ST. (11/06/18)			
	19		UTEP (11/09/18)		16	(11.1.0)	SAINT MARY'S (CA) (11/14/18)			
FREE THROW PERCENTAGE	.625	(10-16)	NORTH DAKOTA ST. (11/06/18)	FREE THROW PERCENTAGE	.579		UTEP (11/09/18)			
	.632	(12-19)	UTEP (11/09/18)	DEDOUNDS	.667	(6-9)	NORTH DAKOTA ST. (11/06/18)			
REBOUNDS	32		SAINT MARY'S (CA) (11/14/18)	REBOUNDS	28		UTEP (11/09/18)			
	41		UTEP (11/09/18)	ACCUSTO	31		NORTH DAKOTA ST. (11/06/18)			
ASSISTS	6		SAINT MARY'S (CA) (11/14/18)	ASSISTS	6		UTEP (11/09/18)			
	8		NORTH DAKOTA ST. (11/06/18)	CTEALC	8		NORTH DAKOTA ST. (11/06/18)			
STEALS	3		SAINT MARY'S (CA) (11/14/18)	STEALS	2		UTEP (11/09/18)			
012,220	5		NORTH DAKOTA ST. (11/06/18)	BLOCKED SHOTS	-		NORTH DAKOTA ST. (11/06/18)			
	5		UTEP (11/09/18)	BLOCKED SHUTS	0		SAINT MARY'S (CA) (11/14/18)			
BLOCKED SHOTS	1		UTEP (11/09/18)	TURNOVERS	1		UTEP (11/09/18) SAINT MARY'S (CA) (11/14/18)			
BEOCKED SHOTS	1		SAINT MARY'S (CA) (11/14/18)	TURNOVERS	11		NORTH DAKOTA ST. (11/06/18)			
TURNOVERS	6		SAINT MARY'S (CA) (11/14/18)	FOULS	11		NORTH DAKOTA ST. (11/06/18)			
IUNNUVERS	7		UTEP (11/09/18)	10013	21		SAINT MARY'S (CA) (11/14/18)			
FOULS	14		NORTH DAKOTA ST. (11/06/18)		21		SATINT MART 5 (CA) (11/14/16)			
FUULS	14									
	14		SAINT MARY'S (CA) (11/14/18)							





•	Stat
U JEANLOUIS	Points Reboi
	Rebo
	Assist
BERRICK	Block
DLINIUK	Steals
	FGs M
	FGs A
FRESHMAN	3FGs
	3FGs
FORWARD • 6-4 • 190	FTs M
LEHIGH ACRES, FLA. CANTERBURY SCHOOL	<u>FTs Ma</u> FTs At
· ·	

		¥
	2018-19 Season High	Career High
t <u>s</u>	2, North Dakota State, 11/6/18	Same
ounds	4, North Dakota State, 11/6/18	Same
sts	1, UTEP, 11/9/18	Same
ks	-	-
ls		
<u>Made</u>	1, North Dakota State, 11/6/18	Same
Attempted	3, North Dakota State, 11/6/18	Same
Made	0, North Dakota State, 11/6/18	Ssame
Attempted	2, North Dakota State, 11/6/18	Same
lade		
Attempted	-	-

2018-19 SEASON HIGHLIGHTSRecorded first collegiate basketball vs. North Dakota State.

2018-19 GAME-BY-GAME STATISTICS

			Total		3-Point	ers	Free th	rows		Rebou	nds								
Opponent	Date gs	min	fg-fga	pct	3fg-fga	pct	ft-fta	pct	off	def	tot	avg	pf	а	t/o	blk	stl	pts	avg
NORTH DAKOTA ST.	11/06/18	11	1-3	.333	0-2	.000	0-0	.000	1	3	4	4.0	1	0	2	0	0	2	2.0
UTEP	11/09/18	3	0-0	.000	0-0	.000	0-0	.000	1	2	3	3.5	0	1	1	0	0	0	1.0
Totals	0	14	1-3	.333	0-2	.000	0-0	.000	2	5	7	3.5	1	1	3	0	0	2	1.0

Games played: 2 Minutes/game: 7.0 Points/game: 1.0 FG Pct: 33.3 3FG Pct: 0.0

Rebounds/game: 3.5 Assists/game: 0.5 Turnovers/game: 1.5 Assist/turnover ratio: 0.3

					JEANL	OUL	S' CAR	EER	ST/	TIS	TICS	5								
			Total		3-Point		F-Throw	S		Rebo	unds								Scori	ng
Season	gp-gs	min/avg	fg-fga	pct	fg-fga	pct	ft-fta	pct	off	def	tot	avg	pf	fo	ast	to	blk	stl	pts	avg
2018-19	2-0	14/7.0	1-3	.333	0-2	.000	0-0	.000	2	5	7	3.5	1	0	1	3	0	0	2	1.0
TOTAL	2-0	14/7.0	1-3	.333	0-2	.000	0-0	.000	2	5	7	3.5	1	0	1	3	0	0	2	1.0



8		
V. Stat	2018-19 Season High	Career High
Points	8, UTEP, 11/9/18	26, 2x, Last vs. Miss. Gulf Coast, 3/8/1
Rebounds	2, 2x, 11/9/18	8, at Tallahassee, 12/30/16
Assists	2, UTEP, 11/9/18	10, 3x, Last at NW Mississippi, 1/12/17
Blocks	-	1, 6x, Last vs. Jones County, 3/10/17
Steals	1, North Dakota State, 11/6/18	4, vs. Holmes, 2/13/17
FGs Made	3, UTEP, 11/9/18	10, 2x, Last vs. Miss Gulf Coast, 3/9/17
FGs Attempted	5, UTEP, 11/9/18	16, at Mississippi Delta, 2/20/17
3FGs Made	0, North Dakota State, 11/6/18	2, 4x, Last vs. SW Mississippi, 3/1/17
3FGs Attempted	2, North Dakota State, 11/6/18	5, vs. Pensacola State, 12/29/16
FTs Made	2, UTEP, 11/9/18	11, vs. East Central (MS), 3/8/17
FTs Attempted	2, UTEP, 11/9/18	13, at East Mississippi, 2/9/17

@NMSTATEMBB Game Notes

BUCHANAN Shunn



GUARD • 6-0 • 170 DURANT, MISS. | NE MISSISSIPPI

2018-19 SEASON HIGHLIGHTS • Had 2 rebounds and assist in season-opener vs. North Dakota State.

• Tallied 8pts, 2rebs & 2asts in rout of UTEP at home.

2018-19 GAME-BY-GAME STATISTICS																			
				Total	3-Poir	iters	Free th	nrows		Rebou	nds								
Opponent	Date	gs mi	n fg-fg	ga pct	3fg-fga	pct	ft-fta	pct	off	def	tot	avg	pf	а	t/o	blk	stl	pts	avg
NORTH DAKOTA ST.	11/06/18	14	- 0-3	.000	0-2	.000	0-0	.000	0	2	2	2.0	1	1	0	0	1	0	0.0
UTEP	11/09/18	1	3-	.600	0-0	.000	2-2	1.000	0	2	2	2.0	4	2	1	0	0	8	4.0
SAINT MARY'S (CA)	11/14/18	1	i 1-'	1 1.000	0-0	.000	0-0	.000	0	1	1	1.7	2	0	0	0	1	2	3.3
Totals		0 4	′ 4-(.444	0-2	.000	2-2	1.000	0	5	5	1.7	7	3	1	0	2	10	3.3

Games played: 3 Minutes/game: 15.7 Points/game: 3.3 FG Pct: 44.4 3FG Pct: 0.0 FT Pct: 100.0

Rebounds/game: 1.7 Assists/game: 1.0 Turnovers/game: 0.3 Assist/turnover ratio: 3.0 Steals/game: 0.7

	BUCHANAN'S CAREER STATISTICS																			
			Total		3-Point		F-Throv	/S		Rebo	ounds								Scorir	ng
Season	gp-gs	min/avg	fg-fga	pct	fg-fga	pct	ft-fta	pct	off	def	tot	avg	pf	fo	ast	to	blk	stl	pts	avg
2016-17*	29-19	761/26.2	122-257	.475	17-46	.370	108-162	.667	17	74	91	3.1	61	0	153	91	6	32	369	12.7
2017-18	34-4	491/14.4	23-87	.264	10-34	.294	15-23	.652	6	53	59	1.7	39	0	55	33	1	12	71	2.1
2018-19	3-0	47/15.7	4-9	.444	0-2	.000	2-2	1.000	0	5	5	1.7	7	0	3	1	0	2	10	3.3
TOTAL	37-4	538/14.5	27-96	.281	10-36	.278	17-25	.680	6	58	64	1.7	46	0	58	34	1	14	81	2.2
All*	66-23	1299/19.7	149-353	.422	27-82	.329	125-187	.668	23	132	155	2.3	107	0	211	125	7	46	450	6.8





3	BROWN TERRELL
JUNIOR Guard	• 6-1 • 165

		Ľ.
Stat	2018-19 Season High	Career High
Points	13, North Dakota State, 11/6/18	28, vs. North Idaho, 11/8/17
Rebounds	5, UTEP, 11/9/18	9, vs. Allan Hancock, 3/9/18
Assists	2, 2x, Last vs. Saint Mary's, 11/14/18	3 9, vs. Sierra, 12/1/17
Blocks	_	1, 2x, Last vs. Las Positas, 2/9/18
Steals	2, Saint Mary's, 11/14/18	5, 2x, Last vs. Fresno CC, 11/5/17
FGs Made	3, 2x, Last vs. UTEP, 11/9/18	9, vs. De Anza, 12/30/17
FGs Attempted	5, 2x, Last vs. UTEP, 11/9/18	14, vs. Canada, 1/12/18
3FGs Made	3. North Dakota State, 11/6/18	7, vs. North Idaho, 12/8/17
3FGs Attempted	5, North Dakota State, 11/6/18	11, vs. Canada, 1/12/18
FTs Made	5, Saint Mary's, 11/14/18	12, 2x, Last vs. Allan Hancock, 3/9/1
FTs Attempted	5, 3x, Last vs. Saint Mary's, 11/14/18	3 13 vs. Chabot, 1/31/18

2018-19 SEASON HIGHLIGHTSMade Aggie debut with 13pts and 3rebs on 3-of-5 shooting from three.

• Had 11pts and 5rebs on 3-of-5 shooting in rout of UTEP at home.

2018-19 GAME-BY-GAME STATISTICS

				Tota	al	3-Poin	ters	Free th	rows		Rebou	nds								
Opponent	Date	gs	min	fg-fga	pct	3fg-fga	pct	ft-fta	pct	off	def	tot	avg	pf	а	t/o	blk	stl	pts	avg
NORTH DAKOTA ST.	11/06/18		20	3-5	.600	3-5	.600	4-5	.800	1	2	3	3.0	0	0	0	0	0	13	13.0
UTEP	11/09/18		20	3-5	.600	2-4	.500	3-5	.600	1	4	5	4.0	0	2	0	0	0	11	12.0
SAINT MARY'S (CA)	11/14/18		32	1-7	.143	0-3	.000	5-5	1.000	0	4	4	4.0	3	2	1	0	2	7	10.3
Totals		0	72	7-17	.412	5-12	.417	12-15	.800	2	10	12	4.0	3	4	1	0	2	31	10.3

Games played: 3 Minutes/game: 24.0 Points/game: 10.3 FG Pct: 41.2 3FG Pct: 41.7 FT Pct: 80.0

Rebounds/game: 4.0 Assists/game: 1.3 Turnovers/game: 0.3 Assist/turnover ratio: 4.0 Steals/game: 0.7

	T. BROWN'S CAREER STATISTICS																			
			Total		3-Point		F-Throw	S		Rebo	unds								Scori	ng
Season	gp-gs	min/avg	fg-fga	pct	fg-fga	pct	ft-fta	pct	off	def	tot	avg	pf	fo	ast	to	blk	stl	pts	avg
2016-17*	25-9	538/21.5	53-150	.353	17-52	.327	57-76	.750	8	33	41	1.6	52	2	42	36	1	17	180	7.2
2017-18*	33-28	0/0.0	146-290	.503	79-167	.473	155-183	.847	18	125	143	4.3	3	0	98	57	1	63	526	15.9
2018-19	3-0	72/24.0	7-17	.412	5-12	.417	12-15	.800	2	10	12	4.0	3	0	4	1	0	2	31	10.3
TOTAL	3-0	72/24.0	7-17	.412	5-12	.417	12-15	.800	2	10	12	4.0	3	0	4	1	0	2	31	10.3
All*	61-37	610/10.0	206-457	.451	101-231	.437	224-274	.818	28	168	196	3.2	58	2	144	94	2	82	737	12.1



Stat	2018-19 Season High	Career High
Points	16, North Dakota State, 11/6/18	36, vs. San Francisco CC, 11/6/15
Rebounds	5, North Dakota State, 11/6/18	8, vs. Palomar JC, 12/4/14
Assists	1, UTEP, 11/9/18	10, vs. Merritt CC, 2/18/15
Blocks		3, vs. Boise State, 3/14/17
Steals		6, 2x, Last vs. Merritt CC, 2/18/15
FGs Made	7, North Dakota State, 11/6/18	16, vs. San Francisco CC, 11/6/15
FGs Attempted	14, North Dakota State, 11/6/18	22, 2x, Last vs. San Francisco CC, 11/6/15
3FGs Made	1, North Dakota State, 11/6/18	7, vs. Siskiyous, 12/30/15
3FGs Attempted	5, North Dakota State, 11/6/18	13, vs. Feather River CC, 11/25/15
FTs Made	1, North Dakota State, 11/6/18	11, vs. Alameda, 1/6/15
FTs Attempted	1, North Dakota State, 11/6/18	12, vs. Alameda, 1/6/15



ZAMORA



2018-19 SEASON HIGHLIGHTS • Made his Aggie debut with 16pts and 5rebs on 7-of-14 shooting vs. NDSU.

201	8-19 G	AME-BY-(GAME STA	TISTICS
	Total	2 Dointoro	Froo throws	Dehounde

				Tota		3-Point	ters	Free th	rows		Rebou	nds								
Opponent	Date	gs	min	fg-fga	pct	3fg-fga	pct	ft-fta	pct	off	def	tot	avg	pf	а	t/o	blk	stl	pts	avg
NORTH DAKOTA ST.	11/06/18	*	20	7-14	.500	1-5	.200	1-1	1.000	2	3	5	5.0	1	0	0	0	0	16	16.0
UTEP	11/09/18	*	17	3-8	.375	0-2	.000	0-0	.000	0	1	1	3.0	3	1	2	0	0	6	11.0
SAINT MARY'S (CA)	11/14/18	*	18	1-7	.143	0-3	.000	1-2	.500	1	1	2	2.7	1	0	1	0	0	3	8.3
Totals		3	55	11-29	.379	1-10	.100	2-3	.667	3	5	8	2.7	5	1	3	0	0	25	8.3

Games played: 3 Minutes/game: 18.3 Points/game: 8.3 FG Pct: 37.9 3FG Pct: 10.0 FT Pct: 66.7

Rebounds/game: 2.7 Assists/game: 0.3 Turnovers/game: 1.0 Assist/turnover ratio: 0.3

					ZAMC	DRA '	S CARE	ER	STA	TIS	TICS									
			Total		3-Point		F-Throw	S		Rebo	ounds								Scori	ng
Season	gp-gs	min/avg	fg-fga	pct	fg-fga	pct	ft-fta	pct	off	def	tot	avg	pf	fo	ast	to	blk	stl	pts	avg
2014-15*	25-25	0/0.0	173-335	.516	47-107	.439	65-78	.833	27	63	90	3.6	25	1	99	61	4	48	458	18.3
2015-16*	18-18	0/0.0	110-217	.507	39-93	.419	40-51	.784	11	52	63	3.5	12	0	73	35	1	24	299	16.6
2016-17*	32-20	641/20.0	80-176	.455	32-89	.360	30-37	.811	9	37	46	1.4	44	2	35	38	8	18	222	6.9
2018-19	3-3	55/18.3	11-29	.379	1-10	.100	2-3	.667	3	5	8	2.7	5	0	1	3	0	0	25	8.3
TOTAL	3-3	55/18.3	11-29	.379	1-10	.100	2-3	.667	3	5	8	2.7	5	0	1	3	0	0	25	8.3
All*	78-66	696/8.9	374-757	.494	119-299	.398	137-169	.811	50	157	207	2.7	86	3	208	137	13	90	1004	12.9





	Stat	2018-19 Season High	Career High
IENRY	Points	14, UTEP, 11/9/18	22, vs. Miami Dade, 2/17/18
	Rebounds	7, North Dakota State, 11/6/18	12, 2x, Last vs. Florida National, 11/10/17
	Assists	2, UTEP, 11/9/18	10, 2x, Last vs. ASA Miami, 2/27/18
LAYTON	Blocks	-	3, vs. St. Petersburg, 12/10/17
LAIIUN	Steals	1, UTEP, 11/9/18	5, at Daytona State, 11/27/17
	FGs Made	5, UTEP, 11/9/18	10, vs. Miami Dade, 2/17/18
	FGs Attempted	9, UTEP, 11/9/18	19, vs. Miami Dade, 2/17/18
	3FGs Made	4, UTEP, 11/9/18	4, 5x, Last vs. UTEP, 11/9/18
-4•195	3FGs Attempted	7, UTEP, 11/9/18	9, vs. ASA Miami, 2/27/18
-4 • 195	FTs Made	1, Saint Mary's, 11/14/18	6, at Broward, 2/13/18
ANADA PALM BEACH STATE	FTs Attempted	2, Saint Mary's, 11/14/18	6, 2x, Last at Broward, 2/13/18

2018-19 SEASON HIGHLIGHTS • Made his Aggie debut with 8pts and 7rebs on 4-of-7 shooting vs. NDSU.

• Team-high 14pts with 5rebs & 2asts on 5-of-9 shooting (4-of-7 3FG) vs. UTEP at home.

2018-19 GAME-BY-GAME STATISTICS

				Tota	al	3-Point	ters	Free th	rows		Rebou	nds								
Opponent	Date	gs	min	fg-fga	pct	3fg-fga	pct	ft-fta	pct	off	def	tot	avg	pf	а	t/o	blk	stl	pts	avg
NORTH DAKOTA ST.	11/06/18	} *	20	4-7	.571	0-3	.000	0-0	.000	4	3	7	7.0	2	1	0	0	0	8	8.0
UTEP	11/09/18	8 *	26	5-9	.556	4-7	.571	0-0	.000	1	4	5	6.0	2	2	0	0	1	14	11.0
SAINT MARY'S (CA)	11/14/18	8 *	14	0-1	.000	0-0	.000	1-2	.500	0	2	2	4.7	0	1	0	0	0	1	7.7
Totals		3	60	9-17	.529	4-10	.400	1-2	.500	5	9	14	4.7	4	4	0	0	1	23	7.7

Games played: 3 Minutes/game: 20.0 Points/game: 7.7 FG Pct: 52.9 3FG Pct: 40.0 FT Pct: 50.0

Rebounds/game: 4.7 Assists/game: 1.3 Assist/turnover ratio: 99.9 Steals/game: 0.3

					HEN	RY'S	S CARE	ER S	TAT	IIST	ICS									
			Total		3-Point		F-Throw	S		Rebo	ounds								Scori	ng
Season	gp-gs	min/avg	fg-fga	pct	fg-fga	pct	ft-fta	pct	off	def	tot	avg	pf	fo	ast	to	blk	stl	pts	avg
2016-17*	31-2	0/0.0	58-131	.443	23-72	.319	37-47	.787	26	77	103	3.3	34	0	54	31	13	26	176	5.7
2017-18*	30-17	0/0.0	116-258	.450	41-121	.339	37-53	.698	52	139	191	6.4	36	0	79	45	11	38	310	10.3
2018-19	3-3	60/20.0	9-17	.529	4-10	.400	1-2	.500	5	9	14	4.7	4	0	4	0	0	1	23	7.7
TOTAL	3-3	60/20.0	9-17	.529	4-10	.400	1-2	.500	5	9	14	4.7	4	0	4	0	0	1	23	7.7
All*	64-22	60/0.9	183-406	.451	68-203	.335	75-102	.735	83	225	308	4.8	74	0	137	76	24	65	509	8.0



—		
Stat	2018-19 Season High	Career High
Points	6, UTEP, 11/9/18	Same
Rebounds	6, UTEP, 11/9/18	Same
Assists	1, UTEP, 11/9/18	Same
Blocks	1, UTEP, 11/9/18	Same
Steals	2, North Dakota State, 11/6/18	Same
FGs Made	2, 2x, Last vs. Saint Mary's, 11/14/18	Same
FGs Attempted	5, 2x, Last vs. Saint Mary's, 11/14/18	Same
3FGs Made	1, UTEP, 11/9/18	Same
3FGs Attempted	3, Saint Mary's, 11/14/18	Same
FTs Made	1, 3x, Last vs. Saint Mary's, 11/14/18	Same
FTs Attempted	3, Saint Mary's, 11/14/18	Same

@NMSTATEMBB Game Notes





REDSHIRT FRESHMAN GUARD • 6-41 • 165 DALLAS, TEXAS | FORT BEND MARSHALL

2018-19 SEASON HIGHLIGHTS • Recorded first collegiate point at the line vs. North Dakota State.

• Had 6pts with 6rebs in rout of Battle of I-10 rival UTEP at home.

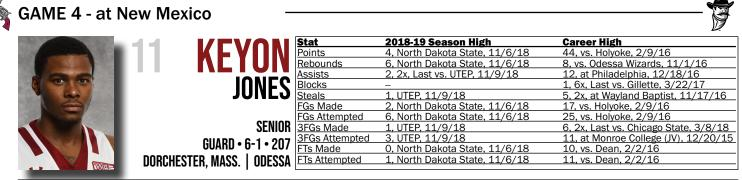
			2	018-	19 G	AME-	BY-G	JAME	STAT	IIST	ICS									
				Tota		3-Point	ers	Free th	rows		Rebou	nds								
Opponent	Date	gs	min	fg-fga	pct	3fg-fga	pct	ft-fta	pct	off	def	tot	avg	pf	а	t/o	blk	stl	pts	avg
NORTH DAKOTA ST.	11/06/18		11	0-4	.000	0-2	.000	1-2	.500	0	4	4	4.0	3	0	1	0	2	1	1.0
UTEP	11/09/18		18	2-5	.400	1-2	.500	1-1	1.000	4	2	6	5.0	1	1	1	1	0	6	3.5
SAINT MARY'S (CA)	11/14/18		19	2-5	.400	0-3	.000	1-3	.333	1	0	1	3.7	3	1	0	0	0	5	4.0
Totals		0	48	4-14	.286	1-7	.143	3-6	.500	5	6	11	3.7	7	2	2	1	2	12	4.0

Games played: 3 Minutes/game: 16.0 Points/game: 4.0 FG Pct: 28.6 3FG Pct: 14.3 FT Pct: 50.0

Rebounds/game: 3.7 Assists/game: 0.7 Turnovers/game: 0.7 Assist/turnover ratio: 1.0 Steals/game: 0.7 Blocks/game: 0.3

					RIC	E'S (CAREE	R ST	ATI	STIC	CS									
			Total		3-Point		F-Throw	'S		Rebo	unds								Scori	ng
Season	gp-gs	min/avg	fg-fga	pct	fg-fga	pct	ft-fta	pct	off	def	tot	avg	pf	fo	ast	to	blk	stl	pts	avg
2018-19 TOTAL	3-0 3-0	48/16.0 48/16.0	4-14 4-14	.286 .286	1-7 1-7	.143 .143	3-6 3-6	.500 .500	5 5	6 6	11 11	3.7 3.7	7 7	0 0	2 2	2 2	1 1	2 2	12 12	4.0 4.0





2018-19 SEASON HIGHLIGHTS • Had 4pts, 6rebs and 2 assists in season-o

n-opening win over North Dakota State.

2018-19 GAME-BY-GAME STATISTICS

				Tota	al	3-Point	ters	Free th	rows		Rebou	nds								
Opponent	Date	gs	min	fg-fga	pct	3fg-fga	pct	ft-fta	pct	off	def	tot	avg	pf	а	t/o	blk	stl	pts	avg
NORTH DAKOTA ST.	11/06/18		12	2-6	.333	0-2	.000	0-1	.000	3	3	6	6.0	3	2	1	0	0	4	4.0
UTEP	11/09/18		12	1-3	.333	1-3	.333	0-0	.000	0	3	3	4.5	1	2	1	0	1	3	3.5
SAINT MARY'S (CA)	11/14/18		7	0-1	.000	0-0	.000	0-0	.000	0	3	3	4.0	0	0	0	0	0	0	2.3
Totals		0	31	3-10	.300	1-5	.200	0-1	.000	3	9	12	4.0	4	4	2	0	1	7	2.3

Games played: 3 Minutes/game: 10.3 Points/game: 2.3 FG Pct: 30.0 3FG Pct: 20.0 FT Pct: 0.0

Rebounds/game: 4.0 Assists/game: 1.3 Turnovers/game: 0.7 Assist/turnover ratio: 2.0 Steals/game: 0.3

					JON	ES'	CAREE	R S1	AT	STI	CS								
			Total	T	3-Point		F-Throw	s		Rebo	ounds	T							Scoring
Season	gp-gs	min/avg	fg-fga	pct	fg-fga	pct	ft-fta	pct	off	def	tot	avg	pf	fo	ast	to	blk	stl	pts avg
2015-16*	16-13	335/20.9	132-267	.494	50-104	.481	70-83	.843	6	50	56	3.5	46	3	101	41	3	41	384 24.0
2016-17*	28-0	321/11.5	82-143	.573	36-79	.456	16-20	.800	8	49	57	2.0	35	0	28	18	3	31	216 7.7
2017-18	30-0	424/14.1	54-121	.446	40-96	.417	8-13	.615	9	42	51	1.7	49	0	16	20	1	19	156 5.2
2018-19	3-0	31/10.3	3-10	.300	1-5	.200	0-1	.000	3	9	12	4.0		0	4	2	0	1	7 2.3
TOTAL	33-0	455/13.8	57-131	.435	41-101	.406	8-14	.571	12	51	63	1.9		0	20	22	1	20	163 4.9
All*	77-13	1111/14.4	271-541	.501	127-284	.447	94-117	.803	26	150	176	2.3	134	3	149	81	7	92	763 9.9



Stat	2018-19 Season High	Career High
Points	15, Saint Mary's, 11/14/18	20, vs. Grand Canyon, 3/10/18
Rebounds	2, Saint Mary's, 11/14/18	6, at Grand Canyon, 1/11/18
Assists	3, UTEP, 11/9/18	8, at Chicago State, 1/6/17
Blocks		3, vs. Seattle U, 3/9/18
Steals	1, UTEP, 11/9/18	3, 2x, Last vs. Grand Canyon, 3/10/18
FGs Made	6, Saint Mary's, 11/14/18	7, 2x, Last vs. Illinois, 12/16/17
FGs Attempted	14, Saint Mary's, 11/14/18	17, at New Mexico, 12/9/17
3FGs Made	1, Saint Mary's, 11/14/18	3, 3x, Last vs. Grand Canyon, 3/10/18
3FGs Attempted	6, Saint Mary's, 11/14/18	8, at UT Rio Grande Valley, 3/3/18
FTs Made	2, Saint Mary's, 11/14/18	8, vs. Grand Canyon, 2/10/18
FTs Attempted	2. 2x. Last vs. Saint Marv's, 11/14/18	8 10. vs. Grand Canvon, 2/10/18



HARRIS AJ

REDSHIRT JUNIOR GUARD • 5-9 • 170 DAYTON, OHIO | OHIO STATE



2018-19 SEASON HIGHLIGHTS • Had 7pts, 2ast and a rebound in season-opening win vs. North Dakota State.

Posted team-high 15pts on 6-of-14 shooting against Saint Mary's at home.

2018-	19 GAME	-BY-GAME	STATIST	ICS

				Tota		3-Poin	ters	Free th	rows		Rebou	inds								
Opponent	Date	gs	min	fg-fga	pct	3fg-fga	pct	ft-fta	pct	off	def	tot	avg	pf	а	t/o	blk	stl	pts	avg
NORTH DAKOTA ST.	11/06/18	} *	23	3-9	.333	0-2	.000	1-2	.500	0	1	1	1.0	0	2	0	0	0	7	7.0
UTEP	11/09/18	*	24	3-7	.429	0-2	.000	0-1	.000	0	1	1	1.0	1	3	0	0	1	6	6.5
SAINT MARY'S (CA)	11/14/18	*	26	7-15	.467	1-6	.167	2-2	1.000	1	1	2	1.3	2	1	3	0	0	17	10.0
Totals		3	73	13-31	.419	1-10	.100	3-5	.600	1	3	4	1.3	3	6	3	0	1	30	10.0

Games played: 3 Minutes/game: 24.3 Points/game: 10.0 FG Pct: 41.9 3FG Pct: 10.0 FT Pct: 60.0

Rebounds/game: 1.3 Assists/game: 2.0 Turnovers/game: 1.0 Assist/turnover ratio: 2.0 Steals/game: 0.3

					HA	RR		R ST	ATIS	STICS	3									
			Total		3-Point		F-Throw	'S		Rebo	unds								Scori	ng
Season	gp-gs	min/avg	fg-fga	pct	fg-fga	pct	ft-fta	pct	off	def	tot	avg	pf	fo	ast	to	blk	stl	pts	avg
2015-16*	35-4	478/13.7	32-99	.323	16-49	.327	19-28	.679	2	33	35	1.0	40	0	59	36	1	12	99	2.8
2017-18	33-33	914/27.7	121-300	.403	37-127	.291	32-58	.552	14	50	64	1.9	69	0	97	53	10	30	311	9.4
2018-19	3-3	73/24.3	13-31	.419	1-10	.100	3-5	.600	1	3	4	1.3	3	0	6	3	0	1	30	10.0
TOTAL	36-36	987/27.4	134-331	.405	38-137	.277	35-63	.556	15	53	68	1.9	72	0	103	56	10	31	341	9.5
All*	71-40	1465/20.6	166-430	.386	54-186	.290	54-91	.593	17	86	103	1.5	112	0	162	92	11	43	440	6.2







13BOBBITT C.J.	
REDSHIRT JUNIOR Forward • 6-7 • 222 Killeen, Texas Denver	

Stat	2018-19 Season High	Career High
Points	13, UTEP, 11/9/18	17, 2x, Last at Weber State, 12/3/17
<u>Rebounds</u>	4, North Dakota State, 11/6/18	12, at Weber State, 12/3/17
<u>Assists</u>	1, 2x, Last vs. UTEP, 11/9/18	6, at IPFW, 2/13/16
Blocks	2, North Dakota State, 11/6/18	1, 9x, Last at IUPUI, 1/21/17
<u>Steals</u>	-	2, 5x, Last vs. Fort Wayne, 2/4/17
FGs Made	4, UTEP, 11/9/18	8, at Weber State, 12/3/17
FGs Attempted	8, UTEP, 11/9/18	17, at Eastern Washington, 11/26/17
<u>3FGs Made</u>	3, UTEP, 11/9/18	3, 2x, Last vs. UTEP, 11/9/18
3FGs Attempted	6, UTEP, 11/9/18	Same
FTs Made	3, UTEP, 11/9/18	7, vs. Idaho State, 11/25/15
FTs Attempted	6, UTEP, 11/9/18	15, vs. Idaho State, 11/25/15

2018-19 SEASON HIGHLIGHTS • Made his first-career start as an Aggie against North Dakota State.

Scored 13pts with 4rebs on 3-of-6 shooting from deep vs. UTEP at home.

2018-19 GAME-BY-GAME STATISTICS

				Tota	al	3-Point	ters	Free th	nrows		Rebou	nds								
Opponent	Date	gs	min	fg-fga	pct	3fg-fga	pct	ft-fta	pct	off	def	tot	avg	pf	а	t/o	blk	stl	pts	avg
NORTH DAKOTA ST.	11/06/18	3 *	21	0-1	.000	0-0	.000	0-2	.000	2	2	4	4.0	1	1	0	2	0	0	0.0
UTEP	11/09/18	3	16	4-8	.500	3-6	.500	2-2	1.000	1	3	4	4.0	2	0	0	0	0	13	6.5
SAINT MARY'S (CA)	11/14/18	3 *	17	0-2	.000	0-0	.000	0-0	.000	1	2	3	3.7	0	0	0	0	0	0	4.3
Totals		2	54	4-11	.364	3-6	.500	2-4	.500	4	7	11	3.7	3	1	0	2	0	13	4.3

Games played: 3 Minutes/game: 18.0 Points/game: 4.3 FG Pct: 36.4 3FG Pct: 50.0 FT Pct: 50.0

Rebounds/game: 3.7 Assists/game: 0.3 Assist/turnover ratio: 99.9 Blocks/game: 0.7

					BOE	BIT	s care	ER S	STAT	ISTI	S									
			Total		3-Point		F-Throw	'S		Rebo	ounds								Scori	ng
Season	gp-gs	min/avg	fg-fga	pct	fg-fga	pct	ft-fta	pct	off	def	tot	avg	pf	fo	ast	to	blk	stl	pts	avg
2015-16*	24-22	537/22.4	70-156	.449	7-31	.226	54-82	.659	22	69	91	3.8	72	3	41	53	6	17	201	8.4
2016-17*	30-28	780/26.0	121-246	.492	22-61	.361	44-62	.710	39	104	143	4.8	91	1	31	51	4	13	308	10.3
2018-19	3-2	54/18.0	4-11	.364	3-6	.500	2-4	.500	4	7	11	3.7	3	0	1	0	2	0	13	4.3
TOTAL	3-2	54/18.0	4-11	.364	3-6	.500	2-4	.500	4	7	11	3.7	3	0	1	0	2	0	13	4.3
All*	57-52	1371/24.1	195-413	.472	32-98	.327	100-148	.676	65	180	245	4.3	166	4	73	104	12	30	522	9.2



<u>N</u>		
Stat	2018-19 Season High	Career High
Points	12, Saint Mary's, 11/14/18	27, vs. Marshalltown, 2/18/18
Rebounds	6, Saint Mary's, 11/14/18	25, vs. Harcum, 12/16/17
Assists	1, UTEP, 11/9/18	3, vs. Mesa, 11/4/17
Blocks		4x, Last vs. Northeast, 2/28/18
Steals		9x, Last at West Plains, 1/10/18
FGs Made	5, Saint Mary's, 11/14/18	11, 2x, Last vs. Harcum, 12/16/18
FGs Attempted	9, Saint Mary's, 11/14/18	17, 2x, Last at John Wood, 11/11/17
3FGs Made		
3FGs Attempted		
FTs Made	3, UTEP, 11/9/18	9, vs. Northeast, 2/28/18
FTs Attempted	4, UTEP, 11/9/18	14, vs. Northeast, 2/28/18

@NMSTATEMBB Game Notes

AURRECOECHEA IVAN



JUNIOR FORWARD • 6-8 • 240 MADRID, SPAIN | INDIAN HILLS CC

2018-19 SEASON HIGHLIGHTS • Opened his Division I career with 9pts and 4rebs against North Dakota State.

Scored 11pts on 4-of-6 shooting against Battle of I-10 rival UTEP at home.
Had 12pts on 5-of-9 shooting with 6rebs against Saint Mary's at home.

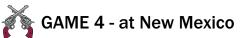
			2	018-	19 G	AME-	BY-C	JAME	STAT	IIST	ICS									
				Tota	l I	3-Poin	ters	Free th	rows		Rebou	nds								
Opponent	Date	gs	min	fg-fga	pct	3fg-fga	pct	ft-fta	pct	off	def	tot	avg	pf	а	t/o	blk	stl	pts	avg
NORTH DAKOTA ST.	11/06/18	*	16	4-6	.667	0-0	.000	1-1	1.000	1	3	4	4.0	0	0	0	0	0	9	9.0
UTEP	11/09/18		14	4-6	.667	0-0	.000	3-4	.750	1	1	2	3.0	4	1	0	0	0	11	10.0
SAINT MARY'S (CA)	11/14/18		17	5-9	.556	0-0	.000	2-3	.667	2	4	6	4.0	0	0	1	0	0	12	10.7
Totals		1	47	13-21	.619	0-0	.000	6-8	.750	4	8	12	4.0	4	1	1	0	0	32	10.7

Games played: 3 Minutes/game: 15.7 Points/game: 10.7 FG Pct: 61.9 FT Pct: 75.0

Rebounds/game: 4.0 Assists/game: 0.3 Turnovers/game: 0.3 Assist/turnover ratio: 1.0

				Al	JRRECO	ECł	IEA'S C	ARE	ER	ST A	TIS	FICS)							
			Total		3-Point		F-Throw	s		Rebo	ounds								Scori	ng
Season	gp-gs	min/avg	fg-fga	pct	fg-fga	pct	ft-fta	pct	off	def	tot	avg	pf	fo	ast	to	blk	stl	pts	avg
2016-17*	33-25	0/0.0	130-226	.575	0-0	.000	65-123	.528	124	186	310	9.4	72	2	13	67	12	17	325	9.8
2017-18*	31-28	0/0.0	158-267	.592	0-0	.000	90-151	.596	134	222	356	11.5	64	0	15	50	9	18	406	13.1
2018-19	3-1	47/15.7	13-21	.619	0-0	.000	6-8	.750	4	8	12	4.0	4	0	1	1	0	0	32	10.7
TOTAL	3-1	47/15.7	13-21	.619	0-0	.000	6-8	.750	4	8	12	4.0	4	0	1	1	0	0	32	10.7
All*	67-54	47/0.7	301-514	.586	0-0	.000	161-282	.571	262	416	678	10.1	140	2	29	118	21	35	763	11.4







	Stat	2018-19 Season High	Career High
	Points		-
	Rebounds		
	Assists		-
ADDISON	Blocks		
ADDIJUN	<u>Steals</u>		-
	FGs Made		-
ED FOUNDAM	FGs Attempted	-	
FRESHMAN	3FGs Made		-
GUARD • 6-3 • 200	3FGs Attempted		-
	FTs Made	-	
CLEBURNE, TEXAS CLEBURNE HS	FTs Attempted	-	

2017-18 SEASON HIGHLIGHTS
• Freshman

2018-19 GAME-BY-GAME STATISTICS

					WAL	LAC	E'S C/	ARE	ER S	STAT	[S]	FICS								
			Tota	I	3-Poir	nt	F-Thro	ws		Rebo	ounds	;							Sco	ring
<u>Season</u>	gp-gs	min/avg	fg-fga	pct	fg-fga	pct	ft-fta	pct	off	def	tot	avg	pf	fo	ast	to	blk	stl	pts	avg
2018-19			-																	
TOTAL																				



Stat 2018-19 Season High Career High Points 11, UTEP, 11/9/18 26, vs. Bethune-Cookman, 11/20/16 Rebounds 6, 2x, Last vs. Saint Mary's, 11/14/18 7, vs. Utah Valley, 2/6/16 Assists 2 UTEP, 11/9/18 6 at Utah Valley, 2/18/18

Assists	2, UTEP, 11/9/18	6, at Utah Valley, 2/18/18
Blocks	1, North Dakota State, 11/6/18	2, 5x, Last vs. UTRGV, 2/3/18
Steals	1, 2x, Last vs. UTEP, 11/9/18	2, 5x, Last vs. NNMU, 1/30/18
FGs Made	5, UTEP, 11/9/18	9, vs. Bethune-Cookman, 11/20/16
FGs Attempted	10, UTEP, 11/9/18	13, vs. Bethune-Cookman, 11/20/16
3FGs Made	0, UTEP, 11/9/18	4, vs. Utah Valley, 1/20/18
3FGs Attempted	1, 2x, Last vs. Saint Mary's, 11/14/18	6, 3x, Last vs. CSU Bakersfield, 2/8/18
FTs Made	3, Saint Mary's, 11/14/18	9, vs. UMKC, 2/24/18
FTs Attempted	4, Saint Mary's, 11/14/18	10, 2x, Last vs. UMKC, 2/24/18

@NMSTATEMBB Game Notes



REDSHIRT SENIOR Forward • 6-7 • 235 Redlands, Calif. | East Valley HS



2018-19 SEASON HIGHLIGHTS

• Had 6pts and 5rebs on 3-of-3 shooting in season-opening win off the bench.

• Scored 11pts with 6rebs on 5-of-10 shooting against UTEP at home.

• Posted 9pts with 6rebs on 3-of-6 shooting against Saint Mary's at home.

			2	018-	19 G	AME-	BY-G	JAME	STAT	IST	ICS									
	Total 3-Pointers Free throws Rebounds																			
Opponent	Date	gs	min	fg-fga	pct	3fg-fga	pct	ft-fta	pct	off	def	tot	avg	pf	а	t/o	blk	stl	pts	avg
NORTH DAKOTA ST.	11/06/18	3	15	3-3	1.000	0-0	.000	0-0	.000	1	4	5	5.0	0	1	3	1	1	6	6.0
UTEP	11/09/18	3 *	23	5-10	.500	0-1	.000	1-1	1.000	3	3	6	5.5	3	2	1	0	1	11	8.5
SAINT MARY'S (CA)	11/14/18	3 *	22	3-6	.500	0-1	.000	3-4	.750	3	3	6	5.7	1	1	0	0	0	9	8.7
Totals		2	60	11-19	.579	0-2	.000	4-5	.800	7	10	17	5.7	4	4	4	1	2	26	8.7

Games played: 3 Minutes/game: 20.0 Points/game: 8.7 FG Pct: 57.9 3FG Pct: 0.0 FT Pct: 80.0 Rebounds/game: 5.7 Assists/game: 1.3 Turnovers/game: 1.3 Assist/turnover ratio: 1.0 Steals/game: 0.7 Blocks/game: 0.3

					CHUH	A'S CAREE	R S ⁻	TAT	STI	CS							
			Tota	al	3-Point	F-Throws		Reb	ounds	;							Scoring
<u>Season</u>	gp-gs	min/avg	fg-fga	pct	fg-fga pct	ft-fta pct	off	def	tot	avg	pf	fo	ast	to	blk	sti	pts avg
2015-16	21-0	158/7.5	25-45	.556	1-6 .167	11-18 .611	15	28	43	2.0	21	0	9	21	3	5	62 3.0
2016-17	34-31	889/26.1	153-251	.610	1-5 .200	113-169 .669	123	179	302	8.9	74	2	38	55	12	19	420 12.4
2017-18	33-1	612/18.5	106-210	.505	8-32 .250	54-91 .593	61	98	159	4.8	67	3	31	44	7	14	274 8.3
2018-19	2-1	38/19.0	8-13	.615	0-1	1-11.000	4	7	11	5.5	3		3	4	1	2	17 8.5
TOTAL	90-33	1697/18.9	292-519	.563	10-44 .227	179-279 .642	203	312	515	5.7	165	5	81	124	23	40	773 8.6





	Stat	2018-19 Season High	Career High
N/I	Points	7, 2x, Last vs. UTEP, 11/9/18	37, at Highland, 12/8/17
	<u>Rebounds</u>	3, UTEP, 11/9/18	3x, Last vs. Simpson College, 1/22/18
	<u>Assists</u>	-	6, vs. William Penn, 11/17/17
IFN	<u>Blocks</u>	1, Saint Mary's, 11/14/18	3, 2x, Last vs. Ellsworth, 11/22/16
ILU	<u>Steals</u>	1, 2x, Last vs. UTEP, 11/9/18	4x, Last vs. Clarke University, 1/8/18
	FGs Made	3, UTEP, 11/9/18	13, 2x, Last vs. Indian Hills, 2/10/18
	FGs Attempted	7, UTEP, 11/9/18	24, at Highland, 12/8/18
	<u>3FGs Made</u>	1, 3x, Last vs. Saint Mary's, 11/14/18	
	<u>3FGs Attempted</u>		14, at Highland, 12/8/18
	FTs Made	2, North Dakota State, 11/6/18	8, at Southeastern, 2/3/18
SHALTOWN CC	FTs Attempted	3, UTEP, 11/9/18	10, vs. Iowa Lakes, 12/13/17

2018-19 SEASON HIGHLIGHTS • Made his Aggie debut scoring 7pts on 2-of-4 shooting with a rebound and steal.

MOHAN

Chipped in with 7pts and 3rebs in rout of UTEP at home.

2018-19 GAME-BY-GAME STATISTICS

				Tota	il 🛛	3-Point	3-Pointers		rows		Rebou	inds								
Opponent	Date	gs	min	fg-fga	pct	3fg-fga	pct	ft-fta	pct	off	def	tot	avg	pf	а	t/o	blk	stl	pts	avg
NORTH DAKOTA ST.	11/06/18		13	2-4	.500	1-3	.333	2-2	1.000	0	1	1	1.0	0	0	1	0	1	7	7.0
UTEP	11/09/18	*	12	3-7	.429	1-5	.200	0-3	.000	0	3	3	2.0	0	0	0	0	1	7	7.0
SAINT MARY'S (CA)	11/14/18		13	1-2	.500	1-2	.500	1-2	.500	1	1	2	2.0	2	0	0	1	0	4	6.0
Totals		1	38	6-13	.462	3-10	.300	3-7	.429	1	5	6	2.0	2	0	1	1	2	18	6.0

Games played: 3 Minutes/game: 12.7 Points/game: 6.0 FG Pct: 46.2 3FG Pct: 30.0 FT Pct: 42.9

Rebounds/game: 2.0 Turnovers/game: 0.3 Steals/game: 0.7 Blocks/game: 0.3

					THIA	M'S	CARE	ER S	TAT	IST	ICS									
			Total		3-Point		F-Throw	F-Throws		Rebo	ounds								Scorin	ıg
Season	gp-gs	min/avg	fg-fga	pct	fg-fga	pct	ft-fta	pct	off	def	tot	avg	pf	fo	ast	to	blk	stl	pts	avg
2016-17*	29-28	757/26.1	164-354	.463	32-103	.311	53-76	.697	106	187	293	10.1	79	3	28	74	23	29	413 <i>´</i>	14.2
2017-18*	30-29	889/29.6	231-490	.471	54-160	.338	76-96	.792	75	213	288	9.6	74	1	55	73	10	23	592 1	19.7
2018-19	3-1	38/12.7	6-13	.462	3-10	.300	3-7	.429	1	5	6	2.0	2	0	0	1	1	2	18	6.0
TOTAL	3-1	38/12.7	6-13	.462	3-10	.300	3-7	.429	1	5	6	2.0	2	0	0	1	1	2	18	6.0
All*	62-58	1684/27.2	401-857	.468	89-273	.326	132-179	.737	182	405	587	9.5	155	4	83	148	34	54	1023 1	16.5



Stat	2018-19 Season High	Career High	
Points	-	-	
Rebounds		-	
Assists	-	-	
Blocks	-	-	
Steals		-	
FGs Made		-	
FGs Attempted	0, North Dakota State, 11/6/18	Same	
3FGs Made	1, North Dakota State, 11/6/18	Same	
3FGs Attempted	-	-	
FTs Made		-	
FTs Attempted	-	-	

@NMSTATEMBB G	iame Notes
---------------	------------





REDSHIRT FRESHMAN FORWARD • 6-9 • 230 DALLAS, TEXAS | ADVANCED PREP INT'L

2018-19 SEASON HIGHLIGHTS • Made his collegiate debut in the second-half against North Dakota State.

			2	018-1	9 G	AME-	BY-(GAME	STAT	IST	ICS									
Opponent	Date	qs	min	Total fq-fqa	pct	3-Point 3fg-fga	ers pct	Free thi ft-fta	rows pct	off	Rebou def	nds tot	avq	pf	а	t/o	blk	stl	pts	avq
NORTH DAKOTA ST.	11/06/18	3	5	0-1	.000	0-0	.000	0-0	.000	0	0	0	0.0	2	0	0	0	0	0	0.0
Totals		0	5	0-1	.000	0-0	.000	0-0	.000	0	0	0	0.0	2	0	0	0	0	0	0.0

Games played: 1 Minutes/game: 5.0 FG Pct: 0.0

					R. BRO	WN	'S CAR	EER	ST/	ATIS	TIC	S								
			Total		3-Point		F-Throw	S		Rebo	unds								Scori	ng
Season	gp-gs	min/avg	fg-fga	pct	fg-fga	pct	ft-fta	pct	off	def	tot	avg	pf	fo	ast	to	blk	stl	pts	avg
2018-19 TOTAL	1-0 1-0	5/5.0 5/5.0	0-1 0-1	.000 .000	0-0 0-0	.000 .000	0-0 0-0	.000 .000	0 0	0 0	0 0	0.0 0.0	2 2	0 0	0 0	0 0	0 0	0 0	0 0	0.0 0.0





2017-18 season highlights

• Made collegiate debut with the Aggies, pulling down 8 rebounds to go with 2 points.

Had 8 points on 4-of-5 shooting with 5 rebounds in win over New Mexico.

Was perfect vs. San Diego with a 4-for-4 night for 8 points and 3 rebounds.

Scored 8 points with season-high 10 rebounds in win at New Mexico for series sweep.
Made first-career start at UMKC and finished with 6 points on 3-of-3 shooting with 4 rebounds.

1st half dunk was #4 on SportsCenter's #SCTop10 on Jan. 30 against Northern New Mexico.

· 8 points on 4-of-4 shooting with 4 rebounds and a block in win vs. UTRGV

Notched 8 points on 4-of-5 shooting with 6 rebounds in win vs. Chicago State at WAC Tournament.

2018-19 GAME-BY-GAME STATISTICS

					MCCA	NT'	'S CARE	ER	STA	TIS	TICS									
			Total		3-Point		F-Throw	S		Rebo	unds								Scorii	ng
Season	gp-gs	min/avg	fg-fga	pct	fg-fga	pct	ft-fta	pct	off	def	tot	avg	pf	fo	ast	to	blk	stl	pts	avg
2017-18	34-1	522/15.4	61-107	.570	0-4	.000	14-38	.368	57	89	146	4.3	56	0	14	22	24	13	136	4.0
TOTAL	34-1	522/15.4	61-107	.570	0-4	.000	14-38	.368	57	89	146	4.3	56	0	14	22	24	13	136	4.0



10

2018-19 NM STATE MEN'S BASKETBALL TV/RADIO ROSTER



Berrick JeanLouis Fr • Guard • 6-4 • 190



Shunn Buchanan Jr • Guard • 6-0 • 170



Terrell Brown Jr • Guard • 6-1 • 165



JoJo Zamora RSr • Guard • 6-2 • 180



5

Clayton Henry Jr • Guard • 6-4 • 195



Jabari Rice RFr • Guard • 6-4 • 165



Keyon Jones Sr • Guard • 6-1 • 195



AJ Harris RJr • Guard • 5-9 • 170



C.J. Bobbitt RJr • Forward • 6-7 • 225



Ivan Aurrecoechea Jr • Forward • 6-8 • 240



Addison Wallace Fr • Guard • 6-3 • 200



Eli Chuha RSr • Forward • 6-7 • 230



Mohamed Thiam Jr • Forward • 6-9 • 210



Robert Brown RFr • Forward • 6-9 • 230

AC



Johnny Mccants RSo • Forward • 6-7 • 225



Keith Roberts 3rd Season



Jovan Austin 2nd Season



Chris Jans 2nd Season



James Miller 1st Season



David Anwar 2nd Season



Jeff Mailhot 2nd Season



Sean McClurg 1st Season



