THE UNIVERSITY OF NEW MEXICO

2018-19 MEN'S BASKETBALL WAC Champions: 1964, 1968, 1974, 1978, 1993, 1994, 1996 Six Mountain West Tournament Championships: 2005, 2009, 2010, 2012, 2013, 2014

| | 2018-19 SCHEDULE | | | | Game 16: New Mexico at Colorado State | | | | | | | |
|-------------------|--|---------------|------------------------------|-----------|---------------------------------------|---------------------------|--------------------------|-------------|--------------------|-----------------------|---|---------------------|
| | OPPONENT at CSUN | TV CSUN SN | | | | NI- | | EXICO | | | Media Info | rmation |
| Nov. 6 Nov. 10 | Northern NM (Exh.) | | W, 87-84 W, 115-66 | | | | | EXICO |) | | Tipoff: | |
| | | | | | NA. | LO | bos | | | | Location: | |
| Nov. 13 | NM State | MWN AT&TSN | W, 90-83 L, 98-94 | | | | | | | | | |
| Nov. 17 | | MWN | L, 98-94 W, 84-78 | Reco | rd | | | | 8-7 2- | 1 MW | Capacity: | |
| | | | | | | | | N | | | | |
| | untain West/Missour | | U | | | | | Paul V | | | TV: CE | S Sports Network |
| Dec. 1 | at Bradley | ESPN+ | <i>W, 85-75</i> | Reco | rd at U | NM | | 27-22 (S | econd Se | eason) | (DISH 158, Direct TV 221, C | |
| Dec. 4 | at NM State | ТВА | L, 100-65 | Caree | er Recc | ord | | 55-28 | (Third Se | eason) | Play-By-Play | |
| 2010 0 | ackathall Hall of Fam | o Classic I | oc Angoloc | | | | | | | | Analyst | Dan Dickau |
| Dec. 7 | asketball Hall of Fam vs Saint Mary's | FloHoops | Ŭ | 2 | | C Cc |)LORA | ado S | TATE | | Radio: | 770 KKOB-AM |
| | | | L, 83-80 L, 78-75 | 199 | | | ms | | | | Lol | |
| | Colorado | ESPN2 | | | $ \mathbf{G} $ | | 1115 | | | | Play-By-Play | |
| | Central Arkansas | AT&TSN | W, 82-70 | | | | | | | | Analyst | |
| | North Texas | MWN | L, 74-65 | Recor | rd | | | | 6-10, 1- | 2 MW | | |
| Dec. 22 | | MWN | L, 75-65 | | | | | N | | | Live Stats: GoLobos.c | om/sidearmstats/ |
| Dec. 30 | at Univ. of SW | N/A | W, 103-47 | | | | | Medved (N | | | | mbball |
| lar 2 | ot Air Forest | ATOTON | | | | | | 6-10 | | | | |
| Jan. 2 | at Air Force* | AT&TSN | W, 65-58 | Caree | er Reco | rd | | 85-97 | (Sixth Se | eason) | Notes last upd | ated: Jan. 10, 2019 |
| Jan. 5 | No. 5/6 Nevada* | ESPNU | W, 85-58 | | | | | Аво | UT THE | MATC | HUP | |
| Jan. 8 | UNLV* | ESPN2 | L, 80-69 | | | | | | | | erence play after toppin | |
| Jan. 12 | at Colorado State* | CBSSN | 2 p.m. | | | | | | | | of the season and impr | oving to 2-0 in |
| | at San Diego State* | | 9 p.m. | | viw pla | ay, before | e falling t | o UNLV at | home o | n lues | lay night. | |
| Jan. 19 | Wyoming* | ESPN3 | 4 p.m. | | Lolorac | io State P | KICKEO OTI F M/M/ wir | of the se | ce play t | J-2 Dero | pré claiming a 23-point v ly in Fort Collins. | win over Air |
| | at UNLV* | CBSSN | 8 p.m. | | | | | | | | are 25-32 on the road a | t Moby Arena |
| Jan. 26 | Utah State* | CBSSN | 2 p.m. | | | | | | | | 2018, the Lobos came | |
| Feb. 2 | at Fresno State* | ESPNU | 8 p.m. | 1 | L08-87 | victory b | preaking t | the progra | m recor | d for la | rgest victory margin over | |
| Feb. 5 | San Diego State* | ESPN2 | 9 p.m. | | | | | vious high | | | | |
| Feb. 9 | at Nevada* | CBSSN | 4 p.m. | | | | | | | | back-to-back 100+ poin | |
| | San José State* | AT&TSN | 7 p.m. | T | or UNI | vi for the | e first time | e in progra | am histo | ry (firsi 7 1 ctro | was at Wyoming, 119- ak to finish the 2017-18 | 114, Feb. 20) |
| | Fresno State* | ESPN3 | 5 p.m. | | | | | | | | aul Weir has faced CSU | |
| | at Utah State* | ESPNU | 9 p.m. | l r | | | o Medved | | St time t | coucini | | ander new |
| | at San José State* | AT&TSN | 8 p.m. | | | | | | ng scorin | ng in do | uble figures including re | edshirt-junior |
| Mar. 2 | Colorado State* | ESPNU | 8 p.m. | N | Nico Ca | rvacho (| 16.2), rec | dshirt-seni | or J.D. P | aige (1 | 5.0) and redshirt-junior | Anthony |
| Mar. 6 | Boise State* | ESPN3 | 9 p.m. | | | | | | | | Rams with 12.7 rebound | |
| Mar. 9 | at Wyoming* | ESPN3 | TBA | • T | ne Loi | os are a | ISO IED Dy | / three pla | iyers ave | raging | scoring in double figure | s including |
| 20 | 10 MM/Chamber | n /lloster!! | | i S | unior (| arlton R | ragg (10 / | 4) Braggi | s also LIN | nomon ∖M/s l≏ | e Vance Jackson (12.0) a ading rebounder (8.0 rg | and reasilite |
| | 18 MW Championshi | <i>,</i> , | , , | - | | | 00 (| , 00 | | | 0 () | 10/1 |
| | MW First Round | TBA | TBA | Pos | SSIBL | ε Sta | RTERS | (BASE | DONI | LAST | GAME) | |
| | MW Quarterfinals MW Semifinals | TBA | TBA | | No. I | | | | PPG | RPG | APG | |
| | , | TBA | TBA | F | 1 (| Corey Mai | | | 9.7 | 5.2 | 0.6 | |
| Wiur. 16 | MW Championship | IBA | TBA | G | | Makúach I | | | 9.8 | 3.5 | 1.4 | |
| Bold dep | otes home game at [| reamstyle | Arena | G G | | Dane Kuip Anthony M | | | 6.9 15.9 | 2.3 2.3 | 1.8 2.5 | |
| (15,411) | otes nome game at L | reamstyle | Alend | F | | Carlton Br | | | 10.4 | 8.0 | 0.4 | |
| , | notes tournament | | | | | Bench | | | | | | |
| | Mountain West gam | пе | | | | | | | DDC | PDC | ADC | |
| | nes listed are Mounta | | d subject | Pos. G | | Vame /ance Jacl | kson | | PPG 12.0 | RPG 6.9 | APG 2.2 | |
| to change | | | | G | | ceith McG | | | 6.8 | 0.9 | 1.5 | |
| | | | | G | 4 | avian Per | | | 2.0 | 1.1 | 0.5 | |
| | | | | G F | | Clay Patte | | | N/A | N/A | N/A | |
| | | | | F G | | /ladimir Pi Drue Drini | | | 5.1 3.3 | 3.7 1.1 | 0.6 2.9 | |
| | | | | F | 25 I | Carim Ezze | | | 4.6 | 4.0 | 0.9 | |
| | | | | F | 33 J | ordan Arr | | | 2.0 | 1.4 | 0.0 | |

Chelsea Pitvorec | Assistant Director of Athletic Communications Email: cpitvorec@unm.edu | Cell: 352-422-2875

new mexico notes

BY THE NUMBERS (MW)

| Updated Stats Through 1/11/19 | | | | | | |
|-------------------------------|-----------------|----------------|--|--|--|--|
| <u>Statistic</u> | All Games - MW | MW Games | | | | |
| Scoring: | 78.3 ppg - 4th | 73.0 ppg - 7th | | | | |
| Scoring Defense: | 76.2 ppg - 8th | 65.3 ppg - 3rd | | | | |
| Scoring Margin: | +2.1 - 7th | +7.7 - 5th | | | | |
| Field Goal %: | .435 - 8th | .438 - 5th | | | | |
| Def. Field Goal %: | .449 - 9th | .403 - 3rd | | | | |
| 3-Point FG %: | .359 - 3rd | .329 - 5th | | | | |
| Def. 3-Point FG %: | .337 - 6th | .240 - 1st | | | | |
| Free Throw %: | .696 - 9th | .759 - 4th | | | | |
| Off. Rebounding%: | 36.9 - 5th | 38.0 - 4th | | | | |
| Def. Rebounding%: | 37.9 - 10th | 36.3 - T8th | | | | |
| Reb. Margin: | -1.0 rpg - 10th | +1.7 - 5th | | | | |
| Assists: | 14.3 apg - 5th | 13.3 - 7th | | | | |
| Turnover Margin: | -0.1 - 4th | -0.3 - 8th | | | | |
| Asst/TO Ratio: | 1.0 A/TO - 6th | 1.0 - 8th | | | | |
| Steals: | 7.7 spg - 1st | 7.3 - 3rd | | | | |
| Blocks: | 3.5 bpg - 5th | 3.7 - 3rd | | | | |
| | | | | | | |

Kenpom.com

| Category | Offense | Defense | D-I Avg | | | | |
|------------------------|------------------|-----------------|---------|--|--|--|--|
| Adj. Efficiency | 104.4 149 | 104.3 196 | 102.9 | | | | |
| Adj. Tempo | 73. | 5 28 | 69.4 | | | | |
| Avg. Poss. Length | 15.5 27 | 16.9 110 | 17.2 | | | | |
| F | Four Factors | | | | | | |
| Effective FG%: | 51.0 179 | 51.5 209 | 50.6 | | | | |
| Turnover %: | 20.0 230 | 19.0 176 | 19.1 | | | | |
| Off. Reb. %: | 29.0 152 | 33.1 322 | 28.7 | | | | |
| FTA/FGA: | 41.0 37 | 38.3 271 | 33.9 | | | | |
| Miscellar | neous Comp | onents | | | | | |
| 3P%: | 35.9 96 | 33.6 155 | 34.0 | | | | |
| 2P%: | 48.7 217 | 52.0 231 | 50.3 | | | | |
| FT%: | 69.1 198 | 66.7 61 | 69.9 | | | | |
| Block%: | 9.3 184 | 7.9 217 | 9.3 | | | | |
| Steal%: | 10.3 305 | 9.9 101 | 8.9 | | | | |
| Style Components | | | | | | | |
| 3PA/FGA: | 44.0 57 | 33.5 38 | 38.7 | | | | |
| A/FGM: | 52.3 173 | 52.2 171 | 52.2 | | | | |
| Defensive Fingerprint: | Mostly Man | | | | | | |
| Point Distribu | ition (% of t | otal points) | | | | | |
| 3-Pointers: | 36.471 | 26.3 311 | 31.6 | | | | |
| 2-Pointers: | 41.8 337 | 53.853 | 49.5 | | | | |
| Free Throws: | 21.8 68 | 19.9 132 | 19.0 | | | | |
| Streng | gth of Scheo | lule | | | | | |
| Components: | 103.4 154 | 103.5 213 | 102.9 | | | | |
| Overall: | -0.1 | 2 182 | 0.00 | | | | |
| Non-conference: | -0.8 | 2 203 | 0.00 | | | | |
| - | Personnel | | | | | | |
| Bench Minutes: | 38.8% 29 | | 31.0% | | | | |
| Experience: | 1.66 yrs 187 | | 1.68 | | | | |
| Minutes Continuity: | 37.7% 264 | | 48.0% | | | | |
| Average Height: | 78.7 | 7" 10 | 76.8" | | | | |
| 2-Foul Participation: | 34.5 | % 66 | 21.7% | | | | |
| | | | | | | | |

SCOUTING COLORADO STATE

Colorado State kicked off the 2018-19 season 4-1 before going on a four-loss streak against South Dakota State (78-65), Southern Illinois (82-67), Colorado (86-80) and Arkansas (98-74). The Rams broke the streak with a 71-65 victory over Sam Houston State before falling in five more straight, including their first two MW contests at UNLV (78-76) and at Fresno State (78-67).

CSU earned its first MW win over Air Force on Tuesday night, 87-64, in its conference home opener that snapped the five-loss streak.

| STATS STACK UP | | 50097 |
|-----------------------------|------|-------|
| STATISTIC | UNM | CSU |
| Scoring Offense | 78.3 | 75.4 |
| Scoring Defense | 76.2 | 76.5 |
| Scoring Margin | +2.1 | -1.1 |
| Field Goal Pct. | .435 | .465 |
| Field Goal Pct. Def. | .449 | .446 |
| 3-Point FG Pct. | .359 | .338 |
| <u>3-Point FG Pct. Def.</u> | .337 | .363 |
| Free Throw Pct. | .696 | .713 |
| Rebounds per Game | 36.9 | 34.9 |
| Rebound Margin | -1.0 | -0.9 |
| Steals per game | 7.7 | 5.9 |
| Blocks per game | 3.5 | 1.8 |
| Assists per game | 14.3 | 13.1 |
| Turnovers per game | 14.5 | 11.2 |
| Turnover Margin | -0.1 | -0.9 |
| Assist/Turnover Ratio | 1.0 | 1.2 |
| | | |

LAST TIME OUT

The Lobos were outscored in the final minutes by UNLV on Tuesday night, tallying their first conference loss of the season, 80-69.

UNM led for 19:40 in the contest that saw 17 lead changes. The Runnin' Rebels led for 15:57 including the final 9:04. UNM led by as much as nine in the first half with a sevenpoint advantage at the break before UNLV outscored the Lobos by 18 in the second half for the eventual 11-point victory.

The contest marked the first time since Dec. IT'S RAINING THREES 7 against Saint Mary's that UNM allowed 80+ points.

UNM's leading scorer, senior Anthony Mathis, was held to just nine points on the night as the Lobos made just four 3-pointers for 22.2 percent from behind the arc (4-18).

LOBOS AFTER DARK

Tuesday's loss to UNLV marked the first of five games this season that UNM will take on an opponent at 9 p.m. local time - some 9 p.m. (PT) times will actually be at 10 p.m. in Albuquerque. In addition, the Lobo schedule features four upcoming 8 p.m. games.

MOUNTAIN WEST PLAYER OF THE WEEK

For his efforts against then-ranked No. 5/6 Nevada on Saturday and against Air Force on Jan. 2, senior Anthony Mathis earned his first Mountain West Player of the Week honor. Mathis averaged 22.0 points per game going 12-for-31 (.387) from the field including 8-for-23 (.348) from behind the arc. He also went 12-for-14 from the free throw line.

ASSIST ARTISAN

Freshman Drue Drinnon has led the Lobos in assists in six games out of 15 despite sitting out the first game to injury and seeing just two minutes in game two. He has seen a total of 182 minutes on the court and leads the Lobos with 40 assists.

Drinnon collected 12 assists against the University of the Southwest on Dec. 30, finishing just one away from cracking the top 10 in program history in single-game assists.

WHEN THE LOBOS OUTREBOUND

outrebounding Nevada 47-37 After on Saturday night, UNM is 5-0 when outrebounding its opponent this season. Additionally, the 10-rebound margin marked the largest deficit for the Wolf Pack this season.

THAT MW DEFENSE THOUGH!

On the season, UNM is allowing opponents to shoot 44.9 percent from the field and 33.7 percent from behind the arc. The Lobos held their first two MW opponents to less than 40 percent from the floor (AF-38.1/NV-33.3) and less than 20 percent from 3-point range (AF-13.3/NV-18.2).

Despite allowing an average of 76.2 points per game of opponents so far this season, UNM held both of its first two MW opponents under 60 - at exactly 58 points apiece.

Tuesday evening against UNLV however, the Lobo defense slipped, allowing the Runnin' Rebels to shoot 50.0 percent from the floor (28-56) and 46.2 percent from three (6-13).

The Lobos are averaging 9.5 3-pointers per game and have racked up 10 or more in 10of-15 games this season.

BRAGG IS BACK

Redshirt-junior Carlton Bragg finally earned his debut as a Lobo on Sunday, Dec. 16 after a year and a half off the court. Bragg posted 16 points on 7-for-12 from the floor and tallied seven rebounds in his debut against Central Arkansas. He followed it up with a six-point, seven-rebound performance against North Texas to go along with three steals.

In the Lobos' win over then-No. 5/6 Nevada on Saturday, he tallied a season-high 12 rebounds. In his first four games, the

new mexico notes

rebound machine registered exactly seven in REPEATED STARTERS each and notched a new season high of nine at Air Force before racking up 12 Saturday.

Bragg has not posted less than seven rebounds in any of his seven games so far this season and leads the Lobos with 8.0 per game.

STEALING LOBOS · 1ST IN THE MW

The Lobos currently lead the Mountain West on the season in steals per game with 7.7. UNM is led in the category by redshirtsophomore Vance Jackson (17), followed by senior Anthony Mathis (16).

20-POINT FEVER

Senior Anthony Mathis has posted five 20+ point games so far this season and has done so just eight times in his career. Mathis had three 20-point games in three seasons, and in the first 15 games of his senior year has already surpassed it.

He has also led the Lobos in scoring in over half of UNM's games so far this season (8).

Long December

It was a long December for the Lobos as UNM went 3-5 over the last month of 2018 after starting the season 3-1 in November. With the beginning of the Mountain West season, the Lobos have kicked off January 2019 2-1.

AND THEN THERE WERE NONE ...

Sophomore Vladimir Pinchuk started the first four games for the Lobos and was the only consistent starter - until Dec. 1 against Bradley. That lineup featured three freshmen, senior Dane Kuiper and sophomore Makuach Maluach. The Lobos officially no longer have a single player that has started in all of their games in Coach Weir's system of starters determined by deflections.

All eligible Lobos except one (walk-on transfer Clay Patterson, who saw action in his first game Dec. 30 vs Southwest) have started at least two games this season.

Through the first eight games of the season, the Lobos sported a new starting lineup in each game. For the first time this season, on Dec. 16, UNM had a repeat lineup. It matched UNM's lineup on Dec. 11 against Colorado in Drinnon, Mathis, Kuiper, Jackson and Pinchuk.

The lineup remained the only duplicate of the season until Tuesday night against UNLV when the Lobos posted their second backto-back lineup combo of Mathis, Kuiper, Maluach, Manigault and Bragg, which was featured in the Lobos' win over Nevada.

4.FOR.4 · 3.1

Though UNM has featured just two duplicate lineups throughout the first 15 games of the season, the last four games have featured four of the same Lobos including senior Anthony Mathis, senior Dane Kuiper, redshirt-junior Carlton Bragg and sophomore Makuach Maluach. The three other players that have shuffled through the 4/5 spots include sophomore Vladimir Pinchuk and juniors Karim Ezzeddine and Corey Manigault. The Lobos have gone 3-1 in their last four contests.

MATHIS COUNTDOWN TO 1.000

Senior Anthony Mathis has accumulated 757 points in his career. With 243 points to go to reach the 1,000-point mark, it may seem premature to begin the countdown but consider this: Mathis has already netted 238 points this season and tallied 433 last season after essentially sitting the bench his first two as a Lobo (86 points total).

Mathis has scored in double figures in 12-of-15 games this season including five 20+ point games. With an average of 15.9 points per game and at least 16 games left this season he could make it before his career at UNM ends.

MATHIS 11TH IN THE NATION

Lobo senior Anthony Mathis is ranked 11th

| MOUNTAIN WEST STANDINGS Through Jan. 11, 2019 | | | | | | | |
|---|-----------------|-----|---------|---------|---------------------|---------------|--|
| Place | School | MW | MW Pct. | Overall | Overall Pct. | Streak | |
| 1. | Fresno State | 3-0 | 1.000 | 12-3 | 0.800 | W3 | |
| | UNLV | 3-0 | 1.000 | 9-6 | 0.600 | W3 | |
| | Boise State | 2-0 | 1.000 | 7-8 | 0.467 | W2 | |
| 4. | Nevada | 2-1 | 0.667 | 15-1 | 0.938 | W1 | |
| | New Mexico | 2-1 | 0.667 | 8-7 | 0.533 | L1 | |
| 6. | San Diego State | 1-1 | 0.500 | 9-6 | 0.600 | W1 | |
| 7. | Utah State | 1-2 | 0.333 | 11-5 | 0.688 | L1 | |
| | Colorado State | 1-2 | 0.333 | 6-10 | 0.375 | W1 | |
| 9. | San Jose State | 0-2 | 0.000 | 3-11 | 0.214 | L5 | |
| | Air Force | 0-3 | 0.000 | 5-10 | 0.333 | L3 | |
| | Wyoming | 0-3 | 0.000 | 4-12 | 0.250 | L3 | |

| [] | 5 8 | του | AY | COA | CH | E5 | PŪ | LL |
|----|------------|-----|----|-----|----|----|----|----|
|----|------------|-----|----|-----|----|----|----|----|

| | We | ek 9: As | of 1/2 | 7/201 | 19 | | |
|--|--------------------------|---------------------|-------------------|-------------|--|--|---------------------|
| No. | School | Record | Pts. | 1st | Prev. | Chg. | H/L |
| | Virginia Duke | 13-0 12-1 | 741 735 | 11 | 2 | 1 -1 | 1/5 1/3 |
| 5 | Tennessee | 12-1 | 721 | 6 | 2 | -1 | 3/7 |
|) 1 | Michigan | 15-0 | 714 | 6 | 1 | _ | 4/18 |
| 2 | Michigan State | 13-2 | 621 | 8 6 0 | 1 3 4 7 | 2 | 5/11 |
| 5 | Gonzaga | 14-2 | 618 | 0 | 8 | 2 | 1/9 |
| 7 | Virginia Tech | 13-1 | 559 | 0 | 10 | 3 | 7/17 |
| 3 | lexas lech | 13-1 | 527 | 0 | 11 | 3 | 8/NR |
| | Kansas | 12-2 | 517 | 0 | 11 6 13 5 15 9 16 | 2 2 3 3 -3 -3 -3 -3 -6 | 1/9 |
| 10 | Auburn | 11-2 14-1 | 453 428 | 0 | 13 | 3 | 7/13 5/11 |
| 12 | Nevada North Carolina | 14-1 11-3 | 405 | 0 | 3 | 3 | 6/15 |
| 12 13 14 15 16 17 | Florida State | 12-2 | 393 | 0 0 | 12 | -1 | 9/15 |
| | Mississippi St. | 12-1 | 363 | ŏ | 16 | -4 2 2 3 -5 | 14/25 |
| 5 | Houston | 15-0 | 337 | ŏ | 17 | 2 | 15/NR |
| 16 | NC State | 13-1 | 325 | Õ | 19 | 3 | 16/NR |
| L7 | Ohio State | 12-2 | 325 295 | 0 | 19 12 | -5 | 11/23 |
| L8 | Kentucky | 10-3 | 225 | 0 | 14 | -4 | 2/18 |
| 19 | Marquette | 12-3 | 190 | 0 | 18 | -1 | 18/NR |
| 20 | Buffalo | 13-1 | 157 | 0 | 20 | _ | 15/NR |
| <u>/1</u> | Iowa State | 12-2 | 145 | 0 | NR | 10 | 21/NR |
| 22 | Oklahoma St. John's | 12-2 14-1 | 128 96 | 0 | 25 NR | 3 15 | 22/NR |
| 20 | Indiana | 12.2 | 90 | 0 | 22 | 2 | 23/NR 22/NR |
| 18 19 20 21 22 23 24 25 | lowa | 12-3 12-3 | 68 | õ | 20 | -2 -5 | 15/25 |

Others receiving votes: Wisconsin 49; Villanova 45; Texas Christiar 44; Nebraska 20; Central Florida 14; Arizona State 13; Seton Hall 11; North Texas 9; Minnesota 7; Furman 5; Texas 2; Kansas State 1.

D:1=4-4-

| | А | s of 1/7/20 | 19 | |
|----------------|--------------------------------|--------------|--------------|---------------------------------------|
| | School | Record | Pts. | Prev. Rk. |
| 123456789 | Duke (37) | 12-1 | 1535 | 1 |
| 2 | Michigan (9) | 15-0 | 1499 | 1 2 3 4 7 8 5 11 |
| 3 | Tennessee (13) | 12-1 | 1481 | 3 |
| 4 | Virginia (5) | 13-0 | 1471 | 4 |
| 5 | Gonzaga | 14-2 | 1319 | 7 |
| 6 | Michigan State | 13-2 | 1291 | 8 |
| | Kansas | 12-2 13-1 | 1159 | 5 |
| 8 0 | Texas Tech | 13-1 13-1 | 1109 1093 | 11 10 |
| 10 | Virginia Tech Nevada | 13-1 14-1 | 920 | 6 |
| 11 | Auburn | 11-2 | 919 | 12 |
| 11 12 | North Carolina | 11-3 | 889 | 15 |
| 13 | Florida State | 12-2 | 879 | 9 |
| 14 | Mississippi State | 12-1 | 683 | 17 |
| 14 15 | NC State | 13-1 | 674 | 18 |
| 16 | Ohio State | 12-2 | 620 | 14 |
| 17 | Houston | 15-0 | 565 | 19 |
| 18 19 | Kentucky | 10-3 | 520 | 13 |
| 19 | Buffalo | 13-1 | 434 | 20 |
| 20 | Iowa State | 12-2 | 344 | NR |
| 20 21 22 | Marquette | 12-3 | 340 | 16 |
| 22 | Indiana | 12-3 | 245 | 21 |
| 23 24 | Oklahoma | 12-2 | 243 | 23 |
| 24 | | 14-1 | 221 | NR |
| 25 | TCU | 12-1 | 99 | NR |

Others receiving votes: Villanova 56, Wisconsin 45, Iowa 40, Minnesota 23, Purdue 20, Nebraska 15, Maryland 14, Seton Hall 14, Alabama 7, UCF 6, Louisville 3, Texas 2, Arizona St 1, Florida 1, North Texas 1

PRESEASON I İ İ I III וווע

| Place | School (1st Place Votes) | Points |
|-------|--------------------------|---------------|
| 1. | Nevada (18) | 207 |
| 2. | San Diego State | 188 (1) |
| 3. | New Mexico | 153 |
| 4. | Boise State | 139 |
| 5. | Fresno State | 138 |
| 6. | UNLV | 122 |
| 7. | Wyoming | 88 |
| 8. | Colorado State | 80 |
| 9. | Utah State | 78 |
| 10. | Air Force | 42 |
| 11. | San José State | 19 |

| LOBOS RECORD WHEN | NIIFROLI MIII |
|---|--|
| At home. On the road At neutral sites After a win | $\begin{array}{cccccccccccccccccccccccccccccccccccc$ |
| In Cherry jerseys In Silver jerseys In White jerseys In Turquoise jerseys In GOLD jerseys | 0-20-1 4-20-0 0-10-0 1-01-0 |
| Games decided by 1-4 points Games decided by 5-9 points Games decided by 10-19 points Games decided by 20+ points | |
| Leading at half Trailing at half Tied at half | 5-22-1 1-50-0 2-00-0 |
| Shooting 50% or better Shooting between 40-49.9% Shooting less than 40% Opponent shoots 50% or bette Opponent shoots b/w 40-49.99 Opponent shoots b/w 30-39.99 Opponent shoots less than 30% | 6-22-1 0-40-0 r0-40-1 %4-30-0 %4-02-0 |
| UNM higher FG% Opponent higher FG% FG% Tied. UNM outrebounds Opponent outrebounds Rebounds tied. UNM more made free throws Opponent more made free throws Opponent more tied UNM 3FG% higher 3FG% tied UNM has more fouls Opponent has more fouls Opponent has more fouls Opponent has more fouls Opponent more turnovers Opponent more turnovers Turnovers tied | $\begin{array}{cccccccccccccccccccccccccccccccccccc$ |
| Scoring less than 50 points Scoring 50-59 points Scoring 60-69 points Scoring 70-79 points Scoring 80-89 points Scoring 100+ points Allowing 40 points or less Allowing 41-49 points Allowing 50-59 points Allowing 60-69 points Allowing 70-79 points Allowing 80-89 points Allowing 90+ points | $\begin{array}{cccccccccccccccccccccccccccccccccccc$ |
| On Monday On Tuesday On Wednesday On Thursday On Friday On Saturday. On Sunday | 2-40-1 1-01-0 0-00-0 0-10-0 3-21-0 |
| In November In December In January In February In March In 8 p.m. or later tipoffs | 3-50-0 2-12-1 0-00-0 0-00-0 |
| | 0-10-1 |

in the nation in both 3-point field goals per last season. game (3.67) and in total 3-point field goals made (55).

Mathis hit a career-high 11-of-11 free throws returning starter, and sophomores Makuach against (RV) North Texas on Dec. 18 and went 20-for-20 from the stripe until he missed a pair against Nevada. He currently ranks 36th points per game and ranks fourth all-time on in the country in free-throw percentage the Lobo freshman single-season scoring list. (87.8).

Lobos in the nation

The Lobos are trending in national statistical 2018-19 Lobos. data. Below are some of the highlights:

TEAM: -43rd - 3-Point FG/G (9.5)

INDIVIDUALS:

-11th - Anthony Mathis - 3-Point FG/G (3.67) -11th - Anthony Mathis - Total 3-Point FG (55) -36th - Anthony Mathis - Free throw % (87.8)

27TH IN ATTENDANCE

in the country in average attendance. Approximately 11,166 fans fill Dreamstyle Arena - The Pit to watch their Lobos per game so far this season. The Lobos also lead the conference in attendance this season:

| New Mexico | 11 166 |
|------------------|--------|
| No. 10/11 Nevada | , |
| | |
| San Diego State | 10,627 |
| UNLV | 7,902 |
| Utah State | 6,646 |
| Fresno State | 5,211 |
| Boise State | 4,549 |
| Wyoming | 3,586 |
| Colorado State | |
| Air Force | 1,755 |
| San José State | 1,428 |

ABOUT THE 2018-19 LOBOS

The 2018-19 Lobos have just four returning letterwinners from the 2017-18 squad, including leading-scorer Anthony Mathis (12.7 ppg) who finished fourth in the nation New Mexico), most points in a conference in 3-point percentage and broke the UNM record for most 3-point field goals in a a conference season (1,507). Old records for conference season (66) as a junior. The squad the above: 136, 113 and 1,373, respectively. also adds nine newcomers and returns a pair of sitting transfers to the team that finished STELLAR SCHEDULE third in Mountain West regular-season play The Lobos are taking on a field of top-notch

In addition to Mathis, UNM's returners include senior Dane Kuiper, who is the lone Maluach and Vladimir Pinchuk. Maluach finished his inaugural season averaging 9.6

BY THE NUMBERS

Here is what is returning and missing for the

| Stat | . Returning | Lost | % Returning |
|-------------|-------------|-------|-------------|
| Points | 1,075 | 1,720 | |
| Rebounds | 345 | 728 | |
| Assists | 124 | 415 | |
| Blocks | 31 | 65 | |
| Steals | 72 | 179 | |
| 3-Pointers | 167 | 200 | |
| Free Throws | s 194 | 356 | |

REMEMBERING LAST SEASON

The 2017-18 Lobos were picked to finish The Lobos are currently ranked 27th ninth in league play, but shocked everyone when they pulled off a third-place finish in regular-season play, earned the MW Tournament bye and took on San Diego State in the Championship game, falling by just seven points.

> The Lobos also ranked 15th out of 351 NCAA Division I teams in turnover percentage last season.

Records are meant to be broken

En route to their first appearance in the league championship since 2014, the Lobos broke the program records for 3-pointers in a season (367), most 3-point field goals attempted (979) and highest free throw percentage (77.7%). For reference, the previous records were 301, 782 and 75.7%, respectively.

As a team, the Lobos also broke the record for most points in a game (147 vs Northern game (119 at Wyoming) and most points in

| STARTERS AND | TRECORDS · (in | order of appeara | ance) | | |
|--------------|-----------------------|------------------|-----------|-----------|------|
| 1 | 2 | 3 | 4 | 5 | Rec. |
| Mathis | Maluach | Jackson | Manigault | Pinchuk | 1-0 |
| Mathis | McGee | Jackson | Ezzeddine | Pinchuk | 1-0 |
| McGee | Maluach | Jackson | Manigault | Pinchuk | 0-1 |
| Drinnon | Mathis | Maluach | Arroyo | Pinchuk | 1-0 |
| Drinnon | Percy | Kuiper | Maluach | Arroyo | 1-0 |
| McGee | Percy | Maluach | Ezzeddine | Pinchuk | 0-1 |
| Drinnon | McGee | Percy | Ezzeddine | Pinchuk | 0-1 |
| Drinnon | Mathis | Kuiper | Jackson | Pinchuk | 1-1 |
| Drinnon | McGee | Maluach | Ezzeddine | Manigault | 0-1 |
| Mathis | Maluach | Ezzeddine | Pinchuk | Bragg | 0-1 |
| Mathis | Kuiper | Maluach | Pinchuk | Bragg | 1-0 |
| Mathis | Kuiper | Maluach | Ezzeddine | Bragg | 1-0 |
| Mathis | Kuiper | Maluach | Bragg | Manigault | 1-1 |

new mexico notes

teams this season including five squads that eligible for conference play. Joining Bragg advanced to the 2018 NCAA Tournament. will be Juco transfers Corey Manigault, Keith Last season's Big Dance squads include McGee and Karim Ezzeddine who are all set New Mexico State, Iona, Penn, San Diego to play at the start of the season. State and Nevada. With UNM facing NMSU, SDSU and Nevada twice apiece, that makes Redshirt-sophomore for eight games against NCAA post-season (UCONN) will finally get his chance to don opponents, not to mention a matchup with the Cherry and Silver this season and was last season's CBI tourney winner, North named 2018 MW Newcomer of the Year. Texas.

UNDER THE RADAR

NCAA's Andy Katz as one of five "under the radar" teams to watch this season.

SHARP SHOOTER

out of the water last season after more than home from NCAA DII Fort Lewis. He is eligible fifthtupleing his career point production as a to compete in 2018-19. junior - that's right, in two seasons at UNM, Mathis scored just 86 points in 228 minutes, BRINGING PEOPLE TOGETHER and multiplied that total by five in his junior The Lobo squad is as varied as it gets when season. In 2017-18, Mathis took the term it comes to hometown pride. Each player on "breakout" to a whole new level, dropping the team is from not only a different town, 433 points in 760 minutes on the floor. His but a different state or country entirely! With shot from 3-point range couldn't be stopped the late addition of walk-on Clay Patterson, as he finished the season with a program- the only exception is a pair of native New record 66 3-pointers in conference play. He Mexicans. States and countries represented also fired from behind the arc at a clip of include: Pennsylvania, Maryland, California, 47.3%, ranking fourth in the nation among New York, Florida, Australia, Indiana, Alaska, other NCAA DI players.

THE STUDENT BECOMES THE MASTER

After posting a breakout inaugural season THERE'S NO PLACE LIKE HOME of his own last year, sophomore Makuach The famous home of Lobo basketball enters Maluach is expected to be a high-profile its second year under the name "Dreamstyle returner for the Lobos this year. He's been Arena - The Pit" as part of an exciting ranked on several preseason lists and even renaming of both of UNM's largest-capacity made the cover of Lindy's Sports Magazine athletic venues. in August. Most recently, the soft-spoken sophomore was ranked 19th on the This July, "The Pit" was tabbed #17 on the Mountain West Wire's Top 25.

CONSISTENCY IS OVERRATED

the sky-high number of lineup combos.

MW PRESEASON NEWCOMER OF THE YEAR

from UCONN where he shot 40.9 percent overall attendance. from the field, 39.7 from behind the arc as a freshman in 2016-17. He reached double **WHAT'S THAT SOUND?** figures in 13 games and led the team twice The new name for The Pit instated in 2017 is in scoring in his inaugural collegiate season.

WE'RE NOT IN KANSAS ANYMORE ...

out last year and also welcome five more, feature an entirely new fan experience for including the highly-anticipated Carlton the 2018-19 season! Bragg (Kansas/ASU transfer) who is currently

Vance Jackson Jackson's fellow bench-warmer last season, Ohio State transfer JaQuan Lyle, suffered an Achilles injury during practice in September This offseason, the Lobos were ranked by the and is expected to miss the 2018-19 season. Two more transfers of note include Towson's Zane Martin, who will be sitting out in 2018-19 due to NCAA transfer rules, and redshirtfreshman Clay Patterson. A native of Rio Senior Anthony Mathis blew expectations Rancho, N.M., Patterson transferred back

Germany, Georgia, France, Oregon, New Mexico and Ohio.

top-30 list of best arena atmospheres in college hoops by the NCAA.

Last season, the Lobos debuted the most "The Pit" has also been consistently starting lineups in NCAA Division I with 21. recognized nationally as one of the nation's Coach Weir made it clear in his first season top basketball venues. Sports Illustrated that starting lineups would be determined has ranked it as one of the top 20 sporting by the numbers of deflections a player venues, of any sport, in the world for the 20th accumulated in the previous game, hence century. The Pit is truly a special place, and it has created an unparalleled environment for the New Mexico men's basketball program. Since the Mountain West conference began Redshirt-sophomore Vance Jackson was in 1999-2000, New Mexico has ranked in the named 2018 Mountain West Preseason top two in home attendance among MW Newcomer of the Year following the league's teams in every year except one, including media poll in October. Jackson transferred 12 seasons as the top-ranked MW team in

not the only change to come for Dreamstyle Arena in the Paul Weir era. This season, after popular fan demand, the sound system The Lobos return a pair of transfers that sat in the historic arena has been updated to

| SERIE. | New Me | US COLORADI exico leads 77-46 | |
|---------------------|--|----------------------------------|---|
| 40.00.40 | Home 50-13 (Pit 45 | -6), Road 25-32, Neutral 3 | 2-1 |
| 12-20-40 1-5-52 | Colorado State New Mexico | | at Denver Albuquerque |
| 1-12-52 1-3-53 | Colorado State Colorado State | | at Ft. Collins at Ft. Collins |
| 1-16-53 | New Mexico Colorado State | | Albuquerque |
| 1-2-54 1-16-54 | Colorado State | 67-62 | at Ft. Collins Albuquerque |
| 1-14-55 2-19-55 | Colorado State New Mexico | | at Ft. Collins |
| 1-6-56 | Colorado State Colorado State | | Albuquerque at Ft. Collins |
| 2-24-56 1-5-57 | New Mexico | 70-62 | Albuquerque Albuquerque |
| 2-23-57 1-11-58 | Colorado State Colorado State | | at Ft. Collins at Ft. Collins |
| 1-25-58 | Colorado State | | Albuquerque |
| 1-24-59 2-13-59 | Colorado State Colorado State | 67-56 74-55 | Albuquerque at Ft. Collins |
| 1-9-60 1-23-60 | Colorado State Colorado State | | at Ft. Collins |
| 1-21-61 | Colorado State | 60-53 | Albuquerque Albuquerque |
| 2-10-61 1-5-62 | Colorado State Colorado State | | at Ft. Collins at Ft. Collins |
| 1-20-62 | Colorado State New Mexico | | Albuquerque |
| 12-20-62 12-6-63 | New Mexico | | Albuquerque at Ft. Collins |
| 12-30-66 1-10-70 | New Mexico Colorado State | | Albuquerque at Ft. Collins |
| 2-12-70 | Colorado State | 64-57 | Albuquerque |
| 1-30-71 2-25-71 | Colorado State Colorado State | 68-67 | at Ft. Collins Albuquerque |
| 1-7-72 2-12-72 | Colorado State New Mexico | | at Ft. Collins Albuquerque |
| 1-27-73 | Colorado State | | at Ft. Collins |
| 2-22-73 1-26-74 | New Mexico | | Albuquerque Albuquerque |
| 2-22-74 1-11-75 | New Mexico | 67-65 | at Ft. Collins Albuquerque |
| 2-14-75 | Colorado State New Mexico | | at Ft. Collins |
| 1-9-76 2-14-76 | New Mexico | | at Ft. Collins Albuquerque |
| 2-3-77 3-5-77 | New Mexico | 73-64 | Albuquerque |
| 2-4-78 | Colorado State New Mexico New Mexico | | at Ft. Collins at Ft. Collins |
| 3-2-78 1-18-79 | New Mexico | | Albuquerque Albuquerque |
| 2-17-79 | New Mexico | 77-69 | at Ft. Collins at Ft. Collins |
| 1-12-80 2-7-80 | Colorado State New Mexico New Mexico | | Albuquerque |
| 1-9-81 2-14-81 | New Mexico | | at Ft. Collins Albuquerque |
| 1-29-82 | New Mexico | 67-58 | Albuquerque |
| 2-13-82 1-13-83 | New Mexico | | at Ft. Collins Albuquerque |
| 2-12-83 1-21-84 | New Mexico Colorado State New Mexico | | at Ft. Collins at Ft. Collins |
| 2-18-84 | New Mexico | 61-50 | Albuquerque |
| 1-28-85 2-2-85 | New Mexico Colorado State | | Albuquerque at Ft. Collins |
| 3-6-85 | New Mexico Colorado State | | Albuquerque* |
| 1-11-86 1-24-86 | New Mexico | 64-51 | at Ft. Collins Albuquerque |
| 1-24-87 2-21-87 | New Mexico | 75-54 62-61 | Albuquerque at Ft. Collins |
| 3-5-87 2-1-88 | New Mexico | | Albuquerque* Albuquerque |
| 2-18-88 | New Mexico Colorado State | | at Ft. Collins |
| 1-12-89 1-26-89 | Colorado State New Mexico | 65 62 (OT) | at Ft. Collins Albuquerque |
| 1-6-90 | New Mexico Colorado State New Mexico | | Albuquerque |
| 2-8-90 1-3-91 | New Mexico | | at Ft. Collins Albuquerque |
| 2-7-91 2-8-92 | New Mexico | | at Ft. Collins Albuquerque |
| 2-27-92 | New Mexico Colorado State | | at Ft. Collins |
| 1-21-93 2-11-93 | Colorado State | 67-50 | Albuquerque at Ft. Collins |
| 1-20-94 2-12-94 | Colorado State | | at Ft. Collins at Ft. Collins Albuquerque |
| 1-12-95 | New Mexico New Mexico | | Albuquerque |
| 2-16-95 1-15-96 | New Mexico | | at Ft. Collins at Ft. Collins |
| 2-19-96 1-12-98 | New Mexico | | Albuquerque |
| 2-7-98 | New Mexico | 77-62 | at Ft. Collins Albuquerque |
| 1-10-00 3-2-00 | New Mexico | 71-70 76-68 | at Ft. Collins Albuquerque |
| 1-27-01 | New Mexico New Mexico New Mexico | | Albuquerque |
| 2-24-01 3-8-01 | New Mexico | | at Ft. Collins at Las Vegas\$ |
| 1-28-02 2-23-02 | New Mexico | | at Fort Collins Albuquerque |
| 1-13-03 | New Mexico Colorado State | | at Fort Collins |
| 2-17-03 2-7-04 | New Mexico | | Albuquerque Albuquerque |
| 3-6-04 2-5-05 | Colorado State New Mexico | | at Fort Collins at Fort Collins |
| 3-5-05 | New Mexico | 72-61 | Albuquerque |
| 1-7-06 2-8-06 | New Mexico | | Albuquerque at Fort Collins |
| 1-6-07 | Colorado State | | Albuquerque |
| 2-3-07 2-5-08 | New Mexico New Mexico | | at Fort Collins Albuquerque |
| 3-8-08 1-28-09 | New Mexico | 71-52 68-50 | at Fort Collins Albuquerque |
| 2-28-09 | New Mexico New Mexico | 81-79 (2OT) | at Fort Collins |
| 1-23-10 2-23-10 | New Mexico | | Albuquerque at Fort Collins |
| 1-12-11 2-12-11 | New Mexico Colorado State | 68-61 | Albuquerque |
| 3-10-11 | New Mexico | 67-61 | at Fort Collins at Las Vegas\$ |
| 1-25-12 2-21-12 | New Mexico Colorado State | | Albuquerque at Fort Collins |
| 1-23-13 | New Mexico New Mexico | | Albuquerque |
| 2-23-13 1-4-14 | New Mexico | | at Fort Collins Albuquerque |
| 1-25-14 1-3-15 | New Mexico | | at Fort Collins Albuquerque |
| 2-10-15 | Colorado State Colorado State | 70-59 | at Fort Collins at Fort Collins |
| 2-23-16 1-14-17 | New Mexico | | at Fort Collins |
| 2-21-17 1-27-18 | Colorado State New Mexico | 68-56 | Albuquerque Albuquerque |
| 2-28-18 | New Mexico | | at Fort Collins |

THE 2018-19 NEW MEXICO LOBOS

| PR | ONOUNCIATION GUIDE |
|----------|---|
| 1 | Corey MANIGAULT MAN-ih-galt |
| 4 | TAVIAN Percy TAVE-ee-en |
| 10 | MAKUACH MALUACHmuh-KWATCH mal-a-WATCH |
| 13 | JAQUAN Lyle JAY-qwan |
| 14 | Dane KUIPER KIE-pur |
| 25 | KARIM EZZEDDINE Kuh-REEM EZ-a-deen |
| PU | ELIGIBILITY |
| | niors (2) |
| | Dane Kuiper |
| 32 | Anthony MathisJr. |
| Re | dshirt-Juniors (1) |
| 13 | JaQuan LyleG |
| 35 | Carlton Bragg F |
| Jur | niors (3) |
| 0 | Zane MartinG |
| 1 | Corey Manigault F |
| 25 | Karim Ezzeddine F |
| | dshirt-Sophomores (2) |
| 2 | Vance Jackson F |
| 3 | Keith McGeePG |
| | phomores (2) |
| 10 15 | Makuach Maluach G/F Vladimir Pinchuk F/C |
| | dshirt-Freshmen (1) |
| 5 | Clay Patterson |
| - | shmen (3) |
| 4 | Tavian PercyG |
| 22 | Drue DrinnonG |
| 33 | Jordan Arroyo F |
| | |
| | <u>ME STATE/COUNTRY</u> |
| | iska (1) |
| | Dane KuiperG/F |
| | Vance JacksonF |
| | rida (1) |
| 4 | Tavian PercyG |
| Ge | orgia (1) |
| | Drue DrinnonG |
| Ind | liana (1) |
| 13 | JaQuan LyleG |
| | iryland (1) |
| 1 | Corey Manigault F |
| | w Mexico (2) |
| 5 | Clay PattersonG |
| 33 | Jordan Arroyo F |
| 3 | w York (1) Keith McGeePG |
| | io (1) |
| | Carlton BraggF |
| | egon (1) |
| 32 | • • • • |
| | nnsylvania (1) |
| 0 | Zane MartinG |
| | |
| | stralia (1) |
| | Makuach Maluach G/F |
| Fra 25 | nce (1) |
| | Karim Ezzeddine F rmany (1) |
| | Vladimir PinchukF/C |
| 10 | |

niimericoi roster

| IIUI | IIEKILHL KUSIEK | | | | | |
|------|------------------|----------|-----|-------|-------|---|
| # | name | HT/WT | POS | YR | EXP | P. HOMETOWN (LAST SCHOOL/TEAM) |
| 0 | Zane Martin | 6-4/205 | G | Jr. | TR | Philadelphia, Pa. (Towson) |
| 1 | Corey Manigault | 6-9/225 | F | Jr. | TR | Suitland, Md. (Pitt/Indian Hills CC) |
| 2 | Vance Jackson | 6-9/230 | G/F | R-So | . TR- | RS Pasadena, Calif. (UConn) |
| 3 | Keith McGee | 6-3/180 | PG | R-So | . TR | Rochester, N.Y (South Plains College) |
| 4 | Tavian Percy | 6-5/200 | G | Fr. | HS | Miami, Fla. (Pasadena HS (Calif.)) |
| 5 | Clay Patterson | 6-1/180 | G | R-Fr. | TR | Rio Rancho, N.M. (Rio Rancho/Fort Lewis) |
| 10 | Makuach Maluach | 6-7/190 | G/F | So. | 1L | Sydney, Australia (Newington College) |
| 13 | JaQuan Lyle | 6-5/210 | G | R-Jr. | TR- | RS Evansville, Ind. (Ohio State) |
| 14 | Dane Kuiper | 6-7/210 | G/F | Sr. | 3L | Wasilla, Alaska (Corona del Sol HS (Ariz.)) |
| 15 | Vladimir Pinchuk | 6-11/235 | F/C | So. | 1L | Schwelm, Germany (Maerkisches Gym. Schwelm) |
| 22 | Drue Drinnon | 6-0/175 | G | Fr. | HS | Smyrna, Ga. (Univ. Sch. of Nova SE) |
| 25 | Karim Ezzeddine | 6-8/225 | F | Jr. | TR | Paris, France (NW Fla. State College) |
| 32 | Anthony Mathis | 6-3/175 | G | Sr. | 3L | West Linn, Ore. (West Linn HS) |
| 33 | Jordan Arroyo | 6-7/210 | F | Fr. | HS | Albuquerque, N.M. (Atrisco Heritage Acad.) |
| 35 | Carlton Bragg | 6-10/225 | F | R-Jr. | TR- | RS Cleveland, Ohio (Ariz. State/Kansas) |

ALPHABETICAL ROSTER

| | IINDEITENE IIODIEI | - | | | | |
|----|--------------------|----------|-----|-------|---------|---|
| # | name | HT | PO5 | YR | EXP. | hometown (last school/team) |
| 33 | Jordan Arroyo | 6-7/210 | F | Fr. | HS A | buquerque, N.M. (Atrisco Heritage Acad.) |
| 35 | Carlton Bragg | 6-10/225 | F | R-Jr. | TR-RS | Cleveland, Ohio (Ariz. State/Kansas) |
| 22 | Drue Drinnon | 6-0/175 | G | Fr. | HS | Smyrna, Ga. (Univ. Sch. of Nova SE) |
| 25 | Karim Ezzeddine | 6-8/225 | F | Jr. | TR | Paris, France (NW Fla. State College) |
| 2 | Vance Jackson | 6-9/230 | G/F | R-So | . TR-RS | Pasadena, Calif. (UConn) |
| 14 | Dane Kuiper | 6-7/210 | G/F | Sr. | 3L | Wasilla, Alaska (Corona del Sol HS (Ariz.)) |
| 13 | JaQuan Lyle | 6-5/210 | G | R-Jr. | TR-RS | Evansville, Ind. (Ohio State) |
| 10 | Makuach Maluach | 6-7/190 | G/F | So. | 1L | Sydney, Australia (Newington College) |
| 1 | Corey Manigault | 6-9/225 | F | Jr. | TR | Suitland, Md. (Pitt/Indian Hills CC) |
| 0 | Zane Martin | 6-4/205 | G | Jr. | TR | Philadelphia, Pa. (Towson) |
| 32 | Anthony Mathis | 6-3/175 | G | Sr. | 3L | West Linn, Ore. (West Linn HS) |
| 3 | Keith McGee | 6-3/180 | PG | R-So | . TR | Rochester, N.Y (South Plains College) |
| 5 | Clay Patterson | 6-1/180 | G | R-Fr. | TR | Rio Rancho, N.M. (Rio Rancho/Fort Lewis) |
| 4 | Tavian Percy | 6-5/200 | G | Fr. | HS | Miami, Fla. (Pasadena HS (Calif.)) |
| 15 | Vladimir Pinchuk | 6-11/235 | F/C | So. | 1L Sc | hwelm, Germany (Maerkisches Gym. Schwelm) |
| | | | | | | |

| No. | Name | Pos. | GP-GS | Pts. | Reb. | Ast. | FG% | FT% |
|-------------|-------------------------|-------------------|----------------|--------------|-------------------|------|-------|------|
| 14 | Dane Kuiper | G/F | 34-26 | 6.4 | 3.2 | 1.5 | .359 | .837 |
| OTHE | R LETTERWINNERS | RETURI | ning (3) | | | | | |
| No. | Name | Pos. | GP-GS | Pts. | Reb. | Ast. | FG% | FT% |
| 10 | Makuach Maluach | G/F | 34-15 | 9.6 | 2.5 | 1.0 | .555 | .810 |
| 15 | Vladimir Pinchuk | F/C | 31-13 | 3.1 | 2.5 | 0.2 | .607 | .478 |
| 32 | Anthony Mathis | G | 34-11 | 12.7 | 2.1 | 1.0 | .494 | .859 |
| STAR | TERS LOST (4) | | | | | | | |
| No. | Name | Pos. | GP-GS | Pts. | Reb. | Ast. | FG% | FT% |
| 1 | Chris McNeal | G | 34-19 | 9.5 | 1.8 | 2.7 | .372 | .759 |
| 2 | Sam Logwood | F/G | 26-15 | 13.0 | 5.2 | 1.5 | .492 | .800 |
| 3 | Antino Jackson | G | 33-23 | 10.4 | 2.1 | 4.6 | .407 | .761 |
| 5 | Joe Furstinger | F | 33-25 | 10.4 | 6.8 | 2.1 | .555 | .802 |
| <u>othe</u> | <u>ER LETTERWINNERS</u> | 5 LOST (. | <u>3) NEWI</u> | Comers (| '<u>9)</u> | | | |
| No. | Name | | No. I | Vame | | Pos. | Exp. | |
| 4 | Mike Mondragon | | 0 2 | Zane Martir | ו | G | TR | |
| 11 | Jachai Simmons | | | Corey Mani | • | F | TR | |
| 31 | Troy Simons | | 3 I | Keith McGe | е | PG | TR | |
| | | | | Tavian Percy | , | G | HS | |
| | IRNING REDSHIRTS | (2) | | Clay Patters | | G | TR | |
| 2 | Vance Jackson | | | Drue Drinno | | G | HS | |
| 13 | JaQuan Lyle | | | Karim Ezzec | | F | TR | |
| | | | | | | F | HS | |
| | | | 35 (| Carlton Brag | | F | TR-RS | |

HEAD COACH PAUL WEIR



Paul Weir 21st Head Coach in UNM Program History Career Record: 55-28

NOTEWORTHY :

- Named the 21st head coach in program history on April 11, 2017
- First basketball coach to serve as head coach for both New Mexico DI Insitutions
- Led 2017-18 Lobos to third in the MW after the team was picked ninth
- Led UNM to a 12-6 record in MW play and closed last season 7-1
- Married to Alma Weir and has two sons, Theodore and Noah

Coaching exp<u>erience</u>

MORE NOTES ON COACH WEIR

Head Coach: New Mexico (2017-present) (27-21) New Mexico State (2016-17) (28-6)

Associate Head Coach:

New Mexico State (2007-16)

Director of Basketball Operations:

University of Iowa (2005-07)

Assistant Coach:

Northwestern State (La.) (2004-05)

ALMA MATER

York (2004)

TWITTER

Follow @Paul_Weir1

- Weir's 28-6 record as a first-year head coach in 2016-17 at NMSU tied for the 10th-most wins by a Division I head coach in NCAA history
- His 28 wins in 2016-17 were the most in Division I for first-year head coaches
- Among those 28 wins was an NMSU school record 20game winning streak that was at the time the longest in the nation
- Has three master's degrees in health and human performance, sports psychology and business administration. Currently working on his doctorate
- Played at York University and became starting pointguard for the Lions as a freshman
- Weir arrived at NM State in 2007 after two seasons as the director of basketball operations at Iowa, where he served under former Lobo head coach Steve Alford

WHAT THEY ARE SAYING ABOUT PAUL WEIR

"New Mexico got a guy in Paul Weir that has paid his dues, and immediately showed he can get things done as the head coach. This hire makes sense because Weir knows the landscape and the expectations at UNM. He's a guy who can coach, recruit and connect with players. That's rare these days." - Jeff Goodman, ESPN

"Paul Weir handled the transition from assistant coach to head coach about as smoothly as it can be handled -- winning 28 games in his first year after being promoted at New Mexico State. It was similar to what Brad Stevens did immediately after being promoted at Butler. So the Lobos have hired an accomplished coach with a great reputation." - Gary Parrish, CBS Sports

2018-19 SEASON STATISTICS

| RECORD: | OVERALL | HOME | AWAY | NEUTRAL |
|----------------|---------|------|------|---------|
| ALL GAMES | 8-7 | 4-5 | 4-1 | 0-1 |
| CONFERENCE | 2-1 | 1-1 | 1-0 | 0-0 |
| NON-CONFERENCE | 6-6 | 3-4 | 3-1 | 0-1 |

| | | | | | Total | | 3-Poir | nt | F-Thro | W | | Rebou | Inds | | | | | | | | | |
|----|-------------------|-------|------|------|---------|------|---------|------|---------|-------|-----|-------|------|------|-----|----|-----|-----|-----|-----|------|------|
| ## | Player | gp-gs | min | avg | fg-fga | fg% | 3fg-fga | 3fg% | ft-fta | ft% | off | def | tot | avg | pf | dq | а | to | blk | stl | pts | avg |
| 32 | MATHIS, Anthony | 15-10 | 432 | 28.8 | 70-166 | .422 | 55-130 | .423 | 43-49 | .878 | 7 | 27 | 34 | 2.3 | 37 | 1 | 38 | 34 | 2 | 16 | 238 | 15.9 |
| 02 | JACKSON, Vance | 15-5 | 389 | 25.9 | 58-133 | .436 | 27-69 | .391 | 37-65 | .569 | 21 | 82 | 103 | 6.9 | 28 | 0 | 33 | 37 | 2 | 17 | 180 | 12.0 |
| 35 | BRAGG, Carlton | 7-5 | 167 | 23.9 | 30-58 | .517 | 0-4 | .000 | 13-19 | .684 | 15 | 41 | 56 | 8.0 | 19 | 0 | 3 | 12 | 6 | 8 | 73 | 10.4 |
| 10 | MALUACH, Makuach | 15-11 | 373 | 24.9 | 50-122 | .410 | 21-60 | .350 | 26-40 | .650 | 13 | 40 | 53 | 3.5 | 37 | 1 | 21 | 27 | 7 | 9 | 147 | 9.8 |
| 01 | MANIGAULT, Corey | 14-5 | 240 | 17.1 | 42-88 | .477 | 1-5 | .200 | 51-64 | .797 | 21 | 52 | 73 | 5.2 | 30 | 1 | 8 | 26 | 5 | 12 | 136 | 9.7 |
| 14 | KUIPER, Dane | 13-7 | 311 | 23.9 | 33-88 | .375 | 12-47 | .255 | 12-14 | .857 | 3 | 27 | 30 | 2.3 | 27 | 0 | 23 | 13 | 3 | 14 | 90 | 6.9 |
| 03 | McGEE, Keith | 12-5 | 207 | 17.3 | 28-62 | .452 | 13-30 | .433 | 12-15 | .800 | 2 | 7 | 9 | 0.8 | 17 | 1 | 18 | 14 | 1 | 9 | 81 | 6.8 |
| 15 | PINCHUK, Vladimir | 15-10 | 269 | 17.9 | 28-55 | .509 | 0-0 | .000 | 20-38 | .526 | 22 | 34 | 56 | 3.7 | 33 | 1 | 9 | 10 | 12 | 8 | 76 | 5.1 |
| 25 | EZZEDDINE, Karim | 15-6 | 274 | 18.3 | 23-57 | .404 | 3-18 | .167 | 20-27 | .741 | 25 | 35 | 60 | 4.0 | 36 | 1 | 14 | 23 | 9 | 8 | 69 | 4.6 |
| 22 | DRINNON, Drue | 14-6 | 182 | 13.0 | 15-36 | .417 | 7-19 | .368 | 9-15 | .600 | 8 | 8 | 16 | 1.1 | 20 | 0 | 40 | 13 | 2 | 8 | 46 | 3.3 |
| 04 | PERCY, Tavian | 11-3 | 90 | 8.2 | 8-24 | .333 | 4-14 | .286 | 2-2 | 1.000 | 8 | 4 | 12 | 1.1 | 8 | 0 | 6 | 4 | 1 | 5 | 22 | 2.0 |
| 33 | ARROYO, Jordan | 8-2 | 61 | 7.6 | 7-9 | .778 | 0-0 | .000 | 2-7 | .286 | 5 | 6 | 11 | 1.4 | 6 | 0 | 0 | 2 | 2 | 1 | 16 | 2.0 |
| 05 | PATTERSON, Clay | 1-0 | 8 | 8.0 | 0-3 | .000 | 0-2 | .000 | 0-0 | .000 | 1 | 0 | 1 | 1.0 | 0 | 0 | 1 | 0 | 0 | 0 | 0 | 0.0 |
| | Team | | | | | | | | | | 20 | 20 | 40 | | 1 | | | 2 | | | | |
| | Total | 15 | 3003 | | 392-901 | .435 | 143-398 | .359 | 247-355 | .696 | 171 | 383 | 554 | 36.9 | 299 | 6 | 214 | 217 | 52 | 115 | 1174 | 78.3 |
| | Opponents | 15 | 3001 | | 408-909 | .449 | 100-297 | .337 | 227-342 | .664 | 171 | 398 | 569 | 37.9 | 319 | - | 217 | 215 | 47 | 111 | 1143 | 76.2 |

| TEAM STATISTICS | NM | OPP | | Date | Opponent | | Score | Att. |
|------------------------|------------|---------|---|----------|--------------------------------|-------|--------|-------|
| SCORING | 1174 | 1143 | | 11/6/18 | at CSUN | W | 87-84 | 1551 |
| Points per game | 78.3 | 76.2 | | 11/13/18 | IONA | W | 90-83 | 10188 |
| Scoring margin | +2.1 | - | | 11/17/18 | NM STATE | L | 94-98 | 14393 |
| FIELD GOALS-ATT | 392-901 | 408-909 | | 11/24/18 | UTEP | W | 84-78 | 11266 |
| Field goal pct | .435 | .449 | | 12-01-18 | at Bradley | W | 85-75 | 5494 |
| 3 POINT FG-ATT | 143-398 | 100-297 | | 12/04/18 | at NM State | L | 65-100 | 6777 |
| 3-point FG pct | .359 | .337 | | 12/07/18 | vs Saint Mary's | L | 60-85 | 0 |
| 3-pt FG made per game | 9.5 | 6.7 | | 12/11/18 | COLORADO | L | 75-78 | 10800 |
| FREE THROWS-ATT | 247-355 | 227-342 | | 12/16/18 | CENTRAL ARK. | W | 82-70 | 10082 |
| Free throw pct | .696 | .664 | | 12/18/18 | NORTH TEXAS | L | 65-74 | 9944 |
| F-Throws made per game | 16.5 | 15.1 | | 12/22/18 | PENN | L | 65-75 | 10874 |
| REBOUNDS | 554 | 569 | | 12/30/18 | at University of the Southwest | W | 103-47 | 1200 |
| Rebounds per game | 36.9 | 37.9 | * | 01/02/19 | at Air Force | W | 65-58 | 1927 |
| Rebounding margin | -1.0 | - | * | 01/05/19 | NEVADA | W | 85-58 | 12702 |
| ASSISTS | 214 | 217 | * | 01/08/19 | UNLV | L | 69-80 | 10242 |
| Assists per game | 14.3 | 14.5 | * | 1/12/19 | at Colorado State | 2 p.m | ۱. | |
| TURNOVERS | 217 | 215 | * | 1/15/19 | at San Diego State | 9 p.m | | |
| Turnovers per game | 14.5 | 14.3 | * | 1/19/19 | WYOMING | 4 p.m | ۱. | |
| Turnover margin | -0.1 | - | * | 1/22/19 | at UNLV | 8 p.m | ۱. | |
| Assist/turnover ratio | 1.0 | 1.0 | * | 1/26/19 | UTAH STATE | 2 p.m | ۱. | |
| STEALS | 115 | 111 | * | 2/2/19 | at Fresno State | 8 p.m | ۱. | |
| Steals per game | 7.7 | 7.4 | * | 2/5/19 | SAN DIEGO STATE | 9 p.m | | |
| BLOCKS | 52 | 47 | * | 2/9/18 | at Nevada | 4 p.m | ۱. | |
| Blocks per game | 3.5 | 3.1 | * | 2/13/19 | SAN JOSE STATE | 7 p.m | | |
| ATTENDANCE | 100491 | 16949 | * | 2/16/19 | FRESNO STATE | 5 p.m | ۱. | |
| Home games-Avg/Game | 9-11166 | 5-3390 | * | 2/20/19 | at Utah State | 9 p.m | ı. | |
| Neutral site-Avg/Game | - | 1-0 | * | 2/26/19 | at San Jose State | 8 p.m | ۱. | |
| | | | * | 3/2/19 | COLORADO STATE | 8 p.m | ۱. | |
| Score by Periods 1st | 2nd Totals | | * | 3/6/19 | BOISE STATE | 9 p.m | ı. | |
| New Mexico 558 | 616 1174 | | * | 3/9/19 | at Wyoming | TBA | | |
| Opponents 536 | 607 1143 | | | | | | | |

* - Conference game

2018-19 MOUNTAIN WEST STATISTICS

BLOCKS Blocks per game

Score by Periods

New Mexico

Opponents

Home games-Avg/Game

Neutral site-Avg/Game

ATTENDANCE

11

3.7

-

219

196

22944

2-11472

1st 2nd Totals

118 101

90 106

8 2.7

1927

0-0

1-1927

| RECORD: | OVERALL | HOME | AWAY | NEUTRAL |
|----------------|---------|------|------|---------|
| ALL GAMES | 2-1 | 1-1 | 1-0 | 0-0 |
| CONFERENCE | 2-1 | 1-1 | 1-0 | 0-0 |
| NON-CONFERENCE | 0-0 | 0-0 | 0-0 | 0-0 |

| | | | | | Total | | 3-Poir | nt | F-Thr | WC | F | Rebou | inds | | | | | | | | | |
|----|-------------------|-------|-----|------|--------|------|---------|------|--------|-------|-----|-------|------|------|----|----|----|----|-----|-----|-----|------|
| ## | Player | gp-gs | min | avg | fg-fga | fg% | 3fg-fga | 3fg% | ft-fta | ft% | off | def | tot | avg | pf | dq | а | to | blk | stl | pts | avg |
| 32 | MATHIS, Anthony | 3-3 | 109 | 36.3 | 15-45 | .333 | 10-33 | .303 | 13-16 | .813 | 3 | 7 | 10 | 3.3 | 6 | 0 | 12 | 9 | 0 | 3 | 53 | 17.7 |
| 02 | JACKSON, Vance | 3-0 | 83 | 27.7 | 16-32 | .500 | 5-16 | .313 | 9-13 | .692 | 3 | 17 | 20 | 6.7 | 6 | 0 | 9 | 7 | 1 | 4 | 46 | 15.3 |
| 10 | MALUACH, Makuach | 3-3 | 98 | 32.7 | 13-27 | .481 | 6-13 | .462 | 6-7 | .857 | 3 | 12 | 15 | 5.0 | 6 | 0 | 6 | 7 | 0 | 1 | 38 | 12.7 |
| 35 | BRAGG, Carlton | 3-3 | 70 | 23.3 | 11-21 | .524 | 0-1 | .000 | 4-7 | .571 | 9 | 19 | 28 | 9.3 | 9 | 0 | 3 | 5 | 4 | 2 | 26 | 8.7 |
| 01 | MANIGAULT, Corey | 3-2 | 61 | 20.3 | 8-18 | .444 | 0-0 | .000 | 8-10 | .800 | 5 | 7 | 12 | 4.0 | 9 | 0 | 0 | 2 | 2 | 5 | 24 | 8.0 |
| 14 | KUIPER, Dane | 3-3 | 93 | 31.0 | 9-22 | .409 | 3-9 | .333 | 0-0 | .000 | 2 | 5 | 7 | 2.3 | 8 | 0 | 6 | 4 | 0 | 5 | 21 | 7.0 |
| 15 | PINCHUK, Vladimir | 3-0 | 32 | 10.7 | 2-4 | .500 | 0-0 | .000 | 1-1 | 1.000 | 3 | 4 | 7 | 2.3 | 6 | 0 | 2 | 1 | 4 | 0 | 5 | 1.7 |
| 22 | DRINNON, Drue | 3-0 | 17 | 5.7 | 2-3 | .667 | 0-1 | .000 | 0-0 | .000 | 0 | 1 | 1 | 0.3 | 3 | 0 | 1 | 1 | 0 | 0 | 4 | 1.3 |
| 25 | EZZEDDINE, Karim | 3-1 | 32 | 10.7 | 1-4 | .250 | 0-0 | .000 | 0-0 | .000 | 3 | 4 | 7 | 2.3 | 0 | 0 | 1 | 3 | 0 | 2 | 2 | 0.7 |
| 04 | PERCY, Tavian | 1-0 | 3 | 3.0 | 0-0 | .000 | 0-0 | .000 | 0-0 | .000 | 0 | 0 | 0 | 0.0 | 0 | 0 | 0 | 0 | 0 | 0 | 0 | 0.0 |
| 03 | McGEE, Keith | 1-0 | 2 | 2.0 | 0-0 | .000 | 0-0 | .000 | 0-0 | .000 | 0 | 0 | 0 | 0.0 | 0 | 0 | 0 | 0 | 0 | 0 | 0 | 0.0 |
| | Team | | | | | | | | | | 3 | 4 | 7 | | | | | | | | | |
| | Total | 3 | 600 | | 77-176 | .438 | 24-73 | .329 | 41-54 | .759 | 34 | 80 | 114 | 38.0 | 53 | 0 | 40 | 39 | 11 | 22 | 219 | 73.0 |
| | Opponents | 3 | 600 | | 71-176 | .403 | 12-50 | .240 | 42-60 | .700 | 35 | 74 | 109 | 36.3 | 54 | - | 43 | 38 | 8 | 19 | 196 | 65.3 |

| TEAM STATISTICS | NM | OPP | | Date | Opponent | | Score | Att. |
|------------------------|--------|--------|---|--------------|--------------------|-------|-------|-------|
| SCORING | 219 | 196 | * | 01/02/19 | at Air Force | W | 65-58 | 1927 |
| Points per game | 73.0 | 65.3 | * | 01/05/19 | NEVADA | W | 85-58 | 12702 |
| Scoring margin | +7.7 | - | * | 01/08/19 | UNLV | L | 69-80 | 10242 |
| FIELD GOALS-ATT | 77-176 | 71-176 | * | | at Colorado State | 2 p.m | | |
| Field goal pct | .438 | .403 | * | | at San Diego State | 9 p.m | | |
| 3 POINT FG-ATT | 24-73 | 12-50 | * | | WYOMING | 4 p.m | | |
| 3-point FG pct | .329 | .240 | * | | at UNLV | 8 p.m | | |
| 3-pt FG made per game | 8.0 | 4.0 | * | | UTAH STATE | 2 p.m | | |
| FREE THROWS-ATT | 41-54 | 42-60 | * | | at Fresno State | 8 p.m | | |
| Free throw pct | .759 | .700 | * | 2/5/19 | SAN DIEGO STATE | 9 p.m | | |
| F-Throws made per game | 13.7 | 14.0 | * | | at Nevada | 4 p.m | | |
| REBOUNDS | 114 | 109 | * | | SAN JOSE STATE | 7 p.m | | |
| Rebounds per game | 38.0 | 36.3 | * | | FRESNO STATE | 5 p.m | | |
| Rebounding margin | +1.7 | - | * | 2/20/19 | at Utah State | 9 p.m | | |
| ASSISTS | 40 | 43 | * | | at San Jose State | 8 p.m | | |
| Assists per game | 13.3 | 14.3 | * | | COLORADO STATE | 8 p.m | | |
| TURNOVERŠ | 39 | 38 | * | | BOISE STATE | 9 p.m | | |
| Turnovers per game | 13.0 | 12.7 | * | 3/9/19 | at Wyoming | ТВА | | |
| Turnover margin | -0.3 | - | | | g | | | |
| Assist/turnover ratio | 1.0 | 1.1 | * | - Conference | aame | | | |
| STEALS | 22 | 19 | | | J | | | |
| Steals per game | 7.3 | 6.3 | | | | | | |
| | | - | | | | | | |

2018-19 Extended Season Statistics - All Games

| RECORD: ALL GAMES CONFERENCE NON-CONFERENCE | | <u>ov</u> | ERA 8-7 2-1 6-6 | | | HOME 4-5 1-1 3-4 | <u> </u> | | AW 4-: 1-0 3-: | 1) | | | C |)-1)-0)-1 | <u>\L</u> | | | | | | | | | | |
|--|-------|-----------|---------------------------------|---------|------|----------------------------------|----------|---------|--------------------------------|--------|------|------|------|-------------------|-----------|-----|-------|-----|-------|-------|-----|-------|-----------|------|------|
| | | | | Total | | 3-Poin | t | F-Thro | W | | Rebo | unds | | | | | | | | | | | | | |
| ## Player | gp-gs | min | avg | fg-fga | fg% | 3fg-fga | 3fg% | ft-fta | ft% | off | def | tot | avg | pf | dq | а | a/g | to | to/g | a/to | blk | blk/g | stl stl/g | pts | avg |
| 32 MATHIS, Anthony | 15-10 | 432 | 28.8 | 70-166 | .422 | 55-130 | .423 | 43-49 | .878 | 7 | 27 | 34 | 2.3 | 37 | 1 | 38 | 2.53 | 34 | 2.27 | 1.12 | 2 | 0.13 | 16 1.07 | 238 | 15.9 |
| 02 JACKSON, Vance | 15-5 | 389 | 25.9 | 58-133 | .436 | 27-69 | .391 | 37-65 | .569 | 21 | 82 | 103 | 6.9 | 28 | 0 | 33 | 2.20 | 37 | 2.47 | 0.89 | 2 | 0.13 | 17 1.13 | 180 | 12.0 |
| 35 BRAGG, Carlton | 7-5 | 167 | 23.9 | 30-58 | .517 | 0-4 | .000 | 13-19 | .684 | 15 | 41 | 56 | 8.0 | 19 | 0 | 3 | 0.43 | 12 | 1.71 | 0.25 | 6 | 0.86 | 8 1.14 | 73 | 10.4 |
| 10 MALUACH, Makuach | 15-11 | 373 | 24.9 | 50-122 | .410 | 21-60 | .350 | 26-40 | .650 | 13 | 40 | 53 | 3.5 | 37 | 1 | 21 | 1.40 | 27 | 1.80 | 0.78 | 7 | 0.47 | 9 0.60 | 147 | 9.8 |
| 01 MANIGAULT, Corey | 14-5 | 240 | 17.1 | 42-88 | .477 | 1-5 | .200 | 51-64 | .797 | 21 | 52 | 73 | 5.2 | 30 | 1 | 8 | 0.57 | 26 | 1.86 | 0.31 | 5 | 0.36 | 12 0.86 | 136 | 9.7 |
| 14 KUIPER, Dane | 13-7 | 311 | 23.9 | 33-88 | .375 | 12-47 | .255 | 12-14 | .857 | 3 | 27 | 30 | 2.3 | 27 | 0 | 23 | 1.77 | 13 | 1.00 | 1.77 | 3 | 0.23 | 14 1.08 | 90 | 6.9 |
| 03 McGEE, Keith | 12-5 | 207 | 17.3 | 28-62 | .452 | 13-30 | .433 | 12-15 | .800 | 2 | 7 | 9 | 0.8 | 17 | 1 | 18 | 1.50 | 14 | 1.17 | 1.29 | 1 | 0.08 | 9 0.75 | 81 | 6.8 |
| 15 PINCHUK, Vladimir | 15-10 | 269 | 17.9 | 28-55 | .509 | 0-0 | .000 | 20-38 | .526 | 22 | 34 | 56 | 3.7 | 33 | 1 | 9 | 0.60 | 10 | 0.67 | 0.90 | 12 | 0.80 | 8 0.53 | 76 | 5.1 |
| 25 EZZEDDINE, Karim | 15-6 | 274 | 18.3 | 23-57 | .404 | 3-18 | .167 | 20-27 | .741 | 25 | 35 | 60 | 4.0 | 36 | 1 | 14 | 0.93 | 23 | 1.53 | 0.61 | 9 | 0.60 | 8 0.53 | 69 | 4.6 |
| 22 DRINNON, Drue | 14-6 | 182 | 13.0 | 15-36 | .417 | 7-19 | .368 | 9-15 | .600 | 8 | 8 | 16 | 1.1 | 20 | 0 | 40 | 2.86 | 13 | 0.93 | 3.08 | 2 | 0.14 | 8 0.57 | 46 | 3.3 |
| 04 PERCY, Tavian | 11-3 | 90 | 8.2 | 8-24 | .333 | 4-14 | .286 | 2-2 | 1.000 | 8 | 4 | 12 | 1.1 | 8 | 0 | 6 | 0.55 | 4 | 0.36 | 1.50 | 1 | 0.09 | 5 0.45 | 22 | 2.0 |
| 33 ARROYO, Jordan | 8-2 | 61 | 7.6 | 7-9 | .778 | 0-0 | .000 | 2-7 | .286 | 5 | 6 | 11 | 1.4 | 6 | 0 | 0 | 0.00 | 2 | 0.25 | 0.00 | 2 | 0.25 | 1 0.13 | 16 | 2.0 |
| 05 PATTERSON, Clay | 1-0 | 8 | 8.0 | 0-3 | .000 | 0-2 | .000 | 0-0 | .000 | 1 | 0 | 1 | 1.0 | 0 | 0 | 1 | 1.00 | 0 | 0.00 | 99.00 | 0 | 0.00 | 0 0.00 | 0 | 0.0 |
| Total | 15 | 3003 | | 392-901 | .435 | 143-398 | .359 | 247-355 | .696 | 171 | 383 | 554 | 36.9 | 299 | 6 | 214 | 14.27 | 217 | 14.47 | 0.99 | 52 | 3.47 | 115 7.67 | 1174 | 78.3 |
| Opponents | 15 | 3001 | | 408-909 | .449 | 100-297 | .337 | 227-342 | .664 | 171 | 398 | 569 | 37.9 | 319 | - | 217 | 14.47 | 215 | 14.33 | 1.01 | 47 | 3.13 | 111 7.40 | 1143 | 76.2 |

| Score by Periods | 1st | 2nd | Totals |
|------------------|-----|-----|--------|
| New Mexico | 558 | 616 | 1174 |
| Opponents | 536 | 607 | 1143 |

2018-19 Extended Season Statistics - Conference Only

| <u>Record</u> All gam Confere Non-Col | ES | | 0\ | /ERA 2-1 2-1 0-0 | | | HOM 1-1 1-1 0-0 | E | | AW 1-0 1-0 0-0 |)) | | | 0 | TR/ -0 -0 -0 | <u>\L</u> | | | | | | | | | | |
|--|-------------|-------|-----|---------------------------|--------|------|---------------------------------|------|--------|--------------------------------|--------|------|------|------|------------------------------|-----------|----|-------|----|-------|------|-----|-------|-----------|-----|------|
| | | | | | Total | | 3-Poir | nt | F-Thro | W | | Rebo | unds | | | | | | | | | | | | | |
| ## Player | | gp-gs | min | avg | fg-fga | fg% | 3fg-fga | 3fg% | ft-fta | ft% | off | def | tot | avg | pf | dq | а | a/g | to | to/g | a/to | blk | blk/g | stl stl/g | pts | avg |
| 32 MATHIS, | , Anthony | 3-3 | 109 | 36.3 | 15-45 | .333 | 10-33 | .303 | 13-16 | .813 | 3 | 7 | 10 | 3.3 | 6 | 0 | 12 | 4.00 | 9 | 3.00 | 1.33 | 0 | 0.00 | 3 1.00 | 53 | 17.7 |
| 02 JACKSO | N, Vance | 3-0 | 83 | 27.7 | 16-32 | .500 | 5-16 | .313 | 9-13 | .692 | 3 | 17 | 20 | 6.7 | 6 | 0 | 9 | 3.00 | 7 | 2.33 | 1.29 | 1 | 0.33 | 4 1.33 | 46 | 15.3 |
| 10 MALUAC | CH, Makuach | 3-3 | 98 | 32.7 | 13-27 | .481 | 6-13 | .462 | 6-7 | .857 | 3 | 12 | 15 | 5.0 | 6 | 0 | 6 | 2.00 | 7 | 2.33 | 0.86 | 0 | 0.00 | 1 0.33 | 38 | 12.7 |
| 35 BRAGG, | Carlton | 3-3 | 70 | 23.3 | 11-21 | .524 | 0-1 | .000 | 4-7 | .571 | 9 | 19 | 28 | 9.3 | 9 | 0 | 3 | 1.00 | 5 | 1.67 | 0.60 | 4 | 1.33 | 2 0.67 | 26 | 8.7 |
| 01 MANIGA | ULT, Corey | 3-2 | 61 | 20.3 | 8-18 | .444 | 0-0 | .000 | 8-10 | .800 | 5 | 7 | 12 | 4.0 | 9 | 0 | 0 | 0.00 | 2 | 0.67 | 0.00 | 2 | 0.67 | 5 1.67 | 24 | 8.0 |
| 14 KUIPER, | Dane | 3-3 | 93 | 31.0 | 9-22 | .409 | 3-9 | .333 | 0-0 | .000 | 2 | 5 | 7 | 2.3 | 8 | 0 | 6 | 2.00 | 4 | 1.33 | 1.50 | 0 | 0.00 | 5 1.67 | 21 | 7.0 |
| 15 PINCHU | K, Vladimir | 3-0 | 32 | 10.7 | 2-4 | .500 | 0-0 | .000 | 1-1 | 1.000 | 3 | 4 | 7 | 2.3 | 6 | 0 | 2 | 0.67 | 1 | 0.33 | 2.00 | 4 | 1.33 | 0 0.00 | 5 | 1.7 |
| 22 DRINNO | N, Drue | 3-0 | 17 | 5.7 | 2-3 | .667 | 0-1 | .000 | 0-0 | .000 | 0 | 1 | 1 | 0.3 | 3 | 0 | 1 | 0.33 | 1 | 0.33 | 1.00 | 0 | 0.00 | 0 0.00 | 4 | 1.3 |
| 25 EZZEDD | INE, Karim | 3-1 | 32 | 10.7 | 1-4 | .250 | 0-0 | .000 | 0-0 | .000 | 3 | 4 | 7 | 2.3 | 0 | 0 | 1 | 0.33 | 3 | 1.00 | 0.33 | 0 | 0.00 | 2 0.67 | 2 | 0.7 |
| 04 PERCY, | Tavian | 1-0 | 3 | 3.0 | 0-0 | .000 | 0-0 | .000 | 0-0 | .000 | 0 | 0 | 0 | 0.0 | 0 | 0 | 0 | 0.00 | 0 | 0.00 | 0.00 | 0 | 0.00 | 0 0.00 | 0 | 0.0 |
| 03 McGEE, | Keith | 1-0 | 2 | 2.0 | 0-0 | .000 | 0-0 | .000 | 0-0 | .000 | 0 | 0 | 0 | 0.0 | 0 | 0 | 0 | 0.00 | 0 | 0.00 | 0.00 | 0 | 0.00 | 0 0.00 | 0 | 0.0 |
| Total | | 3 | 600 | | 77-176 | .438 | 24-73 | .329 | 41-54 | .759 | 34 | 80 | 114 | 38.0 | 53 | 0 | 40 | 13.33 | 39 | 13.00 | 1.03 | 11 | 3.67 | 22 7.33 | 219 | 73.0 |
| Opponen | nts | 3 | 600 | | 71-176 | .403 | 12-50 | .240 | 42-60 | .700 | 35 | 74 | 109 | 36.3 | 54 | - | 43 | 14.33 | 38 | 12.67 | 1.13 | 8 | 2.67 | 19 6.33 | 196 | 65.3 |

| Score by Periods | 1st | 2nd | Totals |
|------------------|-----|-----|--------|
| New Mexico | 118 | 101 | 219 |
| Opponents | 90 | 106 | 196 |

2018-19 Season Metrics

| ## | Player | Min | AST% | EFG% | TS% | Usg% | DRB% | ORB% | TRB% |
|----|-------------------|-----|------|------|------|------|------|------|------|
| 33 | ARROYO, Jordan | 61 | 0.0 | .778 | .662 | 10.9 | 10.7 | 8.7 | 9.6 |
| 35 | BRAGG, Carlton | 167 | 3.8 | .517 | .550 | 22.1 | 26.6 | 9.5 | 17.9 |
| 22 | DRINNON, Drue | 182 | 38.5 | .514 | .540 | 14.4 | 4.8 | 4.6 | 4.7 |
| 25 | EZZEDDINE, Karim | 274 | 9.0 | .430 | .501 | 15.8 | 13.8 | 9.6 | 11.7 |
| 02 | JACKSON, Vance | 389 | 16.8 | .538 | .557 | 24.1 | 22.9 | 5.7 | 14.2 |
| 14 | KUIPER, Dane | 311 | 13.5 | .443 | .478 | 16.2 | 9.4 | 1.0 | 5.2 |
| 10 | MALUACH, Makuach | 373 | 10.9 | .496 | .527 | 21.1 | 11.6 | 3.7 | 7.6 |
| 01 | MANIGAULT, Corey | 240 | 7.0 | .483 | .585 | 27.9 | 23.5 | 9.2 | 16.3 |
| 32 | MATHIS, Anthony | 432 | 17.9 | .587 | .634 | 24.2 | 6.8 | 1.7 | 4.2 |
| 03 | McGEE, Keith | 207 | 16.8 | .556 | .590 | 18.8 | 3.7 | 1.0 | 2.3 |
| 05 | PATTERSON, Clay | 8 | 19.2 | .000 | .000 | 17.7 | 0.0 | 13.2 | 6.7 |
| 04 | PERCY, Tavian | 90 | 11.8 | .417 | .442 | 15.1 | 4.8 | 9.4 | 7.1 |
| 15 | PINCHUK, Vladimir | 269 | 6.1 | .509 | .530 | 14.3 | 13.7 | 8.6 | 11.1 |

Estimated possessions: 1122.0 Team offensive rating (ORtg): 104.6 Team defensive rating (DRtg): 101.9

AST% - An estimate of the pct of teammate field goals assisted while on the floor

EFG% - Effective FG% (adjusts to include additional points from 3FGs)

TS% - True Shooting% (takes into account field goals, 3-point field goals, and free throws

Usg% - An estimate of the pct of team plays used while on the floor

DRB% - An estimate of the pct of available defensive rebounds grabbed while on the floor

ORB% - An estimate of the pct of available offensive rebounds grabbed while on the floor

TRB% - An estimate of the pct of all available rebounds grabbed while on the floor

ORtg - Offensive rating - points scored per 100 possessions

DRtg - Defensive rating - points allowed per 100 possessions

2018-19 SEASON STATISTICS

2018-19 Team Game-by-Game

| | | | | Total | | 3-Pointe | ers | Free thr | OWS | | Reboui | nds | | | | | | | | |
|-----------------------------|----------|--------|---|---------|------|----------|------|----------|------|-----|--------|-----|------|-----|-----|-----|-----|-----|------|------|
| Opponent | Date | Score | | fg-fga | pct | 3fg-fga | pct | ft-fta | pct | off | def | tot | avg | pf | а | t/o | blk | stl | pts | avg |
| at CSUN | 11/6/18 | 87-84 | W | 27-52 | .519 | 11-26 | .423 | 22-29 | .759 | 6 | 30 | 36 | 36.0 | 21 | 9 | 20 | 4 | 8 | 87 | 87.0 |
| IONA | 11/13/18 | 90-83 | W | 27-53 | .509 | 12-30 | .400 | 24-38 | .632 | 9 | 32 | 41 | 38.5 | 22 | 19 | 20 | 5 | 7 | 90 | 88.5 |
| NM STATE | 11/17/18 | 94-98 | L | 31-52 | .596 | 11-20 | .550 | 21-30 | .700 | 5 | 17 | 22 | 33.0 | 30 | 13 | 15 | 2 | 8 | 94 | 90.3 |
| UTEP | 11/24/18 | 84-78 | W | 26-58 | .448 | 11-18 | .611 | 21-28 | .750 | 16 | 16 | 32 | 32.8 | 20 | 16 | 14 | 7 | 7 | 84 | 88.8 |
| at Bradley | 12-01-18 | 85-75 | W | 26-60 | .433 | 12-32 | .375 | 21-24 | .875 | 13 | 27 | 40 | 34.2 | 24 | 15 | 17 | 0 | 8 | 85 | 88.0 |
| at NM State | 12/04/18 | 65-100 | L | 18-64 | .281 | 10-31 | .323 | 19-33 | .576 | 10 | 21 | 31 | 33.7 | 21 | 7 | 11 | 3 | 7 | 65 | 84.2 |
| vs Saint Mary's | 12/07/18 | 60-85 | L | 23-66 | .348 | 4-26 | .154 | 10-16 | .625 | 13 | 14 | 27 | 32.7 | 16 | 8 | 10 | 1 | 5 | 60 | 80.7 |
| COLORADO | 12/11/18 | 75-78 | L | 29-70 | .414 | 10-25 | .400 | 7-14 | .500 | 8 | 30 | 38 | 33.4 | 25 | 14 | 9 | 3 | 7 | 75 | 80.0 |
| CENTRAL ARK. | 12/16/18 | 82-70 | W | 30-66 | .455 | 11-36 | .306 | 11-17 | .647 | 16 | 33 | 49 | 35.1 | 15 | 18 | 16 | 3 | 6 | 82 | 80.2 |
| NORTH TEXAS | 12/18/18 | 65-74 | L | 16-44 | .364 | 7-23 | .304 | 26-31 | .839 | 10 | 19 | 29 | 34.5 | 17 | 9 | 21 | 4 | 9 | 65 | 78.7 |
| PENN | 12/22/18 | 65-75 | L | 24-61 | .393 | 7-22 | .318 | 10-23 | .435 | 13 | 28 | 41 | 35.1 | 21 | 17 | 15 | 2 | 8 | 65 | 77.5 |
| at University of the Southw | 12/30/18 | 103-47 | W | 38-79 | .481 | 13-36 | .361 | 14-18 | .778 | 18 | 36 | 54 | 36.7 | 14 | 29 | 10 | 7 | 13 | 103 | 79.6 |
| at Air Force | 01/02/19 | 65-58 | W | 23-53 | .434 | 9-26 | .346 | 10-16 | .625 | 10 | 28 | 38 | 36.8 | 14 | 13 | 19 | 3 | 9 | 65 | 78.5 |
| NEVADA | 01/05/19 | 85-58 | W | 31-68 | .456 | 11-29 | .379 | 12-16 | .750 | 14 | 33 | 47 | 37.5 | 19 | 18 | 9 | 6 | 7 | 85 | 78.9 |
| UNLV | 01/08/19 | 69-80 | L | 23-55 | .418 | 4-18 | .222 | 19-22 | .864 | 10 | 19 | 29 | 36.9 | 20 | 9 | 11 | 2 | 6 | 69 | 78.3 |
| New Mexico | | 1174 | | 392-901 | .435 | 143-398 | .359 | 247-355 | .696 | 171 | 383 | 554 | 36.9 | 299 | 214 | 217 | 52 | 115 | 1174 | 78.3 |
| Opponents | | 1143 | | 408-909 | .449 | 100-297 | .337 | 227-342 | .664 | 171 | 398 | 569 | 37.9 | 319 | 217 | 215 | 47 | 111 | 1143 | 76.2 |

Games played: 15 Points/game: 78.3 FG Pct: 43.5 3FG Pct: 35.9 FT Pct: 69.6 Rebounds/game: 36.9 Assists/game: 14.3 Turnovers/game: 14.5 Assist/turnover ratio: 1.0 Steals/game: 7.7 Blocks/game: 3.5

2018-19 Opponent Game-by-Game

| | | | | Total | | 3-Point | ers | Free thr | SWC | | Rebou | nds | | | | | | | | |
|-----------------------------|----------|--------|---|---------|------|---------|------|----------|------|-----|-------|-----|------|-----|-----|-----|-----|-----|------|------|
| Opponent | Date | Score | | fg-fga | pct | 3fg-fga | pct | ft-fta | pct | off | def | tot | avg | pf | а | t/o | blk | stl | pts | avg |
| at CSUN | 11/6/18 | 87-84 | W | 33-72 | .458 | 7-20 | .350 | 11-21 | .524 | 16 | 25 | 41 | 41.0 | 27 | 18 | 14 | 1 | 13 | 84 | 84.0 |
| IONA | 11/13/18 | 90-83 | W | 24-60 | .400 | 9-26 | .346 | 26-36 | .722 | 11 | 23 | 34 | 37.5 | 29 | 15 | 15 | 3 | 12 | 83 | 83.5 |
| NM STATE | 11/17/18 | 94-98 | L | 30-53 | .566 | 12-23 | .522 | 26-39 | .667 | 10 | 21 | 31 | 35.3 | 28 | 12 | 14 | 1 | 6 | 98 | 88.3 |
| UTEP | 11/24/18 | 84-78 | W | 28-58 | .483 | 8-19 | .421 | 14-21 | .667 | 16 | 21 | 37 | 35.8 | 26 | 12 | 17 | 7 | 7 | 78 | 85.8 |
| at Bradley | 12-01-18 | 85-75 | W | 25-58 | .431 | 7-20 | .350 | 18-29 | .621 | 11 | 22 | 33 | 35.2 | 21 | 11 | 15 | 3 | 6 | 75 | 83.6 |
| at NM State | 12/04/18 | 65-100 | L | 35-71 | .493 | 12-30 | .400 | 18-26 | .692 | 13 | 39 | 52 | 38.0 | 23 | 21 | 14 | 3 | 7 | 100 | 86.3 |
| vs Saint Mary's | 12/07/18 | 60-85 | L | 33-55 | .600 | 6-18 | .333 | 13-18 | .722 | 6 | 32 | 38 | 38.0 | 20 | 17 | 15 | 5 | 2 | 85 | 86.1 |
| COLORADO | 12/11/18 | 75-78 | L | 26-62 | .419 | 5-19 | .263 | 21-32 | .656 | 14 | 37 | 51 | 39.6 | 18 | 10 | 13 | 6 | 5 | 78 | 85.1 |
| CENTRAL ARK. | 12/16/18 | 82-70 | W | 28-71 | .394 | 6-24 | .250 | 8-13 | .615 | 13 | 25 | 38 | 39.4 | 18 | 15 | 11 | 4 | 8 | 70 | 83.4 |
| NORTH TEXAS | 12/18/18 | 65-74 | L | 29-56 | .518 | 6-17 | .353 | 10-14 | .714 | 10 | 21 | 31 | 38.6 | 23 | 14 | 17 | 1 | 16 | 74 | 82.5 |
| PENN | 12/22/18 | 65-75 | L | 29-61 | .475 | 6-20 | .300 | 11-18 | .611 | 9 | 32 | 41 | 38.8 | 19 | 16 | 14 | 1 | 6 | 75 | 81.8 |
| at University of the Southw | 12/30/18 | 103-47 | W | 17-56 | .304 | 4-11 | .364 | 9-15 | .600 | 7 | 26 | 33 | 38.3 | 13 | 13 | 18 | 4 | 4 | 47 | 78.9 |
| at Air Force | 01/02/19 | 65-58 | W | 24-63 | .381 | 2-15 | .133 | 8-12 | .667 | 14 | 24 | 38 | 38.3 | 17 | 17 | 14 | 2 | 10 | 58 | 77.3 |
| NEVADA | 01/05/19 | 85-58 | W | 19-57 | .333 | 4-22 | .182 | 16-27 | .593 | 10 | 27 | 37 | 38.2 | 18 | 11 | 14 | 5 | 3 | 58 | 75.9 |
| UNLV | 01/08/19 | 69-80 | L | 28-56 | .500 | 6-13 | .462 | 18-21 | .857 | 11 | 23 | 34 | 37.9 | 19 | 15 | 10 | 1 | 6 | 80 | 76.2 |
| Opponents | | 1143 | | 408-909 | .449 | 100-297 | .337 | 227-342 | .664 | 171 | 398 | 569 | 37.9 | 319 | 217 | 215 | 47 | 111 | 1143 | 76.2 |
| New Mexico | | 1174 | | 392-901 | .435 | 143-398 | .359 | 247-355 | .696 | 171 | 383 | 554 | 36.9 | 299 | 214 | 217 | 52 | 115 | 1174 | 78.3 |

Games played: 15 Points/game: 76.2 FG Pct: 44.9 3FG Pct: 33.7 FT Pct: 66.4 Rebounds/game: 37.9 Assists/game: 14.5 Turnovers/game: 14.3 Assist/turnover ratio: 1.0 Steals/game: 7.4 Blocks/game: 3.1

2018-19 SEASON STATISTICS

2018-19 Game-by-Game Highs

| Opponent | Date | Score | Points | Rebounds | Assists | Steals | Blocked shots |
|------------------------------|----------------------|----------------|--|---|---|--|---|
| at CSUN | 11/6/18 | 87-84 | 16-MANIGAULT, Core | 8-JACKSON, Vance | 3-MATHIS, Anthony | 2-MALUACH, Makua KUIPER, Dane JACKSON, Vance | 3-EZZEDDINE, Karim |
| IONA | 11/13/18 | 90-83 | 20-MANIGAULT, Core | 12-JACKSON, Vance | 3-KUIPER, Dane JACKSON, Vance PINCHUK, Vladimir MANIGAULT, Corey | 2-MANIGAULT, Core | 2-PINCHUK, Vladimir |
| NM STATE | 11/17/18 | 94-98 | 27-JACKSON, Vance | 6-JACKSON, Vance | 4-DRINNON, Drue | 2-MATHIS, Anthony PINCHUK, Vladimir JACKSON, Vance | 2-PINCHUK, Vladimir |
| UTEP | 11/24/18 | 84-78 | 18-MATHIS, Anthony | 5-PINCHUK, Vladimir JACKSON, Vance | 4-DRINNON, Drue JACKSON, Vance | 2-MATHIS, Anthony | 3-MALUACH, Makua |
| at Bradley | 12-01-18 | 85-75 | 23-MATHIS, Anthony | 11-MANIGAULT, Core | 5-MATHIS, Anthony | 2-McGEE, Keith MANIGAULT, Corey | None |
| at NM State | 12/04/18 | 65-100 | 13-DRINNON, Drue | 8-PINCHUK, Vladimir | 1-KUIPER, Dane DRINNON, Drue MALUACH, Makuac JACKSON, Vance PINCHUK, Vladimir McGEE, Keith EZZEDDINE, Karim | 2-MATHIS, Anthony | 2-PINCHUK, Vladimir |
| vs Saint Mary's | 12/07/18 | 60-85 | 12-McGEE, Keith | 8-JACKSON, Vance | 2-PINCHUK, Vladimir EZZEDDINE, Karim | 2-MATHIS, Anthony | 1-DRINNON, Drue |
| COLORADO | 12/11/18 | 75-78 | 23-MATHIS, Anthony | 8-JACKSON, Vance | 6-DRINNON, Drue | 2-MATHIS, Anthony DRINNON, Drue | 1-EZZEDDINE, Karim MALUACH, Makuac McGEE, Keith |
| CENTRAL ARK. | 12/16/18 | 82-70 | 22-MALUACH, Makua | 9-EZZEDDINE, Karim | 7-DRINNON, Drue | 2-DRINNON, Drue | 1-KUIPER, Dane MALUACH, Makuac EZZEDDINE, Karim |
| NORTH TEXAS PENN | 12/18/18 12/22/18 | | 20-MATHIS, Anthony 13-BRAGG, Carlton MATHIS, Anthony MANIGAULT, Corey | 7-BRAGG, Carlton 8-MANIGAULT, Core JACKSON, Vance | 5-MATHIS, Anthony 4-MATHIS, Anthony | 3-BRAGG, Carlton 2-BRAGG, Carlton EZZEDDINE, Karim | 2-EZZEDDINE, Karim 1-DRINNON, Drue MATHIS, Anthony |
| at University of the Southwe | 12/30/18 | 103-47 | 18-MATHIS, Anthony | 10-EZZEDDINE, Kari | 12-DRINNON, Drue | 4-KUIPER, Dane | 2-BRAGG, Carlton PINCHUK, Vladimir |
| at Air Force | 01/02/19 | 65-58 | 17-MATHIS, Anthony | 9-BRAGG, Carlton | 3-MATHIS, Anthony | 2-EZZEDDINE, Karim MATHIS, Anthony KUIPER, Dane | |
| NEVADA UNLV | 01/05/19 01/08/19 | 85-58 69-80 | 27-MATHIS, Anthony 14-JACKSON, Vance | 12-BRAGG, Carlton 7-BRAGG, Carlton | 7-JACKSON, Vance 4-MATHIS, Anthony | 3-JACKSON, Vance 3-MANIGAULT, Core | 4-PINCHUK, Vladimir 1-JACKSON, Vance MANIGAULT, Corey |

LAST TIME OUT

JAN. 8, 2019 · NEW MEXICO 69, UNLV 80 · Albuquerque, N.M.

Lobos Fall to UNLV in Final Minutes Tuesday

ALBUQUERQUE, N.M. --- Following a historic victory over top-10 ranked Nevada on Saturday, The University of New Mexico men's basketball team was outscored in the final minutes by UNLV on Tuesday night, tallying its first conference loss of the season, 80-69. The Lobos are now 2-1 in Mountain West play.

The Lobos (8-7, 2-1 MW) led for 19:40 in the contest that saw 17 lead changes. The Runnin' Rebels (9-6, 3-0 MW) led for 15:57 including the final 9:04. UNM led by as much as nine in the first half with a seven-point advantage at the break before UNLV outscored the Lobos by 18 in the second half for the eventual 11-point victory.

"I thought UNLV played terrific tonight and unfortunately, we did not play anywhere near the level that we need to play to win a game like this against a good team," head coach Paul Weir said.

"I thought the pace was good, but their pressure bothered us, particularly on the perimeter. We unfortunately couldn't get anything consistent at the defensive end to get through an off night."

New Mexico was led by four players scoring in double figures including redshirt-sophomore Vance Jackson (14), junior Corey Manigault (13), redshirt-junior Carlton Bragg (12) and sophomore Makuach Maluach (12) marking the eighth time this season that UNM has had four or more Lobos score in double figures.

Bragg led the team on the glass with a team-high seven rebounds while Manigault added five boards and three steals.

Lobo leading scorer Anthony Mathis was held to just nine points including 2-for-10 from behind the arc, but he racked up four assists and pulled down three boards.

| 01/08, UNLV 80 • 9-6, 3-0 MW | - | | | | | | | | | | | | | |
|---|--|---|---|---|---|---|---|--|--|---|--------------------------------------|--------------------------------------|--|---|
| · · · · · · · · · · · · · · · · · · · | 1 | Total | 3-Ptr | | Ret | oun | ds | | | | | | | |
| ## Player | | | | FT-FTA | | | | PF | TP | Δ | то | BIk | Stil | Mir |
| 24 Joel Ntambwe | | 4-15 | 1-4 | 3-4 | 2 | 3 | 5 | 3 | 12 | 1 | 0 | 0 | 2 | 30 |
| 30 Jonathan Tchamwa Tch | | 2-4 | 0-0 | 0-0 | 4 | 2 | 6 | 5 | 4 | Ô | 4 | Ő | 0 | 20 |
| 01 Kris Clyburn | | 8-13 | 2-2 | 7-7 | 2 | 7 | 9 | 1 | 25 | 1 | 2 | õ | 1 | 35 |
| 03 Amauri Hardy | | 4-8 | 1-2 | 3-5 | 0 | 2 | 2 | 2 | 12 | 3 | 1 | Ō | 1 | 29 |
| 05 Noah Robotham | 9 | 4-7 | 1-2 | 5-5 | 1 | 0 | 1 | 1 | 14 | 8 | 1 | 0 | 2 | 36 |
| 02 Ben Coupet Jr | | 0-1 | 0-1 | 0-0 | 0 | Ō | 0 | 0 | 0 | 0 | 0 | Ō | 0 | 2 |
| 13 Bryce Hamilton | | 4-5 | 1-2 | 0-0 | 1 | 0 | 1 | 3 | 9 | 0 | 1 | 1 | 0 | 12 |
| 14 Tervell Beck | | 0-0 | 0-0 | 0-0 | 0 | 1 | 1 | 2 | 0 | 1 | 1 | 0 | 0 | 8 |
| 20 Nick Blair | | 0-0 | 0-0 | 0-0 | 0 | 2 | 2 | 0 | 0 | 0 | 0 | Ō | 0 | g |
| 31 Marvin Coleman | | 0-0 | 0-0 | 0-0 | 0 | 0 | 0 | 2 | 0 | 1 | 0 | 0 | 0 | e |
| 34 Cheikh Mbacke Diong Team | | 2-3 | 0-0 | 0-0 | 0 | 3 3 | 3 4 | 0 | 4 | 0 | 0 | 0 | 0 | 13 |
| Totals | 2 | 28-56 | 6-13 | 18-21 | 11 | 23 | 34 | 19 | 80 | 15 | 10 | 1 | 6 | 200 |
| 3FG % 1st Half: 3-6 50.0% | 2nd ha 2nd ha | alf: 3 alf: 10 | -28 57.1 -7 42.9 -12 83.3 | % Gan | ne: 2 ne: (ne: 1 | 5-13 | 46 | .2% | | | | | | |
| 3FG % 1st Half: 3-6 50.0% 2 FT % 1st Half: 8-9 88.9% 2 New Mexico 69 ● 8-7, 2-1 | 2nd ha 2nd ha . MW | alf: 3 alf: 10 / Total | -7 42.9 -12 83.3 3-Ptr | 1% Gan 1% Gan | ne: (ne: 1 Ret | 5-13 8-21 | 46 85 ds | .2% .7% | тр | ۵ | то | BIk | R | ebour 1 |
| 3FG % 1st Half: 3-6 50.0% 2 FT % 1st Half: 8-9 88.9% 2 New Mexico 69 • 8-7, 2-1 | 2nd ha 2nd ha . MW FC | alf: 3 alf: 10 V Total G-FGA | -7 42.9 -12 83.3 3-Ptr FG-FGA | % Gan % Gan | ne: (ne: 1 Ret | 5-13 8-21 ooun | 46 85 ds Tot | .2% .7% PF | TP 13 | | <u>T0</u> | | R Stl | ebour 1 Mir |
| 3FG % 1st Half: 3-6 50.0% | 2nd ha 2nd ha . MW T FC | alf: 3 alf: 10 / Total | -7 42.9 -12 83.3 3-Ptr | 1% Gan 1% Gan | ne: (ne: 1 Ret | 5-13 8-21 bound Def 3 | 46 85 ds | .2% .7% PF 3 | TP 13 12 | A 0 0 | T0 1 2 | Blk 1 | R | ebour 1 Mir 3(|
| 3FG % 1st Half: 3-6 50.0% ; FT % 1st Half: 8-9 88.9% ; New Mexico 69 ● 8-7, 2-1 ## Player 01 MANIGAULT, Corey 35 BRAGG, Carlton | 2nd ha 2nd ha FC f f | alf: 3 alf: 10 V Total G-FGA 4-6 | -7 42.9 -12 83.3 3-Ptr FG-FGA 0-0 | % Gan % Gan FT-FTA 5-6 | ne: 0 ne: 1 Ret Off 2 | 5-13 8-21 ooun | 46 85 ds Tot 5 | .2% .7% PF | 13 | 0 | 1 | 1 | R Stl | ebour 1 Mir 3(21 |
| 3FG % 1st Half: 3-6 50.0% | 2nd ha 2nd ha . MW 1 FC f f g | alf: 3 alf: 10 V Total G-FGA 4-6 5-10 | -7 42.9 -12 83.3 3-Ptr FG-FGA 0-0 0-1 | % Gan % Gan <u>FT-FTA</u> 5-6 2-2 | ne: 0 ne: 1 Ret Off 2 2 | 5-13 8-21 00un Def 3 5 | 46 85 ds <u>Tot</u> 5 7 | .2% .7% PF 3 2 | 13 12 | 0 | 1 2 | 1 0 | R Stl 3 1 | ebour 1 Mir 30 21 33 |
| 3FG % 1st Half: 3-6 50.0%; FT % 1st Half: 8-9 88.9%; New Mexico 69 • 8-7, 2-1 ## Player 01 MANIGAULT, Corey 35 BRAGG, Carlton 10 MALUACH, Makuach | 2nd ha 2nd ha MW FC f f g g | alf: 3 alf: 10 V Total <u>G-FGA</u> 4-6 5-10 3-8 | -7 42.9 -12 83.3 3-Ptr FG-FGA 0-0 0-1 2-4 | % Gan % Gan <u>FT-FTA</u> 5-6 2-2 4-4 | Reb 0ff 2 0 | 5-13 8-21 00un Def 3 5 2 | 46 85 ds Tot 5 7 2 | .2% .7% PF 3 2 3 | 13 12 12 | 0 0 3 | 1 2 1 | 1 0 0 | R Stl 3 1 0 | ebour 1 Mir 30 21 33 32 |
| 3FG % 1st Half: 3-6 50.0% : FT % 1st Half: 8-9 88.9% : New Mexico 69 • 8-7, 2-1 ** Player 01 MANIGAULT, Corey 35 BRAGG, Carlton 10 MALUACH, Makuach 14 KUIPER, Dane | 2nd ha 2nd ha MW 7 F f f g g g g | alf: 3 alf: 10 V Total <u>G-FGA</u> 4-6 5-10 3-8 1-4 | -7 42.9 -12 83.3 3-Ptr FG-FGA 0-0 0-1 2-4 0-1 | % Gan % Gan <u>FT-FTA</u> 5-6 2-2 4-4 0-0 | Ret Off 2 0 1 | 5-13 8-21 00un Def 3 5 2 2 | 46 85 ds Tot 5 7 2 3 | .2% .7% PF 3 2 3 4 | 13 12 12 2 | 0 0 3 2 | 1 2 1 1 5 | 1 0 0 | R Stl 3 1 0 1 | Mir 30 21 32 32 |
| 3FG % 1st Half: 3-6 50.0% : FT % 1st Half: 8-9 88.9% : New Mexico 69 • 8-7, 2-1 ** Player : 01 MANIGAULT, Corey : 35 BRAGG, Carlton : 10 MALUACH, Makuach : 14 KUIPER, Dane : 20 MATHIS, Anthony | 2nd ha 2nd ha MW FC f f g g g g | alf: 3 alf: 10 V Total <u>G-FGA</u> 4-6 5-10 3-8 1-4 3-14 | -7 42.9 -12 83.3 3-Ptr FG-FGA 0-0 0-1 2-4 0-1 2-10 | % Gan % Gan 5-6 2-2 4-4 0-0 1-2 | Ret Off 2 0 1 2 1 2 | 5-13 8-21 00un Def 3 5 2 2 1 3 1 | 46 85 Tot 5 7 2 3 3 4 3 | .2% .7% PF 3 2 3 4 2 3 4 2 3 3 | 13 12 12 2 9 14 3 | 0 3 2 4 0 | 1 2 1 1 5 1 0 | 1 0 0 0 1 0 | R Stl 3 1 0 1 0 1 0 | ebour 1 Mir 30 21 32 32 32 32 32 32 32 32 32 32 32 32 32 |
| 3FG % 1st Half: 3-6 50.0%; FT % 1st Half: 8-9 88.9%; New Mexico 69 • 8-7, 2-1 ** Player 0 MANIGAULT, Corey 35 BRAGG, Carlton 10 MALUACH, Makuach 14 KUIPER, Dane 32 MATHIS, Anthony 23 DRINCHUK, Vladimir 32 DRINCHUK, Vladimir 32 DRINCHUK, Vladimir 32 DRINCHUK, Vladimir | 2nd ha 2nd ha 9 9 9 9 | alf: 3 alf: 10 V Total <u>G-FGA</u> 4-6 5-10 3-8 1-4 3-14 4-9 1-2 2-2 | 7 42.9 -12 83.3 3-Ptr FG-FGA 0-0 0-1 2-4 0-1 2-10 0-2 0-0 0-2 0-0 0-0 0-2 | FT-FTA 5-6 2-2 4-4 0-0 1-2 6-7 1-1 0-0 | Ret Off 2 0 1 2 0 1 2 0 1 2 0 | 5-13 8-21 00000 0000 0000 3 5 2 2 2 1 3 1 0 | 46 85 Tot 5 7 2 3 3 4 3 0 | .2% .7% PF 3 2 3 4 2 3 4 2 3 3 0 | 13 12 12 2 9 14 3 4 | 0 3 2 4 0 0 0 | 1 2 1 5 1 0 0 | 1 0 0 0 1 0 0 | R Sti 3 1 0 1 0 1 0 0 0 | Mir 1 30 21 32 32 32 32 32 32 32 32 32 32 |
| 3FG % 1st Half: 3-6 50.0% : FT % 1st Half: 8-9 88.9% : New Mexico 69 • 8-7, 2-1 ** Player 01 MANIGAULT, Corey 35 BRAGG, Carlton 10 MALUACH, Makuach 14 KUIPER, Dane 23 JACKSON, Vance 12 JACKSON, Vance 15 PINCHUK, Vladimir 22 EZZEDDINE, Karim | 2nd ha 2nd ha 9 9 9 9 | alf: 3 alf: 10 V Total <u>G-FGA</u> 4-6 5-10 3-8 1-4 3-14 4-9 1-2 | -7 42.9 -12 83.3 3-Ptr FG-FGA 0-0 0-1 2-4 0-1 2-10 0-2 0-0 | % Gan % Gan 5-6 2-2 4-4 0-0 1-2 6-7 1-1 | Ret Off 2 2 0 1 2 1 2 0 0 0 0 0 | 5-13 8-21 00un Def 3 5 2 2 1 3 1 0 0 | 46 85 Tot 5 7 2 3 3 4 3 4 3 0 0 0 | .2% .7% PF 3 2 3 4 2 3 4 2 3 3 | 13 12 12 2 9 14 3 | 0 3 2 4 0 | 1 2 1 1 5 1 0 | 1 0 0 0 1 0 | R Stl 3 1 0 1 0 1 0 | Mir 1 30 21 32 32 32 32 32 32 32 32 32 32 |
| 3FG % 1st Half: 3-6 50.0%; FT % 1st Half: 8-9 88.9%; FT % 1st Half: 8-9 88.9%; FT % 1st Half: 8-9 88.9%; Image: Comparison of the state of the s | 2nd ha 2nd ha f f g g g g | alf: 3 alf: 10 V Total <u>G-FGA</u> 4-6 5-10 3-8 1-4 3-14 4-9 1-2 2-2 0-0 | 7 42.9 12 83.3 3-Ptr FG-FGA 0-0 0-1 2-4 0-1 2-10 0-2 0-0 0-0 0-0 0-0 0-0 0-0 | % Gan % Gan 5-6 2-2 4-4 0-0 1-2 6-7 1-1 0-0 0-0 | ne: 0 ne: 1 Off 2 2 0 1 2 1 2 0 0 0 0 0 0 | 5-13 8-21 Def 3 5 2 2 1 3 1 0 0 2 | 46 85 Tot 5 7 2 3 3 4 3 4 3 0 0 2 | .2% .7% .7% 3 2 3 4 2 3 4 2 3 0 0 0 | 13 12 2 9 14 3 4 0 | 0 0 3 2 4 0 0 0 0 | 1 2 1 5 1 0 0 0 | 1 0 0 1 0 0 0 0 | R Stl 3 1 0 1 0 1 0 0 0 0 | Mir 30 21 32 38 27 8 7 2 |
| 3FG % 1st Half: 3-6 50.0% : FT % 1st Half: 8-9 88.9% : New Mexico 69 • 8-7, 2-1 ** Player 01 MANIGAULT, Corey 35 BRAGG, Carlton 10 MALUACH, Makuach 14 KUIPER, Dane 23 JACKSON, Vance 12 JACKSON, Vance 15 PINCHUK, Vladimir 22 EZZEDDINE, Karim | 2nd ha 2nd ha f f g g g g | alf: 3 alf: 10 V Total <u>G-FGA</u> 4-6 5-10 3-8 1-4 3-14 4-9 1-2 2-2 | 7 42.9 -12 83.3 3-Ptr FG-FGA 0-0 0-1 2-4 0-1 2-10 0-2 0-0 0-2 0-0 0-0 0-2 | FT-FTA 5-6 2-2 4-4 0-0 1-2 6-7 1-1 0-0 | ne: 0 ne: 1 Off 2 2 0 1 2 1 2 0 0 0 0 0 0 | 5-13 8-21 00un Def 3 5 2 2 1 3 1 0 0 | 46 85 Tot 5 7 2 3 3 4 3 4 3 0 0 0 | .2% .7% PF 3 2 3 4 2 3 4 2 3 3 0 | 13 12 12 2 9 14 3 4 | 0 0 3 2 4 0 0 0 0 | 1 2 1 5 1 0 0 | 1 0 0 0 1 0 0 | R Sti 3 1 0 1 0 1 0 0 0 | ebour 1 Mir 30 21 32 32 32 32 32 32 32 32 32 32 |
| 3FG % 1st Half: 3-6 \$0.0%; FT % 1st Half: 8-9 \$8.9%; New Mexico 69 • 8-7, 2-1 ** Player 0 MANIGAULT, Corey 35 BRAGG, Carlton 10 MALIACH, Makuach 14 KUIPER, Dane 20 MATHIS, Anthony 21 DRINON, Drue 22 DRINON, Drue 23 DEZZEDDINE, Karim Teals Totals FG % 1st Half: 17-30 56.7%; 36 % 1st Half: 3-8 37.5%; | 2nd ha 2nd ha . MW FC f f g g 2 g 2 2nd ha 2nd ha | alf: 3 alf: 10 V Total G-FGA 4-6 5-10 3-8 1-4 3-14 4-9 1-2 2-2 0-0 23-55 alf: 6- alf: 1- | 7 42.9 12 83.3 3-Ptr FG-FGA 0-0 0-1 2-4 0-1 2-10 0-2 0-0 0-0 0-0 0-0 4-18 25 24.0 | % Gan FT-FTA 5-6 2-2 4-4 0-0 1-2 1-1 0-0 0-0 0-0 19-22 19% Gan Gan | ne: 0 ne: 1 Off 2 2 0 1 2 1 2 0 0 0 0 0 0 | 5-13 8-21 00000 00f 3 5 2 2 2 1 3 1 0 0 2 19 3-55 4-18 | 46 85 Tot 5 7 2 3 3 4 3 0 0 2 29 41 22 | 2% .7% PF 3 2 3 4 2 3 3 4 2 3 0 0 0 20 .8% .2% | 13 12 2 9 14 3 4 0 | 0 0 3 2 4 0 0 0 0 | 1 2 1 5 1 0 0 0 | 1 0 0 1 0 0 0 0 | R Stl 3 1 0 1 0 1 0 0 0 0 0 0 | ebour 1 Mir 30 21 32 32 32 32 32 32 32 32 32 32 |
| 3FG % 1st Half: 3-6 \$0.0%; FT % 1st Half: 8-9 \$8.9%; New Mexico 69 • 8-7, 2-1 ** Player 0 MANIGAULT, Corey 35 BRAGG, Carlton 10 MALIACH, Makuach 14 KUIPER, Dane 20 MATHIS, Anthony 21 DRINON, Drue 22 DRINON, Drue 23 DEZZEDDINE, Karim Teals Totals FG % 1st Half: 17-30 56.7%; 36 % 1st Half: 3-8 37.5%; | 2nd ha 2nd ha FC f g g g 2 2nd ha 2nd ha 22nd ha 22nd ha 22nd ha | alf: 3 alf: 10 V Total G-FGA 4-6 5-10 3-8 1-4 4-9 1-2 2-2 0-0 23-55 alf: 6- alf: 1- alf: 14 n Higgirio-MANIC | -7 42.9 -12 83.3 3-Ptr FG-FGA 0-0 0-1 2-4 0-1 0-1 2-10 0-2 0-0 0-1 2-10 0-2 0-0 0-0 0-0 4-18 25 25 24.0 10 10.0 -17 82.4 SAULT, COMMENT, C | % Gan FT-FTA 5-6 2-2 4-4 0-0 1-2 6-7 1-1 0-0 0-0 19-22 0% Gan % Gan % | ne: 0 Ret Off 2 2 0 1 2 0 1 2 0 0 10 ne: 2 ne: 1 | 5-13 8-21 00000 00f 3 5 2 2 2 1 3 1 0 0 2 19 3-55 4-18 | 46 85 Tot 5 7 2 3 3 4 3 0 0 2 29 41 22 | 2% .7% PF 3 2 3 4 2 3 3 4 2 3 0 0 0 20 .8% .2% | 13 12 2 9 14 3 4 0 | 0 0 3 2 4 0 0 0 0 | 1 2 1 5 1 0 0 0 | 1 0 0 1 0 0 0 | R Stl 3 1 0 1 0 1 0 0 0 0 0 0 | ebour 1 Mir 30 21 33 32 38 27 8 20 200 Deedbb |
| 3FG % 1st Half: 3-6 50.0%; FT % 1st Half: 8-9 88.9%; FT % 1st Half: 8-9 88.9%; INANIGAULT, Corey 35 BRAGG, Carlton 10 MALUACH, Makuach 14 14 KUIPER, Dane 22 20 MATHS, Anthony 23 20 MATHS, Anthony 23 20 MATHS, Anthony 24 21 PINCHUK, Vladimir 22 22 DRINNON, Drue 25 25 EZZEDDINE, Karim Totals FG % 1st Half: 3-8 37.5%; FT % 1st Half: 3-8 100.05; FT % 1st Half: 3-5 100.00; Technical fouls: UNIV-None. New Mathematics | 2nd ha FC f f g g g 2 2nd ha 2nd ha 2nd ha 2nd ha st 2nd ha st 2nd ha 2nd alif: 3 alif: 10 V Total G-FGA G-FGA 4-6 5-10 3-8 1-4 3-14 4-9 1-2 2-2 0-0 23-55 valif: 6-6 alif: 1-4 alif: 1-4 alif: 1-5 valif: 1-6 alif: 1-7 valif: 1-8 alif: 1-7 alif: | -7 42.9 -12 83.3 3-Ptr FG-FGA 0-0 0-1 2-4 0-1 0-1 2-10 0-2 0-0 0-1 2-10 0-2 0-0 0-0 0-0 4-18 25 25 24.0 10 10.0 -17 82.4 SAULT, COMMENT, C | % Gan FT-FTA 5-6 2-2 4-4 0-0 1-2 6-7 1-1 0-0 0-0 19-22 0% Gan % Gan % | ne: 0 Ret Off 2 2 0 1 2 0 1 2 0 0 10 ne: 2 ne: 1 | 5-13 8-21 00000 00f 3 5 2 2 2 1 3 1 0 0 2 19 3-55 4-18 | 46 85 Tot 5 7 2 3 3 4 3 0 0 2 29 41 22 | 2% .7% PF 3 2 3 4 2 3 3 4 2 3 0 0 0 20 .8% .2% | 13 12 2 9 14 3 4 0 | 0 0 3 2 4 0 0 0 0 | 1 2 1 5 1 0 0 0 | 1 0 0 1 0 0 0 | R Stl 3 1 0 1 0 1 0 0 0 0 0 0 | ebour 1 Mir 30 21 33 32 38 27 8 20 200 Deedbb |

UNLV was led by senior and leading scorer Kris Clyburn who managed 25 points against the Lobo zone defense. He went 8-for-13 from the floor including 2-for-2 from three and 7-for-7 from the free throw line.

The Lobos came out with a fast start, winning the tip and racing down the court where Maluach drained a three just 16 seconds into the matchup. UNLV did not match it until a minute later, at the 18:45 mark and the teams were off.

At the 9:47 mark, the teams tied it up for the sixth time at 23 apiece and UNLV got out to a three-point advantage on a fast-break layup by Bryce Hamilton and a free throw by Joel Ntambwe. It was then that Bragg went off, scoring eight straight points on a trio of low hook shots and a pair of free throws for an 8-0 Lobo run to put UNM back on top by five, 31-26 with 6:13 left in the half. He finished the first half with eight points in just four minutes due to early foul trouble.

The Lobos got ahead by as much as nine with 56 seconds left on the clock with an 8-2 run to make it 42-33 before a pair of UNLV free throws made it a seven-point halftime score, 42-35 Lobos.

The Lobos outshot UNLV 56.7 percent to 42.9 percent from the floor in the first half, but finished getting outshot 50.0 percent to 41.8 including 46.2 - 22.2 from 3-point range. The last time the Lobos shot less than 30 percent from behind the arc was on Dec. 7 against Saint Mary's in the STAPLES Center.

Bragg came out of the break with a fast layup to push the UNM lead back to nine before UNLV embarked on an 8-0 run to make it a one point game with 17:20 left, 44-43.

The teams tied the score three more times until UNLV started to take command of the game, using a 7-2 run to get on top by five with 8:39 left, 64-59.

Manigault scored four points as the teams went back and forth and a pair of Maluach free throws made it a one point game with 5:11 left 66-65 UNLV.

Over the next 2:36, the teams combined for just seven points and the Runnin' Rebels took off. UNLV was sparked by a three from Clyburn with 56 seconds left to make it a seven-point game and hit four straight free throws for an 11-point lead. Mathis hit one last layup before two more free throws for UNLV clinched the 11-point victory.

The Lobos are headed on the road for a pair of conference matchups at Colorado State on Saturday and at San Diego State on Tuesday.

LAST TIME THEY MET

FEB. 28, 2018 · NEW MEXICO 108, COLORADO STATE 87 · Fort Collins, Colo.

Lobos Make History, Top CSU 108-87 on the Road

FORT COLLINS, COLO. --- The University of New Mexico men's basketball team broke more records in its 108-87 victory on Wednesday night at Colorado State, clinching a first-round bye in the 2018 Mountain West Tournament. UNM's 21-point victory margin marks the most ever over the Rams in Fort Collins, the previous high was 19 in 2008.

If that stat isn't enough, the victory also marks the first time in program history that the Lobos have notched back-to-back 100-point games on the road. UNM has only scored 100+ points on the road eight times in program history.

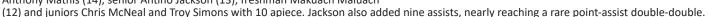
The victory extends UNM's win streak to a season-best four and moves the Lobos to 16-14 overall, 11-6 in Mountain West play. Eleven conference wins marks the most since UNM went to the NCAA Tournament in 2014. Colorado State falls to 11-20, 4-14 MW.

"Our offense is in a really good rhythm right now. I think we've got a great balance of transition, some inside scorers, some outside scorers and getting to the free throw line," head coach Paul Weir said. "Turnovers are still an issue ... I didn't think we were as sharp as I would have liked throughout the entire 40 minutes.

"I'm glad to be a favorite on the road and actually go out and handle our business. We've had some games where we didn't do that ... but I thought tonight we showed a bit of growth there. You've got to give Colorado State credit, I thought they played well in the second half."

The Lobos were led by seven players in double figures, the most in a conference game this season, paced by senior Joe Furstinger who collected a career-high 22 points on a near-perfect performance. He went 6-of-7 from the floor and a perfect 10-for-10 from the free throw line while adding a pair of blocks. He also led the Lobos with seven rebounds on the night.

The next-leading scorer was senior Sam Logwood (15) followed by junior Anthony Mathis (14), senior Antino Jackson (13), freshman Makuach Maluach



The Lobos jumped out to an early start on Wednesday and didn't let up en route to the sweep of the Rams.

UNM quickly got a ahead by six, 11-5 before exploding on a 10-0 run to jump out to a 16-point lead, 21-5, just 5:39 into the contest. The Lobos extended the lead to 20 at the 10:03 mark on a 3-pointer from McNeal, 32-12 before making it a 30-point game with 5:01 left on a jumper by Simons. CSU chipped but couldn't shave more than four points off of the deficit before the end of the half.

The halftime score was 58-32 in favor of the Lobos for a 26-point advantage.

At the break, UNM was firing at a blistering clip of 71.4 percent from the floor (20-28), marking the highest shooting percentage in the first half this season.

In the second half, Colorado State went on an 8-0 run over 1:03 to make it a 21-point game, 63-42, with 17:49 on the clock, forcing Coach Weir to call a timeout. The Lobo lead fluctuated between 25 and 17 for the next 7:41 until Colorado State got the game to 16 points on a 6-0 run that include a pair of jumpers and a layup.

Coach Weir called his final timeout and junior Dane Kuiper hit a jumper before three straight free throws from CSU made it a 15-point game, 98-83. The Lobos went on an 8-2 run on layups by Mathis and Maluach and a pair of free throws from both Furstinger and Logwood to put the margin back in the twenties, 106-85 with 2:11 left.

It was Simons who hit the final bucket of the game, a jumper with 1:09 left, for the 108-87 final.

UNM outscored CSU in the paint 48-40, off of turnovers 34-22 and off the bench 54-24. The Lobos also finished shooting 60.7 percent on the night compared to 50 percent for the Rams. In the first half, UNM shot 71.4 percent to CSU's 37.9 percent, but in the second half the Rams outshot the Lobos 60.6 percent to 51.5 percent.

In addition, UNM finished 27-of-31 from two-point range for 87.1 percent, marking the best two-point percentage for the Lobos since at least the 2001-02 season.

CSU was led by four players scoring in double figures including junior Prentiss Nixon who led all players with 27 points.

The Lobos have clinched the first-round bye, but will battle Fresno State for third place in the Mountain West standings on Saturday, March 3 at 7 p.m. at home in Dreamstyle Arena - The Pit to close the regular season. The game will mark Senior Night for the Lobos, honoring Furstinger, Logwood and Jackson.

| | | New M | lexico v | e Game /s Color Collins, C | ado | Stat | te | | ics | | | | | ĮĮ. |
|--|--|--|---|--|--------------------------------|------------------------------|--------------------------|-----------------------|-----|----|----|-----|------|---------------------------------|
| New Mexico 108 • 16 | -14, 1 | 1-6 MW Total | J 3-Ptr | | Ret | ound | is | | | | | | | |
| ## Plaver | | | | FT-FTA | | Def 1 | | PF | TP | Δ | то | Blk | Stil | Min |
| 05 FURSTINGER, Joe | f | 6-7 | 0-0 | 10-10 | 0 | 7 | 7 | 3 | 22 | 1 | 0 | 2 | 0 | 23 |
| 14 KUIPER, Dane | f | 3-8 | 0-5 | 2-2 | 1 | 2 | 3 | 3 | 22 | 1 | 1 | 0 | 2 | 23 |
| | | 2-2 | 0-0 | 0-2 | 2 | 2 | 3 | 0 | 4 | 1 | 2 | 1 | 0 | 12 |
| 15 PINCHUK, Vladimir | c | 3-6 | 3-6 | 1-2 | 2 | 1 | 2 | | 10 | 1 | 4 | 0 | 2 | 22 |
| 01 McNEAL, Chris | g | | | | 3 | 4 | 2 | 2 | | | 4 | 0 | 2 | 22 |
| 31 SIMONS, Troy | g | 4-8 | 2-6 | 0-0 | | | | | 10 | 0 | | | | |
| 02 LOGWOOD, Sam | | 5-6 | 0-0 | 5-5 | 1 | 5 | 6 | 4 | 15 | 3 | 1 | 0 | 0 | 25 |
| 03 JACKSON, Antino | | 5-7 | 3-4 | 0-0 | 0 | 1 | 1 | 4 | 13 | 9 | 5 | 0 | 4 | 26 |
| 10 MALUACH, Makuach | 1 | 4-5 | 0-0 | 4-6 | 0 | 3 | 3 | 2 | 12 | 1 | 1 | 0 | 1 | 20 |
| 32 MATHIS, Anthony | | 5-12 | 2-9 | 2-2 | 1 | 3 | 4 | 3 | 14 | 1 | 3 | 0 | 3 | 27 |
| Team | | | | | 1 | 0 | 1 | | | | | | | |
| Totals | | 37-61 | 10-30 | 24-29 | 10 | 27 3 | 37 | 24 | 108 | 18 | 18 | 3 | 12 | 200 |
| FG % 1st Half: 20-28 71. 3FG % 1st Half: 6-13 46. FT % 1st Half: 12-14 85. Colorado State 87 • 1 | 2% 2nd 7% 2nd | i half: 17 i half: 4 i half: 12 4-14 M | -17 23.5 -15 80.0 | 5% Gar | ne: 3 ne: 1 ne: 2 | 0-30 | 33 | .3% | | | | | | eadball ebounds 3 |
| | | Total | 3-Ptr | | Reb | ound | ls | | | | | | | |
| ## Player | | EG-EGA | | FT-FTA | Off | Def 1 | Tot | PF | TP | Δ | то | Blk | Stil | Min |
| 10 BOB,Che | f | 3-7 | 0-1 | 2-3 | 0 | 5 | 5 | 5 | | 2 | 3 | 1 | 1 | 25 |
| 20 JAMES, Deion | f | 6-12 | 0-2 | 0-1 | 1 | 3 | 4 | 2 | 12 | 4 | 2 | 1 | 1 | 33 |
| 32 CARVACHO,Nico | c | 2-5 | 0-2 | 1-4 | 9 | | 11 | 5 | 5 | 4 | 4 | 0 | Ō | 27 |
| 11 NIXON,Prentiss | | 8-18 | 1-7 | 10-11 | 0 | 0 | 0 | 4 | 27 | 3 | 4 | 0 | 5 | 35 |
| | g | 4-7 | 2-2 | 1-3 | 1 | 2 | 3 | 3 | 11 | 0 | 4 | 0 | 2 | 30 |
| 15 BONNER,Anthony 03 MITCHELL,Raguan | g | 7-12 | | 6-7 | 0 | 0 | 0 | 2 | 21 | 0 | 4 | 1 | 0 | 31 |
| 03 MITCHELL Raduan | | | 1-2 | | | | | | | 0 | | | U | |
| | | | | | | | | | | | | | | |
| 13 JENKINS, Lorenzo | | 0-0 | 0-0 | 0-0 | 0 | 3 | 3 | 0 | 0 | | 0 | 0 | 0 | 15 |
| 13 JENKINS, Lorenzo 21 RYAN,Logan | | 0-0 | 1-1 | 0-0 | 0 | 1 | 1 | 0 3 | 3 | 0 | 1 | 0 | 0 | 15 4 |
| 13 JENKINS, Lorenzo 21 RYAN,Logan Team | | 1-1 | 1-1 | 0-0 | 0 | 1 | 1 0 | 3 | 3 | 0 | 1 | Ő | 0 | 4 |
| 13 JENKINS, Lorenzo 21 RYAN,Logan | | | | | 0 | 1 | 1 | | | 0 | | | 0 | |
| 13 JENKINS, Lorenzo 21 RYAN, Logan Team Totals FG % 1st Half: 11-29 37. 3FG % 1st Half: 2-8 25. FT % 1st Half: 8-11 72. Officials: Tommy Nunez, Keit 76. | 0% 2nd 7% 2nd h Kimble | 1-1 31-62 half: 20 half: 3 half: 12 , Larry Sp | 1-1 5-16 -33 60.6 -8 37.5 -18 66.7 | 0-0 20-29 5% Gar 5% Gar 7% Gar | 0 | 1 0 16 1-62 5-16 | 1 0 27 50 31 | 3 24 .0% .3% | 3 | 0 | 1 | Ő | 9 | 4 |
| 13 JENKINS, Lorenzo 21 RYAN, Logan Team Totals FG % 1st Half: 11-29 376 % 1st Half: 2-8 376 % 1st Half: 2-8 25. FT % 1st Half: 75: rst Malf: 8-11 72. Officials: Tommy Nunez, Keit Technical fouls: New Mexico- Attendance: 2917 | 0% 2nd 7% 2nd h Kimble None. Co | 1-1 31-62 half: 20 half: 3 half: 12 , Larry Sp lorado St | 1-1 5-16 -33 60.6 -8 37.5 -18 66.7 paulding ate-None. | 0-0 20-29 5% Gar 5% Gar 7% Gar | 0 0 11 ne: 3 ne: 3 | 1 0 16 1-62 5-16 | 1 0 27 50 31 | 3 24 .0% .3% | 3 | 0 | 1 | Ő | 9 | 4 200 Deadball ebounds |
| 13 JENKINS, Lorenzo 21 RYAN, Logan Team Totals FG % 1st Half: 11-29 37. 5FG % 1st Half: 2-8 25. FT % 1st Half: 8-11 72. Officials: Tommy Nunez, Kett Technical fouls: New Mexico- | 0% 2nd 7% 2nd h Kimble | 1-1 31-62 half: 20 half: 3 half: 12 , Larry Sp lorado St 2nd Te | 1-1 5-16 -33 60.6 -8 37.5 -18 66.7 | 0-0 20-29 5% Gar 5% Gar 7% Gar | 0 0 11 ne: 3 ne: 3 | 1 0 16 1-62 5-16 | 1 0 27 50 31 | 3 24 .0% .3% | 3 | 0 | 1 | Ő | 9 | 4 200 Deadball ebounds |

OPPONENT NUMERICAL ROSTER/STATS

COLORADO STATE 2018-19 ROSTER

| No. | Name | Pos. | Ht. | Wt. | CI. | Exp. | Hometown (Previous School) |
|-----|-------------------------|------|------|-----|-------|------|--|
| 0 | Hyron Edwards | G | 6-0 | 165 | R-Jr. | TR | East Chicago, Ind. (Trinity Valley (TX) CC) |
| 1 | Lonzia "Zo" Tyson | F | 6-10 | 195 | R-Jr. | SQ | Fayetteville, N.C. (Trinity Christian HS/Cape Fear CC) |
| 2 | Sam Bannec | G | 6-3 | 180 | Fr. | HS | Aurora, Colo. (Regis Jesuit HS) |
| 3 | Kendle Moore | G | 5-10 | 145 | Fr. | HS | Danville, Ill. (Danville HS) |
| 14 | Robbie Berwick | G | 6-5 | 195 | R-Sr. | 1L | Atascadero, Calif. (Atascadero HS/Florida State) |
| 15 | Anthony Masinton-Bonner | G | 6-3 | 180 | R-Jr. | 2L | Lawrence, Kan. (Lawrence HS) |
| 20 | Deion James | F | 6-6 | 220 | Sr. | 1L | Tucson, Ariz. (Empire HS/Pima JC) |
| 21 | Logan Ryan | F | 6-7 | 215 | So. | 1L | Plymouth, Mich. (International Sports [Fla.] Acad.) |
| 22 | J.D. Paige | G | 6-3 | 180 | R-Sr. | 3L | Denver, Colo. (Rangeview HS) |
| 30 | Kris Martin | G | 6-4 | 190 | R-Jr. | SQ | Frisco, Texas (Kimball HS/Oral Roberts) |
| 31 | Adam Thistlewood | F | 6-6 | 200 | Fr. | HS | Golden, Colo. (Golden HS) |
| 32 | Nico Carvacho** | F/C | 6-11 | 245 | R-Jr. | 2L | Frisco, Texas (Sunrise Christian [Kan.] Academy) |
| 33 | Jack Schoemann | F | 6-7 | 190 | Fr. | HS | Prairie Village, Kan. (Shawnee Mission East HS) |

COLORADO STATE 2018-19 STATISTICS

| RECORD: | OVERALL | HOME | AWAY | NEUTRAL |
|----------------|---------|------|------|---------|
| ALL GAMES | 6-10 | 5-4 | 1-4 | 0-2 |
| CONFERENCE | 1-2 | 1-0 | 0-2 | 0-0 |
| NON-CONFERENCE | 5-8 | 4-4 | 1-2 | 0-2 |

| | | | | | Total | | 3-Poir | nt | F-Thro | W | | Rebou | unds | | | | | | | | | |
|----|------------------|-------|------|------|---------|-------|---------|-------|---------|-------|-----|-------|------|------|-----|----|-----|-----|-----|-----|------|------|
| ## | Player | gp-gs | min | avg | fg-fga | fg% | 3fg-fga | 3fg% | ft-fta | ft% | off | def | tot | avg | pf | dq | а | to | blk | stl | pts | avg |
| 32 | CARVACHO,Nico | 16-16 | 484 | 30.3 | 101-167 | .605 | 0-2 | .000 | 57-105 | .543 | 67 | 136 | 203 | 12.7 | 46 | 2 | 27 | 32 | 9 | 9 | 259 | 16.2 |
| 22 | PAIGE,J.D. | 15-15 | 489 | 32.6 | 82-182 | .451 | 28-72 | .389 | 33-42 | .786 | 5 | 59 | 64 | 4.3 | 21 | 0 | 37 | 24 | 2 | 15 | 225 | 15.0 |
| 15 | MASINTON-BONNER, | 16-16 | 463 | 28.9 | 71-139 | .511 | 27-69 | .391 | 38-43 | .884 | 6 | 34 | 40 | 2.5 | 30 | 0 | 24 | 23 | 1 | 14 | 207 | 12.9 |
| 03 | MOORE,Kendle | 16-16 | 471 | 29.4 | 56-107 | .523 | 17-51 | .333 | 24-29 | .828 | 2 | 37 | 39 | 2.4 | 42 | 0 | 41 | 23 | 0 | 26 | 153 | 9.6 |
| 30 | MARTIN,Kris | 11-0 | 291 | 26.5 | 31-83 | .373 | 12-40 | .300 | 15-24 | .625 | 6 | 30 | 36 | 3.3 | 26 | 0 | 20 | 22 | 3 | 6 | 89 | 8.1 |
| 31 | THISTLEWOOD,Adam | 16-9 | 431 | 26.9 | 38-96 | .396 | 21-65 | .323 | 28-35 | .800 | 18 | 33 | 51 | 3.2 | 34 | 0 | 16 | 17 | 4 | 9 | 125 | 7.8 |
| 13 | JENKINS,Lorenzo | 11-8 | 207 | 18.8 | 27-70 | .386 | 17-42 | .405 | 7-8 | .875 | 8 | 20 | 28 | 2.5 | 12 | 0 | 7 | 8 | 4 | 7 | 78 | 7.1 |
| 00 | EDWARDS, Hyron | 6-0 | 114 | 19.0 | 10-36 | .278 | 2-14 | .143 | 6-8 | .750 | 1 | 17 | 18 | 3.0 | 8 | 0 | 11 | 10 | 0 | 5 | 28 | 4.7 |
| 21 | RYAN,Logan | 11-0 | 103 | 9.4 | 7-16 | .438 | 0-3 | .000 | 8-9 | .889 | 5 | 18 | 23 | 2.1 | 25 | 0 | 9 | 8 | 0 | 2 | 22 | 2.0 |
| 02 | BANNEC,Sam | 3-0 | 8 | 2.7 | 2-2 | 1.000 | 1-1 | 1.000 | 0-0 | .000 | 1 | 1 | 2 | 0.7 | 0 | 0 | 1 | 0 | 0 | 0 | 5 | 1.7 |
| 14 | BERWICK,Robbie | 6-0 | 67 | 11.2 | 1-14 | .071 | 0-9 | .000 | 4-4 | 1.000 | 3 | 5 | 8 | 1.3 | 4 | 0 | 10 | 5 | 0 | 0 | 6 | 1.0 |
| 01 | TYSON,Zo | 9-0 | 55 | 6.1 | 2-5 | .400 | 0-0 | .000 | 4-8 | .500 | 2 | 10 | 12 | 1.3 | 6 | 0 | 6 | 4 | 5 | 1 | 8 | 0.9 |
| 33 | SCHOEMANN, Jack | 3-0 | 12 | 4.0 | 0-2 | .000 | 0-1 | .000 | 2-2 | 1.000 | 0 | 0 | 0 | 0.0 | 0 | 0 | 0 | 0 | 0 | 0 | 2 | 0.7 |
| 12 | SABINO,Juan | 2-0 | 5 | 2.5 | 0-1 | .000 | 0-1 | .000 | 0-0 | .000 | 0 | 1 | 1 | 0.5 | 0 | 0 | 1 | 0 | 0 | 0 | 0 | 0.0 |
| | Team | | | | | | | | | | 17 | 17 | 34 | | 1 | | | 3 | | | | |
| | Total | 16 | 3200 | | 428-920 | .465 | 125-370 | .338 | 226-317 | .713 | 141 | 418 | 559 | 34.9 | 255 | 2 | 210 | 179 | 28 | 94 | 1207 | 75.4 |
| | Opponents | 16 | 3199 | | 442-992 | .446 | 151-416 | .363 | 189-261 | .724 | 173 | 401 | 574 | 35.9 | 295 | 10 | 233 | 165 | 32 | 87 | 1224 | 76.5 |

| TEAM STATISTICS | CSU | OPP | | Date | Opponent | | Score | Att. |
|------------------------|---------|---------|---|-----------|-----------------------|---|--------|------|
| SCORING | 1207 | 1224 | _ | 11/7/18 | COLORADO CHRISTIAN | W | 100-66 | 2220 |
| Points per game | 75.4 | 76.5 | | 11/10/18 | ARKANSAS-PINE BLUFF | w | 92-67 | 2208 |
| Scoring margin | -1.1 | - | | 11/14/18 | MONTANA STATE | w | 81-77 | 2243 |
| FIELD GOALS-ATT | 428-920 | 442-992 | | 11/19/18 | vs Louisiana | L | 73-91 | 598 |
| Field goal pct | .465 | .446 | | 11/20/18 | at Florida Gulf Coast | W | 82-74 | 1245 |
| 3 POINT FG-ATT | 125-370 | 151-416 | | 11/21/18 | vs South Dakota St. | L | 65-78 | 657 |
| 3-point FG pct | .338 | .363 | | 11/27/18 | SOUTHERN ILLINOIS | L | 67-82 | 2566 |
| 3-pt FG made per game | 7.8 | 9.4 | | 12/1/18 | at Colorado | L | 80-86 | 7887 |
| FREE THROWS-ATT | 226-317 | 189-261 | | 12/5/18 | ARKANSAS | L | 74-98 | 3238 |
| Free throw pct | .713 | .724 | | 12/8/18 | SAM HOUSTON STATE | W | 71-65 | 2298 |
| F-Throws made per game | 14.1 | 11.8 | | 12/16/18 | SOUTH DAKOTA | L | 63-68 | 2302 |
| REBOUNDS | 559 | 574 | | 12/22/18 | at Long Beach State | L | 61-64 | 1727 |
| Rebounds per game | 34.9 | 35.9 | | 12/30/18 | NEW MEXICO STATE | L | 68-88 | 3218 |
| Rebounding margin | -0.9 | - | * | 1/2/19 | at UNLV | L | 76-78 | 7881 |
| ASSISTS | 210 | 233 | * | 1/5/19 | at Fresno State | L | 67-78 | 5481 |
| Assists per game | 13.1 | 14.6 | * | 1/8/19 | AIR FORCE | w | 87-64 | 2268 |
| TURNOVERS | 179 | 165 | | | | | | |
| Turnovers per game | 11.2 | 10.3 | * | - MW game | | | | |
| Turnover margin | -0.9 | - | | 0 | | | | |
| Assist/turnover ratio | 1.2 | 1.4 | | | | | | |
| STEALS | 94 | 87 | | | | | | |
| Steals per game | 5.9 | 5.4 | | | | | | |
| BLOCKS | 28 | 32 | | | | | | |
| Blocks per game | 1.8 | 2.0 | | | | | | |
| ATTENDANCE | 22561 | 25476 | | | | | | |
| Home games-Avg/Game | 9-2507 | 5-4844 | | | | | | |

2018-19 OPPONENT MOUNTAIN WEST STATISTICS

| | RECO | | | | 0 | VERA | LL | н | ОМЕ | | | WAY | , | | NEU [.] | | L | _ | | | | |
|----|--|---------------------|------------|-------------------|-------------|-------------|---------|------|--------|-------|-------|--------|------|------|------------------|----|----|----|------|-----|-----|------|
| | ALL GA | | _ | | | 1-2 | | | 1-0 | | |)-2 | | | | -0 | | | | | | |
| | CONFE | | | - | | 1-2 | | | 1-0 | | |)-2 | | | | -0 | | | | | | |
| | NON-C | UNFEI | REINC | .⊏ | | 0-0 | | | 0-0 | | (| 0-0 | | | 0 | -0 | | | | | | |
| | | | | | Tota | I | 3-Poi | nt | F-Thr | OW | I | Rebou | inds | | | | | | | | | |
| ## | Player | gp-gs | min | avg | fg-fga | fg% | 3fg-fga | 3fg% | ft-fta | ft% | off | def | tot | avg | pf | dq | а | to | blk | stl | pts | avg |
| 32 | CARVACHO,Nico | 3-3 | | 32.7 | 32-43 | .744 | 0-0 | .000 | 14-27 | .519 | 14 | 28 | 42 | 14.0 | 8 | 0 | 8 | 5 | 3 | 1 | 78 | 26.0 |
| 15 | MASINTON-BONNER, | 3-3 | | 23.7 | 13-25 | .520 | 1-6 | .167 | 9-9 | 1.000 | 0 | 7 | 7 | 2.3 | 5 | 0 | 4 | 3 | 0 | 1 | 36 | 12.0 |
| 22 | PAIGE,J.D. | 3-3 | | 33.3 | 12-38 | .316 | 5-16 | .313 | 7-8 | .875 | 1 | 9 | 10 | 3.3 | 4 | 0 | 8 | 3 | 1 | 7 | 36 | 12.0 |
| 03 | MOORE,Kendle | 3-3 | | 28.0 | 11-20 | .550 | 3-10 | .300 | 2-2 | 1.000 | 1 | 8 | 9 | 3.0 | 10 | 0 | 10 | 3 | 0 | 6 | 27 | 9.0 |
| 00 | EDWARDS,Hyron | 3-0 | | 20.3 | 8-18 | .444 | 1-6 | .167 | 3-4 | .750 | 1 | 9 | 10 | 3.3 | 4 | 0 | 5 | 6 | 0 | 5 | 20 | 6.7 |
| 30 | MARTIN,Kris | 3-0 | | 22.7 | 5-13 | .385 | 2-8 | .250 | 2-2 | 1.000 | 0 | 4 | 4 | 1.3 | 7 | 0 | 5 | 2 | 0 | 2 | 14 | 4.7 |
| 31 | THISTLEWOOD,Adam | 3-3 | | 30.3 | 5-16 | .313 | 3-12 | .250 | 0-0 | .000 | 3 | 5 | 8 | 2.7 | 5 | 0 | 2 | 4 | 1 | 4 | 13 | 4.3 |
| 02 | BANNEC,Sam | 1-0 | 2 | | 1-1 | 1.000 | 0-0 | .000 | 0-0 | .000 | 1 | 0 | 1 | 1.0 | 0 | 0 | 0 | 0 | 0 | 0 | 2 | 2.0 |
| 14 | BERWICK,Robbie | 1-0 | 2 | | 1-2 | .500 | 0-1 | .000 | 0-0 | .000 | 0 | 0 | 0 | 0.0 | 0 | 0 | 0 | 0 | 0 | 0 | 2 | 2.0 |
| 21 | RYAN,Logan | 3-0 | 20 | 6.7 | 0-4 | .000 | 0-1 | .000 | 2-2 | 1.000 | 0 | 2 | 2 | 0.7 | 8 | 0 | 1 | 0 | 0 | 0 | 2 | 0.7 |
| 33 | SCHOEMANN, Jack | 1-0 | 2 | 2.0 | 0-0 | .000 | 0-0 | .000 | 0-0 | .000 | 0 | 0 | 0 | 0.0 | 0 | 0 | 0 | 0 | 0 | 0 | 0 | 0.0 |
| 01 | TYSON,Zo | 1-0 | 1 | 1.0 | 0-0 | .000 | 0-0 | .000 | 0-0 | .000 | 0 | 1 | 1 | 1.0 | 0 | 0 | 0 | 0 | 0 | 0 | 0 | 0.0 |
| _ | Team | - | | | | | | | | | 4 | 3 | 7 | | | - | | 3 | | | | |
| | Total | 3 | 600 | | 88-180 | .489 | 15-60 | .250 | 39-54 | .722 | 25 | 76 | | 33.7 | 51 | 0 | 43 | 29 | 5 | 26 | 230 | 76.7 |
| | Opponents | 3 | 600 | | 78-183 | .426 | 24-81 | .296 | 40-50 | .800 | 35 | 77 | 112 | 37.3 | 48 | 2 | 37 | 35 | 4 | 13 | 220 | 73.3 |
| TE | AM STATISTICS | | C | SU | | PP | | | Date | Or | pone | nt | | | | | | (| Scor | -0 | | Att. |
| | ORING | | | <u>,30</u> 230 | | 20 | | * | 1/2/19 | | | | | | | | L | | 76-7 | | | 881 |
| | oints per game | | | 6.7 | | 3.3 | | | 1/5/19 | | - | o Stat | te | | | | L | | 67-7 | | | 481 |
| | coring margin | | | 3.3 | | - | | | 1/8/19 | | R FOF | | | | | | w | | 87-6 | | | 268 |
| | LD GOALS-ATT | | 88- | | 78-1 | | | | | | | | | | | | | | | | | |
| | eld goal pct | | | 489 | | 26 | | * - | MW gam | ne | | | | | | | | | | | | |
| | POINT FG-ATT point FG pct | | | i-60 250 | 24- 2 | 96 | | | | | | | | | | | | | | | | |
| | pt FG made per game | | | 5.0 | | 3.0 | | | | | | | | | | | | | | | | |
| | EE THROWS-ATT | | | -54 | 40- | | | | | | | | | | | | | | | | | |
| | ree throw pct | | | 722 | | 00 | | | | | | | | | | | | | | | | |
| F | Throws made per game | | | 3.0 | | 3.3 | | | | | | | | | | | | | | | | |
| | BOUNDS ebounds per game | | | 101 33.7 | | 12 7.3 | | | | | | | | | | | | | | | | |
| | ebounding margin | | | -3.7 | 0 | - | | | | | | | | | | | | | | | | |
| | SISTS | | | 43 | | 37 | | | | | | | | | | | | | | | | |
| | ssists per game | | 1 | 4.3 | | 2.3 | | | | | | | | | | | | | | | | |
| | RNOVERS | | | 29 | | 35 | | | | | | | | | | | | | | | | |
| | urnovers per game | | | 9.7 | 11 | 1.7 | | | | | | | | | | | | | | | | |
| | urnover margin ssist/turnover ratio | | | ·2.0 1.5 | | - 1.1 | | | | | | | | | | | | | | | | |
| | EALS | | | 26 | | 13 | | | | | | | | | | | | | | | | |
| | teals per game | | | 8.7 | | 4.3 | | | | | | | | | | | | | | | | |
| BL | OCKS | | | 5 | | 4 | | | | | | | | | | | | | | | | |
| | locks per game | | | 1.7 | | 1.3 | | | | | | | | | | | | | | | | |
| | | | 22 1-22 | 268 | 133 2-66 | | | | | | | | | | | | | | | | | |
| | ome games-Avg/Game eutral site-Avg/Game | | 1-2. | - 200 | |)-0 | | | | | | | | | | | | | | | | |
| | - | | | | , | ~ | | | | | | | | | | | | | | | | |
| | | <u>st 2nc</u> | | tals | | | | | | | | | | | | | | | | | | |
| | orado State 10 conents 10 | 09 121 04 116 | | 230 220 | | | | | | | | | | | | | | | | | | |
| Oh | | J -1 110 | | 220 | | | | | | | | | | | | | | | | | | |

OPPONENT'S LAST TIME OUT

JAN. 5, 2019 · UNLV 68, WYOMING 56 · Las Vegas, Nev.

Rams get first Mountain West win with 87-64 victory over visiting Air Force

FORT COLLINS, Colo. – Colorado State used several runs and an up-tempo game to pull away from visiting Air Force for an 87-64 victory Tuesday night in Moby Arena, snapping a five-game losing streak for CSU. With their first victory in conference play this year, the Rams improved to 6-10 and 1-2, while the Falcons slipped to 5-10 and 0-2 in league action.

Air Force got out to an 8-4 lead in the early going, but CSU grabbed the lead with an early inside-outside mix heavy in redshirt-junior center Nico Carvacho and freshman guard Kendle Moore that sparked a 10-0 run over the next 4:04 for a 14-8 Ram lead. CSU never relented the remainder of the half though Air Force cut it to a one-possession game on two instances, the last at 21-18, before CSU went on another surge, this one a 19-6 run to make it a 40-24 game with just under four minutes left in the first half. The teams then traded buckets late before the Rams went into the break with a 12-point lead, 44-32.

The visiting Falcons cut the margin to eight at the first media timeout, 52-44, but CSU answered with a 10-0 run over the next three minutes to take control of the game at 62-44 with 12:56 to play. The lead grew to as many as 25 down the stretch before the Rams finished with the 23-point win.

Both teams shot better than 50 percent in the game, but the extra possessions were the difference as CSU had 10 more shots from the floor from a plus-nine turnover differential, connecting on 35-of-62 field goal attempts (56.5 percent). The Rams also had a 52-38 advantage on points in the paint for the night.

Carvacho and Moore led CSU with 27 and 23 points, respectively, with the pair combining for nine assists and five steals to one turnover. Two other Rams tallied double figures as redshirt-junior Kris Martin chipped in 12 points and four assists and redshirt-senior J.D. Paige added 10 points and five assists. Air Force was led by Lavelle Scottie with 20 points, while Ryan Swan was the only other Falcon in double figures with 10.

STAT OF THE GAME

The Rams outscored the Falcons 24-0 on fast break points, many of those coming on 16 forced turnovers that CSU converted into 27 points.

IN THEIR WORDS

Head Coach Niko Medved

His thoughts on overall game

I'm really proud of our guys. That was a really good performance on so many levels tonight and a really good response. You know whenever you play Air Force, they're going to test you in a lot of ways, and guys came out with a great mind set tonight, I thought, on both ends of the floor and really got some energy going, knocked some balls loose, attacked these guys in transition. I think I saw Mike (Schiavone), our trainer, in time outs treating guys for floor burns and stuff like that, and you love to see that. That's kind of the way you have to play, so that's a good problem to have. I look at it and we had five guys with four assists or more, which is terrific as everyone was buying in to playing as a team and that's really what we talked about.

NOTES

• The Rams now lead the overall series, 79-33, including 54-22 in conference games in both schools' histories.

- CSU is now 43-11 at home against Air Force and snapped a two-game losing skid to the Falcons.
- The last time the Rams had a double-figure win over a Mountain West opponent was Feb. 10, 2018, vs. San Jose State, a 90-79 victory.
- CSU's 87 points were the third most in a game this year, while the Falcons' 64 points were the third fewest by a Rams' opponent in 2018-19.
- The 25 assists for CSU was a season high, while the 56.5 percent from the field is second on the season chart.
- Carvacho scored in double figures for the ninth straight game and 13th time this season
- Moore (5) and redshirt-junior Hyron Edwards (4) each posted season highs for assists

UP NEXT

- The Rams will play their second straight Mountain West home game, hosting rival New Mexico on Sat., Jan. 12 at 2 p.m. MT.
- The contest between will be broadcast on CBS Sports Network, with Rich Waltz on play-by-play and Dan Dickau the analyst.
- The game will air across the Colorado State Sports Network (along with online at CSURams.com), with Brian Roth and Adam Nigon on the call.

• CSU Sports Network broadcasts can be also accessed on mobile devices through the TuneIn app (free on all Apple, Android, Windows, Blackberry and Amazon Kindle devices) – once downloaded, search "Colorado St. Rams Sports Network" in the app for the games and coaches' show broadcasts.

| | 1/8/19 |) 7: | 05 pm | at Fort | Collins | , Col | lo. (Mo | oby A | rena | a) | | | Щ | |
|--------------------|--|------|-------------------------|------------|---------|-------|---------------------|--------------|---------|----|----|-----|------|--------------------|
| empo | | | | | | | | | | | | | | |
| ly night | Air Force 64 • 5-10, 0-3 | MM | | | | | | | | | | | | |
| | | | Total | 3-Ptr | | | ounds | | | | | | | |
| ir first | ## Player | _ | | | FT-FTA | | Def Tot | | TP | | TO | | | Min |
| 1-2, while | 12 SCOTTIE, Lavelle | f | 8-12 | 2-3 | 2-2 | 0 | 5 5 | 1 | 20 | 1 | 2 | 0 | 1 | 31 |
| , | 34 SWAN, Ryan 03 TOMES, Sid | f | 4-10 2-5 | 0-1 0-2 | 2-2 | 4 | 2 6 | 5 | 10 4 | 1 | 6 | 0 | 1 | 23 29 |
| | 03 TOMES, Sid 10 WALKER, AJ | g | 3-6 | 1-2 | 1-2 | 0 | 0 0 | 1 | 8 | 0 | 2 | 0 | 0 | 33 |
| | 44 VAN SOELEN, Keaton | g | 3-6 | 0-1 | 1-2 | 0 | 2 2 | 1 | 7 | 1 | 3 | 0 | 1 | 28 |
| the lead | 05 JOYCE, Chris | 3 | 2-5 | 0-2 | 0-0 | 1 | 2 3 | 0 | 4 | 2 | 0 | 0 | 0 | 12 |
| Carvacho | 11 AKAYA, Ameka | | 2-2 | 0-0 | 0-0 | 0 | 2 2 | 2 | 4 | 0 | 1 | 0 | 0 | 15 |
| | 15 KINRADE, Abe | | 1-2 | 0-0 | 0-0 | 0 | 0 0 | 0 | 2 | 0 | 0 | 0 | 1 | 5 |
| next 4:04 | 22 LOUDER, Pervis | | 2-4 | 1-3 | 0-0 | 0 | 1 1 | 0 | 5 | 0 | 1 | 0 | 0 | 22 |
| nough | 25 HUGHES, Bryce | | 0-0 | 0-0 | 0-0 | 0 | 0 0 | 0 | 0 | 1 | 0 | 0 | 0 | 2 |
| 0 | Team Totals | | 27-52 | 4-14 | 6-8 | 1 7 | 2 3 19 26 | 11 | 64 | 7 | 16 | 0 | | 200 |
| at 21-18, | | | | | | | | | 64 | | 10 | U | 41 | 200 |
| 10-24 | FG % 1st Half: 13-25 52.0% 3FG % 1st Half: 3-12 25.0% | | i half: 14 i half: 1 | -27 51.9 | | | 17-52 5: 4-14 28 | 1.9% 3.6% | | | | | | eadball ebounds |
| en traded | | | | -2 50.0 | | | | 5.0% | | | | | Re | 1 |
| | Colorado State 87 • 6-10 | | 2 1414 | | | | | | | | | | | |
| ad <i>,</i> 44-32. | | · · | Total | 3-Ptr | | Reh | ounds | | | | | | | |
| | ## Player | | | | FT-FTA | | Def Tot | PF | TP | А | то | Blk | Stil | Min |
| t, 52-44, | 31 THISTLEWOOD,Adam | f | 2-5 | 1-4 | 0-0 | 3 | 4 7 | 1 | 5 | 2 | 1 | 0 | 3 | 33 |
| ke control | 32 CARVACHO, Nico | с | 12-16 | 0-0 | 3-4 | 4 | 59 | 2 | 27 | 4 | 1 | 1 | 1 | 29 |
| | 03 MOORE,Kendle | g | 9-13 | 3-6 | 2-2 | 0 | 0 0 | 2 | 23 | 5 | 0 | 0 | 4 | 32 |
| s 25 down | 15 MASINTON-BONNER,A. | g | 0-2 | 0-1 | 0-0 | 0 | 22 | 0 | 0 | 0 | 0 | 0 | 0 | 6 |
| | 22 PAIGE, J.D. | g | 4-10 | 2-6 | 0-0 | 0 | 0 0 | 0 | 10 | 5 | 1 | 1 | 2 | 32 |
| | 00 EDWARDS,Hyron 01 TYSON,Zo | | 2-6 0-0 | 0-2 | 2-2 | 1 | 3 4 | 2 | 6 0 | 4 | 3 | 0 | 3 | 22 |
| | 01 TYSON,Zo 02 BANNEC,Sam | | 1-1 | 0-0 | 0-0 | 1 | 0 1 | 0 | 2 | 0 | 0 | 0 | 0 | 1 |
| | 14 BERWICK,Robbie | | 1-2 | 0-1 | 0-0 | 0 | 0 0 | 0 | 2 | õ | 0 | 0 | ŏ | 2 |
| floor | 21 RYAN,Logan | | 0-0 | 0-0 | 0-0 | 0 | 0 0 | 4 | 0 | 1 | Ō | 0 | 0 | 9 |
| | 30 MARTIN, Kris | | 4-7 | 2-5 | 2-2 | 0 | 1 1 | 2 | 12 | 4 | 1 | 0 | 2 | 30 |
| joal | 33 SCHOEMANN, Jack | | 0-0 | 0-0 | 0-0 | 0 | 0 0 | 0 | 0 | 0 | 0 | 0 | 0 | 2 |
| oints in | Team | | 25.62 | 0.25 | 0.10 | 0 | 3 3 | 12 | 07 | 25 | | | 15 | 200 |
| | Totals | | 35-62 | 8-25 | 9-10 | | | 13 | 87 | 25 | 7 | 2 | 15 | 200 |
| | FG % 1st Half: 17-33 51.5% | | half: 18 | | | | 5-62 56 | | | | | | | eadball ebounds |
| | 3FG % 1st Half: 6-15 40.0% FT % 1st Half: 4-4 100.0 | | ihalf: 2- ihalf: 5 | | | ne: 0 | 8-25 32 9-10 90 | 2.0% | | | | | Re | 0 |
| th the | | | | | | | | | | | | | | |
| other | Officials: Randy McCall, Bo Borosk Technical fouls: Air Force-None, C | | | | | | | | | | | | | |
| 12 points | Attendance: 2268 | | | | | | | | | | | | | |
| | | | | | | | | | | | | | | |

Official Bask

50.07

all Roy Sco

Air Force vs Colorado State

Einal Statistics

n II

Bench 15 22

| core by periods | 1st | 2nd | Total | | In | Off | 2nd | Fa |
|--|-------|-----|-------|-----------|----------|----------|----------------------------|----|
| Air Force | 32 | 32 | 64 | Points | Paint | T/O | Chance | Br |
| Colorado State | 44 | 43 | 87 | AF CSU | 38 52 | 11 27 | 10 7 | 2 |
| Last FG - AF 2nd-01:00, CSU 2nd- Largest lead - AF by 4 1st-16:25, (AF led for 03:17. CSU led for 35:2: | SU by | | | | | | l - 2 times iged - 2 ti | |

3 (2-1) 1 (0-1) 7 (3-4) 2 (1-1) 2 (2-0) 4 (2-2)

2 (2-0) 2 (2-0)

8 (6-2) 9 (5-4) 3 (1-2) 3 (2-1) 1 (1-0) 6 (3-3) 2 (0-2) 1 (0-1) 1 (0-1)

> MW 2 --_ _ _ -

> > 1

| | | CHARTING | THE NUMBERS | | |
|----------------------------|--------|---------------|------------------------------|-----------|-----------------|
| | Season | Career at UNM | Rebounding Leaders | 2 | |
| Double-Digit Scoring Games | - | 20 (11 0) | Vladimir Pinchuk | 2 | 3 (2 |
| Dane Kuiper | 5 | 20 (14-6) | Dane Kuiper | - | 1(|
| Anthony Mathis | 12 | 40 (23-17) | Vance Jackson | 7 | 7 (|
| Makuach Maluach | 7 | 19 (14-5) | Corey Manigault | 2 | 2 (|
| Vladimir Pinchuk | 3 | 6 (4-2) | Karim Ezzeddine | 2 | 2 (1 |
| Corey Manigault | 6 | 6 (3-3) | Carlton Bragg | 4 | 4 (2 |
| Vance Jackson | 10 | 10 (5-5) | | | |
| Keith McGee | 3 | 3 (1-2) | Double-Doubles | | |
| Karim Ezzeddine | 2 | 2 (1-1) | Vance Jackson | 2 | 2 (|
| Drue Drinnon | 1 | 1 (0-1) | Corey Manigault | 2 | 2 (2 |
| Carlton Bragg | 4 | 4 (2-2) | | | |
| Tavian Percy | 1 | 1 (1-0) | Assist Leaders | | |
| | | | Dane Kuiper | 2 | 8 (|
| <u>40-Point Games</u> | | | Anthony Mathis | 7 | 9 (|
| | | | Vladimir Pinchuk | 3 | 3 (|
| <u>30-Point Games</u> | | | Vance Jackson | 3 | 3 (|
| | | | Corey Manigault | 1 | 1 (|
| 20-Point Games | | | Drue Drinnon | 6 | 6 (|
| Dane Kuiper | - | 1 (0-1) | Karim Ezzeddine | 2 | 2 (|
| Makuach Maluach | 1 | 3 (1-2) | Keith McGee | 1 | 1 (|
| Anthony Mathis | 5 | 8 (4-4) | Makuach Maluach | 1 | 1 (|
| Corey Manigault | 2 | 2 (1-1) | | | , |
| Vance Jackson | 1 | 1 (0-1) | | | |
| Scoring Leaders | | | * () Team's record in those | e games | |
| Dane Kuiper | - | 2 (0-2) | | - | |
| Anthony Mathis | 8 | 17 (9-8) | | | |
| Makuach Maluach | 1 | 5 (3-2) | | | |
| Corey Manigault | 3 | 3 (2-1) | | | |
| Vance Jackson | 2 | 2 (0-2) | <i>9018_10</i> | DUNK TRAC | KER |
| Drue Drinnon | 1 | 1 (0-1) | 2010-13 | | <u>,,,,,</u> ,, |
| Keith McGee | 1 | 1 (0-1) | Player | Overall | |
| Carlton Bragg | 1 | 1 (0-1) | Corey Manigault | 5 | |
| | | - () | Vance Jackson | 1 | |
| 10+ Rebound Games | | | Keith McGee | 1 | |
| Corey Manigault | 2 | 2 (2-0) | Makuach Maluach | 2 | |
| Vance Jackson | 2 | 2 (2-0) | | | |
| Karim Ezzeddine | 1 | 1 (1-0) | Dane Kuiper | 3 | |
| Carlton Bragg | 1 | 1 (1-0) | Vladimir Pinchuk | 3 | |
| Curron Drugg | Ŧ | I (I U) | Jordan Arroyo | 1 | |
| | | | Carlton Bragg | 3 | |
| | | | | | |

| | | 50 | IJ'n | Πî | F | ίΠ: | l¦{ľ | Πí | B | il | <u>akdi</u> | | |
|-------|---|----|------|----|----------|-----|------|----|---|----|-------------|---------------|-----|
| Total | 1 | 2 | 3 | 4 | 5 | 6 | 7 | 8 | 9 | 10 | 11-15 | 16- 20 | 21+ |
| Win | 0 | 0 | 1 | 0 | 0 | 1 | 2 | 0 | 0 | 1 | 1 | 0 | 2 |
| Loss | 0 | 0 | 1 | 1 | 0 | 0 | 0 | 0 | 1 | 1 | 1 | 0 | 2 |

UNM INDIVIDUAL GAME HIGHS

New Mexico - INDIVIDUAL GAME HIGHS

| Deinte | 77 | | MATHIC Apthony vs Novada (01/05/10) |
|--------------------------|-------|---------|---|
| Points | 27 | | MATHIS, Anthony vs Nevada (01/05/19) |
| | 27 | | JACKSON, Vance vs NM State (11/17/18) |
| | 23 | | MATHIS, Anthony vs Colorado (12/11/18) |
| | 23 | | MATHIS, Anthony at Bradley (12-01-18) |
| | 22 | | MALUACH, Makuach vs Central Ark. (12/16/18) |
| Field Ceels Mede | 22 | | MATHIS, Anthony vs NM State (11/17/18) |
| Field Goals Made | 8 | | MALUACH, Makuach vs Central Ark. (12/16/18) |
| | 8 | | JACKSON, Vance vs NM State (11/17/18) |
| Field Goal Att. | 19 | | MATHIS, Anthony vs Nevada (01/05/19) |
| | 16 | (6.7) | JACKSON, Vance vs Colorado (12/11/18) |
| FG Pct (min 5 made) | .857 | (6-7) | MATHIS, Anthony vs NM State (11/17/18) |
| | .727 | (8-11) | MALUACH, Makuach vs Central Ark. (12/16/18) |
| 3-Point FG Made | 7 | | MATHIS, Anthony vs Colorado (12/11/18) |
| | 7 | | MATHIS, Anthony at Bradley (12-01-18) |
| 3-Point FG Att. | 15 | | MATHIS, Anthony vs Central Ark. (12/16/18) |
| | 14 | | MATHIS, Anthony vs Nevada (01/05/19) |
| | 14 | | MATHIS, Anthony at Bradley (12-01-18) |
| 3-Pt FG Pct (min 2 made) | 1.000 | (4-4) | MATHIS, Anthony vs UTEP (11/24/18) |
| | 1.000 | (2-2) | KUIPER, Dane vs NM State (11/17/18) |
| Free Throws Made | 11 | | MATHIS, Anthony vs North Texas (12/18/18) |
| | 10 | | MANIGAULT, Corey at Bradley (12-01-18) |
| Free Throw Att. | 11 | | MATHIS, Anthony vs North Texas (12/18/18) |
| | 11 | | MANIGAULT, Corey at Bradley (12-01-18) |
| | 11 | | MANIGAULT, Corey vs Iona (11/13/18) |
| FT Pct (min 3 made) | 1.000 | (11-11) | MATHIS, Anthony vs North Texas (12/18/18) |
| | 1.000 | (6-6) | MANIGAULT, Corey vs NM State (11/17/18) |
| | 1.000 | (6-6) | MATHIS, Anthony vs NM State (11/17/18) |
| | 1.000 | (4-4) | MALUACH, Makuach vs UNLV (01/08/19) |
| | 1.000 | (4-4) | MATHIS, Anthony at Air Force (01/02/19) |
| | 1.000 | (4-4) | BRAGG, Carlton vs North Texas (12/18/18) |
| | 1.000 | (4-4) | EZZEDDINE, Karim vs Central Ark. (12/16/18) |
| | 1.000 | (4-4) | McGEE, Keith vs UTEP (11/24/18) |
| | 1.000 | (4-4) | McGEE, Keith vs Iona (11/13/18) |
| | 1.000 | (3-3) | KUIPER, Dane vs Colorado (12/11/18) |
| Rebounds | 12 | | BRAGG, Carlton vs Nevada (01/05/19) |
| | 12 | | JACKSON, Vance vs Iona (11/13/18) |
| Assists | 12 | | DRINNON, Drue at University of the Southwest (12/30/18) |
| | 7 | | JACKSON, Vance vs Nevada (01/05/19) |
| | 7 | | DRINNON, Drue vs Central Ark. (12/16/18) |
| Steals | 4 | | KUIPER, Dane at University of the Southwest (12/30/18) |
| | 3 | | MANIGAULT, Corey vs UNLV (01/08/19) |
| | 3 | | JACKSON, Vance vs Nevada (01/05/19) |
| | 3 | | PERCY, Tavian at University of the Southwest (12/30/18) |
| | 3 | | BRAGG, Carlton vs North Texas (12/18/18) |
| Blocked Shots | 4 | | PINCHUK, Vladimir vs Nevada (01/05/19) |
| | 3 | | MALUACH, Makuach vs UTEP (11/24/18) |
| | 3 | | EZZEDDINE, Karim at CSUN (11/6/18) |
| Turnovers | 5 | | MATHIS, Anthony vs UNLV (01/08/19) |
| | 5 | | MALUACH, Makuach at Air Force (01/02/19) |
| | 5 | | JACKSON, Vance vs North Texas (12/18/18) |
| | 5 | | MATHIS, Anthony vs Iona (11/13/18) |
| | 5 | | JACKSON, Vance at CSUN (11/6/18) |
| Fouls | 5 | | McGEE, Keith vs Penn (12/22/18) |
| | - | | |

NEW MEXICO - TEAM GAME HIGHS

OPPONENT - TEAM GAME HIGHS

OPPONENT - TEAM GAME LOWS

| POINTS 103 at University of the Southwest (12/30/18) POINTS 100 at NM State (12/04/18) 94 NM STATE (11/17/18) 98 NM STATE (11/17/18) 98 NM STATE (11/17/18) 90 IONA (11/13/18) 85 vs Saint Mary's (12/07/18) | |
|--|----------|
| 90 IONA (11/13/18) 98 NM SIATE (11/17/18) 85 yr 6 Saint Marc's (12/07/18) | |
| | |
| | |
| 87 at CSUN (11/6/18) 83 VS Same Mary S (12/07/16) 85 NEVADA (01/05/19) 84 at CSUN (11/6/18) | |
| 85 NEVADA (01/05/15) 85 at Bradley (12-01-18) 85 at Bradley (12-01-18) | |
| FIELD GOALS MADE 38 at University of the Southwest (12/30/18) FIELD GOALS MADE 35 at NM State (12/04/18) | |
| All Directory of the southwest (12/30/16) 33 vs Saint Mary's (12/07/18) 31 NEVADA (01/05/19) 33 vs Saint Mary's (12/07/18) | |
| 31 NM STATE (11/17/18) 33 at CSUN (11/6/18) | |
| | |
| | |
| | |
| FIELD GOAL PERCENTAGE .596 (31-52) M STATE (11/17/18) FIELD GOAL PERCENTAGE .600 (33-55) vs Saint Mary's (12/07/18) | |
| .519 (27-52) at CSUN (11/0/18) | |
| 3 PT FIELD GOALS MADE 13 at University of the Southwest (12/30/18) 3 PT FIELD GOALS MADE 12 at NM State (12/04/18) | |
| 12 at brauley (12-01-18) 12 NM STATE (11/17/19) | |
| 12 IONA (11/13/18) 3 DT EC ATTEMPTS 30 at NM State (12/04/18) | |
| 3 PT FG ATTEMPTS 30 at University of the Southwest (12/30/18) | |
| 36 CENTRAL ARK. (12/16/18) 3 DT EC DEDCENTAGE 522 (12-23) NM STATE (11/17/18) | |
| 3 PT FG PERCENTAGE .611 (11-18) UTEP (11/24/18) 462 (6.12) UNUV (01/08/10) | |
| .550 (11-20) NM STATE (11/17/18) EDEE THROWS MADE 26 NM STATE (11/17/18) | |
| FREE THROWS MADE 26 NORTH TEXAS (12/18/18) 26 IONA (11/13/18) | |
| 24 IONA (11/13/18) EREF THROW ATTEMPTS 39 NM STATE (11/17/18) FREE THROW ATTEMPTS 39 NM STATE (11/17/18) | |
| FREE THROW ATTEMPTS 38 TONA (11/13/18) 26 TONA (11/13/18) | |
| 33 at NM State $(12/04/18)$ EDEE THROW DEDCENTAGE 857 $(18-31)$ UNUV $(01/08/19)$ | |
| FREE THROW PERCENTAGE .8/5 (21-24) at Bradley (12-01-18) 722 (26-36) IONA (11/12/18) | |
| .864 (19-22) UNLV (01/08/19) 722 (12-18) vs Saint Manus (12/07/18) | |
| REBOUNDS 54 at University of the Southwest (12/30/18) REBOLINDS 52 at NM State (12/00/18) | |
| 49 CENTRAL ARK. (12/16/18) E1 COLOBADO (12/11/18) | |
| ASSISTS 29 al University of the Southwest (12/30/18) ASSISTS 31 at NM State (12/04/18) | |
| 19 IONA (11/13/18) | |
| STEALS IS at University of the Southwest (12/30/18) STEALS 16 NORTH TEXAS (12/18/18) | |
| 9 at AIF FORCe (01/02/19) 13 at CSUN (11/6/18) | |
| 9 NORTH TEXAS (12/18/18) RI OCKED SHOTS 7 LITED (11/24/19) | |
| BLOCKED SHOTS 7 at University of the Southwest (12/30/18) | |
| / UTEP (11/24/18) THENOVERS 18 at University of the Southwork (1 | 2/30/18) |
| TURNOVERS 21 NORTH TEXAS (12/18/18) 17 NORTH TEXAS (12/18/18) | , , . , |
| 20 IONA (11/13/18) 17 IITED (11/24/18) | |
| 20 at CSUN (11/6/18) FOULS 29 TONA (11/13/18) | |
| FOULS 30 NM STATE (11/17/18) 28 NM STATE (11/17/19) | |
| 25 COLORADO (12/11/18) 28 NM STATE (11/17/16) | |

NEW MEXICO - TEAM GAME LOWS

POINTS vs Saint Mary's (12/07/18) POINTS at University of the Southwest (12/30/18) 60 47 at NM State (12/04/18) NORTH TEXAS (12/18/18) at Air Force (01/02/19) NEVADA (01/05/19) 65 58 65 58 CENTRAL ARK. (12/16/18) NORTH TEXAS (12/18/18) at University of the Southwest (12/30/18) 65 PENN (12/22/18) 70 at Air Force (01/02/19) NORTH TEXAS (12/18/18) at NM State (12/04/18) NORTH TEXAS (12/18/18) 65 74 FIELD GOALS MADE FIELD GOALS MADE 17 16 18 19 NEVADA (01/05/19) FIELD GOAL ATTEMPTS FIELD GOAL ATTEMPTS 44 53 NM STATE (11/17/18) 52 at CSUN (11/6/18) 55 vs Saint Mary's (12/07/18) NM STATE (11/17/18) FIELD GOAL PERCENTAGE (17-56) at University of the Southwest (12/30/18) 52 .304 FIELD GOAL PERCENTAGE 281 (18-64)at NM State (12/04/18) .333 (19-57) NEVADA (01/05/19) 3 PT FIELD GOALS MADE at Air Force (01/02/19) at University of the Southwest (12/30/18) .348 (23-66) vs Saint Mary's (12/07/18) vs Saint Mary's (12/07/18) 2 3 PT FIELD GOALS MADE UNLV (01/08/19) UTEP (11/24/18) NEVADA (01/05/19) at University of the Southwest (12/30/18) 4 4 3 PT FG ATTEMPTS 3 PT FG ATTEMPTS 18 11 18 UNLV (01/08/19) 13 UNLV (01/08/19) vs Saint Mary's (12/07/18) UNLV (01/08/19) 3 PT FG PERCENTAGE .154 (4-26) **3 PT FG PERCENTAGE** .133 (2-15)at Air Force (01/02/19) (4-18) NEVADA (01/05/19) .222 .182 (4-22) FREE THROWS MADE COLORADO (12/11/18) vs Saint Mary's (12/07/18) FREE THROWS MADE CENTRAL ARK. (12/16/18) at Air Force (01/02/19) 8 8 10 VS Saint Mary's (12/07/18) PENN (12/22/18) at Air Force (01/02/19) COLORADO (12/11/18) vs Saint Mary's (12/07/18) at Air Force (01/02/19) FREE THROW ATTEMPTS at Air Force (01/02/19) CENTRAL ARK. (12/16/18) 10 12 10 13 at CSUN (11/6/18) NEVADA (01/05/19) FREE THROW ATTEMPTS 14 FREE THROW PERCENTAGE 524 (11-21) (16-27) 16 593 NM STATE (11/17/18) REBOUNDS 31 16 NEVADA (01/05/19) PENN (12/22/18) NORTH TEXAS (12/18/18) COLORADO (12/11/18) 16 31 FREE THROW PERCENTAGE .435 (10-23) ASSISTS 10 at Bradley (12-01-18) NEVADA (01/05/19) vs Saint Mary's (12/07/18) NEVADA (01/05/19) at CSUN (11/6/18) COLORADO (12/11/18) NM STATE (11/17/18) .500 (7-14) 11 REBOUNDS 22 11 vs Saint Mary's (12/07/18) at NM State (12/04/18) 27 STEALS 2 ASSISTS 3 8 vs Saint Mary's (12/07/18) BLOCKED SHOTS 1 STEALS vs Saint Mary's (12/07/18) CENTRAL ARK. (12/16/18) NM STATE (11/17/18) NORTH TEXAS (12/18/18) 1 6 1 PENN (12/22/18) UNLV (01/08/19) UNLV (01/08/19) BLOCKED SHOTS at Bradley (12-01-18) vs Saint Mary's (12/07/18) COLORADO (12/11/18) 1 0 TURNOVERS 10 UNLV (01/08/19) CENTRAL ARK. (12/16/18) at University of the Southwest (12/30/18) TURNOVERS 9 11 NEVADA (01/05/19) FOULS 13 at University of the Southwest (12/30/18) FOULS 17 14 at Air Force (01/02/19) at Air Force (01/02/19) 14

THE LAST TIME IT HAPPENED

new mexico

As A Team: Scored 100 Points: Scored 90-99 Points: Scored 80-89 Points: Scored Less Than 50 Points: Scored Less Than 40 Points: Won By 40 Points: Won By 30 Points: Won By 20 Points: Lost By 20-29 Points: Lost By 30 Points: Shot 65% Or Better: Shot 60% Or Better: Shot Less Than 35%: Shot Less Than 30%: Shot 60% 3FG Or Better: Shot Less Than 30% 3FG: Made 10 Three-Pointers: Shot 100% on Free Throws: Shot 95% On Free Throws: Shot 85% On Free Throws: Shot Less Than 50% On FTs: Had 50 Rebounds: Had 20 Offensive Rebounds: Had 40 Assists: Had 20 Assists: Had 20 Turnovers: Had Less Than 10 Turnovers: Had 10 Steals: Had 10 Blocks: Had Two or More 20-Point Scorers: Had 7 Double-Digit Scorers: Had 6 Double-Digit Scorers: Had 5 Double-Digit Scorers: Had No Double-Digit Scorers: Had Two 10+ Rebounders: Scored 50 Points In 1st Half: Scored 50 Points In 2nd Half: Scored 60 Points In 2nd Half-Scored 20 Or Fewer Points In 1st Half: Failed To Make a 3FG: Defeated a Ranked Team: Lost To a Ranked Team: Won an OT Game: Lost an OT Game: Won a 2OT Game: Lost a 2OT Game: Won a 3OT Game: Lost a 3OT Game: As An Individual: Had a Triple-Double: Had a Double-Double (Pts/Reb): Had a Double-Double (Pts/Asst): Scored 20+ Pts with 10+ Rebs: Scored 30 Points:

103 - vs Southwest (12-30-18) 94 - vs NM State (11-17-18) 85 - vs No. 5/6 Nevada (1-5-19) 46 - at Arizona (12-20-16) 34 - at #25 San Diego State (1-26-13) W, 103-47 - vs Southwest (12-30-18) W, 80-47 - vs San José State (1-6-18) W, 85-58 - vs No. 5/6 Nevada (1-5-19) L, 85-60 - vs Saint Mary's (12-7-18) L, 100-65 - at NM State (12-4-18) 69.2% (27-39) - at Air Force (1-15-05) 60.7% (37-61) - at Colorado State (2-28-18) 34.8% (23-66) - vs Saint Mary's (12-7-18) 28.1% (18-64) - at NM State (12-4-18) 61.1% (11-18) - vs UTEP (11-24-18) 22.2% (4-18) - vs UNLV (1-8-19) 11 (11-29) - vs No. 5/6 Nevada (1-5-19) 100% (14-14) - vs. Maryland (11-25-17) 95.5% (21-22) - at Boise State (1-17-17) 86.4 (19-22) - vs UNLV (1-8-19) 43.5% (10-23) - vs Penn (12-22-18) 54 - vs Southwest (12-30-18) 23 - at USC (11-21-15) 40 - Northern N.M. (11-11-17) 29 - vs Southwest (12-30-18) 21 - vs North Texas (12-18-18) 9 - vs No. 5/6 Nevada (1-5-19) 13 - vs Southwest (12-30-18) 12 - vs. UMass (11-22-13) vs NM State (11-17-18) Vance Jackson (27) & Anthony Mathis (22) & Corey Manigault (20) (7) - at Colorado State (2-28-18) (6) - at Wyoming (2-20-18) (5) - vs lona (11-13-18) at San Diego State (1-6-15) vs No. 5/6 Nevada (1-5-19) Carlton Bragg (12) & Vance Jackson (10) 50 - vs Southwest (12-30-18) 53 - vs Southwest (12-30-18) 64 - at Wyoming (2-20-18) 16 - at Arizona (12-20-16) Scored 20 Or Fewer Points In 2nd Half: 15 - at #25 San Diego State (1-26-13) (0-10) - vs. Washington State (12-25-15) W, 85-58 - vs No. 5/6 Nevada (1-5-19) L, 89-73 - vs. No. 23/23 Arizona (12-16-17) W, 95-86 vs Fresno State (3-3-18) L, 105-104 vs. Nevada (1-7-17) W, 97-94 vs. UAB (11-21-13) L, 73-76 at Dayton (1-1-10) W, 104-99, Fresno State (3-8-96) Never Luc Longley (17 pts, 14 rebs, 10 assts) vs. Penn State (3-28-90) vs No. 5/6 Nevada (1-5-19) Vance Jackson (18/10) Antino Jackson (10 pts & 10 asts) at Air Force (2-10-18) Corey Manigault (20 pts & 10 rebs) vs Iona (11-13-18) Elijah Brown (30) vs. Wyoming (1-21-17) Elijah Brown vs. Wyoming (1-21-17) Anthony Mathis (20) vs North Texas (12-18-18) Scored 20 Points (MW Only): Anthony Mathis (27) vs No. 5/6 Nevada (1-5-19) Drew Gordon (20) UNLV (2-18-12) Tim Williams (15) at USC (11-21-15) Drue Drinnon (12) - vs Southwest (12-30-18) Joe Furstinger (5) - vs San José State (1-6-18)

Joe Furstinger (5) - vs Boise State (2-6-18)

VERSUS NEW MEXICO

As A Team: Scored 100 Points: 100 - at NM State (12-4-18) Scored 90 Points: 98 - vs NM State (11-17-18) Scored 80-89 Points: 80 - vs UNLV (1-8-19) Scored Less Than 50 Points: 47 - vs Southwest (12-30-18) Scored Less Than 40 Points: 38 - Wyoming (2-11-12) Shot 50% Or Better: 50.0% (28-56) - vs UNLV (1-8-19) Shot Less Than 35%: 33.3% (19-57) - vs No. 5/6 Nevada (1-5-19) 26.3% (15-57) - UAPB (12-17-16) Shot Less Than 30%: Shot 50% 3FG Or Better: 52.2% (12-23) - vs NM State (11-17-18) Shot Less Than 20% 3FG: 18.2% (4-22) - vs No. 5/6 Nevada (1-5-19) Made 10 Three-Pointers: 12 (12-30) - at NM State (12-4-18) Shot 75% On Free Throws: 85.7% (18-21) - vs UNLV (1-8-19) Shot Less Than 50% On FTs: 43.8% (7-16) - Boise State (2-17-16) Had 50 Rebounds: 51 - vs Colorado (12-11-18) Had 20 Offensive Rebounds: 25 - at New Mexico State (11-17-17) Had 20 Assists: 21 - at NM State (12-4-18) Had 20 Turnovers: 23 - vs Utah State (2-14-18) Had Less Than 10 Turnovers: 5 - at Nevada (12-30-17) Had 10 Steals: 10 - at Air Force (1-2-19) Had 10 Blocks: 11 - at USC (11-21-15) Had 40-Point and 20-Point Scorers: Nevada (1-7-17) Jordan Caroline (45) & Marcus Marshall (26) Had 30-Point and 20-Point Scorers: vs NM State (11-17-18) AJ Harris (31) & Terrell Brown (20) Had Two or More 20-Point Scorers: at NM State (12-4-18) Ivan Aurrecoechea (23) & JoJo Zamora (27) Had 6 Double-Digit Scorers: TCU (2-25-12) Had 5 Double-Digit Scorers: (5) - vs UTEP (11-24-18) Had No Double-Digit Scorers: ULM (12-13-14) Had Two 10+ Rebounders: at NM State (12-4-18) Ivan Aurrecoechea (11) & Eli Chuha (10) Scored 50+ Points In 1st Half: 50 - at NM State (12-4-18) Scored 50+ Points In 2nd Half: 50 - at NM State (12-4-18) Scored 20 Or Less Points In 1st Half: 19 - vs Southwest (12-30-18) Scored 20 Or Less In 2nd Half: 19 - New Mexico State (12-3-14) Scored 15 Or Less Points In 1st Half: 11 - UAPB (12-17-16) Failed To Make a 3FG: (0-7) - New Mexico State (12-16-15) As An Individual: Had a Triple-Double: Ethan Telfair (25 pts, 12 rebs, 10 assts) Idaho State (11-11-16) Had a Double-Double (Pts/Reb): at Air Force (1-2-19) Ryan Swan (14 pts, 11 rebs) Had a Double-Double (Pts/Asst): Dominic Artis (13 pts & 12 Assists) UTEP (12-7-16) Had 20+ Points & 10+ Rebounds: Ivan Aurrecoechea - (23 pts, 11 rebs) at NM State (12-4-18) Scored 30+ Points in Back-to-Back Games Vs. UNM: **Derrick Marks Boise State** 31 points (1-18-15) & 30 points (2-24-15) Scored 40 Points: Jordan Caroline (45) - Nevada (1-7-17) Jordan Caroline (45) - Nevada (1-7-17) Scored 40 Points (MW Only): Scored 30 Points: AJ Harris (31) - vs NM State (11-17-18) Scored 30 Points (MW Only): Louis Adams (31) - at Wyoming (2-20-18) AJ Brodeur (20) - vs Penn (12-22-18) Scored 20 Points: Scored 20 Points (MW Only): vs UNLV (1-8-19) Kris Clyburn (25) Had 20 Rebounds: Ryan Watkins (22) - Boise State (1-21-14) Nico Carvacho (15) - vs Colorado State (1-27-18) Had 15 Rebounds: Had 10 Assists: Dominic Artis (12) - UTEP (12-7-16) Had 5 Steals: Ryan Woolridge (6) - vs North Texas (12-18-18) Had 5 Blocks:

Scored 30 Points (MW Only):

Scored 20 Points:

Had 20 Rebounds: Had 15 Rebounds:

Had 10 Assists:

Had 5 Steals:

Had 5 Blocks:

Welcome to the Pit. A mile high and louder than...





WHAT THEY ARE SAYING ABOUT THE PIT

"What a terrific atmosphere for college basketball. Great building... Great history... 18,000 screaming fans. It's big time college hoops, baby!" - Dick Vitale, ESPN

"I consider the game we played in Albuquerque in 1978 one of the most exiciting of my career. The Pit is the toughest place to play because of their tremendous atmosphere."

-Jim Boeheim, Syracuse head coach

"When you go into a place like The Pit, there will be challenge different from a regular road game. The crowd can dictate the tempo and momentum. The Pit crowd forces you to be patient." -Lute Olsen, former Arizona head coach

"A mile high but 37 feet underground, the Pit in Albuquerque has been the site of many mind-blowing college basketball games, including North Carolina State's upset of Houston in '83 and just about any New Mexico home game. The noise created by fans, which has been measured at 125 decibels -- the pain threshold for the human ear is 130 -- is a palpable force."

-Sports Illustrated

- Voted one of "The Top Five Loudest, Most Intimidating Places to Play" by NCAA.com
- Ranked in the top 20 sporting venues of the 20th century by Sports Illustrated
- USA Today ranked The Pit in its "Ten Great Places to Get Pumped for NCAA Action"
- According to Fox Sports, it's one of the top ten "old school" college basketball arenas in the country

THE GREATEST GAME EVER PLAYED

The Pit was the site of one of the greatest college basketball games ever played. It hosted the 1983 national championship game that saw the NC State Wolfpack upset Hakeem Olajuwon, Clyde Drexler and the Houston Cougars. Coach Jimmy Valvano and the Wolfpack downed the Cougars on a last second put back by Lorenzo Charles. The iconic shot of the late Valvano running onto the court looking for a hug is one of the lasting images in college basketball history.

- Built in 1966 (\$1.4 million)
- Capacity of 15,411 (previously 18,018)
- \$60 million renovation was completed in 2010
- New floor installed before the 2017-18 season
- Seating includes 40 suites and a club area
- Officially named Dreamstyle Arena in 2017 after a \$10 million agreement for naming rights by the local New Mexico business. It is the still referred to as The Pit, its officially-recognized nickname. As part of the exciting Dreamstyle changes, University Stadium, UNM's football stadium, officially became Dreamstyle Arena on the same date.
- Less than 30 of 345 NCAA Division I basketball programs play in a college-only arena named after a business or organization founded or headquartered in its home state.
- The Lobos have averaged an astounding 15,410 fans the past 49 years, an amazing 95% of capacity
- The Pit has ranked in the top 25 in attendance nationally nearly every season since the 1966-67 season with 35 seasons in the top ten in the NCAA in attendance
- Led the Mountain West in attendance in 10 of the conference's 15 years of existence
- The floor is named Bob King Court in honor of the former head coach who led the Lobos from 1963 to 1972.

THE 2018-19 LOBO MEN'S BASKETBALL RADIO/TV ROSTER



Zane Martin G | 6-4/205 | Jr. Philadelphia, Pa.



Clay Patterson G | 6-1/180 | R-Fr. Rio Rancho, N.M.



Drue Drinnon G | 6-0/175 | Fr. Smyrna, Ga.



F | 6-9/225 | Jr. Suitland, Md.



Makuach Maluach G/F | 6-7/190 | So. Sydney, Australia



Karim Ezzeddine F | 6-8/225 | Jr. Paris, France



PLAYERS

Vance Jackson G/F | 6-9/230 | R-So. Pasadena, Calif.



JaQuan Lyle G | 6-5/210 | R-Jr. Evansville, Ind.



Anthony Mathis G | 6-3/175 | Sr. West Linn, Ore.



Keith McGee PG | 6-3/180 | R-So. Rochester, N.Y.



Dane Kuiper G/F | 6-7/210 | Sr. Wasilla, Alaska



Jordan Arroyo F | 6-7/210 | Fr. Albuquerque, N.M.



Tavian Percy G | 6-5/200 | Fr. Miami, Fla.



Vladimir Pinchuk F/C | 6-11/235 | So. Schwelm, Germany



Carlton Bragg F | 6-10/225 | R-Jr. Cleveland, Ohio



Paul Weir Head Coach



Sara Works Dir. of Player Development Video Coordinator



Chris Harriman Assoc. Head Coach



Ralph Davis



Jerome Robinson Assistant Coach



Tyler Stuart Dir. of Strength/Cond.



Assistant Coach



Estevan Sandoval Graduate Assistant



Ryan Berryman Dir. of Operations



Corey DeBarbrie Athletic Trainer



Will not play in 2018-19 due to NCAA transfer rules.

| SEASON HIGHS | CAREER HIGHS AT UNM |
|---------------------|---------------------|
| Points: N/A | Points: N/A |
| FG: N/A | FG: N/A |
| FGA: N/A | FGA: N/A |
| 3FG: N/A | 3FG: N/A |
| 3FGA: N/A | 3FGA : N/A |
| FT: N/A | FT: N/A |
| FTA: N/A | FTA: N/A |
| Rebounds: N/A | Rebounds: N/A |
| Assists: N/A | Assists: N/A |
| Blocks: N/A | Blocks: N/A |
| Steals: N/A | Steals: N/A |
| Minutes Played: N/A | Minutes Played: N/A |
| windes Hayed. W/A | CAREER STATISTICS |



Corey Manigault 6'9" - Junior - Forward Suitland, Md. (Pitt/Indian Hills CC)

NOTEWORTHY :

- Shot 57.7 percent, 44.4 from behind the arc in 2017-18 at Indian Hills Made 18 appearances in his freshman season at Pitt Highly recruited out of Paul VI, ranked 136th in the nation by Rivals.com First Team All-State and Second Team All-WCAS as a senior in high school Uncle is playground legend Earl "The Goat" Manigault

| | | | Γ | <u>l'III</u> | - 64 | . [] | /// | 51 | : - | 11 | [5 | | | | | | | | | |
|-----------------------------|----------|----|-----|--------------|-------|-------------|------|--------|----------------|-----|-----|-----|-----|----|---|-----|-----|-----|-----|------|
| Opponent | Date | gs | min | fg-fga | pct | 3fg-fga | pct | ft-fta | pct | off | def | tot | avg | pf | а | t/o | blk | stl | pts | avg |
| at CSUN | 11/6/18 | * | 22 | 4-6 | .667 | 0-1 | .000 | 8-9 | .889 | 0 | 5 | 5 | 5.0 | 3 | 1 | 4 | 1 | 0 | 16 | 16.0 |
| IONA | 11/13/18 | | 25 | 6-9 | .667 | 0-0 | .000 | 8-11 | .727 | 3 | 7 | 10 | 7.5 | 2 | 3 | 1 | 1 | 2 | 20 | 18.0 |
| NM STATE | 11/17/18 | * | 23 | 7-12 | .583 | 0-2 | .000 | 6-6 | 1.000 | 1 | 2 | 3 | 6.0 | 5 | 1 | 3 | 0 | 1 | 20 | 18.7 |
| UTEP | 11/24/18 | | 4 | 0-2 | .000 | 0-0 | .000 | 0-0 | .000 | 0 | 0 | 0 | 4.5 | 0 | 0 | 0 | 0 | 0 | 0 | 14.0 |
| at Bradley | 12-01-18 | | 24 | 4-9 | .444 | 0-0 | .000 | 10-11 | .909 | 3 | 8 | 11 | 5.8 | 4 | 0 | 3 | 0 | 2 | 18 | 14.8 |
| at NM State | 12/04/18 | | 9 | 1-3 | .333 | 1-2 | .500 | 0-0 | .000 | 0 | 2 | 2 | 5.2 | 0 | 0 | 2 | 0 | 0 | 3 | 12.8 |
| COLORADO | 12/11/18 | | 13 | 3-10 | .300 | 0-0 | .000 | 2-4 | .500 | 0 | 5 | 5 | 5.1 | 1 | 0 | 1 | 0 | 0 | 8 | 12.1 |
| CENTRAL ARK. | 12/16/18 | | 14 | 2-2 | 1.000 | 0-0 | .000 | 0-0 | .000 | 2 | 6 | 8 | 5.5 | 3 | 1 | 2 | 0 | 0 | 4 | 11.1 |
| NORTH TEXAS | 12/18/18 | * | 13 | 0-3 | .000 | 0-0 | .000 | 2-2 | 1.000 | 3 | 3 | 6 | 5.6 | 0 | 0 | 2 | 0 | 0 | 2 | 10.1 |
| PENN | 12/22/18 | | 23 | 4-11 | .364 | 0-0 | .000 | 5-8 | .625 | 4 | 4 | 8 | 5.8 | 2 | 2 | 2 | 0 | 1 | 13 | 10.4 |
| at University of the Southw | 12/30/18 | | 9 | 3-3 | 1.000 | 0-0 | .000 | 2-3 | .667 | 0 | 3 | 3 | 5.5 | 1 | 0 | 4 | 1 | 1 | 8 | 10.2 |
| at Air Force | 01/02/19 | | 16 | 1-4 | .250 | 0-0 | .000 | 3-4 | .750 | 1 | 2 | 3 | 5.3 | 3 | 0 | 0 | 1 | 1 | 5 | 9.8 |
| NEVADA | 01/05/19 | * | 15 | 3-8 | .375 | 0-0 | .000 | 0-0 | .000 | 2 | 2 | 4 | 5.2 | 3 | 0 | 1 | 0 | 1 | 6 | 9.5 |
| UNLV | 01/08/19 | * | 30 | 4-6 | .667 | 0-0 | .000 | 5-6 | .833 | 2 | 3 | 5 | 5.2 | 3 | 0 | 1 | 1 | 3 | 13 | 9.7 |
| at Colorado State | 1/12/19 | | dnp | - | - | - | - | - | - | - | - | - | - | - | - | - | - | - | - | - |
| at San Diego State | 1/15/19 | | dnp | - | - | - | - | - | - | - | - | - | - | - | - | - | - | - | - | - |
| WYOMING | 1/19/19 | | dnp | - | - | - | - | - | - | - | - | - | - | - | - | - | - | - | - | - |
| at UNLV | 1/22/19 | | dnp | - | - | - | - | - | - | - | - | - | - | - | - | - | - | - | - | - |
| UTAH STATE | 1/26/19 | | dnp | - | - | - | - | - | - | - | - | - | - | - | - | - | - | - | - | - |
| at Fresno State | 2/2/19 | | dnp | - | - | - | - | - | - | - | - | - | - | - | - | - | - | - | - | - |
| SAN DIEGO STATE | 2/5/19 | | dnp | - | - | - | - | - | - | - | - | - | - | - | - | - | - | - | - | - |
| at Nevada | 2/9/18 | | dnp | - | - | - | - | - | - | - | - | - | - | - | - | - | - | - | - | - |
| SAN JOSE STATE | 2/13/19 | | dnp | - | - | - | - | - | - | - | - | - | - | - | - | - | - | - | - | - |
| FRESNO STATE | 2/16/19 | | dnp | - | - | - | - | - | - | - | - | - | - | - | - | - | - | - | - | - |
| at Utah State | 2/20/19 | | dnp | - | - | - | - | - | - | - | - | - | - | - | - | - | - | - | - | - |
| at San Jose State | 2/26/19 | | dnp | - | - | - | - | - | - | - | - | - | - | - | - | - | - | - | - | - |
| COLORADO STATE | 3/2/19 | | dnp | - | - | - | - | - | - | - | - | - | - | - | - | - | - | - | - | - |
| BOISE STATE | 3/6/19 | | dnp | - | - | - | - | - | - | - | - | - | - | - | - | - | - | - | - | - |
| at Wyoming | 3/9/19 | | dnp | - | - | - | - | - | - | - | - | - | - | - | - | - | - | - | - | - |
| Totals | | 5 | 240 | 42-88 | .477 | 1-5 | .200 | 51-64 | .797 | 21 | 52 | 73 | 5.2 | 30 | 8 | 26 | 5 | 12 | 136 | 9.7 |

| SEA | SON HIG | H5 | | CAREE | r High | 5 at unn | 1 |
|----------------------------------|----------------|---------|--------------|----------------------------------|----------------|----------|---------|
| Points: 20 (2x) Last time vs NN | ISU (11-17-18) | | Point | s: 20 (2x) Last time vs | NMSU (11-17 | -18) | |
| FG: 7 vs NMSU (11-17-18) | | | FG: 7 | vs NMSU (11-17-18) | | | |
| FGA: 12 vs NMSU (11-17-18) | | | FGA: | 12 vs NMSU (11-17-18 | 3) | | |
| 3FG: 1 at NMSU (12-4-18) | | | 3FG: | 1 at NMSU (12-4-18) | | | |
| 3FGA: 2 (2x) at NMSU (12-4-18 | 3) | | 3FGA | .: 2 (2x) at NMSU (12-4 | l-18) | | |
| FT: 10 at Bradley (12-1-18) | , | | FT: 1 | 0 at Bradley (12-1-18) | , | | |
| FTA: 11 (2x) Last time at Bradle | ev (12-1-18) | | FTA: | 11 (2x) Last time at Bra | adley (12-1-18 | 3) | |
| Rebounds: 11 at Bradley (12-1 | -18) | | Rebo | unds: 11 at Bradley (1) | 2-1-18) | , | |
| Assists: 3 vs lona (11-13-18) | , | | Assis | ts: 3 vs Iona (11-13-18 |) | | |
| Blocks: 1 (5x) Last time vs UNL | V (1-8-19) | | Block | (s: 1 (5x) Last time vs L | ÍNLV (1-8-19) | | |
| Steals: 3 vs UNLV (1-8-19) | () | | | s: 3 vs ÚNLV (1-8-19) | (<i>i</i> | | |
| Minutes Played: 30 vs UNLV (1 | -8-19) | | Minu | ites Played: 30 vs UNL | V (1-8-19) | | |
| | | CAR | EER STAT | TISTICS | . / | | |
| | Total | 3-Point | F-Throws | Rebounds | | | Scoring |

| | | | Total | | 3-Point | | F-Throw | S | | Rebo | unds | | | | | | | | Scorir | ng |
|---------|-------|----------|--------|------|---------|------|---------|------|-----|------|------|-----|----|----|-----|----|-----|-----|--------|-----|
| Season | gp-gs | min/avg | fg-fga | pct | fg-fga | pct | ft-fta | pct | off | def | tot | avg | pf | fo | ast | to | blk | stl | pts | avg |
| 2018-19 | 14-5 | 240/17.1 | 42-88 | .477 | 1-5 | .200 | 51-64 | .797 | 21 | 52 | 73 | 5.2 | 30 | 1 | 8 | 26 | 5 | 12 | 136 | 9.7 |
| TOTAL | 14-5 | 240/17.1 | 42-88 | .477 | 1-5 | .200 | 51-64 | .797 | 21 | 52 | 73 | 5.2 | 30 | 1 | 8 | 26 | 5 | 12 | 136 | 9.7 |

a t/o blk stl

3 0

1

1 5 0 2 7 ava

7.0

18 12.5



Opponent

at CSUN

IONA

Vance Jackson 6'9" - Redshirt-Sophomore - Forward Pasadena, Calif. (UConn)

noteworthy :

- Averaged 8.1 points per game as a freshman at UCONN in 2016-17 Made 21 starts in 32 appearances
- Shot 40.9 percent from the field, 39.7 from three and 67.6 from the FT line
- Reached double figures in 13 games, led the team twice in scoring Led Huskies in steals five times, blocks once and assists three times .
- •
- Netted 12 points in win vs Houston in AAC quarterfinals, AAC Rookie of the Week

Date min fg-fga nct 3fq-fqa ft-fta nct off def tot ava pf as 23 .500 11/6/18 2-6 .333 2-4 .500 1-2 1 7 8 8.0 2 11/13/18 * 5-8 28 5-10 .500 .375 .625 12 10.0 2 3 3-8 2 10

| NM STATE | 11/17/18 | * | 32 | 8-14 | .571 | 4-7 | .571 | 7-10 | .700 | 0 | 6 | 6 | 8.7 | 4 | 1 | 3 | 0 | 2 | 27 | 17.3 |
|-----------------------------|----------|---|-----|--------|------|-------|------|-------|-------|----|----|-----|-----|----|----|----|---|----|-----|------|
| UTEP | 11/24/18 | | 25 | 4-11 | .364 | 1-3 | .333 | 3-7 | .429 | 3 | 2 | 5 | 7.8 | 1 | 4 | 3 | 0 | 1 | 12 | 16.0 |
| at Bradley | 12-01-18 | | 24 | 0-3 | .000 | 0-1 | .000 | 3-4 | .750 | 0 | 5 | 5 | 7.2 | 2 | 2 | 2 | 0 | 1 | 3 | 13.4 |
| at NM State | 12/04/18 | | 23 | 3-10 | .300 | 3-6 | .500 | 2-4 | .500 | 1 | 5 | 6 | 7.0 | 3 | 1 | 1 | 0 | 1 | 11 | 13.0 |
| vs Saint Mary's | 12/07/18 | | 25 | 3-4 | .750 | 0-1 | .000 | 3-4 | .750 | 2 | 6 | 8 | 7.1 | 1 | 1 | 1 | 0 | 1 | 9 | 12.4 |
| COLORADO | 12/11/18 | * | 27 | 4-16 | .250 | 2-6 | .333 | 0-2 | .000 | 3 | 5 | 8 | 7.3 | 3 | 3 | 2 | 0 | 1 | 10 | 12.1 |
| CENTRAL ARK. | 12/16/18 | * | 16 | 0-1 | .000 | 0-0 | .000 | 1-2 | .500 | 0 | 5 | 5 | 7.0 | 0 | 1 | 2 | 0 | 1 | 1 | 10.9 |
| NORTH TEXAS | 12/18/18 | | 29 | 4-6 | .667 | 2-4 | .500 | 0-0 | .000 | 4 | 1 | 5 | 6.8 | 1 | 1 | 5 | 0 | 0 | 10 | 10.8 |
| PENN | 12/22/18 | | 34 | 3-9 | .333 | 2-6 | .333 | 2-8 | .250 | 2 | 6 | 8 | 6.9 | 2 | 3 | 2 | 0 | 1 | 10 | 10.7 |
| at University of the Southw | 12/30/18 | | 20 | 6-11 | .545 | 3-7 | .429 | 1-1 | 1.000 | 0 | 7 | 7 | 6.9 | 1 | 3 | 1 | 1 | 1 | 16 | 11.2 |
| at Air Force | 01/02/19 | | 27 | 5-12 | .417 | 2-7 | .286 | 2-4 | .500 | 1 | 5 | 6 | 6.8 | 2 | 2 | 4 | 0 | 0 | 14 | 11.4 |
| NEVADA | 01/05/19 | | 29 | 7-11 | .636 | 3-7 | .429 | 1-2 | .500 | 1 | 9 | 10 | 7.1 | 1 | 7 | 2 | 0 | 3 | 18 | 11.9 |
| UNLV | 01/08/19 | | 27 | 4-9 | .444 | 0-2 | .000 | 6-7 | .857 | 1 | 3 | 4 | 6.9 | 3 | 0 | 1 | 1 | 1 | 14 | 12.0 |
| at Colorado State | 1/12/19 | | dnp | - | - | - | - | - | - | - | - | - | - | - | - | - | - | - | - | - |
| at San Diego State | 1/15/19 | | dnp | - | - | - | - | - | - | - | - | - | - | - | - | - | - | - | - | - |
| WYOMING | 1/19/19 | | dnp | - | - | - | - | - | - | - | - | - | - | - | - | - | - | - | - | - |
| at UNLV | 1/22/19 | | dnp | - | - | - | - | - | - | - | - | - | - | - | - | - | - | - | - | - |
| UTAH STATE | 1/26/19 | | dnp | - | - | - | - | - | - | - | - | - | - | - | - | - | - | - | - | - |
| at Fresno State | 2/2/19 | | dnp | - | - | - | - | - | - | - | - | - | - | - | - | - | - | - | - | - |
| SAN DIEGO STATE | 2/5/19 | | dnp | - | - | - | - | - | - | - | - | - | - | - | - | - | - | - | - | - |
| at Nevada | 2/9/18 | | dnp | - | - | - | - | - | - | - | - | - | - | - | - | - | - | - | - | - |
| SAN JOSE STATE | 2/13/19 | | dnp | - | - | - | - | - | - | - | - | - | - | - | - | - | - | - | - | - |
| FRESNO STATE | 2/16/19 | | dnp | - | - | - | - | - | - | - | - | - | - | - | - | - | - | - | - | - |
| at Utah State | 2/20/19 | | dnp | - | - | - | - | - | - | - | - | - | - | - | - | - | - | - | - | - |
| at San Jose State | 2/26/19 | | dnp | - | - | - | - | - | - | - | - | - | - | - | - | - | - | - | - | - |
| COLORADO STATE | 3/2/19 | | dnp | - | - | - | - | - | - | - | - | - | - | - | - | - | - | - | - | - |
| BOISE STATE | 3/6/19 | | dnp | - | - | - | - | - | - | - | - | - | - | - | - | - | - | - | - | - |
| at Wyoming | 3/9/19 | | dnp | - | - | - | - | - | - | - | - | - | - | - | - | - | - | - | - | - |
| Totals | | 5 | 389 | 58-133 | .436 | 27-69 | .391 | 37-65 | .569 | 21 | 82 | 103 | 6.9 | 28 | 33 | 37 | 2 | 17 | 180 | 12.0 |

5E!!5

Points: 27 vs NMSU (11-17-18) FG: 8 vs NMSU (11-17-18) FGA: 16 vs Colorado (12-11-18) 3FG: 4 vs NMSU (11-17-18) 3FGA: 8 vs lona (11-13-18) FT: 7 vs NMSU (11-17-18) FTA: 10 vs NMSU (11-17-18) Rebounds: 12 vs lona (11-13-18) Assists: 7 vs No. 5/6 Nevada (1-5-19) Blocks: 1 (2x) Last time vs UNLV (1-8-19) Steals: 3 No. 5/6 Nevada (1-5-19) Minutes Played: 34 vs Penn (12-22-18)

₽₽¦:

Points: 27 vs NMSU (11-17-18) FG: 8 vs NMSU (11-17-18) FGA: 16 vs Colorado (12-11-18) 3FG: 4 vs NMSU (11-17-18) 3FGA: 8 vs Iona (11-13-18) FT: 7 vs NMSU (11-17-18) FTA: 10 vs NMSU (11-17-18) Rebounds: 12 vs lona (11-13-18) Assists: 7 No. 5/6 Nevada (1-5-19) Blocks: 1 (2x) Last time vs UNLV (1-8-19) Steals: 3 No. 5/6 Nevada (1-5-19) Minutes Played: 34 vs Penn (12-22-18)

∎∥₽₫₫₽ 57.77 1/1

| | | | Total | | 3-Point | | F-Throw | 'S | | Rebo | unds | | | | | | | | Scoring |
|------------------|--------------|----------------------|------------------|--------------|----------------|--------------|----------------|--------------|----------|----------|------------|------------|----------|--------|----------|----------|--------|----------|----------------------|
| Season | gp-gs | min/avg | fg-fga | pct | fg-fga | pct | ft-fta | pct | off | def | tot | avg | pf | fo | ast | to | blk | stl | pts avg |
| 2018-19 TOTAL | 15-5 15-5 | 389/25.9 389/25.9 | 58-133 58-133 | .436 .436 | 27-69 27-69 | .391 .391 | 37-65 37-65 | .569 .569 | 21 21 | 82 82 | 103 103 | 6.9 6.9 | 28 28 | 0 0 | 33 33 | 37 37 | 2 2 | 17 17 | 180 12.0 180 12.0 |



Keith McGee 6'3" - Redshirt-Sophomore - Point Guard Rochester, N.Y. (South Plains College)

K

NOTEWORTHY :

- Named 2018 NJCAA Tournament MVP with 20 points, 5 FG, 3-4 3FG, 7-12 FT
- Led South Plains to the 2018 NJCAA Men's National Championship
- Finished 2017-18 shooting 48.6 percent from the field, 44.7 percent from behind the arc while averaging 2.7 assists per game

| 0 | Dete | | | for fore | | 26- 6 | | £1 £1.0 | | - 66 | al a f | 11 | | - | | +/ | la II. | | a la | |
|--------------------|----------|----|--------------|----------|---------|-----------|-------|---------|-------|------|--------|----------|----------|---------|----|----|----------|-----|------|------|
| Opponent | Date | gs | min | fg-fga | pct | 3fg-fga | pct | ft-fta | pct | off | def | tot | avg | pt 1 | a | | blk | stl | pts | avg |
| at CSUN | 11/6/18 | * | 19 | 3-4 | .750 | 1-1 | 1.000 | 0-0 | .000 | 0 | 2 | 2 | 2.0 | | 0 | 2 | 0 | 1 | 7 | 7.0 |
| ONA | 11/13/18 | | 23 | 3-5 | .600 | 3-5 | .600 | 4-4 | 1.000 | 0 | 0 | 0 | 1.0 | 3 | 2 | 2 | 0 | 1 | 13 | 10.0 |
| NM STATE | 11/17/18 | ~ | 16 | 1-3 | .333 | 1-1 | 1.000 | 0-0 | .000 | 0 | 0 | 0 | 0.7 | 0 | | 1 | 0 | 0 | 3 | 7.7 |
| UTEP | 11/24/18 | | 14 | 2-6 | .333 | 1-2 | .500 | 4-4 | 1.000 | 0 | 0 | 0 | 0.5 | 1 | 2 | 1 | 0 | 1 | 9 | 8.0 |
| at Bradley | 12-01-18 | | 17 | 2-5 | .400 | 1-4 | .250 | 0-0 | .000 | 0 | 1 | 1 | 0.6 | 1 | 2 | 1 | 0 | 2 | 5 | 7.4 |
| at NM State | 12/04/18 | | 25 | 2-6 | .333 | 0-2 | .000 | 1-3 | .333 | 0 | 0 | 0 | 0.5 | 2 | | 2 | 0 | 1 | 5 | 7.0 |
| vs Saint Mary's | 12/07/18 | ~ | 21 | 4-10 | .400 | 1-3 | .333 | 3-4 | .750 | 1 | 3 | 4 | 1.0 | | 0 | 1 | 0 | 1 | 12 | 7.7 |
| COLORADO | 12/11/18 | | 15 | 3-6 | .500 | 0-2 | .000 | 0-0 | .000 | 1 | 0 | 1 | 1.0 | 2 | | 0 | 1 | 0 | 6 | 7.5 |
| CENTRAL ARK. | 12/16/18 | | 15 | 1-3 | .333 | 1-2 | .500 | 0-0 | .000 | 0 | 0 | 0 | 0.9 | 0 | 4 | 1 | 0 | 1 | 3 | 7.0 |
| NORTH TEXAS | 12/18/18 | ^ | 24 | 4-7 | .571 | 3-5 | .600 | 0-0 | .000 | 0 | 0 | 0 | 0.8 | 1 | 2 | 2 | 0 | 0 | 11 | 7.4 |
| PENN | 12/22/18 | | 16 | 3-7 | .429 | 1-3 | .333 | 0-0 | .000 | 0 | 1 | 1 | 0.8 | 5 | 3 | 1 | 0 | 1 | 7 | 7.4 |
| at Air Force | 01/02/19 | | dnp | - | - | - | - | - | - | - | - | - | - | - | - | - | - | - | - | - |
| NEVADA | 01/05/19 | | 2 | 0-0 | .000 | 0-0 | .000 | 0-0 | .000 | 0 | 0 | 0 | 0.8 | 0 | 0 | 0 | 0 | 0 | 0 | 6.8 |
| at Colorado State | 1/12/19 | | dnp | - | - | - | - | - | - | - | - | - | - | - | - | - | - | - | - | - |
| at San Diego State | 1/15/19 | | dnp | - | - | - | - | - | - | - | - | - | - | - | - | - | - | - | - | - |
| WYOMING | 1/19/19 | | dnp | - | - | - | - | - | - | - | - | - | - | - | - | - | - | - | - | - |
| at UNLV | 1/22/19 | | dnp | - | - | - | - | - | - | - | - | - | - | - | - | - | - | - | - | - |
| UTAH STATE | 1/26/19 | | dnp | - | - | - | - | - | - | - | - | - | - | - | - | - | - | - | - | - |
| at Fresno State | 2/2/19 | | dnp | - | - | - | - | - | - | - | - | - | - | - | - | - | - | - | - | - |
| SAN DIEGO STATE | 2/5/19 | | dnp | - | - | - | - | - | - | - | - | - | - | - | - | - | - | - | - | - |
| at Nevada | 2/9/18 | | dnp | - | - | - | - | - | - | - | - | - | - | - | - | - | - | - | - | - |
| SAN JOSE STATE | 2/13/19 | | dnp | - | - | - | - | - | - | - | - | - | - | - | - | - | - | - | - | - |
| FRESNO STATE | 2/16/19 | | dnp | - | - | - | - | - | - | - | - | - | - | - | - | - | - | - | - | - |
| at Utah State | 2/20/19 | | dnp | - | - | - | - | - | - | - | - | - | - | - | - | - | - | - | - | - |
| at San Jose State | 2/26/19 | | dnp | - | - | - | - | - | - | - | - | - | - | - | - | - | - | - | - | - |
| COLORADO STATE | 3/2/19 | | dnp | - | - | - | - | - | - | - | - | - | - | - | - | - | - | - | - | - |
| BOISE STATE | 3/6/19 | | dnp | - | - | - | - | - | - | - | - | - | - | - | - | - | - | - | - | - |
| at Wyoming | 3/9/19 | | dnp | - | - | - | - | - | - | - | - | - | - | - | - | - | - | - | - | - |
| Totals | | 5 | 207 | 28-62 | .452 | 13-30 | .433 | 12-15 | .800 | 2 | 7 | 9 | 0.8 | 17 | 18 | 14 | 1 | 9 | 81 | 6.8 |
| Games played: 12 | | | | Re | bounds/ | game: 0.8 | | | | | | | | | | | | | | |
| CCO | | | | | | - | ה | | n. | 111 | | | <u>.</u> | | | | | | | |
| | | | | 11'. | | | ••• | | | | | | | | | | | | | |
| SEA: | וויני | Ш | '// P | | | | | | | ίΠ | EE | 1 | 'll' | 1 | 3 | ; | <u>'</u> | Ш | | |

GAME-BY-GAME STATISTICS

| Points: 13 vs Iona (11-13-18) | Points: 13 vs Iona (11-13-18) |
|--|--|
| FG: 4 (2x) Last time vs North Texas (12-18 | FG: 4 (2x) Last time vs North Texas (12-18-18) |
| FGA: 9 vs Saint Mary's (12-7-18) | FGA: 9 vs Saint Mary's (12-7-18) |
| 3FG: 3 (2x) Last time vs North Texas (12-1 | -18) 3FG: 3 (2x) Last time vs North Texas (12-18-18) |
| 3FGA: 5 (2x) Last time vs North Texas (12 | 8-18) 3FGA: 5 (2x) Last time vs North Texas (12-18-18) |
| FT: 4 (2x) vs UTEP (11-24-18) | FT: 4 (2x) vs UTEP (11-24-18) |
| FTA: 4 (3x) vs Saint Mary's (12-7-18) | FTA: 4 (3x) vs Saint Mary's (12-7-18) |
| Rebounds: 4 vs Saint Mary's (12-7-18) | Rebounds: 4 vs Saint Mary's (12-7-18) |
| Assists: 4 vs Central Arkansas (12-16-18) | Assists: 4 vs Central Arkansas (12-16-18) |
| Blocks: 1 vs Colorado (12-11-18) | Blocks: 1 vs Colorado (12-11-18) |
| Steals: 2 at Bradley (12-1-18) | Steals: 2 at Bradley (12-1-18) |
| Minutes Played: 25 at NMSU (12-4-18) | Minutes Played: 25 at NMSU (12-4-18) |
| | CAREER STATISTICS |
| Total | 3-Point F-Throws Rebounds Scoring |
| Season gp-gs min/avg fg-fga | pct fg-fga pct ft-fta pct off def tot avg pf fo ast to blk stl pts avg |
| 2018-19 12-5 207/17.3 28-62 | 13-30 .433 12-15 .800 2 7 9 0.8 17 1 18 14 1 9 81 6.8 |

• NEW MEXICO MEN'S BASKETBALL | WWW.GOLOBOS.COM •

12-15 .800

2 7

9

0.8 17

1 18 14 1

9

81 6.8

TOTAL

12-5 207/17.3

28-62 .452

13-30 .433



Tavian Percy 6'5" - Freshman - Guard Miami, Fla. (Pasadena HS (Calif.))



NOTEWORTHY :

- Averaged 15 points, six rebounds, four assists and two steals per game in his senior season at Pasadena High Named Second Team All-Area selection Helped Oldsmar Christian to 2016-17 SIAA State Championship as a junior •

| and the second se | State of the second | | | | - | | | | | | | | | | | | | | | |
|---|---------------------|----|-----|--------|------|---------|------|--------|-------|-----|-----|-----|-----|----|---|-----|-----|-----|-----|-----|
| | | | Γ | !!!!!! | 13 | | lίΪΕ | 51 | 976 | 11 | [5 | | | | | | | | | |
| Opponent | Date | gs | min | fg-fga | pct | 3fg-fga | pct | ft-fta | pct | off | def | tot | avg | pf | а | t/o | blk | stl | pts | avg |
| at CSUN | 11/6/18 | | 2 | 0-0 | .000 | 0-0 | .000 | 0-0 | .000 | 0 | 0 | 0 | 0.0 | 1 | 1 | 0 | 0 | 0 | 0 | 0.0 |
| IONA | 11/13/18 | | 1 | 0-0 | .000 | 0-0 | .000 | 0-0 | .000 | 0 | 0 | 0 | 0.0 | 0 | 0 | 0 | 0 | 0 | 0 | 0.0 |
| UTEP | 11/24/18 | | 10 | 1-3 | .333 | 0-1 | .000 | 0-0 | .000 | 1 | 0 | 1 | 0.3 | 1 | 1 | 0 | 1 | 1 | 2 | 0.7 |
| at Bradley | 12-01-18 | | 13 | 1-2 | .500 | 1-2 | .500 | 0-0 | .000 | 2 | 0 | 2 | 0.8 | 2 | 1 | 1 | 0 | 0 | 3 | 1.3 |
| at NM State | 12/04/18 | * | 11 | 0-2 | .000 | 0-1 | .000 | 0-0 | .000 | 0 | 0 | 0 | 0.6 | 0 | 0 | 0 | 0 | 0 | 0 | 1.0 |
| vs Saint Mary's | 12/07/18 | * | 8 | 1-3 | .333 | 0-0 | .000 | 0-0 | .000 | 1 | 0 | 1 | 0.7 | 1 | 0 | 1 | 0 | 1 | 2 | 1.2 |
| COLORADO | 12/11/18 | | 5 | 0-1 | .000 | 0-0 | .000 | 0-0 | .000 | 0 | 1 | 1 | 0.7 | 1 | 0 | 0 | 0 | 0 | 0 | 1.0 |
| CENTRAL ARK. | 12/16/18 | | 11 | 2-4 | .500 | 1-3 | .333 | 0-0 | .000 | 1 | 0 | 1 | 0.8 | 1 | 0 | 0 | 0 | 0 | 5 | 1.5 |
| NORTH TEXAS | 12/18/18 | | 4 | 0-0 | .000 | 0-0 | .000 | 0-0 | .000 | 0 | 0 | 0 | 0.7 | 0 | 0 | 2 | 0 | 0 | 0 | 1.3 |
| at University of the Southw | 12/30/18 | | 22 | 3-9 | .333 | 2-7 | .286 | 2-2 | 1.000 | 3 | 3 | 6 | 1.2 | 1 | 3 | 0 | 0 | 3 | 10 | 2.2 |
| at Air Force | 01/02/19 | | 3 | 0-0 | .000 | 0-0 | .000 | 0-0 | .000 | 0 | 0 | 0 | 1.1 | 0 | 0 | 0 | 0 | 0 | 0 | 2.0 |
| at Colorado State | 1/12/19 | | dnp | - | - | - | - | - | - | - | - | - | - | - | - | - | - | - | - | - |
| at San Diego State | 1/15/19 | | dnp | - | - | - | - | - | - | - | - | - | - | - | - | - | - | - | - | - |
| WYOMING | 1/19/19 | | dnp | - | - | - | - | - | - | - | - | - | - | - | - | - | - | - | - | - |
| at UNLV | 1/22/19 | | dnp | - | - | - | - | - | - | - | - | - | - | - | - | - | - | - | - | - |
| UTAH STATE | 1/26/19 | | dnp | - | - | - | - | - | - | - | - | - | - | - | - | - | - | - | - | - |
| at Fresno State | 2/2/19 | | dnp | - | - | - | - | - | - | - | - | - | - | - | - | - | - | - | - | - |
| SAN DIEGO STATE | 2/5/19 | | dnp | - | - | - | - | - | - | - | - | - | - | - | - | - | - | - | - | - |
| at Nevada | 2/9/18 | | dnp | - | - | - | - | - | - | - | - | - | - | - | - | - | - | - | - | - |
| SAN JOSE STATE | 2/13/19 | | dnp | - | - | - | - | - | - | - | - | - | - | - | - | - | - | - | - | - |
| FRESNO STATE | 2/16/19 | | dnp | - | - | - | - | - | - | - | - | - | - | - | - | - | - | - | - | - |
| at Utah State | 2/20/19 | | dnp | - | - | - | - | - | - | - | - | - | - | - | - | - | - | - | - | - |
| at San Jose State | 2/26/19 | | dnp | - | - | - | - | - | - | - | - | - | - | - | - | - | - | - | - | - |
| COLORADO STATE | 3/2/19 | | dnp | - | - | - | - | - | - | - | - | - | - | - | - | - | - | - | - | - |
| BOISE STATE | 3/6/19 | | dnp | - | - | - | - | - | - | - | - | - | - | - | - | - | - | - | - | - |
| at Wyoming | 3/9/19 | | dnp | - | - | - | - | - | - | - | - | - | - | - | - | - | - | - | - | - |
| Totals | | 3 | 90 | 8-24 | .333 | 4-14 | .286 | 2-2 | 1.000 | 8 | 4 | 12 | 1.1 | 8 | 6 | 4 | 1 | 5 | 22 | 2.0 |
| | | | | | | | | | | | | | | | | | | | | |

| SEL | ason Hig | H5 | | CAREER | HIGHS AT UNM | |
|--|-----------------|---------|--------------|---|-----------------|---------|
| Points: 10 vs Southwest (12-3 | | | | ts: 10 vs Southwest (12-3 | | |
| FG: 3 vs Southwest (12-30-18 FGA: 9 vs Southwest (12-30-1 | | | | vs Southwest (12-30-18 9 vs Southwest (12-30-1 | | |
| 3FG: 2 vs Southwest (12-30-1 | | | | 2 vs Southwest (12-30-1 | | |
| 3FGA: 7 vs Southwest (12-30- | | | | : 7 vs Southwest (12-30- | | |
| FT: 2 vs Southwest (12-30-18 |) | | FT: 2 | vs Southwest (12-30-18 |) | |
| FTA: 2 vs Southwest (12-30-1 | | | | 2 vs Southwest (12-30-1 | | |
| Rebounds: 6 vs Southwest (1 | | | | unds: 6 vs Southwest (1 | | |
| Assists: 3 vs Southwest (12-3 | 0-18) | | | ts: 3 vs Southwest (12-3 | 0-18) | |
| Blocks: 1 vs UTEP (11-24-18) | | | | (s: 1 vs UTEP (11-24-18) | | |
| Steals: 3 vs Southwest (12-30 | | | | s: 3 vs Southwest (12-30 | | |
| Minutes Played: 22 vs South | west (12-30-18) | | Minu | ites Played: 22 vs South | west (12-30-18) | |
| | | CAR | EER STAT | TISTICS | | |
| | Total | 3-Point | F-Throws | Rebounds | | Scoring |

| | | | Total | | 3-Point | | F-Throw | IS | | Rebo | unds | | | | | | | | Scori | ng |
|---------|-------|---------|--------|------|---------|------|---------|-------|-----|------|------|-----|----|----|-----|----|-----|-----|-------|-----|
| Season | gp-gs | min/avg | fg-fga | pct | fg-fga | pct | ft-fta | pct | off | def | tot | avg | pf | fo | ast | to | blk | stl | pts | avg |
| 2018-19 | 11-3 | 90/8.2 | 8-24 | .333 | | .286 | 2-2 | 1.000 | 8 | 4 | 12 | 1.1 | 8 | 0 | 6 | 4 | 1 | 5 | 22 | 2.0 |
| TOTAL | 11-3 | 90/8.2 | 8-24 | .333 | 4-14 | .286 | 2-2 | 1.000 | 8 | 4 | 12 | 1.1 | 8 | 0 | 6 | 4 | 1 | 5 | 22 | 2.0 |



Clay Patterson 6'1" - Redshirt-Freshman - Guard Rio Rancho, N.M. (Rio Rancho HS/Fort Lewis)

NOTEWORTHY :

- 2016 New Mexico Gatorade Player of the Year while at Rio Rancho Mr. Basketball 2016
- - Helped Rio Rancho to New Mexico State Championship in 2016 •
 - New Mexico State Tournament MVP in 2016 •
 - USA Today New Mexico First Team •
 - Three-time All-District Academic Team honoree -

75

| Opponent | Date | gs | min | fg-fga | pct | 3fg-fga | pct | ft-fta | pct | off | def | tot | avg | pf | а | t/o | blk | stl | pts | avg |
|-----------------------------|----------|----|-----|--------|------|---------|------|--------|------|-----|-----|-----|-----|----|---|-----|-----|-----|-----|-----|
| at CSUN | 11/6/18 | | dnp | - | - | - | - | - | - | - | - | - | - | - | - | - | - | - | - | - |
| at Bradley | 12-01-18 | } | dnp | - | - | - | - | - | - | - | - | - | - | - | - | - | - | - | - | - |
| at University of the Southw | 12/30/18 | | 8 | 0-3 | .000 | 0-2 | .000 | 0-0 | .000 | 1 | 0 | 1 | 1.0 | 0 | 1 | 0 | 0 | 0 | 0 | 0.0 |
| at Air Force | 01/02/19 | | dnp | - | - | - | - | - | - | - | - | - | - | - | - | - | - | - | - | - |
| at Colorado State | 1/12/19 | | dnp | - | - | - | - | - | - | - | - | - | - | - | - | - | - | - | - | - |
| at San Diego State | 1/15/19 | | dnp | - | - | - | - | - | - | - | - | - | - | - | - | - | - | - | - | - |
| WYOMING | 1/19/19 | | dnp | - | - | - | - | - | - | - | - | - | - | - | - | - | - | - | - | - |
| at UNLV | 1/22/19 | | dnp | - | - | - | - | - | - | - | - | - | - | - | - | - | - | - | - | - |
| UTAH STATE | 1/26/19 | | dnp | - | - | - | - | - | - | - | - | - | - | - | - | - | - | - | - | - |
| at Fresno State | 2/2/19 | | dnp | - | - | - | - | - | - | - | - | - | - | - | - | - | - | - | - | - |
| SAN DIEGO STATE | 2/5/19 | | dnp | - | - | - | - | - | - | - | - | - | - | - | - | - | - | - | - | - |
| at Nevada | 2/9/18 | | dnp | - | - | - | - | - | - | - | - | - | - | - | - | - | - | - | - | - |
| SAN JOSE STATE | 2/13/19 | | dnp | - | - | - | - | - | - | - | - | - | - | - | - | - | - | - | - | - |
| FRESNO STATE | 2/16/19 | | dnp | - | - | - | - | - | - | - | - | - | - | - | - | - | - | - | - | - |
| at Utah State | 2/20/19 | | dnp | - | - | - | - | - | - | - | - | - | - | - | - | - | - | - | - | - |
| at San Jose State | 2/26/19 | | dnp | - | - | - | - | - | - | - | - | - | - | - | - | - | - | - | - | - |
| COLORADO STATE | 3/2/19 | | dnp | - | - | - | - | - | - | - | - | - | - | - | - | - | - | - | - | - |
| BOISE STATE | 3/6/19 | | dnp | - | - | - | - | - | - | - | - | - | - | - | - | - | - | - | - | - |
| at Wyoming | 3/9/19 | | dnp | - | - | - | - | - | - | - | - | - | - | - | - | - | - | - | - | - |
| Totals | | 0 | 8 | 0-3 | .000 | 0-2 | .000 | 0-0 | .000 | 1 | 0 | 1 | 1.0 | 0 | 1 | 0 | 0 | 0 | 0 | 0.0 |

Games played: 1 Minutes/game: 8.0 Rebounds/game: 1.0 Assists/game: 1.0

| SEASON HIGHS | | Ľ | AREER | ¦ [G ; | 5 A | T UII | lín | |
|---|---------------|--------------------|----------------|------------|------|--------|-----|---------|
| Points: N/A | | Points: N/A | | | | | | |
| FG: 0 | | FG: 0 | | | | | | |
| FGA: 3 vs Southwest (12-30-18) | | FGA: 3 vs Southw | vest (12-30-18 | 3) | | | | |
| 3FG: 0 | | 3FG: 0 | | | | | | |
| 3FGA: 2 vs Southwest (12-30-18) | | 3FGA: 2 vs South | west (12-30-1 | .8) | | | | |
| FT: N/A | | FT: N/A | | | | | | |
| FTA: N/A | | FTA: N/A | | | | | | |
| Rebounds: 1 vs Southwest (12-30-18) | | Rebounds: 1 vs S | · · | , | | | | |
| Assists: 1 vs Southwest (12-30-18) | | Assists: 1 vs Sout | hwest (12-30: | -18) | | | | |
| Blocks: N/A | | Blocks: N/A | | | | | | |
| Steals: N/A | | Steals: N/A | | | | | | |
| Minutes Played: 8 vs Southwest (12-30-18) | | Minutes Played: | 8 vs Southwe | st (12-30- | -18) | | | |
| | CAREER ST | TATISTIC! | 5 | | | | | |
| Total 3-P | oint F-Throw | vs Rebo | unds | | | | | Scoring |
| Season gp-gs min/avg fg-fga pct fg-f | ga pct ft-fta | pct off def | tot avg | pf fo | ast | to blk | stl | pts avg |
| 2018-19 1-0 8/8.0 0-3 .000 0 | -2 .000 0-0 | .000 1 0 | 1 1.0 | 0 0 | 1 | 0 0 | 0 | 0 0.0 |
| | -2 .000 0-0 | .000 1 0 | 1 1.0 | 0 0 | 1 | 0 0 | 0 | 0 0.0 |



Makuach Maluach 6'7" - Sophomore - Guard/Forward Sydney, Australia (Newington College)

NOTEWORTHY :

- Scored a career-high 26 points at Air Force on 2-10-18.
- Ranks 4th all-time in Lobo freshman scoring with 327 points in 2016-17.
- Played prep ball at Newington College in Stanmore, NSW, Australia
 - Graduated in 2017
- Member of Australian Junior National Team in the FIBA U18 Oceania Championships.

| | | | Г | <u> A</u> îNE | - <i>B</i> 4 | -69 | ĥΕ | 57 | | 11 | [5 | | | | | | | | | |
|-----------------------------|----------|----|-----|---------------|--------------|---------|------|--------|-------|-----|-----|-----|-----|----|----|-----|-----|-----|-----|------|
| Opponent | Date | gs | min | fg-fga | pct | 3fg-fga | pct | ft-fta | pct | off | def | tot | avg | pf | а | t/o | blk | stl | pts | avg |
| at CSUN | 11/6/18 | * | 27 | 5-9 | .556 | 1-4 | .250 | 4-7 | .571 | 0 | 2 | 2 | 2.0 | 2 | 1 | 2 | 0 | 2 | 15 | 15.0 |
| IONA | 11/13/18 | | 21 | 1-5 | .200 | 1-4 | .250 | 3-6 | .500 | 0 | 3 | 3 | 2.5 | 2 | 2 | 0 | 1 | 1 | 6 | 10.5 |
| NM STATE | 11/17/18 | * | 21 | 1-3 | .333 | 0-2 | .000 | 2-3 | .667 | 0 | 1 | 1 | 2.0 | 2 | 0 | 3 | 0 | 0 | 4 | 8.3 |
| UTEP | 11/24/18 | * | 27 | 4-9 | .444 | 3-4 | .750 | 2-2 | 1.000 | 2 | 2 | 4 | 2.5 | 5 | 1 | 3 | 3 | 0 | 13 | 9.5 |
| at Bradley | 12-01-18 | * | 28 | 2-8 | .250 | 1-4 | .250 | 2-2 | 1.000 | 1 | 5 | 6 | 3.2 | 4 | 1 | 1 | 0 | 1 | 7 | 9.0 |
| at NM State | 12/04/18 | * | 24 | 3-11 | .273 | 0-2 | .000 | 2-2 | 1.000 | 2 | 3 | 5 | 3.5 | 2 | 1 | 0 | 0 | 0 | 8 | 8.8 |
| vs Saint Mary's | 12/07/18 | | 24 | 4-11 | .364 | 2-7 | .286 | 0-1 | .000 | 0 | 0 | 0 | 3.0 | 3 | 1 | 1 | 0 | 0 | 10 | 9.0 |
| COLORADO | 12/11/18 | | 14 | 2-6 | .333 | 1-4 | .250 | 0-0 | .000 | 0 | 2 | 2 | 2.9 | 4 | 0 | 1 | 1 | 0 | 5 | 8.5 |
| CENTRAL ARK. | 12/16/18 | | 29 | 8-11 | .727 | 4-6 | .667 | 2-4 | .500 | 4 | 3 | 7 | 3.3 | 2 | 2 | 2 | 1 | 1 | 22 | 10.0 |
| NORTH TEXAS | 12/18/18 | * | 17 | 3-10 | .300 | 1-6 | .167 | 2-4 | .500 | 0 | 1 | 1 | 3.1 | 3 | 0 | 4 | 1 | 2 | 9 | 9.9 |
| PENN | 12/22/18 | * | 21 | 1-3 | .333 | 0-2 | .000 | 0-0 | .000 | 0 | 0 | 0 | 2.8 | 1 | 2 | 2 | 0 | 0 | 2 | 9.2 |
| at University of the Southw | 12/30/18 | * | 22 | 3-9 | .333 | 1-2 | .500 | 1-2 | .500 | 1 | 6 | 7 | 3.2 | 1 | 4 | 1 | 0 | 1 | 8 | 9.1 |
| at Air Force | 01/02/19 | * | 32 | 5-9 | .556 | 2-5 | .400 | 0-1 | .000 | 1 | 6 | 7 | 3.5 | 1 | 2 | 5 | 0 | 1 | 12 | 9.3 |
| NEVADA | 01/05/19 | * | 33 | 5-10 | .500 | 2-4 | .500 | 2-2 | 1.000 | 2 | 4 | 6 | 3.6 | 2 | 1 | 1 | 0 | 0 | 14 | 9.6 |
| UNLV | 01/08/19 | * | 33 | 3-8 | .375 | 2-4 | .500 | 4-4 | 1.000 | 0 | 2 | 2 | 3.5 | 3 | 3 | 1 | 0 | 0 | 12 | 9.8 |
| at Colorado State | 1/12/19 | | dnp | - | - | - | - | - | - | - | - | - | - | - | - | - | - | - | - | - |
| at San Diego State | 1/15/19 | | dnp | - | - | - | - | - | - | - | - | - | - | - | - | - | - | - | - | - |
| WYOMING | 1/19/19 | | dnp | - | - | - | - | - | - | - | - | - | - | - | - | - | - | - | - | - |
| at UNLV | 1/22/19 | | dnp | - | - | - | - | - | - | - | - | - | - | - | - | - | - | - | - | - |
| UTAH STATE | 1/26/19 | | dnp | - | - | - | - | - | - | - | - | - | - | - | - | - | - | - | - | - |
| at Fresno State | 2/2/19 | | dnp | - | - | - | - | - | - | - | - | - | - | - | - | - | - | - | - | - |
| SAN DIEGO STATE | 2/5/19 | | dnp | - | - | - | - | - | - | - | - | - | - | - | - | - | - | - | - | - |
| at Nevada | 2/9/18 | | dnp | - | - | - | - | - | - | - | - | - | - | - | - | - | - | - | - | - |
| SAN JOSE STATE | 2/13/19 | | dnp | - | - | - | - | - | - | - | - | - | - | - | - | - | - | - | - | - |
| FRESNO STATE | 2/16/19 | | dnp | - | - | - | - | - | - | - | - | - | - | - | - | - | - | - | - | - |
| at Utah State | 2/20/19 | | dnp | - | - | - | - | - | - | - | - | - | - | - | - | - | - | - | - | - |
| at San Jose State | 2/26/19 | | dnp | - | - | - | - | - | - | - | - | - | - | - | - | - | - | - | - | - |
| COLORADO STATE | 3/2/19 | | dnp | - | - | - | - | - | - | - | - | - | - | - | - | - | - | - | - | - |
| BOISE STATE | 3/6/19 | | dnp | - | - | - | - | - | - | - | - | - | - | - | - | - | - | - | - | - |
| at Wyoming | 3/9/19 | | dnp | - | - | - | - | - | - | - | - | - | - | - | - | - | - | - | - | - |
| Totals | | 11 | 373 | 50-122 | .410 | 21-60 | .350 | 26-40 | .650 | 13 | 40 | 53 | 3.5 | 37 | 21 | 27 | 7 | 9 | 147 | 9.8 |

SEASON HIGHS

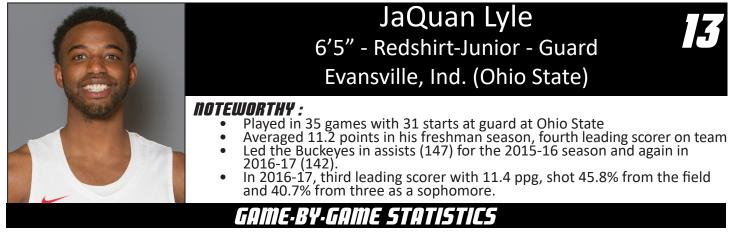
Points: 22 vs Central Arkansas (12-16-18) FG: 8 vs Central Arkansas (12-16-18) FGA: 11 (3x) Last time vs Central Arkansas (12-16-18) 3FG4 vs Central Arkansas (12-16-18) 3FGA: 7 vs Saint Mary's (12-7-18) FT: 4 (2x) Last time vs UNLV (1-8-19) FTA: 7 at CSUN (11-6-18) Rebounds: 7 (3x) Last time at Air Force (1-2-19) Assists: 4 vs Southwest (12-30-18) Blocks: 3 vs UTEP (11-24-18) Steals: 2 (2x) Last time vs North Texas (12-18-18) Minutes Played: 33 (2x) Last time vs UNLV (1-8-19)

CAREER HIGHS AT UNM

Points: 26 at Air Force (2-10-18) FG: 10 at Air Force (2-10-18) FGA: 15 at Fresno State (1-13-18) 3FG: 6 at Air Force (2-10-18) 3FGA: 7 (2x) Last time vs Saint Mary's (12-7-18) FT: 12 at Wyoming (2-20-18) FTA: 15 at Wyoming (2-20-18) Rebounds: 7 (3x) Last time at Air Force (1-2-19) Assists: 4 vs Southwest (12-30-18) Blocks: 3 vs UTEP (11-24-18) Steals: 3 at Air Force (2-10-18) Minutes Played: 38 at Air Force (2-10-18)

CAREER STATISTICS


| | | | Total | | 3-Point | | F-Throw | /S | | Rebo | unds | | | | | | | | Scorii | ng |
|---------|-------|-----------|---------|------|---------|------|---------|------|-----|------|------|-----|-----|----|-----|----|-----|-----|--------|-----|
| Season | gp-gs | min/avg | fg-fga | pct | fg-fga | pct | ft-fta | pct | off | def | tot | avg | pf | fo | ast | to | blk | stl | pts | avg |
| 2017-18 | 34-15 | 669/19.7 | 117-211 | .555 | 29-63 | .460 | 64-79 | .810 | 37 | 48 | 85 | 2.5 | 82 | 3 | 33 | 43 | 8 | 19 | 327 | 9.6 |
| 2018-19 | 15-11 | 373/24.9 | 50-122 | .410 | 21-60 | .350 | 26-40 | .650 | 13 | 40 | 53 | 3.5 | 37 | 1 | 21 | 27 | 7 | 9 | 147 | 9.8 |
| TOTAL | 49-26 | 1042/21.3 | 167-333 | .502 | 50-123 | .407 | 90-119 | .756 | 50 | 88 | 138 | 2.8 | 119 | 4 | 54 | 70 | 15 | 28 | 474 | 9.7 |



Sat out in 2017-18 due to NCAA transfer rules

Currently sitting out due to injury

| SEASON HIGHS | CAREER HIGHS AT UNM |
|---------------------|---------------------|
| Points: N/A | Points: N/A |
| FG: N/A | FG: N/A |
| FGA: N/A | FGA: N/A |
| 3FG: N/A | 3FG: N/A |
| 3FGA: N/A | 3FGA: N/A |
| FT: N/A | FT: N/A |
| FTA: N/A | FTA: N/A |
| Rebounds: N/A | Rebounds: N/A |
| Assists: N/A | Assists: N/A |
| Blocks: N/A | Blocks: N/A |
| Steals: N/A | Steals: N/A |
| Minutes Played: N/A | Minutes Played: N/A |
| CAR | EER STATISTICS |



Dane Kuiper 6'7" - Senior - Guard/Forward Wasilla, Alaska (Corona del Sol HS (Ariz.))

NOTEWORTHY :

- Set career-highs of 24 points, seven field goals and six 3-pointers on 12-16-17 against #23 Arizona.
- Academic All-MW selection
- Rated as the top player in Arizona for the 2015 recruiting class
- Helped guide Tempe Corona del Sol to a pair of state championships
- One of five NCAA Division I players from the 2014-15 Corona del Sol Aztecs

GAME-BY-GAME STATISTICS

| Opponent | Date | gs | min | fg-fga | pct | 3fg-fga | pct | ft-fta | pct | off | def | tot | avg | pf | а | t/o | blk | stl | pts | avg |
|-----------------------------|----------|----|-----|--------|------|---------|-------|---------|-------|-----|-----|-----|-----|----|----|-----|-----|------|-----|------|
| at CSUN | 11/6/18 | | 26 | 5-8 | .625 | 3-5 | .600 | 2-3 | .667 | 0 | 4 | 4 | 4.0 | 0 | 1 | 1 | 0 | 2 | 15 | 15.0 |
| IONA | 11/13/18 | | 27 | 2-6 | .333 | 1-4 | .250 | 0-0 | .000 | 0 | 2 | 2 | 3.0 | 3 | 3 | 0 | 1 | 1 | 5 | 10.0 |
| NM STATE | 11/17/18 | | 22 | 4-5 | .800 | 2-2 | 1.000 | 0-0 | .000 | 1 | 1 | 2 | 2.7 | 4 | 0 | 0 | 0 | 0 | 10 | 10.0 |
| UTEP | 11/24/18 | | 24 | 2-6 | .333 | 1-3 | .333 | 2-3 | .667 | 0 | 4 | 4 | 3.0 | 0 | 2 | 0 | 1 | 1 | 7 | 9.3 |
| at Bradley | 12-01-18 | * | 27 | 6-10 | .600 | 2-5 | .400 | 1-1 | 1.000 | 0 | 1 | 1 | 2.6 | 1 | 2 | 2 | 0 | 0 | 15 | 10.4 |
| at NM State | 12/04/18 | | 18 | 0-6 | .000 | 0-4 | .000 | 2-2 | 1.000 | 0 | 2 | 2 | 2.5 | 2 | 1 | 2 | 0 | 0 | 2 | 9.0 |
| vs Saint Mary's | 12/07/18 | | 15 | 1-5 | .200 | 0-3 | .000 | 0-0 | .000 | 0 | 2 | 2 | 2.4 | 3 | 0 | 0 | 0 | 0 | 2 | 8.0 |
| COLORADO | 12/11/18 | * | 27 | 4-8 | .500 | 0-2 | .000 | 3-3 | 1.000 | 0 | 2 | 2 | 2.4 | 3 | 2 | 1 | 0 | 1 | 11 | 8.4 |
| CENTRAL ARK. | 12/16/18 | * | 14 | 0-5 | .000 | 0-4 | .000 | 0-0 | .000 | 0 | 1 | 1 | 2.2 | 1 | 1 | 3 | 1 | 0 | 0 | 7.4 |
| at University of the Southw | 12/30/18 | * | 18 | 0-7 | .000 | 0-6 | .000 | 2-2 | 1.000 | 0 | 3 | 3 | 2.3 | 2 | 5 | 0 | 0 | 4 | 2 | 6.9 |
| at Air Force | 01/02/19 | * | 29 | 4-7 | .571 | 2-4 | .500 | 0-0 | .000 | 0 | 2 | 2 | 2.3 | 1 | 2 | 3 | 0 | 2 | 10 | 7.2 |
| NEVADA | 01/05/19 | * | 32 | 4-11 | .364 | 1-4 | .250 | 0-0 | .000 | 1 | 1 | 2 | 2.3 | 3 | 2 | 0 | 0 | 2 | 9 | 7.3 |
| UNLV | 01/08/19 | * | 32 | 1-4 | .250 | 0-1 | .000 | 0-0 | .000 | 1 | 2 | 3 | 2.3 | 4 | 2 | 1 | 0 | 1 | 2 | 6.9 |
| at Colorado State | 1/12/19 | | dnp | - | - | - | - | - | - | - | - | - | - | - | - | - | - | - | - | - |
| at San Diego State | 1/15/19 | | dnp | - | - | - | - | - | - | - | | - | - | - | - | - | - | - | - | |
| WYOMING | 1/19/19 | | dnp | - | - | - | - | - | - | - | - | - | - | - | - | - | - | - | - | - |
| at UNLV | 1/22/19 | | dnp | - | - | | - | - | - | - | - | - | - | - | - | - | - | - | - | |
| UTAH STATE | 1/26/19 | | dnp | - | - | | - | - | - | - | - | - | - | - | - | - | - | - | - | - |
| at Fresno State | 2/2/19 | | dnp | - | - | | - | - | - | - | | - | - | - | - | - | - | - | - | |
| SAN DIEGO STATE | 2/5/19 | | dnp | - | - | | - | - | - | - | - | - | - | - | - | - | - | - | - | - |
| at Nevada | 2/9/18 | | dnp | - | - | | | | - | - | | - | | | - | - | - | - | - | |
| SAN JOSE STATE | 2/13/19 | | dnp | - | - | - | - | - | - | - | - | - | - | - | - | - | - | - | - | |
| FRESNO STATE | 2/16/19 | | dnp | - | | | | | - | - | | - | - | | - | - | - | - | - | |
| at Utah State | 2/20/19 | | dnp | - | - | - | - | - | - | - | - | - | - | - | - | _ | - | - | - | - |
| at San Jose State | 2/26/19 | | dnp | _ | _ | - | _ | _ | _ | _ | _ | _ | _ | _ | _ | _ | _ | _ | _ | _ |
| COLORADO STATE | 3/2/19 | | dnp | - | - | - | - | - | _ | _ | - | - | - | - | - | - | - | - | - | |
| BOISE STATE | 3/6/19 | | dnp | _ | _ | - | _ | - | _ | - | | - | - | - | - | - | - | - | - | |
| at Wyoming | 3/9/19 | | dnp | - | - | - | - | - | - | - | - | - | - | - | - | - | - | - | - | |
| Totals | 515115 | 7 | 311 | 33-88 | .375 | - 12-47 | .255 | - 12-14 | .857 | 3 | 27 | 30 | 2.3 | 27 | 23 | 13 | 3 | - 14 | 90 | 6.9 |
| Iulais | | 1 | 511 | 22-00 | .515 | 12-47 | .200 | 12-14 | .007 | 5 | 21 | 50 | 2.5 | 21 | 20 | 15 | 5 | 14 | 30 | 0.9 |

SEASON HIGHS

Points: 15 (2x) Last time at Bradley (12-1-18) FG: 6 at Bradley (12-1-18) FGA: 11 vs No. 5/6 Nevada (1-5-19) 3FG3: 3 at CSUN (11-6-18) 3FGA: 5 (2x) Last time at Bradley (12-1-18) FT: 3 vs Colorado (12-11-18) FTA: 3 (3x) Last time vs Colorado (12-11-18) Rebounds: 4 (2x) Last time vs UTEP (11-24-18) Assists: 5 vs Southwest (12-30-18) Blocks: 1 (3x) Last time vs Central Arkansas (12-16-18) Steals: 4 vs Southwest (12-30-18) Minutes Played: 32 (2x) Last time vs UNLV (1-8-19)

CAREER HIGHS AT UNM

Points: 24 vs. Arizona (12-16-17) FG: 7 vs. Arizona (12-16-17) FGA: 11 vs No. 5/6 Nevada (1-5-19) 3FG: 6 vs. Arizona (12-16-17) 3FGA: 8 (3x) Last time vs San José State (1-8-18) FT: 5 vs. Rice (12-19-17) FTA: 7 vs. Rice (12-19-17) Rebounds: 8 (2x) Last time vs. Maryland (11-25-17) Assists: 6 vs. Rice (12-19-17) Blocks: 2 (3x) Last time vs. Colorado State (1-27-18) Steals: 4 vs Southwest (12-30-18) Minutes Played: 37 vs. UNLV (1-10-17)

CAREER STATISTICS

| | | | Total | | 3-Point | | F-Throw | 'S | | Rebo | ounds | | | | | | | | Scorii | ng |
|---------|-------|-----------|---------|------|---------|------|---------|------|-----|------|-------|-----|-----|----|-----|----|-----|-----|--------|-----|
| Season | gp-gs | min/avg | fg-fga | pct | fg-fga | pct | ft-fta | pct | off | def | tot | avg | pf | fo | ast | to | blk | stl | pts | avg |
| 2015-16 | 25-0 | 207/8.3 | 12-37 | .324 | 6-18 | .333 | 7-9 | .778 | 3 | 23 | 26 | 1.0 | 22 | 1 | 20 | 9 | 8 | 6 | 37 | 1.5 |
| 2016-17 | 26-13 | 560/21.5 | 57-131 | .435 | 23-61 | .377 | 18-23 | .783 | 15 | 55 | 70 | 2.7 | 69 | 4 | 35 | 22 | 7 | 20 | 155 | 6.0 |
| 2017-18 | 34-26 | 756/22.2 | 69-192 | .359 | 40-129 | .310 | 41-49 | .837 | 15 | 95 | 110 | 3.2 | 73 | 1 | 51 | 26 | 7 | 32 | 219 | 6.4 |
| 2018-19 | 13-7 | 311/23.9 | 33-88 | .375 | 12-47 | .255 | 12-14 | .857 | 3 | 27 | 30 | 2.3 | 27 | 0 | 23 | 13 | 3 | 14 | 90 | 6.9 |
| TOTAL | 98-46 | 1834/18.7 | 171-448 | .382 | 81-255 | .318 | 78-95 | .821 | 36 | 200 | 236 | 2.4 | 191 | 6 | 129 | 70 | 25 | 72 | 501 | 5.1 |

12



Vladimir Pinchuk 6'11" - Sophomore - Forward/Center Schwelm, Germany (Maerkisches Gym. Schwelm)

NOTEWORTHY :

- Saw action in 31 games as a freshman including 13 starts. Graduated from Maerkisches Gym. Schwelm in 2017 Played club for EU Baskets Schwelm Juniors and Phoenix Hagen Youngstars Father played professionally in Europe and has a World-Championship silver medal with the UdSSR
- Speaks four different languages: German, English, Russian and French

57.7 pct off def tot avo pf a t/o blk stl pts avo as min fa-faa pct 3fg-fga pct ft-fta

| Opponent | Date | gs | min | fg-fga | pct | 3fg-fga | pct | ft-fta | pct | off | def | tot | avg | pf | а | t/o | blk | stl | pts | avg |
|-----------------------------|----------|----|-----|--------|-------|---------|------|--------|-------|-----|-----|-----|-----|----|---|-----|-----|-----|-----|-----|
| at CSUN | 11/6/18 | * | 29 | 2-4 | .500 | 0-0 | .000 | 5-6 | .833 | 3 | 2 | 5 | 5.0 | 3 | 0 | 0 | 0 | 0 | 9 | 9.0 |
| IONA | 11/13/18 | * | 30 | 4-4 | 1.000 | 0-0 | .000 | 2-7 | .286 | 2 | 5 | 7 | 6.0 | 2 | 3 | 4 | 2 | 1 | 10 | 9.5 |
| NM STATE | 11/17/18 | * | 30 | 2-5 | .400 | 0-0 | .000 | 0-1 | .000 | 0 | 4 | 4 | 5.3 | 5 | 0 | 1 | 2 | 2 | 4 | 7.7 |
| UTEP | 11/24/18 | * | 27 | 4-8 | .500 | 0-0 | .000 | 2-3 | .667 | 1 | 4 | 5 | 5.3 | 2 | 0 | 1 | 0 | 1 | 10 | 8.3 |
| at Bradley | 12-01-18 | | 12 | 2-3 | .667 | 0-0 | .000 | 1-2 | .500 | 3 | 2 | 5 | 5.2 | 4 | 0 | 0 | 0 | 0 | 5 | 7.6 |
| at NM State | 12/04/18 | * | 14 | 0-4 | .000 | 0-0 | .000 | 5-8 | .625 | 5 | 3 | 8 | 5.7 | 3 | 1 | 0 | 2 | 1 | 5 | 7.2 |
| vs Saint Mary's | 12/07/18 | * | 22 | 4-9 | .444 | 0-0 | .000 | 1-2 | .500 | 2 | 1 | 3 | 5.3 | 2 | 2 | 0 | 0 | 0 | 9 | 7.4 |
| COLORADO | 12/11/18 | * | 18 | 2-6 | .333 | 0-0 | .000 | 0-2 | .000 | 2 | 3 | 5 | 5.3 | 2 | 1 | 1 | 0 | 1 | 4 | 7.0 |
| CENTRAL ARK. | 12/16/18 | * | 10 | 2-2 | 1.000 | 0-0 | .000 | 0-0 | .000 | 0 | 0 | 0 | 4.7 | 1 | 0 | 1 | 0 | 0 | 4 | 6.7 |
| NORTH TEXAS | 12/18/18 | | 12 | 0-0 | .000 | 0-0 | .000 | 1-2 | .500 | 0 | 0 | 0 | 4.2 | 1 | 0 | 1 | 0 | 1 | 1 | 6.1 |
| PENN | 12/22/18 | * | 15 | 1-2 | .500 | 0-0 | .000 | 0-0 | .000 | 0 | 3 | 3 | 4.1 | 0 | 0 | 0 | 0 | 0 | 2 | 5.7 |
| at University of the Southw | 12/30/18 | * | 18 | 3-4 | .750 | 0-0 | .000 | 2-4 | .500 | 1 | 3 | 4 | 4.1 | 2 | 0 | 0 | 2 | 1 | 8 | 5.9 |
| at Air Force | 01/02/19 | | 10 | 0-0 | .000 | 0-0 | .000 | 0-0 | .000 | 0 | 2 | 2 | 3.9 | 0 | 1 | 1 | 0 | 0 | 0 | 5.5 |
| NEVADA | 01/05/19 | | 14 | 1-2 | .500 | 0-0 | .000 | 0-0 | .000 | 1 | 1 | 2 | 3.8 | 3 | 1 | 0 | 4 | 0 | 2 | 5.2 |
| UNLV | 01/08/19 | | 8 | 1-2 | .500 | 0-0 | .000 | 1-1 | 1.000 | 2 | 1 | 3 | 3.7 | 3 | 0 | 0 | 0 | 0 | 3 | 5.1 |
| at Colorado State | 1/12/19 | | dnp | - | - | - | - | - | - | - | - | - | - | - | - | - | - | - | - | - |
| at San Diego State | 1/15/19 | | dnp | - | - | - | - | - | - | - | - | - | - | - | - | - | - | - | - | - |
| WYOMING | 1/19/19 | | dnp | - | - | - | - | - | - | - | - | - | - | - | - | - | - | - | - | - |
| at UNLV | 1/22/19 | | dnp | - | - | - | - | - | - | - | - | - | - | - | - | - | - | - | - | - |
| UTAH STATE | 1/26/19 | | dnp | - | - | - | - | - | - | - | - | - | - | - | - | - | - | - | - | - |
| at Fresno State | 2/2/19 | | dnp | - | - | - | - | - | - | - | - | - | - | - | - | - | - | - | - | - |
| SAN DIEGO STATE | 2/5/19 | | dnp | - | - | - | - | - | - | - | - | - | - | - | - | - | - | - | - | - |
| at Nevada | 2/9/18 | | dnp | - | - | - | - | - | - | - | - | - | - | - | - | - | - | - | - | - |
| SAN JOSE STATE | 2/13/19 | | dnp | - | - | - | - | - | - | - | - | - | - | - | - | - | - | - | - | - |
| FRESNO STATE | 2/16/19 | | dnp | - | - | - | - | - | - | - | - | - | - | - | - | - | - | - | - | - |
| at Utah State | 2/20/19 | | dnp | - | - | - | - | - | - | - | - | - | - | - | - | - | - | - | - | - |
| at San Jose State | 2/26/19 | | dnp | - | - | - | - | - | - | - | - | - | - | - | - | - | - | - | - | - |
| COLORADO STATE | 3/2/19 | | dnp | - | - | - | - | - | - | - | - | - | - | - | - | - | - | - | - | - |
| BOISE STATE | 3/6/19 | | dnp | - | - | - | - | - | - | - | - | - | - | - | - | - | - | - | - | - |
| at Wyoming | 3/9/19 | | dnp | - | - | - | - | - | - | - | - | - | - | - | - | - | - | - | - | - |
| Totals | | 10 | 269 | 28-55 | .509 | 0-0 | .000 | 20-38 | .526 | 22 | 34 | 56 | 3.7 | 33 | 9 | 10 | 12 | 8 | 76 | 5.1 |

SEQSON HIGHS

CAREER HIGHS AT |||||||

| | | | | | | | | | | | | | | | | | 4.111 | | | |
|-------------------|-----------|--------------|--------------|---------|---------|-------------|---------|-------|----------------|---------|----------------------|----------|--------|----------------|--------|------|-------|-----|-------|-----|
| Points: 10 | vs UTEP | (11-24-18) | | | | | | Point | s: 12 | vs. No | rthern | N.M. | 11-11 | 1-17) | | | | | | |
| FG: 4 (3x) l | ast time | vs Saint Ma | ary's (12-7- | -18) | | | | FG: 6 | vs. N | orther | n N.M | . (11-1 | 1-17) | | | | | | | |
| FGA: 9 vs S | aint Mar | y's (12-7-18 | 3) | | | | | FGA: | 9 vs S | aint N | lary's (| 12-7-1 | .8) | | | | | | | |
| 3FG: N/A | | , , | | | | | | 3FG: | N/A | | | | | | | | | | | |
| 3FGA: N/A | | | | | | | | 3FGA | .: N/A | | | | | | | | | | | |
| FT: 5 (2x) a | t NMSU | (12-4-18) | | | | | | FT: 5 | (2x) a | t NMS | U (12- | 4-18) | | | | | | | | |
| FTA: 8 at N | MSU (12 | -4-18) | | | | | | FTA: | 8 ať N | MSU (| 12 [`] -4-1 | .8) | | | | | | | | |
| Rebounds: | 8 at NM | SU (12-4-18 | 3) | | | | | Rebo | unds: | 8 at N | MSU (| 12-4-1 | .8) | | | | | | | |
| Assists: 3 v | s Iona (1 | 1-13-18) | , | | | | | Assis | ts: 3 v | s lona | (11-13 | 3-18) | , | | | | | | | |
| Blocks: 4 v | s No. 5/6 | Nevada (1- | -5-19) | | | | | Block | s: 4 v | s No. 5 |) 6 Ne | vada (: | 1-5-19 |)) | | | | | | |
| Steals: 2 vs | s NMSÚ (| 11-17-18) | | | | | | Steal | s: 2 vs | | J (11-: | 17-18) | | | | | | | | |
| Minutes P | ayed: 30 | (2x) Last ti | me vs NMS | SU (11- | 17-18) | | | Minu | tes Pl | ayed: | 30 (2x |) Last t | ime v | s NM | 1SU (1 | 1-17 | -18) | | | |
| | , | | | | | | | | 171 | İTT | , | , | | | | | , i | | | |
| | | | | | 4 | <u>'1i1</u> | ER S | | Ы | | | | | | | | | | | |
| | | I. | | 1 | | 1 | | | | | | 1 | | | | | | 1 | | |
| | | | Total | | 3-Point | | F-Throw | S | | Rebo | unds | | | | | | | | Scori | ing |
| Season | gp-gs | min/avg | fg-fga | pct | fg-fga | pct | ft-fta | pct | off | def | tot | avg | pf | fo | ast | to | blk | stl | pts | avg |
| | | | | | | | | | - | | - | - 1 | | | - | | | | | |

| | | | Total | | 3-Point | | F-Throw | 'S | | Rebo | ounds | | | | | | | | Scorii | ng |
|---------|-------|----------|--------|------|---------|------|---------|------|-----|------|-------|-----|----|----|-----|----|-----|-----|--------|-----|
| Season | gp-gs | min/avg | fg-fga | pct | fg-fga | pct | ft-fta | pct | off | def | tot | avg | pf | fo | ast | to | blk | stl | pts | avg |
| 2017-18 | 31-13 | 441/14.2 | 37-61 | .607 | 0-0 | .000 | 22-46 | .478 | 27 | 51 | 78 | 2.5 | 57 | 1 | 6 | 16 | 12 | 2 | 96 | 3.1 |
| 2018-19 | 15-10 | 269/17.9 | 28-55 | .509 | 0-0 | .000 | 20-38 | .526 | 22 | 34 | 56 | 3.7 | 33 | 1 | 9 | 10 | 12 | 8 | 76 | 5.1 |
| TOTAL | 46-23 | 710/15.4 | 65-116 | .560 | 0-0 | .000 | 42-84 | .500 | 49 | 85 | 134 | 2.9 | 90 | 2 | 15 | 26 | 24 | 10 | 172 | 3.7 |



Drue Drinnon 6'0" - Freshman - Guard Smyrna, Ga. (Univ. School of Nova Southeastern) **NOTEWORTHY** :

First-Team All-State as a freshman and sophomore at Pebblebrook High (Ga.) Averaged scoring 24 points and 25 points/game as a freshman and sophomore Broke 1,000 career points within his first 10 games as a sophomore Helped his team to a Regional Champion title and elite eight appearance

| | | | ſ | ПĨТ | -B4 | r.GA | ÎNE | 51 | AT E | 11 | [5 | | | | | | | | | |
|-----------------------------|----------|----|-----|--------|-------|---------|-------|--------|-------|-----|-----|-----|-----|----|----|-----|-----|-----|-----|-----|
| Opponent | Date | gs | min | fg-fga | pct | 3fg-fga | pct | ft-fta | pct | off | def | tot | avg | pf | а | t/o | blk | stl | pts | ave |
| at CSUN | 11/6/18 | | dnp | - | - | - | - | - | - | - | - | - | - | - | - | - | - | - | - | |
| IONA | 11/13/18 | | 2 | 0-0 | .000 | 0-0 | .000 | 0-0 | .000 | 0 | 0 | 0 | 0.0 | 0 | 1 | 1 | 0 | 0 | 0 | 0.0 |
| NM STATE | 11/17/18 | | 14 | 1-2 | .500 | 0-1 | .000 | 0-1 | .000 | 0 | 0 | 0 | 0.0 | 4 | 4 | 0 | 0 | 1 | 2 | 1. |
| UTEP | 11/24/18 | * | 11 | 1-2 | .500 | 0-0 | .000 | 2-2 | 1.000 | 2 | 0 | 2 | 0.7 | 2 | 4 | 3 | 0 | 0 | 4 | 2. |
| at Bradley | 12-01-18 | * | 3 | 0-1 | .000 | 0-1 | .000 | 0-0 | .000 | 0 | 0 | 0 | 0.5 | 0 | 0 | 0 | 0 | 0 | 0 | 1. |
| at NM State | 12/04/18 | | 15 | 4-7 | .571 | 3-4 | .750 | 2-4 | .500 | 0 | 1 | 1 | 0.6 | 4 | 1 | 1 | 0 | 1 | 13 | 3. |
| vs Saint Mary's | 12/07/18 | * | 27 | 1-6 | .167 | 1-3 | .333 | 1-2 | .500 | 2 | 1 | 3 | 1.0 | 1 | 1 | 0 | 1 | 0 | 4 | 3. |
| COLORADO | 12/11/18 | * | 26 | 1-2 | .500 | 0-1 | .000 | 0-0 | .000 | 0 | 1 | 1 | 1.0 | 2 | 6 | 2 | 0 | 2 | 2 | 3. |
| CENTRAL ARK. | 12/16/18 | * | 22 | 1-5 | .200 | 1-3 | .333 | 1-2 | .500 | 1 | 3 | 4 | 1.4 | 1 | 7 | 2 | 0 | 2 | 4 | 3. |
| NORTH TEXAS | 12/18/18 | * | 11 | 0-2 | .000 | 0-1 | .000 | 3-4 | .750 | 0 | 1 | 1 | 1.3 | 2 | 1 | 2 | 0 | 1 | 3 | 3. |
| PENN | 12/22/18 | | 12 | 1-1 | 1.000 | 1-1 | 1.000 | 0-0 | .000 | 1 | 0 | 1 | 1.3 | 1 | 2 | 1 | 1 | 0 | 3 | 3. |
| at University of the Southw | 12/30/18 | | 22 | 3-5 | .600 | 1-3 | .333 | 0-0 | .000 | 2 | 0 | 2 | 1.4 | 0 | 12 | 0 | 0 | 1 | 7 | 3. |
| at Air Force | 01/02/19 | | 7 | 0-1 | .000 | 0-1 | .000 | 0-0 | .000 | 0 | 1 | 1 | 1.3 | 2 | 1 | 0 | 0 | 0 | 0 | 3. |
| NEVADA | 01/05/19 | | 3 | 0-0 | .000 | 0-0 | .000 | 0-0 | .000 | 0 | 0 | 0 | 1.2 | 1 | 0 | 1 | 0 | 0 | 0 | 3. |
| UNLV | 01/08/19 | | 7 | 2-2 | 1.000 | 0-0 | .000 | 0-0 | .000 | 0 | 0 | 0 | 1.1 | 0 | 0 | 0 | 0 | 0 | 4 | 3. |
| at Colorado State | 1/12/19 | | dnp | - | - | - | - | - | - | - | - | - | - | - | - | - | - | - | - | |
| at San Diego State | 1/15/19 | | dnp | - | - | - | - | - | - | - | - | - | - | - | - | - | - | - | - | |
| WYOMING | 1/19/19 | | dnp | - | - | - | - | - | - | - | - | - | - | - | - | - | - | - | - | |
| at UNLV | 1/22/19 | | dnp | - | - | - | - | - | - | - | - | - | - | - | - | - | - | - | - | |
| UTAH STATE | 1/26/19 | | dnp | - | - | - | - | - | - | - | - | - | - | - | - | - | - | - | - | |
| at Fresno State | 2/2/19 | | dnp | - | - | - | - | - | - | - | - | - | - | - | - | - | - | - | - | |
| SAN DIEGO STATE | 2/5/19 | | dnp | - | - | - | - | - | - | - | - | - | - | - | - | - | - | - | - | |
| at Nevada | 2/9/18 | | dnp | - | - | - | - | - | - | - | - | - | - | - | - | - | - | - | - | |
| SAN JOSE STATE | 2/13/19 | | dnp | - | - | - | - | - | - | - | - | - | - | - | - | - | - | - | - | |
| FRESNO STATE | 2/16/19 | | dnp | - | - | - | - | - | - | - | - | - | - | - | - | - | - | - | - | |
| at Utah State | 2/20/19 | | dnp | - | - | - | - | - | - | - | - | - | - | - | - | - | - | - | - | |
| at San Jose State | 2/26/19 | | dnp | - | - | - | - | - | - | - | - | - | - | - | - | - | - | - | - | |
| COLORADO STATE | 3/2/19 | | dnp | - | - | - | - | - | - | - | - | - | - | - | - | - | - | - | - | |
| BOISE STATE | 3/6/19 | | dnp | - | - | - | - | - | - | - | - | - | - | - | - | - | - | - | - | |
| at Wyoming | 3/9/19 | | dnp | - | - | - | - | - | - | - | - | - | - | - | - | - | - | - | - | |
| Totals | | 6 | 182 | 15-36 | .417 | 7-19 | .368 | 9-15 | .600 | 8 | 8 | 16 | 1.1 | 20 | 40 | 13 | 2 | 8 | 46 | 3. |

SEASON HIGHS

Points: 13 at NMSU (12-4-18) FG: 4 at NMSU (12-4-18) FGA: 7 at NMSU (12-4-18) 3FG: 3 at NMSU (12-4-18) 3FGA: 4 at NMSU (12-4-18) FT: 3 vs North Texas (12-18-18) FTA: 4 (2x) vs North Texas (12-18-18) Rebounds: 4 vs Central Arkansas (12-16-18) Assists: 12 vs Southwest (12-30-18) Blocks: 1 (2x) Last time vs Penn (12-22-18) Steals: 2 (2x) Last time vs Central Arkansas (12-16-18) Minutes Played: 27 vs Saint Mary's (12-7-18)

CAREER HIGHS AT UNM

Points: 13 at NMSU (12-4-18) FG: 4 at NMSU (12-4-18) FGA: 7 at NMSU (12-4-18) 3FG: 3 at NMSU (12-4-18) 3FGA: 4 at NMSU (12-4-18) FT: 3 vs North Texas (12-18-18) FTA: 4 (2x) vs North Texas (12-18-18) Rebounds: 4 vs Central Arkansas (12-16-18) Assists: 12 vs Southwest (12-30-18) Blocks: 1 (2x) Last time vs Penn (12-22-18) Steals: 2 (2x) Last time vs Central Arkansas (12-16-18) Minutes Played: 27 vs Saint Mary's (12-7-18)

└┱╽╎╟╽┝┱╽╎╙┶┑ X∎∎X

| | | | Total | | 3-Point | | F-Throw | s | | Rebo | unds | | | | | | | | Scori | ng |
|------------------|--------------|----------------------|--------|--------------|--------------|--------------|--------------|--------------|--------|--------|----------|------------|----------|--------|----------|----------|--------|--------|----------|------------|
| Season | gp-gs | min/avg | fg-fga | pct | fg-fga | pct | ft-fta | pct | off | def | tot | avg | pf | fo | ast | to | blk | stl | pts | avg |
| 2018-19 TOTAL | 14-6 14-6 | 182/13.0 182/13.0 | | .417 .417 | 7-19 7-19 | .368 .368 | 9-15 9-15 | .600 .600 | 8 8 | 8 8 | 16 16 | 1.1 1.1 | 20 20 | 0 0 | 40 40 | 13 13 | 2 2 | 8 8 | 46 46 | 3.3 3.3 |



Karim Ezzeddine 6'8" - Junior - Forward

Scoring

pts avg

69 4.6

69 4.6

Paris, France (Northwest Fla. State College)

NOTEWORTHY :

- Averaged 7.8 points and 3.9 rebounds per game in 2017-18 at NWF Started 33 of 34 games and fired at a clip of 48.3 percent from the floor Posted 17 blocks in 2017-18, helping the Raiders to a 31-3 season
- .
 - Helped his team to a Region 8 Title

COME DU COME ETOTIETICE

| | | | η | :///L ⁱ | -61 | <u> </u> | ///E | 51 | | | L5 | | | | | | | | | |
|-----------------------------|----------|----|-----|--------------------|-------|----------|-------|--------|-------|-----|-----|-----|-----|----|----|-----|-----|-----|-----|-----|
| Opponent | Date | qs | min | fg-fga | pct | 3fq-fqa | pct | ft-fta | pct | off | def | tot | avq | pf | а | t/o | blk | stl | pts | avq |
| at CSUN | 11/6/18 | | 19 | 2-7 | .286 | 0-4 | .000 | 0-0 | .000 | 2 | 3 | 5 | 5.0 | 5 | 1 | 4 | 3 | 1 | 4 | 4.0 |
| IONA | 11/13/18 | * | 16 | 1-4 | .250 | 0-1 | .000 | 2-2 | 1.000 | 1 | 1 | 2 | 3.5 | 4 | 1 | 3 | 0 | 0 | 4 | 4.0 |
| NM STATE | 11/17/18 | | 17 | 0-0 | .000 | 0-0 | .000 | 0-2 | .000 | 0 | 0 | 0 | 2.3 | 1 | 3 | 1 | 0 | 0 | 0 | 2.7 |
| UTEP | 11/24/18 | | 17 | 2-2 | 1.000 | 1-1 | 1.000 | 2-2 | 1.000 | 1 | 3 | 4 | 2.8 | 3 | 1 | 0 | 1 | 0 | 7 | 3.8 |
| at Bradley | 12-01-18 | | 19 | 2-5 | .400 | 0-1 | .000 | 2-2 | 1.000 | 0 | 3 | 3 | 2.8 | 4 | 2 | 4 | 0 | 1 | 6 | 4.2 |
| at NM State | 12/04/18 | * | 26 | 3-6 | .500 | 2-5 | .400 | 3-4 | .750 | 0 | 2 | 2 | 2.7 | 1 | 1 | 2 | 0 | 0 | 11 | 5.3 |
| vs Saint Mary's | 12/07/18 | * | 24 | 2-5 | .400 | 0-1 | .000 | 2-3 | .667 | 2 | 1 | 3 | 2.7 | 3 | 2 | 3 | 0 | 0 | 6 | 5.4 |
| COLORADO | 12/11/18 | | 21 | 3-4 | .750 | 0-0 | .000 | 0-0 | .000 | 1 | 6 | 7 | 3.3 | 2 | 0 | 0 | 1 | 0 | 6 | 5.5 |
| CENTRAL ARK. | 12/16/18 | | 17 | 3-6 | .500 | 0-2 | .000 | 4-4 | 1.000 | 5 | 4 | 9 | 3.9 | 4 | 1 | 1 | 1 | 0 | 10 | 6.0 |
| NORTH TEXAS | 12/18/18 | * | 28 | 0-2 | .000 | 0-1 | .000 | 3-4 | .750 | 3 | 2 | 5 | 4.0 | 4 | 0 | 0 | 2 | 1 | 3 | 5.7 |
| PENN | 12/22/18 | * | 18 | 1-6 | .167 | 0-2 | .000 | 0-2 | .000 | 1 | 2 | 3 | 3.9 | 3 | 1 | 2 | 0 | 2 | 2 | 5.4 |
| at University of the Southw | 12/30/18 | | 20 | 3-6 | .500 | 0-0 | .000 | 2-2 | 1.000 | 6 | 4 | 10 | 4.4 | 2 | 0 | 0 | 1 | 1 | 8 | 5.6 |
| at Air Force | 01/02/19 | * | 23 | 1-4 | .250 | 0-0 | .000 | 0-0 | .000 | 3 | 3 | 6 | 4.5 | 0 | 1 | 3 | 0 | 2 | 2 | 5.3 |
| NEVADA | 01/05/19 | | 5 | 0-0 | .000 | 0-0 | .000 | 0-0 | .000 | 0 | 1 | 1 | 4.3 | 0 | 0 | 0 | 0 | 0 | 0 | 4.9 |
| UNLV | 01/08/19 | | 4 | 0-0 | .000 | 0-0 | .000 | 0-0 | .000 | 0 | 0 | 0 | 4.0 | 0 | 0 | 0 | 0 | 0 | 0 | 4.6 |
| at Colorado State | 1/12/19 | | dnp | - | - | - | - | - | - | - | - | - | - | - | - | - | - | - | - | - |
| at San Diego State | 1/15/19 | | dnp | - | - | - | - | - | - | - | - | - | - | - | - | - | - | - | - | - |
| WYOMING | 1/19/19 | | dnp | - | - | - | - | - | - | - | - | - | - | - | - | - | - | - | - | - |
| at UNLV | 1/22/19 | | dnp | - | - | - | - | - | - | - | - | - | - | - | - | - | - | - | - | - |
| UTAH STATE | 1/26/19 | | dnp | - | - | - | - | - | - | - | - | - | - | - | - | - | - | - | - | - |
| at Fresno State | 2/2/19 | | dnp | - | - | - | - | - | - | - | - | - | - | - | - | - | - | - | - | - |
| SAN DIEGO STATE | 2/5/19 | | dnp | - | - | - | - | - | - | - | - | - | - | - | - | - | - | - | - | - |
| at Nevada | 2/9/18 | | dnp | - | - | - | - | - | - | - | - | - | - | - | - | - | - | - | - | - |
| SAN JOSE STATE | 2/13/19 | | dnp | - | - | - | - | - | - | - | - | - | - | - | - | - | - | - | - | - |
| FRESNO STATE | 2/16/19 | | dnp | - | - | - | - | - | - | - | - | - | - | - | - | - | - | - | - | - |
| at Utah State | 2/20/19 | | dnp | - | - | - | - | - | - | - | - | - | - | - | - | - | - | - | - | - |
| at San Jose State | 2/26/19 | | dnp | - | - | - | - | - | - | - | - | - | - | - | - | - | - | - | - | - |
| COLORADO STATE | 3/2/19 | | dnp | - | - | - | - | - | - | - | - | - | - | - | - | - | - | - | - | - |
| BOISE STATE | 3/6/19 | | dnp | - | - | - | - | - | - | - | - | - | - | - | - | - | - | - | - | - |
| at Wyoming | 3/9/19 | | dnp | - | - | - | - | - | - | - | - | - | - | - | - | - | - | - | - | - |
| Totals | | 6 | 274 | 23-57 | .404 | 3-18 | .167 | 20-27 | .741 | 25 | 35 | 60 | 4.0 | 36 | 14 | 23 | 9 | 8 | 69 | 4.6 |

SEASON HIGHS

23-57

.404

3-18

.167

Points: 11 at NMSU (12-4-18) FG: 3 (4x) Last time vs Southwest (12-30-18) FGA: 7 at CSUN (11-6-18) 3FG: 2 at NMSU (12-4-18) 3FGA: 5 at NMSU (12-4-18) FT: 4 vs Central Arkansas (12-16-18) FTA: 4 (3x) Last time vs North Texas (12-18-18) Rebounds: 10 vs Southwest (12-30-18) Assists: 3 vs NMSU (11-17-18) Blocks: 3 at CSUN (11-6-18) Steals: 2 (2x) Last time at Air Force (1-2-19) Minutes Played: 28 vs North Texas (12-18-18)

274/18.3

CAREER HIGHS AT UNM

Points: 11 at NMSU (12-4-18) FG: 3 (4x) Last time vs Southwest (12-30-18) FGA: 7 at CSUN (11-6-18) 3FG: 2 at NMSU (12-4-18) 3FGA: 5 at NMSU (12-4-18) FT: 4 vs Central Arkansas (12-16-18) FTA: 4 (3x) Last time vs North Texas (12-18-18) Rebounds: 10 vs Southwest (12-30-18) Assists: 3 vs NMSU (11-17-18) Blocks: 3 at CSUN (11-6-18) Steals: 2 (2x) Last time at Air Force (1-2-19) Minutes Played: 28 vs North Texas (12-18-18)

60

4.0 36 14 23

1

9 8

TØREER 51!1 / 4-1 3-Point **F**-Throws Total Rebounds ap-as min/avg fg-fga DC fg-fga DC ft-fta рс off def tot avo ast to blk 23 15-6 274/18.3 23-57 .404 3-18 .167 20-27 .741 25 35 60 4.0 36 1 14 9 8

.741

25 35

• NEW MEXICO MEN'S BASKETBALL | WWW.GOLOBOS.COM •

20-27

Season

2018-19

TOTAL

15-6



Anthony Mathis 6'3" - Senior - Guard West Linn, Ore. (West Linn HS)

noteworthy :

- Scored a career-high 25 points twice, both against Utah State (1-31-18 & 2-14-18) with a career-best six - then seven - 3-pointers, respectively. Finished 2016-17 ranked 4th in the nation in 3-point percentage (47.3%) Broke UNM record for most conference 3-pointers in a season with 66

- Part of back-to-back-to-back 6A Oregon state championships
- 6A Second Team All-State as a HS senior/First Team All-State as a junior

| | | | Γ | <u>n</u> ît: | B^{\prime} | -69 | ΪÏΕ | 51 | | 11 | [5 | | | | | | | | | |
|-----------------------------|----------|----|-----|--------------|--------------|---------|-------|--------|-------|-----|-----|-----|-----|----|----|-----|-----|-----|-----|------|
| Opponent | Date | qs | min | fg-fga | pct | 3fq-fqa | pct | ft-fta | pct | off | def | tot | avg | pf | а | t/o | blk | stl | pts | avq |
| at CSUN | 11/6/18 | * | 25 | 4-8 | .500 | 4-7 | .571 | 0-0 | .000 | 0 | 1 | 1 | 1.0 | 4 | 3 | 1 | 0 | 0 | 12 | 12.0 |
| IONA | 11/13/18 | * | 24 | 5-10 | .500 | 4-8 | .500 | 0-0 | .000 | 0 | 1 | 1 | 1.0 | 4 | 1 | 5 | 0 | 0 | 14 | 13.0 |
| NM STATE | 11/17/18 | | 20 | 6-7 | .857 | 4-5 | .800 | 6-6 | 1.000 | 1 | 1 | 2 | 1.3 | 4 | 3 | 2 | 0 | 2 | 22 | 16.0 |
| UTEP | 11/24/18 | * | 31 | 5-7 | .714 | 4-4 | 1.000 | 4-5 | .800 | 0 | 1 | 1 | 1.3 | 4 | 1 | 3 | 0 | 2 | 18 | 16.5 |
| at Bradley | 12-01-18 | | 29 | 7-14 | .500 | 7-14 | .500 | 2-2 | 1.000 | 2 | 2 | 4 | 1.8 | 2 | 5 | 3 | 0 | 1 | 23 | 17.8 |
| at NM State | 12/04/18 | | 23 | 1-8 | .125 | 1-5 | .200 | 2-2 | 1.000 | 0 | 0 | 0 | 1.5 | 1 | 0 | 1 | 0 | 2 | 5 | 15.7 |
| vs Saint Mary's | 12/07/18 | | 24 | 2-11 | .182 | 0-8 | .000 | 0-0 | .000 | 1 | 0 | 1 | 1.4 | 0 | 1 | 3 | 0 | 2 | 4 | 14.0 |
| COLORADO | 12/11/18 | * | 34 | 7-11 | .636 | 7-10 | .700 | 2-3 | .667 | 0 | 1 | 1 | 1.4 | 5 | 1 | 1 | 0 | 2 | 23 | 15.1 |
| CENTRAL ARK. | 12/16/18 | * | 29 | 4-15 | .267 | 4-15 | .267 | 1-2 | .500 | 0 | 4 | 4 | 1.7 | 1 | 1 | 0 | 0 | 0 | 13 | 14.9 |
| NORTH TEXAS | 12/18/18 | | 35 | 4-8 | .500 | 1-5 | .200 | 11-11 | 1.000 | 0 | 3 | 3 | 1.8 | 2 | 5 | 2 | 1 | 1 | 20 | 15.4 |
| PENN | 12/22/18 | * | 34 | 4-13 | .308 | 3-7 | .429 | 2-2 | 1.000 | 0 | 5 | 5 | 2.1 | 3 | 4 | 3 | 1 | 1 | 13 | 15.2 |
| at University of the Southw | 12/30/18 | * | 15 | 6-9 | .667 | 6-9 | .667 | 0-0 | .000 | 0 | 1 | 1 | 2.0 | 1 | 1 | 1 | 0 | 0 | 18 | 15.4 |
| at Air Force | 01/02/19 | * | 36 | 5-12 | .417 | 3-9 | .333 | 4-4 | 1.000 | 0 | 1 | 1 | 1.9 | 1 | 3 | 1 | 0 | 2 | 17 | 15.5 |
| NEVADA | 01/05/19 | * | 35 | 7-19 | .368 | 5-14 | .357 | 8-10 | .800 | 1 | 5 | 6 | 2.2 | 3 | 5 | 3 | 0 | 1 | 27 | 16.4 |
| UNLV | 01/08/19 | * | 38 | 3-14 | .214 | 2-10 | .200 | 1-2 | .500 | 2 | 1 | 3 | 2.3 | 2 | 4 | 5 | 0 | 0 | 9 | 15.9 |
| at Colorado State | 1/12/19 | | dnp | - | - | - | - | - | - | - | - | - | - | - | - | - | - | - | - | - |
| at San Diego State | 1/15/19 | | dnp | - | - | - | - | - | - | - | - | - | - | - | - | - | - | - | - | - |
| WYOMING | 1/19/19 | | dnp | - | - | - | - | - | - | - | - | - | - | - | - | - | - | - | - | - |
| at UNLV | 1/22/19 | | dnp | - | - | - | - | - | - | - | - | - | - | - | - | - | - | - | - | - |
| UTAH STATE | 1/26/19 | | dnp | - | - | - | - | - | - | - | - | - | - | - | - | - | - | - | - | - |
| at Fresno State | 2/2/19 | | dnp | - | - | - | - | - | - | - | - | - | - | - | - | - | - | - | - | - |
| SAN DIEGO STATE | 2/5/19 | | dnp | - | - | - | - | - | - | - | - | - | - | - | - | - | - | - | - | - |
| at Nevada | 2/9/18 | | dnp | - | - | - | - | - | - | - | - | - | - | - | - | - | - | - | - | - |
| SAN JOSE STATE | 2/13/19 | | dnp | - | - | - | - | - | - | - | - | - | - | - | - | - | - | - | - | - |
| FRESNO STATE | 2/16/19 | | dnp | - | - | - | - | - | - | - | - | - | - | - | - | - | - | - | - | - |
| at Utah State | 2/20/19 | | dnp | - | - | - | - | - | - | - | - | - | - | - | - | - | - | - | - | - |
| at San Jose State | 2/26/19 | | dnp | - | - | - | - | - | - | - | - | - | - | - | - | - | - | - | - | - |
| COLORADO STATE | 3/2/19 | | dnp | - | - | - | - | - | - | - | - | - | - | - | - | - | - | - | - | - |
| BOISE STATE | 3/6/19 | | dnp | - | - | | - | - | - | - | - | - | - | - | - | - | - | - | - | - |
| at Wyoming | 3/9/19 | | dnp | - | - | - | - | - | - | - | - | - | - | - | - | - | - | - | - | - |
| Totals | | 10 | 432 | 70-166 | .422 | 55-130 | .423 | 43-49 | .878 | 7 | 27 | 34 | 2.3 | 37 | 38 | 34 | 2 | 16 | 238 | 15.9 |

!//*|*|}

Points: 27 vs No. 5/6 Nevada (1-5-19) FG: 7 (3x) Last time vs No. 5/6 Nevada (1-5-19) FGA: 19 vs No. 5/6 Nevada (1-5-19) 3FG: 7 (2x) Last time vs Colorado (12-11-18) 3FGA: 15 vs Central Arkansas (12-16-18) FT: 11 vs North Texas (12-18-18) FTA: 11 vs North Texas (12-18-18) Rebounds: 6 vs No. 5/6 Nevada (1-5-19) Assists: 5 (3x) Last time vs No. 5/6 Nevada (1-5-19) Blocks: 1 (2x) Last time vs Penn (12-22-18) Steals: 2 (6x) Last time at Air Force (1-2-19) Minutes Played: 38 vs UNLV (1-8-19)

41645 |;{₹₹;

Points: 27 vs No. 5/6 Nevada (1-5-19) FG: 8 (3x) Last time vs Fresno State (3-3-18) FGA: 19 vs No. 5/6 Nevada (1-5-19) **3FG:** 7 (3x) Last time vs Colorado (12-11-18) 3FGA: 15 vs Central Arkansas (12-16-18) FT: 11 vs North Texas (12-18-18) FTA: 11 vs North Texas (12-18-18) Rebounds: 6 (2x) vs No. 5/6 Nevada (1-5-19) Assists: 5 (5x) Last time vs No. 5/6 Nevada (1-5-19) Blocks: 1 (6x) Last time vs Penn (12-22-18) Steals: 4 vs. Northern N.M. (11-11-17) Minutes Played: 38 vs UNLV (1-8-19)

| | | | | | L | <u>'</u> | :EK 5 | | 15 | <u> </u> | • | | | | | | | | | |
|---------|-------|-----------|---------|------|---------|----------|---------|-------|-----|-----------|-------|-----|-----|----|-----|----|-----|-----|-------|------|
| | | | Total | | 3-Point | | F-Throv | VS | | Rebo | ounds | | | | | | | | Scori | ng |
| Season | gp-gs | min/avg | fg-fga | pct | fg-fga | pct | ft-fta | pct | off | def | tot | avg | pf | fo | ast | to | blk | stl | pts | avg |
| 2015-16 | 25-0 | 164/6.6 | 17-44 | .386 | 12-34 | .353 | 11-12 | .917 | 2 | 11 | 13 | 0.5 | 25 | 0 | 9 | 12 | 0 | 7 | 57 | 2.3 |
| 2016-17 | 10-0 | 64/6.4 | 10-25 | .400 | 6-19 | .316 | 3-3 | 1.000 | 1 | 9 | 10 | 1.0 | 4 | 0 | 8 | 2 | 0 | 2 | 29 | 2.9 |
| 2017-18 | 34-11 | 760/22.4 | 134-271 | .494 | 98-207 | .473 | 67-78 | .859 | 14 | 58 | 72 | 2.1 | 87 | 5 | 34 | 27 | 4 | 19 | 433 | 12.7 |
| 2018-19 | 15-10 | 432/28.8 | 70-166 | .422 | 55-130 | .423 | 43-49 | .878 | 7 | 27 | 34 | 2.3 | 37 | 1 | 38 | 34 | 2 | 16 | 238 | 15.9 |
| TOTAL | 84-21 | 1420/16.9 | 231-506 | .457 | 171-390 | .438 | 124-142 | .873 | 24 | 105 | 129 | 1.5 | 153 | 6 | 89 | 75 | 6 | 44 | 757 | 9.0 |



Jordan Arroyo

6'7" - Freshman - Forward

Albuquerque, N.M. (Atrisco Heritage Academy)

NOTEWORTHY :

- Helped lead Atrisco Heritage to the 6A State Championship in 2018 First Team All-State, First Team All-Metro and First Team All-District New Mexico State Tournament MVP
- .

- All-Metro Defensive Player of the Year Shot 63 percent from the floor with 13 double-doubles on the season
- National Hispanic Scholar, Four-Year Honor Roll recipient and academic letterman

| | | | | III | -B4 | | ÎΠE | 51 | AT IS | | ٢5 | | | | | | | | | |
|-----------------------------|----------|------|----|--------|-------|---------|------|--------|-------|-----|-----|-----|-----|----|---|-----|-----|-----|-----|-----|
| Opponent | Date | gs m | in | fg-fga | pct | 3fg-fga | pct | ft-fta | pct | off | def | tot | avg | pf | а | t/o | blk | stl | pts | avg |
| at CSUN | 11/6/18 | 8 | 3 | 0-0 | .000 | 0-0 | .000 | 2-2 | 1.000 | 0 | 2 | 2 | 2.0 | 0 | 0 | 1 | 0 | 0 | 2 | 2.0 |
| IONA | 11/13/18 | Ę | 5 | 0-0 | .000 | 0-0 | .000 | 0-0 | .000 | 0 | 0 | 0 | 1.0 | 0 | 0 | 0 | 0 | 0 | 0 | 1.0 |
| NM STATE | 11/17/18 | (| 6 | 1-1 | 1.000 | 0-0 | .000 | 0-1 | .000 | 1 | 0 | 1 | 1.0 | 1 | 0 | 1 | 0 | 0 | 2 | 1.3 |
| UTEP | 11/24/18 | * 1 | 0 | 1-2 | .500 | 0-0 | .000 | 0-0 | .000 | 0 | 0 | 0 | 0.8 | 1 | 0 | 0 | 1 | 0 | 2 | 1.5 |
| at Bradley | 12-01-18 | | 1 | 0-0 | .000 | 0-0 | .000 | 0-0 | .000 | 0 | 0 | 0 | 0.6 | 0 | 0 | 0 | 0 | 0 | 0 | 1.2 |
| at NM State | 12/04/18 | - | 2 | 1-1 | 1.000 | 0-0 | .000 | 0-4 | .000 | 2 | 3 | 5 | 1.3 | 3 | 0 | 0 | 1 | 1 | 2 | 1.3 |
| vs Saint Mary's | 12/07/18 | | 0 | 1-2 | .500 | 0-0 | .000 | 0-0 | .000 | 2 | 0 | 2 | 1.4 | 0 | 0 | 0 | 0 | 0 | 2 | 1.4 |
| at University of the Southw | | (| 6 | 3-3 | 1.000 | 0-0 | .000 | 0-0 | .000 | 0 | 1 | 1 | 1.4 | 1 | 0 | 0 | 0 | 0 | 6 | 2.0 |
| at Air Force | 01/02/19 | dı | | - | - | - | - | - | - | - | - | - | - | - | - | - | - | - | - | - |
| at Colorado State | 1/12/19 | | пр | - | - | - | - | - | - | - | - | - | - | - | - | - | - | - | - | - |
| at San Diego State | 1/15/19 | dı | | - | - | - | - | - | - | - | - | - | - | - | - | - | - | - | - | - |
| WYOMING | 1/19/19 | dı | пр | - | - | - | - | - | - | - | - | - | - | - | - | - | - | - | - | - |
| at UNLV | 1/22/19 | dı | пр | - | - | - | - | - | - | - | - | - | - | - | - | - | - | - | - | - |
| UTAH STATE | 1/26/19 | dı | ۱p | - | - | - | - | - | - | - | - | - | - | - | - | - | - | - | - | - |
| at Fresno State | 2/2/19 | dı | пр | - | - | - | - | - | - | - | - | - | - | - | - | - | - | - | - | - |
| SAN DIEGO STATE | 2/5/19 | dı | ۱p | - | - | - | - | - | - | - | - | - | - | - | - | - | - | - | - | - |
| at Nevada | 2/9/18 | dı | пр | - | - | - | - | - | - | - | - | - | - | - | - | - | - | - | - | - |
| SAN JOSE STATE | 2/13/19 | dı | ۱p | - | - | - | - | - | - | - | - | - | - | - | - | - | - | - | - | - |
| FRESNO STATE | 2/16/19 | dı | пр | - | - | - | - | - | - | - | - | - | - | - | - | - | - | - | - | - |
| at Utah State | 2/20/19 | dı | ۱p | - | - | - | - | - | - | - | - | - | - | - | - | - | - | - | - | - |
| at San Jose State | 2/26/19 | dı | пр | - | - | - | - | - | - | - | - | - | - | - | - | - | - | - | - | - |
| COLORADO STATE | 3/2/19 | dı | ۱p | - | - | - | - | - | - | - | - | - | - | - | - | - | - | - | - | - |
| BOISE STATE | 3/6/19 | dı | пр | - | - | - | - | - | - | - | - | - | - | - | - | - | - | - | - | - |
| at Wyoming | 3/9/19 | dı | | - | - | - | - | - | - | - | - | - | - | - | - | - | - | - | - | - |
| Totals | | 2 6 | 1 | 7-9 | .778 | 0-0 | .000 | 2-7 | .286 | 5 | 6 | 11 | 1.4 | 6 | 0 | 2 | 2 | 1 | 16 | 2.0 |
| | | | | | | | | | | | | | | | | | | | | |

Games played: 8 Minutes/game: 7.6 Rebounds/game: 1.4 Turnovers/game: 0.3

| SEASON HIGHS | CAREER HIGHS AT UNM | | | | | | | | | |
|---|--|--|--|--|--|--|--|--|--|--|
| Points: 6 vs Southwest (12-30-18) | Points: 6 vs Southwest (12-30-18) | | | | | | | | | |
| FG: 3 vs Southwest (12-30-18) | FG: 3 vs Southwest (12-30-18) | | | | | | | | | |
| FGA: 3 vs Southwest (12-30-18) | FGA: 3 vs Southwest (12-30-18) | | | | | | | | | |
| 3FG: N/A | 3FG: N/A | | | | | | | | | |
| 3FGA: N/A | 3FGA: N/A | | | | | | | | | |
| FT: 2 at CSUN (11-6-18) | FT: 2 at CSUN (11-6-18) | | | | | | | | | |
| FTA: 4 at NMSU (12-4-18) | FTA: 4 at NMSU (12-4-18) | | | | | | | | | |
| Rebounds: 5 at NMSU (12-4-18) | Rebounds: 5 at NMSU (12-4-18) | | | | | | | | | |
| Assists: N/A | Assists: N/A | | | | | | | | | |
| Blocks: 1 (2x) at NMSU (12-4-18) | Blocks: 1 (2x) at NMSU (12-4-18) | | | | | | | | | |
| Steals: 1 at NMSU (12-4-18) | Steals: 1 at NMSU (12-4-18) | | | | | | | | | |
| Minutes Played: 12 at NMSU (12-4-18) | Minutes Played: 12 at NMSU (12-4-18) | | | | | | | | | |
| CAREER S | TATISTICS | | | | | | | | | |
| Total 3-Point F-Thro | bws Rebounds Scoring | | | | | | | | | |
| Season gp-gs min/avg fg-fga pct fg-fga pct ft-fta | a pct off def tot avg pf fo ast to blk stl pts avg | | | | | | | | | |
| 2018-19 8-2 61/7.6 7-9 .778 0-0 .000 2-7 | 7.286 5 6 11 1.4 6 0 0 2 2 1 16 2.0 | | | | | | | | | |
| TOTAL 8-2 61/7.6 7-9 .778 0-0 .000 2-7 | 7 .286 5 6 11 1.4 6 0 0 2 2 1 16 2.0 | | | | | | | | | |

• NEW MEXICO MEN'S BASKETBALL | WWW.GOLOBOS.COM •



Carlton Bragg 6'10" - Redshirt-Junior - Forward Cleveland, Ohio (Kansas/Arizona State)

NOTEWORTHY :

- Competed for two seasons at Kansas before transferring to Arizona State •
- Saw action in a total of 69 games while at Kansas •
- Averaged 13.8 minutes, 5.2 points and 4.1 rebounds per game as a sophomore Scored a season-high 12 points as a freshman in the Big 12 Quarterfinals in 2016 •
- - 2015 McDonald's High School All-American

GOMF.RY.GOMF STOTISTICS

| | | | ' | БШЦ | 17 | | | | | | | | | | | | | | | |
|-----------------------------|----------|----|-----|--------|------|---------|------|--------|-------|-----|-----|-----|-----|----|---|-----|-----|-----|-----|------|
| Opponent | Date | gs | min | fg-fga | pct | 3fg-fga | pct | ft-fta | pct | off | def | tot | avg | pf | а | t/o | blk | stl | pts | avç |
| at CSUN | 11/6/18 | | dnp | - | - | - | - | - | - | - | - | - | - | - | - | - | - | - | - | |
| at Bradley | 12-01-18 | | dnp | - | - | - | - | - | - | - | - | - | - | - | - | - | - | - | - | |
| CENTRAL ARK. | 12/16/18 | | 23 | 7-12 | .583 | 0-1 | .000 | 2-3 | .667 | 2 | 5 | 7 | 7.0 | 1 | 0 | 1 | 0 | 1 | 16 | 16.0 |
| NORTH TEXAS | 12/18/18 | | 27 | 1-6 | .167 | 0-1 | .000 | 4-4 | 1.000 | 0 | 7 | 7 | 7.0 | 3 | 0 | 1 | 0 | 3 | 6 | 11.(|
| PENN | 12/22/18 | * | 27 | 6-9 | .667 | 0-1 | .000 | 1-3 | .333 | 1 | 6 | 7 | 7.0 | 4 | 0 | 2 | 0 | 2 | 13 | 11.7 |
| at University of the Southw | 12/30/18 | * | 20 | 5-10 | .500 | 0-0 | .000 | 2-2 | 1.000 | 3 | 4 | 7 | 7.0 | 2 | 0 | 3 | 2 | 0 | 12 | 11.8 |
| at Air Force | 01/02/19 | * | 17 | 2-4 | .500 | 0-0 | .000 | 1-3 | .333 | 3 | 6 | 9 | 7.4 | 4 | 1 | 2 | 2 | 1 | 5 | 10.4 |
| NEVADA | 01/05/19 | * | 32 | 4-7 | .571 | 0-0 | .000 | 1-2 | .500 | 4 | 8 | 12 | 8.2 | 3 | 2 | 1 | 2 | 0 | 9 | 10. |
| UNLV | 01/08/19 | * | 21 | 5-10 | .500 | 0-1 | .000 | 2-2 | 1.000 | 2 | 5 | 7 | 8.0 | 2 | 0 | 2 | 0 | 1 | 12 | 10.4 |
| at Colorado State | 1/12/19 | | dnp | - | - | - | - | - | - | - | - | - | - | - | - | - | - | - | - | |
| at San Diego State | 1/15/19 | | dnp | - | - | - | - | - | - | - | - | - | - | - | - | - | - | - | - | |
| WYOMING | 1/19/19 | | dnp | - | - | - | - | - | - | - | - | - | - | - | - | - | - | - | - | |
| at UNLV | 1/22/19 | | dnp | - | - | - | - | - | - | - | - | - | - | - | - | - | - | - | - | |
| UTAH STATE | 1/26/19 | | dnp | - | - | - | - | - | - | - | - | - | - | - | - | - | - | - | - | |
| at Fresno State | 2/2/19 | | dnp | - | - | - | - | - | - | - | - | - | - | - | - | - | - | - | - | |
| SAN DIEGO STATE | 2/5/19 | | dnp | - | - | - | - | - | - | - | - | - | - | - | - | - | - | - | - | |
| at Nevada | 2/9/18 | | dnp | - | - | - | - | - | - | - | - | - | - | - | - | - | - | - | - | |
| SAN JOSE STATE | 2/13/19 | | dnp | - | - | - | - | - | - | - | - | - | - | - | - | - | - | - | - | |
| FRESNO STATE | 2/16/19 | | dnp | - | - | - | - | - | - | - | - | - | - | - | - | - | - | - | - | |
| at Utah State | 2/20/19 | | dnp | - | - | - | - | - | - | - | - | - | - | - | - | - | - | - | - | |
| at San Jose State | 2/26/19 | | dnp | - | - | - | - | - | - | - | - | - | - | - | - | - | - | - | - | |
| COLORADO STATE | 3/2/19 | | dnp | - | - | - | - | - | - | - | - | - | - | - | - | - | - | - | - | |
| BOISE STATE | 3/6/19 | | dnp | - | - | - | - | - | - | - | - | - | - | - | - | - | - | - | - | |
| at Wyoming | 3/9/19 | | dnp | - | - | - | - | - | - | - | - | - | - | - | - | - | - | - | - | |
| Totals | | 5 | 167 | 30-58 | .517 | 0-4 | .000 | 13-19 | .684 | 15 | 41 | 56 | 8.0 | 19 | 3 | 12 | 6 | 8 | 73 | 10.4 |
| | | | | | | | | | | | | | | | | | | | | |

| SEASON HIGHS | CAREER HIGHS AT UNM | | | | | |
|---|---|--|--|--|--|--|
| Points: 16 vs Central Arkansas (12-16-18) | Points: 16 vs Central Arkansas (12-16-18) | | | | | |
| FG: 7 vs Central Arkansas (12-16-18) | FG: 7 vs Central Arkansas (12-16-18) | | | | | |
| FGA: 12 vs Central Arkansas (12-16-18) | FGA: 12 vs Central Arkansas (12-16-18) | | | | | |
| 3FG: 0 | 3FG: 0 | | | | | |
| 3FGA: 1 (4x) Last time vs UNLV (1-8-19) | 3FGA: 1 (4x) Last time vs UNLV (1-8-19) | | | | | |
| FT: 4 vs North Texas (12-18-18) | FT: 4 vs North Texas (12-18-18) | | | | | |
| FTA: 4 vs North Texas (12-18-18) | FTA: 4 vs North Texas (12-18-18) | | | | | |
| Rebounds: 12 vs No. 5/6 Nevada (1-5-19) | Rebounds: 12 vs No. 5/6 Nevada (1-5-19) | | | | | |
| Assists: 2 vs No. 5/6 Nevada (1-5-19) | Assists: 2 vs No. 5/6 Nevada (1-5-19) | | | | | |
| Blocks: 2 (3x) Last time vs No. 5/6 Nevada (1-5-19) | Blocks: 2 (3x) Last time vs No. 5/6 Nevada (1-5-19) | | | | | |
| Steals: 3 vs North Texas (12-18-18) | Steals: 3 vs North Texas (12-18-18) | | | | | |
| Minutes Played: 32 vs No. 5/6 Nevada (1-5-19) | Minutes Played: 32 vs No. 5/6 Nevada (1-5-19) | | | | | |
| CAR | EER STATISTICS | | | | | |
| Total 3-Point | F-Throws Rebounds Scoring | | | | | |

| | | | Total | | 3-Point | | F-Throw | 's | | Rebo | unds | | | | | | | | Scoring |
|------------------|------------|----------------------|----------------|--------------|------------|--------------|----------------|--------------|----------|----------|----------|------------|----------|--------|--------|----------|--------|--------|--------------------|
| Season | gp-gs | min/avg | fg-fga | pct | fg-fga | pct | ft-fta | pct | off | def | tot | avg | pf | fo | ast | to | blk | stl | pts avg |
| 2018-19 TOTAL | 7-5 7-5 | 167/23.9 167/23.9 | 30-58 30-58 | .517 .517 | 0-4 0-4 | .000 .000 | 13-19 13-19 | .684 .684 | 15 15 | 41 41 | 56 56 | 8.0 8.0 | 19 19 | 0 0 | 3 3 | 12 12 | 6 6 | 8 8 | 73 10.4 73 10.4 |

K (-)

2018-19 BOX SCORES AND RECAPS

| | | ION JEUNEJ HND NECHTJ | | | | |
|--|--|--|--|--|--|--|
| Game 1 - New Mexico 87, CSUN 84 Nov. 6, 2018 The Matadome | Game 2 - New Mexico 90, Iona 83 Nov. 13, 2018 Dreamstyle Arena - The Pit | Game 3 - New Mexico 94, NM State 98 Nov. 17, 2018 Dreamstyle Arena - The Pit | | | | |
| Lobos Win Opener on Mathis 3-Point Buzzer-Beater | Lobos Open 2-0 With 90-83 Win over Iona | Late Comeback Falls Short, Three score 20+ Points | | | | |
| NORTHRIDGE, Calif Senior Anthony Mathis of The University of New Mexico men's basketball team hit a buzzer-beating three to lift the Lobos over the CSUN Matadors on Tuesday night, officially opening the 2018-19 season with an exciting 87-84 victory. Four Lobos scored in double figures on the night that saw UNM's new squad shoot 51.9 percent from the floor and 42.3 percent from 3-point range. | ALBUQUERQUE, N.M Two Lobos racked up double-doubles on Tuesday night as The University of New Mexico men's basketball team earned a 90-83 win over the visiting Iona Gaels to start the 2018-19 season 2-0. Junior Corey Manigault and redshirt-sophomore Vance Jackson led the Lobos with 20 and 18 points, respectively while collecting 10 and 12 boards apiece. | ALBUQUERQUE, N.M After falling behind by as much as 19 points with just 9:08 left to play. The University of New Mexico men's basketball team put on an impressive show in a comeback attempt that saw the Lobos rack up a 13-0 second-half run in front of over 14,000 fans inside Dreamstyle Arena - The Pit. The run fell short however, as UNM eventually suffered a four-point loss, 98-94, to the Aggies in the Rio Grande Rivalry matchup. | | | | |
| The Lobos (1-0) and the Matadors (0-1) battled throughout 40 minutes with 13 lead changes and six ties. | The victory marks the 16th straight season in which the Lobos came away with the win in their home opener. | A trio of Lobos racked up 20 points or more including redshirt-sophomore Vance Jackson (27), senior Anthony Mathis (22) and junior Corey Manigault (20). The game marks Manigault's second straight in which he has netted 20 points. The fourth Lobo | | | | |
| Despite a shaky start full of first-game-of-the-season-nerves, UNM outshot CSUN in every category including from the floor (51.9 - 45.8 percent) from behind the arc (42.3 - 35.0 percent) and from the free throw line (75.9 - 52.4 percent). | After a slow start offensively, seniors Anthony Mathis and Dane Kuiper closed the game, combining for the thrilling final 10 points, including a pair of fast- break layups, to keep the Lobos on top throughout the final three minutes. | to score in double figures was senior Dane Kuiper, who posted 10. Jackson added a team-high six rebounds to his 27 points and drew nine fouls on the | | | | |
| In his first game as a Lobo, junior Corey Manigault led the squad on the night | "The depth that we have, the way we spread our minutes and the style that we play allowed us to break away at the end and get a big win," head coach Paul | night. He was also one of six Lobos to accumulate four or more fouls. | | | | |
| In his first game as a Lobo, junior Corey Manigault led the squad on the night with 16 points going 4-for-6 from the floor and 8-for-9 from the charity stripe. Senior Dane Kuiper and sophomore Makuach Maluach followed with 15 points apiece. Kuiper went 3-for-5 from behind the arc, 5-for-8 from the floor and Maluach was 5-for-9 from the floor with a three and four free throws. Mathis was the fourth player to score in double figures, registering 12 points | Weir said. "It was a good basketball team that we bear, and we have come a long way in the last 12 months. We have not arrived and we have a lot of work to do the next few days in order to continue to get better, but just to get a win against a good basketball team early in the year shows our progression as a program." | The Lobos outshot NMSU in every category including 59.6 - 56.6 percent from the field, 55.0 - 52.2 percent from behind the arc and 70.0 - 66.7 percent from the foul line, but the Aggies' redshirt-junior AJ Harris went an unstoppable 9-for-11 from the field, 6-for-6 from 3-point range and 7-for-10 from the free throw line to total 31 points, leading NMSU to victory. NMSU also knocked in 26 free throws compared to | | | | |
| with a 4-for-7 performance from 3-point range. | The Lobos held the lead for 24:35 of the game that had nine lead changes and | 21 for UNM, accounting for the four-point differential. "First, thank you so much to all of the fans that came out today," head coach Paul Weir | | | | |
| CSUN freshman Lamine Diane led all players on the night with 34 points going 15-for-28 from the field. Diane scored 30 and 23 points in CSUN's exhibition matchups. "Rall control was clearly an issue for us tonight" head coach Paul Weir said | five ties. On the night, UNM outshot Iona from the floor 50.9 - 40.0 percent and 40.0 - 34.6 percent from behind the arc. Five Lobos scored in double fig- ures including Manigault (20), Jackson (18), Mathis (14), redshirt-sophomore Keith McGee (13) and sophomore Vladimir Pinchuk (10). | stad in a press conference. "It was an exceptional sign of how far I think we've grown and where our program is hopefully headed. Unfortunately, the result is not what we wanted. It's incredibly disappointing, and inevitably that falls on me." | | | | |
| "Ball control was clearly an issue for us tonight," head coach Paul Weir said. "Our size was almost a problem tonight (because CSUN was so quick), but you've got to tip your cap to CSUN, they played their hearts out. Diane is a tremendous player, puts a lot of pressure on defenses, particularly on the glass, and they were able to go out and show that tonight." | Pinchuk's 10 points went along with seven rebounds, one steal, three assists and two blocks in a new career-high 30 minutes. | The teams remained within three points over the first five minutes until the Lobos began to pull ahead on a Mathis three and a jumper by sophomore Vladimir Pinchuk, making the score 13-5 for an eight-point lead, the most for UNM of the day. | | | | |
| The Lobos opened Tuesday night's contest with a 2:54 drought before sopho- more Vladimir Pinchuk registered UNM's first points on a pair of free throws with 17:06 on the clock to make it 6-2 CSUN. A minute later, Manigault shot a pair of free throws to make it 6-4 but the Lobos did not score from the floor | With just 7:05 left in the game and the Lobos down by one, 72-71, Manigault poked the ball out of the hands of Iona's Isaiah Still, raced to the other end of the court unguarded and slammed a crowd-pleasing dunk to put the Lobos back on top for the final time, 73-72. | The Aggies closed the gap and claimed a one-point advantage, 14-13, with 9:46 left in the first half and extended it to six at the break, 44-38. It was the first time the Lobos have been down at the half so far this season as UNN has tied its opponents heading into the break in both of its first two regular-season games. | | | | |
| until 5:08 into the game when Kuiper hit a jumper to make it 8-6 Matadors. Kuiper's jumper was followed by a three-pointer just 32 seconds later to spark a Lobo 10-0 run over 2:57, putting UNM on top 16-10. | When the Gaels reduced the Lobo lead back to one, 75-74, sophomore Makuach Maluach sunk a dagger of a three at 5:25 that put the Lobos back up by four, 78-74. Iona was able to take a five-point lead to just two, 80-78, at | Mathis cut the six-point deficit to three within the first 12 seconds of the second half (44-41) to set the tone, but NMSU took off on a 16-3 run over the ensuing 4:34 to get back out to a commanding 16-point lead, 60-44. | | | | |
| Both teams continued to respond and with CSUN leading by one at the conclu- sion of the half, a foul was called at the buzzer that sent Maluach to the line. He hit the shot and tied it 42-42 heading into the locker room. | the 2:59 mark on a Still three before Mathis nailed his fourth 3-pointer of the night to put the Lobos back up by five, 83-78, and spark a Lobo offensive surge through the final minutes. | It was then that Manigault took the game into his own hands, scoring the next 10 points for the Lobos on three field goals and four free throws. Manigault scored eight points in 56 seconds including a 5-0 run to reduce the deficit to 11, 49-60, before he was substituted at the 13:02 mark with NMSU leading by 13, 65-52. | | | | |
| Over the first half, UNM was out-rebounded 21-15. | The Gaels would get no closer than three as Kuiper drilled his lone three of the night - a big one - with 1:52 left, 86-80, followed by a pair of fast-break layups from Mathis and Kuiper to keep the crowd of over 10,000 fans roaring through | Manigault was off the floor for 1:42 during which the Lobos endured a scoring | | | | |
| Once again it was Kuiper in the second half to give the Lobo offense life as he came out of the locker room with the first six points for UNM on a pair of threes split by a jumper by Diane, 48-44. | the end. The Lobos forced 15 turnovers and posted five blocks, including two from | drought and allowed the Aggies to pull back ahead by 19. Manigault re-entered and hit a jumper at the 10:36 mark to cut it back to 17 as UNM continued to battle. With the Aggies up by 19 for the third time in the contest, the Lobos erupted for a | | | | |
| The fifth tie of the game occurred at the 4:07 mark when redshirt-sophomore Vance Jackson hit a free throw to tie it up 77-77. The Lobos built a four-point lead, 84-80 before a layup by CSUN's Cameron Gottfried made it 84-82 with just 30 seconds left on the clock. | Pinchuk. UNM also collected 19 assists to just 15 for Iona. UNM went down by as much as five points in the back-and-forth first half that featured a 10-0 Iona run at the 13:43 mark. UNM battled back and responded | Mathis free throws with 1:10 left 92-84 | | | | |
| The Lobos attempted to keep the ball and run down the clock but a UNM turn- over allowed the Matadors to have one more possession that ended in another jumper by Diane to make it 84-84 with 6.1 seconds left. | with a 11-0 run with just 5:30 left in the first half to head into the locker room tied 39-39. The Lobos came out of the halftime break with the first six points to take a | The score was 96-89 with just 34 seconds left on the clock and the game looked over until Jackson hit a huge three to make it a four-point game followed by a Weir timeout. | | | | |
| The Lobos gained possession with the clock winding down and took about 4.5 seconds to cross half-court. Mathis looked up, saw the clock and took a long three from the right wing and sunk it for the win, 87-84. | commanding 45-39 lead before Iona whittled it back down to one with 16:20 on the clock. Overall the teams finished relatively even in points off of turnovers (15-14 | Mathis notched a layup out of the timeout to make it a two-point game with seven seconds left but with little time left on the clock, the Lobos were forced to play the foul game, allowing for a pair of free throws from NMSU for the 98-94 final. | | | | |
| On the night, CSUN dominated in the paint, 44-24 and registered 25 points off of turnovers compared to 22 for UNM. CSUN also tallied 13 second-chance points to just four for the Lobos and 12 on the fast break. | UNM), points in the paint (28 apiece), second-chance points (13-12 UNM), fast-break points (31-29 Iona) and bench points (29-20 UNM). | The Lobos caused 14 turnovers, committing 15, and collected eight steals to six for NMSU. The Aggies capitalized on turnovers for 23 points compared to 18 for UNM | | | | |
| The Lobos are set to return to action on Saturday, Nov. 10 when they take on Northern New Mexico in exhibition competition as part of the second-annual New Mexico Classic tournament hosted by UNM. | The Lobos return to action on Saturday, November 17 when they take on in- state rival New Mexico State for a 4 p.m. clash in Dreamstyle Arena - The Pit. The game will be the Lobos' Nike N7 contest featuring the highly-anticipated turquoise uniforms and will be televised on AT&T SportsNet. | while the Lobos outscored NMSU 32-30 in the paint. UNM has a week to recuperate before returning to action on Saturday, Nov. 24 when it hosts UTEP at 5:30 p.m. on the Mountain West Network. | | | | |
| Game #1 | Game #2 | Game #3 | | | | |
| New Mexico 87 • 1-0 Total 3-Ptr Rebounds ## Player [FG-FGA]FG-FGA]FT-FTA Off Def Tot_ PF TP A TO Bik Stil Min | Iona 83 • 1-1 Total 3-Ptr Rebounds zz Player FG-FGA FG-FGA FT-FTA Off Def Tot PF TP A TO Blk Stil Min | NM State 98 • 3-1 Total 3-Ptr Rebounds | | | | |
| 0 MANIGAULT, Corev + 4-6 0-1 8-9 0 5 5 3 16 1 4 1 0 22 3/ACKSON, vance + 2-6 2-4 1 2 1 7 0 2 2 1 1 0 0 2 23 10 MALUACH, Makuach + 5-9 1.4 4-7 0 2 2 1 1 2 0 0 0 2 27 31 MACHAN, Madmin + 2 4 0 0 0 1 1 1 0 0 2 27 31 MACHAN, Madmin + 4-8 4-7 0-0 0 1 1 1 0 0 2 2 4 Figure 1 5 3 5 4 1 0 0 2 2 0 2 0 2 2 0 < | $\begin{array}{c c c c c c c c c c c c c c c c c c c $ | $\begin{array}{ c c c c c c c c c c c c c c c c c c c$ | | | | |
| CSUN 84 • 0-1 Total 3-Ptr Rebounds xz Player FG-FGA/FG-FGA/FT-FTA PF TP A TO Bik Stil Min. 20 Harkless, Ellijah 1-14 0-0 3-70 0 6 4 0 4 28 | New Mexico 90 • 2-0 Total 3-Ptr Rebounds rsr Player F6-F6A1F6-F6A FF-FFA 00° Def Tot PT PT A TO Bik Stil Min. 15 PINCHUK, Vladimir f 4-4 0-0 2-7 2 7 2 10 3 4 2 1 30 | New Mexico 94 • 2-1 Total 3-Ptr Rebounds | | | | |
| 0 Gomez, Terrell • 8-19 4-12 1-1 0 0 0 1 2.2 3 3 0 0 3 0 0 3 0 0 3 0 0 3 0 0 3 0 0 3 0 0 3 0 0 3 0 0 3 0 0 3 0 0 3 0 0 3 0 0 0 3 0 0 1 0 3 0 0 1 0 1 1 0 0 0 1 4 3 1 1 1 0 0 1 1 1 0 0 1 1 1 0 0 1 1 1 0 0 0 1 1 0 0 0 0 1 0 0 0 0 0 0 0 0 <td>$\begin{array}{c c c c c c c c c c c c c c c c c c c$</td> <td>$\begin{array}{ c c c c c c c c c c c c c c c c c c c$</td> | $\begin{array}{c c c c c c c c c c c c c c c c c c c $ | $\begin{array}{ c c c c c c c c c c c c c c c c c c c$ | | | | |
| New Mexico 42 45 87 CSUN 42 42 84 | Score by periods 1st 2nd Total Iona 39 44 83 New Mexico 39 51 90 | Score by periods I at 2nd Total IMI State 44 54 98 New Mexico 38 56 94 | | | | |

| Game 4 - New Mexico 84, UTEP 78 Nov. 24, 2018 Dreamstyle Arena - The Pit | Game 5 - New Mexico 85, Bradley 75 Dec. 1, 2018 Carver Arena | Game 6 - New Mexico 65, NM State 100 Dec. 4, 2018 Pan American Center |
|--|--|---|
| Lobos Move to 3-1 with 84-78 Win Over UTEP | Mathis Nets Seven Threes to Lead UNM Past Bradley | Lobos Toppled by Aggies in Las Cruces |
| ALBUQUERQUE, N.M Over 11,000 Lobo fans got another close one to watch on Saturday night as The University of New Mexico men's basketball team pulled off an 84-78 vic- tory over the visiting UTEP Miners inside Dreamstyle Arena - The Pit. Senior Anthony Mathis led UNM with 18 points while racking up four 3-pointers for the fourth straight game. Mathis entered the matchun ranked 15th in the nation in 3-pointers per same at 4.0 The game | PEORIA, III The University of New Mexico men's basketball team earned an 85-75 victory over Bradley University on the road on Saturday night. Senior Anthony Mathis, who averaged 4.0 3-pointers per game prior to Saturday, scored seven on the night en route to 23 points to lead the Lobos. With the victory, UNM improves to 4-1 while Bradley slips to 6-3. | LAS CRUCES, N.M Despite being outscored by just seven points in the second half, the first-half deficit was too great to overcome as The University of New Mexico men's basketball team fell on the road to the New Mexico State Aggies by a final score of 100-65. Freshman Drue |
| Mathis entered the matchup ranked 15th in the nation in 3-pointers per game at 4.0. The game also marked the fourth straight in which the Lobos (3-1) have had at least four players score in double figures. Mathis led the pack and was followed by sophomore Makuach Maluach (13), redshirt-sophomore Vance Jackson (12) and sophomore Vladimir Pinchuk (10). | Saturday's game also marked the finale of the 2018 Mountain West / Missouri Valley Challenge. Prior to the game, the Mountain West was down 5-4, but the Lobo victory made it 5-5 and marked the third consecutive season that the challenge resulted in a tie. | Drinnon led the Lobos with a career-high 13 points in the second half. "When you get absolutely dismantled like that, you're just shocked," head |
| "Great game on a lot of levels. Obviously to get over the disappointment of our last home game, but to get a crowd like that today, meant a lot," head coach Paul Weir said. "It meant a lot to me personally and it meant a lot to our guys. Quite honestly, I prefaced them all week that we might have loss one fans with what we did last weekend. To have our fans respond like that, it's just a blessing to be a Lobo." | Also of note on the night, Lobo assistant coach and Bradley alum Jerome Robinson was officially inducted into the Braves' Hall of Fame for his outstanding accomplishments during his time at Bradley. | coach Paul Weir said. "It's probably one of the most shocking games since Boise State last year I thought their defense was terrific, (Jolo) Zamora was exceptional and their rebounding was really good to keep us off the glass There are so many different parts to this game that they |
| Weir registered his 50th career win with Saturday night's victory over UTEP, his 22nd as a Lobo. | Mathis led UNM with his 23 points, 18 of which came on six 3-pointers in the first half, to finish just two points short of his career high (25). He was followed by junior Corey Manigault who scored 18 and fellow senior Dane Kuiper who tallied 15. Manigault registered the only double-double on the floor for the night with 18 points and 11 rebounds. He went 4-for-9 from | just beat us. |
| UNM held the Miners (2-3) to just seven points over the first 7:04 but offensively started just as slow. The Lobos failed to register a single point until a fackson three at the 12:23 mark, meaning UNM fans stood for 7:37 in anticipation of a Lobo point. | the floor and 10-for-11 from the free throw line. Kuiper was 6-for-10 from the floor, 2-for-5 from behind the arc and 1-for-1 from the stripe. Much like the first few games of the season, the Lobos started out slow on Saturday and even | "We have another game in three days, and it's my job to get us ready to play in three days." |
| "Id be lying if I said I loved where we are at, but we're winning and this was a game a year ago that quite frankly we would have lost. So, there is growth in that regard and hopefully we'll be able to grow here as the season progresses," Weir said. | got behind by as much as 11 points before roaring back to take the lead and claim the victory. "You have to tip your cap to Bradley. I thought the first five or so minutes of the game was terrific and I thought the last 8-10 minutes was a very good basketball team working to get | The 35-point deficit marks the most for the 13th-ranked team in the nation in scoring offense in the Rio Grande Rivalry since Jan. 3, 1959 when the Lobos fell the Aggies 96-59 (37 points) in Albuquerque. |
| For the fourth straight game, Jackson led UNM in rebounds with five, tied with Pinchuk, while Jackson and freshman Drue Drinnon each posted four assists. Drinnowis team-high four assists came in just 11 minutes on the court. Last game he racked up a team-best four assists in 14. | back, head coach Paul Weir said. "Fortunately that 20-25 minutes or so in the middle, we were really able to establish our style of play and do it such a way that it overcame that last 15 minutes that we still have to improve upon." | NM State $(7-1)$ got off to a hot start with an 11-0 lead and held the Lobos $(4-2)$ silent for the first five and a half minutes. The Lobos answered with |
| Following Jackson's first Lobo bucket, UNM went scoreless for another 3:11 while UTEP got out to its biggest lead of the game, 11 points (14-3), with 9:27 left in the first half. The teams went back-and-forth but the Lobos entered the locker room down five after a Drinnon layup with 36 seconds left, 34-29. | Bradley opened the contest on an 11-0 run over the first 2:34 on a starting lineup that consisted of a trio of freshmen, Tavian Percy, Drue Drinnon and Jordan Arroyo, along with Kuiper and sophomore Makuach Maluach. A jamper from sophomer Valdinir Pinchuk, who until Saturday night was UNM's lone consistent starter, at the 16:44 mark started the scoring for UNM. | four points off of layups from junior Karim Ezzeddine and redshirt- sophomore Keith McGee and held the Aggies scoreless for 2:47. NMSU reclaimed its' offensive dominance, however, and followed with an 18-0 run over 5:20 (from the 8:05 - 2:45 marks) to put the game out of reach |
| At the end of the first frame, the best shooting team in the Mountain West (54.1 percent) was shooting just 23.3 percent from the field (7-30), but still firing 42.9 percent from behind the arc (3-7). The first half also saw both teams combine for 25 fouls including a trio of technicals (one was a double). | The Lobos were quick to get back in it, however, taking a 10-point Brave lead (14-4) down to two (16-14) within 2:56 on a 10-2 run. The run included a pair of threes from Mathis. | 41-12. |
| UNM opened the second half on a 9-5 scoring advantage capped by Maluach's third 3-pointer of the night to cut the UTEP lead to two, 40-38, at the 16:56 mark. The Miners again extended their lead to seven before the Lobos cut it back to two and ultimately took the lead. | A three from Bradley's Nate Kennell at the 8:28 mark put the Braves up by four, 22-18, but a Mathis 3-pointer just 38 seconds later brought the Lobos within one, 22-21. Mathis followed with another less than a minute later to give the Lobos their first lead of the | Senior Anthony Mathis broke the streak with a pair of free throws. UNM closed the final 2:05 of the first half with threes from Mathis and Ezzeddine, along with a layup by sophomore Makuach Maluach. |
| Down by four, 53-49, with 12:36 left to play, Mathis drilled back-to-back threes within 21 seconds, his first and second of the game, to close the UTEP lead to one, 53-52, and then take the lead 55-53. The teams would tie it twice before the end of 40 minutes, but the Lobos did not trail again. | game, 24-22. Bradley's Dwayne Lautier-Ogunleye made a jumper to tie it at 24-24 before Mathis followed with yet another from behind the arc, his fifth of the game to take a three- point lead that the Lobos never again relinquished. UNM extended the first-half lead to eight with 246 left on a jumper and a dunk by Manigault before Bradley whittled it back to four, 36-32. | In the first half, the Lobos were outscored 50-22, outrebounded 31-12 and outshot 44.1 percent to 21.2 percent from the field (41.7 - 26.7 from 3-point range). |
| Mathis' three was part of a 14-4 run that ended with a Jackson free throw and a four-point Lobo advantage, 57-53. During the 405 span, UNM went 4-for-5 from the floor including a momentum-turning dunk by redshirt-sophomore Keith McGee. Pinchuk collected a steal at the other end of the floor, tossed it to Drimono who drove toward the basket but at the last second, passed to McGee who went up for two (47-49 UTEP). | The Lobo seniors closed the first half in style as Dane Kuiper dunked with 46 seconds left and Mathis hit his sixth three of the night with nine seconds on the clock for a nine-point lead at the half, 41-32. | The Lobos were outscored by just seven points in the second frame, 50- 43. Drinnon led the second-half Lobo squad going 4-for-6 from the field, 3-for-4 from behind the arc and 2-for-4 from the foul line - all in just 10 minutes. He also fueled an 8-0 run over 1:33 that included five straight |
| The teams tied the score at 57-57 and again at 59-59 before the Lobos began to pull away with a 7-0 run that was capped by another Mathis three to make it 67-60 at the 6:28 mark. Mathis scored just two points in the first half and finished with 16 in the second. | UNM held onto a double-digit advantage for most of the second half en route to the 85-75 victory. It was Kuiper and Manigault that led the Lobos in the second frame. Kuiper scored 11 points including a pair of 3-pointers while Manigault scored twice from the floor and added eight free throws for 12 second-half points. | points on a 3-pointer and a layup with less than four minutes left to play. |
| UTEP got it as close as two with 2:03 left, 74-72 Lobos, but a three from senior Dane Kuiper stretched UNM's lead back to five, 77-72. With 43 seconds left on the clock, UTEP cut it back to three, 79-76, but Mathis' fourth three of the night with 20 seconds left proved to be a dagger for the Miners, 82-76 UNM. UTEP's Nigel Hawkins made a layup at the other end with 13 seconds left but a Miner foul sent Mathis to the line for two more and the 84-78 final. | The Lobos turned Bradley over 15 times, including - in a two-minute span during UNM's first-half run. For just the second time this season, UNM outrebounded its opponent, 40-33. The Lobos also outshot their opponent in every category. UNM was 43.3 percent (26-60) from the field, 37.5 | On the night, UNM was led by three players scoring in double figures including Drinnon, Ezzeddine (11) and redshirt-sophomore Vance Jackson (11). Ezzeddine and Jackson also led the Lobos in rebounds with six and eight, respectively. NMSU was led by JoJo Zamora who scored 27 |
| On the night, UNM finished shooting 44.8 percent from the floor, marking the first time this season that the Lobos have shot under 50 percent. Maluach shot 4-for-9 from the floor, 3-for-4 from behind the arc while Mathis was 5-for-7 overall, 4-for-4 from 3-point range and 4-for-5 from the free throw line. | Derrent (12-32) from 3-point range and 87.5 percent (21-24) from the free throw line. UNM held Bradley to 43.1 percent from the floor (25-58), 35 percent from three (35 percent) and Bradley shot 62.1 percent from the free throw line. | points, followed by Ivan Aurrecoechea (23) and Eli Chuha (13). Chuha and Aurrecoechea finished with double-doubles, posting 10 and 11 boards, respectively. |
| The Lobos once again debuted a new starting lineup consisting of a pair of freshmen, a pair of sophomores and one senior leader in Mathis. The lineup marked the first official starts for freshmen Drue Drinnon and Jordan Arroyo. Arroyo started in UNM's exhibition contest against Northern New Mexico, but this was his first that will count in the books. Pinchuk | Bradley outscored the Lobos in the paint 32-24 and off of turnovers 17-15, but UNM held the advantage in second-half points, 16-11, and in points off of the bench, 60-11. Mathis' 23 points ranks him tied for 13th in program history with most points off the bench. | The Lobos are set to return to action on Friday to finish off their three- game road stint with a contest against Saint Mary's in the Basketball Hall of Fame Classic at the STAPLES Center in Los Angeles, Calif. Tipoff is |
| against you need you want to be a set of the set of the set of the order of the books. Find the remains the only consistent started all four games this season. After four straight home contests, the Lobos are set to hit the road next Saturday with the | Both the Braves and the Lobos had three players score in double figures. Mathis led all players on the night but the other 20-point scorer on the floor was Bradley's Darrell Brown, who posted 20 on 7-for-15 from the field and 3-for-6 from behind the arc. Lautier-Ogunleye followed with 16 and standout Elijah Childs was held to 13. | scheduled for 5 p.m MT. |
| After tour straight nome colliests, the Lobos are set to fit the roda next saturative winn me Missouri Valley/Monttain West Challenge game at Bradley on Dec. 1. At Saturday's game in Il- linois, Lobo assistant coach Jerome Robinson will be inducted to his alma mater's Hall of Fame. | The Lobos return to action on Tuesday, Dec. 4 when they take on New Mexico State in Las Cruces. Tipoff is set for 7 p.m. | |
| Game #4 | Game #5 | Game #6 |
| TOTAL 3-PTL Rebounds Total 3-PTL Rebounds Player Total 3-PTL Rebounds Total 3-PTL Off Del Tot PT TOTAL 3 Total 3 | New Mexico 85 • 4-1 Total 3-Ptr Rebounds Total 3-Ptr Rebounds Interval 010 Det Tel Pr Total 3-Ptr Rebounds Interval 010 Det Tel Pr Total 3-Ptr Rebounds Interval 010 Det Tel Pr Total 3-Ptr Rebounds 33 ARROYO, Jordan f 0-0 0 </td <td>New Mexico 65 • 4-2 Total 3-Prr Rebounds restance FG-FGA FG-FGA FT-FTA OPT OF FTO FTO A No No 5 PICATION FG-FGA FT-FTA OPT OF FTO FTO A TO A TO N N STORE Colspan="2">FG-FGA FG-FGA FT-FTA OPT OF TO FT A TO N</td> | New Mexico 65 • 4-2 Total 3-Prr Rebounds restance FG-FGA FG-FGA FT-FTA OPT OF FTO FTO A No No 5 PICATION FG-FGA FT-FTA OPT OF FTO FTO A TO A TO N N STORE Colspan="2">FG-FGA FG-FGA FT-FTA OPT OF TO FT A TO N |
| $ \begin{array}{c c c c c c c c c c c c c c c c c c c $ | $\begin{array}{cccccccccccccccccccccccccccccccccccc$ | 04 Jolo Zamora 9 9-10 6-6 3-4 0 0 0 2 2 3 1 0 1 18 10 Jabar Rice 9 4-1 1-3 0-0 1 2 2 5 1 1 18 11 JAbar Rice 9 4-1 1-3 0-0 1 2 2 5 1 1 18 12 JA Harris 9 4-1 1-3 0-0 1 2 2 5 1 1 1 18 1 1 10 0 1 1 0 0 1 2 1 0 0 1 2 0 0 0 1 0 1 0 1 0 1 0 1 0 1 0 1 0 1 0 1 0 1 0 1 0 1 0 1 0 1 0 1 0 1 0 1 0 1 0 1 |

I

I

| Game 7 - New Mexico 60, Saint Mary's 85 Dec. 7, 2018 STAPLES Center | Game 8 - New Mexico 75, Colorado 78 Dec. 11, 2018 Dreamstyle Arena - The Pit | Game 9 - New Mexico 82, Central Arkansas 70 Dec. 16, 2018 Dreamstyle Arena - The Pit |
|--|--|---|
| obos Fall to Saint Mary's in BHOF Classic | Lobos Edged by Colorado in Last-Minute Thriller | Maluach, Bragg Lead Lobos Past Central Arkansas |
| OS ANGELES, Calif The University of New Mexico men's basketball am dropped a 25-point contest to Saint Mary's (CA) on Friday night, 80-65, the STAPLES Center in Los Angeles, Calif. in the 2018 Basketball Hall of mme Classic. The Lobos were led by redshirt-sophomore Vance Jackson who ored 12 points and tallied eight rebounds. | ALBUQUERQUE, N.M The University of New Mexico men's basketball team trailed by just one point with seven seconds left on the clock against Pac-12 opponent Colorado on Tuesday night in Dreamstyle Arena - The Pit, but the Buffaloes closed the game with a pair of free throws to win it 78-75. Tuesday's game was featured on ESPN2 and played in front of nearly 11,000 fans. | ALBUQUERQUE, N.M Sophomore Makuach Maluach scored a season-high 22 points while redshirt-junior Carlton Bragg tallied 16 in his first game on the floor as a Lobo to poo UNM to an 82-70 victory over the visiting Central Arkansas Bears inside Dreamstyle Aren The Pit on Sunday afternoon. |
| These last two games have been been exposing to us in a lot of ways that we're ot where we want to be," head coach Paul Weir said. "(Right now) we're 4-3, e've won some games that I was really really happy about, we've lost two umes by incredibly wide margins, and we just have to keep pushing forward om here. | UNM, which led for over 32 minutes on the night, was once again led by senior Anthony Mathis who registered his third 20-point game of the season with 23 before fouling out in the final seconds. He was followed offensively by senior Dane Kuiper (11) and redshirt-sophomore Vance Jackson (10). | Over 10,000 fans roared at the 14:58 mark of the first half when Bragg touched the court fo the first time in a year and a half coming off of sitting as an NCAA Division I transfer. Brag scored just four points in the first half as he was getting acclimated to competition, but fini with a career-high 16 points and seven rebounds (he posted 15 points twice while at Kansa "When (Carlton) made his first two free throws right out of the gate, I felt good," head coac |
| don nete: dopefully the reps that we're getting these guys, just like the reps for the guys st year, will allow us to grow as the season unfolds and make us a really good am as the season unfolds." | Mathis was back in full force Tuesday night going 4-for-4 from deep and 4-for-5 from the floor in the first frame. He finished 7-for-10 from 3-point range on the night matching his career high. | Paul Weir said of Bragg's performance. "I felt like he's not too excited he calmly stepped u made two free throws. That first layup or two, I think he was a little off, but as the game we on, he was able to turn and finish around the rim. I thought he did a pretty good job tonigh |
| | The Lobos (4-4) jumped out to an early lead on the Buffaloes (8-1), getting ahead by as much | With the win, the Lobos improve to 5-4 on the season while UCA falls to 4-6. |
| st two Lobos scored in double figures on the night including Jackson and ophomore Makuach Maluach (10), followed by sophomore Vladimir Pinchuk). Saint Mary's (6-4) was led by a trio of double-digit scorers including Jordan ord who went 10-for-15 from the floor en route to 28 points. Hunter was Ilowed by Malik Fitts (15) and Tommy Kuhse (10). | as 17 points with 7:07 left in the first half before Colorado began to close the gap. UNM led by nine at the half after CU's Deleon Brown hit a long three at the buzzer to cut a 12-point Lobo lead down to single digits. | Maluach completed his breakout afternoon with his 22 points on four threes and 8-for-11 f the field along with a career-high seven rebounds. Junior Karim Ezzeddine also had a stand day finishing just one rebound short of his first double-double of the season with 10 points nine rebounds marking just the second time this season he has scored in double digits. |
| he Lobos (4-3) were outshot 34.8 - 60.0 percent from the floor and 15.4 - | the floor while holding the Buffaloes to 36.4 percent. From 3-point range, UNM shot 41.7 | Freshman Drue Drinnon notched season-best numbers with seven assists and four reboun while collecting a pair of steals. He also leads UNM with 24 assists on the season. |
| A boost (+2) with a second second second percent non-international in the second secon | percent in the first half compared to 27.3 for the Buffs. The Lobos were explosive in the first half, racking up 43 points while causing 12 turnovers for 25 points at head coach Paul Weir's targeted break-neck speed. The Lobo energy faded in the second half however, as UNM forced just one more turnover through the final 20 minutes. | Four Lobos scored in double figures including Maluach, Bragg, Ezzeddine and senior Anth Mathis who posted 13 including four 3-pointers on the night for his seventh double-digit g of the season. |
| ke the last couple of matchups, UNM got out to a slow start, getting behind / 15 points in the first 6:35 by a score of 19-4. Saint Mary's eventually pushed e lead to 17 with 7:41 left in the first but the Lobos went on an 8-2 run that | "We had 10 deflections in the second half and forced one turnover. We got out to an early lead which is unusual for us. Early leads don't mean anything." Weir said. "The first half was a good 20 minutes, hey might have been 20 of our better minutes of basketball on the season but when you have 10 deflections in a half you're never going to win a game. | "I think that it was (Makuach's) best breakout game of the year, and not just because he ma some threes," Weir said. "It was the best offensive rebounding game and he had some energ him That was really encouraging to see him come forward." |
| cluded four points by Pinchuk and layups from Maluach and redshirt-sopho- ore Keith McGee to make it an 11-point game, 35-24. he Gaels hit a free throw but freshman Drue Drinnon followed with a three he 3:02 mark to cut the Saint Mary's lead back to single digits, 36-27. The | "Our energy dropped as if we didn't know how to play with a lead and we missed some 50/50 balls that could have gotten us a few more (deflections). Hopefully we will be able to fix this going forward." | The Lobos got out to a seven-point lead in the first six minutes, 13-6, before the Bears wen an 11-4 run to tie it at 17-17 with just less than 10 minutes on the clock. The score differen remained under five for the remainder of the half until Mathis hit a three at the 2:13 mark make it a five-point game, 35-30. |
| meback was short lived however, as the Gaels once again increased their lead id finished the half on top by 14, 43-29. t halftime, UNM was shooting 38.7 percent from the floor and 20.0 percent | In the second half, UNM built a 14-point lead at the 15:54 mark with a 7-0 run that included layup from freshman Drue Drinnon and junior Karim Ezzeddine, as well as a three for Mathis to make it 52-38 Lobos. | A Bear dunk followed by a pair of Mathis free throws and a layup from junior Corey Mani made it a six-point lead for UNM, 38-32, which was extended to eight at the half after Bra, first bucket as a Lobo with 13 seconds left, 40-32. Manigault also posted eight rebounds or the night. |
| om 3-point range compared to 53.8 and 20.0 percent for the Gaels. Mathis ad Kuiper went scoreless throughout the first half including an 0-for-4 mark om behind the arc for Mathis. Kuiper registered three fouls early and saw tion in just 15 minutes on the night. | Colorado whittled UNM's lead down to four over the ensuing 4:58 to make it a 52-48 game with 10:56 left. The game remained a single-digit game. The Buffaloes continued the comeback and made it a one-point game with 8:53 left before (Arbitrare II Johnson 1:20 Johnson 2:20 John | The Lobos forced a trio of turnovers in the final five minutes of the half en route to the bre and forced nine on the night. UNM outshot the Bears 43.3 - 37.8 percent in the first half a held UCA to 16.7 percent from behind the arc (2-12). The Lobos were 6-for-16 from three the first 20 minutes. |
| he Lobos looked to capitalize on some carryover momentum from near the do f the first half, but Saint Mary's quickly dispelled that hope. The Gaels sploded for a 13-0 run, forcing Coach Weir to call a timeout, and converted it a 17-1 run to make it a 30-point game, 60-30, just four minutes into the half. | Mathis and Jackson hit threes on a 6-2 Lobo run to push the Lobo lead back to five. Colorado responded with the next five to tie the game at 64-64 on a pair of free throws by CU's Namon Wright. The Buffaloes added two more points on a layup from McKinley Wright to take the lead, 66-64, with 4:33 left. Colorado never relinquished the advantage. | Bragg picked up where he left off in the second half with his second layup of the game jus seconds into the frame for UNM's first double-digit lead of the day, 42-32. UNM went on 11-3 run with 15:39 left that included back-to-back threes from Maluach and redshirt-sog |
| was then that Mathis registered his first (and only) points of the game on ack-to-back jumpers. The Gaels held a 25+ lead for the remainder of the me. | Colorado extended its lead to six for its largest lead of the game with 1:35 left but the Lobos cut it back to one, 76-75, with seven seconds left on another pair of back-to-back threes from Mathis and Jackson along with a jumper from sophomore Vladimir Pinchuk. | more Keith McGee and was capped by another layup from Bragg, 61-47 Lobos. UNM's largest lead of the game came at the 10:58 mark when Bragg made it a 15-point ga 65-50. UCA battled back to cut UNM's lead to nine, 67-58, with 8:43 to play but a three fr freshman Tavian Percy, his second of the season, pushed the Lobo lead back to 12. |
| NM turned the ball over just 10 times on the night and turned over Saint fary's 15 times. Ten turnovers marks the least of any game so far this season r the Lobos while the next lowest of the season was 11 against NM State on uesday night - two of UNM's largest losses. | With the clock winding down, Mathis committed his fifth foul to stop the clock with five sec- onds left. The Lobos attempted to overcome a narrow one-point deficit, but CU's Lucas Siewert hit both free throws to make it a three-point game. The Lobos fired off one last shot, a long, contested three by Jackson at the buzzer, but it didn't | After the final media timeout of the game with the Lobos leading by nine, Central Arkans cut the Lobo lead to six on a three from UCAS Eddy Kayouloud before UNM closed on a run that included back-to-back Mathis threes and a Maluach dunk. |
| he Lobos were missing junior Corey Manigault on Friday night, sitting out te to a pregame incident that occurred Tuesday night. Manigault averages 2.8 points per game. | fall and Colorado escaped with the 78-75 win. On the night, UNM shot 41.4 percent from the floor compared to 41.9 percent for Colorado while the Lobos outshot the Buffaloes from 3-point range 40.0 - 26.3 percent. For the seventh | On the night, UNM shot 45.5 percent from the floor, 30.6 from three, while holding UCA to 39.4 and 25.0 percent, respectively. The Lobos outscored UCA from the bench 60-22 ar outrebounded the Bears 49-38 for the largest rebound margin of an opponent this season |
| NM returns to action on Tuesday night (December 11) at home against olorado. Tipoff is scheduled for 7 p.m. on ESPN2. | game out of eight this season, UNM racked up at least 10 3-pointers (10-25). UNM was outre- bounded 51-38 and capitalized on turnovers for 25 points compared to 13 for Colorado. The Lobos are set to return to action on Sunday, Dec. 16 when they host Central Arkansas at | Sunday night marked the eighth game this season that UNM has scored at least 10 3-poin UCA had four players score in double figures including Kayouloud (10), Khaleem Bennet Hayden Koval (11) and Jared Chatham (10). UNM is set to return to action in just two days as the Lobos take on North Texas (10-1) or |
| | 2 p.m. The game marks the first that highly-anticipated transfer Carlton Bragg will be eligible to compete. | Tuesday night in Dreamstyle Arena - The Pit at 7 p.m. |
| Game #7 | Game #8 | Game #9 |
| Total 3-Ptr Rebounds Player FG-FGA FG-FGA FC-FTA Off Def Tot PF TP A TO Bik Stl Min PINCHUK, Vladimir f 4-9 0-0 1-2 2 1 3 2 9 2 0 0 22 | Colorado 78 • 8-1 Total 3-Ptr Rebounds # Player FG-FGA/FGA/FGA/FGA/FGA/FGA/FGA/FGA/FGA/FGA/ | Central Ark. 70 • 4-6 Total 3-Ptr Rebounds 2* Player FG-FGA FF-FFA OPT Por Player Not Por |
| $\begin{array}{c c c c c c c c c c c c c c c c c c c $ | 01 Tyler Bey 9 5-8 1-2 5-6 4 8 12 2 16 0 2 5 23 05 D'Shawn Schwartz 0 70 0-3 3-4 2 4 6 1 31 0 0 28 25 McKinley Wright 6 6-12 0-1 0-3 1 7 8 2 12 3 0 0 32 20 Daylen Kountzing 1-1 0-0 0-0 0 1 3 1 0 1 2 0 1 0 1 0 1 0 1 0 1 0 1 0 1 0 1 0 1 0 1 0 1 0 1 0 1 0 1 0 1 0 1 1 1 0 1 0 1 0 1 0 1 0 <t< td=""><td>$\begin{array}{c c c c c c c c c c c c c c c c c c c$</td></t<> | $\begin{array}{c c c c c c c c c c c c c c c c c c c $ |
| Totals [23-66] [4-26] [10-16] [13] [14] [21] [66] [8] [10] [200] YG hight Haff 12-31 40% 11-35 14% 146 21 200 Partial Partia Partial Partial < | Totals [26-62] [5-19] [21-32] [14] 37 [11] 13 6 [20] FG % Lat Latif 12-33 66.4% 26.04 1.4% 37.04 1.13 6.6% 5 200 FG % Lat Latif 12-31 36.4% 2.04 1.4% 37.0% Came: 5-19 26.5% Bebaudel FT % Lat Half 3-11 53.6% 2.04 half 1.4 19 73.7% Game: 21-32 65.6% 3 New Mexico 75 • 4-4 | Totals 28-71 6-24 8-13 13 25 38 18 70 15 11 4 8 20 15 % 1s Huhi 1-3 37.8% 20 13 25 38 18 70 15 11 4 8 20 15 % 1s Huhi 2-12 37.8% Game: 6-24 25.5% December 30 December 30 |
| Total Ref-Ref-Ref-Ref-Ref-Ref-Ref-Ref-Ref-Ref- | Total 3-Prr Rebounds ## Player For FGA FG-FGA FF-FTA OTE DPT PLA TO Blk Still Min. 15 PINCHUK, Vladimir r 2-6 0-0 0-2 2 3 5 2 4 1 1 1 18 20 JACKSON (vance 0 4-16 2-6 0-2 3 5 3 10 2 1 1 1 2 1 1 2 1 1 1 2 1 1 1 0 1 2 0 1 2 0 1 2 0 1 2 0 1 2 0 1 1 0 1 0 0 1 0 0 1 1 0 1 0 0 1 1 0 0 1 0 0 1 0 1 0 1 0 1 0 | Total 3-Ptr Rebounds rss Player FG-FGAFG-FG-FG-FT-FA Off cef Tot T PT A TO Bit 15 PINCHUK, Vladimir f 2-2 0-0 0-0 0 0 1 4 0 1 0 0 1 12 DKXSON, Vance g 0-1 0-0 1 1 0 1 0 1 0 1 0 1 0 1 1 0 1 1 0 1 1 0 1 0 1 0 1 0 1 0 1 1 0 1 |
| $ \begin{array}{c c c c c c c c c c c c c c c c c c c $ | $ \begin{array}{c c c c c c c c c c c c c c c c c c c $ | $ \begin{array}{c ccccccccccccccccccccccccccccccccccc$ |
| Totals 33-55 6-18 13-18 6 32 38 20 85 17 15 5 2 200 r5% his Haff 14-26 53.8% 20 65.5% Game: 33-35 60.0% Deacball r5% his Haff 2-10 20.0% 20 85.5% Game: 61-83 33.6% Deacball r7% his Haff 2-10 20.0% 20 86.7% Game: 61-83 33.6% Deacball r6% his Haff 2-10 20.0% Adminit 4-8 0.0% Game: 61-83 33.6% Deacball r16.5% Mic Styphenk Xeon Mall 0-0.0% Game: 13-18 7.2% 7 r16.5% Mic Styphenk Xeon Mall 0-0.0% Game: 13-18 7.2.2% 7 | FT % List Half: 6-10 60.0% 2nd half: 1-4 25.0% Game: 7-14 50.0% ³ Officials: Kipp Kasinger, Verne Harris, John Higgins Technical Rouls: Colorado-None. New Mexico-None. Attendance: 10800 2016-19 Mersi Basketball. Round: 0. Colorado vs New Mexico. Played at . | JFC % List Hulf: 6-L6 37.5% 2nd haif: 5-20 25.0% Game: 11-36 30.6% Reb FT% List Hulf: 8-10 80.0% Almain 37-42 Same: L1-36 30.6% Reb FT% List Hulf: 8-10 80.0% Almain 37-42 Same: L1-36 30.6% Reb Officials: State Robins Almain 37-42 Same: Linder Same: Linder Same: Linder Reb FO For Same: Linder Same: Linder Same: Linder Same: Linder Same: Linder Same: Linder Same: Linder Same: Linder Lin |
| entance: rorec Reserve BASKETBALL HALL OF FAME CLASSIC rore by periods 1st 2nd Total ew Mexico 2.9 31 60 in Mary's 43 42 85 | Score by periods 1st. 2ad Total Colorado 34 44 78 New Mexico 43 32 75 | Score by periods 1st 2ed Total Central Ark. 32 38 70 New Mexico 40 42 82 |

| Game 10 - New Mexico 65, North Texas 74 | Game 11 - New Mexico 65, Penn 75 | Game 12 - New Mexico 103, Southwest 47 |
|--|--|--|
| Dec. 18, 2018 Dreamstyle Arena - The Pit Mathis Scores 20, Lobos Fall to (RV) North Texas | Dec. 22, 2018 Dreamstyle Arena - The Pit Lobo Comeback Not Enough, Penn Prevails 75-65 | Dec.30, 2018 Ralph Tasker Arena Lobos Take Down Southwest in Historic Hobbs Game |
| ALBUQUERQUE, N.M The University of New Mexico men's basketball team dropped a nine-point contest to (RV) North Texas on Tuesday night, 74- 65, inside Dreamstyle Arena - The Pit. Senior Anthony Mathis led the Lobos in scoring for the fourth time this season with 20 points, also marking the fourth time this season he has scored 20 or more. | ALBUQUERQUE, N.M After going down by as many as 15 points early in the first half. The University of New Mexico mers basketball team tied it up, took the lead and threatened Penn until the final minutes on Saturday afternoon in Dreamstyle Arena - The Pit, but the Quakers ultimately broke a 61-61 tie with six minutes left to win it 75-65. | HOBBS, N.M The University of New Mexico men's basketball team used a 31-point halftime lead to earn an eventual 103-47 victory over the University of the Southwest on Sunday afternoon in Hobbs at the historic Ralph Tasker Arena. The victory marks the first regular-season game of 2018-19 that the Lobos have amassed 100 points. |
| The Mean Green (11-1) is currently receiving votes in the Top 25 USA Today Poll and jumped out to an early lead over the Lobos (5-5), putting UNM at a nine-point disadvantage within the first six minutes. UNM made its first five points of of free throws, but failed to score from the floor until sophomore | The Lobos were outshot 47.5 percent to 39.3 percent from the floor while fin- ishing a season-low 43.5 percent (10-23) from the free-throw line. Despite its offensive struggles on Saturday, UMM debuted a new zone defense that helped even out points in the paint as Penn outscored the Lobos down low just 38-30. | With the win, the Lobos improve to 6-6 on the season while USW falls to 3-9. UNM was led by senior Anthony Mathis who dropped a game-high 18 points on six 3-pointers, followed by redshirt-sophomore Vance Jackson who fallied 16 that included three 3-pointers and a 6-for-10 mark from the field. |
| Makuach Maluach hit a three at the 12:53 mark to make it 12-8 UNT. Mathis went 4-for-8 from the floor, 1-for-5 from three and went a perfect 11- for-11 from the foul line for a new career-high. Tuesday night marks his fourth game this season shooting perfect from the stripe. | "(The zone) was great in the first half, at almost double the success rate of our man (defense), but early in the second half they were scoring against our man (defense)," head coach Paul Weir said. "We probably stayed in the zone a little too long, and I thought Penn got into a little bit of a rhythm there towards the end of the second half. | Mathis and Jackson were two of four Lobos to score in double figures including redshirt-junior Carlton Bragg (12) and freshman Tavian Percy (10). Percy's 10 points and six rebounds marked career highs in a career-most 22 minutes on the floor. |
| Redshirt-sophomore Keith McGee finished second on the squad with 11 points including a 3-for-5 showing from behind the arc. At the half, he was 3-for-3 in just 12:11 on the court. He was one of three Lobos to score in double figures including redshirt-sophomore Vance Jackson who posted 10 on 4-for-6 from | "I really believe in this team We have enough. We did some things today that hinted at what I need to work on to piece the team together further." For the fifth time this season, UNM had four Lobos score in double figures led by senior Anthony Mathis, redshirt-junior Carlton Bragg, and redshirt-soph- omere Keith McGee, who each posted 13 points. Redshirt-sophomore Vance Jackson scored 10 and finished two rounds short of a double-double with eight | All 12 players that suited up on Sunday entered the contest, including all four freshmen. Freshman Drue Drinnon tallied a career-high 12 assists with no turnovers to go along with seven points. Twelve assists in a single game is just one short of cracking the top 10 for most assists in a single game in program history. Classmate Jordan Arroyo netted a career-best is points. Redshirt-freshman and transfer Clay Patterson also saw the court marking his first amergance of the season. |
| the floor and 2-for-4 from 3-point range. Defensively, UNM was outrebounded 31-29, led by redshirt-junior Carlton Bragg with seven in his second game of the season. He was followed by junior Corey Manigault (6) and Jackson (5). Bragg also collected three steals on the night en route to UNM's season-high nine. | rebounds. Jackson and Manigault led in rebounds with eight apiece followed by Bragg who collected seven for his third-straight game. The Lobos and the Quakers each emerged with 41 rebounds on the night while UNM posted 13 offensive | first appearance of the season. The contest in Hobbs was an exciting one for Lobo fans as the night was full of history - along with a plethora of dunks, alley oops and even a behind-the-back pass down low from Drinnon to Arroyo. The Lobos rebounded from the Dec. 22 game against Penn in which they shot just 43.5 percent from the free throw line and demonstrated their proficiency from the stripe at a more-regular 77.8 percent (14-18). |
| "I thought for parts of the game we did really well. Unfortunately, offensively we couldn't get going in the first half, and we couldn't get any momentum behind us; head coach Paul Weir said. "The turnovers really hurt us and gave them a lot of breakout opportunities (With) a team of that caliber, it's hard | boards to just nine for Penn. Penn jumped out to an early 10-point lead (12-2) in the first 6:18 and extended the lead to 15 points at the 12:24 mark (19-4) for the largest Quaker lead of the game. | On the defensive end, junior Karim Ezzeddine racked up a game-high 10 rebounds and nearly grabbed a double-double with eight points. UNM came down with the most boards of the season at 55. |
| to overcome." After North Texas built the early lead, the Lobos surged back to close a nine- point deficit in just 1:13 in the middle of the first half. Mathis was fouled on a three and hit all three from the stripe to make it 17-11 before McGee hit a | The Lobos responded with a 20-5 run over 6:43 to tie the game at 24-24 with 5:41 left in the half. The run included 10-straight points by Mathis on a pair of free throws, a pair of threes and a jumper to make it a seven-point game 21-14. | "The reason we created this game was to merge our two basketball commu- nities there's a lot of similarities," head coach Paul Weir said. "I'm hoping this can be the start of a lot of good things, not only basketball-wise but community-wise, enrollment-wise just good feelings between these two basketball communities. |
| fast-break three to close it to three points, 17-14. A Mathis steal led to yet another three from Jackson to tie it 17-17, capping the 9-0 run. North Texas responded with a 10-0 run over 2:51 however, reclaiming the lead 27-17 with 5:41 left in the half. UNM went on a 10-2 run to close it | The run continued with a pair of free throws by Manigault, a Jackson 3-pointer, a Mathis fast-break three and was capped by a layup from sophomore Vladimir Pinchuk, assisted by Jackson. The Quakers went up by two on a jump shot by the game's second-leading scorer Michael Wang (19 points) before a three from Jackson gave the Lobos | "We've been making some schematic changes and this became a really good game for us to go out and continue to practice things that are new to us and almost give us an exhibition game kind of like it would be in the beginning of the season." |
| back to a two-point game, 29-27, before UNT took off for a six-point differen- tial at the half, 35-29. UNM was held shooting at just 28.6 percent from the floor in the first frame | Scorer Michael wang (19 points) before a three from Jackson gave the Lobos their first lead of the game, 27-26 with 5:28 to go in the half. The teams went back and forth throughout the remainder of the half and the Quakers reclaimed the lead and extended it to six points before Jackson made it a four-point game with 47 seconds left for the 42-38 halfitme score. | The Lobos got out to a swift start, jumping out to a 10-point lead in just the first three minutes (12-2). The Mustange netted their first four points of the game off of free throws but it wasn't until the 12:53 mark that they registered their first field goal on a jumper in the paint by Chamar Morgan. |
| but fired 41.7 percent from three and 92.3 percent from the free throw line. North Texas shot 46.7 from the floor in the first half but just 30.0 percent behind the arc and 57.1 percent from the stripe. In the second half, the Lobo defense held UNT without a bucket for nearly | UNM came out of the break with a fast-break layup from Bragg to make it a two-point game, 42-40 Penn, and UNM kept the Quaker offense in check, allowing just a six-point advantage through the first 4:26. | UNM made it a 20-point game on the first of two straight Dane Kuiper free throws at the 6:15 mark (33-13) and nearly made it a 30-point game on back-to-back threes from Mathis fueled by a Percy steal, 42-13 at the 4:34 mark. A Drinnon three with 2:12 left in the first half finally put the Lobos ahead by 30 en route to a 31-point advantage at the break, 50-19. |
| three minutes before allowing the Mean Green to increase a five-point lead to 12 at the 15:37 mark (42-30). The Lobos would get no closer than four the rest of the way as North Texas posted its largest lead of 13 with 5:41 left on the clock. | Penn made it an eight-point game at the 14:37 mark before UNM embarked on another comeback run, going 9-0 to take a one-point lead on back-to-back threes from McGee and freshman Drue Drinnon at the 11:06 mark. UNM went down by three with 10:08 left but powered back for another one- | So in four to a 25 point advances at the Lobos have scored 50 points in the first half since scoring 58 at Colorado State on Feb. 28, 2018. USW put up just 19 points in the first half, marking the first time since Dec. 27, 2017 that UNM has limited an opponent to 20 points or less in the first frame. |
| While UNM posted its second-lowest point total on the season in the contest (65), North Texas's defensive unit entered Tuesday's game allowing just 58.7 points per game. UNM finished shooting 36.4 percent from the floor, 30.4 percent from three and 83.9 percent from the free throw line. | The squads tied twice more at 59-59 and 61-61 before the Lobo steam ran out and Penn closed on a 14-4 run for the 10-point win. | The Lobos continued the offensive dominance in the second half and went on a game-best 21-point run from the 14:02 mark to the 7:16 mark (86-31). The run lasted 21 points and the USW scoring drought lasted 6:46. |
| UNM was outscored in the paint 44-18 and in second-chance points 16-9. The Lobos forced 17 turnovers but committed 21. New Mexico returns to action on Saturday night as it faces 2018 NCAA | "Our coaches are putting us in the right position to be successful," Mathis said. "We need to get a little bit more disciplined and we need to get better at finishing out games. That will come with experience and we'll learn how to finish some basketball games." | The Mustangs never overcame the 50+ point deficit and UNM finished with a final score of 103-47, allowing the final jumper by USW with just 37 seconds left on the clock. On the day, the Lobos shot 48.1 percent from the floor, 36.1 percent from three, while Southwest shot at a rate of 30.4 percent from the floor and 36.4 |
| Tournament team Penn, continuing the competitive holiday home stand at Dreamstyle Arena - The Pit at 2 p.m. | The Lobos are set to return to action on Sunday, Dec. 30 as they travel to Hobbs, N.M. to take on the University of the Southwest at Ralph Tasker Arena. Tipoff is scheduled for 2 p.m. | form 3-point range. UNM returns to action on Wednesday, Jan. 2 when it kicks off conference play on the road at Air Force at 7 p.m. MT. |
| Game #10 | Game #11 | Game #12 |
| North Texas 74 • 11-1 Total 3-Ptr Rebounds | Penn 75 • 10-2 Total 3-Ptr Rebounds | New Mexico 103 • 6-6 Total 3-Ptr Rebounds |
| #** Player FC5-EGA [G-FGA FT-TA OF Lef Tel P P A TO BK SUL Min 42 Zackary Simmon Simon 1 3-4 0-0 0-0 4 8 2 6 1 1 0 1 1 1 0 0 1 1 0 1 1 0 0 1 1 1 0 1 1 | space Fig-Fcaffce-Fcaff Fr-Fra Jorr Def Tot Fr Tot A TO Bits SNI Min. 23 Michael Wang f 8-15 0-4 3-6 3 9 3 10 3 11 3 34 23 Michael Wang f 8-15 0-4 3-6 3 9 3 10 3 1 3 34 24 Attorio Woods 0 5 0 2 3 5 0 4 0 2 3 5 0 4 0 2 3 5 0 0 3 1 3 34 25 Attorio Woods 0 5 0 0 2 3 5 0 0 3 1 3 34 2 1 1 1 2 1 7 2 0 0 2 3 3 0 0 2 3 3 0 0 2 3 3 | $\begin{array}{ c c c c c c c c c c c c c c c c c c c$ |
| $\begin{array}{c c c c c c c c c c c c c c c c c c c $ | $\begin{array}{c} \mbox{rescale} \begin{tabular}{ c c c c c c c c c c c c c c c c c c c$ | $\begin{array}{c c c c c c c c c c c c c c c c c c c $ |
| | I | I |

| Game 13 - New Mexico 65, Air Force 58 Jan. 1, 2019 Clune Arena | Game 14 - New Mexico 85, Nevada 58 Jan. 5, 2019 Dreamstyle Arena - The Pit | Game 15 - New Mexico 69, UNLV 80 Jan. 8, 2019 Dreamstyle Arena - The Pit | | |
|---|--|--|--|--|
| Lobos Open MW Play 1-0, Top Air Force 65-58 | Lobos Rout Undefeated No. 5/6 Nevada, 85-58 | Lobos Fall to UNLV in Final Minutes Tuesday | | |
| USAF ACADEMY, COLO The University of New Mexico men's basketball team extended its Mountain West opener win streak to eight on Wednes- day night with a 65-58 victory over Air Force on the road. After being held scoreless throughout the first half, senior Anthony Mathis led the Lobos with 17 second-half points. | ALBUQUERQUE, N.M The University of New Mexico men's basketball team handed No. 5/6 Nevada its first loss of the season on Saturday evening at home in Dreamstyle Arena - The Pit. The 27-point win breaks the UNM record for largest victory margin over a top-10 ranked team, surpassing the previous record of 20 points set on Jan. 29, 1974 against No. 8 New Mexico State (88-68). | ALBUQUERQUE, N.M Following a historic victory over top-10 ranked Nevada on Saturday. The University of New Mexico men's basketball team was outscored in the final minutes by UNLV on Tuesday night, tallying its first conference loss of the season, 80-69. The Lobos are now 2-1 in Mountain West play. | | |
| With the win, UNM improves to 7-6, 1-0 MW, while Air Force slips to 5-8, 0-1 MW. | The game also marks the first time the Lobos topped a ranked team since Jan. 3, 2015 when UNM claimed a 66-53 win over No. 24 Colorado State in Albu- querque and snaps Nevada's four-game win streak in the series. | The Lobos (8-7, 2-1 MW) led for 19:40 in the contest that saw 17 lead changes. The Runnin' Rebels (9-6, 3-0 MW) led for 15:57 including the final 9:04. UNM led by as much as nine in the first half with a seven-point advantage at the break before UNLV outscored the Lobos by 18 in the second half for the eventual 11-point victory. | | |
| The Lobos had four players register double figures on the night including Mathis, who scored 13 straight points, redshirt-sophomore Vance Jackson (14), sophomore Makuach Maluach (12) and senior Dane Kuiper (10). Redshirt-ju- nior Carlton Bragg finished with a season-high nine rebounds while Maluach | "This was about players. These guys played their butts off and bought into what I'm selling," head coach Paul Weir said. "I am happy for them. I am happy that they get to enjoy this moment." | "I thought UNIX played terrific tonight and unfortunately, we did not play anywhere near the level that we need to play to win a game like this against a good team," head coach Paul Weir said. | | |
| was second on the squad with seven. Air Force junior Lavelle Scottie led the Falcons with 20 points. | The Lobos (8-6, 2-0 MW) were powered by a career-high 27 points from senior Anthony Mathis and a near triple-double for redshirt-sophomore Vance Jackson who tallied 18 points, 10 rebounds and seven assists. Jackson was one of two Lobos to register double-figures on the boards including redshirt-junior Carlton Penerg why redsed up. 12 bioured and enjus points and one with A prior to the seven when the seven as the seven as the seven with the seven the seven with the seven the seven the seven as the seven with the seven the seven as the seven with the seven | "I though the pace was good, but their pressure bothered us, particularly on the perimeter. We unfortunately couldn't get anything consistent at the defen- sive end to get through an off night." | | |
| In a strong defensive showing, the Lobos and the Falcons kept it close at the onset, tying the game three times over the first 10:34, the final time at just 15-15 with 9:26 left in the first half. During that stretch, the Falcons got out to a five-point lead, 13-8, on a 9-0 run that included a trio of jumpers from Lavelle. | Carlton Bragg who racked up 12 rebounds and nine points along with a pair of blocks. Nevada (14-1, 1-1 MW) entered the contest as one of just four undefeated teams in NCAA DI and allowed just 66.1 points per game of opponents so far this season. Nevada also entered the game averaging just 5.7 turnovers per game and the Lobos turned them over 14 times while committing just nine, | New Mexico was led by four players scoring in double figures including redshirt-sophomore Vance Jackson (14), junior Corey Manigault (13), redshirt-junior Carlton Bragg (12) and sophomore Makuach Maluach (12) marking the eighth time this season that UNM has had four or more Lobos score in double figures. | | |
| Kuiper tied it up with a jumper at 15 apiece before a Falcon layup gave the home team a one-point advantage. Kuiper followed it up with a three to put UNM back up by one, a lead the Lobos would not relinquish. Kuiper went | tying the season low. | Bragg led the team on the glass with a team-high seven rebounds while Mani- gault added five boards and three steals. | | |
| right back at it on the other end of the floor with a steal and a couple of quick passes up the court which allowed junior Corey Manigault a slam dunk for a three-point lead. | The Lobos held Wolf Pack leading-scorer, Preseason MW Player of the Year and Preseason All-American Caleb Martin to just eight points on the night (2-for-14). | Lobo leading scorer Anthony Mathis was held to just nine points including 2-for-10 from behind the arc, but he racked up four assists and pulled down three boards. | | |
| The Lobos continued on an 11-0 run to extend the lead to nine with 6:20 left. UNM got out in front by as many as 11 points during the remainder of the half but went into the locker room on top by nine, 29-38. | Sporting brand new, gold, "We Are New Mexico" jerseys, the Lobos got out to a strong start defensively and did not let up. Nevada scored its first basket 1:23 into the contest but did not score again until the 16:29 mark to make the score 3-2 just 3:31 into the game. | UNLV was led by senior and leading scorer Kris Clyburn who managed 25 points against the Lobo zone defense. He went 8-for-13 from the floor including 2-for-2 from three and 7-for-7 from the free throw line. | | |
| At the break, the Lobos were outshooting Air Force 46.7 - 35.3 percent from the floor and 35.3 - 16.7 percent from behind the arc. Jackson led UNM with 13 points in the first half, followed by Maluach who posted 10, each with a pair | The Lobos then embarked on a 20-6 run over 7:52 to take a 13-point lead, 22-9, over the historically-comeback-proficient Wolf Pack. Nevada cut it back to single digits at eight, 24-16, but UNM pushed the lead back to 15 on four points by senior Dane Kuiper, a layup by sophomore Vladimir Pinchuk and a three from Mathis, 33-18 with 2:27 left. | The Lobos came out with a fast start, winning the tip and racing down the court where Maluach drained a three just 16 seconds into the matchup. UNLV did not match it until a minute later, at the 18:45 mark and the teams were off. | | |
| of threes. The Lobos added 27 points in the second half, 17 of which were from Mathis who exploded in the second frame. The senior went 3-for7 from behind the arc and 5-for-10 from the floor. The nationally-ranked free-throw shooter also | points by sentor Date Kuper, a layup by sopnomore viadimir Pincnuk and a three from Mathis, 33-18 with 2:27 left. The teams went back and forth for the rest of the half and with UNM up 15 (38-23), Nevada's Jazz Johnson hit a three at the buzzer to make it a 12-point Lobo advantage at the break. | At the 9:47 mark, the teams tied it up for the sixth time at 23 apiece and UNLV got out to a three-point advantage on a fast-break layup by Bryce Hamilton and a free throw by Joel Ntambwe. It was then that Bragg went off, scoring eight straight points on a trio of low hook shots and a pair of free throws for an 8-0 Lobor run to put UNM back on top by five, 31-26 with 6:13 left in the half. He finished the first half with eight points in just four minutes due to early foul trouble | | |
| went a perfect 4-for-4 from the stripe. Bragg racked up six of his rebounds in the second half while collecting a pair of blocks. After getting ahead by 13 points with 13:20 left to play, UNM's lead was | UNM fired at a clip of 45.9 percent from the field in the first half and 30.8 percent from 3-point range while holding Nevada to 37.9 from the field, 30.0 percent from behind the arc. | trouble. The Lobos got ahead by as much as nine with 56 seconds left on the clock with an 8-2 run to make it 42-33 before a pair of UNLV free throws made it a seven-point halftime score, 42-35 Lobos. | | |
| overcome by another Air Force run as they cut the Lobos' lead to just four with 5:47 left and then to three with 1:05 left on the clock (61-58). A foul by Air Force's Ryan Swan with 23 seconds left forced Mathis to take a | The second half kicked off much like the first in a strong defensive showing by both squads as the first bucket was a Wolf Pack alley-oop at the 18:27 mark. Nevada scored three straight points to cut UNM's lead back to single digits (38-29 17:27) but a leckson import outside the paint a pair of Nevada's lordan | seven-point naittime score, 42-53 Lobos. The Lobos outshot UNLV 56.7 percent to 42.9 percent from the floor in the first half, but finished getting outshot 50.0 percent to 41.8 including 46.2 - 22.2 from 3-point range. The last time the Lobos shot less than 30 percent from behind the arc was on Dec. 7 against Saint Mary's in the STAPLES Center. | | |
| pair of clutch free throws, increasing the Lobo lead to five, 63-58. Mathis then turned Air Force's Sid Tomes over with 12 seconds left on the wing and held on for the foul. He netted two more points from the stripe to clinch the 65-58 victory. | (38-29, 17:57) but a Jackson jumper outside the paint, a pair of Nevada's Jordan Caroline free throws and a pair of Mathis free throws put UNM back up by 11, 42-31, and UNM did not again relinquish the double-digit lead. The teams kept the game within 16 noints until sophomore Makuach Maluach | behind the arc was on Dec. 7 against Saint Mary's in the STAPLES Center. Bragg came out of the break with a fast layup to push the UNM lead back to nine before UNLV embarked on an 8-0 run to make it a one point game with | | |
| The Lobos turned the ball over 19 times while forcing 14. Air Force held an advantage in points in the paint (38-18), points off of turnovers (20-14) and fast-break points (8-2). | The teams kept the game within 16 points until sophomore Makuach Maluach hit a three at the 7:48 mark to make it a 19-point game, 64-45. The basket marked the beginning of a 10-3 run that included another pair of threes from Maluach and Jackson, 74-48, 5:40 left. | 17:20 left, 44-43. The teams tied the score three more times until UNLV started to take com- mand of the game, using a 7-2 run to get on top by five with 8:39 left, 64-59. | | |
| On the night, UNM outshot the Falcons 43.4 - 38.1 percent while holding Air Force to just 13.3 percent from behind the arc (2-for-15) and shooting 34.6 | UNM continued to pile on the points building almost a 30-point lead with 2:35 remaining on a Mathis three, and again at 1:44 on a Mathis free throw, 85-56. Nevada's Cody Martin hit one last fast-break layup for the 85-58 final with 1:36 | Manigault scored four points as the teams went back and forth and a pair of Maluach free throws made it a one point game with 5:11 left 66-65 UNLV. | | |
| from 3-point range (9-for-26). The Lobos are back in action on Saturday when they host No. 5/6 Nevada at Dreamstyle Arena - The Pit at 6 p.m. on ESPNU. | left on the clock. On the night, UNM outshot the Wolf Pack 45.6 percent to 33.3 percent. The Lobos also scored 20 points off of Nevada turnovers compared to just five | Over the next 2:36, the teams combined for just seven points and the Runnin' Rebels took off. UNLV was sparked by a three from Clyburn with 56 seconds left to make it a seven-point game and hit four straight free throws for an 11-point lead. Mathis hit one last layup before two more free throws for UNLV dischool the 11-point interve | | |
| | points for the Wolf Pack. The Lobos are set to return to action on Tuesday, Jan. 8, when they host UNLV at 9 p.m. on ESPN2. | clinched the 11-point victory. The Lobos are headed on the road for a pair of conference matchups at Colora- do State on Saturday and at San Diego State on Tuesday. | | |
| Game #13 | Game #14 | Game #15 | | |
| New Mexico 65 • 7-6, 1-0 MW Total 3-Ptr Rebounds | Nevada 58 • 14-1,1-1 MW #5/6 Total 3-Ptr Rebounds | UNLV 80 • 9-6, 3-0 MW Total 3-Ptr Rebounds | | |
| $\begin{array}{c c c c c c c c c c c c c c c c c c c $ | $\begin{array}{c c c c c c c c c c c c c c c c c c c $ | $\begin{array}{ c c c c c c c c c c c c c c c c c c c$ | | |
| $\begin{array}{c c c c c c c c c c c c c c c c c c c $ | New Mexico 35 • 8 - 9, 2-0 MW Total 3-Ptr Rebounds ## Player Total 3-Ptr Rebounds 10 MANICAULT, Corey 1-3-8 0-0 0-0 0-2 2 3 6 0 1 0 1 15 35 BRAGG, Carlton 1 3-8 0-0 1-0 2 4 8 12 3 9 2 1 0 0 1 15 35 BRAGG, Carlton 1 4-11 1 0 1 1 3 9 0 0 2 3 0 0 2 3 0 0 2 3 0 | New Mexico 69 + 8-7, 2-1 KW Total 3-br Rebounds Total 3-br Rebounds Notal 3-br Rebounds 10 MAUGAUT, Correy (1 4-6 0-1 2-2 0 1 <th 1"<="" colspan="2" t<="" td=""></th> | | |
| | | | | |