THE UNIVERSITY OF NEW MEXICO

2019-20 MEN'S BASKETBALL WAC Champions: 1964, 1968, 1974, 1978, 1993, 1994, 1996 Six Mountain West Tournament Championships: 2005, 2009, 2010, 2012, 2013, 2014

	2019-20 SCH			G	am	e 26:	New I	Mexico	at No	o. 4 Sa	n Die	ego St	ate
DATE	OPPONENT		<u>Time (MT)</u>	7/5	<u>ت</u>								
Nov. 6	Eastern New Mexico		W, 92-71		NY		ew Me	XICO		med		ormati	On
Nov. 9	CSUN	MWN	W, 97-70		\mathbf{A}	🛃 Lo	bos				TUESDAY,		
					<u>iy</u> i					Tipoff:			
-	Classic (Albuqerque,			D				17.0		Location:		Vieja	as Arena
	Green Bay	MWN	W, 93-78					17-8 Moun				San Die	go, Calif.
Nov. 16	McNeese	MWN	W, 90-80					Paul Weir		Capacity:			12,414
N. 10		CLICATI						50-41 (Thir		TV:			ESPN2
	at UTEP	CUSATV	L, 66-63	Care	er Rec	ord		78-47 (Fourt	h Season)	Play-By-Play	·	Eric R	othman
Nov. 21	at NM State	AggieVisio	on W, 78-77							Analyst		Richie S	Schueler
l a man da	Classic (Due alitim NI)	()				No) . 4 S an	I DIEGO	State	Radio:			
	Classic (Brooklyn, N.Y	<i>'</i>	1 04 50				ztecs		-				
	No. 18/19 Auburn		L, 84-59							Play-By-Play			
NOV. 26	(RV) Wisconsin	ESPN2	W, 59-50							Analyst			
Dec 1	Montana	ATRICAL	W/ 72 C2	Reco	ord			24-0,	13-0 MW	Live Stats:			
Dec. 1	Montana	AT&TSN STADIUM	W, 72-63	Con	ference	2		Mour	ntain West	LIVE STATS:	GOLOD	IOS.COM IVIBB	schedule
Dec. 4 Dec. 7	Boise State* at Wyoming*	AT&TSN	W, 80-78 W, 79-65	Hea	d Coac	h	Brian Du	tcher (Minne	esota, '82)				
								67-24 (Thir		Notes I	ast update	ed: February	10, 2020
Dec. 14 Dec. 17	NM State Grand Canyon	AT&TSN MWN	W, 69-62 W, 91-71	Care	er Rec	ord			Same				
Dec. 17	Houston Baptist	MWN	W, 107-88					Авоит т	не Матс	HUP			
Dec. 22 Dec. 29	UC Davis						esday's conte	st after taking	g on Wyomi	ng at home in	iside Drear	nstyle Arena	- The
Jan. 1	at San José State*	MWN MWN	W, 74-69 L, 88-85		t on Sat		oo loss strool	k with a 20 pc	aint victory	over the Cowl	hove at ho	mo	
Jan. 7	Fresno State*	ESPNU	W, 78-64	. <u></u> L				home record			boys at no	me.	
Jan. 11	Air Force*	STADIUM	W, 84-78	10 • I	VM retu	irned a pa				rt-senior JaQu	uan Lyle an	d redshirt-ju	nior
Jan. 15	at Colorado State*	ESPN3	L, 105-72		nce Jac		throp Lobos t	to turn in a 20) point porf	ormance on th	ho night		
Jan. 13	at UNLV*	CBSSN	L, 103-72 L, 99-78	• Th	e Aztec	s also took	on their last o	pponent on S	aturdav. pos	ting an 89-74 v	victory on t	he road at Ai	r Force.
Jan. 21	San José State*	AT&TSN	W, 86-59	• SD	SU rem	nains the o	only undefeate	ed team in th	e nation and	d ranks fourth	η in the cou	intry for the	fourth
Jan. 25	at Nevada*	CBSSN	L, 96-74		aight w		aved just two	matchung sir	nca thair las	t meeting in v	which the /	Vators claime	nc ha
Jan. 29	No. 4 San Diego State*		L, 30-74 L, 85-57				JNM at home			t meeting in v			cu an
Feb. 1	at Fresno State*	AT&TSN	L, 82-77	• Th	e loss r	narked the	e first for UNN	VI in The Pit th	nis season a	nd blemished	the Lobos	' perfect 13-	0 mark
Feb. 8	Wyoming*	STADIUM			home.	ds a 48-41	lead over the	Aztecs in the	series hut	is just 13-26 c	on the road	l in San Dieg	0
Feb. 11	at San Diego State*		9 p.m.	• Ju	st two d	of the last	seven meetin	ngs between t	he squads h	ave been in S			
Feb. 15	UNLV*	CBSSN	4 p.m.	th th	e last m	neeting in	Viejas Arena,	97-77, on Jan	n. 15, 2019.	2017	-		
Feb. 18	Nevada*	ESPNU	7 p.m.					iego was on N plavers scorin		figures in con	oference pl	av including	
Feb. 23	at Boise State*	CBSSN	2 p.m.	re	dshirt-s	enior JaQu	ian Lyle (17.1), senior Core	ey Manigaul	t (15.5), and r	edshirt-jur	niors Vance J	ackson
Feb. 26	at Air Force*	ESPN3	7 p.m.		3.4) and	d Zane Ma	rtin (12.9).	in daubla diai	+= := 1/1/1		unior Mala	uchi Eluma (17	7 5)
Feb. 29	Utah State*	CBSSN	8 p.m.		nior Ma	itt Mitchel	l (13.8) and se	enior Yanni W	etzell (11.4	ay including jı).		ichi Fiynn (17	/.5),
			·				. ,		•				
20	20 MW Championshi			10	33 161		KTERS (E	Based on Last	GAME)				
Mar. 4	First Round	TBA	TBA	Pos.	No.	Name				PPG	RPG		APG
Mar. 5	Quarterfinals	TBA	TBA	G	0	Zane Mart				11.4	2.6		2.9
Mar. 6	Semifinals	TBA	TBA	<u>F</u>	<u>1</u> 2	Corey Mar Vance Jack				<u>12.9</u> 9.8	<u>5.0</u> 4.7		<u>0.8</u> 1.1
Mar. 7	Championship	TBA	TBA	G	5	JaQuan Lyl				16.5	4.7		4.8
				G	10	Makuach I				9.4	4.0		1.0
	otes home game at [Dreamstyle	Arena				. Million .			-			
(15,411) italics de	notes tournament												
	s Mountain West gan	ne			6	21			(3)				
	nes listed are Mounta		d subject						V			N	
to chang			,			Cold In						Carlor >	
					-		-	-		-		-	
					M	artin	Maniga	ult la	ackson	Lyle		Maluach	
				' <u> </u>	141		-						
						Chelse	a Pitvorec ,	Associate Di	irector of A	Athletic Com	nmunicatio	ons	

ec I Associate Director of Athletic Email: cpitvorec@unm.edu | Cell: 352-422-2875

new mexico notes

BY THE NUMBERS (MW)

Updated Stats through Feb. 10, 2020				
	·			
All Games - MV	V MW Games			
79.6 ppg - 1st	78.9 ppg - 2nd			
75.8 ppg - 10th	80.6 ppg - 10th			
+3.8 - 6th	-1.7 - 7th			
.485 - 1st	.474 - 2nd			
.448 - 8th	.463 - 9th			
.339 - 6th	.341 - 6th			
.348 - 7th	.390 - 10th			
.719 - 7th	.720 - 9th			
9.6 orpg - 5th	8.7 orpg - 6th			
26.2 drpg - 5th	25.2 drpg - 9th			
+0.8 rpg - 8th	-2.8 rpg - 9th			
15.4 apg - 4th	14.8 apg - 3rd			
+0.1 - 5th	+0.7 - 4th			
1.1 A/TO - 7th	1.2 A/TO - 6th			
8.0 spg - 1st	7.8 spg - 1st			
2.9 bpg - 6th	3.3 bpg - 3rd			
	All Games - MW 79.6 ppg - 1st 75.8 ppg - 10th +3.8 - 6th .485 - 1st .448 - 8th .339 - 6th .348 - 7th .719 - 7th 9.6 orpg - 5th 26.2 drpg - 5th 26.2 drpg - 5th 15.4 apg - 4th +0.1 - 5th 1.1 A/TO - 7th 8.0 spg - 1st			

Kenpom.com

Category	Offense	Defense	D-I Avg
Adj. Efficiency	108.1 69	104.6 213	102.4
Adj. Tempo	72.4 28		68.3
Avg. Poss. Length	16.2 48	16.9 56	17.4
F	our Factors		
Effective FG%:	53.8 25	52.7 293	49.5
Turnover %:	19.5 199	19.6 131	19.2
Off. Reb. %:	29.1 138	29.5 246	28.1
FTA/FGA:	40.1 27	24.6 25	32.5
Miscella	neous Com	ponents	
3P%:	33.9 141	34.8 255	33.3
2P%:	55.3 13	53.1 304	49.3
FT%:	71.9 137	69.2 112	70.6
Block%:	7.0 25	7.8 218	9.0
Steal%:	9.4 214	11.0 54	9.1
Non-Stl TO%:	10.1 193	8.6 307	10.1
Styl	e Compone	nts	
3PA/FGA:	33.9 264	43.8 325	37.6
A/FGM:	54.1 108	60.7 332	51.6
Point Distribu	ution (% of	total points)
3-Pointers:	25.3 297	37.3 18	30.8
2-Pointers:	53.6 80	48.8 224	50.4
Free Throws:	21.1 73	13,9 338	18.8
Stren	gth of Sche	dule	
Components:	103.7 107	104.8 283	102.4
Overall:	-1.1	2 181	0.00
Non-conference:	-3.5	5 290	0.00
	Personnel		
Bench Minutes:	35.5	% 67	30.7%
Experience:	2.30	yrs 19	1.69
Minutes Continuity:	49.5	% 159	47.0%
Average Height:	78.1" 30		76.8"
2-Foul Participation:	41.1	% 34	21.9%

LAST TIME OUT

On the back of a trio of players to rack up 20 points, the Lobos rebounded from their recent three-game skid with a 29-point victory, 97-68, over the visiting Wyoming Cowboys on Saturday evening inside Dreamstyle Arena - The Pit. The win improves registered 10 or more threes. the Lobos' home record to 14-1 and victory at the helm of the Lobos.

Senior Corey Manigault posted a career-high 28 points to lead UNM along with nine rebounds, four assists and three steals. Manigault's points included a 10-for-11 mark from the for senior Corey Manigault marked free throw line. He was joined in the 20-point club by redshirt-junior Zane Martin who collected a UNM career-high-tying 23 points, as well as redshirt-junior Vance Jackson who scored 20 while going 6-for-8 from 3-point range. Six threes The Lobos registered at least 90 ties Jackson's UNM career high.

STATS STACK UP		Þ
STATISTIC	UNM	SDSU
Scoring Offense	79.6	75.8
Scoring Defense	75.8	58.3
Scoring Margin	+3.8	+17.5
Field Goal Pct.	.485	.474
Field Goal Pct. Def.	.448	.377
<u>3-Point FG Pct.</u>	.339	.388
<u>3-Point FG Pct. Def.</u>	.348	.282
Free Throw Pct.	.719	.753
Rebounds per Game	35.8	35.8
Rebound Margin	+0.8	+4.2
Steals per game	8.0	6.6
Blocks per game	2.9	3.0
Assists per game	15.4	15.4
Turnovers per game	14.5	10.8
Turnover Margin	+0.1	+3.4
Assist/Turnover Ratio	1.1	1.4

A NEW IDENTITY

two seasons had a squad that lived and died by the three. Last season, UNM posted 15 games in which the Lobos scored 10 3-pointers or more.

post, and as a consequence posted on Saturday against Wyoming. just one game of 10+ 3-pointers (14

against Grand Canyon on Dec. 17).

In light of recent roster fluctuations, the Lobos have switched up the offense and have again been firing from deep. In four of the last six Lobo contests, UNM has

marks head coach Paul Weir's 50th The Lobos have registered 10 or more threes just five times this season, four of those five have come in the last six contests.

STRAIGHT DOUBLE-DIGITS

Saturday's career-high 28-point game his sixth straight double-digit scoring game while redshirt-junior Keith McGee, who registered 13 points on the night, marked his fifth straight.

4 STRAIGHT GAMES OF 90+

points in each of their first four wins this season. The last time the Lobos scored in the 90s in four straight games was in Paul Weir's first year toward the end of the season during the Lobos' exciting, unexpected 7-0 run en route to a loss in the Mountain West title contest.

In that run, UNM topped Wyoming 119-114, UNLV 91-90, Colorado State 108-87 and Fresno State 95-86.

On Saturday against Wyoming, the Lobos registered their seventh game of the season scoring 90+ points, their first since Houston Baptist on Dec. 22.

LOBOS IN LATE STARTS

Tuesday night's game will mark UNM's fourth start of 8 p.m. or later (local time) this season. The Lobos Head coach Paul Weir in his first are currently 2-1 when tipping off at 8 p.m. or later. All three of those games were Mountain West matchups.

ON THE REBOUND

Despite the absence of the Lobos' Throughout the first 19 games of former lead rebounder, redshirt-2019-20, the Lobos focused their senior Carlton Bragg, UNM posted its energy on getting the ball inside to the largest rebound margin of the season

• NEW MEXICO MEN'S BASKETBALL | WWW.GOLOBOS.COM •

new mexico notes

UNM posted а high board margin of 19, outrebounding the Cowboys 46-27. STARTERS RETURNED

Senior Corey Manigault led the followed by a two-game suspension, way with nine on the night. the Lobos returned redshirt-senior

ON A TUESDAY....

The Lobos have come victorious on Tuesdays so far this five games due to a knee injury. season, posting a record of 4-1 overall and a perfect 2-0 in MW play. IEU LOBO IN TOWN

MCGEE MINUTES

Redshirt-junior Keith McGee, who averaged 9.1 points per game last season while shooting nearly 41 percent from 3-point range (42-103), has earned 20+ minutes in Coach Weir's statements to media each of the Lobos' last five games.

In that time, McGee has scored 10+ points in all five contests after doing the court in 2019-20, but he began so just three times earlier this season. In UNM's outing against Fresno State on Feb. 1, McGee posted a seasonhigh 18 points going a UNM careerbest 6-for-9 from behind the arc.

A NEW ROLE FOR MARTIN

In the last five Lobo contests, redshirt-junior Zane Martin has gone from the assist man to averaging BEST SHOOTERS IN THE NATION - 10TH 18.4 points per game after averaging 9.65 on the season until that point.

MW LEADERS

The Lobos continue to lead the 50 WEIR WINS Mountain West in steals per game Head Coach Paul Weir achieved

season- and field goal percentage (.485).

Following two missing games to injury JaQuan Lyle to the court on Saturday. Lyle was joined by fellow starter away Vance Jackson, who missed the last

A fresh face was added to the Lobo roster last week as freshman Bayron Matos has officially been cleared for competition. Matos arrived last week and is officially eligible to compete.

indicate that the coaching staff has not yet decided whether or not the 6-9, 215-pound freshman will see practicing with the team last week.

48 STRAIGHT STARTS

Junior Makuach Maluach has started 48 straight games for the Lobos as the only member of the squad that has been a Lobo since the beginning of Paul Weir's tenure.

The Lobos are ranked as the 10th-best shooting team in the country firing at a clip of 48.5 percent from the floor.

with 8.0. UNM also recently moved his 50th win as a Lobo on Saturday back into the top spot in scoring (79.6) in UNM's victory over Wyoming.

MOUNTAIN WEST STANDINGS Through Feb. 10, 2020						
Place	School	MW	MW Pct.	Overall	Overall Pct.	Streak
1.	San Diego State	13-0	1.000	24-0	1.000	W24
2.	Colorado State	8-4	0.667	17-8	0.680	W3
3.	Utah State	8-5	0.615	19-7	0.731	W2
	Boise State	8-5	0.615	16-9	0.640	L1
	Nevada	8-5	0.615	15-10	0.600	W2
6.	UNLV	7-5	0.583	12-13	0.480	W1
7.	New Mexico	6-6	0.500	17-8	0.680	W1
8.	Fresno State	4-9	0.308	8-16	0.333	L2
9.	Air Force	3-9	0.250	9-15	0.375	L6
	San José State	3-9	0.250	7-17	0.292	L3
11.	Wyoming	1-12	0.077	6-19	0.240	L2

USA TO	הה	Y CN	QCH	ES	ΠL

		As of 2	/10/2	020			
No.	School	Record	I Pts.	1st	Prev	I. Chg.	H/L
	Baylor	21-1	786	19	1 2 3 4 5 6 7 8 9 13		1/23
2	Gonzaga	25-1	776	13	2	—	1/9
3	Kansas	20-3	715	0	3	—	1/7 4/NR
1	San Diego St.	24-0	712	0	4	—	4/NR
2	Louisville	21-3	667	0	5	—	1/11
2	Dayton	21-2	640	0	5	=	6/NR
5	Duke Florida State	20-3 20-3	611 560	0 0 0 0 0	6	_	1/8 6/NR
2 N		20-3 19-4	548	0	õ	_	4/17
10	Maryland Seton Hall	19-4	502	0 0	12	2	9/NR
11	Auburn	21-2	498	ŏ	10	3 - 1 4 7	4/23
12	Kentucky	18-5	404	ŏ	16	4	2/19
13	Penn St.	18-5	392	ŏ	16 20	ž	13/NR
14	West Virginia	18-5	392 380	0	11	-3	11/NR
15	Colorado	19-5	277	0	11 24	9	15/NR
16	Villanova	17-6	265	0	12	-4	9/22
17	lowa	17-7	218	0	12 17	—	9/22 17/NR
18	Oregon	18-6	210	0	15 25 19 22	-3 9 -4 -3 6	6/18
19	Houston	19-5	209	Ó	25	6	19/NR
20	Butler	18-6	173	0	19	-1	5/NR
21	Creighton	18-6	170	0	22	1 8 -2	21/NR
22	Marguette	17-6	141	0	NR	8	22/NR
1233 15557 1011 1234 15577 1011 1234 15677 1232 123	IIIInois	16-7	115	0	21	-2	19/NR
24	Texas Tech	15-8	92	0	NR	2	12/NR
25	Michigan St	16-8	88	0	14	-11	1/25

Others receiving votes: Louisiana State 81; Arizona 53; Ohio St. 20 Northern Iowa 20: Rhode Island 18: Brigham Young 17: Purdue 14: Rutgers 9; St. Mary's 7; Michigan 6; Cincinnati 2; Yale 1; Tulsa 1; Oklahoma 1; East Tennessee St. 1.

15511111

	As of 2/10/2020						
No.	School	Pts.	Rec.	Prev.			
123 4 56789	Baylor	21-1	1,583	1 2 3 4 5 6 7 8 9			
2	Gonzaga	25-1	1,546	2			
3	Kansas	20-3	1,450	3			
4	San Diego State	24-0	1,422	4			
5	Louisville	21-3	1,331	5			
6	Dayton	21-2	1,255	6			
/	Duke	20-3	1,211	/			
8	Florida State	20-3	1,170	8			
9	Maryland	19-4	1,057	9			
10	Seton Hall	18-5	1,013	12			
11 12	Auburn	21-2 18-5	998 853	11 15			
12	Kentucky Penn State	18-5	855 787	22			
14	West Virginia	18-5	721	13			
15	Villanova	17-6	581	10			
16	Colorado	19-5	567	24			
17	Oregon	18-6	497	14			
18	Marquette	17-6	425	ŇŔ			
19	Butler	18-6	414	19			
20	Houston	19-5	402	25			
21	lowa	17-7	374	17			
22	Illinois	16-7	235	20			
23	Creighton	18-6	213	21			
24	Texas Tech	15-8	169	NR			
25	LSU	17-6	160	18			

Others receiving votes: Michigan State 124, Rhode Island 57, Northern Iowa 44, BYU 43, Arizona 34, Purdue 27, Ohio State 14, Cincinnati 6, Stephen F. Austin 6, Michigan 3, Rutgers 2, Virginia 2, East Tennessee State 2, Wright State 1, Winthrop 1

┤╡╧╡╛╵┟╡╷╽

Place	School (1st Place Votes)	Points
1.	Utah State (17)	187
2.	San Diego State	150
3.	New Mexico	141
4.	Nevada	135
5.	Boise State	128
6.	Fresno State	103
7.	UNLV	89
8.	Air Force	76
9.	Colorado State	59
10.	Wyoming	36
11.	San José State	17

new mexico notes

LOBOS RECORD WHEN	OVERALL	mw
Overall At home	17-8 14-1	6-6
On the road At neutral sites	2-6	1-5
After a win	11-5	3-3
After a loss In overtime	5-3	3-3
vs. ranked opponents		
In Cherry jerseys	2-6	1-5
In Silver iersevs	4-0	2-0
In White jerseys In Turquoise jerseys	2-0	0-0
In GOLD jerseys In White/Pink	0-0	0-0
Games decided by 1-4 points Games decided by 5-9 points Games decided by 10-19 point Games decided by 20+ points .	2-2 5-1	1-1
Games decided by 10-19 point	s 5-0	2-0
Leading at half Trailing at half	13-1 3-6	5-1
Tied at half	1-1	1-0
Shooting 50% or better	9-1	4-1
Shooting between 40-49.9% Shooting less than 40%	8-4	2-4
Opponent shoots 50% or bette	er 3-4	1-4
Opponent shoots b/w 40-49.99 Opponent shoots b/w 30-39.99	% 9-4	2-2
Opponent shoots less than 30%	%4-0 %1-0	1-0
UNM higher FG%		5-1
Opponent higher FG% FG% Tied		0-5
UNM outrebounds	1-0 12-2	1-0
Opponent outrebounds Rebounds tied	4-6	1-5
UNM more made free throws.	16-5	6-4
Opponent more made free throw Made free throws tied	ws0-3	0-2
UNM 3FG% higher Opponent 3FG% higher	11-2	4-1
Opponent 3FG% higher 3FG% tied	6-6 0-0	2-5
UNM has more fouls	4-3	2-2
Opponent has more fouls Fouls are tied	13-5 0-0	4-4
UNM more turnovers	7-5	2-3
Opponent more turnovers Turnovers tied	10-3 0-0	4-3
Scoring less than 50 points	0-0	0-0
Scoring 50-59 points	1-2	0-1
Scoring 60-69 points Scoring 70-79 points	1-1 5-4	0-0
Scoring 80-89 points	3-1	3-1
Scoring 90-99 points Scoring 100+ points	1-0	0-0
Allowing 40 points or less Allowing 41-49 points		
Allowing 50-59 points	2-0	1-0
Allowing 60-69 points Allowing 70-79 points	6-1 7-0	3-0
Allowing 80-89 points	2-4	0-3
Allowing 90+ points		
On Monday On Tuesday	0-1	0-0
On Wednesday	3-3	1-3
On Thursday On Friday	1-0 0-0	0-0
On Saturday	6-3	3-3
On Sunday		
In November In December	6-2	0-0
In January	3-6	3-6
In February In March	1-0	1-0
In 8 p.m. or later tipoffs (local)		

LOBOS WITH LONG MINUTES

the remaining Lobos to play some long minutes. In three of UNM's last five games (prior to the return of Lyle and Jackson) all five of the season when leading at the half, Lobo starters registered at least 27 minutes in each contest. On Jan. 18 when leading at the break came on at UNLV, the Lobo starters all played over 30 minutes, four of them over 35. In UNM's matchup at Fresno State on Feb. 1, four of the five Despite a tough defeat on the road starters saw 30 minutes or more,

Lobos in the nation

Below is a look at how the Lobos rank in some of the national stats:

6th - free throws made (420) 9th - free throw attempts (584) 10th - field-goal percentage (48.5) 18th-scoring offense (79.6) 21st - total assists (384)

KUAC BREAKS OUT

Freshman Emmanuel Kuac has earned some playing time as of late, experiencing his breakout contest Redshirt-junior Zane Martin is the on Jan. 15 at CSU. In that contest, Lobo coach Paul Weir worked some young talent into the rotation to 10-point performance against UNLV rack up some minutes and develop.

Kuac burst off the bench with energy and in 12 minutes went 3-for-4 from his junior season after totaling 180 the floor including 2-for-2 from as a freshman and an outstanding 3-point range for eight points, three 635 as a sophomore at Towson. rebounds and one steal. His points also included his first career dunk. JACKSON BACK ON TOP

Kuac saw career-high а minutes against UNLV on

18, sinking a 3-pointer just 12 Recent roster struggles have caused seconds after entering the game.

TALES OF THE HALF

The Lobos are currently 13-1 on the 5-1 in MW play. The only Lobo loss Feb. 1 against Fresno State in Fresno.

1,000 POINTS

at San José State on New Year's Day, as did one player of the bench. redshirt-senior JaQuan Lyle provided a sparkling moment when he reached his 1,000th career point in the contest.

> After accumulating 743 points in two seasons at Ohio State, he has added 347 in his brief career on the court as a Lobo to total 1,090 career points so far.

> He netted 391 as a Buckeye freshman in 2015-16 followed by 352 as a sophomore in 2016-17 before his arrival at UNM.

MARTIN JOINS THE 1K CLUB

most recent Lobo to achieve the 1,000-point career mark with his on Jan. 18. Martin racked up 815 during his time at Towson. He has so far collected 285 points as a Lobo in

Prior to suffering an injury on Jan. 15 at 13 Colorado State, redshirt-junior Vance Jan. Jackson had come back out of his shell after finishing last season

STARTERS AND	RECORDS · (i	n order of appeara	ance)		
1	2 `	3	4	5	Rec.
Caldwell	Lyle	Jackson	Maluach	Bragg	11-2
Martin	Lyle	Jackson	Maluach	Manigault	4-2
Martin	Lyle	Hendrix	Maluach	Manigault	0-1
Martin	Percy	Hendrix	Maluach	Manigault	1-1
Martin	McGee	Hendrix	Maluach	Manigault	0-1
Martin	Hendrix	Maluach	Arroyo	Manigault	0-1
Martin	Lyle	Maluach	Jackson	Manigault	1-0

NEW MEXICO NOTES

West All-Tournament Team. After starting the first 12 games of Hendrix continues to improve as he the season averaging just 6.2 points registered a career-high 19 points per game, Jackson averaged 14.4 in UNM's game at Nevada on Jan. points over his last seven contests. 25. He went 6-for-12 from the floor

On Jan. 1 at San José State, he registered a season-high 25 points *MISSING PLAYER* and his first double-double of the Redshirt-junior

performance Jan. 7 vs Fresno State "withheld from competition and with a new season-high 29 points team activity until further notice." and 13 rebounds, marking his second straight double-double this season. LOBO PLAYERS OF THE WEEK

style, registering 20 points as one of Redshirt-senior

JACKSON FOR THREE

Not only did redshirt-junior Vance Jackson register his second straight LOBOS DOWN A POWER 5 double-double of against Fresno State on Jan. 7, on Tuesday, Nov. 26 marking the igniting fans who have been waiting first time UNM earned a win over for him to rise back to the top, a Power 5 school since Dec. 5, six 3-pointers as he went a near-USC perfect 6-for-7 from behind the arc.

His 29 points fell just one shy of his TheLobosofficially finished December

NEW PLAYER · BIG ENERGY

Since he was cleared to play prior to **LONG NOVEMBER** UNM's contest against Grand Canyon The Lobos had a long, action-packed Vante Hendrix has

half for several key plays that put the while the other four were on a pair Lobos back on top and pushed the of road trips. UNM completed its momentum in favor of New Mexico. lengthy November with a 6-2 record. He also collected seven rebounds, two assists and two steals on the day. **ABOUT THE 2019-20 LOBOS**

Perhaps his most important play of the season, the Lobos featured eight reday was the steal and dunk with four turning letterwinners including three

earning a spot on the Mountain seconds left that sealed the Lobo win.

including 3-for-7 from 3-point range.

JJ Caldwell is season with 13. His 13 rebounds expected to remain out of the lineup also marked a UNM career high. this week. Per a media statement released Dec. 22 by the UNM He followed up that outstanding Athletic Department, he is being

A pair of Lobos have collected a trio In his most recent contest on of the weekly honors bestowed by Saturday, Jackson came back in the Mountain West this season. JaQuan Lvle three players do score at least 20. has earned the nod twice while UNM's most recent recipient was redshirt-senior Carlton Bragg.

the season The Lobos topped (RV) Wisconsin he also racked up a career-high 2012 when New Mexico topped 75-67 in Albuquerque.

UNDEFEATED DECEMBER

career-high 30, which he also achieved undefeated with a perfect 7-0 record. against Fresno State last season. The last time UNM posted a 7-0 record in December was 2011-12.

on Dec. 17, redshirt-sophomore November this season. Last season, displayed UNM competed in just five contests some huge energy on the court. in Turkey Month while this season, the Lobos took on eight different Hendrix' breakout game came on Dec. regular-season opponents, including 29 at home against UC Davis when he 2019 Final Four participant Auburn. slammed four dunks in the second Four of those contests were at home

Prior to the start of the 2019-20

SERIES HISTORY US SAN DIEGO STATE

JENIC	New Mexico	D DHII UIC D leads 48-41	
Home	e 30-12 (Pit 30-12)		Neutral 5-3
1-2-76	San Diego State .		at San Diego
12-20-76 1-25-79	New Mexico San Diego State .	107-104	Albuquerque at San Diego
2-24-79	New Mexico		Albuquerque
1-19-80	New Mexico	73-72	Albuquerque
2-14-80	San Diego State .		at San Diego
1-30-81 3-7-81	New Mexico San Diego State .		Albuquerque at San Diego
1-14-82	San Diego State .		at San Diego
2-20-82	San Diego State .	86-79	Albuquerque
2-3-83 3-5-83	San Diego State . San Diego State .		Albuquerque at San Diego
1-14-84	San Diego State .		Albuquerque
2-11-84	San Diego State .	61-60	at San Diego
1-18-85	New Mexico		Albuquerque at San Diego
2-16-85 3-8-85	San Diego State . San Diego State .		at El Paso*
1-16-86	San Diego State .	71-68	at San Diego
3-1-86	New Mexico		Albuquerque
1-3-87 2-14-87	New Mexico		at San Diego Albuquerque
1-14-88	San Diego State .		at San Diego
2-12-88	New Mexico	93-85	Albuquerque
1-21-89 3-2-89	New Mexico		at San Diego
1-18-90	New Mexico San Diego State .		Albuquerque at San Diego
2-24-90	New Mexico	91-69	Albuquerque
1-17-91	San Diego State .		at San Diego
1-24-91 1-16-92	New Mexico		Albuquerque Albuquerque
1-25-92	New Mexico		at San Diego
1-17-93	New Mexico	77-52	at San Diego
2-20-93 1-13-94	New Mexico		Albuquerque
2-17-94	New Mexico		Albuquerque at San Diego
3-10-94	New Mexico	61-46	at Salt Lake*
1-9-95	San Diego State .		at San Diego
2-25-95 1-8-96	New Mexico		Albuquerque Albuquerque
2-22-96	New Mexico	83-78	at San Diego
3-7-96	New Mexico		Albuquerque*
1-7-99 2-8-99	New Mexico		Albuquerque at San Diego
2-5-00	New Mexico		at San Diego
2-26-00	New Mexico	78-49	Albuquerque
1-8-01 2-17-01	New Mexico		at San Diego
2-2-02	New Mexico San Diego State .		Albuquerque Albuquerque
2-28-02	San Diego State .	84-71	at San Diego
1-25-03	New Mexico		Albuquerque
2-24-03 2-2-04	San Diego State . San Diego State .		at San Diego at San Diego
2-28-04	New Mexico		Albuquerque
1-31-05	New Mexico		Albuquerque
2-26-05 3-11-05	New Mexico		at San Diego at Denver\$
1-25-06	San Diego State .	75-69	at San Diego
2-25-06	San Diego State . San Diego State .	73-66	Albuquerque
1-17-07 2-20-07	San Diego State . San Diego State .		at San Diego Albuquerque
1-12-08	San Diego State .		Albuquerque
2-13-08	New Mexico	73-63	at San Diego
1-21-09	San Diego State .		at San Diego
2-21-09 1-5-10	New Mexico San Diego State .		Albuquerque at San Diego
2-6-10	New Mexico	. 88-86 (OT)	Albuquerque at Las Vegas\$
3-12-10	San Diego State .		
1-15-11 2-16-11	San Diego State . San Diego State .		Albuquerque at San Diego
1-18-12	San Diego State .	75-70	Albuquerque
2-15-12	New Mexico	77-67	at San Diego
3-10-12 1-26-13	New Mexico San Diego State .		at Las Vegas\$ at San Diego
2-27-13	New Mexico		
3-15-13	New Mexico		Albuquerque at Las Vegas\$
2-22-14	New Mexico		Albuquerque
3-8-14 3-15-14	San Diego State . New Mexico		at San Diego at Las Vegas\$
1-6-15	San Diego State .	56-42	at San Diego
2-17-15	San Diego State .		Albuquerque
2-6-16 3-1-16	San Diego State . San Diego State .	. 78-71 (UT) 83-56	at San Diego Albuquerque
1-1-17	New Mexico		at San Diego
3-4-17	New Mexico	64-59	Albuquerque
1-20-18 3-10-18	New Mexico San Diego State .		Albuquerque at Las Vegas\$
1-15-19	San Diego State .		at San Diego
2-5-19	New Mexico	83-70	Albuquerque
1-29-20	San Diego State .		Albuquerque

starters. Starters included redshirt-junior Vance Jackson, junior Makuach Maluach and redshirt-senior Carlton Bragg Jr. Joining the trio are senior Corey Manigault, redshirt-junior Keith McGee, sophomore Tavian Percy, redshirt-sophomore Clay Patterson and sophomore Jordan Arroyo.

STARTER STATS

The trio of returning starters from the 2018-19 season return some impressive stats. Jackson collected 13.1 points per game last season to go along with 7.0 rebounds and a 40.5 percent shooting clip. Jackson saw action in all 32 games last season along with Maluach, who started 28 of them. Maluach registered 9.9 points per game while Bragg posted 10.5 points and 8.8 rebounds per contest to go along with shooting 49 percent from the floor.

BY THE NUMBERS

The Lobos have over half of their production returning this season. Here is what is returning and missing for the 2019-20 Lobos.

 Stat
 Returning.. Lost% Returning

 Points
 1,658
 785
 68%

 Rebounds
 813
 293
 68%

 Assists
 305
 141
 68%

 Blocks
 67
 40
 63%

 Steals
 140
 80
 64%

 3-Pointers
 159
 133
 54%

 Free Throws367
 156
 68%

Young and old

The Lobo roster is made up of half underclassmen (7) and upperclassmen (7) for a balanced roster of experience and new talent.

LOBO TRANSFERS

Four of the seven newcomers to the 2019-20 roster are transfers, that includes redshirt-senior JaQuan Lyle who has sat on the bench in his last two seasons as a Lobo. Adding to his experience from Ohio State, redshirt-junior Zane Martin hails from Towson while redshirt-junior JJ Caldwell last saw the floor at Texas A&M and redshirt-sophomore Vante Hendrix last competed at Utah.

SWITCH IT UP

For a fresh look this season, several players have made some jersey number switches. Redshirt-senior JaQuan Lyle will rock the #5 jersey instead of last season's #13 while last year's #5, Clay Patterson, has also switched to #20.

PAIR OF KWACHES?

Don't adjust your speakers this season or yell at the television thinking the announcers have it wrong. The Lobos now have TWO "Kwaches." Junior Makuach Maluach serves as the original "Kwach" while freshman Emmanuel Kuac (pronounced Kwach) is affectionately referred to by the team as "Baby Kwach." In a recent media interview, Kuac said that he doesn't mind the nickname as he sees Makuach Maluach as a great friend and role model.

Lobos from near and far

Just two Lobos on the 2019-20 roster hail from New Mexico including sophomore Jordan Arroyo and redshirtsophomore Clay Patterson. The remainder of the roster includes players from nine states and a total of four countries including the U.S., Australia, Canada and the Central African Republic.

<u>PR</u>	<u>ONOUNCIATION GUIDE</u>
1	Corey MANIGAULTMAN-ih-galt
4	TAVIAN Percy TAVE-ee-en
5	JAQUAN Lyle JAY-gwan
10	MAKUACH MALUACHmuh-KWATCH mal-a-WATCH
14	VANTE HendrixVAHN-tay
23	Emmanuel KUAC KWATCH
30	Kurt WEGSCHEIDER WEG-shy-der
35	BAYRON MATOSBYE-run MATT-ohs
_	
BY	<u>ELIGIBILITY</u>
Ser	hiors (2)
1	Corey Manigault F
5	JaQuan LyleG
Jun	iors (5)
0	Zane MartinG
2	Vance Jackson G/F
3	Keith McGeeG
10	Makuach Maluach G/F
11	JJ CaldwellG
Sop	phomores (4)
4	Tavian PercyG
14	Vante HendrixG
20	Clay PattersonG
33	Jordan Arroyo F
	shmen (3)
12	Daniel HeaddingsG
23	Emmanuel KuacG
30	Kurt WegscheiderG
35	Bayron Matos F
55	
HO	ME STATE/COUNTRY
	ska (1)
	Daniel HeaddingsG
	ifornia (2)
2	Vance Jackson
14	Vante HendrixG
	rida (1)
4	Tavian PercyG
	iana (1)
5	JaQuan LyleG
	iryland (1)
1	Corey Manigault F
	w Mexico (2)
20	
33	Clay PattersonG
	Jordan Arroyo F
	w York (1) Keith McGeeG
3	
	nnsylvania (1)
0	Zane MartinG
	ras (1)
11	JJ CaldwellG

Australia (1)

10	Makuach Maluach G/F
Car	nada (1)
23	Emmanuel KuacG
Cer	ntral African Republic (1)
30	Kurt WegscheiderG
Doi	minican Republic (1)
35	Bayron Matos F

NUMERICAL ROSTER

וטוו	IICIIICAL IIUJICII					
#	name	HT	<i>P05</i>	YR	EXP	@ UNM HOMETOWN (LAST SCHOOL/TEAM)
0	Zane Martin	6-4	G	R-Jr.	TR	Philadelphia, Pa. (Towson)
1	Corey Manigault	6-9	F	Sr.	1L	Suitland, Md. (Pitt/Indian Hills CC)
2	Vance Jackson	6-9	G/F	R-Jr.	1L	Pasadena, Calif. (UCONN)
3	Keith McGee	6-3	PG	R-Jr.	1L	Rochester, N.Y. (South Plains College)
4	Tavian Percy	6-6	G	So.	1L	Miami, Fla. (Pasadena HS (Calif.))
5	JaQuan Lyle	6-5	G	R-Sr.	TR	Evansville, Ind. (Ohio State)
10	Makuach Maluach	6-7	G/F	Jr.	2L	Sydney, Australia (Newington College)
11	JJ Caldwell	6-1	G	R-Jr.	TR	Houston, Texas (Texas A&M)
12	Daniel Headdings	6-2	G	Fr.	HS	Wasilla, Alaska (Wasilla HS)
14	Vante Hendrix	6-5	G	R-So.	TR	Woodland Hills, Calif. (Utah)
20	Clay Patterson	6-1	G	R-So.	1L	Rio Rancho, N.M. (Fort Lewis)
23	Emmanuel Kuac	6-7	G	Fr.	HS	Calgary, Alberta, Canada (Kearns HS (Utah))
30	Kurt Wegscheider	6-4	G	Fr.	HS	Bangui, Central African Republic (NBA Academy Africa)
33	Jordan Arroyo	6-7	F	So.	1L	Albuquerque, N.M. (Atrisco Heritage Acad.)
35	Bayron Matos	6-9	F	Fr.	HS S	Santo Domingo, DR (Hamilton Heights C. Acad.)
ALF	PHABETICAL ROSTER					
#	name	HT	PO5	YR	EXP.	. @ UNM HOMETOWN (LAST SCHOOL/TEAM)
33	Jordan Arroyo	6-7	F	So.	1L	Albuquerque, N.M. (Atrisco Heritage Acad.)
11	JJ Caldwell	6-1	G	R-Jr.	TR	Houston, Texas (Texas A&M)
12	Daniel Headdings	6-2	G	Fr.	HS	Wasilla, Alaska (Wasilla HS)
14	Vante Hendrix	6-5	G	R-So.	TR	Woodland Hills, Calif. (Utah)
2	Vance Jackson	6-9	G/F	R-Jr.	1L	Pasadena, Calif. (UCONN)
						, ()

Vante Hendrix	6-5	G	R-So.	TR	Woodland Hills, Calif. (Utah)
Vance Jackson	6-9	G/F	R-Jr.	1L	Pasadena, Calif. (UCONN)
Emmanuel Kuac	6-7	G	Fr.	HS	Calgary, Alberta, Canada (Kearns HS (Utah))
JaQuan Lyle	6-5	G	R-Sr.	TR	Evansville, Ind. (Ohio State)
Makuach Maluach	6-7	G/F	Jr.	2L	Sydney, Australia (Newington College)
Corey Manigault	6-9	F	Sr.	1L	Suitland, Md. (Pitt/Indian Hills CC)
Zane Martin	6-4	G	R-Jr.	TR	Philadelphia, Pa. (Towson)
Bayron Matos	6-9	F	Fr.	HS	Santo Domingo, DR (Hamilton Heights C. Acad.)
Keith McGee	6-3	PG	R-Jr.	1L	Rochester, N.Y. (South Plains College)
Clay Patterson	6-1	G	R-So.	1L	Rio Rancho, N.M. (Fort Lewis)
Tavian Percy	6-6	G	So.	1L	Miami, Fla. (Pasadena HS (Calif.))
Kurt Wegscheider	6-4	G	Fr.	HS	Bangui, Central African Republic (NBA Academy Africa)

STAR	TERS RETURNING (2)						
No.	Name	Pos.	GP-GS	Pts.	Reb.	Ast.	FG%	FT%
2	Vance Jackson	G/F	32-16	13.1	7.0	2.7	40.5%	65.0%
10	Makuach Maluach	G/F	32-28	9.9	4.0	1.9	38.3%	69.7%
OTHE	R LETTERWINNERS	RETUR	ning (5)					
No.	Name	Pos.	GP-GS	Pts.	Reb.	Ast.	FG%	FT%
1	Corey Manigault	F	31-10	9.0	4.6	0.7	49.0	75.2
3	Keith McGee	G	29-12	9.1	1.4	1.8	44.5	79.5
4	Tavian Percy	G	23-6	1.3	0.9	0.4	29.4	55.6
20	Clay Patterson	G	3-0	0.7	1.0	0.3	00.0	100.0
33	Jordan Arroyo	F	12-2	1.4	1.1	0.0	77.8	33.3
STAR	TERS LOST (3)							
No.	Name	Pos.	GP-GS	Pts.	Reb.	Ast.	FG%	FT%
14	Dane Kuiper	G	28-19	5.6	2.5	1.6	35.2	76.0
15	Carlton Bragg Jr.	F	24-21	10.5	8.8	0.6	49.0%	64.5%
32	Anthony Mathis	G	32-21	14.4	2.2	2.1	41.1	88.8

UIHEL	<u>K LEI I EKWIII</u>	<u>IEKS LUSI (2)</u>	<u> </u>	<u>ULUIIIEKS (8)</u>	
No.	Name	Pos.	No.	Name	

Name	Pos.	No.	Name	Pos.	Exp.
Vladimir Pinchuk	F	0	Zane Martin	G	TR
Drue Drinnon	G	5	JaQuan Lyle	G	TR
		11	JJ Caldwell	G	TR
		12	Daniel Headdings	G	HS
		14	Vante Hendrix	G	TR
		23	Emmanuel Kuac	G	HS
		30	Kurt Wegscheider	G	HS
		35	Bayron Matos	F	HS

. .

HEAD COACH PAUL WEIR



Paul Weir

21st Head Coach in UNM Program History Career Record: 78-47

NOTEWORTHY :

- Named the 21st head coach in program history on April 11, 2017
- First basketball coach to serve as head coach for both New Mexico DI Insitutions
- Led 2017-18 Lobos to third in the MW after the team was picked ninth
- Led NMSU to WAC Tournament Championship and NCAA Appearance
- Married to Alma Weir and has two sons, Theodore and Noah

COACHING EXPERIENCE

MORE NOTES ON COACH WEIR

Head Coach:

New Mexico (2017-present) (50-41)

New Mexico State (2016-17) (28-6)

Associate Head Coach:

New Mexico State (2007-16)

Director of Basketball Operations:

University of Iowa (2005-07)

Assistant Coach:

Northwestern State (La.) (2004-05)

ALMA MATER

York (2004)

- Weir's 28-6 record as a first-year head coach in 2016-17 at NMSU tied for the 10th-most wins by a Division I head coach in NCAA history
- His 28 wins in 2016-17 were the most in Division I for first-year head coaches
- Among those 28 wins was an NMSU school record 20-game win streak that was at the time the longest in the nation
- Has three master's degrees in health and human performance, sports psychology and business administration. Recently completed his doctorate
- Played at York University and became starting pointguard for the Lions as a freshman
- Weir arrived at NM State in 2007 after two seasons as the director of basketball operations at Iowa, where he served under former Lobo head coach Steve Alford

WHAT THEY ARE SAYING ABOUT PAUL WEIR

"New Mexico got a guy in Paul Weir that has paid his dues, and immediately showed he can get things done as the head coach. This hire makes sense because Weir knows the landscape and the expectations at UNM. He's a guy who can coach, recruit and connect with players. That's rare these days." - Jeff Goodman, ESPN

"Paul Weir handled the transition from assistant coach to head coach about as smoothly as it can be handled -- winning 28 games in his first year after being promoted at New Mexico State. It was similar to what Brad Stevens did immediately after being promoted at Butler. So the Lobos have hired an accomplished coach with a great reputation." - Gary Parrish, CBS Sports

	RECOR	RD:			ov	'ERA	LL	н	IOME		A	WAY			NEU	TRA	L	_				
	ALL GA					17-8			14-1			2-6				-1						
	CONFE					6-6			5-1			1-5				-0						
	NON-C	ONFE	RENC	Е		11-2			9-0			1-1			1	-1						
					Total		3-Poi	nt	F-Thro	W		Rebou	unds									
##	Player	gp-gs	min	avg	fg-fga	fg%	3fg-fga	3fg%	ft-fta	ft%	off	def	tot	avg	pf	dq	а	to	blk	stl	pts	avg
05	LYLE, JaQuan	21-21	726	34.6	112-247	.453	39-108		84-109	.771	8	79	87	4.1	54	1	101	92	5	29	347	16.5
01	MANIGAULT, Corey	25-12	607	24.3	118-203	.581	6-17	.353	80-119	.672	39	87	126	5.0	50	0	20	45	15	29	322	12.9
15	BRAGG, Carlton	15-13			66-123	.537	3-7	.429	54-66	.818	48	107	155	10.3	41	1	10	24		17	189	12.6
00	MARTIN, Zane	25-12	592	23.7	101-226	.447	17-62	.274	66-92	.717	12	53	65	2.6	52	0	72	54		32	285	11.4
02	JACKSON, Vance	20-20			64-153	.418	30-86	.349	37-52	.712	21	73	94	4.7	40	0	21	35		14	195	9.8
10	MALUACH, Makuach	25-25			87-183	.475	22-72	.306	38-52	.731	31	70	101	4.0	38	0	24	35		21	234	9.4
14	HENDRIX, Vante	13-5		25.0		.452	16-52	.308	21-30	.700	15	37	52	4.0	30	0	18	18		14	121	9.3
11	CALDWELL, JJ	13-13		31.4		.473	2-9	.222		.759	11	40	51	3.9	18	0	74	27		29	76	5.8
03	MCGEE, Keith	23-1		14.8		.531	22-53	.415	4-9	.444	10	21	31	1.3	29	1	17	19	2	6	130	5.7
04	PERCY, Tavian	20-2		11.3		.536	6-13	.462	3-5	.600	0	16	16	0.8	15	1	14	4	1	4	39	2.0
23	KUAC, Emmanuel	13-0	84			.530	3-7	.429	1-6	.167	8	12	20	1.5	15	0	5	3	2	1	24	1.8
23 30	WEGSCHEIDER, Kurt	12-0	33		7-12	.583	1-3	.333	0-3	.000	2	12	20	0.3	1	0	4	2	0	2	15	1.3
	ARROYO, Jordan	12-0	66		2-7	.286	0-1	.000	0-3 4-6	.667	6	6	12	1.1	7	0	4	1	3	2	8	0.7
33		9-0	21	2.3	0-2	.200	0-1	.000	4-0 6-6		0	3	3	0.3	1	0	3	1	0	1	6	0.7
20	PATTERSON, Clay	9-0	21	2.3	0-2	.000	0-2	.000	0-0	1.000				0.5	1	0	3		0	ļ	0	0.7
	Team	٦E	F000		700 1447	40E	147 400	220	100 E01	710	28	50	78	25.0	201	4	204	3	70	100	1001	70.4
	Total	25	5000		702-1447		167-492		420-584	.719	239	655		35.8	391	4	384				1991	79.6
	Opponents	25	5000		697-1557	.448	235-676	.348	267-387	.690	274	599	8/3	34.9	499	-	420	366	65	1/4	1896	75.8
TF	AM STATISTICS			NM	OF	P			Date	0	ppon	≏nt						(Scor	Έ		Att.
	ORING			991	189				11/06/19			RN N.	М				W		92-7			501
Ρ	oints per game		7	79.6	75				11/09/19		SUN						Ŵ		97-7			335
	coring margin		+	+3.8		-			11/13/19		REEN	BAY					W		93-7			137
	LD GOALS-ATT		702-1		697-155				11/16/19	Μ	CNEE	SE					W		90-8	0	10	501
	eld goal pct			485	.44				11/19/19		UTE						L		63-6			171
	POINT FG-ATT point FG pct		167-	492 339	235-67 .34				11/21/19			Mexic	o St.				W		78-7			268
	pt FG made per game			6.7		+0 .4			11/25/19 11/26/19								L		59-8 59-5		6	812
	EE THROWS-ATT		420-		267-38				12/01/19		s Wisc ONTA						W		59-5 72-6		10	0 503
	ree throw pct			719	.69			*	12/04/19		OISE						W		80-7			303
	Throws made per game			16.8	10	.7		*	12/07/19		Wyor						w		79-6			659
	BOUNDS			894	87				12/14/19			EXICO	D ST.				W		69-6	2		488
	ebounds per game			35.8	34	.9			12/17/19) CAN					W		91-7			925
R	ebounding margin			+0.8		-			12/22/19			ON B	APTIS	ST			W		07-8			423
	SISTS			384 15.4	42 16				12/29/19		C DA						W		74-6			693
	ssists per game RNOVERS			363	36				01/01/20 01/07/20			Jose S O ST.					L		85-8 78-6			288 010
	urnovers per game			14.5	14				01/07/20		R FO						W W		70-0 84-7			010
	urnover margin			+0.1		-			01/15/20			ado S	t.				L		'2-1(502
	ssist/turnover ratio			1.1	1	.1			01/18/20		UNL						L		78-9			022
	EALS			199	17				01/21/20			SE S	T.				W		86-5			016
	teals per game			8.0		.0			01/25/20		Neva						L		74-9			979
	OCKS			72		55			01/29/20			EGO S	ST.				L		57-8			241
	locks per game TENDANCE		162	2.9	2 5084	.6 15			02/01/20		Fresr						L		77-8			144
	ome games-Avg/Game		15-10		8-550			×	02/08/20	VV	YOM	ING					W		97-6	8	10	732
	eutral site-Avg/Game		10 10	-	2-340			*_	MW game													
	U U		. –						guine													
		<u>st 2no</u> 21 1070		0tals 1991																		
		21 1070 07 989		896																		
240		., ,0	, 1	570																		

2019-20 MOUNTAIN WEST STATISTICS

RECORD:	OVERALL	HOME	AWAY	NEUTRAL
ALL GAMES	6-6	5-1	1-5	0-0
CONFERENCE	6-6	5-1	1-5	0-0
NON-CONFERENCE	0-0	0-0	0-0	0-0

					Total		3-Poir	nt	F-Thro	w		Rebou	inds									
##	Player	gp-gs	min	avg	fg-fga	fg%	3fg-fga	3fg%	ft-fta	ft%	off	def	tot	avg	pf	dq	а	to	blk	stl	pts	avg
05	LYLE, JaQuan	8-8	283	35.4	46-102	.451	14-46	.304	31-40	.775	2	27	29	3.6	22	1	42	36	4	16	137	17.1
01	MANIGAULT, Corey	12-10	345	28.8	69-120	.575	5-15	.333	43-60	.717	18	51	69	5.8	26	0	11	29	10	16	186	15.5
02	JACKSON, Vance	7-7	175	25.0	30-62	.484	17-34	.500	17-23	.739	8	34	42	6.0	11	0	9	10	1	4	94	13.4
00	MARTIN, Zane	12-10	323	26.9	57-130	.438	11-34	.324	30-47	.638	10	26	36	3.0	24	0	44	23	3	18	155	12.9
15	BRAGG, Carlton	4-2	100	25.0	18-34	.529	0-2	.000	9-12	.750	10	28	38	9.5	13	0	1	8	10	3	45	11.3
14	HENDRIX, Vante	10-5	269	26.9	31-69	.449	12-42	.286	16-22	.727	7	30	37	3.7	22	0	15	17	2	11	90	9.0
10	MALUACH, Makuach	12-12	346	28.8	36-97	.371	9-40	.225	15-19	.789	13	41	54	4.5	22	0	12	11	3	11	96	8.0
11	CALDWELL, JJ	2-2	70	35.0	7-15	.467	0-3	.000	2-2	1.000	5	8	13	6.5	1	0	16	3	0	4	16	8.0
03	MCGEE, Keith	10-1	169	16.9	25-44	.568	14-26	.538	2-3	.667	3	8	11	1.1	13	1	10	6	1	6	66	6.6
23	KUAC, Emmanuel	8-0	72	9.0	10-15	.667	3-6	.500	1-4	.250	4	11	15	1.9	14	0	4	2	2	1	24	3.0
04	PERCY, Tavian	11-2	155	14.1	8-18	.444	3-7	.429	3-4	.750	0	6	6	0.5	13	1	7	2	1	1	22	2.0
30	WEGSCHEIDER, Kurt	7-0	21	3.0	3-7	.429	0-1	.000	0-2	.000	2	0	2	0.3	0	0	2	2	0	2	6	0.9
33	ARROYO, Jordan	7-1	58	8.3	1-5	.200	0-1	.000	4-4	1.000	6	5	11	1.6	5	0	1	1	2	0	6	0.9
20	PATTERSON, Clay	5-0	14	2.8	0-1	.000	0-1	.000	4-4	1.000	0	2	2	0.4	1	0	3	1	0	1	4	0.8
	Team										16	25	41					3				
	Total	12	2400		341-719	.474	88-258	.341	177-246	.720	104	302	406	33.8	187	3	177	154	39	94	947	78.9
	Opponents	12	2400		347-749	.463	129-331	.390	144-196	.735	131	308	439	36.6	217	-	212	162	31	75	967	80.6

TEAM STATISTICS	NM	OPP		Date	Opponent		Score	Att.
SCORING	947	967	*	12/04/19	BOISE ST.	W	80-78	10301
Points per game	78.9	80.6	*	12/07/19	at Wyoming	W	79-65	3659
Scoring margin	-1.7	-	*	01/01/20	at San Jose St.	L	85-88	1288
FIELD GOALS-ATT	341-719	347-749	*	01/07/20	FRESNO ST.	W	78-64	10010
Field goal pct	.474	.463	*	01/11/20	AIR FORCE	W	84-78	11014
3 POINT FG-ATT	88-258	129-331	*	01/15/20	at Colorado St.	L	72-105	2502
3-point FG pct	.341	.390	*	01/18/20	at UNLV	L	78-99	9022
3-pt FG made per game	7.3	10.8	*	01/21/20	SAN JOSE ST.	W	86-59	10016
FREE THROWS-ATT	177-246	144-196	*	01/25/20	at Nevada	L	74-96	8979
Free throw pct	.720	.735	*	01/29/20	SAN DIEGO ST.	L	57-85	13241
F-Throws made per game	14.8	12.0	*	02/01/20	at Fresno St.	L	77-82	5144
REBOUNDS	406	439	*	02/08/20	WYOMING	W	97-68	10732
Rebounds per game	33.8	36.6						
Rebounding margin	-2.7	-	* .	- MW game				

212

17.7

162

13.5

-

1.3

75

6.3

31

2.6

0-0

30594

6-5099

177 14.8

154

12.8

+0.7

1.1

94

7.8

39

3.3

-

65314

6-10886

Score by Periods	1st	2nd	Totals
New Mexico	438	509	947
Opponents	465	502	967

ASSISTS

STEALS

Assists per game TURNOVERŠ

Turnover margin

Steals per game BLOCKS

Blocks per game

Home games-Avg/Game

Neutral site-Avg/Game

ATTENDANČE

Turnovers per game

Assist/turnover ratio

2019-20 Extended Season Statistics - All Games

RECORD:		٥١	/ERA	LL		HOME			AWA	٩Y			NEU	TRA	L										
ALL GAMES			17-8			14-1			2-6	6			1	-1											
CONFERENCE			6-6			5-1			1-5	5			C)-0											
NON-CONFERENCE			11-2			9-0			1-1	I			1	-1											
				Total		3-Poin	t	F-Thro	w		Rebo	unds													
## Player	gp-gs	min	avg	fg-fga	fg%	3fg-fga	3fg%	ft-fta	ft%	off	def	tot	avg	pf	dq	а	a/g	to	to/g	a/to	blk	blk/g	stl stl/g	pts	avg
05 LYLE, JaQuan	21-21	726	34.6	112-247	.453	39-108	.361	84-109	.771	8	79	87	4.1	54	1	101	4.81	92	4.38	1.10	5	0.24	29 1.38	347	16.5
01 MANIGAULT, Corey	25-12	607	24.3	118-203	.581	6-17	.353	80-119	.672	39	87	126	5.0	50	0	20	0.80	45	1.80	0.44	15	0.60	29 1.16	322	12.9
15 BRAGG, Carlton	15-13	402	26.8	66-123	.537	3-7	.429	54-66	.818	48	107	155	10.3	41	1	10	0.67	24	1.60	0.42	23	1.53	17 1.13	189	12.6
00 MARTIN, Zane	25-12	592	23.7	101-226	.447	17-62	.274	66-92	.717	12	53	65	2.6	52	0	72	2.88	54	2.16	1.33	5	0.20	32 1.28	285	11.4
02 JACKSON, Vance	20-20	498	24.9	64-153	.418	30-86	.349	37-52	.712	21	73	94	4.7	40	0	21	1.05	35	1.75	0.60	4	0.20	14 0.70	195	9.8
10 MALUACH, Makuach	25-25	672	26.9	87-183	.475	22-72	.306	38-52	.731	31	70	101	4.0	38	0	24	0.96	35	1.40	0.69	8	0.32	21 0.84	234	9.4
14 HENDRIX, Vante	13-5	325	25.0	42-93	.452	16-52	.308	21-30	.700	15	37	52	4.0	30	0	18	1.38	18	1.38	1.00	2	0.15	14 1.08	121	9.3
11 CALDWELL, JJ	13-13	408	31.4	26-55	.473	2-9	.222	22-29	.759	11	40	51	3.9	18	0	74	5.69	27	2.08	2.74	2	0.15	29 2.23	76	5.8
03 MCGEE, Keith	23-1	340	14.8	52-98	.531	22-53	.415	4-9	.444	10	21	31	1.3	29	1	17	0.74	19	0.83	0.89	2	0.09	6 0.26	130	5.7
04 PERCY, Tavian	20-2	226	11.3	15-28	.536	6-13	.462	3-5	.600	0	16	16	0.8	15	1	14	0.70	4	0.20	3.50	1	0.05	4 0.20	39	2.0
23 KUAC, Emmanuel	13-0	84	6.5	10-17	.588	3-7	.429	1-6	.167	8	12	20	1.5	15	0	5	0.38	3	0.23	1.67	2	0.15	1 0.08	24	1.8
30 WEGSCHEIDER, Kurt	12-0	33	2.8	7-12	.583	1-3	.333	0-3	.000	2	1	3	0.3	1	0	4	0.33	2	0.17	2.00	0	0.00	2 0.17	15	1.3
33 ARROYO, Jordan	11-1	66	6.0	2-7	.286	0-1	.000	4-6	.667	6	6	12	1.1	7	0	1	0.09	1	0.09	1.00	3	0.27	0 0.00	8	0.7
20 PATTERSON, Clay	9-0	21	2.3	0-2	.000	0-2	.000	6-6	1.000	0	3	3	0.3	1	0	3	0.33	1	0.11	3.00	0	0.00	1 0.11	6	0.7
Total	25	5000		702-1447	.485	167-492	.339	420-584	.719	239	655	894	35.8	391	4	384	15.36	363	14.52	1.06	72	2.88	199 7.96	1991	79.6
Opponents	25	5000		697-1557	.448	235-676	.348	267-387	.690	274	599	873	34.9	499	-	420	16.80	366	14.64	1.15	65	2.60	174 6.96	1896	75.8
	-																								

Score by Periods	1st	2nd	Totals
New Mexico	921	1070	1991
Opponents	907	989	1896

2019-20 Season Metrics

##	Player	Min	AST%	EFG%	TS%	Usg%	DRB%	ORB%	TRB%
33	ARROYO, Jordan	66	2.3	.286	.415	7.8	9.8	10.8	10.3
15	BRAGG, Carlton	402	4.6	.549	.622	21.2	28.7	14.2	21.8
11	CALDWELL, JJ	408	28.4	.491	.561	11.2	10.6	3.2	7.1
14	HENDRIX, Vante	325	9.7	.538	.570	18.5	12.3	5.5	9.1
02	JACKSON, Vance	498	7.4	.516	.554	20.5	15.8	5.0	10.7
23	KUAC, Emmanuel	84	10.2	.676	.611	13.0	15.4	11.4	13.5
05	LYLE, JaQuan	726	25.4	.532	.588	25.8	11.7	1.3	6.8
10	MALUACH, Makuach	672	6.2	.536	.568	17.3	11.2	5.5	8.5
01	MANIGAULT, Corey	607	6.5	.596	.630	23.9	15.4	7.7	11.7
00	MARTIN, Zane	592	22.9	.485	.535	26.2	9.6	2.4	6.2
03	MCGEE, Keith	340	9.1	.643	.638	17.2	6.6	3.5	5.2
20	PATTERSON, Clay	21	20.4	.000	.647	13.0	15.4	0.0	8.1
04	PERCY, Tavian	226	9.7	.643	.646	7.3	7.6	0.0	4.0
30	WEGSCHEIDER, Kurt	33	24.7	.625	.563	22.5	3.3	7.2	5.1

Estimated possessions: 1847.7 Team offensive rating (ORtg): 107.8 Team defensive rating (DRtg): 102.6

AST% - An estimate of the pct of teammate field goals assisted while on the floor

EFG% - Effective FG% (adjusts to include additional points from 3FGs)

 $\mathsf{TS\%}\,$ - True Shooting% (takes into account field goals, 3-point field goals, and free throws

Usg% - An estimate of the pct of team plays used while on the floor

DRB% - An estimate of the pct of available defensive rebounds grabbed while on the floor

ORB% - An estimate of the pct of available offensive rebounds grabbed while on the floor

TRB% - An estimate of the pct of all available rebounds grabbed while on the floor

ORtg - Offensive rating - points scored per 100 possessions

DRtg - Defensive rating - points allowed per 100 possessions

2019-20 Team Game-by-Game

				Total		3-Point	ers	Free thr	ows		Rebou	nds								
Opponent	Date	Score		fg-fga	pct	3fg-fga	pct	ft-fta	pct	off	def	tot	avg	pf	а	t/o	blk	stl	pts	avg
EASTERN N.M.	11/06/19	92-71	W	33-55	.600	7-20	.350	19-26	.731	3	33	36	36.0	19	22	21	7	6	92	92.0
CSUN	11/09/19	97-70	W	36-60	.600	6-16	.375	19-26	.731	8	28	36	36.0	16	22	12	3	6	97	94.5
GREEN BAY	11/13/19	93-78	W	31-65	.477	9-22	.409	22-28	.786	10	37	47	39.7	13	18	18	2	10	93	94.0
MCNEESE	11/16/19	90-80	W	28-59	.475	8-20	.400	26-35	.743	14	24	38	39.2	15	22	15	2	17	90	93.0
at UTEP	11/19/19	63-66	L	19-49	.388	5-19	.263	20-31	.645	9	27	36	38.6	14	7	18	2	7	63	87.0
at New Mexico St.	11/21/19	78-77	W	28-52	.538	4-15	.267	18-24	.750	8	21	29	37.0	16	10	16	1	7	78	85.5
vs Auburn	11/25/19	59-84	L	25-62	.403	4-19	.211	5-9	.556	14	29	43	37.9	20	15	24	1	6	59	81.7
vs Wisconsin	11/26/19	59-50	W	22-50	.440	3-13	.231	12-15	.800	8	26	34	37.4	17	13	13	1	3	59	78.9
MONTANA	12/01/19	72-63	W	22-51	.431	6-13	.462	22-35	.629	11	32	43	38.0	15	15	9	5	3	72	78.1
BOISE ST.	12/04/19	80-78	W	29-57	.509	3-14	.214	19-25	.760	10	22	32	37.4	14	19	6	5	7	80	78.3
at Wyoming	12/07/19	79-65	W	29-60	.483	5-17	.294	16-20	.800	12	35	47	38.3	15	15	19	4	10	79	78.4
NEW MEXICO ST.	12/14/19	69-62	W	21-50	.420	4-16	.250	23-28	.821	10	23	33	37.8	12	11	16	2	14	69	77.6
GRAND CANYON	12/17/19	91-71	W	31-56	.554	14-26	.538	15-16	.938	11	25	36	37.7	16	23	16	1	5	91	78.6
HOUSTON BAPTIST	12/22/19	107-88	W	41-64	.641	6-19	.316	19-30	.633	10	25	35	37.5	14	17	10	4	10	107	80.6
UC DAVIS	12/29/19	74-69	W	24-55	.436	3-16	.188	23-35	.657	19	23	42	37.8	17	12	21	2	11	74	80.2
at San Jose St.	01/01/20	85-88	L	30-61	.492	6-24	.250	19-27	.704	11	29	40	37.9	14	19	18	3	7	85	80.5
FRESNO ST.	01/07/20	78-64	W	27-58	.466	9-22	.409	15-21	.714	7	27	34	37.7	16	19	9	4	5	78	80.4
AIR FORCE	01/11/20	84-78	W	30-52	.577	6-17	.353	18-25	.720	5	30	35	37.6	16	14	20	10	9	84	80.6
at Colorado St.	01/15/20	72-105	L	30-59	.508	6-18	.333	6-11	.545	6	17	23	36.8	15	10	21	1	13	72	80.1
at UNLV	01/18/20	78-99	L	26-63	.413	10-26	.385	16-22	.727	8	23	31	36.5	16	14	15	3	3	78	80.0
SAN JOSE ST.	01/21/20	86-59	W	30-53	.566	5-16	.313	21-28	.750	5	32	37	36.5	22	15	11	3	9	86	80.3
at Nevada	01/25/20	74-96	L	26-61	.426	10-24	.417	12-19	.632	4	22	26	36.0	10	12	7	2	4	74	80.0
SAN DIEGO ST.	01/29/20	57-85	L	22-65	.338	4-23	.174	9-13	.692	17	16	33	35.9	11	9	10	1	10	57	79.0
at Fresno St.	02/01/20	77-82	L	28-63	.444	12-28	.429	9-12	.750	6	16	22	35.3	18	13	6	2	10	77	78.9
WYOMING	02/08/20	97-68	W	34-67	.507	12-29	.414	17-23	.739	13	33	46	35.8	20	18	12	1	7	97	79.6
New Mexico		1991		702-1447	.485	167-492	.339	420-584	.719	239	655	894	35.8	391	384	363	72	199	1991	79.6
Opponents		1896		697-1557	.448	235-676	.348	267-387	.690	274	599	873	34.9	499	420	366	65	174	1896	75.8

Games played: 25 Points/game: 79.6 FG Pct: 48.5 3FG Pct: 33.9 FT Pct: 71.9 Rebounds/game: 35.8 Assists/game: 15.4 Turnovers/game: 14.5 Assist/turnover ratio: 1.1 Steals/game: 8.0 Blocks/game: 2.9

2019-20 Opponent Game-by-Game

				Total		3-Point	ers	Free thr	ows		Rebou	nds								
Opponent	Date	Score		fg-fga	pct	3fg-fga	pct	ft-fta	pct	off	def	tot	avg	pf	а	t/o	blk	stl	pts	avg
EASTERN N.M.	11/06/19	92-71	W	25-67	.373	8-24	.333	13-20	.650	14	23	37	37.0	21	12	22	1	9	71	71.0
CSUN	11/09/19	97-70	W	28-63	.444	8-23	.348	6-13	.462	11	19	30	33.5	25	17	16	2	3	70	70.5
GREEN BAY	11/13/19	93-78	W	30-75	.400	10-33	.303	8-11	.727	9	29	38	35.0	23	22	16	2	6	78	73.0
MCNEESE	11/16/19	90-80	W	28-55	.509	13-29	.448	11-14	.786	6	21	27	33.0	25	24	22	7	7	80	74.8
at UTEP	11/19/19	63-66	L	24-56	.429	7-28	.250	11-13	.846	6	25	31	32.6	21	14	16	2	9	66	73.0
at New Mexico St.	11/21/19	78-77	W	28-64	.438	7-33	.212	14-18	.778	15	22	37	33.3	21	17	14	0	7	77	73.7
vs Auburn	11/25/19	59-84	L	32-76	.421	12-38	.316	8-20	.400	19	26	45	35.0	16	18	10	6	14	84	75.1
vs Wisconsin	11/26/19	59-50	W	18-53	.340	2-26	.077	12-16	.750	12	22	34	34.9	16	6	14	1	5	50	72.0
MONTANA	12/01/19	72-63	W	26-60	.433	7-22	.318	4-7	.571	4	27	31	34.4	29	12	6	5	5	63	71.0
BOISE ST.	12/04/19	80-78	W	27-53	.509	14-28	.500	10-14	.714	7	21	28	33.8	20	19	12	2	1	78	71.7
at Wyoming	12/07/19	79-65	W	24-64	.375	10-28	.357	7-12	.583	8	21	29	33.4	17	12	13	0	9	65	71.1
NEW MEXICO ST.	12/14/19	69-62	W	24-55	.436	10-28	.357	4-10	.400	12	23	35	33.5	21	17	22	5	10	62	70.3
GRAND CANYON	12/17/19	91-71	W	29-60	.483	2-11	.182	11-15	.733	10	14	24	32.8	15	14	12	1	8	71	70.4
HOUSTON BAPTIST	12/22/19	107-88	W	34-66	.515	9-24	.375	11-17	.647	11	20	31	32.6	23	18	14	1	7	88	71.6
UC DAVIS	12/29/19	74-69	W	24-58	.414	11-26	.423	10-17	.588	14	20	34	32.7	26	17	20	1	9	69	71.5
at San Jose St.	01/01/20	85-88	L	32-67	.478	12-33	.364	12-20	.600	12	24	36	32.9	22	22	12	5	10	88	72.5
FRESNO ST.	01/07/20	78-64	W	24-64	.375	6-21	.286	10-19	.526	17	27	44	33.6	18	11	11	2	4	64	72.0
AIR FORCE	01/11/20	84-78	W	30-71	.423	8-28	.286	10-14	.714	13	20	33	33.6	22	17	15	0	9	78	72.3
at Colorado St.	01/15/20	72-105	L	38-64	.594	19-28	.679	10-11	.909	9	27	36	33.7	13	27	19	2	12	105	74.1
at UNLV	01/18/20	78-99	L	38-75	.507	8-26	.308	15-18	.833	15	32	47	34.3	21	23	10	3	10	99	75.3
SAN JOSE ST.	01/21/20	86-59	W	17-63	.270	5-25	.200	20-23	.870	16	20	36	34.4	20	4	14	2	3	59	74.5
at Nevada	01/25/20	74-96	L	35-71	.493	17-35	.486	9-11	.818	15	35	50	35.1	17	23	11	4	2	96	75.5
SAN DIEGO ST.	01/29/20	57-85	L	32-55	.582	15-33	.455	6-10	.600	10	26	36	35.2	17	23	16	7	9	85	75.9
at Fresno St.	02/01/20	77-82	L	26-46	.565	11-25	.440	19-22	.864	5	32	37	35.2	11	18	16	0	2	82	76.2
WYOMING	02/08/20	97-68	W	24-56	.429	4-21	.190	16-22	.727	4	23	27	34.9	19	13	13	4	4	68	75.8
Opponents		1896		697-1557	.448	235-676	.348	267-387	.690	274	599	873	34.9	499	420	366	65	174	1896	75.8
New Mexico		1991		702-1447	.485	167-492	.339	420-584	.719	239	655	894	35.8	391	384	363	72	199	1991	79.6

Games played: 25 Points/game: 75.8 FG Pct: 44.8 3FG Pct: 34.8 FT Pct: 69.0 Rebounds/game: 34.9 Assists/game: 16.8 Turnovers/game: 14.6 Assist/turnover ratio: 1.1 Steals/game: 7.0 Blocks/game: 2.6

2019-20 Game-by-Game Highs

Opponent	Date	Score	Points	Rebounds	Assists	Steals	Blocked shots
EASTERN N.M.	11/06/19	92-71	16-MALUACH, Makua	6-BRAGG, Carlton CALDWELL, JJ MARTIN, Zane	11-LYLE, JaQuan	2-CALDWELL, JJ	3-MANIGAULT, Core
CSUN	11/09/19	97-70	18-LYLE, JaQuan	8-MALUACH, Makua	5-MARTIN, Zane LYLE, JaQuan	2-MANIGAULT, Core PERCY, Tavian	1-MALUACH, Makua JACKSON, Vance BRAGG, Carlton
GREEN BAY	11/13/19	93-78	31-LYLE, JaQuan	16-BRAGG, Carlton	6-CALDWELL, JJ	4-CALDWELL, JJ	1-MANIGAULT, Core BRAGG, Carlton
MCNEESE	11/16/19	90-80	24-MANIGAULT, Core	18-BRAGG, Carlton	10-CALDWELL, JJ	5-BRAGG, Carlton	2-BRAGG, Carlton
at UTEP	11/19/19	63-66	19-LYLE, JaQuan	9-BRAGG, Carlton	4-LYLE, JaQuan	3-CALDWELL, JJ	1-CALDWELL, JJ BRAGG, Carlton
at New Mexico St.	11/21/19	78-77	24-LYLE, JaQuan	7-JACKSON, Vance	7-CALDWELL, JJ	4-BRAGG, Carlton	1-BRAGG, Carlton
vs Auburn	11/25/19	59-84		8-JACKSON, Vance	6-CALDWELL, JJ	4-CALDWELL, JJ	1-BRAGG, Carlton
vs Wisconsin	11/26/19	59-50	14-LYLE, JaQuan	9-LYLE, JaQuan	3-MARTIN, Zane CALDWELL, JJ	1-JACKSON, Vance MARTIN, Zane MALUACH, Makuac	1-BRAGG, Carlton
MONTANA	12/01/19	72-63	20-BRAGG, Carlton	14-BRAGG, Carlton	5-CALDWELL, JJ	3-CALDWELL, JJ	2-BRAGG, Carlton
BOISE ST.	12/04/19	80-78	31-LYLE, JaQuan	9-BRAGG, Carlton	7-CALDWELL, JJ	2-LYLE, JaQuan MALUACH, Makuac	2-BRAGG, Carlton
at Wyoming	12/07/19	79-65	18-MANIGAULT, Core	15-BRAGG, Carlton	9-CALDWELL, JJ	3-CALDWELL, JJ	3-BRAGG, Carlton
NEW MEXICO ST.	12/14/19	69-62	17-BRAGG, Carlton	17-BRAGG, Carlton	5-LYLE, JaQuan	4-BRAGG, Carlton	1-LYLE, JaQuan BRAGG, Carlton
GRAND CANYON	12/17/19	91-71	21-LYLE, JaQuan	14-BRAGG, Carlton	9-CALDWELL, JJ	2-LYLE, JaQuan CALDWELL, JJ	1-JACKSON, Vance
HOUSTON BAPTIST	12/22/19	107-88	21-MANIGAULT, Core	6-MALUACH, Makua	6-MARTIN, Zane LYLE, JaQuan	3-MALUACH, Makua JACKSON, Vance	2-MALUACH, Makua
UC DAVIS	12/29/19	74-69	20-MANIGAULT, Core	11-MANIGAULT, Core	4-LYLE, JaQuan	4-MANIGAULT, Core	1-MALUACH, Makua MARTIN, Zane
at San Jose St.	01/01/20	85-88	25-JACKSON, Vance LYLE, JaQuan	13-JACKSON, Vance	8-LYLE, JaQuan	3-LYLE, JaQuan	2-MANIGAULT, Core
FRESNO ST.	01/07/20	78-64	29-JACKSON, Vance	13-JACKSON, Vance	10-LYLE, JaQuan	3-LYLE, JaQuan	2-BRAGG, Carlton
AIR FORCE	01/11/20	84-78	20-LYLE, JaQuan	8-MALUACH, Makua	5-MARTIN, Zane	3-MANIGAULT, Core	3-MANIGAULT, Core BRAGG, Carlton MARTIN, Zane
at Colorado St.	01/15/20	72-105	17-MARTIN, Zane	5-LYLE, JaQuan HENDRIX, Vante	4-MARTIN, Zane	3-HENDRIX, Vante LYLE, JaQuan	1-HENDRIX, Vante
at UNLV	01/18/20	78-99	20-LYLE, JaQuan	11-MANIGAULT, Core	6-LYLE, JaQuan	1-LYLE, JaQuan HENDRIX, Vante MARTIN, Zane	2-MANIGAULT, Core
SAN JOSE ST.	01/21/20	86-59	21-MANIGAULT, Core	13-MALUACH, Makua	5-HENDRIX, Vante	3-MANIGAULT, Core	2-MALUACH, Makua
at Nevada	01/25/20	74-96	23-MARTIN, Zane	8-MALUACH, Makua	4-MARTIN, Zane	2-MARTIN, Zane	2-ARROYO, Jordan
SAN DIEGO ST.	01/29/20	57-85	12-MANIGAULT, Core	7-ARROYO, Jordan	3-MARTIN, Zane	3-MALUACH, Makua	1-KUAC, Emmanuel
at Fresno St.	02/01/20	77-82	18-MARTIN, Zane MANIGAULT, Corey MCGEE, Keith	6-MALUACH, Makua	5-MARTIN, Zane	3-MCGEE, Keith HENDRIX, Vante	2-MANIGAULT, Core
WYOMING	02/08/20	97-68	28-MANIGAULT, Core	9-MANIGAULT, Core	5-MARTIN, Zane	3-MARTIN, Zane MANIGAULT, Corey	1-PERCY, Tavian

LAST TIME OUT

FEB. 8, 2020 · NEW MEXICO 97, WYOMING 68 · Albuquerque, N.M.

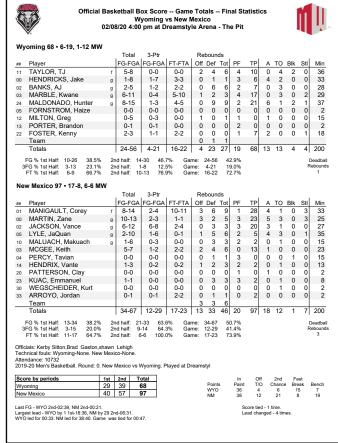
Three Lobos Hit 20 in 29-Point Win Over Wyoming

ALBUQUERQUE, N.M. --- On the back of a trio of players to rack up 20 points, The University of New Mexico men's basketball team rebounded from its recent three-game skid with a 29-point victory, 97-68, over the visiting Wyoming Cowboys on Saturday evening inside Dreamstyle Arena - The Pit. The win improves the Lobos' home record to 14-1 and marks head coach Paul Weir's 50th victory at the helm of the Lobos.

Win the win, UNM improves to 17-8 on the season (6-6 MW) while Wyoming falls to 6-19, 1-12 MW. The contest marks the first time since Dec. 22 that UNM has registered at least 90 points and is the seventh time UNM has done so this season after starting the 2019-20 campaign with four straight games scoring 90 or more.

Senior Corey Manigault posted a career-high 28 points to lead UNM along with nine rebounds, four assists and three steals. Manigault's points included a 10-for-11 mark from the free throw line. He was joined in the 20-point club by redshirt-junior Zane Martin who collected a UNM career-high-tying 23 points, as well as redshirt-junior Vance Jackson who scored 20 while going 6-for-8 from 3-point range. Six threes ties Jackson's UNM career high.

In his first game back on the court after missing the last four to injury, Jackson scored just three points in the first half before draining 17 points in the second on the way to his third 20-point game of the season. He registered 14 straight Lobo points within 2:52 to take the Lobos from an 18-point advantage to a 24-point lead with 7:27 left to play.



UNM entered the halftime break with an 11-point lead after Martin

went on a 5-0 run to claim the momentum for the Lobos with just under 2:30 left in the half. Leading by five, Martin hit a three and then collected his second steal of the game just four seconds later and drove for the dunk to put UNM up by 10 at the 2:27 mark.

When the Lobos came out of the locker room at the half however, it looked like Wyoming might take the momentum away. After UNM held Cowboy leading-scorer Hunter Maldonado to nine points in the first half, the redshirt-sophomore scored six of Wyoming's first 10 points out of the break and the Cowboys opened with a 12-8 advantage to reduce the Lobo lead to seven with 15:47 to play.

The Lobos followed by scoring five straight, on a layup from redshirt-junior Keith McGee, who was UNM's fourth Lobo in double figures on the night with 13 points, and a three from Manigault. The back-to-back points put UNM back up by 12.

Jackson's run just over four minutes later put UNM back on top by 24. Jackson's final three in his 14-point run sparked a Lobo 8-2 run that included a Manigault three-steal-dunk combo to give UNM its largest lead of the game, 29 points, 84-55. Wyoming was able to get as close as 25 points before the eventual, 29-point final score.

The final Lobo score was punctuated by an emphatic dunk from McGee, igniting Lobo fans and the Lobo bench, with just 21 seconds left.

The dunk was the last of nine on the night including three from McGee, four from Manigault, one from Martin and one from freshman Emmanuel Kuac.

On the evening, UNM outrebounded Wyoming 46-27 marking the highest Lobo rebound margin of the season, 19. The Lobos also outshot the Cowboys 50.7 - 42.9 percent from the floor and 41.4 - 19.0 percent from 3-point range. UNM registered 12 threes on the evening marking just the fifth time this season that the Lobos have registered 10 or more from deep, the fourth time in the last six contests.

The Lobos are set to return to action on Tuesday, Feb. 11 as they travel to still-undefeated No. 4 San Diego State for a 9 p.m. MT contest in San Diego on ESPN2.

• NEW MEXICO MEN'S BASKETBALL | WWW.GOLOBOS.COM •

OPPONENT NUMERICAL ROSTER/STATS

SAN DIEGO STATE 2019-20 ROSTER

No.	Name	Pos.	Ht.	Wt.	CI.	Exp.	Hometown/Previous School
0	Keshad Johnson	F	6-7	208	Fr.	HS	Oakland, Calif. / San Leandro High
2	Adam Seiko	G	6-3	195	So.	1L	Boston, Mass. / Šierra Čanvon High (Calif.)
3	Aguek Arop	F	6-6	220	So.	1L	Omaha, Neb. / Omaha South High
4	Trey Pulliam	G	6-3	180	Jr.	TR	Bryan, Texas / Navarro College
5	Yan'ni Wetzell	F	6-10	240	Sr.	TR	Auckland, New Zealand / Vanderbilt University
10	KJ Feagin	G	6-1	190	Sr.	TR	Carson, Calif. / Santa Clara University
11	Matt Mitchell	F	6-6	240	Jr.	2L	Riverside, Calif. / Roosevelt High
12	Nolan Narain	F	6-10	230	Sr.	3LHar	nilton, Ontario, Canada / La Lumiere School (Ind.)
13	Caleb Giordano	G	6-3	190	So.	RS	La Mesa, Calif. / San Diego Miramar College
20	Jordan Schakel	G	6-6	200	Jr.	2L	Torrance, Calif. / Bishop Montgomery High
21	Jared Barnett	G	6-1	170	Fr.	HS	Los Angeles, Calif. / Westchester High
22	Malachi Flynn	G	6-1	185	Jr.	TR	Tacoma, Wash. / Washington State University
25	Mike Pope	G	6-3	185	Fr.	HS	San Diego, Calif. / Torrey Pines High
31	Nathan Mensah	F	6-10	220	So.	1L	Accra, Ghana / Findlay Prep (Nev.)
35	Joel Mensah	F	6-10	210	So.	1L	Accra, Ghana / JSerra Catholic High (Calif.)

SAN DIEGO STATE 2019-20 STATISTICS

RECORD:	OVERALL	HOME	AWAY	NEUTRAL
ALL GAMES	24-0	12-0	9-0	3-0
CONFERENCE	13-0	6-0	7-0	0-0
NON-CONFERENCE	11-0	6-0	2-0	3-0

					Total		3-Poin	ıt	F-Thro	w		Rebou	inds									
##	Player	gp-gs	min	avg	fg-fga	fg%	3fg-fga	3fg%	ft-fta	ft%	off	def	tot	avg	pf	dq	а	to	blk	stl	pts	avg
22	FLYNN, Malachi	24-24	776		129-290		52-136		86-103	.835	12	82	94	3.9	41	0	124	36		42	396	16.5
11	MITCHELL, Matt	24-11	594	24.8	93-195	.477	34-81	.420	70-82	.854	22	87	109	4.5	67	1	36	37	9	23	290	12.1
05	WETZELL, Yanni	24-24			118-197	.599	6-18	.333	39-63	.619	54	100	154	6.4	64	1	35	42	16		281	11.7
20	SCHAKEL, Jordan	24-24			78-170	.459	51-118	.432	33-36	.917	17	67	84	3.5	43	0	14	15		19	240	10.0
10	FEAGIN, KJ	24-24			73-189	.386	39-99	.394	27-33	.818	8	69	77	3.2	43	0	78	44		13	212	8.8
31	MENSAH, Nathan	13-13		20.2	37-60	.617	0-0	.000	16-25	.640	27	62	89	6.8	30	0	4	14	22	10	90	6.9
04	PULLIAM, Trey	24-0		17.4	35-79	.443	6-16	.375	12-18	.667	10	32	42	1.8	31	1	49	25		12	88	3.7
02	SEIKO, Adam	22-0	272	12.4	25-54	.463	18-44	.409	5-7	.714	2	23	25	1.1	22	0	12	4	0	7	73	3.3
03	AROP, Aguek	14-0	130	9.3	19-43	.442	0-4	.000	5-7	.714	17	16	33	2.4	13	0	7	8	0	4	43	3.1
35	MENSAH, Joel	20-0	132	6.6	19-31	.613	0-0	.000	1-3	.333	2	19	21	1.1	21	0	1	6	11	4	39	2.0
00	JOHNSON, Keshad	17-0	105	6.2	12-34	.353	4-18	.222	6-16	.375	12	18	30	1.8	12	0	4	8	1	5	34	2.0
12	NARAIN, Nolan	11-0	89	8.1	10-17	.588	0-2	.000	4-8	.500	3	16	19	1.7	16	0	3	12	1	1	24	2.2
13	GIORDANO, Caleb	10-0	24	2.4	2-9	.222	2-9	.222	0-2	.000	1	0	1	0.1	1	0	2	0	0	0	6	0.6
21	BARNETT, Jared	9-0	14	1.6	1-5	.200	0-1	.000	1-2	.500	0	0	0	0.0	5	0	1	2	0	1	3	0.3
	Team										40	40	80					5				
	Total	24	4800		651-1373	.474	212-546	.388	305-405	.753	227	631	858	35.8	409	3	370	258	73	159	1819	75.8
	Opponents	24	4800		481-1277	.377	147-522	.282	289-403	.717	215	542	757	31.5	426	-	258	340	49	125	1400	58.3
	CAM STATISTICS			SU 819	OP 140				Date 11-05-19		opone EXAS		THER	N			W		<mark>Scor</mark> 77-4			<u>Att.</u> 093
P	oints per game			5.8	58	3			11-09-19				YOUN				W		76-7	1		567
	coring margin			7.5		-			11-13-19			CAN					W		86-6			440
	ELD GOALS-ATT		651-13	373 474	481-127				11-20-19			DIEG	0				W		66-4			524
	ield goal pct POINT FG-ATT		^ہ . }-212		.37 147-52				11-22-19	LI							W		81-6			243
	-point FG pct			388	.28	-			11-25-19 11-28-19			SOU I IGHT(THER!	N			W		62-4 83-5			430 855
	-pt FG made per game			8.8	.20				11-20-19		IOW/		JN				W		83-7			855
	EE THROWS-ATT		305-4		289-40	3			12-04-19				O STA	ATE			w		79-5			419
F	ree throw pct			753	.71				12-08-19			SE S					W		59-5			925
	-Throws made per game			2.7	12				12-18-19				CHRIS	STIAN			W		92-4			158
	BOUNDS			858	75				12-21-19		UTA						W		80-5			296
	ebounds per game bebounding margin			5.8 4.2	31	5			12-28-19		AL PO						W		73-5			414
	SISTS			370	25	8			01-01-20 01-04-20			O STA I STA					W		61-5 77-6			414 D17
	ssists per game			5.4	10				01-04-20			MING					W		72-5			941
	IRNOVERŠ		2	258	34	0			01-11-20			STATE					w		83-6		_	414
	urnovers per game			0.8	14	2		*	01-14-20	at	FRES	SNO S	TATE				W		64-5	5	6	773
	urnover margin			3.4		-			01-18-20		EVAD						W		68-5			414
	ssist/turnover ratio			1.4	0.				01-21-20		YOMI						W		72-5			414
	EALS teals per game			159 6.6	12 5				01-26-20		UNL		~~				W		71-6			287
	OCKS			73		.9			01-29-20 02-01-20			MEXI TATE					W		85-5 80-6			241 414
	locks per game			3.0	2				02-01-20			ORC					W		89-7			401
	TENDANCE		137	773	8817	6			02 00 20	u	/	01101	-						00 1			101
Н	ome games-Avg/Game		12-114	481	9-779	7		* =	Conferen	ce gam	ne											
N	leutral site-Avg/Game			-	3-600	2				-												
SA	N DIEGO STATE 8	st 2nd 50 969 30 770	91	<u>tals</u> 819 400																		

2019-20 OPPONENT MOUNTAIN WEST STATISTICS

RECORD:	OVERALL	HOME	AWAY	NEUTRAL
ALL GAMES	13-0	6-0	7-0	0-0
CONFERENCE	13-0	6-0	7-0	0-0
NON-CONFERENCE	0-0	0-0	0-0	0-0

					Total		3-Poir	nt	F-Thro	w	I	Rebou	nds									
##	Player	gp-gs	min	avg	fg-fga	fg%	3fg-fga	3fg%	ft-fta	ft%	off	def	tot	avg	pf	dq	а	to	blk	stl	pts	avg
22	FLYNN, Malachi	13-13	446	34.3	73-161	.453	26-74	.351	55-61	.902	6	57	63	4.8	19	0	61	20	1	20	227	17.5
11	MITCHELL, Matt	13-11	363	27.9	58-114	.509	23-51	.451	41-46	.891	15	55	70	5.4	40	1	18	21	7	8	180	13.8
05	WETZELL, Yanni	13-13	365	28.1	63-105	.600	3-6	.500	19-31	.613	31	51	82	6.3	40	1	22	25	9	9	148	11.4
10	FEAGIN, KJ	13-13	399	30.7	44-109	.404	25-57	.439	13-17	.765	4	43	47	3.6	23	0	35	25	3	9	126	9.7
20	SCHAKEL, Jordan	13-13	360	27.7	39-93	.419	24-65	.369	20-20	1.000	8	32	40	3.1	27	0	9	6	1	10	122	9.4
04	PULLIAM, Trey	13-0	232	17.8	21-41	.512	5-11	.455	8-11	.727	2	17	19	1.5	17	1	23	13	1	7	55	4.2
02	SEIKO, Adam	13-0	166	12.8	11-28	.393	8-24	.333	3-5	.600	2	17	19	1.5	10	0	7	3	0	2	33	2.5
12	NARAIN, Nolan	10-0	72	7.2	9-15	.600	0-2	.000	3-7	.429	1	13	14	1.4	13	0	1	8	0	1	21	2.1
31	MENSAH, Nathan	2-2	51	25.5	6-10	.600	0-0	.000	6-7	.857	9	10	19	9.5	5	0	2	1	5	2	18	9.0
00	JOHNSON, Keshad	8-0	33	4.1	4-9	.444	1-5	.200	2-6	.333	3	3	6	0.8	5	0	0	1	0	2	11	1.4
03	AROP, Aguek	6-0	37	6.2	4-10	.400	0-0	.000	2-2	1.000	4	5	9	1.5	4	0	1	2	0	1	10	1.7
35	MENSAH, Joel	11-0	62	5.6	4-6	.667	0-0	.000	1-2	.500	0	8	8	0.7	10	0	1	3	6	2	9	0.8
13	GIORDANO, Caleb	5-0	10	2.0	0-3	.000	0-3	.000	0-0	.000	0	0	0	0.0	1	0	0	0	0	0	0	0.0
21	BARNETT, Jared	3-0	4	1.3	0-0	.000	0-0	.000	0-0	.000	0	0	0	0.0	1	0	0	1	0	0	0	0.0
	Team										19	19	38					2				
	Total	13	2600		336-704	.477	115-298	.386	173-215	.805	104	330	434	33.4	215	3	180	131	33	73	960	73.8
	Opponents	13	2600		273-696	.392	83-284	.292	151-211	.716	124	286	410	31.5	215	-	148	156	31	61	782	60.2

TEAM STATISTICS	SDSU	OPP		Date	Opponent		Score	Att.
SCORING	960	782	*	12-04-19	at COLORADO STATE	W	79-57	3419
Points per game	73.8	60.2	*	12-08-19	SAN JOSE STATE	W	59-57	11925
Scoring margin	+13.7	-	*	01-01-20	FRESNO STATE	W	61-52	12414
FIELD GOALS-ATT	336-704	273-696	*	01-04-20	at UTAH STATE	W	77-68	10017
Field goal pct	.477	.392	*	01-08-20	at WYOMING	W	72-52	2941
3 POINT FG-ATT	115-298	83-284	*	01-11-20	BOISE STATE	W	83-65	12414
3-point FG pct	.386	.292	*	01-14-20	at FRESNO STATE	W	64-55	6773
3-pt FG made per game	8.8	6.4	*	01-18-20	NEVADA	W	68-55	12414
FREE THROWS-ATT	173-215	151-211	*	01-21-20	WYOMING	W	72-55	12414
Free throw pct	.805	.716	*	01-26-20	at UNLV	W	71-67	12287
F-Throws made per game	13.3	11.6	*	01-29-20	at NEW MEXICO	W	85-57	13241
REBOUNDS	434	410	*	02-01-20	UTAH STATE	W	80-68	12414
Rebounds per game	33.4	31.5	*	02-08-20	at AIR FORCE	W	89-74	4401
Rebounding margin	+1.8	-						
ASSISTS	180	148	*	= Conference	aame			
Assists per game	13.8	11.4			- <u>3</u>			
TURNOVERŠ	131	156						

10.1

+1.9

1.4

73

5.6

33

2.5

-

960

782

73995

6-12332

1st 2nd Totals

452 508

348 434

Turnovers per game Turnover margin

Assist/turnover ratio

Steals per game

Blocks per game

Score by Periods

Opponents

Home games-Avg/Game

Neutral site-Avg/Game

SAN DIEGO STATE

ATTENDANČE

STEALS

BLOCKS

12.0

0.9

61 4.7

31

2.4

0-0

53079

7-7583

OPPONENT'S LAST TIME OUT

FEB. 8, 2020 · SAN DIEGO STATE 89, AIR FORCE 74 · USAF Academy, Colo.

Aztecs improve to 24-0 with 15-Point Win at Air Force

AIR FORCE ACADEMY, Colo. -- KJ Feagin is rolling with his outside shot.

San Diego State also is humming along quite nicely.

Feagin scored 21 points, hitting five 3-pointers, and the fourth-ranked Aztecs remained the nation's lone unbeaten team by beating Air Force 89-74 Saturday night.

"I just think I'm finding the rhythm finally," said Feagin, who has 54 points in his last three games, connecting on 14 3-pointers in that span. "To start the year, my jump shot wasn't really going but it's starting to matter. We're getting into the thick of thin is starting to go through the rim for me."

Jordan Schakel had 18 points for San Dieg nation's best season-opening run since th Malachi Flynn scored 17 points, and Matt

The Aztecs' 13-0 conference opening is als West history.

San Diego State coach Brian Dutcher said hitting big shot after big shot" down the s opponent in their last 28 games, the Azter on a 22-10 run.

"We needed those shots and it felt good f giving us their best shot. We didn't come down and it was going to be a blowout. W minutes and that's what we did. We just came up and made shots when it mattered."

Chris Joyce scored 23 points for Air Force (9-15, 3-9), which fell to 4-86 against ranked opponents. The Aztecs tied for the highest ranked opponent to play Air Force at Clune Arena. The Falcons played No. 4 ranked Utah here on Jan. 22, 1998.

Lavelle Scottie had 16 points and Caleb Morris had 12 for the Falcons, who lost their sixth straight.

"Eight-nine points, that's too many for us to beat a team like that," Air Force coach Dave Pilipovich said. "The pace in the second half got a little carried away for us."

e LIVESTATS

Air Force tried to run down San Diego State down the stretch. Joyce connected from 3-point range and Scottie hit a jumper to help the Falcons close to 65-58 with 11:09 to play. A layup by Scottie capped a 6-0 burst that made it 67-64 with 6:45 remaining.

San Diego State answered with a driving layup by Nolan Narain and Mitchell's long 3-pointer just before the shot clock expired, rebuilding the Aztecs' lead to 72-64 with 4:42 left.

BIG PICTURE

San Diego State: The Aztecs lowered their magic number to two to clinch the conference's regular-season title, asserting themselves offensively in the late going to pull away for the victory. The Aztecs already own 11 Mountain West titles.

Air Force: The Falcons turned in a scrappy effort but were unable to overcome the Aztecs' speed and perimeter shooting.

KEEP IT GOING

"I just told them embrace it. This doesn't happen, so embrace the streak." -- Dutcher on what he has told his players about the team's 24-game winning streak.

TAKING CARE OF THE BALL

San Diego State had only six turnovers in the game. Including just one in the last 29 minutes. That made it more difficult for Air Force to rally.

"Teams have to beat us in the half court because we don't have live-ball turnovers that lead to layups," Dutcher said. "We take care of the ball and we make it a halfcourt game. It's hard to score enough points in the half court to beat us normally because you really have to shoot the 3."

UP NEXT

San Diego State: Hosts New Mexico on Tuesday night.

Air Force: Plays at Boise State on Tuesday night.

s in that span. To start the year, my jump	12 Nolan Narain 07:20 1-2 0-0	1-3 1
	Team	0
o pick up at the right time, when things really	Totals 29-52 14-27	17-25 5
ings going into March, so I'm just glad the ball	Air Force - 74 Record: 9-15 (3-9))
	FG 3P	FT Rebo
	NO. Name Min M-A M-A	M-A OR D
	12 Lavelle Scottie F 31:19 5-13 0-1	6-10 4 9
go State (24-0, 13-0), which is off to the	34 Ryan Swan C 14:03 1-2 1-2	0-0 0 0
	00 Caleb Morris G 35:06 5-8 2-4	0-0 0 2
he 2016-17 Gonzaga team began the year 29-0.	3 Sid Tomes G 26:46 3-7 0-4	4-4 1 3
t Mitchell had 16.	5 Chris Joyce G 36:21 7-12 5-8	4-6 1 2
	10 AJ Walker 15:10 1-4 0-1	0-0 0 0
	44 Keaton Van Soelen 21:07 0-2 0-0	0-1 2 5
In a discrimination of the second state of the Advance of the	11 Ameka Akaya 13:31 4-7 0-0 13 LeSean Brown 06:37 0-1 0-0	0-0 2 2
lso the best start to a season in Mountain	13 LeSean Brown 06:37 0-1 0-0 Team	0.0 0 0
	Totals 26-56 8-20	
	10tais 20-30 8-20	14-21 10 2
the Aztecs extended their winning streak "by	SDS AF Points	s from S
6 7	Biggest lead 17 (2 nd 0:49) 3 (1 st 19:06)	
stretch. Despite allowing the most points by an	Best Scoring Run 10(1st 14:15) 8(1st 9:22) Paint	4
an alasad it and a sain at Air Farra bu finishing	Lead Changes 2 Secon	d Chance
ecs closed it out against Air Force by finishing	Times Tied 2 Fast B	reaks
	Time with Lead 37:48 01:12 Bench	1
for them to fall," Feagin said. "They were		
here thinking they were just going to lay		
We knew we were going to have to fight for 40		
we knew we were going to have to light for 40		

Game Time: 1:00 AM Game Duration: 2:04 San Diego St. at Air Force NC44 San Diego St. - 89 NO. Name 5 Yanni Wetzel M-A B DR TO 54.2 FG% 28.49 3-5 5-6 7-11 5-8 5-14 2-4 0-1 1-1 0-0 0-0 3PT% FT% 5-11 10-16 45.5% Matt Mitchell KJ Feagin 26:01 35:35 3-3 5-7 2-5 2-8 1-2 0-1 1-1 0-0 0-0 3-3 2-2 16-28 9-16 7-9 57.1% 56.3% 77.8% EG% G 35:35 G 30:16 G 35:45 16:25 04:41 06:08 03:51 05:09 20 Jordan Schakel 22 Malachi Flynn 4 Trey Pulliam 00 Keshad Johnson 6-6 5-6 0-0 0 2 0 4 0 8 0 2 0 0 1 0 0 1 3PT% FT% IFG% 3PT% FT% 2 29-52 14-27 55.8% 51.9% 0-2 0-1 0-0 0-0 Adam Seiko Joel Mensah 68.09 Aguek Arop 4 6 3 1 1 15 FG%
 3PT%
 FT%
 FG%
 3PT%
 FT%
 A FG%
 3PT% 12-29 4-11 6-10 14-27 60% 51.9% 44.4% 72.7% 46.4% 40.0% 66.7% 14-27 4-9 8-11 26-56 8-20 0
0
0
0 -8 -9 -10 -8 6 8 4 1 1 -15 SDS AF 13 9 26 24 7 12 SDS 41 48 89

LAST TIME THEY MET

JAN. 29, 2020 · NEW MEXICO 57, SAN DIEGO STATE 85 · Albuquerque, N.M.

Lobo Underclassmen Shine Despite Loss to #4 SDSU

ALBUQUERQUE, N.M. --- With four starters down on a previously 15-man roster, underclassmen on The University of New Mexico men's basketball team had the chance to prove themselves on the court on Wednesday evening, posting career-nights against the only undefeated team left in the country in nationally-ranked, No. 4 San Diego State.

The 85-57 loss ends UNM's 13-0 undefeated streak in The Pit and evens the Lobos' conference record at 5-5, 16-7 on the season. San Diego State remains undefeated and improves to 22-0, 11-0 Mountain West.

Six of the 10 Lobos to see action on the court Wednesday were underclassmen and combined for 94 of the 200 Lobo minutes on the night.

While UNM was led offensively by senior Corey Manigault with a team-best 12 points, Manigault scored all of his points in the first half, seeing just four minutes in the second. Redshirt junior Keith McGee, who registered his first start of the season, followed with 10 points including a pair of 3-pointers accounting for half of the Lobos' total from deep.

Sophomore Jordan Arroyo saw his best career game against the Aztecs, racking up a career-high seven rebounds in a career-most 21 minutes against a team that featured a duo of 6-10 seniors to go along with a 6-10 sophomore. UNM was outrebounded by just three on the night, 36-33.

Freshman Emmanuel Kuac was also a bright spot on the night, tying his career-most 13 minutes on the court while going 3-for-5 from the floor for six points and three rebounds, tied for his career high. With

Sar	n Diego St. 85 • 22-0, 11-	0 MW	1											Total 3-Ptr Rebounds ## Player FG-FGA FG-FGA FT-FTA Off Def Tot PF TP A TO Bik Sti Min														
					I i I																							
-												-		_														
15	Yanni Wetzell	f	5-6	0-0	1-2	1	4	5	3	11	2	4	4	1	22													
1	Matt Mitchell KJ Feagin	f	4-8	2-4	2-3 0-0	2	0	2	1	12 18	5	0	1	1	25 27													
0	Jordan Schakel	g	4-9	3-7	0-0	2	7	9	2	11	2	1	1	2	29													
0 2	Malachi Flynn	g	4-9	1-2	3-3	2	4	4	2	12	6	0	0	2	29													
2	Keshad Johnson	g	3-5	0-2	0-2	2	0	2	2	6	0	0	0	2	12													
2	Adam Seiko		3-6	2-5	0-2	1	3	4	0	8	2	1	0	1	20													
4	Trey Pulliam		2-4	1-3	0-0	0	3	3	2	5	2	3	0	1	18													
2	Nolan Narain		1-1	0-0	0-0	0	1	1	1	2	0	2	0	0	6													
3	Caleb Giordano		0-1	0-1	0-0	Ő	0	0	0	0	0	0	Ő	0	4													
5	Joel Mensah		0-0	0-0	0-0	Ō	Ō	0	1	Ō	0	2	1	0	12													
	Team					2	1	3																				
	Totals		32-55	15-33	6-10	10	26	36	17	85	23	16	7	9	200													
FG % ifst Haif: 19-32 59.4% 2nd haif: 13-23 56.5% Game: 23.255 58.2% Deadball 9FG % ifst Haif: 10-20 50.0% 2nd haif: 13-23 56.5% Game: 53.3 Rebounds 9FG % ifst Haif: 10-21 0.0% 2nd haif: 6-9 66.7% Game: 6-10 60.0% 1.1 New Mexico S7 • 16-7, 5-5 MW End End End End End																												
		6 2	nd half:	6-9 66.		ne: (6-10	60						F														
lev	w Mexico 57 • 16-7, 5-5 N	6 2	nd half: Total	6-9 66. 3-Ptr	7% Gar	ne: (Ret	6-10 bound	60 Is	0.0%	то		то	DIk		1,1													
le\ "	w Mexico 57 • 16-7, 5-5 N Player	62 W	nd half: Total	6-9 66. 3-Ptr FG-FGA	7% Gar	ne: (Ret Off	6-10 bound	60 Is Tot	0.0%	TP 12	<u>A</u>	TO	Blk	Sti	1,1 Min													
le\ "	w Mexico 57 • 16-7, 5-5 N Player MANIGAULT, Corey	6 2 IW f	Total FG-FGA 4-9	6-9 66. 3-Ptr FG-FGA 0-2	7% Gar FT-FTA 4-5	Ret Off	6-10 bound Def 3	60 Is Tot 4	0.0% PF 1	12	1	3	0	Stl	1,1 <u>Min</u> 22													
1 1 0	w Mexico 57 • 16-7, 5-5 N Player	6 2 1W f	nd half: Total	6-9 66. 3-Ptr FG-FGA	7% Gar	ne: (Ret Off	6-10 bound	60 Is Tot	0.0%					Sti	1,1 Min													
1 1 0 3	w Mexico 57 • 16-7, 5-5 M Player MANIGAULT, Corey MARTIN, Zane	6 2 IW f	Total FG-FGA 4-9 3-12	6-9 66. 3-Ptr FG-FGA 0-2 1-3	7% Gar FT-FTA 4-5 1-2	Ret Off 1 0	6-10 bound Def 3 5	60 Is Tot 4 5	0.0% PF 1 1	12 8	1 3	3 1	0 0	Stl 2 2	1,1 Min 22 27													
# 1 0 3 0	w Mexico 57 • 16-7, 5-5 M Player MANIGAULT, Corey MARTIN, Zane MCGEE, Keith	6 2 IW f g	Total FG-FGA 4-9 3-12 4-8	6-9 66. 3-Ptr FG-FGA 0-2 1-3 2-5	7% Gar FT-FTA 4-5 1-2 0-0	Ret Off 1 0 0	6-10 Def 3 5 2	60 Is Tot 4 5 2	PF 1 1 0	12 8 10	1 3 1	3 1 1	0 0 0	Stl 2 2 1	1,1 Min 22 27 27													
# 1 0 3 0 4	w Mexico 57 • 16-7, 5-5 N Player MANIGAULT, Corey MARTIN, Zane MCGEE, Keith MALUACH, Makuach	6 2 1W f g g g	Total FG-FGA 4-9 3-12 4-8 3-13	3-Ptr FG-FGA 0-2 1-3 2-5 1-6	7% Gar FT-FTA 4-5 1-2 0-0 0-0	Ret Off 1 0 0	6-10 bound Def 3 5 2 2	60 Is Tot 4 5 2 3 2 1	PF 1 1 0 2	12 8 10 7	1 3 1 0	3 1 1 0	0 0 0	Stl 2 2 1 3	1,1 <u>Min</u> 22 27 27 30													
# 1 0 3 0 4 4	w Mexico 57 • 16-7, 5-5 h Player MANIGAULT, Corey MARTIN, Zane MCGEE, Keith MALUACH, Makuach HENDRIX, Vante PERCY, Tavian PATTERSON, Clay	6 2 1W f g g g	Total FG-FGA 4-9 3-12 4-8 3-13 3-8 0-2 0-1	6-9 66. 3-Ptr FG-FGA 0-2 1-3 2-5 1-6 0-3 0-1 0-1	7% Gar FT-FTA 4-5 1-2 0-0 0-0 1-2 1-2 1-2 0-0	Ret Off 1 0 1 1 0 0 0	6-10 Def 3 5 2 2 1 1 0	60 Is Tot 4 5 2 3 2 1 0	PF 1 1 0 2 3 0 0	12 8 10 7 7 1 0	1 3 1 0 0 0	3 1 1 0 3 0 1	0 0 0 0 0 0	Stl 2 1 3 1 0	1,1 Min 22 27 27 30 28 19 6													
# 1 0 3 0 4 4 0	w Mexico 57 • 16-7, 5-5 M Player MANIGAULT, Corey MARTIN, Zane MCGEE, Keith MALUACH, Makuach HENDRIX, Vante PERCY, Tavian PATTERSON, Clay KUAC, Emmanuel	6 2 1W f g g g	Total FG-FGA 4-9 3-12 4-8 3-13 3-8 0-2 0-1 3-5	3-Ptr FG-FGA 0-2 1-3 2-5 1-6 0-3 0-1 0-1 0-2	7% Gar FT-FTA 4-5 1-2 0-0 0-0 1-2 1-2 1-2 0-0 0-0	Ret Off 1 0 1 1 0 0 1 1 0 0 3	6-10 Def 3 5 2 2 1 1 0 0	60 Is Tot 4 5 2 3 2 1 0 3	PF 1 1 0 2 3 0 0 3	12 8 10 7 7 1 0 6	1 3 1 0 0 0 1 1	3 1 1 3 0 1 0	0 0 0 0 0 0 0 1	Stl 2 1 3 1 0 1 0	1,1 <u>Min</u> 22 27 27 30 28 19 6 13													
# 1 0 3 0 4 4 0 3 0 0	w Mexico 57 • 16-7, 5-5 h Player MANIGAULT, Corey MARTIN, Zane MCGEE, Keith MALUACH, Makuach HENDRIX, Vante PERCY, Tavian PATTERSON, Clay KUAC, Emmanuel WEGSCHEIDER, Kurt	6 2 1W f g g g	Total FG-FGA 4-9 3-12 4-8 3-13 3-8 0-2 0-1 3-5 1-3	3-Ptr FG-FGA 0-2 1-3 2-5 1-6 0-3 0-1 0-1 0-2 0-0	7% Gar FT-FTA 4-5 1-2 0-0 0-0 1-2 1-2 0-0 0-0 0-0 0-0 0-0 0-0 0-0	Ret Off 1 0 0 1 1 0 0 3 3 1	6-10 Def 3 5 2 2 1 1 0 0 0 0	60 Is Tot 4 5 2 3 2 1 0 3 1	PF 1 1 0 2 3 0 0 3 0 0 3 0	12 8 10 7 7 1 0 6 2	1 3 1 0 0 0 1 1 1	3 1 1 0 3 0 1 0 1	0 0 0 0 0 0 1	Stil 2 2 1 3 1 0 1 0 0	1,1 Min 22 27 27 30 28 19 6 13 7													
1 ev 1 1 2 3 4 4 5 5 6 7 7 7 7 7 7 7 7 7 7 7 7 7	w Mexico 57 • 16-7, 5-5 M Player MANIGAULT, Corey MARTIN, Zane MCGEE, Keith MALUACH, Makuach HENDRIX, Vante PERCY, Tavian PATTERSON, Clay KUAC, Emmanuel WEGSCHEIDER, Kurt ARROYO, Jordan	6 2 1W f g g g	Total FG-FGA 4-9 3-12 4-8 3-13 3-8 0-2 0-1 3-5	3-Ptr FG-FGA 0-2 1-3 2-5 1-6 0-3 0-1 0-1 0-2	7% Gar FT-FTA 4-5 1-2 0-0 0-0 1-2 1-2 1-2 0-0 0-0	Ret Off 1 0 0 1 1 0 0 3 1 6	6-10 Def 3 5 2 2 1 1 0 0 0 1	60 Is Tot 4 5 2 3 2 1 0 3 1 7	PF 1 1 0 2 3 0 0 3	12 8 10 7 7 1 0 6	1 3 1 0 0 0 1 1	3 1 1 3 0 1 0	0 0 0 0 0 0 0 1	Stl 2 1 3 1 0 1 0	1,1 <u>Min</u> 22 27 27 30 28 19 6 13													
1 ev 1 1 2 3 4 4 5 5 6 7 7 7 7 7 7 7 7 7 7 7 7 7	w Mexico 57 • 16-7, 5-5 M Player MANIGAULT, Corey MARTIN, Zane MCGEE, Keith MALUACH, Makuach HENDRIX, Vante PERCY, Tavian PATTERSON, Clay KUAC, Emmanuel WEGSCHEIDER, Kurt ARROYO, Jordan Team	6 2 1W f g g g	Total FG-FGA 4-9 3-12 4-8 3-13 3-8 0-2 0-1 3-5 1-3 1-4	3-Ptr FG-FGA 0-2 1-3 2-5 1-6 0-3 0-1 0-1 0-1 0-2 0-0 0-0	7% Gar FT-FTA 4-5 1-2 0-0 0-0 1-2 1-2 0-0 0-0 0-0 0-0 2-2	Ret Off 1 0 0 1 1 0 0 3 1 6 4	6-10 Def 3 5 2 2 1 1 0 0 0 1 1 1	60 Is Tot 4 5 2 3 2 1 0 3 1 7 5	PF 1 1 0 2 3 0 0 3 0 1	12 8 10 7 7 1 0 6 2 4	1 3 1 0 0 1 1 1 1	3 1 0 3 0 1 0 1 0	0 0 0 0 0 0 1 0 0	Stil 2 2 1 3 1 0 1 0 0 0	1,1 Min 22 27 27 30 28 19 6 13 7 21													
1 0 3 0 4 4 0 3 0 3	w Mexico 57 • 16-7, 5-5 N Player MANIGAULT, Corey MARTIN, Zane MCGEE, Keith MALUACH, Makuach HENDRIX, Vante PERCY, Tavian PATTERSON, Clay KUAC, Emmanuel WEGSCHEIDER, Kurt ARROYO, Jordan Team Totals	% 2 IW f g g g g g	Total FG-FGA 4-9 3-12 4-8 3-13 3-8 0-2 0-1 3-5 1-3 1-4 22-65	3-Ptr FG-FGA 0-2 1-3 2-5 1-6 0-3 0-1 0-1 0-1 0-0 0-0 0-0 0-0 4-23	7% Gar FT-FTA 4-5 1-2 0-0 0-0 1-2 1-2 1-2 0-0 0-0 0-0 0-0 2-2 9-13	Reb Off 1 0 0 1 1 0 0 1 1 0 0 3 1 0 0 3 1 1 6 4 17	6-10 bound Def 3 5 2 2 1 1 0 0 0 1 1 16	60 Is Tot 4 5 2 3 2 1 0 3 1 7 5 33	PF 1 1 0 2 3 0 0 3 0 1 1	12 8 10 7 7 1 0 6 2	1 3 1 0 0 0 1 1 1	3 1 1 0 3 0 1 0 1	0 0 0 0 0 0 1	Stl 2 2 1 3 1 0 1 0 0 0 0	1,1 Min 22 27 27 30 28 19 6 13 7 21 200													
1 0 3 0 4 4 0 3 3 3	w Mexico 57 • 16-7, 5-5 M Player MANIGAULT, Corey MARTIN, Zane MCGEE, Keith MALUACH, Makuach HENDRIX, Vante PERCY, Tavian PATTERSON, Clay KUAC, Emmanuel WEGSCHEIDER, Kurt ARROYO, Jordan Team	6 2 W f g g g g g g g g g g g g g g g g g g	Total FG-FGA 4-9 3-12 4-8 3-13 3-8 0-2 0-1 3-5 1-3 1-4 22-65 nd half: 1 nd half: 3	3-Ptr FG-FGA 0-2 1-3 2-5 1-6 0-3 0-1 0-1 0-1 0-2 0-0 0-0	7% Gar FT-FTA 4-5 1-2 0-0 0-0 1-2 1-2 1-2 0-0 0-0 0-0 2-2 9-13 1% Gar	Ret Off 1 0 0 1 1 0 0 1 1 0 0 3 1 6 4 17 ne: 2 ne: 4	6-10 Def 3 5 2 2 1 1 0 0 0 1 1 1	60 Is Tot 4 5 2 3 2 1 0 3 1 7 5 33 33 17 17 17 10 10 10 10 10 10 10 10 10 10	PF 1 1 0 2 3 0 0 3 0 1	12 8 10 7 7 1 0 6 2 4	1 3 1 0 0 1 1 1 1	3 1 0 3 0 1 0 1 0	0 0 0 0 0 0 1 0 0	Stl 2 2 1 3 1 0 1 0 0 0 0 10	1,1 Min 22 27 27 30 28 19 6 13 7 21													
1 0 3 0 4 4 0 3 0 3 1 3 1 3 1 3 1 1 3 1 3 1 1 1 3 1 3 1 1 1 1	w Mexico 57 • 16-7, 5-5 M Player MANIGAULT, Corey MARTIN, Zane MCGEE, Keith MALUACH, Makuach HENDRIX, Vante PERCY, Tavian PATTERSON, Clay KUAC, Emmanuel WEGSCHEIDER, Kurt ARROYO, Jordan Totals F6 % 1st Hatf: 9-30 3000 F6 % 1st Hatf: 9-30 3000 F7 % 1st Hatf: 9-30	6 2 1W f g g g g g g g g g g g g g	Total FG-FGA 4-9 3-12 4-8 3-13 3-8 0-2 0-1 3-5 1-3 1-4 22-65 nd half: 1 nd half: 2 nd half: 2 New Mexico	3-Ptr FG-FGA 0-2 1-3 2-5 1-6 0-3 0-1 0-2 0-0 4-23 3-35 3-6 50. o-MANIGA San Diego	7% Gar FT-FTA 4-5 1-2 0-0 1-2 1-2 1-2 0-0 0-0 0-0 2-2 9-13 1% Gar 1% Gar JLT, Corey	Reb Off 1 0 0 1 1 0 0 1 1 0 0 3 1 6 4 17 ne: 2 ne: 9	6-10 Def 3 5 2 2 1 1 0 0 0 1 1 16 22-65 4-23 9-13	60 Is Tot 4 5 2 3 2 1 0 3 1 7 5 33 33 17 17 17 10 10 10 10 10 10 10 10 10 10	PF 1 1 1 0 2 3 0 0 3 0 1 11 8.8% 7.4% 9.2%	12 8 10 7 7 1 0 6 2 4 57	1 3 1 0 0 0 1 1 1 1 1 1 9	3 1 0 3 0 1 0 1 0 1 0	0 0 0 0 0 1 0 0	Stl 2 2 1 3 1 0 1 0 0 0 0	1,1 Min 22 27 27 30 28 19 6 13 7 21 200 Deadball Rebound													
# 11 0 3 0 4 4 4 0 3 0 3 0 3 0 1 3 0 1 1 0 3 0 1 3 0 1 1 0 1 3 0 1 1 1 1 1 1 1 1 1 1 1 1 1 1 1 1 1 1 1	w Mexico 57 • 16-7, 5-5 M Player MANIGAULT, Corey MARTIN, Zane MCGEE, Keith MALUACH, Makuach HENDRIX, Vante PERCY, Tavian PATTERSON, Clay KUAC, Emmanuel WEGSCHEIDER, Kurt ARROYO, Jordan Team Totals FG % 1st Half: 9-30 30.0° FG % 1st Half: 9-30 Starter FG	6 2 1 1 1 1 1 1 1 1 1 1 1 1 1	Total FG-FGA 4-9 3-12 4-8 3-13 3-8 0-2 0-1 3-5 1-3 5 1-3 1-4 22-65 nd half: 22-65 nd half: 22-65 New Mexico Key Key Color Colo	3-Ptr FG-FGA 0-2 1-3 2-5 1-6 0-3 0-1 0-2 0-3 0-1 0-2 0-3 0-1 0-2 0-3 0-1 0-2 0-0 4-23 3-35 37. -3-6 50. o-MANIGA San Diego otal	7% Gar FT-FTA 4-5 1-2 0-0 1-2 1-2 1-2 0-0 0-0 0-0 2-2 9-13 1% Gar 1% Gar JLT, Corey	Reb Off 1 0 0 1 1 0 0 1 1 0 0 3 1 1 6 4 17 ne: 2 ne: 9 10 10 10 10 10 10 10 10 10 10 10 10 10	6-10 Doound Def 3 5 2 2 2 1 1 0 0 1 1 1 0 0 1 1 1 6 22-25 5 2-2 1 1 0 0 0 1 1 1 0 0 0 1 1 1 1 0 0 0 1 1 1 1 1 1 1 1 1 1 1 1 1	60 Is Tot 4 5 2 3 2 1 0 3 1 7 5 33 33 17 65	PF 1 1 1 0 2 3 0 0 0 3 0 0 1 1 1 1 1 8.8% , .4% 9.2%	12 8 10 7 7 1 0 6 2 4 57	1 3 1 0 0 0 1 1 1 1 1 9	3 1 1 0 3 0 1 0 1 0 1 0 1 0 10 2nd	0 0 0 0 0 1 0 0 1 5 8	Stl 2 2 1 3 1 0 1 0 0 0 0 10 F	1.1 Min 22 277 277 277 300 288 199 66 13 7 211 200 Deadball 249 3													
Nev 11 10 13 10 14 14 14 10 13 10 14 14 10 13 10 13 10 14 14 10 13 10 14 13 10 13 10 14 13 10 10 10 13 10 10 10 10 10 10 10 10 10 10	w Mexico 57 • 16-7, 5-5 M Player MANIGAULT, Corey MARTIN, Zane MCGEE, Keith MALUACH, Makuach HENDRIX, Vante PERCY, Tavian PATTERSON, Clay KUAC, Emmanuel WEGSCHEIDER, Kurt ARROYO, Jordan Totals F6 % 1st Hatf: 9-30 3000 F6 % 1st Hatf: 9-30 3000 F7 % 1st Hatf: 9-30	6 2 1W f g g g g g g g g g g g g g	Total FG-FGA 4-9 3-12 4-8 3-13 3-8 0-2 0-1 3-5 1-3 5 1-3 1-4 22-65 nd half: 22-65 nd half: 22-65 New Mexico Key Key Color Colo	3-Ptr FG-FGA 0-2 1-3 2-5 1-6 0-3 0-1 0-2 0-0 4-23 3-35 3-6 50. o-MANIGA San Diego	7% Gar FT-FTA 4-5 1-2 0-0 1-2 1-2 1-2 0-0 0-0 0-0 2-2 9-13 1% Gar 1% Gar JLT, Corey	Ret Off 1 0 0 1 1 0 0 1 1 0 0 1 1 0 0 1 1 0 0 3 1 6 4 17 ne: 1	6-10 Def 3 5 2 2 1 1 0 0 0 1 1 16 22-65 4-23 9-13	60 Is Tot 4 5 2 3 2 1 0 3 1 7 5 33 33 33 33 33	PF 1 1 1 0 2 3 0 0 3 0 1 11 8.8% 7.4% 9.2%	12 8 10 7 7 1 0 6 2 4 57	1 3 1 0 0 0 1 1 1 1 1 9	3 1 0 3 0 1 0 1 0 1 0	0 0 0 0 0 1 0 0 1 5 8	Stl 2 2 2 1 3 1 0 1 0 0 0 0 0 10	1,1 Min 22 27 27 30 28 19 6 13 7 21 200 Deadball Rebound													

the game already out of hand at 74-43 with 7:44 left, redshirt junior Zane Martin, who collected a a team-high three assists, tossed the ball up over the hoop where Kuac one-handed it into a dunk.

San Diego State was led by five players in double figures including senior KJ Feagin who went 6-for-9 from 3-point range for 18 points, tying his career-most made threes in a game. Feagin entered the game averaging just 7.5 points on the season, 7.2 points per game in MW play.

SDSU junior Jordan Schakel nearly finished as the only player on the night with a double-double, registering 11 points and nine rebounds.

On the night, SDSU collected 17 fouls to just 11 for the Lobos finishing the first half 10-4 in favor of UNM. Despite getting into the double bonus early, UNM was still down by as many as 23 points in the first half with just 42 seconds left to play.

SDSU outshot UNM 58.2 - 33.8 percent from the floor and 45.5 - 17.4 percent from 3-point range.

The Aztecs got out to a quick 17-point lead on a 17-0 run that extended to the 15:16 mark before a jumper from Manigault ended the Lobo scoring drought. UNM never got the game back to single digits.

UNM's best scoring run of the game, 8-0, came in the final 4:34 and was sparked by a triple from McGee to reduce the deficit from 33 points to 30. It was followed by a jumper from freshman Kurt Wegscheider and capped by another McGee three to make it a 25-point game for the first time since the 17:05 mark.SDSU closed the game 5-2, with the two points coming on another Kuac dunk with 1:11 left.

The Lobos are set to return to action on Saturday, Feb. 1, when they travel to Fresno State to take on the Bulldogs at 3 p.m. MT on AT&T SportsNet.

INSIDE THE NUMBERS

		CHARTING	THE NUMBERS		
	Season	Career at UNM	Rebounding Leaders		
Double-Digit Scoring Games			Vance Jackson	4	16 (7-9)
Makuach Maluach	12	40 (26-14)	Corey Manigault	3	6 (3-3)
Corey Manigault	15	26 (15-11)	Carlton Bragg	9	22 (13-9)
Vance Jackson	8	30 (15-15)	Keith McGee	0	1 (0-1)
Keith McGee	8	20 (11-9)	JJ Caldwell	1	1 (1-0)
Carlton Bragg	12	25 (16-9)	Zane Martin	1	1 (1-0)
Tavian Percy	0	1 (1-0)	Makuach Maluach	6	6 (4-2)
Zane Martin	15	15 (11-4)	JaQuan Lyle	2	2 (1-1)
JaQuan Lyle	16	16 (13-3)	Vante Hendrix	1	1 (0-1)
JJ Caldwell	1	1 (1-0)	Jordan Arroyo	1	1 (0-1)
Vante Hendrix	5	5 (2-3)			
			Double-Doubles	_	_ /
40-Point Games			Vance Jackson	2	7 (4-3)
			Corey Manigault	2	4 (3-1)
30-Point Games	_		Carlton Bragg	5	8 (5-3)
Vance Jackson	0	1 (0-1)	Makuach Maluach	1	2 (2-0)
JaQuan Lyle	2	2 (2-0)	JaQuan Lyle	1	1 (1-0)
20-Point Games			Assist Leaders		
Makuach Maluach	0	4 (2-2)	Vance Jackson	0	10 (5-5)
Corey Manigault	5	7 (6-1)	Corey Manigault	0	1 (1-0)
Vance Jackson	3	6 (3-3)	Keith McGee	0	3 (0-3)
Keith McGee	0	2 (1-1)	Makuach Maluach	0	8 (0-8)
Carlton Bragg	2	3 (2-1)	Carlton Bragg	0	2 (0-2)
JaQuan Lyle	5	5 (3-2)	JaQuan Lyle	9	9 (6-3)
Zane Martin	3	3 (2-1)	Zane Martin	9	9 (5-4)
		(<i>'</i> /	JJ Caldwell	9	9 (8-1)
Scoring Leaders			Vante Hendrix	1	1 (1-0)
Makuach Maluach	2	9 (5-4)			
Corey Manigault	8	12 (9-3)	* () Team's record in thos	e games	
Vance Jackson	2	9 (2-7)		C C	
Keith McGee	1	5 (2-3)			
Carlton Bragg	2	6 (3-3)	0010 00	NIINV TNA	-Wen
JaQuan Lyle	10	10 (7-3)		<u>DUNK TRAC</u>	.nek
Zane Martin	3	3 (0-3)	Player	Overall	MW
10+ Rebound Games			Carlton Bragg	16	7
Corey Manigault	2	5 (4-1)	Keith McGee	16	6
Vance Jackson	2	7 (4-3)	Corey Manigault	31	18
Carlton Bragg	6	7 (4-3) 14 (9-5)	JaQuan Lyle	3	1
Makuach Maluach	0 1	2 (2-0)	Makuach Maluach	10	5
JJ Caldwell	1	2 (2-0) 1 (1-0)	Zane Martin	7	4
1) Caldwell	T	T (T-O)	Vance Jackson	4	3
			valice Jackson	4	5

Total 1 2 3 4 5 67 8 9 10 11-15 16-20 21+ 1 1 0 0 1 1 1 0 2 1 3 2 4 0 5 0 0 2 0 1 0 0 0 0 0 0

BREQKDOWN

MARFIN

SCORIA

Win

Loss

ГП

Tavian Percy

Tavian Percy

Vante Hendrix

Emmanuel Kuac

1

9

5

2

1

4

5

2

UNM INDIVIDUAL GAME HIGHS

Points	31		LYLE, JaQuan vs Boise St. (12/04/19)
	31		LYLE, JaQuan vs Green Bay (11/13/19)
	29		JACKSON, Vance vs Fresno St. (01/07/20)
	28		MANIGAULT, Corey vs Wyoming (02/08/20)
	25		LYLE, JaQuan at San Jose St. (01/01/20)
	25		JACKSON, Vance at San Jose St. (01/01/20)
Field Goals Made	10		MARTIN, Zane vs Wyoming (02/08/20)
Fleid Goals Made	10		LYLE, JaQuan at San Jose St. (01/01/20)
	10		LYLE, JaQuan vs Boise St. (12/04/19)
Field Goal Att.	20		LYLE, JaQuan at UNLV (01/18/20)
Field Goal All.	20 19		MARTIN, Zane at Nevada (01/25/20)
EC Dat (min 5 mada)	1.000	(77)	MALUACH, Makuach vs Houston Baptist (12/22/19)
FG Pct (min 5 made)		(7-7)	
2 Deint FO Made	.900	(9-10)	MANIGAULT, Corey vs Houston Baptist (12/22/19)
3-Point FG Made	6		JACKSON, Vance vs Wyoming (02/08/20)
	6		MCGEE, Keith at Fresno St. (02/01/20)
	6		JACKSON, Vance vs Fresno St. (01/07/20)
3-Point FG Att.	11		LYLE, JaQuan at UNLV (01/18/20)
	9		MCGEE, Keith at Fresno St. (02/01/20)
	9	(0, 0)	LYLE, JaQuan vs Green Bay (11/13/19)
3-Pt FG Pct (min 2 made)	1.000	(3-3)	MALUACH, Makuach vs Houston Baptist (12/22/19)
	1.000	(2-2)	MANIGAULT, Corey at UNLV (01/18/20)
	1.000	(2-2)	KUAC, Emmanuel at Colorado St. (01/15/20)
	1.000	(2-2)	BRAGG, Carlton vs Grand Canyon (12/17/19)
	1.000	(2-2)	MALUACH, Makuach vs Green Bay (11/13/19)
Free Throws Made	12		MANIGAULT, Corey vs McNeese (11/16/19)
	10		MANIGAULT, Corey vs Wyoming (02/08/20)
	10		LYLE, JaQuan at UTEP (11/19/19)
Free Throw Att.	16		MANIGAULT, Corey vs McNeese (11/16/19)
	15		LYLE, JaQuan at UTEP (11/19/19)
FT Pct (min 3 made)	1.000	(8-8)	LYLE, JaQuan vs Green Bay (11/13/19)
	1.000	(6-6)	LYLE, JaQuan vs Fresno St. (01/07/20)
	1.000	(5-5)	MARTIN, Zane vs Houston Baptist (12/22/19)
	1.000	(5-5)	LYLE, JaQuan vs Grand Canyon (12/17/19)
	1.000	(5-5)	LYLE, JaQuan at Wyoming (12/07/19)
	1.000	(4-4)	MARTIN, Zane at Fresno St. (02/01/20)
	1.000	(4-4)	HENDRIX, Vante at Nevada (01/25/20)
	1.000	(4-4)	PATTERSON, Clay vs San Jose St. (01/21/20)
	1.000	(4-4)	MALUACH, Makuach at UNLV (01/18/20)
	1.000	(4-4)	BRAGG, Carlton vs Grand Canyon (12/17/19)
	1.000	(4-4)	MARTIN, Zane vs Wisconsin (11/26/19)
	1.000	(4-4)	MALUACH, Makuach vs Auburn (11/25/19)
	1.000	(4-4)	BRAGG, Carlton at New Mexico St. (11/21/19)
	1.000	(3-3)	HENDRIX, Vante at UNLV (01/18/20)
	1.000	(3-3)	HENDRIX, Vante at San Jose St. (01/01/20)
	1.000	(3-3)	LYLE, JaQuan vs Houston Baptist (12/22/19)
	1.000	(3-3)	CALDWELL, JJ vs CSUN (11/09/19)
	1.000	(3-3)	MARTIN, Zane vs CSUN (11/09/19)
Rebounds	18		BRAGG, Carlton vs McNeese (11/16/19)
	17		BRAGG, Carlton vs New Mexico St. (12/14/19)
Assists	11		LYLE, JaQuan vs Eastern N.M. (11/06/19)
	10		LYLE, JaQuan vs Fresno St. (01/07/20)
	10		CALDWELL, JJ vs McNeese (11/16/19)
Steals	5		BRAGG, Carlton vs McNeese (11/16/19)

New Mexico - Team Game Highs

POINTS	107		HOUSTON BAPTIST (12/22/19)
POINTS			
	97		WYOMING (02/08/20)
	97		CSUN (11/09/19)
	93		GREEN BAY (11/13/19)
	92		EASTERN N.M. (11/06/19)
FIELD GOALS MADE	41		HOUSTON BAPTIST (12/22/19)
	36		CSUN (11/09/19)
FIELD GOAL ATTEMPTS	67		WYOMING (02/08/20)
	65		SAN DIEGO ST. (01/29/20)
	65		GREEN BAY (11/13/19)
FIELD GOAL PERCENTAGE	.641	(41-64)	HOUSTON BAPTIST (12/22/19)
	.600	(36-60)	CSUN (11/09/19)
	.600	(33-55)	EASTERN N.M. (11/06/19)
3 PT FIELD GOALS MADE	14		GRAND CANYON (12/17/19)
	12		WYOMING (02/08/20)
	12		at Fresno St. (02/01/20)
3 PT FG ATTEMPTS	29		WYOMING (02/08/20)
	28		at Fresno St. (02/01/20)
3 PT FG PERCENTAGE	.538	(14-26)	GRAND CANYON (12/17/19)
	.462	(6-13)	MONTANA (12/01/19)
FREE THROWS MADE	26		MCNEESE (11/16/19)
	23		UC DAVIS (12/29/19)
	23		NEW MEXICO ST. (12/14/19)
FREE THROW ATTEMPTS	35		UC DAVIS (12/29/19)
	35		MONTANA (12/01/19)
	35		MCNEESE (11/16/19)
FREE THROW PERCENTAGE	.938	(15-16)	GRAND CANYON (12/17/19)
	.821	(23-28)	NEW MEXICO ST. (12/14/19)
REBOUNDS	47		at Wyoming (12/07/19)
	47		GREEN BAY (11/13/19)
ASSISTS	23		GRAND CANYON (12/17/19)
	22		MCNEESE (11/16/19)
	22		CSUN (11/09/19)
	22		EASTERN N.M. (11/06/19)
STEALS	17		MCNEESE (11/16/19)
	14		NEW MEXICO ST. (12/14/19)
BLOCKED SHOTS	10		AIR FORCE (01/11/20)
	7		EASTERN N.M. (11/06/19)
TURNOVERS	24		vs Auburn (11/25/19)
	21		at Colorado St. (01/15/20)
	21		UC DAVIS (12/29/19)
	21		EASTERN N.M. (11/06/19)
FOULS	22		SAN JOSE ST. (01/21/20)
	20		WYOMING (02/08/20)
	20		vs Auburn (11/25/19)

OPPONENT - TEAM GAME HIGHS

POINTS	105		at Colorado St. (01/15/20)
	99		at UNLV (01/18/20)
	96		at Nevada (01/25/20)
	88		at San Jose St. (01/01/20)
	88		HOUSTON BAPTIST (12/22/19)
FIELD GOALS MADE	38		at UNLV (01/18/20)
	38		at Colorado St. (01/15/20)
FIELD GOAL ATTEMPTS	76		vs Auburn (11/25/19)
	75		at UNLV (01/18/20)
	75		GREEN BAY (11/13/19)
FIELD GOAL PERCENTAGE	.594	(38-64)	at Colorado St. (01/15/20)
	.582	(32-55)	SAN DIEGO ST. (01/29/20)
3 PT FIELD GOALS MADE	19		at Colorado St. (01/15/20)
	17		at Nevada (01/25/20)
3 PT FG ATTEMPTS	38		vs Auburn (11/25/19)
	35		at Nevada (01/25/20)
3 PT FG PERCENTAGE	.679	(19-28)	at Colorado St. (01/15/20)
	.500	(14-28)	BOISE ST. (12/04/19)
FREE THROWS MADE	20		SAN JOSE ST. (01/21/20)
	19		at Fresno St. (02/01/20)
FREE THROW ATTEMPTS	23		SAN JOSE ST. (01/21/20)
	22		WYOMING (02/08/20)
	22		at Fresno St. (02/01/20)
FREE THROW PERCENTAGE	.909	(10-11)	
	.870	(20-23)	SAN JOSE ST. (01/21/20)
REBOUNDS	50		at Nevada (01/25/20)
	47		at UNLV (01/18/20)
ASSISTS	27		at Colorado St. (01/15/20)
	24		MCNEESE (11/16/19)
STEALS	14		vs Auburn (11/25/19)
	12		at Colorado St. (01/15/20)
BLOCKED SHOTS	7		SAN DIEGO ST. (01/29/20)
	7		MCNEESE (11/16/19)
TURNOVERS	22		NEW MEXICO ST. (12/14/19)
	22		MCNEESE (11/16/19)
	22		EASTERN N.M. (11/06/19)
FOULS	29		MONTANA (12/01/19)
	26		UC DAVIS (12/29/19)

NEW MEXICO - TEAM GAME LOWS

POINTS	57		SAN DIEGO ST. (01/29/20)	POINTS	50		vs Wisconsin (11/26/19)
	59		vs Auburn (11/25/19)		59		SAN JOSE ST. (01/21/20)
	59		vs Wisconsin (11/26/19)		62		NEW MEXICO ST. (12/14/19)
	63		at UTEP (11/19/19)		63		MONTANA (12/01/19)
	69		NEW MEXICO ST. (12/14/19)		64		FRESNO ST. (01/07/20)
FIELD GOALS MADE	19		at UTEP (11/19/19)	FIELD GOALS MADE	17		SAN JOSE ST. (01/21/20)
	21		NEW MEXICO ST. (12/14/19)		18		vs Wisconsin (11/26/19)
FIELD GOAL ATTEMPTS	49		at UTEP (11/19/19)	FIELD GOAL ATTEMPTS	46		at Fresno St. (02/01/20)
	50		vs Wisconsin (11/26/19)		53		vs Wisconsin (11/26/19)
	50		NEW MEXICO ST. (12/14/19)		53		BOISE ST. (12/04/19)
FIELD GOAL PERCENTAGE	.338	(22-65)	SAN DIEGO ST. (01/29/20)	FIELD GOAL PERCENTAGE	.270	(17-63)	SAN JOSE ST. (01/21/20)
HEED GOVE I ENGENTINGE	.388	(19-49)	at UTEP (11/19/19)		.340	(18-53)	vs Wisconsin (11/26/19)
3 PT FIELD GOALS MADE	.000	(10 40)	vs Wisconsin (11/26/19)	3 PT FIELD GOALS MADE	2		vs Wisconsin (11/26/19)
	3		BOISE ST. (12/04/19)		2		GRAND CANYON (12/17/19)
	3		UC DAVIS (12/29/19)	3 PT FG ATTEMPTS	11		GRAND CANYON (12/17/19)
3 PT FG ATTEMPTS	13		vs Wisconsin (11/26/19)		21		FRESNO ST. (01/07/20)
STITOATIEMITS	13		MONTANA (12/01/19)		21	(WYOMING (02/08/20)
3 PT FG PERCENTAGE	.174	(4-23)	SAN DIEGO ST. (01/29/20)	3 PT FG PERCENTAGE	.077	(2-26)	vs Wisconsin (11/26/19)
SFIFGFERGENTAGE	.174	(3-16)	UC DAVIS (12/29/19)		.182	(2-11)	GRAND CANYON (12/17/19)
FREE THROWS MADE	. 100	(3-10)	vs Auburn (11/25/19)	FREE THROWS MADE	4		MONTANA (12/01/19)
FREE THROWS MADE	6		at Colorado St. (01/15/20)		4		NEW MEXICO ST. (12/14/19)
FREE THROW ATTEMPTS	9		vs Auburn (11/25/19)	FREE THROW ATTEMPTS	7		MONTANA (12/01/19)
FREE THROW ATTEMPTS	11		at Colorado St. (01/15/20)		10		NEW MEXICO ST. (12/14/19)
FREE THROW PERCENTAGE	.545	(0.44)			10		SAN DIEGO ST. (01/29/20)
FREE THROW PERCENTAGE		(6-11) (5-9)	at Colorado St. (01/15/20) vs Auburn (11/25/19)	FREE THROW PERCENTAGE	.400	(4-10)	NEW MEXICO ST. (12/14/19)
DEDOUNDO	.556	(5-9)		DEDOUNDO	.400	(8-20)	vs Auburn (11/25/19) GRAND CANYON (12/17/19)
REBOUNDS	22		at Fresno St. (02/01/20)	REBOUNDS	24 27		
1001070	23		at Colorado St. (01/15/20)				MCNEESE (11/16/19)
ASSISTS	7		at UTEP (11/19/19)	ASSISTS	27 4		WYOMING (02/08/20) SAN JOSE ST. (01/21/20)
OTENIO	9		SAN DIEGO ST. (01/29/20)	A331313	4		vs Wisconsin (11/26/19)
STEALS	3		vs Wisconsin (11/26/19)	STEALS	1		BOISE ST. (12/04/19)
	3		MONTANA (12/01/19)	STEALS	2		at Nevada (01/25/20)
	3		at UNLV (01/18/20)		2		at Fresno St. (02/01/20)
BLOCKED SHOTS	1		at New Mexico St. (11/21/19)	BLOCKED SHOTS	0		at New Mexico St. (11/21/19)
	1		vs Auburn (11/25/19)	BEOOKED SHOTS	0		at Wyoming (12/07/19)
	1		vs Wisconsin (11/26/19)		0		AIR FORCE (01/11/20)
	1		GRAND CANYON (12/17/19)		0		at Fresno St. (02/01/20)
	1		at Colorado St. (01/15/20)	TURNOVERS	6		MONTANA (12/01/19)
	1		SAN DIEGO ST. (01/29/20)	i ol il lo l'El lo	10		vs Auburn (11/25/19)
	1		WYOMING (02/08/20)		10		at UNLV (01/18/20)
TURNOVERS	6		BOISE ST. (12/04/19)	FOULS	11		at Fresno St. (02/01/20)
	6		at Fresno St. (02/01/20)	10020	13		at Colorado St. (01/15/20)
FOULS	10		at Nevada (01/25/20)				
	11		SAN DIEGO ST. (01/29/20)				

OPPONENT - TEAM GAME LOWS

THE LAST TIME IT HAPPENED

new mexico

As A Team: Scored 100 Points: Scored 90-99 Points: Scored 80-89 Points: Scored Less Than 50 Points: Scored Less Than 40 Points: Won By 40 Points: Won By 30 Points: Won By 20 Points: Lost By 20-29 Points: Lost By 30 Points: Shot 65% Or Better: Shot 60% Or Better: Shot Less Than 35%: Shot Less Than 30%: Shot 60% 3FG Or Better: Shot Less Than 30% 3FG: Made 10 Three-Pointers: Shot 100% on Free Throws: Shot 95% On Free Throws: Shot 85% On Free Throws: Shot Less Than 50% On FTs: Had 50 Rebounds: Had 20 Offensive Rebounds: Had 40 Assists: Had 20 Assists: Had 20 Turnovers: Had Less Than 10 Turnovers: Had 10 Steals: Had 15 Steals: Had 10 Blocks: Had Two or More 20-Point Scorers: Had 7 Double-Digit Scorers: Had 6 Double-Digit Scorers: Had 5 Double-Digit Scorers: Had No Double-Digit Scorers: Had Two 10+ Rebounders: Had Three 10+ Rebounders: Scored 50 Points In 1st Half: Scored 50 Points In 2nd Half: Scored 60 Points In 2nd Half: Scored 20 Or Fewer Points In 1st Half: Scored 20 Or Fewer Points In 2nd Half: Failed To Make a 3FG: Defeated a Ranked Team: Lost To a Ranked Team: Won an OT Game: Lost an OT Game: Won a 2OT Game: Lost a 2OT Game: Won a 3OT Game: Lost a 3OT Game: As An Individual: Had a Triple-Double: Had a Double-Double (Pts/Reb): Had a Double-Double (Pts/Asst): Scored 20+ Pts with 10+ Rebs: Scored 20+ Pts with 20+ Rebs: Scored 30 Points: Scored 30 Points (MW Only): Scored 20 Points: Scored 20 Points (MW Only): Had 20 Rebounds: Had 15 Rebounds: Had 10 Assists: Had 5 Steals:

107 - vs Houston Baptist (12-22-19) 97 - vs Wyoming (2-8-20) 86 - vs San José State (1-21-20) 46 - at Arizona (12-20-16) 34 - at #25 San Diego State (1-26-13) W, 103-47 - vs Southwest (12-30-18) W, 92-60 - vs San José State (2-13-19) W, 97-68 - vs Wyoming (2-8-20) L, 85-57 - vs No. 4 San Diego State (1-29-20) L, 105-72 - at Colorado State (1-15-20) 69.2% (27-39) - at Air Force (1-15-05) 64.1% (41-64) - vs Houston Baptist (12-22-19) 33.8% (22-65) - vs No. 4 San Diego State (1-29-20) 28.1% (18-64) - at NM State (12-4-18) 61.1% (11-18) - vs UTEP (11-24-18) 17.4% (4-23) - vs No. 4 San Diego State (1-29-20) 12 (12-29) - vs Wyoming (2-8-20) 100% (14-14) - vs. Maryland (11-25-17) 95.5% (21-22) - at Boise State (1-17-17) 93.8 (15-16) - vs Grand Canyon (12-17-19) 42.1% (8-19) - at San José State (2-26-19) 53 - at San José State (2-26-19) 26 - at San José State (2-26-19) 40 - Northern N.M. (11-11-17) 23 - vs Grand Canyon (12-17-19) 21 - at Colorado State (1-15-20) 6 - at Fresno State (2-1-20) 10 - at Fresno State (2-1-20) 17 - vs McNeese (11-16-19) 10 - vs Air Force (1-11-20) vs Wyoming (2-8-20) Corey Manigault (28), Zane Martin (23) & Vance Jackson (20) (7) - at Colorado State (2-28-18) (6) - vs Wyoming (1-19-19) (5) - at UNLV (1-18-20) at San Diego State (1-6-15) at Wyoming (12-7-19) Carlton Bragg (15) & JJ Caldwell (10) vs Colorado State (3-2-19) Carlton Bragg (14), Corey Manigault (11), Makuach Maluach (10) 50 - vs Southwest (12-30-18) 57 - vs Wyoming (2-8-20) 61 - vs Houston Baptist (12-22-19) 16 - at Arizona (12-20-16) 15 - at #25 San Diego State (1-26-13) (0-10) - vs. Washington State (12-25-15) W, 85-58 - vs No. 5/6 Nevada (1-5-19) L, 85-57 - vs No. 4 San Diego State (1-29-20) W, 95-86 vs Fresno State (3-3-18) L, 105-104 vs. Nevada (1-7-17) W, 97-94 vs. UAB (11-21-13) L, 73-76 at Dayton (1-1-10) W, 104-99, Fresno State (3-8-96) Never Luc Longley (17 pts, 14 rebs, 10 assts) vs. Penn State (3-28-90) vs San José State (1-21-20) Makuach Maluach (15-13) JaQuan Lyle (14 pts & 10 asts) vs Fresno State (1-7-20) Vance Jackson (29 pts & 13 rebs) vs Fresno State (1-7-20) Carlton Bragg (22 pts & 20 rebs) at Wyoming (3-9-19) JaQuan Lyle (31) vs Green Bay (11-13-19) JaQuan Lyle (31) vs Boise State (12-4-19) vs Wyoming (2-8-20) Corey Manigault (28), Zane Martin (23) & Vance Jackson (20) vs Wyoming (2-8-20) Corey Manigault (28), Zane Martin (23) & Vance Jackson (20) Carlton Bragg (20) at Wyoming (3-9-19) Carlton Bragg (17) - vs NM State (12-14-19) JaQuan Lyle (10) - vs Fresno State (1-7-20) Carlton Bragg (5) - vs McNeese (11-16-19)

Joe Furstinger (5) - vs Boise State (2-6-18)

VERSUS NEW MEXICO

<u>As A Team:</u> Scored 100 Points: 105 - at Colorado State (1-15-20) Scored 90 Points: 96 - at Nevada (1-25-20) Scored 80-89 Points: 82 - at Fresno State (2-1-20) Scored Less Than 50 Points: 47 - vs Southwest (12-30-18) Scored Less Than 40 Points: 38 - Wyoming (2-11-12) Shot 50% Or Better: 56.5% (26-46) - at Fresno State (2-1-20) Shot Less Than 35%: 34.0% (18-53) - vs Wisconsin (11-26-19) Shot Less Than 30%: 27.0% (17-63) - vs San José State (1-21-20) 67.9% (19-28) - at Colorado State (1-15-20) Shot 60% 3FG Or Better: Shot 50% 3FG Or Better: 50.0% (14-28) - vs Boise State (12-4-19) Shot Less Than 20% 3FG: 19.0% (4-21) - vs Wyoming (2-8-20) Made 15 Three-Pointers 15 (15-33) - vs No. 4 San Diego State (1-29-20) Made 10 Three-Pointers: 11 (11-25) - at Fresno State (2-1-20) Shot 75% On Free Throws: 86.4% (19-22) - at Fresno State (2-1-20) 40.0% (4-10) - vs NM State (12-14-19) Shot Less Than 50% On FTs: Had 50 Rebounds: 50 - at Nevada (1-25-20) Had 20 Offensive Rebounds: 25 - at New Mexico State (11-17-17) Had 20 Assists: 23 - vs No. 4 San Diego State (1-29-20) Had 20 Turnovers: 20 - vs UC Davis (12-29-19) 8 - at Utah State (2-20-19) Had Less Than 10 Turnovers: 10 - at UNLV (1-18-20) Had 10 Steals: Had 10 Blocks: 11 - at USC (11-21-15) Had 40-Point and 20-Point Scorers: Nevada (1-7-17) Jordan Caroline (45) & Marcus Marshall (26) Had 30-Point and 20-Point Scorers: vs NM State (11-17-18) AJ Harris (31) & Terrell Brown (20) Had Two or More 20-Point Scorers: vs Boise State (12-4-19) Justinian Jessup (24) & Derrick Alston (20) Had 6 Double-Digit Scorers: (6) - at Nevada (1-25-20) Had 5 Double-Digit Scorers: (5) - vs No. 4 San Diego State (1-29-20) Had No Double-Digit Scorers: ULM (12-13-14) Had Two 10+ Rebounders: at Fresno State (2-1-20) Orlando Robinson (15) & Nate Grimes (13) Scored 50+ Points In 1st Half: 56 - at Colorado State (1-15-20) Scored 50+ Points In 2nd Half: 56 - at UNLV (1-18-20) Scored 20 Or Less Points In 1st Half: 20 - vs Wisconsin (11-26-19) Scored 20 Or Less In 2nd Half: 19 - New Mexico State (12-3-14) Scored 15 Or Less Points In 1st Half: 11 - UAPB (12-17-16) Failed To Make a 3FG: (0-7) - New Mexico State (12-16-15) As An Individual: Had a Triple-Double: Marvin Coleman (11 pts, 12 rebs, 11 assts) at UNLV (1-18-20) Had a Double-Double (Pts/Reb): at Fresno State (2-1-20) Orlando Robinson (20 pts, 15 rebs) & Nate Grimes (15 pts, 13 rebs) Had a Double-Double (Pts/Asst): Dominic Artis (13 pts & 12 Assists) UTEP (12-7-16) Had 20+ Points & 10+ Rebounds: Orlando Robinson (20 pts, 15 rebs) at Fresno State (2-1-20) Scored 30+ Points in Back-to-Back Games Vs. UNM: **Derrick Marks Boise State** 31 points (1-18-15) & 30 points (2-24-15) Scored 40 Points: Jordan Caroline (45) - Nevada (1-7-17) Scored 40 Points (MW Only): Jordan Caroline (45) - Nevada (1-7-17) Bryce Hamilton (35) - at UNLV (1-18-20) Scored 30 Points: Scored 30 Points (MW Only): Bryce Hamilton (35) - at UNLV (1-18-20) Scored 20 Points: vs Wyoming (2-8-20) Hunter Maldonado (21) Scored 20 Points (MW Only): vs Wyoming (2-8-20) Hunter Maldonado (21) Had 20 Rebounds: Ryan Watkins (22) - Boise State (1-21-14) Orlando Robinson (15) - at Fresno State (2-1-20) Had 15 Rebounds: Had 10 Assists: Marivn Coleman (11) - at UNLV (1-18-20) Had 5 Steals: Marvin Coleman (6) - at UNLV (1-18-20) Had 5 Blocks: Sha'Markus Kennedy (6) - vs McNeese (11-16-19)

Had 5 Blocks:

Welcome to the Pit. A mile high and louder than...





WHAT THEY ARE SAYING ABOUT THE PIT

"What a terrific atmosphere for college basketball. Great building... Great history... 18,000 screaming fans. It's big time college hoops, baby!" - Dick Vitale, ESPN

"I consider the game we played in Albuquerque in 1978 one of the most exiciting of my career. The Pit is the toughest place to play because of their tremendous atmosphere."

-Jim Boeheim, Syracuse head coach

"When you go into a place like The Pit, there will be challenge different from a regular road game. The crowd can dictate the tempo and momentum. The Pit crowd forces you to be patient." -Lute Olsen, former Arizona head coach

"A mile high but 37 feet underground, the Pit in Albuquerque has been the site of many mind-blowing college basketball games, including North Carolina State's upset of Houston in '83 and just about any New Mexico home game. The noise created by fans, which has been measured at 125 decibels -- the pain threshold for the human ear is 130 -- is a palpable force."

-Sports Illustrated

- Voted one of "The Top Five Loudest, Most Intimidating Places to Play" by NCAA.com
- Ranked in the top 20 sporting venues of the 20th century by Sports Illustrated
- USA Today ranked The Pit in its "Ten Great Places to Get Pumped for NCAA Action"
- According to Fox Sports, it's one of the top ten "old school" college basketball arenas in the country

THE GREATEST GAME EVER PLAYED

The Pit was the site of one of the greatest college basketball games ever played. It hosted the 1983 national championship game that saw the NC State Wolfpack upset Hakeem Olajuwon, Clyde Drexler and the Houston Cougars. Coach Jimmy Valvano and the Wolfpack downed the Cougars on a last second put back by Lorenzo Charles. The iconic shot of the late Valvano running onto the court looking for a hug is one of the lasting images in college basketball history.

- Built in 1966 (\$1.4 million)
- Capacity of 15,411 (previously 18,018)
- \$60 million renovation was completed in 2010
- New floor installed before the 2017-18 season
- Seating includes 40 suites and a club area
- Officially named Dreamstyle Arena in 2017 after a \$10 million agreement for naming rights by the local New Mexico business. It is the still referred to as The Pit, its officially-recognized nickname. As part of the exciting Dreamstyle changes, University Stadium, UNM's football stadium, officially became Dreamstyle Arena on the same date.
- Less than 30 of 345 NCAA Division I basketball programs play in a college-only arena named after a business or organization founded or headquartered in its home state.
- The Lobos have averaged an astounding 15,410 fans the past 49 years, an amazing 95% of capacity
- The Pit has ranked in the top 25 in attendance nationally nearly every season since the 1966-67 season with 35 seasons in the top ten in the NCAA in attendance
- Led the Mountain West in attendance in 10 of the conference's 15 years of existence
- The floor is named Bob King Court in honor of the former head coach who led the Lobos from 1963 to 1972.

THE 2019-20 LOBO MEN'S BASKETBALL RADIO/TV ROSTER



Zane Martin G | 6-4/205 | R-Jr. Philadelphia, Pa.



JaQuan Lyle G | 6-5/205 | R-Sr. Evansville, Ind.



F | 6-9/225 | Sr. Suitland, Md.



Makuach Maluach G/F | 6-7/195 | Jr. Sydney, Australia



PLAYERS



JJ Caldwell G | 6-1/185 | R-Jr. Houston, Texas

51



Keith McGee PG | 6-3/180 | R-Jr. Rochester, N.Y.



Daniel Headdings G | 6-2/185 | Fr. Wasilla, Alaska



Tavian Percy G | 6-6/205 | So. Miami, Fla.



Vante Hendrix G | 6-5/195 | R-So. Woodland Hills, Calif.



Clay Patterson G | 6-1/175 | R-So. Rio Rancho, N.M.

Sara Works



Emmanuel Kuac G | 6-7/200 | Fr.



Kurt Wegscheider G | 6-4/185 | Fr. Calgary, Alberta, Canada Central African Rep. STAFF



Jordan Arroyo F | 6-7/220 | So. Albuquerque, N.M.



Paul Weir Head Coach



Jerome Robinson Assistant Coach

Dir. of Player Development Dir. of Operations



Brandon Mason Assistant Coach



Dan McHale

Assistant Coach



Tyler Stuart Dir. of Strength/Cond.



Corey DeBarbrie

Athletic Trainer



Spec. Asst. to the HC







Ralph Davis



Zane Martin 6'4" | 205 - Redshirt-Junior - Guard Philadelphia, Pa. (Towson)

NOTEWORTHY :

- Averaged a team-high 19.8 points in 2017-18 at Towson Named to All-CAA Second Team and NABC All-District Second Team
- MVP of the Basketball Hall of Fame Belfast Classic
- Named to the Lou Henson Award Mid-Season Watch list
- Scored in double figures in 30 of the Tigers' 32 games as a sophomore
- Transferred to UNM prior to 2018-19 season •

FI I K

				Total		3-Point	ers	Free th	rows	I	Rebour	nds								
Opponent	Date	gs	min	fg-fga	pct	3fg-fga	pct	ft-fta	pct	off	def	tot	avg	pf	а	t/o	blk	stl	pts	avg
EASTERN N.M.	11/06/19		23	3-8	.375	2-5	.400	5-6	.833	0	6	6	6.0	3	0	6	0	1	13	13.0
CSUN	11/09/19		21	4-11	.364	2-4	.500	3-3	1.000	1	2	3	4.5	2	5	1	0	0	13	13.0
GREEN BAY	11/13/19		16	3-8	.375	0-1	.000	3-4	.750	0	3	3	4.0	1	2	1	0	2	9	11.7
MCNEESE	11/16/19		22	4-9	.444	0-3	.000	4-7	.571	0	0	0	3.0	2	4	1	0	3	12	11.8
at UTEP	11/19/19		22	4-8	.500	1-4	.250	0-0	.000	0	2	2	2.8	2	0	2	0	1	9	11.2
at New Mexico St.	11/21/19		10	1-2	.500	0-0	.000	2-2	1.000	0	0	0	2.3	0	0	1	0	0	4	10.0
vs Auburn	11/25/19		14	0-3	.000	0-1	.000	0-0	.000	0	1	1	2.1	4	1	6	0	0	0	8.6
vs Wisconsin	11/26/19		23	4-10	.400	0-2	.000	4-4	1.000	0	3	3	2.3	3	3	2	0	1	12	9.0
MONTANA	12/01/19		22	3-8	.375	0-0	.000	5-7	.714	1	0	1	2.1	2	1	0	1	0	11	9.2
BOISE ST.	12/04/19		21	1-6	.167	0-2	.000	2-4	.500	1	1	2	2.1	3	2	1	0	1	4	8.7
at Wyoming	12/07/19		10	1-4	.250	1-2	.500	0-0	.000	0	1	1	2.0	4	1	3	0	1	3	8.2
NEW MEXICO ST.	12/14/19		19	3-6	.500	0-1	.000	1-2	.500	0	1	1	1.9	3	0	2	0	2	7	8.1
GRAND CANYON	12/17/19		19	4-7	.571	1-3	.333	2-2	1.000	0	3	3	2.0	2	3	3	0	0	11	8.3
HOUSTON BAPTIST	12/22/19	*	27	7-9	.778	0-2	.000	5-5	1.000	0	4	4	2.1	1	6	1	0	1	19	9.1
UC DAVIS	12/29/19	*	31	4-7	.571	0-2	.000	2-3	.667	0	2	2	2.1	3	3	5	1	3	10	9.1
at San Jose St.	01/01/20	*	23	1-5	.200	0-1	.000	3-5	.600	1	4	5	2.3	1	2	2	0	1	5	8.9
FRESNO ST.	01/07/20	*	30	3-12	.250	0-2	.000	0-2	.000	1	3	4	2.4	2	6	2	0	0	6	8.7
AIR FORCE	01/11/20	*	32	7-12	.583	0-3	.000	4-6	.667	0	2	2	2.4	0	5	2	3	2	18	9.2
at Colorado St.	01/15/20	*	28	7-11	.636	2-3	.667	1-2	.500	0	0	0	2.3	1	4	1	0	1	17	9.6
at UNLV	01/18/20	*	31	3-8	.375	0-1	.000	4-7	.571	2	1	3	2.3	3	3	4	0	1	10	9.7
SAN JOSE ST.	01/21/20	*	31	7-11	.636	0-1	.000	6-8	.750	0	2	2	2.3	2	4	2	0	2	20	10.1
at Nevada	01/25/20	*	35	8-19	.421	3-7	.429	4-6	.667	0	3	3	2.3	1	4	1	0	2	23	10.7
SAN DIEGO ST.	01/29/20	*	27	3-12	.250	1-3	.333	1-2	.500	0	5	5	2.4	1	3	1	0	2	8	10.6
at Fresno St.	02/01/20	*	30	6-17	.353	2-6	.333	4-4	1.000	2	2	4	2.5	3	5	1	0	2	18	10.9
WYOMING	02/08/20	*	25	10-13	.769	2-3	.667	1-1	1.000	3	2	5	2.6	3	5	3	0	3	23	11.4
Totals		12	592	101-226	.447	17-62	.274	66-92	.717	12	53	65	2.6	52	72	54	5	32	285	11.4

Games played: 25 Minutes/game: 23.7 Points/game: 11.4 FG Pct: 44.7 3FG Pct: 27.4 FT Pct: 71.7

SEQSNI '//*///*5

Points: 23 (2x) Last time vs Wyoming (2-8-20) FG: 10 vs Wyoming (2-8-20) FGA: 19 at Nevada (1-25-20) **3FG:** 3 at Nevada (1-25-20) 3FGA: 7 at Nevada (1-25-20) FT: 6 vs San José State (1-21-20) FTA: 8 vs San José State (1-21-20) Rebounds: 6 vs Eastern NM (11-6-19) Assists: 6 (2x) Last time vs Fresno State (1-7-20) Blocks: 3 vs Air Force (1-11-20) Steals: 3 (3x) Last time vs Wyoming (2-8-20) Minutes Played: 35 at Nevada (1-25-20)

Rebounds/game: 2.6 Assists/game: 2.9 Turnovers/game: 2.2 Assist/turnover ratio: 1.3 Steals/game: 1.3 Blocks/game: 0.2

HIGHS AT IInn

Points: 23 (2x) Last time vs Wyoming (2-8-20) FG: 10 vs Wyoming (2-8-20) FGA: 19 at Nevada (1-25-20) 3FG: 3 at Nevada (1-25-20) 3FGA: 7 at Nevada (1-25-20) FT: 6 vs San José State (1-21-20) FTA: 8 vs San José State (1-21-20) Rebounds: 6 vs Eastern NM (11-6-19) Assists: 6 (2x) Last time vs Fresno State (1-7-20) Blocks: 3 vs Air Force (1-11-20) Steals: 3 (3x) Last time vs Wyoming (2-8-20) Minutes Played: 35 at Nevada (1-25-20)

∎∙1:133:

			Total		3-Point		F-Throw	s		Rebo	unds								Scoring
Season	gp-gs	min/avg	fg-fga	pct	fg-fga	pct	ft-fta	pct	off	def	tot	avg	pf	fo	ast	to	blk	stl	pts avg
2019-20	25-12	592/23.7	101-226	.447	17-62	.274	66-92	.717	12	53	65	2.6	52	0	72	54	5	32	285 11.4
TOTAL	25-12	592/23.7	101-226	.447	17-62	.274	66-92	.717	12	53	65	2.6	52	0	72	54	5	32	285 11.4

• NEW MEXICO MEN'S BASKETBALL | WWW.GOLOBOS.COM •



Corey Manigault 6'9" | 225 - Senior - Forward Suitland, Md. (Pitt/Indian Hills CC)

NOTEWORTHY :

- Averaged 9.0 ppg shooting 49 percent from the floor in 2018-19.
- Made 18 appearances in his freshman season at Pitt Highly recruited out of Paul VI, ranked 136th in the nation by Rivals.com First Team All-State and Second Team All-WCAS as a senior in high school Uncle is playground legend Earl "The Goat" Manigault

20620 6966-84-6966

Opponent	Date	gs	min	fg-fga	pct	3fg-fga	pct	ft-fta	pct	off	def	tot	avg	pf	а	t/o	blk	stl	pts	avg
EASTERN N.M.	11/06/19		19	5-6	.833	0-0	.000	3-4	.750	0	1	1	1.0	3	1	2	3	0	13	13.0
CSUN	11/09/19		16	7-11	.636	0-0	.000	3-4	.750	0	2	2	1.5	2	0	1	0	2	17	15.0
GREEN BAY	11/13/19		19	4-5	.800	0-0	.000	1-2	.500	2	1	3	2.0	1	1	0	1	0	9	13.0
MCNEESE	11/16/19		21	6-8	.750	0-0	.000	12-16	.750	3	3	6	3.0	2	2	0	0	3	24	15.8
at UTEP	11/19/19		18	1-5	.200	0-0	.000	3-6	.500	3	5	8	4.0	3	1	2	0	1	5	13.6
at New Mexico St.	11/21/19		21	3-5	.600	0-0	.000	0-0	.000	3	3	6	4.3	3	0	1	0	0	6	12.3
vs Auburn	11/25/19		18	4-7	.571	0-1	.000	1-3	.333	1	4	5	4.4	2	0	2	0	0	9	11.9
vs Wisconsin	11/26/19		16	1-4	.250	0-0	.000	0-0	.000	3	1	4	4.4	0	1	2	0	0	2	10.6
MONTANA	12/01/19		13	2-5	.400	0-0	.000	1-3	.333	1	2	3	4.2	2	0	2	1	0	5	10.0
BOISE ST.	12/04/19		19	3-5	.600	0-0	.000	2-2	1.000	1	2	3	4.1	1	0	1	0	0	8	9.8
at Wyoming	12/07/19		26	7-9	.778	0-0	.000	4-6	.667	2	5	7	4.4	2	0	2	0	1	18	10.5
NEW MEXICO ST.	12/14/19		23	1-3	.333	0-0	.000	1-2	.500	1	2	3	4.3	1	1	1	0	1	3	9.9
GRAND CANYON	12/17/19		8	0-2	.000	0-0	.000	2-2	1.000	1	0	1	4.0	0	0	1	0	0	2	9.3
HOUSTON BAPTIST	12/22/19	*	32	9-10	.900	1-1	1.000	2-4	.500	0	4	4	4.0	3	0	1	0	2	21	10.1
UC DAVIS	12/29/19	*	38	6-12	.500	0-0	.000	8-13	.615	3	8	11	4.5	2	2	1	0	4	20	10.8
at San Jose St.	01/01/20	*	33	7-8	.875	0-0	.000	1-2	.500	1	6	7	4.6	1	2	4	2	2	15	11.1
FRESNO ST.	01/07/20	*	26	3-5	.600	0-0	.000	4-6	.667	1	1	2	4.5	4	0	0	1	1	10	11.0
AIR FORCE	01/11/20	*	29	5-6	.833	1-1	1.000	5-6	.833	0	6	6	4.6	3	2	6	3	3	16	11.3
at Colorado St.	01/15/20	*	23	3-7	.429	0-2	.000	2-3	.667	0	1	1	4.4	3	0	4	0	1	8	11.1
at UNLV	01/18/20	*	35	8-15	.533	2-2	1.000	1-3	.333	5	6	11	4.7	2	0	2	2	0	19	11.5
SAN JOSE ST.	01/21/20	*	35	8-13	.615	0-2	.000	5-6	.833	2	7	9	4.9	1	1	2	0	3	21	12.0
at Nevada	01/25/20	*	29	5-13	.385	0-1	.000	3-8	.375	1	4	5	4.9	4	1	2	0	0	13	12.0
SAN DIEGO ST.	01/29/20	*	22	4-9	.444	0-2	.000	4-5	.800	1	3	4	4.9	1	1	3	0	2	12	12.0
at Fresno St.	02/01/20	*	35	8-16	.500	0-1	.000	2-2	1.000	1	4	5	4.9	3	0	2	2	0	18	12.3
WYOMING	02/08/20	*	33	8-14	.571	2-4	.500	10-11	.909	3	6	9	5.0	1	4	1	0	3	28	12.9
Totals		12	607	118-203	.581	6-17	.353	80-119	.672	39	87	126	5.0	50	20	45	15	29	322	12.9

Games played: 25 Minutes/game: 24.3 Points/game: 12.9 FG Pct: 58.1 3FG Pct: 35.3

SEASON HIGHS

Points: 28 vs Wyoming (2-8-20) FG: 9 vs Houston Baptist (12-22-19) **FGA:** 16 at Fresno State (2-1-20) 3FG: 2 (2x) Last time vs Wyoming (2-8-20) 3FGA: 4 vs Wyoming (2-8-20) FT: 12 vs McNeese (11-16-19) FTA: 16 vs McNeese (11-16-19) Rebounds: 11 (2x) Last time at UNLV (1-18-20) Assists: 4 vs Wyoming (2-8-20) Blocks: 3 (2x) Last time vs Air Force (1-11-20) Steals: 4 vs UC Davis (12-29-19) Minutes Played: 38 vs UC Davis (12-29-19)

Rebounds/game: 5.0 Assists/game: 0.8 Turnovers/game: 1.8 Assist/turnover ratio: 0.4 Steals/game: 1.2

CAREER HIGHS AT UNM

Points: 28 vs Wyoming (2-8-20) FG: 9 vs Houston Baptist (12-22-19) FGA: 16 at Fresno State (2-1-20) 3FG: 2 (2x) Last time vs Wyoming (2-8-20) 3FGA: 4 vs Wyoming (2-8-20) FT: 12 vs McNeese (11-16-19) FTA: 16 vs McNeese (11-16-19) Rebounds: 11 (4x) Last time at UNLV (1-18-20) Assists: 4 vs Wyoming (2-8-20) Blocks: 3 (2x) Last time vs Air Force (1-11-20) Steals: 4 vs UC Davis (12-29-19) Minutes Played: 38 vs UC Davis (12-29-19)

∎∙1:133

			Total		3-Point		F-Throw	s		Rebo	ounds								Scori	ng
Season	gp-gs	min/avg	fg-fga	pct	fg-fga	pct	ft-fta	pct	off	def	tot	avg	pf	fo	ast	to	blk	stl	pts	avg
2018-19	31-10	516/16.6	96-196	.490	1-7	.143	85-113	.752	48	95	143	4.6	72	2	21	52	9	18	278	9.0
2019-20	25-12	607/24.3	118-203	.581	6-17	.353	80-119	.672	39	87	126	5.0	50	0	20	45	15	29	322	12.9
TOTAL	56-22	1123/20.1	214-399	.536	7-24	.292	165-232	.711	87	182	269	4.8	122	2	41	97	24	47	600	10.7

• NEW MEXICO MEN'S BASKETBALL | WWW.GOLOBOS.COM •



TOTAL

52-36 1387/26.7

201-491

.409

Vance Jackson 6'9" | 230 - Redshirt-Junior - Guard/Forward Pasadena, Calif. (UConn)

NOTEWORTHY :

- Second on the Lobo squad in scoring in 2018-19 with 13.1 points per game Registered double figures in scoring on 23 occasions, including 12 straight Shot 40 percent from the floor and 65 percent from the free throw line Averaged 7.0 rebounds and 2.7 assists per game in 2018-19. Named to the 2019 Mountain West All-Tournament Team Averaged 8.1 ppg as a freshman at UCONN, made 21 starts in 32 games.

2019-2 .

						Total		3-Pointe	rs	Free th	rows		Rebou	nds	1								
	Opponent		Date	qs	min	fg-fga	pct	3fg-fga	pct	ft-fta	pct	off	def	tot	avg	pf	а	t/o	blk	stl	pts	avg	
	EASTERN N.M.		11/06/19		28	2-6	.333	0-2	.000	2-3	.667	0	4	4	4.0	3	3	2	1	1	6	6.0	
	CSUN		11/09/19		20	2-3	.667	0-1	.000	2-2	1.000	0	1	1	2.5	4	1	2	1	0	6	6.0	
	GREEN BAY		11/13/19		21	1-8	.125	0-4	.000	2-3	.667	1	4	5	3.3	2	2	3	0	2	4	5.3	
	MCNEESE		11/16/19		20	3-7	.429	3-5	.600	2-2	1.000	1	4	5	3.8	2	0	2	0	0	11	6.8	
	at UTEP		11/19/19		22	1-5	.200	1-4	.250	1-2	.500	0	0	0	3.0	0	0	2	0	0	4	6.2	
	at New Mexico St		11/21/19		26	2-8	.250	1-4	.250	4-6	.667	1	6	7	3.7	0	0	1	0	0	9	6.7	
	vs Auburn	•	11/25/19		26	4-10	.400	2-6	.333	0-0	.007	1	7	8	4.3	4	0	3	0	0	10	7.1	
	vs Wisconsin		11/26/19		28	1-5	.200	1-5	.200	0-0	.000	0	2	2	4.0	2	2	1	0	1	3	6.6	
	MONTANA		12/01/19		28	2-6	.200	0-4	.200	1-1	1.000	1	4	2	4.0	2	2	1	0	0	5	6.4	
	BOISE ST.				20	2-0	.333	0-4	.000	2-2	1.000	1	3	4		2	1			1	6	6.4	
			12/04/19											-	4.1			0	0	•	-		
	at Wyoming	r	12/07/19		16	2-7	.286	1-4	.250	0-0	.000	1	3	4	4.1	3	0	1	1	1	5	6.3	
	NEW MEXICO ST		12/14/19		23	2-7	.286	1-5	.200	0-0	.000	1	1	2	3.9	1	1	3	0	3	5	6.2	
	GRAND CANYON		12/17/19		26	5-8	.625	2-5	.400	0-0	.000	1	0	1	3.7	1	1	1	1	0	12	6.6	
	HOUSTON BAPT	151	12/22/19		30	5-9	.556	0-2	.000	4-8	.500	4	1	5	3.8	4	0	1	0	3	14	7.1	
	UC DAVIS		12/29/19		25	4-9	.444	2-5	.400	2-2	1.000	2	5	7	4.0	4	1	3	0	0	12	7.5	
	at San Jose St.		01/01/20		37	7-14	.500	3-8	.375	8-10	.800	4	9	13	4.6	1	1	4	0	1	25	8.6	
	FRESNO ST.		01/07/20		32	9-12	.750	6-7	.857	5-7	.714	1	12	13	5.1	1	2	1	0	0	29	9.8	
	AIR FORCE		01/11/20		25	2-8	.250	1-4	.250	0-0	.000	0	2	2	4.9	1	0	3	0	1	5	9.5	
	at Colorado St.		01/15/20	*	14	2-4	.500	0-1	.000	0-0	.000	1	2	3	4.8	0	2	0	0	0	4	9.2	
	SAN DIEGO ST.		01/29/20		dnp	-	-	-	-	-	-	-	-	-	-	-	-	-	-	-	-	-	
	at Fresno St.		02/01/20		dnp	-	-	-	-	-	-	-	-	-	-	-	-	-	-	-	-	-	
	WYOMING		02/08/20	*	27	6-12	.500	6-8	.750	2-4	.500	0	3	3	4.7	3	3	1	0	0	20	9.8	
	Totals			20	498	64-153	.418	30-86	.349	37-52	.712	21	73	94	4.7	40	21	35	4	14	195	9.8	
	Points/game: 9.8 FG Pct: 41.8 3FG Pct: 34.9 FT Pct: 71.2								As Ste														
						_								_			_		_		<i></i>	_	
	5	11:1-	50n I	<u>'II'</u>	li E							!lˈi		i li	115	li k	5	!]]		Ш			
Points: 29	vs Fresno State	1-7-2 د	20)						Poi	nts: 30	vs Fres	no S	tate ()	2-17-	19)								
	esno State (1-7										Last tim					1-7-2	20)						
	San José State		0)								tah Stat				100 (1	. , .	_0)						
) Last time vs W))) Last ti				σ (2-)	8-20))						
	Wyoming (2-8		16 (2 0 20	''							at Fresh					0 20	''						
	n José State (1-										resno S				<i>'</i>)								
	San José State		n)								Fresno				۱								
	: 13 (2x) Last ti			oto ('	1_7_20	าเ					: 13 (2x					o St	oto	(1_7	2-20	۱			
	(2x) Last time v				L / Z(5)					No. 5/6					0 50	att	(1)	20	,			
	(2x) Last time v				17 10)					/s Utah												
	2x) Last time vs										s Wyon		•		/								
	layed: 37 at Sa				-22-1	.9)					layed:				Stata	(1 1	1 20						
Williutes P	layeu. 57 at Sa	11 1026	State (1	1-20)								57 al	. Sali J	USE .	Jiale	(1-1	1-20	<i>י</i> ן		_			
							1:1	ER S		715	7 / C	5											
		I	T.1.1																				a min c
0		,	Total			3-Point		F-Thro				ounds			ç	c							coring
Season		n/avg	fg-fga	рс	-	fg-fga	pct	ft-ft		oct of		to		vg	pf	fo	as		to	blk			ots avg
2018-19		27.8	137-338	.40		57-172	.331	89-13		50 42		224		.0	60	1	8		80	4			20 13.1
2019-20		24.9	64-153	.41		30-86	.349	37-5	2.7			94		.7	40	0	2	1	35	4	14		95 9.8
	FO 0/ 1007/		001 101	10	<u></u>	07 050	007	10/ 10	<u> </u>	1 1		010	<u>م</u>	4 4	00	4	10	/ 1	4 -	0	40	s 2.	45 44 0

.667

63 255

318

6.1 100

1 106 115

126-189

87-258

.337

49

615 11.8

8



Keith McGee 6'3" | 180 - Redshirt-Junior - Point Guard Rochester, N.Y. (South Plains College)

NOTEWORTHY :

- Averaged 9.1 ppg in 2018-19 shooting 44 percent from the floor
- Named 2018 NJČAA Tournament MVP with 20 points, 5 FG, 3-4 3FG, 7-12 FT
- Led South Plains to the 2018 NJCAA Men's National Championship
 - Finished 2017-18 shooting 48.6 percent from the field, 44.7 percent from behind the arc while averaging 2.7 assists per game

2019-20 GAME-BY-GAME STATISTICS

				Tota	al	3-Point	ters	Free th	nrows		Rebou	nds								
Opponent	Date	gs	min	fg-fga	pct	3fg-fga	pct	ft-fta	pct	off	def	tot	avg	pf	а	t/o	blk	stl	pts	avg
EASTERN N.M.	11/06/19		20	5-7	.714	2-4	.500	0-0	.000	1	1	2	2.0	0	1	1	0	0	12	12.0
CSUN	11/09/19		20	4-7	.571	1-4	.250	1-1	1.000	1	3	4	3.0	2	3	1	0	0	10	11.0
GREEN BAY	11/13/19		15	2-4	.500	1-3	.333	0-0	.000	2	1	3	3.0	2	0	2	0	0	5	9.0
MCNEESE	11/16/19		10	2-3	.667	0-1	.000	0-0	.000	0	1	1	2.5	1	0	0	0	0	4	7.8
at UTEP	11/19/19		14	0-2	.000	0-2	.000	0-1	.000	0	2	2	2.4	0	0	1	0	0	0	6.2
at New Mexico St.	11/21/19		16	1-3	.333	1-2	.500	0-0	.000	0	0	0	2.0	2	0	2	0	0	3	5.7
vs Auburn	11/25/19		22	6-12	.500	1-4	.250	0-2	.000	2	0	2	2.0	1	1	2	0	0	13	6.7
vs Wisconsin	11/26/19		9	1-1	1.000	0-0	.000	0-0	.000	0	0	0	1.8	1	0	0	0	0	2	6.1
MONTANA	12/01/19		7	0-3	.000	0-2	.000	0-0	.000	0	0	0	1.6	0	1	0	0	0	0	5.4
BOISE ST.	12/04/19		3	0-0	.000	0-0	.000	0-0	.000	0	0	0	1.4	0	0	1	1	0	0	4.9
at Wyoming	12/07/19		5	0-1	.000	0-1	.000	0-0	.000	1	0	1	1.4	0	0	0	0	0	0	4.5
NEW MEXICO ST.	12/14/19		14	3-5	.600	2-4	.500	0-0	.000	0	1	1	1.3	1	0	0	0	0	8	4.8
GRAND CANYON	12/17/19		8	1-2	.500	0-1	.000	0-0	.000	0	2	2	1.4	3	0	1	0	0	2	4.5
HOUSTON BAPTIST	12/22/19		11	1-3	.333	0-0	.000	1-2	.500	1	2	3	1.5	1	1	1	1	0	3	4.4
UC DAVIS	12/29/19		5	1-2	.500	0-0	.000	0-0	.000	0	0	0	1.4	2	0	2	0	0	2	4.3
at San Jose St.	01/01/20		6	0-0	.000	0-0	.000	0-0	.000	0	0	0	1.3	1	2	0	0	0	0	4.0
at Colorado St.	01/15/20		17	2-3	.667	0-0	.000	0-1	.000	0	0	0	1.2	1	0	1	0	1	4	4.0
at UNLV	01/18/20		6	0-0	.000	0-0	.000	0-0	.000	0	0	0	1.2	1	0	0	0	0	0	3.8
SAN JOSE ST.	01/21/20		23	4-9	.444	2-5	.400	0-0	.000	0	1	1	1.2	5	1	2	0	0	10	4.1
at Nevada	01/25/20		27	4-6	.667	3-4	.750	0-0	.000	0	1	1	1.2	1	3	0	0	1	11	4.5
SAN DIEGO ST.	01/29/20	*	27	4-8	.500	2-5	.400	0-0	.000	0	2	2	1.2	0	1	1	0	1	10	4.7
at Fresno St.	02/01/20		32	6-10	.600	6-9	.667	0-0	.000	0	0	0	1.1	4	2	1	0	3	18	5.3
WYOMING	02/08/20		23	5-7	.714	1-2	.500	2-2	1.000	2	4	6	1.3	0	1	0	0	0	13	5.7
Totals		1	340	52-98	.531	22-53	.415	4-9	.444	10	21	31	1.3	29	17	19	2	6	130	5.7

Games played: 23 Minutes/game: 14.8 Points/game: 5.7 FG Pct: 53.1 3FG Pct: 41.5

SEASON HIGHS

Points: 18 at Fresno State (2-1-20) FG: 6 (2x) Last time at Fresno State (2-1-20) FGA: 12 vs. No. 18/19 Auburn (11-25-19) 3FG: 6 at Fresno State (2-1-20) 3FGA: 9 at Fresno State (2-1-20) FT: 2 vs Wyoming (2-8-20) FTA: 2 (3x) Last time vs Wyoming (2-8-20) Rebounds: 6 vs Wyoming (2-8-20) Assists: 3 (2x) Last time at Nevada (1-25-20) Blocks: 1 (2x) Last time vs Houston Baptist (12-22-19) Steals: 3 at Fresno State (2-1-20) Minutes Played: 32 at Fresno State (2-1-20) Rebounds/game: 1.3 Assists/game: 0.7 Turnovers/game: 0.8 Assist/turnover ratio: 0.9 Steals/game: 0.3

CAREER HIGHS AT UNM

Points: 25 at San José State (2-26-19) FG: 10 at San José State (2-26-19) FGA: 19 at San José State (2-26-19) 3FG: 6 at Fresno State (2-2-20) 3FGA: 11 at San José State (2-26-19) FT: 5 at Fresno State (2-2-19) FTA: 6 at Fresno State (2-2-19) Rebounds: 6 vs Wyoming (2-8-20) Assists: 5 (2x) Last time at San José State (2-26-19) Blocks: 1 (5x) Last time vs Houston Baptist (12-22-19) Steals: 3 (3x) Last time at Fresno State (2-1-20) Minutes Played: 32 (2x) Last time at Fresno State (2-1-20)

CAREER STATISTICS

			Total		3-Point		F-Throw	s		Rebo	unds								Scori	ng
Season	gp-gs	min/avg	fg-fga	pct	fg-fga	pct	ft-fta	pct	off	def	tot	avg	pf	fo	ast	to	blk	stl	pts	avg
2018-19	29-12	587/20.2	93-209	.445	42-103	.408	35-44	.795	9	31	40	1.4	53	1	52	51	3	23	263	9.1
2019-20	23-1	340/14.8	52-98	.531	22-53	.415	4-9	.444	10	21	31	1.3	29	1	17	19	2	6	130	5.7
TOTAL	52-13	927/17.8	145-307	.472	64-156	.410	39-53	.736	19	52	71	1.4	82	2	69	70	5	29	393	7.6

· NEW MEXICO MEN'S BASKETBALL | WWW.GOLOBOS.COM ·



Tavian Percy6'6" | 205 - Sophomore - GuardMiami, Fla. (Pasadena HS (Calif.))



NOTEWORTHY :

- Competed in 23 games as a freshman for the Lobos.
- Averaged 15 points, six rebounds, four assists and two steals per game in his senior season at Pasadena High
- Named Second Team All-Area selection
- Helped Oldsmar Christian to 2016-17 SIAA State Championship as a junior

2019·20 GAME·BY·GAME STATISTICS

				Tota	al	3-Poin	ters	Free th	rows	I	Rebou	nds								
Opponent	Date	gs	min	fg-fga	pct	3fg-fga	pct	ft-fta	pct	off	def	tot	avg	pf	а	t/o	blk	stl	pts	avg
EASTERN N.M.	11/06/19		6	0-0	.000	0-0	.000	0-0	.000	0	0	0	0.0	0	2	0	0	1	0	0.0
CSUN	11/09/19		13	0-1	.000	0-1	.000	0-0	.000	0	2	2	1.0	0	0	0	0	2	0	0.0
GREEN BAY	11/13/19		7	2-2	1.000	1-1	1.000	0-0	.000	0	2	2	1.3	0	0	0	0	0	5	1.7
MCNEESE	11/16/19		4	1-1	1.000	1-1	1.000	0-0	.000	0	0	0	1.0	0	0	0	0	0	3	2.0
at UTEP	11/19/19		dnp	-	-	-	-	-	-	-	-	-	-	-	-	-	-	-	-	-
vs Auburn	11/25/19		8	1-1	1.000	0-0	.000	0-0	.000	0	1	1	1.0	0	1	0	0	0	2	2.0
vs Wisconsin	11/26/19		7	0-0	.000	0-0	.000	0-0	.000	0	1	1	1.0	1	0	0	0	0	0	1.7
MONTANA	12/01/19		6	1-1	1.000	1-1	1.000	0-0	.000	0	2	2	1.1	0	1	0	0	0	3	1.9
BOISE ST.	12/04/19		5	0-0	.000	0-0	.000	0-0	.000	0	0	0	1.0	0	1	0	0	0	0	1.6
at Wyoming	12/07/19		15	2-3	.667	1-2	.500	0-0	.000	0	0	0	0.9	1	1	0	0	1	5	2.0
HOUSTON BAPTIST	12/22/19		15	2-3	.667	0-1	.000	0-1	.000	0	2	2	1.0	1	3	1	0	0	4	2.2
UC DAVIS	12/29/19		5	0-1	.000	0-1	.000	0-0	.000	0	0	0	0.9	0	0	1	0	0	0	2.0
at San Jose St.	01/01/20		12	0-1	.000	0-1	.000	0-0	.000	0	1	1	0.9	3	1	0	0	0	0	1.8
AIR FORCE	01/11/20		2	0-1	.000	0-1	.000	0-0	.000	0	0	0	0.8	0	0	0	0	0	0	1.7
at Colorado St.	01/15/20		18	2-4	.500	0-0	.000	2-2	1.000	0	1	1	0.9	0	0	1	0	0	6	2.0
at UNLV	01/18/20		3	0-0	.000	0-0	.000	0-0	.000	0	1	1	0.9	0	0	0	0	0	0	1.9
SAN JOSE ST.	01/21/20	*	28	2-4	.500	1-1	1.000	0-0	.000	0	1	1	0.9	5	2	0	0	0	5	2.1
at Nevada	01/25/20	*	27	2-3	.667	1-1	1.000	0-0	.000	0	0	0	0.8	1	2	1	0	0	5	2.2
SAN DIEGO ST.	01/29/20		19	0-2	.000	0-1	.000	1-2	.500	0	1	1	0.8	0	0	0	0	0	1	2.2
at Fresno St.	02/01/20		11	0-0	.000	0-0	.000	0-0	.000	0	0	0	0.8	0	0	0	0	0	0	2.1
WYOMING	02/08/20		15	0-0	.000	0-0	.000	0-0	.000	0	1	1	0.8	3	0	0	1	0	0	2.0
Totals		2	226	15-28	.536	6-13	.462	3-5	.600	0	16	16	0.8	15	14	4	1	4	39	2.0

Games played: 20 Minutes/game: 11.3 Points/game: 2.0 FG Pct: 53.6 3FG Pct: 46.2 FT Pct: 60.0

SEASON HIGHS

Points: 6 at Colorado State (1-15-20) FG: 2 (6x) Last time at Nevada (1-25-20) FGA: 5 vs San José State (1-21-20) 3FG: 1 (6x) Last time at Nevada (1-25-20) 3FGA: 2 at Wyoming (12-7-19) FT: 2 at Colorado State (1-15-20) FTA: 2 (2x) Last time vs No. 4 San Diego State (1-29-20) Rebounds: 2 (4x) Last time vs Houston Baptist (12-22-19) Assists: 3 vs Houston Baptist (12-22-19) Blocks: 1 vs Wyoming (2-8-20) Steals: 2 vs CSUN (11-9-19) Minutes Played: 28 vs San José State (1-21-20)

Rebounds/game: 0.8 Assists/game: 0.7 Turnovers/game: 0.2 Assist/turnover ratio: 3.5 Steals/game: 0.2 Blocks/game: 0.1

CAREER HIGHS AT UNM

Points: 10 vs Southwest (12-30-18) FG: 3 vs Southwest (12-30-18) FGA: 9 vs Southwest (12-30-18) 3FG: 2 vs Southwest (12-30-18) 3FGA: 7 vs Southwest (12-30-18) FT: 2 (3x) Last time at Colorado State (1-15-20) FTA: 4 vs San José State (2-13-19) Rebounds: 6 vs Southwest (12-30-18) Assists: 3 (2x) Last time vs Houston Baptist (12-22-19) Blocks: 1 (2x) Last time vs Wyoming (2-8-20) Steals: 3 vs Southwest (12-30-18) Minutes Played: 28 vs San José State (1-21-20)

CAREER STAT / 1/45 Total 3-Point **F**-Throws Rebounds Scoring min/avg fg-fga fg-fga ft-fta def tot fo blk stl avg Season gp-gs pct pct pct off avg pf ast to pts 19 9 2018-19 23-6 169/7.3 10-34 .294 5-20 .250 5-9 .556 9 11 20 0.9 0 6 1 8 30 1.3 2019-20 20-2 226/11.3 15-28 .536 6-13 .462 3-5 .600 0 16 16 0.8 15 1 14 4 1 39 2.0 4 TOTAL 43-8 395/9.2 25-62 .403 11-33 .333 .571 9 27 0.8 34 23 10 2 12 69 8-14 36 1 1.6



JaQuan Lyle 6'5" | 205 - Redshirt-Senior - Guard Evansville, Ind. (Ohio State)

7

avg

347 16.5

347 16.5

92

92

5 29

5

29

54

54

1 101

1 101

4.1

4.1

NOTEWORTHY :

- Played in 35 games with 31 starts at guard at Ohio State
- Averaged 11.2 points in his freshman season, fourth leading scorer on team Led the Buckeyes in assists (147) for the 2015-16 season and again in
 - 2016-17 (142).
 - In 2016-17, third leading scorer with 11.4 ppg, shot 45.8% from the field and 40.7% from three as a sophomore.

GAME-BY-GAME STATISTICS 2019-20

				Total		3-Point	ers	Free th	nrows		Rebour	nds								
Opponent	Date	qs	min	fq-fqa	pct	3fg-fga	pct	ft-fta	pct	off	def	tot	avg	pf	а	t/o	blk	stl	pts	avg
EASTERN N.M.	11/06/19	*	26	4-6	.667	1-3	.333	0-0	.000	0	4	4	4.0	3	11	3	0	0	9	9.0
CSUN	11/09/19	*	29	7-10	.700	2-4	.500	2-2	1.000	0	4	4	4.0	1	5	6	0	0	18	13.5
GREEN BAY	11/13/19	*	31	9-16	.563	5-9	.556	8-8	1.000	0	5	5	4.3	3	5	7	0	1		19.3
MCNEESE	11/16/19		36	4-10	.400	3-5	.600	7-8	.875	1	4	5	4.5	3	4	5	0	2	18	19.0
at UTEP	11/19/19	*	37	4-12	.333	1-6	.167	10-15	.667	1	7	8	5.2	3	4	4	0	0	19	19.0
at New Mexico St.	11/21/19	*	38	9-14	.643	2-5	.400	4-5	.800	0	0	0	4.3	3	2	5	0	3	24	19.8
vs Auburn	11/25/19	*	25	1-10	.100	0-3	.000	0-0	.000	1	5	6	4.6	2	2	3	0	0		17.3
vs Wisconsin	11/26/19	*	37	5-14	.357	1-4	.250	3-5	.600	2	7	9	5.1	2	2	1	0	0		16.9
MONTANA	12/01/19	*	36	4-11	.364	2-3	.667	6-12	.500	0	5	5	5.1	4	3	2	0	0		16.8
BOISE ST.	12/04/19	*	39	10-17	.588	3-7	.429	8-10	.800	0	4	4	5.0	2	6	1	1	2		18.2
at Wyoming	12/07/19	*	36	3-12	.250	2-5	.400	5-5	1.000	0	3	3	4.8	1	3	6	0	2	13	17.7
NEW MEXICO ST	. 12/14/19	*	39	5-13	.385	1-3	.333	5-6	.833	0	2	2	4.6	2	5	5	1	2		17.6
GRAND CANYON	l 12/17/19	*	34	6-9	.667	4-5	.800	5-5	1.000	0	3	3	4.5	2	6	5	0	2	21	17.8
HOUSTON BAPT	IST 12/22/19	*	36	7-14	.500	2-8	.250	3-3	1.000	0	2	2	4.3	1	6	4	0	1	19	17.9
UC DAVIS	12/29/19	*	39	1-6	.167	1-4	.250	0-0	.000	1	4	5	4.3	3	4	6	0	2	3	16.9
at San Jose St.	01/01/20	*	39	10-16	.625	1-5	.200	4-5	.800	1	3	4	4.3	2	8	6	1	3	25	17.4
FRESNO ST.	01/07/20	*	39	4-8	.500	0-3	.000	6-6	1.000	0	2	2	4.2	2	10	5	1	3	14	17.2
AIR FORCE	01/11/20	*	28	7-11	.636	2-5	.400	4-8	.500	0	2	2	4.1	5	4	5	1	1	20	17.4
at Colorado St.	01/15/20	*	28	4-8	.500	1-4	.250	0-0	.000	0	5	5	4.1	4	1	8	0	3	9	16.9
at UNLV	01/18/20	*	39	6-20	.300	4-11	.364	4-5	.800	0	3	3	4.1	4	6	2	0	1	20	17.1
at Fresno St.	02/01/20		dnp	-	-	-	-	-	-	-	-	-	-	-	-	-	-	-	-	-
WYOMING	02/08/20	*	35	2-10	.200	1-6	.167	0-1	.000	1	5	6	4.1	2	4	3	0	1	5	16.5
Totals		21	726	112-247	.453	39-108	.361	84-109	.771	8	79	87	4.1	54 1	01	92	5	29	347	16.5
Games played: 21 Minutes/game: 34. Points/game: 16.5 FG Pct: 45.3 3FG Pct: 36.1 FT Pct: 77.1	6						A T A S	ssists/ga urnovers	/game: 4 lover ratio ne: 1.4	.4										
	SEASON			5							EE						IJ	ΓĤ	Ĩ	
Points: 31 (2x) Last time FG: 10 (2x) Last time at FGA: 20 at UNLV (1-18-2 3FG: 5 vs Green Bay (11 3FGA: 11 at UNLV (1-18- FT: 8 vs Green Bay (11-1 FTA: 8 (2x) Last time vs1	San José State (20) -13-19) -20) 3-19)	1-1-2	20)				FG FG 3F(3F(FT:	: 10 (2) A: 20 a G: 5 vs GA: 11 : 8 vs G	. (2x) La t) Last t t UNLV Green I at UNLV reen Ba) Last ti	ime a (1-18 3ay (1 / (1-1 iy (11-	t San J -20) 1-13-2 8-20) -13-19	losé 19))	State	e (1-1	L-20	19) I)				
Rebounds: 9 vs Wiscons		5 15							s: 9 vs V						-,					
Assists: 11 vs Eastern NI	· · · ·								1 vs Eas											
Blocks: 1 (5x) Last time		1-20))						(5x) Las					-11-	20)					
Steals: 3 (4x) Last time a	at Colorado Stat	e (1-	15-20))					4x) Las								J)			
Minutes Played: 39 (6x)							Mi	nutes I	Played:	39 (6)	x) Last	tim	e at l	JNLÌ	' (1-	-18-2	20)			
		Ì	_		Ъ.	ER	51			5										
	Τ.ι.	1								a un al -										Coordina
Socon and m	Tota		net	3-Point	net	F-Thi		not of		ounds			nf	fo	act		0	hlk	cti	Scoring
Season gp-gs m	in/avg fg-fga	1	pct	fg-fga	pct	ft-f	ιd	pct of	ff def	tot	av	ч	pf	fo	ast	<u> </u>	0	blk	stl	pts av

84-109

84-109

.771

.771

79

79

87

87

8

8

2019-20

TOTAL

726/34.6

21-21 726/34.6

112-247

112-247

.453

.453

39-108

39-108

.361

.361

21-21



Makuach Maluach 6'7" | 195 - Junior - Guard/Forward Sydney, Australia (Newington College)

NOTEWORTHY :

- Scored a career-high 26 points at Air Force on 2-10-18.
- Ranks 4th all-time in Lobo freshman scoring with 327 points in 2016-17.
- Played prep ball at Newington College in Stanmore, NSW, Australia
 - Graduated in 2017
- Member of Australian Junior National Team in the FIBA U18 Oceania Championships.

2019-20 GAME-BY-GAME STATISTICS

				Tota	al	3-Poin	ters	Free th	rows		Rebou	nds	ĺ							
Opponent	Date	gs	min	fg-fga	pct	3fg-fga	pct	ft-fta	pct	off	def	tot	avg	pf	а	t/o	blk	stl	pts	avg
EASTERN N.M.	11/06/19	*	22	5-7	.714	2-4	.500	4-5	.800	0	2	2	2.0	1	0	2	1	1	16	16.0
CSUN	11/09/19	*	27	2-3	.667	1-2	.500	0-0	.000	1	7	8	5.0	0	3	1	1	1	5	10.5
GREEN BAY	11/13/19	*	30	6-7	.857	2-2	1.000	2-2	1.000	1	0	1	3.7	2	2	2	0	1	16	12.3
MCNEESE	11/16/19	*	29	5-9	.556	1-4	.250	1-2	.500	0	0	0	2.8	1	0	1	0	0	12	12.3
at UTEP	11/19/19	*	30	4-6	.667	2-3	.667	1-1	1.000	0	4	4	3.0	1	0	3	0	2	11	12.0
at New Mexico St.	11/21/19	*	22	4-10	.400	0-4	.000	1-2	.500	1	2	3	3.0	4	0	2	0	0	9	11.5
vs Auburn	11/25/19	*	28	5-7	.714	0-1	.000	4-4	1.000	3	3	6	3.4	1	1	3	0	1	14	11.9
vs Wisconsin	11/26/19	*	16	1-3	.333	0-1	.000	0-0	.000	1	0	1	3.1	2	2	2	0	1	2	10.6
MONTANA	12/01/19	*	25	4-6	.667	1-1	1.000	0-0	.000	0	2	2	3.0	2	2	3	0	0	9	10.4
BOISE ST.	12/04/19	*	27	3-3	1.000	0-0	.000	0-0	.000	0	0	0	2.7	1	2	0	1	2	6	10.0
at Wyoming	12/07/19	*	31	5-10	.500	0-3	.000	2-3	.667	0	3	3	2.7	1	0	1	0	0	12	10.2
NEW MEXICO ST.	12/14/19	*	19	2-5	.400	0-2	.000	2-2	1.000	1	1	2	2.7	1	0	0	0	0	6	9.8
GRAND CANYON	12/17/19	*	17	2-6	.333	1-3	.333	0-1	.000	2	2	4	2.8	0	1	2	0	0	5	9.5
HOUSTON BAPTIST	12/22/19	*	31	7-7	1.000	3-3	1.000	2-5	.400	1	5	6	3.0	1	1	1	2	3	19	10.1
UC DAVIS	12/29/19	*	30	4-10	.400	0-2	.000	6-9	.667	7	1	8	3.3	0	0	2	1	0	14	10.4
at San Jose St.	01/01/20	*	22	1-5	.200	0-2	.000	0-2	.000	1	0	1	3.2	2	1	1	0	0	2	9.9
FRESNO ST.	01/07/20	*	32	5-10	.500	3-6	.500	0-0	.000	3	0	3	3.2	2	1	0	0	1	13	10.1
AIR FORCE	01/11/20	*	33	1-3	.333	0-0	.000	2-2	1.000	2	6	8	3.4	3	3	0	0	0	4	9.7
at Colorado St.	01/15/20	*	21	3-11	.273	0-3	.000	1-1	1.000	1	0	1	3.3	1	0	1	0	1	7	9.6
at UNLV	01/18/20	*	37	4-10	.400	0-4	.000	4-4	1.000	1	4	5	3.4	1	2	3	0	0	12	9.7
SAN JOSE ST.	01/21/20	*	32	4-7	.571	2-3	.667	5-6	.833	1	12	13	3.9	3	1	2	2	2	15	10.0
at Nevada	01/25/20	*	30	1-8	.125	0-4	.000	1-1	1.000	1	7	8	4.0	1	0	2	0	0	3	9.6
SAN DIEGO ST.	01/29/20	*	30	3-13	.231	1-6	.167	0-0	.000	1	2	3	4.0	2	0	0	0	3	7	9.5
at Fresno St.	02/01/20	*	36	5-11	.455	3-6	.500	0-0	.000	2	4	6	4.1	3	2	0	0	2	13	9.7
WYOMING	02/08/20	*	15	1-6	.167	0-3	.000	0-0	.000	0	3	3	4.0	2	0	1	0	0	2	9.4
Totals		25	672	87-183	.475	22-72	.306	38-52	.731	31	70	101	4.0	38	24	35	8	21	234	9.4

Games played: 25 Minutes/game: 26.9 Points/game: 9.4 FG Pct: 47.5 3FG Pct: 30.6 FT Pct: 73.1

SEASON HIGHS

Points: 19 vs Houston Baptist (12-22-19) FG: 7 vs Houston Baptist (12-22-19) FGA: 13 vs No. 4 San Diego State (1-29-20) 3FGA: 6 (2x) Last time at Fresno State (2-1-20) 3FGA: 6 (2x) Last time at Fresno State (2-1-20) FT: 6 vs UC Davis (12-29-19) FTA: 9 vs UC Davis (12-29-19) Rebounds: 13 vs San José State (1-21-20) Assists: 3 (2x) Last time vs Air Force (1-11-20) Blocks: 2 (2x) Last time vs San José State (1-21-20) Steals: 3 (2x) Last time vs No. 4 San Diego State (1-29-20) Minutes Played: 37 at UNLV (1-18-20) Rebounds/game: 4.0 Assists/game: 1.0 Turnovers/game: 1.4 Assist/turnover ratio: 0.7 Steals/game: 0.8 Blocks/game: 0.3

CAREER HIGHS AT UNM

Points: 26 at Air Force (2-10-18) FG: 10 at Air Force (2-10-18) FGA: 15 at Fresno State (1-13-18) 3FG: 6 at Air Force (2-10-18) 3FGA: 7 (4x) Last time vs Wyoming (3-13-19) FT: 12 at Wyoming (2-20-18) FTA: 15 at Wyoming (2-20-18) Rebounds: 13 vs San José State (1-21-20) Assists: 5 (2x) Last time at Utah State (2-20-19) Blocks: 3 (2x) Last time vs San Diego State (2-5-19) Steals: 3 (3x) Last time vs No. 4 San Diego State (1-29-20) Minutes Played: 38 at Air Force (2-10-18)

CAREER STATISTICS

			Total		3-Point		F-Throw	s		Rebo	ounds								Scori	ng
Season	gp-gs	min/avg	fg-fga	pct	fg-fga	pct	ft-fta	pct	off	def	tot	avg	pf	fo	ast	to	blk	stl	pts	avg
2017-18	34-15	669/19.7	117-211	.555	29-63	.460	64-79	.810	37	48	85	2.5	82	3	33	43	8	19	327	9.6
2018-19	32-28	846/26.4	105-274	.383	44-134	.328	62-89	.697	33	94	127	4.0	71	2	60	60	16	21	316	9.9
2019-20	25-25	672/26.9	87-183	.475	22-72	.306	38-52	.731	31	70	101	4.0	38	0	24	35	8	21	234	9.4
TOTAL	91-68	2187/24.0	309-668	.463	95-269	.353	164-220	.745	101	212	313	3.4	191	5	117	138	32	61	877	9.6



JJ Caldwell 6'1" | 185 - Redshirt-Junior - Guard Houston, Texas (Texas A&M)

NOTEWORTHY :

- Saw action in 16 games in his first season on the court at Texas A&M
- Averaged 16 minutes per game and posted five starts
- Compiled 41 assists, 12 steals and two blocks on the season
- Enjoyed his best game against No. 1/2 Florida, scoring nine points and dishing a career-best seven assists agains the Gators.
- No. 30 overall recruit, member of ESPN Top 100, 4-star ESPN prospect

2019·20 GAME·BY·GAME STATISTICS

				Tota	al	3-Poin	ters	Free th	rows		Rebou	nds	1							
Opponent	Date	gs	min	fg-fga	pct	3fg-fga	pct	ft-fta	pct	off	def	tot	avg	pf	а	t/o	blk	stl	pts	avg
EASTERN N.M.	11/06/19	*	25	3-5	.600	0-0	.000	0-0	.000	1	5	6	6.0	2	4	4	0	2	6	6.0
CSUN	11/09/19	*	24	3-3	1.000	0-0	.000	3-3	1.000	0	2	2	4.0	2	3	0	0	1	9	7.5
GREEN BAY	11/13/19	*	32	0-5	.000	0-1	.000	3-5	.600	0	4	4	4.0	0	6	1	0	4	3	6.0
MCNEESE	11/16/19	*	32	0-1	.000	0-0	.000	0-0	.000	1	0	1	3.3	2	10	2	0	4	0	4.5
at UTEP	11/19/19	*	30	2-3	.667	0-0	.000	1-1	1.000	1	2	3	3.2	3	2	4	1	3	5	4.6
at New Mexico St.	11/21/19	*	37	3-4	.750	0-0	.000	3-5	.600	0	3	3	3.2	0	7	1	0	0	9	5.3
vs Auburn	11/25/19	*	32	1-2	.500	0-1	.000	0-0	.000	1	3	4	3.3	1	6	3	0	4	2	4.9
vs Wisconsin	11/26/19	*	33	4-5	.800	1-1	1.000	3-4	.750	0	5	5	3.5	2	3	4	0	0	12	5.8
MONTANA	12/01/19	*	33	1-3	.333	1-1	1.000	0-1	.000	0	6	6	3.8	1	5	1	1	3	3	5.4
BOISE ST.	12/04/19	*	35	4-10	.400	0-3	.000	0-0	.000	2	1	3	3.7	1	7	1	0	1	8	5.7
at Wyoming	12/07/19	*	35	3-5	.600	0-0	.000	2-2	1.000	3	7	10	4.3	0	9	2	0	3	8	5.9
NEW MEXICO ST.	12/14/19	*	29	1-6	.167	0-1	.000	5-6	.833	1	2	3	4.2	3	3	4	0	2	7	6.0
GRAND CANYON	12/17/19	*	31	1-3	.333	0-1	.000	2-2	1.000	1	0	1	3.9	1	9	0	0	2	4	5.8
at Fresno St.	02/01/20		dnp	-	-	-	-	-	-	-	-	-	-	-	-	-	-	-	-	-
Totals		13	408	26-55	.473	2-9	.222	22-29	.759	11	40	51	3.9	18	74	27	2	29	76	5.8

Games played: 13 Minutes/game: 31.4 Points/game: 5.8 FG Pct: 47.3 3FG Pct: 22.2 FT Pct: 75.9 Rebounds/game: 3.9 Assists/game: 5.7 Turnovers/game: 2.1 Assist/turnover ratio: 2.7 Steals/game: 2.2 Blocks/game: 0.2

SEASON HIGHS

Points: 12 vs Wisconsin (11-26-19) FG: 4 (2x) Last time vs Boise State (12-4-19) FGA: 10 vs Boise State (12-4-19) 3FG: 1 (2x) Last time vs Montana (12-1-19) 3FGA: 3 vs Boise State (12-4-19) FT: 5 vs NM State (12-14-19) FTA: 6 vs NM State (12-14-19) Rebounds: 10 at Wyoming (12-7-19) Assists: 10 vs McNeese (11-16-19) Blocks: 1 (2x) Last time vs Montana (12-1-19) Steals: 4 (3x) Last time vs. No. 18/19 Auburn (11-25-19) Minutes Played: 37 at NM State (11-21-19)

CAREER HIGHS AT UNM

Points: 12 vs Wisconsin (11-26-19) FG: 4 (2x) Last time vs Boise State (12-4-19) FGA: 10 vs Boise State (12-4-19) 3FG: 1 (2x) Last time vs Montana (12-1-19) 3FGA: 3 vs Boise State (12-4-19) FT: 5 vs NM State (12-14-19) FTA: 6 vs NM State (12-14-19) Rebounds: 10 at Wyoming (12-7-19) Assists: 10 vs McNeese (11-16-19) Blocks: 1 (2x) Last time vs Montana (12-1-19) Steals: 4 (3x) Last time vs. No. 18/19 Auburn (11-25-19) Minutes Played: 37 at NM State (11-21-19)

CAREER STATISTICS

			Total		3-Point		F-Throw	/s		Rebo	unds								Scori	ng
Season	gp-gs	min/avg	fg-fga	pct	fg-fga	pct	ft-fta	pct	off	def	tot	avg	pf	fo	ast	to	blk	stl	pts	avg
2019-20	13-13	408/31.4	26-55	.473	2-9	.222	22-29	.759	11	40	51	3.9	18	0	74	27	2	29	76	5.8
TOTAL	13-13	408/31.4	26-55	.473	2-9	.222	22-29	.759	11	40	51	3.9	18	0	74	27	2	29	76	5.8

• NEW MEXICO MEN'S BASKETBALL | WWW.GOLOBOS.COM •



Daniel Headdings 6'2" | 185 - Freshman - Guard Wasilla, Alaska (Wasilla HS)

2

NOTEWORTHY :

- Averaged 20.4 points, 3.0 assists and 3.0 rebounds per game as a senior in HS
- Helped lead his squad to a pair of regional championships and a state championship
- Has 11 siblings
- Hails from the same hometown as recent graduate and four-year Lobo Dane Kuiper.

2019-20 GAME-BY-GAME STATISTICS

Expecting to red shirt in the 2019-20 season.

HIGH SCHOOL/AAU: Averaged 20.4 points, 3.0 assists and 3.0 rebounds per game in his senior year at Wasilla High School ... helped lead his squad to the 2017 Region Championship and the 2018 Region Championship ... helped his team earn the 2018 State Championship ... also played for Team 907 and Alaska Blugolds.

PERSONAL: Born Sept. 27 ... parents are Brian and Nancy Headdings ... has 11 siblings, Amanda (32), Adam (30), Joel (29), Micah (24), Ethan (21) Makayla (16), Shayna (15), Tessa (15), Caleb (12), Levi (9) and Gracie (7) ... majoring in business administration ... hobbies include basketball and painting ... favorite athlete is Russell Westbrook ... favorite food is cereal ... favorite movie is "Remember the Titans."

SEASON HIGHS

CAREER HIGHS AT UNM

CAREER STATISTICS



Vante Hendrix 6'5" | 195 - Redshirt-Sophomore - Guard Woodland Hills, Calif. (Utah)

14

NOTEWORTHY :

- Averaged 17.8 minutes and 45 percent shooting from the floor in his only year with the Utes
- Averaged 7.8 points, 3.0 rebounds and 1.5 assists per game while at Utah
- Averaged 22.3 points, 8.7 rebounds and 2.7 steals per game as a HS senior
 - Started his high school career in Alaska, born in Anchorage

2019-20 GAME-BY-GAME STATISTICS

				Total	1	3-Point	ers	Free th	rows		Rebou	nds	1							
Opponent	Date	gs	min	fg-fga	pct	3fg-fga	pct	ft-fta	pct	off	def	tot	avg	pf	а	t/o	blk	stl	pts	avg
at UTEP	11/19/19		dnp	-	-	-	-	-	-	-	-	-	-	-	-	-	-	-	-	-
at Wyoming	12/07/19		dnp	-	-	-	-	-	-	-	-	-	-	-	-	-	-	-	-	-
GRAND CANYON	12/17/19		18	4-8	.500	4-6	.667	0-0	.000	0	3	3	3.0	3	1	0	0	1	12	12.0
HOUSTON BAPTIST	12/22/19		11	3-8	.375	0-2	.000	0-0	.000	3	2	5	4.0	2	0	0	0	0	6	9.0
UC DAVIS	12/29/19		27	4-8	.500	0-2	.000	5-8	.625	5	2	7	5.0	3	2	1	0	2	13	10.3
at San Jose St.	01/01/20		28	4-12	.333	2-7	.286	3-3	1.000	1	4	5	5.0	3	2	1	0	0	13	11.0
FRESNO ST.	01/07/20		15	2-4	.500	0-2	.000	0-0	.000	0	1	1	4.2	2	0	0	0	0	4	9.6
AIR FORCE	01/11/20		26	3-4	.750	2-3	.667	2-2	1.000	0	4	4	4.2	1	0	1	0	0	10	9.7
at Colorado St.	01/15/20		27	2-4	.500	1-3	.333	0-0	.000	2	3	5	4.3	1	2	5	1	3	5	9.0
at UNLV	01/18/20	*	35	4-9	.444	3-7	.429	3-3	1.000	0	6	6	4.5	4	2	3	1	1	14	9.6
SAN JOSE ST.	01/21/20	*	30	4-7	.571	0-3	.000	0-0	.000	1	3	4	4.4	3	5	1	0	2	8	9.4
at Nevada	01/25/20	*	35	6-12	.500	3-7	.429	4-4	1.000	1	4	5	4.5	1	2	1	0	1	19	10.4
SAN DIEGO ST.	01/29/20	*	28	3-8	.375	0-3	.000	1-2	.500	1	1	2	4.3	3	0	3	0	1	7	10.1
at Fresno St.	02/01/20	*	32	2-6	.333	1-5	.200	3-6	.500	0	2	2	4.1	2	2	1	0	3	8	9.9
WYOMING	02/08/20		13	1-3	.333	0-2	.000	0-2	.000	1	2	3	4.0	2	0	1	0	0	2	9.3
Totals		5	325	42-93	.452	16-52	.308	21-30	.700	15	37	52	4.0	30	18	18	2	14	121	9.3

Games played: 13 Minutes/game: 25.0 Points/game: 9.3 FG Pct: 45.2 3FG Pct: 30.8 FT Pct: 70.0 Rebounds/game: 4.0 Assists/game: 1.4 Turnovers/game: 1.4 Assist/turnover ratio: 1.0 Steals/game: 1.1 Blocks/game: 0.2

SEASON HIGHS

Points: 19 at Nevada (1-25-20) FG: 6 at Nevada (1-25-20) FGA: 12 (2x) Last time at Nevada (1-25-20) 3FGA: 7 (3x) Last time at Nevada (1-25-20) FTGA: 7 (3x) Last time at Nevada (1-25-20) FT: 5 vs UC Davis (12-29-19) FTA: 8 vs UC Davis (12-29-19) Rebounds: 7 vs UC Davis (12-29-19) Assists: 5 vs San José State (1-21-20) Blocks: 1 (2x) Last time at UNLV (1-18-20) Steals: 3 (2x) Last time at Fresno State (2-1-20) Minutes Played: 35 (2x) Last time at Nevada (1-25-20)

CAREER HIGHS AT UNM

Points: 19 at Nevada (1-25-20) FG: 6 at Nevada (1-25-20) FGA: 12 (2x) Last time at Nevada (1-25-20) 3FG: 4 vs Grand Canyon (12-17-19) 3FGA: 7 (3x) Last time at Nevada (1-25-20) FT: 5 vs UC Davis (12-29-19) FTA: 8 vs UC Davis (12-29-19) Rebounds: 7 vs UC Davis (12-29-19) Assists: 5 vs San José State (1-21-20) Blocks: 1 (2x) Last time at UNLV (1-18-20) Steals: 3 (2x) Last time at Fresno State (2-1-20) Minutes Played: 35 (2x) Last time at Nevada (1-25-20)

						<u> I</u> K	ER SI	<u>e</u> n	5		5									
			Total		3-Point		F-Throw	s		Rebo	unds								Scori	ng
Season	gp-gs	min/avg	fg-fga	pct	fg-fga	pct	ft-fta	pct	off	def	tot	avg	pf	fo	ast	to	blk	stl	pts	avg
2019-20	13-5	325/25.0	42-93	.452	16-52	.308	21-30	.700	15	37	52	4.0	30	0	18	18	2	14	121	9.3
TOTAL	13-5	325/25.0	42-93	.452	16-52	.308	21-30	.700	15	37	52	4.0	30	0	18	18	2	14	121	9.3

• NEW MEXICO MEN'S BASKETBALL | WWW.GOLOBOS.COM •

THE 2019-20 LOBOS



Clay Patterson 6'1" | 175 - Redshirt-Sophomore - Guard **20** Rio Rancho, N.M. (Rio Rancho HS/Fort Lewis)

NOTEWORTHY :

- 2016 New Mexico Gatorade Player of the Year while at Rio Rancho Mr. Basketball 2016
- •
- Helped Rio Rancho to New Mexico State Championship in 2016 •
- New Mexico State Tournament MVP in 2016
- USA Today New Mexico First Team
- Three-time All-District Academic Team honoree •

15

				Tota	I	3-Point	ers	Free th	nrows		Rebou	nds								
Opponent	Date	gs	min	fg-fga	pct	3fg-fga	pct	ft-fta	pct	off	def	tot	avg	pf	а	t/o	blk	stl	pts	avg
EASTERN N.M.	11/06/19		3	0-1	.000	0-1	.000	0-0	.000	0	0	0	0.0	0	0	0	0	0	0	0.0
CSUN	11/09/19		1	0-0	.000	0-0	.000	0-0	.000	0	0	0	0.0	0	0	0	0	0	0	0.0
at UTEP	11/19/19		dnp	-	-	-	-	-	-	-	-	-	-	-	-	-	-	-	-	-
at Wyoming	12/07/19		dnp	-	-	-	-	-	-	-	-	-	-	-	-	-	-	-	-	-
GRAND CANYON	12/17/19		1	0-0	.000	0-0	.000	0-0	.000	0	0	0	0.0	0	0	0	0	0	0	0.0
HOUSTON BAPTIST	12/22/19		2	0-0	.000	0-0	.000	2-2	1.000	0	1	1	0.3	0	0	0	0	0	2	0.5
FRESNO ST.	01/07/20		1	0-0	.000	0-0	.000	0-0	.000	0	0	0	0.2	0	0	0	0	0	0	0.4
at Colorado St.	01/15/20		2	0-0	.000	0-0	.000	0-0	.000	0	1	1	0.3	0	0	0	0	0	0	0.3
SAN JOSE ST.	01/21/20		3	0-0	.000	0-0	.000	4-4	1.000	0	1	1	0.4	0	1	0	0	0	4	0.9
SAN DIEGO ST.	01/29/20		6	0-1	.000	0-1	.000	0-0	.000	0	0	0	0.4	0	1	1	0	1	0	0.8
at Fresno St.	02/01/20		dnp	-	-	-	-	-	-	-	-	-	-	-	-	-	-	-	-	-
WYOMING	02/08/20		2	0-0	.000	0-0	.000	0-0	.000	0	0	0	0.3	1	1	0	0	0	0	0.7
Totals		0	21	0-2	.000	0-2	.000	6-6	1.000	0	3	3	0.3	1	3	1	0	1	6	0.7

Games played: 9 Minutes/game: 2.3 Points/game: 0.7 FG Pct: 0.0 3FG Pct: 0.0 FT Pct: 100.0


Rebounds/game: 0.3 Assists/game: 0.3 Turnovers/game: 0.1 Assist/turnover ratio: 3.0 Steals/game: 0.1

SE	ASON HIG	H5		CAREER	r Highs at unm	
Points: 4 vs San José State (1-	·21-20)		Point	s: 4 vs San José State (1	-21-20)	
FG: 0			FG: 0			
FGA: 1 (2x) Last time vs No. 4	San Diego State	(1-29-20)	FGA:	3 vs Southwest (12-30-1	L8)	
3FG: 0	-		3FG:	0		
3FGA: 1 vs Eastern NM (11-6-	-19)		3FGA	: 2 vs Southwest (12-30-	-18)	
FT: 4 vs San José State (1-21-2	20)		FT: 4	vs San José State (1-21-2	20)	
FTA: 4 vs San José State (1-21	-20)		FTA: 4	4 vs San José State (1-21	20)	
Rebounds: 1 (3x) Last time vs	San José State (1	L-21-20)		unds: 2 vs San José Stat		
Assists: 1 (3x) Last time vs No	 4 San Diego Star 	te (1-29-20)	Assis	ts: 1 (4x) Last time vs W [,]	yoming (2-8-20)	
Blocks: N/A			Block	s: N/A		
Steals: 1 vs No. 4 San Diego S				s: N/A		
Minutes Played: 6 vs No. 4 Sa	an Diego State (1-	29-20)	Minu	i tes Played: 8 vs Southw	est (12-30-18)	
		CAR	EER STAT	TISTICS		
	Total	3-Point	F-Throws	Rebounds		Scoring

			Total		3-Point		F-Throw	IS		Rebo	unds								Scori	ng
Season	gp-gs	min/avg	fg-fga	pct	fg-fga	pct	ft-fta	pct	off	def	tot	avg	pf	fo	ast	to	blk	stl	pts	avg
2018-19	3-0	13/4.3	0-4	.000	0-3	.000	2-2	1.000	1	2	3	1.0	0	0	1	0	0	0	2	0.7
2019-20	9-0	21/2.3	0-2	.000	0-2	.000	6-6	1.000	0	3	3	0.3	1	0	3	1	0	1	6	0.7
TOTAL	12-0	34/2.8	0-6	.000	0-5	.000	8-8	1.000	1	5	6	0.5	1	0	4	1	0	1	8	0.7

• NEW MEXICO MEN'S BASKETBALL | WWW.GOLOBOS.COM •

THE 2019-20 LOBO5



Emmanuel Kuac 6'7" | 200 - Freshman - Guard

67 | 200 - Freshinan - Guard

Calgary, Alberta, Canada (Kearns HS (Utah)

NOTEWORTHY :

- Signed his NLI as the 147th-ranked prospect in the nation as a wing
- Ranked a top-five player in Canada
- Captain of his high school squad as a senior
- Competed with Exum Elite and Gold Gauntlet 17U league
- Cherry & Silver Event Dunk Competition winner

2019-20 GAME-BY-GAME STATISTICS

				Tota	al 🛛	3-Poin	ters	Free th	rows		Rebou	nds								
Opponent	Date	gs	min	fg-fga	pct	3fg-fga	pct	ft-fta	pct	off	def	tot	avg	pf	а	t/o	blk	stl	pts	avg
EASTERN N.M.	11/06/19		4	0-1	.000	0-1	.000	0-0	.000	0	1	1	1.0	1	0	1	0	0	0	0.0
CSUN	11/09/19		2	0-1	.000	0-0	.000	0-2	.000	3	0	3	2.0	0	1	0	0	0	0	0.0
at UTEP	11/19/19		dnp	-	-	-	-	-	-	-	-	-	-	-	-	-	-	-	-	-
vs Auburn	11/25/19		3	0-0	.000	0-0	.000	0-0	.000	1	0	1	1.7	0	0	0	0	0	0	0.0
at Wyoming	12/07/19		dnp	-	-	-	-	-	-	-	-	-	-	-	-	-	-	-	-	-
GRAND CANYON	12/17/19		1	0-0	.000	0-0	.000	0-0	.000	0	0	0	1.3	0	0	0	0	0	0	0.0
HOUSTON BAPTIST	12/22/19		2	0-0	.000	0-0	.000	0-0	.000	0	0	0	1.0	0	0	0	0	0	0	0.0
FRESNO ST.	01/07/20		1	0-0	.000	0-0	.000	0-0	.000	0	0	0	0.8	0	0	0	0	0	0	0.0
at Colorado St.	01/15/20		12	3-4	.750	2-2	1.000	0-0	.000	0	3	3	1.1	4	0	0	0	1	8	1.1
at UNLV	01/18/20		13	1-1	1.000	1-1	1.000	0-0	.000	0	1	1	1.1	1	1	1	0	0	3	1.4
SAN JOSE ST.	01/21/20		10	1-1	1.000	0-0	.000	1-4	.250	0	2	2	1.2	1	0	0	1	0	3	1.6
at Nevada	01/25/20		5	0-0	.000	0-0	.000	0-0	.000	0	0	0	1.1	0	0	0	0	0	0	1.4
SAN DIEGO ST.	01/29/20		13	3-5	.600	0-2	.000	0-0	.000	3	0	3	1.3	3	1	0	1	0	6	1.8
at Fresno St.	02/01/20		10	1-3	.333	0-1	.000	0-0	.000	1	2	3	1.4	2	2	0	0	0	2	1.8
WYOMING	02/08/20		8	1-1	1.000	0-0	.000	0-0	.000	0	3	3	1.5	3	0	1	0	0	2	1.8
Totals		0	84	10-17	.588	3-7	.429	1-6	.167	8	12	20	1.5	15	5	3	2	1	24	1.8


Games played: 13 Minutes/game: 6.5 Points/game: 1.8 FG Pct: 58.8 3FG Pct: 42.9 FT Pct: 16.7 Rebounds/game: 1.5 Assists/game: 0.4 Turnovers/game: 0.2 Assist/turnover ratio: 1.7 Steals/game: 0.1 Blocks/game: 0.2

SEASON HIGHS CAREER HIGHS AT UNM Points: 8 at Colorado State (1-15-20) Points: 8 at Colorado State (1-15-20) FG: 3 (2x) Last time vs No. 4 San Diego State (1-29-20) FG: 3 (2x) Last time vs No. 4 San Diego State (1-29-20) FGA: 5 vs No. 4 San Diego State (1-29-20) FGA: 5 vs No. 4 San Diego State (1-29-20) 3FG: 2 at Colorado State (1-15-20) 3FG: 2 at Colorado State (1-15-20) 3FGA: 2 (2x) Last time vs No. 4 San Diego State (1-29-20) 3FGA: 2 (2x) Last time vs No. 4 San Diego State (1-29-20) FT: 1 vs San José State (1-21-20) FT: 1 vs San José State (1-21-20) FTA: 4 vs San José State (1-21-20) FTA: 4 vs San José State (1-21-20) Rebounds: 3 (5x) Last time vs Wyoming (2-8-20) Rebounds: 3 (5x) Last time vs Wyoming (2-8-20) Assists: 2 at Fresno State (2-1-20) Assists: 2 at Fresno State (2-1-20) Blocks: 1 (2x) Last time vs No. 4 San Diego State (1-29-20) Blocks: 1 (2x) Last time vs No. 4 San Diego State (1-29-20) Steals: 1 at Colorado State (1-15-20) Steals: 1 at Colorado State (1-15-20) Minutes Played: 13 (2x) Last time vs No. 4 San Diego State (1-29-20) Minutes Played: 13 (2x) Last time vs No. 4 San Diego State (1-29-20) **.**!!#\$\$# 511/11/51/145

			Total		3-Point		F-Throw	'S		Rebo	unds								Scori	ng
Season	gp-gs	min/avg	fg-fga	pct	fg-fga	pct	ft-fta	pct	off	def	tot	avg	pf	fo	ast	to	blk	stl	pts	avg
2019-20	13-0	84/6.5	10-17	.588	3-7	.429	1-6	.167	8	12	20	1.5	15	0	5	3	2	1	24	1.8
TOTAL	13-0	84/6.5	10-17	.588	3-7	.429	1-6	.167	8	12	20	1.5	15	0	5	3	2	1	24	1.8

• NEW MEXICO MEN'S BASKETBALL | WWW.GOLOBOS.COM •

THE 2019-20 LOBOS



Kurt Wegscheider 6'4" | 185 - Freshman - Guard Central African Republic (NBA Academy Africa)

NOTEWORTHY :

- Enrolled in the NBA Academy Africa since 2017
- •
- Named MVP of the BWB Africa All Star Games Participated in the NBA Global Camp in Treviso, Italy Participated in three stages of the European Youth Basketball League in Hungary; helped his team to win the tournament and remain unbeaten
- Participant in NCAA's Next Generation Sunday event at the 2019 Final Four

2019-2

				Tota	al	3-Point	ers	Free th	rows		Rebou	nds								
Opponent	Date	gs	min	fg-fga	pct	3fg-fga	pct	ft-fta	pct	off	def	tot	avg	pf	а	t/o	blk	stl	pts	avg
EASTERN N.M.	11/06/19		3	2-2	1.000	0-0	.000	0-1	.000	0	0	0	0.0	0	0	0	0	0	4	4.0
CSUN	11/09/19		2	1-1	1.000	0-0	.000	0-0	.000	0	0	0	0.0	1	0	0	0	0	2	3.0
at UTEP	11/19/19		dnp	-	-	-	-	-	-	-	-	-	-	-	-	-	-	-	-	-
vs Auburn	11/25/19		4	1-2	.500	1-2	.500	0-0	.000	0	0	0	0.0	0	1	0	0	0	3	3.0
at Wyoming	12/07/19		dnp	-	-	-	-	-	-	-	-	-	-	-	-	-	-	-	-	-
GRAND CANYON	12/17/19		2	0-0	.000	0-0	.000	0-0	.000	0	1	1	0.3	0	1	0	0	0	0	2.3
HOUSTON BAPTIST	12/22/19		1	0-0	.000	0-0	.000	0-0	.000	0	0	0	0.2	0	0	0	0	0	0	1.8
FRESNO ST.	01/07/20		1	0-0	.000	0-0	.000	0-0	.000	0	0	0	0.2	0	0	0	0	0	0	1.5
at Colorado St.	01/15/20		6	2-3	.667	0-0	.000	0-2	.000	1	0	1	0.3	0	1	0	0	2	4	1.9
at UNLV	01/18/20		1	0-0	.000	0-0	.000	0-0	.000	0	0	0	0.3	0	0	0	0	0	0	1.6
SAN JOSE ST.	01/21/20		3	0-1	.000	0-1	.000	0-0	.000	0	0	0	0.2	0	0	0	0	0	0	1.4
at Nevada	01/25/20		1	0-0	.000	0-0	.000	0-0	.000	0	0	0	0.2	0	0	0	0	0	0	1.3
SAN DIEGO ST.	01/29/20		7	1-3	.333	0-0	.000	0-0	.000	1	0	1	0.3	0	1	1	0	0	2	1.4
at Fresno St.	02/01/20		dnp	-	-	-	-	-	-	-	-	-	-	-	-	-	-	-	-	-
WYOMING	02/08/20		2	0-0	.000	0-0	.000	0-0	.000	0	0	0	0.3	0	0	1	0	0	0	1.3
Totals		0	33	7-12	.583	1-3	.333	0-3	.000	2	1	3	0.3	1	4	2	0	2	15	1.3

Games played: 12 Minutes/game: 2.8 Points/game: 1.3 FG Pct: 58.3 3FG Pct: 33.3 FT Pct: 0.0

Rebounds/game: 0.3 Assists/game: 0.3 Turnovers/game: 0.2 Assist/turnover ratio: 2.0 Steals/game: 0.2

;//////s 55!!5!!!!

Points: 4 (2x) Last time at Colorado State (1-15-20) FG: 2 (2x) Last time at Colorado State (1-15-20) FGA: 3 (2x) Last time vs No. 4 San Diego State (1-29-20) 3FG: 1 vs. No. 18/19 Auburn (11-25-19) 3FGA: 2 vs. No. 18/19 Auburn (11-25-19) FT: 0 vs Eastern NM (11-6-19) FTA: 2 at Colorado State (1-15-20) Rebounds: 1 (3x) Last time vs No. 4 San Diego State (1-29-20) Assists: 1 (4x) Last time vs No. 4 San Diego State (1-29-20) Blocks: N/A Steals: 2 at Colorado State (1-15-20) Minutes Played: 7 vs No. 4 San Diego State (1-29-20)

CAREER HIGHS AT

Points: 4 (2x) Last time at Colorado State (1-15-20) FG: 2 (2x) Last time at Colorado State (1-15-20) FGA: 3 (2x) Last time vs No. 4 San Diego State (1-29-20) 3FG: 1 vs. No. 18/19 Auburn (11-25-19) 3FGA: 2 vs. No. 18/19 Auburn (11-25-19) FT: 0 vs Eastern NM (11-6-19) FTA: 2 at Colorado State (1-15-20) Rebounds: 1 (3x) Last time vs No. 4 San Diego State (1-29-20) Assists: 1 (4x) Last time vs No. 4 San Diego State (1-29-20) Blocks: N/A Steals: 2 at Colorado State (1-15-20) Minutes Played: 7 vs No. 4 San Diego State (1-29-20)

:133

			Total		3-Point		F-Throw	S		Rebo	unds	Í							Scori	ng
Season	gp-gs	min/avg	fg-fga	pct	fg-fga	pct	ft-fta	pct	off	def	tot	avg	pf	fo	ast	to	blk	stl	pts	avg
2019-20	12-0	33/2.8	7-12	.583	1-3	.333	0-3	.000	2	1	3	0.3	1	0	4	2	0	2	15	1.3
TOTAL	12-0	33/2.8	7-12	.583	1-3	.333	0-3	.000	2	1	3	0.3	1	0	4	2	0	2	15	1.3

THE 2019-20 LOBOS



Jordan Arroyo 6'7" | 220 - Sophomore - Forward Albuquerque, N.M. (Atrisco Heritage Academy)

NOTEWORTHY :

- Helped lead Atrisco Heritage to the 6A State Championship in 2018 First Team All-State, First Team All-Metro and First Team All-District New Mexico State Tournament MVP
- .
- All-Metro Defensive Player of the Year
- Shot 63 percent from the floor with 13 double-doubles on the season
- National Hispanic Scholar, Four-Year Honor Roll recipient and academic letterman

2019-20 יח

				Tota	al	3-Point	ers	Free th	rows		Rebou	nds								
Opponent	Date	gs	min	fg-fga	pct	3fg-fga	pct	ft-fta	pct	off	def	tot	avg	pf	а	t/o	blk	stl	pts	avg
EASTERN N.M.	11/06/19		3	0-0	.000	0-0	.000	0-0	.000	0	1	1	1.0	0	0	0	0	0	0	0.0
CSUN	11/09/19		2	0-0	.000	0-0	.000	0-2	.000	0	0	0	0.5	1	0	0	0	0	0	0.0
at UTEP	11/19/19		dnp	-	-	-	-	-	-	-	-	-	-	-	-	-	-	-	-	-
at Wyoming	12/07/19		dnp	-	-	-	-	-	-	-	-	-	-	-	-	-	-	-	-	-
GRAND CANYON	12/17/19		1	1-1	1.000	0-0	.000	0-0	.000	0	0	0	0.3	1	0	0	0	0	2	0.7
HOUSTON BAPTIST	12/22/19		2	0-1	.000	0-0	.000	0-0	.000	0	0	0	0.3	0	0	0	1	0	0	0.5
FRESNO ST.	01/07/20		1	0-0	.000	0-0	.000	0-0	.000	0	0	0	0.2	0	0	0	0	0	0	0.4
at Colorado St.	01/15/20		4	0-0	.000	0-0	.000	0-0	.000	0	0	0	0.2	0	0	0	0	0	0	0.3
SAN JOSE ST.	01/21/20		5	0-0	.000	0-0	.000	0-0	.000	0	1	1	0.3	2	0	0	0	0	0	0.3
at Nevada	01/25/20		11	0-0	.000	0-0	.000	0-0	.000	0	1	1	0.4	1	0	0	2	0	0	0.3
SAN DIEGO ST.	01/29/20		21	1-4	.250	0-0	.000	2-2	1.000	6	1	7	1.1	1	1	0	0	0	4	0.7
at Fresno St.	02/01/20	*	14	0-0	.000	0-0	.000	0-0	.000	0	1	1	1.1	1	0	1	0	0	0	0.6
WYOMING	02/08/20		2	0-1	.000	0-1	.000	2-2	1.000	0	1	1	1.1	0	0	0	0	0	2	0.7
Totals		1	66	2-7	.286	0-1	.000	4-6	.667	6	6	12	1.1	7	1	1	3	0	8	0.7

Games played: 11 Minutes/game: 6.0 Points/game: 0.7 FG Pct: 28.6 3FG Pct: 0.0 FT Pct: 66.7

Rebounds/game: 1.1 Assists/game: 0.1 Turnovers/game: 0.1 Assist/turnover ratio: 1.0 Blocks/game: 0.3

5E9500 XIGX5

Points: 4 vs No. 4 San Diego State (1-29-20) FG: 1 (2x) Last time vs No. 4 San Diego State (1-29-20) FGA: 4 vs No. 4 San Diego State (1-29-20) 3FG: N/A **3FGA:** 1 vs Wyoming (2-8-20) FT: 2 (2x) Last time vs Wyoming (2-8-20) FTA: 2 (3x) Last time vs vs Wyoming (2-8-20) Rebounds: 7 vs No. 4 San Diego State (1-29-20) Assists: 1 vs No. 4 San Diego State (1-29-20) Blocks: 2 at Nevada (1-25-20) Steals: N/A Minutes Played: 21 vs No. 4 San Diego State (1-29-20)

CAREER HIGHS AT UNM

Points: 6 vs Southwest (12-30-18) FG: 3 vs Southwest (12-30-18) FGA: 4 vs No. 4 San Diego State (1-29-20) 3FG: N/A 3FGA: 1 vs Wyoming (2-8-20) FT: 2 (3x) Last time vs Wyoming (2-8-20) FTA: 4 at NMSU (12-4-18) Rebounds: 7 vs No. 4 San Diego State (1-29-20) Assists: 1 vs No. 4 San Diego State (1-29-20) Blocks: 2 at Nevada (1-25-20) Steals: 1 (2x) Last time vs Wyoming (1-19-19) Minutes Played: 21 vs No. 4 San Diego State (1-29-20)

			Total		3-Point		F-Throw	s		Rebo	unds								Scori	ng
Season	gp-gs	min/avg	fg-fga	pct	fg-fga	pct	ft-fta	pct	off	def	tot	avg	pf	fo	ast	to	blk	stl	pts	avg
2018-19	12-2	71/5.9	7-9	.778	0-0	.000	3-9	.333	7	6	13	1.1	8	0	0	2	3	2	17	1.4
2019-20	11-1	66/6.0	2-7	.286	0-1	.000	4-6	.667	6	6	12	1.1	7	0	1	1	3	0	8	0.7
TOTAL	23-3	137/6.0	9-16	.563	0-1	.000	7-15	.467	13	12	25	1.1	15	0	1	3	6	2	25	1.1

• NEW MEXICO MEN'S BASKETBALL | WWW.GOLOBOS.COM •

Game 1 - New Mexico 92, Eastern NM 71 Nov. 6, 2019 | Dreamstyle Arena - The Pit

Men's Basketball Opens Season with 20+ Point Win

ALBUQUERQUE, N.M. --- The University of New Mexico men's basketball team opened its season with a 21-point victory over Eastern New Mexico on Wednesday evening inside Dreamstyle Arena - The Pit. Five Lobos racked up double figures in the 92-71 win.

The first points of the 2019-20 season came on a steal and a layup when redshirt-junior JJ Caldwell went coast-to-coast to kick off his first outing as a Lobo 1:15 into the first half - and the action didn't stop there. The Lobos debuted at a break-neck speed in their season opener in which the fiery offense shot 60.0 percent from the field.

The Lobos were led by a quiet 16 points from junior Makuach Maluach, who scored seven points in the first half before adding eight more in just the first five minutes of the second half. Maluach was joined in the double-digit club by redshirt-senior Carlton Bragg Jr, redshirt-junior Zane Martin and senior Corey Manigault, each with 13 points apiece, as well as redshirt-junior Keith McGee who posted 12.

The last time the Lobos had five double-digit scorers was against Iona at the start of last season, on Nov. 13, 2018.

In addition to the reliable shooting, the Lobos also saw redshirt-senior JaQuan Lyle, who has sat the bench for two years as a Lobo (the first due to NCAA transfer rules, the second due to injury), not only scored nine points to go along with four rebounds, but also racked up an outstanding 11 assists. Lyle regularly found players down-court, firing passes between defenders, much to The Pit crowd's delight

New Mexico had just one Lobo collect 10+ assists in a game last season, Drue Drinnon on Dec. 30, 2018 against the University of the Southwest. Prior to that, it was former Lobo Antino Jackson, who was known for his knack for the assist, on Feb. 10, 2018 at Air Force.

In fact, Lyle nearly posted the first double-double in points and assists since Jackson did so in that game.

UNM went into the locker room at the half up by 11, 45-34, and shooting 62.1 percent compared to 40.7 percent (11-27) for the Greyhounds. However, Eastern New Mexico was dominating behind the arc, firing at a clip of 50.0 percent compared to 36.4 percent for UNM.

"Offense isn't my concern right now," head coach Paul Weir said. "We need to value the basketball more, which I think [was tonight] a little more careless than i is skill... We have a lot of potential, but I don't think we're going to reach it unless we can find a way to become a good defensive basketball team.

"I think we showed some flashes of it tonight, but obviously not anywhere we want to be, but that's expected."

The teams traded baskets in favor of ENMU, four points to two, throughout the first 1:12 of the second half before the Lobos exploded on a 13-0 run that started with a fast-break layup by Caldwell, included a Lyle 3-pointer and ended with a Maluach free throw for his 16th point at the 15:48 mark.

The run lasted 2:20 and put the Lobos on top by 23 points, a margin that was not relinquished until 2:56 on the clock as the Lobo starters began exiting the game.

UNM got the lead up to as many as 28 points, 81-53 with 8:01 on the clock en route to the 21-point win.

On the night, UNM fired 60 percent from the floor (33-55), 35 percent from 3-point range and 73.1 percent from the stripe. ENMU finished 37.3 percent from the field, 33.3 percent from 3-point range and 65 percent from the free throw line.

Leading the Greyhounds were a pair of double-digit scorers including senior Darius Sawyer (11 points) and junior Ibn Zaid (10) points. UNM limited ENMU's returning leading scorer, junior Devin Pullum, to just seven points on the night. Pullum averaged 12.7 points per game last season.

The Lobos return to action on Saturday, Nov. 9 against CSUN at 7 p.m. Last season, UNM opened its campaign on the road in Northridge, claiming the victory on a buzzer-beating three.

Ea	stern N.M. 71 • 0-0, 0-0	LSC												
			Total	3-Ptr		Reb	ounds							
av	Player		FG-FGA	FG-FGA	FT-FTA	Off I	Def T	ot PF	TP	A	то	Blk	Stl	Min
14	Marvin Mapaga	f	1-2	0-0	0-0	1	1	2 4	2	0	3	0	1	9
24	Yosnier Cobas	ť	3-3	1-1	0-2	1	0	1 0		1	0	1	2	16
05	Isaiah Murphy	9	3-8	3-6	0-0	0	0	0 .	9	0	4	0	0	25
10	Devin Pullum	9	2-11	0-5	3-4	0	5	5 .	7	1	5	0	1	30
21	Ibn Zaid	9	4-9	1-3	1-2	1	4	5 .		3	2	0	0	25
00	Jose Serrano		2-5	0-0	2-2	1	0	1 5		0	2	0	0	14
01	Brandon Meadows		0-3	0-1	2-2	0	4	4 4		5	2	0	1	15
03	Mangistu Jongkor		0-0	0-0	0-0	0	0	0 0		0	0	0	0	2
04	Darius Sawyer		4-7	1-1	2-4	3	1	4 :		1	1	0	1	20
11	Nicolas Matheus		0-3	0-1	0-0	2	1	3 (0	0	0	0	4
13	Tanner Carter		0-1	0-1	0-0	0	0	0 0		0	0	0	0	3
20	Deng Kuany		4-11	1-2	0-0	3	2			1	1	0		25
25	Mathew Mazique Team		2-4	1-3	3-4	0	1	1 .	8	0	0	0	1	12
	Team		25-67	8-24	13-20	2		6 37 2'	71	12	22	1	9	200
	w Mexico 92 • 1-0, 0-0	MW	Total	3-Ptr			ounds							
	Plaver													
a¥ .					FT-FTA		Def T				то	Blk	Stl	Min
15	BRAGG, Carlton	f	4-6	0-0	5-7	0	6	6 3	13	0	0	2	0	18
15 02	BRAGG, Carlton JACKSON, Vance	f g	4-6 2-6	0-0 0-2	5-7 2-3	0	6 4	6 3	3 13 3 6	0	0	2	0	18 28
15 02 05	BRAGG, Carlton JACKSON, Vance LYLE, JaQuan	9	4-6 2-6 4-6	0-0 0-2 1-3	5-7 2-3 0-0	0 0 0	6 4 4	6 3 4 3 4 3	13 6 8 9	0 3 11	0 2 3	2 1 0	0 1 0	18 28 26
15 02 05 10	BRAGG, Carlton JACKSON, Vance LYLE, JaQuan MALUACH, Makuach	9	4-6 2-6 4-6 5-7	0-0 0-2 1-3 2-4	5-7 2-3 0-0 4-5	0 0 0 0	6 4 4 2	6 3 4 3 4 3 2	8 13 8 6 8 9 16	0 3 11 0	0 2 3 2	2 1 0 1	0 1 0 1	18 28 26 22
15 02 05 10	BRAGG, Carlton JACKSON, Vance LYLE, JaQuan MALUACH, Makuach CALDWELL, JJ	9	4-6 2-6 4-6 5-7 3-5	0-0 0-2 1-3 2-4 0-0	5-7 2-3 0-0 4-5 0-0	0 0 0 0	6 4 4 2 5	6 3 4 3 4 3 2 3 6 3	8 13 8 6 9 9 16 2 6	0 3 11 0 4	0 2 3 2 4	2 1 0 1 0	0 1 0 1 2	18 28 26 22 25
15 02 05 10 11	BRAGG, Carlton JACKSON, Vance LYLE, JaQuan MALUACH, Makuach CALDWELL, JJ MARTIN, Zane	9	4-6 2-6 4-6 5-7 3-5 3-8	0-0 0-2 1-3 2-4 0-0 2-5	5-7 2-3 0-0 4-5 0-0 5-6	0 0 0 1	6 4 4 2 5 6	6 3 4 3 4 3 6 3 6 3	8 13 8 6 8 9 1 16 2 6 8 13	0 3 11 0 4 0	0 2 3 2 4 6	2 1 0 1 0 0	0 1 0 1 2	18 28 26 22 25 23
15 02 05 10 11 00 01	BRAGG, Carlton JACKSON, Vance LYLE, JaQuan MALUACH, Makuach CALDWELL, JJ MARTIN, Zane MANIGAULT, Corey	9	4-6 2-6 4-6 5-7 3-5 3-8 5-6	0-0 0-2 1-3 2-4 0-0 2-5 0-0	5-7 2-3 0-0 4-5 0-0 5-6 3-4	0 0 0 1 0	6 4 2 5 6	6 3 4 3 4 3 6 3 6 3 1 3	8 13 8 6 9 9 1 16 2 6 8 13 8 13	0 3 11 0 4 0	0 2 3 2 4 6 2	2 1 0 1 0 0 3	0 1 0 1 2 1 0	18 28 26 22 25 23 19
15 02 10 11 00 01 03	BRAGG, Carlton JACKSON, Vance LYLE, JaQuan MALUACH, Makuach CALDWELL, JJ MARTIN, Zane MANIGAULT, Corey MCGEE, Keith	9	4-6 2-6 4-6 5-7 3-5 3-8	0-0 0-2 1-3 2-4 0-0 2-5	5-7 2-3 0-0 4-5 0-0 5-6	0 0 0 1	6 4 4 2 5 6	6 3 4 3 4 3 6 3 6 3	8 13 8 6 8 9 1 16 2 6 8 13 8 13 0 12	0 3 11 0 4 0	0 2 3 2 4 6	2 1 0 1 0 0	0 1 0 1 2	18 28 26 22 25 23 19 20
15 02 05 10 11 00 01 03 04	BRAGG, Carlton JACKSON, Vance LYLE, JaQuan MALUACH, Makuach CALDWELL, JJ MARTIN, Zane MANIGAULT, Corey	9	4-6 2-6 4-6 5-7 3-5 3-8 5-6 5-7	0-0 0-2 1-3 2-4 0-0 2-5 0-0 2-4	5-7 2-3 0-0 4-5 0-0 5-6 3-4 0-0	0 0 0 1 0 0	6 4 2 5 6 1	6 3 4 3 4 3 6 3 6 3 1 3 2 0	8 13 8 6 8 9 1 16 2 6 8 13 8 13 0 12 0 0	0 3 11 0 4 0 1 1	0 2 3 2 4 6 2 1	2 1 0 1 0 3 0	0 1 0 1 2 1 0 0	18 28 26 22 25 23 19
15 02 05 10 11 00 01 03 04 20	BRAGG, Carlton JACKSON, Vance LYLE, JaQuan MALUACH, Makuach CALDWELL, JJ MARTIN, Zane MANIGAULT, Corey MCGEE, Keith PERCY, Tavian	9	4-6 2-6 4-6 5-7 3-5 3-8 5-6 5-7 0-0	0-0 0-2 1-3 2-4 0-0 2-5 0-0 2-4 0-0	5-7 2-3 0-0 4-5 0-0 5-6 3-4 0-0 0-0	0 0 0 1 0 0 1 0	6 4 2 5 6 1 1 0	6 3 4 3 6 3 6 3 1 3 2 0 0 0	8 13 8 6 8 9 1 16 2 6 8 13 8 13 0 12 0 0 0 0	0 3 11 0 4 0 1 1 2	0 2 3 2 4 6 2 1 0	2 1 0 1 0 0 3 0 0	0 1 2 1 0 0	18 28 26 22 25 23 19 20 6 3 4
15 02 05 10 11 00 01 03 04 20 23	BRAGG, Carlton JACKSON, Vance LYLE, JaQuan MALUACH, Makuach CALDWELL, JJ MARTIN, Zane MANIGAULT, Corey MCGEE, Keith PERCY, Tavian PATTERSON, Clay	9	4-6 2-6 4-6 5-7 3-5 3-8 5-6 5-7 0-0 0-1	0-0 0-2 1-3 2-4 0-0 2-5 0-0 2-4 0-0 0-1	5-7 2-3 0-0 4-5 0-0 5-6 3-4 0-0 0-0 0-0	0 0 0 1 0 0 1 0 0	6 4 2 5 6 1 1 0 0	6 3 4 3 6 3 6 3 1 3 2 0 0 0	13 3 6 3 9 16 2 6 3 13 3 13 3 13 0 12 0 0 0 0 0 0	0 3 11 0 4 0 1 1 2 0	0 2 3 2 4 6 2 1 0 0	2 1 0 1 0 3 0 0 0 0	0 1 2 1 0 0 1 0	18 28 26 22 25 23 19 20 6 3
15 02 05 10 11 00 01 03 04 20 23 30	BRAGG, Carlton JACKSON, Vance LYLE, JaQuan MALUACH, Makuach CALDWELL, JJ MARTIN, Zane MANIGAULT, Corey MCGEE, Keith PERCY, Tavian PATTERSON, Clay KUAC, Emmanuel WEGSCHEIDER, Kurt ARROYO, Jordan	9	4-6 2-6 4-6 5-7 3-5 3-8 5-6 5-7 0-0 0-1 0-1	0-0 0-2 1-3 2-4 0-0 2-5 0-0 2-4 0-0 0-1 0-1	5-7 2-3 0-0 4-5 0-0 5-6 3-4 0-0 0-0 0-0 0-0	0 0 0 1 0 0 1 0 0 0 0 0 0 0	6 4 2 5 6 1 1 0 0 1 0 1 0	6 4 4 4 4 4 4 4 4 4 4 4 4 4 4 4 4 4 4 4	8 13 8 6 8 9 16 6 8 13 8 13 13 13 10 12 0 0 0 0 0 0 0 0	0 3 11 0 4 0 1 1 2 0 0	0 2 3 2 4 6 2 1 0 0 1	2 1 0 1 0 3 0 0 0 0 0 0	0 1 2 1 0 0 1 0 0	18 28 26 22 25 23 19 20 6 3 4
15 02 05 10 11 00 01 03 04 20 23 30	BRAGG, Carlton JACKSON, Vance LYLE, JaQuan MALUACH, Makuach CALDWELL, JJ MARTIN, Zane MANIGAULT, Corey MCGEE, Keith PATTERSON, Clay KUAC, Emmanuel WEGSCHEIDER, Kurt ARROYO, Jordan Team	9	4-6 2-6 4-6 5-7 3-5 3-8 5-6 5-7 0-0 0-1 0-1 2-2 0-0	0-0 0-2 1-3 2-4 0-0 2-5 0-0 2-4 0-0 0-1 0-1 0-1 0-0 0-0	5-7 2-3 0-0 4-5 0-0 5-6 3-4 0-0 0-0 0-0 0-0 0-0 0-1 0-0	0 0 0 1 0 0 1 0 0 0 0 0 0 0	6 4 2 5 6 1 1 0 0 1 0 1 2	6 3 4 3 6 3 6 3 6 3 7 2 0 0 0 0 0 0 0 1 3	8 13 8 6 8 9 1 16 2 6 3 13 3 13 0 12 0 0 0 0 0 0 0 0	0 3 11 0 4 0 1 1 2 0 0 0 0 0	0 2 3 2 4 6 2 1 0 0 1 0 0	2 1 0 1 0 0 3 0 0 0 0 0 0 0 0 0	0 1 2 1 0 0 1 0 0 0 0 0 0	18 28 26 22 25 23 19 20 6 3 4 3 3
15 02 05 10 11 00 01 03 04 20 23 30 33 33	BRÅGG, Cartion JACKSON, Vance JACKSON, Vance LYLE, JACUan MALUACH, Makuach CALDWELL, JJ MARTIN, Zane MANIGAULT, Core MARTIN, Zane MARTIN, Zane MARTIN, Zane MANIGAULT, Core WEGSCHEDDER, Kurt MEGSCHEDDER, Kurt MARGE, Kathali Famonuel FG % tat Half: 18-29 FG % tat Half: 18-29 FG % tat Half: 18-29	9 9 9 9 9	4-6 2-6 4-6 5-7 3-5 3-8 5-6 5-7 0-0 0-1 0-1 2-2 0-0 33-55 ad half: 12 d half: 14	0-0 0-2 1-3 2-4 0-0 2-5 0-0 2-4 0-0 2-4 0-0 0-1 0-1 0-1 0-0 0-0 7-20 7-20 5-26 57: 3-9 33.	5-7 2-3 0-0 4-5 0-0 5-6 3-4 0-0 0-0 0-0 0-0 0-1 0-0 0-1 19-26 7% Gat 3% Gat	0 0 0 1 0 0 0 0 0 0 0 0 0 0 0 0 0 0 0 0	6 4 2 5 6 1 1 0 0 1 2 33 3 3-55 7-20	6 4 4 4 4 4 4 4 4 4 4 4 4 4 4 4 4 4 4 4	3 13 3 6 3 9 162 6 3 13 3 13 0 0 0 0 0 0 0 0 0 0 0 0 0 0	0 3 11 0 4 0 1 1 2 0 0 0 0	0 2 3 2 4 6 2 1 0 0 1 0	2 1 0 1 0 3 0 0 0 0 0 0 0 0	0 1 2 1 0 0 0 0 0 0 0 0 0 0	18 28 26 22 25 23 19 20 6 3 4 3
3 Offic Tec Zan Atte	BRÅGG Cartion JACKSON, Vance LYLE, JaCuan MALUACH, Makuach CALDWELL, JJ MANITAL, J, Toropy MCGEE, Keith PATTERSON, Clay WEGSCHEIDER, Kurt WEGSCHEIDER, Kurt WEGSCHEIDER, Kurt RUAC, Emmanuel WEGSCHEIDER, Kurt Fords Totals FC % tat Halt - 118-28 EFC % tat Halt - 58 26 diatu Halt - 4-11 76 tat Halt - 58 26 diatu Halt - 58 20 diatu Halt -	9 9 9 9 9 9	4-6 2-6 4-6 5-7 3-5 3-8 5-6 5-7 0-0 0-1 2-2 0-0 0-1 2-2 0-0 33-55 ad half: 1 ad half: 1	0-0 0-2 1-3 2-4 0-0 2-5 0-0 2-5 0-0 0-1 0-1 0-0 0-0 7-20 5-26 57. 3-9 33. 4-18 77. NIGAULT,	5-7 2-3 0-0 4-5 0-0 5-6 3-4 0-0 0-0 0-0 0-0 0-0 0-1 0-0 0-1 19-26 7% Gat 3% Gat 8% Gat 2% Gat 3% Gat 2% Gat	0 0 0 1 0 0 0 0 0 0 0 0 0 0 0 0 0 0 0 0	6 4 2 5 6 1 1 0 0 1 1 2 333 3 3-55 7-20 9-26	6 3 4 3 6 3 6 3 7 6 3 7 7 7 7 7 7 7 7 7 7 7 7 7 7 7 7 7 7 7	3 13 3 6 3 9 162 6 3 13 3 13 0 0 0 0 0 0 0 0 0 0 0 0 0 0	0 3 11 0 4 0 1 1 2 0 0 0 0 0	0 2 3 2 4 6 2 1 0 0 1 0 0	2 1 0 1 0 0 3 0 0 0 0 0 0 0 0 0	0 1 2 1 0 0 0 0 0 0 0 0 0 0	18 28 26 22 25 23 19 20 6 3 4 3 3 200 Deadball Rebounds
15 02 05 10 01 03 04 20 23 30 33 30 33 30 5 7 fic 20 1 23 30 33 30 33 30 33	BPAGG Cartino JACKISON Vance LVLE, Jadouan MALLIACH, Makauch CALDWELL, JJ MARTIN, Zanoroy MARTIN, Zanoroy PATTERSON, Clay PERCY, Tovian PATTERSON, Clay PATTERSON, Clay RARCVYO, Jordan Team Team Team Team Team Team Team Team	9 9 9 9 9 9 9 9 9 9 9 9 9 9 9 9 9 9 9	4-6 2-6 4-6 5-7 3-5 3-8 5-6 5-7 0-1 0-1 0-1 2-2 0-0 33-55 od half: 12 dhalf: 12 dhalfi	0-0 0-2 1-3 2-4 0-0 2-5 0-0 2-4 0-0 0-1 0-1 0-1 0-0 0-0 7-20 5-26 57: 3-9 33: 4-18 77:1 NIGAULT, New Mexic otal	5-7 2-3 0-0 4-5 0-0 5-6 3-4 0-0 0-0 0-0 0-0 0-0 0-1 0-0 0-1 19-26 7% Gat 3% Gat 8% Gat 2% Gat 3% Gat 2% Gat	0 0 0 1 0 0 0 0 0 0 0 0 0 0 0 0 0 0 0 0	6 4 2 5 6 1 1 0 0 1 1 2 333 3 3-55 7-20 9-26	6 3 4 3 6 3 6 3 7 6 3 7 7 7 7 7 7 7 7 7 7 7 7 7 7 7 7 7 7 7	3 13 3 6 3 9 162 6 3 13 3 13 0 0 0 0 0 0 0 0 0 0 0 0 0 0	0 3 11 0 4 0 1 1 2 0 0 0 0 0	0 2 3 2 4 6 2 1 0 0 1 0 0	2 1 0 1 0 0 3 0 0 0 0 0 0 0 0 0	0 1 2 1 0 0 0 0 0 0 0 0 0 0	18 28 26 22 25 23 19 20 6 3 4 3 3 200 Deadball Rebounds
15 02 05 10 11 03 04 20 23 30 33 30 33 30 33 30 50 ffi Tec Zan Atte 201 50 50 50 50 50 50 50 50 50 50 50 50 50	BRAGG Carlins JACKISON Vance LVLE, JacAuan MALUACH, Malanch MARTNL Zane MANGAULT, Carey MCGEE, Keith PERCY, Tavanay MCGEE, Keith PERCY, Tavanay MCGEE, Keith PERCY, Tavanay MCGEE, Keith PERCY, Tavanay MCGEE, Keith MCGEE, Keith MCGEE, Keith MCGEE, Keith MCGEE, Keith MCGEE, Keith MCGEE, Keith MCGEE, Keith MCGE, Keith MC	9 9 9 9 9 9 9 9 9 9 9 9 9 9 9 9 9 9 9	4-6 2-6 4-6 5-7 3-8 5-7 3-8 5-7 0-0 0-1 0-1 2-2 0-0 33-55 33-55 33-55 33-55 33-55 33-55 33-55 ad half: 11 xid half: 11 xid half: 11 xid half: 12 xid half: 13 xid	0-0 0-2 1-3 2-4 0-0 2-5 0-0 2-4 0-0 2-4 0-0 0-1 0-1 0-0 0-0 7-20 5-26 57. 3-9 33. 3-18 77.1 NIGAULT, New Mexic	5-7 2-3 0-0 4-5 0-0 5-6 3-4 0-0 0-0 0-0 0-0 0-0 0-1 0-0 0-1 19-26 7% Gat 3% Gat 8% Gat 2% Gat 3% Gat 2% Gat	0 0 0 1 0 0 0 0 0 0 0 0 0 0 0 0 0 0 0 0	6 4 2 5 6 1 1 0 0 1 1 2 333 3 3-55 7-20 9-26	6 3 4 3 6 3 6 3 7 6 3 7 7 7 7 7 7 7 7 7 7 7 7 7 7 7 7 7 7 7	3 13 3 6 3 9 162 6 3 13 3 13 0 0 0 0 0 0 0 0 0 0 0 0 0 0	0 3 11 0 4 0 1 1 2 0 0 0 0 0	0 2 3 2 4 6 2 1 0 0 1 0 0	2 1 0 1 0 0 3 0 0 0 0 0 0 0 0 0	0 1 2 1 0 0 0 0 0 0 0 0 0 0	18 28 26 22 25 23 19 20 6 3 4 3 3 200 Deadball Rebounds

Game 2 - New Mexico 97, CSUN 70 Nov. 9, 2019 | Dreamstyle Arena - The Pit

Lobos 2-0 After 27-Point Rout of CSUN

ALBUQUERQUE, N.M. --- The University of New Mexico men's basketball team has kicked off the 2019-20 season 2-0 after earning a 27-point victory over the visiting CSUN Matadors inside Dreamstyle Arena - The Pit on Saturday night by a score of 97-70. The win marks the second 20+ point victory margin for the Lobos as the squad is averaging 94.5 points over its first two games.

In addition, 27 points marks the largest margin of victory for the Lobos over the Matadors in series history. UNM now leads the series 7-0 (5-0 in The Pit) and the victory margin surpasses 17 points set on Dec. 1, 1969, which marked the squads first ever meeting.

For the second straight game, UNM (2-0) boasted five scorers in double figures including redshirt-senior JaQuan Lyle who powered the Lobos offensively with 18 points and five assists. Lyle went 7-for-10 from the floor, 2-for-4 from 3-point range and a perfect 2-for-2 from the free throw line.

Joining Lyle in leading the squad in scoring was redshirt-senior Carlton Bragg (17), senior Corey Manigault (17), redshirt-junior Zane Martin (13) and redshirt-junior Ketth McGee. Bragg went 6-for-7 from the floor and 5-for-7 from the stripe. Satur day's game marks the second straight that Bragg, Manigault, Martin and McGee have racked up double figures.

Leading UNM defensively was junior Makuach Maluach who posted a team-high eight rebounds. Eight rebounds is just two away from Maluach's career high of 10 As a squad defensively, the Lobos outrebounded the Matadors 36-30 and forced 16 turnovers which they converted for 26 points.

"It was a step for sure defensively tonight. Probably a bigger one than I even anticipated. (CSUN) is a good team," head coach Paul Weir said. "They play hard, you could see the way they came out. They have good athletes, they made some shots early and got into a bit of a rhythm and fortunately our defense was able to still settle in after that and get enough stops to take a step.

"It's crazy that this isn't really about winning and losing as much as it is about just trusting our process and continuing to grow."

UNM started out hot with an 8-0 run to get out to an early 11-3 lead, however the squads battled throughout the first half until a 9-0 run gave the Lobos some breathing room with a 10-point advantage. 38-28 with 1:48 left in the first half. The Lobos extended the lead to as many as 14, outscoring CSUN (0-2) by a score of 18-3 over 8:47 at the end of the half. CSUN redshirt-junior Lance Coleman II hit a three with five seconds left to make it an 11-point game at the break.

At the half, the Lobos were firing at a clip of 64 percent from the field (16-25) led by Lyle with 11 points going 4-for-6. From behind the arc, UNM shot 37.5 percent in the first half to go along with an 88.9 percent shot from the stripe (8-for-9). CSUN shot 36.4 percent from the floor in the first half, 38.5 percent from behind the arc and 37.5 percent from the foul line.

With momentum in their favor, the Lobos didn't let up in the second half. The relentless Lobo offense opened with a dunk from Bragg just 13 seconds in to make the score 45-32.

UNM held CSUN scoreless for 2:51 en route to a 16-point lead at the 14:22 mark in the second half before a McGee and-1 put the Lobos on top 60-43 in front of a roaring Pit crowd of over 10,000 fans.

The Lobos continued to pile on the points, getting out to as much as a 29-point lead with 1:56 left on the clock before CSUN scored a pair of points for the 27-point final.

On the night, UNM shot 60 percent for the second straight game (36-60) but shot just 37.5 percent from 3-point range (6-16). CSUN improved its shooting percent age to 44.4 percent after the second half in which the squad shot 53.3 percent.

The Matadors were led by a pair of players in double figures including Coleman (19) and junior Terrell Gomez (14).

The Lobos are set to return to action for the third game of their four-game season-opening homestand on Wednesday, Nov. 13 against Green Bay. Tipoff is scheduled for 7 $\rm p.m.$

Game 3 - New Mexico 93, Green Bay 78 Nov. 13, 2019 | Dreamstyle Arena - The Pit Lobos Make it Three in a Row; Top GB 93-78

ALBUQUERQUE, N.M. — For the third-straight game, The University of New Mexico men's basketball team outscored its opponent by double figures while racking up at least 90 points on Wednesday night with a 93-78 victory over the visiting Green Bay Phoenix. Redshirt-senior JaQuan Lyle led the Lobos with a career-high 31 points while fellow redshirt-senior Carlton Bragg Jr. posted his first double-double of the season en route to the victory.

The Lobos (3-0) closed the game in style Wednesday night when, despite head coach Paul Weir shouting to his team not to shoot the ball, the crowd was so loud that the squad couldn't hear the instruction. With 21 seconds left on the clock, the Lobos up by 15 and energy filling The Pit, senior Corey Manigault grabbed a defensive rebound and lobbed the ball to redshirt-junior JJ Caldwell, who drove to the other end and tossed the ball up behind him, where junior Makuach Maluach was waiting.

Maluach leapt from the ground for the dunk that put New Mexico up 17 (93-76) and the Lobo fans roared.

Green Bay (1-2) responded with a fast-break layup with 11 seconds left for the 15-point final.

Lyle's 31 points surpassed his previous career-high of 29, which he achieved as a freshman at Ohio State. The senior went 9-for-16 from the floor including 5-for-9 from behind the arc and a perfect 8-for-8 from the free throw line.

Maluach posted 16 points for the second time this season while shooting almost perfect from everywhere on the court. He made all but one (6-7) field goal attempt while going a perfect 2-for-2 from 3-point range and 2-for-2 from the line.

Bragg's double-double of 11 points and 16 rebounds marks his first since the end of last season. His career high in rebounds is 20, which he collected on March 9 against Wyoming. Bragg has posted 10+ rebounds nine times in his career at UNM but Wednesday marked his first time this season.

As a team, UNM outrebounded the Phoenix 47-38 while forcing 16 turnovers and racking up 10 steals.

The Lobos led by an early five points at the 17:47 mark on a Maluach three before Green Bay flipped the script to go up by four when junior PI Pipes made a fast break layup to put the Pheonix up four. Pipes helped lead Green Bay tying for a team-high 17 points.

Neither team had a significant advantage until the Lobos embarked on an 8-0 run to take a one-point game to a nine-point game (32-23) with 7:31 left to play in the first half. At the 2:58 mark, McNeese had whittled the Lobo lead back down to one, but another 7-0 run capped by a three from sophomore Tavian Percy made it an eight point game with 1:06 left. The Phoenix scored a last-second layup to make it a six-point game at the half, 49-43.

Despite giving up 43 points in the first half, the Lobos allowed just 35 points in the second half to outscore Green Bay by nine in the frame, 44-35.

The Lobos jumped out with five straight points to kick off the second half including a Maluach layup and a Lyle three to give UNM an 11-point lead. The Phoenix cut it to four at the 15:07 mark but the Lobos soon began to run away with the game.

The second half was highlighted by a 9-0 run, the longest of the game, that put UNM up by 18 points with just 4:30 left. McNeese State got no closer than 13 throughout the remainder of the contest.

Wednesday night's contest was the next-to-last opportunity for fans to see the Lobos before they embark on a long road trip for four road games, not returning to The Pit until Dec. 1. Saturday's 4 p.m. contest against McNeese State will be the last opportunity - not to mention Lobo fans' first chance to purchase NM State single-game tickets.

Game #2


CSUN 70 • 0-2, 0-0 BigWest													
	Total	3-Ptr		Re	bound	ds							
# Player	FG-FG	FG-FGA	FT-FTA	Off	Def	Tot	PF	TP	A	то	Blk	Sti	Min
00 Lance Coleman II	8-16	3-7	0-0	0	1	1	1	19	0	0	0	0	31
11 Festus Ndumanya	2-2	0-0	0-0	3	1	4	5	4	0	3	0	0	11
02 Elijah Harkless	1-7	0-1	1-4	1	4	5	0	3	3	1	0	0	16
03 Terrell Gomez		3-6	1-1	0	0	0	2	14	3	2	0	1	39
10 Darius Brown II	4-10	0-1	1-2	1	1	2	1	9	9	2	0	0	35
01 Rodney Henderson Jr.	2-8	2-8	0-2	1	3	4	4	6	0	3	0	0	25
15 Ron Artest III	1-2	0-0	1-2	1	1	2	2	3	0	2	1	1	6
25 Jared Pearre	2-2	0-0	2-2	0	3	3	4	6	1	1	1	1	19
30 Michael Ou	0-0	0-0	0-0	1	0	1	5	0	0	0	0	0	7
32 Brendan Harrick	3-4	0-0	0-0	1	0	1	1	6	1	1	0	0	11
Team				2	5	7				1			
Totals	28-63	8-23	6-13	11	19	30	25	70	17	16	2	3	200
FG % 1st Half: 12-33 36.4%	nd half:	16-30 53.	3% Ga	me: :	28-63	4	1.4%						Deadball
		3-10 30.			8-23		4.8%					F	Rebounds
FT % 1st Half: 3-8 37.5%	nd half:	3-5 60.	0% Ga	me:	6-13	4	3.2%						3
New Mexico 97 • 2-0, 0-0 MW													
	Total	3-Ptr		Re	bound	ds							
# Player		FG-FGA	FT-FTA				PF	TP	A	то	Blk	Stil	Min
15 BRAGG. Carlton		0-0	5-7	1	3	4	1	17	1	0	1	0	23
02 JACKSON, Vance		0-1	2-2	0	1	1	4	6	1	2	1	ő	20
os LYLE, JaQuan		2-4	2-2	0	4	4	1	18	5	6	0	ŏ	29
10 MALUACH, Makuach		1-2	0-0	1	7	8	0	5	3	1	1	1	27
11 CALDWELL, JJ		0-0	3-3	i o	2	2	2	9	3	0	O	- il	24
00 MARTIN, Zane	4-11	2-4	3-3	1	2	3	2	13	5	1	0	Ó	21
01 MANIGAULT, Corey	7-11	0-0	3-4	0	2	2	2	17	ō	1	ō	2	16
03 MCGEE, Keith	4-7	1-4	1-1	1	3	4	2	10	3	1	0	0	20
04 PERCY, Tavian	0-1	0-1	0-0	0	2	2	0	0	0	0	0	2	13
20 PATTERSON, Clav	0-0	0-0	0-0	0	0	0	0	0	0	0	0	0	1
23 KUAC, Emmanuel	0-1	0-0	0-2	3	0	3	0	0	1	0	0	0	2
30 WEGSCHEIDER, Kurt	1-1	0-0	0-0	0	0	0	1	2	0	0	0	0	2
33 ARROYO, Jordan	0-0	0-0	0-2	0	0	0	1	0	0	0	0	0	2
Team				1	2	3							
Totals	36-60	6-16	19-26	8	28	36	16	97	22	12	3	6	200
FG % 1st Half: 16-25 64.0%	nd half:	20-35 57.	1% Ga	me: :	36-60	6	0%						Deadball
3FG % 1st Half: 3-8 37.5%	nd half:	3-8 37.	5% Ga	me:	6-16		7.5%					F	Rebounds
FT % 1st Half: 8-9 88.9%	nd half:	11-17 64.	7% Ga	me:	19-26	73	3.1%						4
Officials: Brad Gaston, Glen Mayberry, Sha	wo Leigh												
Technical fouls: CSUN-None. New Mexico	-None.												
Attendance: 10335													
2019-20 Men's Basketball. Round: 0. CSL	IN vs New	Mexico. Play	/ed at Drea	imstyle	÷Α								
Score by periods 1st	2nd	Total											
CSUN 32	38	70											
New Mexico 43	54	97											

Total 3-Pir Total 3-Pir Player FC-FCA/FG-FCA/FC-FCA/FT-FT 12 John McNar 1 1-2 0-0 1-2 12 John McNar 1 1-2 0-0 1-2 12 John McNar 1 1-2 0-0 1-2 12 John McRizout 6 1-1 0-0 2-2 12 John McCloud 6 6-19 3-13 2-2 14/20 John McCloud 6 6-19 3-13 2-2 1-4 0-0 3-4 10 Amari Davis 4-10 0-0 3-4 1-1 4-10 0-0 3-4 10 Trivian Bel 6-14 1-1 4-1

Game #3

	Totals		30-75	10-33	8-11	9	29	38	23	78	22	16	2	6	200
3F F	G % 1st Half: 5-18 2 T % 1st Half: 6-9 6	27.8% 2 6.7% 2	nd half: 5	-35 40. -15 33. 5-2 100.	3% Ga	me:	30-75 10-33 8-11	- 31	0.0% 0.3% 2.7%						Deadball lebounds 2
New	/ Mexico 93 • 3-0, 0-0) MVV	Total	3-Ptr			boun								
	Player			FG-FGA	FT-FTA			Tot	PF	TP	А	то	Blk	Sti	Min
	BRAGG, Carlton	f	4-10	0-1	3-4	3		16	2	11	0	2	1	0	29
	JACKSON, Vance	9	1-8	0-4	2-3	1	4	5	2	4	2	3	0	2	21
05	LYLE, JaQuan	g	9-16	5-9	8-8	0	5	5	3	31	5	7	0	1	31
10	MALUACH, Makuach	1 9	6-7	2-2	2-2	1	0	1	2	16	2	2	0	1	30
	CALDWELL, JJ	9	0-5	0-1	3-5	0	- 4	- 4	0	3	6	1	0	4	32
00	MARTIN, Zane		3-8	0-1	3-4	0	3	3	1	9	2	1	0	2	16
01	MANIGAULT, Corey		4-5	0-0	1-2	2	1	3	1	9	1	0	1	0	19
03	MCGEE, Keith		2-4	1-3	0-0	2	1	3	2	5	0	2	0	0	15
04	PERCY, Tavian		2-2	1-1	0-0	0	2	2	0	5	0	0	0	0	7
	Team					1	- 4	5							
	Totals		31-65	9-22	22-28	10	37	47	13	93	18	18	2	10	200
3F F	G % 1st Half: 4-10 4 T % 1st Half: 15-20 7	10.0% 2 5.0% 2	nd half: 5 nd half: 7	-35 45. -12 41. -8 87.	7% Ga	me:	31-65 9-22 22-28	40	7.7% 0.9% 3.6%						Deadball Iebounds 1
	als: Marques Pettigrew,Ge nical fouls: Green Bay-Nor														

l echnical fouls: Green Bay-None. New Mexico-LYLE, JaQuan. Mendance: 10137 /019/20 Men's Basketball Round: 0. Green Bay vs New Mexico. Plaved at Dr.



JN10.JN RNY CENRES NNN REENDS

	2013-201	ion scones and needs
Game 4 - New Mexico 90, McNeese 80	Game 5 - New Mexico 63, UTEP 66	Game 6 - New Mexico 78, NM State 77
Nov. 16, 2019 Dreamstyle Arena - The Pit	Nov. 19, 2019 Don Haskins Center	Nov. 21, 2019 Pan American Center
Manigault's 24 Powers Lobos Past McNeese, 90-80	Lobos Suffer First Loss at Buzzer in El Paso	Lobos Down Aggies in 78-77 Thriller on the Road
ALBUQUERQUE, N.M The University of New Mexico men's basketball team finished off an exciting game on Saturday afternoon to improve to 4-0 as the Lobos claimed a 90-80 victory over McNeese [1-4] in the final minutes inside Dreamstyle Arena - The Pit. Senior Corey Manigault tied his career-high 24 points in the contest as once again, five Lobos registered double figures on the day.	ALBUQUERQUE, N.M The University of New Mexico men's basketball team suffered its first loss of the season on the road at UTEP on Tuesday night when a JaQuan Lyle last-second three just barely missed the buzzer. The Lobos fell 66-63 in the contest that had eight ties and 6-53 of tied ball game.	LAS CRUCES, N.M For the first time in head coach Paul Weir's tenure, The University of New Mexico men's basketball team claimed a victory over in-state rival NM State in a thrilling fashion on Thursday night. The contest came down to the final possession and the Lobos took the win 78-77 on the road.
Manigault went 6-for-8 from the floor, battling in the low post, while scoring 12 more on free throws and posting six rebounds and three steals. The last time he scored 24 points was on Jan. 6, 2018 while at Indian Hills CC.	With the loss, UTEP remains undefeated (4-0) while the Lobos post their first blemish of the season, slipping to 4-1. In the first half, both teams were shooting below 40 percent from the field with a 30-30 halftime score and it was obvious the long-time rivals were going to have a defensive battle.	The Lobo victory snaps a five-win streak for the Aggies [2-3] and also marks the first time the Lobos [5-1] have won in Las Cruces since Nov 15, 2015 when UNM claimed an 83-74 victory. UNM also improves to 122-101 over the Aggies in series history with the win.
"I've said it before, I think Corey is the best low-post, left-block scorer I've ever had," head coach Paul Weir said. "For him to get six rebounds, no turnovers and three steals was huge for him. Every day I see him becoming a more impactful player on the floor and to see him finishing out the game is a big testament to how far he's come."	"I thought [UTEP's] defense was really good," head coach Paul Weir said. "We left some points around the rim and some layups and left some points at the free throw line as well on our end. But I don't want to take away from UTEP's defense. I thought they were very physical and played us really well, especially to start the game."	The Aggies have suffered just 13 losses at home in the Pan American Center since the 2011- 12 season and six of those have come at the hands of the Lobos. Redshirt-junior JaQuan Lyle once again led the Lobo squad with 24 points on the night going 9-for-14 from the floor, 2-for 5 from three and 4-for-5 from the free throw line. He also post-
Additional standout performers in the matchup included redshirt-senior Carlton Bragg Jr. who racked up 18 boards and five assists to go along with six points, redshirt-senior JaQuan Lyle who collected 18 points, four assists and five rebounds, junior Makuach Maluach (12 points) and redshirt-lunior Vance Jackson who reeistered his first double-dieit scorine game	The squads went through seven possessions to kick off the contest that included three turnover/ steal combos before a single point was scored. The first point of the matchup didn't come until the 18:21 mark when redshirt-junior Vance Jackson notched a free throw, his first of four points on the night.	ed a pair of assists and three steals. Redshirt-senior Carlton Bragg Jr. also scored in double figures, registering 14 points on the night to go along with six rebounds and a game-high four steals. He also had the only block on the night.
points and reason (11). Redshirt-junior JJ Caldwell dished 10 assists on the day and contributed four steals, filling in key roles off the ball while taking just one shot from the floor.	Following the slow offensive start, UTEP began to pile on the points, holding the Lobo offense at the other end. The Miners went on a 10-0 run following the free throw to make it 10-1 at the 14:58 mark. UNM senior Corey Manigault fired off a pair of free throws to end the run and make it a seven-point game (10-3) before the Lobo offense started to find a rhythm.	Thursday night's rebound leader was redshirt-junior Vance Jackson who nearly racked up a double-double with seven rebounds and nine points. Two other players collected nine points including junior Makuach Maluach and redshirt-junior JJ Caldwell. With seven ties and 12 lead changes, Thursday night's contest was truly a rivalry battle. The
"When you play with a lot of scorers, you want to get the ball to them when they're in their spots," Caldwell said. "They're essentially our playmakers. I'm an unselfish person so I don't really care about shooting. It doesn't really matter to me as long as we get the win and our scorers are scoring."	UNM came back on a 9-0 run over 1:47 to tie the game 10-10 at the 12:24 mark. The run included Manigault's free throws and a pair of threes, the first from junior Makuach Maluach, the second from redshirt-senior Lyle.	Not seven be and 22 read changes, musually negre softest we wind a thank to get on top by as many as nine midway through first half before the Lobos chipped the NM State lead back to two with 4:03 left in the half. UNM outscored the Aggies 12-5 over 5:11 and capped the run with a Lyle three before the final media timeout of the first half.
With the score tied at 78 apiece with just 2:29 left to play, the Lobos amassed significant momentum, collecting four of their 17 steals in just the final two minutes of the contest.	At one point late in the second half, Maluach was a perfect 4-for-4 from the floor, 2-for-2 from 3-point range and 1-for-1 from the stripe. The junior finished 4-for-6 on the night including a 2-for-3 mark from the field for a total of 11 points, four rebounds and two steals. Lyle finished with a game-high 19 points on the night following his Mountain West Player of the	Over the final minutes of the first frame, the Lobos kept playing catchup with NM State, which couldn't get more than a four-point advantage. A jumper by redshirt-junior Zane Martin with just 23 seconds Jet made it a two-point game at the half, 39-37 Aggies.
Manigault put the Lobos up by two, 80 -78 with a pair of free throws and then up by four (82 -78) with a layup before McNeses's Leondre Washington made a pair from the stripe to cut the deficit back to two (82 -80) with 1:10 left on the clock.	Week honor for his performance last week, the also noticening ins mountain west reject on the team, and a team-high four assists. The second mountain the second-most on the team, and a team-high four assists. The second mountain the second-most on the UTEP jumped back out on top with a pair of free throws by sophomore Efe Odigie, who finished	Both teams came out of the locker room on a mission in the second half. NM State's largest lead was five just 1:39 into the half but over the next two minutes, an 8-2 Lobo run put UNM up by one, 47-46, on a fast-break layup by Maluach. The pairy marked the first time the Lobos
The Lobos got the ball back - but quickly turned it over - and it looked as if the Cowboys were about to tie it up again - until a Claivel Istead put the ball back in New Mexico possession with 42 seconds left in front of a roaring crowd. Caldwell quickly fired to Manigault who slammed an emphatic durk to put UNM back up by four, 84-80.	second on the Miner squad in points with 12. UTEP built a six-point lead with 5:52 left in the first half before a 6-0 Lobo run tied it at 24 apiece. The run included a Maluach and -1 to make it a three- point game (24-21), a jumper by redshirt-junior Zane Martin and a free throw from Lyle, 24-24.	had led since 2:44 into the contest. NM State quickly took the lead back on a senior Terrell Brown three with 16 minutes left and UNM didn't regain the lead again until the 11:41 mark when Bragg made a layup to make it
adminute an empirical count of per own out op or own of a down of the set of	The squads went back and forth for the remaining 2:40 of the first half and the Lobos got on top by two Lyle free throws with eight seconds left, but an Odigie layup at the last second marked the fifth tie of the game for the 30-30 halftime score. At the break, both teams combined for 17 turnovers of which UNM capitalized for 14 points while	56-54 Lobos. The game remained tight as neither team led by more than four for the remainder of the contest. UMM got out to a four-point lead on a 7-0 run that was sparked by a three from
A near-brawl under the Lobo basket caused the Cowboys' Kuxhausen to foul out and earned the Lobos four shots on both a technical foul and an intentional foul. Lyle took all four, putting them away for the 90-80 final.	At the other, dudit learns combined to 1 turnovers or which over caption to 14 points while UTEP collected 10. UNM shot 36.4 percent from the floor at the half (8-22) and 33.3 percent from 3-point land (3-9) while leaving thre points at the charly stripe (1-16, 66.8 percent). UTEP just barely outshot the Lo-	redshirt-junior keith McGee and four straight points in the paint by senior Corey Manigault, 67-63 Lobos. The squads tied the contest three more times, including on a fast-break jumper from Caldwell
In the final 2:29, UNM went on a 12-2 run with six points coming from Manigault and the other six coming from Lyle. UNM closed the game on an 8-0 run.	bos from the floor at 37.9 percent but shot worse from three (26.7 percent, 4-for-15). The Miners did however, make 4-of-5 free throws for a 80 percent mark from the line. The second half started out with a quick UTEP three in just the first 19 seconds of the frame, but	with just 1:33 left to play, 75-75. Caldwell was fouled on the play and made the and-1 to put the Lobos back up by one, 76-75,
McNeese jumped on top early in the contest, leading UNM 10-3 just 1:40 into the first half. The Cowboys extended their lead to 10 at the 16:04 mark and again at the 15:07 mark before the Lobos started to come back.	Maluach matched it just 18 seconds later for the sixth fie of the match, 33-33. A 6-0 UTEP run made it 33-33 at the 17:09 mark before the Lobos again whitled away, making it a two-point game just 3:18 later.	and that's when things got interesting. The Aggies went back up by one with 1:17 left, but the next 28 seconds were full of fouls and game stoppage before Bragg int a pair of free throws to give the Lobos another one-point
"I have to tip my hat to McNeese, I thought they played terrific tonight," Weir said. "They made a ton of great shots, a lot of high level shots This team was a good test for us and I think we needed a game like that. Hopefuelly in the long run, games like this will serve us	Neither team was able to gain more than a four-point advantage throughout the remainder of the contest and it was the home team that had a one-point edge with 1:53 left on the clock. A dunk from Martin put the Lobos ahead by one with 53 seconds left, 63-62, but it was followed by	advantage, 78-77 Throughout the final 43 seconds, the Lobo defense battled on the Aggie end of the court, forcing a pair of turnovers while committing two of its own. The referees continued to review
well." New Mexico went on an 11-2 run to make it a one-point game, 19-18 McNeese, at the 11-48 mark before a pair of free throws put the Cowboys up three.	a jumper from UTEP's Jordan Lathon 26 seconds later to put the Miners back up by one, 64-63. With three seconds left, Maluach attempted a three for the lead from the right wing but missed and Coach Weir called his full timeout. A Lyle foul to stop the clock allowed UTEP's Bryson Williams to score a pair of free throws for a three-point Miner advantage before Weir called a 30-second	the plays and possession changed back and forth. Just as the Lobos looked to head down court for a chance at extending the lead, the Aggies would get the ball back for another chance at the win.
Redshirt-junior Keith McGee tied the game at the 10:20 mark on a dunk, assisted by Caldwell, before redshirt-junior Vance Jackson gave the Lobos their first lead on a pair of free throws, 25-23, with 8:27 left in the first half.	timeout with 1.1 left on the clock. Martin threw the ball in from under the basket, finding Lyle at half court, Lyle collected the ball, dribbled a step, and fired - making the long three. But upon review, the shot did not leave Lyle's hands in time and 66-63 was the final.	The Lobo defense however, kept the Aggies from getting off a good shot, without fouling, and NM State senior Shunn Buchanan attempted a 3-point buzzer beater and missed for the 78-77 final.

Jackson, who has been quiet so far this season, hit a three with 4:49 left in the half to put the Lobos ahead by two en route to a five-point Lobo advantage at the half.

On the day, McNeese outshot the Lobos 50.0 percent to 47.5 percent from the floor. The Lo-bos shot just 43.8 percent in the first half but followed it up with 51.9 percent in the second half. The Cowboys also outshot UNM from three as they went 44.8 percent from behind the arc compared to 40 percent for the Lobos.

UNM outscored the Cowboys in the paint, however, by a commanding margin (40-28), as wel as in second-chance points (18-9), fast-break points (32-10) and points off the bench (43-23).

The Lobos are set to hit the road for a pair of road trips, the first will feature a contest agains UTEP on Tuesday, Nov. 19, in El Paso before the Lobos take on in-state rival NM State on Thursday, Nov. 21 at 7 p.m.

McNeese 80 • 1-4, 0-0 SLC PF TP A TO. Bik. Still Still 2 26 3 4 6 2 4 4 5 6 0 0 3 6 1 2 0 0 4 0 5 1 1 1 0 3 1 0 0 1 1 15 7 3 0 0 4 2 0 2 0 0 4 0 5 1 1 1 1 15 7 3 0 3 4 2 0 2 0 0 0 0 0 0 0 0 Total 3-Prr Rebounds PG-GA FC-FA A TO Bik Stil Min 3 4 6 2 37 2 3 0 0 33 5 6 0 0 19 1 2 0 0 26 5 1 1 1 22 0 0 1 1 14 7 3 0 3 25 0 0 0 0 3 20 0 0 0 0 3 20 0 0 0 0 3 20 0 0 0 0 3 20 0 0 0 0 1 1 Player Shamarkus Kenn Dru Kuxhausen A.J. Lawson Trey Johnson Roydell Brown Sam Baker Leondre Washing Jalen Poyser Chris Orlina Truman Moore Team Player 23 00 9 9 24 44 Team Totals 28-55 13-29 11-14 6 21 27 25 80 24 22 7 7 200 FG % 1st Half: 15-31 48.4% 2nd half: 13-24 54.2% Game: 28-55 50.9% 3FG % 1st Half: 7-16 43.8% 2nd half: 6-13 46.2% Game: 13-29 44.8% FT % 1st Half: 2-3 66.7% 2nd half: 9-11 81.8% Game: 11-14 78.8% Deadball Rebounds 0 New Mexico 90 • 4-0, 0-0 MW Player BRAGG, Carlton JACKSON, Vance LYLE, JaQuan MALUACH, Makuach CALDWELL, JJ MARTIN, Zane MANIGAULT, Corey MCGEE, Keith PERCY, Tavian Team PF TP A TO Bik Stil Mm 2 6 2 4 2 5 26 2 11 0 0 0 20 3 18 4 5 0 20 10 20 20 20 20 20 20 20 29 20 10 20 29 29 2 12 4 10 3 22 22 24 2 0 0 3 11 4 0 0 11 10 3 11 10 3 22 22 24 2 0 0 3 22 22 24 2 0 0 3 11 4 0 0 11 11 4 0 0 0 11 11 11 11 11 11 11 11 11 11 11 11 11 11 11 11 11 <t ш 9 9 Team 2 38 15 28-59 8-20 26-35 14 24 90 22 15 2 17 200 FG % 1st Half: 14-32 43.8% 2nd half: 14-27 51.9% Game: 28-59 47.5% 3FG % 1st Half: 7-16 43.8% 2nd half: 1-4 25.0% Game: 8-20 40.0% FT % 1st Half: 9-16 82.2% 2nd half: 1-4 25.0% Game: 28-30 40.3% FT % 1st Half: 9-16 82.2% 2nd half: 17-22 77.3% Game: 28-35 74.3% Deadball Rebounds 5 Officials: Tom O'Neill, Kelly Self, Wilson Holland Technical fouls: McNeese-Dru Kuxhausen; A.J. Lawson; Sha Attendance: 10501 2019-20 Men's Bask ese vs New Mexico. Played at Dre ball. Round: 0. McNe 1st 2nd Total 39 41 80 44 46 90 ore by periods

Three Lobos scored in double figures on the night including Lyle (19), Maluach (11) and redshirt-se nior Carlton Bragg (10). Bragg also led all players in rebounding with nine.

UTEP was led by grad student Daryl Edwards (18), Odigie (12), Lathon (10) and redshirt-sophomo Souley Boom (10).

On the night, the Miners outshot UNM 42.9 - 38.8 percent from the field and 84.6 - 64.5 percent from the free throw line. The Lobos edged UTEP from 3-point range, 26.3 percent to 25.0 percent. UNM also outsounded the Miners 36-31 and registered 26 points off of turnovers compared to 21 for UTEP.

The Lobos will get just one day of rest before taking on another long-time rival, NM State, in Las Cruces on Thursday. The squads are set to face off at 7 p.m. Thursday night at the Pan American Center.

3-Pt

FG-FGA 1-5 4-6 3-8 4-12 2-3 4-8 1-5 0-2

19-49

2nd half: 11-27 2nd half: 2-10 2nd half: 9-15

FG-FG 2-8 3-4 3-13 4-7 7-15 0-0 0-1 0-2 5-6 FG-FGA 1-5 0-0 2-8 1-3 3-10 0-0 0-1 0-1 0-0

FG % 1st Half: 11-29 37.9% 2nd half: 13-27 48.1% Game: 24-56 42.9% 3FG % 1st Half: 4-15 28.7% 2nd half: 3-13 23.1% Game: 7-28 25.0% FT % 1st Half: 4-5 80.0% 2nd half: 7-8 87.5% Game: 11-13 84.5%

 1st
 2nd
 Total

 30
 33
 63

 30
 36
 66

40.7% Game: 19-49 38.8% 20.0% Game: 5-19 26.3% 60.0% Game: 20-31 64.5%

 Rebound

 GA
 FT-FTA
 Off
 Def T

 0-0
 0
 4

 3-4
 0
 5

 2-2
 1
 3

 1-1
 0
 4

 1-1
 2
 1

 0-0
 0
 0

 0-0
 0
 0

 0-0
 0
 0

 2-2
 1
 0

 2-3
 1
 6

 2-3
 1
 2

24-56 7-28 11-13 6 25

A TO Blk

18

16 9 200

66 14 2

200

Deadball Rebounds 7

Game #5

New Mexico 63 • 4-1

02 10

35

04 11

00 02

Team Totals

UTEP 66 • 4-0

Player JACKSON, Vance MALUACH, Makuach BRAGG, Carlton LYLE, JaQuan CALDWELL, JJ MARTIN, Zane MANIGAULT, Corey MCGEE, Keith

FG % 1st Half: 8-22 36.4% 3FG % 1st Half: 3-9 33.3% FT % 1st Half: 11-16 68.8%

Player Eric Vila Bryson Williams Souley Boum Jordan Lathon Daryl Edwards Tydus Verhoeven Deon Stroud Nigel Hawkins Ere Odigie Team Totals

Officials: Kelly Self, Michael Greenstein, Ross Cullins Jr. Technical fouls: New Mexico-None. UTEP-Jordan Lathon. Attendance: 6171

un the night, the Lobos outshot the Aggies from the floor 53.8 percent to 43.8 percent. The Lobos also outperformed the Aggies from 3-point range 26.7 percent (4-15) to 21.2 percent (7-33).

Both teams collected seven steals, NM State registered 17 assists to UNM's 10 and the Aggies outrebounded UNM 37-29.

UNM led for just 6:31 of the contest before delivering the loss in the final minutes

The Lobos are set to return to action on Monday, Nov. 25 and Tuesday, Nov. 26 in Brooklyn New York for the 2019 Roman Legends Classic presented by Old Trapper. The Lobos will kick off play in New York against 2019 Final Four participant (and currently undefeated) Auburn on Monday before taking on either Wisconsin or Richmond Tuesday.

Game #6

			Total	3-Ptr			oun								
88	Player		FG-FGA	FG-FGA	FT-FTA	Off			PF	TP	Α	то	Blk	Stl	Min
15	BRAGG, Carlton	f	5-6	0-0	4-4	3	3	6	4	14	1	3	1	4	30
02	JACKSON, Vance	9	2-8	1-4	4-6	1	6	7	0	9	0	1	0	0	26
05	LYLE, JaQuan	9	9-14	2-5	4-5	0	0	0	3	24	2	5	0	3	38
10	MALUACH, Makuach	9	4-10	0-4	1-2	1	2	3	4	9	0	2	0	0	22
11	CALDWELL, JJ	9	3-4	0-0	3-5	0	3	3	0	9	7	1	0	0	37
00	MARTIN, Zane		1-2	0-0	2-2	0	0	0	0	4	0	1	0	0	10
01	MANIGAULT, Corey		3-5	0-0	0-0	3	3	6	3	6	0	1	0	0	21
03	MCGEE, Keith		1-3	1-2	0-0	0	0	0	2	3	0	2	0	0	16
	Team					0	4	4							
	Totals		28-52	4-15	18-24	8	21	29	16	78	10	16	1	7	200
	FG % 1st Half: 11-24 45.8	× 2.	∋d balf: 1ī	7-28 60	7% Ca	me: S	10 52		3.8%						hadha
	FG % 1st Half: 3-10 30.0			1-5 20		me: 4			5.0% 8.7%						tebound
	FT % 1st Half: 12-15 80.0			3-9 66.		me: 1			5.0%						0,1
Ne	w Mexico St. 77 • 2-3, 0-	0 WAC	;												
			Total	3-Ptr			oun								
88	Player			FG-FGA						TP			Blk	Stl	Min
13	C.J. Bobbitt	f	3-7	1-4	1-2	3	3	6	4	8	0	3	0	1	21
15	Ivan Aurrecoechea	f	5-8	0-0	2-2	1	5	6	2	12	2	4	0	1	35
01	Shunn Buchanan	9	1-4	0-2	0-1	1	1	2	4	2	3	1	0	1	18
03	Terrell Brown	9	3-10	1-8	3-3	0	1	1	2	10	5	1	0	1	31
21	Trevelin Queen	9	8-19	4-10	3-4	4	5	9	0	23	4	2	0	1	39
10	Jabari Rice		4-7	0-3	5-6	1	2	3	2	13	1	1	0	1	21
24	William McNair		0-0	0-0	0-0	0	0	0	0	0	0	0	0	0	1
35	Johnny McCants		2-2	0-0	0-0	1	3	4	5	4	1	0	0	1	11
55	Shawn Williams		2-7	1-6	0-0	0	2	2	2	5	1	1	0	0	23
	Team					4	0	4				1			
	Totals		28-64	7-33	14-18	15	22	37	21	77	17	14	0	7	200
	FG % 1st Half: 14-32 43.8	~ ~	nd half: 14	1-32 43		me: 2			3.8%						hadha
	FG % 1st Hall: 14-32 43.8 FG % 1st Half: 3-17 17.6			4-32 43. -16 25		me: 2 me:			3.8%						Deadba Iehouno
3															
3	FT % 1st Half: 8-10 80.0	% 2r	nd half: 6	3-8 75.	0% Ga	me: 1	4-18	7	7.8%						3

Game #4

ZUIZ·ZU BUX SLUKES HII	U NELHFS	
Game 7 - New Mexico 59, No. 18/19 Auburn Nov. 25, 2019 Barclays Center	Game 8 - New Mexico 59, Wisconsin 50 Nov. 26, 2019 Barclays Center	Game 9 - New Mexico 72, Montana 63 Dec. 1, 2019 Dreamstyle Arena - The Pit
Lobos Overwhelmed by No. 18/19 Auburn in Semifinal	Lobos Take Down Wisconsin in Brooklyn, 59-50	Lobos Remain Undefeated at Home; Top Montana 72-63
BROOKLYN, N.Y. — Despite a strong start against undefeated, No. 18/19 Auburn on Monday night, The University of New Mexico men's basketball team (5-2) suffered an 84-59 loss to the Tigers (6-0) in the semifinal round of the 2019 Roman Legends Classic presented by Old Trapper at the Barclays Center in Brooklyn. The contest had three lead changes before the Tigers ran away with the game.	BROOKLYN, N.Y Following a disappointing defeat against No. 18/19 Au- burn on Monday night, The University of New Mexico men's basketball team rebounded with a victory over (RV) Wisconsin on Tuesday in the Lobos' first win over a Power 5 team since 2012. Redshirt-senior JaQuan Lyle led UNM with 14 points as one of four Lobos to register double figures as UNM topped	ALBUQUERQUE, N.M The University of New Mexico men's basketball team extended its unbeaten streak at home to 5-0 on Sunday afternoon with a 72-63 win over the Montana Grizzlies. The Lobos were powered by a 20-point, 14-rebound effort from redshirt-senior Carlton Bragg Jr. in his second double-double of the season. With the win, the Lobos improve to 7-2 on the season while the Grizzlies drop to 3-5 overall.
With the loss, UNM will take on Wisconsin, which is also receiving votes in the latest Associated Press poll, on Tuesday evening at 5 p.m. ET (3 p.m. MT) in the consolation game. Wisconsin (5-2) fell to Richmond on Monday by a final score of 62-52.	the Badgers 59-50. The contest wraps up the 2019 Roman Legends Classic presented by Old Trapper in New York. With the win, UNM improves to 6-2 while the Badgers slip to 4-3.	Montana's losses this season include Sunday's game against UNM, as well as Stanford, Arkansas and No. 25 Washington. On the night, the Lobos were edged in field goal percentage 43.1 - 43.3 but fired at a clip of 46.2 percent from behind the arc while holding the Griz to just 31.8 percent from three. UNM outrebounded Montana 43-31 while turning the ball over just nine times, marking UNM's
Neither team shot particularly well on the night as the Lobos finished the contest shooting just 40.3 percent from the floor compared to 42.1 percent for the Tigers. Auburn did however, collect 12 3-pointers (of 38 fired from behind the arc) while the Lobos collected just four, including a pair from redshirt-junior Vance Jackson.	Along with Lyle's 14 points, a trio of Lobos racked up 12 apiece including red- shirt-senior Carlton Bragg as well as redshirt-juniors JJ Caldwell and Zane Mar- tin. Lyle also led UNIM in rebounds with a season-high nine boards, followed by Bragg who posted six and Caldwell who collected five.	lowest turnover total of the season. The first half of Sunday's contest was one heavy on defensive effort as neither team reached double digits through the first 7:34. In fact, the Lobos went scoreless for 6:56 before Bragg registered a pair of free throws to make it a two-point game, 10-8, in favor of Montana.
UNM's best scoring run of 8-0 came twice, once it the first half and the second beginning at the 13:24 mark of the second half. After heading into the locker room down 35-24 at halftime, the Lobos attempted a comeback in the second half that was sparked by a dunk by redshirt-junior Keith McGee to make it a 25-point game (56-31).	Caldwell's 12 points marked a new season high and along with his and Mar- tin's dozen, the pair also registered the most assists on the court with three apiece as UNM had 13 assists while forcing 14 turnovers.	"What's been best [about Bragg] has been his free throw shooting," head coach Paul Weir said. "To have a big of his size, that you can feel confident with every time he goes to the free throw line is a great benefit to the program and our team. Today he was [also] finishing around the rim terrific and [had a big block]."
McGee's spark was followed by layups by Jackson, redshirt-junior JJ Caldwell and another pair of points for McGee to make the game an 18-point contest before Auburn again picked up steam.	UNM led for 31:48 of the contest, leading 29-20 at the half, marking the second-lowest point total for the Lobos in a half this season. It was the Lobos' first-half advantage that won the game as both squads racked up an even 30 points in the second.	Three minutes and nine seconds after snapping UNN's cold spell from the floor, Bragg was found behind the arc by redshirt-junior Zane Martin, who collected 11 points of his own on the night, and Bragg sunk his first career 3-pointer to spark a 9-0 run that included back-to- back-back threes by not only Bragg, but also sophomore Tavian Percy and redshirt-senior JaQuan lyle.
McGee was the story of the second half as he collected all 13 of his points and radiated positivity on the court to try to rally the Lobos in the final minutes.	The Lobos started out strong in the first half getting out to an early four-point lead on a 3-pointer by redshirt-junior Vance Jackson at the 14:50 mark (9-5).	The burst of energy and points took UNM from trailing by four to leading by five, 19-14 at the 6:51 mark of the first half. UNM would not relinquish the lead for the remainder of the half.
In the final six minutes, both teams were trading dunks on possessions and McGee scored seven straight points for UNM starting with an alley-opp from Caldwell and adding an emphatic dunk followed by a three with 4:05 left. The energy sparked another Jackson three and also one from freshman Kurt Wegscheider, but the burst was not enough as UNM ultimately dropped the	The Badgers closed the gap and took a one-point lead (14-13), but the Lobos embarked on a 7-0 run with 6:47 left in the first half, sparked by a Bragg layup. Caldwell, who is typically the assist specialist on the squad, hit a jumper followed by a Lyle three to put the Lobos up by six, 20-14.	The Lobos traded quick threes with Montana as freshman Josh Vazquez, who posted 16 points on the day, followed Lyle's three but on the next possession, redshirt-junior JJ Caldwell knocked one down from 3-point range to keep 1 a five-point game, 22-17 Lobos. It was Bragg that gave UNM its largest leads of the half with a layup at the 4:54 mark for a
contest by 25 points. Leading UNM on the night was junior Makuach Maluach who was a consis- tent presence on the court for UNM. Maluach notched 14 points as one of three Lobos to hit double figures. He went 5-for-7 from the floor and a per-	The Lobo advantage frazzled the Badger defense and UNM continued to pile on the points with another 7-0 run kicked off by a Caldwell triple (23-16). UNM got the advantage up to 11 twice in the final seconds of the first frame, the largest lead of the game, before the 29-20 first-half score. The Lobos	seven-point Lobo advantage, 24-17, and again with just 50 seconds left when he hit a pair from the stripe. He pushed the Lobo lead to eight to cap an 8-0 run, 32-24. Montana hit a jumper with 25 seconds left to end the half on an 8-2 Lobo run for the 32-26 score at the break.
fect 4-for-4 from the free throw line while missing just one 3-point attempt. McGee was second in scoring for UNM with 13 points followed by Jackson who registered his second double-figure game of the season with 10. Jackson	outscored Wisconsin 16-6 over the final 6:47 of the first half. The Lobos shot 44.4 percent from the field compared to 38.9 percent for the	Montana came out of the locker room with a pair of free throws at the 19:06 mark to make it a four-point game, 32-28, before junior Makuach Maluach, who had a quiet first half, scored five straight for UNM. Maluach hit a fast-break three to make it a seven-point game, followed with a dunk, his third of the season, to put the Lobos up by nine.
also led the Lobos in rebounding in his 25 minutes on the court, racking up eight. Auburn was powered by four Tigers in double figures including senior	Badgers in the first half. The Badgers whittled the score as close as three twice in the second half, but UNM never relinquished the lead.	Montana reclaimed the lead just once more with 8:59 left on the clock when redshirt-senior Kendal Manuel hit a three to put the Griz up by one, 50-49. The lead was short-lived however as Bragg hit yet another pair of free throws to put UINM up for good, 51-50 with 8:35 left
Samir Doughty who collected 19 while senior Austin Wiley posted the only double-double on the night with 14 points and 13 rebounds before fouling out with 2:37 left. Lobo redshirt-senior Carlton Bragg Jr. also fouled out of the contest after collecting seven boards.	On the night, the Lobos outshot Wisconsin 44.0 - 34.0 percent from the field including a 23.1 - 7.7 percent advantage from 3-point range. The Lobo	to play. UNM continued to add to the lead and eventually got out to a 10-point advantage, the largest lead of the game, with 1:09 left when Martin hit a free throw to make it 69-59 en
Auburn converted 28 points off of 24 Lobo turnovers while UNM collected just six steals on the night.	defense held the Badgers to just two threes on the night out of 26 fired from behind the arc. Wisconsin was led by junior Nate Reuvers who registered 16 points going	route to the nine-point, 72-63 final. Bragg went 9-for-11 from the free throw line and 5-for-8 from the floor on his way to leading UNM with his 20 points. He was followed by Lyle who registered 16 points and three assists.
New Mexico is set to return to action in the consolation contest on Tuesday, Nov. 25 against (RV) Wisconsin at 5 p.m. ET (3 p.m. MT). The game will be broadcast live on ESPN2.	7-for-9 from the floor with five rebounds. Just one other Badger racked up double digits, redshirt-junior D'Mitrik Trice, who scored 11 with a team-high seven boards.	Martin was the third Lobo to collect double figures with 11 while Caldwell led UNM with five assists and three steals. Montana was led by senior Sayeed Pridgett who posted 25 points, 10 rebounds and five
	After a long road trip that included four tough contests, the Lobos will return to action inside Dreamstyle Arena - The Pit on Sunday, Dec. 1 against Mon- tana at 1 p.m. The game will be broadcast on AT&T SportsNet.	assists along with Vazquez who notched 16 points. The Lobos are set to return to action Wednesday, Dec. 4 when they kick off Mountain West play with a 7 p.m. contest against Boise State inside Dreamstyle Arena - The Pit.
Game #7	Game #8	Game #9
Auburn 84 • 6-0, 0-0 SEC Total 3-Ptr Rebounds ■ Player FG-FGA FG-FGA FT-FTA Off Def Tot PF TP A TO Blk Stil Min	Wisconsin 50 • 4-3, 0-0 Big Ten Total 3-Ptr Rebounds ar Player FG-FGA [FG-FGA FT-FTA Off Def Tot PF TP A TO Bik Sti Min	Montana 63 • 3-5, 0-0 Big Sky Total 3-Ptr Rebounds # Player FG-FGA [FG-FGA] FT-FTA [Off Def Tot] PF TP A TO Bik Stl [Min]
Image Dangle Purfloy t 3-11 1-9 1-2 1 4 5 2 8 3 0 1 2 31 2 Isaac Koro t 5-8 1-2 1-4 3 1	$ \begin{array}{c} \begin{array}{c} \begin{array}{c} 22 \\ reg \\ r$	$ \begin{array}{ c c c c c c c c c c c c c c c c c c c$
FG % 1st Hell 13/4 59/4 59/4 Game: 20.76 42.1% Deadball 5FG % 1st Hell 52.26 15/4 59/4 Game: 20.76 42.1% Deadball 5FG % 1st Hell 5.27 42.9% 20.1mbit: 51.5 30.5% Game: 8.20 40.0% 7 New Mexico 59 • 5-2, C-0 MW Total 3-Ptr Rebounds	Total 3-Prr Rebounds # Player FoFCAA FF-FA FGA FF-FTA OTD DEF TP A TO Bik S8 Min 19 BRAGG, Cariton r 5-8 0-0 2-2 1 5 6 4 12 0 1 0 31 19 BRAGG, Cariton r 5-8 0-0 2-2 1 5 6 4 12 0 1 0 31 02 JACKSON, Vancee r 1-5 1-5 0-0 0 2 2 2 1 0 37 05 LYLE, JaGuan p 5-14 1-3 0-0 1 2 2 2 1 16 0 MALLAGH, Makuadh p 5-13 0-0 1<0	Total 3-Ptr Rebounds #* Player FG+GA FC+GA FT+TA OT Det Tot PF TP A TO Bik. Sti Mm 15 BRAGG, Carifton r 5-88 1-1 9-11 5-9 14 2 20 1 0 2 0 30 2 JACKSON Vance 2-26 0-4 1-1 1 4 5 1 1 0 28
# Player FC+FGA (5C+GA (F+F+T) or 0 of Tot p) PTP A TO Bits SM Min 15 BRAGC, Cation - 28 0.0 0.4 1 7 5 4 2 1 1 20 15 BRAGC, Cation - 4.10 2.6 0.0 4 7 5 4 2 1 1 20 16 MACKSON, Vance - 4.40 2.6 0.0 1 7 6 4 2 1 1 2 0 0 25 10 MALUACH, Matuach 9 7 0.1 4.4 3 3 6 1 4 1 3 0 1 25 10 AMATIN, Zame 0 1 2 0 1 1 0 0 1 4 1 2 0 2 0 1 10 MAICALL, Corey 4.7 0.1 1 1 0	o LVLE, JaGuan 9 5-14 1-4 3-5 2 7 9 2 14 2 1 0 0 37 10 MALLACK Makuach 1-3 0-4 1-0 1 0 1 2 2 1 1 0 1 1 0 1 2 2 1 1 0 1 2 2 1 1 0 1 1 2 2 1 1 1 0 1 2 2 1 1 1 0 1 2 2 1 1 1 0 1 3 1 1 1 0 0 1 1 1 0 <td>00 MARTIN, Zane 3-8 0-0 5-7 1 0 1 2 1 1 0 0</td>	00 MARTIN, Zane 3-8 0-0 5-7 1 0 1 2 1 1 0 0
EG 54, tot Hell 10.5 3.0% Surf hell 15.0% Surf hell 1.0% Dandball SPG 54, tot Hell 0.6 0.0% Surf hell 1.0% Bionomia SPG 54, tot Hell 0.6 0.0% Surf hell 1.1% Bionomia SPG 54, tot Hell 0.6 0.0% Zurf hell 1.1 Surf hell 1.1% FT 54, tot Hell 6.4 0.6 Xin Multic A.1 3.3% Game: 5-9 55.6% 1.1 Tothchist Pull Schools Boroshiu DL cambrane Medicance/Statu Medicance/Statu Non-Statu Hell 1.1 Allerdance/Statu Medicance/Statu Medicance/Statu Surf hell 1.1 1.1	2019-20 Marin Baaketali, Round O. New Mexico vi Wiscomin. Payed at Barchy <u>Boors by performance</u> <u>Wiscomshi</u> <u>View Mexico</u> <u>29</u> 30 <u>59</u>	Attendance: 1003 2014 2014 100
Score by periods tat Red Round: 0 Auburn Score by periods Auburn Auburn		

Game 10 - New Mexico 80, Boise State 78 Dec. 4, 2019 | Dreamstyle Arena - The Pit

Lobos Extend Home Win Streak to 6-0

ALBUQUERQUE, N.M. --- Behind a career-high tying 31 points from redshirt-senior JaQuan Lyle, The University of New Mexico men's basketball team earned a thrilling 80-78 victory over Boise State in UNM's earliest conference opener in Mountain West history on Wednesday. With the victory, the Lobos extend their unbeaten streak at home to 6-0 and improve to 8-2 on the seasor

The 8-2 start marks the best 10-game start since the 2012-13 season when the Lobos went 10-0 through the first 10 contests, eventually stretching the streak to 12

The last time the Lobos were 6-0 at home was in the 2016-17 season when UNM ultimately went 7-0 before falling. Prior to that, it was a 9-0 streak in 2010-11.

With the victory, the Lobos improve to 12-5 in the series (7-2 in The Pit) and the contest marks the third straight game with the Broncos (4-3) that has been decided by one posses sion. Last season, UNM won 73-72 on Senior Night and in the previous meeting, it was Boise State that came out on top 73-71 on Feb. 2, 2018 - all three contests were in Albuquerque

Wednesday night's exciting contest was a back-and-forth battle that resulted in 10 ties and 17 lead changes while UNM led for just 10:38.

After a first half that ended deadlocked at 39-39, the Lobos turned up the energy in the second half and battled for a four-point advantage (53-49) on a dunk by senior Corey Manigault at the 13:47 mark before getting out to to a five-point lead on a layup from redshirt-senior Carlton Bragg Jr. with 10:16 left to play.

Bragg smashed a dunk and a layup within 39 seconds to keep The Pit crowd roaring and extend the Lobo lead

The squads tied the score again at 68-68 with just 5:35 left on a Lyle free throw that marked the start of 10 straight Lobo free throws over the final stretch (11 total).

With the score 68-68, Boise State's RJ Williams, who is one of three Broncos to average scoring in double figures on the season, committed a personal foul under the Bronco basket. After exchanging words with Bragg, the pair received a double-technical foul, followed by another technical, to eject Williams and award Bragg a pair of free throws. Bragg made both, going 5-for-7 on the night from the stripe, to put UNM up by two, 70-68.

The fouls also put the Lobos in the double bonus with 2:46 left to play

Lyle was awarded two more shots just 15 seconds later to give the Lobos a four-point advantage, 72-68 with 4:53 left.

Boise State got back on top 76-73 with 2:28 on the clock but the Lobos tied it back up 76-76 with a pair of free throws from Bragg and one from Lyle before Lyle put UNM back up by one (77-76) with his second of a pair with just 1:02 left.

Bragg put the Lobos back on top by just one with a layup in the paint with 34 seconds on the clock (79-78) and the clock wound down to three seconds left with the Lobos still holding the advantage

Boise State attempted a go-ahead three on a right corner three from senior Alex Hobbs, who collected 14 points on the night, but the shot missed and Lobo redshirt-junior Zane Martin collected the defensive rebound and was fouled with 2.1 seconds left.

Martin made one of his two from the stripe to put UNM up by two (80-78) and Boise State attempted to fire the ball down court where Caldwell intercepted it, but went out of bounds. After official review, 0.9 seconds were put back on the clock and the Broncos called their final timeout to attempt one last shot, a corner three from leading-scorer Justinian Jessup (24 points). The shot missed its target for the 80-78 final.

On the night, UNM turned the ball over just six times marking a season low

New Mexico is set to return to action on Saturday. Dec. 7 at 2 p.m. for its second Mountain West contest on the road in Laramie, Wyoming

Player RJ Williams Marcus Dickinson Justinian Jessup Derrick Alston Ray Jennis	f g	Total FG-FGA	3-Ptr			hound								
RJ Williams Marcus Dickinson Justinian Jessup Derrick Alston Alex Hobbs	9			CT CTA		Def		PF	TP		то	DIL	Sti	Min
Marcus Dickinson Justinian Jessup Derrick Alston Alex Hobbs	9	1-1	0-0	0-0	1	2	3	6	2	0	1	0	0	18
3 Justinian Jessup 1 Derrick Alston 4 Alex Hobbs		6-9	4-6	0-1	0	1	1	1	16	3	1	0	0	32
1 Derrick Alston 4 Alex Hobbs	9	8-17	6-10	2-2	0	3	3	4	24	2	2	1	1	37
4 Alex Hobbs	8	7-13	2-6	4-6	0	5	5	2	20	6	5	0	o	34
Ray I Dennis	9	5-10	2-5	2-3	1	3	4	õ	14	4	2	ő	ŏ	35
		0-1	0-1	0-0	1	1	2	1	0	2	1	0	0	9
1 Rilev Abercrombie		0-0	0-0	0-0	0	1	- 1	0	0	1	0	0	0	4
2 Max Rice		0-1	0-0	0-0	0	0	0	2	0	0	0	0	0	9
5 Robin Jorch		0-1	0-0	2-2	2	3	5	4	2	1	0	1	0	22
Team					2	2	4							
Totals		27-53	14-28	10-14	7	21	28	20	78	19	12	2	1	200
FG % 1st Half: 15-28 53.6% 3FG % 1st Half: 7-14 50.0% FT % 1st Half: 2-3 68.7% New Mexico 80 • 8-2, 1-0 MW	21	d half: 8	14 50. 11 72.	0% Gar	me: T	10-14	51	0.9% 0.0% 1.4%						Deadball Rebound 1
		Total	3-Ptr			bound								
# Player		FG-FGA	FG-FGA	FT-FTA	Off	Def	Tot	PF	TP	Α	TO	Blk	Stl	Min
5 BRAGG, Carlton	f	6-11	0-0	5-7	4	5	9	4	17	0	1	2	0	27
2 JACKSON, Vance	g	2-5	0-2	2-2	1	3	- 4	2	6	1	0	0	1	24
			3-7	8-10	0	4	- 4	2		6	1	1	2	39
5 LYLE, JaQuan	g	10-17							31					
MALUACH, Makuach	9	3-3	0-0	0-0	0	0	0	1	6	2	0	1	2	27
MALUACH, Makuach CALDWELL, JJ		3-3 4-10	0-0 0-3	0-0 0-0	0	0	0	1	6 8	2	0	1	2	35
MALUACH, Makuach CALDWELL, JJ MARTIN, Zane	9	3-3 4-10 1-6	0-0 0-3 0-2	0-0 0-0 2-4	0 2 1	0	032	1 1 3	6 8 4	2 7 2	0	1 0 0	2 1 1	35 21
MALUACH, Makuach CALDWELL, JJ MARTIN, Zane MANIGAULT, Corey	9	3-3 4-10 1-6 3-5	0-0 0-3 0-2 0-0	0-0 0-0 2-4 2-2	0 2 1 1	0 1 1 2	0323	1 1 3 1	6 8 4 8	2 7 2 0	0 1 1 1 1	1 0 0	2 1 1 0	35 21 19
MALUACH, Makuach CALDWELL, JJ MARTIN, Zane MANIGAULT, Corey MCGEE, Keith	9	3-3 4-10 1-6 3-5 0-0	0-0 0-3 0-2 0-0 0-0	0-0 0-0 2-4 2-2 0-0	0 2 1 1 0	0 1 1 2 0	03230	1 1 3 1 0	6 8 4 8 0	2 7 2 0	0 1 1 1	1 0 0 0	2 1 1 0	35 21 19 3
MALUACH, Makuach CALDWELL, JJ MARTIN, Zane MANIGAULT, Corey MCGEE, Keith PERCY, Tavian	9	3-3 4-10 1-6 3-5	0-0 0-3 0-2 0-0	0-0 0-0 2-4 2-2	0 2 1 1 0 0 0 0	0 1 1 2 0 0	0 3 2 3 0 0	1 1 3 1	6 8 4 8	2 7 2 0	0 1 1 1 1	1 0 0	2 1 1 0	35 21 19
MALUACH, Makuach 1 CALDWELL, JJ MARTIN, Zane 1 MANIGAULT, Corey 3 MCGEE, Keith 4 PERCY, Tavian Team	9	3-3 4-10 1-6 3-5 0-0 0-0	0-0 0-3 0-2 0-0 0-0 0-0	0-0 0-0 2-4 2-2 0-0 0-0	0 2 1 1 0 0 1 1 0 1 1	0 1 1 2 0 0 6	0 3 2 3 0 0 7	1 3 1 0 0	6 8 4 8 0 0	2 7 2 0 1	0 1 1 1 1 0	1 0 0 1 0	2 1 0 0	35 21 19 3 5
MALUACH, Makuach MALUACH, Makuach CALDWELL, JJ MARTIN, Zane MANIGAULT, Corey MANIGAULT, Corey MOGEE, Keith PERCY, Tavian Team Totals	9	3-3 4-10 1-6 3-5 0-0 0-0 29-57	0-0 0-3 0-2 0-0 0-0 0-0 0-0 3-14	0-0 0-0 2-4 2-2 0-0 0-0 19-25	0 2 1 1 0 0 1 10	0 1 1 2 0 0 6 22	0 3 2 3 0 0 7 32	1 3 1 0 0	6 8 4 8 0	2 7 2 0 1	0 1 1 1	1 0 0 0	2 1 0 0 7	35 21 19 3 5 200
0 MALUACH, Makuach 1 CALDWELL, JJ 0 MARTIN, Zane 1 MANDIGAULT, Corey 3 MCGEE, Keith 4 PERCY, Tavian Team Totals FG % tarHat: 16.29 S52% SFG % tarHat: SFG % tarHat: 39 S7 % tarHat: 39 FT % tarHat: 4.7	9 9 9 2r 2r 2r	3-3 4-10 1-6 3-5 0-0 0-0 29-57 d half: 13 d half: 15	0-0 0-3 0-2 0-0 0-0 0-0 0-0 3-14 (-28 46.) (-5 0.) (-18 83.)	0-0 0-0 2-4 2-2 0-0 0-0 19-25 4% Gat 0% Gat	0 2 1 1 0 0 1 10 me: 2	0 1 2 0 0 6 22 29-57 3-14	0 3 2 3 0 0 7 32 51 2	1 3 1 0 0	6 8 4 8 0 0	2 7 2 0 1	0 1 1 1 1 0	1 0 0 1 0	2 1 0 0 7	35 21 19 3 5 200 Deadball
MALUACH, Makuach CALDWELL, JJ MARTIN, Zane MARTIN, Zane MARTIN, Zane MARTIN, Zane MARTIN, Zane MCGEE, Keith PERCY, Tavian Team Totals FG % 1st Half: 18-29 55.2% SG % 1st Half: 3-9 33.3%	g g 2r 2r 2r 2r 2r 2r 2r	3-3 4-10 1-6 3-5 0-0 0-0 29-57 d half: 13 d half: 15 sin, Tony Pa w Mexico-	0-0 0-3 0-2 0-0 0-0 0-0 3-14 .28 46. .5 0.1 .518 83.3 idilla BRAGG, C	0-0 0-0 2-4 2-2 0-0 0-0 19-25 4% Gat 3% Gat artton.	0 2 1 1 0 0 10 me: 2 me: 7	0 1 2 0 0 6 22 29-57 3-14 19-25	0 3 2 3 0 0 7 32 51 2	1 1 3 1 0 0 14	6 8 4 8 0 0	2 7 2 0 1	0 1 1 1 1 0	1 0 0 1 0	2 1 0 0 7	35 21 19 3 5 200 Deadball Rebounds
• MALUACH, Makuach • CALD/WELL, JJ • CALD/WELL, JJ • MARSAULT, Corey • MOSCE, Keith • PERCY, Tavian • Totals • FG % Ist Hait. • 65 % Ist Hait. • 75 % Ist Hait. • 76 % Ist Hait. • 77 % Ist Hait. • 77 % Ist Hait. • 77 % Ist Hait. • 76 % Ist Hait. • 77 % Ist Hait. • 77 % Ist Hait. • 77 % Ist Hait. • 76 % Ist Hait. • 77 % Ist Mait. • 77 % Ist Mait. • 77 % % Ist Mait. • 77 % % % % % % % % % % % % % % % % % %	9 9 2r 2r 2r 2r 2r 0ise	3-3 4-10 1-6 3-5 0-0 0-0 29-57 d half: 13 d half: 15 in, Tony Pa w Mexico- St. vs New	0-0 0-3 0-2 0-0 0-0 0-0 3-14 .28 46. .5 0.1 .518 83.3 idilla BRAGG, C	0-0 0-0 2-4 2-2 0-0 0-0 19-25 4% Gat 3% Gat artton.	0 2 1 1 0 0 10 me: 2 me: 7	0 1 2 0 0 6 22 29-57 3-14 19-25	0 3 2 3 0 0 7 32 51 2	1 1 3 1 0 0 14	6 8 4 8 0 0	2 7 2 0 1	0 1 1 1 1 0	1 0 0 1 0	2 1 0 0 7	35 21 19 3 5 200 Deadball Rebounds
MALUACH, Makuach CALD/WELL, JJ CALD/WELL, JJ MANIGAULT, Corey MANIGAULT, Corey MCGEE, Keith PERCY, Tavian Totals F6% statilities 95 G5 statilities 95 G5 statilities 95 G5 statilities 95 G5 statilities 91 G68 statilities 91 G68 statilities 91 G76 statilities 92 G77 G767 G77678 93 G77 G77678 94 G7768 94 G7768 95 G77778	9 9 2r 2r 2r 2r 2r st	3-3 4-10 1-6 3-5 0-0 0-0 29-57 d half: 13 d half: 15 sin, Tony Pa ww Mexico- St. vs New 2nd Tr	0-0 0-3 0-2 0-0 0-0 0-0 3-14 3-14 3-14 3-14 3-14 3-14 3-14 3-14	0-0 0-0 2-4 2-2 0-0 0-0 19-25 4% Gat 3% Gat artton.	0 2 1 1 0 0 10 me: 2 me: 7	0 1 1 2 0 0 6 22 29-57 3-14 19-25	0 3 2 3 0 0 7 32 51 2	1 1 3 1 0 0 14	6 8 4 8 0 0	2 7 2 0 1	0 1 1 1 1 0	1 0 0 1 0	2 1 0 0 7	35 21 19 3 5 200 Deadball Rebounds

Game #11 New Mexico 79 • 9-2, 2-0 MW							_							_
New Mexico 79 • 9-2, 2-0 MV														
	v													
		Total	3-Ptr			oun								
w Player		FG-FGA	FG-FGA	FT-FTA	Off	Def	Tot F	F	TΡ	Α	то	Blk	Sti	Min
15 BRAGG, Carlton	f	6-9	0-0	3-4	4	11	15	3	15	1	4	3	1	26
JACKSON, Vance	я	2-7	1-4	0-0	1	3	4	3	5	0	1	1	1	16
5 LYLE, JaQuan	9	3-12	2-5	5-5	0	3	3	1	13	3	6	0	2	36
10 MALUACH, Makuach	9	5-10	0-3	2-3	0	3	3	1	12	0	1	0	0	31
11 CALDWELL, JJ	9	3-5	0-0	2-2	3	7	10	0	8	9	2	0	3	35
00 MARTIN, Zane		1-4	1-2	0-0	0	1	1	4	3	1	3	0	1	10
MANIGAULT, Corey		7-9	0-0	4-6	2	5	7		18	0	2	0	1	26
3 MCGEE, Keith		0-1	0-1	0-0	1	0	1	0	0	0	0	0	0	5
4 PERCY, Tavian		2-3	1-2	0-0	0	0	0	1	5	1	0	0	1	15
Team					1	2	3							
Totals		29-60	5-17	16-20	12	35	47	15	79	15	19	4	10	200
FG % 1st Half: 11-30 38.7% 3FG % 1st Half: 2-10 20.0% FT % 1st Half: 8-10 80.0%	21	nd half: 1 nd half: nd half: 8	3-7 42.	9% Ga	me: 2 me: 1 me: 1	5-17	48.3 29.4 80.0	196						Deadball lebounds 2
Wyoming 65 • 3-7, 0-2 MW		Total	3-Ptr		Pol	oun	to.							
# Plaver			FG-FGA	ET ETA		Def		F .	TP		то	DIV	Stil	Min
THOMPSON, Hunter	f	4-10	2-6	2-2	2	3	5		12	-	10	0	0	36
		4-10	0-2	0-0	2	0	5	4	12	0	3	0	1	26
	f	0-1	0-2	0-0	0	1	1	2	2	0	0	0	2	20
	9	6-8	3-4	0-0	0	2	2		15	3	1	0	2	30
22 BANKS, AJ 24 MALDONADO, Hunter	g	10-18	4-5	3-5	1	5	6		27	2	2	0	1	39
MARBLE Kwane	9	0-0	4-5	0-0	0	1	1	1	2/	0	2	0	0	39
12 MILTON, Greg		1-7	0-0	0-0	2	1	3	0	2	2	0	0	0	18
13 PORTER. Brandon		1-6	1-2	0-0	0	0	0	1	3	1	1	0	1	8
14 MUELLER, Austin		0-0	0-0	0-0	0	1	1	1	0	0	1	0	ò	7
22 FOSTER, Kenny		1-8	0-5	2-4	0	6	6	3	4	3	1	0	2	30
		1-0	0-0	2-4	2	1	3	5		3	1	0	- 4	50
Team		24-64	10-28	7-12	8	21		17	65	12	13	0	9	200
Team Totals														
Totals	2	vibali 1	5.35 42	0% G*	ma: 1	M-64	376	246						Deadball
		· nd half: 1 nd half: 8			me: 2 me: 1		37.5 35.7							Deadball lebounds 2

Game 11 - New Mexico 79, Wyoming 65

LARAMIE. Wvo. --- For the third time in the last four contests. The University of New LARAMIE, Wyo. — For the third time in the last four contests, The University of New Mexico men's basketball team (9-2, 2-0 MW) held its opponent to less than 30 points in the first half on Saturday afternoon and used the 11-point halftime advantage to claim a 14-point victory over the Wyoming Cowboys (3-7, 0-2 MW) on Saturday af-ternoon. UMN topped Wyoming 79-65 as redshirt-senior Carlton Bragg Jr. registered his third double-double of the season, his second in the last three games.

Senior Corey Manigault led the Lobo scoring effort with 18 points to go along with seven rebounds while redshirt-junior JJ Caldwell nearly posted a triple-double on the day with eight points, 10 rebounds and nine assists. Redshirt-senior JaQuan Lyle

points, 20 rebounds), posted 15 points and 15 boards on the day to go along with

Saturday's win marks the seventh time in the last eight seasons that the Lobos have

kicked off conference play 2-0 and the second time in the last three meetings that

UNM has earned a victory at Wyoming. UNM improves to 25-42 inside Arena-Audi-

The Lobos outshot the Cowboys 48.3 percent to 37.5 percent from the floor while

trying their season-high 47 rebounds and limiting Wyoming to just 29 boards, the third least the Lobos have allowed this season.

UNM kicked the contest off with the first basket from Bragg before extending the

Wyoming tied it up with 9:02 left in the first half 10-10 before the Lobos used a 7-0 run, sparked by a Maluach layup to make it 17-10 Lobos with 7:39 left in the half. UNM extended its lead to 10 on a clutch three from sophomore Tavian Percy to

Just 2:32 later, Manigault slammed an alley-oop from Caldwell at the 2:47 mark to make it a 15-point game, 32-17.

Bragg had collected a game-high nine rebounds at the halfway mark while Manigauli

The Lobos maintained the double-digit lead until the 15:11 mark when red-shirt-sophomore and Saturday's leading scorer Hunter Maldonado registered a three

Jackson, who finished last season averaging 13.1 points per game but has struggled

so far this season to heat up from the floor, nailed a three to give UNM a 17-point advantage on the back of a 6-0 Lobo run that included a three from redshirt-junior Zane Martin.

The Lobos continued to pile on the points, getting out to as much as a 20-point lead The course continue to pile on the points, getting out to as much as a 20-point lead with just 4:04 left (71-51) before the Cowboys started chipping away for the 14-point final, 79-65.

Wyoming was led by Maldonado who registered 27 points going 10-for-18 from the floor, 4-for-5 from three and 3-for-5 from the stripe. He also tied for the Cowboys'

The Lobos return to non-conference play on Saturday, Dec. 14 when they host the NM State Aggies in game two of the 2019-20 Rio Grande Rivalry. UNM topped NM State in Las Cruces on Nov. 21 by one, 78-77. The Lobos and the Aggies tip off on

AT&T SportsNet inside Dreamstyle Arena – The Pit at 5 p.m. Saturday

The rally was short-lived, however. Nearly five minutes later, Lobo junior Vance

The Cowboys closed the first half on a 4-0 run for the 32-21 halftime score.

led all scorers on the court with nine. followed by Maluach with eight.

with 14:55 on the clock to make it a nine-point game, 46-37.

who collected a double-double at Arena-Auditorium last season as well (22

Dec. 7, 2019 | Arena - Auditorium

collected 13 points while junior Makuach Maluach added 12.

early lead to five, 8-3, on a Maluach layup at the 15:12 mark.

three blocks and one steal.

torium with Saturday's win.

make it 22-12 UNM

most rebounds with six.

Lobos Top Wyoming 79-65 on the Road

Dec. 14, 2019 Dreamstyle Arena - The P
Game 12 - New Mexico 69, NM State 62 Dec. 14, 2019 Dreamstyle Arena - The P

Make it a Sweep! Lobos Top Aggies 69-62 in The Pit

ALBUQUERQUE, N.M. --- For the first time since the 2015-16 season, The University of New Mexico men's basketball team earned a sweep over in-state rival NM State, capping this season's series with a 69-62 victory inside Dreamstyle Arena - The Pit on Saturday evening in front of over 14,000 fans. The win marked the fifth straight for the Lobos and UNM extended its home win streak to 7-0.

The Lobos (10-2) earned the first win over the Aggies this season on Nov. 21 in Las The bools (10-2) earlied the information will over the Aggres on season of 100, 21 m Las Cruces by a score of 78-77 before claiming the sweep on Saturday. With the loss, NM State is now 6-6 overall on the season while the Lobos continue their best start since 2012-13 when UNM went 12-0 to open its campaign.

Redshirt-senior Carlton Bragg Jr., on his birthday, racked up his fourth double-double of the season, his third in the Lobos' last four games, with 17 points and 17 re-bounds. He drew a game-high 10 foults and went 9-for-10 from the stripe to go along with a 4-for-5 mark from the floor. Bragg also collected four steals, an assist and a ck on the evening.

"[Bragg's] offensive rebounding is at the professional level and it really changes the game for us," head coach Paul Weir said. "His running of the floor has always been terrific and having JaQuan and the other guys find him in transition resulted in some really amazing finishes. He's a great player who makes some very athletic, avia layar." agile plays.

It was Bragg and classmate JaQuan Lyle who led UNM as Lyle finished with 16 points for his 10th game of the season registering double figures.

"It felt amazing to actually be a part of the win rather than sitting and watching like I did last year," Bragg said. "This win was amazing and it was definitely one of the best games I've ever played in."

While the Aggies outshot UNM 43.6 - 42.0 percent and outrebounded 35-33 UINM still persevered. The Aggies slowly built a six-point lead, 12-6, at the 13:35 mark before the Lobos tore away on a 10-1 run to take a three-point lead, 16-13, within four minutes. The run started with a Lyle jumper and a dunk by senior Cou Manigault before redshirt-junior Keith McGee put the Lobos on top with a layup under the basket, 14-13.

The Aggies pulled back ahead by one within 56 seconds, 17-16 before it was McGee again that put the Lobos back on top. NM State had the lead for just another 19 seconds before McGee drained a three to put the Lobos back on top, 19-17 - and the Lobo crowd went wild

NM State's Jabari Rice, who entered the game second on the Aggies in scoring with 13.0 points per game, hit a pair of threes and a layup intermixed with a few Lobo free throws to put NMSU back up by seven with just 2:10 left in the half, but UNM battled back again with five straight points over the stretch. Junior Makuach Maluach nailed a jumper before Lyle knocked down one a three to make it a two-point game at the break, 33-31 Aggies.

UNM has entered halftime trailing just three times this season, and has now won two of those contests.

In the second half, the Lobos heated up and took off as they extended their 5-0 run at the end of the first half to a 10-0 run on a three by redshirt-junior Vance Jackson, 36-33 Lobos

UNM continued the run until it was eventually 17-4 over 6:32. The exciting Lobo run was capped by a pair of back-to-back massive Bragg dunks, forcing NM State head coach Chris Jans to call a timeout, Lobos leading by seven, 42-37.

The Aggies tied the game again with 12:46 left on an open three by senior Trevelin Queen, who was coached by current UNM director of operations Ralph Davis at NMMI prior to his arrival at NM State. Queen entered the game leading the Aggies in scoring with 14.9 points on the season and finished with a game-high 19 points on Saturday.

Queen hit another from 3-point range just 45 seconds later to give NM State its last lead of the matchup before the Lobos overtook them again on another McGee three with 10:16 left. UNM never again relinquished the lead and pushed it to as many as nine twice over the final 10 minutes. NM State called all of its timeouts and fouled through the end as UNM posted its last 10 points on free throws.

On the evening, UNM outshot the Aggies 82.1 - 40.0 percent from the free throw line, marking the highest percentage from the stripe this season. The Lobos led for 19.42, just edging NMSUS 16:48.

New Mexico is set to continue its four-game home stand with a quick contest on Tuesday, Dec. 17 when the Lobos host Grand Canyon at 7 p.m. MT.

Game #12 New Mexico St. 62 • 6-6, 0-0 WAC

	W MEXICO SI. 62 • 6-6, 0-0		Total	3-Ptr			boun	ds							
88	Player		FG-FGA	FG-FGA	FT-FTA	Off	Def	Tot	PF	TP	Α	то	Blk	Sti	Min
13	C.I. Bobbitt	f	0-3	0-2	1-2	0	3	3	3	1	0	0	1	0	19
15	Ivan Aurrecoechea	1	5-5	0-0	2-5	1	4	5	4	12	1	3	0	2	30
01	Shunn Buchanan	9	0-0	0-0	0-0	o.	0	õ	3	0	0	1	ő	2	10
10	Jabari Rice	9	4-11	2-6	0-0	1	3	4	2	10	3	6	1	1	35
21	Trevelin Queen	9	7-16	4-9	1-2	4	3	7	3	19	8	4	1	- 1	37
03	Terrell Brown	9	3-8	2-6	0-0	0	2	2	3	8	1	4	ò	2	31
24	William McNair		1-1	0-0	0-0	ő	0	õ	2	2	0	0	ő	õ	4
35	Johnny McCants		4-9	2-3	0-1	3	6	9	1	10	4	3	2	2	26
55	Shawn Williams		0-2	0-2	0-0	0	0	0	0	0	0	1	0	0	20
33	Team		0-2	0-2	0-0	3	2	5	0	0	0		0		0
-	Totals		24-55	10-28	4-10	12	23	35	21	62	17	22	5	10	200
	Totais		24-33	10-20	4-10	112	23	201	21	02	17	22	5	101	200
	FG % 1st Half: 12-27 44.4%		nd half: 12			me: 2			3.6%						Deadba
	FG % 1st Half: 5-14 35.7%			-14 35.		me: '			5.7%					F	teboun 2
	FT % 1st Half: 4-8 50.0%	21	nd half: 0	0-2 0.	0% Ga	me:	4-10	4	0.0%						2
No	w Mexico 69 • 10-2. 2-0 MV	M													
140	W MEXICO 03 - 10-2, 2-0 MA		Total	3-Ptr			houn								
	81			EG-EGA			Def		0.5	TP		то		Stil	
44	Player														Mir
15	BRAGG, Carlton	f	4-5	0-0	9-10	5	12	17	0	17	1	1	1	- 4	34
02	JACKSON, Vance	9	2-7	1-5	0-0	1	1	2	1	5	1	3	0	3	23
05	LYLE, JaQuan	9	5-13	1-3	5-6	0	2	2	2	16	5	5	1	2	39
10	MALUACH, Makuach	g	2-5	0-2	2-2	1	1	2	1	6	0	0	0	0	19
11	CALDWELL, JJ	9	1-6	0-1	5-6	1	2	3	3	7	3	- 4	0	2	29
00	MARTIN, Zane		3-6	0-1	1-2	0	1	1	3	7	0	2	0	2	19
01	MANIGAULT, Corey		1-3	0-0	1-2	1	2	3	1	3	1	1	0	1	23
03	MCGEE, Keith		3-5	2-4	0-0	0	1	1	1	8	0	0	0	0	14
	Team					1	1	2							
	Totals		21-50	4-16	23-28	10	23	33	12	69	11	16	2	14	200
	FG % 1st Half: 11-24 45.8%	~	• nd half: 10			me: :			2 0%						hadh
	FG % 1st Half: 11-24 40.8%			-20 38. 2.9 22		me: . me:			2.0%						Jeacos
	FT % 1st Half: 7-8 87.5%		nd half: 16			me: 1			2.1%						1
	ials: Bob Staffen, Larry Spaulding mical fouls: New Mexico StNone														
	nical louis: New Mexico StNone ndance: 14488	. Nei	V Mexico-L	TLE, Jaqui	an.										
	-20 Men's Basketball. Round: 0.	New	Mexico vs M	New Mexico	St Plave	d at D	-								
					,-										
		1st		otal					In	Of		2nd	Fa		
Sco	/ Mexico St.	33		62			Point NMS		Paint 28	T/0 21		Chano 15		sak t	Bench 20
		31	38 (69			NMS	0	28	21		15	- 1		18
Nev	/ Mexico	31													
Nev Nev			30 1 1									-			
Nev Nev	FG - NMSU 2nd-00:08, NM 2nd-02:12	2.							S	ore tie	d - 3 :				
Nev Nev Last		2. ry 9 2r	d-01:01.						S		d - 3 :				
Nev Nev Last	FG - NMSU 2nd-00:08, NM 2nd-02:12 est lead - NMSU by 7 1st-02:10, NM b	2. ry 9 2r	d-01:01.						S	ore tie	d - 3 :				

Game 13 - New Mexico 91, Grand Canyon 71 Dec. 17, 2019 | Dreamstyle Arena - The Pit Lobos Extend Win Streak to Six; Top GCU by 20

ALBUQUERQUE, N.M. --- The University of New Mexico men's basketball team extended is win streak to six on Tuesday evening with a 91-71 rout of the visiting Grand Canyon 'Lopes (4-8). The contest marked the fifth time this season that the Lobo offense has reached 90 points.

With the victory, the Lobos improve to 11-2 overall to continue UNM's best start to the season since the 2012-13 season. In addition, UNM is now 8-0 at home inside Dreamstyle Arena - The Pit and 5-0 to open December.

The Lobos were led by a pair of 20 point scorers marking the first time since Nov. 17, 2018 against NM State that the Lobos have had a pair of players score 20+ points. Tuesday night, it was redshirt-seniors JaQuan Lyle who led with 21 points, followed by classmate Carlton Bragg Jr. who registered 20 points and 14 rebounds for his fourth double-double in the last five games.

Bragg went 7-for-10 from the floor and a perfect 2-for-2 from behind the arc for just his second and third career 3-pointers. He also registered a perfect 4-for-4 mark from the free throw line and an assist while Lyle was 6-for-9 from the floor, 4-for-5 from three and a perfect 5-for-5 from the stripe with six assists and a pair of steals.

The Lobos also debuted a new weapon on Tuesday night in Vante Hendrix, the Utah transfer who was declared eligible to play prior to Tuesday evening's contest. Hendrix tallied 12 points, all in the second half and all from behind the arc. He finished 4-for-6 from 3-point range.

Hendrix marked the third of five Lobos to score in double figures Tuesday including redshirt-juniors Vance Jackson (12) and Zane Martin (11). Jackson's 12 points marked a season high.

Overall, the Lobos outshot the 'Lopes 55.4 - 48.3 from the floor and 53.8 -18.2 percent from 3-point range. UNM went a season-best 14-for-26 from behind the arc marking the most threes UNM has fired this season and the second time this season that the Lobos have scored more from 3-point range than their opponent (Grand Canyon made just two threes on the night, 2-11).

The Lobos also outrebounded 36-24 and capitalized on 12 GCU turnovers for 20 points.

GCU led for just 1:18 of the contest in the early minutes of the game. UNM got out by as many as three before a 6-1 run put the 'Lopes on top by two, 10-8, at the 13:40 mark.

The Lobos quickly rebounded however, with a 12-0 run that was started by a Uple three, included a pair of Bragg dunks and was capped by a Bragg three. Bragg netted seven points in the run that put UNM up by double digits for the first time, 20-10.

UNM continued its dominating performance throughout the remainder of the first half before an 11-point UNM advantage (31-20) was whittled down to a four-point lead with 52 seconds left in the first half. GCU used a 7-0 run to close the gap to 31-27 but UNM worked the lead back to six, 37-31, at the

The Lobos exploded out of the second half with a 6-0 run on a pair of threes from Lyle and Jackson to make it a 12-point game, 43-31.

GCU got the contest back within eight 3:29 later before the Lobos embarked on a massive 11-0 run that was sparked by a dunk from junior Makuach Maluach followed by a free throw and a trio of threes from Lyle, Martin and Hendrix within 3:46.

The spurt put the Lobos up by 20, 59-39 with 12:25 left to play.

UNM held at least a 13-point lead for the rest of the matchup en route to the

The Lobos have two more home contests before heading back out on the road. UNM is set to take on Houston Baptist on Sunday, Dec. 22 at 12:30 p.m. inside Dreamstyle Arena - The Pit.

Gra	and Canyon 71 • 4-9, 0-0 \	WAC													
			Total	3-Ptr			boun								
44	Player			FG-FGA				Tot		TP			Blk	Sti	Min
25	Alessandro Lever	c	9-10	0-1	0-0	4	7	11	3	18	2	1	0	1	38
01	Isiah Brown	g	2-6	0-2	0-0	2	1	3	2	4	3	2	0	1	24
03	Mikey Dixon	9	3-14	0-2	4-6	0	1	- 1	3	10	0	1	0	1	37
10	Jovan Blacksher Jr.	g	5-10	0-1	2-3	2	1	3	2	12	8	5	1	3	37
23	Carlos Johnson	g	8-14	2-4	5-6	0	2	2	3	23	1	1	0	0	37
05	Louis Bangai		0-0	0-0	0-0	0	0	0	0	0	0	0	0	0	1
13	Lorenzo Jenkins		1-3	0-0	0-0	1	0	- 1	2	2	0	0	0	1	17
15	Raef Gerdes		0-0	0-0	0-0	0	0	0	0	0	0	0	0	0	1
24	Bryce Okpoh		1-2	0-0	0-0	0	0	0	0	2	0	0	0	1	7
31	Ethan Spry		0-1	0-1	0-0	0	0	0	0	0	0	0	0	0	1
	Team					1	2	3				2			
	Totals		29-60	2-11	11-15	10	14	24	15	71	14	12	1	8	200
Ĩ	FG % 1st Half: 1-8 12.5% FT % 1st Half: 2-3 66.7% w Mexico 91 • 11-2, 2-0 M	2r	nd half: 9	1-3 33. -12 75.		me:		7	8.2% 3.3%					F	lebounds 0,1
			Total	3-Ptr			boun								
80	Player		FG-FGA	FG-FGA	FT-FTA	Off	Def	Tot	PF	TP	Α	то	Blk	Sti	Min
15	BRAGG, Carlton	f	7-10	2-2	4-4	5	9	14	3	20	1	3	0	0	34
02	JACKSON, Vance	9	5-8	2-5	0-0	1	Ö	1	1	12	1	1	1	Ō	26
05	LYLE, JaQuan	9	6-9	4-5	5-5	0	3	3	2	21	6	5	0	2	34
10	MALUACH, Makuach	9	2-6	1-3	0-1	2	2	4	0	5	1	2	0	0	17
11	CALDWELL, JJ	9	1-3	0-1	2-2	1	0	- 1	1	4	9	0	0	2	31
00	MARTIN, Zane		4-7	1-3	2-2	0	3	3	2	11	3	3	0	0	19
01	MANIGAULT, Corey		0-2	0-0	2-2	1	0	1	0	2	0	1	0	0	8
03	MCGEE, Keith		1-2	0-1	0-0	0	2	2	3	2	0	1	0	0	8
14	HENDRIX, Vante		4-8	4-6	0-0	0	3	3	3	12	1	0	0	1	18
20	PATTERSON, Clay		0-0	0-0	0-0	0	0	0	0	0	0	0	0	0	1
23	KUAC, Emmanuel		0-0	0-0	0-0	0	0	0	0	0	0	0	0	0	1
30	WEGSCHEIDER, Kurt		0-0	0-0	0-0	0	1	1	0	0	1	0	0	0	2
33	ARROYO, Jordan		1-1	0-0	0-0	0	0	0	1	2	0	0	0	0	1
	Team					1	2	3							
	Totals	-	31-56	14-26	15-16	11	25	36	16	91	23	16	1	5	200
38	FG % 1st Half: 12-23 52.2% FG % 1st Half: 4-9 44.4% FT % 1st Half: 9-9 100.0% ials: Deldre Carr,Kevin Brill,Joh	2r 2r			8% Gar	me: me: me:	14-26	5	5.4% 3.8% 3.8%						Deadball Iebounds 0
Tech Atten 2019	nnical fouls: Grand Canyon-Aless ndance: 10925 9-20 Men's Basketball. Round: 0.	sandro Granc	Lever. Nev i Canyon v	s New Mex		l at Dr	ea								
	re by periods	1st		otal			Point		In Paint	0		2nd hance	Fa Bor		Bench
	nd Canyon	31		71			GCU		42	1	1	10	1	2	4
New	/ Mexico	37	54	91			NM		32	20		14	- î		29
	FG - GCU 2nd-00:44, NM 2nd-00:17 est lead - GCU by 2 1st-13:40, NM b		1-02:38.							core tie ad cha			e5		

Game 14 - New Mexico 107, Houston Baptist 88 Dec. 22, 2019 | Dreamstyle Arena - The Pit Lobos Make it 9-0 at Home; Win Streak Now at Seven

ALBUOUEROUE, N.M. --- The University of New Mexico men's basketball team extended its win streak to seven on Sunday afternoon with a 19-point victory over the visiting Houston Baptist Huskies, 107-88. The contest marked the first time this season that UNM has reached triple figures.

Sunday's contest also marks the sixth time this season that UNM has scored 90+ points. The last time the Lobos (12-2) registered six games scoring 90 points or more before the end of December was 21 seasons ago, in 1998-99.

UNM is now 9-0 at home inside Dreamstyle Arena - The Pit this season marking the first time since the 2010-11 season that the Lobos have racked up nine consecutive wins in Albuquerque. UNM is also 6-0 in the month of December for the first time since 2011-12.

For the first time this season, UNM debuted a new starting lineup on Sunday redshirt-junior JJ Caldwell, missed Sunday's contest as announced prior to redshirt-junior JJ Caldwell, missed Sunday's contest as announced prior to tipoff via media statement. In their place were redshirt-junior Zane Martin and senior Corey Manigault who combined for 40 points on the day.

It was Manigault who led the Lobos with 21 points going a near-perfect 9-for-10 from the floor followed by Martin with a season-high 19 points and six assists. Redshirt-senior JaQuan Lyle and Junior Makuach Maluach also reg-istered 19 points apiece. Redshirt-junior Vance Jackson posted a season-high 14 points to follow up his season best 12 points which he registered on Tuesday. All five starters scored in double figures on the day.

Houston Baptist (0-10), which boasts the third-toughest schedule in the na-tion according to KenPom ratings, was led by senior Jalon Gates who scored 30 points on the day. Gates is the first player this season to score 30 points paring the lower. inst the Lobos

Overall, UNM outshot HBU 64.1 to 51.5 percent from the floor and outrebounded 35-31 en route to the win. UNM also converted 14 Husky turnovers into 27 points compared to just 13 off of 10 for HBU.

The squads had seven lead changes through a close first half in which neither team was able to get a head by more than six points before the Lobos went on a huge run in the second half to take the game. UNM had only trailed three times at the half this season, with a record of 2-1 when trailing at the break, but despite a two-point Lobo lead with 47 seconds left, HBU made a pair of layups in the final 31 seconds, including one at the buzzer, to take a two-point advantage at the break, 48-46.

HBU continued its run out of the break, extending it to 10-2 for a six-point lead (54-48) before the Lobos responded with a 16-0 run to take a 10-point lead the 14:39 mark. The Lobos never trailed again.

The Lobo spurt included a big Maluach block followed by a Lyle-to-Manigault alley-oop that took the run to 11-0 and put UNM up 59-54, causing HBU to call a timeout.

Just 1:08 later, the Lobos extended the run to 16-0 on a Jackson steal that turned into a Martin fast-break layup on the other end. The play came just after a Manigault three from the left corner and the pair of plays caused the Huskies to call another timeout with 14:39 on the clock, when the Lobos led by 10 (64-54).

UNM got ahead by as many as 22 points with 2:11 left on the clock en route to the 19-point final

The Lobos are set to return to action on Sunday, Dec. 29, when they host UC Davis at 2 p.m. in The Pit. The contest will mark the last of the four-game home stand before UNM returns to the road to re-open conference play at San José State on New Year's Day.

FG-FGA FG-FGA FT-FTA Off Def Tot

3 3 6 34-66 9-24 11-17 11 20 31 23 88 18 14

In Paint 48 59

Points HBU NM

0

1 0

A TO Blk

Off 2nd Fast T/O Chance Break 13 14 21 27 11 18

Score tied - 7 times.

3-Ptr

5-8 3-4 7-15 3-5 8-20 0-1 3-3 3-4 1-3 1-3 0-0 0-4 0-0 7-18 0-0 1-1 1-1 1-1 0-0 0-0 0-0 2-4 0-0 7-8 0-0 1-2 0-1 0-0 1-2

FG % 1st Half: 19-30 63.3% 2nd half: 15-36 41.7% Game: 34-66 51.5% 3FG % 1st Half: 8-14 57.1% 2nd half: 1-10 10.0% Game: 9-24 37.5% FT % 1st Half: 2-4 50.0% 2nd half: 9-13 69.2% Game: 11-17 64.7%

9-10 7-9 5-9 7-14 7-7 1-3 2-3 3-8 0-0 0-0 0-0 0-0 0-0

41-64 6-19

FG % 1st Half: 19-34 55.9% 2nd half: 22-30 73.3% Game: 41-84 64.1% 3FG % 1st Half: 4-13 30.8% 2nd half: 2-6 33.3% Game: 6-19 31.6% FT % 1st Half: 4-7 57.1% 2nd half: 15-23 65.2% Game: 19-30 63.3% indis Poole,David Hall tist-Myles Pierre. New Mexi

Technical touls: Houston Baptisi-wyres Pierre, New WeakGentenbruck, Ywrw. Altendance: 10423 2019-20 Men's Basketball, Round: 0. Houston Baptist vs New Mexico. Played at D
 1st
 2nd
 Total

 48
 40
 88

 46
 61
 107

Last FG - HBU 2nd-00:21, NM 2nd-00:50. Largest lead - HBU by 6 2nd-19:18, NM by 22 2nd-02:11. HBU led for 07:12. NM led for 30:07. Game was tied for 02:41.

3-Ptr Total

> 1-1 0-2 2-8 3-3 0-0 0-1 0-2 0-0 0-0 0-0 0-0 0-0 0-0 2-4 5-5 4-8 3-3 2-5 1-2 0-1 0-0 2-2 0-0 0-0 0-0 0-0

FG-FGA FG-FGA FT-FTA Off Def Tot PF

19-30 1 2 3 35 14 107

co-HENDRIX, Van

Game #14

Player Philip McKe Ryan Gome Ian DuBose Ty Dalton Jalon Gates

Myles Piern Noah Thom

Team

Player MANIGAUL MARTIN, Za

ah Thomasson njamin Uloko

New Mexico 107 • 12-2, 2-0 MW

MARTIN, Zane JACKSON, Vance LYLE, JaOluan MALUACH, Makuach MCGEE, Keith PERCY, Tavian HENDRIX, Vante PATTERSON, Clay KUAC, Emmanuel WEGSCHEIDER, Kurt ARROYO, Jordan Team

22 Qon Murphy Jackson Stent

21 32

Team Totals

Houston Baptist 88 • 0-10, 0-1 SLC

Game 15 - New Mexico 74, UC Davis 69 Dec. 29, 2019 | Dreamstyle Arena - The Pit

Lobos Make it 10-0 with Exciting One Over UC Davis

ALBUQUERQUE, N.M. --- The University of New Mexico men's basketball team improved to 13-2, 10-0 at home, on Sunday afternoon to finish out the month of December undefeated with a 74-69 victory over UC Davis (5-10). UNM also extended its win streak to eight as senior Corey Manigault led the Lobos with his first double-double of the season, registering 20 points and a season-high 11 rebounds.

Manigault's 11 rebounds matches his UNM career high, to go along with four steals and two assists on the day. He also posted just one turnover in a UNM career-high 38 minutes.

Manigault was one of five Lobos to register double figures on the day, followed by junior Makuach Maluach (14 points), redshirt-sophomore Vante Henrix (13) and redshirt-juniors Vance Jackson (12) and Zane Martin (10). The contest marks the third straight that five Lobos have scored in double figures.

Hendrix had an outstanding day that included several key plays. Not only did he seal the victory with a steal and a dunk with four seconds left, but he registered four second-half dunks, three of which put the Lobos up after being either behind or tied to change the momentum in the Lobos' favor.

With the game tied at 64-64 with 3:24 left to play, it was Hendrix who reg istered the fast-break dunk to put UNM back on top, 66-64. Just 20 seconds later however, UC Davis' leading scorer on the season, Joe Mooney, drained a three to put the Aggies up by one with 2:23 left, 67-66.

Mooney had accumulated four fouls with 13 minutes to go in the second half and therefore played 23 minutes compared to his usual 29.8 minutes per game. UNM also held the the senior, averaging 16.0 points per game, to just 13 points on the night.

A Lobo foul at the 1:54 mark allowed the Aggies to shoot - and miss - a pair of free throws and Martin drilled a jumper to put UNM back up by one. 68-67. The Lobos did not again relinquish the advantage.

Maluach made a layup in the paint with 51 seconds on the clock to put UNM up by three, 70-67, and on the defensive end of the floor, Martin made a huge block that caused UC Davis to call its final timeout.

The Aggies reduced the Lobo lead to one just once more on a lavup with 20 seconds to go, 70-69, but a pair of free throws, one from Maria and one from Hendrix, put UNM up by three before the final nail in the coffin that was Hendrix' dunk at the four-second mark, 74-69.

The Lobos fielded just eight players on the night for just the fourth time this season (the first three against NM State and UTEP). Overall, UNM outshot UC Davis 43.6 - to 41.4 percent from the floor while shooting just 18.8 percent from behind the arc (3-16). UNM outrebounded the Aggies 42-34 and drew 24 fouls that UNM converted into 23 points from the stripe.

UNM also forced 20 turnovers, while committing 21, which the Lobos converted into 29 points compared to just 19 for the Aggies.

The Lobos led the game for 24:39 with the best scoring run of 8-0 coming in the first half en route to their 10th straight victory inside Dreamstyle Arena - The Pit this season. The last time the Lobos were 10-0 at home was in the 2009-10 season, when the Lobos eventually went 30-5 overall and earned a Mountain West Championship as well as a pair of NCAA Tournament contests.

With Sunday's game, UNM has wrapped up non-conference play and will return to Mountain West action on Wednesday with a New Year's Day contest on the road against San José State at 8 p.m. MT.

Game #15 UC Davis 69 • 5-10, 0-0BigWest

9 16

1

Bench 20

4 10 200 17 10

7 200 Deadball Rebounds 2

**	Plaver			EO EOA	FT-FTA	0#	Def	Tot	DE	TP		то	DIL	Sti	Mir
-	Matt Neufeld		5-6	0-0	0-0	3	4	7	5	10	0	0	0	0	13
13	Damion Squire	c	3-7	3-5	3-6	3	4	7	5	12	5	5	0	0	28
01	Ezra Manion	9	2-7	0-2	0-2	0	2	2	0	12	2	3	1	1	28
	Joe Moonev	9	4-12	3-7	2-2	1	2	2	4	13	2	3	0	4	24
22 40	Joe Mooney Eliiah Pepper	9	4-12 2-5	3-7	0-0	3	2	1	4	13	2	5 4	0	4	24
		9		4-10	2-2		4	э 4	4	9 14	1	4	0	0	
02	Stefan Gonzalez		4-10			0		4							27
10	Kennedy Koehler Caleb Fuller		2-3 2-8	0-1	2-3	3	0	2	3	6	0	1	0	1	27
11								2		5					
24	Ade Adebayo		0-0	0-0	0-0	0	0		1	0	0	2	0	0	Ę
_	Team					2	1	3						-	
	Totals		24-58	11-26	10-17	14	20	34	26	69	17	20	1	9	200
	FG % 1st Half: 11-25 44.0	% 2r	d half: 13	-33 39.4	4% Gai	me: 2	24-58	4	1.4%					0	Deadb
3	FG % 1st Half: 6-13 46.2			13 38.	5% Gar	me: 1	11-26	4	2.3%					B	ebour
	FT % 1st Half: 4-6 66.7	% 2r	nd half: 6	11 54.5	5% Gar	me: 1	10-17	5	3.8%						4
	w Mexico 74 • 13-2. 2-0 I	-													
ne.	w mexico /4 * 13-2, 2-0 I														
	-		Total	3-Ptr			boun						-		
44	Player				FT-FTA			Tot		TP		TO		Stl	Mir
01	MANIGAULT, Corey	f	6-12	0-0	8-13	3	8	11	2	20	2	1	0	4	38
00	MARTIN, Zane	g	4-7	0-2	2-3	0	2	2	3	10	3	5	1	3	31
02	JACKSON, Vance	9	4-9	2-5	2-2	2	5	7	4	12	1	3	0	0	25
05	LYLE, JaQuan	9	1-6	1-4	0-0	1	4	5	3	3	4	6	0	2	39
10	MALUACH, Makuach	9	4-10	0-2	6-9	7	1	8	0	14	0	2	1	0	30
03	MCGEE, Keith		1-2	0-0	0-0	0	0	0	2	2	0	2	0	0	5
04	PERCY, Tavian		0-1	0-1	0-0	0	0	0	0	0	0	1	0	0	5
14	HENDRIX, Vante		4-8	0-2	5-8	5	2	7	3	13	2	1	0	2	27
	Team					1	1	2							
	Totals		24-55	3-16	23-35	19	23	42	17	74	12	21	2	11	200
	FG % 1st Half: 11-27 40.7	~ ~	nd balf: 15	1-28 46 i		mer S			3.6%					- 1	
	FG % 1st Half: 11-2/ 40./ FG % 1st Half: 3-9 33.3					me: 2 me:			5.6% 3.8%						Deadb lebour
	FT % 1st Half: 11-16 68.8		id half: 12			ne: 2			5.7%						4
	ials: Brent Meaux, Michael Irvin														
	nical fouls: UC Davis-Damion ce: HENDRIX, Vante: MARTIN.		Matt Neufel	d. New Me	xico-JACK	SON,									
	ce; HENDRIA, Vante; MARTIN, ndance: 10693	2.018.													
	-20 Men's Basketball. Round:	D. New I	Mexico vs l	JC Davis. F	Played at D	reams	ty								
	re by periods	1st		otal			Point		In Paint	Of T/		2nd "bano	Fa Bro		Bench
UC	Davis	32		69			Point	2	Paint 18	21		Chano 10	e Bro		25 Bench
	v Mexico	36	38	74			NM		34	28		17	1		15
Nev															
last	FG - UCD 2nd-00:20, NM 2nd-00:0 est lead - UCD by 5 1st-11:53, NM		16-20							ore tie					

New Mexico 84 • 15-3, 4-1 MW

Total 3-Pt

 FG%
 Ist Half:
 12-25
 48.0%
 2nd half:
 18-27
 68.7%
 Game:
 30-52
 57.7%

 3FG%
 1st Half:
 5-11
 45.5%
 2nd half:
 1-6
 16.7%
 Game:
 6-17
 35.3%

 FT%
 1st Half:
 8-11
 72.7%
 2nd half:
 10-14
 71.4%
 Game:
 18-25
 72.0%

Officials: Casey McClellan,Michael Irving,Kevin Brill Technical foulis: Air Force-None. New Mexico-None. Attendance: 11014 2019-20 Mer's Basketball. Round: 0. Air Force vs New Mexico. Played at Dres

Last FG - AF 2nd-00:12, NM 2nd-00:05. Largest lead - AF by 3 1st-11:31, NM by 12 2nd-09:49. AF led for 05:17. NM led for 30:19. Game was tied for 04:24.

 Total 3-Prr
 Reaconds
 Reaconds
 Mathical LT, Corey I
 5-6
 1-7
 Officient Colspan="2">Officient Colspan="2"
 MARTIN, Zame
 0
 1
 5-6
 1-7
 Officient Colspan="2"
 MARTIN, Zame
 0
 7.12
 0.3
 0
 1
 0
 0
 1
 1
 1
 0
 0
 0
 0
 0
 0
 0
 0

 0

 0

 0

 0

 0

 0

 <th colspan="

 Score by periods
 1 H
 2xd
 Total
 In
 Off
 2nd
 Fast

 Score by periods
 1 H
 2xd
 Total
 Patter
 Patter

Deadball Rebounds

Score tied - 4 times. Lead changed - 7 times.

	2019-20 I	BOX SCORES AND RECAPS
Game 16 - New Mexico 85, San José State 88 Jan. 1, 2020 Provident Credit Union Event Center	Game 17 - New Mexico 78, Fresno State 64	Game 18 - New Mexico 84, Air Force 78
Late Energy Burst Too Late, Lobos Fall at SJSU	Jan. 7, 2020 Dreamstyle Arena - The Pit Lobos 11-0 in The Pit; Down Fresno State, 78-64	Jan. 11, 2020 Dreamstyle Arena - The Pit Lobos Remain Undefeated in The Pit; Top Air Force
SAN JOSE, Calif Despite a 14-point lead in the first half, The University of New Mexico men's basketball team (13-3, 2-1 MW) dropped a narrow, three-point final to the San José State Spartans (5-10, 1-2 MW) on the road on Wednesday. Despite the outcome, UNM had a pair of 25-point scores riculuding redshirt-senior JaQuan Lyle who registered his 1,000th career point in the contest.	ALBUQUERQUE, N.M The University of New Mexico men's basketball team improved to 11-0 inside Dreamstyle Arena - The Pit for the first time since 2005-06 with a 78-64 win over Fresno State (5-11, 1-4 MW) on Tuesday night. With the victory, UNM is now 14-3 overall, 3-1 in conference play.	ALBUQUERQUE, N.M In one of its best shooting performances of the season, The University of New Mexico men's basketball team improved to 15-3 on the season (4-1 MW) with an 84-78 victory over Air Force (8-9, 2-3 MW) on Saturday afternoon in Dreamstyle Arena - The Pit. The win also extended the Lobos' home win streak to 12-0 which UMM has not done since the 2005-06 season.
The loss marks just the third to the Spartans in program history and the second straight on the road in the series. It also marks just the third Lob New Year's Dayloss in program history and snaps an eight-win streak that started Nov. 26 against Wisconsin. It was Lyle and redshirt-junior Vance Jackson who led UNM with 25 points apiece while Jackson also posted a UNM career-high 13 rebounds for his first double-double of the season, his sixth as a Lobo. The pair combined for 20 points over the final stretch as the Lobos nearly executed an 18-point comeback to win in the final seconds.	Redshirt-junior Vance Jackson led the Lobos with 29 points and 13 rebounds for his second straight 25-point game and double-double this season. His 29 points landed him just one shy of tying his career-high 30 points, which he also scored against Fresno State last season, on Feb. 17, 2019.	UNM was led by five scorers in double figures for the sixth time this season. Despite fouling out with nearly for innutes left, it was redshirt-senior JaQuan Lyle who led the Lobos, netting 20 points for the second time in the last three games. He also added four assists, two rebounds, a steal and a block.
Up also nearly posted a double-double in points and assists as he dished eight on the night while collecting a team-high three steals. The pair were joined in the double-digit scoring club by senior Corey Manigault (15 pts, 7 rebs) and redshirt-sophomore Vante Hendrix (13 pts, 5 rebs). After a close first five minutes of the matchup, the Lobos exploded on a 17-2 run over 4:12 that put UNM up 23-9 at the 13-09 mark, but the Spartans railed back with a 17-3 run to tie	Jackson was nearly perfect from the floor on Tuesday night going 9-for-12, 6-for-7 from behind the arc and 5-for-7 from the stripe. Redshirt-senior JaQuan Lyle also had a standout performance, posting UNM's first double-double in points and assists since Antino Jackson did so on Feb.	Following Lyle was redshirt-junior Zane Martin who scored 18 points, just one point shy of his most as a Lobo, while dishing a team-high five assists. Senior Corey Man- igault added 16 points, six rebounds and three blocks while redshirt-senior Carlton Bragg nearly notched his sixth double-double of the season with 11 points and seven boards. The final Lobo to reach double figures was redshirt-sophomore Vante Hendrix who collected 10 points going a near-perfect 3-for-4 from the floor including 2-for-3 from 3-point range and 2-for-2 from the stripe.
it up just 3:43 later, 26-26, with 9:26 left to play in the half. The squads battled and with the score tied 33-33 with 5:14 left in the first frame, it was SJSU that again broke free, finishing the last five minutes on a 13-3 run for a 10-point Lobo halftime deficit. The Spartans led 46-36 at the break marking just the second time this season UNIM has trailed by 10 or more at the break, the first was against Auburn on Nov. 25.	10, 2018, two seasons ago. Lyle racked up 14 points and 10 assists to go along with three steals. The pair led four Lobos to score in double figures including junior Makuach Maluach, who was 3-for-6 from 3-point range, and senior Corey Manigault	On the night, UNM outshot Air Force in every category, firing at a clip of 57.7 percent from the floor (30-52) including 35.3 percent from behind the arc (6-17). From the stripe, the Lobos shot 72.0 percent (18-25), just edging the Falcons' 71.4 percent (10-14).
Despite being down by 10 at the half, UNM was outshooting SISU from the floor 48.3 - 45.9 percent however, the Spartans had capitalized on 10 Lobo turnovers, converting 20 points, compared to just three points on just two SISU turnovers in the first half. UNM left seven points at the free throw line, shooting 41.7 percent (5-12) through the first half from the stripe.	who posted 10 points. Head coach Paul Weir also reached a landmark, hitting his 75th career win with the victory.	Not only was the Lobo offense hot, but the UNM defense was strong, holding the Falcon squad that entered the contest shooting 41.5 percent from behind the arc to just 28.6 percent from long range.
San losé State increased its lead to as much as 18 points with 12:46 left to play before the Lobos began chipping away at the Sparan lead. It was at the 8:03 mark that a Manigault dunk made it a single-digit game, 68-59, and the Lobos' fighting spirit returned.	UNM went down by as many as nine early in the first half after an 8-0 Fresno State run made it 14-5 Bulldogs just under five minutes into the contest. Fresno State kept the lead until the 8:10 mark when an 8-0 run, capped by a	While Air Force was led by senior Lavelle Scottie, who tallied a game-high 26 points, the Lobos held Falcon leading scorer Ryan Swan to just 10 points. Swan entered the game averaging 19.3 points per game in conference play.
A pair of Jackson free throws with just less than seven minutes on the clock again made it a single-digit game (eight points) and a Lyle layup made it seven (72-65) before SJSU jumped back out by 13 with 5:17 left.	Maluach triple, tied it up at 22-22.	The squads traded 10-2 runs in the first half but ultimately UNM went into the locker room up by three, 37-34, after Air Force whittled down a nine-point Lobo lead with
It was in the final 2:17 that the Lobos really turned on the gas.	The teams posted three more first-half ties before the Lobos scored 11 straight points, kicked off by another Maluach three, including a trio of Lyle	4:20 left in the half with an 11-5 run to close the first frame. UNM is now undefeated (11-0) on the season when leading at halftime.
SISU led by 10 points on a jumper by senior Brae Ivey before Jackson and Hendrix nailed back-to-back threes to make it a four-point game, 84-80, with 1:07 left, sparking the Lobo bench and Lobo fans in attendance.	free throws and a layup by redshirt-sophomore Vante Hendrix. The run was capped by another three from Jackson to make it an eight-point Lobo lead, 41-33, with 2:00 left on the clock. Fresno State scored four straight for the	It was Manigault that was the star performer of the first half, posting 11 points, five rebounds, three assists and a block in the first 20 minutes.
The threes kicked off an eventual 11-0 run that included a pair of Lyle free throws with 1:01 on the clock and a Martin layup to tie it up at 84-84 with less than 15 seconds left, causing SJSU to call a timeout	four-point halftime score, 41-37 Lobos.	Redshirt-junior Vance Jackson opened the second half with a layup to increase the UNIM advantage to five before Air Force went on a 7-0 run to jump ahead by two
Martin drew a foul in the paint and was awarded the and-one, which he made to put UNM up for the first time since the 5:14 mark in the first half, 85-84.	At the break, Jackson had 17 points and the Lobos were outshooting the Bulldogs 43.3 - 38.9 percent from the floor.	with 17:57 left. It was a fast-break Lyle 3-pointer 16 seconds later however, that stopped the run and put the Lobos back on top for the remainder of the game.
The Lobo defense attempted to retain the lead, but the breakout shooter of the night, junior Richard Washington, who headed into the contest averaging 7.4 points per game, sunk his seventh 3-pointer of the night to put SJSU back up by two, 87-85, with eight seconds left and the Lobos took a full timeout.	UNM started the second half with six straight points to make it a 10-point game on a Maluach dunk at the 17:52 mark, 47-37. A Hendrix dunk again made it a 10-point Lobo lead with 12:35 left, 57-47.	UNM took off, got the score to double digits on a Martin dunk at the 11:38 mark, and even got out to as much as a 12-point lead in the second half en route to the six-point final score.
UNM reclaimed possession and hoped to reclaim the lead, but a fast dribble down the court with three seconds left resulted in another UNM turnover, kicked out of bounds, and the ball was given back to the Spartans, up by two.	With 5:35 left, Fresno State had reduced the Lobo lead to seven, but UNM embarked on a stellar 11-0 run over 3:33 to take its largest lead of the	With five, second-half Lobo dunks including two in the final minute from junior Makuach Maluach and senior Carlton Bragg Ir., the second half and the end of the contest had fans roaring and on their feet.
An intentional Lobo foul to stop the clock allowed lvey to register one more from the stripe to make it 84-85 and the Spartans took their final timeout, followed by UNM's final timeout as the Lobos attempted to work up one final play to tie it.	contest, 18 points (78-60), with just 2:02 to play. Over the final two minutes, Fresno State added four more points on a pair of layups for the 14-point final, 78-64.	The Lobos forced Air Force to expire all of its timeouts, one of which came after a Martin-to-Maluach alley-oop with 1:00 on the clock to make it a five-point game. The Bragg dunk came with just five seconds left, also assisted by Martin.
With less than two seconds on the clock, the Lobos attempted to bring the ball in from under the opposite basket and Lyte took a pass at half court, turned and shot the long three, but the ball hit the rim for the 88-85 final as time expired.	Fresno State was led by freshman Orlando Robinson who posted 16 points and 12 rebounds. UNM held Bulldog senior New Williams, who scored 32	UNM will spend the next two games on the road, taking on Colorado State on Wednesday, Jan. 15, on ESPN3 before continuing the road trip with a Saturday con-
On the night, the Lobos outshot from the floor (49.2 - 47.8), but fired just 6-for-24 from three-point range (25 percent) compared to 12-for-33 for the Spartans. UNM committed 18 turnovers compared to just 12 for SISU that resulted in 29 points for the Spartans compared to just 15 for UNM.	points on a Mountain West-record 10 3-pointers on Saturday, to just 10 points and a pair of threes.	test at UNLV on Jan. 18 on CBS Sports Network. The Lobos return home on Tuesday, Jan. 21, as they host San José State at 8 p.m. on AT&T SportsNet.
The Lobos return home for a pair of conference contests, starting with Fresno State on Tuesday, Jan. 7 at 9 p.m. MT on ESPNU.	The Lobos are set to return to action on Saturday, Jan. 11 when they host Air Force on STADIUM at 4 p.m. inside Dreamstyle Arena - The Pit.	
Game #16	Game #17	Game #18
New Mexico 85 • 13-3, 2-1 MW Total 3-Ptr Rebounds	Fresno St. 64 • 5-11, 1-4 MW Total 3-Ptr Rebounds	Air Force 78 • 8-9, 2-3 MW Total 3-Ptr Rebounds
IP Paresr FG-FGA (Fr-FTA) Off Def Tol, PF A TO Bits Min 0 MANIGAUIT, Correy 1 7-8 0-0 12-2 1 6 7 1 15 2 2 0 1 23 3 0 MANIGAUIT, Correy 1 7-8 0-0 1 5 1 4 5 1 5 2 2 0 1 23 3 0 MANIGAUIT, Correy 1 7-8 0-0 1 4 5 1 5 2 2 0 1 23 JACKSON, Vance 0 15 0-1 3-5 1 4 2 2 8 6 1 3 3 MALUACH, Makuach 0 1-5 0-2 1 0 1 3 1 0 0 0 1 2 1 0 0 0 1 2 2 1 0	## Payer F6-F6-R/F6-F6-R/F6-F6-R Out Def Tel FF PA TO Bik S01 Min 10 Orland Robison 6 6 7 6 10 1 1 1 0 38 10 Orland Robison 6 6 7 6 1 2 16 1 1 1 0 38 10 Named Milams 6 4-6 2.3 0-0 0 0 2 1.1 1 0 0 13 13 Aguir Agai 6 1-3 2.6 0-0 1 2 0 0 1 2 0 0 1 2 0 0 1 0 1 0 3 1 2 0 0 1 2 1 0 1 0 1 0 1 0 1 0 1 1 1 0 1 0 1 0 1	#* Player F6-F63/F6-F63/FFFFA Off Def Tol PF A D Bis Min 12 Lavelle Scotlie f 10-22 0.2 67-7 4.5 9 2 2.1 0 2 33 34 Ryan Swam c 3.8 1.4 3.4 4 3 7 2 10 2 0 2 33 03 Globardis 6 5-13 1.4 1.4 3 12 5 0 2 2 1.0 2 0 0 2 33 0.3 33 0.3 1.1 1.0 4.4 3 12 5 0 0 0 5 5 0 2 0 1 1.7 1.4 4.4 3 12 0 1 1.0 1 1.3 1.1 1.1 1.4 1.0 1 1.1 1.1 1.1 1.1 1.1 1.1 1.1 1.1
3FG \$V\$ 1st half 3-11 27.3% 27.3% 28.1% Game: 6.24 25.0% Rebounds FT \$V\$ 1st half 5-12 41.7% And latt 14.15 93.3% Game: 19.27 70.4% 4.1 San Jose St. 88 • 5-10, 1-2 MW 4 5 25.1% 4 5 4 5 4 5 5 5 4 5 5 5 5 5 4 5 5 5 5 5 6 5	FG % 1st Hatt 14.88 2nd hatt 10.28 37.7% Deadball 3FG % 1st Hatt 4-10 0.0% 2nd hatt 11.182% Game: 62-12 26.% Rebounds FT % 1st Hatt 5-10 5.0% 2nd hatt 5-10 50.0% 5.1	Totals 30-71 8-28 10-14 13 20 33 22 78 17 15 0 9 200 50% totHells: 5140 3320 345% 345% 347 57 42.3% 340 347

			Total	3-Ptr		Re	boun	ds .							
au	Player		FG-FGA	FG-FGA	FT-FTA	Off	Def	Tot	PF	TP	Α	то	Blk	Stl	Min
11	Christian Anigwe	f	3-4	0-1	2-4	4	3	7	4	8	0	1	2	1	25
35	Ralph Agee	f	5-7	0-0	0-0	3	4	7	4	10	2	2	1	2	24
02	Brae Ivey	9	4-12	2-9	3-4	2	1	3	4	13	4	1	0	2	29
10	Omari Moore	9	4-5	1-2	0-1	1	1	2	2	9	- 4	2	1	0	18
13	Seneca Knight	я	3-11	0-5	4-7	1	7	8	3	10	4	3	0	2	37
04	Zach Chappell		2-7	1-2	3-4	0	1	1	1	8	7	3	0	1	27
14	Sam Japhet-Mathias		1-1	0-0	0-0	0	0	0	2	2	0	0	1	0	8
21	Kaison Hammonds		1-1	1-1	0-0	0	0	0	0	3	0	0	0	0	3
22	Richard Washington		9-19	7-13	0-0	1	4	5	2	25	1	0	0	2	29
	Team					0	3	3							
	Totals		32-67	12-33	12-20	12	24	36	22	88	22	12	5	10	200
3	FG % 1st Half: 17-37 45.9% FG % 1st Half: 7-19 36.8% FT % 1st Half: 5-7 71.4% ials: Mike Reed.Bob Staffen.Chris	2r 2r	nd half: 5 nd half: 7	-30 50. 14 35. 13 53.	7% Ga	me: me: me:	12-33	3	7.8% 3.4%).0%						Deadball Rebound 1
	minol foude: New Mexico Nemo Co			hana											
Tech Atter 2019		n Jo lew I Ist	se StBrae Mexico vs S 2nd Te	San Jose S	L. Played a	t Prov			In	0		2nd	Fi		
Tech Atter 2019 Sco New	ndance: 1288 3-20 Men's Basketball. Round: 0. M re by periods / Mexico	n Jo lew I Ist 36	se StBrae Mexico vs S 2nd Tr 49 8	San Jose S Stal	t. Played a	t Prov	Point	s	In Paint 46	0	0 0	2nd Chance	Bre	ist sak 2	Bench
Tech Atter 2019 Sco New	ndance: 1288 9-20 Men's Basketball. Round: 0. M re by periods v Mexico	n Jo lew I Ist	se StBrae Mexico vs S 2nd Tr 49 8	San Jose S	t. Played a	t Prov	Point	-	Paint	Τ/	0 (7	hance	Bre	sak 2	

• NEW MEXICO MEN'S BASKETBALL | WWW.GOLOBOS.COM •

 Total 3-Pir
 Rebaunds

 #
 Pigyer
 FG-FGA
 FG-GA
 FGA
 FGA

FG % 1st Half: 13-30 43.3% 2nd half: 14-28 50.0% Game: 27-58 46.6% Deadball SFG % 1st Half: 6-14 42.2% 2nd half: 3-8 37.5% Game: 9-22 40.9% Rebounds FT % 1st Half = 0-13 69.2% 2nd half: 6-8 75.0% Game: 15-21 71.4% 2

 Score by periods
 tat
 2nd
 Total

 Fremo S1
 37
 27
 64

 New Medico
 41
 37
 78

Score tied - 5 times. Lead changed - 6 times.

Officials: Gregory Nicon Xetil: Kimble David Hall Technical Jouls: Frean St.-None. New Mexico-None. Alterndnor: 10010 2019-20 Men's Basketball. Round: 0. Frean St. vs New Mexico. Played at Dreams

Last FG - FS 2nd-00:22, NM 2nd-02:02. Largest lead - FS by 9 1st-15:21, NM by 18 2nd-02:02. FS led for 13:14. NM led for 24:38. Game was tied for 02:08.

New Mexico 78 • 14-3, 3-1 MW

INTO IN DAY CEADES AND DECADE

2019-20 BOX SCORES AM	D RECAPS	
Game 19 - New Mexico 72, Colorado State 105 Jan. 15, 2020 Moby Arena	Game 20 - New Mexico 78, UNLV 99 Jan. 18, 2020 Thomas & Mack Center	Game 21 - New Mexico 86, San José State 59 Jan. 21, 2020 Dreamstyle Arena - The Pit
Lobos Suffer 4th Loss of the Season on CSU Threes	Shorthanded Lobos Run Out of Energy at UNLV	Lobos Improve to 13-0 in The Pit; Top SJSU by 27
FORT COLLINS, Colo In a record-breaking night for the Colorado State Rams (12-7, 3-3 MW), The University of New Mexico men's basketball team (15-4, 4-2 MW) fell by a score of 105-72 on the road on Wednesday night, breaking the Lobos' two-win streak in just their fourth loss of the season. UNM is now 10-2 over its last 12 games.	LAS VEGAS, Nev For the first time this season, The University of New Mexico men's basketball team (15-5, 4-3 MW) suffered its second-straight road loss with a 99-78 showing at UNLV (11-9, 6-1 MW) on Saturday night. While the Lobos led for the majority of the first half, the Runnin' Rebels jumped ahead in the final minute with a halftime lead that they did not again relinquish.	ALBUQUERQUE, N.M Despite being down four starters on Tuesday night, The University of New Mexico men's basketball team executed an energetic 27-point victory (86-59) over San José State inside Dreamstyle Arena - The Pit, improving the Lobo record to a perfect 13-0 at home this season. The victory margin ties the largest for UNM so far this season.
Colorado State broke a program record with 19 3-pointers on the night going an outstanding 67.9 percent from the field (19-28). The Rams were led by six scorers in double figures including freshman Isaiah Stevens who went 5-for-6 from 3-point range and 7-for-10 from the floor to total 19 points.	The five Lobo starters played over 30 minutes of the 40-minute game includ- ing 35 or more from four of them: senior Corey Manigault (35), redshirt-soph- omore Vante Hendrix (35), junior Makuach Maluach (37) and redshirt-senior JaQuan Lyle (39).	The victory also came on "Suits & Sneakers" night, in which UNM worked to raise funds and awareness for pediatric cancer and the Children's Cancer Fund of NM, marking the first time this season that head coach Paul Weir donned a suit instead of his familiar red sweater.
New Mexico was led by redshirt-junior Zane Martin who fired off 17 points going 7-for-11 from the floor including 2-for-3 from behind the arc and 1-for-2 from the stripe. Martin finished just two points shy of his 1,000th career point after totaling 815 at Towson. Martin has scored 183 points so far as a Lobo putting him at 998 career points heading into Saturday's game at UNLV.	"Unfortunately, we ran out of gas," head coach Paul Weir said. "We turned the ball over 12 times in the second half, three times in the first half. I thought our guys actually competed and played hard and rallied and responded to where we were at, but you've got to give it to UNLV, it just was a better team – it is the better team right now."	The Lobos (16-5, 5-3 MW) earn their first 13-0 mark at home since the 1998- 99 season, UNM's last season as a member of the WAC. That season, UNM went on to 16-0 at home. The win also gives the Lobos the series split with SISU (6-14, 2-6 MW) after the Spartans claimed a three-point victory over the Lobos in San Jose on New Year's Day. UNM is now 9-1 against the Spartans in Albuguergue and 15-3 in series history.
Wednesday's 33-point loss marked UNM's largest defeat margin of the season after falling by 25 points to now-No. 4 Auburn. That week, the Lobos began receiving votes for the first time and suffered their largest loss of the season. Wednesday's outcome is similar as UNM received votes again for the first time since on the week before falling. The Lobos have however, shown a resiliency after losses, bouncing back after each loss of the season. UNM is	Despite the lengthy minutes and obvious wearing down of the Lobo person- nel, UNM was behind by single digits with just 4:26 left on the clock. Red- shirt-junior Zane Martin made a pair of free throws to make it an eight-point game, 76-68 before the Runnin' Rebels followed with a 9-0 run to extend the UNLV lead to 17, 85-68.	The Lobos were led by a pair of players scoring 20 points or more including redshirtjunior Zane Martin (20) and senior Corey Manigault (21). Martin's marks a season-high for the former Towson high-scorer as he has taken on a traditionally different role so far in his time at UNM.
3-0 in 2019-20 after a loss. Nineteen threes marks the most allowed by the Lobos this season after Boise State netted 14 on Dec. 4. The Lobo record for most threes made by an opponent is 20, which occurred just once in 2004.	Lyle hit a pair of free throws and a three, broken up by a UNLV dunk, to make it a 14-point game with 2:27 left in a last-ditch effort at some energy from the Lobo squad. The energy burst wasn't quite enough however, as UNLV closed on a 12-5 run over the final 2:27 for the 21-point Runnin' Rebel win.	Junior Makuach Maluach also had a standout game as the only Lobo starter to remain suited up on Tuesday night, starting his 44th consecutive matchup. He registered his first double-double of the season, just the second in his career, with 15 points and 13 rebounds.
Colorado State got out to a quick nine-point lead just three minutes into the contest, going a perfect 4-for-4 from behind the arc in the span. The Rams increased the lead to 12, 19-7, at the 15:10 mark with another three and kept	UNLY collected six dunks in the second half as the Lobo defense grew visibly tired, including three in the final two and a half minutes. Despite the struggles of the Lobo defense on the night, the Lobo offense hit 10 3-pointers for just the second time this season en route to its 78	Redshirt-sophomore Keith McGee was the fourth Lobo to register double figures with 10 points, collecting his most in his last 11 contests while red- shirt-sophomore Vante Hendrix accumulated eight points, four rebounds, a season-high five assists and two steals.
piling on the points. It was just midway through the first half that the game was out of hand with CSU leading by 20, 37-17.	points. Lyle led the charge with four on the night followed by Hendrix (3-7). Manigault even registered two from deep, marking a new career-high for the big man. The final three came from freshman Emmanuel Kuac, who saw 13 minutes on	The Lobos jumped on top of the Spartans early and never let up, limiting SJSU to just one point through the first 3:30 with an 8-1 run for a seven-point lead. SJSU went on a 5-0 run to make it a two-point game at the 14:45 mark, but that was as close as the Spartans would get for the remainder of the contest
At halftime, Colorado State was leading by 23, 56-33, with the largest lead a team has had at the break over UNM this season. The Rams were outshooting 56.8 percent from the floor compared to 45.5 percent for the Lobos and 68.8 percent from three (11-16) compared to 23.1 percent (3-13) for UNM.	the court, which he registered just 12 seconds after entering the contest. The Lobos were led on the night by Lyle, who registered his seventh 20+ point game of the season with an even 20 points. He has scored at least 20 in three of the Lobos' last five games.	as Maluach hit a three on the next posession to spark a 6-0 run that made it an 11-point game just midway through the first half, 19-8. With just 3:37 left in the half, the Spartans had whittled the score down to four (31-25) before the Lobos closed the first half on a devastating 12-4 run
The Lobos, who entered the game leading the nation in both free throws made and free throws attempted, did not have a single attempt in the first half while CSU had just three attempts as the teams combined for just nine called fouls in the first frame. On the night, both teams combined for just 22 free throw attempts on 28 total fouls.	Finishing just behind Lyle was Manigault who posted his second double-dou- ble of the season with 19 points and 11 boards. All five starters finished in double figures.	for a 12-point Lobo halftime advantage, including a last-second layup by Hendrix, 41-29. The Lobos brought the momentum into the second half and the game was
UNM attempted a second-half comeback but with Colorado State rarely missing, the Lobos got no closer than 20 the rest of the way.	UNLY was led by a massive effort from sophomore Bryce Hamilton who put up a career-high 35 points going 14-for-19 from the floor. Another outstand- ing performance on the night was Runnin' Rebel sophomore Marvin Coleman who posted a triple-double with 11 points, 11 assists and 12 rebounds.	out of reach for the Spartans for the remainder of the contest as UNM piled on the points for a 30-point advantage with 11:11 left. San José State was led by sophomore Seneca Knight who was the only Spartan to score in double figures. In the teams' last meeting, it was junior
The end of the contest marked a great opportunity for the Lobo bench to work on development as redshirt-senior JaQuan Lyle exited the game with 11:46 left to play. Redshirt-junior Vance Jackson also departed early, leaving the game with 5:43 left in the first half with an injury while senior Corey Manigault saw limited minutes due to early foul trouble.	Coleman's triple-double marks the first in the Mountain West since 2016. On the night, the Lobos were outshot 50.7 – 41.3 percent from the floor but fired at a clip of 38.5 percent from behind the arc compared to 30.8 percent for UNLV.	Richard Washington who put up seven threes on the Lobo defense. In Tues- day night's matchup, UNN's defense held him to just 1-for-2 from the floor in 17 minutes, his one make was from 3-point range. Overall the Lobos outshot the Spartans 56.6 - 27.0 percent from the floor in-
Standouts from the bench included freshman Emmanuel Kuac who pleasantly surprised fans with a 3-for-4 performance from the floor in his 11:46 on the court. He made the most of his time, exhibiting contagious energy and going a perfect 2-for-2 from 3-point range while collecting three rebounds and a	UNM was outrebounded 47-31 including 15-8 in offensive boards while turn- ing the ball over 15 times compared to 10 for the Runnin' Rebels. The Lobos are set to return to action on Tuesday, Jan. 21 when they host San	 cluding 31.3 - 20.0 percent from deep. UNM also outscored SISU 44-20 in the paint and capitalized on the Spartans' 14 turnovers for 16 points compared to 10 points off of 11 Lobo turnovers. UNM is set to return to action on Saturday for a highly-anticipated matchup
steal. He registered his first career points on the night, totaling eight. The Lobos will get not quite three days of rest before taking on UNLV in Las Vegas on Saturday at 4 p.m. on CBS Sports Network.	José State inside Dreamstyle Arena – The Pit on AT&T SportsNet at 8 p.m. MT. Tuesday's game will mark the Lobos "Suits & Sneakers" game in which UNM will support the BeLIVe campaign for the Children's Cancer Fund of NM by selling T-shirts to match the Lobo squad prior to and on gameday. Visit GoLo-	on the road in Reno as the Lobos take on the Nevada Wolf Pack, led by former UNM head coaches Steve Alford and Craig Neal. Fans unable to make the journey to Reno can watch live on CBS Sports Network at 6 p.m. MT.
Game #19	bos.com/BeLIVe or GoLobos.com/BeLIVeShirt for more information.	Come #21
New Mexico 72 • 15-4, 4-2 MW	Game #20	Game #21 San Jose St. 59 • 6-14, 2-6 MW
Total 3-Pr Rebounds *** Piayer	Total Total abelonds methounds	Total 3-Ptr Rebounds Period FT A TO Bit St Min 11 Christian Anigave 1 0-1 0-1 0-0 0 3 2 0 0 0 1 1 15 38 Raiph Agee 1-5 0-1 0-0 0 3 2 0 0 0 1 1 15 38 Raiph Agee 1 1-5 0-1 1-6 0-4 2 1 3 9 1 1 0 0 3 3 9 1 1 0 0 3 3 9 1 1 0 0 3 3 9 1 1 0 0 3 3 3 1 1 0 0 3 3 1 1 0 0 1 1 1 1 0 0 1 1 1 1 0 1 0
Total 3-Ptr Rebounds 21 David Roddy 1 6-F6A6 FF-FA1 Off Def Tot FT A TO Bit Sit Min 21 David Roddy 1 4-8 2-4 2-2 2 4 6 2 12 2 3 0 1 29 31 Adam Thistewood 6 6-7 4-5 0-0 0 3 7 10 10 12 5 2 0 0 21 32 Nico Carvacho 6 6-11 0-0 0 3 7 10 12 5 2 0 0 23 64 Isalah Stevens 9 7-10 5-6 0-40 0 3 3 1 1 12 17 2 0 4 23 64 Isalah Stevens 9 7-10 5 0 0 3 3 1 1 1	six Chekh Misacke Diong r 2-4 0-2 2-2 2 5 7 4 6 0 1 1 13 o Amauri Hardy 0 4-7 1-4 4 1 5 2 12 6 2 12 6 2 14 3 0 0 2 35 10 Jonah Antonio 9 4-14 4-13 2-2 1 1 2 0 1 2 0 1 2 0 1 2 0 1 2 0 1 2 0 1 2 0 1 2 0 1 0 1 0 0 0 0 0 2 1 1 1 1 0 1 0 1 0 1 0 0 0 0 0 0 0 0 0 0 0 0 0 0 0 <td< td=""><td>New Mexico 88 - 16-5, 5-3 MW Image: Payer Total 3-Ptr Rebounds 01 A.TO Bits Str A.TO Bits Str Man 00 MANIGAULT, Correy 6 8-13 0-2 5-6 2 7 9 1 2:1 2 0 3 35 00 MARTIN, Zane 9 7-11 0-1 6-8 0 2 2 2 0 4 2 0 0 28 10 MALUACH, Makuach 9 4-7 2.3 5-6 1 1 1 5 1 2 2 0 0 2.8 1 0 1 1 5 1 2 2 0 0 2.8 0 0 1 3 1 1 2 0 0 1 2 0 0 1 0 1 0 0 1 0 0 1 0</td></td<>	New Mexico 88 - 16-5, 5-3 MW Image: Payer Total 3-Ptr Rebounds 01 A.TO Bits Str A.TO Bits Str Man 00 MANIGAULT, Correy 6 8-13 0-2 5-6 2 7 9 1 2:1 2 0 3 35 00 MARTIN, Zane 9 7-11 0-1 6-8 0 2 2 2 0 4 2 0 0 28 10 MALUACH, Makuach 9 4-7 2.3 5-6 1 1 1 5 1 2 2 0 0 2.8 1 0 1 1 5 1 2 2 0 0 2.8 0 0 1 3 1 1 2 0 0 1 2 0 0 1 0 1 0 0 1 0 0 1 0
Technical folds: New Mecci-Worker. Citorado StNone. Allendardan:: 2020 2019-201 Mem's Baskethall. Round: 0. Colorado St. v. New Mexico. Played at Modry Scere by preference Init of the state of the st	Score by periods tst Jed Total Period Peri	Officials D.G. Neison Michael Invitor, Tomy Paellia Technical back: Source New New New New New New New New New Ne

• NEW MEXICO MEN'S BASKETBALL | WWW.GOLOBOS.COM •

	2019-20 E	ROX SCORES AND RECAPS						
Game 22 - New Mexico 74, Nevada 96 Jan. 25, 2020 Lawlor Events Center	Game 23 - New Mexico 57, No. 4 San Diego State 85 Jan. 29, 2020 Dreamstyle Arena - The Pit	Game 24 - New Mexico 77, Fresno State 82 Feb. 1, 2020 Save Mart Center						
Second Half Run Falls Short, Lobos Downed at Nevada	Lobo Underclassmen Shine Despite Loss to #4 SDSU	Lobo Defense Unable to Hold On at Fresno State						
RENO, Nev A late 13-0 run by The University of New Mexico men's basketball team (16-6, 5-4 MW) fell short on Saturday evening as the Lobos dropped a 96-74 final on the road against Nevada (13-8, 6-3 MW), which entered the contest tied with UNM for third in the Mountain West standings. The Lobos were led by redshirt-junior Zane Martin who collected a season-high 23 points to go along with four assists and three rebounds.	ALBUQUERQUE, N.M With four starters down on a previously 15-man roster, underclassmen on The University of New Mexico men's basketball team had the chance to prove themselves on the court on Wednesday evening, posting career-nights against the only undefeated team left in the country in nationally-ranked, No. 4 San Diego State.	FRESNO, Calif Despite a strong offense that saw The University of New Mexico men's basket- ball team shooting 44.4 percent with 12 threes and a 17-point lead, the Lobo defense couldn't hold off the Fresno State Bulldogs on Saturday afternoon on the road. Fresno State roared back in the final minutes for an 82-77 victory in the Save Mart Center. With the loss, the Lobos slip to 16-8 on the season, 5-6 MW, while Fresno State improves to 8-14.4 -7 in league play.						
UNM fell behind early and went into the halftime break down by its second-largest halftime deficit of the season, 20 points (49-29), but came out shooting in the second half. The Lobos were outscored by just two points, 47-45 in the second half.	The 85-57 loss ends UNM's 13-0 undefeated streak in The Pit and evens the Lobos' conference record at 5-5, 16-7 on the season. San Diego State remains undefeated and improves to 22-0, 11-0 Mountain West.	The Lobo offense was lead by four players in double figures including a trio that finished with 18 points apiece: senior Corey Manigault and redshirtjuniors Zane Martin and Keith McGee. McGee's 18 points marked his most of the season as he went 6-for-9 from 3-point range. Saturday's game marked just the fourth time this season that UNM has registered 10 or more from behind the arc.						
UNM entered the second half outshot by the Wolf Pack 56.3 percent (18-32) to 37.9 percent (11-29) including 56.3 – 20.0 percent from behind the arc in the first. The Lobos rebounded in the final 20 minutes however, going 46.9 percent from the floor (15-32) and 57.1 percent from 3-point range, hitting eight of their 10 3-pointers in the	Six of the 10 Lobos to see action on the court Wednesday were under- classmen and combined for 94 of the 200 Lobo minutes on the night.	The fourth look to hit double digits was junior Makuach Maluach for the 12th time this season. Maluach collected 13 points to go along with a team-high six rebounds.						
second half. The game marked just the third time this season that UNM has made 10 threes.	While UNM was led offensively by senior Corey Manigault with a team- best 12 points, Manigault scored all of his points in the first half, seeing just four minutes in the second. Redshirt junior Keith MCGee, who regis-	Maluach was one of five players to finish the game with 30 minutes or more as the Lobos ran out of steam in the final minutes. He was pioned by Manigault, Martin, McGee and red- shirt-sophomore Vante Hendrix, who contributed eight points, two rebounds and three steals.						
Down by 20 at the start of the half, Nevada extended its advantage to 25 in the first 2:40 (57-32) before back-to-back threes from redshirt-junior Keith McGee and sophomore Tavian Percy cut the deficit back to 19.	tered his first start of the season, followed with 10 points including a pair of 3-pointers accounting for half of the Lobos' total from deep.	With the teams tied 16-16 at the 13:15 mark of the first half, the Lobos put on a dominant show on the Buildogs' court, embarking on a 19-2 run over 6:25 to take a 17-point lead wit 6:35 left in the first half.						
The momentum couldn't quite take off and Nevada went back to piling on points however, making it a 28-point game with 8:54 left on a dunk from freshman K.J. Hymes to cap an 11-4 run.	Sophomore Jordan Arroyo saw his best career game against the Aztecs, racking up a career-high seven rebounds in a career-most 21 minutes against a team that featured a duo of 6-10 seniors to go along with a 6-10 sophomore. UNM was outrebounded by just three on the night, 36-33.	The hefty run was sparked by a pair of back-to-back threes from McGee and Martin and includ- ed two more McGee threes along with one by Hendrix and a pair of free throws by Martin. The run was capeed by a layup from freshman Emmanuel Kuac, who collected two points, three rebounds and two assists in 10 minutes on the night.						
It was at that point that Lobo head coach Paul Weir called a timeout, after which UNM posted its best scoring run of the game, 13-0, sparked by back-to-back threes from red- shirt-sophomore Vante Hendrix and McGee. Hendrix made four free throws and Mc- Gee netted another three to make it a 15-point game and for a brief moment, it looked like the Lobos had gotten themselves back in the game with 5:48 left on the clock.	Freshman Emmanuel Kuac was also a bright spot on the night, tying his career-most 13 minutes on the court while going 3-for-5 from the floor for six points and three rebounds, tied for his career high. With the game already out of hand at 74-43 with 7:44 left, redshirt junior Zane Martin,	Fresno State scored six straight points within 1:14 to gain momentum and reduce the UNIM lead to 11, forcing UNIM head coach Paul Weir to call his first, 30-second timeout at the 4:57 mark. UNIM got back up by 16 three times but Fresno State freshman Anthony Holland hit a three with four seconds left to reclaim the Bulldog momentum and go into the break with the Lobos up by 11.						
The hope was short lived however as the Nevada called a timeout and closed the game out 14-7 for the 96-74 final.	who cóllected a a team-high three assists, tossed the ball up over the hoop where Kuac one-handed it into a dunk.	"I though the end of the first half unfortunately started [the momentum change]," Weir said. "They made those two threes at the end of the first half to cut it to 11 and i think it just gave them a little bit of momentum and took a little bit of the wind out of our sails.						
Not only did Martin lead all scorers on the floor on the night, but he scored 14 straight points for the Lobos leading up to halftime. Martin was one of four Lobos to score in double figures, followed by Hendrix with	San Diego State was led by five players in double figures including senior KJ Feagin who went 6-for-9 from 3-point range for 18 points, tying his	"[Fresno State] just kept fighting and fighting and fighting and unfortunately I thought we just ran out of gas We just didn't quite have the defensive effort we needed down the stretch."						
main trives bits of fold Lobos to scole in docume figures, however by Hendrix with a career-high 19. Martin and Hendrix both went 3-for-7 from behind the arc while Mar- tin was 8-for-19 from the floor and Hendrix went 6-for-12 including a perfect 4-for-4 from the free throw line.	career-most made threes in a game. Feagin entered the game averaging just 7.5 points on the season, 7.2 points per game in MW play. SDSU junior Jordan Schakel nearly finished as the only player on the night	Fresno State fought to close the gap, posting an 11-1 comeback run, and finally tied the game with 6-23 left in the contest on a layup from Buldog leading-scorer New Williams (66-66). Williams entered the game leading fresno State with 15-5 points per game in league play. On						
Senior Corey Manigault registered 13 points and five rebounds while McGee collected 11 points and a trio of assists.	with a double-double, registering 11 points and nine rebounds.	the night, the Lobos held him to just nine points, going 1-for-9 from 3-point range after tying the Mountain West record with 10 earlier this season. The squads tied the game three more times at 4:21 (71-71), 3:00 (73-73) and finally at 1:18						
The Lobos dressed just 10 players on the night, nine of which saw the court on Saturday, compared to a field of 11 for the Wolf Pack. The short Lobo bench required its starters to play 26 minutes or more while McGee came off the bench going 3-for-4	On the night, SDSU collected 17 fouls to just 11 for the Lobos finishing the first half 10-4 in favor of UNM. Despite getting into the double bonus early, UNM was still down by as many as 23 points in the first half with	(75-75). The tie marked the ninth and final of the game. Williams hit a three to put Fresno State up 78-75, followed by a layup by Martin with 52 seconds left on the clock to make it a one-point game, 78-77.						
from 3-point range in 26 minutes. He was a perfect 3-for-3 from deep in the second half. The Wolf Pack was led by senior Nisré Zouzoua who scored 20 points as one of six	just 42 seconds left to play. SDSU outshot UNM 58.2 - 33.8 percent from the floor and 45.5 - 17.4	A Lobo foul with 22 seconds left on a Bulldog 3-point attempt allowed freshman Jarred Hyder to make two of three free throw attempts to put the home team back up by three, 80-77. With no more timeouts left, the Lobos were forced to foul to stop the clock with eight seconds left, but						
members of the Wolf Pack to register double figures. The game marked the second time in four games that a UNM opponent has had six players in double digits.	percent from 3-point range. The Aztecs got out to a quick 17-point lead on a 17-0 run that extended	the Bulldogs closed the game on a pair of made free throws for the 82-77 final. Saturday's game marks the first time this season that UNM has not earned the win after						
Nevada's Johncarlos Reyes finished with the only double-double on the floor with 10 points and 11 rebounds.	to the 15.16 mark before a jumper from Manigault ended the Lobo scoring drought. UNM never got the game back to single digits.	heading into halftime with the victory. Prior to Saturday, the Lobos were a perfect 12-0 when leading at the break.						
Overall on the night, Nevada fired at an outstanding clip of 48.6 percent from three compared to 41.7 percent for UNM, racking up 17 from behind the arc. The short Lobo bench was outrebounded 50-26 though UNM did well controlling the ball, turning it over just seven times compared to 11 for Nevada.	UNM's best scoring run of the game, 8-0, came in the final 4:34 and was sparked by a triple from McGee to reduce the deficit from 33 points to 30. It was followed by a jumper from freshman Kurt Wegscheider and capped by another McGee three to make it a 25-point game for the first	Fresno State outshot New Mexico 56.5 – 44.4 percent including 44.0 – 42.9 percent from behind the arc. The Buildogs were led by three players scoring in double figures including two with a dou- ble-double. Freshman Orlando Robinson racked up 20 points for the fourth time this season to go along with a career-high-tying 15 rebounds. Senior Nate Grimes collected 15 points and 13 boards on the night.						
Current Nevada head coach and former Lobo head coach Steve Alford collected his 600th career victory on the night, 155 of which were at UNM, while Weir was looking for his 50th at the helm of the Lobos.	time since the 17:05 mark.SDSU closed the game 5-2, with the two points coming on another Kuac dunk with 1:11 left.	On the day, UNM led for 29:46 holding the largest lead of the game at 17 in the first half. Fresno State led for just 4:31 with its largest lead of the game at five with eight seconds left and the ultimate final score.						

UNM is set to return to action on Wednesday, Jan. 29 inside Dreamstyle Arena - The Pit when it hosts No. 4 San Diego State at 7 p.m. on CBS Sports Network. The last time the Lobos hosted an undefeated, top-10 opponent, UNM came away with an exciting 85-58 victory over then undefeated No. 5/6 Nevada. The Lobos are set to return to action on Saturday, Feb. 1, when they travel to Fresno State to take on the Bulldogs at 3 p.m. MT on AT&T $\,$ SportsNet.

	Game #22														
Ne	w Mexico 74 • 16-6, 5-4	MW													
			Total	3-Ptr			ooun								
88	Player		FG-FG/	FG-FGA	FT-FTA	Off	Def	Tot	PF	TP	Α	то	Blk	Stl	Min
01	MANIGAULT, Corey	f	5-13	0-1	3-8	1	4	5	4	13	1	2	0	0	29
00	MARTIN, Zane	9	8-19	3-7	4-6	0	3	3	1	23	4	1	0	2	35
04	PERCY, Tavian	9	2-3	1-1	0-0	0	0	0	1	5	2	1	0	0	27
10	MALUACH, Makuach	9	1-8	0-4	1-1	1	7	8	1	3	0	2	0	0	30
14	HENDRIX, Vante	a	6-12	3-7	4-4	1	4	5	1	19	2	1	0	1	35
03	MCGEE, Keith		4-6	3-4	0-0	0	1	1	1	11	3	0	0	1	27
23	KUAC, Emmanuel		0-0	0-0	0-0	0	0	0	0	0	0	0	0	0	5
30	WEGSCHEIDER, Kurt		0-0	0-0	0-0	0	0	0	0	o	0	0	0	0	1
33	ARROYO, Jordan		0-0	0-0	0-0	0	1	1	1	0	0	0	2	0	11
	Team					1	2	3							
	Totals		26-61	10-24	12-19	4	22	26	10	74	12	7	2	4	200
	EG % 1st Half: 11-29 37	9% 2	nd half: 1	5-32 46	0% Ca	me: 2	8.61	42	6%						Deadbal
				8-14 57.		me:			.7%						Rebound
	FT % 1st Half: 5-8 62.	5% 2	nd half:	7-11 63.	6% Ga	me: 1	12-19	63	2%						3
Nevada 96 • 13-8, 6-3 MW Total 3-Ptr Rebounds															
88	Player		FG-FG/	FG-FGA	FT-FTA	Off	Def	Tot	PF	TP	Α	то	Blk	Stl	Min
21	Robby Robinson	f	2-2	0-0	1-1	1	4	5	1	5	1	1	0	0	16
12	Johncarlos Reves	f	4-6	0-0	2-2	4	7	11	3	10	3	2	2	0	28
12	Jalen Harris	9	7-17	1-6	4-6	2	2	4	3	19	7	0	0	1	31
14	Lindsey Drew	9	4-9	2-3	0-0	1	7	8	2	10	6	3	1	1	31
22	Jazz Johnson	9	4-10	4-9	0-0	0	4	4	1	12	2	3	0	0	28
05	Nisré Zouzoua		6-8	6-7	2-2	0	2	2	1	20	2	0	0	0	24
10	Gabe Bansuelo		0-0	0-0	0-0	0	0	0	0	0	0	0	0	0	1
11	Kane Milling		0-5	0-4	0-0	0	1	1	2	o	0	1	0	0	10
15	Zane Meeks		5-10	3-5	0-0	3	4	7	1	13	1	1	0	0	19
42	K.J. Hymes		3-4	1-1	0-0	2	3	5	3	7	1	0	1	0	11
44	Zachary Williams		0-0	0-0	0-0	0	0	0	0	0	0	0	0	0	1
	Team					2	1	3							
_	Totals		35-71	17-35	9-11	15	35	50	17	96	23	11	4	2	200
3		3% 2		17-39 43. 8-19 42. 5-7 71.	1% Ga	me: 3 me: 1 me:	17-35	48	.3% .6% .8%						Deadbal Rebound 1
Officials: Tom O'Neil Dedre Carr Larry Spaulding Technical Disk: New Mexico-HENDRIX, Vante, Nerada-None. Amendance, 897 2019-20 Mexis Baskeball, Round: O. Nerada vs New Mexico: Played at Lawlor Eve															
	re by periods	1st 29	2nd	Total 74			Point		In Paint	Of T/C		2nd hano			Bench
	v Mexico						NM		22	16		2	1	0	11
Nev	ada	49	47	96			NEVA	ADA	36	11		10	1	6	40
Late FG - MM 2nd 0123, NEVADA 2nd 02 00. Score ted - 0 times. Laperk ted - MM 3 to 11:0123, NEVADA 202 20:0-0054. Lead changed - 5 times. Laperk ted - MM 31:11:0123, NEVADA ted for 34:55. Game was ted for 00:35. NM led for 04:07. NEVADA ted for 34:55.															

Game #23 San Diego St. 85 • 22-0, 11-0 MW Total Player FF Yanni Watzell r Mati Michell r KJ Feagin g Jordan Schakel g Malachi Fynn s Keshad Johnson s Adam Seiko Trey Pulliam Nolan Narain Galeb Giordano Joel Mensah Team ## 05 11 t 5-6 t 4-8 20 22 00 02 04 12 13 35 Team Totals FG % 1st Half: 19-32 59.4% 2nd half: 13-23 56.5% Game: 32-55 58.2% 3FG % 1st Half: 10-20 50.0% 2nd half: 5-13 38.5% Game: 15-33 45.5% FT % 1st Half: 0-1 0.0% 2nd half: 6-9 68.7% Game: 6-10 60.0% Deadball Rebounds 1,1 New Mexico 57 • 16-7, 5-5 MW Player In MANIGAULT, Corey MARTIN, Zane MCGEE, Keith MALUACH, Makuach HENDRIX, Vante PATTERSON, Clay PATTERSON, Clay WEGSCHEIDER, Kurth WEGSCHEIDER, Kurth WEGSCHEIDER, Kurth Team Team Totals FG % tst Half: 9-30 30.0% 2nd half: 13-35 37.1% Game: 22-85 33.8% 3FG % tst Half: 1-10 10.0% 2nd half: 3-13 23.1% Game: 4-23 17.4% FT % tst Half: 6-7 85.7% 2nd half: 3-6 50.0% Game: 9-13 69.2% Deadball Rebounds 3 Officials: John Gaffney, John Higgins, Verne Harris Technical fouls: San Diego SL-KJ Feagin. New Mexico-MANIGAULT, Corey. Altendance: 13241 2019-20 Men's Basketball. Round: 0. New Mexico vs San Diego SL. Played at Dre Score by periods 1st 2nd Total San Diego St. 48 37 85 New Mexico 25 32 57 In Off 2nd Fast Points Paint T/O Chance Break Bench SDSU 30 16 12 19 21 NM 30 14 15 8 13 Score tied - 0 times. Lead changed - 0 times. Last FG - SDSU 2nd-01:00, NM 2nd-01:11. Largest lead - SDSU by 35 2nd-14:05, NM None. SDSU led for 39:41. NM led for 00:00. Game was tied for 00:19.

	Game #24													
New Mexico 77 • 16-8, 5-6 MW														
	_		Total	3-Ptr FG-FGA	l	Rebou								
44	Player		FG-FGA 8-16	FG-FGA	2-2		ef Tot 4 5	PF 3	TP 18	A 0	70 2	Blk 2	Sti 0	Min 35
01	MANIGAULT, Corey	1	5-10	3-6	2-2		4 5 4 6	3	18	2	2	2	2	35
10	MALUACH, Makuach ARROYO, Jordan		5-11 0-0	3-6	0-0		46 11	3	13	2	1	0	2	36
33	MARTIN, Zane		6-17	2-6	4-4		1 1 2 4	3	18	5	1	0	2	30
14	HENDRIX, Vante	9	2-6	2-0	4-4 3-6		2422	2	18	2	1	0	2	30
14	MCGEE, Keith	9	6-10	6-9	0-0		2 2	4	18	2	1	0	3	32
03	PERCY, Tavian		0-10	0-9	0-0		0 0	4	0	0	0	0	0	11
23	KUAC, Emmanuel		1-3	0-0	0-0		2 3	2	2	2	0	0	0	10
~J	Team			0.1	0.0		1 1	2	2	2	0	0	٩	10
	Totals		28-63	12-28	9-12	6 1		18	77	13	6	2	10	200
3	FG % 1st Half: 16-35 45.7% FG % 1st Half: 8-16 50.0% FT % 1st Half: 5-5 100.0%	2r 2r		2-28 42 -12 33 4-7 57.	3% Ga	me: 28- me: 12- me: 9-1	28 4	4.4% 2.9% 5.0%						Deadball lebound: 0,1
Fre	esno St. 82 • 8-14, 4-7 MW	/												
	-		Total	3-Ptr		Rebou								
44	Player			FG-FGA					TP		TO		Stl	Min
10	Orlando Robinson	f	7-10	0-1	6-7	3 1:		1	20	3	4	0	2	34
32	Nate Grimes New Williams	f	5-5 2-11	2-2	3-4	1 1:	2 13 2 2	4	15	1	4	0	0	26 34
00	New Williams Jarred Hyder	9	2-11	1-9	4-5		22	3	15	4	2	0	0	34
03	BLACKWELL, Noah	9	4-8 2-4	2-4	0-0		1 1 3 3	0	15	4	2	0	0	28
55 04	HART, Niven	9	2-4	2-4	0-0		3 3	0	6	4	2	0	0	28
04	Jordan Campbell		1-2	0-0	0-0		0 0	2	2	1	1	0	0	9
13	Aquir Agau		0-0	0-0	0-0		0 0	1	2	0	0	0	0	9
25	Anthony Holland		3-3	3-3	0-0		2 3	0	9	0	0	0	ŏ	22
	Team						0 0	Ŭ	Ŭ				Ĭ	
_	Totals		26-46	11-25	19-22	5 3	2 37	11	82	18	16	0	2	200
	FG % 1st Half: 12-24 50.0%		id half: 1 id half: 7			me: 26- me: 11-		6.5% 4.0%						Deadball
	FT % 1st Half: 6-6 100.0%		id half: 1			me: 19-3		6.4%						1
3		notoin	Coold Draw											
	Officials: D.G. Nelson, Michael Greenstein, Scott Brown Technical fouls: New Mosico-None. Fresno StNone. Altendance: 5144													
Offic	hnical fouls: New Mexico-None. I	Fresno												
Offic Tecl Atte	hnical fouls: New Mexico-None. I	Fresno 1st		otal				In	0		2nd	Fe		
Offic Tecl Atte	hnical fouls: New Mexico-None. I ndance: 5144			otal 77			vints	Paint	Τ/	ō	hance	e Bre	ak	Bench
Offic Tecl Atte	hnical fouls: New Mexico-None. I ndance: 5144 pre by periods	1st	32			Po NM FS	M			0 0		e Bre		Bench 20 17

UNM has a bye week and is set to return to action at home on Saturday, Feb. 8, at home inside Dreamstyle Arena – The Pit at 4 p.m. on STADIUM.

• NEW MEXICO MEN'S BASKETBALL | WWW.GOLOBOS.COM •

ZUIJ·ZU DUN JLUNLJ MN	b neen b	
Game 25 - New Mexico 97, Wyoming 68		
Feb. 8, 2020 Dreamstyle Arena - The Pit		
Three Lobos Hit 20 in 29-Point Win Over Wyoming		
ALBUQUERQUE, N.M On the back of a trio of players to rack up 20 points, The University of New Mexico men's basketball team rebounded from its recent three-game skid with a 29-point victory, 97-68, over the visiting Wyoming Cow- boys on Saturday evening inside Dreamstyle Arena - The Pit. The win improves the Lobos' home record to 14-1 and marks head coach Paul Weir's 50th victory at the helm of the Lobos.		
Win the win, UNM improves to 17-8 on the season (6-6 MW) while Wyoming falls to 6-19, 1-12 MW. The contest marks the first time since Dec. 22 that UNM has registered at least 90 points and is the seventh time UNM has done so this season after starting the 2019-20 campaign with four straight games scoring 90 or more.		
Senior Corey Manigault posted a career-high 28 points to lead UNM along with nine rebounds, four assists and three steals. Manigault's points included a 10-for-11 mark from the free throw line. He was joined in the 20-point club by redshirt-junior Zane Martin who collected a UNM career-high-tying 23 points, as well as redshirt-junior vance Jackson who scored 20 while going 6-for-8 from 3-point range. Six threes ties Jackson's UNM career high.		
In his first game back on the court after missing the last four to injury, Jackson scored just three points in the first half before draining 17 points in the second on the way to his third 20-point game of the season. He registered 14 straight Lobo points within 2:52 to take the Lobos from an 18-point advantage to a 24-point lead with 7:27 left to play.		
UNM entered the halftime break with an 11-point lead after Martin went on a 5-0 run to claim the momentum for the Lobos with just under 2:30 left in the half. Leading by five, Martin hit a three and then collected his second steal of the game just four seconds later and drove for the dunk to put UNM up by 10 at the 2:27 mark.		
When the Lobos came out of the locker room at the half however, it looked like Wyoming might take the momentum away. After UNM held Cowboy lead- ing-scorer Hunter Maldonado to nine points in the first half, the redshirt-sopho- more scored six of Wyoming's first 10 points out of the break and the Cowboys opened with a 12-8 advantage to reduce the Lobo lead to seven with 15:47 to play.		
The Lobos followed by scoring five straight, on a layup from redshirt-junior Keith McGee, who was UNN's fourth Lobo in double figures on the night with 13 points, and a three from Manigault. The back-to-back points put UNM back up by 12.		
Jackson's run just over four minutes later put UNM back on top by 24. Jackson's final three in his 14-point run sparked a Lobo 8-2 run that included a Manigault three-steal-dunk combo to give UNM its largest lead of the game, 29 points, 84-55. Wyoming was able to get as close as 25 points before the eventual, 29-point final score.		
The final Lobo score was punctuated by an emphatic dunk from McGee, ignit- ing Lobo fans and the Lobo bench, with just 21 seconds left.		
The dunk was the last of nine on the night including three from McGee, four from Manigault, one from Martin and one from freshman Emmanuel Kuac.		
On the evening, UNM outrebounded Wyoming 46-27 marking the highest Lobo rebound margin of the season, 19. The Lobos also outshot the Cowboys 50.7 - 42.9 percent from the floor and 41.4 - 19.0 percent from 3-point range. UNM registered 12 threes on the evening marking just the fifth time this season that the Lobos have registered 10 or more from deep, the fourth time in the last six contests.		
The Lobos are set to return to action on Tuesday, Feb. 11 as they travel to still-undefeated No. 4 San Diego State for a 9 p.m. MT contest in San Diego on ESPN2.		
Game #25		
Wyoming 68 • 6-19, 1-12 MW Total 3-Ptr Rebounds # Player FG-FGA FG-FGA FT-FTA Off Def Tot PF TO Bik Still Min		
T1 TAYLOR, TJ r f 5-8 0-0 0-0 2 4 6 1 1 0 4 2 0 33 0 HENDRGKS, slave 9 1-8 1.7 3-3 0 1 3 6 4 2 0 33 02 BANKS, AJ 9 2-5 1-2 2-2 0 6 6 2 7 0 3 0 2 29 24 MADDADO, Hunter 9 8-51 1.3 4-5 0 9 9 2 1 1 0 1 0 1		
New Maxico 97 - 17-3, 6-6 MW Total 3-Pir Rebounds Total 3-Pir Rebounds m Player Total 3-Pir Rebounds m Player Total 3-Pir Rebounds m Player Player N M N M N M N M N M N M N M N M N M N N M N N M N N N N N N N N N N N N N N N N		
30 WEGSCHEIDER, Nurt 0-0 0-0 0 0 0 1 0 2 31 ARROV, Jordan 0-1 0-1 2-2 0 1 0 2 0 0 0 0 0 0 2 Team 34-67 12-29 17-23 13 33 46 20 97 18 1 1 7 200 F05 % teHtalt 15-36 82.% 274 bits 14.36 50.% Game: 34-7 67.% Leaded 1 7 200 F05 % teHtalt 15-36 82.% 274 bits 14.46 60.0% Game: 34-7 67.% Leaded Noteshalt 64.46 60.0% Same: 17-23 79.% Noteshalt Noteshalt 64.46 60.0% Same: 17-23 79.9% Noteshalt Noteshalt 64.46 60.0% Noteshalt 12-29 17.45 Noteshalt Noteshalt Noteshalt Noteshalt Noteshalt Noteshalt Noteshalt </td <td></td> <td></td>		
Attendance: 10722 2011:520 UMP Stashball: Round: 0: New Mexico vs: Wyoming. Played al Dreamstyl In: 01 2/nd Fast <u>Woming</u> 19 39 65 <u>Mexico</u> 40 57 97 No 31 to 21 to 110 10 Leart F0: W702-H62 39; MM 2mG/01: 10 57.0 Large Full Mexico 40 57.27 Society Filter Wild Mexico 40,057.27 Society Filter Wild Mexico 10 57.02 Wild Mexico 40,057.27 Society Filter		
	l	