# IEGO STATE BASKETB

14 NCAA Tournament Appearances (7 times in last 9 years) + Record 11-Time Mountain West Champion

Contacts: Mike May, Senior Associate AD of Communications and Media Relations (e-mail: mmay@sdsu.edu ◆ Lauren Weaver, Media Relations Coordinator (e-mail: lweaver@sdsu.edu)

# LIVE COVERAGE

TV: none: Live Stream: Mountain West Network





Sam Farber (play-by-play) Richie Schueler (analyst) Evan Schlaff (producer)

Aztecs Radio Network: 101.5 KGB / XTRA 1360 / Fox Sports Inland Empire (IE) 1350 (pregame starts at 5:30 p.m. PT on XTRA)





Ted Leitner (play-by-play)

Jon Schaeffer (pre, half, post)



Live Stats: GoAztecs.com

# SCHEDULE / RESULTS

Record: 13-8 | Home: 10-2, Away: 2-4, Neutral: 1-2 MW Record: 5-3 | Home: 4-0, Away 1-3

Date	SDSU	Opp.	Opponent (TV/Stream)	Time / Result
N.1		opp.	Chaminade - Exhibition	W. 68-63
	rv/			
N.6	rv/		Arkansas-Pine Bluff	W, 76-60
N.14		- /-	Texas Southern	W, 103-64
N.19		1/1	#vs. Duke (ESPN2)	L, 64-90
N.20			#vs. Xavier (ESPN2)	W, 79-74
N.21		rv/rv	#vs. Iowa State (ESPN2)	L, 57-87
N.27			Jackson State (FOX Sports San Diego)	W, 87-44
D.1			at Illinois State (ESPN+)	W, 75-65
D.5			San Diego (STADIUM/Facebook)	L, 61-73
D.8			at California (Pac-12 Network/Pac-12 Bay	Area) L, 83-89
D.12			Cal State Dominguez Hills	W, 99-46
D.22			Brigham Young (CBS Sports Network)	W, 90-81
D.29			Brown (FOX Sports San Diego)	L, 61-82
J.1			CSUN	W, 65-60
J.5			*at Boise State (CBS Sports Network)	L, 64-88
J.8			*Wyoming (CBS Sports Network)	W, 84-54
J.12			*at Air Force (ESPN3)	L, 48-62
J.15			*New Mexico (CBS Sports Network)	W, 97-77
J.22			*at Fresno State (ESPNU)	L, 62-66
J.26			*UNLV (CBS Sports Network)	W, 94-77
J.30			*Air Force (STADIUM/Facebook)	W, 66-51
F.2			*at San José State (Mountain West No	etwork) W, 67-56
F.5			*at New Mexico (ESPN2)	9 p.m. MT
F.9			*Utah State (ESPN3)	7 p.m. PT
F.12			*at Colorado State (ESPN2)	9 p.m. MT
F.16			*Boise State (CBS Sports Network)	4 p.m. PT
F.20			*Nevada (CBS Sports Network)	8 p.m. PT
F.23			*at UNLV (ESPNU)	7 p.m. PT
F.26			*at Utah State (CBS Sports Network)	7:30 p.m. MT
M.2			*San José State (FOX Sports San Diego	
M.6			*Fresno State (CBS Sports Network)	7 p.m. PT
M.9			*at Nevada (CBS Sports Network)	7:30 p.m. PT
M.13-	16		+at MW Championship (TBD)	TBD
	-		: (180)	100

# - Maui Jim Maui Invitational (Lahaina Civic Center; Lahaina, Hawaii); \* - Mountain West game; + - MW Championship (Thomas & Mack Center; Las Vegas, Nev.)

# GAME 22

# SAN DIEGO STATE AZTECS (13-8; 5-3 MW) vs. NEW MEXICO LOBOS (9-12; 3-6 MW)

Tue., Feb. 5, 2019 :: 9 p.m. MT / 8 p.m. PT (announced) :: Dreamstyle Arena (15,411) :: Albuquerque, N.M.



# **SAN DIEGO STATE**

Head Coach: Brian Dutcher Career Record: 35-19 (2nd Season) Record at San Diego State: 35-19 (2nd Season) Record vs. UNM: 2-1



## **NEW MEXICO**

Head Coach: Paul Weir Career Record: 56-33 (3rd Season) Record at UNM: 28-27 (2nd season) Record vs. SDSU: 1-2

# **SCENE SETTER** (through the games of Sun., Feb. 3)

- San Diego State reaches the halfway point of the conference campaign and concludes a stretch of three games in seven days on Tuesday when the Aztecs play
- The Aztecs have won a season-best three straight games and have been victorious in four of their last five contests (lone loss was a four-point defeat at Fresno
- Since Jan. 15 (includes SDSU's last five games), the Aztecs own a scoring margin of +11.8 which is tied for 24th nationally.
- SDSU's defense continues to improve at a dramatic rate. The Aztecs, who allowed four opponents in a six-game stretch to shoot above 50 percent from the field earlier in the year, rank among the nation's elite in several key defensive categories during the past month (see chart, right). Since Jan. 8, SDSU ranks in the top 25 nationally in opponent two-point field goal percentage (9th), field goal percentage difference (16th) and opponent field goal percentage (17th).
- Since Dec. 29, 2018 (which includes Jalen McDaniels' last 10 games), the sophomore is averaging 19.9 points, 10.1 rebounds and 2.1 assists, while shooting 53.7 percent from the field. He is one of only two players in the nation that is averaging 19-10-2 and is shooting at least 50 percent from the field (the other is Belmont's Dylan Windler).
- The Aztecs, who defeated the Lobos, 97-77, at Viejas Arena on Jan. 15, are looking to sweep the regular-season series for the first time since 2016. The Aztecs have done that eight times in school history (1982, 1983, 1984, 2006, 2007, 2011, 2015 and 2016).
- The Aztecs and Lobos, both charter members of the Mountain West, rank first and second in men's basketball titles. San Diego State owns a conference record 11-league crowns, while New Mexico has claimed eight championships. No other current league member has more than three.
- Brian Dutcher will be on the SDSU sideline for the 45th time in games played between the teams (41 times as part of Steve Fisher's staff and four times as head coach). The Aztecs are 23-21 in those contests.
- San Diego State has handed New Mexico seven of its last 42 losses at The Pit (since Feb. 25, 2006). SDSU is 7-6 (53.8 percent) during that timeframe, while the rest of the nation is 35-163 (17.8 percent).
- As previously noted, San Diego State won its third straight game on Saturday, claiming a 67-56 decision at San José State. The Aztecs trailed for only 56 seconds in the game and led by double digits the final 7:40 of the game.

# **LAST 5 GAMES**

San Diego State has played much better of late, winning three straight and four of its last five games. Below is a snapshot of how the Aztecs have done it.

SDSU	Opp.
4	1
77.2	65.4
48.6	40.0
36.4	37.0
34.6	32.0
17.0	14.4
12.4	14.4
	4 77.2 48.6 36.4 34.6 17.0

# **SDSU CAREER SCORING LIST**

Below is a list of San Diego State's all-time scoring leaders. In school history, 33 players have reached the 1,000-point plateau (list current entering today).

Rk.	Student-Athlete	Pct.
6.	Trey Kell, 15-16-17-18	1,403
7.	Winston Shepard, 13-14-15-16	1,401
8.	Bob Brady, 52-53-54	1,389
9.	Steve Copp, 73-74-75-76	1,307
10.	Billy White, 08-09-10-11	1,294
11.	Jeremy Hemsley, 16-17-18-19	1,280
12.	Al Skalecky, 66-67-68	1,271
13.	Tony Ross, 87-88-89	1,259
14.	Xavier Thames, 12-13-14	1,232

# :: SERIES INFORMATION

Overall	New Mexico, 47-40
<b>Current Streak</b>	SDSU, 2
In San Diego	SDSU leads, 26-13, W1
In Albuquerque	UNM leads, 29-11, L2
Neutral Sites	UNM leads 5-3, W1
Last Meeting	SDSU 97, UNM 77, J.15.19

#### :: PROGRESS AS PROMISED

With three freshman (including two true freshmen) and three sophomores making up San Diego State's nine-man rotation, the Aztec defense has been a work in progress.

However, in the last seven games SDSU has shown signs of getting back to elite form. Below is a look at SDSU's averages over that span and its national and conference rankings since Jan. 8 (351 teams ranked).

		NCAA	MW
Category	Number	Rk.	Rk.
Points Allowed	63.3	T-29	T-1
Opp. FG Pct.	39.2	17	_1_
Opp. 2FG Pct.	42.3	9	_1_
Opp. Effective FG Pct.	47.2	47	1
FG Percentage Diff.	+8.4	16	2

# **McDANIELS OF LATE**

Sophomore forward Jalen McDaniels is playing the best basketball of his career as of late. Below is a look at his averages over his last 10 games.

Stat	Averaç	Įе
Points	19.9	*
Rebounds	10.1	*
FGs	80-149 (53.7 pct.)	*
2FGs	72-129 (55.8 pct.)	*
FTs	31-38 (81.6 pct.)	*
Minutes	32.4	
* Indicator t	sam landar ar tiad for t	١.

- Indicates team leader or tied tor the team lead in that category in the last nine aames.

#### • — The Aztecs have won at least 19 games in 13 straight sea-San Diego State Aztecs sons, which is tied for the 7th-longest active streak in the • - SDSU is 11-2 this season and 30-5 under Brian Dutcher when holding the opposition to 45.0 percent or less FG shooting. San Diego State has advanced to postseason play in 12 of the last 13 seasons (2006 NCAA, 2007-09 NIT, 2010-15 • - SDSU 32-4 last 35x when owing a higher FG pct. 2018-19 Record: 13-8 (H: 10-2; A: 2-4; N: 1-2); 5-3 MW • - The Aztecs are 25-1 in the Dutcher era when holding opponents 12 Postseason Berths in Last 13 Years, 11-Time MW Champions to 45 percent FG shooting and 35 percent 3FG shooting NCAA, 2016 NIT, 2018 NCAA). 1 of 5 players in the nation avg. 16 pts., 4.9 asts., 2.7 3FGM per PPG RPG APG FG 3FG FT Devin Watson game... Scored or assisted on 38.8% of SDSU FGs... Career numbers: 18-19 160 49 433 39 4 75.3 2.9 MWC 17.0 3.0 4.0 44.7 38.2 79.3 1,608 pts., 272 rebs., 450 asts... 1 of 7 active players w/1,600 pts. & 450 asts... 83 career double-figure scoring games, including 18 of Career Highs: Points: 33 - two times Guard, 6-1, 183, Sr.-1L Rebounds: 8 vs. Coppin State (12-18-15) 21 TY... 31 career 20+pt. games... 7 gms. this season w/7+ assists... Assists: 9 at Arizona State (11-14-17) SDSU is 18-3 when he shoots 40 pct.or better and has two TO or less. Oceanside, Calif. (San Francisco) Played in 20 of 21 games this season (14.0 mpg)... Scored in 9 of 3FG PPG RPG APG FG Selko / SAY-ko / last 12 gms... Only 10 TOs in 279 mins... Is 12-of-28 from 3-pt. 18-19 0.8 41.2 76.9 3.0 42.9 1.3 range (.429)... 15 straight gms. w/at least as many assists as TOs... MWC 2.5 1.0 33.3 35.7 1.5 Career Highs: Points: 13 vs. CSUDH (12-12-18) Set CH for pts. (13) and rebs. (5) against CSDH...Coming off of a RS Guard, 6-3, 195, Fr.-RS Rebounds: 5 vs. CSUDH (12-12-18) season... Three-star signee by Rivals... Sierra Canyon went 27-3, and Boston, Mass. (Sierra Canyon HS (Calif.)) was ranked No. 5 in California and No. 15 nationally his senior year. Assists: 2 - four times Played 10+ mins. in 10 of last 11 games... 56 pts. in last 14 gms. (4.0 RPG APG FG 3FG ppg)... Made 10 of last 13 FGA (5 gms.)... 21 of 47 rebounds are on of-**OD** / uh-GWUK uh-ROPE, '18-19 2.5 0.7 48.9 3.2 30.0 MWC 3.8 2.0 0.9 63.2 2/4 4/7 fensive glass... Played 17 mins. last Wed. (2nd highest total of career)... Career Highs: Points: 11 vs. Brown (12-29-18) A 6-6 forward with a near 7-foot wingspan that is expected to see sig-Forward, 6-6, 220, Fr.-HS nificant time this season... Good mid-range game and is deadly from 15-Rebounds: 5 vs. Brown (12-29-18) Omaha, Neb. (Omaha South HS) Assists: 2 - four times feet and in... Has been hindered a bit during camp due to a hip injury. Walk-on who has seen action in 20 career games, including nine PPG RPG APG FG 3FG FT games this season... Scored first points of the season on a pair of 18.19 0.4 0.1 0.4 1/6 0/3 2/2 free throws against CSUDH (12-12-18)... Fifth-year in the program... MWC 0.7 0.0 0.3 1/4 0/2 0/0 Career Highs: Points: 4 vs. SD Christian (11-10-17) A civil engineer major who served as a student-manager before earn-Guard, 5-9, 160, Sr.-SQ Rebounds: 1 - three times ing playing time... Career totals: 12 points, 3 rebounds, 6 assists, 4 San Diego, Calif. (University City HS) Assists: 2 vs. CSUDH (12-12-18) steals, 56 minutes and just 3 turnover. 3FG PPG RPG APG FG FT Named MWC POW twice TY... Last 10 gms.: 19.9 points, 10.1 rebounds, 18-19 16.8 8.5 2.5 49.3 32.6 74.7 2.1 asts., 53.7 FG pct... Career FG pct. 53.4... Double-doubles in 6 of wwc 20.0 10.3 21 52.5 33.3 84.4 last 7 gms... Has 15 offensive rebounds in the last 5 games... CH 30 Career Highs: Points: 30 vs. UNLV (1-26-19) pts., 13 rebs., 4 asts., 5 stls. vs. UNLV (1st DI player to do that since Forward, 6-10, 195, So.-1L Rebounds: 15 at Illinois St. (12-1-18) Ben Simmons)... One of 4 Fr. in the country LS to post 10.5 pts., 7.5 Federal Way, Wash. (Federal Way HS) Assists: - 5 - two times rebs. & shoot 58+ pct. from the field. 54 career starts (53 straight)... 6 20-point games (4 this season, 3 PPG 3FG RPG 18-19 32.5 75.0 3.7 2.2 of last 12 gms.)... 16 assists in last 3 gms. (5.3 apg)... Made 15 110 44.9 MWC 3.8 41.7 31.0 8.4 2.6 8/9 straight FTA at one point this season... Has 66 points in 42 possessions Career Highs: Points: 31 vs. Eastern Illinois (11-20-17) (1.571 PPP) around the basket (does not includes post-ups)... SDSU Foward, 6-6, 240, So.-1L Rebounds: 9 vs. Wash. St. (11-26-17) is 22-6 when he has multiple assists... SDSU is 10-1 when he scores Riverside, Calif. (Roosevelt HS) Assists: 9 vs. New Mexico (1-15-19) 15+ points... 578 career points. 3FG Among active Division I players, he ranks 12th in fewest TO/40 min-PPG RPG APG FG Chake / SHACK-ull / utes (0.89, min. 903 mins.)... Has 8 double-digit scoring games in 44.0 18-19 41.9 83.8 8.3 3.9 1.3 51-game career (has 7 in last 17 games)... 2nd Aztec in last 22 sea-MWC 7.2 2.4 1 0 37.9 28.6 66.7 Career Highs: Points: 16 vs. Tx. Southern (11-14-18) sons to produce 3 3FGM, 7 rebs. and 100 pct. FT game (Jamaal Guard, 6-6, 200, So.-1L Rebounds: 8 vs. BYU (12-22-18) Franklin)... Made first 16 FTA of the season... Last season: 106 pts. Torrance, Calif. (Bishop Montgomery HS) Assists: 3 vs. CSUN (1-1-19) this season: 150 pts... Suffered ankle sprain at Fresno on Jan. 29. Played 44 minutes total in 10 gms... All 5 FGM are from three-point PPG RPG APG FG 3FG range... Tremendous shooter (once made nine 3FG in one half of a **L**O 18-19 0.9 0.4 35.7 38.5 0/0 1.5 MWC 1.0 0.5 2/6 0/0 HS game)... Did not play in high school last season... Attended Pa-1.5 2/6 Career Highs: Points: 3 - five times pillion-La Vista High in Papillion, Neb. for three years as a prep be-Forward, 6-8, 215, Fr.-HS Rebounds: 3 vs. CSUDH (12-12-18) fore finishing at Garfield High in Seattle... Was a two-time all-state Papillion, Neb. (Garfield HS (Wash.)) Assists: 1 - three times selection in Nebraska... Tabbed a four-star recruit by ESPN. Ranks 4th in MWC in FG pct. (min. 40 FGA)... Played in 50 career PPG RPG APG 3FG FG 18-19 games, including 18 this season.. Starting fourth year in the program 3.3 2.5 0.7 60.0 3/7 50.0 MWC 2.5 2.0 8.0 46.7 1/4 0/0 (redshirt in 2015-16 campaign)... Played the best basketball of his Career Highs: Points: 18 vs. Wyoming (2-14-18) career near the end of last season... Scored a career-high 18 points Forward, 6-10, 230, Jr.-2L Rebounds: 7 - three times in 18 minutes of action against UW (2-14-18)... In a five-game stretch Hamilton, Ontario, Canada (La Lumiere School (Ind.)) Assists: 2 - four times late last season, he had 43 pts. and 14 rebs. Only 22 players in the country have more rebounds than his 98 in PPG RPG APG FG 3FG FT Mensan / MEN-sah / fewer minutes (355)... Avg. 12.2 pts. and 11.0 rebs. per 40 mins... ′18-19 71.8 5.1 5.0 0.4 58.8 0/0 Started last 6 gms... Played 10+ mins. in all 20 gms... Played 51 MWC 55 49 0.4 60.0 0/0 8/8 Career Highs: mins. last 2 gms... An injury on the middle finger of his left (shoot-Points: 16 vs. New Mexico (1-15-18) Forward, 6-10, 225, Fr.-HS Rebounds: 11 vs. Jackson St. (11-27-18) ing) hand forced him to miss about four weeks... He was cleared on Labadi, Accra, Ghana (Findlay Prep (Nev.)) Assists: 2 - two times Oct. 31... He is playing with a hard brace on that finger. Played 59 minutes, action in 10 of 21 gms... A hard working center PPG RPG APG FG 3FG Mensah / MEN-sah / 18-19 expected to see the floor this season... Is a good shooter with range 0.9 0.0 20.0 0/0 out to 15 feet... Has a very good motor... Attended JSerra Catholic MWC 1.3 0.7 0.0 1/3 0/0 2/2 Career Highs: Points: 4 - two times High in Capistrano, Calif... Averaged 15.9 points, 8.8 rebounds, 1.2 Forward, 6-10, 215, Fr.-HS Rebounds: 3 vs. Iowa State (11-21-18) steals and 1.4 blocked shots in his senior season... Nathan and Joel Korle Gonno, Accra, Ghana (JSerra Catholic HS (Calif.)) Assists: 11th in school history w/ 1,280 career points (10.6 ppg)... 10+ pts. RPG APG FG 3FG 18-19 9.7 2.9 2.5 42.8 36.2 67.7 in season-high 4 strt. gms... 140 career treys (7th in SDSU history)... 2.9 3.0 27.3 Started 82 of 121 games in his career... SDSU is 21-3 when he has at MWC 8.9 42.6 Career Highs: Points: 30 at Nevada (1-4-17) least four assists and 38-15 when he has one TO or less... Has 9 career Guard, 6-3, 195, Sr.-3L Rebounds: 7 vs. San José State (1-10-17) 20-pt. games... Double figures in scoring 68x... Career numbers: Rancho Cucamonga, Calif. (Damien HS) Assists: 9 - two times 1,280 points, 250 assists, 280 rebounds, 91 stls., 140 3FGs.

#### SCHEDULE / RESULTS Opponent (Television/Stream) Time/Result Note ► Four Aztec starters score in double figures as SDSU overcomes 11-point deficit; FG pct.: SDSU 51.1 pct., Chaminade 37.7 pct. Chaminade - Exhibition N.1 W, 68-63 N.6 Arkansas-Pine Bluff W, 76-60 ▶ Watson CH 6 3FGs (20 pts.); McDaniels 4th Aztec in last 23 seasons w/ 15+ pts., 9+ rebs., 5+ asts., 3+ stls.; 4 starters 10+ pts. ► Six Aztecs score 10+ including all five starters; SDSU never trailed; Mitchell: 21 pts., 5 rebs.; Schakel: 16 pts., 3-3 3FGs, 7 rebs N.14 Texas Southern N.19 #vs. No. 1/3 Duke (ESPN2) L, 64-90 ▶ Duke makes 10-of-25 from three-point range (9 in first half); Watson: 15 pts. (3-6 3FG); 4 SDSU players score 11 or more pts. ▶ SDSU rallies from a 19-point deficit to win; McDaniels first SDSU player since Jamaal Franklin to record 26 pts., 8 rebs., and 3 blocks N.20 #vs. Xavier (ESPN2) ▶ lowa State makes 14 treys and has a 41-27 edge on the glass; Mitchell: 14 points, 6 rebounds; McDaniels: 10 pts., 7 rebs. N.21 #vs. rv/rv lowa State (ESPN2) N.27 Jackson State (FOX Sports San Diego) W, 87-44 SDSU scores first 11 points and leads wire-to-wire; FG pct: SDSU 50.9, Jackson State 25.9; Five SDSU players in double figures W. 75-65 Aztecs snap Illinois State's 10-game homecourt win streak; McDaniels 10th career double-double, 12 pts., CH 15 rebs.; Watson; 23 pts. D.1 at Illinois State (ESPN+) D.5 San Diego (STADIUM/Facebook) L, 61-73 SDSU FG pct. by half: 59.1, 22.7; SDSU win streak of 11 straight series victories indoors is snapped; first series loss at home since '00 at California (Pac-12 Network, Pac-12 Bay Area) ▶ SDSU had 8-point lead with under 5 minutes to play; McDaniels: 20 pts., 6 rebs., 5 asts; Hemsley: 19 pts.; 5-6 3FGs D.8 L, 65-75 Cal State Dominguez Hills W, 99-46 Aztecs have four players reach double figures, dish out 28 assists and record the fifth-largest margin of victory in school history D.12 D.22 Brigham Young (CBS Sports Network) ► SDSU ties school-record with third straight win in series; Aztecs led by 8+ pts. final 35:18; SDSU shoots 52.8 pct.; 12 3FGM ► FG pct.: Brown 53.4. SDSU 35.2: 3FGs: Brown 15-28 (53.6 pct.). SDSU 5-17 (29.4 pct): McDaniels: 19 pts.. 6 rebs.: Arop 11 pts.. 5 rebs. D.29 Brown (FOX Sports San Diego) L. 61-82 <u>J.</u>1 CSUN ► San Diego State overcame its second 19-point deficit of the season to win (Xavier); McDaniels: 20 pts. (9-13 FGs), 13 rebs. W. 65-60 ▶ Broncos win for the third straight time in the series in Boise; FG pct: Boise 56.9, SDSU 40.7; 3FG: Boise 8-22 (36.4), SDSU 3-21 (14.3) J.5 \*at Boise State (CBS Sports Network) L, 64-88 ▶ Aztecs hand Wyoming worst loss since Jan. 29, 2011 (also against SDSU, 96-57); McDaniels: 22 pts., 12 rebs; Mitchell: 20 pts., 6 rebs. J.8 \*Wyoming (CBS Sports Network) W, 84-54 J.12 \*at Air Force (ESPN3) L, 48-62 ► SDSU cuts 16-point deficit to 4, but can't complete comeback; McDaniels: 18 pts., 11 rebs.; Aztecs 3FGs: 2-for-17 (11.8 pct.) J.15 \*New Mexico (CBS Sports Network) W. 97-77 Aztecs never trail in 20-point win: McDaniels 3rd straight double-double (24 pts., 11 rebs.): SDSU is 5-1 in its last six vs. UNM at home J.22 \*at Fresno State (ESPNU) L, 62-66 The Aztecs build 20-point advantage before suffering four-point loss; McDaniels: 19 points, 10 rebounds; Fresno 38.9 FG pct. W, 94-77 J.26 \*UNLV (CBS Sports Network) ► SDSU is 13-1 in its last 14 games vs. UNLV; McDaniels career-high 30 pts., 13 rebs., 5 stls., 4 asts.; FG pct.: SDSU 56.1, UNLV 44.6 J.30 \*Air Force (STADIUM/Facebook) W, 66-51 ▶ Aztecs have won 14 straight home games vs. AF; Starting backcourt of Watson & Hemsley combined for 29 pts., 9 assists, 7 rebs. F.2 \*at San José State (Mountain West Network) ► SDSU is 10-1 in last 11 against San José State; Watson: 27 pts., 6 asts., 5-11 3FGs; McDaniels: 22 pts., 9 rebs.; SDSU season-low 8 TOs F.5 \*at New Mexico (ESPN2) 9 p.m. MT ► SDSU has split the last four meetings at New Mexico. but will be looking to avenge 2017-18's four-point loss F.9 \*Utah State (ESPN3) 7 p.m. PT ▶ SDSU is 5-0 vs. USU at home since the Aggies joined the league in '13-14; SDSU is 10-0 vs. USU in the MW era F.12 \*at Colorado State (ESPN2) 9 p.m. MT ▶ The Aztecs defeated the Rams in Moby Arena last season, 77-68; SDSU is 9-4 in its last 13 games at CSU F.16 \*Boise State (CBS Sports Network) 4 p.m. PT The Aztecs are 5-2 all-time at home vs. Boise State, including last season's 72-64 decision in February 8 p.m. PT ► SDSU is 5-0 vs. Nevada at home in the MW era, including last year's five-point win, and is 7-1 all-time F.20 \*Nevada (CBS Sports Network) F.23 \*at UNLV (ESPNU) 7 p.m. PT San Diego State is 7-1 in its last eight games vs. UNLV inside Thomas & Mack Center F.26 \*at Utah State (CBS Sports Network) 7:30 p.m. MT SDSU is making its first trip to Utah State since a 66-62 win in 2016-17; SDSU is 3-0 at USU in the MW era 7 p.m. PT The Aztecs are 26-8 all-time vs. SJSU at home and 8-1 in their last nine, including five in a row M.2 \*San José State (FOX Sports San Diego) ▶ SDSU has lost two straight at home to FS, but is 6-2 in last eight; SDSU has won 13 straight Senior Night games M.6 \*Fresno State (CBS Sports Network) 7:30 p.m. PT Second straight season the teams have met in the final game of the regular season; SDSU won last year, 79-74 \*at Nevada (CBS Sports Network) M.13-16 +at Mountain West Championship (TBD) TBD San Diego State will look to defend their 2018 MW tournament title; SDSU has advanced to the title game in eight of the last 10 seasons # - Maui Jim Maui Invitational (Lahaina Civic Center; Lahaina, Hawaii), \* - Mountain West game, + - MW Championship (Thomas & Mack Center; Las Vegas, Nev.)

- McDaniels, who entered the contest with an SDSU MW-era best six straight double-doubles, had 22 points and a team-high nine rebounds. It was the seventh 20-point scoring game of the season and career for the forward.
- Senior guard Devin Watson connected on five three-point field goals and tallied 27 points with six assists. The point total was a season best and the highest in his Aztec career. Watson has 15 or more points in each of his last three games, matching the longest stretch of his SDSU career set in late November of his junior season.
- Senior guard Jeremy Hemsley produced another impressive game with 11 points and a plus-minus rating of +17 against the Spartans. Hemsley has reached double figures in scoring in four straight games, his longest streak since a five-game stretch during February of his sophomore season.
- Although currently in fourth place in the Mountain West, SDSU is only 1-game back in the loss column of second place.
- San Diego State is one of just two Mountain West teams that has not dropped a league home game (Nevada).

# **TRENDS** (through the games of Sun., Feb. 3)

- In Mountain West play, the Aztecs rank 1st in free throw percentage (77.1), 2nd in field goal percentage defense (41.3), 3rd in scoring margin (+6.4), scoring defense (66.4), field goal percentage (46.8), rebound margin (+1.9) and turnover margin (+1.4).
- Jalen McDaniels is making his case as a league player of the year candidate, in league games ranking 1st in scoring (20.0), 4th in rebounding (10.3), 1st in free-throw percentage (84.4 percent) and 5th in field goal percentage (52.5 percent). He is the only player in the league to rank in the top five of all four of those categories.
- San Diego State's sophomore class of McDaniels, Matt Mitchell and Jordan Schakel is averaging 35.0 points per game. If the season ended today it would come close to being the highest scoring sophomore class in school history, currently held by the 1999-00 sophomore class that included six players (35.1). Keep in mind that Schakel has missed the last three games due to the injury.
- The Aztecs are 32-4 the last 36 times they have had a higher field goal percentage than their opponent.
- San Diego State is 11-2 this season and 30-5 under Brian Dutcher when holding

## :: MCDANIELS COMING ON STRONG

Below is a look at Jalen McDaniels numbers from the first 11 games of the season compared to the last 10 contests.

Category	First 11	Last 10
Points	13.9	19.9
Rebounds	7.1	10.1
Assists	2.8	2.1
PAR (points-astsrebs.)	23.8	32.1
Steals	0.9	1.7
FG Percentage	44.1	53.7
FT Percentage	69.4	81.6
Minutes	28.9	32.4
Double-Doubles	1	7

# MEDIA RELATIONS

### **MEDIA RELATIONS OFFICE**

Fowler Athletics Center 5302 55th Street, Suite 3014 San Diego, CA 92115

- Office: 619.594.5547
- Fax: 619.582.6541

## MIKE MAY

## Senior Associate A.D. of Communications and Media Relations

- Coaching staff and student-athlete interviews
- E-Mail: mmay@sdsu.edu
- Office: (619) 594-5547
- Cell: (619) 957-8372

#### LAUREN WEAVER

### Media Relations Coordinator

- Credentials
- E-Mail: lweaver@sdsu.edu
- Office: (619) 594-5547

### STAY CONNECTED

- Athletics Website: goaztecs.com
- Twitter: @GoAztecs / @Aztec MBB
- Facebook: facebook.com/goaztecs
- Instagram: @goaztecs / @aztec\_mbb
- YouTube: youtube.com/goaztecscom

# SDSU SERIES HISTORY VS. NEW MEXICO

#### **NEW MEXICO LEADS, 47-40**

Home: 26-1 Date	3, Away: 11-29, Neutral: 3-5 Location	Result	Score
J.2.76	San Diego (SA)	W	78-58
D.20.76	Albuquerque	L	104-107
J.25.79	*San Diego (SA)	W	78-72
F.24.79	*Albuquerque	L	78-84
J.19.80	*Albuquerque	L	72-73
F.14.80	*San Diego (SA)	W	76-74
J.30.81	*Albuquerque	L	98-100
M.7.81	*San Diego (SA)	W	92-84
J.14.82	*San Diego (SA)	W	78-62
F.20.82	*Albuquerque	W	86-79
F.3.83	*Albuquerque	W	61-37
M.5.83	*San Diego (SA) (d)	W	77-73
J.14.84 F.11.84	*Albuquerque *San Diego (SA) (d)	W	74-68 61-60
J.18.85	*Albuquerque	L	85-94
F.16.85	*San Diego (SA)	W	99-80
M.8.85	^N-El Paso, Texas (SF)	W	98-84
J.16.86	*San Diego (SA)	W	71-68
M.1.86	*Albuquerque	ot-L	92-95
J.3.87	*San Diego (SA)	L	84-88
F.14.87	*Albuquerque	L	66-76
J.14.88	*San Diego (SA) (18)	W	64-59
F.12.88	*Albuquerque	L	85-93
J.21.89	*San Diego (SA) (d)	L	76-83
M.2.89	*Albuquerque	L	72-102
J.18.90	*San Diego (SA)	W	78-62
F.24.90	*Albuquerque	L	69-91
J.17.91	*San Diego (SA)	W	52-51
J.24.91	*Albuquerque	<u>L</u>	68-79
J.16.92	*Albuquerque	L	68-90
J.25.92 J.17.93	*San Diego (SA) (d) *San Diego (PG) (d)	L L	61-71 52-77
F.20.93	*Albuquerque	L	55-71
J.13.94	*Albuquerque	L	59-72
F.17.94	*San Diego (PG)	Ĺ	61-65
M.10.94	^N-Salt Lake City (QF)	Ĺ	46-61
J.9.95	*San Diego (PG)	ot-W	72-69
F.25.95	*Albuquerque	L	42-67
J.8.96	*Albuquerque (25)	L	74-77
F.22.96	*San Diego (SA)	L	78-83
M.7.96	^Albuquerque (QF)	L	75-94
J.7.99	*Albuquerque (15)	L	60-90
F.8.99	*San Diego (CA) (17)	L	60-85
F.5.00	*San Diego (CA) (d)	L	57-78
F.26.00	*Albuquerque	<u>L</u>	49-78
J.8.01	*San Diego (CA)	L	67-75
F.17.01	*Albuquerque (d)	L	54-72
F.2.02 F.28.02	*Albuquerque *San Diego (CA)	W W	78-65 84-71
J.25.03	*Albuquerque	L	62-66
F.24.03	*San Diego (CA)	W	89-73
F.2.04	*San Diego (CA)	W	72-68
F.28.04	*Albuquerque	Ľ	60-72
J.31.05	*Albuquerque	Ĺ	71-88
F.26.05	*San Diego (CA)	L	61-78
M.11.05	^N-Denver (PC) (SF)	L	67-77
J.25.06	*San Diego (CA)	W	75-69
F.25.06	*Albuquerque (d)	W	73-66
J.17.07	*San Diego (CA)	W	73-68
F.20.07	*Albuquerque	ot-W	81-74
J.12.08	*Albuquerque	W	72-67
F.13.08	*San Diego (CA)	<u>L</u>	63-73
J.21.09	*San Diego (CA)	W	81-76
F.21.09	*Albuquerque (d)	L	49-75
J.5.10	*San Diego (VA) (15/14)	W	74-64
F.6.10	*Albuquerque (d) (15/23) (:02.7)		86-88
M.12.10	^N-Las Vegas (SF) (8/8)	W	72-69
J.15.11	*Albuquerque (d) *San Diego (VA)	W W	87-77 68-62
F.16.11	Juli Diego (VA)	¥¥	00-02

- the opposition to 45.0 percent field goal shooting or less.
- SDSU is 26-1 in the Dutcher era when holding the opposition to 45 percent field goal shooting and 35 percent three-point field goal
- The Aztecs are 9-0 when outrebounding its opponent this season, something SDSU has done in four of its last seven games.
- San Diego State is 22-9 in its last 31 games regardless of location dating back to last season.
- San Diego State is 20-7 in its last 27 contests against teams that were not ranked in the AP Top 25 at game time.
- Last month. SDSU used a starting lineup comprised of one senior, three sophomores and one true freshman (for consecutive games). This marked the first time the Aztecs have started four underclassmen since February 12, 2005 vs. UNLY. Against the Runnin' Rebels that day, SDSU started two freshmen (Tyler Smith and Matt Thomas), two sophomores (Brandon Heath and Marcus Slaughter) and a junior college transfer (Mohamed Camara). That team finished 11-18 and marks the last time the Aztecs finished a campaign below .500. SDSU would make the postseason each of the next 11 seasons.

#### PLAYER QUICK HITS (through the games of Thurs., Jan. 31)

- Sophomore forward Jalen McDaniels 16.8 points, 8.5 rebounds, 2.5 assists, 1.3 steals, 49.3 FG pct., 32.6 3FG pct., 74.7 FT pct.
  - Named Mountain West Player of the Week twice this season and three times in his career.
- Most productive 10-game stretch of his career; Last 10 games: 19.9 points, 10.1 rebounds, 2.1 assists, 53.7 FG pct., 81.6 FT pct.
- MW-only game rankings: 1st in scoring (20.0), 4th in rebounding (10.3), 1st in free throw percentage (84.4) and 5th in field goal percentage (52.5).
- Recorded double-doubles in six straight games, broken when he posted a 22-9 game at San Jose State, for the first time in his career (longest streak for an Aztecs in the Mountain West era; school record is eight set by Michael Cage).
- Posted double figures in 10 straight games and 21 of his last 22 games.
- He is 14-of-25 from the field (56.0 percent) in 34 post-up possessions. His 1.147 points per possession in those situations is 20th nationally among all Division I players with at least 30 possessions.
- Senior auard Devin Watson 16.0 points, 2.9 rebounds, 4.9 assists, 1.0 steals, 43.3 FG pct., 39.4 3FG pct., 75.3 FT pct.
  - Career numbers: 1,608 points (869 at USF and 719 at SDSU), 272 rebounds, 450 assists.
  - He is one of only seven active players with at least 1,600 points and 450 assists, and he has the fewest minutes played of any of those players.
- One of only five players in the nation to average at least 16 points, 4.9 assists and 2.7 three-point field goals per game this season.
- Has scored or assisted on 38.8 percent of San Diego State's field goals this season.
- Averages an astonishing 1.418 points per possession and shoots 47.3 percent (26-of-55 3FGs) from the field on his 55 catch-andshoot possessions this season. The 1.418 PPP ranks 33rd nationally among all players with at least 55 such possessions.
- San Diego State is 6-1 this season when Watson records at least seven assists.
- Sophomore forward Matt Mitchell 11.0 points, 3.7 rebounds, 2.2 assists, 0.7 steals, 44.9 FG pct., 32.5 3FG pct., 75.0 FT pct.
- San Diego State is 5-0 this season and 10-1 in his career when he scores at least 15 points.
- Excluding post-ups, he is averaging 1.571 points per possession in 42 opportunities around the basket. That includes 32-of-42 from the field (76.2 percent) and his PPP in the category ranks 21st nationally.
- San Diego State is 6-0 this season when he has at least six field goal attempts and shoots 50 percent or better from the field.
- -Made 21-of-48 three-point field goal attempts (43.8 percent) in 12 home games this season.
- Freshman forward Nathan Mensah 5.1 points, 5.0 rebounds, 1.1 blocks, 58.8 FG pct., 71.8 FT pct.
  - Played in all 21 games and has started each of the last seven games.
- Averages as a starter: 5.7 points, 5.1 rebounds, 16-25 FGs (64.0 pct.), 8-8 FTs, 22.3 minutes.
- San Diego State is 10-0 when he plays at least 18 minutes.
- Only 24 players in the country have more rebounds than his 105 in fewer minutes (384).
- Averages per 40 minutes: 11.3 points, 10.9 rebounds, 2.4 blocks.
- Has shown good mobility off the pick-and-roll, making 5-of-7 field goal attempts in 10 roll possessions.
- Senior guard Jeremy Hemsley 9.7 points, 2.9 rebounds, 2.5 assists, 1.2 steals, 36.2 3FG pct.
- All-time SDSU ranks: 7th in three-point field goals (140), 8th in three-point field goal attempts (405), 10th in field goal attempts (1,034), 11th in minutes played (3,236), 11th in points (9th in DI history) (1,280), 12th in games played (121), 14th in free-throw attempts (385), 16th in field goals (439), 17th in games started (82), 19th in free throws (262), 19th in assists (250), 19th in PAR (points-rebounds-assists) (1.810).
- Scored in double figures in four consecutive games for the first time since a five-game stretch from Feb. 7-22, 2017.
- Sophomore guard Jordan Schakel 8.3 points, 3.9 rebounds, 1.3 assists, 0.9 steals, 44.0 3FG pct., 83.8 FT pct.
  - Averaging 1.207 points per all possessions which ranks 75th nationally among all players with at least 125 possessions.
- Scored 150 points this season after scoring a total of 106 points in 33 games as a freshman last season.
- Among active DI players, ranks 12th in fewest turnovers per 40 minutes (0.89, min. 903 minutes).
- Made his first 16 free-throw attempts on the season and has made 31-of-37 overall (.838).
- Redshirt freshman guard Adam Seiko 3.0 points, 1.3 rebounds, 0.8 assists, 42.9 3FG pct., 10 turnovers in 279 minutes
  - Played in 20 of 21 games this season and has played at least 13 minutes in eight of the last nine games.
  - Has 15 straight games with at least as many assists as turnovers.
  - Scored in five of the last seven games.

# **SERIES HISTORY VS. NEW MEXICO**

■ This is the 88th meeting between New Mexico and San Diego State with the Lobos owning a 47-40 advantage in the series.

- San Diego State snapped a three-game series losing streak against New Mexico with an 82-75 victory in the championship game of the 2018 Mountain West tournament and the Aztecs won the earlier meeting this season, 97-77, in San Diego.
- Since 2010, San Diego State has won 13 of the 23 meetings (13-10) with New Mexico.
- Since the 2005-06 campaign, San Diego State has won 19 of the last 31 meetings (19-12).
- Brian Dutcher has been on the Aztec sideline for 23 of SDSU's 40 all-time wins vs. New Mexico and eight of the school's 11 victories at The Pit
- Since 2006, San Diego State has beaten the Lobos on Bob King Court seven times. Since that MW championship season, the Aztecs are 7-6 at The Pit.
- San Diego State has handed New Mexico seven of its last 42 losses at The Pit (since Feb. 25, 2006). SDSU is 7-6 (53.8 percent) during that timeframe, while the rest of the nation is 35-163 (17.8 percent).
- San Diego State has won seven of the last nine (7-2) and nine of the last 12 (9-3) at home vs. New Mexico.
- Twelve of the last 15 meetings between SDSU and UNM at Viejas Arena have been decided by 10 points or less, and 20 of the last 24 have also had a winning margin of 10 or less.
- At neutral sites, New Mexico has won five of the eight all-time meetings (5-3).
- San Diego State has made at least 11 free throws in each of the last seven meetings against the Lobos (115 total; 16.4 FTM/gm).
- The Aztecs have held New Mexico to 42.9 percent shooting or less in each of the last 10 meetings between the teams. During that stretch New Mexico is 201-of-537 from the field (37.4 percent).
- Since the start of the 2014-15 campaign, five of New Mexico's 19 lowest field goal percentage games have come against San Diego State.
- Devin Watson is averaging 16.3 points and has made 8-of-13 (61.5 percent) of his three-point attempts in three career games against New Mexico.
- Jalen McDaniels averages 14.3 points and 7.7 rebounds while connecting on 59.4 percent from the field against UNM.
- All-time series meetings against New Mexico can be found in the columns on the previous page and this page career stats of current San Diego State student-athletes against the Lobos are located below.

<u>Player</u>	Record	<u>GP</u>	<u>GS</u>	MinAvg.	FG-FGA	Pct.	3FG-3FGA	Pct.	<u>FT-FTA</u>	Pct.	<u>OR</u>	DR	TR	RPG	Ast.	<u>T0</u>	Blk.	<u>Stl.</u>	Pts.	PPG
Jeremy Hemsley	4-3	7	4	188-26.9	22-62	.355	6-26	.231	16-21	.762	3	15	18	2.6	14	15	1	8	66	9.4
Devin Watson	2-1	3	3	98-32.7	17-34	.500	8-13	.615	7-9	.778	1	10	11	3.7	14	6	0	4	49	16.3
Jalen McDaniels	2-1	3	3	79-26.3	19-32	.594	0-0	.000	5-5	1.000	7	16	23	7.7	4	1	1	0	43	14.3
Matt Mitchell	2-1	3	3	71-23.7	7-15	.467	3-10	.300	0-0	.000	1	10	11	3.7	10	9	0	0	17	5.7
Jordan Schakel	2-1	3	0	42-14.0	6-13	.462	4-9	.444	1-2	.500	0	5	5	1.7	1	0	1	2	17	5.7
Nathan Mensah	1-0	1	1	26-26.0	7-7	1.000	0-0	.000	2-2	1.000	4	3	7	7.0	0	0	1	0	16	16.0
Aguek Arop	1-0	1	0	13-13.0	4-4	1.000	1-1	1.000	1-2	.500	3	1	4	4.0	2	2	0	1	10	10.0
Nolan Narain	1-1	2	0	16-8.0	2-3	.667	0-1	.000	2-2	1.000	0	1	1	0.5	1	2	0	1	6	3.0
Ed Chang	1-0	1	0	2-2.0	1-2	.500	1-2	.500	0-0	.000	0	0	0	0.0	0	0	0	0	3	3.0
Michael Sohikish	1-0	1	0	2-2.0	0-0	.000	0-0	.000	0-0	.000	0	0	0	0.0	0	0	0	0	0	0.0

### LAST TIME VS. NEW MEXICO

# San Diego State 97, New Mexico 77

Jan. 15, 2019 + Viejas Arena + San Diego, Calif. + Att.: 10,277

SAN DIEGO — Sophomore forward Jalen McDaniels scored 24 points and added 11 rebounds and senior guard Devin Watson made three three-pointers in the opening four minutes of the second half as San Diego State cruised to a 97-77 victory over New Mexico at Viejas Arena.

McDaniels recorded his personal best third consecutive doubledouble and reached the 20-point plateau for the fifth time this season as the Aztecs won their eighth straight conference home aame.

The Aztecs tied their Mountain West Conference high for points in a regulation game (97) and set a program best for assists in an MWC game with 30.

San Diego State never trailed but led by only two points in the closing moments of the first half when freshman forward Aguek Arop stole the ball and made a 65-foot heave at the first half buzzer to give the Aztecs a five-point advantage.

SDSU led by eight points with 14:47 to play before utilizing an 11-3 run to provide further cushion. McDaniels had nine points during the decisive run and had 14 of his 21 points after intermission.

San Diego State shot 55.1 percent for the game and has now won 57 straight home games when shooting at least 50 percent from the field.

In all five players reached double figures for the Aztecs. Watson ended the game with 21 points on 5-of-7 shooting from three-point range. In just his third career start Nathan Mesah was 7-for-7 from the field and ended the game with 16 points and seven rebounds.

New Mexico was led by Anthony Mathis with 21 points and

# LAST MEETING VS. NEW MEXICO

UNM		FG	3FG	FT	R	F	TP	Α	TO	В	S	MP
Bragg	*	4-8	0-0	4-4	4	3	12	2	2	2	0	17
Jackson	*	6-14	2-8	2-2	6	-1	16	2	3	0	1	28
Maluach	*	0-8	0-6	0-0	2	2	0	5	2	0	1	30
Kuiper	*	4-5	3-4	0-0	3	4	-11	2	0	0	0	24
Mathis	*	6-11	6-10	3-4	0	2	21	0	2	0	1	33
Manigault		1-2	0-0	2-2	2	2	4	0	-1	0	0	9
McGee		2-5	2-3	2-2	2	0	8	3	3	0	0	20
Percy		0-0	0-0	0-0	0	0	0	-1	0	0	0	2
Pinchuk		0-0	0-0	1-3	0	-1	- 1	0	- 1	0	1	14
Drinnon		1-3	0-1	2-2	4	2	4	2	2	0	1	19
Ezzeddine		0-0	0-0	0-0	0	-1	0	0	- 1	0	2	3
Arroyo		0-0	0-0	0-0	0	0	0	0	0	0	0	- 1
Team					2							
Tatala		1 541	2 201	4 10	25	10	77	17	17	2	7	200

IOTAIS	4	4-301	3-321	0-19	23	10	//	17	17	2	/	200
SDSU		FG	3FG	FT	R	F	TP	Α	то	В	S	MP
McDaniels	*	10-19	0-0	4-4	11	2	24	4	-1	1	0	30
Mitchell	*	2-6	1-4	0-0	5	3	5	9	3	0	0	30
Mensah, N.	*	7-7	0-0	2-2	7	4	16	0	0	1	0	26
Watson	*	7-13	5-7	2-2	5	-1	21	2	-1	0	1	30
Hemsley	*	1-6	0-2	2-2	2	3	4	9	3	0	2	30
Seiko		0-2	0-2	0-0	-1	-1	0	2	-1	0	0	8
Arop		4-4	1-1	1-2	4	- 1	10	2	2	0	1	13
Sohikish		0-0	0-0	0-0	0	0	0	0	0	0	0	2
Schakel		4-7	2-4	0-0	0	2	10	-1	0	0	1	15
Chang		1-2	1-2	0-0	0	0	3	0	0	0	0	2
Narain		2-3	0-1	0-0	0	2	4	-1	2	0	1	14
Team					3							
Totals	- 2	22-601	0-231	1-12	38	10	07	30	12	2	6	200

Halftime: San Diego State 44, New Mexico 39. FG%: San Diego State 55.1, New Mexico 42.9. 3FG%: San Diego State 43.5, New Mexico 40.6. FT%: San Diego State 91.7, New Mexico 84.2 Officials: David Hall, Verne Harris, Randy McCall. Technicals: Jeremy Hemsley (SDSU).

# SDSU SERIES HISTORY VS. UNM (CONT.)

#### **NEW MEXICO LEADS, 47-40**

Home: 26-13 Away: 11-29 Neutral: 3-5

Home. Zu-1	J, Away. 11-27, Neuliul. 3-3		
Date	Location	Result	Score
J.18.12	*Albuquerque	W	75-70
F.15.12	*San Diego (VA)	L	67-77
M.10.12	^N-Las Vegas (CH) (d)	L	59-68
J.26.13	*San Diego (VA) (d) (15/17)	W	55-34
F.27.13	*Albuquerque (14/14)	L	60-70
M.15.13	^N-Las Vegas (SF) (15/14)	L	50-60
F.22.14	*Albuquerque	L	44-58
M.8.14	*San Diego (VA) (21/21)	W	51-48
M.15.14	^N-Las Vegas (CH) (d) (20/20)	L	58-64
J.6.15	*San Diego (VA)	W	56-42
F.17.15	*Albuquerque	W	63-46
F.6.16	*San Diego (VA) (d)	ot-W	78-71
M.1.16	*Albuquerque	W	83-56
J.1.17	*San Diego (VA) (d)	L	62-68
M.4.17	*Albuquerque	L	59-64
J.20.18	*Albuquerque	L	75-79
M.10.18	^N-Las Vegas (CH) (d)	W	82-75
J.15.19	*San Diego (VA)	W	97-77
F.5.19	*Albuquerque		

\* - conference game, ^ - conference tournament game. AG - Aztec Gym, SA - San Diego Sports Arena, PG - Peterson Gym, CA - Cox Arena, VA - Viejas Arena, d - Day Game, (#/#) - Opponent National Ranking, (:xx.x) - Game-Winning Shot

# SDSU VS. MOUNTAIN WEST

#### **VS. CURRENT MEMBERSHIP**

	All-Time	MWC*	
School	W-L	W-L	Streak
Air Force	57-24	27-14	Won 1
Boise State	11-7	10-7	Lost 1
Colorado State	42-41	30-14	Won 2
Fresno State	62-55	8-7	Lost 1
Nevada	15-5	10-2	Won 2
New Mexico	40-47	23-21	Won 2
San José State	39-35	9-1	Won 3
UNLV	34-36	30-19	Won 2
Utah State	10-3	10-0	Won 10
Wyoming	42-41	24-17	Won 2
TOTALS	352-294	181-102	Won 3

<sup>\* -</sup> includes Mountain West Conference tournament games.

# MOST MW MBB TITLES

current members

Rk.	Team	MW Titles
1.	► San Diego State	11
2.	New Mexico	8
3.	Nevada	3
	UNLV	3
	Wyoming	3
6.	Air Force	1
	Boise State	1
	Colorado State	1
	Fresno State	1

# MOUNTAIN WEST CHAMPIONSHIPS (11)

**Regular Season Championships (6, record)** 2006, 2011, 2012, 2014, 2015, 2016

**Tournament Championships (5, record)** 2002, 2006, 2010, 2011, 2018

### **SAN DIEGO STATE SNAPSHOT**

- San Diego State has started six players and three different combinations of players this season a true freshman (Nathan Mensah), three sophomores (Jalen McDaniels, Matt Mitchell and Jordan Schakel and two seniors (Devin Watson and Jeremy Hemsley).
- The Aztecs have a wealth of experience in the backcourt with a pair of seniors, **Devin Watson** and **Jeremy Hemsley**.
- Watson, who is in his third year with the program after playing two seasons at the Univ. of San Francisco, is second on the team this season in scoring (16.0), and leads the team in minutes played (33.7), assists (4.9) and has connected on 56-of-142 attempts from beyond the arc (39.4 percent). He is one of only seven players in the nation to average at least 16 points, 4.9 assists and 2.7 three-point field goals per game this season. The senior has scored or assisted on 38.8 percent of San Diego State's field goals this season.
- Hemsley has played extensively for San Diego State the last four seasons, logging 121 games and 82 starts. He is averaging 30.4 minutes (second on the team), 9.7 points, and is considered the team's hest defender
- A majority of the time, the other three starters come from the Aztecs' sensational sophomore class of Jalen McDaniels, Matt Mitchell and Jordan Schakel. The group has been sensational to date and is a major reason why Aztec fans are excited about the future.
- Mitchell has six career games with 20 or more points, four of them come in the last 20 games, including three in the last 12 games. He also has recorded eight games with at least three assists this season. For the year, he is averaging 11.0 points, good for third on the team, with 3.7 rebounds and 2.2 assists per contest. He has attempted 64 free throws and at one point made 15 straight.
- Schakel has already surpassed his offensive production from his entire freshman season. The sophomore is averaging 8.3 points, 3.9 rebounds and has connected on 31-of-74 three-point field goals this season (41.9 percent). He has 150 points this season after scoring 106 points in 33 games last season.
- After spending the summer working out for NBA teams, McDaniels has returned to campus with an improved jumper and a more consistent and well-rounded game. The sophomore has scored in double-digits in 21 of his last 22 games. He leads the team in scoring (16.8) and rebounding (8.5) and has played particularly well of late, averaging 19.9 points, 10.1 rebounds and shooting 53.7 percent from the field over his last 10 games. He has recorded six cdouble-doubles in his last seven games.
- SDSU has five freshen on the roster, with two contributing significantly. True freshman forward **Nathan Mensah** is averaging 11.3 points and 10.9 rebounds per 40 minutes of action and has started the last seven games. Only 24 players in the nation have more rebounds than he does (105) in fewer minutes (384). He has played at least 10 minutes in all 21 games.
- Redshirt freshman guard Adam Seiko has seen action in 20 games and is averaging 14.0 minutes per appearance. He has just 10 turnovers in 279 minutes of action this season and has shown the ability to hit the three-pointer, going 12-for-28 from bonus distance (42.9 percent).

# **SEASON SCENE SETTER**

- Dutcher welcomes back three returning starters in redshirt sophomore forward Jalen McDaniels (2018 all-MW third team by media, honorable mention by coaches) sophomore forward Matt Mitchell and senior guard Devin Watson. The trio played in all 33 games a year ago with Watson starting every game, Mitchell receiving the opening nod 32 times (starting the final 31 outings) and McDaniels starting 21 of the final 22 contests (did not start on Senior Night).
- The aforementioned threesome ranked No. 2, 3 and 4 in scoring in 2017-18 with Watson leading the way at 12.2 points and falling seven points shy of tying outgoing senior Malik Pope for the team lead in the category. Mitchell and McDaniels. meanwhile, each finished with 10.5 scoring averages.
- SDSU returns from last year its leader in rebounding average (McDaniels 7.5), assists (Watson 124), steals (Mitchell 36), field-goal percentage (McDaniels .586), free-throw percentage (McDaniels .788), three-point field-goal percentage (Watson .389), three-pointers (Mitchell and Watson 49) and minutes (Watson 1,031).
- Senior guard Jeremy Hemsley and junior forward Nolan Narain are back for their respective seasons after receiving the starting nod at different times throughout the 2017-18 campaign. Hemsley (7.3 ppg, 1.22 a/to) played in 32 of 33 games last year, starting seven times, and enters '18-19 with 63 starting assignments in 101 career games, which is the most on the active roster. Narain, meanwhile, started once in 23 games and averaged career highs in every category (4.7 ppg, 2.0 rpg, .688 FG).
- Sophomore guard Jordan Schakel returns as one of the team's top three-point threats. Hailing from Torrance, Schakel ranked fourth on the team last year in three-point makes (27) and percentage (.346; min. 40 3FGA), while playing in all 33 games (13.8 mpg). Schakel averaged 3.2 points and 2.1 rebounds, and took great care of the ball, committing just nine turnovers in 455 minutes. In fact, he only had one multi-turnover game all season and finished the year with 26 straight one-turnover-or-less outings.

# THE PROGRAM (through the games of Thurs., Jan. 31)

- Head coach Brian Dutcher is in his second season at the helm after guiding San Diego State to a 22-11 record in his first season. He was the only first-year head coach to lead his team to the NCAA tournament in 2018. In 96 previous seasons of Aztec basketball, no head coach had won more games and/or won a conference title in his first year until Dutcher accomplished the feat.
- San Diego State had advanced to the NCAA tournament seven times in the last nine seasons, making Sweet 16 appearances in both 2011 and 2014. Only 26 schools nationally have played in at least seven of the last nine NCAA tourneys.
- The Aztecs' NCAA appearance in 2018 was their first since 2015, and their 12th postseason berth in the last 13 years (8 NCAA, 4 NIT).
- SDSU claimed its Mountain West-leading 11th conference title last year and broke a tie with New Mexico by claiming its fifth MW tournament crown. The Aztecs, who played in their fourth Mountain West championship game in the last five seasons, won the tourney for the first time since 2011.
- San Diego State has been one of the elite programs in the nation since the start of the 2010-11 season, posting a cumulative record of 223-79. SDSU's .738 winning percentage is the 15th-best nationally over the last nine years.
- SDSU enters the this season having won at least 20 games and advanced to the postseason in 12 of the last 13 years (8 NCAA, 4 NIT). In the last 13 seasons, the Aztecs have averaged 25.2 victories.
- The Aztecs have won the Mountain West regular-season crown (outright or shared) five times in the last eight years.
- San Diego State has won at least 19 games in 13 consecutive seasons.

# **DEFENSE A KEY**

A key component to San Diego State's success this season can be traced to defense.

With significant roster turnover six freshmen or sophomores making up the nine-man rotation, San Diego State struggled early on the defensive end of the court. However, that has started trending in the right direction of late.

Over its past seven games, the Aztecs are holding opponents to 39.2 percent field goal shooting, including 42.3 percent from inside the arc. Since Jan. 8, San Diego State ranks first or second in points allowed, opponent field goal percentage, opponent two-point field goal percentage, opponent effective field goal percentage and field goal percentage difference among the 11 teams in the Mountain West Conference. Full numbers are available on page 1 of the notes packet.

Opponent field goal percentage is a key stat to track as the Aztecs are 11-2 this season when the opposition shoots less than 45 percent from the field and 9-1 when the opponent is held to 32.0 percent or below from three-point range.

## **87 POINTS AND 50 PERCENT FG SHOOTING**

Since the start of the 2010-11 season, San Diego State is 21-0 when scoring at least 87 points and shooting 50 percent or better from the field.

The Aztecs have done that five times this season and 10 times in the Brian Dutcher era (54 games) after doing so only 10 times in the

DUTCH	ER ERA 87+	PTS. & 50+	FG PCT.
Date	Opponent	FG Pct.	Score
N.10.17	SD Christian	56.1	W, 91-52
N.20.17	Eastern Illinois	52.5	W, 94-63
J.24.18	Colorado State	55.6	W, 97-78
F.14.18	Wyoming	53.2	W, 87-77
F.17.18	UNLV	50.7	W, 94-56
M.9.18	vs. (22) Nevada	51.9	W, 90-73
N.14.18	Texas Southern	52.3	W, 103-64
N.27.18	Jackson State	50.9	W, 87-44
D.22.18	Brigham Young	52.8	W, 90-81
J.15.19	New Mexico	55.1	W, 97-77
J.26.19	UNLV	56.1	W, 94-77

previous 248 games.

San Diego State has done it eight times in the last 30 games.

SDSU did it twice in the last fivegames, connecting on 55.1 percent of its field goal attempts en route to a 97-77 win over New Mexico and following that up soon after with 56.1 percent shooting in a 94-77 victory over UNLY.

Player

Kawhi Leonard

Jamaal Franklin

Jalen McDaniels

SDSU PLAYERS W/15 PTS., 7.5 REBS.,

So.

since start of 1996-97 season.

Season

2010-11

2012-13

2018-19

#### **JALEN IS BACK FOR MORE**

- After a phenomenal freshman debut, Jalen McDaniels is back for his sophomore campaign with the Aztecs. McDaniels, who spent the offseason auditioning for NBA teams, withdrew from the draft just prior to the deadline.
- McDaniels, who focused on being a becoming a better longrange shooter while working with NBA teams this past summer, is looking to better on a remarkable debut campaign.
- McDaniels has earned two of the last three Mountain West
   Player of the Week honors and has won it three times in his career.
- Currently, McDaniels is averaging 16.8 points, 8.5 rebounds and 2.5 assists per game. No SDSU player has averaged 15 points, seven rebounds and 2.5 assists in a single-season since Jamaal Franklin during the 2012-13 campaign (17.0 ppg, 9.5 rpg). Only two Aztec players have produced a season with those averages in the last 23 seasons (Kawhi Leonard in 2010-11 and Jamaal Franklin, 2012-13).
- Against UNLV, McDaniels posted a stat line of 30 points, 13 rebounds, five steals and four assists. He became just the sixth player in the last 23 years to record at least 30 points, 13 rebounds, 5 steals and 4 assists in the same game and the first since LSU's Ben Simmons on Dec. 2, 2015 (Simmons went onto be the No. 1 pick in the 2016 NBA Draft).
- He has six double-doubles in his last seven games. His streak of six straight double-doubles allowed his to pass current Toronto Raptors star Kawhi Leonard for the most consecutive double-doubles for an Aztec player in a single-season in the Mountain West era.
- Jalen posted a special game in the 2018-19 season-opening victory against Arkansas-Pine Bluff. The sophomore became the first SDSU player in nearly seven years and just the fourth Aztec player, regardless of class, in the last 22 seasons to produce a game with at least 15 points, nine rebounds, five assists and three steals. He joined:

Player	Opponent / Date	Pts.	Rebs.	Asst.	Stls.	MP	NBA Perf.
Kawhi Leonard	vs. Wichita State / Dec. 4, 2010	16	12	5	4	34	+27
Chase Tapley	vs. Bryant / Nov. 11, 2011	20	11	6	3	38	+31
Jamaal Franklin	vs. Redlands / Dec. 30, 2011	26	10	5	6	28	+37
Jalen McDaniels	vs. Texas Southern / Nov. 6, 2018	15	9	5	3	27	+23

- In his last 10 games, McDaniels is averaging 19.9 points and 10.1 rebounds, while connecting on 53.7 percent of his field goal attempts.
- McDaniels is 14-of-25 from the field (56.0 percent) in 34 post-up possessions. His 1.147 points per possession in those situations is 21st nationally among all Division I players with at least 30 possessions.
- McDaniels has scored in double figures in 21 of 22 games this season and has reached double figures in a career-high 11 consecutive
  games (broken in the victory over Brigham Young).

Below is a look at a few of his accomplishments last season:

- For starters, McDaniels averaged 10.5 points, 7.5 rebounds and shot 58.6 percent from the field and 78.8 percent from the line last season. He led the team in rebounding as a freshman last season.
- McDaniels was one of just four freshman in the nation to average 10.5 points, 7.5 rebounds and connect on at least 58 percent from the field. Other than McDaniels, Iowa State's Cameron Lard is the only other 2017-18 freshman who returned for his sophomore campaign.
- He is the only San Diego State player, regardless of class, to post those numbers over an entire season in at least 22 seasons.
- For comparison sake, SDSU great Kawhi Leonard averaged 12.7 points and 9.9 rebounds as a freshman in 2009-10. However, McDaniels had an edge in field-goal percentage as Leonard connected on 45.5 percent from the field and 72.6 percent from the line.

## **HEMSLEY CLIMBING CHARTS IN 4TH SEASON**

- In his senior season, Jeremy Hemsley is in rare company. A native of Rancho Cucamonga, Calif., Hemsley will spend this season climbing the Aztecs career statistical charts in many categories.
- Here are a few of the categories to keep an eye on:
- First off, Hemsley is a member of the 1,000-point, 200 rebound, 200 assist club. In school history, there have been 33 players to score 1,000 points at San Diego State and 24 to record 200 rebounds, but in the Brian Dutcher/Steve Fisher era only nine players have reached the 1,000-200-200 club. The players to accomplish that since 1999-2000 are (listed chronologically): Tony Bland, Brandon Heath, Lorrenzo Wade, D.J. Gay, Chase Tapley, Xavier Thames, Winston Shepard, Trey Kell and Hemsley.
- Hemsley has 1,280 points. That ranks 11th on the school's all-time list.
- Hemsley has 250 assists. That ranks 19th on the school's all-time list.
- Hemsley has 140 three-point field goals. That ranks 7th in school history.
- Hemsley has played 3,236 minutes. That ranks 11th on the school's all-time list.
- Hemsley has 262 made free throws. That is 19th on the school's all-time list.

## **DON'T COUNT US OUT**

San Diego State has recorded two of the more dramatic comebacks in all of college basketball this season. The Aztecs rallied from 19 points down to defeat Xavier at the Maui Jim Maui Invi-

2 N 2 N	LAKGEST	KALLIF2	IO WIN	
Rk.	Opponent (Date)		)eficit	Final Score
1.	vs. Green Bay (N.2	20.10)	22	W, 79-70
2.	at UNLV (M.8.17)		21	ot-W, 62-52
3.	CSUN (J.1.19)		19	W, 65-60
	vs. Xavier (N. <mark>20</mark> .18	8)	19	W, 79-74
5.	Monmouth (N.22.0	)4)	18	W, 69-65
since sta	rt of 1996-97 seas	on.		

# SDSU CAREER LEADERS

#### **POINTS**

2.5 ASTS.

2.5

3.3

2.5

RPG

10.6

9.5

8.5

PPG

15.5

17.0

16.8

	113			
Rk.	Player	Years	GP	Points
1.	Brandon Heath	04-05-06-07	125	2,189
2.	Michael Cage	81-82-83-84	112	1,846
3.	Anthony Watson	83-84-85-86	110	1,735
4.	Chase Tapley	10-11-12-13	134	1,526
5.	Tony Pinkins	55-56-57	82	1,475
6.	Trey Kell	15-16-17-18	134	1,403
7.	Winston Shepard	13-14-15-16	139	1,401
8.	Bob Brady	52-53-54	74	1,389
9.	Steve Copp	73-74-75-76	93	1,307
10.	Billy White	08-09-10-11	134	1,294
11.	▶ Jeremy Hemsley	16-17-18-19	121	1,280
12.	Al Skalecky	66-67-68	82	1,271
13.	Tony Ross	87-88-89	85	1,259
14.	Xavier Thames	12-13-14	97	1,232
15.	Kyle Spain	06-07-08-09	115	1,230
16.	Chad Nelson	94-95-96-97	112	1,225
17.	Marcus Slaughter	04-05-06	87	1,211
18.	Lorrenzo Wade	07-08-09	92	1,200

#### **ASSISTS**

	*			
Rk.	Player	Years	GP	Assists
1.	Tony Gwynn	78-79-80-81	107	590
2.	Richie Williams	06-07-08-09	127	479
3.	Chad Nelson	94-95-96-97	112	412
4.	Brandon Heath	04-05-06-07	125	394
5.	Mark Delsman	74-75-76-77	109	376
15.	Ray Leary	74-75-76	76	279
16.	Lorrenzo Wade	07-08-09	92	275
17.	Mike Dodd	76-77-78-79	91	271
18.	Creon Dorsey	85-86	59	263
19.	▶ Jeremy Hemsley	16-17-18-19	121	250
20.	Bryan Williams	88-89	48	243
21.	Michael Best	89-90	56	238
22.	Tony Bland	02-03	63	213
	-			

#### THREE-POINT FIELD GOALS

INKEE-FOINT FIELD GOALS									
Rk.	Player	Years	GP	3FGM					
1.	Brandon Heath	04-05-06-07	125	281					
2.	Tony Ross	87-88-89	85	270					
3.	Chase Tapley	10-11-12-13	134	223					
4.	D.J. Gay	08-09-10-11	140	219					
5.	John Sharper	03-04-05-06	119	166					
6.	Trey Kell	15-16-17-18	134	150					
7.	► Jeremy Hemsley	16-17-18-19	121	140					
8.	Matt Shrigley	14-15-16-17	113	138					
9.	Jason Richey	97-98	52	136					
10.	Kyle Spain	06-07-08-09	115	130					
11.	James Rahon	11-12-13	100	129					
12.	Chad Nelson	94-95-96-97	112	122					

tational on Nov. 20 and followed that up by ringing in the New Year with a 19-point second-half comeback against CSUN on Jan. 1.

In th the last five seasons there have been 1,740 teams to play Division I basketball (351 in 2018-19, 351 in 2017-18, 347 in 2016-17, 346 in 2015-16 and 345 in 2014-15). The 2018-19 San Diego State team is just the sixth to overcome two deficits of at least 19 points in a single season.

Furthermore, the comebacks rank among the most epic in school history. Only twice in recorded history (since the start of the 1996-97 season) has SDSU rallied from a bigger deficit to win a game and the 19-point second half rally against CSUN ranks as the second largest comeback after intermission in school history.

A look at the largest rallies and largest second half rallies in school history can be found on page 172 of the media guide.

#### **BRIAN DUTCHER TURNS 30**

Second-year head coach Brian Dutcher picked up career victory number 30 earlier this month against CSUN and did so in just his 46th game as head coach.

By doing so in just 46 games, he became the fastest Aztec head coach to record 30 wins since the program's first head coach, C. E. Peterson went 30-13 during his first 43 games in the 1921-22 and 1922-23 seasons.

It is worth noting that the strength of schedule has changed from those initial seasons on The Mesa. While Dutcher has already defeated three top 25 teams, Peterson counted among his first 30 victories San Diego Rowing Club, First National Bank (twice) and eight high schools. Furthermore, Dutcher became the first Aztec head coach with a winning record when recording win number 30 since Tim Vezie was 30-25 (he started coaching the Aztecs in the 1974-75 season).

Two-time national coach of the year Steve Fisher, with Brian Dutcher serving as an assistant on that staff, was 30-43 at SDSU when he claimed his 30th victory with the Aztecs.

The chart at the right shows the fastest Aztec coaches to 30 wins.

SDS	U COACHES	RECORD AT 30	WINS			
Rk.	Head Coach	1st Season	Record			
1.	C.E. Peterson	1921-22	30-13			
2.	Brian Dutcher =	2017-18	30-16			
3.	Morris Gross	1929-30	30-17-1			
4.	Charlie Smith	1945-46	30-19			
5.	George Ziegenfus		30-24			
- indicates coached during the Division I era.						

#### **TOUGH AT HOME**

- San Diego State has advanced to the NCAA tournament seven of the last nine seasons and has a NIT national semifinalist appearance as well during that span. One reason for the success is that the Aztecs have been a very tough out as Viejas Arena.
- Since the start of the 2009-10 campaign, San Diego State has the 10th-highest winning percentage in the country, amassing a 139-19 home record, winning 88.0 percent of its home games during that span. Here are a few tidbits on the recent home success.
- In its last 161 home games, San Diego State has compiled a 142-19 mark, including a 70-9 record against non-conference competition at Viejas.
- Since the start of the 2012-13 campaign, the Aztecs are 94-15 at home, including a 44-8 record in non-conference home contests during that stretch (42-6 against non-top 25 non-conference foes).
- The Aztecs are 36-7 in their last 43 non-conference home games.

#### **LAST TIME OUT**

# San Diego State 66, Air Force 51

Jan. 30, 2019 + San Diego, Calif. + Viejas Arena + Att.: 10,107

SAN JOSE, Calif. — Devin Watson and Jalen McDaniels combined to score 49 points and San Diego State picked up its third straight victory, knocking off San Jose State 67-56 on Saturday night.

San Diego State swept the season series with the Spartans last year and now have won 10 of the last 11 meetings between the programs.

The Aztecs took control early, with Matt Mitchell and McDaniels hitting back-to-back 3s to start the game and rolling to a quick 16-3 lead over the first five minutes. San Jose State rallied and Michael Steadman scored at the basket with just over two minutes left in the first half to get within a field goal, but Watson scored on a layup to send San Diego State into intermission with a 25-21 advantage.

McDaniels hit two jumpers and a 3 to push the Aztecs lead to 32-23 to start the second half.

Watson hit 5 of 11 from long range and finished with 27 points to lead the Aztecs (13-8, 5-3 Mountain West). McDaniels had 22 points and grabbed nine rebounds.

Craig LeCesne had 14 points and Steadman pulled down 11 rebounds for San Jose State (3-18, 0-9).

Watson scored a season-high and game-high 27 points and it was his eighth game this season with 20 or more points and the 31st time in his career. He led the Aztecs in scoring for the eighth time this season and the 17th time in his career and led the Aztecs in assists for the 16th time this season and 83rd time in his career. Watson scored in double figures for the fifth straight game, 18th time this season and 83rd time in his career. He now has 1.608 career points.

The Aztecs were in eighth place in the Mountain West Conference entering play on Jan. 26 (one week ago today). The Aztecs are now alone in fourth place in the league.

# **NOTING THE SAN JOSE STATE GAME**

- San Diego State extends its season-long win streak to three games.
- The Aztecs are 4-1 in their last five games with a lone defeat being a four-point loss at Fresno State (a team that started today 6-2 in league play).
- Devin Watson scored a season-high 27 points and added six assists and four rebounds.
- Jalen McDaniels scored 22 points (his seventh career 20-point game) and added nine rebounds.
- The Aztecs were in eighth place in the Mountain West Conference entering play on Jan. 26 (one week ago today). The Aztecs are now alone in fourth place in the league.
- San Diego State is 10-1 in its last 11 meetings with San José State.
- The Aztecs have been victorious on five of their last six trips to The Event Center.
- SDSU snaps a four-game losing streak in road games but is 4-4 in its last eight road contests.
- Brian Dutcher claims his 35th victory in just his 54th game as head coach.
- San Diego State is 3-0 in Mountain West Conference "quick turnaround" games (games played two days after the previous game). The Aztecs next game at New Mexico fits into that category as well.

# Team Notes

- San Diego State held San José State to 35.2 percent field goal shooting and has now held five of its last seven opponent to less than 40 percent field goal shooting.
- San Diego State had a season low eight turnovers.
- SDSU enjoyed a 16-0 run early in the first half points by Jalen McDaniels (5), Matt Mitchell (3), Jeremy Hemsley (3) and Devin Watson (3).
- San Diego State had a season-low two bench points (previous: 3 at Fresno State, 1-22-19).

#### Trends

- San Diego State is 25-1 under Brian Dutcher when holding opponents to 45 percent or less in field goal percentage and 35 percent or less from three-point range.
- San Diego State is 32-4 the last 36 times when owning an advantage in field goal percentage.
- San Diego State is 94-15 the last 99 times the Aztecs have led at intermission.

#### ■ Devin Watson (27 points, 6 assists, 4 rebounds, 9-18 FGs, 5-11 3FGs, 4-5 FTs)

Scored a season-high and game-high 27 points... It is his eight game this season with 20 or more points and the 31st time in his career... Led the Aztecs in scoring for the eighth time this season and the 17th time in his career... Scored in double figures for the fifth straight game, 18th time this season and 83rd time in his career... Has 1,608 career points.

# ■ Jalen McDaniels (22 points, 9 rebounds, 10-18 FGs, 2-4 3FGs)

His double-double streak is snapped at six straight games but still posts his fifth 20+ scoring game in his last nine games (had two in his 45 career college games)... Has seven 20+ scoring games this season and in his career (SDSU is 6-1 in those games)... Made five of his last 10 three-point field goal attempts (50.0 percent) over his last three games... Led the Aztecs in rebounding for the 17th time this season and the 35th time in his career... Posted his 10th straight double-digit scoring game (one short of his career high)... In his last 10 games he is averaging 19.9 points, 10.1 rebounds, 2.1 assists and has connected 53.7 percent from the field.

### ■ Jeremy Hemsley (11 points, 2 assists)

Recorded his fourth straight double-digit scoring game for the first time this season and the first time since a four-game stretch Jan. 24-Feb. 6, 2018... Has 1,280 career points and moved pass Al Skalecky into 11th place on SDSU's all-time scoring list... His two threes give him 140 for his career and he is now alone in seventh place on the school's career list... Made multiple threes in consecutive games for the first time this season... Is 4-for-9 from bonus distance over the last two games.

#### PRESEASON MOUNTAIN WEST POLL

- San Diego State has been picked second in the annual Mountain West preseason media poll.
- The preseason favorite, according to the media that regularly cover the conference, is Nevada, which won the 2017-18 regular-season title. The Wolf Pack earned 207 points and 18 first-place votes to finish in front of SDSU, the reigning Mountain West tournament champions who garnered 188 points and one first-place tally.
- The Aztecs won the MW tournament crown a season ago when they beat New Mexico in the final. The Lobos' run to the championship game set them up for a third-place finish in this year's preseason poll. UNM picked up 153 points to finish ahead of fourth-place Boise State (139 points) and fifth-place Fresno State (138).
- UNLV (6th; 122 points), Wyoming (7th; 88) and Colorado State (8th; 80) were the next three teams to fall in line behind the Bulldogs with Utah State (9th; 78), Air Force (10th; 42) and San José State (11th; 19) rounding out the poll.
- SDSU has finished either first or second in the Mountain West preseason poll and received at least one first-place vote in each of the last five years. It is also the 10th time in 20 seasons the Aztecs have been picked first or second in the poll. All 10 times, additionally, have occurred in the last 14 years.
- Despite being considered the second-best team in the league, San Diego State did not have a player voted to the preseason all-conference team or as one of the of-the-year award winners (player, freshman, newcomer)
- The Aztecs are set to return three of their top four scorers from last season (Devin Watson, Matt Mitchell, Jalen McDaniels) and four of their top six (Watson, Mitchell, McDaniels, Jeremy Hemsley) off a 2017-18 team that went 22-11, won their Mountain West-high 11th conference title and advanced to the NCAA tournament for the seventh time in the last nine years.

# SDSU BROADCAST ROSTER

San Diego State at New Mexico | Dreamstyle Arena | Albuquerque, N.M. | Feb. 5, 2019



**DEVIN WATSON** 

6-1, 183, Senior-1L Oceanside, Calif. Univ. of San Francisco

PPG: 16.0 RPG: 2.9 APG: 4.9 FG%: 43.3 3FG: 39.4 FT%: 75.3



**ADAM SEIKO** 

6-3, 195, Freshman-RS Boston, Mass. Sierra Canyon High (Calif.)

3.0 <u>RPG</u>: 1.3 <u>APG</u>: FG%: 41.2 3FG: 42.9 FT%:



**AGUEK AROP** 

6-6, 220, Freshman-HS Omaha, Neb. Omaha South High

3.2 <u>RPG</u>: 2.5 <u>APG</u>: 0.7 FG%: 48.9 3FG: 30.0 FT%: 73.3



**MICHAEL SOHIKISH** 

5-9, 160, Senior-SQ San Diego, Calif. University City High

**0.4** RPG: **0.1** APG: <u>FG%</u>: 1/6 <u>3FG</u>: 0/3 <u>FT%</u>:



**JALEN MCDANIELS** 

6-10. 195. Sophomore-1L Federal Way, Wash. Federal Way High

PPG: **16.8** RPG: **8.5** APG: FG%: 49.3 3FG: 32.6 FT%: 74.7



MATT MITCHELL

6-6. 230. Sophomore-1L Riverside, Calif. Roosevelt High


PPG: 11.0 RPG: 3.7 APG: 2.2 FG%: 44.9 3FG: 32.5 FT%: 75.0



**JORDAN SCHAKEL** 

6-6, 200, Sophomore-1L Torrance, Calif. **Bishop Montgomery High** 

8.3 RPG: 3.9 APG: 1.3 FG%: 44.0 3FG: 41.9 FT%: 83.8



# 23 **ED CHANG** 

6-8, 215, Freshman-HS Papillion, Neb. Garfield High (Wash.)

PPG: 1.5 RPG: 0.9 APG: <u>FG%</u>: **35.7** <u>3FG</u>: **38.5** <u>FT%</u>: **0/0** 



**NOLAN NARAIN** 

6-10, 230, Junior-2L Hamilton, Ontario, Canada La Lumiere School (Ind.)

3.3 RPG: 2.5 APG: 0.7 FG%: 60.0 3FG: 3/7 FT%: 50.0



# 31 **NATHAN MENSAH** 

6-10, 225, Freshman-HS Labadi, Accra, Ghana Findlay Prep (Nev.)

5.1 RPG: 5.0 APG: FG%: 58.8 3FG: 0/0 FT%: 71.8



# 35 JOEL MENSAH

Forward 6-10. 215. Freshman-HS Korle Gonno, Accra, Ghana JSerra Catholic High (Calif.)

1.4 RPG: 0.9 APG: <u>FG%</u>: **20.0** <u>3FG</u>: **0/0** <u>FT%</u>:



JEREMY HEMSLEY

6-3, 195, Senior-3L Rancho Cucamonga, Calif. Damien Hiah

9.7 RPG: 2.9 APG: 2.5 FG%: 42.8 3FG: 35.8 FT%: 68.4



**HEAD COACH BRIAN DUTCHER** 

- 2nd season as head coach
- 20th year at SDSU
- 1989 NCAA champion
- 3 NCAA title game appearances
- 17 NCAA tournament appearances
- 11-time Mountain West champion



**ASSISTANT COACH ROD PALMER** 



**ASSISTANT COACH DAVE VELASQUEZ** 



ASSISTANT COACH **JAY MORRIS** 



**ASST. TO HEAD COACH MARK FISHER** 

INSIDE THE SERIES	
All-Time Series History	
Overall	UNM, 47-40
At San Diego, Calif. At Viejas Arena	SDSU, 26-13 SDSU, 13-7
At Albuquerque, N.M.	UNM, 29-11
At Dreamstyle Arena	UNM, 29-11
At Neutral Sites	UNM, 5-3
Pre-WAC	Tied, 1-1
WAC	UNM, 25-16
MW	SDSU, 22-21
WAC Tournament	UNM, 2-1
MW Tournament	UNM, 4-2
Streaks	
Current	SDSU, 2
Longest SDSU Streak	7
Longest UNM Streak	10
Current Streak At SDSU	SDSU, 1
Current Streak At UNM	UNM, 2
Current MW Tourney	SDSU, 1
c li p i	
Coaching Records Brian Dutcher vs. New Mexico	2-1
Dutcher while at SDSU (includes time of	
Paul Weir vs. SDSU	1-2
1 401 11011 13.0000	
San Diego State	
Most Points	
104 (104-107), Dec. 20, 1976	
Most Points At SDSU	
99 (99-80), Feb. 16, 1985	
Most Points At UNM	
104 (104-107), Dec. 20, 1976 Most Points in MW Tourney	
82 (82-75), March 10, 2018	
Largest Margin of Victory	
27 (83-56), March 1, 2016	
Largest Margin At SDSU	
21 (55-34), Jan. 26, 2013	
Largest Margin At UNM	
27 (83-56), March 1, 2016	
Largest Margin in MW Tourney 7 (82-75), March 10, 2018	
7 (02-73), Multil 10, 2010	
New Mexico	
Most Points	
107 (107-104), Dec. 20, 1976	
Most Points At SDSU	
88 (88-84), Jan. 3, 1987	
Most Points At UNM	
107 (107-104), Dec. 20, 1976 Most Points in MW Tourney	
77 (77-67), March 11, 2005	
Largest Margin of Victory	
30 twice - (102-72), March 2, 1989 ar	nd 90-60), Jan.
7, 1999	.,
Largest Margin At SDSU	
25 (85-60), Feb. 8, 1999	
Largest Margin At UNM	1,00,707.1
30 twice - (102-72), March 2, 1989 at	na (YU-6U), Jan.
7, 1999	
Largest Margin in MW Tourney 10 (60-50), March 15, 2013; (77-67),	March 11
2005	, murul II,

# SDSU vs. UNM

ALL-TIME SERIES HISTORY AND RESULTS

SERIES	- UNM L	EADS,	47-	40 (	H: 26-13;	A: 11- <b>29</b> ; N	l: 3-5)
Date	Winner	Site	SD	NM	Date	Winner	Site
1.2.76	SDSU	SA-H	78	58	2.2.02	SDSU	Α
12.20.76	UNM	A	104	107	2.28.02	SDSU	Cox-H
1.25.79	SDSU	SA-H	78	72	1.25.03	UNM	Α
2.24.79	UNM	Α	78	84	2.24.03	SDSU	Cox-H
1.19.80	UNM	A	72	73	2.2.04	SDSU	Cox-H
2.14.80	SDSU	SA-H	76	74	2.28.04	UNM	Α
1.30.81	UNM	Α	98	100	1.31.05	UNM	Α
3.7.81	SDSU	SA-H	92	84	2.26.05	UNM	Cox-H
1.14.82	SDSU	SA-H	78	62	3.11.05	UNM	MW-N
2.20.82	SDSU	Α	86	79	1.25.06	SDSU	Cox-H
2.3.83	SDSU	Α	61	37	2.25.06	SDSU	Α
3.5.83	SDSU	SA-H	77	73	1.17.07	SDSU	Cox-H
1.14.84	SDSU	A	74	68	2.20.07	SDSU (ot)	Α
2.11.84	SDSU	SA-H	61	60	1.12.08	SDSU	Α
1.18.85	UNM	A	85	94	2.13.08	UNM	Cox-H
2.16.85	SDSU	SA-H	99	80	1.21.09	SDSU	Cox-H
3.8.85	SDSU	WAC-N	98	84	2.21.09	UNM	Α
1.16.86	SDSU	SA-H	71	68	1.5.10	15-SDSU	Viejas-H
3.1.86	UNM (ot)	Α	92	95	2.6.10	<sup>15-</sup> UNM (ot)	· A
1.3.87	UNM	SA-H	84	88	3.12.10	8-SDSU	MW-N
2.14.87	UNM	Α	66	76	1.15.11	SDSU-6	Α
1.14.88	18-SDSU	SA-H	64	59	2.16.11	SDSU-6	Viejas- <b>H</b>
2.12.88	UNM	Α	85	93	1.14.12	SDSU-16	A
1.21.89	UNM	SA-H	76	83	2.15.12	UNM <sup>-13</sup>	Viejas- <b>H</b>
3.2.89	UNM	Α	72	102	3.10.12	UNM <sup>-18</sup>	MW-N
1.18.90	SDSU	SA-H	78	62	1.26.13	15-SDSU	Viejas- <b>H</b>
2.24.90	UNM	Α	69	91	2.27.13	<sup>14-</sup> UNM	Α
1.17.91	SDSU	SA-H	52	51	3.15.13	<sup>15-</sup> UNM	MW-N
1.24.91	UNM	Α	68	79	2.22.14	UNM-6	Α
1.16.92	UNM	Α	68	90	3.8.14	15- <b>SDSU</b> -6	Viejas- <b>H</b>
1.25.92	UNM	SA-H	61	71	3.15.14	<sup>20-</sup> UNM <sup>-8</sup>	MW-N
1.17.93	UNM	PG-H	52	77	1.6.15	SDSU	Viejas- <b>H</b>
2.20.93	UNM	Α	55	71	2.17.15	SDSU	Α
1.13.94	UNM	Α	59	72	2.6.16	SDSU	Viejas- <b>H</b>
2.17.94	UNM	PG-H	61	65	3.1.16	SDSU	Α
3.10.94	UNM	wac-N	46	61	1.1.17	UNM	Viejas- <b>H</b>
1.9.95	SDSU (ot)	PG-H	72	69	3.4.17	UNM	Α
2.25.95	UNM	Α	42	67	1.20.18	UNM	Α
1.8.96	<sup>25-</sup> UNM	Α	74	77	3.10.18	SDSU	MW-N
2.22.96	UNM	SA-H	78	83	J.15.19	SDSU	Viejas- <b>H</b>
3.7.96	UNM	WAC-A	75	94			
1.7.99	<sup>15-</sup> UNM	Α	60	90	Opponent n	ational ranking	to the left
2.8.99	<sup>17-</sup> UNM	сох-Н	60	85	team name.	SDSU national r	anking to
2.5.00	UNM	Cox-H	57	78	winning teal	n name.	
2.26.00	UNM	A	49	78			
1.8.01	UNM	Cox-H	67	75			
2.17.01	UNM	Α	54	72			

Date	Winner	Site	SD	NM
2.2.02	SDSU	Α	78	65
2.28.02	SDSU	Cox-H	84	71
1.25.03	UNM	Α	62	66
2.24.03	SDSU	Cox-H	89	73
2.2.04	SDSU	Cox-H	72	68
2.28.04	UNM	Α	60	72
1.31.05	UNM	Α	71	88
2.26.05	UNM	Cox-H	61	78
3.11.05	UNM	MW-N	67	77
1.25.06	SDSU	Cox-H	75	69
2.25.06	SDSU	Α	73	65
1.17.07	SDSU	Cox-H	73	68
2.20.07	SDSU (ot)	Α	81	74
1.12.08	SDSU	Α	72	67
2.13.08	UNM	Cox-H	63	73
1.21.09	SDSU	Cox-H	81	76
2.21.09	UNM	Α	49	75
1.5.10	15-SDSU	Viejas- <b>H</b>	74	64
2.6.10	<sup>15-</sup> UNM (ot)	Α	86	88
3.12.10	8-SDSU	ww-N	72	69
1.15.11	SDSU-6	Α	87	77
2.16.11	SDSU-6	Viejas- <b>H</b>	68	62
1.14.12	SDSU-16	Α	75	70
2.15.12	UNM-13	Viejas- <b>H</b>	67	77
3.10.12	UNM-18	MW-N	59	68
1.26.13	15-SDSU	Viejas- <b>H</b>	55	34
2.27.13	<sup>14-</sup> UNM	Α	60	70
3.15.13	<sup>15-</sup> UNM	MW-N	50	60
2.22.14	UNM-6	Α	44	58
3.8.14	15-SDSU-6	Viejas- <b>H</b>	51	48
3.15.14	<sup>20</sup> -UNM <sup>-8</sup>	MW-N	58	64
1.6.15	SDSU	Viejas- <b>H</b>	56	42
2.17.15	SDSU	Α	63	46
2.6.16	SDSU	Viejas- <b>H</b>	78	71
3.1.16	SDSU	Α	83	56
1.1.17	UNM	Viejas- <b>H</b>	62	68
3.4.17	UNM	Α	59	64
1.20.18	UNM	Α	75	79
3.10.18	SDSU	ww-N	82	75
J.15.19	SDSU	Viejas- <b>H</b>	97	77

Opponent national ranking to the left of winning team name. SDSU national ranking to the right of winning team name.



Chase Tapley



25

M.10.12 N

S	DSU SCORI	N <b>G</b> (sinc	E '98)	1
Rk.	Player	Date	H/A	Pts.
1.	Brandon Heath	F.25.06	Α	32
2.	Evan Burns	F.24.03	Н	31
3.	D.J. Gay	J.15.11	Α	30
	Brandon Heath	F.20.07	Α	30
	Kyle Spain	J.21.09	Н	30
6.	Trey Kell	M.10.18	N	28
	Billy White	M.12.10	N	28
8.	Aerick Sanders	F.2.04	Н	27
9.	Al Faux	F.28.02	Н	26
10.	D. J. Gay	F.6.10	Α	25
	Randy Holcomb	F.2.02	Α	25
	al _ I			

SI	DSU REBOU	NDING (	SINCE	798)
Rk.	Player	Date	H/A	Reb.
1.	Kawhi Leonard	J.15.11	Α	15
	Malcom Thomas	J.5.10	Н	15
3.	Evan Burns	F.24.03	Н	13
4.	five times			12
	J. Franklin, Habel	, Leonard (2)	, Wade	

DSU ASSISTS	(SINCE '	98)	
Player	Date	H/A	Reb.
Jeremy Hemsley	J.15.19	Н	9
Matt Mitchell	J.15.19	Н	9
Lorrenzo Wade	F.20.07	Α	8
six times			7
	Player Jeremy Hemsley Matt Mitchell Lorrenzo Wade	Player         Date           Jeremy Hemsley         J.15.19           Matt Mitchell         J.15.19           Lorrenzo Wade         F.20.07	Jeremy Hemsley J.15.19 H Matt Mitchell J.15.19 H Lorrenzo Wade F.20.07 A

# DOUBLE-DOUBLES (SINCE '98)

Player	Date	H/A	Pts.	Reb.
Jalen McDaniels	J.15.19	Н	24	11
JJ O'Brien	J.26.13	Н	12	10
Jamaal Franklin	M.10.12	N	16	10
Jamaal Franklin	F.15.12	Н	16	10
Kawhi Leonard	J.15.11	Α	19	15
Kawhi Leonard	M.12.10	N	15	12
Kawhi Leonard	F.6.10	Α	- 11	12
Malcolm Thomas	J.5.10	Н	18	15
Jerome Habel	F.20.07	Α	18	12
Lorrenzo Wade	J.17.07	Н	13	12
Marcus Slaughter	F.25.06	Α	- 11	11
Marcus Slaughter	J.31.05	Α	- 11	10
Aerick Sanders	F.2.04	Н	27	10
Evan Burns	F.24.03	Н	31	13
Randy Holcomb	F.17.01	Α	17	11
Lorrenzo Wade Marcus Slaughter Marcus Slaughter Aerick Sanders Evan Burns	J.17.07 F.25.06 J.31.05 F.2.04 F.24.03	H A A H	13 11 11 27 31	12 11 10 10

SAN DIEGO STA	TE VS. NE	W MEXI	CO CARE	ER STAT	ISTICS								
SDSU	G-GS	FG-A	3FG-A	FT-A	REB	AVG.	Α	TO	BS	ST	PTS	AVG	HI
Jeremy Hemsley	7-4	22-62	6-26	16-21	18	2.6	14	15	1	8	66	9.4	23
Devin Watson	3-3	17-34	8-13	7-9	11	3.7	14	6	0	4	49	16.3	21
Jalen McDaniels	3-3	19-32	0-0	5-5	23	7.7	6	4	1	1	43	14.3	24
Matt Mitchell	3-3	7-15	3-10	0-0	11	3.7	10	9	0	0	17	5.7	7
Jordan Schakel	3-0	6-13	4-9	1-2	5	1.7	1	0	1	2	17	5.7	10
Nathan Mensah	1-1	7-7	0-0	2-2	7	7.0	0	0	1	0	16	16.0	16
Nolan Narain	2-0	2-3	0-1	2-2	1	0.5	1	2	0	1	6	3.0	4
Ed Chang	1-0	1-2	1-2	0-0	0	0.0	0	0	0	0	3	3.0	3
Adam Seiko	1-0	0-2	0-2	0-0	1	1.0	2	1	0	0	0	0.0	0
Michael Sohikish	1.0	0-0	0-0	0-0	0	0.0	Λ	n	Λ	Λ	n	0.0	0

# SDSU VS. NEW MEXICO: MOUNTAIN WEST ERA

Team at SDSU New Mexico	Site/Date H 2/5/00	<b>FG-FGA</b> 15-45 <b>27-52</b>	Pct .333 .519	<b>3P-3PA</b> 4-10 <b>9-20</b>	Pct .400 <b>.450</b>	FT-FTA 23-29 15-20	<b>Pct</b> .793 <b>.750</b>	Off-Def 13-17 10-22	<b>Tot</b> 30 <b>32</b>	PF 17 <b>25</b>	AT 7 12	TO 19 15	BS 1 5	<b>ST</b> 5 11	1 st-2nd 29-28 38-40	<b>Pts</b> 57 <b>78</b>
SDSU	A	14-43	.326	4-12	.333	17-27	.630	8-17	25	20	11	18	0	4	23-26	49
at New Mexico	2/26/00	<b>27-48</b>	<b>.563</b>	<b>5-12</b>	<b>.417</b>	<b>19-24</b>	<b>.792</b>	<b>6-28</b>	<b>34</b>	<b>18</b>	<b>13</b>	11	<b>3</b>	<b>7</b>	<b>34-44</b>	<b>78</b>
at SDSU	H	23-51	.451	6-19	.316	15-28	.536	13-22	35	22	15	17	2	3	32-35	67
New Mexico	1/8/01	<b>25-54</b>	<b>.463</b>	<b>4-13</b>	<b>.308</b>	<b>21-30</b>	<b>.700</b>	<b>10-21</b>	<b>31</b>	<b>23</b>	<b>10</b>	<b>10</b>	<b>2</b>	<b>6</b>	<b>33-42</b>	<b>75</b>
SDSU	A	15-47	.319	3-15	.200	21-33	.636	14-24	38	15	8	20	3	5	27-27	54
at New Mexico	2/17/01	<b>27-56</b>	<b>.482</b>	<b>9-18</b>	<b>.500</b>	<b>9-18</b>	<b>.500</b>	<b>10-23</b>	<b>33</b>	<b>25</b>	19	14	<b>3</b>	<b>13</b>	<b>31-41</b>	<b>72</b>
SDSU	<b>A</b>	<b>26-53</b> 23-55	<b>.491</b>	<b>4-13</b>	<b>.308</b>	<b>22-34</b>	<b>.647</b>	<b>7-27</b>	<b>34</b>	1 <b>9</b>	1 <b>3</b>	<b>7</b>	<b>3</b>	<b>4</b>	<b>32-46</b>	<b>78</b>
at New Mexico	2/2/02		.418	5-14	.357	14-21	.667	11-26	37	27	13	13	7	4	34-31	65
at SDSU	<b>H</b>	<b>30-53</b> 27-61	<b>.566</b>	<b>8-18</b>	<b>.444</b>	<b>16-21</b>	<b>.762</b>	<b>7-20</b>	<b>27</b>	<b>14</b>	<b>15</b>	11	<b>8</b>	<b>7</b>	<b>32-52</b>	<b>84</b>
New Mexico	2/28/02		.443	7-15	.467	10-13	.769	14-17	31	19	12	14	1	5	40-31	71
SDSU	A	27-49	.551	4-15	.267	4-5	.800	5-19	24	21	14	16	4	8	30-32	62
at New Mexico	1/25/03	<b>19-42</b>	<b>.452</b>	<b>9-21</b>	<b>.429</b>	<b>19-24</b>	<b>.792</b>	<b>7-18</b>	<b>25</b>	<b>12</b>	<b>12</b>	<b>15</b>	1	<b>8</b>	<b>37-29</b>	<b>66</b>
at SDSU	<b>H</b>	<b>34-61</b> 23-58	<b>.557</b>	<b>9-18</b>	<b>.500</b>	12-14	<b>.857</b>	<b>10-27</b>	<b>37</b>	<b>19</b>	<b>18</b>	13	<b>3</b>	<b>3</b>	<b>36-53</b>	<b>89</b>
New Mexico	2/24/03		.397	7-20	.350	20-23	.870	8-17	25	17	12	9	3	6	30-43	73
at SDSU New Mexico	<b>H</b> 2/2/04	<b>25-59</b> 19-46	<b>.424</b> .413	<b>4-19</b> 12-29	<b>.211</b> .414	<b>18-25</b> 18-23	<b>.720</b> .783	1 <b>7-26</b> 4-23	<b>43</b> 27	<b>20</b> 19	<b>13</b> 10	<b>9</b> 10	1	<b>2</b> 6	<b>35-37</b> 38-30	<b>72</b> 68
SDSU	A	26-66	.394	5-20	.250	3-6	.500	13-25	38	20	16	11	5	5	29-31	60
at New Mexico	2/28/04	<b>22-52</b>	<b>.423</b>	<b>7-20</b>	<b>.350</b>	<b>21-29</b>	<b>.724</b>	<b>8-28</b>	<b>36</b>	14	11	<b>11</b>	<b>3</b>	<b>6</b>	<b>36-36</b>	<b>72</b>
SDSU	A	23-59	.390	6-21	.286	19-29	.655	10-23	33	23	13	12	3	7	31-40	71
at New Mexico	1/31/05	<b>28-48</b>	<b>.583</b>	<b>12-25</b>	<b>.480</b>	<b>20-33</b>	.606	<b>7-31</b>	<b>38</b>	<b>20</b>	<b>21</b>	<b>17</b>	4	<b>4</b>	<b>40-48</b>	<b>88</b>
at SDSU	H	21-52	.404	4-15	.267	15-21	.714	9-15	24	17	10	11	1	6	25-36	61
New Mexico	2/26/05	<b>27-48</b>	<b>.563</b>	<b>7-21</b>	.333	<b>17-24</b>	<b>.708</b>	<b>8-22</b>	<b>30</b>	<b>20</b>	11	<b>12</b>	<b>0</b>	<b>5</b>	<b>27-51</b>	<b>78</b>
SDSU	N	22-63	.349	7-22	.318	16-23	.696	16-21	37	19	12	9	4	9	28-39	67
New Mexico	3/11/05	<b>28-54</b>	<b>.519</b>	<b>9-19</b>	<b>.474</b>	<b>12-18</b>	<b>.667</b>	<b>9-29</b>	<b>38</b>	<b>17</b>	<b>13</b>	13	<b>5</b>	<b>4</b>	<b>36-41</b>	<b>77</b>
at SDSU	<b>H</b>	<b>23-38</b>	<b>.605</b>	<b>9-13</b>	<b>.692</b>	<b>20-24</b>	<b>.833</b>	<b>5-18</b>	<b>23</b>	10	<b>16</b>	<b>18</b>	<b>2</b>	<b>6</b>	<b>43-32</b>	<b>75</b> 69
New Mexico	1/25/06	28-55	.509	5-16	.313	8-9	.889	8-13	21	21	10	11	1	15	32-37	
SDSU	<b>A</b>	<b>26-56</b>	<b>.464</b>	11-22	<b>.500</b>	<b>10-14</b>	<b>.714</b>	<b>10-22</b>	<b>32</b>	1 <b>4</b>	1 <b>7</b>	11	<b>3</b>	<b>7</b>	<b>31-42</b>	<b>73</b>
at New Mexico	2/25/06	27-65	.415	6-25	.240	6-12	.500	17-23	40	16	14	11	2	8	31-35	66
at SDSU	<b>H</b>	<b>28-61</b>	<b>.459</b>	<b>8-20</b>	<b>.400</b>	<b>9-16</b>	<b>.563</b>	<b>16-21</b>	<b>37</b>	<b>8</b>	<b>19</b>	<b>13</b>	<b>2</b>	10	<b>28-45</b>	<b>73</b> 68
New Mexico	1/17/07	28-55	.509	8-21	.381	4-8	.500	9-17	26	13	18	15	0	6	24-44	
SDSU	<b>A</b>	<b>29-65</b>	<b>.446</b>	<b>8-25</b>	<b>.320</b>	<b>15-20</b>	<b>.750</b>	<b>14-36</b>	<b>50</b>	1 <b>7</b>	<b>21</b>	<b>19</b>	<b>8</b>	<b>9</b>	<b>33-37-11</b>	<b>81</b>
at New Mexico	2/20/07	28-76	.368	9-33	.273	9-15	.600	16-26	42	18	16	14	5	7	33-37-4	74
SDSU at New Mexico	<b>A</b> 1/12/08	<b>25-60</b> 25-60	<b>.417</b> .417	<b>6-21</b> 7-18	<b>.286</b> .389	<b>16-21</b> 10-20	<b>.762</b> .500	<b>18-27</b> 14-20	<b>45</b> 34	<b>18</b> 17	<b>10</b> 13	14 8	<b>5</b> 6	<b>3</b> 4	<b>25-47</b> 33-34	<b>72</b> 67
at SDSU	H	21-47	.447	7-18	.389	14-18	.778	8-20	28	22	12	20	1	4	33-30	63
New Mexico	2/13/08	<b>23-44</b>	<b>.523</b>	<b>10-18</b>	<b>.556</b>	<b>17-26</b>	<b>.654</b>	<b>5-19</b>	<b>24</b>	<b>20</b>	<b>15</b>	15	<b>6</b>	<b>7</b>	<b>37-36</b>	<b>73</b>
at SDSU	<b>H</b>	<b>23-46</b> 24-50	<b>.500</b>	<b>7-20</b>	<b>.350</b>	<b>28-39</b>	<b>.718</b>	<b>11-20</b>	<b>31</b>	<b>25</b>	1 <b>7</b>	<b>21</b>	1	<b>5</b>	<b>37-44</b>	<b>81</b>
New Mexico	1/21/09		.480	5-17	.294	23-35	.657	10-17	27	33	12	14	2	10	32-44	76
SDSU	A	18-49	.367	6-14	.429	7-10	.700	9-16	25	17	10	10	1	3	29-20	49
at New Mexico	2/21/09	<b>26-52</b>	<b>.500</b>	<b>10-16</b>	<b>.625</b>	<b>13-15</b>	<b>.867</b>	<b>11-24</b>	<b>35</b>	<b>14</b>	<b>18</b>	<b>8</b>	<b>3</b>	<b>4</b>	<b>40-35</b>	<b>75</b>
at SDSU	<b>H</b>	<b>24-54</b>	<b>.444</b>	<b>7-18</b>	<b>.389</b>	<b>19-31</b>	<b>.613</b>	<b>16-27</b>	<b>43</b>	<b>22</b>	1 <b>7</b>	<b>12</b>	<b>4</b>	11	<b>38-36</b>	<b>74</b> 64
(15/14) New Mexico	1/5/10	20-57	.351	8-21	.381	16-26	.615	17-22	39	22	9	14	3	5	36-28	
SDSU	A	30-59	.508	12-27	.444	14-27	.519	15-20	35	27	15	14	3	3	37-41-8	86
at (15/23) New Mexico	2/6/10	<b>29-58</b>	<b>.500</b>	<b>8-19</b>	<b>.421</b>	<b>22-35</b>	<b>.629</b>	<b>13-19</b>	<b>32</b>	<b>24</b>	<b>17</b>	<b>8</b>	1	<b>7</b>	<b>42-36-10</b>	<b>88</b>
SDSU	<b>N</b>	<b>27-52</b>	<b>.519</b>	<b>10-16</b>	<b>.625</b>	<b>8-9</b>	<b>.889</b>	<b>6-23</b>	<b>29</b>	<b>15</b>	<b>16</b>	<b>9</b>	<b>4</b>	<b>2</b>	<b>38-34</b>	<b>72</b> 69
at (8/8) New Mexico	3/12/10	24-54	.444	7-21	.333	14-17	.824	8-19	27	12	13	6	5	4	39-30	
(6/6) SDSU at New Mexico	<b>A</b> 1/15/11	<b>27-55</b> 22-58	<b>.491</b> .379	<b>13-25</b> 7-16	<b>.520</b> .438	<b>20-29</b> 26-35	<b>.690</b> .743	1 <b>0-30</b> 12-23	<b>40</b> 35	<b>23</b> 23	<b>19</b> 15	<b>8</b> 5	<b>7</b> 5	<b>3</b> 5	<b>37-50</b> 29-48	<b>87</b> 77

# SDSU VS. NEW MEXICO: MOUNTAIN WEST ERA

Team	Site/Date	<b>FG-FGA</b>	<b>Pct</b>	<b>3P-3PA</b>	Pct	<b>FT-FTA</b>	<b>Pct</b>	Off-Def	<b>Tot 33</b> 37	PF	AT	<b>TO</b>	<b>BS</b>	<b>ST</b>	1st-2nd	Pts
at (6/6) SDSU	H	<b>21-52</b>	. <b>404</b>	<b>5-8</b>	.625	<b>21-31</b>	. <b>677</b>	14-19		16	10	<b>9</b>	<b>9</b>	<b>5</b>	31-37	68
New Mexico	2/16/11	21-52	.415	5-12	.417	13-17	.765	14-23		22	13	17	8	5	24-38	62
(16/16) SDSU	<b>A</b>	<b>27-56</b>	<b>.482</b>	<b>9-20</b>	<b>.450</b>	<b>12-15</b>	<b>.800</b>	<b>10-24</b>	<b>34</b>	<b>14</b>	14	<b>6</b>	<b>3</b>	<b>7</b>	<b>30-45</b>	<b>75</b> 70
at New Mexico	1/14/12	27-69	.391	13-31	.419	3-7	.429	21-21	42	17	22	9	2	3	31-39	
at (13/15) SDSU	H	25-55	.455	3-14	.214	14-20	.700	8-23	31	14	12	12	2	1	32-35	67
New Mexico	2/15/12	<b>28-56</b>	<b>.500</b>	<b>10-19</b>	<b>.526</b>	<b>11-1<i>7</i></b>	<b>.647</b>	<b>8-25</b>	<b>33</b>	<b>22</b>	<b>13</b>	11	<b>3</b>	<b>5</b>	<b>36-41</b>	<b>77</b>
(18/21) SDSU	N	23-62	.371	6-19	.316	7-11	.636	14-25	39	23	9	15	3	3	23-36	59
vs. New Mexico	3/10/12	<b>20-52</b>	<b>.385</b>	<b>8-18</b>	<b>.444</b>	<b>20-27</b>	<b>.741</b>	<b>10-27</b>	<b>37</b>	14	15	<b>11</b>	<b>3</b>	<b>7</b>	<b>34-34</b>	<b>68</b>
at (rv/25) SDSU	<b>H</b>	<b>23-57</b>	<b>.404</b>	<b>3-15</b>	<b>.200</b>	<b>6-10</b>	<b>.600</b>	1 <b>3-28</b>	41	<b>14</b>	<b>9</b>	<b>12</b>	<b>5</b>	<b>10</b>	<b>33-22</b>	<b>55</b>
(15/17) New Mexico	1/26/13	11-44	.250	3-15	.200	9-11	.818	6-20	26	10	8	17	5	7	19-15	34
SDSU	A	21-58	.362	4-23	.174	14-21	.667	15-21	36	23	7	11	1	7	26-34	60
at (14/14) New Mexico	2/27/13	<b>21-44</b>	<b>.477</b>	<b>4-13</b>	.308	<b>24-32</b>	<b>.750</b>	<b>6-24</b>	<b>30</b>	<b>20</b>	<b>18</b>	<b>9</b>	<b>3</b>	<b>1</b>	<b>28-42</b>	<b>70</b>
SDSU vs. (15/14) New Mexico	N	20-64	.313	5-21	.238	5-8	.625	12-21	33	15	10	4	2	7	20-30	50
	3/15/13	<b>21-51</b>	<b>.412</b>	<b>7-19</b>	.368	<b>11-16</b>	.688	<b>9-32</b>	<b>41</b>	<b>12</b>	<b>15</b>	10	<b>5</b>	<b>1</b>	<b>29-31</b>	<b>60</b>
(6/7) SDSU	A	21-65	.323	2-10	.200	0-3	.000	17-17	34	10	4	9	3	8	22-22	44
at New Mexico	2/22/14	<b>25-50</b>	<b>.500</b>	<b>4-13</b>	.308	<b>4-6</b>	<b>.667</b>	<b>7-29</b>	<b>36</b>	11	15	<b>13</b>	<b>7</b>	<b>5</b>	<b>29-29</b>	<b>58</b>
at (10/10) SDSU	<b>H</b>	<b>19-48</b>	<b>.396</b>	<b>0-9</b>	<b>.000</b>	<b>13-20</b>	<b>.650</b>	<b>9-18</b>	<b>27</b>	<b>15</b>	<b>6</b>	<b>9</b>	<b>2</b>	14	<b>20-31</b>	<b>51</b>
(21/21) New Mexico	3/8/14	19-42	.452	2-14	.143	8-12	.667	5-25	30	19	13	16	4	2	26-22	48
SDSU	N	20-56	.357	5-14	.357	13-22	.591	15-16	31	23	5	7	0	11	22-36	58
vs. (20/20) New Mexico	3/15/14	<b>18-44</b>	<b>.409</b>	<b>6-20</b>	.300	<b>22-27</b>	<b>.815</b>	<b>12-26</b>	<b>38</b>	1 <b>8</b>	11	<b>15</b>	<b>4</b>	<b>2</b>	<b>27-37</b>	<b>64</b>
at SDSU	<b>H</b>	<b>20-51</b>	<b>.392</b>	<b>3-18</b>	<b>.167</b>	<b>13-20</b>	<b>.650</b>	1 <b>0-27</b>	<b>37</b>	11	11	<b>9</b>	<b>2</b>	<b>5</b>	<b>22-34</b>	<b>56</b>
New Mexico	1/6/15	14-47	.298	4-14	.286	10-12	.833	5-26	31	15	8	11	3	2	18-24	42
(rv/25) SDSU at New Mexico	<b>A</b> 2/17/15	<b>24-51</b> 17-55	<b>.471</b> .309	<b>7-15</b> 3-9	<b>.467</b> .333	<b>8-12</b> 9-15	<b>.667</b> .600	<b>12-21</b> 19-17	<b>33</b> 36	<b>15</b> 11	13 8	<b>10</b> 10	<b>6</b> 8	<b>4</b> 7	<b>31-32</b> 18-28	<b>63</b> 46
at SDSU	<b>H</b>	<b>29-68</b>	<b>.426</b>	<b>4-27</b>	<b>.148</b>	16-19	<b>.842</b>	<b>17-30</b>	<b>47</b>	1 <b>6</b>	10	<b>13</b>	<b>6</b>	<b>7</b>	<b>28-38-12</b> 29-37-5	<b>78</b>
New Mexico	2/6/16	24-71	.338	5-20	.250	18-23	.783	18-21	39	16	13	10	7	8		71
SDSU at New Mexico	<b>A</b> 3/1/16	<b>27-49</b> 14-39	<b>.551</b> .359	<b>9-15</b> 4-15	<b>.600</b> .267	<b>20-24</b> 24-28	<b>.833</b> .857	<b>7-22</b> 6-17	<b>29</b> 23	<b>23</b> 18	<b>13</b> 7	11 20	<b>6</b> 3	<b>7</b> 2	<b>42-41</b> 31-25	<b>83</b> 56
at SDSU	H	22-53	.415	5-23	.217	13-18	.722	8-19	27	18	12	16	4	13	36-26	62
New Mexico	1/1/1 <b>7</b>	<b>21-51</b>	<b>.412</b>	<b>6-12</b>	<b>.500</b>	<b>20-26</b>	<b>.769</b>	<b>11-27</b>	<b>38</b>	1 <b>7</b>	<b>13</b>	<b>16</b>	<b>4</b>	<b>6</b>	<b>25-43</b>	<b>68</b>
SDSU	A	17-54	.315	4-21	.190	21-37	.568	13-31	44	24	9	13	6	8	24-35	59
at New Mexico	3/4/17	<b>19-53</b>	<b>.358</b>	<b>3-12</b>	<b>.250</b>	<b>23-34</b>	<b>.676</b>	<b>10-32</b>	<b>42</b>	<b>28</b>	11	<b>12</b>	<b>4</b>	<b>7</b>	<b>25-39</b>	<b>64</b>
SDSU	A	27-61	.443	8-21	.381	13-15	.867	12-28	40	25	13	12	6	3	48-27	75
at New Mexico	1/20/18	<b>24-58</b>	<b>.414</b>	<b>13-29</b>	<b>.448</b>	<b>18-25</b>	<b>.720</b>	<b>11-23</b>	<b>34</b>	16	<b>13</b>	<b>5</b>	<b>3</b>	<b>4</b>	<b>38-41</b>	<b>79</b>
SDSU vs. New Mexico	<b>N - MW CH</b> 3/10/18	<b>28-56</b> 26-63	<b>.500</b> .413	<b>5-15</b> 8-24	<b>.333</b> .333	<b>21-29</b> 15-17	<b>.724</b> .882	<b>8-28</b> 9-21	<b>36</b> 30	1 <b>7</b> 25	<b>12</b> 15	12 12	<b>3</b> 2	<b>6</b> 6	<b>39-43</b> 38-37	<b>82</b> 75
at SDSU	<b>H</b>	<b>38-69</b>	<b>.551</b>	<b>10-23</b>	<b>.435</b>	<b>11-12</b>	<b>.917</b>	<b>14-24</b>	<b>38</b>	1 <b>9</b>	<b>30</b>	<b>13</b>	<b>2</b>	<b>6</b>	<b>44-53</b> 39-38	<b>97</b>
New Mexico	1/15/19	24-56	.429	13-32	.406	16-19	.842	8-17	25	18	17	17	2	7		77

# 2018-19 SAN DIEGO STATE ALPHABETICAL ROSTER

							Most Red	cent Div.	I Season	
No.	Name	Pos.	Ht.	Wt.	Yr.	Exp.	PPG	RPG	APG	Hometown (High School/Previous School)
3	Aguek Arop	F	6-6	220	Fr.	HŠ				Omaha, Neb. (Omaha South High)
23	Ed Chang	F	6-8	215	Fr.	HS				Papillion, Neb. (Garfield High (Wash.))
13	Caleb Giordano	G	6-3	190	So.	JC				La Mesa, Calif. (Great Oak High/San Diego Miramar College)
42	Jeremy Hemsley	G	6-3	195	Sr.	3L	7.3	1.7	2.1	Rancho Cucamonga, Calif. (Damien High)
5	Jalen McDaniels	F	6-10	195	So.	1L	10.5	7.5	0.9	Federal Way, Wash. (Federal Way High)
35	Joel Mensah	F	6-10	215	Fr.	HS				Accra, Ghana (JSerra Catholic High (Calif.))
31	Nathan Mensah	F	6-10	225	Fr.	HS				Accra, Ghana (Findlay Prep (Nev.))
11	Matt Mitchell	F	6-6	240	So.	1L	10.5	4.0	1.7	Riverside, Calif. (Roosevelt High)
24	Nolan Narain	F	6-10	225	Jr.	2L	4.7	2.0	0.3	Hamilton, Ontario, Canada (La Lumiere School (Ind.))
20	Jordan Schakel	G	6-6	200	So.	1L	3.2	2.1	0.6	Torrance, Calif. (Bishop Montgomery High)
2	Adam Seiko	G	6-3	195	Fr.	RS				Boston, Mass. (Sierra Canyon High (Calif.))
4	Michael Sohikish	G	5-9	160	Sr.	SQ	0.7	0.2	0.2	San Diego, Calif. (University City High)
0	Devin Watson	G	6-1	183	Sr.	1L	12.2	2.6	3.8	Oceanside, Calif. (El Camino High/San Francisco)

# 2018-19 SAN DIEGO STATE NUMERICAL ROSTER

								Most Re	cent Div.	l Season	
No.	Name	Po	s.	Ht.	Wt.	Yr.	Exp.	PPG	RPG	APG	Hometown (High School/Previous School)
0	Devin Watson	0	j	6-1	183	Sr.	1Ĺ	12.2	2.6	3.8	Oceanside, Calif. (El Camino High/San Francisco)
2	Adam Seiko	0	j	6-3	195	Fr.	RS				Boston, Mass. (Sierra Canyon High (Calif.))
3	Aguek Arop	F		6-6	220	Fr.	HS				Omaha, Neb. (Omaha South High)
4	Michael Sohikish	0	j	5-9	160	Sr.	SQ	0.7	0.2	0.2	San Diego, Calif. (University City High)
5	Jalen McDaniels	F		6-10	195	So.	1L	10.5	7.5	0.9	Federal Way, Wash. (Federal Way High)
11	Matt Mitchell	F		6-6	240	So.	1L	10.5	4.0	1.7	Riverside, Calif. (Roosevelt High)
13	Caleb Giordano	0	j	6-3	190	So.	JC				La Mesa, Calif. (Great Oak High/San Diego Miramar College)
20	Jordan Schakel	0	j	6-6	200	So.	1L	3.2	2.1	0.6	Torrance, Calif. (Bishop Montgomery High)
23	Ed Chang	F		6-8	215	Fr.	HS				Papillion, Neb. (Garfield High (Wash.))
24	Nolan Narain	F		6-10	225	Jr.	2L	4.7	2.0	0.3	Hamilton, Ontario, Canada (La Lumiere School (Ind.))
31	Nathan Mensah	F		6-10	225	Fr.	HS				Accra, Ghana (Findlay Prep (Nev.))
35	Joel Mensah	F		6-10	215	Fr.	HS				Accra, Ghana (JSerra Catholic High (Calif.))
42	Jeremy Hemsley	0	;	6-3	195	Sr.	3L	7.3	1.7	2.1	Rancho Cucamonga, Calif. (Damien High)

Head Coach: Brian Dutcher (Minnesota, 1982), Second Season (20th Season Overall at SDSU)

Assistant Coaches: Rod Palmer (UC Irvine, 1990), First Season

David Velasquez (San Diego State, 2007), Sixth Season (17th Season Overall at SDSU)

Jay Morris (Cal State Dominguez Hills, 2010), First Season

Assistant to the Head Coach: Mark Fisher (Michigan, 2001), Sixth Season (17th Season Overall at SDSU)
Assistant A.D.-Director of Operations: Matt Soria (San Diego State, 2002), 12th Season (19th Season Overall at SDSU)

Director of Player Development: JD Pollock (Kennesaw State, 2009), Second Season

# ELIGIBLE IN 2019-20

							Most Re	ecent Div.	l Season	
No.	Name	Pos.	Ht.	Wt.	Yr.	Exp.	PPG	RPG	APG	Hometown (High School/Previous School)
22	Malachi Flynn	G	6-2	180	Jr.	TŘ	15.8	3.4	4.3	Tacoma, Wash. (Bellarmine Prep/Washington State)

# **PRONUNCIATIONS**

Aguek Arop uh-GWUK uh-rope

Jordan Schakel Jordan SHACK-kull

**Malachi Flynn** MAL-uh-ky Flynn

Adam Seiko Adam SAY-ko

Michael Sohikish Michael so-HE-kish



# **BRIAN DUTCHER**

Head Coach ● 35-19 record as head coach at San Diego State and overall

2nd Season • 20th Season Overall at SDSU • Minnesota, 1982

Brian Dutcher, a long-time San Diego State men's basketball assistant coach, is entering his second season as head coach after a first year in which he led the Aztecs to their Mountain West-high 11th conference title and back to the NCAA tournament for the first time since 2015. Dutcher, who took over the helm of the program following Steve Fisher's retirement announcement on April 11, 2017, was on The Mesa for all of Fisher's 18 seasons. He held the title of associate head coach/head coach in waiting for six years and is the program's 15th head coach.

Over the course of his time at San Diego State, Dutcher helped the Aztecs reach the postseason 14 times, including nine trips to the NCAA tournament, win a conference-best 11 Mountain West titles and record 13 seasons of at least 20 victories.

Since 2008-09, Dutcher and SDSU twice advanced to the NCAA Sweet 16 (2011, 2014) and NIT semifinal round (2009, 2016), won at least 25 games seven times and captured eight MW championships (five regular season, three tournament).

Dutcher arrived at SDSU shortly after Fisher was hired on March 26, 1999. In his first year in "America's Finest City," the Aztecs won only five games, but improved upon their win total from the season before. After that, San Diego State posted a 14-14 record in 2000-01, before winning the 2002 MW Championship, earning an NCAA tournament bid and finishing with a 21-12 record. The 2002-03 campaign saw SDSU receive an NIT invitation, which culminated in the program's first Division I postseason victory.

After helping attract the first McDonald's All-American to the 2002-03 squad, Dutcher assisted in securing the signatures of future starters and all-league performers Brandon Heath and Marcus Slaughter. The duo started their first two seasons on The Mesa, leading to the 2005-06 season that produced the school's first Mountain West regular-season and tournament title sweep.

The Aztecs advanced to the NCAA tournament and ultimately won a then-school-record 24 games. That appearance led to a string of 10 consecutive postseason berths.

From the 2006-07 campaign through 2008-09, San Diego State registered 20 or more wins and went to three straight NITs. In 2009, the Aztecs advanced to the NIT semifinals and broke the previous school record with 26 victories.

The run to the NIT semifinals was a springboard to the most successful run in SDSU basketball history. Led by future NBA first-round draft pick and NBA champion Kawhi Leonard, the 2009-10 Aztecs won the MW Championship, advanced to the NCAA tournament and fell four points shy of moving on to the second round before finishing with a 25-9 record.

The NCAA experience from the 2009-10 squad proved fruitful in 2010-11 when it returned all five starters, including Leonard, and a freshman named Jamaal Franklin, who would turn out to be a future MW Player of the Year and NBA draft selection. With Dutcher on staff, SDSU won its first 20 games of the year, shared the MW regular-season title and captured the MW tournament crown. The Aztecs moved on to the NCAA tournament as a No. 2 seed and won the program's first Division I NCAA tournament game. San Diego State, which was ranked as high as No. 4 and received first-place votes at one point in the season, advanced to the Sweet 16 and fell to the eventual national champion, finishing with a school-record 34 wins, a mark that still stands today. The Aztecs' also found themselves in the final top-25 polls, ranking sixth in the AP and 11th in the USA Today Coaches Poll.

Five months after SDSÜ's record-setting 2010-11 campaign, the University elevated Dutcher from associate head coach to associate head coach/head coach in waiting.

In his first season with his new title, Dutcher and the Aztecs advanced to the 2011-12 NCAA tournament as an at-large team and recorded 26 wins. The next season, SDSU was again an at-large selection to the 2013 NCAA tournament, moved on to the round of 32 for the second time in three years and finished with 23 victories.

Another NCAA Sweet 16 run was in the cards in Dutcher's third season as the head coach in waiting. The Aztecs opened the season by winning 21 of their first 22 games, including 20 in a row at one point, and were led by seniors Xavier Thames, who would become an NBA draft pick, and Josh Davis. SDSU won the program's second outright Mountain West regular-season title and later swept through two games in Spokane, Washington, to secure its second Sweet 16 appearance in four seasons. San Diego State compiled 31 wins and finished the season ranked 13th in the AP and 12th in the Coaches after rising to as high as fifth nationally in both polls.

The 2014-15 campaign saw the Aztecs spend their fifth straight season in the top 25. In the process of winning 27 games, San Diego State grabbed its second straight MW regular-season crown and earned an atlarge invitation to the NCAA tournament where they defeated St. John's in the round of 64. One season later, the Aztecs found themselves in the NIT after winning the MW by three games with a 16-2 record. Nevertheless, San Diego State won three games and qualified for the NIT national semifinals, eventually logging 28 victories.

Last season, SDSU won six consecutive games to end the regular season and all three in the MW tournament to capture the program's 11th league crown to return to the NCAA tournament. Despite the NCAA first-round exit, SDSU finished the campaign with a 22-11 record, with the 22 wins representing the most by a first-year Aztec men's basketball head coach and the second-most among first-year coaches last season. Before Dutcher arrived at San Diego State, he served as assistant coach and later associate head coach at Michigan under Fisher. He spent 10 seasons on the Wolverine staff, establishing himself as one of the nation's top assistant coaches. His first year in Ann Arbor was 1989 and resulted in a national title for Michigan as he assisted then-interim head coach Fisher on the bench.

The Bloomington, Minn., native led UM's recruiting efforts in 1990-91 when the Wolverines inked Juwan Howard, Ray Jackson, Jimmy King, Jalen Rose and Chris Webber. The "Fab Five" is considered perhaps the best recruiting class in NCAA history. Dutcher helped lead that group to nearly 100 wins, two berths in the NCAA championship game and a regional final over a four-year period. He was also on the Michigan staff for an NIT championship (1997).

Dutcher's recruiting prowess, however, was demonstrated by more than just the "Fab Five" haul. Michigan had the nation's top-ranked recruiting class in 1993-94 and in 1994-95, with a group that included Maurice Taylor and Jerod Ward. The accomplishment marked the first time that a university had the nation's top class in consecutive years, according to recruiting analyst Bob Gibbons.

Dutcher was born Oct. 30, 1959, in Alpena, Mich. He attended Jefferson High School in Bloomington, Minn., and went on to earn a bachelor's degree in physical education from Minnesota in 1982. While an undergraduate, he worked for his father, then-Gopher head coach Jim Dutcher. He then spent one season in the prep ranks at Apple Valley (Minn.) High School before becoming a graduate assistant at Illinois, where he earned his master's degree in physical education and athletic administration.

While in Champaign, Dutcher helped Lou Henson lead the Illini to a Big Ten championship, two appearances in the Sweet 16 and one regional final.

Dutcher's first full-time coaching job came at South Dakota State, where he spent three seasons helping turn around the Division II program before departing in 1988 for Michigan.

His final season in Ann Arbor ended with the Wolverines claiming the first-ever Big Ten Tournament championship.

# Brian Dutcher Year-By-Year (Division I Only)

Year	School (Position)		Pct.	W-L	Pct.	Postseason; Championships
1988-89	Michigan (AC)	30-7	.811	12-6	.667	NCAA Champions
1989-90	Michigan (AC)	23-8	.742	12-6	.667	NCAA 2nd Round
1990-91	Michigan (AC)	14-15	.483	7-11	.389	NIT 1st Round
1991-92	Michigan (AC)	25-9	.735	11-7	.611	NCAA Runner-Up
1992-93	Michigan (AC)	31-5	.861	15-3	.833	NCAA Runner-Up
1993-94	Michigan (AC)	24-8	.750	13-5	.722	NCAA Regional Finalist
1994-95	Michigan (AC)	17-14	.548	11-7	.611	NCAA 1st Round
1995-96	Michigan (AC)	20-12	.625	10-8	.556	NCAA 1st Round
1996-97	Michigan (AC)	24-11	.686	9-9	.500	NIT Champions
1997-98	Michigan (AC)	25-9	.735	11-5	.688	NCAA 2nd Round; Big 10 Tournament
10 Season	s at UM	233-98	.704	111-67	.624	8 NCAAs, 10 Postseason Appearances
		0ver	all	Confer	ence	
Year	School (Position)		Pct.	W-L	Pct.	Postseason; Championships
1999-00	SDSU (Asst. HC)	5-23	.179	0-14	.000	
2000-01	SDSU (Asst. HC)	14-14	.500	4-10	.286	
2001-02	SDSU (Asst. HC)	21-12	.636	7-7	.500	NCAA 1st round; MW Tournament
2002-03	SDSU (Asst. HC)	16-14	.533	6-8	.429	NIT second round
2003-04	SDSU (Asst. HC)	14-16	.467	5-9	.357	
2004-05	SDSU (Asst. HC)	11-18	.379	4-10	.286	
2005-06	SDSU (Asst. HC)	24-9	.727	13-3	.813	NCAA 1st Round; MW RS, Tournament
2006-07	SDSU (Asst. HC)	22-11	.667	10-6	.625	NIT 2nd Round
2007-08	SDSU (Asst. HC)	20-13	.606	9-7	.563	NIT 1st Round
2008-09	SDSU (Asst. HC)	26-10	.722	11-5	.688	NIT Semifinals
2009-10	SDSU (Asst. HC)	25-9	.735	11-5	.688	NCAA 1st Round; MW Tournament
2010-11	SDSU (Asst. HC)	34-3	.919	14-2	.875	NCAA Sweet 16; MW RS, Tournament
2011-12	SDSU (HCIW)	26-8	.765	10-4	.714	NCAA 2nd Round; MW RS
2012-13	SDSU (HCIW)	23-11	.676	9-7	.563	NCAA 3rd Round
2013-14	SDSU (HCIW)	31-5	.861	16-2	.889	NCAA Sweet 16; MW RS
2014-15	SDSU (HCIW)	27-9	.750	14-4	.778	NCAA 3rd Round; MW Co-RS
2015-16	SDSU (HCIW)	28-10	.737	16-2	.889	NIT Semifinals; MW RS
2016-17	SDSU (HCIW)	19-14	.576	9-9	.500	
2017-18	SDSU (HC)	22-11	.667	11-7	.611	NCAA; MW Tournament
2018-19	SDSU (HC)	13-8	.619	5-3	.625	
19 Season	s at SDSU	421-228	.649	184-123	.599	9 NCAAs, 14 Postseason Appearances
		Over		Confer		_
		W-L	Pct.	W-L	Pct.	Postseason

654-326 .667 295-191 .607 17 NCAAs, 24 Postsegson Appearances

29-Season Career Totals

**Points** 

Season 27 at San José State (2-2-19) 33 vs. Pepperdine (3-5-16) Career

33 vs. Gonzaga (1-2-16)

#### Rebounds

5 vs. New Mexico (1-15-19) Season 8 vs. Coppin State (12-18-15) Career

#### **Assists**

Season 8 vs. Wyoming (1-8-19) 8 vs. Brigham Young (12-22-18)

8 vs. CS Dominguez Hills (12-12-18) 8 vs. Texas Southern (11-14-18)

9 at Arizona State (11-14-17) Career

#### **Field Goals**

9 at San José State (2-2-19) 9 vs. San Diego (12-5-18)

Career 12 vs. Gonzaga (1-2-16)

**Field Goals Attempted** 

Season 18 at San José State (2-2-19) 26 vs. Gonzaga (1-2-16) Career

#### Three-Point Field Goals

6 vs. Arkansas-Pine Bluff (11-6-18) Season 6 vs. Arkansas-Pine Bluff (11-6-18) Career

#### Three-Point FG Attempted

11 at San José State (2-2-19) 11 vs. Xavier (11-20-18) 12 vs. Gonzaga (1-2-16) Career

#### Free Throws

12 vs. Brigham Young (12-22-18) Season 14 vs. UC Riverside (11-21-15) Career

#### Free Throws Attempted

16 vs. Brigham Young (12-22-18) Season 17 at Pacific (2-25-16) Career

## Steals

3 vs. UNLV (1-26-19) Season 3 vs. Brigham Yong (12-22-18)

6 at Florida Gulf Coast (11-25-14) Caree

## **Blocked Shots**

Season Career

# **Minutes Played**

40 vs. San Diego (12-5-18) Season 42 vs. Santa Clara (2-6-16) 42 vs. Gonzaga (1-2-16)



# O • DEVIN WATSON

GUARD • 6-1 • 183 • SENIOR - 1L OCEANSIDE, CALIF. (SAN FRANCISCO)

## **Big Notes**

- 1 of 5 players in the nation to average at least 16.0 points, 4.9 assists and 2.7 threepoint field goals per game (through Feb. 2).
- 1 of 7 active players to have at least 1,600 points and 450 assists (through Feb. 2,
- Has scored or assisted on 38.8 percent over SDSU's field goals this year (109 field goals/102 assists: 211 of 544 field goals).
- Has eight 20-point games on the season (SDSU has played 21 games total) and seven games with at least seven assists.

#### San Diego State Career Rankings (top 25)

• 6th in assists per game (4.2), 6th in three-point field goal percentage (.392), 17th in three-point field goals (105), 18th in three-point field goal attempts (268), 21st in points per game (13.7), 22nd in assists (226)

#### NCAA Active Rankings (top 50) (through Feb. 2)

■ T-24th in assists (450), T-27th in free-throw attempts (535), 28th in free-throws made (396), 41st in total points (1,608), 46th in assists per game (3.9), 49th in freethrows made per game (3.5)

#### San Diego State Season Rankings (top 25)

T-17th in three-point field goals (56), 18th in three-point field goal percentage (.394)

# Mountain West Rankings (top 10) (through Jan. 30)

2nd in assists (102), 2nd in assists per game (4.9), 4th in three-point field goals attempts (142), 5th in three-point field goals (56), 5th in assist-to-turnover ratio (1.9), 7th in minutes per game (33.7), 7th in field goal attempts (252), 8th in total points (335), 8th in points per game (16.0), 9th in PAR (points-assists-rebounds) per game (23.7)

# **Quick Hits**

- In his last 42 games, he has made 97-of-234 three-point attempts (41.5 percent).
- Reached double figures in 35 of the last 44 games (13.8 ppg; 605 points).
- Has nine games of at least 25 points in his career.
- Has multiple assists in 56 of his last 64 games.

#### Season Highlights

- Has scored in double figures in 18 of the team's 21 games (SDSU is 13-5 in those games), including eight games with at least 20 points (6-2).
- Has three or more assists in 18 of the team's 21 games (11-7).
- Posted a team-high 20 points on 7-of-12 shooting in the opener against Arkansas-Pine Bluff... Made a career-high six three-pointers, going 6-for-10 from deep.
- Had 14 points and eight assists against Texas Southern.
- Averaged 14.7 points and 3.7 assists at the Maui Jim Maui Invitational... Had a teamhigh 15 points (5-8 FG, 3-6 3FG) against No. 1/1 Duke in the opener... Recorded 21 points and a game-high seven assists, playing a season-high 39 minutes in the win vs. Xavier. Scored or assisted on 46.2 percent of SDSU's field goals (12 of 26).

2018-19 GAME-BY-GAME STATISTICS FG 3FG FT O-D-R TP TO Opponent Arkansas-Pine Bluff 6-10 0-0 Texas Southern 5-12 1-4 3-4 0-2-2 14 202 vs. (1/1) Duke 4-11 7-8 vs. Xavier Iowa State 2-7 3-7 Jackson State 4-11 0-0 0-3-3 10 33 38 at Illinois State San Diego at California 5-11 13 Cal State Dominguez Hills 0-0 3-8 12-16 1-3-4 4-11 Brigham Young 23 0-4 2-4 0-2-2 30 32 CSIIN 4-15 2-7 4-5 1-2-3 at Boise State 7-14 8-10 24 12 4-10 0-0 0-2-2 Wvomina 0-5 3-3 33 30 at Air Force New Mexico 7-13 2-2 0-5-5 21 1-4 0-3-3 at Fresno State 13 2-2 at San José State at New Mexico Utah State at Colorado State **Boise State** Nevada at UNLV at Utah State San José State Fresno State

2018-	19 Season		Career	
Category	Games	SDSU W/L	Games	SDSU W/
Double-Figure Scoring	18	13-5	83*	29-1
Double-Figure Assists	0	0-0	0	0-
Double-Doubles	0	0-0	0	0-
Led SDSU in Scoring	8	5-3	17	11-
Led SDSU in Rebounding	0	0-0	0	0-
Led SDSU in Assists	16	10-6	28	15-1
20+ Point Games	8	6-2	31	9.
15+ Point Games	11	8-3	47	14
5+ Assist Games	10	8-2	43	14
Consecutive Games	Current	Long		
Double-Figure Scoring	5	19		
With At Least 1 Assist	63	63		
Played 30 or More Minutes	3	19		

Scored a game-high 23 points with seven assists at Illinois State... Scored or assisted on 51.9 percent of SDSU's field goals (14 of 27).

- Had a game-high 22 points vs. San Diego, playing all 40 minutes for his second career time as an Aztec (other time was Nov. 30, 2017 at San Diego)... Scored or assisted on a remarkable 66.7 percent SDSU's field goals (12 of 18).
- Had 12 points and eight assists in just 25 minutes against Cal State Domniguez Hills.
- Had a big game against Brigham Young with 23 points, eight assists, four rebounds and three steals... Was 12-for-16 from the free-throw line, setting season highs in both marks
- Came up with a season-high 24 points and three rebounds at Boise State, making 7 of 14 field goals and going 8-for-10 from the free-throw line.
- Had 12 points and eight assists against Wyoming, making 4 of 9 three-point attempts.
- Registered 21 points and five rebounds vs. New Mexico, knocking down 5 of 7 three-point attempts... Scored 17 of his 21 points in the second half.
- Had 15 points and tied a season high with three steals vs. UNLV.
- Recorded 15 points and four assists vs. Air Force.
- Had a season-high 27 points and six assists at San José State, making 5 of 11 three-point attempts... Became the second Aztec in the last 23 years (since 1996-97) to record at least 27 points and 6 assists in the same game (Brandon Heath did it three times in his career).

#### **► WATSON CAREER STATISTICS** \* - San Francisco **Avg.** 1.7 FG-FGA 3P-3PA FT-FTA PF-D Year Pct. OR DR Reb BS **Avg.** 8.4 14-15 59 31 31-17 732-23.6 82-214 .383 16-64 .250 81-111 .730 13 39 52 58-2 78 0 261 27 15-16\* 30-30 1,041-34.7 192-459 .418 65-186 .349 159-217 .733 9 17 74 2.5 53-2 146 89 0 608 20.3 32 17-18 33-33 1,031-31.2 130-319 .408 49-126 .389 95-126 .754 69 86 2.6 47-0 124 60 0 404 12.2 18-19 708-33.7 109-252 56-142 394 61-81 102 20 335 16.0 115-101 3,512-30.5 513-1,244 186-518 .359 396-535 1,608

# **CAREER HIGHS**

**Points** 

Career 13 vs. CS Dominguez Hills (12-12-18)

#### Rebounds

Career 5 vs. CS Dominguez Hills (12-12-18)

#### **Assists**

Career 2 vs. Air Force (1-30-19)

2 vs. New Mexico (1-5-19)

2 vs. CS Dominguez Hills (12-12-18) 2 vs. Xavier (11-20-18)

# Field Goals

Career 3 vs. CS Dominguez Hills (12-12-18)

#### Field Goals Attempted

Career 4 vs. CS Dominguez Hills (12-12-18)

#### **Three-Point Field Goals**

Career 3 vs. CS Dominguez Hills (12-12-18)

#### **Three-Point FG Attempted**

Career 4 vs. CS Dominguez Hills (12-12-18)

#### Free Throws

Career 4 vs. CS Dominguez Hills (12-12-18)

# Free Throws Attempted

Career 4 vs. UNLV (1-26-19)

4 vs. CS Dominguez Hills (12-12-18)

4 vs. Jackson State (11-27-18)

4 vs. (1/1) Duke (11-19-18)

#### Steals

Career 3 vs. Jackson State (11-27-18)

#### **Blocked Shots**

Career 1 at San José State (2-2-19)

# Minutes Played

Career 23 at Boise State (1-5-19)

23 vs. CS Dominguez Hills (12-12-18)



# 2 • ADAM SEIKO

GUARD ◆ 6-3 ◆ 195 ◆ FRESHMAN - RS BOSTON, MASS. (SIERRA CANYON HIGH (CALIF.))

#### **Quick Hits**

- Pronounced SAY-ko.
- Made his collegiate debut against Arkansas-Pine Bluff in the opener on Nov. 6, scoring two points in 11 minutes.
- Redshirted last season.
- Rated a three-star player by Rivals at the time of his signing.
- Averaged 10.4 points (.430 3FG), 3.2 rebounds, 2.0 assists and 1.6 steals as a senior, according to MaxPreps.
- Helped SCHS to a 27-3 record (7-0 Gold Coast League), a No. 5 state ranking and a No. 15 national ranking in 2016-17, according to MaxPreps.

## **Season Highlights**

- Is 12-for-28 (.429) from three-point range this season and 2-for-6 (.333) on twopoint field goals.
- Has played at least 10 minutes in 16 of the 20 games he has played this season.
- Scored his first career collegiate bucket a runner in the lane in his first career game against Arkansas-Pine Bluff, playing 11 minutes total off the bench.
- Scored 13 points (4.3 avg.) off the bench in the three games (most points off the bench for SDSU) at the Maui Jim Maui Invitational, going 3-for-5 (.600) from threepoint range... Posted eight points (2-2 3PFG, 2-4 FT) against No. 1/1 Duke.
- Recorded three steals against Jackson State after not recording one over his first 58
  minutes this season across five games, while adding a career-high three rebounds.
- Had career highs of 13 points, five rebounds and 23 minutes against Cal State Dominguez Hills, connecting on 3 of his 4 of his three-point field goal attempts and all four of his free throws.

	ZU	10-17	UAM	E-D I -	GAME 3	CITAL	IIC					
Opponent	GS	FG	3FG	FT	O-D-R	PF	TP	Α	TO	В	S	MP
Arkansas-Pine Bluff		1-2	0-1	0-0	0-0-0	0	2	0	0	0	0	11
Texas Southern		0-2	0-0	0-0	1-0-1	2	0	1	1	0	0	10
vs. (1/1) Duke		2-2	2-2	2-4	0-0-0	1	8	0	0	0	0	11
vs. Xavier		0-1	0-1	0-0	1-0-1	0	0	2	0	0	0	10
vs. Iowa State		1-2	1-2	2-2	0-0-0	- 1	5	0	1	0	0	16
Jackson State		0-0	0-0	3-4	0-3-3	- 1	3	1	1	0	3	15
at Illinois State		0-0	0-0	0-0	0-0-0	2	0	0	0	0	0	4
San Diego		0-2	0-1	0-0	0-0-0	- 1	0	0	0	0	1	-11
at California		0-0	0-0	2-2	0-1-1	2	2	0	0	0	0	7
Cal State Dominguez Hills		3-4	3-4	4-4	0-5-5	1	13	2	1	0	0	23
Brigham Young		0-1	0-1	2-2	0-1-1	0	2	0	0	0	0	8
Brown		Did	Not Play	y-CD								
CSUN		2-3	1-2	0-0	0-1-1	0	5	1	0	0	1	18
at Boise State		0-1	0-1	0-0	0-0-0	0	0	1	1	0	0	23
Wyoming		1-2	1-2	2-2	0-0-0	3	5	0	0	0	0	17
at Air Force		1-1	1-1	0-2	0-2-2	0	3	0	0	0	0	20
New Mexico		0-2	0-2	0-0	0-1-1	- 1	0	2	1	0	1	8
at Fresno State		1-2	1-2	0-0	0-3-3	- 1	3	1	1	0	0	18
UNLV		1-1	1-1	3-4	0-2-2	- 1	6	1	1	0	0	13
Air Force		1-2	1-2	0-0	0-4-4	0	3	2	2	0	2	15
at San José State		0-4	0-3	0-0	0-0-0	2	0	1	0	0	0	21
at New Mexico												
Utah State												
at Colorado State												
Boise State												
Nevada												
at UNLV												
at Utah State												
San José State												
Fresno State												
at Nevada												

2018-19 GAME-RY-GAME STATISTICS

	·19 Season Games	CDCII W /I	
ategory	Games	SDSU W/L	
ouble-Figure Scoring		1-0	
5-Point Games	0	0-0	
ed SDSU in Scoring	0	0-0	
ed SDSU in Rebounding	0	0-0	
ed SDSU in Assists	0	0-0	
Iultiple Steals	2	2-0	
ne Turnover or Less	19	12-7	
onsecutive Games	Current	Long	
onsecutive Games Played	9	11	
coring A Point	0	4	
ne Turnover or Less	1	18	
no tornover or Less		10	

# ► SEIKO CAREER STATISTICS

Year	G-GS	MinAvg.	FG-FGA	Pct.	3P-3PA	Pct.	FT-FTA	Pct.	OR	DR	Reb	Avg.	PF-D	AT	TO	BS	ST	Pts	Avg.
		279-14.0																	

# **CAREER HIGHS**

#### **Points**

Career 11 vs. Brown (12-29-18)

#### Rebounds

Career 5 vs. Brown (12-29-18)

#### Assists

Career 2 vs. New Mexico (1-15-19) 2 vs. Wyoming (1-8-19)

2 vs. CSUN (1-1-19) 2 vs. Jackson State (11-27-18)

### **Field Goals**

Career 4 vs. New Mexico (1-15-19)

4 vs. CS Dominguez Hills (12-12-18)

#### **Field Goals Attempted**

Career 8 vs. Brown (12-29-18)

#### **Three-Point Field Goals**

Career 1 vs. UNLV (1-26-19)

1 vs. New Mexico (1-15-19)

1 vs. Brown (12-29-18)

#### Three-Point FG Attempted

Career 2 vs. CSUN (1-1-19)

### Free Throws

Career 4 vs. Brown (12-29-18)

## Free Throws Attempted

Career 4 vs. Brown (12-29-18)

4 at Illinois State (12-1-18)

#### Steals

Career 1 vs. Air Force (1-30-19)

1 vs. New Mexico (1-15-19)

1 vs. Wyoming (1-8-19)

1 vs. CSUN (1-1-19)

1 vs. Brown (12-29-18) 1 vs. (1/1) Duke (11-19-18)

# **Blocked Shots**

Career 2 vs. Air Force (1-30-19)

2 vs. CSUN (1-1-19)

### **Minutes Played**

Career 21 vs. Wyoming (1-8-19)



# 3 • AGUEK AROP

FORWARD ● 6-6 ● 220 ● FRESHMAN - HS OMAHA, NEB. (OMAHA SOUTH PREP)

#### **Quick Hits**

- Pronounced uh-GWUK uh-ROPE.
- Made his collegiate debut in the 2018-19 opener against Arkansas Pine-Bluff.
- Named the 2016 Nebraska Gatorade Player of the Year after leading Omaha South Prep to a Class A state title and 28-1 record.
- In 2016-17, led Nebraska's Class A in points (17.1) and rebounds (9.8).
- Spent 2017-18 at The Skill Factory, a prep school outside of Atlanta, Ga., helping this team to a 44-6 record, averaging 21 points, 12 rebounds and four assists.

#### **Season Highlights**

- Has 47 rebounds in just 225 minutes this season (8.4 rebounds per 40 minutes).
- Played nine minutes in the opener against Arkansas Pine-Bluff, his first career collegiste game
- Had four rebounds and his first two points against Texas Southern before fouling out in 14 minutes.
- Grabbed four rebounds with his first career block and steal vs. No. 1/1 Duke at the Maui Jim Maui Invitational in eight minutes.
- Had four rebounds against Jackson State, while adding a career-high two assists.
- Had seven points and four rebounds in 12 minutes at Illinois State (entered the game with four points in 52 minutes of action on the season).
- Posted eight points in just 11 minutes against Cal State Dominguez Hills, making 4 of his 6 field goal attempts.
- Set a career high with 11 points in just 14 minutes against Brown after entering the game with 19 total points this season in 92 minutes... Also set a career high with five rebounds, while notching his second career steal.
- Had a career-high two blocks, to go along with two assists and a steal in 15 minutes vs. CSUN.
- Posted his second double-digit scoring of the season with 10 points (4-for-4 FG), four rebounds and two assists in just 13 minutes against Wyoming... All 10 of his points came in the first half
- Had a productive game in 17 minutes off the bench vs. Air Force, recording eight points, four rebounds, two blocks (tied career high) and a steal.

	20	110-17	UAIVI	C-D I -	GAME 3	IAIIS	IIIC					
Opponent	GS	FG	3FG	FT	O-D-R	PF	TP	Α	TO	В	S	MP
Arkansas-Pine Bluff		0-0	0-0	0-0	1-1-2	1	0	0	0	0	0	9
Texas Southern		1-1	0-0	0-0	1-3-4	5	2	0	3	0	0	14
vs. Duke		1-3	0-1	0-0	0-4-4	1	2	0	0	1	1	8
vs. Xavier		Did	Not Play	y-CD								
vs. Iowa State		0-1	0-0	0-0	0-1-1	- 1	0	1	0	0	0	8
Jackson State		0-1	0-1	0-0	0-4-4	- 1	0	2	1	1	0	13
at Illinois State		2-4	0-0	3-4	4-0-4	1	7	0	1	0	0	12
San Diego		0-2	0-1	0-0	1-1-2	1	0	1	1	0	0	16
at California		0-0	0-0	0-0	0-0-0	0	0	0	0	0	0	- 1
Cal State Dominguez Hills	í	4-6	0-0	0-0	1-2-3	2	8	0	2	0	0	-11
Brigham Young			Not Play									
Brown		3-8	1-1	4-4	3-2-5	2	11	0	1	0	1	14
CSUN		0-2	0-2	0-0	1-1-2	2	0	2	1	2	1	15
at Boise State		0-2	0-1	0-0	0-1-1	1	0	1	0	0	0	14
Wyoming		1-2	0-0	0-0	1-2-3	2	2	2	1	0	1	21
at Air Force		1-2	0-0	1-1	1-0-1	4	3	0	0	0	0	-11
New Mexico		4-4	1-1	1-2	3-1-4	1	10	2	2	0	1	13
at Fresno State		0-1	0-0	0-0	0-0-0	2	0	1	2	0	0	10
UNLV		2-2	1-1	0-1	1-1-2	2	5	1	2	1	0	-11
Air Force		3-4	0-0	2-3	3-1-4	0	8	0	2	2	1	17
at San José State		1-2	0-1	0-0	0-1-1	0	2	0	0	1	0	7
at New Mexico												
Utah State												
at Colorado State												
Boise State												
Nevada												
at UNLV												
at Utah State												
San José State												
Fresno State												
at Nevada												

2018-19 GAME-RY-GAME STATISTICS

2018-	·19 Season	
Category	Games	SDSU W/L
Double-Figure Scoring	2	1-1
Double-Doubles	0	0-0
10-Rebounding Games	0	0-0
Led SDSU in Scoring	0	0-0
Led SDSU in Rebounding	0	0-0
Led SDSU in Assists	0	0-0
Multiple Steals	0	0-0
One Turnover or Less	12	5-7
Consecutive Games	Current	Long
Consecutive Games Played	10	10
Without Fouling Out	17	17
Scoring A Point	3	3
One Turnover or Less	1	6

# ► AROP CAREER STATISTICS

Year	G-GS	MinAvg.	FG-FGA	Pct.	3P-3PA	Pct.	FT-FTA	Pct.	OR	DR	Reb	Avg.	PF-D	ΑT	TO	BS	ST	Pts	Avg.
18-19	19-0	225-11.8	23-47	.489	3-10	.300	11-15	.733	21	26	47	2.5	29-1	13	19	8	6	60	3.2

#### **Points**

Season 2 vs. Wyoming (1-8-19)

2 vs. CS Dominguez Hills (12-12-18)

Career 4 vs. SD Christian (11-10-17)

#### Rehounds

Season 1 vs. CS Dominguez Hills (12-12-18)
Career 1 vs. CS Dominguez Hills (12-12-18)

1 vs. Eastern Illinois (11-20-17) 1 vs. SD Christian (11-10-17)

# Assists

Season 2 vs. CS Dominguez Hills (12-12-18) Career 2 vs. CS Dominguez Hills (12-12-18)

#### **Field Goals**

Season 1 vs. Wyoming (1-8-19) Career 1 vs. Wyoming (1-8-19) 1 vs. San José State (1-9-18)

1 vs. SD Christian (11-10-17)

#### Field Goals Attempted

Season 3 vs. Wyoming (1-8-19) Career 3 vs. Wyoming (1-8-19)

#### **Three-Point Field Goals**

Season Career

#### **Three-Point FG Attempted**

Season 1 vs. Wyoming (1-8-19) 1 vs. Texas Southern (11-14-18)

Career 2 vs. Colorado State (1-24-18)

#### Free Throws

Season 2 vs. CS Dominguez Hills (12-12-18)
Career 2 vs. CS Dominguez Hills (12-12-18)
2 vs. SD Christian (11-10-17)

# Free Throws Attempted

Season 2 vs. CS Dominguez Hills (12-12-18)
Career 2 vs. CS Dominguez Hills (12-12-18)
2 vs. Bradley (12-3-17)
2 vs. SD Christian (11-10-17)

#### Steals

Season 1 vs. CS Dominguez Hills (12-12-18) 1 vs. (1/1) Duke (11-19-18) Career 1 vs. CS Dominguez Hills (12-12-18) 1 vs. (1/1) Duke (11-19-18) 1 vs. San José State (1-9-18) 1 vs. Sacramento State (11-23-17)

### **Blocked Shots**

Season Career

# Minutes Played

Season 7 vs. CS Dominguez Hills (12-12-18) Career 7 vs. CS Dominguez Hills (12-12-18)



# 4 • MICHAEL SOHIKISH

GUARD ● 5-9 ● 160 ● SENIOR - SQ SAN DIEGO, CALIF. (UNIVERSITY CITY HIGH)

#### **Quick Hits**

- Pronounced so-HE-kish.
- Former team manager.
- Played in 11 games last season and in 20 for his career (nine this season).
- Has just three turnovers in 56 career minutes of action.
- Named team co-captain for the Centurions and was a San Diego Union-Tribune All-Academic Team selection in 2013 and 2014.
- Led University City in scoring his final two seasons.
- During his senior season in 2014, he helped the Centurions to a 15-12 record, which was a seven-win improvement over the year before, while averaging 13.6 points, 5.6 assists and 2.1 steals.

#### **Season Highlights**

- Has played in nine of the team's 20 games, including each of the first three contests.
- Had a steal in one minute of action vs. No. 1/1 Duke at the Maui Jim Maui
- Recorded an assist in three minutes vs. Jackson State.
- Had two points and a career-high two assists against Cal State Dominguez.
- Had two points and an assist in just three minutes late vs. Wyoming.

	20	118-15	GAM	F-RA-	GAME 5	IAIIS	1172					
Opponent	GS	FG	3FG	FT	O-D-R	PF	TP	Α	TO	В	S	MP
Arkansas-Pine Bluff		0-0	0-0	0-0	0-0-0	0	0	0	0	0	0	2
Texas Southern		0-2	0-1	0-0	0-0-0	0	0	0	0	0	0	3
vs. Duke		0-0	0-0	0-0	0-0-0	0	0	0	0	0	1	1
vs. Xavier		Did	Not Pla	y-CD								
vs. Iowa State		Did	Not Pla	y-CD								
Jackson State		0-0	0-0	0-0	0-0-0	0	0	-1	1	0	0	3
at Illinois State		Did	Not Pla	y-CD								
San Diego		Did	Not Pla	y-CD								
at California			Not Pla									
Cal State Dominguez Hills		0-0	0-0	2-2	0-1-1	4	2	2	0	0	1	7
Brigham Young			Not Pla									
Brown		0-0	0-0	0-0	0-0-0	0	0	0	0	0	0	6
CSUN			Not Pla									
at Boise State			Not Pla	y-CD								
Wyoming		1-3	0-1	0-0	0-0-0	0	2	1	0	0	0	3
at Air Force			Not Pla									
New Mexico		0-0	0-0	0-0	0-0-0	0	0	0	0	0	0	2
at Fresno State			Not Pla									
UNLV			Not Pla									
Air Force		0-1	0-1	0-0	0-0-0	0	0	0	0	0	0	2
		Did	Not Pla	y-CD								
at San José State at New Mexico Utha State at Colorado State Boise State Nevada at UNLV at Utah State San José State Fresno State at Nevada												
at Nevada												

201	8-19 Season		Career	
Category	Games	SDSU W/L	Games	SDSU W/
Double-Figure Scoring	0	0-0	0	0-
Led SDSU in Scoring	0	0-0	0	0-
Led SDSU in Rebounding	0	0-0	0	0-
Led SDSU in Assists	0	0-0	0	0-
Multiple Steals	0	0-0	0	0-
One Turnover or Less	9	7-2	20	17-
Consecutive Games	Current	Long		
Consecutive Games Played	1	5		
Without Fouling Out	20	20		
Scoring A Point	0	1		
One Turnover or Less	20	20		

# **► SOHIKISH CAREER STATISTICS**

Year	G-GS	MinAvg.	FG-FGA	Pct.	3P-3PA	Pct.	FT-FTA	Pct.	OR	DR	Reb	Avg.	PF-D	AT	TO	BS	ST	Pts	Avg.
17-18	11-0	27-2.5	3-9	.333	0-4	.000	2-4	.500	0	2	2	0.2	3-0	2	2	0	2	8	0.7
18-19	9-0	29-3.2	1-6	.167	0-3	.000	2-2	1.000	0	1	1	0.1	4-0	4	1	0	2	4	0.4
Totals	20-0	56-2.8	4-15	.267	0-7	.000	4-6	.667	0	3	3	0.2	7-0	6	3	0	4	12	0.6

**Points** 

Season 30 vs. UNLV (1-26-19) 30 vs. UNLV (1-26-19) Career

15 at Illinois State (12-1-18) Season 15 at Illinois State (12-1-18)

#### Assists

5 at California (12-8-18) Season

5 vs. Arkansas-Pine Bluff (11-6-18)

5 at California (12-8-18) Career 5 vs. Arkansas-Pine Bluff (11-6-18)

#### Field Goals

10 at San José State (2-2-19) Season 10 vs. New Mexico (1-15-19) 10 at San José State (2-2-19) 10 vs. New Mexico (1-15-19)

#### **Field Goals Attempted**

19 vs. New Mexico (1-15-19) Season Career 19 vs. New Mexico (1-15-19)

#### **Three-Point Field Goals**

3 vs. Xavier (11-20-18) Season 3 vs. Xavier (11-20-18)

#### Three-Point FG Attempted

5 vs. Xavier (11-20-18) 5 vs. Xavier (11-20-18)

10 vs. UNLV (1-26-19) Season 10 vs. UNLV (1-26-19) Career 10 at San José State (2-24-18)

# **Free Throws Attempted**

12 vs. UNLV (1-26-19) Season 12 vs. UNLV (1-26-19) Career 12 vs. Houston (3-15-18)

#### Steals

5 vs. UNLV (1-26-19) Season 5 vs. UNLV (1-26-19) Career

#### **Blocked Shots**

3 vs. Xavier (11-20-18) 3 vs. Xavier (11-20-18) Career 3 at San José State (2-24-18)

## **Minutes Played**

39 at Illinois State (12-1-18) Season 39 at Illinois State (12-1-18)



# 5 • JALEN MCDANIELS

FORWARD • 6-10 • 195 • SOPHOMORE - 1L FEDERAL WAY, WASH. (FEDERAL WAY HIGH)

Big Notes

■ Had six straight double-doubles (20.7 ppg, 11.3 rpg) from Jan. 8-30, the longest streak at San Diego State in the last 23 years (since 1996-97).

■ Over the last 10 games is averaging 19.9 points (199 total) and 10.1 rebounds (101 total), while shooting 53.7 percent from the floor (80-for-149).

■ 1 of 4 players in the country to average at least 16.8 points, 8.5 rebounds, 2.5 assists and 1.0 steals per game, while shooting at least 49 percent from the field.

San Diego State Career Rankings (top 25)
■ 5th in efficiency average (17.2), 8th in rebounds per game (7.9), 17th in free-throw percentage (.770)

San Diego State Season Rankings (top 25)

10th in efficiency average (19.5), 11th in point-rebound-assist average (27.8), 25th in points per game (16.8)

# NCAA Rankings (top 50) (through Feb. 2) ■ T-37th in double-doubles (8)

Mountain West Rankings (top 10) (through Feb. 2)

3rd in double-doubles (8), 3rd in two-point field goal percentage (.526), 4th in PAR (points-assists-rebounds) per game (27.8), 4th in field goal percentage (.493), 4th in field goals made (136), 6th in total points (352), 6th in points per game (16.8), 6th in defensive rebounds per game (6.4), 6th in field goal attempts (276), 7th in total rebounds (179), 7th in rebounds per game (8.5), 1-7th in free-throws (65), 9th in free-throw attempts (87), 10th in offensive rebounds per game (2.1)

Tested the NBA waters last year, ultimately pulling his name from the draft on the

last day.

1 of 4 freshmen in the country last season to average 10.5 points, 7.5 rebounds and shoot 58 percent or better from the field.

Had a team-high nine double-doubles last season as a redshirt freshman.

Averaged 10.7 points, 8.0 rebounds and 2.0 assists, and shot 60.0 percent from the floor and 80.0 percent from the free-throw line at the 2018 MW tournament.

Has been named the MW Player of the Week three times for his career (twice this

rebounds, 2 blocked shots, 2 assists and 3 steals in a game.
Had 20 points, 13 rebounds, two assists and two steals against CSUN, making 9 of 13 attempts from the field.
Recorded 22 points, 12 rebounds and 2 steals against Wyoming.
Had another double-double at Air Force with 18 points and 11 rebounds.
Registered 24 points, 11 rebounds and four assists against New Mexico, scoring 17 of his 24 in the second half... Became just the third Aztec since 1996-97 to record at least 24 points, 11 rebounds and 4 assists in the same game (also Jamaal Franklin twice and Randy Holcomb once).
Had 19 points and 10 rebounds at Fresno State.
Had a monster game vs. UNLV, recording a career-high 30 points, 13 rebounds, five steals and four assists, becoming just the sixth player in the last 23 years in the country to post that line and first since LSU's Ben Simmons on Dec. 2, 2015 (Simmons went onto be the No. 1 pick in the 2016 NBA Draft).
Recorded 11 points and 11 rebounds for his sixth straight game with a double-double, the longest streak by an Aztec in the Mountain West era (since 1999-00).

Had 22 points and nine rebounds at San José State.

# ► MCDANIELS CAREER STATISTICS

Year	G-GS	MinAvg.	FG-FGA	Pct.	3P-3PA	Pct.	FT-FTA	Pct.	OR	DR	Reb	Avg.	PF-D	AT	TO	BS	ST	Pts	Avg.
17-18	33-21	815-24.7	126-215	.586	4-19	.211	89-113	.788	74	174	248	7.5	77-1	29	36	19	27	345	10.5
18-19	21-21	642-30.6	136-276	.493	15-46	.326	65-87	.747	45	134	179	8.5	56-2	52	49	10	27	352	16.8
Totals	54-42	1,457-27.0	262-491	.534	19-65	.292	154-200	.770	119	308	427	7.9	133-3	81	85	29	54	697	12.9

	20	018-19	GAM	E-BY-	GAME ST	TATIS	TICS					
Opponent	GS	FG	3FG	FT	O-D-R	PF	TP	Α	TO	В	S	MP
Arkansas-Pine Bluff	*	5-11	1-2	4-6	4-5-9	3	15	5	1	0	3	27
Texas Southern	*	5-12	1-2	3-4	2-7-9	4	14	1	3	0	3	23
vs. Duke	*	3-9	0-0	5-7	1-4-5	3	11	3	3	2	0	30
vs. Xavier	*	9-14	3-5	5-8	2-6-8	2	26	1	3	3	0	36
vs. Iowa State	*	5-14	0-3	0-1	2-5-7	4	10	-1	1	0	0	27
Jackson State	*	6-10	0-2	2-2	1-2-3	2	14	4	7	0	1	26
at Illinois State	*	6-14	0-2	0-1	5-10-15	3	12	2	1	0	1	39
San Diego	*	3-9	0-3	6-8	1-7-8	5	12	2	4	0	0	29
at California	*	7-13	0-1	6-6	2-4-6	-1	20	5	1	0	1	37
Cal State Dominguez Hills	*	5-13	2-3	1-2	2-4-6	1	13	4	0	0	0	22
Brigham Young	*	2-8	0-3	2-4	0-2-2	4	6	3	1	0	1	22
Brown	*	7-14	2-3	3-4	0-6-6	2	19	2	3	2	3	32
CSUN	*	9-13	1-2	1-2	2-11-13	2	20	2	4	0	2	35
at Boise State	*	6-13	0-2	2-2	3-2-5	5	14	1	2	0	1	28
Wyoming	*	8-14	0-1	6-7	2-10-12	1	22	1	3	1	2	33
at Air Force	*	8-15	0-1	2-3	1-10-11	1	18	0	4	0	1	33
New Mexico	*	10-19	0-0	4-4	5-6-11	2	24	4	1	1	0	30
at Fresno State	*	8-12	0-1	3-4	4-6-10	3	19	2	1	0	1	29
UNLV	*	9-15	2-3	10-12	2-11-13	4	30	4	1	0	5	37
Air Force	*	5-16	1-3	0-0	2-9-11	2	11	4	4	1	1	34
at San José State	*	10-18	2-4	0-0	2-7-9	2	22	1	1	0	1	33
at New Mexico												
Utah State												
at Colorado State												
Boise State												
Nevada												
at UNLV												
at Utah State												
San José State												
Fresno State												
at Nevada												

floor and 80.0 percent from the free-throw line at the 2018 MW tournament.					
	MISCELLANEOUS STATS	/ SAN DIEG	O STATE RECORD		
■ Has been named the MW Player of the Week three times for his career (twice this					
year).	2018	-19 Season		Career	
Posted two double-digit rebounding performances in the first nine games of his	Category	Games	SDSU W/L	Games	SDSU W/I
career. It was the most by an Aztec freshman since Kawhi Leonard had three in the	Double-Figure Scoring	20	12-8	40	27-1
first nine games of his career back in 2009-10.	15-Point Games	11	7-4	21	15-
Is averaging 16.8 points and 8.5 rebounds over his last 22 games (370 points, 188	20-Point Games	7	6-1	7	6-
rebounds).	30-Point Games	/	1-0	1	1-
	Double-Doubles	I	6-2	17	14-
Season Highlights		o 8	6-2	17	15-
Became the first SDSU player to win the MW Player-of-the-Week award in consecutive	10-Rebounding Games	0	1-0	17	].
weeks (Jan. 21 and Jan. 28).	15-Rebounding Games		1-0	- 1	1.
Has seven 20-point games this season and eight double-doubles.	Led SDSU in Scoring	9	5-4	18	12-
<ul> <li>Had a big opening night against Arkansas Pine-Bluff, scoring 15 points to go along</li> </ul>					
with nine rebounds, a career-high five assists and three steals Became just the	Led SDSU in Rebounding	17 4	10-7	35 4	26-
fourth Aztec since the 1996-97 season to finish a game with at least 15 points, 9	Led SDSU in Assists	4	3-1	4	3-
rebounds, 5 assists and 3 steals (also Jamaal Franklin, Chase Tapley and Kawhi	Consecutive Games	C	Laura		
Leonard) Ended up leading the team in rebounds (9), assists (5) and steals (3).	Double-Doubles	Current 0	Long 6		
Averaged 15.7 points, 6.7 rebounds and 1.7 blocks at the Maui Jim Maui					
Invitational Scored a career-high 26 points (9-14 FG, 3-5 3FG, 5-8 FT) with eight	Double-Figure Scoring	10	11 5		
rebounds and a career-high-tying three blocked shots in SDSU's 19-point come-from-	Double-Figure Rebounding	0	5 54		
behind victory vs. Xavier Became the third Aztec since the 1996-97 season (fourth	Consecutive Games Played	54	24		
time overall) with at least 25 points, 8 rebounds and 3 blocked shots in the same	Without Fouling Out One Turnover or Less	/	<u>24</u> ]]		
game (also Jamaal Franklin twice, Randy Holcomb once) Made a career-high 3		I			
three-pointers in the Xavier game after entering the game with just six for his career.	With a Three-Pointer	3	3		
Had his first double-double of 2018-19 with 12 points and 15 boards at Illinois State.					
Recorded 20 points, six rebounds and five assists at California.					
<ul> <li>Had 19 points, six rebounds, two blocked shots, two assists and three steals against Br</li> </ul>	own making 2 of hic 2 th	roo noint at	tomate After agir	an O for 5	for two noi
in the first half was 7 for 0 for 17 points in the second half. Decame just the fifth	Artes since 1004 07 /se	uee-poiiii ui	on overall\ to rece	19 0-101-2 1	101 IWO POI
in the first half, was 7-for-9 for 17 points in the second half Became just the fifth	AZIEC SIIICE 1990-97 (SE	venni occusi	on overuit) to reco	iu ui ieusi	. 17 points
rebounds, 2 blocked shots, 2 assists and 3 steals in a game.	attampte from the field				
<ul> <li>Had 20 points, 13 rebounds, two assists and two steals against CSUN, making 9 of 13</li> </ul>	unempis irom me neia.				
Recorded 22 points, 12 rebounds and 2 steals against Wyoming.					

#### Points

Season 22 vs. Brigham Young (12-22-18) Career 31 vs. Eastern Illinois (11-20-17)

#### Rebounds

Season 6 vs. Wyoming (1-8-19) 6 vs. Jackson State (11-27-18) 6 vs. Iowa State (11-21-18) Career 9 vs. Washington State (11-26-17)

#### Assists

Season 9 vs. New Mexico (1-15-19)
Career 9 vs. New Mexico (1-15-19)

#### **Field Goals**

Season 9 vs. Brigham Young (12-22-18) Career 10 vs. Eastern Illinois (11-20-17)

#### Field Goals Attempted

Season 14 vs. Texas Southern (11-14-18) Career 14 vs. Texas Southern (11-14-18) 14 vs. Eastern Illinois (11-20-17)

## **Three-Point Field Goals**

Season 4 vs. Wyoming (1-8-19) Career 7 vs. Eastern Illinois (11-20-17)

#### Three-Point FG Attempted

Season 6 vs. CS Dominguez Hills (12-12-18) 6 vs. Jackson State (11-27-18) Career 11 vs. Eastern Illinois (11-20-17)

#### Free Throws

Season 8 vs. San Diego (12-5-18) Career 8 vs. San Diego (12-5-18)

#### Free Throws Attempted

Season 10 vs. San Diego (12-5-18) Career 10 vs. San Diego (12-5-18)

#### Steals

Career

Season 2 at San José State (2-2-19) 2 vs. UNLV (1-26-19)

2 vs. CSUN (1-1-19)

3 vs. Nevada (3-9-18)

3 vs. Boise State (2-27-18)

3 vs. UNLV (2-17-18)

3 vs. Eastern Illinois (11-20-17)

#### **Blocked Shots**

Season 1 vs. UNLV (1-26-19)

1 vs. Jackson State (11-27-18)

1 vs. Xavier (11-20-18)

Career 3 vs. Air Force (2-3-18)

#### Minutes Played

Season 36 vs. Brigham Young (12-22-18) Career 36 vs. Brigham Young (12-22-18) 36 vs. Gonzaga (12-21-17) 11 • M
FORWARD • 6-6 • 240 •

# 11 • MATT MITCHELL

FORWARD ◆ 6-6 ◆ 240 ◆ SOPHOMORE - 1L RIVERSIDE, CALIF. (ROOSEVELT HIGH)

#### Quick Hits

- Started 32 games as a true freshman, including 31 straight to end the year.
- Tied Devin Watson for the team lead in three-point field goals (49) last season.
- Last 30 games: 114-243 FG (46.9 percent).
- Has made 150 of his last 317 field-goal attempts (47.3 percent) over his last 37 aames and 94-for-163 from two-point range (57.6 percent).
- Made at least one three-point field goal in 37 of his last 51 games.
- Entered the Eastern Illinois game (Nov. 20, 2017) having made just two of his first 18 shots (0-10 3FG) on the season before going for 31 points (10-14 FG, 7-11 3FG) in 29 minutes.

#### **Season Highlights**

- Has reached double digits in scoring in 11 of the team's 21 games this season and at least nine points in 13 of 21 games.
- Has four 20-point games on the season (SDSU is 4-0) and six for his career (6-0).
- Has at least one three-pointer in 13 of 21 games this year and multiple three-pointers in seven games.
- Had 10 points, five rebounds and four assists in the opener against Arkansas Pine-Bluff, knocking down a pair of three-pointers.
- Led the team in scoring with 21 points, five rebounds and three assists vs. Texas Southern in just 22 minutes.
- Averaged 11.3 points per game while making 13 of 14 free-throws (.929) at the Maui Jim Maui Invitational... Led the team with 14 points, while adding six rebounds, against lowa State in the fifth-place game.
- Had a game-high-tying 15 points with six rebounds and three assists vs. Jackson State, making 3 of 6 three-pointers.
- Scored 13 points against San Diego, buoyed by an 8-for-10 outing from the freethrow line... Both the eight made free-throws and 10 attempts were career highs.
- Had a game-high 20 points vs. Cal State Dominguez Hills, going 8-for-13 from the field (3-for-6 from three-point range), in just 23 minutes of action.
- Followed with 22 points against Brigham Young, making 9 of 12 shots from the floor, including 3 of 4 three-point attempts... Recorded his second straight 20-point game for the first time of his career.
- Recorded 20 points, six rebounds, three asissts and a steal vs. Wyoming, knocking down all four of his three-point attempts... Became the only Aztec since at least 1996-97 to post at least 20 points, six rebounds, three assists and make all of his three-point attempts (min. 4) in the same game.
- Had a career-high nine assists, while adding five points and five rebounds, vs. New Mexico
- Came up with 11 points, five rebounds, three assists, two steals and a block vs. UNLV after recording just 14 points over his previous three games.

Opponent	GS	FG	3FG	FT	O-D-R	PF	TP	Α	TO	В	S	MP
Arkansas-Pine Bluff	*	3-9	2-5	2-2	1-4-5	1	10	4	4	0	1	29
Texas Southern	*	7-14	1-5	6-9	0-5-5	1	21	3	1	0	1	22
vs. Duke	*	3-9	0-4	5-6	1-2-3	4	11	0	2	0	1	27
vs. Xavier	*	3-5	1-3	2-2	0-1-1	3	9	1	1	1	0	15
vs. Iowa State	*	3-7	2-4	6-6	1-5-6	2	14	0	1	0	1	28
Jackson State	*	5-10	3-6	2-2	2-4-6	0	15	3	1	1	1	25
at Illinois State	*	3-9	0-4	3-7	1-1-2	4	9	1	2	0	1	20
San Diego	*	2-4	1-1	8-10	1-3-4	5	13	3	1	0	0	35
at California	*	3-9	1-4	0-0	1-3-4	4	7	3	3	0	0	23
Cal State Dominguez Hills	*	8-13	3-6	1-2	1-3-4	2	20	2	0	0	0	23
Brigham Young	*	9-12	3-4	1-3	0-2-2	2	22	2	0	0	0	36
Brown	*	3-8	0-3	2-4	0-1-1	2	8	1	3	0	0	27
CSUN	*	2-7	0-2	2-2	1-4-5	4	6	2	2	0	2	17
at Boise State	*	3-5	0-1	0-0	0-2-2	5	6	1	2	0	0	13
Wyoming	*	7-11	4-4	2-2	0-6-6	5	20	3	2	0	1	26
at Air Force	*	2-7	0-2	1-1	0-2-2	1	5	1	3	0	1	32
New Mexico	*	2-6	1-4	0-0	0-5-5	3	5	9	3	0	0	30
at Fresno State	*	2-8	0-5	0-0	0-4-4	2	4	0	1	0	0	34
UNLV	*	4-8	0-2	3-4	2-3-5	4	11	3	3	1	2	33
Air Force	*	4-9	3-6	0-0	0-3-3	3	11	1	2	0	1	27
at San José State	*	1-6	1-5	2-2	0-3-3	3	5	3	2	0	2	29
at New Mexico												
Utah State												
at Colorado State												
Boise State												
Nevada												
at UNLV												
at Utah State												
San José State												
Fresno State												
at Nevada												

2018-	19 Season		Career	
Category	Games	SDSU W/L	Games	SDSU W/
Double-Figure Scoring	11	8-3	31	20-1
15-Point Games	5	5-0	11	10-
20-Point Games	4	4-0	6	6-
Led SDSU in Scoring	4	3-1	10	7-
Led SDSU in Rebounding	0	0-0	3	1.
Led SDSU in Assists	2	1-1	5	2-
Multiple Steals	3	3-0	13	12-
One Turnover or Less	6	4-2	16	10-
Consecutive Games	Current	Long		
Double-Figure Scoring	0	5		
Consecutive Games Played	54	54		
Without Fouling Out	6	14		
With A Steal	3	9		
One Turnover or Less	0	3		

# **► MITCHELL CAREER STATISTICS**

Year	G-GS	MinAvg.	FG-FGA	Pct.	3P-3PA	Pct.	FT-FTA	Pct.	OR	DR	Reb	Avg.	PF-D	ΑT	TO	BS	ST	Pts	Avg.
17-18	33-32	874-26.5	116-258	.450	49-137	.358	65-85	.765	24	107	131	4.0	82-3	57	66	8	36	346	10.5
18-19	21-21	551-26.2	79-176	.449	26-80	.325	48-64	.750	12	66	78	3.7	60-3	46	39	3	15	232	11.0
Totals	54-53	1,425-26.4	195-434	.449	75-217	.346	113-149	.758	36	173	209	3.9	142-6	103	105	11	51	578	10.7

# **CAREER HIGHS Points** Career Rebounds Career Assists Career Field Goals Career **Field Goals Attempted Three-Point Field Goals** Career **Three-Point FG Attempted** Career **Free Throws** Career **Free Throws Attempted** Career Steals Career **Blocked Shots** Career **Minutes Played**

Career



# 13 • CALEB GIORDANO

GUARD ● 6-3 ● 190 ● SOPHOMORE - TR LA MESA, CALIF. (GREAT OAK HIGH/SAN DIEGO MIRAMAR COLLEGE)

#### Quick Hits

- Spent one season at San Diego Miramar College, playing in 28 games with 14 starts.
- Averaged 9.1 points, 2.8 rebounds and 1.3 assists at San Diego Miramar College.
- Reached double figures in scoring 11 times with a season-high 24 points coming against West LA College.

# Season Highlights

Has not dressed for a game this season.

Opponent	GS	FG	3FG	FT	O-D-R	PF	TP	Α	TO	В	S	MP
Arkansas-Pine Bluff			d Not Dr	033								
Texas Southern			d Not Dr									
vs. Duke		Dio	d Not Dr	ess								
vs. Xavier		Die	d Not Dr	ess								
vs. Iowa State		Die	d Not Dr	ess								
Jackson State			d Not Dr									
at Illinois State			d Not Dr									
San Diego		Dio	d Not Dr	ess								
at California		Die	d Not Dr	ess								
Cal State Dominguez Hills	5		d Not Dr									
Brigham Young			d Not Dr									
Brown			d Not Dr									
CSUN		Dio	d Not Dr	ess								
at Boise State			d Not Dr									
Wyoming			d Not Dr									
at Air Force			d Not Dr									
New Mexico			d Not Dr									
at Fresno State			d Not Dr									
UNLV			d Not Dr									
Air Force			d Not Dr									
at San José State		Die	d Not Dr	ess								
at New Mexico												
Utah State												
at Colorado State												
Boise State												
Nevada												
at UNLV												
at Utah State												
San José State												
Fresno State												
at Nevada												

2018-19 GAME-BY-GAME STATISTICS

2018	-19 Season		
Category	Games	SDSU W/L	
Oouble-Figure Scoring	0	0-0	
5-Point Games	0	0-0	
leneur e .	•	0.0	
ed SDSU in Scoring	0	0-0	
ed SDSU in Rebounding	0	0-0	
ed SDSU in Assists	0	0-0	
Aultiple Steals	0	0-0	
One Turnover or Less	0	0-0	
		1	
Consecutive Games	Current	Long	
Consecutive Games Played	0	0	
Vithout Fouling Out	0	0	
coring A Poin	0	0	
Vith A Steal	0	0	
One Turnover or Less	0	0	

# **►** GIORDANO CAREER STATISTICS

#### **Points**

Season 16 vs. Texas Southern (11-14-18) Career 16 vs. Texas Southern (11-14-18)

#### Rebounds

Season 8 vs. Brigham Young (12-22-18) Career 8 vs. Brigham Young (12-22-18)

#### **Assists**

Season 3 vs. CSUN (1-1-19) Career 3 vs. CSUN (1-1-19)

#### Field Goals

Season 5 vs. Jackson State (11-27-18)
5 vs. Xavier (11-20-18)
Career 5 vs. Jackson State (11-27-18)
5 vs. Xavier (11-20-18)
5 vs. Wyoming (2-14-18)

#### **Field Goals Attempted**

Season 7 vs. New Mexico (1-15-19)
7 vs. Wyoming (1-8-19)
7 vs. Brigham Young (12-22-18)
7 vs. CS Dominguez Hills (12-12-18)
7 vs. Xavier (11-20-18)
Career 7 vs. New Mexico (1-15-19)

7 vs. Wyoming (1-8-19)
7 vs. CS Dominguez Hills (12-12-18)
7 vs. Xavier (11-20-18)

7 vs. San José State (1-9-18) 7 vs. Sacramento State (11-23-17)

#### Three-Point Field Goals

Season 4 vs. Brigham Young (12-22-18) 4 at California (12-8-18) Career 4 vs. Brigham Young (12-22-18) 4 at California (12-8-18) 4 vs. Wyoming (2-14-18)

## Three-Point FG Attempted

Season 6 vs. Brigham Young (12-22-18) Career 6 vs. Brigham Young (12-22-18)

#### **Free Throws**

Season 7 vs. Texas Southern (11-14-18) Career 7 vs. Texas Southern (11-14-18)

# **Free Throws Attempted**

Season 7 vs. Texas Southern (11-14-18) Career 7 vs. Texas Southern (11-14-18)

## Steals

Season 4 vs. Jackson State (11-27-18)
Career 4 vs. Jackson State (11-27-18)

## **Blocked Shots**

Season 1 vs. Brown (12-29-18) 1 vs. Texas Southern (11-14-18) Career 1 vs. Brown (12-29-18)

Career 1 vs. Brown (12-29-18) 1 vs. Texas Southern (11-14-18)

1 at New Mexico (1-20-18) 1 at Wyoming (12-27-17) 1 vs. McNeese (11-17-17)

#### Minutes Played

Season 37 at California (12-8-18) Career 37 at California (12-8-18)



# 20 • JORDAN SCHAKEL

GUARD ◆ 6-6 ◆ 200 ◆ SOPHOMORE - 1L TORRANCE, CALIF. (BISHOP MONTGOMERY HIGH)

#### **Big Notes**

- Among active DI players, ranks 12th in fewest turnovers per 40 minutes (0.89, min 903 minutes) (through Feb. 2).
- Has 150 points this season (in 18 games), 44 points more than he accumulated during his entire freshman season (33 games).
- Made his first 16 free-throw attempts on the season and has made 31 of 37 overall (838)

#### **Quick Hits**

- One of four players to see action in all 33 games last season.
- Made 27 three-pointers in 33 games last season.
- Has just 20 turnovers in 903 minutes for his career (0.89 turnovers per 40 minutes).
- Had one turnover or less in 36 straight games (584 minutes), before committing two vs. Brigham Young on Dec. 22, 2018.
- Out of 51 career games, he has committed more than one turnover just twice (both were two turnovers apiece).

#### Season Highlights

- Has seven double-figure scoring outings in 18 SDSU games this year after recording just one last season in 33 games.
- Earned his first career start in the opener against Arkansas-Pine Bluff, recording seven points, five rebounds, two assists and a steal in a then career-high 28 minutes, going 4-for-4 from the free-throw line.
- Followed with a career-high 16 points and seven rebounds in 25 minutes against Texas Southern... Became just the second Aztec to record at least 3 three-pointers, 7 rebounds and a perfect outing from the free-throw line (7-for-7) since the 1996-97 season (also Jamaal Franklin on March 16, 2012 vs. North Carolina State in the NCAA Tournament).
- Averaged 8.7 points and 3.3 rebounds per game at the Maui Jim Maui Invitational, making 6-of-14 three-pointers (.429)... His best game was against Xavier, when he scored 13 points to go along with five rebounds, going 5-for-7 from the field and 3-for-5 from three-point range.
- Came up with 15 points (5-for-6 FG, 2-for-3 3FG, 3-for-4 FT) and a career-high four steals against Jackson State (had two steals entering the game in his first 132 minutes of the season)... Missed his final free-throw attempt after making his first three, snapping his streak of 16 straight makes to start the season.
- Pumped in 14 points at California, going 4-for-5 from three-point range.
- Had 12 points and a career-high eight rebounds against Brigham Young, making 4 of 6 three-point attempts ... Led the team in rebounding for the second time of his career (out of 44 career games)... Committed a season-high two turnovers, snapping his streak of games with one turnover or less at 37 games.
- Came up with 14 points, seven rebounds, two assists and a steal vs. Wyoming.
- Came off the bench for the first time of the season against New Mexico and responded with 10 points, all in the second half, in just 15 minutes.
- Only played six minutes at Fresno State because of a sprained ankle.
- Subsequently missed the following game against UNLV with the injury, the first missed game of his career... Had played each of the first 51 games of his career prior to the injury.
- Also missed the next game with Air Force and at San José State.

Opponent	2018-19 GAME-BY-GAME STATISTICS Opponent GS FG 3FG FT O-D-R PF TP A TO B S MP														
Texas Southern  * 3.4 3.3 7.7 2.5.7 3 16 0 0 1 1 25 vs. Duke  * 1.5 1.4 2.2 2.2.4 4 5 1 1 0 0 26 vs. Duke  * 5.7 3.5 0.0 0.5.5 5 13 1 1 0 0 26 vs. Suvier  * 5.7 3.5 0.0 0.5.5 5 13 1 1 0 0 21 vs. Iowa State  * 3.6 2.5 0.0 0.1-1 4 8 2 1 0 0 22 Jackson State  * 5.6 2.3 3.4 1.1-2 3 15 1 1 0 4 26 at Illinois State  * 0.3 0.2 2.2 1.3.4 5 2 1 0 0 0 .2 Jackson State  * 0.3 0.2 2.2 1.3.4 5 2 1 0 0 0 .2 Jackson Diego  * 0.3 0.2 2.2 1.3.4 5 2 1 0 0 0 .2 Jackson Diego  * 0.3 0.2 2.2 1.3.4 5 2 1 0 0 0 .2 Jackson Diego  * 0.3 0.2 2.2 1.3.4 5 2 1 0 0 0 0 .5 Jackson Diego  * 0.3 0.2 2.2 1.3.4 5 2 1 0 0 0 0 .5 Jackson Diego  * 0.4 0.3 0.2 2.2 1.3.4 5 2 1 0 0 0 0 .5 Jackson Diego  * 0.4 0.3 0.2 2.2 1.3.4 5 2 1 0 0 0 0 .5 Jackson Diego  * 0.4 0.3 0.2 2.2 1.3.4 5 2 1 0 0 0 0 .5 Jackson Diego  * 0.4 0.3 0.2 2.2 1.3.4 5 2 1 0 0 0 0 .5 Jackson Diego  * 0.4 0.3 0.2 2.2 1.3.4 5 2 1 0 0 0 0 .5 Jackson Diego  * 0.4 0.4 0.5 2.2 0.2.2 4 1.4 1 1 0 0 0 .3 Jackson Diego  * 0.4 0.4 0.5 3.5 8 2 1 0 0 0 .5 Jackson Diego  * 0.4 0.4 0.5 3.5 8 2 1 0 0 0 .5 Jackson Diego  * 0.4 0.4 0.5 3.5 8 2 1 0 0 0 .5 Jackson Diego  * 0.4 0.5 3.4 1.1-1.2 5 8 2 0 0 0 1 20 Jackson Diego  * 0.4 0.5 3.4 1.1-1.2 5 8 2 0 0 0 1 20 Jackson Diego  * 0.4 0.4 0.5 3.5 8 2 1 0 0 0 1 20 Jackson Diego  * 0.4 0.5 3.4 1.1-1.2 5 8 2 0 0 0 1 20 Jackson Diego  * 0.4 0.5 3.4 1.1-1.2 5 8 2 0 0 0 1 20 Jackson Diego  * 0.4 0.5 3.4 1.1-1.2 5 8 2 0 0 0 1 20 Jackson Diego  * 0.4 0.5 3.4 1.1-1.2 5 8 2 0 0 0 1 20 Jackson Diego  * 0.4 0.5 3.4 1.1-1.2 5 8 2 0 0 0 1 20 Jackson Diego  * 0.4 0.5 3.4 1.1-1.2 5 8 2 0 0 0 1 20 Jackson Diego  * 0.4 0.5 3.4 1.1-1.2 5 8 2 0 0 0 1 20 Jackson Diego  * 0.4 0.5 3.4 1.1-1.2 5 8 2 1 2 2 2 0 0 0 0 0 0 0 0 0 0 0 0 0 0 0	Opponent	GS	FG	3FG	FT	O-D-R	PF	TP	Α	TO	В	S	MP		
lexks solutient    S4   S5   F7   Z5   S7   S6   S7   S7   S7   S7   S7   S7	Arkansas-Pine Bluff		1-6	1-4	4-4	1-4-5	1	7	2	1	0	1	28		
vs. Xavier	Texas Southern	*	3-4	3-3	7-7	2-5-7	3	16	0	0	1	1	25		
vs. lowa State	vs. Duke	*	1-5	1-4	2-2	2-2-4			1	1	0	0	26		
Jackson State	vs. Xavier	*	5-7	3-5	0-0	0-5-5	5	13		1	0	0	31		
at Illinois State  at California  a	vs. Iowa State	*	3-6	2-5	0-0	0-1-1			2	1	0	0	22		
1	Jackson State	*	5-6	2-3	3-4	1-1-2	3	15	1	1	0	4	26		
at California	at Illinois State	*	1-3	1-2	0-0	0-7-7	5	3	0	0	0	0	25		
Cal State Dominguez Hills * 3.7    1.4    0.0    1.6-7    4    7    2    1    0    0    2    2    Brigham Young * 4-7    4-6    0.0    3.5-8    2    12    2    2    0    1    35    Brown * 2.5    2.4    3.4    0.3    3    1    9    2    1    1    2    28    CSUN * 1.6    1.6    1.6    0.0    2.2-4    2    3    3    0    0    1    2    28    CSUN * 2.6    1.5    3.4    1.1-2    5    8    2    0    0    1    2    28    Bose State * 2.6    1.5    3.4    1.1-2    5    8    2    0    0    1    20    Wyoming * 4-7    2.5    4.6    0.7-7    4    14    2    1    0    1    32    New Mexico * 1-7    1.5    1.2    1.2-3    2    4    0    0    0    3    32    New Mexico * 4-7    2.4    0.0    0.0-0    2    10    1    0    0    1    15    at Fresno State * 0.2    0.2    0.0    0.0-0    2    10    1    0    0    1    15    at Force * 10    10    10    10    10    10    Did Not Play-Injury at San José State * at New Mexico * Utah State * at Colorado State * Bose State * at Colorado State * Bose State * at UNILV * at Utah State * at Unil * at Unil State * at Unil * at U		*	0-3		2-2	1-3-4	5	2	1	0	0	0	14		
Brigham Young	at California	*	4-6	4-5	2-2	0-2-2	4	14		1	0	0	37		
Brown	Cal State Dominguez Hills	*	3-7	1-4	0-0	1-6-7	4	7		1	0	0	21		
1-6   1-6   0-7   0-7   1-7	Brigham Young	*	4-7	4-6	0-0	3-5-8	2	12	2	2	0	1	35		
at Boise State * 2-6 1-5 3-4 1-1-2 5 8 2 0 0 1 20 Wyoming * 4-7 2-5 4-6 0-7-7 4 14 2 1 0 1 32 Wyoming * 1-7 1-5 1-2 1-2-3 2 4 0 0 0 3 32 New Mexico 4-7 2-4 0-0 0-0-0 2 10 1 0 0 1 15 At Frence Did Not Play-Injury At Son José State Did Not Play-Injury At Son José State  Ot Other State  Other	Brown	*	2-5	2-4	3-4	0-3-3	1	9		1	1	2	28		
Wyoming	CSUN	*	1-6	1-6	0-0	2-2-4		3		0	0	1	25		
A	at Boise State	*	2-6	1-5	3-4	1-1-2	5	8	2	0	0	1	20		
New Mexico	Wyoming	*	4-7	2-5	4-6		4	14	2	1	0		32		
at Fresno State  0-2 0-2 0-0 0-0-0 2 0 0 0 0 0 6  UNLY  Did Not Play-Injury Air Force  Did Not Play-Injury at San José State  Did Not Play-Injury at New Mexico  Utah State  at Colorado State  Boise State  Nevada  Utuh State  State  Nevada  Utuh State  State  Nevada  Utuh State  Fresno State	at Air Force	*	1-7	1-5	1-2	1-2-3	2	4	0	0	0	3	32		
UNLY Did Not Play-Injury Air Force Did Not Play-Injury at San José State Did Not Play-Injury at New Mexico Utah State at Colorado State Boise State Nevada at UNLY at Utah State Fresno State	New Mexico		4-7	2-4	0-0	0-0-0	2	10	1	0	0	1	15		
Air Force Did Not Play-Injury at San José State Did Not Play-Injury at San José State Did Not Play-Injury at New Mexico Utuh State at Colorado State Boise State Nevada at UNILV at Utuh State San José State Fresno State Fresno State	at Fresno State		0-2	0-2	0-0	0-0-0	2	0	0	0	0	0	6		
at San José State Did Not Play-Injury at New Mexico Utuh State at Colorado State Boise State Nevodo at UNILY at Utuh State San José State Fresno State															
at New Mexico Utah State  of Colorado State Boise State Nevada  at UNLY  at Utah State Son José State															
Utuh State at Colorado State Boise State Nevarda at UNILY at Utuh State San José State			Did	Not Play	/-Injur	у									
at Colorado State Boise State Nevodo at UNLV at Unin State Son José State Fresno State	at New Mexico														
Boise State Nevada at UNLY at Utha State Son José State Fresno State															
Nevada at UNLY at Utah State San José State Fresno State	at Colorado State														
at UNLY at Utink State San José State Fresno State															
at Utah State San José State Fresno State	Nevada														
San José State Fresno State	at UNLV														
Fresno State	at Utah State														
	San José State														
at Nevada	Fresno State														
	at Nevada														

2018-	19 Season		Career	
Category	Games	SDSU W/L	Games	SDSU W/
Double-Figure Scoring	7	6-1	8	7-
15-Point Games	2	2-0	2	2-
Led SDSU in Scoring	1	1-0	1	1-
Led SDSU in Rebounding	2	2-0	2	2-
Led SDSU in Assists	1	0-1	1	0-
Multiple Three-Pointers	9	6-3	17	11-
One Turnover or Less	15	8-7	47	30-1
Consecutive Games	Current	Long		
Consecutive Games Played	0	51		
Vithout Fouling Out	4	18		
Scoring A Point	0	20		
At Least One Three-Pointer	0	9		
One Turnover or Less	7	36		

# **SCHAKEL CAREER STATISTICS**

Year	G-GS	MinAvg.	FG-FGA	Pct.	3P-3PA	Pct.	FT-FTA	Pct.	OR	DR	Reb	Avg.	PF-D	ΑT	TO	BS	ST	Pts	Avg.
17-18	33-0	455-13.8	33-100	.330	27-78	.346	13-19	.684	18	50	68	2.1	66-1	19	9	3	12	106	3.2
18-19	18-16	448-24.9	44-100	.440	31-74	.419	31-37	.838	15	56	71	3.9	58-4	23	11	2	16	150	8.3
Totals	51-16	903-17.7	77-200	.385	58-152	.382	44-56	.786	33	106	139	2.7	124-5	42	20	5	28	256	5.0

# **CAREER HIGHS**

**Points** 

Season

Career 30 vs. Colorado (2-15-18)

Rebounds

Season

Career 9 vs. Montana State (11-11-16)

Assists

Season

Career 11 vs. Arizona (1-31-18)

Field Goals

Season

Career 11 vs. Colorado (2-15-18) 11 vs. Utah Valley (11-30-16)

**Field Goals Attempted** 

Season

Career 21 vs. Stanford (1-11-18) 21 vs. Texas Southern (11-12-17)

**Three-Point Field Goals** 

Season

Career 7 vs. Stanford (1-11-18)

**Three-Point FG Attempted** 

Season

Career 15 vs. Stanford (1-11-18)

**Free Throws** 

Season

Career 7 vs. Oregon (3-1-18)

7 vs. Texas Southern (11-12-17)

Free Throws Attempted

Season

Career 10 vs. Texas Southern (11-12-17)

Steals

Season

Career 4 vs. Oregon (3-1-18)

**Blocked Shots** 

Season

Career 1 vs. IUPUI (12-16-17)


1 at Idaho (12-6-17)

1 vs. San José State (11-27-16)

Minutes Played

Season

Career 42 vs. Oregon (3-7-18)



# 22 • MALACHI FLYNN

GUARD • 6-2 • 180 • JUNIOR - TR

TACOMA, WASH. (BELLARMINE PREP/WASHINGTON STATE)

#### **Quick Hits**

- Pronounced MAL-uh-ky.
- Will sit out the 2018-19 campaign after transferring from Washington State.
- Is coming off his best season in Pullman, averaging career highs in scoring (15.8), rebounding (2.3), assists (4.3) and steals (1.6).
- An all-Pac-12 Freshman Team honorable mention selection in 2016-17.
- Named to the Pac-12 All-Academic Second Team in 2017-18.
- Made a team-leading 77 three-pointers (seventh in WSU single-season history) last year, the most by a Cougar since Klay Thompson set the school record with 98 in 2011.
- Posted the 11th-best free throw percentage in WSU single-season history (.846) in 2017-18.
- Named Most Valuable Player of the Wooden Legacy, averaging 18.6 points and shooting 12-of-24 from 3-point range in three games, including 24 in the championship win over San Diego State.
- Ended the season scoring in double figures in nine of the final 11 games.
- Had a career-high 30 points in a win over Colorado (2-15-18).
- Compiled 1,625 career points at Bellarmine Prep in Tacoma, Wash., ranking second in school history.
- His 743 points in his final year set a Bellarmine Prep single-season scoring record, breaking the mark set by current NBA player, Avery Bradley, in 2008.
- As a senior, was named the Washington state player of the year for all classifications by the Associated Press, as well as the AP's State 4A Player of the Year and to the AP's first team all-State.

	·19 Season		Career	Caree
Category	Games	SDSU W/L	Games	SDSU W/
Double-Figure Scoring	0	0-0	38	
Double-Doubles	0	0-0	1	
Led SDSU in Scoring	0	0-0	0	
Led SDSU in Rebounding	0	0-0	0	
Led SDSU in Assists	0	0-0	0	
15+ Point Games	0	0-0	22	
20+ Point Games	0	0-0	12	
2+ Assist Games	0	0-0	51	
Consecutive Games	Current	Long		
Double-Figure Scoring	1	6		
With At Least 1 Assist	6	26		
Played 30 or More Minutes	1	6		

# ► FLYNN CAREER STATISTICS

\* - Washington State

Year	G-GS	MinAvg.	FG-FGA	Pct.	3P-3PA	Pct.	FT-FTA	Pct.	OR	DR	Reb	Avg.	PF-D	AT	TO	BS	ST	Pts	Avg.
16-17*	31-31	1,027-33.1	104-263	.395	58-150	.387	36-49	.735	8	83	91	2.9	59-0	91	65	1	21	302	9.7
17-18*	31-30	1,035-33.4	162-392	.413	77-228	.338	88-104	.846	22	84	106	3.4	56-0	132	66	2	49	489	15.8
Totals	62-61	2.062-33.3	266-655	.406	135-378	.357	124-153	.810	30	167	197	3.2	115-0	223	131	3	70	791	12.8

# **CAREER HIGHS**

#### **Points**

Career 3 vs. New Mexico (1-15-19)

3 vs. Wyoming (1-8-19)

3 vs. CS Dominguez Hills (12-12-18)

3 vs. Jackson State (11-27-18) 3 vs. Texas Southern (11-14-18)

#### Rebounds

Career 3 vs. Wyoming (1-8-19)

3 vs. CS Dominguez Hills (12-12-18)

#### **Assists**

Career 1 vs. Wyoming (1-8-19)

1 at Boise State (1-5-19) 1 vs. CS Dominguez Hills (12-12-18) 1 vs. Jackson State (11-27-18)

#### Field Goals

Career	1 vs. New Mexico (1-15-19)
	1 vs. Wyoming (1-8-19)
	1 vs. CS Dominguez Hills (12-12-18
	1 vs. Jackson State (11-27-18)

1 vs. Texas Southern (11-14-18)

Field Goals Attempted
Career 4 vs. CS Dominguez Hills (12-12-18)

## Three-Point Field Goals

Career 1 vs. New Mexico (1-15-19)

1 vs. Wyoming (1-8-19)

1 vs. CS Dominguez Hills (12-12-18)

1 vs. Jackson State (11-27-18)

1 vs. Texas Southern (11-14-18)

## Three-Point FG Attempted

Career 3 vs. CS Dominguez Hills (12-12-18)

## Free Throws

Career

# Free Throws Attempted

Career

#### Steals Career

1 vs. Wyoming (1-8-19)


# **Blocked Shots**

Career 2 vs. Jackson State (11-27-18)

# Minutes Played

Career 7 vs. Wyoming (1-8-19)

7 vs. CS Dominguez Hills (12-12-18)



# 23 • ED CHANG

FORWARD • 6-8 • 215 • FRESHMAN - HS PAPILLION, NEB. (GARFIELD HIGH (WASH.))

### **Quick Hits**

- Was a two-time all-state selection in Nebraska who averaged 18.1 points, 7.7 rebounds, 4.0 blocked shots and 1.2 steals as junior for Papillion La Vista.
- During his junior campaign, he reached the 1,000-point mark for his career and led the Monarchs to a 2016-17 Class A runner-up finish.
- Averaged 15.9 points and 9.5 rebounds as a sophomore.
- Did not play his senior year after moving to Washington, but was the No. 1 player in the state of Nebraska at the time of his relocation.

## Season Highlights

- Has played in 10 games for a total of 44 minutes, making 5 three-pointers and adding two blocks.
- 12 of his 13 field goal attempts this season have been from three-point range, where he is shooting 38.5 percent (5-for-12).
- After not playing against Arkansas-Pine Bluff, made his collegiate debut late vs. Texas Southern, making a three-pointer on his only shot attempt and adding a defensive rebound in three minutes of action.
- Had a three-pointer and his first two career blocks in five minutes vs. Jackson State.
- Recorded three points and three boards in seven minutes vs. Cal State Dominguez
  Hille
- Tied career highs in numerous categories against Wyoming, including points (3), rebounds (3), assists (1), field goals (1), three-point field goals (1) and minutes (7).
- Made a three-pointer in two minutes of action vs. New Mexico.

	201	8-19	9 GAM	E-BY-	GAME S	TATIS	TICS					
Opponent	GS	FG	3FG	FT	O-D-R	PF	TP	Α	TO	В	S	MP
Arkansas-Pine Bluff		Did	Not Pla	y-CD								
Texas Southern		1-1	1-1	0-0	0-1-1	0	3	0	0	0	0	3
vs. Duke		0-0	0-0	0-0	0-0-0	0	0	0	0	0	0	4
vs. Xavier			Not Play									
vs. Iowa State		0-1	0-1	0-0	0-0-0	0	0	0	0	0	0	3
Jackson State		1-2	1-2	0-0	0-0-0	0	3	1	1	2	0	5
at Illinois State			Not Pla									
San Diego			Not Pla									
at California			Not Pla									
Cal State Dominguez Hills		1-4	1-3	0-0	0-3-3	0	3	1	0	0	0	7
Brigham Young			Not Pla									
Brown		0-0	0-0	0-0	0-1-1	0	0	0	2	0	0	0
CSUN		Did	Not Play	y-CD								
at Boise State		0-1	0-1	0-0	0-1-1	1	0	1	0	0	0	5
Wyoming		1-2	1-2	0-0	2-1-3	0	3	1	0	0	1	7
at Air Force			Not Pla									
New Mexico		1-2	1-2	0-0	0-0-0	0	3	0	0	0	0	2
at Fresno State			Not Pla									
UNLV			Not Pla									
Air Force		0-1	0-1	0-0	0-0-0	0	0	0	0	0	0	2
at San José State		Did	Not Pla	y-CD								
at New Mexico												
Utah State												
at Colorado State												
Boise State												
Nevada												
at UNLV												
at Utah State												
San José State												
Fresno State												
at Nevada												

	·19 Season		
Category	Games	SDSU W/L	
Double-Figure Scoring	0	0-0	
L. Leneur. C	0	0.0	
Led SDSU in Scoring	0	0-0	
Led SDSU in Rebounding	0	0-0	
Led SDSU in Assists	0	0-0	
Multiple Three-Pointers	0	0-0	
One Turnover or Less	9	6-3	
Consecutive Games	Current	Long	
Consecutive Games Played	0	2	
Scoring A Point	0	2	
One Turnover or Less	4	5	

# ► CHANG CAREER STATISTICS

Year	G-GS	MinAvg.	FG-FGA	Pct.	3P-3PA	Pct.	FT-FTA	Pct.	OR	DR	Reb	Avg.	PF-D	ΑT	TO	BS	ST	Pts	Avg.
		44-4.4																	

**Points** 

11 vs. Jackson State (11-27-18) Season Career 18 vs. Wyoming (2-14-18)

Rebounds

7 vs. CS Dominguez Hills (12-12-18) Season 7 vs. CS Dominguez Hills (12-12-18) 7 vs. Washington State (11-26-17) Career 7 vs. SD Christian (11-10-17)

Assists Season 2 vs. Air Force (1-30-19) 2 vs. CS Dominguez Hills (12-12-18) 2 vs. Air Force (1-30-19) Career 2 vs. CS Dominguez Hills (12-12-18) 2 vs. UNLV (2-17-18) 2 vs. Bradley (12-3-17)

Field Goals

4 vs. CS Dominguez Hills (12-12-18) 8 vs. Wyoming (2-14-18) Season Career

Field Goals Attempted Season 6 vs. UNLV (1-26-19) 10 vs. Wyoming (2-14-18)

Three-Point Field Goals
Season | 1 at Fresno State (1-22-19) | 1 vs. Brigham Young (12-22-18) | 1 vs. Jackson State (11-27-18) Career at Fresno State (1-22-19) 1 vs. Brigham Young (12-22-18) 1 at San José State (2-24-18) 1 vs. UNLV (2-17-18) 1 vs. Wyoming (2-14-18) 1 vs. McNeese (11-17-17) 1 at Utah State (2-15-17)

Three-Point FG Attempted

3 at Fresno State (1-22-19) 3 at Fresno State (1-22-19) Career

Free Throws

4 vs. Jackson State (11-27-18) Season 4 vs. Jackson State (11-27-18) Career 4 vs. Boise State (2-27-18)

Free Throws Attempted

4 vs. Jackson State (11-27-18) Season 4 vs. Texas Southern (11-14-18) 4 vs. Jackson State (11-27-18) Career 4 vs. Texas Southern (11-14-18) 4 vs. Boise State (2-27-18) 4 vs. Sacramento State (11-23-17)

Steals

1 vs. UNLV (1-26-19) Season at Fresno State (1-22-19) vs. New Mexico (1-15-19) l vs. Jackson State (11-27-18) 1 vs. Xavier (11-20-18) 1 vs. (1/1) Duke (11-19-18) 2 vs. Bradley (12-3-17) Career

**Blocked Shots** 

1 vs. Brown (12-29-18) 1 vs. CS Dominguez Hills (12-12-18) 1 vs. Govininguez filis (12-12-16)
1 vs. Iowa State (11-21-18)
1 vs. Xavier (11-20-18)
1 vs. Texas Southern (11-14-18)
1 vs. Brown (12-29-18) Career 1 vs. CS Dominguez Hills (12-12-18) 1 vs. Iowa State (11-21-18) 1 vs. Xavier (11-20-18) 1 vs. Texas Southern (11-14-18) 1 at San José State (2-24-18) 1 vs. Fresno State (1-17-18)

Minutes Played

28 at Fresno State (1-22-19) 28 at Fresno State (1-22-19)



# 24 • NOLAN NARAIN

FORWARD • 6-10 • 230 • JUNIOR - 2L HAMILTON, ONTARIO, CANADA (LA LUMIERE SCHOOL (IND.))

#### **Big Notes**

- Ranks fourth in the Mountain West in field goal percentage (.600, min. 40 FGA) (through Feb. 2).
- Has two of San Diego State's top-9 single-season field goal percentages (min. 40 FGA) since 1996 (min. 33 att.), including the best last season (.688) and the ninth best this season (.600).

## **Quick Hits**

- Last 26 games played: 4.1 points (106 points), 2.3 rebounds (60 rebounds), 61.2 percent from field (41-67), 12.0 minutes (310).
- More than 40 percent of his career rebounds have come on the offensive side (41 of 99; 41.4 percent).
- Set career highs in every statistical category in 2017-18.
- Played in nine of the final 12 games of the 2017-18 season (5.0 points, 10.2 min-
- Scored 18 points vs. Wyoming (2-14-18) after only scoring 12 points in seven Mountain West games entering the contest vs. the Cowboys.
- Scored in 20 of his last 30 games played.
- Grabbed at least one rebound in 38 of his last 47 outings.
- Only missed 20 shots last season.

#### Season Highlights

- Has made a remarkable 24 of 40 shot attempts this season (60.0 percent).
- In 11 minutes off the bench in the opener against Arkansas-Pine Bluff, recorded four points (2 of 3 FG) and three rebounds.
- Had eight points (3-for-3 FG) and five rebounds in 13 minutes vs. Texas Southern.
- Had four points, five rebounds, one blocked shot, one assist and one steal in SDSU's 19-point come-from-behind win over Xavier... Was the team's only player to record at least one point, rebound, blocked shot, assist and steal in the game.
- Had a season-high 11 points in 12 minutes off the bench against Jackson State, which was his first double-digit scoring game of the season and third of his career.
- Did not travel to the Illinois State game (flu) and only played four minutes the next game against San Diego because of the illness.
- Had a big game vs. Cal State Dominguez Hills, recording nine points and seven rebounds in just 13 minutes, making 4 of 5 shots.
- Had a productive game against Brigham Young in just eight minutes with five points (2-for-2 FG, 1-for-1 3PFG) and two rebounds.
- Missed the Wyoming and the Air Force games with an injury.
- Returned to play against New Mexico, recording four points with an assist and a steal in 14 minutes
- Had five points, two rebounds, an assist and a steal in a career-high 28 minutes at Fresno State.
- Registered six points, four rebounds, an assist and a steal in 16 minutes vs. UNLV.

	20	18-19	GAM	E-BY-	GAME S	TATIS	TICS			J		
Opponent	GS	FG	3FG	FT	O-D-R	PF	TP	Α	TO	В	S	MP
Arkansas-Pine Bluff		2-3	0-0	0-0	1-2-3	4	4	1	2	0	0	-11
Texas Southern		3-3	0-0	2-4	3-2-5	1	8	1	0	1	0	13
vs. Duke		0-1	0-0	0-2	0-2-2	3	0	0	1	0	1	18
vs. Xavier		2-3	0-1	0-0	2-3-5	3	4	1	1	1	1	19
vs. Iowa State		0-1	0-0	0-0	0-3-3	2	0	1	3	1	0	16
Jackson State		3-4	1-1	4-4	3-1-4	2	-11	0	1	0	1	12
at Illinois State			Not Tra	vel-Flu								
San Diego		0-0	0-0	0-0	0-0-0	1	0	0	0	0	0	4
at California		1-1	0-0	0-1	1-1-2	- 1	2	0	1	0	0	-11
Cal State Dominguez Hills		4-5	0-0	1-2	3-4-7	- 1	9	2	2	1	0	13
Brigham Young		2-2	1-1	0-1	2-0-2	1	5	-1	1	0	0	8
Brown		0-0	0-0	1-2	0-0-0	1	- 1	0	0	1	0	7
CSUN		0-2	0-0	0-0	0-0-0	1	0	0	0	0	0	5
at Boise State		0-0	0-0	0-0	0-1-1	- 1	0	0	0	0	0	10
Wyoming			Not Play									
at Air Force			Not Play	y-Injur								
New Mexico		2-3	0-1	0-0	0-0-0	2	4	1	2	0	1	14
at Fresno State		2-5	1-3	0-0	0-2-2	4	5	1	0	0	1	28
UNLV		3-6	0-0	0-0	2-2-4	3	6	1	1	0	1	16
Air Force		0-0	0-0	0-0	0-1-1	2	0	2	2	0	0	8
at San José State		0-1	0-0	0-0	1-3-4	1	0	0	0	0	0	-11
at New Mexico												
Utah State												
at Colorado State												
Boise State												
Nevada												
at UNLV												
at Utah State												
San José State												
Fresno State												
at Nevada												

2018	-19 Season		Career	Care
Category	Games	SDSU W/L	Games	SDSU W/
Double-Figure Scoring	1	1-0	3	2-
5-Point Games	0	0-0	1	1
ed SDSU in Scoring	0	0-0	1	1
ed SDSU in Rebounding	1	1-0	1	1
ed SDSU in Assists	0	0-0	0	0
Multiple Steals	0	0-0	1	1
One Turnover or Less	12	6-6	40	26-
Consecutive Games	Current	Long		
Consecutive Games Played	5	10		
Vithout Fouling Out	50	50		
coring A Point	0	5		
One Turnover or Less	1	13		

# ► NARAIN CAREER STATISTICS

1 vs. Washington State (11-26-17)

Year	G-GS	MinAvg.	FG-FGA	Pct.	3P-3PA	Pct.	FT-FTA	Pct.	OR	DR	Reb	Avg.	PF-D	AT	TO	BS	ST	Pts	Avg.
16-17	9-0	55-6.1	6-18	.333	1-4	.250	0-0	.000	2	7	9	1.0	9-0	0	3	0	1	13	1.4
17-18	23-1	248-10.8	44-64	.688	4-11	.364	15-23	.652	21	25	46	2.0	37-0	7	18	3	5	107	4.7
18-19	18-0	224-12.4	24-40	.600	3-7	.429	8-16	.500	18	27	45	2.5	34-0	12	17	5	6	59	3.3
Totals	50-1	527-10.5	74-122	.607	8-22	.364	23-39	.590	41	59	100	2.0	80-0	19	38	8	12	179	3.6

## **CAREER HIGHS**

**Points** 

Career 16 vs. New Mexico (1-15-19)

Rebounds

Career 11 vs. Jackson State (11-27-18)

Assists

Career 2 vs. Wyoming (1-8-19)

2 vs. Texas Southern (11-14-18)

**Field Goals** 

Career 7 vs. New Mexico (1-15-19)

Field Goals Attempted

Career 7 vs. New Mexico (1-15-19)

**Three-Point Field Goals** 

Career

**Three-Point FG Attempted** 

Career

Free Throws

Career 5 vs. Texas Southern (11-14-18)

Free Throws Attempted

Career 6 vs. Texas Southern (11-14-18)

Steals

Career 1 at Boise State (1-5-19)

1 vs. CS Dominguez Hills (12-12-18) 1 at Illinois State (12-1-18)

1 vs. Texas Southern (11-14-18)

**Blocked Shots** 

Career 2 vs. Air Force (1-30-19) 2 vs. UNLV (1-26-19)

2 at Fresno State (1-22-19)

2 vs. CSUN (1-1-19)

2 vs. Brown (12-29-18)

2 vs. San Diego (12-5-18)

2 vs. Texas Southern (11-14-18)

**Minutes Played** 

Career 29 at San José State (2-2-19)



# 31 • NATHAN MENSAH

FORWARD ◆ 6-10 ◆ 225 ◆ FRESHMAN - HS ACCRA, GHANA (FINDLAY PREP (NEV.))

#### Bia Notes

- Is averaging 11.3 points and 10.9 rebounds per 40 minutes this season.
- Only 24 players in the country have more rebounds than his 105 in fewer minutes (384) (through Feb. 2).

## **Quick Hits**

- Pronounced men-ZAH.
- No relation to fellow freshman Joel Mensah.
- Prepped at powerhouse Findlay Prep in Nevada.
- Considered the 14th-best center nationally and a four-star signee by ESPN.
- Averaged 8.3 points, 7.0 rebounds and 1.5 blocked shots in 2017-18 at for a 32-5 Findlay Prep team.
- Prior to his time at Findlay, played at Prolific Prep in Napa, Calif., where he led the 2016-17 squad to a 29-2 record, a No. 13 national ranking and a No. 4 rating in the state

## **Season Highlights**

- Has played in all 21 games with seven straight starts.
- Leads San Diego State with 23 blocked shots, 13 more than No. 2, despite playing the sixth-most minutes on the team.
- Has multiple rebounds in 19 of the 21 games this season, including five-plus in 14 games.
- Had back-to-back games with double digits in rebounds (21 total) against Jackson State (11) and at Illinois State (10).
- Has at least one blocked shot in 16 of the 21 games.
- Made his collegiate debut in the opener against Arkansas-Pine Bluff, making two free-throws with three rebounds and a blocked shot in 13 turnover-free minutes.
- Had a breakout game in 20 minutes against Texas Southern, scoring 11 points with five rebounds, two blocked shots and two assists, going 3-for-4 from the field and 5for-6 from the charity stripe.
- Grabbed 12 rebounds in 39 minutes off the bench at the Maui Jim Maui Invitational (12.3 rebounds per 40 minutes), including five apiece against Xavier and in the fifthplace game vs. Iowa State.
- Had a career-high 11 rebounds in just 14 minutes of action vs. Jackson State... Became SDSU's first player this season to reach double figures in rebounds, leading the team for the first time of his career... The 11 rebounds are tied for the eighth most in a game this season for a player that logged 14 or less minutes (through games of Feb. 2).
- Grabbed 10 rebounds and scored four points at Illinois State, recording this second straight double-digit rebounding game.
- Had eight points and six rebounds in 18 minutes against Cal State Dominguez Hills.
- Recorded nine points, a game-high seven rebounds and two blocked shots in 15 minutes vs. Brown
- Had four points, six rebounds and two blocks in a season-high 24 minutes vs. CSUN... Posted a plus-minus of +20 (next highest in the game for either team was +6).
- Earned his first career start against Wyoming, recording four points, six rebounds, two assists and a blocked shot in a career-high 25 minutes of action.
- Had a huge game with 16 points and seven rebounds, going 7-for-7 from the field and 2-for-2 from the free-throw line, in his third career start vs. New Mexico... Became the third Aztec in the last 23 seasons to post a game with at least 16 points, 7 rebounds and not miss a field goal or free-throw attempt (others were Billy White on Feb. 14, 2009 vs. Wyoming and Aerick Sanders on Dec. 20, 2003 vs. Eastern Washington).

2018-19 GAME-BY-GAME STATISTICS													
Opponent	GS	FG	3FG	FT	O-D-R	PF	TP	Α	TO	В	s	MP	
Arkansas-Pine Bluff		0-2	0-0	2-4	1-2-3	1	2	0	0	1	0	13	
Texas Southern		3-4	0-0	5-6	2-3-5	2	11	2	1	2	1	20	
vs. Duke		0-3	0-0	0-0	1-1-2	2	0	1	0	0	0	10	
vs. Xavier		1-2	0-0	0-0	3-2-5	3	2	0	1	1	0	15	
vs. Iowa State		0-0	0-0	1-2	3-2-5	1	- 1	1	1	1	0	14	
Jackson State		2-5	0-0	1-3	1-10-11	2	5	0	1	1	0	14	
at Illinois State		1-3	0-0	2-2	4-6-10	4	4	0	1	1	1	23	
San Diego		2-2	0-0	2-5	2-1-3	3	6	0	0	2	0	16	
at California		2-2	0-0	2-2	0-1-1	0	6	1	0	0	0	12	
Cal State Dominguez Hills		3-5	0-0	2-3	2-4-6	1	8	0	2	1	1	18	
Brigham Young		3-3	0-0	0-0	0-2-2	3	6	0	1	1	0	18	
Brown		3-4	0-0	3-4	4-3-7	3	9	1	1	2	0	15	
CSUN		2-3	0-0	0-0	2-4-6	1	4	0	0	2	0	24	
at Boise State		2-5	0-0	0-0	1-2-3	2	4	0	0	0	1	16	
Wyoming	*	2-4	0-0	0-0	1-5-6	5	4	2	2	1	0	25	
at Air Force	*	2-3	0-0	0-0	2-3-5	4	4	0	0	0	0	13	
New Mexico	*	7-7	0-0	2-2	4-3-7	4	16	0	0	1	0	26	
at Fresno State	*	2-3	0-0	0-0	0-0-0	2	4	0	0	2	0	12	
UNLV	*	2-4	0-0	4-4	4-2-6	3	8	0	0	2	0	24	
Air Force	*	1-2	0-0	2-2	2-3-5	2	4	0	1	2	0	27	
at San José State	*	0-2	0-0	0-0	3-4-7	4	0	1	1	0	0	29	
at New Mexico													
Utah State													
at Colorado State													
Boise State													
Nevada													
at UNLV													
at Utah State													
San José State													
Fresno State													
at Nevada													

2018	-19 Season	
Category	Games	SDSU W/L
Double-Figure Scoring	2	2-0
15-Point Games	1	1-0
Double-Doubles	0	0-0
10-Rebounding Games	2	2-0
Led SDSU in Scoring	0	0-0
Led SDSU in Rebounding	2	1-1
Led SDSU in Assists	0	0-0
One Turnover or Less	17	10-7
Consecutive Games	Current	Long
Double-Figure Scoring	0	1
Double-Figure Rebounding	0	2
Consecutive Games Played	21	21
Without Fouling Out	6	14
Scoring A Point	0	17
One Turnover or Less	5	9

# **► N. MENSAH CAREER STATISTICS**

Year	G-GS	MinAvg.	FG-FGA	Pct.	3P-3PA	Pct.	FT-FTA	Pct.	OR	DR	Reb	Avg.	PF-D	ΑT	ΤO	BS	ST	Pts	Avg.
		384-18.3																	

# **CAREER HIGHS**

**Points** 

Career 4 at Boise State (1-5-19)

4 vs. Texas Southern (11-14-18)

Rebounds

Career 3 vs. Jackson State (11-28-18)

**Assists** 

Career

**Field Goals** 

Career 2 vs. Texas Southern (11-14-18)

**Field Goals Attempted** 

Career 4 vs. Brown (12-29-18)

Three-Point Field Goals

Career

**Three-Point FG Attempted** 

Career

**Free Throws** 

Career 2 at Boise State (1-5-18)

2 vs. Arkansas-Pine Bluff (11-6-18)

Free Throws Attempted

Career 3 vs. CS Dominguez Hills (12-12-18)

Steals

Career

**Blocked Shots** 

Career 1 at Boise State (1-5-19)

Minutes Played

Career 10 vs. CS Dominguez Hills (12-12-18)



# 35 • JOEL MENSAH

FORWARD ● 6-10 ● 215 ● FRESHMAN - HS ACCRA, GHANA (JSERRA CATHOLIC HIGH (CALIF.))

#### Bia Note

■ Has played the ninth most minutes (59) in the country this season without a turnover.

#### **Quick Hits**

- Pronounced men-ZAH.
- No relation to fellow freshman Nathan Mensah.
- Averaged 15.9 points, 8.8 rebounds, 1.2 steals and 1.4 blocked shots in his final season at JSerra High.
- Was a four-star player, ranking No. 29 among all centers nationally, according to FSPN

# Season Highlights

- Has yet to commit a turnover in 59 minutes this season.
- Has played in 10 of the team's 21 games.
- Played his first career game in the opener vs. Arkansas-Pine Bluff, scoring two points on a pair of free-throws in four minutes.
- Registered four points and two rebounds vs. Texas Southern.
- Had two points and a career-high three rebounds in six minutes vs. Jackson State.
- Tied a career high with four points in eight minutes at Boise State, making his only field goal attempt and both of his free-throw attempts.

	20	118-15	GAM	F-RA-	GAME 5	IAIIS	1172				ļ	
Opponent	GS	FG	3FG	FT	O-D-R	PF	TP	Α	TO	В	S	MP
Arkansas-Pine Bluff		0-2	0-0	2-2	0-0-0	1	2	0	0	0	0	4
Texas Southern		2-3	0-0	0-0	1-1-2	0	4	0	0	0	0	6
vs. Duke		0-2	0-0	0-0	0-0-0	0	0	0	0	0	0	4
vs. Xavier		Did	Not Pla	y-CD								
vs. Iowa State		0-1	0-0	1-2	0-0-0	0	- 1	0	0	0	0	3
Jackson State		1-2	0-0	0-0	0-3-3	0	2	0	0	0	0	6
at Illinois State			Not Pla									
San Diego			Not Pla									
at California		Did	Not Pla									
Cal State Dominguez Hills	j	0-3	0-0	1-3	2-0-2	0	1	0	0	0	0	10
Brigham Young			Not Pla									
Brown		0-4	0-0	0-0	0-0-0	1	0	0	0	0	0	6
CSUN		Did	Not Pla	y-CD								
at Boise State		1-1	0-0	2-2	0-1-1	1	4	0	0	1	0	8
Wyoming		0-2	0-0	0-0	0-0-0	4	0	0	0	0	0	6
at Air Force			Not Tra									
New Mexico			Not Pla									
at Fresno State			Not Pla									
UNLV			Not Pla	y-CD								
Air Force		0-0	0-0	0-0	0-1-1	1	0	0	0	0	0	6
at San José State		Did	Not Pla	y-CD								
at New Mexico												
Utah State												
at Colorado State												
Boise State												
Nevada												
at UNLV												
at Utah State												
San José State												
Fresno State												
at Nevada												

ategory	Games	SDSU W/L	
uble-Figure Scoring	0	0-0	
d SDSU in Scoring	0	0-0	
ed SDSU in Rebounding	0	0-0	
ed SDSU in Assists	0	0-0	
One Turnover or Less	10 Current	6-4 Long	
Consecutive Games Played	0	3	
Scoring A Point	0	3	
One Turnover or Less	10	10	

# **▶ J. MENSAH CAREER STATISTICS**

Year	G-GS	MinAvg.	FG-FGA	Pct.	3P-3PA	Pct.	FT-FTA	Pct.	OR	DR	Reb	Avg.	PF-D	ΑT	TO	BS	ST	Pts	Avg.
18-19	10-0	59-5.9	4-20	.200	0-0	.000	6-9	.667	3	6	9	0.9	8-0	0	0	1	0	14	1.4

**Points** 

Season 19 at California (12-8-18) Career 30 at Nevada (1-4-17)

#### Rebounds

Season 6 vs. Air Force (1-30-19) 6 at California (12-8-18)

Career 7 vs. San José State (1-10-17)

#### **Assists**

Season 9 vs. New Mexico (1-15-19) Career 9 vs. New Mexico (1-15-19)

9 vs. Savannah State (11-28-16)

#### **Field Goals**

Season 7 at California (12-8-18) 7 at Illinois State (12-1-18) Career 12 at Nevada (1-4-17)

#### Field Goals Attempted

Season 13 at Illinois State (12-1-18) Career 25 at Nevada (1-4-17)

#### **Three-Point Field Goals**

Season 5 at California (12-8-18) Career 7 at Grand Canyon (12-7-16)

#### Three-Point FG Attempted

Season 6 at California (12-8-18) Career 12 at Nevada (1-4-17)

#### Free Throws

Season 5 at Fresno State (1-22-19) 5 vs. Brigham Young (12-22-18)

Career 10 vs. New Mexico (2-6-16)

#### **Free Throws Attempted**

Season 7 at Fresno State (1-22-19) Career 10 vs. New Mexico (2-6-16)

#### Steals

Season 3 at Fresno State (1-22-19) 3 vs. Brigham Young (12-22-18) 3 at Illinois State (12-1-18) 3 vs. Arkansas-Pine Bluff (11-6-18)

Career 4 at Wyoming (2-24-16)

#### **Blocked Shots**

Season 1 at San José State (2-2-19)
1 vs. Air Force (1-30-19)
1 vs. Brown (12-29-18)
1 vs. Brigham Young (12-22-18)
1 at Illinois State (12-1-18)
1 vs. Arkansas-Pine Bluff (11-6-18)
Career 2 vs. Fresno State (3-8-18)

2 vs. San José State (1-10-17) 2 vs. California (11-21-16) 2 vs. Wyoming (12-30-15) 2 at Utah (11-16-15)

**Minutes Played** 

Season 39 at Illinois State (12-1-18) Career 39 at Illinois State (12-1-18)



# 42 • JEREMY HEMSLEY

GUARD ◆ 6-3 ◆ 195 ◆ SENIOR - 3L RANCHO CUCAMONGA, CALIF. (DAMIEN HIGH)

#### San Diego State Career Rankings (top 25)

• 7th in three-point field goals (140), 8th in three-point field goal attempts (405), 10th in field goal attempts (1,034), 11th in minutes played (3,236), 11th in points (9th in DI history) (1,280), 12th in games played (121), 14th in free-throw attempts (385), 16th in field goals (439), 17th in games started (82), 19th in free throws (262), 19th in assists (250), 19th in PAR (points-rebounds-assists) (1,810)

#### **Quick Hits**

- Became the 32nd member of the school's 1,000-point club at UNLV (1-27-18).
- Is 101 for his last 230 from the field (43.9 percent) over his last 35 games.
- SDSU is 21-3 when he has at least four assists, 16-7 when he scores at least 15 points and 38-15 when he commits one turnover or less.
- Was 3-for-3 from three-point range at Colorado State (1-2-18), it was just the 19th time in the last 20 seasons that an Aztec player was perfect from beyond the arc (min: 3FGA) and the first time since Matt Shrialey on March 21, 2016.

#### **Season Highlights**

- Has reached double figures in scoring in 12 of the 20 games he has played.
- Has multiple assists in 13 of the 20 games he has played this season.
- Made 11 straight free-throw attempts over a period of four games from Nov. 14 (Texas Southern) to Nov. 21 (Iowa State).
- Had 14 points, three assists and three steals in a start in the opener against Arkansas-Pine Bluff, making 5 of 9 field goals.
- Was 10-for-10 from the free-throw line at the Maui Jim Maui Invitational, averaging 8.7 points per game... Had 12 points and a season-high four rebounds vs. No. 1/1 Duke
- Recorded 17 points to go along with five rebounds, three assists and three steals at Illinois State, making 7 of 13 field goal attempts.
- Had a season-high 19 points with six rebounds at California, going 5-for-6 from three-point range and 7-for-11 from the floor ... The 5 three-point field goals were a season high.
- Had 12 of his 14 points in the first half against Brigham Young, while adding five rebounds and four assists.
- Recorded 13 points against CSUN, thanks to a 3-for-4 outing from three-point range.
- Did not play against Wyoming while suffering from flu-like symptoms.
- Tied a career-high with nine assists vs. New Mexico, while adding four points, two rebounds and two steals.
- Had 14 points, three rebounds and three steals at Fresno State, making 4 of 6 fieldgoal attempts and 5 of 7 free-throw attempts.
- Came up with 13 points, three assists, two rebounds and a steal vs. UNLV.
- Became just the third Aztec in the last 23 years to record at least 14 points, 6 rebounds, 5 assists, 1 block, 1 steal and shoot 70 percent from the field (also JJ O'Brien on Feb. 23, 2013 and Kevin Betts on Jan. 31, 1998) against Air Force.
- Had his fourth straight double-digit scoring game with 11 points at San José State.

Opponent         GS         FG         3FG         FT         O-D-R         PF         TP         A         TO         B         S         MP           Arkonsos-Pine Bluff         *         5-9         2-5         2-4         0-1-1         1         1         3         1         1         3         28														
Texas Southern	*	4-7	1-2	1-2	0-1-1	÷	10	2	÷	0	1	29		
vs. Duke	*	4-7	0-4	4-4	0-2-2	2	12	0	3	0	÷	28		
vs. Duke vs. Xavier	*	1-5	0-4	2-2	0-4-4	1	4	4	2	0	0	35		
vs. Advier vs. Iowa State	*	3-7	0-0	4-4	0-1-1	2	10	2	1	0	1	31		
vs. 10wa State	*	2-6	1-2	4-4	1-2-3	3	9	3	2	0	÷	22		
at Illinois State	*	7-13	2-5	1-3	2-3-5	4	17	3	5	1	3	39		
	*	2-8	0-1	2-3	0-3-3	2	- 6	0	2	0	1	35		
San Diego at California	*	7-11	5-6	0-0	3-3-6	2	19	1	2	0	÷	37		
Cal State Dominguez Hills	*	1-4	0-1	1-4	1-2-3	1	3	- 5	1	0	0	20		
Brigham Young	*	4-9	1-3	5-6	1-2-3	2	14	4	4	1	3	36		
Brown	*	0-4	0-2	0-0	0-2-2	2	0	1	1	÷	0	29		
CSUN	*	5-11	3-4	0-0	1-1-2	1	13	0	3	0	0	29		
at Boise State	*	1-6	0-3	2-4	0-3-3	+	13	0	7	0	0	27		
			Not Play		0-3-3		4	U	L	U	U	LI		
Wyoming at Air Force		1-5	0-3	7-riu 0-1	1-2-3	2	2	2	4	0	0	26		
New Mexico	*	1-6	0-3	2-2	1-1-2	3	4	9	3	0	2	30		
	*		1-3	5-7		3	14	0	2	0	3			
at Fresno State UNLV	*	4-6	1-3		0-3-3 1-1-2	0	13	3	3	0		33		
	*	5-10		2-3			14	5		1	1	32		
Air Force at San José State	*	5-7 3-7	2-4	3-5	0-6-6 0-1-1	1 2	11	2	1 2	+	÷	29 32		
at New Mexico		3-/	Z-3	J-)	U-I-I		Ш	L				32		
at new mexico Utah State														
at Colorado State														
Boise State Nevada														
nevada at UNLV														
at Utah State														
San José State														
Fresno State														
at Nevada														

2018-19 GAME-RY-GAME STATISTICS

2018-	10 Season		Career	Caree
Category	Games	SDSU W/L	Games	SDSU W/
Double-Figure Scoring	11	7-4	68	46-2
Double-Figure Assists	0	0-0	0	0-
Double-Doubles	0	0-0	0	0-
Led SDSU in Scoring	0	0-0	27	16-1
Led SDSU in Rebounding	1	0-1	1	0-1
Led SDSU in Assists	3	2-1	34	23-1
15+ Point Games	2	1-1	23	16-2
5+ Assist Games	3	3-0	15	14-1
One Turnover or Less	5	3-2	52	37-1:
Consecutive Games	Current	Long		
Double-Figure Scoring	4	8		
With At Least 1 Assist	3	11		
Played 30 or More Minutes	1	4		

# ► HEMSLEY CAREER STATISTICS

Year	G-GS	MinAvg.	FG-FGA	Pct.	3P-3PA	Pct.	FT-FTA	Pct.	OR	DR	Reb	Avg.	PF-D	AT	TO	BS	ST	Pts	Avg.
15-16	37-25	1,014-27.4	147-342	.430	42-118	.356	107-141	.759	19	70	89	2.4	82-3	68	71	12	27	443	12.0
16-17	32-31	917-28.7	146-352	.415	56-150	.373	64-102	.627	16	62	78	2.4	67-1	66	64	9	20	412	12.9
17-18	32-7	698-21.8	81-188	.431	21-79	.266	49-80	.613	6	49	55	1.7	58-0	67	55	5	21	232	7.3
18-19	20-19	607-30.4	65-152	.428	21-58	.362	42-62	.677	12	46	58	2.9	36-0	49	45	6	23	193	9.7
Totals	121-82	3,236-26.7	439-1,034	.425	140-405	.346	262-385	.681	53	227	280	2.3	243-4	250	235	32	91	1,280	10.6



# San Diego State 76 Arkansas-Pine Bluff 60

Nov. 6, 2018 • San Diego, Calif. Viejas Arena • Att.: 11,077

SAN DIEGO - Senior guard Devin Watson connected on a careerhigh six three-point field goals and had a team-high 20 points as San Diego State opened its 2018-19 campaign with a 76-60 victory over Arkansas-Pine Bluff at Viejas Arena.

It was the sixth straight season-opening win for SDSU and the Aztecs have now won 14 consecutive home openers (regardless of the game being a season opener).

San Diego State led 39-36 with 17:38 to play when the Aztecs went on a 15-2 run to open up a comfortable 16-point lead. Senior guard Jeremy Hemsley had seven points during the spurt and was one of three Aztecs (Jordan Schakel and Watson) to connect on a trey during the decisive run.

The lead grew to 23 points (following a 30-10 run) before the Aztecs settled for the 16-point final margin.

San Diego State's trademark stellar defense on full display, limited Arkansas-Pine Bluff to 35.7 percent field goal shooting and forced the Golden Lions into 18 turnovers.

Watson recorded his fifth game with the Aztecs with at least 20 points, a figure he has reached 24 times in his career. His six treys are the fourth most by an Aztec player in Viejas Arena history.

Hemsley added 14 points, three assists and three steals. Sophomore forward Jalen McDaniels narrowly missed a double-double with 15 points and team highs with nine rebounds and five assists. Sophomore forward Matt Mitchell rounded out four Aztec players in double figures with 10 points and five rebounds.

McDaniels became just the fourth Aztec player in the last 22 seasons to record at least 15 points, nine rebounds, five assists and three steals in a game, joining Jamaal Franklin, Kawhi Leonard and Chase Tapley.

Aul. Dina Dintt EC 2EC

ArkPine Bl	uff	FG	3FG	FT	R	F_	TP	<u> </u>	TO	В	<u>S</u>	MP
Banyard	*	3-4	2-3	3-4	5	4	11	0	-1	1	3	23
Banks	*	0-1	0-0	0-0	3	2	0	0	1	0	0	13
Robertson	*	0-1	0-0	0-0	1	0	0	1	1	0	0	11
Jackson	*	1-8	0-6	5-5	0	4	7	3	2	1	1	28
McKnight	*	12-26	5-10	0-0	8	1	29	1	6	0	2	39
Whitfield		0-1	0-0	0-0	0	0	0	0	0	0	0	3
Hardy		0-0	0-0	0-0	0	0	0	1	0	0	0	6
Wallace		0-2	0-1	0-0	1	0	0	0	0	0	0	7
Doss		3-11	1-7	4-5	5	3	11	2	0	0	1	29
Posey		0-1	0-1	0-0	1	1	0	1	0	0	1	9
Bassey		1-1	0-0	0-0	4	4	2	0	6	0	0	15
Smith		0-0	0-0	0-0	4	3	0	0	1	0	1	17
Team				5								
Totals	2	0-56	8-281	2-14	37	22	60	9	18	2	9	200
SDSU		FG	3FG	FT	R	F	TP	Α	TO	В	S	MP
McDaniels	*	5-11	1-2	4-6	9	3	15	5	1	0	3	27
MCDaniels	~				,	J	13			U	J	
Mitchell	*	3-9	2-5	2-2	5	1	10	4	4	0	1	29
					-	-			-	-	-	29 38
Mitchell	*	3-9	2-5	2-2	5	1	10	4	4	0	1	
Mitchell Watson	*	3-9 7-12	2-5 6-10	2-2 0-0	5	1	10 20	4	4	0	1	38
Mitchell Watson Schakel	*	3-9 7-12 1-6	2-5 6-10 1-4	2-2 0-0 4-4	5 4 5	1 1 1	10 20 7	4 3 2	4 3 1	0 0	1 1 1	38 28
Mitchell Watson Schakel Hemsley	*	3-9 7-12 1-6 5-9	2-5 6-10 1-4 2-5	2-2 0-0 4-4 2-4	5 4 5 1	1 1 1	10 20 7 14	4 3 2 3	4 3 1	0 0 0 1	1 1 1 3	38 28 28
Mitchell Watson Schakel Hemsley Seiko	*	3-9 7-12 1-6 5-9 1-2	2-5 6-10 1-4 2-5 0-1	2-2 0-0 4-4 2-4 0-0	5 4 5 1 0	1 1 1 1 0	10 20 7 14 2	4 3 2 3 0	4 3 1 1 0	0 0 0 1	1 1 1 3 0	38 28 28 11
Mitchell Watson Schakel Hemsley Seiko Arop	*	3-9 7-12 1-6 5-9 1-2 0-0	2-5 6-10 1-4 2-5 0-1 0-0	2-2 0-0 4-4 2-4 0-0 0-0	5 4 5 1 0 2	1 1 1 1 0	10 20 7 14 2 0	4 3 2 3 0 0	4 3 1 1 0 0	0 0 0 1 0	1 1 1 3 0 0	38 28 28 11
Mitchell Watson Schakel Hemsley Seiko Arop Sohikish	*	3-9 7-12 1-6 5-9 1-2 0-0 0-0	2-5 6-10 1-4 2-5 0-1 0-0 0-0	2-2 0-0 4-4 2-4 0-0 0-0 0-0	5 4 5 1 0 2	1 1 1 1 0 1	10 20 7 14 2 0	4 3 2 3 0 0 0	4 3 1 1 0 0	0 0 0 1 0 0	1 1 3 0 0	38 28 28 11 9
Mitchell Watson Schakel Hemsley Seiko Arop Sohikish Narain	*	3-9 7-12 1-6 5-9 1-2 0-0 0-0 2-3	2-5 6-10 1-4 2-5 0-1 0-0 0-0	2-2 0-0 4-4 2-4 0-0 0-0 0-0	5 4 5 1 0 2 0 3	1 1 1 1 0 1 0 4	10 20 7 14 2 0 0	4 3 2 3 0 0 0	4 3 1 1 0 0 0 2	0 0 0 1 0 0 0	1 1 1 3 0 0 0	38 28 28 11 9 2
Mitchell Watson Schakel Hemsley Seiko Arop Sohikish Narain Mensah, N.	*	3-9 7-12 1-6 5-9 1-2 0-0 0-0 2-3 0-2	2-5 6-10 1-4 2-5 0-1 0-0 0-0 0-0	2-2 0-0 4-4 2-4 0-0 0-0 0-0 0-0 204	5 4 5 1 0 2 0 3 3	1 1 1 1 0 1 0 4 1	10 20 7 14 2 0 0 4 2	4 3 2 3 0 0 0 1 0	4 3 1 1 0 0 0 2 0	0 0 0 1 0 0 0 0	1 1 1 3 0 0 0 0	38 28 28 11 9 2 11
Mitchell Watson Schakel Hemsley Seiko Arop Sohikish Narain Mensah, N. Mensah, J.	* * *	3-9 7-12 1-6 5-9 1-2 0-0 0-0 2-3 0-2 0-2	2-5 6-10 1-4 2-5 0-1 0-0 0-0 0-0	2-2 0-0 4-4 2-4 0-0 0-0 0-0 0-0 204 2-2	5 4 5 1 0 2 0 3 3	1 1 1 1 0 1 0 4 1	10 20 7 14 2 0 0 4 2	4 3 2 3 0 0 0 1 0	4 3 1 1 0 0 0 2 0	0 0 0 1 0 0 0 0	1 1 1 3 0 0 0 0 0	38 28 28 11 9 2 11

Halftime: San Diego State 36, Arkansas-Pine Bluff 29. FG%: San Diego State 42.9, Arkansas-Pine Bluff 35.7. 3FG%: San Diego State 44.4, Arkansas-Pine Bluff 28.6. FT%: San Diego State 72.7, Arkansas-Pine Bluff 85.7. Officials: Michael Irving, Bill Vinovich, Steve Olson. Technicals: Jalen McDaniels (San Diego State).



# Game 2

# San Diego State 103 Texas Southern 64

Nov. 14, 2018 + San Diego, Calif. Viejas Arena + Att.: 10,507

SAN DIEGO - Six San Diego State players scored in double figures, including all five starters, as the Aztecs never trailed and cruised to a 103-64 victory over Texas Southern.

San Diego State, which improved to 2-0 for the first time in four seasons, received a game-high 21 points from Matt Mitchell. The sophomore also added five rebounds and three assists.

Classmate Jordan Schakel had a career-high 16 points on 3-of-3 three-point field goal shooting and 7-of-7 from the charity stripe, and had seven rebounds.

Sophomore Jalen McDaniels added 14 points and a game-high nine rebounds, while Devin Watson poured in 14 points and had eight assists for SDSU. Senior Jeremy Hemsley scored 10 points and freshman Nathan Mensah came off the bench to score 11 points and pull down five rebounds.

San Diego State scored the first eight points of the game and led by as many as 41 points in claiming the team's eighth straight home win.

The Aztecs produced its highest point total in nearly five years (118 vs. Saint Katherine College, Dec. 27, 2013) connected on 52.3 percent from the field and was 27-of-36 from the free throw line.

Meanwhile, SDSU limited the Tigers to 33.3 percent field goal shooting and forced 14 turnovers on the evening.

San Diego State won for the 68th straight time when shooting at least 50 percent from the field and has won 71 consecutive contests when shooting 50 percent and committing 13 or fewer turnovers

Texas Sout	heri	1 FG	3FG	FT	R	F	TP	Α.	<u>TO</u>	В	<u>S</u>	<u>MP</u>	
Butler	*	1-5	0-2	0-1	1	1	2	2	3	0	0	22	
Combs	*	7-12	0-1	1-2	9	3	15	0	2	0	0	32	
Reed	*	3-11	1-3	0-0	6	5	7	0	3	0	0	14	
Patterson	*	2-8	1-4	0-0	4	2	5	4	2	0	0	27	
McClelland	*	1-5	0-2	1-2	2	2	3	2	0	0	1	17	
Bruce		4-13	2-7	5-6	1	4	15	2	0	0	3	29	
Jones		2-6	0-3	2-2	2	2	6	0	0	0	0	11	
Hopkins		1-5	0-0	1-3	4	4	3	0	3	0	1	25	
Armstrong		3-6	1-4	0-0	0	2	7	3	0	0	2	11	
Lumpkin		0-0	0-0	0-0	1	0	0	1	0	0	0	3	
Dobbins		0-1	0-0	1-2	2	2	1	0	1	0	0	9	
Team					4								
Totals	2	4-72	5-261	1-18	36	27	64	14	14	0	7	200	
SDSU		FG	3FG	FT	R	F	TP	Α	TO	В	S	MP	
McDaniels	*	5-12	1-2	3-4	9	4	14	1	3	0	3	23	
Mitchell	*	7-14	1-5	6-9	5	1	21	3	1	0	1	22	
Watson	*	5-12	1-4	3-4	2	1	14	8	3	0	0	32	
Schakel	*	3-4	3-3	7-7	7	3	16	0	0	1	1	25	
Hemsley	*	4-7	1-2	1-2	2	1	10	2	1	0	1	29	
Seiko		0-2	0-0	0-0	1	2	0	1	1	0	0	10	
Arop		1-1	0-0	0-0	4	5	2	0	3	0	0	14	
Sohikish		0-2	0-1	0-0	0	0	0	0	0	0	0	3	
Chang		1-1	1-1	0-0	1	0	3	0	0	0	0	3	
Narain		3-3	0-0	2-4	5	1	8	1	0	1	0	13	
Mensah, N.		3-4	0-0	5-6	5	2	-11	2	1	2	1	20	
Mensah, J.		2-3	0-0	0-0	2	0	4	0	0	0	0	6	
Team					5								
Totals	3	4-65	8-182	7-36	48	20	103	18	13	4	7	200	

Halftime: San Diego State 49, Texas Southern 28. FG%: San Diego State 52.3, Texas Southern 33.3. 3FG%: San Diego State 44.4, Texas Southern 19.2. FT%: San Diego State 75.0, Texas Southern 61.1. Officials: Rick Batsell, Shawn Lehigh, Jimmy Casas. Technicals: Trayvon Reed (Texas Southern).



# Game 3

# No. 1/1 Duke 90 San Diego State 64

Nov. 19, 2018 + Lahaina, Hawaii Lahaina Civic Center + Att.: 2,400

LAHAINA, Hawaii - Duke made five of its first seven attempts from beyond the arc to build a 13-point advantage in the opening 10 minutes of the game and the top-ranked Blue Devils defeated San Diego State, 90-64, in the opening day of the Maui Jim Maui Invitational.

San Diego State held Duke without an opening possession and quickly got a transition follow basket from sophomore Matt Mitchell to put the Aztecs on top, 2-0. It was the only lead of the day for SDSU.

The Blue Devils feature one of the nation's most dangerous lineups and on this day that fearsome unit made nine first-half three-point field goals to build a 49-32 halftime advantage.

Senior Jeremy Hemsley and sophomore Jalen McDaniels made consecutive lay ups early in the second half to cut the deficit to 13, but the Aztecs were not able to draw any closer.

Despite the loss, there were plenty of positive takeaways for SDSU. The Aztecs made 27 trips to the line and drew 25 fouls on the Blue Devils. McDaniels and Mitchell tied for team-high honors by drawing five fouls apiece.

San Diego State was led by senior guard Devin Watson's 15 points. Hemsley added 12 points and McDaniels and Mitchell each chipped in with 11 points apiece.

Duke was led R.J. Barrett who had 20 points and five assists. The Aztecs held Zion Williams, a projected NBA lottery pick, to 13 points on 5-of-11 attempts from the line.

The game marked just the fourth all-time matchup for the Aztecs against the nation's top ranked team. On two occasions, the opponent has been the Blue Devils.

Duke		FG	3FG	FT	R	F	TP	Α	TO	В	S	MP
Williamson	*	5-11	1-3	2-3	6	2	13	1	2	1	5	18
Reddish	*	6-10	2-5	2-3	2	3	16	2	2	0	1	21
Barrett	*	5-14	3-6	7-9	4	4	20	5	1	0	0	25
Bolden	*	1-1	0-0	2-4	4	3	4	0	0	1	0	16
Jones	*	6-7	2-2	0-3	- 1	1	14	2	2	0	1	23
Goldwire		0-3	0-2	1-2	0	1	- 1	0	1	0	0	16
O'Connell		2-3	0-1	0-0	4	0	4	0	3	0	0	17
Vrankovic		0-0	0-0	2-4	4	3	2	1	-1	0	0	2
Robinson		1-2	0-1	0-0	2	1	2	0	-1	1	0	8
DeLaurier		0-1	0-1	2-2	6	5	2	0	0	0	0	11
White		3-5	2-4	4-4	8	1	12	1	2	1	0	29
Buckmire		0-0	0-0	0-0	0	0	0	0	0	0	0	3
Besser		0-0	0-0	0-0	0	1	0	0	0	0	0	2
Team					2							
Totals	2	9-57	10-252	2-34	43	25	90	12	15	4	7	200
SDSU		FG	3FG	FT	R	F	TP	Α	TO	В	S	MP
McDaniels	*	3-9	0-0	5-7	5	3	11	3	3	2	0	31
Mitchell	*	3-9	0-4	5-6	3	4	11	0	2	0	1	27
Watson	*	5-8	3-6	2-2	4	3	15	3	3	0	2	34
Schakel	*											
11 1		1-5	1-4	2-2	4	4	5	1	1	0	0	26
Hemsley	*	1-5 4-11	1-4 0-4	2-2 4-4	4	4	5 12	1	1	0	0 1	26 28
Mensah, N.	*						-	-	-	•	-	
	*	4-11	0-4	4-4	4	2	12	0	3	0	1	28
Mensah, N.	*	4-11 0-3	0-4 0-0	4-4 0-0	4	2	12	0	3	0	1	28 10
Mensah, N. Narain	*	4-11 0-3 0-1	0-4 0-0 0-0	4-4 0-0 0-2	4 2 2	2 2 3	12 0 0	0 1 0	3 0 1	0 0	1 0 1	28 10 18
Mensah, N. Narain Seiko	*	4-11 0-3 0-1 2-2	0-4 0-0 0-0 2-2	4-4 0-0 0-2 2-4	4 2 2 0	2 2 3 1	12 0 0 8	0 1 0 0	3 0 1 0	0 0 0	1 0 1 0	28 10 18 11
Mensah, N. Narain Seiko Arop	*	4-11 0-3 0-1 2-2 1-3	0-4 0-0 0-0 2-2 0-1	4-4 0-0 0-2 2-4 0-0	4 2 2 0 4	2 2 3 1	12 0 0 8 2	0 1 0 0	3 0 1 0 0	0 0 0 0 0	1 0 1 0	28 10 18 11 8
Mensah, N. Narain Seiko Arop Chang	*	4-11 0-3 0-1 2-2 1-3 0-0	0-4 0-0 0-0 2-2 0-1 0-0	4-4 0-0 0-2 2-4 0-0 0-0	4 2 2 0 4 0	2 2 3 1 1 0	12 0 0 8 2	0 1 0 0 0	3 0 1 0 0	0 0 0 0 1	1 0 1 0 1	28 10 18 11 8 4
Mensah, N. Narain Seiko Arop Chang Mensah, J.	*	4-11 0-3 0-1 2-2 1-3 0-0 0-2	0-4 0-0 0-0 2-2 0-1 0-0 0-0	4-4 0-0 0-2 2-4 0-0 0-0 0-0	4 2 2 0 4 0	2 2 3 1 1 0 0	12 0 0 8 2 0	0 1 0 0 0 0	3 0 1 0 0 0	0 0 0 0 0 1 0	1 0 1 0 1 0	28 10 18 11 8 4 3

Halftime: Duke49, San Diego State 32. FG%: Duke 50.9, San Diego State 35.8. 3FG%: Duke 40.0, San Diego State 28.6. FT%: San Diego State 74.1, Duke 64.7. Officials: Roger Ayers, Paul Szelc, Tim Kelly. Technicals: none.



# San Diego State 79 Xavier 74

Nov. 20, 2018 • Lahaina, Hawaii Lahaina Civic Center • Att.: 2,400

LAHAINA, Hawaii - San Diego State made one of the most dramatic comebacks in school history, overcoming a 19-point deficit, to defeat Xavier, 79-74, on the second day of the Maui Jim Maui Invitational.

The Aztecs trailed 32-13 with 9:21 to play in the first half against a Musketeers' program that is the defending Big East Conference champions, was a No. 1-seed in the NCAA tournament and finished the campaign 29-6.

SDSU scored the next seven points as part of a 27-5 run to cut the deficit to three points at half.

After allowing the opening basket of the second half, the Aztecs went on a 17-2 run to open up a nine-point advantage. In all, SDSU outscored Xavier, 45-17, over approximately a 20-minute period in the middle of the game.

San Diego State was led by sophomore sensation Jalen McDaniels. McDaniels scored a career-high 26 points on the strength of 9-of-14 shooting, including a career-high three three-point field goals. He added eight rebounds and three blocked shots

Senior guard Devin Watson tallied 21 points, including four three-point field goals, and added a game-high seven assists. Sophomore guard Jordan Schakel made three three's en route to a 13-point, five-rebound performance.

San Diego State shot 53.8 percent from the field and ran its winning streak to 68 games when shooting at least 50 percent from the floor. Equally impressive was the fact the Aztecs outre-bounded their bigger Big East opponent, 33-29.

The comeback was the third largest in SDSU recorded history and the largest in Brian Dutcher's tenure as SDSU's head coach.

Xavier raced out to the big lead by making eight of its first 10 and 13 of its first 19 field goal attempts. As if that was not bad enough, the Musketeers converted on five of its first seven attempts from beyond the arc.

Xavier		FG	3FG	FT	R	F	TP	Α	TO	В	S	MP
Jones	*	4-6	0-0	0-2	5	4	8	0	1	1	1	15
Marshall	*	2-9	1-5	3-4	6	4	8	5	0	0	1	34
Scruggs	*	5-15	0-5	1-1	6	5	11	2	1	0	3	33
Castlin	*	1-3	1-3	0-0	0	2	3	2	2	0	1	11
Goodin	*	7-11	3-5	3-4	1	2	20	3	1	0	1	37
James		0-0	0-0	0-0	0	0	0	0	0	0	0	3
Welage		0-2	0-2	0-0	1	0	0	0	2	0	0	14
Hankins		6-8	0-0	3-4	4	1	15	0	1	0	0	25
Harden		3-6	3-5	0-0	0	1	9	0	0	0	0	11
Kennedy		0-0	0-0	0-0	0	1	0	0	0	0	0	16
Team					6				3			
Totals	2	8-60	8-251	0-15	29	20	74	12	11	1	7	74
	_		0 23 .	0 13					• •	•	•	
	_		0 25 .	0 13			•		•	٠	•	•
SDSU		FG	3FG	FT	R	F	TP	Α_	TO	В	s	MP
	*									-		
SDSU		FG	3FG	FT	R	F	TP	A	TO	В	S	MP
SDSU McDaniels	*	<b>FG</b> 9-14	<b>3FG</b> 3-5	<b>FT</b> 5-8	<u>R</u>	<b>F</b> 2	<b>TP</b> 26	<b>A</b>	<b>TO</b>	<b>B</b>	<b>S</b>	MP 26
SDSU McDaniels Mitchell	*	<b>FG</b> 9-14 3-5	<b>3FG</b> 3-5 1-3	<b>FT</b> 5-8 2-2	8 1	F 2 3	<b>TP</b> 26 9	1 1	<b>TO</b> 3	<b>B</b> 3	<b>S</b> 0 0	MP 26 15
SDSU McDaniels Mitchell Watson	* *	FG 9-14 3-5 5-14	3FG 3-5 1-3 4-11	5-8 2-2 7-8	8 1 3	2 3 1	<b>TP</b> 26 9 21	1 1 7	3 1 3	3 1	\$ 0 0	MP 26 15 39
SDSU McDaniels Mitchell Watson Schakel	* * * *	FG 9-14 3-5 5-14 5-7	3-5 1-3 4-11 3-5	5-8 2-2 7-8 0-0	8 1 3 5	2 3 1 5	TP 26 9 21 13	1 1 7 1	3 1 3 1	3 1 1 0	\$ 0 0 0	MP 26 15 39 31
SDSU McDaniels Mitchell Watson Schakel Hemsley	* * * *	9-14 3-5 5-14 5-7 1-5	3FG 3-5 1-3 4-11 3-5 0-1	5-8 2-2 7-8 0-0 2-2	8 1 3 5	2 3 1 5	TP 26 9 21 13 4	1 1 7 1 4	3 1 3 1 2	3 1 1 0 0	0 0 0 0	MP 26 15 39 31 35
SDSU McDaniels Mitchell Watson Schakel Hemsley Seiko	* * * *	9-14 3-5 5-14 5-7 1-5 0-1	3FG 3-5 1-3 4-11 3-5 0-1 0-1	5-8 2-2 7-8 0-0 2-2 0-0	8 1 3 5 1	2 3 1 5 1 0	7P 26 9 21 13 4 0	1 1 7 1 4 2	3 1 3 1 2 0	3 1 0 0 0	\$ 0 0 0 0 0	MP 26 15 39 31 35
SDSU McDaniels Mitchell Watson Schakel Hemsley Seiko Mensah, N.	* * * *	9-14 3-5 5-14 5-7 1-5 0-1 1-2	3FG 3-5 1-3 4-11 3-5 0-1 0-1 0-0	5-8 2-2 7-8 0-0 2-2 0-0 0-0	8 1 3 5 1 1 5	2 3 1 5 1 0 3	TP 26 9 21 13 4 0 2	1 1 7 1 4 2 0	3 1 3 1 2 0 1	3 1 1 0 0 0	\$ 0 0 0 0 0	MP 26 15 39 31 35 10 15

Halftime: Xavier 40, San Diego State 37. FG%: San Diego State 51.0, Xavier 46.7. 3FG%: San Diego State 40.7, Xavier 32.0. FT%: San Diego State 80.0, Xavier 66.7. Officials: Pat Driscoll, Don Daily, Bernard Clinton. Technicals: none.



# Game 5

# Iowa State 87 San Diego State 57

Nov. 21, 2018 ◆ Lahaina, Hawaii Lahaina Civic Center ◆ Att.: 2.400

LAHAINA, Hawaii - For the third straight day San Diego State ran into a team that opened the game on fire and on this day the Aztecs did not have an answer.

lowa State made three of its first four three-point field goal attempts of the game, had nine treys at intermission and 14 for the contest in an 87-57 victory over San Diego State in the fifth-place game on the Maui Jim Maui Invitational.

Unlike the previous two games, when San Diego State overcame hot shooting starts to compete for 40 minutes against topranked Duke or produce a historic comeback against Xavier the day before, SDSU did not have the legs to mount a comeback on this day.

lowa State raced out to an 18-6 lead by the first media timeout and the Aztecs clawed back to a 20-16 deficit with 12:45 to play in the first half. The Cyclones then used a 12-2 run to open the lead up and SDSU got no closer than nine points the rest of the way.

Sophomore forward Matt Mitchell scored a team-high 14 points and added six rebounds. Sophomore forward Jalen McDaniels, who was limited to 27 minutes due to foul trouble, had 10 points and seven boards. Senior guard Jeremy Hemsley added 10 points on the day.

lowa State was paced by Marial Shayok, who tallied 21 points on 8-of-12 shooting. Michael Jacobson added 19 points and eight rebounds, while Terrence Lewis came off the bench to score 16 points in 21 minutes of action.

FT R F TP A TO B S MP

McDaniels	*	5-14	0-3	0-1	7	4	10	1	1	0	0	27
Mitchell	*	3-7	2-4	6-6	6	2	14	0	1	0	1	28
Watson	*	3-11	2-6	0-0	2	0	8	1	2	0	0	31
Schakel	*	3-6	2-5	0-0	1	4	8	2	1	0	0	22
Hemsley	*	3-7	0-0	4-4	1	2	10	2	-1	0	1	31
Narain		0-1	0-0	0-0	3	2	0	1	3	1	0	16
Mensah, N.		0-0	0-0	1-2	5	1	1	1	1	1	0	14
Arop		0-1	0-0	0-0	1	1	0	1	0	0	0	8
Chang		0-1	0-1	0-0	0	0	0	0	0	0	0	3
Seiko		1-2	1-2	2-2	0	1	5	0	-1	0	0	16
Mensah, J.		0-1	0-0	1-2	0	0	1	0	0	0	0	3
Team					1							
Totals		18-51	7-21	14-17	27	17	57	9	11	2	2	200
Iowa State		FG	3FG	FT	R	F	TP	Α	TO	В	S	MP
Jacobson	*	5-9	0-1	9-9	8	2	19	2	1	0	0	30
Weiler-Babb	*	3-9	3-7	0-0	7	1	9	6	0	0	1	34
Shayok	*	8-12	4-6	1-1	3	2	21	0	1	0	1	28
Horton-Tucker	r*	1-11	0-4	2-3	7	1	4	5	0	0	2	30

Haliburton 38 Lewis 5-7 2-4 4-4 0 16 0 0 11 Griffin 1-2 1-2 1-3 4 0 0 0 Conditt 1-1 0-0 0 0 0 Stever Team 28-5914-3217-20 41 15 87 17 6 2 7 200 Totals

Halftime: Iowa State 46, San Diego State 32. FG%: Iowa State 47.5, San Diego State 35.3. 3FG%: Iowa State 43.8, San Diego State 33.3. FT%: Iowa State 85.0, San Diego State 82.4. Officials: Eric Curry, Tom Kelly, Brian Dorsey. Technicals: none.



# Game 6

# San Diego State 87 Jackson State 44

Nov. 27, 2018 ◆ San Diego, Calif. Viejas Arena ◆ Att.: 10,453

SAN DIEGO - San Diego State dominated both ends of the court from the opening tip and recorded its widest margin of victory against a Division I opponent in 32 years as the Aztecs defeated Jackson State, 87-44.

The Aztecs, coming off a 30-point loss six days earlier, scored the first 11 points of the game, raced to a 24-5 advantage and built a 49-21 halftime lead.

Five San Diego State players scored in double figures, led by sophomores Matt Mitchell and Jordan Schakel. Mitchell had 15 points to go along with six rebounds and three assists and Schakel had 15 points and four steals.

Classmate Jalen McDaniels had 14 points and junior forward Nolan Narain came off the bench to add 11 points and four rebounds.

Offensively, San Diego State was efficient, connecting on 50.9 percent of its field goal attempts, including 57.6 percent of its two-point field goal attempts. The Aztecs had 20 assists on 29 field goal attempts.

San Diego State has now won 70 consecutive games when shooting 50 percent or better from the floor.

Defensively, the Aztecs limited Jackson State to 25.9 percent from the field, the lowest mark for an SDSU opponent in the Brian Dutcher era. This was just the 33rd time this season that a Division I opponent was held to less than 30 percent field goal shooting and was forced into more than 20 turnovers (23).

With the victory, San Diego State has followed each of its last four defeats with a victory in the next game.

Jackson State FG 3FG FT R F TP A TO B S MP

Johnson		0-5	0-0	0-0	7	4	U	- 1	- 1	- 1	U	17
McKinnis	*	0-2	0-0	0-0	1	1	0	0	1	2	0	17
Walls	*	2-9	0-3	2-4	3	2	6	0	5	0	4	28
Howell	*	3-10	0-2	3-4	5	2	9	3	3	1	2	27
Bozeman	*	2-6	2-4	3-4	4	2	9	0	3	0	1	24
Berry		0-1	0-1	0-0	0	0	0	0	0	0	0	5
Shelton		0-3	0-3	0-0	- 1	0	0	0	0	0	0	6
Walker		0-1	0-0	2-2	0	0	2	1	4	0	0	5
Howard		3-8	1-4	0-0	6	3	7	1	1	0	0	25
Brown		2-6	0-2	0-0	0	4	4	3	3	0	1	18
Love		1-2	1-1	0-0	1	2	3	0	1	1	0	8
Spencer		2-4	0-0	0-0	5	3	4	0	0	0	1	19
Clopton		0-1	0-0	0-0	0	0	0	0	1	0	0	1
Team					- 1							
Totals	1	5-58	4-201	0-14	29	23	44	9	23	5	9	200
Totals	1				29							
Totals SDSU		FG	3FG	FT	29 R	F	TP	A	TO	В	S	MP
Totals  SDSU  McDaniels	*	<b>FG</b> 6-10	<b>3FG</b> 0-2	<b>FT</b> 2-2	29 R	<b>F</b> 2	<b>TP</b>	<b>A</b>	<b>TO</b>	<b>B</b>	<b>S</b>	MP 26
Totals  SDSU  McDaniels  Mitchell	*	<b>FG</b> 6-10 5-10	3FG 0-2 3-6	FT 2-2 2-2	29 R 3 6	<b>F</b> 2 0	<b>TP</b> 14 15	<b>A</b> 4 3	<b>TO</b> 7	<b>B</b> 0 1	<b>S</b>	MP 26 25
SDSU McDaniels Mitchell Watson	* * *	<b>FG</b> 6-10 5-10 4-11	3FG 0-2 3-6 2-7	2-2 2-2 0-0	29 R 3 6 3	2 0 1	<b>TP</b> 14 15 10	4 3 4	7 1 2	<b>B</b> 0 1 0	1 1 2	MP 26 25 33
SDSU McDaniels Mitchell Watson Schakel	* * * *	6-10 5-10 4-11 5-6	3FG 0-2 3-6 2-7 2-3	2-2 2-2 0-0 3-4	29 R 3 6 3 2	F 2 0 1 3	TP 14 15 10 15	4 3 4 1	7 1 2 1	0 1 0 0	1 1 2 4	MP 26 25 33 26
SDSU McDaniels Mitchell Watson Schakel Hemsley	* * *	FG 6-10 5-10 4-11 5-6 2-6	3FG 0-2 3-6 2-7 2-3 1-2	2-2 2-2 0-0 3-4 4-6	29 R 3 6 3 2 3	2 0 1 3 3	14 15 10 15 9	4 3 4 1 3	7 1 2 1 2	0 1 0 0 0	\$ 1 1 2 4 1	MP 26 25 33 26 22
Totals  SDSU  McDaniels  Mitchell  Watson Schakel  Hemsley Seiko	* * * *	6-10 5-10 4-11 5-6 2-6 0-0	3FG 0-2 3-6 2-7 2-3 1-2 0-0	2-2 2-2 0-0 3-4 4-6 3-4	29 R 3 6 3 2 3 3	2 0 1 3 3	TP 14 15 10 15 9 3	4 3 4 1 3	7 1 2 1 2 1	0 1 0 0 0	\$ 1 1 2 4 1 3	MP 26 25 33 26 22 15
Totals  SDSU  McDaniels  Mitchell  Watson Schakel  Hemsley Seiko Arop	* * * *	FG 6-10 5-10 4-11 5-6 2-6 0-0 0-1	3FG 0-2 3-6 2-7 2-3 1-2 0-0 0-1	2-2 2-2 0-0 3-4 4-6 3-4 0-0	29 R 3 6 3 2 3 4	2 0 1 3 3 1	TP 14 15 10 15 9 3 0	4 3 4 1 3 1 2	7 1 2 1 2 1	0 1 0 0 0 0	\$ 1 1 2 4 1 3 0	MP 26 25 33 26 22 15 13
Totals  SDSU  McDaniels  Mitchell  Watson Schakel  Hemsley Seiko  Arop Sohikish	* * * *	FG 6-10 5-10 4-11 5-6 2-6 0-0 0-1 0-0	3FG 0-2 3-6 2-7 2-3 1-2 0-0 0-1 0-0	2-2 2-2 0-0 3-4 4-6 3-4 0-0 0-0	29 R 3 6 3 2 3 4 0	2 0 1 3 3 1 1	14 15 10 15 9 3 0	4 3 4 1 3 1 2	7 1 2 1 2 1 1 1 1	<b>B</b> 0 1 0 0 0 0 1 1 0 0 0 0 0	\$ 1 1 2 4 1 3 0 0	MP 26 25 33 26 22 15 13 3
Totals  SDSU  McDaniels  Mitchell  Watson Schakel  Hemsley Seiko Arop	* * * *	FG 6-10 5-10 4-11 5-6 2-6 0-0 0-1	3FG 0-2 3-6 2-7 2-3 1-2 0-0 0-1	2-2 2-2 0-0 3-4 4-6 3-4 0-0	29 R 3 6 3 2 3 4	2 0 1 3 3 1	TP 14 15 10 15 9 3 0	4 3 4 1 3 1 2	7 1 2 1 2 1	0 1 0 0 0 0	\$ 1 1 2 4 1 3 0	MP 26 25 33 26 22 15 13

Halftime: San Diego State 49, Jackson State 21. FG%: San Diego State 50.9, Jackson State 25.9. 3FG%: San Diego State 41.7, Jackson State 20.0. FT%: San Diego State 76.0, Jackson State 71.4. Officials: Kipp Kissinger, Brad Ferrie. Marques Pettiarew. Technicals: San Diego State Bench.

0-0

0

29-5710-2419-25 44 16 87 20 21 5 13 200

Mensah, N

Mensah. J.

Team



# San Diego State 75 Illinois State 65

Dec. 1, 2018 + Normal, Ill. Redbird Arena + Att.: 6,245

NORMAL, Ill. - San Diego State received strong play from its starting senior backcourt and used a relentless team effort on the glass and on the defensive end to pick up a road win at Illinois State, 75-65.

The game was part of the eighth annual Mountain West - Missouri Valley Challenge and the SDSU victory helped the Mountain West salvage a tie in the 10-games played between the teams this season.

The Aztecs snapped the Redbirds 10-game homecourt winning streak thanks in part to Devin Watson's season-high 23 points and game-high seven assists and classmate Jeremy Hemsley timely shooting en route to 17 points and five rebounds.

Possibly overlooked was another outstanding performance by sophomore Jalen McDaniels who reached double figures for a personal-best eighth straight game. McDaniels recorded his 10th career double-double with 12 points and a personal-high 15 rebounds.

The Aztecs had their best rebounding game of the season, with a 47-36 rebound advantage in the contest. It marked the second straight game in which the Aztecs enjoyed a double-digit advantage on the glass after being outrebounded in three of the first five contests of the season. The -11 rebound margin marked the worst of the season for the Redbirds.

SDSU limited Illinois State to 31.0 percent field goal shooting, its lowest percentage in nearly 21 months, since No. 21 Wichita State limited the Redbirds to 29.3 percent on March 5. 2017.

San Diego State led for 37:20 of the contest, including the entire second half. The Aztecs were never really in danger in the second half, but when Illinois State cut the deficit to 55-49 with 11:37 to play, the Aztecs responding with an 8-0 run. Hemsley converted on a basket and followed it with a try on the next possession and Watson made a three-pointer of his own to push the lead back to 14 points.

SDSU		FG	3FG	FT	R	F	TP	Α	TO	В	S	MP
Watson	*	7-14	3-7	6-9	3	1	23	7	4	0	0	38
McDaniels	*	6-14	0-2	0-1	15	3	12	2	1	0	1	39
Mitchell	*	3-9	0-4	3-7	2	4	9	1	2	0	1	20
Schakel	*	1-3	1-2	0-0	7	5	3	0	0	0	0	25
Hemsley	*	7-13	2-5	1-3	5	4	17	3	5	1	3	39
Seiko		0-0	0-0	0-0	0	2	0	0	0	0	0	4
Arop		2-4	0-0	3-4	4	1	7	0	1	0	0	12
Mensah, N.		1-3	0-0	2-2	10	4	4	0	1	1	1	23
Team					1							
Totals	2	7-60	6-20	15-26	47	24	75	13	14	2	6	200
Illinois Sta	te	FG	3FG	FT	R	F	TP	A	TO	В	s	MP
Illinois Star	te	<b>FG</b> 4-13	<b>3FG</b>	<b>FT</b> 0-0	<b>R</b>	<b>F</b>	<b>TP</b> 9	<b>A</b> 2	<b>TO</b>	<b>B</b>	<b>S</b>	<b>MP</b> 25
											_	_
Copeland	*	4-13	1-6	0-0	3	2	9	2	0	0	0	25
Copeland Evans	*	4-13 1-8	1-6 0-3	0-0 0-0	3	2	9 2	2 1	0 2	0	0	25 29
Copeland Evans Fayne	*	4-13 1-8 2-8	1-6 0-3 0-0	0-0 0-0 12-15	3 3 3	2 4 5	9 2 16	2 1 1	0 2 0	0 0	0 0 1	25 29 31
Copeland Evans Fayne Tinsley	* * *	4-13 1-8 2-8 2-7	1-6 0-3 0-0 0-5	0-0 0-0 12-15 2-2	3 3 3 6	2 4 5 2	9 2 16 6	2 1 1	0 2 0 0	0 0 0 1	0 0 1 3	25 29 31 27
Copeland Evans Fayne Tinsley Yarbrough	* * *	4-13 1-8 2-8 2-7 4-12	1-6 0-3 0-0 0-5 0-2	0-0 0-0 12-15 2-2 8-12	3 3 6 13	2 4 5 2 3	9 2 16 6 16	2 1 1 1 2	0 2 0 0 6	0 0 0 1	0 0 1 3 0	25 29 31 27 33
Copeland Evans Fayne Tinsley Yarbrough Gassman	* * *	4-13 1-8 2-8 2-7 4-12 0-1	1-6 0-3 0-0 0-5 0-2 0-1	0-0 0-0 12-15 2-2 8-12 0-0	3 3 6 13 0	2 4 5 2 3 1	9 2 16 6 16	2 1 1 1 2 0	0 2 0 0 6 1	0 0 0 1 0	0 0 1 3 0 1	25 29 31 27 33 9
Copeland Evans Fayne Tinsley Yarbrough Gassman Jefferson	* * *	4-13 1-8 2-8 2-7 4-12 0-1 4-7	1-6 0-3 0-0 0-5 0-2 0-1 4-7	0-0 0-0 12-15 2-2 8-12 0-0 2-2	3 3 6 13 0	2 4 5 2 3 1	9 2 16 6 16 0	2 1 1 2 0 1	0 2 0 0 6 1	0 0 0 1 0 0	0 0 1 3 0 1	25 29 31 27 33 9 32

Halftime: San Diego State 37, Illinois State 32. FG%: San Diego State 45.0, Illinois State 31.0. 3FG%: San Diego State 30.0, Illinois State 20.8. FT%: Illinois State 77.4, San Diego State 57.7. Officials: Eric Curry, Randy Heimerman, Tom O'Neil. Technicals: Jeremy Hemsley (San Diego State).



# Game 8

# San Diego 73 San Diego State 61

Dec. 5, 2018 ◆ San Diego, Calif. Viejas Arena ◆ Att.: 11,082

SAN DIEGO - San Diego connected on seven three-point field goals after intermission and shot 56.0 percent after the break to overcome a halftime deficit and defeat San Diego State, 73-61.

The Toreros snapped the Aztecs 11-game win streak in the series in games played indoors and won enemy ground for the first time since 2000.

The Aztecs played stellar defense in the first half, limiting USD to 35.7 percent field goal shooting and 0-for-11 from beyond the arc. Despite the strong performance on that side of the floor, the Aztecs, which led by as many as nine points, only entered halftime with a seven-point lead.

San Diego used a 16-5 run to open the second half to build a four-point advantage. The Aztecs took their final lead of the evening on a pair of free throws by sophomore Jordan Schakel with 10:57 to play.

USD responded with a 10-0 run to take an eight-point advantage with 7:23 to play.

The Aztecs made a final push, cutting the deficit to four points on a Devin Watson basket with 3:04 to play, but USD drew a foul late in the shot clock, converted two free throws and SDSU could draw no closer.

San Diego State was led by Watson, who tallied a game-high 22 points and added three assists. Sophomore Matt Mitchell added 13 points, four rebounds and three assists for SDSU. McDaniels reached double-figures for a career-high ninth straight game with 12 points.

USD, who had six different players make a three-point basket in the game, was led by Isaiah Pineiro with 21 points and five rebounds.

FT R F TP A TO B S MP

FG 3FG

Pineiro	*	7-14	1-3	6-9	5	5	21	2	5	0	0	32	
Floresca	*	2-6	1-3	2-2	4	5	7	4	0	0	0	19	
Williams	*	3-8	1-6	0-0	3	3	7	4	1	0	0	38	
Carter III	*	4-10	2-6	0-1	2	4	10	2	1	1	1	32	
Wright	*	5-9	1-3	7-9	4	2	18	2	2	0	3	40	
Calcaterra		0-0	0-0	1-2	0	0	1	0	0	0	0	0+	
Hylton		0-0	0-0	0-0	1	0	0	0	0	1	0	3	
Jonah		0-1	0-0	0-3	4	-1	0	0	0	1	0	8	
Martinez		0-0	0-0	0-0	0	0	0	0	0	0	0	1	
Ferguson		0-0	0-0	0-0	0	0	0	0	0	0	0	2	
Sullivan		3-5	1-3	2-4	7	3	9	0	0	2	0	25	
Team					2								
Totals	2	4-53	7-241	8-30	32	23	73	14	9	5	4	200	
	_												
San Diego			3FG	FT	R	F	TP	A	TO	В	S	MP	
San Diego McDaniels						<b>F</b>		2	<b>TO</b>	<b>B</b>	<b>S</b>	MP 29	
San Diego	Stat	e FG	3FG	FT	<b>R</b> 8 4	<b>F</b> 5 5	TP	2		_	_		
San Diego McDaniels	Stat *	e <b>FG</b> 3-9	<b>3FG</b> 0-3	<b>FT</b> 6-8	<b>R</b>	<b>F</b>	<b>TP</b>	2	4	0	0	29	
<b>San Diego</b> McDaniels Mitchell	<u>Stat</u> *	3-9 2-4	<b>3FG</b> 0-3 1-1	<b>FT</b> 6-8 8-10	<b>R</b> 8 4	<b>F</b> 5 5	<b>TP</b> 12 13	2	4	0	0	29 35	
San Diego McDaniels Mitchell Watson	Stat * *	3-9 2-4 9-14	3FG 0-3 1-1 3-6	6-8 8-10 1-2	8 4 2	<b>F</b> 5 5 2	12 13 22	2 3 3	4 1 4	0 0	0 0	29 35 40	
San Diego McDaniels Mitchell Watson Schakel	<u>Stat</u> * * *	3-9 2-4 9-14 0-3	3FG 0-3 1-1 3-6 0-2	6-8 8-10 1-2 2-2	8 4 2 4	5 5 2 5	TP 12 13 22 2	2 3 3 1	4 1 4 0	0 0 0	0 0 0	29 35 40 14	
San Diego McDaniels Mitchell Watson Schakel Hemsley	<u>Stat</u> * * *	3-9 2-4 9-14 0-3 2-8	3FG 0-3 1-1 3-6 0-2 0-1	6-8 8-10 1-2 2-2 2-3	8 4 2 4 3	5 5 2 5 2	TP 12 13 22 2 6	2 3 3 1 0	4 1 4 0 2	0 0 0 0	0 0 0 0	29 35 40 14 35	
San Diego McDaniels Mitchell Watson Schakel Hemsley Seiko	<u>Stat</u> * * *	3-9 2-4 9-14 0-3 2-8 0-2	3FG 0-3 1-1 3-6 0-2 0-1 0-1	6-8 8-10 1-2 2-2 2-3 0-0	8 4 2 4 3 0	5 5 2 5 2 1	TP 12 13 22 2 6 0	2 3 3 1 0	4 1 4 0 2 0	0 0 0 0 0	0 0 0 0 1	29 35 40 14 35 11	
San Diego McDaniels Mitchell Watson Schakel Hemsley Seiko Arop	<u>Stat</u> * * *	3-9 2-4 9-14 0-3 2-8 0-2 0-2	3FG 0-3 1-1 3-6 0-2 0-1 0-1	6-8 8-10 1-2 2-2 2-3 0-0 0-0	8 4 2 4 3 0 2	5 5 2 5 2 1	TP 12 13 22 2 6 0 0	2 3 3 1 0 0	4 1 4 0 2 0 1	0 0 0 0 0	0 0 0 0 1 1	29 35 40 14 35 11 16	
San Diego McDaniels Mitchell Watson Schakel Hemsley Seiko Arop	<u>Stat</u> * * *	3-9 2-4 9-14 0-3 2-8 0-2 0-2 0-0	3FG 0-3 1-1 3-6 0-2 0-1 0-1 0-1 0-0	6-8 8-10 1-2 2-2 2-3 0-0 0-0	R 8 4 2 4 3 0 2 0	5 5 2 5 2 1 1	TP 12 13 22 2 6 0 0 0	2 3 3 1 0 0 1	4 1 4 0 2 0 1	0 0 0 0 0 0	0 0 0 0 1 1 0	29 35 40 14 35 11 16 4	

Halftime: San Diego State 33, San Diego 26. FG%: San Diego 45.3, San Diego State 40.9. 3FG%: San Diego 29.2, San Diego State 26.7. FT%: San Diego State 70.0, San Diego 60.0. Officials: Gregory Nixon, Mike Scyphers, Doran Gotschall. Technicals: Jalen McDaniels (San Diego State).



# Game 9

# California 89 San Diego State 83

Dec. 8, 2018 \* Berkeley, Calif. Viejas Arena \* Att.: 5,268

BERKELEY, Calif. - California converted of four of its final five three-point field goal attempts over the final 4:21 of the contest to overcome a late eight-point deficit and defeat San Diego State, 89-83.

The Aztecs led 78-71 with 3:53 to play in the contest, but the Bears outscored the SDSU 18-5 over the final stretch to hand SDSU just its second loss to California in the last six meetings.

The loss was the second in a row for San Diego State, which had responded from its previous four losses with a victory in the following game.

San Diego State produced a tremendous offensive game. The Aztecs posted 83 points, connected on 54.7 percent of its field goals and a remarkable 57.1 percent of its three-point field goals (12-of-21).

This marked just the second time since Dec. 27, 2013 that San Diego State scored at least 83 points, made at least 12 three-point field goals, and shot at least 55.6 percent from the field (other was vs. Colorado State. 1-24-18).

Unfortunately, California enjoyed a big offensive night as well, connecting on 52.7 percent from the floor and making 13 three-point field goals.

The Aztecs were led by sophomore Jalen McDaniels, who had a team-high 20 points and added six rebounds and five assists. Senior guard Jeremy Hemsley was sensational, connecting on 5-of-6 three-point field goals en route to 19 points and six rebounds.

Sophomore Jordan Schakel (14 points) and senior guard Devin Watson (13 points) rounded out the double-figure scoring Aztecs.

SDSU		FG	3FG	FT	R	F	TP	Α	TO	В	S	MP
McDaniels	*	7-13	0-1	6-6	6	1	20	5	1	0	1	37
Mitchell	*	3-9	1-4	0-0	4	4	7	3	3	0	0	23
Watson	*	5-11	2-5	1-2	2	3	13	7	3	0	0	36
Schakel	*	4-6	4-5	2-2	2	4	14	1	1	0	0	37
Hemsley	*	7-11	5-6	0-0	6	2	19	1	2	0	1	37
Seiko		0-0	0-0	2-2	1	2	2	0	0	0	0	7
Arop		0-0	0-0	0-0	0	0	0	0	0	0	0	0
Narain		1-1	0-0	0-1	2	1	2	0	1	0	0	-11
Mensah, N.		2-2	0-0	2-2	1	0	6	1	0	0	0	12
Team					2							
Totals	2	9-531	2-211	3-15	26	17	83	18	11	0	2	200
California		FG	3FG	FT	R	F	TP	Α	TO	В	S	MP
California Sueing	*	<b>FG</b> 6-11	<b>3FG</b> 4-6	<b>FT</b> 7-7	<b>R</b>	<b>F</b> 2	<b>TP</b> 23	<b>A</b>	<b>TO</b>	<b>B</b>	<b>S</b>	MP 37
	*											
Sueing		6-11	4-6	7-7	4	2	23	1	3	0	0	37
Sueing Kelly	*	6-11 1-1	4-6 0-0	7-7 0-0	4	2	23 2	1 0	3 2	0	0	37 12
Sueing Kelly Vanover	*	6-11 1-1 1-4	4-6 0-0 1-3	7-7 0-0 0-0	4 3 1	2 4 0	23 2 3	1 0 0	3 2 0	0 0 0	0 0 0	37 12 12
Sueing Kelly Vanover McNeill	* *	6-11 1-1 1-4 4-9	4-6 0-0 1-3 3-7	7-7 0-0 0-0 2-2	4 3 1	2 4 0 4	23 2 3 13	1 0 0 3	3 2 0 0	0 0 0	0 0 0	37 12 12 25
Sueing Kelly Vanover McNeill Austin	* *	6-11 1-1 1-4 4-9 5-9	4-6 0-0 1-3 3-7 2-4	7-7 0-0 0-0 2-2 3-4	4 3 1 1	2 4 0 4 1	23 2 3 13 15	1 0 0 3 9	3 2 0 0	0 0 0 0	0 0 0 0	37 12 12 25 37
Sueing Kelly Vanover McNeill Austin Harris-Dyson	* *	6-11 1-1 1-4 4-9 5-9 1-2	4-6 0-0 1-3 3-7 2-4 0-0	7-7 0-0 0-0 2-2 3-4 0-0	4 3 1 1 1 3	2 4 0 4 1	23 2 3 13 15 2	1 0 0 3 9	3 2 0 0 0	0 0 0 0 0	0 0 0 0 0	37 12 12 25 37 13
Sueing Kelly Vanover McNeill Austin Harris-Dyson Bradley	* *	6-11 1-1 1-4 4-9 5-9 1-2 3-5	4-6 0-0 1-3 3-7 2-4 0-0 1-2	7-7 0-0 0-0 2-2 3-4 0-0 4-4	4 3 1 1 1 3 4	2 4 0 4 1 1	23 2 3 13 15 2	1 0 0 3 9 1 3	3 2 0 0 0 1	0 0 0 0 0	0 0 0 0 0	37 12 12 25 37 13 29
Sueing Kelly Vanover McNeill Austin Harris-Dyson Bradley Gordon	* *	6-11 1-1 1-4 4-9 5-9 1-2 3-5 2-4	4-6 0-0 1-3 3-7 2-4 0-0 1-2 1-2	7-7 0-0 0-0 2-2 3-4 0-0 4-4 2-3	4 3 1 1 1 3 4 2	2 4 0 4 1 1 1 0	23 2 3 13 15 2 11 7	1 0 0 3 9 1 3 0	3 2 0 0 0 1 1	0 0 0 0 0 0	0 0 0 0 0 1	37 12 12 25 37 13 29
Sueing Kelly Vanover McNeill Austin Harris-Dyson Bradley Gordon Anticevich	* * *	6-11 1-1 1-4 4-9 5-9 1-2 3-5 2-4 6-10	4-6 0-0 1-3 3-7 2-4 0-0 1-2 1-2	7-7 0-0 0-0 2-2 3-4 0-0 4-4 2-3 0-0	4 3 1 1 3 4 2 6	2 4 0 4 1 1 1 0	23 2 3 13 15 2 11 7	1 0 0 3 9 1 3 0	3 2 0 0 0 1 1	0 0 0 0 0 0	0 0 0 0 0 1	37 12 12 25 37 13 29

Halftime: San Diego State 42, California 41. FG%: San Diego State 54.7, California 52.7. 3FG%: San Diego State 57.1, California 46.4. FT%: California 90.0, San Diego State 86.7. Officials: Michael Irving, Chris Rastatter, Verne Harris. Technicals: none.



# San Diego State 99 CSU Dominguez Hills 46

Dec. 12, 2018 ◆ San Diego, Calif. Viejas Arena ◆ Att.: 10,283

SAN DIEGO - San Diego State used a 23-0 run in the first half to cruise to a 99-46 victory at Viejas Arena over Division II member Cal State Dominguez Hills.

The 53-point victory was the fifth largest margin of victory in school history and the largest since an 83-point win over St. Katherine College on Dec. 27, 2013.

Four Aztecs scored in double figures led by sophomore forward Matt Mitchell's 20 points. Mitchell connected on 3-of-6 from beyond the arc en route to his fourth career 20-point scoring effort and second of the 2018-19 campaign.

Sophomore forward Jalen McDaniels added 13 points, six rebounds and four assists for San Diego State.

The Aztecs, who were meeting Dominguez Hills for the first time, broke a two-game losing streak.

The game was tied at nine with 13:40 to play in the first half when the Aztecs went on their monster spurt. SDSU got points from eight different players during the 23-0 run - Jordan Schakel 5, Nolan Narain 4, Nathan Mensah 3, Adam Seiko 3, Devin Watson 3, Jeremy Hemsley 2, Matt Mitchell 2 and Jalen McDaniels. Dominguez Hills was held without a point for 7:45 during the SDSU run.

San Diego State dominated every statistical category, including rebounding (53-27), field goal percentage (49.3-30.9), three-point field goal percentage (51.9-12.5), assists (28-10) and turnovers forced (18-10).

CSUDH		FG	3FG	FT	R	F	TP	Α	TO	В	S	MP
Chavers	*	4-5	0-0	0-0	1	4	8	0	1	0	0	14
Hatfield	*	0-5	0-5	0-0	4	1	0	2	1	1	0	23
Whitsett	*	2-4	0-0	0-0	3	4	4	0	1	2	0	15
Brown	*	2-10	0-2	1-2	2	1	5	1	1	0	1	23
Morris	*	0-5	0-4	0-0	3	2	0	5	3	0	0	29
Kresl		2-9	1-5	3-4	1	2	8	0	2	0	1	14
Hicks		1-3	0-1	0-0	5	1	2	0	2	0	0	18
Howard		3-5	1-1	4-4	2	2	11	0	4	1	2	24
Garcia		3-8	1-6	0-0	2	1	7	2	0	0	1	21
Cascio		0-1	0-0	0-0	0	0	0	0	0	0	0	3
0beni		0-0	0-0	1-4	3	4	1	0	0	1	1	16
Team					1				3			
Totals	1	7-55	3-24	9-14	27	22	46	10	18	5	6	200
SDSU		FG	3FG	FT	R	F	TP	Α	TO	В	S	MP
McDaniels	*	<b>FG</b> 5-13	2-3	1-2	6	1	13	4	<b>TO</b>	<b>B</b>	0	22
McDaniels Mitchell	*	5-13 8-13	2-3 3-6	1-2 1-2	6	1 2	13 20	4	0	0	0	22 23
McDaniels Mitchell Watson	*	5-13	2-3	1-2 1-2 0-0	6 4 2	1 2 0	13 20 12	4 2 8	0	0	0 0 1	22 23 25
McDaniels Mitchell Watson Schakel	*	5-13 8-13	2-3 3-6 4-6 1-4	1-2 1-2 0-0 0-0	6 4 2 7	1 2 0 4	13 20 12 7	4 2 8 2	0	0	0	22 23 25 21
McDaniels Mitchell Watson Schakel Hemsley	*	5-13 8-13 4-9	2-3 3-6 4-6 1-4 0-1	1-2 1-2 0-0 0-0 1-4	6 4 2 7 3	1 2 0 4 1	13 20 12 7 3	4 2 8 2 5	0 0 1	0 0	0 0 1 0 0	22 23 25 21 20
McDaniels Mitchell Watson Schakel	*	5-13 8-13 4-9 3-7	2-3 3-6 4-6 1-4 0-1 3-4	1-2 1-2 0-0 0-0 1-4 4-4	6 4 2 7 3 5	1 2 0 4 1	13 20 12 7 3 13	4 2 8 2 5 2	0 0 1 1 1	0 0 0 0	0 0 1 0	22 23 25 21 20 23
McDaniels Mitchell Watson Schakel Hemsley Seiko Arop	*	5-13 8-13 4-9 3-7 1-4	2-3 3-6 4-6 1-4 0-1	1-2 1-2 0-0 0-0 1-4 4-4 0-0	6 4 2 7 3	1 2 0 4 1 1 2	13 20 12 7 3 13 8	4 2 8 2 5 2 0	0 0 1 1	0 0 0 0	0 0 1 0 0	22 23 25 21 20 23 11
McDaniels Mitchell Watson Schakel Hemsley Seiko	*	5-13 8-13 4-9 3-7 1-4 3-4	2-3 3-6 4-6 1-4 0-1 3-4	1-2 1-2 0-0 0-0 1-4 4-4	6 4 2 7 3 5	1 2 0 4 1	13 20 12 7 3 13	4 2 8 2 5 2	0 0 1 1 1	0 0 0 0 0	0 0 1 0 0	22 23 25 21 20 23
McDaniels Mitchell Watson Schakel Hemsley Seiko Arop	*	5-13 8-13 4-9 3-7 1-4 3-4 4-6	2-3 3-6 4-6 1-4 0-1 3-4 0-0 0-0 1-3	1-2 1-2 0-0 0-0 1-4 4-4 0-0 2-2 0-0	6 4 2 7 3 5 3 1	1 2 0 4 1 1 2 4 0	13 20 12 7 3 13 8 2	4 2 8 2 5 2 0 2	0 0 1 1 1 1 2 0	0 0 0 0 0	0 0 1 0 0 0 0	22 23 25 21 20 23 11 7
McDaniels Mitchell Watson Schakel Hemsley Seiko Arop Sohikish	*	5-13 8-13 4-9 3-7 1-4 3-4 4-6 0-0	2-3 3-6 4-6 1-4 0-1 3-4 0-0 0-0	1-2 1-2 0-0 0-0 1-4 4-4 0-0 2-2	6 4 2 7 3 5 3	1 2 0 4 1 1 2 4	13 20 12 7 3 13 8 2	4 2 8 2 5 2 0 2	0 0 1 1 1 1 2 0 0	0 0 0 0 0 0	0 0 1 0 0 0	22 23 25 21 20 23 11 7
McDaniels Mitchell Watson Schakel Hemsley Seiko Arop Sohikish Chang Narain Mensah, N.	*	5-13 8-13 4-9 3-7 1-4 3-4 4-6 0-0 1-4 4-5 3-5	2-3 3-6 4-6 1-4 0-1 3-4 0-0 0-0 1-3 0-0 0-0	1-2 1-2 0-0 0-0 1-4 4-4 0-0 2-2 0-0 1-2 2-3	6 4 2 7 3 5 3 1 3 7 6	1 2 0 4 1 1 2 4 0 1	13 20 12 7 3 13 8 2	4 2 8 2 5 2 0 2 1 2 0	0 0 1 1 1 1 2 0 0 2 2	0 0 0 0 0 0 0 0 0	0 0 1 0 0 0 0 1 0	22 23 25 21 20 23 11 7 7 13
McDaniels Mitchell Watson Schakel Hemsley Seiko Arop Sohikish Chang Narain Mensah, N. Mensah, J.	*	5-13 8-13 4-9 3-7 1-4 3-4 4-6 0-0 1-4 4-5	2-3 3-6 4-6 1-4 0-1 3-4 0-0 0-0 1-3 0-0	1-2 1-2 0-0 0-0 1-4 4-4 0-0 2-2 0-0 1-2	6 4 2 7 3 5 3 1 3 7 6 2	1 2 0 4 1 1 2 4 0	13 20 12 7 3 13 8 2 3	4 2 8 2 5 2 0 2 1 2	0 0 1 1 1 1 2 0 0	0 0 0 0 0 0 0 0	0 0 1 0 0 0 0 1 0	22 23 25 21 20 23 11 7 7
McDaniels Mitchell Watson Schakel Hemsley Seiko Arop Sohikish Chang Narain Mensah, N.	* * *	5-13 8-13 4-9 3-7 1-4 3-4 4-6 0-0 1-4 4-5 3-5 0-3	2-3 3-6 4-6 1-4 0-1 3-4 0-0 0-0 1-3 0-0 0-0	1-2 1-2 0-0 0-0 1-4 4-4 0-0 2-2 0-0 1-2 2-3 1-3	6 4 2 7 3 5 3 1 3 7 6	1 2 0 4 1 1 2 4 0 1	13 20 12 7 3 13 8 2 3 9	4 2 8 2 5 2 0 2 1 2 0	0 0 1 1 1 1 2 0 0 2 2	0 0 0 0 0 0 0 0 0	0 0 1 0 0 0 0 1 0	22 23 25 21 20 23 11 7 7 13

Halftime: San Diego State 48, CSU Dominguez Hills 16. FG%: San Diego State 49.3, CSU Dominguez Hills 30.9. 3FG%: San Diego State 51.9, CSU Dominguez Hills 12.5. FT%: CSU Dominguez Hills 64.3, San Diego State 59.1. Officials: Steve Olson, Jim Schipper, Lewis Garrison. Technicals: none.



# Game 11

# San Diego State 90 Brigham Young 81

Dec. 22, 2018 + San Diego, Calif. Viejas Arena + Att.: 11,321

SAN DIEGO - San Diego State used an 18-3 run early in the first half, built a 20-point first half lead and were never threatened in a 90-81 victory over Brigham Young.

The Aztecs tied a school record by claiming its third consecutive victory in the series and defeated the Cougars in San Diego for the first time since Feb. 23, 2008.

San Diego State posted 90 points on the strength of 52.8 percent shooting from the field, 12 three-point field goals and 22 free throws. The Aztecs had 20 assists on their 28 made field goals.

It marked the second straight game SDSU has scored at least 90 points for the first time since Nov. 30 and Dec. 2, 2000.

Four San Diego State players reached double figures, led by senior guard Devin Watson.

Watson scored 23 points and added eight assists, four rebounds and three steals. The senior got to the free throw line 16 times (making 12) and recorded his fifth 20-point game of the senson

Sophomore Matt Mitchell scored 22 points, on the strength of 9-of-12 shooting from the field. Mitchell was instrumental in getting the Aztecs off to a good start, scoring six of SDSU's first seven points. It marked the 10th time in his career he has scored at least 15 points, with San Diego State posting a 9-1 record in those games.

Senior guard Jeremy Hemsley had 14 points, five rebounds, four assists and three steals, while sophomore Jordan Schakel had 12 points, career-high eight rebounds and two assists.

San Diego State led 10-9 with 16:56 left in the first half before going on an 18-3 run to open up a 16-point advantage. After that, the Aztecs led by at least eight points the final 35:18 of the contest

Brigham <sup>*</sup>	Young	FG	3FG	FT	R	F	TP	Α	TO	В	S	MP	
Childs	*	3-7	0-2	5-7	6	4	11	2	6	1	0	28	
Hardnett	*	5-12	2-6	0-0	1	2	12	0	3	0	0	20	
Seljaas	*	0-1	0-1	0-0	- 1	3	0	1	1	0	0	8	
Haws	*	7-13	0-2	4-4	2	2	18	5	1	0	0	32	
Harding	*	3-3	2-2	0-0	4	3	8	2	2	0	0	26	
Bergersen		2-3	1-1	1-1	2	0	6	2	0	0	0	17	
Emery		3-8	1-5	0-0	2	2	7	2	2	0	2	24	
Maughan		0-0	0-0	0-0	0	0	0	1	0	0	0	1	
Cannon		1-2	1-1	0-0	1	2	3	1	0	0	0	8	
Baxter		0-0	0-0	0-0	1	0	0	0	0	0	0	3	
Nixon		0-0	0-0	0-0	0	2	0	0	1	0	0	7	
Lee		2-2	1-1	0-0	2	2	5	0	0	0	0	5	
Worthingto	n	5-7	0-0	1-1	5	2	11	0	1	0	1	21	
Team					2				1				
Totals	3	1-58	8-21	11-13	29	24	81	16	18	1	3	200	
					_					_			
	-t-	FG	3FG	FT	R	F	TP	A	TO.	В	S	MP	
McDaniels	*	2-8	0-3	2-4	2	4	6	3	1	0	1	22	
McDaniels Mitchell	*	2-8 9-12	0-3 3-4	2-4 1-3	2	4	6 22	3	1	0	1	22 36	
McDaniels Mitchell Watson	*	2-8 9-12 4-11	0-3 3-4 3-8	2-4 1-3 12-16	2 2 4	4 2 0	6 22 23	3 2 8	1 0 2	0 0 0	1 0 3	22 36 37	
McDaniels Mitchell Watson Schakel	*	2-8 9-12 4-11 4-7	0-3 3-4 3-8 4-6	2-4 1-3 12-16 0-0	2 2 4 8	4 2 0 2	6 22 23 12	3 2 8 2	1 0 2 2	0 0 0 0	1 0 3 1	22 36 37 35	
McDaniels Mitchell Watson Schakel Hemsley	*	2-8 9-12 4-11 4-7 4-9	0-3 3-4 3-8 4-6 1-3	2-4 1-3 12-16 0-0 5-6	2 2 4 8 5	4 2 0 2 2	6 22 23 12 14	3 2 8 2 4	1 0 2 2 4	0 0 0 0 0	1 0 3 1 3	22 36 37 35 36	
McDaniels Mitchell Watson Schakel Hemsley	*	2-8 9-12 4-11 4-7	0-3 3-4 3-8 4-6	2-4 1-3 12-16 0-0	2 2 4 8 5	4 2 0 2	6 22 23 12 14 2	3 2 8 2	1 0 2 2	0 0 0 0	1 0 3 1	22 36 37 35 36 8	
McDaniels Mitchell Watson Schakel Hemsley Seiko Narain	* *	2-8 9-12 4-11 4-7 4-9 0-1 2-2	0-3 3-4 3-8 4-6 1-3 0-1 1-1	2-4 1-3 12-16 0-0 5-6 2-2 0-1	2 2 4 8 5 1 2	4 2 0 2 2 2 0	6 22 23 12 14 2 5	3 2 8 2 4 0	1 0 2 2 4 0 1	0 0 0 0 1 0	1 0 3 1 3 0	22 36 37 35 36 8 8	
McDaniels Mitchell Watson Schakel Hemsley Seiko Narain Mensah, N	* *	2-8 9-12 4-11 4-7 4-9 0-1	0-3 3-4 3-8 4-6 1-3 0-1	2-4 1-3 12-16 0-0 5-6 2-2	2 2 4 8 5 1 2 2	4 2 0 2 2 0	6 22 23 12 14 2	3 2 8 2 4 0	1 0 2 2 4 0	0 0 0 0 1	1 0 3 1 3 0	22 36 37 35 36 8	
McDaniels Mitchell Watson Schakel Hemsley Seiko Narain	* * *	2-8 9-12 4-11 4-7 4-9 0-1 2-2 3-3	0-3 3-4 3-8 4-6 1-3 0-1 1-1 0-0	2-4 1-3 12-16 0-0 5-6 2-2 0-1	2 2 4 8 5 1 2	4 2 0 2 2 2 0	6 22 23 12 14 2 5	3 2 8 2 4 0	1 0 2 2 4 0 1	0 0 0 0 1 0	1 0 3 1 3 0 0	22 36 37 35 36 8 8	

Halftime: San Diego State 52, Brigham Young 38. FG%: Brigham Young 53.4, San Diego State 52.8. 3FG%: San Diego State 46.2, Brigham Young 38.1. FT%: Brigham Young 84.6, San Diego State 68.8. Officials: David Hall, Deldre Carr. Steve Olson. Technicals: none.



# Game 12

# Brown 82 San Diego State 61

Dec. 29, 2018 ◆ San Diego, Calif. Viejas Arena ◆ Att.: 10,821

SAN DIEGO - Desmond Cambridge scored 25 points, including making four 3-point shots in a dizzying first-half barrage that helped carry Brown to an 82-61 victory against San Diego State on Saturday night.

The Bears (9-4) made six 3-pointers overall in a 26-0 run that gave them a 50-22 lead just before halftime.

As the Bears were draining 3s, San Diego State (7-5) went more than eight minutes without scoring. After Aguek Arop made a 3-pointer to pull the Aztecs to 24-20 with 8:32 left before half-time, they didn't score again until Arop had a slam dunk with 29 seconds left to make it 50-22.

SDSU simply had no answer for Brown during the decisive run. After Tamenang Choh made a layup for a 26-20 Brown lead, the Aztecs missed three jumpers on their next possession. Brown's Travis Fuller, who played at La Costa Canyon High in northern San Diego County, rebounded to set up a 3-pointer by Cambridge.

Brown made 3s on its next four possessions, with Cambridge and Okolie alternating shots from behind the arc. Okolie's second 3 made it 41-20. The run continued with nine more points by Brown, with Cambridge hitting another 3 and Okolie making a turn-around jumper and a layup.

Cambridge went down hard after committing his third foul with 14 minutes left and got up favoring his right knee. He came out of the game but later returned.

Jalen McDaniels scored 19 and Arop 11 for SDSU, which was coming off a 90-81 win against Brigham Young.

ET D E TD A TO B C MAD

Brown		FG	3FG	FT	R	F_	TP	<u> A</u>	TO	В	<u>S</u>	MP
Howard	*	4-6	2-3	1-2	5	4	11	0	-1	0	0	23
Choh	*	7-9	0-0	2-2	6	3	16	6	3	1	0	28
0kolie	*	5-10	3-4	0-1	4	1	13	5	1	0	1	28
Hunsaker	*	1-5	1-4	0-0	4	2	3	2	0	1	2	29
Cambridge	*	9-15	7-11	0-0	4	4	25	2	0	1	2	28
Mitchell		1-1	0-0	0-0	2	2	2	1	0	0	0	12
Fuller		1-1	0-0	0-0	3	2	2	-1	2	0	0	11
Anderson		3-8	2-5	1-2	0	2	9	2	3	0	0	21
Mawanda-	Kalem	a 0-2	0-0	0-0	0	0	0	0	0	0	0	2
Franks		0-0	0-0	0-0	1	1	0	0	0	0	0	2
Sullivan		0-0	0-0	0-0	2	3	0	-1	1	0	0	6
Shaughne	ssy	0-0	0-0	0-0	- 1	0	0	0	1	0	0	3
Shaper		0-1	0-1	1-2	2	0	- 1	0	0	0	0	2
Gainey		0-0	0-0	0-0	0	0	0	0	0	0	0	2
DeWolf		0-0	0-0	0-0	0	0	0	0	0	0	0	3
Team					2				1			
Icuiii												
Totals	3	31-58	15-28	5-9	36	24	82	21	13	2	5	200
	3	81-58 FG	15-28 3FG	5-9 FT		24 F	82 TP	21 A		2 B	S	200 MP
Totals				• •	36				13	-	_	
Totals SDSU		FG	3FG	FT	36 R	F	TP	A	13 TO	В	S	MP
Totals  SDSU  McDaniels	*	<b>FG</b> 7-14	<b>3FG</b> 2-3	<b>FT</b> 3-4	36 R 6 1 2	<b>F</b> 2	<b>TP</b>	2 1 5	13 TO 3	<b>B</b> 2	<b>S</b>	MP 32
Totals  SDSU  McDaniels  Mitchell	*	<b>FG</b> 7-14 3-8	<b>3FG</b> 2-3 0-3	FT 3-4 2-4	36 R 6 1	<b>F</b> 2 2	<b>TP</b> 19	<b>A</b> 2	13 TO 3 3	2 0	<b>S</b> 3 0	MP 32 27
SDSU McDaniels Mitchell Watson	* *	FG 7-14 3-8 1-7	2-3 0-3 0-4	FT 3-4 2-4 2-4	36 R 6 1 2 3 2	F 2 2 2 1 2	<b>TP</b> 19 8 4	2 1 5	13 TO 3 3 2	2 0 0	\$ 3 0 0	MP 32 27 30
SDSU McDaniels Mitchell Watson Schakel	* * *	7-14 3-8 1-7 2-5	2-3 0-3 0-4 2-4	FT 3-4 2-4 2-4 3-4	36 R 6 1 2 3	F 2 2 2 1	TP 19 8 4 9	2 1 5 2	13 TO 3 3 2 1	2 0 0	3 0 0 2	MP 32 27 30 28
SDSU McDaniels Mitchell Watson Schakel Hemsley	* * *	FG 7-14 3-8 1-7 2-5 0-4	2-3 0-3 0-4 2-4 0-2	3-4 2-4 2-4 3-4 0-0	36 R 6 1 2 3 2	F 2 2 2 1 2	TP 19 8 4 9	2 1 5 2	13 TO 3 3 2 1	2 0 0 1	3 0 0 2 0	MP 32 27 30 28 29
SDSU McDaniels Mitchell Watson Schakel Hemsley Arop	* * *	7-14 3-8 1-7 2-5 0-4 3-8	2-3 0-3 0-4 2-4 0-2 1-1	FT 3-4 2-4 2-4 3-4 0-0 4-4	36 R 6 1 2 3 2 5	F 2 2 2 1 2 2 2	TP 19 8 4 9 0	2 1 5 2 1 0	13 TO 3 3 2 1 1	2 0 0 1 1 0	\$ 0 0 2 0 1	MP 32 27 30 28 29 14
SDSU McDaniels Mitchell Watson Schakel Hemsley Arop Sohikish	* * *	7-14 3-8 1-7 2-5 0-4 3-8 0-0	2-3 0-3 0-4 2-4 0-2 1-1 0-0	FT 3-4 2-4 3-4 0-0 4-4 0-0	36 R 6 1 2 3 2 5 0	F 2 2 2 1 2 2 0	TP 19 8 4 9 0 11	A 2 1 5 2 1 0 0	13 TO 3 3 2 1 1 1 0	B 2 0 0 1 1 0 0	\$ 3 0 0 2 0 1 0	32 27 30 28 29 14 6
SDSU McDaniels Mitchell Watson Schakel Hemsley Arop Sohikish Chang	* * *	7-14 3-8 1-7 2-5 0-4 3-8 0-0 0-0	2-3 0-3 0-4 2-4 0-2 1-1 0-0 0-0	3-4 2-4 2-4 3-4 0-0 4-4 0-0 0-0	36 R 6 1 2 3 2 5 0 1	F 2 2 2 1 2 2 0 0	TP 19 8 4 9 0 11 0	A 2 1 5 2 1 0 0	13 TO 3 3 2 1 1 0 2	B 2 0 0 1 1 0 0 0 1 2	\$ 3 0 0 2 0 1 0 0 0	MP 32 27 30 28 29 14 6
Totals  SDSU  McDaniels  Mitchell  Watson Schakel  Hemsley  Arop Sohikish Chang Narain	* * * *	7-14 3-8 1-7 2-5 0-4 3-8 0-0 0-0	2-3 0-3 0-4 2-4 0-2 1-1 0-0 0-0	FT 3-4 2-4 3-4 0-0 4-4 0-0 1-2	36 R 6 1 2 3 2 5 0 1 0	F 2 2 2 1 2 2 0 0	TP 19 8 4 9 0 11 0 1	A 2 1 5 2 1 0 0 0	13 TO 3 3 2 1 1 0 2 0	2 0 0 1 1 0 0 0	\$ 3 0 0 2 0 1 0 0	MP 32 27 30 28 29 14 6 6
SDSU McDaniels Mitchell Watson Schakel Hemsley Arop Sohikish Chang Narain Mensah, M	* * * *	7-14 3-8 1-7 2-5 0-4 3-8 0-0 0-0 0-0 3-4	2-3 0-3 0-4 2-4 0-2 1-1 0-0 0-0 0-0 0-0	3-4 2-4 2-4 3-4 0-0 4-4 0-0 0-0 1-2 3-4 0-0	36 R 6 1 2 3 2 5 0 1 0 7 0 5	F 2 2 2 1 2 2 0 0 1 3 1	TP 19 8 4 9 0 11 0 1 9 0	A 2 1 5 2 1 0 0 0 0 0	13 3 3 2 1 1 1 0 2 0 1 0	B 2 0 0 1 1 0 0 0 1 2	\$ 3 0 0 2 0 1 0 0 0 0	MP 32 27 30 28 29 14 6 6 7
SDSU McDaniels Mitchell Watson Schakel Hemsley Arop Sohikish Chang Narain Mensah, M	* * * * *	7-14 3-8 1-7 2-5 0-4 3-8 0-0 0-0 0-0 3-4	2-3 0-3 0-4 2-4 0-2 1-1 0-0 0-0 0-0 0-0	3-4 2-4 2-4 3-4 0-0 4-4 0-0 0-0 1-2 3-4 0-0	36 R 6 1 2 3 2 5 0 1 0 7 0	F 2 2 2 1 2 2 0 0 1 3	TP 19 8 4 9 0 11 0 1	A 2 1 5 2 1 0 0 0 0	13 TO 3 3 2 1 1 0 2 0 1	B 2 0 0 1 1 0 0 0 1 2	\$ 3 0 0 2 0 1 0 0 0 0 0	MP 32 27 30 28 29 14 6 6 7

Halftime: Brown 50, San Diego State 22. FG%: Brown 53.4, San Diego State 35.2. 3FG%: Brown 53.6, San Diego State 29.4. FT%: San Diego State 69.2, Brown 55.6. Officials: Michael Irving, Nate Harris, John Paul Guerrero. Technicals: none.



# San Diego State 65 CSUN 60

Jan. 1, 2019 ◆ San Diego, Calif. Viejas Arena ◆ Att.: 9,971

SAN DIEGO - San Diego State overcame a 19-point second half deficit to defeat CSUN, 65-60, at Viejas Arena.

The Aztecs overcame their second 19-point deficit to win for the second time this season. Against the Matadors, the Aztecs trailed 46-27 with 15:12 to play but closed the game on a 38-14 run to win their fourth straight game in the series.

Sophomore forward Jalen McDaniels led the way for the Aztecs, recording his second double-double of the season with team-highs 20 points and 13 rebounds. Senior guard Devin Watson added 14 points (12 in the second half) and six assists, while senior guard Jeremy Hemsley tallied 13 points (10 in the second half).

For the second consecutive game, San Diego State struggled to score in the first half. The Aztecs connected on just 9-of-32 shots in the first half (28.1 percent) and 2-of-15 from three-point range (13.3 percent) prior to intermission. That helped enable CSUN to close the half on a 12-4 run in the final 4:29 of the first half and open a 32-21 halftime advantage.

Entering the game, SDSU had overcome a double-digit halftime deficit to win on three occasions in the last 23 seasons.

The deficit grew to 19 points in the opening minutes of the second half and the Aztecs trailed by 15 with 11:17 to play. SDSU got the deficit to eight points with a 7-0 run, on the strength of a bucket by McDaniels and consecutive field goals by Hemsley (5 points).

CSUN pushed the lead to 10 points but SDSU erased that with a 10-0 run. This time Watson (two treys) and Matt Mitchell (4 points) keyed the run.

CSUN led for the final time, 60-58, with 2:12 to play but SDSU took the lead for good by scoring on consecutive possessions, first on a Hemsley three (1:57) than a driving layup by Watson (1:02) put SDSU up for good.

The 19-point second-half deficit marked the second largest ever overcome by San Diego State in recorded history (since 1996-97).

CSUN		FG	3FG	FT	R	F	TP	Α	TO	В	S	MP
Diane	*	9-23	0-1	5-5	14	4	23	0	4	2	3	35
0υ	*	2-4	0-0	4-6	5	2	8	0	0	0	1	35
Gomez	*	4-10	2-7	0-0	2	2	10	2	4	0	0	38
Brown II	*	2-9	1-4	2-3	5	5	7	8	2	0	0	33
Gottfried	*	1-3	0-1	0-0	3	1	2	2	1	0	2	29
Henderson Jr.		3-12	1-7	3-3	6	1	10	1	1	1	1	27
Pearre		0-0	0-0	0-0	1	0	0	0	-1	0	0	3
Team					3							
Totals	2	1-61	4-201	4-17	39	15	60	13	13	3	7	200
SDSU		FG	3FG	FT	R	F	TP	Α	TO	В	S	MP
McDaniels	*	9-13	1-2	1-2	13	2	20	2	4	0	2	35
Mitchell	*	2-7	0-2	2-2	5	4	6	2	2	0	2	17
Watson	*	4-15	2-7	4-5	3	1	14	6	1	0	1	32
Schakel	*	1-6	1-6	0-0	4	2	3	3	0	0	1	25
Hemsley	*	5-11	3-4	0-0	2	1	13	0	3	0	0	29
Seiko		2-3	1-2	0-0	1	0	5	1	0	0	1	18
Arop		0-2	0-2	0-0	2	2	0	2	-1	2	1	15
Narain		0-2	0-0	0-0	0	1	0	0	0	0	0	5
Mensah, N.		2-3	0-0	0-0	6	1	4	0	0	2	0	24
Team					1							
Totals	2	25-62	8-25	7-9	37	14	65	16	11	4	8	200

Halftime: CSUN 32, San Diego State 21. FG%: San Diego State 40.3, CSUN 34.4. 3FG%: San Diego State 32.0, CSUN 20.0. FT%: CSUN 82.4, San Diego State 77.8. Officials: Kipp Kissinger, Deron White, Bill Vinovich. Technicals:



# Game 14

# Boise State 88 San Diego State 64

Jan. 5, 2019 ◆ Boise, Idaho Taco Bell Arena ◆ Att.: 5,425

BOISE, Idaho - Derrick Alston had a career-high 30 points on 9-of-14 shooting and Boise State led by throughout the second half in an 88-64 win over San Diego State on Saturday night.

Alston's 30 points was the first 30-point game of the season for any Boise State player. His 30 points also was the 55th 30-plus point game in program history. He recorded careeer highs in made field goals (9), field goals attempted (14), made free throws (10) and free throws attempted (12) in 29 minutes of play.

Alex Hobbs added 18 points for the Broncos (7-8, 2-0 Mountain West Conference), who have won three of their last four games.

Boise State led by 23 late in the first half and went into the break with a 46-25 lead. San Diego State opened the second half with a 12-2 run to cut the deficit to eleven but that was as close as the Aztecs (8-6, 0-1) would get.

The loss snapped a San Diego State six-game Mountain West regular-season win streak and a nine-game win streak against teams from the Mountain West Conference.

Devin Watson had 24 points on 7-of-14 shooting from the field. It was his sixth 20-plus scoring game of the season, 10th while at San Diego State and 29th of his career. Watson led the Aztecs in scoring for the sixth time this season in 15th time in his career.

Jalen McDaniels added 14 points for San Diego State, which made just 3-of-21 from 3-point range. With the 14 points in Boise, McDaniels tallies 53 points in his last three game, averaging 18.3 points per game. He also tallied a team-high five rebounds for SDSU against the Broncos.

0-2

6-13

McDaniels

2-2 5 5 14

Mitchell		3-5	U-1	U-U	7	5	6	- 1	7	U	U	13
Watson	*	7-14	2-7	8-10	3	3	24	3	2	0	2	36
Schakel	*	2-6	1-5	3-4	2	5	8	2	0	0	1	20
Hemsley	*	1-6	0-3	2-4	3	1	4	0	2	0	0	27
Seiko		0-1	0-1	0-0	0	0	0	1	1	0	0	23
Arop		0-2	0-1	0-0	1	1	0	1	0	0	0	14
Chang		0-1	0-1	0-0	- 1	1	0	1	0	0	0	5
Narain		0-0	0-0	0-0	1	1	0	0	0	0	0	10
Mensah, N.		2-5	0-0	0-0	3	2	4	0	0	0	1	16
Mensah, J.		1-1	0-0	2-2	- 1	1	4	0	0	1	0	8
Team					3							
Totals	2	2-54	3-21	17-22	25	25	64	10	9	1	5	200
BOISE STAT	TE	FG	3FG	FT	R	F	TP	Α	TO	В	s	MP
BOISE STAT	<u>TE</u> *	<b>FG</b> 2-4	<b>3FG</b> 0-1	FT 2-2	<b>R</b> 2	<b>F</b>	<b>TP</b> 6	<b>A</b>	<b>TO</b>	<b>B</b>	<b>S</b>	<b>MP</b> 17
									_			
Haney	*	2-4	0-1	2-2	2	1	6	1	0	0	1	17
Haney Dickinson	*	2-4 4-4	0-1 1-1	2-2 0-0	2	1 2	6 9	1	0	0	1	17 38
Haney Dickinson Jessup	*	2-4 4-4 3-9	0-1 1-1 3-7	2-2 0-0 0-0	2 3 8	1 2 3	6 9 9	1 1 5	0 0 2	0 0 0	1 2 0	17 38 33
Haney Dickinson Jessup Williams	* * *	2-4 4-4 3-9 1-2	0-1 1-1 3-7 0-0	2-2 0-0 0-0 4-7	2 3 8 4	1 2 3 1	6 9 9 6	1 1 5 0	0 0 2 4	0 0 0	1 2 0 1	17 38 33 17
Haney Dickinson Jessup Williams Hobbs	* * *	2-4 4-4 3-9 1-2 7-12	0-1 1-1 3-7 0-0 1-5	2-2 0-0 0-0 4-7 3-3	2 3 8 4 5	1 2 3 1 3	6 9 9 6 18	1 1 5 0	0 0 2 4 1	0 0 0 0	1 2 0 1 0	17 38 33 17 29
Haney Dickinson Jessup Williams Hobbs Harwell	* * *	2-4 4-4 3-9 1-2 7-12 0-0	0-1 1-1 3-7 0-0 1-5 0-0	2-2 0-0 0-0 4-7 3-3 0-0	2 3 8 4 5	1 2 3 1 3 0	6 9 9 6 18 0	1 1 5 0 0	0 0 2 4 1	0 0 0 0 0	1 2 0 1 0	17 38 33 17 29 8
Haney Dickinson Jessup Williams Hobbs Harwell Dembley	* * *	2-4 4-4 3-9 1-2 7-12 0-0 1-4	0-1 1-1 3-7 0-0 1-5 0-0 1-3	2-2 0-0 0-0 4-7 3-3 0-0 0-1	2 3 8 4 5 0	1 2 3 1 3 0 2	6 9 9 6 18 0 3	1 5 0 0 1	0 0 2 4 1 0 2	0 0 0 0 0	1 2 0 1 0 0	17 38 33 17 29 8 8
Haney Dickinson Jessup Williams Hobbs Harwell Dembley Alston	* * *	2-4 4-4 3-9 1-2 7-12 0-0 1-4 9-14	0-1 1-1 3-7 0-0 1-5 0-0 1-3 2-5	2-2 0-0 0-0 4-7 3-3 0-0 0-1 10-12	2 3 8 4 5 0 1 4	1 2 3 1 3 0 2	6 9 9 6 18 0 3	1 5 0 0 1 1	0 0 2 4 1 0 2 2	0 0 0 0 0 0	1 2 0 1 0 0 0	17 38 33 17 29 8 8 29

Halftime: Boise State 46, San Diego State 25. FG%: Boise State 56.9, San Diego State 40.7. 3FG%: Boise State 36.4, San Diego State 14.3. FT%: Boise State 78.6, San Diego State 77.3. Officials: Jim Schipper, Eric Curry, David Hall. Technicals: Matt Mitchell (San Diego State).



# Game 15

# San Diego State 84 Wyomina 54

Jan. 8, 2019 ◆ San Diego, Calif. Viejas Arena ◆ Att.: 10,130

SAN DIEGO - Jalen McDaniels had 22 points and 12 rebounds, and Matt Mitchell scored 20 as SDSU ran past Wyoming 84-54 Tuesday night. Jordan Schakel scored 14 points and Devin Watson had 12 points and eight assists for the Aztecs (9-6, 1-1), who lost 88-64 Boise State on Saturday night.

After making only 3 of 21 3-point shots at BSU, the Aztecs made their first five from behind the arc — two each by Mitchell and Schakel — in taking a 23-9 lead against the Cowboys. They made 9 of 15 en route to a 48-25 halftime lead and 12 of 24 overall.

Jalen McDaniels notched his third double-double of the season and 12th of his career and led SDSU in scoring for the fifth time this season and 14th time of his career.

The Aztecs beat Wyoming for the 11th straight time at Viejas Arena. Four of SDSU's last 10 MWC wins have been by 30 points.

It was Wyoming's worst loss since Jan. 29, 2011, when fourthranked SDSU won 96-57.

Justin James scored 18, Hunter Thompson 11 and Trevon "TJ" Taylor 10 for Wyoming (4-12, 0-3), which lost for a third straight game and six of its last seven.

The Cowboys were without five players, including two of their top five scorers, Hunter Maldonado and Jake Hendricks. They added walk-on guard KC Henry, a redshirt sophomore, to the roster

Nolan Narain was a scratch because he was still sore after a collision in the Boise State loss and senior guard Jeremy Hemsley had the flu and was sent home.

Wyoming		FG	3FG	FT	R	F	TP	A	TO	В	S	MP
Thompson	*	4-6	3-4	0-2	3	2	-11	-1	2	0	0	35
Naughton	*	1-2	0-0	0-2	0	2	2	0	1	0	0	10
James	*	5-14	2-6	6-9	6	3	18	3	4	0	0	37
Banks	*	1-3	0-0	5-8	4	1	7	0	1	1	2	32
Young	*	0-10	0-4	2-2	3	3	2	-1	4	2	1	29
Taylor		4-7	0-2	2-4	2	3	10	1	2	1	1	34
Porter		1-4	1-4	1-2	2	2	4	0	1	0	0	21
Henry		0-0	0-0	0-0	1	0	0	0	0	0	0	2
Team					3							
Totals	1	6-46	6-20	16-29	24	16	54	6	16	4	4	200
SDSU		FG	3FG	FT	R	F	TP	Α	TO	В	S	MP
McDaniels	*	8-14	0-1	6-7	12	1	22	1	3	1	2	33
Mitchell	*	7-11	4-4	2-2	6	5	20	3	2	0	1	26
Mensah, N.	*	2-4	0-0	0-0	6	5	4	2	2	1	0	25
Watson	*	4-10	4-9	0-0	2	2	12	8	5	0	0	30
Schakel	*	4-7	2-5	4-6	7	4	14	2	1	0	1	32
Seiko		1-2	1-2	2-2	0	3	5	0	0	0	0	17
Arop		1-2	0-0	0-0	3	2	2	2	1	0	1	21
Sohikish		1-3	0-1	0-0	0	0	2	1	0	0	0	3
Chang		1-2	1-2	0-0	3	0	3	1	0	0	1	7
Mensah, J.		0-2	0-0	0-0	0	4	0	0	0	0	0	6
Team					1							
Totals	2	9-57	12-24	14-17	40	26	84	20	15	2	6	200

Halftime: San Diego State 48, Wyoming 25. FG%: San Diego State 50.9, Wyoming 34.8. 3FG%: San Diego State 50.0, Wyoming 30.0. FT%: Sa Diego State 82.4, Wyoming 55.2. Officials: Tony Padilla, Rodrick Dixon, Kelly Pfeifer. Technicals: none.



# Air Force 62 San Diego State 48

Jan. 12, 2019 • USAFA, Colo. Clune Arena • Att.: 2,346

USAFA, Colo. — Lavelle Scottie and Ryan Swan recorded doubledoubles for Air Force and the Falcons withstood a frantic secondhalf rally to defeat San Diego State, 62-48.

The Air Force victory, which snapped a three-game San Diego State win streak in the series, came in large part due to the performances of Swan (15 points and 15 rebounds) and Scottie (16 points and 11 rebounds).

SDSU was unable to win despite holding the Falcons to 39.0 percent field goal shooting and 32.1 percent from three-point range

Neither team shot the ball well early, with San Diego State connecting on just 5-of-22 attempts (22.7 percent) from the floor in the first half and Air Force making 9-of-30 shots (30.0 percent). However, the Falcons were able to build a 28-14 halftime advantage on the strength of eight offensive rebounds in the first half (leading to 13 second-chance points) and forcing seven Aztec turnovers.

The Falcons pushed the lead to 16 points by scoring the first basket of the second half before the Aztecs started to chip away. Trailing 45-30 with 10 minutes to play, the Aztecs used a 14-3 run over the next four minutes to cut the deficit to four points. Jalen McDaniels capped the run with to cut the Air Force advantage to 48-44.

However, on its next three offensive possessions, the Aztecs missed a pair of free throws and had consecutive turnovers (one of which led to an uncontested layup) to allow Air Force to open the game back up.

McDaniels continued his strong play, posting his second consecutive double-double with 18 points and 11 rebounds. Senior guard Devin Watson added nine points, four rebounds and four assists. Freshman forward Nathan Mensah, making his second career start added four points and five rebounds.

EC SEC

cpcii

SDSU		FG	3FG	FT	R	_ F	TP	Α	10	В	S	MP
McDaniels	*	8-15	0-1	2-3	11	1	18	0	4	0	1	33
Mitchell	*	2-7	0-2	1-1	2	1	5	1	3	0	1	32
Mensah, N.	*	2-3	0-0	0-0	5	4	4	0	0	0	0	13
Watson	*	3-10	0-5	3-3	4	1	9	4	2	0	1	33
Schakel	*	1-7	1-5	1-2	3	2	4	0	0	0	3	32
Seiko		1-1	1-1	0-2	2	0	3	0	0	0	0	20
Arop		1-2	0-0	1-1	- 1	4	3	0	0	0	0	11
Hemsley		1-5	0-3	0-1	3	2	2	2	4	0	0	26
Team					2							
Totals	1	9-50	2-17	8-13	33	15	48	7	13	0	6	200
Air Force		FG	3FG	FT	R	F	TP	Α	TO	В	S	MP
Scottie	*	7-16	2-7	0-0	11	3	16	2	3	0	0	34
Swan	*	4-11	0-4	7-9	15	1	15	2	2	1	1	32
Tomes	*	0-4	0-3	0-0	6	3	0	2	1	1	0	30
Walker	*	7-13	5-8	0-0	- 1	4	19	2	-1	0	3	33
Van Soelen	*	3-4	0-1	0-1	0	3	6	1	1	0	2	28
Morris		1-3	1-3	0-0	1	1	3	1	1	0	2	15
Joyce		1-6	1-2	0-0	3	0	3	1	0	0	0	18
Akaya		0-1	0-0	0-0	0	2	0	1	0	0	0	5
Louder		0-1	0-0	0-0	0	0	0	0	0	0	0	5
Team					2							
Totals	-	23-59	9-28	7-10	39	17	62	12	10	2	8	200
	-		, 20	, ,,	0,	.,	02		10	-	•	200

Halftime: Air Force 28, San Diego State 14. FG%: Air Force 39.0, San Diego State 38.0. 3FG%: Air Force 32.1, San Diego State 11.8. FT%: Air Force 70.0, San Diego State 61.5. Officials: Mike Scyphers, Larry Spaulding, Brent Meaux. Technicals: none.



# Game 17

# San Diego State 97 New Mexico 77

Jan. 15, 2019 ◆ San Diego, Calif. Viejas Arena ◆ Att.: 10,277

SAN DIEGO — Sophomore forward Jalen McDaniels scored 24 points and added 11 rebounds and senior guard Devin Watson made three three-pointers in the opening four minutes of the second half as San Diego State cruised to a 97-77 victory over New Mexico at Vieias Arena.

McDaniels recorded his personal best third consecutive doubledouble and reached the 20-point plateau for the fifth time this season as the Aztecs won their eighth straight conference home game.

The Aztecs tied their Mountain West Conference high for points in a regulation game (97) and set a program best for assists in an MWC game with 30.

San Diego State never trailed but led by only two points in the closing moments of the first half when freshman forward Aguek Arop stole the ball and made a 65-foot heave at the first half buzzer to give the Aztecs a five-point advantage.

SDSU led by eight points with 14:47 to play before utilizing an 11-3 run to provide further cushion. McDaniels had nine points during the decisive run and had 14 of his 21 points after intermission.

San Diego State shot 55.1 percent for the game and has now won 57 straight home games when shooting at least 50 percent from the field.

In all five players reached double figures for the Aztecs. Watson ended the game with 21 points on 5-of-7 shooting from three-point range. In just his third career start Nathan Mesah was 7-for-7 from the field and ended the game with 16 points and seven rebounds.

New Mexico was led by Anthony Mathis with 21 points and Vance Jackson with 16 points.

FG 3FG FT R F TP A TO B S MP

II2D2

Totals

Bragg	*	4-8	0-0	4-4	4	3	12	2	2	2	0	17
Jackson	*	6-14	2-8	2-2	6	1	16	2	3	0	1	28
Maluach	*	0-8	0-6	0-0	2	2	0	5	2	0	1	30
Kuiper	*	4-5	3-4	0-0	3	4	11	2	0	0	0	24
Mathis	*	6-11	6-10	3-4	0	2	21	0	2	0	1	33
Manigault		1-2	0-0	2-2	2	2	4	0	1	0	0	9
McGee		2-5	2-3	2-2	2	0	8	3	3	0	0	20
Percy		0-0	0-0	0-0	0	0	0	1	0	0	0	2
Pinchuk		0-0	0-0	1-3	0	1	- 1	0	1	0	1	14
Drinnon		1-3	0-1	2-2	4	2	4	2	2	0	1	19
Ezzeddine		0-0	0-0	0-0	0	1	0	0	1	0	2	3
Arroyo		0-0	0-0	0-0	0	0	0	0	0	0	0	1
Team					2							
Totals	2	4-561	3-321	6-19	25	18	77	17	17	2	7	200
SDSU		FG	3FG	FT	R	F	TP	Α	TO	В	S	MP
SDSU McDaniels	*	<b>FG</b>	<b>3FG</b> 0-0	<b>FT</b> 4-4	<u>R</u>	<b>F</b> 2	<b>TP</b> 24	<b>A</b>	<b>TO</b>	<b>B</b>	<b>S</b>	<b>MP</b> 30
	*											
McDaniels		10-19	0-0	4-4	11	2	24	4	1	1	0	30
McDaniels Mitchell	*	10-19 2-6	0-0 1-4	4-4 0-0	11	2	24 5	4	1	1 0	0	30 30
McDaniels Mitchell Mensah, N.	*	10-19 2-6 7-7	0-0 1-4 0-0	4-4 0-0 2-2	11 5 7	2 3 4	24 5 16	4 9 0	1 3 0	1 0 1	0 0 0	30 30 26
McDaniels Mitchell Mensah, N. Watson	*	10-19 2-6 7-7 7-13	0-0 1-4 0-0 5-7	4-4 0-0 2-2 2-2	11 5 7 5	2 3 4 1	24 5 16 21	4 9 0 2	1 3 0	1 0 1 0	0 0 0	30 30 26 30
McDaniels Mitchell Mensah, N. Watson Hemsley	*	10-19 2-6 7-7 7-13 1-6	0-0 1-4 0-0 5-7 0-2	4-4 0-0 2-2 2-2 2-2	11 5 7 5 2	2 3 4 1 3	24 5 16 21 4	4 9 0 2 9	1 3 0 1 3	1 0 1 0 0	0 0 0 1 2	30 30 26 30 30
McDaniels Mitchell Mensah, N. Watson Hemsley Seiko	*	10-19 2-6 7-7 7-13 1-6 0-2	0-0 1-4 0-0 5-7 0-2 0-2	4-4 0-0 2-2 2-2 2-2 2-2 0-0	11 5 7 5 2 1	2 3 4 1 3	24 5 16 21 4 0	4 9 0 2 9	1 3 0 1 3	1 0 1 0 0	0 0 0 1 2	30 30 26 30 30 8
McDaniels Mitchell Mensah, N. Watson Hemsley Seiko Arop	*	10-19 2-6 7-7 7-13 1-6 0-2 4-4	0-0 1-4 0-0 5-7 0-2 0-2 1-1	4-4 0-0 2-2 2-2 2-2 0-0 1-2	11 5 7 5 2 1 4	2 3 4 1 3 1	24 5 16 21 4 0	4 9 0 2 9 2	1 3 0 1 3 1 2	1 0 1 0 0 0	0 0 0 1 2 0 1	30 30 26 30 30 8 13
McDaniels Mitchell Mensah, N. Watson Hemsley Seiko Arop Sohikish	*	10-19 2-6 7-7 7-13 1-6 0-2 4-4 0-0	0-0 1-4 0-0 5-7 0-2 0-2 1-1 0-0	4-4 0-0 2-2 2-2 2-2 0-0 1-2 0-0	11 5 7 5 2 1 4 0	2 3 4 1 3 1 1	24 5 16 21 4 0 10	4 9 0 2 9 2 2 0	1 3 0 1 3 1 2	1 0 1 0 0 0	0 0 0 1 2 0 1	30 30 26 30 30 8 13 2
McDaniels Mitchell Mensah, N. Watson Hemsley Seiko Arop Sohikish Schakel	*	10-19 2-6 7-7 7-13 1-6 0-2 4-4 0-0 4-7	0-0 1-4 0-0 5-7 0-2 0-2 1-1 0-0 2-4	4-4 0-0 2-2 2-2 2-2 0-0 1-2 0-0 0-0	11 5 7 5 2 1 4 0	2 3 4 1 3 1 1 0 2	24 5 16 21 4 0 10 0	4 9 0 2 9 2 2 0 1	1 3 0 1 3 1 2 0 0	1 0 1 0 0 0 0	0 0 0 1 2 0 1 0	30 30 26 30 30 8 13 2
McDaniels Mitchell Mensah, N. Watson Hemsley Seiko Arop Sohikish Schakel Chang	*	10-19 2-6 7-7 7-13 1-6 0-2 4-4 0-0 4-7 1-2	0-0 1-4 0-0 5-7 0-2 0-2 1-1 0-0 2-4 1-2	4-4 0-0 2-2 2-2 2-2 0-0 1-2 0-0 0-0	11 5 7 5 2 1 4 0 0	2 3 4 1 3 1 1 0 2	24 5 16 21 4 0 10 0 10 3	4 9 0 2 9 2 2 0 1	1 3 0 1 3 1 2 0 0	1 0 1 0 0 0 0 0	0 0 0 1 2 0 1 0 1	30 30 26 30 30 8 13 2 15 2

Halftime: San Diego State 44, New Mexico 39. FG%: San Diego State 55.1, New Mexico 42.9. 3FG%: San Diego State 43.5, New Mexico 40.6. FT%: San Diego State 91.7, New Mexico 84.2 Officials: David Hall, Verne Harris, Randy McCall. Technicals: Jeremy Hemsley (SDSU).



# Game 18

# Fresno State 66 San Diego State 62

Jan. 22, 2019 ◆ Fresno, Calif.
Save Mart Center ◆ Att.: 5,792

FRESNO, Calif. — Braxton Huggins had a career-high 20 points with eight rebounds and five assists, Nate Grimes added 13 points and 16 rebounds and Fresno State rallied from a 20-point, first-half deficit to beat San Diego State 66-62 on Tuesday night.

Fresno State took its first lead, since 2-0, midway through the second half when Grimes's putback made it 52-51. Sam Bittner was fouled on a 3-pointer with 1:06 remaining and hit 2 of 3 free throws for a 63-58 lead, and Huggins made two more on their next possession.

Bittner, who had five points at halftime, sparked the secondhalf comeback with three early 3-pointers and finished with 18 points for Fresno State (14-4, 5-1 Mountain West). Deshon Taylor, averaging 16.6 points per game, fouled out on a charging call with 2:04 remaining.

Fresno State has won six of the last eight games in the series.

Jalen McDaniels had 19 points and 10 rebounds for San Diego
State (10-8, 2-3). Jeremy Hemsley added 14 and Devin Watson
13.

Hemsley scored 10 points in the first half to help SDSU build a 39-26 lead as Fresno State was held to 8-of-27 shooting (29.6 percent). McDaniels' putback with 12.7 seconds remaining in the game was SDSU's only field goal in the final four minutes.

McDaniels continued his solid play by recording his fourth consecutive double-double. Prior to this stretch, the sophomore had never posted more than two straight double-doubles. During his last seven games, McDaniels is averaging 19.4 points, 9.7 rebounds and is shooting 56.0 percent from the field.

Hemsley moved into 13th place on the school's all-time scoring list. The senior passed Kyle Spain and Xavier Thames and now has 1,242 career points.

FG 3FG FT R F TP A TO B S MP

McDaniels	*	8-12	0-1	3-4	10	3	19	2	1	0	1	29
Mitchell	*	2-8	0-5	0-0	4	2	4	0	1	0	0	34
Mensah, N.	*	2-3	0-0	0-0	0	2	4	0	0	2	0	12
Watson	*	5-14	2-6	1-4	3	4	13	3	4	0	1	29
Hemsley	*	4-6	1-3	5-7	3	3	14	0	2	0	3	33
Seiko		1-2	1-2	0-0	3	1	3	1	1	0	0	18
Arop		0-1	0-0	0-0	0	2	0	1	2	0	0	10
Schakel		0-2	0-2	0-0	0	2	0	0	0	0	0	6
Narain		2-5	1-3	0-0	2	4	5	1	0	0	1	28
Team					3							
Totals	2	4-53	5-22	9-15	28	23	62	8	11	2	6	199
Fresno Sta	te	FG	3FG	FT	R	F	TP	Α	TO	В	S	MP
Bittner	*	5-10	4-7	4-7	7	1	18	1	0	0	1	37
Grimes	*	6-11	0-1	1.0								
Williams		0-11	U- I	1-2	15	3	13	- 1	2	0	1	38
	*	1-4	0-1	1-2	15 2	3 4	13 3	1	2	0	0	38 20
Huggins	*					-			_	-	-	
Huggins Taylor		1-4	0-2	1-2	2	4	3	0	2	0	0	20
	*	1-4 5-12	0-2 2-7	1-2 8-11	2	4	3 20	0	2	0	0	20 38
Taylor	*	1-4 5-12 3-9	0-2 2-7 3-6	1-2 8-11 0-0	2 8 2	4 0 5	3 20 9	0 5 4	2 5 4	0 0	0 2 0	20 38 38
Taylor McWilliams	*	1-4 5-12 3-9 0-4	0-2 2-7 3-6 0-2	1-2 8-11 0-0 0-0	2 8 2 1	4 0 5 2	3 20 9 0	0 5 4 0	2 5 4 2	0 0 0 0	0 2 0 0	20 38 38 14
Taylor McWilliams Gray	*	1-4 5-12 3-9 0-4 0-1	0-2 2-7 3-6 0-2 0-0	1-2 8-11 0-0 0-0 0-0	2 8 2 1 2	4 0 5 2 1	3 20 9 0	0 5 4 0	2 5 4 2 0	0 0 0 0	0 2 0 0 0	20 38 38 14 1

Halftime: San Diego State 38, Fresno State 26. FG%: San Diego State 45.3, Fresno State 38.9. 3FG%: Fresno State 37.0, San Diego State 22.7. FT%: Fresno State 63.6, San Diego State 60.0. Officials: Randy McCall, Mike Reed, Steve Olsen. Technicals: Nate Grimes (Fresno State).

21-54 10-27 14-22 41 20 66 11 17 0 4 199



## San Diego State 94 UNLV 77

Jan. 26, 2019 ◆ San Diego, Calif. Viejas Arena ◆ Att.: 11,254

SAN DIEGO — Jalen McDaniels had a career-high 30 points and 13 rebounds for his fifth straight double-double as San Diego State defeated UNLV 94-77 on Saturday night at Viejas Arena.

SDSU (11-8, 3-3 Mountain West) led by 11 points at halftime, and unlike in its last game against Fresno State, it didn't squander an early double-digit advantage. The Aztecs extended their bulge to 19 points about five minutes into the second half and cruised in for the win.

UNLV (11-8, 5-2) was led by Joel Ntambwe's 19 points in losing its sixth straight game at SDSU and for the 13th time in the teams' last 14 meetings. The Rebels squandered a chance to pull into a tie atop the conference standings with Nevada being idle and Fresno State losing at Colorado State.

McDaniels, who entered the game averaging nearly 20 points over his last seven games, was bothersome to the Rebels. Kawhi Leonard, during the 2010-11 season, was the last Aztecs player with five consecutive double-doubles.

UNLV entered the game among the conference leaders in numerous offensive categories but missed seven of its first eight shots as the Aztecs raced to a nine-point lead in the opening four minutes

Amauri Hardy hit a 3-pointer, UNLV's sixth of the game, to cut the deficit to 29-27 but the Rebels missed a chance to tie the game on their following possession. McDaniels sandwiched a pair of 3-point plays around a layup by Watson to push the lead back into double figures about 2 1/2 minutes later.

McDaniels scored a career-high with 30 points (previous: 26 vs. Xavier, 11-20-18) and became just the sixth player in the last 23 years to record at least 30 points, 13 rebounds, five steals and four assists in the same game. The last was LSU's Ben Simmons on Dec. 2, 2015, who went onto be the No. 1 NBA Draft pick in 2016.

UNLV		FG	3FG	FT	R	F	TP	Α	TO	В	S	MP
Ntambwe	*	8-16	3-6	0-3	6	4	19	0	0	0	0	30
T. Tchatchou	a *	1-1	0-0	0-0	2	3	2	0	3	1	0	-11
Clyburn	*	3-8	1-5	0-0	4	3	7	1	4	0	2	25
Hardy	*	6-14	4-7	2-2	8	2	18	6	1	0	3	38
Robotham	*	3-6	2-4	1-2	2	3	9	6	2	0	1	35
Hamilton		1-6	1-3	0-2	0	1	3	1	0	0	0	15
Beck		1-2	0-0	1-2	0	2	3	0	0	0	0	12
Blair		5-9	1-3	2-3	5	2	13	1	3	1	0	28
Woodbury		1-3	1-2	0-0	0	2	3	0	0	0	0	6
Team					2							
Totals	2	9-65	13-30	6-14	29	22	77	15	14	2	6	200
SDSU		FG	3FG	FT	R	F	TP	Α	TO	В	S	MP
			010						10			4411
McDaniels	*	9-15	2-3	10-12	13	4	30	4	1	0	5	37
McDaniels Mitchell	*											
		9-15	2-3	10-12	13	4	30	4	1	0	5	37
Mitchell	*	9-15 4-8	2-3 0-2	10-12 3-4	13 5	4	30 11	4 3	1	0	5	37 33
Mitchell Mensah, N.	*	9-15 4-8 2-4	2-3 0-2 0-0	10-12 3-4 4-4	13 5 6	4 4 3	30 11 8	4 3 0	1 3 0	0 1 2	5 2 0	37 33 24
Mitchell Mensah, N. Watson	*	9-15 4-8 2-4 6-11	2-3 0-2 0-0 1-2	10-12 3-4 4-4 2-2	13 5 6 2	4 4 3 3	30 11 8 15	4 3 0 2	1 3 0 3	0 1 2 0	5 2 0 3	37 33 24 34
Mitchell Mensah, N. Watson Hemsley	*	9-15 4-8 2-4 6-11 5-10	2-3 0-2 0-0 1-2 1-2	10-12 3-4 4-4 2-2 2-3	13 5 6 2 2	4 4 3 3 0	30 11 8 15 13	4 3 0 2 3	1 3 0 3 3	0 1 2 0 0	5 2 0 3 1	37 33 24 34 32
Mitchell Mensah, N. Watson Hemsley Seiko	*	9-15 4-8 2-4 6-11 5-10 1-1	2-3 0-2 0-0 1-2 1-2 1-1	10-12 3-4 4-4 2-2 2-3 3-4	13 5 6 2 2 2	4 4 3 3 0 1	30 11 8 15 13 6	4 3 0 2 3 1	1 3 0 3 3	0 1 2 0 0	5 2 0 3 1	37 33 24 34 32 13
Mitchell Mensah, N. Watson Hemsley Seiko Arop	*	9-15 4-8 2-4 6-11 5-10 1-1 2-2	2-3 0-2 0-0 1-2 1-2 1-1	10-12 3-4 4-4 2-2 2-3 3-4 0-1	13 5 6 2 2 2 2	4 4 3 3 0 1 2	30 11 8 15 13 6 5	4 3 0 2 3 1	1 3 0 3 3 1 2	0 1 2 0 0 0	5 2 0 3 1 0	37 33 24 34 32 13

Halftime: San Diego State 46, UNLV 35. FG%: San Diego State 45.5, UNLV 38.2. 3FG%: UNLV 47.4, San Diego State 42.9. FT%: San Diego State 76.5, UNLV 0.0. Officials: Larry Spaulding, Nate Harris, Scott Brown. Technicals: none.



# Game 20

# San Diego State 66 Air Force 51

Jan. 30, 2019 ◆ San Diego, Calif. Viejas Arena ◆ Att.: 10,107

SAN DIEGO — With a revenge win against Air Force well in hand, all that was left Wednesday night was for San Diego State's Jalen McDaniels to secure his sixth straight double-double.

McDaniels got it all right, on a jumper with 2:38 to go. He finished with 11 points and 11 rebounds in SDSU's 66-51 victory, the first time in more than a month the Aztecs have won consecutive games.

His six straight double-doubles are the most at SDSU since Michael Cage had a school-record eight straight in 1983-84. McDaniels came in tied with Kawhi Leonard (2010-11) with five, the most at the school in the Mountain West era, which started in 1999-2000.

Devin Watson scored 15 points, Jeremy Hemsley 14 and Matt Mitchell 11 for the Aztecs (12-8, 4-3), who avenged a 62-48 loss at Air Force on Jan. 12. McDaniels came in leading the Aztecs with 16.8 points and 8.4 rebounds.

SDSU was coming off a 94-77 home win against UNLV on Saturday night. This is the first time SDSU won consecutive games since beating Cal State Dominguez Hills on Dec. 12 and BYU on Dec. 22, both at home. SDSU hit 7 of 12 3-pointers in taking a 36-19 halftime lead.

Unlike the game at Air Force earlier this month, the Aztecs never trailed. With the Falcons struggling against a zone defense, the Aztecs quickly built an 18-7 lead thanks in part to 3-pointers by Mitchell, Adam Seiko, McDaniels and Hemsley. Air Force got within single digits only once more.

SDSU outrebounded Air Force 38-27 and had 18 assists. In the loss at Air Force, the Aztecs had only one assist in the first half.

FG 3FG

FT R F TP A TO B S MP

Scottie	*	9-18	0-1	4-4	2	- 1	22	2	2	0	2	37
Swan	*	1-3	0-0	0-0	4	3	2	2	3	1	2	27
Tomes	*	0-2	0-2	0-0	5	1	0	4	0	0	1	22
Walker	*	4-10	2-4	0-0	4	2	10	0	2	0	1	33
Van Soelen	*	2-8	0-3	1-1	3	0	5	3	0	1	0	21
Morris		0-3	0-2	0-0	2	0	0	3	0	0	0	24
Joyce		3-8	2-5	0-0	3	2	8	1	1	0	1	22
Akaya		1-1	0-0	0-0	0	0	2	0	0	0	0	2
Brown		0-0	0-0	0-0	0	3	0	0	0	0	0	1
Kinrade		0-0	0-0	0-0	2	0	0	0	0	0	0	2
Louder		1-3	0-0	0-0	1	1	2	0	2	0	2	9
Team					1							
Totals	2	1-56	4-17	5-5	27	13	51	15	11	2	9	200
SDSU		FG	3FG	FT	R	F	TP	Α	TO	В	S	MP
SDSU McDaniels	*	<b>FG</b> 5-16	<b>3FG</b> 1-3	<b>FT</b> 0-0	11	<b>F</b> 2	<b>TP</b>	<b>A</b>	<b>TO</b> 4	<b>B</b>	<b>S</b>	<b>MP</b> 34
	*											
McDaniels		5-16	1-3	0-0	11	2	11	4	4	1	1	34
McDaniels Mitchell	*	5-16 4-9	1-3 3-6	0-0 0-0	11 3	2	11 11	4	4	1 0	1	34 27
McDaniels Mitchell Mensah, N.	*	5-16 4-9 1-2	1-3 3-6 0-0	0-0 0-0 2-2	11 3 5	2 3 2	11 11 4	4 1 0	4 2 1	1 0 2	1 1 0	34 27 27
McDaniels Mitchell Mensah, N. Watson	*	5-16 4-9 1-2 5-13	1-3 3-6 0-0 28	0-0 0-0 2-2 3-3	11 3 5	2 3 2 0	11 11 4 15	4 1 0 4	4 2 1	1 0 2 0	1 1 0 0	34 27 27 27 33
McDaniels Mitchell Mensah, N. Watson Hemsley	*	5-16 4-9 1-2 5-13 5-7	1-3 3-6 0-0 28 2-4	0-0 0-0 2-2 3-3 2-2	11 3 5 1 6	2 3 2 0 1	11 11 4 15 14	4 1 0 4 5	4 2 1 1	1 0 2 0 1	1 0 0 1	34 27 27 33 29
McDaniels Mitchell Mensah, N. Watson Hemsley Seiko	*	5-16 4-9 1-2 5-13 5-7 1-2	1-3 3-6 0-0 28 2-4 1-2	0-0 0-0 2-2 3-3 2-2 0-0	11 3 5 1 6 4	2 3 2 0 1	11 11 4 15 14 3	4 1 0 4 5	4 2 1 1 1 2	1 0 2 0 1	1 0 0 1 2	34 27 27 33 29 15
McDaniels Mitchell Mensah, N. Watson Hemsley Seiko Arop	*	5-16 4-9 1-2 5-13 5-7 1-2 3-4	1-3 3-6 0-0 28 2-4 1-2 0-0	0-0 0-0 2-2 3-3 2-2 0-0 2-3	11 3 5 1 6 4 4	2 3 2 0 1 0	11 11 4 15 14 3	4 1 0 4 5 2	4 2 1 1 1 2 2	1 0 2 0 1 0 2	1 0 0 1 2	34 27 27 33 29 15
McDaniels Mitchell Mensah, N. Watson Hemsley Seiko Arop Sohikish	*	5-16 4-9 1-2 5-13 5-7 1-2 3-4 0-1	1-3 3-6 0-0 28 2-4 1-2 0-0	0-0 0-0 2-2 3-3 2-2 0-0 2-3 0-0	11 3 5 1 6 4 4	2 3 2 0 1 0 0	11 11 4 15 14 3 8 0	4 1 0 4 5 2 0	4 2 1 1 2 2 0	1 0 2 0 1 0 2 0	1 0 0 1 2 1	34 27 27 33 29 15 17
McDaniels Mitchell Mensah, N. Watson Hemsley Seiko Arop Sohikish Chang	*	5-16 4-9 1-2 5-13 5-7 1-2 3-4 0-1 0-1	1-3 3-6 0-0 28 2-4 1-2 0-0 0-1	0-0 0-0 2-2 3-3 2-2 0-0 2-3 0-0 0-0	11 3 5 1 6 4 4 0 0	2 3 2 0 1 0 0 0	11 11 4 15 14 3 8 0 0	4 1 0 4 5 2 0 0	4 2 1 1 1 2 2 0 0	1 0 2 0 1 0 2 0	1 1 0 0 1 2 1 0	34 27 27 33 29 15 17 2
McDaniels Mitchell Mensah, N. Watson Hemsley Seiko Arop Sohikish Chang	* * *	5-16 4-9 1-2 5-13 5-7 1-2 3-4 0-1 0-1 0-0	1-3 3-6 0-0 28 2-4 1-2 0-0 0-1 0-1	0-0 0-0 2-2 3-3 2-2 0-0 2-3 0-0 0-0	11 3 5 1 6 4 4 0 0	2 3 2 0 1 0 0 0 0	11 11 4 15 14 3 8 0 0	4 1 0 4 5 2 0 0 0	4 2 1 1 1 2 2 0 0 2	1 0 2 0 1 0 2 0 0 0 0	1 0 0 1 2 1 0 0	34 27 27 33 29 15 17 2 2

Halftime: San Diego State 36, Air Force 19. FG%: San Diego State 43.6, Air Force 37.5. 3FG%: San Diego State 36.0, Air Force 23.5. FT%: Air Force 100.0, San Diego State 90.0. Officials: David Hall, Kevin Brill, Tommy Nunez. Technicals: nane



# Game 21

# San Diego State 67 San Jose State 56

Feb. 2, 2019 • San Jose, Calif. The Event Center • Att.: 2,430

SAN JOSE, Calif. — Devin Watson and Jalen McDaniels combined to score 49 points and San Diego State picked up its third straight victory, knocking off San Jose State 67-56 on Saturday night.

San Diego State swept the season series with the Spartans last year and now have won 10 of the last 11 meetings between the programs.

The Aztecs took control early, with Matt Mitchell and McDaniels hitting back-to-back 3s to start the game and rolling to a quick 16-3 lead over the first five minutes. San Jose State rallied and Michael Steadman scored at the basket with just over two minutes left in the first half to get within a field goal, but Watson scored on a layup to send San Diego State into intermission with a 25-21 advantage.

McDaniels hit two jumpers and a 3 to push the Aztecs lead to 32-23 to start the second half.

Watson hit 5 of 11 from long range and finished with 27 points to lead the Aztecs (13-8, 5-3 Mountain West). McDaniels had 22 points and grabbed nine rebounds.

Craig LeCesne had 14 points and Steadman pulled down 11 rebounds for San Jose State (3-18, 0-9).

Watson scored a season-high and game-high 27 points and it was his eighth game this season with 20 or more points and the 31st time in his career. He led the Aztecs in scoring for the eighth time this season and the 17th time in his career and led the Aztecs in assists for the 16th time this season and the 28th time in his career. Watson scored in double figures for the fifth straight game, 18th time this season and 83rd time in his career. He now has 1,608 career points.

The Aztecs were in eighth place in the Mountain West Conference entering play on Jan. 26 (one week ago today). The Aztecs are now alone in fourth place in the league.

SDSU		FG	3FG	FT	R	F	TP	Α	TO	В	S	MP
McDaniels	*	10-18	2-4	0-0	9	2	22	1	1	0	1	33
Mitchell	*	1-6	1-5	2-2	3	3	5	3	2	0	2	29
Mensah, N.	*	0-2	0-0	0-0	7	4	0	1	1	0	0	29
Watson	*	9-18	5-11	4-5	4	2	27	6	2	0	1	38
Hemsley	*	3-7	2-5	3-5	- 1	2	11	2	2	1	1	32
Seiko		0-4	0-3	0-0	0	2	0	1	0	0	0	21
Arop		1-2	0-1	0-0	- 1	0	2	0	0	1	0	7
Narain		0-1	0-0	0-0	4	1	0	0	0	0	0	11
Team					2							
Totals	- 1	24-58	0-29	9-12	31	16	67	14	8	2	5	200
SJSU		FG	3FG	FT	R	F	TP	A	TO	В	S	MP
SJSU Steadman	*	<b>FG</b> 3-11	<b>3FG</b> 0-1	<b>FT</b> 0-0	<b>R</b>	<b>F</b>	<b>TP</b> 6	<b>A</b>	<b>TO</b> 2	<b>B</b>	<b>S</b>	<b>MP</b> 35
										_	_	
Steadman	*	3-11	0-1	0-0	11	1	6	4	2	0	0	35
Steadman LeCesne	*	3-11 4-9	0-1 1-3	0-0 5-5	11 6	1 2	6 14	4 1	2	0	0	35 28
Steadman LeCesne Chastain	* *	3-11 4-9 3-7	0-1 1-3 0-0	0-0 5-5 0-0	11 6 5	1 2 2	6 14 6	4 1 1	2 3 1	0 0	0 1 0	35 28 30
Steadman LeCesne Chastain Baumann	* * * *	3-11 4-9 3-7 2-9	0-1 1-3 0-0 2-6	0-0 5-5 0-0 0-0	11 6 5 4	1 2 2	6 14 6 6	4 1 1 2	2 3 1	0 0 0	0 1 0 1	35 28 30 29
Steadman LeCesne Chastain Baumann Knight	* * * *	3-11 4-9 3-7 2-9 2-6	0-1 1-3 0-0 2-6 1-2	0-0 5-5 0-0 0-0 4-4	11 6 5 4 2	1 2 2 1 3	6 14 6 6 9	4 1 1 2 0	2 3 1 1 0	0 0 0 0	0 1 0 1 0	35 28 30 29 23
Steadman LeCesne Chastain Baumann Knight Ivey	* * * *	3-11 4-9 3-7 2-9 2-6 4-9	0-1 1-3 0-0 2-6 1-2 2-6	0-0 5-5 0-0 0-0 4-4 2-4	11 6 5 4 2 3	1 2 2 1 3 5	6 14 6 6 9	4 1 1 2 0 5	2 3 1 1 0	0 0 0 0 0	0 1 0 1 0	35 28 30 29 23 31

Halftime: San Diego State 25, San Jose State 21. FG%: San Diego State 41.4, San Jose State 35.2. 3FG%: San Diego State 34.5, San Jose State 33.3. FT%: San Jose State 84.6, San Diego State 75.0. Officials: Mike O'Neill, Brent Meaux, Deldre Carr. Technicals: none.

19-54 7-2111-13 38 16 56 14 13 1 3 200

Totals

## SAN DIEGO STATE CAREER RECORDS

### **Points**

		Name	Years	GP	Points
1.	1.	Brandon Heath	04-05-06-07	125	2,189
2.	2.	Michael Cage	81-82-83-84	112	1,846
3.	3.	Anthony Watson	83-84-85-86	110	1,735
4.	4.	Chase Tapley	10-11-12-13	134	1,526
5.	-	Tony Pinkins	55-56-57	82	1,475
6.	5.	Trey Kell	15-16-17-18	134	1,403
7.	6.	Winston Shepard	13-14-15-16	139	1,401
8.	-	Bob Brady	52-53-54	74	1,389
9.	7.	Steve Copp	73-74-75-76	93	1,307
10.	8.	Billy White	08-09-10-11	134	1,294
11.	9.	Jeremy Hemsley	16-17-18-19	121	1,280
12.	-	Al Skalecky	66-67-68	82	1,271
13. 1	10.	Tony Ross	87-88-89	85	1,259
14. 1	11.	Xavier Thames	12-13-14	97	1,232
15. 1	12.	Kyle Spain	06-07-08-09	115	1,230
16. 1	13.	Chad Nelson	94-95-96-97	112	1,225
17. 1	14.	Marcus Slaughter	04-05-06	87	1,211
18. 1	15.	Lorrenzo Wade	07-08-09	92	1,200
19. 1	16.	Will Connelly	75-76-77	82	1,188
19.	-	Von Jacobsen	69-70-71	78	1,188
21. 1	17.	Jamaal Franklin	11-12-13	87	1,181
22. 1	18.	D.J. Gay	08-09-10-11	140	1,178
23. 1	19.	Malik Pope	15-16-17-18	125	1,111
24.	-	Bernie Finlay	58-59-60	73	1,110
25. 2	20.	Myron Epps	99-00-01-02	113	1,090
26. 2	21.	Eddie Morris	80-81-82-83	105	1,089
27.	-	Danny Newport	54-55-56	76	1,048
28.	-	Milton Phelps	39-40-41	97	1,043
29.	-	Dave Miller	66-67-68	82	1,034
30. 2	22.	Leonard Allen	82-83-84-85	116	1,019
	23.	Tony Bland	02-03	63	1,012
32. 2	24.	Kim Goetz	78-79	54	1,005
33. 2	25.	Randy Holcomb	01-02	61	1,002
2	26.	Kawhi Leonard	10-11	70	990

### **Scoring Average**

		iy Averuye			
					00 points
Rk	DI	Name	Years	GP	PPG
1.	-	Bob Brady	52-53-54	74	18.8
2.	1.	Kim Goetz	78-79	54	18.6
3.	-	Tony Pinkins	55-56-57	83	18.1
4.	2.	Brandon Heath	04-05-06-07	125	17.51
5.	3.	Jason Richey	97-98	52	17.46
6.	4.	Michael Cage	81-82-83-84	112	16.5
7.	5.	Randy Holcomb	01-02	61	16.4
8.	6.	Tony Bland	02-03	63	16.1
9.	7.	Anthony Watson	83-84-85-86	110	15.8
10.	-	Al Skalecky	66-67-68	82	15.5
11.	-	Von Jacobsen	69-70-71	77	15.4
12.	8.	Chris McMurray	72-73	42	15.238
13.	9.	Steve Malovic	78-79	55	15.236
14.	-	Bernie Finlay	58-59-60	73	15.205
15.	10.	Mohamed Abukar	06-07	54	15.167
16.	-	Dick Maureau	61-62	49	15.1
17.	11.	Marty Dow	90-91	52	14.9
18.	12.	Jimmy Harris	71-72	54	14.814
19.	13.	Tony Ross	87-88-89	85	14.812
20.	14.	Zack Jones	81-82	54	14.7
21.	15.	Will Connelly	75-76-77	82	14.5
22.	-	Bob Lundgren	67-68	45	14.3
23.	16.	Kawhi Leonard	10-11	70	14.1
24.	17.	Steve Copp	73-74-75-76	93	14.054
25.	18.	Marcus Slaughter	04-05-06	87	13.919
	19.	Al Faux	01-02	57	13.84
	20.	Mitch McMullen	88-89	58	13.78
	21.	Devin Watson	18-19	54	13.69
	22.	Matt Watts	98-99	53	13.68
	23.	Jamaal Franklin	11-12-13	87	13.6
	24.	Lorrenzo Wade	07-08-09	92	13.0
	25.	Xavier Thames	12-13-14	97	12.701
	26.	Marc Carter	94-95	56	12.70

### Rebounds

ILC	,,,,,,,,,,,,,,,,,,,,,,,,,,,,,,,,,,,,,,,	ilus			
Rk	DI	Name	Years	GP	Rebs.
1.	1.	Michael Cage	81-82-83-84	112	1,317
2.	-	Al Skalecky	66-67-68	82	1,090
3.	2.	Marcus Slaughter	04-05-06	87	775
4.	-	Larry Meek	63-64-65	75	764
5.	3.	Steve Copp	73-74-75-76	93	737
6.	4.	Leonard Allen	82-83-84-85	116	724
7.	5.	Kawhi Leonard	10-11	70	716
8.	6.	Joel Kramer	74-76-77-79	99	711
9.	7.	Winston Shepard	13-14-15-16	139	708
10.	8.	Aerick Sanders	01-02-03-04	109	686
11.	9.	Skylar Spencer	13-14-15-16	144	652
12.	-	Noel Mickelsen	54-55-56	79	642
13.	10.	Will Connelly	75-76-77	82	641
14.	11.	Malik Pope	15-16-17-18	125	636
15.	12.	Eddy Gordon	80-81-82-83	107	631
16.	13.	Billy White	08-09-10-11	134	614
_17.	14.	Jamaal Franklin	11-12-13	87	605
18.	-	Tony Pinkins	55-56-57	82	604
19.	15.	Kyle Spain	06-07-08-09	115	596
20.	16.	Joe McNaull	91-92-93	86	572
21.	17.	Malcolm Thomas	10-11	71	561
22.	18.	Marcelo Correa	97-98-99-00-01	112	522
23.	19.	Trey Kell	15-16-17-18	134	518
24.	20.	Myron Epps	99-00-01-02	113	508
25.	21.	JJ O'Brien	13-14-15	105	502
	22.	Chris McMurray	72-73	42	492
	23.	Steve Malovic	78-79	55	484
	24.	Randy Holcomb	01-02	61	481
	25.	Allen Bunting	74-75-76	78	456
		Jalen McDaniels	18-19	54	427

## **Rebound Average**

				min.	50 games
Rk	DI	Name	Years	GP	RPG
1.	-	Al Skalecky	66-67-68	82	13.3
	1.	Michael Cage	81-82-83-84	112	11.8
	2.	Kawhi Leonard	10-11	70	10.2
	3.	Marcus Slaughter	04-05-06	87	8.9
	4.	Steve Malovic	78-79	55	8.8
	5.	Marty Dow	90-91	52	8.0
	6.	Steve Copp	73-74-75-76	93	7.9247
	7.	Larry Jones	72-73	53	7.9245
	8.	Jalen McDaniels	18-19	54	7.91
	9.	Malcolm Thomas	10-11	71	7.90
	10.	Randy Holcomb	01-02	61	7.89
	11.	Will Connelly	75-76-77	82	7.82
	12.	Joel Kramer	74-76-77-78	99	7.2
	13.	Mitch McMullen	88-89	58	7.03
	14.	Jamaal Franklin	11-12-13	87	6.95
	15.	Leon Carter	95-96	57	6.93
	16.	John Anderson	73-74	52	6.8
	17.	Joe McNaull	91-92-93	86	6.7
	18.	Aerick Sanders	01-02-03-04	109	6.294
	19.	Roy Kruiswyk	97-98	55	6.290
	20.	Leonard Allen	82-83-84-85	116	6.24
	21.	Marc Carter	94-95	56	6.1

### **Assists**

	since	1972-7	73 season
Name	Years	GP	Assists
Tony Gwynn	78-79-80-81	107	590
Richie Williams	06-07-08-09	127	479
Chad Nelson	94-95-96-97	112	412
Brandon Heath	04-05-06-07	125	394
Mark Delsman	74-75-76-77	109	376
Anthony Watson	83-84-85-86	110	356
Keith Smith	82-83	53	349
D.J. Gay	08-09-10-11	140	344
Deandre Moore	01-02-03	88	339
Trey Kell	15-16-17-18	134	320
	Tony Gwynn Richie Williams Chad Nelson Brandon Heath Mark Delsman Anthony Watson Keith Smith D.J. Gay Deandre Moore	Name         Years           Tony Gwynn         78-79-80-81           Richie Williams         06-07-08-09           Chad Nelson         94-95-96-97           Brandon Heath         04-05-06-07           Mark Delsman         74-75-76-77           Anthony Watson         83-84-85-86           Keith Smith         82-83           D.J. Gay         08-09-10-11           Deandre Moore         01-02-03	Tony Gwynn         78-79-80-81         107           Richie Williams         06-07-08-09         127           Chad Nelson         94-95-96-97         112           Brandon Heath         04-05-06-07         125           Mark Delsman         74-75-76-77         109           Anthony Watson         83-84-85-86         110           Keith Smith         82-83         53           D.J. Gay         08-09-10-11         140           Deandre Moore         01-02-03         88

11.	Xavier Thames	12-13-14	97	316
12.	Winston Shepard	13-14-15-16	139	315
13.	Dean Decker	77-78	56	307
14.	Chase Tapley	10-11-12-13	134	303
15.	Ray Leary	74-75-76	76	279
16.	Lorrenzo Wade	07-08-09	92	275
17.	Mike Dodd	76-77-78-79	91	271
18.	Creon Dorsey	85-86	59	263
19.	Jeremy Hemsley	16-17-18-19	121	250
20.	Bryan Williams	88-89	48	243
21.	Michael Best	89-90	56	238
22.	Devin Watson	18-19	54	226
23.	Tony Bland	02-03	63	213
24.	Arthur Massey	90-91	59	212
25.	Jeff Konek	85	57	211
26.	David Abramowitz	99-00-01	79	189

## **Assist Average**

		min. 50 games; since	1972-73	season
Rk	Name	Years	GP	APG
1.	Keith Smith	82-83	53	6.6
2.	Tony Gwynn	78-79-80-81	107	5.51
3.	Dean Decker	77-78	56	5.48
4.	Creon Dorsey	85-86	59	4.5
5.	Michael Best	89-90	56	4.3
6.	Devin Watson	17-18	54	4.2
7.	Deandre Moore	01-02-03	88	3.85
8.	Richie Williams	06-07-08-09	127	3.77
9.	Jeff Konek	85	57	3.702
10.	Chad Nelson	94-95-96-97	112	3.679
11.	Ray Leary	74-75-76	76	3.671

### **Field Goals**

	Rk	DI	Name	Years	GP	FG
	1.	1.	Brandon Heath	04-05-06-07	125	749
	2.	2.	Anthony Watson	83-84-85-86	110	702
	3.	3.	Michael Cage	81-82-83-84	112	679
ĺ	4.	4.	Chase Tapley	10-11-12-13	134	573
	5.	5.	Billy White	08-09-10-11	134	529
	6.	6.	Steve Copp	73-74-75-76	93	507
	7.	-	Tony Pinkins	55-56-57	82	495
	8.	7.	Eddie Morris	80-81-82-83	105	483
	9.	-	Al Skalecky	66-67-68	82	481
	10.	8.	Will Connelly	75-76-77	82	477
	11.	9.	Winston Shepard	13-14-15-16	139	466
	12.	10.	Trey Kell	15-16-17-18	134	461
	12.	-	Bob Brady	52-53-54	74	461
	14.	11.	Von Jacobsen	69-70-71	78	457
	15.	12.	Lorrenzo Wade	07-08-09	92	448
	16.	13.	Jeremy Hemsley	16-17-18-19	121	439
	17.	14.	Kim Goetz	78-79	54	435
	18.	15.	Malik Pope	15-16-17-18	125	421
		16.	Tony Ross	87-88-89	85	413
		17.	Myron Epps	99-00-01-02	113	407
		18.	Joel Kramer	74-76-77-78	99	406
		19.	Marcus Slaughter	04-05-06	87	403
		20.	Leonard Allen	82-83-84-85	116	396
		21.	Mike Dodd	76-77-78-79	91	392
		22.	Randy Holcomb	01-02	61	383

### **Field Goal Attempts**

Rk	Name	Years	GP	FGA
1.	Brandon Heath	04-05-06-07	125	1,815
2.	Anthony Watson	83-84-85-86	110	1,576
3.	Chase Tapley	10-11-12-13	134	1,247
4.	Michael Cage	81-82-83-84	112	1,238
5.	Trey Kell	15-16-17-18	134	1,212
6.	Winston Shepard	13-14-15-16	139	1,164
7.	Steve Copp	73-74-75-76	93	1,126
8.	Eddie Morris	80-81-82-83	105	1,098
9.	D.J. Gay	08-09-10-11	140	1,046
10.	Jeremy Hemsley	16-17-18-19	121	1,034
11.	Will Connelly	75-76-77	82	1.020

## SAN DIEGO STATE CAREER RECORDS (CONT.)

12.	Lorrenzo Wade	07-08-09	92	977
13.	Xavier Thames	12-13-14	97	949
14.	Tony Ross	87-88-89	85	933
15.	Kyle Spain	06-07-08-09	115	912
16.	Malik Pope	15-16-17-18	125	910
17.	Jeremy Hemsley	16-17-18	101	882
18.	Billy White	08-09-10-11	134	881
19.	Jamaal Franklin	11-12-13	87	857
20.	Kim Goetz	78-79	54	852
21.	Marcus Slaughter	04-05-06	87	844

## Field Goal Percentage

			•		
			minimum :	500 career a	ttempts
Rk	DI	Name	Years	FG/FGA	FG%
1.	1.	Billy White	08-09-10-11	529/881	60.0
2.	2.	Leonard Allen	82-83-84-85	396/692	57.2
3.	3.	Mitch McMullen	88-89	296/527	56.2
4.	4.	Marty Dow	90-91	309/557	55.5
5.	5.	Steve Malovic	78-79	337/609	55.3
6.	-	Danny Newport	54-55-56	379/686	55.2
7.	6.	Michael Cage	81-82-83-84	679/1,238	54.8
8.	7.	Aerick Sanders	01-02-03-04	334/619	53.958
9.	8.	Malcolm Thomas	10-11	298/553	53.89
10.	9.	Mike Mackell	02-03	291/543	53.6
11.	10.	Joe McNaull	91-92-93	333/627	53.1
12.	11.	Joel Kramer	74-76-77-78	406/779	52.1
13.	12.	Mike Dodd	76-77-78-79	392/758	51.7
14.	13.	Kim Goetz	78-79	435/852	51.1
15.	14.	Myron Epps	99-00-01-02	407/803	50.7
	15.	Marcelo Correa	97-98-99-00-01	273/546	50.0
	16.	Jimmy Wilkins	71-72	253/517	48.9
	17.	Zach Jones	81-82	323/668	48.4
	18.	JJ O'Brien	13-14-15	361/751	48.1
	19.	Mohamed Abukar	06-07	303/634	47.8
	20.	Marcus Slaughter	04-05-06	403/844	47.7
		Jalen McDaniels	18-19	262/491	53.4
		Matt Mitchell	18-19	195/434	44 9

### **Three-Point Field Goals**

		in existence since	1986-8	7 season
Rk	Name	Years	GP	3FG
1.	Brandon Heath	04-05-06-07	125	281
2.	Tony Ross	87-88-89	85	270
3.	Chase Tapley	10-11-12-13	134	223
4.	D.J. Gay	08-09-10-11	140	219
5.	John Sharper	03-04-05-06	119	166
6.	Trey Kell	15-16-17-18	134	150
7.	Jeremy Hemsley	16-17-18-19	121	140
8.	Matt Shrigley	14-15-16-17	113	138
9.	Jason Richey	97-98	52	136
10.	Kyle Spain	06-07-08-09	115	130
11.	James Rahon	11-12-13	100	129
12.	Chad Nelson	94-95-96-97	112	122
13.	Xavier Thames	12-13-14	97	114
14.	Richie Williams	06-07-08-09	127	112
15.	Michael Best	89-90	56	107
16.	Al Faux	01-02	57	106
17.	Devin Watson	18-19	54	105
18.	Jamaal Franklin	11-12-13	87	100
19.	David Abramowitz	99-00-01	79	98
20.	Max Montana	17-18	55	93
21.	Malik Pope	15-16-17-18	125	92
	•			

## **Three-Point Field Goal Attempts**

		in existence since	1986-87	season
Rk	Name	Years	GP	3FGA
1.	Brandon Heath	04-05-06-07	125	798
2.	D.J. Gay	08-09-10-11	140	607
3.	Tony Ross	87-88-89	85	589
4.	Chase Tapley	10-11-12-13	134	565
5.	Trey Kell	15-16-17-18	134	485
6.	Matt Shrigley	14-15-16-17	113	420

7.	John Sharper	03-04-05-06	119	412
8.	Jeremy Hemsley	16-17-18-19	121	405
9.	Jason Richey	97-98	52	381
10.	James Rahon	11-12-13	100	368
11.	Chad Nelson	94-95-96-97	112	337
12.	Kyle Spain	06-07-08-09	115	332
13.	Jamaal Franklin	11-12-13	87	328
14.	Xavier Thames	12-13-14	97	320
15.	Richie Williams	06-07-08-09	127	303
16.	Michael Best	89-90	56	292
17.	David Abramowitz	99-00-01	79	284
18.	Devin Watson	18-19	54	268
19.	Max Montana	17-18	55	263
20.	Kelvin Davis	08-09-10	74	259
21.	Al Faux	01-02	57	256

## **Three-Point Field Goal Percentage**

			3	
		minimum 40 career		eld goals
Rk	Name	Years	3FG/3FGA	3FG%
1.	Tony Ross	87-88-89	270/589	45.84
2.	Al Faux	01-02	106/256	41.41
3.	John Sharper	03-04-05-06	166/412	40.29
4.	Steve Sir	03-04	47/118	39.83
5.	Chase Tapley	10-11-12-13	223/565	39.47
6.	Devin Watson	18-19	105/268	39.18
7.	Kyle Spain	06-07-08-09	130/332	39.16
8.	Devin Watson	18	49/126	38.89
9.	Malik Pope	15-16-17-18	92/241	38.17
10.	Jordan Schakel	18-19	58/152	38.16
11.	Richie Williams	06-07-08-09	112/303	36.96
12.	Michael Best	89-90	107/292	36.64
13.	Tony Clark	92-93	52/142	36.62
14.	Chad Nelson	94-95-96-97	122/337	36.20
15.	D.J. Gay	08-09-10-11	219/607	36.08
16.	Ageel Quinn	14-15	82/228	35.96
17.	Matt Mitchell	18	49/137	35.77
18.	Jason Richey	97-98	136/381	35.70
19.	Xavier Thames	12-13-14	114/320	35.63
20.	Max Montana	17-18	93/263	35.36
21.	Brandon Heath	04-05-06-07	281/798	35.21
22.	Deandre Moore	01-02-03	84/239	35.15
	Jeremy Hemsley	16-17-18-19	140/405	34 57

#### Free Throws

Rk	DI	Name	Years	GP	FT
1.	1.	Michael Cage	81-82-83-84	112	488
2.	-	Tony Pinkins	55-56-57	82	485
3.	-	Bob Brady	52-53-54	74	467
4.	2.	Winston Shepard	13-14-15-16	139	428
4.	2.	Chad Nelson	94-95-96-97	112	415
6.	4.	Brandon Heath	04-05-06-07	125	410
7.	5.	Marcus Slaughter	04-05-06	87	388
8.	6.	Xavier Thames	12-13-14	97	372
9.	-	Bernie Finlay	58-59-60	73	352
10.	7.	Jamaal Franklin	11-12-13	87	349
11.	8.	Kyle Spain	06-07-08-09	115	336
12.	9.	Trey Kell	15-16-17-18	134	331
12.	9.	Anthony Watson	83-84-85-86	110	331
14.	-	Al Skalecky	66-67-68	82	309
15.	11.	Courtie Miller	90-91-92-93-94	101	302
16.	12.	Steve Copp	73-74-75-76	93	293
17.	-	Danny Newport	54-55-56	76	290
18.	13.	Myron Epps	99-00-01-02	113	274
19.	14.	Jeremy Hemsley	16-17-18-19	121	262
20.	15.	Tony Gwynn	78-79-80-81	107	245
21.	16.	Lorrenzo Wade	07-08-09	92	240
	17.	Will Connelly	75-76-77	82	234
	18.	Tony Bland	02-03	63	233
	19.	Leonard Allen	82-83-84-85	116	227
	20.	Billy White	08-09-10-11	134	221

## **Free Throw Attempts**

DI	Name	Years	GP	FTA
1.	Michael Cage	81-82-83-84	112	667
2.	Winston Shepard	13-14-15-16	139	653
3.	Marcus Slaughter	04-05-06	87	530
4.	Brandon Heath	04-05-06-07	125	524
5.	Chad Nelson	94-95-96-97	112	519
6.	Trey Kell	15-16-17-18	134	468
7.	Myron Epps	99-00-01-02	113	466
8.	Jamaal Franklin	11-12-12	87	446
8.	Anthony Watson	83-84-85-86	110	446
10.	Xavier Thames	12-13-14	97	443
11.	Steve Copp	73-74-75-76	93	439
12.	Kyle Spain	06-07-08-09	115	434
13.	Courtie Miller	90-91-92-93-94	101	398
14.	Jeremy Hemsley	16-17-18-19	121	385
15.	Will Connelly	75-76-77	82	376
16.	Leonard Allen	82-83-84-85	116	369
17.	Mitch McMullen	88-89	58	356
18.	Lorrenzo Wade	07-08-09	92	341
19.	Tony Bland	02-03	63	340
20.	Tony Gwynn	78-79-80-81	107	334
21.	Billy White	08-09-10-11	134	332

## Free-Throw Percentage

			•		
			minimum 40	) career free	throws
Rk	DI	Name	Years	FT/FTA	FT%
1.	1.	Kim Goetz	78-79	135/158	85.44
2.	-	Mike Spigler	69-70	112/134	83.58
3.	2.	LaBradford Franklin	11-12-13	45/54	83.33
4.	3.	Xavier Thames	12-13-14	372/449	82.85
5.	4.	Steve Malovic	78-79	164/199	82.41
6.	5.	Mohamed Abukar	06-07	186/226	82.30
7.	6.	Jason Richey	97-98	218/271	80.44
8.	7.	Tony Ross	87-88-89	163/203	80.30
9.	8.	Chad Nelson	94-95-96-97	415/519	79.96
10.	9.	Jordan Schakel	18-19	44/56	78.57
11.	10.	Jamaal Franklin	11-12-13	349/446	78.25
12.	11.	Brandon Heath	04-05-06-07	410/524	78.24
13.	12.	Mike Dodd	76-77-78-79	144/185	77.84
14.	-	Bernie Finlay	58-59-60	352/453	77.70
15.	13.	Kyle Spain	06-07-08-09	336/434	77.42
16.	14.	Max Montana	17-18	54/70	77.14
17.	15.	Jalen McDaniels	18-19	154/200	77.00
18.	16.	Chris McMurray	72-73	130/169	76.92
19.	17.	Joel Kramer	74-76-77-78	137/179	76.54
20.	18.	Jimmy Wilkins	71-72	149/195	76.41
	19.	Chase Tapley	10-11-12-13	157/206	76.21
	20.	Courtie Miller	90-91-92-93-94	302/398	75.88
		Matt Mitchell	18-19	113/149	75.84
		Devin Watson	18-19	156/207	75.36

### **Blocks**

		since	1978-7	9 season
Rk	Name	Years	GP	Blk.
1.	Skylar Spencer	13-14-15-16	144	303
2.	Leonard Allen	82-83-84-85	116	214
3.	Malcolm Thomas	10-11	71	127
4.	Michael Cage	81-82-83-84	112	118
5.	Joe McNaull	91-92-93	86	114
6.	Malik Pope	15-16-17-18	125	113
7.	Aerick Sanders	01-02-03-04	109	105
8.	Billy White	08-09-10-11	134	102
9.	Marcelo Correa	97-98-99-00-01	112	100
10.	Marcus Slaughter	04-05-06	87	78
11.	Lorrenzo Wade	07-08-09	92	72
12.	Eddy Gordon	80-81-82-83	107	71
13.	Marty Dow	90-91	52	68
13.	Rodney Hawkins	86-87-88	70	68
15.	Dakarai Allen	14-15-16-17	133	66
16.	Leon Carter	95-96	57	58
17.	Marc Carter	94-95	56	55

## SAN DIEGO STATE CAREER RECORDS (CONT.)

18.	Chase Tapley	10-11-12-13	134	54
19.	Valentine Izundu	17	30	53
20.	Jamaal Franklin	11-12-13	87	51
20.	Randy Holcomb	01-02	61	51
20	Caustia Millan	00 01 02 02 04	101	E1

17.	Jeremy Hemsley	16-17-18-19	121	82
18.	Myron Epps	99-00-01-02	113	81
19.	Marcus Slaughter	04-05-06	87	74
20.	Lorrenzo Wade	07-08-09	92	73
20.	Deandre Moore	01-02-03	88	73

18.	Skylar Spencer	13-14-15-16	144	1,252
19.	Lorrenzo Wade	07-08-09	92	1,244
20.	Richie Williams	06-07-08-09	127	1,220

## Steals

		since	1978-7	9 season
Rk	Name	Years	GP	Steals
1.	Richie Williams	06-07-08-09	127	246
2.	Brandon Heath	04-05-06	125	217
3.	Anthony Watson	83-84-85-86	110	192
4.	Chase Tapley	10-11-12-13	134	187
5.	Chad Nelson	94-95-96-97	112	175
6.	Billy White	08-09-10-11	134	149
7.	Tony Gwynn	78-79-80-81	107	141
8.	Kyle Spain	06-07-08-09	115	137
9.	Eddie Morris	80-81-82-83	105	131
10.	Trey Kell	15-16-17-18	134	126
10.	D.J. Gay	08-09-10-11	140	126
10.	Matt Watts	98-99	53	126
10.	Michael Best	89-90	56	126
10.	Michael Cage	81-82-83-84	112	126
15.	Lorrenzo Wade	07-08-09	92	125
16.	Dakarai Allen	14-15-16-17	133	121
17.	Xavier Thames	12-13-14	97	120
18.	Deandre Moore	01-02-03	88	114
19.	Eddy Gordon	80-81-82-83	107	111
20.	Creon Dorsey	85-86	59	109

### **Consecutive Games Started**

		since	1980-8	l season
Rk	Name	Years	GP	CGS
1.	Michael Cage	81-82-83-84	112	112
2.	Chad Nelson	94-95-96-97	112	103
3.	Brandon Heath	04-05-06-07	125	85
4.	Skylar Spencer	13-14-15-16	144	76
5.	D.J. Gay	08-09-10-11	140	71
6.	Leonard Allen	82-83-84-85	116	70
7.	Malcolm Thomas	10-11	71	68
8.	Trey Kell	15-16-17	106	66
9.	Kawhi Leonard	10-11	70	64
10.	Winston Shepard	13-14-15-16	139	62
10.	JJ O'Brien	13-14-15	105	62
12.	Randy Holcomb	01-02	61	61
13.	Aerick Sanders	01-02-03-04	109	60
14.	Myron Epps	99-00-01-02	113	58
15.	Chris Walters	1993-94	57	57
15.	Joe McNaull	91-92-93	86	57
17.	Jamaal Franklin	11-12-13	87	55
17.	Kevin Betts	97-98	55	55
17.	Anthony Watson	83-84-85-86	110	55

#### **Efficiency Average**

	aioney zivoru	min. 50 games; since	1978-7	'9 season
Rk	Name	Years	GP	EPG
1.	Michael Cage	81-82-83-84	112	22.63
2.	Steve Malovic	78-79	55	20.67
3.	Kawhi Leonard	10-11	70	18.89
4.	Marty Dow	90-91	52	17.52
5.	Jalen McDaniels	18-19	54	17.19
6.	Marcus Slaughter	04-05-06	87	17.18
7.	Malcolm Thomas	10-11	71	16.24
8.	Kim Goetz	78-79	54	16.09
9.	Steve Copp	73-74-75-76	93	15.59
10.	Randy Holcomb	01-02	61	15.34
11.	Will Connelly	75-76-77	82	14.83
12.	Jamaal Franklin	11-12-13	87	14.74
13.	Jason Richey	97-98	52	14.40
14.	Joel Kramer	74-76-77-78	99	14.21
15.	Mohamed Abukar	06-07	54	14.20
16.	Leon Carter	95-96	57	13.82
17.	Mitch McMullen	88-89	58	13.78
18.	Lorrenzo Wade	07-08-09	92	13.52
19.	Tony Bland	02-03	63	13.27
20.	Brandon Heath	04-05-06-07	125	13.22
21.	Kevin Betts	97-98	55	13.14

## **Games Played**

Rk	DI	Name	Years	GP
1.	1.	Skylar Spencer	13-14-15-16	144
2.	2.	D.J. Gay	08-09-10-11	140
3.	3.	Winston Shepard	13-14-15-16	139
4.	4.	Trey Kell	15-16-17-18	134
4.	4.	Chase Tapley	10-11-12-13	134
4.	4.	Billy White	08-09-10-11	134
7.	7.	Dakarai Allen	14-15-16-17	133
8.	8.	Richie Williams	06-07-08-09	127
9.	9.	Malik Pope	15-16-17-18	125
9.	9.	Brandon Heath	04-05-06-07	125
11.	11.	Matt Thomas	05-06-07-08-09	124
12.	12.	Jeremy Hemsley	16-17-18-19	121
13.	13.	John Sharper	03-04-05-06	119
14.	14.	Leonard Allen	82-83-84-85	116
15.	15.	Kyle Spain	06-07-08-09	115
16.	16.	Matt Shrigley	14-15-16-17	113
16.	16.	Myron Epps	99-00-01-02	113
16.	16.	Berry Randle	93-94-95-96	113
	19.	Marcelo Correa	97-98-99-00-01	112
	19.	Chad Nelson	94-95-96-97	112
	19.	Michael Cage	81-82-83-84	112

## **Minutes Played**

		since	1978-7	9 season
Rk	Name	Years	GP	Min.
1.	Brandon Heath	04-05-06-07	125	4,275
2.	Michael Cage	81-82-83-84	112	4,262
3.	D.J. Gay	08-09-10-11	140	4,222
4.	Chase Tapley	10-11-12-13	134	3,813
5.	Richie Williams	06-07-08-09	127	3,780
6.	Chad Nelson	94-95-96-97	103	3,692
7.	Trey Kell	15-16-17-18	134	3,640
8.	Winston Shepard	13-14-15-16	139	3,583
9.	Billy White	08-09-10-11	134	3,532
10.	Anthony Watson	83-84-85-86	110	3,330
11.	Jeremy Hemsley	16-17-18-19	121	3,236
12.	Leonard Allen	82-83-84-85	116	3,191
13.	Skylar Spencer	13-14-15-16	144	3,100
14.	JJ O'Brien	13-14-15	105	3,077
15.	Xavier Thames	12-13-14	97	3,035
16.	Myron Epps	99-00-01-02	113	2,971
17.	Kyle Spain	06-07-08-09	115	2,948
18.	Lorrenzo Wade	07-08-09	92	2,911
19.	Malik Pope	15-16-17-18	125	2,732
20.	Marcus Slaughter	04-05-06	87	2,659

### **Points-Rebounds-Assists**

		since	1972-7	3 season
Rk	Name	Years	GP	PRA
1.	Michael Cage	81-82-83-84	112	3,261
2.	Brandon Heath	04-05-06-07	125	3,002
3.	Anthony Watson	83-84-85-86	110	2,453
4.	Winston Shepard	13-14-15-16	139	2,424
5.	Trey Kell	15-16-17-18	134	2,241
6.	Chase Tapley	10-11-12-13	134	2,238
7.	Steve Copp	73-74-75-76	93	2,215
8.	Marcus Slaughter	04-05-06	87	2,099
9.	Billy White	08-09-10-11	134	2,069
10.	Chad Nelson	94-95-96-97	112	2,007
11.	Kyle Spain	06-07-08-09	115	1,959
12.	Jamaal Franklin	11-12-13	87	1,952
13.	Lorrenzo Wade	07-08-09	92	1,918
14.	Will Connelly	75-76-77	82	1,901
15.	Malik Pope	15-16-17-18	124	1,869
16.	Kawhi Leonard	10-11	70	1,862
17.	Xavier Thames	12-13-14	97	1,833
18.	Joel Kramer	74-76-77-78	99	1,822
19.	Jeremy Hemsley	16-17-18-19	121	1,810
20.	Richie Williams	06-07-08-09	127	1,807
21.	D.J. Gay	08-09-10-11	140	1,783

#### **Games Started**

			since	1978-79
Rk	Name	Years	GP	GS
1.	Billy White	08-09-10-11	134	124
2.	D.J. Gay	08-09-10-11	140	120
2.	Brandon Heath	04-05-06-07	125	120
4.	Chase Tapley	10-11-12-13	134	114
5.	Trey Kell	15-16-17-18	134	112
5.	Michael Cage	81-82-83-84	112	112
7.	Leonard Allen	82-83-84-85	116	110
8.	Richie Williams	06-07-08-09	127	109
9.	JJ O'Brien	13-14-15	105	104
10.	Chad Nelson	94-95-96-97	112	103
11.	Skylar Spencer	13-14-15	144	102
12.	Winston Shepard	13-14-15	139	101
13.	Kyle Spain	06-07-08-09	115	95
14.	Anthony Watson	83-84-85-86	110	93
15.	Xavier Thames	12-13-14	97	91
15.	Marcelo Correa	97-98-99-00-01	112	91

### **Efficiency Points**

	since 1978-79 season			
Name	Years	GP	Eff. Pts.	
Michael Cage	81-82-83-84	112	2,534	
Brandon Heath	04-05-06-07	125	1,652	
Billy White	08-09-10-11	134	1,635	
Chase Tapley	10-11-12-13	134	1,574	
Marcus Slaughter	04-05-06	87	1,495	
Steve Copp	73-74-75-76	93	1,450	
Joel Kramer	74-76-77-78	99	1,407	
Leonard Allen	82-83-84-85	116	1,395	
Chad Nelson	94-95-96-97	112	1,351	
Winston Shepard	13-14-15-16	139	1,343	
Anthony Watson	83-84-85-86	110	1,337	
Kawhi Leonard	10-11	70	1,322	
Malik Pope	15-16-17-18	125	1,311	
Kyle Spain	06-07-08	115	1,308	
Trey Kell	15-16-17-18	134	1,302	
Aerick Sanders	01-02-03-04	109	1,276	
Jamaal Franklin	11-12-13	87	1,282	
	Michael Cage Brandon Heath Billy White Chase Tapley Marcus Slaughter Steve Copp Joel Kramer Leonard Allen Chad Nelson Winston Shepard Anthony Watson Kawhi Leonard Malik Pope Kyle Spain Trey Kell Aerick Sanders	Name         Years           Michael Cage         81-82-83-84           Brandon Heath         04-05-06-07           Billy White         08-09-10-11           Chose Tapley         10-11-12-13           Marcus Slaughter         04-05-06           Steve Copp         73-74-75-76           Joel Kramer         74-76-77-78           Leonard Allen         82-83-84-85           Chad Nelson         94-95-96-97           Winston Shepard         13-14-15-16           Anthony Watson         83-84-85-86           Kawhi Leonard         10-11           Malik Pope         15-16-17-18           Kyle Spain         06-07-08           Trey Kell         15-16-17-18           Aerick Sanders         01-02-03-04	Name         Years         GP           Michael Cage         81-82-83-84         112           Brandon Heath         04-05-06-07         125           Billy White         08-09-10-11         134           Chase Tapley         10-11-12-13         134           Marcus Slaughter         04-05-06         87           Steve Copp         73-74-75-76         93           Joel Kramer         74-76-77-78         99           Leonard Allen         82-83-84-85         116           Chad Nelson         94-95-96-97         112           Winston Shepard         13-14-15-16         139           Anthony Watson         83-84-85-86         110           Kowhi Leonard         10-11         70           Malik Pope         15-16-17-18         125           Kyle Spain         06-07-08         115           Trey Kell         15-16-17-18         134           Aerick Sanders         01-02-03-04         109	

#### **Victories**

			since	1975-76
Rk	Name	Years	GP	Wins
1.	Skylar Spencer	13-14-15-16	144	109
2.	D.J. Gay	08-09-10-11	140	105
3.	Winston Shepard	13-14-15-16	139	104
4.	Chase Tapley	10-11-12-13	134	103
5.	Billy White	08-09-10-11	134	101
6.	Dakarai Allen	14-15-16-17	133	99
7.	Trey Kell	15-16-17-18	134	92
8.	Malik Pope	15-16-17-18	125	86
8.	Matt Shrigley	14-15-16-17	113	85
8.	Tim Shelton	08-09-10-11-12	109	85
8.	Richie Williams	06-07-08-09	127	85
12.	JJ O'Brien	13-14-15	105	80
12.	Kyle Spain	06-07-08-09	115	80
14.	Jeremy Hemsley	16-17-18-19	121	79
15.	James Rahon	11-12-13	100	78
16	Leonard Allen	82-83-84-85	116	76

## SAN DIEGO STATE CAREER RECORDS (CONT.)

17.	Xavier Thames	12-13-14	97	75
18.	Matt Thomas	05-06-07-08-09	124	74
19.	Brandon Heath	04-05-06-07	125	71
20.	Jamaal Franklin	11-12-13	87	68
21.	Michael Caae	81-82-83-84	112	68

### **Conference Victories**

			since	1975-76
Rk	Name	Years	CGP	Wins
1.	Winston Shepard	13-14-15-16	70	55
1.	Skylar Spencer	13-14-15-16	70	55
3.	Dakarai Allen	14-15-16-17	68	51
4.	Matt Shrigley	14-15-16-17	64	49
5.	Trey Kell	15-16-17-18	68	48
5.	Malik Pope	15-16-17-18	67	48
7.	D.J. Gay	08-09-10-11	64	45
8.	Billy White	08-09-10-11	56	43
9.	Chase Tapley	10-11-12-13	59	41
10.	Jeremy Hemsley	16-17-18-19	58	39
10.	JJ O'Brien	13-14-15	51	39
10.	Richie Williams	06-07-08-09	60	39
13.	Kyle Spain	06-07-08-09	51	36
13.	Leonard Allen	82-83-84-85	64	36
15.	Xavier Thames	12-13-14	44	33
15.	Michael Cage	81-82-83-84	64	33
17.	Matt Thomas	05-06-07-08-09	59	32
17.	Brandon Heath	04-05-06-07	60	32
17.	Anthony Watson	83-84-85-86	64	32
20	Inmes Rahon	11-12-13	44	31

## SAN DIEGO STATE SINGLE-SEASON RECORDS

Points				
Rk	DI	Name	Pts.	Yr.
1.	1.	Michael Cage (Sr.)	686	84
2.	2.	Brandon Heath (Sr.)	637	07
3.	3.	Xavier Thames (Sr.)	633	14
4.	4.	Anthony Watson (Sr.)	630	86
5.	5.	Brandon Heath (Jr.)	607	06
6.	-	Bob Brady (Jr.)	585	53
7.	6.	Jamaal Franklin (Jr.)	560	13
8.	7.	Randy Holcomb (Sr.)	558	02
9.	8.	Jamaal Franklin (So.)	557	12
9.	8.	Kawhi Leonard (So.)	557	- 11
	10.	Michael Cage (Jr.)	547	83
	11.	Anthony Watson (Jr.)	544	85
	12.	Chase Tapley (Jr.)	537	12
	13.	Brandon Heath (So.)	532	05
	13.	Kim Goetz (Sr.)	532	79
	-	Tony Pinkins (Sr.)	529	57
	-	Bernie Finlay (Sr.)	522	60
	-	Tony Pinkins (Jr.)	522	56
	15.	Shawn Jamison (Jr.)	520	90
	15.	Steve Copp (Sr.)	520	76
	17.	Tony Bland (Jr.)	519	02
	18.	Mohamed Abukar (Sr.)	505	07
	19.	Kyle Spain (Sr.)	504	09
	20.	Marcus Slaughter (Jr.)	494	06
	20.	Al Faux (Sr.)	494	02
	20.	Marty Dow (Sr.)	494	91
	23.	Tony Bland (Sr.)	493	03
	24.	Lorrenzo Wade (Jr.)	487	08
_	25.	Aerick Sanders (Sr.)	482	04
_		Jalen McDaniels (So.)	352	19

#### Scoring Average

Devin Watson (Sr.)

Scoring Average				
Rk	DI	Name (Class)	PPG	Yr.
1.	1.	Michael Cage (Sr.)	24.5	84
2.	2.	Anthony Watson (Sr.)	22.5	86
3.	-	Bob Brady (Jr.)	20.9	53
4.	3.	Kim Goetz (Sr.)	20.5	79
5.	-	Bernie Finlay (Sr.)	20.1	60
6.	-	Tony Pinkins (Sr.)	19.6	57
7.	4.	Michael Cage (Jr.)	19.5	83
8.	5.	Brandon Heath (Sr.)	19.3	07
9.	-	Bob Brady (Sr.)	18.7	54
10.	6.	Brandon Heath (Jr.)	18.4	06
10.	-	Von Jacobsen (So.)	18.4	69
	7.	Brandon Heath (So.)	18.34	05
	8.	Carlus Groves (Sr.)	18.27	94
	-	Tony Pinkins (Jr.)	18.0	56
	9.	Steve Copp (Sr.)	17.9	76
	10.	Marcus Slaughter (So.)	17.8	05
	11.	Will Connelly (So.)	17.7	75
	12.	Jason Richey (Jr.)	17.6	97
	13.	Xavier Thames (Sr.)	17.58	14
	14.	Anthony Watson (Jr.)	17.5	85
	15.	Steve Malovic (Sr.)	17.44	79
	16.	Jamaal Franklin (So.)	17.41	12
	17.	Jason Richey (Sr.)	17.36	98
	18.	Zach Jones (Jr.)	17.1	81
	19.	Al Faux (Sr.)	17.0	02
	19.	Marty Dow (Sr.)	17.0	91
	21.	Jamaal Franklin (Jr.)	16.97	13
	22.	Randy Holcomb (Sr.)	16.91	02
	23.	Kim Goetz (Jr.)	16.89	78
	24.	Shawn Jamison (Jr.)	16.77	90
	25.	Jalen McDaniels (So.)	16.76	19
	26.	Will Connelly (Jr.)	16.6	76
		Devin Watson (Sr.)	16.0	19

#### Rebounds

ΝG	υU	viius		
Rk	DI	Name (Class)	Rebs.	Yr.
1.	-	Al Skalecky (Jr.)	394	67
2.	1.	Kawhi Leonard (So.)	380	-11
3.	-	Al Skalecky (So.)	356	66
4.	2.	Michael Cage (Fr.)	355	81
5.	3.	Michael Cage (Jr.)	354	83
6.	4.	Michael Cage (Sr.)	352	84
7.	5.	Chris McMurray (Jr.)	350	72
8.	-	Tony Pinkins (Jr.)	346	56
9.	6.	Josh Davis (Sr.)	342	14
10.	-	Al Skalecky (Sr.)	340	68
	7.	Kawhi Leonard (Fr.)	336	10
	8.	Marcus Slaughter (Jr.)	329	06
	9.	Jamaal Franklin (Jr.)	312	13
	10.	Malcolm Thomas (Sr.)	301	11
	11.	Randy Holcomb (Sr.)	296	02
	12.	Aerick Sanders (Sr.)	295	04
	-	Eric Martensen (Jr.)	278	69
	-	Larry Meek (So.)	277	63
	13.	Marty Dow (Sr.)	274	91
	14.	Steve Malovic (Sr.)	265	79
	15.	Malcolm Thomas (Jr.)	260	10
	16.	Will Connelly (Jr.)	258	76
	17.	Joel Kramer (Jr.)	257	77
	18.	Michael Cage (So.)	256	82
	19.	Joel Kramer (Sr.)	255	78
	20.	Jamaal Franklin (So.)	252	12
	21.	Leonard Allen (Sr.)	252	85
	22.	Jalen McDaniels (Fr.)	248	18
	22.	Steve Copp (Sr.)	248	76
	22.	Will Connelly (So.)	248	75
	25.	Steve Copp (Jr.)	247	75
		Ialan McDaniole (Sa.)	170	10

## **Rebound Average**

Rk	DI	Name (Class)	RPG	Yr
1.	-	Al Skalecky (So.)	13.7	66
2.	-	Al Skalecky (Jr.)	13.6	67
3.	1.	Michael Cage (Fr.)	13.1	81
4.	2.	Michael Cage (Jr.)	12.64	83
5.	-	Al Skalecky (Sr.)	12.59	68
6.	3.	Michael Cage (Sr.)	12.57	84
7.	4.	Chris McMurray (Jr.)	12.50	72
8.	-	Tony Pinkins (Jr.)	11.9	56
9.	5.	Marcus Slaugther (Jr.)	11.0	06
10.	-	Larry Meek (Sr.)	10.68	65
	-	Larry Meek (So.)	10.654	63
	6.	Kawhi Leonard (So.)	10.56	11
	7.	Chris McMurray (Sr.)	10.1	73
	8.	Josh Davis (Sr.)	10.06	14
	9.	Kawhi Leonard (Fr.)	9.9	10
	10.	Aerick Sanders (Sr.)	9.83	04
	11.	Steve Malovic (Sr.)	9.81	79
	12.	Jamaal Franklin (Jr.)	9.45	13
	13.	Marty Dow (Sr.)	9.4	91
	14.	Will Connelly (So.)	9.19	75
	15.	Joel Kramer (Jr.)	9.18	77
	16.	Steve Copp (Jr.)	9.15	75
	17.	Joel Kramer (Sr.)	9.11	78
	18.	Randy Holcomb (Sr.)	8.97	02
	19.	Marcus Slaughter (So.)	8.96	0.5
	20.	Will Connelly (Jr.)	8.90	76
	21.	Eddy Gordon (Fr.)	8.85	80
	22.	Michael Cage (So.)	8.83	82
	23.	Gary Schneider (Sr.)	8.80	71
	24.	Larry Jones (Jr.)	8.7	72
	25.	Steve Copp (Sr.)	8.6	76
		Jalen McDaniels (So.)	8.5	19

#### **Assists**

	in existence since	1972-73 se	asoi
Rk	Name (Class)	Asts.	Yr.
1.	Tony Gwynn (Jr.)	221	80
2.	Keith Smith (Jr.)	212	82
3.	Dean Decker (Sr.)	176	78
4.	Wesley Stokes (Jr.)	175	04
5.	Creon Dorsey (Jr.)	171	85
6.	Tony Gwynn (Sr.)	164	81
7.	Ray Leary (Sr.)	163	76
8.	Tony Gwynn (So)	153	79
9.	Richie Williams (So.)	151	07
10.	Raymond King (Fr.)	150	96
11.	Bryan Williams (Jr.)	148	88
12.	Arthur Massey (Sr.)	139	91
13.	Keith Smith (Sr.)	137	83
14.	Jeff Konek (Jr.)	132	84
15.	Dean Decker (Jr.)	131	77
16.	Xavier Thames (So.)	128	12
17.	Richie Williams (Fr.)	127	06
18.	Richie Williams (Sr.)	126	09
19.	Michael Best (Sr.)	125	90
20.	Devin Watson (Jr.)	124	18
20.	Deandre Moore (So.)	124	03
22.	Deandre Moore (Sr.)	122	01
22.	Chad Nelson (Jr.)	122	96
24.	Mike Dodd (Sr.)	121	79
25.	Brandon Heath (Sr.)	120	07
25.	Mark Delsman (Fr.)	120	74
	Devin Watson (Sr.)	102	19

## **Assist Average**

	J		
	in existence since	1972-73 se	aso
Rk	Name (Class)	APG	Yr
1.	Tony Gwynn (Jr.)	8.2	80
2.	Keith Smith (Jr.)	7.3	82
3.	Tony Gwynn (Sr.)	6.31	81
4.	Dean Decker (Sr.)	6.28	78
5.	Wesley Stokes (Jr.)	5.8	04
6.	Bryan Williams (Jr.)	5.8	88
7.	Keith Smith (Sr.)	5.71	83
8.	Tony Gwynn (So.)	5.67	79
9.	Ray Leary (Sr.)	5.6	76
10.	Creon Dorsey (Jr.)	5.5	85
	Devin Watson (Sr.)	49	19

#### **Field Goals**

H	ela	Goals		
Rk	DI	Name (Class)	FG	Yr.
1.	1.	Michael Cage (Sr.)	250	84
2.	2.	Anthony Watson (Sr.)	246	86
3.	3.	Kim Goetz (Sr.)	229	79
4.	4.	Brandon Heath (Sr.)	225	07
5.	5.	Anthony Watson (Jr.)	222	85
6.	6.	Randy Holcomb (Sr.)	220	02
7.	7.	Kawhi Leonard (So.)	211	_11
8.	8.	Marty Dow (Sr.)	207	91
8.	8.	Steve Copp (Sr.)	207	76
10.	10.	Kim Goetz (Jr.)	206	78
	11.	Brandon Heath (Jr.)	204	06
	12.	Shawn Jamison (Jr.)	203	90
	13.	Chase Tapley (Jr.)	200	12
	13.	Aerick Sanders (Sr.)	200	04
	15.	Will Connelly (So.)	196	75
	16.	Steve Malovic (Sr.)	192	79
	17.	Michael Cage (Jr.)	191	83
	18.	Xavier Thames (Sr.)	188	14
	19.	Will Connelly (Jr.)	187	76
	20.	Mohamed Abukar (Sr.)	185	07
	20.	Tony Bland (Jr.)	185	02
	22.	Zach Jones (Jr.)	183	81
	23.	Tony Bland (Sr.)	180	03

24.	Jimmy Harris (Sr.)	179	72
25.	Chris McMurray (Jr.)	177	72
	Jalen McDaniels (So.)	136	19

## **Field Goal Attempts**

DI	Name (Class)	FGA	Yr.
1.	Brandon Heath (Sr.)	534	07
2.	Anthony Watson (Sr.)	520	86
3.	Brandon Heath (Jr.)	481	06
4.	Kawhi Leonard (So.)	475	-11
4.	Anthony Watson (Jr.)	475	85
6.	Xavier Thames (Sr.)	457	14
7.	Kim Goetz (Sr.)	451	79
8.	Michael Cage (Sr.)	445	84
9.	Chase Tapley (Jr.)	440	12
10.	Brandon Heath (So.)	432	05
11.	Chris McMurray (Jr.)	428	72
12.	Randy Holcomb (Sr.)	426	02
13.	Steve Copp (Sr.)	417	76
14.	Tony Bland (Jr.)	416	02
15.	Jimmy Harris (Sr.)	413	72
16.	Will Connelly (So.)	410	75
17.	Jamaal Franklin (Jr.)	409	13
18.	Kim Goetz (Jr.)	401	78
19.	Jamaal Franklin (So.)	400	12
20.	Will Connelly (Jr.)	397	76
21.	Mohamed Abukar (Sr.)	392	07
22.	Tony Bland (Sr.)	392	03
23.	Trey Kell (So.)	390	16
24.	Zach Jones (Jr.)	387	81
25.	Lorrenzo Wade (Jr.)	387	08
	Jalen McDaniels (So.)	276	19

#### Field Goal Percentage

FIC	ela	Goal Percentag	ge	
		min.	5 FGA per g	ame
Rk	DI	Name (Class)	Pct.	Yr.
1.	-	Danny Newport (Fr.)	79.9	54
2.	1.	Billy White (So.)	66.3	09
3.	2.	Billy White (Fr.)	61.5	08
4.	3.	Leon Carter (Sr.)	60.5	96
5.	4.	Leonard Allen (Sr.)	60.1	85
7.	5.	Kevin Betts (Sr.)	59.8	98
8.	6.	Jerome Habel (Jr.)	59.6	07
9.	7.	Jalen McDaniels (Fr.)	58.6	18
10.	8.	Billy White (Jr.)	58.3	10
	9.	Mitch McMullen (Sr.)	58.0	89
	10.	Joe McNaull (So.)	57.9	92
	11.	Von Jacobsen (Sr.)	57.3	71
	12.	Marty Dow (Sr.)	57.2	91
	13.	Michael Cage (Jr.)	57.0	83
	14.	Kevin Betts (Jr.)	56.9	97
	15.	Shawn Jamison (Jr.)	56.23	90
	16.	Leonard Allen (So.)	56.20	83
	17.	Billy White (Sr.)	56.18	-11
	17.	Michael Cage (Sr.)	56.18	84
	19.	Steve Malovic (Jr.)	56.0	78
	20.	Michael Kennedy (Sr.)	55.93	85
	21.	Leonard Allen (Jr.)	55.88	84
	22.	Roy Kruiswyk (Sr.)	55.84	98
	23.	Michael Cage (Fr.)	55.83	81
	24.	Myron Epps (Jr.)	54.9	01
	25.	Aerick Sanders (Sr.)	55.4	04

#### **Three-Point Field Goals**

	in existence since	in existence since 1986-87 season		
Rk	Name (Class)	3FGs	Yr.	
1.	Tony Ross (Fr.)	104	87	
2.	Tony Ross (So.)	100	88	
3.	Brandon Heath (Jr.)	98	06	
4.	Brandon Heath (Sr.)	87	07	
5.	John Sharper (Sr.)	79	06	

## SAN DIEGO STATE SINGLE-SEASON RECORDS (CONT.)

6.	Chase Tapley (Jr.)	77	12
7.	D.J. Gay (Sr.)	73	11
8.	Jason Richey (Sr.)	72	98
9.	Trey Kell (So.)	71	16
10.	Chase Tapley (Sr.)	70	13
11.	Kyle Spain (Sr.)	67	09
12.	Al Faux (Sr.)	66	02
12.	Tony Ross (Jr.)	66	89
14.	Jason Richey (Jr.)	64	97
15.	Xavier Thames (Sr.)	61	14
15.	D.J. Gay (Jr.)	61	10
17.	Devin Watson (Sr.)	56	19
17.	Jeremy Hemsley (So.	56	17
17.	Michael Best (Sr.)	56	90
20.	Josko Visnjic (Jr.)	55	98
21.	Agel Quinn (Sr.)	54	15
22.	James Rahon (So.)	53	11
23.	Max Hoetzel (So.)	52	17
24.	Jamaal Franklin (So.)	51	12
24.	Michael Best (Jr.)	51	89
26.	Matt Mitchell (Fr.)	49	18
26.	Devin Watson (Jr.)	49	18
26.	Derric Croft (Jr.)	49	94
	Iordan Schakol (So.)	21	10

#### Three-Point Field Goal Atts.

	in existence since	1986-87 se	ason
Rk	Name (Class)	3FGA	Yr.
1.	Brandon Heath (Sr.)	247	07
2.	Brandon Heath (Jr.)	240	06
3.	Tony Ross (Fr.)	223	87
4.	Tony Ross (So.)	213	88
5.	D.J. Gay (Sr.)	204	11
6.	Jason Richey (Sr.)	202	98
7.	John Sharper (Sr.)	188	06
8.	Chase Tapley (Sr.)	186	13
9.	Trey Kell (So.)	185	16
10.	Josko Visnjic (Jr.)	179	98
10.	Jason Richey (Jr.)	179	97
12.	Chase Tapley (Jr.)	178	12
13.	Michael Best (Sr.)	173	90
14.	Kyle Spain (Sr.)	171	09
15.	Xavier Thames (Sr.)	164	14
16.	Al Faux (Sr.)	161	02
17.	D.J. Gay (Jr.)	160	10
17.	Brandon Heath (Fr.)	160	04
18.	Jamaal Franklin (So.)	157	12
20.	Tony Ross (Jr.)	153	89
21.	Derric Croft (Jr.)	152	94
22.	Brandon Heath (So.)	151	05
23.	Jeremy Hemsley (So.)	150	17
23.	Max Hoetzel (So.)	150	17
23.	Jamaal Franklin (Jr.)	150	13
	Devin Watson (Sr.)	142	19
	Jordan Schakel (So.)	74	19

## **Three-Point FG Percentage**

min 2	0 3FGs; in existence since	1986-87 sec	ason
Rk	Name (Class)	Pct.	Yr.
1.	Jason Hamilton (Fr.)	50.0	93
2.	Tony Ross (So.)	46.9	88
3.	Chad Nelson (Fr.)	46.7	94
4.	Tony Ross (Fr.)	46.6	87
5.	Richie Williams (So.)	45.8	07
6.	James Rahon (So.)	43.4	-11
7.	Chase Tapley (Jr.)	43.3	12
8.	Tony Ross (Jr.)	43.1	89
9.	Michael Best (Jr.)	42.9	89
10.	Al Faux (Jr.)	42.1	01
11.	John Sharper (Sr.)	42.0	06
12.	Jordan Schakel (So.)	41.9	19
13.	Al Faux (Sr.)	41.0	02

14.	Brady Trenkle (So.)	40.84	97
15.	Brandon Heath (Jr.)	40.83	06
16.	Steve Sir (Fr.)	40.4	03
17.	John Sharper (So.)	40.0	04
18.	Devin Watson (Sr.)	39.4	- 19
19.	Malik Pope (Jr.)	39.21	17
20.	Kyle Spain (Sr.)	39.18	09
21.	Deandre Moore (Jr.)	39.0	02
22.	Devin Watson (Jr.)	38.9	18
23.	Kyle Spain (Jr.)	38.6	08
24.	Trey Kell (So.)	38.4	16
25.	Jordan Schakel (Fr.)	38.3	18
26.	D.J. Gay (Jr.)	38.1	10
27.	Chase Tapley (So.)	38.0	11

#### Free Throws

	-			
Rk	DI	Name (Class)	FT	Yr.
1.	-	Bob Brady (Jr.)	213	53
2.	1.	Xavier Thames (Sr.)	196	14
3.	2.	Marcus Slaughter (Jr.)	192	06
4.	3.	Michael Cage (Sr.)	186	84
4.		Bernie Finlay (Sr.)	186	60
6.	4.	Jamaal Franklin (Jr.)	180	13
7.	-	Tony Pinkins (So.)	170	55
8.	5.	Michael Cage (Jr.)	165	83
8.		Tony Pinkins (Sr.)	165	57
10.	6.	Jamaal Franklin (So.)	160	12
		Tony Pinkins (Jr.)	150	56
		Bob Brady (Sr.)	145	54
	7.	Chad Nelson (Sr.)	142	97
	8.	Marcus Slaughter (So.)	141	05
	9.	Anthony Watson (Sr.)	138	86
	10.	Winston Shepard (Sr.)	137	16
	10.	Kyle Spain (Sr.)	137	09
	10.	Leonard Allen (Sr.)	137	85
	13.	Brandon Heath (So.)	132	05
	14.	John Martens (Sr.)	130	86
	15.	Jason Richey (Jr.)	122	97
	15.	Chad Nelson (So.)	122	95
	17.	Tony Bland (Jr.)	120	02
	18.	Lorrenzo Wade (Jr.)	116	80
	18.	Mohamed Abukar (Sr.)	116	07
	20.	Shawn Jamison (Jr.)	114	90
	21.	Tony Bland (Sr.)	113	03
	22.	Trey Kell (Jr.)	111	17
	22.	Zylan Cheatham (Fr.)	111	16
	24.	Kawhi Leonard (So.)	110	11
	25.	Mike Mackell (Sr.)	108	03

#### Free Throw Attempts

	Illion Allombia		
DI	Name (Class)	FTA	Yı
1.	Marcus Slaughter (Jr.)	252	0
2.	Michael Cage (Sr.)	251	84
3.	Xavier Thames (Sr.)	235	14
4.	Shawn Jamison (Jr.)	232	9
5.	Jamaal Franklin (Jr.)	229	1:
6.	Michael Cage (Jr.)	221	8
7.	Leonard Allen (Sr.)	204	8.
8.	Winston Shepard (So.)	202	- 14
8.	Marcus Slaughter (So.)	202	0:
10.	Jamaal Franklin (So.)	200	1:
11.	Winston Shepard (Sr.)	194	- 10
12.	John Martens (Sr.)	183	8
13.	Anthony Watson (Sr.)	182	8
14.	Mitch McMullen (Jr.)	181	8
15.	Mitch McMullen (Sr.)	175	8
16.	Lorrenzo Wade (Jr.)	173	0
17.	Myron Epps (So.)	172	0
18.	Tony Bland (Sr.)	171	0;
19.	Tony Bland (Jr.)	169	04
20.	Malcolm Thomas (Jr.)	167	10
20.	Randy Holcomb (Sr.)	167	0:
22.	Chad Nelson (Sr.)	166	9
23.	Kyle Spain (Sr.)	164	0

Z4.	MIKE MUCKEII (31.)	104	
25.	Malcolm Thomas (Sr.)	162	1

### Free Throw Percentage

		min. 3	FTA per go	me
Rk	DI	Name (Class)	Pct.	Yr.
1.	1.	Kim Goetz (Sr.)	90.2	79
2.	2.	Jason Richey (Sr.)	85.7	98
3.	3.	Chad Nelson (Sr.)	85.5	97
4.	4.	Gary Schneider (Sr.)	85.2	71
5.	5.	Brandon Heath (Jr.)	84.9	06
6.	6.	Steve Malovic (Sr.)	83.7	79
7.	7.	Kyle Spain (Sr.)	83.5	09
8.	8.	Xavier Thames (Sr.)	83.4	14
9.	-	Mike Spilger (Sr.)	83.3	70
9.	-	Bob Brady (Sr.)	83.3	54
	9.	Mohamed Abukar (Sr.)	82.9	07
	10.	Xavier Thames (So.)	82.8	12
	-	Bernie Finlay (So.)	82.6	59
	11.	Brandon Heath (So.)	82.0	05
	12.	Courtie Miller (Jr.)	81.7	93
	13.	Mark Delsman (Sr.)	81.3	77
	14.	Courtie Miller (Sr.)	81.1	94
	14.	Steve Malovic (Jr.)	81.1	78
	16.	Jamaal Franklin (So.)	80.0	12
	16.	Kyle Spain (Jr.)	80.0	08
	18.	Chad Nelson (Jr.)	79.8	96
	20.	Tony Gwynn (Jr.)	79.0	80
	21.	Jalen McDaniels (Fr.)	78.8	18
	22.	Jamaal Franklin (Jr.)	78.6	13
	23.	Jimmy Wilkins (Jr.)	78.5	71
	24.	Chris McMurray (Jr.)	78.4	72
	25.	Anthony Watson (Jr.)	78.1	85
	25.	Pete Geoff (Sr.)	78.1	73

#### Rlacks

DIOC	DIOCKS				
	in existence since	1978-79 se	ason		
Rk	Name (Class)	Blks.	Yr.		
1.	Skylar Spencer (Jr.)	91	15		
2.	Skylar Spencer (So.)	89	14		
3.	Leonard Allen (Sr.)	82	85		
4.	Malcolm Thomas (Sr.)	75	- 11		
5.	Skylar Spencer (Sr.)	72	16		
6.	Valentine Izundu (Sr.)	53	17		
7.	Malcolm Thomas (Jr.)	52	10		
8.	Skylar Spencer (Fr.)	51	13		
9.	Michael Cage (Sr.)	47	84		
10.	Marty Dow (Sr.)	46	91		
10.	Leonard Allen (Jr.)	46	84		
12.	Leonard Allen (Fr.)	45	82		
13.	Eddy Gordon (Fr.)	43	80		

#### Steals

	in existence since 1978-79 seas		
Rk	Name (Class)	Stls.	Yr.
1.	Richie Williams (Sr.)	77	09
2.	Anthony Watson (Jr.)	74	85
3.	Richie Williams (So.)	69	07
4.	Matt Watts (Sr.)	65	99
4.	Michael Best (Sr.)	65	90
6.	Brandon Heath (Sr.)	64	07
7.	Brandon Heath (So.)	63	05
7.	Raymond King (Fr.)	63	96
7.	Creon Dorsey (Jr.)	63	85
10.	Lorrenzo Wade (So.)	62	07

### **Minutes Played**

	since 1978-79 seasoi				
Rk	Name (Class)	Min.	Yr.		
1.	D.J. Gay (Sr.)	1,302	- 11		
2.	Brandon Heath (Sr.)	1,217	07		
3.	JJ O'Brien (Sr.)	1,183	15		

4.	D.J. Gay (Jr.)	1,175	10
5.	Kawhi Leonard (So.)	1,172	11
6.	Brandon Heath (Jr.)	1,164	06
7.	Chase Tapley (Jr.)	1,157	12
8.	Tony Bland (Jr.)	1,140	02
9.	Malcolm Thomas (Sr.)	1,126	11
0.	Xavier Thames (Sr.)	1,126	14
1.	Richie Williams (So.)	1,123	07
2.	Jamaal Franklin (Jr.)	1,091	13
3.	Richie Williams (Sr.)	1,090	09
3. 4. 5.	Michael Cage (Sr.)	1,085	84
5.	Trey Kell (So.)	1,084	16
6.	Shawn Jamison (Jr.)	1,082	90
7.	Michael Cage (So.)	1,076	82
8.	Michael Cage (Jr.)	1,070	83
9.	Winston Shepard (Sr.)	1,067	16
9. 9.	Randy Holcomb (Sr.)	1,067	02
1.	Kawhi Leonard (Fr.)	1,064	10
2.	Malcolm Thomas (Jr.)	1,063	10
3.	Mohamed Abukar (Sr.)	1,061	07
4.	Lorrenzo Wade (Jr.)	1,059	08
5.	Trey Kell (Jr.)	1,050	17

## **Efficiency Points**

	since 1978-79 sea		
Rk	Name (Class)	Pts.	Yr.
1.	Michael Cage (Sr.)	820	84
2.	Kawhi Leonard (So.)	725	11
3.	Michael Cage (Jr.)	717	83
4.	Jamaal Franklin (Jr.)	659	13
5.	Marcus Slaughter (Jr.)	643	06
6.	Aerick Sanders (Sr.)	634	04
7.	Malcolm Thomas (Sr.)	628	11
8.	Steve Malovic (Sr.)	620	79
9.	Kawhi Leonard (Fr.)	597	10
10.	Marty Dow (Sr.)	589	91
11.	Randy Holcomb (Sr.)	584	02
12.	Leonard Allen (Sr.)	584	85
13.	Xavier Thames (Sr.)	558	14
14.	Jamaal Franklin (So.)	545	12
15.	Michael Cage (Fr.)	537	81
16.	Anthony Watson (Sr.)	527	86
17.	Malcolm Thomas (Jr.)	525	10
18.	Jalen McDaniels (Fr.)	519	18
19.	Chase Tapley (Jr.)	517	12
20.	Leon Carter (Sr.)	504	96
21.	Brandon Heath (Sr.)	503	07
22.	Rodney Hawkins (Sr.)	503	98
23.	Marcus Slaughter (So.)	492	05
24.	Malik Pope (Sr.)	484	18
25.	Kyle Spain (Sr.)	477	09
	Jalen McDaniels (So.)	409	19

# Devin Watson (Sr.) 301 19 Matt Mitchell (So.) 222 19 Jordan Schakel (So.) 189 19

## **Efficiency Average**

Leonard Allen (Sr.)

Anthony Watson (Sr.) Kim Goetz (Sr.) Marcus Slaughter (So.)

Λ.	Mullie (Cluss)	ш	11.
	Michael Cage (Sr.)	29.29	84
	Michael Cage (Jr.)	25.61	83
١.	Steve Malovic (Sr.)	22.96	79
	Marcus Slaughter (Jr.)	21.43	06
i	Aerick Sanders (Sr.)	21.13	04
	Marty Dow (Sr.)	20.31	91
	Kawhi Leonard (So.)	20.14	11
١.	Jamaal Franklin (Jr.)	19.97	13
	Michael Cage (Fr.)	19.89	81
	Inlan MaDaniala (Ca.)	10.40	10

18.84 85 18.82 86 18.23 79

18.22

## SAN DIEGO STATE SINGLE-SEASON RECORDS (CONT.)

15.	Randy Holcomb (Sr.)	17.70	02
16.	Kawhi Leonard (Fr.)	17.55	10
17.	Leon Carter (Sr.)	17.38	96
18.	Rodney Hawkins (Sr.)	17.34	88
19.	Jamaal Franklin (So.)	17.03	12
20.	Malcolm Thomas (Sr.)	16.97	11
21.	Eddy Gordon (Fr.)	16.78	80
22.	Joe McNaull (So.)	15.93	92
23.	Michael Cage (So.)	15.86	82
24.	Jalen McDaniels (Fr.)	15.73	18
25.	Carlus Groves (Sr.)	15.68	94
26.	Mitch McMullen (Sr.)	15.52	89
	Devin Watson (Sr.)	14.33	19
	Matt Mitchell (So.)	10.57	19
	Jordan Schakel (So.)	10.50	19

## Pts.-Rebs.-Assists (PRA)

	since 1972-73 season			
Rk	Name (Class)	PRA	Yr.	
1.	Michael Cage (Sr.)	1,050	84	
2.	Kawhi Leonard (So.)	1,028	11	
3.	Jamaal Franklin (Jr.)	981	13	
4.	Michael Cage (Jr.)	932	83	
5.	Randy Holcomb (Sr.)	911	02	
6.	Brandon Heath (Sr.)	884	07	
7.	Marcus Slaughter (Jr.)	879	06	
8.	Anthony Watson (Sr.)	868	86	
9.	Jamaal Franklin (So.)	856	12	
10.	Xavier Thames (Sr.)	853	14	
11.	Kawhi Leonard (Fr.)	834	10	
12.	Brandon Heath (Jr.)	832	06	
12.	Steve Copp (Sr.)	832	76	
14.	Aerick Sanders (Sr.)	808	04	
15.	Malcolm Thomas (Sr.)	807	11	
16.	Steve Malovic (Sr.)	793	79	
17.	Marty Dow (Sr.)	786	91	
18.	Will Connelly (Jr.)	771	76	
19.	Winston Shepard (Sr.)	768	16	
20.	Tony Bland (Jr.)	762	02	
21.	Chase Tapley (Jr.)	760	12	
22.	Shawn Jamison (Jr.)	759	90	
23.	Marcus Slaughter (So.)	757	05	
24.	Lorrenzo Wade (Jr.)	756	08	
25.	Anthony Watson (Jr.)	751	85	
	Jalen McDaniels (So.)	583	19	
	Devin Watson (Sr.)	497	19	

## PRA Average

	•		
	since i	1 <i>972-73 se</i> a	son
Rk	Name (Class)	PRA/G	Yr.
1.	Michael Cage (Sr.)	37.50	84
2.	Michael Cage (Jr.)	33.29	83
3.	Anthony Watson (Sr.)	31.00	86
4.	Jamaal Franklin (Jr.)	29.73	13
5.	Steve Malovic (Sr.)	29.37	79
6.	Marcus Slaughter (Jr.)	29.30	06
7.	Steve Copp (Sr.)	28.69	76
8.	Chris McMurray (Jr.)	28.64	72
9.	Kawhi Leonard (So.)	28.56	11
10.	Marcus Slaughter (So.)	28.04	05
11.	Jalen McDaniels (So.)	27.76	19
12.	Randy Holcomb (Sr.)	27.61	02
13.	Will Connelly (So.)	27.52	75
14.	Marty Dow (Sr.)	27.10	91
15.	Aerick Sanders (Sr.)	26.93	04
16.	Brandon Heath (Sr.)	26.78	07
17.	Kim Goetz (Sr.)	26.77	79
18.	Jamaal Franklin (So.)	26.75	12
19.	Will Connelly (Jr.)	26.59	76
20.	Carlus Groves (Sr.)	25.95	94
21.	Brandon Heath (So.)	25.52	05

22.	Jason Richey (Jr.)	25.48	97
23.	Brandon Heath (Jr.)	25.21	06
24.	Steve Copp (Jr.)	25.11	75
25.	Steffond Johnson (Sr.)	24.76	86
26.	Joel Kramer (Sr.)	24.68	78
	Davin Watson (Sr.)	22.67	10

#### **Victories**

DI	Name (Class)	Wins	Yr.
1.	Brian Carlwell (Sr.)	34	11
1.	D.J. Gay (Sr.)	34	11
1.	James Rahon (So.)	34	11
1.	Malcolm Thomas (Sr.)	34	11
5.	Kawhi Leonard (So.)	33	11
5.	Billy White (Sr.)	33	11
7.	Matt Shrigley (Fr.)	31	14
7.	Skylar Spencer (So.)	31	14
7.	Xavier Thames (Sr.)	31	14
7.	Chase Tapley (So.)	31	11
11.	Josh Davis (Sr.)	30	14
11.	JJ O'Brien (So.)	30	14
11.	Winston Shepard (So.)	30	14
14.	Dwayne Polee II (Jr.)	29	14
14.	Ageel Quinn (Jr.)	29	14
16.	Dakarai Allen (Jr.)	28	16
16.	Angelo Chol (Sr.)	28	16
16.	Zylan Cheatham (Fr.)	28	16
16.	Trey Kell (So.)	28	16
16.	Malik Pope (So.)	28	16
16.	Skylar Spencer (Sr.)	28	16
16.	Tim Shelton (Jr.)	28	-11
23.	Jeremy Hemsley (Fr.)	27	16
23.	Winston Shepard (Sr.)	27	16
23.	JJ O'Brien (Sr.)	27	16
23.	Winston Shepard (Jr.)	27	16
23.	Skylar Spencer (Jr.)	27	16

# SAN DIEGO STATE FRESHMAN RECO

Poir Rk	Name	Points	Yea
1.	Tony Ross	455	1987
2.	Jeremy Hemsley	443	
			2016
3.	Kawhi Leonard	433	2010
4.	Brandon Heath	413	2004
5.	Matt Mitchell	346	2018
6.	Jalen McDaniels	345	2018
6.	Eddy Gordon	345	1980
8.	Presnell Gilbert	338	1977
9.	Anthony Watson	319	1983
9.	Eddie Morris	319	1980
	Nathan Mensah	108	2019
	ring Average		
Rk	Name	PPG	Yea
1.	Tony Ross	16.3	1987
2.	Presnell Gilbert	15.4	1977
3.	Brandon Heath	13.8	2004
4.	Eddie Morris	13.3	1980
5.	Eddy Gordon	12.8	1980
6.	Kawhi Leonard	12.7	2010
7.	Jeremy Hemsley	12.0	2016
8.	Myron Epps	11.8	1999
9.			
	Anthony Watson	11.4	1983
10.	Michael Cage	10.9	1981
Reb Rk	ounds Name	Dahaunda	V
	Michael Caae	Rebounds	Year
1.		355	1981
2.	Kawhi Leonard	336	2010
3.	Jalen McDaniels	248	2018
4.	Eddy Gordon	239	1980
5.	Zylan Cheatham	205	2016
6.	Marcus Slaughter	204	2004
7.	Billy White	195	2008
8.	Steve Copp	173	1973
9.	Tim Shelton	161	2009
10.	Kyle Spain	158	2006
	Nathan Mensah	105	2019
Reh	ound Average		
Rk	Name	RPG	Year
1.	Michael Cage	13.1	1981
2.	Kawhi Leonard	9.9	2010
3.	Eddy Gordon	8.9	1980
4.	Jalen McDaniels	7.5	2018
5.	Marcus Slaughter	6.8	2004
6.	Steve Copp	6.7	1973
		6.5	
7.	Presnell Gilbert		1977
8.	Billy White	5.9	2008
9. 9.	Kyle Spain Myron Epps	5.6 5.6	200 <i>6</i> 1999
1.		J.U -	177
	Nathan Mensah	5.0	2019
Ass	ists Name	Acciete	Var
DΓ		Assists 150	100/
Rk	Daymond V:	150	1996
1.	Raymond King	107	
1. 2.	Richie Williams	127	2006
1. 2. 3.	Richie Williams Mark Delsman	120	200 <i>6</i> 197
1. 2. 3. 4.	Richie Williams Mark Delsman Bradley Jackson		2006
1. 2. 3.	Richie Williams Mark Delsman	120	200 <i>6</i> 197
1. 2. 3. 4.	Richie Williams Mark Delsman Bradley Jackson	120 101	200 <i>6</i> 197 2000
1. 2. 3. 4. 5.	Richie Williams Mark Delsman Bradley Jackson Jason Hamilton Chad Nelson	120 101 97 90	2006 1974 2000 1993 1994
1. 2. 3. 4. 5. 6. 7.	Richie Williams Mark Delsman Bradley Jackson Jason Hamilton Chad Nelson Anthony Watson	120 101 97 90 85	2006 1974 2000 1993 1994 1983
1. 2. 3. 4. 5. 6. 7.	Richie Williams Mark Delsman Bradley Jackson Jason Hamilton Chad Nelson Anthony Watson Tracy Dildy	120 101 97 90 85 73	2006 1974 2000 1993 1994 1983
1. 2. 3. 4. 5. 6. 7.	Richie Williams Mark Delsman Bradley Jackson Jason Hamilton Chad Nelson Anthony Watson	120 101 97 90 85	2000 1974 2000 1993 1994 1983

68 2016

10. Jeremy Hemsley

Name

Billy White

Michael Cage

4. Zylan Cheatham

Jalén McDaniels

Pct.

58.6

55.8

Year

2008

2018

1981

Ν	COLIMIAIA	NE	LU
	ict Avores		
ISSI Rk	ist Average Name	APG	Year
1.	Raymond King	5.2	1996
2.	Mark Delsman	4.6	1974
3.	Richie Williams	3.8	2006
4.	Jason Hamilton	3.7	1993
5.	Bradley Jackson	3.6	2000
6.	Chad Nelson	3.2	1994
7.	Anthony Watson	3.0	1983
8.	Tracy Dildy	2.5	1986
9.	David Abramowitz	2.3	1999
10.	Chase Tapley	2.2	2010
loc		DI I	v
Rk_	Name	Blocks	Year
1. 2.	Skylar Spencer Leonard Allen	51 45	2013
3.	Eddy Gordon	43	1982 1980
3. 4.	Joe McNaull	32	1980
4. 5.	Zylan Cheatham	26	2016
5. 6.	Billy White	25	2008
6.	Evan Burns	25	2003
8.	Malik Pope	24	2015
8.	Kawhi Leonard	24	2010
0.	Nathan Mensah	23	2019
tec	als		
≀k	Name	Steals	Year
1.	Raymond King	63	1996
2.	Richie Williams	58	2006
3.	Jason Hamilton	55	1993
4.	Kawhi Leonard	47	2010
4.	Billy White	47	2008
6.	Brandon Heath	41	2004
7.	Tracy Dildy	40	1986
8.	Bradley Jackson	38	2000
9.	Chase Tapley	37	2010
0.	Matt Mitchell	36	2018
0.	Chad Nelson	36	1994
	d Goals		
Rk	Name	FG	Year
1.	Kawhi Leonard	166	2010
2.	Tony Ross	152	1987
3.	Eddy Gordon	149	1980
4.	Presnell Gilbert	148	1977
5.	Jeremy Hemsley	147	2016
6.	Brandon Heath	144	2004
6.	Eddie Morris	144	1980
8. n	Anthony Watson		1983
9. 0.	Jalen McDaniels Billy White	126 118	2018 2008
ام	d Goal Attempts		
Rk	Name	FGA	Year
1.	Brandon Heath	368	2004
2.	Kawhi Leonard	365	2010
3.	Tony Ross	364	1987
4.	Jeremy Hemsley	342	2016
5.	Eddie Morris	326	1980
5. 6.	Presnell Gilbert	321	1977
7.	Anthony Watson	320	1983
8.	Eddy Gordon	312	1980
			2018
	Matt Mitchell		
9. 0.	Matt Mitchell Myron Epps	258 241	1999

	COR	כע
		5. Tim She
APG	Year	6. Chase 1
5.2	1996	7. Kyle Sp
4.6	1974	8. Evan B
3.8	2006	9. Myron 10. Eddy G
3.7	1993	10. Ludy 0
3.6	2000	Three-Po
3.2	1994	
3.0 2.5	1983 1986	Rk Name
2.3	1999	1. Tony Ro
2.2	2010	2. Matt M
	20.0	3. Brando
		4. Steve S
Blocks	Year	5. D.J. Ga
51	2013	6. Jeremy
45	1982	7. Matt Sh
43	1980	8. Chase 1
32	1991	9. David A 10. Jason H
26	2016	10. Justil 1
25	2008	Three-Poi
25	2003	00 . 0.
24 24	2015	Rk Name
23	2010 2019	1. Tony Ro
23	2017	2. Brando
		3. Matt M
teals	Year	4. D.J. Ga
63	1996	5. Jeremy
58	2006	6. Steve S
55	1993	7. Matt Sh
47	2010	8. Matt M
47	2008	9. Chase 1
41	2004	10. David A
40	1986	Three-Poi
38	2000	min 20 3FG
37	2010	Rk Name
36	2018	1. Jason I
36	1994	2. Chad N
		3. Tony Ro
FG	Year	4. Steve S
	2010	<ol><li>Chase 1</li></ol>
166		6. D.J. Ga
166 152	1987	6. D.J. Ga 7. Matt M
166		6. D.J. Ga 7. Matt M 8. Jeremy
166 152 149	1987 1980 1977	6. D.J. Ga 7. Matt M 8. Jeremy 9. Matt St
166 152 149 148	1987 1980	6. D.J. Ga 7. Matt M 8. Jeremy
166 152 149 148 147 144 144	1987 1980 1977 2016	6. D.J. Ga 7. Matt M 8. Jeremy 9. Matt St 10. Jordan
166 152 149 148 147 144 144 132	1987 1980 1977 2016 2004 1980 1983	6. D.J. Ga 7. Matt M 8. Jeremy 9. Matt St 10. Jordan
166 152 149 148 147 144 144 132 126	1987 1980 1977 2016 2004 1980 1983 2018	6. D.J. Ga 7. Matt M 8. Jeremy 9. Matt St 10. Jordan  Free Thro Rk Name
166 152 149 148 147 144 144 132	1987 1980 1977 2016 2004 1980 1983	6. D.J. Ga 7. Matt M 8. Jeremy 9. Matt Sl 10. Jordan  Free Thro Rk Name 1. Zylan C
166 152 149 148 147 144 144 132 126	1987 1980 1977 2016 2004 1980 1983 2018	6. D.J. Ga 7. Matt M 8. Jeremy 9. Matt St 10. Jordan  Free Thro Rk Name 1. Zylan C 2. Jeremy
166 152 149 148 147 144 144 132 126 118	1987 1980 1977 2016 2004 1980 1983 2018 2008	6. D.J. Ga 7. Matt M 8. Jeremy 9. Matt St 10. Jordan  Free Thro Rk Name 1. Zylan C 2. Jeremy 3. Jalen N
166 152 149 148 147 144 144 132 126 118	1987 1980 1977 2016 2004 1980 1983 2018 2008	6. D.J. Ga 7. Matt M 8. Jeremy 9. Matt Sl 10. Jordan  Free Thro Rk Name 1. Zylan C 2. Jeremy 3. Jalen M 4. Kawhi
166 152 149 148 147 144 144 132 126 118	1987 1980 1977 2016 2004 1980 1983 2018 2008	6. D.J. Ga 7. Matt M 8. Jeremy 9. Matt Sl 10. Jordan  Free Thro Rk Name 1. Zylan C 2. Jeremy 3. Jalen M 4. Kawhi 1 5. Brando
166 152 149 148 147 144 144 132 126 118 FGA 368 365	1987 1980 1977 2016 2004 1980 1983 2018 2008 Year 2004 2010	6. D.J. Ga 7. Matt M 8. Jeremy 9. Matt Sl 10. Jordan  Free Thro Rk Name 1. Zylan C 2. Jeremy 3. Jalen M 4. Kawhi
166 152 149 148 147 144 132 126 118 FGA 368 365 364	1987 1980 1977 2016 2004 1980 1983 2018 2008 Year 2004 2010 1987	6. D.J. Ga 7. Matt M 8. Jeremy 9. Matt SI 10. Jordan  Free Thro Rk Name 1. Zylan C 2. Jeremy 3. Jalen M 4. Kawhi 5. Brando 6. Myron
166 152 149 148 147 144 132 126 118 <b>FGA</b> 368 365 364 342	1987 1980 1977 2016 2004 1980 1983 2018 2008 Year 2004 2010 1987 2016	6. D.J. Ga 7. Mott M 8. Jeremy 9. Mott SI 10. Jordan 1. Zylan C 2. Jeremy 3. Jalen M 4. Kawhi 5. Brando 6. Myron 7. Steve C 8. Mott M 8. Mott M 8. Mott M 8.
166 152 149 148 147 144 132 126 118 <b>FGA</b> 368 365 364 342 326	1987 1980 1977 2016 2004 1980 1983 2018 2008 Year 2004 2010 1987 2016 1980	6. D.J. Ga 7. Mott M 8. Jeremy 9. Matt S. 10. Jordan Free Thro Rk Name 1. Zylan C 2. Jeremy 3. Jalen M 4. Kawhi I 5. Brando 6. Myron 7. Steve C 8. Matt M
166 152 149 148 147 144 132 126 118 FGA 368 365 364 342 326 321	1987 1980 1977 2016 2004 1980 1983 2018 2008 Year 2004 2010 1987 2016	6. D.J. Ga 7. Matt M 8. Jeremy 9. Matt SI 10. Jordan  Free Thro Rk Name 1. Zylan C 2. Jeremy 3. Jalen N 4. Kawhi I 5. Brando 6. Myron 7. Steve C 8. Matt M 8. Matt Th 8. Michae
166 152 149 148 147 144 132 126 118 <b>FGA</b> 368 365 364 342 326	1987 1980 1977 2016 2004 1980 1983 2018 2008 Year 2004 2010 1987 2016 1989 1977	6. D.J. Ga 7. Mott M 8. Jeremy 9. Mott SI 10. Jordan 1. Zylan C 2. Jeremy 3. Jalen M 4. Kawhi 5. Brando 6. Myron 7. Steve C 8. Mott M 8. Mott M 8. Mott M 8.
166 152 149 148 147 144 132 126 118 <b>FGA</b> 368 365 364 342 326 321 320	1987 1980 1977 2016 2004 1980 1983 2018 2008 Year 2004 2010 1987 2016 1989 1977	6. D.J. Ga 7. Matt M 8. Jeremy 9. Matt S1 10. Jordan Free Thro Rk Name 1. Zylan C 2. Jeremy 3. Jalen M 4. Kawhi I 5. Brando 6. Myron 7. Steve C 8. Matt M 8. Matt Th 8. Michae
166 152 149 148 147 144 144 132 126 118 FGA 368 365 364 321 320 312	1987 1980 1977 2016 2004 1980 1983 2018 2008 Year 2004 2010 1987 2016 1987 2016 1987 2018	6. D.J. Ga 7. Mott M 8. Jeremy 9. Mott S1 10. Jordan Free Thro Rk Name 1. Zylan C 2. Jeremy 3. Jalen M 4. Kawhi I 5. Brando 6. Myron 7. Steve C 8. Mott M 8. Mott M 8. Michae Nathan
166 152 149 148 147 144 144 132 126 118 FGA 368 365 364 342 320 321 320 312 258	1987 1980 1977 2016 2004 1980 1983 2018 2008 Year 2004 2010 1987 2016 1987 2016 1987 2018	6. D.J. Ga 7. Mott M 8. Jeremy 9. Mott SI 10. Jordan  Free Thro Rk Name 1. Zylan C 2. Jeremy 3. Jalen M 4. Kawhi I 5. Brando 6. Myron 7. Steve C 8. Mott M 8. Mott M 8. Mott M 8. Michae  Nathan  Free Thro Rk Name
166 152 149 148 147 144 132 126 118 FGA 368 365 364 321 320 312 258 241	1987 1980 1977 2016 2004 1980 1983 2018 2008 Year 2004 2010 1987 2016 1980 1977 1983 1980 2018	6. D.J. Ga 7. Matt M 8. Jeremy 9. Matt Sl 10. Jordan  Free Thro Rk Name 1. Zylan C 2. Jeremy 3. Jalen M 4. Kawhi I 5. Brando 6. Myron 7. Steve C 8. Matt M 8. Matt M 8. Matt M 8. Mathan  Free Thro Rk Name 1. Zylan C
166 152 149 148 147 144 132 126 118 FGA 368 365 364 321 320 312 258 241	1987 1980 1977 2016 2004 1980 1983 2018 2008 Year 2004 2010 1987 2016 1987 2016 1987 2018	6. D.J. Ga 7. Mott M 8. Jeremy 9. Mott SI 10. Jordan  Free Thro Rk Name 1. Zylan C 2. Jeremy 3. Jalen M 4. Kawhi I 5. Brando 6. Myron 7. Steve C 8. Mott M 8. Mott M 8. Mott M 8. Michae  Nathan  Free Thro Rk Name

5.	Tim Shelton	50.2	2009
6.	Chase Tapley	50.0	2010
7.	Kyle Spain	49.5	2006
8.	Evan Burns	49.2	2003
9.	Myron Epps	48.1	1999
10.	Eddy Gordon	47.8	1980
	-		

#### a-Point Field Goals

Tillee-Follit Fleid Godis				
	in existence	since 1986-8.	7 season	
Rk	Name	3FGs	Year	
1.	Tony Ross	104	1987	
2.	Matt Mitchell	49	2018	
3.	Brandon Heath	48	2004	
4.	Steve Sir	46	2003	
5.	D.J. Gay	45	2008	
6.	Jeremy Hemsley	42	2016	
7.	Matt Shrigley	40	2014	
8.	Chase Tapley	35	2010	
9.	David Abramowitz	29	1999	
10.	Jason Hamilton	28	1993	

#### e-Point Field Goal Attempts

	in existence	since 1986-87	season
Rk	Name	3FGA	Year
1.	Tony Ross	223	1987
2.	Brandon Heath	160	2004
3.	Matt Mitchell	137	2018
4.	D.J. Gay	121	2008
5.	Jeremy Hemsley	118	2016
6.	Steve Sir	114	2003
7.	Matt Shrigley	113	2014
8.	Matt Mitchell	102	2018
9.	Chase Tapley	93	2010
10.	David Abramowitz	87	1999

#### ee-Point Field Goal Pct.

min 20 3FGs; in existence since 1986-87 season				
Rk	Name	Pct.	Year	
1.	Jason Hamilton	50.0	1993	
2.	Chad Nelson	46.7	1994	
3.	Tony Ross	46.6	1987	
4.	Steve Sir	40.4	2003	
5.	Chase Tapley	37.6	2010	
6.	D.J. Gay	37.2	2008	
7.	Matt Mitchell	35.8	2018	
8.	Jeremy Hemsley	35.6	2016	
9.	Matt Shrigley	35.4	2014	
10.	Jordan Schakel	34.6	2018	

#### **Throws**

1.	Zylan Cheatham	111	2016
2.	Jeremy Hemsley	107	2016
3.	Jalen McDaniels	89	2018
4.	Kawhi Leonard	85	2010
5.	Brandon Heath	77	2004
6.	Myron Epps	76	1999
7.	Steve Copp	76	1973
8.	Matt Mitchell	65	2018
8.	Matt Thomas	65	2005
8.	Michael Cage	65	1981
	Nathan Mensah	28	2019

### **Throw Attempts**

IVIV.	Maille	11/4	Icui
1.	Zylan Cheatham	155	2016
2.	Myron Epps	147	1999
3.	Jeremy Hemsley	141	2016
4.	Kawhi Leonard	117	2010
5.	Jalen McDaniels	113	2018
5.	Steve Copp	113	1973
6.	Brandon Heath	110	2004

8.	Vincent Okotie	96	1999
9.	Matt Thomas	95	2005
10.	Kyle Spain	92	2006

#### Free-Throw Percentage

		min. 2.5 FTA	per game
Rk	Name	Pct.	Year
1.	Jalen McDaniels	78.8	2018
2.	Matt Mitchell	76.5	2018
3.	Jeremy Hemsley	75.9	2016
4.	Michael Cage	75.6	1981
5.	Bradley Jackson	74.0	2000
6.	Chad Nelson	73.2	1994
7.	Kawhi Leonard	72.6	2010
8.	Marcus Slaughter	72.4	2004
9.	Zylan Cheatham	71.6	2016
9.	Richie Williams	71.6	2006

#### **Minutes Played**

	since 1978-7	9 season
Name	Min.	Year
Kawhi Leonard	1,064	2010
Michael Cage	1,031	1981
Raymond King	1,016	1996
Jeremy Hemsley	1,014	2016
Billy White	946	2008
Richie Williams	935	2006
Brandon Heath	897	2004
Matt Mitchell	874	2018
Jason Hamilton	874	1993
Bradley Jackson	830	2000
-	-	
Nathan Mensah	384	2019
Adam Seiko	279	2019
	Name Kawhi Leonard Michael Cage Raymond King Jeremy Hemsley Billy White Richie Williams Brandon Heath Matt Mitchell Jason Hamilton Bradley Jackson Nathan Mensah	Name         Min.           Kawhi Leonard         1,064           Michael Cage         1,031           Raymond King         1,016           Jeremy Hemsley         1,014           Billy White         946           Richie Williams         935           Brandon Heath         897           Matt Mitchell         874           Jason Hamilton         874           Bradley Jackson         330            Nathan Mensah         384

#### **Efficiency Points**

	•	since 1978-7	9 season
Rk	Name	Points	Year
1.	Kawhi Leonard	597	2010
2.	Michael Cage	537	1981
3.	Jalen McDaniels	519	2018
4.	Eddy Gordon	453	1980
5.	Billy White	429	2008
6.	Zylan Cheatham	390	2016
7.	Marcus Slaughter	360	2004
8.	Matt Mitchell	350	2018
9.	Jeremy Hemsley	339	2016
10.	Tim Shelton	329	2009
	-		
	Nathan Mensah	197	2019

#### **Efficiency Average**

		since 1978-7	9 season
Rk	Name	EPG	Year
1.	Michael Cage	19.89	1981
2.	Kawhi Leonard	17.55	2010
3.	Eddy Gordon	16.78	1980
4.	Jalen McDaniels	15.73	2018
5.	Billy White	13.00	2008
6.	Marcus Slaughter	12.00	2004
7.	Evan Burns	11.69	2003
8.	Kyle Spain	11.43	2006
9.	Matt Mitchell	10.61	2018
10.	Jason Hamilton	10.42	1993
		-	
	Nathan Moncah	0.20	2010

#### Points-Rebs.-Assists (PRA)

		since 1972-7	73 season
Rk	Name	PRA	Year
1.	Kawhi Leonard	834	2010
2.	Michael Cage	661	1981
3.	Eddy Gordon	630	1980

## SAN DIEGO STATE FRESHMAN RECORDS (CONT.)

4.	Jalen McDaniels	622	2018
5.	Jeremy Hemsley	600	2016
6.	Tony Ross	551	1987
7.	Brandon Heath	546	2004
8.	Zylan Cheatham	541	2016
9.	Matt Mitchell	534	2018
10.	Presnell Gilbert	516	1977
	Nathan Mensah	222	2019

#### **PRA Average**

4.53	Year
	2010
	2010
4.48	1981
3.45	1977
3.33	1980
9.68	1987
8.85	2018
8.31	1973
8.20	2004
8.08	1980
7.96	1999
).57	2019
	4.48 3.345 3.33 9.68 8.85 8.31 8.20 8.08 7.96

## SAN DIEGO STATE SCHEDULE/RESULTS

Record: 13-8 (Home: 10-2, Away: 2-4, Neutral: 1-2) Mountain West: 5-3 (Home: 4-0, Away: 1-3)

	SDSU							San	Diego State High		
Date	NR	Opponent	SDSU R	Result	W-L	Record	MW	Scorer	Rebounder	Assists	Attendance
Nov. 6	rv/	ARKANSAS-PINE BLUFF	W	76-60	W1	1-0		Watson - 20	McDaniels - 9	McDaniels - 5	11,077
Nov. 14		TEXAS SOUTHERN	W	103-64	W2	2-0		Mitchell - 21	McDaniels - 9	Watson - 8	10,507
Nov. 19		vs. (1/1) Duke # (QF) (D)	L	90-64	L1	2-1		Watson - 15	McDaniels - 5	McDaniels/Watson - 3	2,400 (c)
Nov. 20		vs. Xavier # (C-SF) (D)	W	79-74	W1	3-1		McDaniels - 26	McDaniels - 8	Watson - 7	2,400 (c)
Nov. 21		vs. (rv/rv) lowa State # (5P) (D)	L	87-57	Ll	3-2		Mitchell - 14	McDaniels - 7	Schakel/Hemsley - 2	2,400 (c)
Nov. 27		JACKSON STATE	W	87-44	W1	4-2		Mitchell/Schakel - 15	N. Mensah - 11	McDaniels/Watson - 4	10,453
Dec. 1		at Illinois State \$ (D)	W	75-65	W2	5-2		Watson - 23	McDaniels - 15	Watson - 7	6,245
Dec. 5		SAN DIEGO	L	73-61	Ll	5-3		Watson - 22	McDaniels - 8	Mitchell/Watson - 3	11,082
Dec. 8		at California	L	89-83	L2	5-4		McDaniels - 20	McDaniels/Hemsley - 6	Watson - 7	5,268
Dec. 12		CAL STATE DOMINGUEZ HILLS	W	99-46	W1	6-4		Mitchell - 20	Schakel/Narain - 7	Watson - 8	10,283
Dec. 22		BRIGHAM YOUNG (D)	W	90-81	W2	7-4		Watson - 23	Schakel - 8	Watson - 8	11,321
Dec. 29		BROWN	L	82-61	L1	7-5		McDaniels - 19	N. Mensah - 7	Watson - 5	10,821
Jan. 1		CSUN (D)	W	65-60	W1	8-5		McDaniels - 20	McDaniels - 13	Watson - 6	9,971
Jan. 5		at Boise State*	L	88-64	Ll	8-6	0-1	Watson - 24	McDaniels - 5	Watson - 3	5,425
Jan. 8		WYOMING*	W	84-54	W1	9-6	1-1	McDaniels - 22	McDaniels - 12	Watson - 8	10,130
Jan. 12		at Air Force* (D)	L	62-48	Ll	9-7	1-2	McDaniels - 18	McDaniels - 11	Watson - 4	2,346
Jan. 15		NEW MEXICO*	W	97-77	W1	10-7	2-2	McDaniels - 24	McDaniels - 11	Hemsley/Mitchell - 9	10,277
Jan. 22		at Fresno State*	L	66-62	Ll	10-8	2-3	McDaniels - 19	McDaniels - 10	Watson - 3	5,792
Jan. 26		UNLV* (D)	W	94-77	W1	11-8	3-3	McDaniels - 30	McDaniels - 13	McDaniels - 4	11,254
Jan. 30		AIR FORCE*	W	66-51	W2	12-8	4-3	Watson - 15	McDaniels - 11	Hemsley - 5	10,107
Feb. 2		at San José State*	W	67-56	W3	13-8	5-3	Watson - 27	McDaniels - 9	Watson - 6	2,430
Feb. 5		at New Mexico*									
Feb. 9		UTAH STATE*									
Feb. 12		at Colorado State*									
Feb. 16		BOISE STATE*									
Feb. 20		NEVADA*									
Feb. 23		at UNLV*									
Feb. 26		at Utah State*									
March 2		SAN JOSÉ STATE*									
March 6		FRESNO STATE*									
March 9		at Nevada*									

Caps denotes home game. # - Maui Jim Maui Invitational (Lahaina Civic Center; Lahaina, Hawaii). \$ - Mountain West-Missouri Valley Challenge. \* — Mountain West Game. ` - Mountain West Men's Basketball Championship (Thomas & Mack Center; Las Vegas, Nevada). c - Capacity crowd. SDSU NR - San Diego State national ranking (Associated Press and USA Today coaches polls at game time). Time to the right of opponent name indicates time remaining on a game-winning shot. D - Indicates game played during the afternoon

### **Record/Attendance Summary**

	G	W-L	Total	Average	High
Home	12	10-2	127,283	10,607	11,321
Mountain West	4	4-0	41,768	10,442	11,254
Away	6	2-4	27,506	4,584	6,245
Mountain West	4	1-3	15,993	3,998	5,792
Neutral	3	1-2	7,200	2,400	2,400
Total	21	13-8	161,989	7,714	11,321
Mountain West	8	5-3	57,761	7,220	11,254

### Win/Loss Margin

	1	2	3	4	5	6	9	10	11	12	14	15	16	17	20	21	24	26	28	30	39	43	53	=<3	=<5	=<10	
Win					2		1	1	1			1	1	1	1					1	1	1	1			4	
Loss				1		1				1	1					- 1	- 1	- 1		- 1					1	2	

## **SEASON STATS**

Record: 13-8 (Home: 10-2, Away: 2-4, Neutral: 1-2)

							TOTAL		3-PTS					REBOUNDS												
No.	Player	GP	GS	Min	Avg	FG	FGA	Pct	3FG	FGA	Pct	FT	FTA	Pct	Off	Def	Tot	Avg	PF	FO	Α	TO	Blk	Stl	Pts	Avg
05	MCDANIELS, Jalen	21	21	642	30.6	136	276	.493	15	46	.326	65	87	.747	45	134	179	8.5	56	2	52	49	10	27	352	16.8
00	WATSON, Devin	21	21	708	33.7	109	252	.433	56	142	.394	61	81	.753	8	52	60	2.9	32	0	102	53	0	20	335	16.0
11	MITCHELL, Matt	21	21	551	26.2	79	176	.449	26	80	.325	48	64	.750	12	66	78	3.7	60	3	46	39	3	15	232	11.0
42	HEMSLEY, Jeremy	20	19	607	30.4	65	152	.428	21	58	.362	42	62	.677	12	46	58	2.9	36	0	49	45	6	23	193	9.7
20	SCHAKEL, Jordan	18	16	448	24.9	44	100	.440	31	74	.419	31	37	.838	15	56	71	3.9	58	4	23	-11	2	16	150	8.3
31	MENSAH, Nathan	21	7	384	18.3	40	68	.588	0	0	.000	28	39	.718	42	63	105	5.0	52	1	9	13	23	4	108	5.1
02	SEIKO, Adam	20	0	279	14.0	14	34	.412	12	28	.429	20	26	.769	2	23	25	1.3	19	0	15	10	0	7	60	3.0
03	AROP, Aguek	19	0	225	11.8	23	47	.489	3	10	.300	11	15	.733	21	26	47	2.5	29	1	13	19	8	6	60	3.2
24	NARAIN, Nolan	18	0	224	12.4	24	40	.600	3	7	.429	8	16	.500	18	27	45	2.5	34	0	12	17	5	6	59	3.3
23	CHANG, Ed	10	0	44	4.4	5	14	.357	5	13	.385	0	0	.000	2	7	9	0.9	1	0	4	3	2	1	15	1.5
35	MENSAH, Joel	10	0	59	5.9	4	20	.200	0	0	.000	6	9	.667	3	6	9	0.9	8	0	0	0	1	0	14	1.4
04	SOHIKISH, Michael	9	0	29	3.2	1	6	.167	0	3	.000	2	2	1.000	0	1	1	0.1	4	0	4	1	0	2	4	0.4
	TEAM														28	26	54	2.6	1			5			0	
SAN	DIEGO STATE	21				544	1185	.459	172	461	.373	322	438	.735	208	533	741	35.3	390	-11	329	265	60	127	1582	75.3
OPPO	ONENTS	21				497	1201	.414	174	522	.333	278	389	.715	215	482	697	33.2	417	-	276	287	47	122 1	1446	68.9

 SCORE BY PERIODS:
 1st
 2nd
 OT
 20T
 Total

 SAN DIEGO STATE
 766
 816
 1582

 OPPONENTS
 687
 759
 1446

Mountain West: 5-3 (Home: 4-0, Away: 1-3)

							TOTAL			3-PTS	5					REBO	UNDS									
No.	Player	GP	GS	Min	Avg	FG	FGA	Pct	3FG	FGA	Pct	FT	FTA	Pct	Off	Def	Tot	Avg	PF	FO	Α	TO	Blk	Stl	Pts	Avg
05	MCDANIELS, Jalen	8	8	257	32.1	64	122	.525	5	15	.333	27	32	.844	21	61	82	10.3	20	1	17	17	3	12	160	20.0
00	WATSON, Devin	8	8	263	32.9	46	103	.447	21	55	.382	23	29	.793	1	23	24	3.0	16	0	32	20	0	9	136	17.0
11	MITCHELL, Matt	8	8	224	28.0	25	60	.417	9	29	.310	8	9	.889	2	28	30	3.8	26	2	21	18	1	7	67	8.4
42	HEMSLEY, Jeremy	7	6	209	29.9	20	47	.426	6	22	.273	16	24	.667	3	17	20	2.9	12	0	21	17	2	8	62	8.9
31	MENSAH, Nathan	8	7	172	21.5	18	30	.600	0	0	.000	8	8	1.000	17	22	39	4.9	26	1	3	4	8	1	44	5.5
20	SCHAKEL, Jordan	5	3	105	21.0	11	29	.379	6	21	.286	8	12	.667	2	10	12	2.4	15	1	5	1	0	6	36	7.2
03	AROP, Aguek	8	0	104	13.0	12	19	.632	2	4	.500	4	7	.571	9	7	16	2.0	12	0	7	9	4	3	30	3.8
02	SEIKO, Adam	8	0	135	16.9	5	15	.333	5	14	.357	5	8	.625	0	12	12	1.5	8	0	8	6	0	2	20	2.5
24	NARAIN, Nolan	6	0	87	14.5	7	15	.467	1	4	.250	0	0	.000	3	9	12	2.0	13	0	5	5	0	3	15	2.5
23	CHANG, Ed	4	0	16	4.0	2	6	.333	2	6	.333	0	0	.000	2	2	4	1.0	- 1	0	2	0	0	1	6	1.5
35	MENSAH, Joel	3	0	20	6.7	1	3	.333	0	0	.000	2	2	1.000	0	2	2	0.7	6	0	0	0	1	0	4	1.3
04	SOHIKISH, Michael	3	0	7	2.3	1	4	.250	0	2	.000	0	0	.000	0	0	0	0.0	0	0	1	0	0	0	2	0.7
	TEAM														9	9	18	2.3	0			2			0	
SAN	DIEGO STATE	8				212	453	.468	57	172	.331	101	131	.771	69	202	271	33.9	155	5	122	99	19	52	582	72.8
OPPO	DNENTS	8				182	441	.413	70	197	.355	97	140	.693	75	181	256	32.0	139	-	103	110	15	45	531	66.4

 SCORE BY PERIODS:
 1st
 2nd
 OT
 20T
 Total

 SAN DIEGO STATE
 276
 306
 582

 OPPONENTS
 239
 292
 531

# **HOME/AWAY STATS**

Home: 10-2

							TOTAL	L		3-PT	5					REBO	UNDS	;								
No.	Player	GP	GS	Min	Avg	FG	FGA	Pct	3FG	FGA	Pct	FT	FTA	Pct	Off	Def	Tot	Avg	PF	FO	Α	TO	Blk	Stl	Pts	Avg
05	MCDANIELS, Jalen	12	12	350	29.2	74	154	.481	10	27	.370	42	55	.764	23	80	103	8.6	32	1	36	32	5	21	200	16.7
00	WATSON, Devin	12	12	394	32.8	60	138	.435	33	78	.423	29	38	.763	3	29	32	2.7	14	0	61	28	0	12	182	15.2
11	MITCHELL, Matt	12	12	330	27.5	56	111	.505	21	48	.438	29	40	.725	8	43	51	4.3	32	2	36	22	2	9	162	13.5
42	HEMSLEY, Jeremy	- 11	11	319	29.0	34	81	.420	11	28	.393	21	32	.656	6	25	31	2.8	17	0	35	22	4	13	100	9.1
20	SCHAKEL, Jordan	10	9	249	24.9	27	58	.466	18	41	.439	23	27	.852	- 11	36	47	4.7	27	1	16	7	2	12	95	9.5
31	MENSAH, Nathan	12	4	240	20.0	30	45	.667	0	0	.000	23	33	.697	25	42	67	5.6	30	1	5	9	18	2	83	6.9
24	NARAIN, Nolan	- 11	0	111	10.1	19	28	.679	2	3	.667	8	13	.615	14	12	26	2.4	19	0	9	-11	3	3	48	4.4
03	AROP, Aguek	- 11	0	154	14.0	18	32	.563	3	7	.429	7	10	.700	16	19	35	3.2	19	- 1	10	16	6	5	46	4.2
02	SEIKO, Adam	- 11	0	149	13.5	9	21	.429	7	16	.438	14	16	.875	1	17	18	1.6	10	0	10	7	0	7	39	3.5
23	CHANG, Ed	7	0	32	4.6	5	12	.417	5	- 11	.455	0	0	.000	2	6	8	1.1	0	0	3	3	2	1	15	2.1
35	MENSAH, Joel	7	0	44	6.3	3	16	.188	0	0	.000	3	5	.600	3	5	8	1.1	7	0	0	0	0	0	9	1.3
04	SOHIKISH, Michael	8	0	28	3.5	1	6	.167	0	3	.000	2	2	1.000	0	1	- 1	0.1	4	0	4	1	0	1	4	0.5
	TEAM														16	18	34	2.8	1			4			0	
SAN	DIEGO STATE	12				336	702	.479	110	262	.420	201	271	.742	128	333	461	38.4	212	6	225	162	42	86	983	81.9
OPP	ONENTS	12				273	694	.393	90	290	.310	133	196	.679	106	264	370	30.8	249	-	159	184	33	76	769	64.1

 SCORE BY PERIODS:
 1st
 2nd
 OT
 20T
 Total

 SAN DIEGO STATE
 484
 499
 983

 OPPONENTS
 358
 411
 769

Road/Neutral: 3-6 (Away: 2-4, Neutral: 1-2)

							TOTAL			3-PTS	6					REBO	UNDS									
No.	Player	GP	GS	Min	Avg	FG	FGA	Pct	3FG	FGA	Pct	FT	FTA	Pct	Off	Def	Tot	Avg	PF	FO	Α	TO	Blk	Stl	Pts	Avg
00	WATSON, Devin	9	9	314	34.9	49	114	.430	23	64	.359	32	43	.744	5	23	28	3.1	18	0	41	25	0	8	153	17.0
05	MCDANIELS, Jalen	9	9	292	32.4	62	122	.508	5	19	.263	23	32	.719	22	54	76	8.4	24	1	16	17	5	6	152	16.9
42	HEMSLEY, Jeremy	9	8	288	32.0	31	71	.437	10	30	.333	21	30	.700	6	21	27	3.0	19	0	14	23	2	10	93	10.3
11	MITCHELL, Matt	9	9	221	24.6	23	65	.354	5	32	.156	19	24	.792	4	23	27	3.0	28	1	10	17	1	6	70	7.8
20	SCHAKEL, Jordan	8	7	199	24.9	17	42	.405	13	33	.394	8	10	.800	4	20	24	3.0	31	3	7	4	0	4	55	6.9
31	MENSAH, Nathan	9	3	144	16.0	10	23	.435	0	0	.000	5	6	.833	17	21	38	4.2	22	0	4	4	5	2	25	2.8
02	SEIKO, Adam	9	0	130	14.4	5	13	.385	5	12	.417	6	10	.600	1	6	7	0.8	9	0	5	3	0	0	21	2.3
03	AROP, Aguek	8	0	71	8.9	5	15	.333	0	3	.000	4	5	.800	5	7	12	1.5	10	0	3	3	2	1	14	1.8
24	NARAIN, Nolan	7	0	113	16.1	5	12	.417	1	4	.250	0	3	.000	4	15	19	2.7	15	0	3	6	2	3	11	1.6
35	MENSAH, Joel	3	0	15	5.0	1	4	.250	0	0	.000	3	4	.750	0	1	1	0.3	1	0	0	0	1	0	5	1.7
23	CHANG, Ed	3	0	12	4.0	0	2	.000	0	2	.000	0	0	.000	0	1	1	0.3	1	0	1	0	0	0	0	0.0
04	SOHIKISH, Michael	1	0	1	1.0	0	0	.000	0	0	.000	0	0	.000	0	0	0	0.0	0	0	0	0	0	1	0	0.0
	TEAM														12	8	20	2.2	0			1			0	
SAN	DIEGO STATE	9				208	483	.431	62	199	.312	121	167	.725	80	200	280	31.1	178	5	104	103	18	41	599	66.6
OPPO	ONENTS	9				224	507	.442	84	232	.362	145	193	.751	109	218	327	36.3	168	-	117	103	14	46	677	75.2

 SCORE BY PERIODS:
 1st
 2nd
 OT
 2OT
 Total

 SAN DIEGO STATE
 282
 317
 599

 OPPONENTS
 329
 348
 677

# WIN/LOSS STATS

Wins: 13

							TOTAL	L		3-PT	5					REBO	UNDS	;								
No.	Player	GP	GS	Min	Avg	FG	FGA	Pct	3FG	FGA	Pct	FT	FTA	Pct	Off	Def	Tot	Avg	PF	FO	Α	TO	Blk	Stl	Pts	Avg
05	MCDANIELS, Jalen	13	13	397	30.5	89	177	.503	13	32	.406	38	52	.731	31	90	121	9.3	32	0	36	30	6	20	229	17.6
00	WATSON, Devin	13	13	439	33.8	71	163	.436	42	97	.433	43	54	.796	5	33	38	2.9	14	0	73	31	0	14	227	17.5
11	MITCHELL, Matt	13	13	332	25.5	58	119	.487	22	56	.393	26	37	.703	8	44	52	4.0	35	1	37	23	3	12	164	12.6
42	HEMSLEY, Jeremy	12	12	361	30.1	43	94	.457	15	36	.417	25	39	.641	8	25	33	2.8	20	0	43	28	5	16	126	10.5
20	SCHAKEL, Jordan	10	9	263	26.3	31	60	.517	20	42	.476	18	21	.857	10	42	52	5.2	31	2	14	7	1	10	100	10.0
31	MENSAH, Nathan	13	5	276	21.2	27	46	.587	0	0	.000	20	26	.769	29	50	79	6.1	35	1	5	-11	16	3	74	5.7
24	NARAIN, Nolan	- 11	0	130	11.8	21	32	.656	2	4	.500	7	-11	.636	17	18	35	3.2	21	0	10	12	3	4	51	4.6
03	AROP, Aguek	- 11	0	143	13.0	18	28	.643	2	6	.333	6	10	.600	16	17	33	3.0	17	1	9	15	7	4	44	4.0
02	SEIKO, Adam	13	0	173	13.3	9	24	.375	7	19	.368	14	16	.875	2	17	19	1.5	13	0	13	7	0	6	39	3.0
23	CHANG, Ed	6	0	26	4.3	5	12	.417	5	- 11	.455	0	0	.000	2	5	7	1.2	0	0	3	1	2	-1	15	2.5
35	MENSAH, Joel	6	0	38	6.3	3	12	.250	0	0	.000	3	5	.600	3	5	8	1.3	6	0	0	0	0	0	9	1.5
04	SOHIKISH, Michael	7	0	22	3.1	1	6	.167	0	3	.000	2	2	1.000	0	1	- 1	0.1	4	0	4	1	0	1	4	0.6
	TEAM														19	13	32	2.5	1			5			0	
SAN	DIEGO STATE	13				376	773	.486	128	306	.418	202	273	.740	150	360	510	39.2	229	5	247	171	43	91	1082	83.2
OPP	ONENTS	13				283	755	.375	88	308	.286	155	216	.718	129	276	405	31.2	260	-	158	197	29	82	809	62.2

 SCORE BY PERIODS:
 1st
 2nd
 OT
 20T
 Total

 SAN DIEGO STATE
 528
 554
 1082

 OPPONENTS
 375
 434
 809

Losses: 8

							TOTAL			3-PTS	5					REBO	UNDS									
No.	Player	GP	GS	Min	Avg	FG	FGA	Pct	3FG	FGA	Pct	FT	FTA	Pct	Off	Def	Tot	Avg	PF	FO	Α	TO	Blk	Stl	Pts	Avg
05	MCDANIELS, Jalen	8	8	245	30.6	47	99	.475	2	14	.143	27	35	.771	14	44	58	7.3	24	2	16	19	4	7	123	15.4
00	WATSON, Devin	8	8	269	33.6	38	89	.427	14	45	.311	18	27	.667	3	19	22	2.8	18	0	29	22	0	6	108	13.5
11	MITCHELL, Matt	8	8	219	27.4	21	57	.368	4	24	.167	22	27	.815	4	22	26	3.3	25	2	9	16	0	3	68	8.5
42	HEMSLEY, Jeremy	8	7	246	30.8	22	58	.379	6	22	.273	17	23	.739	4	21	25	3.1	16	0	6	17	1	7	67	8.4
20	SCHAKEL, Jordan	8	7	185	23.1	13	40	.325	11	32	.344	13	16	.813	5	14	19	2.4	27	2	9	4	- 1	6	50	6.3
31	MENSAH, Nathan	8	2	108	13.5	13	22	.591	0	0	.000	8	13	.615	13	13	26	3.3	17	0	4	2	7	1	34	4.3
02	SEIKO, Adam	7	0	106	15.1	5	10	.500	5	9	.556	6	10	.600	0	6	6	0.9	6	0	2	3	0	1	21	3.0
03	AROP, Aguek	8	0	82	10.3	5	19	.263	1	4	.250	5	5	1.000	5	9	14	1.8	12	0	4	4	1	2	16	2.0
24	NARAIN, Nolan	7	0	94	13.4	3	8	.375	1	3	.333	1	5	.200	1	9	10	1.4	13	0	2	5	2	2	8	1.1
35	MENSAH, Joel	4	0	21	5.3	1	8	.125	0	0	.000	3	4	.750	0	1	1	0.3	2	0	0	0	1	0	5	1.3
23	CHANG, Ed	4	0	18	4.5	0	2	.000	0	2	.000	0	0	.000	0	2	2	0.5	1	0	1	2	0	0	0	0.0
04	SOHIKISH, Michael	2	0	7	3.5	0	0	.000	0	0	.000	0	0	.000	0	0	0	0.0	0	0	0	0	0	1	0	0.0
	TEAM														9	13	22	2.8	0			0			0	
SAN I	DIEGO STATE	8				168	412	.408	44	155	.284	120	165	.727	58	173	231	28.9	161	6	82	94	17	36	500	62.5
OPPO	NENTS	8				214	446	.480	86	214	.402	123	173	.711	86	206	292	36.5	157	-	118	90	18	40	637	79.6

 SCORE BY PERIODS:
 1st
 2nd
 OT
 20T
 Total

 SAN DIEGO STATE
 238
 262
 500

 OPPONENTS
 312
 325
 637

## **VS. NATIONALLY RANKED OPPONENTS**

Record: 0-1 (Home: 0-0, Away: 0-0, Neutral: 0-1)

							TOTAL	L		3-PT	S					REBO	UNDS									
No.	Player	GP	GS	Min	Avg	FG	FGA	Pct	3FG	FGA	Pct	FT	FTA	Pct	Off	Def	Tot	Avg	PF	FO	Α	TO	Blk	Stl	Pts	Avg
00	WATSON, Devin	1	1	34	34.0	5	8	.625	3	6	.500	2	2	1.000	1	3	4	4.0	3	0	3	3	0	2	15	15.0
42	HEMSLEY, Jeremy	1	1	28	28.0	4	- 11	.364	0	4	.000	4	4	1.000	0	4	4	4.0	2	0	0	3	0	1	12	12.0
05	MCDANIELS, Jalen	1	1	30	30.0	3	9	.333	0	0	.000	5	7	.714	1	4	5	5.0	3	0	3	3	2	0	-11	11.0
11	MITCHELL, Matt	1	1	27	27.0	3	9	.333	0	4	.000	5	6	.833	1	2	3	3.0	4	0	0	2	0	1	-11	11.0
02	SEIKO, Adam	1	0	11	11.0	2	2	1.000	2	2	1.000	2	4	.500	0	0	0	0.0	1	0	0	0	0	0	8	8.0
20	SCHAKEL, Jordan	1	1	26	26.0	1	5	.200	1	4	.250	2	2	1.000	2	2	4	4.0	4	0	1	1	0	0	5	5.0
03	AROP, Aguek	1	0	8	8.0	1	3	.333	0	1	.000	0	0	.000	0	4	4	4.0	1	0	0	0	1	1	2	2.0
24	NARAIN, Nolan	1	0	18	18.0	0	1	.000	0	0	.000	0	2	.000	0	2	2	2.0	3	0	0	1	0	1	0	0.0
31	MENSAH, Nathan	1	0	10	10.0	0	3	.000	0	0	.000	0	0	.000	1	1	2	2.0	2	0	1	0	0	0	0	0.0
23	CHANG, Ed	1	0	4	4.0	0	0	.000	0	0	.000	0	0	.000	0	0	0	0.0	0	0	0	0	0	0	0	0.0
35	MENSAH, Joel	1	0	4	4.0	0	2	.000	0	0	.000	0	0	.000	0	0	0	0.0	0	0	0	0	0	0	0	0.0
04	SOHIKISH, Michael	1	0	1	1.0	0	0	.000	0	0	.000	0	0	.000	0	0	0	0.0	0	0	0	0	0	1	0	0.0
	TEAM														2	0	2	2.0	0			0			0	
SAN I	DIEGO STATE	1				19	53	.358	6	21	.286	20	27	.741	8	22	30	30.0	23	0	8	13	3	7	64	64.0
OPPO	DNENTS	1				29	57	.509	10	25	.400	22	34	.647	14	29	43	43.0	25	-	12	15	4	7	90	90.0

 SCORE BY PERIODS:
 1st
 2nd
 OT
 2OT
 Total

 SAN DIEGO STATE
 32
 32
 64

 OPPONENTS
 49
 41
 90

## MAUI JIM MAUI INVITATIONAL

Record: 1-2

							TOTAL			3-PTS	5					REBO	UNDS									
No.	Player	GP	GS	Min	Avg	FG	FGA	Pct	3FG	FGA	Pct	FT	FTA	Pct	Off	Def	Tot	Avg	PF	FO	Α	TO	Blk	Stl	Pts	Avg
05	MCDANIELS, Jalen	3	3	93	31.0	17	37	.459	3	8	.375	10	16	.625	5	15	20	6.7	9	0	5	7	5	0	47	15.7
00	WATSON, Devin	3	3	104	34.7	13	33	.394	9	23	.391	9	10	.900	3	6	9	3.0	4	0	11	8	0	3	44	14.7
11	MITCHELL, Matt	3	3	70	23.3	9	21	.429	3	11	.273	13	14	.929	2	8	10	3.3	9	0	1	4	1	2	34	11.3
42	HEMSLEY, Jeremy	3	3	94	31.3	8	23	.348	0	5	.000	10	10	1.000	0	6	6	2.0	5	0	6	6	0	2	26	8.7
20	SCHAKEL, Jordan	3	3	79	26.3	9	18	.500	6	14	.429	2	2	1.000	2	8	10	3.3	13	1	4	3	0	0	26	8.7
02	SEIKO, Adam	3	0	37	12.3	3	5	.600	3	5	.600	4	6	.667	1	0	1	0.3	2	0	2	1	0	0	13	4.3
24	NARAIN, Nolan	3	0	53	17.7	2	5	.400	0	1	.000	0	2	.000	2	8	10	3.3	8	0	2	5	2	2	4	1.3
31	MENSAH, Nathan	3	0	39	13.0	1	5	.200	0	0	.000	1	2	.500	7	5	12	4.0	6	0	2	2	2	0	3	1.0
03	AROP, Aguek	2	0	16	8.0	1	4	.250	0	1	.000	0	0	.000	0	5	5	2.5	2	0	1	0	1	1	2	1.0
35	MENSAH, Joel	2	0	7	3.5	0	3	.000	0	0	.000	1	2	.500	0	0	0	0.0	0	0	0	0	0	0	1_	0.5
23	CHANG, Ed	2	0	7	3.5	0	1	.000	0	1	.000	0	0	.000	0	0	0	0.0	0	0	0	0	0	0	0	0.0
04	SOHIKISH, Michael	1	0	1	1.0	0	0	.000	0	0	.000	0	0	.000	0	0	0	0.0	0	0	0	0	0	1	0	0.0
	TEAM														5	2	7	2.3	0			1			0	
SAN I	DIEGO STATE	3				63	155	.406	24	69	.348	50	64	.781	27	63	90	30.0	58	1	34	37	11	-11	200	66.7
OPPO	NENTS	3				85	176	.483	32	82	.390	49	69	.710	40	73	113	37.7	60	-	41	32	7	21	251	83.7

 SCORE BY PERIODS:
 1st
 2nd
 OT
 20T
 Total

 SAN DIEGO STATE
 101
 99
 200

 OPPONENTS
 135
 116
 251

## **TEAM GAME-BY-GAME**

Opponent	Site/Date	FG-FGA	Pct	3P-3PA	Pct	FT-FTA	Pct	Off-Def	Tot	PF	AT	TO	BS	ST	1st-2nd	Pts
at SDSU Arkansas-Pine Bluff	H 11/6	24-56 20-56	.429 .357	12-27 8-28	.444 .286	16-22 12-14	.727 .857	10-25 10-27	35 37	14 22	18 9	12 18	2	9 9	36-40 29-31	76 60
at SDSU	Н	34-65	.523	8-18	.444	27-36	.750	15-33	48	20	18	13	4	7	49-54	103
Texas Southern	11/14	24-72	.333	5-26	.192	11-18	.611	16-20	36	27	14	14	0	7	28-36	64
SDSU vs. (1/1) Duke # (QF)	N 11/19	19-53 29-57	.358 .509	6-21 10-25	.286 .400	20-27 22-34	.741 .647	8-22 14-29	30 43	23 25	8 12	13 15	3 4	7 7	32-32 49-41	64 90
SDSU	N	26-51	.510	11-27	.407	16-20	.800	11-22	33	18	17	13	6	2	37-42	79
vs. Xavier # (C-SF)	11/20	28-60	.467	8-25	.320	10-15	.667	13-16	29	20	12	11	1	7	40-34	74
SDSU vs. (rv/rv) lowa State # (	N 5P) 11/21	18-51 28-59	.353 .475	7-21 14-32	.333 .438	14-17 17-20	.824 .850	8-19 13-28	27 41	17 15	9 17	11 6	2	2 7	32-25 46-41	57 87
at SDSU Jackson State	H	29-57	.509	10-24	.417	19-25	.760	10-34 10-19	44	16	20	21 23	5	13	49-38	87
SDSU STATE	11/27 A	15-58 27-60	.259 .450	4-20 6-20	.200 .300	10-14 15-26	.714 .577	17-30	29 47	23 24	9 13	14	5	9	21-23 37-38	44 75
at Illinois State \$	12/1	18-58	.310	5-24	.208	24-31	.774	14-22	36	22	8	11	1	5	32-33	65
at SDSU San Diego	H 12/5	18-44 24-53	.409 .453	4-15 7-24	.267 .292	21-30 18-30	.700 .600	6-24 10-22	30 32	25 23	10 14	12 9	2 5	2 4	33-28 26-47	61 73
SDSU	A	29-53	.547	12-21	.571	13-15	.867	9-17	26	17	18	11	0	2	42-41	83
at California at SDSU	12/8 H	29-55 36-73	.527 .493	13-28 14-27	.464 .519	18-20 13-22	.900 .591	10-17 18-35	27 53	16 17	18 28	8 10	1	3	41-48 48-51	89 99
Cal State Dominguez Hills	12/12	15-55	.309	3-24	.125	9-14	.643	4-23	27	22	10	18	5	6	16-30	46
at SDSU Brigham Young	H 12/22	28-53 31-58	.528 .534	12-26 8-21	.462 .381	22-32 11-13	.688 .846	7-21 7-22	28 29	14 24	20 16	11 18	2 1	8 3	52-38 38-43	90 81
at SDSU Brown	H 12/29	19-54 31-58	.352 .534	5-17 15-28	.294 .536	18-26 5-9	.692 .556	9-23 6-30	32 36	16 24	12 21	14 13	7 2	6 5	22-39 50-32	61 82
at SDSU	Н	25-62	.403	8-25	.320	7-9	.778	11-26	37	14	16	11	4	8	21-44	65
CSUN	1/1 A	21-61 22-54	.344 .407	4-20 3-21	.200 .143	14-17 17-22	.824 .773	13-26 7-18	39 25	15 25	13 10	13 9	3	7 5	32-28 25-39	60 64
at Boise State	1/5	29-51	.569	8-22	.364	22-28	.786	8-25	33	17	13	12	2	4	46-42	88
at SDSU Wyoming	H 1/8	29-57 16-46	.509 .348	12-24 6-20	.500 .300	14-17 16-29	.824 .552	7-33 5-19	40 24	26 16	20 6	15 16	2 4	6 4	48-36 25-29	84 54
SDSU at Air Force	A 1/12	19-50 23-59	.380 .390	2-17 9-28	.118 .321	8-13 7-10	.615 .700	7-26 11-28	33 39	15 17	7 12	13 10	0 2	6 8	14-34 28-34	48 62
at SDSU	H	38-69	.551	10-23	.435	11-12	.917	14-24	38	19	30	13	2	6	44-53	97
New Mexico	1/15	24-56	.429	13-32	.406	16-19	.842	8-17	25	18	17	17	2	7	39-38	77
SDSU at Fresno State	A 1/22	24-53 21-54	.453 .389	5-22 10-27	.227 .370	9-15 14-22	.600 .636	4-24 14-27	28 41	23 20	8 11	11 17	2 0	6 4	38-24 26-40	62 66
at SDSU	Н	32-57	.561	6-11	.545	24-30	.800	12-26	38	20	15	14	4	12	46-48	94
UNLV	1/26	29-65	.446	13-30	.433	6-14	.429	13-16	29	22	15	14	2	6	35-42	77
at SDSU Air Force	H 1/30	24-55 21-56	.436 .375	9-25 4-17	.360 .235	9-10 5-5	.900 1.00	9-29 4-23	38 27	11 13	18 15	16 11	6 2	6 9	36-30 19-32	66 51
SDSU at San José State	A	24-58	.414	10-29	.345	9-12	.750	9-22	31	16 16	14	8	2	5	25-42	67
SDSU at New Mexico	2/2 A 2/5	19-54	.352	7-21	.333	11-13	.846	12-26	38	10	14	13	1	3	21-35	56
at SDSU Utah State	H 2/9															
SDSU at Colorado State	A 2/12															
at SDSU Boise State	H 2/16															
at SDSU Nevada	H 2/20															

## 2018-19 STATISTICS

## TEAM GAME-BY-GAME

Opponent	Site/Date	FG-FGA	Pct	3P-3PA	Pct	FT-FTA	Pct	Off-Def	Tot	PF	AT	TO	BS	ST	1st-2nd	Pts
SDSU at UNLV	A 2/23															
SDSU at Utah State	A 2/26															
at SDSU San José State	H 3/2															
at SDSU Fresno State	H 3/6															
SDSU at Nevada	A 3/9															

## INDIVIDUAL GAME-BY-GAME (POINTS/REBS./ASTS.)

0	2	3	4	5	11	13	20	23	24	31	35	42
Devin	Adam	Aguek	Michael	Jalen	Matt	Caleb	Jordan	Ed	Nolan	Nathan	Joel	Jeremy
Watson	Seiko	Arop	Sohikish	McDaniels	Mitchell	Giordano	Schakel	Chang	Narain	Mensah	Mensah	Hemsley
20/4/3	2/0/0	0/2/0	0/0/0	15/9/5	10/5/4	DND	7/5/2	CD	4/3/1	2/3/0	2/0/0	14/1/3
14/2/8	0/1/1	2/4/0	0/0/0	14/9/1	21/5/3	DND	16/7/0	3/1/0	8/5/1	11/5/2	4/2/0	10/2/2
15/4/3	8/0/0	2/4/0	0/0/0	11/5/3	11/3/0	DNT	5/4/1	0/0/0	0/2/0	0/2/1	0/0/0	12/4/0
21/3/7	0/1/2	CD	CD	26/8/1	9/1/1	DNT	13/5/1	CD	4/5/1	2/5/0	CD	4/1/4
8/2/1	5/0/0	0/1/1	CD	10/7/1	14/6/0	DNT	8/1/2	0/0/0	0/3/1	1/5/1	1/0/0	10/1/2
10/3/4	3/3/1	0/4/2	0/0/1	14/3/4	15/6/3	DND	15/2/1	3/0/1	11/4/0	5/11/0	2/3/0	9/3/3
23/3/7	0/0/0	7/4/0	CD	12/15/2	9/2/1	DNT	3/7/0	CD	DNT-Flu	4/10/0	CD	17/5/3
22/2/3	0/0/0	0/2/1	CD	12/8/2	13/4/3	DND	2/4/1	CD	0/0/0	6/3/0	CD	6/3/0
13/2/7	2/1/0	0/0/0	CD	20/6/5	7/4/3	DNT	14/2/1	CD	2/2/0	6/1/1	CD	19/6/1
12/2/8	13/5/2	8/3/0	2/1/2	13/6/4	20/4/2	DND	7/7/2	3/3/1	9/7/2	8/6/0	1/2/0	3/3/5
23/4/8	2/1/0	DND	CD	6/2/3	22/2/2	DND	12/8/2	CD	5/2/1	6/2/0	CD	14/5/4
4/2/5	CD	11/5/0	0/0/0	19/6/2	8/1/1	DND	9/3/2	0/1/0	1/0/0	9/7/1	0/0/0	0/2/1
14/3/6	5/1/1	0/2/2	CD	20/13/2	6/5/2	DND	3/4/3	CD	0/0/0	4/6/0	CD	13/2/0
24/3/3	0/0/1	0/1/1	CD	14/5/1	6/2/1	DNT	8/2/2	0/1/1	0/1/0	4/3/0	4/1/0	4/3/0
12/2/8	5/0/0	2/3/2	2/0/1	22/12/1	20/6/3	DND	14/7/2	3/3/1	INJ	4/6/2	0/0/0	DND-Flu
9/4/4	3/2/0	3/1/0	CD	18/11/0	5/2/1	DNT	4/3/0	CD	INJ	4/5/0	DNT-Flu	2/3/2
21/5/2	0/1/2	10/4/2	0/0/0	24/11/4	5/5/9	DND	10/0/1	3/0/0	4/0/1	16/7/0	CD	4/2/9
13/3/3	3/3/1	0/0/1	CD	19/10/2	4/4/0	DNT	0/0/0	CD	5/2/1	4/0/0	CD	14/3/0
15/2/2	6/2/1	5/2/1	CD	30/13/4	11/5/3	DND	INJ	CD	6/4/1	8/6/0	CD	13/2/3
15/1/4	3/4/2	8/4/0	0/0/0	11/11/4	11/3/1	DND	INJ	0/0/0	0/1/2	4/5/0	0/1/0	14/6/5
27/4/6	0/0/1	2/1/0	CD	22/9/1	5/3/3	DNT	INJ	CD	0/4/0	0/7/1	CD	11/1/2
	Devin Watson  20/4/3 14/2/8 15/4/3 21/3/7 8/2/1 10/3/4 23/3/7 22/2/3 13/2/7 12/2/8 23/4/8 4/2/5 14/3/6 24/3/3 12/2/8 9/4/4 21/5/2 13/3/3 15/2/2 15/1/4	Devin Watson         Adam Seiko           20/4/3         2/0/0           14/2/8         0/1/1           15/4/3         8/0/0           21/3/7         0/1/2           8/2/1         5/0/0           10/3/4         3/3/1           23/3/7         0/0/0           22/2/3         0/0/0           13/2/7         2/1/0           12/2/8         13/5/2           23/4/8         2/1/0           4/2/5         CD           14/3/6         5/1/1           24/3/3         0/0/1           12/2/8         5/0/0           9/4/4         3/2/0           21/5/2         0/1/2           13/3/3         3/3/1           15/2/2         6/2/1           15/1/4         3/4/2	Devin Watson         Adam Seiko         Arop           20/4/3         2/0/0         0/2/0           14/2/8         0/1/1         2/4/0           15/4/3         8/0/0         2/4/0           21/3/7         0/1/2         CD           8/2/1         5/0/0         0/1/1           10/3/4         3/3/1         0/4/2           23/3/7         0/0/0         7/4/0           22/2/3         0/0/0         0/2/1           13/2/7         2/1/0         0/0/0           12/2/8         13/5/2         8/3/0           23/4/8         2/1/0         DND           4/2/5         CD         11/5/0           14/3/6         5/1/1         0/2/2           24/3/3         0/0/1         0/1/1           12/2/8         5/0/0         2/3/2           9/4/4         3/2/0         3/1/0           21/5/2         0/1/2         10/4/2           13/3/3         3/3/1         0/0/1           15/2/2         6/2/1         5/2/1           15/1/4         3/4/2         8/4/0	Devin Watson         Adam Seiko         Arop Arop         Michael           20/4/3         2/0/0         0/2/0         0/0/0           14/2/8         0/1/1         2/4/0         0/0/0           15/4/3         8/0/0         2/4/0         0/0/0           21/3/7         0/1/2         CD         CD           8/2/1         5/0/0         0/1/1         CD           10/3/4         3/3/1         0/4/2         0/0/1           23/3/7         0/0/0         7/4/0         CD           22/2/3         0/0/0         0/2/1         CD           13/2/7         2/1/0         0/0/0         CD           12/2/8         13/5/2         8/3/0         2/1/2           23/4/8         2/1/0         DND         CD           4/2/5         CD         11/5/0         0/0/0           14/3/6         5/1/1         0/2/2         CD           24/3/3         0/0/1         0/1/1         CD           12/2/8         5/0/0         2/3/2         2/0/1           9/4/4         3/2/0         3/1/0         CD           21/5/2         0/1/2         10/4/2         0/0/0           15/2/2         6	Devin Watson         Adam Seiko         Arop Arop Sohikish         McDaniels           20/4/3         2/0/0         0/2/0         0/0/0         15/9/5           14/2/8         0/1/1         2/4/0         0/0/0         14/9/1           15/4/3         8/0/0         2/4/0         0/0/0         11/5/3           21/3/7         0/1/2         CD         CD         26/8/1           8/2/1         5/0/0         0/1/1         CD         10/7/1           10/3/4         3/3/1         0/4/2         0/0/1         14/3/4           23/3/7         0/0/0         7/4/0         CD         12/15/2           22/2/3         0/0/0         0/2/1         CD         12/8/2           13/2/7         2/1/0         0/0/0         CD         20/6/5           12/2/8         13/5/2         8/3/0         2/1/2         13/6/4           23/4/8         2/1/0         DND         CD         6/2/3           4/2/5         CD         11/5/0         0/0/0         19/6/2           14/3/6         5/1/1         0/2/2         CD         20/13/2           24/3/3         0/0/1         0/1/1         CD         14/5/1           12/2/8 <td>Devin Watson         Adam Yell         Aguek Arop         Michael Sohikish         Jalen McDaniels         Mitchell           20/4/3         2/0/0         0/2/0         0/0/0         15/9/5         10/5/4           14/2/8         0/1/1         2/4/0         0/0/0         14/9/1         21/5/3           15/4/3         8/0/0         2/4/0         0/0/0         11/5/3         11/3/0           21/3/7         0/1/2         CD         CD         26/8/1         9/1/1           8/2/1         5/0/0         0/1/1         CD         10/7/1         14/6/0           10/3/4         3/3/1         0/4/2         0/0/1         14/3/4         15/6/3           23/3/7         0/0/0         7/4/0         CD         12/15/2         9/2/1           22/2/3         0/0/0         0/2/1         CD         12/8/2         13/4/3           13/2/7         2/1/0         0/0/0         CD         20/6/5         7/4/3           12/2/8         13/5/2         8/3/0         2/1/2         13/6/4         20/4/2           23/4/8         2/1/0         DND         CD         6/2/3         22/2/2           4/2/5         CD         11/5/0         0/0/0         19</td> <td>Devin Watson         Adam Keiko         Aguek Michael         Jalen Matt         Matt Caleb           20/4/3         2/0/0         0/2/0         0/0/0         15/9/5         10/5/4         DND           14/2/8         0/1/1         2/4/0         0/0/0         14/9/1         21/5/3         DND           15/4/3         8/0/0         2/4/0         0/0/0         11/5/3         11/3/0         DNT           21/3/7         0/1/2         CD         CD         26/8/1         9/1/1         DNT           8/2/1         5/0/0         0/1/1         CD         10/7/1         14/6/0         DNT           10/3/4         3/3/1         0/4/2         0/0/1         14/3/4         15/6/3         DND           23/3/7         0/0/0         7/4/0         CD         12/15/2         9/2/1         DNT           22/2/3         0/0/0         0/2/1         CD         12/8/2         13/4/3         DND           13/2/7         2/1/0         0/0/0         CD         20/6/5         7/4/3         DNT           12/2/8         13/5/2         8/3/0         2/1/2         13/6/4         20/4/2         DND           23/4/8         2/1/0         DND         C</td> <td>Devin Watson         Adam Very Seiko         Michael Sohikish         Jalen Matt Mitchell         Caleb Giordano Giordano Schakel           20/4/3         2/0/0         0/2/0         0/0/0         15/9/5         10/5/4         DND         7/5/2           14/2/8         0/1/1         2/4/0         0/0/0         14/9/1         21/5/3         DND         16/7/0           15/4/3         8/0/0         2/4/0         0/0/0         11/5/3         11/3/0         DNT         5/4/1           21/3/7         0/1/2         CD         CD         26/8/1         9/1/1         DNT         13/5/1           8/2/1         5/0/0         0/1/1         CD         10/7/1         14/6/0         DNT         8/1/2           10/3/4         3/3/1         0/4/2         0/0/1         14/3/4         15/6/3         DND         15/2/1           23/3/7         0/0/0         7/4/0         CD         12/15/2         9/2/1         DNT         3/7/0           22/2/3         0/0/0         0/2/1         CD         12/8/2         13/4/3         DND         2/4/1           13/2/7         2/1/0         0/0/0         CD         20/6/5         7/4/3         DNT         14/2/1           12</td> <td>Devin Watson         Adam Seiko         Arop Sohikish         Michael McDaniels         Matt Mitchell Giordano         Goldano         Ed Chang           20/4/3         2/0/0         0/2/0         0/0/0         15/9/5         10/5/4         DND         7/5/2         CD           14/2/8         0/1/1         2/4/0         0/0/0         14/9/1         21/5/3         DND         16/7/0         3/1/0           15/4/3         8/0/0         2/4/0         0/0/0         11/5/3         11/3/0         DNT         5/4/1         0/0/0           21/3/7         0/1/2         CD         CD         26/8/1         9/1/1         DNT         13/5/1         CD           8/2/1         5/0/0         0/1/1         CD         10/7/1         14/6/0         DNT         8/1/2         0/0/0           10/3/4         3/3/1         0/4/2         0/0/1         14/3/4         15/6/3         DND         15/2/1         3/0/1           23/3/7         0/0/0         7/4/0         CD         12/15/2         9/2/1         DNT         3/7/0         CD           21/2/3         0/0/0         0/2/1         CD         12/8/2         13/4/3         DND         2/4/1         CD           <td< td=""><td>Devin Watson         Adam Seiko         Arop Sohikish         Michael McDaniels         Mitchell Giordano         Schakel Chang Narain           20/4/3         2/0/0         0/2/0         0/0/0         15/9/5         10/5/4         DND         7/5/2         CD         4/3/1           14/2/8         0/1/1         2/4/0         0/0/0         14/9/1         21/5/3         DND         16/7/0         3/1/0         8/5/1           15/4/3         8/0/0         2/4/0         0/0/0         11/5/3         11/3/0         DNT         5/4/1         0/0/0         0/2/0           21/3/7         0/1/2         CD         CD         CD         26/8/1         9/1/1         DNT         13/5/1         CD         4/5/1           8/2/1         5/0/0         0/1/1         CD         10/7/1         14/6/0         DNT         8/1/2         0/0/0         0/3/1           10/3/4         3/3/1         0/4/2         0/0/1         14/3/4         15/6/3         DND         15/2/1         3/0/1         11/4/0           23/3/7         0/0/0         7/4/0         CD         12/8/2         13/4/3         DND         2/4/1         CD         0/0/0           13/2/7         2/1/0         0/0/0</td></td<><td>  Devin   Adam   Aguek   Michael   Jalen   Matt   Caleb   Jordan   Ed   Nolan   Nathan    </td><td><math display="block"> \begin{array}{c c c c c c c c c c c c c c c c c c c </math></td></td>	Devin Watson         Adam Yell         Aguek Arop         Michael Sohikish         Jalen McDaniels         Mitchell           20/4/3         2/0/0         0/2/0         0/0/0         15/9/5         10/5/4           14/2/8         0/1/1         2/4/0         0/0/0         14/9/1         21/5/3           15/4/3         8/0/0         2/4/0         0/0/0         11/5/3         11/3/0           21/3/7         0/1/2         CD         CD         26/8/1         9/1/1           8/2/1         5/0/0         0/1/1         CD         10/7/1         14/6/0           10/3/4         3/3/1         0/4/2         0/0/1         14/3/4         15/6/3           23/3/7         0/0/0         7/4/0         CD         12/15/2         9/2/1           22/2/3         0/0/0         0/2/1         CD         12/8/2         13/4/3           13/2/7         2/1/0         0/0/0         CD         20/6/5         7/4/3           12/2/8         13/5/2         8/3/0         2/1/2         13/6/4         20/4/2           23/4/8         2/1/0         DND         CD         6/2/3         22/2/2           4/2/5         CD         11/5/0         0/0/0         19	Devin Watson         Adam Keiko         Aguek Michael         Jalen Matt         Matt Caleb           20/4/3         2/0/0         0/2/0         0/0/0         15/9/5         10/5/4         DND           14/2/8         0/1/1         2/4/0         0/0/0         14/9/1         21/5/3         DND           15/4/3         8/0/0         2/4/0         0/0/0         11/5/3         11/3/0         DNT           21/3/7         0/1/2         CD         CD         26/8/1         9/1/1         DNT           8/2/1         5/0/0         0/1/1         CD         10/7/1         14/6/0         DNT           10/3/4         3/3/1         0/4/2         0/0/1         14/3/4         15/6/3         DND           23/3/7         0/0/0         7/4/0         CD         12/15/2         9/2/1         DNT           22/2/3         0/0/0         0/2/1         CD         12/8/2         13/4/3         DND           13/2/7         2/1/0         0/0/0         CD         20/6/5         7/4/3         DNT           12/2/8         13/5/2         8/3/0         2/1/2         13/6/4         20/4/2         DND           23/4/8         2/1/0         DND         C	Devin Watson         Adam Very Seiko         Michael Sohikish         Jalen Matt Mitchell         Caleb Giordano Giordano Schakel           20/4/3         2/0/0         0/2/0         0/0/0         15/9/5         10/5/4         DND         7/5/2           14/2/8         0/1/1         2/4/0         0/0/0         14/9/1         21/5/3         DND         16/7/0           15/4/3         8/0/0         2/4/0         0/0/0         11/5/3         11/3/0         DNT         5/4/1           21/3/7         0/1/2         CD         CD         26/8/1         9/1/1         DNT         13/5/1           8/2/1         5/0/0         0/1/1         CD         10/7/1         14/6/0         DNT         8/1/2           10/3/4         3/3/1         0/4/2         0/0/1         14/3/4         15/6/3         DND         15/2/1           23/3/7         0/0/0         7/4/0         CD         12/15/2         9/2/1         DNT         3/7/0           22/2/3         0/0/0         0/2/1         CD         12/8/2         13/4/3         DND         2/4/1           13/2/7         2/1/0         0/0/0         CD         20/6/5         7/4/3         DNT         14/2/1           12	Devin Watson         Adam Seiko         Arop Sohikish         Michael McDaniels         Matt Mitchell Giordano         Goldano         Ed Chang           20/4/3         2/0/0         0/2/0         0/0/0         15/9/5         10/5/4         DND         7/5/2         CD           14/2/8         0/1/1         2/4/0         0/0/0         14/9/1         21/5/3         DND         16/7/0         3/1/0           15/4/3         8/0/0         2/4/0         0/0/0         11/5/3         11/3/0         DNT         5/4/1         0/0/0           21/3/7         0/1/2         CD         CD         26/8/1         9/1/1         DNT         13/5/1         CD           8/2/1         5/0/0         0/1/1         CD         10/7/1         14/6/0         DNT         8/1/2         0/0/0           10/3/4         3/3/1         0/4/2         0/0/1         14/3/4         15/6/3         DND         15/2/1         3/0/1           23/3/7         0/0/0         7/4/0         CD         12/15/2         9/2/1         DNT         3/7/0         CD           21/2/3         0/0/0         0/2/1         CD         12/8/2         13/4/3         DND         2/4/1         CD <td< td=""><td>Devin Watson         Adam Seiko         Arop Sohikish         Michael McDaniels         Mitchell Giordano         Schakel Chang Narain           20/4/3         2/0/0         0/2/0         0/0/0         15/9/5         10/5/4         DND         7/5/2         CD         4/3/1           14/2/8         0/1/1         2/4/0         0/0/0         14/9/1         21/5/3         DND         16/7/0         3/1/0         8/5/1           15/4/3         8/0/0         2/4/0         0/0/0         11/5/3         11/3/0         DNT         5/4/1         0/0/0         0/2/0           21/3/7         0/1/2         CD         CD         CD         26/8/1         9/1/1         DNT         13/5/1         CD         4/5/1           8/2/1         5/0/0         0/1/1         CD         10/7/1         14/6/0         DNT         8/1/2         0/0/0         0/3/1           10/3/4         3/3/1         0/4/2         0/0/1         14/3/4         15/6/3         DND         15/2/1         3/0/1         11/4/0           23/3/7         0/0/0         7/4/0         CD         12/8/2         13/4/3         DND         2/4/1         CD         0/0/0           13/2/7         2/1/0         0/0/0</td></td<> <td>  Devin   Adam   Aguek   Michael   Jalen   Matt   Caleb   Jordan   Ed   Nolan   Nathan    </td> <td><math display="block"> \begin{array}{c c c c c c c c c c c c c c c c c c c </math></td>	Devin Watson         Adam Seiko         Arop Sohikish         Michael McDaniels         Mitchell Giordano         Schakel Chang Narain           20/4/3         2/0/0         0/2/0         0/0/0         15/9/5         10/5/4         DND         7/5/2         CD         4/3/1           14/2/8         0/1/1         2/4/0         0/0/0         14/9/1         21/5/3         DND         16/7/0         3/1/0         8/5/1           15/4/3         8/0/0         2/4/0         0/0/0         11/5/3         11/3/0         DNT         5/4/1         0/0/0         0/2/0           21/3/7         0/1/2         CD         CD         CD         26/8/1         9/1/1         DNT         13/5/1         CD         4/5/1           8/2/1         5/0/0         0/1/1         CD         10/7/1         14/6/0         DNT         8/1/2         0/0/0         0/3/1           10/3/4         3/3/1         0/4/2         0/0/1         14/3/4         15/6/3         DND         15/2/1         3/0/1         11/4/0           23/3/7         0/0/0         7/4/0         CD         12/8/2         13/4/3         DND         2/4/1         CD         0/0/0           13/2/7         2/1/0         0/0/0	Devin   Adam   Aguek   Michael   Jalen   Matt   Caleb   Jordan   Ed   Nolan   Nathan	$ \begin{array}{c c c c c c c c c c c c c c c c c c c $

at New Mexico\* UTAH STATE\*

at Colorado State\*

BOISE STATE\*

NEVADA\* at UNLV\*

at Utah State\*

SAN JOSÉ STATE\*

FRESNO STATE\*

at Nevada\*

Red indicates players started. CD — Did Not Play-Coach's Decision. DND - Did Not Dress. DNT - Did Not Travel. INJ — Did Not Play-Injured. SUSP - Suspension. Caps denotes home game. # - Maui Jim Maui Invitational (Lahaina Convention Center; Lahaina, Hawaii). \$ - Mountain West-Missouri Valley Challenge. \* — Mountain West Game. ` - Mountain West Men's Basketball Championship (Thomas & Mack Center; Las Vegas, Nevada).

## STARTING LINEUPS

F	F	G/F	G	G	W-L	Record As SDSU Starter	Season	<u>Career*</u>
McDaniels	Mitchell	Hemsley	Schakel	Watson	8-6	Jeremy Hemsley	12-7	51-31
McDaniels	Mitchell	Mensah, N.	Schakel	Watson	1-1	Jalen McDaniels	13-8	26-16
McDaniels	Mitchell	Mensah, N.	Hemsley	Watson	4-1	Nathan Mensah	5-2	5-2
						Matt Mitchell	13-8	35-18
						Nolan Narain		1-0
						Jordan Schakel	9-7	9-7
						Devin Watson	13-8	35-19
						* Aztec career		

## **INDIVIDUAL SUPERLATIVES**

Category	San Diego State	Opponent
Points Scored	30 - Jalen McDaniels vs. UNLV (1-26-19)	30 - Derrick Alson, Boise State (1-5-19)
Field Goals	10 - McDaniels vs. New Mexico (1-15-19); McDaniels at San José State (2-2-19)	12 - Martaveous McKnight, Arkansas-Pine Bluff (11-6-18)
Field Goals Attempted	19 - Jalen McDaniels vs. New Mexico (1-15-19)	26 - Martaveous McKnight, Arkansas-Pine Bluff (11-6-18)
Highest FG Percentage (min. 5 made)	1.000 (7-7) - Nathan Mensah vs. New Mexico (1-15-19)	.857 (6-7) - Tre Jones, (1/1) Duke (11-19-20)
Highest FG Percentage (min. 10 made)	.556 (10-18) - Jalen McDaniels at San José State (2-2-19)	.462 (12-26) - Martaveous McKnight, Arkansas-Pine Bluff (11-6-18)
3-Point Field Goals Made	6 - Devin Watson vs. Arkansas-Pine Bluff (11-6-18)	7 - Desmond Cambridge, Brown (12-29-18)
3-Point Field Goals Attempted	11 - Devin Watson vs. Xavier (11-20-18); Devin Watson at San José State (2-2-19)	11 - Desmond Cambridge, Brown (12-29-18)
3-Point Field Goal Percentage (min. 4 made)	1.000 (4-4) - Matt Mitchell vs. Wyoming (1-8-19)	.667 (4-6) - Marial Shayok, Iowa State (11-21-18); Justice Sueing, California (12-8-18)
3-Point Field Goal Percentage (min. 5 made)	.833 (5-6) - Jeremy Hemsley at California (12-8-18)	.636 (7-11) - Desmond Cambridge, Brown (12-29-18)
Free Throws	12 - Devin Watson vs. Brigham Young (12-22-18)	12 - Phil Fayne, Illinois State (12-1-18)
Free Throws Attempted	16 - Devin Watson vs. Brigham Young (12-22-18)	15 - Phil Fayne, Illinois State (12-1-18)
Free Throw Percentage (min. 7 made)	1.000 (7-7) - Matt Mitchell vs. Texas Southern (11-14-18)	1.000 (9-9) - Michael Jacobson, Iowa State (11-21-18)
Free Throw Percentage (min. 10 made)	.833 (10-12) - Jalen McDaniels vs. UNLV (1-26-19)	.833 (10-12) - Derrick Alston, Boise State (1-5-19)
Offensive Rebounds	5 - Jalen McDaniels at Illinois State (12-1-18); Jalen McDaniels vs. New Mexico (1-15-19)	7 - Nate Grimes, Fresno State (1-22-19)
Defensive Rebounds	11 - Jalen McDaniels vs. CSUN (1-1-19); Jalen McDaniels vs. UNLV (1-26-19)	10 - M. Yarbrough, Illinois State (12-1-18); L. Diane, CSUN (1-1-19); R. Swan, AF (1-12-19)
Total Rebounds	15 - Jalen McDaniels at Illinois State (12-1-18)	15 - Ryan Swan, Air Force (1-12-19); Nate Grimes, Fresno State (1-22-19)
Assists	9 - Matt Mitchell, Jeremy Hemsley vs. New Mexico (1-15-19)	9 - Paris Austin, California (12-8-18)
Blocked Shots	3 - Jalen McDaniels vs. Xavier (11-20-18)	2 - five times
Steals	5 - Jalen McDaniels vs. UNLV (1-26-19)	5 - Zion Williamson, (1/1) Duke (11-19-18)
Minutes Played	40 - Devin Watson vs. San Diego (12-5-18)	40 - Isaiah Wright, San Diego (12-5-18)

## **TEAM SUPERLATIVES**

SDSU High	SDSU Low	Category	Opponent High	Opponent Low
103 vs. Texas Southern (11-14-18)	48 at Air Force (1-12-19)	Points Scored	90, (1/1) Duke (11-19-18)	44, Jackson State (11-27-18)
38 vs. New Mexico (1-15-19)	18 vs. Iowa State (11-21-18); vs. San Diego (12-5-18)	Field Goals	31, Brigham Young (12-22-18); Brown (12-29-18)	15, Jackson State (11-27-18)
73 vs. Cal State Dominguez Hills (12-12-18)	44 vs. San Diego (12-5-18)	Field Goals Attempted	72, Texas Southern (11-14-18)	46, Wyoming (1-8-19)
.561 vs. UNLV (1-26-19)	.352 vs. Brown (12-29-18)	FG Percentage	.569, Boise State (1-5-19)	.259, Jackson State (11-27-18)
14 vs. Cal State Dominguez Hills (12-12-18)	2 at Air Force (1-12-19)	3-Point Field Goals Made	15, Brown (12-29-18)	3, Cal State Dominguez Hills (12-12-18)
29 at San José State (2-2-19)	11 vs. UNLV (1-26-19)	3-Point Field Goals Attempted	32, Iowa State (11-21-18); New Mexico (1-15-19)	17, Air Force (1-30-19)
.571 at California (12-8-18)	.118 at Air Force (1-12-19)	3-Point Field Goal Percentage	.536, Brown (12-29-18)	.125, Cal State Dominguez Hills (12-12-18)
27 vs. Texas Southern (11-14-18)	7 vs. CSUN (1-1-19)	Free Throws Made	24, Illinois State (12-1-18)	5, Brown (12-29-18); Air Force (1-30-19)
36 vs. Texas Southern (11-14-18)	9 vs. CSUN (1-1-19)	Free Throws Attempted	34, (1/1) Duke (11-19-18)	5, Air Force (1-30-19)
.917 vs. New Mexico (1-15-19)	.577 at Illinois State (12-1-18)	Free Throw Percentage	1.000, Air Force (1-30-19)	.429, UNLV (1-26-19)
18 vs. Cal State Dominguez Hills (12-12-18)	4 at Fresno State (1-22-19)	Offensive Rebounds	16, Texas Southern (11-14-18)	4, CSUDH (12-12-18); Air Force (1-30-19)
35 vs. Cal State Dominguez Hills (12-12-18)	17 at California (12-8-18)	Defensive Rebounds	30, Brown (12-29-18)	16, Xavier (11-20-18); UNLV (1-26-19)
53 vs. Cal State Dominguez Hills (12-12-18)	25 at Boise State (1-5-19)	Total Rebounds	43, (1/1) Duke (11-19-18)	24, Wyoming (1-8-19)
26 vs. Wyoming (1-8-19)	11 vs. Air Force (1-30-19)	Fouls	27, Texas Southern (11-14-18)	13, Air Force (1-30-19)
3 vs. San Diego (12-5-18); at Boise State (1-5-19)	0, 14 times	Fouled Out	2, San Diego (12-5-18)	0, 11 times
30 vs. New Mexico (1-15-19)	7 at Air Force (1-12-19)	Assists	23, Jackson State (11-27-18)	6, Wyoming (1-8-19)
21 vs. Jackson State (11-27-18)	8 at San José State (2-2-19)	Turnovers	23, Jackson State (11-27-18)	6, Iowa State (11-21-18)
7 vs. Brown (12-29-18)	0 at California (12-8-18); at Air Force (1-12-19)	Blocked Shots	5, three times	0, Texas Southern (11-14-18); Fresno State (1-22-19)
13 vs. Jackson State (11-27-18)	2, four times	Steals	9, three times	1, California (12-8-18)
54 (2nd) vs. Texas Southern (11-14-18)	14 (1st) at Air Force (1-12-19)	Points/Half	50 (1st), Brown (12-29-18)	16 (1st), Cal State Dominguez Hills (12-12-18)
.708 (2nd) vs. UNLV (1-26-19)	.227 (2nd) vs. San Diego (12-5-18)	FG Percentage/Half	.714 (1st), Brown (12-29-18)	.194 (2nd), Jackson State (11-27-18)
6 vs. Texas Southern (11-14-18)	1 at Air Force (1-12-19)	Double-Figure Scorers	5, (1/1) Duke (11-19-18); California (12-8-18)	0, Jackson State (11-27-18)
+26 vs. Cal State Dominguez Hills (12-12-18)	-24 vs. Iowa State (11-21-18)	Rebound Margin	+24, Iowa State (11-21-18)	-26, Cal State Dominguez Hills (12-12-18)
+32 vs. Cal State Dominguez Hills (12-12-18)	-28 vs. Brown (12-29-18)	Halftime Scoring Margin	+28, Brown (12-29-18)	-32, Cal State Dominguez Hills (12-12-18)

## BIGGEST LEADS/TIME IN LEAD/SPECIALTY STATS

				SDSU Big	Opp Big			SDSU in	Opp in		Po	iint	Off	TOs	2no	l Ch.	Bei	nch
Date	Opponent	SDS	SU Result	Lead	Lead	Ties	LC	Lead	Lead	Tied	SD	Орр	SD	Орр	SD	Орр	SD	Opp
Nov. 6	ARKANSAS-PINE BLUFF	W	76-60	23	3	4	2	34:26	1:34	4:00	22	16	26	17	17	5	10	13
Nov. 14	TEXAS SOUTHERN	W	103-64	41	0	0	0	39:34	0:00	0:25	44	34	23	13	22	6	28	32
Nov. 19	vs. (1/1) Duke # (QF)	L	90-64	2	35	0	1	0:05	39:00	0:39	18	32	8	20	9	14	10	23
Nov. 20	vs. Xavier # (C-SF)	W	79-74	9	19	1	1	13:08	25:07	1:45	20	36	13	17	12	8	6	24
Nov. 21	vs. (rv/rv) Iowa State # (5P)	L	87-57	0	33	0	0	0:00	39:48	0:12	10	22	3	17	7	16	7	25
Nov. 27	JACKSON STATE	W	87-44	43	0	0	0	39:10	0:00	0:23	22	8	24	18	10	2	24	20
Dec. 1	at Illinois State \$	W	75-65	14	3	0	1	37:20	2:00	0:40	32	18	17	13	17	16	11	16
Dec. 5	SAN DIEGO	L	73-61	9	12	5	3	23:34	12:52	3:34	18	28	7	14	-11	5	6	10
Dec. 8	at California	L	89-83	8	6	15	20	23:06	9:24	7:30	28	22	14	12	-11	13	10	33
Dec. 12	CAL STATE DOMINGUEZ HILLS	W	99-46	56	2	2	7	35:26	2:38	1:56	40	16	25	8	22	6	44	29
Dec. 22	BRIGHAM YOUNG	W	90-81	20	2	2	2	38:24	0:21	1:15	28	36	27	18	8	- 11	13	32
Dec. 29	BROWN	L	82-61	2	34	1	3	0:23	38:36	1:01	24	24	-11	17	10	5	21	14
Jan. 1	CSUN	W	65-60	5	19	3	12	8:52	29.51	1:17	30	22	4	13	10	14	9	10
Jan. 5	at Boise State*	L	88-64	0	26	2	0	0:00	38:27	1:33	26	38	16	11	7	7	8	40
Jan. 8	WYOMING*	W	84-54	30	0	0	0	38:29	0:00	1:14	26	18	25	- 11	7	4	12	14
Jan. 12	at Air Force*	L	62-48	2	16	0	1	0:42	36:31	2:21	26	22	8	14	10	17	8	6
Jan. 15	NEW MEXICO*	W	97-77	26	0	2	0	38:04	0:00	1:46	50	16	27	21	18	10	27	17
Jan. 22	at Fresno State*	L	66-62	20	5	4	2	29:02	7:49	3:09	22	18	17	7	8	12	8	3
Jan. 26	UNLV*	W	94-77	23	0	0	0	39:27	0:00	0:10	40	32	18	17	18	15	17	22
Jan. 30	AIR FORCE*	W	66-51	26	0	0	0	39:41	0:00	0:19	24	26	-11	4	8	8	11	12
Feb. 2	at San José State*	W	67-56	16	3	1	3	37:25	0:56	1:39	10	18	13	9	6	13	2	15
Feb. 5	at New Mexico*																	
Feb. 9	UTAH STATE*																	
Feb. 12	at Colorado State*																	
Feb. 16	BOISE STATE*																	
Feb. 20	NEVADA*																	
Feb. 23	at UNLV*																	
Feb. 26	at Utah State*																	
March 2	SAN JOSÉ STATE*																	
March 6	FRESNO STATE*																	
March 9	at Nevada*																	

Caps denotes home game. # - Maui Jim Maui Invitational (Lahaina Civic Center; Lahaina, Hawaii). \$ - Mountain West-Missouri Valley Challenge. \* — Mountain West Game. ` - Mountain West Men's Basketball Championship (Thomas & Mack Center; Las Vegas, Nevada).

LEADS AND DEFICITS	SEASON	MOUNTAIN WEST GAME	
SDSU Biggest Halftime Lead	32 vs. Cal State Dominguez Hills (12-12-18)	23 vs. Wyoming (1-8-19)	
SDSU Biggest Halftime Lead Lost	12 at Fresno State (1-22-19)	12 at Fresno State (1-22-19)	
SDSU Biggest Halftime Lead Lost in a Loss	12 at Fresno State (1-22-19)	12 at Fresno State (1-22-19)	
SDSU Biggest Halftime Deficit	28 vs. Brown (12-29-18)	21 at Boise State (1-5-19)	
SDSU Biggest Halftime Deficit Overcome	11 vs. CSUN (1-1-19)		
SDSU Biggest Halftime Deficit Overcome for Victory	11 vs. CSUN (1-1-19)		
SDSU Biggest Lead	56 vs. Cal State Dominguez Hills (12-12-18)	30 vs. Wyoming (1-8-19)	
SDSU Biggest Lead Lost	20 at Fresno State (1-22-19)	20 at Fresno State (1-22-19)	
SDSU Biggest Lead Lost in a Loss	20 at Fresno State (1-22-19)	20 at Fresno State (1-22-19)	
SDSU Biggest Deficit	35 vs. (1/1) Duke (11-19-18)	26 at Boise State (1-5-19)	
SDSU Biggest Deficit Overcome	19 vs. Xavier (11-20-18); vs. CSUN (1-1-19)		
SDSU Biggest Deficit Overcome in a Victory	19 vs. Xavier (11-20-18); vs. CSUN (1-1-19)		

## **MISCELLANEOUS STATISTICS**

	Team Leader			Games With					Double-Doubl	es
SEASON	Points	Rebounds	Assists	10+ Pts	20+Pts	30+Pts	10+Rebs	10+Ast	Point/Reb.	Point/Ast.
Aguek Arop				2						
Jeremy Hemsley		1	3	12						
Jalen McDaniels	9	17	4	20	7	1	8		8	
Joel Mensah										
Nathan Mensah		2		2			2			
Matt Mitchell	4		3	11	4					
Nolan Narain		1		1						
Jordan Schakel	1	2	1	7						
Adam Seiko				1						
Michael Sohikish										
Devin Watson	8		16	18	8					

	Team Leader			Games With					Double-Doubl	es
CAREER	Points	Rebounds	Assists	10+ Pts	20+Pts	30+Pts	10+Rebs	10+Ast	Point/Reb.	Point/Ast.
Aguek Arop				2						
Jeremy Hemsley	27	1	34	69	9	111				
Jalen McDaniels	17	35	4	38	7	1	19		17	
Joel Mensah										
Nathan Mensah		2		2			2			
Matt Mitchell	10	3	5	31	6	1				
Nolan Narain	1	1		3						
Jordan Schakel	1	2	1	8						
Adam Seiko				1						
Michael Sohikish										
Devin Watson	17		28	83	31	3				

DUNKS	SEASON	GM. HIGH
Aguek Arop	2	1
Jeremy Hemsley		1
Joel Mensah	2	1
Nathan Mensah	9	2
Jalen McDaniels	16	3
Matt Mitchell	1	1
Nolan Narain	4	1
TOTAL	37	4

#### **TOP SCORING PERFORMANCES**

- 30, Jalen McDaniels vs. UNLV\* (1-26-19)
- 27, Devin Watson at San José State\* (2-2-19)
- 26, Jalen McDaniels vs. Xavier (11-20-18)
- 24, Jalen McDaniels vs. New Mexico\* (1-15-19)
- 24, Devin Watson at Boise State\* (1-5-19)
- 23, Devin Watson at Illinois State (12-1-18)
- 23, Devin Watson vs. Brigham Young (12-22-18)
- 22, Devin Watson vs. San Diego (12-5-18)
- 22, Matt Mitchell vs. Brigham Young (12-22-18)
- 22, Jalen McDaniels vs. Wyoming\* (1-8-19)
- 22, Jalen McDaniels at San José State\* (2-2-19)
- 21, Devin Watson vs. Xavier (11-20-18)
- 21, Matt Mitchell vs. Texas Southern (11-14-18)
- 21, Devin Watson vs. New Mexico\* (1-15-19)
- 20, Devin Watson vs. Arkansas-Pine Bluff (11-6-18)
- 20, Jalen McDaniels at California (12-8-18)
- 20, Matt Mitchell vs. Cal State Dominguez Hills (12-12-18)
- 20, Jalen McDaniels vs. CSUN (1-1-19)
- 20, Matt Mitchell vs. Wyoming\* (1-8-19)
- 19, Jalen McDaniels vs. Brown (12-29-18)
- 19, Jalen McDaniels at Fresno State\* (1-22-19)
- 18, Jalen McDaniels at Air Force\* (1-12-19) 17, Jeremy Hemsley at Illinois State (12-1-18)

- 16, Jordan Schakel vs. Texas Southern (11-14-18)
- 15, Jalen McDaniels vs. Arkansas-Pine Bluff (11-6-18)
- 15, Devin Watson vs. (1/1) Duke (11-19-18) 15, Matt Mitchell vs. Jackson State (11-27-18)
- 15. Jordan Schakel vs. Jackson State (11-27-18)
- 15, Devin Watson vs. UNLV\* (1-26-19)
- 15, Devin Watson vs. Air Force\* (1-30-19)

#### TOP REBOUNDING PERFORMANCES

- 15, Jalen McDaniels at Illinois State (12-1-18)
- 13, Jalen McDaniels vs. CSUN (1-1-19)
- 13, Jalen McDaniels vs. UNLV\* (1-26-19)
- 12, Jalen McDaniels vs. Wyoming\* (1-8-19)
- 11, Nathan Mensah vs. Jackson State (11-27-18)
- 11. Jalen McDaniels at Air Force\* (1-12-19) 11, Jalen McDaniels vs. New Mexico\* (1-15-19)
- 11, Jalen McDaniels vs. Air Force\* (1-30-19)
- 10, Nathan Mensah at Illinois State (12-1-18)
- 10, Jalen McDaniels at Fresno State\* (1-22-19)
- 9, Jalen McDaniels vs. Arkansas-Pine Bluff (11-6-18)
- 9, Jalen McDaniels vs. Texas Southern (11-14-18)
- 9, Jalen McDaniels at San José State\* (2-2-19)

#### TOP ASSIST PERFORMANCES

- 9, Matt Mitchell vs. New Mexico\* (1-15-19)
- 9, Jeremy Hemsley vs. New Mexico\* (1-15-19)
- 8, Devin Watson vs. Texas Southern (11-14-18)
- 8, Devin Watson vs. Cal State Dominguez Hills (12-12-18)
- 8, Devin Watson vs. Brigham Young (12-22-18)
- 8, Devin Watson vs. Wyoming\* (1-8-19) 7. Devin Watson vs. Xavier (11-20-18)
- 7, Devin Watson at Illinois State (12-1-18)
- 7, Davin Watson at California (12-8-18)
- 6, Devin Watson vs. CSUN (1-1-19)

- 6, Devin Watson at San José State\* (2-2-19)
- 5, Jalen McDaniels vs. Arkansas-Pine Bluff (11-6-18)
- 5, Jalen McDaniels at California (12-8-18)
- 5, Jeremy Hemsley vs. Cal State Dominguez Hills (12-12-18)
- 5, Devin Watson vs. Brown (12-29-18)
- 5, Jeremy Hemsley vs. Air Force\* (1-30-19)

#### **TOP 3-POINT FG PERFORMANCES**

- 6, Devin Watson vs. Arkansas-Pine Bluff (11-6-18)
- 5, Jeremy Hemsley at California (12-8-18)
- 5, Devin Watson vs. New Mexico\* (1-15-19)
- 5, Devin Watson at San José State\* (2-2-19)

#### TOP STEALS

- 5, Jalen McDaniels vs. UNLV (1-26-19)
- 4, Jordan Schakel vs. Jackson State (11-27-18)
- 3, Jeremy Hemsley vs. Arkansas-Pine Bluff (11-6-18)
- 3, Jalen McDaniels vs. Arkansas-Pine Bluff (11-6-18)
- 3, Jalen McDaniels vs. Texas Southern (11-14-18)
- 3, Adam Seiko vs. Jackson State (11-27-18)
- 3, Jeremy Hemsley at Illinois State (12-1-18)
- 3, Jalen McDaniels vs. Brown (12-29-18)
- 3, Jordan Schakel at Air Force\* (1-12-19)
- 3, Jeremy Hemsley at Fresno State\* (1-22-19)
- 3, Devin Watson vs. UNLV\* (1-26-19)

#### **GAMES MISSED**

Jeremy Hemsley	1
Joel Mensah	1
Nolan Narain	3
Jordan Schakel	
TOTAL	

\* - conference game. ` - conference tournament game.

## SEASON/CAREER HIGHS

#### **#0 • DEVIN WATSON**

	Season	Career
Points	27 at San José State, 2-2-19	33 - two times
Rebounds	5 vs. New Mexico, 1-15-19	8 vs. Coppin State, 12-18-15
Assists	8 - four times	9 at Arizona State, 11-14-17
Steals	3 - two times	6 at Florida Gulf Coast, 11-25-14
Blocked Shots		
Minutes	40 vs. San Diego, 12-5-18	42 - two times
10+ Scoring Games	18 times (13-5)	83 times
20+ Scoring Games	8 times (6-2)	31 times
30+ Scoring Games		3 times

## #2 • ADAM SEIKO

	Season/Career	
Points	13 vs. Cal State Dominguez Hills, 12-12-18	
Rebounds	5 vs. Cal State Dominguez Hills, 12-12-18	
Assists	2 - four times	
Steals	3 vs. Jackson State, 11-27-18	
Blocked Shots		
Minutes	23 vs. Cal State Dominauez Hills. 12-12-18: at Boise State. 1-5-19	

#### #3 • AGUEK AROP

	Season/Career	
Points	11 vs. Brown, 12-29-18	
Rebounds	5 vs. Brown, 12-29-18	
Assists	2 - four times	
Steals	1 - six times	
Blocked Shots	2 vs. CSUN, 1-1-19; vs. Air Force, 1-30-19	
Minutes	21 vs. Wyoming, 1-8-19	
10+ Scoring Games	2 times (1-1)	

#### #4 • MICHAEL SOHIKISH

	Season	Career
Points	2 - two times	4 vs. San Diego Christian, 11-10-17
Rebounds	1 vs. Cal State Dominguez Hills, 12-12-18	1 - three times
Assists	2 vs. Cal State Dominguez Hills, 12-12-18	2 vs. Cal State Dominguez Hills, 12-12-18
Steals	1 - two times	1 - four times
Blocked Shots		
Minutes	7 vc. Cal State Dominauez Hills 12 12 12	7 vs. Cal State Dominauez Hills 12 12 18

#### **#5 • JALEN MCDANIELS**

Season	Career
30 vs. UNLV, 1-26-19	30 vs. UNLV, 1-26-19
15 at Illinois State, 12-1-18	15 at Illinois State, 12-1-18
5 vs. Arkansas-Pine Bluff, 11-6-18	5 vs. Arkansas-Pine Bluff, 11-6-18
5 vs. UNLV, 1-26-19	5 vs. UNLV, 1-26-19
3 vs. Xavier, 11-20-18	3 - two times
39 at Illinois State, 12-1-18	39 at Illinois State, 12-1-18
20 times (12-8)	38 times
7 times (6-1)	7 times
1 time (1-0)	1 time
8 times (6-2)	19 times
8 times (6-2)	17 times
	30 vs. UNLV, 1-26-19 15 at Illinois State, 12-1-18 5 vs. Arkansas-Pine Bluff, 11-6-18 5 vs. UNLV, 1-26-19 3 vs. Xavier, 11-20-18 39 at Illinois State, 12-1-18 20 times (12-8) 7 times (6-1) 1 time (1-0) 8 times (6-2)

#### #11 • MATT MITCHELL

	Season	Career
Points	22 vs. Brigham Young, 12-22-18	31 vs. Eastern Illinois, 11-20-17
Rebounds	6 - three times	9 vs. Washington State, 11-26-17
Assists	9 vs. New Mexico, 1-15-19	9 vs. New Mexico, 1-15-19
Steals	2 - two times	3 - four times
Blocked Shots	1 - two times	3 vs. Air Force, 2-3-18
Minutes	36 vs. Brigham Young, 12-21-18	36 - two times
10+ Scoring Games	11 times (8-3)	31 times
20+ Scoring Games	4 times (4-0)	6 times
30+ Scoring Games		1 time

#### #13 • CALEB GIORDANO

	Season/Career	
Points Rebounds		
Rebounds		
Assists		
Assists Steals		
Blocked Shots		
Minutes		

#### #20 • JORDAN SCHAKEL

	Season	Career
Points	16 vs. Texas Southern, 11-14-18	16 vs. Texas Southern, 11-14-18
Rebounds	8 vs. Brigham Young, 12-22-18	8 vs. Brigham Young, 12-22-18
Assists	3 vs. CSUN, 1-1-19	3 vs. CSUN, 1-1-19
Steals	4 vs. Jackson State, 11-27-18	4 vs. Jackson State, 11-27-18
Blocked Shots	1 - two times	1 - five times
Minutes	37 at California, 12-8-18	37 at California, 12-8-18
10+ Scoring Games	7 times (6-1)	8 times

#### #22 • MALACHI FLYNN

Season	Career
Points	30 vs. Colorado, 2-15-18
Rebounds	9 vs. Montana State, 11-11-16
Assists	11 vs. Arizona, 1-31-18
Steals	4 vs. Oregon, 3-1-18
Blocked Shots	1 - three times
Minutes	42 vs. Oregon, 3-7-18
10+ Scoring Games	38 times
20+ Scoring Games	12 times
30+ Scoring Games	1 time

#### #23 • ED CHANG

Jeuson/ Cureer
3 - five times
3 vs. Cal State Dominguez Hills, 12-12-18; vs. Wyoming, 1-8-19
1 - four times
1 vs. Wyoming, 1-8-19
2 vs. Jackson State, 11-27-18
7 vs. Cal State Dominguez Hills, 12-12-18; vs. Wyoming, 1-8-19

Sancon /Caroor

#### #24 • NOLAN NARAIN

	Season	Career	
Points	11 vs. Jackson State, 11-27-18	18 vs. Wyoming, 2-14-18	
Rebounds	7 vs. Cal State Dominguez Hills, 12-12-18	7 - three times	
Assists	2 - two times	2 - four times	
Steals	1 - six times	1 - six times	
Blocked Shots	1 - three times	1 - three times	
Minutes	28 at Fresno State, 1-22-19	28 at Fresno State, 1-22-19	
10+ Scoring Games	1 time (1-0)	2 times	

#### #31 • NATHAN MENSAH

	Jeuson/ Cureer
Points	16 vs. New Mexico, 1-15-19
Rebounds	11 vs. Jackson State, 11-27-18
Assists	2 vs. Texas Southern, 11-14-18; vs. Wyoming, 1-8-19
Steals	1 - four times
Blocked Shots	2 - seven times
Minutes	29 at San José State, 2-2-19
10+ Scoring Games	2 times (2-0)
10+ Rebounding Games	2 times (2-0)

#### #35 • JOEL MENSAH

	Season/ Career
Points	4 vs. Texas Southern, 11-14-18; at Boise State, 1-5-19
Rebounds	3 vs. Jackson State, 11-27-18
Assists	
Steals	
Blocked Shots	1 at Boise State, 1-5-19
Minutes	10 vs. Cal State Dominguez Hills, 12-12-18
Steals Blocked Shots	

#### #42 • JEREMY HEMSLEY

	Season	Career
Points 19 at California, 12-8-18		30 at Nevada, 1-4-17
Rebounds	6 - two times	7 vs. San José State, 1-10-17
Assists	9 vs. New Mexico, 1-15-19	9 - two times
Steals	3 - four times	4 at Wyoming, 2-24-16
Blocked Shots	1 - six times	2 - five times
Minutes	39 at Illinois State, 12-1-18	39 at Illinois State, 12-1-18
10+ Scoring Games	12 times (8-4)	69 times
20+ Scoring Games		9 times
30+ Scoring Games		1 time

## **MISCELLANEOUS STATISTICS**

## San Diego State's Record When...

	2018-19	Dutcher	SDSU	
Category	Season	Era	Streak	Note
Home	10-2	23-4	Won 5	SDSU is 79-13 in its last 92 home games and 49-6 in its last 55 MW home games (since Jan. 26, 2013). Last loss: vs. Brown (12-29-18)
Away	2-4	6-11	Won 1	SDSU is 61-40 in its last 101 road games; Aztecs are 60-32 in last 92 road games vs. non-AP top 25 teams
Neutral	1-2	6-4	Lost 1	Aztecs have won 39 of the last 60 games at neutral sites (39-21); Won two of last four meetings with AP Top 25 teams
Scoring First	9-4	27-10	Won 3	SDSU is 144-44 in its last 188 games in which it has scored first. Last loss: at Air Force (1-12-19)
Opponent Scores First	4-4	8-9	Won 1	SDSU is 79-35 in its last 114 games in which the opponent has scored first
Leading at Half	11-3	32-7	Won 3	SDSU is 94-15 in its last 109 games when ahead at half; 96-6 in last 102 at home when leading at half. Last loss: at Fresno State (1-22-19)
Trailing at Half	2-5	3-10	Lost 2	SDSU is 8-21 the last 29 times trailing at the half and 34-50 since the start of '10-11
Tied at Half		0-2	Lost 2	SDSU is 7-5 in last 12 games that have been tied at half
				-
Leading with 5:00 Left	12-1	33-5	Won 7	Won 286 of last 296; 164-game winning streak snapped vs. Boise State (2-27-16); Last loss before 164-game winning streak: at Wyoming (1-9-10)
Trailing with 5:00 Left	0-6	0-13	Lost 24	SDSU is 7-56 in its last 63; Last win: vs. Utah State (3-10-16)
Tied with 5:00 Left	1-1	2-1	Lost 1	SDSU is 5-4 in last nine outings
In Overtime			Won 3	SDSU is 21-2 in its last 23 in OT; Last loss: at Cincinnati (12-17-14); Won last seven OT home games
SDSU Outrebounds Opp.	9-0	26-6	Won 9	SDSU is 57-13 in its last 70 and 167-32 in its last 199 games. Last loss: vs. Houston (3-15-18)
SDSU is Outrebounded	4-8	8-12	Won 1	SDSU is 48-42 in its last 90 games when outrebounded; Last win: at San José State (2-2-19)
SDSU Commits Fewer TOs	9-3	24-5	Won 1	SDSU is 69-12 in its last 81 when committing fewer turnovers. Last loss: at Fresno State (1-22-19)
Opp. Commits Fewer TOs	3-5	8-13	Won 1	SDSU is 71-47 in its last 118 games when committing more turnovers; Last win: vs. Air Force (1-30-19)
SDSU More FT Attempts	8-2	26-4	Won 2	SDSU is 164-29 in its last 193 games in the category. Last loss: at Air Force (1-12-19)
Opp. More FT Attempts	5-5	7-13	Won 1	SDSU is 50-44 in its last 94 games in this category. Last win: at San José State (2-2-19)
SDSU Shoots Better than Opp.	12-2	31-4	Won 3	SDSU is 33-4 in last 37; 194-14 in last 208 with higher FG pct. Last loss: at Fresno State (1-22-19)
Opp. Shoots Better than SDSU	1-6	3-15	Lost 3	SDSU is 37-63 since the start of '10-11 when the opponent has a higher FG pct.; Last win: vs. Brigham Young (12-22-18)
SDSU Shoots 50% or Better	7-1	16-1	Won 4	70-game win streak snapped at California (12-8-18). Won 78 straight at home when FG pct. >= 50.0 pct. (last loss: UNLV, 1-26-02)
SDSU Shoots 40-50% SDSU Shoots 40% or Less	6-3 0-4	16-11 3-7	Won 2 Lost 5	Since March 3, 2010, SDSU is 111-29 overall and 59-8 at home SDSU is 82-20 when shooting 38.9 pct. or better (since Jan. 31, 2015); SDSU is 80-6 since Feb. 22, 2012, at home when shooting at least 38.9 pct.
3D30 3H00IS 40% OF Less	U- <del>1</del>	3-/	F021 2	30.7 pct. or benef \since full. 21, 2013), 3030 is 60-220 while rep. 22, 2012, at notine when shooting at least 30.7 pct.
Opp. Shoots 50% or Better	1-4	1-8	Lost 2	Duke snapped streak of 41 straight SDSU foes to shoot less than 50 pct. in the '15 NCAA tourney
Opp. Shoots 40-50%	3-2	10-8	Won 2	Suffered six losses last season. Last loss: vs. San Diego (12-5-18)
Opp. Shoots 40% or Less	9-2	24-3	Won 2	SDSU is 233-33 in last 266 games. Last loss: at Fresno State (1-22-19)
SDSU Bench Outscores Opp.	3-2	18-7	Lost 1	SDSU is 145-31 in this category since the beginning of the 2010-11 season; Aztecs are 113-27 in last 140 games
Opp. Bench Outscores SDSU	10-5	16-11	Won 4	SDSU is 72-45 in this category since the beginning of the 2010-11 season
SDSU Scores Less Than 60	0-2	0-3	Lost 4	SDSU is 23-31 in its last 54 games when scoring less than 60 points; Last win: vs. Air Force (3-1-17)
SDSU Scores At Least 60 & Less Than 70	3-5	6-10	Won 2	SDSU is 62-33 in its last 95 games. Last loss: at Fresno State (1-22-19)
SDSU Scores Between 70-79	3-0	11-3	Won 6	SDSU is 13-3 in last 16, 100-11 in its last 111 when scoring 70-79. Last loss: at New Mexico (1-20-18); 32-2 at home in last 34
SDSU Scores Between 80-89	2-1	8-3	Won 1	SDSU is 29-5 in its last 34 games when scoring between 80-89 points
SDSU Scores Between 90-99	4-0	9-0	Won 24	The Aztecs have won 24 straight games and are 34-2 since 1999-2000 when scoring 90+ points
SDSU Scores 100+	1-0	1-0	Won 27	The Aztecs have won 27 straight games when reaching triple digits. SDSU is 4-0 in games where it has scored 100+ points since the 1999-2000 season.
0 C I Th (0	F 0	17.0	W 10	CDCH-14130-4
Opp. Scores Less Than 60	5-0	17-0	Won 19	SDSU is 141-12 in the category in last 153 games; Last loss: at Colorado State (2-25-17) SDSU is 119-4 the last 123 home games when holding the opponent to 60 points or less
Opp. Scores Less Than 50	2-0	3-0	Won 7	SDSU is 51-7-4 file tast 123 notice guines when notating the opportern to do points or less  SDSU is 56-3 in last 59 in this category (at UW, 12-7-14; vs. Wyo., 3-14-15; Little Rock, 11-21-15)
Opp. Scores Between 50-59	3-0	13-0	Won 14	SDSU is 55-7 in last 62 games in this category; 58-2 in last 60 home games
Opp. Scores Between 60-69	4-2	8-4	Lost 2	SDSU is 63-26 in the category since the start of 2010-11.
Opp. Scores Between 70-79	3-1	9-4	Won 2	SDSU is 25-25 in its last 50 games when allowing between 70-79 points
Opp. Scores Between 80-89	1-4	1-8	Lost 2	SDSU is 3-13 since the beginning of the 2010-11 season in this category.
Opp. Scores Between 90-99	0-1	0-3	Lost 3	SDSU snapped a 24-game losing streak in the category by winning at TCU (3-3-12)
Opp. Scores 100+			Lost 9	The Aztecs are 0-3 in this category since the 1999-2000 season.
w · nl l	0.5	10.10	w 1	COCHE OF OVER LEGALIST LEGALIS
Wearing Black Wearing Red	2-5	10-13	Won 1 Won 1	SDSU is 26-26 in last 52 and 54-44 in its last 98 in the black uniforms; Last worn: at San José State (2-2-19)  Aztecs are 15-5 in their last 20 when wearing red since the start of 2010-11; Last worn: at San José State (2-21-15)
Wearing White	10-3	23-6	Won 5	Last wore on the road at Maui Jim Maui Invitational (vs. (1/1) Duke, 11-19-18, and vs. Xavier, 11-20-18)
Wearing Retro White	10-0	3-1	Won 2	Wore vs. USD and vs. No. 2/3 Kansas in 2015-16; vs. Alabama State, Wyoming, Air Force in 2016-17; vs. Georgia and California, USU, CSU in 2017-18
Wearing Camouflage		- 01	Lost 1	SDSU lost to No. 9/9 Syracuse (11-11-12)
Wearing Pewter Gray			Won 2	Uniforms made its debut vs. USD (12-15-12); Also worn against UNLV (1-16-13), FS (2-9-13), BSU (3-13-13)
Wearing Turquoise	1-0	2-0	Won 5	Made its debut vs. Bakersfield (11-20-14); Also vs. SD Christian (11-18-15), vs. Savannah St. (11-28-16), vs. McNeese (11-17-17), Jackson St. (11-27-18)
On Monday	0-1	1-1	Lost 1	Aztecs are 13-3 on Monday since the beginning of 2010-11. Last loss: vs. (1/1) Duke (11-19-18)
On Tuesday	6-1	9-3	Lost 1	SDSU is 41-10 in its last 51 games played on Tuesday. Last loss: at Fresno State (1-22-18)
On Wednesday	3-2	6-4 4-1	Won 2	SDSU is 21-8 in last 29 and 51-16 in its last 67 games played on Wednesday  After played in the 27 Thursday agmes cines the start of the 2010 11 coresp
On Thursday On Friday		4-1	Lost 1 Won 4	Aztecs played just 27 Thursday games since the start of the 2010-11 season  SDSU is 27-5 in its last 32 games played on the day
On Saturday	4-4	10-9	Won 2	SDSU is 65-33 in its last 98 games played on Saturday
On Sunday	-1-11	1-1	Won 1	The Azters have played only 22 Sunday games since the beginning of the 2010-11 campaign (14-8)
				p
In November	4-2	10-4	Won 1	SDSU is 44-13 in November since the beginning of the 2010-11 campaign
In December	3-3	6-5	Lost 1	The Aztecs are 50-14 in their last 64 games played in December. Last loss: vs. Brown (12-29-18)
In January	5-3	8-7	Won 2	SDSU is 36-14 in last 50 and 52-18 in last 70 January games
In February	1-0	7-2	Won 6	SDSU is 34-15 in its last 49 games played during the month
In March		4-1	Lost 1	The Aztecs are 50-18 in their last 68 March games