

@NMStateMBB | Facebook.com/NMStateMBB | NMStateSports.com

E

ATHLETIC MEDIA RELATIONS

Men's Basketball Contact - John Vu 0:575-646-4120 | C:714-728-9163 Email: jvu@nmsu.edu | @JohnVuNMSU

2018-19 SCHEDULE

Date	Opponent	TV	Time (MT)
Nov. 6	North Dakota State	AggieVision	W, 73-56
Nov. 9	UTEP		W, 96-69
Nov. 14	Saint Mary's	AggieVision	L, 73-58
Nov. 17	at New Mexico	AT&T Sports Network	W, 98-94
Nov. 21	Eastern New Mexico	WACDN	W, 92-65
Nov. 28	at UTEP		W, 62-58
Dec. 1	Washington State	WACDN	W, 69-63
Dec. 4	New Mexico	AggieVision	7 p.m.
Dec. 8	vs. Kansas	ESPN2	6:30 p.m.
Dec. 17	Northern Colorado%	AggieVision	7 p.m.
Dec. 19	CSUN%	WACDN	7 p.m.
Dec. 22	Drake^	FS2	5:30 p.m.
Dec. 23	Washington St/San E	Diego^FS1_5	:30/7 p.m.
Dec. 30	at Colorado State	AT&T Sports Network	2 p.m.
Jan. 3	at California Baptist*	WACDN	8 p.m.
Jan. 10	Grand Canyon*	AggieVision	7 p.m.
Jan. 12	CSU Bakersfield*	WACDN	4 p.m.
Jan. 17	at Seattle U*	WACDN	8 p.m.
Jan. 19	at Utah Valley*	WACDN	7 p.m.
Jan. 26	at UTRGV*	WACDN	6 p.m.
Jan. 31	Kansas City*	AggieVision	7 p.m.
Feb. 2	Chicago State*	AggieVision	4 p.m.
Feb. 7	at CSU Bakersfield*	WACDN	8 p.m.
Feb. 9	at Grand Canyon*	WACDN	7 p.m.
Feb. 14	Utah Valley*	AggieVision	7 p.m.
Feb. 16	Seattle U*	AggieVision	7 p.m.
Feb. 19	Texas A&M Internati	ional WACDN	7 p.m.
Feb. 23	UTRGV*	WACDN	4 p.m.
Feb. 28	at Kansas City*	WACDN	5 p.m.
March 2	at Chicago State*	WACDN	1 p.m.
March 9	California Baptist*	WACDN	7 p.m.

WAC Tournament

March 14	WAC Quarterfinals	ESPN3	TBD
March 15	WAC Semifinals	ESPN3	TBD
March 16	WAC Championships	ESPNU	8 p.m.
March 17	Selection Sunday	CBS	4-5 p.m.
	NCAA To	<u>urnament</u>	
21-24	1st & 2nd Round	TBD	TBD
28-31	Regional Rounds	TBD	TBD
Anril 6	Final Four	TRD	TRD

April 6	Final Four	TBD	TBD
April 8	Championships	TBD	TBD

All times MOUNTAIN & subject to change

All home games in listed in **BOLD**

% Continental Tires Las Vegas Classic (Las Cruces, N.M.)

^ Continental Tires Las Vegas Classic (Las Vegas, Nev.)

*Denotes WAC Game

Follow Along With the Aggies on...



vs. New Mexico • Battle of I-25 GAME

Dec. 4, 2018 • 7 p.m. (MT) • Las Cruces, N.M. Pan American Center | Capacity: 12,572 Talent: Adam Young (PxP) | Rus Bradburd (Analyst) TV: FS Arizona Plus/FS Oklahoma/FOX College Sports Pacific

Radio: 99.5 FM | Jack Nixon (PxP) | Justin Hawkins (Analyst)

THE MATCH-UP

2018-19 NM STATE GAME NOTES

	NM State	New Mexico
2018-19 Record	6-1, 0-0 WAC	4-1, 0-0 MWC
Coach	Chris Jans	Paul Weir
Career Record (Season)	55-19 (2nd)	51-22 (3rd)
Record at School (Season)	34-7 (2nd)	23-16 (2nd)
Leader in Scoring	AJ Harris (12.8)	Anthony Mathis (17.8)
Leader in FG Percentage (min. 25)	Eli Chuha (.600)	Anthony Mathis (.587)
Leader in 3FG Made	Terrell Brown (14)	Anthony Mathis (23)
Leader in FT Percentage (min. 10)	Shunn Buchanan (.818)	Anthony Mathis (.923)
Leader in Rebounds	Ivan Aurrecoechea (35)	Vance Jackson (36)
Leader in Assists	Shunn Buchanan (17)	Anthony Mathis (13)
Leader in Blocks	Johnny McCants (5)	Multiple (4)
Leader in Steals	Shunn Buchanan (9)	Vance Jackson (7)

AGGIE ROSTER

PROJECTED STARTERS

No.	Player	Pos.	PPG	RPG	APG	Notable
12	AJ Harris	G	12.8	1.5	2.2	12pts, 3rebs, 2asts in win over Wazzu
3	Terrell Brown	G	11.9	3.0	1.6	14pts, 5rebs (6-6 FT) in win over WSU
15	Ivan Aurrecoechea	I F	10.0	5.0	0.9	Had 4pts & 7rebs in win over Wazzu at home
5	Clayton Henry	G	7.6	4.6	0.9	9pts & 5rebs in Battle of I-10 win over UTEP
13	C.J. Bobbitt	F	5.4	3.1	0.6	Game-high 15pts, 7rebs (5-6 FG) vs. WSU

OFF THE BENCH

VFF	I NE DENVN					
No.	Player	Pos.	PPG	RPG	APG	Notable
22	Eli Chuha	F	8.6	6.0	1.4	10pts & 6rebs on 5-7 shooting vs. ENMU
4	JoJo Zamora	G	5.6	1.9	0.6	Posted 7pts & 3rebs versus ENMU
23	Mohamed Thiam	F	5.4	3.7	0.1	Scored 8pts with 8rebs against ENMU
<u>35</u>	Johnny McCants	F	5.0	3.0	0.7	5pts, 4rebs in win over WSU at home.
10	Jabari Rice	G	4.9	2.7	0.6	Tallied 7pts, 4rebs in win at New Mexico
0	Berrick JeanLouis	G	4.0	2.3	0.6	10pts (3-6 FG) vs. Eastern New Mexico
1	Shunn Buchanan	G	3.4	1.6	2.4	Dished out 7asts in win over WSU at home
11	Keyon Jones	G	2.6	2.7	0.9	Had 8pts, 2rebs, 2 asts in win at UTEP
<u>25</u>	Robert Brown	F	2.0	0.0	0.0	1st collegiate points vs. ENMU

BY THE NUMBERS...

Category (Rank)	TAST IT	
Scoring Offense		
Scoring Defense		
Scoring Margin	+10.0	+4.4
Field Goal Pct		
Field Goal Pct. Defense		
3-Point FG Pct		
3-Point FG Pct. Defense		
Free Throw Pct	700	
Rebounds per game		
Rebound Margin	+6.7	1.0
Steals per game		
Blocks per Game	2.0	
Assists per game		
Turnover per game		
Turnover margin	+4.9	2.2
Assist/turnover ratio		



GAME 8 - New Mexico

STATISTICAL LEADERS

Points Per Game	G	Pts	PPG
AJ Harris	6	77	12.8
Terrell Brown	7	83	11.9
Ivan Aurrecoechea	7	70	10.0
FG Pct. (min. 10)	Made	Att	FG %
Eli Chuha	18	30	.600
Ivan Aurrecoechea	28	50	.560
AJ Harris	28	60	.467
FT Pct. (min. 5)	Made	Att	FT%
Shunn Buchanan	9	11	.818
Terrell Brown	29	37	.784
Eli Chuha	7	9	.778
Rebounds Per Game	G	Rebs	RPG
Eli Chuha	5	30	6.0
Ivan Aurrecoechea	7	35	5.0
Clautan Hanny			
Clayton Henry	7	32	4.6
Clayton Henry	7	32	4.6
Assists Per Game	G	Asts	4.6 APG
	•		
Assists Per Game	G 7 6	Asts	APG
Assists Per Game Shunn Buchanan	G 7	Asts 17	APG 2.4
Assists Per Game Shunn Buchanan AJ Harris	G 7 6	Asts 17 13	APG 2.4 2.2
Assists Per Game Shunn Buchanan AJ Harris	G 7 6 7 G	Asts 17 13	APG 2.4 2.2
Assists Per Game Shunn Buchanan AJ Harris Terrell Brown	G 7 6 7 G 7	Asts 17 13 11	APG 2.4 2.2 1.6
Assists Per Game Shunn Buchanan AJ Harris Terrell Brown Steals Per Game	G 7 6 7 G	Asts 17 13 11 Steals 9 5	APG 2.4 2.2 1.6 SPG
Assists Per Game Shunn Buchanan AJ Harris Terrell Brown Steals Per Game Shunn Buchanan	G 7 6 7 G 7	Asts 17 13 11 Steals 9	APG 2.4 2.2 1.6 SPG 1.3

PAN AMERICAN CENTER TEAM RECORDS

Most Points 133, vs	. New Mexico Highlands (12/11/82)
Most FG Attempts	122, vs. UT-Arlington (12/1/70)
Most 3FGs Made	
Most 3FG Attempts	39, vs. CSU Bakersfield (2/8/18)
Most FTs Made35,vs	. New Mexico Highlands (11/25/78)
Most FT Attempts	
Most Rebounds	
Most Fouls3	88, vs. West Texas State (2/15/74)
Fewest Fouls 8, 6	5x, Last vs. Chicago State (3/7/15)
Most Turnovers	47, by San José State (12/19/70)
Fewest Turnovers	
Margin of Victory	
Highest FG %	
Highest FT % (Min. 20)	955 vs. South Alabama (2/8/03)

PAN AME	RICAN CENTER INDIVIDUAL RECORDS
Most Points	43, Willie Humes
	Idaho State vs. San Jose State (12/27/69)
Rebounds	25, Sam Lacey vs. Idaho State (1/4/69)
FGs Made	19, Jimmy Collins vs. Air Force (1/14/70)
3FG Made	10, Jaycee Carroll
	Utah State vs. NM State (2/2/06)
FTs Made	17, James Moore
	vs. Arkansas State (2/28/04)
	20, Sam Crawford
	vs. Sam Houston State (12/21/92)
FG Percenta	ige (Min. 10) 1.000 (13-13), Reggie Ramey
	West Texas A&M vs. NM State (2/13/75)
FT Percenta	ge 1.000 - Many



TIP-OFF



A tough week awaits the New Mexico State men's basketball team as it prepares to play host to Battle of I-25 rival New Mexico this Tuesday, Dec. 4, at 7 p.m. (MT) in the Pan American Center. Tuesday's rivalry game is sponsored by Wells Fargo.

Adam Young (@youngpbp) will have the call alongside former Neil McCarthy assistant Rus Bradburd (@ RusBradburd) on the broadcast of the 222nd meeting between the Aggies and Lobos.

WHERE TO WATCH

Aggie fans can catch the game on several stations including FOX Sports Arizona Plus, FOX Sports Oklahoma, FOX College Sports Pacific and Eleven Sports. In addition, fans with a paid cable subscription can catch the action anywhere on the go through their mobile device using the FOX Sports GO App on both Apple and Android platforms.

Fans can also stream the game through Twitch.tv on the Eleven Sports NEXT channel.

FOX Sports Arizona PLUS (LIVE)

DISH: SD - 449, HD - 9519 | DISH Hopper: 412-37 | DTV: 686-1

FOX Sports Sun PLUS (LIVE)

DISH: SD - 442, HD - 9580 | DISH Hopper: 412-30 | DTV: 653-1

FOX College Sports Pacific (LIVE)

DTV: 608 | Comcast Xfinity: 262 | AT&T U-verse: 647

Eleven Sports (LIVE)

DTV: 623 | AT&T U-verse: 1665 | Verizon FiOS: 597

Comcast New Mexico | Ch. 77

GAME DAY PROMOTIONS

The University Advancement Office will once again have its "Grand in the Stands" promotion at halftime of the UNM game. Students in the attendance can enter in a drawing for a chance to win a \$1,000 scholarship courtesy of the University Advancement Office. Registration for the drawing is located on the southeast corner of the concourse in the Pan American Center.

GET CONNECTED

Get up to the minute information and news about the NM State men's basketball team all season long on <u>Twitter</u> and <u>Instagram</u> by following @NMStateMBB and on Facebook at <u>FB.com/NMStateMBB</u>.

LISTEN UP!

Aggie fans that can't make it to Tuesday's Battle of I-25 match-up can catch the game by listening to NM State Athletics/US Bank Hall of Famer Jack Nixon and former Aggie Justin Hawkins on 99.5 Zia Country and affiliate stations on the Aggie Sports Network listed below or via Tuneln.

Alamogordo	103.7 FM KNMZ
Albuquerque	1150 AM KNMM
Carlsbad	1240 AM KAMQ
El Paso	1380 AM KHEY
Gallup	1230 AM, 94.9 FM KYVA
Las Vegas	107.1 FM KMDS

IN THE NATION

Heading into Tuesday's game, the Aggies as a team are ranked in the top-25 nationally in a couple categories through games on Sunday, Dec. 2...

Category	National Rank	Value
Fewest Turnovers	14th	72
Turnovers per Game	18th	10.3
Turnover Margin	20th	5.0

FIRST OF HIS KIND?

Should New Mexico State complete the sweep of Battle of I-25 rival New Mexico on Tuesday, Aggie head coach Chris Jans would become the only head coach in program history to sweep both rivals back-to-back years in his first two seasons at the helm.

Jerry Hines is the only head coach in program history to sweep both UNM and UTEP in back-to-back season.

Head Coach Years

Jerry Hines	1936-38 (4 games each)		
Jerry Hines	1937-39 (4 games vs. UNM/2 games vs. UTEP)		
John Griffith	1918-19* (4 games)		
*Only played UNM his second season as a head coach.			

2018-19 NM STATE MEN'S BASKETBALL GAME NOTES



BATTLE OF I-25 STREAKS

The Aggies head into Saturday's rivalry contest with a four-game winning-streak against New Mexico and looks to go for its fifth-straight. Below are the times NM State have had a five-game winning-streak against the Lobos or higher...

Streak	First Win	Last Win
5	3/2/1954	1/18/1956
19	2/22/1936	12/11/1940
10	2/11/1916	2/21/1923

AGGIES VS. LOBOS: ROUND II

The second edition of the Battle of I-25 this season is set to take place this Tuesday, Dec. 4, at 7 p.m. (MT) in the Pan American Center when the Aggies and Lobos battle on Lou Henson Court for the 222nd time in program history.

New Mexico State has won the last four meetings between the two programs, including a 2-0 mark during that stretch at home. NM State's last loss at home to the UNM came on Nov. 15, 2015 (83-74).

The Lobos come to Las Cruces with a 4-1 record overall so far with their lone losing coming at the hands of New Mexico State back on Nov. 17 at Dreamstyle Arena aka The Pit. Since its loss to NM State, New Mexico have reeled off wins over UTEP (84-78) at home and Bradley (85-75) on the road.

Anthony Mathis leads the pack in scoring as well as several other categories. The 17.8 points average is good for a team-best to go along with his .587 shooting clip, 23 shots from downtown, .923 clip from the free-throw line and 13 assists.

Joining Mathis in the double-digit column is Corey Manigault, who is averaging 14.8 points and 5.8 rebounds. Vance Jackson, the team leader in rebounds with 7.2 boards per game is also averaging 13.4 points while Dane Kuiper checks in at 10.4 points per game. Kakuach Maluach isn't too far off, averaging 9.0 points for the Lobos.

As a team, UNM has allowed 83.6 points per game to opponents and have been outrebounded by opponents to the tune of a -1.0 rebounding margin. The Lobos have also turned the ball over 17.2 times per game while only turning opponents over 15 times per game.

In its latest game at Bradley, New Mexico had three players score in double-figures led by Mathis – who had 23 points on 7-of-14 shooting from beyond the arc. Manigault chipped in with a double-double for 18 points and 11 rebounds – including a 10-of-11 night from the free-throw line. Rounding out the list is Kuiper, who had 15 points on 6-of-10 shooting. The Lobos were able to outrebound the Braves that game 40-33.

LAST TIME OUT

The Aggie defense and timely plays on both ends of the floor down the stretch saw New Mexico State topple its first Power-5 team at home since 2002 this past Saturday when it defeated Washington State 69-36 on Lou Henson Court.

NM State led wire-to-wire, but WSU kept clawing back and tied the game up twice before a 3-pointer from Shunn Buchanan gave the Aggies some breathing room before sealing the victory. NM State used 19 Wazzu turnovers and converted them to 20 points while also holding a 17-5 edge in fastbreak points.

FEAR THE PANAMANIACS

With its win on Saturday over Washing State, New Mexico State captured its first victory over a Power-5 opponent at home since Nov. 27, 2002, when the Aggies defeated Colorado 75-71. NM State has now taken down a Power-5 opponent at least once in the last three seasons.

Since the 1999-2000 season, NM State has only hosted eight teams from a Power-5 conference. Of those eight games, the Aggies have gone 4-4.

Team	Date	Score
Washington State	12/1/18	W, 69-63
Arizona	11/29/11	L, 83-76
Texas Tech	12/29/05	L, 69-63
Colorado	11/27/02	W, 75-71
Washington	12/8/01	L, 75-74
Texas Tech	11/28/01	L, 81-80 (OT)
Washington	12/30/99	W, 79-75 (OT)
Texas Tech	12/17/99	W, 84-75

UP NEXT

Head coach Chris Jans and the Aggie men's basketball team remain at home the following week as they play host to Battle of I-25 rival New Mexico on Tuesday, Dec. 4, at 7 p.m. (MT). NM State will go for its fifth-straight victory against the Lobos and sweep of UNM for the second-straight year.

@NMSTATEMBB Game Notes 🍂



2018-19 WAC Standings

<u>Rk.</u>	Team (NCAA RPI)	WAC	<u>Overall</u>	
1.	NM State	0-0	6-1	
2.	Seattle U	0-0	8-2	
3.	Utah Valley	0-0	6-3	
4.	Grand Canyon	0-0	5-3	
5.	UT Rio Grande Valley	0-0	6-4	
6.	California Baptist	0-0	5-4	
7.	CSU Bakersfield	0-0	3-4	
8.	Kansas City	0-0	2-7	
9.	Chicago State	0-0	2-8	
2018-19 WAC Team Stats (Thru games on 12/1)				

SCORI	NG OFFENSE			
	Team G	W/L	Pts.	PPG
1.	California Baptist 8	4-4	669	83.6
2.	Seattle U 10	8-2	829	82.9
3.	Grand Canyon 8	5-3	627	78.4
4.	NM State 7	6-1	543	77.6
5.	Utah Valley 9	6-3	683	75.9
6.	CSU Bakersfield 7	3-4	499	71.3
7.	Kansas City 9	2-7	637	70.8
8.	UT Rio Grande Valley 10	6-4	695	69.5
9.	Chicago State 10	2-8	663	66.3
SCORI	NG DEFENSE			
<u>Rk.</u>	Team	G	Pts.	PPG
1.	NM State	7	475	67.9
2.	Grand Canyon	8	551	68.9
3.	Seattle U	10	697	69.7
4.	UT Rio Grande Valley	10	699	69.9
5.	Utah Valley	9	642	71.3
6.	CSU Bakersfield	7	505	72.1
7.	Kansas City	9	705	78.3
8.	California Baptist	8	654	81.8
9.	Chicago State	10	848	84.8
FIELD	GOAL PERCENTAGE			
<u>Rk.</u>	Team G	FGM	FGA	Pct.
1.	Seattle U 10	300	625	.480
2.	Utah Valley 9	248	529	.469
3.	Grand Canyon 8	215	471	.456
4.	California Baptist 8	234	526	.445
5.	NM State 7	186	428	.435
6. 7	Chicago State 10 CSU Bakersfield 7	235 174	556 416	.423
7. 8.	Kansas City 9	224	410 540	.418 .415
8. 9.	UT Rio Grande Valley10	233	599	.389
EDEE -	THROW PERCENTAGE			
Rk.	Team G	FTM	FTA	Pct.
1.	California Baptist 8	115	157	.732
2.	Grand Canyon 8	139	194	.716
3.	NM State 7	112	160	.700
4.	Chicago State 10	151	226	.668
5.	UT Rio Grande Valley10	179	269	.665
6.	CSU Bakersfield 7	87	132	.659
	Seattle U 10	145	220	.659
8.	Kansas City 9	111	171	.649
9.	Utah Valley 9	108	171	.632
ASSIS	TS			
<u>Rk.</u>	Team	G A	ssists	APG
1.	Utah Valley	9	137	15.2
2.	Grand Canyon	8	111	13.9
3.	Seattle U	10	137	13.7
4.	CSU Bakersfield	7	95	13.6
5.	California Baptist	8	107	13.4
6.	Chicago State	10	132	13.2
7.	UT Rio Grande Valley	10	123	12.3
8.	Kansas City	9	105	11.7

7

79

9.

NM State

11.3

GAME 8 - New Mexico

COLLEGE INSIDER MID-MAJOR Nov. 26, 2018

		, 2020		
RK.	TEAM	RECORD	PTS	PREV.
1.	Gonzaga (31)	6-0	775	1
2.	Buffalo	5-0	743	2
3.	Belmont	5-0	667	5
4.	Furman	7-0	648	6
5.	UNC Greensboro	6-1	548	13
6.	BYU	5-2	547	3
7.	Wofford	4-2	508	9
8.	Lipscomb	5-1	504	18
9.	Loyola Chicago	4-2	498	8
10.	South Dakota State	5-2	462	7
11.	Murray State	3-0	386	10
12.	Georgia Southern	5-0	373	17
13.	Montana	4-1	348	19
14.	Loyola Marymount	7-0	339	22
15.	Saint Mary's	3-3	325	4
16.	Toledo	5-1	314	NR
17.	UC Irvine	6-1	283	15
18.	Bradley	6-1	238	NR
19.	Illinois State	5-2	206	14
20.	Georgia State	4-2	163	16
21.	San Francisco	6-0	117	NR
22.	Harvard	3-3	107	12
23.	Louisiana	3-3	101	23
24.	Charleston	5-2	98	25
25.	Stony Brook	5-1	96	NR

Others Receiving Votes: Penn 87, New Mexico

State 81, Northeastern 66, San Diego 59, Northern Kentucky 50, Samford 42, Rider 39, Southern Illinois 37, Kent State 32, Radford 25, Stephen F. Austin 25, UC Back-to-back Season Sweeps of UTEP by a Head Coach Santa Barbara 22, Abline Christian 21, Indiana State 18, Vermont 16, Yale 14, Ball State 12, Longwood 10, Eastern Michigan 6, Wright State 5, Liberty 4, Howard 3, NJIT 3, Iona 2, Howard 1, Sacramento State 1.

WAC PLAYER OF THE WEEK

Nov. 12 Myles Carter (Seattle U) Nov. 19 Milan Acquaah (California Baptist) Nov. 26
Dec. 3 Rob Shaw (Chicago State)
Dec. 10
Dec. 17
Dec. 24
Dec. 31
Jan. 7
Jan. 14
Jan. 21
Jan. 28
Feb. 4
Feb. 11
Feb. 18
Feb. 25
March 4
March 11



LOOKING AHEAD

After the Aggies return home from road trip to Kansas City, NM State will play host to a pair of games as part of the Continental Tire Las Vegas Classic. First up on the docket for the Aggies will be Northern Colorado on Tuesday, Dec. 17 followed by CSUN on Wednesday, Dec. 19. Both games are scheduled to tip-off at 7 p.m. (MT).

After those two games, the Aggies immediately head to Las Vegas for the remaining two games of the tournament at Orleans Arena. NM State's first opposition in Sin City will be Drake on Saturday, Dec. 22. The Aggies then take on either Washington State or San Diego the very next day on Sunday, Dec. 23 depending on the results from Saturday's games.

DEEPER DIVE INTO THE RIVALRY (UNM)

With the 98-94 win on Nov. 17, NM State has now won four-straight against Battle of I-25 rival New Mexico. The last time the Aggies won four-straight games against UNM came during the 1993-94 seasons - coincidentally also the last time NM State swept New Mexico in back-to-back seasons. Below is a list of instances the Aggies have swept the Lobos in back-to-back season with a few notations.

1916 and 1917 (1 game each)

1922 and 1923 (4 games in 1 year, unknown dates for 2 games) 1937 and 1938 (4 games each year) 1939 and 1940 (4 in '39 and 6 in '40) 1954 and 1955 1957 and 1958 (1 game each) 1993 and 1994

HISTORIC HAPPENINGS

With New Mexico State's defeat of UTEP on Nov. 28, 2018, Aggie head men's basketball coach Chris Jans became just the second head coach ever to sweep the Miners in his first two seasons at the helm. That other coach? None other than legendary head coach Lou Henson, who did it his first two seasons from 1966-68. Meanwhile, the last head to sweep UTEP in back-to-back seasons was Coach Henson during the 1998-2000 seasons.

HEAD COACH	YEARS
Chris Jans	2017-19 (2 games/season)*
Lou Henson	1998-2000 (2 games/season)
Lou Henson	1968-70 (3 games in 68-69, 2 games in 69-70)
Lou Henson	1967-69 (2 games in 66-67, 3 games in 68-69)
Lou Henson	1966-68 (2 games/season)*
Presley Askew	1959-61 (2 games/season)
George McCarty	1951-53 (4 games in 51-52, 2 games in 52-53)
George McCarty	1950-52 (2 games in 50-51, 4 games in 51-52)
Jerry Hines	1937-39 (4 games in 37-38, 2 games in 38-39)
Jerry Hines	1936-38 (4 games/season)
Jerry Hines	1935-37 (4 games/season)
Jerry Hines	1931-33 (2 games/season)
*Denotes first two sea	sons of head coaching career

A LEAGUE OF THEIR OWN

Heading into the 2018-19 season, the Aggies are one of 41 basketball programs in the country that have won at least 20 games in the last six seasons. Of those 41, only New Mexico State, Arizona, Boise State, BYU, Gonzaga, Oregon and Saint Mary's hail from the western states.

Through games on Sunday, Dec. 2, New Mexico State is just 1-of-9 schools in the west to have won at least 100 or more games at home since the 2011-12 season. The other eight? Arizona, BYU, Gonzaga, Oregon, San Diego State, Saint Mary's, UCLA and Wyoming.

٠						
	Kentucky	124	Virginia	109	Purdue	102
	Oregon	120	UCLA	108	SMU	102
	Ohio State	119	Gonzaga	107	Valparaiso	102
	Saint Mary's (CA)	118	Wichita State	107	Dayton	101
	Arkansas	118	Baylor	106	Iowa State	101
	Louisville	116	Memphis	106	VCU	101
	Arizona	114	New Mexico State	106	Wyoming	101
	Indiana	113	Michigan State	105	Akron	100
	Kansas	113	Michigan	105	Creighton	100
	Syracuse	113	San Diego State	104	Florida Gulf Coast	100
	Cincinnati	112	BYU	103	Iowa	100
	Maryland	111	Stephen F. Austin	103	Wisconsin	100
	Duke	110	Louisiana Tech	102	Xavier	100
	Notre Dame	110	North Carolina	102		





RIVALRY REWIND

Head coach Chris Jans became the only first-year head coach in New Mexico State basketball history to sweep both New Mexico and UTEP last season. The win also gave NM State its first victory in Albuquerque since 2013. The last time NM State swept both the Lobos and Miners was during the 2002-03 season under legendary head coach Lou Henson. That was also the last time the Aggies claimed three-straight wins against UNM. The last NM State first-year head coach to sweep the Lobos was Weldon Drew (1979-80).

THE BIG 5-0

The 2017-18 campaign serves as the 50th anniversary since the Pan American Center was built in 1968-69 and has since been home to the NM State men's basketball team. To celebrate, the NM State marketing department created a special edition posters that includes an image from the construction of the building.

PROECT THIS HOUSE

New Mexico State is 623-154 (.802) all-time inside the Pan American Center and has gone 142-24 the last 10 years at home (including the 2018-19 season [4-1]). NM State has not lost more than two games on its home floor, since 2011-12 when it dropped three games on Lou Henson Court.

New Mexico State began the 2018-19 campaign with a dominant 102-11 (.903) record on Lou Henson Court dating back to the 2011-12 season. After this past Saturday's win at home to Washington State, the Aggies are now 106-12 (.898) at home since the 2011-12 season.

MINER RUSHED

After a slow start, the NM State men's basketball team's engine began to rev and it sure went fast, outscoring Battle of I-10 rival 84-48 after going doing 21-12 at the 14:48 mark in the first half for the 96-69 victory. The Aggies were paced by five players in double-figures while the bench erupted for 52 points to UTEP's three. As a team, New Mexico State also held a 42-26 advantage in the paint against the Miners. The Last time NM State had five players score in double-figures against a Division I team was against Long Beach State on Dec. 3, 2016, a 93-85 battle in favor of the Aggies. NM State did have five players score in double-figures against Eastern New Mexico last season, however, the Greyhounds are a Division II team.

Clayton Henry led the Aggies with 14 points and five boards on 5-of-9 shooting while C.J. Bobbitt added 13 points and four rebounds on 3-of-6 shooting from beyond the arc. Meanwhile, Eli Chuha, Terrell Brown and Ivan Aurrecoechea chipped in with 11 points apiece in the rout of UTEP. Redshirt freshman Jabari Rice had a nice showing off the bench, scoring six points with six rebounds four other Aggies tallying six or more points.

#FLASHBACKFRIDAY

Last Friday's Battle of I-10 rivalry game against UTEP, the New Mexico State men's basketball wore throwback jerseys that paid homage to its teams from the past. The throwback jerseys will be auctioned off later in the year. Further details will be forthcoming regarding the auction.



@NMSTATEMBB Game Notes 🖠



WAC PRESEASON COACHES POLL

<u>Rk.</u>	Team (First-Place Votes)	Points
1.	NM State (7)	63
2.	Grand Canyon (2)	58
3.	Seattle U	45
4.	Utah Valley	43
5.	CSU Bakersfield	35
6.	UT Rio Grande Valley	28
7.	Kansas City	24
8.	California Baptist	20
9.	Chicago State	8
irst 1	leam	
Osca	ar Frayer, Grand Canyon	
AJ H	arris, NM State	
Mate	ej Kavas, Seattle U	
A I		

Alessandro Lever, Grand Canyon (POY) Connor Toolson, Utah Valley

Second Team

Xavier Bishop, Kansas City

Eli Chuha, NM State

Damiyne Durhman, CSU Bakersfield

Jake Toolson, Utah Valley Terry Winn III, UT Rio Grande Valley

WAC PRESEASON MEDIA POLL

<u>Rk.</u>	Team (First-Place Votes)	Points 1 1
1.	NM State (22)	214
2.	Grand Canyon (2)	180
3.	Utah Valley	162
4.	Seattle U	150
5.	CSU Bakersfield	117
6.	UT Rio Grande Valley	89
7.	Kansas City	73
8.	California Baptist	63
9.	Chicago State	32

First Team

Damiyne Durham, CSU Bakersfield AJ Harris, NM State Matej Kavas, Seattle U Alessandro Lever, Grand Canyon Connor Toolson, Utah Valley Second Team Xavier Bishop, Kansas City Eli Chuha, NM State

Oscar Frayer, Grand Canyon Jake Toolson, Utah Valley Terry Winn III, UT Rio Grande Valley

FIRST THINGS FIRST

After the home and season-opener on Nov. 6, here's how the Aggies have fared throughout the years in their first game...

Season-Openers: 68-42-1 Home-Openers: 82-27-1 Season/Home Opener was the Same Game: 56-18-1

The Aggie men have now won ive-straight homeopeners and eight of their last nine. Only loss during

that stretch came against Western Michigan in 2013. The only year NM State didn't have a home-opener was during the 1907-08 campaign.

TOP OF HIS CLASS

Head coach Chris Jans' 28-6 overall mark and .824 winning-percentage was best among first-year head coaches and first-year head coaches at a new school last season.

50 MARKS THE SPOT

NM State head men's basketball coach Chris Jans picked up his 50th career victory at the Division I level on opening night of the 2018-19 campaign when the Aggies dispatched North Dakota State 73-56 at home as part of the Summit League/WAC Challenge.

MEET THE NEWCOMERS

With just five players returning from last year's historic run, Coach Jans and his staff scoured the country once again and finished with 10 new players. In addition, the Aggies had two new members join them on staff with James Miller and Sean McClurg taking over duties for Lou Gudino and Jordan Sperber,





respectively.

Of the 10, four will redshirt during the 2018-19 season and of the four, one is sitting out due to NCAA transfer rules. The Aggies will also get the services of JoJo Zamora, Jabari Rice, C.J. Bobbitt and Robert Brown, who redshirted last season.

Freshman Berrick JeanLouis comes to NM State as a three-star recruit according to 247Sports.com after spending his last two prep seasons at Canterbury School. There, he led the Cougars to the Florida High School Athletic Association Class 3A finals as a senior after an undefeated run in District 6 play (14-0) before finishing with a 21-6 overall record. He was also named The News-Press Male Athlete of the Year at the Annual Southwest Florida Sports Award after averaging 17.7 points, 7.1 rebounds, 4.3 assists, 2.0 steals and 1.3 blocks.

JUCO transfer Terrell Brown is set to make his Aggie debut this season after leading City College of San Francisco to its second California Community College Athletic Association championship in three years. The junior was named the Coast Conference-North MVP and also earned CCCAA All-State Championship Tournament Team honors after leading CCSF to a 33-1 overall record and undefeated mark in conference play (12-0). The 6-1 guard averaged 15.9 points, 4.3 rebounds and 3.0 assists while shooting 50.3-percent from the floor and 47.3-percent from beyond the arc.

The Canadian pipeline continues for NM State with Clayton Henry. The JUCO transfer from Palm Beach State College averaged 10.3 points, 6.4 rebounds and 2.6 assists as a sophomore with the Panthers. Henry tallied seven double-doubles that year, including a triple-double against Miami Dade with 22 points, 10 rebounds and 10 assists on 10-of-19 shooting. As a freshman, the Calgary, Canada, product heled guide Palm Beach State College to a 25-6 overall record and participated in the Southeastern JUCO Jamboree and All-American Jamboree.

Ivan Aurrecoechea, a top-10 ranked JUCO player when he signed with the Aggies, led Indian Hills Community College to its fifth-consecutive National Junior College Athletic Associational National Championship appearance and finished 33-1 on the year – which was a program best in wins. The 6-8 forward earned Iowa Community College Athletic Conference All-Region First-Team for the second-straight year after averaging a double-double with 13.1 points and 11.5 rebounds with a .592 shooting clip. Aurrecoechea tallied 17 double-doubles while pulling down 10-plus boards in 19 games.

Addison Wallace was highly touted coming out of Cleburne High School where he guided the team's resurgence into relevancy with its first playoff appearance in eight years as a junior. The 6-3 guard wrapped up his high school career leading CHS to a 22-12 overall mark while averaging 24.0 points, 10.4 rebounds, 4.0 assists, 2.4 steals and 1.3 blocks as a senior. Wallace named District 9-5A MVP as a junior and senior while garnering alldistrict honors his entire prep career – including Johnson County MVP honors as a junior. The Cleburne, Texas, native also excelled in the classroom, owning the third-highest GPA in his graduating class and is a member of the National Honor Society as well as the Beta Club.

Last, but not least, is Mohamed Thiam, who is a JUCO transfer from Marshalltown Community College. The 6-9 forward had a breakout sophomore campaign, averaging 19.7 points, 9.6 rebounds and 1.8 assists while leading Marshalltown CC to another National Junior College Athletic Association Tournament appearance. The sixth-ranked JUCO player according to JucoRecruiting.com garnered NJCAA Third-Team All-American accolades for his efforts as well as First-team All-Region XI honors this past season. He opened last season with 13-straight games with double-digit scoring and finished the season with 16-straight contests in double-figures.

Redshirting this season for NM State will be Junub Chuol, William McNair, Tennessee Owens and Trevelin Queen.

#WACVEGAS

For the ninth-consecutive year, the Western Athletic Conference Tournament returns to Orleans Arena (March 14-16). Fans interested in catching all the action in #WACvegas can book their hotel rooms in advance via phone by calling 1-800-675-3267 or book online at www.orleanscasino.com/groups and using the code A9WACO3.

great success, winning eight of the 13 conference tournaments it has played in – including four-straight from 2012-15.

The Aggies are 29-5 all-time at the WAC Tournament, good the most victories in conference tournament history. Its .853 winning-percentage is the best amongst WAC Tournament teams with a winning record.

LOFTON SIGNS TWO-WAY CONTRACT WITH PISTONS

Former Aggie guard Zach Lofton signed a two-way contract with the Detroit Pistons after a impressing the front office at the NBA Summer League and training camp. Lofton averaged 10.8 points, 2.5 rebounds, 1.0 steals and 1.0 assists in six games for the Pistons, including a 21 point performance against the Los Angeles Lakers in the quarterfinals of NBA Summer League Playoffs.

A couple days after signing his two-way contract, Lofton saw action in the Detroit Piston's opening-night roster. The 6-4 guard made his NBA debut that night and started the second quarter for Detroit and registered a steal.

Lofton had a tremendous debut with the Grand Rapids Drive, the G League affiliate for the Detroit Pistons, on opening night. The St. Paul, Minn., native was an assist shy of a triple-double in his G League debut, posting 26 points on 10-of-23 shooting with 11 rebounds and nine assists along with four steals.

#SUPERJJ SIGNS WITH SOUTH BAY LAKERS

Former NM State All-American Jemerrio Jones was selected No. 18 overall by the Santa Cruz Warriors in the 2018 G League Draft before being traded to the South Bay Lakers. The 6-5 forward made his pro debut with the South Bay Lakers on Saturday, Nov. 3, posting five points, nine rebounds, three assists and two steals.

#PROAGGIES

New Mexico State men's basketball has 16 former players who are currently playing professional basketball around the world. The list is highlighted by 2016 NBA first rounder Pascal Siakam and 2018 undrafted free-agent Zach Lofton. When Lofton entered the game on opening night in the second quarter, he and Pascal became the first pair of Aggies to play on opening-night of the NBA since Randy Brown (CHI) and Reggie Jordan (MIN) did so in 1997. For a complete list of Aggies playing professional around the world, fans can visit www.nmstatesports.com/proaggies.

SUMMIT LEAGUE/WAC CHALLENGE

The first season of a two-year deal between the WAC and Summit League that'll pit teams from each conference against another begins this season. The Challenge features head-to-head competition between all nine teams. Matchups were set based upon factors including the previous year's achievements, records and RPI rankings, as well as projected rankings in the upcoming season. Those teams with home games in 2018 will play on the road in 2019 and vice versa. In addition, teams won't face the same opponent in back-to-back years.

2018-19 Matchups

- Nov. 6 South Dakota State 79 Grand Canyon 74
- Nov. 6 NM State 73 North Dakota State 56
- Nov. 13 California Baptist 70 Oral Roberts 69
- Dec. 1 Kansas City 90 Purdue Fort Wayne73
- Dec. 1 CSU Bakersfield 56 South Dakota 68
- Dec. 1 Utah Valley 98 Denver 75
- Dec. 5 UT Rio Grande Valley vs. North Dakota
- Dec. 6 Seattle U vs. Omaha
- Dec. 20 Chicago State at Western Illinois

2019-20 Matchups

South Dakota at California Baptist South Dakota State at CSU Bakersfield Oral Roberts at Chicago State Purdue Fort Wayne at Grand Canyon Western Illinois at Kansas City NM State at Denver Seattle U at North Dakota UT Rio Grande Valley at Omaha Utah Valley at North Dakota State

ATHLETIC PROWESS

At the end of last season, New Mexico State was one of 13 schools with 28 wins in 2017-18, joining Virginia, Cincinnati, Gonzaga, Villanova, Michigan



State, Loyola Chicago, Saint Mary's, Xavier, Purdue, Stephen F. Austin, South Dakota State and Michigan.

Of those 13 teams, ONLY New Mexico State (Arizona Bowl), Michigan State (Holiday) and Purdue (Foster Farms Bowl) had their football program win a bowl game while their men's basketball team posted 28 wins on the season. **WAC BLUE BLOODS**

Since joining the Western Athletic Conference, New Mexico State has enjoyed great success, winning eight of the 13 conference tournaments it has played in – including four-straight from 2012-15.

The Aggies are 29-5 all-time at the WAC Tournament, giving them the most victories in conference tournament history and passed Battle of I-10 rival UTEP (27-15). Its .853 winning-percentage is the best amongst WAC Tournament teams with a winning record.

VIVA LAS VEGAS!

New Mexico State is now 18-2 all-time when playing at Orleans Arena after last season and 29-5 all-time in the WAC Tournament – including an 11-0 stretch where the aggies won four-straight WAC Tournament titles (2012-15). The two losses for NM State in Las Vegas came in the first year the tournament was moved to Sin City when it lost to the second-seeded Broncos of Boise State in the semifinals while playing as the No. 3 seed. NM State's other loss came in 2016 to CSU Bakersfield in the championships game on a buzzer beater.

ONE TIME FOR THE ONE TIME

With its resounding 82-58 win over UMKC in the Pan American Center on senior day last year coupled with a Utah Valley loss, New Mexico State clinched the Western Athletic Conference regular-season title for the third time in four years. Other than the three the Aggies had won since the 2014-15 season, the last time NM State won a regular-season title outright was when it captured the Big West Conference back-to-back years from 1992-94.

Chris Jans also became the only first-year head coach in program history to win a regular-season conference title outright last season. Former Aggie head coach Marvin Menzies shared the WAC regular-season title his first year at the helm.

TITLETOWN USA

New Mexico State wrapped up its 10th WAC Tournament Championship appearance since joining the conference in the 2005-06 season with a 72-58 victory over Grand Canyon this past March. The Aggies moved 8-2 when playing in tournament title games, losing only in 2008 and 2016. NM State also played in its seventh-straight championship game, it last missed out on the title match in 2011. Counting last season's championship game, NM State has played in the title match 10-of-13 years since joining the league. In addition, the WAC Tournament MVP has come from NM State eight of the last 13 seasons after Jemerrio Jones was crowned the tournament MVP in 2018.

WAC DOMINANCE CONTINUES

After a successful 2017-18 regular-season campaign, New Mexico State head coach Chris Jans was named the Western Athletic Conference Don Haskins Coach of the Year. He became the first WAC men's head coach since Nevada's Mark Fox (2004-05) to win coach of the year honors in his first season at the helm. Jemerrio Jones' WAC Player of the Year honor made it three-straight for New Mexico State. It was also the fourth time an Aggie has been named the league's top player in five years.

The Aggies posted a 25-5 overall mark in the regular-season and 12-2 record in conference play under his direction. The 12-2 record in the WAC gave NM Sate its third regular-season title in four years outright and is the second-best record in conference play since joining the WAC. In addition, Jans guided the Aggies to their first win over an AP top-10 ranked opponent since 1990 when NM State defeated then-No. 6/7 Miami 63-54 in the semifinal game of the 2017 Hawaii Airlines Diamond Head Classic.

CONFERENCE POWERHOUSE

Heading into the 2018-19 season, New Mexico State has finished in the topthree in conference play for 13-straight years, which ranks them fifth in the nation and trails only Gonzaga (22), Kansas (19), Belmont (17) and BYU (14).

		Last Non Top-3	Consecutive Top-3
Rk.	School	Conference Finish	Conference Finishes
1.	Gonzaga	1996-97	22

@NMSTATEMBB Game Notes

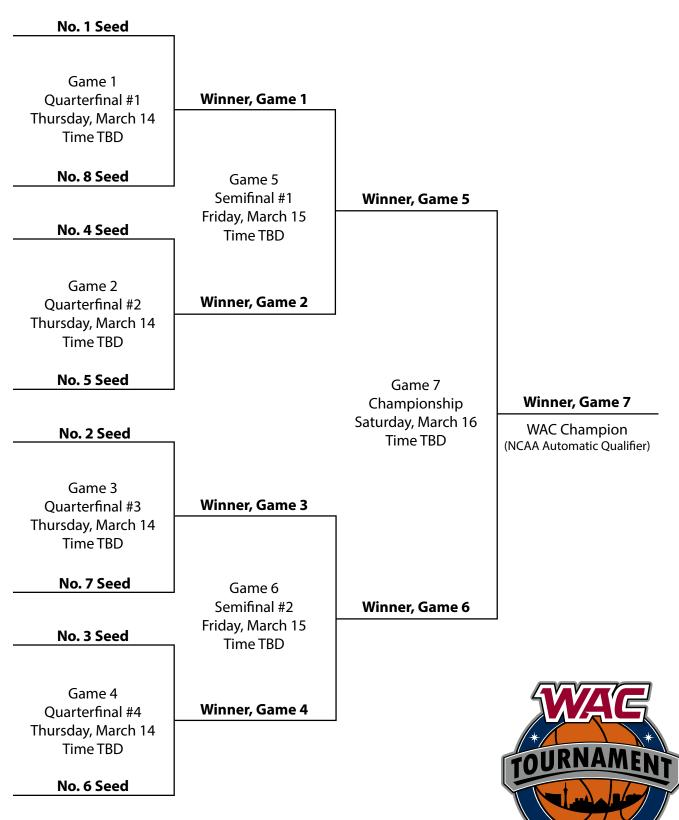
2.	Kansas	1999-2000	19
3.	Belmont	2001-02	17
4.	BYU	2004-05	14
5.	New Mexico State	2005-06	13
6.	Vermont	2007-08	11
7.	Wichita State	2008-09	10
8.	Texas Southern	2009-10	9
9.	Stephen F. Austin	2010-11	7

**Does not include top 3 division finishes. In case of divisions, moves to top 3 overall conference records among both divisions. Includes ties in league standings.

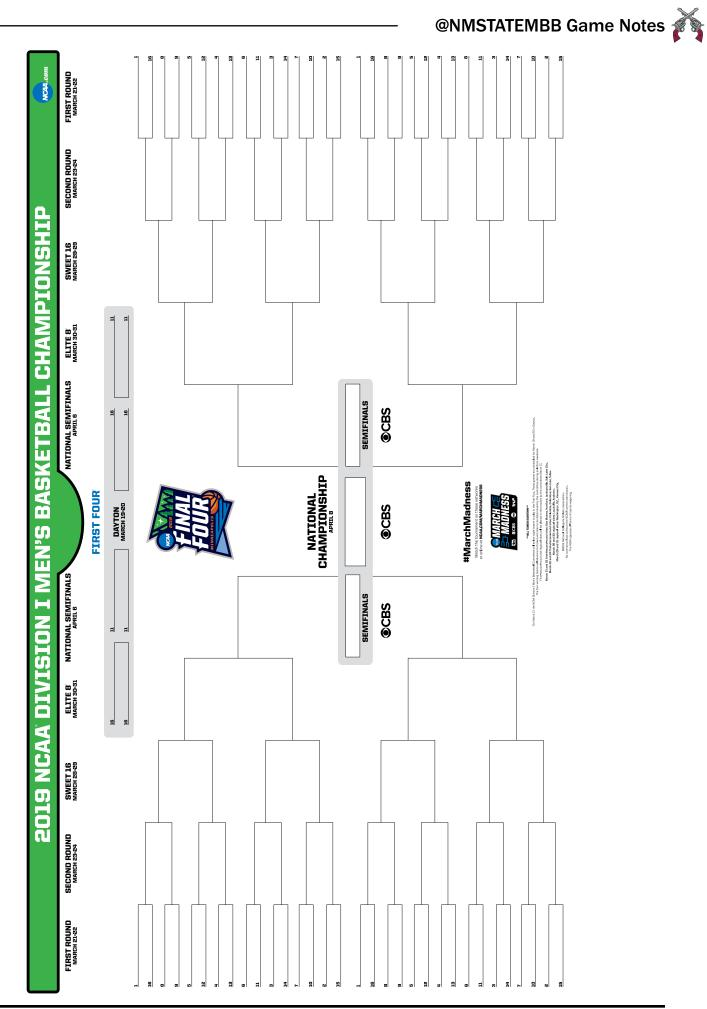


2019 WAC Men's Basketball Tournament

March 14-16 • Orleans Arena • Las Vegas



Note: The No. 1 seed may choose the time of its first game and the bracket will be adjusted accordingly. All Times Local/Subject to Change



P

NMSIATE

GAME 8 - New Mexico

RECORD BREAKDOWN

RECORD BREAK	DOWN	
	<u>Rec.</u>	<u>Streak</u>
Overall		W4
Home		W2
Away		W2
Neutral		
Conference		
Home	0-0	
Away		
Non-Conference	6-1	W4
Home	4-1	W2
Away		W2
Neutral	0-0	
November	5-1	W3
Home		W1
Away	2-0	W2
Neutral	0-0	
December	1-0	W1
Home	1-0	W1
Away	0-0	
Neutral		
January	0-0	
Home		
Away	0-0	
Neutral		
February		-
Home		
Away		
Neutral		
March		-
Home		
Away		
Neutral		
Overtime games	0-0	
vs. Top-25 teams		
Playing on TV		11
Playing on Live Streams		W4
Playing with no TV/Live Stream		vv4
ridying with no rv/Live Stream	0-0	

Leading at the half	Rec.	<u>Streal</u> W6
Trailing at the half		L1
Tied at the half		
When NM State wins the tip		W3
When NM State loses the tip		W2
When NM State scores first		W4
When opponent scores first	0-0	
Games decided by 1-4 points	2-0	W2
Games decided by 5-9 points	1-0	W1
Games decided by 10-14 points		
Games decided by 15-19 points		L1
Games decided by 20+ points	2-0	W2
Opponent Scores 90+ points	1-0	W1
Opponent scores 80-89 points		
Opponent scores 70-79 points		L1
Opponent scores 60-69 points		W3
Opponent scores 50-59 points		W2
Opponents scores under 50 points	0-0	
NM State has more rebounds	4-0	W4
Opponent has more rebounds		W2
Rebound totals are tied	0-0	
	10	
NM State has more assists		W4 W1
Opponent has more assists Assist totals are tied		W1 W1
Assist totals are tied	1-0	VVI
NM State has more steals	3-0	W3
Opponent has more steals		W3
Steal totals are tied	0-0	
NM State has more blocks	2-1	W2
Opponent has more blocks		W2
Block totals are tied	2-0	W2
NM State has more fouls	1-0	W1
Opponent has more fouls		W1 W3
Foul totals are tied		W1
	0.0	
NM State has more Turnovers Opponent has more Turnovers		 W5
Turnovers total is tied		
NM State has a better FG%		W2
Opponent has a better FG%		W4
Field Goal % is tied	0-0	
NM State shoots > 40% in FGs	4-0	W4
NM State shoots < 40% in FGs	2-1	W2
NM State shoots 40% in FGs		
Opponent shoots > 40% in FGs		W4
Opponent shoots < 40% in FGs		W
Opponent shoots 40% in FGs	0-0	
NM State wears black	2-0	W2
NM State wears crimson		W1
NM State wears white		W2
NM State wears throwbacks	1-0	W1
Playing on Sundays	0-0	
Playing on Mondays		
Playing on Tuesdays		W1
Playing on Wednesdays		W2
Playing on Thursdays		
Playing on Fridays		W1
Playing on Saturdays	2-0	W2
Playing Day Games	0-0	
Playing Afternoon Games (12-4pm)	1-0	W1
Playing Night Games (5pm or later)	5-1	W3

NM STATE WHEN...

<u>Rec.</u>

<u>Streak</u>

	2
THE LAST TIME NM STATE	
Won at home	(69-63)
Lost at home 11/14/18 vs. Saint Mary's	(73-58)
Won away11/28/18 at UTEP	(62-58)
Lost away 2/17/18 at Seattle U (73	
Won neutral	
Lost neutral	
Won in OT12/19/16 vs. UC Irvine (85	5-79 OT)
Lost in 0T 2/17/18 at Seattle U (73	
Won vs. ranked opp12/23/17 vs. #6/7 Miamis	
Lost vs. ranked opp 11/13/17 at #21/22 Saint Mary	s(92-74)
7 players with 10+ points 11/11/16 vs. Arizona	Christian
6 players with 10+ points1/12/17 vs. Grand	Canyon
5 players with 10+ points 11/9/18	vs. UTEP
4 players with 10+ points 11/21/18 vs	5. ENMU
3 players with 10+ points12/1/18 vs. Washingto	
Player with 20+ points3/16/18 vs. #20/18 Cl	
2 players with 20+ points 11/17/18 at New	
AJ Harris (31) & Terrell Bro	wn (20)
	(00.05)
Won by 20-29 points11/11/18 vs. ENMU	
Won by 30-39 points1/6/18 at Chicago State	(97-60)
Won by 40-49 points 11/11/16 vs. Arizona Christian	(100-52)
Won by 50+ points 11/27/00 vs. Arkansas-Pine Bluff	(113-49)
Lost by 20-29 points12/11/13 at #1 Arizona	(74-48)
Lost by 30-39 points 12/15/09 at UCLA (
Lost by 40-49 points12/17/04 at UL-Lafayette	
Lost by 50+ points	105 40)
	100-49)
Coursed 00 00 mainte 11 /01 /18 va EN	
Scored 90-99 points 11/21/18 vs. EN	
Scored 100+ points3/4/17 vs UT Rio Grande Val	ley (107)
Made 30+ field goals 11/21/18 vs. EN	
Made 35+ field goals 3/8/18 vs Chicago Sta	
Made 40+ field goals1/6/18 at Chicago St	ate (40)
Shot 55%+ in FGs11/17/18 at New Mexic	o (.566)
Shot 60%+ in FGs 11/22/16 vs. Nicholls Stat	e (.620)
Made 10+ 3-pointers12/1/18 vs. Washington St	ate (11)
Made 15+ 3-pointers 12/20/18 vs. Utah Va	
Made 25+ free throws 11/17/18 at New Mex	
Had 50+ rebounds	
Had 15+ assists	
Had 20+ assists2/15/18 at Utah Va	
Had 25+ assists	• •
Had 15+ steals 1/10/13 at Seattl	
Had less than 10 TOs 12/1/18 vs. Washington	
Had 20+ TOs 3/8/18 vs. Chicago Sta	te^ (20)
Forced 20+ TOs11/28/18 at UT	TEP (21)
Had 10+ blocked shots 1/16/16 vs. Chicago St	
, , , 5	. ,
THE LAST TIME AN AGGIE	
Scored 30-34 points 31, AJ Harris at New Mexico (11	/17/18)
Scored 35-39 points 36, Ian Baker at UTRGV (2	
Had 20+ rebounds22, Jemerrio Jones vs. Seattle U^	
Had 25+ rebounds	(J/ J/ J/ 10)
Had 25+ rebounds 27, Sam Lacey at Hardin Simmons (1	
Had 10+ assists 11, Jemerrio Jones vs. ENMU (12	
Had 5+ steals5, Daniel Mullings at #10/11 Kansas* (3	
Had 10+ steals11, Jemerrio Jones vs. ENMU (12,	
Had 5+ blocks 7, Pascal Siakam vs. CSU Bakersfield (2	
Had 10+ blocks 10, Sim Bhullar vs. Prairie View A&M (1	1/27/13)
Made 10+ FGs 10, Zach Lofton at Seattle U (2/	
Made 10+ FTs 11, Zach Lofton vs. Seattle U^ (3	
Made 5+ 3FGs6, AJ Harris at New Mexico (11/	
Had a triple-doublevs. Eastern New Mexico (12)	(12/17)

Had a triple-doublevs. Eastern New Mexico (12/12/17) Jemerrio Jones (10 Points, 11 Rebounds, 11 Assists) Had a double-double vs. #20/18 Clemson* (3/16/18)Jemerrio Jones (13 points, 14 rebounds) 2+ players with a double-double.. 2x, Last at UTRGV (3/3/18)Jemerrio Jones (18 Points, 13 Rebounds)Zach Lofton (17 Points, 10 Rebounds)

^Denotes WAC Tournament game (Las Vegas, Nev.) *Denotes NCAA Tournament game

\$Game played at the Stan Sheriff Center (Honolulu, Hawaii)



2018–19 PRESEASON QUICK FACTS

UNIVI	ERSITY INFORMATION
Name	New Mexico State University
Location	Las Cruces, N.M.
Founded	
Nickname	Aggies
Colors	Crimson & White
Enrollment	
Chancellor	Dr. Dan Arvizu
	Mario Moccia (@MarioMocciaNMSU)
	ministrator Dr. Renay Scott
	presentative Dr. Kevin Melendrez
Arena	Pan American Center
Capacity	
	KXPZ 99.5 FM (Flagship Station)
	TuneIn (New Mexico St. Aggies)
	KNMZ 103.7 FM (Alamogordo)
	KNMM 1150 AM (Albuquerque)
	KAMQ 1240 AM (Carlsbad)
	KHEY 1380 AM (El Paso)
	KYVA 1230 AM, 94.9 FM (Gallup)
	KMDS 107.1 FM (Las Vegas)
Website	www.NMStateSports.com

COACHING STAFF

Head Coach	Chris Jans (Second Season)
E-Mail	<u>beckv@nmsu.edu</u>
Office Phone	
NM State Career	
Collegiate Career	3rd Season (49-18)
Assistant Coach	James Miller (First Season)
E-Mail	jmill@nmsu.edu
Office Phone	
Assistant Coach	David Anwar (Second Season)
E-Mail	anward@nmsu.edu
Office Phone	
Assistant Coach	Jeff Mailhot (Second Season)
E-Mail	jmailhot@nmsu.edu
Office Phone	

SUPPORT STAFF

Director of Basketball Operations	TBD
Video Coordinator	Sean McClurg
Program Coordinator	Becky Veitch
Graduate Assistants	Keith Roberts
	Jovan Austin
Athletic Trainer	Nina Parsons
Strength & Conditioning	Zach Witherspoon
Team Managers Devin Bermu	dez, Paul Bernstein,
Rylee DeGroat, Andrew	Gallagher, Matt Hill
Marcus Holgui	n, Kameron Kennon

ATHLETIC MEDIA RELATIONS

Men's Basketball Contact	John Vu	
Office Phone	575-646-4120	
Cell Phone	714-728-9163	
E-Mail	<u>jvu@nmsu.edu</u>	
Twitter	<u>@JohnVuNMSU</u>	
Assistant AD - Media Relations	John Vu	
Assistant Director	Chris Kennedy	
	Christina Anderson	
Intern	Ty Stevers	
Fax		
Mailing Address	Athletic Media Relations	
	Street, Stan Fulton Center	
	Las Cruces, NM 88003	

	ALL	-TIMI	E SE	RIES	REC
Opponent	Home	Away	Neau	Overall	Last
Bakersfield	8-0	4-1	3-1	15-2	2018
California Baptist					
Chicago State	7-0	5-1	3-0	15-1	2018
Colorado State	2-1	0-4	0-0	2-5	2017
CSUN	1-0	0-0	0-0	1-0	1990
Drake	12-2	5-7	1-0	18-9	2013
Eastern New Mexico	18-2	5-2	0-0	23-4	2017
Grand Canyon	6-0	3-2	1-0	10-2	2018
Kansas	0-0	0-2	0-1	0-3	2015
New Mexico	60-46	40-73	0-2	100-121	2018
North Dakota State	1-0				
Northern Colorado	3-3	1-0	0-0	4-3	2014

	N HIST	

First Season	1904-05
First Season at Pan American Center	
Pan American Center Record	605-152 (.799)
WAC Record at Pan American Center	173-31 (.848)
All-Time Record	1989-939 (.679)
All-Time WAC Record	147-53 (.735)
WAC Championships (Last)	4 (2017-18)
WAC Tournament Championships (Last	t)8 (2017-18)
WAC Tournament Record	29-5 (.853)
Overall Postseason Record	17-34 (.333)
NCAA Appearances (Record)	21 (7-23)*
NIT Apperances (Record)	6, (5-6)
NAIA Appearances (Record)	4 (5-4)

TEAM INFORMATION

2017-18 Overall Record	
2017-18 Home Record	
2017-18 Road Record	
2017-18 Neutral Site Record	6-2
2017-18 WAC Record/Finish	12-2/First
2017-18 Postseason	NCAA First Round
2017-18 Final Ranking	NR
Starters Returning/Lost	
Letterwinners Returning/Lost	
Redshirts Returning/Lost	
Newcomers	6

SOCIAL MEDIA

Twitter	<u>@NMStateMBB</u>
Chris Jans	@coachchrisjans
James Miller	@JMiller Coach
Dave Anwar	@AnwarDave
Jeff Mailhot	@coachmailhot
Sean McClurg	@Sean_McClurg
Keith Roberts	@Keethus J
Jovan Austin	@JovanAustin
Instagram	@NMStateMBB
Facebook	/NMStateMBB

STARTERS RETURNING

Name	Pos.	MPG	PPG	RPG	APG
AJ Harris	G	27.7	9.4	1.9	1.7

os.	MPG	PPG	RPG	APG
G	4.4	2.1	1.7	1.6
G	14.1	5.2	1.7	0.5
F	15.3	4.0	4.3	0.4
		G 4.4 G 14.1	G 4.4 2.1 G 14.1 5.2	G 4.4 2.1 1.7 G 14.1 5.2 1.7

LETTERWINNERS LOST							
Name Pos. MPG PPG RPG APG							
Jemerrio Jones	F	28.4	11.0	13.2	3.1		
Sidy N'Dir	G	26.0	7.8	3.0	1.4		
Johnathon Wilki	ns F	17.7	6.3	4.3	1.3		
Zach Lofton	G	31.9	20.1	5.0	1.7		
Gabe Hadley	G	6.3	2.5	0.5	0.2		
Joe Garza	G	8.1	1.6	0.4	0.2		
Leston Gordon	С	2.0	0.5	0.6	0.1		

2017-18 TEAM STATISTICS

	<u></u>
Points/Per Game2,572/75.65	
Field Goal Percentage	1
3-point Field Goal Percentage	1
Rebounds Per Game1,402/41.2	
Assists Per Game	<u></u>
Steals Per Game	2
Blocks Per Game	2
*NCAA vacated 3 appearances from 1991-94 (3-3).	2

ORD (2018-19 OPPONENTS ONLY)

Opponent	Home	Away	Neau	Overall	Last
Saint Mary's	1-2	0-3	0-1	1-6	2017
San Diego	0-1	1-0	0-0	1-1	2017
Seattle U	7-0	4-3	3-0	14-3	2018
Texas A&M-Int'l					
UMKC	5-0	4-1	2-0	11-1	2018
Utah Valley	4-1	3-2	0-0	7-3	2018
UTEP	60-42	53-59	1-0	114-101	2018
UTRGV	9-1	6-2	1-0	16-3	2018
Washington State	1-0			1-0	2018
TOTAL	205-101	134-162	15-5	354-268	
-2018-19 games included					

@NMSTATEMBB Game Notes

AP POLL

Week 5 (Dec.	3)
----------	------	----

RK.	TEAM	RECORD	PTS
1.	Gonzaga(43)	8-0	1578
2.	Kansas(19)	6-0	1539
3.	Duke(1)	7-1	1463
4.	Virginia(1)	7-0	1367
5.	Michigan	8-0	1339
6.	Nevada	8-0	1300
7.	Tennessee	6-1	1238
8.	Auburn	6-1	1154
9.	Kentucky	7-1	1070
10.	Michigan State	6-2	915
11.	Florida State	6-1	871
12.	Wisconsin	7-1	809
13.	Texas Tech	7-0	783
14.	North Carolina	6-2	782
15.	Virginia Tech	6-1	675
16.	Kansas State	6-1	629
17.	Buffalo	7-0	515
18.	Iowa	6-1	417
19.	Ohio State	7-1	385
20.	Arizona State	7-0	384
21.	Villanova	6-2	356
22.	Mississippi State	6-1	243
23.	Maryland	7-1	204
24.	Nebraska	7-1	176
25.	Furman	8-0	101

Others receiving votes: Purdue 100, Syracuse 62, Marquette 47, Iowa State 46, Texas 44, Creighton 42, St. John's 39, Houston 30, NC State 14, Indiana 13, Arizona 12, Louisville 11, Clemson 11, TCU 9, Radford 9, Oregon 3, Arkansas 3, UCLA 3, Notre Dame 3, Florida 2, Boston College 2, Oklahoma 1, Davidson 1

Dropped from rankings: Texas 17, Oregon 18, Purdue 19

USA TODAY COACHES POLL Week 5 (Dec. 3)

TEAM	RECORD	PTS
Gonzaga(21)	8-0	788
Kansas(10)	6-0	771
Duke	7-1	712
Virginia	7-0	704
Michigan(1)	8-0	680
Nevada	8-0	629
Tennessee	6-1	618
Kentucky	7-1	547
Auburn	6-1	534
Michigan State	6-2	483
Florida State	6-1	405
North Carolina	6-2	389
Texas Tech	7-0	387
Virginia Tech	6-1	359
Kansas State	6-1	346
Wisconsin	7-1	322
Ohio State	7-1	249
Buffalo	7-0	241
lowalowa	6-1	185
Arizona State	7-0	156
Villanova	6-2	143
Mississippi State	6-1	124
Maryland	7-1	120
Purdue	5-3	89
Nebraska	7-1	73
	Gonzaga(21) Kansas(10) Duke Virginia Michigan(1) Nevada Tennessee Kentucky Auburn Michigan State Florida State Florida State North Carolina Texas Tech Virginia Tech Kansas State Wisconsin Ohio State Buffalo Iowalowa Arizona State Villanova Mississippi State Maryland Purdue	Gonzaga(21) 8-0 Kansas(10) 6-0 Duke 7-1 Virginia 7-0 Michigan(1) 8-0 Nevada 8-0 Tennessee 6-1 Kentucky 7-1 Auburn 6-1 Michigan State 6-2 Florida State 6-1 North Carolina 6-2 Texas Tech 7-0 Virginia Tech 6-1 Kansas State 6-1 Wisconsin 7-1 Ohio State 7-1 Buffalo 7-0 Villanova 6-2 Mississippi State 6-1 Maryland 7-1

Others receiving votes: Houston 58, Iowa State 33, St. John's 33, Creighton 32, Furman 30, UCLA 28, Clemson 24, Texas 24, Syracuse 22, NC State 11, Oregon 9, Indiana 8, Cincinnati 8, West Virginia 5, UCF 5, LSU 5, Pittsburgh 5, Florida 2, North Texas 2, Marquette 1, Radford 1

Dropped from rankings: Texas 17, Oregon 21, Clemson 24



GAME 8 - New Mexico



CHRIS JANS

EXPERIENCE	
NM State Experience	2nd Season
NM State Record	34-7
NM State WAC Record	12-2
Collegiate Experience (3rd as HC)	27 Seasons
Collegiate Record	55-19
Alma Mater	Loras College '91

New Mexico State Director of Athletics Mario Moccia handed the reigns to the coveted Aggie men's basketball program to Chris Jans on Monday, April 17, naming the Fairbank, Iowa, native the 26th head men's basketball coach at NM State.

The 25-year veteran took the helm of an Aggie team that won a program record 28 games and won 28 games himself in his first year. Since his arrival, New Mexico State has beaten its first AP top-10 opponent in 17 season as well as take down a pair of Power 5 teams in Illinois and then #6/7 Miami. His tenure started off with a bang, sweeping both UNM and UTEP before winning 11-straight.

Jans was named the WAC Coach the Year after leading the Aggies to a 12-2 conference finish to claim the regular-season title and added a WAC Tournament title to his name when the Aggies defeated Grand Canyon 72-58. Under his direction, Jemerrio Jones was named the WAC Player of Year while Zach Lofton was named First-Team All-WAC. Jones was also named to the all-defensive team while AJ Harris joined Lofton on the allnewcomer list. In addition, Jones and Lofton were named to the U.S. Basketball Writers Association's All-District VIII team.

He recently began his second-stint at Wichita State prior to the start of the 2016-17 season under head coach Greg Marshall. At the conclusion of this past season, Jans was elevated to associate head coach before taking the NM State head coaching job.

Prior to returning to WSU, Jans coordinated one of the nation's best turnarounds in 2014-15 in his first year as the head coach at Bowling Green. In just one season, he took a BGSU team that lost 20 games in 2013-14 and guided it to a record-setting 21-12 overall mark in 2014-15 – which was the most wins in a single-season for Bowling Green since 2001-02 (24).

With the 21 wins, Jans became the first head coach in Falcons history to lead the team to 20 wins or more in his first year at the helm. His record-setting 21 wins eclipsed the 18 wins set previously by hall of famers Harold Anderson and Bill Fitch.

The 2014-15 campaign also saw Jans lead BGSU to its first national postseason

tournament victory since 1975 when the Falcons defeated Saint Francis (Pa.) in the 2015 Collegeinsider.com Tournament (CIT).

In that same year, Bowling Green finished Mid-American Conference play 11-7 – which was the most wins in MAC play for BGSU since going 11-5 during the 2008-09 season. In addition, the Falcons also reeled off 11 road victories for the first time since the 1947-48 season. With the historic year for Falcon men's basketball, Jans was chosen by his peers as the National Association of Basketball Coaches' top first-year head coach with the 2015 Joe B. Hall National Coach of the Year award.

Before taking the helm at BGSU, Jans spent seven years alongside Marshall at Wichita State (2007-14). He was a member of the inaugural staff with Marshall at WSU and turned the program around to become the staple of the NCAA Tournament it is now. After just one season, the Shockers earned a CBI bid in 2009 followed by an NIT bid at home in 2010 with the help of future NBA guard Toure' Murry and center Garrett Stutz.

The Shockers began to break through in the 2010-11 campaign when they recorded 24 wins and a runner-up finish in conference play. Despite missing the Big Dance, WSU gave Shocker fans some hope when it reeled off five-consecutive wins and won the program's first NIT Championship.

Wichita State claimed the Missouri Valley Conference title the following year and made its first appearance in the NCAA Tournament since 2006 as the No. 5 seed before falling to the 12th-seeded Cinderella VCU Rams.

Jans was instrumental in landing Ron Baker, a future All-American and NBA player, who helped guide WSU to its deep run in the NCAA Tournament in 2013. The Shockers broke a lot of brackets that season, taking down Pittsburgh and the overall No. 1 seed Gonzaga to reach the Sweet 16 before taking down a hot La Salle and Ohio State team to earn Wichita State its first Final Four appearance since 1965.

In the final season of his first stint with the Shockers, Jans helped Wichita State set an NCAA record with a 35-0 start to the season. During that stretch, WSU ran the gamut in the Valley and became the first program to go undefeated in nearly 30 years. That season also saw Fred VanVleet, Cleanthony Early and Baker earn first-team all-conference selections while Early and VanVleet notched All-America honors on top of VanVleet adding MVC Player of the Year to his mantle of awards.

He began his coaching career as an assistant coach at NCAA Division III Elmhurst College in 1992 before taking a similar role at NAIA Grande View College in 1994. Jans earned his first head coaching opportunity when he took over at NJCAA Division II Kirkwood Community College in 1996.





Jans was named the Region XI Coach of the Year after guiding the Eagles to a 25-10 season, which included a conference title and the program's first-ever national tournament appearance. He followed up his rookie season with a 31-6 campaign highlighted by Kirkwood capturing the NJCAA Division II National Championship and Jans being named the National Coach of the Year.

Sandwiched in between his time at Independence Community College (1998-99) and Howard College (2001-03), Jans got his first taste of the Division I level as an assistant coach at Idaho (1999-01) under David Farrar.

After Howard, he took over at Chipola Junior College and joined forces with Greg Heiar - who played for Jans in his rookie season as a head coach at Kirkwood CC and was a fellow assistant coach at WSU. Success continued to follow Jans as he led Chipola JC to its first conference title in a decade while finishing sixth at the NJCAA Division I National Tournament and finished 32-5 overall.

Jans then made his second appearance at the Division I level, this time as an assistant coach at Illinois State (2004-07) on Porter Moser's staff before joining Marshall at Wichita State.

Jans was a three-year starter at Loras College (1987-91) and was named a captain as a senior. During his time in Dubuque, Iowa, he helped the Duhawks break 16 scoring records and two NCAA Division III records for three-point shooting.

A graduate of Loras College in 1991, Jans earned his bachelor degrees in marketing and finance. He and his wife Sheri have two kids, Nick and Maddie Gazda.

Jans' All-Time Re	cord		<u>Opponent</u>
Opponent	W	L	Miami (OH)
Akron	0	2	New Mexico
Alabama A&M	1	0	North Dakota State
Ball State	3	0	Northern Colorado
Buffalo	0	2	Northern Illinois
California Baptist			Northern New Mexico
Canisius	0	1	Ohio
Central Michigan	1	0	Prairie View A&M
Chicago State	4	0	Saint Francis (Pa.)
Clemson	0	1	Saint Mary's (CA)
Cleveland State	1	0	San Diego
Colorado State	1	0	Seattle U
CSU Bakersfield	2	0	South Florida
CSUN			Southeast Missouri State
Dayton	0	1	Texas A&M - Int'l
Davidson	1	0	Toledo
Detroit	1	0	UC Irvine
Drake	1	0	UMKC
East Central Universit	y 1	0	USC
Eastern Michigan	1	1	Utah Valley
Eastern New Mexico	2	0	UTEP
Ferris State	0	1	UT Rio Grande Valley
Grand Canyon	3	0	Washington State
Illinois	1	0	Western Kentucky
Kansas			Western Michigan
Kent State	1	1	Wright State
Miami (FL)	1	0	Total

-

THE JANS FILE

							Conference	
<u>Year</u>	School	Position	Overall	Pct.	Conf.	Pct.	<u>Tournament</u>	Postseason
<u> 1991-92</u>	Elmhurst	Assistant Coach						
<u>1992-93</u>	Elmhurst	Assistant Coach						
<u>1993-94</u>	Elmhurst	Assistant Coach						
<u>1994-95</u>	Grand View College	Assistant Coach						
<u>1995-96</u>	Grand View College	Assistant Coach						
<u>1996-97</u>	Kirkwood CC	Head Coach						
<u>1997-98</u>	Kirkwood CC	Head Coach						
<u>1998-99</u>	Independence CC	Head Coach						
<u>1999-00</u>	Idaho	Assistant Coach						
2000-01	Idaho	Assistant Coach						
2001-02	Howard JC	Head Coach						
<u>2002-03</u>	Howard JC	Head Coach						
<u>2003-04</u>	Chipola	Head Coach						
2004-05	Illinois State	Assistant Coach						
2005-06	Illinois State	Assistant Coach						
2006-07	Illinois State	Assistant Coach						
<u>2007-08</u>	Wichita State	Assistant Coach						
<u>2008-09</u>	Wichita State	Assistant Coach						
<u>2009-10</u>	Wichita State	Assistant Coach						
<u>2010-11</u>	Wichita State	Assistant Coach						
2011-12	Wichita State	Associate Head Coach						
<u>2012-13</u>	Wichita State	Associate Head Coach						
<u>2013-14</u>	Wichita State	Associate Head Coach						
<u>2014-15</u>	Bowling Green	Head Coach	21-12	.636	11-7	.611	1-1	1-1 (CIT)
<u>2015-16</u>	Wichita State	Consultant						
2016-17	Wichita State	Special Assistant						
<u>2017-18</u>	New Mexico State	Head Coach	28-6	.824	12-2	.857	3-0	0-1 (NCAA)
<u>2018-19</u>	New Mexico State	Head Coach	6-1		-			
Total	-	-	55-19	.743	23-9	.719	4-1	2 Appearances



@NMSTATEMBB Game Notes

0

0

0

0

0

0

0

0

0

0

0

0

-0

0 0

19

0

2

0 1

1

55



2018-19 NUMERICAL ROSTER

No.	Name	Pos.	Ht.	Wt.	Yr.	Hometown (Previous School)
0	Berrick JeanLouis	F	6-4	185	Fr.	Lehigh Acres, Fla. (Canterbury School)
1	Shunn Buchanan	G	6-0	175	Jr.	Durant, Miss. (Madison Central HS)
<u>3</u>	Terrell Brown	G	6-1	165	Jr.	Hayward, Calif. (City College of San Francisco)
4	JoJo Zamora	G	6-2	180	RSr.	Oakland, Calif. (Newark Memorial HS)
5	Clayton Henry	G	6-4	195	Jr.	Calgary, Canada (Palm Beach State)
10	Jabari Rice	G	6-4	165	RFr.	Houston, Texas (Thurgood Marshall HS)
<u>11</u>	Keyon Jones	G	6-1	195	Sr.	Dorchester, Mass. (Milton HS)
12	AJ Harris	G	5-9	175	RJr.	Dayton, Ohio (Ohio State)
13	C.J. Bobbitt	F	6-7	225	RJr.	Killeen, Texas (Denver)
15	Ivan Aurrecoechea	F	6-8	240	Jr.	Madrid, Spain (Indian Hills CC)
21	Addison Wallace	G	6-3	195	Fr.	Cleburne, Texas (Cleburne HS)
22	Eli Chuha	F	6-7	235	RSr.	Redlands, Calif. (Redlands East Valley HS)
<u>23</u>	Mohamed Thiam	F	6-9	210	Jr.	Dakar, Senegal (Marshalltown CC)
25	Robert Brown	F	6-9	235	RFr.	Dallas, Texas (Advanced Preparatory International)
35	Johnny McCants	F	6-7	230	RSo.	Las Cruces, N.M. (Oñate HS)
	Junub Chuol	G	6-3	166	Fr.	Omaha, Neb. (Blackburn HS)
	William McNair	F	6-10	265	Fr.	Philadelphia, Pa (Martin Luther King HS)
	Tennessee Owens	G	5-11	165	RFr.	Las Cruces, N.M. (Alabama-Huntsville)
	Trevelin Queen	G	6-6	190	Jr.	Glen Burnie, Md. (NMMI)

2018-19 ALPHABETICAL ROSTER

No.	Name	Pos.	Ht.	Wt.	Yr.	Hometown (Previous School)
15	Ivan Aurrecoechea	F	6-8	240	Jr.	Madrid, Spain (Indian Hills CC)
13	C.J. Bobbitt	F	6-7	225	RJr.	Killeen, Texas (Denver)
<u>25</u>	Robert Brown	F	6-9	235	RFr.	Dallas, Texas (Advanced Preparatory International)
3	Terrell Brown	G	6-1	165	Jr.	Hayward, Calif. (City College of San Francisco)
1	Shunn Buchanan	G	6-0	175	Jr.	Durant, Miss. (Madison Central HS)
22	Eli Chuha	F	6-7	235	RSr.	Redlands, Calif. (Redlands East Valley HS)
	Junub Chuol	G	6-3	166	Fr.	Omaha, Neb. (Blackburn HS)
<u>12</u>	AJ Harris	G	5-9	175	RJr.	Dayton, Ohio (Ohio State)
5	Clayton Henry	G	6-4	195	Jr.	Calgary, Canada (Palm Beach State)
0	Berrick JeanLouis	F	6-4	185	Fr.	Lehigh Acres, Fla. (Canterbury School)
<u>11</u>	Keyon Jones	G	6-1	195	Sr.	Dorchester, Mass. (Milton HS)
<u>35</u>	Johnny McCants	F	6-7	230	RSo.	Las Cruces, N.M. (Oñate HS)
	William McNair	F	6-10	265	Fr.	Philadelphia, Pa. (Martin Luther King HS)
	Tennessee Owens	G	5-11	165	RFr.	Las Cruces, N.M. (Alabama-Huntsville)
	Trevelin Queen	G	6-6	190	Jr.	Glen Burnie, Md. (NMMI)
<u>10</u>	Jabari Rice	G	6-4	165	RFr.	Houston, Texas (Thurgood Marshall HS)
<u>23</u>	Mohamed Thiam	F	6-9	210	Jr.	Dakar, Senegal (Marshalltown CC)
<u>21</u>	Addison Wallace	G	6-3	195	Fr.	Cleburne, Texas (Cleburne HS)
4	JoJo Zamora	G	6-2	180	RSr.	Oakland, Calif. (Newark Memorial HS)

COACHING AND SUPPORT STAFF

Name	Position	Experience	Alma Mater
Chris Jans	Head Coach	Second Season	Loras College (1991)
James Miller	Assistant Coach	First Season	Colorado State (2005)
David Anwar	Assistant Coach	Second Season	Fitchburg State (1998)
Jeff Mailhot	Assistant Coach	Second Season	Cal Baptist (2005)
Sean McClurg	Video Coordinator	First Season	Virginia Tech (2017)
Becky Veitch	Program Coordinator	Seventh Season	
John Vu	Sports Information	Third Season	Humboldt State (2010)
Nina Parsons	Athletic Trainer	First Season	Fort Lewis College (2015)
Zach Witherspoon	Strength & Conditioning	Third Season	Carson-Newman (2014)
Keith Roberts	Graduate Assistant	Third Season	NM State (2016)
Jovan Austin	Graduate Assistant	Second Season	Texas A&M-Commerce (2017)

ROSTER BREAKDOWN

By Class Seniors (3)

Eli Chuha (RSr.), Keyon Jones, JoJo Zamora (RSr.)

Juniors (8)

Shunn Buchanan, AJ Harris (RJr.), C.J. Bobbitt (RJr.), Ivan Aurrecoechea, Clayton Henry, Trevelin Queen, Mohamed Thiam, Terrell Brown

Sophomores (1)

Johnny McCants (RSo.)

Freshmen (4)

Robert Brown, Berrick JeanLouis, Jabari Rice, Addison Wallace

Redshirts (3)

Junub Chuol, William McNair, Tennessee Owens

By Position

Guards (10)

Terrell Brown, Shunn Buchanan, AJ Harris, Clayton Henry, Keyon Jones, Jabari Rice, JoJo Zamora, Addison Wallace,Junub Chuol, Tennessee Owens, Trevelin Queen

Forwards (8)

C.J. Bobbitt, Robert Brown, Eli Chuha, Ivan Aurrecoechea, Berrick JeanLouis, Johnny McCants, William McNair, Mohamed Thiam

By Home Country

USA (16) Canada (1) Spain (1) Senegal (1)

Pronunciation Guide

David Anwar	ann-waar
Ivan Aurrecoechea ee	e-von ow-ooh-rray-coe-uh-chay-uu
Terrell Brown	TUH-rell
Shunn Buchanan	Shawn
Eli Chuha	chew-uh
Junub Chuol	juh-noob chool
Berrick JeanLouis	zhawn-loo-ee
Keyon Jones	key-ahn
Jeff Mailhot	MY-it
Jabari Rice	juh-bar-ree
Mohamed Thiam	moe-hom-med chahm
JoJo Zamora	zuh-more-ruh



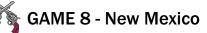
2018-19 Results

RECORD: ALL GAMES CONFERENCE NON-CONFER		OVERALL 6-1 0-0 6-1	HOME 4-1 0-0 4-1		AWAY 2-0 0-0 2-0	NEUTRAL 0-0 0-0 0-0	
Date	Oppone	nt		Score	At	. High Points	High Rebounds
11/06/18	NORTH [DAKOTA ST.	W	73-56	435	8 (16)Zamora, JoJo	(7)Henry, Clayton
11/09/18	UTEP		W	96-69	612	5 (14)Henry, Clayton	(6)Chuha, Eli
							(6)Rice, Jabari
11/14/18	SAINT M	ARY'S (CA)		58-73	L 666	0 (15)Harris, AJ	(6)Aurrecoechea, Ivan
							(6)Chuha, Eli
11/17/18	at New M	1exico	W	98-94	1439	3 (31)Harris, AJ	(9)Thiam, Mohamed
11/21/18	EASTER	N N.M.	W	92-65	380	7 (14)Brown, Terrell	(9)Henry, Clayton
11/28/18	at UTEP		W	62-58	610	6 (15)Aurrecoechea, Iva	n (6)Aurrecoechea, Ivan
12/01/18	WASHIN	GTON ST.	W	69-63	488	0 (15)Bobbitt, C.J.	(7)Bobbitt, C.J.
							(7)Aurrecoechea, Ivan

* - Conference game

Attendance Summary	Games	Attend	Avg/Game
Home	5	25830	5166
Away	2	20499	10250
Neutral	0	0	0
Total	7	46329	6618







2018-19 STATISTICS OVERALL HOME AWAY **RECORD:** NEUTRAL ALL GAMES 6-1 4-1 2-0 0-0 0-0 0-0 CONFERENCE 0-0 0-0 NON-CONFERENCE 6-1 4-1 2-0 0-0

					Total		3-Poir	nt	F-Thro	W		Rebou	inds									
##	Player	gp-gs	min	avg	fg-fga	fg%	3fg-fga	3fg%	ft-fta	ft%	off	def	tot	avg	pf	dq	а	to	blk	stl	pts	avg
12	Harris, AJ	6-6	154	25.7	28-60	.467	10-28	.357	11-17	.647	2	7	9	1.5	11	1	13	7	0	2	77	12.8
03	Brown, Terrell	7-1	162	23.1	20-51	.392	14-33	.424	29-37	.784	5	16	21	3.0	17	0	11	8	0	3	83	11.9
15	Aurrecoechea, Ivan	7-3	134	19.1	28-50	.560	0-0	.000	14-19	.737	15	20	35	5.0	12	0	6	10	0	0	70	10.0
22	Chuha, Eli	5-4	100	20.0	18-30	.600	0-2	.000	7-9	.778	14	16	30	6.0	5	0	7	4	3	3	43	8.6
05	Henry, Clayton	7-7	150	21.4	19-46	.413	11-33	.333	4-6	.667	10	22	32	4.6	9	0	6	4	0	2	53	7.6
04	Zamora, JoJo	7-4	103	14.7	17-49	.347	3-20	.150	2-3	.667	5	8	13	1.9	9	0	4	7	1	2	39	5.6
23	Thiam, Mohamed	7-2	95	13.6	13-33	.394	7-21	.333	5-9	.556	7	19	26	3.7	8	0	1	7	1	2	38	5.4
13	Bobbitt, C.J.	7-5	125	17.9	12-27	.444	7-15	.467	7-12	.583	6	16	22	3.1	12	0	4	6	3	2	38	5.4
35	McCants, Johnny	3-0	45	15.0	4-9	.444	1-5	.200	6-11	.545	4	5	9	3.0	3	0	2	2	5	2	15	5.0
10	Rice, Jabari	7-0	94	13.4	10-26	.385	3-14	.214	11-15	.733	7	12	19	2.7	18	1	4	3	1	5	34	4.9
00	JeanLouis, Berrick	3-0	26	8.7	4-9	.444	1-6	.167	3-5	.600	2	5	7	2.3	1	0	2	3	0	0	12	4.0
01	Buchanan, Shunn	7-1	124	17.7	7-18	.389	1-4	.250	9-11	.818	1	10	11	1.6	17	0	17	5	0	9	24	3.4
11	Jones, Keyon	7-2	82	11.7	7-22	.318	2-10	.200	2-4	.500	7	12	19	2.7	9	0	6	5	0	3	18	2.6
25	Brown, Robert	2-0	11	5.5	1-2	.500	0-0	.000	2-2	1.000	0	0	0	0.0	2	0	0	0	0	0	4	2.0
	Team										2	1	3					1				
	Total	7	1405		188-432	.435	60-191	.314	112-160	.700	87	169	256	36.6	133	2	83	72	14	35	548	78.3
	Opponents	7	1403		170-371	.458	63-151	.417	75-115	.652	41	168	209	29.9	155	-	59	106	12	31	478	68.3

TEAM STATISTICS	NMSU	OPP
SCORING	548	478
Points per game	78.3	68.3
Scoring margin	+10.0	-
FIELD GOALS-ATT	188-432	170-371
Field goal pct	.435	.458
3 POINT FG-ATT	60-191	63-151
3-point FG pct	.314	.417
3-pt FG made per game	8.6	9.0
FREE THROWS-ATT	112-160	75-115
Free throw pct	.700	.652
F-Throws made per game	16.0	10.7
REBOUNDS	256	209
Rebounds per game	36.6	29.9
Rebounding margin	+6.7	-
ASSISTS	83	59
Assists per game	11.9	8.4
TURNOVERS	72	106
Turnovers per game	10.3	15.1
Turnover margin	+4.9	-
Assist/turnover ratio	1.2	0.6
STEALS	35	31
Steals per game	5.0	4.4
BLOCKS	14	12
Blocks per game	2.0	1.7
ATTENDANCE	25830	20499
Home games-Avg/Game	5-5166	2-10250
Neutral site-Avg/Game	-	0-0
Score by Periods 1st		
New Mexico State 258	290 548	

209 269

478

Date	Opponent		Score	Att.
11/06/18	NORTH DAKOTA ST.	W	73-56	4358
11/09/18	UTEP	W	96-69	6125
11/14/18	SAINT MARY'S (CA)	L	58-73	6660
11/17/18	at New Mexico	W	98-94	14393
11/21/18	EASTERN N.M.	W	92-65	3807
11/28/18	at UTEP	W	62-58	6106
12/01/18	WASHINGTON ST.	W	69-63	4880

* - Conference game



Opponents

@NMSTATEMBB Game Notes

2017-18 WAC STATISTICS

RECORD:	OVERALL	НОМЕ	AWAY	NEUTRAL
ALL GAMES	12-2	7-0	5-2	0-0
CONFERENCE	12-2	7-0	5-2	0-0
NON-CONFERENCE	0-0	0-0	0-0	0-0

					Total		3-Poir	nt	F-Thro	W		Rebou	nds									
##	Player	gp-gs	min	avg	fg-fga	fg%	3fg-fga	3fg%	ft-fta	ft%	off	def	tot	avg	pf	dq	а	to	blk	stl	pts	avg
23	Lofton, Zach	14-13	447	31.9	88-202	.436	40-104	.385	60-73	.822	20	50	70	5.0	30	0	29	34	2	14	276	19.7
10	Jones, Jemerrio	14-13	413	29.5	73-134	.545	1-13	.077	11-25	.440	50	148	198	14.1	24	0	45	32	6	15	158	11.3
22	Chuha, Eli	14-0	263	18.8	54-88	.614	0-7	.000	20-37	.541	22	50	72	5.1	20	1	14	20	1	5	128	9.1
12	Harris, AJ	14-14	385	27.5	44-130	.338	15-58	.259	14-24	.583	6	30	36	2.6	33	0	46	27	3	12	117	8.4
13	N'Dir, Sidy	14-14	368	26.3	32-85	.376	14-42	.333	33-44	.750	15	32	47	3.4	24	0	23	7	9	4	111	7.9
11	Wilkins, Johnathon	14-14	242	17.3	39-65	.600	6-15	.400	5-12	.417	20	18	38	2.7	35	1	19	10	5	2	89	6.4
35	McCants, Johnny	14-1	201	14.4	29-50	.580	0-2	.000	3-13	.231	22	36	58	4.1	19	0	6	5	12	4	61	4.4
00	Jones, Keyon	14-0	162	11.6	20-44	.455	13-33	.394	5-8	.625	5	13	18	1.3	24	0	6	9	0	5	58	4.1
03	Hadley, Gabe	12-0	69	5.8	12-28	.429	11-22	.500	1-2	.500	0	7	7	0.6	1	0	2	1	1	1	36	3.0
15	Garza, Joe	9-0	53	5.9	6-14	.429	6-13	.462	4-5	.800	0	2	2	0.2	5	0	1	2	0	0	22	2.4
01	Buchanan, Shunn	14-1	199	14.2	10-35	.286	2-12	.167	1-1	1.000	1	23	24	1.7	22	0	25	11	1	7	23	1.6
05	Miles, Kortrijk	7-0	10	1.4	2-2	1.000	0-0	.000	1-3	.333	1	1	2	0.3	3	0	1	1	0	0	5	0.7
24	Gordon, Leston	9-0	13	1.4	2-2	1.000	0-0	.000	0-0	.000	2	4	6	0.7	3	0	1	3	0	0	4	0.4
	Team										15	13	28					4				
	Total	14	2825		411-879	.468	108-321	.336	158-247	.640	179	427	606	43.3	243	2	218	166	40	69	1088	77.7
	Opponents	14	2825		299-800	.374	88-305	.289	190-270	.704	123	339	462	33.0	247	-	132	180	33	68	876	62.6

TEAM STATISTICS		NMSU	OPP	
SCORING		1088	876	
Points per game		77.7	62.6	
Scoring margin		+15.1	-	
FIELD GOALS-ATT		411-879	299-800	
Field goal pct		.468		
3 POINT FG-ATT		108-321	88-305	
3-point FG pct		.336	.289	
3-pt FG made per game		7.7	6.3	
FREE THROWS-ATT		158-247	190-270	
Free throw pct		.640	.704	
F-Throws made per game		11.3	13.6	
REBOUNDS		606	462	
Rebounds per game		43.3	33.0	
Rebounding margin		+10.3	-	
ASSISTS		218	132	
Assists per game		15.6	9.4	
TURNOVERS		166	180	
Turnovers per game		11.9	12.9	
Turnover margin		+1.0	-	
Assist/turnover ratio		1.3	0.7	
STEALS		69	68	
Steals per game		4.9	4.9	
BLOCKS		40	33	
Blocks per game		2.9		
ATTENDANCE		43784	20564	
Home games-Avg/Game		7-6255	7-2938	
Neutral site-Avg/Game		-	0-0	
Score by Periods 1s	t 2no	t OT	Totals	
New Mexico State 512			1088	
Opponents 42			876	
	0.		510	

Date	Opponent		Score	Att.
1/6/18	at Chicago State	W	97-60	563
1/11/18	at Grand Canyon	W	70-59	7521
1/13/18	at CSU Bakersfield	W	66-53	3326
01/18/18	SEATTLE U	W	75-62	5035
01/20/18	UTAH VALLEY	W	86-59	6046
01/27/18	at UMKC	W	73-48	1410
02/03/18	UT RIO GRANDE VALLEY	W	90-67	5115
02/08/18	CSU BAKERSFIELD	W	69-43	4206
02/10/18	GRAND CANYON	W	74-70	12989
02/15/18	at Utah Valley	L	79-86	4271
02/17/18	at Seattle U	Lot	63-73	2270
02/22/18	CHICAGO STATE	W	78-67	4404
02/24/18	UMKC	W	82-58	5989
3/3/18	at UT Rio Grande Valley	W	86-71	1203

^ = Diamond Head Classic (Honolulu, Hawaii) % = WAC Tournament (Las Vegas, Nev.)

* = Conference game

* *



GAME 8 - New Mexico

2018-19 TEAM GAME-BY-GAME

				Total		3-Point	ers	Free thr	OWS		Rebou	inds								
Opponent	Date	Score		fg-fga	pct	3fg-fga	pct	ft-fta	pct	off	def	tot	avg	pf	а	t/o	blk	stl	pts	avg
NORTH DAKOTA ST.	11/06/18	73-56	W	29-66	.439	5-26	.192	10-16	.625	15	32	47	47.0	14	8	8	3	5	73	73.0
UTEP	11/09/18	96-69	W	36-73	.493	12-32	.375	12-19	.632	12	29	41	44.0	21	17	7	1	5	96	84.5
SAINT MARY'S (CA)	11/14/18	58-73	L	20-55	.364	2-18	.111	16-23	.696	10	22	32	40.0	14	6	6	1	3	58	75.7
at New Mexico	11/17/18	98-94	W	30-53	.566	12-23	.522	26-39	.667	10	21	31	37.8	28	12	14	1	6	98	81.2
EASTERN N.M.	11/21/18	92-65	W	30-77	.390	11-35	.314	21-28	.750	21	27	48	39.8	20	14	11	6	5	92	83.4
at UTEP	11/28/18	62-58	W	22-50	.440	7-23	.304	11-14	.786	8	18	26	37.5	22	12	17	2	4	62	79.8
WASHINGTON ST.	12/01/18	69-63	W	21-58	.362	11-34	.324	16-21	.762	11	20	31	36.6	14	14	9	0	7	69	78.3
New Mexico State		548		188-432	.435	60-191	.314	112-160	.700	87	169	256	36.6	133	83	72	14	35	548	78.3
Opponents		478		170-371	.458	63-151	.417	75-115	.652	41	168	209	29.9	155	59	106	12	31	478	68.3

Games played: 7 Points/game: 78.3 FG Pct: 43.5 3FG Pct: 31.4 FT Pct: 70.0 Rebounds/game: 36.6 Assists/game: 11.9 Turnovers/game: 10.3 Assist/turnover ratio: 1.2 Steals/game: 5.0 Blocks/game: 2.0





2018-19 TEAM-BY-TEAM COMPARISON

Opponent	1st	2nd	Score	Mar	Total FG	FG Pct	3-Pointers	3FG Pct	Free Throws	FT Pct	Rebou	inds	Assist	T/Over	Block	Steal	Fouls
NORTH DAKOTA ST.	36/20	37/36	73-56	+17	29-66/20-56	.439/.357	5-26/10-27	.192/.370	10-16/6-9	.625/.667	47/31	+16	8/8	8/11	3/3	5/3	14/14
UTEP	43/39	53/30	96-69	+27	36-73/25-58	.493/.431	12-32/8-18	.375/.444	12-19/11-19	.632/.579	41/28	+13	17/6	7/13	1/1	5/2	21/24
SAINT MARY'S (CA)	23/32	35/41	58-73	(15)	20-55/25-54	.364/.463	2-18/9-22	.111/.409	16-23/14-16	.696/.875	32/34	(2)	6/9	6/8	1/0	3/5	14/21
New Mexico	44/38	54/56	98-94	+4	30-53/31-52	.566/.596	12-23/11-20	.522/.550	26-39/21-30	.667/.700	31/22	+9	12/13	14/15	1/2	6/8	28/30
EASTERN N.M.	51/29	41/36	92-65	+27	30-77/20-49	.390/.408	11-35/11-23	.314/.478	21-28/14-20	.750/.700	48/28	+20	14/10	11/19	6/4	5/6	20/28
UTEP	28/26	34/32	62-58	+4	22-50/23-48	.440/.479	7-23/5-14	.304/.357	11-14/7-14	.786/.500	26/32	(6)	12/9	17/22	2/1	4/5	22/20
WASHINGTON ST.	33/25	36/38	69-63	+6	21-58/26-54	.362/.481	11-34/9-27	.324/.333	16-21/2-7	.762/.286	31/34	(3)	14/4	9/18	0/1	7/2	14/18

Note: Game totals are displayed in the format TEAM/OPPONENT for each category







			20	18-19 P	DINTS-REI	BOUNDS-A	SSISTS			
				00	01	03	04	05	10	11
Opponent	Date	Score		JEANLOUIS,	BUCHANAN,S	BROWN, TERR	ZAMORA, JOJ	HENRY,CLAY	RICE, JABAR	JONES,KEYO
NORTH DAKOTA ST.	11/06/18	73-56	W	2-4-0	0-2-1	13-3-0	16-5-0	8-7-1	1-4-0	4-6-2
UTEP	11/09/18	96-69	W	0-3-1	8-2-2	11-5-2	6-1-1	14-5-2	6-6-1	3-3-2
SAINT MARY'S (CA)	11/14/18	58-73	L	DNP	2-1-0	7-4-2	3-2-0	1-2-1	5-1-1	0-3-0
at New Mexico	11/17/18	98-94	W	DNP	5-1-1	20-1-1	0-0-0	7-4-0	7-4-1	0-0-0
EASTERN N.M.	11/21/18	92-65	W	10-0-1	4-3-6	14-2-2	7-3-2	9-9-0	6-1-0	3-4-0
at UTEP	11/28/18	62-58	W	DNP	2-1-0	4-1-2	2-1-0	9-5-2	6-2-1	8-2-2
				12	13	15	22	23	25	35
Opponent	Date	Score		HARRIS,AJ	BOBBITT,CJ	AURRECOECH	CHUHA,ELI	THIAM,MOHA	BROWN, ROBE	MCCANTS, JO
NORTH DAKOTA ST.	11/06/18	73-56	W	7-1-2	0-4-1	9-4-0	6-5-1	7-1-0	0-0-0	DNP
UTEP	11/09/18	96-69	W	6-1-3	13-4-0	11-2-1	11-6-2	7-3-0	DNP	DNP
SAINT MARY'S (CA)	11/14/18	58-73	L	15-2-1	0-3-0	12-6-0	9-6-1	4-2-0	DNP	DNP
at New Mexico	11/17/18	98-94	W	31-0-2	5-2-2	7-3-2	7-7-2	9-9-1	DNP	DNP
EASTERN N.M.	11/21/18	92-65	W	DNP	0-2-0	12-7-0	10-6-1	8-8-0	4-0-0	5-2-2
at UTEP	11/28/18	62-58	W	6-2-3	5-0-1	15-6-1	DNP	0-2-0	DNP	5-3-0



2018-19 HIGH/LOW ANALYSIS

	-					-	A A A A A A A A A A A A A A A A A A A
	New	Mexico	State - TEAM GAME HIGHS			Op	ponent - GAME HIGHS
POINTS	98		at New Mexico (11/17/18)	POINTS	9		at New Mexico (11/17/18)
	96 92		UTEP (11/09/18) EASTERN N.M. (11/21/18)			3 9	SAINT MARY'S (CA) (11/14/18) UTEP (11/09/18)
	73		NORTH DAKOTA ST. (11/06/18)		6	5	EASTERN N.M. (11/21/18)
	69		WASHINGTON ST. (12/01/18)		6	3	WASHINGTON ST. (12/01/18) at New Mexico (11/17/18)
TELD GOALS MADE	36 30		UTEP (11/09/18) EASTERN N.M. (11/21/18)	FIELD GOALS MADE		6	WASHINGTON ST. (12/01/18)
	30		at New Mexico (11/17/18)	FIELD GOAL ATTEMPTS	5	8	UTEP (11/09/18)
TELD GOAL ATTEMPTS	77		EASTERN N.M. (11/21/18)	FIELD GOAL PERCENTAGE	5	6 6 (31-5	NORTH DAKOTA ST. (11/06/18) 2) at New Mexico (11/17/18)
FIELD GOAL PERCENTAGE	73 .566	(30-53)	UTEP (11/09/18) at New Mexico (11/17/18)	FIELD GOAL PERCENTAGE	.39		4) WASHINGTON ST. (12/01/18)
	.493		UTEP (11/09/18)	3 PT FIELD GOALS MADE	1	1	EASTERN N.M. (11/21/18)
B PT FIELD GOALS MADE	12 12		at New Mexico (11/17/18) UTEP (11/09/18)	3 PT FG ATTEMPTS	1		at New Mexico (11/17/18) WASHINGTON ST. (12/01/18)
PT FG ATTEMPTS	35		EASTERN N.M. (11/21/18)	SPITGATIENETS	2		NORTH DAKOTA ST. (12/01/18)
	34	(12.22)	WASHINGTON ST. (12/01/18)	3 PT FG PERCENTAGE			0) at New Mexico (11/17/18)
PT FG PERCENTAGE			at New Mexico (11/17/18) UTEP (11/09/18)	FREE THROWS MADE	.47 2		3) EASTERN N.M. (11/21/18) at New Mexico (11/17/18)
REE THROWS MADE	26	(12 52)	at New Mexico (11/17/18)		1	4	EASTERN N.M. (11/21/18)
	21		EASTERN N.M. (11/21/18)		1		SAINT MARY'S (CA) (11/14/18)
REE THROW ATTEMPTS	39 28		at New Mexico (11/17/18) EASTERN N.M. (11/21/18)	FREE THROW ATTEMPTS	3		at New Mexico (11/17/18) EASTERN N.M. (11/21/18)
REE THROW PERCENTAGE	.786		at UTEP (11/28/18)	FREE THROW PERCENTAGE	.87	5 (14-1	6) SAINT MARY'S (CA) (11/14/18)
EBOUNDS		(16-21)	WASHINGTON ST. (12/01/18) EASTERN N.M. (11/21/18)		.70		
EDUUNDS	48 47		NORTH DAKOTA ST. (11/21/18)	REBOUNDS	.70 3		0) EASTERN N.M. (11/21/18) WASHINGTON ST. (12/01/18)
SSISTS	17		UTEP (11/09/18)		3	4	SAINT MARY'S (CA) (11/14/18)
	14 14		WASHINGTON ST. (12/01/18) EASTERN N.M. (11/21/18)	ASSISTS	1		at New Mexico (11/17/18)
TEALS	7		WASHINGTON ST. (12/01/18)	STEALS	1	0 8	EASTERN N.M. (11/21/18) at New Mexico (11/17/18)
	6		at New Mexico (11/17/18)			6	EASTERN N.M. (11/21/18)
LOCKED SHOTS	6 3		EASTERN N.M. (11/21/18) NORTH DAKOTA ST. (11/06/18)	BLOCKED SHOTS		4 3	EASTERN N.M. (11/21/18)
URNOVERS	17		at UTEP (11/28/18)	TURNOVERS		2	NORTH DAKOTA ST. (11/06/18) at UTEP (11/28/18)
	14		at New Mexico (11/17/18)			9	EASTERN N.M. (11/21/18)
OULS	28 22		at New Mexico (11/17/18) at UTEP (11/28/18)	FOULS		0 8	at New Mexico (11/17/18) EASTERN N.M. (11/21/18)
	N	ew Mexi	ico State - GAME LOWS			Орро	nent - GAME LOWS
01015		ew Mexi	ico State - GAME LOWS	POINTS		Орро	
OINTS	58 62	ew Mexi	SAINT MARY'S (CA) (11/14/18)	POINTS	56 58	Орро	NORTH DAKOTA ST. (11/06/18) at UTEP (11/28/18)
POINTS	58 62 69	ew Mexi	SAINT MARY'S (CA) (11/14/18) at UTEP (11/28/18) WASHINGTON ST. (12/01/18)	POINTS	58 63	Орро	NORTH DAKOTA ST. (11/06/18) at UTEP (11/28/18) WASHINGTON ST. (12/01/18)
OINTS	58 62 69 73	ew Mexi	SAINT MARY'S (CA) (11/14/18) at UTEP (11/28/18) WASHINGTON ST. (12/01/18) NORTH DAKOTA ST. (11/06/18)		58 63 65 69	Орро	NORTH DAKOTA ST. (11/06/18) at UTEP (11/28/18) WASHINGTON ST. (12/01/18) EASTERN N.M. (11/21/18) UTEP (11/09/18)
	58 62 69	ew Mexi	SAINT MARY'S (CA) (11/14/18) at UTEP (11/28/18) WASHINGTON ST. (12/01/18)	POINTS FIELD GOALS MADE	58 63 65 69 20	Орро	NORTH DAKOTA ST. (11/06/18) at UTEP (11/28/18) WASHINGTON ST. (12/01/18) EASTERN N.M. (11/21/18) UTEP (11/09/18) NORTH DAKOTA ST. (11/06/18)
IELD GOALS MADE	58 62 69 73 92 20 21	ew Mexi	SAINT MARY'S (CA) (11/14/18) at UTEP (11/28/18) WASHINGTON ST. (12/01/18) NORTH DAKOTA ST. (11/06/18) EASTERN N.M. (11/21/18) SAINT MARY'S (CA) (11/14/18) WASHINGTON ST. (12/01/18)		58 63 65 69 20 20 48	Орро	NORTH DAKOTA ST. (11/06/18) at UTEP (11/28/18) WASHINGTON ST. (12/01/18) EASTERN N.M. (11/21/18) UTEP (11/09/18) NORTH DAKOTA ST. (11/06/18) EASTERN N.M. (11/21/18) at UTEP (11/28/18)
TIELD GOALS MADE	58 69 73 92 20 21 50	ew Mexi	SAINT MARY'S (CA) (11/14/18) at UTEP (11/28/18) WASHINGTON ST. (12/01/18) NORTH DAKOTA ST. (11/06/18) EASTERN N.M. (11/21/18) SAINT MARY'S (CA) (11/14/18) WASHINGTON ST. (12/01/18) at UTEP (11/28/18)	FIELD GOALS MADE FIELD GOAL ATTEMPTS	58 63 65 69 20 20 48 49		NORTH DAKOTA ST. (11/06/18) at UTEP (11/28/18) WASHINGTON ST. (12/01/18) EASTERN N.M. (11/21/18) UTEP (11/09/18) NORTH DAKOTA ST. (11/06/18) EASTERN N.M. (11/21/18) at UTEP (11/28/18) EASTERN N.M. (11/21/18)
IELD GOALS MADE IELD GOAL ATTEMPTS	58 62 69 73 92 20 21 50 53 .362 ((21-58)	SAINT MARY'S (CA) (11/14/18) at UTEP (11/28/18) WASHINGTON ST. (12/01/18) NORTH DAKOTA ST. (11/06/18) EASTERN N.M. (11/21/18) SAINT MARY'S (CA) (11/14/18) WASHINGTON ST. (12/01/18) at New Mexico (11/17/18) WASHINGTON ST. (12/01/18)	FIELD GOALS MADE FIELD GOAL ATTEMPTS FIELD GOAL PERCENTAGE	58 63 65 69 20 20 20 48 49 .357	(20-56)	NORTH DAKOTA ST. (11/06/18) at UTEP (11/28/18) WASHINGTON ST. (12/01/18) EASTERN N.M. (11/21/18) UTEP (11/09/18) NORTH DAKOTA ST. (11/06/18) EASTERN N.M. (11/21/18) at UTEP (11/28/18)
IELD GOALS MADE IELD GOAL ATTEMPTS IELD GOAL PERCENTAGE	58 62 69 73 92 20 21 50 53 .362 (.364 ((21-58)	SAINT MARY'S (CA) (11/14/18) at UTEP (11/28/18) WASHINGTON ST. (12/01/18) NORTH DAKOTA ST. (11/06/18) EASTERN N.M. (11/21/18) SAINT MARY'S (CA) (11/14/18) WASHINGTON ST. (12/01/18) at UTEP (11/28/18) at New Mexico (11/17/18) WASHINGTON ST. (12/01/18) SAINT MARY'S (CA) (11/14/18)	FIELD GOALS MADE FIELD GOAL ATTEMPTS	58 63 69 20 20 48 49 .357 .408 5	(20-56)	NORTH DAKOTA ST. (11/06/18) at UTEP (11/28/18) WASHINGTON ST. (12/01/18) EASTERN N.M. (11/21/18) UTEP (11/09/18) NORTH DAKOTA ST. (11/06/18) EASTERN N.M. (11/21/18) EASTERN N.M. (11/21/18) NORTH DAKOTA ST. (11/06/18) EASTERN N.M. (11/21/18) at UTEP (11/28/18)
IELD GOALS MADE IELD GOAL ATTEMPTS IELD GOAL PERCENTAGE	58 62 69 73 92 20 21 50 53 .362 ((21-58)	SAINT MARY'S (CA) (11/14/18) at UTEP (11/28/18) WASHINGTON ST. (12/01/18) NORTH DAKOTA ST. (11/06/18) EASTERN N.M. (11/21/18) SAINT MARY'S (CA) (11/14/18) WASHINGTON ST. (12/01/18) at UTEP (11/28/18) at New Mexico (11/17/18) WASHINGTON ST. (12/01/18) SAINT MARY'S (CA) (11/14/18)	FIELD GOALS MADE FIELD GOAL ATTEMPTS FIELD GOAL PERCENTAGE	58 63 69 20 20 48 49 .357 .408	(20-56)	NORTH DAKOTA ST. (11/06/18) at UTEP (11/28/18) WASHINGTON ST. (12/01/18) EASTERN N.M. (11/21/18) UTEP (11/09/18) NORTH DAKOTA ST. (11/06/18) EASTERN N.M. (11/21/18) At UTEP (11/28/18) EASTERN N.M. (11/21/18) NORTH DAKOTA ST. (11/06/18) EASTERN N.M. (11/21/18)
IELD GOALS MADE IELD GOAL ATTEMPTS IELD GOAL PERCENTAGE PT FIELD GOALS MADE	58 62 69 73 92 20 21 50 53 .362 (.364 (2 5 18	(21-58)	SAINT MARY'S (CA) (11/14/18) at UTEP (11/28/18) WASHINGTON ST. (12/01/18) NORTH DAKOTA ST. (11/06/18) EASTERN N.M. (11/21/18) SAINT MARY'S (CA) (11/14/18) WASHINGTON ST. (12/01/18) at UTEP (11/28/18) at New Mexico (11/17/18) WASHINGTON ST. (12/01/18) SAINT MARY'S (CA) (11/14/18) NORTH DAKOTA ST. (11/06/18) SAINT MARY'S (CA) (11/14/18)	FIELD GOALS MADE FIELD GOAL ATTEMPTS FIELD GOAL PERCENTAGE 3 PT FIELD GOALS MADE 3 PT FG ATTEMPTS	58 63 65 69 20 20 48 49 .357 .408 5 8 14 18	(20-56) (20-49)	NORTH DAKOTA ST. (11/06/18) at UTEP (11/28/18) WASHINGTON ST. (12/01/18) EASTERN N.M. (11/21/18) UTEP (11/09/18) NORTH DAKOTA ST. (11/06/18) EASTERN N.M. (11/21/18) EASTERN N.M. (11/21/18) NORTH DAKOTA ST. (11/06/18) EASTERN N.M. (11/21/18) at UTEP (11/28/18) UTEP (11/09/18) at UTEP (11/09/18)
IELD GOALS MADE IELD GOAL ATTEMPTS IELD GOAL PERCENTAGE PT FIELD GOALS MADE	58 62 69 73 92 20 21 50 53 .362 (.364 (2 5 18 23	(21-58)	SAINT MARY'S (CA) (11/14/18) at UTEP (11/28/18) WASHINGTON ST. (12/01/18) NORTH DAKOTA ST. (11/06/18) EASTERN N.M. (11/21/18) SAINT MARY'S (CA) (11/14/18) WASHINGTON ST. (12/01/18) at UTEP (11/28/18) at New Mexico (11/17/18) WASHINGTON ST. (12/01/18) SAINT MARY'S (CA) (11/14/18) NORTH DAKOTA ST. (11/06/18) SAINT MARY'S (CA) (11/14/18) At New Mexico (11/17/18)	FIELD GOALS MADE FIELD GOAL ATTEMPTS FIELD GOAL PERCENTAGE 3 PT FIELD GOALS MADE	58 63 65 69 20 20 48 49 .357 .408 5 8 14 18 .333	(20-56) (20-49) (9-27)	NORTH DAKOTA ST. (11/06/18) at UTEP (11/28/18) WASHINGTON ST. (12/01/18) EASTERN N.M. (11/21/18) UTEP (11/09/18) NORTH DAKOTA ST. (11/06/18) EASTERN N.M. (11/21/18) at UTEP (11/28/18) NORTH DAKOTA ST. (11/06/18) EASTERN N.M. (11/21/18) at UTEP (11/28/18) UTEP (11/09/18) at UTEP (11/09/18) UTEP (11/09/18)
IELD GOALS MADE IELD GOAL ATTEMPTS IELD GOAL PERCENTAGE PT FIELD GOALS MADE PT FG ATTEMPTS	58 62 69 73 92 20 21 50 53 .362 (.364 (2 5 18 8 23 23	(21-58) (20-55)	SAINT MARY'S (CA) (11/14/18) at UTEP (11/28/18) WASHINGTON ST. (12/01/18) NORTH DAKOTA ST. (11/06/18) EASTERN N.M. (11/21/18) SAINT MARY'S (CA) (11/14/18) WASHINGTON ST. (12/01/18) at UTEP (11/28/18) at New Mexico (11/17/18) WASHINGTON ST. (12/01/18) SAINT MARY'S (CA) (11/14/18) NORTH DAKOTA ST. (11/06/18) SAINT MARY'S (CA) (11/14/18)	FIELD GOALS MADE FIELD GOAL ATTEMPTS FIELD GOAL PERCENTAGE 3 PT FIELD GOALS MADE 3 PT FG ATTEMPTS	58 63 65 69 20 20 48 49 .357 .408 5 8 14 18 .333 .357 2	(20-56) (20-49)	NORTH DAKOTA ST. (11/06/18) at UTEP (11/28/18) WASHINGTON ST. (12/01/18) EASTERN N.M. (11/21/18) UTEP (11/09/18) NORTH DAKOTA ST. (11/06/18) EASTERN N.M. (11/21/18) EASTERN N.M. (11/21/18) NORTH DAKOTA ST. (11/06/18) EASTERN N.M. (11/21/18) at UTEP (11/28/18) UTEP (11/09/18) at UTEP (11/09/18) at UTEP (11/09/18) UTEP (11/09/18) WASHINGTON ST. (12/01/18)
IELD GOALS MADE IELD GOAL ATTEMPTS IELD GOAL PERCENTAGE PT FIELD GOALS MADE PT FG ATTEMPTS PT FG PERCENTAGE	58 62 69 73 92 20 21 50 53 .362 (.364 (2 5 5 18 23 23 23 .111 .192	(21-58) (20-55) (2-18)	SAINT MARY'S (CA) (11/14/18) at UTEP (11/28/18) WASHINGTON ST. (12/01/18) NORTH DAKOTA ST. (11/06/18) EASTERN N.M. (11/21/18) SAINT MARY'S (CA) (11/14/18) WASHINGTON ST. (12/01/18) at UTEP (11/28/18) at New Mexico (11/17/18) WASHINGTON ST. (12/01/18) SAINT MARY'S (CA) (11/14/18) NORTH DAKOTA ST. (11/06/18) SAINT MARY'S (CA) (11/14/18) at New Mexico (11/17/18) at New Mexico (11/17/18) sAINT MARY'S (CA) (11/14/18) at New Mexico (11/17/18) sAINT MARY'S (CA) (11/14/18) sAINT MARY'S (CA) (11/14/18) MORTH DAKOTA ST. (11/06/18)	FIELD GOALS MADE FIELD GOAL ATTEMPTS FIELD GOAL PERCENTAGE 3 PT FIELD GOALS MADE 3 PT FG ATTEMPTS 3 PT FG PERCENTAGE FREE THROWS MADE	58 63 65 20 20 48 49 .357 .408 5 8 14 18 .333 .357 2 6	(20-56) (20-49) (9-27)	NORTH DAKOTA ST. (11/06/18) at UTEP (11/28/18) WASHINGTON ST. (12/01/18) EASTERN N.M. (11/21/18) UTEP (11/09/18) NORTH DAKOTA ST. (11/06/18) EASTERN N.M. (11/21/18) at UTEP (11/28/18) EASTERN N.M. (11/21/18) NORTH DAKOTA ST. (11/06/18) EASTERN N.M. (11/21/18) at UTEP (11/09/18) at UTEP (11/09/18) UTEP (11/09/18) UTEP (11/09/18) WASHINGTON ST. (12/01/18) WASHINGTON ST. (12/01/18) WASHINGTON ST. (12/01/18) WASHINGTON ST. (12/01/18)
IELD GOALS MADE IELD GOAL ATTEMPTS IELD GOAL PERCENTAGE PT FIELD GOALS MADE PT FG ATTEMPTS PT FG PERCENTAGE	58 62 69 73 92 20 21 53 .362 (2 5 18 23 23 .111 .192 10	(21-58) (20-55) (2-18)	SAINT MARY'S (CA) (11/14/18) at UTEP (11/28/18) WASHINGTON ST. (12/01/18) NORTH DAKOTA ST. (11/06/18) EASTERN N.M. (11/21/18) SAINT MARY'S (CA) (11/14/18) WASHINGTON ST. (12/01/18) at UTEP (11/28/18) at New Mexico (11/17/18) WASHINGTON ST. (12/01/18) SAINT MARY'S (CA) (11/14/18) SAINT MARY'S (CA) (11/14/18) NORTH DAKOTA ST. (11/06/18) SAINT MARY'S (CA) (11/14/18) at New Mexico (11/17/18) at UTEP (11/28/18) SAINT MARY'S (CA) (11/14/18) NORTH DAKOTA ST. (11/06/18) NORTH DAKOTA ST. (11/06/18) NORTH DAKOTA ST. (11/06/18)	FIELD GOALS MADE FIELD GOAL ATTEMPTS FIELD GOAL PERCENTAGE 3 PT FIELD GOALS MADE 3 PT FG ATTEMPTS 3 PT FG PERCENTAGE FREE THROWS MADE FREE THROW ATTEMPTS	58 63 69 20 20 48 49 .357 .408 5 8 14 18 .333 .357 2 6 6 7 9	(20-56) (20-49) (9-27) (5-14)	NORTH DAKOTA ST. (11/06/18) at UTEP (11/28/18) WASHINGTON ST. (12/01/18) EASTERN N.M. (11/21/18) UTEP (11/09/18) NORTH DAKOTA ST. (11/06/18) EASTERN N.M. (11/21/18) At UTEP (11/28/18) EASTERN N.M. (11/21/18) At UTEP (11/28/18) UTEP (11/09/18) at UTEP (11/28/18) UTEP (11/09/18) UTEP (11/09/18) UTEP (11/09/18) WASHINGTON ST. (12/01/18) NORTH DAKOTA ST. (11/06/18) WASHINGTON ST. (12/01/18) NORTH DAKOTA ST. (11/06/18)
TIELD GOALS MADE TIELD GOAL ATTEMPTS TIELD GOAL PERCENTAGE OF FIELD GOALS MADE TI FIG ATTEMPTS TI FIG PERCENTAGE TREE THROWS MADE	58 62 69 73 92 20 21 50 53 .362 (.364 (2 5 18 23 23 .111 .192 10 11	(21-58) (20-55) (2-18)	SAINT MARY'S (CA) (11/14/18) at UTEP (11/28/18) WASHINGTON ST. (12/01/18) NORTH DAKOTA ST. (11/06/18) EASTERN N.M. (11/21/18) SAINT MARY'S (CA) (11/14/18) WASHINGTON ST. (12/01/18) at UTEP (11/28/18) at New Mexico (11/17/18) WASHINGTON ST. (12/01/18) SAINT MARY'S (CA) (11/14/18) NORTH DAKOTA ST. (11/06/18) SAINT MARY'S (CA) (11/14/18) at New Mexico (11/17/18) at New Mexico (11/17/18) at New Mexico (11/17/18) SAINT MARY'S (CA) (11/14/18) NORTH DAKOTA ST. (11/06/18) SAINT MARY'S (CA) (11/14/18) NORTH DAKOTA ST. (11/06/18) AT UTEP (11/28/18) at UTEP (11/28/18)	FIELD GOALS MADE FIELD GOAL ATTEMPTS FIELD GOAL PERCENTAGE 3 PT FIELD GOALS MADE 3 PT FG ATTEMPTS 3 PT FG PERCENTAGE FREE THROWS MADE	58 63 69 20 20 48 49 .357 .408 5 8 14 18 .3357 2 6 7 7 9 .286	(20-56) (20-49) (9-27) (5-14) (2-7)	NORTH DAKOTA ST. (11/06/18) at UTEP (11/28/18) WASHINGTON ST. (12/01/18) EASTERN N.M. (11/21/18) UTEP (11/09/18) NORTH DAKOTA ST. (11/06/18) EASTERN N.M. (11/21/18) at UTEP (11/28/18) NORTH DAKOTA ST. (11/06/18) EASTERN N.M. (11/21/18) at UTEP (11/09/18) at UTEP (11/09/18) UTEP (11/09/18) UTEP (11/09/18) WASHINGTON ST. (12/01/18) at UTEP (11/28/18) WASHINGTON ST. (12/01/18) NORTH DAKOTA ST. (11/06/18) WASHINGTON ST. (12/01/18) NORTH DAKOTA ST. (11/06/18) WASHINGTON ST. (12/01/18)
TIELD GOALS MADE TIELD GOAL ATTEMPTS TIELD GOAL PERCENTAGE PT FIELD GOALS MADE PT FG ATTEMPTS PT FG PERCENTAGE TREE THROWS MADE TREE THROW ATTEMPTS	58 62 69 73 92 20 21 50 53 .362 (2 5 18 23 23 .111 .192 23 23 .111 .192 10 11 14 16	(21-58) (20-55) (2-18) (5-26)	SAINT MARY'S (CA) (11/14/18) at UTEP (11/28/18) WASHINGTON ST. (12/01/18) NORTH DAKOTA ST. (11/06/18) EASTERN N.M. (11/21/18) SAINT MARY'S (CA) (11/14/18) WASHINGTON ST. (12/01/18) at UTEP (11/28/18) at New Mexico (11/17/18) WASHINGTON ST. (12/01/18) SAINT MARY'S (CA) (11/14/18) SAINT MARY'S (CA) (11/14/18) NORTH DAKOTA ST. (11/06/18) SAINT MARY'S (CA) (11/14/18) at New Mexico (11/17/18) at UTEP (11/28/18) SAINT MARY'S (CA) (11/14/18) NORTH DAKOTA ST. (11/06/18) NORTH DAKOTA ST. (11/06/18) NORTH DAKOTA ST. (11/06/18) at UTEP (11/28/18) at UTEP (11/28/18) at UTEP (11/28/18)	FIELD GOALS MADE FIELD GOAL ATTEMPTS FIELD GOAL PERCENTAGE 3 PT FIELD GOALS MADE 3 PT FG ATTEMPTS 3 PT FG PERCENTAGE FREE THROWS MADE FREE THROW ATTEMPTS	58 63 69 20 20 48 49 .357 .408 5 8 14 18 .333 .357 2 6 6 7 9	(20-56) (20-49) (9-27) (5-14)	NORTH DAKOTA ST. (11/06/18) at UTEP (11/28/18) WASHINGTON ST. (12/01/18) EASTERN N.M. (11/21/18) UTEP (11/09/18) NORTH DAKOTA ST. (11/06/18) EASTERN N.M. (11/21/18) At UTEP (11/28/18) EASTERN N.M. (11/21/18) At UTEP (11/28/18) UTEP (11/09/18) at UTEP (11/28/18) UTEP (11/09/18) UTEP (11/09/18) UTEP (11/09/18) WASHINGTON ST. (12/01/18) NORTH DAKOTA ST. (11/06/18) WASHINGTON ST. (12/01/18) NORTH DAKOTA ST. (11/06/18)
IELD GOALS MADE IELD GOAL ATTEMPTS IELD GOAL PERCENTAGE PT FIELD GOALS MADE PT FG ATTEMPTS PT FG PERCENTAGE REE THROWS MADE REE THROW ATTEMPTS	58 62 69 73 92 20 21 50 53 .362 (2 5 18 23 23 .111 .192 0 11 14 6 .625 ((21-58) (20-55) (2-18) (5-26) (10-16)	SAINT MARY'S (CA) (11/14/18) at UTEP (11/28/18) WASHINGTON ST. (12/01/18) NORTH DAKOTA ST. (11/06/18) EASTERN N.M. (11/21/18) SAINT MARY'S (CA) (11/14/18) WASHINGTON ST. (12/01/18) at UTEP (11/28/18) at New Mexico (11/17/18) WASHINGTON ST. (12/01/18) SAINT MARY'S (CA) (11/14/18) NORTH DAKOTA ST. (11/06/18) SAINT MARY'S (CA) (11/14/18) at New Mexico (11/17/18) at New Mexico (11/17/18) at New Mexico (11/17/18) SAINT MARY'S (CA) (11/14/18) NORTH DAKOTA ST. (11/06/18) SAINT MARY'S (CA) (11/14/18) NORTH DAKOTA ST. (11/06/18) AT UTEP (11/28/18) at UTEP (11/28/18)	FIELD GOALS MADE FIELD GOAL ATTEMPTS FIELD GOAL PERCENTAGE 3 PT FIELD GOALS MADE 3 PT FG ATTEMPTS 3 PT FG PERCENTAGE FREE THROWS MADE FREE THROW ATTEMPTS FREE THROW PERCENTAGE	58 63 69 20 48 49 .357 .408 5 8 14 18 .333 .357 7 9 .286 .500 22 28	(20-56) (20-49) (9-27) (5-14) (2-7)	NORTH DAKOTA ST. (11/06/18) at UTEP (11/28/18) WASHINGTON ST. (12/01/18) EASTERN N.M. (11/21/18) UTEP (11/09/18) NORTH DAKOTA ST. (11/06/18) EASTERN N.M. (11/21/18) At UTEP (11/28/18) EASTERN N.M. (11/21/18) NORTH DAKOTA ST. (11/06/18) EASTERN N.M. (11/21/18) at UTEP (11/09/18) at UTEP (11/09/18) TUTEP (11/09/18) UTEP (11/09/18) WASHINGTON ST. (12/01/18) At UTEP (11/28/18) WASHINGTON ST. (12/01/18) NORTH DAKOTA ST. (11/06/18) WASHINGTON ST. (12/01/18) NORTH DAKOTA ST. (12/01/18) NORTH DAKOTA ST. (12/01/18) NORTH DAKOTA ST. (12/01/18) WASHINGTON ST. (12/01/18) WASHINGTON ST. (12/01/18) UTEP (11/28/18) at New Mexico (11/17/18) UTEP (11/09/18)
IELD GOALS MADE IELD GOAL ATTEMPTS IELD GOAL PERCENTAGE PT FIELD GOALS MADE PT FG ATTEMPTS PT FG PERCENTAGE REE THROWS MADE REE THROW PERCENTAGE	$\begin{array}{c} 58\\62\\69\\73\\92\\20\\21\\50\\53\\.362\\(\\2\\5\\.362\\(\\2\\5\\.111\\.192\\23\\23\\.111\\.192\\10\\11\\.192\\.625\\(\\.625\\(\\.625\\(\\.625\\(\\26\\)\\$	(21-58) (20-55) (2-18) (5-26) (10-16)	SAINT MARY'S (CA) (11/14/18) at UTEP (11/28/18) WASHINGTON ST. (12/01/18) NORTH DAKOTA ST. (11/06/18) EASTERN N.M. (11/21/18) SAINT MARY'S (CA) (11/14/18) WASHINGTON ST. (12/01/18) at UTEP (11/28/18) at UTEP (11/28/18) SAINT MARY'S (CA) (11/14/18) SAINT MARY'S (CA) (11/14/18) SAINT MARY'S (CA) (11/14/18) NORTH DAKOTA ST. (11/06/18) SAINT MARY'S (CA) (11/14/18) at UTEP (11/28/18) SAINT MARY'S (CA) (11/14/18) NORTH DAKOTA ST. (11/06/18) SAINT MARY'S (CA) (11/14/18) At UTEP (11/28/18) SAINT MARY'S (CA) (11/14/18) NORTH DAKOTA ST. (11/06/18) NORTH DAKOTA ST. (11/06/18) At UTEP (11/28/18) MORTH DAKOTA ST. (11/06/18) MORTH DAKOTA ST. (11/06/18) UTEP (11/09/18) at UTEP (11/28/18)	FIELD GOALS MADE FIELD GOAL ATTEMPTS FIELD GOAL PERCENTAGE 3 PT FIELD GOALS MADE 3 PT FG ATTEMPTS 3 PT FG PERCENTAGE FREE THROWS MADE FREE THROW ATTEMPTS FREE THROW PERCENTAGE	58 63 69 20 20 48 49 .357 .408 5 8 14 8 .333 .357 2 6 7 9 .286 6 5500 22	(20-56) (20-49) (9-27) (5-14) (2-7)	NORTH DAKOTA ST. (11/06/18) at UTEP (11/28/18) WASHINGTON ST. (12/01/18) EASTERN N.M. (11/21/18) UTEP (11/09/18) NORTH DAKOTA ST. (11/06/18) EASTERN N.M. (11/21/18) At UTEP (11/28/18) NORTH DAKOTA ST. (11/06/18) EASTERN N.M. (11/21/18) at UTEP (11/28/18) UTEP (11/09/18) at UTEP (11/28/18) UTEP (11/09/18) at UTEP (11/28/18) WASHINGTON ST. (12/01/18) NORTH DAKOTA ST. (12/01/18) NORTH DAKOTA ST. (11/06/18) WASHINGTON ST. (12/01/18) NORTH DAKOTA ST. (12/01/18) NORTH DAKOTA ST. (12/01/18) WASHINGTON ST. (12/01/1
IELD GOALS MADE IELD GOAL ATTEMPTS IELD GOAL PERCENTAGE PT FIELD GOALS MADE PT FG ATTEMPTS PT FG PERCENTAGE REE THROWS MADE REE THROW ATTEMPTS REE THROW PERCENTAGE	58 62 69 73 92 20 21 50 53 .362 (2 5 18 23 23 .111 .192 23 .111 .192 10 11 14 6.625 (632 (26 31	(21-58) (20-55) (2-18) (5-26) (10-16)	SAINT MARY'S (CA) (11/14/18) at UTEP (11/28/18) WASHINGTON ST. (12/01/18) NORTH DAKOTA ST. (11/06/18) EASTERN N.M. (11/21/18) SAINT MARY'S (CA) (11/14/18) WASHINGTON ST. (12/01/18) at UTEP (11/28/18) at New Mexico (11/17/18) WASHINGTON ST. (12/01/18) SAINT MARY'S (CA) (11/14/18) SAINT MARY'S (CA) (11/14/18) SAINT MARY'S (CA) (11/14/18) MORTH DAKOTA ST. (11/06/18) SAINT MARY'S (CA) (11/14/18) at New Mexico (11/17/18) at UTEP (11/28/18) SAINT MARY'S (CA) (11/14/18) NORTH DAKOTA ST. (11/06/18) NORTH DAKOTA ST. (11/06/18) NORTH DAKOTA ST. (11/06/18) MORTH DAKOTA ST. (11/06/18) NORTH DAKOTA ST. (11/06/18) NORTH DAKOTA ST. (11/06/18) NORTH DAKOTA ST. (11/06/18) UTEP (11/28/18) at UTEP (11/28/18)	FIELD GOALS MADE FIELD GOAL ATTEMPTS FIELD GOAL ATTEMPTS FIELD GOAL PERCENTAGE 3 PT FIELD GOALS MADE 3 PT FG ATTEMPTS 3 PT FG PERCENTAGE FREE THROWS MADE FREE THROW ATTEMPTS FREE THROW PERCENTAGE REBOUNDS ASSISTS	58 63 65 20 20 48 357 .408 5 8 14 18 .333 .357 2 6 7 9 .286 500 22 8 28 28 28 4 6	(20-56) (20-49) (9-27) (5-14) (2-7)	NORTH DAKOTA ST. (11/06/18) at UTEP (11/28/18) WASHINGTON ST. (12/01/18) EASTERN N.M. (11/21/18) UTEP (11/09/18) NORTH DAKOTA ST. (11/06/18) EASTERN N.M. (11/21/18) NORTH DAKOTA ST. (11/06/18) EASTERN N.M. (11/21/18) NORTH DAKOTA ST. (11/06/18) EASTERN N.M. (11/21/18) at UTEP (11/28/18) UTEP (11/09/18) at UTEP (11/28/18) UTEP (11/09/18) WASHINGTON ST. (12/01/18) NORTH DAKOTA ST. (11/06/18) WASHINGTON ST. (12/01/18) NORTH DAKOTA ST. (11/06/18) WASHINGTON ST. (12/01/18) NORTH DAKOTA ST. (12/01/18) NORTH DAKOTA ST. (11/06/18) WASHINGTON ST. (12/01/18) UTEP (11/28/18) at UTEP (11/28/18) at UTEP (11/09/18) EASTERN N.M. (11/21/18) WASHINGTON ST. (12/01/18) UTEP (11/09/18)
IELD GOALS MADE IELD GOAL ATTEMPTS IELD GOAL PERCENTAGE PT FIELD GOALS MADE PT FG ATTEMPTS PT FG PERCENTAGE REE THROWS MADE REE THROW ATTEMPTS REE THROW PERCENTAGE EBOUNDS	$\begin{array}{c} 58\\62\\69\\73\\92\\20\\21\\50\\53\\.362\\(\\2\\5\\.362\\(\\2\\5\\.111\\.192\\23\\23\\.111\\.192\\10\\11\\.192\\.625\\(\\.625\\(\\.625\\(\\.625\\(\\26\\)\\$	(21-58) (20-55) (2-18) (5-26) (10-16)	SAINT MARY'S (CA) (11/14/18) at UTEP (11/28/18) WASHINGTON ST. (12/01/18) NORTH DAKOTA ST. (11/06/18) EASTERN N.M. (11/21/18) SAINT MARY'S (CA) (11/14/18) WASHINGTON ST. (12/01/18) at UTEP (11/28/18) at New Mexico (11/17/18) WASHINGTON ST. (12/01/18) SAINT MARY'S (CA) (11/14/18) SAINT MARY'S (CA) (11/14/18) MORTH DAKOTA ST. (11/06/18) SAINT MARY'S (CA) (11/14/18) NORTH DAKOTA ST. (11/06/18) MORTH DAKOTA ST. (11/06/18) at UTEP (11/28/18) NORTH DAKOTA ST. (11/06/18) MORTH DAKOTA ST. (11/07/18) MASHINGTON ST. (12/01/18)	FIELD GOALS MADE FIELD GOAL ATTEMPTS FIELD GOAL PERCENTAGE 3 PT FIELD GOALS MADE 3 PT FG ATTEMPTS 3 PT FG PERCENTAGE FREE THROWS MADE FREE THROW ATTEMPTS FREE THROW PERCENTAGE REBOUNDS	58 63 65 69 20 48 49 357 .408 5 8 14 18 .337 2 6 6 7 9 9 .286 6 7 7 9 22 28 8 4 4 6 2	(20-56) (20-49) (9-27) (5-14) (2-7)	NORTH DAKOTA ST. (11/06/18) at UTEP (11/28/18) WASHINGTON ST. (12/01/18) EASTERN N.M. (11/21/18) UTEP (11/09/18) NORTH DAKOTA ST. (11/06/18) EASTERN N.M. (11/21/18) At UTEP (11/28/18) NORTH DAKOTA ST. (11/06/18) EASTERN N.M. (11/21/18) NORTH DAKOTA ST. (11/06/18) EASTERN N.M. (11/21/18) at UTEP (11/28/18) UTEP (11/09/18) at UTEP (11/28/18) WASHINGTON ST. (12/01/18) NORTH DAKOTA ST. (11/06/18) WASHINGTON ST. (12/01/18) At UTEP (11/09/18) at New Mexico (11/17/18) UTEP (11/09/18) EASTERN N.M. (11/21/18) WASHINGTON ST. (12/01/18) UTEP (11/09/18) UTEP (11/09/18) UTEP (11/09/18)
IELD GOALS MADE IELD GOAL ATTEMPTS IELD GOAL PERCENTAGE PT FIELD GOALS MADE PT FG ATTEMPTS PT FG PERCENTAGE REE THROWS MADE REE THROW ATTEMPTS REE THROW PERCENTAGE EBOUNDS SSISTS	$\begin{array}{c} 58\\62\\69\\73\\92\\20\\21\\50\\.362\\(\\2\\5\\18\\23\\.362\\(\\2\\5\\111\\.192\\23\\.111\\.192\\23\\.111\\.192\\23\\.111\\.192\\23\\.111\\.192\\23\\.111\\.192\\23\\.111\\.192\\23\\.111\\.192\\23\\.111\\.192\\23\\.111\\.192\\23\\.111\\.192\\23\\.111\\.192\\23\\.111\\.192\\23\\.111\\.192\\23\\.111\\.192\\23\\.111\\.192\\23\\.192\\.192\\23\\.192\\.192\\.192\\.192\\.192\\.192\\.192\\.192$	(21-58) (20-55) (2-18) (5-26) (10-16)	SAINT MARY'S (CA) (11/14/18) at UTEP (11/28/18) WASHINGTON ST. (12/01/18) NORTH DAKOTA ST. (11/06/18) EASTERN N.M. (11/21/18) SAINT MARY'S (CA) (11/14/18) WASHINGTON ST. (12/01/18) at UTEP (11/28/18) at New Mexico (11/17/18) WASHINGTON ST. (12/01/18) SAINT MARY'S (CA) (11/14/18) SAINT MARY'S (CA) (11/14/18) SAINT MARY'S (CA) (11/14/18) NORTH DAKOTA ST. (11/06/18) SAINT MARY'S (CA) (11/14/18) at New Mexico (11/17/18) at UTEP (11/28/18) SAINT MARY'S (CA) (11/14/18) NORTH DAKOTA ST. (11/06/18) NORTH DAKOTA ST. (11/06/18) UTEP (11/28/18) at UTEP (11/28/18) at UTEP (11/28/18) at UTEP (11/28/18) at New Mexico (11/17/18) WASHINGTON ST. (12/01/18) SAINT MARY'S (CA) (11/14/18) NORTH DAKOTA ST. (11/06/18) WASHINGTON ST. (12/01/18) SAINT MARY'S (CA) (11/14/18) NORTH DAKOTA ST. (11/06/18)	FIELD GOALS MADE FIELD GOAL ATTEMPTS FIELD GOAL ATTEMPTS FIELD GOAL PERCENTAGE 3 PT FIELD GOALS MADE 3 PT FG ATTEMPTS 3 PT FG PERCENTAGE FREE THROWS MADE FREE THROW ATTEMPTS FREE THROW PERCENTAGE REBOUNDS ASSISTS	58 63 65 20 20 48 357 .408 5 8 14 18 .333 .357 2 6 7 9 .286 500 22 8 28 28 28 4 6	(20-56) (20-49) (9-27) (5-14) (2-7)	NORTH DAKOTA ST. (11/06/18) at UTEP (11/28/18) WASHINGTON ST. (12/01/18) EASTERN N.M. (11/21/18) UTEP (11/09/18) NORTH DAKOTA ST. (11/06/18) EASTERN N.M. (11/21/18) NORTH DAKOTA ST. (11/06/18) EASTERN N.M. (11/21/18) NORTH DAKOTA ST. (11/06/18) EASTERN N.M. (11/21/18) at UTEP (11/28/18) UTEP (11/09/18) at UTEP (11/28/18) UTEP (11/09/18) WASHINGTON ST. (12/01/18) NORTH DAKOTA ST. (11/06/18) WASHINGTON ST. (12/01/18) NORTH DAKOTA ST. (11/06/18) WASHINGTON ST. (12/01/18) NORTH DAKOTA ST. (12/01/18) NORTH DAKOTA ST. (11/06/18) WASHINGTON ST. (12/01/18) UTEP (11/28/18) at UTEP (11/28/18) at UTEP (11/09/18) EASTERN N.M. (11/21/18) WASHINGTON ST. (12/01/18) UTEP (11/09/18)
IELD GOALS MADE IELD GOAL ATTEMPTS IELD GOAL PERCENTAGE PT FIELD GOALS MADE PT FG ATTEMPTS PT FG PERCENTAGE REE THROWS MADE REE THROW ATTEMPTS REE THROW PERCENTAGE EBOUNDS	$\begin{array}{c} 58\\ 62\\ 69\\ 73\\ 92\\ 20\\ 21\\ 50\\ 53\\ .362\\ (\\ 2\\ 5\\ 18\\ 23\\ 23\\ .111\\ .192\\ 10\\ .111\\ .192\\ 10\\ .111\\ .14\\ .16\\ .632\\ (\\ .6$	(21-58) (20-55) (2-18) (5-26) (10-16)	SAINT MARY'S (CA) (11/14/18) at UTEP (11/28/18) WASHINGTON ST. (12/01/18) NORTH DAKOTA ST. (11/06/18) EASTERN N.M. (11/21/18) SAINT MARY'S (CA) (11/14/18) WASHINGTON ST. (12/01/18) at UTEP (11/28/18) at New Mexico (11/17/18) WASHINGTON ST. (12/01/18) SAINT MARY'S (CA) (11/14/18) SAINT MARY'S (CA) (11/14/18) MORTH DAKOTA ST. (11/06/18) SAINT MARY'S (CA) (11/14/18) NORTH DAKOTA ST. (11/06/18) at UTEP (11/28/18) at UTEP (11/28/18) MORTH DAKOTA ST. (11/06/18) MORTH DAKOTA ST. (11/06/18) UTEP (11/09/18) at NEP (11/28/18) at NEP (11/28/18) at NEP (11/28/18) at NEP (11/28/18) at NEP (11/28/18) MASHINGTON ST. (12/01/18) SAINT MARY'S (CA) (11/14/18) NORTH DAKOTA ST. (11/06/18) SAINT MARY'S (CA) (11/14/18)	FIELD GOALS MADE FIELD GOAL ATTEMPTS FIELD GOAL PERCENTAGE 3 PT FIELD GOALS MADE 3 PT FIELD GOALS MADE 3 PT FG ATTEMPTS 3 PT FG PERCENTAGE FREE THROWS MADE FREE THROW PERCENTAGE FREE THROW PERCENTAGE REBOUNDS ASSISTS STEALS	58 63 65 69 20 20 48 49 357 .408 5 8 449 18 .357 7 9 9 20 6 7 9 9 22 6 7 7 9 22 8 8 28 28 22 28 8 22 20 1	(20-56) (20-49) (9-27) (5-14) (2-7)	NORTH DAKOTA ST. (11/06/18) at UTEP (11/28/18) WASHINGTON ST. (12/01/18) EASTERN N.M. (11/21/18) UTEP (11/09/18) NORTH DAKOTA ST. (11/06/18) EASTERN N.M. (11/21/18) at UTEP (11/28/18) NORTH DAKOTA ST. (11/06/18) EASTERN N.M. (11/21/18) at UTEP (11/28/18) UTEP (11/09/18) at UTEP (11/28/18) UTEP (11/09/18) WASHINGTON ST. (12/01/18) at UTEP (11/28/18) WASHINGTON ST. (12/01/18) NORTH DAKOTA ST. (11/06/18) WASHINGTON ST. (12/01/18) NORTH DAKOTA ST. (11/06/18) WASHINGTON ST. (12/01/18) at UTEP (11/28/18) WASHINGTON ST. (12/01/18) UTEP (11/28/18) at UTEP (11/28/18) at UTEP (11/28/18) UTEP (11/09/18) WASHINGTON ST. (12/01/18) UTEP (11/09/18) WASHINGTON ST. (12/01/18) WASHINGTON ST. (12/01/18) WASHINGTON ST. (12/01/18) UTEP (11/09/18) WASHINGTON ST. (12/01/18) UTEP (11/09/18) WASHINGTON ST. (12/01/18) UTEP (11/09/18) WASHINGTON ST. (12/01/18) UTEP (11/09/18) WASHINGTON ST. (12/01/18) UTEP (11/09/18)
TIELD GOALS MADE TIELD GOAL ATTEMPTS TIELD GOAL PERCENTAGE TIELD GOAL PERCENTAGE TF FIELD GOALS MADE TF FG ATTEMPTS TF FG PERCENTAGE TREE THROWS MADE TREE THROW ATTEMPTS TREE THROW PERCENTAGE REE THROW PERCENTAGE REE THROW PERCENTAGE REE THROW PERCENTAGE	$\begin{array}{c} 58\\ 62\\ 69\\ 73\\ 92\\ 20\\ 21\\ 50\\ 53\\ .362\\ (\\ 2\\ 2\\ 5\\ 18\\ 23\\ 23\\ 23\\ .11\\ .192\\ .102\\ .1$	(21-58) (20-55) (2-18) (5-26) (10-16)	SAINT MARY'S (CA) (11/14/18) at UTEP (11/28/18) WASHINGTON ST. (12/01/18) NORTH DAKOTA ST. (11/06/18) EASTERN N.M. (11/21/18) SAINT MARY'S (CA) (11/14/18) WASHINGTON ST. (12/01/18) at UTEP (11/28/18) at UTEP (11/28/18) SAINT MARY'S (CA) (11/14/18) SAINT MARY'S (CA) (11/14/18) SAINT MARY'S (CA) (11/14/18) SAINT MARY'S (CA) (11/14/18) NORTH DAKOTA ST. (11/06/18) SAINT MARY'S (CA) (11/14/18) NORTH DAKOTA ST. (11/06/18) SAINT MARY'S (CA) (11/14/18) at UTEP (11/28/18) SAINT MARY'S (CA) (11/14/18) NORTH DAKOTA ST. (11/06/18) NORTH DAKOTA ST. (11/06/18) NORTH DAKOTA ST. (11/06/18) NORTH DAKOTA ST. (11/06/18) UTEP (11/28/18) NORTH DAKOTA ST. (11/06/18) UTEP (11/28/18) at UTEP (11/28/18) at UTEP (11/28/18) at UTEP (11/28/18) sAINT MARY'S (CA) (11/14/18) NORTH DAKOTA ST. (12/01/18) SAINT MARY'S (CA) (11/14/18) NORTH DAKOTA ST. (11/06/18) MASHINGTON ST. (12/01/18) SAINT MARY'S (CA) (11/14/18) NORTH DAKOTA ST. (11/06/18) SAINT MARY'S (CA) (11/14/18) NORTH DAKOTA ST. (11/06/18) SAINT MARY'S (CA) (11/14/18) ANT MARY'S (CA) (11/14/18) AT MARY'S (CA) (11/14/18)	FIELD GOALS MADE FIELD GOAL ATTEMPTS FIELD GOAL PERCENTAGE 3 PT FIELD GOALS MADE 3 PT FIELD GOALS MADE 3 PT FG ATTEMPTS 3 PT FG PERCENTAGE FREE THROWS MADE FREE THROW PERCENTAGE FREE THROW PERCENTAGE REBOUNDS ASSISTS STEALS	58 63 65 69 20 48 49 43 55 8 44 43 337 26 6 7 7 9 9.286 500 22 8 8 4 6 22 28 46 22 0	(20-56) (20-49) (9-27) (5-14) (2-7)	NORTH DAKOTA ST. (11/06/18) at UTEP (11/28/18) WASHINGTON ST. (12/01/18) EASTERN N.M. (11/21/18) UTEP (11/09/18) NORTH DAKOTA ST. (11/06/18) EASTERN N.M. (11/21/18) at UTEP (11/28/18) EASTERN N.M. (11/21/18) at UTEP (11/28/18) UTEP (11/09/18) at UTEP (11/09/18) at UTEP (11/09/18) UTEP (11/09/18) WASHINGTON ST. (12/01/18) WASHINGTON ST. (12/01/18) NORTH DAKOTA ST. (11/06/18) WASHINGTON ST. (12/01/18) NORTH DAKOTA ST. (11/06/18) WASHINGTON ST. (12/01/18) WASHINGTON ST. (12/01/18) WASHINGTON ST. (12/01/18) UTEP (11/28/18) WASHINGTON ST. (12/01/18) UTEP (11/09/18) EASTERN N.M. (11/21/18) UTEP (11/09/18) EASTERN N.M. (11/21/18) UTEP (11/09/18) UTEP (11/09/18) UTEP (11/09/18) UTEP (11/09/18) SAINT MARY'S (CA) (11/14/18) UTEP (11/09/18) at UTEP (11/28/18)
TIELD GOALS MADE TIELD GOAL ATTEMPTS TIELD GOAL PERCENTAGE TIELD GOAL PERCENTAGE TF FIELD GOALS MADE TF FG ATTEMPTS TF FG PERCENTAGE TREE THROWS MADE TREE THROW ATTEMPTS TREE THROW PERCENTAGE REE THROW PERCENTAGE REE THROW PERCENTAGE REE THROW PERCENTAGE	$\begin{array}{c} 58\\ 62\\ 69\\ 73\\ 92\\ 20\\ 21\\ 50\\ 53\\ .362\\ (\\ 2\\ 5\\ 18\\ 23\\ 23\\ .111\\ .192\\ 10\\ .111\\ .192\\ 10\\ .111\\ .14\\ .16\\ .632\\ (\\ .6$	(21-58) (20-55) (2-18) (5-26) (10-16)	SAINT MARY'S (CA) (11/14/18) at UTEP (11/28/18) WASHINGTON ST. (12/01/18) NORTH DAKOTA ST. (11/06/18) EASTERN N.M. (11/21/18) SAINT MARY'S (CA) (11/14/18) WASHINGTON ST. (12/01/18) at UTEP (11/28/18) at New Mexico (11/17/18) WASHINGTON ST. (12/01/18) SAINT MARY'S (CA) (11/14/18) SAINT MARY'S (CA) (11/14/18) MORTH DAKOTA ST. (11/06/18) SAINT MARY'S (CA) (11/14/18) NORTH DAKOTA ST. (11/06/18) MORTH DAKOTA ST. (11/14/18) MORTH DAKOTA ST. (11/06/18) MORTH DAKOTA ST. (11/06/18) MASHINGTON ST. (12/01/18) SAINT MARY'S (CA) (11/14/18) MORTH DAKOTA ST. (11/06/18) SAINT MARY'S (CA) (11/14/18) MORTH DAKOTA ST. (11/06/18) SAINT MARY'S (CA) (11/14/18) MORTH DAKOTA ST. (11/06/18) SAINT MARY'S (CA) (11/14/18) MASHINGTON ST. (12/01/18) UTEP (11/28/18) WASHINGTON ST. (12/01/18) UTEP (11/09/18)	FIELD GOALS MADE FIELD GOAL ATTEMPTS FIELD GOAL PERCENTAGE 3 PT FIELD GOALS MADE 3 PT FIELD GOALS MADE 3 PT FG ATTEMPTS 3 PT FG PERCENTAGE FREE THROWS MADE FREE THROW PERCENTAGE FREE THROW PERCENTAGE REBOUNDS ASSISTS STEALS	58 63 65 69 20 20 48 49 357 .408 5 8 44 18 .337 2 6 7 9 9 228 6 7 7 9 228 8 28 8 4 6 2 2 0 0 1 1 1 1 8	(20-56) (20-49) (9-27) (5-14) (2-7)	NORTH DAKOTA ST. (11/06/18) at UTEP (11/28/18) WASHINGTON ST. (12/01/18) EASTERN N.M. (11/21/18) UTEP (11/09/18) NORTH DAKOTA ST. (11/06/18) EASTERN N.M. (11/21/18) at UTEP (11/28/18) EASTERN N.M. (11/21/18) at UTEP (11/28/18) UTEP (11/28/18) UTEP (11/09/18) at UTEP (11/28/18) UTEP (11/09/18) WASHINGTON ST. (12/01/18) NORTH DAKOTA ST. (12/01/18) NORTH DAKOTA ST. (12/01/18) NORTH DAKOTA ST. (12/01/18) NORTH DAKOTA ST. (12/01/18) WASHINGTON ST. (12/01/18) WASHINGTON ST. (12/01/18) UTEP (11/28/18) WASHINGTON ST. (12/01/18) UTEP (11/28/18) at UTEP (11/28/18) at UTEP (11/28/18) UTEP (11/09/18) WASHINGTON ST. (12/01/18) WASHINGTON ST. (12/01/18) WASHINGTON ST. (12/01/18) UTEP (11/09/18) WASHINGTON ST. (12/01/18) UTEP (11/09/18) WASHINGTON ST. (12/01/18) WASHINGTON ST. (12/01/18) WASHINGTON ST. (12/01/18) WASHINGTON ST. (12/01/18) WASHINGTON ST. (12/01/18) WASHINGTON ST. (12/01/18) WASHINGTON ST. (12/01/18) SAINT MARY'S (CA) (11/14/18) WASHINGTON ST. (12/01/18) SAINT MARY'S (CA) (11/14/18)
TIELD GOALS MADE TIELD GOAL ATTEMPTS TIELD GOAL PERCENTAGE TIELD GOAL PERCENTAGE TF FIELD GOALS MADE TF FG ATTEMPTS TF FG PERCENTAGE TREE THROWS MADE TREE THROW ATTEMPTS TREE THROW PERCENTAGE REE THROW PERCENTAGE REE THROW PERCENTAGE REE THROW PERCENTAGE	$\begin{array}{c} 58\\ 62\\ 69\\ 73\\ 92\\ 20\\ 21\\ 50\\ 53\\ .362\\ (\\ 2\\ 5\\ 18\\ 23\\ 23\\ .111\\ .192\\ .192\\ .102\\ .102\\ .632\\ (\\ 631\\ 31\\ 31\\ .31\\ .632\\ (\\ 68\\ 3\\ .3\\ 4\\ 0\\ 1\\ 1\\ 1\end{array}$	(21-58) (20-55) (2-18) (5-26) (10-16)	SAINT MARY'S (CA) (11/14/18) at UTEP (11/28/18) WASHINGTON ST. (12/01/18) NORTH DAKOTA ST. (11/06/18) EASTERN N.M. (11/21/18) SAINT MARY'S (CA) (11/14/18) WASHINGTON ST. (12/01/18) at UTEP (11/28/18) at New Mexico (11/17/18) WASHINGTON ST. (12/01/18) SAINT MARY'S (CA) (11/14/18) SAINT MARY'S (CA) (11/14/18) NORTH DAKOTA ST. (11/06/18) SAINT MARY'S (CA) (11/14/18) NORTH DAKOTA ST. (11/06/18) SAINT MARY'S (CA) (11/14/18) MORTH DAKOTA ST. (11/06/18) SAINT MARY'S (CA) (11/14/18) NORTH DAKOTA ST. (11/06/18) MORTH DAKOTA ST. (11/06/18) MORTH DAKOTA ST. (11/06/18) NORTH DAKOTA ST. (11/06/18) MORTH DAKOTA ST. (11/06/18) MASHINGTON ST. (12/01/18) SAINT MARY'S (CA) (11/14/18) MASHINGTON ST. (12/01/18) WASHINGTON ST. (12/01/18) WASHINGTON ST. (12/01/18) WASHINGTON ST. (12/01/18) WASHINGTON ST. (12/01/18) MASHINGTON ST. (12/01/18)	FIELD GOALS MADE FIELD GOAL ATTEMPTS FIELD GOAL PERCENTAGE 3 PT FIELD GOALS MADE 3 PT FIELD GOALS MADE 3 PT FG ATTEMPTS 3 PT FG PERCENTAGE FREE THROWS MADE FREE THROW PERCENTAGE REBOUNDS ASSISTS STEALS BLOCKED SHOTS TURNOVERS	58 63 65 69 20 48 49 49 .357 .408 5 8 .408 5 8 .337 2 6 6 7 9 .286 .500 22 28 28 28 28 28 4 6 2 2 2 28 4 4 9 1377 11 1 1 1 1 1 1 1 1 1 1 1 1 1 1 1 1	(20-56) (20-49) (9-27) (5-14) (2-7)	NORTH DAKOTA ST. (11/06/18) at UTEP (11/28/18) WASHINGTON ST. (12/01/18) EASTERN N.M. (11/21/18) UTEP (11/09/18) NORTH DAKOTA ST. (11/06/18) EASTERN N.M. (11/21/18) at UTEP (11/28/18) EASTERN N.M. (11/21/18) at UTEP (11/28/18) UTEP (11/09/18) at UTEP (11/09/18) at UTEP (11/09/18) UTEP (11/09/18) WASHINGTON ST. (12/01/18) WASHINGTON ST. (12/01/18) NORTH DAKOTA ST. (11/06/18) WASHINGTON ST. (12/01/18) NORTH DAKOTA ST. (11/06/18) WASHINGTON ST. (12/01/18) NORTH DAKOTA ST. (11/06/18) WASHINGTON ST. (12/01/18) UTEP (11/28/18) UTEP (11/28/18) WASHINGTON ST. (12/01/18) UTEP (11/09/18) EASTERN N.M. (11/21/18) UTEP (11/09/18) UTEP (11/09/18) UTEP (11/09/18) UTEP (11/09/18) UTEP (11/09/18) UTEP (11/28/18) WASHINGTON ST. (12/01/18) UTEP (11/09/18) UTEP (11/28/18) WASHINGTON ST. (12/01/18) SAINT MARY'S (CA) (11/14/18) UTEP (11/28/18) WASHINGTON ST. (12/01/18) SAINT MARY'S (CA) (11/14/18) NORTH DAKOTA ST. (11/06/18)
TIELD GOALS MADE TIELD GOAL ATTEMPTS TIELD GOAL PERCENTAGE TIELD GOAL PERCENTAGE TIELD GOALS MADE TIELD GOAL ATTEMPTS TIELD GOALS MADE	$\begin{array}{c} 58\\62\\69\\73\\92\\20\\21\\50\\.362\\(2\\2\\5\\.362\\(2\\2\\3\\23\\.111\\.19\\23\\23\\.111\\.19\\23\\23\\.111\\.19\\23\\.31\\10\\11\\14\\16\\.625\\(3\\1\\31\\31\\.6\\8\\3\\4\\0\\1\\1\\1\\1\end{array}$	(21-58) (20-55) (2-18) (5-26) (10-16)	SAINT MARY'S (CA) (11/14/18) at UTEP (11/28/18) WASHINGTON ST. (12/01/18) NORTH DAKOTA ST. (11/06/18) EASTERN N.M. (11/21/18) SAINT MARY'S (CA) (11/14/18) WASHINGTON ST. (12/01/18) at UTEP (11/28/18) at UTEP (11/28/18) SAINT MARY'S (CA) (11/14/18) SAINT MARY'S (CA) (11/14/18) SAINT MARY'S (CA) (11/14/18) NORTH DAKOTA ST. (11/06/18) SAINT MARY'S (CA) (11/14/18) at UEP (11/28/18) SAINT MARY'S (CA) (11/14/18) NORTH DAKOTA ST. (11/06/18) SAINT MARY'S (CA) (11/14/18) MORTH DAKOTA ST. (11/06/18) AINT MARY'S (CA) (11/14/18) MORTH DAKOTA ST. (11/06/18) NORTH DAKOTA ST. (11/06/18) MORTH DAKOTA ST. (11/06/18) MASHINGTON ST. (12/01/18) SAINT MARY'S (CA) (11/14/18) MASHINGTON ST. (12/01/18) SAINT MARY'S (CA) (11/14/18) WASHINGTON ST. (12/01/18) SAINT MARY'S (CA) (11/14/18) MASHINGTON ST. (12/01/18) MASHINGTON MARY'S (CA) (11/14/18) MASHINGTON ST. (12/01/18) MASHINGTON ST. (12/01/	FIELD GOALS MADE FIELD GOAL ATTEMPTS FIELD GOAL ATTEMPTS FIELD GOAL PERCENTAGE 3 PT FIELD GOALS MADE 3 PT FG ATTEMPTS 3 PT FG PERCENTAGE FREE THROWS MADE FREE THROW ATTEMPTS FREE THROW PERCENTAGE REBOUNDS ASSISTS STEALS BLOCKED SHOTS	58 63 65 69 20 20 48 49 357 .408 5 8 44 18 .337 2 6 7 9 9 228 6 7 7 9 228 8 28 8 4 6 2 2 0 0 1 1 1 1 8	(20-56) (20-49) (9-27) (5-14) (2-7)	NORTH DAKOTA ST. (11/06/18) at UTEP (11/28/18) WASHINGTON ST. (12/01/18) EASTERN N.M. (11/21/18) UTEP (11/09/18) NORTH DAKOTA ST. (11/06/18) EASTERN N.M. (11/21/18) at UTEP (11/28/18) EASTERN N.M. (11/21/18) at UTEP (11/28/18) UTEP (11/28/18) UTEP (11/09/18) at UTEP (11/28/18) UTEP (11/09/18) WASHINGTON ST. (12/01/18) NORTH DAKOTA ST. (12/01/18) NORTH DAKOTA ST. (12/01/18) NORTH DAKOTA ST. (12/01/18) NORTH DAKOTA ST. (12/01/18) WASHINGTON ST. (12/01/18) WASHINGTON ST. (12/01/18) UTEP (11/28/18) WASHINGTON ST. (12/01/18) UTEP (11/28/18) at UTEP (11/28/18) at UTEP (11/28/18) UTEP (11/09/18) WASHINGTON ST. (12/01/18) WASHINGTON ST. (12/01/18) WASHINGTON ST. (12/01/18) UTEP (11/09/18) WASHINGTON ST. (12/01/18) UTEP (11/09/18) WASHINGTON ST. (12/01/18) WASHINGTON ST. (12/01/18) WASHINGTON ST. (12/01/18) WASHINGTON ST. (12/01/18) WASHINGTON ST. (12/01/18) WASHINGTON ST. (12/01/18) WASHINGTON ST. (12/01/18) SAINT MARY'S (CA) (11/14/18) WASHINGTON ST. (12/01/18) SAINT MARY'S (CA) (11/14/18)
FIELD GOALS MADE FIELD GOAL ATTEMPTS FIELD GOAL PERCENTAGE B PT FIELD GOALS MADE B PT FIG ATTEMPTS B PT FG PERCENTAGE FREE THROWS MADE FREE THROW ATTEMPTS FREE THROW PERCENTAGE REEDUNDS STEALS SLOCKED SHOTS	$\begin{array}{c} 58\\ 62\\ 69\\ 73\\ 92\\ 20\\ 21\\ 50\\ 53\\ .362\\ (\\ 2\\ 5\\ 18\\ 23\\ 23\\ .111\\ .192\\ .192\\ .102\\ .102\\ .632\\ (\\ 631\\ 31\\ 31\\ .31\\ .632\\ (\\ 68\\ 3\\ .3\\ 4\\ 0\\ 1\\ 1\\ 1\end{array}$	(21-58) (20-55) (2-18) (5-26) (10-16)	SAINT MARY'S (CA) (11/14/18) at UTEP (11/28/18) WASHINGTON ST. (12/01/18) NORTH DAKOTA ST. (11/06/18) EASTERN N.M. (11/21/18) SAINT MARY'S (CA) (11/14/18) WASHINGTON ST. (12/01/18) at UTEP (11/28/18) at UTEP (11/28/18) SAINT MARY'S (CA) (11/14/18) SAINT MARY'S (CA) (11/14/18) SAINT MARY'S (CA) (11/14/18) SAINT MARY'S (CA) (11/14/18) NORTH DAKOTA ST. (11/06/18) SAINT MARY'S (CA) (11/14/18) at UTEP (11/28/18) SAINT MARY'S (CA) (11/14/18) MORTH DAKOTA ST. (11/06/18) SAINT MARY'S (CA) (11/14/18) MORTH DAKOTA ST. (11/06/18) MORTH DAKOTA ST. (11/06/18) MORTH DAKOTA ST. (11/06/18) at UTEP (11/28/18) NORTH DAKOTA ST. (11/06/18) UTEP (11/28/18) MORTH DAKOTA ST. (11/06/18) UTEP (11/28/18) at UTEP (11/28/18) at UTEP (11/28/18) at UTEP (11/28/18) at UTEP (11/28/18) at UTEP (11/28/18) at UTEP (11/28/18) dt UTEP (11/28/18) at UTEP (11/28/18) dt UTEP (11/28/18) WASHINGTON ST. (12/01/18) UTEP (11/28/18) WASHINGTON ST. (12/01/18) UTEP (11/09/18) SAINT MARY'S (CA) (11/14/18) dt New Mexico (11/17/18) SAINT MARY'S (CA) (11/14/18) UTEP (11/09/18)	FIELD GOALS MADE FIELD GOAL ATTEMPTS FIELD GOAL PERCENTAGE 3 PT FIELD GOALS MADE 3 PT FIELD GOALS MADE 3 PT FG ATTEMPTS 3 PT FG PERCENTAGE FREE THROWS MADE FREE THROW PERCENTAGE REBOUNDS ASSISTS STEALS BLOCKED SHOTS TURNOVERS	58 63 65 69 20 20 48 49 357 5 8 40 5 8 44 5 7 9 9 22 6 6 7 9 9 22 6 7 7 9 22 28 8 4 6 6 22 22 28 8 4 1 1 1 1 1 1 1 1 1 1 1 1 1 1 1 1 1	(20-56) (20-49) (9-27) (5-14) (2-7)	NORTH DAKOTA ST. (11/06/18) at UTEP (11/28/18) WASHINGTON ST. (12/01/18) EASTERN N.M. (11/21/18) UTEP (11/09/18) NORTH DAKOTA ST. (11/06/18) EASTERN N.M. (11/21/18) NORTH DAKOTA ST. (11/06/18) EASTERN N.M. (11/21/18) NORTH DAKOTA ST. (11/06/18) EASTERN N.M. (11/21/18) at UTEP (11/28/18) UTEP (11/09/18) at UTEP (11/28/18) UTEP (11/09/18) at UTEP (11/28/18) UTEP (11/09/18) WASHINGTON ST. (12/01/18) NORTH DAKOTA ST. (11/06/18) WASHINGTON ST. (12/01/18) NORTH DAKOTA ST. (11/06/18) WASHINGTON ST. (12/01/18) NORTH DAKOTA ST. (11/06/18) WASHINGTON ST. (12/01/18) UTEP (11/09/18) at UTEP (11/09/18) UTEP (11/09/18) UTEP (11/09/18) UTEP (11/09/18) UTEP (11/09/18) UTEP (11/09/18) WASHINGTON ST. (12/01/18) UTEP (11/09/18) WASHINGTON ST. (12/01/18) UTEP (11/09/18) WASHINGTON ST. (12/01/18) SAINT MARY'S (CA) (11/14/18) NORTH DAKOTA ST. (11/06/18) NORTH DAKOTA ST. (11/06/18) NORTH DAKOTA ST. (11/06/18) NORTH DAKOTA ST. (11/06/18)
POINTS FIELD GOALS MADE FIELD GOAL ATTEMPTS FIELD GOAL ATTEMPTS FIELD GOAL PERCENTAGE 3 PT FIELD GOALS MADE 3 PT FG PERCENTAGE 5 PT FG PERCENTAGE FREE THROW ATTEMPTS 5 FREE THROW PERCENTAGE 5 REE THROW PERCENTAGE	$\begin{array}{c} 58\\ 62\\ 69\\ 73\\ 92\\ 20\\ 21\\ 50\\ 53\\ .362\\ (\\ 2\\ 5\\ 18\\ 23\\ 23\\ .111\\ .192\\ 10\\ 11\\ 14\\ 16\\ .625\\ (\\ .632$	(21-58) (20-55) (2-18) (5-26) (10-16)	SAINT MARY'S (CA) (11/14/18) at UTEP (11/28/18) WASHINGTON ST. (12/01/18) NORTH DAKOTA ST. (11/06/18) EASTERN N.M. (11/21/18) SAINT MARY'S (CA) (11/14/18) WASHINGTON ST. (12/01/18) at UTEP (11/28/18) at New Mexico (11/17/18) WASHINGTON ST. (12/01/18) SAINT MARY'S (CA) (11/14/18) SAINT MARY'S (CA) (11/14/18) SAINT MARY'S (CA) (11/14/18) SAINT MARY'S (CA) (11/14/18) SAINT MARY'S (CA) (11/14/18) MORTH DAKOTA ST. (11/06/18) SAINT MARY'S (CA) (11/14/18) at New Mexico (11/17/18) at UTEP (11/28/18) SAINT MARY'S (CA) (11/14/18) NORTH DAKOTA ST. (11/06/18) NORTH DAKOTA ST. (11/06/18) MORTH DAKOTA ST. (11/06/18) MORTH DAKOTA ST. (11/06/18) MORTH DAKOTA ST. (11/06/18) MORTH DAKOTA ST. (11/06/18) UTEP (11/28/18) at UTEP (11/28/18) at UTEP (11/28/18) at New Mexico (11/17/18) WASHINGTON ST. (12/01/18) SAINT MARY'S (CA) (11/14/18) MORTH DAKOTA ST. (11/06/18) UTEP (11/09/18) SAINT MARY'S (CA) (11/14/18) MARTINGTON ST. (12/01/18) UTEP (11/09/18) SAINT MARY'S (CA) (11/14/18) At New Mexico (11/17/18) SAINT MARY'S (CA) (11/14/18) At New Mexico (11/17/18) SAINT MARY'S (CA) (11/14/18) AT NEW MEXICO (11/14/18) AT NEW MEXICO (11/17/18) SAINT MARY'S (CA) (11/14/18) AT NEW MEXICO (11/17/18) SAINT MARY'S (CA) (11/14/18) AT NEW MEXICO (11/17/18)	FIELD GOALS MADE FIELD GOAL ATTEMPTS FIELD GOAL PERCENTAGE 3 PT FIELD GOALS MADE 3 PT FIELD GOALS MADE 3 PT FG ATTEMPTS 3 PT FG PERCENTAGE FREE THROWS MADE FREE THROW PERCENTAGE REBOUNDS ASSISTS STEALS BLOCKED SHOTS TURNOVERS	58 63 65 69 20 20 48 49 357 5 8 40 5 8 44 5 7 9 9 22 6 6 7 9 9 22 6 7 7 9 22 28 8 4 6 6 22 22 28 8 4 1 1 1 1 1 1 1 1 1 1 1 1 1 1 1 1 1	(20-56) (20-49) (9-27) (5-14) (2-7)	NORTH DAKOTA ST. (11/06/18) at UTEP (11/28/18) WASHINGTON ST. (12/01/18) EASTERN N.M. (11/21/18) UTEP (11/09/18) NORTH DAKOTA ST. (11/06/18) EASTERN N.M. (11/21/18) NORTH DAKOTA ST. (11/06/18) EASTERN N.M. (11/21/18) NORTH DAKOTA ST. (11/06/18) EASTERN N.M. (11/21/18) at UTEP (11/28/18) UTEP (11/09/18) at UTEP (11/28/18) UTEP (11/09/18) at UTEP (11/28/18) UTEP (11/09/18) WASHINGTON ST. (12/01/18) NORTH DAKOTA ST. (11/06/18) WASHINGTON ST. (12/01/18) NORTH DAKOTA ST. (11/06/18) WASHINGTON ST. (12/01/18) NORTH DAKOTA ST. (11/06/18) WASHINGTON ST. (12/01/18) UTEP (11/09/18) at UTEP (11/09/18) UTEP (11/09/18) UTEP (11/09/18) UTEP (11/09/18) UTEP (11/09/18) UTEP (11/09/18) WASHINGTON ST. (12/01/18) UTEP (11/09/18) WASHINGTON ST. (12/01/18) UTEP (11/09/18) WASHINGTON ST. (12/01/18) SAINT MARY'S (CA) (11/14/18) NORTH DAKOTA ST. (11/06/18) NORTH DAKOTA ST. (11/06/18) NORTH DAKOTA ST. (11/06/18) NORTH DAKOTA ST. (11/06/18)





	Points
JEANLUUIS	Rebounds
	<u>Assists</u>
BERRICK	Blocks
DLINNIUK	Steals
	FGs Made
	FGs Atten
ESHMAN	3FGs Mad
	3FGs Atte
RWARD • 6-4 • 190	FTs Made
IGH ACRES, FLA. CANTERBURY SCHOOL	FTs Attem

				Ø.
_	Stat	2018-19 Season High	Career High	
C	Points	10, ENMU, 11/21/18	Same	
	Rebounds	4, North Dakota State, 11/6/18	Same	
	Assists	1, 2x, Last vs. ENMU, 11/21/18	Same	
	Blocks	-	-	
	<u>Steals</u>			
	FGs Made	3, ENMU, 11/21/18	Same	
	FGs Attempted	6, ENMU, 11/21/18	Same	
	<u>3FGs Made</u>	1, ENMU, 11/21/18	Ssame	
	3FGs Attempted	4, ENMU, 11/21/18	Same	
	FTs Made	3, ENMU, 11/21/18		
)0L	FTs Attempted	5, ENMU, 11/21/18		

2018-19 SEASON HIGHLIGHTS • Recorded first collegiate basketball vs. North Dakota State.

• Posted 10 points on 3-of-6 shooting against Eastern New Mexico.

2018-19 GAME-BY-GAME STATISTICS

				Tota	1	3-Point	ters	Free th	rows		Rebou	nds								
Opponent	Date	gs	min	fg-fga	pct	3fg-fga	pct	ft-fta	pct	off	def	tot	avg	pf	а	t/o	blk	stl	pts	avg
NORTH DAKOTA ST.	11/06/18		11	1-3	.333	0-2	.000	0-0	.000	1	3	4	4.0	1	0	2	0	0	2	2.0
UTEP	11/09/18		3	0-0	.000	0-0	.000	0-0	.000	1	2	3	3.5	0	1	1	0	0	0	1.0
EASTERN N.M.	11/21/18		12	3-6	.500	1-4	.250	3-5	.600	0	0	0	2.3	0	1	0	0	0	10	4.0
Totals		0	26	4-9	.444	1-6	.167	3-5	.600	2	5	7	2.3	1	2	3	0	0	12	4.0

Games played: 3 Minutes/game: 8.7 Points/game: 4.0 FG Pct: 44.4 3FG Pct: 16.7 FT Pct: 60.0

Rebounds/game: 2.3 Assists/game: 0.7 Turnovers/game: 1.0 Assist/turnover ratio: 0.7

					JEANL	OUI	S' CAR	EER	ST/	TIS	TICS	5								
			Total		3-Point		F-Throw	'S		Rebo	unds								Scori	ng
Season	gp-gs	min/avg	fg-fga	pct	fg-fga	pct	ft-fta	pct	off	def	tot	avg	pf	fo	ast	to	blk	stl	pts	avg
2018-19 TOTAL	3-0 3-0	26/8.7 26/8.7	4-9 4-9	.444 .444		.167 .167	3-5 3-5	.600 .600	2 2	5 5	7 7	2.3 2.3	1 1	0 0	2 2	3 3	0 0	0 0	12 12	4.0 4.0

2018-19 NM STATE MEN'S BASKETBALL GAME NOTES



Stat 2018-19 Season High **Career High** 8, UTEP, 11/9/18 3, ENMU, 11/21/18 **Points** 26, 2x, Last vs. Miss. Gulf Coast, 3/8/17 **Rebounds** 8, at Tallahassee, 12/30/16 Assists Blocks 10, 3x, Last at NW Mississippi, 1/12/17 7, Wazzu, 12/1/18 1, 6x, Last vs. Jones County, 3/10/17 3, Wazzu, 12/1/18 3, UTEP, 11/9/18 4, vs. Holmes, 2/13/17 10, 2x, Last vs. Miss Gulf Coast, 3/9/17 <u>Steals</u> FGs Made FGs Attempted 3FGs Made 16, at Mississippi Delta, 2/20/17 5, UTEP, 11/9/18 1. Wazzu, 12/1/18 2. North Dakota State, 11/6/18 2, 4x, Last vs. SW Mississippi, 3/1/17 3FGs Attempted FTs Made 5, vs. Pensacola State, 12/29/16 4, ENMU, 11/21/18 11, vs. East Central (MS), 3/8/17 5, ENMU, 11/21/18 FTs Attempted 13, at East Mississippi, 2/9/17

@NMSTATEMBB Game Notes 🍂

BUCHANAN Shunn



JUNIOR Guard • 6-0 • 170 Durant, Miss. | Ne Mississippi

2018-19 SEASON HIGHLIGHTS

Had 2 rebounds and assist in season-opener vs. North Dakota State.

Tallied 8pts, 2rebs & 2asts in rout of UTEP at home.

• Posted 4pts, 3rebs & 6asts in his first start of the year against Eastern New Mexico.

Dished out season-high 7asts and had 3stls in win over Washington State at home.

			2	2018-	19 G	AME-	BY-G	AME	STAT	IST	ICS									
				Tot	al	3-Poin	ters	Free th	rows		Rebou	nds								
Opponent	Date	gs	min	fg-fga	pct	3fg-fga	pct	ft-fta	pct	off	def	tot	avg	pf	а	t/o	blk	stl	pts	avg
NORTH DAKOTA ST.	11/06/18	3	14	0-3	.000	0-2	.000	0-0	.000	0	2	2	2.0	1	1	0	0	1	0	0.0
UTEP	11/09/18	3	17	3-5	.600	0-0	.000	2-2	1.000	0	2	2	2.0	4	2	1	0	0	8	4.0
SAINT MARY'S (CA)	11/14/18	3	16	1-1	1.000	0-0	.000	0-0	.000	0	1	1	1.7	2	0	0	0	1	2	3.3
at New Mexico	11/17/18	3	21	1-1	1.000	0-0	.000	3-4	.750	0	1	1	1.5	4	1	2	0	2	5	3.8
EASTERN N.M.	11/21/18	8 *	19	0-3	.000	0-0	.000	4-5	.800	1	2	3	1.8	3	6	1	0	1	4	3.8
at UTEP	11/28/18	3	21	1-3	.333	0-1	.000	0-0	.000	0	1	1	1.7	2	0	1	0	1	2	3.5
WASHINGTON ST.	12/01/18	3	16	1-2	.500	1-1	1.000	0-0	.000	0	1	1	1.6	1	7	0	0	3	3	3.4
Totals		1	124	7-18	.389	1-4	.250	9-11	.818	1	10	11	1.6	17	17	5	0	9	24	3.4

Games played: 7

Minutes/game: 17.7 Points/game: 3.4 FG Pct: 38.9 3FG Pct: 25.0 FT Pct: 81.8 Rebounds/game: 1.6 Assists/game: 2.4 Turnovers/game: 0.7 Assist/turnover ratio: 3.4 Steals/game: 1.3

					BUCHA	NAN	I'S CAF	REER	ST	ATI	STIC	S								
															Scori	ng				
Season	gp-gs	min/avg	fg-fga	pct	fg-fga	pct	ft-fta	pct	off	def	tot	avg	pf	fo	ast	to	blk	stl	pts	avg
2016-17*	29-19	761/26.2	122-257	.475	17-46	.370	108-162	.667	17	74	91	3.1	61	0	153	91	6	32	369	12.7
2017-18	34-4	491/14.4	23-87	.264	10-34	.294	15-23	.652	6	53	59	1.7	39	0	55	33	1	12	71	2.1
2018-19	7-1	124/17.7	7-18	.389	1-4	.250	9-11	.818	1	10	11	1.6	17	0	17	5	0	9	24	3.4
TOTAL	41-5	615/15.0	30-105	.286	11-38	.289	24-34	.706	7	63	70	1.7	56	0	72	38	1	21	95	2.3
All*	70-24	1376/19.7	152-362	.420	28-84	.333	132-196	.673	24	137	161	2.3	117	0	225	129	7	53	464	6.6





		Stat	2018-19 Season High	Career High
		Points	20, at New Mexico, 11/17/18	28, vs. North Idaho, 11/8/17
		Rebounds	5, 2x, Last vs. Wazzu, 12/1/18	9, vs. Allan Hancock, 3/9/18
		Assists	2, 5x, Last vs. Wazzu, 12/1/18	9, vs. Sierra, 12/1/17
TFR	DELL	Blocks		1, 2x, Last vs. Las Positas, 2/9/18
	NLLL	Steals	2, Saint Mary's, 11/14/18	5, 2x, Last vs. Fresno CC, 11/5/17
		FGs Made	5, at New Mexico, 11/17/18	9, vs. De Anza, 12/30/17
	Ī	FGs Attempted	12, at New Mexico, 11/17/18	14, vs. Canada, 1/12/18
JUNIOR		3FGs Made	4, ENMU, 11/21/18	7, vs. North Idaho, 12/8/17
GUARD • 6-1 • 16	26	3FGs Attempted	10, Wazzu, 12/1/18	11, vs. Canada, 1/12/18
		FTs Made	7, at New Mexico, 11/17/18	12, 2x, Last vs. Allan Hancock, 3/9/18
HAYWARD CALIE	CITY COLLEGE OF SF	FTs Attempted	12, at New Mexico, 11/17/18	13 vs. Chabot, 1/31/18

2018-19 SEASON HIGHLIGHTSMade Aggie debut with 13pts and 3rebs on 3-of-5 shooting from three.

• Had 11pts and 5rebs on 3-of-5 shooting in rout of UTEP at home.

Dropped 20 points in road rivalry win over New Mexico.

Scored a team-high 14pts on 4-of-8 shooting from 3-point land vs ENMU.
Posted 14pts (6-6 FT), 5rebs, 2asts & stl in win against Washington State at home.

			2	018- 1	19 G.	AME-	BY-G	AME	STAT	<u>IST</u>	ICS									
				Tota		3-Point	ters	Free th	rows		Rebou	nds								
Opponent	Date	gs	min	fg-fga	pct	3fg-fga	pct	ft-fta	pct	off	def	tot	avg	pf	а	t/o	blk	stl	pts	avg
NORTH DAKOTA ST.	11/06/18		20	3-5	.600	3-5	.600	4-5	.800	1	2	3	3.0	0	0	0	0	0	13	13.0
UTEP	11/09/18		20	3-5	.600	2-4	.500	3-5	.600	1	4	5	4.0	0	2	0	0	0	11	12.0
SAINT MARY'S (CA)	11/14/18		32	1-7	.143	0-3	.000	5-5	1.000	0	4	4	4.0	3	2	1	0	2	7	10.3
at New Mexico	11/17/18		30	5-12	.417	3-5	.600	7-12	.583	0	1	1	3.3	4	1	2	0	0	20	12.8
EASTERN N.M.	11/21/18	*	23	4-10	.400	4-8	.500	2-2	1.000	1	1	2	3.0	4	2	2	0	0	14	13.0
at UTEP	11/28/18		10	1-2	.500	0-1	.000	2-2	1.000	1	0	1	2.7	4	2	2	0	0	4	11.5
WASHINGTON ST.	12/01/18		27	3-10	.300	2-7	.286	6-6	1.000	1	4	5	3.0	2	2	1	0	1	14	11.9
Totals		1	162	20-51	.392	14-33	.424	29-37	.784	5	16	21	3.0	17	11	8	0	3	83	11.9

Games played: 7

Minutes/game: 23.1 Points/game: 11.9 FG Pct: 39.2 3FG Pct: 42.4 FT Pct: 78.4

Rebounds/game: 3.0 Assists/game: 1.6 Turnovers/game: 1.1 Assist/turnover ratio: 1.4 Steals/game: 0.4

					T. BRO	WN	'S CAR	EER	ST	ATIS	TIC	S								
			Total		3-Point		F-Throw	S		Rebo	ounds								Scor	ing
Season	gp-gs	min/avg	fg-fga	pct	fg-fga	pct	ft-fta	pct	off	def	tot	avg	pf	fo	ast	to	blk	stl	pts	avg
2016-17*	25-9	538/21.5	53-150	.353	17-52	.327	57-76	.750	8	33	41	1.6	52	2	42	36	1	17	180	7.2
2017-18*	33-28	0/0.0	146-290	.503	79-167	.473	155-183	.847	18	125	143	4.3	3	0	98	57	1	63	526	15.9
2018-19	7-1	162/23.1	20-51	.392	14-33	.424	29-37	.784	5	16	21	3.0	17	0	11	8	0	3	83	11.9
TOTAL	7-1	162/23.1	20-51	.392	14-33	.424	29-37	.784	5	16	21	3.0	17	0	11	8	0	3	83	11.9
All*	65-38	700/10.8	219-491	.446	110-252	.437	241-296	.814	31	174	205	3.2	72	2	151	101	2	83	789	12.1



9		
Stat	2018-19 Season High	Career High
Points	16, North Dakota State, 11/6/18	36, vs. San Francisco CC, 11/6/15
Rebounds	5, North Dakota State, 11/6/18	8, vs. Palomar JC, 12/4/14
Assists	2, ENMU, 11/21/18	10, vs. Merritt CC, 2/18/15
Blocks	1, ENMU, 11/21/18	3, vs. Boise State, 3/14/17
Steals	1, 2x, Last vs. Wazzu, 12/1/18	6, 2x, Last vs. Merritt CC, 2/18/15
FGs Made	7, North Dakota State, 11/6/18	16, vs. San Francisco CC, 11/6/15
FGs Attempted	14, North Dakota State, 11/6/18	22, 2x, Last vs. San Francisco CC, 11/6/15
3FGs Made	1, 3x, Last vs. Wazzu, 12/1/18	7, vs. Siskiyous, 12/30/15
3FGs Attempted	5, North Dakota State, 11/6/18	13, vs. Feather River CC, 11/25/15
FTs Made	1, North Dakota State, 11/6/18	11, vs. Alameda, 1/6/15
FTs Attempted	1, North Dakota State, 11/6/18	12, vs. Alameda, 1/6/15

@NMSTATEMBB Game Notes

ZAMORA **JOJO**



2018-19 SEASON HIGHLIGHTS • Made his Aggie debut with 16pts and 5rebs on 7-of-14 shooting vs. NDSU.

2018-	19 GAME	-BY-GAMI	E STATISTI	CS

				Tota	I	3-Poin	ters	Free th	rows		Rebou	nds								
Opponent	Date	gs	min	fg-fga	pct	3fg-fga	pct	ft-fta	pct	off	def	tot	avg	pf	а	t/o	blk	stl	pts	avg
NORTH DAKOTA ST.	11/06/18	*	20	7-14	.500	1-5	.200	1-1	1.000	2	3	5	5.0	1	0	0	0	0	16	16.0
UTEP	11/09/18	*	17	3-8	.375	0-2	.000	0-0	.000	0	1	1	3.0	3	1	2	0	0	6	11.0
SAINT MARY'S (CA)	11/14/18	*	18	1-7	.143	0-3	.000	1-2	.500	1	1	2	2.7	1	0	1	0	0	3	8.3
at New Mexico	11/17/18	*	5	0-2	.000	0-1	.000	0-0	.000	0	0	0	2.0	2	0	2	0	0	0	6.3
EASTERN N.M.	11/21/18		21	3-11	.273	1-4	.250	0-0	.000	2	1	3	2.2	0	2	0	1	1	7	6.4
at UTEP	11/28/18		9	1-2	.500	0-1	.000	0-0	.000	0	1	1	2.0	1	0	2	0	0	2	5.7
WASHINGTON ST.	12/01/18		13	2-5	.400	1-4	.250	0-0	.000	0	1	1	1.9	1	1	0	0	1	5	5.6
Totals		4	103	17-49	.347	3-20	.150	2-3	.667	5	8	13	1.9	9	4	7	1	2	39	5.6

Games played: 7 Minutes/game: 14.7 Points/game: 5.6 FG Pct: 34.7 3FG Pct: 15.0 FT Pct: 66.7

Rebounds/game: 1.9 Assists/game: 0.6 Turnovers/game: 1.0 Assist/turnover ratio: 0.6 Steals/game: 0.3 Blocks/game: 0.1

					ZAMC)RA'	S CARE	ER .	STA	TIS	TICS									
			Total		3-Point		F-Throw	s		Rebo	unds								Scoring	
Season	gp-gs	min/avg	fg-fga	pct	fg-fga	pct	ft-fta	pct	off	def	tot	avg	pf	fo	ast	to	blk	stl	pts av	/g
2014-15*	25-25	0/0.0	173-335	.516	47-107	.439	65-78	.833	27	63	90	3.6	25	1	99	61	4	48	458 18	.3
2015-16*	18-18	0/0.0	110-217	.507	39-93	.419	40-51	.784	11	52	63	3.5	12	0	73	35	1	24	299 16	.6
2016-17*	32-20	641/20.0	80-176	.455	32-89	.360	30-37	.811	9	37	46	1.4	44	2	35	38	8	18	222 6.	.9
2018-19	7-4	103/14.7	17-49	.347	3-20	.150	2-3	.667	5	8	13	1.9	9	0	4	7	1	2	39 5.	.6
TOTAL	7-4	103/14.7	17-49	.347	3-20	.150	2-3	.667	5	8	13	1.9	9	0	4	7	1	2	39 5.	.6
All*	82-67	744/9.1	380-777	.489	121-309	.392	137-169	.811	52	160	212	2.6	90	3	211	141	14	92	1018 12	.4







Stat	2018-19 Season High	Career High
Points	14, UTEP, 11/9/18	22, vs. Miami Dade, 2/17/18
Rebounds	9, ENMU, 11/21/18	12, 2x, Last vs. Florida National, 11/10/17
Assists	2, 2x, Last at UTEP, 11/28/18	10, 2x, Last vs. ASA Miami, 2/27/18
Blocks		3, vs. St. Petersburg, 12/10/17
DN Blocks Steals	1, UTEP, 11/9/18	5, at Daytona State, 11/27/17
FGs Made	5, UTEP, 11/9/18	10, vs. Miami Dade, 2/17/18
FGs Attempted	9, 2x, Last vs. ENMU, 11/21/18	19, vs. Miami Dade, 2/17/18
3FGs Made	4, UTEP, 11/9/18	4, 5x, Last vs. UTEP, 11/9/18
3FGs Attempted	7, UTEP, 11/9/18	9, vs. ASA Miami, 2/27/18
FTs Made	2, at New Mexico, 11/17/18	6, at Broward, 2/13/18
M BEACH STATE FTs Attempted	2, 3x, Last vs. ENMU, 11/21/18	6, 2x, Last at Broward, 2/13/18

2018-19 SEASON HIGHLIGHTS • Made his Aggie debut with 8pts and 7rebs on 4-of-7 shooting vs. NDSU.

Н

CL

• Team-high 14pts with 5rebs & 2asts on 5-of-9 shooting (4-of-7 3FG) vs. UTEP at home.

Posted 9pts with 9rebs in win over Eastern New Mexico at home.
Had 9pts with 5rebs on 3-of-6 shooting from 3-point land in win at UTEP.

			2	<u>:018-</u>	<u>19 G</u>	<u> AME-</u>	<u>BY-G</u>	<u>JAME</u>	<u>STA</u>	IIST	<u>ICS</u>									
				Tota		3-Point	ters	Free th	rows		Rebou	nds								
Opponent	Date	gs	min	fg-fga	pct	3fg-fga	pct	ft-fta	pct	off	def	tot	avg	pf	а	t/o	blk	stl	pts	avg
NORTH DAKOTA ST.	11/06/18	*	20	4-7	.571	0-3	.000	0-0	.000	4	3	7	7.0	2	1	0	0	0	8	8.0
UTEP	11/09/18	*	26	5-9	.556	4-7	.571	0-0	.000	1	4	5	6.0	2	2	0	0	1	14	11.0
SAINT MARY'S (CA)	11/14/18	*	14	0-1	.000	0-0	.000	1-2	.500	0	2	2	4.7	0	1	0	0	0	1	7.7
at New Mexico	11/17/18	*	20	2-6	.333	1-5	.200	2-2	1.000	1	3	4	4.5	3	0	1	0	0	7	7.5
EASTERN N.M.	11/21/18	*	22	3-9	.333	2-6	.333	1-2	.500	3	6	9	5.4	0	0	0	0	0	9	7.8
at UTEP	11/28/18	*	31	3-6	.500	3-6	.500	0-0	.000	1	4	5	5.3	1	2	2	0	1	9	8.0
WASHINGTON ST.	12/01/18	*	17	2-8	.250	1-6	.167	0-0	.000	0	0	0	4.6	1	0	1	0	0	5	7.6
Totals		7	150	19-46	.413	11-33	.333	4-6	.667	10	22	32	4.6	9	6	4	0	2	53	7.6

Games played: 7

Minutes/game: 21.4 Points/game: 7.6 FG Pct: 41.3 3FG Pct: 33.3

FT Pct: 66.7

Rebounds/game: 4.6 Assists/game: 0.9 Turnovers/game: 0.6 Assist/turnover ratio: 1.5 Steals/game: 0.3

					HEN	RY'S	S CARE	ER S	TAT	IIST	ICS									
			Total		3-Point		F-Throw	s		Rebo	ounds								Scori	ng
Season	gp-gs	min/avg	fg-fga	pct	fg-fga	pct	ft-fta	pct	off	def	tot	avg	pf	fo	ast	to	blk	stl	pts	avg
2016-17*	31-2	0/0.0	58-131	.443	23-72	.319	37-47	.787	26	77	103	3.3	34	0	54	31	13	26	176	5.7
2017-18*	30-17	0/0.0	116-258	.450	41-121	.339	37-53	.698	52	139	191	6.4	36	0	79	45	11	38	310	10.3
2018-19	7-7	150/21.4	19-46	.413	11-33	.333	4-6	.667	10	22	32	4.6	9	0	6	4	0	2	53	7.6
TOTAL	7-7	150/21.4	19-46	.413	11-33	.333	4-6	.667	10	22	32	4.6	9	0	6	4	0	2	53	7.6
All*	68-26	150/2.2	193-435	.444	75-226	.332	78-106	.736	88	238	326	4.8	79	0	139	80	24	66	539	7.9



Stat	2018-19 Season High	Career High	
Points	7, at New Mexico, 11/17/18	Same	
Rebounds	6, UTEP, 11/9/18	Same	
Assists	1, 4x, Last at UTEP, 11/28/18	Same	
Blocks	1, UTEP, 11/9/18	Same	
Steals	2, 2x, Last at New Mexico, 11/17/18	Same	
FGs Made	3, at New Mexico, 11/17/18	Same	
FGs Attempted	5, 2x, Last vs. Saint Mary's, 11/14/18	Same	
3FGs Made	1, 3x, Last at UTEP, 11/28/18	Same	
3FGs Attempted	3, 2x, Last at UTEP, 11/28/18	Same	
FTs Made	3, 2x, Last vs. Wazzu, 12/1/18	Same	
FTs Attempted	4, Wazzu, 12/1/18	Same	

@NMSTATEMBB Game Notes





REDSHIRT FRESHMAN GUARD • 6-41 • 165 ALLAS, TEXAS | FORT BEND MARSHALL

2018-19 SEASON HIGHLIGHTS • Recorded first collegiate point at the line vs. North Dakota State.

Had 6pts with 6rebs in rout of Battle of I-10 rival UTEP at home.
Scored 7pts on 3-of-4 shooting with 4 rebounds in win over UNM on the road.

		2	018-	<u>19 G</u>	AME-	<u>BY-G</u>	<u>SAME</u>	STAT	<u>IIST</u>	ICS									
			Tota	1	3-Point	ters	Free th	rows		Rebou	nds								
Opponent	Date g:	s min	fg-fga	pct	3fg-fga	pct	ft-fta	pct	off	def	tot	avg	pf	а	t/o	blk	stl	pts	avg
NORTH DAKOTA ST.	11/06/18	11	0-4	.000	0-2	.000	1-2	.500	0	4	4	4.0	3	0	1	0	2	1	1.0
UTEP	11/09/18	18	2-5	.400	1-2	.500	1-1	1.000	4	2	6	5.0	1	1	1	1	0	6	3.5
SAINT MARY'S (CA)	11/14/18	19	2-5	.400	0-3	.000	1-3	.333	1	0	1	3.7	3	1	0	0	0	5	4.0
at New Mexico	11/17/18	14	3-4	.750	1-2	.500	0-0	.000	1	3	4	3.8	2	1	0	0	2	7	4.8
EASTERN N.M.	11/21/18	12	2-4	.500	0-2	.000	2-2	1.000	1	0	1	3.2	5	0	0	0	1	6	5.0
at UTEP	11/28/18	12	1-4	.250	1-3	.333	3-3	1.000	0	2	2	3.0	2	1	1	0	0	6	5.2
WASHINGTON ST.	12/01/18	8	0-0	.000	0-0	.000	3-4	.750	0	1	1	2.7	2	0	0	0	0	3	4.9
Totals	C	94	10-26	.385	3-14	.214	11-15	.733	7	12	19	2.7	18	4	3	1	5	34	4.9

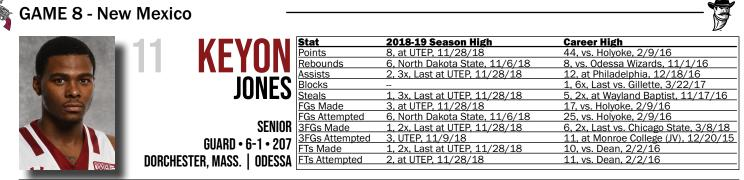
Games played: 7

Minutes/game: 13.4 Points/game: 4.9 FG Pct: 38.5 3FG Pct: 21.4 FT Pct: 73.3

Rebounds/game: 2.7 Assists/game: 0.6 Turnovers/game: 0.4 Assist/turnover ratio: 1.3 Steals/game: 0.7 Blocks/game: 0.1

					RIC	E'S	CAREE	R ST	ATI	STI	CS									
			Total		3-Point		F-Throw	'S		Rebo	unds								Scori	ng
Season	gp-gs	min/avg	fg-fga	pct	fg-fga	pct	ft-fta	pct	off	def	tot	avg	pf	fo	ast	to	blk	stl	pts	avg
2018-19 TOTAL	7-0 7-0	94/13.4 94/13.4	10-26 10-26	.385 .385	3-14 3-14	.214 .214	11-15 11-15	.733 .733	7 7	12 12	19 19	2.7 2.7	18 18	1 1	4 4	3 3	1 1	5 5	34 34	4.9 4.9





2018-19 SEASON HIGHLIGHTS • Had 4pts, 6rebs and 2 assists in season-opening win over North Dakota State.

· Scored 8pts with 2rebs and 2asts in his first-career start as an Aggie.

2018-19 GAME-BY-GAME STATISTICS

				Tota	il 🛛	3-Point	ers	Free th	rows		Rebou	nds								
Opponent	Date	gs	min	fg-fga	pct	3fg-fga	pct	ft-fta	pct	off	def	tot	avg	pf	а	t/o	blk	stl	pts	avg
NORTH DAKOTA ST.	11/06/18	}	12	2-6	.333	0-2	.000	0-1	.000	3	3	6	6.0	3	2	1	0	0	4	4.0
UTEP	11/09/18	}	12	1-3	.333	1-3	.333	0-0	.000	0	3	3	4.5	1	2	1	0	1	3	3.5
SAINT MARY'S (CA)	11/14/18	}	7	0-1	.000	0-0	.000	0-0	.000	0	3	3	4.0	0	0	0	0	0	0	2.3
at New Mexico	11/17/18	}	2	0-0	.000	0-0	.000	0-0	.000	0	0	0	3.0	1	0	1	0	0	0	1.8
EASTERN N.M.	11/21/18	}	11	1-5	.200	0-2	.000	1-1	1.000	2	2	4	3.2	1	0	1	0	1	3	2.0
at UTEP	11/28/18	; *	28	3-5	.600	1-2	.500	1-2	.500	2	0	2	3.0	2	2	0	0	1	8	3.0
WASHINGTON ST.	12/01/18	} *	10	0-2	.000	0-1	.000	0-0	.000	0	1	1	2.7	1	0	1	0	0	0	2.6
Totals		2	82	7-22	.318	2-10	.200	2-4	.500	7	12	19	2.7	9	6	5	0	3	18	2.6

Games played: 7

Minutes/game: 11.7 Points/game: 2.6 FG Pct: 31.8 3FG Pct: 20.0 FT Pct: 50.0

Rebounds/game: 2.7 Assists/game: 0.9 Turnovers/game: 0.7 Assist/turnover ratio: 1.2 Steals/game: 0.4

					JON	ES'	CAREE	R ST	TAT	STI	CS								
			Total		3-Point		F-Throw	s		Rebo	unds								Scoring
Season	gp-gs	min/avg	fg-fga	pct	fg-fga	pct	ft-fta	pct	off	def	tot	avg	pf	fo	ast	to	blk	stl	pts avg
2015-16*	16-13	335/20.9	132-267	.494	50-104	.481	70-83	.843	6	50	56	3.5	46	3	101	41	3	41	384 24.0
2016-17*	28-0	321/11.5	82-143	.573	36-79	.456	16-20	.800	8	49	57	2.0	35	0	28	18	3	31	216 7.7
2017-18	30-0	424/14.1	54-121	.446	40-96	.417	8-13	.615	9	42	51	1.7	49	0	16	20	1	19	156 5.2
2018-19	7-2	82/11.7	7-22	.318	2-10	.200	2-4	.500	7	12	19	2.7	9	0	6	5	0	3	18 2.6
TOTAL	37-2	506/13.7	61-143	.427	42-106	.396	10-17	.588	16	54	70	1.9	58	0	22	25	1	22	174 4.7
All*	81-15	1162/14.3	275-553	.497	128-289	.443	96-120	.800	30	153	183	2.3	139	3	151	84	7	94	774 9.6



<i>D</i> .		
Stat	2018-19 Season High	Career High
Points	31, at New Mexico, 11/17/18	Same
Rebounds	3, Wazzu, 12/1/18	6, at Grand Canyon, 1/11/18
Assists	3, 2x, Last at UTEP, 11/28/18	8, at Chicago State, 1/6/17
Blocks	-	3, vs. Seattle U, 3/9/18
Steals	1, 2x, Last vs. Wazzu, 12/1/18	3, 2x, Last vs. Grand Canyon, 3/10/18
FGs Made	9, at New Mexico, 11/17/18	Same
FGs Attempted	14, Saint Mary's, 11/14/18	17, at New Mexico, 12/9/17
3FGs Made	6, at New Mexico, 11/17/18	Same
3FGs Attempted	8, Wazzu, 12/1/18	8, at UT Rio Grande Valley, 3/3/18
FTs Made	7, at New Mexico, 11/17/18	8, vs. Grand Canyon, 2/10/18
FTs Attempted	10, at New Mexico, 11/17/18	10, 2x, Last at New Mexico, 11/17/18

@NMSTATEMBB Game Notes

HARRIS AJ

REDSHIRT JUNIOR GUARD • 5-9 • 170 DAYTON, OHIO | OHIO STATE



2018-19 SEASON HIGHLIGHTS • Had 7pts, 2ast and a rebound in season-opening win vs. North Dakota State.

• Posted team-high 15pts on 6-of-14 shooting against Saint Mary's at home.

Career-high 31 points on 9-of-11 shooting (6-6 3FG) at New Mexico.

• 12pts, 3rebs, 2asts in win over Washington State at home.

			2	<u>2018-</u> 2	<u>19 G</u>	AME-	<u>-BY-G</u>	<u>iame</u>	<u>STAT</u>	IST	ICS									
				Tota		3-Poin	ters	Free th	rows		Rebou	nds								
Opponent	Date	gs	min	fg-fga	pct	3fg-fga	pct	ft-fta	pct	off	def	tot	avg	pf	а	t/o	blk	stl	pts	avg
NORTH DAKOTA ST.	11/06/18	*	23	3-9	.333	0-2	.000	1-2	.500	0	1	1	1.0	0	2	0	0	0	7	7.0
UTEP	11/09/18	*	24	3-7	.429	0-2	.000	0-1	.000	0	1	1	1.0	1	3	0	0	1	6	6.5
SAINT MARY'S (CA)	11/14/18	*	26	6-14	.429	1-6	.167	2-2	1.000	1	1	2	1.3	2	1	3	0	0	15	9.3
at New Mexico	11/17/18	*	30	9-11	.818	6-6	1.000	7-10	.700	0	0	0	1.0	3	2	1	0	0	31	14.8
at UTEP	11/28/18	*	22	2-5	.400	1-4	.250	1-2	.500	0	2	2	1.2	5	3	3	0	0	6	13.0
WASHINGTON ST.	12/01/18	*	29	5-14	.357	2-8	.250	0-0	.000	1	2	3	1.5	0	2	0	0	1	12	12.8
Totals		6	154	28-60	.467	10-28	.357	11-17	.647	2	7	9	1.5	11	13	7	0	2	77	12.8

Games played: 6 Minutes/game: 25.7 Points/game: 12.8 FG Pct: 46.7 3FG Pct: 35.7 FT Pct: 64.7

Rebounds/game: 1.5 Assists/game: 2.2 Turnovers/game: 1.2 Assist/turnover ratio: 1.9 Steals/game: 0.3

					HA	RRI	S' CAREE	R ST	ATIS	STICS	5									
			Total		3-Point		F-Throw	s		Rebo	unds								Scori	ng
Season	gp-gs	min/avg	fg-fga	pct	fg-fga	pct	ft-fta	pct	off	def	tot	avg	pf	fo	ast	to	blk	stl	pts	avg
2015-16*	35-4	478/13.7	32-99	.323	16-49	.327	19-28	.679	2	33	35	1.0	40	0	59	36	1	12	99	2.8
2017-18	33-33	914/27.7	121-300	.403	37-127	.291	32-58	.552	14	50	64	1.9	69	0	97	53	10	30	311	9.4
2018-19	6-6	154/25.7	28-60	.467	10-28	.357	11-17	.647	2	7	9	1.5	11	1	13	7	0	2	77	12.8
TOTAL	39-39	1068/27.4	149-360	.414	47-155	.303	43-75	.573	16	57	73	1.9	80	1	110	60	10	32	388	9.9
All*	74-43	1546/20.9	181-459	.394	63-204	.309	62-103	.602	18	90	108	1.5	120	1	169	96	11	44	487	6.6

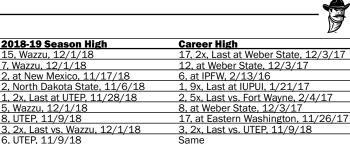






	Points	15, Wazzu, 12/1/1
	Rebounds	7, Wazzu, 12/1/18
	Assists	2, at New Mexico, 1
C I	Blocks	2, North Dakota Sta
U.J.	Steals	1, 2x, Last at UTEP,
	FGs Made	5, Wazzu, 12/1/18
	FGs Attempted	8, UTEP, 11/9/18
EDSHIRT JUNIOR	3FGs Made	3, 2x, Last vs. Wazz
	3FGs Attempted	6, UTEP, 11/9/18
ORWARD • 6-7 • 222	FTs Made	3, 2x, Last at New M
ILLEEN. TEXAS DENVER	FTs Attempted	6, 2x, Last at New M
ILLLIN, ILAMO I DLIVLII		

<u>Stat</u>



7, vs. Idaho State, 11/25/15

15, vs. Idaho State, 11/25/15

2018-19 SEASON HIGHLIGHTS

• Made his first-career start as an Aggie against North Dakota State.

• Scored 13pts with 4rebs on 3-of-6 shooting from deep vs. UTEP at home.

Posted season-high 15pts & 7rebs on 3-of-4 shooting from 3 in win over Wazzu.

2018-19 GAME-BY-GAME STATISTICS

15, Wazzu, 12/1/18

3, 2x, Last at New Mexico, 11/17/18

6, 2x, Last at New Mexico, 11/17/18

				Total		3-Point	ers	Free th	rows		Rebou	nds								
Opponent	Date	gs	min	fg-fga	pct	3fg-fga	pct	ft-fta	pct	off	def	tot	avg	pf	а	t/o	blk	stl	pts	avg
NORTH DAKOTA ST.	11/06/18	*	21	0-1	.000	0-0	.000	0-2	.000	2	2	4	4.0	1	1	0	2	0	0	0.0
UTEP	11/09/18		16	4-8	.500	3-6	.500	2-2	1.000	1	3	4	4.0	2	0	0	0	0	13	6.5
SAINT MARY'S (CA)	11/14/18	*	17	0-2	.000	0-0	.000	0-0	.000	1	2	3	3.7	0	0	0	0	0	0	4.3
at New Mexico	11/17/18	*	16	1-3	.333	0-2	.000	3-6	.500	0	2	2	3.3	3	2	2	0	1	5	4.5
EASTERN N.M.	11/21/18		9	0-2	.000	0-1	.000	0-0	.000	0	2	2	3.0	2	0	3	1	0	0	3.6
at UTEP	11/28/18	*	17	2-5	.400	1-2	.500	0-0	.000	0	0	0	2.5	2	1	0	0	1	5	3.8
WASHINGTON ST.	12/01/18	*	29	5-6	.833	3-4	.750	2-2	1.000	2	5	7	3.1	2	0	1	0	0	15	5.4
Totals		5	125	12-27	.444	7-15	.467	7-12	.583	6	16	22	3.1	12	4	6	3	2	38	5.4

Games played: 7 Minutes/game: 17.9 Points/game: 5.4 FG Pct: 44.4 3FG Pct: 46.7 FT Pct: 58.3

Rebounds/game: 3.1 Assists/game: 0.6 Turnovers/game: 0.9 Assist/turnover ratio: 0.7 Steals/game: 0.3 Blocks/game: 0.4

					BOE	3BIT1	ſ'S CARE	ER S	TAT	STI	S									
			Total		3-Point		F-Throw	s		Rebo	ounds								Scori	ng
Season	gp-gs	min/avg	fg-fga	pct	fg-fga	pct	ft-fta	pct	off	def	tot	avg	pf	fo	ast	to	blk	stl	pts	avg
2015-16*	24-22	537/22.4	70-156	.449	7-31	.226	54-82	.659	22	69	91	3.8	72	3	41	53	6	17	201	8.4
2016-17*	30-28	780/26.0	121-246	.492	22-61	.361	44-62	.710	39	104	143	4.8	91	1	31	51	4	13	308	10.3
2018-19	7-5	125/17.9	12-27	.444	7-15	.467	7-12	.583	6	16	22	3.1	12	0	4	6	3	2	38	5.4
TOTAL	7-5	125/17.9	12-27	.444	7-15	.467	7-12	.583	6	16	22	3.1	12	0	4	6	3	2	38	5.4
All*	61-55	1442/23.6	203-429	.473	36-107	.336	105-156	.673	67	189	256	4.2	175	4	76	110	13	32	547	9.0



@NMSTATEMBB Game Notes

2			
Stat	2018-19 Season High	Career High	AURRECOECHEA
Points	15, at UTEP, 11/28/18	27, vs. Marshalltown, 2/18/18	
Rebounds	7, 2x, Last vs. Wazzu, 12/1/18	25, vs. Harcum, 12/16/17	IVAN
Assists	2, 2x, Last vs. Wazzu, 12/1/18	3, vs. Mesa, 11/4/17	I IVAN
Blocks		4x, Last vs. Northeast, 2/28/18	
Steals		9x, Last at West Plains, 1/10/18	
FGs Made	7, at UTEP, 11/28/18	11, 2x, Last vs. Harcum, 12/16/18	
FGs Attempted	14, at UTEP, 11/28/18	17, 2x, Last at John Wood, 11/11/17	
3FGs Made		-	
3FGs Attempted			FORWARD • 6-8
FTs Made	4, ENMU, 11/21/18	9, vs. Northeast, 2/28/18	
FTs Attempted	6, ENMU, 11/21/18	14, vs. Northeast, 2/28/18	MADRID. SPAIN INDIAN HI

JUNIOR



FORWARD • 6-8 • 240 MADRID, SPAIN | INDIAN HILLS CC

2018-19 SEASON HIGHLIGHTS

- Opened his Division I career with 9pts and 4rebs against North Dakota State.
- Scored 11pts on 4-of-6 shooting against Battle of I-10 rival UTEP at home.
- Had 12pts on 5-of-9 shooting with 6rebs against Saint Mary's at home.
- Season-high 12pts and 7rebs against Eastern New Mexico at home.
- Game-high 15pts on 7-of-14 shooting with 6rebs in win at UTEP.
- Tied season-high in rebounds with 7 in win over Washington State at home.

			2	018-	19 G	AME-	BY- G	JAME	STAT	IST	ICS									
				Tota	al	3-Point	ters	Free th	rows		Rebou	nds								
Opponent	Date	gs	min	fg-fga	pct	3fg-fga	pct	ft-fta	pct	off	def	tot	avg	pf	а	t/o	blk	stl	pts	avg
NORTH DAKOTA ST.	11/06/18	*	16	4-6	.667	0-0	.000	1-1	1.000	1	3	4	4.0	0	0	0	0	0	9	9.0
UTEP	11/09/18		14	4-6	.667	0-0	.000	3-4	.750	1	1	2	3.0	4	1	0	0	0	11	10.0
SAINT MARY'S (CA)	11/14/18		17	5-9	.556	0-0	.000	2-3	.667	2	4	6	4.0	0	0	1	0	0	12	10.7
at New Mexico	11/17/18		16	3-3	1.000	0-0	.000	1-2	.500	2	1	3	3.8	2	2	1	0	0	7	9.8
EASTERN N.M.	11/21/18		18	4-6	.667	0-0	.000	4-6	.667	3	4	7	4.4	3	0	2	0	0	12	10.2
at UTEP	11/28/18	*	26	7-14	.500	0-0	.000	1-1	1.000	2	4	6	4.7	2	1	3	0	0	15	11.0
WASHINGTON ST.	12/01/18	*	27	1-6	.167	0-0	.000	2-2	1.000	4	3	7	5.0	1	2	3	0	0	4	10.0
Totals		3	134	28-50	.560	0-0	.000	14-19	.737	15	20	35	5.0	12	6	10	0	0	70	10.0

Games played: 7 Minutes/game: 19.1 Points/game: 10.0

FG Pct: 56.0

FT Pct: 73.7

Rebounds/game: 5.0 Assists/game: 0.9 Turnovers/game: 1.4 Assist/turnover ratio: 0.6

				Al	JRRECO	ECH	IEA'S C	ARE	ER	STA	TIS	FICS)							
			Total		3-Point		F-Throw	'S		Rebo	ounds								Scorir	١g
Season	gp-gs	min/avg	fg-fga	pct	fg-fga	pct	ft-fta	pct	off	def	tot	avg	pf	fo	ast	to	blk	stl	pts	avg
2016-17*	33-25	0/0.0	130-226	.575	0-0	.000	65-123	.528	124	186	310	9.4	72	2	13	67	12	17	325	9.8
2017-18*	31-28	0/0.0	158-267	.592	0-0	.000	90-151	.596	134	222	356	11.5	64	0	15	50	9	18	406	13.1
2018-19	7-3	134/19.1	28-50	.560	0-0	.000	14-19	.737	15	20	35	5.0	12	0	6	10	0	0	70	10.0
TOTAL	7-3	134/19.1	28-50	.560	0-0	.000	14-19	.737	15	20	35	5.0	12	0	6	10	0	0	70	10.0
All*	71-56	134/1.9	316-543	.582	0-0	.000	169-293	.577	273	428	701	9.9	148	2	34	127	21	35	801	11.3









	Stat	2018-19 Season High	Career High
	Points	-	
	Rebounds	-	
	Assists	-	
ADDISON	Blocks	-	
ADDIJUN	Steals		
	FGs Made	-	
	FGs Attempted	-	
FRESHMAN	3FGs Made		
GUARD • 6-3 • 200	3FGs Attempted		
	FTs Made	-	
CLEBURNE, TEXAS CLEBURNE HS	FTs Attempted		

2017-18 SEASON HIGHLIGHTS
• Freshman

2018-19 GAME-BY-GAME STATISTICS

					WAL	_AC	E'S C/	ARE	ER	STA	[S]	FICS								
	Total 3-Point F-Throws Rebounds Scoring															ring				
Season	gp-gs	min/avg	fg-fga	pct	fg-fga	pct	ft-fta	pct	off	def	tot	avg	pf	fo	ast	to	bik	sti	pts	avg
2018-19																				
TOTAL					-															



Stat 2018-19 Season High Career High

Juar	ZVIO-IJ JEdjuli lingli	
Points	11, UTEP, 11/9/18	26, vs. Bethune-Cookman, 11/20/16
Rebounds	7, at New Mexico, 11/17/18	7, 2x, Last at New Mexico, 11/17/18
Assists	2, 2x, Last at New Mexico, 11/17/18	6, at Utah Valley, 2/18/18
Blocks	1, 3x, Last vs. ENMU, 11/21/18	2, 5x, Last vs. UTRGV, 2/3/18
<u>Steals</u>	1, 2x, Last vs. UTEP, 11/9/18	2, 5x, Last vs. NNMU, 1/30/18
FGs Made	5, 2x, Last vs. ENMU, 11/21/18	9, vs. Bethune-Cookman, 11/20/16
FGs Attempted	10, UTEP, 11/9/18	13, vs. Bethune-Cookman, 11/20/16
3FGs Made	0, UTEP, 11/9/18	4, vs. Utah Valley, 1/20/18
3FGs Attempted	1, 2x, Last vs. Saint Mary's, 11/14/18	6, 3x, Last vs. CSU Bakersfield, 2/8/18
FTs Made	3, 2x, Last at New Mexico, 11/17/18	9, vs. UMKC, 2/24/18
FTs Attempted	4, Saint Mary's, 11/14/18	10, 2x, Last vs. UMKC, 2/24/18





REDSHIRT SENIOR Forward • 6-7 • 235 Redlands, Calif. | East Valley Hs



2018-19 SEASON HIGHLIGHTS

• Had 6pts and 5rebs on 3-of-3 shooting in season-opening win off the bench.

Scored 11pts with 6rebs on 5-of-10 shooting against UTEP at home.

• Posted 9pts with 6rebs on 3-of-6 shooting against Saint Mary's at home.

Tallied 7pts and tied career-high in rebounds with 7 at New Mexico.

 $\bullet\,$ Had 10pts and 6rebs in win over Eastern New Mexico on 5-of-7 shooting.

			2	018-	19 G	AME-	BY-G	AME	STAT	IIST	ICS									
				Tota	al	3-Point	ers	Free th	rows		Rebou	nds								
Opponent	Date g	js	min	fg-fga	pct	3fg-fga	pct	ft-fta	pct	off	def	tot	avg	pf	а	t/o	blk	stl	pts	avg
NORTH DAKOTA ST.	11/06/18		15	3-3	1.000	0-0	.000	0-0	.000	1	4	5	5.0	0	1	3	1	1	6	6.0
UTEP	11/09/18	*	23	5-10	.500	0-1	.000	1-1	1.000	3	3	6	5.5	3	2	1	0	1	11	8.5
SAINT MARY'S (CA)	11/14/18	*	22	3-6	.500	0-1	.000	3-4	.750	3	3	6	5.7	1	1	0	0	0	9	8.7
at New Mexico	11/17/18	*	24	2-4	.500	0-0	.000	3-3	1.000	3	4	7	6.0	1	2	0	1	1	7	8.3
EASTERN N.M.	11/21/18	*	16	5-7	.714	0-0	.000	0-1	.000	4	2	6	6.0	0	1	0	1	0	10	8.6
Totals		4	100	18-30	.600	0-2	.000	7-9	.778	14	16	30	6.0	5	7	4	3	3	43	8.6

Games played: 5 Minutes/game: 20.0 Points/game: 8.6 FG Pct: 60.0 3FG Pct: 0.0 FT Pct: 77.8 Rebounds/game: 6.0 Assists/game: 1.4 Turnovers/game: 0.8 Assist/turnover ratio: 1.8 Steals/game: 0.6 Blocks/game: 0.6

					CHUH/	YS CAREE	R S'	TAT	STI	CS							
			Tota	al	3-Point	F-Throws			ounds								Scoring
<u>Season</u>	gp-gs	min/avg	fg-fga	pct	fg-fga pct	ft-fta pct	off	def	tot	avg	pf	fo	ast	to	bik	sti	pts avg
2015-16	21-0	158/7.5	25-45	.556	1-6 .167	11-18 .611	15	28	43	2.0	21	0	9	21	3	5	62 3.0
2016-17	34-31	889/26.1	153-251	.610	1-5 .200	113-169 .669	123	179	302	8.9	74	2	38	55	12	19	420 12.4
2017-18	33-1	612/18.5	106-210	.505	8-32 .250	54-91 .593	61	98	159	4.8	67	3	31	44	7	14	274 8.3
2018-19	2-1	38/19.0	8-13	.615	0-1	1-11.000	4	7	11	5.5	3		3	4	1	2	17 8.5
TOTAL	90-33	1697/18.9	292-519	.563	10-44 .227	179-279 .642	203	312	515	5.7	165	5	81	124	23	40	773 8.6



GAME 8 - New Mexico



Z 3	IHIAM	
	MOHAMED	
JUNIOR		

Stat	2018-19 Season High	Career High
Points	9, at New Mexico, 11/17/18	37, at Highland, 12/8/17
Rebounds	9, at New Mexico, 11/17/18	Same
Assists	1, at New Mexico, 11/17/18	6, vs. William Penn, 11/17/17
Blocks	1, Saint Mary's, 11/14/18	3, 2x, Last vs. Ellsworth, 11/22/16
<u>Steals</u>	1, 2x, Last vs. UTEP, 11/9/18	4x, Last vs. Clarke University, 1/8/18
FGs Made	4, at New Mexico, 11/17/18	13, 2x, Last vs. Indian Hills, 2/10/18
FGs Attempted	8, ENMU, 11/21/18	24, at Highland, 12/8/18
<u>3FGs Made</u>	2, ENMU, 11/21/18	8, at Highland, 12/8/18
3FGs Attempted	5, 2x, Last vs. ENMU, 11/21/18	14, at Highland, 12/8/18
FTs Made	2, 2x, Last vs. ENMU, 11/21/18	8, at Southeastern, 2/3/18
FTs Attempted	3, UTEP, 11/9/18	10, vs. Iowa Lakes, 12/13/17

2018-19 SEASON HIGHLIGHTS • Made his Aggie debut scoring 7pts on 2-of-4 shooting with a rebound and steal.

Chipped in with 7pts and 3rebs in rout of UTEP at home.
Had 9pts and 9rebs in road victory over New Mexico.

2018-19 GAME-BY-GAME STATISTICS

				Tota		3-Point	ers	Free th	rows		Rebou	nds								
Opponent	Date	gs	min	fg-fga	pct	3fg-fga	pct	ft-fta	pct	off	def	tot	avg	pf	а	t/o	blk	stl	pts	avg
NORTH DAKOTA ST.	11/06/18		13	2-4	.500	1-3	.333	2-2	1.000	0	1	1	1.0	0	0	1	0	1	7	7.0
UTEP	11/09/18	*	12	3-7	.429	1-5	.200	0-3	.000	0	3	3	2.0	0	0	0	0	1	7	7.0
SAINT MARY'S (CA)	11/14/18		13	1-2	.500	1-2	.500	1-2	.500	1	1	2	2.0	2	0	0	1	0	4	6.0
at New Mexico	11/17/18		22	4-7	.571	1-2	.500	0-0	.000	3	6	9	3.8	3	1	2	0	0	9	6.8
EASTERN N.M.	11/21/18	*	19	2-8	.250	2-5	.400	2-2	1.000	2	6	8	4.6	2	0	1	0	0	8	7.0
at UTEP	11/28/18		6	0-1	.000	0-1	.000	0-0	.000	0	2	2	4.2	0	0	1	0	0	0	5.8
WASHINGTON ST.	12/01/18		10	1-4	.250	1-3	.333	0-0	.000	1	0	1	3.7	1	0	2	0	0	3	5.4
Totals		2	95	13-33	.394	7-21	.333	5-9	.556	7	19	26	3.7	8	1	7	1	2	38	5.4

Games played: 7 Minutes/game: 13.6 Points/game: 5.4 FG Pct: 39.4 3FG Pct: 33.3 FT Pct: 55.6

Rebounds/game: 3.7 Assists/game: 0.1 Turnovers/game: 1.0 Assist/turnover ratio: 0.1 Steals/game: 0.3 Blocks/game: 0.1

					THIA	M'S	S CAREE	ER S	TAT	IST	ICS								
			Total		3-Point		F-Throw	s		Rebo	ounds								Scoring
Season	gp-gs	min/avg	fg-fga	pct	fg-fga	pct	ft-fta	pct	off	def	tot	avg	pf	fo	ast	to	blk	stl	pts avg
2016-17*	29-28	757/26.1	164-354	.463	32-103	.311	53-76	.697	106	187	293	10.1	79	3	28	74	23	29	413 14.2
2017-18*	30-29	889/29.6	231-490	.471	54-160	.338	76-96	.792	75	213	288	9.6	74	1	55	73	10	23	592 19.7
2018-19	7-2	95/13.6	13-33	.394	7-21	.333	5-9	.556	7	19	26	3.7	8	0	1	7	1	2	38 5.4
TOTAL	7-2	95/13.6	13-33	.394	7-21	.333	5-9	.556	7	19	26	3.7	8	0	1	7	1	2	38 5.4
All*	66-59	1741/26.4	408-877	.465	93-284	.327	134-181	.740	188	419	607	9.2	161	4	84	154	34	54	1043 15.8



Stat	2018-19 Season High	Career High	
Points	4, ENMU, 11/21/18	same	
Rebounds			
Assists			
Blocks			
Steals			
FGs Made	1, ENMU, 11/21/18	Same	
FGs Attempted	1, ENMU, 11/21/18	Same	
3FGs Made			
3FGs Attempted			
FTs Made	2, ENMU, 11/21/18	Same	
FTs Attempted	2, ENMU, 11/21/18	Same	

@NMSTATEMBB Game Notes

BRO



REDSHIRT FRESHMAN FORWARD • 6-9 • 230 DALLAS, TEXAS | ADVANCED PREP INT'L

2018-19 SEASON HIGHLIGHTSMade his collegiate debut in the second-half against North Dakota State.

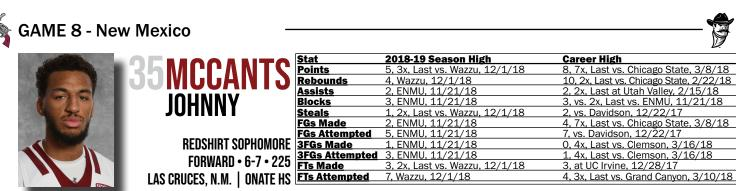
Scored first collegiate points against ENMU and finished with 4pts.

			2	018-	19 G	AME-	BY-C	GAME	STAT	FIST	ICS									
	Total 3-Pointers Free throws Rebounds																			
Opponent	Date	gs	min	fg-fga	pct	3fg-fga	pct	ft-fta	pct	off	def	tot	avg	pf	а	t/o	blk	stl	pts	avg
NORTH DAKOTA ST.	11/06/18	}	5	0-1	.000	0-0	.000	0-0	.000	0	0	0	0.0	2	0	0	0	0	0	0.0
EASTERN N.M.	11/21/18	3	6	1-1	1.000	0-0	.000	2-2	1.000	0	0	0	0.0	0	0	0	0	0	4	2.0
Totals		0	11	1-2	.500	0-0	.000	2-2	1.000	0	0	0	0.0	2	0	0	0	0	4	2.0

Games played: 2 Minutes/game: 5.5 Points/game: 2.0 FG Pct: 50.0 FT Pct: 100.0

					R. BRC	IWN	'S CAR	EER	ST/	ATIS	TIC	S								
	Total 3-Point F-Throws Rebounds Scori															ng				
Season	gp-gs	min/avg	fg-fga	pct	fg-fga	pct	ft-fta	pct	off	def	tot	avg	pf	fo	ast	to	blk	stl	pts	avg
2018-19 TOTAL	2-0 2-0	11/5.5 11/5.5	1-2 1-2	.500 .500	0-0 0-0	.000. .000	2-2 2-2	1.000 1.000	0 0	0 0	0 0	0.0 0.0	2 2	0 0	0 0	0 0	0 0	0 0	4 4	2.0 2.0







2018-19 season highlights

Made season-debut against Eastern New Mexico with 5pts, 2rebs, 2asts & 3blks.

2018-19 GAME-BY-GAME STATISTICS

				Total		3-Pointers		Free throws		Rebounds										
Opponent	Date	gs	min	fg-fga	pct	3fg-fga	pct	ft-fta	pct	off	def	tot	avg	pf	а	t/o	blk	stl	pts	avg
EASTERN N.M.	11/21/18		13	2-5	.400	1-3	.333	0-0	.000	1	1	2	2.0	0	2	1	3	1	5	5.0
at UTEP	11/28/18		18	1-3	.333	0-2	.000	3-4	.750	1	2	3	2.5	1	0	1	2	0	5	5.0
WASHINGTON ST.	12/01/18		14	1-1	1.000	0-0	.000	3-7	.429	2	2	4	3.0	2	0	0	0	1	5	5.0
Totals		0	45	4-9	.444	1-5	.200	6-11	.545	4	5	9	3.0	3	2	2	5	2	15	5.0

Games played: 3 Minutes/game: 15.0 Points/game: 5.0 FG Pct: 44.4 3FG Pct: 20.0 FT Pct: 54.5

Rebounds/game: 3.0 Assists/game: 0.7 Turnovers/game: 0.7 Assist/turnover ratio: 1.0 Steals/game: 0.7 Blocks/game: 1.7

	MCCANT'S CAREER STATISTICS																			
			Total 3-P		3-Point	t F-Throws		S	Rebounds									Scori	ng	
Season	gp-gs	min/avg	fg-fga	pct	fg-fga	pct	ft-fta	pct	off	def	tot	avg	pf	fo	ast	to	blk	stl	pts	avg
2017-18	34-1	522/15.4	61-107	.570	0-4	.000	14-38	.368	57	89	146	4.3	56	0	14	22	24	13	136	4.0
2018-19	3-0	45/15.0	4-9	.444		.200	6-11	.545	4	5	9	3.0	3	0	2	2	5	2	15	5.0
TOTAL	37-1	567/15.3	65-116	.560	1-9	.111	20-49	.408	61	94	155	4.2	59	0	16	24	29	15	151	4.1



10

2018-19 NM STATE MEN'S BASKETBALL TV/RADIO ROSTER



Berrick JeanLouis Fr • Guard • 6-4 • 190



Shunn Buchanan Jr • Guard • 6-0 • 170



Terrell Brown Jr • Guard • 6-1 • 165




JoJo Zamora RSr • Guard • 6-2 • 180



5

Clayton Henry Jr • Guard • 6-4 • 195



Jabari Rice RFr • Guard • 6-4 • 165



Keyon Jones Sr • Guard • 6-1 • 195



AJ Harris RJr • Guard • 5-9 • 170



C.J. Bobbitt RJr • Forward • 6-7 • 225



Ivan Aurrecoechea Jr • Forward • 6-8 • 240



Addison Wallace Fr • Guard • 6-3 • 200



Eli Chuha RSr • Forward • 6-7 • 230



Mohamed Thiam Jr • Forward • 6-9 • 210



Robert Brown RFr • Forward • 6-9 • 230

AC



Johnny Mccants RSo • Forward • 6-7 • 225



Keith Roberts 3rd Season



Jovan Austin 2nd Season



Chris Jans 2nd Season



James Miller 1st Season



David Anwar 2nd Season



Jeff Mailhot 2nd Season



Sean McClurg 1st Season



