

FRESNO STATE MEN'S BASKETB **2018-19 GAME NOTES**

Stephen Trembley, Director of New Media • 559-278-6178 (office) • 559-270-4291 (cell) • strembley@csufresno.edu

Taylor Martinez, Communications Assistant • 559-278-4881 (office) • 559-394-6492 (cell) • taylormartinez@csufresno.edu Savannah Stoeckle, Communications Student Assistant • 559-278-4881 (office) • sstoeckle489@mail.fresnostate.edu



ATHLETICS COMMUNICATIONS

GAME 25: FRESNO STATE (18-6, 9-3 MW) AT NEW MEXICO (11-13, 5-7 MW) Feb. 16, 2019 • 4 p.m. PT • Albuquerque, N.M. (Dreamstyle Arena - The Pit) TV: ESPN3 (Trey Bender/Richie Schueler) Radio: 940 AM ESPN (Paul Loeffler/Marc Q. Jones) Series History: New Mexico leads 16-13 (overall) & 10-1 (games played at The Pit) Last Meeting: Fresno State 82, New Mexico 70 (2/2/19 • Fresno, Calif.) Next Up: vs. Air Force (Feb. 20 at 7 p.m. PT); at No. 7/6 Nevada (Feb. 23 at 5 p.m. PT) Fresno State's NCAA NET Ranking: No. 78 (through games played on Feb. 14, 2019)

OPENING TIP

• First-year Fresno State head coach Justin Hutson is back home in the Valley. Hutson, a Bakersfield native, spent the last 12 seasons (San Diego State and UNLV) as one of the most respected assistant coaches in country.
Fresno State has won at least 20 games in each of the past three seasons (four of the past five seasons) and joined the Mountain West in 2012.

Fresno State has one NCAA Quadrant 1 NET road win so far this season (at Utah State, 78-77, Jan. 9, 2019).
Fresno State is one of two MW teams (Boise State) to have earned a first

Tresho state is one of two hww teams (boise state) to have earlied a first round by in each of the past four seasons.
Last season, Fresno State (21-11, 11-7 MW) finished fourth in the MW standings and earned its third straight Top 4 seed for the MW Tournament.
Fresno State is the only MW program to have a .500 record or better in league play in each of the last six seasons, including this season.

• Fresho State is one win away from becoming the first team to win at least 10 MW games in each of the last five seasons, including this season.

BULLDOG BONES - BY THE NUMBERS

BULLDOG BONES - BY THE NUMBERS
Fresno State has outscored four autonomy five conference schools (TCU, Northwestern, Miami & Cal) by a combined score of 318-287 (+31) this season.
Fresno State is 44-3 in its last 47 games when shooting at least 50 percent from the field (6-0 this season and nine consecutive games).
Fresno State has made at least four 3-pointers in every game this season. The Bulldogs are 27-5 in their last 32 games making at least 10 3pt-FGs.
Fresno State leads the MW in 3-point field goal percentage (37.9), 3-point field goal percentage defense (29.0) and 3-pointers made (10.0 per game).
Fresno State is ninth in the nation in 3-point field goal defense (29.0).
Fresno State is not lost by more than 10 points in any game this season.

Fresno State has not lost by more than 10 points in any game this season.
Fresno State has won 16 of its last 20 games (6-2 in last eight MW games).

· Fresno State has won 11 consecutive games when at least four different

Fresho score 10 or more points in a game (11-0 this season).
Fresho State has won the second-most MW games (44) in the last four seasons and the Bulldogs are one of three MW programs (Boise State and Nevada) with 30 or more MW wins in the last three seasons.
Fresho State is 5-2 in true road games this season (T-20th-best in nation).

DOGS HIT THE ROAD AGAIN TO TAKE ON LOBOS

The Fresno State men's basketball team visits the New Mexico Lobos on Saturday at 4 p.m. PT at Dreamstyle Arena - The Pit. The game between Fresno State (18-6, 9-3 Mountain West) and New Mexico (11-13, 5-7 MW) will be broadcast on ESPN3 and 940 AM ESPN Radio. The Bulldogs next host Air Force on Wednesday at 7 p.m. PT. Tickets start at \$15.

ABOUT THE NEW MEXICO LOBOS

The New Mexico Lobos are 11-13 on the season (5-7 in MW play) and currently sit in a tie for seventh in the conference standings. UNM has won two of its last three games and beat then-No. 5/6 Nevada 85-58 back on Jan. 5. Fresno State has defeated UNM just once in 11 previous trips to face the Lobos at The Pit when the Bulldogs won 92-82 back on Feb. 27, 2016. The Dogs can earn the head-to-head tiebreaker over New Mexico for 2019 MW Tournament seeding (if needed) with a win.

BULLDOGS IN SECOND WITH SIX GAMES TO PLAY

Fresho State (18-6, 9-3 MW) is tied for second in the MW with Utah State (19-6, 9-3 MW). The Bulldogs and Aggies are 1.5 games back of No. 7/6 Nevada (23-1, 10-1 MW) as the 'Dogs are seeking their fifth straight first round bye for the MW Tournament (top five seeds in MW play). Fresho State leads the MW with five conference road wins so far this season.

COACH HUT LEADS THE NATION

Fresno State first-year head coach Justin Hutson leads the country with an 18-6 record (.750 winning percentage) among first-time NCAA Division I head coaches this season. Hutson is in his first D-1 head coaching job.

First-Time NCAA D-1 Head Coach (School) Record (Winnning %)

1. Justin Hutson (Fresno State)	
2. Darian DeVries (Drake)	
3. Sam Scholl (San Diego)	
4. Penny Hardaway (Memphis)	
4. Penny Hardaway (Memphis)	

• <u>REFERENCE:</u> **"Fresno State"** (<u>never:</u> FSU, CSUF, Fresno State University, or just simply "Fresno"); ABBREVIATION: **Fresno St. or FS**

2018-19 SCHEDULE & RESULTS (18-6, 9-3 MOUNTAIN WEST) (Eni) Humboldt State (En) W 70 50

N2	(<i>Fri)</i>	Humbolat State (Ex)	W, 78-50
N6	(Tues)	Alaska-Anchorage [MWN]	W, 91-63
N15	(Thurs)	at No. 21 TCU [Fox Sports Southwest]	L, 69-77
N22	(Thurs)	Northwestern ¹ [ESPNU]	
N23	(Fri)	Miami ¹ [ESPN2]	
N25	(Sun)	Hawai'i ¹ [ESPNU]	
N28	(Wed)	Pacific [MWN]	
D1	(Sat)	Cal Poly [MWN]	
D5	(Wed)	Weber State [MWN]	
D8	(Sat)	Long Beach State [MWN]	
D19	(Wed)	California [STADIUM/Facebook]	
D22	(Sat)	Tennessee-Martin [MWN]	,
D29		Utah Valley University [MWN]	

1 = Wooden Legacy (Fullerton, Calif. • Titan Gym)

NOTES:

ND

• All games broadcast on 940 AM ESPN Radio

• All home games also broadcast in Spanish on 1600 AM ESPN Deportes

All home games in BOLD and played at Save Mart Center

• All Times Pacific

AT&T = AT&T Sports Net

CBSSN = CBS Sports Network

MWN = Mountain West Network (www.GoBulldogs.com/mwn)

Mountain West Conference Games at San Jose State [MWN]W, 73-53 I2 (Wed) Colorado State [AT&T]W, 78-67 at Utah State [MWN]W, 78-77 No. 10/11 Nevada [ESPNU]L, 64-74 J5 (Sat) J9 (Wed) J12 (Sat) J19 (Sat) at Boise State [AT&T]W, 63-53 J22 (Tue) J26 (Sat) Í30 (Wed) at Wyoming [MWN]......W, 75-62 New Mexico [ESPNU]......W, 82-70 F2 (Sat) Utah State [AT&T].....L, 81-82 at UNLV [ESPN3].....W, 83-65 **F5** (Tues) F9 (Sat)

 Boise State [CBSSN]
 W, 65-63

 at New Mexico [ESPN3]
 4 p.m.

 Air Force [AT&T]
 7 p.m.

 at Nevada [CBSSN]
 5 p.m.

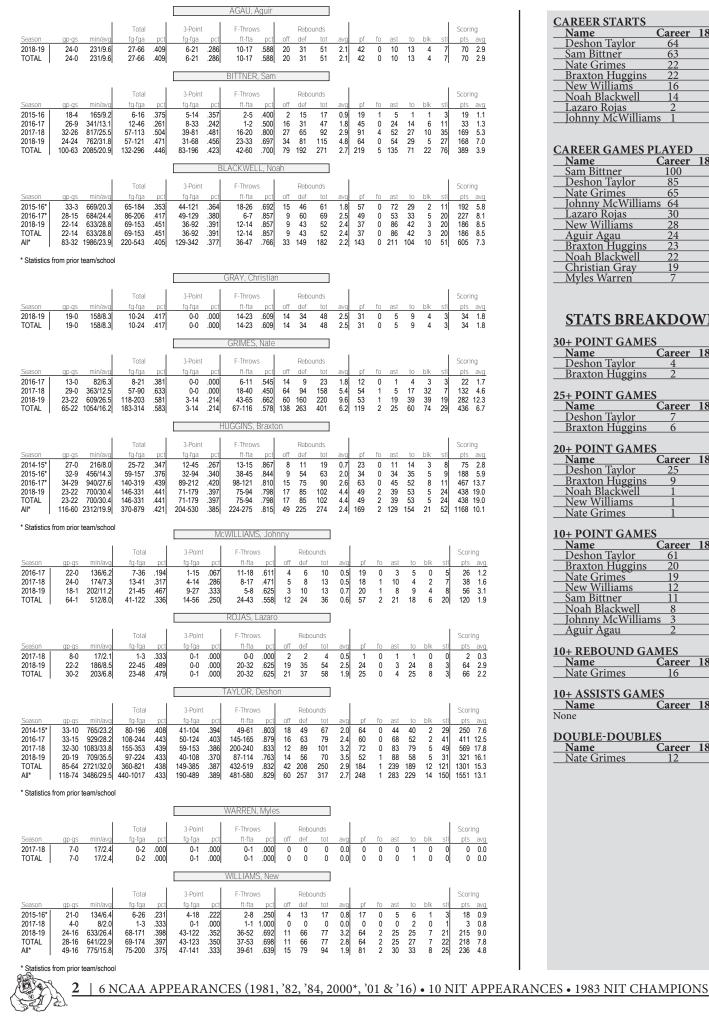
 Weige [MED]
 5 p.m.

 F13 (Wed) F16 (Sat) F20 (Wed) F23 (Sat) Wyoming [MWN].....7 p.m. (Wed) F27 M6 (Wed) M9 (Sat)

2019	Mountain	n West Tournament	(Las Vegas, Nev.)
M13	(Wed)	First Round	
M14	(Thurs)	Quarterfinals	TBD
		Semifinals	
M16	(Sat)	MW Championship Game	3 p.m.



2018-19 FRESNO STATE MEN'S BASKETBALL NOTES



Name	Career	<u>18-19</u>
Deshon Taylor	64	19
Sam Bittner	63	24
Nate Grimes	22	22
Braxton Huggins New Williams Noah Blackwell	2.2	22
Now Williams	16	16
	10	10
Noah Blackwell	14	14
Lazaro Kojas	2	2
Johnny McWillian	ns 1	1
	10 1	
CADEED CAMES	DI AVED	
CAREER GAMES I	PLATED	
Name Sam Bittner	Career	<u>18-19</u>
Sam Bittner	100	24
	85	20
Note Crimes	65	23
<u>Nate Grinnes</u>	03	23
Johnny McWillia	<u>ns 64</u>	18
Lazaro Rojas	30	22
New Williams	28	$\frac{24}{24}$
	20	21
<u>Aguii Agau</u>	24	24
Braxton Huggins	23	23
Johnny McWilliar Lazaro Rojas New Williams Aguir Agau Braxton Huggins Noah Blackwell Christian Gray	22	22
Christian Gray	19	19
Christian Gray Myles Warren	7	0
	/	0
STATS BREA	AKDO'	WN
30+ POINT GAME	S	
Nama	Canaan	10 10
Name Deshon Taylor Braxton Huggins	Career	10-19
Deshon Taylor	4	<u> </u>
Braxton Huggins	2	2
00		
Deshon Tavlor	Career 7	2
Deshon Tavlor	7	<u>2</u> 6
Deshon Taylor Braxton Huggins	7 6	<u>2</u> 6
Deshon Taylor Braxton Huggins 20+ POINT GAME	7 6 S	<u>2</u> 6
Deshon Taylor Braxton Huggins 20+ POINT GAME Name	7 6 S	<u>2</u> 6
Deshon Taylor Braxton Huggins 20+ POINT GAME Name	7 6 S Career	2 6 18-19
Deshon Taylor Braxton Huggins 20+ POINT GAME Name Deshon Taylor	7 6 S Career 25	2 6 18-19
Deshon Taylor Braxton Huggins 20+ POINT GAME Name Deshon Taylor Braxton Huggins	7 6 S <u>Career</u> 25 9	2 6 18-19
Deshon Taylor Braxton Huggins 20+ POINT GAME Name Deshon Taylor Braxton Huggins Noah Blackwell	7 6 S Career 25 9 1	2 6 18-19 7 9 1
Deshon Taylor Braxton Huggins 20+ POINT GAME Name Deshon Taylor Braxton Huggins Noah Blackwell	7 6 S Career 25 9 1	2 6 18-19
Deshon Taylor Braxton Huggins 20+ POINT GAME Name Deshon Taylor Braxton Huggins Noah Blackwell New Williams	7 6 S 25 9 1 1	2 6 18-19 7 9 1 1
Deshon Taylor Braxton Huggins 20+ POINT GAME Name Deshon Taylor Braxton Huggins Noah Blackwell	7 6 S Career 25 9 1	2 6 18-19 7 9 1
Deshon Taylor Braxton Huggins 20+ POINT GAME Name Deshon Taylor Braxton Huggins Noah Blackwell New Williams Nate Grimes	7 6 25 9 1 1 1	2 6 18-19 7 9 1 1
Deshon Taylor Braxton Huggins 20+ POINT GAME Name Deshon Taylor Braxton Huggins Noah Blackwell New Williams Nate Grimes 10+ POINT GAME	7 6 <u>S</u> 25 9 1 1 1 1 8	2 6 18-19 7 9 1 1 1 0
Deshon Taylor Braxton Huggins 20+ POINT GAME Deshon Taylor Braxton Huggins Noah Blackwell New Williams Nate Grimes 10+ POINT GAME Name	7 6 S 25 9 1 1 1 5 S Career	2 6 18-19 7 9 1 1 0 18-19
Deshon Taylor Braxton Huggins 20+ POINT GAME Name Deshon Taylor Braxton Huggins Noah Blackwell New Williams Nate Grimes 10+ POINT GAME Name Deshon Taylor	7 6 S 25 9 1 1 1 1 S Career	<u>2</u> <u>6</u> <u>18-19</u> <u>7</u> <u>9</u> <u>1</u> <u>1</u> <u>0</u> <u>18-19</u> <u>16</u>
Deshon Taylor Braxton Huggins 20+ POINT GAME Name Deshon Taylor Braxton Huggins Noah Blackwell New Williams Nate Grimes 10+ POINT GAME Name Deshon Taylor	7 6 S 25 9 1 1 1 1 S Career	<u>2</u> <u>6</u> <u>18-19</u> <u>7</u> <u>9</u> <u>1</u> <u>1</u> <u>0</u> <u>18-19</u> <u>16</u>
Deshon Taylor Braxton Huggins 20+ POINT GAME Name Deshon Taylor Braxton Huggins Noah Blackwell New Williams Nate Grimes 10+ POINT GAME Name Deshon Taylor	7 6 S 25 9 1 1 1 1 S Career	<u>2</u> <u>6</u> <u>18-19</u> <u>7</u> <u>9</u> <u>1</u> <u>1</u> <u>0</u> <u>18-19</u>
Deshon Taylor Braxton Huggins 20+ POINT GAME Name Deshon Taylor Braxton Huggins Noah Blackwell New Williams Nate Grimes 10+ POINT GAME Name Deshon Taylor	7 6 S 25 9 1 1 1 1 S Career	<u>2</u> <u>6</u> <u>18-19</u> <u>7</u> <u>9</u> <u>1</u> <u>1</u> <u>0</u> <u>18-19</u>
Deshon Taylor Braxton Huggins 20+ POINT GAME Name Deshon Taylor Braxton Huggins Noah Blackwell New Williams Nate Grimes 10+ POINT GAME Name Deshon Taylor	7 6 S 25 9 1 1 1 1 S Career	<u>2</u> <u>6</u> <u>18-19</u> <u>7</u> <u>9</u> <u>1</u> <u>1</u> <u>0</u> <u>18-19</u>
Deshon Taylor Braxton Huggins 20+ POINT GAME Name Deshon Taylor Braxton Huggins Noah Blackwell New Williams Nate Grimes 10+ POINT GAME Name Deshon Taylor Braxton Huggins Nate Grimes New Williams Sam Bittner	7 6 S 25 9 1 1 1 1 S Career 61 20 19 12 11	2 6 18-19 7 9 9 1 1 1 0 0 15 16 20 15 15 2 7
Deshon Taylor Braxton Huggins 20+ POINT GAME Name Deshon Taylor Braxton Huggins Noah Blackwell New Williams Nate Grimes 10+ POINT GAME Name Deshon Taylor Braxton Huggins Nate Grimes New Williams Sam Bittner	7 6 S 25 9 1 1 1 1 S Career 61 20 19 12 11	2 6 18-19 7 9 9 1 1 1 0 0 15 16 20 15 15 2 7
Deshon Taylor Braxton Huggins 20+ POINT GAME Name Deshon Taylor Braxton Huggins Noah Blackwell New Williams Nate Grimes 10+ POINT GAME Name Deshon Taylor Braxton Huggins Nate Grimes New Williams Sam Bittner Noah Blackwell	7 6 S 25 9 1 1 1 1 S Career 61 20 19 12 12 11 8	2 6 18-19 7 9 1 1 1 0 0 15 12 20 15 12 7 8
Deshon Taylor Braxton Huggins 20+ POINT GAME Name Deshon Taylor Braxton Huggins Noah Blackwell New Williams Nate Grimes 10+ POINT GAME Name Deshon Taylor Braxton Huggins Nate Grimes New Williams Sam Bittner Noah Blackwell Johnny McWillian	7 6 25 9 1 1 1 1 8 Career 61 20 19 12 11 11 8 ms 3	2 6 18-19 7 9 1 1 1 0 0 15 12 20 15 12 7 8
Deshon Taylor Braxton Huggins 20+ POINT GAME Name Deshon Taylor Braxton Huggins Noah Blackwell New Williams Nate Grimes 10+ POINT GAME Name Deshon Taylor Braxton Huggins Nate Grimes New Williams Sam Bittner Noah Blackwell	7 6 S 25 9 1 1 1 1 S Career 61 20 19 12 12 11 8	2 6 18-19 7 9 1 1 1 0 0 15 12 20 15 12 7 8
Deshon Taylor Braxton Huggins 20+ POINT GAME Deshon Taylor Braxton Huggins Noah Blackwell New Williams Nate Grimes 10+ POINT GAME Name Deshon Taylor Braxton Huggins Nate Grimes New Williams Sam Bittner Noah Blackwell Johnny McWilliar Aguir Agau	7 6 S 25 9 1 1 1 S Career 61 20 19 12 11 12 11 8 ms 3 2	2 6 18-19 7 9 1 1 1 0 0 15 12 20 15 12 7 8
Deshon Taylor Braxton Huggins 20+ POINT GAME Name Deshon Taylor Braxton Huggins Noah Blackwell New Williams Nate Grimes 10+ POINT GAME Name Deshon Taylor Braxton Huggins Nate Grimes New Williams Sam Bittner Noah Blackwell Johnny McWilliar Aguir Agau	7 6 S 25 9 1 1 1 1 S Career 61 20 19 12 11 8 ms 3 2 2 AMES	2 6 18-19 7 9 9 1 1 1 0 0 15 12 2 0 15 12 2 7 8 8 3 3 2
Deshon Taylor Braxton Huggins 20+ POINT GAME Name Deshon Taylor Braxton Huggins Noah Blackwell New Williams Nate Grimes 10+ POINT GAME Name Deshon Taylor Braxton Huggins Nate Grimes New Williams Sam Bittner Noah Blackwell Johnny McWillian Aguir Agau 10+ REBOUND GA Name	7 6 25 9 1 1 1 1 5 S Career 61 20 19 12 12 11 8 ms 3 2 2 MES Career	2 6 18-19 7 9 9 11 1 0 0 15 12 7 7 8 3 3 2 2 18-19
Deshon Taylor Braxton Huggins 20+ POINT GAME Name Deshon Taylor Braxton Huggins Noah Blackwell New Williams Nate Grimes 10+ POINT GAME Name Deshon Taylor Braxton Huggins Nate Grimes New Williams Sam Bittner Noah Blackwell Johnny McWillian Aguir Agau 10+ REBOUND GA Name	7 6 25 9 1 1 1 1 5 S Career 61 20 19 12 12 11 8 ms 3 2 2 MES Career	2 6 18-19 7 9 9 11 1 0 0 15 12 7 7 8 3 3 2 2 18-19
Deshon Taylor Braxton Huggins 20+ POINT GAME Deshon Taylor Braxton Huggins Noah Blackwell New Williams Nate Grimes 10+ POINT GAME Name Deshon Taylor Braxton Huggins Nate Grimes New Williams Sam Bittner Noah Blackwell Johnny McWilliar Aguir Agau 10+ REBOUND GA Name Nate Grimes	7 6 S 25 9 1 1 1 S Career 61 20 19 19 12 11 8 ms 3 2 MES Career 16	2 6 18-19 7 9 9 11 1 0 0 15 12 7 7 8 3 3 2 2 18-19
Deshon Taylor Braxton Huggins 20+ POINT GAME Deshon Taylor Braxton Huggins Noah Blackwell New Williams Nate Grimes 10+ POINT GAME Name Deshon Taylor Braxton Huggins Nate Grimes New Williams Sam Bittner Noah Blackwell Johnny McWilliar Aguir Agau 10+ REBOUND GA Name Nate Grimes	7 6 S 25 9 1 1 1 S Career 61 20 19 19 12 11 8 ms 3 2 MES Career 16	2 6 18-19 7 9 9 11 1 0 0 15 12 7 7 8 3 3 2 2 18-19
Deshon Taylor Braxton Huggins 20+ POINT GAME Name Deshon Taylor Braxton Huggins Noah Blackwell New Williams Nate Grimes 10+ POINT GAME Name Deshon Taylor Braxton Huggins Nate Grimes New Williams Sam Bittner Noah Blackwell Johnny McWilliar Aguir Agau 10+ REBOUND GA Name Nate Grimes 10+ ASSISTS GAM	7 6 S 25 9 1 1 1 1 S Career 61 20 19 12 11 12 11 8 ms 3 2 2 MMES Career 16	2 6 18-19 7 9 9 1 1 1 0 0 15 12 2 0 15 12 7 7 8 8 3 3 2 2 18-19 11
Deshon Taylor Braxton Huggins 20+ POINT GAME Name Deshon Taylor Braxton Huggins Noah Blackwell New Williams Nate Grimes 10+ POINT GAME Name Deshon Taylor Braxton Huggins Nate Grimes New Williams Sam Bittner Noah Blackwell Johnny McWilliar Aguir Agau 10+ REBOUND GA Name Nate Grimes 10+ ASSISTS GAM Name	7 6 S 25 9 1 1 1 1 S Career 61 20 19 12 11 12 11 8 ms 3 2 2 MMES Career 16	2 6 18-19 7 9 9 1 1 1 0 0 15 12 2 0 15 12 7 7 8 8 3 3 2 2 18-19 11
Deshon Taylor Braxton Huggins 20+ POINT GAME Name Deshon Taylor Braxton Huggins Noah Blackwell New Williams Nate Grimes 10+ POINT GAME Name Deshon Taylor Braxton Huggins Nate Grimes New Williams Sam Bittner Noah Blackwell Johnny McWilliar Aguir Agau 10+ REBOUND GA Name Nate Grimes 10+ ASSISTS GAM	7 6 S 25 9 1 1 1 1 S Career 61 20 19 12 11 12 11 8 ms 3 2 2 MMES Career 16	2 6 18-19 7 9 9 1 1 1 0 0 15 12 2 0 15 12 7 7 8 8 3 3 2 2 18-19 11
Deshon Taylor Braxton Huggins 20+ POINT GAME Deshon Taylor Braxton Huggins Noah Blackwell New Williams Nate Grimes 10+ POINT GAME Deshon Taylor Braxton Huggins Nate Grimes New Williams Sam Bittner Noah Blackwell Johnny McWilliar Aguir Agau 10+ REBOUND GA Name Nate Grimes 10+ ASSISTS GAM Name None	7 6 S 25 9 1 1 1 1 S Career 61 20 19 12 11 11 8 ms 3 2 2 MES Career 16 ES Career	2 6 18-19 7 9 9 1 1 1 0 0 15 12 2 0 15 12 7 7 8 8 3 3 2 2 18-19 11
Deshon Taylor Braxton Huggins 20+ POINT GAME Name Deshon Taylor Braxton Huggins Noah Blackwell New Williams Nate Grimes 10+ POINT GAME Name Deshon Taylor Braxton Huggins Nate Grimes New Williams Sam Bittner Noah Blackwell Johnny McWilliar Aguir Agau 10+ REBOUND GA Name Nate Grimes 10+ ASSISTS GAM Name None DOUBLE-DOUBL	7 6 S 25 9 1 1 1 1 5 Career 61 20 19 12 11 12 11 8 ms 3 2 12 11 8 ms 3 2 12 11 8 ms 3 2 5 5 61 20 19 10 19 10 10 10 10 10 10 10 10 10 10 10 10 10	2 6 18-19 7 9 1 1 1 0 0 15 16 20 15 15 12 2 7 7 8 3 3 2 18-19 11 11 18-19
Deshon Taylor Braxton Huggins 20+ POINT GAME Deshon Taylor Braxton Huggins Noah Blackwell New Williams Nate Grimes 10+ POINT GAME Deshon Taylor Braxton Huggins Nate Grimes New Williams Sam Bittner Noah Blackwell Johnny McWillian Aguir Agau 10+ REBOUND GA Name Nate Grimes 10+ ASSISTS GAM Name None	7 6 S 25 9 1 1 1 1 5 Career 61 20 19 12 11 12 11 8 ms 3 2 12 11 8 ms 3 2 12 11 8 ms 3 2 5 5 61 20 19 10 19 10 10 10 10 10 10 10 10 10 10 10 10 10	2 6 18-19 7 9 1 1 1 0 0 15 16 20 15 15 12 2 7 7 8 3 3 2 18-19 11 11 18-19

CAREER STARTS

Name

Career 18-19

Name	Career	18-19
Nate Grimes	12	9

Freshman

<u>7-1</u>

7-0

6-11

<u>6-10</u>

6-9 6-8

6-7

6-6 <u>6-5</u>

6-4

6-3 6-2

<u>6-1</u>

6-0

5-11

BY HEIGHT

4

1

0

1

0 0

2

3

0

1 3

1

1

0

1

NUMERICAL ROSTER

		ROSTER BREAKDOWN						
No	. Name	Pos.	Ht.	Wt.	Cl.	Exp.	Hometown (High School/Previous School)	
0	New Williams	G	6-1	175	Jr.	SQ	Inglewood, Calif. (Santa Monica HS/Auburn)	BY POSITION
1	Chris Seeley^	F	6-8	215	R-So.	TR	Fresno, Calif. (Central HS/Utah)	Guards 9
3	Johnny McWilliams	G	6-6	200	Jr.	2L	San Marcos, Calif. (San Marcos HS)	Forwards4Center2
4	Braxton Huggins	G	6-4	195	R-Sr.	TR	Bakersfield, Calif. (Mira Monte HS/New Mexico State)	
5	Jordan Campbell^	G	6-3	195	Fr.	TR	Adelanto, Calif. (Adelanto HS/Oregon State)	BY STATE/COUNTRY
10	Amrit Dhaliwal	G	5-11	165	Fr.	HS	Modesto, Calif. (Central Catholic HS)	California 9
11	Christian Gray	F	6-6	240	Jr.	TR	Riverside, Calif. (John W. Worth HS/Salt Lake CC)	Nevada 2
12	Myles Fitzgerald-Warren	G	6-3	180	So.	SQ	Portland, Ore. (Madison HS)	Nebraska 1
13	Aguir Agau	G	6-7	190	Fr.	HS	Omaha, Neb. (Cathedral HS)	Oregon 1
20	Sam Bittner	F	6-6	210	Sr.	3L	Las Vegas, Nev. (Trinity International HS)	Brazil 1
21	Deshon Taylor	G	6-2	185	Sr.	2L	Riverside, Calif. (John W. North HS/UMKC)	Senegal 1
32	Nate Grimes	F	6-8	225	Jr.	2L	Las Vegas, Nev. (Quality Education Academy)	BY CLASS
34	Assane Diouf^	С	7-1	275	Fr.	HS	Dakar, Senegal (DME Academy)	Seniors 3
<u>35</u>	Lazaro Rojas	F/C	6-11	245	R-So.	SQ	Porto Seguro, Brazil (Score Academy)	Juniors 5
55	Noah Blackwell	G	6-3	190	R-Jr.	TR	Roseville, Calif. (Woodcreek HS/Long Beach State)	Sophomores 3

ALPHABETICAL ROSTER

No.	Name	Pos.	Ht.	Wt.	Cl.	Exp.	Hometown (High School/Previous School)
13	Aguir Agau	G	6-7	190	Fr.	HŜ	Omaha, Neb. (Cathedral HS)
20	Sam Bittner	F	6-6	210	Sr.	3L	Las Vegas, Nev. (Trinity International HS)
55	Noah Blackwell	G	6-3	190	R-Jr.	TR	Roseville, Calif. (Woodcreek HS/Long Beach State)
5	Jordan Campbell^	G	6-3	195	Fr.	TR	Adelanto, Calif. (Adelanto HS/Oregon State)
10	Amrit Dhaliwal	G	5-11	165	Fr.	HS	Modesto, Calif. (Central Catholic HS)
34	Assane Diouf^	С	7-1	275	Fr.	HS	Dakar, Senegal (DME Academy)
12	Myles Fitzgerald-Warren	G	6-3	180	So.	SQ	Portland, Ore. (Madison HS)
11	Christian Gray	F	6-6	240	Jr.	TR	Riverside, Calif. (John W. Worth HS/Salt Lake CC)
32	Nate Grimes	F	6-8	225	Jr.	2L	Las Vegas, Nev. (Quality Education Academy)
4	Braxton Huggins	G	6-4	195	R-Sr.	TR	Bakersfield, Calif. (Mira Monte HS/New Mexico State)
3	Johnny McWilliams	G	6-6	200	Jr.	2L	San Marcos, Calif. (San Marcos HS)
35	Lazaro Rojas	F/C	6-11	245	R-So.	SQ	Porto Seguro, Brazil (Score Academy)
1	Chris Seeley^	F	6-8	215	R-So.	TR	Fresno, Calif. (Central HS/Utah)
21	Deshon Taylor	G	6-2	185	Sr.	2L	Riverside, Calif. (John W. North HS/UMKC)
0	New Williams	G	6-1	175	Jr.	SQ	Inglewood, Calif. (Santa Monica HS/Auburn)

COACHING STAFF

Head Coach: Justin Hutson (1st Season, CSU Bakersfield, '94)

Assistant Coach: Keith Brown (1st Season, Pacific, '78); Tarvish Felton (1st Season, Southern Utah, '99) Assistant Coach: Tim Shelton (1st Season, San Diego State, '11)

Director of Basketball Operations: Marvin Adams (1st Season, Livingstone University, '12)

Assistant Athletics Director for Strength & Conditioning: Johnny Olguin (7th Season, New Mexico Highlands, '00)

Athletic Trainer: Andrew Ure (4th Season, Averett University, '09)

Director of Player Development: Titus Shelton (1st Season, Cal Poly, '09)

Special Assistant: Nate Leal (5th Season [2013-17, '18-present], Fresno State, '14)

PRONUNCIATION GUIDE Aguir Agau: Uh-gweir Uh-gow Lazaro Rojas: Laaz-are-oh Row-haas Deshon Taylor: Duh-shon Taylor Amrit Dhaliwal: Am-writ Doll-e-wall

Athletic Trainer Andrew Ure Andrew Your

	2018-19 MW MEN'S BASKETBALL STANDINGS												
			CONFERE	NCE					0	VERALL			
Team (AP/Coaches)	W	L	Pct.	Home	Away	W	L	Pct.	Home	Away	Neutral	Last 10	Strk
Nevada (7/6)	10	1	.909	6-0	4-1	23	1	.958	12-0	7-1	4-0	9-1	W9
Utah State	9	3	.750	5-1	4-2	19	6	.760	11-1	6-4	2-1	8-2	W1
Fresno State	9	3	.750	4-2	5-1	18	6	.750	11-3	5-2	2-1	7-3	W2
San Diego State	7	4	.636	5-0	2-4	15	9	.625	11-2	3-5	1-2	7-3	W2
UNLV	7	5	.583	5-2	2-3	13	11	.542	9-5	3-4	1-2	5-5	W1
Boise State	6	6	.500	3-3	3-3	11	14	.440	7-5	3-7	1-2	4-6	L1
New Mexico	5	7	.417	4-2	1-5	11	13	.458	7-6	4-6	0-1	3-7	W1
Air Force	5	7	.417	4-2	1-5	10	14	.417	8-4	1-8	1-2	5-5	L1
Colorado State	4	8	.333	3-3	1-5	9	16	.360	7-7	1-7	1-2	4-6	L3
Wyoming	2	9	.182	2-3	0-6	6	18	.250	5-7	0-9	1-2	2-8	L1
San José State	0	11	.000	0-5	0-5	3	20	.130	3-8	0-9	0-3	0-10	L14



QUICK FACTS

GENERAL INFORMATION

Location	Fresno, Calif.
Founded	
Enrollment	
President	Dr. Joseph I. Castro
Director of Athletics	Terry Tumey
Deputy Director of Athletics Senior Woman Administrator	Meredith Jenkins
Senior Woman Administrator	Carrie Coll
Colors	Red and Blue
Nickname	Bulldogs
Nickname Conference	Mountain West

TEAM HISTORY

First Season of Men's Basketball
Seasons
All-Time Record
Conference Championships
Last Conference Championship
Postseason Appearances
Postseason Appearances
NCAA Tournament Appearances
Last NCAA Tournament Appearance
NIT Appearances
(1983, '85, '94, '96, '97, '98, '99, 2002, '07 & '17)
Last NIT Appearance
NIT Final Fours
NIT Championships1 (1983)
All-Time NIT Record
CBI Appearances
All-Time CBI Record
NCAA Pacific Coast Regionals
NCAA College Division Championships2
<i>Note: * = 2000 NCAA Tournament appearance vacated due to use of ineligible student-athlete</i>

ARENA INFORMATION

Name	
Completed	
Record in Save Mart Center	
Largest Crowd	
Number of 12,000-plus crowds	
Last 12,000-plus crowd Press Row Phone	14,801 (3/1/14 vs. San Diego State)
Press Row Phone	(559) 347-3699
Record in Selland Arena	

IMPORTANT PHONE NUMBERS

Department of Athletics Phone Bulldog Ticket Office Men's Basketball Offices	
Bulldog Ticket Office	
Men's Basketball Offices	559-278-2748
	2,0 2,10

BULLDOGS BEGIN HUTSON ERA

Fresno State officially opened the 2018-19 regular season on Nov. 6 with a 91-63 win against Alaska-Anchorage. The Dogs then gave No. 21 TCU a strong test on the road, which included a halftime lead for the Bulldogs, who ultimately lost 77-69 in the competitive game on Nov. 15. The Bulldogs then earned a third-place finish in the 2018 Wooden Legacy with a 19-point win over Northwestern on Thanksgiving, a two-point loss to Miami on Nov. 23 and a 15-point victory over Hawai'i on Nov. 25 in the eight-team, three-game bracketed tournament held over four days.

Fresno State hosted a historic seven-game homestand from Nov. 28 through Dec. 29, which is a record for the Save Mart Center and the program's longest overall since a 12-game homestand during the 1954-55 season. During the SMC-record stretch, the 'Dogs went 6-1 with wins over Pacific (81-78 in OT), Cal Poly (76-67), Weber State (71-52), Long Beach State (92-71), California (95-73) and Tennessee-Martin (93-53). The Bulldogs opened MW play with a 20-point win at San Jose State on Jan. 2 and are tied for second place in the MW standings. Fresno State worn five of its first six conference road games won five of its first six conference road games.

HUTSON RETURNS HOME TO THE VALLEY

Justin Hutson, one of the West's best recruiters and a veteran of the Justin Hutson, one of the West's best recruiters and a veteran of the Mountain West, was named Fresno State's 19th head men's basketball coach on April 5, 2018. Hutson, a native of Bakersfield, Calif, has taken over a Fresno State program that has become a consistent MW contender in recent years with former Fresno State head coach Rodney Terry largely modeling his program on what Hutson, along with Steve Fisher and Brian Dutcher, had built at San Diego State. Hutson returns to the Valley after serving most recently as a Division I associate head coach or assistant coach for 10 seasons at San Diego State (2006-11, '13-18) and two seasons at UNLV (2011-13).

TEAM INFORMATION

2018-19 Overall Record	
2018-19 Conference Record	8-3
2017-18 Overall Record	21-11
2017-18 Conference Record	
2017-10 Conjerence Record	11-7 (1-4111)
Stanton Datuming/Lost	2/2
Starters Returning/Lost	
Starters Returning/Lost Letterwinners Returning/Lost	7/6
Newcomers	

COACHING STAFE

CUACHING STAFF	
Head Coach	Justin Hutson (1st Season)
Overall Record (Seasons)	
Record at School (Seasons)	
Alma Mater	CSU Bakersfield (1994)
Assistant Coach:	Keith Brown (1st Season)
	Pacific, 1978
Assistant Coach:	
	Southern Utah, 1999
Assistant Coach:	Tim Shelton (1st Season)
Alma Mater	San Diego State, 2011
Director of Basketball Operations:	Marvin Adams (1st Season)
Alma Mater	Livingstone University, 2012
Director of Player Development:	
Almá Mater	San Diego State, 2009
Special Assistant: Nate Leal (5	th Season [2013-17, '18-present)
Alma Mater	Fresno State, 2014
Athletic Trainer:	Andrew Ure (4th Season)
Alma Mater	Averett University, 2009

ATHLETICS EXTERNAL COMMUNICATIONS

Director of New Media (Primary)	Stephen Tremblev
Email	strembley@csufresno.edu
Off an	strembley@csurresho.edu
Cell	
Communications Assistant (Secondary)	Taylor Martinez
Email	taylormartinez@csufresno.edu
Office	
Cell	
Communications Student Assistant (Terti	ary)Savannah Stoeckle
Emailsst	oeckle489@mail.fresnostate.edu
Office	
Fax	
Address	
	Fresno, CA 93710
Website	www.GoBulldogs.com
Facebook	FresnoStateAthletics
Twitter/Instagram (Team)	@FresnoStateMBB
Twitter/Snapchat (Department)	@FSAthletics

TAYLOR SHINING IN RETURN TO GOLDEN STATE

TAYLOR SHINING IN RETURN TO GOLDEN STATE Fresno State senior guard Deshon Taylor (Riverside, Calif.), who tested the NBA Draft waters last spring after earning first-team All-MW honors as a junior, is the home stretch of his collegiate career, which started at UMKC in 2014 before Taylor decided to return to his home state after his freshman season. He was key player in practice pushing the Bulldogs every day en route to the a NCAA Tournament appearance in 2016 courtesy of winning the 2016 MW tournament championship. Taylor also set a new program record with 200 made free throws last season as a junior and had a school record 17 made free throws in a game at Wyoming as a sophomore. This season, Taylor missed four games in December with an elbow injury and returned for the Bulldogs' MW opener on Jan. 2 at SJSU. He currently ranks in the Top 10 in the MW in scoring (7th, 16.1 ppg), assists (4th, 4.4 apg), free throw percentage (8th, 76.3 percent), steals (2nd, 1.6 spg), assist-to-turnover ratio (7th, 1.5 A-TO), 3-pointers made (9th, 2.0 per game), and minutes played (3rd, 35.5 mpg).

BITTNER NAMED COSIDA ACADEMIC ALL-DISTRICT 8

Fresno State senior guard/forward Sam Bittner was named a 2017-18 College Sports Information Directors of America Academic All-District 8 honoree. Bittner is also a three-time Mountain West scholar athlete and a three-time Academic All-MW selection. Bittner (business administration major, 3.95 GPA) is the second Bulldog ever to be honored as a CoSIDA Academic All-District selection – joining three-time Academic All-District honoree Nedeljko Golubovic, who was recognized from 2009-11. District nonoree Nedeljko Golubović, who was recognized from 2009-11. Last season, he ranked 11th in the nation in 3-point shooting (39-for-81, 48.1 percent) for players with at least one made 3-pointer per team game. He also made more field goals and 3-pointers in his junior season than he did in his freshman and sophomore seasons combined. On defense, Bittner can guard all five positions on the floor, while offensively, he has become an efficient 3-point shooter.



2018-19 FRESNO STATE MEN'S BASKETBALL GAME NOTES

MW TOURNEY TICKETS ON SALE AT TICKET OFFICE The 2019 Mountain West Basketball Tournament is quickly approaching and will take place from March 13-16 in Las Vegas at the Thomas & Mack Center. It is critical for Fresno State fans interested in attending to purchase all-tournament tickets directly through the Bulldog Ticket Office. All-tournament tickets include admission to all tournament games (both men's and women's contests) and are on sale now through the Bulldog Ticket Office for \$250 at www.GoBulldogs.com or by calling 559-278-3647. Assigned seating is based on Bulldog Foundation priority points.

ROAD 'DOGS: FRESNO STATE WINNING ON THE ROAD

• Fresno State won its first three conference road games for the first time since the 2003-04 season (first time since joining the MW in 2012). Fresno State has won nine of its last 12 true road games.

TOTAL GAMES PLAYED AGAINST EACH MW OPPONENT (*Since Fresno State joined the Mountain West in 2012*) T-1. Colorado State (15) T-1. San Diego State (15) T-3. Nevada (14)

- 3. New Mexico (14)
- 5. Wyoming (13)

- 5. (vyolining (13)) T-6. Air Force (12) T-6. Boise State (12) T-6. UNLV (12) T-9. San Jose State (10)
- T-9. Utah State (10)

BLACKWELL NAMED MW PLAYER OF THE WEEK

Fresno State redshirt junior forward Noah Blackwell (Roseville, Calif.) was named the Mountain West's Player of the Week on Dec. 24. This was the first MW Player of the Week honor for Blackwell, who is the third different Bulldog (seventh all-time selection) to earn the conference's weekly honor since Fresno State joined the MW in 2012 and first since Cullen Russo since Fresho State joined the MW in 2012 and first since Cullen Russo was honored after the opening weekend of the 2016-17 season. Marvelle Harris, Fresho State's all-time leading scorer, was a five-time MW Player of the Week selection and the 2015-16 MW Player of the Year. Blackwell averaged 12.5 points, 8.5 assists and 5.5 rebounds with a 55.6 percent field goal percentage and a 5.7 assist-to-turnover ratio (17-3) while leading the 'Dogs to a 2-0 week in beating California 95-73 and UT-Martin 93-53.

HUGGINS SHOWCASING EXPERIENCE, EXPLOSIVENESS

HUGGINS SHOWCASING EXPERIENCE, EXPLOSIVENESS Fresno State redshirt senior guard Braxton Huggins (Bakersfield, Calif.) returned home to the Valley for his final collegiate season after playing his first three seasons leading New Mexico State to the NCAA Tournament twice and the NIT once. This season, Huggins has emerged as one of the best guards in the MW - ranking third in 3-pointers made (3.1 per game) and fourth in scoring (19.0 ppg). He was named to the 2018 Wooden Legacy All-Tournament team for helping lead the 'Dogs to a third-place finish in eight-team field with a 2-1 record, including big wins over Northwestern and Hawai'i and a 2-point loss to the ACC's Miami. Huggins had a career-high 33 points with eight 3-pointers in a 78-77 win at Utah State (1/9/19). high 33 points with eight 3-pointers in a 78-77 win at Utah State (1/9/19).

GRIMES DELIVERING ON BOTH ENDS OF THE FLOOR

Fresno State junior forward Nate Grimes (Las Vegas, Nev.) currently ranks third in the Mountain West in rebounding (9.6 rpg). He has 12 career double-doubles, including nine this season (eight during MW play). Grimes also ranks third in the MW in blocks (1.7 bpg) and second in field goal percentage (58.1 percent, 118-for-203). He had a matched a season with 10 price to reduce the decorrect blick 10 price on the Care Mart high with 19 points and also had a career-high 19 rebounds (a Save Mart Center record) in the Bulldogs' 82-70 win over New Mexico on Feb. 2.

BITTNER'S IMPACT EARNING RESPECT

Fresno State senior guard/forward Sam Bittner (Las Vegas, Nev.) is once again one of the nation's most efficient 3-point shooters. This season, Bittner is ranked 47th in the country in 3-point field goal percentage (45.6 percent, 31-for-68) for players averaging at least one made 3-point field goal efficiency (48.1 percent, 39-for-81). Bittner is a former walk-on, who has since earned a scholarship and has consistently improved throughout his four-year career at Fresno State. Bittner started four games (played in 18) as a freshman when the Bulldogs went to the 2016 NCAA Tournament.

FORMER WALK-ONS IN BIG ROLES FOR THE 'DOGS

FORMER WALK-ONS IN BIG ROLES FOR THE DOGS Fresno State senior guard Deshon Taylor started his college basketball career on scholarship at UMKC before giving up that scholarship to transfer to Fresno State as a walk-on for two seasons (2015-17) and earned a scholarship starting in 2017. Sam Bittner is also a former walk-on, who has since become a scholarship player. Braxton Huggins and Noah Blackwell also were walk-ons at Fresno State last season during their redshirt seasons as Division I transfers. Huggins and Blackwell are both on scholarship for the 2018-19 season on scholarship for the 2018-19 season.

CONSISTENT, SUSTAINED SUCCESS FOR THE BULLDOGS Fresno State is 44-22 in Mountain West play over the course of the last four seasons (since the start of the 2015-16 season), which ranks as the second-best conference record in the 11-team league. Fresno State is also one of three MW programs to have won 30 or more MW games in the last three seasons and one of four teams with 53 or more MW wins in the last three seasons. Fresno State and Boise State are the only two programs to have won at least 10 MW games in each of the last four seasons. Fresno State and Boise State are also the only two programs to have earned a first-round bye for the MW Tournament in each of the last four seasons.

Team	Last 3 Seasons	Last 4 Seasons	Last 5 Seasons
1. Nevada	(39-8 MW)	(49-16 MW)	(54-29 MW)
2. Fresno State	(31-17 MW)	(44-22 MW)	(54-30 MW)
3. San Diego State	e (27-20 MW)	(43-22 MW)	(57-26 MW)
4. Boise State	(31-17 MW)	(42-24 MW)	(56-28 MW)
5. New Mexico	(27-21 MW)	(37-29 MW)	(44-40 MW)
6. Utah State	(24-24 MW)	(31-35 MW)	(42-42 MW)
Colorado State	(21-27 MW)	(29-37 MW)	(42-42 MW)
8. Wyoming	(20-27 MW)	(27-38 MW)	(38-45 MW)
9. UNLV	(19-29 MW)	(27-39 MW)	(35-49 MW)
10. Air Force	(15-33 MW)	(20-46 MW)	(26-58 MW)
11. San Jose State	(8-39 MW)	(12-53 MW)	(12-71 MW)

COACH HUT IN ELITE COMPANY

Fresno State head coach Justin Hutson (Coach Hut) is one of four head coaches in program history (out of 19) to have started his career with at least 18 wins in his first 24 games. Hutson (18-6) joins the elite group of Ed Gregory (18-6), Boyd Grant (19-5) and Ray Lopes (19-5). Gregory (1965-66) and Lopes (2002-03) went on to win conference championships in their first seasons, while Grant is the Bulldogs' all-time winningest head coach (194 wins, 1977-86). Hutson also currently owns the best winningest percentage (.750) of any head coach in program history.

'DOGS BUILD STRONG RESUME IN NONCONFERENCE

⁹**DOGS BUILD STRONG RESUME IN NONCONFERENCE** During nonconference play, Fresno State started building its resume for a potential at-large bid for the NCAA Tournament and NIT by playing a competitive schedule (No. 79 nationally in nonconference strength of schedule). Fresno State handed the Big Ten's Northwestern its first and one of its biggest losses of the season when the Bulldogs crushed the Wildcats 78-59 in the Wooden Legacy. Northwestern's other three losses before January [at Indiana (68-66), vs. then-No. 5 Michigan (62-60) and vs. Oklahoma (76-69 in OT)] were all close games. Seven of Fresno State's nine nonconference wins were by at least 15 points and the Bulldogs also tested themselves on the road at then-No. 21 TCU - a game Fresno State led at halftime before coming up just short of the upset. led at halftime before coming up just short of the upset

SIZZLING SEVEN! 'DOGS CRUSH UT-MARTIN 93-53

Fresno State cruised to a 93-53 victory over the Tennessee-Martin Skyhawks on Dec. 22 for its seventh straight win. With the victory, the Bulldogs were off to their best start in 12 seasons when opening the 2006-07 season with a 13-2 record. Fresno State senior guard Braxton Huggins scored a team-high 20 points, while junior guard New Williams added 19 points, seven rebounds and five assists, and Noah Blackwell posting 12 points and eight of the Bulldogs' season-high 25 assists. The game marked the third consecutive game that Fresno State scored at least 92 points, which was the first time the 'Dogs had done so since 2001 (third time this century).

'DOGS DOMINATE NORTHWESTERN, 78-59 Fresno State soundly defeated Northwestern 78-59 in the 2018 Wooden Legacy quarterfinals on Thanksgiving Day (Nov. 22). Fresno State handed Northwestern its first loss of the season with the 'Dogs having five players in double figures – led by senior guard Braxton Huggins, who had a game-high 17 points. Fresno State shot 50 percent from the field and held NU to a 35.3 percent clip from the floor. The win marked the Bulldogs' fourth victory over an autonomy five conference opponent since 2008 and first since a 63-58 win at Oregon State on Nov. 25, 2016. Fresno State's 19-point win over Northwestern also was the Bulldogs' largest ever margin of win over Northwestern also was the Bulldogs' largest ever margin of victory when beating a Big Ten opponent (previous record: 14 points in a 72-58 road win at Michigan State in the NIT on March 20, 1983).

BULLDOGS CRUISE PAST HAWAI'I FOR 3RD PLACE

Fresno State cruised to a 79-64 win over the Hawai' Rainbow Warriors on Nov. 25 inside Titan Gym to finish in third place of the eight-team 2018 Wooden Legacy. Fresno State went 2-1 during the tournament, which featured three games in four days, as the Bulldogs also crushed Northwestern 78-59 and fell 78-76 to Miami on a last second dunk. Fresno State senior guard Deshon Taylor scored a game bith 20 points with fur State senior guard Deshon Taylor scored a game-high 20 points with five assists for the Bulldogs, who also had Braxton Huggins (13), New Williams (12) and Sam Bittner (11) in double figures.

BULLDOGS PUSH HURRICANES TO THE BRINK

Fresno State pushed the ACC's Miami Hurricanes to the brink before giving up a late dunk in the final second as the Bulldogs were edged 78-76 by the Canes on Nov. 23. Neither team – Fresno State or Miami – led by more than six points in the contest with the Bulldogs being led by senior guard Braxton Huggins, who finished with a career-high 28 points. Senior guard Deshon Taylor also had 25 points while junior forward Nate Grimes added nine points and a season-high 15 rebounds for the Bulldogs.



2018-19 FRESNO STATE MEN'S BASKETBALL NOTES

FRESNO STATE'S CONSISTENCY LEADS TO SUCCESS

Fresno State is only Mountain West program to have secured a .500 record or better in league play in each of the past six seasons, including this season. Fresno State, Boise State and San Diego State had won at least nine MW games in each of the last five seasons (before this season). Fresno State has averaged 10.8 conference wins per season (last five seasons), with at least 10 MW wins for four straight seasons, including a 13-5 mark in 2015-16.

GEORGE, JOHNSON REPRESENT FRESNO STATE IN NBA

Former Fresno State basketball players Paul George (2008-10) and Tyler Johnson (2010-14) are two of the 30 former Bulldogs to have played in the NBA. George is currently in his ninth NBA season and second with the Oklahoma City Thunder after being drafted 10th overall in 2010 by the Indiana Pacers, who he played for from 2010-17. Johnson is in his fifth season in the NBA, and plays for the Phoenix Suns after starting his career in Miami.

• Paul George also won a gold medal with Team USA during the 2016 Summer Olympics in Rio, is a now six-time NBA All-Star and has been on the All-NBA Team and the NBA All-Defensive Team multiple times.

• Tyler Johnson scored 1,346 points during his four-year Fresno State career and ranks No. 17 all-time on the Bulldogs' all-time scoring list. Johnson was undrafted, but earned a roster spot with Miami after a strong showing during the NBA Summer League in 2014.

PROTECTING THE YARD

• Fresno State is 63-15 overall at home since the start of the 2014-15 season, including a 31-5 record versus nonconference opponents and a 32-9 record against Mountain West opponents in that stretch.

Fresno State is 52-12 overall at home since the start of the 2015-16 season.
Fresno State has won 25 of its last 32 home games when playing a Mountain West opponent (12 of its last 18 MW home games).

• Fresno State has not lost back-to-back MW home games since 2014 (1/18/14 vs. New Mexico, 89-78, and 1/22/14 vs. Nevada, 96-86, 2OT.)

- Fresno State has won 25 of its last 33 home games.
- Fresno State has won 35 of its last 44 home games. • Fresno State has won 44 of its last 54 home games.

• Fresno State has won 18 of its last 20 non-conference home games.

(Last Loss: Utah Valley 64, Fresno State 60 • 12/29/18)

Fresno State has won 18 of its last 24 home games played on a Saturday.
Fresno State has won 16 of its last 18 home games played on a Wednesday.

Fresho State has won 16 of its fast 18 hone games played on a Wednesday. (Last Loss: Boise State 70, Fresho State 64 • 1/9/18)
Fresho State has won its last four home games played on a Friday. (Last Loss: Drake 84, Fresho State 74 • 11/29/13)
Fresho State has won at least 11 home games in six straight seasons.
Fresho State is 76-21 overall at home since the start of the 2013-14 season.
Fresho State is 179-77 (69.9 percent) all-time at the Save Mart Center.

showing during the i	NDA Summ	er Leagi	le III 2													
Opponent	1st 2nd	Score	Mar	Total FG	FG Pct	3-Pointers	3FG Pct	Free Throws	FT Pct	Rebo	unds	Assist	T/Over	Block	Steal	Fouls
ALASKA-ANCHORAGE	41/32 50/3	1 91-63	+28	29-61/22-65	.475/.338	12-33/8-29	.364/.276	21-27/11-14	.778/.786	38/45	(7)	16/12	8/17	6/1	10/3	18/22
TCU	31/29 38/4	8 69-77	(8)	27-71/30-58	.380/.517	9-26/7-16	.346/.438	6-8/10-14	.750/.714	37/38	(1)	17/20	15/15	3/10	9/8	18/12
Northwestern	42/28 36/3	1 78-59	+19	24-48/18-51	.500/.353	11-23/6-22	.478/.273	19-25/17-23	.760/.739	33/27	+6	18/11	15/15	1/2	4/3	21/2
Miami	41/37 35/4	1 76-78	(2)	27-58/25-57	.466/.439	9-23/7-22	.391/.318	13-18/21-28	.722/.750	43/29	+14	16/12	20/11	5/1	4/7	25/2
Hawaii	39/28 40/3	6 79-64	+15	26-50/23-54	.520/.426	11-20/6-26	.550/.231	16-19/12-15	.842/.800	31/29	+2	16/11	10/11	2/1	4/3	19/10
PACIFIC	36/30 26/3	2 81-78	+3	29-60/28-64	.483/.438	8-26/10-23	.308/.435	15-23/12-17	.652/.706	38/39	(1)	17/14	17/20	7/5	10/6	19/2
CAL POLY	32/23 44/4	4 76-67	+9	22-49/24-64	.449/.375	9-24/10-28	.375/.357	23-29/9-11	.793/.818	28/41	(13)	10/11	7/14	7/2	7/5	12/2
WEBER STATE	30/20 41/3	2 71-52	+19	27-61/17-51	.443/.333	7-22/4-20	.318/.200	10-15/14-23	.667/.609	45/31	+14	13/3	17/17	2/3	9/11	19/2
LONG BEACH STATE	42/32 50/3	9 92-71	+21	36-75/22-59	.480/.373	10-30/9-22	.333/.409	10-13/18-23	.769/.783	45/36	+9	16/9	12/17	4/5	11/7	22/1
CALIFORNIA	44/32 51/4	1 95-73	+22	29-57/28-57	.509/.491	8-21/3-15	.381/.200	29-38/14-18	.763/.778	36/27	+9	17/10	13/15	3/5	8/7	17/2
UT-MARTIN	46/32 47/2	1 93-53	+40	36-66/21-63	.545/.333	14-34/5-22	.412/.227	7-10/6-8	.700/.750	37/36	+1	25/14	9/18	6/2	11/4	11/1
UTAH VALLEY	32/33 28/3	1 60-64	(4)	18-53/24-52	.340/.462	6-22/3-17	.273/.176	18-28/13-17	.643/.765	34/34	-	10/9	15/14	5/0	5/9	18/2
San Jose State	47/25 26/2	8 73-53	+20	28-54/18-51	.519/.353	11-29/7-19	.379/.368	6-7/10-13	.857/.769	31/31	-	17/12	15/17	5/1	9/7	17/1
COLORADO STATE	36/22 42/4	5 78-67	+11	26-57/22-52	.456/.423	12-33/3-19	.364/.158	14-18/20-26	.778/.769	33/33	-	16/7	11/14	1/2	4/6	20/1
Utah State	30/38 48/3	9 78-77	+1	30-66/25-49	.455/.510	15-31/6-20	.484/.300	3-6/21-30	.500/.700	34/35	(1)	14/21	10/11	3/9	6/2	25/1
NEVADA	32/37 32/3	7 64-74	(10)	22-51/25-65	.431/.385	10-25/10-37	.400/.270	10-17/14-19	.588/.737	34/42	(8)	11/9	13/7	6/5	2/5	20/1
Boise State	22/28 41/2	5 63-53	+10	23-52/21-51	.442/.412	7-23/4-21	.304/.190	10-12/7-8	.833/.875	33/25	+8	10/8	16/16	5/3	6/4	13/1
SAN DIEGO STATE	26/38 40/2	4 66-62	+4	21-54/24-53	.389/.453	10-27/5-22	.370/.227	14-22/9-15	.636/.600	41/28	+13	11/8	17/11	0/2	4/6	20/2
Colorado State	30/33 35/4	1 65-74	(9)	23-64/23-51	.359/.451	8-30/10-20	.267/.500	11-18/18-32	.611/.563	39/40	(1)	13/17	12/13	2/5	8/9	24/1
Wyoming	33/33 42/2	9 75-62	+13	25-53/22-46	.472/.478	12-25/6-19	.480/.316	13-19/12-15	.684/.800	29/31	(2)	12/12	10/17	3/3	11/6	16/1
NEW MEXICO	35/33 47/3	7 82-70	+12	28-63/22-69	.444/.319	4-20/8-37	.200/.216	22-32/18-25	.688/.720	51/38	+13	10/7	15/10	0/4	3/9	21/2
UTAH STATE	37/43 44/3	9 81-82	(1)	29-59/30-55	.492/.545	12-27/12-26	.444/.462	11-14/10-13	.786/.769	28/30	(2)	11/18	10/10	2/5	8/4	15/1
UNLV	45/33 38/3	2 83-65	+18	29-54/26-54	.537/.481	15-29/3-15	.517/.200	10-14/10-19	.714/.526	35/24	+11	11/13	12/10	1/5	5/5	13/1
BOISE STATE	30/31 35/3	2 65-63	+2	21-47/22-60	.447/.367	9-28/3-17	.321/.176	14-20/16-17	.700/.941	33/37	(4)	10/8	13/9	5/0	5/8	14/2
										•		•				

Note: Game totals are displayed in the format TEAM/OPPONENT for each category

OVERTIME GAMES (94)

Quadruple Overtime (1) - Overall Record: 0-1	Date/Season
Wyoming 102, Fresno State 100	Feb. 8, 2017
Triple Overtime (6) - Overall Record: 2-4	Date/Season
Wyoming 70, Fresno State 65	Jan. 17, 2015
Nevada 79, Fresno State 76	Feb. 25, 2012
New Mexico 104, Fresno State 99	<u>March 8, 1996</u>
Fresno State 75, Pacific 71	Feb. 4, 1989
Fresno State 79, Santa Clara 76	March 14, 1985
Pacific 25, Fresno State 24	1922-23
Double Orientines (17) Orienell Decoude 12 5	Date/Season
Double Overtime (17) - Overall Record: 12-5 Fresno State 111, UNLV 104	
Nevada 96, Fresno State 86	<u>Feb. 6, 2016</u> Jan. 22, 2014
San Jose State 79, Fresno State 71	Feb. 9, 2012
Fresno State 99, Utah State, 96	Jan. 7, 2006
Fresno State 75, SMU 74	Feb. 7, 2004
Louisiana Tech 80, Fresno State 75	Feb. 5, 2004
Fresno State 107, Nevada 99	March 1, 2003
Fresho State 74, San Jose State 70	Feb. 19, 2003
Fresno State 103, Hawai'i 100	March 10, 2000
UC Irvine 82, Fresno State 78	Feb. 18, 1988
Fresno State 62, Cornell 56	Nov. 28, 1987
San Jose State 84, Fresno State 80	March 2, 1985
Fresno State 69, CS Fullerton 68	Feb. 9, 1984
Fresno State 96, North Texas 95	1973-74
Fresno State 110, CS Northridge 109	1969-70
Fresno State 45, Pacific 43	1928-29
Fresno State 37, Pacific 34	1925-26

Single Overtime (70): 34-36 Overall Record in Overtime (94): 48-46

OVERTIME GAMES (SINCE 2012)

OVERTIME GAMES RECORD
SINGLE OVERTIME (16)
L, 74-68 (OT) vs. Hawai'i [01/12/12]
L, 83-78 (OT) vs. New Mexico State [03/4/12]
L, 55-51 (OT) at Wyoming [2/16/13]
W, 69-64 (OT) at Nevada [2/19/13]
W, 98-97 (OT) at UC Irvine [11/8/13]
W, 96-86 (OT) vs. CSU Bakersfield [11/30/13]
W, 71-67 (OT) vs. Northern Arizona [12/1/13]
L, 75-73 (OT) at UNLV [1/25/14]
L, 73-67 (OT), at San Diego State [1/19/16]
L, 77-72 (OT), at Nevada [2/13/16]
<i>W</i> , 70-68 (OT), at Pacific [12/17/16]
L, 79-81 (OT), at Utah State[1/3/18]
W, 82-79 (OT), at Colorado State [1/6/18]
L, 86-95 (OT) at New Mexico [3/3/18]
W, 81-78 (OT), vs. Pacific [11/28/18]
DOUBLE OVERTIME (3)
L, 79-71 (20T) at San Jose State [02/9/12]
L, 96-86 (20T) vs. Nevada [1/22/14]
W, 111-104 (2OT) vs. UNLV [2/6/16]
TRIPLE OVERTIME (2)
L, 79-76 (30T) vs. Nevada [02/27/12]
L, 70-65 (3OT) vs. Wyoming [01/17/15] QUADRUPLE OVERTIME (1) 0-1
L, 102-100 (4OT), at Wyoming [2/8/17]
TOTALS (22)

6 NCAA APPEARANCES (1981, '82, '84, 2000*, '01 & '16) • 10 NIT APPEARANCES • 1983 NIT CHAMPIONS

SELECT INDIVIDUAL CAREER RECORD WATCH

<u>3-P</u>	<u>3-Point Field Goal Pct. (Min 2 yrs, 1.0 FG/team game)</u>							
	Name	Years	GP FG-FGA Pct					
1.	Brian Santiago	1993-94	55 99-221 .448					
2	Jahmel Taylor	2016-18	84 177-408 .434					
3.	Demetrius Porter	1998-01	132 223-554 .403					
4.	Andre Sims	1988-89	35 61-152 .401					
5.	Davon Satterwhite	1992-95	113 153-384 .398					
6.	Paul George	2009-10	63 122-308 .396					
	Deshon Taylor	2017-p	85 149-385 .387					
7.	Wil Hooker	1989-92	119 262-677 .387					
8.	Tod Bernard	1990-92	89 130-342 .380					
9.	Kendric Brooks	1995-97	65 142-379 .375					
<u>10.</u>	Terrance Roberson	1996-99	92 271-733 .370					

Free Throw Pct. (Min 2 yrs, 2.0/team game)

	Name	Years	GP FT-FTA Pct
1.	Wil Hooker	1989-92	119 327-391 .836
	Deshon Taylor	2017-p	85 432-519 .832
2.	Brian Santiago	1993-94	55 133-163 .816
3.	Cezar Guerrero	2014-16	89 204-251 .813
4.	John Bocko	1964-65	52 189-233 .811
5.	Rod Higgins	1979-82	104 294-365 .805
6.	Paul George	2009-10	63 212-264 .803
7.	Ron Anderson	1983-84	68 186-232 .802
8.	Kevin Olekaibe	2011-13	92 201-253 .794
9.	Ja'Vance Coleman	2004-07	79 265-342 .774
10.	Larry Henricksen	1969-71	75 285-377 .756
10.	Earry memileksen	1707 71	15 205 511 .150

Free Throws Made

c minomo made			
Name	Years	GP	FT
Marvelle Harris	2013-16	136	506
Deshon Taylor	2017-p	85	432
	1963-65	76	418
Tony Burr	1962-64	70	385
	1981-84	121	378
Lucius Davis	1968-70	77	357
Melvin Ely	1999-02	124	335
Wil Hooker	1989-92	119	327
Al Brown	1958-60	79	301
Jerry Pender	1971-72	51	300
		Name Years Marvelle Harris 2013-16 Deshon Taylor 2017-p Maurice Talbot 1963-65 Tony Burr 1962-64 Bernard Thompson 1981-84 Lucius Davis 1968-70 Melvin Ely 1999-02 Wil Hooker 1989-92 Al Brown 1958-60	Name Years GP Marvelle Harris 2013-16 136 Deshon Taylor 2017-p 85 Maurice Talbot 1963-65 76 Tony Burr 1962-64 70 Bernard Thompson 1981-84 121 Lucius Davis 1968-70 77 Melvin Ely 1999-02 124 Wil Hooker 1988-92 119 Al Brown 1958-60 79

Free Throw Attempts

	Name	Years	GP	FTA
1.	Marvelle Harris	2013-16	136	678
2.	Maurice Talbot	1963-65	76	570
<u>3.</u>	Deshon Taylor	2017-р	85	519
4.	Tony Burr	1962-64	70	513
5.	Melvin Ely	1999-02	124	511
6.	Bernard Thompson	1981-84	121	501
7.	Lucius Davis	1968-70	77	475
8.	Jerry Pender	1971-72	51	472
9.	Gary Alcorn	1957-59	78	442
	Al Brown	1958-60	79	434

SELECT INDIVIDUAL SEASON RECORD WATCH

<u>3-Point Field Goal Pct. (Min. 1 per team game)</u>

	Name	Year	G	3FG-FGA	Pct.
1.	Brian Santiago	1994	32	64-128	.500
2.	Terrance Roberson	1997	28	34-69	.493
3.	Sam Bittner	2018	32	39-81	.481
	Sam Bittner	2019	24	31-68	.456
4.	Jahmel Taylor	2017	33	81-181	.448
<u>5.</u>	Paul George	2009	34	63-141	.447
6.	Davon Satterwhite	1993	27	45-101	.446
7.	Demetrius Porter	2000	33	85-193	.440
<u>8.</u>	Tyler Johnson	2014	35	57-132	.432
9.	Marcus West	2004	29	59-137	.431
10.	Davon Satterwhite	1995	28	65-151	.430

29. Mitch Arnold (1982-85)

30. Tony Burr (1962-64)

Field Goal Pct (Min 35 FG per team game

Field Goal Pct. (Min. 3.5 FG per team game)						
	Name	Year	G	FG-FGA	Pct	
1.	Darnell McCulloch	1995	28	152-244	.623	
2.	Melvin Ely	2000	31	180-297	.606	
3.	Bryson Williams	2018	32	192-322	.596	
4.	Bernard Thompson	1983	35	214-363	.590	
5.	Melvin Ely	2001	33	208-357	.583	
	Nate Grimes	2019	23	118-203	.581	
6.	Darnell McCulloch	1996	33	152-262	.580	
7.	Mustafa Al-Sayyad	2005	30	130-225	.578	
8.	Greg Smith	2010	33	148-257	.576	
9.	Bobby Davis	1981	29	121-212	.571	
10.	Ron Ánderson	1984	33	249-437	.570	

TOP 30 CAREER SCORING LEADERS Student-Athlete (Seasons Played) Games Points Marvelle Harris (2013-16) 136 2,031 Melvin Ely (1999-02) 124 1,951 Wil Hooker (1989-92) 119 1,739 3. Terrance Roberson (1996-00) 128 1,690 4. Carl Ray Harris (1991-94) 93 1,584 77 Lucius Davis (1968-70) 1,511 Maurice Talbot (1963-65) 76 1,480 Jervis Cole (1986-89) 115 1,480 9. Bernard Thompson (1981-84) 121 1,452 10. Tod Bernard (1989-92) 89 1,426 11. Dominick Young (1995-97) 89 1,408 79 12. Roy Jones (1973-76) 1,407 13. Rod Higgins (1979-82) 104 1,402 14. Gary Alcorn (1957-59) 78 1,401 15. Mike McFerson (1960-62) 78 1,378 1,361 16. Paul Watson (2014-17) 135 1,353 17. Courtney Alexander (1998-00) 60 18. Tyler Johnson (2011-14) 127 1,346 19. Deshon Taylor (2016-present) 85 1,301 20. Chris Herren (1996-99) 86 1,297 132 1,227 21. Demetrius Porter (1998-01) Ja'Vance Coleman (2004-07) 79 1,212 22. 23. Lonnie Hughey (1965-66) 58 1,187 24. Kevin Olekaibe (2011-13) 92 1.169 25. Kevin Bell (2004-08) 121 1,164 26. Ron Anderson (1983-84) 68 1,152 27. Jerry Pender (1971-72) 51 1,142 28. Charles Bailey (1972-74) 73 1,103

THIS SEASON, 'DOGS RECORD WHEN... Overtime Games1-0 Scoring 100+ Points 0-0 Scoring 90-99 Points 4-0 Scoring 80-89 Points 3-1 Opp. Scoring 100+ Points 0-0 Opp. Scoring 90-99 Points 0-0 Opp. Scoring 80-89 Points 0-1 Opp. Scoring 60-69 Points 5-4 Opp. Scoring 50-59 Points 8-1 Opp. Scoring 40-49 Points 5-0 Opp. Scoring 39 or Fewer Points 0-0 50%-Plus FG Pct......6-0 Opp. 50%-Plus FG Pct. 1-2 Opp. 45-49.99% FG Pct. 4-2 Opp. 40-44.99% FG Pct. 4-1 Opp. Less than 40% FG Pct. 9-1 Better FG% than Opponent......15-2 Less than 70% FT Pct......6-3 Better FT% than Opponent Same FT% as Opponent.....0-0 Opponent has better FT%......11-3 Outrebound Opponent 10-1 Rebounds are Equal2-1 Outrebounded by Opponent6-4 Fewer Turnovers than Opponent......11-1 7 Bulldogs in Double-Digit Scoring0-0 6 Bulldogs in Double-Digit Scoring 6 Bulldogs in Double-Digit Scoring 1-0 5 Bulldogs in Double-Digit Scoring 3-0 4 Bulldogs in Double-Digit Scoring 7-0 3 Bulldogs in Double-Digit Scoring 5-4 2 Bulldogs in Double-Digit Scoring 2-2 1 Bulldog in Double-Digit Scoring 0-0 0 Bulldogs in Double-Digit Scoring 0-0 On Mondays 0-0 On Thursdays 1-1 On Sundayś.....1-0 Biggest Deficit in Win.....20 pts • 1H • 5:51 (vs. SDSU) Largest Lead in Loss5 pts • 1H • 17:51 (Miami)

6 NCAA APPEARANCES (1981, '82, '84, 2000*, '01 & '16) • 10 NIT APPEARANCES • 1983 NIT CHAMPIONS | 7

117

70

1,067

1,033



TEAM & INDIVIDUAL RECORDS

TEAM RECORDS *Note: Only modern era* (1949-50 *to present*)

GAME

UAML	
	B, vs. Tahoe College (W, 133-108), 1969-70
Fewest Points	
Most Points Allowed	120, vs. Oral Roberts (L, 76-120), 1971-72
Fewest Points Allowed26,	vs. UC Santa Barbara (W, 46-26), 1980-81
Highest Combined Score241	, vs. Tahoe College (W, 133-108), 1969-70
Biggest Winning Margin	. 61, vs. UC Merced (W, 104-43), 12/28/13
Rebounds	
Fewest Rebounds	14, vs. Idaho, 1982-83
Assists	
Fewest Turnovers	
Fouls	
Fewest Fouls	
FGs Made	49, 2x, last vs. Cal Poly, 1998-99
FGs Att 112, vs. Cal S	otate Northridge (2 ot), 1969-70 (made 42)
	810 (34-42), vs. Portland State, 1977-78
3-pt. FGs Made	18 (40 attempts), vs. Georgia, 2006-07
3-pt. FGs Att	44, vs. CS Northridge, 1999-00
Best 3-pt. FG Pct. (Min. 10 Atts.)	
FTs Made 3	7, 2x, last time vs. Tahoe College, 1968-69
FTs Att	
Best FT Pct	1.000, 4x, last at Utah State, 2/22/14
Steals	19, 3x, last vs. Sacramento State, 1998-99
Blocked Shots15	, 2x, last vs. Presbyterian College, 2007-08

SEASON

Points	
Highest Scoring Offense	
Lowest Scoring Defense	
FGs Made	
FGs Att	
Best FG Pct.	
3-pt. FGs Made	
3-pt. FGs Att	
Best 3-PT FG Pct.	
FTs Made	
FTs Att	
Best Free Throw Pct	
Rebounds	
Fouls	
Disqualifications	
Assists	
Steals	
Blocked Shots	
Games Played	

MISCELLANEOUS RECORDS

Season Openers
Home Openers
Wins
Consecutive Wins
Losses
Consecutive Losses
Consecutive Home Wins (All-Time)26, [1981 (6), 1982 (15), 1983 (5)]
Consecutive Home Wins (Save Mart Center)10 [2006 (4), 2007 (6)]
Consecutive Road Wins
Consecutive Home Losses
Consecutive Road Losses
* Nata Two was a wasted due to use of individual student athlete

* Note: Two years vacated due to use of ineligible student-athlete

INDIVIDUAL RECORDS *Note: Only modern era (1949-50 to present)*

GAME

I	
	Points45, Charles Bailey vs. North Texas (2 ot), 1973-74
	Points (in Regulation)
	FGs18, 2x, last by Courtney Alexander vs. UAB, 12/11/99
	Best FG Pct. (Min. 10 atts)1.000 (10-10), 3x last by Melvin Ely,
	vs. San Jose State, 1/7/99
	3-pt. FGs Made
	3-pt. FGs Att19, Dominick Young vs. Colorado State, 2/22/97
	Best 3-pt. Pct. (Min. 5 atts)1.000 (6-6), 3x, last by Kevin Olekaibe,
	at Colorado State, 2/27/13
	FTs Made17, Deshon Taylor, at Wyoming, 2/8/17
	FTs Att
	Rebounds
	Assists 17, 2x, last by Tito Maddox vs. TCU, 1/10/01
	Steals11, Travis DeManby vs. Oklahoma State, 2/10/02
	Blocked Shots

SEASON

Points	725, Marvelle Harris, 2015-16
FGs Att	
Best Field Goal Pct	(152-244), Darnell McCulloch, 1994-95
	120, Dominick Young, 1995-96
3-pt. FGs Att	
	500 (64-128), Brian Santiago, 1993-94
FTs Made	
FTs Att	
Best FT Pct	909 (120-132), Paul George, 2009-10
	452, Lonnie Hughey, 1965-66
Highest Rebound Average	15.6, Lonnie Hughey, 1965-66
Consecutive Double Figure Games	
	and 1999-00 (every game in his career)
Blocked Shots	
Fouls	122, Bruce Henning, 1974-75
Disqualifications	9, 2x, last by Tod Bernard, 1990-91
	28, Rod Higgins, 1980-81, 1981-82
Consecutive FG Made	

CAREER

Deinte	2.021 Manualla Hannia 2012 16
	2,031, Marvelle Harris, 2013-16
Highest Scoring Avg	
FGs Made	
FGs Att	1,595, Marvelle Harris, 2013-16
Best FG Pct.	
3-pt. FGs Made	
3-pt. FGs Att	
FTs Att	
Best FT Pct	
Rebounds	
Highest Rebound Avg	15.0, Lonnie Hughey, 1965-66
	599, Kevin Bell, 2004-08
Steals	



9

SAVE MART CENTER RECORDS

TEAM - SINGLE GAME Note: Team listed first is credited with the record.	INDIVIDUAL - SINGLE GAME
Points 111 Fresno State vs. UNLV (2/6/16)	Points Scored ES (2) Kavin Olakaiba va Scottla U (2/22/12)
Points in First Half	FS
55 Fresno State vs. Saint Katherine College (12/18/14)	Field Goals Attempted FS27, Marvelle Harris, vs. UNLV (2/6/16)
Points in Second Half 58 UNLV vs. Fresno State (2/6/16)	Opp23, Reid Shackelford, The Master's College (12/3/15)
Fewest Points in a Game 29 Washington State vs. Fresno State (12/22/03)	Field Goals Made FS14, Bryson Williams, vs. Cal State Monterey Bay (12/18/17) Opp15, Nate Harris, Utah State (1/7/06)
Fewest Points in First Half 14	Field Goal Percentage (Minimum 12 ATT) FS
Fewest Points in Second Half 13 UC Merced vs. Fresno State (12/28/13)	Opp
Most Field Goals Attempted 89 Fresno State vs. UNLV (2/6/16)	FS17, Shantay Legans vs. UTEP (2/12/04) Opp19, Reid Shackelford, The Master's College (12/3/15)
Most Field Goals Made 40 Fresno State vs. UNLV (2/6/16)	3-Point Field Goals Made FS9, Eddie Miller vs. Idaho (1/12/08) Opp11, Reid Shackelford, The Master's College (12/3/15)
Best Field Goal Percentage	3-Point Field Goal Pct. (Minimum 10 ATT)
65.3 (32-49) Fresno State vs. New Mexico (1/13/18)	FS
Most 3-Point Field Goals Attempted 39 Mississippi Valley St. vs. Fresno State (12/4/04)	Free Throws Attempted
Most 3-Pointers Made 16 Fresno State vs. Cal Poly (12/23/06)	FS16, Quinton Hosley vs. Utah State (1/07/06)
Best 3-Point Field Goal Pct. (Minimum 20 ATT) 53.3	Opp 19, Cameron Bairstow, New Mexico (1/18/14) Free Throws Made
Most Free Throws Attempted 47 Fresno State vs. CSU Bakersfield (11/30/13)	FS 14, Kevin Olekaibe, vs. Seattle U (2/23/12) Opp 15, Chandler Hutchison, Boise State (1/9/18)
Most Free Throws Made 35 Fresno State vs. San Jose State (1/16/16)	Free Throw Percentage (Minimum 12 ATT) FS1.000 (14-14), Kevin Olekaibe, vs. Seattle U (2/23/12) 1.000 (12-12), Marvelle Harris, vs. Lamar (11/16/15)
Best Free Throw Percentage (Minimum 20 ATT) 90.0(18-20) Fresno State vs. Utah State (2/20/16)	Opp
Most Rebounds	FS
60	Assists
Most Personal Fouls	FS
32Boise State vs. Fresno State (1/14/17) 32Lamar vs. Fresno State (11/16/15)	Blocked Shots FS11, Mustafa Al-Sayyad vs. Buffalo (2/19/05)
Fewest Personal Fouls 8 Fresno State vs. Washington State (12/22/03)	Opp
Assists	FS9, Kevin Bell vs. Hawai'i (2/1/07)
28Utah State vs. Fresno State (1/07/06) Largest Scoring Margin	Opp5, Jared Quayle, Utah State (1/31/09) Justin Graham, San Jose State (1/10/09) Chris Gweth, Seattle University (11/25/08)
61 (104-43)	
Fewest Field Goals Attempted 38 UTEP vs. Fresno State (2/12/04) Fresno State vs. Old Dominion (3/26/14) Uter vs. Fresno State vs. Old Dominion (3/26/14)	
Fewest Field Goals Made 10 Washington State vs. Fresno State (12/22/03)	Triple Doubles FS (1) Dominic McGuire, vs. San Diego (12/30/06)
Fewest Free Throws Attempted 2Cal State Monterey Bay vs. Fresno State (12/18/17)	Opp. (0)N/A
Fewest Free Throws Made 1Cal State Monterey Bay vs. Fresno State (12/18/17)	
Most Turnovers Committed 27	
Most Blocked Shots 15	
Most Steals	
18 Fresno State vs. San Diego Christian (12/6/12)	

6 NCAA APPEARANCES (1981, '82, '84, 2000*, '01 & '16) • 10 NIT APPEARANCES • 1983 NIT CHAMPIONS

SAVE MART CENTER



In its 16th year as the home of the Fresno State men's and women's basketball programs and the volleyball and wrestling programs, the Save Mart Center is recognized around the nation as being one of the finest on-campus collegiate arenas, and was named the No. 2 top collegiate venue by Pollstar in 2015, the leading trade publication for the concert and entertainment industry.

With its size, scope, unique architectural features and video, sound and telecom systems, the Save Mart Center serves as a major provider of entertainment and sporting events in the San Joaquin Valley. Seating capacity for the arena ranges from 15,000 to 18,000 seats, with 15,596 listed as the official number for basketball.

The Save Mart Center is a premier entertainment destination for headline events and tours. Designed by Sink Combs Dethlefs (Denver, Colo.), the Save Mart Center is approximately 450,000 square feet and contains 32 private suites, 1,000 Arena Builder seats (commonly referred to as "club seats"), a club level concourse, team locker rooms and athletics training facilities. The entire facility is approximately 48 acres and located off Shaw Avenue adjacent to Highway 168.

The total project value exceeded \$100 million and represented the largest privately funded project in the history of the California State University system. The Save Mart Center was financed through revenue from corporate sponsorships, private gifts, leasing of luxury suites, sale of Arena Builder and personal seat licenses, as well as revenue from advertising and signage agreements.

Next to the Save Mart Center is the West Complex, a \$17.6 million, two-story, 92,000-squarefoot building which features the Student Recreation Center, the Lyles Center for Innovation and Entrepreneurship and the Leon and Pete Peters Educational Research Center.

The Save Mart Center has hosted four major collegiate sporting championships, which most recently came in March 2012 when Fresno State hosted an NCAA women's basketball championship regional for the second time. In March 2004, the facility served as the host site for the McCaffrey Western Athletic Conference Basketball Tournament. The following year, the Save Mart Center was the venue for the first and second rounds of the 2005 NCAA women's basketball championship. In 2007 and 2012, Fresno State was one of four schools that hosted the regional semifinals and championship games for the NCAA women's basketball tournament.

HIGHEST ATTENDED GAMES IN SAVE MART CENTER				
<u>Date</u>	<u>Opponent</u>	<u>Result</u>	<u>Attendance</u>	
Dec. 19, 2006	Stanford	L, 69-67	15,423	
Dec. 19, 2003	USC	L, 65-62	14,859	
Jan. 24, 2004	Tulsa	W, 68-61	14,806	
March 1, 2014	San Diego State	L, 82-67	14,801	
Nov. 16, 2013	Cal State Northridge	W, 80-64	14,770	
Dec. 6, 2003	Princeton	L, 72-67	14,420	
Dec. 5, 2003	Arkansas-Monticello	W, 68-55	14,309	
Jan. 22, 2004	Rice	L, 65-63	14,226	
March 6, 2004	Hawai'i	W, 69-60	14,222	
Dec. 27, 2003	San Francisco	W, 52-43	14,217	
Feb. 28, 2004	Nevada	L, 64-55	14,098	



SAVE MART CENTER

First Game:Dec. 5, 2003 Dec. 5, 2003
Capacity:15,596 All-Time Record:179-77 (.699)
Highest Attended Game:15,423 12,000+ Games27

YEAR-BY-YEAR RESULTS

HEAD COACH: RAY LOPES				
Season	Record	Games	Avg.	Total
2003-04	8-8	16	13,686	232,663
2004-05	10-6	16	11,836	189,368
Totals	18-14	32	13,189	422,031

HEAD COACH: STEVE CLEVELAND				
Season	Record	Games	Avg.	Total
2005-06	12-2	14	10,407	145,699
2006-07	15-3	18	11,712	210,828
2007-08	11-6	17	10,520	178,844
2008-09	9-8	17	9,007	144,117
2009-10	12-5	17	7,767	132,045
2010-11	11-5	16	7,231	122,938
Totals	70-29	99	9,439	934,471

HEAD COACH: RODNEY TERRY

Season	Record	Games	Avg.	Total
2011-12	9-5	14	6,520	91,292
2012-13	6-8	14	7,042	98,592
2013-14	13-6	19	6,776	128,737
2014-15	11-3	14	6,190	86,666
2015-16	16-2	18	6,296	113,333
2016-17	13-2	15	6,586	98,790
2017-18	12-5	17	6,033	102,554
Totals	80-31	111	6,486	719,964

HEAD COACH: JUSTIN HUTSON

Season	Record	Games	Avg.	Total
2018-19	11-3	14/17	5,755	80,570

2018-19	11-3	14/1/	5,/55	80

ARENA HISTORY

Seasons	Record	Games	Avg.	Total
16th	179-77	256	8,391	2,148,229

DIRECTIONS TO SAVE MART CENTER

TRAVELING SOUTH:

Take Freeway 99 South and exit on Shaw Avenue. Make a right and head east on Shaw Avenue for eight miles. The Event Center will be located just east of Fresno State.

TRAVELING NORTH:

Take Freeway 99 North to Freeway 41 North. Exit on Shaw Avenue and make a right. Head East on Shaw for two miles. The Event Center will be located just west of Chestnut and Shaw Avenue.

TRAVELING NORTHEAST VIA STATE ROUTE 168:

Travelling NORTH--Take the Highway 41 exit from Freeway 99. Take the Highway 180 Exit east to the Highway 168 exit (Clovis). Exit at Shaw Avenue and turn left and proceed west on Shaw Avenue to the campus. Travelling EAST: Take the Highway 180 exit (east) from Freeway 99. Continue to the Highway 168 exit (Clovis). Take the Shaw Avenue exit, turn left, and head west to the campus.

TRAVELING EAST (FROM CENTRAL COAST):

Take Freeway 41 North and exit on Shaw Avenue. Make a right and head East on Shaw for 2 miles. The Event Center will be located just west of Chestnut and Shaw Avenue.

FROM THE AIRPORT:

Go West on Clinton Way. Make a right on Cedar Avenue. Go North on Cedar Avenue until you get to Shaw Avenue. Make a right on Shaw Avenue. The Event Center will be located just east of Fresno State.

10 | 6 NCAA APPEARANCES (1981, '82, '84, 2000*, '01 & '16) • 10 NIT APPEARANCES • 1983 NIT CHAMPIONS

COACH HUT VS. THE COMPETITON

Conference Opponents	Record
Boise State	
Colorado State	1-1
Nevada	0-1
New Mexico	1-0
San Diego State	1-0
San Jose State	1-0
UNLV	1-0
Utah State	1-1
Wyoming	1-0
TOTALS	

NON-CONFERENCE OPPONENTS RECORD

Alaska-Anchorage	1-0
Cal Poly	1-0
California	1-0
Hawai'i	1-0
Long Beach State	1-0
Miami	0-1
Northwestern	1-0
Pacific	1-0
Tennessee-Martin	1-0
Texas Christian (TCU)	0-1
Utah Valley	0-1
Weber State	
TOTALS	

Conferences	Record
Atlantic Coast	0-1
Big Sky	1-0
Big Ten	
Big West	
Big XII	
Great Northwest Athletic (NCAA DII)	
Mountain West	
Ohio Valley	
Pacific-12	
Western Athletic	0-1
West Coast	1-0
TOTALS	

2018-19 FRESNO STATE MEN'S BASKETBALL GAME NOTES

USTIN HUTSON Fresno State Head Coach 1ST SEASON | CSU BAKERSFIELD (1994)



Justin Hutson, one of the West's best recruiters and a veteran of the Mountain West conference, is Fresno Justin Hutson's Resume State's 19th head men's basketball coach.

Hutson, a native of Bakersfield, Calif., takes over a Fresno State program that has become a consistent MW contender in recent years with former Fresno State head coach Rodney Terry largely modeling his program on what Hutson, along with Steve Fisher and Brian Dutcher, had built at San Diego State.

Hutson returns to the Valley after serving as a Division I assistant coach for 10 seasons at San Diego State (2006-11, '13-18), two seasons at UNLV (2011-13), two

2018-present Fresno State, Head Coach
2017-18San Diego State, Associate Head Coach
2013-17San Diego State, Assistant Coach
2011-13 UNLV, Associate Head Coach
2006-11San Diego State, Assistant Coach
2004-06Cal Poly, Assistant Coach
2000-04Bakersfield HS, Head Coach
1998-2000CSU Bakersfield, Assistant Coach

seasons at Cal Poly (2004-06) and two seasons at CSU Bakersfield (1998-2000).

During his time at San Diego State, Hutson helped elevate the Aztecs to the national program it has become. In his first five seasons (2006-11), SDSU won three MW titles and earned postseason berths in each of those campaigns. In 2010-11, San Diego State won 20 straight games to begin the season, won the MW regular-season and tournament titles, and advanced to the Sweet 16 of the NCAA tournament before finishing with a schoolrecord 34 victories. SDSU ended the year ranked No. 6/11 nationally.

Upon returning to San Diego State, the Aztecs won the MW regular-season championship in 2014 and advanced to the Sweet 16 of the NCAA tournament before finishing with a No. 13/12 national ranking. In the last four seasons, which have produced a pair of additional MW regular-season titles, the Aztecs appeared in the third round of the 2015 NCAA tournament, went to the semifinals of the 2016 NIT and won the 2018 MW Tournament to secure a NCAA Tournament first round appearance.

SDSU's defensive numbers also improved to an elite level when he decided to rejoin the Aztec coaching staff. As the defensive coordinator, San Diego State finished in the top 15 nationally in both scoring defense and field-goal percentage defense in his first four seasons back. San Diego State finished second in scoring defense in 2014 and 2015, third in 2016 and 15th in 2017. As far as field-goal percentage defense, the Aztecs were eighth in 2014, seventh in 2015, first in 2016 and eighth in 2017.

In his two years at UNLV, Hutson helped coach the Rebels to a pair of 25-win seasons and two NCAA appearances. He played a key role in helping UNLV bring in a highly regarded incoming class in 2012-13, which included the 2013 No. 1 overall NBA Draft selection, Anthony Bennett, a player Hutson recruited.

In both of his stints on the Montezuma Mesa, Hutson played a pivotal part in SDSU's recruiting efforts as the team's recruiting coordinator. He was the point person in recruiting future All-Americans and NBA Draft picks Kawhi Leonard, Jamaal Franklin and Xavier Thames, while also helping land D.J. Gay, who left SDSU as the school's alltime leader in career wins, and Chase Tapley, who was a four-year starter. More recently, Hutson led the charge in the Aztecs inking Malik Pope and Jeremy Hemsley.

In a poll of Division I coaches conducted by ESPN's Jeff Goodman in the summer of 2013, Hutson was considered the eighth-best recruiting assistant nationally and the best on the West Coast. More recently, ESPN's Adam Finkelstein listed Hutson as a top up-and-coming recruiter (May 2014), while Miles Simon placed him on his west region ultimate coaching staff (May 2014).

Hutson is 23-2 all-time as a Division I head or assistant coach when coaching against one of his former teams.

Hutson also served as the head varsity coach at Bakersfield High where he led the Drillers to a CIF Central Section title and four appearances in the playoffs in four seasons. His 2004 team was ranked as high as No. 22 in the nation and fourth in California, while his 2003 squad finished the season with a 25-5 record and won the section title.

As a collegiate player, Hutson enjoyed a storied career, winning two NCAA Division II championships at CSU Bakersfield. In the 1993 championship season, the Roadrunners were undefeated with a 33-0 record and followed that up with a 27-6 record during the 1994 season.

Hutson earned his bachelor's degree in physical education in 1994 and a teaching credential in 1995 from CSU Bakersfield. He also received his master of arts in education from CSU Bakersfield in 2009.

		Justin H	lutson's H	Iead Coa	CHING RE	CORD
Year	Overall	Conf.	Home	Road	Neut.	Postseason
2018-19	9 18-6	9-3	11-3	5-2	2-1	
TOTAI	LS 18-6	9-3	11-3	5-2	2-1	

Fresno State Coaching Staff













Keith Brown Tarvish Felton Assistant Coach Assistant Coach 1st Season at FS 1st Season at FS

Tim Shelton Marvin Adams Assistant Coach 1st Season at FS Operations 1st Season at FS

Johnny Olguir Andrew Ure Director of Basketball Asst. AD, Strength & Athletic Trainer Conditioning 7th Season at FS 4th Season at FS

Titus Sheltor Director of Player Development 1st Season at FS

Nate Leal Special Assistant 1st Season at FS

11

COACHING RECORDS

MOST WINS (*^: Includes conference tournament titles*)

	Coach	Year(s)	W-L	Pct. Titles^
1.	Boyd Grant	1977-86	194-74	.724 4
2.	Ed Gregory	1965-77	172-142	.548 1
3.	Rodney Terry	2011-18	126-108	.539 1
4.	Jerry Tarkanian	1995-02	104-79	.568 1
5.	Harry Miller	1960-65	93-39	.705 4
6.	Steve Cleveland	2005-11	92-98	.484 0
7.	Bill Vandenburgh	1954-60	89-63	.586 2
8.	Gary Colson	1990-95	76-73	.510 0
<u>9.</u>	Arthur W. Jones	1921-29	70-53	.569 4
<u>10.</u>	Dutch Warmerdam	1947-53	55-107	.340 0
<u>11.</u>	Ray Lopes	2002-05	50-37	.575 1
12.	Hal Beatty	1939-42, 45-47	49-57	.462 0
<u>13.</u>	Stan Borleske	1934-39	43-61	.414 0
	Ron Adams	1986-90	43-72	.373 0
15.	J. Flint Hanner	1929-32, 44-45	27-26	.509 0
16.	Justin Hutson	2018-present	18-6	.750 0
17.	Clark Van Galder	1953-54	12-16	.429 0
18.	Leo A. Harris	1932-33	7-7	.500 0
19.	Pix Pierson	1942-43	6-6-1	.500 0

BEST WINNING PERCENTAGE (^: Includes conference tournament titles)

	Coach	Year(s)	Ŵ-L	Pct. Tit	tles^
1.	Justin Hutson	2018-present	18-6	.750	0
2.	Boyd Grant	1977-86	194-74	.724	4
3.	Harry Miller	1960-65	93-39	.705	4
4.	Bill Vandenburgh	1954-60	89-63	.586	2
5.	Ray Lopes	2002-05	50-37	.575	1
6.	Arthur W. Jones	1921-29	70-53	.569	4
7.	Jerry Tarkanian	1995-02	104-79	.568	1
8.	Ed Gregory	1965-77	172-142	.548	1
9.	Rodney Terry	2011-18	126-108	.539	1
<u>10.</u>	Gary Colson	1990-95	76-73	.510	0
<u>11.</u>	J. Flint Hanner	1929-32, 44-45	27-26	.509	0
12.	Leo A. Harris	1932-33	7-7	.500	0
	Pix Pierson	1942-43	6-6-1	.500	0
<u>14.</u>	Steve Cleveland	2005-11	92-98	.484	0
15.	Hal Beatty	1939-42, 45-47	49-57	.462	0
<u>16.</u>	Clark Van Galder	1953-54	12-16	.429	0
<u>17.</u>	Stan Borleske	1934-39	43-61	.414	0
<u>18.</u>	Ron Adams	1986-90	43-72	.373	0
19.	Dutch Warmerdam	1947-53	55-107	.340	0

COACHING RECORDS BY SEASON

	s several results vacated d		ineligible play	er
Year	Coach	Overall	Conference	
<u>1921-22</u>	Arthur W. Jones	6-5	-	-
<u>1922-23</u>	Arthur W. Jones	14-7	-	-
<u>1923-24</u>	Arthur W. Jones	7-6	-	-
<u>1924-25</u>	Arthur W. Jones	12-7	-	-
<u>1925-26</u>	Arthur W. Jones	11-3	-	-
<u>1926-27</u>	Arthur W. Jones	12-8	-	-
<u>1927-28</u>	Arthur W. Jones	6-11	-	-
<u>1928-29</u>	Arthur W. Jones	12-6	-	-
<u>1929-30</u>	J. Flint Hanner	11-5	-	-
<u>1930-31</u>	J. Flint Hanner	8-6	-	-
<u>1931-32</u>	J. Flint Hanner	6-9	-	-
<u>1932-33</u>	Leo A. Harris	7-7	-	-
<u>1933-34</u>	No Coach	0-2	-	-
1934-35	Stan Borleske	12-8	-	-
<u>1935-36</u>	Stan Borleske	10-17	-	-
1936-37	Stan Borleske	4-13	-	-
1937-38	Stan Borleske	11-10	-	-
1938-39	Stan Borleske	6-13	-	-
<u>1939-40</u>	Hal Beatty	8-11	-	-
<u>1940-41</u>	Hal Beatty	9-14	-	-
<u>1941-42</u>	Hal Beatty	11-9	-	-
1942-43	Pix Pierson	6-6-1	-	-
<u>1943-44</u>	No Team		-	
1944-45	J. Flint Hanner	2-6	-	-
<u>1945-46</u>	Hal Beatty	10-13	-	-
<u>1946-47</u>	Hal Beatty	11-10	-	-
1947-48	Dutch Warmerdam	10-16	-	-
1948-49	Dutch Warmerdam	14-16	-	-
<u>1949-50</u>	Dutch Warmerdam	7-19	-	

Year	Coach	Overall	Conference	Finish
<u>1950-51</u> 1051-52	Dutch Warmerdam	5-19	-	-
<u>1951-52</u> 1952-53	Dutch Warmerdam Dutch Warmerdam	<u>9-18</u> 10-19	-	
1953-54	Clark Van Galder	13-16	-	
1954-55	Bill Vandenburgh	11-13	-	-
1955-56	Bill Vandenburgh	8-17	-	-
1956-57	Bill Vandenburgh	16-10	-	-
1957-58	Bill Vandenburgh	19-8	-	-
<u>1958-59</u>	Bill Vandenburgh	17-5	-	-
<u>1959-60</u>	Bill Vandenburgh	18-10	-	-
<u>1960-61</u>	Harry Miller	14-12	-	-
<u>1961-62</u>	Harry Miller	19-7	10-2	<u>1st</u>
<u>1962-63</u>	Harry Miller	21-8	9-3	lst
<u>1963-64</u>	Harry Miller	<u>21-5</u> 20-7	<u>10-0</u> 8-2	1st
<u>1964-65</u> 1965-66	Harry Miller Ed Gregory	21-8	9-1	<u>1st</u> 1st
1966-67	Ed Gregory	17-9	8-2	2nd
1967-68	Ed Gregory	18-8	9-5	T2nd
1968-69	Ed Gregory	17-8	6-5	2nd
1969-70	Ed Gregory	14-12	5-5	4th
1970-71	Ed Gregory	15-11	4-6	4th
1971-72	Ed Gregory	9-17	2-10	7th
1972-73	Ed Gregory	10-16	1-11	7th
<u>1973-74</u>	Ed Gregory	16-9	5-7	<u>4th</u>
<u>1974-75</u>	Ed Gregory	16-10	5-5	3rd
<u>1975-76</u>	Ed Gregory	12-14	4-6	<u>T5th</u>
<u>1976-77</u>	Ed Gregory	7-20	1-11	<u>7th</u>
<u>1977-78</u>	Boyd Grant	21-6	<u>11-3</u> 9-5	T-1st T-2nd
<u>1978-79</u> <u>1979-80</u>	Boyd Grant Boyd Grant	<u>16-12</u> 17-7	8-4	3rd
1979-80	Boyd Grant	25-4	12-2	1st
<u>1981-82</u>	Boyd Grant	27-3	13-1	1st
1982-83	Boyd Grant	25-10	9-7	4th
1983-84	Boyd Grant	25-8	13-5	3rd
1984-85	Boyd Grant	23-9	15-3	2nd
<u>1985-86</u>	Boyd Grant	15-15	8-10	T-6th
<u>1986-87</u>	Ron Adams	9-20	4-14	<u>10th</u>
<u>1987-88</u>	Ron Adams	9-19	6-12	<u>9th</u>
<u>1988-89</u>	Ron Adams	15-14	9-9	<u>7th</u>
<u>1989-90</u>	Ron Adams	10-19	4-14	9th
<u>1990-91</u> <u>1991-92</u>	Gary Colson Gary Colson	<u>14-16</u> 15-16	<u>7-11</u> 6-12	<u>T-6th</u> 8th
1992-93	Gary Colson	13-15	8-10	6th
1993-94	Gary Colson	21-11	13-5	2nd
1994-95	Gary Colson	13-15	7-11	T-7th
1995-96	Jerry Tarkanian	22-11	13-5	3rd
1996-97	Jerry Tarkanian	20-12	12-4	T-1st
1997-98	Jerry Tarkanian	21-13	10-4	2nd (Pacific)
<u>1998-99*</u>	Jerry Tarkanian	1-12	1-5	-
<u>1999-00*</u>		12-9	2-3	-
2000-01*		9-7	7-3	-
2001-02	Jerry Tarkanian	19-15	9-9	6th
$\frac{2002-03}{2003,04}$	Ray Lopes	20-8	13-5	1st
$\frac{2003-04}{2004-05}$	Ray Lopes Ray Lopes	<u>14-15</u> 16-14	<u>10-8</u> 9-9	<u>6th</u> 4th
2004-05	Steve Cleveland	15-13	8-8	6th
2005-00	Steve Cleveland	22-10	10-6	3rd
2007-08	Steve Cleveland	13-19	5-11	T-6th
2008-09	Steve Cleveland	13-21	3-13	9th
2009-10	Steve Cleveland	15-18	7-9	5th
2010-11	Steve Clevleand	14-17	6-10	8th
2011-12	Rodney Terry	13-20	3-11	<u>7th</u>
2012-13	Rodney Terry	11-19	5-11	7th
2013-14	Rodney Terry	21-18	9-9	T-5th
2014-15	Rodney Terry	15-17	10-8	6th
$\frac{2015-16}{2016-17}$	Rodney Terry Rodney Terry	25-10	13-5	2nd 4th
<u>2016-17</u> 2017-18	Rodney Terry	<u>20-13</u> 21-11	<u>11-7</u> 11-7	<u>4tn</u> T-4th
2017-18 2018-19	Justin Hutson	<u>18-6</u>	9-3	
2010-17	Justin nucoti	100	15	



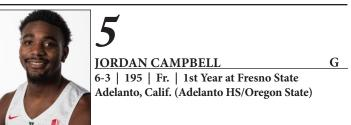
2018-19 FRESNO STATE MEN'S BASKETBALL GAME NOTES

BLACKWELL (CONTINUED)

G

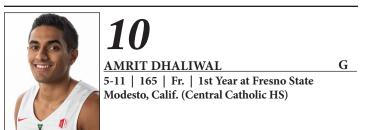
PRIOR TO FRESNO STATE: Played his first two collegiate seasons at Long Beach State ... played in 61 games with 18 starts ... posted a total of 419 points, 130 rebounds, 125 assists, 31 steals and seven blocks during his two seasons at LBSU ... as a sophomore, he averaged 8.1 points, 2.5 rebounds, 1.9 assists and 0.7 steals per game ... as a freshman, earned his first career start when LBSU traveled to play at then-No. 12 Duke, and had 19 points with six rebounds versus the Blue Devils.

HIGH SCHOOL: A four-year starter at guard for Woodcreek High School ... a three-time All-Sierra Foothill selection ... led Woodcreek to a 27-6 record as a senior, averaging 18.5 points and 3.0 assists per game ... a selection for both the NorCal Clash and the Sacramento 50 Elite, the two major all-star showcases in the area ... an Honorable Mention Max-Preps All-California pick ... rated as the No. 25 recruit in California by ESPN, and a three-star recruit by Yahoo! Sports.




PRIOR TO FRESNO STATE: Attended Oregon State during the 2018 fall semester.

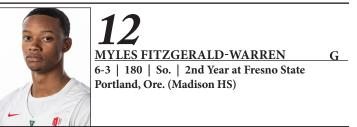
HIGH SCHOOL: Graduated from Adelanto High School in Adelanto, Calif., in 2018 ... averaged 29.1 points, 6.3 rebounds, 7.4 assists and 4.1 steals during his senior season, while leading the team to a 22-3 record ... scored a career-high 51 points on Senior Night and was a two-time Desert Sky League Most Valuable Player.



HIGH SCHOOL: Graduated from Central Catholic HS in 2017 ... three-year varsity letter winner ... played in 33 games his senior season ... averaged 14.3 points and 2.9 rebounds per game ... team finished the season at the 2017 CIF State Championships with a 26-8 overall record ... was a part of a two-time section championship team .. participated in the County All-Star Game and the Central Valley All-Star game.



PREP: Rated as the No. 20 center in the class of 2018 by 24/7 Sports.



2017-18 (FRESHMAN): Played in seven games as a true freshman ... averaged 2.4 minutes per game ... logged a season-high four minutes in his Bulldog debut against UC Santa Cruz on Nov. 10, 2017.

HIGH SCHOOL: Graduated from Madison High School ... was a two-year varsity letterwinner ... averaged 20.9 points during his senior season ... was a 2017 First-Team All-City honoree.

PERSONAL: Parents are Maya Fitzgerald and Chico Warren ... he has three sisters and one younger brother ... favorite athlete is Allen Iverson ... most admires his parents because of their work ethic.

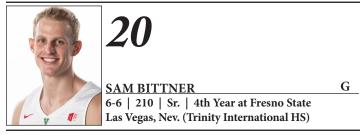
13



6-7 | 190 | Fr | 1st Year at Fresno State

Omaha, Nev. (Cathedral HS)

HIGH SCHOOL: Earned 2017 DENG Camp USA Most Valuable Player honors ... was nominated for the 2018 McDonald's All-American game.



ACCOLADES:

- ACCOLADES: CoSIDA Academic All-District 8 (2017-18) National Association of Basketball Coaches (NABC) Honors Court (2017-18) Three-time Mountain West Scholar Athlete (2015-16, 2016-17 & 2017-18) Three-time Academic All-Mountain West (2015-16, 2016-17 & 2017-18)

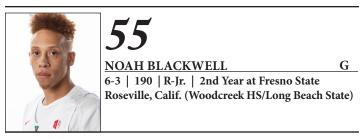
2017-18 (JUNIOR): Played in all 32 games with 26 starts, 17 during Mountain West play ... had 18 consecutive starts from Nov. 22, 2017 through Jan. 27, 2018 ... logged 817 total minutes for an average of 25.5 minutes per game ... played a season-high 40 minutes in the Bulldogs' 82-79 overtime victory at Colorado State on Jan. 6, 2018 ... averaged 5.3 points and 2.9 rebounds per game ... posted a total of 169 points, 92 rebounds, 52 assists, 35 steals and 10 blocks ... was 7-for-7 from the 3-point line through the first four games of the season ... was 39-for-81 (48.1%) from beyond the 3-point arc on the season ... ranked tenth in the nation in 3-point field goal percentage (48.8%) of players with at least one 3FG per team game at the conclusion of conference play ... was 16-for-20 (80%) at the free throw line ... had a career-best five 3-pointers and 15 points in the Bulldogs' 78-52 win over Arkansas Pine Bluff on Dec. 13, 2017 ... collected a career-best seven rebounds in a 83-63 road victory at Cal Poly on Dec. 9, 2017. Poly on Dec. 9, 2017.

2016-17 (SOPHOMORE): Played in 26 games with all of his nine starts during Mountain West play ... Fresno State was 7-2 when he started ... averaged 1.4 points and 2.1 rebounds per game ... posted a total of 33 points, 47 rebounds, 24 assists and 11 steals ... logged a total of 224 minutes for an average of 16.0 minutes per game ... played at least 15 minutes in ten games, including a season-high 35 minutes in Bulldogs' quadruple overtime game at Wyoming on Feb. 8, 2017 ... scored a season-high seven points in the Bulldogs' 73-59 home win over Cal Poly on Dec. 10, 2016 ... had multiple 3-pointers in a game twice ... collected a season-high six rebounds in the Bulldogs' 71-61 home win versus New Mexico on Feb. 18, 2017 ... played 10 minutes off the bench in the Bulldogs' NIT first round game at TCU on March 15, 2017 ... selected to speak at the athletic department's annual Student-Athlete Scholarship Dinner.

2015-16 (FRESHMAN): Played in 18 games with four starts ... Fresno State went 3-1 when he started ... on the season, he averaged 1.1 points and 0.9 rebounds per game ... logged a total of 165 minutes for an average of 9.2 minutes per game ... posted a total of 19 points, 17 rebounds, and three steals ... scored season-high nine points while shooting 50 percent (3-for-6) from beyond the 3-point line in the Bulldogs' road game against Nevada on Feb. 13, 2016 ... earned team's Level 5 Student Athlete of the Year Award.

HIGH SCHOOL: MVP during junior and senior years ... team captain during sophomore, junior and senior years ... National Christian School Athletic Association (NCSAA) runner-up during senior year ... 4.0 GPA ... named valedictorian ... National Honor Society (NHS) vice president.

PERSONAL: Parents are Kelly and Chad Bittner ... has three siblings, two younger brothers, Ben and Max, and one older sister, Katie ... favorite athlete is Muhammad Ali because Bittner believes Ali had the greatest will, skill and promotion ... also recruited out of high school by UC Irvine, UC Davis, Portland State and University of Texas - Pan American.




ACCOLADES:

Mountain West Player of the Week (Dec. 24, 2018)

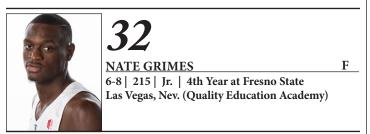
2017-18 (REDSHIRT): Redshirted the 2017-18 season as a Division I transfer.

6 NCAA APPEARANCES (1981, '82, '84, 2000*, '01 & '16) • 10 NIT APPEARANCES • 1983 NIT CHAMPIONS

2018-19 FRESNO STATE MEN'S BASKETBALL NOTES



PRIOR TO FRESNO STATE: Spent two years at Salt Lake Community College ... played in 28 games for the Bruins and started 22 as a sophomore ... averaged 13.4 points per game in the 2017-18 season ... logged a career-high 22 points against Lee College ... grabbed a career-best 13 rebounds against Phoenix College and seven assists against Rexburg United in his sophomore campaign ... led the team to a Scenic West Athletic Conference championship and an NJCAA tournament berth ... was All-Region 18 first-team recipient as a sophomore ... played 28 games and started in 23 for the Bruins as a freshman, averaging 12.2 points and 7.9 rebounds per game.



2017-18 (SOPHOMORE): Played in 29 games ... averaged 4.6 points, 5.4 rebounds and 1.1 blocks per game ... posted a total of 132 points, 158 rebounds, 32 blocks and seven steals ... logged a total of 363 minutes for an average of 12.5 points per game ... scored double-digit points in four games ... grabbed double-digit rebounds in five games ... recorded three double-doubles ... scored a career-high 20 points in the Bulldogs' 80-62 win over Wyoming (Feb. 2) ... grabbed a career-high 17 rebounds in the Bulldogs' 93-56 win over CSUMB (Dec. 18) ... finished the regular season third in the nation in total rebounds per minute (0.44 rebounds per minute played).

2016-17 (FRESHMAN): Played in 13 games ... averaged 1.7 points and 1.8 rebounds per game ... posted a total of 22 points, 23 rebounds, one assist, three blocks and three steals ... logged a total of 82 minutes for an average of 6.3 minutes per game ... played 10 or more minutes in three games scored a season-high eight points twice (vs. Prairie View A&M on Nov. 14, 2016 and at Colorado State on Feb. 11, 2017) ... had a season-high six rebounds in the Bulldogs' home game vs. Prairie View A&M on Nov. 14, 2016 ... grabbed at least two rebounds in six games ... had two blocks in Bulldogs' 88-54 home win over Holy Names University on Dec. 14, 2016 ... made an appearance off the bench as Fresno State defeated New Mexico 65-60 in Mountain West quarterfinals in Las Vegas on March 9, 2017.

2015-16 (REDSHIRT): Redshirted the 2015-16 season.

HIGH SCHOOL: Played his senior season at Quality Education Academy in Winston Salem, N.C. for the 2014-15 season ... played his junior season at Desert Pine High School for a total of 24 games ... averaged 13.6 points per game, 9.3 rebounds, 1.7 steals and 1.4 assists per game as a junior.

PERSONAL: Parents are Paula and Bryon Grimes ... has two brothers, Braxton and Randal, and two sisters, Bree and Mia ... favorite athlete is NBA player Lebron James because Grimes believes he is the greatest basketball player of all time ... most admires his dad because he is the strongest person Grimes knows ... chose Fresno State because he had a great feeling about the school ... received offers out of high school from 19 schools, including nine Mountain West and three Pac-12 (USC, Washington State and Oregon State) schools.





G

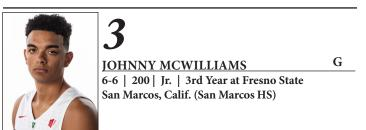
ACCOLADES: • 2018 Wooden Legacy All-Tournament Team

2017-18 (REDSHIRT): Redshirted the 2017-18 season as a Division I transfer.

PRIOR TO FRESNO STATE: Played his first three collegiate seasons at New Mexico State ... helped lead the Aggies to three postseason appearances, including NCAA Tournament appearances in 2015 and 2017 and a NIT appearance in 2016 ... as a junior, he played in 34 games with 28 starts, averaging 13.7 points, 2.6 rebounds and 1.3 assists per game during the 2016-17 season ... had a career-high 31 points vs. UMKC and a team-best 19 points in the NMSU's 2017 NCAA Tournament game versus Baylor ... during his time at NMSU, he played in 93 games with 37 starts and posted a total of 730 points, 172 rebounds, 90 assists, 28 steals and 16 blocks, and logged a total of 1,612 minutes for an average of 24.4 minutes per game.

HIGH SCHOOL: First-team Division 3 All-State at Mira Monte High in Bakersfield, Calif...the Bakersfield Californian Player of the Year... led the California Interscholastic Federation Central Section in scoring, averaging 32.3 points (third in California), 5.2 rebounds, 1.8 assists and 1.0 steals as a senior...shot 44-percent from the floor and 34-percent from the 3-point arc as well...was MMHS's first NCAA Division I player.

PERSONAL: Parents are Louis and Kathryn Huggins...has seven older brothers, and two older sisters.



ACCOLADES: • 2016-17 Academic All-Mountain West

2017-18 (SOPHOMORE): Played in 24 games for the Bulldogs ... averaged 1.6 points and 0.5 rebounds per game ... posted a total of 38 points, 13 rebounds, 10 assists, seven steals and two blocks ... recorded 174 total minutes, averaging 7.3 minutes per game ... played a career-high 19 minutes twice (UC Santa Cruz on Nov. 10, 2017 and Nevada on Dec. 27, 2017) ... logged 10 or more minutes in eight games ... had a career-high seven points and three steals against Long Beach State on Dec. 2, 2017 ... also matched his career-best three rebounds against LBSU on Dec. 2.

2016-17 (FRESHMAN): Played in 22 games, including 11 Mountain West contests ... averaged 1.2 points and 0.5 rebounds ... posted a total of 26 points, 10 rebounds, three assists and five steals ... logged a total of 136 minutes for an average of 6.2 minutes per game ... played 10 or more minutes in five games ... scored a season-high four points twice (at Drake on Dec. 3, 2016 and vs. Holy Names University on Dec. 14, 2016) ... also had a season-high three rebounds in the Bulldogs' 88-54 home win over Holy Names on Dec. 14, 2016 ... made an appearance off the bench as Fresno State defeated New Mexico 65-60 in Mountain West quarterfinals in Las Vegas on March 9, 2017.

HIGH SCHOOL: Graduated from San Marcos High School ... holds the all-time leading scorer record ... earned all-CIF honors three times in his prep career ... averaged 25 points and 6.5 rebounds during his senior season ... led the Knights to the CIF semifinals and a state playoff appearance two years in a row ... scored 36 points in his last game as a Knight.

PERSONAL: Parents are Johnny and Beth McWilliams ... has one younger brother, Tyson ... favorite athlete is Kobe Bryant ... chose Fresno State because he felt like the coaching staff believed in him and his potiential ... received offers out of high school from Nevada, Colorado State and Rice ... McWilliams also played varsity football and was recruited by Boise State and San Diego State.



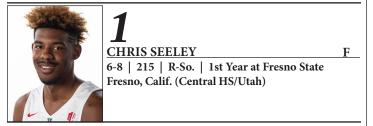


2017-18 (FRESHMAN): Played in eight games ... posted a total of two points, four rebounds and one assist ... logged a total of 17 minutes ... scored in the Bulldogs' 86-65 win over Colorado State (Feb. 17) ... grabbed a rebound in four games.

2016-17 (REDSHIRT): Redshirted the 2016-17 season.

HIGH SCHOOL: Attended Score Academy in Florida as a high school senior.


PERSONAL: Son of Eliadny Rodrigues Leal and Ricardo Silva Rojas ... has two sisters, Rafaela and Barbara, one younger brother, Artur ... favorite athlete is Lamarcus Aldridge ... most admires his mother and father because he appreciates all they sacrificed to raise him ... Rojas chose Fresno State because he felt like it would be the perfect place to receive a good education while playing Division I basketball ... also recruited by Alabama, Colorado State, Maryland, North Carolina State and Ohio State.



PRIOR TO FRESNO STATE: Played his freshman year at Utah after utilizing his redshirt year during the 2016-17 season ... posted a total of 54 points, 50 rebounds, eight assists, eight blocks and one steal ... logged a total of 150 minutes for an average 07.5 minutes per game ... recorded a career-high nine points and 19 minutes in the Utes' game against UCLA (Jan. 11, 2018).

HIGH SCHOOL: Prepped at Central High School ... averaged 16.1 points and 2.1 rebounds per game as a senior in 2015-16 ... scored more than 450 points and shot better than 60 percent from the field while helping lead his team to a 22-7 record.

PERSONAL: Parents are Cordell and Trea Seeley ... has nine siblings: Kiara, Tanasha, Tory, Maya, Cordell, Tevin, Keana, Courtney and Ciara.



2017-18 (REDSHIRT SOPHOMORE): Had to sit out the 2017 fall semester as a mid-year Division I transfer ... played in four games for the Bulldogs ... logged an average of 2.0 minutes per game ... recorded a steal in his Bulldog debut at Utah State on Jan. 3, 2018 ... scored a season-high three points against Colorado State on Feb. 17, 2018.

2016-17 (REDSHIRT): Transferred to Fresno State for the 2017 spring semester and also had to sit out the 2017 fall semester as a mid-year Division I transfer.

PRIOR TO FRESNO STATE: Played his freshman season at Auburn ... played in 21 games for the Tigers ... averaged 0.9 points, 0.8 rebounds, 0.2 assists and 0.1 steals per game ... logged a total of 134 minutes for an average of 6.4 minutes per game ... posted a total of 18 points, 17 rebounds, five assists, three steals and one block ... scored a season-high four points with two rebounds in 16 minutes in an Auburn road game at Vanderbilt on Jan. 12, 2016.

HIGH SCHOOL: Four-year letterman at Santa Monica High ... McDonald's All-America nominee ... averaged 18 points, nine rebounds and six assists as a senior at Santa Monica High School under coach James Hecht in 2014-15 averaged 26 points, 8 rebounds and 4 assists as a junior in 2013-14.

PERSONAL: Full name is Nuwr'iyl Elijah Williams ... nicknamed "New" ... son of Renard Williams and Shatoune Shepard ... younger sister, Prema Williams, and younger brother, Na'im Muhammad.



DESHON TAYLOR

6-2 | 185 | Sr. | 4th Year at Fresno State Riverside, Calif. (John W. North HS/UMKC) G

ACCOLADES:

• 2018-19 Preseason All-Mountain West

- 2017-18 All-Mountain West First Team (Coaches)
- 2017-18 Mountain West All-Defensive Team (Coaches)
- 2017-18 All-Mountain West Second Team (Media)
- 2017 Cancun Challenge All-Tournament Team
 2016-17 All-Mountain West Second Team (Media)

2016-17 All-Mountain West Third Team (Coaches)

2017-18 (JUNIOR): Played in all 32 games with 30 starts ... averaged a team-high 17.8 points, while also adding 3.2 rebounds, along with team-high 2.6 assists and team-high 1.5 steals ... posted a total of 569 points, 101 rebounds, 83 assists, 49 steals and five blocks ... logged a total of 1,083 minutes for an average of 33.8 minutes per game ... led the Mountain West with 200 made free throws, ranked seventh in the country ... set a new program record for most free throws made in a single-season

... led the MW in steals during the regular season (49) ... scored at least 10 points in 28 games ... scored at least 20 points in 11 games ... recorded a career-high 32 points against Nevada (Jan. 31) ... finished the season with 980 career-points, No. 37 on the program's all-time scorers list.

2016-17 (SOPHOMORE): Played in all 33 games with 15 starts ... averaged 12.5 points and 2.4 rebounds, 2.1 assists and 1.2 steals per game ... named to the All-Mountain West second team (select MW media panel) and third team (MW head coaches) ... posted a total of 411 points, 79 rebounds, 68 assists, 41 steals and two blocks ... logged a total of 929 minutes for an average of 28.2 minutes per game ... blocks ... logged a total of 929 minutes for an average of 28.2 minutes per game ... shot 44.3 percent (108-for-244) from the field and 40.3 (50-for-124) from beyond the 3-point arc ... made 16 of his last 29 (55.2 percent) 3-point attempts (last six games) ... made multiple 3-pointers in eight of the last 10 games and three or more 3-pointers in five of the last nine games ... set a single-game school-record with 17 made free throws in the Bulldogs' quadruple overtime game at Wyoming on Feb. 8, 2017 ... finished the season with the program's third-best single-season free throw percentage (87.9 percent, 145-for-165), which also ranked 32nd in the nation for the 2016-17 season ... made 145 total free throws, which finished the season tied for the ninth-most in a single season in program history ... made 38 of his final 40 free the ninth-most in a single season in program history ... made 38 of his final 40 free throw attempts (95.0 percent) ... scored at least 15 points in all 15 of his starts (Jan. 14 to March 10) and averaged 20.7 points, 3.1 rebounds, 2.1 assists and 1.6 steals per game as a starter during the season.

2015-16 (REDSHIRT): Redshirted the 2015-16 season as a Division I transfer.

2014-15 (UNIVERSITY OF MISSOURI-KANSAS CITY): Played in all 33 games with 10 starts ... averaged 7.6 points, 2.0 rebounds and 1.3 assists per game ... logged a total of 757 minutes for an average of 22.9 minutes per game ... shot 40.8 percent (80-for-196) from the field, 39.4 percent (41-for-104) from beyond the 3-point arc and 80.3 percent (49-for-61) at the free throw line ... posted a total of 250 points, 67 rebounds, 44 assists, 29 steals and two blocks.

HIGH SCHOOL: Four-straight league titles ... averaged 24.2 points per game, 4.7 rounds, 2.6 steals, 2.3 assists per game and he got to the line 240 times ... earned first-team All-State and All-County ... was named Conference MVP and Open Division first-team ... for an entire season he hit 91 percent from the line ... finished his high school career ranking top five in scoring ... had a 3.5 GPA.

PERSONAL: Parents are Terri Bailey and Desha Taylor ... has three siblings one brother, Desha, and two sisters, Tiera and Brittany ... favorite athlete is NBA player Stephen Curry because Curry was an underdog and not really recruited in high school, but now he is considered one of the best NBA point guards ... biggest athletic thrill was when Taylor made 10 3-pointers in a game and 40 points in three quarters ... most admires his mother because she has done everything for him and always believed in him ... chose Fresno State because it was the best fit for him, also liked that it was close to home, he loved the atmosphere and his old teammates and some friends were also on the basketball team ... also recruited out of high school by Hawai'i, UC Riverside and Portland State.



15

CAREER & SEASON HIGHS

• NEW WILLIAMS Career Game Highs

Category	#	Opponent (Date)
		at Wyoming (1/30/19)
FG	9	at Wyoming (1/30/19)
FGA	17	vs UT-Martin (12/22/18)
3FG	6	at Wyoming (1/30/19)
3FGA	13	vs UT-Martin (12/22/18)
FT	11	vs California (12/19/18)
FTA	14	vs California (12/19/18)
Rebounds.	7	vs UT-Martin (12/22/18)
Assists	5	vs UT-Martin (12/22/18)
Turnovers.	3	
Blocks	2	vs UT-Martin (12/22/18)
Steals	3	3x, last vs Utah St (2/5/19)
Minutes	35	vs Long Beach St (12/8/18)

2018-19 Season Game Highs

Category	#	Opponent (Date)
Points	24.	at Wyoming (1/30/19)
FG	9	at Wyoming (1/30/19)
FGA	17.	vs UT-Martin (12/22/18)
3FG	6	at Wyoming (1/30/19)
3FGA	13.	vs UT-Martin (12/22/18)
FT	11.	vs California (12/19/18)
FTA	14.	vs California (12/19/18)
Rebounds.	7	vs UT-Martin (12/22/18)
Assists	5	vs UT-Martin (12/22/18)
Turnovers.	3	
Blocks	2	vs UT-Martin (12/22/18)
Steals	3	3x, last vs Utah St (2/5/19)
Minutes	35.	vs Long Beach St (12/8/18)

5 • AMRIT DHALIWAL

	Career Game	Inglis
Category	#	Opponent (Date)
		N/A
FG	0	N/A
FGA	0	N/A
3FG	0	N/A
3FGA	0	N/A
FT	0	N/A
FTA	0	N/A
Rebounds	0	N/A
Assists	0	N/A
Turnovers	0	N/A ′
Blocks	0	N/A
Steals	0	N/A
Minutes	0	N/A

2018-19 Season Game Highs

Category	#	Opponent (Date)
		N/A
FG	0	N/A
FGA	0	N/A
3FG	0	N/A
3FGA	0	N/A
FT	0	N/A
FTA	0	N/A
Rebounds	0	N/A
Assists	0	N/A
Turnovers	0	N/A
Blocks	0	N/A
Steals	0	N/A
Minutes	0	N/A

3 • JOHNNY MCWILLIAMS Career Game Highs

		0
Category	#	Opponent (Date)
Points	13	at San Jose St (1/2/19)
FG	5	at San Jose St (1/2/19)
FGA	7	2x, last at San Jose St (1/2/19)
3FG	3	at San Jose St (1/2/19)
3FGA	5	at San Jose St (1/2/19)
FT	3	4x, last vs California (12/19/18)
FTA	5	
Rebounds	3	2x, last at Long Beach St (12/2/17)
Assists	3	
Turnovers	2	3x, last vs San Diego St (1/22/19)
Blocks	2	at San Jose St (1/2/19)
Steals	3	at Long Beach St (12/2/17)
Minutes	32	3x, last vs Long Beach St (12/8/18)
		e e e e e e e e e e e e e e e e e e e

2018-19 Season Game Highs

Category	#	Opponent (Date)
		at San Jose St (1/2/19)
FG	5	at San Jose St (1/2/19)
FGA	7	at San Jose St (1/2/19)
3FG	3	at San Jose St (1/2/19)
3FGA	5	at San Jose St (1/2/19)
FT	3	vs California (12/19/18)
FTA	4	vs California (12/19/18)
Rebounds.	2	3x, last at San Jose St (1/2/19)
Assists	2	vs Long Beach St (12/8/18)
Turnovers.	2	2x, last vs San Diego St (1/22/19)
Blocks	2	at San Jose St (1/2/19)
Steals	2	2x, last at San Jose St (1/2/19)
Minutes	31	at San Jose St (1/2/19)

11 • CHRISTIAN GRAY Career Game Highs

Category	#	Opponent (Date)
		vs Alaska-Anchorage (11/6/18)
FG	2	3x, last vs UT-Martin (12/22/18)
FGA	5	at TCU (11/15/18)
3FG	0	N/A
3FGA	0	N/A
FT	4	2x, last vs California (12/19/18)
FTA	7	vs California (12/19/18)
Rebounds	8	2x, last vs Colorado St (1/5/19)
		2x, last vs UT-Martin (12/22/18)
Turnovers	2	3x, last Northwestern (11/22/18)
Blocks	2	vs Alaska-Anchorage (11/6/18)
Steals	1	3x, last vs California (12/19/18)
		vs Alaska-Anchorage (11/6/18)

2018-19 Season Game Highs

Category	#	Opponent (Date)
		vs Alaska-Anchorage (11/6/18)
FG	2	3x, last vs UT-Martin (12/22/18)
FGA	5	at TCU (11/15/18)
3FG	0	N/A
3FGA	0	N/A
FT	4	2x, last vs California (12/19/18)
FTA	7	vs California (12/19/18)
Rebounds.	8	2x, last vs Colorado St (1/5/19)
		2x, last vs UT-Martin (12/22/18)
Turnovers.	2	3x, last Northwestern (11/22/18)
Blocks	2	vs Alaska-Anchorage (11/6/18)
Steals	1	3x, last vs California (12/19/18)
Minutes	21	vs Alaska-Anchorage (11/6/18)

4 • BRAXTON HUGGINS Career Game Highs

	,	Jareer Game mgns
Category	#	Opponent (Date)
		at Utah State (1/9/19)
FG	12	at Utah State (1/9/19)
FGA	21	2x, last at Utah State (1/9/19)
3FG	8	at Utah State (1/9/19)
3FGA	13	at Utah State (1/9/19)
FT	8	2x, last vs New Mexico (2/2/19)
FTA	11	vs San Diego St (1/22/19)
Rebounds.	8	2x, last vs New Mexico (2/2/19)
Assists	5	vs San Diego St (1/22/19)
Turnovers.	6	vs Utah Valley (12/29/18)
Blocks	2	at Boise St (1/19/19)
Steals	3	2x, last vs California (12/19/18)
Minutes	38	vs Pacific (11/28/18)

2018-19 Season Game Highs

Category	#	Opponent (Date)
Points	33	at Utah State (1/9/19)
FG	12	
FGA	21	
3FG	8	at Utah State (1/9/19)
3FGA	13	at Utah State (1/9/19)
FT	8	2x, last vs New Mexico (2/2/19)
FTA	11	vs San Diego St (1/22/19)
Rebounds.	8	2x, last vs New Mexico (2/2/19)
Assists	5	vs San Diego St (1/22/19)
Turnovers.	6	vs Utah Valley (12/29/18)
Blocks	2	at Boise St (1/19/19)
Steals	3	2x, last vs California (12/19/18)
Minutes	38	vs Pacific (11/28/18)

12 • MYLES WARREN Career Game Highs

	C	areer Guine migns
Category	#	Opponent (Date)
FG	0	N/A
FGA	1	2x, last at San Jose St (2/14/18)
3FG	0	
3FGA	1	vs UAPB (12/13/17)
FT	0	
FTA	1	vs Colorado St (2/17/18)
Rebounds.	0	N/A
Assists	0	
Turnovers.	1	vs UAPB (12/13/17)
Blocks	0	N/A
Steals	0	
Minutes	4	vs UC Santa Cruz (11/10/17)

2018-19 Season Game Highs

Category	#	Opponent (Date)
		N/A
FG	0	N/A
FGA	0	
3FG	0	N/A
3FGA	0	
FT	0	
FTA	0	
Rebounds.	0	
Assists	0	
Turnovers.	0	
Blocks	0	
Steals	0	
Minutes	0	



CAREER & SEASON HIGHS

13 • AGUIR AGAU Career Game Highs

		Cureer Guine Inghs
Category	#	Opponent (Date)
		vs UT-Martin (12/22/18)
FG	6	vs UT-Martin (12/22/18)
FGA	7	vs UT-Martin (12/22/18)
3FG	1	6x, last vs Utah St (2/5/19)
3FGA	3	at Colorado St (1/26/19)
FT	4	vs Utah Valley (12/29/18)
FTA	8	vs Utah Valley (12/29/18)
Rebounds	8	vs Long Beach St (12/8/18)
Assists	2	Hawai'i (11/25/18)
Turnovers	2	2x, last vs Long Beach St (12/8/18)
Blocks	2	vs Alaska-Anchorage (11/6/18)
Steals	2	Hawai'i (11/25/18)
Minutes	23	vs Long Beach St (12/8/18)

2018-19 Season Game Highs

Category	#	Opponent (Date)
		vs UT-Martin (12/22/18)
FG	6	vs UT-Martin (12/22/18)
FGA	7	vs UT-Martin (12/22/18)
3FG	1	6x, last vs Utah St (2/5/19)
3FGA	3	at Colorado St (1/26/19)
FT	4	vs Utah Valley (12/29/18)
FTA	8	vs Utah Valley (12/29/18)
Rebounds	8	vs Long Beach St (12/8/18)
Assists	2	Hawai'i (11/25/18)
Turnovers	2	.2x, last vs Long Beach St (12/8/18)
Blocks	2	vs Alaska-Anchorage (11/6/18)
		Hawai'i (11/25/18)
		vs Long Beach St (12/8/18)

32 • NATE GRIMES

		Career Game Highs
Category	#	Opponent (Date)
Points	20	at Wyoming (2/3/18)
		at San Jose St (1/2/19)
FGA	14	at San Jose St (1/2/19)
3FG	1	2x, last vs Nevada (1/12/19)
3FGA	2	2x, last vs New Mexico (2/2/19)
FT	6	vs Cal Poly (12/1/18)
FTA	8	2x, last vs Boise St (2/13/19)
Rebounds	19	vs New Mexico (2/2/19)
Assists	3	vs Long Beach St (12/8/18)
Turnovers	3	4x, last at UNLV (2/9/19)
Blocks	5	vs CSUN (11/13/17)
Steals	4	vs UT-Martin (12/22/18)
Minutes	38	vs San Diego St (1/22/19)
		-

2018-19 Season Game Highs

		8
Category	#	Opponent (Date)
		2x, last vs New Mexico (2/2/19)
FG	9	2x, last vs New Mexico (2/2/19)
FGA	14	2x, last vs New Mexico (2/2/19)
3FG	1	2x, last vs Nevada (1/12/19)
3FGA	2	2x, last vs New Mexico (2/2/19)
FT	6	vs Cal Poly (12/1/18)
FTA	8	2x, last vs Boise St (2/13/19)
Rebounds	19	vs New Mexico (2/2/19)
Assists	3	vs Long Beach St (12/8/18)
		4x, last at UNLV (2/9/19)
Blocks	4	2x, last vs Utah Valley (12/29/18)
Steals	4	vs UT-Martin (12/22/18)
Minutes	38	vs San Diego St (1/22/19)

20 • SAM BITTNER Career Game Highs

Category	#	Opponent (Date)
Points	18	vs San Diego St (1/22/19)
FG	. 6	2x, last vs Colorado St (1/5/19)
FGA	10	vs San Diego St (1/22/19)
3FG	. 5	vs UAPB (12/13/17)
3FGA	. 7	. 2x, last vs San Diego St (1/22/19)
FT	. 5	at Nevada (1/31/18)
FTA	. 7	vs San Diego St (1/22/19)
Rebounds	. 7	. 6x, last vs San Diego St (1/22/19)
Assists	. 6	Miami (11/23/18)
Turnovers	. 3	4x, last at Colorado St (1/26/19)
Blocks	. 2	5x, last vs UT-Martin (12/22/18)
Steals	. 5	at Long Beach St (12/2/17)
Minutes	41	at Nevada (2/13/16)
1		

2018-19 Season Game Highs

Category	#	Opponent (Date)
		vs San Diego St (1/22/19)
FG	6	2x, last vs Colorado St (1/5/19)
FGA	10	vs San Diego St (1/22/19)
3FG	4	3x, last vs San Diego St (1/22/19)
3FGA	7	vs San Diego St (1/22/19)
FT	4	2x, last vs San Diego St (1/22/19)
FTA	4	vs Utah Valley (12/29/18)
Rebounds.	7	5x, last vs San Diego St (1/22/19)
Assists	6	Miami (11/23/18)
Turnovers.	3	2x, last at Colorado St (1/26/19)
Blocks	2	vs UT-Martin (12/22/18)
Steals	4	at Wyoming (1/30/19)
Minutes	37	2x, last at UNLV (2/9/19)

35 • LAZARO ROJAS Career Game Highs

Category	#	Opponent (Date)
		vs Weber State (12/5/18)
FG	4	2x, last vs Pacific (11/28/18)
FGA	6	2x, last vs Pacific (11/28/18)
3FG	0	N/A
3FGA	1	vs CSUMB (12/18/17)
FT	6	vs Weber State (12/5/18)
FTA	8	vs Weber State (12/5/18)
Rebounds.	9	vs Pacific (11/28/18)
Assists	1	4x, last vs Utah St (2/5/19)
Turnovers.	3	vs Nevada (1/12/19)
Blocks	2	2x, last vs Cal Poly (12/1/18)
		3x, last vs Utah St (2/5/19)
		vs Pacific (11/28/18)

2018-19 Season Game Highs

	2010-	19 Season Game ringhs
Category	#	Opponent (Date)
		vs Weber State (12/5/18)
FG	4	
FGA	6	2x, last vs Pacific (11/28/18)
3FG	0	N/A
3FGA	0	N/A
FT	6	vs Weber State (12/5/18)
		vs Weber State (12/5/18)
Rebounds	9	vs Pacific (11/28/18)
Assists	1	3x, last vs Utah St (2/5/19)
		vs Nevada (1/12/19)
		2x, last vs Cal Poly (12/1/18)
		3x, vs Utah St (2/5/19)
		vs Pacific (11/28/18)

21 • DESHON TAYLOR Career Game Highs

		Jareer Game Inghs
Category	#	Opponent (Date)
Points	32	
FG	10	at Utah State (1/3/18)
FGA	23	at Wyoming (2/8/17)
3FG	5	2x, last at Colorado St (1/26/19)
3FGA	10	at Wyoming (2/8/17)
FT	17	at Wyoming (2/8/17)
FTA	18	
Rebounds	9	at Wyoming (2/8/17)
Assists	9	vs CSUMB (12/18/17)
Turnovers	7	vs Weber State (12/5/18)
Blocks	2	
Steals	5	2x, last vs CSUMB (12/18/17)
Minutes	55	at Wyoming (2/8/17)

2018-19 Season Game Highs

	2010	17 Ocuson Gume mgns
Category	#	Opponent (Date)
		vs Cal Poly (12/1/18)
FG	8	2x, last vs Cal Poly (12/1/18)
FGA	15	at Colorado St (1/26/19)
3FG	5	at Colorado St (1/26/19)
3FGA	9	at Colorado St (1/26/19)
FT	12	vs Cal Poly (12/1/18)
FTA	14	vs Cal Poly (12/1/18)
Rebounds	8	vs Weber State (12/5/18)
Assists	7	3x, last at Colorado St (1/26/19)
Turnovers	7	vs Weber State (12/5/18)
Blocks	2	vs Cal Poly (12/1/18)
Steals	4	vs Alaska-Anchorage (11/6/18)
		vs Pacific (11/28/18)

55 • NOAH BLACKWELL

Guiter Guile Highs	
Category # Opponent (Date))
Points 22vs Long Beach St (12/8/18))
FG 9vs Long Beach St (12/8/18))
FGA 19 vs Long Beach St (12/8/18))
3FG 5 at San Jose St (1/2/19))
3FGA)
FT 3vs Weber State (12/5/18))
FTA 4vs Weber State (12/5/18)	
Rebounds7vs California (12/19/18))
Assists9vs California (12/19/18))
Turnovers 5 at San Jose St (1/2/19))
Blocks 1)
Steals)
Minutes 39 vs Utah Valley (12/29/18))
•	

2018-19 Season Game Highs

		8
Category	#	Opponent (Date)
Points	22	vs Long Beach St (12/8/18)
FG	9	vs Long Beach St (12/8/18)
FGA	19	vs Long Beach St (12/8/18)
3FG	5	at San Jose St (1/2/19)
3FGA	8	
FT	3	vs Weber State (12/5/18)
FTA	4	vs Weber State (12/5/18)
		vs California (12/19/18)
Assists	9	vs California (12/19/18)
Turnovers	5	at San Jose St (1/2/19)
Blocks	1	
Steals	3	
Minutes	39	vs Utah Valley (12/29/18)



THE LAST TIME

TEAM - SINGLE GAME	
100 Points by a Team FS106, at Long Beach State, 12/2/17 Opp102, by Nevada, 1/31/18	40 FS Op
35-Point Win FS+40, vs. Tennessee-Martin (93-53), 12/22/18 Opp+37, at Utah State (39-76), 3/1/10	35 FS
Single Overtime Game FS Win FS Loss	Op 30
Double Overtime Game FS Win vs. UNLV (111-104), 2/6/16 FS Loss vs. Nevada (86-96), 1/22/14	FS Op Tw
Triple Overtime Game .vs. Pacific (75-71), 2/4/89 FS Win .vs. Wyoming (65-70), 1/17/15	FS Op
Quadruple Overtime Game FS Win FS Loss at Wyoming (100-102), 2/8/17	Th FS Op
Five Players Scoring in Double Digits FS	Tw FS Op
More than Five Scoring in Double Digits FS 6, vs. California, 12/19/18 Opp 6, by Nevada, 1/31/18	15 FS
Opp	Ор 7 Т FS
50 Rebounds by a Team FS	Op 15
Opp 60, by Wyoming, 2/8/17 +25 Rebound Margin by a Team	FS. Op
FS+28, vs. Cal State Monterey Bay, 12/18/17 Opp+25, by UTSA, 11/11/16 60 Points in a Half	20 FS Op
FS	15 FS
Between 16-20 Points in a Half FS	Op 20
15 Points or Less in a Half FS13 (1st half), at UC Riverside, 11/14/12 Opp13 (1st half), by San Jose State, 3/8/14	FS. Op Tw
Less than 50 Points in a Game FS	FS Op
Less than 40 Points in a Game FS	10 FS Op
15 or More Threes by a Team in a Game FS	
12 or More Steals in a Game FS13, at UNLV, 2/21/18 Opp12, by CSU Bakersfield, 2/7/11	
30 Turnovers in a Game FS	<u>Da</u> Jan
Fewer Than 5 Turnovers in a Game FS	<u>Fet</u> <u>Fet</u> <u>De</u>
Over 65 Percent Shooting in a Game FS	Ma
Over 60 Percent Shooting in a Game FS	<u>Pt</u> 45
Under 25 Percent Shooting in a Game FS 22.2% (12-54), at Utah State, 3/1/10 Opp 22.8% (13-57), vs. Colorado State, 3/11/16	$\frac{43}{41}$
Team Won on a Buzzer-Beating Shot FSby Allen Huddleston, at UC Irvine, 11/8/13	41 40
Opp by Brandon Gibson (Louisiana Tech, 1/26/12)	

INDIVIDUAL - SINGLE GAME

40 Points by a Player FS40, Marvelle Harris, at Nevada, 1/10/15 Opp41, Elijah Brown (New Mexico), 2/27/16
35 Points by a Player FS
30 Points by a Player FS
Two With 20 or More Points in Same Game FSHuggins (22) / Taylor (20) • vs. New Mexico, 2/2/19 OppMasinton-Bonner (26) / Carvacho (23) • (Colorado State), 1/5/19
Three with 20 or More Points in Same Game FSD. Taylor (22)/Hopkins & Williams (20), at UNLV, 2/21/18 Opp Muhammad (27), Adams (25) & Anderson (20) • (UCLA), 12/22/12
Two With 30 or More Points in the Same Game FSHas never happened OppJones (44)/Johnson (31) (TCU), 3/6/97
15 Field Goals Made by One Player FS15, Courtney Alexander, at San Diego State, 2/25/99 Opp15, Nate Harris (Utah State), 1/7/06
7 Three-Pointers Made by One Player FS
15 Free Throws Made by One Player FS
20 Field Goals Attempts by One Player FS21, Braxton Huggins, at Utah State, 1/29/18 Opp20, Caleb Martin (Nevada), 1/12/19
15 Rebounds by a Player FS
20 Rebounds by a Player FS20, Greg Smith, vs. Nevada, 3/9/11 Opp20, Hayden Dalton (Wyoming), 2/8/17
Two With 10 or More Rebounds in Same Game FS Jones (12) / Russo (10), vs. Lamar, 11/16/15 Opp
10 Assists by a Player FS10, Marvelle Harris, at New Mexico, 2/27/16 Opp14, Alex Robinson (TCU), 11/15/18

ALL-TIME TRIPLE-DOUBLES

Student-Athlete	Opponent (Result)	Statistics
Dave Barnett	UC Irvine (W 88-75)	22 pts, 12 assts, 10 rebs
Dave Barnett	Utah State (W 107-86)	19 pts, 11 assts, 10 rebs
Brian Santiago	Utah (W 95-86)	25 pts, 11 assts, 10 rebs
Dominic McGuire	San Diego (W 68-65)	14 pts, 14 rebs, 10 blks
Dominic McGuire	at Georgia (L 88-78)	15 pts, 11 rebs, 10 assts
	Dave Barnett Dave Barnett Brian Santiago Dominic McGuire	Dave BarnettUC Irvine (W 88-75)Dave BarnettUtah State (W 107-86)Brian SantiagoUtah (W 95-86)Dominic McGuireSan Diego (W 68-65)

40 POINT CLUB

Pts	Student-Athlete	Opponent, Date
45	Charles Bailey	North Texas, 1974 (2OT)
43	Courtney Alexander	UAB, 1999 (OT)
	Kevin Olekaibe	Seattle U, Feb. 23, 2012
41	Gary Alcorn	Loyola Marymount, 1957
40	Marvelle Harris	Nevada, Jan. 10, 2015
	Courtney Alexander	San Jose State, 2000
	Ron Neff	Cal Poly Pomona, 1962
	Jerry Pender	San Jose State, 1971



LARGEST MARGINS OF VICTORY

Since 1977				
Pts	(Score)	Opponent	Date	
61	(104-43)	vs. UC Merced	Dec. 28, 2013	
52	(108-56)	vs. UTEP (X)	Jan. 25, 2001	
47	(89-42)	vs. UC San Diego	Jan. 3, 1981	
46	(112-66)	vs. Hawai'i-Hilo	Jan. 3, 1998	
45	(96-51)	vs. Morehead State	Dec. 22, 1979	
43	(89-46)	vs. Pacific Union	Dec. 27, 2015	
43	(92-49)	vs. UC Davis	Dec. 1, 1983	
42	(107-65)	vs. North Florida	Dec. 22, 1997	
41	(83-42)	vs. Maryland-Eastern Shore	Nov. 17, 2004	
40	(93-53)	vs. Tennessee-Martin	Dec. 22, 2018	
40	(84-44)	vs. Liberty	Nov. 30, 1996	
39	(91-52)	vs. Savannah State	Dec. 20, 2001	
38	(93-55)	vs. Bristol	Nov. 17, 2014	
38	(91-53)	vs. Sacramento State	Dec. 29, 2002	
38	(76-38)	vs. UCSB	Feb. 5, 1981	
37	(93-56)	vs. Cal State Monterey Bay	Dec. 18, 2017	
37	(110-73)	vs. Sacramento State (X)	Dec. 1, 1998	
37	(99-62)	vs. U.S. International	Dec. 9, 1988	
36	(106-70)	at Long Beach State	Dec. 2, 2017	
35	(84-49)	vs. San Diego Christian	Dec. 6, 2012	
35	(89-54)	vs. Idaho	Jan. 30, 2006	
35	(92-57)	vs. San Diego State (N)	March 5, 1998	
35	(127-92)	vs. Western State	Dec. 3, 1996	
35	(83-48)	vs. San Jose State	Feb. 4, 1984	
35	(83-48)	vs. TCU	Dec. 21, 1979	
34	(88-54)	vs. Holy Names University	Dec. 14, 2016	
$\frac{31}{34}$	(74-40)	vs. Pacific	Jan. 14, 1982	
33	(86-53)	vs. Rice (X)	Jan. 27, 2000	
33	(89-56)	vs. CSU Northridge	Feb. 11, 1995	
33	(91-58)	vs. New Hampshire	Dec. 20, 1988	
32	(74-42)	vs. Vanguard	Nov. 17, 2010	
32	(69-37)	vs. San Diego	Dec. 6, 2009	
32	(82-50)	vs. Air Force	Feb. 17, 1996	
32	(75-43)	at UC Davis	Dec. 23, 1981	
31	(96-65)	vs. UC Santa Cruz	Nov. 10, 2017	
31	(93-62)	vs. Saint Katherine College	Dec. 28, 2014	
$\frac{31}{31}$	(96-65)	vs. High Point	Jan. 7, 2000	
$\frac{31}{31}$	(75-44)	at Long Beach State	Jan. 13, 1983	
$\frac{31}{31}$	(79-44)	vs. Oklahoma City	Nov. 27, 1981	
$\frac{31}{31}$	(96-65)	vs. Portland State	Nov. 29, 1980	
$\frac{31}{30}$	· /	vs. Academy of Art	Nov. 30, 2011	
30	· · ·	vs. Utah	Dec. 3, 2011	
$\frac{30}{30}$		vs. Cal Poly	Nov. 28, 1993	
<u>30</u>	(77-47)	vs. UCSB	Feb. 17, 1983	
		layed at neutral site	100.17,1703	
		ater vacated due to use of ineligible player		
L				

LARGEST MARGINS OF VICTORY IN CONFERENCE PLAY (*Since Joining the Mountain West in July 2012*)

of MW regular season wins by 10 or more points: 28# of MW regular season wins by 15 or more points: 15# of MW regular season wins by 20 or more points: 7

26 - at Fresno State 82, San Jose State 56 (Feb. 8, 2014)				
22 - at Fresno State 85, Nevada 63 (Jan. 6, 2016)				
21 - at Fresno State 86, Colorado State 65 (Feb. 17, 2018)				
21 - at Fresno State 78, Colorado State 57 (Jan. 18, 2017)				
20 - Fresno State 73, at San Jose State 53 (Jan. 2, 2019)				
20 - Fresno State 77, at San Jose State 57 (Feb. 14, 2018)				
20 - at Fresno State 76, Boise State 56 (Feb. 26, 2014)				
18 - Fresno State 83, at UNLV 65 (Feb. 9, 2019)				
18 - at Fresno State 79, San Diego State 61 (Feb. 6, 2018)				
18 - Fresno State 80, at Wyoming 62 (Feb. 3, 2018)				
18 - at Fresno State 77, San Jose State 59 (Feb. 15, 2017)				
18 - at Fresno State 81, San Jose State 63 (Feb. 4, 2015)				
17 - Fresno State 68, at Air Force 51 (Feb. 5, 2014)				
15 - at Fresno State 85, Wyoming 70 (Jan. 4, 2017)				
15 - at Fresno State 56, Air Force 41 (March 2, 2013)				
14 - at Fresno State 87, Colorado State 73 (March 2, 2016)				
13 - Fresno State 75, at Wyoming 62 (Jan. 30, 2019)				
13 - Fresno State 77, at UNLV 64 (Feb. 21, 2018)				
13 - at Fresno State 72, UNLV 59 (March 4, 2017)				
13 - Fresno State 69, at San Jose State 56 (March 8, 2014)				
13 - at Fresno State 49, Wyoming 36 (Jan. 16, 2013)				
12 - at Fresno State 82, New Mexico 70 (Feb. 2, 2019)				
12 - at Fresno State 71, Air Force 59 (Dec. 30, 2017)				
11 - at Fresno State 78, Colorado State (Jan. 5, 2019)				
11 - Fresno State 73, at San Jose State 62 (Jan. 14, 2015)				
10 - Fresno State 63, at Boise State 53 (Jan. 19, 2019)				
10 - at Fresno State 71, New Mexico 61 (Feb. 18, 2017)				
10 - Fresno State 92, at New Mexico 82 (Feb. 27, 2016)				

LONGEST WINNING STREAKS

<u>Streak</u>	Date/Season	Final Record	Coach
13	Jan. 24-March 7, 1981	25-4	Boyd Grant
12	Dec. 18, 1981-Jan. 30, 1982	27-3	Boyd Grant
	1962-63	20-8	Harry Miller
10	Dec. 21, 1977-Jan. 26, 1978	21-6	Boyd Grant
	Nov. 28-Dec. 29, 1980	25-4	Boyd Grant
	Feb. 6-March 13, 1982	27-3	Boyd Grant
9	Feb. 17-March 12, 2016	25-10	Rodney Terry
	1959	21-5	Bill Vandenburgh
	1963-64 (2x)	17-5	Harry Miller
8	1966	21-8	Ed Gregory
	Jan. 22-Feb. 19, 1994	21-11	Gary Colson
7	Nov. 25-Dec. 22, 2018		Justin Hutson
	Nov. 22-Dec. 13, 2017	21-10	Rodney Terry
	Nov. 10-Dec. 2, 2006	22-10	Steve Cleveland
	1959-60	18-10	Bill Vandenburgh
	Feb. 17-March 11, 1983	25-10	Boyd Grant
	Dec. 15-Jan. 12, 1984	25-8	Boyd Grant
	Feb. 9-Feb. 28, 1985	23-9	Boyd Grant
6	Feb. 15-March 9, 2017	20-12	Rodney Terry
	1962-63	20-8	Harry Miller
	1968-69	17-8	Ed Gregory
	Dec. 16, 1995-Jan. 8, 1996	22-11	Jerry Tarkanian
	Nov. 17-Dec. 11, 2004	16-14	Ray Lopes



5 TEAMS (ALL-TIME)

	L, 93-82 vs. No. 1 Duke (N) [11/27/98]
	L, 83-81 at No. 25 New Mexico [2/13/99]
1000 2000 (2)	L, 88-82 vs. No. 12 Utah [2/20/98]
	W, 75-72 vs. No. 14 Tulsa [3/11/00]
2000_01_(1)	L, 81-65 vs. No. 3 Michigan State (N) [3/18/01]
	W, 65-58 at No. 20 Southern California [11/15/01]
	W, 63-58 at No. 20 Southern Camornia [11/15/01]
	W, 58-52 vs. No. 14 Oklahoma State [2/10/02]
<u>2002-03 (1)</u>	
2003-04 (0)	
	L, 76-63 vs. No. 25 Nevada* [2/26/05]
	L, 74-60 at No. 24 Nevada [3/4/06]
2006-07 (2)	L, 85-75 at No. 15 Nevada [1/18/07]
	L, 81-68 vs. No. 12 Nevada* [2/8/07]
	L, 69-50 at No. 21 Arizona [12/16/07]
2008-09 (0)	None
2009-10 (0)	None
	L, 71-55 at No. 21/17 Utah State [2/12/11]
2011-12 (0)	None
	L, 55-53 at No. RV/24 Texas [11/9/12]
	L, 65-62 vs. No. 16/15 San Diego State* [1/9/13]
	L, 72-45 at No. 25/25 New Mexico [1/12/13]
	L, 75-53 at No. RV/25 San Diego State [2/9/13]
	L, 54-48 vs. No. 19/18 New Mexico* [2/13/13]
	L, 66-49 vs. No. 16/16 Florida (N) [12/21/13]
	L, 68-60 at No. 10/11 San Diego State [1/15/14]
	L, 82-67 vs. No. 13/13 San Diego State* [3/1/14]
	L, 93-77 vs. No. 20/20 New Mexico (N) [3/13/14]
	L, 70-65 (3OT) vs. No. 25/RV Wyoming* [1/17/15]
	L, 80-57 at No. RV/24 Colorado State [2/1/15
	L, 78-73 at No. 15/16 Oregon [11/30/15]
	L, 85-72 at No. 13/12 Arizona [12/9/15]
	L, 80-69 vs. No. 13/14 Utah (N) [3/17/16]
	L, 75-63 at No. 20/21 Oregon [12/20/16]
2017-18 (0)	None
2018-19 (2)	L, 77-69 at No. 21/21 TCU [11/15/18]
	L, 74-64 vs. No. 10/11 Nevada [1/12/19]
RECORD VS. T	OP 25 (ALL-TIME)21-74

RECORD VS. TOP 25 (ALL-TIME)	
RECORD VS. TOP 15 (ALL-TIME).	
RECORD VS. TOP 10 (ALL-TIME).	

RECORD VS. AP TOP 25 (ALL-TIME	2)19-71
RECORD VS. AP TOP 15 (ALL-TIME	2)15-44
RECORD VS. AP TOP 10 (ALL-TIMH	2)

RECORD VS. AP TOP 25 (THIS SEASON)0-2 RECORD VS. AP TOP 25 (AT SAVE MART CENTER)......0-7 RECORD VS. AP TOP 25 (SINCE LAST AP TOP 25 WIN)0-21

N = Game Played at neutral site * = Game Played at Save Mart Center (home arena since 2003)

AP Poll Ranking listed first Coaches Poll Ranking listed second (if available)

	RESULTS VS. TOP 2 5
1970-71 (1)	L, 92-69 at No. 15 Utah State [12/21/70]
1971-72 (2)	L, 98-78 at No. 8 Long Beach State [1/8/72]
	W, 76-69 vs. No. 8 Long Beach State [2/10/72]
	L, 79-72 at No. 6 Long Beach State [1/11/73]
	L, 92-71 vs. No. 6 Long Beach State [1/12/73]
	L, 72-62 at No. 4 Long Beach State [3/1/73]
	L, 62-45 vs. No. 10 Long Beach State [2/14/74]
1974-75 (0)	None
1975-76 (0)	None
1976-77 (0)	None
<u>1977-78 (0)</u>	None
	L, 49-42 vs. No. 14 Georgetown (N) [12/20/78]
<u>1979-80 (1)</u>	L, 57-54 at No. 16 Marquette [12/4/79]
<u>1980-81 (0)</u>	None
	L, 57-51 at No. 18 Louisiana-Lafayette [12/12/81]
	W, 50-46 vs. No. 14 West Virginia (N) [3/13/82] L, 58-40 vs. No. 6 Georgetown (N) [3/18/82]
	L, 56-58 at No. 8 UNLV [1/15/83]
	L, 66-59 vs. No. 2 UNLV [2/12/83]
	L, 66-63 (OT) vs. No. 9 UNLV (N) [3/12/83]
	W, 60-47 vs. No. 14 Oregon State [12/19/83]
	W, 68-61 vs. No. 3 Houston (N) [12/26/83]
	L, 64-62 at No. 8 UNLV [1/21/84]
	W, 68-43 vs. No. 5 UNLV [2/19/84]
	W, 51-49 vs. No. 10 UNLV (N) [3/10/84]
	L, 53-45 vs. No. 8 Washington [12/1/84]
	W, 63-52 vs. No. 11 UNLV [2/9/85]
	L, 80-46 vs. No. 13 Memphis (N) [12/7/85]
	L, 68-53 vs. No. 12 UNLV [1/12/86]
	L, 72-56 vs. No. 9 UNLV [2/8/86]
	L, 68-49 vs. No. 13 UNLV [3/6/86]
1986-87 (2)	L, 106-58 at No. 4 UNLV [1/26/87]
	L, 70-59 vs. No. 1 UNLV [3/1/87]
	L, 87-71 at No. 4 UNLV [1/28/88]
	L, 71-60 vs. No. 8 UNLV [2/27/88]
1988-89 (2)	L, 83-77 vs. No. 11 UNLV [1/11/89] L, 75-71 at No. 18 UNLV [2/23/89]
1989-90 (5)	L, 73-71 at No. 18 UNLV [2/23/89]
	L, 84-75 vs. No. 7 UNLV [1/15/90]
	L, 69-64 at No. 9 UNLV [2/12/90]
	L, 82-68 vs. No. 24 New Mexico State [3/3/90]
	L, 72-66 vs. No. 23 New Mexico State (N) [3/8/90]
	L, 110-89 at No. 10 UCLA [12/27/90]
	L, 117-91 vs. No. 1 UNLV [1/12/91]
	L, 82-77 at No. 23 New Mexico State [1/14/91]
	L, 113-64 at No. 1 UNLV [2/7/91]
	L, 98-74 vs. No. 1 UNLV [3/10/91]
	L, 58-50 at No. 21 UNLV [2/1/92]
	L, 84-67 vs. No. 7 UNLV [2/29/92]
	L, 103-83 vs. No. 25 Utah [1/16/93]
	L, 75-65 at No. 12 Utah [2/20/93]
1000 01 (0)	None
1994-95 (0)	None
1995-96 (4)	L, 66-58 at No. 22 Santa Clara [12/12/95]
	W, 71-68 vs. No. 8 Utah [2/22/96]
	L, 98-86 at No. 13 Texas [12/14/96] L, 111-106 vs. No. 23 Texas Tech (N) [12/21/96]
	L, 78-61 at No. 20 Temple [12/9/97]
<u>1997-98 (1)</u>	2, 70-01 at 100. 20 Temple [12/9/9/]

20 | 6 NCAA APPEARANCES (1981, '82, '84, 2000*, '01 & '16) • 10 NIT APPEARANCES • 1983 NIT CHAMPIONS

Official Basketball Box Score Game Totals Final Statistics Alaska-Anchorage vs Fresno State 11/6/18 7:05 p.m. at Save Mart Center Fresno, Calif.	Official Basketball Box Score Game Totals Final Statistics Fresno State vs TCU 11/15/18 8:04 PM at Fort Worth, Texas (Schollmaier Arena)	
Alaska-Anchorage 63 • 0-0	Fresno State 69 • 1-1	
$\begin{array}{c c c c c c c c c c c c c c c c c c c $	$\begin{array}{c c c c c c c c c c c c c c c c c c c $	
FT % 1st Half: 2-3 66.7% 2nd half: 9-11 81.8% Game: 11-14 78.6% 0	TCU 77 • 3-0 Total 3-Ptr Rebounds	
Fresho State 91 • 1-0 Total 3-Ptr Rebounds ## Player FG-FGA FG-FGA FT-FTA Off Def Tot PF TP A TO Bik Stl Min 20 BITTNER, Sam f 2-6 0-4 1-2 2 5 7 3 5 2 1 0 0 25 35 ROJAS, Lazaro c 4-6 0-0 0 0 4 1 8 0 1 0 16 04 HUGGINS, Braxton g 8-15 5-11 2-3 0 2 2 1 23 3 0 1 1 27 7 MYLOR, Deshon g 2-6 1-2 0 0 1 9 3 1 0 1 1 1 1 27 5 BLACKWELL, Noah g 3-6 2-5 6-7 1 3 4 2 14 2 2	$\begin{array}{c c c c c c c c c c c c c c c c c c c $	
FT % 1st Half: 8-10 80.0% 2nd half: 13-17 76.5% Game: 21-27 77.8% ¹ Officials: Eric Curry, Ken Ditty, Gregory Nixon	Officials: Gary Maxwell, Marques Pettigrew, Brian O'Connell Technical fousi: Fresno State-None. TCU-None. Attendance: 6315	
Technical fouls: Alaska-Anchorage-None. Fresno State-None. Attendance: 4614	Score by periods 1st 2nd Total Fresno State 31 38 69 Points Paint T/O Chance Break Bench	
Score by periods 1st 2nd Total In Off 2nd Fast Alaska-Anchorage 32 31 63 Points Paint T/O Chance Break Bench Presno State 41 50 91 Socre tide - 1 10 35 Last FG - UAA 2nd-00:04, FS 2nd-01:04. Socre tide - 1 Socre tide - 1 Imme.	TCLU 29 48 77 FS 32 11 9 31 TCLU 29 48 77 TCU 38 20 10 12 2 Last FG - FS 2nd-00:01, TCU 2nd-00:14. Score tied - 7 times. Ead changed - 7 times. Ead changed - 7 times. FS led for 02:06. TCU led for 34:13. Game was tied for 03:41. Lead changed - 7 times. Ead changed - 7 times.	
Largest lead - UAA None, FS by 33 2nd-011:59. UAA led for 00:00. FS led for 39:03. Game was tied for 00:57.		
Official Basketball Box Score Game Totals Final Statistics Northwestern vs Fresno State 11/22/18 1:45 pm at Titan Gym	Official Basketball Box Score Game Totals Final Statistics Miami vs Fresno State 11/23/18 11:00 am at Titan Gym	
Northwestern vs Fresno State 11/22/18 1:45 pm at Titan Gym Northwestern 59 • 3-1	Miami vs Fresno State 11/23/18 11:00 am at Titan Gym Miami 78 • 5-0	
Northwestern vs Fresno State 11/22/18 1:45 pm at Titan Gym Northwestern 59 e 3-1 Total 3-Ptr Rebounds #* Player FG-FGA FG-FGA FT-FTA Off Def Tot PF T Northwestern 59 e 3-1 ** Player FG-FGA FG-FGA FT-FTA Off Def Tot PF T N TO Bik Sti Min 4 Player FG-FGA FG-FGA FT-FTA Off Def Tot PF T N TO Bik Sti Min 04 Law, Vic f 4 10 S T 1 2 1 2 1 2 1 2 1 2 1 2 1 2 1 2 1 2 1 2 1 2 <th 2"2"2"2"2"2"2"2"2"2"2"2"2"2"2"2"2"2<="" colspa="2" td=""><td>Miami vs Fresno State 11/23/18 11:00 am at Titan Gym Miami 78 e 5-0 Total 3-Ptr Rebounds # Player FG-FGA FG-FGA FT-FTA Off Def Tot PF TP A TO Bik Stl Min 21 Sam Waardenburg f 1-5 0-2 4-5 1 3 4 2 6 0 0 0 1 24 15 Ebuka Izundu c 3-3 0-0 4-5 1 5 6 5 10 1 0 21 00 Chris Lykes g 6-16 2-8 3-4 0 5 3 17 2 4 0 3 35 01 JVasiljevic g 4-10 4-7 0-0 1 4 5 3 7 3 5 0 1 31 31 05 Zach Johnson 8-16 1-4 7-11 1 1 2 0 0 0 1 1 0 0 0 1 1 1</td></th>	<td>Miami vs Fresno State 11/23/18 11:00 am at Titan Gym Miami 78 e 5-0 Total 3-Ptr Rebounds # Player FG-FGA FG-FGA FT-FTA Off Def Tot PF TP A TO Bik Stl Min 21 Sam Waardenburg f 1-5 0-2 4-5 1 3 4 2 6 0 0 0 1 24 15 Ebuka Izundu c 3-3 0-0 4-5 1 5 6 5 10 1 0 21 00 Chris Lykes g 6-16 2-8 3-4 0 5 3 17 2 4 0 3 35 01 JVasiljevic g 4-10 4-7 0-0 1 4 5 3 7 3 5 0 1 31 31 05 Zach Johnson 8-16 1-4 7-11 1 1 2 0 0 0 1 1 0 0 0 1 1 1</td>	Miami vs Fresno State 11/23/18 11:00 am at Titan Gym Miami 78 e 5-0 Total 3-Ptr Rebounds # Player FG-FGA FG-FGA FT-FTA Off Def Tot PF TP A TO Bik Stl Min 21 Sam Waardenburg f 1-5 0-2 4-5 1 3 4 2 6 0 0 0 1 24 15 Ebuka Izundu c 3-3 0-0 4-5 1 5 6 5 10 1 0 21 00 Chris Lykes g 6-16 2-8 3-4 0 5 3 17 2 4 0 3 35 01 JVasiljevic g 4-10 4-7 0-0 1 4 5 3 7 3 5 0 1 31 31 05 Zach Johnson 8-16 1-4 7-11 1 1 2 0 0 0 1 1 0 0 0 1 1 1
Northwestern vs Fresno State 11/22/18 1:45 pm at Titan Gym State 11/22/18 1:45 pm at Titan Gym Northwestern 59 • 3-1 Total 3-Ptr Rebounds #* Player FG-FGA FG-FGA FT-FTA Off Def Tot PF T A TO Bik Sti Min 04 Law,Vic r 4 400 1 3 0 PF T A TO Bik Sti Min 04 Law,Vic r r 1 3 0 PF T A TO Bik Sti Min 04 Law,Vic r 4 13 5 3 0 0 29 9 Pardon,Dererk c 3-5 1 1 0 1 0 1 0 1 0 1 0 1 0 1 0 1 0 0 0 1 <td< td=""><td>Miami vs Fresno State 11/23/18 11:00 am at Titan Gym Miami 78 • 5-0 Total 3-Ptr Rebounds Rebounds # Player FG-FGA FG-FGA FT-FTA Off Def Tot PF TP A TO Bik Stl Min 21 Sam Waardenburg f 1-5 0-2 4-5 1 3 4 2 6 0 0 0 1 21 15 Eouka Izundu c 3-3 0-0 4-5 1 3 4 2 6 0 0 1 21 15 Eouka Izundu c 3-3 0-0 4-5 1 3 4 5 3 17 2 4 0 3 35 0 1 0 21 0 0 3 35 10 D1 Vasiljevic g 6-16 2-8 3-4 0 0 2 3.4 1 0 0 0 3 3 131 131 3</td></td<>	Miami vs Fresno State 11/23/18 11:00 am at Titan Gym Miami 78 • 5-0 Total 3-Ptr Rebounds Rebounds # Player FG-FGA FG-FGA FT-FTA Off Def Tot PF TP A TO Bik Stl Min 21 Sam Waardenburg f 1-5 0-2 4-5 1 3 4 2 6 0 0 0 1 21 15 Eouka Izundu c 3-3 0-0 4-5 1 3 4 2 6 0 0 1 21 15 Eouka Izundu c 3-3 0-0 4-5 1 3 4 5 3 17 2 4 0 3 35 0 1 0 21 0 0 3 35 10 D1 Vasiljevic g 6-16 2-8 3-4 0 0 2 3.4 1 0 0 0 3 3 131 131 3	
Northwestern vs Fresno State 11/22/18 1:45 pm at Titan Gym Northwestern 59 e 3-1 Total 3-Ptr Rebounds #* Player FG-FGA FG-FGA FT-FTA Off Def Tot PF T Northwestern 59 e 3-1 ** Player FG-FGA FG-FGA FT-FTA Off Def Tot PF T N TO Bik Sti Min 4 Player FG-FGA FG-FGA FT-FTA Off Def Tot PF T N TO Bik Sti Min 04 Law, Vic f 4 10 S T 1 2 1 2 1 2 1 2 1 2 1 2 1 2 1 2 1 2 1 2 1 2 <th 2"2"2"2"2"2"2"2"2"2"2"2"2"2"2"2"2"2<="" colspa="2" td=""><td>Miami vs Fresno State 11/23/18 11:00 am at Titan Gym Similar State State</td></th>	<td>Miami vs Fresno State 11/23/18 11:00 am at Titan Gym Similar State State</td>	Miami vs Fresno State 11/23/18 11:00 am at Titan Gym Similar State



Official Basketball Box Score Game Totals Final Statistics Pacific vs Fresno State
11/28/18 7 p.m. PT at Save Mart Center Fresno, Calif.
Pacific 78 • 5-4 Total 3-Ptr Rebounds
$\begin{array}{c c c c c c c c c c c c c c c c c c c $
Fresno State 81 • 4-2
$\begin{array}{c c c c c c c c c c c c c c c c c c c $
Score by periods 1st 2nd OT Total In Off 2nd Fast
Data En Data En Pacific Data En Pacific Pacific Data En Pacific Pacific <t< td=""></t<>
Last FG - PAC 07-00:06, FS 07-00:50. Largest lead - PAC by 1 2nd-00:17, FS by 15 1st-15:00. PAC led for 00:00, FS led for 43:44. Game was tied for 01:16.
Official Basketball Box Score Game Totals Final Statistics Weber State vs Fresno State
12/05/18 7 p.m. PT at Save Mart Center Fresno, Calif.
Weber State 52 • 5-3 Total 3-Ptr Rebounds ## Player FG-FGA FG-FGA FT-FTA Off Def Tot PF TP A TO BIK Sti Min 23 CHAPMAN, Brekkott f 1-8 1-5 0-0 0 5 5 4 3 2 2 0 2 31 44 BRAXTON, Zach f 0-2 0-0 1-2 2 3 5 2 1 0 4 0 3 2 4 3 2 2 0 2 3 5 2 1 0 4 0 3 2 1 4 6 5 5 0 17 1 1 0 3 1 1 0 3 0 3 3 5 12 1 3 0 2 2 3 1 1 0 0 1 1 0 0
Fresno State 71 • 6-2

12/08/18 4 p.m. PT at Save Mart Center Fresno, Calif.	Official Basketball Box Score Game Totals Final Statistics California vs Fresno State 12/19/18 7 p.m. PT at Save Mart Center Fresno, Calif.
Long Beach State 71 • 3-8	California 73 • 4-6
Total 3-Ptr Rebounds ## Player FG-FGA FG-FGA FT-FTA Off Def Tot PF TP A TO Blk Sti Min	Total 3-Ptr Rebounds
$\begin{array}{c c c c c c c c c c c c c c c c c c c $	$\begin{array}{c c c c c c c c c c c c c c c c c c c $
FT % 1st Half: 5-5 100.0 2nd half: 13-18 72.2% Game: 18-23 78.3% 1	Fresno State 95 • 8-2 Total 3-Ptr Rebounds
Tresno State 92 • 7-2 Total 3-Ptr Rebounds ## Player FG-FGA FG-FGA FT-FA Off Def Tot PF TP A TO Blk Stl Min 20 BITTNER, Sam f 2-3 0-0 0-0 0 1 1 4 4 2 2 1 0 17 20 BITTNER, Sam f 2-3 0-0 0-0 0 1 1 4 4 2 2 1 0 17 20 GRIMES, Nate f 6-10 1-2 2-2 3 11 14 3 15 3 2 1 0 2 35 00 WILLIAMS, New g 7-17 0-6 4-4 2 5 7 3 18 1 3 0 1 28 1 0 1 28 1 0 2 3 6 3 22 1 1 2 <td>## Player FG-FGA FG-FGA FT-FA Off Def Tot PF TP A TO Bik Stl Min 20 BITTNER, Sam f 4-8 0-1 2-2 3 6 3 10 0 33 23 GRIMES, Nate f 8-11 0-0 1-2 3 6 3 10 0 33 20 MURLIAMS, New g 3-7 2-5 11-14 1 4 5 1 19 0 2 0 1 32 04 HUGGINS, Braxton g 5-9 2-3 1-1 1 6 7 4 13 9 2 0 0 37 03 McWILLIAMS, Johnny g 5-9 2-3 1-1 6 7 4 13 9 2 0 0 37 13 AGAU, Aguir 1-1 0-0 4-7 3 3 6</td>	## Player FG-FGA FG-FGA FT-FA Off Def Tot PF TP A TO Bik Stl Min 20 BITTNER, Sam f 4-8 0-1 2-2 3 6 3 10 0 33 23 GRIMES, Nate f 8-11 0-0 1-2 3 6 3 10 0 33 20 MURLIAMS, New g 3-7 2-5 11-14 1 4 5 1 19 0 2 0 1 32 04 HUGGINS, Braxton g 5-9 2-3 1-1 1 6 7 4 13 9 2 0 0 37 03 McWILLIAMS, Johnny g 5-9 2-3 1-1 6 7 4 13 9 2 0 0 37 13 AGAU, Aguir 1-1 0-0 4-7 3 3 6
Officials: Deron White, Shawn Lehigh, Glen Mayberry Technical fouls: Long Beach State-None. Fresno State-None. Attendance: 5945	Score by periods 1st 2nd Total In Off 2nd Fast
Score by periods 1st Znd Total In Off 2nd Fast Long Beach State 32 39 71 Points Point T/O Chance Break Bench Freson State 42 50 92 Bast FG LBSU Bast FG 18 8 13 7 16 Last FG LBSU 2nd-03:02, FS 2nd-00:038. Largest Iead - LBSU by 61-21:21; ZF Sb y 23 2nd-05:02. Score tied - 3 times. Lead changed - 5 times. LBSU led for 08:09, FS led for 27:10. Game was tied for 04:41. Score tied - 3 times. Lead changed - 5 times. Lead changed - 5 times.	California 32 41 73 Point Paint T/O Chance Break Bench Fresno State 44 51 95 5 38 16 9 18 Last FG - CAL 2nd-00:52, FS 2nd-00:25. Largest lead CAL by 8 1st-15:09, FS by 25 2nd-10:40. Score tied - 1 time. Lead changed - 3 times. CAL led for 07:47. FS led for 30:23. Game was tied for 01:50. Score tied - 1 time. Lead
Official Basketball Box Score Game Totals Final Statistics UT-Martin vs Fresno State 12/22/18 4 p.m. PT at Save Mart Center Fresno, Calif.	Official Basketball Box Score Game Totals Final Statistics Utah Valley vs Fresno State 12/29/18 4 p.m. PT at Save Mart Center Fresno, Calif.
UT-Martin 53 • 5-5	Utah Valley 64 • 11-4
Total 3-Ptr Rebounds	,
#* Player FC-FGA FG-FGA FT-FTA Off Def Tot PF TP A TO BIK Stl Min 12 LEWIS, Fatod f 5-62 C-00 1 1 2 1 12 0 3 0 0 16 12 LEWIS, Fatodd f 5-62 C-00 1 1 2 1 12 0 3 0 0 16 22 DOVE, Quintin f 5-12 0-3 1-1 3 6 1 11 0 0 0 1 26 0 PARKS, Preston g 2-11 1-5 0-1 0 4 4 5 2 0 1 25 18 DGAN, Delfincko g 2-8 1-5 0-0 1 0 1 4 5 2 0 1 25 19 HENDERSON, J.R., Char 0-0 0 0 3 0 0 1 0 0 <	Total 3-Ptr Rebounds ## Player FG-FGA FT-FTA Off DeT tot PF TP A TO Blk Sti Min 44 Steele, Baylee c 3-4 0-0 1-1 0 4 4 7 1 2 0 0 17 00 White, Isaiah g 2-6 0-2 4-6 0 4 4 2 8 1 2 0 3 22 02 Toolson, Jake g 7-12 1-2 0-0 1 3 4 3 5 2 3 0 1 23 0 1 23 0 1 23 0 1 23 0 1 23 0 1 23 0 1 23 0 1 23 0 1 23 0 1 23 0 1 23 0 1 23 0
#* Player FG-FGA FG-FGA FT-FTA Off Def Tot PF TP A TO Bik Sti Min 12 LEWIS, Fatodd r 5-6 2-2 0-0 1 1 2 1 12 0 3 0 0 16 2 DOVE, Quintin r 5-12 0-3 1-1 3 6 1 11 0 0 0 1 26 0 PARKS, Preston g 2-8 0-1 2-2 3 6 1 6 0 1 0 0 0 2 3 6 1 6 0 1 0 0 2 3 6 1 6 0 1 0 2 3 6 1 6 0 0 0 0 0 0 0 0 0 0 0 0 0 0 0 0 1 1 </td <td>## Player FG-FGA FF-FTA Off Def Tot PF TP A TO Blk Sti Min 44 Steele, Baylee c 3-4 0-0 1-1 0 4 4 7 1 2 0 0 17 00 White, Isaiah g 2-6 0-2 4-6 0 4 4 2 8 1 2 0 3 22 02 Toolson, Jake g 7-12 1-2 0-0 1 3 4 3 15 1 2 0 1 23 0 1 23 0 1 23 0 1 23 0 1 23 0 1 23 0 1 23 0 1 23 0 1 23 0 1 23 0 1 23 0 1 23 0 1 23 0 0 0</td>	## Player FG-FGA FF-FTA Off Def Tot PF TP A TO Blk Sti Min 44 Steele, Baylee c 3-4 0-0 1-1 0 4 4 7 1 2 0 0 17 00 White, Isaiah g 2-6 0-2 4-6 0 4 4 2 8 1 2 0 3 22 02 Toolson, Jake g 7-12 1-2 0-0 1 3 4 3 15 1 2 0 1 23 0 1 23 0 1 23 0 1 23 0 1 23 0 1 23 0 1 23 0 1 23 0 1 23 0 1 23 0 1 23 0 1 23 0 1 23 0 0 0
#* Player FG-FGA FG-FGA FT-FTA Off Def Tot PF TP A TO Blk Stl Min 12 LEWIS, Fatodd r 5-6 2-2 0-0 1 1 2 1 12 0 3 0 0 16 20 DOVE, Quintin f 5-12 0-3 1-11 3 6 1 11 0 0 0 1 26 00 PARKS, Preston g 2-11 1-5 0-1 0 4 4 2 5 7 3 0 2 34 05 HAWTHORNE, JR., Dere g 2-8 1-5 0-0 1 1 4 5 2 0 1 25 02 HENDERSON, JR., Char 0-0 0-0 0 0 0 0 0 0 0 0 0 0 0 0 0 1 0 1 0<	Total 3-Ptr Rebounds ## Player FG-FGA FG-FGA FT-FTA Off Def Tot PF TP A TO Bik Sti Min 44 Steele, Baylee c 3-4 0-0 1-1 0 4 4 7 1 2 0 0 17 00 White, Isaiah g 2-6 0-2 4-6 0 4 2 8 1 2 0 3 22 02 Toolson, Jake g 7-12 1-2 0-0 1 3 4 3 15 1 2 0 1 23 10 Nakwaasah, Ben g 1-7 0-5 3-3 1 5 6 3 5 2 3 0 1 23 0 1 23 0 1 23 0 1 23 3 0 1 3 3 0<

Official Basketball Box Score Game Totals Final Statistics Fresno State vs San Jose State	Official Basketball Box Score Game Totals Final Statistics Colorado State vs Fresno State		
01/02/19 7:00 pm at The Event Center San Jose, Calif.	01/05/19 7 p.m. PT at Save Mart Center Fresno, Calif.		
Fresno State 73 • 10-3, 1-0 MW Total 3-Ptr Rebounds	Colorado State 67 • 5-10, 0-2 MW Total 3-Ptr Rebounds		
## Player FG-FGA FG-FGA FT-FTA Off Def Tot PF TP A TO Bik Stl Min 20 BITTNER, Sam f 0-3 0-1 2-2 1 4 5 3 2 2 1 20 3 32 20 BITTNER, Sam f 0-3 0-1 1-2 1 4 5 3 2 4 2 0 3 32 20 MIMES, Nate f 9-14 0-1 1 2 1 1 0 1 1 1 2 1 1 0 1 1 1 32 03 MCWILLIAMS, New g 6-70 5-8 0-0 0 2 2 1 1 0 1 1 1 2 31 11 0 0 0 0 0 0 0 0 0 0 1 1 1 2 <td< td=""><td>## Player FG-FGA FG-FGA FT-FA Off Def Tot PF TP A TO Blk Sti Min 31 THISTLEWODD,Adam f 1-4 1-3 0-0 0 0 2 3 0 1 0 1 27 2 CARNACHO,Nico c 8-11 0-0 713 2 3 2 0 3 2 0 3 2 0 3 2 0 3 2 0 3 2 0 3 2 0 3 2 0 2 2 0 1 3 2 0 2 2 0 1 2 3 4 2 3 2 0 2 2 0 1 33 2 0 2 2 0 1 33 2 0 0 1 33 2 0 3 3 2 0<!--</td--></td></td<>	## Player FG-FGA FG-FGA FT-FA Off Def Tot PF TP A TO Blk Sti Min 31 THISTLEWODD,Adam f 1-4 1-3 0-0 0 0 2 3 0 1 0 1 27 2 CARNACHO,Nico c 8-11 0-0 713 2 3 2 0 3 2 0 3 2 0 3 2 0 3 2 0 3 2 0 3 2 0 3 2 0 2 2 0 1 3 2 0 2 2 0 1 2 3 4 2 3 2 0 2 2 0 1 33 2 0 2 2 0 1 33 2 0 0 1 33 2 0 3 3 2 0 </td		
3FG % 1st Half: 8-14 57.1% 2nd half: 3-15 20.0% Game: 11-29 37.9% Rebounds FT % 1st Half: 5-6 83.3% 2nd half: 1-1 100.0 Game: 6-7 85.7% 0	FT % 1st Half: 4-5 80.0% 2nd half: 16-21 76.2% Game: 20-26 76.9% 2		
San Jose State 53 • 3-10, 0-1 MW Total 3-Ptr Rebounds	Fresno State 78 • 11-3, 2-0 MW Total 3-Ptr Rebounds ## Player FG-FGA [FG-FGA [FT-FTA] Off Def Tot] PF TO Blk Stl Min		
$\begin{array}{c c c c c c c c c c c c c c c c c c c $	#** Player FG-FGA [FG-FGA [FG-FGA [FT-FTA] Off Def Tot P TP T A TO Blk Stl Min 20 BITTNER, Sam f 6-8 4-5 1-2 3 2 17 1 0 0 1 35 32 GRIMES, Nate f 7-9 0-0 3-4 3 7 10 5 17 1 3 0 0 1 35 32 GRIMES, Nate f 7-9 0-0 3-4 3 7 10 5 17 1 3 1 2 26 00 VILLIAMS, New g 9 5-11 2-8 9-9 1 2 3 2 17 7 0 0 35 5 BLACKWELL, Noah g 5-11 2-8 9-9 1 2 3 3 0 0 2 3 3 0		
Official Basketball Box Score Game Totals Final Statistics	Official Basketball Box Score Game Totals Final Statistics		
Fresno State vs Utah State 01/09/19 7 p.m. at Logan, Utah (Dee Glen Smith Spectrum)	Nevada vs Fresno State 01/12/19 5 p.m. PT at Save Mart Center Fresno, Calif.		
Fresno State 78 • 12-3, 3-0 MW	Nevada 74 • 16-1, 3-1 MW		
$\begin{array}{c c c c c c c c c c c c c c c c c c c $	Total 3-Ptr Rebounds # Player FG-FGA FG-FGA FT-FTA Off Def Tot PF TP A TO BI Marce 15 PORTER, Trey f 2-3 Of 4 4 TO 0 0 1 0 D 0 <th 2"2"2"2"2"2"2"2"2"2"2"2"2"2"2"2<="" colspan="2" td=""></th>		
Utah State 77 • 11-5, 1-2 MW Total 3-Ptr Rebounds	## Player FG-FGA FG-FGA FT-FTA Off Def Tot PF TP A TO Bit Min 20 BITTNER, Sam f 0-3 0-2 0-0 3 3 6 3 0 1 0 0 1 36		
## Player FG-FGA FT-FTA OFD pet Tot PF TP A TO Bits Stil Min 10 TAYLOR, Quinn f 5-7 0-1 0-1 2 3 5 1 10 2 2 10 27 23 QUETA, Neemias c 6-6 0-0 4-7 2 7 9 1 16 1 0 6 0 37 04 AINGE, Crew g 1-4 0-2 0-0 0 3 3 0 2 5 1 0 0 12 05 MERRILL, Sam g 3-10 1-4 0-21 0 0 1 0 0 31 0 0 0 12 10 0 0 31 0 0 10 15 15 PORTER, Abel 3-4 2-3 6-9 0 3 1 6 4 0 0 <td< td=""><td>20 B11 MCR, Salit r 0-3 0-2 0-0 3 3 0 1 0 0 3 2 3 0 0 0 0 0 0 3 1 0</td></td<>	20 B11 MCR, Salit r 0-3 0-2 0-0 3 3 0 1 0 0 3 2 3 0 0 0 0 0 0 3 1 0		
Omciais: verne Harris, John Higgins, Larry Spauloing Technical fouls: Fresno State-TAYLOR, Deshon. Utah State-PORTER, Abel. Attendance: 6379			
	Score by periods 1st 2nd Total In Off 2nd Fast		
Score by periods 1st 2nd Total Fresno State 30 48 78 Utah State 38 39 77 Last FG - FS 2nd-00:05, USU 2nd-01:45. Image Laga - FS by 1 2nd-00:05, USU 2nd-01:45. Score tied - 1 time. Largest lead - FS by 1 2nd-00:05, USU led for 39:35. Game was tied for 00:20. Score tied - 1 time. Lead changed - 1 time.	Score by periods 1st 2nd Total Points Paint T/O Chance Brack Bench Nevada 37 37 74 NV Paints Paint T/O Chance Brack Bench Fresno State 32 32 64 NV 24 21 27 7 10 Last FG - NV 2nd-04:17, FS 2nd-02:06. Largest lead - NV by 112nd-11:51, FS by 3 1st-13:08. Score tied - 3 times. Lead changed - 4 times. NV led for 30:06. FS led for 05:41. Game was tied for 04:13. Score tied - 3 times. Lead changed - 4 times.		

Official Basketball Box Score Game Totals Final Statistics Fresno State vs Boise State	Official Basketball Box Score Game Totals Final Statistics San Diego State vs Fresno State
01/19/19 3:30 pm at Boise, Idaho	01/22/19 8 p.m. PT at Save Mart Center Fresno, Calif.
Fresno State 63 • 13-4, 4-1 MW Total 3-Ptr Rebounds	San Diego State 62 • 10-8, 2-3 MW Total 3-Ptr Rebounds
#* Player FG-FGA FG-FGA FT-FTA Off Def Tot PF TP A TO Bit Stil Min 20 BITTNER, Sam r 2-5 0-1 2-2 1 2 3 4 6 3 2 0 0 31 20 BITTNER, Sam r 2-5 0-1 2-2 3 5 8 0 1 2 3 0 0 31 04 HUGGINS, Braxton g 2-7 2-6 0-0 1 4 5 0 6 2 2 2 2 33 5 BLACKWELL, Noah g 2-6 1-5 0-0 0 1 1 5 0 2 0 0 1 2 0 0 1 2 0 0 1 2 0 0 1 2 0 0 1 2 3 3 14<	#* Player FG-FGA FG-FGA FT-FTA Off Def Tot PF TP A TO Blk Sti Min 05 MCDANIELS, Jalen f 8-12 0-1 3-4 4 6 10 3 19 2 1 0 1 29 11 MITCHELL, Matt f 2-8 0-5 0-0 0 0 2 4 0 1 29 10 MATSON, Devin g 5-14 2-6 1-4 0 3 3 4 0 0 2 0 3 3 02 MATSON, Devin g 5-14 2-6 1-4 0 3 3 14 0 2 0 3 3 02 SEIKO, Adam 1-2 1-2 0-0 0 3 1 1 0 0 18 03 AROP, Aguek 0-1 0-0 0 0 0
FG % 1st Half: 10-29 34.5% 2nd half: 13-23 56.5% Game: 23-52 44.2% Deadball 3FG % 1st Half: 2-15 13.3% 2nd half: 5-8 62.5% Game: 7-23 30.4% Rebounds	FG % 1st Half: 16-30 53.3% 2nd half: 8-23 34.8% Game: 24-53 45.3% Deadball 3FG % 1st Half: 4-13 30.8% 2nd half: 1-9 11.1% Game: 5-22 22.7% Rebounds FT % 1st Half: 4-10 40.0% 2nd half: 7-10 0.0% Game: 9-12 60.0% 4
FT % 1st Half: 0-0 0.0% 2nd half: 10-12 83.3% Game: 10-12 83.3% 3 Boise State 53 • 8-10, 3-2 MW	FT % 1st Half: 2-5 40.0% 2nd half: 7-10 70.0% Game: 9-15 60.0% 4 Fresno State 66 ● 14-4, 5-1 MW
Total 3-Ptr Rebounds	Total 3-Ptr Rebounds
11 Zach Haney f 3-5 0-1 0-1 1 2 3 3 6 1 2 0 0 14 00 Marcus Dickinson g 2-7 0-3 1-1 1 3 4 2 5 0 1 0 0 33 03 Justinian Jessup g 6-13 3-7 0-0 1 1 1 4 2 15 1 3 1 0 37 21 Derrick Alston g 0-6 0-3 4-4 0 1 1 4 2 3 0 1 34 4 Alex Hobbs g 7-14 1-4 0 0 0 0 0 0 0 0 0 0 0 0 0 3 3 6 1 2 0 1 34 3 Alex Hobbs g 7-14 1-4 0 0 0 0 0 0 0 0 3 3 13 13	20 BITTNER, Sam f 5-10 4-7 4-7 1 6 7 1 18 1 0 0 1 37 32 GRIMES, Nate f 6-11 0-1 1-2 7 8 15 3 13 1 2 0 1 37 32 GRIMES, Nate f 6-11 0-2 1-2 7 8 15 3 13 2 0 0 20 0 0 20 0 0 20 0 0 20 0 0 2 0 0 2 38 2 1 0 0 0 2 38 3 30 0 0 0 38 0 0 0 0 0 1 1 38 4 0 0 38 3 30 0 0 0 1 1 1 1 0 1 38 38
FG % 1st Half: 11-26 42.3% 2nd half: 10-25 40.0% Game: 21-51 41.2% Deeabal 3FG % 1st Half: 2-10 2.00% 2nd half: 2-11 82.0% Rebounds Rebounds FT % 1st Half: 4-4 100.0 2nd half: 3-4 75.0% Game: 7-8 87.5% 0.1	FG % 1st Half: 8-27 29.6% 2nd half: 13-27 48.1% Game: 21-54 38.9% Deadball 3FG % 1st Half: 3.21.1% 2nd half: 7.14 S0.0% Game: 10-27 37.0% Rebounds FT % 1st Half: 7-13 53.8% 2nd half: 7.9 77.8% Game: 14-22 63.6% 3
Officials: Winston Stith, Jimmy Casas, Jon Stigliano Technical fouls: Fresno State-None. Boise State-None. Attendance: 6437	Officials: Randy McCall, Mike Reed, Steve Olsen Technical fouls: San Diego State-None. Fresno State-GRIMES, Nate. Attendance: 5792
Score by periods 1st 2nd Total In Off 2nd Fast Fresno State 22 41 63 Points Paint T/O Chance Break Bench Points Paint T/O Chance Break Bench Bench FS 22 16 11 3 24 BSU 28 14 9 5 8	Score by periods 1st 2nd Total In Off 2nd Fast San Diego State 38 24 62 Points Paint T/O Chance Break Bench Fresno State 26 40 66 FS 18 7 12 2 3
Last FG - FS 2nd-01:45, BSU 2nd-00:38. Score tied - 4 times. Largest lead - FS by 10 2nd-01:45, BSU by 8 2nd-19:58. Lead changed - 11 times. FS led for 20:24. BSU led for 15:52. Game was tied for 03:39. East for 03:39.	Last FG - SDSU 2nd-00:13, FS 2nd-03:20. Score tied - 4 times. Largest lead - 5DSU by 21 sto5:51, FS by 5 2nd-01:06. Lead changed - 2 times. SDSU led for 29:02. FS led for 07:49. Game was tied for 03:09.
Official Basketball Box Score Game Totals Final Statistics Fresno State vs Colorado State 01/26/19 2:05 p.m. at Fort Collins, Colo. (Moby Arena)	Official Basketball Box Score Game Totals Final Statistics Fresno State vs Wyoming 01/30/19 7:05 pm at Laramie, Wyo. (Arena-Auditorium)
Fresno State 65 • 14-5, 5-2 MW	Fresno State 75 • 15-5, 6-2 MW
Total 3-Ptr Rebounds	Total 3-Ptr Rebounds ## Player FG-FGA FG-FGA FT-FTA Off Def Tot PF TP A TO Blk Stl Min
$\begin{array}{c c c c c c c c c c c c c c c c c c c $	20 BITTNER, Sam f 1-6 1-3 3-6 2 4 6 3 6 3 1 0 4 32 32 GRIMES, Nate f 7-9 1-1 1-3 0 3 3 2 16 0 3 2 16 0 3 1 0 4 32 30 OW WILLIAMS, New g 9-12 6-8 0-0 1 2 3 2 16 0 0 0 28 04 HUGGINS, Braxton g 1-5 0-3 4-4 1 3 4 2 6 2 2 0 1 25 21 TAYLOR, Deshon g 1-7 1-4 3-4 0 1 1 0 1 11 13 8 6 0 1
Total 3-Ptr Rebounds ## Player FG-FGA FG-FGA FT-FTA Off Def Tot PF TP A TO Blk Stil Min	Wyoming 62 • 5-16, 1-7 MW Total 3-Ptr Rebounds
31 THISTLEWOD,Adam r 1-4 1-4 0-0 1 1 2 1 3 1 1 0 1 2 2 3 9 3 4 0 1 3 9 3 4 0 1 3 9 3 4 0 1 3 9 3 4 0 1 3 9 3 4 0 1 3 9 3 4 0 1 3 3 9 3 4 0 1 3 2 1 0 1 2 1 1 4 4 3 17 2 1 1 1 3 3 3 4 0 1 1 3 3 3 4 0 1 1 3 3 3 4 0 1 1 3 3 3 1 1 0 1 1 3 3 1 1 0 1 1 0 1 1 0 1 1 <td>## Player FG-FGA FG-FGA FF-FA Off Def Tot PF P A TO Blk Sti Min 10 THOMPSON, Hunter f 2-5 1-2 2-2 1 1 2 2 7 0 1 0 0 0 28 13 TAYLOR, TJ f 1-6 0-4 4-4 0 3 1 6 1 0 0 0 31 01 JAMES, Justin g 8-16 3-5 2-4 3 9 12 3 21 6 5 2 3 40 02 BANKS, A.J. g 3-4 1-1 0-0 1 6 7 4 7 5 0 1 40 2 0 1 40 0 0 0 1 40 14 29 2 0 1 10 0 1 12 2</td>	## Player FG-FGA FG-FGA FF-FA Off Def Tot PF P A TO Blk Sti Min 10 THOMPSON, Hunter f 2-5 1-2 2-2 1 1 2 2 7 0 1 0 0 0 28 13 TAYLOR, TJ f 1-6 0-4 4-4 0 3 1 6 1 0 0 0 31 01 JAMES, Justin g 8-16 3-5 2-4 3 9 12 3 21 6 5 2 3 40 02 BANKS, A.J. g 3-4 1-1 0-0 1 6 7 4 7 5 0 1 40 2 0 1 40 0 0 0 1 40 14 29 2 0 1 10 0 1 12 2
Score by periods 1st 2nd Total In Off 2nd Fast Fresmo State 30 35 65 Points Paint T/O Chance Fast Colorado State 33 41 74 Figure 34 12 23 4 13	Score by periods 1st 2nd Total In Off 2nd Fast Fresno State 33 42 75 Points Paint T/O Chace Break Bench Wuoming 33 29 62 FS 20 22 9 6 17
Colorado State 33 41 74 CSU 20 9 4 20 18 Last FG - FS 2nd-00:29, CSU 2nd-00:49. Score tied - 1 time. Largest lead - FS by 6 1st-18:57, CSU by 18 2nd-12:57. Lead changed - 1 time. Lead changed - 1 time.	Wyoming 33 29 62 WY 28 14 8 6 13 Last FG - FS 2nd-03:59, WY 2nd-01:57. Score tied - 5 times. Largest lead - FS by 16 2nd-03:59, WY by 4 1st-18:22. Lead changed - 11 times. Lead changed - 11 times.
FS led for 02:50. CSU led for 36:32. Game was tied for 00:39.	FS led for 28:50. WY led for 08:19. Game was tied for 02:49.

Official Basketball Box Score Game Totals Final Statistics New Mexico vs Fresno State 02/02/19 7 p.m. PT at Save Mart Center Fresno, Calif.	Official Basketball Box Score Game Totals Final Statistics Utah State vs Fresno State 02/05/19 7:30 p.m. PT at Save Mart Center Fresno, Calif.	
New Mexico 70 • 9-12, 3-6 MW	Utah State 82 • 18-5, 8-2 MW	
$\begin{array}{c c c c c c c c c c c c c c c c c c c $	## Player FG-FGA FG-FGA FT-FA Off Def Tot BI St Min 10 TAYLOR, Quinn f 3-6 1-3 2-2 3 2 5 0 9 1 3 1 1 36 23 QUETA, Neemias c 8-9 1-1 1-3 5 10 15 3 18 6 0 4 0 32 05 MERRILL, Sam g 6-15 2-5 6-6 1 4 5 4 20 5 3 0 2 38 15 PORTER, Abel g 2-4 1-2 1-2 0 0 1 17 2 0 0 22 28 16 MILLR, Brock g 6-9 5-7 0-0 0 0 1 1 0 0 0 0 1 4 0 0 0 0 0 0	
20 BITTNER, Sam f 2-4 1-2 1-2 1 4 5 3 6 0 0 0 34 32 GRIMES, Nate f 9-14 0-2 1-3 7 12 19 2 19 1 1 0 0 31 32 GRIMES, Nate f 9-14 0-2 1-3 7 12 19 2 19 1 1 0 0 31 00 WILLIAMS, New g 0-7 0-5 3-4 0 4 4 2 3 1 2 0 0 27 04 HUGGINS, Braxton g 6-15 2-6 8-9 0 8 5 22 2 0 0 2 35 6 0 0 0 4 6 0 2 2 0 0 0 4 6 0 0 0 4 6 0 2 2 0 0 0 1 1 1 1 1	$\begin{array}{c ccccccccccccccccccccccccccccccccccc$	
Official Basketball Box Score Game Totals Final Statistics	Official Basketball Box Score Game Totals Final Statistics	
Fresno State vs UNLV 02/09/19 2:00 pm at Thomas & Mack Center Las Vegas, Nev.	Boise State vs Fresno State 02/13/19 7:30 p.m. PT at Save Mart Center Fresno, Calif.	
Fresno State 83 • 17-6, 8-3 MW	Boise State 63 • 11-14, 6-6 MW	
Total 3-Ptr Rebounds ## Player FG-FGA FG-FGA FT-FTA Off Def Tot PF TP A Off Def Tot PF TP A TO BITTNER, Sam fG-FGA FT-R Off Def Tot PF TP A TO BITTNER, Sam f GF TO Off Def Tot PF TP A O A 1 2 C C C C C C 2 O 1 1 1 1 1 1 1 1 1 <th col<="" td=""><td>Total 3-Ptr Rebounds ## Player FG-FGA FG-FGA FT-FTA Off Def Tot Pt N N 0 BI SUD Min 33 David Wacker f 3-3 0-0 2-2 2 5 7 4 8 1 0 0 0 0 20 00 Marcus Dickinson g 2-6 1-3 2-2 0 2 2 3 7 4 8 2 0 0 30 33 31 Derrick Alston g 1-8 0-2 0-0 1 1 2 0 2 2 0 0 1 29 34 Alex Hobbs g 7-16 1-4 3-3 0 4 4 3 18 2 1 0 1 29 35 Malek Harwell 0-0 0-0 0-0 0 0 0 0 0 1 1 2 1 0 1 1 1 2 0 1 1 1</td></th>	<td>Total 3-Ptr Rebounds ## Player FG-FGA FG-FGA FT-FTA Off Def Tot Pt N N 0 BI SUD Min 33 David Wacker f 3-3 0-0 2-2 2 5 7 4 8 1 0 0 0 0 20 00 Marcus Dickinson g 2-6 1-3 2-2 0 2 2 3 7 4 8 2 0 0 30 33 31 Derrick Alston g 1-8 0-2 0-0 1 1 2 0 2 2 0 0 1 29 34 Alex Hobbs g 7-16 1-4 3-3 0 4 4 3 18 2 1 0 1 29 35 Malek Harwell 0-0 0-0 0-0 0 0 0 0 0 1 1 2 1 0 1 1 1 2 0 1 1 1</td>	Total 3-Ptr Rebounds ## Player FG-FGA FG-FGA FT-FTA Off Def Tot Pt N N 0 BI SUD Min 33 David Wacker f 3-3 0-0 2-2 2 5 7 4 8 1 0 0 0 0 20 00 Marcus Dickinson g 2-6 1-3 2-2 0 2 2 3 7 4 8 2 0 0 30 33 31 Derrick Alston g 1-8 0-2 0-0 1 1 2 0 2 2 0 0 1 29 34 Alex Hobbs g 7-16 1-4 3-3 0 4 4 3 18 2 1 0 1 29 35 Malek Harwell 0-0 0-0 0-0 0 0 0 0 0 1 1 2 1 0 1 1 1 2 0 1 1 1
Total 3-Ptr Rebounds ## Player FG-FGA FG-FGA FT-FTA Off Def Tot PF TP A TO Blk St Min	## Player FG-FGA FG-FGA FT-FA Off Def Tot PF TP A TO Bit Still Min 20 BITTNER, Sam f 0-3 0-2 0-0 0 2 2 0 2 2 0 0 29	
11 10000 1000 1000	20 B11 MLAC, SMIT 1 0 0 2 0 0 2 2 2 0 2 2 0 2 3 1 30 20 GRIMES, Nate f 4-7 0-1 5-8 1 1 1 1 1 1 0 32 21 TAYLOR, Deshon g 3-8 2-6 3-4 1 1 2 3 10 1 1 1 0 32 21 TAYLOR, Deshon g 3-7 2-6 2-2 0 1 1 1 1 0 33 0 WILLIAMS, New 1-5 1-4 0-0 0 2 2 3 3 0 0 0 2 1 GRAV, Christian 1-1 0-0 0-1 1 1 1 1 1 1 2 3 ROJAS, Lazaro 0-0 0-0 0-0 2 0 0 1 1 1 1 1 3 ROJAS, Lazaro 0-0 0-0 0 1 1 0 0 3 1 1 1 1 1 1 1 1	
Totals 26-54 3-15 10-19 7 17 24 15 65 13 10 5 200 FG % 1st Half: 13-30 43.3% 2nd half: 12-24 54.2% Game: 26-54 48.1% Deadball FG % 1st Half: 5-8 25.0% 2nd half: 12-7 14.3% Game: 3-15 20.0% Rebounds FT % 1st Half: 5-10 0.0% 2nd half: 5-7 15.6% Game: 3-15 20.0% S Officials: Kerby Sitton, Larry Spaulding, Kevin Brill 5 55.6% Game: 10-19 52.6% S Officials: Kerby Sitton, Larry Spaulding, Kevin Brill Technical fouls: Fresno State-None. UNLV-None. Attendance: 824 Score by periods 1st 2nd Total In Off 2nd Fast	FG % 1st Half: 11-26 42.3% 2nd half: 10-21 47.6% Game: 21-47 44.7% Deadball 3FG % 1st Half: 11-26 42.8% 2nd half: 5-14 35.7% Game: 9-28 32.1% Rebounds 3FG % 1st Half: 4-6 86.8% 2nd half: 10-14 71.4% Game: 14-20 70.0% 1 Officials: Verne Harris, John Higgins, Michael Greenstein Technical fouls: Boise State-None. Total Game: 14-20 70.0% 1 Boise State 311 32 63 65 8 8 8 Fresno State 30 35 65 85 8 8 8	
Totals 26-54 3-15 10-19 7 17 24 15 65 13 10 5 200 FG % 1st Half: 13-30 43.3% 2nd half: 13-24 54.2% Game: 26-54 48.1% Deadball FG % 1st Half: 2-8 25.0% 2nd half: 1-7 14.3% Game: 3-15 20.0% Rebounds FT % 1st Half: 5-00.0% 2nd half: 5-7 55.6% Game: 3-15 20.0% S Officials: Kerby Sitton,Larry Spaulding,Kevin Brill Total S 5 5 5 Officials: Kerby Sitton,Larry Spaulding,Kevin Brill Total F 9 10 0ff 2nd Fast Attendance: 8324 Score by periods 1st 2nd Total FS 16 9 7 6 0 UNLV 33 32 65 LV 40 18 11 11 9	3FG % 1st Half: 4-14 28.6% 2nd half: 5-14 35.7% Game: 9-28 32.1% Rebounds 1 FT % 1st Half: 4-6 66.7% 2nd half: 10-14 71.4% Game: 14-20 70.0% 1 Officials: Verne Harris, John Higgins, Michael Greenstein Technical fouls: Boise State-None. Attendance: 5548 1 1 1 Score by periods 1st 2nd Total Points Paint 7/0 Chance Break Bench BSU Boise State 31 32 63 Points Paint 7/0 Chance BSU & Bench BSU Last FG - BSU 2nd-00:28. 30 35 65 Score bSU 2nd-00:28. Score 40 5 Largest lead - BSU by 61:11:53, FS by 4 1st-17:47. Score 16 times. Lead changed: 16 times.	
Totals 26-54 3-15 10-19 7 17 24 15 65 13 10 5 200 FG % 1st Half: 13-30 43.3% 2nd half: 13-24 54.2% Game: 2-55.4 48.1% Deadball FG % 1st Half: 2-8 25.0% 2nd half: 1.7 14.3% Game: 3-15 20.0% Rebounds FT % 1st Half: 5-00.0% 2nd half: 5.7 55.6% Game: 3-15 20.0% 5 Officials: Kerby Sitton,Larry Spaulding,Kevin Brill Total Fesson State None. Attendance: 8324 Score by periods 1st 2nd Total Points Paint T/O Chance Break Bench Freson State 425 38 83 Points Faint Point 7 6 0	3FG % 1st Half: 4-14 28.6% 2nd half: 5-14 35.7% Game: 9-28 32.1% Rebounds 1 FT % 1st Half: 4-6 66.7% 2nd half: 10-14 71.4% Game: 14-20 70.0% 1 Officials: Verne Harris, John Higgins, Michael Greenstein Technical fouls: Boise State-None. Tesno State 1 1 Score by periods 1 1 10-17 1 1 1 Boise State 31 32 63 1 1 1 Boise State 31 32 63 1 1 1 Boise State 31 32 63 1 1 1 1 Last FG - BSU 2nd-00:42, FS 2nd-00:28. Score tid - 11 times. Score tid - 11 times. 1 1 1	

THE STAT CREW SYSTEM Fresno State Individual Game-by-Game (as of Feb 14, 2019) All games

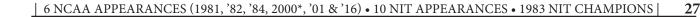
#00 WILLIAMS, New

				Total		3-Point	ers	Free th	°0WS		Rebour	nds								
Opponent		S	min	fg-fga	pct	3fg-fga	pct	ft-fta	pct	off	def	tot	avg	pf	а	t/o	blk	stl	pts	avg
ALASKA-ANCHORAGE	11/06/18		22	3-6	.500	2-5	.400	6-7	.857	1	3	4	4.0	2	2	2	0	3	14	14.0
at TCU	11/15/18		27	6-10	.600	5-7	.714	0-0	.000	0	4	4	4.0	3	0	0	1	3	17	15.5
vs Northwestern	11/22/18 '	۲	33	3-6	.500	3-5	.600	5-7	.714	0	3	3	3.7	3	4	1	0	0	14	15.0
vs Miami	11/23/18 '	۲	30	3-7	.429	2-4	.500	0-0	.000	1	4	5	4.0	4	0	3	1	1	8	13.3
vs Hawaii	11/25/18	ł	25	3-5	.600	1-3	.333	5-6	.833	0	3	3	3.8	3	3	0	0	1	12	13.0
PACIFIC	11/28/18 '	۲	29	2-7	.286	1-6	.167	1-2	.500	1	4	5	4.0	3	2	3	0	0	6	11.8
CAL POLY	12/01/18	۲	30	1-5	.200	1-3	.333	0-0	.000	0	2	2	3.7	1	1	0	1	0	3	10.6
WEBER STATE	12/05/18		12	0-4	.000	0-2	.000	0-0	.000	0	4	4	3.8	5	0	0	0	1	0	9.3
LONG BEACH STATE	12/08/18 *	۲	35	5-11	.455	4-9	.444	0-0	.000	1	1	2	3.6	4	1	0	0	2	14	9.8
CALIFORNIA	12/19/18 '	۲	32	3-7	.429	2-5	.400	11-14	.786	1	4	5	3.7	1	0	2	0	1	19	10.7
UT-MARTIN	12/22/18 '	۲	32	7-17	.412	4-13	.308	1-2	.500	1	6	7	4.0	0	5	2	2	1	19	11.5
UTAH VALLEY	12/29/18 *	۲	31	5-10	.500	2-6	.333	1-2	.500	0	2	2	3.8	3	0	3	1	1	13	11.6
at San Jose State	01/02/19	۲	32	4-9	.444	2-6	.333	1-1	1.000	1	2	3	3.8	1	0	1	1	1	11	11.5
COLORADO STATE	01/05/19 '	۲	30	4-11	.364	3-9	.333	0-0	.000	0	2	2	3.6	4	3	0	0	1	11	11.5
at Utah State	01/09/19		17	0-8	.000	0-7	.000	0-0	.000	1	3	4	3.7	3	0	0	0	0	0	10.7
NEVADA	01/12/19		20	0-2	.000	0-2	.000	0-0	.000	0	1	1	3.5	1	0	0	0	0	0	10.1
at Boise State	01/19/19		28	5-7	.714	3-5	.600	1-2	.500	0	3	3	3.5	3	1	3	0	1	14	10.3
SAN DIEGO STATE	01/22/19 '	ł	20	1-4	.250	0-2	.000	1-2	.500	1	1	2	3.4	4	0	2	0	0	3	9.9
at Colorado State	01/26/19	ł	27	0-4	.000	0-3	.000	0-2	.000	0	2	2	3.3	5	0	0	0	1	0	9.4
at Wyoming	01/30/19 '	ł	28	9-12	.750	6-8	.750	0-0	.000	1	2	3	3.3	1	1	0	0	0	24	10.1
NEW MEXICO	02/02/19	ł	27	0-7	.000	0-5	.000	3-4	.750	0	4	4	3.3	2	1	2	0	0	3	9.8
UTAH STATE	02/05/19 '	ł	27	3-7	.429	1-3	.333	0-1	.000	1	2	3	3.3	3	0	0	0	3	7	9.6
at UNLV	02/09/19		15	0-0	.000	0-0	.000	0-0	.000	0	2	2	3.3	2	1	1	0	0	0	9.2
BOISE STATE	02/13/19		24	1-5	.200	1-4	.250	0-0	.000	0	2	2	3.2	3	0	0	0	0	3	9.0
Totals	1	6	633	68-171	.398	43-122	.352	36-52	.692	11	66	77	3.2	64	25	25	7	21	215	9.0

Games played: 24 Minutes/game: 26.4 Points/game: 9.0 FG Pct: 39.8 3FG Pct: 35.2 FT Pct: 69.2 Rebounds/game: 3.2 Assists/game: 1.0 Turnovers/game: 1.0 Assist/turnover ratio: 1.0 Steals/game: 0.9 Blocks/game: 0.3

			Total	1	3-Point		F-Throv	VS		Rebo	unds								Scorir	ng
Season	gp-gs	min/avg	fg-fga	pct	fg-fga	pct	ft-fta	pct	off	def	tot	avg	pf	fo	ast	to	blk	stl	pts	avg
2015-16*	21-0	134/6.4	6-26	.231	4-18	.222	2-8	.250	4	13	17	0.8	17	0	5	6	1	3	18	0.9
2017-18	4-0	8/2.0	1-3	.333	0-1	.000	1-1	1.000	0	0	0	0.0	0	0	0	2	0	1	3	0.8
2018-19	24-16	633/26.4	68-171	.398	43-122	.352	36-52	.692	11	66	77	3.2	64	2	25	25	7	21	215	9.0
TOTAL	28-16	641/22.9	69-174	.397	43-123	.350	37-53	.698	11	66	77	2.8	64	2	25	27	7	22	218	7.8
All*	49-16	775/15.8	75-200	.375	47-141	.333	39-61	.639	15	79	94	1.9	81	2	30	33	8	25	236	4.8

* Statistics from prior team/school



THE STAT CREW SYSTEM Fresno State Individual Game-by-Game (as of Feb 14, 2019) All games

#03 McWILLIAMS, Johnny

				Tota	al	3-Poin	ters	Free th	rows		Rebour	nds								
Opponent	Date	gs	min	fg-fga	pct	3fg-fga	pct	ft-fta	pct	off	def	tot	avg	pf	а	t/o	blk	stl	pts	avg
ALASKA-ANCHORAGE	11/06/18		9	4-5	.800	1-2	.500	1-1	1.000	1	0	1	1.0	0	0	0	0	0	10	10.0
at TCU	11/15/18		15	1-3	.333	0-1	.000	0-0	.000	1	0	1	1.0	1	0	0	0	1	2	6.0
vs Northwestern	11/22/18		0	0-0	.000	0-0	.000	0-0	.000	0	0	0	0.7	0	0	0	0	0	0	4.0
vs Miami	11/23/18		3	0-0	.000	0-0	.000	0-0	.000	0	1	1	0.8	1	1	0	0	0	0	3.0
LONG BEACH STATE	12/08/18		19	2-5	.400	1-3	.333	0-0	.000	0	0	0	0.6	1	2	1	0	2	5	3.4
CALIFORNIA	12/19/18		18	3-5	.600	1-3	.333	3-4	.750	1	1	2	0.8	0	0	1	1	0	10	4.5
UT-MARTIN	12/22/18		18	2-4	.500	0-1	.000	1-3	.333	0	2	2	1.0	2	2	0	0	2	5	4.6
UTAH VALLEY	12/29/18		11	1-1	1.000	1-1	1.000	0-0	.000	0	0	0	0.9	2	0	0	0	0	3	4.4
at San Jose State	01/02/19	*	31	5-7	.714	3-5	.600	0-0	.000	0	2	2	1.0	4	1	0	2	2	13	5.3
COLORADO STATE	01/05/19		9	1-2	.500	1-1	1.000	0-0	.000	0	0	0	0.9	0	0	1	0	0	3	5.1
at Utah State	01/09/19		5	0-0	.000	0-0	.000	0-0	.000	0	0	0	0.8	0	1	0	0	0	0	4.6
NEVADA	01/12/19		7	0-1	.000	0-1	.000	0-0	.000	0	0	0	0.8	1	0	0	0	0	0	4.3
at Boise State	01/19/19		9	1-2	.500	0-1	.000	0-0	.000	0	1	1	0.8	0	0	2	0	1	2	4.1
SAN DIEGO STATE	01/22/19		14	0-4	.000	0-2	.000	0-0	.000	0	1	1	0.8	2	0	2	0	0	0	3.8
at Colorado State	01/26/19		15	1-3	.333	1-3	.333	0-0	.000	0	1	1	0.8	5	0	1	0	0	3	3.7
at Wyoming	01/30/19		9	0-2	.000	0-2	.000	0-0	.000	0	1	1	0.8	0	0	0	0	0	0	3.5
NEW MEXICO	02/02/19		4	0-0	.000	0-0	.000	0-0	.000	0	0	0	0.8	1	1	0	0	0	0	3.3
at UNLV	02/09/19		6	0-1	.000	0-1	.000	0-0	.000	0	0	0	0.7	0	0	1	1	0	0	3.1
Totals		1	202	21-45	.467	9-27	.333	5-8	.625	3	10	13	0.7	20	8	9	4	8	56	3.1

Games played: 18 Minutes/game: 11.2

Points/game: 3.1 FG Pct: 46.7 3FG Pct: 33.3

FT Pct: 62.5

Rebounds/game: 0.7 Assists/game: 0.4 Turnovers/game: 0.5 Assist/turnover ratio: 0.9 Steals/game: 0.4 Blocks/game: 0.2

						Мс	WILLIAMS	S, Joh	nny											
			Total		3-Point		F-Throw	IS		Rebo	unds								Scori	ng
Season	gp-gs	min/avg	fg-fga	pct	fg-fga	pct	ft-fta	pct	off	def	tot	avg	pf	fo	ast	to	blk	stl	pts	avg
2016-17	22-0	136/6.2	7-36	.194	1-15	.067	11-18	.611	4	6	10	0.5	19	0	3	5	0	5	26	1.2
2017-18	24-0	174/7.3	13-41	.317	4-14	.286	8-17	.471	5	8	13	0.5	18	1	10	4	2	7	38	1.6
2018-19	18-1	202/11.2	21-45	.467	9-27	.333	5-8	.625	3	10	13	0.7	20	1	8	9	4	8	56	3.1
TOTAL	64-1	512/8.0	41-122	.336	14-56	.250	24-43	.558	12	24	36	0.6	57	2	21	18	6	20	120	1.9



29

2018-19 INDIVIDUAL GAME-BY-GAME STATISTICS

THE STAT CREW SYSTEM Fresno State Individual Game-by-Game (as of Feb 14, 2019) All games

#04 HUGGINS, Braxton

				Total		3-Point	ers	Free th	rows		Rebou	nds								
Opponent	Date	gs	min	fg-fga	pct	3fg-fga	pct	ft-fta	pct	off	def	tot	avg	pf	а	t/o	blk	stl	pts	avg
ALASKA-ANCHORAGE	11/06/18	*	27	8-15	.533	5-11	.455	2-3	.667	0	2	2	2.0	1	3	0	1	1	23	23.0
at TCU	11/15/18	*	25	7-14	.500	3-7	.429	1-1	1.000	0	2	2	2.0	2	1	5	1	1	18	20.5
vs Northwestern	11/22/18	*	29	4-9	.444	2-4	.500	7-8	.875	1	2	3	2.3	3	3	2	0	1	17	19.3
vs Miami	11/23/18	*	31	10-21	.476	5-10	.500	3-4	.750	1	3	4	2.8	5	0	2	0	0	28	21.5
vs Hawaii	11/25/18	*	28	5-11	.455	3-5	.600	0-0	.000	1	2	3	2.8	3	2	1	0	0	13	19.8
PACIFIC	11/28/18	*	38	6-13	.462	2-7	.286	3-4	.750	1	4	5	3.2	2	0	3	0	3	17	19.3
CAL POLY	12/01/18	*	33	6-15	.400	3-9	.333	2-3	.667	0	4	4	3.3	0	0	1	0	1	17	19.0
WEBER STATE	12/05/18	*	33	7-18	.389	2-8	.250	1-3	.333	1	6	7	3.8	2	1	4	0	2	17	18.8
LONG BEACH STATE	12/08/18	*	28	7-17	.412	0-6	.000	4-4	1.000	2	5	7	4.1	3	1	3	0	1	18	18.7
CALIFORNIA	12/19/18	*	32	4-15	.267	3-9	.333	7-8	.875	0	1	1	3.8	2	2	4	0	3	18	18.6
UT-MARTIN	12/22/18	*	34	7-13	.538	6-11	.545	0-0	.000	1	2	3	3.7	1	4	1	0	2	20	18.7
UTAH VALLEY	12/29/18	*	35	6-18	.333	2-7	.286	5-7	.714	3	4	7	4.0	3	1	6	0	1	19	18.8
COLORADO STATE	01/05/19		18	2-9	.222	2-5	.400	0-0	.000	0	3	3	3.9	1	1	1	0	0	6	17.8
at Utah State	01/09/19	*	29	12-21	.571	8-13	.615	1-2	.500	0	2	2	3.8	3	0	2	0	0	33	18.9
NEVADA	01/12/19	*	31	9-17	.529	5-11	.455	2-4	.500	0	5	5	3.9	4	1	1	0	0	25	19.3
at Boise State	01/19/19	*	30	2-7	.286	2-6	.333	0-0	.000	1	4	5	3.9	0	2	2	2	2	6	18.4
SAN DIEGO STATE	01/22/19	*	38	5-12	.417	2-7	.286	8-11	.727	2	6	8	4.2	0	5	5	0	2	20	18.5
at Colorado State	01/26/19	*	36	5-18	.278	1-8	.125	1-2	.500	0	5	5	4.2	1	3	2	0	1	12	18.2
at Wyoming	01/30/19	*	25	1-5	.200	0-3	.000	4-4	1.000	1	3	4	4.2	2	2	2	0	1	6	17.5
NEW MEXICO	02/02/19	*	29	6-15	.400	2-6	.333	8-9	.889	0	8	8	4.4	5	2	2	0	0	22	17.8
UTAH STATE	02/05/19	*	28	8-16	.500	3-8	.375	7-7	1.000	1	5	6	4.5	4	1	2	0	0	26	18.1
at UNLV	02/09/19	*	31	10-16	.625	6-9	.667	5-5	1.000	0	5	5	4.5	1	1	1	0	2	31	18.7
BOISE STATE	02/13/19	*	32	9-16	.563	4-9	.444	4-5	.800	1	2	3	4.4	1	3	1	1	0	26	19.0
Totals		22	700	146-331	.441	71-179	.397	75-94	.798	17	85	102	4.4	49	39	53	5	24	438	19.0

Games played: 23 Minutes/game: 30.4 Points/game: 19.0 FG Pct: 44.1 3FG Pct: 39.7 FT Pct: 79.8 Rebounds/game: 4.4 Assists/game: 1.7 Turnovers/game: 2.3 Assist/turnover ratio: 0.7 Steals/game: 1.0 Blocks/game: 0.2

			Total		3-Point		F-Throw								Scori	ng				
Season	gp-gs	min/avg	fg-fga	pct	fg-fga	pct	ft-fta	pct	off	def	tot	avg	pf	fo	ast	to	blk	stl	pts	avg
2014-15*	27-0	216/8.0	25-72	.347	12-45	.267	13-15	.867	8	11	19	0.7	23	0	11	14	3	8	75	2.8
2015-16*	32-9	456/14.3	59-157	.376	32-94	.340	38-45	.844	9	54	63	2.0	34	0	34	35	5	9	188	5.9
2016-17*	34-29	940/27.6	140-319	.439	89-212	.420	98-121	.810	15	75	90	2.6	63	0	45	52	8	11	467	13.7
2018-19	23-22	700/30.4	146-331	.441	71-179	.397	75-94	.798	17	85	102	4.4	49	2	39	53	5	24	438	19.0
TOTAL	23-22	700/30.4	146-331	.441	71-179	.397	75-94	.798	17	85	102	4.4	49	2	39	53	5	24	438	19.0
All*	116-60	2312/19.9	370-879	.421	204-530	.385	224-275	.815	49	225	274	2.4	169	2	129	154	21	52	1168	10.1

* Statistics from prior team/school

6 NCAA APPEARANCES (1981, '82, '84, 2000*, '01 & '16) • 10 NIT APPEARANCES • 1983 NIT CHAMPIONS

THE STAT CREW SYSTEM Fresno State Individual Game-by-Game (as of Feb 14, 2019) All games

#11 GRAY, Christian

			Tota	al	3-Point	ers	Free th	rows		Reboui	nds	1							
Opponent	Date gs	s min	fg-fga	pct	3fg-fga	pct	ft-fta	pct	off	def	tot	avg	pf	а	t/o	blk	stl	pts	avg
ALASKA-ANCHORAGE	11/06/18	21	2-2	1.000	0-0	.000	4-4	1.000	1	7	8	8.0	3	0	2	2	1	8	8.0
at TCU	11/15/18	11	2-5	.400	0-0	.000	0-0	.000	4	1	5	6.5	1	0	2	0	0	4	6.0
vs Northwestern	11/22/18	13	2-3	.667	0-0	.000	3-4	.750	1	2	3	5.3	3	1	2	0	0	7	6.3
vs Miami	11/23/18	10	0-1	.000	0-0	.000	2-4	.500	0	1	1	4.3	2	0	1	0	0	2	5.3
vs Hawaii	11/25/18	12	0-2	.000	0-0	.000	0-0	.000	0	2	2	3.8	0	0	0	0	0	0	4.2
PACIFIC	11/28/18	3	0-2	.000	0-0	.000	0-0	.000	0	1	1	3.3	2	0	1	0	0	0	3.5
CAL POLY	12/01/18	1	0-0	.000	0-0	.000	0-0	.000	0	0	0	2.9	1	0	0	0	0	0	3.0
WEBER STATE	12/05/18	2	0-0	.000	0-0	.000	0-0	.000	1	0	1	2.6	0	0	0	0	0	0	2.6
LONG BEACH STATE	12/08/18	7	0-1	.000	0-0	.000	0-0	.000	0	0	0	2.3	1	0	1	1	1	0	2.3
CALIFORNIA	12/19/18	13	1-1	1.000	0-0	.000	4-7	.571	3	3	6	2.7	2	2	0	1	1	6	2.7
UT-MARTIN	12/22/18	12	2-3	.667	0-0	.000	0-0	.000	1	2	3	2.7	0	2	0	0	0	4	2.8
UTAH VALLEY	12/29/18	3	0-0	.000	0-0	.000	0-0	.000	0	0	0	2.5	2	0	0	0	0	0	2.6
at San Jose State	01/02/19	9	0-0	.000	0-0	.000	0-0	.000	0	0	0	2.3	3	0	0	0	0	0	2.4
COLORADO STATE	01/05/19	14	0-1	.000	0-0	.000	1-3	.333	0	8	8	2.7	3	0	0	0	0	1	2.3
at Utah State	01/09/19	8	0-0	.000	0-0	.000	0-0	.000	1	1	2	2.7	4	0	0	0	0	0	2.1
SAN DIEGO STATE	01/22/19	1	0-1	.000	0-0	.000	0-0	.000	0	2	2	2.6	1	0	0	0	0	0	2.0
UTAH STATE	02/05/19	1	0-0	.000	0-0	.000	0-0	.000	0	1	1	2.5	1	0	0	0	0	0	1.9
at UNLV	02/09/19	11	0-1	.000	0-0	.000	0-0	.000	1	1	2	2.5	2	0	0	0	0	0	1.8
BOISE STATE	02/13/19	6	1-1	1.000	0-0	.000	0-1	.000	1	2	3	2.5	0	0	0	0	0	2	1.8
Totals	0	158	10-24	.417	0-0	.000	14-23	.609	14	34	48	2.5	31	5	9	4	3	34	1.8

Games played: 19 Minutes/game: 8.3 Points/game: 1.8 FG Pct: 41.7 FT Pct: 60.9 Rebounds/game: 2.5 Assists/game: 0.3 Turnovers/game: 0.5 Assist/turnover ratio: 0.6 Steals/game: 0.2 Blocks/game: 0.2

							GRAY, Ch	ristiar)											
Season	an ac	min/ava	Total	net	3-Point fa-faa	nct	F-Throw ft-fta		off	Rebo	unds tot	21/0	nf	fo	act	to	blk	ctl	Scori	0
2018-19 TOTAL	<u>gp-gs</u> 19-0 19-0	min/avg 158/8.3 158/8.3	fg-fga 10-24 10-24	.417 .417	0-0 0-0	.000 .000	14-23 14-23	.609 .609	off 14 14	def 34 34	48 48	avg 2.5 2.5	31 31	0 0 0	ast 5 5	to 9 9	4 4	3 3	pts 34 34	avg 1.8 1.8

30 | 6 NCAA APPEARANCES (1981, '82, '84, 2000*, '01 & '16) • 10 NIT APPEARANCES • 1983 NIT CHAMPIONS



THE STAT CREW SYSTEM Fresno State Individual Game-by-Game (as of Feb 14, 2019) All games

#13 AGAU, Aguir

			Tota	al	3-Poir	nters	Free th	rows		Reboui	nds	1							
Opponent	Date gs	min	fg-fga	pct	3fg-fga	pct	ft-fta	pct	off	def	tot	avg	pf	а	t/o	blk	stl	pts	avg
ALASKA-ANCHORAGE	11/06/18	19	1-6	.167	0-1	.000	1-1	1.000	1	5	6	6.0	4	0	0	2	0	3	3.0
at TCU	11/15/18	7	0-5	.000	0-2	.000	0-0	.000	1	0	1	3.5	1	0	1	0	0	0	1.5
vs Northwestern	11/22/18	9	1-1	1.000	0-0	.000	0-0	.000	0	1	1	2.7	3	0	1	1	0	2	1.7
vs Miami	11/23/18	3	0-0	.000	0-0	.000	0-0	.000	0	0	0	2.0	1	0	2	0	0	0	1.3
vs Hawaii	11/25/18	12	2-3	.667	1-2	.500	0-0	.000	0	0	0	1.6	3	2	0	0	2	5	2.0
PACIFIC	11/28/18	9	1-5	.200	0-2	.000	0-0	.000	0	3	3	1.8	0	1	0	0	0	2	2.0
CAL POLY	12/01/18	5	0-2	.000	0-0	.000	1-2	.500	1	1	2	1.9	1	1	1	0	0	1	1.9
WEBER STATE	12/05/18	12	1-3	.333	0-1	.000	0-0	.000	1	5	6	2.4	1	0	0	0	0	2	1.9
LONG BEACH STATE	12/08/18	23	4-6	.667	1-2	.500	1-3	.333	5	3	8	3.0	2	1	2	1	0	10	2.8
CALIFORNIA	12/19/18	8	1-1	1.000	0-0	.000	0-0	.000	0	1	1	2.8	2	1	1	0	0	2	2.7
UT-MARTIN	12/22/18	18	6-7	.857	0-1	.000	1-1	1.000	2	3	5	3.0	2	1	0	0	1	13	3.6
UTAH VALLEY	12/29/18	10	0-0	.000	0-0	.000	4-8	.500	1	2	3	3.0	1	1	0	0	0	4	3.7
at San Jose State	01/02/19	8	0-1	.000	0-1	.000	0-0	.000	0	0	0	2.8	2	0	0	0	1	0	3.4
COLORADO STATE	01/05/19	5	0-1	.000	0-1	.000	0-0	.000	0	1	1	2.6	1	0	0	0	0	0	3.1
at Utah State	01/09/19	7	0-1	.000	0-0	.000	0-0	.000	0	2	2	2.6	1	0	1	0	0	0	2.9
NEVADA	01/12/19	4	1-3	.333	1-1	1.000	0-0	.000	0	0	0	2.4	0	0	0	0	0	3	2.9
at Boise State	01/19/19	13	3-4	.750	0-1	.000	0-0	.000	1	1	2	2.4	3	0	1	0	0	6	3.1
SAN DIEGO STATE	01/22/19	12	1-3	.333	1-2	.500	0-0	.000	2	0	2	2.4	4	0	0	0	0	3	3.1
at Colorado State	01/26/19	8	1-4	.250	1-3	.333	0-0	.000	0	1	1	2.3	3	1	1	0	0	3	3.1
at Wyoming	01/30/19	11	2-6	.333	0-0	.000	2-2	1.000	2	1	3	2.4	4	0	1	0	1	6	3.3
NEW MEXICO	02/02/19	6	1-1	1.000	0-0	.000	0-0	.000	0	0	0	2.2	2	0	0	0	0	2	3.2
UTAH STATE	02/05/19	4	1-3	.333	1-1	1.000	0-0	.000	1	0	1	2.2	1	0	1	0	0	3	3.2
at UNLV	02/09/19	6	0-0	.000	0-0	.000	0-0	.000	0	1	1	2.1	0	0	0	0	1	0	3.0
BOISE STATE	02/13/19	12	0-0	.000	0-0	.000	0-0	.000	2	0	2	2.1	0	1	0	0	1	0	2.9
Totals	0	231	27-66	.409	6-21	.286	10-17	.588	20	31	51	2.1	42	10	13	4	7	70	2.9

Games played: 24 Minutes/game: 9.6 Points/game: 2.9 FG Pct: 40.9 3FG Pct: 28.6 FT Pct: 58.8 Rebounds/game: 2.1 Assists/game: 0.4 Turnovers/game: 0.5 Assist/turnover ratio: 0.8 Steals/game: 0.3 Blocks/game: 0.2

							AGAU, A	Aguir												
Season	gp-gs	min/avg	Total fg-fga	pct	3-Point fg-fga	pct	F-Throw ft-fta	s pct	off	Rebo def	unds tot	avg	pf	fo	ast	to	blk	stl	Scori pts	ng avg
2018-19 TOTAL	24-0 24-0	231/9.6 231/9.6	27-66 27-66	.409 .409	6-21 6-21	.286 .286	10-17 10-17	.588 .588	20 20	31 31	51 51	2.1 2.1	42 42	0 0	10 10	13 13	4 4	7 7	70 70	2.9 2.9
																			يسي ا	5



31

THE STAT CREW SYSTEM Fresno State Individual Game-by-Game (as of Feb 14, 2019) All games

#20 BITTNER, Sam

			Tota	al	3-Poin	iters	Free th	rows		Rebou	inds								
Opponent	Date gs	s min	fg-fga	pct	3fg-fga	pct	ft-fta	pct	off	def	tot	avg	pf	а	t/o	blk	stl	pts	avg
ALASKA-ANCHORAGE	11/06/18 *	25	2-6	.333	0-4	.000	1-2	.500	2	5	7	7.0	3	2	1	0	0	5	5.0
at TCU	11/15/18 *	31	1-3	.333	0-2	.000	0-0	.000	2	5	7	7.0	4	5	0	1	1	2	3.5
vs Northwestern	11/22/18 *	31	4-5	.800	4-5	.800	2-2	1.000	1	3	4	6.0	2	1	2	0	1	14	7.0
vs Miami	11/23/18 *	33	2-4	.500	0-2	.000	0-0	.000	3	2	5	5.8	3	6	0	0	0	4	6.3
vs Hawaii	11/25/18 *	29	4-6	.667	3-5	.600	0-1	.000	0	5	5	5.6	2	1	3	0	1	11	7.2
PACIFIC	11/28/18 *	36	6-7	.857	3-3	1.000	1-1	1.000	1	4	5	5.5	2	4	2	0	3	16	8.7
CAL POLY	12/01/18 *	33	2-2	1.000	1-1	1.000	0-0	.000	2	5	7	5.7	2	0	1	0	2	5	8.1
WEBER STATE	12/05/18 *	29	1-3	.333	1-2	.500	0-0	.000	2	2	4	5.5	4	3	1	0	1	3	7.5
LONG BEACH STATE	12/08/18 *	17	2-3	.667	0-0	.000	0-0	.000	0	1	1	5.0	4	2	2	1	0	4	7.1
CALIFORNIA	12/19/18 *	33	4-8	.500	0-1	.000	2-2	1.000	3	3	6	5.1	3	3	1	0	0	10	7.4
UT-MARTIN	12/22/18 *	27	2-3	.667	2-2	1.000	0-0	.000	1	2	3	4.9	3	3	2	2	0	6	7.3
UTAH VALLEY	12/29/18 *	33	0-2	.000	0-1	.000	4-4	1.000	4	3	7	5.1	3	1	2	0	2	4	7.0
at San Jose State	01/02/19 *	32	0-3	.000	0-1	.000	2-2	1.000	1	4	5	5.1	3	4	2	0	3	2	6.6
COLORADO STATE	01/05/19 *	35	6-8	.750	4-5	.800	1-2	.500	0	3	3	4.9	2	1	0	0	1	17	7.4
at Utah State	01/09/19 *	33	3-4	.750	2-2	1.000	0-0	.000	1	5	6	5.0	3	1	0	0	0	8	7.4
NEVADA	01/12/19 *	36	0-3	.000	0-2	.000	0-0	.000	3	3	6	5.1	3	1	0	0	1	0	6.9
at Boise State	01/19/19 *	31	2-5	.400	0-1	.000	2-2	1.000	1	2	3	4.9	4	3	2	0	0	6	6.9
SAN DIEGO STATE	01/22/19 *	37	5-10	.500	4-7	.571	4-7	.571	1	6	7	5.1	1	1	0	0	1	18	7.5
at Colorado State	01/26/19 *	33	0-6	.000	0-4	.000	0-0	.000	2	2	4	5.0	2	2	3	0	3	0	7.1
at Wyoming	01/30/19 *	32	1-6	.167	1-3	.333	3-6	.500	2	4	6	5.1	3	3	1	0	4	6	7.1
NEW MEXICO	02/02/19 *	34	2-4	.500	1-2	.500	1-2	.500	1	4	5	5.0	3	0	0	0	0	6	7.0
UTAH STATE	02/05/19 *	36	5-9	.556	3-5	.600	0-0	.000	1	2	3	5.0	1	2	1	1	2	13	7.3
at UNLV	02/09/19 *	37	3-8	.375	2-6	.333	0-0	.000	0	4	4	4.9	2	3	1	0	1	8	7.3
BOISE STATE	02/13/19 *	29	0-3	.000	0-2	.000	0-0	.000	0	2	2	4.8	2	2	2	0	0	0	7.0
Totals	24	4 762	57-121	.471	31-68	.456	23-33	.697	34	81	115	4.8	64	54	29	5	27	168	7.0

Games played: 24 Minutes/game: 31.8 Points/game: 7.0 FG Pct: 47.1 3FG Pct: 45.6 FT Pct: 69.7 Rebounds/game: 4.8 Assists/game: 2.3 Turnovers/game: 1.2 Assist/turnover ratio: 1.9 Steals/game: 1.1 Blocks/game: 0.2

							BITTNER	, Sam												
			Total		3-Point		F-Throw	s		Rebo	unds								Scori	ng
Season	gp-gs	min/avg	fg-fga	pct	fg-fga	pct	ft-fta	pct	off	def	tot	avg	pf	fo	ast	to	blk	stl	pts	avg
2015-16	18-4	165/9.2	6-16	.375	5-14	.357	2-5	.400	2	15	17	0.9	19	1	5	1	1	3	19	1.1
2016-17	26-9	341/13.1	12-46	.261	8-33	.242	1-2	.500	16	31	47	1.8	45	0	24	14	6	11	33	1.3
2017-18	32-26	817/25.5	57-113	.504	39-81	.481	16-20	.800	27	65	92	2.9	91	4	52	27	10	35	169	5.3
2018-19	24-24	762/31.8	57-121	.471	31-68	.456	23-33	.697	34	81	115	4.8	64	0	54	29	5	27	168	7.0
TOTAL	100-63	2085/20.9	132-296	.446	83-196	.423	42-60	.700	79	192	271	2.7	219	5	135	71	22	76	389	3.9



33

2018-19 INDIVIDUAL GAME-BY-GAME STATISTICS

THE STAT CREW SYSTEM Fresno State Individual Game-by-Game (as of Feb 14, 2019) All games

#21 TAYLOR, Deshon

				Total		3-Point	ers	Free th	OWS		Reboui	nds								
Opponent	Date g	s r	min	fg-fga	pct	3fg-fga	pct	ft-fta	pct	off	def	tot	avg	pf	а	t/o	blk	stl	pts	avg
ALASKA-ANCHORAGE	11/06/18 *	*	34	2-6	.333	2-4	.500	5-6	.833	0	2	2	2.0	3	6	1	1	4	11	11.0
at TCU	11/15/18 '	*	31	4-13	.308	0-4	.000	5-7	.714	0	4	4	3.0	3	3	1	0	1	13	12.0
vs Northwestern	11/22/18 *	*	35	4-12	.333	2-6	.333	2-4	.500	0	3	3	3.0	2	5	5	0	1	12	12.0
vs Miami	11/23/18 *	*	32	8-14	.571	2-6	.333	7-8	.875	0	2	2	2.8	4	3	6	0	3	25	15.3
vs Hawaii	11/25/18 *	*	38	6-11	.545	2-4	.500	6-6	1.000	1	1	2	2.6	1	5	2	0	0	20	16.2
PACIFIC	11/28/18 *	*	44	6-12	.500	1-5	.200	9-11	.818	0	3	3	2.7	4	7	1	1	3	22	17.2
CAL POLY	12/01/18 *	*	38	8-13	.615	4-8	.500	12-14	.857	1	4	5	3.0	4	6	2	2	1	32	19.3
WEBER STATE	12/05/18 *	*	37	4-10	.400	1-3	.333	0-0	.000	0	8	8	3.6	2	5	7	0	1	9	18.0
at San Jose State	01/02/19		26	4-10	.400	1-7	.143	0-1	.000	0	0	0	3.2	0	4	2	0	1	9	17.0
COLORADO STATE	01/05/19 *	*	35	5-11	.455	2-8	.250	9-9	1.000	1	2	3	3.2	3	7	2	0	0	21	17.4
at Utah State	01/09/19 *	*	36	4-13	.308	2-3	.667	1-3	.333	0	2	2	3.1	2	4	2	0	3	11	16.8
NEVADA	01/12/19 *	*	36	5-11	.455	2-4	.500	4-7	.571	0	5	5	3.3	4	4	2	1	0	16	16.8
at Boise State	01/19/19 *	*	33	4-10	.400	1-4	.250	6-6	1.000	0	3	3	3.2	1	4	0	0	2	15	16.6
SAN DIEGO STATE	01/22/19 *	*	38	3-9	.333	3-6	.500	0-0	.000	0	2	2	3.1	5	4	4	0	0	9	16.1
at Colorado State	01/26/19 *	*	40	7-15	.467	5-9	.556	5-7	.714	2	4	6	3.3	1	7	2	0	2	24	16.6
at Wyoming	01/30/19 *	*	38	1-7	.143	1-4	.250	3-4	.750	0	1	1	3.2	2	3	2	0	2	6	15.9
NEW MEXICO	02/02/19 *	*	35	7-14	.500	0-3	.000	6-10	.600	1	6	7	3.4	3	4	6	0	2	20	16.2
UTAH STATE	02/05/19 *	*	34	6-13	.462	3-6	.500	2-2	1.000	4	0	4	3.4	3	2	3	0	1	17	16.2
at UNLV	02/09/19 *	*	38	6-12	.500	4-8	.500	2-5	.400	3	3	6	3.6	1	3	3	0	1	18	16.3
BOISE STATE	02/13/19 *	*	31	3-8	.375	2-6	.333	3-4	.750	1	1	2	3.5	4	2	5	0	3	11	16.1
Totals	1	9 7	709	97-224	.433	40-108	.370	87-114	.763	14	56	70	3.5	52	88	58	5	31	321	16.1

Games played: 20 Minutes/game: 35.5 Points/game: 16.1 FG Pct: 43.3 3FG Pct: 37.0 FT Pct: 76.3 Rebounds/game: 3.5 Assists/game: 4.4 Turnovers/game: 2.9 Assist/turnover ratio: 1.5 Steals/game: 1.6 Blocks/game: 0.3

							FAYLOR, [Desho	n											
			Total		3-Point		F-Throw	s		Rebc	ounds								Scori	ng
Season	gp-gs	min/avg	fg-fga	pct	fg-fga	pct	ft-fta	pct	off	def	tot	avg	pf	fo	ast	to	blk	stl	pts	avg
2014-15* 2016-17	33-10 33-15	765/23.2 929/28.2	80-196 108-244	.408 .443	41-104 50-124	.394 .403	49-61 145-165	.803 .879	18 16	49 63	67 79	2.0 2.4	64 60	0 0	44 68	40 52	2	29 41	250 411	7.6 12.5
2017-18	32-30	1083/33.8	155-353	.439	59-153	.386	200-240	.833	12	89	101	3.2	72	0	83	79	5	49	569	17.8
2018-19	20-19	709/35.5	97-224	.433	40-108	.370	87-114	.763		56	70	3.5	52	1	88	58	5	31	321	16.1
TOTAL	85-64	2721/32.0	360-821	.438	149-385	.387	432-519	.832	42	208	250	2.9	184	1	239	189	12	121	1301	15.3
All*	118-74	3486/29.5	440-1017	.433	190-489	.389	481-580	.829	60	257	317	2.7	248	1	283	229	14	150	1551	13.1

* Statistics from prior team/school

6 NCAA APPEARANCES (1981, '82, '84, 2000*, '01 & '16) • 10 NIT APPEARANCES • 1983 NIT CHAMPIONS

THE STAT CREW SYSTEM Fresno State Individual Game-by-Game (as of Feb 14, 2019) All games

#32 GRIMES, Nate

				Total		3-Poin	ters	Free th	OWS		Rebou	inds	- 1							
Opponent	Date	gs	min	fg-fga	pct	3fg-fga	pct	ft-fta	pct	off	def	tot	avg	pf	а	t/o	blk	stl	pts	avg
at TCU	11/15/18		21	4-10	.400	0-0	.000	0-0	.000	2	4	6	6.0	2	0	2	0	0	8	8.0
vs Northwestern	11/22/18	*	27	6-9	.667	0-1	.000	0-0	.000	2	7	9	7.5	3	1	2	0	1	12	10.0
vs Miami	11/23/18	*	27	4-9	.444	0-0	.000	1-2	.500	5	10	15	10.0	2	1	1	4	0	9	9.7
vs Hawaii	11/25/18	*	16	1-5	.200	0-0	.000	4-4	1.000	2	5	7	9.3	4	1	0	2	0	6	8.8
PACIFIC	11/28/18	*	22	3-4	.750	0-0	.000	0-0	.000	1	2	3	8.0	4	0	3	3	0	6	8.2
CAL POLY	12/01/18	*	24	3-6	.500	0-0	.000	6-8	.750	2	4	6	7.7	0	1	1	2	0	12	8.8
WEBER STATE	12/05/18	*	20	7-11	.636	0-0	.000	0-0	.000	1	6	7	7.6	1	1	1	2	2	14	9.6
LONG BEACH STATE	12/08/18	*	26	6-10	.600	1-2	.500	2-2	1.000	3	11	14	8.4	3	3	2	1	2	15	10.3
CALIFORNIA	12/19/18	*	24	8-11	.727	0-0	.000	1-2	.500	1	4	5	8.0	3	0	2	0	2	17	11.0
UT-MARTIN	12/22/18	*	26	5-9	.556	0-1	.000	4-4	1.000	1	5	6	7.8	2	0	1	2	4	14	11.3
UTAH VALLEY	12/29/18	*	33	3-9	.333	0-1	.000	0-3	.000	3	10	13	8.3	1	2	1	4	0	6	10.8
at San Jose State	01/02/19	*	26	9-14	.643	0-1	.000	1-1	1.000	2	10	12	8.6	3	1	2	2	1	19	11.5
COLORADO STATE	01/05/19	*	26	7-9	.778	0-0	.000	3-4	.750	3	7	10	8.7	5	1	3	1	2	17	11.9
at Utah State	01/09/19	*	19	4-7	.571	0-1	.000	1-1	1.000	3	5	8	8.6	4	2	1	3	0	9	11.7
NEVADA	01/12/19	*	32	6-9	.667	1-1	1.000	2-4	.500	2	9	11	8.8	2	0	2	3	0	15	11.9
at Boise State	01/19/19	*	31	3-8	.375	0-0	.000	1-2	.500	3	5	8	8.8	0	0	2	3	0	7	11.6
SAN DIEGO STATE	01/22/19	*	38	6-11	.545	0-1	.000	1-2	.500	7	8	15	9.1	3	1	2	0	1	13	11.7
at Colorado State	01/26/19	*	29	6-11	.545	0-0	.000	4-4	1.000	5	7	12	9.3	3	0	1	1	1	16	11.9
at Wyoming	01/30/19	*	30	7-9	.778	1-1	1.000	1-3	.333	0	3	3	8.9	2	0	3	2	1	16	12.2
NEW MEXICO	02/02/19	*	31	9-14	.643	0-2	.000	1-3	.333	7	12	19	9.5	2	1	1	0	0	19	12.5
UTAH STATE	02/05/19	*	27	2-4	.500	0-1	.000	2-4	.500	1	4	5	9.2	0	1	1	1	1	6	12.2
at UNLV	02/09/19	*	24	5-7	.714	0-0	.000	3-4	.750	3	8	11	9.3	3	1	3	0	0	13	12.2
BOISE STATE	02/13/19	*	30	4-7	.571	0-1	.000	5-8	.625	1	14	15	9.6	1	1	2	3	1	13	12.3
Totals		22	609	118-203	.581	3-14	.214	43-65	.662	60	160	220	9.6	53	19	39	39	19	282	12.3

Games played: 23 Minutes/game: 26.5 Points/game: 12.3 FG Pct: 58.1 3FG Pct: 21.4 FT Pct: 66.2 Rebounds/game: 9.6 Assists/game: 0.8 Turnovers/game: 1.7 Assist/turnover ratio: 0.5 Steals/game: 0.8 Blocks/game: 1.7

							GRIMES,	Nate												
			Total		3-Point		F-Throw	s		Rebou	unds								Scori	ng
Season	gp-gs	min/avg	fg-fga	pct	fg-fga	pct	ft-fta	pct	off	def	tot	avg	pf	fo	ast	to	blk	stl	pts	avg
2016-17	13-0	82/6.3	8-21	.381	0-0	.000	6-11	.545	14	9	23	1.8	12	0	1	4	3	3	22	1.7
2017-18	29-0	363/12.5	57-90	.633	0-0	.000	18-40	.450	64	94	158	5.4	54	1	5	17	32	7	132	4.6
2017-18 2018-19	29-0 23-22	363/12.5 609/26.5	57-90 118-203	.633 .581	0-0 3-14	.000 .214	18-40 43-65	.450 .662		94 160	158 220	5.4 9.6	54 53	1 1	5 19	17 39	32 39	7 19	132 282	
														1 1	5 19	17 39		7 19		



THE STAT CREW SYSTEM Fresno State Individual Game-by-Game (as of Feb 14, 2019) All games

#35 ROJAS, Lazaro

			Tota	al	3-Point	ers	Free th	rows		Rebou	nds								
Opponent	Date gs	min	fg-fga	pct	3fg-fga	pct	ft-fta	pct	off	def	tot	avg	pf	а	t/o	blk	stl	pts	avg
ALASKA-ANCHORAGE	11/06/18 *	16	4-6	.667	0-0	.000	0-1	.000	0	4	4	4.0	1	0	1	0	0	8	8.0
at TCU	11/15/18 *	8	0-3	.000	0-0	.000	0-0	.000	2	0	2	3.0	0	0	1	0	0	0	4.0
vs Miami	11/23/18	3	0-0	.000	0-0	.000	0-0	.000	0	0	0	2.0	0	0	1	0	0	0	2.7
vs Hawaii	11/25/18	10	1-3	.333	0-0	.000	1-2	.500	0	2	2	2.0	1	0	0	0	0	3	2.8
PACIFIC	11/28/18	19	4-6	.667	0-0	.000	1-5	.200	6	3	9	3.4	2	1	2	2	0	9	4.0
CAL POLY	12/01/18	15	2-3	.667	0-0	.000	2-2	1.000	1	0	1	3.0	0	0	1	2	0	6	4.3
WEBER STATE	12/05/18	18	2-2	1.000	0-0	.000	6-8	.750	3	3	6	3.4	3	0	1	0	0	10	5.1
LONG BEACH STATE	12/08/18	7	1-3	.333	0-0	.000	2-3	.667	1	4	5	3.6	1	0	0	0	0	4	5.0
CALIFORNIA	12/19/18	3	0-0	.000	0-0	.000	0-0	.000	0	0	0	3.2	0	0	0	1	1	0	4.4
UT-MARTIN	12/22/18	3	0-1	.000	0-0	.000	0-0	.000	0	1	1	3.0	1	0	1	0	0	0	4.0
UTAH VALLEY	12/29/18	5	0-2	.000	0-0	.000	2-2	1.000	0	0	0	2.7	1	0	0	0	0	2	3.8
at San Jose State	01/02/19	5	0-0	.000	0-0	.000	2-2	1.000	1	3	4	2.8	0	1	3	0	0	2	3.7
at Utah State	01/09/19	13	2-3	.667	0-0	.000	0-0	.000	0	0	0	2.6	1	0	1	0	0	4	3.7
NEVADA	01/12/19	8	0-1	.000	0-0	.000	0-0	.000	0	1	1	2.5	4	0	3	1	0	0	3.4
at Boise State	01/19/19	7	1-3	.333	0-0	.000	0-0	.000	1	1	2	2.5	1	0	2	0	0	2	3.3
SAN DIEGO STATE	01/22/19	1	0-0	.000	0-0	.000	0-0	.000	0	1	1	2.4	0	0	1	0	0	0	3.1
at Colorado State	01/26/19	11	3-3	1.000	0-0	.000	1-3	.333	0	5	5	2.5	3	0	2	1	0	7	3.4
at Wyoming	01/30/19	7	1-2	.500	0-0	.000	0-0	.000	2	2	4	2.6	1	0	1	1	1	2	3.3
NEW MEXICO	02/02/19	9	1-2	.500	0-0	.000	3-4	.750	2	2	4	2.7	2	0	0	0	0	5	3.4
UTAH STATE	02/05/19	13	0-1	.000	0-0	.000	0-0	.000	0	1	1	2.6	1	1	2	0	1	0	3.2
at UNLV	02/09/19	2	0-1	.000	0-0	.000	0-0	.000	0	1	1	2.5	1	0	0	0	0	0	3.0
BOISE STATE	02/13/19	3	0-0	.000	0-0	.000	0-0	.000	0	1	1	2.5	0	0	1	0	0	0	2.9
Totals	2	186	22-45	.489	0-0	.000	20-32	.625	19	35	54	2.5	24	3	24	8	3	64	2.9

Games played: 22 Minutes/game: 8.5 Points/game: 2.9 FG Pct: 48.9 FT Pct: 62.5 Rebounds/game: 2.5 Assists/game: 0.1 Turnovers/game: 1.1 Assist/turnover ratio: 0.1 Steals/game: 0.1 Blocks/game: 0.4

							ROJAS, L	azaro												
Season	qp-qs	min/avg	Total fg-fga	pct	3-Point fa-faa	pct	F-Throw ft-fta	s pct	off	Rebo def	unds tot	avq	pf	fo	ast	to	blk	stl	Scorii pts	ng avq
2017-18 2018-19 TOTAL	8-0 22-2 30-2	17/2.1 186/8.5 203/6.8	1-3 22-45 23-48	.333 .489 .479	0-1 0-0 0-1	.000 .000 .000	0-0 20-32 20-32	.000 .625 .625	2 19 21	2 35 37	4 54 58	0.5 2.5 1.9	1 24 25	0 0 0	1 3 4	1 24 25	0 8 8	0 3 3	2 64 66	0.3 2.9 2.2

35

6 NCAA APPEARANCES (1981, '82, '84, 2000*, '01 & '16) • 10 NIT APPEARANCES • 1983 NIT CHAMPIONS

THE STAT CREW SYSTEM Fresno State Individual Game-by-Game (as of Feb 14, 2019) All games

#55 BLACKWELL, Noah

				Tota	al	3-Poin	ters	Free th	rows		Rebour	nds								
Opponent	Date	gs	min	fg-fga	pct	3fg-fga	pct	ft-fta	pct	off	def	tot	avg	pf	а	t/o	blk	stl	pts	avg
ALASKA-ANCHORAGE	11/06/18	*	27	3-9	.333	2-6	.333	1-2	.500	0	0	0	0.0	1	3	1	0	1	9	9.0
at TCU	11/15/18	*	24	2-5	.400	1-3	.333	0-0	.000	0	2	2	1.0	1	8	2	0	2	5	7.0
vs Northwestern	11/22/18		23	0-3	.000	0-2	.000	0-0	.000	0	1	1	1.0	2	3	0	0	0	0	4.7
vs Miami	11/23/18		28	0-2	.000	0-1	.000	0-0	.000	0	3	3	1.5	3	5	4	0	0	0	3.5
vs Hawaii	11/25/18		30	4-4	1.000	1-1	1.000	0-0	.000	0	3	3	1.8	2	2	4	0	0	9	4.6
PACIFIC	11/28/18		25	1-4	.250	1-3	.333	0-0	.000	1	2	3	2.0	0	2	1	1	1	3	4.3
CAL POLY	12/01/18		21	0-3	.000	0-3	.000	0-0	.000	0	1	1	1.9	3	1	0	0	3	0	3.7
WEBER STATE	12/05/18	*	37	5-10	.500	3-6	.500	3-4	.750	0	1	1	1.8	1	3	2	0	2	16	5.3
LONG BEACH STATE	12/08/18	*	38	9-19	.474	3-8	.375	1-1	1.000	3	3	6	2.2	3	6	1	0	3	22	7.1
CALIFORNIA	12/19/18	*	37	5-9	.556	2-3	.667	1-1	1.000	1	6	7	2.7	4	9	2	0	0	13	7.7
UT-MARTIN	12/22/18	*	30	5-9	.556	2-5	.400	0-0	.000	0	4	4	2.8	0	8	1	0	1	12	8.1
UTAH VALLEY	12/29/18	*	39	3-11	.273	1-6	.167	2-2	1.000	0	2	2	2.8	2	5	3	0	1	9	8.2
at San Jose State	01/02/19	*	31	6-10	.600	5-8	.625	0-0	.000	0	2	2	2.7	1	6	5	0	0	17	8.8
COLORADO STATE	01/05/19	*	28	1-5	.200	0-4	.000	0-0	.000	0	3	3	2.7	1	3	3	0	0	2	8.4
at Utah State	01/09/19	*	33	5-9	.556	3-5	.600	0-0	.000	0	4	4	2.8	4	6	3	0	3	13	8.7
NEVADA	01/12/19	*	26	1-4	.250	1-3	.333	2-2	1.000	2	1	3	2.8	1	5	4	1	1	5	8.4
at Boise State	01/19/19	*	18	2-6	.333	1-5	.200	0-0	.000	0	1	1	2.7	1	0	2	0	0	5	8.2
at Wyoming	01/30/19		20	3-4	.750	3-4	.750	0-0	.000	1	0	1	2.6	1	3	0	0	1	9	8.3
NEW MEXICO	02/02/19		25	2-6	.333	1-2	.500	0-0	.000	0	1	1	2.5	1	1	3	0	1	5	8.1
UTAH STATE	02/05/19		30	4-6	.667	1-3	.333	0-0	.000	0	2	2	2.5	1	4	0	0	0	9	8.2
at UNLV	02/09/19	*	30	5-8	.625	3-5	.600	0-0	.000	1	0	1	2.4	1	2	0	0	0	13	8.4
BOISE STATE	02/13/19	*	33	3-7	.429	2-6	.333	2-2	1.000	0	1	1	2.4	3	1	1	1	0	10	8.5
Totals		14	633	69-153	.451	36-92	.391	12-14	.857	9	43	52	2.4	37	86	42	3	20	186	8.5

Games played: 22 Minutes/game: 28.8 Points/game: 8.5 FG Pct: 45.1 3FG Pct: 39.1 FT Pct: 85.7 Rebounds/game: 2.4 Assists/game: 3.9 Turnovers/game: 1.9 Assist/turnover ratio: 2.0 Steals/game: 0.9 Blocks/game: 0.1

						E	BLACKWEL	_L, No	ah											
			Total		3-Point		F-Throw	s		Rebo	ounds								Scorii	ng
Season	gp-gs	min/avg	fg-fga	pct	fg-fga	pct	ft-fta	pct	off	def	tot	avg	pf	fo	ast	to	blk	stl	pts	avg
2015-16*	33-3	669/20.3	65-184	.353	44-121	.364	18-26	.692	15	46	61	1.8	57	0	72	29	2	11	192	5.8
2016-17*	28-15	684/24.4	86-206	.417	49-129	.380	6-7	.857	9	60	69	2.5	49	0	53	33	5	20	227	8.1
2018-19	22-14	633/28.8	69-153	.451	36-92	.391	12-14	.857	9	43	52	2.4	37	0	86	42	3	20	186	8.5
TOTAL	22-14	633/28.8	69-153	.451	36-92	.391	12-14	.857	9	43	52	2.4	37	0	86	42	3	20	186	8.5
All*	83-32	1986/23.9	220-543	.405	129-342	.377	36-47	.766	33	149	182	2.2	143	0	211	104	10	51	605	7.3

* Statistics from prior team/school



<u>37</u>

GAME HIGHS

Fresno	THE S State Team Hig	h/Low Analysis (as of Feb 14, 2019) All games	Fre	sno State High	Low Analysis (as of Feb 14, 2019) All games
	Fresno St	ate - TEAM GAME HIGHS		0.00	-
POINTS	95	CALIFORNIA (12/19/18)			onent - GAME HIGHS
	93 92	UT-MARTIN (12/22/18) LONG BEACH STATE (12/08/18)	POINTS	82 78	UTAH STATE (02/05/19) PACIFIC (11/28/18)
	91 83	ALASKA-ANCHORAGE (11/06/18) at UNLV (02/09/19)		78 77	vs Miami (11/23/18) at Utah State (01/09/19)
FIELD GOALS MADE	36	UT-MARTIN (12/22/18)		77	at TCU (11/15/18)
FIELD GOAL ATTEMPTS	36 75	LONG BEACH STATE (12/08/18) LONG BEACH STATE (12/08/18)	FIELD GOALS MADE	30 30	UTAH STATE (02/05/19) at TCU (11/15/18)
	71	at TCU (11/15/18)	FIELD GOAL ATTEMPTS	69	NEW MEXICO (02/02/19)
FIELD GOAL PERCENTAGE	.545 (36-66) .537 (29-54)	UT-MARTIN (12/22/18) at UNLV (02/09/19)		65 65	NEVADA (01/12/19) ALASKA-ANCHORAGE (11/06/18)
3 PT FIELD GOALS MADE	15 15	at UNLV (02/09/19) at Utah State (01/09/19)	FIELD GOAL PERCENTAGE	.545 (30-55) .517 (30-58)	UTAH STATE (02/05/19) at TCU (11/15/18)
3 PT FG ATTEMPTS	34	UT-MARTIN (12/22/18)	3 PT FIELD GOALS MADE	12	UTAH STATE (02/05/19)
	33 33	COLORADO STATE (01/05/19) ALASKA-ANCHORAGE (11/06/18)		10 10	at Colorado State (01/26/19) NEVADA (01/12/19)
3 PT FG PERCENTAGE	.550 (11-20) .517 (15-29)	vs Hawaii (11/25/18) at UNLV (02/09/19)		10 10	CAL POLY (12/01/18) PACIFIC (11/28/18)
FREE THROWS MADE	29	CALIFORNIA (12/19/18)	3 PT FG ATTEMPTS	37	NEW MEXICO (02/02/19)
FREE THROW ATTEMPTS	23 38	CAL POLY (12/01/18) CALIFORNIA (12/19/18)	3 PT FG PERCENTAGE	37 .500 (10-20)	NEVADA (01/12/19) at Colorado State (01/26/19)
FREE THROW PERCENTAGE	32 .857 (6-7)	NEW MEXICO (02/02/19) at San Jose State (01/02/19)	FREE THROWS MADE	.462 (12-26)	UTAH STATE (02/05/19) at Utah State (01/09/19)
	.842 (16-19)	vs Hawaii (11/25/18)		21	vs Miami (11/23/18)
REBOUNDS	51 45	NEW MEXICO (02/02/19) LONG BEACH STATE (12/08/18)	FREE THROW ATTEMPTS	32 30	at Colorado State (01/26/19) at Utah State (01/09/19)
ASSISTS	45 25	WEBER STATE (12/05/18) UT-MARTIN (12/22/18)	FREE THROW PERCENTAGE	.941 (16-17) .875 (7-8)	BOISE STATE (02/13/19) at Boise State (01/19/19)
	18	vs Northwestern (11/22/18)	REBOUNDS	45	ALASKA-ANCHORAGE (11/06/18)
STEALS	11 11	at Wyoming (01/30/19) UT-MARTIN (12/22/18)	ASSISTS	42 21	NEVADA (01/12/19) at Utah State (01/09/19)
	11	LONG BEACH STATE (12/08/18)	STEALS	20	at TCU (11/15/18) WEBER STATE (12/05/18)
BLOCKED SHOTS	7 7	CAL POLY (12/01/18) PACIFIC (11/28/18)	STEALS	11 9	NEW MEXICO (02/02/19)
TURNOVERS	20 17	vs Miami (11/23/18) SAN DIEGO STATE (01/22/19)		9 9	at Colorado State (01/26/19) UTAH VALLEY (12/29/18)
	17	WEBER STATE (12/05/18)	BLOCKED SHOTS	10	at TCU (11/15/18)
FOULS	17 25	PACIFIC (11/28/18) at Utah State (01/09/19)	TURNOVERS	9 20	at Utah State (01/09/19) PACIFIC (11/28/18)
	25	vs Miami (11/23/18)	FOULS	18 28	UT-MARTIN (12/22/18) CALIFORNIA (12/19/18)
Fres		STAT CREW SYSTEM Low Analysis (as of Feb 14, 2019)	Free		STAT CREW SYSTEM Low Analysis (as of Feb 14, 2019)
Fres			Fre		
Fres	sno State High/	Low Analysis (as of Feb 14, 2019)	Fre	sno State High/	Low Analysis (as of Feb 14, 2019)
Free	sno State High/ Fresno	Low Analysis (as of Feb 14, 2019) All games 9 State - GAME LOWS UTAH VALLEY (12/29/18)	POINTS	sno State High/ Opp	Low Analysis (as of Feb 14, 2019) All games onent - GAME LOWS WEBER STATE (12/05/18)
	sno State High/ Fresno 60 63 64	Low Analysis (as of Feb 14, 2019) All games State - GAME LOWS UTAH VALLEY (12/29/18) at Boise State (01/19/19) NEVADA (01/12/19)		sno State High/ Opp 52 53 53	'Low Analysis (as of Feb 14, 2019) All games onent - GAME LOWS WEBER STATE (12/05/18) UT-MARTIN (12/22/18) at San Jose State (01/02/19)
	sno State High/ Fresno 60 63	Low Analysis (as of Feb 14, 2019) All games State - GAME LOWS UTAH VALLEY (12/29/18) at Boise State (01/19/19)		sno State High/ Opp 52 53	Low Analysis (as of Feb 14, 2019) All games onent - GAME LOWS WEBER STATE (12/05/18) UT-MARTIN (12/22/18)
	500 State High/ Fresno 63 64 65 65 18	Low Analysis (as of Feb 14, 2019) All games State - GAME LOWS UTAH VALLEY (12/29/18) at Boise State (01/19/19) NEVADA (01/12/19) at Colorado State (01/26/19) BOISE STATE (02/13/19) UTAH VALLEY (12/29/18)		sno State High/ Opp 52 53 53 53 53 53 53 53 53 53 53 53 53 53	Low Analysis (as of Feb 14, 2019) All games onent - GAME LOWS WEBER STATE (12/05/18) UT-MARTIN (12/22/18) at San Jose State (01/02/19) at Boise State (01/19/19) vs Northwestern (11/22/18) WEBER STATE (12/05/18)
POINTS FIELD GOALS MADE	500 State High/ 60 63 64 65 65 18 21 21	Low Analysis (as of Feb 14, 2019) All games State - GAME LOWS UTAH VALLEY (12/29/18) at Boise State (01/19/19) NEVADA (01/12/19) at Colorado State (01/26/19) BOISE STATE (02/13/19) UTAH VALLEY (12/29/18) SAN DIEGO STATE (01/22/19) BOISE STATE (02/13/19)	POINTS FIELD GOALS MADE	sno State High/ Opp 52 53 53 53 59 17 18 18 18	'Low Analysis (as of Feb 14, 2019) All games onent - GAME LOWS WEBER STATE (12/05/18) UT-MARTIN (12/22/18) at San Jose State (01/02/19) at Boise State (01/19/19) vs Northwestern (11/22/18) WEBER STATE (12/05/18) vs Northwestern (11/22/18) at San Jose State (01/02/19)
POINTS	500 State High/ Fresno 60 63 64 65 65 18 21 21 21 21 47	Low Analysis (as of Feb 14, 2019) All games State - GAME LOWS UTAH VALLEY (12/29/18) at Boise State (01/19/19) NEVADA (01/12/19) at Colorado State (01/26/19) BOISE STATE (02/13/19) UTAH VALLEY (12/29/18) SAN DIEGO STATE (01/22/19) BOISE STATE (02/13/19)	POINTS	sno State High/ Opp 52 53 53 53 59 17 18	Low Analysis (as of Feb 14, 2019) All games MEBER STATE (12/05/18) UT-MARTIN (12/22/18) at San Jose State (01/02/19) at Boise State (01/02/19) vs Northwestern (11/22/18) WEBER STATE (12/05/18) vs Northwestern (11/22/18) at San Jose State (01/02/19) at Wyoming (01/30/19)
POINTS FIELD GOALS MADE	sno State High/ Fresno 60 63 64 65 65 18 21 21 21 21 21 21 21 340 (18-53)	Low Analysis (as of Feb 14, 2019) All games State - GAME LOWS UTAH VALLEY (12/29/18) at Boise State (01/19/19) NEVADA (01/12/19) at Colorado State (01/26/19) BOISE STATE (02/13/19) UTAH VALLEY (12/29/18) SAN DIEGO STATE (01/22/19) BOISE STATE (02/13/19) BOISE STATE (02/13/19) BOISE STATE (02/13/19) BOISE STATE (02/13/19) WTAH VALLEY (12/29/18) UTAH VALLEY (12/29/18)	POINTS FIELD GOALS MADE	sno State High/ Opp 52 53 53 53 53 53 53 53 53 53 53 53 53 53	Low Analysis (as of Feb 14, 2019) All games ment - GAME LOWS WEBER STATE (12/05/18) UT-MARTIN (12/22/18) at Sone State (01/02/19) at Boise State (01/02/19) vs Northwestern (11/22/18) WEBER STATE (12/05/18) vs Northwestern (11/22/18) at San Jose State (01/02/19) at San Jose State (01/02/19) at Wyoming (01/30/19) at Utah State (01/09/19) NEW MEXICO (02/02/19)
POINTS FIELD GOALS MADE FIELD GOAL ATTEMPTS	Sino State High/ Fresho 60 63 64 65 65 18 21 21 47 48 .340<(18-53)	Low Analysis (as of Feb 14, 2019) All games State - GAME LOWS UTAH VALLEY (12/29/18) at Boise State (01/19/19) NEVADA (01/12/19) at Colorado State (01/26/19) BOISE STATE (02/13/19) UTAH VALLEY (12/29/18) BOISE STATE (02/13/19) BOISE STATE (02/13/19) BOISE STATE (02/13/19) SN orthwestern (11/22/18) UTAH VALLEY (12/29/18) at Colorado State (01/26/19) NEW MEXICO (02/02/19)	POINTS FIELD GOALS MADE FIELD GOAL ATTEMPTS FIELD GOAL PERCENTAGE	sno State High/ 52 53 53 53 59 17 18 18 46 49 .319 (22-69) .333 (21-63)	Low Analysis (as of Feb 14, 2019) All games onent - GAME LOWS WEBER STATE (12/05/18) UT-MARTIN (12/22/18) at San Jose State (01/02/19) at Boise State (01/02/19) vs Northwestern (11/22/18) WEBER STATE (12/05/18) vs Northwestern (11/22/18) at San Jose State (01/02/19) at Wyoming (01/30/19) at Utah State (01/09/19) NEW MEXICO (02/02/19) WEBER STATE (12/05/18) UT-MARTIN (12/22/18)
POINTS FIELD GOALS MADE FIELD GOAL ATTEMPTS FIELD GOAL PERCENTAGE 3 PT FIELD GOALS MADE	sno State High/ Fresno 60 63 64 65 65 18 21 21 21 47 48 3.40 (18-53) 3.40 (18-53) 4 3.45 (23-64) 4 6	Low Analysis (as of Feb 14, 2019) All games State - GAME LOWS UTAH VALLEY (12/29/18) at Boise State (01/19/19) NEVADA (01/12/19) at Colorado State (01/26/19) BOISE STATE (02/13/19) UTAH VALLEY (12/29/18) SAN DIEGO STATE (01/22/19) BOISE STATE (02/13/19) BOISE STATE (02/13/19) BOISE STATE (02/13/19) BOISE STATE (02/13/19) Worthwestern (11/22/18) UTAH VALLEY (12/29/18) at Colorado State (01/26/19) NEW MEXICO (02/02/19) UTAH VALLEY (12/29/18)	POINTS FIELD GOALS MADE FIELD GOAL ATTEMPTS	sno State High/ 52 53 53 53 59 17 18 18 46 49 .319 (22-69) .333 (17-51) .333 (21-63) 3 3 (21-63) 3 5 5 5 5 5 5 5 5 5 5 5 5 5	Low Analysis (as of Feb 14, 2019) All games onent - GAME LOWS WEBER STATE (12/05/18) UT-MARTIN (12/22/18) at Boise State (01/02/19) at Boise State (01/02/19) wEBER STATE (12/05/18) wEBER STATE (12/05/18) at San Jose State (01/02/19) at Wyoming (01/30/19) at Utah State (01/09/19) NEW MEXICO (02/02/19) WEBER STATE (12/05/18) UT-MARTIN (12/22/18) CALIFORNIA (12/19/18)
POINTS FIELD GOALS MADE FIELD GOAL ATTEMPTS FIELD GOAL PERCENTAGE 3 PT FIELD GOALS MADE 3 PT FG ATTEMPTS	sno State High/ Fresno 60 63 64 65 18 21 21 21 47 48 (18-53) .359 (23-64) 4 6 20 20	Low Analysis (as of Feb 14, 2019) All games State - GAME LOWS UTAH VALLEY (12/29/18) at Boise State (01/19/19) NEVADA (01/12/19) at Colorado State (01/26/19) BOISE STATE (02/13/19) UTAH VALLEY (12/29/18) SAN DIEGO STATE (01/22/19) BOISE STATE (02/13/19) BOISE STATE (02/13/19) Worthwestern (11/22/18) UTAH VALLEY (12/29/18) at Colorado State (01/26/19) NEW MEXICO (02/02/19) UTAH VALLEY (12/29/18) vs havaii (11/25/18) NEW MEXICO (02/02/19)	POINTS FIELD GOALS MADE FIELD GOAL ATTEMPTS FIELD GOAL PERCENTAGE	sno State High/ 52 53 53 53 53 59 17 18 46 49 339 (22-69) 333 (17-51) .333 (21-63) 3 3 3 3	Low Analysis (as of Feb 14, 2019) All games Denent - GAME LOWS WEBER STATE (12/05/18) UT-MARTIN (12/22/18) at Sone State (01/02/19) at Boise State (01/02/19) vs Northwestern (11/22/18) WEBER STATE (12/05/18) vs Northwestern (11/22/18) at San Jose State (01/02/19) at Vyoning (01/30/19) at Utah State (01/09/19) NEW MEXICO (02/02/19) WEBER STATE (12/05/18) UT-MARTIN (12/22/18) CALIFORNIA (12/19/18) UT-MARTIN (12/22/18) COLORADO STATE (01/05/19)
POINTS FIELD GOALS MADE FIELD GOAL ATTEMPTS FIELD GOAL PERCENTAGE 3 PT FIELD GOALS MADE 3 PT FG ATTEMPTS 3 PT FG PERCENTAGE	500 State High/ Fresno 60 63 64 65 65 18 21 21 21 21 48 .340 (18-53) .359 (23-64) 4 6 20	Low Analysis (as of Feb 14, 2019) All games State - GAME LOWS UTAH VALLEY (12/29/18) at Boise State (01/19/19) NEVADA (01/12/19) at Colorado State (01/26/19) BOISE STATE (02/13/19) UTAH VALLEY (12/29/18) SAN DIEGO STATE (01/22/19) BOISE STATE (02/13/19) BOISE STATE (02/13/19) Net Mestern (11/22/18) UTAH VALLEY (12/29/18) at Colorado State (01/26/19) NEW MEXICO (02/02/19) NEW MEXICO (02/02/	POINTS FIELD GOALS MADE FIELD GOAL ATTEMPTS FIELD GOAL PERCENTAGE 3 PT FIELD GOALS MADE	sno State High/ Opp 52 53 53 53 53 53 53 53 53 53 53 53 53 53	Low Analysis (as of Feb 14, 2019) All games Denent - GAME LOWS WEBER STATE (12/05/18) UT-MARTIN (12/22/18) at Sona State (01/02/19) at Boise State (01/02/19) vs Northwestern (11/22/18) WEBER STATE (12/05/18) vs Northwestern (11/22/18) at San Jose State (01/02/19) at Wyoming (01/30/19) at Utah State (01/02/19) at Wyoming (01/30/19) at Utah State (01/09/19) NEW MEXICO (02/02/19) WEBER STATE (12/05/18) UT-MARTIN (12/22/18) CALIFORNIA (12/19/18) UTAH VALLEY (12/29/18) COLORADO STATE (01/05/19) at UNLV (02/09/19) BOISE STATE (02/13/19)
POINTS FIELD GOALS MADE FIELD GOAL ATTEMPTS FIELD GOAL PERCENTAGE 3 PT FIELD GOALS MADE 3 PT FG ATTEMPTS 3 PT FG PERCENTAGE	Sino State High/ Fresho 60 63 64 65 18 21 21 340 (18-53) 359 (23-64) 4 6 20 20 20 200 .200 (4-20) .267 (8-30) 3	Low Analysis (as of Feb 14, 2019) All games State - GAME LOWS UTAH VALLEY (12/29/18) at Boise State (01/19/19) NEVADA (01/12/19) at Colorado State (01/26/19) BOISE STATE (02/13/19) UTAH VALLEY (12/29/18) SAN DIEGO STATE (01/22/19) BOISE STATE (02/13/19) BOISE STATE (02/13/19) BOISE STATE (02/13/19) BOISE STATE (02/13/19) BOISE STATE (02/21/19) BOISE STATE (02/21/19) UTAH VALLEY (12/29/18) at Colorado State (01/26/19) NEW MEXICO (02/02/19) UTAH VALLEY (12/29/18) NEW MEXICO (02/02/19) NEW MEXICO (02/02/19) NEW MEXICO (02/02/19) at Colorado State (01/26/19) at Utah State (01/09/19)	POINTS FIELD GOALS MADE FIELD GOAL ATTEMPTS FIELD GOAL PERCENTAGE	sno State High/ Opp 52 53 53 53 59 17 18 18 46 49 .319 (22-69) .333 (17-51) .333 (21-63) 3 3 3 3 3 3 3 3 5 5 5 5 5 5 5 5 5 5 5	Low Analysis (as of Feb 14, 2019) All games onent - GAME LOWS WEBER STATE (12/05/18) UT-MARTIN (12/22/18) at Boise State (01/02/19) at Boise State (01/02/19) wEBER STATE (12/05/18) wEBER STATE (12/05/18) wEBER STATE (12/05/18) at Wyoming (01/30/19) at Utah State (01/09/19) NEW MEXICO (02/02/19) WEBER STATE (12/05/18) UT-MARTIN (12/22/18) CALIFORNIA (12/19/18) UTAH VALEY (12/29/18) COLORADO STATE (01/05/19) at UNLV (02/09/19) BOISE STATE (02/13/19) CALIFORNIA (12/19/18)
POINTS FIELD GOALS MADE FIELD GOAL ATTEMPTS FIELD GOAL PERCENTAGE 3 PT FIELD GOALS MADE 3 PT FG ATTEMPTS 3 PT FG PERCENTAGE FREE THROWS MADE	sno State High/ Fresno 60 63 64 65 18 21 21 21 21 47 48 (18-53) .359 (23-64) 4 6 20 200 .200 (4-20) .267 (8-30) 3 6 6 6 6 20 20 .20	Low Analysis (as of Feb 14, 2019) All games State - GAME LOWS UTAH VALLEY (12/29/18) at Boise State (01/19/19) NEVADA (01/12/19) at Colorado State (01/26/19) BOISE STATE (02/13/19) UTAH VALLEY (12/29/18) SAN DIEGO STATE (01/22/19) BOISE STATE (02/13/19) BOISE STATE (02/13/19) Worthwestern (11/22/18) UTAH VALLEY (12/29/18) at Colorado State (01/26/19) NEW MEXICO (02/02/19) NEW MEXICO (02/02/19) At Colorado State (01/26/19) at Colorado State (01/26/19) at Utah State (01/09/19) at San Jose State (01/02/19)	POINTS FIELD GOALS MADE FIELD GOAL ATTEMPTS FIELD GOAL PERCENTAGE 3 PT FIELD GOALS MADE	sno State High/ Opp 52 53 53 53 53 53 53 53 53 53 53 53 53 53	Low Analysis (as of Feb 14, 2019) All games Denent - GAME LOWS WEBER STATE (12/05/18) UT-MARTIN (12/22/18) at San Jose State (01/02/19) at Boise State (01/02/19) vs Northwestern (11/22/18) WEBER STATE (12/05/18) vs Northwestern (11/22/18) at San Jose State (01/02/19) at Utah State (01/09/19) At Wyoming (01/30/19) at Utah State (01/09/19) NEW MEXICO (02/02/19) WEBER STATE (12/05/18) UT-MARTIN (12/22/18) COLORADO STATE (01/05/19) at UILV (02/09/19) BOISE STATE (02/13/19) CALIFORNIA (12/19/18) UT-MARTIN (12/19/18) at UNLV (02/09/19) COLORADO STATE (01/05/19) at UNLV (02/09/19)
POINTS FIELD GOALS MADE FIELD GOAL ATTEMPTS FIELD GOAL PERCENTAGE 3 PT FIELD GOALS MADE 3 PT FG ATTEMPTS 3 PT FG PERCENTAGE FREE THROWS MADE	Sino State High/l Fresho 60 63 64 65 18 21 21 47 48 .340 20 20 .200 .200 .207 .33 6	Low Analysis (as of Feb 14, 2019) All games State - GAME LOWS UTAH VALLEY (12/29/18) at Boise State (01/19/19) NEVADA (01/12/19) at Colorado State (01/26/19) BOISE STATE (02/13/19) UTAH VALLEY (12/29/18) SAN DIEGO STATE (01/22/19) BOISE STATE (02/13/19) BOISE STATE (02/13/19) BOISE STATE (02/13/19) BOISE STATE (02/13/19) BOISE STATE (02/13/19) UTAH VALLEY (12/29/18) at Colorado State (01/26/19) NEW MEXICO (02/02/19) NEW MEXICO (02/02/19) NEW MEXICO (02/02/19) NEW MEXICO (02/02/19) NEW MEXICO (02/02/19) at Colorado State (01/26/19) at Colorado State (01/26/19) at TCU (11/15/18)	POINTS FIELD GOALS MADE FIELD GOAL ATTEMPTS FIELD GOAL PERCENTAGE 3 PT FIELD GOALS MADE 3 PT FG ATTEMPTS	sno State High/ Opp 52 53 53 53 59 17 18 18 46 49 .313 (22-69) .333 (17-51) .333 (21-63) 3 3 3 3 3 3 15 15	Low Analysis (as of Feb 14, 2019) All games onent - GAME LOWS WEBER STATE (12/05/18) UT-MARTIN (12/22/18) at Boise State (01/02/19) at Boise State (01/02/19) vs Northwestern (11/22/18) WEBER STATE (12/05/18) vs Northwestern (11/22/18) at Stan Jose State (01/02/19) at Wyoming (01/30/19) at Utah State (01/09/19) NEW MEXICO (02/02/19) WEBER STATE (12/05/18) UT-MARTIN (12/22/18) CALIFORNIA (12/19/18) UTAH VALLEY (12/29/18) COLORADO STATE (01/05/19) at UNIV (02/09/19) BOISE STATE (02/13/19) CALIFORNIA (12/19/18) at UNIV (02/09/19)
POINTS FIELD GOALS MADE FIELD GOAL ATTEMPTS FIELD GOAL PERCENTAGE 3 PT FIELD GOALS MADE 3 PT FG ATTEMPTS 3 PT FG PERCENTAGE FREE THROWS MADE FREE THROW ATTEMPTS	Sino State High/i Fresho 60 63 64 65 18 21 21 47 48 3340 (18-53) 359 (23-64) 4 6 20 20 20 200 200 200 200 36 6 6 6 6 6 7.500 (3-6)	Low Analysis (as of Feb 14, 2019) All games State - GAME LOWS UTAH VALLEY (12/29/18) at Boise State (01/19/19) NEVADA (01/12/19) at Colorado State (01/26/19) BOISE STATE (02/13/19) UTAH VALLEY (12/29/18) SAN DIEGO STATE (01/22/19) BOISE STATE (02/13/19) BOISE STATE (02/13/19) BOISE STATE (02/13/19) BOISE STATE (02/13/19) BOISE STATE (02/13/19) BOISE STATE (02/13/19) UTAH VALLEY (12/29/18) at Colorado State (01/26/19) NEW MEXICO (02/02/19) UTAH VALLEY (12/29/18) NEW MEXICO (02/02/19) NEW MEXICO (02/02/19) at Colorado State (01/26/19) at Utah State (01/09/19) at San Jose State (01/02/19) at Utah State (01/09/19) at San Jose State (01/02/19) at Utah State (01/09/19) at San Jose State (01/02/19) at Utah State (01/09/19)	POINTS FIELD GOALS MADE FIELD GOAL ATTEMPTS FIELD GOAL PERCENTAGE 3 PT FIELD GOALS MADE 3 PT FG ATTEMPTS	sno State High/ 52 53 53 53 59 17 18 18 46 49 .333 (17-51) .333 (21-63) 3 3 3 3 3 3 3 3 3 3 3 3 3	'Low Analysis (as of Feb 14, 2019) All games onent - GAME LOWS WEBER STATE (12/05/18) UT-MARTIN (12/22/18) at Sone State (01/02/19) at Boise State (01/02/19) wEBER STATE (12/05/18) wEBER STATE (12/05/18) wEBER STATE (12/05/18) at Son Jose State (01/02/19) at Utah State (01/09/19) NEW MEXICO (02/02/19) at Utah State (01/09/19) NEW MEXICO (02/02/19) WEBER STATE (12/05/18) UT-MARTIN (12/22/18) COLORADO STATE (01/05/19) at UNLV (02/09/19) COLORADO STATE (01/05/19) at UNLV (02/09/19) COLORADO STATE (01/05/19) UTAH VALLEY (12/29/18) at UNLV (02/09/19) COLORADO STATE (01/05/19) UTAH VALLEY (12/29/18) BOISE STATE (02/13/19) UTAH VALLEY (12/29/18) BOISE STATE (02/13/19) UTAH VALLEY (12/29/18)
POINTS FIELD GOALS MADE FIELD GOAL ATTEMPTS FIELD GOAL PERCENTAGE 3 PT FIELD GOALS MADE 3 PT FIG ATTEMPTS 3 PT FG PERCENTAGE FREE THROW ATTEMPTS FREE THROW PERCENTAGE	Sino State High/i Fresho 60 63 64 65 18 21 21 21 340 739 23-64) 6 200 200 200 200 200 200 30 6 6 6 7 500 500 30 6 7 8	Low Analysis (as of Feb 14, 2019) All games State - GAME LOWS UTAH VALLEY (12/29/18) at Boise State (01/19/19) NEVADA (01/12/19) at Colorado State (01/26/19) BOISE STATE (02/13/19) UTAH VALLEY (12/29/18) SAN DIEGO STATE (01/22/19) BOISE STATE (02/13/19) BOISE STATE (02/13/19) BOISE STATE (02/13/19) BOISE STATE (02/13/19) BOISE STATE (02/13/19) UTAH VALLEY (12/29/18) at Colorado State (01/26/19) NEW MEXICO (02/02/19) UTAH VALLEY (12/29/18) VS havaii (11/25/18) NEW MEXICO (02/02/19) At Colorado State (01/26/19) NEW MEXICO (02/02/19) At Colorado State (01/02/19) at Colorado State (01/02/19) at San Jose State (01/02/19) at San Jose State (01/02/19) at San Jose State (01/02/19) at Utah State (01/09/19) at San Jose State (01/02/19) At Utah State (01/09/19) at Utah State (01/09/19) At Utah State (01/09/19) At Utah State (01/02/19) At Utah	POINTS FIELD GOALS MADE FIELD GOAL ATTEMPTS FIELD GOAL PERCENTAGE 3 PT FIELD GOALS MADE 3 PT FG ATTEMPTS 3 PT FG PERCENTAGE	sno State High/ 52 53 53 53 59 17 18 46 49 .319 (22-69) .333 (17-51) .333 (21-63) 3 3 3 3 3 15 15 .158 (3-19) .176 (3-17) .76 (3-17) 6 7 8	Low Analysis (as of Feb 14, 2019) All games onent - GAME LOWS WEBER STATE (12/05/18) UT-MARTIN (12/22/18) at San Jose State (01/02/19) at Boise State (01/02/19) vs Northwestern (11/22/18) WEBER STATE (12/05/18) vs Northwestern (11/22/18) at San Jose State (01/02/19) at Utah State (01/09/19) At Wyoming (01/30/19) at Utah State (01/09/19) NEW MEXICO (02/02/19) WEBER STATE (12/05/18) UT-MARTIN (12/22/18) COLORADO STATE (01/05/19) at ULV (02/09/19) BOISE STATE (02/13/19) COLORADO STATE (01/05/19) at UNLV (02/09/19) COLORADO STATE (01/05/19) UT-MARTIN (12/22/18) BOISE STATE (01/19/19) UT-MARTIN (12/22/18)
POINTS FIELD GOALS MADE FIELD GOAL ATTEMPTS FIELD GOAL PERCENTAGE 3 PT FIELD GOALS MADE 3 PT FG ATTEMPTS 3 PT FG PERCENTAGE FREE THROWS MADE FREE THROW ATTEMPTS FREE THROW PERCENTAGE REBOUNDS	Sino State High/I Fresho 60 63 64 65 18 21 47 48 60 20 3 6 6 7 500 588<(10-17)	Low Analysis (as of Feb 14, 2019) All games State - GAME LOWS UTAH VALLEY (12/29/18) at Boise State (01/19/19) NEVADA (01/12/19) at Colorado State (01/26/19) BOISE STATE (02/13/19) UTAH VALLEY (12/29/18) SAN DIEGO STATE (01/22/19) BOISE STATE (02/13/19) BOISE STATE (02/20/19) NEW MEXICO (02/02/19) NEW MEXICO (02/02/19) NEW MEXICO (02/02/19) At CUolrado State (01/26/19) NEW MEXICO (02/02/19) at Utah State (01/02/19) at Utah State (01/02/19) at Utah State (01/02/19) at Utah State (01/02/19) at Utah State (01/09/19) at Utah State (0	POINTS FIELD GOALS MADE FIELD GOAL ATTEMPTS FIELD GOAL ATTEMPTS FIELD GOAL PERCENTAGE 3 PT FIELD GOALS MADE 3 PT FG ATTEMPTS 3 PT FG PERCENTAGE FREE THROWS MADE	sno State High/ 52 53 53 53 53 59 17 18 46 46 49 .319 (22-69) .333 (17-51) .333 (21-63) 3 3 3 3 3 3 3 15 .158 (3-19) .176 (3-17) .176 (3-17) 6 7	Low Analysis (as of Feb 14, 2019) All games onent - GAME LOWS WEBER STATE (12/05/18) UT-MARTIN (12/22/18) at Sona State (01/02/19) at Boise State (01/02/19) weber State (01/02/19) weber State (11/22/18) WEBER STATE (12/05/18) WEBER STATE (12/05/18) UT-MARTIN (12/22/18) CALIFORNIA (12/19/18) UTAH VALLEY (12/29/18) COLORADO STATE (01/05/19) at UNLV (02/09/19) BOISE STATE (02/13/19) CALIFORNIA (12/19/18) at UNLV (02/09/19) COLORADO STATE (01/05/19) at UNLV (02/09/19) COLORADO STATE (01/05/19) at UNLV (02/09/19) COLORADO STATE (01/05/19) UTAH VALLEY (12/29/18) BOISE STATE (02/13/19) UTAH VALLEY (12/29/18) BOISE STATE (02/13/19) UT-MARTIN (12/22/18) at Boise State (01/19/19) UT-MARTIN (12/22/18) at Boise State (01/19/19)
POINTS FIELD GOALS MADE FIELD GOAL ATTEMPTS FIELD GOAL PERCENTAGE 3 PT FIELD GOALS MADE 3 PT FG ATTEMPTS	Sino State High/i Fresho 60 63 64 65 68 21 21 47 48 3340 (18-53) 359 200 36 6 6 6 6 6 7.500 (36) 28 10	Low Analysis (as of Feb 14, 2019) All games State - GAME LOWS UTAH VALLEY (12/29/18) at Boise State (01/19/19) NEVADA (01/12/19) at Colorado State (01/26/19) BOISE STATE (02/13/19) UTAH VALLEY (12/29/18) SAN DIEGO STATE (01/22/19) BOISE STATE (02/13/19) BOISE STATE (02/13/19) BOISE STATE (02/13/19) BOISE STATE (02/13/19) BOISE STATE (02/21/19) ACD (02/02/19) UTAH VALLEY (12/29/18) at Colorado State (01/26/19) NEW MEXICO (02/02/19) UTAH VALLEY (12/29/18) NEW MEXICO (02/02/19) At Colorado State (01/26/19) at Colorado State (01/26/19) at Utah State (01/09/19) at Utah State (01/09/19) at Joan Jose State (01/02/19) at Utah State (01/09/19) at JUAH STATE (02/05/19) CAL POLY (12/01/18) UTAH VALLEY (12/29/18)	POINTS FIELD GOALS MADE FIELD GOAL ATTEMPTS FIELD GOAL ATTEMPTS FIELD GOAL PERCENTAGE 3 PT FIELD GOALS MADE 3 PT FG ATTEMPTS 3 PT FG PERCENTAGE FREE THROW ATTEMPTS FREE THROW PERCENTAGE	sno State High/ Opp 52 53 53 53 59 17 18 46 49 .319 (22-69) .333 (17-51) .333 (21-63) 3 3 3 3 3 3 3 3 3 3 3 3 3 3 3 3 5 5 5 5 5 5 6 6 7 7 8 8 8 8 8 8 5 26 (10-19) 5 53 (18-32)	'Low Analysis (as of Feb 14, 2019) All games onent - GAME LOWS WEBER STATE (12/05/18) UT-MARTIN (12/22/18) at Sone State (01/02/19) at Boise State (01/02/19) wEBER STATE (12/05/18) wEBER STATE (12/05/18) wS Northwestern (11/22/18) at Son Jose State (01/02/19) at Utah State (01/02/19) at Utah State (01/02/19) at Utah State (01/02/19) WEBER STATE (12/05/18) UT-MARTIN (12/22/18) CALIFORNIA (12/19/18) UTAH VALEY (12/29/18) COLORADO STATE (01/05/19) at UNLV (02/09/19) COLORADO STATE (01/05/19) dt UNLV (02/09/19) UTAH VALEY (12/29/18) BOISE STATE (02/13/19) COLORADO STATE (01/05/19) UTAH VALEY (12/29/18) BOISE STATE (02/13/19) UTAH VALEY (12/29/18) BOISE STATE (01/05/19) UTAH VALEY (12/29/18) BOISE STATE (01/19/19) UT-MARTIN (12/22/18) at Boise State (01/19/19) at UNLV (02/09/19) at Colorado State (01/26/19)
POINTS FIELD GOALS MADE FIELD GOAL ATTEMPTS FIELD GOAL PERCENTAGE 3 PT FIELD GOALS MADE 3 PT FG ATTEMPTS 3 PT FG PERCENTAGE FREE THROWS MADE FREE THROW ATTEMPTS FREE THROW PERCENTAGE REBOUNDS	Sino State High/i Fresho 60 63 64 65 68 21 21 47 7340 (18-53) .359 (23-64) 4 6 20 .200 (4-20) .267 (8-30) 3 6 7 .500 (3-6) .588 (10-17) 28 10 10	Low Analysis (as of Feb 14, 2019) All games State - GAME LOWS UTAH VALLEY (12/29/18) at Boise State (01/19/19) NEVADA (01/12/19) at Colorado State (01/26/19) BOISE STATE (02/13/19) BOISE STATE (02/13/19) NEW MEXICO (02/02/19) UTAH VALLEY (12/29/18) At Colorado State (01/26/19) NEW MEXICO (02/02/19) UTAH VALLEY (12/29/18) NEW MEXICO (02/02/19) At Colorado State (01/02/19) at Colorado State (01/02/19) at Utah State (01/09/19) at San Jose State (01/02/19) at San Jose State (01/02/19) at Utah State (01/09/19) at San Jose State (01/02/19) CAL POLY (12/01/18) UTAH VALLEY (12/29/18) UTAH VALLEY (12/29/18) UTAH VALLEY (12/29/18) UTAH VALLEY (12/29/18) UTAH VALLEY (12/01/19) CAL POLY (12/01/18) UTAH VALLEY (12/29/18) At Boise State (01/19/19) NEW MEXICO (02/02/19)	POINTS FIELD GOALS MADE FIELD GOAL ATTEMPTS FIELD GOAL ATTEMPTS 3 PT FIELD GOALS MADE 3 PT FIELD GOALS MADE 3 PT FG ATTEMPTS 3 PT FG PERCENTAGE FREE THROW SMADE FREE THROW PERCENTAGE REBOUNDS	sno State High/ Opp 52 53 53 53 59 17 18 46 49 .319 (22-69) .333 (17-51) .333 (21-63) 3 3 3 3 3 3 3 3 3 3 3 3 3	Lov Analysis (as of Feb 14, 2019) All games onent - GAME LOWS WEBER STATE (12/05/18) UT-MARTIN (12/22/18) at San Jose State (01/02/19) at Boise State (01/02/19) vs Northwestern (11/22/18) WEBER STATE (12/05/18) vs Northwestern (11/22/18) at San Jose State (01/02/19) at Wyoming (01/30/19) at Utah State (01/02/19) at Wyoming (01/30/19) tuth State (01/02/19) WEBER STATE (12/05/18) UT-MARTIN (12/22/18) COLORADO STATE (01/05/19) at ULV (02/09/19) BOISE STATE (02/13/19) COLORADO STATE (01/05/19) at UNLV (02/09/19) COLORADO STATE (01/05/19) UT-MARTIN (12/22/18) at UNLV (02/09/19) DISE STATE (01/19/19) UT-MARTIN (12/22/18) at UNLV (02/09/19) COLORADO STATE (01/19/19) UT-MARTIN (12/22/18) at Boise State (01/19/19) UT-MARTIN (12/22/18) at Boise State (01/19/19) at UNLV (02/09/19) at Colorado State (01/26/19) at UNLV (02/09/19) at UNLV (02/09/19)
POINTS FIELD GOALS MADE FIELD GOAL ATTEMPTS FIELD GOAL PERCENTAGE 3 PT FIELD GOALS MADE 3 PT FIG ATTEMPTS 3 PT FG PERCENTAGE FREE THROWS MADE FREE THROW ATTEMPTS FREE THROW PERCENTAGE REBOUNDS ASSISTS	Sino State High/i Fresho 60 63 64 65 68 61 7 840 18-53) 23-64) 4 6 20 20 20 20 20 20 20 20 20 20 20 20 20 20 20 20 20 20 20 3 6 6 7 500 36 7 500 36 7 500 36 10 10 10	Low Analysis (as of Feb 14, 2019) All games State - GAME LOWS UTAH VALLEY (12/29/18) at Boise State (01/19/19) NEVADA (01/12/19) at Colorado State (01/26/19) BOISE STATE (02/13/19) UTAH VALLEY (12/29/18) SAN DIEGO STATE (01/22/19) BOISE STATE (02/13/19) BOISE STATE (02/13/19) BOISE STATE (02/13/19) BOISE STATE (02/13/19) BOISE STATE (02/13/19) BOISE STATE (02/13/19) BOISE STATE (02/13/19) NEVMEXICO (02/02/19) UTAH VALLEY (12/29/18) at Colorado State (01/26/19) NEW MEXICO (02/02/19) UTAH VALLEY (12/29/18) NEW MEXICO (02/02/19) At CUlardo State (01/26/19) At CU (11/15/18) NEW MEXICO (02/02/19) at Utah State (01/02/19) at Utah State (01/	POINTS FIELD GOALS MADE FIELD GOAL ATTEMPTS FIELD GOAL ATTEMPTS FIELD GOAL PERCENTAGE 3 PT FIELD GOALS MADE 3 PT FG ATTEMPTS 3 PT FG PERCENTAGE FREE THROW ATTEMPTS FREE THROW PERCENTAGE	sno State High/ 52 53 53 53 53 53 53 53 53 53 53	Low Analysis (as of Feb 14, 2019) All games onent - GAME LOWS WEBER STATE (12/05/18) UT-MARTIN (12/22/18) at San Jose State (01/02/19) at Soise State (01/19/19) vs Northwestern (11/22/18) WEBER STATE (12/05/18) vs Northwestern (11/22/18) at San Jose State (01/02/19) at Wyoming (01/30/19) at Wyoming (01/30/19) at Wyoming (01/30/19) at Wyoming (01/30/19) at Utah State (01/02/19) MEW MEXICO (02/02/19) WEBER STATE (12/05/18) UT-MARTIN (12/22/18) CALFORNIA (12/19/18) UT-MARTIN (12/22/18) COLORADO STATE (01/05/19) at UNLV (02/09/19) BOISE STATE (02/13/19) CALFORNIA (12/19/18) at UNLV (02/09/19) DOLCRADO STATE (01/05/19) UTAH VALLEY (12/29/18) BOISE STATE (02/13/19) UTAH VALLEY (12/29/18) at UNLV (02/09/19) at Boise State (01/19/19) UT-MARTIN (12/22/18) at Boise State (01/26/19) at UNLV (02/09/19) at Colorado State (01/26/19) at UNLV (02/09/19) at Olorado State (01/26/19) at Olorado State (01/26/19) at UNLV (02/09/19) at Olorado State (01/26/19) at Olorado State (01/26/19) at Olorado State (01/26/19) at Olorado Stat
POINTS FIELD GOALS MADE FIELD GOAL ATTEMPTS FIELD GOAL PERCENTAGE 3 PT FIELD GOALS MADE 3 PT FG PERCENTAGE 3 PT FG PERCENTAGE FREE THROWS MADE FREE THROW PERCENTAGE FREE THROW PERCENTAGE REBOUNDS ASSISTS	Sino State High/I Fresho 60 63 64 65 68 21 21 47 48 3340 (18-53) 359 20 20 200 36 6 6 6 6 6 7.500 (36) 100 10 10 10 10 <	Low Analysis (as of Feb 14, 2019) All games State - GAME LOWS UTAH VALLEY (12/29/18) at Boise State (01/19/19) NEVADA (01/12/19) at Colorado State (01/26/19) BOISE STATE (02/13/19) UTAH VALLEY (12/29/18) SAN DIEGO STATE (01/22/19) BOISE STATE (02/13/19) BOISE STATE (02/13/19) BOISE STATE (02/13/19) BOISE STATE (02/21/19) At Colorado State (01/26/19) NEW MEXICO (02/02/19) UTAH VALLEY (12/29/18) at Colorado State (01/26/19) NEW MEXICO (02/02/19) NEW MEXICO (02/02/19) at Colorado State (01/26/19) at UTAH VALLEY (12/29/18) at Utah State (01/09/19) at Utah State (01/09/19) at Utah State (01/09/19) at San Jose State (01/02/19) at Utah State (01/09/19) at Utah State (01/09/19) NEVADA (01/12/19) CAL POLY (12/01/18) UTAH VALLEY (12/29/18) at Boise State (01/19/19) NEW MEXICO (02/02/19) BOISE STATE (02/13/19) NEVADA (01/12/19) NEW MEXICO (02/02/19) BOISE STATE (02/13/19) NEVADA (01/12/19) NEW MEXICO (02/02/19)	POINTS FIELD GOALS MADE FIELD GOAL ATTEMPTS FIELD GOAL ATTEMPTS FIELD GOAL PERCENTAGE 3 PT FIELD GOALS MADE 3 PT FG ATTEMPTS 3 PT FG ATTEMPTS 3 PT FG PERCENTAGE FREE THROWS MADE FREE THROW ATTEMPTS FREE THROW PERCENTAGE REBOUNDS ASSISTS	sno State High/ Opp 52 53 53 53 59 17 18 18 46 49 .333 (17-51) .333 (21-63) 3 3 3 3 3 3 3 3 3 3 3 3 3	'Low Analysis (as of Feb 14, 2019) All games onent - GAME LOWS WEBER STATE (12/05/18) UT-MARTIN (12/22/18) at Sone State (01/02/19) at Boise State (01/02/19) wEBER STATE (12/05/18) wEBER STATE (12/05/18) wEBER STATE (12/05/18) wEBER STATE (12/05/18) tWo Martico (02/02/19) at Wyoming (01/30/19) at Wyoming (01/30/19) tWEBER STATE (12/05/18) UT-MARTIN (12/22/18) CALIFORNIA (12/19/18) UTAH VALEY (12/29/18) COLORADO STATE (01/05/19) at UNLV (02/09/19) COLORADO STATE (01/05/19) UTAH VALEY (12/29/18) BOISE STATE (02/13/19) COLORADO STATE (01/05/19) UTAH VALEY (12/29/18) BOISE STATE (02/13/19) UTAH VALEY (12/29/18) at UNLV (02/09/19) UT-MARTIN (12/22/18) at Boise State (01/19/19) UT-MARTIN (12/22/18) at Boise State (01/19/19) at UNLV (02/09/19) at Colorado State (01/26/19) at UNLV (02/09/19) at Boise State (01/26/19) at UNLV (02/09/19) at Colorado State (01/26/19) at UNLV (02/09/19) at Boise State (01/26/19) at Boise State (01/26/19) At UNLV (02/09/19) At Boise State (01/26/19) MEBER STATE (12/05/18) COLORADO STATE (01/05/19) NEW MEXICO (02/02/19)
POINTS FIELD GOALS MADE FIELD GOAL ATTEMPTS FIELD GOAL PERCENTAGE 3 PT FIELD GOALS MADE 3 PT FG ATTEMPTS 3 PT FG PERCENTAGE FREE THROWS MADE FREE THROW ATTEMPTS FREE THROW PERCENTAGE REBOUNDS	Sino State High/I Fresho 60 63 64 65 18 21 21 47 48 3340 (18-53) 359 (23-64) 4 6 20 200 (4-20) 266 6 6 6 6 7 8 100 10 10 10 10 10 10 10 10	Low Analysis (as of Feb 14, 2019) All games State - GAME LOWS UTAH VALLEY (12/29/18) at Boise State (01/19/19) NEVADA (01/12/19) at Colorado State (01/26/19) BOISE STATE (02/13/19) UTAH VALLEY (12/29/18) SAN DIEGO STATE (01/22/19) BOISE STATE (02/13/19) WITAH VALLEY (12/29/18) ONTHWESTERT (02/13/19) VS Northwestern (11/22/18) UTAH VALLEY (12/29/18) at Colorado State (01/26/19) NEW MEXICO (02/02/19) NEW MEXICO (02/02/19) NEW MEXICO (02/02/19) At Colorado State (01/26/19) at Colorado State (01/26/19) At VALLEY (12/29/18) VS Hawaii (11/25/18) NEW MEXICO (02/02/19) NEW MEXICO (02/02/19) At Colorado State (01/26/19) at Colorado State (01/26/19) at Utah State (01/09/19) at Utah State (01/09/19) at Utah State (01/02/19) At Utah State (01/02/19) NEW MEXICO (02/02/19) BUISE STATE (02/03/19) NEW MEXICO (02/02/19) BUISE STATE (02/13/19) NEVADA (01/12/19)	POINTS FIELD GOALS MADE FIELD GOAL ATTEMPTS FIELD GOAL ATTEMPTS 3 PT FIELD GOALS MADE 3 PT FIELD GOALS MADE 3 PT FG ATTEMPTS 3 PT FG PERCENTAGE FREE THROW SMADE FREE THROW PERCENTAGE REBOUNDS	sno State High/ Opp 52 53 53 53 59 17 18 46 49 .319 (22-69) .333 (17-51) .333 (21-63) 3 3 3 3 3 3 3 3 3 3 5 15 15 15 15 15 5 15 5 (3-19) .176 (3-17) .176 (3-17) .17	Low Analysis (as of Feb 14, 2019) All games Denent - GAME LOWS WEBER STATE (12/05/18) UT-MARTIN (12/22/18) at Son Jose State (01/02/19) at Boise State (01/02/19) vs Northwestern (11/22/18) WEBER STATE (12/05/18) vs Northwestern (11/22/18) at San Jose State (01/02/19) at Utah State (01/02/19) at Utah State (01/02/19) At Uyoning (01/30/19) at Utah State (01/02/19) MEW MEXICO (02/02/19) WEBER STATE (12/05/18) UT-MARTIN (12/22/18) CALIFORNIA (12/19/18) UT-MARTIN (12/21/8) CALIFORNIA (12/19/18) UT-MARTIN (12/21/8) at UNLV (02/09/19) BOISE STATE (01/05/19) ULV (02/09/19) DISE MATE (01/05/19) UT-MARTIN (12/22/18) at UNLV (02/09/19) DISE State (01/19/19) UT-MARTIN (12/22/18) at Boise State (01/19/19) UT-MARTIN (12/22/18) at Boise State (01/19/19) at UNLV (02/09/19) DISE STATE (02/13/19) UT-MARTIN (12/22/18) at Boise State (01/19/19) at UNLV (02/09/19) DISE STATE (02/03/19) At UNLV (02/09/19) at Colorado State (01/26/19) at UNLV (02/09/19) at OlorADO STATE (01/26/19) at UNLV (02/09/19) DISE STATE (12/05/18) COLORADO STATE (01/05/19) NEW MEXICO (02/02/19) At UNLY (02/09/19) DISE STATE (01/05/19) NEW MEXICO (02/02/19) At UNLY (02/09/19)
POINTS FIELD GOALS MADE FIELD GOAL ATTEMPTS FIELD GOAL PERCENTAGE 3 PT FIELD GOALS MADE 3 PT FG ATTEMPTS 3 PT FG PERCENTAGE FREE THROWS MADE FREE THROW ATTEMPTS FREE THROW PERCENTAGE REBOUNDS ASSISTS STEALS BLOCKED SHOTS	Sino State High/I Fresho 60 63 64 65 18 21 21 47 48 340 359 23-64) 4 6 7 20 3 6 6 7 588 10 10 10 2 3 0 0 0 0	Low Analysis (as of Feb 14, 2019) All games State - GAME LOWS UTAH VALLEY (12/29/18) at Boise State (01/19/19) NEVADA (01/12/19) at Colorado State (01/26/19) BOISE STATE (02/13/19) UTAH VALLEY (12/29/18) SAN DIEGO STATE (01/22/19) BOISE STATE (02/13/19) BOISE STATE (02/13/19) NEW MEXICO (02/02/19) UTAH VALLEY (12/29/18) st Colorado State (01/26/19) NEW MEXICO (02/02/19) At COLORADO State (01/26/19) NEW MEXICO (02/02/19) At COLORADO State (01/26/19) At CUC (11/5/18) At COLORADO State (01/26/19) at Utah State (01/02/19) at DOLY (12/01/18) UTAH YALLEY (12/29/18) at BOISE STATE (02/02/19) NEW MEXICO (02/02/19) NEW	POINTS FIELD GOALS MADE FIELD GOAL ATTEMPTS FIELD GOAL ATTEMPTS FIELD GOAL PERCENTAGE 3 PT FIELD GOALS MADE 3 PT FG ATTEMPTS 3 PT FG ATTEMPTS 3 PT FG PERCENTAGE FREE THROWS MADE FREE THROW ATTEMPTS FREE THROW PERCENTAGE REBOUNDS ASSISTS	sno State High/ 52 53 53 53 53 53 53 53 53 53 53	Low Analysis (as of Feb 14, 2019) All games onent - GAME LOWS WEBER STATE (12/05/18) UT-MARTIN (12/22/18) at Son Jose State (01/02/19) at Boise State (01/19/19) vs Northwestern (11/22/18) WEBER STATE (12/05/18) vs Northwestern (11/22/18) at San Jose State (01/02/19) at Worming (01/30/19) at Wyoming (01/30/19) at Utah State (01/02/19) at Utah State (01/02/19) NEW MEXICO (02/02/19) WEBER STATE (12/05/18) UT-MARTIN (12/22/18) CALIFORNIA (12/19/18) UT-MARTIN (12/22/18) COLORADO STATE (01/05/19) at UNLV (02/09/19) BOISE STATE (02/13/19) CALIFORNIA (12/19/18) at UNLV (02/09/19) DOLCRADO STATE (01/05/19) UTAH VALLEY (12/21/18) at UNLV (02/09/19) COLORADO STATE (01/05/19) UTAH VALLEY (12/21/18) at Boise State (01/19/19) UT-MARTIN (12/22/18) at UNLV (02/09/19) at UNLV (02/09/19) at Olorado State (01/26/19) at UNLV (02/09/19) at UNLV (02/09/19) ALASKA-ANCHORAGE (11/06/18) vs Northwestern (11/22/18)
POINTS FIELD GOALS MADE FIELD GOAL ATTEMPTS FIELD GOAL PERCENTAGE 3 PT FIELD GOALS MADE 3 PT FG ATTEMPTS 3 PT FG PERCENTAGE FREE THROWS MADE FREE THROW ATTEMPTS FREE THROW PERCENTAGE REBOUNDS ASSISTS	Sino State High/I Fresho 60 63 64 65 68 61 7 74 74 74 74 7500 201 267 5588 100 100 100 100 100 100 11	Low Analysis (as of Feb 14, 2019) All games State - GAME LOWS UTAH VALLEY (12/29/18) at Boise State (01/19/19) NEVADA (01/12/19) at Colorado State (01/26/19) BOISE STATE (02/13/19) UTAH VALLEY (12/29/18) SAN DIEGO STATE (01/22/19) BOISE STATE (02/13/19) BOISE STATE (02/13/19) BOISE STATE (02/13/19) BOISE STATE (02/13/19) WS Northwestern (11/22/18) UTAH VALLEY (12/29/18) at Colorado State (01/26/19) NEW MEXICO (02/02/19) UTAH VALLEY (12/29/18) NEW MEXICO (02/02/19) At Colorado State (01/26/19) NEW MEXICO (02/02/19) At Colorado State (01/26/19) NEW MEXICO (02/02/19) at Colorado State (01/26/19) at Colorado State (01/26/19) at Colorado State (01/26/19) at Colorado State (01/26/19) at Utah State (01/09/19) at TCU (11/15/18) NEW MEXICO (02/02/19) at Utah State (01/09/19) at Utah State (01/02/19) At Utah State (01/19/19) NEVADA (01/12/19) NEVADA (01/12/19) NEW MEXICO (02/02/19) SAN DIEGO STATE (02/02/19) SAN DIEGO STATE (02/02/19) NEW MEXICO (0	POINTS FIELD GOALS MADE FIELD GOAL ATTEMPTS FIELD GOAL ATTEMPTS FIELD GOAL PERCENTAGE 3 PT FIELD GOALS MADE 3 PT FG ATTEMPTS 3 PT FG ATTEMPTS 3 PT FG PERCENTAGE FREE THROWS MADE FREE THROW ATTEMPTS FREE THROW PERCENTAGE REBOUNDS ASSISTS	sno State High/ 52 53 53 53 53 53 53 53 53 53 53	Low Analysis (as of Feb 14, 2019) All games onent - GAME LOWS WEBER STATE (12/05/18) UT-MARTIN (12/22/18) at San Jose State (01/02/19) at Soise State (01/19/19) vs Northwestern (11/22/18) WEBER STATE (12/05/18) vs Northwestern (11/22/18) at San Jose State (01/02/19) at Woming (01/30/19) at Utah State (01/02/19) turba State (01/02/19) turba State (01/02/19) NEW MEXICO (02/02/19) WEBER STATE (12/05/18) UT-MARTIN (12/22/18) CALFORNIA (12/19/18) UT-MARTIN (12/22/18) COLORADO STATE (01/05/19) at UNLV (02/09/19) BOISE STATE (02/13/19) CALFORNIA (12/19/18) at UNLV (02/09/19) BOISE STATE (02/13/19) COLORADO STATE (01/05/19) UT-MARTIN (12/22/18) at BOISE STATE (02/13/19) UT-MARTIN (12/22/18) at Boise State (01/19/19) UT-MARTIN (12/22/18) at Boise State (01/26/19) at UNLV (02/09/19) at Colorado State (01/26/19) at UNLV (02/09/19) at Olorado State (01/26/19) at UNLV (02/09/19) at Olorado State (01/26/19) at UNLV (02/09/19) at UNLV (02/09/19) a
POINTS FIELD GOALS MADE FIELD GOAL ATTEMPTS FIELD GOAL PERCENTAGE 3 PT FIELD GOAL PERCENTAGE 3 PT FG ATTEMPTS 3 PT FG PERCENTAGE FREE THROWS MADE FREE THROW ATTEMPTS FREE THROW PERCENTAGE STEALS BLOCKED SHOTS TURNOVERS	Sino State High/I Fresho 60 63 64 65 18 21 21 21 21 340 359 (23-64) 6 20 200 .201 .202 .203 .204 .205	Low Analysis (as of Feb 14, 2019) All games State - GAME LOWS UTAH VALLEY (12/29/18) at Boise State (01/19/19) NEVADA (01/12/19) at Colorado State (01/26/19) BOISE STATE (02/13/19) UTAH VALLEY (12/29/18) SAN DIEGO STATE (01/22/19) BOISE STATE (02/13/19) BOISE STATE (02/13/19) BOISE STATE (02/13/19) BOISE STATE (02/13/19) BOISE STATE (02/13/19) BOISE STATE (02/13/19) NEW MEXICO (02/02/19) NEW MEXICO (02/02/19) NEW MEXICO (02/02/19) NEW MEXICO (02/02/19) NEW MEXICO (02/02/19) At Colorado State (01/26/19) NEW MEXICO (02/02/19) NEW MEXICO (02/02/19) At Colorado State (01/26/19) at Colorado State (01/26/19) at Colorado State (01/26/19) at Colorado State (01/26/19) at Utah State (01/09/19) at Utah State (01/09/19) at Utah State (01/02/19) at Utah State (01/12/19) NEW MEXICO (02/02/19) BOISE STATE (02/03/19) NEW MEXICO (02/02/19) NEW MEXICO (02/02/19	POINTS FIELD GOALS MADE FIELD GOAL ATTEMPTS FIELD GOAL ATTEMPTS 3 PT FIELD GOALS MADE 3 PT FIELD GOALS MADE 3 PT FG ATTEMPTS 3 PT FG PERCENTAGE FREE THROW SMADE FREE THROW ATTEMPTS FREE THROW PERCENTAGE REBOUNDS ASSISTS STEALS	sno State High/ Opp 52 53 53 53 59 17 18 46 49 .319 (22-69) .333 (17-51) .333 (21-63) 3 3 3 3 3 3 3 3 3 3 3 3 3	Low Analysis (as of Feb 14, 2019) All games onent - GAME LOWS WEBER STATE (12/05/18) UT-MARTIN (12/22/18) at Son Jose State (01/02/19) at Boise State (01/02/19) vs Northwestern (11/22/18) WEBER STATE (12/05/18) vs Northwestern (11/22/18) at San Jose State (01/02/19) at Vyoning (01/30/19) at Ush State (01/02/19) at Uth State (01/09/19) NEW MEXICO (02/02/19) WEBER STATE (12/05/18) UT-MARTIN (12/21/8) CALIFORNIA (12/19/18) UT-MARTIN (12/21/8) COLORADO STATE (01/05/19) COLORADO STATE (01/05/19) COLORADO STATE (01/05/19) COLORADO STATE (01/05/19) UT-MARTIN (12/22/18) at UNLV (02/09/19) BOISE STATE (02/13/19) CALIFORNIA (12/19/18) at UNLV (02/09/19) DI STATE (01/19/19) UT-MARTIN (12/22/18) at Boise State (01/19/19) UT-MARTIN (12/22/18) at Boise State (01/19/19) at UNLV (02/09/19) COLORADO STATE (02/03/19) UT-MARTIN (12/22/18) at Boise State (01/19/19) at UNLV (02/09/19) COLORADO STATE (01/26/19) at UNLV (02/09/19) at Colorado State (01/26/19) at UNLV (02/09/19) at UNLY (02/09/
POINTS FIELD GOALS MADE FIELD GOAL ATTEMPTS FIELD GOAL PERCENTAGE 3 PT FIELD GOAL PERCENTAGE 3 PT FG ATTEMPTS 3 PT FG PERCENTAGE FREE THROWS MADE FREE THROW ATTEMPTS FREE THROW PERCENTAGE STEALS BLOCKED SHOTS TURNOVERS	Sino State High/I Fresho 60 63 64 65 68 61 7 74 74 74 74 7500 201 267 5588 100 100 100 100 100 100 11	Low Analysis (as of Feb 14, 2019) All games State - GAME LOWS UTAH VALLEY (12/29/18) at Boise State (01/19/19) NEVADA (01/12/19) at Colorado State (01/26/19) BOISE STATE (02/13/19) UTAH VALLEY (12/29/18) SAN DIEGO STATE (01/22/19) BOISE STATE (02/13/19) BOISE STATE (02/13/19) BOISE STATE (02/13/19) BOISE STATE (02/13/19) WS Northwestern (11/22/18) UTAH VALLEY (12/29/18) at Colorado State (01/26/19) NEW MEXICO (02/02/19) UTAH VALLEY (12/29/18) NEW MEXICO (02/02/19) At Colorado State (01/26/19) NEW MEXICO (02/02/19) At Colorado State (01/26/19) NEW MEXICO (02/02/19) at Colorado State (01/26/19) at Colorado State (01/26/19) at Colorado State (01/26/19) at Colorado State (01/26/19) at Utah State (01/09/19) at TCU (11/15/18) NEW MEXICO (02/02/19) at Utah State (01/09/19) at Utah State (01/02/19) At Utah State (01/19/19) NEVADA (01/12/19) NEVADA (01/12/19) NEW MEXICO (02/02/19) SAN DIEGO STATE (02/02/19) SAN DIEGO STATE (02/02/19) NEW MEXICO (0	POINTS FIELD GOALS MADE FIELD GOAL ATTEMPTS FIELD GOAL ATTEMPTS FIELD GOAL PERCENTAGE 3 PT FIELD GOALS MADE 3 PT FG ATTEMPTS 3 PT FG PERCENTAGE FREE THROWS MADE FREE THROW PERCENTAGE REBOUNDS ASSISTS STEALS STEALS BLOCKED SHOTS TURNOVERS	sno State High/ State High/ S2 53 53 53 53 53 53 53 53 53 53	Low Analysis (as of Feb 14, 2019) All games onent - GAME LOWS WEBER STATE (12/05/18) UT-MARTIN (12/22/18) at San Jose State (01/02/19) at Boise State (01/19/19) vs Northwestern (11/22/18) WEBER STATE (12/05/18) vs Northwestern (11/22/18) at San Jose State (01/02/19) at Worming (01/30/19) at Wyoming (01/30/19) at Use State (01/02/19) WEBER STATE (12/05/18) UT-MARTIN (12/21/8) CALFORNIA (12/19/18) UT-MARTIN (12/21/8) COLORADO STATE (01/05/19) COLORADO STATE (01/05/19) COLORADO STATE (01/05/19) COLORADO STATE (01/05/19) COLORADO STATE (01/05/19) COLORADO STATE (01/05/19) UT-MARTIN (12/22/18) at UNLV (02/09/19) BOISE STATE (02/13/19) COLORADO STATE (01/05/19) UT-MARTIN (12/22/18) at Boise State (01/19/19) UT-MARTIN (12/22/18) at Boise State (01/19/19) UT-MARTIN (12/22/18) at Boise State (01/19/19) dt UNLV (02/09/19) at Colorado State (01/26/19) at UNLV (02/09/19) at UNLV (02/09/19) ALASKA-ANCHORAGE (11/06/18) vs Northwestern (11/22/18) BOISE STATE (02/13/19) NEVADA (01/12/19) BOISE STATE (02/13/19) NEVADA (01/12/19)
POINTS FIELD GOALS MADE FIELD GOAL ATTEMPTS FIELD GOAL PERCENTAGE 3 PT FIELD GOAL PERCENTAGE 3 PT FG ATTEMPTS 3 PT FG PERCENTAGE FREE THROWS MADE FREE THROW ATTEMPTS FREE THROW PERCENTAGE STEALS BLOCKED SHOTS TURNOVERS	Sino State High/I Fresho 60 63 64 65 68 61 7 74 74 74 74 7500 201 267 5588 100 100 100 100 100 100 11	Low Analysis (as of Feb 14, 2019) All games State - GAME LOWS UTAH VALLEY (12/29/18) at Boise State (01/19/19) NEVADA (01/12/19) at Colorado State (01/26/19) BOISE STATE (02/13/19) UTAH VALLEY (12/29/18) SAN DIEGO STATE (01/22/19) BOISE STATE (02/13/19) BOISE STATE (02/13/19) BOISE STATE (02/13/19) BOISE STATE (02/13/19) WS Northwestern (11/22/18) UTAH VALLEY (12/29/18) at Colorado State (01/26/19) NEW MEXICO (02/02/19) UTAH VALLEY (12/29/18) NEW MEXICO (02/02/19) At Colorado State (01/26/19) NEW MEXICO (02/02/19) At Colorado State (01/26/19) NEW MEXICO (02/02/19) at Colorado State (01/26/19) at Colorado State (01/26/19) at Colorado State (01/26/19) at Colorado State (01/26/19) at Utah State (01/09/19) at TCU (11/15/18) NEW MEXICO (02/02/19) at Utah State (01/09/19) at Utah State (01/02/19) At Utah State (01/19/19) NEVADA (01/12/19) NEVADA (01/12/19) NEW MEXICO (02/02/19) SAN DIEGO STATE (02/02/19) SAN DIEGO STATE (02/02/19) NEW MEXICO (0	POINTS FIELD GOALS MADE FIELD GOAL ATTEMPTS FIELD GOAL ATTEMPTS FIELD GOAL PERCENTAGE 3 PT FIELD GOALS MADE 3 PT FG ATTEMPTS 3 PT FG PERCENTAGE FREE THROWS MADE FREE THROW PERCENTAGE REBOUNDS ASSISTS STEALS BLOCKED SHOTS	sno State High/ 52 53 53 53 53 53 53 53 53 53 53	Low Analysis (as of Feb 14, 2019) All games onent - GAME LOWS WEBER STATE (12/05/18) UT-MARTIN (12/22/18) at San Jose State (01/02/19) at Soise State (01/02/19) vs Northwestern (11/22/18) WEBER STATE (12/05/18) vs Northwestern (11/22/18) at San Jose State (01/02/19) at Wyoming (01/30/19) at Utah State (01/02/19) at Wyoming (01/30/19) at Utah State (01/02/19) WEBER STATE (12/05/18) UT-MARTIN (12/22/18) CALFORNIA (12/19/18) UT-MARTIN (12/22/18) COLORADO STATE (01/05/19) at UNLV (02/09/19) BOISE STATE (02/13/19) CALFORNIA (12/19/18) UTAH VALLEY (12/29/18) BOISE STATE (02/13/19) CALFORNIA (12/19/18) at UNLV (02/09/19) BOISE STATE (01/05/19) UTAH VALLEY (12/22/18) at DISE STATE (01/05/19) UTAH VALLEY (12/22/18) at Boise State (01/19/19) UT-MARTIN (12/22/18) at UNLV (02/09/19) at Colorado State (01/26/19) at UNLV (02/09/19) at UNLY (02/09/19) at UNLV (02/09/19) at UNLV (02/09/19) at UNLV (02/09/19) at UNLV (02/09/19) at UNLV (02/09/19) at UNLV (02/09/19) boise State (01/19/19) WEBER STATE (12/05/18) UTAH VALLEY (12/21/8) boise STATE (02/13/19) NEVM EXANCHORAGE (11/06/18) vs Northwestern (11/22/18) boise STATE (02/13/19) NEVADA (01/12/19) BOISE STATE (02/13/19) NEVADA (01/12/19) BOISE STATE (02/13/19) NEVADA (01/12/19) BOISE STATE (02/13/19) NEVADA (01/12/18) boise STATE (02/13/19) NEVADA (01/12/19) BOISE STATE (02/13/19) NEVADA (01/12/18) boise STATE (02/13/19) NEVADA (01/12/18) boise STATE (02/13/19) NEVADA (01/12/18) boise STATE (02/13/19) BOISE STATE (02/13/19
POINTS FIELD GOALS MADE FIELD GOAL ATTEMPTS FIELD GOAL PERCENTAGE 3 PT FIELD GOAL PERCENTAGE 3 PT FG ATTEMPTS 3 PT FG PERCENTAGE FREE THROWS MADE FREE THROW ATTEMPTS FREE THROW PERCENTAGE STEALS BLOCKED SHOTS TURNOVERS	Sino State High/I Fresho 60 63 64 65 68 61 7 74 74 74 74 7500 201 267 5588 100 100 100 100 100 100 11	Low Analysis (as of Feb 14, 2019) All games State - GAME LOWS UTAH VALLEY (12/29/18) at Boise State (01/19/19) NEVADA (01/12/19) at Colorado State (01/26/19) BOISE STATE (02/13/19) UTAH VALLEY (12/29/18) SAN DIEGO STATE (01/22/19) BOISE STATE (02/13/19) BOISE STATE (02/13/19) BOISE STATE (02/13/19) BOISE STATE (02/13/19) WS Northwestern (11/22/18) UTAH VALLEY (12/29/18) at Colorado State (01/26/19) NEW MEXICO (02/02/19) UTAH VALLEY (12/29/18) NEW MEXICO (02/02/19) At Colorado State (01/26/19) NEW MEXICO (02/02/19) At Colorado State (01/26/19) NEW MEXICO (02/02/19) at Colorado State (01/26/19) at Colorado State (01/26/19) at Colorado State (01/26/19) at Colorado State (01/26/19) at Utah State (01/09/19) at TCU (11/15/18) NEW MEXICO (02/02/19) at Utah State (01/09/19) at Utah State (01/02/19) At Utah State (01/19/19) NEVADA (01/12/19) NEVADA (01/12/19) NEW MEXICO (02/02/19) SAN DIEGO STATE (02/02/19) SAN DIEGO STATE (02/02/19) NEW MEXICO (0	POINTS FIELD GOALS MADE FIELD GOAL ATTEMPTS FIELD GOAL ATTEMPTS FIELD GOAL PERCENTAGE 3 PT FIELD GOALS MADE 3 PT FG ATTEMPTS 3 PT FG PERCENTAGE FREE THROWS MADE FREE THROW PERCENTAGE REBOUNDS ASSISTS STEALS STEALS BLOCKED SHOTS TURNOVERS	sno State High/ 52 53 53 53 59 17 18 46 49 .319 (22-69) .333 (17-51) .333 (21-63) 3 3 3 3 3 3 3 3 3 3 5 15 15 15 15 15 15 526 (10-19) .563 (18-32) 24 8 8 8 8 8 17 7 7 2 3 3 3 0 0 0 0 7 9 10 17 17 17 17 17 17 17 17 17 17	Low Analysis (as of Feb 14, 2019) All games onent - GAME LOWS WEBER STATE (12/05/18) UT-MARTIN (12/22/18) at San Jose State (01/02/19) at Boise State (01/02/19) vs Northwestern (11/22/18) WEBER STATE (12/05/18) vs Northwestern (11/22/18) at San Jose State (01/02/19) at Wyoming (01/30/19) at Utah State (01/09/19) NEW MEXICO (02/02/19) WEBER STATE (12/05/18) UT-MARTIN (12/22/18) COLORADO STATE (01/05/19) DISE STATE (02/03/19) at ULV (02/09/19) BOISE STATE (01/05/19) COLORADO STATE (01/05/19) DISE STATE (01/19/18) UT-MARTIN (12/22/18) COLORADO STATE (01/05/19) UT-MARTIN (12/22/18) at UNLV (02/09/19) DISE STATE (01/19/19) UT-MARTIN (12/22/18) at Boise State (01/19/19) UT-MARTIN (12/22/18) at Boise State (01/19/19) UT-MARTIN (12/22/18) at Boise State (01/26/19) at UNLV (02/09/19) at Colorado State (01/26/19) at UNLV (02/09/19) at Colorado State (01/26/19) at UNLV (02/09/19) at Colorado State (01/26/19) at UNLV (02/09/19) at UNLV (02/09/19
POINTS FIELD GOALS MADE FIELD GOAL ATTEMPTS FIELD GOAL ATTEMPTS FIELD GOAL PERCENTAGE A PT FG PERCENTAGE FREE THROWS MADE FREE THROWS MADE FREE THROW PERCENTAGE FREE THROW PE	Sino State High/I Fresho 60 63 64 65 68 61 7 74 74 74 74 7500 201 267 5588 100 100 100 100 100 100 11	Low Analysis (as of Feb 14, 2019) All games State - GAME LOWS UTAH VALLEY (12/29/18) at Boise State (01/19/19) NEVADA (01/12/19) at Colorado State (01/26/19) BOISE STATE (02/13/19) UTAH VALLEY (12/29/18) SAN DIEGO STATE (01/22/19) BOISE STATE (02/13/19) BOISE STATE (02/13/19) BOISE STATE (02/13/19) BOISE STATE (02/13/19) WS Northwestern (11/22/18) UTAH VALLEY (12/29/18) at Colorado State (01/26/19) NEW MEXICO (02/02/19) UTAH VALLEY (12/29/18) NEW MEXICO (02/02/19) At Colorado State (01/26/19) NEW MEXICO (02/02/19) At Colorado State (01/26/19) NEW MEXICO (02/02/19) at Colorado State (01/26/19) at Colorado State (01/26/19) at Colorado State (01/26/19) at Colorado State (01/26/19) at Utah State (01/09/19) at TCU (11/15/18) NEW MEXICO (02/02/19) at Utah State (01/09/19) at Utah State (01/02/19) At Utah State (01/19/19) NEVADA (01/12/19) NEVADA (01/12/19) NEW MEXICO (02/02/19) SAN DIEGO STATE (02/02/19) SAN DIEGO STATE (02/02/19) NEW MEXICO (0	POINTS FIELD GOALS MADE FIELD GOAL ATTEMPTS FIELD GOAL ATTEMPTS FIELD GOAL PERCENTAGE 3 PT FIELD GOALS MADE 3 PT FG ATTEMPTS 3 PT FG PERCENTAGE FREE THROWS MADE FREE THROW PERCENTAGE REBOUNDS ASSISTS STEALS STEALS BLOCKED SHOTS TURNOVERS	sno State High/ 52 53 53 53 53 53 53 53 53 53 53	Low Analysis (as of Feb 14, 2019) All games onent - GAME LOWS WEBER STATE (12/05/18) UT-MARTIN (12/22/18) at San Jose State (01/02/19) at Soise State (01/02/19) vs Northwestern (11/22/18) WEBER STATE (12/05/18) vs Northwestern (11/22/18) at San Jose State (01/02/19) at Wyoming (01/30/19) at Utah State (01/02/19) at Wyoming (01/30/19) at Utah State (01/02/19) WEBER STATE (12/05/18) UT-MARTIN (12/22/18) CALFORNIA (12/19/18) UT-MARTIN (12/22/18) COLORADO STATE (01/05/19) at UNLV (02/09/19) BOISE STATE (02/13/19) CALFORNIA (12/19/18) UTAH VALLEY (12/29/18) BOISE STATE (02/13/19) CALFORNIA (12/19/18) at UNLV (02/09/19) BOISE STATE (01/05/19) UTAH VALLEY (12/22/18) at DISE STATE (01/05/19) UTAH VALLEY (12/22/18) at Boise State (01/19/19) UT-MARTIN (12/22/18) at UNLV (02/09/19) at Colorado State (01/26/19) at UNLV (02/09/19) at UNLY (02/09/19) at UNLV (02/09/19) at UNLV (02/09/19) at UNLV (02/09/19) at UNLV (02/09/19) at UNLV (02/09/19) at UNLV (02/09/19) boise State (01/19/19) WEBER STATE (12/05/18) UTAH VALLEY (12/21/8) boise STATE (02/13/19) NEVM EXANCHORAGE (11/06/18) vs Northwestern (11/22/18) boise STATE (02/13/19) NEVADA (01/12/19) BOISE STATE (02/13/19) NEVADA (01/12/19) BOISE STATE (02/13/19) NEVADA (01/12/19) BOISE STATE (02/13/19) NEVADA (01/12/18) boise STATE (02/13/19) NEVADA (01/12/19) BOISE STATE (02/13/19) NEVADA (01/12/18) boise STATE (02/13/19) NEVADA (01/12/18) boise STATE (02/13/19) NEVADA (01/12/18) boise STATE (02/13/19) BOISE STATE (02/13/19
OINTS IELD GOALS MADE IELD GOAL ATTEMPTS IELD GOAL ATTEMPTS IELD GOAL PERCENTAGE IPT FG ATTEMPTS IPT FG PERCENTAGE IREE THROWS MADE IREE THROWS MADE IREE THROW PERCENTAGE IREOUNDS ISSISTS INTEALS INTEALS INTOCKED SHOTS INTOCKES	Sino State High/I Fresho 60 63 64 65 68 61 62 7 74 74 74 74 7500 700 201 267 5000 36 6 6 6 6 6 7 8 10 0 0 <	Low Analysis (as of Feb 14, 2019) All games State - GAME LOWS UTAH VALLEY (12/29/18) at Boise State (01/19/19) NEVADA (01/12/19) at Colorado State (01/26/19) BOISE STATE (02/13/19) UTAH VALLEY (12/29/18) SAN DIEGO STATE (01/22/19) BOISE STATE (02/13/19) BOISE STATE (02/13/19) BOISE STATE (02/13/19) BOISE STATE (02/13/19) WS Northwestern (11/22/18) UTAH VALLEY (12/29/18) at Colorado State (01/26/19) NEW MEXICO (02/02/19) UTAH VALLEY (12/29/18) NEW MEXICO (02/02/19) At Colorado State (01/26/19) NEW MEXICO (02/02/19) At Colorado State (01/26/19) NEW MEXICO (02/02/19) at Colorado State (01/26/19) at Colorado State (01/26/19) at Colorado State (01/26/19) at Colorado State (01/26/19) at Utah State (01/09/19) at TCU (11/15/18) NEW MEXICO (02/02/19) at Utah State (01/09/19) at Utah State (01/02/19) At Utah State (01/19/19) NEVADA (01/12/19) NEVADA (01/12/19) NEW MEXICO (02/02/19) SAN DIEGO STATE (02/02/19) SAN DIEGO STATE (02/02/19) NEW MEXICO (0	POINTS FIELD GOALS MADE FIELD GOAL ATTEMPTS FIELD GOAL ATTEMPTS FIELD GOAL PERCENTAGE 3 PT FIELD GOALS MADE 3 PT FG ATTEMPTS 3 PT FG PERCENTAGE FREE THROWS MADE FREE THROW PERCENTAGE REBOUNDS ASSISTS STEALS STEALS BLOCKED SHOTS TURNOVERS	sno State High/ 52 53 53 53 53 53 53 53 53 53 53	Low Analysis (as of Feb 14, 2019) All games onent - GAME LOWS WEBER STATE (12/05/18) UT-MARTIN (12/22/18) at San Jose State (01/02/19) at Soise State (01/02/19) vs Northwestern (11/22/18) WEBER STATE (12/05/18) vs Northwestern (11/22/18) at San Jose State (01/02/19) at Wyoming (01/30/19) at Utah State (01/02/19) at Wyoming (01/30/19) at Utah State (01/02/19) WEBER STATE (12/05/18) UT-MARTIN (12/22/18) CALFORNIA (12/19/18) UT-MARTIN (12/22/18) COLORADO STATE (01/05/19) at UNLV (02/09/19) BOISE STATE (02/13/19) CALFORNIA (12/19/18) UTAH VALLEY (12/29/18) BOISE STATE (02/13/19) CALFORNIA (12/19/18) at UNLV (02/09/19) BOISE STATE (01/05/19) UTAH VALLEY (12/22/18) at DISE STATE (01/05/19) UTAH VALLEY (12/22/18) at Boise State (01/19/19) UT-MARTIN (12/22/18) at DISE STATE (02/13/19) LUT-MARTIN (12/22/18) at UNLV (02/09/19) at Colorado State (01/26/19) at UNLV (02/09/19) at UNLX (02/09/19) at UNLV (02/09/19) at UNLX (02/09/19) boise State (01/19/19) NEWBER STATE (12/05/18) UTAH VALLEY (12/29/18) BOISE STATE (02/13/19) NEVADA (01/12/19) BOISE STATE (02/13/19) NEVADA (01/12/19) BOISE STATE (02/13/19) UTAHARTIN (12/22/18) at TCU (11/15/18)

2018-19 SEASON STATISTICS (HOME GAMES ONLY)

THE STAT CREW SYSTEM Fresno State Combined Team Statistics (as of Feb 13, 2019) Home games

RECO				-	ERA			OME			WAY	·		NEU [.]		\L	_				
ALL G					11-3			11-3			0-0				-0						
	ERENCI				4-2			4-2			0-0				-0						
NON-0	CONFE	RENC	E		7-1			7-1			0-0			0	-0						
				Total		3-Poin	t	F-Thro	W		Rebou	inds									
## Player	gp-gs	min	avg	fg-fga	fg%	3fg-fga	3fg%	ft-fta	ft%	off	def	tot	avg	pf	dq	а	to	blk	stl	pts	av
04 HUGGINS, Braxton	14-13	436	31.1	90-209	.431	41-114	.360	53-68	.779	12	57	69	4.9	29	1	25	34	2	16	274	19.
21 TAYLOR, Deshon	10-10	362	36.2	49-107	.458	20-53	.377	50-63	.794	8	33	41	4.1	35	1	47	33	5	15	168	16.
32 GRIMES, Nate	13-13	359	27.6	69-114	.605	2-10	.200	27-44	.614	33	96	129	9.9	27	1	12	22	22	15	167	12.
55 BLACKWELL, Noah	13-9	396	30.5	42-102	.412	19-58	.328	12-14	.857	7	27	34	2.6	21	0	51	22	3	14	115	8.8
00 WILLIAMS, New	14-10			35-103	.340	21-74	.284	24-34	.706	7	38	45	3.2	36	1	15	16		13	115	8.2
20 BITTNER, Sam	14-14		31.4		.521	19-37	.514	14-20	.700	21	45	66	4.7	36	0	25	15		13	107	7.0
03 McWILLIAMS, Johnny	9-0		12.1	13-27	.481	5-14	.357	5-8	.625	2	4	6	0.7	9	0	5	5	1	4	36	4.(
	14-0		10.5	18-41	.439	4-12	.333	8-15	.533	16	24	40	2.9	21	0	7	5	3	2	48	3.4
	13-1	147	9.2	14-27	.439	4-12 0-0	.000	16-25	.640	13	24	40 34	2.9	16	0	2	13	6	2	40	3.4
11 GRAY, Christian	12-0	84	7.0	6-12	.500	0-0	.000	9-15	.600	7	26	33	2.8	16	0	4	4	4	3	21	1.8
Team				0=0.040		101 0-0			- 10	13	11	24				100	8	- 1			
Total	14	2824		373-813		131-372		218-306	.712	139	382		37.2			193	177				78.
Opponents	14	2824		331-829	.399	93-334	.278	184-246	.748	151	346	497	35.5	274	-	139	193	41	90	939	67.
TEAM STATISTICS			FS	OF	P			Date	0	ppone	nt							Scor	-ρ		Att.
SCORING		1	095	93				11/06/18		ASK		'HUB	AGE			W		91-6			614
Points per game			8.2	67				11/28/18					AOL			Wo		81-7			494
Scoring margin			1.1		-			12/01/18		AL PC						W		76-6			724
FIELD GOALS-ATT		373-	813	331-82	<u>29</u>			12/05/18		EBEF		TE				w		71-5			597
Field goal pct			459	.39				12/08/18	LC	ong e	BEACH	H STA	ΛTE			W		92-7			945
3 POINT FG-ATT		131-		93-33				12/19/18	C	ALIFC	RNIA					W		95-7		5	836
3-point FG pct			352	.27				12/22/18		T-MAF						W		93-5			988
3-pt FG made per game			9.4		.6			12/29/18		TAH V						L		60-6			217
FREE THROWS-ATT		218-		184-24				01/05/19		OLOR		STAT	E			W		78-6			481
Free throw pct			712	.74				01/12/19		EVAD			_			L		64-7			586
F-Throws made per game REBOUNDS	;		5.6 521	13 49				01/22/19					E			W		66-6			792
Rebounds per game			321 37.2	35				02/02/19		EWM						w		82-7			657
Rebounding margin			·1.7	00	-			02/05/19 02/13/19		TAH S DISE						L W		81-8 65-6			091 548
ASSISTS			193	1:	39			02/13/19	D	JISE	JIAI					vv		05-0	5	5	540
Assists per game			3.8		.9		(1)	= 2018 W	looden	Lega	cv (Fu	llertor	n Calif	f)							
TURNOVERS			177		93			Conferen			<i></i>		i, ouii	.,							
Turnovers per game		1	2.6	13	.8			0011101011	oo gan												
Turnover margin		+	·1.1		-																
Assist/turnover ratio			1.1		.7																
STEALS			97		90																
Steals per game			6.9		.4																
BLOCKS			54		11																
Blocks per game			3.9	2	.9																
ATTENDANCE			570	^	0																
Home games-Avg/Game Neutral site-Avg/Game		14-5	/ 55 -		-0 -0																
	lst 2nd			otals																	
	99 577			1095																	
Opponents 4	38 485	5 16	3	939																	

39

2018-19 SEASON STATISTICS (TRUE ROAD GAMES ONLY)

THE STAT CREW SYSTEM Fresno State Combined Team Statistics (as of Feb 10, 2019) Away games

7-6 242 7-6 180 6-5 156 7-3 174 7-7 229 7-1 90 7-1 53 7-0 60 4-0 39	avg 2 29.3 2 34.6 2 25.7 5 26.0 4 24.9 3 32.7 1 2.9 3 7.6 3 8.6	38-66 23-42 24-50	fg% .457 .375 .576 .548 .480 .286 .444	3-Poi 3fq-fqa 20-46 14-39 1-3 16-30 16-36 5-19		0-0 0-0 F-Thro ft-fta 12-14 22-33 11-15 0-0	w <u>ft%</u> .857 .667 .733	off 2 5	5-2 5-1 D-1 Rebou <u>def</u> 21 17	nds tot 23 22	avg 3.8 3.1	0- 0-		а 9 28	to 14 12		stl 7 12	pts 106 96	avg 17.7
p-gs min 6-6 176 7-6 242 7-6 180 6-5 156 7-3 174 7-7 229 7-1 90 7-1 53 7-0 60 4-0 39	avg 2 29.3 2 34.6 2 25.7 5 26.0 4 24.9 3 32.7 1 2.9 3 7.6 3 8.6	fg-fga 37-81 30-80 38-66 23-42 24-50 10-35 8-18 7-15	0-1 <u>fg%</u> .457 .375 .576 .548 .480 .286 .444	3fg-fga 20-46 14-39 1-3 16-30 16-36	nt .435 .359 .333 .533	0-0 F-Thro ft-fta 12-14 22-33 11-15	ft% .857 .667	off 2 5	D-1 Rebou def 21	tot 23	3.8	0- pf 9	-0 dq 0	9	14	3	7	106	17.7
p-gs min 6-6 176 7-6 242 7-6 180 6-5 156 7-3 174 7-7 229 7-1 90 7-1 53 7-0 60 4-0 39	avg 2 29.3 2 34.6 2 25.7 5 26.0 4 24.9 3 32.7 1 2.9 3 7.6 3 8.6	fg-fga 37-81 30-80 38-66 23-42 24-50 10-35 8-18 7-15	fg% .457 .375 .576 .548 .480 .286 .444	3fg-fga 20-46 14-39 1-3 16-30 16-36	13fg% .435 .359 .333 .533	F-Thro ft-fta 12-14 22-33 11-15	ft% .857 .667	off 2 5	Rebou def 21	tot 23	3.8	pf 9	dq 0	9	14	3	7	106	17.7
6-6 176 7-6 242 7-6 180 6-5 156 7-3 174 7-7 229 7-1 90 7-1 53 7-0 60 4-0 39	32 34.6 2 34.6 2 25.7 3 26.0 4 24.9 3 32.7 1 12.9 3 7.6 8 6.6	fg-fga 37-81 30-80 38-66 23-42 24-50 10-35 8-18 7-15	fg% .457 .375 .576 .548 .480 .286 .444	3fg-fga 20-46 14-39 1-3 16-30 16-36	3fg% .435 .359 .333 .533	ft-fta 12-14 22-33 11-15	ft% .857 .667	off 2 5	def 21	tot 23	3.8	9	0	9	14	3	7	106	17.7
6-6 176 7-6 242 7-6 180 6-5 156 7-3 174 7-7 229 7-1 90 7-1 53 7-0 60 4-0 39	32 34.6 2 34.6 2 25.7 3 26.0 4 24.9 3 32.7 1 12.9 3 7.6 8 6.6	37-81 30-80 38-66 23-42 24-50 10-35 8-18 7-15	.457 .375 .576 .548 .480 .286 .444	20-46 14-39 1-3 16-30 16-36	.435 .359 .333 .533	12-14 22-33 11-15	.857 .667	2 5	21	23	3.8	9	0	9	14	3	7	106	17.7
7-6 242 7-6 180 6-5 156 7-3 174 7-7 229 7-1 90 7-1 53 7-0 60 4-0 39	2 34.6 25.7 26.0 24.9 32.7 12.9 3 7.6 8.6	30-80 38-66 23-42 24-50 10-35 8-18 7-15	.375 .576 .548 .480 .286 .444	14-39 1-3 16-30 16-36	.359 .333 .533	22-33 11-15	.667	5											
7-6 180 6-5 156 7-3 174 7-7 229 7-1 90 7-1 53 7-0 60 4-0 39	 25.7 26.0 24.9 32.7 12.9 7.6 8.6 	38-66 23-42 24-50 10-35 8-18 7-15	.576 .548 .480 .286 .444	1-3 16-30 16-36	.333 .533	11-15			17	22	3.1	10	0	28	12	0	12	96	
6-5 156 7-3 174 7-7 229 7-1 90 7-1 53 7-0 60 4-0 39	 26.0 24.9 32.7 12.9 7.6 8.6 	23-42 24-50 10-35 8-18 7-15	.548 .480 .286 .444	16-30 16-36	.533		.733												13.7
7-3 174 7-7 229 7-1 90 7-1 53 7-0 60 4-0 39	 24.9 32.7 12.9 7.6 8.6 	24-50 10-35 8-18 7-15	.480 .286 .444	16-36		0-0		18	42	60	8.6	17	0	4		11	3	88	12.6
7-7 229 7-1 90 7-1 53 7-0 60 4-0 39	 32.7 12.9 7.6 8.6 	10-35 8-18 7-15	.286 .444		.444		.000	2	9	11	1.8	9	0	25	12	0	6	62	10.3
7-1 90 7-1 53 7-0 60 4-0 39) 12.9 3 7.6) 8.6	8-18 7-15	.444	5-19		2-5	.400	3	18	21	3.0	18	1	3	5	2	6	66	9.4
7-1 53 7-0 60 4-0 39	3 7.6) 8.6	7-15			.263	7-10	.700	9	26	35	5.0	21	0	21	9	1	12	32	4.6
7-0 60 4-0 39	8.6		107	4-13	.308	0-0	.000	1	5	6	0.9	10	1	2	4	3	4	20	2.9
4-0 39		6-21	.467	0-0	.000	3-5	.600	6	12	18	2.6	7	0	1	10	2	1	17	2.4
	9.8		.286	1-7	.143	2-2	1.000	4	6	10	1.4	14	0	1	5	0	3	15	2.1
7 1399		2-6	.333	0-0	.000	0-0	.000	6	3	9	2.3	10	0	0	2	0	0	4	1.0
7 1399								15	8	23		1			3				
)	185-414			.399	59-84	.702	71				126	2	94	90	22	54	506	72.3
7 1399	9	165-360	.458	43-130	.331	88-131	.672	54	170	224	32.0	102	-	103	99	36	41	461	65.9
						Date	Op	pone	nt										Att.
						11/15/18	~~~							L					315
		65.	.9							tate									886
		165-36	-																379
										oto									437 877
										ale									606
	.399	.33	31											Ŵ					324
									y (Ful	lertor	ı, Calif	.)							
					* =	Conferen	ce gam	e											
		02	-																
	94	10)3																
		14.	.1																
		1	0																
	22																		
	3.1	5.	.1																
	0																		
	0-0 -																		
2nd Tr	otals																		
268	506																		
242	461																		
	7 1399 185 77 5 201 Tr 268	7 1399 FS 506 72.3 +6.4 185-414 .447 77-193 .399 11.0 59-84 .702 8.4 .383 34.0 +2.0 94 13.4 90 12.9 +1.3 .100 54 7.7 22 3.1 0 0-00 - 2nd Totals 268 506	7 1399 165-360 FS OF 506 40 72.3 65 +6.4 185-414 185-414 165-36 .447 .45 77-193 43-13 .399 .33 11.0 6 59-84 88-13 .702 .67 8.4 12 238 22 34.0 32 +2.0 94 90 9 12.9 14 +1.3 14 +1.3 10 154 4 7.77 5 22 3 3.1 5 0 3582 0-0 7-511 - 0 2nd Totals 268 506	7 1399 165-360 .458 FS OPP 506 461 72.3 65.9 +6.4 - 185-414 165-360 .447 .458 77-193 43-130 .399 .331 11.0 6.1 59-84 88-131 .702 .672 8.4 12.6 238 224 34.0 32.0 +2.0 - 94 103 13.4 14.7 90 99 12.9 14.1 +1.3 - 1.0 1.0 1.0 1.0 54 41 7.7 5.9 22 36 3.1 5.1 0 35824 0-0 7-5118 - 0-0	7 1399 165-360 .458 43-130 FS OPP 506 461 72.3 65.9 +6.4 - 185-414 165-360 .447 .458 77-193 43-130 .399 .331 11.0 6.1 59-84 88-131 .702 .672 8.4 12.6 238 224 34.0 32.0 +2.0 - 94 103 13.4 14.7 90 99 12.9 14.1 +1.3 - 1.0 1.0 1.0 1.0 1.0 1.0 1.0 1.0 1.0 1.0 1.0 35824 0-0 7-5118 - 0-0 2nd Totals 268 506	7 1399 165-360 .458 43-130 .331 FS OPP -	$\begin{array}{c ccccccccccccccccccccccccccccccccccc$	$\begin{array}{c ccccccccccccccccccccccccccccccccccc$	$\begin{array}{c ccccccccccccccccccccccccccccccccccc$	$\begin{array}{c ccccccccccccccccccccccccccccccccccc$	7 1399 185-414 .447 77-193 .399 59-84 .702 71 167 238 7 1399 165-360 .458 43-130 .331 88-131 .672 54 170 224 FS OPP Date Opponent 11/15/18 at TCU 11/15/18 at TCU 72.3 65.9 - 01/02/19 at San Jose State 01/02/19 at San Jose State .447 .458 - 01/02/19 at Colorado State 01/30/19 at Wyoming .399 .331 - 01/30/19 at Wyoming .02/09/19 at UNLV 11.0 6.1 - - 01/30/19 at Wyoming .02/09/19 at UNLV .702 .672 * - Conference game * = Conference game * = Conference game .443 .0 .20 - - .94 .03 .10 1.0 .0 .44 .1	7 1399 185-414 .447 77-193 .399 59-84 .702 71 167 238 34.0 7 1399 165-360 .458 43-130 .331 88-131 .672 54 170 224 32.0 FS OPP Date Opponent Date Opponent 72.3 65.9 - 01/02/19 at San Jose State - 01/02/19 at San Jose State - 01/09/19 at Utah State - 01/02/19 at San Jose State - 01/06/19 at Utah State - 01/06/19 at Ultah State - 01/26/19 at Ultah State - 01/20/19 at Ultah State - - - 01/20/19 at Ultah State - 01/20/19 at Ultah State - 01/20/19 at Ultah State - - 0 01/20/19 at Ultah State - - - - - 0 -	$\begin{array}{c ccccccccccccccccccccccccccccccccccc$	7 1399 185-414 .447 77-193 .399 59-84 .702 71 167 238 34.0 126 2 7 1399 165-360 .458 43-130 .331 88-131 .672 54 170 224 32.0 102 - FS OPP Date Opponent 11/15/18 at TCU .	7 1399 185-414 .447 77-193 .399 59-84 .702 71 167 238 34.0 126 2 94 7 1399 165-360 .458 43-130 .331 88-131 .672 54 170 224 32.0 102 - 103 FS OPP Date Opponent 11/15/18 at TCU L L 72.3 65.9 - 01/02/19 at San Jose State W W 185-414 165-360 - 01/02/19 at Colorado State L L 77-193 43-130 - 01/26/19 at Colorado State L L 77-193 43-130 - 01/30/19 at Wyoming W W M 399 331 - 02/09/19 at UNLV W W M 10 6.1 - - 01/30/19 at Wyoming W M 313 13.4 14.7 - - - - - - -	$\begin{array}{c ccccccccccccccccccccccccccccccccccc$	7 1399 185-414 447 77-193 .399 59-84 .702 71 167 238 34.0 126 2 94 90 22 7 1399 165-360 .458 43-130 .331 88-131 .672 54 170 224 32.0 102 - 103 99 36 FS OPP Date Opponent Score Score 11/15/18 at TCU L 69-7 72.3 65.9 - 01/02/19 at San Jose State w 73-5 +6.4 - - 01/09/19 at Uath State w 73-5 .447 .458 - 01/26/19 at Colorado State L 65-7 .77-193 43-130 - 01/30/19 at Wyoming w 75-6 .399 .331 - 02/09/19 at UNLV w 83-6 .11.0 6.1 - - - - - - - - - - - - - -	7 1399 185-414 447 77-193 .399 59-84 .702 71 167 238 34.0 126 2 94 90 22 54 7 1399 165-360 .458 43-130 .331 88-131 .672 54 170 224 32.0 102 - 103 99 36 41 FS OPP Date Opponent Score Score Score 70 72.3 65.9 - 01/02/19 at San Jose State w 73-53 .444 .455.360 - 01/02/19 at Boise State w 78-77 185-414 .455.360 - 01/12/19 at Boise State w 78-73 .711.0 .61 - 01/02/19 at Colorado State L 69-77 .339 .331 - 01/30/19 at Wyoming w 75-62 .339 .331 - 02/09/19 at UNLV w 83-65 .110 .0 .10 .10 .10	7 1399 185-414 .447 77-193 .399 59-84 .702 71 167 238 34.0 126 2 94 90 22 54 506 7 1399 165-360 .458 43.130 .331 88-131 .672 54 170 224 32.0 102 - 103 99 36 41 461 FS OPP Date Opponent Score .<

2018-19 SEASON STATISTICS

THE STAT CREW SYSTEM Fresno State Combined Team Statistics (as of Feb 13, 2019) All games

21 TAYLO 32 GRIME 00 WILLIA 55 BLACH 20 BITTN 03 MCWIL 13 AGAU 35 ROJAS 11 GRAY Team Total Oppon TEAM STA	GINS, Braxton OR, Deshon IES, Nate IAMS, New KWELL, Noah NER, Sam LLIAMS, Johnny J, Aguir S, Lazaro /, Christian	RENCE	min 700 709 609 633 633 762 202	avg 30.4 35.5 26.5 26.4	Total fg-fga 146-331 97-224 118-203	fg% .441	71-179			w ft%		5-2 5-1 0-1 Rebou	nds		0- 2-							
04 HUGG 21 TAYLC 32 GRIME 00 WILLI/ 55 BLACH 20 BITTN 03 McWIL 13 AGAU 35 ROJAS 11 GRAY Team Total Oppon	NON-C GINS, Braxton OR, Deshon IES, Nate IAMS, New KWELL, Noah VER, Sam LLIAMS, Johnny J, Aguir S, Lazaro /, Christian	23-22 20-19 23-22 24-16 22-14 24-24 18-1 24-0 22-2	min 700 709 609 633 633 762 202	avg 30.4 35.5 26.5 26.4	fg-fga 146-331 97-224 118-203	9-3 fg% .441	3fg-fga 71-179	nt 3fg%	7-1 F-Thro ft-fta			0-1	nds		2-	-1						
04 HUGG 21 TAYLC 32 GRIME 00 WILLI/ 55 BLACH 20 BITTN 03 McWIL 13 AGAU 35 ROJAS 11 GRAY Team Total Oppon	GINS, Braxton OR, Deshon IES, Nate IAMS, New KWELL, Noah VER, Sam LLIAMS, Johnny J, Aguir S, Lazaro /, Christian	gp-gs 23-22 20-19 23-22 24-16 22-14 24-24 18-1 24-0 22-2	min 700 709 633 633 762 202	avg 30.4 35.5 26.5 26.4	fg-fga 146-331 97-224 118-203	fg% .441	3fg-fga 71-179	nt 3fg%	F-Thro ft-fta				nds									
04 HUGG 21 TAYLC 32 GRIME 00 WILLI/ 55 BLACH 20 BITTN 03 McWIL 13 AGAU 35 ROJAS 11 GRAY Team Total Oppon	GINS, Braxton OR, Deshon IES, Nate IAMS, New KWELL, Noah NER, Sam LLIAMS, Johnny J, Aguir S, Lazaro /, Christian	23-22 20-19 23-22 24-16 22-14 24-24 18-1 24-0 22-2	700 709 609 633 633 762 202	30.4 35.5 26.5 26.4	fg-fga 146-331 97-224 118-203	fg% .441	3fg-fga 71-179	3fg%	ft-fta			Rebou	nds									
04 HUGG 21 TAYLC 32 GRIME 00 WILLI/ 55 BLACH 20 BITTN 03 McWIL 13 AGAU 35 ROJAS 11 GRAY Team Total Oppon	GINS, Braxton OR, Deshon IES, Nate IAMS, New KWELL, Noah NER, Sam LLIAMS, Johnny J, Aguir S, Lazaro /, Christian	23-22 20-19 23-22 24-16 22-14 24-24 18-1 24-0 22-2	700 709 609 633 633 762 202	30.4 35.5 26.5 26.4	146-331 97-224 118-203	.441	71-179			ft%												
21 TAYLO 32 GRIME 00 WILLIA 55 BLACH 20 BITTN 03 MCWIL 13 AGAU 35 ROJAS 11 GRAY Team Total Oppon TEAM STA	OR, Deshon IES, Nate IAMS, New KWELL, Noah NER, Sam LLIAMS, Johnny J, Aguir S, Lazaro /, Christian	20-19 23-22 24-16 22-14 24-24 18-1 24-0 22-2	709 609 633 633 762 202	35.5 26.5 26.4	97-224 118-203			307			off	def	tot	avg	pf	dq	а	to	blk	stl	pts	avg
32 GRIME 00 WILLIA 55 BLACH 20 BITTN 03 McWIL 13 AGAU 35 ROJAS 11 GRAY Team Total Oppon STA	ES, Nate IAMS, New KWELL, Noah NER, Sam LLIAMS, Johnny J, Aguir IS, Lazaro (, Christian	23-22 24-16 22-14 24-24 18-1 24-0 22-2	609 633 633 762 202	26.5 26.4	118-203	.433		.551	75-94	.798	17	85	102	4.4	49	2	39	53	5	24	438	19.0
00 WILLIA 55 BLACH 20 BITTN 03 McWIL 13 AGAU 35 ROJAS 11 GRAY Team Total Oppon STA	AMS, New KWELL, Noah NER, Sam LLIAMS, Johnny J, Aguir S, Lazaro /, Christian	24-16 22-14 24-24 18-1 24-0 22-2	633 633 762 202	26.4			40-108	.370	87-114	.763	14	56	70	3.5	52	1	88	58	5	31	321	16.1
55 BLACH 20 BITTN 03 McWIL 13 AGAU 35 ROJAS 11 GRAY Team Total Oppon	KWELL, Noah NER, Sam LLIAMS, Johnny J, Aguir NS, Lazaro Y, Christian	22-14 24-24 18-1 24-0 22-2	633 762 202		00 474	.581	3-14	.214	43-65	.662	60	160	220	9.6	53	1	19	39	39	19	282	12.3
55 BLACH 20 BITTN 03 McWIL 13 AGAU 35 ROJAS 11 GRAY Team Total Oppon	KWELL, Noah NER, Sam LLIAMS, Johnny J, Aguir NS, Lazaro Y, Christian	22-14 24-24 18-1 24-0 22-2	762 202	28.8	68-171	.398	43-122	.352	36-52	.692	11	66	77	3.2	64	2	25	25	7	21	215	9.0
20 BITTN 03 McWIL 13 AGAU 35 ROJAS 11 GRAY Team Total Oppon	NER, Sam LLIAMS, Johnny J, Aguir S, Lazaro /, Christian	24-24 18-1 24-0 22-2	762 202		69-153	.451	36-92	.391	12-14	.857	9	43	52	2.4	37	0	86	42	3	20	186	8.5
03 McWIL 13 AGAU 35 ROJAS 11 GRAY Team Total Oppon	LLIAMS, Johnny J, Aguir \S, Lazaro /, Christian	18-1 24-0 22-2	202	31.8	57-121	.471	31-68	.456		.697	34	81	115	4.8	64	0	54	29	5	27	168	7.0
13 AGAU 35 ROJAS 11 GRAY Team Total Oppon	J, Aguir IS, Lazaro 7, Christian	24-0 22-2			21-45	.467	9-27	.333	5-8	.625	3	10	13	0.7	20	1	8	9	4	8	56	3.1
35 ROJAS 11 GRAY Team Total Oppon	NS, Lazaro (, Christian	22-2	231	9.6	27-66	.409	6-21	.286	10-17	.588	20	31	51	2.1	42	0	10	13	4	7	70	2.9
11 GRAY Team Total Oppon	7, Christian		186	8.5	22-45	.489	0-0	.000		.625	19	35	54	2.5	24	0	3	24	8	3	64	2.9
Team Total Oppon			158		10-24	.417	0-0	.000		.609	14	34	48	2.5	31	0	5	9	4	3	34	1.8
Total Oppon		10-0	100	0.0	10-24		0-0	.000	14-20	.005	32	32	40 64	2.5	1	0	5	11	7	0	57	1.0
Oppon TEAM STA		24	4823		635-1383	150	239-631	370	325-452	.719	233	633	866	36.1	437	7	337	312	8/	163	183/	76.4
TEAM ST		24	4823		562-1351		155-534		322-443	.713	200	580		33.6	435		276	329				66.7
	nents	24	4023		502-1551	.410	100-004	.230	522-445	.121	220	500	000	55.0	400	-	210	525	01	144	1001	00.7
0000000	ATISTICS			FS	OF				Date	O	opone	ent							Scor	e	/	Att.
SCORING	3			34	160				11/06/18	Al	_ASK/	A-ANC	HOR	AGE			W		91-6	3	46	614
Points pe				6.4	66	.7			11/15/18		TCU						L		69-7			315
Scoring n				9.7	500 405	-			11/22/18		North		rn				W		78-5			132
FIELD GO		(635-13		562-135				11/23/18		Miam						L		76-7)89
Field goa 3 POINT F			.4 239-6	59	.41 155-53				11/25/18		Hawa						W		79-6			589
3-point F				379 379	.29				11/28/18								Wo		81-7 76-6			194 724
	made per game			0.0		.5			12/01/18 12/05/18		AL PO EBER		r=				W W		70-0 71-5			597
	ROWS-ATT		325-4		322-44				12/08/18		DNG E			TE			W		92-7			945
Free thro				'19	.72				12/19/18		ALIFO		1017				Ŵ		95-7			336
F-Throws	s made per game		13	3.5	13	.4			12/22/18		T-MAF						W		93-5			988
REBOUNE	-			666	80				12/29/18	U	TAH V	ALLE	Y				L		60-6	4	52	217
	ds per game			6.1	33	.6			01/02/19	at	San J	ose S	tate				W		73-5			386
	ding margin			2.5	0-	-			01/05/19		OLOR		STAT	E			W		78-6			181
ASSISTS				37	27				01/09/19		Utah						W		78-7			379
Assists p TURNOVE				4.0 312	11 32				01/12/19		EVAD						L		64-7			586
_	rs per game			3.0	13				01/19/19		Boise			_			W W		63-5 66-6			137 792
Turnover				0.7	10	-			01/22/19 01/26/19		AN DII Color			_			VV L		65-7			377 377
	rnover ratio			1.1	0	.8			01/20/19		Wyon		laic				Ŵ		75-6			506
STEALS				63		14			02/02/19		EW M)				W		82-7			500 657
Steals pe	er game		6	6.8		.0			02/05/19		TAH S						L		81-8			091
BLOCKS				84		31			02/09/19	at	UNLV	/					W		83-6	5	83	324
Blocks pe				3.5		.4		*	02/13/19	B	DISE \$	STATE	Ξ				W		65-6	3	55	548
ATTENDA			805		4163							-										
			14-57	55	7-511				= 2018 W			cy (Fu	llertor	n, Calif	f.)							
ineutral S	ames-Avg/Game			-	3-193	57																
Score by F	ames-Avg/Game site-Avg/Game							~ =	Conferen	ce gan	ne											
Fresno Sta	site-Avg/Game	st 2nd			<u>itals</u>			. =	Conteren	ce gan	ne											
Opponents	site-Avg/Ğame Periods 1 ate 8	st 2nd 59 956 50 835	5 19	1				. =	Conferen	ce gan	ne											

41

2018-19 SEASON STATISTICS

THE STAT CREW SYSTEM Fresno State Combined Team Statistics (as of Feb 13, 2019) Conference games only

RECO				ov	/ERA	LL		OME			WAY	,		NEU.		\L	_				
ALL GA		_	_		9-3			4-2			5-1	_	_		-0	_					
CONFE	RENC	E			9-3			4-2			5-1				-0						
NON-C	ONFE	RENC	Έ		0-0			0-0			0-0			0.	-0						
				Total		3-Poir	nt	F-Thro	W		Rebou	inds									
## Player	qp-qs	min	avq	fg-fga	fg%	3fg-fga	3fg%	ft-fta	ft%	off	def	tot	avg	pf	dq	а	to	blk	stl	pts	avg
04 HUGGINS, Braxton	11-10			69-152	.454	35-85	.412		.816	6	48	54	4.9	22	1	21	21	3	8	213	19.4
21 TAYLOR, Deshon	12-11			55-133	.414	26-68		41-58	.707	12	29	41	3.4	29	1	48	33		17	177	14.8
32 GRIMES, Nate	12-12			68-110	.618	2-9	.222	25-40	.625	37	92	129	10.8	28	1	9	23	19	8	163	13.6
55 BLACKWELL, Noah	10-7		27.4	32-65	.492	20-45	.444	4-4	1.000	4	15	19	1.9	15	0	31	21	2	6	88	8.8
				27-69	.492	17-40		13-21		13	41	54	4.5	29	0	23	12			84	7.0
20 BITTNER, Sam	12-12		33.8				.425		.619									1	16		
00 WILLIAMS, New	12-7		24.6	27-76	.355	16-54	.296	6-12	.500	5	26	31	2.6	32	1	7	9	1	7	76	6.3
13 AGAU, Aguir	12-0	96		10-27	.370	4-10	.400	2-2	1.000	8	7	15	1.3	21	0	2	5	0	4	26	2.2
03 McWILLIAMS, Johnny	10-1	109	10.9	8-22	.364	5-16	.313	0-0	.000	0	6	6	0.6	13	1	3	7	3	3	21	2.1
35 ROJAS, Lazaro	11-0	79	7.2	8-16	.500	0-0	.000	6-9	.667	6	18	24	2.2	14	0	2	16	3	2	22	2.0
11 GRAY, Christian	7-0	50	7.1	1-4	.250	0-0	.000	1-4	.250	3	15	18	2.6	14	0	0	0	0	0	3	0.4
Team										18	12	30		1			7				
Total	12	2398		305-674	.453	125-327	.382	138-199	.693	112	309	421	35.1	218	5	146	154	33	71	873	72.8
Opponents	12	2398		280-656	.427	77-272	.283	165-232	.711	106	288	394	32.8	201	-	140	145	44	71	802	66.8
TEAM STATISTICS			FS	OF	рР			Date	0	ppone	ent							Scor	е	,	Att.
SCORING			873		02		*	01/02/19		San J		tate				W		73-5			886
Points per game			2.8	66	.8		*	01/05/19		OLOR			E			W		78-6			481
Scoring margin		+	-5.9		-			01/09/19		Utah						W		78-7			379
FIELD GOALS-ATT		305-	674	280-6	56		*	01/12/19	N	EVAD	Ą					L		64-7	4		586
Field goal pct			453	.42			*	01/19/19	at	Boise	State					W		63-5	3	6	437
3 POINT FG-ATT		125-		77-27			*	01/22/19	SA	AN DII	EGO S	STATI	Ξ			W		66-6			792
3-point FG pct			382	.28				01/26/19		Color		tate				L		65-7			877
3-pt FG made per game			0.4		6.4			01/30/19		Wyon						W		75-6			606
FREE THROWS-ATT		138-		165-23				02/02/19		EW M						W		82-7			657
Free throw pct			693	.7				02/05/19		TAH S						L		81-8			091
F-Throws made per game REBOUNDS			1.5 421	13	94			02/09/19				_				W		83-6			324
Rebounds per game			421 35.1	32			*	02/13/19	B	DISE \$	SIAII	=				W		65-6	3	5	548
Rebounding margin			-2.3	52	-		(1)	- 2019 \A	laadan			llartar	Coli	F۱							
ASSISTS			146	14	40			= 2018 W Conferen			зу (ги	liertor	i, Cali	1.)							
Assists per game			2.2	11			-	Comeren	ce yan	IE											
TURNOVERS			154		45																
Turnovers per game			2.8	12																	
Turnover margin			-0.7		-																
Assist/turnover ratio			0.9	1	.0																
STEALS			71	7	71																
Steals per game			5.9		.9																
BLOCKS			33		44																
Blocks per game			2.8		.7																
ATTENDANCE			155	2950																	
Home games-Avg/Game Neutral site-Avg/Game		6-6	526 -	6-49 ⁻ 0	18 -0																
Score by Periods 1:	st 2nc	<u>t T</u> o	tals																		
			0 - 0																		
Fresno State 40	03 470 94 408		873 802																		

2018-19 FRESNO STATE MEN'S BASKETBALL BROADCAST ROSTER



NEW WILLIAMS #0 Jr. - Guard - 6-1 - 175 - INGLEWOOD, CALIF. -(SANTA MONICA HS/AUBURN)



JOHNNY McWILLIAMS #3 Jr. - G - 6-6 - 200 - San Marcos, Calif. -(SAN MARCOS HS)



BRAXTON HUGGINS #4 R-Sr. - Guard - 6-4 - 195 - BAKERSFIELD, CALIF. -(MIRA MONTE HS/NMSU)



AMRIT DHALIWAL #5 Fr. - Guard - 5-11 - 165 - Modesto, Calif. -(CENTRAL CATHOLIC HS)



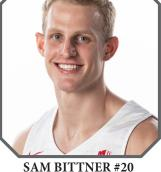
CHRISTIAN GRAY #11 Jr. - Forward - 6-6 - 240 - RIVERSIDE, CALIF. -(JOHN W. NORTH HS/SALT LAKE CC) PORTLAND, ORE. (MADISON HS)



MYLES FITZGERALD-WARREN #12 So. - Guard - 6-3 - 180



AGUIR AGAU #13 Fr. - Guard - 6-7 - 190 - Омана, Neb. -(CATHEDRAL HS)



Sr. - Guard - 6-6 - 210 - LAS VEGAS, NEV. -



DESHON TAYLOR #21 Sr. - Guard - 6-2 - 185 - RIVERSIDE, CALIF. -(JOHN W. NORTH HS/UMKC)



NATE GRIMES #32 Jr. - Forward - 6-8 - 225 - LAS VEGAS, NEV. -(QUALITY EDUCATION ACADEMY)



LAZARO ROJAS #35 R-So. - Forward - 6-11 - 245 - PORTO SEGURO, BRAZIL -(SCORE ACADEMY)



TIM SHELTON ASSISTANT COACH 1ST SEASON



NOAH BLACKWELL #55 R-Jr. - Guard - 6-3 - 190 - Roseville, Calif. -(WOODCREEK HS/LBSU)



MARVIN ADAMS DIRECTOR OF OPERATIONS 1ST SEASON



IUSTIN HUTSON HEAD COACH 1ST SEASON



KEITH BROWN ASSISTANT COACH 1ST SEASON



TARVISH FELTON ASSISTANT COACH 1ST SEASON



6 NCAA APPEARANCES (1981, '82, '84, 2000*, '01 & '16) • 10 NIT APPEARANCES • 1983 NIT CHAMPIONS