

THE UNIVERSITY OF NEW MEX

2018-19 MEN'S BASKETBALL WAC Champions: 1964, 1968, 1974, 1978, 1993, 1994, 1996 Six Mountain West Tournament Championships: 2005, 2009, 2010, 2012, 2013, 2014

2018-19 SCHEDULE

DATE	OPPONENT	TV	TIME (MT)
Nov. 6	at CSUN	CSUN SN	W, 87-84
Nov. 10	Northern NM (Exh.)		W, 115-66
Nov. 13	Iona	MWN	W, 90-83
Nov. 17	NM State	AT&TSN	L, 98-94
Nov. 24	UTEP	MWN	W, 84-78
2018 Mou	untain West/Missour	i Valley Ch	allenge
Dec. 1	at Bradley	ESPN+	W, 85-75
Dec. 4	at NM State	TBA	L, 100-65

2018 Basketball Hall of Fame Classic, Los Angeles

Dec. 7 vs Saint Mary's

			,
Dec. 11	Colorado	ESPN2	L, 78-75
Dec. 16	Central Arkansas	AT&TSN	W, 82-70
Dec. 18	North Texas	MWN	L, 74-65
Dec. 22	Penn	MWN	L, 75-65
Dec. 30	at Univ. of SW	TBA	TBA
Jan. 2	at Air Force*	AT&TSN	2 p.m.
Jan. 5	Nevada*	ESPNU	6 p.m.
Jan. 8	UNLV*	ESPN2	9 p.m.
Jan. 12	at Colorado State*	CBSSN	2 p.m.
Jan. 15	at San Diego State*	CBSSN	9 p.m.
Jan. 19	Wyoming*	ESPN3	4 p.m.
Jan. 22	at UNLV*	CBSSN	8 p.m.
Jan. 26	Utah State*	CBSSN	2 p.m.
Feb. 2	at Fresno State*	ESPNU	8 p.m.
Feb. 5	San Diego State*	ESPN2	9 p.m.
Feb. 9	at Nevada*	CBSSN	4 p.m.
Feb. 13	San José State*	AT&TSN	7 p.m.
Feb. 16	Fresno State*	ESPN3	5 p.m.
Feb. 20	at Utah State*	ESPNU	9 p.m.
Feb. 26	at San José State*	AT&TSN	8 p.m.
Mar. 2	Colorado State*	ESPNU	8 p.m.
Mar. 6	Boise State*	ESPN3	9 p.m.
Mar. 9	at Wyoming*	ESPN3	TBA

2018 MW Championship (Hosted by UNLV)

			,
Mar. 13	MW First Round	TBA	TBA
Mar. 14	MW Quarterfinals	TBA	TBA
Mar. 15	MW Semifinals	TBA	TBA
Mar. 16	MW Championship	TBA	TBA

Bold denotes home game at Dreamstyle Arena (15,411)

italics denotes tournament

*denotes Mountain West game

Game times listed are Mountain time and subject to change

Game 12: New Mexico vs Southwest



New Mexico

Record	5-6, 0-0 MW
Conference	Mountain West
Head Coach	Paul Weir (York, '04)
Record at UNM	
Career Record	52-27 (Third Season)

Mustangs

Record	3-8, 1-3 RRAC
Conference	Red River Athletic Conference
Head Coach	Timm Dixon (Grand Canyon)
Record at USW	3-8 (First Season)

Media Information

ricala	IIIIOIIIIatioii
Tipoff:	2:05 p.m. MT
Location:	Ralph Tasker Arena
	Hobbs, N.M.
Capacity:	3,200
TV:	N/A
Radio:	770 KKOB-AM
]	Lobo Radio Network
	Robert Portnoy
Analyst	Hunter Greene
Live Stats:	GoLobos.com
GoLobos.co	om/SidearmStats/mbball

Notes last updated: Dec. 28, 2018

ABOUT THE MATCHUP

- The Lobos are coming off of 10-point loss to 2018 NCAA Tournament participant Penn on Saturday after a nine-point loss to (RV) North Texas on Tuesday, Dec. 18. Both North Texas and Penn are now receiving votes in the national polls.
- Southwest is also on a two-loss streak after falling to St. Thomas (Texas) and Huston-Tillotson (Texas).
- Sunday's game will take place in the historic Ralph Tasker Arena in Hobbs, N.M.
- Sunday's contest marks the first time the two teams have competed in program history.
- The Lobos will remain on the road following the matchup with the Mustangs as they take on Air Force in their Mountain West opener on Jan. 2 in Colorado.
- The Lobos are led by senior Anthony Mathis who averages 15.2 points per game along with redshirt-sophomore Vance Jackson (10.7) and junior Corey Manigault (10.4). Through three games, redshirt-junior Carlton Bragg is also averaging double figures with 11.7 ppg.
- Southwest is led by four players averaging in double figures including Ron'quis Lewis (15.6), Emmanuel McNeil (13.6), Rontrell Hills (12.5) and Josh Harris (12.4).

Probable Starters (based on last game)

Pos.	No.	Name	PPG	RPG	APG
G	10	Makuach Maluach	9.2	2.8	1.0
F	15	Vladimir Pinchuk	5.7	4.1	0.6
F	25	Karim Ezzeddine	5.4	3.9	1.2
G	32	Anthony Mathis	15.2	2.1	2.3
F	35	Carlton Bragg	11.7	7.0	0.0

Off the Bench

Pos.	No.	Name	PPG	RPG	APG
F	1	Corey Manigault	10.4	5.8	0.8
G	2	Vance Jackson	10.7	6.9	1.9
G	3	Keith McGee	7.4	0.8	1.6
G	4	Tavian Percy	1.3	0.7	0.3
G	5	Clay Patterson	N/A	N/A	N/A
G	14	Dane Kuiper	7.4	2.2	1.3
G	22	Drue Drinnon	3.5	1.3	2.7
_	22	Jordan Arrova	1 /	1 /	\cap

Chelsea Pitvorec | Assistant Director of Athletic Communications Email: cpitvorec@unm.edu | Cell: 352-422-2875

BY THE NUMBERS (MW)

Updated Stats Through 12/25/18

Opudied Stats Through 12/25/18				
Statistic	All Games - MW	MW Games		
Scoring:	77.5 ppg - 5th	N/A		
Scoring Defense:	81.8 ppg - 11th	N/A		
Scoring Margin:	-4.4 - 10th	N/A		
Field Goal %:	.429 - 8th	N/A		
Def. Field Goal %:	.473 - 11th	N/A		
3-Point FG %:	.367 - 3rd	N/A		
Def. 3-Point FG %:	.356 - 9th	N/A		
Free Throw %:	.678 - 10th	N/A		
Off. Rebounding%:	35.1 - 8th	N/A		
Def. Rebounding%:	38.8 - 10th	N/A		
Reb. Margin:	-3.7 rpg - 10th	N/A		
Assists:	13.2 apg - T7th	N/A		
Turnover Margin:	-0.8 - 5th	N/A		
Asst/TO Ratio:	0.9 A/TO - 7th	N/A		
Steals:	7.3 spg - 2nd	N/A		
Blocks:	3.1 bpg - 5th	N/A		

KFNPNM CNM

KENPOM.COM				
Category	Offense	Defense	D-I Avg	
Adj. Efficiency	104.5 138	106.2 254	102.6	
Adj. Tempo	75.	2 17	70.1	
Avg. Poss. Length	14.8 15	17.0 153	17.1	
Fo	our Factors			
Effective FG%:	51.1 173	53.5 262	50.6	
Turnover %:	20.4 245	19.3 167	19.2	
Off. Reb. %:	29.7 144	33.7 319	28.8	
FTA/FGA:	43.8 26	39.4 287	33.9	
Miscellar	neous Comp	onents		
3P%:	36.7 75	35.6 247	34.0	
2P%:	47.9 242	53.5 269	50.4	
FT%:	67.8 234	65.9 57	69.6	
Block%:	9.8 212	7.7 228	9.3	
Steal%:	10.7 308	9.7 109	8.9	
Style	Componen	its		
3PA/FGA:	44.7 49	34.9 63	38.7	
A/FGM:	52.3 172	50.3 126	52.2	
Defensive Fingerprint:	Mostl	y Man		
Point Distribu	tion (% of t	otal points)		
3-Pointers:	37.3 60	28.0 274	31.6	
2-Pointers:	40.1 345	52.4 91	49.5	
Free Throws:	22.5 49	19.6 142	18.9	
Streng	gth of Sched	lule		
Components:	102.9 172	103.0 206	102.6	
Overall:	-0.1	3 186	0.00	
Non-conference:	-0.1	3 181	0.00	
Personnel				
Bench Minutes:	41.6	5% 9	31.0%	
Experience:	1.55 y	rs 222	1.68	
Minutes Continuity:	36.39	% 274	47.9%	
Average Height:	78.6	5" 15	76.8"	
2-Foul Participation:	39.5	% 46	21.8%	

LAST TIME OUT

After going down by as many as 15 points early in the first half, the Lobos tied it up, took the lead and threatened Penn until the final minutes on Saturday afternoon in Dreamstyle Arena - The Pit, but the Quakers ultimately broke a 61-61 tie with six minutes left to win it 75-65.

The Lobos were outshot 47.5 percent to 39.3 percent from the floor while finishing a season-low 43.5 percent (10-23) from the free-throw line.

IT'S RAINING THREES

The Lobos are averaging 9.6 3-pointers per game and have racked up 10 or more in all but three games this season.

BRAGG IS BACK

Redshirt-junior Carlton Bragg finally earned his debut as a Lobo on Sunday, Dec. 11 after a year and a half off the court. Bragg posted 16 points on 7-for-12 from the floor and tallied seven rebounds in his debut against Central Arkansas. He followed it up with a six-point, seven-rebound performance against North Texas to go along with three steals.

BRAGG'S FIRST START

Redshirt-junior Carlton Bragg is back and earned his first start of the season on Dec. 22 against Penn.

7-FOR-BRAGG

Redshirt-junior Carlton Bragg has registered exactly seven rebounds in each of his first three games back on the court for the Lobos.

STEALING LOBOS

The Lobos currently post 7.3 steals per game on the season led by senior Anthony Mathis who has collected 13, followed by redshirt-junior Vance Jackson with 12. In just three games, redshirt-junior Carlton Bragg has collected six, including three on Dec. 18 against (RV) North Texas.

UNM is second in the Mountain West in steals per game so far this season with 7.3, behind Fresno State which posts 7.9.

20-POINT FEVER

Senior Anthony Mathis has posted four 20+ point games so far this season and has done so just seven times in his career. Mathis had three 20-point games in three seasons, and in the first 11 games of his senior year has already surpassed it.

Mathis tied for the Lobo scoring lead on Saturday against Penn, marking the fifth time this season that Mathis has led the Lobos in scoring, he has done so 14 times in his career.

ROOKIE ASSIST LEADER

True freshman Drue Drinnon has been lighting up the uncertain point guard spot

for UNM this season. He has led the Lobos in assists in five games out of 11 despite not playing the first game and seeing just two minutes in game two due to injury. He has seen a total of just 143 minutes and leads UNM with 27 assists. He also registered a season-high six against Colorado and followed it up with seven against Central Arkansas in his fifth start of the season.

Long December

It's been a long December for the Lobos as UNM has gone 2-5 over the last month of 2018 after starting the season 3-1 in November. The Lobos have just one last game in December before kicking off a new season with conference play at Air Force on Jan. 2.

AND THEN THERE WERE NONE ...

Sophomore Vladimir Pinchuk started the first four games for the Lobos and was the only consistent starter - until Dec. 1 against Bradley. That lineup featured three freshman, senior Dane Kuiper and sophomore Makuach Maluach. The Lobos officially no longer have a single player that has started in all of their games in coach Weir's system of starters determined by deflections.

REPEATED STARTERS

Through the first eight games of the season, the Lobos sported a new starting lineup in each game. For the first time this season, on Dec. 16, UNM had a repeat lineup. It matched UNM's lineup on Dec. 11 against Colorado in Drinnon, Mathis, Kuiper, Jackson and Pinchuk. The lineup remains the only duplicate of the season.

MATHIS 18TH IN THE NATION

Lobo senior Anthony Mathis is currently ranked 18th in the nation in 3-point field goals per game (3.55), 43rd in 3-point field goal percentage (44.3). He is also ranked 37th in the nation in total 3-pointers with 39 on the season.

After hitting a career-high 11-of-11 free throws against (RV) North Texas on Dec. 18, Mathis is now ranked 19th in the country in free-throw percentage (90.9).

Lobos in the nation

The Lobos are trending in national statistical data, as a team and individually. Below are some of the highlights:

TEAM:

-36th - 3-Point FG/G (9.6)

INDIVIDUALS:

- -18th Anthony Mathis 3-Point FG/G (3.55)
- -19th Anthony Mathis Free throw % (90.9)
- -37th Anthony Mathis Total 3-Point FG (39)
- -43rd Anthony Mathis 3-Point FG% (44.3)

27TH IN ATTENDANCE

The Lobos are currently ranked 27th in the country in average attendance. Approximately 11,045 fans fill Dreamstyle Arena - The Pit to watch their Lobos per game so far this season. The Lobos also lead the conference in attendance this season:

New Mexico	11,045
San Diego State	10,787
No. 6 Nevada	10,568
UNLV	7,795
Utah State	6,264
Fresno State	5,171
Wyoming	3,611
Boise State	3,525
Colorado State	2,439
Air Force	1,799
San José State	1,351

ABOUT THE 2018-19 LOBOS

The 2018-19 Lobos have just four returning letterwinners from the 2017-18 squad, including leading-scorer Anthony Mathis (12.7 ppg) who finished fourth in the nation in 3-point percentage and broke the UNM record for most 3-point field goals in a conference season (66) as a junior. The squad also adds nine newcomers and returns a pair of sitting transfers to the team that finished third in Mountain West regular-season play last season.

In addition to Mathis, UNM's returners include senior Dane Kuiper, who is the lone returning starter, and sophomores Makuach Maluach and Vladimir Pinchuk. Maluach finished his inaugural season averaging 9.6 points per game and ranks fourth all-time on the Lobo freshman single-season scoring list.

BY THE NUMBERS

Here is what is returning and missing for the 2018-19 Lobos.

Stat	keturning	LOST	% Returning
Points	1,075	1,720	38%
Rebounds.	345	728	32%
Assists	124	415	23%
Blocks	31	65	32%

Steals	72	179	29%
		200	
Free Throws	194	356	35%

REMEMBERING LAST SEASON

The 2017-18 Lobos were picked to finish ninth in league play, but shocked everyone when they pulled off a third-place finish in regular-season play, earned the MW Tournament bye and took on San Diego State in the Championship game, falling by just seven points.

The Lobos also ranked 15th out of 351 NCAA Division I teams in turnover percentage last season

RECORDS ARE MEANT TO BE BROKEN

En route to their first appearance in the league championship since 2014, the Lobos broke the program records for 3-pointers in a season (367), most 3-point field goals attempted (979) and highest free throw percentage (77.7%). For reference, the previous records were 301, 782 and 75.7%, respectively.

As a team, the Lobos also broke the record for most points in a game (147 vs Northern New Mexico), most points in a conference game (119 at Wyoming) and most points in a conference season (1,507). Old records for the above: 136, 113 and 1,373, respectively.

STELLAR SCHEDULE

The Lobos are taking on a field of top-notch teams this season including five squads that advanced to the 2018 NCAA Tournament. Last season's Big Dance squads include New Mexico State, Iona, Penn, San Diego State and Nevada. With UNM facing NMSU, SDSU and Nevada twice apiece, that makes for eight games against NCAA post-season opponents, not to mention a matchup with last season's CBI tourney winner, North Texas.

Under the Radar

This offseason, the Lobos were ranked by the NCAA's Andy Katz as one of five "under the

USA TODAY COACHES POLL

	Wee	k 7: As (of 12/2	24/20	018		
No.	School	Record	Pts.	1st	Prev.	Chg.	H/L
No. 1 2 3 4 5 6 7 8 9 10 111 113 14 15 16 17 17 12 20 22 22 23 24 25 25 25 26 27 27 27 27 27 27 27 27 27 27 27 27 27	Virginia Duke Tennessee Michigan Kansas Nevada Michigan State Gonzaga Florida State Virginia Tech Ohio State Auburn Texas Tech North Carolina Kentucky Wisconsin Mississippi St. Arizona State Houston Marquette Iowa Buffalo Nebraska NC State Indiana	11-0 11-1 10-1 10-1 10-1 11-2 11-2 11-1 10-1 10	757 7554 7722 6 759 5587 5576 4418 4331 288 278 2067 1117 1112 90	10 9 7 4 2 0 0 0 0 0 0 0 0 0 0 0 0 0 0 0 0 0 0	3 2 4 4 5 1 6 8 9 12 13 14 7 11 10 18 117 16 19 20 223 21 152 2 NR NR	2 - 1 1 1 - 4 - 1 1 1 3 3 3 3 - 4 - 2 4 3 1 - 1 2 1 3 3 - 7 - 1 1 0 1	1/5 1/3 3/7 4/18 1/5 6/9 7/11 1/9 9/15 10/17 11/23 7/12 11/NR 6/14 2/18 16/NR 15/25 17/NR 15/25 17/NR 22/NR 22/NR 22/NR 22/NR 22/NR

Others receiving votes: Oklahoma 71; St. John's 39; Cincinnati 34; Villanova 30; Maryland 28; lowa State 22; Kansas State 21; Texas Christian 17; Furman 9; Central Florida 8; North Texas 3; Louisville 3; Seton Hall 3; Belmont 1; Pennsylvania 1; San Francisco 1.

ASSOCIATED PRESS POLL

Ì			As of 12/24/20	18	
	No.	School	Record	Pts.	Prev. Rk.
	1 2 3 4 5 6 7 8 9	Duke (35)	11-1	1529	2 4 3 5 1 6 8 10
	2	Michigan (9)	12-0	1472	4
	3	Tennessee (12)		1471	3
	4	Virginia (4)	11-0	1427	5
	5	Kansas (4)	10-1	1386	1
	6	Nevada	12-0	1316	6
	7	Gonzaga	11-2	1199	8
	8	Michigan State	10-2	1146	10
		Florida State	11-1	1061	11
	10	Virginia Tech	10-1	924	13
	11	Texas Tech	10-1	845	12
	12	Auburn	10-2	770	7
	13	Ohio State	11-1	737	15
	14	North Carolina	8-3	678	9
	15	Wisconsin	10-2	673	16
	16	Kentucky	9-2	664	19
	17	Arizona State	9-2	626	18
	18	Marquette	10-2 te 11-1	538	20 17
	19	Mississippi Stat NC State	11-1 11-1	518 292	NR
	20 21	Buffalo	11-1	279	14
	22		12-0	274	21
	23	Houston Indiana	11-2	247	22
	24	lowa	10-2	178	23
	25	Oklahoma	11-1	163	NR
	25	Okiaiioiiid	11-1	103	INIX
1					

Others receiving votes: Nebraska 160, Kansas St 69, St. John's 67, Villanova 44, Cincinnati 11, Iowa St. 11, TCU 6, Seton Hall 5, Louisville 4, Purdue 3, Furman 2, Belmont 2, NJIT 1, Penn 1, San Francisco 1

MW PRESEASON POLL

Place	School (1st Place Votes)	<u>Points</u>
1.	Nevada (18)	207
2.	San Diego State	188 (1)
3.	New Mexico	153
4.	Boise State	139
5.	Fresno State	138
6.	UNLV	122
7.	Wyoming	88
8.	Colorado State	80
9.	Utah State	78
10.	Air Force	42
11.	San José State	19

			AIN WEST 5 ough Dec. 2			
Place	School	MW	MW Pct.	Overall	Overall Pct.	Streak
	Nevada	0-0	0.000	12-0	1.000	W12
	Fresno State	0-0	0.000	9-2	0.818	W7
	Utah State	0-0	0.000	9-3	0.750	L1
	San Diego State	0-0	0.000	7-4	0.636	W2
	UNLV	0-0	0.000	6-6	0.500	L2
	New Mexico	0-0	0.000	5-6	0.455	L2
	Boise State	0-0	0.000	5-7	0.417	W1
	Colorado State	0-0	0.000	5-7	0.417	L2
	Air Force	0-0	0.000	4-7	0.364	L2
	San Jose State	0-0	0.000	3-8	0.273	L2
	Wyoming	0-0	0.000	3-9	0.250	L3

NEW MEXICO NOTES

LOBOS RECORD WHEN	OUERALL	тш
Overall	5-6	0-0
At home	3-4	0-0
On the road		
At neutral sites	0-1	0-0
After a win	2-3	0-0
After a loss		
In overtimevs. ranked opponents	0-0	0-0
vs. ranked opponents	0-0	0-0
In Cherry jerseys	2-2	0-0
In Silver jerseys		
In White jerseys	3-2	0-0
In Turquoise jerseys	0-1	0-0
Games decided by 1-4 points	1-2	0-0
Games decided by 5-9 points	2-1	0-0
Games decided by 10-19 points. Games decided by 20+ points.	S 2-1	0-0
dames decided by 20+ points.	0-2	0-0
Leading at half	2-1	0-0
Trailing at half	1-5	0-0
Tied at half		
Shooting 50% or better	2-1	0-0
Shooting between 40-49.9%	3-1	0-0
Shooting less than 40%	0-4	0-0
Opponent shoots 50% or bette	r 0-3	0-0
Opponent shoots b/w 40-49.99	% 4-3	0-0
Opponent shoots b/w 30-39.99 Opponent shoots less than 309	% 1-U ⁄-	0-0
Opponent shoots less than 507	0	0-0
UNM higher FG%	4-1	0-0
Opponent higher FG%	1-5	0-0
FĠ% Tied	0-0	0-0
UNM outrebounds	3-0	0-0
Opponent outrebounds	2-5	0-0
Rebounds tied	0-1	0-0
UNM more made free throws.	4-2	0-0
Opponent more made free throw Made free throws tied		
UNM 3FG% higher		
Opponent 3FG% higher	5-3 0-3	0-0
3FG% tied	0-0	0-0
UNM has more fouls	1-2	0-0
Opponent has more fouls	4-4	0-0
Fouls are tied	0-0	0-0
UNM more turnovers	4-3	0-0
Opponent more turnovers	1-3	0-0
Turnovers tied	0-0	0-0
Scoring less than 50 points	0-0	0-0
Scoring 50-59 points		
Scoring 60-69 points		
Scoring 70-79 points		
Scoring 80-89 points	4-0	0-0
Scoring 90-99 points	1-1	0-0
Scoring 100+ points		
Allowing 40 points or less	0-0	0-0
Allowing 41-49 pointsAllowing 50-59 points	0-0	0-0
Allowing 60-69 points	0-0 ∩₋∩	0-0
Allowing 70-79 points	3-3	0-0
Allowing 80-89 points	2-1	0-0
Allowing 90+ points	0-2	0-0
On Monday	0-0	0-0
On Tuesday	2-3	0-0
On Wednesday	0-0	0-0
On Thursday	0-0 0. 1	0-0
On Friday On Saturday		
On Sunday		
	1 0	0
In November		
In December	2-5	0-0
In January	0-0	0-0
In February	0-0	0-0
In March	0-0	0-0

radar" teams to watch this season.

SHARP SHOOTER

Senior Anthony Mathis blew expectations out of the water last season after more than fifthtupleing his career point production as a junior - that's right, in two seasons at UNM, Mathis scored just 86 points in 228 minutes, and multiplied that total by five in his junior season. In 2017-18, Mathis took the term "breakout" to a whole new level, dropping Jackson's fellow bench-warmer last season, 433 points in 760 minutes on the floor. His shot from 3-point range couldn't be stopped as he finished the season with a programrecord 66 3-pointers in conference play. He also fired from behind the arc at a clip of 47.3%, ranking fourth in the nation among other NCAA DI players.

THE STUDENT BECOMES THE MASTER

After posting a breakout inaugural season to compete in 2018-19. of his own last year, sophomore Makuach Maluach is expected to be a high-profile BRINGING PEOPLE TOGETHER returner for the Lobos this year. He's been ranked on several preseason lists and even made the cover of Lindy's Sports Magazine in August. Most recently, the soft-spoken sophomore was ranked 19th on the Mountain West Wire's Top 25.

CONSISTENCY IS OVERRATED

Last season, the Lobos debuted the most starting lineups in NCAA Division I with 21. Coach Weir made it clear in his first season that starting lineups would be determined by the numbers of deflections a player accumulated in the previous game, hence the sky-high number of lineup combos.

MW PRESEASON NEWCOMER OF THE YEAR

Redshirt-sophomore Vance Jackson was named 2018 Mountain West Preseason Newcomer of the Year following the league's media poll in October. Jackson transferred from UCONN where he shot 40.9 percent college hoops by the NCAA. from the field, 39.7 from behind the arc as a freshman in 2016-17. He reached double figures in 13 games and led the team twice in scoring in his inaugural collegiate season.

We're not in Kansas anymore ...

out last year and also welcome five more, has created an unparalleled environment for including the highly-anticipated Carlton the New Mexico men's basketball program.

Bragg (Kansas/ASU transfer) who is currently eligible for conference play. Joining Bragg will be Juco transfers Corey Manigault, Keith McGee and Karim Ezzeddine who are all set to play at the start of the season.

Redshirt-sophomore Vance Jackson (UCONN) will finally get his chance to don the Cherry and Silver this season and was named 2018 MW Newcomer of the Year. Ohio State transfer JaQuan Lyle, suffered an Achilles injury during practice in September and is expected to miss the 2018-19 season. Two more transfers of note include Towson's Zane Martin, who will be sitting out in 2018-19 due to NCAA transfer rules, and redshirtfreshman Clay Patterson. A native of Rio Rancho, N.M., Patterson transferred back home from NCAA DII Fort Lewis. He is eligible

The Lobo squad is as varied as it gets when it comes to hometown pride. Each player on the team is from not only a different town, but a different state or country entirely! With the late addition of walk-on Clay Patterson, the only exception is a pair of native New Mexicans. States and countries represented include: Pennsylvania, Maryland, California, New York, Florida, Australia, Indiana, Alaska, Germany, Georgia, France, Oregon, New Mexico and Ohio.

THERE'S NO PLACE LIKE HOME

The famous home of Lobo basketball enters its second year under the name "Dreamstyle Arena - The Pit" as part of an exciting renaming of both of UNM's largest-capacity athletic venues.

This July, "The Pit" was tabbed #17 on the top-30 list of best arena atmospheres in

"The Pit" has also been consistently recognized nationally as one of the nation's top basketball venues. Sports Illustrated has ranked it as one of the top 20 sporting venues, of any sport, in the world for the 20th The Lobos return a pair of transfers that sat century. The Pit is truly a special place, and it

STARTERS AND	RECORDS - (in	order of appeara	ance)		
1	2	3	´ 4	5	Rec.
Mathis Mathis McGee Drinnon Drinnon McGee Drinnon Mrinnon Mrinnon Drinnon Mrinnon Mrinnon Mrinnon	Maluach McGee Maluach Mathis Percy Percy McGee Mathis McGee Maluach	Jackson Jackson Jackson Maluach Kuiper Maluach Percy Kuiper Maluach Ezzeddine	Manigault Ezzeddine Manigault Arroyo Maluach Ezzeddine Ezzeddine Jackson Ezzeddine Pinchuk	Pinchuk Pinchuk Pinchuk Pinchuk Arroyo Pinchuk Pinchuk Pinchuk Pinchuk Pinchuk Pinchuk Bragg	1-0 1-0 0-1 1-0 1-0 1-0 1-1 0-1 0-1 0-1

NEW MEXICO NOTES

Since the Mountain West conference began in 1999-2000, New Mexico has ranked in the top two in home attendance among MW teams in every year except one, including 12 seasons as the top-ranked MW team in overall attendance.

WHAT'S THAT SOUND?

The new name for The Pit instated in 2017 is not the only change to come for Dreamstyle Arena in the Paul Weir era. This season, after popular fan demand, the sound system in the historic arena has been updated to feature an entirely new fan experience for the 2018-19 season!

SERIES HISTORY VS UNIV. OF THE SW

Series tied 0-0

Home 0-0 (Pit 0-0), Road 0-0, Neutral 0-0

12-30-18 First Meeting Hobbs, N.M.

THE 2018-19 NEW MEXICO LOBOS

PRONOUNCIATION GUIDE
1 Corey MANIGAULTMAN-ih-galt
4 TAVIAN Percy TAVE-ee-en
10 MAKUACH MALUACHmuh-KWATCH mal-a-WATCH
13 JAQUAN Lyle JAY-qwan
14 Dane KUIPER KIE-pur
25 KARIM EZZEDDINE Kuh-REEM EZ-a-deen
BY ELIGIBILITY
Seniors (2)
14 Dane Kuiper
32 Anthony Mathis
Redshirt-Juniors (1)
13 JaQuan LyleG
35 Carlton BraggF
Juniors (3)
0 Zane MartinG
1 Corey Manigault F
25 Karim Ezzeddine F
Redshirt-Sophomores (2)
2 Vance JacksonF
3 Keith McGeePG
Sophomores (2)
10 Makuach Maluach G/F
15 Vladimir PinchukF/C
Redshirt-Freshmen (1)
5 Clay PattersonG
Freshmen (3)
4 Tavian PercyG
22 Drue DrinnonG
33 Jordan Arroyo F
HOME STATE/COUNTRY
HOME STATE/COUNTRY Alaska (1)
Alaska (1)
Alaska (1) 14 Dane Kuiper
Alaska (1) 14 Dane Kuiper
Alaska (1) 14 Dane Kuiper
Alaska (1) 14 Dane Kuiper
Alaska (1) 14 Dane Kuiper
Alaska (1) 14 Dane Kuiper G/F California (1) 22 Vance Jackson F Florida (1) 4 Tavian Percy G Georgia (1) 22 Drue Drinnon G Indiana (1) G
Alaska (1) 14 Dane Kuiper
Alaska (1) 14 Dane Kuiper G/F California (1) 22 Vance Jackson F Florida (1) 4 Tavian Percy G Georgia (1) 22 Drue Drinnon G Indiana (1) 13 JaQuan Lyle G Maryland (1) G
Alaska (1) 14 Dane Kuiper

DU	3								
	MERICAL ROSTER	!!	noc	un.	CUD		mctou	n // OCT C	CUOOL /TCOM\
<u>#</u> 0	NAME Zane Martin	HT/WT 6-4/205	<i>P05</i> G	. YR Jr.	<i>EXP.</i> Tr	HU			<u>CHOOL/TEAM)</u>
1	Corey Manigault	6-9/225	F	Jr. Jr.	TR	Sui+l			Pa. (Towson) dian Hills CC)
2	Vance Jackson	6-9/230	G/F		D. TR-RS	Juiti			alif. (UConn)
3	Keith McGee	6-3/180	PG). TR	Roches			ains College)
4	Tavian Percy	6-5/200	G	Fr.	HS				a HS (Calif.))
5	Clay Patterson	6-1/180	Ğ						/Fort Lewis)
10	, Makuach Maluach	6-7/190	G/F	So.	1L				ton College)
13	JaQuan Lyle	6-5/210	Ġ	R-Jr.	TR-RS				(Ohio State)
14	Dane Kuiper	6-7/210	G/F	Sr.	3L W	asilla, Ala	ska (Cor	ona del S	ol HS (Ariz.))
15	Vladimir Pinchuk	6-11/235		So.					ym. Schwelm)
22	Drue Drinnon	6-0/175	G	Fr.	HS				. of Nova SE)
25	Karim Ezzeddine	6-8/225	F	Jr.	TR				tate College)
32	Anthony Mathis	6-3/175	G	Sr.	3L			,	/est Linn HS)
33	Jordan Arroyo	6-7/210	F	Fr.					ritage Acad.)
35	Carlton Bragg	6-10/225	٢	K-Jr.	TR-RS	Cievei	and, On	io (Ariz. S	tate/Kansas)
ALP #	HABETICAL ROSTER NAME	R HT	POS	YR	EXP.	HUME	TOUIN (1 0ST SCI	HOOL/TEAM)
33	Jordan Arroyo	6-7/210	F	Fr.					ritage Acad.)
35	Carlton Bragg	6-10/225			TR-RS				tate/Kansas)
22	Drue Drinnon	6-0/175	G	Fr.	HS				of Nova SE)
25	Karim Ezzeddine	6-8/225	F	Jr.	TR				tate College)
2	Vance Jackson	6-9/230	G/F	R-Sc	o. TR-RS				alif. (UConn)
14	Dane Kuiper	6-7/210	G/F	Sr.	3L W	asilla, Ala	ska (Cor	ona del S	ol HS (Ariz.))
13	JaQuan Lyle	6-5/210	G		TR-RS				(Ohio State)
10	Makuach Maluach	6-7/190	G/F	So.	1L				ton College)
1	Corey Manigault	6-9/225	F	Jr.	TR	Suitl			dian Hills CC)
0	Zane Martin	6-4/205	G	Jr.	TR				Pa. (Towson)
32 3	Anthony Mathis Keith McGee	6-3/175 6-3/180	G PG	Sr.	3L o. TR				/est Linn HS) ains College)
5	Clay Patterson	6-1/180	G						/Fort Lewis)
4	Tavian Percy	6-5/200	G	Fr.	HS KIO				a HS (Calif.))
15	Vladimir Pinchuk	6-11/235		So.					ym. Schwelm)
_	TARTERS RETURNI lo. Name	<i>IIG (1)</i> Pos.		GP-GS	S Pts.	Reb.	Ast.	FG%	FT%
1		G/F		34-26		3.2	1.5	.359	.837
0	THER LETTERWINN	ERS RETU	RNIN	G (3)					
N	lo. Name	Pos.		GP-GS	S Pts.	Reb.	Ast.	FG%	FT%
1		•		34-15		2.5	1.0	.555	.810
1		•		31-13		2.5	0.2	.607	.478
3	2 Anthony Mathi	s G		34-11	12.7	2.1	1.0	.494	.859
	TARTERS LOST (4) lo. Name	Des		GP-GS	S Pts.	Reb.	٨٠٠	FG%	FT%
1		Pos. G		34-19		1.8	Ast. 2.7	.372	.759
2		F/G		26-15		5.2	1.5	.492	.800
3		G		33-23		2.1	4.6	.407	.761
5	Joe Furstinger	F		33-25	10.4	6.8	2.1	.555	.802
	OTHER LETTERWINI	IERS LOST	<u>(3)</u>		COMERS (<u>9)</u>			
	No. Name Mike Mondrag	00			Name Zane Martin		Pos. G	Exp. TR	
	i wiike ivionarag L1 Jachai Simmon				Corey Mani		F	TR	
	Troy Simons				Keith McGe	_	PG	TR	
	,			4	Tavian Percy		G	HS	
	<u>RETURNING REDSHII</u>	KT5 (2)			Clay Patters		G	TR	
2					Drue Drinno		G	HS	
1	13 JaQuan Lyle				Karim Ezzed Jordan Arro		F F	TR HS	
					Carlton Brag	,	F	TR-RS	



Paul Weir

21st Head Coach in UNM Program History Career Record: 52-27

NOTEWORTHY:

- Named the 21st head coach in program history on April 11, 2017
- First basketball coach to serve as head coach for both New Mexico DI Institutions
- Led 2017-18 Lobos to third in the MW after the team was picked ninth
- Led UNM to a 12-6 record in MW play and closed last season 7-1
- Married to Alma Weir and has two sons, Theodore and Noah

Coaching experience

Head Coach:

New Mexico (2017-present) (24-21) New Mexico State (2016-17) (28-6)

Associate Head Coach:

New Mexico State (2007-16)

Director of Basketball Operations:

University of Iowa (2005-07)

Assistant Coach:

Northwestern State (La.) (2004-05)

ALMA MATER

York (2004)

TWITTER

Follow @Paul Weir1

More notes on coach weir

- Weir's 28-6 record as a first-year head coach in 2016-17 at NMSU tied for the 10th-most wins by a Division I head coach in NCAA history
- His 28 wins in 2016-17 were the most in Division I for first-year head coaches
- Among those 28 wins was an NMSU school record 20game winning streak that was at the time the longest in the nation
- Has three master's degrees in health and human performance, sports psychology and business administration. Currently working on his doctorate
- Played at York University and became starting pointguard for the Lions as a freshman
- Weir arrived at NM State in 2007 after two seasons as the director of basketball operations at Iowa, where he served under former Lobo head coach Steve Alford

WHAT THEY ARE SAYING ABOUT PAUL WEIR

"New Mexico got a guy in Paul Weir that has paid his dues, and immediately showed he can get things done as the head coach. This hire makes sense because Weir knows the landscape and the expectations at UNM. He's a guy who can coach, recruit and connect with players. That's rare these days." - Jeff Goodman, ESPN

"Paul Weir handled the transition from assistant coach to head coach about as smoothly as it can be handled -- winning 28 games in his first year after being promoted at New Mexico State. It was similar to what Brad Stevens did immediately after being promoted at Butler. So the Lobos have hired an accomplished coach with a great reputation." - Gary Parrish, CBS Sports

2018-19 SEASON STATISTICS

	RECO	ORD	:			ov	/ERA	LL	Н	OME		A	WAY	,		NEU	TRA	AL					
	ALL C						5-6			3-4			2-1				-1						
	CONF				_		0-0 5-6			0-0 3-4			0-0 2-1				-0 -1						
	NON-	·CON	NFER	KEINC	_		ס-כ			3-4			2-1			U	-1						
						Total		3-Poir	nt	F-Thro	W		Rebou	ınds									
##	Player	gp	-gs	min	avg	fg-fga	fg%	3fg-fga	3fg%	ft-fta	ft%	off	def	tot	avg	pf	dq	а	to	blk	stl	pts	avg
32	MATHIS, Anthony	11	1-6	308	28.0	49-112	.438	39-88	.443	30-33	.909	4	19	23	2.1	30	1	25	24	2	13	167	15.2
35	BRAGG, Carlton	3	-1		25.7	14-27	.519	0-3	.000	7-10	.700	3	18	21	7.0	8	0	0	4	0	6	35	11.7
02	JACKSON, Vance	11	1-5	286	26.0	36-90	.400	19-46	.413	27-51	.529	18	58	76	6.9	21	0	21	29	0	12	118	10.7
01	MANIGAULT, Corey	10)-3		17.0	31-67	.463	1-5	.200	41-51	.804	16	42	58	5.8	20	1	8	20	2	6	104	10.4
10	MALUACH, Makuach		1-7	253	23.0	34-86	.395	14-45	.311	19-31	.613	9	22	31	2.8	30	1	11	19	7	7	101	9.2
14	KUIPER, Dane	9	-3	200	22.2	24-59	.407	9-32	.281	10-12	.833	1	19	20	2.2	17	0	12	9	3	5	67	7.4
03	McGEE, Keith	11	1-5	205	18.6	28-62	.452	13-30	.433	12-15	.800	2	7	9	0.8	17	1	18	14	1	9	81	7.4
15	PINCHUK, Vladimir	11	1-9	219	19.9	23-47	.489	0-0	.000	17-33	.515	18	27	45	4.1	25	1	7	9	6	7	63	5.7
25	EZZEDDINE, Karim	11	1-5	222	20.2	19-47	.404	3-18	.167	18-25	.720	16	27	43	3.9	34	1	13	20	8	5	59	5.4
22	DRINNON, Drue	10)-6	143	14.3	10-28	.357	6-15	.400	9-15	.600	6	7	13	1.3	17	0	27	12	2	7	35	3.5
33	ARROYO, Jordan	7	-2	55	7.9	4-6	.667	0-0	.000	2-7	.286	5	5	10	1.4	5	0	0	2	2	1	10	1.4
04	PERCY, Tavian	9	-3	65	7.2	5-15	.333	2-7	.286	0-0	.000	5	1	6	0.7	7	0	3	4	1	2	12	1.3
	Team											16	15	31		1			2				
	Total	1	1	2203		277-646	.429	106-289	.367	192-283	.678	119	267	386	35.1	232	6	145	168	34	80	852	77.5
	Opponents	1	1	2201		320-677	.473	84-236	.356	176-267	.659	129	298	427	38.8	252	-	161	159	35	88	900	81.8
	AM STATISTICS				NM	OF				Date	0	ppone	ent							Scor	re		Att.
	ORING				852		00			11/6/18		CSU	N					W		87-8			551
_	oints per game				7.5	81	.8			11/13/18		NA						W		90-8			188
	coring margin ELD GOALS-ATT			277-6	4.4	320-67	- 77			11/17/18		M STA	ATE					L		94-9			393
	eld goal pct				429	.47				11/24/18 12-01-18		TEP	01/					W		84-7 85-7			266 494
	OINT FG-ATT			106-2		84-23				12/04/18		Bradl NM S	•					W L		65-1 65-1			494 777
	point FG pct				367	.38				12/07/18			t Mary	's				L		60-8		U	0
3-	pt FG made per game				9.6	7	.6			12/11/18		OLOR	•	-				L		75-7		10	800
	EE THROWS-ATT			192-2		176-26				12/16/18	С	ENTR	AL AF	RK.				W		82-7	0'	10	082
	ree throw pct				678	.65				12/18/18			I TEXA	AS				L		65-7			944
	Throws made per gam	е			7.5	16				12/22/18		ENN						L		65-7	'5	10	874
	BOUNDS ebounds per game				386 5.1	42 38				12/30/18			ersity	of the	South	west		TE					
	ebounding margin				3.7	30	-			1/2/19 1/5/19		Air Fo EVAD							p.m.				
	SISTS				145	16	31		*	1/8/19		EVAD NLV	А						p.m. p.m.				
Α	ssists per game				3.2	14			*	1/12/19	-		ado S	tate					p.m.				
TU	RNOVERS				168		59		*	1/15/19			Diego						p.m.				
	urnovers per game				5.3	14	.5		*	1/19/19		YOM						4	p.m.				
	urnover margin				8.0	4	-		*	1/22/19		UNL		_					p.m.				
	ssist/turnover ratio EALS				0.9 80		.0 38		*	1/26/19			STATE						p.m.				
	teals per game				7.3		5.0			2/2/19 2/5/19			no Sta		_				p.m.				
	OCKS				34		35			2/9/18		Neva	EGO (SIAII	=				p.m. p.m.				
	locks per game				3.1		.2			2/13/19			SE S	TATE					p.m.				
	TENDANČE				547	1382	22			2/16/19			O STA						p.m.				
	ome games-Avg/Game)		7-110	078	3-460			*	2/20/19			State						p.m.				
N	eutral site-Avg/Game				-	1	-0			2/26/19			Jose S					8	p.m.				
Car	ara by Daria da	1.0+	ام دا	T.	tolo					3/2/19			ADO		E				p.m.				
	ore by Periods w Mexico	1st 390	2nd 462		tals 852					3/6/19			STAT	Ė					p.m.				
		390 427			900				*	3/9/19	at	Wyor	ning					IE	3A				
~PI			., 0		550																		

^{* -} Conference game

2017-18 MOUNTAIN WEST STATISTICS

RECORD:				ov	/ERA	LL	HOME			AWAY				NEU	TR/	٩L	_					
	ALL GA					12-6			8-1		4-5					-0						
	CONFE					12-6			8-1			4-5				-0						
	NON-C	ONFE	RENC	Έ		0-0			0-0			0-0			0	-0						
					Total		3-Poir	nt	F-Thro	W		Rebou	ınds									
##	Player	gp-gs	min	avg	fg-fga	fg%	3fg-fga	3fg%	ft-fta	ft%	off	def	tot	avg	pf	dq	а	to	blk	stl	pts	avg
32	MATHIS, Anthony	18-9	467	25.9	92-173		66-127	.520	47-52	.904	9	35	44	2.4	51	3	15	17	2		297	16.5
10	•	18-12			79-142	.556		.523	48-59	.814	21	29	50	2.8	56	3	21	23	2		229	12.7
05	FURSTINGER, Joe	17-12			68-116	.586	2-8	.250	58-79	.734	28	104	132	7.8	52	3	37	28			196	11.5
03	JACKSON, Antino	17-11			65-146	.445		.427	25-31	.806	8	27	35	2.1	45	2	98	50	0	30	196	11.5
01	McNEAL, Chris	18-9			47-134	.351		.262		.762	1	26	27	1.5	30	0	49	31	0	13	148	8.2
02	LOGWOOD, Sam	11-3			51-91	.560		.667		.810	13	42	55	5.0	27	0	11	19	0	4	138	12.5
31	SIMONS, Troy	13-4		23.2		.417		.362	15-19	.789	10	29	39	3.0	32	1	20	15	1	16	116	8.9
14	KUIPER, Dane	18-15		23.7		.357		.254		.846	5	47	52	2.9	35	0	25	13	5	19	109	6.1
11	SIMMONS, Jachai	12-6		13.2		.467	8-19	.421	3-5	.600	7	15	22	1.8	14	0	5	4	2	8	39	3.3
15	PINCHUK, Vladimir	15-9		13.3		.565	0-0	.000	11-25	.440	13	17	30	2.0	26	0	4	8	8	0	37	2.5
04	MONDRAGON, Mike	4-0	9	2.3	1-1	1.000	0-0	.000	0-0	.000	0	0	0	0.0	1	0	1	2	0	0	2	0.5
04	Team	+-0	J	2.0	1-1	1.000	0-0	.000	0-0	.000	26	15	41	0.0	1	U		7	U	U		0.5
	Total	18	3625		505-1050	/181	202-506	300	295-380	.776	141	386		29.3	370	12	286	217	50	130	1507	83.7
	Opponents	18	3625		503-1008		114-287		298-410		174			34.0		-		282				78.8
	Орропена	10	3023		303-1000	.+33	114-201	.001	230-410	.121	177	700	012	J -1 .0	301	_	204	202	50	100	1710	10.0
TE	AM STATISTICS			NM	OF	P			Date	0	ppone	ent							Scoi	re		Att.
SC	ORING			507	14			*	12/27/17	Al	R FO	RCE					W		87-5	58		514
	oints per game			33.7	78.8			*	12/30/17	at				L		74-7			530			
	coring margin			-4.9				*	01/03/18	at Boise State							L		62-90			557
	ELD GOALS-ATT		505-1		503-1008 .499			*	1/6/18	SAN JOSE STATE							W		80-4			799
	ield goal pct POINT FG-ATT		202-	481 506	.4: 114-28			*	1/10/18	WYOMING at Fresno State							W		75-6			846
	-point FG pct			399	.39				01/13/18 01/17/18		UNL\		е				L W		80-8 85-8			244 546
	-pt FG made per game			1.2		5.3		*	1/20/18			, EGO S	STATE	=			W					418
	EE THROWS-ATT		295-		298-4			*	1/27/18			ADO					W		79-75 80-65			438
F	ree throw pct			776	.72			*	01/31/18		Utah						L		80-8			345
	-Throws made per game			6.4	16				02/03/18			Jose S					W		71-6			151
	BOUNDS			527		12			2/6/18			STATI	Ξ				L		71-7			357
	ebounds per game			29.3 -4.7	34	.0			2/10/18		Air Fo						L		92-1			851
	ebounding margin SISTS			- 4 .7 286	21	34		*	2/14/18			STATE					W		78-6			737
	ssists per game			5.9	13			*	02/20/18 2/25/18		Wyor NLV	ning					W		19-1 91-9			321 080
	RNOVERS			217		32		*	2/28/18	_		ado S	tate				W		108-			917
Т	urnovers per game			2.1	15				3/3/18			O STA					Wo		95-8			069
	urnover margin			-3.6		-																
	ssist/turnover ratio			1.3		.8		* -	Conferen	ce gam	е											
	EALS			130		00																
	teals per game OCKS			7.2 50		5.6 56																
	locks per game			2.8		5.1																
	TENDANCE		101		5246																	
	ome games-Avg/Game		9-11		9-582																	
	eutral site-Avg/Game			-		-0																
50	ore by Periods 1:	st 2nd	o b	ΓΤα	otals																	
	w Mexico 70	09 784	4 14	4 ′	1507																	
Op	ponents 66	66 74	7 !	5 ′	1418																	

2018-19 Extended Season Statistics - All Games

RECORD:		ov	/ERA	LL		номі	E		AW	ΑY			NEU	JTR/	۱L										
ALL GAMES			5-6			3-4			2-	1			()-1											
CONFERENCE			0-0			0-0			0-	0			(0-0											
NON-CONFERENCE			5-6			3-4			2-	1			()-1											
				Total		3-Poin	it	F-Thro	W		Rebo	unds													
## Player	gp-gs	min	avg	fg-fga	fg%	3fg-fga	3fg%	ft-fta	ft%	off	def	tot	avg	pf	dq	а	a/g	to	to/g	a/to	blk	blk/g	stl stl/g	pts	avg
32 MATHIS, Anthony	11-6	308	28.0	49-112	.438	39-88	.443	30-33	.909	4	19	23	2.1	30	1	25	2.27	24	2.18	1.04	2	0.18	13 1.18	167	15.2
35 BRAGG, Carlton	3-1	77	25.7	14-27	.519	0-3	.000	7-10	.700	3	18	21	7.0	8	0	0	0.00	4	1.33	0.00	0	0.00	6 2.00	35	11.7
02 JACKSON, Vance	11-5	286	26.0	36-90	.400	19-46	.413	27-51	.529	18	58	76	6.9	21	0	21	1.91	29	2.64	0.72	0	0.00	12 1.09	118	10.7
01 MANIGAULT, Corey	10-3	170	17.0	31-67	.463	1-5	.200	41-51	.804	16	42	58	5.8	20	1	8	0.80	20	2.00	0.40	2	0.20	6 0.60	104	10.4
10 MALUACH, Makuach	11-7	253	23.0	34-86	.395	14-45	.311	19-31	.613	9	22	31	2.8	30	1	11	1.00	19	1.73	0.58	7	0.64	7 0.64	101	9.2
14 KUIPER, Dane	9-3	200	22.2	24-59	.407	9-32	.281	10-12	.833	1	19	20	2.2	17	0	12	1.33	9	1.00	1.33	3	0.33	5 0.56	67	7.4
03 McGEE, Keith	11-5	205	18.6	28-62	.452	13-30	.433	12-15	.800	2	7	9	0.8	17	1	18	1.64	14	1.27	1.29	1	0.09	9 0.82	81	7.4
15 PINCHUK, Vladimir	11-9	219	19.9	23-47	.489	0-0	.000	17-33	.515	18	27	45	4.1	25	1	7	0.64	9	0.82	0.78	6	0.55	7 0.64	63	5.7
25 EZZEDDINE, Karim	11-5	222	20.2	19-47	.404	3-18	.167	18-25	.720	16	27	43	3.9	34	1	13	1.18	20	1.82	0.65	8	0.73	5 0.45	59	5.4
22 DRINNON, Drue	10-6	143	14.3	10-28	.357	6-15	.400	9-15	.600	6	7	13	1.3	17	0	27	2.70	12	1.20	2.25	2	0.20	7 0.70	35	3.5
33 ARROYO, Jordan	7-2	55	7.9	4-6	.667	0-0	.000	2-7	.286	5	5	10	1.4	5	0	0	0.00	2	0.29	0.00	2	0.29	1 0.14	10	1.4
04 PERCY, Tavian	9-3	65	7.2	5-15	.333	2-7	.286	0-0	.000	5	1	6	0.7	7	0	3	0.33	4	0.44	0.75	1	0.11	2 0.22	12	1.3
Total	11	2203		277-646	.429	106-289	.367	192-283	.678	119	267	386	35.1	232	6	145	13.18	168	15.27	0.86	34	3.09	80 7.27	852	77.5
Opponents	11	2201		320-677	.473	84-236	.356	176-267	.659	129	298	427	38.8	252	-	161	14.64	159	14.45	1.01	35	3.18	88 8.00	900	81.8
Score by Periods		1st	2nd	Tot	als																				
New Mexico		390	462		352																				
Opponents		427	473	ç	900																				

2017-18 Extended Season Statistics - Conference Only

RECORD:		O۷	/ER/	ALL		номы	•		AW	ΑY			NEU	ITR#	۱L										
ALL GAMES			8-6			6-1			2-	5			C)-0											
CONFERENCE			8-6			6-1			2-	5			C)-0											
NON-CONFERENCE			0-0			0-0			0-0	0			C)-0											
				Total		3-Poin	t	F-Thro	W		Rebo	unds													
## Player	gp-gs	min	avg	fg-fga	fg%	3fg-fga	3fg%	ft-fta	ft%	off	def	tot	avg	pf	dq	а	a/g	to	to/g	a/to	blk	blk/g	stl stl/g	pts	avg
32 MATHIS, Anthony	14-9	364	26.0	71-139	.511	54-104	.519	36-41	.878	8	28	36	2.6	36	2	14	1.00	8	0.57	1.75	2	0.14	8 0.57	232	16.6
10 MALUACH, Makuach	14-10	341	24.4	66-117	.564	19-38	.500	30-35	.857	17	23	40	2.9	44	3	16	1.14	21	1.50	0.76	2	0.14	10 0.71	181	12.9
03 JACKSON, Antino	13-9	338	26.0	53-116	.457	33-77	.429	19-24	.792	7	24	31	2.4	29	1	78	6.00	35	2.69	2.23	0	0.00	23 1.77	158	12.2
05 FURSTINGER, Joe	13-9	423	32.5	51-91	.560	2-7	.286	37-54	.685	26	82	108	8.3	38	1	36	2.77	19	1.46	1.89	25	1.92	15 1.15	141	10.8
01 McNEAL, Chris	14-5	322	23.0	39-113	.345	17-69	.246	17-24	.708	0	23	23	1.6	19	0	39	2.79	18	1.29	2.17	0	0.00	8 0.57	112	8.0
14 KUIPER, Dane	14-11	335	23.9	23-78	.295	12-55	.218	15-19	.789	4	36	40	2.9	26	0	21	1.50	11	0.79	1.91	5	0.36	15 1.07	73	5.2
02 LOGWOOD, Sam	7-1	166	23.7	24-55	.436	1-2	.500	21-27	.778	9	16	25	3.6	16	0	3	0.43	12	1.71	0.25	0	0.00	4 0.57	70	10.0
31 SIMONS, Troy	9-2	195	21.7	21-64	.328	12-38	.316	3-4	.750	5	12	17	1.9	20	1	15	1.67	10	1.11	1.50	1	0.11	11 1.22	57	6.3
11 SIMMONS, Jachai	11-6	153	13.9	14-28	.500	8-17	.471	3-5	.600	7	14	21	1.9	14	0	4	0.36	4	0.36	1.00	2	0.18	8 0.73	39	3.5
15 PINCHUK, Vladimir	11-8	154	14.0	11-17	.647	0-0	.000	7-15	.467	8	13	21	1.9	18	0	2	0.18	5	0.45	0.40	5	0.45	0 0.00	29	2.6
04 MONDRAGON, Mike	4-0	9	2.3	1-1	1.000	0-0	.000	0-0	.000	0	0	0	0.0	1	0	1	0.25	2	0.50	0.50	0	0.00	0 0.00	2	0.5
Total	14	2800		374-819	.457	158-407	.388	188-248	.758	114	283	397	28.4	262	8	229	16.36	151	10.79	1.52	42	3.00	102 7.29	1094	78.1
Opponents	14	2800		378-765	.494	85-224	.379	200-275	.727	138	354	492	35.1	260	-	179	12.79	219	15.64	0.82	47	3.36	74 5.29	1041	74.4

 Score by Periods
 1st
 2nd
 Totals

 New Mexico
 515
 579
 1094

 Opponents
 506
 535
 1041

2018-19 SEASON STATISTICS

2018-19 Season Metrics

##	Player	Min	AST%	EFG%	TS%	Usg%	DRB%	ORB%	TRB%
33	ARROYO, Jordan	55	0.0	.667	.551	9.5	10.1	9.6	9.9
35	BRAGG, Carlton	77	0.0	.519	.557	21.6	26.0	4.1	14.8
22	DRINNON, Drue	143	33.8	.464	.506	15.3	5.4	4.4	4.9
25	EZZEDDINE, Karim	222	10.8	.436	.509	16.5	13.5	7.6	10.5
02	JACKSON, Vance	286	14.6	.506	.525	23.2	22.6	6.6	14.4
14	KUIPER, Dane	200	11.8	.483	.521	17.2	10.6	0.5	5.4
10	MALUACH, Makuach	253	8.8	.477	.507	22.0	9.7	3.8	6.6
01	MANIGAULT, Corey	170	10.5	.470	.581	30.2	27.5	9.9	18.5
32	MATHIS, Anthony	308	17.3	.612	.660	22.9	6.9	1.4	4.0
03	McGEE, Keith	205	17.8	.556	.590	18.9	3.8	1.0	2.4
04	PERCY, Tavian	65	8.4	.400	.400	13.7	1.7	8.1	5.0
15	PINCHUK, Vladimir	219	6.1	.489	.512	15.1	13.7	8.7	11.1

Estimated possessions: 837.1 Team offensive rating (ORtg): 101.8 Team defensive rating (DRtg): 107.5

AST% - An estimate of the pct of teammate field goals assisted while on the floor

EFG% - Effective FG% (adjusts to include additional points from 3FGs)

TS% - True Shooting% (takes into account field goals, 3-point field goals, and free throws

Usg% - An estimate of the pct of team plays used while on the floor

DRB% - An estimate of the pct of available defensive rebounds grabbed while on the floor

ORB% - An estimate of the pct of available offensive rebounds grabbed while on the floor

TRB% - An estimate of the pct of all available rebounds grabbed while on the floor

ORtg - Offensive rating - points scored per 100 possessions

DRtg - Defensive rating - points allowed per 100 possessions

2018-19 Team Game-by-Game

				Total		3-Point	ers	Free thr	ows		Rebou	nds								
Opponent	Date	Score		fg-fga	pct	3fg-fga	pct	ft-fta	pct	off	def	tot	avg	pf	а	t/o	blk	stl	pts	avg
at CSUN	11/6/18	87-84	W	27-52	.519	11-26	.423	22-29	.759	6	30	36	36.0	21	9	20	4	8	87	87.0
IONA	11/13/18	90-83	W	27-53	.509	12-30	.400	24-38	.632	9	32	41	38.5	22	19	20	5	7	90	88.5
NM STATE	11/17/18	94-98	L	31-52	.596	11-20	.550	21-30	.700	5	17	22	33.0	30	13	15	2	8	94	90.3
UTEP	11/24/18	84-78	W	26-58	.448	11-18	.611	21-28	.750	16	16	32	32.8	20	16	14	7	7	84	88.8
at Bradley	12-01-18	85-75	W	26-60	.433	12-32	.375	21-24	.875	13	27	40	34.2	24	15	17	0	8	85	0.88
at NM State	12/04/18	65-100	L	18-64	.281	10-31	.323	19-33	.576	10	21	31	33.7	21	7	11	3	7	65	84.2
vs Saint Mary's	12/07/18	60-85	L	23-66	.348	4-26	.154	10-16	.625	13	14	27	32.7	16	8	10	1	5	60	80.7
COLORADO	12/11/18	75-78	L	29-70	.414	10-25	.400	7-14	.500	8	30	38	33.4	25	14	9	3	7	75	80.0
CENTRAL ARK.	12/16/18	82-70	W	30-66	.455	11-36	.306	11-17	.647	16	33	49	35.1	15	18	16	3	6	82	80.2
NORTH TEXAS	12/18/18	65-74	L	16-44	.364	7-23	.304	26-31	.839	10	19	29	34.5	17	9	21	4	9	65	78.7
PENN	12/22/18	65-75	L	24-61	.393	7-22	.318	10-23	.435	13	28	41	35.1	21	17	15	2	8	65	77.5
New Mexico		852		277-646	.429	106-289	.367	192-283	.678	119	267	386	35.1	232	145	168	34	80	852	77.5
Opponents		900		320-677	.473	84-236	.356	176-267	.659	129	298	427	38.8	252	161	159	35	88	900	81.8

Games played: 11 Points/game: 77.5 FG Pct: 42.9 3FG Pct: 36.7 FT Pct: 67.8 Rebounds/game: 35.1 Assists/game: 13.2 Turnovers/game: 15.3 Assist/turnover ratio: 0.9 Steals/game: 7.3 Blocks/game: 3.1

2018-19 Opponent Game-by-Game

				Total		3-Point	ers	Free thr	ows		Rebou	nds								
Opponent	Date	Score		fg-fga	pct	3fg-fga	pct	ft-fta	pct	off	def	tot	avg	pf	а	t/o	blk	stl	pts	avg
at CSUN	11/6/18	87-84	W	33-72	.458	7-20	.350	11-21	.524	16	25	41	41.0	27	18	14	1	13	84	84.0
IONA	11/13/18	90-83	W	24-60	.400	9-26	.346	26-36	.722	11	23	34	37.5	29	15	15	3	12	83	83.5
NM STATE	11/17/18	94-98	L	30-53	.566	12-23	.522	26-39	.667	10	21	31	35.3	28	12	14	1	6	98	88.3
UTEP	11/24/18	84-78	W	28-58	.483	8-19	.421	14-21	.667	16	21	37	35.8	26	12	17	7	7	78	85.8
at Bradley	12-01-18	85-75	W	25-58	.431	7-20	.350	18-29	.621	11	22	33	35.2	21	11	15	3	6	75	83.6
at NM State	12/04/18	65-100	L	35-71	.493	12-30	.400	18-26	.692	13	39	52	38.0	23	21	14	3	7	100	86.3
vs Saint Mary's	12/07/18	60-85	L	33-55	.600	6-18	.333	13-18	.722	6	32	38	38.0	20	17	15	5	2	85	86.1
COLORADO	12/11/18	75-78	L	26-62	.419	5-19	.263	21-32	.656	14	37	51	39.6	18	10	13	6	5	78	85.1
CENTRAL ARK.	12/16/18	82-70	W	28-71	.394	6-24	.250	8-13	.615	13	25	38	39.4	18	15	11	4	8	70	83.4
NORTH TEXAS	12/18/18	65-74	L	29-56	.518	6-17	.353	10-14	.714	10	21	31	38.6	23	14	17	1	16	74	82.5
PENN	12/22/18	65-75	L	29-61	.475	6-20	.300	11-18	.611	9	32	41	38.8	19	16	14	1	6	75	81.8
Opponents		900		320-677	.473	84-236	.356	176-267	.659	129	298	427	38.8	252	161	159	35	88	900	81.8
New Mexico		852		277-646	.429	106-289	.367	192-283	.678	119	267	386	35.1	232	145	168	34	80	852	77.5

Games played: 11 Points/game: 81.8 FG Pct: 47.3 3FG Pct: 35.6 FT Pct: 65.9 Rebounds/game: 38.8 Assists/game: 14.6 Turnovers/game: 14.5 Assist/turnover ratio: 1.0 Steals/game: 8.0 Blocks/game: 3.2

2018-19 SEASON STATISTICS

2018-19 Game-by-Game Highs

Opponent	Date	Score	Points	Rebounds	Assists	Steals	Blocked shots
at CSUN	11/6/18	87-84	16-MANIGAULT, Core	8-JACKSON, Vance	3-MATHIS, Anthony	2-MALUACH, Makua KUIPER, Dane JACKSON, Vance	3-EZZEDDINE, Karim
IONA	11/13/18	90-83	20-MANIGAULT, Core	12-JACKSON, Vance	3-KUIPER, Dane JACKSON, Vance PINCHUK, Vladimir MANIGAULT, Corey	2-MANIGAULT, Core	2-PINCHUK, Vladimir
NM STATE	11/17/18	94-98	27-JACKSON, Vance	6-JACKSON, Vance	4-DRINNON, Drue	2-MATHIS, Anthony PINCHUK, Vladimir JACKSON, Vance	2-PINCHUK, Vladimir
UTEP	11/24/18	84-78	18-MATHIS, Anthony	5-PINCHUK, Vladimir JACKSON, Vance	4-DRINNON, Drue JACKSON, Vance	2-MATHIS, Anthony	3-MALUACH, Makua
at Bradley	12-01-18	85-75	23-MATHIS, Anthony	11-MANIGAULT, Core	5-MATHIS, Anthony	2-McGEE, Keith MANIGAULT, Corey	None
at NM State	12/04/18	65-100	13-DRINNON, Drue	8-PINCHUK, Vladimir	1-KUIPER, Dane DRINNON, Drue MALUACH, Makuac JACKSON, Vance PINCHUK, Vladimir McGEE, Keith EZZEDDINE, Karim	2-MATHIS, Anthony	2-PINCHUK, Vladimir
vs Saint Mary's	12/07/18	60-85	12-McGEE, Keith	8-JACKSON, Vance	2-PINCHUK, Vladimir EZZEDDINE, Karim	2-MATHIS, Anthony	1-DRINNON, Drue
COLORADO	12/11/18	75-78	23-MATHIS, Anthony	8-JACKSON, Vance	6-DRINNON, Drue	2-MATHIS, Anthony DRINNON, Drue	1-EZZEDDINE, Karim MALUACH, Makuac McGEE, Keith
CENTRAL ARK.	12/16/18	82-70	22-MALUACH, Makua	9-EZZEDDINE, Karim	7-DRINNON, Drue	2-DRINNON, Drue	1-KUIPER, Dane MALUACH, Makuac EZZEDDINE, Karim
NORTH TEXAS PENN	12/18/18 12/22/18		20-MATHIS, Anthony 13-BRAGG, Carlton MATHIS, Anthony MANIGAULT, Corey	7-BRAGG, Carlton 8-MANIGAULT, Core JACKSON, Vance	5-MATHIS, Anthony 4-MATHIS, Anthony	3-BRAGG, Carlton 2-BRAGG, Carlton EZZEDDINE, Karim	2-EZZEDDINE, Karim 1-DRINNON, Drue MATHIS, Anthony

DEC. 22, 2018 · NEW MEXICO 65, PENN 75 · Albuquerque, N.M.

Lobo Comeback Not Enough, Penn Prevails 75-65

ALBUQUERQUE, N.M. --- After going down by as many as 15 points early in the first half, The University of New Mexico men's basketball team tied it up, took the lead and threatened Penn until the final minutes on Saturday afternoon in Dreamstyle Arena - The Pit, but the Quakers ultimately broke a 61-61 tie with six minutes left to win it 75-65.

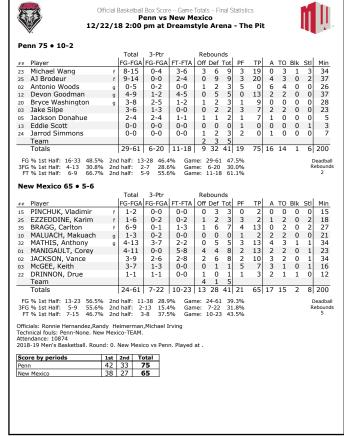
The Lobos were outshot 47.5 percent to 39.3 percent from the floor while finishing a season-low 43.5 percent (10-23) from the free-throw line. Despite its offensive struggles on Saturday, UNM debuted a new zone defense that helped even out points in the paint as Penn outscored the Lobos down low just 38-30.

"(The zone) was great in the first half, at almost double the success rate of our man (defense), but early in the second half they were scoring against our man (defense)," head coach Paul Weir said. "We probably stayed in the zone a little too long, and I thought Penn got into a little bit of a rhythm there towards the end of the second half.

"I really believe in this team ... We have enough. We did some things today that hinted at what I need to work on to piece the team together further."

For the fifth time this season, UNM had four Lobos score in double figures led by senior Anthony Mathis, redshirt-junior Carlton Bragg, and redshirt-sophomore Keith McGee, who each posted 13 points. Redshirt-sophomore Vance Jackson scored 10 and finished two rounds short of a double-double with eight rebounds.

Jackson and Manigault led in rebounds with eight apiece followed by Bragg who collected seven for his third-straight game. The Lobos and the Quakers each emerged with 41 rebounds on the night while UNM posted 13 offensive boards to just nine for Penn.



Penn jumped out to an early 10-point lead (12-2) in the first 6:18 and extended the lead to 15 points at the 12:24 mark (19-4) for the largest Quaker lead of the game.

The Lobos responded with a 20-5 run over 6:43 to tie the game at 24-24 with 5:41 left in the half. The run included 10-straight points by Mathis on a pair of free throws, a pair of threes and a jumper to make it a seven-point game 21-14.

The run continued with a pair of free throws by Manigault, a Jackson 3-pointer, a Mathis fast-break three and was capped by a layup from sophomore Vladimir Pinchuk, assisted by Jackson.

The Quakers went up by two on a jump shot by the game's second-leading scorer Michael Wang (19 points) before a three from Jackson gave the Lobos their first lead of the game, 27-26 with 5:28 to go in the half.

The teams went back and forth throughout the remainder of the half and the Quakers reclaimed the lead and extended it to six points before Jackson made it a four-point game with 47 seconds left for the 42-38 halftime score.

UNM came out of the break with a fast-break layup from Bragg to make it a two-point game, 42-40 Penn, and UNM kept the Quaker offense in check, allowing just a six-point advantage through the first 4:26.

Penn made it an eight-point game at the 14:37 mark before UNM embarked on another comeback run, going 9-0 to take a one-point lead on back-to-back threes from McGee and freshman Drue Drinnon at the 11:06 mark.

UNM went down by three with 10:08 left but powered back for another one-point advantage on a Bragg layup, 57-56, for the Lobos' last lead of the game.

The squads tied twice more at 59-59 and 61-61 before the Lobo steam ran out and Penn closed on a 14-4 run for the 10-point win.

"Our coaches are putting us in the right position to be successful," Mathis said. "We need to get a little bit more disciplined and we need to get better at finishing out games. That will come with experience and we'll learn how to finish some basketball games."

The Lobos are set to return to action on Sunday, Dec. 30 as they travel to Hobbs, N.M. to take on the University of the Southwest at Ralph Tasker Arena. Tipoff is scheduled for 2 p.m.

OPPONENT NUMERICAL ROSTER/STATS

SOUTHWEST 2018-19 ROSTER

No.	Name	Yr.	Ht.	Wt.	Hometown / Previous School
0	Demond Parker				
2	Lamar Lee-Kane Jr.	Fr.	5-6	133	Washington, DC / Calvin Coolidge HS
3	Emmanuel McNeil	So.	6-6	210	New York, N.Y. / Texas Rio Grande Valley
5	Rontrell HIIIs	Fr.	6-4	165	Houma, La. / Southwestern Christian College
10	Chamar Norman	Fr.	6-2	180	Alamogordo, N.M. / Alamogordo HS
11	Keiron Morning	So.	6-2	170	Houston, Texas / Hocking Tech. College
12	Stacey Horace	So.	6-4	190	Amarillo, Texas / Wayland Baptist University
15	Nathaniel White	Fr.	6-0	170	Dallas, Texas / Eastfield College & Mountain View
20	Tyler Watts	Jr.	6-4	184	Las Vegas, Nev. / Durango HS
21	John Paul Garcia	So.	5-11	155	Tucumcari, N.M. / Tucumcari HS
23	Ron'quis Lewis	Sr.	6-7	215	Oklahoma City, Okla. / Putnam City Original HS
24	Josh Harris	Jr.	6-3	185	Austin, Texas / Northlake College
34	Juan Gay	So.	6-2	175	Dayton, Ohio / Sinclair CC
41	Derrick Hall	Jr.	6-4	215	Mansfield, Texas / Manscield Legacy HS

SOUTHWEST 2018-19 STATISTICS

						TOTA			3-PT			E THE	ROWS		REBO									
Name	GP	GS	MIN	AVG	FG	FGA	PCT	FG	FGA	PCT	FT	FTA	PCT	OFF	DEF	TOT	R/G	PF	Α	TO	BLK	ST	PTS	P/G
23 Lewis, Ro	7	7	201	28.7	34	73	0.466	12	30	0.400	29	35	0.829	5	44	49	7.0	21	5	11	8	1	109	15.6
3 McNeil, E	11	10	315	28.6	63	137	0.460	8	34	0.235	16	46	0.348	24	46	70	6.4	24	26	36	6	10	150	13.6
5 Hills, Ro	11	6	278	25.3	51	103	0.495	13	42	0.310	23	30	0.767	13	35	48	4.4	25	28	21	2	15	138	12.5
24 Harris, J	11	8	305	27.7	50	86	0.581	6	12	0.500	30	37	0.811	14	24	38	3.5	28	22	21	9	7	136	12.4
0 Parker, D	9	6	188	20.9	33	66	0.500	1	2	0.500	29	49	0.592	9	30	39	4.3	27	10	17	4	7	96	10.7
34 Gay, Juan	10	4	150	15.0	23	48	0.479	5	11	0.455	9	19	0.474	12	27	39	3.9	27	27	16	6	11	60	6.0
21 Paul Garc	9	3	99	11.0	12	38	0.316	10	31	0.323	6	8	0.750	0	13	13	1.4	15	10	11	2	3	40	4.4
35 Watkins,	3	0	41	13.7	4	11	0.364	1	4	0.250	2	4	0.500	2	6	8	2.7	5	4	5	0	0	11	3.7
20 Watts, Ty	11	2	94	8.5	11	26	0.423	4	7	0.571	6	10	0.600	3	9	12	1.1	10	7	5	0	3	32	2.9
35 Watkins,	2	0	7	3.5	2	3	0.667	1	2	0.500	0	0	0.000	0	1	1	0.5	0	0	0	0	0	5	2.5
11 Morning,	11	0	95	8.6	7	26	0.269	5	18	0.278	6	11	0.545	1	8	9	0.8	11	11	8	0	4	25	2.3
2 Lee-Kane	11	- 1	120	10.9	7	24	0.292	2	11	0.182	7	16	0.438	5	3	8	0.7	16	12	7	0	11	23	2.1
1 Collins,	6	1	54	9.0	4	7	0.571	3	6	0.500	0	1	0.000	1	4	5	0.8	3	10	4	0	0	11	1.8
41 Hall, Der	9	6	211	23.4	6	33	0.182	1	13	0.077	- 1	13	0.077	3	19	22	2.4	20	20	21	1	8	14	1.6
12 Horace, S	4	1	35	8.8	1	3	0.333	0	0	0.000	2	3	0.667	1	2	3	0.8	0	0	1	0	0	4	1.0
TEAM														4	43	47				2				
Totals	11		2202		308	684	0.450	72	223	0.323	166	282	0.589	97	314	411	37.4	232	193	186	38	83	854	77.6
Opponents	11		2168		328	707	0.464	87	272	0.320	209	297	0.704	114	335	449	40.8	250	163	158	32	95	952	86.5

Score by Half

Team Name	1	2	Tot
Southwest (N.M.)	397	455	852
Opponent	456	496	952

Dead Ball Rebounds

Team Name	Total
Southwest (N.M.)	19
Opponent	21

		CHARTING	THE NUMBERS		
	Season	Career at UNM	Double-Doubles		
Double-Digit Scoring Games			Vance Jackson	1	1 (1-0)
Dane Kuiper	4	19 (13-6)	Corey Manigault	2	2 (2-0)
Anthony Mathis	9	37 (20-17)			
Makuach Maluach	4	16 (12-4)	Assist Leaders		
Vladimir Pinchuk	3	6 (4-2)	Dane Kuiper	2	8 (6-2)
Corey Manigault	5	5 (3-2)	Anthony Mathis	4	6 (3-3)
Vance Jackson	6	6 (2-4)	Vladimir Pinchuk	3	3 (1-2)
Keith McGee	3	3 (1-2)	Vance Jackson	3	3 (2-1)
Karim Ezzeddine	2	2 (1-1)	Corey Manigault	1	1 (1-0)
Drue Drinnon	1	1 (0-1)	Drue Drinnon	5	5 (2-3)
Carlton Bragg	2	2 (1-1)	Karim Ezzeddine	2	2 (0-2)
			Keith McGee	1	1 (0-1)
40-Point Games			Makuach Maluach	1	1 (0-1)
30-Point Games					
20-Point Games			* () Team's record in tho	se games	
Dane Kuiper	_	1 (0-1)	() Teams record in this	se gaines	
Makuach Maluach	1	3 (1-2)			
Anthony Mathis	4	7 (3-4)			
Corey Manigault	2	2 (1-1)			
Vance Jackson	1	1 (0-1)			
varice Jackson	_	1 (0 1)			
Scoring Leaders					
Dane Kuiper	_	2 (0-2)			
Anthony Mathis	5	14 (6-8)			
Makuach Maluach	1	5 (3-2)			
Corey Manigault	3	3 (2-1)			
Vance Jackson	1	1 (0-1)			
Drue Drinnon	1	1 (0-1)			
Keith McGee	1	1 (0-1)			
Carlton Bragg	1	1 (0-1)			
33		,			
10+ Rebound Games					
Corey Manigault	2	2 (2-0)			
Vance Jackson	1	1 (1-0)			
Rebounding Leaders					
Vladimir Pinchuk	2	3 (2-1)			
Dane Kuiper	_	1 (0-1)			
Vance Jackson	- 7	7 (3-4)			
Corey Manigault	2	2 (1-1)			
Karim Ezzeddine	1	1 (1-0)			
Carlton Bragg	1	1 (0-1)			
Cariton Diags	1	I (U-I)			

Total 1 2 3 4 5 6 7 8 9 10 11-15 16-20 21+ Win 0 0 1 0 0 1 1 0 0 1 1 0 0 0 1 1 0 0 0 0 1 1 0 Loss

0

2

UNM INDIVIDUAL GAME HIGHS

New Mexico - INDIVIDUAL GAME HIGHS

Points	27		JACKSON, Vance vs NM State (11/17/18)
i dires	23		MATHIS, Anthony vs Colorado (12/11/18)
	23		MATHIS, Anthony at Bradley (12-01-18)
	22		MALUACH, Makuach vs Central Ark. (12/16/18)
	22		MATHIS, Anthony vs NM State (11/17/18)
Field Goals Made	8		MALUACH, Makuach vs Central Ark. (12/16/18)
Tield Godis Flade	8		JACKSON, Vance vs NM State (11/17/18)
Field Goal Att.	16		JACKSON, Vance vs Colorado (12/11/18)
Tield Godi Acc.	15		MATHIS, Anthony vs Central Ark. (12/16/18)
FG Pct (min 5 made)	.857	(6-7)	MATHIS, Anthony vs NM State (11/17/18)
10 rec (min 5 made)	.727	(8-11)	MALUACH, Makuach vs Central Ark. (12/16/18)
3-Point FG Made	.,2,	(0 11)	MATHIS, Anthony vs Colorado (12/11/18)
5 Tollie To Made	7		MATHIS, Anthony at Bradley (12-01-18)
3-Point FG Att.	15		MATHIS, Anthony vs Central Ark. (12/16/18)
3-FOIRE FO ALL.	14		MATHIS, Anthony at Bradley (12-01-18)
3-Pt FG Pct (min 2 made)	1.000	(4-4)	MATHIS, Anthony vs UTEP (11/24/18)
3-Ft i G Fct (IIIII 2 IIIaue)	1.000	(2-2)	KUIPER, Dane vs NM State (11/17/18)
Free Throws Made	1.000	(2-2)	MATHIS, Anthony vs North Texas (12/18/18)
Tree Tillows Made	10		MANIGAULT, Corey at Bradley (12-01-18)
Free Throw Att.	11		
riee illiow Att.	11		MANICALLE Corpy at Bradley (12, 01, 18)
	11		MANIGAULT, Corey at Bradley (12-01-18)
ET Det (min 2 made)		/11 11\	MANIGAULT, Corey vs Iona (11/13/18) MATHIS, Anthony vs North Texas (12/18/18)
FT Pct (min 3 made)	1.000	(11-11)	
	1.000	(6-6)	MANUCALLE Corone NM State (11/17/18)
	1.000	(6-6)	MANIGAULT, Corey vs NM State (11/17/18)
	1.000	(4-4)	BRAGG, Carlton vs North Texas (12/18/18)
	1.000	(4-4)	EZZEDDINE, Karim vs Central Ark. (12/16/18)
	1.000	(4-4)	McGEE, Keith vs Icea (11/12/18)
	1.000	(4-4)	McGEE, Keith vs Iona (11/13/18)
Dalassada	1.000	(3-3)	KUIPER, Dane vs Colorado (12/11/18)
Rebounds	12		JACKSON, Vance vs Iona (11/13/18)
Assists	11		MANIGAULT, Corey at Bradley (12-01-18)
Assists	7		DRINNON, Drue vs Celerado (12/16/18)
Chaola	6		DRINNON, Drue vs Colorado (12/11/18)
Steals	3 2		BRAGG, Carlton vs North Texas (12/18/18)
			EZZEDDINE, Karim vs Penn (12/22/18)
	2		BRAGG, Carlton vs Penn (12/22/18)
	2		MALUACH, Makuach vs North Texas (12/18/18)
	2		DRINNON, Drue vs Celerado (12/16/18)
	2		DRINNON, Drue vs Colorado (12/11/18)
	2		MATHIS, Anthony vs Colorado (12/11/18)
			MATHIS, Anthony vs Saint Mary's (12/07/18)
	2		MATHIS, Anthony at NM State (12/04/18)
	2		McGEE, Keith at Bradley (12-01-18)
	2		MANIGAULT, Corey at Bradley (12-01-18)
	2		MATHIS, Anthony vs UTEP (11/24/18)
	2		MATHIS, Anthony vs NM State (11/17/18)
	2		JACKSON, Vance vs NM State (11/17/18)
	2		PINCHUK, Vladimir vs NM State (11/17/18)
	2		MANIGAULT, Corey vs Iona (11/13/18)
	2		JACKSON, Vance at CSUN (11/6/18)
	2		MALUACH, Makuach at CSUN (11/6/18)
	2		KUIPER, Dane at CSUN (11/6/18)

New Mexico - Team Game Highs

POINTS	94		NM STATE (11/17/18)
	90		IONA (11/13/18)
	87		at CSUN (11/6/18)
	85		at Bradley (12-01-18)
	84		UTEP (11/24/18)
FIELD GOALS MADE	31		NM STATE (11/17/18)
	30		CENTRAL ARK. (12/16/18)
FIELD GOAL ATTEMPTS	70		COLORADO (12/11/18)
	66		CENTRAL ARK. (12/16/18)
	66		vs Saint Mary's (12/07/18)
FIELD GOAL PERCENTAGE	.596	(31-52)	NM STATE (11/17/18)
	.519	(27-52)	at CSUN (11/6/18)
3 PT FIELD GOALS MADE	12		at Bradley (12-01-18)
	12		IONA (11/13/18)
3 PT FG ATTEMPTS	36		CENTRAL ARK. (12/16/18)
	32		at Bradley (12-01-18)
3 PT FG PERCENTAGE	.611	(11-18)	UTEP (11/24/18)
	.550	(11-20)	NM STATE (11/17/18)
FREE THROWS MADE	26		NORTH TEXAS (12/18/18)
	24		IONA (11/13/18)
FREE THROW ATTEMPTS	38		IONA (11/13/18)
	33		at NM State (12/04/18)
FREE THROW PERCENTAGE	.875	(21-24)	at Bradley (12-01-18)
	.839	(26-31)	NORTH TEXAS (12/18/18)
REBOUNDS	49		CENTRAL ARK. (12/16/18)
	41		PENN (12/22/18)
	41		IONA (11/13/18)
ASSISTS	19		IONA (11/13/18)
	18		CENTRAL ARK. (12/16/18)
STEALS	9		NORTH TEXAS (12/18/18)
	8		PENN (12/22/18)
	8		at Bradley (12-01-18)
	8		NM STATE (11/17/18)
	8		at CSUN (11/6/18)
BLOCKED SHOTS	7		UTEP (11/24/18)
	5		IONA (11/13/18)
TURNOVERS	21		NORTH TEXAS (12/18/18)
	20		IONA (11/13/18)
	20		at CSUN (11/6/18)
FOULS	30		NM STATE (11/17/18)
	25		COLORADO (12/11/18)

OPPONENT - TEAM GAME HIGHS

POINTS	100		at NM State (12/04/18)
	98		NM STATE (11/17/18)
	85		vs Saint Mary's (12/07/18)
	84		at CSUN (11/6/18)
	83		IONA (11/13/18)
FIELD GOALS MADE	35		at NM State (12/04/18)
	33		vs Saint Mary's (12/07/18)
	33		at CSUN (11/6/18)
FIELD GOAL ATTEMPTS	72		at CSUN (11/6/18)
	71		CENTRAL ARK. (12/16/18)
	71		at NM State (12/04/18)
FIELD GOAL PERCENTAGE	.600	(33-55)	vs Saint Mary's (12/07/18)
	.566	(30-53)	NM STATE (11/17/18)
3 PT FIELD GOALS MADE	12		at NM State (12/04/18)
	12		NM STATE (11/17/18)
3 PT FG ATTEMPTS	30		at NM State (12/04/18)
	26		IONA (11/13/18)
3 PT FG PERCENTAGE	.522	(12-23)	NM STATE (11/17/18)
	.421	(8-19)	UTEP (11/24/18)
FREE THROWS MADE	26		NM STATE (11/17/18)
	26		IONA (11/13/18)
FREE THROW ATTEMPTS	39		NM STATE (11/17/18)
	36		IONA (11/13/18)
FREE THROW PERCENTAGE	.722	(26-36)	IONA (11/13/18)
	.722	(13-18)	vs Saint Mary's (12/07/18)
REBOUNDS	52		at NM State (12/04/18)
	51		COLORADO (12/11/18)
ASSISTS	21		at NM State (12/04/18)
	18		at CSUN (11/6/18)
STEALS	16		NORTH TEXAS (12/18/18)
	13		at CSUN (11/6/18)
BLOCKED SHOTS	7		UTEP (11/24/18)
	6		COLORADO (12/11/18)
TURNOVERS	17		NORTH TEXAS (12/18/18)
	17		UTEP (11/24/18)
FOULS	29		IONA (11/13/18)
	28		NM STATE (11/17/18)

New Mexico - Team Game Lows

DOTALTO			0:
POINTS	60		vs Saint Mary's (12/07/18)
	65		at NM State (12/04/18)
	65		NORTH TEXAS (12/18/18)
	65		PENN (12/22/18)
	75		COLORADO (12/11/18)
FIELD GOALS MADE	16		NORTH TEXAS (12/18/18)
	18		at NM State (12/04/18)
FIELD GOAL ATTEMPTS	44		NORTH TEXAS (12/18/18)
	52		at CSUN (11/6/18)
	52		NM STATE (11/17/18)
FIELD GOAL PERCENTAGE	.281	(18-64)	at NM State (12/04/18)
	.348	(23-66)	vs Saint Mary's (12/07/18)
3 PT FIELD GOALS MADE	4		vs Saint Mary's (12/07/18)
	7		NORTH TEXAS (12/18/18)
	7		PENN (12/22/18)
3 PT FG ATTEMPTS	18		UTEP (11/24/18)
	20		NM STATE (11/17/18)
3 PT FG PERCENTAGE	.154	(4-26)	vs Saint Mary's (12/07/18)
	.304	(7-23)	NORTH TEXAS (12/18/18)
FREE THROWS MADE	7		COLORADO (12/11/18)
	10		vs Saint Mary's (12/07/18)
	10		PENN (12/22/18)
FREE THROW ATTEMPTS	14		COLORADO (12/11/18)
	16		vs Saint Mary's (12/07/18)
FREE THROW PERCENTAGE	.435	(10-23)	PENN (12/22/18)
	.500	(7-14)	COLORADO (12/11/18)
REBOUNDS	22		NM STATE (11/17/18)
	27		vs Saint Mary's (12/07/18)
ASSISTS	7		at NM State (12/04/18)
	8		vs Saint Mary's (12/07/18)
STEALS	5		vs Saint Mary's (12/07/18)
	6		CENTRAL ARK. (12/16/18)
BLOCKED SHOTS	0		at Bradley (12-01-18)
	1		vs Saint Mary's (12/07/18)
TURNOVERS	9		COLORADO (12/11/18)
	10		vs Saint Mary's (12/07/18)
FOULS	15		CENTRAL ARK. (12/16/18)
	16		vs Saint Mary's (12/07/18)

OPPONENT - TEAM GAME LOWS

POINTS	70		CENTRAL ARK. (12/16/18)
	74		NORTH TEXAS (12/18/18)
	75		at Bradley (12-01-18)
	75		PENN (12/22/18)
	78		UTEP (11/24/18)
	78		COLORADO (12/11/18)
FIELD GOALS MADE	24		IONA (11/13/18)
	25		at Bradley (12-01-18)
FIELD GOAL ATTEMPTS	53		NM STATE (11/17/18)
	55		vs Saint Mary's (12/07/18)
FIELD GOAL PERCENTAGE	.394	(28-71)	
	.400	(24-60)	IONA (11/13/18)
3 PT FIELD GOALS MADE	5		COLORADO (12/11/18)
	6		vs Saint Mary's (12/07/18)
	6		CENTRAL ARK. (12/16/18)
	6		NORTH TEXAS (12/18/18)
	6		PENN (12/22/18)
3 PT FG ATTEMPTS	17		NORTH TEXAS (12/18/18)
	18		vs Saint Mary's (12/07/18)
3 PT FG PERCENTAGE	.250	(6-24)	CENTRAL ARK. (12/16/18)
	.263	(5-19)	COLORADO (12/11/18)
FREE THROWS MADE	8		CENTRAL ARK. (12/16/18)
	10		NORTH TEXAS (12/18/18)
FREE THROW ATTEMPTS	13		CENTRAL ARK. (12/16/18)
	14		NORTH TEXAS (12/18/18)
FREE THROW PERCENTAGE	.524	(11-21)	at CSUN (11/6/18)
	.611	(11-18)	PENN (12/22/18)
REBOUNDS	31		NM STATE (11/17/18)
	31		NORTH TEXAS (12/18/18)
ASSISTS	10		COLORADO (12/11/18)
	11		at Bradley (12-01-18)
STEALS	2		vs Saint Mary's (12/07/18)
	5		COLORADO (12/11/18)
BLOCKED SHOTS	1		at CSUN (11/6/18)
	1		NM STATE (11/17/18)
	1		NORTH TEXAS (12/18/18)
	1		PENN (12/22/18)
TURNOVERS	11		CENTRAL ARK. (12/16/18)
	13		COLORADO (12/11/18)
FOULS	18		COLORADO (12/11/18)
	18		CENTRAL ARK. (12/16/18)
			, .,

NEW MEXICO

As A Team: Scored 100 Points: 108 - at Colorado State (2-28-18) Scored 90-99 Points: 94 - vs NM State (11-17-18) Scored 80-89 Points: 82 - vs Central Arkansas (12-16-18) Scored Less Than 50 Points: 46 - at Arizona (12-20-16) Scored Less Than 40 Points: 34 - at #25 San Diego State (1-26-13) Won By 40 Points: W, 147-76 - Northern N.M. (11-11-17) Won By 30 Points: W, 80-47 - vs San José State (1-6-18) Won By 20 Points: W, 108-87 - at Colorado State (2-28-18) Lost By 20-29 Points: L, 85-60 - vs Saint Mary's (12-7-18) Lost By 30 Points: L, 100-65 - at NM State (12-4-18) Shot 65% Or Better: 69.2% (27-39) - at Air Force (1-15-05) Shot 60% Or Better: 60.7% (37-61) - at Colorado State (2-28-18) Shot Less Than 35%: 34.8% (23-66) - vs Saint Mary's (12-7-18) Shot Less Than 30%: 28.1% (18-64) - at NM State (12-4-18) Shot 60% 3FG Or Better: 61.1% (11-18) - vs UTEP (11-24-18) Shot Less Than 30% 3FG: 15.4% (4-26) - vs Saint Mary's (12-7-18) Made 10 Three-Pointers: 11 (11-36) - vs Central Arkansas (12-16-18) Shot 100% on Free Throws: 100% (14-14) - vs. Maryland (11-25-17) 95.5% (21-22) - at Boise State (1-17-17) Shot 95% On Free Throws: 87.5% (21-24) - at Bradley (12-1-18) Shot 85% On Free Throws: Shot Less Than 50% On FTs: 43.5% (10-23) - vs Penn (12-22-18) 58 - vs. UAB (11-21-13) Had 50 Rebounds: Had 20 Offensive Rebounds: 23 - at USC (11-21-15) Had 40 Assists: 40 - Northern N.M. (11-11-17) Had 20 Assists: 23 - vs Colorado State (1-27-18) Had 20 Turnovers: 21 - vs North Texas (12-18-18) Had Less Than 10 Turnovers: 9 - vs Colorado (12-11-18) Had 10 Steals: 12 - at Colorado State (2-28-18) Had 10 Blocks: 12 - vs. UMass (11-22-13) Had Two or More 20-Point Scorers: vs NM State (11-17-18) Vance Jackson (27) & Anthony Mathis (22) & Corey Manigault (20) Had 7 Double-Digit Scorers: (7) - at Colorado State (2-28-18) Had 6 Double-Digit Scorers: (6) - at Wyoming (2-20-18) Had 5 Double-Digit Scorers: (5) - vs Iona (11-13-18) at San Diego State (1-6-15) **Had No Double-Digit Scorers:** Had Two 10+ Rebounders: vs Iona (11-13-18) Vance Jackson (12) & Corey Manigault (10) Scored 50 Points In 1st Half: 58 - at Colorado State (2-28-18) Scored 50 Points In 2nd Half: 55 - vs UTEP (11-24-18) Scored 60 Points In 2nd Half: 64 - at Wyoming (2-20-18) Scored 20 Or Fewer Points In 1st Half: 16 - at Arizona (12-20-16) Scored 20 Or Fewer Points In 2nd Half: 15 - at #25 San Diego State (1-26-13) Failed To Make a 3FG: (0-10) - vs. Washington State (12-25-15) W, 66-53 vs. #24/#24 Colorado State (1-3-15) Defeated a Ranked Team: Lost To a Ranked Team: L, 89-73 - vs. No. 23/23 Arizona (12-16-17) Won an OT Game: W, 95-86 vs Fresno State (3-3-18) Lost an OT Game: L, 105-104 vs. Nevada (1-7-17) Won a 2OT Game: W, 97-94 vs. UAB (11-21-13) Lost a 2OT Game: L, 73-76 at Dayton (1-1-10) Won a 3OT Game: W, 104-99, Fresno State (3-8-96) Lost a 3OT Game: As An Individual: Had a Triple-Double: Luc Longley (17 pts, 14 rebs, 10 assts) vs. Penn State (3-28-90) Had a Double-Double (Pts/Reb): at Bradley (12-1-18) Corey Manigault (18/11) Had a Double-Double (Pts/Asst): Antino Jackson (10 pts & 10 asts) at Air Force (2-10-18) Scored 20+ Pts with 10+ Rebs: Corey Manigault (20 pts & 10 rebs) vs Iona (11-13-18) Elijah Brown (30) vs. Wyoming (1-21-17) Scored 30 Points: Scored 30 Points (MW Only): Elijah Brown vs. Wyoming (1-21-17) Scored 20 Points: Anthony Mathis (20) vs North Texas (12-18-18) Scored 20 Points (MW Only): Anthony Mathis (23) vs Fresno State (3-3-18) Drew Gordon (20) UNLV (2-18-12) Had 20 Rebounds: Had 15 Rebounds: Tim Williams (15) at USC (11-21-15) Had 10 Assists: Antino Jackson (10) - at Air Force (2-10-18)

Had 5 Steals:

Had 5 Blocks:

VERSUS NEW MEXICO

VEKSUS I	IEW MEXILU
As A Team:	
Scored 100 Points:	100 - at NM State (12-4-18)
Scored 90 Points:	98 - vs NM State (11-17-18)
Scored 80-89 Points:	85 - vs Saint Mary's (12-7-18)
Scored Less Than 50 Points:	47 - vs San José State (1-6-18)
Scored Less Than 40 Points:	38 - Wyoming (2-11-12)
Shot 50% Or Better:	51.8% (29-56) - vs North Texas (12-18-18)
Shot Less Than 35%:	31.8% (14-44) - vs San José State (1-6-18)
Shot Less Than 30%:	26.3% (15-57) - UAPB (12-17-16)
Shot 50% 3FG Or Better:	52.2% (12-23) - vs NM State (11-17-18)
Shot Less Than 20% 3FG:	15.4% (2-13) - at UNLV (1-17-18)
Made 10 Three-Pointers:	12 (12-30) - at NM State (12-4-18)
Shot 75% On Free Throws:	81.3% (13-16) - vs Utah State (3-9-18)
Shot Less Than 50% On FTs:	43.8% (7-16) - Boise State (2-17-16)
Had 50 Rebounds:	51 - vs Colorado (12-11-18)
Had 20 Offensive Rebounds:	25 - at New Mexico State (11-17-17)
Had 20 Assists:	21 - at NM State (12-4-18)
Had 20 Turnovers:	23 - vs Utah State (2-14-18)
Had Less Than 10 Turnovers:	5 - at Nevada (12-30-17)
Had 10 Steals:	16 - vs North Texas (12-18-18)
Had 10 Blocks:	11 - at USC (11-21-15)
Had 40-Point and 20-Point Scorers:	
Jo	ordan Caroline (45) & Marcus Marshall (26)
Had 30-Point and 20-Point Scorers:	vs NM State (11-17-18)
	AJ Harris (31) & Terrell Brown (20)
Had Two or More 20-Point Scorers:	at NM State (12-4-18)
	van Aurrecoechea (23) & JoJo Zamora (27)
Had 6 Double-Digit Scorers:	TCU (2-25-12)
Had 5 Double-Digit Scorers:	(5) - vs UTEP (11-24-18)
Had No Double-Digit Scorers:	ULM (12-13-14)
Had Two 10+ Rebounders:	at NM State (12-4-18)
	Ivan Aurrecoechea (11) & Eli Chuha (10)
Scored 50+ Points In 1st Half:	50 - at NM State (12-4-18)
Scored 50+ Points In 2nd Half:	50 - at NM State (12-4-18)
Scored 20 Or Less Points In 1st Half	,
Scored 20 Or Less In 2nd Half:	19 - New Mexico State (12-3-14)
Scored 15 Or Less Points In 1st Half	- 1
Failed To Make a 3FG:	(0-7) - New Mexico State (12-16-15)
As An Individual: Had a Triple-Double:	Ethan Telfair (25 pts, 12 rebs, 10 assts)
nau a Tripie-Double.	Idaho State (11-11-16)
Had a Double-Double (Pts/Reb):	vs Colorado (12-11-18)
nad a Double-Double (Fts/Reb).	Tyler Bey (16 pts, 12 rebs)
Had a Double-Double (Pts/Asst):	Dominic Artis (13 pts & 12 Assists)
riad a Double-Double (Fts/Asst).	UTEP (12-7-16)
Had 20+ Points & 10+ Rebounds:	Ivan Aurrecoechea - (23 pts, 11 rebs)
rida 201 i olilis a 101 kessalias.	at NM State (12-4-18)
Scored 30+ Points in Back-to-Back (,
TITLE CO. T. C	Boise State
	31 points (1-18-15) & 30 points (2-24-15)
Scored 40 Points:	Jordan Caroline (45) - Nevada (1-7-17)
Scored 40 Points (MW Only):	Jordan Caroline (45) - Nevada (1-7-17)
Scored 30 Points:	AJ Harris (31) - vs NM State (11-17-18)
Scored 20 Points (MW Only):	Louis Adams (21) at Wyoming (2.20.19)

Scored 40 Points:

Scored 40 Points (MW Only):

Scored 30 Points:

Scored 30 Points (MW Only):

Scored 30 Points (MW Only):

Scored 20 Points:

Scored 20 Points (MW Only):

Jordan Caroline (45) - Nevada (1-7-17)

AJ Harris (31) - vs NM State (11-17-18)

Louis Adams (31) - at Wyoming (2-20-18)

AJ Brodeur (20) - vs Penn (12-22-18)

vs San Diego State (3-10-18)

Had 20 Rebounds:Ryan Watkins (22) - Boise State (1-21-14)Had 15 Rebounds:Nico Carvacho (15) - vs Colorado State (1-27-18)Had 10 Assists:Dominic Artis (12) - UTEP (12-7-16)

Had 5 Steals:
Ryan Woolridge (6) - vs North Texas (12-18-18)
Had 5 Blocks:
Tyler Bey (5) - vs Colorado (12-11-18)

Trey Kell (28)

Joe Furstinger (5) - vs San José State (1-6-18)

Joe Furstinger (5) - vs Boise State (2-6-18)

WELCOME TO THE PIT, A MILE HIGH AND LOUDER THAN...



"What a terrific atmosphere for college basketball. Great building... Great history... 18,000 screaming fans. It's big time college hoops, baby!" - Dick Vitale, ESPN

"I consider the game we played in Albuquerque in 1978 one of the most exiciting of my career. The Pit is the toughest place to play because of their tremendous atmosphere."

-Jim Boeheim, Syracuse head coach

"When you go into a place like The Pit, there will be challenge different from a regular road game. The crowd can dictate the tempo and momentum. The Pit crowd forces you to be patient."

-Lute Olsen, former Arizona head coach

"A mile high but 37 feet underground, the Pit in Albuquerque has been the site of many mind-blowing college basketball games, including North Carolina State's upset of Houston in '83 and just about any New Mexico home game. The noise created by fans, which has been measured at 125 decibels -- the pain threshold for the human ear is 130 -- is a palpable force."

-Sports Illustrated

- Voted one of "The Top Five Loudest, Most Intimidating Places to Play" by NCAA.com
- Ranked in the top 20 sporting venues of the 20th century by Sports Illustrated
- USA Today ranked The Pit in its "Ten Great Places to Get Pumped for NCAA Action"
- According to Fox Sports, it's one of the top ten "old school" college basketball arenas in the country

THE GREATEST GAME EVER PLAYED

The Pit was the site of one of the greatest college basketball games ever played. It hosted the 1983 national championship game that saw the NC State Wolfpack upset Hakeem Olajuwon, Clyde Drexler and the Houston Cougars. Coach Jimmy Valvano and the Wolfpack downed the Cougars on a last second put back by Lorenzo Charles. The iconic shot of the late Valvano running onto the court looking for a hug is one of the lasting images in college basketball history.

- Built in 1966 (\$1.4 million)
- Capacity of 15,411 (previously 18,018)
- \$60 million renovation was completed in 2010
- New floor installed before the 2017-18 season
- Seating includes 40 suites and a club area
- Officially named Dreamstyle Arena in 2017
 after a \$10 million agreement for naming
 rights by the local New Mexico business. It
 is the still referred to as The Pit, its official ly-recognized nickname. As part of the exciting Dreamstyle changes, University Stadium,
 UNM's football stadium, officially became
 Dreamstyle Arena on the same date.
- Less than 30 of 345 NCAA Division I basketball programs play in a college-only arena named after a business or organization founded or headquartered in its home state.
- The Lobos have averaged an astounding 15,410 fans the past 49 years, an amazing 95% of capacity
- The Pit has ranked in the top 25 in attendance nationally nearly every season since the 1966-67 season with 35 seasons in the top ten in the NCAA in attendance
- Led the Mountain West in attendance in 10 of the conference's 15 years of existence
- The floor is named Bob King Court in honor of the former head coach who led the Lobos from 1963 to 1972.

THE 2018-19 LOBO MEN'S BASKETBALL RADIO/TU ROSTER

PLAYERS



Zane Martin G | 6-4/205 | Jr. Philadelphia, Pa.



Corey Manigault F | 6-9/225 | Jr. Suitland, Md.



Vance Jackson G/F | 6-9/230 | R-So. Pasadena, Calif.



Keith McGee PG | 6-3/180 | R-So. Rochester, N.Y.



Tavian Percy G | 6-5/200 | Fr. Miami, Fla.



Clay Patterson G | 6-1/180 | R-Fr. Rio Rancho, N.M.



Makuach Maluach G/F | 6-7/190 | So. Sydney, Australia



JaQuan Lyle G | 6-5/210 | R-Jr. Evansville, Ind.



Dane Kuiper G/F | 6-7/210 | Sr. Wasilla, Alaska



Vladimir Pinchuk F/C | 6-11/235 | So. Schwelm, Germany



Drue Drinnon G | 6-0/175 | Fr. Smyrna, Ga.



Karim Ezzeddine F | 6-8/225 | Jr. Paris, France



Anthony Mathis G | 6-3/175 | Sr. West Linn, Ore. **STAFF**



Jordan Arroyo F | 6-7/210 | Fr. Albuquerque, N.M.



Carlton Bragg F | 6-10/225 | R-Jr. Cleveland, Ohio



Paul Weir **Head Coach**



Chris Harriman Assoc. Head Coach



Jerome Robinson **Assistant Coach**



Brandon Mason Assistant Coach



Ryan Berryman Dir. of Operations



Sara Works



Ralph Davis Dir. of Player Development Video Coordinator



Tyler Stuart Dir. of Strength/Cond.



Estevan Sandoval Graduate Assistant



Corey DeBarbrie Athletic Trainer



Zane Martin 6'4" - Junior - Guard Philadelphia, Pa. (Towson)

NOTEWORTHY:

- Averaged a team-high 19.8 points in 2017-18 at Towson
 Named to All-CAA Second Team and NABC All-District Second Team
 MVP of the Basketball Hall of Fame Belfast Classic
 Named to the Lou Henson Award Mid-Season Watch list
 Scored in double figures in 30 of the Tigers' 32 games as a sophomore
 Transferred to UNM prior to 2018-19 season

CODEED WICHE OF HAM

Will not play in 2018-19 due to NCAA transfer rules.

CCOCON WICHE

SEHSUII KIUKS	LHKEEK HIGHS HI UNIN
Points: N/A	Points: N/A
FG: N/A	FG: N/A
FGA: N/A	FGA: N/A
3FG: N/A	3FG: N/A
3FGA: N/A	3FGA: N/A
FT: N/A	FT: N/A
FTA: N/A	FTA: N/A
Rebounds: N/A	Rebounds: N/A
Assists: N/A	Assists: N/A
Blocks: N/A	Blocks: N/A
Steals: N/A	Steals: N/A
Minutes Played: N/A	Minutes Played: N/A

CAREER STATISTICS



Corey Manigault 6'9" - Junior - Forward Suitland, Md. (Pitt/Indian Hills CC)

NOTEWORTHY:

- Shot 57.7 percent, 44.4 from behind the arc in 2017-18 at Indian Hills
- Made 18 appearances in his freshman season at Pitt Highly recruited out of Paul VI, ranked 136th in the nation by Rivals.com First Team All-State and Second Team All-WCAS as a senior in high school Uncle is playground legend Earl "The Goat" Manigault

Opponent	Date	gs	min	fg-fga	pct	3fg-fga	pct	ft-fta	pct	off	def	tot	avg	pf	а	t/o	blk	stl	pts	avg
at CSUN	11/6/18	*	22	4-6	.667	0-1	.000	8-9	.889	0	5	5	5.0	3	1	4	1	0	16	16.0
IONA	11/13/18		25	6-9	.667	0-0	.000	8-11	.727	3	7	10	7.5	2	3	1	1	2	20 '	18.0
NM STATE	11/17/18	*	23	7-12	.583	0-2	.000	6-6	1.000	1	2	3	6.0	5	1	3	0	1	20	18.7
UTEP	11/24/18		4	0-2	.000	0-0	.000	0-0	.000	0	0	0	4.5	0	0	0	0	0	0 '	14.0
at Bradley	12-01-18		24	4-9	.444	0-0	.000	10-11	.909	3	8	11	5.8	4	0	3	0	2	18 ′	14.8
at NM State	12/04/18		9	1-3	.333	1-2	.500	0-0	.000	0	2	2	5.2	0	0	2	0	0	3 '	12.8
COLORADO	12/11/18		13	3-10	.300	0-0	.000	2-4	.500	0	5	5	5.1	1	0	1	0	0	8 ′	12.1
CENTRAL ARK.	12/16/18		14	2-2	1.000	0-0	.000	0-0	.000	2	6	8	5.5	3	1	2	0	0	4 ′	11.1
NORTH TEXAS	12/18/18	*	13	0-3	.000	0-0	.000	2-2	1.000	3	3	6	5.6	0	0	2	0	0	2 '	10.1
PENN	12/22/18		23	4-11	.364	0-0	.000	5-8	.625	4	4	8	5.8	2	2	2	0	1	13	10.4
vs University of the Southw	12/30/18		dnp	-	-	-	-	-	-	-	-	-	-	-	-	-	-	-	-	-
at Air Force	1/2/19		dnp	-	-	-	-	-	-	-	-	-	-	-	-	-	-	-	-	-
NEVADA	1/5/19		dnp	-	-	-	-	-	-	-	-	-	-	-	-	-	-	-	-	-
UNLV	1/8/19		dnp	-	-	-	-	-	-	-	-	-	-	-	-	-	-	-	-	-
at Colorado State	1/12/19		dnp	-	-	-	-	-	-	-	-	-	-	-	-	-	-	-	-	-
at San Diego State	1/15/19		dnp	-	-	-	-	-	-	-	-	-	-	-	-	-	-	-	-	-
WYOMING	1/19/19		dnp	-	-	-	-	-	-	-	-	-	-	-	-	-	-	-	-	-
at UNLV	1/22/19		dnp	-	-	-	-	-	-	-	-	-	-	-	-	-	-	-	-	-
UTAH STATE	1/26/19		dnp	-	-	-	-	-	-	-	-	-	-	-	-	-	-	-	-	-
at Fresno State	2/2/19		dnp	-	-	-	-	-	-	-	-	-	-	-	-	-	-	-	-	-
SAN DIEGO STATE	2/5/19		dnp	-	-	-	-	-	-	-	-	-	-	-	-	-	-	-	-	-
at Nevada	2/9/18		dnp	-	-	-	-	-	-	-	-	-	-	-	-	-	-	-	-	-
SAN JOSE STATE	2/13/19		dnp	-	-	-	-	-	-	-	-	-	-	-	-	-	-	-	-	-
FRESNO STATE	2/16/19		dnp	-	-	-	-	-	-	-	-	-	-	-	-	-	-	-	-	-
at Utah State	2/20/19		dnp	-	-	-	-	-	-	-	-	-	-	-	-	-	-	-	-	-
at San Jose State	2/26/19		dnp	-	-	-	-	-	-	-	-	-	-	-	-	-	-	-	-	-
COLORADO STATE	3/2/19		dnp	-	-	-	-	-	-	-	-	-	-	-	-	-	-	-	-	-
BOISE STATE	3/6/19		dnp	-	-	-	-	-	-	-	-	-	-	-	-	-	-	-	-	-
at Wyoming	3/9/19		dnp	-	-	-	-	-	-	-	-	-	-	-	-	-	-	-	-	
Totals		3	170	31-67	.463	1-5	.200	41-51	.804	16	42	58	5.8	20	8	20	2	6	104	10.4

Points: 20 (2x) Last time vs NMSU (11-17-18)

FG: 7 vs NMSÚ (11-17-18) FGA: 12 vs NMSU (11-17-18) **3FG:** 1 at NMSU (12-4-18) 3FGA: 2 (2x) at NMSU (12-4-18) FT: 10 at Bradley (12-1-18)

FTA: 11 (2x) Last time at Bradley (12-1-18) Rebounds: 11 at Bradley (12-1-18)

Assists: 3 vs Iona (11-13-18) Blocks: 1 (2x) Last time vs Iona (11-13-18) Steals: 2 (2x) Last time at Bradley (12-1-18) Minutes Played: 25 vs Iona (11-13-18)

CAREER HIGHS AT UNM

Points: 20 (2x) Last time vs NMSU (11-17-18)

FG: 7 vs NMSÚ (11-17-18) FGA: 12 vs NMSU (11-17-18) 3FG: 1 at NMSU (12-4-18) **3FGA:** 2 (2x) at NMSU (12-4-18) FT: 10 at Bradley (12-1-18)

FTA: 11 (2x) Last time at Bradley (12-1-18) Rebounds: 11 at Bradley (12-1-18)

Assists: 3 vs Iona (11-13-18)

Blocks: 1 (2x) Last time vs Iona (11-13-18) Steals: 2 (2x) Last time at Bradley (12-1-18) Minutes Played: 25 vs Iona (11-13-18)

			Total		3-Point		F-Throw	'S		Rebo	unds								Scoring
Season	gp-gs	min/avg	fg-fga	pct	fg-fga	pct	ft-fta	pct	off	def	tot	avg	pf	fo	ast	to	blk	stl	pts avg
2018-19	10-3	170/17.0	31-67	.463	1-5	.200	41-51	.804	16	42	58	5.8	20	1	8	20	2	6	104 10.4
ΤΩΤΔΙ	10_3	170/17 0	31_67	463	1-5	200	41-51	804	16	42	58	5.8	20	1	8	20	2	6	104 10 4



Vance Jackson

6'9" - Redshirt-Sophomore - Forward Pasadena, Calif. (UConn)

NOTEWORTHY:

- Averaged 8.1 points per game as a freshman at UCONN in 2016-17 Made 21 starts in 32 appearances
- Shot 40.9 percent from the field, 39.7 from three and 67.6 from the FT line Reached double figures in 13 games, led the team twice in scoring Led Huskies in steals five times, blocks once and assists three times

- Netted 12 points in win vs Houston in AAC quarterfinals, AAC Rookie of the Week

Opponent	Date	gs	min	fg-fga	pct	3fg-fga	pct	ft-fta	pct	off	def	tot	avg	pf	а	t/o	blk	stl	pts	avg
at CSUN	11/6/18	*	23	2-6	.333	2-4	.500	1-2	.500	1	7	8	8.0	2	1	5	0	2	7	7.0
IONA	11/13/18	*	28	5-10	.500	3-8	.375	5-8	.625	2	10	12	10.0	2	3	3	0	1	18	12.5
NM STATE	11/17/18	*	32	8-14	.571	4-7	.571	7-10	.700	0	6	6	8.7	4	1	3	0	2	27	17.3
UTEP	11/24/18		25	4-11	.364	1-3	.333	3-7	.429	3	2	5	7.8	1	4	3	0	1	12	16.0
at Bradley	12-01-18		24	0-3	.000	0-1	.000	3-4	.750	0	5	5	7.2	2	2	2	0	1	3	13.4
at NM State	12/04/18		23	3-10	.300	3-6	.500	2-4	.500	1	5	6	7.0	3	1	1	0	1	11	13.0
vs Saint Mary's	12/07/18		25	3-4	.750	0-1	.000	3-4	.750	2	6	8	7.1	1	1	1	0	1	9	12.4
COLORADO	12/11/18	*	27	4-16	.250	2-6	.333	0-2	.000	3	5	8	7.3	3	3	2	0	1	10	12.1
CENTRAL ARK.	12/16/18	*	16	0-1	.000	0-0	.000	1-2	.500	0	5	5	7.0	0	1	2	0	1	1	10.9
NORTH TEXAS	12/18/18		29	4-6	.667	2-4	.500	0-0	.000	4	1	5	6.8	1	1	5	0	0	10	10.8
PENN	12/22/18		34	3-9	.333	2-6	.333	2-8	.250	2	6	8	6.9	2	3	2	0	1	10	10.7
vs University of the Southw	12/30/18		dnp	-	-	-	-	-	-	-	-	-	-	-	-	-	-	-	-	-
at Air Force	1/2/19		dnp	-	-	-	-	-	-	-	-	-	-	-	-	-	-	-	-	-
NEVADA	1/5/19		dnp	-	-	-	-	-	-	-	-	-	-	-	-	-	-	-	-	-
UNLV	1/8/19		dnp	-	-	-	-	-	-	-	-	-	-	-	-	-	-	-	-	-
at Colorado State	1/12/19		dnp	-	-	-	-	-	-	-	-	-	-	-	-	-	-	-	-	-
at San Diego State	1/15/19		dnp	-	-	-	-	-	-	-	-	-	-	-	-	-	-	-	-	-
WYOMING	1/19/19		dnp	-	-	-	-	-	-	-	-	-	-	-	-	-	-	-	-	-
at UNLV	1/22/19		dnp	-	-	-	-	-	-	-	-	-	-	-	-	-	-	-	-	-
UTAH STATE	1/26/19		dnp	-	-	-	-	-	-	-	-	-	-	-	-	-	-	-	-	-
at Fresno State	2/2/19		dnp	-	-	-	-	-	-	-	-	-	-	-	-	-	-	-	-	-
SAN DIEGO STATE	2/5/19		dnp	-	-	-	-	-	-	-	-	-	-	-	-	-	-	-	-	-
at Nevada	2/9/18		dnp	-	-	-	-	-	-	-	-	-	-	-	-	-	-	-	-	-
SAN JOSE STATE	2/13/19		dnp	-	-	-	-	-	-	-	-	-	-	-	-	-	-	-	-	-
FRESNO STATE	2/16/19		dnp	-	-	-	-	-	-	-	-	-	-	-	-	-	-	-	-	-
at Utah State	2/20/19		dnp	-	-	-	-	-	-	-	-	-	-	-	-	-	-	-	-	-
at San Jose State	2/26/19		dnp	-	-	-	-	-	-	-	-	-	-	-	-	-	-	-	-	-
COLORADO STATE	3/2/19		dnp	-	-	-	-	-	-	-	-	-	-	-	-	-	-	-	-	-
BOISE STATE	3/6/19		dnp	-	-	-	-	-	-	-	-	-	-	-	-	-	-	-	-	-
at Wyoming	3/9/19		dnp	-	-	-	-	-	-	-	-	-	-	-	-	-	-	-	-	-
Totals		5	286	36-90	.400	19-46	.413	27-51	.529	18	58	76	6.9	21	21	29	0	12	118	10.7

Points: 27 vs NMSU (11-17-18) FG: 8 vs NMSU (11-17-18) FGA: 16 vs Colorado (12-11-18) 3FG: 4 vs NMSU (11-17-18) 3FGA: 8 vs Iona (11-13-18) FT: 7 vs NMSU (11-17-18) FTA: 10 vs NMSU (11-17-18) Rebounds: 12 vs Iona (11-13-18) Assists: 3 vs Iona (11-13-18)

Blocks: 0

Steals: 2 (2x) Last time vs NMSU (11-17-18) Minutes Played: 34 vs Penn (12-22-18)

CAREER HIGHS AT UNM

Points: 27 vs NMSU (11-17-18) FG: 8 vs NMSU (11-17-18) FGA: 16 vs Colorado (12-11-18) **3FG:** 4 vs NMSU (11-17-18) **3FGA:** 8 vs Iona (11-13-18) FT: 7 vs NMSU (11-17-18) FTA: 10 vs NMSU (11-17-18) **Rebounds:** 12 vs Iona (11-13-18) Assists: 3 vs Iona (11-13-18)

Blocks: 0

Steals: 2 (2x) Last time vs NMSU (11-17-18) Minutes Played: 34 vs Penn (12-22-18)

			Total		3-Point		F-Throw	F-Throws			unds								Scoring		
Season	gp-gs	min/avg	fg-fga	pct	fg-fga	pct	ft-fta	pct	off	def	tot	avg	pf	fo	ast	to	blk	stl	pts avg		
2018-19	11-5	286/26.0	36-90	.400	19-46	.413	27-51	.529	18	58	76	6.9	21	0	21	29	0	12	118 10.7		
TOTAL	11-5	286/26.0	36-90	.400	19-46	.413	27-51	.529	18	58	76	6.9	21	0	21	29	0	12	118 10.7		



Keith McGee

6'3" - Redshirt-Sophomore - Point Guard Rochester, N.Y. (South Plains College)

NOTEWORTHY:

- Named 2018 NJCAA Tournament MVP with 20 points, 5 FG, 3-4 3FG, 7-12 FT
- Led South Plains to the 2018 NJCAA Men's National Championship
- Finished 2017-18 shooting 48.6 percent from the field, 44.7 percent from behind the arc while averaging 2.7 assists per game

<i>[[]</i> :[[[<u>E-BY-GR</u>	IIIE 51	<i>!!11511</i>	<u>L5</u>

Opponent	Date	qs	min	fg-fga	pct	3fg-fga	pct	ft-fta	pct	off	def	tot	avq	pf	а	t/o	blk	stl	pts	avq
at CSUN	11/6/18		19	3-4	.750	1-1	1.000	0-0	.000	0	2	2	2.0	1	0	2	0	1	7	7.0
IONA	11/13/18	*	23	3-5	.600	3-5	.600	4-4	1.000	0	0	0	1.0	3	2	2	0	1	13	10.0
NM STATE	11/17/18	*	16	1-3	.333	1-1	1.000	0-0	.000	0	0	0	0.7	0	1	1	0	0	3	7.7
UTEP	11/24/18		14	2-6	.333	1-2	.500	4-4	1.000	0	0	0	0.5	1	2	1	0	1	9	8.0
at Bradley	12-01-18		17	2-5	.400	1-4	.250	0-0	.000	0	1	1	0.6	1	2	1	0	2	5	7.4
at NM State	12/04/18	*	25	2-6	.333	0-2	.000	1-3	.333	0	0	0	0.5	2	1	2	0	1	5	7.0
vs Saint Mary's	12/07/18	*	21	4-10	.400	1-3	.333	3-4	.750	1	3	4	1.0	1	0	1	0	1	12	7.7
COLORADO	12/11/18		15	3-6	.500	0-2	.000	0-0	.000	1	0	1	1.0	2	1	0	1	0	6	7.5
CENTRAL ARK.	12/16/18		15	1-3	.333	1-2	.500	0-0	.000	0	0	0	0.9	0	4	1	0	1	3	7.0
NORTH TEXAS	12/18/18	*	24	4-7	.571	3-5	.600	0-0	.000	0	0	0	0.8	1	2	2	0	0	11	7.4
PENN	12/22/18		16	3-7	.429	1-3	.333	0-0	.000	0	1	1	0.8	5	3	1	0	1	7	7.4
vs University of the Southw	12/30/18		dnp	-	-	-	-	-	-	-	-	-	-	-	-	-	-	-	-	-
at Air Force	1/2/19		dnp	-	-	-	-	-	-	-	-	-	-	-	-	-	-	-	-	-
NEVADA	1/5/19		dnp	-	-	-	-	-	-	-	-	-	-	-	-	-	-	-	-	-
UNLV	1/8/19		dnp	-	-	-	-	-	-	-	-	-	-	-	-	-	-	-	-	-
at Colorado State	1/12/19		dnp	-	-	-	-	-	-	-	-	-	-	-	-	-	-	-	-	-
at San Diego State	1/15/19		dnp	-	-	-	-	-	-	-	-	-	-	-	-	-	-	-	-	-
WYOMING	1/19/19		dnp	-	-	-	-	-	-	-	-	-	-	-	-	-	-	-	-	-
at UNLV	1/22/19		dnp	-	-	-	-	-	-	-	-	-	-	-	-	-	-	-	-	-
UTAH STATE	1/26/19		dnp	-	-	-	-	-	-	-	-	-	-	-	-	-	-	-	-	-
at Fresno State	2/2/19		dnp	-	-	-	-	-	-	-	-	-	-	-	-	-	-	-	-	-
SAN DIEGO STATE	2/5/19		dnp	-	-	-	-	-	-	-	-	-	-	-	-	-	-	-	-	-
at Nevada	2/9/18		dnp	-	-	-	-	-	-	-	-	-	-	-	-	-	-	-	-	-
SAN JOSE STATE	2/13/19		dnp	-	-	-	-	-	-	-	-	-	-	-	-	-	-	-	-	-
FRESNO STATE	2/16/19		dnp	-	-	-	-	-	-	-	-	-	-	-	-	-	-	-	-	-
at Utah State	2/20/19		dnp	-	-	-	-	-	-	-	-	-	-	-	-	-	-	-	-	-
at San Jose State	2/26/19		dnp	-	-	-	-	-	-	-	-	-	-	-	-	-	-	-	-	-
COLORADO STATE	3/2/19		dnp	-	-	-	-	-	-	-	-	-	-	-	-	-	-	-	-	-
BOISE STATE	3/6/19		dnp	-	-	-	-	-	-	-	-	-	-	-	-	-	-	-	-	-
at Wyoming	3/9/19		dnp	-	_	-		-			-									-
Totals		5	205	28-62	.452	13-30	.433	12-15	.800	2	7	9	0.8	17	18	14	1	9	81	7.4

SEASON HIGHS

Points: 13 vs Iona (11-13-18) **FG:** 4 (2x) Last time vs North Texas (12-18-18)

FGA: 9 vs Saint Mary's (12-7-18)

3FG: 3 (2x) Last time vs North Texas (12-18-18) **3FGA:** 5 (2x) Last time vs North Texas (12-18-18)

FT: 4 (2x) vs UTEP (11-24-18)

FTA: 4 (3x) vs Saint Mary's (12-7-18) Rebounds: 4 vs Saint Mary's (12-7-18) Assists: 4 vs Central Arkansas (12-16-18) Blocks: 1 vs Colorado (12-11-18) Steals: 2 at Bradley (12-1-18)

Minutes Played: 25 at NMSU (12-4-18)

CAREER HIGHS AT UNM

Points: 13 vs Iona (11-13-18)

FG: 4 (2x) Last time vs North Texas (12-18-18)

FGA: 9 vs Saint Mary's (12-7-18)

3FG: 3 (2x) Last time vs North Texas (12-18-18) **3FGA:** 5 (2x) Last time vs North Texas (12-18-18)

FT: 4 (2x) vs UTEP (11-24-18)

FTA: 4 (3x) vs Saint Mary's (12-7-18) Rebounds: 4 vs Saint Mary's (12-7-18) Assists: 4 vs Central Arkansas (12-16-18) Blocks: 1 vs Colorado (12-11-18)

Steals: 2 at Bradley (12-1-18) Minutes Played: 25 at NMSU (12-4-18)

COREER STOTISTICS

	emilen Jimilanes																			
			Total		3-Poin	t	F-Throw	/S	Rebounds										Scori	ng
Season	gp-gs	min/avg	fg-fga	pct	fg-fga	pct	ft-fta	pct	off	def	tot	avg	pf	fo	ast	to	blk	stl	pts	avg
2018-19	11-5	205/18.6	28-62	.452	13-30	.433	12-15	.800	2	7	9	0.8	17	1	18	14	1	9	81	7.4
TOTAL	11-5	205/18.6	28-62	452	13-30	.433	12-15	800	2	7	9	0.8	17	1	18	14	1	9	81	7 4



Tavian Percy

6'5" - Freshman - Guard Miami, Fla. (Pasadena HS (Calif.)) 4

NOTEWORTHY:

- Averaged 15 points, six rebounds, four assists and two steals per game in his senior season at Pasadena High
- Named Second Team All-Area selection
- Helped Oldsmar Christian to 2016-17 SIAA State Championship as a junior

				!liil!	- 13	Y-GA	ME	51	?//-	11	C5									
Opponent	Date	qs	min	fg-fga	pct	3fq-fqa	pct	ft-fta	pct	off	def	tot	avq	pf	а	t/o	blk	stl	pts	avg
at CSUN	11/6/18		2	0-0	.000	0-0	.000	0-0	.000	0	0	0	0.0	1	1	0	0	0	0	0.0
IONA	11/13/18		1	0-0	.000	0-0	.000	0-0	.000	0	0	0	0.0	0	0	0	0	0	0	0.0
UTEP	11/24/18		10	1-3	.333	0-1	.000	0-0	.000	1	0	1	0.3	1	1	0	1	1	2	0.7
at Bradley	12-01-18	*	13	1-2	.500	1-2	.500	0-0	.000	2	0	2	8.0	2	1	1	0	0	3	1.3
at NM State	12/04/18	*	11	0-2	.000	0-1	.000	0-0	.000	0	0	0	0.6	0	0	0	0	0	0	1.0
vs Saint Mary's	12/07/18	*	8	1-3	.333	0-0	.000	0-0	.000	1	0	1	0.7	1	0	1	0	1	2	1.2
COLORADO	12/11/18		5	0-1	.000	0-0	.000	0-0	.000	0	1	1	0.7	1	0	0	0	0	0	1.0
CENTRAL ARK.	12/16/18		11	2-4	.500	1-3	.333	0-0	.000	1	0	1	8.0	1	0	0	0	0	5	1.5
NORTH TEXAS	12/18/18		4	0-0	.000	0-0	.000	0-0	.000	0	0	0	0.7	0	0	2	0	0	0	1.3
vs University of the Southw	12/30/18		dnp	-	-	-	-	-	-	-	-	-	-	-	-	-	-	-	-	-
at Air Force	1/2/19		dnp	-	-	-	-	-	-	-	-	-	-	-	-	-	-	-	-	-
NEVADA	1/5/19		dnp	-	-	-	-	-	-	-	-	-	-	-	-	-	-	-	-	-
UNLV	1/8/19		dnp	-	-	-	-	-	-	-	-	-	-	-	-	-	-	-	-	-
at Colorado State	1/12/19		dnp	-	-	-	-	-	-	-	-	-	-	-	-	-	-	-	-	-
at San Diego State	1/15/19		dnp	-	-	-	-	-	-	-	-	-	-	-	-	-	-	-	-	-
WYOMING	1/19/19		dnp	-	-	-	-	-	-	-	-	-	-	-	-	-	-	-	-	-
at UNLV	1/22/19		dnp	-	-	-	-	-	-	-	-	-	-	-	-	-	-	-	-	-
UTAH STATE	1/26/19		dnp	-	-	-	-	-	-	-	-	-	-	-	-	-	-	-	-	-
at Fresno State	2/2/19		dnp	-	-	-	-	-	-	-	-	-	-	-	-	-	-	-	-	-
SAN DIEGO STATE	2/5/19		dnp	-	-	-	-	-	-	-	-	-	-	-	-	-	-	-	-	-
at Nevada	2/9/18		dnp	-	-	-	-	-	-	-	-	-	-	-	-	-	-	-	-	-
SAN JOSE STATE	2/13/19		dnp	-	-	-	-	-	-	-	-	-	-	-	-	-	-	-	-	-
FRESNO STATE	2/16/19		dnp	-	-	-	-	-	-	-	-	-	-	-	-	-	-	-	-	-
at Utah State	2/20/19		dnp	-	-	-	-	-	-	-	-	-	-	-	-	-	-	-	-	-
at San Jose State	2/26/19		dnp	-	-	-	-	-	-	-	-	-	-	-	-	-	-	-	-	-
COLORADO STATE	3/2/19		dnp	-	-	-	-	-	-	-	-	-	-	-	-	-	-	-	-	-
BOISE STATE	3/6/19		dnp	-	-	-	-	-	-	-	-	-	-	-	-	-	-	-	-	-
at Wyoming	3/9/19		dnp	-	-	-	-	-	-	-	-	-	-	-	-	-	-	-	-	-
Totals		3	65	5-15	.333	2-7	.286	0-0	.000	5	1	6	0.7	7	3	4	1	2	12	1.3

Games played: 9

Rebounds/game: 0.7

SFOSNN HIGHS

Points: 5 vs Central Arkansas (12-16-18) FG: 2 vs Central Arkansas (12-16-18) FGA: 4 vs Central Arkansas (12-16-18)

3FG: 1 (2x) Last time vs Central Arkansas (12-16-18)

3FGA: 3 vs Central Arkansas (12-16-18)

FT: N/A FTA: N/A

Rebounds: 2 at Bradley (12-1-18)

Assists: 1 (3x) Last time at Bradley (12-1-18)

Blocks: 1 vs UTEP (11-24-18)

Steals: 1 (2x) Last time vs Saint Mary's (12-7-18)

Minutes Played: 13 at Bradley (12-1-18)

CAREER HIGHS AT UNM

Points: 5 vs Central Arkansas (12-16-18) FG: 2 vs Central Arkansas (12-16-18) FGA: 4 vs Central Arkansas (12-16-18)

3FG: 1 (2x) Last time vs Central Arkansas (12-16-18)

3FGA: 3 vs Central Arkansas (12-16-18)

FT: N/A FTA: N/A

Rebounds: 2 at Bradley (12-1-18)

Assists: 1 (3x) Last time at Bradley (12-1-18)

Blocks: 1 vs UTEP (11-24-18)

Steals: 1 (2x) Last time vs Saint Mary's (12-7-18) Minutes Played: 13 at Bradley (12-1-18)

								-		,		/		- /						
					C	ΩR	EER ST		15		5									
			Total		3-Point		F-Throw	/S		Rebo	unds								Scori	ng .
Season	gp-gs	min/avg	fg-fga	pct	fg-fga	pct	ft-fta	pct	off	def	tot	avg	pf	fo	ast	to	blk	stl	pts	avg
2018-19 TOTAL	9-3 9-3	65/7.2 65/7.2	5-15 5-15	.333	2-7 2-7	.286 286	0-0 0-0	.000	5	1	6	0.7 0.7	7	0	3	4	1	2	12 12	1.3



Clay Patterson

6'1" - Redshirt-Freshman - Guard Rio Rancho, N.M. (Rio Rancho HS/Fort Lewis)

NOTEWORTHY:

- 2016 New Mexico Gatorade Player of the Year while at Rio Rancho Mr. Basketball 2016
- Helped Rio Rancho to New Mexico State Championship in 2016
- New Mexico State Tournament MVP in 2016
- USA Today New Mexico First Team
- Three-time All-District Academic Team honoree

SEASON HIGHS CAREER HIGHS AT UNM Points: N/A Points: N/A FG: N/A FG: N/A FGA: N/A FGA: N/A 3FG: N/A 3FG: N/A 3FGA: N/A 3FGA: N/A FT: N/A FT: N/A FTA: N/A FTA: N/A Rebounds: N/A Rebounds: N/A Assists: N/A Assists: N/A Blocks: N/A Blocks: N/A Steals: N/A Steals: N/A Minutes Played: N/A Minutes Played: N/A



Makuach Maluach

6'7" - Sophomore - Guard/Forward Sydney, Australia (Newington College)

NOTEWORTHY:

- Scored a career-high 26 points at Air Force on 2-10-18.
- Ranks 4th all-time in Lobo freshman scoring with 327 points in 2016-17.
- Played prep ball at Newington College in Stanmore, NSW, Australia
- Gráduated in 2017
- Member of Australian Junior National Team in the FIBA U18 Oceania Championships.

Opponent	Date	gs	min	fg-fga	pct	3fg-fga	pct	ft-fta	pct	off	def	tot	avg	pf	а	t/o	blk	stl	pts	avg
at CSUN	11/6/18	*	27	5-9	.556	1-4	.250	4-7	.571	0	2	2	2.0	2	1	2	0	2	15	15.0
IONA	11/13/18		21	1-5	.200	1-4	.250	3-6	.500	0	3	3	2.5	2	2	0	1	1	6	10.5
NM STATE	11/17/18	*	21	1-3	.333	0-2	.000	2-3	.667	0	1	1	2.0	2	0	3	0	0	4	8.3
UTEP	11/24/18	*	27	4-9	.444	3-4	.750	2-2	1.000	2	2	4	2.5	5	1	3	3	0	13	9.5
at Bradley	12-01-18	*	28	2-8	.250	1-4	.250	2-2	1.000	1	5	6	3.2	4	1	1	0	1	7	9.0
at NM State	12/04/18	*	24	3-11	.273	0-2	.000	2-2	1.000	2	3	5	3.5	2	1	0	0	0	8	8.8
vs Saint Mary's	12/07/18		24	4-11	.364	2-7	.286	0-1	.000	0	0	0	3.0	3	1	1	0	0	10	9.0
COLORADO	12/11/18		14	2-6	.333	1-4	.250	0-0	.000	0	2	2	2.9	4	0	1	1	0	5	8.5
CENTRAL ARK.	12/16/18		29	8-11	.727	4-6	.667	2-4	.500	4	3	7	3.3	2	2	2	1	1	22	10.0
NORTH TEXAS	12/18/18	*	17	3-10	.300	1-6	.167	2-4	.500	0	1	1	3.1	3	0	4	1	2	9	9.9
PENN	12/22/18	*	21	1-3	.333	0-2	.000	0-0	.000	0	0	0	2.8	1	2	2	0	0	2	9.2
vs University of the Southw	12/30/18		dnp	-	-	-	-	-	-	-	-	-	-	-	-	-	-	-	-	-
at Air Force	1/2/19		dnp	-	-	-	-	-	-	-	-	-	-	-	-	-	-	-	-	-
NEVADA	1/5/19		dnp	-	-	-	-	-	-	-	-	-	-	-	-	-	-	-	-	-
UNLV	1/8/19		dnp	-	-	-	-	-	-	-	-	-	-	-	-	-	-	-	-	-
at Colorado State	1/12/19		dnp	-	-	-	-	-	-	-	-	-	-	-	-	-	-	-	-	-
at San Diego State	1/15/19		dnp	-	-	-	-	-	-	-	-	-	-	-	-	-	-	-	-	-
WYOMING	1/19/19		dnp	-	-	-	-	-	-	-	-	-	-	-	-	-	-	-	-	-
at UNLV	1/22/19		dnp	-	-	-	-	-	-	-	-	-	-	-	-	-	-	-	-	-
UTAH STATE	1/26/19		dnp	-	-	-	-	-	-	-	-	-	-	-	-	-	-	-	-	-
at Fresno State	2/2/19		dnp	-	-	-	-	-	-	-	-	-	-	-	-	-	-	-	-	-
SAN DIEGO STATE	2/5/19		dnp	-	-	-	-	-	-	-	-	-	-	-	-	-	-	-	-	-
at Nevada	2/9/18		dnp	-	-	-	-	-	-	-	-	-	-	-	-	-	-	-	-	-
SAN JOSE STATE	2/13/19		dnp	-	-	-	-	-	-	-	-	-	-	-	-	-	-	-	-	-
FRESNO STATE	2/16/19		dnp	-	-	-	-	-	-	-	-	-	-	-	-	-	-	-	-	-
at Utah State	2/20/19		dnp	-	-	-	-	-	-	-	-	-	-	-	-	-	-	-	-	-
at San Jose State	2/26/19		dnp	-	-	-	-	-	-	-	-	-	-	-	-	-	-	-	-	-
COLORADO STATE	3/2/19		dnp	-	-	-	-	-	-	-	-	-	-	-	-	-	-	-	-	-
BOISE STATE	3/6/19		dnp	-	-	-	-	-	-	-	-	-	-	-	-	-	-	-	-	-
at Wyoming	3/9/19		dnp	-	-	-	-	-	-	-	-	-	-	-	-	-	-	-	-	-
Totals		7	253	34-86	.395	14-45	.311	19-31	.613	9	22	31	2.8	30	11	19	7	7	101	9.2

SEASON HIGHS

Points: 22 vs Central Arkansas (12-16-18) **FG:** 8 vs Central Arkansas (12-16-18)

FGA: 11 (3x) Last time vs Central Arkansas (12-16-18)

3FG: 4 vs Central Arkansas (12-16-18) **3FGA:** 7 vs Saint Mary's (12-7-18) **FT:** 4 at CSUN (11-6-18)

FTA: 7 at CSUN (11-6-18) **Rebounds:** 7 vs Central Arkansas (12-16-18) **Assists:** 2 (3x) Last time vs Penn (12-22-18)

Blocks: 3 vs UTEP (11-24-18)

Steals: 2 (2x) Last time vs North Texas (12-18-18)
Minutes Played: 29 vs Central Arkansas (12-16-18)

CAREER HIGHS AT UNM

Points: 26 at Air Force (2-10-18) FG: 10 at Air Force (2-10-18) FGA: 15 at Fresno State (1-13-18) 3FG: 6 at Air Force (2-10-18)

3FGA: 7 (2x) Last time vs Saint Mary's (12-7-18)


FT: 12 at Wyoming (2-20-18) FTA: 15 at Wyoming (2-20-18)

Rebounds: 7 vs Central Arkansas (12-16-18) **Assists:** 3 (3x) Last time vs. Colorado State (1-27-18)

Blocks: 3 vs UTEP (11-24-18) Steals: 3 at Air Force (2-10-18) Minutes Played: 38 at Air Force (2-10-18)

CORFER STATISTICS

			Total		3-Point		F-Throw	/S		Rebo	ounds							- [Scori	ng
Season	gp-gs	min/avg	fg-fga	pct	fg-fga	pct	ft-fta	pct	off	def	tot	avg	pf	fo	ast	to	blk	stl	pts	avg
2017-18	34-15	669/19.7	117-211	.555	29-63	.460	64-79	.810	37	48	85	2.5	82	3	33	43	8	19	327	9.6
2018-19	11-7	253/23.0	34-86	.395	14-45	.311	19-31	.613	9	22	31	2.8	30	1	11	19	7	7	101	9.2
TOTAL	45-22	922/20.5	151-297	.508	43-108	.398	83-110	.755	46	70	116	2.6	112	4	44	62	15	26	428	9.5



JaQuan Lyle 6'5" - Redshirt-Junior - Guard Evansville, Ind. (Ohio State)

NOTEWORTHY:

- Played in 35 games with 31 starts at guard at Ohio State
 Averaged 11.2 points in his freshman season, fourth leading scorer on team
 Led the Buckeyes in assists (147) for the 2015-16 season and again in
 2016-17 (142).
 In 2016-17, third leading scorer with 11.4 ppg, shot 45.8% from the field
 and 40.7% from three as a sophomore.

Sat out in 2017-18 due to NCAA transfer rules

Currently sitting out due to injury

SEASON HIGHS	CAREER HIGHS AT UNM
Points: N/A	Points: N/A
FG: N/A	FG: N/A
FGA: N/A	FGA: N/A
3FG: N/A	3FG: N/A
3FGA: N/A	3FGA: N/A
FT: N/A	FT: N/A
FTA: N/A	FTA: N/A
Rebounds: N/A	Rebounds: N/A
Assists: N/A	Assists: N/A
Blocks: N/A	Blocks: N/A
Steals: N/A	Steals: N/A
Minutes Played: N/A	Minutes Played: N/A
	CAREER STATISTICS



Dane Kuiper

6'7" - Senior - Guard/Forward Wasilla, Alaska (Corona del Sol HS (Ariz.))

14

NOTEWORTHY:

- Set career-highs of 24 points, seven field goals and six 3-pointers on 12-16-17 against #23 Arizona.
- Academic All-MW selection
- Rated as the top player in Arizona for the 2015 recruiting class
- Helped guide Tempe Corona del Sol to a pair of state championships
- One of five NCAA Division I players from the 2014-15 Corona del Sol Aztecs

П	!!!!!	E- <i>B</i> <u> </u>	<u>'</u>	///L=	51	!	<u>51</u>	L 5

													-							_
Opponent	Date	gs	min	fg-fga	pct	3fg-fga	pct	ft-fta	pct	off	def	tot	avg	pf	а	t/o	blk	stl	pts	avg
at CSUN	11/6/18		26	5-8	.625	3-5	.600	2-3	.667	0	4	4	4.0	0	1	1	0	2	15	15.0
IONA	11/13/18		27	2-6	.333	1-4	.250	0-0	.000	0	2	2	3.0	3	3	0	1	1	5	10.0
NM STATE	11/17/18		22	4-5	.800	2-2	1.000	0-0	.000	1	1	2	2.7	4	0	0	0	0	10	10.0
UTEP	11/24/18		24	2-6	.333	1-3	.333	2-3	.667	0	4	4	3.0	0	2	0	1	1	7	9.3
at Bradley	12-01-18	*	27	6-10	.600	2-5	.400	1-1	1.000	0	1	1	2.6	1	2	2	0	0	15	10.4
at NM State	12/04/18		18	0-6	.000	0-4	.000	2-2	1.000	0	2	2	2.5	2	1	2	0	0	2	9.0
vs Saint Mary's	12/07/18		15	1-5	.200	0-3	.000	0-0	.000	0	2	2	2.4	3	0	0	0	0	2	8.0
COLORADO	12/11/18	*	27	4-8	.500	0-2	.000	3-3	1.000	0	2	2	2.4	3	2	1	0	1	11	8.4
CENTRAL ARK.	12/16/18	*	14	0-5	.000	0-4	.000	0-0	.000	0	1	1	2.2	1	1	3	1	0	0	7.4
vs University of the Southw	12/30/18		dnp	-	-	-	-	-	-	-	-	-	-	-	-	-	-	-	-	
at Air Force	1/2/19		dnp	-	-	-	-	-	-	-	-	-	-	-	-	-	-	-	-	
NEVADA	1/5/19		dnp	-	-	-	-	-	-	-	-	-	-	-	-	-	-	-	-	
UNLV	1/8/19		dnp	-	-	-	-	-	-	-	-	-	-	-	-	-	-	-	-	
at Colorado State	1/12/19		dnp	-	-	-	-	-	-	-	-	-	-	-	-	-	-	-	-	
at San Diego State	1/15/19		dnp	-	-	-	-	-	-	-	-	-	-	-	-	-	-	-	-	
WYOMING	1/19/19		dnp	-	-	-	-	-	-	-	-	-	-	-	-	-	-	-	-	
at UNLV	1/22/19		dnp	-	-	-	-	-	-	-	-	-	-	-	-	-	-	-	-	
UTAH STATE	1/26/19		dnp	-	-	-	-	-	-	-	-	-	-	-	-	-	-	-	-	
at Fresno State	2/2/19		dnp	-	-	-	-	-	-	-	-	-	-	-	-	-	-	-	-	
SAN DIEGO STATE	2/5/19		dnp	-	-	-	-	-	-	-	-	-	-	-	-	-	-	-	-	
at Nevada	2/9/18		dnp	-	-	-	-	-	-	-	-	-	-	-	-	-	-	-	-	
SAN JOSE STATE	2/13/19		dnp	-	-	-	-	-	-	-	-	-	-	-	-	-	-	-	-	
FRESNO STATE	2/16/19		dnp	-	-	-	-	-	-	-	-	-	-	-	-	-	-	-	-	
at Utah State	2/20/19		dnp	-	-	-	-	-	-	-	-	-	-	-	-	-	-	-	-	
at San Jose State	2/26/19		dnp	-	-	-	-	-	-	-	-	-	-	-	-	-	-	-	-	
COLORADO STATE	3/2/19		dnp	-	-	-	-	-	-	-	-	-	-	-	-	-	-	-	-	
BOISE STATE	3/6/19		dnp	-	-	-	-	-	-	-	-	-	-	-	-	-	-	-	-	
at Wyoming	3/9/19		dnp	-	-	-	-	-	-	-	-	-	-	-	-	-	-	-	-	
Totals		3	200	24-59	.407	9-32	.281	10-12	.833	1	19	20	2.2	17	12	9	3	5	67	7.4

Games played: 9

Rebounds/game: 2.2

SEASON HIGHS

Points: 15 (2x) Last time at Bradley (12-1-18)

FG: 6 at Bradley (12-1-18) **FGA**: 10 at Bradley (12-1-18) **3FG**: 3 at CSUN (11-6-18)

3FGA: 5 (2x) Last time at Bradley (12-1-18)

FT: 3 vs Colorado (12-11-18)

FTA: 3 (3x) Last time vs Colorado (12-11-18) **Rebounds:** 4 (2x) Last time vs UTEP (11-24-18)

Assists: 3 vs Iona (11-13-18)

Blocks: 1 (3x) Last time vs Central Arkansas (12-16-18)

Steals: 2 at CSUN (11-6-18)

Minutes Played: 27 (3x) vs Colorado (12-11-18)

CAREER HIGHS AT UNM

Points: 24 vs. Arizona (12-16-17) **FG:** 7 vs. Arizona (12-16-17)

FGA: 10 (3x) Last time at Bradley (12-1-18)

3FG: 6 vs. Arizona (12-16-17)

3FGA: 8 (3x) Last time vs San José State (1-8-18)

FT: 5 vs. Rice (12-19-17) **FTA:** 7 vs. Rice (12-19-17)

Rebounds: 8 (2x) Last time vs. Maryland (11-25-17)

Assists: 6 vs. Rice (12-19-17)

Blocks: 2 (3x) Last time vs. Colorado State (1-27-18)

Steals: 3 vs. Air Force (12-27-17) **Minutes Played:** 37 vs. UNLV (1-10-17)

J		_			$\overline{}$	$\overline{}$	$\overline{}$	$\overline{}$	_
גיו	-	,	-	1 1		-			-
 , 1	-	, ,		•					

					L	H1	<u> </u>		H		7									
		1	Total		3-Point	<u> </u>	F-Throw	S		Rebo	ounds	Ī							Scori	ng
Season	gp-gs	min/avg	fg-fga	pct	fg-fga	pct	ft-fta	pct	off	def	tot	avg	pf	fo	ast	to	blk	stl	pts	avg
2015-16	25-0	207/8.3	12-37	.324	6-18	.333	7-9	.778	3	23	26	1.0	22	1	20	9	8	6	37	1.5
2016-17	26-13	560/21.5	57-131	.435	23-61	.377	18-23	.783	15	55	70	2.7	69	4	35	22	7	20	155	6.0
2017-18	34-26	756/22.2	69-192	.359	40-129	.310	41-49	.837	15	95	110	3.2	73	1	51	26	7	32	219	6.4
2018-19	9-3	200/22.2	24-59	.407	9-32	.281	10-12	.833	1	19	20	2.2	17	0	12	9	3	5	67	7.4
TOTAL	94-42	1723/18.3	162-419	.387	78-240	.325	76-93	.817	34	192	226	2.4	181	6	118	66	25	63	478	5.1



Vladimir Pinchuk

6'11" - Sophomore - Forward/Center Schwelm, Germany (Maerkisches Gym. Schwelm)

NOTEWORTHY:

- Saw action in 31 games as a freshman including 13 starts.
 Graduated from Maerkisches Gym. Schwelm in 2017
 Played club for EU Baskets Schwelm Juniors and Phoenix Hagen Youngstars
- Father played professionally in Europe and has a World-Championship silver medal with the UdSSR
- Speaks four different languages: German, English, Russian and French

_	.		T			T I			$r_{-}r_{-}$
	,,,	'''		' 8 8	1111	E 5		7,	/ -
•	, i	'			•••				
- 1	1 1 1	,,,						- 1	

Opponent	Date	gs	min	fg-fga	pct	3fg-fga	pct	ft-fta	pct	off	def	tot	avg	pf	а	t/o	blk	stl	pts	avg
at CSUN	11/6/18	*	29	2-4	.500	0-0	.000	5-6	.833	3	2	5	5.0	3	0	0	0	0	9	9.0
IONA	11/13/18	*	30	4-4	1.000	0-0	.000	2-7	.286	2	5	7	6.0	2	3	4	2	1	10	9.5
NM STATE	11/17/18	*	30	2-5	.400	0-0	.000	0-1	.000	0	4	4	5.3	5	0	1	2	2	4	7.7
UTEP	11/24/18	*	27	4-8	.500	0-0	.000	2-3	.667	1	4	5	5.3	2	0	1	0	1	10	8.3
at Bradley	12-01-18		12	2-3	.667	0-0	.000	1-2	.500	3	2	5	5.2	4	0	0	0	0	5	7.6
at NM State	12/04/18	*	14	0-4	.000	0-0	.000	5-8	.625	5	3	8	5.7	3	1	0	2	1	5	7.2
vs Saint Mary's	12/07/18	*	22	4-9	.444	0-0	.000	1-2	.500	2	1	3	5.3	2	2	0	0	0	9	7.4
COLORADO	12/11/18	*	18	2-6	.333	0-0	.000	0-2	.000	2	3	5	5.3	2	1	1	0	1	4	7.0
CENTRAL ARK.	12/16/18	*	10	2-2	1.000	0-0	.000	0-0	.000	0	0	0	4.7	1	0	1	0	0	4	6.7
NORTH TEXAS	12/18/18		12	0-0	.000	0-0	.000	1-2	.500	0	0	0	4.2	1	0	1	0	1	1	6.1
PENN	12/22/18	*	15	1-2	.500	0-0	.000	0-0	.000	0	3	3	4.1	0	0	0	0	0	2	5.7
vs University of the Southw	12/30/18		dnp	-	-	-	-	-	-	-	-	-	-	-	-	-	-	-	-	-
at Air Force	1/2/19		dnp	-	-	-	-	-	-	-	-	-	-	-	-	-	-	-	-	-
NEVADA	1/5/19		dnp	-	-	-	-	-	-	-	-	-	-	-	-	-	-	-	-	-
UNLV	1/8/19		dnp	-	-	-	-	-	-	-	-	-	-	-	-	-	-	-	-	-
at Colorado State	1/12/19		dnp	-	-	-	-	-	-	-	-	-	-	-	-	-	-	-	-	-
at San Diego State	1/15/19		dnp	-	-	-	-	-	-	-	-	-	-	-	-	-	-	-	-	-
WYOMING	1/19/19		dnp	-	-	-	-	-	-	-	-	-	-	-	-	-	-	-	-	-
at UNLV	1/22/19		dnp	-	-	-	-	-	-	-	-	-	-	-	-	-	-	-	-	-
UTAH STATE	1/26/19		dnp	-	-	-	-	-	-	-	-	-	-	-	-	-	-	-	-	-
at Fresno State	2/2/19		dnp	-	-	-	-	-	-	-	-	-	-	-	-	-	-	-	-	-
SAN DIEGO STATE	2/5/19		dnp	-	-	-	-	-	-	-	-	-	-	-	-	-	-	-	-	-
at Nevada	2/9/18		dnp	-	-	-	-	-	-	-	-	-	-	-	-	-	-	-	-	-
SAN JOSE STATE	2/13/19		dnp	-	-	-	-	-	-	-	-	-	-	-	-	-	-	-	-	-
FRESNO STATE	2/16/19		dnp	-	-	-	-	-	-	-	-	-	-	-	-	-	-	-	-	-
at Utah State	2/20/19		dnp	-	-	-	-	-	-	-	-	-	-	-	-	-	-	-	-	-
at San Jose State	2/26/19		dnp	-	-	-	-	-	-	-	-	-	-	-	-	-	-	-	-	-
COLORADO STATE	3/2/19		dnp	-	-	-	-	-	-	-	-	-	-	-	-	-	-	-	-	-
BOISE STATE	3/6/19		dnp	-	-	-	-	-	-	-	-	-	-	-	-	-	-	-	-	-
at Wyoming	3/9/19		dnp	-	-	-	-	-	-	-	-	-	-	-	-	-	-	-	-	-
Totals		9	219	23-47	.489	0-0	.000	17-33	.515	18	27	45	4.1	25	7	9	6	7	63	5.7

SEASON HIGHS

Points: 10 vs UTEP (11-24-18)

FG: 4 (3x) Last time vs Saint Mary's (12-7-18)

FGA: 9 vs Saint Mary's (12-7-18)

3FG: N/A 3FGA: N/A

FT: 5 (2x) at NMSU (12-4-18) FTA: 8 at NMSU (12-4-18) Rebounds: 8 at NMSU (12-4-18) **Assists:** 3 vs Iona (11-13-18)

Blocks: 2 (3x) Last time at NMSU (12-4-18)

Steals: 2 vs NMSU (11-17-18)

Minutes Played: 30 (2x) Last time vs NMSU (11-17-18)

CAREER HIGHS AT UNM

Points: 12 vs. Northern N.M. (11-11-17) FG: 6 vs. Northern N.M. (11-11-17) FGA: 9 vs Saint Mary's (12-7-18)

3FG: N/A 3FGA: N/A

FT: 5 (2x) at NMSU (12-4-18) FTA: 8 at NMSU (12-4-18) Rebounds: 8 at NMSU (12-4-18) Assists: 3 vs Iona (11-13-18)

Blocks: 2 (4x) Last time at NMSU (12-4-18)

Steals: 2 vs NMSU (11-17-18)

Minutes Played: 30 (2x) Last time vs NMSU (11-17-18)

			Total		3-Point		F-Throw	s		Rebo	ounds								Scori	ng
Season	gp-gs	min/avg	fg-fga	pct	fg-fga	pct	ft-fta	pct	off	def	tot	avg	pf	fo	ast	to	blk	stl	pts	avg
				1																
2017-18	31-13	441/14.2	37-61	.607	0-0	.000	22-46	.478	27	51	78	2.5	57	1	6	16	12	2	96	3.1
2017-18 2018-19	31-13 11-9	441/14.2 219/19.9		.607 .489	0-0 0-0	.000		.478 .515		51 27	78 45	2.5 4.1	57 25	1 1	6 7	16 9	12 6	2 7	96 63	3.1 5.7



Drue Drinnon

6'0" - Freshman - Guard

Smyrna, Ga. (Univ. School of Nova Southeastern)

NOTEWORTHY:

- First-Team All-State as a freshman and sophomore at Pebblebrook High (Ga.)
- Averaged scoring 24 points and 25 points/game as a freshman and sophomore Broke 1,000 career points within his first 10 games as a sophomore
- Helped his team to a Regional Champion title and elite eight appearance

				niil:	-13	P-GA	ME	51	e e e	1//	C5									
Opponent	Date	gs	min	fg-fga	pct	3fg-fga	pct	ft-fta	pct	off	def	tot	avg	pf	а	t/o	blk	stl	pts	avg
at CSUN	11/6/18		dnp	-	-	-	-	-	-	-	-	-	-	-	-	-	-	-	-	
IONA	11/13/18		2	0-0	.000	0-0	.000	0-0	.000	0	0	0	0.0	0	1	1	0	0	0	0.0
NM STATE	11/17/18		14	1-2	.500	0-1	.000	0-1	.000	0	0	0	0.0	4	4	0	0	1	2	1.0
UTEP	11/24/18	*	11	1-2	.500	0-0	.000	2-2	1.000	2	0	2	0.7	2	4	3	0	0	4	2.0
at Bradley	12-01-18	*	3	0-1	.000	0-1	.000	0-0	.000	0	0	0	0.5	0	0	0	0	0	0	1.5
at NM State	12/04/18		15	4-7	.571	3-4	.750	2-4	.500	0	1	1	0.6	4	1	1	0	1	13	3.8
vs Saint Mary's	12/07/18	*	27	1-6	.167	1-3	.333	1-2	.500	2	1	3	1.0	1	1	0	1	0	4	3.8
COLORADO	12/11/18	*	26	1-2	.500	0-1	.000	0-0	.000	0	1	1	1.0	2	6	2	0	2	2	3.6
CENTRAL ARK.	12/16/18	*	22	1-5	.200	1-3	.333	1-2	.500	1	3	4	1.4	1	7	2	0	2	4	3.6
NORTH TEXAS	12/18/18	*	11	0-2	.000	0-1	.000	3-4	.750	0	1	1	1.3	2	1	2	0	1	3	3.6
PENN	12/22/18		12	1-1	1.000	1-1	1.000	0-0	.000	1	0	1	1.3	1	2	1	1	0	3	3.5
vs University of the Southw			dnp	-	-	-	-	-	-	-	-	-	-	-	-	-	-	-	-	-
at Air Force	1/2/19		dnp	-	-	-	-	-	-	-	-	-	-	-	-	-	-	-	-	-
NEVADA	1/5/19		dnp	-	-	-	-	-	-	-	-	-	-	-	-	-	-	-	-	-
UNLV	1/8/19		dnp	-	-	-	-	-	-	-	-	-	-	-	-	-	-	-	-	-
at Colorado State	1/12/19		dnp	-	-	-	-	-	-	-	-	-	-	-	-	-	-	-	-	-
at San Diego State	1/15/19		dnp	-	-	-	-	-	-	-	-	-	-	-	-	-	-	-	-	-
WYOMING	1/19/19		dnp	-	-	-	-	-	-	-	-	-	-	-	-	-	-	-	-	-
at UNLV	1/22/19		dnp	-	-	-	-	-	-	-	-	-	-	-	-	-	-	-	-	-
UTAH STATE	1/26/19		dnp	-	-	-	-	-	-	-	-	-	-	-	-	-	-	-	-	-
at Fresno State	2/2/19		dnp	-	-	-	-	-	-	-	-	-	-	-	-	-	-	-	-	-
SAN DIEGO STATE	2/5/19		dnp	-	-	-	-	-	-	-	-	-	-	-	-	-	-	-	-	-
at Nevada	2/9/18		dnp	-	-	-	-	-	-	-	-	-	-	-	-	-	-	-	-	-
SAN JOSE STATE	2/13/19		dnp	-	-	-	-	-	-	-	-	-	-	-	-	-	-	-	-	-
FRESNO STATE	2/16/19		dnp	-	-	-	-	-	-	-	-	-	-	-	-	-	-	-	-	-
at Utah State	2/20/19		dnp	-	-	-	-	-	-	-	-	-	-	-	-	-	-	-	-	-
at San Jose State	2/26/19		dnp	-	-	-	-	-	-	-	-	-	-	-	-	-	-	-	-	-
COLORADO STATE	3/2/19		dnp	-	-	-	-	-	-	-	-	-	-	-	-	-	-	-	-	-
BOISE STATE	3/6/19		dnp	-	-	-	-	-	-	-	-	-	-	-	-	-	-	-	-	-
at Wyoming	3/9/19		dnp	-	-	-	-	-	-	-		-	-		-	-	-			-
Totals		6	143	10-28	.357	6-15	.400	9-15	.600	6	7	13	1.3	17	27	12	2	7	35	3.5

SEASON HIGHS

10-28 .357

Points: 13 at NMSU (12-4-18) FG: 4 at NMSU (12-4-18) FGA: 7 at NMSU (12-4-18) 3FG: 3 at NMSU (12-4-18) 3FGA: 4 at NMSU (12-4-18) FT: 3 vs North Texas (12-18-18) FTA: 4 (2x) vs North Texas (12-18-18) Rebounds: 4 vs Central Arkansas (12-16-18) Assists: 7 vs Central Arkansas (12-16-18) Blocks: 1 (2x) Last time vs Penn (12-22-18)

Steals: 2 (2x) Last time vs Central Arkansas (12-16-18)

Minutes Played: 27 vs Saint Mary's (12-7-18)

10-6 143/14.3

CAREER HIGHS AT UNM

Points: 13 at NMSU (12-4-18) FG: 4 at NMSU (12-4-18) FGA: 7 at NMSU (12-4-18) 3FG: 3 at NMSU (12-4-18) 3FGA: 4 at NMSU (12-4-18) FT: 3 vs North Texas (12-18-18) FTA: 4 (2x) vs North Texas (12-18-18) Rebounds: 4 vs Central Arkansas (12-16-18) Assists: 7 vs Central Arkansas (12-16-18) Blocks: 1 (2x) Last time vs Penn (12-22-18)

Steals: 2 (2x) Last time vs Central Arkansas (12-16-18) Minutes Played: 27 vs Saint Mary's (12-7-18)

1.3 17

0 27 12

35 3.5

					C	RRE	ER 51		5		7									
			Total		3-Point		F-Throw	rs		Rebo	unds								Scori	ng
Season	gp-gs	min/avg	fg-fga	pct	fg-fga	pct	ft-fta	pct	off	def	tot	avg	pf	fo	ast	to	blk	stl	pts	avç
2018-19	10-6	143/14.3	10-28	.357	6-15	.400	9-15	.600	6	7	13	1.3	17	0	27	12	2	7	35	3.5

9-15 .600

7

13

6-15 .400

TOTAL



Karim Ezzeddine 6'8" - Junior - Forward Paris, France (Northwest Fla. State College)

NOTEWORTHY:

- Averaged 7.8 points and 3.9 rebounds per game in 2017-18 at NWF Started 33 of 34 games and fired at a clip of 48.3 percent from the floor Posted 17 blocks in 2017-18, helping the Raiders to a 31-3 season Helped his team to a Region 8 Title

			4	!][[][<i>13</i> 5	-[7]	ME	51L	2715	111	C5									
Opponent	Date	qs	min	fg-fga	pct	3fg-fga	pct	ft-fta	pct	off	def	tot	avg	pf	а	t/o	blk	stl	pts	avo
at CSUN	11/6/18		19	2-7	.286	0-4	.000	0-0	.000	2	3	5	5.0	5	1	4	3	1	4	4.0
ONA	11/13/18	*	16	1-4	.250	0-1	.000	2-2	1.000	1	1	2	3.5	4	1	3	0	0	4	4.0
NM STATE	11/17/18		17	0-0	.000	0-0	.000	0-2	.000	0	0	0	2.3	1	3	1	0	0	0	2.7
UTEP	11/24/18		17	2-2	1.000	1-1	1.000	2-2	1.000	1	3	4	2.8	3	1	0	1	0	7	3.8
at Bradley	12-01-18		19	2-5	.400	0-1	.000	2-2	1.000	0	3	3	2.8	4	2	4	0	1	6	4.2
at NM State	12/04/18	*	26	3-6	.500	2-5	.400	3-4	.750	0	2	2	2.7	1	1	2	0	0	11	5.3
vs Saint Mary's	12/07/18	*	24	2-5	.400	0-1	.000	2-3	.667	2	1	3	2.7	3	2	3	0	0	6	5.4
COLORADO	12/11/18		21	3-4	.750	0-0	.000	0-0	.000	1	6	7	3.3	2	0	0	1	0	6	5.
CENTRAL ARK.	12/16/18		17	3-6	.500	0-2	.000	4-4	1.000	5	4	9	3.9	4	1	1	1	0	10	6.
NORTH TEXAS	12/18/18	*	28	0-2	.000	0-1	.000	3-4	.750	3	2	5	4.0	4	0	0	2	1	3	5.
PENN	12/22/18	*	18	1-6	.167	0-2	.000	0-2	.000	1	2	3	3.9	3	1	2	0	2	2	5.
s University of the Southw	12/30/18		dnp	-	-	-	-	-	-	-	-	-	-	-	-	-	-	-	-	
at Air Force	1/2/19		dnp	-		-	-	-	-	-	-	-	-	-	-	-	-	-	-	
NEVADA	1/5/19		dnp	-	-	-	-	-	-	-	-	-	-	-	-	-	-	-	-	
UNLV	1/8/19		dnp	-	-	-	-	-	-	-	-	-	-	-	-	-	-	-	-	
at Colorado State	1/12/19		dnp	-	-	-	-	-	-	-	-	-	-	-	-	-	-	-	-	
at San Diego State	1/15/19		dnp	-	-	-	-	-	-	-	-	-	-	-	-	-	-	-	-	
WYOMING	1/19/19		dnp	-	-	-	-	-	-	-	-	-	-	-	-	-	-	-	-	
at UNLV	1/22/19		dnp	-	-	-	-	-	-	-	-	-	-	-	-	-	-	-	-	
UTAH STATE	1/26/19		dnp	-	-	-	-	-	-	-	-	-	-	-	-	-	-	-	-	
at Fresno State	2/2/19		dnp	-	-	-	-	-	-	-	-	-	-	-	-	-	-	-	-	
SAN DIEGO STATE	2/5/19		dnp	-	-	-	-	-	-	-	-	-	-	-	-	-	-	-	-	
at Nevada	2/9/18		dnp	-	-	-	-	-	-	-	-	-	-	-	-	-	-	-	-	
SAN JOSE STATE	2/13/19		dnp	-	-	-	-	-	-	-	-	-	-	-	-	-	-	-	-	
FRESNO STATE	2/16/19		dnp	-	-	-	-	-	-	-	-	-	-	-	-	-	-	-	-	
at Utah State	2/20/19		dnp	-	-	-	-	-	-	-	-	-	-	-	-	-	-	-	-	
at San Jose State	2/26/19		dnp	-	-	-	-	-		-	-	-	-	-	-	-	-	-	-	
COLORADO STATE	3/2/19		dnp	-	-	-	-	-	-	-	-	-	-	-	-	-	-	-	-	
BOISE STATE	3/6/19		dnp	-	-	-	-	-		-	-		-	-		-	-			
at Wyoming	3/9/19		dnp	-	-	-	-	-	-	-	-	-	-	-	-	-	-	-	-	
Totals		5	222	19-47	.404	3-18	.167	18-25	.720	16	27	43	3.9	34	13	20	8	5	59	5.

Points: 11 at NMSU (12-4-18)

FG: 3 (3x) Last time vs Central Arkansas (12-16-18)

FGA: 7 at CSUN (11-6-18) 3FG: 2 at NMSU (12-4-18) 3FGA: 5 at NMSU (12-4-18) FT: 4 vs Central Arkansas (12-16-18)

FTA: 4 (3x) Last time vs North Texas (12-18-18) Rebounds: 9 vs Central Arkansas (12-16-18)

Assists: 3 vs NMSU (11-17-18) Blocks: 3 at CSUN (11-6-18) Steals: 2 vs Penn (12-22-18)

Minutes Played: 28 vs North Texas (12-18-18)

Points: 11 at NMSU (12-4-18)

FG: 3 (3x) Last time vs Central Arkansas (12-16-18)

FGA: 7 at CSUN (11-6-18) 3FG: 2 at NMSU (12-4-18) 3FGA: 5 at NMSU (12-4-18)

FT: 4 vs Central Arkansas (12-16-18)

FTA: 4 (3x) Last time vs North Texas (12-18-18) Rebounds: 9 vs Central Arkansas (12-16-18)

Assists: 3 vs NMSU (11-17-18) Blocks: 3 at CSUN (11-6-18) Steals: 2 vs Penn (12-22-18)

Minutes Played: 28 vs North Texas (12-18-18)

			Total		3-Point		F-Throw	/S		Rebo	unds								Scori	ng
Season	gp-gs	min/avg	fg-fga	pct	fg-fga	pct	ft-fta	pct	off	def	tot	avg	pf	fo	ast	to	blk	stl	pts	avg
2018-19	11-5	222/20.2	19-47	.404	3-18	.167	18-25	.720	16	27	43	3.9	34	1	13	20	8	5	59	5.4
TOTAL	11-5	222/20 2	19-47	404	3-18	167	18-25	720	16	27	43	3 9	34	1	13	20	8	5	59	54



Anthony Mathis 6'3" - Senior - Guard West Linn, Ore. (West Linn HS)

NOTEWORTHY:

- Scored a career-high 25 points twice, both against Utah State (1-31-18 & 2-14-18) with a career-best six then seven 3-pointers, respectively. Finished 2016-17 ranked 4th in the nation in 3-point percentage (47.3%) Broke UNM record for most conference 3-pointers in a season with 66

- Part of back-to-back 6A Oregon state championships
- 6A Second Team All-State as a HS senior/First Team All-State as a junior

Opponent	Date	gs	min	fg-fga	pct	3fg-fga	pct	ft-fta	pct	off	def	tot	avg	pf	а	t/o	blk	stl	pts	avg
at CSUN	11/6/18	*	25	4-8	.500	4-7	.571	0-0	.000	0	1	1	1.0	4	3	1	0	0	12	12.0
IONA	11/13/18	*	24	5-10	.500	4-8	.500	0-0	.000	0	1	1	1.0	4	1	5	0	0	14	13.0
NM STATE	11/17/18		20	6-7	.857	4-5	.800	6-6	1.000	1	1	2	1.3	4	3	2	0	2	22	16.0
UTEP	11/24/18	*	31	5-7	.714	4-4	1.000	4-5	.800	0	1	1	1.3	4	1	3	0	2	18	16.5
at Bradley	12-01-18		29	7-14	.500	7-14	.500	2-2	1.000	2	2	4	1.8	2	5	3	0	1	23	17.8
at NM State	12/04/18		23	1-8	.125	1-5	.200	2-2	1.000	0	0	0	1.5	1	0	1	0	2	5	15.7
vs Saint Mary's	12/07/18		24	2-11	.182	8-0	.000	0-0	.000	1	0	1	1.4	0	1	3	0	2	4	14.0
COLORADO	12/11/18	*	34	7-11	.636	7-10	.700	2-3	.667	0	1	1	1.4	5	1	1	0	2	23	15.1
CENTRAL ARK.	12/16/18	*	29	4-15	.267	4-15	.267	1-2	.500	0	4	4	1.7	1	1	0	0	0	13	14.9
NORTH TEXAS	12/18/18		35	4-8	.500	1-5	.200	11-11	1.000	0	3	3	1.8	2	5	2	1	1	20	15.4
PENN	12/22/18	*	34	4-13	.308	3-7	.429	2-2	1.000	0	5	5	2.1	3	4	3	1	1	13	15.2
vs University of the Southw	12/30/18		dnp	-	-	-	-	-	-	-	-	-	-	-	-	-	-	-	-	-
at Air Force	1/2/19		dnp	-	-	-	-	-	-	-	-	-	-	-	-	-	-	-	-	-
NEVADA	1/5/19		dnp	-	-	-	-	-	-	-	-	-	-	-	-	-	-	-	-	-
UNLV	1/8/19		dnp	-	-	-	-	-	-	-	-	-	-	-	-	-	-	-	-	-
at Colorado State	1/12/19		dnp	-	-	-	-	-	-	-	-	-	-	-	-	-	-	-	-	-
at San Diego State	1/15/19		dnp	-	-	-	-	-	-	-	-	-	-	-	-	-	-	-	-	-
WYOMING	1/19/19		dnp	-	-	-	-	-	-	-	-	-	-	-	-	-	-	-	-	-
at UNLV	1/22/19		dnp	-	-	-	-	-	-	-	-	-	-	-	-	-	-	-	-	-
UTAH STATE	1/26/19		dnp	-	-	-	-	-	-	-	-	-	-	-	-	-	-	-	-	-
at Fresno State	2/2/19		dnp	-	-	-	-	-	-	-	-	-	-	-	-	-	-	-	-	-
SAN DIEGO STATE	2/5/19		dnp	-	-	-	-	-	-	-	-	-	-	-	-	-	-	-	-	-
at Nevada	2/9/18		dnp	-	-	-	-	-	-	-	-	-	-	-	-	-	-	-	-	-
SAN JOSE STATE	2/13/19		dnp	-	-	-	-	-	-	-	-	-	-	-	-	-	-	-	-	-

2/16/19

2/20/19

2/26/19

3/2/19

3/6/19

3/9/19

dnp

dnp

dnp

dnp dnp

dnp

308

49-112

39-88

.438

30-33

.909

.443

Points: 23 (2x) Last time vs Colorado (12-11-18) FG: 7 (2x) Last time vs Colorado (12-11-18) FGA: 15 vs Central Arkansas (12-16-18) 3FG: 7 (2x) Last time vs Colorado (12-11-18) **3FGA:** 15 vs Central Arkansas (12-16-18) FT: 11 vs North Texas (12-18-18) FTA: 11 vs North Texas (12-18-18)

FRESNO STATE

at San Jose State

COLORADO STATE

at Utah State

BOISE STATE

at Wyoming

Totals

Rebounds: 5 vs Penn (12-22-18) Assists: 5 (2x) Last time vs North Texas (12-18-18) **Blocks:** 1 (2x) Last time vs Penn (12-22-18) Steals: 2 (5x) Last time vs Colorado (12-11-18) Minutes Played: 35 vs North Texas (12-18-18)

2.1 30 25 24

Points: 25 (2x) Last time vs Utah State (2-14-18) FG: 8 (3x) Last time vs Fresno State (3-3-18) FGA: 15 vs Central Arkansas (12-16-18) 3FG: 7 (3x) Last time vs Colorado (12-11-18) **3FGA:** 15 vs Central Arkansas (12-16-18) FT: 11 vs North Texas (12-18-18) FTA: 11 vs North Texas (12-18-18) Rebounds: 6 vs San José State (1-8-18) Assists: 5 (4x) Last time vs North Texas (12-18-18)

Blocks: 1 (6x) Last time vs Penn (12-22-18) Steals: 4 vs. Northern N.M. (11-11-17) Minutes Played: 36 at Utah State (1-31-18)

					C	ΩR	ER 5	TAT	15		5									
			Total		3-Point		F-Throv	VS		Rebo	unds	ĺ							Scori	ng
Season	gp-gs	min/avg	fg-fga	pct	fg-fga	pct	ft-fta	pct	off	def	tot	avg	pf	fo	ast	to	blk	stl	pts	avg
2015-16	25-0	164/6.6	17-44	.386	12-34	.353	11-12	.917	2	11	13	0.5	25	0	9	12	0	7	57	2.3
2016-17	10-0	64/6.4	10-25	.400	6-19	.316	3-3	1.000	1	9	10	1.0	4	0	8	2	0	2	29	2.9
2017-18	34-11	760/22.4	134-271	.494	98-207	.473	67-78	.859	14	58	72	2.1	87	5	34	27	4	19	433	12.7
2018-19	11-6	308/28.0	49-112	.438	39-88	.443	30-33	.909	4	19	23	2.1	30	1	25	24	2	13	167	15.2
TOTAL	80-17	1296/16.2	210-452	.465	155-348	.445	111-126	.881	21	97	118	1.5	146	6	76	65	6	41	686	8.6



Jordan Arroyo

6'7" - Freshman - Forward

Albuquerque, N.M. (Atrisco Heritage Academy)

NOTEWORTHY:

- Helped lead Atrisco Heritage to the 6A State Championship in 2018 First Team All-State, First Team All-Metro and First Team All-District
- New Mexico State Tournament MVP
- All-Metro Defensive Player of the Year Shot 63 percent from the floor with 13 double-doubles on the season
- National Hispanic Scholar, Four-Year Honor Roll recipient and academic letterman

Opponent	Date	qs	min	fg-fga	pct	3fg-fga	pct	ft-fta	pct	off	def	tot	avg	pf	а	t/o	blk	stl	pts	avq
at CSUN	11/6/18		8	0-0	.000	0-0	.000	2-2	1.000	0	2	2	2.0	0	0	1	0	0	2	2.0
IONA	11/13/18		5	0-0	.000	0-0	.000	0-0	.000	0	0	0	1.0	0	0	0	0	0	0	1.0
NM STATE	11/17/18		6	1-1	1.000	0-0	.000	0-1	.000	1	0	1	1.0	1	0	1	0	0	2	1.3
UTEP	11/24/18	*	10	1-2	.500	0-0	.000	0-0	.000	0	0	0	8.0	1	0	0	1	0	2	1.5
at Bradley	12-01-18	*	4	0-0	.000	0-0	.000	0-0	.000	0	0	0	0.6	0	0	0	0	0	0	1.2
at NM State	12/04/18		12	1-1	1.000	0-0	.000	0-4	.000	2	3	5	1.3	3	0	0	1	1	2	1.3
vs Saint Mary's	12/07/18		10	1-2	.500	0-0	.000	0-0	.000	2	0	2	1.4	0	0	0	0	0	2	1.4
vs University of the Southw	12/30/18		dnp	-	-	-	-	-	-	-	-	-	-	-	-	-	-	-	-	-
at Air Force	1/2/19		dnp	-	-	-	-	-	-	-	-	-	-	-	-	-	-	-	-	-
NEVADA	1/5/19		dnp	-	-	-	-	-	-	-	-	-	-	-	-	-	-	-	-	-
UNLV	1/8/19		dnp	-	-	-	-	-	-	-	-	-	-	-	-	-	-	-	-	-
at Colorado State	1/12/19		dnp	-	-	-	-	-	-	-	-	-	-	-	-	-	-	-	-	-
at San Diego State	1/15/19		dnp	-	-	-	-	-	-	-	-	-	-	-	-	-	-	-	-	-
WYOMING	1/19/19		dnp	-	-	-	-	-	-	-	-	-	-	-	-	-	-	-	-	-
at UNLV	1/22/19		dnp	-	-	-	-	-	-	-	-	-	-	-	-	-	-	-	-	-
UTAH STATE	1/26/19		dnp	-	-	-	-	-	-	-	-	-	-	-	-	-	-	-	-	-
at Fresno State	2/2/19		dnp	-	-	-	-	-	-	-	-	-	-	-	-	-	-	-	-	-
SAN DIEGO STATE	2/5/19		dnp	-	-	-	-	-	-	-	-	-	-	-	-	-	-	-	-	-
at Nevada	2/9/18		dnp	-	-	-	-	-	-	-	-	-	-	-	-	-	-	-	-	-
SAN JOSE STATE	2/13/19		dnp	-	-	-	-	-	-	-	-	-	-	-	-	-	-	-	-	-
FRESNO STATE	2/16/19		dnp	-	-	-	-	-	-	-	-	-	-	-	-	-	-	-	-	-
at Utah State	2/20/19		dnp	-	-	-	-	-	-	-	-	-	-	-	-	-	-	-	-	-
at San Jose State	2/26/19		dnp	-	-	-	-	-	-	-	-	-	-	-	-	-	-	-	-	-
COLORADO STATE	3/2/19		dnp	-	-	-	-	-	-	-	-	-	-	-	-	-	-	-	-	-
BOISE STATE	3/6/19		dnp	-	-	-	-	-	-	-	-	-	-	-	-	-	-	-	-	-
at Wyoming	3/9/19		dnp	-	-	-	-	-	-	-	-	-	-	-	-	-	-	-	-	-
Totals		2	55	4-6	.667	0-0	.000	2-7	.286	5	5	10	1.4	5	0	2	2	1	10	1.4

Games played: 7

Rebounds/game: 1.4

Points: 2 (6x) Last time vs Colorado (12-11-18) **FG:** 1 (5x) Last time vs Colorado (12-11-18) FGA: 2 (3x) Last time vs Colorado (12-11-18)

3FG: N/A 3FGA: N/A

FT: 2 at CSUN (11-6-18) FTA: 4 at NMSU (12-4-18) **Rebounds:** 5 at NMSU (12-4-18)

Assists: N/A

Blocks: 1 (2x) at NMSU (12-4-18) Steals: 1 at NMSU (12-4-18) Minutes Played: 12 at NMSU (12-4-18)

Points: 2 (6x) Last time vs Colorado (12-11-18) **FG:** 1 (5x) Last time vs Colorado (12-11-18) FGA: 2 (3x) Last time vs Colorado (12-11-18)


3FG: N/A 3FGA: N/A

FT: 2 at CSUN (11-6-18) FTA: 4 at NMSU (12-4-18) Rebounds: 5 at NMSU (12-4-18)

Assists: N/A

Blocks: 1 (2x) at NMSU (12-4-18) Steals: 1 at NMSU (12-4-18) Minutes Played: 12 at NMSU (12-4-18)

						HII					_									
			Total		3-Point		F-Throw	/S		Rebo	unds								Scori	ng
Season	gp-gs	min/avg	fg-fga	pct	fg-fga	pct	ft-fta	pct	off	def	tot	avg	pf	fo	ast	to	blk	stl	pts	avg
2018-19	7-2	55/7.9	4-6	.667	0-0	.000	2-7	.286	5	5	10	1.4	5	0	0	2	2	1	10	1.4
TOTAL	7-2	55/7.9	4-6	.667	0-0	.000	2-7	.286	5	5	10	1.4	5	0	0	2	2	1	10	1.4



Carlton Bragg

6'10" - Redshirt-Junior - Forward Cleveland, Ohio (Kansas/Arizona State)

447

NOTEWORTHY:

- Competed for two seasons at Kansas before transferring to Arizona State
- Saw action in a total of 69 games while at Kansas
- Averaged 13.8 minutes, 5.2 points and 4.1 rebounds per game as a sophomore
- Scored a season-high 12 points as a freshman in the Big 12 Quarterfinals in 2016
- 2015 McDonald's High School All-American

GAME-BY-GAME STATISTICS

Opponent	Date	gs	min	fg-fga	pct	3fg-fga	pct	ft-fta	pct	off	def	tot	avg	pf	а	t/o	blk	stl	pts	avg
at CSUN	11/6/18		dnp	-	-	-	-	-	-	-	-	-	-	-	-	-	-	-	-	-
at Bradley	12-01-18		dnp	-	-	-	-	-	-	-	-	-	-	-	-	-	-	-	-	-
CENTRAL ARK.	12/16/18		23	7-12	.583	0-1	.000	2-3	.667	2	5	7	7.0	1	0	1	0	1	16 1	16.0
NORTH TEXAS	12/18/18		27	1-6	.167	0-1	.000	4-4	1.000	0	7	7	7.0	3	0	1	0	3	6 1	11.0
PENN	12/22/18	*	27	6-9	.667	0-1	.000	1-3	.333	1	6	7	7.0	4	0	2	0	2	13 1	11.7
vs University of the Southw	12/30/18		dnp	-	-	-	-	-	-	-	-	-	-	-	-	-	-	-	-	-
at Air Force	1/2/19		dnp	-	-	-	-	-	-	-	-	-	-	-	-	-	-	-	-	-
NEVADA	1/5/19		dnp	-	-	-	-	-	-	-	-	-	-	-	-	-	-	-	-	-
UNLV	1/8/19		dnp	-	-	-	-	-	-	-	-	-	-	-	-	-	-	-	-	-
at Colorado State	1/12/19		dnp	-	-	-	-	-	-	-	-	-	-	-	-	-	-	-	-	-
at San Diego State	1/15/19		dnp	-	-	-	-	-	-	-	-	-	-	-	-	-	-	-	-	-
WYOMING	1/19/19		dnp	-	-	-	-	-	-	-	-	-	-	-	-	-	-	-	-	-
at UNLV	1/22/19		dnp	-	-	-	-	-	-	-	-	-	-	-	-	-	-	-	-	-
UTAH STATE	1/26/19		dnp	-	-	-	-	-	-	-	-	-	-	-	-	-	-	-	-	-
at Fresno State	2/2/19		dnp	-	-	-	-	-	-	-	-	-	-	-	-	-	-	-	-	-
SAN DIEGO STATE	2/5/19		dnp	-	-	-	-	-	-	-	-	-	-	-	-	-	-	-	-	-
at Nevada	2/9/18		dnp	-	-	-	-	-	-	-	-	-	-	-	-	-	-	-	-	-
SAN JOSE STATE	2/13/19		dnp	-	-	-	-	-	-	-	-	-	-	-	-	-	-	-	-	-
FRESNO STATE	2/16/19		dnp	-	-	-	-	-	-	-	-	-	-	-	-	-	-	-	-	-
at Utah State	2/20/19		dnp	-	-	-	-	-	-	-	-	-	-	-	-	-	-	-	-	-
at San Jose State	2/26/19		dnp	-	-	-	-	-	-	-	-	-	-	-	-	-	-	-	-	-
COLORADO STATE	3/2/19		dnp	-	-	-	-	-	-	-	-	-	-	-	-	-	-	-	-	-
BOISE STATE	3/6/19		dnp	-	-	-	-	-	-	-	-	-	-	-	-	-	-	-	-	-
at Wyoming	3/9/19		dnp	-	-	-	-	-	-	-	-	-	-	-	-	-	-	-	-	-
Totals		1	77	14-27	.519	0-3	.000	7-10	.700	3	18	21	7.0	8	0	4	0	6	35 1	11.7

Games played: 3 Minutes/game: 25.7 Points/game: 11.7 FG Pct: 51.9 3FG Pct: 0.0 Rebounds/game: 7.0 Turnovers/game: 1.3 Steals/game: 2.0

SFOSNN HIGHS

Points: 16 vs Central Arkansas (12-16-18) FG: 7 vs Central Arkansas (12-16-18) FGA: 12 vs Central Arkansas (12-16-18)

3FG: 0

3FGA: 1 (3x) vs Penn (12-22-18) **FT:** 4 vs North Texas (12-18-18) **FTA:** 4 vs North Texas (12-18-18)

Rebounds: 7 (3x) Last time vs Penn (12-22-18)

Assists: N/A Blocks: N/A

Steals: 3 vs North Texas (12-18-18)

Minutes Played: 27 (2x) Last time vs Penn (12-22-18)

CAREER HIGHS AT UNM

Points: 16 vs Central Arkansas (12-16-18) FG: 7 vs Central Arkansas (12-16-18) FGA: 12 vs Central Arkansas (12-16-18)

3FG: 0

3FGA: 1 (3x) vs Penn (12-22-18) **FT:** 4 vs North Texas (12-18-18) **FTA:** 4 vs North Texas (12-18-18)

Rebounds: 7 (3x) Last time vs Penn (12-22-18)

Assists: N/A Blocks: N/A

Steals: 3 vs North Texas (12-18-18)

Minutes Played: 27 (2x) Last time vs Penn (12-22-18)

			Total		3-Point		F-Throw	rs		Rebo	unds								Scoring
Season	gp-gs	min/avg	fg-fga	pct	fg-fga	pct	ft-fta	pct	off	def	tot	avg	pf	fo	ast	to	blk	stl	pts avg
2018-19	3-1	77/25.7	14-27	.519	0-3	.000	7-10	.700	3	18	21	7.0	8	0	0	4	0	6	35 11.7
TOTAL	3-1	77/25.7	14-27	.519	0-3	.000	7-10	.700	3	18	21	7.0	8	0	0	4	0	6	35 11.7

2018-19 BOX SCORES AND RECAPS

Game Nov. 6,

Lobos Wir

NORTHRIDGE, Calif. --- Senior Anthony Mathis of The University of New Mexico men's basketball team hit a buzzer-beating three to lift the Lobos over the CSUN Matadors on Tuesday night, officially opening the 2018-19 season with an exciting 87-84 victory. Four Lobos scored in double figures on the night that saw UNM's new squad shoot 51.9 percent from the floor and 42.3 percent from 3-point range.

The Lobos (1-0) and the Matadors (0-1) battled throughout 40 minutes with 13

Despite a shaky start full of first-game-of-the-season-nerves, UNM outshot CSUN in every category including from the floor (51.9 - 45.8 percent) from behind the arc (42.3 - 35.0 percent) and from the free throw line (75.9 - 52.4 percent).

In his first game as a Lobo, junior Corey Manigault led the squad on the night with 16 points going 4-for-6 from the floor and 8-for-9 from the charity stripe. Senior Dane Kuiper and sophomore Makuach Maluach followed with 15 points apiece. Kuiper went 3-for-5 from behind the arc, 5-for-8 from the floor and Maluach was 5-for-9 from the floor with a three and four free throws.

Mathis was the fourth player to score in double figures, registering 12 points with a 4-for-7 performance from 3-point range.

CSUN freshman Lamine Diane led all players on the night with 34 points going 15-for-28 from the field. Diane scored 30 and 23 points in CSUN's exhibition matchups.

"Ball control was clearly an issue for us tonight," head coach Paul Weir said. "Our size was almost a problem tonight (because CSUN was so quick), but you've got to tip your cap to CSUN, they played their hearts out. Diane is a tremendous player, puts a lot of pressure on defenses, particularly on the glass, and they were able to go out and show that tonight."

The Lobos opened Tuesday night's contest with a 2:54 drought before sophomore Vladimir Pinchuk registered UNM's first points on a pair of free throws with 17:06 on the clock to make it 6-2 CSUN. A minute later, Manigault shot a pair of free throws to make it 6-4 but the Lobos did not score from the floor until 5:08 into the game when Kuiper hit a jumper to make it 8-6 Matadors.

Kuiper's jumper was followed by a three-pointer just 32 seconds later to spark a Lobo 10-0 run over 2:57, putting UNM on top 16-10.

Both teams continued to respond and with CSUN leading by one at the conclusion of the half, a foul was called at the buzzer that sent Maluach to the line. He hit the shot and tied it 42-42 heading into the locker room.

Over the first half, UNM was out-rebounded 21-15.

Once again it was Kuiper in the second half to give the Lobo offense life as he came out of the locker room with the first six points for UNM on a pair of threes split by a jumper by Diane, 48-44.

The fifth tie of the game occurred at the 4:07 mark when redshirt-sophomore Vance Jackson hit a free throw to tie it up 77-77. The Lobos built a four-point lead, 84-80 before a layup by CSUN's Cameron Gottfried made it 84-82 with just 30 seconds left on the clock.

The Lobos attempted to keep the ball and run down the clock but a UNM turn over allowed the Matadors to have one more possession that ended in another jumper by Diane to make it 84-84 with 6.1 seconds left.

The Lobos gained possession with the clock winding down and took about 4.5 seconds to cross half-court. Mathis looked up, saw the clock and took a long three from the right wing and sunk it for the win, 87-84.

On the night, CSUN dominated in the paint, 44-24 and registered 25 points off of turnovers compared to 22 for UNM. CSUN also tallied 13 second-chance points to just four for the Lobos and 12 on the fast break.

The Lobos are set to return to action on Saturday, Nov. 10 when they take on Northern New Mexico in exhibition competition as part of the second-annual New Mexico Classic tournament hosted by UNM.

in Opener on Mathis 3-Point Buzz	er-Reater	Lobos Open 2-0 Wi	th 90-83 Win over Iona
, 2018 The Matadome		Nov. 13, 2018	Dreamstyle Arena - The I
1 - New Mexico 87, CSUN 8			Mexico 90, iona 83

ALBUQUERQUE, N.M. --- Two Lobos racked up double-doubles on Tuesday night as The University of New Mexico men's basketball team earned a 90-83 win over the visiting Iona Galest to start the 2018-19 season 2-0. Junior Corey Manigault and redshirt-sophomore Vance Jackson led the Lobos with 20 and 18 points, respectively while collecting 10 and 12 boards apiece.

Pit

The victory marks the 16th straight season in which the Lobos came away with the win in their home opener.

After a slow start offensively, seniors Anthony Mathis and Dane Kuiper closed the game, combining for the thrilling final 10 points, including a pair of fast-break layups, to keep the Lobos on top throughout the final three minutes.

"The depth that we have, the way we spread our minutes and the style that we play allowed us to break away at the end and get a big win," head coach Paul Weir said. "It was a good basketball team that we beat, and we have come a long way in the last 12 months. We have not arrived and we have a lot of work to do the next few days in order to continue to get better, but just to get a win against a good basketball team early in the year shows our progression as a program." program.

The Lobos held the lead for 24:35 of the game that had nine lead changes and five ties. On the night, UNM outshot lona from the floor 50.9 - 40.0 percent and 40.0 - 34.6 percent from behind the arc. Five Lobos scored in double figures including Manigault (20), Jackson (18), Mathis (14), redshirt-sophomore Keith McGee (13) and sophomore Vladimir Pinchuk (10).

Pinchuk's 10 points went along with seven rebounds, one steal, three assists and two blocks in a new career-high 30 minutes.

With just 7:05 left in the game and the Lobos down by one, 72-71, Manigault poked the ball out of the hands of Iona's Isaiah Still, raced to the other end of the court unguarded and slammed a crowd-pleasing dunk to put the Lobos back on top for the final time, 73-72.

When the Gaels reduced the Lobo lead back to one, 75-74, sophomore Makuach Maluach sunk a dagger of a three at 5:28 that put the Lobos back up by four, 78-74. Iona was able to take a five-point lead to just two, 80-78, at the 2:59 mark on a 5till three before Mathis nailed his fourth 3-pointer of the night to put the Lobos back up by five, 83-78, and spark a Lobo offensive surgestions of the description of the control of the property of the control of through the final minutes.

The Gaels would get no closer than three as Kuiper drilled his lone three of the night - a big one - with 1:52 left, 86-80, followed by a pair of fast-break layups from Mathis and Kuiper to keep the crowd of over 10,000 fans roaring through

The Lobos forced 15 turnovers and posted five blocks, including two from Pinchuk, UNM also collected 19 assists to just 15 for Iona

UNM went down by as much as five points in the back-and-forth first half that featured a 10-0 Iona run at the 13:43 mark. UNM battled back and responded with a 11-0 run with just 5:30 left in the first half to head into the locker room

commanding 45-39 lead before Iona whittled it back down to one with 16:20 on the clock. The Lobos came out of the halftime break with the first six points to take a

Overall the teams finished relatively even in points off of turnovers (15-14 UNM), points in the paint (28 apiece), second-chance points (13-12 UNM), fast-break points (31-29 Iona) and bench points (29-20 UNM).

The Lobos return to action on Saturday November 17 when they take on instate rival New Mexico State for a 4 p.m. clash in Dreamstyle Arena - The Pit. The game will be the Lobos' Nike N7 contest featuring the highly-anticipated turquoise uniforms and will be televised on AT&T SportsNet.

Game #1

Ne	w Mexico 87 • 1-0														
			Total	3-Ptr			oun								
::	Player		FG-FGA	FG-FGA	FT-FTA	Off I	Def	Tot	PF	TP	Α	TO	Blk	Stl	Min
01	MANIGAULT, Corey	*	4-6	0-1	8-9	0	5	5	3	16	1	4	1	0	22
02	JACKSON, Vance		2-6	2-4	1-2	1	7	8	2	7	1	5	0	2	23
10	MALUACH, Makuach		5-9	1-4	4-7	0	2	2	2	15	1	2	0	2	27
15	PINCHUK, Vladimir		2-4	0-0	5-6	3	2	5	3	9	0	0	0	0	29
32	MATHIS, Anthony		4-8	4-7	0-0	0	1	1	4	12	3	1	0	0	25
03	McGEE, Keith		3-4	1-1	0-0	0	2	2	1	7	0	2	0	1	19
04	PERCY, Tavian		0-0	0-0	0-0	0	0	0	1	0	1	0	0	0	2
14	KUIPER, Dane		5-8	3-5	2-3	0	4	4	0	15	1	1	0	2	26
25	EZZEDDINE, Karim		2-7	0-4	0-0	2	3	5	5	4	1	4	3	1	19
33	ARROYO, Jordan		0-0	0-0	2-2	0	2	2	0	2	0	1	0	0	8
	Team					0	2	2							
	Totals		27-52	11-26	22-29	6	30	36	21	87	9	20	4	8	200
3FC	6 % 1st Half: 12-24 50.0% 6 % 1st Half: 5-12 41.7% 7 % 1st Half: 13-17 76.5%	2nc		i-28 53.6 -14 42.9 -12 75.0	9% Gan	ne: 2 ne: 1 ne: 2	1-26	42	.9% .3% .9%						Deadball ebounds 1

cs	UN 84 • 0-1													
		Total	3-Ptr		Rel	bour	ıds .							
::	Player	FG-FGA	FG-FGA	FT-FTA	Off	Def	Tot	PF	TP	Α	TO	Blk	Stl	Min
02	Harkless, Elijah	1-4	0-0	3-7	0	6	6	4	5	6	4	0	4	28
03	Gomez, Terrell	8-19	4-12	1-1	0	0	0	1	21	3	3	0	0	38
15	Gottfried, Cameron	2-4	0-1	0-0	3	3	6	4	4	2	1	0	1	20
30	Ou, Michael	3-5	0-0	0-0	1	2	3	3	6	0	3	0	0	19
35	Diane, Lamine	15-28	0-0	4-7	3	4	7	4	34	2	1	1	4	31
10	Brown II, Darius	2-5	2-3	0-0	0	0	0	4	6	2	1	0	3	15
12	Sokol, Alex	1-5	1-4	2-2	0	2	2	3	5	1	1	0	0	19
23	Ochieng, Teddy	0-0	0-0	0-0	2	1	3	0	0	1	0	0	0	8
25	Pearre, Jared	1-1	0-0	1-4	1	4	5	3	3	1	0	0	1	21
42	Orr, Blair	0-1	0-0	0-0	1	0	1	1	0	0	0	0	0	1
	Team				5	3	8							
	Totals	33-72	7-20	11-21	16	25	41	27	84	18	14	1	13	200

Robert Lehigh, Jeff Wooten, Brady Chelette fouls: New Mexico-None. CSUN-None. e: 1896

FG % 1st Half: 17-36 47.2% 2nd half: 16-36 44.4% Game: 33-72 45.8% BFG % 1st Half: 7-12 58.3% 2nd half: 0-8 0.0% Game: 7-20 35.0% FT % 1st Half: 1-4 25.0% 2nd half: 10-17 58.8% Game: 11-2 52.4%

Game #2

			Total	3-Ptr		Ret	ooun	ds							
z	Player		FG-FGA	FG-FGA	FT-FTA	Off	Def	Tot	PF	TP	Α	то	Blk	Stl	Min
2	Tajuan Agee	f	0-1	0-1	2-2	2	2	4	5	2	0	1	1	1	13
00	Rickey McGill	g	2-7	0-2	7-8	0	4	4	4	11	8	4	0	1	36
)1	Isaiah Still	g	5-15	2-7	3-6	3	5	8	4	15	1	3	1	5	30
)2	E.J. Crawford	9	3-7	0-0	10-14	1	2	3	3	16	1	2	0	0	30
)3	Asante Gist	g	6-13	3-8	4-6	0	3	3	4	19	3	2	0	1	30
)5	Ben Perez		4-9	4-6	0-0	0	0	0	3	12	1	1	0	0	24
0	Andrija Ristanovic		0-0	0-0	0-0	0	2	2	2	0	0	0	0	0	9
3	Jahnathan Maxwell		3-5	0-2	0-0	0	1	1	3	6	1	0	0	3	15
32	Payton Hudson		0-0	0-0	0-0	0	0	0	0	0	0	1	0	0	3
14	Niksa Nikolic		1-3	0-0	0-0	3	0	3	1	2	0	0	1	1	11
	Team					2	4	6				1			
	Totals		24-60	9-26	26-36	11	23	34	29	83	15	15	3	12	201

FG % 1st Half: 3FG % 1st Half: FT % 1st Half:	5-13 38.	.5% 2nd half:	4-13	30.8%	Game:	9-26	34.6%		Deadball Rebounds 2
---	----------	---------------	------	-------	-------	------	-------	--	---------------------------

Ne	w Mexico 90 • 2-0														
			Total	3-Ptr		Rel	boun	ds							
22	Player		FG-FGA	FG-FGA	FT-FTA	Off	Def	Tot	PF	TP	Α	TO	Blk	Stl	Min
15	PINCHUK, Vladimir	f	4-4	0-0	2-7	2	5	7	2	10	3	4	2	1	30
25	EZZEDDINE, Karim	f	1-4	0-1	2-2	1	1	2	4	4	1	3	0	0	16
02	JACKSON, Vance	g	5-10	3-8	5-8	2	10	12	2	18	3	3	0	1	28
03	McGEE, Keith	g	3-5	3-5	4-4	0	0	0	3	13	2	2	0	1	23
32	MATHIS, Anthony	g	5-10	4-8	0-0	0	1	1	4	14	1	5	0	0	24
01	MANIGAULT, Corey		6-9	0-0	8-11	3	7	10	2	20	3	1	1	2	25
04	PERCY, Tavian		0-0	0-0	0-0	0	0	0	0	0	0	0	0	0	1
10	MALUACH, Makuach		1-5	1-4	3-6	0		3	2	6	2	0	1	1	21
14	KUIPER, Dane		2-6	1-4	0-0	0	2	2	3	5	3	0	1	1	
22	DRINNON, Drue		0-0	0-0	0-0	0	0	0	0	0	1	1	0	0	2
33	ARROYO, Jordan		0-0	0-0	0-0	0	0	0	0	0	0	0	0	0	5
	Team					1	3	4				1			
	Totals		27-53	12-30	24-38	9	32	41	22	90	19	20	5	7	202
3FG	Player F-FGA FT-FGA FT-FTA Off Det Tot PF TO A TO Bit St Min														

Officials: Technical fouls: Iona-None. New Mexico-None. Attendance: 10188 2018-19 Men's Basketball. Round: 0. Iona vs New Mexico. Played at

Score by periods	1st	2nd	Total
Iona	39	44	83
New Mexico	39	51	90

Game 3 - New Mexico 94. NM State 98 Nov. 17, 2018 | Dreamstyle Arena - The Pit

Late Comeback Falls Short, Three score 20+ Points

ALBUQUERQUE, N.M. --- After falling behind by as much as 19 points with just 9:08 left to play. The University of New Mexico men's basketball team put on an impressive show in a comeback attempt that saw the Lobos rack up a 13-0 second-half run in front of over 14,000 fans inside Dreamstyle Arena - The Pit, The run fell short however, as UNM eventually suffered a four-point loss, 98-94, to the Aggies in the Rio Grande Rivalry matchup.

A trio of Lobos racked up 20 points or more including redshirt-sophomore Vance Jackson (27), senior Anthony Mathis (22) and junior Corey Manigault (20). The game marks Manigault's second straight in which he has netted 20 points. The fourth Lobo to score in double figures was senior Dane Kuiper, who posted 10.

Jackson added a team-high six rebounds to his 27 points and drew nine fouls on the night. He was also one of six Lobos to accumulate four or more fouls

The Lobos outshot NMSU in every category including 59.6 - 56.6 percent from the field, 55.0 - 52.2 percent from behind the arc and 70.0 - 66.7 percent from the foul line, but the Aggies' redshirt-junior AJ Harris went an unstoppable 9-for-11 from the field, 6-for-6 from 3-point range and 7-for-10 from the free throw line to total 31 points, leading NMSU to victory. NMSU also knocked in 26 free throws compared to 21 for UNM, accounting for the four-point differential.

"First, thank you so much to all of the fans that came out today," head coach Paul Weir said in a press conference. "It was an exceptional sign of how far I think we've grown and where our program is hopefully headed. Unfortunately, the result is not what we wanted. It's incredibly disappointing, and inevitably that falls on me."

The teams remained within three points over the first five minutes until the Lobo began to pull ahead on a Mathis three and a jumper by sophomore Vladimir Pinchuk, making the score 13-5 for an eight-point lead, the most for UNM of the day.

The Aggies closed the gap and claimed a one-point advantage, 14-13, with 9:46 left in the first half and extended it to six at the break, 44-38. It was the first time the Lobos have been down at the half so far this season as UNM has tied its opponents heading into the break in both of its first two regular-season games.

Mathis cut the six-point deficit to three within the first 12 seconds of the second half (44-41) to set the tone, but NMSU took off on a 16-3 run over the ensuing 4:34 to get back out to a commanding 16-point lead, 60-44.

It was then that Manigault took the game into his own hands, scoring the next 10 points for the Lobos on three field goals and four free throws. Manigault scored eiglipoints in 56 seconds including a 5-0 run to reduce the deficit to 11, 49-60, before he was substituted at the 13:02 mark with NMSU leading by 13, 65-52.

Manigault was off the floor for 1:42 during which the Lobos endured a scoring drought and allowed the Aggies to pull back ahead by 19. Manigault re-entered and hit a jumper at the 10:36 mark to cut it back to 17 as UNM continued to battle.

With the Aggies up by 19 for the third time in the contest, the Lobos erupted for a 16-5 run over 3:15 to cut the score back to single digits, 80-72, with 5:12 on the clock. After suffering another barrage of Aggie points, UNM cut another 14-point deficit down to eight over 1:15 on a pair of threes by Mathis and Jackson as well as a pair of Mathis free throws with 1:10 left, 92-84.

The score was 96-89 with just 34 seconds left on the clock and the game looked over until Jackson hit a huge three to make it a four-point game followed by a Weir

Mathis notched a layup out of the timeout to make it a two-point game with seven seconds left but with little time left on the clock, the Lobos were forced to play the foul game, allowing for a pair of free throws from NMSU for the 98-94 final.

The Lobos caused 14 turnovers, committing 15, and collected eight steals to six fo NMSU. The Aggies capitalized on turnovers for 23 points compared to 18 for UNM while the Lobos outscored NMSU 32-30 in the paint.

UNM has a week to recuperate before returning to action on Saturday, Nov. 24 when it hosts UTEP at 5:30 p.m. on the Mountain West Network.

Game #3

NM	State 98 • 3-1														
			Total	3-Ptr		Ret	oun	ds .							
**	Player		FG-FGA	FG-FGA	FT-FTA	Off	Def	Tot	PF	TP	Α	TO	Blk	Stl	Min
13	C.J. Bobbitt	f	1-3	0-2	3-6	0	2	2	3	5	2	2	0	1	16
22	Eli Chuha	f	2-4	0-0	3-3	3	4	7	1	7	2	0	1	1	24
04	JoJo Zamora	9	0-2	0-1	0-0	0	0	0	2	0	0	2	0	0	5
)5	Clayton Henry	9	2-6	1-5	2-2	1	3	4	3	7	0	1	0	0	20
12	AJ Harris	9	9-11	6-6	7-10	0	0	0	3	31	2	1	0	0	30
1	Shunn Buchanan		1-1	0-0	3-4	0	1	1	4	5	1	2	0	2	21
3	Terrell Brown		5-12	3-5	7-12	0	1	1	4	20	1	2	0	0	30
.0	Jabari Rice		3-4	1-2	0-0	1	3	4	2	7	1	0	0	2	14
1	Keyon Jones		0-0	0-0	0-0	0	0	0	1	0	0	1	0	0	2
5	Ivan Aurrecoechea		3-3	0-0	1-2	2	1	3	2	7	2	1	0	0	16
3	Mohamed Thiam		4-7	1-2	0-0	3	6	9	3	9	1	2	0	0	22
	Team					0	0	0							
	Totals		30-53	12-23	26-39	10	21	31	28	98	12	14	1	6	200
-	06 1ct Holfs 16 3F 64 006	200	thate to	70 En r	106 Can		0 57		60/.					,	

FG % 1st Half: 16-25 64.0% 2nd half: 14-28 50.0% Game: 30-53 56.6% 3FG % 1st Half: 5-10 50.0% 2nd half: 7-13 53.8% Game: 12-23 52.2% FT % 1st Half: 7-10 70.0% 2nd half: 19-29 65.5% Game: 26-39 66.7%

Player

MANIGAULT, Corey
PINCHUK, Vladimir
JACKSON, Vance
McGEE, Keith
MALUACH, Makuach
KUIPER, Dane
DRINNON, Drue
EZZEDDINE, Karim
MATHIS, Anthony
 PF
 TP
 A TO Blk

 5
 20
 1
 3
 0

 5
 4
 0
 1
 2

 4
 27
 1
 3
 0

 0
 3
 1
 1
 0

 2
 4
 0
 3
 0

 4
 10
 0
 0
 0

 4
 2
 4
 0
 0

 1
 0
 3
 1
 0

 4
 2
 3
 2
 0

 1
 2
 3
 2
 0

 1
 2
 0
 1
 0
 31-52 11-20 21-30 5 17 22 30 94 13 15

FG % 1st Half: 14-22 63.6% 2nd half: 17-30 56.7% Game: 31-52 59.6% 3FG % 1st Half: 3-5 60.0% 2nd half: 8-15 53.3% Game: 11-20 55.0% FT % 1st Half: 7-12 58.3% 2nd half: 14-18 77.8% Game: 21-30 70.0%

Officials: Tony Padilla,Mike Reed,David Hall
Technical fouls: MN State-None. New Mexico-TEAM.
Attendance: 14393
2018-19 Men's Basketball. Round: 0. New Mexico vs New Mexico St.. Played at

Score by periods	1st	2nd	Total
VM State	44	54	98
New Mexico	38	56	94

Game 4 - New Mexico 84, UTEP 78 Nov. 24, 2018 | Dreamstyle Arena - The Pit

Lobos Move to 3-1 with 84-78 Win Over UTEP

ALBUQUERQUE, N.M. --- Over 11,000 Lobo fans got another close one to watch on Saturday night as The University of New Mexico men's basketball team pulled off an 84-78 victory over the visiting UTEP Miners inside Dreamstyle Arena - The Pit. Senior Anthony Mathis led UNM with 18 points while racking up four 3-pointers for the fourth straight game.

Mathis entered the matchup ranked 15th in the nation in 3-pointers per game at 4.0. The game also marked the fourth straight in which the Lobos (3-1) have had at least four players score in double figures. Mathis led the pack and was followed by sophomore Makuach Maluach (13), redshirt-sophomore Vance Jackson (12) and sophomore Vladimir Pinchuk (10).

"Great game on a lot of levels. Obviously to get over the disappointment of our last home game but to get a crowd like that today, meant a lot," head coach Paul Weir said. "It meant a lot to me personally and it meant a lot to our guys, Quite honestly, I prefaced them all week that we might have lost some fans with what we did last weekend. To have our fans respond like that, it's just a blessing to be a Lobot.

Weir registered his 50th career win with Saturday night's victory over UTEP, his 22nd as a

UNM held the Miners (2-3) to just seven points over the first 7:04 but offensively started just as slow. The Lobos falled to register a single point until a Jackson three at the 12:23 mark, meaning UNM fans stood for 7:37 in anticipation of a Lobo point.

"I'd be lying if I said I loved where we are at, but we're winning and this was a game that quite frankly we would have lost. So, there is growth in that regard and hopeful able to grow here as the season progresses," Weir said.

For the fourth straight game, Jackson led UNM in rebounds with five, tied with Pinchuk, while Jackson and freshman Drue Drinnon each posted four assists. Drinnon's team-high four assist came in just 11 minutes on the court. Last game he racked up a team-best four assists in 14.

Following Jackson's first Lobo bucket, UNM went scoreless for another 3:11 while UTEP got out to its biggest lead of the game, 11 points (14-3), with 9:27 left in the first half. The teams went back-and-forth but the Lobos entered the locker room down five after a Drinnon layup with 36 seconds left, 34-29.

At the end of the first frame, the best shooting team in the Mountain West $(54.1 \, \mathrm{percent})$ was shooting just $23.3 \, \mathrm{percent}$ from the field (7-30), but still firing $42.9 \, \mathrm{percent}$ from behind the arc (3-7). The first half also saw both teams combine for $25 \, \mathrm{fouls}$ including a trio of technicals (one was a double).

UNM opened the second half on a 9-5 scoring advantage capped by Maluach's third 3-pointer of the night to cut the UTEP lead to two, 40-38, at the 16:56 mark. The Miners again extended their lead to seven before the Lobos cut it back to two and ultimately took the lead.

Down by four, 53-49, with 12:36 left to play, Mathis drilled back-to-back threes within 21 seconds, his first and second of the game, to close the UTEP lead to one, 53-52, and then take the lead 55-53. The teams would tie it twice before the end of 40 minutes, but the Lobos did

Mathis' three was part of a 14-4 run that ended with a Jackson free throw and a four-point Lobo advantage, 57-53. During the 405 pan, UNM went 4-for-5 from the floor including a momentum-turning dunk by redshirt-sophomor Keith McGee. Pinchuk collected a steal at the other end of the floor, tossed it to Drinnon who drove toward the basket but at the last second, passed to McGee who went up for two (47-49 UTEP).

The teams tied the score at 57-57 and again at 59-59 before the Lobos began to pull away with a 7-0 run that was capped by another Mathis three to make it 67-60 at the 6:28 mark. Mathis scored just two points in the first half and finished with 16 in the second.

UTEP got it as close as two with 2:03 left, 74-72 Lobos, but a three from senior Dane Kuiper stretched UNM's lead back to five, 77-72. With 43 seconds left on the clock, UTEP cut it back to three, 79-76, but Mathis fourth three of the night with 20 seconds left proved to be a dagge for the Miners, 82-76 UNM. UTEP'S Nigel Hawkins made a layup at the other end with 13 seconds left but a Miner foul sent Mathis to the line for two more and the 84-78 final.

On the night, UNM finished shooting 44.8 percent from the floor, marking the first time this season that the Lobos have shot under 50 percent. Maluach shot 4-for-9 from the floor, 3-for-4 from behind the arc while Mathis was 5-for-7 overall, 4-for-4 from 3-point range and 4-for-5 from the free throw line.

The Lobos once again debuted a new starting lineup consisting of a pair of freshmen, a pair of sophomores and one senior leader in Mathis. The lineup marked the first official starts for freshmen Drue Drinnon and Jordan Arroyo. Arroyo started in UNM's exhibition contest against Northern New Mexico, but this was his first that will count in the books. Pinchuk remains the only consistent starter for the Lobos as the only player to have started all four

After four straight home contests, the Lobos are set to hit the road next Saturday with the Missouri Valley/Mountain West Challenge game at Bradley on Dec. 1. At Saturday's game in Il linois, Lobo assistant coach Jerome Robinson will be inducted to his alma mater's Hall of Fam

Game #4

New Mexico 84 • 3-1

UT	EP 78 • 2-3														
			Total	3-Ptr			boun								
22	Player		FG-FGA	FG-FGA	FT-FTA	Off	Def	Tot	PF	TP	Α	TO	Blk	Stl	Min
01	Paul Thomas	f	7-14	1-4	1-1	2	1	3	5	16	3	2	2	1	25
32	Efe Odigie	f	4-5	0-0	3-4	5	4	9	4	11	0	2	1	1	25
00	Nigel Hawkins	9	3-8	0-2	6-8	1	3	4	1	12	2	4	1	2	37
02	Jordan Lathon	9	4-7	2-3	0-0	0	2	2	4	10	4	3	1	1	29
03	Evan Gilyard	9	7-19	5-9	3-4	1	2	3	4	22	1	1	0	1	38
15	Kobe Magee		0-2	0-1	0-0	0	2	2	3	0	2	2	0	1	25
25	Kaosi Ezeagu		3-3	0-0	0-0	2	3	5	2	6	0	1	2	0	15
33	Gilles Dekoninck		0-0	0-0	1-4	0	2	2	3	1	0	1	0	0	6
	Team					5	2	7				1			
	Totals		28-58	8-19	14-21	16	21	37	26	78	12	17	7	7	200
3FG	6 % 1st Half: 12-29 41.4% 6 % 1st Half: 5-11 45.5% F % 1st Half: 5-9 55.6%	2nc	half: 3	-29 55.2 -8 37.5	% Gan	ne: 2 ne: ne: 1	8-19	42	.3% .1%						Deadball tebounds 4

			Total	3-Ptr		Rel	ooun	ds .							
**	Player		FG-FGA	FG-FGA	FT-FTA	Off	Def	Tot	PF	TP	Α	TO	Blk	Stl	Min
15	PINCHUK, Vladimir	f	4-8	0-0	2-3	1	4	5	2	10	0	1	0	1	27
33	ARROYO, Jordan	f	1-2	0-0	0-0	0	0	0	1	2	0	0	1	0	10
10	MALUACH, Makuach	g	4-9	3-4	2-2	2	2	4	5	13	1	3	3	0	27
22	DRINNON, Drue	g	1-2	0-0	2-2	2	0	2	2	4	4	3	0	0	11
32	MATHIS, Anthony	g	5-7	4-4	4-5	0	1	1	4	18	1	3	0	2	31
01	MANIGAULT, Corey		0-2	0-0	0-0	0	0	0	0	0	0	0	0	0	4
02	JACKSON, Vance		4-11	1-3	3-7	3	2	5	1	12	4	3	0	1	25
03	McGEE, Keith		2-6	1-2	4-4	0	0	0	1	9	2	1	0	1	14
04	PERCY, Tavian		1-3	0-1	0-0	1	0	1	1	2	1	0	1	1	10
14	KUIPER, Dane		2-6	1-3	2-3	0	4	4	0	7	2	0	1	1	24
25	EZZEDDINE, Karim		2-2	1-1	2-2	1	3	4	3	7	1	0	1	0	17
	Team					6	0	6							
	Totals		26-58	11-18	21-28	16	16	32	20	84	16	14	7	7	200
3FC	6 % 1st Half: 7-30 23.3% 6 % 1st Half: 3-7 42.9% F % 1st Half: 12-13 92.3%	2nc		-28 67.9 -11 72.7 -15 60.0	% Gan	ne: 2 ne: 1 ne: 2	1-18	61	.1%						Deadball ebounds 2,1

Officials: Larry Spaulding,Randy McCall,Verne Harris Technical fouls: UTEP-Efe Odigie; Jordan Lathon. New Mexico-DRINNON, Drue. Attendance: 11266 2018-19 Men's Basketball. Round: 0. New Mexico vs UTEP. Played at .

Score by periods

Game 5 - New Mexico 85, Bradley 75 Dec. 1, 2018 | Carver Arena

Mathis Nets Seven Threes to Lead UNM Past Bradley

PEORIA, III. --- The University of New Mexico men's basketball team earned an 85-75 victory over Bradley University on the road on Saturday night. Senior Anthony Mathis, who averaged 4.0 3-pointers per game prior to Saturday, scored seven on the night en route to 23 points to lead the Lobos.

With the victory, UNM improves to 4-1 while Bradley slips to 6-3.

Saturday's game also marked the finale of the 2018 Mountain West / Missouri Valley Challenge Prior to the game, the Mountain West was down 5-4, but the Lobo victory made it 5-5 and marked the third consecutive season that the challenge resulted in a tie.

Also of note on the night, Lobo assistant coach and Bradley alum Jerome Robinson was officially inducted into the Braves' Hall of Fame for his outstanding accomplishments during his time at Bradley.

Mathis led UNM with his 23 points, 18 of which came on six 3-pointers in the first half, to finish just two points short of his career high (25). He was followed by junior Corey Manigault who scored 18 and fellow senior Dane Kupre who tallied 15. Manigault registered the only double-double on the floor for the night with 18 points and 11 rebounds. He went 4-for-9 from the floor and 10-for-11 from the free throw line. Kuiper was 6-for-10 from the floor, 2-for-5 from behind the arc and 1-for-1 from the stripe.

Much like the first few games of the season, the Lobos started out slow on Saturday and even got behind by as much as 11 points before roaring back to take the lead and claim the victory

"You have to tip your cap to Bradley, I thought the first five or so minutes of the game was terrific and I thought the last \$1.0 minutes was a very good basketball team working to get back," head coach Paul Weir said, "Fortunately that 20-25 minutes or so in the middle, we really able to establish our style of play and do it in such a way that it overcame that last 15 minutes that we still have to improve upon."

oradley opened the contest on an 11-0 run over the first 2:34 on a starting lineup that consisted fa trio of freshmen, Tavian Percy, Drue Drinnon and Jordan Arroyo, along with Kuiper and sophomore Makuach Maluach. A jumper from sophomore Vladimir Pinchuk, who until aturday night was UNM's lone consistent starter, at the 16:44 mark started the scoring for

The Lobos were quick to get back in it, however, taking a 10-point Brave lead (14-4) down to two (16-14) within 2:56 on a 10-2 run. The run included a pair of threes from Mathis.

A three from Bradley's Nate Kennell at the 8:28 mark put the Braves up by four, 22-18, but a Mathis 3-pointer just 38 seconds later brought the Lobos within one, 22-21.

Mathis followed with another less than a minute later to give the Lobos their first lead of the game, 24-22. Bradley's Dwayne Lautier-Ogunleye made a jumper to tie it at 24-24 before Mathis followed with yet another from behind the arc, his fifth of the game to take a three-point lead that the Lobos never again relinquished.

UNM extended the first-half lead to eight with 2:46 left on a jumper and a dunk by Manigault before Bradley whittled it back to four, 36-32.

The Lobo seniors closed the first half in style as Dane Kuiper dunked with 46 seconds left and Mathis hit his sixth three of the night with nine seconds on the clock for a nine-point lead at the half, 41-32.

UNM held onto a double-digit advantage for most of the second half en route to the 85-75 victory. It was Kuiper and Manigault that led the Lobos in the second frame. Kuiper scored 11 points including a pair of 3-pointers while Manigault scored twice from the floor and added eight free throws for 12 second-half points.

The Lobos turned Bradley over 15 times, including - in a two-minute span during UNM's first-half run.

For just the second time this season, UNM outrebounded its opponent, 40-33. The Lobos also outshot their opponent in every category. UNM was 43.3 percent (26-60) from the field, 37.5 percent (21-32) from 3-point range and 87.5 percent (21-24) from the free throw line.

UNM held Bradley to 43.1 percent from the floor (25-58), 35 percent from three (35 percent) and Bradley shot 62.1 percent from the free throw line.

Bradley outscored the Lobos in the paint 32-24 and off of turnovers 17-15, but UNM held advantage in second-half points, 16-11, and in points off of the bench, 60-11. Mathis' 23 pe ranks him tied for 13th in program history with most points off the bench.

Both the Braves and the Lobos had three players score in double figures. Mathis led all players on the night but the other 20-point scorer on the floor was Bradley's Darrell Brown, who posted 20 on 7-for-15 from the field and 3-for-6 from behind the arc. Lautier-Ogunleye followed with 16 and standout Elijah Childs was held to 13.

The Lobos return to action on Tuesday, Dec. 4 when they take on New Mexico State in Las Cruces. Tipoff is set for 7 p.m.

Game #5

		Total	3-Ptr			boun								
# Player		FG-FGA	FG-FGA	FT-FTA	Off	Def	Tot	PF	TP	Α	TO	Blk	Stl	Min
MALUACH, Makuach	f	2-8	1-4	2-2	1	5	6	4	7	1	1	0	1	28
ARROYO, Jordan	f	0-0	0-0	0-0	0	0	0	0	0	0	0	0	0	4
PERCY, Tavian	g	1-2	1-2	0-0	2	0	2	2	3	1	1	0	0	13
4 KUIPER, Dane	g	6-10	2-5	1-1	0	1	1	1	15	2	2	0	0	27
2 DRINNON, Drue	g	0-1	0-1	0-0	0	0	0	0	0	0	0	0	0	3
1 MANIGAULT, Corey		4-9	0-0	10-11	3	8	11	4	18		3	0	2	24
2 JACKSON, Vance		0-3	0-1	3-4	0	5	5	2	3	2	2	0	1	24
McGEE, Keith		2-5	1-4	0-0	0	1	1	1	5	2	1	0	2	17
s PINCHUK, Vladimir		2-3	0-0	1-2	3	2	5	4	5	0	0	0	0	12
EZZEDDINE, Karim		2-5	0-1	2-2	0	3	3	4	6	2	4	0	1	19
2 MATHIS, Anthony		7-14	7-14	2-2	2	2	4	2	23	5	3	0	1	29
Team					2	0	2							
Totals		26-60	12-32	21-24	13	27	40	24	85	15	17	0	8	200
FG % 1st Half: 15-38 39.5% FG % 1st Half: 7-21 33.3%			-22 50.0 -11 45.5		ne: I			.3%						Deadl

Bra	adley 75 • 6-3														
			Total	3-Ptr		Re	boun	ds							
==	Player		FG-FGA	FG-FGA	FT-FTA	Off	Def	Tot	PF	TP	Α	TO	Blk	Stl	Min
10	Childs, Elijah	f	4-8	0-0	5-6	2	7	9	2	13	0	3	2	2	34
12	Bar, Koch	С	4-8	0-0	0-0	6	6	12	4	8	1	2	1	0	28
05	Brown, Darrell	g	7-15	3-6	3-9	0	3	3	4	20	4	0	0	2	36
23	Lautier-Ogunleye, D.	g	2-6	0-1	3-5	1	2	3	3	7	3	1	0	0	22
25	Kennell, Nate	g	5-9	3-7	3-4	0	2	2	4	16	1	2	0	1	29
03	Pittman, Antoine		2-6	0-1	0-0	0	0	0	3	4	0	0	0	1	15
04	Brummett, Armon		0-0	0-0	0-0	0	0	0	0	0	0	1	0	0	1
13	van Bree, Luuk		1-6	1-5	0-1	1	2	3	0	3	1	2	0	0	15
22	Henry, Ja'Shon		0-0	0-0	0-0	0	0	0	0	0	0	0	0	0	0+
35	Hodgson, Jayden		0-0	0-0	4-4	0	0	0	1	4	1	2	0	0	20
	Team					1	0	1				2			
	Totals		25-58	7-20	18-29	11	22	33	21	75	11	15	3	6	200

FG % 1st Half: 12-26 46.2% 2nd half: 13-32 40.6% Game: 25-58 43.1% 3FG % 1st Half: 6-12 50.0% 2nd half: 1-8 12.5% Game: 7-20 35.0% FT% 1st Half: 2-4 50.0% 2nd half: 16-25 64.0% Game: 18-29 62.1% Officials: Dave Hall, Tommy Nunez, Rick O'Neill Technical fouls: New Mexico-None. Bradley-None Attendance: 5494

Score by periods

Game 6 - New Mexico 65, NM State 100 Dec. 4, 2018 | Pan American Center

Lobos Toppled by Aggies in Las Cruces

LAS CRUCES, N.M. --- Despite being outscored by just seven points in the second half, the first-half deficit was too great to overcome as The University of New Mexico men's basketball team fell on the road to the New Mexico State Aggies by a final score of 100-65. Freshman Drue Drinnon led the Lobos with a career-high 13 points in the second half.

"When you get absolutely dismantled like that, you're just shocked," head coach Paul Weir said. "It's probably one of the most shocking games since Boise State last year ... I thought their defense was terrific, (JoJo) Zamora was exceptional and their rebounding was really good to keep us off the glass .. There are so many different parts to this game that they just beat us.

"We have another game in three days, and it's my job to get us ready to play in three days.

The 35-point deficit marks the most for the 13th-ranked team in the nation in scoring offense in the Rio Grande Rivalry since Jan. 3, 1959 when the Lobos fell the Aggies 96-59 (37 points) in Albuquerque.

NM State (7-1) got off to a hot start with an 11-0 lead and held the Lobos (4-2) silent for the first five and a half minutes. The Lobos answered with four points off of layups from junior Karim Ezzeddine and redshirt-sophomore Keith McGee and held the Aggies scoreless for 2:47. NMSU reclaimed its' offensive dominance, however, and followed with an 18-0 run over 5:20 (from the 8:05 - 2:45 marks) to put the game out of reach

Senior Anthony Mathis broke the streak with a pair of free throws UNM closed the final 2:05 of the first half with threes from Mathis and Ezzeddine, along with a layup by sophomore Makuach Maluach.

In the first half, the Lobos were outscored 50-22, outrebounded 31-12 and outshot 44.1 percent to 21.2 percent from the field (41.7 - 26.7 from 3-point range).

The Lobos were outscored by just seven points in the second frame, 50-43. Drinnon led the second-half Lobo squad going 4-for-6 from the field, 3-for-4 from behind the arc and 2-for-4 from the foul line - all in just 10minutes. He also fueled an 8-0 run over 1:33 that included five straight points on a 3-pointer and a layup with less than four minutes left to play.

On the night, UNM was led by three players scoring in double figures including Drinnon, Ezzeddine (11) and redshirt-sophomore Vance Jackson (11). Ezzeddine and Jackson also led the Lobos in rebounds with six and eight, respectively. NMSU was led by JoJo Zamora who scored 27 points, followed by Ivan Aurrecoechea (23) and Eli Chuha (13). Chuha and Aurrecoechea finished with double-doubles, posting 10 and 11 boards, respectively.

The Lobos are set to return to action on Friday to finish off their threegame road stint with a contest against Saint Mary's in the Basketball Hall of Fame Classic at the STAPLES Center in Los Angeles, Calif. Tipoff is scheduled for 5 p.m MT.

Game #6

15 PINCHUK, Vladimir					Total	3-Ptr		Ret	oun	ds							
25 EZZEDDÍNE, Karim v 3-6 2-5 3-4 0 2 2 1 1 1 2 0 0 0 McGEE, Karim v 3-6 0-2 1-3 0 0 0 2 5 1 2 0 1 0 PRCRV, Tavian 9 0-2 0-1 0-0 0 0 0 0 0 2 5 1 2 0 1 0 PRCRV, Tavian 9 0-2 0-1 0-0 0 0 0 0 0 0 0 0 0 0 0 0 0 0 0 0	**	Player			FG-FGA	FG-FGA	FT-FTA	Off	Def	Tot	PF	TP	Α	то	Blk	Stl	Min
03 McGEK, Reith 9 2-6 0-2 1-3 0 0 0 0 2 5 1 2 0 1 09 PERCV, Tavian 9 0-2 0-1 0-0 0 0 0 0 0 0 0 0 0 0 09 PERCV, Tavian 9 0-2 0-1 0-0 0 0 0 0 0 0 0 0 0 0 00 MANIGAULACH, Makuach 9 3-11 0-2 2-2 2 3 5 2 8 1 0 0 0 0 09 MANIGAULACH, Corey 1-3 1-2 0-0 0 2 2 0 3 3 0 2 0 0 09 JACKSON, Vance 3-10 3-6 2-4 1 5 6 3 1 1 1 1 0 0 1 09 JACKSON, Vance 3-10 3-6 2-4 1 5 6 2 2 1 1 1 1 0 0 1 09 JACKSON, Vance 3-10 3-6 2-4 1 5 6 2 2 2 1 2 0 0 0 09 JACKSON, Vance 3-10 3-6 2-4 0 2 2 2 1 2 0 0 0 09 JACKSON, Vance 3-10 3-6 2-4 0 2 2 2 1 2 0 0 0 09 JACKSON, Vance 3-10 3-6 2-4 0 2 2 2 1 2 0 0 0 09 JACKSON, Vance 3-10 3-6 2-4 0 0 2 3 1 1 1 1 0 0 1 09 JACKSON, Vance 3-10 3-6 2-4 0 0 0 0 0 0 09 JACKSON, Vance 3-10 3-6 2-4 0 0 0 0 0 0 0 09 JACKSON, Vance 3-10 3-6 2-4 0 0 0 0 0 0 0 0 0 0 09 JACKSON, Vance 3-10 3-10 3-10 3-10 3-10 3-10 3-10 3-10	15	PINCHUK, Vladimi	r	f	0-4	0-0	5-8	5	3	8	3	5	1	0	2	1	14
0.2 0.1 0.0	25	EZZEDDINE, Karin	1	f	3-6	2-5	3-4	0	2	2	1	11	1	2	0	0	26
10 MALIACH, Makuach	03	McGEE, Keith		g	2-6	0-2	1-3	0	0	0	2	5	1	2	0	1	25
01 MANIGAULT, Corey 1-3 1-2 0-0 0 2 2 0 3 0 2 0 20 JACKSON, Vance 3-10 3-6 2-4 1 5 6 3 11 1 0 14 KUPER, Dane 0-6 0-4 2-2 0 2 2 2 2 1 2 0 22 DRINNON, Drue 4-7 3-4 2-4 0 1 4 13 1 <td>04</td> <td>PERCY, Tavian</td> <td></td> <td>g</td> <td>0-2</td> <td>0-1</td> <td>0-0</td> <td>0</td> <td></td> <td>0</td> <td>0</td> <td>0</td> <td>0</td> <td>0</td> <td>0</td> <td>0</td> <td>11</td>	04	PERCY, Tavian		g	0-2	0-1	0-0	0		0	0	0	0	0	0	0	11
02 JACKSON, Vance 3-10 3-6 2-4 1 5 6 3 11 1 0 1 12 DRINNON, Drue 4-6 0-4 2-2 0 2 2 2 1 2 0 1 2 0 1 2 0 0 1 1 1 1 0 1 1 0 1 1 0 1 1 0 1 0 0 1 0 0 1 0 <td>10</td> <td>MALUACH, Makuad</td> <td>:h</td> <td>g</td> <td>3-11</td> <td>0-2</td> <td>2-2</td> <td>2</td> <td>3</td> <td>5</td> <td>2</td> <td>8</td> <td>1</td> <td>0</td> <td>0</td> <td>0</td> <td>24</td>	10	MALUACH, Makuad	:h	g	3-11	0-2	2-2	2	3	5	2	8	1	0	0	0	24
14 KUPER, Dane 0-6 0-4 2-2 0 2 2 2 2 1 2 0 22 DRINNON, Drue 4-7 3-4 2-4 0 1 4 13 1 0 1 0 1 0 1 0 1 0 0 0 1 0 0 0 0 0 0 0 0 0 0 0 1 0 0 0 1 0 0 0 1 0 0 0 1 0 0 0 0 0 0 1 0 0 0 1 0	01	MANIGAULT, Core	/		1-3	1-2	0-0	0	2	2			0	2	0	0	9
22 DRINNON, Drue 4-7 3-4 2-4 0 1 4 1 3 1 0 1 22 MATHIS, Anthony 1-8 1-5 2-2 0 0 0 1 5 0 0 0 0 0 0 0 0 0 0 0 0 0 0 0 0 1 0 <td>02</td> <td>JACKSON, Vance</td> <td></td> <td></td> <td>3-10</td> <td></td> <td></td> <td>1</td> <td></td> <td>6</td> <td></td> <td>11</td> <td>1</td> <td>1</td> <td></td> <td>1</td> <td>23</td>	02	JACKSON, Vance			3-10			1		6		11	1	1		1	23
122 MATNIS, Anthrony 1-8 1-5 2-2 0 0 1 5 0 1 0 0 0 1 5 0 1 0 0 0 1 0 0 0 1 1 0 0 0 0 1 1 0 0 0 1 1 0 0 1 1 0 0 1 1 0 0 1 1 0 1 1 0 0 1 1 0 1 1 0 0 1 1 0 0 1 1 0 0 1 1 0 0 1 1 0 0 1 1 0 0 1 1 0 0 1 1 0 0 0 1 1 0	14	KUIPER, Dane			0-6	0-4	2-2	0	2	2	2	2	1	2	0	0	18
33 ARROYÓ, Jordan 1-1 0-0 0-4 2 3 5 3 2 0 0 1 1 Team Totals 18-64 10-31 19-33 10 21 31 21 65 7 11 3 7 15% Island 18-64 10-31 19-33 10 21 31 21 65 7 11 3 7 15% Island 18-64 28.1% 68-75% Island 18-65 37.5% Game: 18-64 28.1% 68-75% Island 18-65 37.5% Game: 10-31 32.3%	22	DRINNON, Drue			4-7	3-4	2-4	0	1	1	4		1	1	0	1	15
Team 0 0 0 0 Totals 18-64 10-31 19-33 10 12 13 12 165 7 11 3 7 FG % 1st Half: 7-33 21.2% 2nd half: 611 37.5% Game: 18-64 28.1% SFG % 1st Half: 415 26.7% 2nd half: 616 37.5% Game: 18-64 28.1% SFG % 1st Half: 415 26.7% 2nd half: 616 37.5% Game: 18-64 28.1% SFG % 1st Half: 615 37.5% Game: 18-64 28.1% SFG % 1st Half: 615 37.5% Game: 18-64 28.1% SFG % 18-64 18.1% SFG % 18-64	32	MATHIS, Anthony			1-8	1-5	2-2	0	0	0	1	5	0	1	0	2	23
Totals 18-64 10-31 19-33 10 21 31 21 65 7 11 3 7 FG % Ist Half: 7-33 21.2% 2nd half: 11-31 35.5% Game: 18-64 28.1% De 375% Ist Half: 4-15 26.7% 2nd half: 6-16 37.5% Game: 10-31 23.3% Ret	33	ARROYO, Jordan			1-1	0-0	0-4	2		5	3	2	0	0	1	1	12
FG % 1st Half: 7-33 21.2% 2nd half: 11-31 35.5% Game: 18-64 28.1% De 3FG % 1st Half: 4-15 26.7% 2nd half: 6-16 37.5% Game: 10-31 32.3% Ref		Team						0									
3FG % 1st Half: 4-15 26.7% 2nd half: 6-16 37.5% Game: 10-31 32.3% Ret		Totals			18-64	10-31	19-33	10	21	31	21	65	7	11	3	7	200
																	Deadba
FT % 1st Half: 4-6 66.7% 2nd half: 15-27 55.6% Game: 19-33 57.6%		6 % 1st Half: 4-15 6 % 1st Half: 4-6	26.7% 66.7%													P	ebound 9.2

NM	State 100 • 7-1														
			Total	3-Ptr		Reb	oun	ds							
**	Player		FG-FGA	FG-FGA	FT-FTA	Off	Def	Tot	PF	TP	Α	TO	Blk	Stl	Min
13	C.J. Bobbitt	f	0-2	0-1	0-0	1	2	3	1	0	2	1	0	1	15
15	Ivan Aurrecoechea	f	6-7	0-0	11-15	2	9	11	3	23	0	0	0	0	14
04	JoJo Zamora	9	9-10	6-6	3-4	0	0	0	2	27	3	1	0	1	18
10	Jabari Rice	9	2-4	1-3	0-0	0	2	2	2	5	2	1	1	0	18
12	AJ Harris	9	4-9	1-3	0-0	1	1	2	1	9	6	2	0	0	20
00	Berrick JeanLouis		0-1	0-0	0-0	0	0	0	1	0	0	1	0	0	5
01	Shunn Buchanan		0-2	0-1	0-0	0	1	1	2	0	6	5	0	0	21
03	Terrell Brown		2-11	2-8	0-0	0	4	4	2	6	0	0	0	1	20
05	Clayton Henry		0-1	0-1	0-0	1	1	2	0	0	0	1	0	0	6
11	Keyon Jones		0-1	0-1	0-1	1	1	2	3	0	0	1	0	1	12
22	Eli Chuha		6-10	0-0	1-2	3	7	10	1	13	1	0	1	1	15
23	Mohamed Thiam		2-6	2-5	0-0	0	4	4	2	6	0	1	0	2	16
25	Robert Brown		1-2	0-0	2-2	1	1	2	2	4	0	0	0	0	4
35	Johnny McCants		3-5	0-1	1-2	3	6	9	1	7	1	0	1	0	16
	Team					0	0	0							
	Totals		35-71	12-30	18-26	13	39	52	23	100	21	14	3	7	200
3FG	% 1st Half: 15-34 44.1% % 1st Half: 5-12 41.7% % 1st Half: 15-21 71.4%	2nd		1-37 54.1 -18 38.9 1-5 60.0	1% Gan	ne: 3 ne: 1 ne: 1	2-30	40	0.3% 0.0% 0.2%						Deadbal ebound 8,2

1st 2nd Total 22 43 65 50 50 100 Score by periods

Game 7 - New Mexico 60, Saint Mary's 85 Dec. 7, 2018 | STAPLES Center

Lobos Fall to Saint Mary's in BHOF Classic

LOS ANGELES, Calif. --- The University of New Mexico men's basketball team dropped a 25-point contest to Saint Mary's (CA) on Friday night, 80-65, at the STAPLES Center in Los Angeles, Calif. in the 2018 Basketball Hall of Fame Classic. The Lobos were led by redshirt-sophomore Vance Jackson who scored 12 points and tallied eight rebounds.

"These last two games have been been exposing to us in a lot of ways that we're not where we want to be," head coach Paul Weir said. "(Right now) we're 4-3, we've won some games that I was really really happy about, we've lost two games by incredibly wide margins, and we just have to keep pushing forward from here.

"Hopefully the reps that we're getting these guys, just like the reps for the guys last year, will allow us to grow as the season unfolds and make us a really good team as the season unfolds."

Just two Lobos scored in double figures on the night including Jackson and sophomore Makuach Maluach (10), followed by sophomore Vladimir Pinchuk (9). Saint Mary's (6-4) was led by a trio of double-digit scorers including Jordan Ford who went 10-for-15 from the floor en route to 28 points. Hunter was followed by Malik Fitts (15) and Tommy Kuhse (10).

The Lobos (4-3) were outshot 34.8 - 60.0 percent from the floor and 15.4 - 33.3 percent from 3-point range. Seniors Anthony Mathis and Dane Kuiper combined for 0-11 behind the arc, contributing to UNM's season-low four 3-pointers on the night. Friday night's game marks the first time this season the Lobos have failed to reach 10 or more threes.

Like the last couple of matchups, UNM got out to a slow start, getting behind by 15 points in the first 6:35 by a score of 19-4. Saint Mary's eventually pushed the lead to 17 with 7:41 left in the first but the Lobos went on an 8-2 run that included four points by Pinchuk and layups from Maluach and redshirt-sophomore Keith McGee to make it an 11-point game, 35-24.

The Gaels hit a free throw but freshman Drue Drinnon followed with a three at the 3:02 mark to cut the Saint Mary's lead back to single digits, 36-27. The comeback was short lived however, as the Gaels once again increased their lead and finished the half on top by 14, 43-29.

At halftime, UNM was shooting 38.7 percent from the floor and 20.0 percent from 3-point range compared to 53.8 and 20.0 percent for the Gaels. Mathis and Kuiper went scoreless throughout the first half including an 0-for-4 mark from behind the arc for Mathis. Kuiper registered three fouls early and saw action in just 15 minutes on the night.

The Lobos looked to capitalize on some carryover momentum from near the end of the first half, but Saint Mary's quickly dispelled that hope. The Gaels exploded for a 13-0 run, forcing Coach Weir to call a timeout, and converted it to a 17-1 run to make it a 30-point game, 60-30, just four minutes into the half.

It was then that Mathis registered his first (and only) points of the game on back-to-back jumpers. The Gaels held a 25+ lead for the remainder of the game

UNM turned the ball over just 10 times on the night and turned over Saint Mary's 15 times. Ten turnovers marks the least of any game so far this season for the Lobos while the next lowest of the season was 11 against NM State on Tuesday night - two of UNM's largest losses.

The Lobos were missing junior Corey Manigault on Friday night, sitting out due to a pregame incident that occurred Tuesday night. Manigault averages 12.8 points per game.

UNM returns to action on Tuesday night (December 11) at home against Colorado. Tipoff is scheduled for 7 p.m. on ESPN2.

Game #7

Ne	w Mexico 60 • 4-3													
			Total	3-Ptr		Rebo	ounds							
22	Player		FG-FGA	FG-FGA	FT-FTA	Off D	ef Tot	PF	TP	Α	TO	Blk	Stl	Min
15	PINCHUK, Vladimir	f	4-9	0-0	1-2	2	1 3	2	9	2	0	0	0	22
25	EZZEDDINE, Karim	f	2-5	0-1	2-3	2	1 3	3	6	2	3	0	0	24
03	McGEE, Keith	g	4-10	1-3	3-4	1	3 4	1	12	0	1	0	1	21
04	PERCY, Tavian	9	1-3	0-0	0-0	1	0 1	1	2	0	1	0	1	8
22	DRINNON, Drue	g	1-6	1-3	1-2	2	1 3	1	4	1	0	1	0	27
02	JACKSON, Vance		3-4	0-1	3-4	2	6 8		9	1	1	0	1	25
10	MALUACH, Makuach		4-11	2-7	0-1	0	0 0		10	1	1	0	0	24
14	KUIPER, Dane		1-5	0-3	0-0	0	2 2	3	2	0	0	0	0	15
32	MATHIS, Anthony		2-11	0-8	0-0	1	0 1	0	4	1	3	0	2	24
33	ARROYO, Jordan		1-2	0-0	0-0	2	0 2	0	2	0	0	0	0	10
	Team					0	0 0	1						1
	Totals		23-66	4-26	10-16	13 1	14 27	16	60	8	10	1	5	200
3FC	6 % 1st Half: 12-31 38.7% 6 % 1st Half: 2-10 20.0% 7 % 1st Half: 3-5 60.0%	2nd	half: 2	-35 31.4 -16 12.5 -11 63.6	5% Gan	ne: 4-	-26 1	4.8% 5.4% 2.5%						Deadball sebounds 4

aint	Mary's	85 •	6-4	

Sa	int Mary's 85 • 6	5-4												
			Total	3-Ptr		Rebo	ounds							
**	Player		FG-FGA	FG-FGA	FT-FTA	Off D	ef Tot	PF	TP	Α	TO	Blk	Stl	Min
24	Fitts, Malik	f	4-9	1-3	6-8	2	5 7	3	15	1	0	0	1	27
01	Hunter, Jordan	c	2-2	0-0	0-0	1	5 6	2	4	0	0	1	0	18
03	Ford, Jordan	9	10-15	2-3	6-8	1	4 5	3	28	2	5	0	0	29
10	Thomas, Elijah	9	3-6	0-2	0-0	1	1 2	3	6	3	1	0	0	18
12	Kuhse, Tommy	9	5-5	0-0	0-0	0	4 4	0	10	5	1	1	1	32
00	Krebs, Tanner		3-6	1-3	0-0	0	1 1	2	7	1	2	0	0	13
02	Clinton, Quinn		1-2	1-2	0-0	0	0 0	0	3	1	0	0	0	5
05	Perry, Jock		0-2	0-1	0-0	1	1 2	1	0	0	0	0	0	6
11	Tass, Matthias		2-2	0-0	0-0	0	2 2	2	4	1	0	2	0	16
15	Sheets, Dan		0-0	0-0	0-0	0	0 0	0	0	0	0	0	0	1
33	Clark, Kyle		1-1	0-0	0-0	0	2 2	2	2	0	0	0	0	7
35	Mudronja, Alex		1-2	0-1	0-0	0	0 0	1		0	4	0	0	14
42	Fotu, Dan		1-3	1-3	1-2	0	4 4	1	4	3	1	1	0	14
	Team						3 3				1			
	Totals		33-55	6-18	13-18	6 3	32 38	20	85	17	15	5	2	200
3F0	6 % 1st Half: 2-10	20.0% 2nd	half: 4	-29 65.5 -8 50.0 -0 0.0	0% Gan		18 33	1.0% 1.3% 1.2%						Deadball sebounds 7

Officials: Mike Scyphers, Kevin Brill, Deron White Technical fouls: New Mexico-TEAM. Saint Mary's-None.

Attendance:
AIR FORCE RESERVE BASKETBALL HALL OF FAME CLASSIC

 Score by periods
 1st
 2nd
 Total

 New Mexico
 29
 31
 60

 Saint Mary's
 43
 42
 85

Game 8 - New Mexico 75, Colorado 78 Dec. 11, 2018 | Dreamstyle Arena - The Pit

Lobos Edged by Colorado in Last-Minute Thriller

ALBUQUERQUE, N.M. --- The University of New Mexico men's basketball team trailed by just one point with seven seconds left on the clock against Pac-12 opponent Colorado on Tuesday night in Dreamstyle Arena - The Pit, but the Buffaloes closed the game with a pair of free throws to win it 78-75. Tuesday's game was featured on ESPN2 and played in front of packly 1100 of the packly 1100 of the

UNM, which led for over 32 minutes on the night, was once again led by senior Anthony Mathis who registered his third 20-point game of the season with 23 before fouling out in the final seconds. He was followed offensively by senior Dane Kuiper (11) and redshirt-sophomore Vance Jackson (10).

Mathis was back in full force Tuesday night going 4-for-4 from deep and 4-for-5 from the floor in the first frame. He finished 7-for-10 from 3-point range on the night matching his career high.

The Lobos (4-4) jumped out to an early lead on the Buffaloes (8-1), getting ahead by as much as 17 points with 7:07 left in the first half before Colorado began to close the gap, UNM led by nine at the half after CU's Deleon Brown hit a long three at the buzzer to cut a 12-point Lobo lead down to sinele digits.

In the first half, the Lobos embarked on an 11-0 run and fired at a clip of 45.7 percent from the floor while holding the Buffaloes to 36.4 percent. From 3-point range, UNM shot 41.7 percent in the first half compared to 27.3 for the Buffs. The Lobos were explosive in the first half, racking up 43 points while causing 12 turnovers for 25 points at head coach Paul Weir's targeted break-neck speed. The Lobo energy faded in the second half however, as UNM forced just one more turnover through the final 20 minutes.

"We had 10 deflections in the second half and forced one turnover. We got out to an early lead which is unusual for us. Early leads don't mean anything," Weir said. "The first half was a good 20 minutes, they might have been 20 of our better minutes of basketball on the season but when you have 10 deflections in a half you're never going to win a game.

"Our energy dropped as if we didn't know how to play with a lead and we missed some 50/50 balls that could have gotten us a few more (deflections). Hopefully we will be able to fix this going forward."

In the second half, UNM built a 14-point lead at the 15:54 mark with a 7-0 run that included layups from freshman Drue Drinnon and junior Karim Ezzeddine, as well as a three for Mathis to make it 52-38 Lobos.

Colorado whittled UNM's lead down to four over the ensuing 4:58 to make it a 52-48 game with 10:56 left. The game remained a single-digit game.

The Buffaloes continued the comeback and made it a one-point game with 8:53 left before Mathis and Jackson hit threes on a 6-2 Lobo run to push the Lobo lead back to five. Colorado responded with the next five to tie the game at 64-64 on a pair of free throws by CU's Namon Wright. The Buffaloes added two more points on a layup from McKinley Wright to take the lead, 66-64, with 4:33 left. Colorado never relinquished the advantage.

Colorado extended its lead to six for its largest lead of the game with 1:35 left but the Lobos cut it back to one, 76-75, with seven seconds left on another pair of back-to-back threes from Mathis and Jackson along with a jumper from sophomore Vladimir Pinchuk.

With the clock winding down, Mathis committed his fifth foul to stop the clock with five seconds left. The Lobos attempted to overcome a narrow one-point deficit, but CU's Lucas Siewert hit both free throws to make it a three-point game.

The Lobos fired off one last shot, a long, contested three by Jackson at the buzzer, but it didn't fall and Colorado escaped with the 78-75 win.

On the night, UNM shot 41.4 percent from the floor compared to 41.9 percent for Colorado while the Lobos outshot the Buffaloes from 3-point range 40.0 - 26.3 percent. For the seventh game out of eight this season, UNM racked up at least 10 3-pointers (10-25). UNM was outre-bounded 51-38 and capitalized on turnovers for 25 points compared to 13 for Colorado.

The Lobos are set to return to action on Sunday, Dec. 16 when they host Central Arkansas at 2 p.m. The game marks the first that highly-anticipated transfer Carlton Bragg will be eligible to compete.

Game #8

		Total	3-Ptr		Re	boun	ıds							
Player		FG-FGA	FG-FGA	FT-FTA	Off	Def	Tot	PF	TP	Α	TO	Blk	StI	Min
Lucas Siewert	f	3-6	2-4	4-4	2	4	6	4	12	0	0	1	0	20
Shane Gatling	9	2-5	0-2	1-2	0	2	2	2	5	1	3	0	0	12
Tyler Bey	9	5-8	1-2	5-6	4	8	12	2	16	0	2	5	2	30
D'Shawn Schwartz	9	0-7	0-3	3-4	2	4	6	1	3	1	0	0	0	28
McKinley Wright	9	6-12	0-1	0-3	1	7	8	2	12	3	3	0	0	32
Daylen Kountz		1-5	0-0	0-0	0	1	1	1	2	1	1	0	1	8
Alexander Strating		1-1	0-0	0-0	0	0	0	3	2	1	2	0	0	9
Namon Wright		2-4	0-2	4-5	0	2	2	1	8	2	0	0	1	15
Deleon Brown		2-8	1-4	3-6	0	0	0	2	8	1	1	0	1	26
Evan Battey		4-6	1-1	1-2	3	6	9	0	10	0	1	0	0	20
Team					2	3	5							
Totals		26-62	5-19	21-32	14	37	51	18	78	10	13	6	5	200

3FG % 1st Half: 3-11 27.3% 2nd half: 2-8 25.0% Game: 5-19 26.3% FT % 1st Half: 7-13 53.8% 2nd half: 14-19 73.7% Game: 21-32 65.6%

146	W Mexico /3 • 4-4														
			Total	3-Ptr		Re	boun	ds							
	Player		FG-FGA	FG-FGA	FT-FTA	Off	Def	Tot	PF	TP	Α	TO	Blk	Stl	Min
15	PINCHUK, Vladimir	f	2-6	0-0	0-2	2	3	5	2	4	1	1	0	1	18
02	JACKSON, Vance	9	4-16	2-6	0-2	3	5	8	3	10	3	2	0	1	27
14	KUIPER, Dane	9	4-8	0-2	3-3	0	2	2	3	11	2	1	0	1	27
22	DRINNON, Drue	9	1-2	0-1	0-0	0	1	1	2	2	6	2	0	2	26
32	MATHIS, Anthony	9	7-11	7-10	2-3	0	1	1	5	23	1	1	0	2	34
01	MANIGAULT, Corey		3-10	0-0	2-4	0	5	5	1	8	0	1	0	0	13
03	McGEE, Keith		3-6	0-2	0-0	1	0	1	2	6	1	0	1	0	15
04	PERCY, Tavian		0-1	0-0	0-0	0	1	1	1	0	0	0	0	0	5
10	MALUACH, Makuach		2-6	1-4	0-0	0	2	2	4	5	0	1	1	0	14
25	EZZEDDINE, Karim		3-4	0-0	0-0	1	6	7	2	6	0	0	1	0	21
	Team					1	4	5							
	Totals		29-70	10-25	7-14	8	30	38	25	75	14	9	3	7	200
3FG	% 1st Half: 16-35 45.7% % 1st Half: 5-12 41.7% % 1st Half: 6-10 60.0%	2nd		-35 37.1 -13 38.5 -4 25.0	5% Gan	ne:	29-70 10-25 7-14	40	.4% 1.0%						Deadball ebounds 3

Officials: Kipp Kissinger,Verne Harris,John Higgi Technical fouls: Colorado-None. New Mexico-No

2018-19 Men's Basketball. Round: 0. Colorado vs New Mexico. Played

Game 9 - New Mexico 82, Central Arkansas 70 Dec. 16, 2018 | Dreamstyle Arena - The Pit

Maluach, Bragg Lead Lobos Past Central Arkansas

ALBUQUERQUE, N.M. --- Sophomore Makuach Maluach scored a season-high 22 points while redshirt-junior Carlton Bragg tallied 16 in his first game on the floor as a Lobo to power UNM to an 82-70 victory over the visiting Central Arkansas Bears inside Dreamstyle Arena - The Pit on Sunday afternoon.

Over 10,000 fans roared at the 14:58 mark of the first half when Bragg touched the court for the first time in a year and a half coming off of sitting as an NCAA Division I transfer. Bragg scored just four points in the first half as he was getting acclimated to competition, but finished with a career-high 16 points and seven rebounds (he posted 15 points twice while at Kansas).

"When (Carlton) made his first two free throws right out of the gate, I felt good," head coach Paul Weir said of Bragg's performance. "I felt like he's not too excited... he calmly stepped up, made two free throws. That first layup or two, I think he was a little off, but as the game went on, he was able to turn and finish around the rim. I thought he did a pretty good job tonight."

With the win, the Lobos improve to 5-4 on the season while UCA falls to 4-6.

Maluach completed his breakout afternoon with his 22 points on four threes and 8-for-11 from the field along with a career-high seven rebounds. Junior Karim Ezzeddine also had a standout day finishing just one rebounds short of his first double-double of the season with 10 points and nine rebounds marking just the second time this season he has scored in double digits.

Freshman Drue Drinnon notched season-best numbers with seven assists and four rebounds while collecting a pair of steals. He also leads UNM with 24 assists on the season.

Four Lobos scored in double figures including Maluach, Bragg, Ezzeddine and senior Anthony Mathis who posted 13 including four 3-pointers on the night for his seventh double-digit game of the season.

"I think that it was (Makuach's) best breakout game of the year, and not just because he made some threes," Weir said. "It was the best offensive rebounding game and he had some energy to him ... That was really encouraging to see him come forward."

The Lobos got out to a seven-point lead in the first six minutes, 13-6, before the Bears went on an 11-4 run to tie it at 17-17 with just less than 10 minutes on the clock. The score differential remained under five for the remainder of the half until Mathis hit a three at the 2-13 mark to make it a five-point game, 35-30.

A Bear dunk followed by a pair of Mathis free throws and a layup from junior Corey Manigault made it a six-point lead for UNM, 38-32, which was extended to eight at the half after Bragg's first bucket as a Lobo with 13 seconds left, 40-32. Manigault also posted eight rebounds on

The Lobos forced a trio of turnovers in the final five minutes of the half en route to the break and forced nine on the night. UNM outshot the Bears 43.3 - 37.8 percent in the first half and held UCA to 16.7 percent from behind the arc (2-12). The Lobos were 6-for-16 from three in

Bragg picked up where he left off in the second half with his second layup of the game just 14 seconds into the frame for UNMs first double-digit lead of the day, 42-32. UNM went on an 11-3 run with 15:39 left that included back-to-back threes from Maluach and redshirt-sophomore Keith McGee and was capped by another layup from Bragg, 61-47 Lobos.

UNM's largest lead of the game came at the 10:58 mark when Bragg made it a 15-point game, 65:50. UCA battled back to cut UNM's lead to nine, 67:58, with 8:43 to play but a three from freshman Tavian Percy, his second of the season, pushed the Lobo lead back to 12.

After the final media timeout of the game with the Lobos leading by nine, Central Arkansas cut the Lobo lead to six on a three from UCAs Eddy Kayouloud before UNM closed on a 10-4 run that included back-to-back Mathis threes and a Maluach dunk.

On the night, UNM shot 45.5 percent from the floor, 30.6 from three, while holding UCA to 39.4 and 25.0 percent, respectively. The Lobos outscored UCA from the bench 60-22 and outrebounded the Bears 49-38 for the largest rebound margin of an opponent this season (11)

Sunday night marked the eighth game this season that UNM has scored at least 10 3-pointers. UCA had four players score in double figures including Kayouloud (10), Khaleem Bennet (14), Hayden Koval (11) and Jared Chatham (10).

UNM is set to return to action in just two days as the Lobos take on North Texas (10-1) on Tuesday night in Dreamstyle Arena - The Pit at $7~\rm p.m.$

Game #9

Ce	ntral Ark. 70 • 4-6														
			Total	3-Ptr		Rel	oour	ıds							
22	Player		FG-FGA	FG-FGA	FT-FTA	Off	Def	Tot	PF	TP	Α	TO	Blk	Stl	Min
22	Tanner Schmit	f	3-4	1-2	0-0	1	1	2	1	7	0	1	0	0	14
15	Hayden Koval	с	5-9	1-3	0-0	2	6	8	4	11	1	2	3	1	30
04	Khaleem Bennett	g	7-9	0-0	0-0	1	2	3	4	14	2	0	0	1	27
25	Thatch Unruh	g	3-13	2-7	0-0	1	1	2	2	8	4	3	0	4	34
55	Deandre Jones	g	1-10	1-4	5-6	2	5	7	3	8	5	3	0	1	34
00	SK Shittu		1-1	0-0	0-0	0	1	1	0	2	0	0	0	0	9
14	Eddy Kayouloud		3-11	1-5	3-4	2	2	4	1	10	0	1	0	0	17
20	Matthew Mondesir		0-6	0-1	0-1	0	3	3	1	0	2	1	1	0	21
24	Jared Chatham		5-8	0-2	0-2	2	2	4	2	10	1	0	0	1	13
33	Jordan Grant		0-0	0-0	0-0	0	0	0	0	0	0	0	0	0	1
	Team					2	2	4							
	Totals		28-71	6-24	8-13	13	25	38	18	70	15	11	4	8	200

FG % 1st Half: 14-37 37.8% 2nd half: 14-34 41.2% Game: 28-71 39.4% 3FG % 1st Half: 2-12 16.7% 2nd half: 4-12 33.3% Game: 6-24 25.0% FT % 1st Half: 2-2 10.0, 2nd half: 6-11 54.5% Game: 8-13 61.5%

Ne	w Mexico 82 • 5-4														
			Total	3-Ptr		Rel	bour	nds							
22	Player		FG-FGA	FG-FGA	FT-FTA	Off	Def	Tot	PF	TP	Α	TO	Blk	Stl	Min
15	PINCHUK, Vladimir	f	2-2	0-0	0-0	0	0	0	1	4	0	1	0	0	10
02	JACKSON, Vance	g	0-1	0-0	1-2	0	5	5	0	1	1	2	0	1	16
14	KUIPER, Dane	g	0-5	0-4	0-0	0	1	1	1	0	1	3	1	0	14
22	DRINNON, Drue	g	1-5	1-3	1-2	1	3	4	1	4	7	2	0	2	22
32	MATHIS, Anthony	g	4-15	4-15	1-2	0	4	4	1	13	1	0	0	0	29
01	MANIGAULT, Corey		2-2	0-0	0-0	2	6	8	3	4	1	2	0	0	14
03	McGEE, Keith		1-3	1-2	0-0	0	0	0	0	3	4	1	0	1	15
04	PERCY, Tavian		2-4	1-3	0-0	1	0	1	1	5	0	0	0	0	11
10	MALUACH, Makuach		8-11	4-6	2-4	4	3	7	2	22	2	2	1	1	29
25	EZZEDDINE, Karim		3-6	0-2	4-4	5	4	9	4	10	1	1	1	0	17
35	BRAGG, Carlton		7-12	0-1	2-3	2	5	7	1	16	0	1	0	1	23
	Team					1	2	3				1			
	Totals		30-66	11-36	11-17	16	33	49	15	82	18	16	3	6	200

FG % 1st Half: 13-30 43.3% 2nd half: 17-36 47.2% Game: 30-66 45.5% 3FG % 1st Half: 6-16 37.5% 2nd half: 5-20 25.0% Game: 11-36 30.6% FT % 1st Half: 8-10 85.0% 2nd half: 3-7 42.9% Game: 11-17 64.7%

Officials: Steve Olson,Kelly Pfeifer,Randy McCall Technical fouls: Central Ark.-Khaleem Bennett. New Mexico-MANIGAULT, Core Attendance: 10882 2018-19 Men's Basketball. Round: 0. Central Ark. vs New Mexico. Played at .

Score by periods	1st	2nd	Total
Central Ark.		38	
lew Mexico	40	42	82

Game 10 - New Mexico 65, North Texas 74 Dec. 18, 2018 | Dreamstyle Arena - The Pit

Mathis Scores 20, Lobos Fall to (RV) North Texas

ALBUQUERQUE, N.M. --- The University of New Mexico men's basketball team dropped a nine-point contest to (RV) North Texas on Tuesday night, 74-65, inside Dreamstyle Arena - The Pit. Senior Anthony Mathis led the Lobos in scoring for the fourth time this season with 20 points, also marking the fourth time this season he has scored 20 or more.

The Mean Green (11-1) is currently receiving votes in the Top 25 USA Today Poll and jumped out to an early lead over the Lobos (5-5), putting UNM at a nine-point disadvantage within the first six minutes. UNM made its first five points off of free throws, but failed to score from the floor until sophomore Makuach Maluach hit a three at the 12:53 mark to make it 12-8 UNT.

Mathis went 4-for-8 from the floor, 1-for-5 from three and went a perfect 11-for-11 from the foul line for a new career-high. Tuesday night marks his fourth game this season shooting perfect from the stripe.

Redshirt-sophomore Keith McGee finished second on the squad with 11 points including a 3-for-5 showing from behind the arc. At the half, he was 3-for-3 in just 12:11 on the court. He was one of three Lobos to score in double figures including redshirt-sophomore Vance Jackson who posted 10 on 4-for-6 from the floor and 2-for-4 from 3-point range.

Defensively, UNM was outrebounded 31-29, led by redshirt-junior Carlton Bragg with seven in his second game of the season. He was followed by junior Corey Manigault (6) and Jackson (5). Bragg also collected three steals on the night en route to UNM's season-high nine.

"I thought for parts of the game we did really well. Unfortunately, offensively we couldn't get going in the first half, and we couldn't get any momentum behind us," head coach Paul Weir said. "The turnovers really hurt us and gave them a lot of breakout opportunities ... (With) a team of that caliber, it's hard

After North Texas built the early lead, the Lobos surged back to close a nine-point deficit in just 1:13 in the middle of the first half. Mathis was fouled on a three and hit all three from the stripe to make it 17-11 before McGee hit a fast-break three to close it to three points, 17-14.

A Mathis steal led to yet another three from Jackson to tie it 17-17, capping the 9-0 run. North Texas responded with a 10-0 run over 2:51 however, reclaiming the lead 27-17 with 5:41 left in the half. UNM went on a 10-2 run to close it back to a two-point game, 29-27, before UNT took off for a six-point differential at the half, 35-29.

UNM was held shooting at just 28.6 percent from the floor in the first frame but fired 41.7 percent from three and 92.3 percent from the free throw line. North Texas shot 46.7 from the floor in the first half but just 30.0 percent behind the arc and 57.1 percent from the stripe.

In the second half, the Lobo defense held UNT without a bucket for nearly three minutes before allowing the Mean Green to increase a five-point lead to 12 at the 15:37 mark (42-30). The Lobos would get no closer than four the rest of the way as North Texas posted its largest lead of 13 with 5:41 left on the clock.

While UNM posted its second-lowest point total on the season in the contest (65), North Texas's defensive unit entered Tuesday's game allowing just 58.7 points per game. UNM finished shooting 36.4 percent from the floor, 30.4 percent from three and 83.9 percent from the free throw line.

UNM was outscored in the paint 44-18 and in second-chance points 16-9. The Lobos forced 17 turnovers but committed 21.

New Mexico returns to action on Saturday night as it faces 2018 NCAA Tournament team Penn, continuing the competitive holiday home stand at Dreamstyle Arena - The Pit at 2 p.m.

Game 11 - New Mexico 65, Penn 75 Dec. 22, 2018 | Dreamstyle Arena - The Pit

Lobo Comeback Not Enough, Penn Prevails 75-65

ALBUQUERQUE, N.M. --- After going down by as many as 15 points early in the first half, The University of New Mexico men's basketball team tied it up, took the lead and threatened Penn until the final minutes on Saturday afternoon in Dreamstyle Arena - The Pit, but the Quakers ultimately broke a 61-61 tie with six minutes left to win it 75-65.

The Lobos were outshot 47.5 percent to 39.3 percent from the floor while finishing a season-low 43.5 percent (10-23) from the free-throw line. Despite its offensive struggles on Saturday, UNM debuted a new zone defense that helped even out points in the paint as Penn outscored the Lobos down low just 38-30.

"(The zone) was great in the first half, at almost double the success rate of our man (defense), but early in the second half they were scoring against our man (defense)," head coach Paul Weir said. "We probably stayed in the zone a little too long, and I thought Penn got into a little bit of a rhythm there towards the end of the second half.

"I really believe in this team ... We have enough. We did some things today that hinted at what I need to work on to piece the team together further."

For the fifth time this season, LINM had four Lobos score in double figures led by senior Anthony Mathis, redshirt-junior Carlton Bragg, and redshirt-soph-omore Keith McGee, who each posted 13 points. Redshirt-sophomore Vance Jackson scored 10 and finished two rounds short of a double-double with eight rebounds.

Jackson and Manigault led in rebounds with eight apiece followed by Bragg who collected seven for his third-straight game. The Lobos and the Quakers each emerged with 41 rebounds on the night while UNM posted 13 offensive boards to just nine for Penn.

Penn jumped out to an early 10-point lead (12-2) in the first 6:18 and extended the lead to 15 points at the 12:24 mark (19-4) for the largest Quaker lead of

The Lobos responded with a 20-5 run over 6:43 to tie the game at 24-24 with 5:41 left in the half. The run included 10-straight points by Mathis on a pair of free throws, a pair of threes and a jumper to make it a seven-point game 21-14.

The run continued with a pair of free throws by Manigault, a Jackson 3-pointer, a Mathis fast-break three and was capped by a layup from sophomore Vladimir Pinchuk, assisted by Jackson.

The Quakers went up by two on a jump shot by the game's second-leading scorer Michael Wang (19 points) before a three from Jackson gave the Lobos their first lead of the game, 27-26 with 5:28 to go in the half.

The teams went back and forth throughout the remainder of the half and the Quakers reclaimed the lead and extended it to six points before Jackson made it a four-point game with 47 seconds left for the 42-38 halftime score.

UNM came out of the break with a fast-break layup from Bragg to make it a two-point game, 42-40 Penn, and UNM kept the Quaker offense in check, allowing just a six-point advantage through the first 4:26.

Penn made it an eight-point game at the 14:37 mark before UNM embarked on another comeback run, going 9-0 to take a one-point lead on back-to-back threes from McGee and freshman Drue Drinnon at the 11:06 mark.

UNM went down by three with 10:08 left but powered back for another one-point advantage on a Bragg layup, 57-56, for the Lobos' last lead of the game.

The squads tied twice more at 59-59 and 61-61 before the Lobo steam ran out and Penn closed on a 14-4 run for the 10-point win.

"Our coaches are putting us in the right position to be successful," Mathis said. "We need to get a little bit more disciplined and we need to get better at finishing out games. That will come with experience and we'll learn how to finish some basketball games."

The Lobos are set to return to action on Sunday, Dec. 30 as they travel to Hobbs, N.M. to take on the University of the Southwest at Ralph Tasker Arena. Tipoff is scheduled for 2 p.m.

Game #10

No	rth Texas 74 • 11-1														
			Total	3-Ptr			bour	nds							
::	Player		FG-FGA	FG-FGA	FT-FTA	Off	Def	Tot	PF	TP	A	TO	Blk	Stl	Min
24	Zachary Simmons	f	3-4	0-0	0-0	4	4	8	2	6	4	1	0	1	30
00	Ryan Woolridge	g	4-9	1-1	2-2	1	4	5	1	11	7	3	0	6	38
02	Jorden Duffy	g	5-10	0-3	4-6	0	5	5	1	14	1	1	0	4	30
03	Roosevelt Smart	g	5-13	2-7	2-2	0	0	0	3	14	1	0	0	3	28
23	Michael Miller	g	4-6	1-2	2-2	1	1	2	3	11	0	5	0	0	18
01	Umoja Gibson		2-3	1-2	0-0	0	1	1	5	5	0	3	0	0	15
10	Jahmiah Simmons		4-7	1-1	0-2	1	2	3	3	9	0	1	0	0	22
20	Tope Arikawe		2-4	0-1	0-0	1	0	1	3	4	0	0	1	1	10
55	DJ Draper		0-0	0-0	0-0	0	1	1	2	0	1	0	0	1	9
	Team					2	3	5				3			
	Totals		29-56	6-17	10-14	10	21	31	23	74	14	17	1	16	200
3F0	Totals 29-56 6-17 10-14 10 21 31 23 74 14 17 1 16 200														

Ne	w Mexico 65 • 5-5														
			Total	3-Ptr		Reb	ounc	ds .							
22	Player		FG-FGA	FG-FGA	FT-FTA	Off D	Def 1	Tot	PF	TP	Α	TO	Blk	Stl	Min
01	MANIGAULT, Corey	f	0-3	0-0	2-2	3	3	6	0	2	0	2	0	0	13
25	EZZEDDINE, Karim	f	0-2	0-1	3-4	3	2	5	4	3	0	0	2	1	28
03	McGEE, Keith	g	4-7	3-5	0-0	0	0	0	1	11	2	2	0	0	24
10	MALUACH, Makuach	g	3-10	1-6	2-4	0	1	1	3	9	0	4	1	2	17
22	DRINNON, Drue	g	0-2	0-1	3-4	0	1	1	2	3	1	2	0	1	11
02	JACKSON, Vance		4-6	2-4	0-0	4	1	5	1	10	1	5	0	0	29
04	PERCY, Tavian		0-0	0-0	0-0	0	0	0	0	0	0	2	0	0	4
15	PINCHUK, Vladimir		0-0	0-0	1-2	0	0	0	1	1	0	1	0	1	12
32	MATHIS, Anthony		4-8	1-5	11-11	0	3	3	2	20	5	2	1	1	35
35	BRAGG, Carlton		1-6	0-1	4-4	0	7	7	3	6	0	1	0	3	27
	Team					0	1	1							
	Totals		16-44	7-23	26-31	10	19	29	17	65	9	21	4	9	200
3FG	5 % 1st Half: 6-21 28.6% 5 % 1st Half: 5-12 41.7% F % 1st Half: 12-13 92.3%	2nd	half: 2	-23 43.5 -11 18.2 -18 77.8	2% Gar	ne: 7	5-44 -23 5-31	30	.4% .4% .9%						Deadball sebounds 2

Officials: Shawn Lehigh, Deron White, Chris Rastatter Technical fouls: North Texas-None. New Mexico-None. Attendance: 9944 2018-19 Men's Basketball. Round: 0. New Mexico vs North Texas. Played at

Score by periods	1st	2nd	Total
North Texas	35	39	74
New Mexico	29	36	65

Game #11

Penn 75 • 10-2													
	Total	3-Ptr		Reb	oun	ds							
## Player	FG-FGA	FG-FGA	FT-FTA	Off	Def	Tot	PF	TP	A	то	Blk	StI	Min
23 Michael Wang	8-15	0-4	3-6	3	6	9	3	19	0	3	1	3	34
25 AJ Brodeur f	9-14	0-0	2-4	0	9	9	3	20	4	3	0	2	37
02 Antonio Woods	0-5	0-2	0-0	1	2	3	5	0	6	4	0	0	26
12 Devon Goodman	4-9	1-2	4-5	0	5	5	0	13	2	2	0	0	37
20 Bryce Washington g	3-8	2-5	1-2	1	2	3	1	9	0	0	0	0	28
03 Jake Silpe	3-6	1-3	0-0	0	2	2	3	7	2	2	0	0	23
os Jackson Donahue	2-4	2-4	1-1	1	1	2	1	7	1	0	0	0	5
13 Eddie Scott	0-0	0-0	0-0	0	0	0	1	0	0	0	0	1	3
24 Jarrod Simmons	0-0	0-0	0-0	1	2	3	2	0	1	0	0	0	7
Team				2	3	5							
Totals	29-61	6-20	11-18	9	32	41	19	75	16	14	1	6	200
FT % 1st Half: 6-9 66.7% 2r	d half: 2 d half: 5	5-9 55.6		ne: 6 ne: 1	5-20 1-18		.1%						ebound: 2
				ne: 1		61							
FT % 1st Half: 6-9 66.7% 2r	d half:	-9 55.6	5% Gar	ne: 1	1-18 ioun Def	ds Tot	.1%	TP	A	то	Blk		2
FT % 1st Half: 6-9 66.7% 2r New Mexico 65 • 5-6	d half:	3-Ptr FG-FGA 0-0	5% Gar	ne: 1	1-18 ioun Def	ds Tot	.1% PF 0	2	0	0	0	Sti 0	2
FT % 1st Half: 6-9 66.7% 2r New Mexico 65 • 5-6 ## Player 15 PINCHUK, Vladimir 25 EZZEDDINE, Karim	Total FG-FGA	3-Ptr FG-FGA 0-0 0-2	FT-FTA 0-0 0-2	Reb	1-18 ioun Def 3 2	ds Tot 3	.1% PF 0 3	2	0	0	0	Sti 0 2	Min 15 18
FT % 1st Half: 6-9 66.7% 2r New Mexico 65 • 5-6 ## Player 15 PINCHUK, Vladimir # 25 EZZEDDINE, Karim # 25 BRAGG, Carlton #	Total FG-FGA 1-2 1-6 6-9	3-Ptr FG-FGA 0-0 0-2 0-1	FT-FTA 0-0 0-2 1-3	Reb Off 0	1-18 loun Def 3 2	ds Tot 3 7	PF 0 3 4	2 13	0 1 0	0 2 2	0	Stl 0 2 2 2	Min 15 18 27
FT % 1st Half: 6-9 66.7% 2r New Mexico 65 • 5-6 ## Player 15 PINCHUK, Vladimir 25 EZZEDDINE, Karim	Total FG-FGA 1-2 1-6 6-9 1-3	3-Ptr FG-FGA 0-0 0-2 0-1 0-2	FT-FTA 0-0 0-2 1-3 0-0	Reb Off 0	1-18 loun Def 3 2 6	ds Tot 3 3 7	PF 0 3 4 1	2 13 2	0 1 0 2	0 2 2 2	0 0 0	Stl 0 2 2 0	Min 15 18 27 21
FT % 1st Half: 6-9 66.7% 2r New Mexico 65 • 5-6 ## Player 15 PINCHUK, Vladimir 25 EZZEDDINE, Karim 35 BRAGG, Carlton 10 MALUACH, Makuach 22 MATHIS, Anthony 38 MATHIS, Anthony 39 MATHIS, Anthony	Total FG-FGA 1-2 1-6 6-9 1-3 4-13	3-Ptr FG-FGA 0-0 0-2 0-1 0-2 3-7	FT-FTA 0-0 0-2 1-3 0-0 2-2	Ret Off 0 1 1 0 0	1-18 loun Def 3 2 6 0 5	ds Tot 3 7 0 5	PF 0 3 4 1 3	2 13 2 13	0 1 0 2 4	0 2 2 2 3	0 0 0 0	Stl 0 2 2 0 1	Min 15 18 27 21 34
FT % 1st Half: 6-9 66.7% 2st New Mexico 65 • 5-6 ss Player 15 PINCHUK, Vladimir 15 EZZEDDINE, Karim 15 BRAGG, Carlton 16 MALUACH, Makuach 17 MALUACH, Makuach 18 MATHIS, Anthony 19 MANIGAUT, Corey 10 MANIGAUT, Corey 10 MANIGAUT, Corey	Total FG-FGA 1-2 1-6 6-9 1-3 4-13 4-11	3-Ptr FG-FGA 0-0 0-2 0-1 0-2 3-7 0-0	FT-FTA 0-0 0-2 1-3 0-0 2-2 5-8	Ret Off 0 1 1 0 0 4	1-18 loun Def 3 2 6 0 5 4	ds Tot 3 7 0 5	PF 0 3 4 1 3 2	2 13 2 13 13	0 1 0 2 4 2	0 2 2 2 3 2	0 0 0 0 1	Stl 0 2 2 0 1 1 1	Min 15 18 27 21 34 23
FT % 1st half: 6-9 66.7% 2/ New Mexico 65 • 5-6 ## Player 15 PINCHUK, Vladimir 25 EZZEDDINE, Karim 10 MALUACH, Makuach 20 MATHIS, Anthony 10 MANIGAULT, Corey 2 JACKSON, Vance	Total FG-FGA 1-2 1-6 6-9 1-3 4-13 4-11 3-9	3-Ptr FG-FGA 0-0 0-2 0-1 0-2 3-7 0-0 2-6	FT-FTA 0-0 0-2 1-3 0-0 2-2 5-8 2-8	Reb Off 0 1 1 0 0 4	1-18 Def 3 2 6 0 5 4	ds Tot 3 7 0 5 8	PF 0 3 4 1 3 2 2 2	2 13 2 13 13	0 1 0 2 4 2	0 2 2 2 3 2 2	0 0 0 0 1	Stl 0 2 2 0 1 1	Min 15 18 27 21 34 23 34
FT % 1st Half: 6-9 65.7% 2/ New Mexico 65 • 5-6 *** Player 15 PINCHUK, Vladimir 15 PINCHUK, Vladimir 15 EZZEDDINE, Karim 15 BRAGG, Cartton 16 MALUACH, Makuach 22 MATHIS, Anthony 16 MANIGALUT, Corey 17 JACKSON, Vance 18 MCGEE, Keith	Total FG-FGA 1-2 1-6 6-9 1-3 4-13 4-11 3-9 3-7	3-Ptr FG-FGA 0-0 0-2 0-1 0-2 3-7 0-0 2-6 1-3	FT-FTA 0-0 0-2 1-3 0-0 2-2 5-8 2-8 0-0	Reb Off 0 1 1 0 0 4 2	1-18 Def 3 2 6 0 5 4 6	ds Tot 3 3 7 0 5 8 8	PF 0 3 4 1 3 2 2 5	2 13 2 13 13 10 7	0 1 0 2 4 2 3	0 2 2 2 3 2 2 1	0 0 0 0 1 0 0	Sti 0 2 2 0 1 1 1	Min 15 18 27 21 34 23 34 16
FT % 1st Half: 6-9 65.7% 27 New Mexico 65 • 5-6 **** Player* *** Service Android Player* *** MATHIS, Anthony *** MATHIGAULT, Corey *** JACKSON, Vance *** MCGEE, Keith *** DRINNON, Drue *** DRINNON, Drue	Total FG-FGA 1-2 1-6 6-9 1-3 4-13 4-11 3-9	3-Ptr FG-FGA 0-0 0-2 0-1 0-2 3-7 0-0 2-6	FT-FTA 0-0 0-2 1-3 0-0 2-2 5-8 2-8	Reb Off 0 1 1 0 0 4 2 0	1-18 Def 3 2 6 0 5 4 6	ds Tot 3 7 0 5 8 8 1	PF 0 3 4 1 3 2 2 2	2 13 2 13 13	0 1 0 2 4 2	0 2 2 2 3 2 2	0 0 0 0 1	Stl 0 2 2 0 1 1	Min 15 18 27 21 34 23 34
TT % 1st Half: 6-9 65.7% 27 New Mexico 65 • 5-6 New Mexico 65 • 5-6 PINCHUK, Vladimir 25 EZEDDINE, Karim 36 BARGG, Carton and 37 MANIGALUT, Corey 31 ACKSON, Vance 30 MCGE, Keith 22 DRINNON, Drue Team	Total FG-FGA 1-2 1-6 6-9 1-3 4-13 4-11 3-9 3-7 1-1	3-Ptr FG-FGA 0-0 0-2 0-1 0-2 3-7 0-0 2-6 1-3 1-1	FT-FTA 0-0 0-2 1-3 0-0 2-2 5-8 2-8 0-0 0-0	Reb Off 0 1 1 0 0 4 2 0 1 4	1-18 noun Def 3 2 6 0 5 4 6 1 0	ds Tot 3 3 7 0 5 8 8 1 1 5	PF 0 3 4 1 3 2 2 5 1	2 13 2 13 13 10 7 3	0 1 0 2 4 2 3 3 2	0 2 2 2 3 2 2 1	0 0 0 0 1 0 0 0	Sti 0 2 2 0 1 1 1 1 0 0	Min 15 18 27 21 34 23 34 16 12
FT % 1st Half: 6-9 65.7% 27 New Mexico 65 • 5-6 27 Player 28 29 Player 39 BRAGG, Carlon 30 MATHIS, Anthony 30 MATHIS, Anthony 30 MANIGAULT, Corey 30 MCGEE, Keith DRINNON, Drue	Total FG-FGA 1-2 1-6 6-9 1-3 4-13 4-11 3-9 3-7	3-Ptr FG-FGA 0-0 0-2 0-1 0-2 3-7 0-0 2-6 1-3 1-1	FT-FTA 0-0 0-2 1-3 0-0 2-2 5-8 2-8 0-0	Reb Off 0 1 1 0 0 4 2 0 1 4	1-18 noun Def 3 2 6 0 5 4 6 1 0	ds Tot 3 7 0 5 8 8 1	PF 0 3 4 1 3 2 2 5 1	2 13 2 13 13 10 7 3	0 1 0 2 4 2 3	0 2 2 2 3 2 2 1	0 0 0 0 1 0 0	Sti 0 2 2 0 1 1 1	Min 15 18 27 21 34 23 34 16 12

Officials: Ronnie Hernandez, Randy Heimerman, Michael Irving Technical fouls: Penn-None. New Mexico-TEAM. Attendance: 1037. 2018-19 Men's Basketball. Round: 0. New Mexico vs Penn. Pla

etball. Round: 0. New Mexico vs Penn. Played at

Score by periods	1st	2nd	Total
Penn	42	33	75
New Mexico	38	27	65