

ANDY GROSSMAN • ASSOCIATE ATHLETICS DIRECTOR/STRATEGIC COMMUNICATIONS • 4505 MARYLAND PARKWAY • LAS VEGAS • NV • 89154-0004 OFFICE: 702-895-3995 · CELL: 702-630-3949 · EMAIL: ANDY.GROSSMAN@UNLV.EDU · TWITTER: @UNLVSID MONDAY, JANUARY 7, 2019

2018-19 SCHEDULE/RESULTS

MW	cord:	Home: 6-3 Away: 1-1 Neutral: 1-2						
Date	Opponent	Time/Res.	<u>TV</u>					
11/2	MSU Billings (Exhibition)	W, 83-81	MWN/UNLVRebels.com					
11/10	LOYOLA MARYMOUNT	L, 61-50	AT&T SportsNet					
11/13		W, 72-51	MWN/UNLVRebels.com					
11/16	OAKLAND	W, 74-61	MWN/UNLVRebels.com					
11/20	PACIFIC	W, 96-70	AT&T SportsNet					
11/23		W, 76-71	MWN/UNLVRebels.com					
11/28		L, 72-64	AT&T SportsNet					
12/1	CINCINNATI	L, 65-61	CBS Sports Network					
12/8	at Illinois	L, 77-74	Big Ten Network					
12/15		W, 92-90 (OT)						
12/22		W, 73-59	ESPNU					
12/23		L, 84-79	ESPN2					
12/25	vs. Bucknell #	L, 97-72	ESPNU					
1/2	COLORADO STATE *	W, 78-76	CBS Sports Network					
1/5	WYOMING *	W, 68-56	ESPNU					
1/8	at New Mexico *	8:00 PM	ESPN2					
1/16		8:00 PM	ESPNU					
1/19	SAN JOSÉ STATE *	4:30 PM	AT&T SportsNet					
1/22	NEW MEXICO *	7:00 PM	CBS Sports Network					
1/26	at San Diego State *	5:00 PM	CBS Sports Network					
1/29	UNR *	8:00 PM	ESPN2					
2/2	at Utah State *	1:30 PM	AT&T SportsNet					
2/6	at Boise State *	8:00 PM	ESPNU					
2/9	FRESNO STATE *	2:00 PM	ESPN3					
2/12	AIR FORCE *	7:30 PM	CBS Sports Network					
2/16	at San José State *	2:00 PM	AT&T SportsNet					
2/19	at Wyoming *	7:00 PM	CBS Sports Network					
2/23	SAN DIEGO STATE *	7:00 PM	ESPNU					
2/27	at UNR *	8:00 PM	CBS Sports Network					

3/13-16 MW TOURNAMENT % Home games in BOLD CAPS

BOISE STATE '

at Colorado State

~ - Mountain West/Missouri Valley Challenge @ - at T-Mobile Arena, Las Vegas (precedes Saint Mary's vs. LSU)

7:30 PM

1:00 PM

CBS Sports Network

ESPN3

- Hawaiian Airlines Diamond Head Classic, Honolulu, Hawaii

* - Mountain West game

3/2

3/9

% - Mountain West Tournament, Thomas & Mack Center, Las Vegas All times Pacific

OUICK FACTS

Location:	Las Vegas, NV 89154
Founded:	
Enrollment:	
Nickname:	Runnin' Rebels
Colors:	Scarlet & Gray
Acting President:	Marta Meana
Director of Athletics:	Desiree Reed-Francois
Conference:	Mountain West
Arena:	Thomas & Mack Center
Capacity:	
Record in Arena:	484-121 (.800)/36th season
All-Time Record:	1,279-559 (.696)/61st season
All-Time vs. Current MW:	
	Marvin Menzies
UNLV Record:	
Career Record:	
UNLV's 2017-18 Record:	
2018 Postseason:	None

UNLV TO FACE NEW MEXICO AT THE PIT TUESDAY NIGHT

Both Runnin' Rebels and Lobos are 2-0 in MW play, 8 pm PT game to be televised on ESPN2



UNLV (8-6, 2-0 MOUNTAIN WEST)

at



NEW MEXICO (8-6, 2-0 MOUNTAIN WEST)

DATE: Tuesday, January 8 TIME: 9 p.m. MT / 8 p.m. PT

SITE: Dreamstyle Arena - The Pit (15,411), Albuquerque, New Mexico

ESPN2 (Sam Farber, Richie Schueler)

RADIO: ESPN Radio 1100 AM (Jon Sandler, Robert Smith, sideline reporter: Steve Cofield) **AUDIO:** UNLV Gameday App/TuneIn & UNLVRebels.com

UNLVREBELS.COM STATS: Live Stats at Gameday App & UNLVRebels.com

The UNLV men's basketball team will travel to Albuquerque, New Mexico, for its first Mountain West road game of the season as it will face New Mexico on Tuesday, Jan. 8 at 9 p.m. MT/8 p.m. PT at The Pit.

UNLV (8-6, 2-0) is off to its first 2-0 start in conference play in 13 years after home wins against Colorado State last Wednesday (78-76) and Wyoming on Saturday (68-56). Against the Cowboys, freshman forward Joel Ntambwe scored a career-high 31 points and tallied 10 rebounds for his fourth double-double of the season

UNLV has been led in scoring this year by senior guard Kris Clyburn, who is averaging 12.5 ppg. Ntambwe is close behind at 12.4 ppg, while sophomore guard Amauri Hardy is third at 11.7 ppg. Senior forward Shakur Juiston, who will miss the rest of the season with a knee injury, averaged 10.8 ppg and 8.8 rpg over eight games played. Among active players, sophomore forward Mbacke Diong is the team's leading rebounder (6.6 rpg) and he also leads the team in blocks (second in the MW) with 1.9 bpg. Senior guard Noah Robotham is the Runnin' Rebel assist leader (3.6 apg).

New Mexico (8-6, 2-0) is coming off an 85-58 upset of then-No. 6/5 UNR on Saturday at The Pit. The Lobos opened MW play 65-58 victory at Air Force last Wednesday. UNM is led in scoring by Anthony Mathis' 16.4 ppg. Mathis earned this week's MW Player of the Week award.

Tuesday's game will be televised on ESPN2 with Sam Farber and Richie Schueler calling the action. Jon Sandler, former Runnin' Rebel Robert Smith, and Steve Cofield (sideline reporter) will handle the UNLV radio call, which may be heard live on ESPN Radio 1100 AM and online via the UNLV Gameday App and TuneIn (link at UNLVRebels.com).

N SOCIAL MEDIA



/UNLVRunninRebelBasketball /UNLVAthletics





/RunninRebels /UNLVAthletics



/UNLVAthletics



/UNLVAthletics





ASSOCIATED PRESS POLL

Week 10 - Monday, January 7

RANK 1	TEAM Duke (37)	RECORD 12-1	<u>VOTES</u> 1535
2 3	Michigan (9)	15-0	1499
3	Tennessee (13)	12-1	1481
4	Virginia (5)	13-0	1471
5	Gonzaga	14-2	1319
6	Michigan State	13-2	1291
7	Kansas	12-2	1159
8	Texas Tech	13-1	1109
9	Virginia Tech	13-1	1093
10	UNR	14-1	920
11	Auburn	11-2	919
12	North Carolina	11-3	889
13	Florida State	12-2	879
14	Mississippi State	12-1	683
15	NC State	13-1	674
16	Ohio State	12-2	620
17	Houston	15-0	565
18	Kentucky	10-3	520
19	Buffalo	13-1	434
20	Iowa State	12-2	344
21	Marquette	12-3	340
22	Indiana	12-3	245
23	Oklahoma	12-2	243
24	St. John's	14-1	221
25	TCU	12-1	99

OTHERS RECEIVING VOTES: Villanova 56, Wisconsin 45, Iowa 40, Minnesota 23, Purdue 20, Nebraska 15, Maryland 14, Seton Hall 14, Alabama 7, UCF 6, Louisville 3, Texas 2, Arizona State 1, Florida 1, North Texas 1

DROPPED FROM RANKINGS: Wisconsin 22, Nebraska 24, Iowa 25

USA TODAY COACHES' POLL

Week 10 - Monday, January 7

RANK 1	TEAM Virginia (11)	RECORD 13-0	<u>VOTES</u> 741
2	Duke (8)	12-1	735
3	Tennessee (6)	12-1	721
4	Michigan (6)	15-0	714
5	Michigan State	13-2	621
6	Gonzaga	14-2	618
7	Virginia Tech	13-1	559
8	Texas Tech	13-1	527
9	Kansas	12-2	517
10	Auburn	11-2	453
11	UNR	14-1	428
12	North Carolina	11-3	405
13	Florida State	12-2	393
14	Mississippi State	12-1	363
15	Houston	15-0	337
16	NC State	13-1	325
17	Ohio State	12-2	295
18	Kentucky	10-3	225
19	Marquette	12-3	190
20	Buffalo	13-1	157
21	Iowa State	12-2	145
22	Oklahoma	12-2	128
23	St. John's	14-1	96
24	Indiana	12-3	94
25	lowa	12-3	68

OTHERS RECEIVING VOTES: Wisconsin 49, Villanova 45, TCU 44, Nebraska 20, UCF 14, Arizona State 13, Seton Hall 11, North Texas 9, Minnesota 7, Furman 5, Texas 2, Kansas State 1

DROPPED FROM RANKINGS: Nebraska 23, Wisconsin 23

THE UNLV RUNNIN' REBELS (8-6, 2-0 MOUNTAIN WEST)

- The 2018-19 season marks the third at UNLV for head coach Marvin Menzies. Prior to coming to UNLV, he spent the previous nine years as head coach at New Mexico State where he compiled a 198-111 (.641) record. His current career record is 237-151 (.611) and he is 39-40 (.494) at UNLV.
- Coming to UNLV was actually a return to Las Vegas for Coach Menzies. He spent a year with the Runnin' Rebels on Lon Kruger's staff in 2004-05 as an assistant coach.
- The Runnin' Rebels opened the season with seven straight games at the Thomas & Mack Center before traveling to Illinois on Dec. 1. UNLV played eight of its first nine games of the season in Las Vegas (BYU was at T-Mobile Arena on the Las Vegas Strip).
- Senior forward Shakur Juiston is UNLV's leading returning scorer from last year's team, but after playing in this season's first eight games, he will miss the rest of the year because of a knee injury. He averaged a double-double with 14.6 points and 10.0 rebounds per game in 2017-18 and shot 63.9 percent from the field, which ranked seventh in the country and No. 5 on the all-time UNLV seasonal chart. He also tallied 15 double-doubles last year, which ranked 20th in the nation. Juiston was named second-team All-Mountain West and second-team All-District 17 (NABC) last year.
- UNLV has two other seniors this season: point guard Noah Robotham, a transfer from Akron, who is from Las Vegas, and guard Kris Clyburn, who is in his third season at UNLV.
- Last year's team won 20 games, which was its highest win total in four years. It also marked a ninegame improvement in the win column from the previous season. Key losses from last year include Mountain West Freshman of the Year Brandon McCoy and seniors Jovan Mooring and Jordan Johnson. All three averaged double figures in scoring.
- This year's team returned seven student-athletes who played last season, which is the most for the
 program from the previous season in seven years.
- This year's roster has a total of 11 freshmen and sophomores. Junior forward Cheickna Dembele will
 also miss the rest of this season because of a finger injury. With Juiston and Dembele out, nine of the
 team's available 12 players are freshmen and sophomores.
- UNLV was picked to finish sixth in this year's Mountain West race by the media in October.
- The Runnin' Rebels are led this season in scoring by Clyburn, who is averaging 12.5 ppg. Freshman forward Joel Ntambwe is right behind at 12.4 ppg, while sophomore guard Amauri Hardy is third at 11.7 ppg. Juiston averaged 10.8 ppg and 8.8 rpg over eight games played. Among active players, sophomore forward Mbacke Diong is the team's leading rebounder (6.6 rpg) and he leads the team in blocks (second in the MW) with 1.9 bpg. Robotham is the team's assist leader (3.6 apg).
- UNLV leads the MW in offensive rebounding (16.3 orpg, 2nd in the country) and blocks (4.6 bpg). The Runnin' Rebels rank second in the league in rebound margin (+9.4, 12th in the country) and rebounds per game (41.9, 14th in the country).
- UNLV had won four straight games from Nov. 13-23, then lost three straight before the overtime win vs. BYU on Dec. 15. With the National Finals Rodeo occupying the Thomas & Mack Center and then the holiday tournament in Hawaii, UNLV went 31 days between home games (Dec. 1 Jan. 2).

THE NEW MEXICO LOBOS (8-6, 2-0 MOUNTAIN WEST)

- New Mexico upset then-No. 6/5 UNR on Saturday at The Pit, 85-58, handing the Wolf Pack their first loss of the season. The Lobos opened MW play with a 65-58 victory at Air Force.
- UNM has won three straight games and four of its last six.
- Anthony Mathis leads the team in scoring (16.4 ppg), while Vance Jackson (7.1 rpg) is the team's leading rebounder. Drue Drinnon leads the squad in assists (3.1 apg).
- New Mexico is 4-4 at home this year, 4-1 on the road and 0-1 on a neutral court.
- The team is scoring 78.9 ppg, while limiting its opponents to 75.9 ppg. New Mexico ranks 27th in the country in 3-pointers per game with 9.9 (1st in the MW). Mathis is sixth in the nation (1st in the MW) with 3.8 made per contest.
- In Saturday's game, Mathis scored a career-high 27 points. Jackson nearly had a triple-double with 18 points, 10 rebounds and seven assists.
- UNM was 19-15 overall last season, finishing third in the Mountain West with a 12-6 league mark.
 The Lobos lost in the Mountain West Tournament's championship game to San Diego State to end their season last year.
- Head coach Paul Weir, who was an assistant coach under current UNLV head coach Marvin Menzies
 at New Mexico State, is in his second season leading the Lobos and has a record of 27-21 (.563) at
 the school. He is in his third year overall as a head coach with a career mark of 55-27 (.671).
- New Mexico returned just four letterwinners, including one starter from last year's team.
- The Lobos were picked to finish third in this year's MW preseason poll.

SERIES HISTORY

- This will mark the 59th meeting between UNLV and New Mexico in men's basketball.
- UNLV leads the all-time series 33-25.
- New Mexico swept the season series last year with an 85-81 win in Las Vegas and a 91-90 victory in Albuquerque.
- UNLV's last win against New Mexico came at The Pit on Jan. 10, 2017.
- UNLV is 12-14 all-time at New Mexico. The Runnin' Rebels are 3-2 in their last five trips to The Pit.
 - UNLV is 351-168 all-time against teams that currently make up the Mountain West.





2018-19 MOUNTAIN WEST STANDINGS

Through Mon., Jan. 7		V G	<u>ames</u>	All Games				
(AP/USA Rank)	W	L	Pct.	W	L	Pct.		
Fresno State	2	0	1.000	11	3	.786		
UNLV	2	0	1.000	8	6	.571		
New Mexico	2	0	1.000	8	6	.571		
Boise State	2	0	1.000	7	8	.467		
UNR (10/11)	1	1	.500	14	1	.933		
Utah State	1	1	.500	11	4	.733		
San Diego State	0	1	.000	8	6	.571		
San José State	0	1	.000	3	10	.231		
Air Force	0	2	.000	5	9	.357		
Colorado State	0	2	.000	5	10	.333		
Wyoming	0	2	.000	4	11	.267		

UNLV'S 2018-19 RECORD WHEN IT...

plays at home	
plays on the road	
plays at a neutral site	
plays a conference game	
plays a home conference game	2-0
plays a road conference game	0-0
plays during the morning	
plays during the afternoon	1-3
plays at night	7-2
plays vs. a non-conference opponent	6-6
leads at halftime	5-2
trails at halftime	
is tied at halftime	
is in an overtime game	
shoots a higher FG% than opponent	
shoots a lower FG% than opponent	
shoots the same FG% as opponent.	
takes more shots than opponent	
takes less shots than opponent takes the same number of shots as opponent.	3-2
choose 50% as better from field	0-0
shoots 50% or better from field	
shoots less than 50% from field	6-6
shoots a higher 3pt% than opponent	
shoots a lower 3pt% than opponent	
shoots the same 3pt% as opponent	
takes more 3pters than opponent	
takes less 3pters than opponent	3-1
takes the same number of 3pters as opponent	0-1
shoots a higher FT% than opponent	6-2
shoots a lower FT% than opponent	2-4
shoots the same FT% as opponent	
takes more FTs than opponent	5-4
takes less FTs than opponent	
takes the same number of FTs as opponent	2-0
has more rebounds than opponent	
has less rebounds than opponent	
has the same number of rebounds as opponent	0.0
has more assists than opponent	5.1
has less assists than opponent	
has the same number of assists as opponent.	
has more turnovers than opponent	
has less turnovers than opponent	3-3
has the same number of turnovers as opponent	1-0
has more fouls than opponent	
has less fouls than opponent	6-3
has the same number of fouls as opponent	1-1
has more blocks than opponent.	
has less blocks than opponent	
has the same number of blocks as opponent	0-1
has more steals than opponent	3-2
has less steals than opponent	3-3
has the same number of steals as opponent	2-1
scores 100 or more points	0-0
scores 90-99 points	2-0
scores 80-89 points	
scores 70-79 points	
scores 60-69 points	1-2
scores 59 or fewer points.	
allows 100 or more points	
allows 90-99 points.	
allows 80-89 points.	
allows 70-79 points.	
allows 60-69 points.	
allows 59 or fewer points	
has a game decided by 1 point	0-0
has a game decided by 2 or 3 points.	2-1
has a game decided by 4-9 points.	1-3
has a game decided by 10-19 points.	3-1
has a game decided by 20-29 points	2-1
has a game decided by 30 or more points.	0-0

UP NEXT

After playing at New Mexico, UNLV will have the weekend off before traveling to Air Force for a game on Wednesday, Jan. 16. That contest will be televised on ESPNU at 8 p.m. PT.

FIRST 2-0 START IN MW PLAY IN 13 YEARS

UNLV is 2-0 in Mountain West play for the first time since the 2005-06 season, a span of 13 years. The last time UNLV was 3-0 in conference play was during the 1998-99 season as part of the WAC. UNLV has never started MW play 3-0.

THE MARVIN MENZIES ERA AT UNLV

The 2018-19 season marks the third for UNLV under head coach Marvin Menzies. He officially became the 13th full-time head coach in the history of Runnin' Rebel basketball in April of 2016 after returning to Las Vegas after nine years as the head coach at New Mexico State, going 198-111 (.641) with the Aggies. Now in his 12th year overall as a head coach, his career record is 237-151 (.611) and he is 39-40 (.494) leading the Rebels. He led his team to the postseason in each of his last five seasons at NMSU and six of the last seven. He was an assistant coach on Lon Kruger's staff at UNLV in 2004-05.

ROSTER MAKEUP

UNLV returns seven student-athletes who played last season, which is the most for the program from the previous season in seven years. The Runnin' Rebels have been led this year by seniors Shakur Juiston (out for the rest of the season with a knee injury), a second-team All-Mountain West honoree in 2017-18, Noah Robotham, a Las Vegan who transferred from Akron, and Kris Clyburn, who is in his third year at UNLV. The team has welcomed six freshmen this season. In all, the young team has a total of 11 freshmen and sophomores on this year's roster.

"3-POINT GOAL..." - UNLV HOLDS NCAA RECORD

UNLV holds the NCAA record for most consecutive games scoring at least one 3-pointer. Since the 3-point field goal was adopted by the NCAA in 1986-87, UNLV has converted at least one 3-pointer in all 1,053 games played.

NTAMBWE COMING ON STRONG

After not scoring in double figures in each of the season's first seven games, freshman forward Joel Ntambwe has caught fire. He has scored in double figures in each of his last seven games, including a career-high 31 points on Saturday vs. Wyoming. Over the last seven games, he has averaged 19.9 points and 9.6 rebounds per game. With 10 rebounds vs. the Cowboys, he registered his fourth double-double of the season.

HARDY STARTING

Sophomore guard Amauri Hardy was moved into the starting lineup for the first time in his career last Wednesday in the MW opener vs. Colorado State. He again started vs. Wyoming on Saturday and in his two career starts, he has tallied 17 assists with just three turnovers. He recorded a career-high nine assists vs. the Rams.

NTAMBWE EARNS UNLV'S FIRST MW PLAYER OF THE WEEK HONOR

Freshman forward Joel Ntambwe was named Mountain West Men's Basketball Player of the Week on Dec. 17. It was his first career weekly honor and also the first for a Runnin' Rebel player this season. Originally from Kinshasa, Democratic Republic of the Congo, he scored a career-high 22 points in UNLV's thrilling overtime buzzer-beating victory against BYU on Dec. 15 at T-Mobile Arena. He recorded the first double-double of his career with a game-high-tying 11 rebounds. The win snapped a three-game losing streak for UNLV. Ntambwe sank two free throws with 27 seconds left to send the game into overtime, tied at 83. For the game, he went 6 for 8 (75 percent) from the field, including 3 for 4 (75 percent) from 3-point range. He also made 7 of 8 (87.5 percent) free throws.

ROBOTHAM EARNS OUTSTANDING REBEL OF THE WEEK AWARD

Senior guard Noah Robotham was named the DC Solar Outstanding Rebel of the Week, UNLV announced Dec. 19. The award goes to the student-athlete who turned in the best individual performance during the previous week of competition from Monday through Sunday as voted on by the UNLV Athletic Communications department. Robotham, a local product out of Bishop Gorman High School, delivered the game-winning shot to lift the Runnin' Rebels to a 92-90 overtime victory over BYU at T-Mobile Arena last Saturday. With UNLV trailing 90-89 with under five seconds remaining in overtime, sophomore Amauri Hardy attempted to drive but instead found Robotham on the right wing, who launched a fallaway 3-pointer that hit nothing but net right as the final buzzer sounded, giving UNLV the two-point win. Robotham was one of five Runnin' Rebels to score in double figures, finishing with 12 points in the victory. The buzzer-beater also came in at No. 4 on SportsCenter's Top-10 Plays of the Day.

AT THE THOMAS & MACK CENTER

The 2018-19 season marks the 36th year of Runnin' Rebel basketball in the Thomas & Mack Center. UNLV has posted an all-time record of 484-121 (.800) in the arena since it opened in 1983.



UNLV IN THE 2018-19 MOUNTAIN WEST STATISTICS

Through Monday, January 7

Team Category	All Game	es	MW Gan	nes
Category	Rank	Stat.	Rank	Stat.
Scoring Offense	7	73.5	4	73.0
Scoring Defense	5	70.7	4	66.0
Scoring Margin	7	+2.8	4	+7.0
FT Percentage				
FG Percentage	11	414	10	359
FG Pct. Defense				
3FG Percentage	11	291		271
3FG Pct. Defense				
Reb. Offense	2	41.9	1	44.5
Reb. Defense	4	32.5	7	37.5
3FG Made				
Reb. Margin	2	+9.4	2	+7.0
Blocks				
Assists	9	11.9	3	15.5
Steals	4	6.1	4	7.0
Turnover Margin	5	0.9	2	+4.0
Assist/TO Ratio				
Offensive Rebounds				
Defensive Rebounds				

Individual *		All Gam	ies	MW Ga	mes
Category	Player	Rank	Stat.	Rank	Stat.
	Kris Clyburn				
	Joel Ntambwe	. 17	. 12.4	2	. 24.0
	Mbacke Diong				
	Joel Ntambwe				
	Kris Clyburn				
	J. T. Tchatchoua.				
	Joel Ntambwe				
	Noah Robotham.				
	Amauri Hardy				
	Joel Ntambwe				
	Kris Clyburn				
	Amauri Hardy	. 10	778		
	J. T. Tchatchoua.				
	Joel Ntambwe				
	Noah Robotham .				
	Mbacke Diong				
	Joel Ntambwe				
	J. T. Tchatchoua.				
	Amauri Hardy Noah Robotham .				
	Noan Robotnam.				
	Joel Ntambwe				
	Kris Clyburn				
	Joel Ntambwe				
	Kris Clyburn				
	Joel Ntambwe				
	Noah Robotham .				
	INDAII RUDUUIIAIII.			17	. აა.0

^{*} Must appear in at least 75% of team's games to be ranked

UNLV IN THE 2018-19 NCAA STATISTICS

Through Saturday, January 5

Team (Top	75)			
Category			Rank	Stat.
Offensive R	ebounds Per Game		2	16.29
Rebound M	argin		12	9.4
Total Rebou	inds Per Game		14	41.86
Blocked Sh	ots Per Game		49	4.6
Total Blocks	3		60	65
Total Rebou	ınds		60	586
Free-Throw	Attempts		69	330
Free Throw	s Made		71	234
Individual ((Top 75)			
Category		<u>Player</u>	Rank	Stat.
Total Blocks	5	Mbacke Diong	54	26
Blocked Sh	ots Per Game	Mbacke Diong	57	1.86
Offensive R	ebounds Per Game	J. T. Tchatchoua	74	2.79



OUT-REBOUNDERS

UNLV has out-rebounded each of its first 14 opponents this season. UNLV ranks second in the country in offensive rebounds per game (16.3) and 12th in rebound margin (+9.4 per game). The Runnin' Rebels also are 14th in the country in rebounds per game (41.9).

FROM THE FREE-THROW LINE

Prior to the game at Illinois, senior guard Kris Clyburn had made 20 of his 21 free-throw attempts (95.2 percent). He is currently 41 of 51 on free throws for the season for 80.4 percent, which ranks seventh in the MW. UNLV freshman forward Joel Ntambwe is currently the team leader in free throws at 83.9 percent (47 of 56), which ranks fifth in the league. UNLV made 20 of 24 free throws (83.3 percent) in its MW opener last Wednesday vs. CSU and sank 76.2 percent (16 of 21) vs. Wyoming.

20 WINS LAST SEASON

In Coach Menzies' second year at the helm of the UNLV program (2017-18), the Runnin' Rebels recorded 20 wins, which was their highest win total in four years. It also marked a nine-game improvement in the win column from the previous season.

MORE ON LAST SEASON

The Runnin' Rebels finished the 2017-18 season with an overall record of 20-13 ... UNLV had four players average double figures in scoring and was led by freshman forward Brandon McCoy's 16.9 points per game ... He also led the team in rebounding at 10.3 rebounds per contest ... Shakur Juiston also averaged a double-double with 14.6 ppg and 10.0 rpg ... Jordan Johnson was the team's assist leader with 6.0 per game ... McCoy was named the Mountain West Freshman of the Year and declared for the NBA Draft ... UNLV led the MW in scoring (83.4 ppg) and rebounding (40.5 rpg), ranking 13th and 10th in the nation, respectively.

GETTING IT DONE IN THE CLASSROOM

The Runnin' Rebels have recorded a collective grade point average of at least 3.0 in three consecutive semesters, which is a first for the program. The team set a GPA record with a 3.17 in the spring of 2018.

MOUNTAIN WEST'S SECOND-BEST RECRUITING CLASS

This year's UNLV men's basketball recruiting class has been ranked as high as No. 2 in the Mountain West.

61ST YEAR OF RUNNIN' REBEL BASKETBALL

The 2018-19 year marks the 61st season of Runnin' Rebel basketball at UNLV. Since the program's inception in 1958-59, the Runnin' Rebels have posted an all-time record of 1,279-559 (.696).

FIFTH-WINNINGEST PROGRAM EVER

With an all-time record of 1,245-543 (.696) against four-year American institutions (entering the 2018-19 season), UNLV ranks as the fifth-winningest program by percentage in NCAA Division I history (min. 25 years in Div. I). The only schools ahead of UNLV are Kentucky, North Carolina, Kansas and Duke.

A WINNING PROGRAM

UNLY has finished the season with a winning percentage above .500, 55 times in its 60-year history.

NBA DRAFT PICKS

UNLV had a total of four NBA Draft picks over a four-year span from 2013-16: Anthony Bennett (No. 1 overall in 2013 by the Cleveland Cavaliers), Rashad Vaughn (No. 17 overall in 2015 by the Milwaukee Bucks), Patrick McCaw (No. 38 overall in 2016 by the Golden State Warriors) and Stephen Zimmerman Jr. (No. 41 overall in 2016 by the Orlando Magic).

RUNNIN' REBELS IN THE NBA

As of October, there were six former Runnin' Rebels on NBA rosters. They were Khem Birch (Orlando Magic), Derrick Jones Jr. (Miami Heat), Patrick McCaw (Golden State Warriors), Brandon McCoy (New Orleans Pelicans), Rashad Vaughn (Dallas Mavericks) and Christian Wood (Milwaukee Bucks). Birch, Jones Jr., McCoy and Wood all went undrafted, while McCaw was a second-round selection in 2016 and Vaughn was picked in the first round in 2015.

NEW VIDEO BOARD IN THE THOMAS & MACK CENTER

As part of a \$5 million, multi-year commitment from Boyd Gaming Corporation – the largest corporate commitment in the history of UNLV Athletics - the Thomas & Mack Center has a brand new larger state-of-the-art center-hung video board. The new board, which was installed just prior to the beginning of this year's basketball season, provides over 1,400 square feet of high definition video.

FANTASTIC 20 - ENHANCEMENT TO GAMEDAY EXPERIENCE

New for the 2018-19 season, UNLV Athletics has introduced the FANtastic 20 - 20 new initiatives for Runnin' Rebel fans that will be rolled out over the course of the basketball season. For more information, visit UNLVRebels.com.



NEW STUDENT INITIATIVES FOR MEN'S BASKETBALL

A number of new initiatives for students at UNLV men's basketball games have recently been announced, including giveaways, Parties on the Plaza for some of the season's best matchups and a new Rebellion Student Lounge for weekday games. Full information is available at UNLVRebels.com.

TICKETS

Group tickets, mini-plans and single-game tickets are on sale now and may be purchased online at UNLVtickets.com, on the phone at 702-739-FANS (3267) and in person at the Thomas & Mack Center Box Office.

THE MARVIN MENZIES RADIO SHOW

The Marvin Menzies Radio Show airs live ESPN Radio 1100 AM. The show is held from 6-7 p.m. on select weekdays (full schedule at UNLVRebels.com) and originates from Bailiwick at The Orleans Hotel & Casino in Las Vegas. Hosted by Jon Sandler, UNLV Sports Properties' play-by-play voice of the Runnin' Rebels, the show features UNLV men's basketball head coach Marvin Menzies. Former Runnin' Rebel legend and men's basketball radio analyst Robert Smith will also join the show. Guests will be featured frequently throughout the season, including Runnin' Rebel assistant coaches and student-athletes. The show may also be heard live online through Tuneln and through the UNLV Gameday app. Fans are encouraged to attend the show in person, but for those that can't make it questions may be tweeted to @UNLVonTheRadio. Shows will be archived on LVSportsNetwork.com. The next show is scheduled for Thursday, Jan. 10.

REBZONE TV SHOW ON FOX 5

Now in its sixth season, KVVU FOX5 is the home of the official UNLV television coach's show. Sports Director Kevin Bolinger joins UNLV head coach Marvin Menzies in the studio Sundays during the season for a unique half-hour of game reviews, previews and program features. The award-winning "RebZone Sports Show" aired Sundays nights at 11 p.m. exclusively on FOX5 following FOX5 News at 10 p.m. Weekend Edition and FOX5 SportsPlus. The show is also available on an archived basis on UNLV Athletics' YouTube channel and at UNLVRebels.com.





LOUIS BANGAI C, 6-10, 230, Fr. Yauonde, Cameroon Major: Exploring



TERVELL BECK F, 6-7, 230, So. Cleveland, Ohio Major: Urban Studies



NICK BLAIR F, 6-5, 215, Jr. Las Vegas, Nevada Major: Sociology



KRIS CLYBURN G, 6-6, 180, Sr. Detroit, Michigan Major: Urban Studies



MARVIN COLEMAN G, 6-2, 180, Fr. Las Vegas, Nevada Major: Exploring



2 BEN COUPET, JR.F, 6-7, 185, So.
Chicago, Illinois **Major:** Urban Studies



CHEICKNA DEMBELE F, 6-11, 245, Jr. Banamba, Mali Major: Pre-Business



34 CHEIKH MBACKE DIONG F, 6-11, 220, So. Dakar, Senegal Major: Pre-Business



JAY GREEN G, 6-5, 200, So. Sydney, Australia Major: Kinesiology



BRYCE HAMILTON G, 6-4, 200, Fr. Pasadena, California Major: Sociology



AMAURI HARDY G, 6-2, 190, So. Detroit, Michigan Major: Urban Studies



SHAKUR JUISTON F, 6-7, 220, Sr. Newark, New Jersey Major: Sociology



JOEL NTAMBWE F, 6-9, 210, Fr. Kinshasa, Congo Major: Exploring



NOAH ROBOTHAM G, 6-1, 175, Sr. Las Vegas, Nevada Major: Economics



12 DJORDJIJE SLJIVANCANIN F, 6-10, 230, Jr. Žabljak, Montenegro Major: Sociology



JONATHAN
TCHAMWA TCHATCHOUA
F, 6-8, 230, Fr.
Douala, Cameroon
Major: Exploring



TREY
WOODBURY
G, 6-4, 200, Fr.
Las Vegas, Nevada
Major: Exploring



MARVIN MENZIES
Head Coach
3rd Season



ANDRE LaFLEUR
Assistant Coach
3rd Season



ERIC BROWN
Assistant Coach
3rd Season



PRESTON LAIRD
Assistant Coach
1st Season





Back Row (L to R): Graduate Manager Michael Kish, Athletic Trainer Bryan Lindl, Program Assistant Brandon Jenkins, Assistant Coach Andre LaFleur, Shakur Juiston, Jonathan Tchamwa Tchatchoua, Cheickna Dembele, Cheikh Mbacke Diong, Louis Bangai, Djordjije Sljivancanin, Tervell Beck, Jay Green, Marvin Coleman, Assistant Coach Eric Brown, Director of Basketball Operations Tim Daniels, Academic Support Counselor Connor Robinson, Special Assistant to the Head Coach Joe Esposito, Assistant Coach Preston Laird. Front Row (L to R): Executive Assistant to the Head Coach Sara Seronko, Assistant Director of Athletic Equipment Chris Nelson, Administrative Assistant Jimmie Daly, Trey Woodbury, Joel Ntambwe, Nick Blair, Bryce Hamilton, Head Coach Marvin Menzies, Noah Robotham, Kris Clyburn, Amauri Hardy, Ben Coupet Jr., Director of Strength & Conditioning Jason Kabo, Video Coordinator Ameer Bahhur, Senior Director of Basketball Administration & Alumni Relations Christin Hinton.

2018-19 UNLV RUNNIN' REBEL ROSTER

No.	Name	Pos.	Ht.	Wt.	CI.	Exp.	Hometown (Previous School)
43	Louis Bangai	С	6-10	230	Fr.	HS	Yauonde, Cameroon (Scotland Campus Prep)
14	Tervell Beck	F	6-7	230	So.	1L	Cleveland, Ohio (OnPoint Academy)
20	Nick Blair	F	6-5	215	Jr.	RS-TR	Las Vegas, Nev. (Idaho)
1	Kris Clyburn	G	6-6	180	Sr.	2L-JC	Detroit, Mich. (Ranger College)
31	Marvin Coleman	G	6-2	180	Fr.	HS	Las Vegas, Nev. (Foothill HS)
2	Ben Coupet Jr.	F	6-7	185	So.	RS-1L	Chicago, III. (Simeon Career Academy)
15	Cheickna Dembele	F	6-11	245	Jr.	2L	Banamba, Mali (Scotland Performance Institute)
34	Cheikh Mbacke Diong	F	6-11	220	So.	1L	Dakar, Senegal (Florida Prep)
0	Jay Green	G	6-5	200	So.	1L	Sydney, Australia (Hillcrest Prep)
13	Bryce Hamilton	G	6-4	200	Fr.	HS	Pasadena, Calif. (Pasadena HS)
3	Amauri Hardy	G	6-2	190	So.	1L	Detroit, Mich. (North Farmington HS)
10	Shakur Juiston	F	6-7	220	Sr.	1L-JC	Newark, N.J. (Hutchinson Community College)
24	Joel Ntambwe	F	6-9	210	Fr.	HS	Kinshasa, Dem. Rep. of the Congo (Aspire Acad.)
5	Noah Robotham	G	6-1	175	Sr.	RS-TR	Las Vegas, Nev. (Akron)
12	Djordjije Sljivancanin	F	6-10	230	Jr.	1L	Žabljak, Montenegro (IMG Academy)
30	Jonathan Tchamwa Tchatchou	a F	6-8	230	Fr.	HS	Douala, Cameroon (NBA Global Acad. – Australia)
22	Trey Woodbury	G	6-4	200	Fr.	HS	Las Vegas, Nev. (Clark HS)

Head Coach:	Marvin Menzies (UCLA '87, 3rd season)
Assistant Coaches:	Andre LaFleur (Northeastern '87, 3rd season)
	Eric Brown (Cal State Northridge '98, 3rd season)
	Preston Laird (Memphis '12, 3rd season/1st as A.C.)
Special Assistant to the Head Coach:	Joe Esposito (Marist '88, 1st season)
Director of Basketball Operations:	Tim Daniels (Ohio State '12, 3rd season/1st as DOBO)
Director of Player Personnel:	Aerick Sanders (San Diego State '05, 2nd season)
Video Coordinator:	Ameer Bahhur (Loyola Marymount '17, 2nd season, 1st as VC)
Sr. Director of Basketball Administration & Alumni Relations	:Christin Hinton (UNLV '10, 10th season)
Executive Assistant to the Head Coach:	Sara Seronko (Saginaw Valley St. '14, 2nd season)
Program Assistant:	Brandon Jenkins (Louisville '07, 2nd season)
• • • • • • • • • • • • • • • • • • • •	

SOUAD BREAKDOWN

Letterwinners Returning (7): Beck, Clyburn, Dembele, Diong, Green, Hardy, Juiston

Letterwinners Lost (4): Jordan Johnson, Brandon McCoy, Jovan Mooring, Anthony Smith

Starters Returning (2):

Johnson, McCoy, Mooring

Starters Lost (3): Newcomers (8): Bangai, Blair, Coleman, Hamilton, Ntambwe, Robotham, Tchamwa Tchatchoua, Woodbury

Seniors (3): Clyburn, Juiston, Robotham Juniors (3): Blair, Dembele, Sliivancanin Sophomores (5): Beck, Coupet Jr., Diong, Green, Hardy

Freshmen (6): Bangai, Coleman, Hamilton, Ntambwe, Tchamwa Tchatchoua, Woodbury Clyburn, Coleman, Green, Hamilton, Hardy, Robotham, Woodbury Guards (7): Forwards (9): Beck, Blair, Coupet Jr., Dembele, Diong, Juiston, Ntambwe, Sljivancanin,

Tchamwa Tchatchoua

Center (1): Bangai

NUMERICAL ROSTER PRONOUNCED

Jay Green Kris Clyburn

2 Ben Coupet Jr. con-PFT 3 Amauri Hardy uh-MAHR-ree Noah Robotham roe-BAWH-thum shuh-COOR JUICE-ton 10 Shakur Juiston

Djordjije Sljivancanin Bryce Hamilton

12

Tervell Beck ture-VELL 14

Cheickna Dembele SHECK-nuh dem-BEH-lay 15

20 Nick Blair

Trey Woodbury

JOE-el TOM-bway (N is silent) Joel Ntambwe

30 Jonathan Tchamwa Tchatchoua CHAWM-wuh CHAT-chew-wuh

Marvin Coleman

34 Cheikh Mbacke Diong SHEH em-BAWK-ay JONG

Lewis BONG-guy Louis Bangai

BY STATE/COUNTRY

ILLINOIS (1) AFRICA (5) NEVADA (4) Bangai Coupet Jr. Blair Coleman Dembele MICHIGAN (2) Robotham Diong Ntambwe Clyburn Woodbury

Tchamwa Tchatchoua Hardy

NEW JERSEY (1)

GEORGE-y slih-VAUNCH-en-in

MONTENEGRO (1) AUSTRALIA (1) Juiston

Green Sljivancanin

OHIO (1) CALIFORNIA (1) **Beck**

Hamilton

BY HEIGHT

6-1: Robotham 6-8: Tchamwa Tchatchoua

Coleman, Hardy 6-9: Ntambwe 6-4

Hamilton, Woodbury 6-10: Bangai, Sljivancanin Blair, Green 6-5: 6-11: Dembele, Diong

6-6: Clyburn

6-7: Beck, Coupet Jr., Juiston



Official Basketball Box Score -- Game Totals -- Final Statistics Mont. St. Billings vs UNLV 11/02/18 7:00 PM at Tarkanian Court, Thomas & Mack Center

Mont. St. Billings 81

			Total	3-Ptr		Rel	ooun	ds .							
##	Player		FG-FGA	FG-FGA	FT-FTA	Off	Def	Tot	PF	TP	Α	TO	Blk	Stl	Min
20	Melvin Newbern	f	6-11	0-0	0-0	0	1	1	5	12	1	0	1	3	18
22	Zack Rollins	f	9-17	5-12	0-1	0	2	2	2	23	1	0	0	1	30
32	Brendan Howard	f	3-10	1-5	1-1	1	3	4	2	8	0	1	0	1	25
05	Sven Jeuschede	g	2-5	2-5	0-0	1	2	3	3	6	3	0	0	0	29
13	Tyler Green	g	4-8	3-6	0-0	1	1	2	1	11	2	3	0	2	30
01	Kobe Terashima		0-2	0-1	0-0	1	2	3	1	0	1	1	0	0	10
03	Beijan Newbern		1-2	0-1	0-0	1	0	1	0	2	0	0	0	0	11
04	Hafeez Abdul		2-5	1-3	0-0	1	1	2	0	5	0	0	0	0	10
12	Zharon Richmond		1-4	1-2	3-6	0	3	3	2	6	2	1	0	0	20
45	Seth Christiaens		4-4	0-0	0-1	1	2	3	5	8	1	2	2	0	16
	Team					4	3	7							
	Totals		32-68	13-35	4-9	11	20	31	21	81	11	8	3	7	199

Rebounds

Total 3-Ptr

HINLY 03

			· IOCUI				Jour	ius ,							
##	Player		FG-FGA	FG-FGA	FT-FTA	Off	Def	Tot	PF	TP	Α	TO	Blk	Stl	Min
10	Shakur Juiston	f	7-11	0-0	2-5	4	6	10	3	16	0	3	1	0	27
34	Cheikh Mbacke Diong	f	7-13	0-0	1-3	8	9	17	4	15	0	1	2	0	26
01	Kris Clyburn	g	6-8	1-1	4-5	1	3	4	2	17	3	2	0	1	28
03	Amauri Hardy	g	0-6	0-1	0-0	1	0	1	0	0	1	1	0	0	18
05	Noah Robotham	g	5-8	3-5	1-2	0	2	2	0	14	4	3	0	1	32
00	Jay Green		0-2	0-1	0-0	0	0	0	0	0	1	0	0	0	10
02	Ben Coupet Jr		0-0	0-0	0-0	0	0	0	0	0	0	0	0	0	2
13	Bryce Hamilton		1-6	0-2	1-1	1	1	2	0	3	1	0	0	0	12
14	Tervell Beck		3-5	0-0	2-2	1	0	1	0	8	0	1	0	1	12
15	Cheickna Dembele		3-6	0-0	0-0	2	1	3	2	6	1	0	0	0	11
24	Joel Ntambwe		1-4	0-0	0-0	2	1	3	1	2	0	0	0	0	10
30	Jonathan Tchamwa Tch		1-2	0-0	0-0	0	2	2	1	2	0	2	0	0	14
	Team					2	3	5							
	Totals		34-71	4-10	11-18	22	28	50	13	83	11	13	3	3	202

Officials: Verne Harris, David Hall, Randy McCall Technical fouls: Mont. St. Billings-None. UNLV-None. Attendance: 7032 Exhibition Game

Score by periods	1st	2nd	Total
Mont. St. Billings	29	52	81
UNLV	35	48	83

Last FG - MSUB 2nd-00:08, LV 2nd-00:01. Largest lead - MSUB by 7 1st-04:53, LV by 8 2nd-19:14. MSUB led for 15:23. LV led for 19:45. Game was tied for 04:52.

Points MSUB LV	In Paint 28 54	Off T/O 19 8	2nd Chance 11 32	Fast Break 18 13	Bench 21 21
----------------------	-------------------------	-----------------------	---------------------------	---------------------------	-------------------

Score tied - 6 times. Lead changed - 15 times.

NOTES:

- Senior guard Kris Clyburn drove the left side of the lane and banked in a layup with 1.4 seconds remaining to give the UNLV men's basketball team an 83-81 exhibition victory over MSU Billings on Nov. 2 at the Thomas & Mack Center.
- Four Runnin' Rebels scored in double figures, including two with double-doubles. Clyburn scored a game-high 17 points, senior forward Shakur Juiston had 16 with 10 rebounds, sophomore forward Mbacke Diong scored 15 points with a game-high 17 rebounds and senior guard Noah Robotham scored 14.
- The Yellowjackets were led by Zack Rollins' game-high 23 points.
- The game featured 15 lead changes and six ties.
- STATS OF THE GAME: UNLV outrebounded MSUB 50-31 and scored 54 points in the paint to the Yellowjackets' 28.
- RUNNIN' REBEL OF THE GAME: With a double-double of 15 points and 17 rebounds, Diong made 7 of 13 shots and blocked two on the defensive end.
- QUOTABLE: "It was an interesting game. We had some adversity to deal
 with, probably a little bit more than I wanted, but I thought it was good to
 get a lot of guys playing time and on film so that we can make our assessments. This game is a good learning tool for us." UNLV Head Coach
 Marvin Menzies
- UNLV has won all four of its exhibition games under Coach Menzies.
- This was UNLV's only exhibition game of the season.
- The Runnin' Rebels ended the first half on a 13-0 run over the final 3:51 to take a 35-29 lead at the break.
- MSUB made 13 3-pointers.

Official Basketball Box Score -- Game Totals -- Final Statistics Loyola Marymount vs UNLV 11/10/18 7:00 PM at Tarkanian Court, Thomas & Mack Center

Lovola Marvmount 61 • 2-0

		lotal	3-Ptr		. Rei	ooun	ıds ˌ							
##	Player	FG-FGA	FG-FGA	FT-FTA	Off	Def	Tot	PF	TP	Α	TO	Blk	Stl	Min
01	Zafir Williams	0-0	0-0	0-0	1	1	2	2	0	0	1	0	0	16
14	Mattias Markusson	4-7	0-0	0-0	4	7	11	1	8	0	1	2	0	35
05	James Batemon	8-19	4-7	7-9	1	1	2	3	27	2	4	0	3	38
20	Erik Johansson	0-1	0-1	0-0	0	0	0	0	0	0	2	0	0	13
25	Jeffery McClendon	6-11	0-0	1-1	0	6	6	2	13	2	2	0	3	36
02	Donald Gipson	0-0	0-0	0-0	0	0	0	0	0	0	0	0	0	4
03	Cameron Allen	0-6	0-2	0-0	0	0	0	3	0	3	0	0	0	18
11	Petr Herman	0-3	0-0	0-0	0	1	1	1	0	0	1	0	0	4
13	Dameane Douglas	0-2	0-1	0-0	0	1	1	1	0	0	0	0	1	5
15	Joe Quintana	4-9	1-3	2-2	1	1	2	0	11	0	1	1	3	22
23	Jordan Bell	1-2	0-1	0-0	1	1	2	2	2	0	0	0	0	10
	Team				3	2	5							
	Totals	23-60	5-15	10-12	11	21	32	15	61	7	12	3	10	201

FG % 1st Half: 8-31 25.8% 2nd half: 15-29 51.7% Game: 23-60 38.3% Deadba 3FG % 1st Half: 0-6 0.0% 2nd half: 5-9 55.6% Game: 5-15 33.3% Reboun FT % 1st Half: 2-2 10.00 2nd half: 8-10 80.0% Game: 10-12 83.3% 1

Total 3-Dtr

UNLV 50 • 0-1

			iotai	3-PU		. Rei	Jour	ius							
##	Player		FG-FGA	FG-FGA	FT-FTA	Off	Def	Tot	PF	TP	Α	TO	Blk	Stl	Min
10	JUISTON, Shakur	f	5-11	0-1	2-3	0	7	7	2	12	2	5	1	2	33
24	NTAMBWE, Joel	f	2-5	0-1	0-0	2	0	2	3	4	0	2	1	0	10
34	DIONG, Mbacke	f	4-4	0-0	0-0	1	5	6	0	8	0	0	5	1	33
01	CLYBURN, Kris	g	3-9	1-4	1-1	0	3	3	2	8	3	5	2	0	34
05	ROBOTHAM, Noah	g	1-8	1-7	0-0	1	2	3	4	3	4	6	0	1	35
02	COUPET JR., Ben		1-1	0-0	1-1	1	0	1	1	3	1	0	0	1	9
03	HARDY, Amauri		3-6	0-1	0-0	0	0	0	4	6	0	2	0	0	18
13	HAMILTON, Bryce		0-3	0-1	0-0	0	0	0	1	0	1	0	0	0	6
14	BECK, Tervell		2-4	0-1	0-0	1	3	4	1	4	0	4	0	1	14
15	DEMBELE, Cheickna		0-0	0-0	0-0	0	5	5	0	0	0	0	1	0	6
30	T. TCHATCHOUA, Jonat		0-0	0-0	2-2	0	0	0	0	2	0	0	0	0	3
	Team					4	2	6							
	Totals		21-51	2-16	6-7	10	27	37	18	50	11	24	10	6	201

FG % 1st Half: 10-25 40.0% 2nd half: 11-26 42.3% Game: 21-51 41.2% Deadball 3FG % 1st Half: 1-8 12.5% 2nd half: 1-8 12.5% Game: 2-16 12.5% Rebounds FT% 1st Half: 4-5 80.0% 2nd half: 2-2 100. Game: 6-7 85.7% 0

Officials: Verne Harris, John Higgins, Randy McCall Technical fouls: Loyola Marymount-None. UNLV-None. Attendance: 8501

Score by periods	1st	2nd	Total	ı
Loyola Marymount	18	43	61	
UNLV	25	25	50	

Last FG - LMU 2nd-02:52, LV 2nd-00:04. Largest lead - LMU by 14 2nd-02:52, LV by 9 2nd-18:38. LMU led for 18:03. LV led for 12:39. Game was tied for 09:18. Points Paint T/O Chance Break Benci LMU 36 23 13 11 13 LV 30 11 5 14 15

> Score tied - 10 times. Lead changed - 2 times.

- Loyola Marymount's James Batemon scored 21 of his game-high 27 points in the second half as the Lions spoiled the UNLV men's basketball team's season opener, 61-50, at the Thomas & Mack Center on Nov. 10.
- LMU's Jeffery McClendon and Joe Quintana also scored in double figures with 13 and 11, respectively. Mattias Markusson had a game-high 11 rebounds for LMU (2-0).
- The Runnin' Rebels (0-1) were led by senior forward Shakur Juiston's 12 points and seven rebounds.
- THE TURNING POINT: LMU used a 13-0 run over 4:30 in the second half to take a 47-36 lead with seven minutes to play.
- STAT OF THE GAME: After shooting 26 percent from the field in the first half and trailing 25-18 at halftime, LMU outscored UNLV 43-25 in the second half, shooting 52 percent after the break.
- QUOTABLE: "Obviously, very disappointed with the outcome. I felt like we
 played really hard, but incredibly careless. I thought that our guys were just
 really out of sync offensively and just playing too rushed. Our seniors are
 going to be our backbone and all three of them struggled tonight. When that
 happens we are going to struggle as a team." UNLV Head Coach Marvin
 Menzies
- After going 0 for 6 from 3-point range in the first half, LMU was 5 for 9 from behind the arc during the second half.
- UNLV committed 24 turnovers for the game, 12 in each half.
- UNLV recorded 10 blocked shots as a team, led by sophomore forward Mbacke Diong's career high of five.
- UNLV was just 2 of 16 from 3-point range.
- LMU scored 22 points off turnovers and had 13 second-chance points.
- UNLV has made at least one 3-pointer in a NCAA-record 1,040 straight games.



Official Basketball Box Score -- Game Totals -- Final Statistics UC Riverside vs UNLV 11/13/18 7:00 PM at Tarkanian Court, Thomas & Mack Center

UC Riverside 51 ● 0-3

			Total	3-Ptr		Reb	our	ds .							
##	Player		FG-FGA	FG-FGA	FT-FTA	Off	Def	Tot	PF	TP	Α	TO	Blk	Stl	Min
11	Zac Watson	f	0-3	0-1	0-0	3	3	6	2	0	2	6	0	2	29
13	Eric Rwahwire	f	2-11	1-6	0-0	1	5	6	3	5	0	0	0	1	23
32	Menno Dijkstra	С	2-4	1-2	1-2	1	1	2	2	6	0	1	1	0	16
02	Jordan Gilliam	g	4-7	1-2	0-1	0	1	1	4	9	2	2	0	3	21
15	Dikymbe Martin	g	5-8	2-3	2-2	0	2	2	3	14	2	4	1	1	33
00	Dragan Elkaz		1-4	0-3	0-0	0	0	0	2	2	0	0	0	2	18
03	DJ McDonald		1-3	1-3	0-0	0	0	0	1	3	1	0	0	1	12
10	Ajani Kennedy		1-1	1-1	1-2	1	1	2	3	4	0	0	0	0	7
22	Dominick Pickett		2-2	2-2	0-0	0	0	0	3	6	1	4	0	0	16
24	Kendall Stubblefield		0-2	0-1	0-0	0	1	1	2	0	0	1	0	0	11
25	Callum McRae		1-3	0-0	0-0	0	3	3	2	2	0	2	1	0	15
	Team					0	4	4							
	Totals		19-48	9-24	4-7	6	21	27	27	51	8	20	3	10	201

FG % 1st Half: 8-22 36.4% 2nd half: 11-26 42.3% Game: 19-48 39.6% 3FG % 1st Half: 6-13 46.2% 2nd half: 3-11 27.3% Game: 9-24 37.5% FT % 1st Half: 3-4 75.0% 2nd half: 1-3 33.3% Game: 4-7 57.1%

Deadball Rebounds

UNLV 72 • 1-1

			Total	. 3-Ptr		Rel	ooun	ds .							
##	Player		FG-FGA	FG-FGA	FT-FTA	Off	Def	Tot	PF	TP	Α	TO	Blk	Stl	Min
10	JUISTON, Shakur	f	2-7	0-0	2-4	1	5	6	2	6	1	3	0	3	29
24	NTAMBWE, Joel	f	3-6	0-2	0-1	2	2	4	2	6	0	1	0	0	19
34	DIONG, Mbacke	f	1-3	0-0	4-8	4	3	7	2	6	2	1	2	1	23
01	CLYBURN, Kris	g	3-7	1-3	2-2	0	3	3	0	9	2	1	0	1	20
05	ROBOTHAM, Noah	g	1-6	1-5	1-2	0	0	0	1	4	2	2	0	1	24
03	HARDY, Amauri		1-6	0-4	2-4	0	3	3	1	4	4	3	0	2	25
13	HAMILTON, Bryce		5-5	3-3	3-5	1	3	4	1	16	1	0	0	0	23
14	BECK, Tervell		4-4	2-2	1-3	0	1	1	2	11	0	2	0	0	16
15	DEMBELE, Cheickna		1-4	0-0	2-2	2	2	4	1	4	0	0	0	0	13
30	T. TCHATCHOUA, Jonat		2-2	0-0	0-0	0	0	0	3	4	0	0	0	0	7
31	COLEMAN, Marvin		0-0	0-0	2-2	0	0	0	0	2	0	0	0	1	1
	Team					4	2	6							
	Totals		23-50	7-19	19-33	14	24	38	15	72	12	13	2	9	200

FG % 1st Half: 14-31 45.2% 2nd half: 9-19 47.4% Game: 23-50 46.0% 3FG % 1st Half: 3-10 30.0% 2nd half: 4-9 44.4% Game: 7-19 36.8% FT % 1st Half: 4-8 50.0% 2nd half: 15-25 60.0% Game: 19-33 57.6%

Deadball Rebounds

Officials: Eric Curry, Kelly Self, Lewis Garrison Technical fouls: UC Riverside-None. UNLV-None. Attendance: 7327

Score by periods	1st	2nd	Total
UC Riverside	25	26	51
UNLV	35	37	72

Last FG - UCR 2nd-02:53, LV 2nd-00:33. Largest lead - UCR by 1 1st-05:28, LV by 21 2nd-09:01. UCR led for 00:23. LV led for 38:36. Game was tied for 01:01. Points Paint T/O Chance Break Bench UCR 18 15 8 7 17 LV 28 18 10 20 41

Score tied - 2 times. Lead changed - 2 times.

NOTES:

- UNLV freshman guard Bryce Hamilton was a perfect 5 for 5 from the field and scored a game-high 16 points to lead the UNLV men's basketball team (1-1) to its first victory of the season, 72-51, over UC Riverside Nov. 13 at the Thomas & Mack Center.
- Hamilton also made a game-high three 3-pointers, while UNLV sophomore Tervell Beck also scored in double figures with 11 points on a perfect 4 for 4 from the field, including two 3-pointers.
- UC Riverside (0-3) was led by Dikymbe Martin's 14 points.
- THE TURNING POINT: UNLV closed the first half on a 13-2 run to take a 35-25 halftime lead. The Runnin' Rebels then used a 12-0 run during the second half to take a 54-33 lead with nine minutes to play, their largest of the game.
- RUNNIN' REBEL OF THE GAME: After being held scoreless in six minutes
 of action in the season opener, Hamilton played 23 minutes against UCR,
 making all five of his field-goal attempts, including all three of his 3-point
 tries. He also collected four rebounds and dished out an assist. While he
 was on the court for the Runnin' Rebels, the team outscored UCR by 25
 points.
- STAT OF THE GAME: UNLV's bench outscored UCR's 41-17 for the game.
- QUOTABLE: "I was excited to see the bounce back. We played better basketball, but we still obviously have a lot of growth and development in front of us. Overall, it was good to get a lot of guys minutes." - UNLV Head Coach Marvin Menzies
- UNLV has won 14 straight over UC Riverside and is 9-0 against the Highlanders at home.
- UNLV out-rebounded UCR 38-27 for the game.
- UNLV shot 33 free throws, while UCR attempted just seven.
- After committing 24 turnovers in the season opener vs. Loyola Marymount, UNLV turned the ball over just 13 times vs. UCR.
- UNLV was 7 of 19 from 3-point range vs. UCR.
- UNLV had 20 fast-break points, while limiting UCR to just seven.
- UNLV has made at least one 3-pointer in a NCAA-record 1,041 straight games.

Official Basketball Box Score -- Game Totals -- Final Statistics Oakland vs UNLV 11/16/18 7:00 PM at Tarkanian Court, Thomas & Mack Center

Oakland 61 • 0-3

		Total	3-Ptr		Rel	ooun	ıds ˌ							
##	Player	FG-FGA	FG-FGA	FT-FTA	Off	Def	Tot	PF	TP	Α	TO	Blk	Stl	Min
15	Jordan Nobles f	1-5	0-1	0-0	0	1	1	1	2	2	2	1	1	40
33	Xavier Hill-Mais f	11-15	2-4	5-8	2	4	6	2	29	1	3	0	2	22
13	Brad Brechting c	1-4	0-0	2-2	2	2	4	4	4	0	3	1	0	24
11	Brailen Neely g	0-1	0-1	0-0	0	2	2	2	0	1	1	0	0	13
21	Jaevin Cumberland g	4-8	1-2	3-3	1	2	3	1	12	3	1	0	0	36
01	Braden Norris	0-0	0-0	1-2	0	0	0	0	1	1	0	0	0	8
10	Karmari Newman	2-10	1-8	1-2	0	1	1	0	6	0	0	0	0	25
22	James Beck	1-10	0-0	5-6	2	3	5	1	7	0	0	1	1	32
	Team				1	2	3				1			
	Totals	20-53	4-16	17-23	8	17	25	11	61	8	11	3	4	200

FG % 1st Half: 9-27 33.3% 2nd half: 11-26 42.3% Game: 20-53 37.7% De Statist Half: 2-8 25.0% 2nd half: 2-8 25.0% Game: 4-16 25.0% Rel FT % 1st Half: 8-9 88.9% 2nd half: 9-14 64.3% Game: 17-23 73.9%

UNLV 74 • 2-1

			Total	3-Ptr		Rel	oour	ıds							
##	Player		FG-FGA	FG-FGA	FT-FTA	Off	Def	Tot	PF	TP	Α	TO	Blk	Stl	Min
10	JUISTON, Shakur	f	8-13	0-2	2-2	3	7	10	4	18	2	3	0	1	29
24	NTAMBWE, Joel	f	1-4	0-0	0-0	1	1	2	3	2	0	1	0	0	17
34	DIONG, Mbacke	f	5-8	0-1	2-4	1	7	8	5	12	0	1	3	2	23
01	CLYBURN, Kris	g	4-7	0-2	2-2	0	3	3	0	10	2	1	0	0	27
05	ROBOTHAM, Noah	g	3-7	1-5	0-0	0	0	0	2	7	4	0	0	0	22
03	HARDY, Amauri		5-6	2-3	0-0	0	1	1	0	12	2	1	0	0	23
13	HAMILTON, Bryce		1-3	0-0	0-0	0	1	1	0	2	3	1	1	0	14
14	BECK, Tervell		2-5	1-2	2-3	1	3	4	0	7	0	2	0	0	15
15	DEMBELE, Cheickna		1-2	0-0	0-0	3	2	5	2	2	1	0	0	0	15
22	WOODBURY, Trey		0-1	0-0	0-0	0	0	0	1	0	0	0	0	0	2
30	T. TCHATCHOUA, Jonat		1-3	0-0	0-0	3	2	5	3	2	0	2	0	0	12
31	COLEMAN, Marvin		0-0	0-0	0-0	0	0	0	1	0	0	0	0	0	1
	Team					0	3	3							
	Totals		31-59	4-15	8-11	12	30	42	21	74	14	12	4	3	200

FG % 1st Half: 17-31 54.8% 2nd half: 14-28 50.0% Game: 31-59 52.5% Deadbal 3FG % 1st Half: 3-5 60.0% 2nd half: 1-10 10.0% Game: 4-15 26.7% Rebound FT % 1st Half: 5-5 10.00 2nd half: 3-6 50.0% Game: 8-11 72.7% 2

Officials: Gregory Nixon, Michael Irving, Steve Olson Technical fouls: Oakland-None. UNLV-T. TCHATCHOUA, Jonat. Attendance: 7439

Score by periods	1st	2nd	Total
Oakland	28	33	61
UNLV	42	32	74

Last FG - OAK 2nd-01:11, LV 2nd-01:37. Largest lead - OAK by 5 1st-18:36, LV by 21 2nd-10:22. OAK led for 03:26. LV led for 35:33. Game was tied for 01:01. | In Off 2nd Fast | Points | Points | Points | T/O | Chance Break | Bench | OAK | 28 | 7 | 14 | 2 | 14 | LV | 50 | 11 | 9 | 12 | 25 |

Score tied - 0 times.

- UNLV senior forward Shakur Juiston recorded his first double-double of the season with a team-high 18 points and a game-high 10 rebounds as the UNLV men's basketball team (2-1) rolled to a 74-61 win over Oakland on Nov. 16 at the Thomas & Mack Center. It was the Runnin' Rebels' second straight win.
- Three other Runnin' Rebels scored in double figures: sophomore guard Amauri Hardy and sophomore forward Mbacke Diong each had 12 points, while senior guard Kris Clyburn added 10. Hardy tied his career high, while Diong set his.
- Oakland (0-3) was led by Xavier Hill-Mais' game-high 29 points on 11 of 15 from the field. He also had a team-high-tying six rebounds.
- THE TURNING POINT: Trailing 5-0 early on, UNLV used a 24-2 run over an 11-minute span to take a 24-7 lead with 7:27 to go in the first half. The Runnin' Rebels led 42-28 at halftime.
- RUNNIN' REBEL OF THE GAME: Juiston was 8 of 13 from the field in notching his 16th double-double of his Runnin' Rebel career.
- STAT OF THE GAME: UNLV shot 52.5 percent from the field for the game (31 of 59). It was the first time this season the Runnin' Rebels shot over 50 percent.
- QUOTABLE: "I was very proud of our effort defensively. We still had a lot of breakdowns and we are going to need to have fewer on the defensive side in order for us to be an elite team. Offensively, I thought we went for home runs more than we should have, especially in the second half. Very happy with the result but not totally satisfied. It was a positive step in the right direction and we will continue to grow." - UNLV Head Coach Marvin Menzies
- This was the first meeting between Oakland and UNLV in men's basketball.
- UNLV out-rebounded Oakland 42-25.
- UNLV's biggest lead of the game was 21 points with 10:22 to play in the game (61-40)
- UNLV outscored Oakland in points in the paint, 50-28.
- UNLV had 25 bench points to Oakland's 14.
- UNLV led in fast-break points, 12-2.
- Hardy was 5 of 6 from the field, including 2 of 3 on 3-pointers, while Diong was 5 of 8 shooting with eight rebounds (career high) and three blocked shots.
 - UNLV has made at least one 3-pointer in a NCAA-record 1,042 straight games.



Official Basketball Box Score -- Game Totals -- Final Statistics

11/20/18 7:00 pm at Tarkanian Court, Thomas & Mack Center

Pacific 70 ● 3-2

	CITIC 70 - 5 L														
			Total	3-Ptr		Reb	oun	ds							
##	Player		FG-FGA	FG-FGA	FT-FTA	Off	Def	Tot	PF	TP	Α	TO	Blk	Stl	Min
00	Jahlil Tripp	f	2-2	0-0	1-2	2	3	5	2	5	3	2	0	1	24
05	Anthony Townes	f	5-11	0-0	2-4	1	1	2	5	12	2	0	0	1	28
13	Jeremiah Bailey	f	1-9	1-4	0-0	1	1	2	1	3	2	1	0	0	26
04	Roberto Gallinat	9	4-5	3-3	2-3	0	1	1	2	13	0	2	0	0	15
22	Jahbril Price-Noel	9	3-6	0-1	0-0	1	1	2	1	6	3	3	0	0	23
01	Lafayette Dorsey	-	2-4	2-2	2-2	0	0	0	2	8	0	2	0	0	15
10	Brandon McGhee	1	0-1	0-0	0-0	1	2	3	0	0	0	1	0	2	15
11	Khy Kabellis	-	2-3	0-0	2-2	0	2	2	0	6	1	2	0	0	19
14	Ajare Sanni	1	2-8	1-1	6-7	0	0	0	1	11	0	1	0	1	18
25	Kendall Small	-	1-1	0-0	2-4	1	0	1	1	4	0	0	0	0	11
35	Zach Cameron	1	1-2	0-0	0-0	1	1	2	5	2	0	0	0	0	7
	Team	-				1	4	5							
	Totals	T	23-52	7-11	17-24	9	16	25	20	70	11	14	0	5	201

FG % 1st Half: 11-25 44.0% 2nd half: 12-27 44.4% 3FG % 1st Half: 5-7 71.4% 2nd half: 2-4 50.0% FT % 1st Half: 5-9 55.6% 2nd half: 12-15 80.0% Game: 23-52 44.2% Game: 7-11 63.6% Game: 17-24 70.8%

UNLV 96 • 3-1

			Total	3-Ptr		Rel	ooun	ds							
##	Player		FG-FGA	FG-FGA	FT-FTA	Off	Def	Tot	PF	TP	Α	TO	Blk	Stl	Min
10	JUISTON, Shakur	f	5-8	3-4	0-2	0	3	3	1	13	4	1	0	2	26
24	NTAMBWE, Joel	f	1-4	0-2	2-2	1	2	3	1	4	2	0	0	1	15
34	DIONG, Mbacke	f	7-7	0-0	2-8	4	3	7	3	16	1	0	0	2	28
01	CLYBURN, Kris	g	6-9	3-6	2-3	1	0	1	3	17	0	2	0	1	21
05	ROBOTHAM, Noah	g	4-6	3-5	0-0	1	0	1	1	11	6	0	0	0	22
02	COUPET JR., Ben		1-3	0-2	0-0	0	0	0	0	2	0	0	1	0	4
03	HARDY, Amauri		5-8	0-2	3-3	0	0	0	1	13	5	2	0	1	22
13	HAMILTON, Bryce		2-5	2-4	0-0	0	4	4	2	6	3	3	0	0	15
14	BECK, Tervell		1-2	0-1	0-0	0	2	2	1	2	0	0	0	0	9
15	DEMBELE, Cheickna		1-1	0-0	1-2	0	2	2	1	3	0	0	0	0	8
20	BLAIR, Nick		1-1	0-0	0-0	0	1	1	0	2	0	1	0	0	4
22	WOODBURY, Trey		0-2	0-1	0-0	0	2	2	4	0	0	1	0	0	11
30	T. TCHATCHOUA, Jonat		2-2	0-0	3-4	3	1	4	2	7	0	1	0	0	9
31	COLEMAN, Marvin		0-0	0-0	0-0	0	1	1	0	0	1	0	0	0	4
	Team					1	3	4							
	Totals		36-58	11-27	13-24	11	24	35	20	96	22	11	1	7	198

FG % 1st Half: 18-29 62.1% 2nd half: 18-29 62.1% Game: 36-58 62.1% 3FG % 1st Half: 6-13 46.2% 2nd half: 5-14 35.7% Game: 11-27 40.7% FT % 1st Half: 7-11 63.6% 2nd half: 6-13 46.2% Game: 13-24 54.2%

Officials: Glen Mayberry, David Hall, Verne Harris Technical fouls: Pacific-None. UNLV-None. Attendance: 7338

ore by periods	1st	2nd	Total		In	Off	2nd	Fast
acific	32	38	70	Points	Paint	T/O	Chance	
JNLV	49	47	96	PAC	28 44	8 27	11 17	14 17

Last FG - PAC 2nd-00:38, LV 2nd-01:17. Largest lead - PAC by 2 1st-16:08, LV by 32 2nd-02:47. PAC led for 00:58. LV led for 38:19. Game was tied for 00:43.

Score tied - 1 time. Lead changed - 6 times

NOTES:

- Five Runnin' Rebels scored in double figures as the UNLV men's basketball team (3-1) won its third straight game, 96-70 over Pacific Nov. 20 at the Thomas & Mack Center.
- Senior guard Kris Clyburn led the way with 17 points on 6 of 9 from the field, including three 3-pointers, sophomore forward Mbacke Diong scored a career-high 16 points on a perfect 7 of 7 shooting, senior forward Shakur Juiston and sophomore guard Amauri Hardy both scored 13 (career high for Hardy), and senior guard Noah Robotham pitched in a season-high 11 points.
- Pacific (3-2) had three players score in double figures, led by Roberto Gallinat's 13.
- THE TURNING POINT: UNLV used a 17-1 run during the first half, turning a 32-28 lead with just under six minutes to play in the first half into a 49-29 advantage. The Runnin' Rebels led 49-32 at halftime.
- RUNNIN' REBEL OF THE GAME: Juiston, who made only two 3-pointers all of last season, showed off a new skill connecting on 3 of 4 from long distance vs. the Tigers. He was 5 of 8 from the field overall, dishing out four assists, collecting three rebounds and recording two steals.
- STATS OF THE GAME: UNLV shot season-high percentages of 62.1 from the field (36 of 58) and 40.7 on 3-pointers (11 of 27). The 11 made 3-pointers is also a season high for the Runnin' Rebels and the most for the squad since draining 13 vs. Air Force during the 2016-17 season.
- QUOTABLE: "Obviously, a really good effort on both sides of the ball tonight. It's always nice to give the fans what they want, which is a nice offensive performance. But we are keeping our vision on the defensive side of the ball. We were really pleased with the way that we took pride in defending the ball. We were able to apply some good pressure which put us in position to turn them over and get some points off turnovers." - UNLV Head Coach Marvin Menzies
- UNLV improved to 32-9 all-time vs. Pacific and 17-2 against the Tigers at home. This was the first meeting at the Thomas & Mack Center since both were members of the Big
- Diong had a game-high seven rebounds, while Hardy had a career-high five assists.
- Robotham dished out a game-high six assists with no turnovers.
- UNLV out-rebounded Pacific 35-25, marking the fourth time the Runnin' Rebels have out-rebounded their opponents this season.
- UNLV recorded a season-high 22 assists and a season-low 11 turnovers.
- UNLV's largest lead of the game was 32 points (90-58) with 2:47 to play.
- UNLV scored 25 points off Pacific's 14 turnovers, while the Tigers converted UNLV's turnovers into just eight points.
- UNLV led in points in the paint, 44-28.
- UNLV has made at least one 3-pointer in a NCAA-record 1,043 straight games.

Official Basketball Box Score -- Game Totals -- Final Statistics Southern Utah vs UNI V 11/23/18 7:00 PM at Tarkanian Court, Thomas & Mack Center

Southern Utah 71 • 3-1

		Total	3-Ptr		Re	bour	ıds							
##	Player	FG-FGA	FG-FGA	FT-FTA	Off	Def	Tot	PF	TP	Α	TO	Blk	Stl	Min
25	Dwayne Morgan f	5-13	2-5	0-1	1	1	2	2	12	1	1	2	1	22
32	Andre Adams f	4-8	0-1	1-3	5	3	8	4	9	0	2	1	0	22
03	Jason Richardson g	4-10	1-1	1-2	1	1	2	5	10	3	2	0	1	27
04	Dre Marin g	2-3	1-1	0-0	1	0	1	4	5	2	2	0	0	20
23	Cameron Oluyitan g	4-11	0-3	0-0	0	2	2	4	8	5	4	0	2	37
02	Brandon Better	2-4	2-4	1-2	0	1	1	3	7	0	1	0	1	15
10	Jacob Calloway	4-6	3-4	3-4	1	2	3	4	14	0	0	0	0	21
12	Maizen Fausett	0-2	0-2	0-0	2	0	2	3	0	0	1	0	1	11
15	Harrison Butler	2-4	0-0	2-4	2	0	2	4	6	1	0	0	0	17
22	Ivan Madunic	0-3	0-2	0-0	1	1	2	0	0	0	0	0	0	8
	Team				1	3	4							
	Totals	27-64	9-23	8-16	15	14	29	33	71	12	13	3	6	200

FG % 1st Half: 11-36 30.6% 2nd half: 16-28 57.1% Game: 27-64 42.2% 3FG % 1st Half: 4-13 30.8% 2nd half: 5-10 50.0% Game: 9-23 39.1% FT% 1st Half: 2-7 28.6% 2nd half: 6-9 66.7% Game: 8-16 50.0%

UNLV 76 • 4-1

			lotai	3-Ptr		. Kei	ooun	as .							
##	Player		FG-FGA	FG-FGA	FT-FTA	Off	Def	Tot	PF	TP	Α	TO	Blk	Stl	Min
10	JUISTON, Shakur	f	4-11	0-1	3-4	5	11	16	4	11	0	5	1	2	30
24	NTAMBWE, Joel	f	2-4	1-2	2-2	2	0	2	1	7	0	1	0	1	16
34	DIONG, Mbacke	f	3-6	0-0	3-7	4	2	6	4	9	0	0	3	1	22
01	CLYBURN, Kris	g	3-8	1-4	7-7	1	4	5	0	14	1	0	0	0	27
05	ROBOTHAM, Noah	g	2-8	1-7	2-4	1	2	3	3	7	5	4	0	1	27
03	HARDY, Amauri		2-5	0-2	4-6	3	0	3	4	8	2	2	0	0	22
13	HAMILTON, Bryce		3-7	1-3	2-2	0	2	2	2	9	2	0	1	1	23
14	BECK, Tervell		2-5	0-0	5-9	3	5	8	2	9	1	2	1	0	17
15	DEMBELE, Cheickna		0-0	0-0	2-2	1	1	2	0	2	0	1	0	1	9
30	T. TCHATCHOUA, Jonat		0-1	0-0	0-0	0	0	0	1	0	0	0	1	0	7
	Team					4	2	6				1			
	Totals		21-55	4-19	30-43	24	29	53	21	76	11	16	7	7	200

FG % 1st Half: 12-26 46.2% 2nd half: 9-29 31.0% Game: 21-55 38.2% 3FG % 1st Half: 2-8 25.0% 2nd half: 21-11 18.2% Game: 4-19 21.1% FT% 1st Half: 10-14 71.4% 2nd half: 20-29 69.0% Game: 30-43 69.3%

Officials: Rick O'Neill,Tom O'Neill,Larry Spaulding Technical fouls: Southern Utah-None. UNLV-None. Attendance: 7567

Southern Utah 28 43 71 Points Paint SUU 36	Score by periods	1st	2nd	Total	In	Off	2nd
	Southern Utah	28		71		T/O	Chan
UNLV 36 40 76 LV 32	UNLV	36	40	76	36 32	14 16	16 20

Last FG - SUU 2nd-00:25, LV 2nd-01:17. Largest lead - SUU by 6 1st-15:52, LV by 12 2nd-18:46. SUU led for 08:38. LV led for 29:51. Game was tied for 01:31.

- Senior forward Shakur Juiston scored 11 points and pulled down a game-high 16 rebounds for his second double-double of the season and senior guard Kris Clyburn scored a game-high 14 points to lead the UNLV men's basketball team (4-1) to a 76-71 win over Southern Utah Nov. 23 at the Thomas & Mack Center.
- It was the Runnin' Rebels' fourth straight win this season and 25th in a row over the Thunderbirds.
- Southern Utah (3-1) had three players score in double figures, led by Jacob Calloway's 14 points. Former Runnin' Rebel Dwayne Morgan had 12 points.
- THE TURNING POINT: Tied at 55 with about seven minutes to play, UNLV went on a 9-0 run to take a 64-55 lead with four minutes to go. Southern Utah cut its deficit to just three points with under 30 seconds to play, but Clyburn made a couple of free throws to seal the win for the Runnin' Rebels.
- RUNNIN' REBEL OF THE GAME: Juiston's 16 rebounds are his most in a game since the last time UNLV faced Southern Utah. He also had 16 boards vs. the Thunderbirds on Nov. 25, 2017. His career high in rebounds is 19, which came against Rice last season.
- STAT OF THE GAME: UNLV out-rebounded Southern Utah, 53-29. The Runnin' Rebels have out-rebounded each of their five opponents this season.
- QUOTABLE: "Southern Utah really played hard and came in with a lot of emotion, intensity and enthusiasm. They played together and executed what their coach wanted. I thought they did a really good job and were a formidable foe tonight. We (the coaches) knew we were up for a challenge, however I'm not sure the players knew what they were in store for and I think they got a little shell-shocked at the other team's energy. It's a great opportunity to win and get a lot of lessons - probably more lessons than I wanted. I always want to make incremental improvement and I felt like we did in some areas but in other areas we either went back or stayed the same, which is a little disappointing. But we got the win and now we have to prepare for two really tough teams next week." - UNLY Head Coach Marvin Menzies
- UNLV and Southern Utah have faced each other in each of the last six seasons.
- UNLV got to the free throw line 27 more times than SUU (43-16).
- UNLV's biggest lead of the game was 12 points (44-32) with 18:36 to go in the
- There were four ties and three lead changes throughout the contest.
- Eight Runnin' Rebel players scored at least seven points in the game.
- Tervell Beck pulled down a career-high eight rebounds.
- UNLV has made at least one 3-pointer in a NCAA-record 1,044 straight games.



Official Basketball Box Score -- Game Totals -- Final Statistics

11/28/18 7:30 PM at Tarkanian Court, Thomas & Mack Center

Valparaiso 72 ● 4-3

		Total	. 3-Ptr		Rel	oour	ıds							
##	Player	FG-FGA	FG-FGA	FT-FTA	Off	Def	Tot	PF	TP	Α	TO	Blk	Stl	Min
21	Derrik Smits	8-16	0-0	4-6	3	9	12	4	20	2	3	1	1	31
00	Javon Freeman g	4-8	1-2	0-0	0	2	2	0	9	3	1	0	3	32
02	Deion Lavender g	4-6	1-3	0-0	0	4	4	1	9	3	4	1	4	35
04	Bakari Evelyn g	2-13	2-7	7-8	1	0	1	3	13	5	5	0	4	32
35	Ryan Fazekas g	2-10	1-3	0-0	6	3	9	1	5	1	3	0	0	26
03	Daniel Sackey	0-3	0-1	4-4	0	3	3	1	4	0	0	0	0	11
05	Markus Golder	5-11	0-2	0-0	2	1	3	1	10	2	0	2	1	24
14	Jaume Sorolla	1-3	0-0	0-0	3	0	3	2	2	0	1	0	0	9
	Team				2	2	4							
	Totals	26-70	5-18	15-18	17	24	41	13	72	16	17	4	13	200

FG % 1st Half: 14-37 37.8% 2nd half: 12-33 36.4% Game: 26-70 37.1% 3FG % 1st Half: 1-6 16,7% 2nd half: 4-12 33.3% Game: 5-18 27.8% FT % 1st Half: 2-2 100.0 2nd half: 13-16 81.3% Game: 15-18 83.3%

Deadball Rebounds

UNLV 64 • 4-2

			Total	3-Ptr		Rel	oour	ıds							
#:	≠ Player		FG-FGA	FG-FGA	FT-FTA	Off	Def	Tot	PF	TP	Α	TO	Blk	Stl	Min
10	JUISTON, Shakur	f	7-15	0-2	0-0	4	15	19	3	14	1	5	2	1	37
24	NTAMBWE, Joel	f	1-2	1-1	2-2	1	2	3	2	5	0	1	1	1	12
34	DIONG, Mbacke	f	2-3	0-0	0-0	1	2	3	5	4	0	3	3	0	20
0:	CLYBURN, Kris	g	4-11	0-2	4-4	2	2	4	0	12	1	0	0	0	27
05	ROBOTHAM, Noah	g	4-11	1-6	1-1	0	0	0	1	10	5	1	0	2	28
03	HARDY, Amauri		3-9	1-3	0-0	0	1	1	2	7	1	5	0	0	19
13	HAMILTON, Bryce		2-5	0-2	0-0	0	1	1	2	4	1	2	0	2	18
14	BECK, Tervell		3-4	0-0	0-0	2	1	3	3	6	1	4	0	2	21
15	DEMBELE, Cheickna		1-3	0-0	0-2	3	2	5	1	2	0	3	1	0	11
22	WOODBURY, Trey		0-1	0-1	0-0	0	1	1	0	0	0	1	0	0	4
30	T. TCHATCHOUA, Jonat		0-2	0-0	0-0	1	0	1	0	0	0	0	0	0	3
	Team					2	2	4							
	Totals		27-66	3-17	7-9	16	29	45	19	64	10	25	7	8	200

FG % 1st Half: 15-25 60.0% 2nd half: 12-41 29.3% Game: 27-66 40.9% 3FG % 1st Half: 1-3 33.3% 2nd half: 21-41 14.3% Game: 3-17 17.6% FT % 1st Half: 4-4 100.0 2nd half: 3-5 60.0% Game: 7-9 77.8%

Deadball Rebounds

Mountain West-Missouri Valley Conference Challenge

Score by periods	1st	2nd	Total
Valparaiso	31	41	72
LINLV	35	29	64

Last FG - VALPO 2nd-04:52, LV 2nd-00:21. Largest lead - VALPO by 13 2nd-08:57, LV by 11 1st-05:46. VALPO led for 19:02. LV led for 14:54. Game was tied for 06:04

Points VALPO LV	In Paint 42 38	Off T/O 32 13	2nd Chance 18 6	Fast Break 18 19	Bench 16 19
-----------------------	-------------------------	------------------------	--------------------------	---------------------------	-------------------

Score tied - 11 times. Lead changed - 3 times.

NOTES:

- The UNLV men's basketball team committed a season-high 25 turnovers and had its four-game win streak snapped with a 72-64 loss to Valparaiso Nov. 28 at the Thomas & Mack Center.
- The game was part of the Mountain West-Missouri Valley Conference Challenge.
- Three Runnin' Rebels (4-2) scored in double figures, led by senior forward Shakur Juiston's third double-double of the season with a team-high 14 points and a career-high-tying 19 rebounds. Senior guard Kris Clyburn added 12 points, while senior guard Noah Robotham scored 10.
- The Crusaders (4-3) had also had three score in double figures, led by Derrik Smits' double-double of a game-high 20 points and a team-high 12 rebounds.
- THE TURNING POINT: Trailing 35-25 with 3:37 to go in the first half, Valpo went on a 21-2 run that spanned part of both halves to take a 46-37 lead with 14 minutes to go in the game.
- STATS OF THE GAME: Valpo scored 31 points off of UNLV's turnovers and added 18 second-chance points.
- QUOTABLE: "You are always disappointed after a loss. 49 of their 72 points were a result of us either not blocking out or throwing the ball away. The game slippage is extremely high right now with this young team. That is probably the most challenging thing as a teacher, to watch the process in the early stages when you don't have the result that you play for. We will go back and come up with some creative ways to get our guys to concentrate more on the details and as a result play better basketball." - UNLV Head Coach Marvin Menzies
- This was the first meeting between UNLV and Valparaiso.
- UNLV is now 4-4 all-time in the MW-MVC Challenge.
- UNLV's biggest lead was 11 points with 5:46 to go in the first half, while Valpo led by as many as 14 in the second half.
- There were 11 ties and three lead changes throughout the game.
- UNLV shot 60.0 percent from the field in the first half (15 of 25), but just 29.3 percent in the second (12 of 41) and finished the game at 40.9 percent.
- The Runnin' Rebels led 35-31 at halftime.
- UNLV has out-rebounded its opponent in all six of its games this season (45-41
- UNLV has made at least one 3-pointer in a NCAA-record 1,045 straight games.

Official Basketball Box Score -- Game Totals -- Final Statistics Cincinnati vs UNI V 12/01/18 3:00 PM at Tarkanian Court, Thomas & Mack Center

Cincinnati 65 ● 7-1

٠	iciiiiaci oo • , I														
			Total	3-Ptr		Rel	boun	nds							
##	Player		FG-FGA	FG-FGA	FT-FTA	Off	Def	Tot	PF	TP	Α	TO	Blk	Stl	Min
13	Tre Scott	f	2-6	0-0	0-0	0	2	2	5	4	0	3	0	1	31
33	Nysier Brooks	С	3-4	0-0	3-4	0	4	4	4	9	0	1	2	2	22
02	Keith Williams	g	5-10	2-2	3-4	4	4	8	3	15	0	2	0	0	29
03	Justin Jenifer	g	2-5	1-2	2-4	0	1	1	3	7	6	2	0	1	28
34	Jarron Cumberland	g	1-5	1-2	0-0	0	2	2	5	3	2	1	0	2	25
00	Logan Johnson		2-2	1-1	0-0	0	0	0	1	5	0	2	0	1	8
05	Trevor Moore		1-2	1-2	0-0	1	2	3	0	3	1	0	0	0	7
10	Rashawn Fredericks		0-1	0-0	2-2	1	0	1	0	2	1	1	0	0	9
15	Cane Broome		7-12	0-3	0-1	0	1	1	1	14	4	4	0	0	23
22	Eliel Nsoseme		1-2	0-0	1-1	2	6	8	1	3	0	0	2	0	18
	Team					1	0	1				1			
	Totals		24-49	6-12	11-16	9	22	31	23	65	14	17	4	7	200

FG % 1st Half: 14-26 53.8% 2nd half: 10-23 43.5% Game: 24-49 49.0% 3FG % 1st Half: 3-6 50.0% 2nd half: 3-6 50.0% Game: 12-12 50.0% FT% 1st Half: 2-3 66.7% 2nd half: 9-13 69.2% Game: 11-16 68.8%

UNLV 61 • 4-3

,,,	LV 01 V T-3														
			Total	3-Ptr		Rel	ooun	ıds							
##	Player		FG-FGA	FG-FGA	FT-FTA	Off	Def	Tot	PF	TP	Α	TO	Blk	Stl	Min
10	JUISTON, Shakur	f	0-3	0-2	3-6	1	5	6	5	3	3	5	1	1	24
24	NTAMBWE, Joel	f	2-6	2-3	1-2	1	1	2	1	7	1	1	0	1	16
34	DIONG, Mbacke	f	0-0	0-0	0-0	1	0	1	3	0	1	0	0	0	17
01	CLYBURN, Kris	g	4-10	2-6	2-2	4	5	9	2	12	1	2	1	0	35
05	ROBOTHAM, Noah	g	0-4	0-3	0-0	0	1	1	0	0	1	0	0	3	20
03	HARDY, Amauri		6-11	3-7	7-11	2	2	4	1	22	1	2	0	0	25
13	HAMILTON, Bryce		4-13	0-3	2-2	2	3	5	3	10	0	0	0	0	24
14	BECK, Tervell		1-2	0-0	1-4	2	0	2	2	3	0	1	1	1	19
15	DEMBELE, Cheickna		0-1	0-0	0-0	0	0	0	0	0	0	1	0	0	6
30	T. TCHATCHOUA, Jonat		1-1	0-0	2-2	1	3	4	0	4	0	0	1	0	14
	Team					2	1	3				2			
	Totals		18-51	7-24	18-29	16	21	37	17	61	8	14	4	6	200

FG % 1st Half: 9-24 37.5% 2nd half: 9-27 33.3% Game: 18-51 35.3% 3FG % 1st Half: 3-10 30.0% 2nd half: 4-14 28.6% Game: 7-24 29.2% FT % 1st Half: 3-8 37.5% 2nd half: 15-21 71.4% Game: 18-29 62.1%

Officials: Kelly Self,Randy McCall,Verne Harris Technical fouls: Cincinnati-None. UNLV-None. Attendance: 9572

Score by periods	1st	2nd	Total
Cincinnati	33	32	65
UNLV	24	37	61

Last FG - CIN 2nd-00:34, LV 2nd-00:12. Largest lead - CIN by 12 1st-06:26, LV None. CIN led for 39:04. LV led for 00:00. Game was tied for 00:56.

- The UNLV men's basketball team (4-3) rallied to get within a single possession three times over the final 3:30, but fell short in a 65-61 loss to Cincinnati at the Thomas & Mack Center on Dec. 1.
- Three Runnin' Rebels scored in double figures, led by sophomore guard Amauri Hardy's career-high 22 points. Senior guard Kris Clyburn added 12 with a gamehigh nine rebounds, while freshman guard Bryce Hamilton chipped in 10 points.
- Cincinnati (7-1) won its seventh straight game and was led by Keith Williams' 15 points and eight rebounds. Cane Broome added 14 points.
- The Bearcats led from the start and increased their advantage to 12 points on three different occasions in the first half.
- UNLV fought back to trail 59-56 with 1:45 left, but Cincinnati pushed its lead back to seven with 34 seconds to play. A Hardy 3-pointer cut the deficit to three again at 64-61 with 11 seconds left, but Nysier Brooks put the game away by making one of two free throws.
- STAT OF THE GAME: UNLV missed 11 free throws, going 18 of 29 for the game.
- QUOTABLE: "I'm proud of the guys and proud of their fight. We took a step forward. We took care of the ball really well the second half. We handled their pressure well after those first eight or nine minutes, but we fell short. I think the fans saw the makings of the future in terms of our energy and effort. It always hurts to lose, you feel like they are missed opportunities." - UNLV Head Coach Marvin Menzies
- "It's a 40-minute game. It's never over, we kept grinding and kept trying to pull out the win. Unfortunately we didn't, but it is never over. We don't want to give up. We continued to fight." - Hardy
- Cincinnati is now 6-0 all-time vs. the Runnin' Rebels.
- UNLV turned the ball over on each of its first three possessions and had eight turnovers in the first eight minutes. The Runnin' Rebels committed just six in the final 32 minutes.
- Cincinnati made 6 of 12 3-pointers for the game.
- UNLV shot 35.3 percent from the field and 29.2 percent on 3-pointers.
- Cincinnati scored 19 points off turnovers, while UNLV had nine.
- Cincinnati outscored UNLV in points in the paint, 26-16.
- Cincinnati led 33-24 at the half.
- UNLV has out-rebounded its opponent in all seven of its games this season, including 37-31 vs. Cincinnati.
- UNLV has made at least one 3-pointer in a NCAA-record 1,046 straight games.



Official Basketball Box Score -- Game Totals -- Final Statistics UNLV vs Illinois 12/08/18 1:00 PM at State Farm Center, Champaign, Illinois

UNLV 74 • 4-4

			Total	3-Ptr		Rel	bour	ıds							
##	Player		FG-FGA	FG-FGA	FT-FTA	Off	Def	Tot	PF	TP	Α	TO	Blk	Stl	Min
10	JUISTON, Shakur	f	4-11	1-1	0-0	0	3	3	2	9	3	2	2	0	24
24	NTAMBWE, Joel	f	5-9	2-2	6-7	4	3	7	3	18	0	1	0	1	27
34	DIONG, Mbacke	f	4-7	0-1	5-6	7	6	13	2	13	2	3	1	1	33
01	CLYBURN, Kris	g	1-8	1-4	5-8	0	2	2	3	8	0	2	0	0	22
05	ROBOTHAM, Noah	g	2-5	2-4	0-0	0	1	1	2	6	0	5	0	1	22
03	HARDY, Amauri		3-12	0-4	5-7	0	0	0	1	11	2	1	1	0	29
13	HAMILTON, Bryce		1-6	0-3	1-2	0	2	2	3	3	0	2	0	1	11
14	BECK, Tervell		0-1	0-1	0-0	0	0	0	1	0	0	0	0	0	5
15	DEMBELE, Cheickna		0-0	0-0	0-0	0	1	1	1	0	0	0	0	0	2
22	WOODBURY, Trey		0-3	0-3	0-0	0	0	0	1	0	0	0	0	2	10
30	T. TCHATCHOUA, Jonat		3-6	0-1	0-0	3	0	3	3	6	0	1	1	0	15
	Team					7	3	10							
	Totals		23-68	6-24	22-30	21	21	42	22	74	7	17	5	6	200

FG % 1st Half: 12-41 29.3% 2nd half: 11-27 40.7% Game: 23-68 33.8% 3FG % 1st Half: 3-14 21.4% 2nd half: 3-10 30.0% Game: 6-24 25.0% FT % 1st Half: 7-10 70.0% 2nd half: 15-20 75.0% Game: 22-30 73.8%

Illinois 77 • 3-7

		local	. 3=PU		. Rei	Jour	ius .							
##	Player	FG-FGA	FG-FGA	FT-FTA	Off	Def	Tot	PF	TP	Α	TO	Blk	Stl	Min
02	Kipper Nichols f	4-10	1-5	3-3	2	2	4	4	12	0	1	0	0	25
15	Giorgi Bezhanishvili f	2-6	1-2	4-4	1	1	2	3	9	1	2	0	0	22
01	Trent Frazier g	3-6	2-2	0-1	1	4	5	1	8	2	4	0	0	28
11	Ayo Dosunmu g	4-10	0-4	2-4	0	5	5	3	10	3	4	0	1	26
23	Aaron Jordan g	3-7	1-4	2-4	2	5	7	2	9	2	1	1	2	27
00	Alan Griffin	1-3	0-2	0-0	1	2	3	1	2	1	2	3	1	11
10	Andres Feliz	7-11	1-2	4-4	1	1	2	1	19	2	0	0	1	29
20	Da'Monte Williams	0-1	0-1	0-0	0	2	2	5	0	1	1	0	0	14
32	Tyler Underwood	0-0	0-0	0-0	0	0	0	0	0	0	0	0	1	2
34	Samba Kane	4-5	0-0	0-2	0	1	1	2	8	0	1	2	0	16
	Team				3	2	5				3			
	Totals	28-59	6-22	15-22	11	25	36	22	77	12	19	6	6	200

FG % 1st Half: 14-31 45.2% 2nd half: 14-28 50.0% Game: 28-59 47.5% 3FG % 1st Half: 5-17 29.4% 2nd half: 1-5 20.0% Game: 6-22 27.3% FT % 1st Half: 7-11 63.6% 2nd half: 8-11 72.7% Game: 15-22 63.6% Deadball Rebounds 6,1

Officials: Lewis Garrison,Eric Curry,Larry Scirotto Technical fouls: UNLV-None. Illinois-None. Attendance: 12268

Score by periods	1st	2nd	Total
UNLV	34	40	74
Illinois	40	37	77

Last FG - LV 2nd-00:18, ILL 2nd-02:57. Largest lead - LV by 2 1st-19:42, ILL by 14 2nd-08:23. LV led for 01:09. ILL led for 33:46. Game was tied for 05:05.

In Off 2nd	Fast	
Points Paint T/O Chance	Break	Bench
LV 30 23 20	11	20
ILL 40 16 14	16	29

NOTES:

- Trailing by 14 points with eight minutes to go, the UNLV men's basketball team (4-4) charged back to cut its deficit to just two late, but lost 77-74 at Illinois (3-7) on Dec. 8 at the State Farm Center.
- UNLV used a 9-2 spurt in the final two minutes and had a chance to tie the game on the final possession. Sophomore guard Amauri Hardy looked like he was going to shoot a 3-pointer, but passed the ball instead and it was stolen to seal the win for the Fighting Illini.
- Three Runnin' Rebels scored in double figures, led by freshman forward Joel Ntambwe's career-high 18 points. He was 5 for 9 from the field, including 2 of 2 on 3-pointers. Sophomore forward Mbacke Diong recorded the first double-double of his career with 13 points and a career-high 13 rebounds, while Hardy finished with 11 points. Ntambwe's seven rebounds is also a career high.
- Illinois also had three score in double figures: Andres Feliz (19), Kipper Nichols (12) and Ayo Dosunmu (10).
- STAT OF THE GAME: UNLV shot a season-low 33.8 percent from the field (23
- QUOTABLE: "I hate to say I'm proud of my guys on a loss, but it's the truth. They fought when things could have went left on them again. It was another situation like we had against Cincinnati where the score could have gone the other way. They showed a lot of gumption, fight and grit, but the win just wasn't meant to be today. Illinois is a very talented team. They don't have a great record, but they obviously have a lot of versatility and they are a tough team to guard when they go small." - UNLV Head Coach Marvin Menzies
- Illinois is now 5-2 all-time vs. the Runnin' Rebels after avenging its loss to UNLV at the MGM Grand Garden Arena in Las Vegas last year.
- UNLV forced 19 Illinois turnovers, but committed 17 of its own.
- UNLV allowed Illinois to score 40 of its points in the paint.
- The Illini led 40-34 at halftime.
- UNLV has now lost three straight games.
- UNLV has out-rebounded its opponent in all eight of its games this season, including 42-36 vs. Illinois.
- UNLV has made at least one 3-pointer in a NCAA-record 1,047 straight games.

Official Basketball Box Score -- Game Totals -- Final Statistics BYU vs UNLV 12/15/18 5:30 PM at T-Mobile Arena (Las Vegas, Nev.)

BYU 90 • 8-5

			Total	3-Ptr		Rel	ooun	ds							
##	Player		FG-FGA	FG-FGA	FT-FTA	Off	Def	Tot	PF	TP	Α	то	Blk	Stl	Min
00	Hardnett, Jashire	*	7-14	0-1	5-6	2	1	3	1	19	3	2	0	2	40
02	Seljaas,Zac	*	4-8	2-6	0-0	3	3	6	5	10	0	0	0	1	30
23	Childs, Yoeli	*	12-21	0-1	1-2	3	8	11	3	25	1	4	0	2	44
30	Haws,TJ	*	7-10	1-4	4-4	0	1	1	3	19	6	1	0	3	40
44	Harding,Connor	*	2-5	1-2	0-0	0	0	0	2	5	1	2	0	1	25
01	Bergersen,Rylan		0-1	0-0	0-0	0	0	0	3	0	0	1	0	0	7
04	Emery,Nick		3-6	1-2	2-3	0	4	4	4	9	2	1	0	0	20
24	Cannon, McKay		0-1	0-0	0-0	0	0	0	1	0	0	0	0	0	3
25	Baxter, Gavin		0-0	0-0	0-3	1	1	2	0	0	0	0	0	0	2
33	Nixon,Dalton		1-1	0-0	1-2	0	0	0	1	3	0	0	0	0	10
41	Worthington,Luke		0-1	0-0	0-0	0	0	0	1	0	0	0	0	0	4
	Team					3	5	8							
	Totals		36-68	5-16	13-20	12	23	35	24	90	13	11	0	9	225

FG % 1st Half: 14-31 45.2% 2nd half: 19-31 61.3% OT: 3-6 50.0% Game: 36-68 52.9% Deadball 3FG % 1st Half: 1-4 25.0% 2nd half: 4-11 36.4% OT: 0-1 0.0% Game: 5-16 31.3% Rebounds FT % 1st Half: 1-5 20.0% 2nd half: 11-13 84.6% OT: 1-2 50.0% Game: 13-20 5.0% 1

Rebounds

Total 3-Ptr

UNLV 92 • 5-4

##	Player		FG-FGA	FG-FGA	FT-FTA	Off	Def	Tot	PF	TP	Α	TO	Blk	Stl	Min
01	CLYBURN, Kris	*	8-13	3-7	2-2	1	2	3	5	21	2	0	0	3	33
05	ROBOTHAM, Noah	*	4-14	4-8	0-1	1	2	3	1	12	4	3	1	3	33
24	NTAMBWE, Joel	*	6-8	3-4	7-8	2	9	11	4	22	1	4	1	0	37
30	T. TCHATCHOUA, Jonat	*	1-6	0-0	1-2	2	4	6	2	3	0	2	0	2	40-
34	DIONG, Mbacke	*	2-4	0-0	6-7	5	1	6	3	10	0	2	0	0	29
02	COUPET JR., Ben		0-0	0-0	0-0	0	2	2	2	0	0	0	0	0	2
03	HARDY, Amauri		4-11	2-6	11-12	0	3	3	2	21	6	3	0	0	36
13	HAMILTON, Bryce		1-2	1-2	0-0	0	0	0	2	3	0	2	0	1	10
15	DEMBELE, Cheickna		0-1	0-0	0-0	0	0	0	0	0	0	0	0	0	3
22	WOODBURY, Trey		0-0	0-0	0-0	0	0	0	1	0	0	1	0	0	2
	Team					4	2	6							
	Totals		26-59	13-27	27-32	15	25	40	22	92	13	17	2	9	225

FG % 1st Half: 15-31 48.4% 2nd half: 9-24 37.5% OT: 2-4 50.0% 3FG % 1st Half: 9-16 56.3% 2nd half: 3-10 30.0% OT: 1-1 100.0 FT% 1st Half: 8-11 72.7% 2nd half: 15-17 88.2% OT: 4-4 100.0

Officials: Verne Harris, Mike Reed, Winston Smith Technical fouls: BYU-None. UNLV-None. Attendance: 5107

Score by periods	1st	2nd	ОТ	Total
BYU	30	53	7	90
UNLV	47	36	9	92

Last FG - BYU OT-00:18, LV OT-00:00. Largest lead - BYU by 4 1st-14:52, LV by 17 1st-00:30. BYU led for 10:39. LV led for 28:28. Game was tied for 05:53.

Score tied - 6 times. Lead changed - 12 times.

- Senior guard Noah Robotham's fallaway 3-pointer at the buzzer in overtime gave the UNLV men's basketball team (5-4) a 92-90 victory over BYU (8-5) Dec. 15 at T-Mobile Arena.
- Five Runnin' Rebels scored in double figures, including three with 20 or more points. Freshman forward Joel Ntambwe's 22 (career high) led the team, while senior guard Kris Clyburn (career high) and sophomore guard Amauri Hardy both had 21. Robotham added 12 and Mbacke Diong scored 10. Ntambwe grabbed a game-high-tying 11 rebounds for his first career double-double. Hardy added a career-high six assists.
- BYU was led by Yoeli Childs' double-double of 25 points and 11 rebounds. He was one of four Cougars in double-figure scoring.
- A TALE OF TWO HALVES: UNLV led at halftime by 17 points, 47-30, but BYU outscored the Runnin' Rebels 53-36 in the second half.
- FORCING OVERTIME: Ntambwe made two free throws with 27 seconds left to send the game to overtime, tied at 83. BYU missed a 3-pointer at the buzzer on the final possession of regulation.
- STAT OF THE GAME: UNLV made a season-high 13 3-pointers, led by Robotham with four. The Runnin' Rebels shot 48.1 percent from long distance for the game (13 of 27) after going 9 of 16 in the first half (56.3 percent)
- QUOTABLE: "I'm elated for the players, just really excited for them to be in another tough game, persevere and come out on the right side of the win column." - UNLV Head Coach Marvin Menzies
- UNLV is now 3-1 all-time at T-Mobile Arena and has won its last five games on the Las Vegas Strip, including at the MGM Grand Garden Arena.
- This was the first neutral-court meeting between UNLV and BYU and the first overall meeting since 2011, the Cougars' final year in the Mountain West.
- UNLV improved to 19-16 all-time vs. BYU.
- The win snapped a three-game losing streak for UNLV.
- Senior forward Shakur Juiston was held out of the game with a knee injury. Freshman forward Jonathan Tchamwa Tchatchoua made his first career start in his place.
- This was UNLV's first overtime game of the year.
- UNLV has out-rebounded its opponent in all nine of its games this season, including 40-35 vs BYU
- BYU outscored UNLV in points in the paint 58-20.
- UNLV committed 17 turnovers, resulting in 21 BYU points. 11 of UNLV's turnovers came after halftime.
- UNLV's bench outscored BYU's 24-12.
- UNLV has made at least one 3-pointer in a NCAA-record 1,048 straight games.



Official Basketball Box Score -- Game Totals -- Final Statistics UNLV vs Hawai'i 12/22/18 12:00 PM at Stan Sheriff Center - Honolulu, HI

UNLV 73 • 6-4

			Total	3-Ptr		Reb	ooun	ıds							
##	Player		FG-FGA	FG-FGA	FT-FTA	Off	Def	Tot	PF	TP	Α	TO	Blk	Stl	Min
01	CLYBURN, Kris	*	6-12	3-6	2-4	2	3	5	2	17	0	2	0	0	34
05	ROBOTHAM, Noah	*	3-9	3-7	7-8	1	1	2	0	16	5	6	0	0	36
24	NTAMBWE, Joel	*	6-15	1-6	4-5	2	9	11	4	17	2	3	1	0	34
30	T. TCHATCHOUA, Jonat	*	3-5	0-1	1-1	5	4	9	4	7	0	2	1	1	30
34	DIONG, Mbacke	*	1-5	0-0	1-2	2	8	10	3	3	0	2	1	0	23
02	COUPET JR., Ben		0-1	0-1	0-0	0	0	0	2	0	0	0	1	0	5
03	HARDY, Amauri		4-7	2-3	1-1	1	1	2	1	11	2	3	0	0	29
13	HAMILTON, Bryce		1-2	0-0	0-0	1	1	2	0	2	1	0	0	0	9
	Team					1	2	3							
	Totals		24-56	9-24	16-21	15	29	44	16	73	10	18	4	1	200
		_													

FG % 1st Half: 10-30 33.3% 2nd half: 14-26 53.8% Game: 24-56 42.9% 3FG % 1st Half: 3-13 23.1% 2nd half: 6-11 54.5% Game: 9-24 37.5% FT % 1st Half: 3-4 75.0% 2nd half: 13-17 76.5% Game: 16-21 76.5%

Hawai'i 59 ● 6-5

			lotal	3-Ptr		Rei	ooun	ıds į							
##	Player		FG-FGA	FG-FGA	FT-FTA	Off	Def	Tot	PF	TP	Α	TO	Blk	Stl	Min
01	Buggs, Drew	*	7-14	2-3	0-2	3	2	5	4	16	7	2	0	2	35
03	Stansberry, Eddie	*	4-13	3-11	1-2	0	6	6	1	12	3	1	0	2	36
12	Purchase, Jack	*	1-7	1-6	2-2	0	0	0	4	5	0	1	0	2	20
14	Raimo, Zigmars	*	3-10	0-0	1-2	4	3	7	3	7	0	2	0	1	36
32	Avea, Samuta	*	1-5	1-1	1-2	4	1	5	1	4	1	1	2	0	24
00	Green, Leland		0-1	0-1	0-0	0	1	1	1	0	0	1	0	1	5
02	Stepteau, Brocke		0-3	0-1	2-5	0	0	0	1	2	0	0	0	0	18
11	Colina, Mate		4-4	0-0	5-6	2	1	3	2	13	1	1	0	0	16
15	Hullund, Owen		0-1	0-0	0-0	0	0	0	0	0	0	0	0	0	3
23	Drammeh, Sheriff		0-0	0-0	0-0	0	0	0	0	0	0	0	0	0	3
44	Carper, Dawson		0-2	0-0	0-0	0	0	0	0	0	0	0	0	0	4
	Team					1	1	2	1			3			
	Totals		20-60	7-23	12-21	14	15	29	18	59	12	12	2	8	200

FG % 1st Half: 11-32 34.4% 2nd half: 9-28 32.1% Game: 20-60 33.3% 3F6 % 1st Half: 4-9 44.4% 2nd half: 3-14 21.4% Game: 7-23 30.4% FT% 1st Half: 2-5 40.0% 2nd half: 10-16 62.5% Game: 12-21 57.1%

Officials: Darron George, Chris Beaver, Jeff Melham Technical fouls: UNLV-NTAMBWE, Joel. Hawai'i-Team 2. Attendance: 6049 Hawaiian Airlines Diamond Head Classic Opening Round

Score by periods	1st	2nd	Total
UNLV	26	47	73
Hawai'i	28	31	59

Last FG - LV 2nd-00:15, UH 2nd-01:59. Largest lead - LV by 18 2nd-07:32, UH by 5 2nd-17:13. LV led for 26:25. UH led for 09:28. Game was tied for 04:07.

Points LV	In Paint 22	Off T/O 16	2nd Chance 18	Fast Break 2	Bench 13
UH	27	16	5	5	15

NOTES:

- Four Runnin' Rebels scored in double figures as the UNLV men's basketball team (6-4) defeated Hawaii (6-5), 73-59, Dec. 22 in the quarterfinals of the Hawaiian Airlines Diamond Head Classic at Stan Sheriff Center.
- Senior guard Kris Clyburn and freshman forward Joel Ntambwe each scored a game-high 17 points, while senior guard Noah Robotham added 16 points and sophomore guard Amauri Hardy added 11 points. Ntambwe grabbed a gamehigh 11 rebounds for his second straight double-double, and sophomore forward Mbacke Diong also had double-figure rebounds with 10.
- The Rainbow Warriors had three players score in double figures, led by Drew Buggs' 16 points.
- A GAME OF RUNS: UNLV used a 16-2 run to take a 23-10 lead in the first half, but Hawaii ended the period on an 18-3 run to take a 28-26 halftime lead. Trailing by five early in the second half, the Runnin' Rebels went on a 28-5 run to take control of the game and give themselves their largest lead of the contest
- STAT OF THE GAME: UNLV had 18 second-chance points, to Hawaii's five.
- RUNNIN' REBEL OF THE GAME: Robotham continued his hot 3-point shooting, going 3 for 7 against Hawaii. In his last three games, he is 9 for 19 from behind the arc (47 percent).
- This was UNLV's first true road win of the season (in its second try first was a loss at Illinois).
- UNLV improved to 24-9 all-time against Hawaii and 12-7 against the Rainbow Warriors on the island.
- UNLV is now 3-1 all-time in the Diamond Head Classic. The Runnin' Rebels advanced to the championship game in their only other appearance in 2009, falling to USC.
- UNLV has now won two straight games.
- UNLV has out-rebounded its opponent in all 10 of its games this season, including 44-29 against Hawaii.
- There were five ties and five lead changes in the game.
- UNLV outscored Hawaii 47-31 in the second half.
- UNLV has made at least one 3-pointer in a NCAA-record 1,049 straight games.

Official Basketball Box Score -- Game Totals -- Final Statistics Indiana State vs UNLV 12/23/18 11:30 AM at Stan Sheriff Center - Honolulu, HI

Indiana State 84 • 8-3

			Total	3-Ptr		Reb	ooun	ds							
##	Player		FG-FGA	FG-FGA	FT-FTA	Off	Def	Tot	PF	TP	Α	TO	Blk	Stl	Min
02	Jordan Barnes	*	11-15	2-5	4-4	0	3	3	3	28	5	4	0	1	36
10	Christian Williams	*	2-7	1-1	3-4	2	5	7	5	8	3	1	1	0	27
11	Tyreke Key	*	2-5	2-2	10-12	0	4	4	2	16	0	2	0	1	35
13	Clayton Hughes	*	0-4	0-1	0-0	0	1	1	3	0	0	0	0	0	8
41	Emondre Rickman	*	6-9	0-0	1-3	0	3	3	4	13	1	0	2	0	20
01	Allante Holston		3-5	0-0	2-2	3	1	4	2	8	0	0	0	1	24
04	Cooper Neese		0-2	0-1	0-0	0	2	2	1	0	3	1	0	0	17
05	Bronson Kessinger		5-8	0-1	1-2	0	0	0	5	11	0	0	0	1	14
23	De'Avion Washington		0-1	0-1	0-0	0	0	0	2	0	0	0	0	0	6
35	Devin Thomas		0-1	0-0	0-0	0	4	4	1	0	0	2	0	0	13
	Team					1	5	6							
	Totals		29-57	5-12	21-27	6	28	34	28	84	12	10	3	4	200

UNLV 79 • 6-5

			Total	3-Ptr		Rel	ooun	ds							
#	Player		FG-FGA	FG-FGA	FT-FTA	Off	Def	Tot	PF	TP	Α	то	Blk	Stl	Mir
L	CLYBURN, Kris	*	6-15	0-4	3-4	1	3	4	3	15	3	2	0	4	33
5	ROBOTHAM, Noah	*	2-9	2-9	1-2	1	0	1	2	7	1	0	0	0	34
ļ	NTAMBWE, Joel	*	5-14	2-4	9-11	4	11	15	1	21	0	3	0	0	35
)	T. TCHATCHOUA, Jonat	*	1-5	0-0	3-6	6	4	10	3	5	2	2	2	0	32
4	DIONG, Mbacke	*	0-3	0-0	0-0	1	3	4	4	0	0	1	3	1	14
2	COUPET JR., Ben		1-1	0-0	0-0	0	1	1	0	2	0	1	1	0	5
3	HARDY, Amauri		7-11	2-3	6-6	0	1	1	5	22	4	2	0	0	26
3	HAMILTON, Bryce		2-6	1-3	2-3	0	1	1	3	7	0	0	0	0	17
2	WOODBURY, Trey		0-1	0-1	0-0	0	1	1	0	0	0	0	0	1	4
	Team					2	0	2							
	Totals		24-65	7-24	24-32	15	25	40	21	79	10	11	6	6	200

FG % 1st Half: 10-32 31.3% 2nd half: 14-33 42.4% Game: 24-65 36.9% 3FG % 1st Half: 4-10 40.0% 2nd half: 3-14 21.4% Game: 7-24 29.2% FT % 1st Half: 4-8 50.0% 2nd half: 20-24 83.3% Game: 24-32 75.0%

Officials: Mike Greenstein, Tony Padilla, Larry Spaulding Technical fouls: Indiana State-None. UNLV-None. Attendance: 5470 Hawaiian Airlines Diamond Head Classic Semifinals

Score by periods	1st	2nd	Total
ndiana State	35	49	84
JNLV	28	51	79

Last FG - INS 2nd-00:45, LV 2nd-00:24. Largest lead - INS by 12 2nd-14:36, LV None. INS led for 38:54. LV led for 00:00. Game was tied for 01:05.

Points INS LV	In Paint 44 32	Off T/O 13 10	2nd Chance 4 11	Fast Break 2 4	Bench 19 31
---------------------	-------------------------	------------------------	--------------------------	-------------------------	-------------------

- The UNLV men's basketball team (6-5) fought back to cut its deficit to just one point with about a minute to play, but Indiana State (8-3) held on to advance to the Hawaiian Airlines Diamond Head Classic Championship game with an 84-79 win over the Runnin' Rebels Dec. 23 at Stan Sheriff Center.
- Sophomore guard Amauri Hardy led UNLV in scoring with 22 points. He was 7 of 11 from the field, made 2 of 3 3-pointers and was a perfect 6 of 6 from the free-throw line. Freshman forward Joel Ntambwe recorded his third straight double-double with 21 points and 15 rebounds, while senior guard Kris Clyburn added 15 points.
- Jordan Barnes led the Sycamores in scoring with 28 points on 11 of 15 shooting.
- STATS OF THE GAME: Indiana State scored 44 points in the paint and shot 50.9 percent from the field for the game (29 of 57).
- COLD START: UNLV started the game just 1 of 12 from the field and trailed 12-3 seven minutes into the contest. However, the Runnin' Rebels clawed their way back into it, cutting the Sycamore lead to just two at 28-26 with three minutes to go in the first half. UNLV trailed 35-28 at halftime.
- ANOTHER COMEBACK: The Runnin' Rebels' largest deficit came about five minutes into the second half as they trailed by 12 (49-37). UNLV used a 16-8 run to cut the Indiana State lead to one (78-77) late but couldn't get over the hump.
- There were a total of 49 fouls called in the game and a combined 59 free-throw attempts.
- Indiana State improved to 3-0 all-time vs UNLV. The previous two meetings were in 1968 and 1970.
- UNLV is now 3-2 all-time in the Diamond Head Classic. The Runnin' Rebels advanced to the championship game in their only other appearance in 2009,
- The loss snapped a two-game win streak for UNLV (vs. BYU and at Hawaii)
- UNLV has out-rebounded its opponent in all 11 of its games this season, including 40-34 against Indiana State.
- UNLV never led in the game. It was tied for 1:05
- UNLV shot just 36.9 percent for the game (24 of 65).
- UNLV has made at least one 3-pointer in a NCAA-record 1,050 straight games.



Official Basketball Box Score -- Game Totals -- Final Statistics UNLV vs Bucknell 12/25/18 1:30 PM at Stan Sheriff Center - Honolulu, HI

UNLV 72 • 6-6

			Total	3-Ptr		Reb	oun	ds .							
##	Player		FG-FGA	FG-FGA	FT-FTA	Off	Def	Tot	PF	TP	Α	TO	Blk	Stl	Min
24	NTAMBWE, Joel	f	4-17	2-5	3-4	3	4	7	1	13	0	0	1	1	30
30	T. TCHATCHOUA, Jonat	f	4-7	0-0	1-2	5	1	6	3	9	0	1	0	0	17
34	DIONG, Mbacke	f	2-4	0-0	0-0	2	4	6	2	4	0	2	2	0	17
01	CLYBURN, Kris	g	3-12	0-4	0-1	6	4	10	0	6	1	3	0	1	22
05	ROBOTHAM, Noah	g	2-9	0-5	0-0	1	0	1	1	4	3	1	0	0	24
02	COUPET JR., Ben		0-1	0-1	0-0	0	1	1	0	0	0	1	0	0	3
03	HARDY, Amauri		5-10	0-3	2-2	3	3	6	1	12	2	2	0	1	29
13	HAMILTON, Bryce		2-6	2-3	1-2	0	1	1	1	7	0	0	0	0	18
14	BECK, Tervell		3-4	0-1	0-0	1	1	2	5	6	0	0	0	0	16
20	BLAIR, Nick		0-1	0-1	1-2	0	0	0	0	1	0	0	0	0	6
22	WOODBURY, Trey		3-6	0-2	0-1	1	0	1	1	6	1	0	1	1	13
31	COLEMAN, Marvin		2-2	0-0	0-0	0	0	0	0	4	0	0	0	0	5
	Team					2	1	3							
	Totals		30-79	4-25	8-14	24	20	44	15	72	7	10	4	4	200
	lotais		30-79	4-25	8-14	24	20	44	15	/2	/	10	4	4	200

FG % 1st Half: 13-35 37.1% 2nd half: 17-44 38.6% Game: 30-79 38.0% 3FG % 1st Half: 1-11 9.1% 2nd half: 3-14 21.4% Game: 4-25 16.0% Chalf: 5-9 55.6% Game: 8-14 57.1%

Bucknell 97 ● 6-6

		lotai	3-Ptr		. Kei	ooun	as ,							
##	Player	FG-FGA	FG-FGA	FT-FTA	Off	Def	Tot	PF	TP	Α	TO	Blk	Stl	Min
13	Moore, Bruce f	4-7	2-3	1-2	1	2	3	3	11	0	3	0	0	26
04	Sestina, Nate c	6-9	1-2	2-2	1	5	6	3	15	2	2	0	0	21
01	Mackenzie, Kimbal g	6-13	3-6	1-2	0	2	2	2	16	4	2	0	0	27
03	Sotos, Jimmy g	5-8	1-1	3-3	0	5	5	2	14	12	1	0	0	27
11	Toomer, Avi g	3-5	3-5	2-2	1	2	3	4	11	2	1	0	3	21
00	Newman, Paul	4-6	0-0	0-2	2	2	4	2	8	0	0	3	0	16
02	Ellis, Walter	1-2	0-1	0-0	0	0	0	2	2	1	0	0	0	8
05	Sechan, Jordan	0-1	0-0	0-0	0	0	0	0	0	1	0	0	0	3
10	Funk, Andrew	4-8	3-5	0-0	0	3	3	0	11	1	0	0	0	16
12	Meeks, John	3-4	1-2	0-0	1	1	2	0	7	1	2	0	0	9
14	Robertson, Ben	0-0	0-0	0-0	0	1	1	0	0	1	0	0	0	8
15	Jones, Nate	0-0	0-0	0-0	0	3	3	1	0	1	1	0	0	15
23	Spear, Kahliel	1-1	0-0	0-0	0	0	0	0	2	0	0	0	0	3
	Team				3	1	4							
	Totals	37-64	14-25	9-13	9	27	36	19	97	26	12	3	3	200

FG % 1st Half: 18-33 54.5% 2nd half: 19-31 61.3% 3FG % 1st Half: 8-13 61.5% 2nd half: 6-12 50.0% FT % 1st Half: 3-6 50.0% 2nd half: 6-7 85.7%

Deadball Rebounds 2,2

Officials: Kevin Brill, Bart Lenox, Jeff Malham Technical fouls: UNLV-Team. Bucknell-None.

Attendance: 5752 Hawaiian Airlines Diamond Head Classic 3rd Place Game

Score by periods	1st	2nd	Total
UNLV	30	42	72
Bucknell	47	50	97

Last FG - LV 2nd-00:13, BUCKNELL 2nd-01:05. Largest lead - LV None, BUCKNELL by 36 2nd-06:18. LV led for 00:00. BUCKNELL led for 38:18. Game was tied for 01:42.

NOTES:

- The UNLV men's basketball team (6-6) lost to Bucknell (6-6), 97-72, in the third-place game of the Hawaiian Airlines Diamond Head Classic on
- The Bison had six players score in double figures, led by Kimbal Mackenzie's 16 points. Jimmy Sotos recorded a double-double with 14 points and a game-high 12 assists.
- UNLV was led by freshman forward Joel Ntambwe's 13 points and senior guard Kris Clyburn's 10 rebounds.
- The Runnin' Rebels finished the event with a 1-2 record, defeating host Hawaii (73-59) on Dec. 22 and falling to Indiana State (84-79) on Dec. 23.
- STATS OF THE GAME: Bucknell made 14 3-pointers, shooting 56 percent from beyond the arc (14 of 25). After making its first 3-point attempt of the game, UNLV missed its next 19 and finished the contest 4 of 25 overall from 3-point range.
- Bucknell was 8 of 13 on 3-pointers in the first half, while UNLV made just 1 of 11. The Bison led 47-30 at halftime.
- Bucknell made 19 of 31 shots in the second half (61.3 percent).
- UNLV shot 38 percent from the field for the game and 16 percent from 3-point range.
- Bucknell ended up shooting 57.8 percent from the field for the contest.
- It was the first meeting between the two schools in men's basketball.
- UNLV is now 3-3 all-time in the Diamond Head Classic. The Runnin' Rebels advanced to the championship game in their only other appearance in 2009, falling to USC.
- UNLV has out-rebounded its opponent in all 12 of its games this season, including 44-36 against Bucknell.
- UNLV has made at least one 3-pointer in a NCAA-record 1,051 straight games.

Official Basketball Box Score -- Game Totals -- Final Statistics 01/02/19 7:30 PM at Tarkanian Court, Thomas & Mack Center

Colorado St. 76 • 5-9, 0-1

			Total	3-Ptr		Rel	ooun	ıds							
##	Player		FG-FGA	FG-FGA	FT-FTA	Off	Def	Tot	PF	TP	Α	TO	Blk	Stl	Min
31	Adam Thistlewood	f	2-7	1-5	0-0	0	1	1	2	5	0	2	1	0	31
32	Nico Carvacho	С	12-16	0-0	4-10	8	12	20	3	28	4	1	0	0	34
03	Kendle Moore	g	1-4	0-2	0-0	0	6	6	4	2	2	1	0	0	26
15	Anthony Masinton-Bon	g	4-9	0-1	2-2	0	2	2	2	10	2	1	0	0	32
22	J.D. Paige	g	7-18	3-6	3-4	0	4	4	2	20	3	1	0	4	33
00	Hyron Edwards		4-7	0-1	1-2	0	2	2	0	9	0	1	0	1	18
21	Logan Ryan		0-1	0-0	0-0	0	1	1	3	0	0	0	0	0	6
30	Kris Martin		1-4	0-1	0-0	0	1	1	4	2	0	0	0	0	20
	Team					3	0	3				1			
	Totals		31-66	4-16	10-18	11	29	40	20	76	11	8	1	5	200

UNLV 78 • 7-6, 1-0

			lotai	3-Ptr		Kei	ooun	ıas į							
##	Player		FG-FGA	FG-FGA	FT-FTA	Off	Def	Tot	PF	TP	Α	TO	Blk	Stl	Min
24	NTAMBWE, Joel	f	5-16	2-10	5-5	2	4	6	1	17	0	0	1	0	35
30	T. TCHATCHOUA, Jonat	f	2-7	0-0	9-10	8	4	12	4	13	0	0	0	1	16
01	CLYBURN, Kris	g	6-18	2-8	3-3	5	7	12	1	17	1	1	1	2	38
03	HARDY, Amauri	g	5-10	1-3	0-0	0	1	1	2	11	9	1	0	0	34
05	ROBOTHAM, Noah	g	4-8	3-7	0-0	1	1	2	2	11	2	2	0	1	30
13	HAMILTON, Bryce		0-4	0-2	0-0	0	2	2	1	0	0	0	0	0	10
14	BECK, Tervell		1-6	0-2	2-2	2	1	3	0	4	0	2	0	0	10
22	WOODBURY, Trey		0-3	0-2	0-0	0	2	2	2	0	1	0	0	0	8
34	DIONG, Mbacke		2-2	0-0	1-4	3	7	10	4	5	1	2	1	1	19
	Team					3	0	3							
	Totals		25-74	8-34	20-24	24	29	53	17	78	14	8	3	5	200

FG % 1st Half: 10-40 25.0% 2nd half: 15-34 44.1% Game: 25-74 33.8% 3FG % 1st Half: 2-15 13.3% 2nd half: 6-19 31.6% Game: 8-34 23.5% FT % 1st Half: 14-15 93.3% 2nd half: 6-9 66.7% Game: 20-24 83.5% Deadball

Officials: Kelly Self,Tony Padilla,Mike Reed Technical fouls: Colorado St.-None. UNLV-None. Attendance: 7881

Score by periods	1st	2nd	Total
Colorado St.	43	33	76
UNLV	36	42	78

Last FG - CSU 2nd-01:43, LV 2nd-00:01. Largest lead - CSU by 11 1st-01:15, LV by 4 1st-17:52. CSU led for 30:54. LV led for 06:20. Game was tied for 02:46.

- The UNLV men's basketball team (7-6, 1-0) won its Mountain West opener for the first time in five seasons with a 78-76 thrilling victory over Colorado State Jan. 2 at the Thomas & Mack Center.
- A goaltending call with 1.2 seconds remaining gave the Runnin' Rebels a two-point lead and Colorado State's inbound pass was stolen to secure the win for UNLV.
- The Runnin' Rebels had five players score in double figures, led by senior guard Kris Clyburn and freshman forward Joel Ntambwe each with 17 points. UNLV also had three players with double-digit rebounds, led by freshman forward Jonathan Tchamwa Tchatchoua and Clyburn each with 12.
- CSU (5-9, 0-1) had three players score in double figures, led by Nico Carvacho's 28 points and 20 rebounds.
- STAT OF THE GAME: UNLV overcame a double-digit deficit and was down eight with 4:47 to play, closing the game on a 13-3 run.
- RUNNIN' REBEL OF THE GAME: In his first career start, sophomore quard Amauri Hardy dished out a career-high nine assists with just one turnover. He also added 11 points on 5 of 10 shooting.
- QUOTABLE: "1-0 to start the conference, we will take it. It wasn't pretty but it doesn't have to be when you get to conference play. You just have to be effective and show grit, energy and passion every game and I thought we did that tonight." UNLV head coach Marvin Menzies
- The last time UNLV started 1-0 in Mountain West play was during the 2013-14 season.
- UNLV recorded a season-low eight turnovers in the game.
 - Tchamwa Tchatchoua recorded career highs in points (13) and rebounds (12).
- UNLV shot just 25 percent from the field and 13.3 percent from 3-point range in the first half, but rebounded with efforts of 44.1 percent and 31.6 percent in the second half, respectively.
- The Runnin' Rebels made 83.3 percent of their free throws for the game (20 of 24), compared to CSU's 55.6 percent (10 of 18).
- CSU's largest lead of the game was 11 (late in the first half).
- There were four lead changes and four ties throughout the game.
- CSU led 43-36 at halftime.
- UNLV has out-rebounded its opponent in all 13 of its games this season, including 53-40 vs. CSU.
- The win snapped a two-game losing streak for UNLV.
- UNLV has made at least one 3-pointer in a NCAA-record 1,052 straight games.



Official Basketball Box Score -- Game Totals -- Final Statistics Wyoming vs UNLV 01/05/19 7:00 PM at Tarkanian Court, Thomas & Mack Center

Wyoming 56 • 4-11, 0-2

			Total	3-Ptr		Reb	our	ıds							
##	Player		FG-FGA	FG-FGA	FT-FTA	Off	Def	Tot	PF	TP	Α	TO	Blk	Stl	Min
10	Hunter Thompson	f	6-13	3-6	2-2	0	6	6	4	17	0	4	1	0	33
33	Jordan Naughton	f	1-3	0-0	1-1	2	1	3	2	3	0	1	0	0	18
01	Justin James	g	5-16	0-2	5-6	1	6	7	3	15	4	5	0	2	40
02	A.J. Banks	g	4-8	0-3	1-2	1	5	6	2	9	0	4	2	3	40
11	Trace Young	g	4-6	2-3	0-2	1	7	8	0	10	0	3	0	1	33
13	Trevon Taylor		0-3	0-1	2-4	1	0	1	3	2	0	0	1	0	29
22	Brandon Porter		0-0	0-0	0-0	0	0	0	3	0	0	0	0	0	7
	Team					2	2	4				1			
	Totals		20-49	5-15	11-17	8	27	35	17	56	4	18	4	6	200
3FC	6 % 1st Half: 11-22 50.0% 6 % 1st Half: 3-6 50.0% 7 % 1st Half: 7-11 63.6%	2nd	half: 2	-27 33.3 -9 22.2 -6 66.7	% Gan	ne: 2 ne: 1	5-15	33	1.8% 1.3% 1.7%						Deadball ebounds 2

UNLV 68 • 8-6, 2-0

			Total	3-PLF		Rei	Journ	ius .							
##	Player		FG-FGA	FG-FGA	FT-FTA	Off	Def	Tot	PF	TP	Α	TO	Blk	Stl	Min
24	NTAMBWE, Joel	f	11-17	3-5	6-7	2	8	10	3	31	1	2	1	1	37
30	T. TCHATCHOUA, Jonat	f	2-3	0-0	0-0	2	4	6	3	4	0	0	2	2	25
01	CLYBURN, Kris	g	1-10	1-6	6-8	2	3	5	2	9	0	3	0	0	34
03	HARDY, Amauri	g	1-9	1-5	1-2	0	3	3	2	4	8	2	0	2	31
05	ROBOTHAM, Noah	g	2-9	1-5	3-4	1	1	2	2	8	8	2	0	1	36
13	HAMILTON, Bryce		1-2	1-2	0-0	0	1	1	0	3	0	0	1	0	10
14	BECK, Tervell		3-5	0-1	0-0	0	1	1	0	6	1	1	0	1	10
22	WOODBURY, Trey		1-1	1-1	0-0	0	0	0	0	3	1	0	0	1	4
31	COLEMAN, Marvin		0-0	0-0	0-0	0	1	1	1	0	0	0	0	0	4
34	DIONG, Mbacke		0-1	0-0	0-0	2	3	5	3	0	0	0	2	1	9
	Team					2	0	2							
	Totals		22-57	8-25	16-21	11	25	36	16	68	19	10	6	9	200

FG % 1st Half: 10-30 33.3% 2nd half: 12-27 44.4% Game: 22-57 38.6% 3FG % 1st Half: 3-15 20.0% 2nd half: 5-10 50.0% Game: 8-25 32.0% FT % 1st Half: 7-9 77.8% 2nd half: 9-12 75.0% Game: 16-21 76.2%

Officials: Rob Kruger, Jon Stigliano, Verne Harris Technical fouls: Wyoming-None. UNLV-None. Attendance: 7903

[Score by periods	1st	2nd	Total
ſ	Wyoming	32	24	56
Ī	UNLV	30	38	68

Last FG - WY 2nd-00:32, LV 2nd-02:26. Largest lead - WY by 7 1st-03:36, LV by 16 2nd-08:28. WY led for 15:28. LV led for 22:39. Game was tied for 01:53.

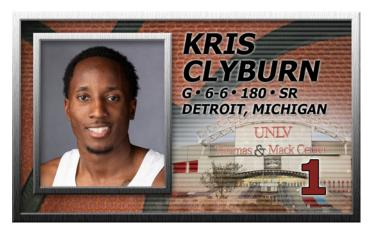
	In	Off	2nd	Fast	
Points	Paint	T/O	Chance	Break	Bench
WY	26	12	10	2	2
LV	22	23	10	14	12

Deadball

Score tied - 1 time. Lead changed - 9 times.

- The UNLV men's basketball team defeated Wyoming 68-56 Jan. 5 at the Thomas & Mack Center to improve to 2-0 in Mountain West play for the first time in 13 years.
- The Runnin' Rebels (8-6, 2-0) were led by freshman forward Joel Ntambwe's game- and career-high 31 points. He also had a game-high 10 rebounds for his fourth double-double of the season.
- The Cowboys (4-11, 0-2) had three players score in double figures, with Hunter Thompson scoring a team-high 17 points.
- THE TURNING POINT: UNLV used a 26-4 run during the second half to turn a six-point deficit (36-30) into its largest lead of the game (56-40) with 8:28 to play.
- STAT OF THE GAME: UNLV senior guard Noah Robotham and sophomore guard Amauri Hardy combined to dish out 16 assists and committed just four turnovers.
- RUNNIN' REBEL OF THE GAME: Ntambwe was 11 of 17 from the field, including 3 of 5 on 3-pointers to tally the most points in a game by a Runnin' Rebel since Jovan Mooring scored 31 at UNR last year on Feb. 6. Ntambwe was also 6 of 7 at the free-throw line.
- The last time UNLV started 2-0 in Mountain West play was during the 2005-06 season
- UNLV improved to 28-3 all-time vs. Wyoming at home and won its 18th straight game against the Cowboys at the Thomas & Mack Center.
- UNLV recorded 19 assists on 22 made field goals, while Wyoming recorded just four assists on 20 makes
- UNLV followed its season-low eight turnovers vs. CSU with just 10 against Wyoming. The Cowboys turned it over 18 times.
- After allowing Wyoming to shoot 50 percent from the field and 50 percent from 3-point range in the first half, UNLV held the Cowboys to just 33 percent and 22 percent in the second half, respectively.
- The Runnin' Rebels made 5 of 10 3-pointers in the second half.
- UNLV outscored Wyoming by 14 in the second half (38-24).
- There were nine lead changes and one tie throughout the game.
- Wyoming led 32-30 at halftime.
- UNLV has out-rebounded its opponent in all 14 of its games this season, including 36-35 vs. Wyoming.
- · The win was UNLV's second straight.
- UNLV has made at least one 3-pointer in a NCAA-record 1,053 straight games.





PTS - 21 - vs. BYU (12/15)

RBS - 12 - Colorado State (1/2)

AST - 3 - Twice (last - vs. Indiana State - 12/23)

BLK - 2 - Loyola Marymount (11/10) STL - 4 - vs. Indiana State (12/23)

DOUBLE-DOUBLES - 1 - Colorado State (1/2) - 17 points, 12 rebounds

CAREER HIGHS

PTS - 21 - vs. BYU (12/15/18)

RBS - 13 - Twice (last - Boise State - 1/4/17)

AST - 6 - San Jose State (1/31/18)

BLK - 2 - Twice (last - Loyola Marymount - 11/10/18)

STL - 4 - Twice (last - vs. Indiana State - 12/23/18)

DOUBLE-DOUBLES - 4 - last - Colorado State (1/2/19) - 17 pts, 12 rebs

CLYBURN'S CAREER STATISTICS (AT UNLV)

YEAR	GP	GS	MIN	AVG	FG	FGA	PCT	3FG	3FGA	PCT	FT	FTA	PCT	OR	DR	TOT	AVG	PF FO	AST	TO	BLK	ST	PTS	AVG
2016-17	32	22	781	24.4	80	220	.364	25	86	.291	47	67	.701	48	122	170	5.3	49 1	40	34	6	22	232	7.3
2017-18	33	20	748	22.7	84	205	.410	34	104	.327	39	69	.565	40	65	105	3.2	43 0	48	43	9	17	241	7.3
2018-19	14	14	407	29.1	58	149	.389	18	66	.273	41	51	.804	25	44	69	4.9	23 1	17	24	4	12	175	12.5
TOTAL	79	56	1936	24.5	222	574	.387	77	256	.301	127	187	.679	113	231	344	4.4	115 2	105	101	19	51	648	8.2

CLYBURN'S 2018-19 SEASON GAME-BY-GAME STATISTICS

OPPONENT	DATE	GS	MIN	FG	FGA	PCT	3FG	3FGA	PCT	FT	FTA	PCT	OR	DR	TOT	AVG	PF	FO	AST	TO	BLK	ST	PTS	AVG
L. MARYMOUNT	11/10/18	*	34	3	9	.333	1	4	.250	1	1	1.000	0	3	3	3.0	2	0	3	5	2	0	8	8.0
UC RIVERSIDE	11/13/18	*	20	3	7	.429	1	3	.333	2	2	1.000	0	3	3	3.0	0	0	2	1	0	1	9	8.5
OAKLAND	11/16/18	*	27	4	7	.571	0	2	.000	2	2	1.000	0	3	3	3.0	0	0	2	1	0	0	10	9.0
PACIFIC	11/20/18	*	21	6	9	.667	3	6	.500	2	3	.667	1	0	1	2.5	3	0	0	2	0	1	17	11.0
SOUTHERN UTAH	11/23/18	*	27	3	8	.375	1	4	.250	7	7	1.000	1	4	5	3.0	0	0	1	0	0	0	14	11.6
VALPARAISO	11/28/18	*	27	4	11	.364	0	2	.000	4	4	1.000	2	2	4	3.2	0	0	1	0	0	0	12	11.7
CINCINNATI	12/01/18	*	35	4	10	.400	2	6	.333	2	2	1.000	4	5	9	4.0	2	0	1	2	1	0	12	11.7
at Illinois	12/08/18	*	22	1	8	.125	1	4	.250	5	8	.625	0	2	2	3.8	3	0	0	2	0	0	8	11.3
vs BYU	12/15/18	*	33	8	13	.615	3	7	.429	2	2	1.000	1	2	3	3.7	5	1	2	0	0	3	21	12.3
at Hawai'i	12/22/18	*	34	6	12	.500	3	6	.500	2	4	.500	2	3	5	3.8	2	0	0	2	0	0	17	12.8
vs Indiana State	12/23/18	*	33	6	15	.400	0	4	.000	3	4	.750	1	3	4	3.8	3	0	3	2	0	4	15	13.0
vs Bucknell	12/25/18	*	22	3	12	.250	0	4	.000	0	1	.000	6	4	10	4.3	0	0	1	3	0	1	6	12.4
COLORADO ST.	01/02/19	*	38	6	18	.333	2	8	.250	3	3	1.000	5	7	12	4.9	1	0	1	1	1	2	17	12.8
WYOMING	01/05/19	*	34	1	10	.100	1	6	.167	6	8	.750	2	3	5	4.9	2	0	0	3	0	0	9	12.5
Totals		14	407	58	149	.389	18	66	.273	41	51	.804	25	44	69	4.9	23	1	17	24	4	12	175	12.5

Games played: 14 Minutes/game: 29.1 Points/game: 12.5 FG Pct: 38.9 3FG Pct: 27.3 FT Pct: 80.4

Rebounds/game: 4.9 Assists/game: 1.2 Turnovers/game: 1.7 Assist/turnover ratio: 0.7 Steals/game: 0.9 Blocks/game: 0.3





PTS - 3 - Loyola Marymount (11/10)

RBS - 2 - vs. BYU (12/15)

AST - 1 - Loyola Marymount (11/10)

BLK - 1 - Three times (last - vs. Indiana State - 12/23)

STL - 1 - Loyola Marymount (11/10)

DOUBLE-DOUBLES - 0

CAREER HIGHS

PTS - 8 - UC Riverside (11/16/16)

RBS - 2 - vs. BYU (12/15/18)

AST - 1 - Twice (last - Loyola Marymount - 11/10/18)

BLK - 1 - Three times (last - vs. Indiana State - 12/23/18)

STL - 1 - Loyola Marymount (11/10/18) DOUBLE-DOUBLES - 0

COUPET JR.'S CAREER STATISTICS

YEAR	GP	GS	MIN	AVG	FG	FGA	PCT	3FG	3FGA	PCT	FT	FTA	PCT	OR	DR	TOT	AVG	PF	FO	AST	TO	BLK	ST	PTS	AVG
2016-17	17	2	116	6.8	7	22	.318	0	10	.000	8	10	.800	9	17	26	1.5	12	0	10	6	0	0	22	1.3
2017-18											REDSH	IRT YEA	R												
2018-19	6	0	28	4.7	3	7	.429	0	4	.000	1	1	1.000	1	4	5	8.0	5	0	1	2	3	1	7	1.2
TOTAL	23	2	144	6.3	10	29	.345	0	14	.000	9	11	.818	10	21	31	1.3	17	0	11	8	3	1	29	1.3

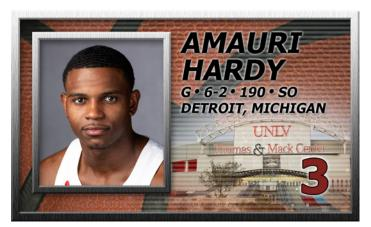
COUPET JR.'S 2018-19 SEASON GAME-BY-GAME STATISTICS

OPPONENT	DATE	GS	MIN	FG	FGA	PCT	3FG	3FGA	PCT	FT	FTA	PCT	OR	DR	TOT	AVG	PF	FO	AST	TO	BLK	ST	PTS	AVG
L. MARYMOUNT	11/10/18		9	1	1	1.000	0	0	.000	1	1	1.000	1	0	1	1.0	1	0	1	0	0	1	3	3.0
PACIFIC	11/20/18		4	1	3	.333	0	2	.000	0	0	.000	0	0	0	0.5	0	0	0	0	1	0	2	2.5
vs BYU	12/15/18		2	0	0	.000	0	0	.000	0	0	.000	0	2	2	1.0	2	0	0	0	0	0	0	1.7
at Hawai'i	12/22/18		5	0	1	.000	0	1	.000	0	0	.000	0	0	0	8.0	2	0	0	0	1	0	0	1.3
vs Indiana State	12/23/18		5	1	1	1.000	0	0	.000	0	0	.000	0	1	1	8.0	0	0	0	1	1	0	2	1.4
vs Bucknell	12/25/18		3	0	1	.000	0	1	.000	0	0	.000	0	1	1	8.0	0	0	0	1	0	0	0	1.2
Totals		0	28	3	7	.429	0	4	.000	1	1	1.000	1	4	5	0.8	5	0	1	2	3	1	7	1.2

Games played: 6 Minutes/game: 4.7 Points/game: 1.2 FG Pct: 42.9 3FG Pct: 0.0 FT Pct: 100.0

Rebounds/game: 0.8 Assists/game: 0.2 Turnovers/game: 0.3 Assist/turnover ratio: 0.5 Steals/game: 0.2 Blocks/game: 0.5





PTS - 22 - Twice (last - vs. Indiana State - 12/23)

RBS - 6 - vs. Bucknell (12/25)

AST - 9 - Colorado State (1/2)

BLK - 1 - at Illinois (12/8)

STL - 2 - Twice (last - Wyoming - 1/5)

DOUBLE-DOUBLES - 0

CAREER HIGHS

PTS - 22 - Twice (last - vs. Indiana State - 12/23/18)

RBS - 6 - vs. Bucknell (12/25/18)

AST - 9 - Colorado State (1/2/19)

BLK - 2 - Fresno State (2/21/18)

STL - 2 - Four times (last - Wyoming - 1/5/19)

DOUBLE-DOUBLES - 0

HARDY'S CAREER STATISTICS

YEAR	GP	GS	MIN	AVG	FG	FGA	PCT	3FG	3FGA	PCT	FT	FTA	PCT	OR	DR	TOT	AVG	PF	FO	AST	TO	BLK	ST	PTS	AVG
2017-18	33	0	625	18.9	60	148	.405	20	68	.294	24	33	.727	7	44	51	1.5	43	0	54	25	6	14	164	5.0
2018-19	14	2	368	26.3	54	121	.446	14	49	.286	42	54	.778	9	19	28	2.0	27	1	48	31	1	6	164	11.7
TOTAL	47	2	993	21.1	114	269	.424	34	117	.291	66	87	.759	16	63	79	1.7	70	1	102	56	7	20	328	7.0

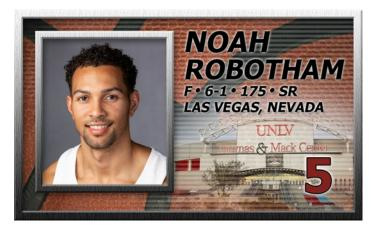
HARDY'S 2018-19 SEASON GAME-BY-GAME STATISTICS

OPPONENT	DATE	GS	MIN	FG	FGA	PCT	3FG	3FGA	PCT	FT	FTA	PCT	OR	DR	TOT	AVG	PF	FO	AST	TO	BLK	ST	PTS	AVG
L. MARYMOUNT	11/10/18		18	3	6	.500	0	1	.000	0	0	.000	0	0	0	0.0	4	0	0	2	0	0	6	6.0
UC RIVERSIDE	11/13/18		25	1	6	.167	0	4	.000	2	4	.500	0	3	3	1.5	1	0	4	3	0	2	4	5.0
OAKLAND	11/16/18		23	5	6	.833	2	3	.667	0	0	.000	0	1	1	1.3	0	0	2	1	0	0	12	7.3
PACIFIC	11/20/18		22	5	8	.625	0	2	.000	3	3	1.000	0	0	0	1.0	1	0	5	2	0	1	13	8.8
SOUTHERN UTAH	11/23/18		22	2	5	.400	0	2	.000	4	6	.667	3	0	3	1.4	4	0	2	2	0	0	8	8.6
VALPARAISO	11/28/18		19	3	9	.333	1	3	.333	0	0	.000	0	1	1	1.3	2	0	1	5	0	0	7	8.3
CINCINNATI	12/01/18		25	6	11	.545	3	7	.429	7	11	.636	2	2	4	1.7	1	0	1	2	0	0	22	10.3
at Illinois	12/08/18		29	3	12	.250	0	4	.000	5	7	.714	0	0	0	1.5	1	0	2	1	1	0	11	10.4
vs BYU	12/15/18		36	4	11	.364	2	6	.333	11	12	.917	0	3	3	1.7	2	0	6	3	0	0	21	11.6
at Hawai'i	12/22/18		29	4	7	.571	2	3	.667	1	1	1.000	1	1	2	1.7	1	0	2	3	0	0	11	11.5
vs Indiana State	12/23/18		26	7	11	.636	2	3	.667	6	6	1.000	0	1	1	1.6	5	1	4	2	0	0	22	12.5
vs Bucknell	12/25/18		29	5	10	.500	0	3	.000	2	2	1.000	3	3	6	2.0	1	0	2	2	0	1	12	12.4
COLORADO ST.	01/02/19	*	34	5	10	.500	1	3	.333	0	0	.000	0	1	1	1.9	2	0	9	1	0	0	11	12.3
WYOMING	01/05/19	*	31	1	9	.111	1	5	.200	1	2	.500	0	3	3	2.0	2	0	8	2	0	2	4	11.7
Totals		2	368	54	121	.446	14	49	.286	42	54	.778	9	19	28	2.0	27	1	48	31	1	6	164	11.7

Games played: 14 Minutes/game: 26.3 Points/game: 11.7 FG Pct: 44.6 3FG Pct: 28.6 FT Pct: 77.8

Rebounds/game: 2.0 Assists/game: 3.4 Turnovers/game: 2.2 Assist/turnover ratio: 1.5 Steals/game: 0.4 Blocks/game: 0.1





PTS - 16 - at Hawaii (12/22)

RBS - 3 - Three times (last - vs. BYU - 12/15)

AST - 8 - Wyoming (1/5)

BLK - 1 - vs. BYU (12/15)

STL - 3 - Twice (last - vs. BYU - 12/15)

DOUBLE-DOUBLES - 0

CAREER HIGHS

PTS - 27 - Marshall (12/17/16)

RBS - 6 - Five times (last - Toledo - 2/14/17)

AST - 8 - Twice (last - Wyoming - 1/5/19)

BLK - 2 - Eastern Michigan (3/10/16)

STL - 5 - Buffalo (3/12/16) DOUBLE-DOUBLES - 0

ROBOTHAM'S CAREER STATISTICS (AT UNLV)

YEAR	GP	GS	MIN	AVG	FG	FGA	PCT	3FG	3FGA	PCT	FT	FTA	PCT	OR	DR	ŤOT	AVG	PF FO	AST	TO	BLK	ST	PTS	AVG
2018-19	14	14	393	28.1	34	113	.301	23	83	.277	15	22	.682	9	11	20	1.4	22 0	50	32	1	14	106	7.6
TOTAL	14	14	393	28.1	34	113	.301	23	83	.277	15	22	.682	9	11	20	1.4	22 0	50	32	1	14	106	7.6

ROBOTHAM'S 2018-19 SEASON GAME-BY-GAME STATISTICS

OPPONENT	DATE	GS	MIN	FG	FGA	PCT	3FG	3FGA	PCT	FT	FTA	PCT	OR	DR	TOT	AVG	PF	FO	AST	TO	BLK	ST	PTS	AVG
L. MARYMOUNT	11/10/18	*	35	1	8	.125	1	7	.143	0	0	.000	1	2	3	3.0	4	0	4	6	0	1	3	3.0
UC RIVERSIDE	11/13/18	*	24	1	6	.167	1	5	.200	1	2	.500	0	0	0	1.5	1	0	2	2	0	1	4	3.5
OAKLAND	11/16/18	*	22	3	7	.429	1	5	.200	0	0	.000	0	0	0	1.0	2	0	4	0	0	0	7	4.7
PACIFIC	11/20/18	*	22	4	6	.667	3	5	.600	0	0	.000	1	0	1	1.0	1	0	6	0	0	0	11	6.3
SOUTHERN UTAH	11/23/18	*	27	2	8	.250	1	7	.143	2	4	.500	1	2	3	1.4	3	0	5	4	0	1	7	6.4
VALPARAISO	11/28/18	*	28	4	11	.364	1	6	.167	1	1	1.000	0	0	0	1.2	1	0	5	1	0	2	10	7.0
CINCINNATI	12/01/18	*	20	0	4	.000	0	3	.000	0	0	.000	0	1	1	1.1	0	0	1	0	0	3	0	6.0
at Illinois	12/08/18	*	22	2	5	.400	2	4	.500	0	0	.000	0	1	1	1.1	2	0	0	5	0	1	6	6.0
vs BYU	12/15/18	*	33	4	14	.286	4	8	.500	0	1	.000	1	2	3	1.3	1	0	4	3	1	3	12	6.7
at Hawai'i	12/22/18	*	36	3	9	.333	3	7	.429	7	8	.875	1	1	2	1.4	0	0	5	6	0	0	16	7.6
vs Indiana State	12/23/18	*	34	2	9	.222	2	9	.222	1	2	.500	1	0	1	1.4	2	0	1	0	0	0	7	7.5
vs Bucknell	12/25/18	*	24	2	9	.222	0	5	.000	0	0	.000	1	0	1	1.3	1	0	3	1	0	0	4	7.3
COLORADO ST.	01/02/19	*	30	4	8	.500	3	7	.429	0	0	.000	1	1	2	1.4	2	0	2	2	0	1	11	7.5
WYOMING	01/05/19	*	36	2	9	.222	1	5	.200	3	4	.750	1	1	2	1.4	2	0	8	2	0	1	8	7.6
Totals		14	393	34	113	.301	23	83	.277	15	22	.682	9	11	20	1.4	22	0	50	32	1	14	106	7.6

Games played: 14 Minutes/game: 28.1 Points/game: 7.6 FG Pct: 30.1 3FG Pct: 27.7 FT Pct: 68.2

Rebounds/game: 1.4 Assists/game: 3.6 Turnovers/game: 2.3 Assist/turnover ratio: 1.5 Steals/game: 1.0 Blocks/game: 0.1





PTS - 18 - Oakland (11/16)

RBS - 19 - Valparaiso (11/28)

AST - 4 - Pacific (11/20)

BLK - 2 - Twice (last - at Illinois - 12/8)

STL - 3 - UC Riverside (11/13)

DOUBLE-DOUBLES - 3 - last - Valparaiso (11/28) - 14 pts, 19 rebs

CAREER HIGHS

PTS - 30 - Northern Colorado (12/22/17)

RBS - 19 - Twice (last - Valparaiso - 11/28/18)

AST - 6 - Eastern Washington (11/17/17)

BLK - 4 - Arizona (12/2/17)

STL - 4 - San Diego State (1/27/18)

DOUBLE-DOUBLES - 18 - last - Valparaiso (11/28/18) - 14 pts, 19 rebs

JUISTON'S CAREER STATISTICS (AT UNLV)

YEAR	GP	GS	MIN	AVG	FG	FGA	PCT	3FG	3FGA	PCT	FT	FTA	PCT	OR	DR	TOT	AVG	PF FO	AST	TO	BLK	ST	PTS	AVG
2017-18	33	33	1002	30.4	218	341	.639	2	2	1.000	44	86	.512	89	240	329	10.0	93 2	64	84	21	30	482	14.6
2018-19	8	8	232	29.0	35	79	.443	4	13	.308	12	21	.571	14	56	70	8.8	23 1	16	29	7	12	86	10.8
TOTAL	41	41	1234	30.1	253	420	.602	6	15	.400	56	107	.523	103	296	399	9.7	116 3	80	113	28	42	568	13.9

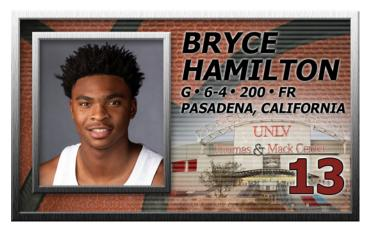
JUISTON'S 2018-19 SEASON GAME-BY-GAME STATISTICS

OPPONENT	DATE	GS	MIN	FG	FGA	PCT	3FG	3FGA	PCT	FT	FTA	PCT	OR	DR	TOT	AVG	PF	FO	AST	TO	BLK	ST	PTS	AVG
L. MARYMOUNT	11/10/18	*	33	5	11	.455	0	1	.000	2	3	.667	0	7	7	7.0	2	0	2	5	1	2	12	12.0
UC RIVERSIDE	11/13/18	*	29	2	7	.286	0	0	.000	2	4	.500	1	5	6	6.5	2	0	1	3	0	3	6	9.0
OAKLAND	11/16/18	*	29	8	13	.615	0	2	.000	2	2	1.000	3	7	10	7.7	4	0	2	3	0	1	18	12.0
PACIFIC	11/20/18	*	26	5	8	.625	3	4	.750	0	2	.000	0	3	3	6.5	1	0	4	1	0	2	13	12.3
SOUTHERN UTAH	11/23/18	*	30	4	11	.364	0	1	.000	3	4	.750	5	11	16	8.4	4	0	0	5	1	2	11	12.0
VALPARAISO	11/28/18	*	37	7	15	.467	0	2	.000	0	0	.000	4	15	19	10.2	3	0	1	5	2	1	14	12.3
CINCINNATI	12/01/18	*	24	0	3	.000	0	2	.000	3	6	.500	1	5	6	9.6	5	1	3	5	1	1	3	11.0
at Illinois	12/08/18	*	24	4	11	.364	1	1	1.000	0	0	.000	0	3	3	8.8	2	0	3	2	2	0	9	10.8
Totals		8	232	35	79	.443	4	13	.308	12	21	.571	14	56	70	8.8	23	1	16	29	7	12	86	10.8

Games played: 8 Minutes/game: 29.0 Points/game: 10.8 FG Pct: 44.3 3FG Pct: 30.8 FT Pct: 57.1

Rebounds/game: 8.8 Assists/game: 2.0 Turnovers/game: 3.6 Assist/turnover ratio: 0.6 Steals/game: 1.5 Blocks/game: 0.9





PTS - 16 - UC Riverside (11/13)

RBS - 5 - Cincinnati (12/1)

AST - 3 - Twice (last - Pacific - 11/20)

BLK - 1 - Three times (last - Wyoming - 1/5)

STL - 2 - Valparaiso (11/28) DOUBLE-DOUBLES - 0

CAREER HIGHS

PTS - 16 - UC Riverside (11/13/18)

RBS - 5 - Cincinnati (12/1/18)

AST - 3 - Twice (last - Pacific - 11/20/18)

BLK - 1 - Three times (last - Wyoming - 1/5/19)

STL - 2 - Valparaiso (11/28/18)

DOUBLE-DOUBLES - 0

HAMILTON'S CAREER STATISTICS

YEAR	GP	GS	MIN	AVG	FG	FGA	PCT	3FG	3FGA	PCT	FT	FTA	PCT	OR	DR	TOT	AVG	PF FO	AST	TO	BLK	ST	PTS	AVG
2018-19	14	0	208	14.9	25	69	.362	11	31	.355	11	16	.688	4	22	26	1.9	21 0	12	10	3	5	72	5.1
TOTAL	14	0	208	14.9	25	69	.362	11	31	.355	11	16	.688	4	22	26	1.9	21 0	12	10	3	5	72	5.1

HAMILTON'S 2018-19 SEASON GAME-BY-GAME STATISTICS

OPPONENT	DATE	GS	MIN	FG	FGA	PCT	3FG	3FGA	PCT	FT	FTA	PCT	OR	DR	TOT	AVG	PF	FO	AST	TO	BLK	ST	PTS	AVG
L. MARYMOUNT	11/10/18		6	0	3	.000	0	1	.000	0	0	.000	0	0	0	0.0	1	0	1	0	0	0	0	0.0
UC RIVERSIDE	11/13/18		23	5	5	1.000	3	3	1.000	3	5	.600	1	3	4	2.0	1	0	1	0	0	0	16	8.0
OAKLAND	11/16/18		14	1	3	.333	0	0	.000	0	0	.000	0	1	1	1.7	0	0	3	1	1	0	2	6.0
PACIFIC	11/20/18		15	2	5	.400	2	4	.500	0	0	.000	0	4	4	2.3	2	0	3	3	0	0	6	6.0
SOUTHERN UTAH	11/23/18		23	3	7	.429	1	3	.333	2	2	1.000	0	2	2	2.2	2	0	2	0	1	1	9	6.6
VALPARAISO	11/28/18		18	2	5	.400	0	2	.000	0	0	.000	0	1	1	2.0	2	0	1	2	0	2	4	6.2
CINCINNATI	12/01/18		24	4	13	.308	0	3	.000	2	2	1.000	2	3	5	2.4	3	0	0	0	0	0	10	6.7
at Illinois	12/08/18		11	1	6	.167	0	3	.000	1	2	.500	0	2	2	2.4	3	0	0	2	0	1	3	6.3
vs BYU	12/15/18		10	1	2	.500	1	2	.500	0	0	.000	0	0	0	2.1	2	0	0	2	0	1	3	5.9
at Hawai'i	12/22/18		9	1	2	.500	0	0	.000	0	0	.000	1	1	2	2.1	0	0	1	0	0	0	2	5.5
vs Indiana State	12/23/18		17	2	6	.333	1	3	.333	2	3	.667	0	1	1	2.0	3	0	0	0	0	0	7	5.6
vs Bucknell	12/25/18		18	2	6	.333	2	3	.667	1	2	.500	0	1	1	1.9	1	0	0	0	0	0	7	5.8
COLORADO ST.	01/02/19		10	0	4	.000	0	2	.000	0	0	.000	0	2	2	1.9	1	0	0	0	0	0	0	5.3
WYOMING	01/05/19		10	1	2	.500	1	2	.500	0	0	.000	0	1	1	1.9	0	0	0	0	1	0	3	5.1
Totals		0	208	25	69	.362	11	31	.355	11	16	.688	4	22	26	1.9	21	0	12	10	3	5	72	5.1

Games played: 14 Minutes/game: 14.9 Points/game: 5.1 FG Pct: 36.2 3FG Pct: 35.5 FT Pct: 68.8

Rebounds/game: 1.9 Assists/game: 0.9 Turnovers/game: 0.7 Assist/turnover ratio: 1.2 Steals/game: 0.4 Blocks/game: 0.2





PTS - 11 - UC Riverside (11/13)

RBS - 8 - Southern Utah (11/23)

AST - 1 - Three times (last - Wyoming - 1/5)

BLK - 1 - Twice (last - Cincinnati - 12/1)

STL - 2 - Valparaiso (11/28) DOUBLE-DOUBLES - 0

CAREER HIGHS

PTS - 17 - at Utah State (3/3/18)

RBS - 8 - Southern Utah (11/23/18)

AST - 3 - Oral Roberts (12/5/17)

BLK - 2 - Air Force (2/14/18)

STL - 2 - Valparaiso (11/28/18)

DOUBLE-DOUBLES - 0

BECK'S CAREER STATISTICS

YEAR	GP	GS	MIN	AVG	FG	FGA	PCT	3FG	3FGA	PCT	FT	FTA	PCT	OR	DR	TOT	AVG	PF	F0	AST	TO	BLK	ST	PTS	AVG
2017-18	33	13	533	16.2	88	148	.595	9	25	.360	57	92	.620	35	43	78	2.4	49	1	16	32	4	6	242	7.3
2018-19	11	0	152	13.8	22	42	.524	3	11	.273	11	21	.524	12	18	30	2.7	17	1	3	18	2	5	58	5.3
TOTAL	44	13	685	15.6	110	190	.579	12	36	.333	68	113	.602	47	61	108	2.5	66	2	19	50	6	11	300	6.8

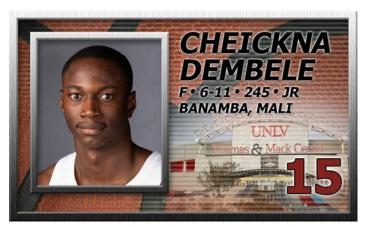
BECK'S 2018-19 SEASON GAME-BY-GAME STATISTICS

OPPONENT	DATE	GS	MIN	FG	FGA	PCT	3FG	3FGA	PCT	FT	FTA	PCT	OR	DR	TOT	AVG	PF	FO	AST	TO	BLK	ST	PTS	AVG
L. MARYMOUNT	11/10/18		14	2	4	.500	0	1	.000	0	0	.000	1	3	4	4.0	1	0	0	4	0	1	4	4.0
UC RIVERSIDE	11/13/18		16	4	4	1.000	2	2	1.000	1	3	.333	0	1	1	2.5	2	0	0	2	0	0	11	7.5
OAKLAND	11/16/18		15	2	5	.400	1	2	.500	2	3	.667	1	3	4	3.0	0	0	0	2	0	0	7	7.3
PACIFIC	11/20/18		9	1	2	.500	0	1	.000	0	0	.000	0	2	2	2.8	1	0	0	0	0	0	2	6.0
SOUTHERN UTAH	11/23/18		17	2	5	.400	0	0	.000	5	9	.556	3	5	8	3.8	2	0	1	2	1	0	9	6.6
VALPARAISO	11/28/18		21	3	4	.750	0	0	.000	0	0	.000	2	1	3	3.7	3	0	1	4	0	2	6	6.5
CINCINNATI	12/01/18		19	1	2	.500	0	0	.000	1	4	.250	2	0	2	3.4	2	0	0	1	1	1	3	6.0
at Illinois	12/08/18		5	0	1	.000	0	1	.000	0	0	.000	0	0	0	3.0	1	0	0	0	0	0	0	5.3
vs Bucknell	12/25/18		16	3	4	.750	0	1	.000	0	0	.000	1	1	2	2.9	5	1	0	0	0	0	6	5.3
COLORADO ST.	01/02/19		10	1	6	.167	0	2	.000	2	2	1.000	2	1	3	2.9	0	0	0	2	0	0	4	5.2
WYOMING	01/05/19		10	3	5	.600	0	1	.000	0	0	.000	0	1	1	2.7	0	0	1	1	0	1	6	5.3
Totals		0	152	22	42	.524	3	11	.273	11	21	.524	12	18	30	2.7	17	1	3	18	2	5	58	5.3

Games played: 11 Minutes/game: 13.8 Points/game: 5.3 FG Pct: 52.4 3FG Pct: 27.3 FT Pct: 52.4

Rebounds/game: 2.7 Assists/game: 0.3 Turnovers/game: 1.6 Assist/turnover ratio: 0.2 Steals/game: 0.5 Blocks/game: 0.2





PTS - 4 - UC Riverside (11/13)

RBS - 5 - Three times (last - Valparaiso - 11/28)

AST - 1 - Oakland (11/16)

BLK - 1 - Twice (last - Valparaiso - 11/28)

STL - 1 - Southern Utah (11/23)

DOUBLE-DOUBLES - 0

CAREER HIGHS

PTS - 13 - Incarnate Word (12/14/16)

RBS - 11 - at Wyoming (1/25/17)

AST - 3 - Mississippi Valley State (12/20/17)

BLK - 5 - San Diego State (3/8/17)

STL - 1 - 10 times (last - Southern Utah - 11/23/18)

DOUBLE-DOUBLES - 0

DEMBELE'S CAREER STATISTICS

YEAR	GP	GS	MIN	AVG	FG	FGA	PCT	3FG	3FGA	PCT	FT	FTA	PCT	OR	DR	TOT	AVG	PF	FO	AST	TO	BLK	ST	PTS	AVG
2016-17	28	17	537	19.2	42	92	.457	0	0	.000	27	56	.482	53	70	123	4.4	71	2	7	47	35	4	111	4.0
2017-18	25	0	177	7.1	14	30	.467	0	0	.000	13	28	.464	23	9	32	1.3	19	0	10	12	14	5	41	1.6
2018-19	9	0	73	8.1	4	12	.333	0	0	.000	5	8	.625	9	15	24	2.7	6	0	1	5	2	1	13	1.4
TOTAL	62	17	787	12.7	60	134	.448	0	0	.000	45	92	.489	85	94	179	2.9	96	2	18	64	51	10	165	2.7

DEMBELE'S 2018-19 SEASON GAME-BY-GAME STATISTICS

OPPONENT	DATE	GS	MIN	FG	FGA	PCT	3FG	3FGA	PCT	FT	FTA	PCT	OR	DR	TOT	AVG	PF	FO	AST	TO	BLK	ST	PTS	AVG
L. MARYMOUNT	11/10/18		6	0	0	.000	0	0	.000	0	0	.000	0	5	5	5.0	0	0	0	0	1	0	0	0.0
UC RIVERSIDE	11/13/18		13	1	4	.250	0	0	.000	2	2	1.000	2	2	4	4.5	1	0	0	0	0	0	4	2.0
OAKLAND	11/16/18		15	1	2	.500	0	0	.000	0	0	.000	3	2	5	4.7	2	0	1	0	0	0	2	2.0
PACIFIC	11/20/18		8	1	1	1.000	0	0	.000	1	2	.500	0	2	2	4.0	1	0	0	0	0	0	3	2.3
SOUTHERN UTAH	11/23/18		9	0	0	.000	0	0	.000	2	2	1.000	1	1	2	3.6	0	0	0	1	0	1	2	2.2
VALPARAISO	11/28/18		11	1	3	.333	0	0	.000	0	2	.000	3	2	5	3.8	1	0	0	3	1	0	2	2.2
CINCINNATI	12/01/18		6	0	1	.000	0	0	.000	0	0	.000	0	0	0	3.3	0	0	0	1	0	0	0	1.9
at Illinois	12/08/18		2	0	0	.000	0	0	.000	0	0	.000	0	1	1	3.0	1	0	0	0	0	0	0	1.6
vs BYU	12/15/18		3	0	1	.000	0	0	.000	0	0	.000	0	0	0	2.7	0	0	0	0	0	0	0	1.4
Totals		0	73	4	12	.333	0	0	.000	5	8	.625	9	15	24	2.7	6	0	1	5	2	1	13	1.4

Games played: 9 Minutes/game: 8.1 Points/game: 1.4 FG Pct: 33.3 FT Pct: 62.5

Rebounds/game: 2.7 Assists/game: 0.1 Turnovers/game: 0.6 Assist/turnover ratio: 0.2 Steals/game: 0.1 Blocks/game: 0.2





PTS - 2 - Pacific (11/20)

RBS - 1 - Pacific (11/20)

AST - 0 BLK - 0

STL - 0 DOUBLE-DOUBLES - 0

CAREER HIGHS

PTS - 16 - at Montana State (1/23/16)

RBS - 7 - New Hope (12/18/15)

AST - 2 - Five times (last - at Northern Arizona - 3/2/17)

BLK - 1 - Eight times (last - at Eastern Washington - 2/17/17)

STL - 1 - Nine times (last - North Dakota - 3/10/17)

DOUBLE-DOUBLES - 0

BLAIR'S CAREER STATISTICS (AT UNLV)

YEAR	GP	GS	MIN	AVG	FG	FGA	PCT	3FG	3FGA	PCT	FT	FTA	PCT	OR	DŘ	TOT	AVG	PF	F0	AST	TO	BLK	ST	PTS	AVG
2018-19	2	0	10	5.0	1	2	.500	0	1	.000	1	2	.500	0	1	1	0.5	0	0	0	1	0	0	3	1.5
TOTAL	2	0	10	5.0	1	2	.500	0	1	.000	1	2	.500	0	1	1	0.5	0	0	0	1	0	0	3	1.5


BLAIR'S 2018-19 SEASON GAME-BY-GAME STATISTICS

OPPONENT	DATE	GS	MIN	FG	FGA	PCT	3FG	3FGA	PCT	FT	FTA	PCT	OR	DR	TOT	AVG	PF	FO	AST	TO	BLK	ST	PTS	AVG
PACIFIC	11/20/18		4	1	1	1.000	0	0	.000	0	0	.000	0	1	1	1.0	0	0	0	1	0	0	2	2.0
vs Bucknell	12/25/18		6	0	1	.000	0	1	.000	1	2	.500	0	0	0	0.5	0	0	0	0	0	0	1	1.5
Totals		0	10	1	2	.500	0	1	.000	1	2	.500	0	1	1	0.5	0	0	0	1	0	0	3	1.5

Games played: 2 Minutes/game: 5.0 Points/game: 1.5 FG Pct: 50.0 3FG Pct: 0.0 FT Pct: 50.0

Rebounds/game: 0.5 Turnovers/game: 0.5





PTS - 6 - vs. Bucknell (12/25)

RBS - 2 - Twice (last - Colorado State - 1/2)

AST - 1 - Three times (last - Wyoming - 1/5)

BLK - 1 - vs. Bucknell (12/25) STL - 2 - at Illinois (12/8) DOUBLE-DOUBLES - 0

CAREER HIGHS

PTS - 6 - vs. Bucknell (12/25/18)

RBS - 2 - Twice (last - Colorado State - 1/2/19)

AST - 1 - Three times (last - Wyoming - 1/5/19)

BLK - 1 - vs. Bucknell (12/25/18) STL - 2 - at Illinois (12/8/18)

DOUBLE-DOUBLES - 0

WOODBURY'S CAREER STATISTICS

YEAR	GP	GS	MIN	AVG	FG	FGA	PCT	3FG	3FGA	PCT	FT	FTA	PCT	OR	DR	TOT	AVG	PF FO	AST	TO	BLK	ST	PTS	AVG
2018-19	9	0	58	6.4	4	18	.222	1	11	.091	0	1	.000	1	6	7	0.8	10 0	3	3	1	5	9	1.0
TOTAL	9	0	58	6.4	4	18	.222	1	11	.091	0	1	.000	1	6	7	0.8	10 0	3	3	1	5	9	1.0

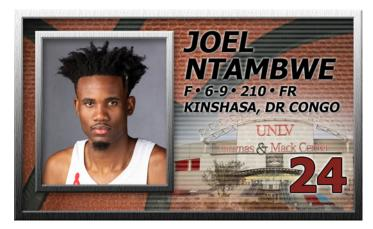
WOODBURY'S 2018-19 SEASON GAME-BY-GAME STATISTICS

									.,	-														
OPPONENT	DATE	GS	MIN	FG	FGA	PCT	3FG	3FGA	PCT	FT	FTA	PCT	OR	DR	TOT	AVG	PF	FO	AST	TO	BLK	ST	PTS	AVG
OAKLAND	11/16/18		2	0	1	.000	0	0	.000	0	0	.000	0	0	0	0.0	1	0	0	0	0	0	0	0.0
PACIFIC	11/20/18		11	0	2	.000	0	1	.000	0	0	.000	0	2	2	1.0	4	0	0	1	0	0	0	0.0
VALPARAISO	11/28/18		4	0	1	.000	0	1	.000	0	0	.000	0	1	1	1.0	0	0	0	1	0	0	0	0.0
at Illinois	12/08/18		10	0	3	.000	0	3	.000	0	0	.000	0	0	0	8.0	1	0	0	0	0	2	0	0.0
vs BYU	12/15/18		2	0	0	.000	0	0	.000	0	0	.000	0	0	0	0.6	1	0	0	1	0	0	0	0.0
vs Indiana State	12/23/18		4	0	1	.000	0	1	.000	0	0	.000	0	1	1	0.7	0	0	0	0	0	1	0	0.0
vs Bucknell	12/25/18		13	3	6	.500	0	2	.000	0	1	.000	1	0	1	0.7	1	0	1	0	1	1	6	0.9
COLORADO ST.	01/02/19		8	0	3	.000	0	2	.000	0	0	.000	0	2	2	0.9	2	0	1	0	0	0	0	8.0
WYOMING	01/05/19		4	1	1	1.000	1	1	1.000	0	0	.000	0	0	0	8.0	0	0	1	0	0	1	3	1.0
Totals		0	58	4	18	.222	1	11	.091	0	1	.000	1	6	7	0.8	10	0	3	3	1	5	9	1.0

Games played: 9 Minutes/game: 6.4 Points/game: 1.0 FG Pct: 22.2 3FG Pct: 9.1 FT Pct: 0.0

Rebounds/game: 0.8 Assists/game: 0.3 Turnovers/game: 0.3 Assist/turnover ratio: 1.0 Steals/game: 0.6 Blocks/game: 0.1





PTS - 31 - Wyoming (1/5)

RBS - 15 - vs. Indiana State (12/23)

AST - 2 - Twice (last - at Hawaii - 12/22)

BLK - 1 - Seven times (last - Wyoming - 1/5)

STL - 1 - Seven times (last - Wyoming - 1/5)

DOUBLE-DOUBLES - 4 - last - Wyoming (1/5) - 31 pts, 10 rebs

CAREER HIGHS

PTS - 31 - Wyoming (1/5/19)

RBS - 15 - vs. Indiana State (12/23/18)

AST - 2 - Twice (last - at Hawaii - 12/22/18)

BLK - 1 - Seven times (last - Wyoming - 1/5/19)

STL - 1 - Seven times (last - Wyoming - 1/5/19)

DOUBLE-DOUBLES - 4 - last - Wyoming (1/5/19) - 31 pts, 10 rebs

NTAMBWE'S CAREER STATISTICS

YEAR	GP	GS	MIN	AVG	FG	FGA	PCT	3FG	3FGA	PCT	FT	FTA	PCT	OR	DR	TOT	AVG	PF FO	AST	TO	BLK	ST	PTS	AVG
2018-19	14	14	340	24.3	54	127	.425	19	47	.404	47	56	.839	29	56	85	6.1	30 0	7	20	7	7	174	12.4
TOTAL	14	14	340	24.3	54	127	.425	19	47	.404	47	56	.839	29	56	85	6.1	30 0	7	20	7	7	174	12.4

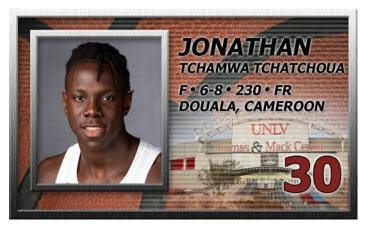
NTAMBWE'S 2018-19 SEASON GAME-BY-GAME STATISTICS

OPPONENT	DATE	GS	MIN	FG	FGA	PCT	3FG	3FGA	PCT	FT	FTA	PCT	OR	DR	TOT	AVG	PF	FO	AST	TO	BLK	ST	PTS	AVG
L. MARYMOUNT	11/10/18	*	10	2	5	.400	0	1	.000	0	0	.000	2	0	2	2.0	3	0	0	2	1	0	4	4.0
UC RIVERSIDE	11/13/18	*	19	3	6	.500	0	2	.000	0	1	.000	2	2	4	3.0	2	0	0	1	0	0	6	5.0
OAKLAND	11/16/18	*	17	1	4	.250	0	0	.000	0	0	.000	1	1	2	2.7	3	0	0	1	0	0	2	4.0
PACIFIC	11/20/18	*	15	1	4	.250	0	2	.000	2	2	1.000	1	2	3	2.8	1	0	2	0	0	1	4	4.0
SOUTHERN UTAH	11/23/18	*	16	2	4	.500	1	2	.500	2	2	1.000	2	0	2	2.6	1	0	0	1	0	1	7	4.6
VALPARAISO	11/28/18	*	12	1	2	.500	1	1	1.000	2	2	1.000	1	2	3	2.7	2	0	0	1	1	1	5	4.7
CINCINNATI	12/01/18	*	16	2	6	.333	2	3	.667	1	2	.500	1	1	2	2.6	1	0	1	1	0	1	7	5.0
at Illinois	12/08/18	*	27	5	9	.556	2	2	1.000	6	7	.857	4	3	7	3.1	3	0	0	1	0	1	18	6.6
vs BYU	12/15/18	*	37	6	8	.750	3	4	.750	7	8	.875	2	9	11	4.0	4	0	1	4	1	0	22	8.3
at Hawai'i	12/22/18	*	34	6	15	.400	1	6	.167	4	5	.800	2	9	11	4.7	4	0	2	3	1	0	17	9.2
vs Indiana State	12/23/18	*	35	5	14	.357	2	4	.500	9	11	.818	4	11	15	5.6	1	0	0	3	0	0	21	10.3
vs Bucknell	12/25/18	*	30	4	17	.235	2	5	.400	3	4	.750	3	4	7	5.8	1	0	0	0	1	1	13	10.5
COLORADO ST.	01/02/19	*	35	5	16	.313	2	10	.200	5	5	1.000	2	4	6	5.8	1	0	0	0	1	0	17	11.0
WYOMING	01/05/19	*	37	11	17	.647	3	5	.600	6	7	.857	2	8	10	6.1	3	0	1	2	1	1	31	12.4
Totals		14	340	54	127	.425	19	47	.404	47	56	.839	29	56	85	6.1	30	0	7	20	7	7	174	12.4

Games played: 14 Minutes/game: 24.3 Points/game: 12.4 FG Pct: 42.5 3FG Pct: 40.4 FT Pct: 83.9

Rebounds/game: 6.1 Assists/game: 0.5 Turnovers/game: 1.4 Assist/turnover ratio: 0.4 Steals/game: 0.5 Blocks/game: 0.5





PTS - 13 - Colorado State (1/2)

RBS - 12 - Colorado State (1/2)

AST - 2 - vs. Indiana State (12/23)

BLK - 2 - Twice (last - Wyoming - 1/5)

STL - 2 - .Twice (last - Wyoming - 1/5)

DOUBLE-DOUBLES - 1 - Colorado State (1/2) - 13 points, 12 rebounds

CAREER HIGHS

PTS - 13 - Colorado State (1/2/19)

RBS - 12 - Colorado State (1/2/19)

AST - 2 - vs. Indiana State (12/23/18)

BLK - 2 - Twice (last - Wyoming - 1/5/19)

STL - 2 - Twice (last - Wyoming - 1/5/19)

DOUBLE-DOUBLES - 1 - Colorado State (1/2/19) - 13 points, 12 rebounds

TCHAMWA TCHATCHOUA'S CAREER STATISTICS

YEAR	GP	GS	MIN	AVG	FG	FGA	PCT	3FG	3FGA	PCT	FT	FTA	PCT	OR	DR	TOT	AVG	PF FO	AST	TO	BLK	ST	PTS	AVG
2018-19	14	6	230	16.4	22	50	.440	0	2	.000	22	29	.759	39	27	66	4.7	31 0	2	11	8	6	66	4.7
TOTAL	14	6	230	16.4	22	50	.440	0	2	.000	22	29	.759	39	27	66	4.7	31 0	2	11	8	6	66	4.7


TCHAMWA TCHATCHOUA'S 2018-19 SEASON GAME-BY-GAME STATISTICS

OPPONENT	DATE	GS	MIN	FG	FGA	PCT	3FG	3FGA	PCT	FT	FTA	PCT	OR	DR	TOT	AVG	PF	FO	AST	TO	BLK	ST	PTS	AVG
L. MARYMOUNT	11/10/18		3	0	0	.000	0	0	.000	2	2	1.000	0	0	0	0.0	0	0	0	0	0	0	2	2.0
UC RIVERSIDE	11/13/18		7	2	2	1.000	0	0	.000	0	0	.000	0	0	0	0.0	3	0	0	0	0	0	4	3.0
OAKLAND	11/16/18		12	1	3	.333	0	0	.000	0	0	.000	3	2	5	1.7	3	0	0	2	0	0	2	2.7
PACIFIC	11/20/18		9	2	2	1.000	0	0	.000	3	4	.750	3	1	4	2.3	2	0	0	1	0	0	7	3.8
SOUTHERN UTAH	11/23/18		7	0	1	.000	0	0	.000	0	0	.000	0	0	0	1.8	1	0	0	0	1	0	0	3.0
VALPARAISO	11/28/18		3	0	2	.000	0	0	.000	0	0	.000	1	0	1	1.7	0	0	0	0	0	0	0	2.5
CINCINNATI	12/01/18		14	1	1	1.000	0	0	.000	2	2	1.000	1	3	4	2.0	0	0	0	0	1	0	4	2.7
at Illinois	12/08/18		15	3	6	.500	0	1	.000	0	0	.000	3	0	3	2.1	3	0	0	1	1	0	6	3.1
vs BYU	12/15/18	*	40	1	6	.167	0	0	.000	1	2	.500	2	4	6	2.6	2	0	0	2	0	2	3	3.1
at Hawai'i	12/22/18	*	30	3	5	.600	0	1	.000	1	1	1.000	5	4	9	3.2	4	0	0	2	1	1	7	3.5
vs Indiana State	12/23/18	*	32	1	5	.200	0	0	.000	3	6	.500	6	4	10	3.8	3	0	2	2	2	0	5	3.6
vs Bucknell	12/25/18	*	17	4	7	.571	0	0	.000	1	2	.500	5	1	6	4.0	3	0	0	1	0	0	9	4.1
COLORADO ST.	01/02/19	*	16	2	7	.286	0	0	.000	9	10	.900	8	4	12	4.6	4	0	0	0	0	1	13	4.8
WYOMING	01/05/19	*	25	2	3	.667	0	0	.000	0	0	.000	2	4	6	4.7	3	0	0	0	2	2	4	4.7
Totals		6	230	22	50	.440	0	2	.000	22	29	.759	39	27	66	4.7	31	0	2	11	8	6	66	4.7

Games played: 14 Minutes/game: 16.4 Points/game: 4.7 FG Pct: 44.0 3FG Pct: 0.0 FT Pct: 75.9

Rebounds/game: 4.7 Assists/game: 0.1 Turnovers/game: 0.8 Assist/turnover ratio: 0.2 Steals/game: 0.4 Blocks/game: 0.6





PTS - 4 - vs. Bucknell (12/25)

RBS - 1 - Twice (last - Wyoming - 1/5)

AST - 1 - Pacific (11/20)

BLK - 0

STL - 1 - UC Riverside (11/13)

DOUBLE-DOUBLES - 0

CAREER HIGHS

PTS - 4 - vs. Bucknell (12/25/18)

RBS - 1 - Twice (last - Wyoming - 1/5/19)

AST - 1 - Pacific (11/20/18)

BLK - 0

STL - 1 - UC Riverside (11/13/18)

DOUBLE-DOUBLES - 0

COLEMAN'S CAREER STATISTICS

YEAR	GP	GS	MIN	AVG	FG	FGA	PCT	3FG	3FGA	PCT	FT	FTA	PCT	OR	DR	TOT	AVG	PF	F0	AST	TO	BLK	ST	PTS	AVG
2018-19	5	0	15	3.0	2	2	1.000	0	0	.000	2	2	1.000	0	2	2	0.4	2	0	1	0	0	1	6	1.2
TOTAL	5	0	15	3.0	2	2	1.000	0	0	.000	2	2	1.000	0	2	2	0.4	2	0	1	0	0	1	6	1.2

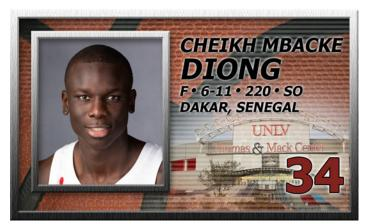
COLEMAN'S 2018-19 SEASON GAME-BY-GAME STATISTICS

OPPONENT	DATE	GS	MIN	FG	FGA	PCT	3FG	3FGA	PCT	FT	FTA	PCT	OR	DR	TOT	AVG	PF	FO	AST	TO	BLK	ST	PTS	AVG
UC RIVERSIDE	11/13/18		1	0	0	.000	0	0	.000	2	2	1.000	0	0	0	0.0	0	0	0	0	0	1	2	2.0
OAKLAND	11/16/18		1	0	0	.000	0	0	.000	0	0	.000	0	0	0	0.0	1	0	0	0	0	0	0	1.0
PACIFIC	11/20/18		4	0	0	.000	0	0	.000	0	0	.000	0	1	1	0.3	0	0	1	0	0	0	0	0.7
vs Bucknell	12/25/18		5	2	2	1.000	0	0	.000	0	0	.000	0	0	0	0.3	0	0	0	0	0	0	4	1.5
WYOMING	01/05/19		4	0	0	.000	0	0	.000	0	0	.000	0	1	1	0.4	1	0	0	0	0	0	0	1.2
Totals		0	15	2	2	1.000	0	0	.000	2	2	1.000	0	2	2	0.4	2	0	1	0	0	1	6	1.2

Games played: 5 Minutes/game: 3.0 Points/game: 1.2 FG Pct: 100.0 FT Pct: 100.0

Rebounds/game: 0.4 Assists/game: 0.2 Assist/turnover ratio: 99.9 Steals/game: 0.2





PTS - 16 - Pacific (11/20)

RBS - 13 - at Illinois (12/8)

AST - 2 - Twice (last - at Illinois - 12/8) BLK - 5 - Loyola Marymount (11/10)

STL - 2 - Twice (last - Pacific - 11/20)

DOUBLE-DOUBLES - 1 - at Illinois (12/8) - 13 points, 13 rebounds

CAREER HIGHS

PTS - 16 - Pacific (11/20/18)

RBS - 13 - at Illinois (12/8/18)

AST - 2 - Twice (last - at Illinois -12/8/18)

BLK - 5 - Loyola Marymount (11/10/18)

STL - 2 - Six times (last - Pacific - 11/20/18)

DOUBLE-DOUBLES - 1 - at Illinois (12/8/18) - 13 points, 13 rebounds

DIONG'S CAREER STATISTICS

YEAR	GP	GS	MIN	AVG	FG	FGA	PCT	3FG	3FGA	PCT	FT	FTA	PCT	OR	DR	TOT	AVG	PF FO	AST	TO	BLK	ST	PTS	AVG
2017-18	30	0	276	9.2	22	40	.550	0	0	.000	18	29	.621	20	54	74	2.5	59 0	6	21	21	13	62	2.1
2018-19	14	12	310	22.1	33	57	.579	0	2	.000	24	46	.522	38	54	92	6.6	43 2	7	17	26	11	90	6.4
TOTAL	44	12	586	13.3	55	97	.567	0	2	.000	42	75	.560	58	108	166	3.8	102 2	13	38	47	24	152	3.5

DIONG'S 2018-19 SEASON GAME-BY-GAME STATISTICS

OPPONENT	DATE	GS	MIN	FG	FGA	PCT	3FG	3FGA	PCT	FT	FTA	PCT	OR	DR	TOT	AVG	PF	FO	AST	TO	BLK	ST	PTS	AVG
L. MARYMOUNT	11/10/18	*	33	4	4	1.000	0	0	.000	0	0	.000	1	5	6	6.0	0	0	0	0	5	1	8	8.0
UC RIVERSIDE	11/13/18	*	23	1	3	.333	0	0	.000	4	8	.500	4	3	7	6.5	2	0	2	1	2	1	6	7.0
OAKLAND	11/16/18	*	23	5	8	.625	0	1	.000	2	4	.500	1	7	8	7.0	5	1	0	1	3	2	12	8.7
PACIFIC	11/20/18	*	28	7	7	1.000	0	0	.000	2	8	.250	4	3	7	7.0	3	0	1	0	0	2	16	10.5
SOUTHERN UTAH	11/23/18	*	22	3	6	.500	0	0	.000	3	7	.429	4	2	6	6.8	4	0	0	0	3	1	9	10.2
VALPARAISO	11/28/18	*	20	2	3	.667	0	0	.000	0	0	.000	1	2	3	6.2	5	1	0	3	3	0	4	9.2
CINCINNATI	12/01/18	*	17	0	0	.000	0	0	.000	0	0	.000	1	0	1	5.4	3	0	1	0	0	0	0	7.9
at Illinois	12/08/18	*	33	4	7	.571	0	1	.000	5	6	.833	7	6	13	6.4	2	0	2	3	1	1	13	8.5
vs BYU	12/15/18	*	29	2	4	.500	0	0	.000	6	7	.857	5	1	6	6.3	3	0	0	2	0	0	10	8.7
at Hawai'i	12/22/18	*	23	1	5	.200	0	0	.000	1	2	.500	2	8	10	6.7	3	0	0	2	1	0	3	8.1
vs Indiana State	12/23/18	*	14	0	3	.000	0	0	.000	0	0	.000	1	3	4	6.5	4	0	0	1	3	1	0	7.4
vs Bucknell	12/25/18	*	17	2	4	.500	0	0	.000	0	0	.000	2	4	6	6.4	2	0	0	2	2	0	4	7.1
COLORADO ST.	01/02/19		19	2	2	1.000	0	0	.000	1	4	.250	3	7	10	6.7	4	0	1	2	1	1	5	6.9
WYOMING	01/05/19		9	0	1	.000	0	0	.000	0	0	.000	2	3	5	6.6	3	0	0	0	2	1	0	6.4
Totals		12	310	33	57	.579	0	2	.000	24	46	.522	38	54	92	6.6	43	2	7	17	26	11	90	6.4

Games played: 14 Minutes/game: 22.1 Points/game: 6.4 FG Pct: 57.9 3FG Pct: 0.0 FT Pct: 52.2

Rebounds/game: 6.6 Assists/game: 0.5 Turnovers/game: 1.2 Assist/turnover ratio: 0.4 Steals/game: 0.8 Blocks/game: 1.9



2018-19 UNLV STATISTICS (ALL GAMES)

RECORD:	OVERALL	HOME	AWAY	NEUTRAL
ALL GAMES	8-6	6-3	1-1	1-2
CONFERENCE	2-0	2-0	0-0	0-0
NON-CONFERENCE	6-6	4-3	1-1	1-2

					Total		3-Poi	nt	F-Thro	w		Rebou	nds									
##	Player	gp-gs	min	avg	fg-fga	fg%	3fg-fga	3fg%	ft-fta	ft%	off	def	tot	avg	pf	dq	а	to	blk	stl	pts	avg
01	CLYBURN, Kris	14-14	407	29.1	58-149	.389	18-66	.273	41-51	.804	25	44	69	4.9	23	1	17	24	4	12	175	12.5
24	NTAMBWE, Joel	14-14	340	24.3	54-127	.425	19-47	.404	47-56	.839	29	56	85	6.1	30	0	7	20	7	7	174	12.4
03	HARDY, Amauri	14-2	368	26.3	54-121	.446	14-49	.286	42-54	.778	9	19	28	2.0	27	1	48	31	1	6	164	11.7
10	JUISTON, Shakur	8-8	232	29.0	35-79	.443	4-13	.308	12-21	.571	14	56	70	8.8	23	1	16	29	7	12	86	10.8
05	ROBOTHAM, Noah	14-14	393	28.1	34-113	.301	23-83	.277	15-22	.682	9	11	20	1.4	22	0	50	32	1	14	106	7.6
34	DIONG, Mbacke	14-12	310	22.1	33-57	.579	0-2	.000	24-46	.522	38	54	92	6.6	43	2	7	17	26	11	90	6.4
14	BECK, Tervell	11-0	152	13.8	22-42	.524	3-11	.273	11-21	.524	12	18	30	2.7	17	1	3	18	2	5	58	5.3
13	HAMILTON, Bryce	14-0	208	14.9	25-69	.362	11-31	.355	11-16	.688	4	22	26	1.9	21	0	12	10	3	5	72	5.1
30	T. TCHATCHOUA, Jon	14-6	230	16.4	22-50	.440	0-2	.000	22-29	.759	39	27	66	4.7	31	0	2	11	8	6	66	4.7
20	BLAIR, Nick	2-0	10	5.0	1-2	.500	0-1	.000	1-2	.500	0	1	1	0.5	0	0	0	1	0	0	3	1.5
15	DEMBELE, Cheickna	9-0	73	8.1	4-12	.333	0-0	.000	5-8	.625	9	15	24	2.7	6	0	1	5	2	1	13	1.4
31	COLEMAN, Marvin	5-0	15	3.0	2-2	1.000	0-0	.000	2-2	1.000	0	2	2	0.4	2	0	1	0	0	1	6	1.2
02	COUPET JR., Ben	6-0	28	4.7	3-7	.429	0-4	.000	1-1	1.000	1	4	5	8.0	5	0	1	2	3	1	7	1.2
22	WOODBURY, Trey	9-0	58	6.4	4-18	.222	1-11	.091	0-1	.000	1	6	7	8.0	10	0	3	3	1	5	9	1.0
	Team										38	23	61					3				
	Total	14	2824		351-848	.414	93-320	.291	234-330	.709	228	358	586	41.9	260	6	168	206	65	86	1029	73.5
	Opponents	14	2828		363-819	.443	91-248	.367	173-254	.681	146	309	455	32.5	290	-	166	194	39	96	990	70.7

Score by Periods	1st	2nd	OT	Totals
UNLV	477	543	9	1029
Opponents	450	533	7	990

2018-19 UNLV STATISTICS (MOUNTAIN WEST GAMES)

RECORD:	OVERALL	НОМЕ	AWAY	NEUTRAL
ALL GAMES	2-0	2-0	0-0	0-0
CONFERENCE	2-0	2-0	0-0	0-0
NON-CONFERENCE	0-0	0-0	0-0	0-0

					Tota	I	3-Poi	nt	F-Thre	ow	F	Rebou	nds									
##	Player	gp-gs	min	avg	fg-fga	fg%	3fg-fga	3fg%	ft-fta	ft%	off	def	tot	avg	pf	dq	а	to	blk	stl	pts	avg
24	NTAMBWE, Joel	2-2	72	36.0	16-33	.485	5-15	.333	11-12	.917	4	12	16	8.0	4	0	1	2	2	1	48	24.0
01	CLYBURN, Kris	2-2	72	36.0	7-28	.250	3-14	.214	9-11	.818	7	10	17	8.5	3	0	1	4	1	2	26	13.0
05	ROBOTHAM, Noah	2-2	66	33.0	6-17	.353	4-12	.333	3-4	.750	2	2	4	2.0	4	0	10	4	0	2	19	9.5
30	T. TCHATCHOUA, Jon	2-2	41	20.5	4-10	.400	0-0	.000	9-10	.900	10	8	18	9.0	7	0	0	0	2	3	17	8.5
03	HARDY, Amauri	2-2	65	32.5	6-19	.316	2-8	.250	1-2	.500	0	4	4	2.0	4	0	17	3	0	2	15	7.5
14	BECK, Tervell	2-0	20	10.0	4-11	.364	0-3	.000	2-2	1.000	2	2	4	2.0	0	0	1	3	0	1	10	5.0
34	DIONG, Mbacke	2-0	28	14.0	2-3	.667	0-0	.000	1-4	.250	5	10	15	7.5	7	0	1	2	3	2	5	2.5
13	HAMILTON, Bryce	2-0	20	10.0	1-6	.167	1-4	.250	0-0	.000	0	3	3	1.5	1	0	0	0	1	0	3	1.5
22	WOODBURY, Trey	2-0	12	6.0	1-4	.250	1-3	.333	0-0	.000	0	2	2	1.0	2	0	2	0	0	1	3	1.5
31	COLEMAN, Marvin	1-0	4	4.0	0-0	.000	0-0	.000	0-0	.000	0	1	1	1.0	1	0	0	0	0	0	0	0.0
	Team										5	0	5									
	Total	2	400		47-131	.359	16-59	.271	36-45	.800	35	54	89	44.5	33	0	33	18	9	14	146	73.0
	Opponents	2	400		51-115	.443	9-31	.290	21-35	.600	19	56	75	37.5	37	-	15	26	5	11	132	66.0

Score by Periods	1st	2nd	Totals
UNLV	66	80	146
Opponents	75	57	132



2018-19 UNLV RESULTS

RECORD:	OVERALL	HOME	AWAY	NEUTRAL
ALL GAMES	8-6	6-3	1-1	1-2
CONFERENCE	2-0	2-0	0-0	0-0
NON-CONFERENCE	6-6	4-3	1-1	1-2

Date	Opponent		Score		Att.	High Points	High Rebounds
11/10/18	LOYOLA MARYMOUNT		50-61	L	8501	(12)JUISTON, Shakur	(7)JUISTON, Shakur
11/13/18	UC RIVERSIDE	W	72-51		7327	(16)HAMILTON, Bryce	(7)DIONG, Mbacke
11/16/18	OAKLAND	W	74-61		7439	(18)JUISTON, Shakur	(10)JUISTON, Shakur
11/20/18	PACIFIC	W	96-70		7338	(17)CLYBURN, Kris	(7)DIONG, Mbacke
11/23/18	SOUTHERN UTAH	W	76-71		7567	(14)CLYBURN, Kris	(16)JUISTON, Shakur
11/28/18	VALPARAISO		64-72	L	7587	(14)JUISTON, Shakur	(19)JUISTON, Shakur
12/01/18	CINCINNATI		61-65	L	9572	(22)HARDY, Amauri	(9)CLYBURN, Kris
12/08/18	at Illinois		74-77	L	12268	(18)NTAMBWE, Joel	(13)DIONG, Mbacke
12/15/18	vs BYU	Wot	92-90		5107	(22)NTAMBWE, Joel	(11)NTAMBWE, Joel
12/22/18	#at Hawai'i	W	73-59		6049	(17)NTAMBWE, Joel	(11)NTAMBWE, Joel
						(17)CLYBURN, Kris	
12/23/18	#vs Indiana State		79-84	L	5470	(22)HARDY, Amauri	(15)NTAMBWE, Joel
12/25/18	#vs Bucknell		72-97	L	5752	(13)NTAMBWE, Joel	(10)CLYBURN, Kris
01/02/19	*COLORADO ST.	W	78-76		7881	(17)CLYBURN, Kris	(12)T. TCHATCHOUA, Jona
						(17)NTAMBWE, Joel	(12)CLYBURN, Kris
01/05/19	*WYOMING	W	68-56		7903	(31)NTAMBWE, Joel	(10)NTAMBWE, Joel

^{#=} Hawaiian Airlines Diamond Head Classic, Stan Sherrif Center, Honolulu, Hawaii *= Conference game

Attendance Summary	Games	Attend	Avg/Game
Home	9	71115	7902
Away	2	18317	9158
Neutral	3	16329	5443
Total	14	105761	7554



2018-19 UNLV GAME-BY-GAME STATS

Loyola Marymount at UNLV (11/10)	23-60	.383 .412	3FG-FGA 5-15 2-16	PCT .333 .125	FT-FTA 10-12 6-7	PCT .833 .857	REB 32 37	PF-D 15-0 18-0	AST 7 11	TO 12 24	BK 3 10	STL 10 6	1ST 18 25	2ND 43 25	OT1	OT2	TOT 61 50
UC Riverside at UNLV (11/13)		.396 .460	9-24 7-19	.375 .368	4-7 19-33	.571 .576	27 38	27-0 15-0	8 12	20 13	3 2	10 9	25 35	26 37	0	0	51 72
Oakland at UNLV (11/16)		.377 .525	4-16 4-15	.250 .267	17-23 8-11	.739 .727	25 42	11-0 21-1	8 14	11 12	3 4	4 3	28 42	33 32	0	0	61 74
Pacific at UNLV (11/20)		.442 .621	7-11 11-27	.636 .407	17-24 13-24	.708 .542	25 335	20-2 20-0	11 22	14 11	0 1	5 7	32 49	38 47	0	0	70 96
Southern Utah at UNLV (11/23)		.422 .382	9-23 4-19	.391 .211	8-16 30-43	.500 .698	29 53	33-1 21-0	12 11	13 17	3 7	6 7	28 36	43 40	0	0	71 76
Valparaiso at UNLV (11/28)		.371 .409	5-18 3-17	.278 .176	15-18 7-9	.833 .778	41 45	13-0 19-1	16 10	17 25	4 7	13 8	31 35	41 29	0	0	72 64
Cincinnati at UNLV (12/1)		.490 .353	6-12 7-24	.500 .292	11-16 18-29	.688 .621	31 37	23-2 17-1	14 8	17 14	4 4	7 6	33 24	32 37	0	0	65 61
UNLV (12/8) at Illinois		.338 .475	6-24 6-22	.250 .273	22-30 15-22	.733 .682	42 36	22-0 22-1	7 12	17 19	5 6	6 6	34 40	40 37	0	0	74 77
BYU vs. UNLV (12/15)		.529 .441	5-16 13-27	.313 .481	13-20 27-32	.650 .844	35 40	24-1 22-1	13 13	11 17	0 2	9 9	30 47	53 36	7 9	0	90 92
UNLV (12/22) at Hawaii		.429 .333	9-24 7-23	.375 .304	16-21 12-21	.762 .571	44 29	16-0 18-0	10 12	18 12	4 2	1 8	26 28	47 31	0	0	73 59
Indiana State vs. UNLV (12/23)		.509 .369	5-12 7-24	.417 .292	21-27 24-32	.778 .750	34 40	28-2 21-1	12 10	10 11	3 6	4 6	35 28	49 51	0	0	84 79
UNLV (12/25) vs. Bucknell		.380 .578	4-25 14-25	.160 .560	8-14 9-13	.571 .692	44 36	15-1 19-0	7 26	10 12	4 3	4 3	30 47	42 50	0	0	72 97
Colorado State at UNLV (1/2)		.470 .338	4-16 8-34	.250 .235	10-18 20-24	.556 .833	40 53	20-0 17-0	11 14	8	1 3	5 5	43 36	33 42	0	0	76 78
Wyoming at UNLV (1/5)		.408 .386	5-15 8-25	.333 .320	11-17 16-21	.647 .762	35 36	17-0 16-0	4 19	18 10	4 6	6 9	32 30	24 38	0	0	56 68



2018-19 UNLV POINTS - REBOUNDS - ASSISTS

Opponent	Date	Score		CLYBURN,KR	COUPET JR.	HARDY,AMAU	ROBOTHAM,N	JUISTON,SH	HAMILTON,B	BECK,TERVE
LOYOLA MARYMOUNT	11/10/18	50-61	L	8-3-3	3-1-1	6-0-0	3-3-4	12-7-2	0-0-1	4-4-0
UC RIVERSIDE	11/13/18	72-51	W	9-3-2	DNP	4-3-4	4-0-2	6-6-1	16-4-1	11-1-0
OAKLAND	11/16/18	74-61	W	10-3-2	DNP	12-1-2	7-0-4	18-10-2	2-1-3	7-4-0
PACIFIC	11/20/18	96-70	W	17-1-0	2-0-0	13-0-5	11-1-6	13-3-4	6-4-3	2-2-0
SOUTHERN UTAH	11/23/18	76-71	W	14-5-1	DNP	8-3-2	7-3-5	11-16-0	9-2-2	9-8-1
VALPARAISO	11/28/18	64-72	L	12-4-1	DNP	7-1-1	10-0-5	14-19-1	4-1-1	6-3-1
CINCINNATI	12/01/18	61-65	L	12-9-1	DNP	22-4-1	0-1-1	3-6-3	10-5-0	3-2-0
at Illinois	12/08/18	74-77	L	8-2-0	DNP	11-0-2	6-1-0	9-3-3	3-2-0	0-0-0
vs BYU	12/15/18	92-90	W	21-3-2	0-2-0	21-3-6	12-3-4	DNP	3-0-0	DNP
at Hawai'i	12/22/18	73-59	W	17-5-0	0-0-0	11-2-2	16-2-5	DNP	2-2-1	DNP
vs Indiana State	12/23/18	79-84	L	15-4-3	2-1-0	22-1-4	7-1-1	DNP	7-1-0	DNP
vs Bucknell	12/25/18	72-97	L	6-10-1	0-1-0	12-6-2	4-1-3	DNP	7-1-0	6-2-0
COLORADO ST.	01/02/19	78-76	W	17-12-1	DNP	11-1-9	11-2-2	DNP	0-2-0	4-3-0
WYOMING	01/05/19	68-56	W	9-5-0	DNP	4-3-8	8-2-8	DNP	3-1-0	6-1-1
				15	20	22	24	30	31	34

				15	20	22	24	30	31	34
Opponent	Date	Score		DEMBELE,CH	BLAIR,NICK	WOODBURY,T	NTAMBWE,JO	T. TCHATCH	COLEMAN,MA	DIONG,MBAC
LOYOLA MARYMOUNT	11/10/18	50-61	L	0-5-0	DNP	DNP	4-2-0	2-0-0	DNP	8-6-0
UC RIVERSIDE	11/13/18	72-51	W	4-4-0	DNP	DNP	6-4-0	4-0-0	2-0-0	6-7-2
OAKLAND	11/16/18	74-61	W	2-5-1	DNP	0-0-0	2-2-0	2-5-0	0-0-0	12-8-0
PACIFIC	11/20/18	96-70	W	3-2-0	2-1-0	0-2-0	4-3-2	7-4-0	0-1-1	16-7-1
SOUTHERN UTAH	11/23/18	76-71	W	2-2-0	DNP	DNP	7-2-0	0-0-0	DNP	9-6-0
VALPARAISO	11/28/18	64-72	L	2-5-0	DNP	0-1-0	5-3-0	0-1-0	DNP	4-3-0
CINCINNATI	12/01/18	61-65	L	0-0-0	DNP	DNP	7-2-1	4-4-0	DNP	0-1-1
at Illinois	12/08/18	74-77	L	0-1-0	DNP	0-0-0	18-7-0	6-3-0	DNP	13-13-2
vs BYU	12/15/18	92-90	W	0-0-0	DNP	0-0-0	22-11-1	3-6-0	DNP	10-6-0
at Hawai'i	12/22/18	73-59	W	DNP	DNP	DNP	17-11-2	7-9-0	DNP	3-10-0
vs Indiana State	12/23/18	79-84	L	DNP	DNP	0-1-0	21-15-0	5-10-2	DNP	0-4-0
vs Bucknell	12/25/18	72-97	L	DNP	1-0-0	6-1-1	13-7-0	9-6-0	4-0-0	4-6-0
COLORADO ST.	01/02/19	78-76	W	DNP	DNP	0-2-1	17-6-0	13-12-0	DNP	5-10-1
WYOMING	01/05/19	68-56	W	DNP	DNP	3-0-1	31-10-1	4-6-0	0-1-0	0-5-0

2018-19 UNLV DOUBLE-DOUBLES (10)

Loyola Marymount (11/10)	.None
UC Riverside (11/13)	.None
Oakland (11/16)	Shakur Juiston (18 points, 10 rebounds)
Pacific (11/20)	.None
Southern Utah (11/23)	. Shakur Juiston (11 points, 16 rebounds)
Valparaiso (11/28)	Shakur Juiston (14 points, 19 rebounds)
Cincinnati (12/1)	.None
at Illinois (12/8)	.Mbacke Diong (13 points, 13 rebounds)
vs. BYU (12/15)	Joel Ntambwe (22 points, 11 rebounds)
at Hawaii (12/22)	Joel Ntambwe (17 points, 11 rebounds)
vs. Indiana State (12/23)	Joel Ntambwe (21 points, 15 rebounds)
vs. Bucknell (!2/25)	.None
Colorado State (1/2)	.Kris Clyburn (17 points, 12 rebounds)
	Jonathan Tchamwa Tchatchoua (13 points, 12 rebounds
Wyoming (1/5)	Joel Ntambwe (31 points, 10 rebounds)



2018-19 UNLV AND OPPONENT HIGHS AND LOWS

Points Scored/Game:
Points Scored/Half:
Field Goals Made:
Field Goals Attempted:
Field Goal Percentage:
3-Pt. FG Made:

3-Pt. Field Goals Att.: 3-Pt. Field Goal Pct.: Free Throws Made:

Free Throws Attempted: Free Throw Pct.: Rehounds:

Offensive Rebounds: Defensive Rebounds:

Assists: Turnovers: Blocked Shots: Steals:

Points Scored/Half:

Field Goal Percentage:

3-Pt. Field Goals Att.:

3-Pt. Field Goal Pct.:

Offensive Rebounds:

Defensive Rebounds:

Free Throws Attempted:

Free Throws Made:

Free Throw Pct.:

Rebounds:

Assists:

Steals:

Fouls:

Turnovers:

Blocked Shots:

Field Goals Made:

3-Pt. FG Made:

Fouls:

UNLV HIGHS

96 Pacific (11/20)

2nd, vs. Indiana State (12/23)

36 Pacific (11/20) 79 vs. Bucknell (12/25)

.621 Pacific (11/20) 13 vs. BYU (12/15)

Colorado State (1/2) 34

481 vs. BYU (12/15)

Southern Utah (11/23) Southern Utah (11/23)

.857 Loyola Marymount (11/10)

53 Twice (last - Colorado State - 1/2) Three times (last - Colorado State - 1/2)

24 Oakland (11/16) 30

22 Pacific (11/20) Valparaiso (11/28) 25 10

Loyola Marymount (11/10) Three times (last - Wyoming - 1/5)

Twice (last - vs. BYU - 12/15)

OPPONENT HIGHS

97 vs. Bucknell (12/25) 53 2nd, vs. BYU (12/15)

37 vs. Bucknell (12/25)

70 Valparaiso (11/28)

.578 vs. Bucknell (12/25)

14 vs. Bucknell (12/25) 25 vs. Bucknell (12/25)

.636 Pacific (11/20)

21 vs. Indiana State (12/23) vs. Indiana State (12/23)

833 Twice (last - Valparaiso - 11/28)

Valparaiso (11/28) 41 17

Valparaiso (11/28)

Colorado State (1/2) 26 vs. Bucknell (12/25)

20 UC Riverside (11/13)

6 at Illinois (12/8)

13 Valparaiso (11/28)

33 Southern Utah (11/23)

UNLV LOWS

Points Scored/Game: Loyola Marymount (11/10) 1st, Cincinnati (12/1) Cincinnati (12/1) Field Goals Attempted:

UC Riverside (11/13) 338 Twice (last - Colorado State - 1/2)

2 Loyola Marymount (11/10) 15 Oakland (11/16)

.125 Loyola Marymount (11/10)

6 Loyola Marymount (11/10) Loyola Marymount (11/10) 7

.542 Pacific (11/20)

Pacific (11/20)

Loyola Marymount (11/10)

vs. Bucknell (12/25) 20

Twice (last - vs. Bucknell - 12/25)

8 Colorado State (1/2)

Pacific (11/20) 1 1 at Hawaii (12/22)

Twice (last - vs. Bucknell - 12/25) 15

OPPONENT LOWS

51 UC Riverside (11/13)

18 1st, Loyola Marymount (11/10)

UC Riverside (11/13)

48 UC Riverside (11/13) .333 at Hawaii (12/22)

4 Twice (last - Colorado State - 1/2)

11 Pacific (11/20)

.250 Twice (last - Colorado State - 1/2)

4 UC Riverside (11/13) 7 UC Riverside (11/13)

.500 Southern Utah (11/23)

Twice (last - Pacific - 11/20)

6 Twice (last - vs. Indiana State - 12/23)

Southern Utah (11/23) 14

4 Wyoming (1/5)

8 Colorado State (1/2)

0 Twice (last - vs. BYU - 12/15)

3 vs. Bucknell (12/25)

11 Oakland (11/16)

2017-18 UNLV AND OPPONENT INDIVIDUAL STATISTICAL HIGHS

UNLV INDIVIDUAL HIGHS

Points Scored: 31, Ntambwe, Wyoming (1/5) Field Goals Made: 11, Ntambwe, Wyoming (1/5) Field Goals Attempted: 18, Clyburn, Colorado State (1/2) 1.000* (7-7), Diong, Pacific (11/20) Field Goal Percentage: 3-Pt. FG Made: 4, Robotham, vs. BYU (12/15) 3-Pt. Field Goals Att. 10, Ntambwe, Colorado State (1/2) 1.000** (3-3), Hamilton, UC Riverside (11/13) 3-Pt. Field Goal Pct.:

Free Throws Made: 11, Hardy, vs. BYU (12/15) Free Throws Attempted: 12, Hardy, vs. BYU (12/15)

Free Throw Pct.: 1.000*** (7-7), Clyburn, Southern Utah (11/23) Rebounds: 19, Juiston, Valparaiso (11/28) Offensive Rebounds: 8, Tchamwa Tchatchoua, Colorado State (1/2)

Defensive Rebounds: 15, Juiston, Valparaiso (11/28) 9, Hardy, Colorado State (1/2) Assists:

Turnovers: 6, Twice, Robotham, LMU (11/10)/at Hawaii (12/22)

Blocked Shots: 5, Diong, Loyola Marymount (11/10) Steals: 4, Clyburn, vs. Indiana State (12/23)

OPPONENT INDIVIDUAL HIGHS

29, Hill-Mais, Oakland (11/16)

12, Twice, Childs, vs. BYU (12/15)/Carvacho, Colorado State (1/2)

21, Childs, vs. BYU (12/15)

.750* (12-16), Carvacho, Colorado State (1/2) 4, Batemon, Loyola Marymount (11/10) 11, Stansberry, at Hawaii (12/22) 1.000** (3-3), Gallinat, Pacific (11/20) 10, Key, vs. Indiana State (12/23) 12, Key, vs. Indiana State (12/23) .875*** (7-8), Evelyn, Valparaiso (11/28)

20, Carvacho, Colorado State (1/2) 8, Carvacho, Colorado State (1/2) 12, Carvacho, Colorado State (1/2) 12, Sotos, vs. Bucknell (12/25) 6, Watson, UC Riverside (11/13)

3, Twice, Griffin, at Illinois (12/8)/Newman, vs. Bucknell (12/25)

4, Three times - last - Paige, Colorado State (1/2)