

THE UNIVERSITY OF NEW MEXICO

ATHLETIC COMMUNICATIONS

Frank Mercogliano, Asst. A.D. for Communications Email: fmercog@unm.edu Cell Phone: 505-410-4844 Twitter: @fmmercogliano www.GoLobos.com

1939 Sun Bowl * 1944 Sun Bowl * 1946 Sun Bowl * 1947 Harbor Bowl * 1961 Aviation Bowl * 1997 Insight.com Bowl * 2002 Las Vegas Bowl * 2003 Las Vegas Bowl * 2004 Emerald Bowl * 2006 New Mexico Bowl * 2007 New Mexico Bowl * 2015 Gildan New Mexico Bowl * 2016 Gildan New Mexico Bowl

Game 5

Date	Saturday, December 5
Time	7:30 Pacific/8:30 Mountain
Location	Las Vegas, Nev.
Venue	Sam Boyd Stadium
Capacity	
Television	CBS Sports Network
Series Record	Wyoming leads 38-34
In Laramie	Series tied 19-19
In Albuquerque	Wyoming leads 19-15
Current Streak	Wyoming 3
Last Meeting in Laramie	10/19/19, WYO 23-10
Last Meeting in Albuquerque	e 11/24/18, WYO 31-3



New Mexico Lobos

Record: 0-5 MW: 0-5

Head Coach: Danny Gonzales UNM Record: 0-5 (1st Year)

Career Record: 0-5 (1st Year)



Wyoming Cowboys Record: 2-2 MW: 2-2

Head Coach: Craig Bohl Wyoming Record: 38-42 (7th season) Career Record: 142-74 (18th season)

Broadcast Info

TV: CBS Sports Network

Play-by-Play	John Sadak
Analyst	Randy Cross
Sidelines	None

RADIO: Lobo Radio Network

(770 KKOB-AM flagship in Alb	uquerque)
Play-by-Play	Robert Portnoy
Analyst	George Carter
Sidelines	None



2020 Schedule at San José State Series Record is now......5-14-1 CEFCU Stadium (21,520) Site.....

τvFS1 RadioLobo Radio Network



at Hawai'i

	Series Record is now10-16 SiteAloha Stadium (50,000) TVSpectrum
100	
11/77 1155550	RadioLobo Radio Network



vs. RV/RV Nevada

Series Record is now3-5 SiteSam Boyd Stadium (36,80 TV	-1
Site Sam Boyd Stadium (36,80	0)
TVF5	52
RadioLobo Radio Netwo	rk

at Air Force

THE	Series Record is now14-24 Site
	TVFS1
1/20 LO-23	RadioLobo Radio Network

<u>at Utah State</u>
Series Record is now



vs. Wyoming

Series Record 34-38 CBS Sports Network RadioLobo Radio Network



Fresno State

Series Record 4-13 Site..... Sam Boyd Stadium (36,800) TVFS1 or 2 RadioLobo Radio Network

	1	MW Championship
	11	SiteTBA TVTBA
41	1	RadioTBA
D/10	TDA	I

Must Haves for the Media Section
dule/Staff/At a Glance
a Schedule/Policies

Site....

TV ..

Schedule/Staff/At a Glance	
Media Schedule/Policies	2
Roster	
Where They Come From	
Two-Deep	

Section That Will Make Any Broadcast Better

Notes	7-13
Uniform Tracker	14
Game-by-Game and Career Individual Stats	



2020 Opponent Schedules24

Sec	tion	That Wil	l Make A	Iny St	ats &	Numbers	Person	Happy
-								

Drive Charts	
Red Zone Report/Starting Lineups	
Results and Team Statistics	
Offensive Statistics	
Defensive Statistics	
Season and Career Statistics	

The Game-by-Game Section						
UNM Game-by-Game Statistics	36					
Opponent Game-by-Game Statistics	37					
Game-by-Game Passing/Rushing/Receiving	38					
Game-by-Game UNM Tackles	39					
The Last Time it Happened						
Game Recaps						

GENERAL INFORMATION

Name of School	University of New Mexico
City/Zip	Albuquerque, N.M. 87106
Founded	. 1889 by Territorial Legislature
Enrollment	
Nickname	Lobos
School Colors	Cherry and Silver
Stadium	University Stadium
Capacity	
Conference	Mountain West
Affiliation	NCAA I
President	Dr. Garnett Stokes
Athletic Director	Eddie Nuñez
Athletic Dept. Phone	e
	505-925-LOBO

COACHING STAFF

Head CoachDanny Gonzales Alma Mater, YearNew Mexico, 1998 Record at School (years)0-5, 1st season Career Record (years)0-5, 1st season Football Office Phone0-5, 1st season Football Office Phone055-925-5700 Best Time of Day to Reach CoachContact SID
Assistant Coaches
Derek WarehimeOff. Coord./TEs
Brandon BlackmonWRs
Jason LenzmeierOL
Jordan SalkinQBs
Jordan Somerville RBs
Matt Clark G.A.
Gray Curtis G.A.
Rocky Long Def. Coord./LBs
Jerome Haywood DL
David HowesS
Troy ReffettCBs
Joey Romero G.A.
Jake Rothschiller
Jamie ChristianSpecial Teams Coordinator Gavin BevisCo-Director of Operations
Jacob GrantCo-Director of Operations
Ben GrantAsst. Director of Operations
John LintnerVideo Coordinator
James Carson Athletic Performance
Nate MatosAsst. Athletic Performance
Jordan Fiske G.A. Athletic Performance

TEAM INFORMATION

2019 Overall Record2-10	
2019 Mountain West Record/Finish 0-8/6th Mt.	

HISTORY

First Year of Football	
Overall All-Time Record	
Number of Bowls/last	
Bowl Record	
NFL Draft Picks	

COMMUNICATIONS

Social media

@UNMI oboFB

Website www.golobos.com

/NewMexicol obos

Typical Game Week Media Policies & Procedures

monday	TUESDAY	WEDNESDAY	THURSDAY	FRIDAY	SATURDAY	SUNDAY
Practice	Practice	Practice	<u>Game</u>	Practice	<u>Game</u>	Practice
TBA	TBA	TBA	TBA	Walk Through	Game Day	TBA
<u>Media</u>	Media	<u>Media</u>	<u>Media</u>	<u>Media</u>	<u>Media</u>	Media
No Media	Post Practice	Post Practice	Lobo Talk with	No Media	Coach Gonzales	No Media
	Zoom	Zoom	Danny Gonzales		and players after	
	1 pm: Gonzales	1 pm: Gonzales	5-6 pm		game via Zoom	
	and Requested	and Requested				
	Players	Players				
	(Only Day for	(Last Day for				
	interviews)	interviews)				

THE UNIVERSITY OF NEW MEXICO

Media At Practice

Practice is only open for media for the first 30 minutes, and it is closed to the public. Contact Frank Mercogliano for more information about the class schedules for players needed for interviews (some players are not available due to class after practice, but we will make all efforts to get everyone the interviews they need). Thanks COVID. All practices are closed. Contact Frank Mercogliano for procuring footage or photos.

Danny Gonzales Interview Opportunities

Coach Gonzales is available via Zoom at the opportunities listed in the weekly schedule, but its generally Monday through Wednesday.

Schedules for the two short weeks (two Friday games) will be announced at a later date.

New Mexico Media Luncheon

In the fail, the New Mexico Media Luncheons are Tuesdays from noon to 1 p.m. Coach Danny Gonzales is available at 12:30 p.m. and he will be followed at the podium by offensive coordinator Derek Warehime and defensive coordinator Rocky Long. Audio and video clips from the UMM communications office, and also at www.golobos.com. The press conferences are also streamed on Golobos.com by LoboTV. Please note that the Mountain West no longer conducts a football coaches teleconference. The luncheon is on the Zia II level of the West press box. So COVID D changed all of that. There will not be any media luncheons in 2020. COVID willing, they will return for the 2021 season. Marty Watts should have built up a few stories in the interim.

New Mexico Player Interview Opportunities

All player interviews must be arranged through the UNM athletics communications office. The main time for interviews is after practice. Wednesday is the last day for player interviews. For lengthier interviews, please call the communications office to arrange, which we are happy to do, working around class schedules. These will normally take place in the communications suite in the Maloof Center. See the above schedule. Players are available Monday, Tuesday and Wednesday after practice, either via Zoom for TV or phone for print/digital.

Postgame: The UNM locker room is closed. Requested players will be brought to the football classroom on the second floor of the Tow Diehm football building and outside the locker room for road games. UNM communications will have coach Gonzales and two players address the media, and other players that are needed for one-on-ones may be requested. The student athletes will be available in the football classroom after the press conferences for one-on-oneopportunities. Thanks COVID. It's all ZOOM and media will have links regardless if the game is home or away. For UNM media that isn't in the stadium, the ZOOM pressers will still be accessable for your coverage.

Wireless in the Press Box

The press box at University Stadium is fully equipped for wireless connections. Access is free, but those wanting access need their own internal or external wireless cards. Phone lines are available. There won't be a lot of media there this season, so it should be a very strong signal.

www.collegepressbox.com

CollegePressBox.com gives the media one-stop access to updated contact information, media guides, game books, photos, quotes, links and more for each of the league's schools and the Mountain West office. Log-in information will be provided by the MW office to accredited media, or you can apply for a password by sending an e-mail to password@collegepressbox.com.

Ticket Information • online at unmtickets.com

- by calling 925-5858 or toll-free at 800-955-HOWL.
- Albertson's stores in Albuquerque, Rio Rancho, Los Lunas and Santa Fe
- . Lobo Ticket Office inside University Arena at the NW corner of University & Cesar Chavez boulevards from 8:30-5 Monday-Friday
- UNM Bookstore (Bookstore Ticket Office is closed on Mondays) For more information call the New Mexico Athletics Ticket Office at (505) 925-5626 or 1-800-955-HOWL (4695). Call (505) 925-5500 for group tickets and ask to speak to a customer service representative.

On Game Day, the northeast box office at University Stadium opens four hours prior to kickoff, and the Lobo Ticket Office at University Arena opens three hours before game time. The northwest University Stadium box office opens 90 minutes before kickoff.

Lobo Talk & The Lobo Coaches Show

In the fall, host Robert Portnoy and coach Danny Gonzales discuss UNM football at Lobo Talk on Thursdays. The show airs from 7-8 p.m. from a site to be determined. Fans can call 866-350-4309 to ask coach Gonzales a question. Also in the fall, the Lobo Coaches Show will be produced by LoboTV, with distribution channels to be announced in.

Game Credentials

Regular UNM media will receive game credentials prior to the start of the season. Media members with season credentials will also serves as a parking pass for the Baseball South lot across from the stadium (the Baseball East lot is no longer a media lot)

Visiting team media should request single-game credentials through their team's media relations office. Media passes work as parking passes for the Baseball South lots:

Media members not associated directly with a team can email requests to fmercog@unm.edu. Please have these Wednesday of game week (Tuesday for the Friday night home game).

For media members picking up credentials at will call without parking passes, it is located in the Northeast corner of the stadium by Gate 7 or 8. Withparking passes credentials will be located at the University Drive entrance to the Baseball South lot with the parking attendant. This should allow you to get your credential without having to wait in line or deal with parking on the north side of the stadium.

Finally a COVID benefit. Media will be able to park in Stadium West right by the media entrance which is Gate 3. The media level this year will be Zia I, which is outside. so dress accordingly. There is an inside area to work from for print. photo and digital on that level.

Parking

Media parking is located across and just south of the stadium off University Drive. Media members can park in the Baseball South lot which is located next to University Drive. The Baseball South lot entrance is off University Drive south of the new R.D. and Dale Hubbard Clubhouse. Just kidding it's Stadium West and just show your credential.

Visiting Radio

The visiting radio booth is located on the fourth level of the main press box, next to the main media area.





2020 Numerical Roster

No.	Name	Pos.	Ht.	Wt.	Cl-Exp.	Hometown (Last School)	Pronunciation
2	Tony Collier	CB	5-11	165	Sr-1VL	Little Rock, Ark. (College of the Canyons/North Little Rock HS)	
3	Jace Taylor	WR	6-5	195	Fr-HS#	Lake Havasu, Ariz. (Lake Havasu HS)	
3	Patrick Peek	S	5-11	212	Sr-1VL-RS	Ft. Worth, Texas (Trinity Valley JC/Aledo HS)	
4	Bobby Wooden	WR	5-11	185	Fr-HS#	Pearland, Texas (Dawson HS)	
4	Shaddrick Lowery	S	5-9	198	Sr-1VL#	Dania Beach, Fla. (College of the Canyons/American Heritage HS)	
5	Daevon Vigilant	RB	5-9	181	Jr-2VL-2RS	Downey, Calif. (Downey HS)	DAY von
5	James Lewis	LB	6-0	207	Jr-1VL	Tulsa, Okla. (Coffeyville JC/Oklahoma State/Tulsa Memorial HS)	
6	Bryson Carroll	RB	5-7		Jr-1VL-1SQ-RS	San Antonio, Texas (Roosevelt HS)	
7	Anselem Umeh	WR	5-11	175	Sr-3L-RS	Bellflower, Calif. (St. John Bosco HS)	AN suh lem OO may
8	Tevaka Tuioti	QB	6-2	194	Jr-2L-2RS	Long Beach, Calif. (La Mirada HS)	teh VAH KAH TOO ee OH tea
8	Donte Martin	CB	5-10	179	So-1VL-RS	Oxnard, Calif. (Rio Mesa HS)	
9	Jordan Kress	WR	6-0	193	Sr-1VL#	Loveland, Colo. (Butte JC/Mountain View HS)	
9	Jerrick Reed II	S	5-10	192	Jr-1VL-JC#	Olive Branch, Miss. (NW Mississippi CC/Olive Branch HS)	
10	Trae Hall	QB	6-2	188	So-1VL-RS	Henderson, Texas (Henderson HS)	
11 11	Cedric Patterson III Kameron Miller	WR LB	5-11 6-2	180 203	So-1VL-RS Sr-3VL-RS	Crosby, Texas (Crosby HS)	
12	Brandt Hughes	QB	6-2 6-2	205	Jr-RS	Las Cruces, N.M. (Las Cruces HS) Chico, Calif. (Butte JC/Pleasant Valley HS)	
12	Antonio Hunt	CB	5-10	155	So-RS		
12	Isaiah Chavez	QB	6-0	191	Fr-HS#	Lancaster, Calif. (College of the Canyons/Paraclete HS) Rio Rancho, N.M. (Rio Rancho HS)	
13	Nico Bolden	S	6-3	215	Jr-2VL-RS	Woodbury, Minn. (Woodbury HS)	
14	Tye Moore	WR	5-8	148	Fr-RS	Las Vegas, Nev. (Desert Pines HS)	
14	Michael LoVett III	CB	6-0	183	Sr-1VL	Ft. Wayne, Ind. (Garden City CC/Cabrillo HS)	leh VETT
15	Letayveon Beaton	S	5-9	187	Sr-1VL	St. Petersburg, Fla. (Hutchinson CC/Boca Ciega HS)	le TAY VEE on
16	Connor Genal	QB	6-5	213	Fr-RS	Santa Fe Springs, Calif. (St. Paul HS)	jen AL
16	Tavian Combs	S	6-2	190	Fr-HS#	Amarillo, Texas (Randall HS)	Jen AL
17	Emmanuel Logan-Greene	WR	5-8	160	Sr-1VL#	Ft. Lauderdale, Fla./Iowa Central CC/UCF/American Heritage HS	
17	Ben Bertram	END	6-2	250	So-1SQ-RS	Albuquerque, N.M. (Sandia HS)	
18	Jonah Leyva	WR	6-1	194	Jr-2SQ-RS	Carlsbad, N.M. (Carlsbad HS)	
19	Devin Sanders	LB	6-2	233	Sr-1VL	San Diego, Calif. (San Diego Mesa CC/Mira Mesa HS)	
21	Chad Alexander	RB	5-6	192	Fr-RS#	New Orleans, La. (Landry-Walker HS)	
22	Darius McCray	S	5-11	218	Fr-HS#	Fresno, Calif. (Washington Union HS)	
23	Reco Hannah	LB	6-2	218	Sr-1VL	Wedowee, Ala. (Highland CC/Randolph County HS)	
24	Corey Hightower	S	5-11	190	Sr-3L-RS	Huntsville, Texas (Huntsville HS)	
25	Nathaniel Jones	RB	5-11	203	Fr-HS#	Bellflower, Calif. (St. John Bosco HS)	
25	Marguae Kirkendoll	S	6-0	177	Fr-RS	Chicago, Ill. (Simeon HS)	mar KWAY
26	Nic Wilson	CB	5-10	178	Jr-1SQ-RS	San Bernardino, Calif. (El Cajon HS)	
27	Quinn Potts	S	6-0	200	Fr-HS#	Compton, Calif. (Dominguez HS)	
28	Josh Foley	WR	5-10	211	So-TR	Rio Rancho, N.M. (New Mexico State/Rio Rancho HS)	
29	Donald Jones	CB	6-0	163	Fr-HS#	Baton Rouge, La. (Broadmoor HS)	
30	Zack Hoffman	WR	5-8	175	Fr-HS#	Albuquerque, N.M. (Eldorado HS)	
30	Ray Leutele	LB	5-11	217	Fr-HS#	Anaheim, Calif. (Mater Dei HS)	lay OO TELL ay
31	Mathias Bertram	S	6-1	181	Fr-HS	Albuquerque, N.M. (Sandia HS)	
34	Bobby Cole	RB	5-9	211	Jr-1VL-1SQ-RS	Chatsworth, Calif. (Sierra Canyon HS)	
35	George Steinkamp	Κ	6-2	190	Jr-HS	Los Alamos, N.M. (Los Alamos HS)	
35	Semaj Sims	LB	6-1	213	Fr-HS#	Oakland, Calif. (McClymonds HS)	seh MAAZH
36	Syaire Riley	LB	6-0	249	Fr-HS#	Inglewood, Calif. (Palisades HS)	sigh AIR
37	Kendal Taylor	RB	5-9	172	Fr-HS#	Houston, Texas (Westfield HS)	
38	Jathan Washington	WR	5-7	155	Fr-JC	Phoenix, Ariz. (Southwestern College/Mountain Pointe HS)	
38	Matt French	LB	6-0	261	Sr-3SQ-RS	Crestview, Fla. (Crestview HS)	
39	Zarak Scruggs, Jr.	WR	6-2	205	So-JC	Eatonville, Wash. (College of the Canyons/Eatonville HS)	
39	Kyler Drake	END	6-4	234	Fr-HS#	San Bernardino, Calif. (Carter HS)	
41	Dion Hunter	LB	6-2	241	Fr-HS	Rio Rancho, N.M. (Cleveland HS)	
41	Connor Witthoft	TE	6-3	225	Fr-HS#	Tucson, Ariz. (Salpointe Catholic HS)	
45	Josh Woisin	LB	5-10	216	Jr-2SQ-RS	Albuquerque, N.M. (La Cueva HS)	rhymes with "Poisin"
46	Brandon Shook	LB	6-2	220	Sr-2VL-RS	Simi Valley, Calif. (Westlake HS/College of the Canyons)	
47	Jared Long	P	6-1	185	Fr-HS	Albuquerque, N.M. (Del Notre HS)	
47	Caleb Marra	TE	6-4	208	Fr-HS#	Albuquerque, N.M. (La Cueva HS)	
48	Troy Sicaeros	LS	6-0	220	Fr-HS#	San Juan Capistrano, Calif. (JSerra Catholic HS)	
49	Elijah Lash	END	6-3	261	Fr-HS#	Walnut Creek, Calif. (Las Lomas HS)	
50	Teton Saltes	OL	6-6	322	Sr-3VL-RS	Albuquerque, N.M. (Valley HS)	TEE taan SALT ess
51	Bryce Santana	END	6-3	298	Fr-HS#	Los Lunas, N.M. (Los Lunas HS)	
52	Ian Shewell	END	6-3	233	Fr-HS#	Gilbert, Ariz. (Williams Field HS)	
54	Langston Murray	NT	6-2	304	Jr-2VL-RS	Logansport, La. (Logansport HS)	
55	Radson Jang	OL	6-1		Jr-1VL-1SQ-RS	Honolulu, Hi. (Army Prep/Kamehameha HS)	DOWL
55	Elmer Pauni	NT	6-3	297	Sr-1VL	West Valley, Utah (Mt. San Antonio JC/Granger HS)	POW knee
56	Austin Cook	OL	6-5	298	Sr-2VL	Fort Scott, Kan. (Butler Community College/Fort Scott HS)	
57	Keith Alvarado	NT	6-2	251	Fr-HS#	Albuquerque, N.M. (Sandia HS)	

WWW.GOLOBOS.COM | @UNMLOBOFB



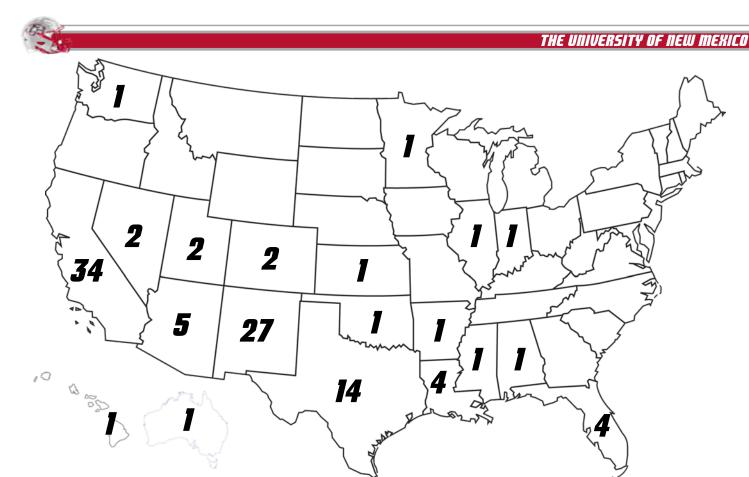
	2020 Numerical Roster						
No.	Name	Pos.	Ht.	Wt.	Cl-Exp.	Hometown (Last School)	Pronunciation
58	Cody Moon	NT	6-2	196	Fr-HS#	Albuquerque, N.M. (Volcano Vista HS)	
64	Kyle Stapley	OL	6-3	298	Sr-2VL	Morgan, Utah (Snow College/Morgan HS)	STAPE lee
65	Justice Spates	OL	65	276	So-RS	Pacioma, Calif. (College of the Canyons/Chaminade HS)	
66	Jacob Jankoviak	OL	6-2	284	Sr-1VL#	Corona, Calif. (Fullerton JC/Centennial HS)	
67	Isaak Gutierrez	OL	6-2	311	So-JC	Chico, Calif. (Butte College/Eureka HS)	
68	Hayden Wilson	OL	6-5	288	Jr-2SQ-RS	Rio Rancho, N.M. (Cleveland HS)	
69	Anthony Panto	OL	6-5	205	Fr-HS#	Roswell, N.M. (Goddard HS)	
70	Brad Murphy	OL	6-3	275	Jr-1SQ-RS	San José, Calif. (CC of San Francisco/Valley Christian HS)	
71	Ben Davis	OL	6-3	293	Sr-TR	Elk Grove, Calif. (Minnesota/American River College/Elk Grove HS)	
72	Jer'Marques Bailey	OL	6-6	350	Fr-HS#	Humble, Texas (Atascocita HS)	JER mar KEZ
73	Cade Briggs	OL	6-3	286	So-1VL#	Las Vegas, Nev. (Bishop Gorman HS)	
74	Greg Brown II	OL	6-1	272	Fr-HS	Pearland, Texas (Shadow Creek HS)	
75	Leke Asenuga	OL	6-2	317	Fr-HS#	Richmond, Texas (George Bush HS)	le KAY ah she NEW gah
76	Vincent Santos	OL	6-4	312	Fr-HS#	Chula Vista, Calif. (Naval Prep/Eastlake HS)	
78	Louis Harden	NT	6-1	320	So-1SQ-RS	San Clemente, Calif. (San Clemente HS)	
79	Walter Baca	OL	6-1	261	Fr-HS#	Los Lunas, N.M. (Los Lunas HS)	
80	Ryan Cosper	WR	6-3	187	Fr-HS#	Albuquerque, N.M. (Hope Christian HS)	
81	Elijah Queen	WR	6-5	198	Fr-HS#	Carson, Calif. (Narbonne HS)	
82	Austin Erickson	WR	6-0	163	Fr-HS#	Albuquerque, N.M. (Manzano HS)	
83	Blake Wells	WR	5-11	189	Jr-RS	Clovis, Calif. (College of the Sequoia/Buchanan HS)	
84	Zion Hall	WR	6-0	175	Fr-HS#	Albuquerque, N.M. (Manzano HS)	
85	Kyle Jarvis	TE	6-4	231	Sr-1VL	Antioch, Calif. (Contra Costa College/Antioch HS)	
86	Kyle Hester	TE	6-4	237	Fr-RS	Gilbert, Ariz. (Highland HS)	
87	Andrew Erickson	WR	6-2	194	So-1SQ-RS	Albuquerque, N.M. (Manzano HS)	
88	Marcus Williams	TE	6-3	228	Sr-3VL#	Rio Rancho, N.M. (Cleveland HS)	
89	Connor Kinslow	TE	6-4	226	Fr-HS#	Flushear, Texas (Obra D. Tompkins HS)	
90	OJ Bartley	NT	6-2	277	Fr-HS#	Stockton, Calif. (Edison HS)	
91	Adam Gay	END	6-5	284	Sr-TR#	Albuquerque, N.M. (New Mexico Highlands/Volcano Vista HS)	
92	Omar Darame	END	6-3	273	Fr-RS	Arlington, Texas (Sam Houston HS)	dah RAH may
93	Quinton Thomas	DL	6-1	200	Fr-HS#	Albuquerque, N.M. (Cibola HS)	
94	Andrew Shelley	К	6-1	186	Jr-2VL-RS	Albuquerque, N.M. (Eldorado HS)	
94	Harshan Sachdeva	END	6-4	256	Fr-RS	Bakersfield, Calif. (Stockdale HS)	sack DEE vah
95	Jake Saltonstall	END	6-4	253	So-JC	Morgan Hill, Calif. (Foothill College/Live Oak HS)	
96	Tyson Dyer	Р	6-2	212	Sr-2VL#	Queensland, Australia (Palomar College/Palm Beach Currumbin State HS)	
97	Justin Harris	END	6-6	270	Jr-1VL	Gonzalez, Louisiana (Hutchinson CC/Baylor/East Ascension HS)	
98	Joey Noble	END/LS	6-3	236	Sr-1VL#	Cerritos, Calif. (Fullerton JC/Los Alamitos HS)	
99	Donovan Murphree	К	6-2	183	So-1VL-RS	Ft. Collins, Colo. (Fossil Ridge HS)	
99	Ben Gansallo	NT	6-2	284	Sr-1VL#	Missouri City, Texas (Blinn JC/Dulles HS)	

Coaching Staff

Head Coach: Danny Gonzales (New Mexico, 1998 - first year) Offensive Coordinator/TEs: Derek Warehime (Tulsa, 2006) Defensive Coordinator/LBs: Rocky Long (New Mexico, 1971) Special Teams Coordinator: Jamie Christian (Central Washington, 1999) Receivers: Brandon Blackmon (Tennessee State, 2008) Defensive Line: Jerome Haywood (San Diego State, 2002) Safeties: David Howes (New Mexico, 1997) Offensive Line: Jason Lenzmeier (New Mexico, 2005) Cornerbacks: Troy Reffett (UTEP, 1990) Quarterbacks: Jordan Salkin (West Virginia, 2014) Running Backs: Jordan Somerville (Arizona State, 2019) Offensive Graduate Assistants: Matt Clark, Gray Curtis Defensive Graduate Assistants: Joey Romero, Jake Rothschiller Co-Director of Operations: Gavin Bevis Co-Director of Operations: Jacob Grant Asst. Director of Football & Recruiting: Ben Grant Director of Athletic Performance: Jimmy Carson Asst. Director of Athletic Performance: Nate Matos Athletic Performance Graduate Assistant: Jordan Fiske Equipment Director: Chris Schieder Video Coordinator: John Lintner Athletic Director: Eddie Nuñez Assistant Athletics Director/Communications (Primary Contact): Frank Mercogliano

Game Day Coaching Positions

Offense							
Derek Warehime	OC/TE	Field					
Jason Lenzmeier	OL	Field					
Brandon Blackmon	WR	Field					
Jamie Christian	ST/WR	Field					
Matt Clark	GA	Field					
Jordan Somerville	RB	Press Box					
Jordan Salkin	QB	Press Box					
Gray Curtis	GA	Press Box					
	<u>Defense</u>						
Rocky Long	DC/LB	Field					
Troy Reffett	CB	Field					
David Howes	S	Press Box					
Jerome Haywood	DL	Press Box					
Jake Rothschille	GA	Press Box					
Joey Romero	GA	Press Box					



Alabama (1)

Reco Hannah Wedowee

Arizona (5)

Gilbert
Gilbert
. Lake Havasu
Phoenix
Tucson

Arkansas (1)

Tony Collier Little Rock

California (34)

Ray Leutele	Anaheim
Kyle Jarvis	Antioch
Harshan Sachdeva	Bakersfield
Nathaniel Jones	Bellflower
Anselem Umeh	Bellflower
Elijah Queen	Carson
Joey Noble	Cerritos
Bobby Cole	Chatsworth
Isaak Gutierrez	Chico
Blake Wells	Clovis
Jacob Jankoviak	Corona
Quinn Potts	Compton
Daevon Vigilant	Compton
Brandt Hughes	Chico
Vincent Santos	Chula Vista
Ben Davis	Elk Grove
Darius McCray	Fresno
Syaire Riley	Inglewood
Antonio Hunt	Lancaster
Tevaka Tuioti	
Jake Saltonstall	Morgan Hill
Semaj Sims	Oakland
Donte Martin	
Justice Spates	Pacioma
Kyler Drake	

Nic Wilson San Bernardino Minnesota (1) Louis Harden...... San Clemente Nico Bolden St. Paul Devin Sanders..... San Diego Brad MurphySan José Troy Sicaeros...... San Juan Capistrano Connor Genal Santa Fe Springs Brandon ShookSimi Valley OJ Bartley Stockton Elijah Lash..... Walnut Creek

Colorado (2)

Jordan Kress.....Loveland Donovan MurpheeFossil Ridge

Florida (4)

Matthew French Crestview Shaddrick Lowery Dania Beach Emmanuel Logan-Green . Ft. Lauderdale Letayveon BeatonSt. Petersburg
Hawaii (1) Radson Jang Honolulu
Illinois (1) Marquae KirkendollChicago
Indiana (1) Michael LoVett IIIFt. Wayne
Kansas (1) Austin CookFort Scott
Louisiana (4) Donald JonesBaton Rouge

Dollaid Jolles	. Daton Rouge
Langston Murray	Logansport
Justin Harris	Lutcher
Chad Alexander	New Orleans

Mississippi (1)	
Jerrick Reed IIOlive Branch	

Nevada (2)	
Cade Briggs	Las Vegas
Tye Moore	Las Vegas

New Mexico (27)

	New Mexico (27)	
	Keith Alvarado	Albuquerque
	Ben Bertram	
	Matthias Bertram	Albuquerque
	Ryan Cosper	Albuquerque
	Andrew Erickson	Albuquerque
	Austin Erickson	
	Adam Gay	Albuquerque
	Zion Hall	Albuquerque
	Zack Hoffman	
	Jared Long	Albuquerque
	Caleb Marra	Albuquerque
	Cody Moon	
	Teton Saltes	
	Andrew Shelley	Albuquerque
	Quinton Thomas	
	Josh Woisin	Albuquerque
	Jonah Leyva	Carlsbad
	Kameron Miller	Las Cruces
	George Steinkamp	Los Alamos
	Walter Baca	
	Bryce Santana	Los Lunas
	Isaiah Chavez	Rio Rancho
	Josh Foley	
	Dion Hunter	Rio Rancho
•	Marcus Williams	Rio Rancho
	Hayden Wilson	
	Anthony Panto	Roswell

Oklahoma (1) James Lewis Tulsa

Texas (14) Tavian Combs.....Amarillo Omar Darame Arlington Cedric Patterson III Crosby Patrick Peek Ft. Worth Connor Kinslow Flushear Trae Hall.....Henderson Kendal Taylor Houston Jer'Marques Bailey Humble Corey Hightower..... Huntsville Ben Gansallo..... Missouri City Greg Brown II..... Pearland Bobby Wooden Pearland Leke Asenuga..... Richmond Bryson CarrollSan Antonio Utah (2)

Kyle StapleyMorgan Elmer PauniWest Valley

Washington (1) Zarak Scruggs, Jr.Eatonville

Australia (1)

Tyson Dyer Queensland



THE UNIVERSITY OF NEW MEXICO 2020 Primary Two-Deep & Flash Stats

NEEENSE

υΓΓ		IC					
Pos.	#	Player	Ht.	Wt.	ClEx.	Hometown (Last School)	2020 Stats
WR-X	87	Andrew Erickson	6-0	163	Fr-2RS	Albuquerque, N.M. (Manzano HS)	16 catches, 250 yards, 2 TD, long of 46
	11	Cedric Patterson III	5-11	180	So-1L-RS	Crosby, Texas (Crosby HS)	7 catches, 93 yards, 1 TD, long of 39
	3	Jace Taylor	6-5	195	Fr-HS#	Lake Havasu, Ariz. (Lake Havasu HS)	No stats
LT		Cade Briggs	6-3	286	So-1L#	Las Vegas, Nev. (Bishop Gorman HS)	5 starts, 5 games played
	72	Jer'Marques Bailey	6-6		Fr-HS#	Humble, Texas (Atascocita HS)	1 game played
LG	56	Austin Cook	6-5	298	Sr-2L	Fort Scott, Kan. (Butler CC/Fort Scott HS)	5 starts, 5 games played
		Leke Asenuga	6-2	317	Fr-HS#	Houston, Texas (George Bush HS)	3 games played
<u>C</u>	64	Kyle Stapley	6-3	298	Sr-2L	Morgan, Utah (Snow College/Morgan HS)	5 starts, 5 games played
	70	Brad Murphy	6-3	275	Jr-1SQ-RS	San José, Calif. (CC of San Francisco/Valley Christian HS)	Has not played
RG	67	Isaak Gutierrez	6-2		So-JC	Eureka, Calif. (Butte College/Eureka HS)	5 starts, 5 games played
	71	Ben Davis	6-3	293	Sr-TR	Elk Grove, Calif. (Minnesota/American River College/Elk Grove HS)	1 start, 5 games played
RT		Teton Saltes	6-6	322	Sr-3L-RS	Albuquerque, N.M. (Valley HS)	4 starts, 5 games played
		Ben Davis	6-3	293	Sr-TR	Elk Grove, Calif. (Minnesota/American River College/Elk Grove HS)	1 start, 5 games played
TE	88	Marcus Williams	6-3	228	Sr-2L#	Rio Rancho, N.M. (Cleveland HS)	9 catches, 102 yards, long of 24 yards
	85	Kyle Jarvis	6-4	241	Sr-1L	Antioch, Calif. (Contra Costa College/Antioch HS)	3 catches, 43 yards, long of 15
	89	Conner Kinslow	6-4	226	Fr-HS#	Flushear, Texas (Obra D. Tomkins HS)	No stats
WR-H	17	Emmanuel Logan-Greene		160	Sr-1L#	Ft. Lauderdale, Fla. (Iowa Central/UCF/IMG Academy/Coconut Creek HS)	23 catches, 221 yards, long of 49, 7 rushes, 14 yards, long of 8
	4	Bobby Wooden	5-11		Fr-HS#	Pearland, Texas (Dawson HS)	2 catches, 11 yards, 0 TD, long of 7, 1 rush, 4 yards, 0 TD, long of 4
WR-Z	81	Elijah Queen	6-5	198	Fr-HS#	Carson, Calif. (Narbonne HS)	No stats
	7	Anselem Umeh	5-11	175	Sr-3L-RS	Bellflower, Calif. (St. John Bosco HS)	2 catches, 21 yards, 0 TD, long of 12
QB	16	Connor Genal		213	Fr-RS	Santa Fe Springs, Calif. (St. Paul HS)	5-10-1, 61 yards, long of 24, 1 rush, 4 yards, long of 4
-or-	8	Tevaka Tuioti	6-2	184	Jr-2L-2RS		66-1, 475 yards, 4 TD, long of 52, 19 rushes, 140 yards, 1 TD, long of 26
	13	Isaiah Chavez	6-0	191	Fr-HS#	Rio Rancho, N.M. (Rio Rancho HS)	Has not played
RB		Bobby Cole	5-9		Jr-1L-1SQ-RS	Chatsworth, Calif. (Sierra Canyon HS)	60 carries, 279 yards, 1 TD, long of 30, 3 catches, 22 yards, long of 9
	25	Nathaniel Jones	5-11	203	Fr-HS#	Bellflower, Calif. (St. John Bosco HS)	33 carries, 155 yards, 1 TD, long of 41
	6	Bryson Carroll	5-7		Jr-1L-1SQ-RS		g of 37, 9 catches, 79 yards, long of 19, 2-2-0, 44 yards, 2 TD, long of 28
	5	Daevon Vigilant	5-9	181	Jr-2L-2RS	Downey, Calif. (Downey HS)	15 rushes, 65 yards, long of 10, 5 catches, 11 yards, long of 9

DEFENSE

Pos.	#	Player	Ht.	Wt.	ClEx.	Hometown (Last School)	2020 Stats
LE	95	Jake Saltonstall	6-4	253	So-JC	Morgan Hills, Calif. (Foothill College/Live Oak HS)	5 tackles, 1.0 sacks for 9 yards, 1.0 TFLs for 9 yards, 1 FR for 0 yards, 1 PBU
	92	Omar Darame	6-3	273	Fr-RS	Arlington, Texas (Sam Houston HS)	4 tackles, 1.0 TFLs for 1 yard
NT	99	Ben Gansallo	6-3	284	Sr-1VL	Missouri City, Texas (Blinn JC/DUlles HS)	2 tackles
	51	Bryce Santana	6-3	298	Fr-HS#	Los Lunas, N.M. (Los Lunas HS)	2 tackles
	55	Elmer Pauni	6-3	297	Sr-1L	West Valley, ,Utah (Mt. San Jacinto JC/Granger HS)	7 tackles, 0.5 TFLs for 1 yard
	17	Ben Bertram	6-2	250	So-1SQ-RS	Albuquerque, N.M. (Sandia HS)	3 tackles, 1.0 TFLs for 5 yards, 1.0 sacks for 5 yards
RE	98	Joey Noble	6-3	236	Sr-1L#	Cerritos, Calif. (Fullerton JC/Los Alamitos HS)	27 tackles, 2.0 sacks for 15 yards, 3.0 TFLs for 16 yards, 1 FF, 1 FR for 0 yards
	52	Ian Shewell	6-3	233	Fr-HS#	Gilbert, Ariz. (Williams Field HS)	3 tackles, 1 FR for 0 yards
LLB	19	Devin Sanders	6-2	233	Jr-1L	San Diego, Calif. (San Diego Mesa CC/Mira Mesa HS)	27 tackles, 1 PBU, 1 FF
	23	Reco Hannah	6-2	218	Sr-1L	Wedowee, Ala. (Highland CC/Randolph County HS)	3 tackles
MLB	46	Brandon Shook	6-2	220	Sr-2L-RS	Simi Valley, Calif. (Westlake HS/College of the Canyons)	45 tackles, 1.5 TFLs for 2 yards, 1 FF, 1 PBU
	30	Ray Leutele	5-11	217	Fr-HS#	Anaheim, Calif. (Mater Dei HS)	5 tackles, 1.0 TFLs for 2 yards
RLB	11	Kameron Miller	6-3	203	Sr-3L-RS	Las Cruces, N.M. (Las Cruces HS)	17 tackles, 1.5 TFLs for 4 yards, 1 FF
	36	Syaire Riley	6-0	249	Fr-HS#	Inglewood, Calif. (Palisades HS)	6 tackles
LCB	2	Tony Collier	5-11	170	Jr-JC	Little Rock, Ark. (College of the Canyons/North Little Rock HS)	20 tackles, 1.0 TFLs for 1 yard, 1 PBU
	12	Antonio Hunt	5-10	155	So-RS	Lancaster, Calif. (College of the Canyons/Valley HS)	7 tackles, 1 PBU
	26	Nic Wilson	5-10	178	So-1SQ-RS	San Bernardino, Calif. (Cajon HS)	7 tackles
LWOL	- 9	Jerrick Reed II	5-10	192	Jr-1L#	Olive Branch, Miss. (MW Mississippi CC/Olive Branch HS)	23 tackles, 1.0 TFLs for 1 yard, 3 INT for 53 yards, 2 PBU, 1 FR for 0 yards
	4	Shaddrick Lowery, Jr.		198	Jr-1L#	Dania Beach, Fla. (College of the Canyons/American Heritage HS)	1 tackle
LOBO	16	Tavian Combs	6-2	190	Fr-HS#	Amarillo, Texas (Randall HS)	36 tackles, 1 FF
-or-	13	Nico Bolden	6-3	207	So-1L-RS	Woodbury, Minn. (Woodbury HS)	25 tackles, 1.0 TFLs for 4 yards, 3 FF
	31	Matthias Bertram	6-1	181	Fr-HS#	Albuquerque, N.M (Sandia HS)	Has not played
RWOL	F 3	Patrick Peek	5-11	212	Sr-1VL-RS	Ft. Worth, Texas (Trinity Valley JC/Aledo HS)	20 tackles, 2.0 TFLs for 7 yards, 1 PBU, 1 FR for 0 yards
	27	Quinn Potts	6-0	205	Fr-HS#	Compton, Calif. (Dominguez HS)	No stats
RCB	8	Donte Martin	5-9	167	Fr-RS	Oxnard, Calif. (Rio Mesa HS)2	6 tackles, 1.0 sacks for 2 yards, 1.0 TFLs for 2 yards, 1 PBU
	14	Michael LoVett III	6-0	185	Jr-JC	Ft. Wayne, Ind. (Garden City CC/Cabrillo HS)	6 tackles
	25	Marquae Kirkendoll	6-0	177	Fr-RS	Chicago, Ill. (Simeon HS)	1 tackle

SPECIAL TEAMS

Pos.	#	Player	Ht.	Wt.	ClEx.	Hometown (Last School)	2020 Stats
FGs	99	Donovan Murphree	6-2	183	So-1L-RS	Ft. Collins, Colo. (Fossil Ridge HS)	2-2 FG (39G, 31G), 3-3 XP, 9 pts
	35	George Steinkamp	6-2	190	Jr-HS	Los Alamos, N.M. (Los Alamos) 6-11 FG (46WR, 26G, 4	49G, 46WL, 24G, 42G, 26G, 48G, 50BL, 51WR, 37WR), 8-8 XP, 26 pts
	94	Andrew Shelley	6-1	185	So-1L-RS	Albuquerque, N.M. (Eldorado HS)	0-1 FG (40WR), 0-0 XP, 0 pts
KOs	99	Donovan Murphree	6-2	183	So-1L-RS	Ft. Collins, Colo. (Fossil Ridge HS)	22 KOs, 1266 yards, 57.5 avg., 8 TBs, 1 tackle
	35	George Steinkamp	6-2	190	Jr-HS	Los Alamos, N.M. (Los Alamos)	Has not kicked off
Р	96	Tyson Dyer	6-2	198	Jr-1L#	Queensland, Australia (Palomar College/Palm Beach Currumbin State HS)	24 punts, 1008 yards, 42.0 avg, 38.6 net, 11 FC, 12 I20, 3 50+
	47	Jared Long	6-1	185	Fr-HS#	Albuquerque, N.M. (Del Norte HS)	Has not played
DS	48	Troy Sicaeros	6-0	220	Fr-HS#	San Juan Capistrano, Calif. (JSerra Catholic HS)	5 starts, 5 games played, 1 tackle
	98	Joey Noble	6-3	236	Sr-1L#	Cerritos, Calif. (Fullerton JC/Los Alamitos HS)	Has not snapped
Hold	96	Tyson Dyer	6-2	198	Jr-1L#	Queensland, Australia (Palomar College/Palm Beach Currumbin State HS)	4 start, 4 games played
	47	Jared Long	6-1	185	Fr-HS#	Albuquerque, N.M. (Del Norte HS)	Has not held
KOR	21	Chad Alexander	5-6	192	Fr-RS	New Orleans, La. (Landry-Walker HS)	7 returns, 96 yards, 13.7 avg, long of 21
	25	Nathaniel Jones	5-11	203	Fr-HS#	Bellflower, Calif. (St. John Bosco HS)	4 returns, 85 yards, 21.2 avg, long of 26
	6	Bryson Carroll	5-7	182.	Jr-1L-1SQ-RS	San Antonio, Texas (Roosevelt HS)	6 returns, 101 yards, 18.5 avg, long of 35
PR	17	Emmanuel Logan-Greene	5-8	160	Sr-1L#	Ft. Lauderdale, Fla. (Iowa Central/UCF/IMG Academy/Coconut Creek HS)	4 returns, 23 yards, 5.8 avg., long of 14
	12	Antonio Hunt	5-10	155	So-RS	Lancaster, Calif. (College of the Canyons/Valley HS)	No returns
	7	Anselem Umeh	5-11	175	Sr-3L-RS	Bellflower, Calif. (St. John Bosco HS)	No returns
#deno	tes h	as redshirt available					

Lobo Radio Network

Every New Mexico football game is broadcast over the Lobo Radio Network. 770 KKOB-AM in Albuquerque is the flagship. Robert Portnoy is in his seventh season of play-by-play broadcasting with The University of New Mexico. The Lobo Radio Network:

Albuquerque	KKOB-AM	770 AM
Albuquerque	KKOB FM Simulcast	94.5 FM
Aztec	KLJH-FM	96.1 FM
Bloomfield	KLJH-2	107.1FM
Carlsbad	KATK-AM	740 AM
Farmington	KLJH-FM	107.1 FM
Farmington	KLJH-FM	96.1 FM
Farmington	KLJH-1	107.1 FM
Gallup	KYVA-AM	1230 AM
Gallup	KYVA-AM	94.9 FM
Grants	KMIN-AM	980 AM
Hobbs	KWMW-FM	105.1 FM
Las Vegas	KBQL-FM	92.7 FM
Mancos, CO	KLJH-FM	107.9 FM
Pagosa Springs, CO	KLJH-FM	98.3 FM
Santa Fe	KVSF-AM	1400 AM
Ruidoso	KWMW-FM	99.1 FM
Ruidoso	KRUI-AM	1490 AM
Socorro	KYRN-FM	102.1 FM
Window Rock, AZ	KLJH-FM	92.3 FM

Roster Breakdown

2020 LETTERMEN/SQUAD RETURNING (50)

Offense (23): QB (3) Trae Hall*, Brandt Hughes, Tekava Tuioti** RB (4) Chad Alexander, Bryson Carroll**, Bobby Cole**, Daevon Vigilant**; WR (5) Jordan Kress*, Jonah Leyva**, Emmanuel Logan-Greene*, Cedric Patterson III*, Anselem Umeh***; TE (2) Kyle Jarvis*, Marcus Williams***; OL (9) Cade Briggs*, Austin Cook**, Louis Harden*, Radson Jang**, Jacob Jankoviak*, Brad Murphy*, Teton Saltes***, Kyle Stapley**, Hayden Wilson**

Defense (24): DL (7) Ben Bertram*, Omar Darame*, Ben Gansallo*, Justin Harris*, Langston Murray**, Joey Noble*, Elmer Pauni*; LB (6) Matthew French**, Reco Hannah*, James Lewis*, Devin Sanders*, Brandon Shook**, Josh Woisin**; S (6) Letayveon Beaton*, Nico Bolden**, Corey Hightower***, Shaddrack Lowery*, Kameron Miller***, Patrick Peek*, Jerrick Reed II*; CB (5) Tony Collier*, Antonio Hunt*, Michael LoVett III*, Donte Martin*, Nic Wilson*

Specialists (3): Tyson Dyer**, Donovan Murphree*, Andrew Shelley**;

STARTERS RETURNING (12)

Offense (7): QB Tevaka Tuioti, OL Kyle Stapley, OL Teton Saltes, TE Marcus Williams, WR Jordan Kress, WR Anselem Umeh, WR Emmanuel Logan-Greene

Defense (3): CB Donte Martin, S Letayveon Beaton, S Jerrick Reed II

Specialists (2): K Andrew Shelley, P Tyson Dyer,

STARTERS LOST (11)

Offense (4): RB Ahmari Davis, OL Javon Mosely, OL Chris Estrella, OL David Zavala

Defense (8): DL Trent Sellers, DL Erin Austin, DL Nahje Flowers, LB Alex Hart, LB Jacobi Hearn, LB Alexander "Moana" Vainikolo, CB De'John Rogers, S Johnny Hernandez Specialists (1): LS Jared EnRico

REDSHIRTS WHO HAVE NOT PLAYED THAT RETURN (8) Offense (5): QB (1) Conor Genal WR (3) Andrew Erickson, Tye

Moore, Blake Wells OL (1) Justice Spates

Defense (3): DL (1) Harshan Sachdeva; S (1) Marquae Kirkendoll; CB (1) Nic Wilson

Specialists (0):

*denotes played/on team during the season and didn't redshirt italics denotes played in 2019 but earned a redshirt/medical redshirt

The Opening List

The long strange trip that has been Bryson Carroll's career has really come full circle. Carroll, who came to UNM in 2017 as a quarterback, lost an entire season in 2017 when as a true freshman he took two snaps to get UNM to halftime against Tulsa. He then redshirted the 2018 season after switching to running back and then was UNM's second-leading rusher in 2019 when he rushed for 536 yards and two touchdowns. Now, while he is still a running back, he is 2-for-2 passing with two touchdowns and 44 yards. He is the first non-Lobo quarterback to have two touchdown passes in a season, and his quarterback rating is a ridiculous 614.8. How good is that?

In the last 21 seasons, among all non-quarterbacks to have completed at least two touchdowns in a season, Carroll's 614.8 rating is 19th, and it's the best in four seasons. The best ratings for non-quarterbacks over the last 21 seasons is the subject of this week's Opening List.

Rk	Player	Year	Class	School	G	Стр	Att	Pct	Yds	TD	Int	Rate
1	Collin Henderson	2001	JR	Washington State	10	3	3	100.0	196	2	0	868.8
2	Jon Dubravac	2002	SR	UCLA	5	3	3	100.0	141	3	0	824.8
3	Jovon Bouknight	2004	JR	Wyoming	12	2	2	100.0	91	2	0	812.2
4	Charles Pauley	2002	SR	San Jose State	13	2	2	100.0	85	2	0	787.0
5	Kamrin Solomon	2017	SR	Florida Atlantic	11	2	2	100.0	82	2	0	774.4
6	Xavier Jones	2015	FR	Southern Methodist	12	2	2	100.0	79	2	0	761.8
7	Freddie Mitchell	2000	JR	UCLA	11	2	2	100.0	76	2	0	749.2
8	Nick Moore	2007	JR	Toledo	10	2	2	100.0	68	2	0	715.6
9	Leneric Muldrow	2009	JR	Kent State	8	2	2	100.0	66	2	0	707.2
10	D'Ernest Johnson	2015	SO	South Florida	13	2	2	100.0	63	2	0	694.6
11	Thomas Sperbeck	2016	SR	Boise State	13	3	3	100.0	92	3	0	687.6
12	Quinshad Davis	2013	SO	North Carolina	13	2	2	100.0	61	2	0	686.2
13	Hutch White	2017	SO	Texas State	12	2	2	100.0	57	2	0	669.4
14	Jameon Lewis	2013	JR	Mississippi State	13	3	3	100.0	84	3	0	665.2
15	Matt McIntosh	2013	SO	Northern Illinois	4	2	2	100.0	54	2	0	656.8
16	Brandon Carey	2001	JR	Marshall	9	2	2	100.0	48	2	0	631.6
17	Marshall Williams	2010	SR	Wake Forest	10	2	3	66.7	122	2	0	628.3
18	Richie Falgout	2008	SO	Louisiana	10	2	2	100.0	45	2	0	619.0
19	Bryson Carroll	2020	JR	New Mexico	5	2	2	100.0	44	2	0	614.8
20	Emmanuel Byers	2006	JR	Virginia	5	2	2	100.0	43	2	0	610.6

Add Murphree To The List

After UNM went 0-for-4 on field goals against Air Force, the kicking competition between George Steinkamp and Andrew Shelley was declared open, and that competition was won by ... Donovan Murphree. UNM's sophomore kickoff specialist earned the nod and didn't disappoint, making both of his first goals (the first two field goal attempts of his career) from 39 and 31 yards, and all three extra points, accounting for nine points out of UNM's 27 on Thursday.

UNM has now had all three kickers attempt a field goal this year, and it marks the first time that UNM has had three kickers attempt field goals since the 2002 season, when Wes Zunker, Matt Goldstein and Kenny Byrd combined over a 13-game season to go 5-for-9 on field goals (Zunker was 1-for-4, Goldstein 3-for-4 and Byrd 1-for-1). UNM actually used four kickers that season, as Katie Hnida also attempted an extra point that season.

We're No. 1

While the Lobo offense is moving the ball (averaging 389.2 yards per game) and scoring in the red zone (10-of-13 but 10-for-10 in non Air Force games), UNM is leading the nation in field goal attempts per game. Using the aforementioned three kickers, UNM is 8-for-14 on field goals, and those 14 field goals in just five games overall is tied for 22nd nationally, but UNM's 2.8 field goal attempts per game is actually first in the nation. Pittsburgh, Ball State and Stanford are each averaging 2.67 field goal attempts to all tie for second place.

Decisions, Decisions

UNM quarterback Tevaka Tuioti has missed three straight games after an injury late in the game against Hawai'i. If he plays, he has a chance to move up on two pretty good career charts, and he still has two seasons (technically) to play. Tuioti enters this game with 20 career touchdowns and 3,079 career passing yards, putting him within striking distance of entering the top 10 lists for both career touchdowns and career passing yards. The touchdown chart is easier for him to get into as he just needs one to tie Donald Sellers and Kole McKamey for ninth. He would need 280 yards to tie McKamey for 10th on the yardage chart and 285 to tie Brad Wright for ninth.

new mexico vs. wyoming stat comparison

UNM	Category	WYO
	Points Per Game For	
34.6P	oints Per Game Against.	
112	First Downs	
191	Rushing Attempts	199
848	Rushing Yards	
4.4	Average Per Rush	
169.6	Average Per Game	
5	Rushing TDs	
97-179-5	Passing (Comp-Att-Int)	53-96-2
54.2	Completion Pct	55.2
1098	Passing Yards	
219.6	Average Per Game	
6	TD Passes	1
1946	Total Offense	
5.3	Avg. Per Play	5.8
389.2	Avg Per Game	
7-2	Fumbles-Lost	4-3
+0.40	Furnover margin/game	+0.25
25-38.6	Punts-Net Avg	
29/76 (38%)1	hird Down Conversion	24/61 (39%)
2/7 (29%)Fe	ourth Down Conversion.	4/7 (57%)
	erage time of possession	
5-31	Sacks-Yards	

Lobos in the NCAA

Stat	Rank	Value
Total Offense	74	389.2
Rushing Offense	58	169.6
Passing Offense	76	219.6
Team Passing Efficiency	111	111.19
Scoring Offense	108	20.2
Total Defense	112	469.6
Rushing Defense	63	161.6
Passing Yards Allowed	121	308.0
Team Passing Efficiency Defense	126	179.16
Scoring Defense	98	34.6
Turnover Margin	41	0.40
3rd Down Conversion Pct	82	0.382
4th Down Conversion Pct	T-121	0.286
3rd Down Conversion Pct Defense	113	0.493
4th Down Conversion Pct Defense	T-61	0.571
Red Zone Offense	98	0.769
Red Zone Defense	46	0.818
Net Punting	65	38.60
Punt Returns	76	5.75
Kickoff Returns	102	17.05
First Downs Offense	84	112
First Downs Defense	T-40	110
Fewest Penalties Per Game	56	5.80
Fewest Penalty Yards Per Game	76	56.20
Time of Possession (127 teams ranked)	77	29:32

Season Honors

Tyson Dyer - P Ray Guy Preseason Watch List Ray Guy's Ray's 4 (San José State game) Ray Guy National Punter of the Week (San José State game)

Bryson Carroll - RB Earl Campbell Tyler Rose Award Watch List

Teton Saltes - T Wuerffel Trophy Watch List **Outland Trophy Watch List** Allstate AFCA Good Works Team

Kyle Stapley - C **Rimington Preseason Watch List**

Jerrick Reed II - S PFF National Team of the Week (Hawai'i game) CAREER TOUCHDOWN PASSES

1

2.

3.

4.

5.

6. 7.

8.

9.

CA

1. 2.

3.

4.

5.

6.

7.

8. 9.

10.

TDs	Player	Yea
67	Stoney Case	1991-9
49	Jeremy Leach	1988-9
42	Graham Leigh	1996-9
36	Casey Kelly	2000-0
33	Donovan Porterie	2006-0
28	Steve Myer	1974-7
24	David Osborn	1979-8
22	Noel Mazzone	1975-7
21	Donald Sellers	1995-9
21	Kole McKamey	2003-0
20	Tevaka Tuioti	2017-prese
REER YARI	DAGE	
Yds.	Player	Yea
9,460	Stoney Case	1991-9
9,382	Jeremy Leach	1988-9
6,756	Donovan Porterie	2006-0
5,686	Casey Kelly	2000-0
4,979	Graham Leigh	1996-9
3,890	,	1983-8
3,741	Donald Sellers	1995-9
3,604	Steve Myer	1974-7
3,364	Brad Wright	1977-8
3,359	Kole McKamey	2003-0
3,079	Tevaka Tuioti	2017-prese

Since We Live in Las Vegas All Shook Up Is Appropriat Here

Brandon Shook, who has played in four of UNM's five games, is having a solid senior season. He is leading the team in tackles with 45 through his four games, and he is poised to become the first Lobo to average double-digit tackles since Dakota Cox in 2014. That year Cox led the nation, averaging 12.9 tackles per game.

THE UNIVERSITY OF NEW MEXICO

ars -94	Tu	Irnove	er 1	able	
-91 -98 -03 -09 -75 -82 -78 -96 -06 ent ars -94 -91 -09	2019 SHSU at UND NMSU at LIB at SJSU CSU at WYO HAW at NEV at BSU AFA USU	Takeaways 1 0 1 1 2 0 1 0 1 1 1 2 0 1 1 1 1 1 1 1	Pts. 3 0 7 0 0 8 0 7 0 0 3 6	Giveaways 0 4 1 2 6 3 1 2 0 2 1 4	Pts. 0 28 7 0 16 7 7 7 0 7 7 14
-03 -98 -86 -96 -75		ng Margin: -66 (
-80	2020	Takeaways	Pts.	Giveaways	Pts.
-06 ent	at CSU	-	-	-	
s, te	SJSU at HAW NEV at AF at USU WYO FS	0 3 1 3 2	0 10 3 0 3	1 1 2 2	7 0 7 7 7
e	Total UNM Turnove	9 r Margin: +2 ng Margin: -12 (1	16 UNM 4-0	7 of-9, Opp 4-of-3	28 7)

Shook against Air Force obliterated his career-high in tackles, registering 19 of them, including 15 in the first half. His previous best was 14 set against Boise State on November 16, 2018. He had entered that game with 18 tackles on the season. It was the most tackles by a Lobo in a game since Cox had 19 tackles against Fresno State on September 26, 2014.

Additionally, the 19 tackles is the second-most by a player in the FBS this season, one behind the 20 tackles recorded by Bumper Pool for Arkansas against Mississippi State. Bumper is also really his name (it was James Morris Pool but his apparently really kind and nice parents let him legally change it when he was 16).

Improvement That's In the Red

New Mexico's defense has been getting better, and here's a great way to show it. Over the first three-and-a-half games of the season, UNM's opponents made it into the red zone eight times, and those opponents went 8-for-8 in scoring with five touchdowns and three field goals. But, since the second half of the Air Force game, UNM's two opponents, Air Force and Utah State, have made three trips into the red zone, and those two teams have combined for one field goal in those three trips. UNM has forced a fumble out of the end zone and a fourth-and-1 stop at the five-vard line.

The improvement goes the same way on offense. In UNM's first 10 trips to the red zone over the first four games of the season, UNM scored on seven but just with two touchdowns. Against Utah State, UNM was a perfect 3-for-3 in the red zone, and the squad doubled its red zone touchdowns, getting two.

Overall, UNM's red zone defense has been good at not allowing touchdowns as UNM has allowed just five on 11 trips, and that 45.5% touchdown percentage is good for 12th overall in the FBS.

Honestly, We'd Rather Deal with Frank the Tank's Streaks

Danny Gonzales inherited a team on a few bad streaks, and while UNM has gotten close to ending several, they still are active.

UNM has now lost 14 straight games dating back to its last win, a 55-52 win over New Mexico State at University Stadium. Akron is the only team that has a longer streak, having lost 21 straight. UNM has also lost 20 straight conference games, a streak that dates back to a 50-14 win over UNLV October 6, 2018. That is the nation's longest current conference losing streak, and UNM has lost 26 of its last 27 MW games

UNM has also lost 13 straight road games, dating back to a 42-25 win over New Mexico State in 2018 and that too is the nation's longest suck streak.

Hotel Keys Look Like Credit Cards

When the 2020 season ends and the story of the New Mexico Lobos is told, it won't be about the teams' record, quarterback injuries or anything else. It will be about doing something that no college football team has never been asked to do, and the team has been doing it while under the tutelage of an entirely new coaching staff in a world-wide epidemic. That might seem a bit dramatic, but honestly,

www.golobos.com | @unmlobofb

THE UNIVERSITY OF NEW MEXICO

Associated Press Poll (11/29/2020)

<u>Pl.</u>	Team (First-place votes)	Record	Pts	Prev.
1	Alabama (62)	1,550	1	8-0
2	Notre Dame	1,481	2	9-0
3	Ohio State	1,403	3	4-0
4	Clemson	1,392	4	8-1
5	Texas A&M	1,262	5	6-1
6	Florida	1,226	6	7-1
7	Cincinnati	1,204	7	8-0
8	BYU	1,113	8	9-0
9	Miami (Fla.)		10	7-1
10	Indiana		12	5-1
11	Georgia		13	6-2
12	Iowa State	873	15	7-2
13	Oklahoma	815	14	6-2
14	Coastal Carolina	694	16	9-0
15	Marshall	600	17	7-0
16	Northwestern	577	11	5-1
17	Southern Cal	540	19	3-0
18	Wisconsin	531	18	2-1
19	Oklahoma State	426	21	6-2
20	Louisiana		23	8-1
21	Oregon		9	3-1
22	Tulsa			
23	Washington		NR	3-0
	lowa			
25	Liberty		NR	9-1
	,			

Others receiving votes: North Carolina 65, Buffalo 56, Texas 39, Auburn 25, Colorado 21, North Carolina State 11, Boise State 8, San Jose State 8, SMU 8, Oregon State 1, UCF 1

Amway/USA Today Coaches Poll (11/29/2020)

Pl. Team (First-place votes)	Record	Pts	Prev.
1 Alabama (59)		1547	1
2 Notre Dame (2)	9-0	1479	2
3 Clemson		1391	4
4 Ohio State (1)		1382	3
5 Florida	7-1	1255	5
6 Texas A&M	6-1	1254	6
7 Cincinnati		1177	7
8 Brigham Young	9-0	1073	8
9 Miami	7-1	1026	9
10 Georgia	6-2	972	10
11 Indiana	5-1	934	12
12 Iowa State	7-2	855	15
13 Oklahoma	6-2	816	14
14 Coastal Carolina	9-0	625	17
15 Marshall	7-0	615	16
16 Southern California	3-0	581	18
17 Northwestern		535	13
18 Oklahoma State	6-2	469	22
19 Wisconsin	2-1	459	20
20 Oregon		343	11
21 UL Lafayette		293	24
22 Tulsa	5-1	228	25
23 Washington	3-0	186	NR
24 Iowa		125	NR
25 Liberty	9-1	87	NR

Others receiving votes: Auburn 75; North Carolina 68; Missouri 43; Texas 40; NC State 40; Appalachian State 33; Buffalo 29; Colorado 27; San Jose State 19; Memphis 17; Boise State 15; Nevada 14; Boston College 10; Army 6; Mississippi 3; West Virginia 2; Florida Atlantic 1; Central Florida 1.

what UNM is trying to do is unprecedented.

UNM has been living at the Hilton Lake Las Vegas since November 2, meaning the team is entering its fifth week there to prepare to face Wyoming. Officially, UNM has been taking it week-by-week (as we all do in reality), but UNM's final two games will be played at UNLV's Sam Boyd Stadium. Being that UNM has been living in a Nevada hotel for the past month, the Lobos have had to get creative.

UNM brought free weights and have a make-shift weight room in a cordoned off ballroom, the team has its pregame meal (and its Thanksgiving meal) in an abandoned casino at the hotel (seriously) and the team performs walk-throughs in the fourth floor of the adjacent parking garage. There is also hydro-therapy with the training staff in the pool at times reserved for such things, and even head coach Danny Gonzales' TV Show has been taped in various parts of the hotel from his room to a hallway, where a visiting family and their dog made a cameo appearance in the background.

UNM's "meeting room" is the grand ballroom, that has three projectors in three of the different corners and sides of it, but there is no partition or divider, which makes simultaneous meetings both interesting and loud. While UNM won't play all seven games on the road, all seven are going to be played outside of its home state. When was the last time a team has played at least a seven-game schedule with no home games and no games in its home state?

Never. It's never happened. No one has been asked to do it, probably because no teams in their right mind would have willingly said yes to that proposition. Now, when was the last team a team played at least a seven-game schedule with no home games? Well, the answers are nearly 100 years apart.

In 2005 due to Hurricane Katrina, the Tulane Green Wave couldn't play in New Orleans, and they had their six home games moved to, in order, Shreveport (Mississippi State), Baton Rouge (SE Louisiana), Lafayette (Houston), Ruston (UTEP), Mobile, Ala. (Marshall) and Monroe (Tulsa). Those all counted as home games for the Green Wave however and five of those were still home games in Louisiana, and they were at worst, neutral games although Tulane sold tickets and received ticket revenue. Also, technically Idaho played its entire 1999 season outside of its state, but the school at the time moved its home games eight miles away to Washington State's Martin Stadium, but that's where the school sold its season tickets and it was planned out in advance, so that one is just a technicality. Both of those teams at least practiced at home, went to school at home and just traveled for the game, most of those via bus.

The real answer is in Clemson in 1914. That year the Tigers went 5-3-1, playing nine true road games, although three were in the state of South Carolina (at Furman, at South Carolina and at The Citadel).

So it was 106 years ago that a team played an entire schedule of at least seven games all on the road, but no team to this point has ever played that large a schedule completely outside of its own state, as New Mexico might very well do. #Roadbos indeed.

Bring Us All The Rookies

UNM has had plenty of true freshmen start this season, with Tavian Combs the first to do so on defense since the 2014 season when Dakota Cox did it. Now, UNM has played most likely the most true freshmen it's ever played in any season in school history with 17.

The 17 true freshman: Tavian Combs (S), Elijah Queen (WR), Bobby Wooden (WR), Jace Taylor (WR), Conner Kinslow (TE), Ray Leutele (LB), Syaire Riley (LB), Dion Hunter (LB), Ian Shewell (DE), Troy Sicaeros (LS), Nathaniel Jones (RB), Leke Asenuga (OL), Greg Brown II (OL), Jer'Marques Bailey (OL), Quinn Potts (DB), Bryce Santana (DL) and Connor Witthoft (TE).

Overall, UNM has played 66 players over the first five games, with 27 of them making their debuts, meaning 41% of all players that have played this season have made their Lobo debuts.

Learning to Reed

Jerrick Reed II owns all of UNM's interceptions this season with three, a total that leads the Mountain West. Jerrick is second in the league in passes defended (three interceptions and two pass breakups, 1.00 per game) and he also ranks tied for eighth in interceptions per game (0.60 with three in five games).

I Mean it is Sort of Fitting He has the Same Name as a Mountain Range

The Teton Mountains are a 40-mile range located in Wyoming (but let's face it, the best view is from Eastern Idaho). The mountains are big, rugged and tower over the landscape at 13,775 feet at their peak. The exact same sentence really could be stated about UNM's mountain of a man, Teton Saltes.

Saltes, who is entering his senior season, had 26 consecutive starts at tackle (which ended against Nevada after not practicing much of the week) and Saturday will be his 32nd game at tackle for UNM. Saltes has been one of UNM's most honored players in the preseason.

Saltes was selected to the Outland Trophy Watch List for lineman, one of 32 tackles in the nation to make the list. The list also includes, 21 offensive guards, 17 defensive tackles and 15 centers.

The recipient of the 75th Outland Trophy will be announced in early December. The official presentation to the winner will be made in Omaha, Neb., at the Outland Trophy Awards Dinner sponsored by Werner Enterprises and produced by the Greater Omaha Sports Committee, scheduled for Jan. 13, 2021.

The preseason honor is one of several garnered by the senior from Valley High School in Albuquerque. Saltes, who was also a semifinalist for the Wuerffel Trophy for community service last season, was honored over the summer as a Lobo Hero for his work on the front lines of the COVID-19 crisis, working with his native Oglala Lakota tribe to distribute needed supplies to those on his home reservation, which was hit particularly hard. Saltes also has worked in and is passionate about suicide prevention, about children's reading, and he has served with the Save The Children Action Network as an advocate for children, speaking in Washington in 2019.

Saltes was also on the initial watch list for the Wuerffel Trophy again in 2020, and he one of 22 student-athletes selected to the Allstate

WWW.GOLOBOS.COM | @UNMLOBOFB

(Gal

Career Starts

- Cu						
OFFENSE						
<u>QBs</u>						
8 Tevaka Tuioti						
10 Trae Hall						
12 Brandt Hughes						
<u>RBs</u>						
34 Bobby Cole			0	1	3	4
6 Bryson Carroll		. 0		3	0	3
25 Nathaniel Jones					1	1
TEs	'16	'17	.'18	'19	'20	. Total
88 Marcus Williams						
85 Kyle Jarvis	-	-		0	2	2
WRs						
7 Anselem Umeh						
23 Jay Griffin IV						
9 Jordan Kress						
17 Emmanuel Logan-G					- \ /	
87 Andrew Erickson						
81 Elijah Queen						
4 Bobby Wooden					Z 1	Z
4 Bobby Wooden	····· - ·····	 //		 /40	⊥ /20	1
50 Teton Saltes						
64 Kyle Stapley			12	12	5	29
73 Cade Briggs						
66 Jacob Jankoviak						
56 Austin Cook						
67 Isaak Gutierrez						
71 Ben Davis					1	1
DEFENSE						
<u>DL</u>						
99 Ben Gansallo				5	1	6
98 Joey Noble						
95 Jake Saltonstall					5	5
55 Elmer Pauni					3	3
54 Langston Murray			0	1	0	1
LBs	'16	'17	.'18	'19	'20	. Total
46 Brandon Shook						
11 Kameron Miller		. 0	0	2 (S)	5	7
19 Devin Sanders					5	5
41 Dion Hunter					2	2
DBs						
8 Donte Martin						
15 Letayveon Beaton						
9 Jerrick Reed II						
3 Patrick Peek						
16 Tavian Combs						
2 Tony Collier, Jr.						
13 Nico Bolden						
26 Nic Wilson						
12 Antonio Hunt						
12 Antonio Hunt 14 Michael LoVett III						
14 IVIICITAEI LOVETT III				0	1	1

Lobos in the NFL

Jason Sanders Miami Dolphins Kicker Sanders is in his third season with Miami after getting drafted in the seventh round by Miami. Over his first two seasons he was 64-for-66 on extra points in his career and 41-for-50 on field goals, with a long of 54. He has hit 104 of 141 kickoffs for touchbacks. He was named to the PFWA 2018 All-Rookie Team and he entered the 2020 season as Miami's all-time leader in field goal accuracy.

 Corey Bojorquez
 Buffalo Bills
 Punter

 Bojorquez is in his third season with Buffalo. He spent the 2018 camp with New England after earning an invite to tryout camp and then getting signed to a free agent contract. He entered 2020 averaging 43.1 yards per punt with 56 of 124 punts inside the 20.

D'Angelo Ross New England Patriots Defensive Back Ross is in his second season after signing a free agent contract with the New England Patriots. He is currently on the practice squad. AFCA Good Works Team, and he was the only non-Power 5 conference player honored.

Can He Pick Out the Mike Backer if he Isn't Mooing?

Center Kyle Stapley has the most consecutive starts for UNM with 27. For the second straight season on the Preseason Rimington Trophy Watch List. Stapley, who graded out as one of the top centers in the Mountain West according to PFF, will start his 28th straight game on Friday.

Stapley, who grew up in Utah on a dairy farm, had a unique workout routine during the original lock-down and quarantine in Utah, lifting hay bales, dragging tractors and doing pull-ups on various tractors. However, he made the most waves on social media by lining up dairy cows as a make-shift defense, calling out various protections and snapping the ball to his father.

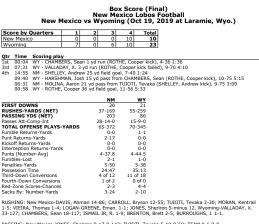
You Can Call Him Manny

Last year in Bob Davie's offense, Emmanuel Logan-Greene had 19 receptions which was fourth on the team. Now in 2020 under Derek Warehime's offense, Logan-Greene has thrived. He in just five games has 23 receptions, bettering his total from a year ago. Logan-Greene also had a career-long 49-yard catch against Air Force.

You've Heard of the Man With Two Left Feet? Meet the Man with Two Injury Redshirts

THE UNIVERSITY OF NEW MEXICO

CAST TIME US WYOMING



PASSING: New Mexico-JONES, Sheriron 9-17-0-143; TUIOTI, Tevaka 5-10-0-60; TEAM 0-1-0-0. Wyoming-CHAMBERS, Sean 9-15-0-86.

RECEIVING: New Mexico KRESS, Jordan 4-94; MOLINA, Aaron 3-35; LOCAN-GRENE, Eman. 3-28; WILLIAMS, Marcus 2-27; VIEIRA, Thomas 1-11; UNEH, Anaelma 1-8: Wyoming/OVWOLI, John 3-33; HARSHMAN, Josh 2-20; VALLADAY, X. 1-25; CROW, Dontae 1-11; MARCOTTE, J. 1-6; ISMAIL JR, R. 1-minus 9.

INTERCEPTIONS: New Mexico-None. Wyoming-None.

FUMBLES: New Mexico-KRESS, Jordan 1-0; CARROLL, Bryson 1-1. Wyoming-CHAMBERS, Sean 1-0. New Mexico (2-5,0-3) vs. Wyoming (5-2,2-1) Date: Oct 19, 2019 • Site: Laramie, Wyo. • Stadium: War Memorial Stadium Attendance: 2204

Kickoff time: 1:05 pm • End of Game: 3:59 pm • Total elapsed time: 2:54 Officials: Referee: Cal McNelli; Umpire: Mike Henderson; Linesman: Bill Socti, Line Judge: Steve Hoslett; Back Judge: Alvin Moore; Field Judge: Alovin Moore; Field Judge: Alovin Moore; Field Judge: Alovin Moore: 4:36 ega Villoi: wave22mpt • Weather: Mostly cloudy

New Mexico has a lot of these guys with the double redshirt thing (we address that a little later) but Andrew Erickson is making the most of it. The former walk-on caught his second TD, and he is tied for the team lead in touchdowns with those two. If the Lobo freshman (who is in his third year) can lead the team in receiving touchdowns, he would be the first since UNM's Deon Long led the team in 2011 with four touchdowns.

Not Dyer Straits in the Punting Game

Tyson Dyer kept saw his career average dip 0.2 yards to 44.6, and that actually dropped him back to seventh place among all active FBS punters. Here are the active top-10 punters in the FBS.

Rank	Player	Div	CL	Pos	G	Punt	Yds	Avg
1	Ryan Stonehouse, Colorado State	FBS	Sr.	Р	40	178	8,314	46.7
2	Trenton Gill, NC State	FBS	Jr.	Р	23	102	4,741	46.5
3	Max Duffy, Kentucky	FBS	Sr.	Р	32	142	6,558	46.2
4	Jake Camarda, Georgia	FBS	Jr.	Р	36	133	6,073	45.7
5	Lou Hedley, Miami (FL)	FBS	Jr.	Р	21	102	4,611	45.2
6	Michael Turk, Arizona State	FBS	Jr.	Р	25	139	6,202	44.6
7	Tyson Dyer, New Mexico	FBS	Sr.	Ρ	29	157	7,004	44.6
8	Pressley Harvin III, Georgia Tech	FBS	So.	Р	43	201	8,953	44.5
9	Zach Von Rosenberg, LSU	FBS	Sr.	Р	44	174	7,710	44.3
10	Will Hart, Michigan	FBS	Sr.	Р	35	112	4,917	43.9

Dyer was the Ray Guy National Punter of the Week after the San Jose State game. Dyer has hit 12 of his 24 punts inside the 20, and he is one of 14 punters in the FBS who has hit at least half of his punts inside the 20.

Also, Dyer is battling to become the career punting lead at UNM. Here is the current career punting chart.

CAREER PUNTING AVERAGE (100 punts)

PI.	Name	Years	No.	Yards	Avg.
1.	Corey Bojorquez	2016-17	116	5,237	45.15
2.	Tyson Dyer	2018-present	157	7,004	44.61
3.	Mike Nesbitt	1992-93	103	4,418	42.89
4.	Jason Bloom	1995-98	181	7,743	42.78
5.	Ron Keller	1983-86	252	10,737	42.60
6.	Steve Bauer	1973-74	131	5,556	42.41
7.	Zack Rogers	2012-15	124	5,223	42.12

Future Schedules

2021

9/4 - Houston Baptist 9/11 - New Mexico State 9/18 - at Texas A&M 9/25 - at UTEP

2022

9/17 - UTEP 9/24 - at LSU TBA - at New Mexico State

2023

9/2 - at Texas A&M 9/23 - at UMass TBA - New Mexico State

2024

9/14 - at Auburn TBA - at New Mexico State

2025

9/13 - at UCLA TBA - New Mexico State

2026

9/19 - at Oklahoma TBA - at New Mexico State

2027

9/11 - at Oregon State 9/18 - at Texas A&M TBA - New Mexico State

2028

9/9 - Oregon State TBA - at New Mexico State

Lobo Walk Ons

Here are the Lobo Walk-ons by position that are on the roster: QB (2) Isaiah Chavez, Rio Rancho, N.M. (Rio Rancho HS)

- Connor Genal, Santa Fe Springs, Calif. (St. Paul HS)
- TE (1) Kyle Hester, Gilbert, Ariz. (Highland HS) Caleb Marra, Albuquerque, N.M. (La Cueva HS)
- RB (1) Kendal Taylor, Houston, Texas (Westfield HS)
- WR (9) Ryan Cosper, Albuquerque, N.M. (Hope Christian HS) Austin Erickson, Albuquerque, N.M. (Manzano HS) Zarak Scruggs, Jr., Eatonville, Wash. (College of the Canyons/Eatonville HS) Zion Hall, Albuquerque, N.M. (Manzano HS) Zack Hofmann, Albuquerque, N.M. (Eldorado HS) Jonah Leyva, Carlsbad, N.M. (Carlsbad HS) Quinton Thomas, Albuquerque, N.M. (Cibola HS) Jathon Washington, Phoenix, Ariz. (Southwestern College/Mt. Pointe HS) Blake Wells, Clovis, Calif. (College of the Sequoias/Buchanan HS)
- OL (4) Walter Baca, Albuquerque, N.M. (Los Lunas, N.M./Los Lunas HS) Louis Harden, San Clemente, Calif. (San Clemente HS) Brad Murphy, Morgan Hill, Calif. (CC of San Francisco/Valley Christian HS) Anthony Panto, Roswell, N.M. (Goddard HS)
- P (1) Jared Long, Albuquerque, N.M. (Del Norte HS)
- K (2) George Steinkamp, Los Alamos, N.M. (Los Alamos HS) Donovan Murphree, Ft. Collins, Colo. (Fossil Ridge HS)
- LS (1) Troy Sicaeros, San Juan Capistrano, Calif. (JSerra Catholic HS) DL (4) Ben Bertram, Albuquerque, N.M. (Sandia HS)
- Adam Gay, Albuquerque, N.M. (N.M. Highlands/Volcano Vista HS) Cody Moon, Albuquerque, N.M. (Volcano Vista HS) Harshan Sachdeva, Bakersfield, Calif. (Stockdale HS) S (1) Matthias Bertram, Albuquerque, N.M. (Sandia HS)
- LB (2) Matt French, Crestview, Fla (Crestview HS)
- Josh Woisin, Albuquerque, N.M. (La Cueva HS)

UNM Can Add to the Chart

New Mexico is only playing conference games, so it can't raise the win total against New Mexico State, and it has one chance left in 2020 Here is the top-10 list of teams UNM has defeated:

Opponent	Wins	Game Date
New Mexico State	72	None
UTEP	43	None
Wyoming	34	12/5
Colorado State	25	No Contest
Northern Arizona	24	None
Arizona	20	None
Utah	17	None
San Diego State	15	None
BYU	14	None
Albuquerque Indian Schoo	ol 14	None
Air Force	14	L 0-28
Utah State	13	L 27-41

Jamie Christian, the Clock Is Still Ticking

In 2018, The University of New Mexico finally got a punt return touchdown, breaking the second-longest drought in the FBS. However, new special teams coach Jamie Christian has a different streak to try and break, as UNM has not blocked a punt since over 11 years ago. The last blocked punt for UNM was on October 31, 2009 when Victor James did it against San Diego State.

That was so long ago Roy Disney, Brittany Murphy and Oral Roberts were all still alive, Windows 7 was nine days old, then Cowboys Stadium was about two months old and the New York Yankees took a 2-1 World Series lead with an 8-5 win over the Philadelphia Phillies.


UNM's opponents have attempted 537 punts since UNM's last blocked punt.

The Old Man, Down the Road

Let's stay with Dyer a second. The senior, who theoretically could return to UNM next year, is 28-years old this season, and if you are thinking that seems old, you are correct.

Dyer is the oldest student-athlete in the Mountain West, and he is the sixth-oldest student-athlete in the FBS this season. Shocker, most of these guys are from Australia, but Dyer wasn't playing Aussie Rules Football.

Name, School	Pos.	CI.	Birth Month	Home
James Stefanou, Colorado	РК	Sr.	April 1987	Melbo
Tom Hutton, Oklahoma State	Р	So.	March 1990	Newb
Zach Von Rosenberg, LSU	Р	Sr.	September 1990	Lake C
Greg DeLuca, Northern Illinois	OLB	Sr.	February 1991	Boont
Ben Griffiths, USC	Р	So.	September 1991	Melbo
Tyson Dyer, New Mexico	Р	Sr.	May 1992	Queer
Luke Larson, East Carolina	Р	Fr.	July 1992	Keilor
Damian Jackson, Nebraska	OLB	Jr.	July 1992	Las Ve
Corey Dunn, Iowa State	Р	Sr.	October 1992	Numu
Max Duffy, Kentucky	Р	Sr.	April 1993	Perth,
Jordy Sandy, TCU	Р	So.	May 1993	Traralg
	Tom Hutton, Oklahoma State Zach Von Rosenberg, LSU Greg DeLuca, Northern Illinois Ben Griffiths, USC Tyson Dyer, New Mexico Luke Larson, East Carolina Damian Jackson, Nebraska Corey Dunn, Iowa State Max Duffy, Kentucky	James Stefanou, Colorado PK Tom Hutton, Oklahoma State P Zach Von Rosenberg, LSU P Greg DeLuca, Northern Illinois DLB Ben Griffiths, USC P Tyson Dyer, New Mexico P Luke Larson, East Carolina P Damian Jackson, Nebraska OLB Corey Dunn, Iowa State P Max Duffy, Kentucky P	James Stefanou, Colorado PK Sr. Tom Hutton, Oklahoma State P So. Zach Von Rosenberg, LSU P Sr. Greg DeLuca, Northern Illinois DLB Sr. Ben Griffiths, USC P So. Tyson Dyer, New Mexico P Sr. Luke Larson, East Carolina P Fr. Damian Jackson, Nebraska OLB Jr. Corey Dunn, Iowa State P Sr. Max Duffy, Kentucky P Sr.	James Stefanou, ColoradoPKSr.April 1987Tom Hutton, Oklahoma StatePSo.March 1990Zach Von Rosenberg, LSUPSr.September 1990Greg DeLuca, Northern Illinois OLBSr.February 1991Ben Griffiths, USCPSo.September 1991Tyson Dyer, New MexicoPSr.May 1992Luke Larson, East CarolinaPFr.July 1992Damian Jackson, NebraskaOLBJr.July 1992Corey Dunn, Iowa StatePSr.October 1992Max Duffy, KentuckyPSr.April 1993



Interesting Stat

That's the number of days since UNM's last

blocked punt (October 31, 2009). The Lobos have

1991	Melbourne, Australia (played eight seasons of Aussie Rules football)
	Queensland, Australia (worked as an auto mechanic prior to college)
	Keilor Park, VI, Australia (product of ProKick Australia)
	Las Vegas, Nev. (served in the Navy Seals before enrolling in college)
92	Numurkah, Australia (Australian Rules football experience)
	Perth, Australia (Australian Rules football experience)
	Traralgon, Australia (employed by scaffolding & paper mill comps.)

Dyer is actually older than 17 of the 32 punters currently in the NFL, including Buffalo Bills punter Corey Bojorquez, whom he replaced as the starting punter at New Mexico in the 2018 season.

Rocky Knows What He Needs to Do

Last year, UNM was one of the worst defenses in the nation in causing turnovers, getting just 11 on the year with seven fumble recoveries and four interceptions. Those four picks were the third-lowest total in school history, behind the three passes intercepted in 1995 (on 282 attempts) and in 2011 (on 336 attempts). Last year opponents attempted 412 passes.

Overall, the 11 takeaways was the second-lowest total in school history behind the 10 garnered in 2013 (that season saw UNM get four interceptions and six fumble recoveries.

How were UNM's totals for takeaways under Rocky Long? Forget fumble recoveries, if you want to just talk interceptions, UNM had at least 11 in each of the

Special Teams Tackles (2020)

Player	Total	КО	Punt
Syaire Riley	3	2	1
Jerrick Reed II	2	1	1
Devin Sanders	4	3	1
Ray Leutele	2	2	0
Brandon Shook	1	0	1
Nic Wilson	1	1	0
Josh Woisin	1	1	0
Tony Collier, Jr.	1	1	0
Donovan Murphree	1	1	0
Troy Sicaeros	1	0	1
Michael LoVett III	1	1	0
LeTayveon Beaton	1	0	1
Antonio Hunt	1	0	1
Total	20	13	7

WWW.GOLOBOS.COM | @UNMLOBOFB

Series History vs. Utah State

Wyoming leads the all-time series 38-34, and Wyoming has won the last three in the series after UNM had won three straight.

Score 10-23 3-31

3-42

56-35

38-28

36-30 31-38

23-28

10-31

34-31

13-37

24-0

20-3

10-14 27-24

16-9

26-3 49-20

30-29

45-10

28-42

28-38

10-7 21-35

19-39

22-25

23-24

7-55

16-59

25-35

41-16

21-59

17-10

41-20

12-13

24-21

17-3 19-15 21-23 23-24 38-32

32-21

23-21 17-14

49-14

17-7 24-12 6-35

6-42

7-37 9-27

17-6

17-6

25-21

7-33 3-13 20-25 13-12 13-20 13-20 0-20 7-9 9-7 7-0 7-41 0-44 14-41 28-0 3-7 34-7 2-12 6-19 9

7

5

4

4

4

4

4

4

Opponent	Site
10/19/2019	Laramie, WY
11/24/2018	Albuquerque, NM
10/28/2017	Laramie, WY
11/26/2016	Albuquerque, NM
9/26/2015	Laramie, WY
11/29/2014	Albuquerque, NM
10/12/2013	Laramie, WY
11/10/2012	Albuquerque, NM Laramie, WY
11/19/2011 11/6/2010	Albuquerque, NM
10/10/2009	Laramie, WY
10/4/2008	Albuquerque, NM
10/13/2007	Laramie, WY
10/7/2006	Albuquerque, NM
10/15/2005	Laramie, WY
11/20/2004	Albuquerque, NM
11/22/2003	Laramie, WY
11/30/2002	Albuquerque, NM
10/6/2001	Laramie, WY
9/30/2000	Albuquerque, NM
11/20/1999	Laramie, WY
11/12/1994	Laramie, WY
11/13/1993 10/10/1992	Albuquerque, NM Laramie, WY
10/19/1991	Albuquerque, NM
10/13/1990	Laramie, WY
10/28/1989	Albuquerque, NM
10/15/1988	Laramie, WY
11/7/1987	Albuquerque, NM
11/1/1986	Laramie, WY
11/16/1985	Albuquerque, NM
10/20/1984	Laramie, WY
11/5/1983	Albuquerque, NM
9/4/1982	Laramie, WY
11/21/1981 10/4/1980	Albuquerque, NM Laramie, WY
11/24/1979	Albuquerque, NM
10/7/1978	Laramie, WY
11/19/1977	Albuquerque, NM
10/16/1976	Laramie, WY
11/15/1975	Albuquerque, NM
10/19/1974	Laramie, WY
11/17/1973	Albuquerque, NM
10/7/1972 11/20/1971	Laramie, WY Albuquerque, NM
10/24/1970	Laramie, WY
11/15/1969	Albuquerque, NM
10/26/1968	Laramie, WY
11/11/1967	Albuquerque, NM
10/15/1966	Laramie, WY
11/6/1965	Albuquerque, NM
10/31/1964	Laramie, WY
11/9/1963 9/22/1962	Albuquerque, NM Laramie, WY
11/11/1961	Albuquerque, NM
9/24/1960	Laramie, WY
11/14/1959	Albuquerque, NM
10/25/1958	Laramie, WY
11/16/1957	Albuquerque, NM
10/13/1956	Laramie, WY
11/12/1955	Albuquerque, NM
10/16/1954	Laramie, WY
11/14/1953 10/18/1952	Albuquerque, NM Laramie, WY
10/18/1952 11/10/1951	Albuquerque, NM
10/28/1950	Laramie, WY
9/24/1949	Albuquerque, NM
11/29/1941	Albuquerque, NM
9/28/1940	Laramie, WY
9/29/1939	Albuquerque, NM
11/26/1931	Albuquerque, NM
11/29/1930	Albuquerque, NM

final nine seasons under Long. The lowest total number of takeaways under long with 20, which happened twice, in his first season of 1998 and then again in 2005. The highest total takeaway number under Long during his 11 seasons was 29 in 2003. UNM's best interception total was 15, accomplished four times (2000, 2001, 2002 and 2005) and the best fumble recovery total was 16 in 2003.

Through five games, UNM has nine takeaways, and that is the most since over the first five games since UNM picked up 12 takeaways in the first five games of the 2018 season, as UNM was helped that year by a five turnover game by New Mexico State and four turnovers by UNLV.


They Will Save Money When Homecoming Comes Around

A lot has been made of Danny Gonzales being the head coach of his alma mater, but he is not the only full-timer on staff that graduated from UNM. Joining him is UNM defensive coordinator Rocky Long, safeties coach David Howes and offensive line coach Jason Lenzmeier. UNM is one of nine FBS staffs that have four full-time coaches that are coaching at their alma maters:

Air Force	(Troy Calhoun, Jake Campbell, Jordan Eason, Brian Knorr, Steed Lobotzke, Alex Means, Ben Miller, John Rudzinski, Mike Thiessen)
BYU	(Kalani Sitake, Ed Lamb, Aaron Roderick, Steve Clark, Harvey Unga, Jernaro Gilford, Preston Hadley)
Wisconsin	(Paul Chryst, Joe Rudolph, Jim Leonhard, Jon Budmayr, Mickey Turner)
New Mexico	(Danny Gonzales, Rocky Long, Jason Lenzmeier, David Howes)
Boise State	(Bryan Harsin, Matt Miller, Winston Venable, Gabe Franklin)
Nebraska	(Scott Frost, Greg Austin, Ryan Held, Barrett Ruud)
Utah	(Morgan Scalley, Lewis Powell, Sione Po'uha, Sharrieff Shah)
Georgia Tech	(Brent Key, Nathan Burton, Tashard Choice, Marco Coleman)
Clemson	(Tony Elliott, Tyler Grisham, Danny Pearman. Brandon Streeter)

It Took World War II the Last Time

With New Mexico going to a conference only schedule in 2020, it will end a very, very long streak. Now in all fairness, New Mexico State might be OK with it. New Mexico and New Mexico State have played 110 times, but the two teams, located approximately three hours from each other, will not play this season.



streak in the nation. (New Mexico State, Akron

and UMass have lost 11 straight to sit behind

UNM). UNM's 20 straight conference losses is the

nation's longest.

THE UNIVERSITY OF NEW MEXICO

The Aggies, an independent, will attempt a short spring schedule. New Mexico has dominated the all-time series, leading 72-33-5, but the two teams have played for 74 consecutive years, a streak that will end this year. The last time the two teams did not play in a season was in 1945, when a little thing called World War II meant the two teams didn't play in 1943, 1944 or 1945. At that time, UNM was in the middle of an 18-game winning streak against that team to the south, a streak that saw UNM allow more than 13 points just once, and allow double digits just three times.

Pomp and Circumstance

The Lobo football team has many graduates on the current roster. Of the squad, eight already have their degrees, including Teton Saltes, who is in law school, and Cedric Patterson III, who is only a sophomore and in his third season with UNM.

Kyle Stapley	Business Administration
Tyson Dyer	Business Administration
Brandon Shook	Criminology
Cedric Patterson III	Psychology
Teton Saltes	Political Science
Matthew French	Exercise Science
Nico Bolden	Liberal Arts
Kameron Miller	Business Administration

Ye Old Stadium Tour Continueth...

University Stadium, the home of the Lobos, was opened in 1960, and of the 130 FBS stadiums, it's pretty much right in the middle in terms of age. There are 65 stadiums newer, 62 older, and two others that also opened in 1960. Last year UNM traveled to Notre Dame Stadium, and it's 30 years older than University Stadium. That game continued a trend of UNM playing in historic stadiums that were built before FDR became President in 1933. Looking ahead to what UNM has scheduled out, the Lobos will have seven such contests into 2027, including three at Kyle Field, home of Texas A&M, which was originally built in 1910 and then redone in 1927.

Year	Opponent	Stadium	Year Built	Age	Capacity	Attendance
2012	at Texas	Darrell K. Royal Memorial Stadium	1924	21st Oldest	100,119	100,990
2017	at Texas A&M	Kyle Field	1927	29th Oldest	102,733	99,051
2018	at Wisconsin	Camp Randall Stadium	1917	6th Oldest	80,321	77,003
2019	at Notre Dame	Notre Dame Stadium	1930	40th Oldest	77,622	77,622
2020	at USC	Los Angeles Memorial Coliseum	1923	16th Oldest	77,500	Canceled
2020	at Mississippi State	Davis Wade Stadium at Scott Field	1915	5th Oldest	61,337	Canceled
2021	at Texas A&M	Kyle Field	1927	29th Oldest	102,733	
2022	at LSU	Tiger Stadium	1924	24th Oldest	102,321	
2023	at Texas A&M	Kyle Field	1927	29th Oldest	102,733	
2025	at UCLA	Rose Bowl Stadium	1922	11th Oldest	90,888	
2026	at Oklahoma	Gaylord Family-Oklahoma Memorial Stadium	1925	25th Oldest	80,126	
2027	at Oregon State	Reser Stadium	1953	59th Oldest	45,674	
2027	at Texas A&M	Kyle Field	1927	29th Oldest	102,733	

www.golobos.com | @unmlobofb

Birthday Chart

October	
Date	Player/Coach
8	Marquae Kirkendoll
9	Anthony Panto
9	Hayden Wilson
10	Isaiah Chavez
15	Nico Bolden
16	Donovan Murphree
17	Jake Saltonstall
18	Tony Collier
19	Keith Alvarado
26	Quinn Potts
26	Chad Alexander
26	Brandt Hughes
27	Troy Sicaeros
27	Josh Foley
30	Greg Brown II

November

Date	Player/Coach	Age
6	Bryce Santana	19
19	Syaire Riley	18
20*	Kyle Jarvis	23
20*	Kyle Stapley	25
29	Trae Hall	21

December

	••	
Date	Player/Coach	Age
1	Jonah Leyva	22
2	Omar Darame	20
5*	Bobby Wooden	19
6	Semaj Sims	19
6	Elijah Lash	19
12*	Anselem Umeh	23
14	Brandon Shook	23
	*denotes game on that date	

Oldest Lobo: Tyson Dyer (5/27/1992) Youngest Lobo: Syaire Riley (11/19/2002)

We Are New Mexico

Lobo Athletics represents more than just the university of New Mexico, and it's more than just what happens on the corner of Avenida Cesar Chavez and University Blvd. Lobo Athletics lives in the hearts of New Mexicans from every corner of the state and from all walks of life. With that in mind, Lobo Athletics has announced a new campaign put together by a cross-departmental task force.

That campaign is We Are New Mexico.

The campaign, which includes multiple marks that will be rolled out across all UNM Athletic mediums including on Homecoming signs this week, was developed to reflect the pride of New Mexico and New Mexican culture. The intention is to showcase the unique culture and history of the state of New Mexico, as well as how the Lobos' embody that culture along with our pride in representing the state! The campaign will be inclusive for the department, bringing together marketing, communications, ticketing, development and sponsorship elements.

"New Mexicans have a great pride in the Land of Enchantment and our student-athletes, coaches and staff love to compete and represent this great state," said Director of Athletics Eddie Nuñez. "It doesn't matter if it's an alum from Moriarty, a student from Hobbs, a fan from Farmington, or those of us right here in Albuquerque. We are New Mexico, one and all."

Scorigami Update

Age 20

19

22

19

22 21

20

23

19

18

21 23

19

22

19

Scorigami is a concept originally thought up by Jon Bois for the NFL. A scorigami is a score that has never happened before. In terms of Lobo scorigami, UNM had four of its last five games end in scorigami in 2019. Last year UNM had Lobo scorigami half the time, and UNM is two for five this year in Lobo Scorigami.

THE UNIVERSITY OF NEW MEXICO

at San José State	21-38	No Scorigami (happened 3x before, last in 2005, 38-21 win vs. New Mexico State)
at Hawai'i	33-39	That's Scorigami!
vs. Nevada	20-27	No Scorigami (happened 2x before, last in 2008, 27-20 loss at UNLV)
at Air Force	0-28	No Scorigami (happened 5x before, last in 1952, 28-0 win vs. Utah State)
at Wyoming	27-41	That's Scorigami!

And You Thought the 80s were the Only Time Period Where You Could Wear Two Redshirts

Traditionally, you can only redshirt once. However, you can now redshirt twice, and three Lobos are now double redshirts. All three Lobos were able to utilize a rule that allows for an injury redshirt after redshirting as an academically eligible freshman. Daevon Vigilant earned his second redshirt for his 2017 season in which he was injured for the season in the opening game of the year.

Andrew Erickson redshirted in 2018 and then got hurt just before the season opener in 2019, earning a second redshirt.

However, the weirdest one is going to be Tevaka Tuioti. In 2018, Tuioti was able to get a second redshirt despite playing three games. Tuioti, who was injured against Wisconsin, missed the New Mexico State game and then suffered a season-ending injury in the fourth game of the season (his third) against Liberty. Since he also redshirted as an academically eligible freshman in 2016, he earned a second redshirt. Tuioti was a redshirt freshman when he played against Coach Gonzales in the 2017 season finale against San Diego State. Tuioti still amazingly has two more years after this one, despite this being his fifth year with the program. Because this year doesn't count, Tuioti will be the first player potentially in school history to have two freshman seasons (2016 and 2017), two sophomore seasons (2018 and 2019), and two junior seasons (2020 and 2021).

The only players still remaining from the 2016 season are Tuioti, Anselem Umeh, Kameron Miller, Corey Hightower, Daevon Vigilant and Teton Saltes.

The Bolden and the Beautiful

Nico Bolden did it against on Thursday, knocking out another football, his third forced fumble in the last two games, and UNM's seventh as a team. Bolden's three forced fumbles are the most by a Lobo since Matt Raymer forced four fumbles in the 2012 season. Bolden entered this season with no career forced fumbles

On This Date

Saturday, December 5 is the 339th day of the year, and there are 26 days remaining in 2020 thankfully. Of potential interest to Lobo fans, it's National Rhubarb Vodka Day, which is really ironic in that it's also National Repeal Day, which celebrates the end of Prohibition in America. It's also National Ninja Day and National Bathtub Day, which could go together in a Ninja hiding in a bathtub sort of way. Additionally it's National Skywarn Day (to celebrate those who warn of impending weather events) and National Sacher Torte Day, which is a delicious type of cake. This game will be just the second that UNM has ever played on December 5, as UNM hosted New Mexico State in 1914 in Albuquerque, a game that ended in a 7-7 tie.

Date	Opponent	Result	Site
12/5/1914	New Mexico State	T 7-7	Albuquerque, NM

Plenty of things have happened on December 5 in history. The International Olympic Committee banned Russia from the 2018 Winter Olympics due to a doping scandal (2017), the Civil Partnership Act officially took hold in the United Kingdom (2004), E.D. Nixon and Rosa Parks lead the Montgomery bus boycott (1955), the AFL-CIO is formed with the merger of the American Federation of Labor and the Congress of Industrial Organizations (1955), the first of four days of the "Great Smog of London" hits, eventually causing 4,000 deaths (1952), the 21st Amendment to the U.S. Constitution was ratified, repealing the 18th Amendment and ending Prohibition, which lasted from 1920-1933 (1933), U.S. President James K. Polk announced to congress that gold was discovered on the west coast, leading to the California Gold Rush (1848), Jefferson Davis, who eventually was named President of the Confederate States of America, was elected to the U.S. Senate (1847), John Quincy Adams becomes the first former President to be elected to the U.S. House of Representatives (1831), Phi Beta Kappa held its first meeting, the oldest national honor society still in existence today (1776), James Christie held his first auction, the start of the still-standing Christie's Auction House (1766), Christopher Columbus lands and steps onto the island of Hispaniola, which is now called Haiti, the first European to do so (1492) and Cicero gave his fourth and final speech in what is known as the Catiline Orations (63 B.C.)

Famous people born on December 5 include football player Montee Ball (Denver Broncos, 1990), baseball player Justin Smoak (Seattle Mariners, 1986), football player LeGarrette Blount (Jacksonville Jaguars, 1986), actor Frankie Muniz (Malcolm in the Middle, 1985), actress Keri Hilson (Riddick, 1982), actress Jessica Pare (Mad Men, 1980), hockey player Ollie Jokinen (Florida Panthers, 1978), actress Paula Patton (Hutch, 1975), football player Charlie Batch (Detroit Lions, 1974), baseball player Cliff Floyd (Florida Marlins, 1972), wrestler Dynamite Kid (1968), comedian Margaret Cho (1968), British Olympian Michael Edwards, better known as Eddie the Eagle (1963), former MTV Personality Doctor Dre' Brown (1963). former baseball player Gary Roenicke (Baltimore Orioles, 1954), Heisman Trophy winner Jim Plunkett (1947), singer Jim Messina (Loggins & Messina, 1947), singer J.J. Cale (1938), singer Little Richard (1932), actor Otto Preminger (Mr. Freeze on Batman, 1905), politician Strom Thurmond (1902), animator, director, producer and cartoon tycoon Walt Disney (1901), director Fritz Lang (1890), chess player Harry Nelson Pillsbury (1872), eighth President of the United States Martin Van Buren (1782), Pope Julius II (1443) and Chinese Emperor Zhu Wen (852).

Sadly, on this day the world lost wrestler Dynamite Kid, who died on his birthday (2018), Williams Sonoma founder Chuck Williams (2015), Nelson Mandela, the first President of South Africa (2013), former quarterback and broadcaster Dandy Don Meredith (2010), sportscaster Roone Arledge (2002), Al Gore, Sr. (1998), Shoeless Joe Jackson (1951), French painter Claude Monet (1926), composer Wolfgang Amadeus Mozart (1791) and Roman politician Publius Cornelius Lentulus Sura (63 B.C.).

UNIFORM TRACKER

nov. 14 vs. nevada

OCT.24 AT COLORADO ST.





oct. 31 San José State





DEC. 12 FRESNO STATE



NOV. 20 AT AIR FORCE



nou. 26 at utah state





INDIVIDUAL CAREER GAME BLEGAME

					~ ·				
2017	levaka Tuiot								
Date	Opponent		Yds	TD	LG	Rush	Yds	TD	LG
Sept 2	ACU	1-1-0	9 151	0 2	9 27	0 2	0 8	0 0	0 5
Sept 9 Sept 14	NMSU at BSU	10-19-0	151		d Not I		0	0	5
Sept 23	at Tulsa				d Not I				
Sept 30	AFA				d Not I	'			
Oct 14	at FS	13-24-1	200	0	44	5	14	0	10
Oct 20	CSU	5-16-0	84	1	47	9	62	0	27
Oct 28	at WYO	8-17-3	47	0	17	3	3	0	2
Nov 4	USU	8-15-0	54	Ő	10	5	39	1	34
Nov 11	TA&M	2-6-0	4	0	2	2	9	0	9
Nov 17	UNLV				d Not I		-	-	-
Nov 24	at SDSU	10-20-2	156	1	62	2	7	0	4
TOTAL		57-118-6	705	4	62	28	142	1	34
2018	0		V.I.	-	10	Durch	V.I.	-	
Date Count 1	Opponent	C-A-I	Yds	TD	LG	Rush	Yds	TD	<u>LG</u>
Sept 1	UIW	13-21-1	327	4	69	11	54 4	1 0	20
Sept 8	at WISC	5-8-0	55	1	13 - Not I	1	4	0	4
Sept 15	at NMSU LIBERTY	6-14-1	57	0	d Not I 22	-iay 3	42	0	28
Sept 29 Oct 6	at UNLV	0-14-1	57		d Not I		42	U	20
Oct 13	at CSU				d Not I				
Oct 20	FS				d Not I				
Oct 20	at USU				d Not I	'			
Nov 3	SDSU				d Not I				
Nov 10	at AFA				d Not I				
Nov 16	BSU				d Not I				
Nov 24	WYO				d Not I				
TOTAL		24-43-2	439	5	69	15	100	1	28
2019									
Date	Opponent	C-A-I	Yds		LG	Rush	Yds	TD	LG
Aug 31	SHSU			Die	d Not I	Play			
Sept 14	at ND	6-13-0	132	0	41	1	5	0	5
Sept 21	NMSU	16-28-1	355	3	62	7	59	0	18
Sept 28	at LIBERTY	12-26-2	139	1	22	7	57	0	33
Oct 4	at SJSU	4-10-1	34	0	14	2	4	0	3
Oct 11	CSU				d Not I				
Oct 19	at WYO	5-10-0	60	1	21	3	30	0	19
Oct 26	HAW	23-40-2	293	2	59	5	-9	0	1
Nov 2	at NEV	19-36-0	237	0	30	8	18	0	20
Nov 16	at BSU	14-21-0	175	0	35	11	19	0	24
Nov. 23 Nov 30	AFA	3-11-0	35	0	15 Not I	8 Nov	79	0	48
TOTAL	USU	102-174-6	1460	7	d Not I 62	52	262	0	48
		102-174-0	1400	'	02	52	202	Ū	40
2020 Date	Onnonont	C A 1	Velo	то	16	Buch	Velo	тп	16
Date Oct 24	Opponent	C-A-I	Yds	TD	LG Conte	Rush	Yds	TD	LG
Oct 24 Oct 31	at CSU	20.25.1	204	2	46		60	1	26
Nov 7	SJSU at HAW	20-35-1	294			14	69 71	1	26
Nov 14	NEV	17-31-0	181	2		5	71	0	23
Nov 14	at AFA				d Not I d Not I				
Nov 26	at USU				d Not I				
Dec 5	WYO			DI		iuy			
Dec 12	FS								
TOTAL	15	37-66-1	475	4	52	19	140	1	26
CAREER		220-401-15			69	114	644	3	48
OB - #10	Trae Hall								
2018									
Date		C-A-I	Yds				Yds	TD	LG
Sept 1	UIW				d Not I				
Sept 8	at WISC				d Not I				
Sept 15	at NMSU				d Not I				
Sept 29	LIBERTY				d Not I		-		
Oct 6	at UNLV	0-0-0	0	0	0	1	6	0	6
Oct 13	at CSU				d Not I				
Oct 20	FS				d Not I				
Oct 27	at USU				d Not I				
Nov 3	SDSU				d Not I				
Nov 10	at AFA				d Not I				
Nov 16	BSU				d Not I				
Nov 24	WYO		~		d Not I		~	•	~
TOTAL		0-0-0	0	0	0	1	6	0	6

2019									
Date	Opponent	C-A-I	Yds	TD	LG	Rush	Yds	TD	LG
Aug 31	SHSU				d Not P	'			
Sept 14	at ND	0-0-0	0	0	0	2	15	0	11
Sept 21	NMSU				d Not P				
Sept 28	at LIBERTY at SJSU				d Not P d Not P				
Oct 4 Oct 11	CSU				d Not P d Not P	'			
Oct 11 Oct 19	at WYO				d Not P				
Oct 26	HAW				d Not P				
Nov 2	at NEV				d Not P				
Nov 16	at BSU				d Not P				
Nov. 23	AFA	5-7-0	55	2	27	4	33	0	16
Nov 30	USU	10-21-2	107	2	30	22	115	2	22
TOTAL		15-28-2	162	4	30	28	163	2	22
2020	_								
Date Out 24	Opponent	C-A-I	Yds		LG	Rush	Yds	TD	LG
Oct 24	at CSU				Conte				
Oct 31 Nov 7	SJSU at HAW	2-6-1	39	0	d Not P 20	1ay 2	-8	0	0
Nov 14		17-32-1	- 39 195	0	42	16	-o 27	0	11
Nov 14	at AFA	23-42-1	221	0	49	8	13	0	12
Nov 26	at USU	11-21-1	63	0	15	13	70	Ő	17
Dec 5	WYO			•				-	-
Dec 12	FS								
TOTAL		53-91-4	508	0	49	39	102	0	17
CAREER		68-129-6	680	4	49	68	271	2	22
	Brandt Hugh	ies							
2019			
Date	Opponent		Yds	TD	LG	Rush	Yds	TD	LG
Aug 31	SHSU	12-29-0	218	0	51 d Not 0	1	-5	0	0
Sept 14 Sept 21	at ND NMSU				d Not P d Not P				
Sept 21	at LIBERTY				d Not P				
Oct 4	at SJSU				d Not P				
Oct 11	CSU				d Not P				
Oct 19	at WYO				d Not P				
Oct 26	HAW				d Not P				
Nov 2	at NEV			Di	d Not P	lay			
Nov 9	AFA			Di	d Not P	lay			
Nov 16	at BSU			Di	d Not P	lay			
Nov 30	USU								
TOTAL		12-29-0	218	0	51	1	-5	0	0
2020 Data	0	C A 1	Vela	TD	10	Duch	Vala	TD	10
Date Oct 24	Opponent at CSU	C-A-I	Yds		LG Conte	Rush	Yds	TD	LG
Oct 24 Oct 31	SJSU				d Not P				
Nov 7	at HAW				d Not P	'			
Nov 14	NEV				d Not P	'			
Nov 20	at AFA				d Not P				
Nov 26	at USU					.,			
Dec 5	WYO								
Dec 12	FS								
TOTAL		0-0-0	0	0	0	0	0	0	0
	h Chavez								
2020	0	 .		-	10	<u>.</u> .	~ .	-	
Date	Opponent at CSU	C-A-I	Yds			Rush	Yds	TD	LG
Oct 24 Oct 31	at CSU SJSU				o Conte d Not P				
Nov 7	at HAW				d Not P d Not P				
Nov 14	NEV				d Not P				
Nov 20	at AFA				d Not P				
Nov 26	at USU				d Not P	'			
Dec 5	WYO					.,			
Dec 12	FS								
TOTAL		0-0-0	0	0	0	0	0	0	0
	nor Genal								
2020	-					<u>.</u>			
Date	Opponent	C-A-I	Yds			Rush	Yds	TD	LG
Oct 24	at CSU				Conte				
Oct 31 Nov 7	SJSU at HAW				d Not P d Not P				
NOV 7 Nov 14	AT HAW NEV				d Not P d Not P				
Nov 14	at AFA				d Not P				
Nov 20	at USU	5-10-1	61	0	24	1 1	4	0	4
Dec 5	WYO			-		-	•		
Dec 12	FS								
TOTAL		5-10-1	61	0	24	1	4	0	4

THE UNIVERSITY OF NEW MEXICO

RB - #5 Da	aevon Vigilan	:							
2017 Date	Oppopent	Rush	Vdc	тп	16	Rec	Vdc	тр	16
Date Sept 2	Opponent ACU	<u>4</u>	Yds 3	<u>TD</u> 0	<u>LG</u> 4	0	<u>Yds</u> 0	<u>TD</u> 0	<u>LG</u> 0
Sept 9	NMSU		0		1 Not F		Ũ	Ũ	Ũ
Sept 14	at BSU				d Not F				
Sept 23	at Tulsa				d Not F	,			
Sept 30	AFA			Die	d Not F	lay			
Oct 14	at FS			Die	d Not F	lay			
Oct 20	CSU			Die	d Not F	lay			
Oct 28	at WYO			Die	d Not F	lay			
Nov 4	USU			Die	d Not F	lay			
Nov 11	TA&M				d Not F	,			
Nov 17	UNLV				d Not F	'			
Nov 24 TOTAL	at SDSU	4	3	Die 0	d Not F 4	Play 0	0	0	0
2018									
Date	Opponent	Rush	Yds	TD	LG	Rec	Yds	TD	LG
Sept 1	UIW	4	16	0	6	0	0	0	0
Sept 8	at WISC	2	14	0	13	0	0	0	0
Sept 15	at NMSU	1	0	0	0	0	0	0	0
Sept 29	LIBERTY	0	0	0	0	0	0	0	0
Oct 6	at UNLV	4	18	0	12	0	0	0	0
Oct 13	at CSU			Die	d Not F	Play			
Oct 20	FS			Die	d Not F	Play			
Oct 27	at USU	1	-1	0	0	2	27	0	24
Nov 3	SDSU	11	45	0	11	0	0	0	0
Nov 10	at AFA	12	67	1	24	1	4	0	4
Nov 16	BSU	7	23	1	8	0	0	0	0
Nov 24	WYO	1	3	0	3	Ő	0	0	0
TOTAL		43	185	2	24	3	31	0	24
2019	_					_			
Date	Opponent	Rush	Yds	TD	LG	Rec	Yds	TD	LG
Aug 31	SHSU	1	-1	0	0	0	0	0	0
Sept 14	at ND	3	19	0	15	1	0	0	0
Sept 21	NMSU	3	14	1	10	0	0	0	0
Sept 28	at LIBERTY	3	5	0	3	1	0	0	0
Oct 4	at SJSU	0	0	0	0	0	0	0	0
Oct 11	CSU	2	8	0	6	0	0	0	0
Oct 19	at WYO	0	0	0	0	0	0	0	0
Oct 26	HAW	0	0	0	0	1	6	0	6
Nov 2	at NEV	1	3	0	3	1	5	0	5
Nov 16	at BSU	4	5	0	5	0	0	0	0
Nov 23	AFA			Di	d Not F	Play			
Nov 30	USU			Di	d Not F	lay			
TOTAL		17	53	1	15	4	11	0	6
2020	0	Durch	V.I.	TD	10	D	V -1-	TD	
Date Oct 24	Opponent at CSU	Rush	Yds	TD	LG Conte	Rec	Yds	TD	LG
		5	19		9		0	0	٥
Oct. 31 Nov 7	SJSU at HAW		~	0	9 6	0 3	0 9	0	0 9
Nov 7 Nov 14	at HAW	1	0	0			9	U	3
Nov 14	NEV	'n	15		d Not F	,	0	^	^
Nov 20	at AFA	3	15	0	6 10	0	0	0	0
Nov 26	at USU	6	25	0	10	2	2	0	5
Dec 5	WYO FS								
Dec 12	FS	45	~-	•	40	-		~	~
total Career		15 78	65 305	0 3	10 24	5 12	11 53	0 0	9 24
RB - #6 Bı	ryson Carroll (spent 20	17 seas	son as	a qua	rterbac	k)		
2017								то	10
Date Sent 2	Opponent	Rush	105			Rec	105	TD	LG
Sept 2	ACU NMSU				d Not F d Not F				
Sept 9 Sept 14	at BSU				d Not F	,			
		1	10		100 F	o O	0	0	0
	at Tulsa	T	10	0			U	U	U
Sept 23	AFA				d Not F				
Sept 30	at FC				d Not F				
Sept 30 Oct 14	at FS				1 NIOT C	Play			
Sept 30 Oct 14 Oct 20	CSU								
Sept 30 Oct 14 Oct 20 Oct 28	CSU at WYO			Di	d Not F				
Sept 30 Oct 14 Oct 20 Oct 28 Nov 4	CSU at WYO USU			Die Die	d Not F d Not F	lay			
Sept 30 Oct 14 Oct 20 Oct 28 Nov 4 Nov 11	CSU at WYO USU TA&M			Die Die Die	d Not F d Not F d Not F	Play Play Play			
Sept 30 Oct 14 Oct 20 Oct 28 Nov 4 Nov 11 Nov 17	CSU at WYO USU TA&M UNLV			Die Die Die Die	d Not F d Not F d Not F d Not F d Not F	Play Play Play Play			
Sept 30 Oct 14 Oct 20 Oct 28 Nov 4	CSU at WYO USU TA&M	1	10	Die Die Die Die	d Not F d Not F d Not F	Play Play Play Play	0	0	0

ΠĹĿ	ШD	ĽĽ	<u>[]</u> ;	<u>l¦ł</u>	<u> </u>	iIU	<u>[!]</u> [ĬĿ	B	<u>'ƶ'</u> .	liila								
2018		_	-	-			_	-		RB - #34	Bobby Cole								
Date	Opponent UIW	Rush	Yds		LG d Not F	Rec	Yds	TD	LG	2018 Date	Opponent	Buch	Yds	TD	LG	Pac	Velo	TD	LG
Sept 1 Sept 8	at WISC				d Not F					Sept 1	UIW	Rush 0	0	0	0	<u>Rec</u> 0	<u>Yds</u> 0	0	0
Sept 15	at NMSU				d Not F					Sept 8	at WISC	0	0	0	0	0	0	0	0
Sept 29	LIBERTY				d Not F					Sept 0	at NMSU	Ū	0		l Not I		Ū	0	Ŭ
Oct 6	at UNLV				d Not F					Sept 29	LIBERTY				Not I	'			
Oct 13	at CSU				d Not F					Oct 6	at UNLV				Not I				
Oct 20	FS			Die	d Not F	lay				Oct 13	at CSU			Dic	l Not I	Play			
Oct 27	at USU			Die	d Not F	Play				Oct 20	FS			Dio	l Not l	Play			
Nov 3	SDSU				d Not F					Oct 27	at USU				Not I				
Nov 10	at AFA	_			d Not F	'	_	_		Nov 3	SDSU				Not I				
Nov 16	BSU	9	35	0	9	0	0	0	0	Nov 10	at AFA				Not I				
Nov 24 TOTAL	WYO	3 12	4 39	0 0	5 9	0 0	0 0	0 0	0 0	Nov 16 Nov 24	BSU WYO				l Not I I Not I				
			55	v	5	Ū	Ŭ	Ŭ	Ū	TOTAL	wie -	0	0	0	0	0	0	0	0
019 Date	Opponent	Rush	Yds	TD	LG	Rec	Yds	TD	LG	2019									
Aug 31	SHSU	Nush	Tus		d Not F		Tus		10	Date	Opponent	Rush	Yds	TD	LG	Rec	Yds	TD	LG
Sept 14	at ND	6	69	1	47	1	7	0	7	Aug 31	SHSU				Not I				
Sept 21	NMSU	9	38	0	10	1	5	0	5	Sept 14	at ND	1	37	1	37	0	0	0	0
Sept 28	at LIBERTY	13	61	0	11	0	0	0	0	Sept 21	NMSU	0	0	0	0	0	0	0	0
Oct 4	at SJSU	5	28	0	28	0	0	0	0	Sept 28	at LIBERTY	0	0	0	0	0	0	0	0
Oct 11	CSU	26	193	1	56	0	0	0	0	Oct 4	at SJSU	0	0	0	0	0	0	0	0
Oct 19	at WYO	12	55	0	15	0	0	0	0	Oct 11	CSU	0	0	0	0	0	0	0	0
Oct 26	HAW	8	10	0	4	0	0	0	0	Oct 19	at WYO	0	0	0	0	0	0	0	0
Nov 2	at NEV	4	9	0	5	0	0	0	0	Oct 26	HAW	1	1	0	1	0	0	0	0
Nov 16	at BSU	10	11	0	6	0	0	0	0	Nov 2	at NEV	0	0	0	0	0	0	0	0
Nov 23	AFA			Die	d Not F	riay				Nov 16	at BSU	3	21	0	13	0	0	0	0
Nov 30 TOTAL	USU	85	464	2	56	2	12	0	7	Nov 23 Nov 30	AFA USU	11 11	58 72	1 0	9 25	0 0	0 0	0 0	0 0
IUIAL		65	404	2	30	2	12	U	'	TOTAL	030	27	189	1	37	0	Ő	0	0
2020				-				-											
Date	Opponent at CSU	Rush	Yds	TD	LG	Rec	Yds	TD	LG	2020 Data	0	Duch	Vala	тр	10	Dee	Vala	TD	10
Oct 24 Oct. 31	at CSU SJSU	8	8	0	Conte 8	3	40	0	15	Date Oct 24	Opponent at CSU	Rush	Yds	TD	LG Conte	Rec	Yds	TD	LG
Nov 7	at HAW	2	8 10	0	6	3	40 34	0	15	Oct 24 Oct. 31	SJSU	8	40	0	19	0	0	0	0
Nov 14	NEV	1	2	0	2	2	2	0	2	Nov 7	at HAW	14	96	0	30	0	0	0	0
Nov 20	at AFA	0	0	Ő	0	0	0	Ő	0	Nov 14	NEV	17	90	1	17	3	22	0	9
Nov 26	at USU	5	62	0	37	1	3	0	3	Nov 20	at AFA	6	29	0	9	0	0	0	0
Dec 5	WYO									Nov 26	at USU	12	24	0	8	0	0	0	0
Dec 12	FS									Dec 5	WYO								
TOTAL		16	82	0	37	9	79	0	19	Dec 12	FS								
CAREER		114	595	2	56	11	91	0	19	TOTAL CAREER		57 84	279 468	0 1	30 37	3 3	22 22	0 0	9 9
	Chad Alexand	er										•		-		-		-	-
2019 Doto	0	Duch	Vala	TD	10	Dee	Vala	TD	10		dal Taylor								
Date	Opponent	Rush	Yds		LG d Not F	Rec	ras	TD	LG	2020 Data	Onnonont	Buch	Velo	то	16	Pac	Velo	TD	16
Aug 31 Sept 14					d Not F	'				Date	Opponent at CSU	Rush	tus	TD	Cont	Rec	Yds	<u></u>	LG
Sept 14		0	0	0	0	0	0	0	0	Oct. 31					Not I				
	at LIBERTY	0	0	0	0	0	0	0	0	Nov 7	at HAW				Not				
Oct 4	at SJSU	0	Ő	0	Ő	Ő	0	Ő	0	Nov 14					Not I				
Oct 11	CSU	Ũ	Ũ		d Not F		•	Ũ	Ũ	Nov 20	at AFA				Not I				
Oct 19	at WYO				d Not F					Nov 26	at USU				Not I				
Oct 26	HAW			Die	d Not F	Play				Dec 5	WYO								
Nov 2	at NEV			Die	d Not F	Play				Dec 12	FS								
Nov 16	at BSU			Die	d Not F	Play				TOTAL		0	0	0	0	0	0	0	0
Nov 23	AFA	5	25	0	7	0	0	0	0										
Nov 30	USU	-			d Not F			•	•		Jace Taylor								
TOTAL		5	25	0	7	0	0	0	0	2020 Data	Onnonont	Duch	Velo	то	16	Pac	Yds	TD	LG
2020										Date Oct 24	Opponent at CSU	Rush	tus	TD	Cont	Rec	tus	10	10
Date	Opponent	Rush	Vdc	тр	16	Rec	Yds	TD	16	Oct. 31		0	0	0	0	0	0	0	0
Oct 24	at CSU	RUSII	Tus		Conte		Tus	10	10	Nov 7	at HAW	0	0	0	0	0	0	0	0
Oct. 31	SJSU	0	0	0	0	0	0	0	0	Nov 14	NEV	0	0	0	0	0	0	0	0
Nov 7	at HAW	0	Ū		d Not F		Ū	Ũ	0	Nov 20	at AFA	0	0	0	0	0	0	0	Ő
Nov 14	NEV	2	11	0	9	1	-1	0	0	Nov 26	at USU	ů 0	0	0	0	0	Ő	0	Ő
Nov 20	at AFA	0	0	0	0	4	11	0	6	Dec 5	WYO	-	-	-	-	-	•	-	-
Nov 26	at USU	0	0	0	0	0	0	0	0	Dec 12									
Dec 5	WYO									TOTAL		0	0	0	0	0	0	0	0
Dec 12	FS									CAREER		0	0	0	0	0	0	0	0
TOTAL		2	11	0	9	5	10	0	6										
CAREER		7	36	0	9	5	10	0	6	WR - #4 2020	Bobby Woode	n							
RB - #25	Nathaniel Jon	es								Date	Opponent	Rush	Yds	TD	LG	Rec	Yds	TD	LG
2020										Oct 24	at CSU				Cont				
2020	Opponent	Rush	Yds				Yds	TD	LG	Oct. 31		0	0	0	0	0	0	0	0
Date	at CSU				Conte					Nov 7	at HAW	0	0	0	0	0	0	0	0
Date Oct 24				Dio	d Not F	Play				Nov 14	NEV	1	2	0	2	0	0	0	0
Date Oct 24 Oct. 31	SJSU										-+ ^ - ^								
Date Oct 24 Oct. 31 Nov 7	SJSU at HAW	13	96	1	41	0	0	0	0	Nov 20	at AFA	0	0	0	0	2	11	0	7
Date Oct 24 Oct. 31 Nov 7 Nov 14	SJSU at HAW NEV	5	11	0	7	0	0	0	0	Nov 26	at USU	0	0 0	0 0	0 0	2 0	11 0	0 0	7 0
Date Oct 24 Oct. 31 Nov 7 Nov 14 Nov 20	SJSU at HAW NEV at AFA	5 6	11 29	0 0	7 9	0 0	0 0	0 0	0 0	Nov 26 Dec 5	at USU WYO								
Date Oct 24 Oct. 31 Nov 7 Nov 14 Nov 20 Nov 26	SJSU at HAW NEV at AFA at USU	5	11	0	7	0	0	0	0	Nov 26 Dec 5 Dec 12	at USU WYO	0	0	0	0	0	0	0	0
Date Oct 24 Oct. 31 Nov 7 Nov 14 Nov 20	SJSU at HAW NEV at AFA at USU WYO	5 6	11 29	0 0	7 9	0 0	0 0	0 0	0 0	Nov 26 Dec 5	at USU WYO								

Anselem Ume	h							
Opponent	Rush	Yds	TD	LG	Rec	Yds	TD	LG
ACU	0	0	0	0	0	0	0	0
NMSU	0	0	0	0	0	0	0	0
at BSU	0	0	0	0	1	14	1	14
at Tulsa	0	0	0	0	0	0	0	0
	0	0	0	0	0	0	0	0
								23
	0	0				0	0	0
								0
								0
at SDSU								0
	0	0	0	0	3	59	1	23
Opponent	Rush	Yds	TD	LG	Rec	Yds	TD	LG
								37
								11
at NMSU						28	0	22
LIBERTY	0	0	0	0	1	6	0	6
at UNLV	0	0	0	0	1	26	1	26
at CSU	0	0	0	0	2	66	0	52
FS	0	0	0	0	2	44	0	26
	0	0				12	1	12
								56
								0
WIU								0 56
	-	-	•	-			-	- (
Opponent	Rush	Yds	TD	LG	Rec	Yds	TD	LG
								9
								0
								17
								0
	U	U				С	U	5
					'			
								8
								40
							0	30
at BSU	0	0	0	0	3	31	0	11
AFA	0	0	0	0	1	5	0	5
USU	0	0	0	0	1	16	0	16
	0	0	0	0	21	272	0	40
Opponent	Rush	Yds	TD	LG	Rec	Yds	TD	LG
at CSU	~	~				~	~	
	U	U				U	U	0
NEV			Dio	d Not F	Play			
at AFA	0	0	0	0	1	12	0	12
at USU	0	0	0	0	1	9	0	9
WYO								
FS								
	0	0	0	0	2	21	0	12
	Ō	Ō	Ō	0	42	668	3	56
Jordan Kress								
					-		_	
								LG
								47
at ND	0	0	0	0	0	0	0	0
NMSU	0	0	0	0	3	122	2	55
at LIBERTY	0	0	0	0	0	0	0	0
at SJSU	0	0	0	0	2	46	1	34
								0
								28
								59
								26
at BSU	0	0	0	0	4	41	0	26
AFA	0	0	0	0	3	24	1	13
USU	0	0	0	0	3	16	1	7
	ŏ	Ő	Ő	Ő	28	530	6	59
	Ū	Ū					-	
	U	Ū					-	
	NMSU at BSU at Tulsa AFA at FS CSU at WYO USU TA&M UNLV at SDSU UNUV at SDSU at SDSU at NMSU LIBERTY at UNLV at CSU FS at USU SDSU at AFA BSU WYO Opponent SHSU at AFA BSU WYO OPPONENT AT SJSU CSU at WYO HAW at NEV at AFA at USU SJSU at AFA USU SJSU at HAW NMSU at AFA at SJSU CSU at AFA at SJSU CSU at WYO HAW at NEV at AFA at USU SJSU at HAW NEV at LIBERTY at SJSU CSU at USU SJSU at LIBERTY at SJSU CSU at WYO HAW at ND NMSU at LIBERTY at SJSU CSU at WYO HAW AT SJSU CSU at WYO HAW AT SJSU CSU AFA AT SJSU CSU AT AFA AT AT SJSU CSU AT AT A	ACU0NMSU0at BSU0at FS0CSU0at WYO0at WYO0TA&M0UNU0at SDSU0TA&M0UNLV0at SDSU0at WISC0at MISU0at MISU0at MISU0at MISU0at MISU0at MISU0at MISU0at UNLV0at SUSU0BSU0at USU0BSU0at USU0BSU0at SISU0at ND0At ND0at SISU0at SISU0at SISU0at SISU0at AFA0USU0at SISU0at AFA0USU0at SISU0at HAW0at SISU0wYO0brown0at AFA0at SISU0at AFA0at SISU0at AFA0at AFA0at SISU0at AFA0at AFA0at SISU0at AFA0at SISU0at AFA0at ND0at AFA0at AF	ACU00NMSU00at BSU00at Tulsa00at FS00at FS00at WYO00TA&M00USU00at SDSU00at SDSU00at WYO00at SDSU00at MSU00at MISU00at MISU00at MISU00at MISU00at MISU00at SISU00at USU00SISU00bSU00at NSU00at SISU00at SISU00at SISU00at SISU00at SISU00at SISU00at SISU00at AFA00at SISU00at SISU00at SISU00at SISU00at AFA00at SISU00at SISU00at SISU00at AFA00at SISU00at SISU00at AFA00at SISU00at SISU00 <t< td=""><td>ACU000NMSU000at BSU000at Tulsa000at FS000at FS000at WYO000TA&M000TA&M000at SDSU000at SDSU000at WIC000at MNSU000at MISU000at MISU000at MISU000at MISU000at MISU000at SISU000bSU000at AFA000bSU000at ND000bSU000at NSU000at NSU000at ND000at ND000at ND000at ND000at SISU000at AFA000at ND000at ND000at ND000at ND000at ND000at ND000A</td><td>ACU0000NMSU0000at BSU0000at Tulsa0000at FS0000at WYO0000TA&M0000TA&M0000USU0000TA&M0000USU0000at MYO0000at DSU0000at MNSU0000at MNSU0000at MNSU0000at SU0000at SU0000at SU0000SISU0000at AFA0000BSU0000at ND0000at SISU0000at SISU0000at SISU0000at SISU0000at SISU0000at SISU0000at SISU0000at SISU0000at SISU0000<tr< td=""><td>ACU000000NMSU0000000at BSU0000000AFA0000000at WYODid NUT Playat WYO0000TA&M0000000TA&M0000000at WYO0000000TA&M00000000at SDSU000000000at MNSU00000011<</td><td>ACU0000000NMSU00000000at BSU00000000AFA00000000at WYODid NOT PI>TI14at WYO0000000TA&M0000000USU0000000at WYO0000000TA&M0000000at SDSU00000228UIW00000228IBERTY00000116at CSU00000112at AFA0000000BSU00000000MYO00000000MYO00000000MYO00000000MYO00000000MYO00000000MYO<!--</td--><td>ACU000000000NMSU00000000000at Tuisa00000000000AFA000000000000at Tuisa0000000000000at WYODid Not PlayUIN NOT Play00<</td></td></tr<></td></t<>	ACU000NMSU000at BSU000at Tulsa000at FS000at FS000at WYO000TA&M000TA&M000at SDSU000at SDSU000at WIC000at MNSU000at MISU000at MISU000at MISU000at MISU000at MISU000at SISU000bSU000at AFA000bSU000at ND000bSU000at NSU000at NSU000at ND000at ND000at ND000at ND000at SISU000at AFA000at ND000at ND000at ND000at ND000at ND000at ND000A	ACU0000NMSU0000at BSU0000at Tulsa0000at FS0000at WYO0000TA&M0000TA&M0000USU0000TA&M0000USU0000at MYO0000at DSU0000at MNSU0000at MNSU0000at MNSU0000at SU0000at SU0000at SU0000SISU0000at AFA0000BSU0000at ND0000at SISU0000at SISU0000at SISU0000at SISU0000at SISU0000at SISU0000at SISU0000at SISU0000at SISU0000 <tr< td=""><td>ACU000000NMSU0000000at BSU0000000AFA0000000at WYODid NUT Playat WYO0000TA&M0000000TA&M0000000at WYO0000000TA&M00000000at SDSU000000000at MNSU00000011<</td><td>ACU0000000NMSU00000000at BSU00000000AFA00000000at WYODid NOT PI>TI14at WYO0000000TA&M0000000USU0000000at WYO0000000TA&M0000000at SDSU00000228UIW00000228IBERTY00000116at CSU00000112at AFA0000000BSU00000000MYO00000000MYO00000000MYO00000000MYO00000000MYO00000000MYO<!--</td--><td>ACU000000000NMSU00000000000at Tuisa00000000000AFA000000000000at Tuisa0000000000000at WYODid Not PlayUIN NOT Play00<</td></td></tr<>	ACU000000NMSU0000000at BSU0000000AFA0000000at WYODid NUT Playat WYO0000TA&M0000000TA&M0000000at WYO0000000TA&M00000000at SDSU000000000at MNSU00000011<	ACU0000000NMSU00000000at BSU00000000AFA00000000at WYODid NOT PI>TI14at WYO0000000TA&M0000000USU0000000at WYO0000000TA&M0000000at SDSU00000228UIW00000228IBERTY00000116at CSU00000112at AFA0000000BSU00000000MYO00000000MYO00000000MYO00000000MYO00000000MYO00000000MYO </td <td>ACU000000000NMSU00000000000at Tuisa00000000000AFA000000000000at Tuisa0000000000000at WYODid Not PlayUIN NOT Play00<</td>	ACU000000000NMSU00000000000at Tuisa00000000000AFA000000000000at Tuisa0000000000000at WYODid Not PlayUIN NOT Play00<

THE UNIVERSITY OF NEW MEXICO

30 155 1 41 0 0 0 0

TOTAL/CAREER

INDIVIDUAL (AAREER (AAMEBYEAAME

Ш			(Li	ш	99	ЦĊ			+L
2020									
Date	Opponent	Rush	Yds	TD	LG	Rec	Yds	TD	LG
Oct 24	at CSU				o Conte				
Oct. 31	SJSU	2	9	0	5	3	27	0	13
Nov 7	at HAW	0	0	0	0	3	93	2	52
Nov 14	NEV	0	0	0	0	2	50	0	40
Nov 20	at AFA	0	0	0	0	4	54	0	16
Nov 26	at USU			Die	d Not F	Play			
Dec 5	WYO								
Dec 12	FS								
TOTAL		2	9	0	5	12	224	2	40
CAREER		2	9	0	5	40	754	8	59
	L Cedric Patters	son III							
2018 Data	0	Duch	Vala	TD	10	Dee	Vala	TD	
Date	Opponent	Rush	Yds		LG	Rec	Yds	10	LG
Sept 1	UIW				d Not F				
Sept 8	at WISC				d Not F				
Sept 15	at NMSU				d Not F				
Sept 29	LIBERTY				d Not F				
Oct 6	at UNLV				d Not I	'			
Oct 13	at CSU				d Not F				
Oct 20	FS				d Not F	'			
Oct 27	at USU	0	0	0	0	0	0	0	0
Nov 3	SDSU				d Not F	'			
Nov 10	at AFA	0	0	0	0	0	0	0	0
Nov 16	BSU			Die	d Not F	Play			
Nov 24	WYO	0	0	0	0	0	0	0	0
TOTAL		0	0	0	0	0	0	0	0
2019	_					_			
Date	Opponent	Rush	Yds	TD	LG	Rec	Yds	TD	LG
Aug 31	SHSU	0	0	0	0	0	0	0	0
Sept 14	at ND	0	0	0	0	0	0	0	0
Sept 21	NMSU	0	0	0	0	2	72	1	62
Sept 28	at LIBERTY	0	0	0	0	1	22	0	22
Oct 4	at SJSU	0	0	0	0	1	38	1	38
Oct 11	CSU	0	0	0	0	0	0	0	0
Oct 19	at WYO	0	0	0	0	0	0	0	0
Oct 26	HAW	0	0	0	0	1	7	0	7
Nov 2	at NEV	0	0	0	0	0	0	0	0
Nov 16	at BSU	0	0	0	0	0	0	0	0
Nov 23	AFA	2	1	0	5	2	29	0	15
Nov 30	USU	0	0	0	0	1	30	0	30
TOTAL		2	1	0	5	8	198	2	62
2020	0	Durch	v	TD		D	v	TO	
Date	Opponent at CSU	Rush	Yds	TD	LG	Rec	Yds	TD	LG
Oct 24	at CSU	•	•		Conte		20	4	20
Oct. 31	SJSU	0	0	0	0	1	39	1	39
Nov 7	at HAW	0	0	0	0	0	0	0	0
Nov 14	NEV	0	0	0	0	0	0	0	0
Nov 20	at AFA	0	0	0	0	2	6	0	5
Nov 26	at USU	0	0	0	0	3	37	0	20
Dec 5	WYO								
Dec 12	FS	-	-						
TOTAL		0	0	0	0	6	82	1	39
CAREER		2	1	0	5	14	280	3	62
MD #44	T								
	Tye Moore								
2020 Date	Onnonont	Duch	Vala	TD	10	Dee	Yds	TD	
	Opponent at CSU	Rush	tus			Rec	tus	TD	LG
Oct 24	at CSU				Conte				
Oct. 31	SJSU				d Not I				
Nov 7	at HAW				d Not I				
Nov 14	NEV				d Not I				
Nov 20	at AFA				d Not I	'			
Nov 26	at USU			Die	d Not I	Play			
Dec 5	WYO								
Dec 12	FS	-	-	-		-	-	-	
TOTAL		0	0	0	0	0	0	0	0
CAREER		0	0	0	0	0	0	0	0

WR - #17 2019	7 Emmanuel Lo	gan-Gree	ene						
Date	Opponent	Rush	Yds	TD	LG	Rec	Yds	TD	LG
Aug 31	SHSU	0	0	0	0	0	0	0	0
Sept 14	at ND				d Not P				
Sept 21 Sept 28	NMSU at LIBERTY	0 0	0 0	0 0	0 0	0 1	0 4	0 0	0 4
Oct 4	at SJSU	1	6	0	6	0	4 0	0	0
Oct 11	CSU	0	0	0	0	1	8	0	8
Oct 19	at WYO	1	1	0	1	3	28	0	13
Oct 26	HAW	0	0	0	0	4	34	0	14
Nov 2 Nov 16	at NEV at BSU	0 0	0	0	0 0	4	54	0	21
Nov 16 Nov 23	AFA	1	0 6	0 0	6	5 1	60 5	0 0	17 8
Nov 30	USU	1	3	0	3	0	0	0	0
TOTAL		4	16	0	6	19	193	0	21
2020									
Date	Opponent	Rush	Yds		LG		Yds	TD	LG
Oct 24	at CSU	2			Conte		47	~	24
Oct. 31 Nov 7	SJSU at HAW	3 1	4 8	0 0	3 8	6 7	47 52	0 0	21 19
Nov 14	NEV	1	6	0	6	5	56	0	18
Nov 20	at AFA	1	4	0	4	3	64	0	49
Nov 26	at USU	1	-8	0	0	2	3	0	5
Dec 5	WYO								
Dec 12 TOTAL	FS	,	10	•				•	21
CAREER		6 10	10 26	0 0	8 8	23 42	222 415	0 0	21 21
WR - #18	3 Jonah Leyva								
2019 Date		Duch	۲۰۱ -	TD	16	Par	-4۷	тр	16
Date Aug 31	Opponent SHSU	Rush	Yds	TD Die	LG d Not P	Rec lav	Yds	TD	LG
Sept 14	at ND				d Not P				
Sept 21	NMSU				d Not P				
Sept 28	at LIBERTY				d Not P				
Oct 4	at SJSU				d Not P				
Oct 11 Oct 19	CSU at WYO				d Not P d Not P				
Oct 19	HAW				d Not P				
Nov 2	at NEV				d Not P				
Nov 16	at BSU				d Not P				
Nov 23	AFA				d Not P				
Nov 30	USU	•	•		d Not P		•	•	•
TOTAL		0	0	0	0	0	0	0	0
2020									
Date	Opponent	Rush	Yds		LG	Rec	Yds	TD	LG
Oct 24 Oct. 31	at CSU SJSU				o Conte d Not P				
Nov 7	at HAW				d Not P				
Nov 14	NEV				d Not P				
Nov 20	at AFA			Dio	d Not P	lay			
Nov 26	at USU			Dio	d Not P	lay			
Dec 5	WYO ES								
Dec 12 TOTAL	FS	0	0	0	0	0	0	0	0
CAREER		0	Ö	Ö	Ö	0	Ö	Ő	Ö
#28 - Jos	h Foley								
#28 - JOS WR - #20									
Date	Opponent	Rush	Yds	TD	LG	Rec	Yds	TD	LG
Oct 24	at CSU				o Conte				
Oct. 31					d Not P				
Nov 7 Nov 14	at HAW NEV				d Not P d Not P				
	at AFA				d Not P				
	at USU			21		-,			
Dec 5	WYO								
Dec 12	FS								
TOTAL CAREER		0 0	0 0	0 0	0 0	0 0	0 0	0 0	0 0
	han Wachingt-		v	J	Ū	v	v	5	Ū
2020	han Washingto					_			
Date Oct 24	Opponent at CSU	Rush	Yds		LG Conte	Rec	Yds	TD	LG
Oct 24 Oct. 31					d Not P				
	at HAW				d Not P				
Nov 14	NEV				d Not P				
Nov 20					d Not P				
Nov 26	at USU			Dio	d Not P	lay			
Dec 5 Dec 12	WYO FS								
TOTAL/C		0	0	0	0	0	0	0	0

THE UNIVERSITY OF NEW MEXICO

1A/D #00	Buan Corner								
2020	Ryan Cosper								
Date	Opponent	Rush	Yds	TD	LG	Rec	Yds	TD	LG
Oct 24	at CSU			No	Conte				
Oct. 31	SJSU			Dic	l Not F	lay			
Nov 7	at HAW			Dic	l Not F	lay			
Nov 14	NEV			Dic	l Not F	lay			
Nov 20	at AFA			Dic	l Not F	lay			
Nov 26	at USU			Dic	l Not F	lay			
Dec 5	WYO								
Dec 12	FS								
TOTAL		0	0	0	0	0	0	0	0
CAREER		0	0	0	0	0	0	0	0
	Elijah Queen								
2020 Date	Opponent	Buch	Yds	TD	LG	Rec	Yds	TD	LG
Oct 24	at CSU	Rush	Tus		Conte		103	10	10
Oct. 31	SJSU	0	0	0	0	0	0	0	0
Nov 7	at HAW	0	0	0	0	0	0	0	0
Nov 14	NEV	0	0	0	0	0	0	0	0
Nov 20	at AFA	0	0		l Not F		0	0	0
Nov 26	at USU	0	0	0	0	0	0	0	0
Dec 5	WYO	Ũ	Ũ	Ŭ	Ũ	ů	Ũ	Ũ	Ũ
Dec 12	FS								
TOTAL	-	0	0	0	0	0	0	0	0
CAREER		Ō	Ō	Ō	Ō	Ō	Ō	0	Ō
WR - #82	Austin Erickso	n							
2020									
Date	Opponent	Rush	Yds	TD	LG	Rec	Yds	TD	LG
Oct 24	at CSU			No	Conte	st			
Oct. 31	SJSU			Dic	l Not F	lay			
Nov 7	at HAW			Dic	l Not F	lay			
Nov 14	NEV				l Not F				
Nov 20	at AFA			Dic	Not F	lay			
Nov 26	at USU			Dic	l Not F	lay			
Dec 5	WYO								
Dec 12	FS								
TOTAL		0	0	0	0	0	0	0	0
CAREER		0	0	0	0	0	0	0	0
				-	v	•		-	•
					Ū	•		-	•
	Blake Wells			-	Ū	•		-	•
2020	_	Ruch	Vds						
2020 Date	Opponent	Rush	Yds	TD	LG	Rec	Yds	TD	
2020 Date Oct 24	Opponent at CSU	Rush	Yds	TD No	LG Conte	Rec			
2020 Date Oct 24 Oct. 31	Opponent at CSU SJSU	Rush	Yds	TD No Dic	LG Conte Not F	Rec est lay			
2020 Date Oct 24 Oct. 31 Nov 7	Opponent at CSU		Yds 0	TD No Dic Dic	LG Conte Not F	Rec est lay lay	Yds	TD	LG
2020 Date Oct 24 Oct. 31 Nov 7 Nov 14	Opponent at CSU SJSU at HAW NEV	Rush 0		TD No Dic Dic 0	LG Conte Not F Not F 0	Rec Ist Iay Iay 0			
2020 Date Oct 24 Oct. 31 Nov 7	Opponent at CSU SJSU at HAW NEV at AFA			TD No Dic Dic O Dic	LG Conte Not F Not F 0 Not F	Rec est elay elay 0 elay	Yds	TD	LG
2020 Date Oct 24 Oct. 31 Nov 7 Nov 14 Nov 20	Opponent at CSU SJSU at HAW NEV			TD No Dic Dic O Dic	LG Conte Not F Not F 0	Rec est elay elay 0 elay	Yds	TD	LG
2020 Date Oct 24 Oct. 31 Nov 7 Nov 14 Nov 20 Nov 26 Dec 5	Opponent at CSU SJSU at HAW NEV at AFA at USU WYO			TD No Dic Dic O Dic	LG Conte Not F Not F 0 Not F	Rec est elay elay 0 elay	Yds	TD	LG
2020 Date Oct 24 Oct. 31 Nov 7 Nov 14 Nov 20 Nov 26	Opponent at CSU SJSU at HAW NEV at AFA at USU			TD No Dic Dic O Dic	LG Conte Not F Not F 0 Not F	Rec est elay lay 0 elay elay	Yds	TD	LG
2020 Date Oct 24 Oct. 31 Nov 7 Nov 14 Nov 20 Nov 26 Dec 5 Dec 12	Opponent at CSU SJSU at HAW NEV at AFA at USU WYO	0	0	TD No Dic Dic O Dic Dic	LG Conte Not F Not F Not F Not F	Rec est elay elay 0 elay	Yds 0	<u>тр</u> 0	<u>LG</u> 0
2020 Date Oct 24 Oct. 31 Nov 7 Nov 14 Nov 20 Nov 26 Dec 5 Dec 12 TOTAL	Opponent at CSU SJSU at HAW NEV at AFA at USU WYO	0	0	TD No Dic Dic Dic Dic Dic	LG Conte Not F Not F Not F Not F	Rec est elay elay elay elay elay	Yds 0 0	0 0	LG 0 0
2020 Date Oct 24 Oct. 31 Nov 7 Nov 14 Nov 20 Nov 26 Dec 5 Dec 12 TOTAL CAREER WR - #87	Opponent at CSU SJSU at HAW NEV at AFA at USU WYO	0 0 0	0	TD No Dic Dic Dic Dic Dic	LG Conte Not F Not F Not F Not F	Rec est elay elay elay elay elay	Yds 0 0	0 0	LG 0 0
2020 Date Oct 24 Oct. 31 Nov 7 Nov 14 Nov 20 Nov 26 Dec 5 Dec 12 TOTAL CAREER WR - #87 2020	Opponent at CSU SJSU at HAW NEV at AFA at USU WYO FS Austin Erickso	0 0 0	0 0 0	TD No Dic Dic Dic Dic Dic	LG Conte I Not F I Not F O Not F I Not F O O	Rec ist ilay 0 ilay ilay 0 0 0	Yds 0 0 0	TD 0 0	_LG 0 0
2020 Date Oct 24 Oct. 31 Nov 7 Nov 14 Nov 20 Nov 26 Dec 5 Dec 12 TOTAL CAREER WR - #87 2020 Date	Opponent at CSU SJSU at HAW NEV at AFA at USU WYO FS Austin Erickso Opponent	0 0 0	0 0 0	TD No Dic Dic Dic Dic Dic TD	LG Conte I Not F I Not F I Not F 0 0 0	Rec Ist Iay Iay Iay Iay O O O	Yds 0 0 0	TD 0 0	_LG 0 0
2020 Date Oct 24 Oct. 31 Nov 7 Nov 14 Nov 20 Nov 26 Dec 5 Dec 12 TOTAL CAREER WR - #87 2020 Date Oct 24	Opponent at CSU SJSU at HAW NEV at AFA at USU WYO FS Austin Erickso Opponent at CSU	0 0 0 n <u>Rush</u>	0 0 0 Yds	TD No Dic Dic Dic Dic Dic Dic Dic Dic Dic Dic	LG Conte I Not F I Not F I Not F 0 0 0 0	Rec est lay lay lay lay day 0 0 0 Rec est	Yds 0 0 Yds	TD 0 0 0 TD	LG 0 0 LG
2020 Date Oct 24 Oct. 31 Nov 7 Nov 20 Nov 26 Dec 5 Dec 12 TOTAL CAREER WR - #87 2020 Date Oct 24 Oct. 31	Opponent at CSU SJSU at HAW NEV at AFA at USU WYO FS Austin Erickso Opponent at CSU SJSU	0 0 0 n <u>Rush</u>	0 0 0 Yds	TD No Dic Dic Dic Dic Dic Dic Dic Dic Dic Dic	LG Conte I Not F I Not F 0 I Not F I Not F 0 0 0 0 0 0 0 0 0 0 0	Rec est lay lay lay lay day day day day day day day day day d	Yds 0 0 0 72	TD 0 0 0 0 1	LG 0 0 0 1 46
2020 Date Oct 24 Oct. 31 Nov 7 Nov 14 Nov 20 Dec 5 Dec 12 TOTAL CAREER WR - #87 2020 Date Oct 24 Oct. 31 Nov 7	Opponent at CSU SJSU at HAW NEV at AFA at USU WYO FS Austin Erickso Opponent at CSU SJSU at HAW	0 0 0 <u>n</u> <u>Rush</u> 0 0	0 0 0 Yds 0	TD No Dic Dic Dic Dic Dic Dic Dic Dic Dic Dic	LG Conte I Not F I Not F 0 I Not F I Not F 0 0 0 0 0 Conte 0 0	Rec lay lay lay lay lay 0 0 0 0 Rec sst 3 2	Yds 0 0 7 2 27	TD 0 0 0 0 1 0	LG 0 0 0 LG 46 20
2020 Date Oct 24 Oct 31 Nov 7 Nov 14 Nov 20 Nov 26 Dec 5 Dec 12 TOTAL CAREER WR - #87 2020 Date Oct 24 Oct 31 Nov 7 Nov 14 Nov 20 Nov 26 Dec 5 Dec 12 TOTAL CAREER	Opponent at CSU SISU at HAW NEV at AFA at USU WYO FS Austin Erickso Opponent at CSU SISU at HAW NEV	0 0 n <u>Rush</u> 0 0	0 0 0 Yds	TD No Dic	LG Conte I Not F 0 I Not F 0 0 0 0 Conte 0 0 0	Rec tst tlay 0 lay lay 0 0 0 0 0 0 0 0 0 0 0 0 0 0 0 0 0 0 0	Yds 0 0 0 7 2 27 49	TD 0 0 0 0 0 1 0 0	LG 0 0 0 LG 46 20 42
2020 Date Oct 24 Oct. 31 Nov 7 Nov 14 Nov 20 Nov 26 Dec 5 Dec 12 TOTAL CAREER WR - #87 2020 Date Oct 24 Oct. 31 Nov 7 Nov 14 Nov 70 Nov 14 Nov 20 Date Oct 24 Oct. 31 Nov 7 Nov 14 Nov 20 Dec 5 Dec 12 TOTAL CAREER	Opponent at CSU SJSU at HAW NEV at AFA at USU WYO FS Austin Erickso Opponent at CSU SJSU at HAW NEV at AFA	0 0 n <u>Rush</u> 0 0 0	0 0 0 Yds 0 0 0 0	TD No Dic Dic Dic Dic Dic Dic Dic Dic Dic Dic	LG Conte I Not F 0 I Not F Not F 0 0 0 Conte 0 0 0 0	Rec tst lay 0 lay 0 0 0 0 8 c 2 2 4	Yds 0 0 0 7 2 27 49 47	TD 0 0 0 0 0 1 0 0 0 0	LG 0 0 0 LG 46 20 42 14
2020 Date Oct 24 Oct. 31 Nov 7 Nov 14 Nov 20 Nov 26 Dec 12 TOTAL CAREER WR - #87 2020 Date Oct 24 Oct. 31 Nov 7 Nov 14 Nov 20 Nov 2	Opponent at CSU SJSU at HAW NEV at AFA at USU WYO FS Austin Erickso Opponent at CSU SJSU at HAW NEV at AFA at USU	0 0 n <u>Rush</u> 0 0	0 0 0 Yds	TD No Dic	LG Conte I Not F 0 I Not F 0 0 0 0 Conte 0 0 0	Rec tst tlay 0 lay lay 0 0 0 0 0 0 0 0 0 0 0 0 0 0 0 0 0 0 0	Yds 0 0 0 7 2 27 49	TD 0 0 0 0 0 1 0 0	LG 0 0 0 LG 46 20 42
2020 Date Oct 24 Oct. 31 Nov 74 Nov 20 Nov 26 Dec 5 Dec 12 TOTAL CAREER WR - #87 2020 Date Oct 24 Oct. 31 Nov 7 Nov 14 Nov 7 Nov 10 Nov 7 Nov 14 Nov 20 Nov 20 Nov 20 Date Date Oct 24 Oct. 31 Nov 7 Nov 14 Nov 20 Nov	Opponent at CSU SJSU at HAW NEV at AFA at USU WYO FS Austin Erickso Opponent at CSU SJSU at HAW NEV at AFA at USU WYO	0 0 n <u>Rush</u> 0 0 0	0 0 0 Yds 0 0 0 0	TD No Dic Dic Dic Dic Dic Dic Dic Dic Dic Dic	LG Conte I Not F 0 I Not F Not F 0 0 0 Conte 0 0 0 0	Rec tst lay 0 lay 0 0 0 0 8 c 2 2 4	Yds 0 0 0 7 2 27 49 47	TD 0 0 0 0 0 1 0 0 0 0	LG 0 0 0 LG 46 20 42 14
2020 Date Oct 24 Oct. 31 Nov 7 Nov 14 Nov 20 Nov 26 Dec 12 TOTAL CAREER WR - #87 2020 Date Oct 24 Oct. 31 Nov 7 Nov 14 Nov 20 Nov 2	Opponent at CSU SJSU at HAW NEV at AFA at USU WYO FS Austin Erickso Opponent at CSU SJSU at HAW NEV at AFA at USU	0 0 n 0 0 0 0 0 0 0 0 0 0	0 0 7 4 0 0 0 0 0 0 0	TD No Dic Dic Dic Dic Dic Dic Dic Dic Dic No O O Dic	LG Conte Not F Not F Not F Not F Not F Not F 0 0 0 0 0 0 0 0 0 0	Rec st lay 'lay 0 lay 'lay 0	Yds 0 0 72 27 49 47 55	TD 0 0 0 0 0 0 1	LG 0 0 0 1 4 6 20 42 14 28
2020 Date Oct 24 Oct. 31 Nov 7 Nov 14 Nov 20 Nov 26 Dec 5 Dec 12 TOTAL CAREER WR - #87 2020 Date Oct 24 Oct. 31 Nov 7 Nov 14 Nov 20 Date Dct 24 Oct. 31 Nov 7 Nov 14 Nov 20 Date Dct 24 Oct. 31 Nov 7 Nov 14 Nov 20 Dct 24 Oct. 31 Nov 7 Nov 14 Nov 20 Dct 24 Oct. 31 Nov 20 Dct 24 Oct. 31 Nov 20 Dct 24 Oct. 31 Nov 20 Dct 24 Oct. 31 Nov 7 Nov 14 Nov 20 Dct 24 Oct. 31 Nov 20 Dct 24 Oct. 31 Nov 7 Nov 14 Nov 20 Dct 24 Oct. 31 Nov 7 Nov 14 Nov 20 Dct 24 Oct. 31 Nov 7 Nov 14 Nov 20 Dct 24 Oct. 31 Nov 20 Dct 25 Dct 12 TOTAL CAREER	Opponent at CSU SJSU at HAW NEV at AFA at USU WYO FS Austin Erickso Opponent at CSU SJSU at HAW NEV at AFA at USU WYO	0 0 n <u>Rush</u> 0 0 0	0 0 0 Yds 0 0 0 0	TD No Dic Dic Dic Dic Dic Dic Dic Dic Dic Dic	LG Conte Not F Not F Not F Not F Not F Not F O O O O O O O O O O O	Rec ist lay	Yds 0 0 0 72 27 49 47 55 250	TD 0 0 0 0 0 0 1 1 0 0 0 1 2	LG 0 0 0 LG 46 20 42 14 28 46
2020 Date Oct 24 Oct. 31 Nov 7 Nov 14 Nov 20 Nov 26 Dec 5 Dec 12 TOTAL CAREER WR - #87 2020 Date Oct 24 Oct. 31 Nov 7 Nov 14 Nov 20 Nov 20 CAREER WR - #87 2020 Date	Opponent at CSU SJSU at HAW NEV at AFA at USU WYO FS Austin Erickso Opponent at CSU SJSU at HAW NEV at AFA at USU WYO	0 0 n 0 0 0 0 0 0 0 0 0 0 0 0 0 0	0 0 7 4 5 0 0 0 0 0 0 0 0 0	TD No Dic Dic Dic Dic Dic Dic Dic Dic Dic No O O Dic	LG Conte Not F Not F Not F Not F Not F Not F 0 0 0 0 0 0 0 0 0 0	Rec st lay 'lay 0 lay 'lay 0	Yds 0 0 72 27 49 47 55	TD 0 0 0 0 0 0 1	LG 0 0 0 1 4 6 20 42 14 28
2020 Date Oct 24 Oct. 31 Nov 7 Nov 14 Nov 20 Nov 26 Dec 5 Dec 12 TOTAL CAREER WR - #87 2020 Date Oct 24 Oct. 31 Nov 7 Nov 14 Nov 20 CAREER VR - #87 Z020 Date Date Date Date Date Date CAREER	Opponent at CSU SJSU at HAW NEV at AFA at USU WYO FS Austin Erickso Opponent at CSU SJSU at HAW NEV at AFA at USU WYO	0 0 0 0 0 0 0 0 0 0 0 0 0 0 0 0 0 0	0 0 7 4 5 0 0 0 0 0 0 0 0 0	TD No Dic Dic Dic Dic Dic Dic Dic Dic Dic Dic	LG Conte Not F Not F Not F Not F Not F Not F O O O O O O O O O O O	Rec ist lay	Yds 0 0 0 72 27 49 47 55 250	TD 0 0 0 0 0 0 1 1 0 0 0 1 2	LG 0 0 0 LG 46 20 42 14 28 46
2020 Date Oct 24 Oct. 31 Nov 7 Nov 14 Nov 20 Nov 26 Dec 5 Dec 12 TOTAL CAREER WR - #87 2020 Date Oct 24 Oct. 31 Nov 7 Nov 14 Nov 20 CAREER VR - #87 Z020 Date Date Date Date Date Date CAREER	Opponent at CSU SJSU at HAW NEV at AFA at USU WYO FS Austin Erickso Opponent at CSU SJSU at HAW NEV at AFA at USU WYO FS	0 0 0 0 0 0 0 0 0 0 0 0 0 0 0 0 0 0	0 0 7ds 0 0 0 0 0 0 0 0 0 0 0	TD No Dic Dic Dic Dic Dic Dic Dic Dic Dic Dic	LG Conte Not F Not F Not F Not F Not F Not F O O O O O O O O O O O	Rec ist lay	Yds 0 0 0 72 27 49 47 55 250	TD 0 0 0 0 0 0 1 1 0 0 0 1 2	LG 0 0 0 LG 46 20 42 14 28 46
2020 Date Oct 24 Oct. 31 Nov 7 Nov 14 Nov 20 Nov 26 Dec 5 Dec 12 TOTAL CAREER WR - #87 2020 Date Oct 24 Oct. 31 Nov 7 Nov 14 Nov 20 Not 26 Date Date Date Date CAREER Total CAREER TE - #41 C	Opponent at CSU SJSU at HAW NEV at AFA at USU WYO FS Austin Erickso Opponent at CSU SJSU at HAW NEV at AFA at USU WYO FS	0 0 0 0 0 0 0 0 0 0 0 0 0 0 0 0 0 0	0 0 7 4 5 0 0 0 0 0 0 0 0 0	TD No Dic Dic <t< td=""><td>LG Conte Not F Not F Not F Not F Not F Not F O O O O O O O O O O O</td><td>Rec ist lay lay</td><td>Yds 0 0 0 72 27 49 47 55 250</td><td>TD 0 0 0 0 0 0 1 1 0 0 0 1 2</td><td>LG 0 0 0 LG 46 20 42 14 28 46</td></t<>	LG Conte Not F Not F Not F Not F Not F Not F O O O O O O O O O O O	Rec ist lay	Yds 0 0 0 72 27 49 47 55 250	TD 0 0 0 0 0 0 1 1 0 0 0 1 2	LG 0 0 0 LG 46 20 42 14 28 46
2020 Date Oct 24 Oct. 31 Nov 7 Nov 14 Nov 20 Nov 26 Dec 5 Dec 12 TOTAL CAREER WR - #87 2020 Date Oct 24 Oct. 31 Nov 7 Nov 14 Nov 20 Date Date Dec 5 Dec 12 TOTAL CAREER WR - #87 2020 Date TotAL Nov 7 Nov 14 Nov 20 Date Date TotAL CAREER TE - #41 0 2020	Opponent at CSU SISU at HAW NEV at AFA at USU WYO FS Austin Erickso Opponent at CSU SISU at HAW NEV at AFA at USU WYO FS	0 0 0 0 0 0 0 0 0 0 0 0 0 0 0 0 0 0 0	0 0 7ds 0 0 0 0 0 0 0 0 0 0 0	TD No Dic Dic Dic Dic TD No O No O	LG Contec Not F Not F Not F Not F Not F O O Conte 0 0 0 0 0 0 0 0 0 0 0 0 0 0 0 0 0 0 0	Rec ist ilay 0 1ay 'lay 'lay 0	Yds 0 0 0 72 27 49 47 55 250 250	TD 0 0 0 0 1 1 0 0 0 1 2 2	LG 0 0 0 LG 46 20 42 14 28 46 46 46
2020 Date Oct 24 Oct 24 Oct 31 Nov 7 Nov 14 Nov 20 Nov 26 Dec 12 TOTAL CAREER WR - #87 2020 Date Oct 24 Oct 31 Nov 7 Nov 14 CAREER VR - #87 2020 Date Date Dec 5 Dec 12 TOTAL CAREER TE - #41 C 2020 Date Date Oct 24 Oct 24	Opponent at CSU SISU at HAW NEV at AFA at USU WYO FS Austin Erickso Opponent at CSU SISU at HAW NEV at AFA at USU WYO FS Connor Wittho Opponent	0 0 0 0 0 0 0 0 0 0 0 0 0 0 0 0 0 0 0	0 0 7ds 0 0 0 0 0 0 0 0 0 0 0	TD No Dic Dic Dic Dic TD No O No O	LG Contet Not F Not F Not F Not F Not F O O O Contet O O O O O O O O O O O O O O O O O O	Rec ist ilay 0 1ay 'lay 'lay 0	Yds 0 0 0 72 27 49 47 55 250 250	TD 0 0 0 0 1 1 0 0 0 1 2 2	LG 0 0 0 LG 46 20 42 14 28 46 46 46
2020 Date Oct 24 Oct. 31 Nov 7 Nov 14 Nov 20 Nov 26 Dec 12 TOTAL CAREER WR - #87 2020 Date Oct 24 Oct. 31 Nov 7 Nov 14 Nov 20 Nov 20 Date TCTAL CAREER TE - #41 0 2020 Date Oct. 31 Nov 7	Opponent at CSU SJSU at HAW NEV at AFA at USU WYO FS Austin Erickso Opponent at CSU SJSU at HAW NEV at AFA at USU WYO FS Connor Wittho Opponent at CSU	0 0 0 0 0 0 0 0 0 0 0 0 0 0 0 0 0 0 0	0 0 7ds 0 0 0 0 0 0 0 0 0 0 0	TD No Dic Dic Dic Dic TD No 0	LG Contec Not F Not F Not F Not F Not F O O Conte 0 0 0 0 0 0 0 0 0 0 0 0 0 0 0 0 0 0 0	Rec ist ilay 0 lay ay 0 <td< td=""><td>Yds 0 0 0 72 27 49 47 55 250 250</td><td>TD 0 0 0 0 1 1 0 0 0 1 2 2</td><td>LG 0 0 0 LG 46 20 42 14 28 46 46 46</td></td<>	Yds 0 0 0 72 27 49 47 55 250 250	TD 0 0 0 0 1 1 0 0 0 1 2 2	LG 0 0 0 LG 46 20 42 14 28 46 46 46
2020 Date Oct 24 Oct. 31 Nov 7 Nov 14 Nov 20 Nov 26 Dec 12 TOTAL CAREER WR - #87 2020 Date Oct 24 Oct. 31 Nov 7 Nov 14 Nov 20 Nov 20 Date Dec 12 TOTAL CAREER TE - #41 0 2020 Date Oct. 31 Nov 7 Nov 14 Nov 20 Nov 20 Dec 5 Dec 12 TOTAL CAREER TE - #41 0 2020 Date Oct. 31 Nov 7 Nov 14 Nov 20 Dec 5 Dec 12 TOTAL CAREER Dec 5 Dec 12 TOTAL CAREER Dec 5 Dec 12 Dot 12 Dot 12 Dot 12 Dot 12 Dot 24 Oct. 31 Nov 7 Nov 14 Nov 20 Nov 26 Dec 5 Dec 12 TOTAL CAREER TE - #41 0 Nov 7 Nov 7 Nov 7 Nov 7 Nov 7 Nov 7 Nov 7 Nov 14 Nov 20 Dec 5 Dec 12 TOTAL CAREER	Opponent at CSU SISU at HAW NEV at AFA at USU WYO FS Austin Erickso Opponent at CSU SISU at AFA at USU WYO FS Connor Wittho Opponent at CSU SISU at AFA at USU WYO FS	0 0 0 0 0 0 0 0 0 0 0 0 0 0 0 0 0 0 0	0 0 0 0 0 0 0 0 0 0 0 0 0 0 0 0 0 0 0	TD No Dic Dic Dic Dic Dic TD No 0 0 0 0 0 0 0 0 0 0 0 0 0 0 0 0 0 0	LG Contel Not F Not F Not F Not F Not F Conte 0 0 0 0 0 0 0 0 0 0 0 0 0 0 0 0 0 0 0	Rec ist ilay 0 ilay 0 0 0 0 0 0 0 0 0 0 0 0 0 0 0 16 16 16 16 16 16 16 0	Yds 0 0 0 0 27 49 47 55 250 250 250 250 250 250	TD 0 0 0 0 1 1 0 0 0 1 2 2	LG 0 0 0 46 20 42 14 28 46 46 46 46 46 46 46 46 46 46 46 46 46
2020 Date Oct 24 Oct. 31 Nov 7 Nov 14 Nov 20 Nov 26 Dec 12 TOTAL CAREER WR - #87 2020 Date Oct 24 Oct. 31 Nov 7 Nov 14 Nov 20 Nov 26 Dec 5 Dec 12 TOTAL CAREER TE - #41 C 2020 Date Oct 24 Oct. 31 Nov 7 Nov 14 Nov 20 Nov 26 Dec 5 Dec 12 TOTAL CAREER TE - #41 C 2020 Date Oct 24 Oct. 31 Nov 7 Nov 14 Nov 7 Nov 14 Nov 20 Nov 26 Dec 5 Dec 12 TOTAL CAREER TE - #41 C 2020 Date Oct 24 Oct. 31 Nov 7 Nov 14 Nov 20 Nov 26 Dec 5 Dec 12 TOTAL CAREER	Opponent at CSU SISU at HAW NEV at AFA at USU WYO FS Austin Erickso Opponent at CSU SISU at HAW NEV at AFA at USU WYO FS Connor Wittho Opponent at CSU SISU at HAW NEV at AFA	0 0 0 0 0 0 0 0 0 0 0 0 0 0 0 0 0 0 0	0 0 0 0 0 0 0 0 0 0 0 0 0 0 0 0 0 0 0	TD No Dic Dic Dic Dic Dic TD No 0 0 0 0 0 0 0 0 0 0 0 0 0 0 0 0 0 0	LG Conte Not F Not F Not F Not F O O O Conte Not F Not F O O O O O O O O O O O O O O O O O O O	Rec ist ilay 0 ilay 0 0 0 0 0 0 0 0 0 0 0 0 0 0 0 16 16 16 16 16 10 0 0 0 0 0 0	Yds 0 0 0 72 27 49 47 55 250 250 Yds 0 0	TD 0 0 0 0 1 1 0 0 0 1 1 2 2 7 D 0 0	LG 0 0 0 46 20 42 14 28 46 46 46 46 46 46 46 46 46 46 46 46 46
2020 Date Oct 24 Oct. 31 Nov 7 Nov 14 Nov 20 Nov 26 Dec 5 Dec 12 TOTAL CAREER WR - #87 2020 Date Oct 24 Oct. 31 Nov 7 Nov 14 Nov 20 Nov 26 Dec 5 Dec 12 TOTAL CAREER TE - #41 0 Z020 Date Oct 24 Oct. 31 Nov 7 Nov 14 Nov 20 Nov 26 Dec 5 Dec 12 TOTAL CAREER TE - #41 0 Z020 Nov 14 Nov 20 Nov 26 Dec 5 Dec 12 TOTAL CAREER	Opponent at CSU SJSU at HAW NEV at AFA at USU WYO FS Austin Erickso Opponent at CSU SJSU at HAW NEV at AFA at USU WYO FS Connor Wittho Opponent at CSU SJSU at HAW NEV at AFA at USU SJSU at HAW NEV at AFA at USU	0 0 0 0 0 0 0 0 0 0 0 0 0 0 0 0 0 0 0	0 0 0 0 0 0 0 0 0 0 0 0 0 0 0 0 0 0 0	TD No Dic Dic Dic Dic Dic TD No 0 0 0 0 0 0 0 0 0 0 0 0 0 0 0 0 0 0	LG Contel Not F Not F Not F Not F Not F Conte 0 0 0 0 0 0 0 0 0 0 0 0 0 0 0 0 0 0 0	Rec ist ilay 0 ilay 0 0 0 0 0 0 0 0 0 0 0 0 0 0 0 16 16 16 16 16 16 16 0	Yds 0 0 0 0 27 49 47 55 250 250 250 250 250 250	TD 0 0 0 1 1 0 0 1 1 2 2 2 7 D 0 0	LG 0 0 0 46 20 42 14 28 46 46 46 46 46 46 46 46 46 46 46 46 46
2020 Date Oct 24 Oct 31 Nov 7 Nov 14 Nov 20 Nov 26 Dec 12 TOTAL CAREER WR - #87 2020 Date Oct 24 Oct 31 Nov 7 Nov 14 Nov 20 Nov 20 Date Dec 5 Dec 12 TOTAL CAREER TE - #41 0 2020 Date Oct 24 Oct 31 Nov 7 Nov 14 Nov 20 Nov 20 Date Oct 24 Oct 31 Nov 7 Nov 14 Nov 20 Date Oct 24 Oct 31 Nov 7 Nov 14 Nov 20 Nov 20 Date Oct 24 Oct 31 Nov 7 Nov 14 Nov 20 Nov 20 Date Oct 24 Oct 31 Nov 7 Nov 14 Nov 20 Nov 26 Dec 5 Dec 12 TOTAL CAREER	Opponent at CSU SJSU at HAW NEV at AFA at USU WYO FS Austin Erickso Opponent at CSU SJSU at HAW NEV at AFA at USU WYO FS Connor Wittho Opponent at CSU SJSU at HAW NEV at AFA at USU WYO FS	0 0 0 0 0 0 0 0 0 0 0 0 0 0 0 0 0 0 0	0 0 0 0 0 0 0 0 0 0 0 0 0 0 0 0 0 0 0	TD No Dic Dic Dic Dic Dic TD No 0 0 0 0 0 0 0 0 0 0 0 0 0 0 0 0 0 0	LG Conte Not F Not F Not F Not F O O O Conte Not F Not F O O O O O O O O O O O O O O O O O O O	Rec ist ilay 0 ilay 0 0 0 0 0 0 0 0 0 0 0 0 0 0 0 16 16 16 16 16 10 0 0 0 0 0 0	Yds 0 0 0 72 27 49 47 55 250 250 Yds 0 0	TD 0 0 0 0 1 1 0 0 0 1 1 2 2 7 D 0 0	LG 0 0 0 46 20 42 14 28 46 46 46 46 46 46 46 46 46 46 46 46 46
2020 Date Oct 24 Oct. 31 Nov 7 Nov 14 Nov 20 Nov 26 Dec 5 Dec 12 TOTAL CAREER WR - #87 2020 Date Oct 24 Oct. 31 Nov 7 Nov 14 Nov 20 Nov 20 Date Oct 24 Oct. 31 Nov 7 Nov 26 Dec 5 Dec 12 TOTAL CAREER TE - #41 0 2020 Date Oct. 31 Nov 7 Nov 14 Nov 20 Date CAREER TE - #41 0 2020 Date Oct. 31 Nov 7 Nov 14 Nov 20 Nov 26 Dec 12 TOTAL CAREER Dec 12 TOTAL CAREER Dec 12 TOTAL CAREER Dec 12 TOTAL CAREER Dec 12 TOTAL CAREER TE - #41 0 2020 Date Oct. 31 Nov 7 Nov 14 Nov 20 Nov 26 Dec 12 TOTAL CAREER	Opponent at CSU SJSU at HAW NEV at AFA at USU WYO FS Austin Erickso Opponent at CSU SJSU at HAW NEV at AFA at USU WYO FS Connor Wittho Opponent at CSU SJSU at HAW NEV at AFA at USU SJSU at HAW NEV at AFA at USU	0 0 0 0 0 0 0 0 0 0 0 0 0 0	0 Yds 0 0 0 0 0 0 0 0 0 0 0 0 0	TD No Dic Dic 0 0 0 0 0 0 0 0 0 0 0 0 0 0 0 0 0 0 0	LG Contel Not F Not F Not F Not F Not F Contec 0 0 0 0 0 0 0 0 0 0 0 0 0 0 0 0 0 0 0	Rec Ist Iay 0 Iay 0 0 0 0 0 0 0 0 0 0 0 0 0 16 16 16 16 16 0 0 0 0 0 0 0 0 0 0	Yds 0 0 0 0 72 27 49 47 55 250 250 Yds 0 0	TD 0 0 0 1 1 0 0 1 1 0 0 1 2 2 7 TD 0 0 0 0	LG 0 0 0 46 20 42 14 28 46 46 46 46 46 46 46 46 46 46 46 46 0 0 0
2020 Date Oct 24 Oct. 31 Nov 7 Nov 14 Nov 20 Nov 26 Dec 5 TOTAL CAREER WR - #87 2020 Date Oct 24 Oct. 31 Nov 7 Nov 14 Nov 20 Nov 7 Nov 14 Nov 20 Dec 5 Dec 12 TOTAL CAREER TE - #41 0 2020 Date Oct 24 Oct. 31 Nov 7 Nov 14 Nov 20 Nov 26 Dec 5 Dec 12 TOTAL CAREER CAREER Dec 12 TOTAL CAREER Dec 12 TOTAL CAREER	Opponent at CSU SJSU at HAW NEV at AFA at USU WYO FS Austin Erickso Opponent at CSU SJSU at HAW NEV at AFA at USU WYO FS Connor Wittho Opponent at CSU SJSU at HAW NEV at AFA at USU WYO FS	0 0 0 0 0 0 0 0 0 0 0 0 0 0	0 0 0 0 0 0 0 0 0 0 0 0 0 0	TD No Dic Dic Dic 0 0 0 0 0 0 0 0 0 0 0 0 0 0 0 0 0 0 0	LG Conte I Not F I Not F I Not F O O O O O O O O O O O O O O O O O O O	Rec ist ilay 0 ilay 0 0 0 0 0 0 0 0 0 0 0 0 0 0 16 16 16 16 16 0 0 0 0 0 0 0 0 0 0 0 0	Yds 0 0 0 0 72 27 49 47 55 250 250 Yds 0	TD 0 0 0 0 1 1 0 0 0 1 2 2 7 0 0 0 0 0 0 0 0 0 0 0 0 0 0 0 0 0	LG 0 0 0 46 20 42 14 28 46 46 46 46 46 46 46 46 46 46 46 46 46
2020 Date Oct 24 Oct. 31 Nov 7 Nov 14 Nov 20 Nov 26 Dec 5 Dec 12 TOTAL CAREER WR - #87 2020 Date Oct 24 Oct. 31 Nov 7 Nov 14 Nov 20 Nov 20 Date Oct 24 Oct. 31 Nov 7 Nov 26 Dec 5 Dec 12 TOTAL CAREER TE - #41 0 2020 Date Oct. 31 Nov 7 Nov 14 Nov 20 Date CAREER TE - #41 0 2020 Date Oct. 31 Nov 7 Nov 14 Nov 20 Nov 26 Dec 12 TOTAL CAREER Dec 12 TOTAL CAREER Dec 12 TOTAL CAREER Dec 12 TOTAL CAREER Dec 12 TOTAL CAREER TE - #41 0 2020 Date Oct. 31 Nov 7 Nov 14 Nov 20 Nov 26 Dec 12 TOTAL CAREER	Opponent at CSU SJSU at HAW NEV at AFA at USU WYO FS Austin Erickso Opponent at CSU SJSU at HAW NEV at AFA at USU WYO FS Connor Wittho Opponent at CSU SJSU at HAW NEV at AFA at USU WYO FS	0 0 0 0 0 0 0 0 0 0 0 0 0 0	0 Yds 0 0 0 0 0 0 0 0 0 0 0 0 0	TD No Dic Dic 0 0 0 0 0 0 0 0 0 0 0 0 0 0 0 0 0 0 0	LG Contel Not F Not F Not F Not F Not F Contec 0 0 0 0 0 0 0 0 0 0 0 0 0 0 0 0 0 0 0	Rec Ist Iay 0 Iay 0 0 0 0 0 0 0 0 0 0 0 0 0 16 16 16 16 16 0 0 0 0 0 0 0 0 0 0	Yds 0 0 0 0 72 27 49 47 55 250 250 Yds 0 0	TD 0 0 0 1 1 0 0 1 1 0 0 1 2 2 7 TD 0 0 0 0	LG 0 0 0 46 20 42 14 28 46 46 46 46 46 46 46 46 46 46 46 46 0 0 0

INDIVIDUAL GAREER GAMEBHGAME

THE UNIVERSITY OF NEW MEXICO

					~																								
	Caleb Marra									2018	Onnonant	D	ah Vala			Dee	Vala	TD		DB - #3 F 2018	Patrick Peek								
2020	0	Durch	v	TD		D	v	TD	10	Date Sept 1	Opponent UIW		i <u>sh Yds</u>) O	<u>5 TD</u> 0	<u>LG</u> 0	<u>Rec</u> 2	<u>Yds</u> 43	<u>TD</u> 2	<u>LG</u> 33	Date	Opponent	TKL	TFL-Yds	Sack-Yds	FF	FR-Yds	PBU	INT-yds	TD
Date Oct 24	Opponent at CSU	Rush	Yas		LG Conte		Yds	U	LG	Sept 8	at WISC) 0	0	0	2	16	0	10	Sept 1	UIW	2	0.0-0	0.0-0	0	0-0	0	0-0	0
Oct. 31	SJSU				d Not I					Sept 15	at NMSU		0	Ő	0	0	0	0	0	Sept 8	at WISC	2	0.0-0	0.0-0	0	0-0	0	0-0	0
Nov 7	at HAW				d Not I					Sept 29	LIBERTY	(0 0	0	0	3	32	1	18	Sept 15	at NMSU	0	0.0-0	0.0-0	0	0-0	0	0-0	0
Nov 14	NEV				d Not I	'				Oct 6	at UNLV	(0 0	0	0	1	7	0	7	Sept 29	LIBERTY	0	0.0-0	0.0-0	0	0-0	0	0-0	0
Nov 20	at AFA				d Not I					Oct 13	at CSU			Die	d Not F	Play				Oct 6	at UNLV	4	0.0-0	0.0-0	0	0-0	0	0-0	0
Nov 26	at USU				d Not I					Oct 20	FS	(0 0	0	0	1	7	0	7	Oct 13	at CSU	0	0.0-0	0.0-0	0	0-0	0	0-0	0
Dec 5	WYO					,				Oct 27	at USU	(0 0	0	0	2	17	0	14	Oct 20	FS	1	0.0-0	0.0-0	0	0-0	0	0-0	0
Dec 12	FS									Nov 3	SDSU				d Not F	Play				Oct 27	at USU	7	1.0-3	0.0-0	1	0-0	0	0-0	0
TOTAL		0	0	0	0	0	0	0	0	Nov 10	at AFA		0 0	0	0	1	7	0	7	Nov 3	SDSU	5	0.0-0	0.0-0	0	0-0	0	0-0	0
CAREER		0	0	0	0	0	0	0	0	Nov 16	BSU	(0	0	1	9	0	9	Nov 10 Nov 16	at AFA BSU	1	0.0-0 0.0-0	0.0-0 0.0-0	0 0	0-0 0-0	0 0	0-0 0-0	0 0
										Nov 24 TOTAL	WYO	() ()) ()	0 0	0 0	0 13	0 1 38	0 3	0 33	Nov 10	WYO	2	0.0-0	0.0-0	0	0-0	0	0-0	0
	Kyle Jarvis									IUIAL		,		U	U	15	120	3	33	TOTAL		25	1.0-3	0.0-0	1	0-0	ŏ	0-0	õ
2019	0	Durch	v	TD		D	V -1-	TD		2019																			
Date	Opponent	Rush	Yds	<u>TD</u> 0	<u>LG</u> 0	<u>Rec</u> 0	<u>Yds</u> 0	<u>TD</u> 0	<u>LG</u> 0	Date	Opponent	Ru	sh Yds	TD	LG	Rec	Yds	TD	LG	2019									
Aug 31 Sept 14	SHSU at ND	0 0	0 0	0	0	0	0	0	0	Aug 31	SHSU			0	0	2	46	0	36	Date	Opponent	TKL	TFL-Yds	Sack-Yds	FF	FR-Yds	PBU	INT-yds	; TD
Sept 14	NMSU	0	0	0	0	0	0	0	0	Sept 14	at ND	(0	0	0	0	0	0	0	Aug 31	SHSU	7	1.0-1	0.0-0	0	0-0	0	0-0	0
•	at LIBERTY	0	Ő	õ	0	0	0	Ő	0	Sept 21	NMSU	(0 0	0	0	2	73	0	42	Sept 14	at ND	3	0.0-0	0.0-0	0	0-0	0	0-0	0
Oct 4	at SJSU	0	Ő	Ő	0	0	0	Ő	0	Sept 28	at LIBERTY	(0 0	0	0	3	33	0	18	Sept 21	NMSU	2	0.0-0	0.0-0	0	0-0	0	0-0	0
Oct 11	CSU	0	0	0	0	0	0	0	0	Oct 4	at SJSU	(0 0	0	0	2	38	0	24	Sept 28	at LIBERTY	6	0.0-0	0.0-0	0	0-0	0	0-0	0
Oct 19	at WYO	0	0	0	0	0	0	0	0	Oct 11	CSU	(0	0	5	58	0	16	Oct 4	at SJSU				l Not F				
Oct 26	HAW	0	0	0	0	0	0	0	0	Oct 19	at WYO	(0	0	2	27	0	22	Oct 11	CSU				Not F				
Nov 2	at NEV	0	0	0	0	0	0	0	0	Oct 26	HAW	(0	0	1	24	0	24	Oct 19	at WYO				Not F				
Nov 16	at BSU	0	0	0	0	0	0	0	0	Nov 2	at NEV	(0	0	6	74	0	24	Oct 26	HAW at NEV				Not F				
Nov 23	AFA	0	0	0	0	0	0	0	0	Nov 16	at BSU	(0	0	1	35	0	35	Nov 2 Nov 16	at NEV at BSU				l Not F Not P				
Nov 30	USU									Nov 23	AFA	(0	0	0	0	0	0	Nov 10	AFA				Not P				
TOTAL		0	0	0	0	0	0	0	0	Nov 30 TOTAL	USU	() ()) ()	0	0	2 26	20 428	1	19 42	Nov 30	USU				Not P				
										IUIAL		,	, ,	U	U	20	420	1	42	TOTAL	000	18	1.0-1	0.0-0	0	0-0	0	0-0	0
2020	0	Durch	v	TD		D	V -1-	TD		2020																			
Date Oct 24	Opponent at CSU	Rush	Yds		LG Conte	Rec	Yds	טו	LG	Date	Opponent	Ru	sh Yds	TD	LG	Rec	Yds	TD	IG	2020									
Oct. 31	SJSU	0	0	0	0	2	28	0	14	Oct 24	at CSU				Conte					Date	Opponent	TKL	TFL-Yds	Sack-Yds	FF	FR-Yds	PBU	INT-yds	TD
Nov 7	at HAW	0	Ő	0	Ő	0	0	0	0	Oct 31	SJSU	(0 0	0	0	2	41	0	21	Oct 24	at CSU			No	o Conte	est			
Nov 14	NEV	0	Ő	õ	Ő	1	15	0	15	Nov 7	at HAW	(0 0	0	0	0	0	0	0	Oct 31	SJSU	6	0.0-0	0.0-0	0	0-0	0	0-0	0
Nov 20	at AFA	0	Ő	Ő	0	0	0	0	0	Nov 14	NEV	(0 0	0	0	1	2	0	2	Nov 7	at HAW	2	0.0-0	0.0-0	0	0-0	1	0-0	0
Nov 26	at USU	0	0	0	0	0	0	0	0	Nov 20	at AFA	(0 0	0	0	3	16	0	10	Nov 14	NEV	3	1.0-3	0.0-0	0	0-0	0	0-0	0
Dec 5	WYO									Nov 26	at USU	(0 0	0	0	3	43	0	24	Nov 20	at AFA	3	1.0-4	0.0-0	0	1-0	0	0-0	0
Dec 12	FS									Dec 5	WYO									Nov 26	at USU	6	0.0-0	0.0-0	0	0-0	0	0-0	0
TOTAL		0	0	0	0	3	43	0	15	Dec 12	FS									Dec 5	WYO								
CAREER		0	0	0	0	3	43	0	15	TOTAL		(0	0	9	102	0	24	Dec 12 TOTAL	FS	20	2.0-7	0.0-0	0	1-0	1	0-0	0
										CAREER		(0 0	0	0	49	695	4	42	CAREER		63	4.0-11	0.0-0	1	1-0	1	0-0	ō
	Kyle Hester									DB - #21	ony Collier									GAREER		05	4.0 11	0.0 0	-	10	-		Ũ
2020	. .							-		2019	ony comer									DB - #4 S	haddrick Low	verv							
Date Oct 24	Opponent at CCU	Rush	Yds			Rec	Yds	TD	LG	Date	Opponent	ткі	TFI-Vds	Sack-Vd	s FF	FR-Yds	PRII	INT-vd	s TD	2019		. ,							
Oct 24	at CSU SJSU				o Conte d Not I					Aug 31	SHSU		112 105		d Not I		100	inti yu.	<u>, 15</u>	Date	Opponent	TKL	TFL-Yds	Sack-Yds	FF	FR-Yds	PBU	INT-yds	; TD
Oct. 31 Nov 7	at HAW				d Not I d Not I					Sept 14	at ND				d Not I					Aug 31	SHSU	0	0.0-0	0.0-0	0	0-0	0	0-0	0
Nov 14	NEV				d Not I					Sept 21	NMSU	2	0.0-0	0.0-0	0	0-0	1	0-0	0	Sept 14	at ND	0	0.0-0	0.0-0	0	0-0	0	0-0	0
Nov 20	at AFA				d Not I	'				Sept 28	at LIBERTY	0	0.0-0	0.0-0	0	0-0	0	0-0	0	Sept 21	NMSU	0	0.0-0	0.0-0	0	0-0	0	0-0	0
Nov 26					d Not I					Oct 4	at SJSU	1	0.0-0	0.0-0	0	0-0	0	0-0	0	Sept 28	at LIBERTY	0	0.0-0	0.0-0	0	0-0	0	0-0	0
Dec 5	WYO			5.		,				Oct 11	CSU	0	0.0-0	0.0-0	0	0-0	0	0-0	0	Oct 4	at SJSU	0	0.0-0	0.0-0	0	0-0	0	0-0	0
Dec 12										Oct 19	at WYO	0	0.0-0	0.0-0	0	0-0	0	0-0	0	Oct 11	CSU	0	0.0-0	0.0-0	0	0-0	0	0-0	0
TOTAL		0	0	0	0	0	0	0	0	Oct 26	HAW	0	0.0-0	0.0-0	0	0-0	0	0-0	0	Oct 19	at WYO	0	0.0-0	0.0-0	0	0-0	0	0-0	0
CAREER		0	0	0	0	0	0	0	0	Nov 2	at NEV	0	0.0-0	0.0-0	0	0-0	0	0-0	0	Oct 26	HAW	0	0.0-0	0.0-0	0	0-0	0	0-0	0
										Nov 16	at BSU	0	0.0-0	0.0-0	0	0-0	0	0-0	0	Nov 2	at NEV	0	0.0-0	0.0-0	0	0-0	0	0-0	0
TE - #88	Marcus William	IS								Nov 23	AFA	0	0.0-0	0.0-0	0	0-0	0	0-0	0	Nov 16	at BSU AFA	1 0	0.0-0 0.0-0	0.0-0	0 0	0-0 0-0	0 0	0-0 0-0	0
2017										Nov 30	USU	0	0.0-0	0.0-0	0	0-0	0	0-0	0	Nov 23 Nov 30	USU	0	0.0-0	0.0-0 0.0-0	0	0-0 0-0	0	0-0 0-0	0
Date	Opponent	Rush	Yds	TD	LG	Rec	Yds		LG	TOTAL		3	0.0-0	0.0-0	0	0-0	1	0-0	0	TOTAL	000	1	0.0-0 0.0-0	0.0-0 0.0-0	0	0-0 0-0	0	0-0 0-0	0
Sept 2	ACU	0	0	0	0	0	0	0	0	2020										. SIAL		-	0.070	0.070	Ū	0-0	v	0-0	v
Sept 9	NMSU	0	0	0	0	0	0	0	0	2020 Date	Opponent	TVI	TEL_Vdc 0	Sack Vd		FR.Vda	DRII	INT	с TD	2020									
Sept 14		0	0	0	0	0	0	0	0	Oct 24	at CSU	TAL	171-105		o Cont		FDU	in i-yu	<u>, 10</u>	Date	Opponent	TKL	TFL-Yds	Sack-Yds	FF	FR-Yds	PBU	INT-vds	TD
	at Tulsa	0	0	0	0	0	0	0	0	Oct 24 Oct 31	SJSU				d Not I					Oct 24	at CSU				o Conte				
Sept 30		0	0	0 0	0	0 0	0	0	0	Nov 7	at HAW	7	0.0-0	0.0-0	0	0-0	0	0-0	0	Oct 31	SJSU				d Not F				
Oct 14		0 0	0 0	0	0	0	0 27	0 0	0 27	Nov 14	NEV	5	1.0-1	0.0-0	0	0-0	1	0-0	0	Nov 7	at HAW				d Not F				
Oct 20 Oct 28	CSU at WYO	0	0	0	0 0	0	27	0	0	Nov 20	at AFA	5	0.0-0	0.0-0	Ő	0-0	0	0-0	Ő	Nov 14	NEV	0	0.0-0	0.0-0	0	0-0	0	0-0	0
Nov 4	USU	0	0	0	0	0	0	0	0	Nov 26	at USU	3	0.0-0	0.0-0	Ő	0-0	0	0-0	Ő	Nov 20					d Not P	Play			
Nov 11		0	0	0	0	0	0	0	0	Dec 5	WYO									Nov 26	at USU	1	0.0-0	0.0-0	0	0-0	0	0-0	0
Nov 17	UNLV	0	Ő	0	Ő	Ő	0	0	0	Dec 12	FS									Dec 5	WYO								
					0	Ő	0	0	0	TOTAL		20	1.0-1	0.0-0	0	0-0	1	0-0	0	Dec 12	FS								_
Nov 24	at SDSU	0	0	0	0	0	0	0																			~		
Nov 24 TOTAL	at SDSU	0 0	0 0	0 0	0	1	27	0	27	CAREER		23	1.0-1	0.0-0	0	0-0	2	0-0	0	TOTAL		1	0.0-0	0.0-0	0	0-0	0	0-0	0
	at SDSU									CAREER		23	1.0-1	0.0-0	0	0-0		0-0	0	total Career		1 2	0.0-0 0.0-0	0.0-0 0.0-0	0 0	0-0 0-0	0 0	0-0 0-0	0 0

DB - #8 I	Donte Martin										onio Hunt										Michael LoVe	ett							
2018										2019	-									2019	0	T 1/1	TEL V-I-	Cl. V-l-				181 7	
Date	Opponent	TKL	TFL-Yds				PBU	INT-yds	TD	Date	Opponent			Sack-Yds						Date Aug 31	Opponent SHSU	0	0.0-0	Sack-Yds 0.0-0	0	0-0	0	0-0	0
Sept 1	UIW				Not F	. /				Aug 31	SHSU	1	0.0-0	0.0-0	0	0-0	0	0-0	0	Sept 14	at ND	2	0.0-0	0.0-0	0	0-0	0	0-0	0
Sept 8	at WISC				Not F	'				Sept 14	at ND	1	0.0-0	0.0-0	0	0-0	0	0-0	0		NMSU	2	0.0-0	0.0-0	0	0-0	0	0-0	0
Sept 15	at NMSU			Did	Not F	Play				Sept 21	NMSU	0	0.0-0	0.0-0	0	0-0	0	0-0	0	Sept 21	at LIBERTY	0	0.0-0	0.0-0	0	0-0	0	0-0	0
Sept 29	LIBERTY			Did	Not F	Play				Sept 28	at LIBERTY				Not	'				Sept 28 Oct 4	at SJSU	1	0.0-0	0.0-0	0	0-0	0	0-0	0
Oct 6	at UNLV			Did	Not F	Play				Oct 4	at SJSU				Not	'				Oct 11	CSU	1	0.0-0	0.0-0	0	0-0	0	0-0	0
Oct 13	at CSU			Did	Not F	Play				Oct 11	CSU				Not	'				Oct 11 Oct 19	at WYO	0	0.0-0	0.0-0	0	0-0	0	0-0	0
Oct 20	FS			Did	Not F	Play				Oct 19	at WYO				Not						HAW	0	0.0-0	0.0-0	0	0-0	0	0-0	0
Oct 27	at USU			Did	Not F	Play				Oct 26	HAW	0	0.0-0	0.0-0	0	0-0	0	0-0	0	Oct 26	at NEV	6	0.0-0	0.0-0	0	0-0	0	0-0	0
Nov 3	SDSU			Did	Not F	Play				Nov 2	at NEV				Not	'				Nov 2 Nov 16	at BSU	0	0.0-0	0.0-0	0	0-0	0	0-0	0
Nov 10	at AFA	0	0.0-0	0.0-0	0	0-0	0	0-0	0	Nov 16	at BSU				Not	'					AFA	-	0.0-0		-	0-0	0		0
Nov 16	BSU	0	0.0-0	0.0-0	0	0-0	0	0-0	0	Nov 23	AFA				Not	'				Nov 23 Nov 30	USU	0	0.0-0	0.0-0 0.0-0	0 0	0-0	0	0-0 0-0	0
Nov 24	WYO	0	0.0-0	0.0-0	0	0-0	0	0-0	0	Nov 30	USU				Not	'				TOTAL	030	15	0.0-0 0.0-0	0.0-0 0.0-0	0	0-0	0	0-0 0-0	0
TOTAL		0	0.0-0	0.0-0	0	0-0	0	0-0	0	TOTAL		2	0.0-0	0.0-0	0	0-0	0	0-0	0	TOTAL		15	0.0-0	0.0-0	U	0-0	U	0-0	U
2019										2020										2020									
Date	Opponent	ткі	TEL-Vds	Sack-Yds	FF	FR-Yds	PRII	INT-vds	тр	Date	Opponent	TKL	TFL-Yds	Sack-Yds	FF	FR-Yds	PBU I	INT-yds	TD	Date	Opponent	TKL	TFL-Yds	Sack-Yds	FF	FR-Yds	PBU	INT-yds	, TD
Aug 31	SHSU	3	0.0-0	0.0-0	0	0-0	0	0-0	0	Oct 24	at CSU			No	Cont	est				Oct 24	at CSU			No	Conte	est			
Sept 14	at ND	1	0.0-0	0.0-0	0	0-0	1	0-0	0	Oct 31	SJSU	5	0.0-0	0.0-0	0	0-0	0	0-0	0	Oct 31	SJSU			Did	Not P	Play			
Sept 21	NMSU	6	0.0-0	0.0-0	0	0-0	0	0-0	0	Nov 7	at HAW	0	0.0-0	0.0-0	0	0-0	1	0-0	0	Nov 7	at HAW	5	0.0-0	0.0-0	0	0-0	0	0-0	0
Sept 28	at LIBERTY	5	0.0-0	0.0-0	0	0-0	2	0-0	0	Nov 14	NEV	0	0.0-0	0.0-0	0	0-0	0	0-0	0	Nov 14	NEV			Did	Not P	Play			
Oct 4	at SJSU	4	0.0-0	0.0-0	0	0-0	4	0-0	0	Nov 20	at AFA	0	0.0-0	0.0-0	0	0-0	0	0-0	0	Nov 20	at AFA	0	0.0-0	0.0-0	0	0-0	0	0-0	0
Oct 11	CSU	3	0.0-0	0.0-0	0	0-0	0	0-0	0	Nov 26	at USU	2	0.0-0	0.0-0	0	0-0	0	0-0	0	Nov 26	at USU	1	0.0-0	0.0-0	0	0-0	0	0-0	0
Oct 19	at WYO	3	2.0-2	0.0-0	Ő	0-0	õ	0-0	õ	Dec 5	WYO									Dec 5	WYO								
Oct 26	HAW	2	0.0-0	0.0-0	Ő	0-0	Ő	0-0	0	Dec 12	FS									Dec 12	FS								
Nov 2	at NEV	5	0.0-0	0.0-0	0	0-0	Ő	0-0	0	TOTAL		7	0.0-0	0.0-0	0	0-0	1	0-0	0	TOTAL		6	0.0-0	0.0-0	0	0-0	0	0-0	0
Nov 16	at BSU	4	0.0-0	0.0-0	0	0-0	Ő	0-0	0	CAREER		9	0.0-0	0.0-0	0	0-0	1	0-0	0	CAREER		21	0.0-0	0.0-0	0	0-0	0	0-0	0
	AFA	2	0.0-0	0.0-0	0	0-0	õ	0-0	0																				
Nov 23		-	5.5 5	0.0 0	•		•		~											DD #1F	Latarua an De								
Nov 23 Nov 30	USU	3	0.0-0	0.0-0	0	0-0	2	0-0	0	DB - #13	Nico Bolden									DP - #12	Letayveon Be	eaton							
Nov 23 Nov 30 TOTAL	USU	3 41	0.0-0 2.0-2	0.0-0 0.0-0	0 0	0-0 0-0	2 9	0-0 0-0	0 0	DB - #13 2018	Nico Bolden									2019	Opponent								

Sept 1

UIW

at LIBERTY

0 0.0-0

0 0.0-0

0 0.0-0

0 0.0-0

0

1

0 0.0-0

3 0.0-0

2 0.0-0

0 0.0-0

0 0.0-0

0 0.0-0

0

1

8

0

0

3 0.0-0

3 1.0-3

0 0.0-0

16 1.0-3

0.0-0

0.0-0

0.0-0

0.0-0

0.0-0

0.0-0

0.0-0

0 0-0 0 0-0 0

0

Did Not Play

Did Not Play

1 0.0-0 0.0-0 0 0-0 0 0-0 0

0-0

0-0 0 0-0

0-0

Did Not Play

0

0

0

0-0

0-0

0-0

0-0

0-0 0

0-0

0

0

0

0

CAREER

0 0-0

0

0 0-0 0

0

0

0

0-0

0

0

0

0

0.0-0

0.0-0 0 0-0 0

0.0-0 0 0-0 0 0-0

0.0-0 0 0-0

0.0-0 0 0-0 0 0-0 0

0.0-0

0.0-0 0 0-0 0 0-0 0

0.0-0 0 0-0 0 0-0 0

0.0-0 0 0-0 0 0-0 0

0.0-0 0 0-0 0 0-0 0

6 0.0-0 0.0-0 0 0-0

Opponent TKL TFL-Yds Sack-Yds FF FR-Yds PBU INT-yds TD

0.0-0 0 0-0 0 0-0 0

0.0-0 0 0-0 0 0-0 0

0.0-0

0.0-0

0.0-0 0 0-0 0

0.0-0 0 0-0

0.0-0

0.0-0 0 0-0 ٥ 0-0 0

0.0-0 0 0-0 0 0-0 0

0.0-0 0 0-0 0 0-0 0

0.0-0 0 0-0 0 0-0 0

2020											
Date	Opponent	TKL	TFL-Yds	Sack-Yds	FF	FR-Yds	PBU	INT-yds	TD	Sept 8	at WISC
Oct 24	at CSU			No	Con	test				Sept 15	at NMSU
Oct 31	SJSU			Did	Not	Play				Sept 29	LIBERTY
Nov 7	at HAW			Did	Not	Play				Oct 6	at UNLV
Nov 14	NEV	1	0.0-0	0.0-0	0	0-0	1	0-0	0	Oct 13	at CSU
Nov 20	at AFA	1	0.0-0	0.0-0	0	0-0	0	0-0	0	Oct 20	FS
Nov 26	at USU	4	1.0-2	1.0-2	0	0-0	0	0-0	0	Oct 27	at USU
Dec 5	WYO									Nov 3	SDSU
Dec 12	FS									Nov 10	at AFA
TOTAL		6	1.0-2	1.0-2	0	0-0	1	0-0	0	Nov 16	BSU
CAREER		47	3.0-4	1.0-2	0	0-0	10	0-0	0	Nov 24	WYO
										TOTAL	
DB - #9 J	errick Reed II										
										2019	
2019											_
2019 Date	Opponent	TKL	TFL-Yds	Sack-Yds	FF	FR-Yds	PBU	INT-yds	TD	Date	Opponer
	Opponent SHSU	TKL 3	TFL-Yds 0.0-0	Sack-Yds 0.0-0	FF	FR-Yds 0-0	PBU 0	INT-yds 0-0	<u>тр</u> 0	Date Aug 31	SHSU
Date										Date Aug 31 Sept 14	SHSU at ND
Date Aug 31	SHSU	3	0.0-0	0.0-0	0	0-0	0	0-0	0	Date Aug 31 Sept 14 Sept 21	SHSU at ND NMSU
Date Aug 31 Sept 14	SHSU at ND	3 3	0.0-0 0.0-0	0.0-0 0.0-0	0 0	0-0 0-0	0 0	0-0 0-0	0 0	Date Aug 31 Sept 14 Sept 21 Sept 28	SHSU at ND NMSU at LIBERT
Date Aug 31 Sept 14 Sept 21	SHSU at ND NMSU	3 3 4 10 9	0.0-0 0.0-0 0.0-0	0.0-0 0.0-0 0.0-0	0 0 0	0-0 0-0 0-0	0 0 0	0-0 0-0 1-43	0 0 1 0	Date Aug 31 Sept 14 Sept 21 Sept 28 Oct 4	SHSU at ND NMSU at LIBERT at SJSU
Date Aug 31 Sept 14 Sept 21 Sept 28	SHSU at ND NMSU at LIBERTY	3 3 4 10	0.0-0 0.0-0 0.0-0 0.0-0	0.0-0 0.0-0 0.0-0 0.0-0	0 0 0 0	0-0 0-0 0-0 0-0	0 0 0	0-0 0-0 1-43 0-0	0 0 1 0	Date Aug 31 Sept 14 Sept 21 Sept 28 Oct 4 Oct 11	SHSU at ND NMSU at LIBERT at SJSU CSU
Date Aug 31 Sept 14 Sept 21 Sept 28 Oct 4	SHSU at ND NMSU at LIBERTY at SJSU	3 4 10 9 5	0.0-0 0.0-0 0.0-0 0.0-0 2.0-5	0.0-0 0.0-0 0.0-0 0.0-0 0.0-0 0.0-0	0 0 0 0 0	0-0 0-0 0-0 0-0 0-0	0 0 0 0	0-0 0-0 1-43 0-0 0-0	0 0 1 0 0	Date Aug 31 Sept 14 Sept 21 Sept 28 Oct 4 Oct 11 Oct 19	SHSU at ND NMSU at LIBERT at SJSU CSU at WYO
Date Aug 31 Sept 14 Sept 21 Sept 28 Oct 4 Oct 11	SHSU at ND NMSU at LIBERTY at SJSU CSU	3 4 10 9 5 5	0.0-0 0.0-0 0.0-0 0.0-0 2.0-5	0.0-0 0.0-0 0.0-0 0.0-0 0.0-0 0.0-0	0 0 0 0 0	0-0 0-0 0-0 0-0 0-0 0-0	0 0 0 0	0-0 0-0 1-43 0-0 0-0	0 0 1 0 0 0	Date Aug 31 Sept 14 Sept 21 Sept 28 Oct 4 Oct 11 Oct 19 Oct 26	SHSU at ND NMSU at LIBERT at SJSU CSU at WYO HAW
Date Aug 31 Sept 14 Sept 21 Sept 28 Oct 4 Oct 11 Oct 19	SHSU at ND NMSU at LIBERTY at SJSU CSU at WYO	3 4 10 9 5 5 5 5	0.0-0 0.0-0 0.0-0 0.0-0 2.0-5 0.0-0	0.0-0 0.0-0 0.0-0 0.0-0 0.0-0 0.0-0 Did	0 0 0 0 0 0 Not	0-0 0-0 0-0 0-0 0-0 0-0 Play	0 0 0 0 0	0-0 0-0 1-43 0-0 0-0 0-0	0 0 1 0 0 0 0	Date Aug 31 Sept 14 Sept 21 Sept 28 Oct 4 Oct 11 Oct 19 Oct 26 Nov 2	SHSU at ND NMSU at LIBERT at SJSU CSU at WYO HAW at NEV
Date Aug 31 Sept 14 Sept 21 Sept 28 Oct 4 Oct 11 Oct 19 Oct 26	SHSU at ND NMSU at LIBERTY at SJSU CSU at WYO HAW	3 4 10 9 5 5	0.0-0 0.0-0 0.0-0 2.0-5 0.0-0 0.0-0	0.0-0 0.0-0 0.0-0 0.0-0 0.0-0 0.0-0 Did 0.0-0	0 0 0 0 0 Not 0	0-0 0-0 0-0 0-0 0-0 0-0 Play 0-0	0 0 0 0 0	0-0 0-0 1-43 0-0 0-0 0-0 0-0	0 0 1 0 0 0	Date Aug 31 Sept 14 Sept 21 Sept 28 Oct 4 Oct 11 Oct 19 Oct 26 Nov 2 Nov 16	SHSU at ND NMSU at LIBERT at SJSU CSU at WYO HAW at NEV at BSU
Date Aug 31 Sept 14 Sept 21 Sept 28 Oct 4 Oct 11 Oct 26 Nov 2	SHSU at ND NMSU at LIBERTY at SJSU CSU at WYO HAW at NEV	3 4 10 9 5 5 5 5	0.0-0 0.0-0 0.0-0 2.0-5 0.0-0 0.0-0 1.0-1	0.0-0 0.0-0 0.0-0 0.0-0 0.0-0 Did 0.0-0 0.0-0 0.0-0 0.0-0	0 0 0 0 0 Not 0 0 0	0-0 0-0 0-0 0-0 0-0 0-0 Play 0-0 0-0	0 0 0 0 0 1	0-0 0-0 1-43 0-0 0-0 0-0 0-0	0 0 1 0 0 0 0 0	Date Aug 31 Sept 14 Sept 21 Sept 28 Oct 4 Oct 11 Oct 19 Oct 26 Nov 2 Nov 16 Nov 23	SHSU at ND NMSU at LIBERT at SJSU CSU at WYO HAW at NEV at BSU AFA
Date Aug 31 Sept 14 Sept 21 Sept 28 Oct 4 Oct 11 Oct 19 Oct 26 Nov 2 Nov 16	SHSU at ND NMSU at LIBERTY at SJSU CSU at WYO HAW at NEV at BSU	3 4 10 9 5 5 5 5	0.0-0 0.0-0 0.0-0 2.0-5 0.0-0 0.0-0 1.0-1	0.0-0 0.0-0 0.0-0 0.0-0 0.0-0 Did 0.0-0 0.0-0 0.0-0 0.0-0	0 0 0 0 0 Not 0 0 0	0-0 0-0 0-0 0-0 0-0 Play 0-0 0-0 0-0	0 0 0 0 0 1	0-0 0-0 1-43 0-0 0-0 0-0 0-0	0 0 1 0 0 0 0	Date Aug 31 Sept 14 Sept 21 Sept 28 Oct 4 Oct 11 Oct 19 Oct 26 Nov 2 Nov 16	SHSU at ND NMSU at LIBERT at SJSU CSU at WYO HAW at NEV at BSU

2020										2020									
Date	Opponent	TKL	TFL-Yds	Sack-Yds	FF	FR-Yds	PBU	INT-yds	TD	Date	Opponent	TKL	TFL-Yds	Sack-Yds	FF	FR-Yds	PBU II	NT-yds	TD
Oct 24	at CSU			No	Cont	est				Oct 24	at CSU			No	Cont	est			
Oct 31	SJSU	7	1.0-1	0.0-0	0	0-0	0	0-0	0	Oct 31	SJSU			Did	Not	Play			
Nov 7	at HAW	3	0.0-0	0.0-0	0	0-0	0	2-28	0	Nov 7	at HAW	6	1.0-4	0.0-0	0	0-0	0	0-0	0
Nov 14	NEV	8	0.0-0	0.0-0	0	0-0	1	1-25	0	Nov 14	NEV	4	0.0-0	0.0-0	0	0-0	0	0-0	0
Nov 20	at AFA	3	0.0-0	0.0-0	0	1-0	0	0-0	0	Nov 20	at AFA	12	0.0-0	0.0-0	2	0-0	0	0-0	0
Nov 26	at USU	2	0.0-0	0.0-0	0	0-0	1	0-0	0	Nov 26	at USU	3	0.0-0	0.0-0	1	0-0	0	0-0	0
Dec 5	WYO									Dec 5	WYO								
Dec 12	FS									Dec 12	FS								
TOTAL		23	1.0-1	0.0-0	0	1-0	2	3-53	0	TOTAL		25	1.0-4	0.0-0	3	0-0	0	0-0	0
CAREER		69	4.0-7	0.0-0	0	1-0	3	4-96	1	CAREER		47	2.0-7	0.0-0	3	0-0	0	0-0	0

0 0 0 TD 0 0 0 0 0 TD Aug 31 SHSU 0.0-0 0.0-0 0-0 2 0 0-0 1 0 Sept 14 at ND Δ 0.0-0 0.0-0 0 0-0 ٥ 0-0 ٥ Sept 21 NMSU 3 0.0-0 0.0-0 0 0-0 0 0-0 0 Sept 28 at LIBERTY 7 0.0-0 0.0-0 0 0-0 0 0-0 0 Oct 4 at SJSU 5 0.0-0 0.0-0 0 0-0 0 0-0 0 Oct 11 CSU 9 0.0-0 0.0-0 0-0 0-0 0 1 0 0.0-0 0.0-0 Oct 19 at WYO 6 0 0-0 0 0-0 0 HAW 4 0.0-0 0.0-0 Oct 26 0 0-0 0-0 1 0 0.0-0 Nov 2 at NEV 3 0.0-0 0 0-0 0 0-0 0 at BSU 2 0.0-0 0.0-0 0 0-0 0-0 0 Nov 16 0 Nov 23 AFA 0 0.0-0 0.0-0 0-0 0-0 0 0 0 Nov 30 USU Δ 0.0-0 0.0-0 0 0-0 1 0-0 0 TOTAL 49 0.0-0 0.0-0 1 0-0 3 0-0 0 2020 Date Opponent TKL TFL-Yds Sack-Yds FF FR-Yds PBU INT-yds TD Oct 24 at CSU No Contest Oct 31 SJSU 4 0.0-0 0.0-0 0 0-0 1 0-0 0 at HAW 1 0.0-0 0.0-0 0-0 0 Nov 7 0 0-0 0 Nov 14 NEV 3 0.0-0 0.0-0 1 0-0 0 0-0 0 Nov 20 at AFA 4 0.0-0 0.0-0 0 0-0 0 0-0 0 Nov 26 at USU 4 1 0-2 0.0-0 0 0-0 0 0-0 0 Dec 5 WYO Dec 12 FS TOTAL 16 1.0-2 0.0-0 1 0-0 1 0-0 0

DB - #16 Tavian Combs 2020 Date Opponent TKL TFL-Yds Sack-Yds FF FR-Yds PBU INT-yds TD Oct 24 at CSU No Contest Oct 31 SJSU 10 0.0-0 0.0-0 0 0-0 0 0-0 0 Nov 7 at HAW 7 0.0-0 0.0-0 0 0-0 0 0-0 0 Nov 14 NEV 7 0.0-0 0.0-0 0 0-0 0 0-0 0 Nov 20 at AFA 5 0 0.0-0 0.0-0 0-0 0 0-0 0 Nov 26 at USU 7 0.0-0 0.0-0 1 0-0 0 0-0 0 Dec 5 WYO Dec 12 FS 36 0.0-0 0.0-0 1 0-0 0-0 TOTAL 0 0 CAREER 0.0-0 0-0 0-0 0 36 0.0-0 1 0

65 1.0-2 0.0-0

2 0-0 4 0-0 0

2020

_		-	GĽ	an C	61	ΤÜ		ЦĤ	וכי			dea := '								THE UN	11/1		rr U		LW		1111
	Darius McCra	ay								DB - #25 2020	Marquae Kir	kendo							2018 Date	Opponent	TKL	TFL-Yds	Sack-Yds	FF	FR-Yds	PBU	INT-v
020 ate	Opponent	TKL	TFL-Yds	Sack-Yds	FF F	R-Yds	PBU	NT-vds	TD	Date	Opponent	TKL	TFL-Yds	Sack-Yds	s FF	FR-Yds	PBU	INT-yds TD		UIW	0	0.0-0	0.0-0	0	0-0	0	0-0
ct 24	at CSU				Contes				_	Oct 24	at CSU				o Cont		•		Sept 8	at WISC	0	0.0-0	0.0-0	0	0-0	0	0-0
t 31	SJSU				Not Pla	'				Oct 31 Nov 7	SJSU at HAW	1 0	0.0-0 0.0-0	0.0-0 0.0-0	0	0-0 0-0	0 0	0-0 0 0-0 0	Sept 15 Sept 29	at NMSU LIBERTY	0 0	0.0-0 0.0-0	0.0-0 0.0-0	0 0	0-0 0-0	0 0	0-0 0-0
ov 7	at HAW				Not Pla					Nov 14	NEV	0	0.0-0	0.0-0	0	0-0	0	0-0 0	Oct 6	at UNLV	2	0.0-0	0.0-0	0	0-0	0	0-0
v 14 v 20	NEV at AFA				l Not Pla l Not Pla	'				Nov 20	at AFA	Ũ	0.0 0		d Not		Ũ		Oct 13	at CSU	0	0.0-0	0.0-0	0	0-0	0	0-0
iv 20	at USU				l Not Pla					Nov 26	at USU	0	0.0-0	0.0-0	0	<i>0</i> -0	0	0-0 0	Oct 20	FS	0	0.0-0	0.0-0	0	0-0	0	0-0
c 5	WYO			510		-,				Dec 5	WYO								Oct 27	at USU	5	0.0-0	0.0-0	0	0-0	0	0-0
ec 12	FS									Dec 12	FS								Nov 3	SDSU	0	0.0-0	0.0-0	0	0-0	0	0-0
TAL		0	0.0-0	0.0-0	0	0-0	0	0-0	0	TOTAL		1	0.0-0	0.0-0	0	0-0	0	0-0 0	Nov 10	at AFA	0	0.0-0	0.0-0	0	0-0	0	0-0
REER		0	0.0-0	0.0-0	0	0-0	0	0-0	0	DB - #26	Nic Wilson								Nov 16 Nov 24	BSU WYO	5 2	1.0-1 0.0-0	0.0-0 0.0-0	0 0	0-0 0-0	0 0	0-0 0-0
										2020	NIC WIISON								TOTAL	WIO	14	1.0-1	0.0-0	0	0-0	Ő	0-0
- #24 17	Corey Highto	Jwei								Date	Opponent	TKL	TFL-Yds	Sack-Yds	s FF	FR-Yds	PBU	INT-yds TD									
te	Opponent	TKL	TFL-Yds	Sack-Yds	FF F	R-Yds	PBU	NT-yds	TD	Oct 24	at CSU				o Cont				2019								
t 2	ACU	0	0.0-0	0.0-0		0-0	0	0-0	0	Oct 31	SJSU	7	0.0-0	0.0-0	0	0-0	0	0-0 0	Date	Opponent			Sack-Yds		FR-Yds		
ot 9	NMSU	0	0.0-0	0.0-0	0	0-0	0	0-0	0	Nov 7 Nov 14	at HAW NEV				d Not				Aug 31	SHSU at ND	5 2	0.0-0 0.0-0	0.0-0 0.0-0	0 0	0-0 0-0	0 0	0-0 0-0
ot 14	at BSU	0	0.0-0	0.0-0		0-0	0	0-0	0	Nov 14	at AFA				d Not d Not				Sept 14 Sept 21	NMSU	2	0.0-0	0.0-0	0	0-0	0	0-0
it 23 it 30	at Tulsa AFA	0 0	0.0-0 0.0-0	0.0-0 0.0-0		0-0 0-0	0 0	0-0 0-0	0 0	Nov 26	at USU				d Not				Sept 28	at LIBERTY	0	0.0-0	0.0-0	0	0-0	Ő	0-0
14	at FS	0	0.0-0	0.0-0		0-0	0	0-0	0	Dec 5	WYO					,			Oct 4	at SJSU	4	0.5-0	0.0-0	0	0-0	0	0-0
20	CSU	0	0.0-0	0.0-0		0-0	0	0-0	0	Dec 12	FS								Oct 11	CSU	1	0.0-0	0.0-0	0	0-0	0	0-0
28	at WYO	0	0.0-0	0.0-0	0	0-0	0	0-0	0	TOTAL		7	0.0-0	0.0-0	0	0-0	0	0-0 0	Oct 19	at WYO	3	0.0-0	0.0-0	0	0-0	0	0-0
/ 4	USU	0	0.0-0	0.0-0		0-0	0	0-0	0	DB - #27	Quinn Potts								Oct 26 Nov 2	HAW at NEV	1	0.0-0	0.0-0	l Not P 0	Play 0-0	0	0-0
/ 11	TA&M	0	0.0-0	0.0-0		0-0	0	0-0	0	2020	Quinin Folis								Nov 16	at BSU	3	0.0-0	0.0-0	0	0-0	0	0-0
/ 17 / 24	UNLV at SDSU	0 0	0.0-0 0.0-0	0.0-0 0.0-0		0-0 0-0	0 0	0-0 0-0	0 0	Date	Opponent	TKL	TFL-Yds	Sack-Yds	s FF	FR-Yds	PBU	INT-yds TD		AFA	4	0.0-0	0.0-0	0	0-0	Ő	0-0
724 FAL	al 3D30	0	0.0-0 0.0-0	0.0-0 0.0-0		0-0 0-0	0	0-0 0-0	0	Oct 24	at CSU				o Cont				Nov 30	USU			Did	l Not P	Play		
		v	0.0 0	0.0 0	Ū		Ū		Ŭ	Oct 31	SJSU			Di	d Not	Play			TOTAL		25	0.5-0	0.0-0	0	0-0	0	0-0
8										Nov 7	at HAW				d Not												
e	Opponent	TKL	TFL-Yds	Sack-Yds	FF F	R-Yds	PBU	NT-yds	TD	Nov 14	NEV				d Not				2020	. .			e 1 v 1		55 V I		
t 1	UIW	0	0.0-0	0.0-0		0-0	0	0-0	0	Nov 20 Nov 26	at AFA at USU	0	0.0-0	0.0-0	d Not I 0	Play 0-0	0	0-0 0	Date Oct 24	Opponent at CSU	IKL	TEL-YOS	Sack-Yds	Conte		PBO	IN I-Y
t 8	at WISC	0	0.0-0	0.0-0		0-0	0	0-0	0	Dec 5	WYO	0	0.0-0	0.0-0	0	0-0	0	0-0 0	Oct 24 Oct 31	SJSU	5	0.0-0	0.0-0	0	0-0	0	0-0
t 15	at NMSU LIBERTY				Not Pla	'				Dec 12	FS								Nov 7	at HAW	4	0.0-0	0.0-0	1	0-0	0	0-0
t 29 6	at UNLV				l Not Pla l Not Pla					TOTAL		0	0.0-0	0.0-0	0	0-0	0	0-0 0	Nov 14	NEV	5	1.5-4	0.0-0	0	0-0	0	0-0
13	at CSU				Not Pla														Nov 20	at AFA	2	0.0-0	0.0-0	0	0-0	0	0-0
t 20	FS	0	0.0-0	0.0-0		0-0	0	0-0	0		ames Lewis								Nov 26	at USU	1	0.0-0	0.0-0	0	0-0	0	0-0
t 27	at USU	0	0.0-0	0.0-0	0	0-0	0	0-0	0	2019	0	T 1/1		Cl. V.I.				INIT	Dec 5	WYO							
v 3	SDSU				Not Pla					Date Aug 31	Opponent SHSU	TKL	TEL-YOS		d Not		PBU	INT-yds TD	Dec 12 TOTAL	FS	15	1.5-4	0.0-0	1	0-0	0	0-0
v 10	at USU BSU				Not Pla	'						0	0.0-0	0.0-0	0	0-0	0	0-0 0	CAREEF		54	3.0-5	0.0-0	1	0-0	0	0-0
v 16 v 24	WYO				l Not Pla l Not Pla	'				Sept 21	NMSU	3	0.0-0	0.0-0	0	0-0	0	0-0 0									
TAL		0	0.0-0	0.0-0		0-0	0	0-0	0	Sept 28	at LIBERTY				d Not	'				Devin Sande	rs						
										Oct 4 Oct 11	at SJSU	0	0.0-0	0.0-0	0	0-0	0	0-0 0	2019	0	T 1/1		Sack-Yds				INIT
.9	. .			e 1 v 1					-	Oct 11 Oct 19	CSU at WYO	0	0.0-0	0.0-0	d Not I 0	0-0	0	0-0 0	Date Aug 31	Opponent SHSU	1	0.0-0	0.0-0	0	FR-Yds 0-0	0	0-0
te	Opponent SHSU			Sack-Yds 0.0-0			0	NT-yds	<u>тр</u> 0	Oct 26	HAW	1	0.0-0	0.0-0	Ő	0-0	Ő	0-0 0	Sept 14	at ND	2	0.0-0	0.0-0	0	0-0	0	0-0
g 31 ht 14	at ND	0	0.0-0		0 I Not Pla	0-0 av	U	0-0	0	Nov 2	at NEV	0	0.0-0	0.0-0	0	0-0	0	0-0 0		NMSU	2	1.0-5	1.0-5	0	0-0	0	0-0
t 21	NMSU	0	0.0-0	0.0-0		0-0	0	0-0	0	Nov 16	at BSU	0	0.0-0	0.0-0	0	0-0	0	0-0 0	Sept 28	at LIBERTY	2	0.0-0	0.0-0	0	0-0	0	0-0
	at LIBERTY	0	0.0-0	0.0-0		0-0	0	0-0	0	Nov 23	AFA	0	0.0-0	0.0-0	0	0-0	0	0-0 0	Oct 4	at SJSU	2	0.0-0	0.0-0	0	0-0	0	0-0
4	at SJSU			Did	l Not Pla	ay				Nov 30	USU								Oct 11	CSU	3	0.5-1	0.5-1	1	0-0	0	0-0
11	CSU			Did	l Not Pla	ay				TOTAL		4	0.0-0	0.0-0	0	0-0	0	0-0 0	Oct 19	at WYO	1 4	0.0-0	0.0-0	0	0-0	0 0	0-0
19	at WYO				l Not Pla		_			2020									Oct 26 Nov 2	HAW at NEV	4	0.5-1 0.0-0	0.0-0 0.0-0	0 0	0-0 0-0	0	0-0 0-0
: 26	HAW	0	0.0-0	0.0-0	0 I Not Dia		0	0-0	0	Date	Opponent	TKL	TFL-Yds	Sack-Yds	s FF	FR-Yds	PBU	INT-vds TD		at BSU	3	0.0-0	0.0-0	0	1-0	0	0-0
/2 /16	at NEV at BSU				l Not Pla l Not Pla					Oct 24	at CSU				lo Cont				Nov 23	AFA	0	0.0-0	0.0-0	0	0-0	0	0-0
23	AFA	0	0.0-0	0.0-0		0-0	0	0-0	0	Oct 31	SJSU			Di	d Not	Play			Nov 30	USU	2	0.0-0	0.0-0	0	0-0	0	0-0
/ 30	USU	2	0.0-0	0.0-0		0-0	0	0-0	0	Nov 7	at HAW				d Not	'			TOTAL		23	2.0-7	1.5-6	1	1-0	0	0-0
TAL		2	0.0-0	0.0-0	0	0-0	0	0-0	0	Nov 14	NEV				d Not												
_										Nov 20 Nov 26	at AFA at USU	0	000	Di 0.0-0	d Not I 0	'	0	0-0 0	2020 Date	Opponent	יעד		Sack Vd-	CF		וופס	INT ••
0	0	T 1/1	TEL V-L	Code V-I		D V.I.	0011	NT	T D	Dec 5	at USU WYO	U	0.0-0	0.0-0	U	0-0	U	0-0 U	Date Oct 24	at CSU	IKL	111-105		Conte		FDU	
е 24	Opponent at CSU	IKL	I FL-YOS	Sack-Yds	Contes		PBU I	in i-yas	עו	Dec 12	FS								Oct 31	SJSU	5	0.0-0	0.0-0	0	0-0	1	0-0
24 31	SJSU	0	0.0-0	0.0-0		0-0	0	0-0	0	TOTAL		0	0.0-0	0.0-0	0	0-0	0	0-0 0	Nov 7	at HAW	8	0.0-0	0.0-0	0	0-0	0	0-0
17	at HAW	0	0.0-0	0.0-0		0-0	0	0-0	0	CAREER		4	0.0-0	0.0-0	0	0-0	0	0-0 0	Nov 14	NEV	2	0.0-0	0.0-0	0	0-0	0	0-0
	NEV	0	0.0-0	0.0-0		0-0	0	0-0	0										Nov 20	at AFA	6	0.0-0	0.0-0	1	0-0	0	0-0
14	at AFA	0	0.0-0	0.0-0		0-0	0	0-0	0		Kameron Mil	ler							Nov 26	at USU	6	0.0-0	0.0-0	0	0-0	0	0-0
20	at USU	0	0.0-0	0.0-0	0	0-0	0	0-0	0	2017 Date	Opponent	TVI	TEL_Velo	Sack.Vd		FR_Vda	PRII	INT-ude TP	Dec 5 Dec 12	WYO FS							
20 26	1101-									Sept 2	ACU	0	0.0-0	<u>Sacк-Yds</u> 0.0-0	<u>6 FF</u> 0	0-0	0	0-0 0	TOTAL	IJ	27	0.0-0	0.0-0	1	0-0	1	0-0
20 26 5	WYO		000	000	0	0.0	•	0.0	0	Sept 2 Sept 9	NMSU	0	0.0-0		d Not		v	50 0	CAREEF		50	2.0-7	1.5-6	2	1-0	1	0-0
/ 20 / 26 : 5 : 12		•	0.0-0	0.0-0		0-0 0-0	0 0	0-0 0-0	0	Sept 14		0	0.0-0	0.0-0	0	0-0	0	0-0 0	1						-		
/ 20 / 26 : 5 : 12 [AL]		0		0 0.0		0-0	v	0-0	v		at Tulsa	0	0.0-0	0.0-0	0	0-0	0	0-0 0									
/ 14 / 20 / 26 : 5 : 12 TAL REER		0 2	0.0-0	0.0-0	-							0		0.0-0	0	0-0	0	0-0 0	1								
/ 20 / 26 : 5 : 12 [AL]				0.0-0	-					Sept 30	AFA	-	0.0-0														
/ 20 / 26 : 5 : 12 [AL				0.0-0	-					Sept 30 Oct 14	at FS	0	0.0-0	0.0-0	0	0-0	0	0-0 0									
/ 20 / 26 : 5 : 12 [AL				0.0-0	-					Sept 30 Oct 14 Oct 20	at FS CSU	0 0	0.0-0 0.0-0	0.0-0 0.0-0	0 0	0-0	0	0-0 0 0-0 0									
/ 20 / 26 : 5 : 12 [AL				0.0-0	-					Sept 30 Oct 14 Oct 20 Oct 28	at FS CSU at WYO	0 0 0	0.0-0 0.0-0 0.0-0	0.0-0 0.0-0 0.0-0	0 0 0	0-0 0-0	0 0	0-0 0 0-0 0 0-0 0									
/ 20 / 26 : 5 : 12 [AL				0.0-0	-					Sept 30 Oct 14 Oct 20	at FS CSU	0 0	0.0-0 0.0-0	0.0-0 0.0-0	0 0	0-0	0	0-0 0 0-0 0									
/ 20 / 26 : 5 : 12 [AL]				0.0-0	-					Sept 30 Oct 14 Oct 20 Oct 28 Nov 4	at FS CSU at WYO USU	0 0 0 0	0.0-0 0.0-0 0.0-0 0.0-0	0.0-0 0.0-0 0.0-0 0.0-0	0 0 0 0	0-0 0-0 0-0	0 0 0	0-0 0 0-0 0 0-0 0 0-0 0									
20 26 5 12 AL				0.0-0	-					Sept 30 Oct 14 Oct 20 Oct 28 Nov 4 Nov 11	at FS CSU at WYO USU TA&M	0 0 0 0 0	0.0-0 0.0-0 0.0-0 0.0-0 0.0-0	0.0-0 0.0-0 0.0-0 0.0-0 0.0-0	0 0 0 0 0	0-0 0-0 0-0 0-0	0 0 0 0	0-0 0 0-0 0 0-0 0 0-0 0 0-0 0									
20 26 5 12 AL				0.0-0	-					Sept 30 Oct 14 Oct 20 Oct 28 Nov 4 Nov 11 Nov 17	at FS CSU at WYO USU TA&M UNLV	0 0 0 0 0 0	0.0-0 0.0-0 0.0-0 0.0-0 0.0-0 0.0-0	0.0-0 0.0-0 0.0-0 0.0-0 0.0-0 0.0-0	0 0 0 0 0 0	0-0 0-0 0-0 0-0 0-0	0 0 0 0 0	0-0 0 0-0 0 0-0 0 0-0 0 0-0 0 0-0 0									

WWW.GOLOBOS.COM | @UNMLOBOFB

THE UNIVERSITY OF NEW MEXICO

IB - #22	_			_	-	-	_	_	-										2020									
	Reco Hannah									2018 Date	Opponent	ткі	TEL-Vde	Sack-Vds	FF FR.	.Vdc DR		de TD	Date	Opponent	TKL	TFL-Yds	Sack-Yds	s FF	FR-Yds	PBU	INT-yds	5 TD
2019	. .					50 V I				Sept 1	UIW	IKL	Tre-Tus		Not Plav	IUS FD	0 IIVI-y		Oct 24	at CSU				o Cont				
Date Aug 31	Opponent SHSU	0	0.0-0	<u>Sacк-Yds</u> 0.0-0	<u>۲۴ :</u> 0	0-0	0 0	<u>INT-yds</u> 0-0	0	Sept 8	at WISC			Did	Not Play				Oct 31	SJSU	0	0.0-0	0.0-0	0	0-0	0	0-0	0
Sept 14	at ND	0	0.0-0	0.0-0	0	0-0	0	0-0	0	Sept 15	at NMSU			Did	Not Play				Nov 7	at HAW	1	0.0-0	0.0-0	0	0-0	0	0-0	0
Sept 21		0	0.0-0	0.0-0	0	0-0	0	0-0	0	Sept 29	LIBERTY				Not Play				Nov 14 Nov 20	NEV at AFA	0 0	0.0-0 0.0-0	0.0-0 0.0-0	0 0	0-0 0-0	0 0	0-0 0-0	0 0
Sept 28	at LIBERTY	4	0.5-1	0.0-0	0	0-0	0	0-0	0	Oct 6	at UNLV				Not Play				Nov 20	at USU	U	0.0-0	0.0-0	0	0-0	U	0-0	0
Oct 4	at SJSU	2	0.0-0	0.0-0	0	0-0	0	0-0	0	Oct 13 Oct 20	at CSU FS				Not Play				Dec 5	WYO								
Oct 11	CSU	0	0.0-0	0.0-0	0	0-0	0	0-0	0	Oct 20 Oct 27	at USU				l Not Play l Not Play				Dec 12	FS								
Oct 19	at WYO	0	0.0-0	0.0-0	0	0-0	0	0-0	0	Nov 3	SDSU				Not Play				TOTAL		1	0.0-0	0.0-0	0	0-0	0	0-0	0
Oct 26	HAW at NEV	1 2	0.0-0 0.0-0	0.0-0 0.0-0	0 0	0-0 0-0	0 0	0-0 0-0	0	Nov 10	at AFA				Not Play				CAREER		1	0.0-0	0.0-0	0	0-0	0	0-0	0
Nov 2 Nov 16	at BSU	1	0.0-0	0.0-0	0	0-0	0	0-0	0	Nov 16	BSU				Not Play													
Nov 23	AFA	0	0.0-0	0.0-0	Ő	0-0	Ő	0-0	0	Nov 24	WYO			Did	Not Play					Brandon Sho	DK							
Nov 30	USU	2	0.0-0	0.0-0	0	0-0	0	0-0	0	TOTAL		0	0.0-0	0.0-0	0 0	-0 0	0-0	0	2018 Date	Opponent	ти		Sack Vd		ED_Vdc	DRII	INT-yds	- TD
TOTAL		12	0.5-1	0.0-0	0	0-0	0	0-0	0										Sept 1	UIW	3	1.0-8	0.0-0	1	0-0	0	0-0	0
										2019	0	T 1/1	TEL V-I-					J. TD	Sept 8	at WISC	0	0.0-0	0.0-0	0	0-0	Ő	0-0	0
2020										Date Aug 31	Opponent SHSU	IKL	TEL-YOS		Not Play	-tas PB	U INT-Y	as id	Sept 15	at NMSU	1	0.0-0	0.0-0	0	0-0	Ő	0-0	Ő
Date		TKL	TFL-Yds	Sack-Yds			PBU	INT-yds	TD	Sept 14	at ND				Not Play				Sept 29	LIBERTY	0	0.0-0	0.0-0	0	0-0	0	0-0	0
Oct 24	at CSU				o Cont					Sept 21	NMSU				Not Play				Oct 6	at UNLV	2	1.0-9	1.0-9	1	0-0	0	0-0	0
Oct 31	SJSU at HAW	3	0.0-0	Dic 0.0-0	l Not I 0	Play 0-0	0	0-0	0	Sept 28	at LIBERTY				Not Play				Oct 13	at CSU	0	0.0-0	0.0-0	0	0-0	0	0-0	0
Nov 7 Nov 14	NEV	2	0.0-0		d Not I		0	0-0	U	Oct 4	at SJSU			Did	Not Play				Oct 20	FS	3	0.0-0	0.0-0	0	0-0	0	0-0	0
Nov 14	at AFA				d Not I					Oct 11	CSU			Did	Not Play				Oct 27	at USU	3	0.0-0	0.0-0	0	0-0	0	0-0	0
Nov 26	at USU				d Not I					Oct 19	at WYO				Not Play				Nov 3 Nov 10	SDSU at AFA	2	0.0-0 0.5-1	0.0-0 0.0-0	0 0	0-0 0-0	0 0	0-0 0-0	0 0
Dec 5	WYO					.,				Oct 26	HAW				Not Play				Nov 10 Nov 16	al AFA BSU	/ 14	1.0-8	1.0-8	0	0-0	0	0-0	0
Dec 12	FS									Nov 2	at NEV				Not Play				Nov 24	WYO	5	0.0-0	0.0-0	Ő	0-0	Ő	0-0	õ
TOTAL		3	0.0-0	0.0-0	0	0-0	0	0-0	0	Nov 16 Nov 23	at BSU AFA				l Not Play Not Play				TOTAL		40	3.5-26	2.0-17	2	0-0	0	0-0	Ō
CAREER		15	0.5-1	0.0-0	0	0-0	0	0-0	0	Nov 30	USU				Not Play													
	.									TOTAL	050	0	0.0-0	0.0-0	,	-0 0	0-0	0	2019									
LB - #30 2020	Ray Leutele																		Date	Opponent		TFL-Yds			FR-Yds	PBU	INT-yds	5 TD
Date	Opponent	ткі	TFI -Yds	Sack-Yds	FF	FR-Yds	PRII	INT-vds	TD	2020									Aug 31	SHSU	0	0.0-0	0.0-0	0	0-0	0	0-0	0
Oct 24	at CSU	1111	112 103		cont		100	111 945	10	Date	Opponent	TKL	TFL-Yds	Sack-Yds		Yds PBI	J INT-y	ds TD	Sept 14	at ND	4 5	0.0-0 0.0-0	0.0-0 0.0-0	0 1	0-0 0-0	0 0	0-0 0-0	0
Oct 31	SJSU	0	0.0-0	0.0-0	0	0-0	0	0-0	0	Oct 24	at CSU				Contest				Sept 21 Sept 28	NMSU at LIBERTY	5	0.0-0	0.0-0	0	0-0	0	0-0	0
Nov 7	at HAW	2	0.0-0	0.0-0	0	0-0	0	0-0	0	Oct 31	SJSU				Not Play				Oct 4	at SJSU	0	0.0-0	0.0-0	0	0-0	0	0-0	0
Nov 14	NEV	2	1.0-2	0.0-0	0	0-0	0	0-0	0	Nov 7	at HAW NEV				Not Play				Oct 11	CSU	0	0.0-0	0.0-0	Ő	0-0	Ő	0-0	Ő
Nov 20	at AFA	0	0.0-0	0.0-0	0	0-0	0	0-0	0	Nov 14 Nov 20	at AFA				l Not Play Not Play				Oct 19	at WYO	1	0.0-0	0.0-0	0	0-0	0	0-0	0
Nov 26	at USU	1	0.0-0	0.0-0	0	0-0	0	0-0	0	Nov 26	at USU				Not Play				Oct 26	HAW	2	0.0-0	0.0-0	0	0-0	0	0-0	0
Dec 5	WYO									Dec 5	WYO			510					Nov 2	at NEV	1	0.0-0	0.0-0	0	0-0	0	0-0	0
Dec 12	FS	-	1.0-2	0.0-0	0		0		•	Dec 12	FS								Nov 16	at BSU	4	0.0-0	0.0-0	0	0-0	0	0-0	0
TOTAL/C	AREER	2	1.0-2	0.0-0	U	0-0	U	0-0	0	TOTAL		0	0.0-0	0.0-0	0 0	-0 0	0-0	0	Nov 23	AFA	2	0.0-0	0.0-0	0	0-0	0	0-0	0
LB - #35	Semaj Sims									CAREER		0	0.0-0	0.0-0	0 0	-0 0	0-0	0	Nov 30	USU	1	0.0-0	0.0-0	0	0-0	0	0-0	0
2020	,																		TOTAL		21	0.0-0	0.0-0	1	0-0	0	0-0	0
Date	Opponent	TKL	TFL-Yds	Sack-Yds	FF	FR-Yds	PBU	INT-yds	TD	LB - #41 2020	Dion Hunter								2020									
Oct 24	at CSU				o Cont					Date	Opponent	ткі	TFI -Vds	Sack-Vds	FF FR.	.Vds PRI	I INT-V	ds TD	Date	Opponent	TKL	TFL-Yds	Sack-Yds	s FF	FR-Yds	PBU	INT-yds	5 TD
Oct 31	SJSU				d Not I					Oct 24	at CSU	TINE	11 6-103		Contest	103 1 0	/ III-y	<u>us 10</u>	Oct 24	at CSU				o Cont				
Nov 7	at HAW				d Not I					Oct 31	SJSU				Not Play				Oct 31	SJSU	10	0.0-0	0.0-0	0	0-0	1	0-0	0
					d Not I d Not I					Nov 7	at HAW	5	0.0-0	0.0-0	0 0	-0 0	0-0	0	Nov 7	at HAW				d Not I	Play			
Nov 14 Nov 20	NEV									Nov 14	NEV	2	0.5-0	0.0-0	0 0	-0 0	0-0	0	Nov 14	NEV	8	1.5-2	0.0-0	0	0-0	0	0-0	0
Nov 20	at AFA									Nov 20	at AFA			Did	Not Play				Nov 20	at AFA	0	0.0-0	0.0-0	0	0-0	0	0-0 0-0	0 0
Nov 20 Nov 26					d Not I	.,									,				Nov 26	at USU WYO	8	0.0-0	0.0-0	1	0-0	0	0-0	U
Nov 20	at AFA at USU WYO				INOLI	.,				Nov 26	at USU				Not Play					WIO								
Nov 20 Nov 26 Dec 5	at AFA at USU WYO	0	0.0-0		0	0-0	0	0-0	0	Nov 26 Dec 5	at USU WYO				,				Dec 5	FS								
Nov 20 Nov 26 Dec 5 Dec 12	at AFA at USU WYO	0	0.0-0	Dic	0	0-0	0	0-0	0	Nov 26 Dec 5 Dec 12	at USU	7	05.0	Did	Not Play			•	Dec 12	FS	26	1.5-2	0.0-0			1	0-0	0
Nov 20 Nov 26 Dec 5 Dec 12 TOTAL	at AFA at USU WYO	0	0.0-0	Dic	0	0-0	0	0-0	0	Nov 26 Dec 5 Dec 12 TOTAL	at USU WYO	7	0.5-0	Did 0.0-0	Not Play	-00	0-0 0-0			FS	26 87	1.5-2 5.0-28	0.0-0 2.0-17	1 4	0-0 0-0	1 1	0-0 0-0	0 0
Nov 20 Nov 26 Dec 5 Dec 12 TOTAL LB - #36 2 2020	at AFA at USU WYO FS Syaire Riley	·		Dic 0.0-0	0	0-0	0		-	Nov 26 Dec 5 Dec 12	at USU WYO	7 7	0.5-0 0.5-0	Did	Not Play	-00 -00	0-0 0-0		Dec 12 TOTAL CAREER					1	0-0			•
Nov 20 Nov 26 Dec 5 Dec 12 TOTAL LB - #36 2020 Date	at AFA at USU WYO FS Syaire Riley Opponent	·		Dic 0.0-0 Sack-Yds	0 ; FF	0-0 FR-Yds	0 PBU		-	Nov 26 Dec 5 Dec 12 TOTAL CAREER	at USU WYO			Did 0.0-0	Not Play				Dec 12 TOTAL CAREER DL - #17	FS Ben Bertram				1	0-0			•
Nov 20 Nov 26 Dec 5 Dec 12 TOTAL LB - #36 2 2020	at AFA at USU WYO FS Syaire Riley	·		Dic 0.0-0 Sack-Yds	0	0-0 FR-Yds	0 <u>PBU</u> 0		-	Nov 26 Dec 5 Dec 12 TOTAL CAREER LB - #45. 2019	at USU WYO FS Josh Woisin	7	0.5-0	Did 0.0-0 0.0-0	0 0 0 0	-00	0-0	0	Dec 12 TOTAL CAREER DL - #17 2020	Ben Bertram	87	5.0-28	2.0-17	1 4	0-0 0-0	1	0-0	0
Nov 20 Nov 26 Dec 5 Dec 12 TOTAL LB - #36 2 2020 Date Oct 24	at AFA at USU WYO FS Syaire Riley Opponent at CSU	TKL	TFL-Yds	Dic 0.0-0 <u>Sack-Yds</u> No	0 5 FF 5 Cont	0-0 FR-Yds rest		INT-yds	TD	Nov 26 Dec 5 Dec 12 TOTAL CAREER LB - #45 2019 Date	at USU WYO FS Josh Woisin Opponent	7	0.5-0	Did 0.0-0 0.0-0 <u>Sack-Yds</u>	0 0 0 0 <u>0</u> 0	-0 0 - <u>Yds PB</u>	0-0	0	Dec 12 TOTAL CAREER DL - #17 2020 Date	Ben Bertram Opponent	87	5.0-28	2.0-17 Sack-Yds	1 4 s FF	0-0 0-0 FR-Yds	1	0-0	0
Nov 20 Nov 26 Dec 5 Dec 12 TOTAL LB - #36 2020 Date Oct 24 Oct 31	at AFA at USU WYO FS Syaire Riley Opponent at CSU SJSU	<u>ткі</u> 0	TFL-Yds 0.0-0	Dic 0.0-0 <u>Sack-Yds</u> No 0.0-0	0 5 FF 5 Cont 0	0-0 FR-Yds est 0-0	0	INT-yds 0-0	<u>TD</u> 0	Nov 26 Dec 5 Dec 12 TOTAL CAREER LB - #45 2019 Date Aug 31	at USU WYO FS Josh Woisin Opponent SHSU	7	0.5-0	Did 0.0-0 0.0-0 <u>Sack-Yds</u> Did	Not Play 0 0 0 0 <u>FF FR</u> - I Not Play	-0 0 - <u>Yds PB</u>	0-0	0	Dec 12 TOTAL CAREER DL - #17 2020 Date Oct 24	Ben Bertram Opponent at CSU	87 <u>TKL</u>	5.0-28 TFL-Yds	2.0-17 <u>Sack-Yds</u>	1 4 s FF o Cont	0-0 0-0 <u>FR-Yds</u> rest	1 PBU	0-0 INT-yds	0 5 TD
Nov 20 Nov 26 Dec 5 Dec 12 TOTAL LB - #36 2020 Date Oct 24 Oct 24 Oct 31 Nov 7	at AFA at USU WYO FS Syaire Riley Opponent at CSU SJSU at HAW	<u>ткі</u> 0 1	TFL-Yds 0.0-0 0.0-0	Dic 0.0-0 <u>Sack-Yds</u> No 0.0-0 0.0-0	0 5 FF 0 Cont 0 0	0-0 FR-Yds est 0-0 0-0	0 0	INT-yds 0-0 0-0	TD 0 0	Nov 26 Dec 5 Dec 12 TOTAL CAREER LB - #45. 2019 Date Aug 31 Sept 14	at USU WYO FS Josh Woisin Opponent SHSU at ND	7	0.5-0	Did 0.0-0 0.0-0 <u>Sack-Yds</u> Did Did	Not Play	-0 0 - <u>Yds PB</u>	0-0	0	Dec 12 TOTAL CAREER DL - #17 2020 Date Oct 24 Oct 24 Oct 31	Ben Bertram Opponent at CSU SJSU	87 <u>TKL</u> 1	5.0-28 TFL-Yds 1.0-5	2.0-17 Sack-Yds N 1.0-5	1 4 s FF o Cont 0	0-0 0-0 <u>FR-Yds</u> test 0-0	1 <u>PBU</u> 0	0-0 INT-yds 0-0	0 5 TD 0
Nov 20 Nov 26 Dec 5 Dec 12 TOTAL LB - #36 2020 Oct 24 Oct 24 Oct 31 Nov 7 Nov 14 Nov 20 Nov 26	at AFA at USU WYO FS Syaire Riley Opponent at CSU SJSU at HAW NEV at AFA at USU	0 1 2	TFL-Yds 0.0-0 0.0-0 0.0-0	Dic 0.0-0 <u>Sack-Yds</u> No 0.0-0 0.0-0 0.0-0 0.0-0	0 5 FF 5 Cont 0 0 0	0-0 FR-Yds eest 0-0 0-0 0-0	0 0 0	INT-yds 0-0 0-0 0-0	TD 0 0 0	Nov 26 Dec 5 Dec 12 TOTAL CAREER LB - #45. 2019 Date Aug 31 Sept 14 Sept 21	at USU WYO FS Josh Woisin Opponent SHSU at ND NMSU	7	0.5-0	Did 0.0-0 0.0-0 Sack-Yds Did Did Did Did	Not Play	-0 0 - <u>Yds PB</u>	0-0	0	Dec 12 TOTAL CAREER DL - #17 2020 Date Oct 24	Ben Bertram Opponent at CSU	87 <u>TKL</u>	5.0-28 TFL-Yds	2.0-17 Sack-Yds No 1.0-5 0.0-0	1 4 s FF o Cont	0-0 0-0 FR-Yds test 0-0 0-0	1 PBU	0-0 INT-yds	0 5 TD
Nov 20 Nov 26 Dec 5 Dec 12 TOTAL LB - #36 2020 Date Oct 24 Oct 31 Nov 7 Nov 14 Nov 20 Nov 26 Dec 5	at AFA at USU WYO FS Syaire Riley Opponent at CSU SJSU at HAW NEV at AFA at USU WYO	0 1 2 3	TFL-Yds 0.0-0 0.0-0 0.0-0 0.0-0	Dic 0.0-0 <u>Sack-Yds</u> No 0.0-0 0.0-0 0.0-0 0.0-0 0.0-0	0 5 FF 0 Cont 0 0 0 0	0-0 FR-Yds test 0-0 0-0 0-0 0-0	0 0 0 0	INT-yds 0-0 0-0 0-0 0-0	TD 0 0 0 0	Nov 26 Dec 5 Dec 12 TOTAL CAREER LB - #45 . 2019 Date Aug 31 Sept 14 Sept 21 Sept 28	at USU WYO FS Josh Woisin Opponent SHSU at ND NMSU at LIBERTY	7	0.5-0	Did 0.0-0 0.0-0 Sack-Yds Did Did Did Did Did	0 0 0 0 FF FR- I Not Play I Not Play I Not Play I Not Play I Not Play	-0 0 <u>-Yds PB</u>	0-0	0	Dec 12 TOTAL CAREER DL - #17 2020 Date Oct 24 Oct 31 Nov 7	Ben Bertram Opponent at CSU SJSU at HAW	87 <u>TKL</u> 1	5.0-28 TFL-Yds 1.0-5	2.0-17 Sack-Yds No 1.0-5 0.0-0 Diu	1 4 s FF o Cont 0 0	0-0 0-0 <u>FR-Yds</u> test 0-0 Play	1 <u>PBU</u> 0	0-0 INT-yds 0-0	0 5 TD 0
Nov 20 Nov 26 Dec 5 Dec 12 TOTAL LB - #36 : 2020 Date Oct 24 Oct 31 Nov 7 Nov 14 Nov 20 Nov 26 Dec 5 Dec 12	at AFA at USU WYO FS Syaire Riley Opponent at CSU at CSU at HAW NEV at AFA at USU WYO FS	0 1 2 3 0	TFL-Yds 0.0-0 0.0-0 0.0-0 0.0-0 0.0-0	Dic 0.0-0 Sack-Yds 0.0-0 0.0-0 0.0-0 0.0-0 0.0-0	0 5 FF 0 Cont 0 0 0 0 0	0-0 FR-Yds eest 0-0 0-0 0-0 0-0 0-0	0 0 0 0	0-0 0-0 0-0 0-0 0-0 0-0	0 0 0 0 0	Nov 26 Dec 5 Dec 12 TOTAL CAREER LB - #45. 2019 Date Aug 31 Sept 14 Sept 21 Sept 28 Oct 4	at USU WYO FS Josh Woisin Opponent SHSU at ND NMSU at LIBERTY at SJSU	7	0.5-0	Did 0.0-0 0.0-0 Sack-Yds Did Did Did Did Did Did	0 0 0 0 0 0 FF FR- I Not Play I Not Play I Not Play I Not Play I Not Play I Not Play	-0 0 <u>-Yds PB</u>	0-0	0	Dec 12 TOTAL CAREER DL - #17 2020 Date Oct 24 Oct 24 Oct 31 Nov 7 Nov 14	Ben Bertram Opponent at CSU SJSU at HAW NEV	87 <u>TKL</u> 1	5.0-28 TFL-Yds 1.0-5	2.0-17 Sack-Yds No 1.0-5 0.0-0 Diu	1 4 o Cont 0 0 d Not 1	0-0 0-0 <u>FR-Yds</u> test 0-0 Play	1 <u>PBU</u> 0	0-0 INT-yds 0-0	0 5 TD 0
Nov 20 Nov 26 Dec 5 Dec 12 TOTAL LB - #36 2020 Date Oct 24 Oct 31 Nov 7 Nov 14 Nov 20 Nov 26 Dec 5	at AFA at USU WYO FS Syaire Riley Opponent at CSU at CSU at HAW NEV at AFA at USU WYO FS	0 1 2 3	TFL-Yds 0.0-0 0.0-0 0.0-0 0.0-0	Dic 0.0-0 <u>Sack-Yds</u> No 0.0-0 0.0-0 0.0-0 0.0-0 0.0-0	0 5 FF 0 Cont 0 0 0 0	0-0 FR-Yds test 0-0 0-0 0-0 0-0	0 0 0 0	INT-yds 0-0 0-0 0-0 0-0	TD 0 0 0 0	Nov 26 Dec 5 Dec 12 TOTAL CAREER LB - #45 . 2019 Date Aug 31 Sept 14 Sept 21 Sept 28	at USU WYO FS Josh Woisin Opponent SHSU at ND NMSU at LIBERTY	7	0.5-0	Did 0.0-0 0.0-0 Sack-Yds Did Did Did Did Did Did Did	0 0 0 0 FF FR- I Not Play I Not Play I Not Play I Not Play I Not Play	-0 0 <u>Yds PB</u>	0-0	0	Dec 12 TOTAL CAREER DL - #17 2020 Date Oct 24 Oct 31 Nov 7 Nov 14 Nov 20 Nov 26 Dec 5	Ben Bertram at CSU SJSU at HAW NEV at AFA at USU WYO	87 TKL 1 0	5.0-28 TFL-Yds 1.0-5 0.0-0	2.0-17 Sack-Yds No 1.0-5 0.0-0 Diu Diu Diu	1 4 o Cont 0 0 d Not 1 d Not 1	0-0 0-0 <u>FR-Yds</u> test 0-0 Play Play	1 <u>PBU</u> 0 0	0-0 INT-yds 0-0 0-0	0 5 TD 0 0
Nov 20 Nov 26 Dec 5 Dec 12 TOTAL LB - #36 1 2020 Date Oct 24 Oct 31 Nov 7 Nov 14 Nov 20 Nov 26 Dec 12 TOTAL/C	at AFA at USU WYO FS Syaire Riley Opponent at CSU SISU at HAW NEV at AFA at USU WYO FS CAREER	0 1 2 3 0	TFL-Yds 0.0-0 0.0-0 0.0-0 0.0-0 0.0-0	Dic 0.0-0 Sack-Yds 0.0-0 0.0-0 0.0-0 0.0-0 0.0-0	0 5 FF 0 Cont 0 0 0 0 0	0-0 FR-Yds eest 0-0 0-0 0-0 0-0 0-0	0 0 0 0	0-0 0-0 0-0 0-0 0-0 0-0	0 0 0 0 0	Nov 26 Dec 5 Dec 12 TOTAL CAREER LB - #45. 2019 Date Aug 31 Sept 14 Sept 21 Sept 28 Oct 4 Oct 11	at USU WYO FS Josh Woisin Opponent SHSU at ND NMSU at LIBERTY at SJSU CSU	7	0.5-0	Did 0.0-0 0.0-0 Did Did Did Did Did Did Did Did Did	0 0 0 0 0 0 FF FR- Not Play Not Play Not Play Not Play Not Play Not Play Not Play	-0 0 <u>Yds PB</u>	0-0	0	Dec 12 TOTAL CAREER DL - #17 2020 Date Oct 24 Oct 31 Nov 7 Nov 14 Nov 20 Nov 26 Dec 5 Dec 12	Ben Bertram at CSU SJSU at HAW NEV at AFA at USU	87 TKL 1 0 2	5.0-28 TFL-Yds 1.0-5 0.0-0 0.0-0	2.0-17 Sack-Yds No 1.0-5 0.0-0 Diu 0.0-0	1 4 5 FF 0 Cont 0 0 d Not 1 0	0-0 0-0 FR-Yds cest 0-0 0-0 Play Play 0-0	1 <u>PBU</u> 0 0 0	0-0 INT-yds 0-0 0-0 0-0	0 5 TD 0 0 0
Nov 20 Nov 26 Dec 5 Dec 12 TOTAL LB - #36 : 2020 Date Oct 24 Oct 31 Nov 7 Nov 14 Nov 26 Dec 5 Dec 12 TOTAL/C	at AFA at USU WYO FS Syaire Riley Opponent at CSU at CSU at HAW NEV at AFA at USU WYO FS	0 1 2 3 0	TFL-Yds 0.0-0 0.0-0 0.0-0 0.0-0 0.0-0	Dic 0.0-0 Sack-Yds 0.0-0 0.0-0 0.0-0 0.0-0 0.0-0	0 5 FF 0 Cont 0 0 0 0 0	0-0 FR-Yds eest 0-0 0-0 0-0 0-0 0-0	0 0 0 0	0-0 0-0 0-0 0-0 0-0 0-0	0 0 0 0 0	Nov 26 Dec 5 Dec 12 TOTAL CAREER LB - #45. 2019 Date Aug 31 Sept 14 Sept 21 Sept 28 Oct 4 Oct 11 Oct 19	at USU WYO FS Iosh Woisin Opponent SHSU at ND NMSU at LIBERTY at SISU CSU at WYO At WYO at NEV	7	0.5-0	Did 0.0-0 0.0-0 Sack-Yds Did Did Did Did Did Did Did Did Did Did	0 0 0 0 0 0 FF FR- Not Play Not Play Not Play Not Play Not Play Not Play Not Play Not Play	-0 0 <u>Yds PB</u>	0-0	0	Dec 12 TOTAL CAREER DL - #17 2020 Oct 24 Oct 24 Oct 31 Nov 7 Nov 14 Nov 20 Nov 26 Dec 5 Dec 12 TOTAL	Ben Bertram at CSU SJSU at HAW NEV at AFA at USU WYO	87 <u>TKL</u> 1 0 2 3	5.0-28 TFL-Yds 1.0-5 0.0-0 0.0-0 1.0-5	2.0-17 Sack-Ydy 1.0-5 0.0-0 Dir Dir 0.0-0 1.0-5	1 4 5 FF 0 Cont 0 0 0 0 Not 0 0 0	0-0 0-0 ER-Yds cest 0-0 0-0 Play Play 0-0 0-0	1 PBU 0 0 0 0 0 0	0-0 INT-yds 0-0 0-0 0-0 0-0	0 5 TD 0 0 0 0
Nov 20 Nov 26 Dec 5 Dec 12 TOTAL LB - #36 1 2020 Date Oct 24 Oct 31 Nov 7 Nov 14 Nov 20 Nov 26 Dec 12 TOTAL/C	at AFA at USU WYO FS Syaire Riley Opponent at CSU SISU at HAW NEV at AFA at USU WYO FS CAREER	0 1 2 3 0 6	TFL-Yds 0.0-0 0.0-0 0.0-0 0.0-0 0.0-0 0.0-0 0.0-0	Dic 0.0-0 Sack-Yds No 0.0-0 0.0-0 0.0-0 0.0-0 0.0-0 0.0-0 0.0-0 0.0-0	0 5 FF 0 Cont 0 0 0 0 0 0 0	0-0 FR-Yds est 0-0 0-0 0-0 0-0 0-0 0-0 0-0	0 0 0 0	0-0 0-0 0-0 0-0 0-0 0-0 0-0	TD 0 0 0 0 0 0 0	Nov 26 Dec 5 Dec 12 TOTAL CAREER LB - #45. 2019 Date Aug 31 Sept 14 Sept 21 Sept 21 Sept 28 Oct 4 Oct 11 Oct 19 Oct 26 Nov 2 Nov 16	at USU WYO FS Iosh Woisin Opponent SHSU at ND NMSU at LIBERTY at SISU CSU at WYO HAW at NEV at NEV at NEV at BSU	7	0.5-0	Did 0.0-0 0.0-0 Did Did Did Did Did Did Did Did Did Did	0 0 0 0 0 0 0 0 0 0 0 0 0 0 0 0 0 0 0 0	-0 0 <u>-Yds PB</u>	0-0	0	Dec 12 TOTAL CAREER DL - #17 2020 Date Oct 24 Oct 31 Nov 7 Nov 14 Nov 20 Nov 26 Dec 5 Dec 12	Ben Bertram at CSU SJSU at HAW NEV at AFA at USU WYO	87 TKL 1 0 2	5.0-28 TFL-Yds 1.0-5 0.0-0 0.0-0	2.0-17 Sack-Yds No 1.0-5 0.0-0 Diu 0.0-0	1 4 5 FF 0 Cont 0 0 d Not 1 0	0-0 0-0 FR-Yds cest 0-0 0-0 Play Play 0-0	1 <u>PBU</u> 0 0 0	0-0 INT-yds 0-0 0-0 0-0	0 5 TD 0 0 0
Nov 20 Nov 26 Dec 5 Dec 12 TOTAL B - #36 : 2020 Date Oct 24 Oct 31 Nov 7 Nov 14 Nov 20 Nov 26 Dec 5 Dec 12 TOTAL/C #38 Matt 2017	at AFA at USU WYO FS Syaire Riley Opponent at CSU SJSU at HAW NEV at AFA at USU WYO FS CAREER thew French	0 1 2 3 0 6	TFL-Yds 0.0-0 0.0-0 0.0-0 0.0-0 0.0-0 0.0-0 0.0-0	Dic 0.0-0 Sack-Yds No 0.0-0 0.0-0 0.0-0 0.0-0 0.0-0 0.0-0 0.0-0 Sack-Yds	0 5 FF 0 Cont 0 0 0 0 0 0 0	0-0 FR-Yds est 0-0 0-0 0-0 0-0 0-0 0-0 0-0 0-	0 0 0 0	0-0 0-0 0-0 0-0 0-0 0-0 0-0	TD 0 0 0 0 0 0 0 0	Nov 26 Dec 5 Dec 12 TOTAL CAREER LB - #45. 2019 Date Aug 31 Sept 14 Sept 24 Oct 4 Oct 11 Oct 19 Oct 26 Nov 26 Nov 16 Nov 23	at USU WYO FS Josh Woisin Opponent SHSU at ND NMSU at LIBERTY at LIBERTY at SISU CSU at WYO HAW at NEV at BSU AFA	7	0.5-0	Did 0.0-0 0.0-0 Did Did Did Did Did Did Did Did Did Did	0 0 0 0 0 0 0 0 0 0 0 0 0 0 0 0 0 0 0 0	-0 0 - <u>Yds PB</u>	0-0	0	Dec 12 TOTAL CAREER DL - #17 2020 Date Oct 24 Oct 31 Nov 7 Nov 14 Nov 20 Nov 26 Dec 5 Dec 12 TOTAL CAREER	Ben Bertram at CSU SISU at HAW NEV at AFA at USU WYO FS	87 <u>TKL</u> 1 0 2 3	5.0-28 TFL-Yds 1.0-5 0.0-0 0.0-0 1.0-5	2.0-17 Sack-Ydy 1.0-5 0.0-0 Dir Dir 0.0-0 1.0-5	1 4 5 FF 0 Cont 0 0 0 0 Not 0 0 0	0-0 0-0 ER-Yds cest 0-0 0-0 Play Play 0-0 0-0	1 PBU 0 0 0 0 0 0	0-0 INT-yds 0-0 0-0 0-0 0-0	0 5 TD 0 0 0 0
Nov 20 Nov 26 Dec 5 Dec 12 TOTAL LB - #36 2 2020 Date Oct 24 Oct 31 Nov 7 Nov 14 Nov 20 Nov 26 Dec 5 Dec 12 TOTAL/C #38 Matt 2017 Date	at AFA at USU WYO FS Syaire Riley Opponent at CSU at CSU at CSU SJSU at HAW NEV at AFA at USU WYO FS CAREER thew French Opponent	0 1 2 3 0 6	TFL-Yds 0.0-0 0.0-0 0.0-0 0.0-0 0.0-0 0.0-0 0.0-0	Dic 0.0-0 0.0-0 0.0-0 0.0-0 0.0-0 0.0-0 0.0-0 0.0-0 0.0-0 0.0-0 0.0-0 Dic Sack-Yds Dic	0 FF 0 0 0 0 0 0 0 0 0 0 0 0 0	0-0 <u>FR-Yds</u> est 0-0 0-0 0-0 0-0 0-0 0-0 0-0 0-	0 0 0 0	0-0 0-0 0-0 0-0 0-0 0-0 0-0	TD 0 0 0 0 0 0 0 0	Nov 26 Dec 5 Dec 12 TOTAL CAREER LB - #45. 2019 Date Aug 31 Sept 14 Sept 21 Sept 28 Oct 4 Oct 11 Oct 19 Oct 26 Nov 2 Nov 16 Nov 23 Nov 30	at USU WYO FS Iosh Woisin Opponent SHSU at ND NMSU at LIBERTY at SISU CSU at WYO HAW at NEV at NEV at NEV at BSU	7 <u>TKL</u>	0.5-0 TFL-Yds	Did 0.0-0 0.0-0 Did Did Did Did Did Did Did Did Did Did	I Not Play	-0 0 . <u>Yds PB</u>	O-C	ds TD	Dec 12 TOTAL CAREER DL - #17 2020 Date Oct 24 Oct 31 Nov 7 Nov 14 Nov 20 Nov 20 Nov 26 Dec 5 Dec 12 TOTAL CAREER DL - #39	Ben Bertram at CSU SJSU at HAW NEV at AFA at USU WYO	87 <u>TKL</u> 1 0 2 3	5.0-28 TFL-Yds 1.0-5 0.0-0 0.0-0 1.0-5	2.0-17 Sack-Ydy 1.0-5 0.0-0 Dir Dir 0.0-0 1.0-5	1 4 5 FF 0 Cont 0 0 0 0 Not 0 0 0	0-0 0-0 ER-Yds cest 0-0 0-0 Play Play 0-0 0-0	1 PBU 0 0 0 0 0 0	0-0 INT-yds 0-0 0-0 0-0 0-0	0 5 TD 0 0 0 0
Nov 20 Nov 26 Dec 5 Dec 12 TOTAL IB - #36 2020 Date Oct 24 Oct 31 Nov 7 Nov 14 Nov 26 Dec 5 Dec 12 TOTAL/C #38 Matt 2017 Date Sept 2 Sept 9 Sept 14	at AFA at USU WYO FS Syaire Riley Opponent at CSU SJSU at HAW NEV at AFA at USU WYO FS CAREER thew French ACU NMSU at BSU	0 1 2 3 0 6	TFL-Yds 0.0-0 0.0-0 0.0-0 0.0-0 0.0-0 0.0-0 0.0-0	Dic 3.0.0-0 3.0.0-0 0.0-0 0.0-0 0.0-0 0.0-0 0.0-0 0.0-0 0.0-0 0.0-0 0.0-0 Dic Dic	0 FF 0 Cont 0 0 0 0 0 0 0 0 0 0 0 0 0	0-0 FR-Yds est 0-0 0-0 0-0 0-0 0-0 0-0 0-0 0-	0 0 0 0	0-0 0-0 0-0 0-0 0-0 0-0 0-0	TD 0 0 0 0 0 0 0 0	Nov 26 Dec 5 Dec 12 TOTAL CAREER LB - #45. 2019 Date Aug 31 Sept 14 Sept 24 Oct 4 Oct 11 Oct 19 Oct 26 Nov 26 Nov 16 Nov 23	at USU WYO FS Josh Woisin Opponent SHSU at ND NMSU at LIBERTY at LIBERTY at SISU CSU at WYO HAW at NEV at BSU AFA	7	0.5-0	Did 0.0-0 0.0-0 Did Did Did Did Did Did Did Did Did Did	I Not Play	-0 0 - <u>Yds PB</u>	0-0	ds TD	Dec 12 TOTAL CAREER DL - #17 2020 Date Oct 24 Oct 31 Nov 7 Nov 14 Nov 20 Nov 26 Dec 5 Dec 12 TOTAL CAREER	Ben Bertram at CSU SJSU at HAW NEV at AFA at USU WYO FS Kyler Drake	87 <u>TKL</u> 1 0 2 3 3 3	5.0-28 TFL-Yds 1.0-5 0.0-0 0.0-0 1.0-5 1.0-5	2.0-17 Sack-Ydy No 1.0-5 0.0-0 Dir Dir 0.0-0 1.0-5 1.0-5	1 4 5 FF 0 Cont 0 0 0 d Not 1 0 0 0 0 0	0-0 0-0 <u>FR-Yds</u> 0-0 0-0 Play Play 0-0 0-0 0-0	1 PBU 0 0 0 0 0 0	0-0 INT-yds 0-0 0-0 0-0 0-0 0-0 0-0	0 5 TD 0 0 0 0 0 0
Nov 20 Nov 26 Dec 5 Dec 12 TOTAL B - #36 : 2020 Date Oct 24 Oct 31 Nov 7 Nov 14 Nov 20 Nov 26 Dec 5 Dec 12 TOTAL/C #38 Matt 2017 Date Sept 2 Sept 9 Sept 14 Sept 12	at AFA at USU WYO FS Syaire Riley Opponent at CSU SJSU at HAW NEV at AFA at USU WYO FS CAREER thew French Opponent ACU NMSU at BSU at Tulsa	0 1 2 3 0 6	TFL-Yds 0.0-0 0.0-0 0.0-0 0.0-0 0.0-0 0.0-0 0.0-0	Dic 3.0.0-0 3.0.0-0 0.0-0 0.0-0 0.0-0 0.0-0 0.0-0 0.0-0 0.0-0 0.0-0 0.0-0 Dic Dic Dic Dic Dic Dic Dic	0 FF 0 0 0 0 0 0 0 0 0 0 0 0 0	0-0 <u>FR-Yds</u> est 0-0 0-0 0-0 0-0 0-0 0-0 0-0 0-	0 0 0 0	0-0 0-0 0-0 0-0 0-0 0-0 0-0	TD 0 0 0 0 0 0 0 0	Nov 26 Dec 5 Dec 12 TOTAL CAREER LB - #45. 2019 Date Aug 31 Sept 14 Sept 21 Sept 28 Oct 4 Oct 11 Oct 19 Oct 26 Nov 2 Nov 16 Nov 23 Nov 30	at USU WYO FS Josh Woisin Opponent SHSU at ND NMSU at LIBERTY at LIBERTY at SISU CSU at WYO HAW at NEV at BSU AFA	7 <u>TKL</u>	0.5-0 TFL-Yds	Did 0.0-0 0.0-0 Did Did Did Did Did Did Did Did Did Did	I Not Play	-0 0 . <u>Yds PB</u>	O-C	ds TD	Dec 12 TOTAL CAREER DL - #17 2020 Date Oct 24 Oct 31 Nov 7 Nov 14 Nov 20 Nov 26 Dec 5 Dec 12 TOTAL CAREER DL - #39 2020	Ben Bertram at CSU SISU at HAW NEV at AFA at USU WYO FS	87 <u>TKL</u> 1 0 2 3 3 3	5.0-28 TFL-Yds 1.0-5 0.0-0 0.0-0 1.0-5 1.0-5	2.0-17 Sack-Yds Ni 1.0-5 0.0-0 Dir Dir 0.0-0 1.0-5 1.0-5 Sack-Yds	1 4 5 FF 0 Cont 0 0 0 d Not 1 0 0 0 0 0	0-0 0-0 FR-Yds 0-0 0-0 Play Play 0-0 0-0 0-0 0-0	1 PBU 0 0 0 0 0 0	0-0 INT-yds 0-0 0-0 0-0 0-0 0-0 0-0	0 5 TD 0 0 0 0 0 0
Nov 20 Nov 26 Dec 5 Dec 12 TOTAL LB - #36 : 2020 Date Oct 24 Oct 31 Nov 7 Nov 14 Nov 20 Nov 26 Dec 5 Dec 12 TOTAL/C #38 Matt 2017 Date Sept 2 Sept 9 Sept 14 Sept 23 Sept 30	at AFA at USU WYO FS Syaire Riley Opponent at CSU at CSU at HAW NEV at AFA at USU WYO FS CAREER thew French ACU NMSU at Tulsa AFA	0 1 2 3 0 6	TFL-Yds 0.0-0 0.0-0 0.0-0 0.0-0 0.0-0 0.0-0 0.0-0	Dic 3.0.0-0 3.0.0-0 0.0-0 0.0-0 0.0-0 0.0-0 0.0-0 0.0-0 Dic Dic Dic Dic Dic Dic Dic Dic	0 FF 0 0 0 0 0 0 0 0 0 0 0 0 0	0-0 FR-Yds est 0-0 0-0 0-0 0-0 0-0 0-0 0-0 Play Play Play Play	0 0 0 0	0-0 0-0 0-0 0-0 0-0 0-0 0-0	TD 0 0 0 0 0 0 0 0	Nov 26 Dec 5 Dec 12 TOTAL CAREER LB - #45. 2019 Date Aug 31 Sept 14 Sept 21 Sept 28 Oct 4 Oct 11 Oct 19 Oct 26 Nov 2 Nov 16 Nov 23 Nov 30	at USU WYO FS Josh Woisin Opponent SHSU at ND NMSU at LIBERTY at LIBERTY at SISU CSU at WYO HAW at NEV at BSU AFA	7 <u>TKL</u>	0.5-0 TFL-Yds	Did 0.0-0 0.0-0 Did Did Did Did Did Did Did Did Did Did	I Not Play	-0 0 . <u>Yds PB</u>	O-C	ds TD	Dec 12 TOTAL CAREER DL - #17 2020 Date Oct 24 Oct 31 Nov 7 Nov 14 Nov 20 Nov 26 Dec 52 Dec 12 TOTAL CAREER DL - #39 2020 Date	Ben Bertram Opponent at CSU SISU at HAW NEV at AFA at USU WYO FS Kyler Drake Opponent	87 <u>TKL</u> 1 0 2 3 3 3	5.0-28 TFL-Yds 1.0-5 0.0-0 0.0-0 1.0-5 1.0-5	2.0-17 Sack-Yde N. 1.0-5 0.0-0 Dir Dir Dir 0.0-0 1.0-5 1.0-5 Sack-Yde No	1 4 0 Cont 0 0 d Not 0 0 0 0 0 0 0 0	0-0 0-0 ER-Yds eest 0-0 0-0 Play 0-0 0-0 0-0 0-0 0-0 0-0	1 PBU 0 0 0 0 0 0	0-0 INT-yds 0-0 0-0 0-0 0-0 0-0 0-0	0 5 TD 0 0 0 0 0 0
Nov 20 Nov 26 Dec 5 Dec 12 TOTAL LB - #36 1 2020 Oct 24 Oct 31 Nov 7 Nov 14 Nov 20 Nov 26 Dec 5 Dec 12 TOTAL/CC #38 Matt 2017 Date Sept 2 Sept 14 Sept 23 Sept 13 Oct 14	at AFA at USU WYO FS Syaire Riley Opponent at CSU at AFA at USU WYO FS CAREER thew French Opponent ACU NMSU at Tulsa AFA at FS	0 1 2 3 0 6	TFL-Yds 0.0-0 0.0-0 0.0-0 0.0-0 0.0-0 0.0-0 0.0-0	Dic 0.0-0 <u>Sack-Yds</u> NrC 0.0-0 0.0-0 0.0-0 0.0-0 <u>0.0-0</u> <u>0.0-0</u> <u>0.0-0</u> <u>0.0-0</u> <u>0.0-0</u> <u>0.0-0</u> <u>0.0-0</u> <u>0.0-0</u> <u>0.0-0</u> <u>0.0-0</u> <u>0.0-0</u> <u>0.0-0</u> <u>0.0-0</u> <u>0.0-0</u> <u>0.0-0</u> <u>0.0-0</u> <u>0.0-0</u> <u>0.0-0</u> <u>0.0-0</u> <u>0.0-0</u> <u>0.0-0</u> <u>0.0-0</u> <u>0.0-0</u> <u>0.0-0</u> <u>0.0-0</u> <u>0.0-0</u> <u>0.0-0</u> <u>0.0-0</u> <u>0.0-0</u> <u>0.0-0</u> <u>0.0-0</u> <u>0.0-0</u> <u>0.0-0</u> <u>0.0-0</u> <u>0.0-0</u> <u>0.0-0</u> <u>0.0-0</u> <u>0.0-0</u> <u>0.0-0</u> <u>0.0-0</u> <u>0.0-0</u> <u>0.0-0</u> <u>0.0-0</u> <u>0.0-0</u> <u>0.0-0</u> <u>0.0-0</u> <u>0.0-0</u> <u>0.0-0</u> <u>0.0-0</u> <u>0.0-0</u> <u>0.0-0</u> <u>0.0-0</u> <u>0.0-0</u> <u>0.0-0</u> <u>0.0-0</u> <u>0.0-0</u> <u>0.0-0</u> <u>0.0-0</u> <u>0.0-0</u> <u>0.0-0</u> <u>0.0-0</u> <u>0.0-0</u> <u>0.0-0</u> <u>0.0-0</u> <u>0.0-0</u> <u>0.0-0</u> <u>0.0-0</u> <u>0.0-0</u> <u>0.0-0</u> <u>0.0-0</u> <u>0.0-0</u> <u>0.0-0</u> <u>0.0-0</u> <u>0.0-0</u> <u>0.0-0</u> <u>0.0-0</u> <u>0.0-0</u> <u>0.0-0</u> <u>0.0-0</u> <u>0.0-0</u> <u>0.0-0</u> <u>0.0-0</u> <u>0.0-0</u> <u>0.0-0</u> <u>0.0-0</u> <u>0.0-0</u> <u>0.0-0</u> <u>0.0-0</u> <u>0.0-0</u> <u>0.0-0</u> <u>0.0-0</u> <u>0.0-0</u> <u>0.0-0</u> <u>0.0-0</u> <u>0.0-0</u> <u>0.0-0</u> <u>0.0-0</u> <u>0.0-0</u> <u>0.0-0</u> <u>0.0-0</u> <u>0.0-0</u> <u>0.0-0</u> <u>0.0-0</u> <u>0.0-0</u> <u>0.0-0</u> <u>0.0-0</u> <u>0.0-0</u> <u>0.0-0</u> <u>0.0-0</u> <u>0.0-0</u> <u>0.0-0</u> <u>0.0-0</u> <u>0.0-0</u> <u>0.0-0</u> <u>0.0-0</u> <u>0.0-0</u> <u>0.0-0</u> <u>0.0-0</u> <u>0.0-0</u> <u>0.0-0</u> <u>0.0-0</u> <u>0.0-0</u> <u>0.0-0</u> <u>0.0-0</u> <u>0.0-0</u> <u>0.0-0</u> <u>0.0-0</u> <u>0.0-0</u> <u>0.0-0</u> <u>0.0-0</u> <u>0.0-0</u> <u>0.0-0</u> <u>0.0-0</u> <u>0.0-0</u> <u>0.0-0</u> <u>0.0-0</u> <u>0.0-0</u> <u>0.0-0</u> <u>0.0-0</u> <u>0.0-0</u> <u>0.0-0</u> <u>0.0-0</u> <u>0.0-0</u> <u>0.0-0</u> <u>0.0-0</u> <u>0.0-0</u> <u>0.0-0</u> <u>0.0-0</u> <u>0.0-0</u> <u>0.0-0</u> <u>0.0-0</u> <u>0.0-0</u> <u>0.0-0</u> <u>0.0-0</u> <u>0.0-0</u> <u>0.0-0</u> <u>0.0-0</u> <u>0.0-0</u> <u>0.0-0</u> <u>0.0-0</u> <u>0.0-0</u> <u>0.0-0</u> <u>0.0-0</u> <u>0.0-0</u> <u>0.0-0</u> <u>0.0-0</u> <u>0.0-0</u> <u>0.0-0</u> <u>0.0-0</u> <u>0.0-0</u> <u>0.0-0</u> <u>0.0-0</u> <u>0.0-0</u> <u>0.0-0</u> <u>0.0-0</u> <u>0.0-0</u> <u>0.0-0</u> <u>0.0-0</u> <u>0.0-0</u> <u>0.0-0</u> <u>0.0-0</u> <u>0.0-0</u> <u>0.0-0</u> <u>0.0-0</u> <u>0.0-0</u> <u>0.0-0</u> <u>0.0-0</u> <u>0.0-0</u> <u>0.0-0</u> <u>0.0-0</u> <u>0.0-0</u> <u>0.0-0</u> <u>0.0-0</u> <u>0.0-0</u> <u>0.0-0</u> <u>0.0-0</u> <u>0.0-0</u> <u>0.0-0</u> <u>0.0-0</u> <u>0.0-0</u> <u>0.0-0</u> <u>0.0-0</u> <u>0.0-0</u> <u>0.0-0</u> <u>0.0-0</u> <u>0.0-0</u> <u>0.0-0</u> <u>0.0-0</u> <u>0.0-0</u> <u>0.0-0</u> <u>0.0-0</u> <u>0.0-0</u> <u>0.0-0</u> <u>0.0-0</u> <u>0.0-0</u> <u>0.0-0</u> <u>0.0-0</u> <u>0.0-0</u> <u>0.0-0</u> <u>0.0-0</u> <u>0.0-0</u>	0 FF 0 0 0 0 0 0 0 0 0 0 0 0 0	0-0 FR-Yds est 0-0 0-0 0-0 0-0 0-0 0-0 0-0 0-	0 0 0 0	0-0 0-0 0-0 0-0 0-0 0-0 0-0	TD 0 0 0 0 0 0 0 0	Nov 26 Dec 5 Dec 12 TOTAL CAREER LB - #45. 2019 Date Aug 31 Sept 14 Sept 21 Sept 28 Oct 4 Oct 11 Oct 19 Oct 26 Nov 2 Nov 16 Nov 23 Nov 30	at USU WYO FS Josh Woisin Opponent SHSU at ND NMSU at LIBERTY at LIBERTY at SISU CSU at WYO HAW at NEV at BSU AFA	7 <u>TKL</u>	0.5-0 TFL-Yds	Did 0.0-0 0.0-0 Did Did Did Did Did Did Did Did Did Did	I Not Play	-0 0 . <u>Yds PB</u>	O-C	ds TD	Dec 12 TOTAL CAREER DL - #17 2020 Date Oct 24 Oct 31 Nov 7 Nov 14 Nov 20 Nov 26 Dec 12 TOTAL CAREER DL - #39 2020 Date Oct 31 Nov 7	Ben Bertram at CSU SISU at HAW NEV at AFA at USU WYO FS Kyler Drake Opponent at CSU SISU at HAW	87 <u>TKL</u> 1 0 2 3 3 3	5.0-28 TFL-Yds 1.0-5 0.0-0 0.0-0 1.0-5 1.0-5	2.0-17 Sack-Ydd: N 1.0-5 0.0-0 Dii 0.0-0 1.0-5 1.0-5 Sack-Ydd: N Dii Dii Dii Dii Dii Dii Dii	1 4 5 FF 0 Cont 0 0 0 0 0 0 0 0 0 0 0 0 0 0 0 0 0 0 0	0-0 0-0 FR-Ydss 0-0 0-0 Play 0-0 0-0 0-0 0-0 0-0 0-0 0-0 0-0	1 PBU 0 0 0 0 0 0	0-0 INT-yds 0-0 0-0 0-0 0-0 0-0 0-0	0 5 TD 0 0 0 0 0 0
Nov 20 Nov 26 Dec 5 Dec 12 TOTAL LB - #36 2020 Date Oct 24 Oct 24 Oct 31 Nov 7 Nov 14 Nov 20 Nov 26 Dec 5 Dec 12 TOTAL/C #38 Matt 2017 Date Sept 9 Sept 14 Sept 23 Sept 30 Oct 14 Oct 24	at AFA at USU WYO FS Syaire Riley Opponent at CSU SJSU at HAW NEV at AFA at USU WYO FS CAREER thew French Opponent ACU NMSU at BSU at FS CSU	0 1 2 3 0 6	TFL-Yds 0.0-0 0.0-0 0.0-0 0.0-0 0.0-0 0.0-0 0.0-0	Dic 0.0-0 Sack-Yds Nr 0.0-0 0.0-0 0.0-0 0.0-0 0.0-0 Dic Dic Dic Dic Dic Dic Dic Dic	0 FF 0 0 0 0 0 0 0 0 0 0 0 0 0	0-0 FR-Yds est 0-0 0-0 0-0 0-0 0-0 0-0 0-0 0-	0 0 0 0	0-0 0-0 0-0 0-0 0-0 0-0 0-0	TD 0 0 0 0 0 0 0 0	Nov 26 Dec 5 Dec 12 TOTAL CAREER LB - #45. 2019 Date Aug 31 Sept 14 Sept 21 Sept 28 Oct 4 Oct 11 Oct 19 Oct 26 Nov 2 Nov 16 Nov 23 Nov 30	at USU WYO FS Josh Woisin Opponent SHSU at ND NMSU at LIBERTY at LIBERTY at SISU CSU at WYO HAW at NEV at BSU AFA	7 <u>TKL</u>	0.5-0 TFL-Yds	Did 0.0-0 0.0-0 Did Did Did Did Did Did Did Did Did Did	I Not Play	-0 0 . <u>Yds PB</u>	O-C	ds TD	Dec 12 TOTAL CAREER DL - #17 2020 Date Oct 24 Oct 31 Nov 7 Nov 14 Nov 20 Nov 26 Dec 5 Dec 12 TOTAL CAREER DL - #39 2020 Date Oct 24 Oct 31 Nov 7 Nov 14	Ben Bertram opponent at CSU SISU at HAW NEV at AFA at USU WYO FS Kyler Drake Opponent at CSU SISU at HAW NEV	87 <u>TKL</u> 1 0 2 3 3 3	5.0-28 TFL-Yds 1.0-5 0.0-0 0.0-0 1.0-5 1.0-5	2.0-17 <u>Sack-Ydd</u> N 1.0-5 0.0-0 Di 0.0-0 1.0-5 <u>Sack-Ydd</u> N Di Di Di Di Di Di Di Di Di Di	1 4 5 6 7 7 7 7 7 7 7 7 7 7 7 7 7 7 7 7 7 7	0-0 0-0 FR-Yds 0-0 0-0 Play 0-0 0-0 0-0 0-0 0-0 0-0 0-0 0-0	1 PBU 0 0 0 0 0 0	0-0 INT-yds 0-0 0-0 0-0 0-0 0-0 0-0	0 5 TD 0 0 0 0 0 0
Nov 20 Nov 26 Dec 5 Dec 12 TOTAL LB - #36 1 2020 Oct 24 Oct 31 Nov 7 Nov 14 Nov 20 Nov 26 Dec 5 Dec 12 TOTAL/C #38 Matt 2017 Date Sept 2 Sept 14 Sept 23 Sept 13 Oct 14	at AFA at USU WYO FS Syaire Riley Opponent at CSU at AFA at USU WYO FS CAREER thew French Opponent ACU NMSU at Tulsa AFA at FS	0 1 2 3 0 6	TFL-Yds 0.0-0 0.0-0 0.0-0 0.0-0 0.0-0 0.0-0 0.0-0	Dic 3.0.0-0 3.0.0-0 0.0-0	0 FF 0 0 0 0 0 0 0 0 0 0 0 0 0	0-0 FR-Yds est 0-0 0-0 0-0 0-0 0-0 0-0 0-0 0-	0 0 0 0	0-0 0-0 0-0 0-0 0-0 0-0 0-0	TD 0 0 0 0 0 0 0 0	Nov 26 Dec 5 Dec 12 TOTAL CAREER LB - #45. 2019 Date Aug 31 Sept 14 Sept 21 Sept 28 Oct 4 Oct 11 Oct 19 Oct 26 Nov 2 Nov 16 Nov 23 Nov 30	at USU WYO FS Josh Woisin Opponent SHSU at ND NMSU at LIBERTY at LIBERTY at SISU CSU at WYO HAW at NEV at BSU AFA	7 <u>TKL</u>	0.5-0 TFL-Yds	Did 0.0-0 0.0-0 Did Did Did Did Did Did Did Did Did Did	I Not Play	-0 0 . <u>Yds PB</u>	O-C	ds TD	Dec 12 TOTAL CAREER DL - #17 2020 Date Oct 24 Oct 31 Nov 7 Nov 14 Nov 20 Nov 26 Dec 12 TOTAL CAREER DL - #39 2020 Date Oct 24 Oct 31 Nov 7 Nov 14 Nov 20 Nov 26 Dec 12 TOTAL CAREER DL - #39 2020 Date Oct 31 Nov 7 Nov 14 Nov 20 Nov 7 Nov 14 Nov 20 Nov 26 Dec 12 Nov 7 Nov 14 Nov 20 Nov 7 Nov 14 Nov 7 Nov 20 Nov 7 Nov 7	Ben Bertram opponent at CSU SISU at HAW NEV at AFA at USU WYO FS Kyler Drake Opponent at CSU SISU at HAW NEV at AFA	87 <u>TKL</u> 1 0 2 3 3 3	5.0-28 TFL-Yds 1.0-5 0.0-0 0.0-0 1.0-5 1.0-5	2.0-17 Sack-Yddy N 1.0-5 0.0-0 Di Di Di Di 0.0-0 1.0-5 1.0-5 Sack-Yddy N Di Di Di Di Di Di Di Di Di Di	1 4 5 FF 0 Cont 0 0 d Not 1 0 0 0 0 0 0 0 0 0 0 0 0 0 0 0 0 0 0 0	0-0 0-0 FR-Yds cest 0-0 0-0 Play Play 0-0 0-0 0-0 0-0 0-0 0-0 0-0 0-0 0-0 0-	1 PBU 0 0 0 0 0 0	0-0 INT-yds 0-0 0-0 0-0 0-0 0-0 0-0	0 5 TD 0 0 0 0 0 0
Nov 20 Nov 26 Dec 5 Dec 12 TOTAL LB - #36 : 2020 Date Oct 24 Oct 31 Nov 7 Nov 14 Nov 26 Dec 5 Dec 12 TOTAL/C #38 Matl 2017 Date Sept 9 Sept 14 Sept 23 Sept 30 Oct 14 Oct 28	at AFA at USU WYO FS Syaire Riley Opponent at CSU SJSU at HAW NEV at AFA at USU WYO FS CAREER thew French ACU NMSU at BSU at FS CSU at FS CSU at FS	0 1 2 3 0 6	TFL-Yds 0.0-0 0.0-0 0.0-0 0.0-0 0.0-0 0.0-0 0.0-0	Dic 3.0.0-0 3.0.0-0 0.0-0 0.0-0 0.0-0 0.0-0 0.0-0 0.0-0 Dic Dic Dic Dic Dic Dic Dic Dic	0 FF 0 Cont 0 0 0 0 0 0 0 0 0 0 0 0 0	0-0 FR-Yds test 0-0 0-0 0-0 0-0 0-0 0-0 0-0 Play Play Play Play Play Play Play Play Play	0 0 0 0	0-0 0-0 0-0 0-0 0-0 0-0 0-0	TD 0 0 0 0 0 0 0 0	Nov 26 Dec 5 Dec 12 TOTAL CAREER LB - #45. 2019 Date Aug 31 Sept 14 Sept 21 Sept 28 Oct 4 Oct 11 Oct 19 Oct 26 Nov 2 Nov 16 Nov 23 Nov 30	at USU WYO FS Josh Woisin Opponent SHSU at ND NMSU at LIBERTY at LIBERTY at SISU CSU at WYO HAW at NEV at BSU AFA	7 <u>TKL</u>	0.5-0 TFL-Yds	Did 0.0-0 0.0-0 Did Did Did Did Did Did Did Did Did Did	I Not Play	-0 0 . <u>Yds PB</u>	O-C	ds TD	Dec 12 TOTAL CAREER DL - #17 2020 Date Oct 24 Oct 31 Nov 7 Nov 14 Nov 20 Nov 26 Dec 12 TOTAL CAREER DL - #39 2020 Date Oct 24 Oct 31 Nov 7 Nov 14 Nov 7 Nov 14 Nov 7 Nov 14 Nov 20 Nov 20 Nov 20 Nov 20 Nov 20 Nov 20 Nov 20 Nov 20 Nov 7 Nov 14 Nov 7 Nov 14 Nov 7 Nov 14 Nov 7 Nov 14 Nov 20 Nov	Ben Bertram at CSU SISU at HAW NEV at AFA at USU WYO FS Kyler Drake Opponent at CSU SISU at HAW NEV at AFA at USU	87 <u>TKL</u> 1 0 2 3 3 3	5.0-28 TFL-Yds 1.0-5 0.0-0 0.0-0 1.0-5 1.0-5	2.0-17 Sack-Yddy N 1.0-5 0.0-0 Di Di Di Di 0.0-0 1.0-5 1.0-5 Sack-Yddy N Di Di Di Di Di Di Di Di Di Di	1 4 5 6 7 7 7 7 7 7 7 7 7 7 7 7 7 7 7 7 7 7	0-0 0-0 FR-Yds cest 0-0 0-0 Play Play 0-0 0-0 0-0 0-0 0-0 0-0 0-0 0-0 0-0 0-	1 PBU 0 0 0 0 0 0	0-0 INT-yds 0-0 0-0 0-0 0-0 0-0 0-0	0 5 TD 0 0 0 0 0 0
Nov 20 Nov 26 Dec 5 Dec 12 TOTAL B - #36 : 2020 Date Oct 24 Oct 31 Nov 7 Nov 14 Nov 20 Nov 26 Dec 5 Dec 12 TOTAL/C #38 Matt 2017 Date Sept 9 Sept 14 Sept 23 Sept 14 Sept 23 Sept 14 Sept 30 Oct 14 Oct 28 Nov 4	at AFA at USU WYO FS Syaire Riley Opponent at CSU SJSU at CSU SJSU at HAW NEV at AFA at USU WYO FS CAREER thew French Opponent ACU NMSU at BSU at Tulsa AFA at FS CSU at WYO USU	0 1 2 3 0 6	TFL-Yds 0.0-0 0.0-0 0.0-0 0.0-0 0.0-0 0.0-0 0.0-0	Dic 3.0.0-0 3.0.0-0 0.0-0 0.0-0 0.0-0 0.0-0 0.0-0 Dic Dic Dic Dic Dic Dic Dic Dic	0 5 FF 0 Cont 0 0 0 0 0 0 0 0 0 0 0 0 0	0-0 FR-Yds est 0-0 0-0 0-0 0-0 0-0 0-0 0-0 Play Play Play Play Play Play Play Play	0 0 0 0	0-0 0-0 0-0 0-0 0-0 0-0 0-0	TD 0 0 0 0 0 0 0 0	Nov 26 Dec 5 Dec 12 TOTAL CAREER LB - #45. 2019 Date Aug 31 Sept 14 Sept 21 Sept 28 Oct 4 Oct 11 Oct 19 Oct 26 Nov 2 Nov 16 Nov 23 Nov 30	at USU WYO FS Josh Woisin Opponent SHSU at ND NMSU at LIBERTY at LIBERTY at SISU CSU at WYO HAW at NEV at BSU AFA	7 <u>TKL</u>	0.5-0 TFL-Yds	Did 0.0-0 0.0-0 Did Did Did Did Did Did Did Did Did Did	I Not Play	-0 0 . <u>Yds PB</u>	O-C	ds TD	Dec 12 TOTAL CAREER DL - #17 2020 Date Oct 24 Oct 31 Nov 7 Nov 14 Nov 20 Nov 26 Dec 5 Dec 12 TOTAL CAREER DL - #39 2020 Date Oct 24 Oct 31 Nov 7 Nov 14 Nov 7 Nov 15 Date Oct 24 Oct 25 Date Sour 7 Nov 14 Nov 7 Nov 14 Nov 7 Nov 14 Nov 7 Nov 14 Nov 7 Nov 14 Nov 20 Nov 26 Date Oct 24 Oct 25 Dec 5 Date Sour 7 Nov 14 Nov 20 Nov 26 Dec 5 Date Sour 7 Nov 26 Dec 5 Date Sour 7 Nov 26 Dec 5 Dec 5	Ben Bertram at CSU SISU at HAW NEV at AFA at USU WYO FS Kyler Drake Opponent at CSU SISU at HAW NEV at AFA at USU WYO	87 <u>TKL</u> 1 0 2 3 3 3	5.0-28 TFL-Yds 1.0-5 0.0-0 0.0-0 1.0-5 1.0-5	2.0-17 Sack-Yddy N 1.0-5 0.0-0 Di Di Di Di 0.0-0 1.0-5 1.0-5 Sack-Yddy N Di Di Di Di Di Di Di Di Di Di	1 4 5 FF 0 Cont 0 0 d Not 1 0 0 0 0 0 0 0 0 0 0 0 0 0 0 0 0 0 0 0	0-0 0-0 FR-Yds cest 0-0 0-0 Play Play 0-0 0-0 0-0 0-0 0-0 0-0 0-0 0-0 0-0 0-	1 PBU 0 0 0 0 0 0	0-0 INT-yds 0-0 0-0 0-0 0-0 0-0 0-0	0 5 TD 0 0 0 0 0 0
Nov 20 Nov 26 Dec 5 Dec 12 TOTAL LB - #36 : 2020 Date Oct 24 Oct 24 Oct 31 Nov 7 Nov 14 Nov 20 Nov 26 Dec 5 Dec 12 TOTAL/C #38 Matt 2017 Date Sept 2 Sept 9 Sept 14 Sept 23 Sept 30 Oct 14 Oct 20 Oct 28 Nov 4 Nov 24	at AFA at USU WYO FS Syaire Riley Opponent at CSU at LAW NEV at AFA at USU WYO FS CAREER thew French Opponent ACU NMSU at Tulsa AFA at TS CSU at WYO USU TA&M	TKL 0 1 2 3 0 6 TKL	TFL-Yds 0.0-0 0.0-0 0.0-0 0.0-0 0.0-0 0.0-0 0.0-0	Dic 0.0-0 Sack-Yds Nr 0.0-0 0.0-0 0.0-0 0.0-0 0.0-0 Dic Dic Dic Dic Dic Dic Dic Dic	0 FF 0 0 0 0 0 0 0 0 0 0 0 0 0	0-0 FR-Yds C-0 0-0 0-0 0-0 0-0 FR-Yds Play Play Play	0 0 0 0 0 PBU	INT-yds 0-0 0-0 0-0 0-0 0-0 0-0 0-0 0-0 0-0	<u>Τ</u> D 0 0 0 0 0 0 0 0 0 0 0 0 0 0 0 0 0 0 0	Nov 26 Dec 5 Dec 12 TOTAL CAREER LB - #45. 2019 Date Aug 31 Sept 14 Sept 21 Sept 28 Oct 4 Oct 11 Oct 19 Oct 26 Nov 2 Nov 16 Nov 23 Nov 30	at USU WYO FS Josh Woisin Opponent SHSU at ND NMSU at LIBERTY at LIBERTY at SISU CSU at WYO HAW at NEV at BSU AFA	7 <u>TKL</u>	0.5-0 TFL-Yds	Did 0.0-0 0.0-0 Did Did Did Did Did Did Did Did Did Did	I Not Play	-0 0 . <u>Yds PB</u>	O-C	ds TD	Dec 12 TOTAL CAREER DL - #17 2020 Date Oct 24 Oct 31 Nov 7 Nov 14 Nov 20 Nov 26 Dec 12 TOTAL CAREER DL - #39 2020 Date Oct 24 Oct 31 Nov 7 Nov 14 Nov 7 Nov 14 Nov 7 Nov 14 Nov 20 Nov 20 Nov 20 Nov 20 Nov 20 Nov 20 Nov 20 Nov 20 Nov 7 Nov 14 Nov 7 Nov 14 Nov 7 Nov 14 Nov 7 Nov 14 Nov 20 Nov	Ben Bertram at CSU SISU at HAW NEV at AFA at USU WYO FS Kyler Drake Opponent at CSU SISU at HAW NEV at AFA at USU	87 <u>TKL</u> 1 0 2 3 3 3	5.0-28 TFL-Yds 1.0-5 0.0-0 0.0-0 1.0-5 1.0-5	2.0-17 Sack-Yddy N 1.0-5 0.0-0 Di Di Di Di 0.0-0 1.0-5 1.0-5 Sack-Yddy N Di Di Di Di Di Di Di Di Di Di	1 4 5 FF 0 Cont 0 0 d Not 1 0 0 0 0 0 0 0 0 0 0 0 0 0 0 0 0 0 0 0	0-0 0-0 FR-Yds cest 0-0 0-0 Play Play 0-0 0-0 0-0 0-0 0-0 0-0 0-0 0-0 0-0 0-	1 PBU 0 0 0 0 0 0	0-0 INT-yds 0-0 0-0 0-0 0-0 0-0 0-0	0 5 TD 0 0 0 0 0 0
Nov 20 Nov 26 Dec 5 Dec 12 TOTAL LB - #36 2020 Date Oct 24 Oct 24 Oct 31 Nov 7 Nov 14 Nov 20 Nov 26 Dec 5 Dec 12 TOTAL/C #38 Matt 2017 Date Sept 2 Sept 14 Sept 23 Sept 14 Sept 20 Sept 10 Sept	at AFA at USU WYO FS Syaire Riley Opponent at CSU SJSU at HAW NEV at AFA at USU WYO FS CAREER thew French ACU NMSU at FS CAU AFA at FS CSU at FS CSU at FS CSU at FS CSU at FS CSU at FS CSU at FS CSU at FS CSU at FS CSU at SU SU TA&M UNLV	0 1 2 3 0 6	TFL-Yds 0.0-0 0.0-0 0.0-0 0.0-0 0.0-0 0.0-0 0.0-0	Dic 3.4.Yds Nr Nr 0.0-0 0.0-0 0.0-0 0.0-0 0.0-0 0.0-0 Dic Dic Dic Dic Dic Dic Dic Dic	0 FF 0 0 0 0 0 0 0 0 0 0 0 0 0	0-0 FR-Yds est 0-0 0-0 0-0 0-0 0-0 0-0 0-0 Play Play Play Play Play Play Play Play	0 0 0 0	0-0 0-0 0-0 0-0 0-0 0-0 0-0	TD 0 0 0 0 0 0 0 0	Nov 26 Dec 5 Dec 12 TOTAL CAREER LB - #45. 2019 Date Aug 31 Sept 14 Sept 21 Sept 28 Oct 4 Oct 11 Oct 19 Oct 26 Nov 2 Nov 16 Nov 23 Nov 30	at USU WYO FS Josh Woisin Opponent SHSU at ND NMSU at LIBERTY at LIBERTY at SISU CSU at WYO HAW at NEV at BSU AFA	7 <u>TKL</u>	0.5-0 TFL-Yds	Did 0.0-0 0.0-0 Did Did Did Did Did Did Did Did Did Did	I Not Play	-0 0 . <u>Yds PB</u>	O-C	ds TD	Dec 12 TOTAL CAREER DL - #17 2020 Date Oct 24 Oct 31 Nov 7 Nov 14 Nov 20 Nov 26 Dec 5 Dec 12 TOTAL CAREER DL - #39 2020 Date Oct 31 Nov 7 Nov 14 Nov 20 Nov 26 Dec 5 Dec 12 TOTAL CAREER DL - #39 2020 Date Oct 31 Nov 7 Nov 14 Nov 20 Nov 26 Dec 5 Dec 12 TOTAL CAREER	Ben Bertram at CSU SISU at HAW NEV at AFA at USU WYO FS Kyler Drake Opponent at CSU SISU at HAW NEV at AFA at USU WYO	87 <u>TKL</u> 1 0 2 3 3 3	5.0-28 TFL-Yds 1.0-5 0.0-0 1.0-5 1.0-5 TFL-Yds	2.0-17 <u>Sack-Ydd</u> N 1.0-5 0.0-0 Diu 0.0-0 1.0-5 Sack-Ydd N Diu Diu Diu Diu Diu Diu Diu Diu	1 4 5 FF 0 Cont 0 0 Not 0 0 0 0 0 0 0 0 0 0 0 0 0 0 0 0 0 0 0	0-0 0-0 0-0 0-0 Play 0-0 0-0 0-0 0-0 0-0 0-0 0-0 0-0 0-0 0-	1 PBU 0 0 0 0 PBU	0-0 INT-yds 0-0 0-0 0-0 0-0 0-0 0-0	0 5 TD 0 0 0 0 0 0 0 0
Nov 20 Nov 26 Dec 5 Dec 12 TOTAL LB - #36 : 2020 Date Oct 24 Oct 24 Oct 31 Nov 7 Nov 14 Nov 20 Nov 26 Dec 5 Dec 12 TOTAL/C #38 Matt 2017 Date Sept 2 Sept 9 Sept 14 Sept 23 Sept 30 Oct 14 Oct 20 Oct 28 Nov 4 Nov 24	at AFA at USU WYO FS Syaire Riley Opponent at CSU SJSU at HAW NEV at AFA at USU WYO FS CAREER thew French ACU NMSU at FS CAU AFA at FS CSU at FS CSU at FS CSU at FS CSU at FS CSU at FS CSU at FS CSU at FS CSU at FS CSU at SU SU TA&M UNLV	TKL 0 1 2 3 0 6 TKL	TFL-Yds 0.0-0 0.0-0 0.0-0 0.0-0 0.0-0 0.0-0 0.0-0	Dic 0.0-0 Sack-Yds Nr 0.0-0 0.0-0 0.0-0 0.0-0 0.0-0 Dic Dic Dic Dic Dic Dic Dic Dic	0 FF 0 0 0 0 0 0 0 0 0 0 0 0 0	0-0 FR-Yds C-0 0-0 0-0 0-0 0-0 FR-Yds Play Play Play	0 0 0 0 0 PBU	INT-yds 0-0 0-0 0-0 0-0 0-0 0-0 0-0 0-0 0-0	<u>Τ</u> D 0 0 0 0 0 0 0 0 0 0 0 0 0 0 0 0 0 0 0	Nov 26 Dec 5 Dec 12 TOTAL CAREER LB - #45. 2019 Date Aug 31 Sept 14 Sept 21 Sept 28 Oct 4 Oct 11 Oct 19 Oct 26 Nov 2 Nov 16 Nov 23 Nov 30	at USU WYO FS Josh Woisin Opponent SHSU at ND NMSU at LIBERTY at LIBERTY at SISU CSU at WYO HAW at NEV at BSU AFA	7 <u>TKL</u>	0.5-0 TFL-Yds	Did 0.0-0 0.0-0 Did Did Did Did Did Did Did Did Did Did	I Not Play	-0 0 . <u>Yds PB</u>	O-C	ds TD	Dec 12 TOTAL CAREER DL - #17 2020 Date Oct 24 Oct 31 Nov 7 Nov 14 Nov 20 Nov 26 Dec 5 Dec 12 TOTAL Oct 31 Nov 7 Nov 14 Nov 20 Date Oct 24 Oct 31 Nov 7 Nov 14 Nov 20 Date DL - #39 2020 Date Oct 24 Oct 31 Nov 7 Nov 14 Nov 20 Date DL - #39 2020 Date Oct 24 Oct 31 Nov 7 Nov 14 Nov 20 Date DL - #39 2020 Date Oct 24 Oct 31 Nov 7 Nov 14 Nov 20 Date Oct 24 Oct 31 Nov 7 Nov 14 Nov 20 Date Oct 24 Oct 31 Nov 7 Nov 14 Nov 20 Date Oct 24 Oct 31 Nov 7 Nov 14 Oct 31 Nov 7 Nov 14 Oct 31 Nov 7 Nov 14 Nov 20 Date Oct 24 Oct 31 Nov 20 Nov 26 Date Oct 24 Oct 31 Nov 20 Nov 26 Date Oct 32 Oct 32 Oct 34 Oct 34	Ben Bertram at CSU SISU at HAW NEV at AFA at USU WYO FS Kyler Drake Opponent at CSU SISU at HAW NEV at AFA at USU WYO	87 <u>TKL</u> 1 0 2 3 3 <u>TKL</u>	5.0-28 TFL-Yds 1.0-5 0.0-0 1.0-5 1.0-5 TFL-Yds 0.0-0	2.0-17 <u>Sack-Ydd</u> N 1.0-5 0.0-0 Dii 0.0-0 1.0-5 <u>Sack-Ydd</u> N Dii Dii Dii Dii Dii Dii Dii	1 4 5 6 7 7 7 7 7 7 7 7 7 7 7 7 7 7 7 7 7 7	0-0 0-0 ER-Yds 0-0 0-0 Play 0-0 0-0 0-0 0-0 0-0 0-0 0-0 0-0 0-0 0-	1 PBU 0 0 0 PBU 0	0-0 INT-yds 0-0 0-0 0-0 0-0 INT-yds	0 5 TD 0 0 0 0 0 0 0 0 0 0 0 0 0 0
Nov 20 Nov 26 Dec 5 Dec 12 TOTAL LB - #36 : 2020 Date Oct 24 Oct 24 Oct 31 Nov 7 Nov 14 Nov 20 Nov 26 Dec 5 Dec 12 TOTAL/C #38 Matt 2017 Date Sept 2 Sept 9 Sept 14 Sept 23 Sept 30 Oct 14 Oct 20 Oct 28 Nov 4 Nov 17 Nov 17 Nov 24	at AFA at USU WYO FS Syaire Riley Opponent at CSU SJSU at HAW NEV at AFA at USU WYO FS CAREER thew French ACU NMSU at FS CAU AFA at FS CSU at FS CSU at FS CSU at FS CSU at FS CSU at FS CSU at FS CSU at FS CSU at FS CSU at SU SU TA&M UNLV	TKL 0 1 2 3 0 6 TKL	TFL-Yds 0.0-0 0.0-0 0.0-0 0.0-0 0.0-0 0.0-0 0.0-0	Dic 0.0-0 Sack-Yds Nr 0.0-0 0.0-0 0.0-0 0.0-0 0.0-0 Dic Dic Dic Dic Dic Dic Dic Dic	0 FF 0 0 0 0 0 0 0 0 0 0 0 0 0	0-0 FR-Yds C-0 0-0 0-0 0-0 0-0 FR-Yds Play Play Play	0 0 0 0 0 PBU	INT-yds 0-0 0-0 0-0 0-0 0-0 0-0 0-0 0-0 0-0	<u>Τ</u> D 0 0 0 0 0 0 0 0 0 0 0 0 0 0 0 0 0 0 0	Nov 26 Dec 5 Dec 12 TOTAL CAREER Aug 31 Sept 14 Sept 21 Sept 28 Oct 4 Oct 4 Oct 11 Oct 19 Oct 26 Nov 16 Nov 23 Nov 30 TOTAL	at USU WYO FS Josh Woisin Opponent SHSU at ND NMSU at LIBERTY at LIBERTY at SISU CSU at WYO HAW at NEV at BSU AFA	7 <u>TKL</u>	0.5-0 <u>TFL-Yds</u> 0.0-0	Did 0.0-0 0.0-0 Did Did Did Did Did Did Did Did	0 0 0 0 0 0 0 0 0 0 0 0 0 0 0 0 0 0 0	-0 0 <u>Yds PB</u>	0-0 <u>0-101 - 10</u> 0-0	d <u>s TD</u>	Dec 12 TOTAL CAREER DL - #17 2020 Date Oct 24 Oct 31 Nov 7 Nov 14 Nov 20 Nov 26 Dec 5 Dec 12 TOTAL Oct 31 Nov 7 Nov 14 Nov 20 Date Oct 24 Oct 31 Nov 7 Nov 14 Nov 20 Date DL - #39 2020 Date Oct 24 Oct 31 Nov 7 Nov 14 Nov 20 Date DL - #39 2020 Date Oct 24 Oct 31 Nov 7 Nov 14 Nov 20 Date DL - #39 2020 Date Oct 24 Oct 31 Nov 7 Nov 14 Nov 20 Date Oct 24 Oct 31 Nov 7 Nov 14 Nov 20 Date Oct 24 Oct 31 Nov 7 Nov 14 Nov 20 Date Oct 24 Oct 31 Nov 7 Nov 14 Oct 31 Nov 7 Nov 14 Oct 31 Nov 7 Nov 14 Nov 20 Date Oct 24 Oct 31 Nov 20 Nov 26 Date Oct 24 Oct 31 Nov 20 Nov 26 Date Oct 32 Oct 32 Oct 34 Oct 34	Ben Bertram at CSU SISU at HAW NEV at AFA at USU WYO FS Kyler Drake Opponent at CSU SISU at HAW NEV at AFA at USU WYO	87 <u>TKL</u> 1 0 2 3 3 <u>TKL</u>	5.0-28 TFL-Yds 1.0-5 0.0-0 1.0-5 1.0-5 TFL-Yds 0.0-0	2.0-17 <u>Sack-Ydd</u> N 1.0-5 0.0-0 Dii 0.0-0 1.0-5 <u>Sack-Ydd</u> N Dii Dii Dii Dii Dii Dii Dii	1 4 5 6 7 7 7 7 7 7 7 7 7 7 7 7 7 7 7 7 7 7	0-0 0-0 ER-Yds 0-0 0-0 Play 0-0 0-0 0-0 0-0 0-0 0-0 0-0 0-0 0-0 0-	1 PBU 0 0 0 PBU 0	0-0 INT-yds 0-0 0-0 0-0 0-0 INT-yds	0 5 TD 0 0 0 0 0 0 0 0 0 0 0 0 0 0

ndividual career game by game THE UNIVERSITY OF NEW MEXICO DL - #55 Elmer Pauni DL - #92 Omar Darame DL - #51 Bryce Santana 2019 2019 2020 Opponent TKL TFL-Yds Sack-Yds FF FR-Yds PBU INT-yds TD Opponent TKL TFL-Yds Sack-Yds FF FR-Yds PBU INT-yds TD Date Date Date Opponent TKL TFL-Yds Sack-Yds FF FR-Yds PBU INT-yds TD Aug 31 SHSU Did Not Play Aug 31 SHSU Did Not Play Oct 24 at CSU No Contest 0 0.0-0 0.0-0 0 0-0 0 0-0 0 Did Not Play Sept 14 at ND Sept 14 at ND **Did Not Play** Oct 31 SISU Sept 21 NMSU Did Not Play Sept 21 NMSU Did Not Play Nov 7 at HAW Did Not Play Did Not Play Sept 28 at LIBERTY Did Not Play Sept 28 at LIBERTY Nov 14 NEV Did Not Play Did Not Play Oct 4 at SJSU 1 0.0-0 0.0-0 0 0-0 0 0-0 0 Oct 4 at SJSU Did Not Play Nov 20 at AFA Oct 11 CSU 1 0.0-0 0.0-0 0 0-0 0 0-0 Oct 11 CSU Did Not Play 0 Nov 26 at USU 2 0.0-0 0.0-0 0 0-0 0 0-0 0 at WYO Oct 19 1 0.0-0 0.0-0 0 0-0 0 0-0 0 Oct 19 at WYO Did Not Play Dec 5 WYO Oct 26 HAW 1 0.0-0 0.0-0 0 0-0 0 0-0 0 Oct 26 HAW Did Not Play Dec 12 FS at NEV 0.0-0 0 0-0 0 0-0 0 Nov 2 at NEV Did Not Play Nov 2 1 0.0-0 TOTAL 0.0-0 0 0 0-0 0 2 0.0-0 0-0 0.0-0 0.0-0 Nov 16 at BSU 0 0 0-0 0 0-0 0 Nov 16 at BSU Did Not Play CAREER 2 0.0-0 0.0-0 0 0-0 0 0-0 0 Nov 23 AFA 0 0.0-0 0.0-0 0 0-0 0 0-0 0 Nov 23 AFA 0 0.0-0 0.0-0 0 0-0 0 0-0 0 Did Not Play Nov 30 USU 3 0.0-0 0.0-0 0 0-0 0 0-0 0 Nov 30 USU DL - #52 Ian Shewell TOTAL 8 0.0-0 0.0-0 0 0-0 0 0-0 0 TOTAL 0 0.0-0 0.0-0 0 0-0 0 0-0 0 2020 Date Opponent TKL TFL-Yds Sack-Yds FF FR-Yds PBU INT-yds TD 2020 2020 Oct 24 at CSU No Contest Opponent TKL TFL-Yds Sack-Yds FF FR-Yds PBU INT-yds TD Date Date Opponent TKL TFL-Yds Sack-Yds FF FR-Yds PBU INT-yds TD Oct 31 SJSU 1 0.0-0 0.0-0 0 0-0 0 0-0 0 Oct 24 at CSU No Contest Oct 24 at CSU No Contest Nov 7 at HAW 0.0-0 0.0-0 0 1-0 0 0-0 2 0 Oct 31 SISU 0.0-0 0.0-0 0 0-0 0-0 0 Oct 31 SJSU 0.0-0 0.0-0 0 0-0 0 0-0 0 0 Nov 14 NEV 0 0.0-0 0.0-0 0 0-0 0-0 0 at HAW 0 0.0-0 0.0-0 0 0-0 0 0-0 0 at HAW 1.0-1 0.0-0 0 0-0 0 0-0 Nov 7 Nov 7 1 0 0.0-0 0 0-0 0 Nov 20 at AFA 0 0.0-0 0-0 0 0-0 0-0 NEV 1 0.5-1 0.0-0 0 0 0 Nov 14 NEV 0.0-0 0.0-0 0 0-0 0 0-0 0 Nov 14 1 Did Not Play Nov 26 at USU 0.0-0 at AFA 0 0.0-0 0.0-0 0 0-0 0 0-0 0 Nov 20 at AFA 0 0.0-0 0 0-0 0 0-0 0 Nov 20 Dec 5 WYO Nov 26 at USU 1 0.0-0 0.0-0 0 0-0 0 0-0 0 Nov 26 at USU 0 0.0-0 0.0-0 0 0-0 0 0-0 0 Dec 12 FS Dec 5 WY0 Dec 5 WYO TOTAL 3 0.0-0 0.0-0 0 1-0 0 0-0 0 Dec 12 FS Dec 12 FS 0.0-0 CAREER 3 0.0-0 0 1-0 0 0-0 0 1.0-1 TOTAL 0.0-0 0 0-0 0 0-0 TOTAL 0.0-0 0 0-0 7 0.5-1 0 3 0 0-0 0 CAREER 0.5-1 0.0-0 0 0-0 0 0-0 CAREER 1.0-1 0.0-0 0 0-0 15 0 3 0-0 0 0 DL - #54 Langston Murray 2018 DL - #57 Keith Alvarado DL - #94 Harshan Sachdeva Opponent TKL TFL-Yds Sack-Yds FF FR-Yds PBU INT-yds TD Date 2020 2020 Sept 1 UIW 1 0.0-0 0.0-0 0 0-0 0 0-0 0 Opponent TKL TFL-Yds Sack-Yds FF FR-Yds PBU INT-yds TD Opponent TKL TFL-Yds Sack-Yds FF FR-Yds PBU INT-yds TD Date Date Sept 8 at WISC Did Not Play Oct 24 at CSU No Contest Oct 24 at CSU No Contest Sept 15 at NMSU Did Not Play SISU Did Not Play Oct 31 Oct 31 SISU Did Not Play Sept 29 LIBERTY 0.0-0 0.0-0 0 0-0 0 0-0 0 3 Did Not Play Nov 7 at HAW Did Not Play Nov 7 at HAW at UNLV 1.0-1 0.0-0 0-0 Oct 6 2 0 0 0-0 0 Did Not Play Nov 14 NEV Did Not Play Nov 14 NFV Oct 13 at CSU 0.0-0 0.0-0 0-0 0 0-0 0 2 0 Nov 20 at AFA Did Not Play Nov 20 at AFA Did Not Play Oct 20 FS 2 0.0-0 0.0-0 0 0-0 0 0-0 0 Nov 26 at USU Did Not Play Nov 26 at USU Did Not Play Oct 27 at USU 2 0.0-0 0.0-0 0 0-0 0 0-0 0 Dec 5 WYO Dec 5 WYO SDSU 0.0-0 0.0-0 0-0 0-0 0 0 0 0 Nov 3 Dec 12 Dec 12 FS FS at AFA 0.0-0 0.0-0 0-0 0 0-0 Nov 10 0 0 0 TOTAL 0.0-0 0.0-0 0 0-0 0 0 TOTAL 0 0-0 0.0-0 0.0-0 0 0-0 0 0 0-0 0 0.0-0 0-0 0 Nov 16 BSU 1 0.0-0 0 0-0 0 CAREER 0.0-0 0.0-0 0 0-0 0 0-0 0 CAREER 0.0-0 0.0-0 0-0 0 0 0 0 0-0 0 Nov 24 WY0 0 0.0-0 0.0-0 0 0-0 0 0-0 0 τοται 13 1.0-1 0.0-0 ٥ 0-0 0 0-0 ٥ DL - #58 Cody Moon DL - #95 Jake Saltonstall 2020 2020 Date Opponent TKL TFL-Yds Sack-Yds FF FR-Yds PBU INT-yds TD Opponent TKL TFL-Yds Sack-Yds FF FR-Yds PBU INT-yds TD Date 2019 Oct 24 at CSU No Contest Oct 24 at CSU No Contest Opponent TKL TFL-Yds Sack-Yds FF FR-Yds PBU INT-yds TD Date Oct 31 SJSU Did Not Play Oct 31 SISU 0.0-0 0.0-0 0 0-0 0 0-0 0 1 0.0-0 0 SHSU 0 0.0-0 0-0 0 0-0 Aug 31 0 Nov 7 at HAW Did Not Play Nov 7 at HAW 1.0-9 1.0-9 0 0-0 0 0-0 0 1 0 0.0-0 0.0-0 0 0 Sept 14 at ND 0-0 0-0 0 Nov 14 NEV Did Not Play Nov 14 NEV 0 0.0-0 0.0-0 0 0-0 0 0-0 0 NMSU Did Not Play Sept 21 Nov 20 at AFA Did Not Play Nov 20 at AFA 3 0.0-0 0.0-0 0 0-0 1 0-0 0 at LIBERTY 1 0.0-0 0.0-0 0 Sent 28 0 0-0 0-0 0 Nov 26 at USU Did Not Play Nov 26 at USU 0 0.0-0 0.0-0 0 1-0 0 0-0 0 Oct 4 at SISU 0 0.0-0 0.0-0 0 0-0 0 0-0 0)ec 5 WYO Oct 11 CSU 1 0.0-0 0.0-0 0 0-0 0 0-0 0 Oct 19 at WYO 0 0.0-0 0.0-0 0 0-0 0 0-0 0 Oct 26 HAW 2 0.0-0 0.0-0 0 0-0 0 0-0 0 Nov 2 at NEV Did Not Play Nov 16 at BSU 0 0.0-0 0.0-0 0 0-0 0 0-0 0 4 0.0-0 0.0-0 0 0-0 0 0-0 0 Nov 23 AFA USU 0 0.0-0 0.0-0 0 0-0 0 0-0 0 Nov 30

Oct 24 at 0 Oct 31 SJS	SU J IAW /	TFL-Yds	No Did Did Did Did	FF Conte Not P Not P Not P Not P Not P	est lay lay lay lay lay	<u>PBU</u>	INT-yds	<u>TD</u>	Oct 31 Nov 7 Nov 14 Nov 20 Nov 26 Dec 5 Dec 12 TOTAL
Dec 5 WY Dec 12 FS TOTAL		0.0-0	0.0-0	0	0-0	0	0-0	0	CAREER

21 1.0-1 0.0-0 0

0.0-0

8 0.0-0 0-0 0

0-0 0 0-0 0

0-0 0

0

Dec 5	WYO			Dia		i iuy				De
Dec 12	FS									De
TOTAL		0	0.0-0	0.0-0	0	0-0	0	0-0	0	то
CAREER		0	0.0-0	0.0-0	0	0-0	0	0-0	0	CA
DL - #91	Adam Gay									DL
2020										20
Date	Opponent	TKL	TFL-Yds	Sack-Yds	FF	FR-Yds	PBU	INT-yds	TD	Da
Oct 24	at CSU			No	Con	test				Au
Oct 31	SJSU			Did	Not	Play				Se
Nov 7	at HAW	0	0.0-0	0.0-0	0	0-0	0	0-0	0	Se
Nov 14	NEV			Did	Not	Play				Se
Nov 20	at AFA			Did	Not	Play				0c
Nov 26	at USU			Did	Not	Play				0c
Dec 5	WYO									Oc
Dec 12	FS									0c
TOTAL		0	0.0-0	0.0-0	0	0-0	0	0-0	0	No

0.0-0 0 0-0 0 0-0 0

0 0.0-0

Dec 12	FS								
TOTAL		5	1.0-9	1.0-9	0	1-0	1	0-0	0
CAREER		5	1.0-9	1.0-9	0	1-0	1	0-0	0
DL - #97 .	Justin Harris								
2019									
Date	Opponent	TKL	TFL-Yds	Sack-Yds	FF	FR-Yds	PBU	INT-yds	TD
Aug 31	SHSU	0	0.0-0	0.0-0	0	0-0	0	0-0	0
Sept 14	at ND	3	1.0-1	0.0-0	0	0-0	0	0-0	0
Sept 21	NMSU			Did	Not	Play			
Sept 28	at LIBERTY	0	0.0-0	0.0-0	0	0-0	0	0-0	0
Oct 4	at SJSU	1	0.0-0	0.0-0	0	0-0	0	0-0	0
Oct 11	CSU	3	0.0-0	0.0-0	0	0-0	0	0-0	0
Oct 19	at WYO	0	0.0-0	0.0-0	0	0-0	0	0-0	0
Oct 26	HAW	1	0.0-0	0.0-0	0	0-0	0	0-0	0
Nov 2	at NEV			Did	Not	Play			
Nov 16	at BSU	0	0.0-0	0.0-0	0	0-0	0	0-0	0
Nov 23	AFA			Did	Not	Play			
Nov 30	USU			Did	Not	Play			
TOTAL		8	1.0-1	0.0-0	0	0-0	0	0-0	0
2020									
Date	Opponent	TKL	TFL-Yds	Sack-Yds			PBU	INT-yds	TD
Oct 24	at CSU				Cont				
Oct 31	SJSU				Not	,			
Nov 7	at HAW				Not	'			
Nov 14	NEV				Not	'			
Nov 20	at AFA				Not	'			
Nov 26	at USU			Did	Not	Play			
Dec 5	WYO								
Dec 12	FS								
TOTAL		0	0.0-0	0.0-0	0	0-0	0	0-0	0
CAREER		8	1.0-1	0.0-0	0	0-0	0	0-0	0

TOTAL

CAREER

INNIVINIOI FORFER GOME RY GOME

DL - #98	Joey Noble									D										
2019 Date	Opponent	ти		Sack-Yds		ED_Vdc	DRII	INT-yds	тп	P - #96 T 2018	yson Dyer									
Aug 31	SHSU	1	0.0-0	0.0-0	0	0-0	0	0-0	0	Date	Opponent	No	Yds	Avg	Lg	Blkd	TB	FC	50+	i20
Sept 14	at ND	2	0.5-2	0.0-0	0	0-0	0	0-0	0	Sept 1	UIW	3	146	48.7	52	0	0	1	2	1
Sept 21	NMSU	0	0.0-0	0.0-0	0	0-0	0	0-0	0	Sept 8	at WISC	5	195	39.0	50	0	0	0	1	1
Sept 28	at LIBERTY	0	0.0-0	0.0-0	0	0-0	0	0-0	0	Sept 15	at NMSU	8	355	44.4	62	0	1	0	2	2
Oct 4	at SJSU	-			Not		-		-	Sept 29	LIBERTY	4	199	49.8	54	1	0	1	2	2
Oct 11	CSU	2	0.5-3	0.5-3	0	0-0	0	0-0	0	Oct 6	at UNLV	4	116	29.0	42	0	0	0	0	2
Oct 19	at WYO	5	0.0-0	0.0-0	0	0-0	0	0-0	0	Oct 13	at CSU	6	267	44.5	56	0	0	1	1	2
Oct 26	HAW	2	0.5-4	0.5-4	0	0-0	0	0-0	0	Oct 20	FS	8	377	47.1	59	0	1	1	2	1
Nov 2	at NEV	4	0.0-0	0.0-0	0	0-0	0	0-0	0	Oct 27	at USU	8	373	46.6	69	0	1	2	3	2
Nov 16	at BSU	2	0.0-0	0.0-0	0	0-0	Ő	0-0	0	Nov 3	SDSU	8	348	43.5	56	0	1	0	1	1
Nov 23	AFA	4	2.0-4	0.0-0	1	1-0	Ő	0-0	0	Nov 10	at AFA	7	351	50.1	84	0	2	2	3	3
Nov 30	USU	4	0.0-0	0.0-0	0	0-0	Õ	0-0	Õ	Nov 16	BSU	3	114	38.0	49	0	0	0	0	0
TOTAL		26	3.5-13	1.0-7	1	1-0	Ő	0-0	Ő	Nov 24 TOTAL	WYO	10 74	437 3278	43.7 44.3	64 84	0 1	0 6	4 12	2 19	2 19
2020																-	-			
Date	Opponent	TKL	TFL-Yds	Sack-Yds	FF	FR-Yds	PBU	INT-yds	TD	2019 Date	Opponent	No	Yds	Avg	Lg	Blkd	тв	FC	50+	i20
Oct 24	at CSU			No	Con	test				Aug 31	SHSU	9	421	46.8	59	0	0	5	3	2
Oct 31	SJSU	2	0.0-0	0.0-0	0	0-0	0	0-0	0	Sept 14	at ND	6	279	46.5	63	0	1	0	1	3
Nov 7	at HAW	1	0.0-0	0.0-0	0	0-0	0	0-0	0	Sept 14 Sept 21	NMSU	2	119	40.5 59.5	63	0	1	0	2	1
Nov 14	NEV	10	2.0-15	2.0-15	0	0-0	0	0-0	0	Sept 21	at LIBERTY	5	239	47.8	58	0	0	1	2	5
Nov 20	at AFA	11	1.0-1	0.0-0	1	1-0	0	0-0	0	Oct 4	at SJSU	3	239 145	47.8	60	1	0	0	5 1	2
Nov 26	at USU	3	0.0-0	0.0-0	0	0-0	0	0-0	0	Oct 11	CSU	5 7	303	40.5	56	0	0	1	4	7
Dec 5	WYO									Oct 11 Oct 19	at WYO	4	151	45.5 37.8	46	0	1	1	4	3
Dec 12	FS									Oct 19 Oct 26	HAW	3	131	46.0	40 56	0	0	0	2	2
TOTAL		27	2.0-16	2.0-15	1	1-0	0	0-0	0	Nov 2	at NEV	6	269	40.0	55	0	1	2	2	3
CAREER		53	6.5-29	3.0-22	2	2-0	0	0-0	0			5	209	44.0	59	0	0	0	2	3
										Nov 16	at BSU	3	255 144	40.0 48.0	59 54	0	0	1	2	
DL - #99	Ben Gansallo)								Nov 23	AFA					0	0	0	2	2 2
2019										Nov 30 TOTAL	USU	6 59	277	46.2	53	1	4	0 11	2 24	2 35
Date	Opponent	TKL	TFL-Yds	Sack-Yds	FF	FR-Yds	PBU	INT-yds	TD	TOTAL		29	2718	46.1	63	1	4	11	24	35
Aug 31	SHSU	1	0.0-0	0.0-0	0	0-0	0	0-0	0	2020										
Sept 14	at ND	1	0.0-0	0.0-0	0	0-0	0	0-0	0	Date	Onnonont	No	Yds	Avg	Lg	Blkd	тв	FC	50+	i20
Sept 21	NMSU	1	0.0-0	0.0-0	0	0-0	0	0-0	0	Oct 24	Opponent at CSU	INO	TUS		Con		ID	FU	50+	120
Sept 28	at LIBERTY	2	0.0-0	0.0-0	0	0-0	0	0-0	0	Oct 24 Oct 31	SJSU	6	269	44.8	54	0	0	4	2	5
Oct 4	at SJSU	1	0.0-0	0.0-0	0	0-0	0	0-0	0	Nov 7	at HAW	4	183	44.0	50	0	0	4	1	2
Oct 11	CSU	0	0.0-0	0.0-0	0	0-0	1	0-0	0	Nov 14	NEV	6	224	37.8	49	0	0	2	0	3
Oct 19	at WYO	0	0.0-0	0.0-0	0	0-0	0	0-0	0	Nov 14	at AFA	4	162		49	0	0	3	0	2
Oct 26	HAW	0	0.0-0	0.0-0	0	0-0	0	0-0	0	Nov 20	at USU	4	162	40.5 42.5	47	1	0	5 1	0	2
Nov 2	at NEV	0	0.0-0	0.0-0	0	0-0	0	0-0	0	Dec 5	WYO	4	170	42.J	40	1	0	1	0	0
Nov 16	at BSU	0	0.0-0	0.0-0	0	0-0	0	0-0	0	Dec 3 Dec 12	FS									
Nov 23	AFA	1	0.0-0	0.0-0	0	0-0	0	0-0	0	TOTAL	F3	24	1008	42.0	54	1	0	11	3	17
Nov 30	USU	0	0.0-0	0.0-0	0	0-0	0	0-0	0	CAREER		157	7004	42.0 44.6	54 84	1 3	10	11 34	3 46	12 66
TOTAL		7	0.0-0	0.0-0	0	0-0	1	0-0	0											
2020										K - #35 C 2020	ieorge Steink	amp								
Date	Opponent	TKL	TFL-Yds	Sack-Yds			PBU	INT-yds	TD	Date	Opponent	FGM	FGA LG	XPM >	(PA P	TS K	ΟΥ	DS AV	<u>g te</u>	<u>B OB</u>
Oct 24	at CSU				Con					Oct 24	at CSU		N	o Conte	est					
Oct 31	SJSU				Not	'				Oct 31	SJSU	0	1	3	3	3 () () -	0	0
Nov 7	at HAW				Not					Nov 7	at HAW	4	5 49	3	3 1	15 0) () -	0	0
Nov 14	NEV				Not					Nov 14	NEV	2	2 48	2		8 0) -	0	
Nov 20	at AFA			Did		Play				Nov 20	at AFA	0	3		0) -		0
Nov 26	at USU	2	0.0-0	0.0-0	0	0-0	0	0-0	0	Nov 26	at USU			id Not F				-	-	-
Dec 5	WYO									Dec 5	WYO				. /					
Dec 12	FS									Dec 12										
TOTAL		2	0.0-0	0.0-0	0	0-0	0	0-0	0	TOTAL	15	6	11 49	8	8 2	26 0) (0.0	0 0	0
CAREER		9	0.0-0	0.0-0	0	0-0	1	0-0	0					•						•
P - #47 J	ared Long									K - #94 A 2018	ndrew Shelle	ey								
2020										Date	Opponent	FGM	FGA LG	XPM >	(PA P	TS K	ογι	os av	G TE	зов
Date	Opponent	No	Yds	Avg L			FC	50+	i20	Sept 1	UIW	0	0 -	8		8 0				0
Oct 24	at CSU			No Co						Sept 8	at WISC	0	0 -	2		2 0				0
Oct 31	SJSU			Did No						Sept 15		0	0 -	6		6 0				0
Nov 7	at HAW			Did No						Sept 29		1	1 38	4		7 0		,) -		0
Nov 14	NEV			Did No						Oct 6	at UNLV	1	1 44			8 0				0
Nov 20	at AFA			Did No	ot Pla	ау				Oct 13	at CSU	1	1 29	1		4 0) -		0
Nov 26	at USU			Did No	ot Pla	ау				Oct 20	FS	0	0 -	1		1 (0
Dec 5	WYO									Oct 20 Oct 27	at USU	1	1 53			3 0		,) -		0
Dec 12	=0											-			-					

0 0 0.0 0 0 0 0 0

0.0 0 0 0 0

THE UNIVERSITY OF NEW MEXICO

								1												
								2019 Date	Opponent	EGM	EGA	16	VDM	VDA	ртс	ĸo	VDS	AVG	TR	ОВ
	Avg	Lg	Blk	І ТВ	FC	50-	· i20	Aug 31	SHSU	4	4	44	3	4	15	0	0	-	0	0
	48.7	52		0	1	2	1	Sept 14	at ND	0	0		2	2	2	0	0	-	0	0
	39.0	50		0	0	1	1	Sept 21	NMSU	2	2	49	7	7	13	0	Ő	-	0	0
	44.4	62		1	0	2	2	Sept 28	at LIBERTY	1	1	52	1	1	4	0	0	-	0	0
	49.8	54		0	1	2	2	Oct 4	at SJSU	0	1		3	3	3	0	0	-	0	0
	29.0	42	0	0	0	0	2	Oct 11	CSU	0	0	-	1	2	1	0	0	-	0	0
	44.5	56	0	0	1	1	2	Oct 19	at WYO	1	1	25	1	1	4	0	0	-	0	0
	47.1	59		1	1	2	1	Oct 26	HAW	1	2	39	4	4	7	0	0	-	0	0
	46.6	69	0	1	2	3	2	Nov 2	at NEV	1	2	49	1	1	4	0	0	-	0	0
	43.5	56	0	1	0	1	1	Nov 16	at BSU	1	2	40	0	1	3	0	0	-	0	0
	50.1	84	0	2	2	3	3	Nov 23	AFA	1	1	40	1	2	4	0	0	-	0	0
	38.0	49	0	0	0	0	0	Nov 30	USU	0	0	-	1	2	1	0	0	-	0	0
	43.7	64	0	0	4	2	2	TOTAL		12	16	52	25	30	61	0	0	0.0	0	0
	44.3	84	1	6	12	19	19													
								2020												
								Date	Opponent	FGM	FGA				PTS	ко	YDS	AVG	ΤB	OB
	Avg	Lg			FC	50-		Oct 24	at CSU				Cont							
	46.8	59		0	5	3	2	Oct 31	SJSU				d Not							
	46.5	63		1	0	1	3	Nov 7	at HAW	0	0	-	0	0	0	0	0	-	0	0
	59.5	63		1	0	2	1	Nov 14	NEV	~			d Not			~	c		-	
	47.8	58		0	1	3	5	Nov 20	at AFA	0	1	-	0	0	0	0	0	-	0	0
	48.3	60		0	0	1	2	Nov 26	at USU			Die	d Not	Play						
	43.3	56		0	1	4	7	Dec 5	WYO											
	37.8	46		1	1	0	3	Dec 12	FS	•							•	• •		
	46.0	56		0	0	2	2	TOTAL		0	1	0	0	0	0	0	0	0.0	0	0
	44.8	55	0	1	2	2	3	CAREER		19	25	53	59	69	114	0	0	0.0	0	0
	46.6	59		0	0	2	3	W #00 D			_									
	48.0	54		0	1	2	2		onovan Mur	pnre	e									
	46.2 46.1	53 63		0 4	0 11	2 24	2 35	2019 Data	Opponent	EGM	ECA	16		VDA	отс	ко	VDC	AVIC	тв	^ P
	40.1	03	1	4	11	24	35	Date Aug 31	SHSU	0	0	0	0	0	0	9		AVG 65.0	7	0
								Sept 14	at ND	0	0	0	0	0	0	3		57.0	1	0
	Avg	Lg	Blk	І ТВ	FC	50-	· i20	Sept 14 Sept 21	NMSU	0	0	0	0	0	0	8		64.1	5	1
		D Con		1 10	r.	301	120	Sept 21 Sept 28	at LIBERTY	0	0	0	0	0	0	2		65.0	1	0
	44.8	54		0	4	2	5	Oct 4	at SJSU	0	0	0	0	0	0	4		50.5	1	0
	44.8	50		0	1	1	2	Oct 4 Oct 11	CSU	0	0	0	0	0	0	4		64.0	1	0
	37.8	49		0	2	0	3	Oct 11 Oct 19	at WYO	0	0	0	0	0	0	3		65.0	3	0
	40.5	47		0	3	0	2	Oct 15 Oct 26	HAW	0	0	0	0	0	0	6		55.7	3	0
	42.5	48		0	1	0	0	Nov 2	at NEV	Ő	0	Ő	0	Ő	0	3		65.0	2	0
	1210		-	Ũ	-	Ũ	Ũ	Nov 16	at BSU	0	0	0	0	0	0	3		60.0	0	0
								Nov 23	AFA	0	0	0	0	0	0	5		62.0	5	0
	42.0	54	1	•	11	3	12	Nov 30	USU	0	0	0	0	2	0	5		54.6	1	-
	44.6	84		U		-	66	1		•	•	•	-	-	-	-			-	
				0 10	34	46														2
						46	00	TOTAL		0	0	-	0	2	0	55	3344	60.8	- 30	
						46	00	TOTAL		0	0	-	0	2	0	55	3344	60.8	30	-
						46	00	TOTAL 2020		0	0	•	0	2	0	55	3344	60.8	30	-
Ĺ	XPM	XPA F	3	10			<u>B OB</u>		Opponent			- LG					3344 YDS			
	XPM) Conte		3	10	34			2020	Opponent at CSU					XPA						
			3 PTS 1	10 : <u>0 Y</u>	34 <u>DS A</u>	VG 1		2020 <u>Date</u>					XPM	XPA			YDS			
	Conte	est 3	3 PTS 3	10 XO Y 0	34 <u>DS A</u>	<u>VG 1</u>	<u>B OB</u>	2020 Date Oct 24	at CSU	FGM	FGA	No	XPM Cont	XPA test	PTS	ко	YDS 259	AVG	тв	<u>OB</u>
	Conte 3	est 3	3 PTS 1 3 15	10 XO Y 0 0	34 DS A 0 0	<u>VG 1</u> - -	<u>вов</u> со о	2020 Date Oct 24 Oct 31	at CSU SJSU	FGM 0	FGA 0	Nc 0	XPM Cont	XPA test 0	<u>ртs</u> 0	<u>ко</u> 4	YDS 259 413	AVG 64.8	<u>тв</u> 2	<u>ов</u> 0
	Conte 3 3	est 3 3	3 PTS 3 15 8	10 XO Y 0 0 0	34 DS A 0 0	<u>VG 1</u> - -	<u>B OB</u> D 0 D 0	2020 Date Oct 24 Oct 31 Nov 7	at CSU SJSU at HAW	FGM 0 0	FGA 0 0	Nc 0 0	<u>XPIM</u> Cont 0 0	XPA test 0 0	PTS 0 0	<u>ко</u> 4 7	YDS 259 413 251	AVG 64.8 59.0	<u>тв</u> 2 3	<u>ОВ</u> 0 0
10) }	Conte 3 3 2	est 3 3 2 0	3 PTS 3 15 8	10 XO Y 0 0 0	34 DS A 0 0 0	<u>VG 1</u> - -	<u>B</u>OB 0 0 0 0 0 0	2020 Date Oct 24 Oct 31 Nov 7 Nov 14	at CSU SJSU at HAW NEV	FGM 0 0 0	FGA 0 0 0	Nc 0 0 0	<u>XPM</u> Cont 0 0 0	XPA test 0 0 0	PTS 0 0 0	ко 4 7 4 1	YDS 259 413 251	AVG 64.8 59.0 62.8 65.0	TB 2 3 1 1	<u>OB</u> 0 0 0 0
10) }	Conte 3 3 2 0	est 3 3 2 0	3 PTS 3 15 8	10 XO Y 0 0 0	34 DS A 0 0 0	<u>VG 1</u> - -	<u>B</u>OB 0 0 0 0 0 0	2020 Date Oct 24 Oct 31 Nov 7 Nov 14 Nov 20	at CSU SJSU at HAW NEV at AFA	FGM 0 0 0 0	FGA 0 0 0 0	No 0 0 0	<u>XPM</u> Cont 0 0 0 0	<u>XPA</u> test 0 0 0 0	PTS 0 0 0 0	ко 4 7 4 1	YDS 259 413 251 65	AVG 64.8 59.0 62.8 65.0	TB 2 3 1 1	<u>OB</u> 0 0 0 0
No)))) ic	Conte 3 3 2 0 d Not 1	est 3 2 0 Play	3 PTS 1 3 15 8 0	10 <u>xo y</u> 0 0 0 0	34 DS A 0 0 0	<u>VG 1</u> - - -	<u>B</u>OB 0 0 0 0 0 0 0 0	2020 Date Oct 24 Oct 31 Nov 7 Nov 14 Nov 20 Nov 26 Dec 5 Dec 12	at CSU SJSU at HAW NEV at AFA at USU	FGM 0 0 0 2	FGA 0 0 0 0	No 0 0 0	<u>XPM</u> Cont 0 0 0 0	<u>XPA</u> test 0 0 0 0	PTS 0 0 0 0	4 7 4 1 6	259 413 251 65 278	AVG 64.8 59.0 62.8 65.0 46.3	TB 2 3 1 1 0	0 0 0 0 1
No)))) ic	Conte 3 3 2 0	est 3 3 2 0	3 PTS 1 3 15 8 0	10 <u>xo y</u> 0 0 0 0	34 DS A 0 0 0	<u>VG 1</u> - - -	<u>B</u>OB 0 0 0 0 0 0	2020 Date Oct 24 Oct 31 Nov 7 Nov 14 Nov 20 Nov 26 Dec 5 Dec 12 TOTAL	at CSU SJSU at HAW NEV at AFA at USU WYO FS	FGM 0 0 0 2 2	FGA 0 0 0 2 2	No 0 0 39 39	XPM 0 Cont 0 0 0 3 3	xpa test 0 0 0 3 3	PTS 0 0 0 9 9	KO 4 7 4 1 6 22	YDS 259 413 251 65 278 1266	AVG 64.8 59.0 62.8 65.0 46.3 61.8	TB 2 3 1 1 0 7	0 0 0 0 1 1
No)))) ic	Conte 3 3 2 0 d Not 1	est 3 2 0 Play	3 PTS 1 3 15 8 0	10 <u>xo y</u> 0 0 0 0	34 DS A 0 0 0	<u>VG 1</u> - - -	<u>B</u>OB 0 0 0 0 0 0 0 0	2020 Date Oct 24 Oct 31 Nov 7 Nov 14 Nov 20 Nov 26 Dec 5 Dec 12	at CSU SJSU at HAW NEV at AFA at USU WYO FS	FGM 0 0 0 2	FGA 0 0 0 2	No 0 0 0 39	XPM 0 Cont 0 0 0 0 3	XPA test 0 0 0 3	PTS 0 0 0 9 9	KO 4 7 4 1 6 22	259 413 251 65 278	AVG 64.8 59.0 62.8 65.0 46.3 61.8	TB 2 3 1 1 0 7	0 0 0 0 1 1
No)))) ic	Conte 3 3 2 0 d Not 1	est 3 2 0 Play	3 PTS 1 3 15 8 0	10 <u>xo y</u> 0 0 0 0	34 DS A 0 0 0	<u>VG 1</u> - - -	<u>B</u>OB 0 0 0 0 0 0 0 0	2020 Date Oct 24 Oct 31 Nov 7 Nov 14 Nov 20 Nov 26 Dec 5 Dec 12 TOTAL	at CSU SJSU at HAW NEV at AFA at USU WYO FS	FGM 0 0 0 2 2	FGA 0 0 0 2 2	No 0 0 39 39	XPM 0 Cont 0 0 0 3 3	xpa test 0 0 0 3 3	PTS 0 0 0 9 9	KO 4 7 4 1 6 22	YDS 259 413 251 65 278 1266	AVG 64.8 59.0 62.8 65.0 46.3 61.8	TB 2 3 1 1 0 7	0 0 0 0 1 1
No))))	2 3 2 0 1 Not 1 8	est 3 2 0 Play 8	3 PTS 1 3 15 8 0 26	10 <u>xo y</u> 0 0 0 0 0 0	34 <u>DS A</u> 0 0 0 0 0 0 0 0 0 0 0 0 0	- - -	B OB 0 0 0 0 0 0 0 0 0 0 0 0	2020 Date Oct 24 Oct 31 Nov 7 Nov 14 Nov 20 Nov 26 Dec 5 Dec 12 TOTAL	at CSU SJSU at HAW NEV at AFA at USU WYO FS	FGM 0 0 0 2 2	FGA 0 0 0 2 2	No 0 0 39 39	XPM 0 Cont 0 0 0 3 3	xpa test 0 0 0 3 3	PTS 0 0 0 9 9	KO 4 7 4 1 6 22	YDS 259 413 251 65 278 1266	AVG 64.8 59.0 62.8 65.0 46.3 61.8	TB 2 3 1 1 0 7	0 0 0 0 1 1
No))))	2 3 2 0 3 Not 1 8 8	est 3 2 0 Play 8	3 PTS 3 15 8 0 26 PTS	10 <u>xo y</u> 0 0 0 0 0 0 0 0 0 0 0 0 0	34 <u>DS A</u> 0 0 0 0 0 0 0 0 0 0 0 0 0	V <u>G 1</u> - - - - - - - - - - - - - - - - - - -	B OB 0 0 0 0 0 0 0 0 0 0 0 0 0 0 0	2020 Date Oct 24 Oct 31 Nov 7 Nov 14 Nov 20 Nov 26 Dec 5 Dec 12 TOTAL	at CSU SJSU at HAW NEV at AFA at USU WYO FS	FGM 0 0 0 2 2	FGA 0 0 0 2 2	No 0 0 39 39	XPM 0 Cont 0 0 0 3 3	xpa test 0 0 0 3 3	PTS 0 0 0 9 9	KO 4 7 4 1 6 22	YDS 259 413 251 65 278 1266	AVG 64.8 59.0 62.8 65.0 46.3 61.8	TB 2 3 1 1 0 7	0 0 0 0 1 1
No))))	2 3 2 0 1 Not 1 8 8	est 3 2 0 Play 8 <u>XPA F</u> 9	3 PTS 3 15 8 0 26 PTS 8	10 (0 Y 0 0 0 0 0 0 0 0 0 0 0 0 0	34 <u>DS A</u> 0 0 0 0 0 0 0 0 0 0 0 0 0	<u>VG 1</u> - - - .0 <u>VG 1</u>	B OB 0 0 0 0 0 0 0 0 0 0 0 0 0 0 0	2020 Date Oct 24 Oct 31 Nov 7 Nov 14 Nov 20 Nov 26 Dec 5 Dec 12 TOTAL	at CSU SJSU at HAW NEV at AFA at USU WYO FS	FGM 0 0 0 2 2	FGA 0 0 0 2 2	No 0 0 39 39	XPM 0 Cont 0 0 0 3 3	xpa test 0 0 0 3 3	PTS 0 0 0 9 9	KO 4 7 4 1 6 22	YDS 259 413 251 65 278 1266	AVG 64.8 59.0 62.8 65.0 46.3 61.8	TB 2 3 1 1 0 7	0 0 0 0 1 1
No))))	Conte 3 2 0 3 Not 1 8 8 <u>XPM 2</u> 8 2	est 3 2 0 Play 8 XPA F 9 2	3 PTS 3 15 8 0 26 PTS 8 2	10 (0 Y 0 0 0 0 0 0 0 0 0 0 0 0 0	34 <u>DS A</u> 0 0 0 0 0 0 0 0 0 0 0 0 0	<u>VG 1</u> - - - - .0 <u>VG 1</u> - -	B OB 0 0 0 0 0 0 0 0 0 0 0 0 0 0 0	2020 Date Oct 24 Oct 31 Nov 7 Nov 14 Nov 20 Nov 26 Dec 5 Dec 12 TOTAL	at CSU SJSU at HAW NEV at AFA at USU WYO FS	FGM 0 0 0 2 2	FGA 0 0 0 2 2	No 0 0 39 39	XPM 0 Cont 0 0 0 3 3	xpa test 0 0 0 3 3	PTS 0 0 0 9 9	KO 4 7 4 1 6 22	YDS 259 413 251 65 278 1266	AVG 64.8 59.0 62.8 65.0 46.3 61.8	TB 2 3 1 1 0 7	0 0 0 0 1 1
No))))	Conte 3 2 0 3 Not I 8 <u>XPM</u> 2 6	est 3 2 0 Play 8 8 <u>XPA F</u> 9 2 6	3 PTS 3 15 8 0 26 PTS 8 2 6	10 30 Y 0 0 0 0 0 0 0 0 0 0 0 0 0	34 <u>DS A</u> 0 0 0 0 0 0 0 0 0 0 0 0 0	<u>VG 1</u> - - - - - .0 <u>VG 1</u> - - -	B OB 0 0 0 0 0 0 0 0 0 0 0 0 0 0 0	2020 Date Oct 24 Oct 31 Nov 7 Nov 14 Nov 20 Nov 26 Dec 5 Dec 12 TOTAL	at CSU SJSU at HAW NEV at AFA at USU WYO FS	FGM 0 0 0 2 2	FGA 0 0 0 2 2	No 0 0 39 39	XPM 0 Cont 0 0 0 3 3	xpa test 0 0 0 3 3	PTS 0 0 0 9 9	KO 4 7 4 1 6 22	YDS 259 413 251 65 278 1266	AVG 64.8 59.0 62.8 65.0 46.3 61.8	TB 2 3 1 1 0 7	0 0 0 0 1 1
No))))	Conta 3 2 0 3 Not 1 8 8 2 6 4	est 3 2 0 Play 8 XPA F 9 2 6 5	3 PTS 3 15 8 0 26 PTS 8 2 6 7	10 0 Y 0 0 0 0 0 0 0 0 0 0 0 0 0	34 <u>DS A</u> 0 0 0 0 0 0 0 0 0 0 0 0 0	VG 1 - - - - - VG 1 - - - - -	B OB 0 0 0 0 0 0 0 0 0 0 0 0 0 0 0	2020 Date Oct 24 Oct 31 Nov 7 Nov 14 Nov 20 Nov 26 Dec 5 Dec 12 TOTAL	at CSU SJSU at HAW NEV at AFA at USU WYO FS	FGM 0 0 0 2 2	FGA 0 0 0 2 2	No 0 0 39 39	XPM 0 Cont 0 0 0 3 3	xpa test 0 0 0 3 3	PTS 0 0 0 9 9	KO 4 7 4 1 6 22	YDS 259 413 251 65 278 1266	AVG 64.8 59.0 62.8 65.0 46.3 61.8	TB 2 3 1 1 0 7	0 0 0 0 1 1
No))))	Conte 3 2 0 3 Not I 8 8 2 6 4 5	est 3 2 0 Play 8 8 <u>xPA F</u> 9 2 6 5 7	3 PTS 3 15 8 0 26 PTS 8 2 6 7 8	10 0 Y 0 0 0 0 0 0 0 0 0 0 0 0 0	34 <u>DS A</u> 0 0 0 0 0 0 0 0 0 0 0 0 0	V <u>G 1</u> - - - - .0 V <u>G 1</u> - - - - - -	BOB 0 0 0 0 0 0 0 0 0 0 0 0 0 0 0	2020 Date Oct 24 Oct 31 Nov 7 Nov 14 Nov 20 Nov 26 Dec 5 Dec 12 TOTAL	at CSU SJSU at HAW NEV at AFA at USU WYO FS	FGM 0 0 0 2 2	FGA 0 0 0 2 2	No 0 0 39 39	XPM 0 Cont 0 0 0 3 3	xpa test 0 0 0 3 3	PTS 0 0 0 9 9	KO 4 7 4 1 6 22	YDS 259 413 251 65 278 1266	AVG 64.8 59.0 62.8 65.0 46.3 61.8	TB 2 3 1 1 0 7	0 0 0 0 1 1
No))))	Conte 3 2 0 3 Not I 8 8 2 6 4 5 1	est 3 2 0 Play 8 XPA F 9 2 6 5 7 1	3 PTS 3 15 8 0 26 PTS 8 2 6 7 8 4	10 30 Y 0 0 0 0 0 0 0 0 0 0 0 0 0	34 <u>DS A</u> 0 0 0 0 0 0 0 0 0 0 0 0 0	V <u>G 1</u> - - - - .0 V <u>G 1</u> - - - - - - - - -	B OB 0 0 0 0 0 0 0 0 0 0 0 0 0 0 0	2020 Date Oct 24 Oct 31 Nov 7 Nov 14 Nov 20 Nov 26 Dec 5 Dec 12 TOTAL	at CSU SJSU at HAW NEV at AFA at USU WYO FS	FGM 0 0 0 2 2	FGA 0 0 0 2 2	No 0 0 39 39	XPM 0 Cont 0 0 0 3 3	xpa test 0 0 0 3 3	PTS 0 0 0 9 9	KO 4 7 4 1 6 22	YDS 259 413 251 65 278 1266	AVG 64.8 59.0 62.8 65.0 46.3 61.8	TB 2 3 1 1 0 7	0 0 0 0 1 1
No))))	Conte 3 2 0 3 Not I 8 8 2 6 4 5 1 1	est 3 2 0 Play 8 XPA F 9 2 6 5 7 1 1	3 PTS I 3 15 8 0 26 PTS I 8 2 6 7 8 4 1	10 30 Y 0 0 0 0 0 0 0 0 0 0 0 0 0	34 <u>DS A</u> 0 0 0 0 0 0 0 0 0 0 0 0 0	V <u>G</u> 1 - - - - - - - - - - - - - -	BOB 0 0 0 0 0 0 0 0 0 0 0 0 0 0 0	2020 Date Oct 24 Oct 31 Nov 7 Nov 14 Nov 20 Nov 26 Dec 5 Dec 12 TOTAL	at CSU SJSU at HAW NEV at AFA at USU WYO FS	FGM 0 0 0 2 2	FGA 0 0 0 2 2	No 0 0 39 39	XPM 0 Cont 0 0 0 3 3	xpa test 0 0 0 3 3	PTS 0 0 0 9 9	KO 4 7 4 1 6 22	YDS 259 413 251 65 278 1266	AVG 64.8 59.0 62.8 65.0 46.3 61.8	TB 2 3 1 1 0 7	0 0 0 0 1 1
No))))	Conte 3 2 0 1 Not 8 8 2 6 4 5 1 1 0	est 3 2 0 Play 8 XPA F 9 2 6 5 7 1 1 0	3 PTS I 3 15 8 0 26 PTS I 8 2 6 7 8 4 1 3	10 30 Y 0 0 0 0 0 0 0 0 0 0 0 0 0	34 <u>DS A</u> 0 0 0 0 0 0 0 0 0 0 0 0 0	VG 1 - - - - - - - - - - - - - - - - - - -	B OB 0 0 0 0 0 0 0 0 0 0 0 0 0 0 0	2020 Date Oct 24 Oct 31 Nov 7 Nov 14 Nov 20 Nov 26 Dec 5 Dec 12 TOTAL	at CSU SJSU at HAW NEV at AFA at USU WYO FS	FGM 0 0 0 2 2	FGA 0 0 0 2 2	No 0 0 39 39	XPM 0 Cont 0 0 0 3 3	xpa test 0 0 0 3 3	PTS 0 0 0 9 9	KO 4 7 4 1 6 22	YDS 259 413 251 65 278 1266	AVG 64.8 59.0 62.8 65.0 46.3 61.8	TB 2 3 1 1 0 7	0 0 0 0 1 1
No))))	Conte 3 2 0 1 Not 8 8 2 6 4 5 1 1 0 2	est 3 2 0 Play 8 XPA F 9 2 6 5 7 1 1 0 3	3 PTS 3 15 8 0 26 PTS 8 2 6 7 8 4 1 3 5	10 20 Y 0 0 0 0 0 0 0 0 0 0 0 0 0	34 <u>DS A</u> 0 0 0 0 0 0 0 0 0 0 0 0 0	VG 1 - - - - - - - - - - - - - - - - - - -	B OB 0 0 0 0 0 0 0 0 0 0 0 0 0 0 0	2020 Date Oct 24 Oct 31 Nov 7 Nov 14 Nov 20 Nov 26 Dec 5 Dec 12 TOTAL	at CSU SJSU at HAW NEV at AFA at USU WYO FS	FGM 0 0 0 2 2	FGA 0 0 0 2 2	No 0 0 39 39	XPM 0 Cont 0 0 0 3 3	xpa test 0 0 0 3 3	PTS 0 0 0 9 9	KO 4 7 4 1 6 22	YDS 259 413 251 65 278 1266	AVG 64.8 59.0 62.8 65.0 46.3 61.8	TB 2 3 1 1 0 7	0 0 0 0 1 1
No))))	Conte 3 2 0 1 Not 8 8 2 6 4 5 1 1 0	est 3 2 0 Play 8 XPA F 9 2 6 5 7 1 1 0 3	3 PTS 3 15 8 0 26 PTS 8 2 6 7 8 4 1 3 5 6	10 0 Y 0 0 0 0 0 0 0 0 0 0 0 0 0	34 <u>DS A</u> 0 0 0 0 0 0 0 0 0 0 0 0 0	VG 1 - - - - - - - - - - - - - - - - - - -	B OB 0 0 0 0 0 0 0 0 0 0 0 0 0 0 0	2020 Date Oct 24 Oct 31 Nov 7 Nov 14 Nov 20 Nov 26 Dec 5 Dec 12 TOTAL	at CSU SJSU at HAW NEV at AFA at USU WYO FS	FGM 0 0 0 2 2	FGA 0 0 0 2 2	No 0 0 39 39	XPM 0 Cont 0 0 0 3 3	xpa test 0 0 0 3 3	PTS 0 0 0 9 9	KO 4 7 4 1 6 22	YDS 259 413 251 65 278 1266	AVG 64.8 59.0 62.8 65.0 46.3 61.8	TB 2 3 1 1 0 7	0 0 0 0 1 1

1 1 41 2 3 5

0 1 -

1 1 21 3 3 6 0 0

1 1 25 0 0 3 0 0

Nov 3 SDSU

Nov 10 at AFA

Nov 16 BSU

Nov 24 WYO

TOTAL

0 0

7 8 53 34 39 53 0 0 0.0 0 0

- 00

Dec 12 FS

0 0

TOTAL

CAREER

Air Force (2-2, 1-2)

10/3	. Navy	W 40-7	1
10/24	*at San José State	L 6-17	1
	*No. 25 Boise State		
11/7	at Army	No Contest	1
11/14	*at Wyoming *New Mexico	No Contest	1
11/20	*New Mexico	W 28-0	1
11/26	*Colorado State *at Utah State	No Contest	1
12/3	*at Utah State		1

Hawai'i (2-3, 2-3)

10/24 *at Fresno State	W 34-19
10/30 *at Wyoming	L 7-31
11/7 *New Mexico	W 39-33
11/14 *at San Diego State	L 10-34
11/21 *Boise State	L 32-40
11/28 *Nevada	
12/5 *at San José State	
12/12 *UNLV	

THE UNIVERSITY OF NEW MEXICO

San José State (4-0, 4-0)

10/24 *	*Air Force	W 17-6
10/31*	*at New Mexico	W 38-21
11/6*	*at San Diego State	W 28-17
11/14 *	*UNLV	W 34-17
11/21*	*at Fresno State	No Contest
11/28*	*at Boise State	
12/5*	*Hawai'i	
12/11*	*Nevada	

Boise State (4-1, 4-0)

10,
10,
11
11
11,
11,
12,
11, 11, 11, 12, 12,

Nevada (5-0, 5-0)

0/24	*Wyoming	W-OT 37-34
0/31	*at UNLV	W 37-19
1/5	*Utah State	W 34-9
1/14	*at New Mexico	W 27-20
1/21	*San Diego State	W 26-21
1/28	*at Hawai'i	
2/5	*Fresno State	
2/11	*at San José State	

UNLV (0-4, 0-4)

10/24	*at San Diego State	L 6-34
10/31	*Nevada	L 19-37
11/7	*Fresno State	L 27-40
11/14	*at San José State	L 17-34
11/21	*at Colorado State	No Contest
11/27	*Wyoming	
12/4	*at Boise State	
12/12	*at Hawai'i	

Colorado State (1-2, 1-2)

10/24	*New Mexico	No Contest
10/29	*at Fresno State	L 17-38
11/5	*Wyoming	W 34-24
11/12	*at Boise State	L 21-52
11/21	*UNLV	No Contest
11/26	*at Air Force	No Contest
12/5	*at San Diego State	
12/12	*Utah State	

New Mexico (0-5, 0-5)

10/24 *at Colorado State	
10/31 *San José State	L 21-38
11/7 *at Hawai'i	
11/14 *Nevada	L 20-27
11/20 *at Air Force	L 0-28
11/26 *at Utah State	L 27-41
12/5 *Wyoming	
12/12 *Fresno State	

Utah State (1-4, 1-4)

10/24 *at Boise Sta	teL 13-42
10/31 *San Diego S	tateL 7-38
11/5 *at Nevada	L 9-34
11/14 *Fresno State	eL 16-35
11/19 *at Wyoming	g No Contest
11/16 *New Mexico	o W 41-27
12/3 *Air Force	
12/12 *at Colorado	State

Wyoming (1-2, 1	1-2)
10/24 *at Nevada	L-OT 34-37
10/30 *Hawai'i	W 31-7
11/5 *at Colorado State	L 24-34
11/14 *Air Force	No Contest
11/19 *Utah State	No Contest
11/27 *at UNLV	
12/5 *at New Mexico	
12/12 *Boise State	

HEAD GOACH DANNY GONZAUES

THE UNIVERSITY OF NEW MEXICO

THE GONZALES FILE

Full Name: Daniel Ray Gonzales Born: January 13, 1976 Birthplace: Albuquerque, N.M. Alma Mater: New Mexico, 1999, B.A., Business Administration/General Management. New Mexico, 2002, M.A., Physical Education and Recreation Playing Experience: New Mexico, 1995-98 Family: Wife, Sandra, children Cole, Jake, Chloe and Abby.

UNDER GONZALES...

NEW MEXICO RECORD WHEN	. 2020	OVERALL
Lobos lead after 1st quarter	0-2	0-2
Lobos trail after 1st quarter	0-2	0-2
Score tied after 1st quarter	0-1	0-1
Lobos lead after halftime	0-3	0-3
Lobos trail after halftime	0-2	0-2
Score tied after halftime	0-0	0-0
Lobos lead after 3rd quarter		
Lobos trail after 3rd quarter	0-5	0-5
Score tied after 3rd quarter	0-0	0-0
SCHEDULE BREAKDOWN	. 2020	OVERALL
Overall		
August		
September		
October		
November		•
December		
CONFERENCE GAMES		
Home		
Road		•
Neutral		
non-conference games		
Home		
Road		
MISCELLANEOUS		
Games Decided by a TD or less (8 pts).		
Games Decided by a FG or less (3 pts)		
Games Played on Grass		
Games Played on Turf		
Day Games (start before 5 pm)		
Night Games (start 5 pm or later)		
vs. Ranked		
Overtime	0-0	0-0



Danny Gonzales, a native of Albuquerque who played football at Valley High School before playing for UNM and then serving as an assistant coach, has come home.

Gonzales, who has taken part in bowl games in 14 of the past 16 seasons, enters his first season as the head coach of The University of New Mexico. Gonzales was hired on December 17, 2019. The announcement was made by Director of Athletics Eddie Nuñez at halftime of a Lobo men's basketball game, and then he was formally introduced at a press conference the next day at University Arena.

The new Lobo head coach is certainly familiar with UNM, as a player, staff member and as a Lobo assistant coach, as well as through his time coaching against UNM. He joined his mentor and former coach Rocky Long as Lobo football players returning to coach their alma mater. In a 2006 article in the Albuquerque Journal, Long predicted that Gonzales would one day be the head coach of the Lobos.

Gonzales came to UNM after spending the past two seasons at Arizona State as defensive coordinator, and the previous seven before that as safeties coach and defensive

coordinator at San Diego State. In 2018, he was a nominee for the Broyles Award, given to the most outstanding assistant coach in college football.

Gonzales came to UNM as a walk-on safety and punter after playing for the Valley Vikings. Gonzales lettered three times with the Lobos and was the 1998 winner of the Chuck Cummings Memorial Award, which is given for morale and spirit, and was the Lobo Club First Team Award winner for unselfish devotion to the team. At UNM, Gonzales played under Dennis Franchione and the aforementioned Long. Gonzales was a part of UNM's 1997 WAC division championship team that went 9-4 and played in the 1997 Insight.com Bowl against Arizona.

After his playing career, he served as a graduate assistant for Long, helping UNM start a school-record seven consecutive bowl eligible seasons from 2001-07. In 2003, Gonzales moved over a few offices to become video coordinator, a role he held from 2003-05. From 2006-08, he coached safeties and special teams, and he was a part of the coaching staff for UNM's 2007 squad that went 9-4 and won the New Mexico Bowl 23-0 over the Colin Kaepernick-led Nevada Wolf Pack. That win ended a 46-year bowl victory drought for the university.

Under Gonzales' watch in 2007, former walk-on placekicker John Sullivan became UNM's third consensus All-America selection, hitting a school-record 29 field goals. Sullivan did that despite a torn ACL. Sullivan was just one of many specialists that excelled under the tutelage of Gonzales, a former punter and defensive back. In addition, placekicker Kenny Byrd was a first team All-MW pick, punter Jordan Scott was honorable mention, and kicker James Aho was named a Freshman All-America.

Future NFL draft picks Glover Quin (Houston Texans) and Quincy Black (Tampa Bay Buccaneers) also earned all-conference honors at safety under Gonzales.

Overall, Lobo safeties had 55 pass breakups over the 2007-08 seasons, and the 2007 New Mexico squad ranked 13th nationally in total defense, 14th in scoring defense and 20th in passing defense.

DANNY GONZALES YEAR-BY-YEAR COLLEGIATE COACHING RECORD

School (Pos.)		0	vera	II	Co	nfer	ence	Bowl
	Year	W	L	.PCT	W	L	.PCT	
New Mexico (G.A.)	1999	4	7	.364	3	4	.429	
New Mexico (G.A.)	2000	5	7	.417	3	4	.429	
New Mexico (G.A.)	2001	6	5	.545	4	3	.571	
New Mexico (G.A.)	2002	7	7	.500	5	2	.714	Las Vegas Bowl (L)
New Mexico (Video Coord.)	2003	8	5	.615	5	2	.714	Las Vegas Bowl (L)
New Mexico (Video Coord.)	2004	7	5	.583	5	2	.714	Emerald Bowl (L)
New Mexico (Video Coord.)	2005	6	5	.545	4	4	.500	
New Mexico (Saf./Special Teams)	2006	6	7	.462	4	4	.500	New Mexico Bowl (L)
New Mexico (Saf./Special Teams)	2007	9	4	.692	5	3	.625	New Mexico Bowl (W)
New Mexico (Saf./Special Teams)	2008	4	8	.333	2	6	.333	
San Diego State (Safeties)	2011	8	5	.615	4	3	.571	New Orleans (L)
San Diego State (Safeties)	2012	9	4	.692	7	1	.825*	Poinsettia (L)
San Diego State (Safeties)	2013	8	5	.615	6	2	.750	Famous Idaho Potato (W)
San Diego State (Safeties)	2014	7	6	.538	5	3	.625^	Poinsettia (L)
San Diego State (Safeties)	2015	11	3	.786	8	0	1.000*^	Hawai'i (W)
San Diego State (Safeties)	2016	11	3	.786	6	2	.750*^	Las Vegas (W)
San Diego State (Def. Coord./Saf.)	2017	10	3	.769	6	2	.750	Armed Forces (L)
Arizona State (Defensive Coordinator)	2018	7	6	.538	5	4	.556	Las Vegas (L)
Arizona State (Defensive Coordinator)	2019	7	5	.583	3	6	.333	Sun
New Mexico (Head Coach)	2020	0	5	.000	0	5	.000	
Totals (20 seasons)		140	105	.571	90	62	.592	

IDRI	VECH	<u>. 1</u> Rational de la constante	7									TH	e unive	RSIT!	Y OF M	EW MEXICO
	xico Offens	_				- 47					.	at Utah Sta				
at San Jose			IVES				UNM 35	6-65	Hall		Touchdown		Starting YL	Pl-Yds	QB	Time Resul
	Starting YL	Pl-Yds	QB	Time	Result	1:43 4th 13:16	UNM 15 UNM 27	5-21 3-(-8)	Genal Genal	2:34 1:02	Punt Punt	1st 13:35	USU 30	12-61	Peasley	6:41 FC
1st 15:00	UNM 28	11-43	Tuioti	3:43	Missed FG	401 13.10 10:39	UNM 13	9-87	Genal		Touchdown	0:36	USU 23	7-50	Peasley	1:42 FC
8:42		5-23	Tuioti	3:10	Punt		UNM 19	6-41	Genal		Interception	2nd 8:03	USU 29	10-71	Peasley	5:39 Fumble
0:27	UNM 8	5-22	Tuioti	1:35	Punt	5.50	01111 15	0 11	Genta	1.25	interception	0:03	USU 35	1-(-1)	Peasley	0:03 Hal
2nd 10:32	UNM 16	4-84	Tuioti	0:59	Touchdown	Onnoner	nt Offensive	o Drivo				3rd 14:54	USU 39	5-61	Peasley	2:34 Touchdowr
6:09	UNM 25	9-75	Tuioti	4:03	Touchdown	San Jose St		DIIVE	3			10:27	USU 31	4-69	Peasley	1:35 Touchdowr
1:31	UNM 34	3-6	Tuioti	0:24	Punt		Starting YL	PI-Yds	QB	Time	Result	8:08	UNM 41	3-41	Peasley	1:14 Touchdowr
0:23	UNM 44	1-(-8)	Tuioti	0:23	Half	1st 11:17	-	7-43	Starkel	2:35	Downs	2:40	USU 39	3-0	Peasley	0:57 Pun
3rd 13:57	UNM 29	8-71	Tuioti	3:02	Touchdown		SJSU 16	14-84	Starkel		Touchdown	4th 14:09	USU 35	2-38	Peasley	0:53 Fumble
7:55	UNM 23	5-18	Tuioti	2:56	Punt	2nd 13:52	SJSU 16	8-84	Starkel		Touchdown	12:14	USU 43	3-6	Peasley	1:35 Punt
2:13	UNM 2	5-18	Tuioti	2:09	Punt	9:33	SJSU 25	9-75	Starkel		Touchdown	7:01	USU 23	5-77	Peasley	2:58 Touchdowr
4th 15:00	UNM 25	5-29	Tuioti		Interception	2:06	SJSU 25	3-1	Starkel	0:35	Punt	2:31	USU 12	7-19	Peasley	2:31 Game
9:34	UNM 24	5-22	Tuioti	2:16	Punt	1:07	SJSU 5	3-8	Starkel	0:44	Punt					
2:30	UNM 24	10-55	Tuioti	1:56	Downs	3rd 14:54	SJSU 29	3-6	Starkel	0:57	Punt					
at 11a						10:46	SJSU 36	9-46	Starkel	2:46	FG					
at Hawai'i	Starting VI	Di Vde	OP	Time	Pocult	4:59	SJSU 19	6-34	Starkel	2:46	Punt					
Q. Time 1st 15:00	Starting YL UNM 35		QB Tuioti	Time	Result Touchdown	0:04	SJSU 31	1-69	Starkel	0:04	Touchdown					
10:13	UNM 30	3-65 10-61	Tuioti	4:39	FG	4th 13:29	SJSU 24	8-76	Starkel		Touchdown					
4:17	HAW 29	1-29	Tuioti		Touchdown	7:18	SJSU 8	6-22	Starkel	4:48	Punt					
2:15	UNM 23	6-46	Tuioti	2:25	FG	0:34	SJSU 21	1-(-1)	Starkel	0:34	Game					
2.15 2nd 13:04	UNM 18	10-31	Tuioti	4:46	Punt											
3:48	UNM 39	3-8	Tuioti	1:46	Punt	Hawai'i	Charles M		0.0		Dec. II					
0:03	UNM 5	1-8	Tuioti	0:03	Half	Q. Time	Starting YL	PI-Yds	QB Condoine	Time						
3rd 13:05	UNM 1	3-4	Tuioti	0:57	Punt	1st 14:16	HAW 33 HAW 26	12-67 3-3	Cordeiro Cordeiro		Touchdown					
11:50	UNM 24	7-76	Tuioti	2:17	Touchdown	5:30 4:01	HAW 26 HAW 29	3-3 3-7	Cordeiro	1:13	Interception Punt					
7:55	UNM 21	10-50	Tuioti	3:36	Missed FG	4.01 2nd 14:45	HAW 29 HAW 32	3-4	Cordeiro	1:40	Punt					
2:48	UNM 49	10-44	Tuioti	4:17	FG	8:18	HAW 32	11-89	Cordeiro		Touchdown					
4th 12:19	UNM 25	3-4	Tuioti	2:26	Punt	2:02	HAW 5	10-72	Cordeiro		Interception					
6:27	UNM 17	6-47	Tuioti/Hall	2:15	Interception	3rd 15:00	HAW 25	5-75	Cordeiro		Touchdown					
3:02	UNM 44	7-31	Hall	1:41	FG	12:08	UNM 40	2-40	Cordeiro		Touchdown					
						9:33	HAW 25	3-9	Cordeiro	1:38	Punt					
vs. Nevada						4:19	HAW 29	3-22	Cordeiro	1:31	Fumble					
Q. Time	•		QB	Time	Result	4th 13:31	HAW 25	3-75	Cordeiro	1:12	Touchdown					
1st 15:00	UNM 20	8-28	Hall	3:45	Punt	9:53	HAW 21	9-55	Cordeiro	3:20	FG					
8:58 2:45	UNM 5 UNM 45	8-35 6-55	Hall Hall	3:19	Punt Touchdown	4:12	HAW 19	3-6	Cordeiro	1:10	Punt					
0:06	UNM 43	7-44	Hall	2:57	FG	1:21	UNM 47	3-(-6)	Cordeiro	1:21	Game					
2nd 9:20	UNM 27	3-(-7)	Hall	1:26	Punt											
3:33	UNM 28	1-0	Hall		Interception	Nevada	.	B 1 1/1								
3:21	UNM 25	3-9	Hall	1:03	Punt		Starting YL		QB	Time						
	NEV 45	5-14		0:59	FG	1st 11:15		6-32	Strong	2:17	Punt					
3rd 10:04	UNM 7	9-50	Hall	4:04	Punt	5:39 2nd 12:05	NEV 22 NEV 11	7-33	Strong	2:54 2:45	Downs Punt					
4:36	UNM 25	9-35	Hall	4:36	Downs	2110 12:05 7:54	UNM 49	5-6 8-38	Strong Strong	4:13	FG					
4th 12:04	UNM 20	7-29	Hall	2:54	Punt	3:29	UNM 33	1-33	Strong		Touchdown					
6:39	UNM 39	7-61	Hall	2:37	Touchdown	2:18	NEV 38	1-0	Strong		Interception					
2:34	NEV 43	6-19	Hall	1:31	Downs	0:59	NEV 21	3-10	Strong	0:59	Half					
						3rd 15:00	NEV 30	11-53	Strong	4:44	FG					
at Air Force						6:00	NEV 18	4-82	Strong	1:24	Touchdown					
	Starting YL		QB	Time		4th 15:00	NEV 40	6-14	Strong	2:56	Punt					
1st 15:00		9-46	Hall	3:58	Punt	9:10	NEV 19	5-81	Strong	2:23	Touchdown					
5:07		3-0	Hall	0:51	Punt	4:02	NEV 25	3-(9)	Strong	1:28	Punt					
2nd 14:28	UNM 25 UNM 25	8-41	Hall	3:08	Fumble	1:03	NEV 24	4-19	Strong	1:03	Half					
6:13		3-4	Hall	1:39	Punt Missod EG											
1:18 3rd 13:05	UNIM 14 UNM 24	9-53 8-32	Hall Hall	1:18 2:48	Missed FG Punt	Air Force										
8:21	AFA 24	8-32 4-(-10)	Hall	2:48 1:16	Missed FG		Starting YL		QB	Time						
	AFA 43	9-23	Hall	3:25	Missed FG	1st 11:03	AFA 14	11-86	Daniels		Touchdown					
1:23	AFA 18	4-(-5)	Hall	1:23	Missed FG	4:16		10-72	Daniels		Touchdown					
4th 8:14	UNM 4	8-40	Hall	2:27	Downs	2nd 11:20	AFA 34	9-66	Daniels		Touchdown					
	UNM 25	6-45	Hall		Interception	4:34	AFA 25	6-17	Daniels	1:39	Punt					
						3rd 15:00	AFA 20	3-(-1)	Daniels	2:48	Punt					
at Utah Sta	ite					10:17 7:05	AFA 25 AFA 4	4-20 3-9	Daniels Daniels	1:16 3:25	Fumble Fumble					
	Starting YL	Pl-Yds	QB	Time	Result		AFA 4 AFA 34	3-9 2(-2)	Daniels	3:25 1:23	Fumble					
1st 15:00	UNM 27	3-1	Hall	1:25	Punt	4th 15:00	AFA 34 AFA 23	2(-2) 12-73	Daniels	6:46	Downs					
6:49	UNM 23	15-55	Hall	6:10	FG	401 15.00 5:47	UNM 44	12-75 1-44	Daniels Daniels		Touchdown					
2nd 13:48	UNM 11	13-89	Hall	5:38	Touchdown	4:20	AFA 20	7-31	Bryan	7-31	Game					
2:24		9-66	Hall	2:21	FG	1.20			1011	. 51	came					
3rd 12:14	UNM 24	3-(-3)	Hall	1:47	Punt											
8:47	UNM 26	3-3	Hall	0:39	Punt											
6:54	UNM 25	3-(-9)	Hall	1:37	Fumble											

RED ZOILE REPORT/STARIANCE UNEUPS New Mexico Inside Opponent Red-Zone

.

THE UNIVERSITY OF NEW MEXICO

				Times	Times	Total		Rush	Pass	FGs		Failed	to sco	re inside	e RZ	
Date	Opponent		Score	In RZ	Scored	Pts	TDs	TDs	TDs	Made	FGA	Down	Int	Fumb	Half	Game
Oct 31, 2020	at San Jose State	L	21-38	2	2	14	2	1	1	0	0	0	0	0	0	0
Nov 07, 2020	at Hawai'i	L	33-39	2	2	6	0	0	0	2	0	0	0	0	0	0
Nov 14, 2020	vs Nevada	L	20-27	3	3	17	2	1	1	1	0	0	0	0	0	0
Nov 20, 2020	at Air Force	L	0-28	3	0	0	0	0	0	0	2	0	1	0	0	0
Nov 26, 2020	at Utah State	L	27-41	3	3	17	2	2	0	1	0	0	0	0	0	0
Dec 05, 2020	vs Wyoming															
Dec 12, 2020	vs Fresno State															
	Totals			13	10	54	6	4	2	4	2	0	1	0	0	0
	10 of 13 (76.9%)															

Opponents Inside New Mexico Red-Zone

				Times	Times	Total		Rush	Pass	FGs		Failed to score inside RZ				
Date	Opponent		Score	In RZ	Scored	Pts	TDs	TDs	TDs	Made	FGA	Down	Int	Fumb	Half	Game
Oct 31, 2020	at San Jose State	L	21-38	2	2	10	1	0	1	1	0	0	0	0	0	0
Nov 07, 2020	at Hawai'i	L	33-39	1	1	7	1	1	0	0	0	0	0	0	0	0
Nov 14, 2020	vs Nevada	L	20-27	2	2	6	0	0	0	2	0	0	0	0	0	0
Nov 20, 2020	at Air Force	L	0-28	4	3	21	3	3	0	0	0	1	0	0	0	0
Nov 26, 2020	at Utah State	L	27-41	2	1	3	0	0	0	1	0	0	0	1	0	0
Dec 05, 2020	vs Wyoming															
Dec 12, 2020	vs Fresno State															
	Totals			11	9	47	5	4	1	4	0	1	0	1	0	0
	9 of 11 (81.8%)															

2020 STARTING LINEUPS

offense opponent @CSU	OB No Contest	WR No Contest	WR No Contest	WR/RB*/TE# No Contest	RB No Contest	TE/WR*/RB# No Contest	LT No Contest	LG No Contest	C No Contest	RG No Contest	RT No Contest	
SJSU @HAW	Tuioti Tuioti	Queen Logan-Greene	An. Erickson An. Erickson	Wooden Jarvis#	Kress Cole	Williams Williams	Briggs Briggs	Cook Cook	Stapley Stapley	Gutierrez Gutierrez	Saltes Saltes	
MEV @AF	Hall	Logan-Greene Logan-Greene	An. Erickson An. Erickson	Kress	Cole Cole	Jarvis Williams	Briggs Briggs	Cook Cook Cook	Stapley Stapley Stapley	Gutierrez Gutierrez	Davis Saltes	
@USU WYO FS	Hall	Logan-Greene	An. Erickson	Queen	N. Jones	Williams	Briggs	Cook	Stapley	Gutierrez	Saltes	
DEFENSE OPPONENT	LE	NT/MLB#	RE	LLB	<i>MLB</i>	RLB	LCB	LWOLF	LOBO	RWOLF	RCB	
@CSU	No Contest	No Contest	No Contest	No Contest	No Contest	No Contest	No Contest	No Contest	No Contest	No Contest	No Contest	
SJSU	Saltonstall	Pauni	Noble	Sanders	Shook	Miller	Wilson	Reed	Combs	Beaton	Hunt	
@HAW NEV	Saltonstall Saltonstall	Pauni Hunter#	Noble Noble	Sanders Sanders	Hunter Shook	Miller Miller	LoVett III Martin	Reed Reed	Combs Combs	Peek Beaton	Collier Collier	
@AF	Saltonstall	Pauni	Noble	Sanders	Shook	Miller	Martin	Reed	Combs	Beaton	Collier	
@USU WYO	Saltonstall	Gansallo	Noble	Sanders	Shook	Miller	Martin	Reed	Combs	Beaton	Collier	

FS

RESULTS/TERM STRUS

THE UNIVERSITY OF NEW MEXICO

Date	Opponent		Score	Overall	Conference	Time	Attend
* Oct 31, 2020	at San Jose State	L	21-38	0-1	0-1	3:41	
* Nov 07, 2020	at Hawai'i	L	33-39	0-2	0-2	3:22	
* Nov 14, 2020	vs Nevada	L	20-27	0-3	0-3	3:15	250
* Nov 20, 2020	at Air Force	L	0-28	0-4	0-4	3:05	100
* Nov 26, 2020	at Utah State	L	27-41	0-5	0-5	3:40	198
* Dec 05, 2020	vs Wyoming						

* Dec 12, 2020 vs Fresno State

Team Statistics	NM	OPP
SCORING	101	173
Points Per Game	20.2	34.6
Points Off Turnovers	16	28
FIRST DOWNS	112	110
Rushing	46	44
Passing	53	57
Penalty	13	9
RUSHING YARDAGE	848	808
Yards gained rushing	984	873
Yards lost rushing	136	65
Rushing Attempts	191	180
Average Per Rush	4.4	4.5
Average Per Game	169.6	161.6
TDs Rushing	5	6
PASSING YARDAGE	1098	1540
Comp-Att-Int	97-179-5	112-159-3
Average Per Pass	6.1	9.7
Average Per Catch	11.3	13.8
Average Per Game	219.6	308.0
TDs Passing	6	15
TOTAL OFFENSE	1946	2348
Total Plays	370	339
Average Per Play	5.3	6.9
Average Per Game	389.2	469.6
KICK RETURNS: #-Yards	21-358	13-237
PUNT RETURNS: #-Yards	4-23	7-55
INT RETURNS: #-Yards	3-53	5-20
KICK RETURN AVERAGE	17.0	18.2
PUNT RETURN AVERAGE	5.8	7.9
INT RETURN AVERAGE	17.7	4.0
FUMBLES-LOST	7-2	10-6
PENALTIES-Yards	28-267	33-277
Average Per Game	53.4	55.4
PUNTS-Yards	25-1020	17-735
Average Per Punt	40.8	43.2
Net punt average	38.6	41.9
KICKOFFS-Yards	22-1266	33-1919
Average Per Kick	57.5	58.2
Net kick average	38.8	42.0
TIME OF POSSESSION/Game	29:32	30:28
3RD-DOWN Conversions	29/76	33/67
3rd-Down Pct	38%	49%
4TH-DOWN Conversions	2/7	4/7
4th-Down Pct	29%	57%
SACKS BY-Yards	5-31	13-93
MISC YARDS	0	0
TOUCHDOWNS SCORED FIELD GOALS-ATTEMPTS	11 8-14	22 6-6
ON-SIDE KICKS		
RED-ZONE SCORES	(10-13) 77%	0-0
	(10-13) 77%	(9-11) 82%
RED-ZONE TOUCHDOWNS PAT-ATTEMPTS	(6-13) 46%	(5-11) 45%
ATTENDANCE	(11-11) 100% 0	(21-21) 100% 298
Games/Avg Per Game		4/74
Neutral Site Games	0/0	1/250
Neutral Site Gallies		1/250

Score by Quarters	1st	2nd	3rd	4th	от	Total
New Mexico	27	33	21	20	0	101
Opponents	24	48	62	39	0	173

Rushing	gp	att	gain	loss	net	avg	td	lg	avg/g
COLE, Bobby	5	57	281	2	279	4.9	3	30	55.8
JONES, Nathaniel	4	30	161	6	155	5.2	1	41	38.8
TUIOTI, Tevaka	2	19	164	24	140	7.4	1	26	70.0
HALL, Trae	4	39	171	69	102	2.6	0	17	25.5
CARROLL, Bryson	5	17	92	18	74	4.4	0	37	14.8
VIGILANT, Daevon	4	15	67	2	65	4.3	0	10	16.2
LOGAN-GREENE, Ema	5	7	22	8	14	2.0	0	8	2.8
ALEXANDER, Chad	4	2	11	0	11	5.5	0	9	2.8
KRESS, Jordan	4	2	9	0	9	4.5	0	5	2.2
GENAL, Connor	1	1	4	0	4	4.0	0	4	4.0
WOODEN, Bobby	5	1	2	0	2	2.0	0	2	0.4
TEAM	5	1	0	7	-7	-7.0	0	0	-1.4
Total	5	191	984	136	848	4.4	5	41	169.6
Opponents	5	180	873	65	808	4.5	6	62	161.6

Passing	gp	effic	comp-att-int	pct	yds	td	lg	avg/g
HALL, Trae	4	89.62	53-101-3	52.5	518	0	49	129.5
TUIOTI, Tevaka	2	133.48	37-66-1	56.1	475	4	52	237.5
GENAL, Connor	1	81.24	5-10-1	50.0	61	0	24	61.0
CARROLL, Bryson	5	614.80	2-2-0	100.0	44	2	28	8.8
Total	5	111.19	97-179-5	54.2	1098	6	52	219.6
Opponents	5	179.16	112-159-3	70.4	1540	15	69	308.0

Receiving	gp	no.	yds	avg	td	lg	avg/g
LOGAN-GREENE, Ema	5	23	222	9.7	0	49	44.4
ERICKSON, Andrew	5	16	250	15.6	2	46	50.0
KRESS, Jordan	4	12	224	18.7	2	52	56.0
WILLIAMS, Marcus	5	9	102	11.3	0	24	20.4
CARROLL, Bryson	5	9	79	8.8	0	19	15.8
PATTERSON III Cedric	5	7	87	12.4	1	39	17.4
VIGILANT, Daevon	4	5	11	2.2	0	9	2.8
ALEXANDER, Chad	4	5	10	2.0	0	6	2.5
JARVIS, Kyle	5	3	43	14.3	0	15	8.6
COLE, Bobby	5	3	22	7.3	0	9	4.4
UMEH, Anselem	3	2	21	10.5	0	12	7.0
WOODEN, Bobby	5	2	11	5.5	0	7	2.2
HALL, Trae	4	1	16	16.0	1	16	4.0
Total	5	97	1098	11.3	6	52	219.6
Opponents	5	112	1540	13.8	15	69	308.0

THE UNIVERSITY OF NEW MEXICO

Punt Returns	NO.	yds	avg	td	lg
LOGAN-GREENE, Ema	4	23	5.8	0	14
Total	4	23	5.8	0	14
Opponents	7	55	7.9	0	21
Interceptions	no.	yds	avg	td	lg
REED II, Jerrick	3	53	17.7	0	25
Total	3	53	17.7	0	25
Opponents	5	20	4.0	0	20
Kick Returns	no.	yds	avg	td	lg
ALEXANDER, Chad	7	96	13.7	0	21
CARROLL, Bryson	6	101	16.8	0	35
JONES, Nathaniel	4	85	21.2	0	34
VIGILANT, Daevon	2	37	18.5	0	20
LOGAN-GREENE, Ema	1	14	14.0	0	14
LoVETT III, Michael	1	25	25.0	0	25
Total	21	358	17.0	0	35
Opponents	13	237	18.2	0	28
opponente				•	_•
Fumble Returns	no.	vds	ava	td	la
Total	0	0	0.0	0	0
	1	16	16.0	1	16
Opponents	I	10	10.0	I	10

OFFENSIVE STATISTICS

				PAT				
Scoring	td	fg	kick	rush	rcv pass	dxp	saf	pts
STEINKAMP, George	-	6-11	8-8	-		-	-	26
COLE, Bobby	3	-	-	-		-	-	18
ERICKSON, Andrew	2	-	-	-		-	-	12
KRESS, Jordan	2	-	-	-		-	-	12
MURPHREE, Donovan	-	2-2	3-3	-		-	-	9
PATTERSON III Cedric	1	-	-	-		-	-	6
HALL, Trae	1	-	-	-		-	-	6
JONES, Nathaniel	1	-	-	-		-	-	6
TUIOTI, Tevaka	1	-	-	-		-	-	6
SHELLEY, Andrew	-	0-1	-	-		-	-	0
Total	11	8-14	11-11	-		-	-	101
Opponents	22	6-6	21-21	-	1 1-1	-	-	173

Total Offense	g	plays	rush	pass	total	avg/g
HALL, Trae	4	140	102	518	620	155.0
TUIOTI, Tevaka	2	85	140	475	615	307.5
COLE, Bobby	5	57	279	0	279	55.8
JONES, Nathaniel	4	30	155	0	155	38.8
CARROLL, Bryson	5	19	74	44	118	23.6
VIGILANT, Daevon	4	15	65	0	65	16.2
GENAL, Connor	1	11	4	61	65	65.0
LOGAN-GREENE, Ema	5	7	14	0	14	2.8
ALEXANDER, Chad	4	2	11	0	11	2.8
KRESS, Jordan	4	2	9	0	9	2.2
WOODEN, Bobby	5	1	2	0	2	0.4
TEAM	5	1	-7	0	-7	-1.4
Total	5	370	848	1098	1946	389.2
Opponents	5	339	808	1540	2348	469.6

THE UNIVERSITY OF NEW MEXICO

Field Goals	fg	pct.	01-19	20-29	30-39	40-49	50-99	lg	blk
STEINKAMP, George	6-11	54.5	0-0	3-3	0-1	3-5	0-2	49	1
SHELLEY, Andrew	0-1	0.0	0-0	0-0	0-0	0-1	0-0	0	0
MURPHREE, Donovan	2-2	100.0	0-0	0-0	2-2	0-0	0-0	39	0

Opponents

(35)

(41)

-

(28),(34)

(27),(44)

Punting	no.	yds	avg	lg	tb	fc	i20	50+	blk
DYER, Tyson	24	1008	42.0	54	0	10	12	3	1
TEAM	1	12	12.0	12	0	0	0	0	0
Total	25	1020	40.8	54	0	10	12	3	1
Opponents	17	735	43.2	56	0	4	6	3	0
Kickoffs	no.	yds	avg	tb	ob	retr	n n	et y	/dln
MURPHREE, Donovan	22	1266	57.5	7	1				
Total	22	1266	57.5			18.2	2 38	.8	26
Opponents	33	1919	58.2	7	2	17.0) 42	.0	23

Numbers in (parentheses) indicate field goal was made.

-

New Mexico

(26),(48) 50,51,37,40

(39),(31)

(27),(49),46,(24),(42)

46

FG Sequence

Hawai'i

Nevada Air Force

Utah State

Wyoming Fresno State

San Jose State

WWW.GOLOBOS.COM | @UNMLOBOFB

All Purpose	g	rush	rcv	pr	kr	ir	total	avg/g
COLE, Bobby	5	279	22	0	0	0	301	60.2
LOGAN-GREEN	5	14	222	23	14	0	273	54.6
CARROLL, Brys	5	74	79	0	101	0	254	50.8
ERICKSON, And	5	0	250	0	0	0	250	50.0
JONES, Nathani	4	155	0	0	85	0	240	60.0
KRESS, Jordan	4	9	224	0	0	0	233	58.2
TUIOTI, Tevaka	2	140	0	0	0	0	140	70.0
HALL, Trae	4	102	16	0	0	0	118	29.5
ALEXANDER, C	4	11	10	0	96	0	117	29.2
VIGILANT, Daev	4	65	11	0	37	0	113	28.2
WILLIAMS, Mar	5	0			0	102	20.4	
PATTERSON III	5	0	87	0	0	0	87	17.4
REED II, Jerrick	5	0	0	0	0	53	53	10.6
JARVIS, Kyle	5	0	43	0	0	0	43	8.6
LoVETT III, Mich	3	0	0	0	25	0	25	8.3
UMEH, Anselem	3	0	21	0	0	0	21	7.0
WOODEN, Bobb	5	2	11	0	0	0	13	2.6
GENAL, Connor	1	4	0	0	0	0	4	4.0
TEAM	5	-7	0	0	0	0	-7	-1.4
Total	5	848	1098	23	358	53	2380	476.0
Opponents	5	808	1540	55	237	20	2660	532.0

DEFENSIVESTATISTAS

THE UNIVERSITY OF NEW MEXICO

				Tackles			Sacks					Fumbles		
##	Defensive Leaders	gp	ua	а	tot	tfl/yds	no-yds	int-yds	brup	qbh	rcv-yds	ff	kick	saf
46	SHOOK, Brandon	4	26	19	45	1.5-2			1			1		
1F	COMBS, Tavian	5	20	16	36							1		
98	NOBLE, Joey	5	15	12	27	3.0-16	2.0-15				1-0	1		
19	SANDERS, Devin	5	16	11	27				1	1		1		
1C	BOLDEN, Nico	4	15	10	25	1.0-4						3		
9Z	REED II, Jerrick	5	18	5	23	1.0-1		3-53	2		1-0			
3Z	PEEK, Patrick	5	12	8	20	2.0-7			1		1-0			
2	COLLIER, Tony	4	15	5	20	1.0-1			1					
1A	MILLER, Kameron	5	8	9	17	1.5-4						1		
15	BEATON, Letayveon	5	12	4	16	1.0-2			1			1		
26	WILSON, Nic	1	5	2	7									
12	HUNT, Antonio	5	5	2	7				1					
4A	HUNTER, Dion	3	5	2	7	0.5-0								
5E	PAUNI, Elmer	5	1	6	7	0.5-1								
8Z	MARTIN, Donte	3	6		6	1.0-2	1.0-2		1					
1D	LoVETT III, Michael	3	6		6									
36	RILEY, Syaire	5	4	2	6									
95	SALTONSTALL, Jake	5	3	2	5	1.0-9	1.0-9		1		1-0			
30	LEUTELE, Ray	5	4	1	5	1.0-2								
92	DARAME, Omar	5	2	2	4	1.0-1								
1G	BERTRAM, Ben	3	1	2	3	1.0-5	1.0-5							
52	SHEWELL, lan	4	1	2	3						1-0			
23	HANNAH, Reco	1	3		3									
51	SANTANA, Bryce	1		2	2									
91	GANSALLO, Ben	2		2	2									
45	WOISIN, Josh	5		1	1									
2E	KIRKENDOLL, Marquae	4		1	1									
87	ERICKSON, Andrew	5	1		1									
99	MURPHREE, Donovan	5		1	1									
4Z	LOWERY, Shaddrick	2	1		1									
48	SICAEROS, Troy	5		1	1									
6	CARROLL, Bryson	5	1		1									
TM	TEAM	5									1-0			<u> </u>
	Total	5	206	130	336	18-57	5-31	3-53	10	1	6-0	9		
	Opponents	5	205	160	365	33-156	13-93	5-20	21	18	2-16	3	2	

SEASON

CAREER

		SEP	1301											CAP	LEK						
Rushing	gp	att	gain	loss	net	avg	td	lq	avo	ι/α		gp) at	t	gain	loss	net	avg	td	lg i	avg/g
COLE, Bobby	<u> </u>	57	281	2	279	4.9	3	30	55			19			470	2	468	5.6	5	37	24.6
JONES, Nathaniel	4	30	161	6	155	5.2	1	41	38			4	-		161	6	155	5.2	1	41	38.8
TUIOTI, Tevaka	2	19	164	24	140	7.4	1	26	70			22			807	163	644	5.6	3	48	29.3
HALL, Trae	4	39	171	69	102	2.6	0	17	25			9			355	84	271	4.0	2	22	30.1
CARROLL, Bryson	5	17	92	18	74	4.4	0	37	14			18			712	53	659	4.9	2	56	36.6
VIGILANT, Daevon	4	15	67	2	65	4.3	0	10		5.2		14			125	7	118	3.7	1	15	8.4
LOGAN-GREENE, Ema	5	7	22	8	14	2.0	0	8		2.8		16			40	14	26	2.0	0	8	1.6
ALEXANDER, Chad	4		11	0	11	5.5	0	9		2.8		8			36	0	36	5.1	0	9	4.5
KRESS, Jordan	4	2	9	0	9	4.5	0	5		0 2.2		16		2	9	0	9	4.5	0	5	0.6
GENAL, Connor	1	1	4	0	4	4.0	0	4		.0		1		-	4	0	4	4.0	0	4	4.0
WOODEN, Bobby	5		2	0	2	2.0	0	2).4		5		1	2	0	2	2.0	0	2	0.4
TEAM	5	1	0	7		-7.0	0	0		.4			,		2	0	2	2.0	0	2	0.4
Total	5	191	984	136	848	4.4	5	41	169												
Opponents	5		873	65	808	4.4	6		161												
Opponents	5	100	075	00	000	4.5	0	02	101	.0											
Passing	qp	eff	ic com	np-att-in	t po	t y	ds	td	lg	avg/g		gp) (effic	comp	-att-int	pct	yds	td	lg	avg/g
HALL, Trae	4	89.6		-101-3	52.		18	0	49	129.5		ģ		9.47		129-5	52.7	680	4	49	75.6
TUIOTI, Tevaka	2	133.4		7-66-1	56.			4	52	237.5		22	2 121	.95		122-15	52.1	3079	20	69	140.0
GENAL, Connor	1	81.2		-10-1	50.)	61	0	24	61.0		1		.24		10-1	50.0	61	0	24	61.0
CARROLL, Bryson	5			2-2-0	100.		44	2	28	8.8		18				3-0	66.7	44	2	28	2.4
Total	5			-179-5	54.			6		219.6											
Opponents		179.1		2-159-3				15		308.0											
Receiving	gp	no.	yds	avg	td		avg/g					gp			yds	avg	td		avg/g		
LOGAN-GREENE, Ema	5	23	222	9.7	0	49	44.4	4				16	6 42	2	415	9.9	0	49	25.9		
ERICKSON, Andrew	5	16	250	15.6	2	46	50.0	0				5	5 16	5	250	15.6	2	46	50.0		
KRESS, Jordan	4	12	224	18.7	2	52	56.0	0				16)	754	18.9	8	59	47.1		
WILLIAMS, Marcus	5	9	102	11.3	0	24	20.4	4				39) 49	9	695	14.2	4	42	17.8		
CARROLL, Bryson	5	9	79	8.8	0	19	15.8	8				18	3 1 1	1	91	8.3	0	19	5.1		
PATTERSON III Cedric	5	7	87	12.4	1	39	17.4	4				19) 15	5	285	19.0	3	62	15.0		
VIGILANT, Daevon	4	5	11	2.2	0	9	2.8	8				14	Ļ 9	9	22	2.4	0	9	1.6		
ALEXANDER, Chad	4	5	10	2.0	0	6	2.5	5				8	3 5	5	10	2.0	0	6	1.2		
JARVIS, Kyle	5	3	43	14.3	0	15	8.6	6				17	1 3	3	43	14.3	0	15	2.5		
COLE, Bobby	5	3	22	7.3	0	9	4.4	4				19) 3	3	22	7.3	0	9	1.2		
UMEH, Anselem	3	2	21	10.5	0	12	7.0	0				36	6 42	2	668	15.9	3	56	18.6		
WOODEN, Bobby	5	2	11	5.5	0	7	2.2	2				5	5 2	2	11	5.5	0	7	2.2		
HALL, Trae	4		16	16.0	1	16	4.(0				ç) 1	1	16	16.0	1	16	1.8		
Total	5	97	1098	11.3	6	52	219.6	6													
Opponents	5	112	1540	13.8	15	69 3	308.0	0													
Total Offense	g	plays	rush	pass	total	avg/							olays	rus		pass	total	avg/g			
HALL, Trae	4	140	102	518	620	155.0						9	197	27		680	951	105.7			
TUIOTI, Tevaka	2	85	140	475		307.					2		536			3079	3723	169.2			
COLE, Bobby	5	57	279	0	279	55.8					1		84		58	0	468	24.6			
JONES, Nathaniel	4	30	155	0	155	38.8						4	30		55	0	155	38.8			
CARROLL, Bryson	5	19	74	44	118	23.0					1		138	65	59	44	703	39.1			
GENAL, Connor	1	11	4	61	65	65.0						1	11		4	61	65	65.0			
VIGILANT, Daevon	4	15	65	0	65	16.					1		32		18	0	118	8.4			
LOGAN-GREENE, Ema	5	7	14	0	14	2.8					1		13		26	0	26	1.6			
ALEXANDER, Chad	4	2	11	0	11	2.8						8	7	3	36	0	36	4.5			
KRESS, Jordan	4	2	9	0	9	2.2					1	6	2		9	0	9	0.6			
WOODEN, Bobby	5	1	2	0	2	0.4						5	1		2	0	2	0.4			
TEAM	5	1	-7	0	-7																
Total	5	370	848	1098	1946																
Opponents	5	339	808	1540	2348	469.0	6														

SEASON

THE UNIVERSITY OF NEW MEXICO

CAREER

			-																
					PAT								Ρ	AT					
Scoring		td	fg	kick	rush	rcv	pass	dxp sa		td	fg	kick	ru	sh r	cv pas	ss dxp	saf	pts	
STEINKAMP, Georg	ge	-	6-11	8-8	-	-	-		- 26	-	6-11	8-8	-			-	-	26	
COLE, Bobby		3	-	-	-	-	-	-	- 18	5	-	-	-			-	-	30	
ERICKSON, Andrew	V	2	-	-	-	-	-		- 12	2	-	-	-			-	-	12	
KRESS, Jordan		2	-	-	-	-	-		- 12	8	-	-	-			-	-	48	3
MURPHREE, Donov	van	-	2-2	3-3	-	-	-		- 9	-	2-2	3-5	-			-	-	ę	
HALL, Trae		1	-	-	-	-	-	-	- 6	3	-	-	-		- 0-	1 -	-	18	3
JONES, Nathaniel		1	-	-	-	-	-		- 6	1	-	-	-			-	-	6	6
TUIOTI, Tevaka		1	-	-	-	-	-	-	- 6	3	-	-	-		- 1-	3-	-	18	
PATTERSON III Ceo	dric	1	-	-	-	-	-		- 6	3	-	-	-			-	-	18	
SHELLEY, Andrew		-	0-1	-	-	-	-	-	- 0	-	19-25	59-69	-			-	-	116	6
Total		11	8-14	11-11	-	-	-		- 101										
Opponents		22	6-6	21-21	-	1	1-1		- 173										
							•												
Punt Returns		no.	yds		td Ig					no.	yds	avg	td	lg					
LOGAN-GREENE, E	Ema				0 14					4	23	5.8	0	14					
Total		4	23	5.8	0 14														
Opponents		7	55	7.9	0 21														
Kick Returns		no.	yds	avg	td Ig					no.	yds	avg	td	lg					
ALEXANDER, Chad	1	7	96	13.7	0 21					11	170	15.5	0	26					
CARROLL, Bryson		6	101	16.8	0 35					14	346	24.7	0	58					
JONES, Nathaniel		4	85	21.2	0 34					4	85	21.2	0	34					
VIGILANT, Daevon		2	37	18.5	0 20					2	37	18.5	0	20					
LoVETT III, Michael		1	25	25.0	0 25					8	195	24.4	0	29					
LOGAN-GREENE, E		1	14	14.0	0 14					1	14	14.0	0	14					
Total		21	358	17.0	0 35														
Opponents		13	237	18.2	0 28														
Interceptions		no.	yds		td Ig					no.	yds	avg	td	lg					
REED II, Jerrick		3	53	17.7	0 25					4	96	24.0	1	43					
Total		3	53	17.7	0 25														
Opponents		5	20	4.0	0 20														
Fumble Returns		no.	yds		td Ig					no.	yds	avg	td	lg					
Total		0			0 0														
Opponents		1	16	16.0	1 16														
All Purpose	g	rush	rcv	pr	kr	ir	total	avg/g		g	rush	rcv		pr	kr	ir		total	avg/g
COLE, Bobby	5	279	22	0	0	0	301	60.2		19	468	22		0	4	0		494	26.0
LOGAN-GREEN	5	14	222	23	14	0	273	54.6		16	26	415	2	23	14	0		478	29.9
CARROLL, Bryso	5	74	79	0	101	0	254	50.8		18	659	91		0	346	0		096	60.9
ERICKSON, And	5	0	250	0	0	0	250	50.0		5	0	250		0	0	0		250	50.0
JONES, Nathani	4	155	0	0	85	0	240	60.0		4	155	0		0	85	0		240	60.0
KRESS, Jordan	4	9	224	0	0	0	233	58.2		16	9	754		0	0	0		763	47.7
TUIOTI, Tevaka	2	140	0	0	0	0	140	70.0		22	644	0		0	0	0		644	29.3
HALL, Trae	4	102	16	0	0	0	118	29.5		9	271	16		0	0	0		287	31.9
ALEXANDER, C	4	11	10	0	96	0	117	29.2		8	36	10		0	170	0		216	27.0
VIGILANT, Daev	4	65	11	0	37	0	113	28.2		14	118	22		0	37	0		177	12.6
WILLIAMS, Marc	5	0	102	0	0	0	102	20.4		39	0	695		0	45	0		740	19.0
PATTERSON III	5	0	87	0	0	0	87	17.4		19	1	285		0	0	0		286	15.1
REED II, Jerrick	5	0	0	0	0	53	53	10.6		15	0	0		0	0	96		96	6.4
JARVIS, Kyle	5	0	43	0	0	0	43	8.6		17	0	43		0	0	0		43	2.5
LoVETT III, Mich	3	0	0	0	25	0	25	8.3		15	0	0		0	195	0		195	13.0
UMEH, Anselem	3	0	21	0	0	0	21	7.0		36	0	668		0	25	0		693	19.2
WOODEN, Bobb	5	2	11	0	0	0	13	2.6		5	2	11		0	0	0		13	2.6
GENAL, Connor	1	4	0	0	0	0	4	4.0		1	4	0		0	0	0		4	4.0
TEAM	5	-7	0	0	0	0	-7												
Total	5	848	1098	23	358	53	2380	476.0											
Opponents	5	808	1540	55	237	20	2660	532.0											

१०४४०४४४ है (वर्तर बेरे इंग्रिस इंग्री किया कि

THE UNIVERSITY OF NEW MEXICO

	SEAS	ON									CAR	EER						
Field Goals att		long	blkd						att	good			lkd					
STEINKAMP, George 11		49	1						11	6			1					
MURPHREE, Donovan 2		39	0						2				0					
SHELLEY, Andrew 1 Total 14		0 49	0						25	19) 5	3	0					
Total 14 Opponents 6		49 44	0															
Opponents 0	0	44	0															
Punting		no. yds 24 1008		lg b					no. 157	yds 7004	avg 44.6	lg 84	blk 2					
DYER, Tyson TEAM			2 12.0		1 0				157	7004	44.0	04	Z					
Total		25 1020			1													
Opponents		17 735			0													
Kickoffe po v	ide our	n th of	_						20	vde	0)/7	th	ob					
	yds avg 266 57.5								no. 77	yds 4610	avg 59.9	tb 37	<u>ob</u> 3					
	266 57.5		-							4010	00.0	01	0					
	919 58.2																	
									~								<i>c</i>	<u> </u>
## Defensive Leaders		ua a 26 19			sack	int pb	u fi	r t	ff blk 1	0	p ua 8 63	43	total	tfl 5.0	sack 2.0	int pbu	fr	ff blk
46 SHOOK, Brandon 1F COMBS, Tavian		26 19 19 16	45 35	1.5 0.0	•	•	1	•	· .		o 03 5 19	43	106 35	0.0	2.0	. 1	•	4.
19 SANDERS, Devin		6 11	27	0.0	•	•	1	•	 1		7 31	20	51	2.0	1.5			2 1
98 NOBLE, Joey		5 12	27	3.0	2.0		. 1	1 ·	1 .		6 30	23	53	6.5	3.0		2	2.
1C BOLDEN, Nico		5 10	25	1.0				-	3.		5 31	16	47	2.0				3.
9Z REED II, Jerrick		8 5	23	1.0		3	2 1				5 53	21	74	4.0		4 3	1	
2 COLLIER, Tony		5 5	20	1.0			1				4 16	7	23	1.0		. 2		
3Z PEEK, Patrick		2 8	20	2.0			1 1	1		2		24	63	4.0		. 1	1	1.
1A MILLER, Kameron	5	8 9	17	1.5	•		÷	. '	1.		9 29	27	56	3.0		• •		1.
15 BEATON, Letayveon		2 4	16	1.0		•	1	•	1.		7 48	17	65	1.0		. 4	•	2.
26 WILSON, Nic	1	5 2 5 2	7 7	0.0 0.0	•	•	1				2 5	2 2	7 9	0.0	•		•	
12 HUNT, Antonio 5E PAUNI, Elmer	5 5	1 6	7	0.0	•	•	I	•	• •		97 46	2	9 15	0.0 0.5	•	.	•	• •
4A HUNTER, Dion	3	5 2	7	0.5	•	•	•	•			3 5	2	7	0.5			•	
8Z MARTIN, Donte	3	6.	6	1.0	1.0		1				8 36	11	47	3.0	1.0	. 10	•	
1D LoVETT III, Michael	3	6.	6	0.0							5 17	4	21	0.0				
36 RILEY, Syaire	5	4 2	6	0.0							54	2	6	0.0				
95 SALTONSTALL, Jake	5	3 2	5	1.0	1.0		1 1	1			5 3	2	5	1.0	1.0	. 1	1	
30 LEUTELE, Ray	5	4 1	5	1.0							5 4	1	5	1.0				
1G BERTRAM, Ben	3	2 2	4	1.0	1.0	•	•	•	1.		3 2	2	4	1.0	1.0		•	1.
92 DARAME, Omar 52 SHEWELL, lan	5 4	2 2 1 2	4	1.0 0.0	•	·	•	1			62 41	2 2	4 3	1.0 0.0				
23 HANNAH, Reco	4	3.	3	0.0	•	•	•	I	• •		3 10	5	15	0.0	•		1	• •
9I GANSALLO, Ben	2	. 2	2	0.0	•	•	•	•	• •		4 3	5	8	0.0	•		•	• •
51 SANTANA, Bryce	1	. 2	2	0.0							1.	2	2	0.0				
4Z LOWERY, Shaddrick	2	1.	1	0.0							21		1	0.0				
2E KIRKENDOLL, Marqua	4	. 1	1	0.0							4.	1	1	0.0				
48 SICAEROS, Troy	5	. 1	1	0.0							5.	1	1	0.0				
45 WOISIN, Josh	5	. 1	1	0.0							5.	1	1	0.0				
87 ERICKSON, Andrew	5	1.	1	0.0							5 1		1	0.0				
6 CARROLL, Bryson	5	1.	1	0.0	•	·	•				8 1		1 1	0.0			•	
99 MURPHREE, Donovan TM TEAM	5 5	. 1	I	0.0 0.0	•	•	•		• •	I	7.	1		0.0	•	• •	•	
Total	5 20	130	336	18	5	3 1	. 0	5 0	9.									
Opponents	5 20			33	13	5 2	1 2		32									
	_				-	_	-											

MM CAM&BUCAME SUATISTILES

THE UNIVERSITY OF NEW MEXICO

TEAM STATISTICS

			Rushing	g		I	Receiving		Pas	ssing			Kio	ck Reti	urns		Pu	nt Retu	urns		tot	
Date	Opponent	no.	yds	td	Ig	no.	yds	td	lg	cmp-att-int	yds	td	lg	no.	yds	td	lg	NO.	yds	td	lg	off
Oct 31	at San Jose State	40	149	1	26	20	294	2	46	20-35-1	294	2	46	5	78	0	28	0	0	0	0	443
Nov 07	at Hawai'i	38	279	1	41	19	220	2	52	19-37-1	220	2	52	5	97	0	35	2	8	0	9	499
Nov 14	vs Nevada	44	141	1	17	18	211	1	42	18-33-1	211	1	42	4	83	0	34	1	14	0	14	352
Nov 20	at Air Force	25	83	0	12	23	221	0	49	23-42-1	221	0	49	1	7	0	7	0	0	0	0	304
Nov 26	at Utah State	44	196	2	37	17	152	1	28	17-32-1	152	1	28	6	93	0	21	1	1	0	1	348
		191	848	5	41	97	1098	6	52	97-179-5	1098	6	52	21	358	0	35	4	23	0	14	1946
Opponent	S	180	808	6	62	112	1540	15	69	112-159-3	1540	15	69	13	237	0	28	7	55	0	21	2348

Games: 5 • Avg/rush: 4.4 • Avg/catch: 11.3 • Pass effic: 111.19 • KR avg: 17.0 • PR avg: 5.8 • All purpose avg/game: 476.0 • Total offense avg/gm: 389.2

		Tac	kles		Sacks	Fu	mble	Pass	Defense	Э	blkd	PAT A	Attempt	s		off	
Date Opponent	ua	а	total	tfl-yds	no-yds	ff	fr-yds	int-yds	qbh	brup	kick	kick	rush	rcv	saf	t/o	pts
Oct 31 at San Jose State	47	26	73	2.0-6	1.0-5	0	0-0	0-0	1	3	0	3-3	0	0	0	0	21
Nov 07 at Hawai'i	48	12	60	3.0-14	1.0-9	1	1-0	2-28	0	2	0	3-3	0	0	0	10	33
Nov 14 vs Nevada	30	36	66	9.0-28	2.0-15	1	0-0	1-25	0	3	0	2-2	0	0	0	3	20
Nov 20 at Air Force	44	34	78	2.0-5	0.0-0	4	3-0	0-0	0	1	0	0-0	0	0	0	0	0
Nov 26 at Utah State	37	22	59	2.0-4	1.0-2	3	2-0	0-0	0	1	0	3-3	0	0	0	3	27
	206	130	336	18.0-57	5.0-31	9	6-0	3-53	1	10	0	11-11	0	0	0	16	101
Opponents	205	160	365	33.0-156	13.0-93	3	2-16	5-20	18	21	2	21-21	0	1	0	28	173
											-						
									_								
				Pun	ting				F	eld Go	bals			Kick	offs		
Date Opponent	no.	yds	avg		ting blkd	tb	fc §	i0+ i20	Fi md-			lkd no). yc		offs avg	tb	ob
Date Opponent Oct 31 at San Jose State	no. 6	yds 269	avg 44.8	long		tb 0	fc 5 4	50+ i20 2 5	md			-	o. yo 4 25	ds		tb 2	<u>ob</u>
	-		J	long 54	blkd		4		md-	att I	ong b	-		ds 59	avg		ob 0 0
Oct 31 at San Jose State	6	269	44.8	long 54 50	blkd 0	0	4	2 5	md- (att)-1	ong b 0	0	4 25	ds 59 13	avg 64.8	2	0
Oct 31 at San Jose State Nov 07 at Hawai'i	6 4	269 183	44.8 45.8	long 54 50 49	0 0	0 0	4 1	2 5 1 2	md- (att)-1 1-5	ong b 0 49	0	4 25 7 41 4 25	ds 59 13 51	avg 64.8 59.0	2	0 0
Oct 31 at San Jose State Nov 07 at Hawai'i Nov 14 vs Nevada	6 4 6	269 183 224	44.8 45.8 37.3	long 54 50 49	blkd 0 0 0	0 0 0	4 1 2	2 5 1 2 0 3 0 2 0 0	md- (att)-1 1-5 2-2	ong b 0 49 48	0 0 0 1	4 25 7 41 4 25	ds 59 13 51 55	avg 64.8 59.0 62.8	2	0 0 0
Oct 31 at San Jose State Nov 07 at Hawai'i Nov 14 vs Nevada Nov 20 at Air Force	6 4 6 4	269 183 224 162	44.8 45.8 37.3 40.5	long 54 50 49 47 48	blkd 0 0 0	0 0 0	4 1 2 3	2 5 1 2 0 3 0 2	md- (att)-1 1-5 2-2)-4	ong b 0 49 48 0	0 0 0 1	4 25 7 41 4 25 1 6 6 27	ds 59 13 51 55 78	avg 64.8 59.0 62.8 65.0	2 3 1 1	0 0 0

OPPONENT CAMEEBYECAME STANDSTILES

THE UNIVERSITY OF NEW MEXICO

			Rushing	9		F	Receiving		Pas	sing			Kio	ck Reti	urns		Pu	nt Reti	urns		tot	
Date	Opponent	no.	yds	td	lg	no.	yds	td	lg	cmp-att-int	yds	td	lg	no.	yds	td	lg	no.	yds	td	lg	off
Oct 31	at San Jose State	28	98	0	10	35	481	5	69	35-49-0	481	5	69	2	49	0	28	1	0	0	0	579
Nov 07	at Hawai'i	28	93	1	19	33	410	4	64	33-44-2	410	4	64	4	78	0	26	1	9	0	9	503
Nov 14	vs Nevada	23	52	0	16	25	340	3	61	25-39-1	340	3	61	3	53	0	27	3	33	0	21	392
Nov 20	at Air Force	63	356	4	44	4	66	0	28	4-5-0	66	0	28	0	0	0	0	0	0	0	0	422
Nov 26	at Utah State	38	209	1	62	15	243	3	36	15-22-0	243	3	36	4	57	0	23	2	13	0	10	452
		180	808	6	62	112	1540	15	69	112-159-3	1540	15	69	13	237	0	28	7	55	0	21	2348
New Mexi	ico	191	848	5	41	97	1098	6	52	97-179-5	1098	6	52	21	358	0	35	4	23	0	14	1946

Games: 5 • Avg/rush: 4.5 • Avg/catch: 13.8 • Pass effic: 179.16 • KR avg: 18.2 • PR avg: 7.9 • All purpose avg/game: 532.0 • Total offense avg/gm: 469.6

			Та	ckles		Sacks	Fur	nble	Pass I	Defens	е	blkd	PAT A	ttempt	s		off	
Date Oppo	nent	ua	а	total	tfl-yds	no-yds	ff	fr-yds	int-yds	qbh	brup	kick	kick	rush	rcv	saf	t/o	pts
Oct 31 at Sa	n Jose State	44	28	72	7.0-38	3.0-24	0	0-0	1-0	4	3	0	5-5	0	0	0	7	38
Nov 07 at Ha	wai'i	45	20	65	7.0-18	2.0-8	0	0-0	1-0	7	5	0	4-4	0	1	0	0	39
Nov 14 vs Ne	evada	35	56	91	8.0-30	2.0-10	0	0-0	1-0	0	3	0	3-3	0	0	0	7	27
Nov 20 at Air	Force	31	28	59	3.0-26	2.0-22	1	1-0	1-20	4	4	1	4-4	0	0	0	7	28
Nov 26 at Uta	ah State	50	28	78	8.0-44	4.0-29	2	1-16	1-0	3	6	1	5-5	0	0	0	7	41
		205	160	365	33.0-156	13.0-93	3	2-16	5-20	18	21	2	21-21	0	1	0	28	173
New Mexico		206	130	336	18.0-57	5.0-31	9	6-0	3-53	1	10	0	11-11	0	0	0	16	101

	1			Pur	iting					Field	Goals			Ki	ckoffs		
Date Opponent	no.	yds	avg	long	blkd	tb	fc	50+	i20	md-att	long b	lkd	no.	yds	avg	tb	ob
Oct 31 at San Jose State	5	210	42.0	46	0	0	2	0	1	1-1	35	0	7	394	56.3	1	0
Nov 07 at Hawai'i	4	171	42.8	45	0	0	1	0	1	1-1	41	0	7	412	58.9	1	1
Nov 14 vs Nevada	4	173	43.2	56	0	0	0	2	1	2-2	34	0	6	379	63.2	2	0
Nov 20 at Air Force	2	96	48.0	52	0	0	1	1	1	0-0	0	0	5	271	54.2	2	0
Nov 26 at Utah State	2	85	42.5	47	0	0	0	0	2	2-2	44	0	8	463	57.9	1	1
	17	735	43.2	56	0	0	4	3	6	6-6	44	0	33	1919	58.2	7	2
New Mexico	25	1020	40.8	54	1	0	10	3	12	8-14	49	1	22	1266	57.5	7	1

CAM&BHCAMEPASSINC/RUSHING(\$REG

THE UNIVERSITY OF NEW MEXICO

			F	ASSING	7				
#10 HALL, Trae	Comp	Att	Int	Pct	Yards	TD	Long	Sacked	Effic
Hawai'i	2	6	1	33.3	39	0	20	2-8	54.60
Nevada	17	32	1	53.1	195	0	42	2-10	98.06
Air Force	23	42	1	54.8	221	0	49	2-22	94.20
Utah State	11	21	0	52.4	63	0	15	4-29	77.58
TOTALS	53	101	3	52.5	518	0	49	10-69	89.62
#8 TUIOTI, Tevaka	Comp	Att	Int	Pct	Yards	TD	Long	Sacked	Effic
San Jose State	20	35	1	57.1	294	2	46	3-24	140.85
Hawai'i	17	31	0	54.8	181	2	52	0-0	125.17
TOTALS	37	66	1	56.1	475	4	52	3-24	133.48
#16 GENAL, Connor	Comp	Att	Int	Pct	Yards	TD	Long	Sacked	Effic
Utah State	5	10	1	50.0	61	0	24	0-0	81.24
TOTALS	5	10	1	50.0	61	0	24	0-0	81.24
#6 CARROLL, Bryson	Comp	Att	Int	Pct	Yards	TD	Long	Sacked	Effic
Nevada	1	1	0	100.0	16	1	16	0-0	564.40
Utah State	1	1	0	100.0	28	1	28	0-0	665.20
TOTALS	2	2	0	100.0	44	2	28	0-0	614.80

RUSHING & RECEIVING

RUSHING	No-Yds/TD	SJSU	UH	NEV	AF	USU	WY	FS
COLE, Bobby	57-279/3	8-40/0	14-96/0	17-90/1	6-29/0	12-24/2		
JONES, Nathanie	30-155/1	DNP	13-96/1	5-11/0	6-29/0	6-19/0		
TUIOTI, Tevaka	19-140/1	14-69/1	5-71/0	DNP	DNP	DNP		
HALL, Trae	39-102/0	DNP	28/0	16-27/0	8-13/0	13-70/0		
CARROLL, Bryson	17-74/0	8-8/0	2-10/0	26/0	-	5-62/0		
VIGILANT, Daevo	15-65/0	5-19/0	1-6/0	DNP	3-15/0	6-25/0		
LOGAN-GREENE, E	7-14/0	3-4/0	1-8/0	1-6/0	1-4/0	18/0		
ALEXANDER, Chad	2-11/0	-	DNP	2-11/0	-	-		
KRESS, Jordan	2-9/0	2-9/0	-	-	-	DNP		
GENAL, Connor	1-4/0	DNP	DNP	DNP	DNP	1-4/0		
WOODEN, Bobby	1-2/0	-	-	1-2/0	-	-		
TEAM	17/0	-	-	-	17/0	-		
RECEIVING	No-Yds/TD	SJSU	UH	NEV	AF	USU	WY	FS
RECEIVING ERICKSON, Andre	No-Yds/TD 16-250/2	SJSU 3-72/1	UH 2-27/0	NEV 2-49/0	AF 4-47/0	USU 5-55/1	WY	FS
							WY	FS
ERICKSON, Andre	16-250/2	3-72/1	2-27/0	2-49/0	4-47/0	5-55/1	WY	FS
ERICKSON, Andre KRESS, Jordan	16-250/2 12-224/2	3-72/1 3-27/0	2-27/0 3-93/2	2-49/0 2-50/0	4-47/0 4-54/0	5-55/1 DNP	WY	FS
ERICKSON, Andre KRESS, Jordan LOGAN-GREENE, E	16-250/2 12-224/2 23-222/0	3-72/1 3-27/0 6-47/0	2-27/0 3-93/2 7-52/0	2-49/0 2-50/0 5-56/0	4-47/0 4-54/0 3-64/0	5-55/1 DNP 2-3/0	WY	FS
ERICKSON, Andre KRESS, Jordan LOGAN-GREENE, E WILLIAMS, Mar.	16-250/2 12-224/2 23-222/0 9-102/0	3-72/1 3-27/0 6-47/0 2-41/0	2-27/0 3-93/2 7-52/0 -	2-49/0 2-50/0 5-56/0 1-2/0	4-47/0 4-54/0 3-64/0 3-16/0	5-55/1 DNP 2-3/0 3-43/0	WY	FS
ERICKSON, Andre KRESS, Jordan LOGAN-GREENE, E WILLIAMS, Mar. PATTERSON III,	16-250/2 12-224/2 23-222/0 9-102/0 7-87/1	3-72/1 3-27/0 6-47/0 2-41/0 1-39/1	2-27/0 3-93/2 7-52/0 - 1-5/0	2-49/0 2-50/0 5-56/0 1-2/0	4-47/0 4-54/0 3-64/0 3-16/0 2-6/0	5-55/1 DNP 2-3/0 3-43/0 3-37/0	WY	FS
ERICKSON, Andre KRESS, Jordan LOGAN-GREENE, E WILLIAMS, Mar. PATTERSON III, CARROLL, Bryson	16-250/2 12-224/2 23-222/0 9-102/0 7-87/1 9-79/0	3-72/1 3-27/0 6-47/0 2-41/0 1-39/1 3-40/0	2-27/0 3-93/2 7-52/0 - 1-5/0	2-49/0 2-50/0 5-56/0 1-2/0 - 2-2/0	4-47/0 4-54/0 3-64/0 3-16/0 2-6/0	5-55/1 DNP 2-3/0 3-43/0 3-37/0 1-3/0	WY	FS
ERICKSON, Andre KRESS, Jordan LOGAN-GREENE, E WILLIAMS, Mar. PATTERSON III, CARROLL, Bryson JARVIS, Kyle	16-250/2 12-224/2 23-222/0 9-102/0 7-87/1 9-79/0 3-43/0	3-72/1 3-27/0 6-47/0 2-41/0 1-39/1 3-40/0 2-28/0	2-27/0 3-93/2 7-52/0 - 1-5/0 3-34/0 -	2-49/0 2-50/0 5-56/0 1-2/0 - 2-2/0 1-15/0	4-47/0 4-54/0 3-64/0 3-16/0 2-6/0 -	5-55/1 DNP 2-3/0 3-43/0 3-37/0 1-3/0 -	WY	FS
ERICKSON, Andre KRESS, Jordan LOGAN-GREENE, E WILLIAMS, Mar. PATTERSON III, CARROLL, Bryson JARVIS, Kyle COLE, Bobby	16-250/2 12-224/2 23-222/0 9-102/0 7-87/1 9-79/0 3-43/0 3-22/0	3-72/1 3-27/0 6-47/0 2-41/0 1-39/1 3-40/0 2-28/0	2-27/0 3-93/2 7-52/0 - 1-5/0 3-34/0 - -	2-49/0 2-50/0 5-56/0 1-2/0 - 2-2/0 1-15/0 3-22/0	4-47/0 4-54/0 3-64/0 3-16/0 2-6/0 - - -	5-55/1 DNP 2-3/0 3-43/0 3-37/0 1-3/0 - - 1-9/0 -	WY	FS
ERICKSON, Andre KRESS, Jordan LOGAN-GREENE, E WILLIAMS, Mar. PATTERSON III, CARROLL, Bryson JARVIS, Kyle COLE, Bobby UMEH, Anselem	16-250/2 12-224/2 23-222/0 9-102/0 7-87/1 9-79/0 3-43/0 3-22/0 2-21/0	3-72/1 3-27/0 6-47/0 2-41/0 1-39/1 3-40/0 2-28/0 -	2-27/0 3-93/2 7-52/0 - 1-5/0 3-34/0 - - DNP	2-49/0 2-50/0 5-56/0 1-2/0 - 2-2/0 1-15/0 3-22/0 DNP	4-47/0 4-54/0 3-64/0 2-6/0 - - - 1-12/0	5-55/1 DNP 2-3/0 3-43/0 3-37/0 1-3/0 - - 1-9/0	WY	FS
ERICKSON, Andre KRESS, Jordan LOGAN-GREENE, E WILLIAMS, Mar. PATTERSON III, CARROLL, Bryson JARVIS, Kyle COLE, Bobby UMEH, Anselem HALL, Trae	16-250/2 12-224/2 23-222/0 9-102/0 7-87/1 9-79/0 3-43/0 3-22/0 2-21/0 1-16/1	3-72/1 3-27/0 6-47/0 2-41/0 1-39/1 3-40/0 2-28/0 - - DNP	2-27/0 3-93/2 7-52/0 - 1-5/0 3-34/0 - - DNP -	2-49/0 2-50/0 5-56/0 1-2/0 - 2-2/0 1-15/0 3-22/0 DNP 1-16/1	4-47/0 4-54/0 3-64/0 3-16/0 - - - 1-12/0 -	5-55/1 DNP 2-3/0 3-43/0 3-37/0 1-3/0 - - 1-9/0 -	WY	FS

₫₯₥₡₽₿₽₺₫₯₥₡₺₥₡₺₶₡₤₺

THE UNIVERSITY OF NEW MEXICO

Total Tackles	UA-A	Total	SJSU	UH	NEV	AF	USU	WY	FS
SHOOK, Brandon	26-19	45	7-3	DNP	3-5	11-8	5-3		
COMBS, Tavian	20-16	36	6-4	5-2	1-6	4-1	4-3		
NOBLE, Joey	15-12	27	1-1	0-1	6-4	7-4	1-2		
SANDERS, Devin	16-11	27	4-1	6-2	0-2	3-3	3-3		
BOLDEN, Nico	15-10	25	DNP	5-1	2-2	5-7	3-0		
REED II, Jerric	18-5	23	6-1	3-0	6-2	1-2	2-0		
PEEK, Patrick	12-8	20	4-2	2-0	2-1	1-2	3-3		
COLLIER, Tony	15-5	20	DNP	5-2	3-2	4-1	3-0		
MILLER, Kameron	8-9	17	3-2	3-1	0-5	1-1	1-0		
BEATON, Letayve	12-4	16	3-1	1-0	2-1	2-2	4-0		
PAUNI, Elmer	1-6	7	1-4	-	0-1	-	0-1		
HUNT, Antonio	5-2	7	3-2	-	-	-	2-0		
WILSON, Nic	5-2	7	5-2	DNP	DNP	DNP	DNP		
HUNTER, Dion	5-2	7	-	4-1	1-1	DNP	DNP		
RILEY, Syaire	4-2	6	-	1-0	1-1	2-1	-		
LoVETT III, Mic	6-0	6	DNP	5-0	DNP	-	1-0		
MARTIN, Donte	6-0	6	DNP	DNP	1-0	1-0	4-0		
SALTONSTALL, Ja	3-2	5	1-0	1-0	-	1-2	-		
LEUTELE, Ray	4-1	5	-	2-0	2-0	-	0-1		
DARAME, Omar	2-2	4	1-1	1-0	0-1	-	-		
SHEWELL, lan	1-2	3	0-1	1-1	-	-	DNP		
BERTRAM, Ben	1-2	3	1-0	-	DNP	DNP	0-2		
HANNAH, Reco	3-0	3	DNP	3-0	DNP	DNP	DNP		
GANSALLO, Ben	0-2	2	DNP	DNP	DNP	-	0-2		
SANTANA, Bryce	0-2	2	DNP	DNP	DNP	DNP	0-2		
KIRKENDOLL, Mar	0-1	1	0-1	-	-	DNP	-		
LOWERY, Shad.	1-0	1	DNP	DNP	-	DNP	1-0		
SICAEROS, Troy	0-1	1	-	-	0-1	-	-		
WOISIN, Josh	0-1	1	-	0-1	-	-	-		
MURPHREE, Donov	0-1	1	-	-	0-1	-	-		
CARROLL, Bryson	1-0	1	-	-	-	1-0	-		
ERICKSON, Andre	1-0	1	1-0	-	-	-	-		

All games

INDIVIDUAL

50-YARD TOUCHDOWN RUN

New Mexico: 67, Ahmari Davis vs. Hawai'i (10/26/2019) Opponent: 62, Andrew Peasley, Utah State (11/26/2020) 70-YARD RUN

New Mexico: 73, Teriyon Gipson vs. Wyoming (11/26/2016) Opponent: 76, Cole McDonald, Hawai'i (10/26/2019) **70-YARD RECEPTION**

New Mexico: 74, Elijah Lilly from Sheriron Jones at UNLV (10/6/2018) Opponent: 76, Benjamin Waters from Darrell Hammond III, Air Force (11/23/2019) **30 RUSHING ATTEMPTS**

New Mexico: 30, Tyrone Owens at New Mexico State (9/15/2018) Opponent: 33, Xavier Valladay, Wyoming (10/19/2019) 150 YARDS RUSHING

New Mexico: 200, Ahmari Davis vs. Hawai'i (10/26/2019) Opponent: 177, Brad Roberts, Air Force (11/20/2020) 200 YARDS RUSHING

New Mexico: 200, Ahmari Davis vs. Hawai'i (10/26/2019) Opponent: 253, Jonathan Taylor, Wisconsin (9/8/2018) TWO PLAYERS, 100 + YARDS RUSHING

New Mexico: Tyrone Owens (164), Daryl Chestnut (145) & Lamar Jordan (116) vs. UNLV (11/17/2017)

Opponent: Xavier Valladay (127) & Sean Chambers (117) Wyoming (10/19/2019)

THREE PLAYERS, 100 + YARDS RUSHING

New Mexico: Tyrone Owens (164), Daryl Chestnut (145) & Lamar Jordan (116) vs. UNLV (11/17/2017)

Opponent: Marvin Kinsey (127), Izzy Matthews (107) & Dalyn Dawkins (102), Colorado State (11/19/2016)

30 PASS COMPLETIONS

New Mexico: 30, B.R. Holbrook vs. Texas Tech (9/11/2010) Opponent: 33, Chevan Cordeiro, Hawai'i (11/7/2020) **50 PASS ATTEMPTS**

New Mexico: 50, B.R. Holbrook vs. Texas Tech (2010) Opponent: 57, Tyler Rogers, New Mexico State (9/9/2017) 400 YARDS PASSING

New Mexico: 408, Casey Kelly vs. UNLV (11/1/2003) Opponent: 410, Chevan Cordeiro, Hawai'i (11/7/2020) **100 YARDS RUSHING & PASSING**

New Mexico: Trae Hall (154 rushing, 107 passing) vs. Utah State (11/30/2019)

Opponent: Andrew Peasley (118 rushing, 239 passing), Utah State (11/26/2020)

500 YARDS TOTAL OFFENSE

New Mexico: 594, Jeremy Leach vs. Utah (11/11/1989) Opponent: 527, Derek Carr, Fresno State (11/23/2013) 10 PASS RECEPTIONS

New Mexico: 11, Ty Kirk vs. New Mexico State (10/1/2011) Opponent: 10, Bailey Gaither, San José State (10/31/2020) **150 YARDS RECEIVING**

New Mexico: 209, Deon Long vs. Sam Houston State (9/24/2011) Opponent: 208, Bailey Gaither, San José State (10/31/2020) 2+ PLAYERS, 100 + YARDS RECEIVING

New Mexico: Deon Long (209) & Ty Kirk (127) vs. Sam Houston State (9/24/2011)

Opponent: Bailey Gaither (208) & Tre Walker (107), San José State (10/31/2020)

SCORED THREE TOUCHDOWNS New Mexico: 3, Tyrone Owens vs. Liberty (9/29/2018)

Opponent: 3, Brad Roberts, Air Force (11/20/2020) FOUR TOUCHDOWN PASSES

New Mexico: 4, Sheriron Jones at UNLV (10/6/2018) Opponent: 4, Chevan Cordeiro, Hawai'i (11/7/2020)

FOUR RUSHING TOUCHDOWNS New Mexico: 4, Ahmari Davis at New Mexico State (9/15/2018) Opponent: 3, Brad Roberts, Air Force (11/20/2020)

THREE TOUCHDOWN RECEPTIONS New Mexico: 3, Deon Long vs. Sam Houston State (2011)

Opponent: 3, Romeo Doubs, Nevada (11/14/2020) FIVE FIELD GOALS

New Mexico: 5, James Aho vs. Arizona (2008) Opponent: 5, Drew Dunning, Washington St. (2003) **50-YARD FIELD GOAL**

New Mexico: 52, Andrew Shelley at Liberty (9/28/2019) Opponent: 52, Wyatt Bryan, Colorado State (10/20/2017) TWO INTERCEPTIONS

New Mexico: 2, Jerrick Reed at Hawai'i (11/7/2020)

Opponent: 2, Tariq Thompson, San Diego State (11/24/2017)

TWO FUMBLE RECOVERIES

New Mexico: 2, Adebayo Soremekun vs. San Diego St. (11/3/2018) Opponent: 2, Sonatane Lui, Boise State, 11/16/2019 PUNT RETURN FOR TOUCHDOWN (no block) New Mexico: 86 yards, Marcus Hayes vs. Boise State (11/16/2018) Opponent: 90 yards, Christian Kirk, Texas A&M (11/11/2017) TWO PUNT RETURNS FOR TOUCHDOWN (no block) New Mexico: Has not occurred Opponent: 64 yards, 61 yards Cliff Harris, Oregon (2010) KICKOFF RETURN FOR A TOUCHDOWN New Mexico: 100 yards, Elijah Lilly vs. Texas A&M (11/11/2017) Opponent: 100 yards, Mike Edwards, Hawai'i (10/13/2012) INTERCEPTION RETURN FOR TOUCHDOWN New Mexico: 43 yards, Jerrick Reed II vs. New Mexico State (9/21/2019) Opponent: 14 yards, Solomon Matautia, Hawai'i (10/26/2019) BLOCKED PAT New Mexico: Adebayo Soremekun at San José State (10/4/2019) Opponent: Jacoby Wildman, Utah State (11/30/2019) **BLOCKED FIELD GOAL** New Mexico: Nahje Flowers at San José State (10/4/2019) Opponent: Michael Purcell, Air Force (11/20/2020) **BLOCKED FIELD GOAL RETURN** New Mexico: 45 yards, Anthony Hooks vs. UTEP (2010) Opponent: Has not occurred **BLOCKED PUNT** New Mexico: Victor James at San Diego State (10/31/2009) Opponent: Kina Maile, Utah State (11/26/2020) FUMBLE RETURN FOR A TOUCHDOWN New Mexico: 0 yards, Jalin Burrell at Air Force (11/10/2018) Opponent: 16 yards, Kina Maile, Utah State (11/26/2020) DEFENSIVE TWO-POINT CONVERSION New Mexico: Jalin Burrell vs. New Mexico State (9/9/2017) Opponent: Milton Bugg III, Air Force (11/23/2019) TEAM OVERTIME GAME Won 42-35 (OT) at UTEP (2013) **SHUTOUT** New Mexico: 66-0 vs. Mississippi Valley State (9/5/2015); FBS: 24-0 vs. Wyoming (10/4/2008) Opponent: 28-0, Air Force (11/20/2020) **50 POINTS** New Mexico: 55 vs. New Mexico State (9/21/2019) Opponent: 52, New Mexico State (9/21/2019) **60 RUSHING ATTEMPTS** New Mexico: 60 at UNLV (10/6/2018) Opponent: 63, Air Force (11/20/2020) **300 YARDS RUSHING** New Mexico: 319 vs. Incarnate Word (9/1/2018) Opponent: 356, Air Force (11/20/2020)

THE UNIVERSITY OF NEW MEXICO

400 YARDS RUSHING New Mexico: 482, UNLV (11/17/2017) Opponent: 478, Air Force (11/10/2018) FOUR RUSHING TDS New Mexico: 4, Sam Houston State (8/31/2019) Opponent: 4, Air Force (11/20/2020) **400 YARDS PASSING** New Mexico: 434 vs. Sam Houston State (9/24/2011) Opponent: 410, Hawai'i, (11/7/2020) FOUR PASSING TDS New Mexico: 4 at UNLV (10/6/2018) Opponent: 4, Hawai'i, (11/7/2020) **500 YARDS TOTAL OFFENSE** New Mexico: 500 vs. Hawai'i (10/26/2019) Opponent: 503, Hawai'i, (11/7/2020) **30 FIRST DOWNS** New Mexico: 32, Incarnate Word (9/1/2018) Opponent: 30, Boise State (11/16/2018) INTERCEPTED FIVE PASSES New Mexico: 5 at New Mexico State (9/15/2018) **Opponent:** 5, Wyoming (10/28/2017) **100 YARDS IN PENALTIES** New Mexico: 102 vs. Colorado State (10/11/2019) Opponent: 117, Colorado State (10/11/2019) **NO PENALTIES** New Mexico: Air Force (11/10/2018) Opponent: Researching LOST FIVE FUMBLES New Mexico: 5 vs. Brigham Young (10/25/1984) Opponent: 5, Air Force (10/25/2007) FAILED TO GAIN 100 YARDS RUSHING New Mexico: 83 at Air Force (11/20/2020) Opponent: 52, Nevada (11/14/2020) FAILED TO GAIN 100 YARDS PASSING New Mexico: 90 vs. Air Force (11/23/2019) Opponent: 66, Air Force (11/20/2020) FAILED TO GAIN 200 YARDS TOTAL OFFENSE New Mexico: 83 vs. Wyoming (11/24/2018) Opponent: 166, UNLV (10/6/2018) **RECORDED A SAFETY** New Mexico: Jermane Conyers tackled Utah State's Derrick Thompson in the end zone after a fumbled handoff (10/27/2018) Opponent: Team safety, TCU (11/28/2009) NO PUNTS New Mexico: vs. Colorado State (11/16/2013) Opponent: Air Force (11/23/2015) SCORED TDS ON OFFENSE, DEFENSE AND SPECIAL TEAMS New Mexico: vs. ULM (10/22/2016) Opponent: Utah (2010)

TOP MARTS BY UNIN OPPONENTS US, LOBOS

TEAM

INDIVIDUAL	TEAM

40, Boise State (11/14/2015)	INTs	3, Gerald Campbell, UTEP (1950)
47, Steve Bartalo, CSU (1985)		3, Gene Franz, BYU (1962)
82, Air Force (1987)		3, Derwin Gray, BYU (1990)
s 325, Andre Davis, TCU (1994)		7, UTEP (1950)
646, Air Force (1987)		7, West Texas (1950)
94, Alvester Alexander, Wyoming (2010)		7, Arizona (1953)
6, Kapri Bibbs, Colorado State (2013)	Rec. Yards	281, Thomas Sperbeck, Boise State (11/14/2015)
10, Air Force (1987)	Receptions	22, Jay Miller, BYU (1973)
75, Brett Rypien, Boise State (11/14/2015)	TD Rec.	4, Kirk Pendleton, BYU (1983)
75, Boise State (11/14/2015)		4, Roger Garidel, Utah (1971)
47, Chase Holbrook, New Mexico St. (2007)	INT Return	100, Larry Durham, UTEP (1962)
47, New Mexico St. (2007)	Field Goals	5, Hawai'i (1981)
585, Robbie Bosco, BYU (1985)		5, Washington St. (2003)
585, BYU (1985)	Long FG	56, Owen Pochman, BYU (2000)
98, Jack Steptoe from Dan Hagemann, Utah (1976)	Punts	13, Lonnie Crittenden, UTEP (1962)
84, Brad Smith, Missouri (2005)		13, UTEP (1962)
105, Missouri (2005)		13, UTEP (1983)
592, Robbie Bosco, BYU (1985)	Long Punt	89, Jeff Babcock, Colorado St. (2004)
822, Fresno State (2013)	Punt Return	95, Morris Owens, Arizona St. (1972)
7, Derek Carr, Fresno State (2013)	KO Return	100, Cedric Johnson, UTEP (1996)
7, Fresno State (2013)		100, Ivory McCann, Texas Tech (2001)
7, UTEP (1967)		100, Mike Edwards, Hawai'i (10/13/2012)

WWW.GOLOBOS.COM \ @UNMLOBOFB

INDIVIDUAL

Rushing Att. 47, Steve Bartalo, CSU (1985)

Rushing Yards 325, Andre Davis, TCU (1994)

Passing Yards 585, Robbie Bosco, BYU (1985)

First Downs

Long TD

Pass Att.

Pass Comp.

Long Pass

Total Plays

Total Off.

TD Passes

Rushing TDs

SEASON BOX SCORES

THE UNIVERSITY OF NEW MEXICO



FORT COLLINS, Colo. — The season opener between The University of New Mexico and Colorado State, scheduled to be played at CSU's Canvas Stadium, was canceled due to the COVID numbers in Bernalillo County, where UNM's campus is located. The game was declared a no-contest by the Mountain West.

The game was not canceled due to any COVID-related concerns within UNM's program or Colorado State's program.





SAN JOSE, Calif. — New Mexico was down three starters in the defensive backfield and San José State was able to take advantage, scoring on four long passes as the Spartans were able to hold off the Lobos 38-21 and spoil the head coaching debut of Danny Gonzales. San José State scored the final 17 points of the game after UNM tied it at 21-all in the third quarter.

While UNM allowed a few long scoring plays, the trademarks of a defense from years back was there. UNM laid plenty of hard hits, had a key first quarter fourth down stop and they allowed just 98 yards on the ground. The issue was Nick Starkel, who two schools ago was at Texas A&M when the Aggies defeated UNM in 2017. He was brilliant against UNM, going 34-for-47 for 467 yards and five touchdowns.

Down 21-14 at the break, UNM's defense held firm on the opening drive of the second half, and the Lobos were able to drive and tie the game. Bobby Cole had a long 19-yard gain on a third-and-1 at midfield to keep the drive alive, and it sure looked like Jordan Kress scored on a five-yard run extending the ball over the pylon. Amazingly in a game with nine replay reviews, that wasn't one of them, but it was no matter as Tuioti scored on the next play diving over from a half-yard out. Ironically that score stood after another lengthy review.

San José State answered and took the lead for good with a 35-yard field goal on the next drive, and both teams traded punts afterwards. However with just four seconds left in the quarter, SJSU went for a home run and hit it when Bailey Gaither, who had 10 catches and 208 yards on the evening, got past everyone for a 69-yard backbreaking touchdown.

"I think after we tied it we took a bad penalty that gave them a free 15 yards and then they got that long touchdown right at the break, and that took the wind out of us a little bit, and we have to respond better," said Gonzales after the game. "We have to get tougher and meaner, but that will come."

SJSU iced the game in the fourth quarter, converting on fourth-and-goal from the one with a rollout pass that accounted for the final score. UNM did drive inside the 25 in the final minute but Tuioti's pass to Erickson was incomplete on fourth down.

The Spartans led 21-14 at the break, but UNM never backed down. After a highlight-reel catch from Tre Walker for a late first quarter touchdown that was aided by a huge penalty on a punt that gave SJSU a first down, UNM trailed 7-0 at the quarter.

After the Spartans made it 14-0, Tuioti and the Lobo offense came alive. UNM got on the board as Tuioti found an open Cedric Patterson III behind the defense for a 39-yard touchdown pass. That play capped a picture-perfect four-play, 84-yard drive, all through the air. Than after an amazing toe-tapping touchdown by Walker for his second touchdown, Tuioti led another drive. He found Andrew Erickson for a 46-yard catch inside the red zone, and then UNM ended up with fourth down at the Spartan four-yard line. Danny Gonzales opted to go for it, and Tuioti was able to scramble and find Erickson again, this time for a score to make it 21-14 at the half.

Box Score (Final)	
The Automated ScoreBook	
New Mexico vs San Jose State (Oct 31, 2020 a	t San Jose, CA)

Sco	re by (Quarters	1	2	3	4	Total				
New	/ Mexic	D	0	14	7	0	21				
San	Jose S	tate	7	14	10	7	38				
Qtr	Time	Scoring play	v								
1st	00:31	SJSU - WALK	ER, Tre	37 yd p	ass from	STARK	EL, Nick (N	1ERCURIO, Matt kick), 14-84 5:01			
2nd 10:36 SJSU - HAMILTÓN, Isaia 43 yd pass from STARKEL, Nick (MERCURIO, Matt kick), 8-84 3:16											
	09:33	NM - PATTER	SON III	Cedric 3	39 yd pa	ss from	TUIOTI, TO	evaka (STEINKAMP, George kick), 4-84 0:59			
	06:10	SJSU - WALK	ER, Tre	26 yd p	ass from	STARK	EL, Nick (N	1ERCURIO, Matt kick), 9-75 3:23			
	02:06	NM - ERICKS	ON, And	drew 4 v	d pass fi	rom TUI	OTI, Teval	a (STEINKAMP, George kick), 9-75 4:03			
3rd	rd 10:55 NM - TUIOTI, Tevaka 1 yd run (STEINKAMP, George kick), 8-71 3:02										
	08:00 SJSU - MERCURIO, Matt 35 yd field goal, 9-46 2:46										
	00:00 SJSU - GAITHER, Bailey 69 yd pass from STARKEL, Nick (MERCURIO, Matt kick), 1-69 0:04										
4th		39 SJSU - OLSON, Sam 1 yd pass from STARKEL, Nick (MERCURIO, Matt kick), 8-76 3:50									

	NM	SJSU
FIRST DOWNS	23	23
RUSHES-YARDS (NET)	40-149	28-98
PASSING YDS (NET)	294	481
Passes Att-Comp-Int	35-20-1	49-35-0
TOTAL OFFENSE PLAYS-YARDS	75-443	77-579
Fumble Returns-Yards	0-0	0-0
Punt Returns-Yards	0-0	1-0
Kickoff Returns-Yards	5-78	2-49
Interception Returns-Yards	0-0	1-0
Punts (Number-Avg)	6-44.8	5-42.0
Fumbles-Lost	1-0	0-0
Penalties-Yards	4-40	9-65
Possession Time	28:26	31:34
Third-Down Conversions	4 of 14	8 of 17
Fourth-Down Conversions	1 of 3	1 of 2
Red-Zone Scores-Chances	2-2	2-2
Sacks By: Number-Yards	1-5	3-24

RUSHING: New Mexico-TUIOTI, Tevaka 14-69; COLE, Bobby 8-40; VIGILANT, Daevon 5-19; KRESS, Jordan 2-9; CARROLL, Bryson 8-8; LOGAN-GREENE, Eman. 3-4. San Jose State-HOLINESS,Isaiah 9-31; NEVENS, Tyler 7-24; ROBINSON,Kairee 5-15; GARRETT, Shamar 2-14; NASH, Nick 2-11; HAMILTON, Isaia 1-9; TEAM 1-minus 1; STARKEL, Nick 1-minus 5.

PASSING: New Mexico-TUIOTI, Tevaka 20-35-1-294. San Jose State-STARKEL, Nick 34-47-0-467; NASH, Nick 1-2-0-14.

RECEIVING: New Mexico-LOGAN-GREENE, Eman. 6-47; ERICKSON, Andrew 3-72; CARROLL, Bryson 3-40; KRESS, Jordan 3-27; WILLIAMS, Marcus 2-41; JARVIS, Kyle 2-28; PATTERSON III Cedric 1-39. San Jose State-GATHER, Bailey 10-208; WALKER, Tre 9-107; HOLINESS, Lsiah 3-21; BRADDOCK, Jermai 3-18; HAMILTON, Isaia 2-50; GARRETT, Shamar 2-27; DEESE, JR, Derr 2-20; ROBINSON,Kairee 2-15; HUMPRREYS, Billy 1-14; OLSON, Sam 1-1.

INTERCEPTIONS: New Mexico-None. San Jose State-JENKINS, Tre 1-0.

FUMBLES: New Mexico-CARROLL, Bryson 1-0. San Jose State-None.

New Mexico (0-1,0-1) vs. San Jose State (2-0,2-0) Date: Oct 31, 2020 • Site: San Jose, CA • Stadium: CEFCU Stadium Attendance:

Kickoff time: 4:11 pm • End of Game: 7:52 pm • Total elapsed time: 3:41 Officials: Referee: Mike Cuttone; Umpire: Mark Warner; Linesman: Justin Gragg; Line judge: Carlos Owens; Back judge: M. Aaronian; Field judge: Michael Defee; Side judge: T. Castleberry; Center judge: Ian Malepeai; Temperature: 78F • Wind: NW 7mph • Weather: Sunny and Clear.

www.golobos.com | @unmlobofb

०। संगः स्टर्नवगः स्टर्न

THE UNIVERSITY OF NEW MEXICO



HONOLULU, Haw. --- New Mexico couldn't quite seal the deal, as Hawai'i used a 33-for-43, 410-yard, four touchdown performance by quarterback Chevan Cordeiro, highlighted by a few improbable and ridiculous catches to edge out New Mexico 39-33 at Aloha Stadium. It marked the first time in the last five tries that the Rainbow Warriors defeated New Mexico in the islands

The loss extended UNM's losing streak to 11 dating back to last season, and it was UNM's 17th straight conference loss and 17th straight road loss. UNM is 0-2 on the season while Hawai'i is 2-1.

UNM bolted out of the gate on its opening drive, with Tevaka Tuioti leading the way completing all three of his passes, the last a 59-yard catch to Jordan Kress. Hawai'i answered going right down the field and it looked like it might be one of those late-night shootouts as Cordeiro run one in to tie the game at 7-7.

The Lobos scored on each of its first four drives. Up 7-7, UNM drove 61 vards but stalled at the 9-vard line, and George Steinkamp, the Los Alamos native that was playing in his second-ever football game at any level, hit a 27-yard field goal, the first of four on the night.

Jerrick Reed II picked off Cordeiro and UNM scored one play later on another Tuioti to Kress connection, this from 29 vards, and then Steinkamp hit from 49 vards in the second quarter and UNM led 20-7. However, the same bugaboo that hurt UNM last week reared its ugly head again as Hawai'i hit on a long touchdown pass to make it 20-14. Hawai'i nearly got scored right before the half but Reed got his second pick of the night and UNM led 20-14 at the break.

The Rainbow Warriors then hit back-to-back long TD passes of 42 and 40 yards to give themselves a 28-20 lead. UNM responded in kind with a 76-yard drive that was capped by a 26-yard run by true freshman Nathaniel Jones to make it 28-27, and that was the score at the break.

UNM took the lead with a 24-yard field goal to make it 30-28, but Hawai'i got a 64-yard touchdown on a weaving catch and run by Calvin Turner, and then Jared Smart somehow leapt and made a ridiculous catch for a two-pointer and a 36-30 lead. After a field goal made it 39-30, Tuioti took over and drove UNM to midfield on a 23-yard scramble, but as he went down, he was hit on a helmet-to-helmet hit that knocked him out of the game

Trae Hall entered and threw an interception, UNM's only turnover of the game. UNM got the ball back and Hall led UNM to a fourth Steinkamp field goal to make it 39-33, and then the Lobos had a chance at Donovan Murphree's onside kick, but Hawai'i came out with the ball and took knees to end the game.

UNM picked up 499 yards of offense and Hawai'i had 503. Tuioti had 181 yards passing before his injury, and Nathaniel Jones and Bobby Cole were a durable 1-2 punch with 96 yards each on the ground.

Box Score (Final)
The Automated ScoreBook
New Mexico vs Hawai'i (Nov 07, 2020 at Honolulu, HI)

Sco	ore by (Quarters	1	2	3	4	Total						
Nev	v Mexic	0	17	3	7	6	33						
Hav	Hawai'i			7	14	11	39						
Qtr	Time												
1st	14:19	NM - KRESS,	, Jordan	52 yd p	ass from	1 TUIOTI	l, Tevaka (STEINKAMP, George kick), 3-65 0					
	10:21	UH - CORDE	IRO, C.	5 yd run	(SHIPL	EY, M. k	ick), 12-67	3:55					
	05:34	NM - STEINK	(AMP, G	eorge 27	yd field	d goal, 1	0-61 4:39						
	04:10	NM - KRESS,	Jordan	29 yd p	ass from	1 TUIOTI	l, Tevaka (STEINKAMP, George kick), 1-29 0					
2nd	14:50	NM - STEINK	AMP, G	eorge 49	yd field	d goal, 6	-46 2:25						
	03:55	UH - MARDN	ER, Nick	(42 yd p	oass fror	n CORD	EIRO, C. (S	HIPLEY, M. kick), 11-89 4:23					
3rd	13:05	UH - BOWEN	IS, Zion	42 yd p	ass from	CORDE	IRO, C. (SI	HIPLEY, M. kick), 5-75 1:55					
	11:55	UH - BOWEN	IS, Zion	40 yd p	ass from	CORDE	IRO, C. (SI	HIPLEY, M. kick), 2-40 0:13					
			UH - BOWENS, Zion 40 yd pass from CORDEIRO, C. (SHIPLEY, M. kick), 2-40 0:13 NM - JONES, Nathaniel 26 yd run (STEINKAMP, George kick), 7-76 2:17										

- 13:31
 NM STEINKAMP, George 24 yd field goal, 10-44 4:17

 12:19
 UH TURNER, Calvin 64 yd pass from CORDEIRO, C. (SMART, Jared pass from CORDEIRO, C.), 3-75

 06:33
 UH SHIPLEY, M. 41 yd field goal, 9-55

 12:19
 NM STEINKAMP, George 42 yd field goal, 7-31
 4th

	NM	UH
FIRST DOWNS	24	23
RUSHES-YARDS (NET)	38-279	28-93
PASSING YDS (NET)	220	410
Passes Att-Comp-Int	37-19-1	44-33-2
TOTAL OFFENSE PLAYS-YARDS	75-499	72-503
Fumble Returns-Yards	0-0	0-0
Punt Returns-Yards	2-8	1-9
Kickoff Returns-Yards	5-97	4-78
Interception Returns-Yards	2-28	1-0
Punts (Number-Avg)	4-45.8	4-42.8
Fumbles-Lost	1-0	1-1
Penalties-Yards	7-57	3-30
Possession Time	32:22	27:38
Third-Down Conversions	5 of 15	5 of 13
Fourth-Down Conversions	1 of 1	1 of 1
Red-Zone Scores-Chances	2-2	1-1
Sacks By: Number-Yards	1-9	2-8

RUSHING: New Mexico-JONES, Nathaniel 13-96; COLE, Bobby 14-96; TUIOTI, Tevaka 5-71; CARROLL, Bryson 2-10: LOGAN-GREENE, Eman, 1-8: VIGILANT, Daevon 1-6: HALL, Trae 2-minus 8. Hawai'i-CORDEIRO, (10-39; HUNTER, Dae Dae 8-29; REED, Miles 5-27; STOVALL, M. 1-2; TURNER, Calvin 1-2; Team 3-minus 6.

PASSING: New Mexico-TUIOTI, Tevaka 17-31-0-181; HALL, Trae 2-6-1-39. Hawai'i-CORDEIRO, C. 33-43-2-410; TURNER, Calvin 0-1-0-0.

RECEIVING: New Mexico-LOGAN-GREENE, Eman. 7-52; KRESS, Jordan 3-93; CARROLL, Bryson 3-34; VIGILANT, Daevon 3-9; ERICKSON, Andrew 2-27; PATTERSON III Cedric 1-5. Hawai'i-MARDNER, Nick 6-147; SMART, Jared 6-40; HUNTER, Dae Dae 5-29; BUSSEY, Rico 5-29; STOVALL, M. 4-10; BOWENS, Zion 2-82; TURNER, Calvin 2-64; REED, Miles 2-5; VICTOR, Lincoln 1-4.

INTERCEPTIONS: New Mexico-REED II, Jerrick 2-28. Hawai'i-FRAZIER, Q. 1-0.

FUMBLES: New Mexico-CARROLL, Bryson 1-0. Hawai'i-STOVALL, M. 1-1.

New Mexico (0-2,0-2) vs. Hawai'i (2-1,2-1) Date: Nov 07, 2020 • Site: Honolulu, HI • Stadium: Aloha Stadium Attendance:

Kickoff time: 6:07 PM • End of Game: 9:29 PM • Total elapsed time: 3:22



SAN JOSE, Calif. — When New Mexico was down 27-20 with just 2:34 to go, head coach Danny Gonzales already knew that UNM was going for two and the win with a touchdown. UNM fell 24 yards short.

The Lobos gave everything undefeated Nevada could handle, and UNM drove to the Nevada 24 before failing on a fourth down try in the waning moments, allowing Nevada to escape with a 27-20 victory that continued UNM's trend of improved play and hard-hitting. Now, UNM just needs a result.

UNM led for a good part of the game, opening the game with strong defense that befuddled Mountain West Player of the Year candidate quarterback Carson Strong. The Nevada signal caller eventually threw for 336 yards on 24-of-38 passing, but he had issues throughout the night as UNM came at him with an odd 2-4-5 scheme.

It was UNM that opened the scoring after Joey Noble sacked Strong on a fourth-and-six play. UNM drove down the field with Trae Hall calling the shots, getting his second career start after an injury to regular starter Tekava Tuioti. Taking over at its own 43. Hall and Bobby Cole combined to rush the ball all the way to the Wolf Pack 16-vard line. It looked like UNM was running the ball again as Hall handed the ball off to Bryson Carroll, but Carroll stopped and threw back to Hall, who had a convoy of blockers and scored on the reception.

UNM then dipped into the bag of tricks again with an onside kick that Syaire Riley recovered and that led to George Steinkamp's 26-yard field goal in the second quarter, making it 10-0. Nevada got a field goal in response, and then Hall was picked off and Nevada threw a home run ball, Strong to Romeo Doubs from 33 yards out to tie the game. It was the first of three TDs for Doubs.

UNM took the lead just before the half when Steinkamp added a 48-yard field goal after Jerrick Reed II intercepted Strong for his third of the season. The pick was the first thrown by Strong in 299 passes, just missing the Mountain West record by seven passes.

Nevada took deep shots throughout much of the game, and after tying it at 13-13 on the first drive of the half, Doubs reeled in a 61-yard touchdown. Hall then led UNM right down the field, but a curious sequence eventually put the ball back in Nevada's hands. Needing 19 yards to convert a third down, Hall hit Emmanuel Logan-Greene for what looked to be a first down, but the ball somehow was spotted two yards short, and then a replay review moved the ball up, but still short. Hall then couldn't handle a high snap on fourth-and-one, and Nevada took over as that play ended the third.

Both teams exchanged punts, and UNM again had a golden opportunity as the Lobos forced a fumble by Doubs on a punt. but UNM couldn't reel the ball in and Nevada cashed in with a 59-vard pass and a 27-13 lead.

UNM then marched quickly down the field, keyed by a 42-yard haul by Andrew Erickson, and Bobby Cole, who led UNM with 90 yards on the ground, barreled in from a yard out to make it 27-20 with 4:02 to go.

UNM forced a three and out and Logan-Greene returned the punt into Nevada territory and UNM was in position to go for the win. With 2:34 to go. Cole rushed for six and Logan-Greene did the same to give UNM the ball at the Nevada 31. Hall then play-faked and hit Jordan Kress near the 14-yard line but Kress dropped it, and then Hall threw incomplete to make it third and 10. Hall hit Erickson for seven yards to the 24 bringing up fourth down, and UNM looked to have a first down when Hall found Logan-Greene in the flat for what would have been a first down, but he also couldn't catch it cleanly, and UNM was out of downs and time.

Box Score (Final)

					he Au	ıtoma		préBook
		Nevad	a vs I	New M	1exico	o (No	v 14, 20)20 at Las Vegas, Nev.)
co	re by (Quarters	1	2	3	4	Total	
lev	ada		0	10	10	7	27	
lev	v Mexic	0	7	6	0	7	20	
tr	Time	Scoring play	v					
it								EINKAMP, George kick), 6-55 2:37
nd		NM - STEINK						
	03:41	NEV - TALTO	N, Bran	don 28 y	d field g	joal, 8-3	38 4:13	
	03:21	NEV - DOUBS	5, Rome	o 33 yd	pass fro	m STRC	NG, Carso	n (TALTON, Brandon kick), 1-33 0:08
	01:04	NM - STEINK	AMP, Ge	eorge 48	yd field	goal, 5	-14 0:59	
d	10:09	NEV - TALTO	N, Bran	don 34 y	d field d	ioal, 11	-53 4:44	
	04:36 NEV - DOUBS, Romeo 61 yd pass from STRONG, Carson (TALTON, Brandon kick), 4-82 1:24							
h	06:47	NEV - DOUBS	5, Rome	o 59 yd	pass fro	m STRC	NG, Carso	n (TALTON, Brandon kick), 5-81 2:23
		NM - COLE, E						
					NEV		NM	

	NEV	NM
FIRST DOWNS	19	21
RUSHES-YARDS (NET)	23-52	44-141
PASSING YDS (NET)	340	211
Passes Att-Comp-Int	39-25-1	33-18-1
TOTAL OFFENSE PLAYS-YARDS	62-392	77-352
Fumble Returns-Yards	0-0	0-0
Punt Returns-Yards	3-33	1-14
Kickoff Returns-Yards	3-53	4-83
Interception Returns-Yards	1-0	1-25
Punts (Number-Avg)	4-43.2	6-37.3
Fumbles-Lost	2-0	0-0
Penalties-Yards	7-65	2-30
Possession Time	27:45	32:15
Third-Down Conversions	5 of 12	7 of 17
Fourth-Down Conversions	0 of 1	0 of 2
Red-Zone Scores-Chances	2-2	3-3
Sacks By: Number-Yards	2-10	2-15

RUSHING: Nevada-TAUA, Toa 15-62; LEE, Devonte 4-3; TEAM 1-minus 2; STRONG, Carson 3-minus 11. New Mexico-COLE, Bobby 17-90; HALL, Trae 16-27; JONES, Nathaniel 5-11; ALEXANDER, Chad 2-11; LOGAN-GREENE, Eman 1-6; WOODEN, Bobby 1-2; CARROLL, Bryson 2-minus 6.

PASSING: Nevada-STRONG, Carson 24-38-1-336; TAUA, Toa 1-1-0-4. New Mexico-HALL, Trae 17-32-1-195; CARROLL, Bryson 1-1-0-16.

RECEIVING: Nevada-TURNER, Cole 6-72; DOUBS, Romeo 5-172; STOVALL, Melquan 5-55; TAUA, Toa 4-16; LOCKHART, Justin 2-16; LEF, Devonte 1-6; JERNAGIN, Isaac 1-4; MORROW, Avery 1-minus 1. New Mexico-LOGAN-GREENE, Eman. 5-56; COLE, Bobby 3-22; KRESS, Jordan 2-50; ERICKSON, Andrew 2-49; CARROLL, Bryson 2-2; HALL, Trae 1-16; JARVIS, Kyle 1-15; WILLIAMS, Marcus 1-2; ALEXANDER, Chad 1-minus 1.

INTERCEPTIONS: Nevada-WILLIAMS, Tyson 1-0. New Mexico-REED II, Jerrick 1-25.

FUMBLES: Nevada-DOUBS, Romeo 1-0; BELL, Jamaal 1-0. New Mexico-None.

Nevada (4-0,4-0) vs. New Mexico (0-3,0-3) Date: Nov 14, 2020 • Site: Las Vegas, Nev. • Stadium: Sam Boyd Stadium Attendance: 250

Kickoff time: 3:35 pm • End of Game: 6:50 • Total elapsed time: 3:15 Officials: Referee: M. VanderVielde; Umpire: Robert Richeson; Linesman: John Line judge: Kelly Deterding: Back judge: Daniel Young; Field judge: Matt Mills; Side judge: Fulton Carson; Center judge: Chris Tailent; Temperature: 65F • Wind: None • Weather: Sunny , an: John Braun

Sc Ne Ne

Qt 1st

2n 3rd

4th

:41

:07

१। सगर इन मह

THE UNIVERSITY OF NEW MEXICO



COLORADO SPRINGS, Colo. --- Air Force scored on its first three drives of the game, opening up a 21-0 lead on the way to defeating New Mexico for the ninth straight time at Falcon Stadium, winning 28-0, dropping UNM to 0-4 on the season. The Lobos now head to a Thanksgiving night matchup at Utah State at 5 p.m. in Logan on FS1.

UNM got into Air Force territory nine times including seven straight and all six of the second half, but UNM couldn't capitalize on any of them. Meanwhile, UNM's defense struggled out of the gate, but picked it up after the first three drives forcing four fumbles, recovering three and getting a fourth down stop in the fourth quarter inside the five-yard line.

UNM opened with the ball and moved it well behind sophomore Trae Hall, making his second straight start in place of the injured Tevaka Tujoti. UNM's drive stalled and the Lobos punted, and Air Force went 86 yards in 11 plays, all on the ground to go up 7-0. Haaziq Daniels capped the drive with a 4-yard run.

It stayed at 7-0 after the first quarter, but Brad Roberts scored from five yards and 12 yards out to make it 21-0. UNM was able to drive into Air Force territory three times in the half, but came away empty all three times. First, UNM got a big first down run to the 34 by Bobby Cole, but it was wiped out by a penalty, and UNM ended up punting from the Air Force 43. Down 14-0, UNM drove to the Air Force 34, but Marcus Williams was stripped just as he went to the ground, and the Falcons recovered the football.

To end the half UNM got to the Falcon 33-yard line with two seconds left, but George Steinkamp's 50-yard field goal attempt was blocked by Michael Purcell. It was one of four missed field goals for UNM.

UNM's defense tried everything to keep UNM in the game and give it good field position. Nico Bolden twice forced fumbles that were recovered by Joey Noble and Patrick Peek, and Noble got one as well in the third quarter with Jerrick Reed II recovering, all in Air Force territory, but all led to missed field goals.

In the fourth with Air Force threatening inside the five-vard line, the Lobos stops Daniels on a fourth-and-1 play to get the ball back, and UNM drove into Air Force territory, but whether an ill-time penalty or sack, UNM couldn't ever get on track.



LOGAN, Utah --- UNM nearly had a comeback for the ages but Utah State thwarted UNM's comeback attempt with a late touchdown and the Aggies won 41-27 in a Thanksgiving night battle 41-27 at Maverik Stadium in Logan, Utah. The Lobos now return to Las Vegas to play its final two games of the season, starting next Saturday against Wyoming.

New Mexico was down 34-27 after back-to-back touchdowns wrapped around the third quarter break and had Utah State in 3rd-and-5 at the Aggie 38, but Andrew Peasley somehow wriggled out of a sack and then raced for a back-breaking 62-yard touchdown with 4:03 to go to make it 41-27.

Down 34-13, New Mexico got back in the game with a trick play as Bryson Carroll hit Andrew Erickson for a 28-yard touchdown on a halfback option. 6-play, 65-yard drive that saw Trae Hall rush for 16 but take a punishing hit. Hall had to leave the game, giving way to fourth-string quarterback and walk-on Connor Genal. Genal's first two drives only gained one first down, but his third was UNM's second long touchdown drive of the game. He completed his first two career passes to open the drive including a dime-dropped 24-yarder to Marcus Williams. Bryson Carroll had a big run for 37 ayrds and then Genal took a targeting hit that earned another first down.

UNM capped it off with Bobby Cole's second touchdown of the game and with 7:08 to go, UNM was just one score away from tying the game or winning. UNM then forced Utah State into a passing situation at third-and-five and brought a blitz, but Peasley wiggled out of a sack, went right around the edge for the score that put USU in the driver's seat. Forced to hurry, UNM drove to the Utah State 40 but Genal was intercepted at the 12-yard line with just over a minute left.

UNM had a 13-7 lead, scoring the only touchdown of the first half on a long 13-play, 89-yard drive in the second quarter. Trae Hall was masterful, rushing the ball, reading the defense and hitting targets in the passing game. Hall looked to have scored on a 12-yard run, but after getting ruled down at the 1-yard line, Bobby Cole bulled over to give UNM a 10-6 lead. UNM made it 13-6 at the end of the half with a Donovan Murphree 31-vard field goal, his second of the game.

That field goal came after Utah State looked to have gone ahead as Peasley dove to the pylon, but Brandon Shook hit his arm as he extended and Peaslev fumbled the ball through the side of the end zone for a touchback. Hall then led a long drive that culminated in the field goal just before the half.

However, a huge third quarter saw the Aggies score four times, once on defense, and that spelled doom for UNM. Utah State tied it up on its first drive of the half on a 36-yard touchdown pass and then took the lead on a 26-yard pass. Disaster then struck on UNM's next two drives. Tyson Dyer had a punt blocked, and USU turned that into a touchdown, and then Hall was sacked and lost the ball, and Kina Maile, who blocked the earlier punt, scooped and scored to make it 34-13 Utah State.

Hall then led UNM down the field, with UNM scoring when Bryson Carroll took a handoff and then threw to Andrew Erickson for a 28-yard touchdown pass to cut the lead to 34-20 late in the third.

		New Me	xico v:		e Au		ted S	inal) coreBook 020 at USAF Academy, CO)
Sco	ore by	Quarters	1	2	3	4	Tota	al
	v Mexic		0	0	0	0		0
Air	Force		7	14	0	7	2	8
Qtr	Time	Scoring pla	y					
								kick), 11-86 5:55
2nd								ck), 10-72 4:48
								kick), 9-66 5:07
4th	05:38	AF - ROBERT	S, Brad	44 yd run	(SCHL	JETTPEL	Z-ROH I	kick), 1-44 0:09
ETD	ST DOW				<u>NM</u> 19		23	
		ARDS (NET)			25-83	62	-356	
		DS (NET)			23-63	63	66	
		Comp-Int		42	221		-4-0	
		ENSE PLAYS	YARDS		7-304		-422	
		rns-Yards			0-0	00	0-0	
Punt	Returns	s-Yards			0-0		0-0	
Kick	off Retu	rns-Yards			1-7		0-0	
Inter	ception	Returns-Yard	5		0-0		1-20	
		per-Avg)		4	1-40.5	2-	48.0	
Fum	blès-Los	t			2-1		4-3	
Pena	Ities-Ya	rds			8-70		5-42	
	ession T				23:31		6:29	
		Conversions			of 13		of 13	
		1 Conversions			0 of 1	1	of 2	
		ores-Chances		0-3		3-4		
Sack	s By: N	umber-Yards		0-0		2-22		

0-3 0-0 Sacks By: Number-Yards 2-22 RUSHING: New Mexico-JONES, Nathaniel 6-29; COLE, Bobby 6-29; VIGILANT, Daevon 3-15; HALL, Trae 8-13; LOGAN-GREENE, Eman. 1-4; TEAM 1-minus 7. Air Force-ROBERTS, Brad 28-177; MURLA, Matthew 7-64; DANIELS, Haaziq 12-55; STONER, Joshus 6-16; DAVIS, Micah 1-13; GROSS, Bo 3-9; MCNEAL, CJ 1-8; LEWIS, Brandon 1-8; GIDREY, Jordan 2-5; BRYAN, Warren 2-1.

PASSING: New Mexico-HALL, Trae 23-42-1-221, Air Force-DANIELS, Haazig 4-5-0-66.

RECEIVING: New Mexico-KRESS, Jordan 4-54; ERICKSON, Andrew 4-47; ALEXANDER, Chad 4-11; LOGAN-GREENE, Eman. 3-64; WILLIAMS, Marcus 3-16; WOODEN, Bobby 2-11; PATTERSON III Cedric 2-6; UMEH, Anselem 1-12. Air Force-PATTERSON, Kyle 2-34; LEWIS, Brandon 2-32.

INTERCEPTIONS: New Mexico-None. Air Force-TAYLOR, Corvan 1-20.

FUMBLES: New Mexico-WILLIAMS, Marcus 1-1; TEAM 1-0. Air Force-DANIELS, Haaziq 2-1; STONER, Joshua 1-1; MURLA, Matthew 1-1.

New Mexico (0-4,0-4) vs. Air Force (2-2,1-2) Date: Nov 20, 2020 • Site: USAF Academy, CO • Stadium: Falcon Stadium Attendance: 100

Kickoff time: 7:40 PM • End of Game: 10:45 PM • Total elapsed time: 3:05 Officials: Referee: C. Watson; Umpire: Rod Tucker; Linesman: Matt Burks; Line judge: John Kilmer; Back Judge: David Baldwin; Field judge: John Wisnewski; Side judge: Joseph Martinez; Center judge: Chris Booker; Temperature: 37 • Wind: S 6 • Weather: Mostly Cloudy

Box Score (Final) The Automated ScoreBook New Mexico vs Utah State (Nov 26, 2020 at Logan, Utah)

Sco	re by	Quarters	1	2	3	4	Tot	al
Nev	v Mexic	0	3	10	7	7	2	7
Utah State			3	3	28	7		1
-								
Qtr	Time	Scoring pla	v					
1st	06:54	USU - COLES	S, Conno	r 27 yd	field goa	al, 12-61	6:41	
	00:39	NM - MURPH	REE, Dor	novan 3	9 yd fiel	d goal,	15-55 6:	10
2nd	13:54	USU - COLES	S, Conno	r 44 yd	field goa	al, 7-50	1:42	
	08:10	NM - COLE, I	Bobby 1	yd run (MURPHI	REE, Doi	novan ki	ck), 13-89 5:38
	00:03	NM - MURPH	REE, Dor	novan 3	1 yd fiel	d goal,	9-66 2:2	1
3rd	12:20	USU - MCGR	IFF, Just	in 36 yc	pass fr	om PEAS	SLEY, An	drew (COLES, Connor kick), 5-61 2:34
	08:52	USU - SCARV	/ER, Sav	on 26 y	d pass f	rom PEA	SLEY, A	ndrew (COLES, Connor kick), 4-69 1:3
	06:54	USU - TERRE	LL, Cars	on 25 y	d pass f	rom PEA	SLEY, A	ndrew (COLES, Connor kick), 3-41 1:1
	05:17	USU - MAILE	, Kina 16	s yd fun	nble reco	overy (C	OLES, C	onnor kick)
	02:50	NM - ERICKS	ON, And	rew 28	yd pass	from CA	RROLL,	Bryson (MURPHREE, Donovan kick), 6-
4th	07:08	NM - COLE, I	Bobby 1	vd run (MURPHI	REE, Doi	novan ki	ck), 9-87 3:31
								tick), 5-77 2:58
ETD	ST DOW	nc.			25		22 22	
		RDS (NET)			44-196	20	22 3-209	
		DS (NET)			152	20	243	
		omp-Int			32-17-1	22	-15-0	
		ENSE PLAYS	VADOS		76-348)-452	
		rns-Yards	TARDS		0-0	00	1-16	
	Returns				1-1		2-13	
		ns-Yards			6-93		4-57	
		Returns-Yard	s		0-0		1-0	
		per-Ava)	-		5-36.4	2	-42.5	
	bles-Los				3-1		3-2	
	lties-Ya				7-70		9-75	
	ession T				31:05		8:55	
		Conversions			9 of 17		of 12	
		Conversions			0 of 0		of 1	
		ores-Chances			3-3		1-2	
		in in indirecto						

2:27

RUSHING: New Mexico-HALL, Trae 13-70; CARROLL, Bryson 5-62; VIGILANT, Daevon 6-25; COLE, Bobb 12-24; JONES, Nathaniel 6-19; GENAL, Connor 1-4; LOGAN-GREENE, Eman. 1-minus 8. Utah State-PEAS Andrew 11-118; HENRY-COLE, D. 10-53; NOA, Elelyon 8-20; MAKAKONA, P. 2-18; GENTRY, John 2-3; SCARVER, Savon 1-1; TEAM 4-minus 4. -PEASLEY,

PASSING: New Mexico-HALL, Trae 11-21-0-63; GENAL, Connor 5-10-1-61; CARROLL, Bryson 1-1-0-28. Utah State-PEASLEY, Andrew 14-21-0-239; GENTRY, John 1-1-0-4.

RECEIVING: New Mexico-ERICKSON, Andrew 5-55; WILLIAMS, Marcus 3-43; PATTERSON III Cedric 3-37; LOGAN-GREENE, Eman. 2-3; VIGILANT, Daevon 2-2; UMEH, Anselem 1-9; CARROLL, Bryson 1-3. Utah State-MCGRIFF, Justin 4-99; WRIGHT, Derek 4-70; SCARVER, Savon 2-32; HENRY-COLE, D. 2-7; TERRELL, Carson 1-25; COMPTON, Taylor 1-8; HADNOT, Quinton 1-2.

INTERCEPTIONS: New Mexico-None. Utah State-MARION, Luke 1-0.

Sacks By: Number-Yards

FUMBLES: New Mexico-HALL, Trae 3-1. Utah State-PEASLEY, Andrew 1-1; MCGRIFF, Justin 1-1; WRIGHT, Derek 1-0.

New Mexico (0-5,0-5) vs. Utah State (1-4,1-4) Date: Nov 26, 2020 • Site: Logan, Utah • Stadium: Maverik Stadium Attendance: 198